

TABLE OF CONTENTS

1	Quick Facts
	Schedule
	2017 Roster Breakdown
4-9	2017 Season Outlook
10-31	Player Bios
32-35	Head Coach Rick Heller
36-37	.Assistant Coach Scott Brickman
	sistant Coach Marty Sutherland
40Volunteer A	Assistant Sean Moore/Managers
	seball Operations Desi Druschel
41	Support Staff
	Director of Athletics Gary Barta
	A Total Program
46	Why lowa?
47-49	Duane Banks Field
	Duane Banks Era
	Strength and Conditioning
	Hawkeyes in the Media
	Big Ten Network
55-56	Hawkeyes in MLB
	lowa's MLB Draft Picks
58Sch	olarships/Cal Eldred Lights Fund
	University of Iowa
64	Gerdin Learning Center
65	Notable Iowa Alums
	Traditions
67-68	2016 Season Review
69	Hawkeye All-Americans
	Hawkeye Honor Roll
71, 73	Individual Records
	Career Records
	Year-by-Year Leaders
76	Year-by-Year Records
77	Postseason History
78	Hawkeye Team Records
	All-Time Series Records
	All-Time Results
	lowa City/Coralville Directory

TEAM INFORMATION

2016 Record	30-26
Home	16-7
Away	7-15
Neutral	7-4
Big Ten Record/Finish	12-12/t8th
Letterwinners Returning/Lost	17/17
Starters Returning/Lost	3 + DH/5
Pitchers Returning/Lost	10/8
Newcomers	18
Home Facility	
Capacity	3,000
Opened	
Dimensions	329-373-395-373-329
Playing Surface	Field Turf

RASERALL INFORMATION

DAJEDALL INFURMALI	UN
Head Coach	Rick Heller
Alma Mater/Year	Upper lowa/1986
Record at Iowa/Years	101-67/3
Career Record/Years	
Emailrick-	-heller@iowabaseball.com
Recruiting Coordinator	Marty Sutherland
Alma Mater/Year	Northern lowa/2002
Emailmarty-suth	erland@iowabaseball.com
Pitching Coach	
Alma Mater/Year	
Emailscott-brid	ckman@iowabaseball.com
Vol. Assistant Coach (Hitting Coach)	Sean Moore
Alma Mater/Year	University of Iowa/2015
Emailsean-	moore@iowabaseball.com
Graduate Assistant	Shane Schmidt
Alma Mater/Year	Truman State/2016
Emailshane-sc	hmidt@iowabaseball.com
Director of Baseball Operations	Desi Druschel
Alma Mater/Year	
Fmail desi-dr	uschel@iowabaseball.com


UNIVERSITY QUICK FACTS

Location:	lowa City, Iowa
Enrollment:	33,334
Founded:	
Nickname:	Hawkeyes
Colors	Black and Gold
Conference:	Big Ten
National Affiliation	NCAA, Division I
President:	Bruce Harreld
Director of Athletics:	Gary Barta
Baseball Secretary:	Kendra Wieditz
Baseball Office	232 Carver-Hawkeye Arena
	lowa City, Iowa 52242
	(319) 335-9389











DATE	OPPONENT	LOCATION	FACILITY	TIME
Feb. 17	at South Florida	Tampa, Fla.	USF Baseball Stadium	5:30 p.m.
Feb. 18	at South Florida	Tampa, Fla.	USF Baseball Stadium	5:30 p.m.
Feb. 19	at South Florida	Tampa, Fla.	USF Baseball Stadium	12 p.m.
Feb. 24	@ vs. Alabama State	Hoover, Ala.	Hoover Metropolitan Stadium	12 p.m.
Feb. 25	@ vs. Alabama State	Hoover, Ala.	Hoover Metropolitan Stadium	4 p.m.
Feb. 26	@ vs. Morehead State	Hoover, Ala.	Hoover Metropolitan Stadium	12 p.m.
March 3	! vs. Hawai'i	Minneapolis	U.S. Bank Stadium	12 p.m.
March 4	! vs. Oral Roberts	Minneapolis	U.S. Bank Stadium	1 p.m.
March 5	! at Minnesota	Minneapolis	U.S. Bank Stadium	3 p.m.
March 7	Northern Illinois	Iowa City, Iowa	Duane Banks Field	3:05 p.m.
March 10	% Villanova	Port Charlotte, Fla.	Charlotte Regional Park Field 3	12:30 p.m.
March 11	% Bucknell	Port Charlotte, Fla.	Charlotte Regional Park Field 3	10 a.m.
March 12	% Lehigh	Punta Gorda, Fla.	South County Regional Park	12:30 p.m.
March 12	% Lehigh	Punta Gorda, Fla.	South County Regional Park	3:30 p.m.
March 15	lowa Wesleyan	lowa City, Iowa	Duane Banks Field	3:05 p.m.
March 17	at Kansas State	Manhattan, Kan.	Tointon Family Stadium	6:35 p.m.
March 18	at Kansas State	Manhattan, Kan.	Tointon Family Stadium	2:05 p.m.
March 19	at Kansas State	Manhattan, Kan.	Tointon Family Stadium	1:05 p.m.
March 22	Bradley	lowa City, lowa	Duane Banks Field	4:05 p.m.
March 24	* Purdue	lowa City, Iowa	Duane Banks Field	4:05 p.m.
March 25	* Purdue	lowa City, Iowa	Duane Banks Field	2:05 p.m.
March 26	* Purdue	lowa City, Iowa	Duane Banks Field	1:05 p.m.
March 29	Grandview College	lowa City, Iowa	Duane Banks Field	4:05 p.m.
March 31	UNLV	lowa City, Iowa	Duane Banks Field	4:05 p.m.
April 1	UNLV	lowa City, Iowa	Duane Banks Field	2:05 p.m.
April 2	UNLV	lowa City, Iowa	Duane Banks Field	11:05 a.m.
April 4	South Dakota State	lowa City, Iowa	Duane Banks Field	4:05 p.m.
April 5	South Dakota State	lowa City, Iowa	Duane Banks Field	3:05 p.m.

DATE	OPPONENT	LOCATION	FACILITY	TIME
April 7	* at Northwestern	Evanston, III.	Rocky Miller Park	3:30 p.m.
April 8	* at Northwestern	Evanston, III.	Rocky Miller Park	2 p.m.
April 9	* at Northwestern	Evanston, III.	Rocky Miller Park	1 p.m.
April 11	Western Illinois	lowa City, Iowa	Duane Banks Field	6:05 p.m.
April 14	* at Nebraska	Lincoln, Neb.	Hawks Field at Haymarket Park	6:35 p.m.
April 15	* at Nebraska	Lincoln, Neb.	Hawks Field at Haymarket Park	6:05 p.m.
April 16	* at Nebraska	Lincoln, Neb.	Hawks Field at Haymarket Park	1:05 p.m.
April 19	at Bradley	Peoria, III.	Dozer Park	7 p.m.
April 21	* Rutgers	lowa City, Iowa	Duane Banks Field	6:05 p.m.
April 22	* Rutgers	lowa City, Iowa	Duane Banks Field	2:05 p.m.
April 23	* Rutgers	lowa City, Iowa	Duane Banks Field	1:05 p.m.
April 25	Milwaukee	lowa City, Iowa	Duane Banks Field	6:05 p.m.
April 28	* Penn State	lowa City, Iowa	Duane Banks Field	6:05 p.m.
April 29	* Penn State	lowa City, Iowa	Duane Banks Field	2:05 p.m.
April 30	* Penn State	lowa City, Iowa	Duane Banks Field	1:05 p.m.
May 2	at Western Illinois	Macomb, III.	Alfred D. Boyer Stadium 🎥	ℳ p.m.
May 5	* at Michigan State	East Lansing, Mich.	McLane Baseball Stadium at Kobs Field	2:05 p.m.
May 6	* at Michigan State	East Lansing, Mich.	McLane Baseball Stadium at Kobs Field	12:05 p.m.
May 7	* at Michigan State	East Lansing, Mich.	McLane Baseball Stadium at Kobs Field	12:05 p.m.
May 12	* Ohio State	lowa City, Iowa	Duane Banks Field	6:05 p.m.
May 13	* Ohio State	lowa City, Iowa	Duane Banks Field	2:05 p.m.
May 14	* Ohio State	lowa City, Iowa	Duane Banks Field	1:05 p.m.
May 16	Omaha	lowa City, Iowa	Duane Banks Field	6:05 p.m.
May 18	* at Illinois	Champaign, III.	Illinois Field	6 p.m.
May 19	* at Illinois	Champaign, III.	Illinois Field	6 p.m.
May 20	* at Illinois	Champaign, III.	Illinois Field	1 p.m.
May 24-28	at Big Ten Tournament	Bloomington, Ind.	Kaufman Field	TBA
June 2-4	NCAA Regionals	TBA	TBA	

All times listed are Central and subject to change.

@ Hoover Classic (Hoover, Alabama) | ! DQ Classic (Minneapolis) | % Snowbird Baseball Classic (Port Charlotte, Fla.) | * - Big Ten Conference game







MADA SEBALL

NUM	ERIGAL	
1	Mason McCoy	
2	Zach Daniels	
2 3	Matt Hoeg	
4	Mitchell Boe	
5	Tyler Cropley	
6	Jústin Jenkins	
7	Grant Judkins	
8	Luke Farley	
9	Ben Norman	
10	Derek Lieurance	
11	Cole McDonald	
12	Nick Nelsen	
14	Corbin Woods	
16	Zach Fricke	
17	Josh Martsching	
18	Shane Ritter	
19	Adam LaRock	
20	Austin Guzzo	
22	Kole Kampen	
23	Kyle Crowl	
24	Nick Allgeyer	
26	Elijah Wood	
28	Chris Whelan	
29	Sammy Lizarraga	
30	Nick Gallagher	
32	Sam Norman	
33	C.J. Eldred	
34	Cole Pennock	
35	Jake Adams	
36	Connor Lindaman	
37	Kace Massner	
41	Ryan Erickson	
42	Drake Robison	
43	Grant Leonard	
44	Robert Neustrom	
45	Kyle Shimp	

ALPHABETICAL Jake Adams Nick Allgeyer Mitchell Boe Tyler Cropley Kyle Crowl Zách Daniels C.J. Eldred Ryan Erickson Luke Farley Zach Frické Nick Gallagher Austin Guzzo Matt Hoeg Justin Jenkins **Grant Judkins** Kole Kampen Adam LaRock **Grant Leonard** Derek Lieurance Connor Lindaman Sammy Lizarraga Josh Martsching Kace Massner Mason McCoy Cole McDonald

Nick Nelsen Robert Neustrom

Ben Norman Sam Norman Cole Pennock Shane Ritter Drake Robison Kyle Shimp Chris Whelan Elijah Wood Corbin Woods

BREAKDOWN BY CLASS JUNIORS (10)

PRONUNCIATION GUIDE

	
Nick Allgeyer	All-GUY-er
Kyle Crowl	
Zach Fricke	Frickie
Austin Guzzo	G00-zoe
Matt Hoeg	Hoy-g
Derek Lieurance	La-rance
Sam Lizarraga	Liz-uh-rah-guh

FRESHMAN (11)
Kyle Crowl
Justin Jenkins
Grant Judkins
Kole Kampen
Adam LaRock
Grant Leonard
Connor Lindaman
Kace Massner
Ben Norman
Cole Pennock
*Kyle Shimp

SOPHOMORES (9)
Mitchell Boe
Zach Daniels
Luke Farley
Derek Lieurance
Sammy Lizarraga
Cole McDonald
Robert Neustrom
Shane Ritter
*Chris Whelan

Jake Adams

Nick Allgeyer Tyler Cropley *C.J. Eldred

*Zach Fricke

Nick Gallagher Austin Guzzo

Matt Hoeg

Nick Nelsen

Elijah Wood

SENIORS (6)
Ryan Erickson
*Josh Martsching
Mason McCoy
Sam Norman
Drake Robison
Corbin Woods

* - redshirt

PITCHERS

No.	Name	Pos	B/T	Ht./Wt	Yr	. Hometown	Last School
2							Cedar Rapids Kennedy HS
10	Derek Lieurance	RHP	R/R	6-0/207	So	. Cascade, Iowa	NIACC
11	Cole McDonald	RHP	L/R	6-1/195	So	. New Hampton, Iowa	New Hampton HS
12							Johnson County CC
16	Zach Fricke	RHP	L/R	6-0/202	RS Jr	. Waterloo, lowa	NIACC
17	Josh Martsching	RHP	L/R	6-2/210	RS Sr	. Bloomfield, Iowa	Davis County HS
18							Plainfield South HS
22							Fort Dodge HS
24	Nick Allgeyer	LHP	L/L	6-3/210	Jr	. St. Louis, Mo	St. John Vianney
26	Elijah Wood	LHP	R/L	6-3/213	Jr	. Washington, lowa	Marshalltown CC
29	Sammy Lizarraga	RHP	R/R	6-6/248	So	. Cedar Rapids, Iowa	Cedar Rapids Kennedy HS
30	Nick Gallagher	RHP	R/R	6-3/205	Jr	. lowa City, lowa	lowa City West HS
32	Sam Norman	LHP	L/L	6-5/223	Sr	. Des Moines, Iowa	Creighton University
33							Indiana University
34	Cole Pennock	LHP	R/L	6-8/247	Fr	. Clinton, lowa	Clinton HS
41	Ryan Erickson	LHP	L/L	6-3/200	Sr	. Mason City, Iowa	Johnson County CC
42	Drake Robison	RHP	R/R	6-1/165	Sr	. Machesney Park, III	Ole Miss
43	Grant Leonard	RHP	R/R	5-11/166	Fr	. Mokena, III	Lincoln Way
45	Kyle Shimp	LHP	L/L	6-7/220	RS Fr	. Yorkville, III	Yorkville HS

CATCHERS

No.	Name	Pos	.B/T	.Ht./Wt	Yr	Hometown	Last School
5	Tyler Cropley	C/OF	.R/R	.5-11/185	Jr	McCook Lake, S.D.)lowa Western CC
16	Zach Fricke	C	.L/R	.6-0/202	RS Jr	Waterloo, lowa	NIACC
20	Austin Guzzo	C/3B	.L/R	.6-2/203	Jr	Brooklin, Ontario	, Canada All Saints Catholic HS

INFIELDERS

No.	Name	Pos	.B/T	Ht./Wt	. Yr	Hometown	Last School
1	Mason McCoy	IF	.R/R	6-0/182	Sr	Washington, III	Illinois Central CC
3	Matt Hoeg	IF	.R/R	6-1/196	Jr	Waukee, Iowa	lowa Western CC
4	Mitchell Boe	IF	.L/R	5-10/175	So	Naperville, Ill	Joilet Catholic HS
7	Grant Judkins	3B	.L/R	6-3/196	Fr	Pella, Iowa	Pella HS
14	Corbin Woods	IF	.R/R	6-2/203	Sr	Cedar Rapids, Iowa.	Heartland CC
19	Adam LaRock	IF/0F	.S/R	6-1/180	Fr	Eau Claire, Wis	Eau Claire North HS
20	Austin Guzzo	C/3B	.L/R	6-2/203	Jr	Brooklin, Ontario, Ca	anada All Saints Catholic HS
23	Kyle Crowl	IF	.R/R	6-2/195	. Fr	Council Bluffs, Iowa	Abraham Lincoln HS
28	Chris Whelan	IF/0F	.R/R	6-1/196	. RS So	Wheaton, III	Parkland College
35	Jake Adams	1B	.R/R	6-2/250	Jr	Brandon, S.D	DMACC
36	Connor Lindaman	1B	.R/R	6-5/235	Fr	Davenport, Iowa	Davenport Assumption HS

OUTFIELDERS

NO.	Name	. Pos	.B/ I	.Ht./Wt	. Yr	Hometown	Last School
5	Tyler Cropley	. C/0F	.R/R	.5-11/185	Jr	McCook Lake, S.D	lowa Western CC
6	Justin Jenkins	. OF	.L/L	.5-10/196	Fr	Terre Haute, Ind	Terre Haute South HS
8	Luke Farley	. OF	.R/R	.6-0/212	So	Denver, Iowa	Waterloo Columbus HS
9	Ben Norman	. OF	.L/R	.6-2/189	Fr	Des Moines, Iowa	Roosevelt HS
19	Adam LaRock	. IF/0F	.S/R	.6-1/180	Fr	Eau Claire, Wis	Eau Claire North HS
28	Chris Whelan	. IF/0F	.R/R	.6-1/196	RS So	Wheaton, III	Parkland College
37	Kace Massner	. OF	.L/R	.6-5/225	Fr	Burlington, lowa	Burlington ÄS
44	Robert Neustrom	. 0F	.L/L	.6-3/209	So	Sioux City, Iowa	Sioux City North HS

SEASON OUTLOOK


After losing 20 players to graduation and/or the Major League Baseball Draft the past two seasons, the the University of lowa baseball team will look different in 2017.

The Hawkeyes have 17 letterwinners returning from a team that advanced to the Big Ten Tournament title game in 2016, finishing one-win shy of a second straight NCAA Regional berth. lowa has 2/3 of its starting rotation returning, 10 total pitchers, and three positional starters back in the fold.

But the new faces in lowa City are vast. The Hawkeyes have a retooled roster with 18 new-comers, including eight transfers. It's a group that will play a big role in the team's success.

lowa got a jumpstart on the 2017 season with a foreign trip to the Dominican Republic over Thanksgiving Break. The Hawkeyes played four games -- finishing 2-2 -- but it was the togetherness and team-building that will be beneficial heading into the season-opening three-game series at South Florida in February.





STARTING PITCHING

lowa's starting pitching will be a strength with the return of two top of the rotation arms in juniors C.J. Eldred and Nick Gallagher.

Eldred, lowa's Friday night starter as a sophomore, was a workhorse in his first season as a Hawkeye. The Mount Vernon, lowa, native tossed 94 1/3 innings to rank ninth in the Big Ten and 10th in a single-season in school history.

Eldred won three games in 2016 and posted a 3.43 ERA. The right-hander pitched lowa to a Big Ten Tournament victory over top-seeded Minnesota and finished the year with a team-best seven quality starts, including two complete games.

Gallagher is poised to join the weekend rotation after pitching starter innings in a relief role as a sophomore. The right-hander had a breakout season, leading the team with eight wins (tied for second in the Big Ten), going 8-2 with a 2.57 ERA with 59 strikeouts over 63 innings.

The lowa City, lowa, native went 4-0 with a 0.38 ERA in his final four relief appearances, posting victories over Michigan, Kansas State, Penn State, and Maryland. Gallagher was named to the Big Ten All-Tournament team after allowing one hit and fanning a career-high nine over six shutout innings in a semifinal victory over the Terrapins.

The Sunday starter role will be up for grabs with senior Drake Robison, sophomores Shane Ritter and Cole McDonald, and freshman Grant Judkins battling to join the weekend rotation.


Robison wasn't on the Hawkeyes' 35-man roster in 2016 after transferring from Mississippi. The Illinois native pitched one season in Oxford following a two-year stint at lowa Western Community College, where he was a two-time ICCAC honorable mention selection. He won nine games and posted seven saves in two seasons with the Reivers, helping the team to a 2014 NJCAA National Championship.

Ritter and McDonald had solid freshman campaigns in 2016 and could be in line for bigger roles. Ritter went 2-1 with a 3.00 ERA in 13 appearances (two starts). His biggest start came in the Big Ten Tournament where he tossed three shutout innings in a semifinal victory over Maryland.

McDonald was lowa's primary midweek starter last season, where he went 4-1 with a 3.33 ERA over 24 1/3 innings. The New Hampton, lowa, native finished with 29 strikeouts to six walks in his first season back following high school Tommy John surgery.

Judkins is a wild card after joining the program as lowa's Gatorade Player of the Year and the IHSBCA Player of the Year out of Pella High School. As a senior, he went 10-1 with a 0.64 ERA with 123 strikeouts.







RELIEF PITCHING

The Hawkeyes will be experienced and deeper in the relief corps in 2017 with four the top relief options returning.

lowa's depth took a hit when junior southpaw Nick Allgeyer went down with an injury, one that required Tommy John surgery during fall camp, but Heller will have his top long reliever and two back-end arms back in the mix.

Redshirt senior Ryan Erickson elected to return for one final goround after going 2-1 with a 4.15 ERA last season. In two seasons with the Hawkeyes, the Mason City, Iowa, native is 6-2 with a 3.51 ERA with 52 strikeouts over 89 2/3 innings.

Senior Josh Martsching and sophomore Zach Daniels give the Hawkeyes two quality arms to close out games. Martsching went 2-1 with a 2.41 ERA in 16 appearances and notched four saves in 2016, while Daniels went 1-1 with a 1.50 ERA with a team-best five saves.

Daniels will be primed for a bigger role in 2017 as his focus will go from being a two-way player to strictly being on the mound. The Robins, lowa, native didn't allow a run in 14 of his 16 appearances last season and he had an 11 1/3 scoreless innings streak in 10 appearances to close out the year.

The Hawkeyes added depth to the bullpen with four transfer arms in juniors Nick Nelsen, Elijah Wood, Derek Lieurance, and senior Sam Norman.


Nelsen, a right-handed submariner was an honorable-mention all-conference selection at Johnson County Community College in 2016. He went 5-1 with a 2.36 ERA in 22 appearances, where he had one save and struck out 44 over 26 2/3 innings.

Wood gives the Hawkeyes another left-hander option in relief. He had three wins -- primarily as a starter -- at Marshalltown Community College, where he had 47 strikeouts over 56 innings. Lieurance was a second-team all-region and all-conference honoree at NIACC after going 9-1 with a 3.99 ERA with 96 strikeouts over 67 2/3 innings.

Norman is the last piece to the transfer puzzle, joining the Hawkeyes after playing three seasons at Creighton. He went 2-0 with a 2.25 ERA in 23 career appearances.

The Hawkeyes are also looking for a big contribution from sophomore right-hander Sammy Lizarraga. The Cedar Rapids, lowa, native was coming on as a freshman before missing the final month of the season because of injury. He went 1-0 with a 0.79 ERA in eight appearances.

lowa also has freshman RHP Cole Pennock, RHP Grant Leonard, and redshirt freshman LHP Kyle Shimp as relief options.





CATCHERS


The Hawkeyes will be young -- in a Division I sense -- behind the plate in 2017, but the team will have talent by the way of junior-college transfer Tyler Cropley.

The McCook Lake, South Dakota, native joined the Hawkeyes after earning first-team All-Region XI honors as a sophomore at lowa Western Community College. He hit .403 with five home runs, nine doubles, 27 RBIs, and 35 runs scored.


Cropley is a strong receiver behind the plate, and is good enough with the bat that he's a candidate to be lowa's leadoff hitter.

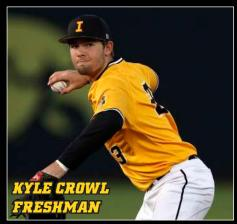
Junior Zach Fricke will be Cropley's main backup in 2017. The Dike, lowa, native redshirted last season -- his first at lowa following a two-year stay at NIACC. Fricke could provide lowa some offensive pop, as he hit .343 with 13 doubles and 12 home runs in his final season as a Trojan.


Junior Austin Guzzo will be an additional option behind the plate. Guzzo saw limited action at catcher in 2016 after starting 11 games behind the dish during his freshman campaign.











INFIELD

lowa will return one full-time starter and one platoon starter in 2017. Senior Mason McCoy will slide to his left to shortstop after being the team's everyday third baseman last season, while sophomore Mitchell Boe is penciled in at second base.

McCoy came on strong for the Hawkeyes down the stretch in 2016, helping the team advance to the title game at the Big Ten Tournament. He had six straight multi-hit games to close out the season -- one where he hit .291 with 37 runs and 34 RBIs. McCoy had 17 multi-hit games, hit for the cycle against Air Force, and had a 13-game hitting streak to finish the year.

McCoy will look to continue lowa's successful run at the shortstop position; a Hawkeye has earned All-Big Ten honors in each of the last three seasons.

Boe started 18 games at second base as a true freshman, one where he hit .190 with 12 runs and four RBIs. The Naperville, Illinois, native progressed as the season went on and he carried that over to the summer, where he was a CSBL All-Star Game honoree, playing for the Lombard Orioles.

With McCoy moving to shortstop, lowa will have a new third baseman for the second year in a row. Freshman Kyle Crowl and junior Matt Hoeg are the primary candidates to step in at the hot corner. Hoeg is also an option at first base.

Hoeg, a transfer from Iowa Western Community College, was an NJCAA honorable-mention All-American as a sophomore. He hit .425 with eight home runs, 22 doubles, 60 RBIs, and 47 runs scored. Hoeg had 23 multi-hit games and 15 multi-RBI games in 2016.

Crowl, the 367th-best prospect by Perfect Game, was a first-team all-state selection at Abraham Lincoln High School in Council Bluffs, lowa, where he was the team's starting shortstop. He hit .440 as a senior with six home runs, 33 RBIs, and 14 steals.

Junior power hitter Jake Adams will replace Tyler Peyton at first base, giving the Hawkeyes a powerful bat in the middle of the lineup. Adams was a first-team All-American at Des Moines Area (lowa) Community College as a sophomore in a season where he hit .360 with 25 home runs, 75 RBIs, and scored 59 runs. lowa hit 26 home runs as a team in 2016.

The Brandon, South Dakota, native ranked second in the nation in home runs, fourth in slugging percentage, seventh in total bases, and 10th in RBIs. Adams hit 42 home runs -- a DMACC school record -- in two seasons.

Sophomore Chris Whelan will give lowa a versatile option as both an infielder and outfielder in 2017. The Parkland College transfer -- who played his freshman season at Bradley -- hit .299 with six doubles and a home run in 2016 and he scored 37 runs and posted a .420 on-base percentage. Whelan was a tough out, striking out just 17 times in 134 at-bats.





OUTFIELD

The path to playing time in the outfield is open for a second straight season with the Hawkeyes returning just one starter -- sophomore right fielder Robert Neustrom.

The Sioux City, Iowa, native started 38 games as a true freshman -- a season where he hit .307 with 24 runs and 21 RBIs. Neustrom posted 12 multi-hit games during the season and surged late, hitting .462 during the Hawkeyes' Big Ten Tournament run.

lowa will turn to a pair of true freshman in center field to replace first-team All-Big Ten and all-region selection Joel Booker. Indiana native Justin Jenkins and Des Moines, Iowa, native Ben Norman will see a bulk of the playing time.

Jenkins, the son of a college baseball coach, is a ball player. He was a four-time all-conference and all-district selection at Terre Haute South (Indiana) High School (where he was also a three-time team captain). He holds the school record in career triples (12) and hit .413 with 37 RBIs and nine steals as a senior. Jenkins was a top-500-rated player by Perfect Game.

Norman joined the Hawkeyes as the No. 1-rated outfielder in the state of lowa, where he was a three-time all-conference honoree and a two-time all-district selection. As a senior, Norman hit .386 with 24 RBIs and 29 steals -- a Roosevelt High School record.

The Hawkeyes will have plenty of options to platoon in left field in juniors Matt Hoeg and Tyler Cropley (on days off behind the plate), and sophomores Chris Whelan and Luke Farley. Farley battled injury as a true freshman, a season where started 14

games and hit .239 with 12 RBIs and 10 runs scored. The Denver, lowa, native was the 183rd-best prospect nationally by Perfect Game coming out of high school.

lowa also has a pair of freshmen -- Kace Massner and Adam LaRock -- to provide outfield depth.


DESIGNATED HITTER

Heller will be able to play the hot hand at the designated hitter position in 2017 with a lot of quality bats at his disposal.

Guzzo started 23 games at DH in 2016, a season where he hit .264 with three home runs, 25 RBIs, and 18 runs. The Canada native was a force at the Big Ten Tournament, hitting .356 with five RBIs and two runs scored in four contests. He was a Big Ten All-Tournament team selection.


Adams will be another option, especially on days where he isn't in the lineup at first base and a healthy Farley will be in the mix when he isn't on the lineup card as an outfielder. Farley hit .400 in each of his four prep seasons at Waterloo Columbus High School.

Senior Zach Fricke and freshman Grant Judkins are also options at DH. Fricke is a left-handed bat with some extra-base pop (13 doubles and 12 home runs in 2015 at NIACC), while Judkins hit .421 with six home runs, 39 runs, and 12 steals as a high school senior.









2016 -- Went 2-1 with a 4.15 ERA over 47 2/3 innings... went 2-0 with a 3.66 ERA in 13 relief appearances... earned his second win, allowing one run on three hits over four innings against Michigan State (5/15)... tossed 4 1/3 innings of two-hit ball at Ohio State (5/8)... made his first career Big Ten start against No. 18/21 Michigan (4/23)... notched his first win, scattering two hits over 5 2/3 innings at Indiana (4/17)... retired 17 straight batters at one point... went 3 2/3 innings in relief, allowing two runs at Minnesota (4/3)... threw 4 1/3 shutout innings of two-hit ball, fanning two against Maryland (3/27)... made his first career start at Southern Illinois (3/5)... rated as the 19th-best prospect in the Big Ten by Perfect Game.

2015 Honors -- Academic All-Big Ten honoree. 2015 -- Joined team as a walk-on... went 4-1 with a 2.79 ERA and one save in 18 relief appearances, where he had 27 strikeouts against 20 walks... went 3-0 with a 1.74 ERA, allowing four earned runs in 20 2/3 innings in Big Ten play... notched his fourth win, throwing a season-high 5 2/3 innings in relief at Michigan (5/1), allowing two runs on five hits... tossed 2 1/3 innings in relief against Nebraska (4/25), allowing one run on three hits... threw the final 2 2/3 innings against Northwestern (4/17), scattering four hits and striking out two to pick up his third victory... made two appearances at Maryland (4/10, 4/12), tallying his second win in the finale, allowing one hit in 1 2/3 innings and fanning two... missed the Purdue series because of injury... threw 1 2/3 innings in two appearances against No. 19 Indiana, giving up one run on two hits... notched his first career save, pitching four shutout innings, allowing three hits and striking out four at Middle Tennessee (3/7)... had a career-high five strikeouts in two innings against Cincinnati (2/27)... posted his first career win, throwing 2 2/3 innings of one-hit, one-run ball with three strikeouts against Saint Louis (2/14).

2014 -- Did not play collegiate baseball... attended the University of Iowa as a traditional college student.

At Johnson County CC (2013) -- Posted a 3.82 ERA over 9 2/3 innings, striking out 16.

High School -- First-team All-CIML selection, second-team lowa North Central District and All-North lowa Area Team selection as a senior... went 4-4 with a 1.91 ERA with 57 strikeouts, while hitting .310 with one home run and 20 RBIs... also was team MVP, team Cy Young winner, and team Silver Bat honoree... two-time team captain (senior, sophomore)... went 3-1 with a 4.94 ERA with 35 strikeouts as a junior... helped team to a state runner-up finish in 2011 and a CIML title... competed at 2012 Perfect Game Spring Top Prospect Showcase... named to Perfect Game top 100 national rankings... named to Principal's List all four years and was a four-time CIML All-Academic honoree... National Honor Society... high school coach was Troy Rood.

Personal -- Born Aug. 27, 1993... son of Robert and Toni Erickson... cousin, Erin Erickson, was a member of the lowa softball team... majoring in computer science.





2016 -- Went 2-1 with a 2.41 ERA in 16 appearances... had 16 strikeouts in 18 2/3 innings... was second on the team with four saves, tied for the 12th most in the Big Ten... earned his second win, getting the final three outs in lowa's 5-4, come-frombehind victory over Ohio State in the Big Ten Tournament (5/27)... tallied his fourth save in lowa's game two victory over Michigan State (5/14)... earned his third save, getting a strikeout to close out the victory at Indiana (4/17)... got the final two outs to record his second save in lowa's 9-7 victory over Air Force (4/12)... earned his first save of the season, getting the final out in a 6-3 win at Minnesota (4/3)... notched his first victory of the season, tossing two shutout inning and striking out a pair against Northern Illinois (3/29)... threw two shutout innings in relief against Point University (3/14)... made his first appearance of the season at Southern Illinois (3/6), allowing one run on four hits over two innings.

2015 -- Went 0-1 with a 3.44 ERA in 11 appearances (two starts)... allowed seven runs on 11 hits in 18 1/3 innings... had 11 strikeouts against 10 walks... didn't allow a run in seven of 11 appearances... threw 2 2/3 innings of shutout ball in relief, scattering three hits and fanning one vs. Sacramento State (4/28)... made his first appearance since 2013 on March 1, throwing three scoreless innings against Cincinnati... had three strikeouts to one walk and allowed one hit.

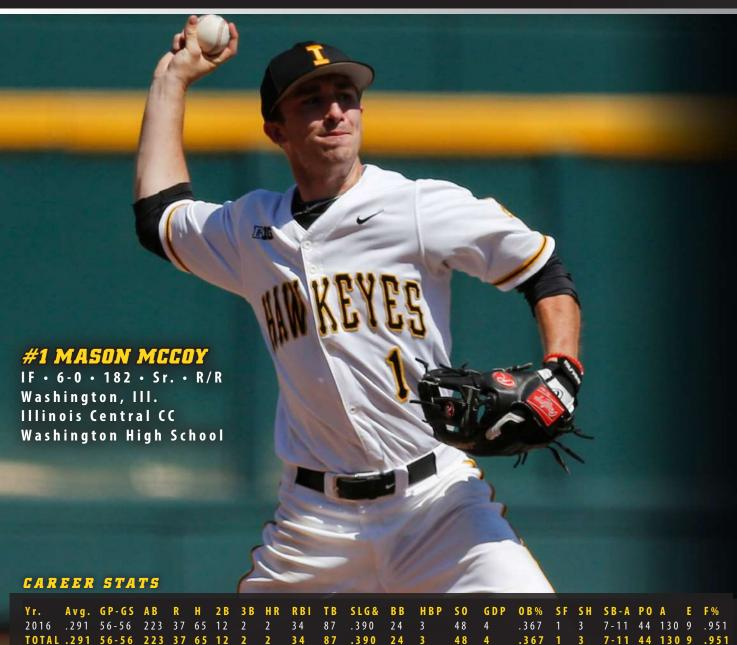
2014 -- Redshirted after undergoing Tommy John surgery.

2013 -- Made 18 appearances (16 relief, two starts), the second-most appearances by a Hawkeye... one of seven true freshman to see playing time... allowed zero runs over 1 2/3 innings in two appearances at Purdue... finished last two games at Purdue, collecting the first save of his collegiate career May 18... pitched a season-high 4 1/3 innings May 12 vs. Michigan State, allowing one unearned run on two hits... suffered loss in second start against Nebraska Omaha on May 7, allowing five runs on five hits in 2 1/3 innings... threw a scoreless inning vs. Northern Illinois, working out of a bases loaded jam... held Minnesota scoreless for 1 2/3 innings April 26, allowing one hit... threw 3 2/3 innings April 13 vs. Kansas State... recorded career-high five strikeouts April 9 vs. Kansas... threw 2 2/3 innings

against the Jayhawks, allowing one run on three hits... pitched final 2 1/3 innings against Western Illinois on April 2, allowing zero runs and one hit... threw 1 2/3 scoreless inning against Indiana on March 30, retiring six of the seven batters he faced... tossed two innings against Maine (March 8), allowing one hit and zero earned runs... also recorded three strikeouts... made first collegiate start March 3 against Wichita State, allowing four runs (three earned) in three innings.... made season and collegiate debut Feb. 16 against Austin Peay, pitching the ninth inning in a 13-1 win... needed just six pitches to post a scoreless inning, retiring the side in order.

High School -- Four-time all-conference, four-time all-district and two-time all-state honoree, super-team selection... holds the record for single-season doubles and hits, and career doubles, hit, runs and batting average at Davis County High School... batted .387 as a freshman while finishing 8-0 with a 1.20 ERA and 88 strikeouts on the mound... hit .480 with five home runs and 37 RBIs while finishing with an 8-1 record on the bump as a sophomore... notched a 1.61 ERA with 104 strikeouts... hit .423 with 11 home runs and 41 RBIs as a junior while posting a 9-2 record on the mound... tallied a 1.12 ERA with 101 strikeouts... Hit .504 with three home runs 50 RBIs as a senior while posting a 13-0 record on the mound... had a .90 ERA with 112 strikeouts... led his team to four-straight conference titles, including a third-place finish at state in 2010 and 2012 and a state championship in 2011... four-year football letterwinner, earning third team all-state honors in 2010... earned three letters in basketball and was named all-conference in 2010... honor roll student each semester during high school... earned the Excellence in Academic Achievement Award from 2009-11.

Personal -- Born Oct. 22, 1993... son of Mike and Susan Turner and Ron and Angeline Martsching... has two siblings, Jake and Jed... was a high school teammate of former Hawkeye Calvin Mathews... majoring in sports studies.



Hawk Item -- Was the Northwoods League and La Crosse Loggers Most Valuable Player in 2015... named a NWL All-Star and a Postseason All-Star in 2015... finished with a NWL single-season record 112 hits, 80 runs, and 168 total bases in 2015... earned the NWL/Rawlings "Finest in the Field" Award in 2016 for posting a .969 fielding percentage... named the NWL "Star of Stars" for being the MVP of the 2016 All-Star Game.

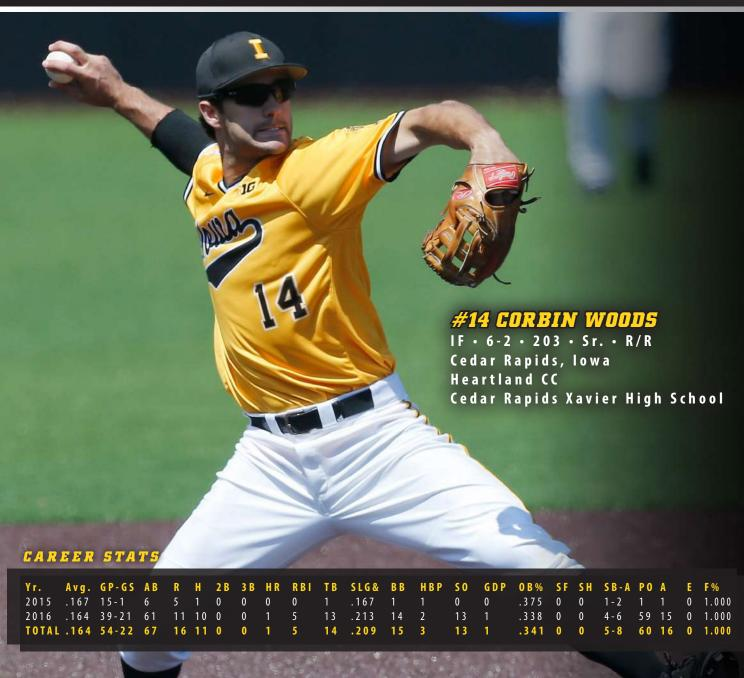
2016 Honors -- Big Ten All-Tournament team selection... Big Ten co-Player of the Week on May 24. 2016 -- Hit .291 with 37 runs and 34 RBIs... one of three Hawkeyes to start every game -- 47 at third base and nine at second base... finished with 17 multi-hit games (10 two-hit, five three-hit, one four-hit, one five-hit)... closed out the year with six straight multi-hit games... finished season on a career-best 13-game hitting and reached base streak... became the first Hawkeye since 2007 to hit for the cycle, finishing 5-for-7 with three runs and six RBIs against Air Force (4/13)... the five hits tied a school record and the six RBIs were most by a Hawkeye since 2010... had a bunt single in first, a triple in second, double in fourth, and home run in sixth and hit .545 (6-of-11) with six RBIs, five runs, and four five extra base hits in the Air Force (4/12-13) series... posted a .381 average with a team-best six RBIs at the Big Ten Tournament with four multi-hit games... went 2-for-5 with two RBIs, including the game-winning RBI single in the bottom of the 10th inning in a 5-4 win over Ohio State (5/27)... hit a team-best .400 in series at Penn State (5/19-20), which led to him earning his first career Big Ten Player of the Week honor on May 24... had two multi-hit games, finished 2-for-5 with two runs scored in game two and was 3-for-6 in the series finale... finished 4-for-5 with a double and two runs scored at Western Illinois (5/17)... made a diving defensive play against Michigan State that was the No. 3 Play of the Day on SportsCenter's top plays on May 15... finished 3-for-5 with two RBIs, a double, and run scored in game two at Ohio State (5/7)... went 2-for-3 with a run scored in series finale against Illinois (4/10)... connected on his first career home run -- a three-run shot -- in a victory over Milwaukee (4/6)... hit .375 during the three-game series at Minnesota (4/1-3)... drove in two runs in a game two win before going 2-for-3 in the series finale... went 2-for-3 with an double, RBI, and run scored in series-opening victory over Maryland (3/25)...

posted his fourth multi-hit game against Savannah State (3/13), finishing 3-for-6 with a run and RBI... went 3-for-5 with an RBI in the opening game of the series at Southern Illinois (3/4)... hit .400 (6-of-15) at the Snowbird Classic, posting two multi-hit games... roped a double to right centerfield in his first at-bat as a Hawkeye on Feb. 19... preseason all-conference selection by Perfect Game... named the 15th-best prospect in the Big Ten by Perfect Game.

Junior College -- Two-time All-American at Illinois Central Community College... two-time all-region and two-time all-conference selection... named the Freshman Player of the Year after hitting .394 with 84 hits, 18 doubles, six triples, and five home runs... finished 30-of-32 on the base paths... hit .382 with 58 hits and eight doubles as a sophomore and finished 24-of-28 on the base paths.

High School -- Was a four-time all-area and all-conference selection... hit .564 as a junior... played for the Central Illinois Outlaws as a junior and senior and on the Cincinnati Reds Scout Team during the fall of junior season... also lettered in baseball, basketball, and soccer, earning all-conference honors in basketball and soccer... high school coach was Kyle Wisher.

Personal -- Born March 31, 1995, in Peoria, Illinois... son of Josh and Misty McCoy... has two younger siblings, Madisyn and Micah... majoring in health and human physiology.




2016 -- Started 21 games -- 10 as an outfielder, nine at third base, and two at first base -- and appeared in 39 contests... hit .164 with 11 runs and five RBIs... tallied his second multi-hit game, going 2-for-3 with two runs scored in series finale against No. 18/21 Michigan (4/24)... went 2-for-2 with one run and one RBI against Northwestern College (3/8) for his first career multi-hit game... started all three games at third base at Dallas Baptist (2/19-21)... collected hits in 2-of-3 games and belted his first career home run -- a solo shot -- in game two of the series.


2015 -- Appeared in 15 games, primarily as a pinch runner... made one start at third base... hit .167 (1-for-6) with five runs scored... scored the game-winning run in lowa's 4-3 come-from-behind victory over Northwestern (4/17)... made his first career start against Milwaukee (4/8) at third base... delivered a pinch-hit single in his first at-bat as a Hawkeye on March 16 at Houston Baptist... scored his first career run March 21 at Kansas.

At Heartland CC (2014) -- Batted .309 (51-of-165) over 52 games with 50 starts... scored 46 runs and had 31 RBIs... finished with 14 doubles, four triples, and two home runs, while posting a .500 slugging and .419 on-base percentage... drew 29 walks and was 23-of-26 on the base paths... helped team to fifth-straight Mid-West Athletic Conference title, finishing 43-13 overall and 24-8 in conference... academic all-conference selection.

High School -- 2013 Perfect Game Central Region honorable-mention selection... 2012 Perfect Game underclass honorable mention... three-time all-conference and All-Metro honoree... first-team all-conference and All-Metro as a senior, leading team to state tournament... hit for the cycle as a senior... hit .371 with three homers and 27 RBIs as the starting third baseman as a sophomore in 2011... batted .300 with two homers and 24 RBIs as the starting shortstop as a junior... also went 3-3 with a 4.16 ERA on the hill... three-year letterwinner in baseball and two-year letterwinner in football and basketball... was an first-team elite all-state selection in football... holds school single-season and career records in touchdowns receiving, receptions, and receiving yards... honor roll from 2011-13... high school coach was Dave Schemmel.

Personal -- Born Jan. 17, 1995... son of Curt and Karen Woods... father, Curt, played baseball at lowa State... brother, Nate, played Division I baseball at Belmont University and competed in the minor leagues... one of his uncles is former Hawkeye and MLB pitcher Mike Boddicker.... his late grandfather, Ken Charipar was an assistant coach at lowa... has two older siblings, Nate and Shelby... majoring in business analytics.





Hawk Item -- Will miss the 2017 season after undergoing Tommy John surgery in the fall of 2016.

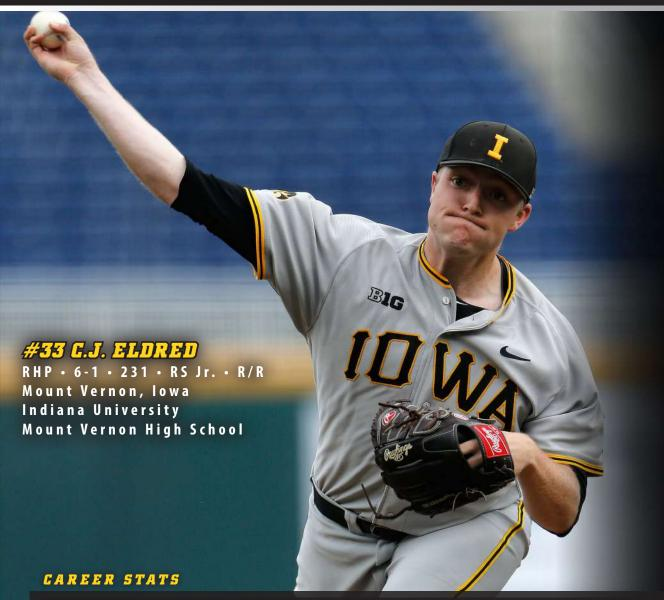
2016 -- Went 0-0 with a 3.44 ERA in a team-high 22 appearances, including one start... ... had 32 strikeouts in 36 2/3 innings... had one save on the year... allowed zero runs in 11 outings... struck out four in two innings in Big Ten Tournament win over Minnesota (5/25)... made his first career start at Penn State (5/20), allowing one run on three hits over 2 2/3 innings... completed lowa's shutout victory at 0hio State (5/7), pitching two perfect innings and striking out three of the six batters he faced... struck out a career-high five batters in three innings against Kansas State (4/29)... tossed 3 2/3 innings, allowing one run on three hits and fanning three at Indiana (4/16)... pitched 1 1/3 shutout innings, fanning two against Air Force (4/13)... tossed 2 1/3 hitless innings at Missouri State (3/18)... earned his first save of the season in a 4-1 victory over Dartmouth, allowing one hit and fanning four over a career-high four innings.

2015 -- Went 2-0 with a 3.48 ERA with two saves in 10 appearances... threw two scoreless innings, allowing one hit and striking out a career-high three at Bradley (4/14)... got the final three outs for his second save against Indiana (3/29)... recorded his first career save at Kansas (3/22)... earned his second win, throwing two innings of two-hit, one-run ball at Houston Baptist (3/17)... picked up the victory in his first career appearance -- a 7-1 win over AIB (3/11)... threw one perfect inning in relief.

High School -- All-State and Metro Conference Player of the Year as a senior after hitting .416 with 17 doubles, 39 RBIs and one home run... also had a .539 on-base and .614 slugging percentage... had a 2.76 ERA over 66 innings, striking out 60... led team to a conference title in 2014... first-team all-conference selection as a junior after batting .352 (32-of-91) with 28 RBIs, 21 runs, eight doubles and three triples... 10 of his 32 hits went for extra bases and he had 44 total bases... holds school record for walks (26) in a season... four-year letterwinner and three-year captain in baseball, football and hockey... second-team all-conference quarterback and MVP, leading scorer of hockey team... graduated summa cum laude and was a member of the National Honor Society and Midwest Regional High School Leadership Committee... high school coach was Scott Brown.

Personal -- Born Feb. 3, 1996... son of Ken and Jeanne Allgeyer... father, Ken, was an lowa football offensive lineman from 1986-90, and uncles Dan and Kevin Allgeyer played football at Central Missouri... has two siblings, Jason and Liz... majoring in finance.





 Yr.
 ERA
 W-L
 A-GS
 CG
 SHO
 SV
 IP
 H
 R
 ER
 BB
 SO
 2B
 HR
 BF
 B/AVG
 WP
 HBP
 BK
 SFA
 SFA

 2016
 3.43
 3-8
 16-14
 2
 0
 0
 94.1
 99
 41
 36
 25
 63
 13
 1
 5
 408
 .275
 6
 12
 2
 2
 9

 TOTAL
 3.43
 3-8
 16-14
 2
 0
 0
 94.1
 99
 41
 36
 25
 63
 13
 1
 5
 408
 .275
 6
 12
 2
 2
 9

2016 -- Served as Iowa's Friday starter for majority of the season... went 3-8 with a 3.43 ERA over 94 1/3 innings, striking out 63 to 25 walks... 94 1/3 innings were the ninth-most in the Big Ten and the 10th-most in a single-season in school history... had a team-best seven quality starts and two complete games... the 94 1/3 innings are the 10th-most in a single season in school history... earned his third win in the opening game of the Big Ten Tournament, allowing two runs on six hits over seven innings against Minnesota (5/25)... also pitched 2 1/3 innings of scoreless relief in the Big Ten title game against Ohio State (5/29)... notched his sixth quality start, going six innings and allowing two runs (one earned) on eight hits against Kansas State (4/29)... posted back-to-back quality starts against Illinois (4/9) and at Indiana (4/15)... went seven innings, allowing two runs on six hits and fanning five against Illinois and went 6 1/3 innings, allowing three runs on 10 hits at Indiana... first Hawkeye since 2011 to throw back-to-back complete games... tossed his second straight complete game at Minnesota (4/1), allowing four runs on seven hits over eight innings in a 4-1 loss... threw his first career complete game, scattering six hits and striking out a career-high nine in an 8-1 series-opening victory over Maryland (3/25)... made his first career Friday start at Southern Illinois (3/4), throwing nine innings of two hit ball and allowing one unearned run to tally a quality start... had a no-hitter through 7 2/3 innings... earned his first career win in his first collegiate start, throwing five innings of four-hit, one-run ball against Dartmouth (2/27), where he had five strikeouts to one walk... entered in relief in his first collegiate game and retired the first 13 hitters he faced at Dallas Baptist (2/20)... allowed two runs (one earned) on two hits over four innings with three strikeouts. 2015 -- Sat out the season due to Big Ten transfer regulations.

At Indiana (2014) -- Redshirted... played summer ball for the Eau Claire Express in the Northwoods League, where he threw a 78-pitch complete game, giving up three hits and one unearned run.

High School -- Four-time all-conference selection, earning first-team as a freshman and sophomore as a pitcher, honorable mention as a junior as a pitcher, and second-team as a positional player as a senior... also was second-team all-district as a sophomore... went 4-3 with a 3.12 ERA with 39 strikeouts-to-four walks in 51 innings as a freshman... was 5-2 with a 1.47 ERA with 53 strikeouts and 11 walks in 57 innings as a sophomore, limiting hitters to a .206 average... posted a 3-3 record with a 3.53 ERA with 51 strikeouts and five walks in 39 2/3 innings as a junior... helped team to conference titles as a sophomore and senior and a sixth place state finish as a senior... played club baseball for the Cedar Rapids Steel for two seasons... high school coach was Jeremy Eliott.

Personal -- Given name is Calvin John Eldred, Jr... born May 6, 1995, in Milwaukee, Wis... son of Cal and Christi Eldred... father played baseball at lowa under Duane Banks, was the 17th pick in the 1989 MLB Draft, and played 16 professional seasons, 13 in the majors for the Milwaukee Brewers (7), Chicago White Sox (2), and St. Louis Cardinals (3)... Cal is currently a special assistant to the GM for the Kansas City Royals and a BTN analyst... has four younger siblings, Luke, Emily, Abby, and Hollee... majoring in environmental planning and policy.





2016 Honors -- Big Ten Tournament All-Tournament Team selection. 2016 -- Led the team with eight wins, going 8-3 with a 2.57 ERA in 14 appearances (four starts)... eight wins were tied for second in the Big Ten and tied for the sixth-most in a single-season in school history... ERA was seventh-best in Big Ten... had 59 strikeouts to 22 walks... limited hitters to a .211 batting average -- the sixth-lowest in the league... went 7-1 with a 1.07 ERA in 10 relief appearances with 49 strikeouts to nine walks... went 4-1 with a 3.03 ERA in five Big Ten appearances... notched his eighth victory against Maryland (5/28) in the semifinals of the Big Ten Tournament... allowed one hit over six innings and had a career-high nine strikeouts... earned his seventh win, allowing one unearned run on three hits over 3 2/3 innings at Penn State (5/19)... fanned four without issuing a walk... pitched seven shutout innings to post his sixth win, scattering two hits and fanning five in a 2-1 victory over Kansas State (5/1)... retired the first 13 batters he faced... tallied his fifth win, tossing a careerbest seven innings in relief against No. 18/21 Michigan... allowed one run and struck out seven in the victory... recorded his fourth victory in his first career Big Ten start, allowing one run on four hits over five innings and fanning five against Illinois (4/10)... went 6 2/3 innings in relief at Minnesota (4/3), allowing two runs on five hits... earned his third victory, tossing four shutout innings, scattering two hits and fanning four against Maryland (3/26)... allowed one run on two hits and struck out six in relief at Missouri State (3/19), but was tagged with the loss... posted his second straight win against Savannah State (3/13), tossing 5 1/3 shutout innings, scattering three hits and striking out five... recorded his first career win, allowing two runs on seven hits over 4 2/3 innings

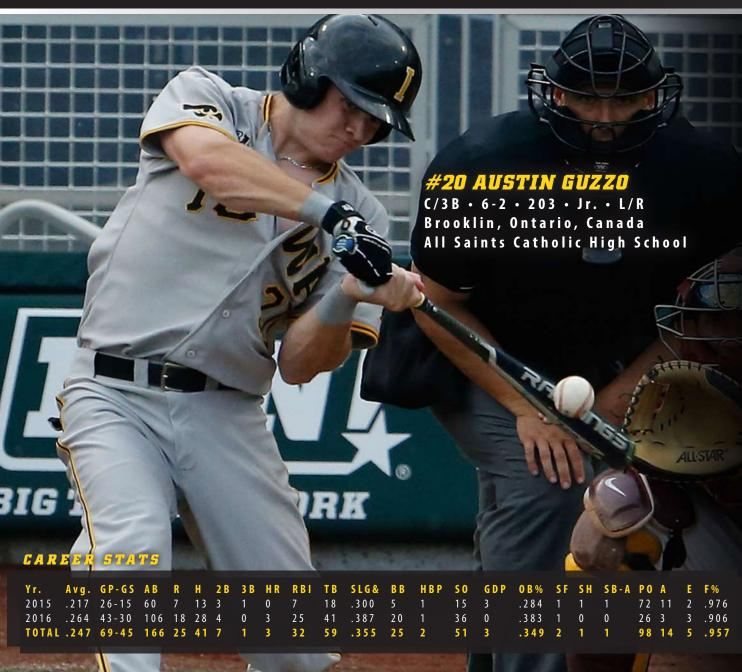
at Southern Illinois (3/5)... pitched shutout two innings in relief against Chicago State, striking out five of the six batters he faced... made his first career weekend start Feb. 20 at Dallas Baptist.

2015 -- Went 0-0 with a 2.18 ERA in nine appearances, including five midweek starts... allowed five runs on 15 hits over 20 2/3 innings... had 17 strikeouts against seven walks... limited hitters to a .203 batting average... tossed a career-long 4 2/3 innings against Western Illinois (5/5), allowing two runs on three hits, fanning a career-high four... went four innings, allowing one run on two hits with three strikeouts against Cornell College (4/15)... made his first career start, going 3 2/3 innings, allowing one run on one hit against Grand View (3/31)... retired the first 10 batters he faced... made his Hawkeye debut against AlB (3/11).

High School -- First-team all-state pitcher by coaches, second-team all-state pitcher by media as a senior... also was a first-team All-MVC and first-team all-district... went 9-2 with a 1.44 ERA with 80 strikeouts as a senior... went 5-0 with a 3.47 ERA with 45 strikeouts as a junior... helped team to a state runner-up finish in 2014, a conference title in 2013 and third-place showing in 2014... high school coach was Charlie Stumpff... also played basketball, helping team to back-to-back state championships in 2013 and 2014... National Honor Society... graduated with honors.

Personal -- Born Sept. 9, 1995... son of Bill and Julie Gallagher... mother played softball and basketball at Missouri Western... has an older sister, Morgan... majoring in sports business.





2016 Honors -- Big Ten Tournament All-Tournament team selection... Academic All-Big Ten honoree. **2016** -- Hit .264 with 25 RBIs and 18 runs... hit three home runs and drew 20 walks... has started 30 games at four different positions -- 23 at DH, two at first base, four in outfield, and one at catcher... reached base safely in 13 straight games from Feb. 21-March 19... hit .357 with five RBIs and two runs scored in four Big Ten Tournament games... went 3-for-5 with a double and two RBIs in the opening round win over Minnesota (5/25)... had an RBI single during lowa's ninth-inning rally and eventual 5-4, 10-inning win over Ohio State (5/27)... had hits in two games at Penn State, hitting .500 (2-of-4) with an RBI... finished 2-for-3 in series finale at Ohio State (5/8)... went 2-for-5 with two runs and an RBI in the series finale at Indiana (4/17)... connected on his third home run of the season -- a two-run shot -- at Minnesota (4/3), finishing the game 1-for-3 with two RBIs... hit .333 in the series against Maryland (3/25-27), including a 3-for-4, two double, two RBI performance in a game one victory... belted his second home run against Savannah State (3/13), finishing 1-for-3 with two runs and an RBI... went 3-for-4 with a double, three RBIs, and five runs scored against Northwestern College (3/8)... tied a school record with five runs... hit .500 in a pair of games at Southern Illinois, finishing 2-for-2 with two walks in the finale (3/6)... had a pinch-hit two-run single against Chicago State (2/28).

2015 -- Appeared in 26 games with 15 starts -- 11 at catcher, two at first base, and two at designated hitter... hit .217 (13-of-60) with seven RBIs and seven runs... had a lead-off pinch-hit single and scored a run to jumpstart lowa's ninth inning come-from-behind 4-3 victory over Northwestern (4/17)... finished 1-for-2 with an RBI double in series finale against No. 19 Indiana (3/29)... tallied his first career triple, finishing 1-for-3 with a run against AIB (3/11)... went 1-for-2 with two RBIs in series finale at Middle Tennessee (3/8)... collected hits in his first four career games... had a pair of doubles in two games and two RBIs against Cincinnati (2/27-28)... made start at first base against Cincinnati (2/27)... posted his second-straight two-hit game, going 2-for-4 with a run scored against Missouri State (2/21)... made his first career start against George Mason (2/15), finishing 2-for-4 with a run and RBI... also threw out both would-be base stealers... named Big Ten Freshman of the Week on Feb. 16.

High School -- Played for the 17U Ontario Blue Jays in 2013, leading the team with a .396 batting average with four home runs, seven triples, and 15 doubles... also posted a .610 slugging and .510 on-base percentage... was a Perfect Game High School first-team selection for Canada/Puerto Rico... led Blue Jays to a runner-up finish at the AAU World Series in Florida, hitting .750 in nine games... the squad was ranked 46th by Perfect Game for all 17U teams in North America... competed in a Tournament 12 Showcase at the Rogers Centre, where he was an all-star catcher... high school coach was Dan Bleiwas.

Personal -- Born Jan. 1, 1996, in Markham, Canada... son of Amedeo Guzzo-Foliaro and Christine Law... has an older brother, Vincent... majoring in sports management and recreation.



#4 MITCHELL BOE IF • 5-10 • 175 • So. • L/R Naperville, III. Joilet Catholic High School

CAREER STATS

Yr. Avg. GP-GS AB R H 2B 3B HR RBI TB SLG& BB HBP SO GDP OB% SF SH SB-A PO A E F% 2016 .190 33-18 58 12 11 1 0 0 4 12 .207 13 0 13 3 .338 0 1 2 38 47 4 .95 TOTAL .190 33-18 58 12 11 1 0 0 4 12 .207 13 0 13 3 .338 0 1 2 38 47 4 .95


Hawk Item -- Was a CSBL All-Star Game selection in 2016, playing for the Lombard Orioles.

2016 -- Started 18 games at second base... hit .190 with 12 runs and four RBIs... drew 13 walks on the year... hit a team-best .556 in three-game series at Ohio State (5/6-8)... went 3-for-5 with a double and a career-high three runs scored in game two for his first career multi-hit game... finished 2-for-4 in the series finale... went 1-for-3 with a run scored and steal against Grand View (4/26)... tied a school record, drawing four walks against Air Force (4/13)... scored a career-high three runs and had an RBI... drew two walks and scored a run in lowa's 12-3 victory over Northern Illinois (3/29)... made his first career start Feb. 27 against Dartmouth, going 1-for-4... went 1-for-4 with two runs and an RBI in a win over Chicago State (2/28)... saw his first career collegiate action as a defensive replacement at Dallas Baptist (2/19).

High School -- Ranked as a top-500 prospect nationally by Perfect Game... all-state and ESCC Offensive Player of the Year honoree as a senior... won the 2013 Illinois State Championship and 2014 Illinois Summer State Championship... two-time first-team all-conference... hit .394 as a senior, .357 as a junior, and .301 as a sophomore... 2014 WWBA All-Tournament selection in Atlanta... recipient of the 2014 Steve Bajenski Award... played for Team Demarini for four years... also played for the Midwest Reds Scout Team... high school coach was Jared Voss... club coaches were Andy Stack and Charlie Hayes.

Personal -- Born July 11, 1996... son of Kim and Kathy Boe... has an older sibling, Kori... undecided on a major.





Yr. Avg. GP-GS AB R H 2B 3B HR RBI TB SLG& BB HBP SO GDP 0B% SF SH SB-A PO A E F% 2016 .167 36-29 96 14 16 2 0 0 16 18 .188 17 0 20 2 .292 0 10 6-7 60 81 6 .959 TOTAL .167 36-29 96 14 16 2 0 0 16 18 .188 17 0 20 2 .292 0 10 6-7 60 81 6 .959

 Yr.
 ERA
 W-L
 A-GS
 CG
 SHO
 SV
 IP
 H
 R
 ER
 BB
 SO
 2B
 3B
 HR
 BF
 B/AVG
 WP
 HBP
 BK
 SFA
 SFA

 2016
 1.50
 1-1
 16-0
 0
 0
 5
 18.0
 14
 3
 3
 4
 15
 0
 1
 0
 74
 .222
 2
 3
 0
 1
 3

 TOTAL
 1.50
 1-1
 16-0
 0
 0
 5
 18.0
 14
 3
 3
 4
 15
 0
 1
 0
 74
 .222
 2
 3
 0
 1
 3

2016 Honors-- Named the Big Ten Freshman of the Week on March 14... 2016 -- Hit .167 with 16 RBIs and 14 runs scored... had a team-leading 10 sacrifice hits to tie for second in Big Ten... started 29 games at second base... went 1-1 with a 1.50 ERA and a team-high five saves in 16 appearances... five saves were tied for ninth in Big Ten... had 15 strikeouts to four walks... allowed zero runs in 14 of his 16 appearances... didn't allow a run over his last 11 1/3 innings, spanning 10 appearances... drew three walks and scored two runs in lowa's Big Ten Tournament win over Maryland (5/28)... notched his fifth save in the series opening win at Penn State (5/19), getting four outs... went 2-for-4 with an RBI in game two at Penn State (5/20) -- his sixth multi-hit game... recorded his fourth save, getting the final four outs in a series-clinching win over Michigan State (5/15)... went a career-long two innings, striking out a pair, to notch his third save in a 3-0 win over Grand View (4/26)... tallied his second save, getting the final out with the bases loaded in series finale against Michigan (4/24)... got out of a bases-loaded, one-out jam to record his first career save in a 4-3 series-clinching victory over Illinois (4/10)... hit .364 in three-game series at Minnesota (4/1-3), collecting hits in all three games... went 2-for-4 with an RBI in game one and scored two runs and had a double in game two victory... scored the game-tying run in the eighth inning in a 4-1 come-from-behind victory over Maryland (3/26)... drove in the game-tying run and scored the winning run in lowa's 7-6 walk-off victory over Bradley (3/22)... also earned his first win, throwing one perfect inning against Bradley... hit .429 at the Spring Swing with two RBIs and three runs... named the Big Ten Freshman of the Week on March 14 after hitting .571 with five RBIs and three runs in two wins... finished 3-for-4 with two runs and an RBI against Savannah State (3/13)... made his first career start at second base against Northwestern College (3/

High School -- Ranked as a Top-500 prospect nationally by Perfect Game... named the lowa Gatorade Player of the Year as a senior... named to the All-State Super Team as a junior and senior... Class 4A All-State Captain in 2014 and 2015... Class 4A Player of the Year by Sport Spotlight as a senior... All-State Elite Team by Des Moines Register as a senior... two-time first team all-state selection by lowa Newspaper Association, lowa High School Baseball Coaches Association and Sports Spotlight... two-time Mississippi Valley Conference Mississippi Division Player of the Year... three-time all-conference selection... two-time all-district and all-metro honoree... Class 4A Large School East All-Star and All-Star Most Valuable Player... excelled as a two-way player... hit .519 (70-of-135) with 46 runs, 27 RBIs, 19 doubles, five triples, and two home runs as a senior... went 26-of-27 on the base paths and had a .589 on-base and .778 slugging percentage... went 4-2 with a 2.52 ERA with 54 strikeouts in 50 innings... as a junior, went 8-1 with a 1.01 ERA over 62 2/3 innings, strikeing out 42 to 13 walks... hit .467 with 37 runs, 13 doubles, one triple, 32 RBIs, and 22 steals... went 5-2 with a 2.22 ERA over 53 2/3 innings as a sophomore with 31 strikeouts... holds single-season school records for hits (70) and doubles (19), and is second in triples (five), and batting average (.59),... ranks in top-three in six carer categories, including first in toughest to strikeout, third in steals (59), hits (159), doubles (35), triples (eight), and batting average (.438)... helped team to a state quarterfinal appearance in 2014 and to the semifinals as a senior... was a Perfect Game All-American and All-Region honoree in 2015, playing for the Perfect Game Select Team... was a 2014 underclass honorable mention selection and a Central All-Region second-team honoree in 2015... also was an all-conference guard on the basketball team on two state qualifier teams... recipient of six Kennedy High School Academic Athlete Awards in baseba

Personal -- Born April 21, 1997... son of Mark and Colleen Daniels... has a younger sister, Caitlynn... mother played collegiate volleyball at Morningside College... uncle, Bill McGuire, played collegiate tennis at lowa... uncle, Wayne Daniels, played professional baseball in Chicago White Sox organization... was a high school teammate of fellow UI freshman Sammy Lizarraga... majoring in business.

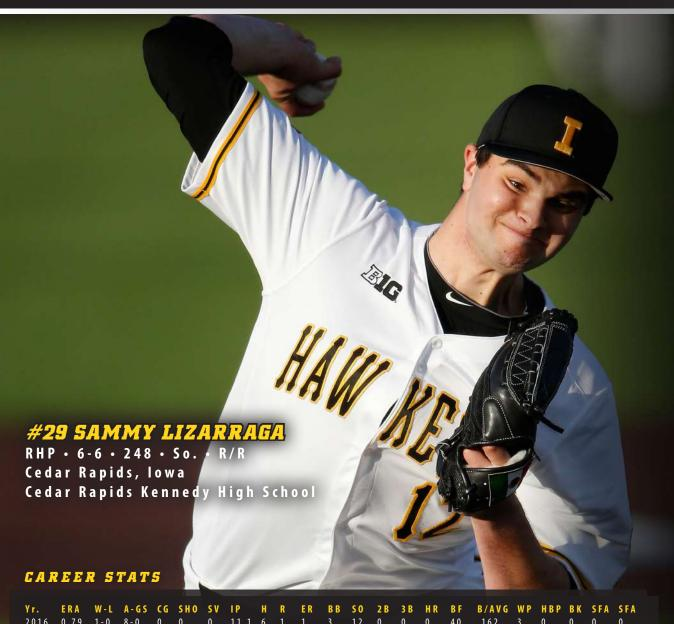


2016 -- Hit .239 with 12 RBIs and 10 runs scored... started 14 games -- seven at DH and seven in the outfield... hit a pinch-hit, three-run home run -- the first of his career -- against No. 18/21 Michigan (4/23)... went 1-for-1 with a double in game two at Indiana (4/16)... went 2-for-3 with two runs and a career-high four RBIs in win over Northwestern College (3/8)... just missed a first-inning grand slam... made his first career start as designated hitter against Chicago State (2/28), finishing 2-for-3 with a double, two walks, three RBIs, and two runs scored... drew a walk in his first career at-bat -- as a pinch hitter -- at Dallas Baptist (2/20).

High School -- Ranked as the 183rd-best prospect nationally by Perfect Game and the top player in lowa, receiving a grade of 10... rated as the 78th-best prospect nationally by Prep Baseball Report... Perfect Game All-American honorable mention in 2013 and 2015 and high honorable mention in 2014... two-time N.I.C.L. Most Valuable Player... all-state Super Team as a senior... twotime all-state by I.N.A. and IHSCBA... four-time all-metro and three-time first-team all-conference selection... first-team all-district as a pitcher in 2014 and 2015... Louisville Slugger second-team high school All-American and recipient of the Gene Schultz All-Opponent Award as a junior... All-Star for Small Schools East and MVP of team... All-Great Plains Region honoree by Perfect Game as senior... hit better than .400 in all four high school seasons... hit .429 with 48 hits, 39 runs, 15 doubles, two triples, six home runs, and 39 RBIs as a freshman, .435 with 57 hits, 30 runs, 12 doubles, four triples, four home runs, and 52 RBIs as a sophomore, .481 with 52 hits, 45 runs, 16 doubles, five triples, six home runs, and 43 RBIs as a junior, and .450 with 50 hits, 43 runs, 10 doubles, one triple, four home runs, and 33 RBIs as a senior... 42-of45 on the base paths his final three seasons... had a .889 slugging and .600 on-base percentage as a junior... went 22-8 on the mound during his career with a 0.91 ERA as a junior and a 0.88 ERA as a senior... ranks on lowa's all-time career lists for hits (238), RBIs (190), and doubles (61)... helped team to a runner-up state finish in 2015 and to a semifinal appearance in 2013... was the national champion in the pitch, hit, and run competition in 2009 and third in 2011... played for Perfect Game Iowa Select Navy team in 2014 and 2015... also was a four-year track and field letterwinner, winning the conference discus title in 2014 and finishing as runner-up in 2015... placed 10th at Drake Relays in 2014, fifth in 2014, and sixth in 2015... received the Award for Academic Excellence six times... two-time class President... high school coach was Don Spore... club coach was Steve James.

Personal -- Born Nov. 9, 1996... son of Larry and Robin Farley... has two siblings, Brianna and Brock... majoring in pre-dental.





TOTAL 0.79 1-0 8-0 0 0 0 11.1 6 1 1 3 12 0 0 0 40 .162 3 0 0 0 0

2016 -- Missed the final month of the season because of injury... went 1-0 with a 0.79 ERA in eight appearances... had 12 strikeouts to three walks in 11 1/3 innings... tossed two shutout innings, fanning two, in his first career Big Ten appearance against Illinois (4/9)... earned his first career victory, throwing two shutouts innings and fanning one against Milwaukee (4/6)... threw 2 1/3 innings against Northwestern College (3/8), allowing three hits and striking out three... made his collegiate debut against Indiana State (2/26), striking out the only batter he faced.

High School -- Two-time All-State Super Team selection... two-time first-team all-state, first-team all-district, first-team All-MVC Conference, and first-team all-metro honoree... tabbed as the 2015 U.S. Marine Corps Male Athlete of the Year... competed in the Senior All-Star Game and on the Japan-Metro Team... named the Class 4A Pitcher of the Year as a junior... two-time Metro Sports Player of the Week honoree... was the KCRG Athlete of the Week as a junior... went 8-0 with a 0.70 ERA with 72 strikeouts over 50 innings as a senior... allowed 28 hits and issued nine walks... hit .364 with 25 RBIs, three home runs, and a .468 on-base percentage... went 8-1 with a 1.45 ERA over 58 innings as a junior... had 53 strikeouts to 12 walks... finished his career fourth all-time with 22 victores in school history... helped team to a pair of state semifinal appearances (2012, 2015) and two conference titles (2012, 2014)... also was a second-team all-district quarterback, finishing second all-time in single season touchdown passes and fourth all-time in career touchdown passes... was a four-year academic athlete honoree... high school coach was Brett Hoyer.

Personal -- Born Nov. 5, 1996... son of Jim and Deanne Lizarraga... has an older brother, Jimmy, who was an honorable mention All-Midwest Collegiate Conference catcher in 2015 at Mount Mercy... majoring in sports and recreation management.



#11 COLE MCDONALD RHP • 6-1 • 195 • So. • L/R New Hampton, lowa New Hampton High School CAREER STATS TOTAL 3.33 4-1 10-8 0 0 0 24.1 23 9 9 6 29 2 0 0 101 .250 1 1

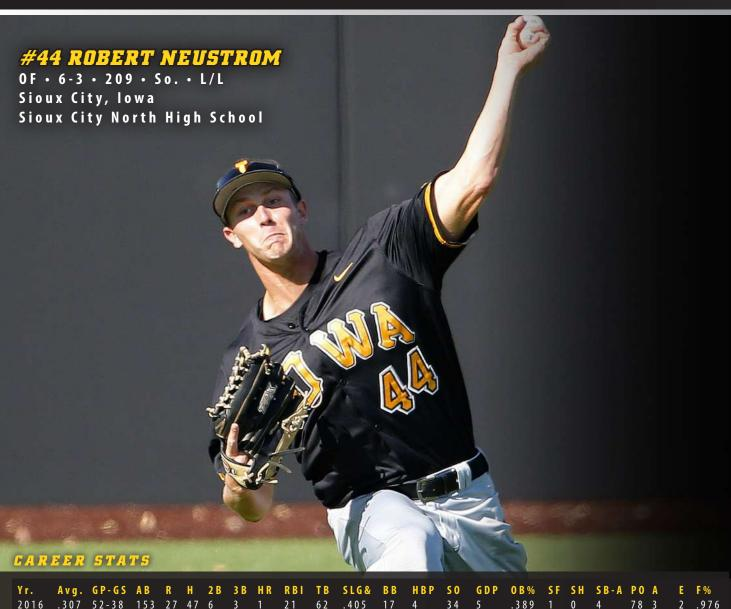
2016 Honors -- Named to UI Dean's List in fall semester. 2016 -- Went 4-1 with a 3.33 ERA over 24 1/3 innings as lowa's midweek starter... had 29 strikeouts to six walks... fanned a career-high six batters in start at Western Illinois (5/17), allowing two runs on two hits over three innings... went a career-long five innings, scattering four hits and fanning five to tally his fourth victory against Grand View (4/26)... tallied his third win going four innings, scattering two hits and fanning five against Air Force (4/13)... had a four strikeouts in two innings against Northern Illinois (3/29)... earned his second straight win, allowing one hit over two innings against Point University (3/14)... made his first career start and tallied his first win, throwing two shutout innings against Northwestern College (3/8)... made his first career appearance at Dallas Baptist (2/21).

High School -- Rated as a Top-500 prospect nationally by Perfect Game... lowa Newspaper Association and Iowa High School Coaches Association first-team all-state honoree as a senior... second team all-state as a sophomore and third team all-state as a freshman... four-time firstteam all-district and four-time all-conference selection, earning first team honors as a freshman, sophomore, and senior... recipient of the "Team Captain" Award as a junior and senior and the Coaches Appreciation Award as a junior... went 2-0 with a 0.39 ERA with 29 strikeouts in 18 innings as a junior before suffering an elbow injury... didn't pitch as a senior, recovering from Tommy John surgery... went 10-2 with a 2.12 ERA with 94 strikeouts to 23 walks over 79 1/3 innings as a freshman... had a 10-3 record with a 0.98 ERA with 152 strikeouts to 26 walks over 85 1/3 innings as a sophomore... limited hitters to a .140 average... holds single season school records in wins (10), ERA (0.98), strikeouts (152), winning percentage (.889), shutouts (seven), batting average (.490) and steals (26)... helped team to a 2015 Northeast lowa Conference title... played club ball for Perfect Game Select... also was an all-state and all-district defensive back in football. a four-year letterwinner and two-time all-conference selection in basketball and a conference and district champion and state placewinner in track and field... he was team captain of football, basketball, and baseball teams as a senior... National Honor Society... recipient of the Governor's Scholar Award, Bernie Saggau Award, American Citizenship Award, and Academic Excellence Award (all four years)... was class president as a junior and vice president as senior... was a class officer all four years... high school coach was Cory McDonald... club coach was Steve James.

Personal -- Born March 11, 1997... son of Cory and Shelly McDonald... has three younger siblings, Alison, Hope, and Jacob... father played college football at Wartburg College in Waverly, Iowa... majoring in business.




TOTAL .307 52-38 153 27 47 6 3 1 21 62 .405 17




2016 Honors -- Big Ten Freshman of the Week on March 28. 2016 -- Hit .307 with 24 runs and 21 RBIs... had tiree triples, tied for the sixth-most in the Big Ten... started 38 games in the outfield... had 12 multihit games (five two-hit, seven three-hit)... finished with a .462 average at the Big Ten Tournament... went 3-for-4 with two RBIs, two walks, and a run scored in semifinal win over Maryland (5/28)... went 2-for-4 with a run and RBI in championship game against Ohio State (5/29)... hit .308 (4-of-13) with three runs and two RBIs at Penn State (5/19-20)... went 2-for-4 with a triple and two runs scored in game two... finished 2-for-5 with a double, run, and RBI at Western Illinois (5/17)... went 3-for-4 with an RBI in series opener against Michigan State (5/13)... tallied his fifth three-hit game against Western Illinois (5/3), finishing 3-for-5 with two RBIs... went 3-for-5 -- his fourth three-hit game -- with two RBIs in series finale at Indiana (4/17)... went 2-for-3 with two runs and a career-high four RBIs against Northern Illinois (3/29)... connected on his first career home run -- a two-run shot -- in the second inning... hit a team-best .667 (6-of-9) against Maryland, tallying hits in all three games... went 2-for-3 with a triple, two RBIs, and run scored in game one (3/25) and 3-for-3 in game two (3/26)... posted a .500 average (4-for-8) at Missouri State (3/18-20)... went 3-for-4 with a double in game two of the series... hit .400 (4-for-10) at the Spring Swing... posted his first career multi-hit game against Savannah State (3/13), finishing 3-for-6 with a double, two runs, and RBI... named the No. 2 impact freshman in the Big Ten Conference by D1Baseball.com.

High School -- Ranked as the 482nd-best prospect nationally by Perfect Game... lowa Gatorade Player of the Year as a senior... ABCA/Rawlings All-Region team honoree as a senior... Perfect Game All-American honorable mention and Perfect Game second-team all-region... Sioux Land Sports Authority All-American as a junior... two-time MRAC Player of the Year... two-time Super Team All-State and first-team all-state honoree... three-time first-team all-conference, first-team all-district, and first-team all-western lowa... team MVP as a junior and senior and Offensive MVP as a sophomore... second-team all-district as a freshman... hit .472 with 14 doubles, six home runs, five triples and 49 RBIs as a senior... batted .540 with 19 doubles, two home runs, and 48 RBIs as a junior... hit .415 with 18 doubles, four home runs, and 38 RBIs as a sophomore and .375 with eight doubles, two home runs, and 19 RBIs as a freshman... helped team to a 2015 conference title... also was a third-team all-state, first-team all-district, two-time all-district honorable mention, and first-team all-western lowa in football and a first-team all-conference, all-district, and all-conference honorable mention selection in basketball... holds the single-season school record for most receiving yards and receptions in football... recipient of the Bernie Saggau Award... academic all-conference and academic all-state in football and baseball... vice president of the National Honor Society... high school coach was Rory Jackson.

Personal -- Born Nov. 12, 1996... son of Tim and Laura Neustrom... has two siblings, Traci Neustrom and Timoni West... uncle, Kelly, was a collegiate quarterback and uncle, Kirk, was a defensive back at Wayne State... majoring in engineering.





TOTAL 3.00 2-1 13-2 0 0 0 27.0 26 10 9 14 19 5 2 2 124 .255 5 5

2016 -- Went 2-1 with a 3.00 ERA in 13 appearances (two starts)... had 19 strikeouts in 27 innings... logged his second start in the Big Ten Tournament semifinal game against Maryland... tossed three shutout innings, allowing three hits... earned his second win, tossing three shutout innings, scattering two hits and fanning two at Western Illinois (5/17)... made his first Big Ten appearance at Indiana (4/16), tossing 2 1/3 shutout innings, allowing one hit and fanning two... earned his first career victory, allowing four runs on six hits over four innings against Air Force (4/12)... struck out a career-high six to one walk in the relief outing... made his first career start against Milwaukee (4/6), tossing two shutout innings, fanning a pair... threw 1 2/3 innings of hitless relief against Bradley (3/22) with two strikeouts and two walks... made his collegiate debut against Northwestern College (3/8), throwing two innings of one-hit ball.

High School -- Ranked as the 325th-best prospect nationally by Perfect Game... was rated as the ninth-best prospect in Illinois by the Prep Baseball Report... all-state and all-area honoree as a senior... two-time all-conference selection... went 3-1 with a 2.19 ERA as a sophomore, 5-3 with a 2.01 ERA as a junior, and 5-3 with a 0.67 ERA with 99 strikeouts over 61 innings as a senior... the 99 strikeouts are a single-season school record... pitched a complete game, no hitter in regional semifinal and a complete game to win a regional title as a sophomore... also was an all-conference selection in basketball as a junior and senior... honor roll all four years... played for the Illinois Edge... high school coach was Phil Bodine... club coach was Tony Folino.

Personal -- Born Feb. 21, 1997, in Mesa, Arizona... son of Don and Susie Ritter... has two siblings, Brett and Kyle... majoring in sports recreation and business.





#35 JAKE ADAMS

1B • 6-2 • 250 • Jr. • R/R

Brandon, S.D.

Des Moines Area CC

Brandon Valley High School

At DMACC (2015 & 2016) -- First-team All-American as a sophomore after hitting .360 with 25 home runs, 75 RBIs and 59 runs... had 24 multi-hit games, including four two home run games and 23 multi-RBI contests... ranked second in the nation in home runs, fourth in slugging percentage (.860), seventh in total bases (172), 10th in RBIs, and 15th in doubles (19)... two-time all-conference selection, earning first-team honors as a sophomore and second-team honors as a freshman... also was a NJCAA Region XI Division II Second-Team All-Region player as a freshman... holds the DMACC single-season (25) and career home run records (42)... hit .390 with 17 home runs, 54 RBIs and 62 runs as a freshman... ranked seventh nationally in home runs, 13th in total bases (139), and 15th in slugging percentage (.764).

High School -- Hit .398 with five home runs as a junior... also was a linebacker in football and center in basketball... earned all-district honors in basketball.

Personal -- Born Dec. 23, 1995... son of Bob and Laurie Adams... has three siblings, Hannah, Gracie, and Jackson... majoring in sports studies.



#5 TYLER CROPLEY

C/OF · 5-11 · 185 · Jr. · R/R

McCook Lake, S.D.

lowa Western CC

Bishop Heelan High School

At Iowa Western Community College (2015 & 2016) -- All-Region XI first-team selection as a sophomore after hitting .403 with five home runs, nine doubles, 27 RBIs, 35 runs, and two steals... had 14 multi-hit, nine multi-run, and nine multi-RBI games... finished with a .271 (23-of-85) average with six doubles, 21 runs, 19 RBIs, and three steals in 45 games as freshman... went 106-22 in two seasons... team finished fourth at NJCAA World Series in 2016 and fifth in 2014... helped team to back-to-back conference, Region XI, and district titles... junior college coach was Marc Rardin.

High School -- Three-time high school all-state selection... four-time all-conference and three-time all-district and All-Western lowa honoree... 2014 All-lowa Super Team selection... played in lowa All-Star Baseball Series... helped team to back-to-back Class 3A third-place finishes and three straight conference titles... school record-holder in career RBIs (142) and hits (186), is second in career doubles (45), and eighth in wins (18)... holds single-season doubles (20) record and is eighth in single-season batting average (.466)... ranks seventh in career average (.390) and innings pitched (144 2/3)... hit .466 with four home runs, 37 RBIs and nine steals as a senior, .374 with two home runs and 35 RBIs as a junior, .361 with four home runs and 43 RBIs as a sophomore, and .360 with one home run and 27 RBIs as a freshman... also won 18 games and struck out 144 on the mound, going 4-0 as a freshman, 7-0 with a 1.67 ERA as a junior, and 4-1 with a 0.89 ERA as a senior... was an elite all-state and all-division honoree in football as a senior... placed third in Class 3A in long jump as a senior and eighth at the Drake Relays... Honor Roll member as junior and senior... high school coach was Andy Osborne.

Personal -- Born Dec. 10, 1995... son of Dean and Lesa Cropley... father played baseball at Wayne State; mother played softball at South Dakota... has a younger sister, Ellie... majoring in health and human physiology.



#23 KYLE CROWL

IF · 6-2 · 195 · Fr. · R/R

Council Bluffs, lowa

Abraham Lincoln High School

High School -- Ranked as the No. 367-best player nationally by Perfect Game... 2014 and 2015 Underclass High Honorable Mention by Perfect Game... first-team all-state selection as a senior, hitting .440 with six home runs, 33 RBIs, and 14 steals... two-time first-team all-conference and all-district selection... was a Perfect Game Preseason All-American... hit .379 with 13 doubles, 21 runs, and 17 RBIs as a junior... also stole seven bases... played for the Perfect Game lowa Select Black Team for four years... also earned all-conference and All-Western lowa honors in basketball, where he is the state record holder for 3-pointers made in a game with 13... holds school records for 3-pointers in a season, career scoring, and all-time 3-point leader...was a two-time state qualifier in tennis, where he was a conference, district, and city singles champion... earned academic all-conference honors in all three sports and was a member of the Honor Roll... club coach was Steve James.

Personal -- Born May 19, 1998... son of Ron and Mary Jo Crowl... has two siblings, Alex and Collin... Alex played college baseball at lowa Western Community College; Collin played at Ohlone College and Cal Lutheran... majoring in business.



#16 ZACH FRICKE

C/RHP • 6-0 • 202 • RS Jr. • L/R

Waterloo, lowa

North lowa Area CC

Waterloo West High School

2016 -- Redshirted... did not see any game action.

At NIACC -- Played two seasons at North lowa Area Community College, helping the Trojans to a second place ICCAC finish, a Region 11 and district title, and an eighth place finish at the NJCAA World Series as a sophomore... hit .343 (69-of-201) with 13 doubles, one triple, and 12 home runs as a sophomore... scored 59 runs and drove in 71, which are a single-season school record... finished with 46 walks, a .479 on-base, and .597 slugging percentage... 12 home runs and 46 walks are the third-most in school history... led NIACC in walks (30) and home runs (five) as a freshman, scoring 30 runs and driving in 27 in 54 games... NIACC record holder in career walks (75), second in home runs (17), and fifth in RBIs (98)... coached by Travis Hergert.

High School -- First-team all-state selection as a junior... three-time first-team all-district... three-time All-MVC honoree, earning first-team honors as a junior and senior... hit .413 (43-of-104) with 25 runs, 29 RBIs, seven doubles, two triples, and five home runs as a sophomore, posting a .527 on-base and .663 slugging percentage... hit .496 (56-of-113) with 14 doubles, three triples, six home runs, 13 runs and 32 RBIs as a junior, posting a .832 slugging and .575 on-base percentage... hit .368 (36-of-106) with 16 doubles, one triple, five home runs, 25 runs, and 31 RBIs as a senior... played for the lowa Select Black team in 2012 and 2013... also was a two-time state qualifier and letterwinner in swimming... high school coach was Kory Kelchen.

Personal -- Born May 17, 1995... son of David Fricke and Danay Kelly... has two siblings, Taylor and Jacob... majoring in health and human physiology.



#3 MATT HOEG

IF · 6-1 · 196 · Jr. · R/R

Waukee, lowa

lowa Western CC

Waukee High School

At lowa Western Community College (2015 & 2016) -- NJCAA honorable-mention All-American as a sophomore... first-team All-Region XI and northern district team selection... hit .425 in 2016 with eight home runs, 22 doubles, and five triples with 60 RBIs, 47 runs, and six steals... had 23 multi-hit, 12 multi-run, and 15 multi-RBI contests... went 4-for-4 with two doubles, a home run, three runs, and seven RBIs against Muscatine and 4-for-4 with two home runs, a double, three runs, and five RBIs at Indian Hills... honorable-mention All-Region XI selection as a freshman after finishing with a .311 (28-of-90) average with six doubles, two triples, and two home runs... drove in 21, scored 17 runs, and had a .489 slugging percentage... went 106-22 in two seasons... team finished fourth at NJCAA World Series in 2016 and fifth in 2014... helped team to back-to-back conference, Region XI, and district titles... junior college coach was Marc Rardin.

High School -- Two-time first-team all-conference selection... 2014 first-team all-state honoree... 2013 elite all-state selection in football... hit .394 with nine home runs, 41 RBIs, and nine steals as a senior and .328 with five home runs, 27 RBIs, and six steals as a junior... led team to a fifth place Class 4A finish in 2014... also was a two-time elite all-state selection in football and a state qualifier and Drake Relays runner in track and field... Honor Roll recipient with a 3.9 GPA... high school coach was Dave Dirkx.

Personal -- Born Aug. 26, 1995... son of Robert and Andrea Hoeg... father played baseball at Northwest Missouri State... has two older siblings, Mark and Morgan... Morgan played collegiate softball at Austin Peay and Wayne State... majoring in exercise science.



#6 JUSTIN JENKINS

OF • 5-10 • 196 • Fr. • L/L

Terre Haute, Ind.

Terre Haute South High School

High School -- Ranked as a top-500 player nationally by Perfect Game... four-time all-conference and all-district selection... 2015 Underclass High Honorable Mention by Perfect Game... three-time team captain... played in the Indiana High School All-Star Game as a senior... finished his career as the school record-holder in triples (12)... hit .413 with 37 RBIs and nine steals as a senior, .383 with four doubles, three triples, and two home runs as a junior with 29 runs, 10 RBIs, and 13 steals... had a .391 average as a sophomore with 25 RBIs and 15 steals and .366 average as a freshman with 17 RBIs and six steals... played for the Indiana Bulls 14U-17U from 2012-15... was the national team runner-up playing with 18U Past Time... three-time all-conference and two-time first-team all-state selection as a receiver in football... holds single-season record in yards (1,268) and career receptions (107)... also ranks on Indiana top-25 record for longest reception (99 yards)... member of the National Honor Society and named to the Honor Roll from 2013-16... member of Student Council... high school coach was Kyle Kraemer... club coach was Sean Laird.

Personal -- Born July 21, 1997... son of Jeff and Cindy Jenkins... father played football at Ohio Northern University... has an older brother, Travis... majoring in mechanical engineering.



#7 GRANT JUDKINS
3B/RHP · 6-3 · 207 · Fr. · L/R
Pella, lowa
Pella High School

High School -- Ranked as the No. 226-best player nationally by Perfect Game... 2016 lowa Gatorade Player of the Year as a senior... IHSBCA Player of the Year as a senior... elite-team all-state as a junior... three-time first-team all-state selection, second-team honoree as a sophomore... 2015 3A Player of the Year... 2015 Underclass High Honorable Mention by Perfect Game... three-time first-team all-conference selection... three-time team MVP... went 10-1 with a 0.64 ERA as a senior with 123 strikeouts... had an 11-1 record with a 0.56 ERA as a junior... struck out 112 in 74 innings and issued just 10 walks... hit .421 with six home runs, 39 runs, and 12 steals as a senior... hit .520 with 14 doubles, nine triples, and 13 home runs with 57 RBIs, 51 runs, and stole 15 bases... won 28 games and had 337 strikeouts as a high school pitcher... hit above .380 throughout high school... led team to two conference titles and to the Class 3A state semifinals in 2015 and 2016... played for Perfect Game lowa Select for three years... also was an honorable mention all-conference selection in basketball, helping team to a third-place team finish... member of the National Honor Society... high school coach was Jesse Jablonski... club coach was Steve James.

Personal -- Born Aug. 6, 1997... son of Rob and Shannon Judkins... father played collegiate baseball at Central College, mother played collegiate golf... has two brothers, Jordan and Blake, who both played collegiate baseball at Central College... majoring in business.



#22 KOLE KAMPEN
LHP • 6-1 • 200 • Fr. • S/L
Fort Dodge, lowa
Fort Dodge High School

Hawk Item -- Will miss the 2017 season, recovering from Tommy John surgery.

High School -- Ranked as the No. 449-best player nationally by Perfect Game... 2015 IHSBCA first-team all-state honoree... 2015 Underclass High Honorable Mention by Perfect Game... first-team all-district, All-CIC Conference, and All-North Division in 2015... went 4-0 with a 0.42 ERA over 33 innings as a junior... had 57 strikeouts to eight walks and allowed just 20 hits... had a school-record 18 strikeouts in a single game -- tied for second-most in Class 4A... second-team all-conference in 2013 and 2014... missed a majority of his senior season after undergoing Tommy John surgery... four-year letterwinner in football, earning second-team all-conference and all-district honors in 2014 and 2015 and a CIC honorable mention distinction in 2013... also lettered in wrestling in 2012.

Personal -- Born Oct. 31, 1997... son of Jeff and Vicki Kampen... has three siblings, Ashley Sunderman, Amie Farrell, and Tanner Kampen... brother, Tanner, was an All-America wrestler at lowa Central Community College and he also competed at Wartburg College... undecided on a major.



#19 ADAM LAROCK

IF/OF · 6-1 · 180 · Fr. · S/R

Eau Claire, Wis.

Eau Claire North High School

High School -- Ranked as the No. 427-best player nationally by Perfect Game... 2015 Underclass High Honorable Mention by Perfect Game... three-time all-conference and three-time first-team all-area... all-district honoree as a senior... three-time team captain in baseball and football; also was captain in basketball as a junior... hit .329 with four home runs, 29 RBIs, and 12 steals as a senior... holds school record for most wins pitching (8) and career RBIs (77)... hit .432 in Legion ball in 2016 with nine home runs, 51 RBIs, 36 runs, 16 doubles, and 79 total hits... helped team to two conference titles and a state tournament appearance... four-year varsity starter in baseball, football, and basketball... school's all-time leader in passing yards, touchdowns, completions, and completion percentage and single-game passing yards and touchdowns... member of Student Council... high school coach was Bob Johnson... club coach was Greg Reinhard.

Personal -- Born Feb. 14, 1998... son of Gene and Cindy LaRock... father played college football at Wisconsin-Eau Claire... has three older siblings, Trenton, Derek, and Meghan... majoring in sports and recreation management.



#43 GRANT LEONARD
RHP • 5-11 • 166 • Fr. • R/R
Mokena, III.
Lincoln Way High School

2016 -- Played at North Central College in fall of 2015.

High School -- Went 2-0 with a 2.41 ERA as a junior with 17 strikeouts... had a 3-4 record with a 2.73 ERA with 53 strikeouts as a senior... played for Let It Rip Reign from 2013-15 and Chicago Clout in 2016, helping team to the NAGF Regional Championship... high school coach was Paul Babcock.

Personal -- Born March 5, 1997... son of Mike and Julie Leonard... has two younger siblings, Jake and Caden... majoring in finance.



#10 DEREK LIEURANCE
RHP · 6-0 · 207 · So. · R/R
Cascade, lowa
North lowa Area CC
Cascade High School

At NIACC (2016) -- Second-team all-region honoree... all-conference selection... went 9-1 with a 3.99 ERA with 96 strikeouts over 67 2/3 innings... started 12 games and made 13 total appearances... ranked sixth nationally in strikeouts per game (12.77), 11th in strikeouts, and 19th in wins... ICCAC Division II Player of the Week on Feb. 21... had seven games with eight or more strikeouts... allowed one run on six hits and fanned 13 over eight innings against Ellsworth.

High School -- Super Team All-State, first-team all-state, and TH Player of the Year as a senior... four-time all-conference and all-district and three-time all-area selection... went 7-1 with 103 strikeouts in 59 innings as a senior... helped team to three conference titles and a Class 2A state semifinal appearance in 2015... also was a two-time first-team all-state, all-district, and all-area quarterback... was district most valuable player honors in 2014 after throwing for 2,669 yards and 29 touchdowns as a senior... holds school records for single-game, single-season, and career yards and touchdowns... high school coach was Roann Hummel.

Personal -- Born Nov. 28, 1996, in Louisville, Kentucky... son of Jim and Julie Lieurance... has three younger brothers, Austin, Matt, and Jackson... majoring in communications.



#36 CONNOR LINDAMAN

1B · 6 · 5 · 235 · Fr. · R/R

Davenport, lowa

Davenport Assumption

High School

High School -- Ranked as a top-500 player nationally by Perfect Game... two-time first-team all-state selection... 2015 Underclass High Honorable Mention by Perfect Game... two-time first-team all-district, all-metro, and all-conference honoree... led the conference in doubles (17) and RBIs (36) as a junior, hitting .386 with three home runs and scored 34 runs... hit .415 with five home runs and 42 RBIs as a senior... helped team to a 2016 MAC title and a 2014 Class 3A state title... also was a two-time all-state selection in football... high school coach was Bill Argo... club coach was Steve James.

Personal -- Born March 12, 1998... son of Troy and Diane Lindaman... dad played baseball at Northern Iowa; mother played basketball and ran track at William Penn... has a younger brother, Carson... majoring in business.



#37 KACE MASSNER

OF · 6-5 · 225 · Fr. · L/R

Burlington, lowa

Burlington High School

High School -- Ranked as the No. 461-best player nationally by Perfect Game... 2014 and 2015 Underclass High Honorable Mention by Perfect Game, achieving a 9.5 player rating on a 10-point scale... 2014 All-American Games Under Class Team... named to Rawlings Top Prospect Team seven times... Perfect Game Preseason All-American as junior and senior... first-team all-district and MAC honorable-mention selection after hitting .418 with eight home runs, 45 RBIs and 21 steals as a senior... named to Midwest Region Dream Team and played in IHSCA All-Star Series... had eight doubles, one triple, 26 runs, 12 RBIs, and 13 steals as a junior... had 14 doubles, two triples, three home runs, 51 runs, 45 RBIs, and 22 steals in 22 attempts in first two high school seasons... played for Perfect Game lowa Select from 2013-15... also a member of the varsity basketball, golf, and soccer teams... four-year Honor Roll selection and seven-time All-Academic Student-Athlete Award recipient... high school coach was Brock Schneden... club coach was Steve James.

Personal -- Born Nov. 6, 1997... son of Kirk and Caroline Massner, both UI graduates... has two older brothers, Kyler and Kody... Kody played college baseball at Loras College... majoring in computer science.



#12 NICK NELSEN
RHP · 6-2 · 180 · Jr. · S/R
West Des Moines, lowa
Johnson County CC
Valley High School

At Johnson County (Kan.) Community College (2016) -- Honorable mention all-conference selection... went 5-1 with a 2.36 ERA in 22 appearances... tallied one save and had 44 strikeouts over 26 2/3 innings... helped team post a 46-19 overall record and a 23-13 mark in league play.

At Iowa Western Community College (2015) -- Tallied two saves and posted a 2.35 ERA over seven appearances... struck out eight over 7 2/3 innings... helped team post a 54-7 overall record and a 22-2 mark in conference action.

High School -- Two-time all-state selection, earning honorable-mention honors as a junior and second-team as a senior... first-team all-district and all-conference as a senior... lowa High School All-Star Series MVP... went 7-3 with a 0.97 ERA as a senior... helped team win a conference title and earn a berth in the state tournament as a senior... played club baseball for West Des Moines Marchers, lowa Intensity, and Iowa Sticks... high school coach was Brady Weber.

Personal -- Born Nov. 1, 1995... son of Geno and Juli Nelsen... has two older brothers, Ben and Alex... cousin, Joe Walsh, played at lowa in 2015... majoring in infomatics.



#9 BEN NORMAN

OF · 6-2 · 189 · Fr. · L/R

Des Moines, lowa

Roosevelt High School

High School -- Ranked No. 429 nationally by Perfect Game and as the No. 1 outfielder in lowa and No. 6 prospect in the state overall... three-time all-conference honoree, earning first-team honors as a junior and senior, second-team as a sophomore... two-time first-team all-district... 2015 Underclass High Honorable Mention by Perfect Game... hit .386 with 24 RBIs and 29 steals as a senior... the 29 steals are a school record... hit .331 with eight doubles and two triples as a junior with 29 runs, 10 RBIs and 13 steals... helped team to a conference title and third-place Class 4A state finish in 2016... played on Perfect Game lowa Select Black in 2015 and Perfect Game Select Roal in 2014... also was a starter and three-year varsity letterwinner in basketball... member of National Honor Society and Principal's List, carryied a 4.06 GPA... high school coach was Chris Miller... club coach was Steve James.

Personal -- Born Feb. 15, 1998... son of Tom and Sarah Norman, both UI graduates... father played basketball at lowa... has three older siblings, Sam, Riley, and Allie... older brother, Sam, is a senior on the lowa baseball team and sister, Riley, played basketball at Creighton... uncle, John Bowlsby, wrestled at lowa... uncle, Ron Norman played basketball at lowa... uncle, Bob Bowlsby, is lowa's former director of athletics... majoring in business.



#32 SAM NORMAN
LHP · 6 · 5 · 223 · Sr. · L/L
Des Moines, lowa
Creighton University
Roosevelt High School

At Creighton (2014-16) -- Went 2-0 with a 2.25 ERA in 23 career appearances... had eight strikeouts over 12 innings pitched... went 2-0 with a 1.93 ERA as a junior over 16 appearances... had seven strikeouts and held hitters to a .167 average over 9 1/3 innings... made six appearances as a sophomore, posting a 5.40 ERA... made his first career appearance against Stephen F. Austin on May 13, 2014.

High School -- Second-team all-state honoree as a senior after hitting .398... two-time first-team all-conference and all-district honoree... went 2-1 as a senior, allowing six earned runs in 17 1/3 innings... posted a 3.12 ERA in six games, making five starts... hit .317 for his career with 19 extra base hits (15 doubles, one triple, and three home runs)... didn't pitch as a junior because of injury... helped team to two CIML Metro titles and a 2011 Class 4A State Tournament appearance... played for Perfect Game lowa Select Team in 2010-11... also was a three-year basketball letterwinner, earning second-team all-state honors... was an AP National Scholar in 2012 and a member of the National Honor Society... high school coach was Ryan Fitzgerald.

Personal -- Son of Tom and Sarah Norman, both UI graduates... father played collegiate basketball at lowa... has three siblings, Allie, Riley, and Ben... younger brother, Ben, is a freshman on the lowa baseball team and sister, Riley, played basketball at Creighton... uncle, John Bowlsby, wrestled at lowa... uncle, Ron Norman played basketball at lowa... uncle, Bob Bowlsby, is lowa's former director of athletics... working on his master's degree in business administration.



#34 COLE PENNOCK
LHP · 6 · 8 · 247 · Fr. · L/L
Clinton, lowa
Clinton High School

High School -- Ranked as a top-500 player nationally by Perfect Game... ranked as one of the top prospects in the nation by "The Scouting News" and as a five-star recruit and one of the top pitchers in lowa by lowa Preps... 2015 Underclass High Honorable Mention by Perfect Game... all-conference, all-district, all-metro, and team's Most Valuable Pitcher in 2013, where he led Class 4A in wins as a freshman, going 11-3 with a 3.33 ERA with 56 strikeouts in 72 innings... recorded a win against defending state champion Ankeny in 2013 4A State Tournament -- Clinton's first postseason win since 1970... began high school career as an eighth grader, going 2-1 with 22 strikeouts in 26 1/3 innings... started a sub-state game as an eighth grader... three-year team captain in baseball... Conference All-Star Game player as a senior... holds school records in single-season innings pitched and wins... four-yera varsity letterwinner in basketball, where he was an all-conference/all-district performer... recipient of the 2014 Dan Roushar Award for Leadership (basketball), four-year Future Business Leaders of America member... member of the National Honor Society... Class Salutiorian... member of 3.0 Club from 2012-16... high school coach was Kevin Cunningham.

Personal -- Born April 10, 1998... son of Brandon and Jamie Pennock... has a younger sibling, Skyler... relative, Blake Pennock, played college football at Southwest Missouri State... majoring in human physiology.



#42 DRAKE ROBISON
RHP · 6-1 · 165 · Sr. · R/R
Machesney Park, III.
Ole Miss/lowa Western CC
Harlem High School

2016 -- Sat out the season due to NCAA transfer rules and regulations.

At Ole Miss (2015) -- Made 16 appearances, going 0-1 with a 7.36 ERA... had 15 strikeouts over 18 1/3 innings... helped team to a 30-28 record and an NCAA Regional appearance.

At Iowa Western Community College (2013 & 2014) -- ICCAC honorable-mention selection in 2013 and 2014... went 6-1 with three saves with 46 strikeouts as a sophomore... went 9-3 with seven saves, 94 strikeouts and 39 walks over 78 2/3 innings in his career... went 101-25 in two seasons, helping team to the 2014 NJCAA National Championship, back-to-back conference, Region XI, and district titles... head coach was Marc Rardin.

High School -- All-conference selection as a pitcher and third baseman... three-year letterwinner... was a USSA All-American in 2010... went 8-4 with one save as a senior... had 81 strikeouts to 33 walks over 67 innings... high school coach was Doug Livingston.

Personal -- Born July 9, 1994... son of Kelly and Dawn Robison... has one younger brother, Dalton, and one younger sister, Kennedy ... father, Kelly, played baseball at Rockford College.



#45 KYLE SHIMP
LHP · 6-7 · 220 · RS Fr. · R/L
Yorkville, III.
Yorkville High School

2016 -- Redshirted... did not see any game action.

High School -- Ranked as a Top-500 prospect nationally by Perfect Game... two-time NI Conference Most Valuable Player, two-time all-conference, and two-time Beacon News All-Area team honoree... Perfect Game Preseason All-American as a junior... went 4-4 with a 3.33 ERA with 59 strikeouts as sophomore... did not pitch as a junior, hit .343 with 14 doubles and three home runs... missed his senior season after undergoing Tommy John surgery... helped team to state titles in 2013 and 2014 and a runner-up finish in 2015... played for the Illinois Sparks club team from 2011-15... also was an all-area selection in basketball, where he received the Coach's Award... eight-time High Honor Roll, three-time academic all-conference, and and three-time recipient of the Academic Excellence Award... National Honor Society... high school coach was Scott Luken... club coaches were Kevin Sefcik and Bill Copp.

Personal -- Born Oct. 4, 1996... son of Tim and Sue Shimp... has three younger siblings, Bailey, Carter, and Ryan... uncle, Bill Shimp, played college baseball at lowa State... majoring in business.



#28 CHRIS WHELAN

IF/OF • 6-1 • 196 • RS So. • R/R
Wheaton, III.
Parkland College
Benet High School

At Parkland College (2016) -- Hit .299 with 40 hits, six doubles and a home run... scored 37 runs, had 30 RBIs, and posted a .420 on-base percentage... had just 17 strikeouts in 134 at-bats... had 10 multi-hit games on the year... helped team to a regional championship and World Series appearance, finishing eighth in the nation... was primarily the team's second baseman.

At Bradley (2015) -- Received a medical redshirt... member of the MVC Honor Roll.

High School -- ESCC Offensive Player of the Year as a senior after hitting .434 with 20 extra-base hits, 26 RBIs, 31 runs, and two home runs... Team Most Valuable Player... also earned all-state and all-area honors... two-time ESCC All-Conference selection... was president of the bowling club as a senior... high school coach was Scott Lawler.

Personal -- Born June 12, 1996, in Chicago... son of Michael and Mary Ellen Whelan... has three sibings, Pat, Tim, and Mary Kate... uncle, Tim Shanley, swam collegiately at Michigan State... majoring in history.



#26 ELIJAH WOOD
LHP · 6-3 · 213 · Jr. · R/L
Washington, lowa
Marshalltown CC
Washington High School

At Marshalltown Community College (2015 & 2016) -- Went 3-5 with a 4.66 ERA in 11 starts as a sophomore... had 47 strikeouts over 56 innings on the season... logged 38 2/3 innings as a freshman in nine starts... went 0-6 with a 5.12 ERA with 30 strikeouts.

High School -- Posted a 12-5 career record with 72 strikeouts... went 5-2 with a 0.99 ERA with 25 strikeouts as a senior... ERA is a Washington High School single-season record... went 3-2 with a 1.54 ERA as a junior with 21 strikeouts... was 2-0 as a freshman with a 3.94 ERA and 2-1 with a 0.57 ERA as a sophomore... helped team to a pair of state tournament appearances, advancing to semifinals in 2011... also was a three-year basketball letterwinner... high school coach was Nathan Miller.

Personal -- Born Sept. 22, 1995... son of Matt and Kelly Wood... has a younger sister, Emma... majoring in sports studies.



RICK HELLER
Head Coach
Fourth Season
Upper lowa, 1986

lowa native Rick Heller is entering his fourth season as head coach of the University of lowa baseball program. Heller was tabbed as the 20th head coach in program history on July 12, 2013.

Heller, an Eldon, Iowa, native, has been head coach at four institutions -- Iowa (2014-present), Indiana

State (2009-13), Northern Iowa (1999-2009), and Upper Iowa (1987-99) -- leading all four schools to NCAA postseason play. He is one of nine coaches all-time and one of five active coaches to lead three different Division I programs to NCAA Regional play.

In 2015, Heller guided the Hawkeyes to an at-large berth into NCAA Regional play and posted the school's first NCAA Tournament win since 1972. He led Indiana State to its first outright Missouri Valley Conference title in 2012, and Northern lowa to the MVC title and into the NCAA Tournament in 2001, the first and only regional appearance for the Panthers as a Division I program.

Heller has rejuvenated the lowa program in just three seasons, going 101-67, making him the winningest coach in his first three seasons in school history. He is the first lowa coach to lead the program to the postseason in three consecutive years, he has coached at least one first-team All-Big Ten selection each season, and has 11 Major League Baseball Draft picks in three seasons -- the most in a three-year stretch since 1991-93.

The success has translated on the recruiting trail, where Heller has turned the Hawkeyes into a major player on the national recruiting scene. lowa had the top-rated class in the Big Ten -- and 18th-best nationally -- in 2015, and the 2016 class was ranked third in the league.

In 29 seasons as a head coach, Heller owns a career record of 791-632-4. He is one of two lowa head coaches to lead the program to the NCAA Tournament.

Heller took the lowa baseball program to the Dominican Republic over Thanksgiving Break in 2016 and the Hawkeyes will represent the United States in August, 2017, at the World University Games in Taiwan.

In 2016, Heller's team faced the toughest Big Ten Conference schedule, facing six of the eight Big Ten Tournament qualifiers. The Hawkeyes closed out the regular season with back-to-back series wins over Michigan State and Penn State to qualify for the Big Ten Tournament for a third straight season. The Hawkeyes carried that momentum into Omaha, where they won their first three games to advance to the Big Ten title game, and the lowa faithful followed.

Hawkeye fans flocked to TD Ameritrade Park, as a pro-lowa crowd 10,350 filled the stands to see the program's first championship game appearance since 2010. lowa fell just short of its second straight NCAA Regional bid, as Ohio State plated a ninth-inning run to hand the Hawkeyes an 8-7 defeat. lowa ended the year with a 30-26 record, reaching the 30-win plateau for a third straight season -- a first for the program since 1983-85.

Two lowa players -- outfielder Joel Booker and shortstop Nick Roscetti -- earned first-team All-Big Ten honors at season's end. They are the first Hawkeye duo since 2007 to receive first-team recognition in the same season. Heller has coached two first-team All-Big Ten shortstops in three seasons.

Booker led a resurgent lowa offense that ranked in the top six of the Big Ten in virtually every offensive category as he emerged as a semifinalist for the Gregg Olson Breakout Player of the Year Award after tying for the Big Ten Conference lead in hits (87) and ranking in the top 12 in the league in eight offensive categories. Roscetti, meanwhile, was a semifinalist for the Brooks Wallace Shortstop of the Year Award.

Booker, Roscetti, and Tyler Peyton were selected in the 2016 Major League Baseball First-Year Player Draft come season's end. Booker was taken in the 22nd round by the Chicago





White Sox, Roscetti in the 26th round by the Milwaukee Brewers, and Peyton in the 29th round by the Chicago Cubs.

lowa's pitching staff posted the second-best ERA (3.54) in program history and ranked in the top four in the Big Ten for a second straight season. Sophomore Nick Gallagher led the team with an 8-2 record and a 2.57 ERA to rank second in the league in wins and seventh in ERA. The Hawkeye defense was again its strong suit, finishing the season ranked in the top 15 nationally.

lowa had a breakthrough season in Heller's second season in lowa City, going 41-18 with the 41 victories being the second-most all-time and just the fourth 40-win season in program history. lowa earned the school's first NCAA Regional berth since 1990, where it went 2-2 at the Springfield Regional for the program's first NCAA Tournament win since 1972.

The Hawkeyes rolled to a 15-5 start and won its first 11 series of the season, including a school-record eight consecutive Big Ten series wins dating back to the 2014 season. Iowa swept No. 19 Indiana to open Big Ten play to catapult the Hawkeyes into the national rankings for the first time in 25 years. Iowa climbed to as high as No. 13 before finishing the year 20th by Collegiate Baseball, 25th by Baseball America, and 28th by the NCBWA -- the program's first appearance in the final rankings in school history.

Heller guided lowa to a Big Ten runner-up (three games ahead of the third place finisher) finish in a year where the league was at its all-time best with a record five NCAA Regional participants. lowa went 19-5 in conference play for a .792 winning percentage -- the best winning percentage by a second place team since the Big Ten returned to single division play in 1988.

In NCAA Regional play, Heller led the Hawkeyes to a pair of wins over Oregon in Springfield, Missouri, and lost two games to No. 8 national seed Missouri State by a combined three runs. Senior reliever Nick Hibbing was tabbed as the Springfield Regional's Most Outstanding Player and was named to the all-tournament team.

Under Heller's watch, lowa had a pair of players earn three All-America distinctions, had a school-record six All-Big Ten selections, and a semifinalist for the John Olerud Two-Way Player of the Year Award. Tyler Peyton earned third-team All-America honors as a utility from D1Baseball.com and the NCBWA, while starting pitcher Blake Hickman was a Louisville Slugger third-team All-American.

The Hawkeyes won with Hellerball -- a term coined to highlight the team's gritty style of play. lowa's pitching and defense both finished in the top 16 nationally (fielding percentage, 11th; ERA, 16th) in 2015 and the team had a never-say die attitude, posting six walk-off wins and going 18-9 in games decided by two runs or less.

The pitching staff shattered the school ERA record, posting a 2.95 ERA in 59 games and had a school-record 19 saves. It was a remarkable turnaround for the Hawkeye hurlers -- a unit that had a 4.34 ERA with virtually the same cast in 2014.

At season's end, five players had their name called in the 2015 Major League Baseball First-Year Player Draft, tying a program record. Hickman was selected in the seventh round by the Chicago White Sox -- the highest Hawkeye draftee since 1999. Heller has seen eight players drafted, including two top-eight round picks in two seasons.

On the recruiting trail, Heller has helped lowa become a player on the national recruiting scene. The Hawkeyes' 2015 recruiting class was rated tops in the Big Ten Conference and the 40th-best class nationally. It boasted 11 top-500 prospects by Perfect Game.

In his first season at the UI, Heller guided the Hawkeyes to a 9-1 start -- the program's best start since 1940 -- a Big Ten Tournament berth and conference tournament win. Iowa finished the year with a 30-23 record for just the third 30-win season since 1993. The 30 victories are the most by a first-year coach in Iowa history.

THE HELLER FILE

Year	School	Record	Pct.
1988	Upper Iowa	7-30	.189
1989	Upper Iowa	10-23	.303
1990	Upper lowa	19-17	.527
1991	Upper Iowa	22-13	.629
1992	Upper Iowa	23-16	.590
1993	Upper Iowa	21-15-1	.581
1994	Upper Iowa	21-18-1	.538
1995	Upper lowa	31-13	.705
1996	Upper Iowa	37-14	.725
1997	Upper Iowa	30-14	.682
1998	Upper Iowa	38-8	.826
1999	Upper Iowa	30-15-1	.663
12-year totals		289-194-3	.598
2000	Northern Iowa	23-33	.411
2001	Northern Iowa	35-28	.556
2002	Northern Iowa	30-25-1	.545
2003	Northern Iowa	27-28	.491
2004	Northern Iowa	25-31	.446
2005	Northern Iowa	26-28	.481
2006	Northern Iowa	28-27	.509
2007	Northern Iowa	23-28	.450
2008	Northern Iowa	30-24	.556
2009	Northern Iowa	23-26	.469
10-year totals	5	270-278-1	.494
2010	Indiana State	35-19	.648
2010	Indiana State	29-28	.509
2012	Indiana State	41-19	.507
.683	maiana State	T1 12	
2013	Indiana State	26-25	.510
4-year totals	maiana State	131-91	.590
4 year totals		131 71	.570
2014	lowa	30-23	.566
2015	lowa	41-18	.695
2016	lowa	30-26	.536
2-year total		101-67	.601
29-year totals		791-632-4	.556

Heller won his 700th career game in a 13-1 rout of Georgetown on March 15 at the Snowbird Classic in Florida. The Hawkeyes also took 2-of-3 games from Nebraska to open the Big Ten regular season -- lowa's first conference-opening series win since 1998 and took 2-of-3 games against Minnesota for the first time since 2005.

Under Heller's direction, lowa became one of the most potent offensive teams in the Big Ten in 2014. The Hawkeyes led the conference in four offensive categories (batting average, hits, runs and on-base percentage) and ranked second in four more (slugging percentage, RBIs, home runs and total bases). lowa finished with 23 home runs — a season after the team had two long balls in 49 contests.

Heller coached five student-athletes to All-Big Ten recognition, the most for the program since 2007. Junior shortstop Jake Yacinich garnered first-team All-Big Ten honors after ranking second in the league in batting average and steals. He was the first lowa first-teamer since 2009.

Heller came to the UI after a strong four-year run at Indiana State. He led the Sycamores to their first outright Missouri Valley Conference championship in school history and back to the NCAA Tournament for the first time since 1995 during the record-setting 2012 season. Indiana State finished 41-19, including a 14-7 record in conference play to claim the regular season crown and earn an at-large bid into the NCAA Tournament. The 41 wins were the most for the program since 1991.

Heller was named the 2012 Dan Callahan MVC Coach of the Year, while junior Jeremy Lucas earned the Joe Carter MVC Player of the Year award -- the first student-athlete in ISU history to earn the league's MVP -- and junior Dakota Bacus was selected as the MVC Newcomer of the Year. Eight members of the team were named All-MVC. Following the season, two Sycamores were drafted in the top-12 rounds and a total of three signed contracts to begin their professional careers.

Heller led Indiana State to its fifth-consecutive winning season in 2013, and to a semifinal appearance in the MVC Tournament. The Sycamores, who finished 26-25 overall, had four players earn All-MVC honors, including Sean Manaea, the 34th overall selection in the 2013 MLB Draft by the Kansas City Royals. The draft selection was the second-highest in ISU baseball program history. Manaea became the 16th Sycamore to either be drafted or sign a professional free agent contract since Heller became head coach in 2009.

Heller led Indiana State to a 35-19 record in his first season in Terre Haute, Ind. -- the most wins for any first-year coach in ISU baseball history -- and a third place MVC finish. The Sycamores were one of two MVC teams to receive votes in the national polls during the season. In 2011, Indiana State went 29-28 and advanced to the semifinals of the MVC Tournament -- its deepest run since 2002.

During his tenure at Northern Iowa, Heller's teams won 270 games, including the 2001 Missouri Valley Conference championship and NCAA Regional Berth. While building the Panthers into an annual contender, Heller coached three MVC Most Valuable Players, one MVC Pitcher of the Year and helped put 22 players in professional baseball.

While at UNI, Heller's teams broke a total of 57 team or individual records, including setting team records for hits, runs batted in, doubles and extra base hits during the 2001 season. Heller led the Panthers to four MVC tournaments, winning the championship in 2001. All-American Ryan Brunner claimed the league MVP award and All-American Nic Ungs was named Pitcher of the Year.

The Panthers recorded back-to-back 30-plus win seasons in 2001 and 2002 for the first time in school history and set the school single-season record with 35 wins in 2001. Heller also coached two Academic All-Americans in Brunner and Travis Welsch.





Before taking over the Northern lowa program prior to the 2000 season, Heller spent 12 years as a head coach at Upper lowa University, a Division III institution. While at Upper lowa, Heller recorded a 291-194-3 overall record and was named the lowa Conference Coach of the Year four times.

Heller won his first conference championship in 1993 -- the first for Upper lowa in 20 years -- while advancing to the NCAA Division III Regionals. His team won the lowa Conference title and advanced to NCAA Regionals again in 1995, finishing 19th in the national rankings as Heller won his third Coach of the Year honor.

He repeated Coach of the Year honors again in 1996 when the Peacocks won the lowa Conference and Central Regional to advance to the NCAA Division III College World Series. His team finished the year ranked sixth nationally and he was named NCAA Division III Central Region Coach of the Year.

In 1997, his team was ranked seventh nationally in the pre-season poll and won the lowa Conference Tournament. In 1998, his team was ranked as high as 10th nationally while finishing with a 38-8 record to set a school record for winning percentage (.826). His final UIU team finished 30-15-1 and finished third in the lowa Conference while setting five school records.

As a player at Upper lowa from 1982-86, he was a four-year starter at shortstop and he also lettered in football and basketball. He is a member of the Upper lowa Athletic Hall of Fame.

Heller is a member of the American Baseball Coaches Association and serves on the ABCA All-American Committee. He is also a member of the Indiana and Iowa High School Baseball Coaches Associations. In 2008, he was inducted into the Iowa High School Baseball Coaches Association Hall of Fame.

Heller has three daughters -- Tara, Alyssa, and Vivienne. His wife's name is Rachelle.



SCOTT BRICKMAN
Pitching Coach
Fourth Season
Northern Iowa, 1998

Scott Brickman is entering his fourth season as pitching coach for the University of Iowa baseball program.

In three seasons in Iowa City, Brickman has helped guide the Hawkeyes to 101 wins, an NCAA Regional appearance and two Big Ten runner-up finishes -- in the regular season in 2015 and Big Ten Tournament in 2016. Iowa has had three All-Americans, three all-region, and 13 All-Big Ten selections.

Eleven players have had their names called in the Major League Baseball First-Year Player Draft -- the most in a three-year stretch for the program since 1991-93.

Brickman has transformed lowa's pitching into one of the top staffs in the Big Ten on a year-in, year-out basis. Under his tutelage, the Hawkeyes have posted the top two team ERAs in school history and set the program record for single-season strikeouts. lowa has finished in the top four in the Big Ten in ERA in each of the past two seasons.

On the recruiting trail, Brickman has helped lowa become a player on the national recruiting scene. The Hawkeyes' 2015 and 2016 recruiting classes were ranked among the best in the Big Ten Conference. lowa's 2015 class was tops in the league and 18th-best nationally, while the 2016 class was rated as the third-best in the conference.

In 2016, lowa posted a 30-26 record, reaching the 30-win plateau for a third consecutive season for the first time since 1983-85. The Hawkeyes won their final two league series to qualify for the Big Ten Tournament for a third straight season and carried their momentum into Omaha, where they won their first three games to advance to the tournament title game for the first time since 2010.

Brickman's pitching staff posted a 3.54 team ERA -- the second-best ERA in program history -- and the Hawkeyes finished with a school-record 382 strikeouts in 56 contests. Sophomore Nick

Gallagher won a team-high eight games, going 8-2 with a 2.57 ERA, to rank second in the Big Ten in wins and seventh in ERA. Senior Tyler Peyton surged down the stretch, going 3-0 with a 0.90 ERA in four starts, which included a 26 1/3 scoreless innings streak. He finished his career with 16 wins and ranked in the top 10 all-time in innings pitched and strikeouts.

Peyton became the fifth lowa pitcher drafted in the past three seasons when he was selected in the 29th round by the Chicago Cubs.

In 2015, Brickman helped lead lowa to one of the top seasons in program history. The Hawkeyes went 41-18 and earned an at-large berth into NCAA Regionals -- the first berth since 1990. The 41 wins were the second-most in program history. lowa, which won two games at the Springfield Regional for its first NCAA Tournament win since 1972, finished the season ranked 20th by Collegiate Baseball, 25th by Baseball America, and 28th by the NCBWA -- the program's first appearance in the final rankings in school history.

Brickman's work with the lowa pitching staff fueled the team's success. The Hawkeyes finished with a 2.95 ERA to rank 16th in the nation and ranked 10th in hits allowed per nine innings (7.69). The 2.95 ERA shattered the program's school record of 3.63 set in 1971, and the team posted a school record 19 sayes.

It was a remarkable turnaround for the Hawkeye pitching staff -- a unit that had a 4.34 ERA with virtually the same cast in 2014.

Under Brickman's watch, Blake Hickman developed from a thrower into a pitcher. The converted catcher earned Louisville Slugger third-team All-America and first-team All-Big Ten honors after going 9-2 -- the program's most wins since 2005 -- with a 2.99 ERA in his first full season as a starting pitcher. Hickman was a seventh round MLB selection by the Chicago White Sox -- the highest lowa draftee since 1999.

Tyler Peyton garnered a pair of All-America distinctions by D1Baseball.com and NCBWA -- the first Hawkeye since 1990 to earn two All-America honors -- as a utility player, and he was a semifinalist for the John Olerud Two-Way Player of the Year Award. Peyton went 7-4 with a 3.03 ERA as lowa's Friday night starter.





lowa's third starter -- Calvin Mathews -- and top reliever -- Nick Hibbing -- garnered second-team All-Big Ten recognition. Mathews went 5-3 with a 2.45 ERA, while Hibbing had a career-year, going 4-1 with a 1.57 ERA with 47 strikeouts to five walks. Hibbing was the Springfield Regional's Most Outstanding Player.

Brickman got the most out of his staff as student-athletes improved nearly across the board. Luke Vandermaten went 2-0 with a 1.06 ERA in 22 appearances, walk-on Ryan Erickson was 4-1 with a 2.79 ERA, and Brandon Shulista had a career year, going 3-2 with a 3.67 ERA.

In his first season in Iowa City, Brickman helped guide the Hawkeyes to a 9-1 start -- the program's best start since 1940 -- a Big Ten Tournament berth and conference tournament win. Iowa finished the year with a 30-23 record for just the third 30-win season since 1993.

Brickman pieced together a mix-and-match pitching staff that was forced to battle through injuries throughout the season. Under Brickman's tutelage, Mathews became a front-of-the-line pitcher, posting a 3-3 record with a 2.72 ERA before going down with an injury, and walk-ons Jared Mandel (2-1, 2.70 ERA) and Tyler Radtke (2-2, 3.89 ERA, three saves) developed into major pieces in the lowa bullpen.

Brickman also worked with Hickman in his transition from catcher to the mound. Hickman went 2-2 with a 3.93 ERA in his first year as a pitcher, and he was the starter in game two at the Big Ten Tournament -- a 2-1 Hawkeye victory.

Brickman joined the lowa coaching staff in 2013 after serving four seasons as head coach at NCAA Division II Belmont Abbey, where he led the Crusaders to a 104-82 record, a 2012 Conference Carolinas Western Division Championship, and a pair of top-25 national rankings -- the first in school history. Brickman departed the school with the best winning percentage in the program's 22-year history.

In 2013, Brickman guided the Crusaders to a 27-17 record, and the squad earned a top-25 ranking during the regular season for the second time in program history. Five players garnered all-conference recognition, and pitcher Emilio Pagan was selected in the 10th round of the 2013 Major League Baseball First-Year Player Draft, the program's highest draftee in its history.

Brickman led the Crusaders to the Conference Carolinas Western Division title in 2012 -- the third crown in school history and first in more than a decade. Brickman coached Pagan to ABCA/NWBCA All-America honors and two Crusaders earned all-conference and All-Southeast Regional honors. Steven Thiele was also tabbed as the Conference Male Academic Scholar Athlete of the Year for the second-straight season.

In his second season as head coach, Brickman led the Crusaders to an 11-win turnaround from his first season, winning 29 games and earning the first top-25 ranking in program history. Brickman coached six players to all-conference recognition and one All-Southeast Regional honoree. Three Crusaders also earned academic all-conference honors, and Thiele was the Conference's Male Academic Scholar Athlete of the Year.

From 2007-09, Brickman served as an assistant coach at Northern lowa. In two seasons with the Panthers, five pitchers were drafted or signed by Major League Baseball organizations, accounting for 20 percent of the players drafted

at UNI since 1962. During the 2008 season, Brickman helped guide the Panthers to 30 wins for just the fourth time in the school's 103-year history, while posting the fourth-best ERA (4.75) since the move to Division I in 1981.

Prior to returning to his alma mater, Brickman spent five seasons as an assistant coach at Wofford College, where he coached two Freshman All-Americans and helped the Terriers win the 2007 Southern Conference Championship and an NCAA Tournament berth.

Brickman also served as head coach of the Florence Redwolves, a summer collegiate team in Florence, S.C., in 2004-05. The 2005 team advanced to the Coastal Plains League championship game and set the franchise record with 33 wins. Twelve of his players were drafted or signed by MLB teams, including 2006 first-round pick, Clemson University's Tyler Colvin.

From 2000-02, Brickman was an assistant coach and recruiting coordinator for Muscatine Community College. During his tenure, he saw three pitchers and 15 total players earn all-region honors, and four players were selected in the MLB Draft. Brickman also was an assistant coach at Wartburg College in 1998-99, helping the Knights win the lowa Conference and advance to the 1999 NCAA Tournament.

As a pitcher at Northern Iowa, Brickman led the Panthers to a second-place finish in the Missouri Valley Conference in 1997, and he was a twice named Missouri Valley Pitcher of the Week.

The Denver, Iowa, native earned his bachelor's degree from Northern Iowa in 1998. He is married to the former Cassandra Mucks, and they have a son, Eastin.



MARTY SUTHERLAND Assistant Coach/ Recruiting Coordinator Fourth Season Northern lowa, 1998

Marty Sutherland is entering his fourth season as an assistant coach for the University of Iowa baseball program. Sutherland is the Hawkeyes' recruiting coordinator after serving as the hitting coach for his first three seasons.

In three seasons in Iowa City, Sutherland has helped guide the Hawkeyes to 101 wins, an NCAA Regional appearance, and two Big Ten runner-up finishes -- in the regular season in 2015 and Big Ten Tournament in 2016. Iowa has had three All-America, three all-region, and 13 All-Big Ten selections. Eleven players have had their names called in the Major League Baseball First-Year Player Draft -- the most in a three-year stretch for the program since 1991-93.

On the recruiting trail, Sutherland has led the charge, helping lowa become a player on the national recruiting scene. The Hawkeyes' 2015 and 2016 recruiting classes were ranked among the best in the Big Ten Conference. lowa's 2015 class was tops in the league and 18th-best nationally, while the 2016 class was rated as the third-best in the conference.

In 2016, lowa posted a 30-26 record, reaching the 30-win plateau for a third consecutive season for the first time since 1983-85. The Hawkeyes won their final two league series to qualify for the Big Ten Tournament for a third straight season and carried their momentum into Omaha, where they won their first three games to advance to the tournament title game for the first time since 2010.

The Hawkeyes had two first-team All-Big Ten position players in outfielder Joel Booker and shortstop Nick Roscetti -- the first duo to earn first-team honors in the same season since 2007.

Booker enjoyed a breakout senior season, hitting .370 with 87 hits, 19 doubles, five home runs, and 23 steals to be a semifinalist for the Gregg Olson Breakout Player of the Year Award. Booker's 87 hits were tied for the Big Ten Conference lead and were the second-most in a single season in school history, while his 19 doubles were tied for the third-most all-time. He ranked in the top-12 in the conference in eight different categories.

Roscetti was steady with his bat and superb with his glove en route to being named a semifinalist for the Brooks Wallace Shortstop of the Year Award. The senior hit .305 with 72 hits and a team-best 39 RBIs while committing just five errors in 249 chances to anchor lowa's top-15-ranked defense.

Booker and Roscetti were the fifth and sixth position players drafted in the past three seasons at season's end. Booker was selected in the 22nd round by the Chicago White Sox, while Roscetti was a 26th round pick by the Milwaukee Brewers.

The Hawkeyes' offense came to life late in the season to finish the year ranked in the top six in the Big Ten in virtually every offensive category. Iowa had five players reach double-digits in doubles and had 134 extra base hits for the year, which included 26 home runs.

Sutherland helped lead lowa to one of the top seasons in program history in 2015. The Hawkeyes went 41-18 and earned an at-large berth into NCAA Regionals -- the first berth since 1990. The 41 wins were the second-most in program history. lowa won two games at the Springfield Regional for its first NCAA Tournament win since 1972 and finished the season ranked 20th by Collegiate Baseball, 25th by Baseball America, and 28th by the NCBWA-- the program's first appearance in the final rankings in school history.

With Sutherland's assistance, lowa was one of the top defensive teams in the country, ranking 11th overall and No. 2 in the Big Ten. Offensively, the Hawkeyes battled until the final pitch, as evident by their six walk-off wins and 18-9 record in games decided by two or fewer runs.





Sutherland coached junior Tyler Peyton to All-America honors as a utility player by D1Baseball.com and NCBWA, and he was a semifinalist for the John Olerud Two-Way Player of the Year Award. Peyton hit a team-best .337 with 31 runs and 31 RBIs.

The Hawkeyes had a school-record six All-Big Ten selections in 2015, including three positional players. Five players had their names called in the 2015 Major League Baseball Draft, tying a program record for most draftees in a single season.

In his first season in lowa City, Sutherland helped guide the Hawkeyes to a 9-1 start -- the program's best start since 1940 -- a Big Ten Tournament berth and conference tournament win. lowa finished the year with a 30-23 record for just the third 30-win season since 1993.

lowa's offense thrived under Sutherland, as the Hawkeyes led the Big Ten in four offensive categories (batting average, hits, runs and on-base percentage) and ranked second in four more (slugging percentage, RBIs, home runs and total bases). lowa finished with 23 home runs -- a season after the team had two long balls in 49 contests.

Five lowa student-athletes garnered All-Big Ten recognition, the most for the program since 2007, which included first-team All-Big Ten shortstop Jake Yacinich. He was the first Hawkeye to earn a first-team nod since 2009.

Sutherland, a former player and coach under UI head coach Rick Heller at Northern lowa, was an assistant for the Panthers from 2003-09, helping lead the team to 154 victories over six seasons. He coached 12 All-Missouri Valley Conference selections and an MVC Newcomer and Player of the Year honoree.

Sutherland also served as an assistant coach at Wartburg College during the 2002-03 season. Most recently, Sutherland was an assistant coach at Cascade (lowa) High School and a hitting/fielding instructor at Bases Loaded Academy in Dubuque, lowa.

Sutherland was an infielder at Northern lowa during the 2001 and 2002 seasons, helping the team to its first back-to-back 30 win seasons in program history. He also played at Kirkwood Community College from 1998-2000.

During his two seasons in Cedar Falls, Sutherland batted .318 with 25 doubles and 29 stolen bases. He also finished his career with 64 RBIs.

In 2001, Sutherland was a second team All-MVC and second team All-Midwest region honoree after UNI won a school-record 35 games and claimed the Missouri Valley Conference Tournament title en route to the first NCAA Tournament berth in school history. Sutherland batted .349, and the Panthers finished 10th in the nation and led the MVC in hitting with a .333 batting average.

In 2002, UNI won 30 games and finished fourth in the Missouri Valley. The squad finished with a .327 batting average in conference games to lead the league.

The Cascade, Iowa, native earned his associate's degree from Kirkwood Community College in July, 2000, and his bachelor's degree from Northern Iowa in Dec., 2002.



SEAN MOOREVolunteer Assistant Coach
First Season
University of lowa, 2015

University of Iowa graduate Sean Moore is in his first season as the volunteer assistant coach with the University of Iowa baseball program.

After wrapping up his playing career in 2015, Moore joined the coaching staff at Des Moines Area Community College as the program's hitting and strength and conditioning coach. The Bears won 30 games during the 2016 season, where they hit .331 as a team with 78 home runs, 126 doubles, and 15 triples.

Moore coached current Hawkeye Jake Adams to first-team All-America honors. Adams hit .360 with 25 home runs, 75 RBIs, and 59 runs scored. He ranked second in the nation in home runs and was in the top 10 in four categories.

The Coralville, Iowa, native has also served as director of baseball operations at Diamond Dreams Sports Academy, where he has continued researching the biomechanical movements of each phase of the swing.

Moore's collegiate playing career consisted of three stops. He played two seasons at DMACC, where he helped the Bears to an NJCAA World Series berth in 2011 before earning All-Region XI honors in 2012.

He spent the 2013 season at Wichita State before transferring and wrapping up his career as a Hawkeye in 2015. lowa won 41 games in his lone season and advanced to NCAA Regional play for the first time since 1990.

Moore, a certified hitting instructor, graduated from the University of Iowa with a degree in leisure studies in 2015. He is a graduate of Iowa City West High School.

IOWA BASEBALL MANAGERS



Bryce Miller | Head Manager



Sam Bornstein





T.J. Feldman





Kyle Dybas



Walker Gentz

Adam Kaska

Zach Parle

Cooper Rettinger









Adam Schuck

Anna Steggerda

Jake Stone Adam Strang



DESI DRUSCHEL Director of Baseball Operations Third Season Mount Mercy, 1998

Desi Druschel is entering his third season as the University of lowa baseball program's director of baseball operations and director of lowa baseball camps.

In his first two seasons in Iowa City, Druschel has helped lead lowa to 71 wins, an NCAA Regional appearance, and two Big Ten Conference runner-up finishes. The Hawkeyes were the regular-season runner-ups in 2015 and finished

second at the 2016 Big Ten Tournament.

lowa has had three All-America, two all-region, and eight All-Big Ten selections in the past two seasons and eight players have been selected in the Major League Baseball First-Year Player Draft.

In 2016, Druschel helped the Hawkeyes to a 30-26 record -- the program's third straight 30-win season. Iowa won its final two league series to qualify for the Big Ten Tournament for a third consecutive season and carried its momentum into Omaha, where it won its first three games to advance to the tournament title game for the first time since 2010.

The Hawkeyes had two first-team All-Big Ten position players in outfielder Joel Booker and shortstop Nick Roscetti -- the first duo to earn first-team honors in the same season since 2007. Booker was a semifinalist for the Gregg Olson Breakout Player of the Year Award, while Roscetti was a semifinalist for the Brooks Wallace Shortstop of the Year Award.

Three players -- Booker, Roscetti, and Tyler Peyton -- were selected in the 2016 Major League Baseball First-Year Player Draft.

In his first season in Iowa City, Druschel helped lead the Hawkeyes to one of their best seasons in program history. lowa won 41 games -- the second-most all-time -- and earned an atlarge berth into NCAA Regional play for the first time since 1990. Iowa won two games at the

Springfield Regional for their first NCAA Tournament victory since 1972. The Hawkeyes finished in the final national rankings for the first time in school history, coming in at No. 20 by Collegiate Baseball, 25th by Baseball America, and 28th by the NCBWA.

lowa had three All-America and a school-record six All-Big Ten selections, and five players had their names called in the 2015 Major League Baseball First-Year Player Draft, including Blake Hickman, who was the program's highest draftee since 1999.

Before joining the lowa coaching staff, Druschel won 172 games, advanced to a pair of NAIA Region VII Tournaments and posted two conference runner-up and two third-place finishes as head coach at Mount Mercy College in Cedar Rapids, Iowa, from 2006-14. He coached three honorable mention All-Americans, 22 all-conference selections, and 12 Gold Glove honorees.

Druschel also coached three NAIA Scholar Athletes, three all-region scholar athletes and 33 academic all-conference selections. Druschel initially joined the Mount Mercy staff prior to the 2005 season as an assistant coach before being promoted to the head position a year later.

Druschel has also served as head coach at The Franciscan University (now Ashford University) in Clinton, Iowa, from 2001-04, where he helped the Saints set 45 school records. He also was an assistant at Mount St. Clare College (2000-01), Indiana University (1999-00), and Vinton-Shellsburg (lowa) High School (1996-2000) during his coaching career.

Druschel, a member of the American Baseball Coaches and Iowa High School Baseball Coaches Associations, played baseball and basketball collegiately at Upper lowa and Mount Mercy from 1994-98.

The Vinton, Iowa, native graduated from Mount Mercy with a bachelor's degree in management in 1998, and he earned his master's degree in athletic administration from Indiana in 2001. He and his wife, Jessica, have two children, Jace and Halle.

SUPPORT STAFF



Kevin Foor | Equipment Manager



Erika Harrison | Athletic Trainer



Shane Schmidt | Graduate Asst.



Gene Taylor | Deputy AD



Zach Walrod Strength Coach



Kendra Wieditz | Secretary



Troy Wulf | Academic Services





GARY BARTA ATHLETICS DIRECTOR

A record-setting, perfect regular season, which included a Big Ten West Division title for the Hawkeye football team, set the tone for a successful 2015-16 for the University of Iowa Athletics Department, as Gary Barta completed his first decade as the Ul's Director of Athletics.

As Barta enters his 11th year as the leader of Hawkeye athletics, he does so with a five-year contract extension and

recognition as the 2015-16 Under Armour Athletics Director of the Year, presented by the National Association of Collegiate Directors of Athletics (NACDA).

In the past year, lowa athletics staff, coaches, and, most importantly, Hawkeye student-athletes, have continued to raise the bar in their daily approach to: Win. Graduate. Do it Right. There is tremendous momentum surrounding the entire athletics program in all three areas.

The Hawkeye football team earned a spot in the Big Ten Conference Championship game after an undefeated regular season and made its sixth Rose Bowl appearance. The lowa men's and women's basketball teams advanced to postseason play, and the lowa wrestling program was once again in the thick of the battle for the national title.

UI student-athletes continued to attack their work in the classroom—the "Graduate" leg of the Hawkeyes' three-legged stool. All of lowa's 24 sports teams again exceeded the NCAA's Annual Progress Report while holding steady their record, established a year ago, with a 89 percent Graduation Success Rate (GSR). The average grade point average for all student-athletes reached an impressive 3.0.

The "Do it Right" column was filled with success as well. Under Barta's leadership, the Hawkeyes continued their significant service and contribution to the greater lowa City area and beyond, taking a leadership position in matters related to

student-athlete welfare. Iowa remains among the handful of intercollegiate athletics programs nationally that successfully maintains its status as 100 percent self-supporting.

lowa's "Wins" also occurred at the turnstiles, where the lowa wrestling program once again led the nation in home attendance. lowa was one of just five programs in the country to rank in the top 25 in home attendance for football, women's basketball, and men's basketball. When the Hawkeye baseball team reached the Big Ten Tournament championship game, more than 10,000 Hawkeye fans were in Omaha to cheer on the Hawkeyes on a Sunday afternoon.

While the record-setting performance by the football team led the way in 2015-16, a number of other Hawkeye athletics teams also enjoyed outstanding success:

- The 2016 Rose Bowl marked lowa's 13th postseason bowl game under the leadership of Kirk Ferentz and its ninth January bowl event. Junior defensive back Desmond King earned unanimous consensus All-America honors while winning the Jim Thorpe Trophy and was recognized as the Tatum Woodson Big Ten Defensive Back of the Year. He is lowa's 23rd consensus All-American. Fifteen Hawkeye players earned All-Big Ten recognition.
- Lisa Bluder's women's basketball team advanced to postseason play for the ninth straight season while fielding a very young team comprised mainly of underclassmen. Three Hawkeyes earned All-Big Ten honors, six earned Academic All-Big Ten recognition, and junior Ally Disterhoft garnered Academic All-America honors for the second straight year.
- The lowa men's basketball team advanced to the NCAA Tournament for the third straight season, winning its opening game for the second consecutive year before a second round loss to the eventual national champion, Villanova. Coach Fran McCaffery's team was ranked as high as third in the nation while earning a second straight third-place finish in the Big Ten Conference. Two Hawkeyes earned All-Big Ten honors, including first-team selection Jarod Uthoff.
- Jarrod Uthoff (men's basketball) and Ally Disterhoft (women's basketball), were named Academic All-Americans of the Year for their respective sports. lowa became the first Division I program to claim both the male and female basketball recipients of the award in the same season. Uthoff is the first lowa men's

basketball student-athlete to earn both consensus All-America and Academic All-America honors.

- Tom Brands' lowa wrestling squad finished second in the Big Ten and fifth at the NCAA Championships. The Hawkeyes crowned two Big Ten individual champions, featured three NCAA finalists, and had six All-Americans. Iowa wrestling set a national dual meet attendance record as 42,287 were on hand to see the Hawkeyes hand top-ranked Oklahoma State an 18-16 defeat in Kinnick Stadium to open the season.
- lowa baseball made another late season charge under coach Rick Heller, reaching the Big Ten Tournament title game for the first time since 2010. Only a one-run loss in the championship game kept the Hawkeyes from a second straight NCAA Regional appearance. Two

Hawkeyes earned first-team All-Big Ten honors and three players were selected in the 2016 Major League Baseball Draft, moving the three-year total to 11 under Heller—the most for the program since 1991-93.

- Coach Megan Menzel's women's golf program was represented in the national tournament as senior Amy Ihm competed as an individual after earning first-team All-Big Ten honors. Ihm became the first UI women's golfer to compete in NCAA postseason competition since 1990 and just the second in program history.
- The Ul's men's golf team, under the direction of second-year head coach Tyler Stith, competed in its eighth straight NCAA Tournament.

 The Hawkeyes placed second in the Big Ten Championships as three Hawkeyes—juniors Carson Schaake and Raymond Knoll, along with true freshman Matthew Walker—earned all-tournament recognition.

- Larissa Libby's GymHawks advanced to the NCAA Regionals for the seventh time in the last eight seasons, hosting the event in Carver-Hawkeye Arena in 2016. lowa recorded dual meet wins over five conference foes, including three Big Ten teams who were nationally ranked at the time. Two Hawkeyes were named to the All-Championship team, with Mollie Drenth representing lowa as an individual competitor at the NCAA Championships. Drenth, lowa's first NCAA Championships qualifier since 2011, placed third on beam at the NCAA Championship, earning first-team All-America accolades. She is the program's first All-American since 2004.
- JD Reive's UI men's gymnastics squad placed fifth at the Big Ten Championships and saw Matt Loochtan garner first-team All-Big Ten recognition. The Hawkeyes fell short of making team finals at the NCAA Championships, but saw five student-



The Barta family includes Luke, Connie, Madison, and Gary.

athletes advance to individual event finals. The youthful roster excelled in the classroom, tying a school record with nine Academic All-Big Ten selections. Senior Jack Boyle was also named a finalist for the Nissen-Emery Award, an award given to the country's most outstanding senior gymnast in the gym and in the classroom.

- Joey Woody's second season as head coach of the Ul's men's and women's track and field teams resulted in a record number of performers advancing to the NCAA Outdoor Championships. A total of 15 Hawkeyes advanced to the national championships, including Big Ten champions Briana Guillory (200 meters), Aaron Mallett (110 meter hurdles), men's 400-meter relay, and women's 1,600-meter relay.
- The lowa men's and women's swimming and diving teams both tallied top-40 finishes at the NCAA Championships under head coach Marc Long. The program had two student-athletes—junior Emma Sougstad (100 breast) and senior Roman Trussov (100 breast, 200 breast)—garner three All-America distinctions. Ten student-athletes were named CSCAA Scholar All-Americans and 35 earned Academic All-Big Ten recognition.
- Under third-year head coach Andrew Carter, the lowa rowing program continued to make significant strides forward. The Hawkeyes were represented in the top-20 national rankings for the first time in six seasons. The squad placed fifth in the Big Ten Championships with 95 points, its highest championship point total since 2009. Senior Beth Baustian earned second-team Pocock All-America accolades, becoming the fourth All-American in program history and the second in the last three seasons. The Hawkeyes excelled off the water with 20 Academic All-Big Ten selections, the most for the program since 2009, and five Collegiate Rowing Coaches Association Scholar Athletes.
- Under second-year head coach Bond Shymansky, the UI volleyball team compiled a 10-3 record in nonconference action—the best overall start for the program since 2006 (11-1). The Hawkeyes won eight straight matches from Sept. 6-19, including a 3-1 victory over

lowa State -- lowa's first win over the Cyclones since 1997 -- and a 3-1 win over No. 25 Texas A&M.

In October 2015, the NCAA reported that lowa's student-athletes had tied the record set the previous year by posting a Graduation Success Rate (GSR) score of 89 percent. That mark ranked six points better than the national average.

The NCAA also noted the UI had posted a federal graduation rate of 71 percent. This was also a record, three points better than the national average—and tops the three State of Iowa Board of Regents' institutions.

Last May, the NCAA reported that all 24 of lowa's sports programs were comfortably above the Academic Progress Rate (APR) threshold. The NCAA also singled out the Ul's volleyball, men's golf, and women's swimming and diving for APR scores that ranked in the top 10 percent of their peer group. These three teams have each registered a perfect score of 1,000 in each of the past four years.

Along with Uthoff and Disterhoft earning Academic All-American of the Year accolades, the Hawkeyes also boasted Academic All-Americans in football (senior defensive back Jordan Lomax) and wrestling (senior Nathan Burak). In addition, 167 UI student-athletes earned Academic All-Big Ten recognitions throughout the year, and wrestler Alex Meyer earned academic recognition from the National Wrestling coaches Association (NWCA).

"Doing it Right" for Barta and the more than 225 staff of the UI Athletics Department is a charge that encompasses a long and varied list of responsibilities, including maintaining the department's status as one of a handful of intercollegiate athletics programs nationally that successfully operates its sports programs and auxiliary enterprises in a fiscally responsible manner and without any institutional or taxpayer financial support. The UI provides a superior experience for the more than 650 talented student-athletes who participate in the program annually and the more than one million friends and fans of the UI who attend Hawkeye events on the

UI campus while being responsible and productive citizens of the greater lowa City and University of lowa community.


In 2016-17, Barta will be responsible for an annual operating budget that will exceed \$100 million for the first time, with 100 percent of the revenue side of that budget generated by the UI Athletics Department. The majority of that revenue comes as a result of success in traditional revenue sources: income as a result of membership in the Big Ten Conference (including television), sales of tickets to athletic events on the UI campus, and donations to the National I-Club.

The National I-Club donations has grown into a critical piece of the financial pie managed by Barta, exemplified by continued years of outright fundraising support exceeding \$26 million annually. That philanthropic support has been critical to the long list of athletics facilities that have either been built or renovated during Barta's first 10 years on campus.

That list includes:

- Construction of the recently-completed \$55 million Stew and LeNore Hansen Football Performance Center
- \$47 million revitalization of Carver-Hawkeye Arena
- Installation of a new video wall and video ribbon board at Kinnick Stadium
- Installation of a new video scoreboard and playing surface at Duane Banks Field
- Partnered in construction of a new indoor turf facility that accommodates Olympic sports like baseball, softball, and soccer.
- Renovation of the practice space inside the UI Fieldhouse for the men's and women's gymnastics teams
- Construction of the Hoak Family Golf Facility for the men's and women's golf programs
- Turf replacement at Grant Field, the home of lowa's nationally ranked field hockey program
- Resurfacing of the Klotz Tennis Center courts
- Installation of artificial turf on the outdoor football practice fields, matching the playing surface of Kinnick Stadium





Providing the resources for UI student-athletes and coaches to be successful is a priority for Barta and his senior management team. That process includes providing state-of-the-art facilities, which is why Barta continues to work closely with institutional leadership on the finalization of a comprehensive master plan for the facilities available to the Hawkeyes.

Additional facility projects on the horizon include:

- Center-hung videoboards in Carver-Hawkeye Arena, along with new sound and lighting systems being installed this summer
- A north end zone project at Kinnick Stadium that will provide additional premium seating options and additional upgrades
- Installation of a new banked track in the UI Recreation Building, home of UI indoor track programs
- Renovations to the Gerdin Athletics Learning Center, home to the Ul's Athletic Student Services staff
- Stadium upgrades to the baseball (Duane Banks Field) and softball (Bob Pearl Field) facilities
- A new clubhouse at the UI's Finkbine Golf Course
- Additional olympic sport improvements for soccer, gymnastics, volleyball, and other teams.

lowa's contributions to the greater lowa City community go far beyond the multi-million dollars of economic impact generated as a result of the staging of hundreds of annual regular season, postseason, and special events annually. Barta and UI student-athletes, coaches, and staff are also active citizens, logging thousands of hours of community service and spearheading efforts to support a wide variety of causes ranging from construction of the UI's new Children's Hospital, to the UI's extremely successful Dance Marathon, to involvement with Coaches vs. Cancer.

lowa football has been involved with the Children's Hospital "Kid Captain" program for 10 years. UI athletics teamed with the UI Alumni Association on the "Black and Gold Friday" outreach program; partnered with the College Football Playoff Foundation on "Extra Yard for (K-12) Teachers" program; and partnered with select colleges on the staging of the first "Academic Day" as part of Homecoming in 2015.

lowa's annual "Day of Caring" serves as the foundation upon which all these outreach activities rest. Now in its 21st year of existence, the Day of Caring happens each April and typically involves representatives of most, if not all, of lowa's sports programs who provide a wide variety of assistance to an equally-wide variety of not-for-profit organizations that service the greater lowa City community.

"Doing it Right" also encompasses efforts aimed at improving the student-athlete experience. The UI Athletics Department invested more than \$1.7 million directly into food cost for its student-athletes in 2014-15 in response to NCAA legislation aimed at providing a higher quality student-athlete experience. That commitment will continue annually and is complemented by increases to the value of the scholarships awarded the UI's student-athletes as part of the NCAA's effort to fully address cost of attendance.

Barta's involvement in the UI campus and the greater lowa City community extends beyond his position as Director of the UI's Intercollegiate Athletics programs. He is a member of the President's Cabinet, comprised of vice presidents and other campus leaders that provide counsel to the UI's president.

Barta represents the UI and the Hawkeyes at the conference and national level as a member of the Rose Bowl Management Committee. During his tenure, he has participated in the creation and implementation of the Big Ten Network (BTN), the expansion of the Big Ten Conference and realignment of athletics conferences.

Barta remains active on the conference and NCAA level. He is involved in committee work with NCAA Football, the Division IA Athletic Directors Association, and is an ongoing participant in the National Association of Collegiate Directors of Athletics (NACDA).

Barta is also involved in a variety of community groups, including the United Way of Johnson and Washington Counties and the Partnership for Alcohol Safety, a joint effort between UI campus leaders and the city of lowa City.

Barta often suggests to his staff that "Hope is not a strategy," which is why the Department has completed a comprehensive review and rewriting of the strategic plan for the UI Athletics Department and continues to work with the UI's leadership on a long-term financial plan.

As the Director of Athletics at the University of Wyoming for three years, seven different Wyoming coaches were named Mountain West Conference Coach of the Year. He also spearheaded a fundraising effort that netted the Cowboy athletics program \$11 million in private support and \$11 million in matching state funds.

As the senior associate athletics director at the University of Washington, he directed the "Campaign for the Student-Athlete," was a participant in the design, construction and/or renovation of several Washington athletics facilities, including Bank of America Arena and the Dempsey Indoor Practice Facility. In addition to almost doubling the amount of annual private support received by Washington, Barta also managed the department's external relations division, a task that included managing corporate sponsorship and radio contracts.

His responsibilities at Washington expanded over time to include hiring coaching and administrative staff, and the day-to-day oversight of several Huskie sport teams.

The roots of his development experience extend to his first two positions: director of development at his alma mater, North Dakota State University, and director of athletics development and external relations at the University of Northern Iowa.

Barta earned a bachelor of science degree in mass communication and broadcast journalism from North Dakota State in 1987. He was an option quarterback for Bison football squads that won the Division II NCAA National Championship in 1983, 1985, and 1986.

Barta, and his wife, Connie, have a son, Luke (18), and a daughter, Madison (15). He was born Sept. 4, 1963, in Minneapolis.

IOWA CONTINUES TO BUILD FOR SUCCESS

The UI Department of Athletics is under the direction of Gary Barta and is regarded as one of the top intercollegiate programs in the nation. Once again, the Hawkeyes enjoyed success both athletically and academically in 2015-16.

Academically, the UI's federal graduation rate of 78 percent (for student-athletes who enrolled in the fall of 2008), meaning UI student-athletes have graduated at a rate of 70 percent or better in five straight years. For the sixth consecutive year, all 24 of lowa's teams exceeded the Academic Progress Rate (APR) benchmark and the program posted a record 89 percent in the NCAA's "Graduation Success Rate." That mark tied a school record. It is the 11th time in 12 years of the GSR's existence that lowa's student-athletes scored 80 percent or better.

Seven UI teams scored a perfect 100 on their GSR: Men's basketball, field hockey, men's golf, women's golf, men's tennis, field hockey, women's golf, women's tennis, and volleyball. All counted, the GSR for 17 of lowa's 24 teams was better than the national average among its peer sport group.

Athletically, Hawkeye teams enjoyed another outstanding year in 2015-16, as a significant number of lowa's 24 programs reached postseason play. The lowa football team played in the 2016 Rose Bowl Game, the UI men's basketball team advanced to second round of the NCAA Tournament for a second straight year, the women's basketball team advanced to the postseason for a ninth consecutive season, the wrestling team had three NCAA finalists en route to a fifth place finish at the NCAA Championships, the women's gymnastics team advanced to NCAA Regionals for the seventh time in eight seasons and the men's golf team qualifeid for NCAAs for an eighth straight year.

Facilities upgrades remain at the forefront with Carver-Hawkeye Arena being the latest facility receiving an upgrade with new LED video technology being installed by Daktronics. The new four-sided centerhung video system is the centerpiece of the installation, while four auxiliary displays — two on each end of the arena — will also be installed. The Hawkeye Tennis and Recreation Center installed PlaySight Smart Court Technology — a video component with live streaming capabilities, transforming the HTRC into a fully interactive practice and competition venue.

The gymnastics practice venues inside the UI Fieldhouse were completely renovated more than doubling the training space for the men's and women's programs, and a second indoor practice facility was constructed on the west campus -- lowa Turf -- for sports like baseball, softball, and soccer in a partnership with recreation services.

Renovations continue with a north end zone project at Kinnick Stadium on the horizon, a new banked track in the UI Recreation Building, a new clubhouse at Finkbine Golf Course, and a renovation to the Gerdin Athletics Learning Center -- the home to the UI's Athletic Student Services.

IOWA FOOTBALL

The lowa football team went 12-0 during the regular season en route to the Big Ten West Division title and played in the 2016 Rose Bowl Game. Junior defensive back Desmond King earned consensus All-America honors while winning the Jim Thorpe Trophy and being recognized as the Tatum Woodson Big Ten Defensive Back of the Year.

IOWA WOMEN'S BASKETBALL

UI head coach Lisa Bluder led the women's basketball team to the postseason for a ninth consecutive season. Three Hawkeyes earned All-Big Ten honors, six were Academic All-Big Ten selections, and junior Ally Disterhoft garnered Academic All-America honors for the second straight year ad was the Academic All-American of the Year.



IOWA WRESTLING

The Hawkeyes finished the 2015-16 season as the Big Ten team runner-up and finished fifth at the NCAA Championships. lowa crowned two Big Ten individual champions, featured three NCAA finalists, and had six All-Americans. The program set a national dual meet attendance record when 42,287 were on hand to see the Hawkeyes defeat top-ranked Oklahoma State in Kinnick Stadium to open the season.

IOWA MEN'S BASKETBALL

Sixth-year head coach Fran McCaffery led the men's basketball team to the NCAA Tournament for a third straight season, winning its opening game for a second consecutive year before a second round loss to eventual NCAA champion, Villanova. The Hawkeyes were ranked as high as No. 3 in the nation while earning a third-place Big Ten finish. Two players earned All-Big Ten recognition.

IOWA WOMEN'S GYMNASTICS

The Gymhawks advanced to NCAA Regionals for the seventh time in the last eight seasons, hosting the event in Carver-Hawkeye Arena in 2016. Mollie Drenth represented the program at the NCAA Championships where she earned first-team All-America honors -- lowa's first All-American since 2004.

IOWA MEN'S & WOMEN'S GOLF

Head coach Tyler Stith led the Hawkeyes to their eighth straight NCAA Regional appearance in 2016 and lowa was the team runnerup at the Big Ten Championships. Senior Amy Ihm qualified individually for the NCAA Tournament, becoming the first UI women's golfer to compete in NCAA postseason competition since 1990 and just the second in program history.

IOWA TRACK & FIELD

The Hawkeyes had a record number of NCAA performers at the 2016 NCAA Championships with 15 student-athletes advancing to Eugene, Oregon. lowa crowned Big Ten champions in four events, including the men's 400-meter relay and women's 1,600-meter relay.

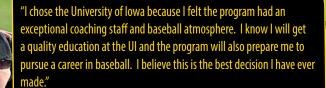






"I chose the University of lowa because I wanted to be a part of a winning program. Being from the state of lowa, I wanted to represent the state to the best of my ability. The facilities are second to none and this is the best option for me to become the best baseball player I can be. lowa has one of the best fan bases in the country and to be able to play in front of them for four years will be special. Academically, the University of lowa is a challenging school and having a degree that bears its name is a tremendous accomplishment."

KYLE CROWL - Freshman - Council Bluffs, Iowa




AUSTIN GUZZO - Junior - Brooklin, Ontario, Canada

"I chose to continue my educational and baseball career at the University of Iowa because of the opportunities this university has to offer both in the classroom and on the field. When choosing a school to continue my baseball career I was looking for a school with good team chemistry and coaches that excel in player development. I came to realize Iowa was the clear choice. Not only is it a great school educationally, but it is a great school to play baseball."

ROBERT NEUSTROM - Sophomore- Sioux City, Iowa













"I chose the University of Iowa because when I took a visit I realized it was the best place for me to become a better ball player and get a great education at the same time. I also chose to be a Hawkeye because of the family atmosphere in the clubhouse. When I took my visit the guys made me feel like I was part of the team even before I was committed. Lastly, I saw lowa baseball as the state of lowa's team, and who wouldn't want to be part of that. I get to go out and represent the state of lowa every spring with my teammates. It's a dream come true."

MITCHELL BOE- Sophomore - Naperville, III.

"It is a dream come true to play baseball at the University of Iowa. I have been a Hawkeye fan since I was a little kid, and being able to wear the Iowa uniform is special. Academically, Iowa is a first-class institution, and it will mean a lot to receive my degree. I aspire to be a doctor, and attending the UI will put me on the path to achieve that goal."

TYLER CROPLEY - Junior - McCook Lake, South Dakota

"Growing up a Hawkeye fan, it is was a dream come true to sign with the University of lowa. Being the only Division I college baseball team in lowa, you represent the entire state. Having the opportunity to earn a degree from the University of lowa is an absolute honor."

JOSH MARTSCHING - Redshirt Senior - Bloomfield, Iowa



The second phase of the Duane Banks Field renovation was completed in 2015 when AstroTurf replaced the outfield grass and warning track. The infield was changed to the surface prior to the 2014 season meaning there is now zero dirt or natural grass at the Hawkeyes' home venue.

Phase II renovations also included the installation of a state-of-the-art videoboard in right center field and a new padded wall on the outfield fence and down the foul lines.

With the first two phases complete, Phase III calls for brand new stadium seating and a new press box to be constructed surrounding the existing playing field.

The facility was renamed as Duane Banks Baseball Field in honor of the Hawkeyes' former head coach in 2001. Banks, the winningest coach in lowa history, served as lowa's head baseball coach from 1970-1997.

Banks Field was originally built in 1974. The 3,000-seat stadium had dimensions of 330 feet down the lines, 375 in the power alleys and 400 to centerfield. That has decreased slightly and currently sits at 329 down the lines and 395 to centerfield.

In 2002, former Hawkeye and former Major Leaguer Cal Eldred donated \$245,000 to fund the installation of lights at Banks Field.

The complex at Banks Field features locker rooms for both teams and umpires and a press box that was initially built in 1989 and renovated in 2002.

The Hawkeyes utilize the Indoor Practice Facility located directly south of Banks Field throughout the winter and a hitting-only facility is located off the Jacobson Building adajacent to Banks Field. Iowa also utilizes a second turf facility on the campus' west side.









Duane Banks, following 28 years as lowa's head baseball coach retired from coaching following the 1997 season.

Banks was inducted into the 2011 UI Hall of Fame.
Banks led the Hawkeyes to its only College World Series appearance in 1972 and won Big Ten Championships in 1972 and 1990, as well as a share of the Big Ten crown in 1974. In 1981, Banks led lowa to 44 wins, the most in school history. He earned Big Ten Conference and District Coach of the Year honors in 1990 and was inducted into the American Baseball Coaches Hall of Fame in 1991. Banks posted a career record of 901-585-4, while

coaching six All-Americans, 31 All-Big Ten selections, 33 Academic All-Americans, and 57 players who signed professional contracts. In the fall of 2001, lowa's home field was officially designated as the Duane Banks Baseball Field.

In 1990, Banks led lowa to a Big Ten title and to the NCAA playoffs for the first time since 1975. The 1990 squad won a record 22 Big Ten games and placed a record-tying five players (Tim Costo, John DeJarld, Chris Hatcher, Keith Noreen and Brian Wujick) on the all-Big Ten squad.

Many of his former Hawkeyes have earned pro contracts and five—Mike Boddicker, Cal Eldred, Jim Sundberg, Tim Costo and Jeff Jones—made it to the major leagues. Tim Costo was the eighth pick overall in 1990 draft, marking the second straight season Banks produced a first round draft choice. Eldred was selected in the first round by Milwaukee in 1989. Fifty-seven of Banks' former players signed pro contracts.



Banks served as an assistant coach for half a season at lowa. The Hawkeyes won 14 of their final 27 games under his direction. Duane's next club won 28 games, at that time an lowa record, in his first full campaign (1971).

Banks' 1972 team won Big Ten and District Four Championships to earn a berth in the College World Series, claiming Iowa's first outright Big Ten title in 33 years. As a result, Banks was named District Coach of the year.

Banks became lowa's all-time winningest coach in 1985, passing Hall of Famer Otto Vogel, who won 440 games in 35 years. He joined the lowa staff as an assistant coach in 1969, after serving in the same capacity at Colorado State. He spent two seasons at Parsons (lowa) College, compiling a 91-10 mark in 1967-68. He was an assistant coach at Parsons in 1966.

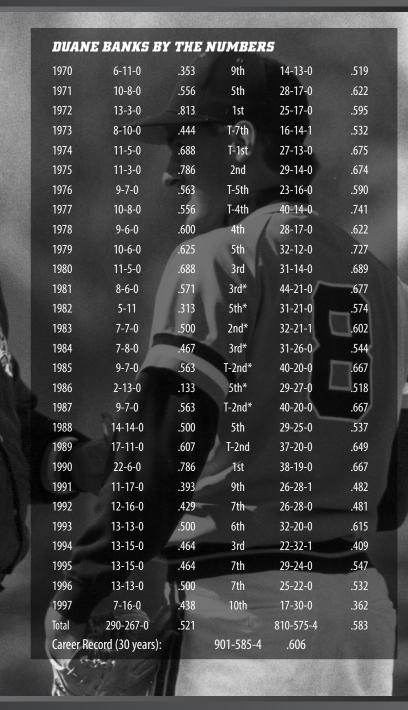
Banks is a past president of the American Baseball Coaches Association and has held a number of administrative posts in the ABCA. He has served as chairman of the NCAA Division I coaches and as a representative of District Four. A member of the Hall of Fame and the Legislative Issues committees, Banks is a past member of the ABCA Board of Directors

Banks was active in international baseball through the United States Baseball Federation. He took an all-star team to Canada, Japan and Korea in 1985 and coached another squad on a trip to Venezuela.

Banks and his lowa team went to Holland in 1984 and he was on the staff of the USA college all-star team that played all over the world in 1982. He took an lowa team to Mexico in the mid-1970s. A native of Grand Junction, CO, Banks played baseball and basketball at Northern Colorado. He was all-league and all-district three times in baseball at Northern Colorado and played on year of professional baseball with the Atlanta Braves organization in 1964.

Banks attended Mesa (Colorado) Junior College, received his bachelor's degree from Northern Colorado in 1965 and his master's degree from Colorado State in 1969.

Duane and his wife, Jeanette, have two sons, Scott and Kirk and a grandson Nile.









lowa baseball will work very hard to improve our game on the field by getting stronger and more explosive off of it, in the weight room and by improving fitness levels and techniques of speed, agility, and quickness. We will give ourselves the best chance to put the best team on the field by analyzing weaknesses and movement patterns of current players and minimizing down time due to injury. Along the way, we will create championship level work habits and discipline. We truly believe that success is a culmination of the right daily habits on and off the field.

We have four goals in our strength and conditioning program

1) INCREASE ATHLETIC PERFORMANCE

- Improve your game with better speed and explosive power
- Throw and hit harder, run faster by developing a strong and explosive lower body and core.

2) DECREASE RATE OF INJURY

- Significantly reduce your risk of joint and tendon injuries.
- Build the right strength and flexibility in the upper body to create not only better arm strength but healthier arms and shoulders.

3) INCREASE SELF CONFIDENCE

 There is a certain confidence in knowing you have prepared yourself and given yourself a chance to be successful.

4) IMPROVE MENTAL TOUGHNESS

• We will not be distracted and will develop the ability to focus on the task at hand and not be deterred by every day highs and lows











lowa City is a media saturated environment. And with no professional teams in the area, the Hawkeyes garner extensive coverage from newspapers, television, and the Internet.

RADIO

If Hawkeye baseball fans can't make it out to Duane Banks Field for a game, they are in luck because all lowa games will be broadcast via Hawkeye All-Access on hawkeyesports.com, and select games will be picked up on AM-800 KXIC in the lowa City area. Zach Mackey serves as the "Voice of the Hawkeyes."

TELEVISION

With the launch of the Big Ten Network to go along with the Big Ten Digital Network, more lowa baseball games can be seen than ever. Hawkeye fans can expect to see 10-15 games on BTN or BTN Plus and all home games will be streamed live via Hawkeye All-Access.

HAWKEYESPORTS.COM

Media and fans can obtain a wealth of up-to-date information about the Hawkeyes on the official web site of the University of lowa -- **hawkeyesports.com**. Live stats (Gametracker), box scores, play-by-play, photo galleries, coach and bio information, video, and more can be found on the website. The baseball team also has its own Facebook and Twitter accounts.

NEWSPAPER COVERAGE

Fans can read about Hawkeye action in several newspapers/ web sites throughout the state of lowa. A few of the papers that cover the Hawkeyes on a regular basis include: The *Des Moines Register, lowa City Press-Citizen, Cedar Rapids Gazette, Quad City Times, The Daily lowan, Voice of The Hawkeyes, Burlington Hawkeye, Waterloo Courier,* and *Moline Dispatch.*





hawkeyesports.com
Twitter.com/UIBaseball
Facebook.com/IowaBaseball
Instagram/UIBaseball





The Big Ten Network is devoted to covering a wide array of programming to one of the premier collegiate conferences in the country. The network is the ultimate destination for Big Ten fans and alumni across the country. The network provides unmatched access to an extensive schedule of league competitions, events and shows; classic games; nightly studio shows; original programs in academics, arts and sciences and campus activities. Sports programming includes live coverage in stunning highdefinition of more events than ever before, along with news, highlights and detailed analysis, all complemented by hours of university-produced campus programming. The Big Ten Network reaches 75 million homes nationwide through distribution arrangements with more than 300 cable and satellite providers.

For a complete listing of Big Ten baseball games, visit video.BTN.com.









MAURY KENT
University of Iowa - 1904-1907
MLB Debut - April 15, 1912
Brooklyn Dodgers - 1912-1913




WATTIE HOLM
University of Iowa - 1922
MLB Debut - April 15, 1924
St. Louis Cardinals - 1924-1929, 1932



MACE BROWN
University of Iowa - 1926-1929
MLB Debut - May 21, 1935
Pittsburgh Pirates - 1935-1941
Brooklyn Dodgers - 1941
Boston Red Sox - 1942-1943, 1946




LEN SCHULTE
University of Iowa - 1932-34
MLB Debut - Sept. 27, 1944
St. Louis Browns - 1944-1946



ART REINHART
University of Iowa - 1918
MLB Debut - April 26, 1919
St. Louis Cardinals - 1919, 1925-1928



FRANK MULRONEY
University of Iowa - 1926-1928
MLB Debut - April 15, 1930
Boston Red Sox - 1930




GENE FORD
University of Iowa - 1933-1935
MLB Debut - June 17, 1936
Boston Bees - 1936
Chicago White Sox - 1938



JACK BRUNER
University of Iowa - 1946-1949
MLB Debut - Sept. 16, 1949
Chicago White Sox - 1949-1950
St. Louis Browns - 1950



VANCE McILREE
University of Iowa - 1918-1920
MLB Debut - Sept. 13, 1921
Washington Senators - 1921



JOE MOWRY
University of Iowa - 1928-1931
MLB Debut - May 13, 1933
Boston Braves - 1933-1935




HAL MANDERS
University of Iowa - 1936-1937
MLB Debut - Aug. 12, 1941
Detroit Tigers - 1941-1942, 1946
Chicago Cubs - 1946



JACK DITTMER
University of Iowa - 1947-1950
MLB Debut - June 17, 1952
Boston Braves - 1952
Milwaukee Braves - 1953-1956
Detroit Tigers - 1957



JIM McANDREW
University of Iowa - 1962-1965
MLB Debut - July 21, 1968
New York Mets - 1968-1973
San Diego Padres - 1974



JIM SUNDBERG
University of Iowa - 1970-1972
MLB Debut - April 4, 1974
Texas Rangers - 1974-1983, 1988-1989
Milwaukee Brewers - 1984
Kansas City Royals - 1985-1986
Chicago Cubs - 1987-1988



CAL ELDRED
University of Iowa - 1987-1989
MLB Debut - Sept. 24, 1991
Milwaukee Brewers - 1991-1999
Chicago White Sox - 2000-2001
St. Louis Cardinals - 2003-2005



BO PORTER
University of Iowa - 1990-1995
MLB Debut - May 9, 1999
Chicago Cubs - 1999
Oakland Athletics - 2000
Texas Rangers - 2001



BOB GEBHARD
University of Iowa - 1963-1965
MLB Debut - Aug. 2, 1971
Minnesota Twins - 1971-1972
Montreal Expos - 1974



MIKE BODDICKER
University of Iowa - 1976-1978
MLB Debut - Oct. 4, 1980
Baltimore Orioles - 1980-1988
Boston Red Sox - 1988-1990
Kansas City Royals - 1991-1992
Milwaukee Brewers - 1993



TIM COSTO
University of Iowa - 1988-1990
MLB Debut - Sept. 18, 1992
Cincinnati Reds - 1992-1993




WES OBERMUELLER
University of Iowa - 1997-1999
MLB Debut - Sept. 20, 2002
Kansas City Royals - 2002
Milwaukee Brewers - 2003-2005
Florida Marlins - 2007



JIM COX University of Iowa - 1969-1971 MLB Debut - July 19, 1973 Montreal Expos - 1973-1976



JEFF JONES
University of Iowa - 1977-1979
MLB Debut - April 4, 1983
Cincinnati Reds - 1983



CHRIS HATCHER
University of Iowa - 1988-1990
MLB Debut - Sept. 6, 1998
Kansas City Royals - 1998



MATT DERMODY
University of Iowa - 2010-13
MLB Debut - Sept. 3, 2016
Toronto Blue Jays - 2016

<u>Year</u>	Name	Rd.	Pick	<u>Organization</u>	<u>Year</u>	Name	Rd.	Pick	Organization
2016	*Joel Booker	22	656	Chicago White Sox	1999	Brian Mitchell	40	1213	Toronto Blue Jays
2016	*Nick Roscetti	26	771	Milwaukee Brewers	1998	Nate Frese	10	286	Chicago Cubs
2016	*Tyler Peyton	29	884	Chicago Cubs	1998	Jeremiah Meccage	19	576	Los Angeles Dodgers
2015	*Blake Hickman	7	202	Chicago White Sox	1998	C.J. Thieleke	32	937	Minnesota Twins
2015	*Nick Hibbing	16	487	Pittsburgh Pirates	1993	Bobby Morris	9	250	Chicago Cubs
2015	*Eric Toole	22	647	Colorado Rockies	1993	Steve Eddie	33	932	Cincinnati Reds
2015	Kris Goodman	32	956	Miami Marlins	1993	Bo Porter	40	1118	Chicago Cubs
2015	Tyler Peyton	33	985	Cincinnati Reds	1992	Danan Hughes	3	79	Milwaukee Brewers
2014	*Jake Yacinich	14	239	Los Angeles Angels	1992	Brett Backlund	5	147	Pittsburgh Pirates
2014	Taylor Zeutenhorst	38	1131	Seattle Mariners	1992	Tim Killeen	14	396	Oakland Athletics
2014	Sasha Kuebel	38	1155	St. Louis Cardinals	1992	Matt Johnson	23	653	Toronto Blue Jays
2013	Andrew Hanse	22	668	Tampa Rays	1992	Kevin Minchk	45	1261	San Diego Padres
2013	*Matt Dermody	28	835	Toronto Blue Jays	1991	Tom Anderson	8	209	Houston Astros
2012	Matt Dermody	23	723	Arizona Diamondbacks	1991	Brett Backlund	44	1155	Cincinnati Reds
2012	Mike McQuillan	33	1014	Washington Nationals	1991	Robert Hughes	53	1348	San Diego Padres
2011	Matt Dermody	29	888	Colorado Rockies	1990	Tim Costo	1	8	Cleveland Indians
2010	Kurtis Muller	22	667	Cincinnati Reds	1990	Chris Hatcher	3	88	Houston Astros
2010	Zach Robertson	30	917	Florida Marlins	1989	Cal Eldred	1	17	Milwaukee Brewers
2010	Pat Schatz	49	1478	Chicago White Sox	1989	Rodney Rogers	38	985	Kansas City Royals
2009	Steve Turnbull	17	520	Toronto Blue Jays	1989	Allen Rath	47	1202	Los Angeles Angels
2009	Kyle Heim	44	1329	St. Louis Cardinals	1986	Jeff Gurtcheff	21	524	Pittsburgh Pirates
2009	Michael Schurz	44	1331	Houston Astros	1986	John Knapp	23	592	Los Angeles Dodgers
2008	Caleb Curry	14	417	San Francisco Giants	1985	Mike Darby	27	668	Seattle Mariners
2008	Ryan Arp	45	1356	Los Angeles Dodgers	1985	Thomas Snowberger	26	677	Detroit Tigers
2008	Kevin Hoef	48	1450	Boston Red Sox	1984	Mike Darby	27	668	Montreal Expos
2007	Jason White	17	519	Baltimore Orioles	1984	Jeff Ott	43	822	New York Yankees
2007	Dusty Napolean	19	600	Oakland Athletics	1982	Brian Hobaugh	24	600	Minnesota Twins
2007	Travis Sweet	29	891	Houston Astros	1981	Anthony Burley	14	351	Pittsburgh Pirates
2005	Andrew Lytle	25	754	Cleveland Indians	1981	Edward Garton	18	445	New York Mets
2005	Kris Welker	41	1213	Chicago White Sox	1981	Bill Drambel	40	846	Pittsburgh Pirates
2004	Nathan Johnson	20	602	Philadelphia Phillies	1980	Dave Hoeksema	8	202	Montreal Expos
2003	Kyle Thousand	26	770	Toronto Blue Jays	1980	Tom Mullen	15	371	Chicago White Sox
1999	Wes Obermueller	2	58	Kansas City Royals	1979	Chuck Johnson	6	139	Chicago White Sox

<u>ear</u>	Name	Rd.	Pick	<u>Organization</u>
979	Jeff Jones	20	516	Cincinnati Reds
978	Mike Boddicker	6	152	Baltimore Orioles
978	Rich Carlucci	18	467	New York Yankees
977	Thomas Steinmetz	23	564	Montreal Expos
977	Ronald Hess	25	627	New Yankees
976	Steven Stumpff	15	347	San Francisco Giants
975	Bryan Jones	3	57	Kansas City Royals
975	Mark Ewell	13	298	Montreal Expos
973	Jim Sundberg	1 (1sc)	2	Texas Rangers
973	Jim Wise	19	444	St. Louis Cardinals
972	Jim Cox	1 (1sc)	2	Montreal Expos
972	Fred Mims	3 (1sc)	62	Milwaukee Brewers
972	Jim Sundberg	8	172	Texas Rangers
971	Fred Mims	13	297	San Diego Padres
971	Jim Cox	1 (6sc)	17	Cleveland Indians
970	David Breshears	3 (1sc)	72	New York Mets
970	David Krull	7 (1sc)	137	Montreal Expos
970	David Breshears	3 (6sc)	70	St. Louis Cardinals
969	David Breshears	17	387	Chicago White Sox
969	Jim Koering	17	391	Minnesota Twins
969	David Krull	36	823	Pittsburgh Pirates
968	Paul Starman	29	656	Chicago Cubs
967	Larry Rathje	21	415	Minnesota Twins
966	Marc Michel	25	497	San Francisco Giants
965	Jim McAndrew	11	245	New York Mets
965	Bob Gebhard	44	547	Minnesota Twins
965	Joseph Madden	38	693	San Francisco Giants
	y Secondary Draft)			
sc - June S	econdary Draft)			

*Active in Minor League Baseball

DONALD W. & MARILYN HEINEKING BASEBALL SCHOLARSHIP

Don Heineking established the Donald W. and Marilyn Heineking Baseball Scholarship in 2004. Don is a long-time supporter of lowa athletics, a member of the Johnson County I-Club Board of Directors and member of the lowa Scholarship Fund Board of Directors. In 2002, Don and Marilyn established scholarships in football and women's basketball. Then, in 2003, they added a wrestling scholarship and men's basketball manager's scholarship. Most recently, they added baseball, softball and volleyball scholarships.

Don lives in Iowa City and is a member of the President's Club of the UI Foundation. Marilyn passed away in February of 2004.

CAL ELDRED LIGHTS FUND

Cal Eldred lit up Hawkeye baseball once again, instead of employing his expert pitching, the former Major League Baseball star and his wife, Christi, made a gift to fund the installation of lights at lowa's Duane Banks Field. The Cedar Rapids couple gave \$245,000 for the installation of lights at the baseball field named after Cal Eldred's former coach.

The gift, the largest ever from a current professional athlete's family to lowa athletics, allowed the project to be completed in Sept. 2001. The Hawkeyes won the first night game played at Banks Field, April 10, 2002, against Northern Illinois, 11-9. The University of Iowa officially dedicated the lights Sat., April 13, 2002.

The Eldred's said their desire to give back to lowa and to honor former

Hawkeye coaches Duane Banks and Scott Broghamer -- who they said are their good friends and longtime mentors -- as reasons for making the gift. The gift was commemorated by a plaque at the field.

Cal Eldred, who grew up in Urbana and attended lowa for three years before being drafted by the Milwaukee Brewers in 1989, said, "My experience at lowa helped shape me as a player and person. Coach Banks has stayed involved in my life and has always been there for me. I couldn't be happier about making this gift for Hawkeye baseball. I hope others will consider helping out however they can."



CAL ELDRED FAMILY

MIKE BODDICKER SCHOLARSHIP


Former lowa standout Mike Boddicker, and his family, have established the Mike Boddicker Scholarship. The scholarship goes each year to a member of the lowa baseball team who is in good academic standing and displays outstanding character and personality.

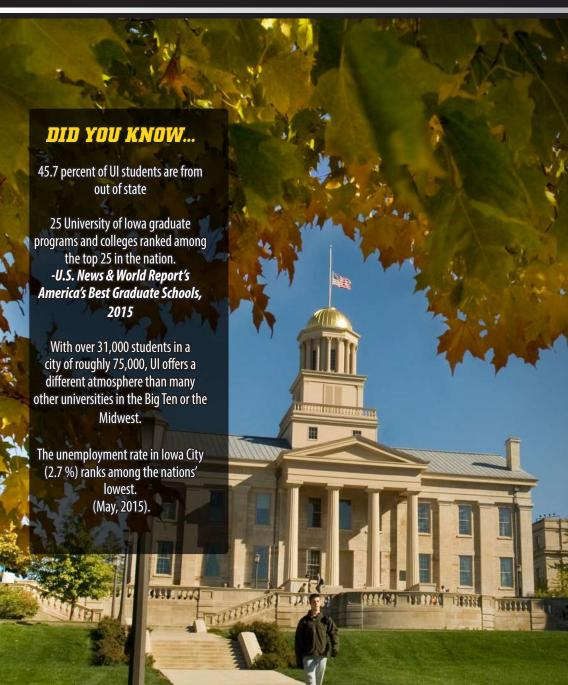
Boddicker, a native of Norway, lowa, earned All-Big Ten honors as a pitcher and infielder during his Hawkeye career (1976-78). In 1983, he was named the American League "Rookie of the Year." After pitching in the major leagues for 11 years, Boddicker retired in 1993. He played for the Baltimore Orioles and Kansas City Royals.

1993	Colin Mattiace	2006	Travis Sweet
1994	Colin Mattiace	2007	Travis Sweet
1995	Colin Mattiace	2008	Kevin Hoef
1996	Colin Mattiace	2009	Michael Jacobs
1997	Nate Frese	2010	Jared Hippen
1998	Nate Frese	2011	Jared Hippen
1999	Brian Mitchell	2012	Jarred Hippen
2000	Brian Mitchell	2013	Sasha Kuebel
2001	Andy Jansen	2014	Eric Toole
2002	lan Mattiace	2015	Blake Hickman
2003	Reed Pawlek	2016	Jimmy Frankos
2004	Reed Pawlek	2017	Austin Guzzo
	14 4 344 11		

2005

Kris Welker





Building on a rich tradition of excellence and innovation, the University of lowa is educating more than 30,000 students annually, preparing them for success immediately following graduation, as well as continued achievements throughout their lives.

The University of Iowa offers more than 100 areas of undergraduate and graduate study, including seven professional degree programs, through its 11 colleges: the colleges of Liberal Arts and Sciences, Business, Dentistry, Education, Engineering, Law, Medicine, Nursing, Pharmacy and Public Health, and the Graduate College. The University also provides on-campus and distance learning opportunities through its division of Continuing Education.

Long recognized as one of the nation's leading centers for the arts, creative writing, space physics, hydraulics, basic health and science research, and communication studies, the University of Iowa is also developing new strengths in informatics, nanoscience, simulation technology, and other fields.

The University of lowa has maintained its tradition as an innovator with its pioneering work in speech pathology, science and medicine. It's also known internationally for being home of one of the nation's largest public university owned hospitals.

Cultural **DIVERSITY** at the University of Iowa

The University of Iowa has worked hard to assure that students of all races, creeds, and backgrounds are represented in the student body. In the past five years, Iowa has moved aggressively towards its goal of creating communities of African American, Hispanic/Latino (a), Asian American, and Native American students, and making the University a stimulating, welcoming place.

The Center for Diversity and Enrichment is a coordinated universitywide resource for creating and maintaining this campus diversity and providing opportunities for all University students interested in other cultures. Scholarships, fellowships, and support programs help to make this possible. International Programs brings together scholars from around the world and UI students looking to expand their perspectives by studying abroad or exploring global issues on campus. International students at the University of lowa represent more than 100 countries.

How the University of Iowa Measures Up

"Designated as a "best buy" 10 years in a row " — Fiske Guide to the Colleges, 2015

One of the top 30 public institutions in the country *U.S. News & World Report, 2015*

Ranked #121 on "Best Global Universities" list (U.S. News & World Report Global Rankings, 2014)

"Professors make themselves accessible and possess a genuine interest in students' experiences," — *Insider's Guide to the Colleges*, 2012

25 University of Iowa graduate programs and colleges ranked among the top 25 in the nation — *U.S. News & World Report's America's Best Graduate Schools*, 2016

University of Iowa Hospitals and Clinics ranked as one of "America's Best Hospitals" — U.S. News & World Report, 2012

One of the top five college towns in America among cities under 250,000 — American Institute for Economic Research, College Destination Index, 2010-11







CONSIDER THE COMMUNITY

Some universities offer the large city atmosphere. Others offer the college town experience. The University of lowa is uniquely situated to offer student athletes the very best of both of these different worlds.

Once the state capital, lowa City is considered one of the truly great college towns in America. The city swells with excitement on game day when nearly 16,000 Hawkeye fans from across the state and Midwest converge on Carver-Hawkeye Arena to cheer the Hawkeyes to another victory.

lowa City's downtown area is alive and thriving. Restaurants, shops and sidewalk cafes face onto pedestrian malls full of people watchers, street entertainers and food vendors.

Attractive in size and friendliness, lowa City is big in the sense that it offers all the advantages and conveniences of much larger metropolitan areas like summer and permanent employment opportunities, live entertainment and concerts, fine dining and shopping, industry and commerce.

lowa City is located in the heart of eastern lowa, within easy driving distance of several major Midwestern cities including the state capital, Des Moines, as well as Chicago, St. Louis, Kansas City, Minneapolis and Milwaukee.





"lowa City is unlike any other place in the state, both because of its regional beauty and because of its independent, serendipitous spirit.

There's nothing like feeling the crisp air as one tours the Big Ten campus, just as there's no other feeling like walking the shores along Lake MacBride, north of town. This is an ideal location for a weekend trip filled with sights, sounds, shopping and plenty of activities on any given weekend."

If there is a star in lowa, lowa City is it."


DES MOINES SUNDAY REGISTER



"Move to Iowa City. Some of the happiest people in the world live in Iowa City."

CHRISTOPHER KEYES
EDITOR | MIDWEST MAGAZINE | AUGUST, 2007

DONDE SE HABIAN HECHO TODOS BART MAGNIFICENCIA. LA HERMOSURA Y 1051 CONTRIBUYERON A DAR ESPLEN SERV ETIPETISWAHSA-WEFESWA-TYE'TE IRO BATIWENAKWE-KIH ONE NE'THO... NE'E \$7 80A C 174C ተዋ "Aጣን እንዲሁ ለዓዝ





IOWA CITY: THE BEST PLACE TO LIVE

- Named best U.S. city to live in for college graduates Huffington Post, May 2015
- #1 employment destination for college graduates (American Institute for Economic Research, 2015)
- #8 "Top 30 Small Cities"

 Area Development Magazine, June 2015
- UI Hospitals and Clinics ranked as the #12 best employer in the U.S. and #1 in the health care industry Forbes Magazine, 2015
- 25 years on list of "America's Best Hospitals" U.S. News & World Report, 2014
- lowa City is ranked the #4 college town in America American Institute for Economic Research, 2014
- #47 on livability.com's list of best places to live (2014)
- Named a top-10 college town by Livability.com, Aug., 2013
- The lowa City Public Library is #5 on the "Top 10 Libraries for Children" list - Livability.com, 2012
- One of the Top 25 "Best Places to Retire and Work"

 Forbes, 2012
- UI Hospitals and Clinics ranked top hospital in lowa; nine UICH programs rated among the best in the U.S. - US News and Word Report, 2012
- lowa City West and City High ranked among the best high schools in the country - Newsweek, 2012
- Johnson County is ranked third nationally in the "Fourth Economy Index," Apirl, 2012
- lowa City ranks 8th out of 179 on best performing small cities list "Milken Institute," October 2011

- lowa City named third-best major metropolitan area in the country for college students "American Institute for Economic Research," August 2011
- lowa City ranks 3rd for volunteer rate (mid-sized cities) -"Volunteering in America," Corporation for National & Community Service, August 2011
- "Top Towns for Jobs," MSN CareerBuilder, January 2010
- No. 5 "Best Places to Begin a Career" Metros Under 500,000, Forbes Magazine, July, 2010
- lowa ranks 9th in the nation for number of state parks, recreational areas and natural areas CQ Press, 2010
- lowa ranks 10th in safest neighborhoods in the U.S. CQ Press, 2010
- lowa has the 3rd-highest public high school graduation rate in the U.S. - CQ Press, 2010
- Iowa City is ranked as one of America's Top 100 Adventure Cities National Geographic Adventure, October 2009
- No. 13 "Top College Towns for Jobs" Forbes Magazine, May 2009 Sperling's Best Places, March 2007
- lowa City/Coralville/North Liberty named an lowa Great Place lowa Department of Cultural Affairs, October 2009
- lowa has over 1400 miles of trails for hiking and biking within its state parks and recreational areas lowa Department of Transportation
- One of 50 "Best Places to Live and Play" National Geographic Adventure
- #18 among the top 25 green cities in the country Country Home
- Healthiest Town in the United States Men's Journal






A CAMPUS ON THE MOVE

The University of lowa campus caters to pedestrians and bicyclists; it's compact enough to cross in a 20-minute walk. A free ride on a campus bus can cut that time in half. Entertainment on campus and in lowa City is geared toward student budgets, with many events offered at no charge. The University of lowa offers more than 400 student organizations, extensive recreation facilities, 50 fraternities and sororities, and a broad schedule of arts performances, lectures, cultural celebrations and club sports and intramural athletic contests to go along with the intercollegiate competition within the Big Ten Conference.

STUDENT-ORIENTED NIGHT LIFE

lowa's campus is set right in the city's downtown area, where you'll find dance clubs, movies, coffeehouses, and restaurants to suit every taste. Live music can be found any night of the week in clubs and restaurants, even outside on warm evenings on the downtown pedestrian mall. lowa City businesses are convenient and geared toward student tastes and needs.





CONSIDER THE OPPORTUNITY FOR A **OUALITY EDUCATION**

A quality education is one of the highest priorities at the University of lowa. Just over 90 percent of Johnson County residents have graduated from high school, and in Iowa City nearly half of all residents have earned bachelor's degrees. In fact, census statistics indicate Johnson County is the 10th "smartest" county in the nation, based on percentage of residents holding bachelor's degrees.

The University of Iowa represents a strong presence in the community while enhancing the quality of life in lowa City.

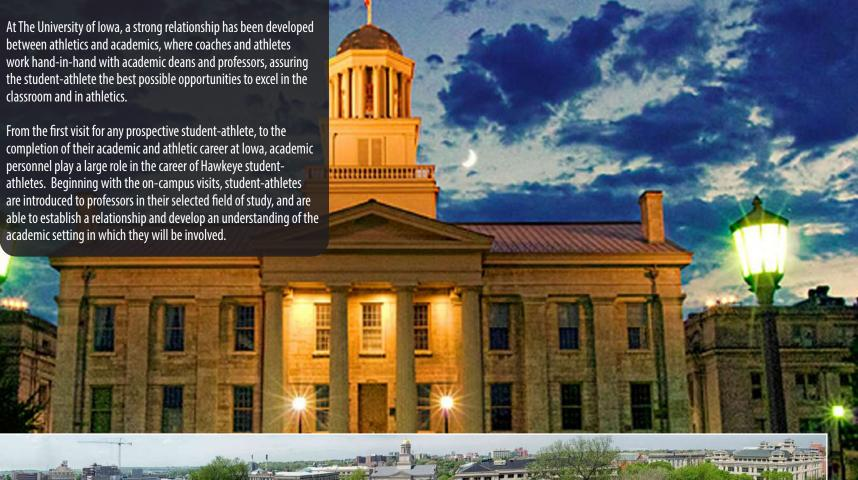
Your aspiration may be a career in medicine, law or education. Regardless of the specific career field, it's important to ident the college baseball program that places a high priority on academics and allows you to take full advantage of the tremendor educational opportunities available.

At the University of Iowa, student-athletes learn quickly that academic success is the highest priority.

ATHLETICS AND ACADEMICS


between athletics and academics, where coaches and athletes work hand-in-hand with academic deans and professors, assuring the student-athlete the best possible opportunities to excel in the

From the first visit for any prospective student-athlete, to the completion of their academic and athletic career at lowa, academic personnel play a large role in the career of Hawkeye studentathletes. Beginning with the on-campus visits, student-athletes are introduced to professors in their selected field of study, and are able to establish a relationship and develop an understanding of the











The University of Iowa Russell and Ann Gerdin Athletic Learning Center opened in the fall of 2003. The Learning Center is a multi-level, 20,000-square foot facility, which provides one all-purpose area for the academic pursuits for Iowa's male and female student-athletes. The facility is centrally located on the UI campus for easy access by all student-athletes and staff.

The Learning Center features an auditorium, two classrooms, study lounges for freshmen and upper-class student-athletes, a computer lab, a teaching lab, the athletic library, office space for lowa's Academic Student Services staff and a display area to recognize the academic accomplishments of lowa's student-athletes.







When a student-athlete considers his future, he should consider prospects beyond baseball. He should consider where he wants to be five, ten, fifteen years from today, and the best course of action for getting there. Also, he should decide early on to commit to excellence in every challenge undertaken.

Without a doubt, the men and women listed here took time to consider their future and the ways to get there. These former University of lowa undergraduates have gone on to become leaders in their chosen fields. They also pursued their academic studies as strongly as the lowa Hawkeyes go after a loose ball or rebound.

BUSINESS

Leland C. Adams Former president, Amoco Production Co.

B.J. Armstrong, lowa Letterman, 1986-89 Vice-President of Basketball, Wasserman Media Group NBA All-Star, 1994 Three-time NBA Champion, Chicago Bulls

John J. Balles Former president, Federal Reserve Bank of San Francisco

Matthew Bucksbaum Former CEO & Founder General Growth Properties

Arthur A. Collins Founder, Collins Radio (Rockwell Collins)

Kathleen A. Dore President, CanWest Media Works, Toronto, Canada Former Executive vice president and general manager, Bravo Television Network & the Independent Film Channel

John W. English
Former vice president and chief
investment officer, Ford Foundation

Nolden Gentry lowa Letterman, '58, '59, '60 Attorney, Brick, Gentry, Bowers, Swartz, Stoltze, Scheling and Levis Des Moines. IA

Leonard Hadley Former chairman and CEO, Maytag Corporation H. John Hawkinson
Former president and director of funds,
Kemper Financial Services Inc.

Richard O. Jacobson President, Jacobson Warehouse Co.

Bill Krause President, Krause Gentle Corp.

Richard Levitt Chairman & CEO, Nellis Corporation

Frank N. Magid President, Frank N. Magid Associates, Inc., Pioneer in market research and media consultation

John Pappajohn Venture capitalist, entrepreneur; President, Equity Dynamics, Inc.

Gary Seamans
Chairman and CEO, Westell Technologies,
Aurora, II

Luther Smith Aerospace Engineer, pilot Member, Tuskegee Airmen, 1942 World War II Purple Heart and Prisoner of War Medal

Henry B. Tippie
Presiding Director, Rollins, Inc.
Chairman of the Board, Dover Motorsports
& Dover Downs Entertainment

EDUCATION

Joseph N. Crowley
President, University of Nevada at Reno and
former NCAA president

R. Wayne Duke
Former commissioner, Big Ten Conference
E.F. Lindquist
Co-founder, American College Testing (ACT)

Program

John B. McLendon
First African-American coach inducted into The
Basketball Hall of Fame

Eddie Robinson Legendary football coach, Grambling State University

Wilbur Schramm International authority on communications and founder, Iowa Writers' Workshop

Richard Schultz
Executive Director, United States Olympic
Committee;
Former Executive Director, NCAA

James Van Allen Space physicist

ENTERTAINMENT

B.J. Armstrong, Iowa Letterman, 1986-89 NBA All-Star, 1994 Three-time NBA Champion, Chicago Bulls, Vice-President. Basketball. Wasserman Media Group

Diablo Cody Best Original Screenplay Oscar Award for Juno

Michele M. Crider Recognized worldwide as a leading soprano Has performed in all of Europe's major opera houses

Simon Estes International opera star

John Falsey Executive producer of television's "Northern Exposure" & "I'll Fly Away"

Jim Foster

Track and Cross Country Letterman Governor, :
Founder and Innovator, Arena Football

Al Jarreau Grammy Award-winning singer

Mark Johnson Film producer and Oscar Award winner for Rainman

Alex Karras Former NFL All-Pro, Detroit Lions; actor, Victor, Victoria; Blazing Saddles; "Webster"

Barry Kemp Television producer, creator of the hit series "Coach"

Shirley Rich Krohn Casting director for Kramer vs Kramer, Three Days of the Condor, Taps, Saturday Night Fever

Ashton Kutcher Actor, "That 70s Show" and other productions

Richard Maibaum Writer of James Bond motion picture scripts

David Milch Creator, Hill Street Blues, NYPD Blue and other television series Three-time Emmy Award recipient Founder, Redboard Productions

Marian Rees Producer of television films Owner, Marian Rees and Associates

Brandon Routh Actor, Superman

Gene Wilder
Actor, Silver Streak, Young Frankenstein, Stir
Crazy

GOVERNMENT

David Bonior
U.S. House of Representatives, Mt. Clemons, MI

Terry Branstad

Governor, state of lowa

General Charles A. Horner Architect of the US air war against Iraq during the Persian Gulf War/Desert Storm

Alan Larson Assistant to Secretary of State for Economic, Business, and Agricultural Affairs

Ruth Van Roeckel McGregor Chief Justice of the Arizona Supreme Court, 2005 recipient, American Judicature Society's Dwight D. Opperman Award for Judicial Excellence

Mary Louise Smith Noted political party leader and civil rights proponent

Juanita Kidd Stout First African-American woman elected to a state Supreme Court

LITERATURE

Marvin Bell lowa Poet Laureate UI Writers Workshop faculty member and mentor from 1965 until retirement in 2005

Mildred Wirt Benson Author of 23 Nancy Drew mysteries and first woman to receive master's degree in journalism at lowa

T.C. Boyle Author of 11 Novels & eight short story collections Winner of numerous literary awards, including five O. Henry Awards

John Irving Writer, The World According to Garp; A Son of the Circus; Hotel New Hampshire; A Prayer for Owen Meanv

W.P. Kinsella Writer, Shoeless Joe

Margaret Walker Writer, Jubilee

MEDIA

Alan Abelson Editor, Barron's

Tom Brokaw Former anchorman, NBC News

Paul Burmeister Quarterback, 1992, 1993 Sports anchor/reporter The NFL Network

John Cochran Correspondent, ABC News

Paul Conrad
Political cartoonist and three-time winner of
the Pulitzer Prize

Wayne Drehs General assignment writer, espn.com Brett Dolan Broadcaster, Houston Astros

George Gallup Founder, The Gallup Poll

Charles Guggenheim Documentary filmmaker, Peabody and Oscar award winner

Milo Hamilton 50 years in Broadcasting Voice of the Houston Astros

Harry Kalas Broadcaster, Philadelphia Phillies

Bob Miller Broadcaster, Los Angeles Kings

Herbert Nipson Executive Editor, Ebony

Brian Ross Correspondent, NBC News; Peabody and Emmy award winner

Mark Shapiro Former Vice-President, ESPN

Carole Simpson Anchor, ABC News

MEDICINE

Dr. Nancy Andreasen Psychiatrist renowned for her research on schizophrenia, as well as creativity

James Bramson Executive Director, American Dental Association

Dr. Johann L. Ehrenhaft Pioneer in field of open heart surgery

Dr. Robert C. Hardin Developed blood bank protocols during WW II based on seminal work on blood preservation

Dr. Don H. O'Donoghue Sports medicine pioneer

Dr. Emory D. Warner World recognized pathologist

PULITZER PRIZE WINNERS

Marquis Childs 1970, St. Louis Post Dispatch

Rita Dove 1987, Thomas and Beulah U.S. Poet Laureate

Jorie Graham 1996, The Dream of the Unified Field; New and Selected Poems

J. Tracy Kidder 1982, The Soul of a New Machine

James A. McPherson 1978, Elbow Room Marilynne Robinson 2005, Gilead

Jane Smiley 1992, A Thousand Acres

> Tennessee Williams 1948, A Streetcar Named Desire 1955, Cat on a Hot Tin Roof

FIRST ADVANCED DEGREES IN THE UNITED STATES

African-Americans who received advanced degrees from the University of lowa, who were also the first in the United States to receive that particular degree:

Alexander Clark, Jr. 1879, law degree

Elizabeth Catlett 1940, master's in art

Lulu Johnson 1941, Ph.D. in history

Oscar Anderson Fuller 1942, Ph.D. in music

Lilia Ann Abron 1972, Ph.D. in chemical engineering

Lisa Portis 1989, Ph.D. in pharmacology



JUANITA KIDD STOUT First African-American woman Elected to a state Supreme Court



Attorney



JOHN PAPPAJOHN Entrepreneur



Former Anchorman, NBC News



DON NELSON Head Coach, Golden State Warriors



MARK SHAPIRO rmer Executive Vice-Preside ESPN



Former Football Coach Grambling State Universit

THE HAWKEYE NICKNAME

The University of lowa borrowed its athletic nickname from the state of lowa many years ago. The name Hawkeye was originally the name of the hero in the fictional novel, The Last of the Mohicans, written by James Fenimore Cooper. Cooper had the Delaware Indians bestow the name on a white scout who lived with them.

In 1838, 12 years after the book was published, people in the territory of lowa acquired the nickname, chiefly through the efforts of Judge David Rorer of Burlington and James Edwards of Fort Madison.

Edwards, editor of the Fort Madison Patriot, moved his paper to Burlington in 1843 and renamed it the Burlington Hawkeye. The two men continued their campaign to popularize the name, and territorial officials eventually gave it their formal approval.

HERKY THE HAWKEYE

The Hawkeye nickname gained a tangible symbol in 1948 when a cartoon character, later to be named Herky the Hawkeye was hatched. The creator was Richard Spencer III, instructor of journalism at Iowa.


The impish Hawk was an immediate hit and acquired a name through a statewide contest staged by the athletic department. John Franklin, a Belle Plaine alumnus, was the man who suggested Herky.

Since his birth more than 45 years ago, Herky has symbolized lowa athletics and epitomized University life. He even donned a military uniform during the Korean War and became the insignia of the 124th Fighter Squadron.

During the mid-1950s, Herky came to life at a football game as the lowa mascot. Since that time, Herky has been a familiar figure at lowa athletics events.

DATE	OPPOSITION	RES.	SCORE	INNS	PITCHER OF RECORD
Feb. 19	at #31 Dallas Baptist	L	1-5	9	Peyton (0-1)
Feb. 20	at #31 Dallas Baptist	L	3-7	9	Gallagher (0-1)
Feb. 21	at #31 Dallas Baptist	L	1-4	9	McDonald (0-1)
Feb. 26	! vs. Indiana State	L	3-11	9	Peyton (0-2)
Feb. 27	! vs. Dartmouth	W	4-1	9	Eldred (1-0)
Feb. 28	! vs. Chicago State	W	15-3	9	Vandermaten (1-0)
March 4	at Southern Illinois	L	1-2	(11)	Daniels (0-1)
March 5	at Southern Illinois	W	7-5	9	Gallagher (1-1)
March 6	at Southern Illinois	L	1-6	9	Mathews (0-1)
March 8	Northwestern College	W	28-0	7	McDonald (1-1)
March 11	% vs. Omaha	L	2-3	9	Eldred (1-1)
March 12	% vs. Seton Hall	L	1-7	9	Peyton (0-3)
March 13	% vs. Savannah State	W	14-4	9	Gallagher (2-1)
March 14	% vs. Point University	W	7-1	9	McDonald (2-1)
March 18	at #19 Missouri State	L	1-4	9	Eldred (1-2)
March 19	at #19 Missouri State	L	4-5	9	Gallagher (2-2)
March 20	at #19 Missouri State	L	6-8	9	Radtke (0-1)
March 22	Bradley	W	7-6	9	Daniels (1-1)
March 25	* Maryland	W	8-1	9	Eldred (2-2)
March 26	* Maryland	W	4-1	9	Gallagher (3-2)
March 27	* Maryland	L	1-4	9	Mathews (0-2)
March 29	Northern Illinois	W	12-3	9	Martsching (1-0)
April 1	* at Minnesota	L	1-4	9	Eldred (2-3)
April 3	* at Minnesota	W	6-3	9	Peyton (1-3)
April 3	* at Minnesota	L	3-6	9	Mathews (0-3)
April 6	Milwaukee	W	9-1	9	Lizarraga (1-0)
April 9	* Illinois	W	4-3	(10)	Radtke (1-1)
April 9	* Illinois	L	4-10	9	Peyton (1-4)
April 10	* Illinois	W	4-3	9	Gallagher (4-2)
April 12	Air Force	W	9-7	9	Ritter (1-0)
April 13	Air Force	W	22-2	9	McDonald (3-1)
April 15	* at Indiana	L	1-7	9	Eldred (2-4)
April 16	* at Indiana	L	2-8	9	Peyton (1-5)
April 17	* at Indiana	W	6-5	(10)	Erickson (1-0)
April 22	* #18 Michigan	L	4-8	9	Eldred (2-5)
April 23	* #18 Michigan	L	9-12	9	Erickson (0-1)
April 24	* #18 Michigan	W	6-5	(10)	Gallagher (5-2)
April 26	Grand View	W	3-0	9	McDonald (4-1)
April 29	Kansas State	L	2-3	9	Eldred (2-6)
May 1	Kansas State	W	2-1	9	Gallagher (6-2)
May 1	Kansas State	L	2-4	9	Mathews (0-4)
May 3	Western Illinois	W	10-4	9	Vandermaten (2-0)
May 6	* at Ohio State	L	0-6	9	Eldred (2-7)
May 7	* at Ohio State	W	12-0	9	Peyton (2-5)
May 8	* at Ohio State	L	0-3	9	Gallagher (6-3)
May 13	* Michigan State	L	1-5	9	Eldred (2-8)
May 14	* Michigan State	W	3-1	9	Peyton (3-5)
May 15	* Michigan State	W	5-1	9	Erickson (2-1)
May 17	at Western Illinois	W	10-2	9	Ritter (2-0)
May 19	* at Penn State	W	3-2	9	Gallagher (7-3)
May 20	* at Penn State	W	8-0	9	Peyton (4-5)
May 21	* at Penn State	L	4-5	(12)	Ritter (2-1)
May 25	\$ vs. Minnesota	W	8-2	9	Eldred (3-8)
May 27	\$ vs. Ohio State	W	5-4	(10)	Martsching (2-0)
May 28	\$ vs. Maryland	W	11-0	9	Gallagher (8-3)
May 29	\$ vs. Ohio State	L	7-8	9	Martsching (2-1)
					, , , , , , , , , , , , , , , , , , ,

! Snowbird Baseball Classic (Port Charlotte, Fla | | % Spring Swing at LakePointe (Emerson, Ga.) | \$ Big Ten Tournament (Omaha, Neb.) | * Conference Game | ^ Big Ten Tournament (Minneapolis) | + NCAA Regional (Springfield, Mo.)







OVERALL RECORD: 41-18 HOME: 17-3 AWAY: 14-12 NEUTRAL: 10-3 BIG TEN: 19-5

| PLAYER | AVG | GP | GS | AB | R | Н

 | 2B | 3B

 | HR | RBI | TB | SLG%
 | BB | HBP | <u>SO</u> | GDP | 0B% | SF | SH
 | SB | ATT | P0 | Α | E | FLD%
 |
|----------------------|--|-------------|---|--|---
--
--
--
--|---
--
--
--|---
--	--	--	---	--	--
--	---	--	---		
Joel Booker	.370	56	56	235	47

 | 19 | 2

 | 5 | 37 | 125 | .532
 | 16 | 7 | 29 | 3 | .421 | 3 | 3
 | 23 | 25 | 135 | 6 | 3 | .979
 |
| Tyler Peyton | .335 | 54 | 54 | 215 | 43 | 72

 | 17 | 4

 | 4 | 26 | 109 | .507
 | 28 | 1 | 35 | 8 | .412 | 1 | 1
 | 8 | 12 | 336 | 29 | 5 | .986
 |
| Robert Neustrom | .307 | 52 | 38 | 153 | 24 | 47

 | 6 | 3

 | 1 | 21 | 62 | .405
 | 17 | 4 | 34 | 5 | .389 | 1 | 0
 | 4 | 6 | 78 | 3 | 2 | .976
 |
| Nick Roscetti | .305 | 56 | 56 | 236 | 43 | 72

 | 10 | 0

 | 3 | 39 | 91 | .386
 | 22 | 6 | 47 | 2 | .376 | 2 | 3
 | 9 | 13 | 88 | 156 | 5 | .980
 |
| Mason McCoy | .291 | 56 | 56 | 223 | 37 | 65

 | 12 | 2

 | 2 | 34 | 87 | .390
 | 24 | 3 | 48 | 4 | .367 | 1 | 3
 | 7 | 11 | 44 | 130 | 9 | .951
 |
| Daniel Aaron Moriel | .253 | 52 | 42 | 158 | 24 | 40

 | 6 | 0

 | 4 | 26 | 58 | .367
 | 22 | 8 | 17 | | .370 | _1_ | 3
 | 5 | 7 | 249 | 34 | 1 | .996
 |
| Jimmy Frankos | .303 | 40 | 22 | 76 | 3 | 23

 | 2 | 0

 | 0 | 12 | 25 | .329
 | 10 | 8 | 8 | 2 | .427 | 2 | 5
 | 0 | 0 | 129 | 8 | 1 | .993
 |
| Austin Guzzo | .264 | 43 | 30 | 106 | 18 | 28

 | 4 | 0

 | 3 | 25 | 41 | .387
 | 20 | 1 | 36 | 0 | .383 | 1 | 0
 | 0 | 2 | 26 | 3 | 3 | .906
 |
| Devin Pickett | .240 | 22 | 3 | 25 | 4 | 6

 | 0 | 0

 | 0 | 1 | 6 | .240
 | 3 | 1 | 12 | 0 | .345 | 0 | 0
 | 0 | 0 | 8 | 0 | 0 | 1.000
 |
| Luke Farley | .239 | 29 | 14 | 46 | 10 | 11

 | 3 | 0

 | 1 | 12 | 17 | .370
 | 13 | 2 | 16 | 2 | .419 | 1 | 0
 | 1 | 1 | 11 | 0 | 1 | .917
 |
| E. Schenck-Joblinske | .227 | 50 | 33 | 128 | 21 | 29

 | 10 | 1

 | 2 | 14 | 47 | .367
 | 12 | 4 | 33 | 2 | .310 | 1 | 1
 | 2 | 4 | 80 | 3 | 0 | 1.000
 |
| John Barrett | .212 | 36 | 19 | 66 | 4 | 14

 | 3 | 0

 | 0 | 7 | 17 | .258
 | 8 | 2 | 14 | 4 | .312 | 1 | 2
 | 0 | 2 | 19 | 0 | 0 | 1.000
 |
| Grant Klenovich | .208 | 24 | 13 | 48 | 4 | 10

 | 1 | 0

 | 0 | 3 | 11 | .229
 | 3 | 1 | 23 | 0 | .259 | 2 | 0
 | 1 | 1 | 102 | 4 | 2 | .981
 |
| Mitchell Boe | .190 | 33 | 18 | 58 | 12 | 11

 | 1 | 0

 | 0 | 4 | 12 | .207
 | 13 | 0 | 13 | 3 | .338 | 0 | 1
 | 2 | 2 | 38 | 47 | 4 | .955
 |
| Zach Daniels | .167 | 36 | 29 | 96 | 14 | 16

 | 2 | 0

 | 0 | 16 | 18 | .188
 | 17 | 0 | 20 | 2 | .292 | 0 | 10
 | 6 | 7 | 60 | 81 | 6 | .959
 |
| Corbin Woods | .164 | 39 | 21 | 61 | 11 | 10

 | 0 | 0

 | 1 | 5 | 13 | .231
 | 14 | 2 | 13 | 1 | .338 | 0 | 0
 | 4 | 6 | 59 | 15 | 0 | 1.000
 |
| Jared Mandel | .000 | 1 | 0 | 0 | 0 | 0

 | 0 | 0

 | 0 | 0 | 0 | .000
 | 0 | 0 | 0 | 0 | .000 | 0 | 0
 | 0 | 0 | 1 | 2 | 0 | 1.000
 |
| Totals | .280 | 56 | 56 | 1930 | 319 | 541

 | 96 | 12

 | 26 | 282 | 739 | .383
 | 242 | 50 | 398 | 45 | .372 | 17 | 32
 | 72 | 99 | 1486 | 574 | 47 | .978
 |
| Opponents | .252 | 56 | 56 | 1855 | 224 | 468

 | 73 | 10

 | 30 | 208 | 651 | .351
 | 172 | 44 | 382 | 33 | .328 | 16 | 35
 | 37 | 54 | 1475 | 637 | 78 | .964
 |
| | Joel Booker Tyler Peyton Robert Neustrom Nick Roscetti Mason McCoy Daniel Aaron Moriel Jimmy Frankos Austin Guzzo Devin Pickett Luke Farley E. Schenck-Joblinske John Barrett Grant Klenovich Mitchell Boe Zach Daniels Corbin Woods Jared Mandel Totals | Joel Booker | Joel Booker .370 56 Tyler Peyton .335 54 Robert Neustrom .307 52 Nick Roscetti .305 56 Mason McCoy .291 56 Daniel Aaron Moriel .253 52 Jimmy Frankos .303 40 Austin Guzzo .264 43 Devin Pickett .240 22 Luke Farley .239 29 E. Schenck-Joblinske .227 50 John Barrett .212 36 Grant Klenovich .208 24 Mitchell Boe .190 33 Zach Daniels .167 36 Corbin Woods .164 39 Jared Mandel .000 1 Totals .280 56 | Joel Booker 370 56 56 Tyler Peyton .335 54 54 Robert Neustrom .307 52 38 Nick Roscetti .305 56 56 Mason McCoy .291 56 56 Daniel Aaron Moriel .253 52 42 Jimmy Frankos .303 40 22 Austin Guzzo .264 43 30 Devin Pickett .240 22 3 Luke Farley .239 29 14 E. Schenck-Joblinske .227 50 33 John Barrett .212 36 19 Grant Klenovich .208 24 13 Mitchell Boe .190 33 18 Zach Daniels .167 36 29 Corbin Woods .164 39 21 Jared Mandel .000 1 0 Totals .280 56 56 | Joel Booker .370 56 56 235 Tyler Peyton .335 54 54 215 Robert Neustrom .307 52 38 153 Nick Roscetti .305 56 56 236 Mason McCoy .291 56 56 223 Daniel Aaron Moriel .253 52 42 158 Jimmy Frankos .303 40 22 76 Austin Guzzo .264 43 30 106 Devin Pickett .240 22 3 25 Luke Farley .239 29 14 46 E. Schenck-Joblinske .227 50 33 128 John Barrett .212 36 19 66 Grant Klenovich .208 24 13 48 Mitchell Boe .190 33 18 58 Zach Daniels .167 36 29 96 Corbin Woods | Joel Booker 370 56 56 235 47 Tyler Peyton .335 54 54 215 43 Robert Neustrom .307 52 38 153 24 Nick Roscetti .305 56 56 236 43 Mason McCoy .291 56 56 223 37 Daniel Aaron Moriel .253 52 42 158 24 Jimmy Frankos .303 40 22 76 3 Austin Guzzo .264 43 30 106 18 Devin Pickett .240 22 3 25 4 Luke Farley .239 29 14 46 10 E. Schenck-Joblinske .227 50 33 128 21 John Barrett .212 36 19 66 4 Grant Klenovich .208 24 13 48 4 Mitchell Boe .190 <td>Joel Booker .370 56 56 235 47 87 Tyler Peyton .335 54 54 215 43 72 Robert Neustrom .307 52 38 153 24 47 Nick Roscetti .305 56 56 236 43 72 Mason McCoy .291 56 56 223 37 65 Daniel Aaron Moriel .253 52 42 158 24 40 Jimmy Frankos .303 40 22 76 3 23 Austin Guzzo .264 43 30 106 18 28 Devin Pickett .240 22 3 25 4 6 Luke Farley .239 29 14 46 10 11 E. Schenck-Joblinske .227 50 33 128 21 29 John Barrett .212 36 19 66 4</td> <td>Joel Booker .370 56 56 235 47 87 19 Tyler Peyton .335 54 54 215 43 72 17 Robert Neustrom .307 52 38 153 24 47 6 Nick Roscetti .305 56 56 236 43 72 10 Mason McCoy .291 56 56 223 37 65 12 Daniel Aaron Moriel .253 52 42 158 24 40 6 Jimmy Frankos .303 40 22 76 3 23 2 Austin Guzzo .264 43 30 106 18 28 4 Devin Pickett .240 22 3 25 4 6 0 Luke Farley .239 29 14 46 10 11 3 E. Schenck-Joblinske .227 50 33 128<td>Joel Booker .370 56 56 235 47 87 19 2 Tyler Peyton .335 54 54 215 43 72 17 4 Robert Neustrom .307 52 38 153 24 47 6 3 Nick Roscetti .305 56 56 236 43 72 10 0 Mason McCoy .291 56 56 223 37 65 12 2 Daniel Aaron Moriel .253 52 42 158 24 40 6 0 Jimmy Frankos .303 40 22 76 3 23 2 0 Austin Guzzo .264 43 30 106 18 28 4 0 Devin Pickett .240 22 3 25 4 6 0 0 Luke Farley .239 29 14 46 10</td><td> John Barrett John Barrett John Barrett Light Schenck-Johlinske Light Schence-Johlinske Light Schence-Johlinske</td><td> John Barrett John</td><td> John Barrett John Barrett John Barrett Like Farley Like Farley</td><td> Joel Booker 370 56 56 235 47 87 19 2 5 37 125 532 Tyler Peyton 335 54 54 215 43 72 17 4 4 26 109 .507 Robert Neustrom 307 52 38 153 24 47 6 3 1 21 62 .405 Nick Roscetti 305 56 56 236 43 72 10 0 3 39 91 .386 Mason McCoy 291 56 56 223 37 65 12 2 2 34 87 .390 Daniel Aaron Moriel 253 52 42 158 24 40 6 0 4 26 58 .367 Jimmy Frankos 303 40 22 76 3 23 2 0 0 12 25 .329 Austin Guzzo 264 43 30 106 18 28 4 0 3 25 41 .387 Devin Pickett 240 22 3 25 4 6 0 0 0 1 6 .240 Luke Farley 239 29 14 46 10 11 3 0 1 12 17 .370 E. Schenck-Joblinske 227 50 33 128 21 29 10 1 2 14 47 .367 John Barrett 212 36 19 66 4 14 3 0 0 7 17 .258 Grant Klenovich 208 24 13 48 4 10 1 0 0 3 11 .229 Mitchell Boe 190 33 18 58 12 11 1 0 0 4 12 .207 Zach Daniels 164 39 21 61 11 10 0 0 1 5 13 .231 Jared Mandel 0.00 1 0 0 0 0 0 0 0 0 </td><td> Joel Booker 370 56 56 235 47 87 19 2 5 37 125 532 16 </td><td> John Barrett John Barrett John Barrett John Barrett Like Farley Like Farle</td><td> Joel Booker 370 56 56 235 47 87 19 2 5 37 125 532 16 7 29 Tyler Peyton 335 54 54 215 43 72 17 4 4 26 109 .507 28 1 35 Robert Neustrom 307 52 38 153 24 47 6 3 1 21 62 .405 17 4 34 Nick Roscetti 305 56 56 236 43 72 10 0 3 3 39 91 .386 22 6 47 Mason McCoy 291 56 56 223 37 65 12 2 2 3 487 .390 24 3 48 Daniel Aaron Moriel 253 52 42 158 24 40 6 0 4 26 58 .367 22 8 17 Jimmy Frankos 303 40 22 76 3 23 2 0 0 12 25 .329 10 8 8 Austin
Guzzo 2.64 43 30 106 18 28 4 0 3 25 41 .387 20 1 36 Devin Pickett 2.40 22 3 25 4 6 0 0 0 1 6 .240 3 1 12 Luke Farley 2.39 29 14 46 10 11 3 0 1 12 17 .370 13 2 16 E. Schenck-Joblinske 2.27 50 33 128 21 29 10 1 2 14 47 .367 12 4 33 John Barrett 2.12 36 19 66 4 14 3 0 0 7 17 .258 8 2 14 Grant Klenovich 2.08 24 13 48 4 10 1 0 0 4 12 .207 13 0 13 Zach Daniels 1.67 36 29 96 14 16 2 0 0 16 18 .188 17 0 20 Corbin Woods 1.64 39 21 61 11 10 0 0 1 5 13 .231 14 2 13 Jared Mandel 0.00 1 0 0 0 0 0 0 0 0 </td><td> Joel Booker 370 56 56 235 47 87 19 2 5 37 125 532 16 7 29 3 Tyler Peyton 335 54 54 215 43 72 17 4 4 26 109 .507 28 1 35 8 Robert Neustrom 307 52 38 153 24 47 6 3 1 21 62 .405 17 4 34 5 Nick Roscetti 305 56 56 236 43 72 10 0 3 39 91 .386 22 6 47 2 Mason McCoy 291 56 56 223 37 65 12 2 2 34 87 .390 24 3 48 4 Daniel Aaron Moriel 253 52 42 158 24 40 6 0 4 26 58 .367 22 8 17 7 Jimmy Frankos 303 40 22 76 3 23 2 0 0 12 25 .329 10 8 8 2 Austin Guzzo 264 43 30 106 18 28 4 0 3 25 41 .387 20 1 36 0 Devin Pickett 240 22 3 25 4 6 0 0 0 1 6 .240 3 1 12 0 Luke Farley 239 29 14 46 10 11 3 0 1 12 17 .370 13 2 16 2 E. Schenck-Joblinske 227 50 33 128 21 29 10 1 2 14 47 .367 12 4 33 2 John Barrett 212 36 19 66 4 14 3 0 0 7 17 .258 8 2 14 4 Grant Klenovich 208 24 13 48 4 10 1 0 0 4 12 .207 13 0 13 3 Zach Daniels .167 36 29 96 14 16 2 0 0 16 18 .188 17 0 20 2 Corbin Woods .164 39 21 61 11 10 0 0 1 5 13 .231 14 2 13 1 Jared Mandel .000 1 0 0 0 0 0 0 0 0</td><td> Joel Booker 370 56 56 235 47 87 19 2 5 37 125 532 16 7 29 3 421 Tyler Peyton 335 54 54 215 43 72 17 4 4 26 109 .507 28 1 35 8 .412 Robert Neustrom 307 52 38 153 24 47 6 3 1 21 62 .405 17 4 34 5 .389 Nick Roscetti 305 56 56 236 43 72 10 0 3 39 91 .386 22 6 47 2 .376 Mason McCoy .291 56 56 223 37 65 12 2 2 34 87 .390 24 3 48 4 .367 Daniel Aaron Moriel .253 52 42 158 24 40 6 0 4 26 58 .367 22 8 17 7 .370 Jimmy Frankos .303 40 22 76 3 23 2 0 0 12 25 .329 10 8 8 2 .427 Austin Guzzo .264 43 30 106 18 28 4 0 3 25 41 .387 20 1 36 0 .383 Devin Pickett .240 22 3 25 4 6 0 0 0 1 6 .240 3 1 12 0 .345 Luke Farley .239 29 14 46 10 11 3 0 1 12 17 .370 13 2 16 2 .419 E. Schenck-Joblinske .227 50 33 128 21 29 10 1 2 14 47 .367 12 4 33 2 .310 John Barrett .212 36 19 66 4 14 3 0 0 7 17 .258 8 2 14 4 .312 Grant Klenovich .208 24 13 48 4 10 1 0 0 4 12 .207 13 0 13 3 .338 Zach Daniels .167 36 29 96 14 16 2 0 0 16 18 .188 17 0 20 2 .292 Corbin Woods .164 39 21 61 11 10 0 0 0 0 0 0 0</td><td> Decision Section Sec</td><td> Joel Booker 370 56 56 235 47 87 19 2 5 37 125 532 16 7 29 3 421 3 3 Tyler Peyton 335 54 54 215 43 72 17 4 4 26 109 507 28 1 35 8 412 1 1 Robert Neustrom 307 52 38 153 24 47 6 3 1 21 62 405 17 4 34 5 389 1 0 Nick Roscetti 305 56 56 236 43 72 10 0 3 39 91 386 22 6 47 2 376 2 3 Mason McCoy 291 56 56 223 37 65 12 2 2 34 87 390 24 3 48 4 367 1 3 Daniel Aaron Moriel 253 52 42 158 24 40 6 0 4 26 58 367 22 8 17 7 370 1 3 Jimmy Frankos 303 40 22 76 3 23 2 0 0 12 25 329 10 8 8 2 427 2 5 Austin Guzzo 264 43 30 106 18 28 4 0 3 25 41 387 20 1 36 0 383 1 0 Devin Pickett 240 22 3 25 4 6 0 0 0 1 6 240 3 1 12 0 345 0 E. Schenck-Joblinske 227 50 33 128 21 29 10 1 2 14 47 367 12 4 33 2 310 1 1 John Barrett 212 36 19 66 4 14 3 0 0 7 17 258 8 2 14 4 312 1 2 Grant Klenovich 208 24 13 48 4 10 1 0 0 4 12 207 13 0 13 3 338 0 1 Zach Daniels 167 36 29 96 14 16 2 0 0 16 18 188 17 0 20 2 292 0 10 Gorbin Woods 164 39 21 61 11 10 0 0 1 5 13 231 14 2 13 1 338 0 0 Totals 280 56 56 580 50 50 50 50 50 50 5</td><td> Joel Booker 370 56 56 235 47 87 19 2 5 37 125 532 16 7 29 3 .421 3 3 23 Tyler Peyton 335 54 54 215 43 72 17 4 4 26 109 .507 28 1 35 8 .412 1 1 8 Robert Neustrom 307 52 38 153 24 47 6 3 1 21 62 .405 17 4 34 5 .389 1 0 4 Nick Roscetti 305 56 56 236 43 72 10 0 3 39 91 .386 22 6 47 2 .376 2 3 9 Mason McCoy .291 56 56 223 37 65 12 2 2 34 87 .390 24 3 48 4 .367 1 3 7 Daniel Aaron Moriel .253 52 42 158 24 40 6 0 4 26 58 .367 22 8 17 7 .370 1 3 5 Jimmy Frankos .303 40 22 76 3 23 2 0 0 12 25 .329 10 8 8 2 .427 2 5 0 Austin Guzzo .264 43 30 106 18 28 4 0 3 25 41 .387 20 1 36 0 .383 1 0 0 Devin Pickett .240 22 3 25 4 6 0 0 0 1 6 .240 3 1 12 0 .345 0 0 0 E. Schenck-Joblinske .227 50 33 128 21 29 10 1 2 14 47 .367 12 4 33 2 .310 1 1 2 Grant Klenovich .208 24 13 48 4 10 1 0 0 4 12 .207 13 0 13 3 .338 0 1 2 Zach Daniels .167 36 29 96 14 16 2 0 0 16 18 .188 17 0 20 2 .292 0 10 6 Gorbin Woods .164 39 21 61 11 10 0 0 1 5 13 .231 14 2 13 1 .338 0 0 4 Jared Mandel .000 1 0 0 0 0 0 0 0 0</td><td> Delicolor 370 56 56 235 47 87 19 2 5 37 125 532 16 7 29 3 .421 3 3 23 25 Tyler Peyton 335 54 54 215 43 72 17 4 4 26 109 .507 28 1 35 8 .412 1 1 8 12 Robert Neustrom 307 52 38 153 24 47 6 3 1 21 62 .405 17 4 34 5 .389 1 0 4 6 Nick Roscetti 305 56 56 236 43 72 10 0 3 39 91 .386 22 6 47 2 .376 2 3 9 13 Mason McCoy .291 56 56 .223 37 65 12 2 2 .2 34 87 .390 .24 3 .48 4 .376 1 3 .7 .11 Daniel Aaron Moriel .253 .52 .42 .158 .24 .40 .6 .0 .4 .26 .58 .367 .22 .8 .17 .7 .370 .1 .3 .5 .7 Jimmy Frankos .303 .40 .22 .76 .3 .23 .2 .0 .0 .12 .25 .329 .10 .8 .8 .2 .427 .2 .5 .0 .0 Austin Guzzo .264 .43 .30 .106 .18 .28 .4 .0 .3 .25 .41 .387 .20 .1 .36 .0 .383 .1 .0 .0 .0 Devin Pickett .240 .22 .3 .25 .4 .6 .0 .0 .0 .1 .6 .240 .3 .1 .12 .0 .345 .0 .0 .0 .0 E. Schenck-Joblinske .227 .50 .33 .128 .21 .29 .10 .1 .2 .14 .47 .367 .12 .4 .33 .2 .310 .1 .1 .2 .4 John Barrett .212 .36 .19 .66 .4 .14 .3 .0 .0 .7 .7 .258 .8 .2 .14 .4 .312 .1 .2 .0 .2 Grant Klenovich .208 .24 .13 .48 .4 .10 .1 .0 .0 .4 .12 .207 .13 .0 .13 .3 .338 .0 .1 .2 .2 Zach Daniels .167 .36 .29 .96 .14 .16 .2 .0 .0 .0 .0 .0 .0 .0</td><td> Just Just </td><td> Joel Booker 370 56 56 235 47 87 19 2 5 37 125 532 16 7 29 3 421 3 3 23 25 135 6 Tyler Peyton 335 54 54 215 43 72 17 4 4 26 109 507 28 1 35 8 412 1 1 8 12 336 29 Robert Neustrom 307 52 38 153 24 47 6 3 1 21 62 405 17 4 34 5 389 1 0 4 6 78 3 Nick Roscetti 305 56 56 236 43 72 10 0 3 39 91 386 22 6 47 2 376 2 3 9 13 88 156 Mason McCoy 291 56 56 223 37 65 12 2 2 2 34 87 390 24 3 48 4 367 1 3 7 11 44 130 Daniel Aaron Moriel 253 52 42 158 24 40 6 0 4 26 58 367 22 8 17 7 370 1 3 5 7 249 34 Jimmy Frankos 303 40 22 76 3 23 2 0 0 12 25 329 10 8 8 2 427 2 5 0 0 129 8 Austin Guzzo 264 43 30 106 18 28 4 0 3 25 41 387 20 1 36 0 383 1 0 0 0 2 26 3 Devin Pickett 240 22 3 25 4 6 10 11 3 0 1 12 17 370 13 2 16 2 419 1 0 1 1 1 1 0 E. Schenck-Joblinske 227 50
 33 18 58 12 11 1 0 0 3 11 229 3 1 23 0 259 2 0 1 1 1 10 2 4 Mitchell Boe 190 33 18 58 12 11 1 0 0 4 12 207 13 0 13 3 338 0 1 2 2 3 38 47 Zach Daniels 164 39 21 61 11 10 0 0 1 5 13 231 14 2 13 1 338 0 0 0 0 0 0 0 1 2 Totals 280 56 56 56 56 580 319 319 541 96 12 26 282 739 383 242 50 398 45 372 17 32 72 99 1486 574 Totals 3 3 3 3 3 3 3 3 3 </td><td> Joel Booker 370 56 56 235 47 87 19 2 5 37 125 532 16 7 29 3 421 3 3 23 25 135 6 3 Tyler Peytron 335 54 54 54 215 43 72 17 4 4 26 109 507 28 1 35 8 412 1 1 8 12 336 29 5 Robert Neustrom 307 52 38 153 24 47 6 3 1 21 62 405 17 4 34 5 389 1 0 4 6 78 3 2 Nick Roscetti 305 56 56 56 236 43 72 10 0 3 39 91 386 22 6 47 2 376 2 3 9 13 88 156 5 Mason McCoy 291 56 56 56 223 37 65 12 2 2 24 34 87 390 24 3 48 4 367 1 3 7 11 44 130 9 Daniel Aaron Moriel 253 52 42 158 24 40 6 0 4 26 58 367 22 8 17 7 370 1 3 5 7 249 34 1 Jimmy Frankos 303 40 22 76 3 23 2 0 0 12 25 329 10 8 8 2 427 2 5 0 0 129 8 1 Austin Guzzo 264 43 30 106 18 28 4 0 3 25 41 387 20 1 36 0 383 1 0 0 0 2 26 3 3 Devin Pickett 240 22 3 25 4 6 10 11 3 0 1 12 17 370 13 2 16 2 419 1 0 1 1 1 1 0 1 E. Schenck-Joblinske 227 50 33 18 58 12 11 1 0 0 0 3 11 229 3 1 23 0 259 2 0 1 1 1 10 0 0 Grant Klenovich 208 24 13 48 4 10 1 0 0 0 1 5 13 231 1 23 0 259 2 0 10 6 7 60 81 6 Grothi Woods 164 39 21 61 11 10 0 0 1 5 13 231 14 2 13 1 338 0 0 0 0 0 0 1 2 0 Totals 280 56 56 56 60 60 60 60 6</td></td> | Joel Booker .370 56 56 235 47 87 Tyler Peyton .335 54 54 215 43 72 Robert Neustrom .307 52 38 153 24 47 Nick Roscetti .305 56 56 236 43 72 Mason McCoy .291 56 56 223 37 65 Daniel Aaron Moriel .253 52 42 158 24 40 Jimmy Frankos .303 40 22 76 3 23 Austin Guzzo .264 43 30 106 18 28 Devin Pickett .240 22 3 25 4 6 Luke Farley .239 29 14 46 10 11 E. Schenck-Joblinske .227 50 33 128 21 29 John Barrett .212 36 19 66 4 | Joel Booker .370 56 56 235 47 87 19 Tyler Peyton .335 54 54 215 43 72 17 Robert Neustrom .307 52 38 153 24 47 6 Nick Roscetti .305 56 56 236 43 72 10 Mason McCoy .291 56 56 223 37 65 12 Daniel Aaron Moriel .253 52 42 158 24 40 6 Jimmy Frankos .303 40 22 76 3 23 2 Austin Guzzo .264 43 30 106 18 28 4 Devin Pickett .240 22 3 25 4 6 0 Luke Farley .239 29 14 46 10 11 3 E. Schenck-Joblinske .227 50 33 128 <td>Joel Booker .370 56 56 235 47 87 19 2 Tyler Peyton .335 54 54 215 43 72 17 4 Robert Neustrom .307 52 38 153 24 47 6 3 Nick Roscetti .305 56 56 236 43 72 10 0 Mason McCoy .291 56 56 223 37 65 12 2 Daniel Aaron Moriel .253 52 42 158 24 40 6 0 Jimmy Frankos .303 40 22 76 3 23 2 0 Austin Guzzo .264 43 30 106 18 28 4 0 Devin Pickett .240 22 3 25 4 6 0 0 Luke Farley .239 29 14 46 10</td> <td> John Barrett John Barrett John Barrett Light Schenck-Johlinske Light Schence-Johlinske Light Schence-Johlinske</td> <td> John Barrett John</td> <td> John Barrett John Barrett John Barrett Like Farley Like Farley</td> <td> Joel Booker 370 56 56 235 47 87 19 2 5 37 125 532 Tyler Peyton 335 54 54 215 43 72 17 4 4 26 109 .507 Robert Neustrom 307 52 38 153 24 47 6 3 1 21 62 .405 Nick Roscetti 305 56 56 236 43 72 10 0 3 39 91 .386 Mason McCoy 291 56 56 223 37 65 12 2 2 34 87 .390 Daniel Aaron Moriel 253 52 42 158 24 40 6 0 4 26 58 .367 Jimmy Frankos 303 40 22 76 3 23 2 0 0 12 25 .329 Austin Guzzo 264 43 30 106 18 28 4 0 3 25 41 .387 Devin Pickett 240 22 3 25 4 6 0 0 0 1 6 .240 Luke Farley 239 29 14 46 10 11 3 0 1 12 17 .370 E. Schenck-Joblinske 227 50 33 128 21 29 10 1 2 14 47 .367 John Barrett 212 36 19 66 4 14 3 0 0 7 17 .258 Grant Klenovich 208 24 13 48 4 10 1 0 0 3 11 .229 Mitchell Boe 190 33 18 58 12 11 1 0 0 4 12 .207 Zach Daniels 164 39 21 61 11 10 0 0 1 5 13 .231 Jared Mandel 0.00 1 0 0 0 0 0 0 0 0 </td> <td> Joel Booker 370 56 56 235 47 87 19 2 5 37 125 532 16 </td> <td> John Barrett John Barrett John Barrett John Barrett Like Farley Like Farle</td> <td> Joel Booker 370 56 56 235 47 87 19 2 5 37 125 532 16 7 29 Tyler Peyton 335 54 54 215 43 72 17 4 4 26 109 .507 28 1 35 Robert Neustrom 307 52 38 153 24 47 6 3 1 21 62 .405 17 4 34 Nick Roscetti 305 56 56 236 43 72 10 0 3 3 39 91 .386 22 6 47 Mason McCoy 291 56 56 223 37 65 12 2 2 3 487 .390 24 3 48 Daniel Aaron Moriel 253 52 42 158 24 40 6 0 4 26 58 .367 22 8 17 Jimmy Frankos 303 40 22 76 3 23 2 0 0 12 25 .329 10 8 8 Austin Guzzo 2.64 43 30 106 18 28 4 0 3 25 41 .387 20 1 36 Devin Pickett 2.40 22 3 25 4 6 0 0 0 1 6 .240 3 1 12 Luke Farley 2.39 29 14 46 10 11 3 0 1 12 17 .370 13 2 16 E. Schenck-Joblinske 2.27 50 33 128 21 29 10 1 2 14 47 .367 12 4 33 John Barrett 2.12 36 19 66 4 14 3 0 0 7 17 .258 8 2 14 Grant Klenovich 2.08 24 13 48 4 10 1 0 0 4 12 .207 13 0 13 Zach Daniels 1.67 36 29 96 14 16 2 0 0 16 18 .188 17 0 20 Corbin Woods 1.64 39 21 61 11 10 0 0 1 5 13 .231 14 2 13 Jared Mandel 0.00 1 0 0 0 0 0 0 0 0 </td> <td> Joel Booker 370 56 56 235 47 87 19 2 5 37 125 532 16 7 29 3 Tyler Peyton 335 54 54 215 43 72 17 4 4 26 109 .507 28 1 35 8 Robert Neustrom 307 52 38 153 24 47 6 3 1 21 62 .405 17 4 34 5 Nick Roscetti 305 56 56 236 43 72 10 0 3 39 91 .386 22 6 47 2 Mason McCoy 291 56 56 223 37 65 12 2 2 34 87 .390 24 3 48 4 Daniel Aaron Moriel 253 52 42 158 24 40 6 0 4 26 58 .367 22 8 17 7 Jimmy Frankos 303 40 22 76 3 23 2 0 0 12 25 .329 10 8 8 2 Austin Guzzo 264 43 30 106 18 28 4 0 3 25 41 .387 20 1 36 0 Devin Pickett 240 22 3 25 4 6 0 0 0 1 6 .240 3 1 12 0 Luke Farley 239 29 14 46 10 11 3 0 1 12 17 .370 13 2 16 2 E. Schenck-Joblinske 227 50 33 128 21 29 10 1 2 14 47 .367 12 4 33 2 John Barrett 212 36 19 66 4 14 3 0 0 7 17 .258 8 2 14 4 Grant Klenovich 208 24 13 48 4 10 1 0 0 4 12 .207 13 0 13 3 Zach
Daniels .167 36 29 96 14 16 2 0 0 16 18 .188 17 0 20 2 Corbin Woods .164 39 21 61 11 10 0 0 1 5 13 .231 14 2 13 1 Jared Mandel .000 1 0 0 0 0 0 0 0 0</td> <td> Joel Booker 370 56 56 235 47 87 19 2 5 37 125 532 16 7 29 3 421 Tyler Peyton 335 54 54 215 43 72 17 4 4 26 109 .507 28 1 35 8 .412 Robert Neustrom 307 52 38 153 24 47 6 3 1 21 62 .405 17 4 34 5 .389 Nick Roscetti 305 56 56 236 43 72 10 0 3 39 91 .386 22 6 47 2 .376 Mason McCoy .291 56 56 223 37 65 12 2 2 34 87 .390 24 3 48 4 .367 Daniel Aaron Moriel .253 52 42 158 24 40 6 0 4 26 58 .367 22 8 17 7 .370 Jimmy Frankos .303 40 22 76 3 23 2 0 0 12 25 .329 10 8 8 2 .427 Austin Guzzo .264 43 30 106 18 28 4 0 3 25 41 .387 20 1 36 0 .383 Devin Pickett .240 22 3 25 4 6 0 0 0 1 6 .240 3 1 12 0 .345 Luke Farley .239 29 14 46 10 11 3 0 1 12 17 .370 13 2 16 2 .419 E. Schenck-Joblinske .227 50 33 128 21 29 10 1 2 14 47 .367 12 4 33 2 .310 John Barrett .212 36 19 66 4 14 3 0 0 7 17 .258 8 2 14 4 .312 Grant Klenovich .208 24 13 48 4 10 1 0 0 4 12 .207 13 0 13 3 .338 Zach Daniels .167 36 29 96 14 16 2 0 0 16 18 .188 17 0 20 2 .292 Corbin Woods .164 39 21 61 11 10 0 0 0 0 0 0 0</td> <td> Decision Section Sec</td> <td> Joel Booker 370 56 56 235 47 87 19 2 5 37 125 532 16 7 29 3 421 3 3 Tyler Peyton 335 54 54 215 43 72 17 4 4 26 109 507 28 1 35 8 412 1 1 Robert Neustrom 307 52 38 153 24 47 6 3 1 21 62 405 17 4 34 5 389 1 0 Nick Roscetti 305 56 56 236 43 72 10 0 3 39 91 386 22 6 47 2 376 2 3 Mason McCoy 291 56 56 223 37 65 12 2 2 34 87 390 24 3 48 4 367 1 3 Daniel Aaron Moriel 253 52 42 158 24 40 6 0 4 26 58 367 22 8 17 7 370 1 3 Jimmy Frankos 303 40 22 76 3 23 2 0 0 12 25 329 10 8 8 2 427 2 5 Austin Guzzo 264 43 30 106 18 28 4 0 3 25 41 387 20 1 36 0 383 1 0 Devin Pickett 240 22 3 25 4 6 0 0 0 1 6 240 3 1 12 0 345 0 E. Schenck-Joblinske 227 50 33 128 21 29 10 1 2 14 47 367 12 4 33 2 310 1 1 John Barrett 212 36 19 66 4 14 3 0 0 7 17 258 8 2 14 4 312 1 2 Grant Klenovich 208 24 13 48 4 10 1 0 0 4 12 207 13 0 13 3 338 0 1 Zach Daniels 167 36 29 96 14 16 2 0 0 16 18 188 17 0 20 2 292 0 10 Gorbin Woods 164 39 21 61 11 10 0 0 1 5 13 231 14 2 13 1 338 0 0 Totals 280 56 56 580 50 50 50 50 50 50 5</td> <td> Joel Booker 370 56 56 235 47 87 19 2 5 37 125 532 16 7 29 3 .421 3 3 23 Tyler Peyton 335 54 54 215 43 72 17 4 4 26 109 .507 28 1 35 8 .412 1 1 8 Robert Neustrom 307 52 38 153 24 47 6 3 1 21 62 .405 17 4 34 5 .389 1 0 4 Nick Roscetti 305 56 56 236 43 72 10 0 3 39 91 .386 22 6 47 2 .376 2 3 9 Mason McCoy .291 56 56 223 37 65 12 2 2 34 87 .390 24 3 48 4 .367 1 3 7 Daniel Aaron Moriel .253 52 42 158 24 40 6 0 4 26 58 .367 22 8 17 7 .370 1 3 5 Jimmy Frankos .303 40 22 76 3 23 2 0 0 12 25 .329 10 8 8 2 .427 2 5 0 Austin Guzzo .264 43 30 106 18 28 4 0 3 25 41 .387 20 1 36 0 .383 1 0 0 Devin Pickett .240 22 3 25 4 6 0 0 0 1 6 .240 3 1 12 0 .345 0 0 0 E. Schenck-Joblinske .227 50 33 128 21 29 10 1 2 14 47 .367 12 4 33 2 .310 1 1 2 Grant Klenovich .208 24 13 48 4 10 1 0 0 4 12 .207 13 0 13 3 .338 0 1 2 Zach Daniels .167 36 29 96 14 16 2 0 0 16 18 .188 17 0 20 2 .292 0 10 6 Gorbin Woods .164 39 21 61 11 10 0 0 1 5 13 .231 14 2 13 1 .338 0 0 4 Jared Mandel .000 1 0 0 0 0 0 0 0 0</td> <td> Delicolor 370 56 56 235 47 87 19 2 5 37 125 532 16 7 29 3 .421 3 3 23 25 Tyler Peyton 335 54 54 215 43 72 17 4 4 26 109 .507 28 1 35 8 .412 1 1 8 12 Robert Neustrom 307 52 38 153 24 47 6 3 1 21 62 .405 17 4 34 5 .389 1 0 4 6 Nick Roscetti 305 56 56 236 43 72 10 0 3 39 91 .386 22 6 47 2 .376 2 3 9 13 Mason McCoy .291 56 56 .223 37 65 12 2 2 .2 34 87 .390 .24 3 .48 4 .376 1 3 .7 .11 Daniel Aaron Moriel .253 .52 .42 .158 .24 .40 .6 .0 .4 .26 .58 .367 .22 .8 .17 .7 .370 .1 .3 .5 .7 Jimmy Frankos .303 .40 .22 .76 .3 .23 .2 .0 .0 .12 .25 .329 .10 .8 .8 .2 .427 .2 .5 .0 .0 Austin Guzzo .264 .43 .30 .106 .18 .28 .4 .0 .3 .25 .41 .387 .20 .1 .36 .0 .383 .1 .0 .0 .0 Devin Pickett .240 .22 .3 .25 .4 .6 .0 .0 .0 .1 .6 .240 .3 .1 .12 .0 .345 .0 .0 .0 .0 E. Schenck-Joblinske .227 .50 .33 .128 .21 .29 .10 .1 .2 .14 .47 .367 .12 .4 .33 .2 .310 .1 .1 .2 .4 John Barrett .212 .36 .19 .66 .4 .14 .3 .0 .0 .7 .7 .258 .8 .2 .14 .4 .312 .1 .2 .0 .2 Grant Klenovich .208 .24 .13 .48 .4 .10 .1 .0 .0 .4 .12 .207 .13 .0 .13 .3 .338 .0 .1 .2 .2 Zach Daniels .167 .36 .29 .96 .14 .16 .2 .0 .0 .0 .0 .0 .0 .0</td> <td> Just Just </td> <td> Joel Booker 370 56 56 235 47 87 19 2 5 37 125 532 16 7 29 3 421 3 3 23 25 135 6 Tyler Peyton 335 54 54 215 43 72 17 4 4 26 109 507 28 1 35 8 412 1 1 8 12 336 29 Robert Neustrom 307 52 38 153 24 47 6 3 1 21 62 405 17 4 34 5 389 1 0 4 6 78 3 Nick Roscetti 305 56 56 236 43 72 10 0 3 39 91 386 22 6 47 2 376 2 3 9 13 88 156 Mason McCoy 291 56 56 223 37 65 12 2 2 2 34 87 390 24 3 48 4 367 1 3 7 11 44 130 Daniel Aaron Moriel 253 52 42 158 24 40 6 0 4 26 58 367 22 8 17 7 370 1 3 5 7 249 34 Jimmy Frankos 303 40 22 76 3 23 2 0 0 12 25 329 10 8 8 2 427 2 5 0 0 129 8 Austin Guzzo 264 43 30 106 18 28 4 0 3 25 41 387 20 1 36 0 383 1 0 0 0 2 26 3 Devin Pickett 240 22 3 25 4 6 10 11 3 0 1 12 17 370 13 2 16 2 419 1 0 1 1 1 1 0 E. Schenck-Joblinske 227 50 33 18 58 12 11 1 0 0 3 11 229 3 1 23 0 259 2 0 1 1 1 10 2 4 Mitchell Boe 190 33 18 58 12 11 1 0 0 4 12 207 13 0 13 3 338 0 1 2 2 3 38 47 Zach Daniels 164 39 21 61 11 10 0 0 1 5 13 231 14 2 13 1 338 0 0 0 0 0 0 0 1 2 Totals 280 56 56 56 56 580 319 319 541 96 12 26 282 739 383 242 50 398 45 372 17 32 72 99 1486 574 Totals 3 3 3 3 3 3 3 3 3 </td> <td> Joel Booker 370 56 56 235 47 87 19 2 5 37 125 532 16 7 29 3 421 3 3 23 25 135 6 3 Tyler Peytron 335 54 54 54 215 43 72 17 4 4 26 109 507 28 1 35 8 412 1 1 8 12 336 29 5 Robert Neustrom 307 52 38 153 24 47 6 3 1 21 62 405 17 4 34 5 389 1 0 4 6 78 3 2 Nick Roscetti 305 56 56 56 236 43 72 10 0 3 39 91 386 22 6 47 2 376 2 3 9 13 88 156 5 Mason McCoy 291 56 56 56 223 37 65 12 2 2 24 34 87 390 24 3 48 4 367 1 3 7 11 44 130 9 Daniel Aaron Moriel 253 52 42 158 24 40 6 0 4 26 58 367 22 8 17 7 370 1 3 5 7 249 34 1 Jimmy Frankos 303 40 22 76 3 23 2 0 0 12 25 329 10 8 8 2 427 2 5 0 0 129 8 1 Austin Guzzo 264 43 30 106 18 28 4 0 3 25 41 387 20 1 36 0 383 1 0 0 0 2 26 3 3 Devin Pickett 240 22 3 25 4 6 10 11 3 0 1 12 17 370 13 2 16 2 419 1 0 1 1 1 1 0 1 E. Schenck-Joblinske 227 50 33 18 58 12 11 1 0 0 0 3 11 229 3 1 23 0 259 2 0 1 1 1 10 0 0 Grant Klenovich 208 24 13 48 4 10 1 0 0 0 1 5 13 231 1 23 0
 259 2 0 10 6 7 60 81 6 Grothi Woods 164 39 21 61 11 10 0 0 1 5 13 231 14 2 13 1 338 0 0 0 0 0 0 1 2 0 Totals 280 56 56 56 60 60 60 60 6</td> | Joel Booker .370 56 56 235 47 87 19 2 Tyler Peyton .335 54 54 215 43 72 17 4 Robert Neustrom .307 52 38 153 24 47 6 3 Nick Roscetti .305 56 56 236 43 72 10 0 Mason McCoy .291 56 56 223 37 65 12 2 Daniel Aaron Moriel .253 52 42 158 24 40 6 0 Jimmy Frankos .303 40 22 76 3 23 2 0 Austin Guzzo .264 43 30 106 18 28 4 0 Devin Pickett .240 22 3 25 4 6 0 0 Luke Farley .239 29 14 46 10 | John Barrett John Barrett John Barrett Light Schenck-Johlinske Light Schence-Johlinske Light Schence-Johlinske | John Barrett John | John Barrett John Barrett John Barrett Like Farley Like Farley | Joel Booker 370 56 56 235 47 87 19 2 5 37 125 532 Tyler Peyton 335 54 54 215 43 72 17 4 4 26 109 .507 Robert Neustrom 307 52 38 153 24 47 6 3 1 21 62 .405 Nick Roscetti 305 56 56 236 43 72 10 0 3 39 91 .386 Mason McCoy 291 56 56 223 37 65 12 2 2 34 87 .390 Daniel Aaron Moriel 253 52 42 158 24 40 6 0 4 26 58 .367 Jimmy Frankos 303 40 22 76 3 23 2 0 0 12 25 .329 Austin Guzzo 264 43 30 106 18 28 4 0 3 25 41 .387 Devin Pickett 240 22 3 25 4 6 0 0 0 1 6 .240 Luke Farley 239 29 14 46 10 11 3 0 1 12 17 .370 E. Schenck-Joblinske 227 50 33 128 21 29 10 1 2 14 47 .367 John Barrett 212 36 19 66 4 14 3 0 0 7 17 .258 Grant Klenovich 208 24 13 48 4 10 1 0 0 3 11 .229 Mitchell Boe 190 33 18 58 12 11 1 0 0 4 12 .207 Zach Daniels 164 39 21 61 11 10 0 0 1 5 13 .231 Jared Mandel 0.00 1 0 0 0 0 0 0 0 0 | Joel Booker 370 56 56 235 47 87 19 2 5 37 125 532 16 | John Barrett John Barrett John Barrett John Barrett Like Farley Like Farle | Joel Booker 370 56 56 235 47 87 19 2 5 37 125 532 16 7 29 Tyler Peyton 335 54 54 215 43 72 17 4 4 26 109 .507 28 1 35 Robert Neustrom 307 52 38 153 24 47 6 3 1 21 62 .405 17 4 34 Nick Roscetti 305 56 56 236 43 72 10 0 3 3 39 91 .386 22 6 47 Mason McCoy 291 56 56 223 37 65 12 2 2 3 487 .390 24 3 48 Daniel Aaron Moriel 253 52 42 158 24 40 6 0 4 26 58 .367 22 8 17 Jimmy Frankos 303 40 22 76 3 23 2 0 0 12 25 .329 10 8 8 Austin Guzzo 2.64 43 30 106 18 28 4 0 3 25 41 .387 20 1 36 Devin Pickett 2.40 22 3 25 4 6 0 0 0 1 6 .240 3 1 12 Luke Farley 2.39 29 14 46 10 11 3 0 1 12 17 .370 13 2 16 E. Schenck-Joblinske 2.27 50 33 128 21 29 10 1 2 14 47 .367 12 4 33 John Barrett 2.12 36 19 66 4 14 3 0 0 7 17 .258 8 2 14 Grant Klenovich 2.08 24 13 48 4 10 1 0 0 4 12 .207 13 0 13 Zach Daniels 1.67 36 29 96 14 16 2 0 0 16 18 .188 17 0 20 Corbin Woods 1.64 39 21 61 11 10 0 0 1 5 13 .231 14 2 13 Jared Mandel 0.00 1 0 0 0 0 0 0 0 0 | Joel Booker 370 56 56 235 47 87 19 2 5 37 125 532 16 7 29 3 Tyler Peyton 335 54 54 215 43 72 17 4 4 26 109 .507 28 1 35 8 Robert Neustrom 307 52 38 153 24 47 6 3 1 21 62 .405 17 4 34 5 Nick Roscetti 305 56 56 236 43 72 10 0 3 39 91 .386 22 6 47 2 Mason McCoy 291 56 56 223 37 65 12 2 2 34 87 .390 24 3 48 4 Daniel Aaron Moriel 253 52 42 158 24 40 6 0 4 26 58 .367 22 8 17 7 Jimmy Frankos 303 40 22 76 3 23 2 0 0 12 25 .329 10 8 8 2 Austin Guzzo 264 43 30 106 18 28 4 0 3 25 41 .387 20 1 36 0 Devin Pickett 240 22 3 25 4 6 0 0 0 1 6 .240 3 1 12 0 Luke Farley 239 29 14 46 10 11 3 0 1 12 17 .370 13 2 16 2 E. Schenck-Joblinske 227 50 33 128 21 29 10 1 2 14 47 .367 12 4 33 2 John Barrett 212 36 19 66 4 14 3 0 0 7 17 .258 8 2 14 4 Grant Klenovich 208 24 13 48 4 10 1 0 0 4 12 .207 13 0 13 3 Zach Daniels .167 36 29 96 14 16 2 0 0 16 18 .188 17 0 20 2 Corbin Woods .164 39 21 61 11 10 0 0 1 5 13 .231 14 2 13 1 Jared Mandel .000 1 0 0 0 0 0 0 0 0 | Joel Booker 370 56 56 235 47 87 19 2 5 37 125 532 16 7 29 3 421 Tyler Peyton 335 54 54 215 43 72 17 4 4 26 109 .507 28 1 35 8 .412 Robert Neustrom 307 52 38 153 24 47 6 3 1 21 62 .405 17 4 34 5 .389 Nick Roscetti 305 56 56 236 43 72 10 0 3 39 91 .386 22 6 47 2 .376 Mason McCoy .291 56 56 223 37 65 12 2 2 34 87 .390 24 3 48 4 .367 Daniel Aaron Moriel .253 52 42 158 24 40 6 0 4 26 58 .367 22 8 17 7 .370 Jimmy Frankos .303 40 22 76 3 23 2 0 0 12 25 .329 10 8 8 2 .427 Austin Guzzo .264 43 30 106 18 28 4 0 3 25 41 .387 20 1 36 0 .383 Devin Pickett .240 22 3 25 4 6 0 0 0 1 6 .240 3 1 12 0 .345 Luke Farley .239 29 14 46 10 11 3 0 1 12 17 .370 13 2 16 2 .419 E. Schenck-Joblinske .227 50 33 128 21 29 10 1 2 14 47 .367 12 4 33 2 .310 John Barrett .212 36 19 66 4 14 3 0 0 7 17 .258 8 2 14 4 .312 Grant Klenovich .208 24 13 48 4 10 1 0 0 4 12 .207 13 0 13 3 .338 Zach Daniels .167 36 29 96 14 16 2 0 0 16 18 .188 17 0 20 2 .292 Corbin Woods .164 39 21 61 11 10 0 0 0 0 0 0 0 | Decision Section Sec | Joel Booker 370 56 56 235 47 87 19 2 5 37 125 532 16 7 29 3 421 3 3 Tyler Peyton 335 54 54 215 43 72 17 4 4 26 109 507 28 1 35 8 412 1 1 Robert Neustrom 307 52 38 153 24 47 6 3 1 21 62 405 17 4 34 5 389 1 0 Nick Roscetti 305 56 56 236 43 72 10 0 3 39 91 386 22 6 47 2 376 2 3 Mason McCoy 291 56 56 223 37 65 12 2 2 34 87 390 24 3 48 4 367 1 3 Daniel Aaron Moriel 253 52 42 158 24 40 6 0 4 26 58 367 22 8 17 7 370 1 3 Jimmy Frankos 303 40 22 76 3 23 2 0 0 12 25 329 10 8 8 2 427 2 5 Austin Guzzo 264 43 30 106 18 28 4 0 3 25 41 387 20 1 36 0 383 1 0 Devin Pickett 240 22 3 25 4 6 0 0 0 1 6 240 3 1 12 0 345 0 E. Schenck-Joblinske 227 50 33 128 21 29 10 1 2 14 47 367 12 4 33 2 310 1 1 John Barrett 212 36 19 66 4 14 3 0 0 7 17 258 8 2 14 4 312 1 2 Grant Klenovich 208 24 13 48 4 10 1 0 0 4 12 207 13 0 13 3 338 0 1 Zach Daniels 167 36 29 96 14 16 2 0 0 16 18 188 17 0 20 2 292 0 10 Gorbin Woods 164 39 21 61 11 10 0 0 1 5 13 231 14 2 13 1 338 0 0 Totals 280 56 56 580 50 50 50 50 50 50 5 | Joel Booker 370 56 56 235 47 87 19 2 5 37 125 532 16 7 29 3 .421 3 3 23 Tyler Peyton 335 54 54 215 43 72 17 4 4 26 109 .507 28 1 35 8 .412 1 1 8 Robert Neustrom 307 52 38 153 24 47 6 3 1 21 62 .405 17 4 34 5 .389 1 0 4 Nick Roscetti 305 56 56 236 43 72 10 0 3 39 91 .386 22 6 47 2 .376 2 3 9 Mason McCoy .291 56 56 223 37 65 12 2 2 34 87 .390 24 3 48 4 .367 1 3 7 Daniel Aaron Moriel .253 52 42 158 24 40 6 0 4 26 58 .367 22 8 17 7 .370 1 3 5 Jimmy Frankos .303 40 22 76 3 23 2 0 0 12 25 .329 10 8 8 2 .427 2 5 0 Austin Guzzo .264 43 30 106 18 28 4 0 3 25 41 .387 20 1 36 0 .383 1 0 0
 Devin Pickett .240 22 3 25 4 6 0 0 0 1 6 .240 3 1 12 0 .345 0 0 0 E. Schenck-Joblinske .227 50 33 128 21 29 10 1 2 14 47 .367 12 4 33 2 .310 1 1 2 Grant Klenovich .208 24 13 48 4 10 1 0 0 4 12 .207 13 0 13 3 .338 0 1 2 Zach Daniels .167 36 29 96 14 16 2 0 0 16 18 .188 17 0 20 2 .292 0 10 6 Gorbin Woods .164 39 21 61 11 10 0 0 1 5 13 .231 14 2 13 1 .338 0 0 4 Jared Mandel .000 1 0 0 0 0 0 0 0 0 | Delicolor 370 56 56 235 47 87 19 2 5 37 125 532 16 7 29 3 .421 3 3 23 25 Tyler Peyton 335 54 54 215 43 72 17 4 4 26 109 .507 28 1 35 8 .412 1 1 8 12 Robert Neustrom 307 52 38 153 24 47 6 3 1 21 62 .405 17 4 34 5 .389 1 0 4 6 Nick Roscetti 305 56 56 236 43 72 10 0 3 39 91 .386 22 6 47 2 .376 2 3 9 13 Mason McCoy .291 56 56 .223 37 65 12 2 2 .2 34 87 .390 .24 3 .48 4 .376 1 3 .7 .11 Daniel Aaron Moriel .253 .52 .42 .158 .24 .40 .6 .0 .4 .26 .58 .367 .22 .8 .17 .7 .370 .1 .3 .5 .7 Jimmy Frankos .303 .40 .22 .76 .3 .23 .2 .0 .0 .12 .25 .329 .10 .8 .8 .2 .427 .2 .5 .0 .0 Austin Guzzo .264 .43 .30 .106 .18 .28 .4 .0 .3 .25 .41 .387 .20 .1 .36 .0 .383 .1 .0 .0 .0 Devin Pickett .240 .22 .3 .25 .4 .6 .0 .0 .0 .1 .6 .240 .3 .1 .12 .0 .345 .0 .0 .0 .0 E. Schenck-Joblinske .227 .50 .33 .128 .21 .29 .10 .1 .2 .14 .47 .367 .12 .4 .33 .2 .310 .1 .1 .2 .4 John Barrett .212 .36 .19 .66 .4 .14 .3 .0 .0 .7 .7 .258 .8 .2 .14 .4 .312 .1 .2 .0 .2 Grant Klenovich .208 .24 .13 .48 .4 .10 .1 .0 .0 .4 .12 .207 .13 .0 .13 .3 .338 .0 .1 .2 .2 Zach Daniels .167 .36 .29 .96 .14 .16 .2 .0 .0 .0 .0 .0 .0 .0 | Just Just | Joel Booker 370 56 56 235 47 87 19 2 5 37 125 532 16 7 29 3 421 3 3 23 25 135 6 Tyler Peyton 335 54 54 215 43 72 17 4 4 26 109 507 28 1 35 8 412 1 1 8 12 336 29 Robert Neustrom 307 52 38 153 24 47 6 3 1 21 62 405 17 4 34 5 389 1 0 4 6 78 3 Nick Roscetti 305 56 56 236 43 72 10 0 3 39 91 386 22 6 47 2 376 2 3 9 13 88 156 Mason McCoy 291 56 56 223 37 65 12 2 2 2 34 87 390 24 3 48 4 367 1 3 7 11 44 130 Daniel Aaron Moriel 253 52 42 158 24 40 6 0 4 26 58 367 22 8 17 7 370 1 3 5 7 249 34 Jimmy Frankos 303 40 22 76 3 23 2 0 0 12 25 329 10 8 8 2 427 2 5 0 0 129 8 Austin Guzzo 264 43 30 106 18 28 4 0 3 25 41 387 20 1 36 0 383 1 0 0 0 2 26 3 Devin Pickett 240 22 3 25 4 6 10 11 3 0 1 12 17 370 13 2 16 2 419 1 0 1 1 1 1 0 E. Schenck-Joblinske 227 50 33 18 58 12 11 1 0 0 3 11 229 3 1 23 0 259 2 0 1 1 1 10 2 4 Mitchell Boe 190 33 18 58 12 11 1 0 0 4 12 207 13 0 13 3 338 0 1 2 2 3 38 47 Zach Daniels 164 39 21 61 11 10 0 0 1 5 13 231 14 2 13 1 338 0 0 0 0 0 0 0 1 2 Totals 280 56 56 56 56 580 319 319 541 96 12 26 282 739 383 242 50 398 45 372 17 32 72 99 1486 574 Totals 3 3 3 3 3 3 3 3 3 | Joel Booker 370 56 56 235 47 87 19 2 5 37 125 532 16 7 29 3 421 3 3 23 25 135 6 3 Tyler Peytron 335 54 54 54 215 43 72 17 4 4 26 109 507 28 1 35 8 412 1 1 8 12 336 29 5 Robert Neustrom 307 52 38 153 24 47 6 3 1 21 62 405 17 4 34 5 389 1 0 4 6 78 3 2 Nick Roscetti 305 56 56 56 236 43 72 10 0 3 39 91 386 22 6 47 2 376 2 3 9 13 88 156 5 Mason McCoy 291 56 56 56 223 37 65 12 2 2 24 34 87 390 24 3 48 4 367 1 3 7 11 44 130 9 Daniel Aaron Moriel 253 52 42 158 24 40 6 0 4 26 58 367 22 8 17 7 370 1 3 5 7 249 34 1 Jimmy Frankos 303 40 22 76 3 23 2 0 0 12 25 329 10 8 8 2 427 2 5 0 0 129 8 1 Austin Guzzo 264 43 30 106 18 28 4 0 3 25 41 387 20 1 36 0 383 1 0 0 0 2 26 3 3 Devin Pickett 240 22 3 25 4 6 10 11 3 0 1 12 17 370 13 2 16 2 419 1 0 1 1 1 1 0 1 E. Schenck-Joblinske 227 50 33 18 58 12 11 1 0 0 0 3 11 229 3 1 23 0 259 2 0 1 1 1 10 0 0 Grant Klenovich 208 24 13 48 4 10 1 0 0 0 1 5 13 231 1 23 0 259 2 0 10 6 7 60 81 6 Grothi Woods 164 39 21 61 11 10 0 0 1 5 13 231 14 2 13 1 338 0 0 0 0 0 0 1 2 0 Totals 280 56 56 56 60 60 60 60 6 |

LOB - Team (477), Opp (412). DPs Turned - Team (44), Opp (55). IBB - Team (5), Neustrom 2, Booker 1, Roscetti 1, Moriel 1. Opp (9). Picked off - Schenck-Joblinske 1.

PLAYER	ERA	W	L	APP	GS	CG	SH0	CB0	SV	IP	Н	R	ER	BB	S0	2B	3B	HR	B/AVG	WP	HBP	BK	SFA	SHA
Nick Gallagher	2.57	8	3	14	4	0	0	1	0	63.0	49	20	18	22	59	9	0	3	.211	2	4	1	0	2
C.J. Eldred	3.43	3	8	16	14	2	0	0	0	94.1	99	41	36	25	63	13	1	5	.275	6	12	2	2	9
Tyler Peyton	4.24	4	5	13	12	1_	1	1_	0	68.0	58	37	32	19	47	8	1_	6	.230	5	8	0	3	4
Sammy Lizarraga	0.79	1	0	8	0	0	0	1	0	11.1	6	1	1	3	12	0	0	0	.162	3	0	0	0	0
Zach Daniels	1.50	1	1	16	0	0	0	1	5	18.0	14	3	3	4	15	0	1	0	.222	2	3	0	1	3
Josh Martsching	2.41	2	1	16	0	0	0	0	4	18.2	18	5	5	9	16	3	0	0	.273	1	0	0	1	2
Tyler Radtke	2.63	1	1	13	0	0	0	1	0	13.2	15	4	4	8	13	3	1	0	.278	1	0	0	1	0
Shane Ritter	3.00	2	1	13	2	0	0	2	0	27.0	26	10	9	14	19	5	2	2	.255	5	5	0	1	2
Cole McDonald	3.33	4	1	10	8	0	0	2	0	24.1	23	9	9	6	29	2	0	0	.250	1	1	2	0	2
Nick Allgeyer	3.44	0	0	22	1	0	0	1	1	36.2	28	16	14	11	32	5	1	2	.209	2	1	0	1	1
Ryan Erickson	4.15	2	1	16	3	0	0	0	0	47.2	47	33	22	24	25	5	1	2	.260	5	2	1	3	3
Jared Mandel	4.15	0	0	14	0	0	0	1	0	13.0	12	7	6	7	12	3	1	0	.261	1	4	0	0	0
Luke Vandermaten	4.22	2	0	16	0	0	0	0	1	21.1	25	11	10	7	11	6	0	2	.316	0	2	0	2	5
Calvin Mathews	5.79	0	4	12	12	0	0	0	0	37.1	45	25	24	13	27	11	1	8	.298	1	1	1	1	2
Kyle Wade	18.00	0	0	1	0	0	0	0	0	1.0	3	2	2	0	2	0	0	0	.500	0	1	0	0	0
Totals	3.54	30	26	56	56	3	5	4	11	495.1	468	224	195	172	382	73	10	30	.252	35	44	7	16	35
Opponents	4.89	26	30	56	56	2	2	2	11	491.2	541	319	267	242	398	96	12	26	.280	37	50	14	17	32

PB: Team (20), Moriel 17, Frankos 3. Opp (7). Pickoffs - Team (3), Moriel 1, Peyton 1, Mandel. Opp (1). SBA/ATT - Moriel (23-35), Frankos (13-16), Gallagher (10-11), Eldred (3-6), Mathews (5-6), Erickson (4-5), Peyton (3-5), Martsching (2-5), McDonald (2-4), Vandermaten (2-3), Ritter (1-2), Radtke (2-2), Mandel (1-2), Allgeyer (1-2), Daniels (1-1), Guzzo (1-1).

BIG TEN RECORD: 12-12 HOME: 7-5 AWAY: 5-7

PLAYER	AVG	GP	GS	AB	R	н	2B	3B	HR	RBI	TB	SLG%	ВВ	НВР	SO	GDP	0B %	SF	SH	SB	ATT	PO	A	E	FLD%
Joel Booker	.333	24	24	99	16	33	8	0	3	16	50	.50005	7	3	13	3	.387	2	0	8	9	63	0	1	.984
Tyler Peyton	.313	24	24	99	13	31	6	0	1	11	40	.404	9	1	18	5	.373	1	0	2	5	148	16	1	.994
Mason McCoy	.284	24	24	88	13	25	4	0	0	10	29	.330	8	1	21	3	.351	0	3	4	6	13	54	4	.944
Robert Neustrom	.278	24	20	79	11	22	3	2	0	8	29	.367	6	1	16	2	.337	0	0	2	3	47	0	1	.979
Nick Roscetti	.265	24	24	102	13	27	0	0	1	5	30	.294	6	2	26	1	.318	0	2	2	5	41	67	3	.973
Daniel Aaron Moriel	.222	22	15	63	7	14	4	0	1_	6	21	.333	10	1	6	4	.333	1_	1_	_1_	2	63	9	0	1.000
Mitchell Boe	.318	11	6	22	3	7	1	0	0	2	8	.364	2	0	8	2	.375	0	0	0	0	14	18	1	.970
Jimmy Frankos	.317	17	13	41	2	13	1	0	0	7	14	.341	3	4	5	0	.400	2	5	0	0	75	6	0	1.000
Austin Guzzo	.286	17	11	42	5	12	2	0	1	7	17	.405	2	1	16	0	.333	0	0	0	0	14	1	1	.938
E. Schenck-Joblinske	.283	21	14	53	7	15	4	0	2	8	25	.472	4	3	14	1	.367	0	1	1	2	34	2	0	1.000
John Barrett	.276	15	10	29	2	8	2	0	0	2	10	.345	5	1	5	2	.400	0	1	0	0	10	0	0	1.000
Grant Klenovich	.231	10	7	26	1	6	1	0	0	0	7	.269	0	1	12	0	.259	0	0	0	0	57	4	0	1.000
Corbin Woods	.200	13	4	10	3	2	0	0	0	0	2	.200	6	0	2	0	.500	0	0	1	2	16	9	0	1.000
Luke Farley	.182	10	4	11	1	2	1	0	1	4	6	.545	5	0	5	1	.438	0	0	0	0	2	0	1	.667
Zach Daniels	.137	17	15	51	3	7	1	0	0	5	8	.157	3	0	13	1	.185	0	5	3	4	32	50	4	.953
Devin Pickett	.000	5	_1_	3	1_	0	0	0	0	0	0	.000	_1_	0	1	0	.250	0	0	0	0	0	0	0	.000
Totals	.274	24	24	818	101	224	38	2	10	91	296	.362	77	19	181	25	.348	6	18	24	38	643	263	20	.978
Opponents	.249	24	24	802	101	200	30	4	20	98	298	.372	88	17	140	23	.335	4	17	13	17	643	286	31	.968

LOB - Team (194), Opp (184). DPs Turned - Team (26), Opp (30). IBB - Team (2), Roscetti 1, Moriel 1. Opp (4). Picked off - Schenck-Joblinske 1.

PLAYER	ERA	W	L	APP	GS	CG	SHO	CB0	SV	IP	Н	R	ER	BB	50	2B	3B	HR	AVG	WP	HBP	BK	SFA	SHA
Ryan Erickson	2.03	2	1	8	1	0	0	0	0	31.0	23	12	7	13	13	2	0	1	.213	3	0	1	1	2
Nick Gallagher	3.03	4	1	7	3	0	0	0	0	32.2	28	12	11	13	28	6	0	2	.228	0	2	1	0	1
Tyler Peyton	3.60	4	2	7	7	1	1	1	0	40.0	32	18	16	13	25	5	0	5	.216	2	1	0	1	1
C.J. Eldred	4.56	_1_	5	8	8	2	0	0	0	49.1	59	26	25	12	35	9	_1_	4	.303	0	8	2	1	6
Zach Daniels	0.00	0	0	5	0	0	0	0	4	5.0	1	0	0	3	4	0	0	0	.059	1	0	0	0	0
Sammy Lizarraga	0.00	0	0	1	0	0	0	0	0	2.0	1	0	0	0	2	0	0	0	.167	0	0	0	0	0
Nick Allgeyer	3.29	0	0	7	1	0	0	1	0	13.2	11	5	5	6	10	1	1	2	.216	1	0	0	0	1
Josh Martsching	3.86	0	0	7	0	0	0	0	3	7.0	7	3	3	5	5	1	0	0	.292	1	0	0	0	2
Shane Ritter	4.32	0	1	4	0	0	0	0	0	8.1	10	5	4	6	3	2	1	1	.286	1	1	0	0	1
Luke Vandermaten	4.50	0	0	6	0	0	0	0	0	6.0	6	3	3	5	4	1	0	1	.300	0	1	0	0	3
Tyler Radtke	4.50	1	0	3	0	0	0	0	0	2.0	1	1	1	4	1	0	0	0	.143	0	0	0	0	0
Jared Mandel	6.23	0	0	8	0	0	0	0	0	8.2	4	6	6	4	5	1	1	0	.148	1	4	0	0	0
Calvin Mathews	10.38	0	2	4	4	0	0	0	0	8.2	17	10	10	4	5	2	0	4	.415	0	0	0	1	0
Totals	3.82	12	12	24	24	3	2	1	7	214.1	200	101	91	88	140	30	4	20	.249	10	17	4	4	17
Opponents	3.57	12	12	24	24	2	2	2	3	214.1	224	101	84	77	181	38	2	10	.274	11	19	1	6	18

PB - Team (7), Moriel 5, Frankos 2. Opp (2). Pickoffs - Team (2), Peyton 1, Mandel 1. Opp (1). SBA/ATT - Frankos (6-9), Moriel (7-8), Gallagher (5-5), Eldred (2-4), Peyton (2-2), Daniels (1-1), Mandel (1-1), Erickson (0-1), Ritter (0-1), Martsching (1-1), Mathews (1-1).

	BIG	TEN	OVER	ALL
TEAMS	W-L	PCT.	W-L	PCT.
MINNESOTA	16-7	.696	36-21	.632
NEBRASKA	16-8	.667	37-22	.627
OHIO STATE	15-9	.625	44-20-1	.685
INDIANA	15-9	.625	32-24	.571
MICHIGAN	13-10	.565	36-21	.632
MICHIGAN STATE	13-11	.542	36-20	.643
MARYLAND	13-11	.542	30-27	.526
ILLINOIS	12-12	.500	28-23	.549
IOWA	12-12	.500	30-26	.536
PENN STATE	12-12	.500	28-27	.509
RUTGERS	9-15	.375	27-27	.491
NORTHWESTERN	7-17	.292	15-39	.278
PURDUE	2-22	.083	10-44	.185
	40 DIC ME			

BATTING AND FIELDING

2016 BIG TEN STANDINGS

Team	AVG	G	AB	R	Н	2B	3B	HR	RBI	TB	SLG%	BB	HBP	SO	GDP	OB %	SF	SH	SB-ATT	P0	Α	E	FLD%
Minnesota	.323	57	2066	374	688	116	15	50	346	964	.467	192	27	371	35	.384	26	38	46-66	1513	547	42	.980
Michigan	.299	57	1917	362	573	117	12	28	317	798	.416	246	49	381	43	.387	29	41	60-83	1476	555	67	.968
Michigan State	.283	56	1922	290	544	101	14	26	255	751	.391	184	36	327	32	.353	23	46	60-90	1534	567	68	.969
Nebraska	.281	59	2037	325	572	102	11	43	292	825	.405	213	58	363	36	.361	24	24	62-92	1583	719	56	.976
IOWA	.280	56	1930	319	541	96	12	26	282	739	.383	242	50	398	45	.372	17	32	72-99	1486	574	46	.978
Rutgers	.268	55	1799	304	482	83	14	19	265	650	.361	247	35	341	31	.363	26	36	121-146	1408	498	59	.970
Ohio State	.267	65	2207	373	589	133	15	57	338	923	.418	276	70	483	30	.363	26	38	101-124	1763	747	65	.975
Northwestern	.259	54	1833	252	474	69	10	18	230	617	.337	178	50	414	36	.339	11	21	32-50	1404	585	67	.967
Penn State	.258	55	1830	266	473	69	14	16	240	618	.338	206	48	344	22	.344	30	41	66-88	1461	570	92	.957
Indiana	.257	56	1885	270	484	81	10	36	248	693	.368	192	58	399	28	.340	25	36	47-71	1519	626	55	.975
Maryland	.256	57	1898	285	485	88	11	41	261	718	.378	237	50	414	37	.351	15	40	28-44	1520	651	66	.970
Illinois	.251	51	1727	226	434	75	5	27	205	600	.347	198	41	371	30	.340	15	24	54-68	1366	545	59	.970
Purdue	.245	54	1833	210	450	83	6	23	185	614	.335	183	61	401	46	.333	9	45	37-51	1418	593	72	.965

PITCHING

Team	ERA	W-L	G	CG	SHO/CBO	SV	IP	Н	R	ER	BB	SO	2B	3B	HR	B/Avg	WP	HBP	BK	SFA	SHA	
Michigan State	2.75	36-20	56	1	6/5	15	511.1	441	199	156	182	466	76	6	19	.234	24	49	1	18	46	
Indiana	3.09	32-24	56	4	2/2	11	506.1	451	212	174	130	412	83	18	25	.239	18	49	4	7	33	
Ohio State	3.35	44-20	65	1	5/5	20	587.2	569	255	219	161	495	83	11	23	.254	50	51	3	13	41	
IOWA	3.56	30-26	56	3	5/4	11	495.1	469	224	196	172	382	73	10	30	.253	36	44	7	16	35	
Illinois	3.60	28-23	51	4	3/2	18	455.1	446	220	182	155	378	82	8	31	.257	32	36	6	19	23	
Penn State	3.71	28-27	55	0	3/3	15	487.0	494	263	201	200	342	72	12	21	.264	55	41	4	27	40	
Maryland	3.80	30-27	57	11	6/3	9	506.2	473	259	214	146	389	107	9	30	.246	32	53	2	15	38	
Minnesota	3.84	36-21	57	3	4/1	14	504.1	466	254	215	209	422	68	11	26	.247	48	46	4	20	27	
Michigan	3.86	36-21	57	1	8/7	10	492.0	440	247	211	276	490	94	11	23	.243	46	50	8	13	50	
Nebraska	3.89	37-22	59	1	8/7	16	527.2	500	260	228	233	382	62	6	28	.253	48	35	2	15	38	
Rutgers	4.87	27-28	55	6	3/2	10	469.1	500	289	254	235	369	88	8	28	.276	32	47	5	18	45	
Purdue	5.26	10-43	54	1	4/3	2	472.2	556	341	276	203	304	104	10	37	.295	38	51	4	21	38	
Northwestern	6.29	14-39	54	0	1/1	8	468.0	576	385	327	218	280	102	25	38	.309	68	60	14	37	35	

1949	Jack Bruner, P Coaches Association/First Team
1949	Jack Dittmer, 2B Coaches Association Second Team
1971	Jim Cox, 2B
1975	Bryan Jones, 2B The Sporting News First Team
1989	Tim Costo, SS Collegiate Baseball Third Team
	Chris Hatcher, OF Baseball America Third Team
1990	Tim Costo, SS Baseball America First Team The Sporting News First Team
1992	Brett Backlund, P/IF Collegiate Baseball Second Team
1999	Brad Carlson, 1B Baseball America Second Team Louisville Slugger Freshman All-American
	Alex Dvorsky, C/OF Louisville Slugger Freshman All-American
2000	Reed Pawelk, P Louisville Slugger Freshman All-American

		г
		ı
		ı
an		ı
		ı
		ı
		ı
an		и
		t
		U
		Š
an		7
		12
		5
		П
		н

Ryan Mentkowski, Louisville Slugger Freshman All-Americ

Kurtis Muller, OF Ping Baseball Freshman All-Americ Sasha Kuebel, P Louisville Slugger Freshman All-Ameri Blake Hickman, P Louisville Slugger ThirdTeam

Tyler Peyton, Utility

NCBWA

Third Team D1Baseball.com Third Team



IACK BRUNER • P Coaches Association First Team, 1949



JACK DITTMER • 2B **Coaches Association** Second Team, 1949



JIM COX • 2B 1971



BRYAN JONES • 2B The Sporting News First Team, 1975

REED PAWELK • P

Louisville Slugger

Freshman, 2000



TIM COSTO • SS Collegiate Baseball Third Team, 1989



CHRIS HATCHER • OF **Baseball America** Third Team, 1989



Baseball America, First Team, 1990 Collegiate Baseball, First Team, 1990



RYAN MENTKOWSKI • P Louisville Slugger Freshman, 2001




KURTIS MULLER • OF PING Baseball Freshman 2008



SASHA KUEBEL • P Louisville Slugger Freshman, 2012



BRETT BACKLUND • P/IF BRAD CARLSON • 1B Baseball America - Second Team Collegiate Baseball Second Team, 1992 Louisville Slugger Freshman, 1999







TYLER PEYTON • UTIL. NCBWA - Third Team, 2015 D1Baseball.com - Third Team, 2015



BLAKE HICKMAN • P Louisville Slugger Third Team, 2015

VKEYE ALL-AMERICANS

FIRST T	EAM
1949	Jack Bruner, P
	Jack Dittmer, 2B
1950	Glenn Drahn, P
	Murland Moran, OF
	Bob Primrose, 3B
1953	Jack Lindquist, CF
	Don Waldron, SS
1954	Ed Lindsey, LF
1956	Les Hawthorne, CF
1957	Don Dobrino, P
1959	Dick Weatherly, C
1963	Jim Freese, C
1965	Mickey Moses, LF
1969	Gary Breshears, 2B
1970	Gary Breshears, 2B
1971	Jim Cox, 2B
	Fred Mims, OF
1972	Fred Mims, OF
	Bill Heckroth, P
	Tom Hurn, 1B
	Larry Schutzius, OF
1974	Steve Stumpff, 1B
1975	Mark Ewell, P
	Brad Trickey, 3B
1976	Steve Stumpff, 1B
1977	Tom Steinmetz, 2B
1980	Dave Hoeksema, SS
	John Hoyman, 1B
	Tom Mullen, P
	Lance Platz, OF
1981	Ed Garton, 3B
1984	John Knapp, 3B
1985	Rob Eddie, OF
1987	Luis Ramirez, OF
1988	Keith Noreen, 3B
1989	Tim Costo, SS
	Chris Hatcher, OF
	Keith Noreen, 3B
1990	Tim Costo, SS
	John DeJarld, P
	Chris Hatcher, OF
	Keith Noreen, 3B
4000	Brian Wujcik, OF
1992	Brett Backlund, P/IF
1995	Kurt Belger, P
1997	Brian Mitchell, 3B

Brad Carlson, 1B

2004	Nathan Johnson, I
2005	Tim Gudex, P
2006	Tim Gudex, P
2007	Jason White, SS
	Travis Sweet, OF
2009	Ryan Durant, OF
2014	Jake Yacinich, SS
2015	Blake Hickman, P
2016	Joel Booker, OF
	Nick Roscetti, SS
SECON	N TEAM

Craig Conti Mark Boland 1984

Bill Heinz, OF

Brett Backlund, P

1987


1992	Tim Killeen, C
1993	Jay Polson, OF
	Steve Weimer, P
1994	Matt Ostrom, OF
	Colin Mattiace, P
2002	lan Mattiace, IF
2003	Kyle Thousand, C
2004	Nate Yoho, OF
2005	Nate Price, OF
2006	Austin Seward, P
2007	Caleb Curry, OF
	Nick Erdman, P
2008	Kevin Hoef, 3B
	Caleb Curry, OF
2010	Jarred Hippen, P
	Kurtis Muller, OF
2011	Jarred Hippen, P
2012	Phil Keppler, IF
	Sasha Kuebel, P
2013	Eric Toole, OF
2014	Jake Mangler, 2B
	Nick Day, 3B
2015	Eric Toole, OF
	Calvin Mathews,
	Nick Hibbing, RP

THIRD TEAM

THHKU	TEAM
1984	Jeff Gurtcheff
1986	Jeff Gurtcheff
1988	Mark Denkinger, P
1991	Danan Hughes, OF
1993	Colin Mattiace, P
1996	C.J. Theileke, IF
1999	Brad Carlson, IF
	Jim Magrane, P
2001	Kurt Vitense, IF
2002	Kyle Thousand, OF
2003	Nathan Johnson, P
2005	Jason White, IF
	Andy Lytle, IF
	Kris Welker, C
2007	Justin Toole, 2B
	Justin Toole, SS
2009	Justin Toole, SS
2010	Zach McCool, 3B
2011	Tyson Blaser, C
	Trevor Willis, OF
2014	Eric Toole, OF
	Dan Potempa, DH
2015	Tyler Peyton, 1B
	Nick Roscetti, SS
A DCA A	I.IDFGTAN

ABCA ALL-REGION

2008	Caleb Curry (1st team)
	Justin Toole (2nd team)
2014	Jake Yacinich (1st team)
	Jake Mangler (1st team)
2015	Blake Hickman (2nd team)
2016	Joel Booker (1st team)



BOB OLDIS, JR., MVP AWARD

AWARDED TO IOWA'S TEAM MVP

Justin Toole, SS

Kurtis Muller, OF

,	Rob Eddie, OF	2001	Kurt Vitense, IF	2011	Jarred Hippen, P
	Luis Ramirez, OF	2002	Brad Carlson, IF	2012	Mike McQuillan, 1B
	Keith Noreen, 3B		Dyson Miguel, P		Phil Keppler, DH
	John DeJarld, P	2003	Nathan Johnson, P	2013	Matt Dermody, P
)	Brian Wujcik, OF	2004	Nathan Johnson, P	2014	Jake Yacinich, SS
	Brett Backlund, P/IF	2005	Tim Gudex, P	2015	Tyler Peyton, RHP/1B
	Brett Backlund, O/IF		Kris Welker, C	2016	Joel Booker, OF
	Jay Polson, OF	2006	Tim Gudex, P		
	Matt Ostrom, OF	2007	Jason White, IF		
	Kurt Belger, P		Dusty Napoleon, IF		
,	Colin Mattiace, P		Travis Sweet, OF		
	Brian Mitchell, 3B	2008	Justin Toole, IF		
3	Nate Frese, SS		Caleb Curry, OF		
	Jim Magrane, P	2009	Ryan Durant, OF		

2010

991	Matt Johnson, IF Curt Martin, C John Pratt, OF Hank Sprinkle, P	1007
992	Matt Johnson, IF Bob Morris, IF	1997
993	Bob Morris, IF Jay Witter, P	1998
994	Matt Austin, P Kurt Belger, P/SS Matt Kraus, OF	1999
995	Matt Austin, P Rober Holst, P Kevin Lawler, P Robert Lehnherr, IF Colin Mattiace, P Joe Muniz, IF John Ostwald, OF Jeff Steinfeldt, C	2000
996	Matt Austin, P Moshe Greenberg, P Michael Kron, P Kevin Lawler, P	

1990 Brian Wujcik, OF

		Colin Mattiace, P Jeremy Meccage, P Joe Muniz, IF Jeff Schley, OF	20
	1997	Kurt Belger, P Brian Mitchell, IF Kevin Lawler, C Joe Muniz, IF	20
	1998	Toby Humes, C Brian Mitchell, IF Troy Wulf, P	
	1999	Brad Carlson, IF Matt Gruber, P Toby Humes, C Kurt Vitense, IF Troy Wulf, P	20
	2000	Chad Blackwell, P Brad Carlson, IF Matt Gruber, P Toby Humes, C Andy Jansen, OF Ian Mattiace, IF	20
)		Ryan Prahm, P Kurt Vitense, IF	

Chad Blackwell, P Brad Carlson, IF Lance Guyer, OF Andy Jansen, OF Luis Leon, IF Ian Mattiace, IF	2005
Brad Carlson, IF Chris Groth, IF Lance Guyer, OF Andy Jansen, OF Luis Leon, IF an Mattiace, IF 3. Dutch Mendenhall, C	2006
Aaron Reasland, P lim Reid, IF Austin Seward, P Chris Steele, IF Kyle Thousand, OF	2007
Ryan Dupic, P Fim Gudex, P Brent Jackson, P Nathan Johnson, P Mike Mogard, OF Aaron Reasland, P Iim Reid, IF	

Austin Seward, P

ke Mogard, OF sey O'Rourke, P ron Reasland, P stin Seward, P		Michael Nick Muh Andrew Justin To
al Coleman, OF n Geelan, C n Gudex, P ff Maitland, OF . Mims, OF ke Mogard, OF m Moreland, C ron Reasland, P	2009	Tyson Bl Nick Erd Kevin Ho Michael Zach Mc Jeff Pach Justin To
stin Seward, P ris Zinn, P ck Erdman, P n Geelan, C vin Hoef, IF m Moreland, C k Muhlenbruch, IF sey O'Rourke, P	2010	Tyson BI Patrick E Ryan Du Patrick Ha Kevin Le Zach Mc Jeff Pach Zach Rol
stin Toole, P	*2011	Tyson Bl

Tyson Blaser, C Nick Erdman, P

Ben Geelan, C

Kevin Hoef, IF

Patrick Brennan, P Matt Dermody, P

Neal Coleman, OF Brian Furlong, P Tim Gudex, P

L.J. Mims, OF

enbruch, IF Porter, P ole, IF		Jeff Pacha, I Ricky Sando Chett Zeise,
iser, C nan, P ef, IF lacobs, P Gool, IF a, OF ole, IF	2012	Ben Bergma Patrick Bren Kasey Carlin Tim Fangma Kyle Haen, (Ricky Sando Chett Zeise,
iser, C rennan, P rant, OF rshman, OF e, P Cool, IF	2013	Ben Bergma Andrew Har Ricky Sando Dan Sheppa Anthony Tor
a, P ertson, P	2014	Tyler Radtke
iser, C nd, C	2015	Ryan Erickso Sean Moore Dan Potemo

Kevin Lee, P

Tyler Radtke, P

Sean Flanagan, IF Patrick Harshman, OF Austin Guzzo, DI Grant Klenovich, Jared Mandel, P Eric Schenck-Joblinske, OF Kurt Lee, P Zach McCool, IF Corbin Woods, IF * -- school record 12

Kurt Vitense, IF

Reed Pawelk, P



	BATTING AVERAGE	THE RESERVE	I lan Mattiace	17	2002	8. Caleb Curry	65	2008	7. Nick Day	14	2014	1 6.	Nick Gallager	8	2016
> In	(ATLEAST 50 AT BATS)		Brad Carlson		1999	9. Tim Costo	64	1990	Kurtis Muller	14	2008		Zach Robertson	8	2010
A S	1. Jim George	.447 1939	Bob Morris		1992	10. Rick Jennings	63	1986	Kevin Hoef	14	2007		Brett Backlund	8	1991
	2. Jeff Gurtcheff	.444 1985	Tyler Peyton		2016	11. Jeff Gurtcheff	60	1985	Neviii iioei	• • •	2007		Chuck Georgantas	8	1985
	3. Jeff Gurtcheff	.435 1986	14. Jeff Gremley		2003	· · · · · · · · · · · · · · · · · · ·		.,,,,	HITTING STREAK				Jeff Ott	8	1984
r Fr	4. John Knapp	.429 1986	Andy Jansen		1999	RUNS			25 Games, Justin Toole, 2008				Bill Drambel	8	1981
	5. Jeff Wick	.419 1998	Dave Hoeksema		1979	1. John Knapp	80	1986	23 daines, Justin Iddie, 2000				Tom Mullen	8	1980
WINS IN 2005 WINS IN 2005	6. Travis Sweet	.413 2007	Kris Welker		2005	2. Jason White	70	2007	EARNED RUN AVERAGE				Rich Carlucci	8	1978
	7. Chris Hatcher	.405 1989	I I I I I I I I I I I I I I I I I I I			Tony Burley	70	1981	(MIN. OF 20 INNINGS)				Mike Boddicker	8	1977
A WA	8. Rob Eddie	.402 1986	TRIPLES			4. Craig Conti	68	1985	1. Mike Boddicker	0.79	1976		Bob Stepp	8	1977
从 公外	9. Caleb Curry	.396 2008	1. Trevor Willis	9	2011	Craig Conti	68	1986	2. Carl Burnst	0.95	1964		Mark Ewell	8	1975
	10. Justin Toole	.395 2008	2. Kyle Thousand	8 2	2002	6. Chris Hatcher	66	1989	3. Luke Vandermaten	1.06	2015		Mark Ewell	8	1974
	John Knapp	.395 1984	Rob Eddie	8	1985	Randy Frakes	66	1985	4. Tim Gudex	1.15	2006		Bill Heckroth	8	1972
	12. Keith Noreen	.394 1989	Brad Trickey		1974	8. Justin Toole	63	2008	5. Glen Van Fassen	1.23	1958		Mark Tschopp	8	1972
			5. Bob Morris	7	1991	9. Travis Sweet	63	2007	6. Fernando Arango	1.33	1971		Dick Hoesksema	8	1950
	HITS		Chris Hatcher	7	1989	10. Rob Eddie	62	1986	7. Jim Koering	1.35	1967				
	1. John Knapp	91 1986	Randy Frakes		1987	Keith Noreen	62	1989	8. Bob Schauenberg	1.38	1965	INNI	NGS PITCHED		
	2. Justin Toole	87 2008	Craig Conti		1986		V_	.,,,	9. Merle Jensen	1.44	1953	1.	Jim Magrane	107.2	
	Joel Booker	87 2016	Craig Conti	7	1984	STOLEN BASES			10. Alan Schuette	1.53	1968	2.	John DeJarld	105.3	
	4. Travis Sweet	85 2007	Lance Platz	7	1980	1. Caleb Curry	45	2008	11. Nick Hibbing	1.57	2015	3.	Brett Backlund	102.0	1991
	5. Kurtis Muller	83 2010	Larry Rathje	7	1967	2. Tony Burley	42	1981	12. Al Lenski	1.61	1951	4.	Jarred Hippen	99.1	2010
	6. Chris Hatcher	81 1990				3. Lance Platz	37	1979	13. Craig Cordt	1.62	1975	5.	Don Dobrino	98.0	1956
	7. Caleb Curry	80 2008	HOME RUNS		1001	4. Craig Conti	34	1984	14. Frank Renner	1.62	1967	6.	Nate Johnson	96.1	2004
	8. Chris Hatcher	79 1989	1. John Knapp		1986	5. Kurtis Muller	30	2010				7.	Jack Bruner	95.0	1948
	9. Brad Carlson	77 1999	2. Brad Carlson		1999	6. Lance Platz	29	1980	STRIKEOUTS				Tyler Peyton	95.0	2015
	Jeff Gurtcheff	77 1986	Tim Costo		1989	7. Tim Gassmann	29	1981	1. Jim Magrane	110	1999	9.	Jarred Hippen	94.2	2011
	Eric Toole	77 2015	4. Brian Mitchell		1997	8. Tom Steinmetz	29	1977	2. Brett Backlund	94	1991	10.	C.J. Eldred	94.1	2016
	12. Rob Eddie	76 1985	5. Jeff Gurtcheff		1986	9. Craig Conti	28	1986	3. Wes Obermueller	91	1999	11.	Matt Dermody	94.0	2013
	Andy Lytle	76 2005	6. Bill Heinz		1986	10. Tony Burley	28	1980	4. Mike Boddicker	84	1977	12.	Jarred Hippen	92.1	2012
	Keith Noreen	76 1989	7. Brad Carlson		2002	11. Eric Toole	27	2015	5. Jack Bruner	81	1948	13.	Sasha Kuebel	89.1	2014
	Jake Yacinich	76 2014	Tim Costo		1990	12. Travis Sweet	25	2007	6. Jack Bruner	79	1949	14.	John DeJarld	87.2	1989
	16. Ed Garton	75 1981	9. Rob Eddie		1986	Tim Gassmann	25	1982	7. John DeJarld	78	1990		Sasha Kuebel	87.2	2012
100	DOUBLES		10. Randy Frakes		1985 1989	Jake Yacinich	25	2014	8. Allen Rath	77	1988		Mark Boland	87.2	1987
	DOUBLES	24 1986	Chris Hatcher	14	1989	15. Justin Toole	24	2008	9. Allen Rath	76	1987				
	1. John Knapp 2. Bill Heinz		RBIS						10. Matt Dermody	75	2011		ELESS INNINGS		
	3. Brian Wujick	20 1986 19 1989	1. John Knapp	81	1986	HIT-BY-PITCH			Jim Koering	75	1969	26 1/3	3 Innings, Tyler Peyton, 2	016	
			2. Jeff Gurtcheff		1986	1. Keith Brand	22	2013	WINC						
	Joel Booker 5. Tyson Blaser	19 2016 18 2011	3. Brad Carlson		1999	2. Kevin Hoef	20	2008	WINS 1. Brett Backlund	11	1992				
	Ryan Durant		Tim Costo		1989	3. Kevin Hoef	19	2009	2. John DeJarld	11	1992				
	Bill Heinz	18 2010 18 1987	5. Ed Garton		1981	4. Kris Welker	17	2004	3. Harold Haub	11	1940				
	Rob Eddie	18 1985	6. Chris Hatcher		1989	5. lan Mattice	16	2002	4. Tim Gudex	9	2005				
	9. Kyle Thousand	17 2003	Bill Heinz		1986	6. Kevin Hoef	15	2006	4. Hill Gudex Blake Hickman	9	2003				
	Nyle Hlousallu	17 2003							Diake Hickillali		2013				

1. Craig Conti 1983-86 220	and the same of	11 /1	-		_	_
2. Keith Noreen 1987-90 216 3. Ian Mattiace 1999-02 212 4. Brad Carlson 1999-02 208 5. Mike Bradley 1988-91 204 6. Eric Toole 2012-15 200 7. Bill Heinz 1984, 86-88 190 10. Rob Eddie 1983-86 190 11. Jake Mangler 2012-15 188 AT-BATS 1. Craig Conti 1983-86 781 2. Eric Toole 2012-15 776 3. Ian Mattiace 1999-02 747 4. Jake Mangler 2012-15 741 5. Keith Noreen 1987-90 726 6. Brad Carlson 1999-02 723 7. Mike McQuillan 2009-12 701 8. Bill Heinz 1984, 86-88 670 9. Eric Toole 2012-15 761 10. Kris Goodman 2012-15 649 RUNS 1. Craig Conti 1983-86 670 9. Eric Toole 2012-15 761 10. Kris Goodman 2012-15 649 RUNS 1. Craig Conti 1983-86 621 2. Keith Noreen 1987-90 200 3. Rob Eddie 1983-86 184 4. Randy Frakes 1985-87 174 5. John Knapp 1984-86 169 6. Bill Heinz 1984, 86-88 158 7. Kevin Hore 1983-86 169 6. Bill Heinz 1984, 86-88 158 7. Kevin Hore 2006-09 137 10. Ian Mattiace 1999-02 134 11. Eric Toole 2012-15 133		All and a second				
3. lan Mattiace 1999-02 212 4. Brad Carlson 1999-02 202 5. Mike Bradley 1988-91 204 6. Eric Toole 2012-15 200 7. Bill Heinz 1984, 86-88 194 Kris Goodman 2012-15 193 9. Mike McQuillan 2009-12 193 10. Rob Eddie 1983-86 190 11. Jake Mangler 2012-15 188 AT-BATS 1. Craig Conti 1983-86 781 2. Eric Toole 2012-15 776 3. lan Mattiace 1999-02 747 4. Jake Mangler 2012-15 741 5. Keith Noreen 1987-90 226 6. Brad Carlson 1999-02 723 7. Mike McQuillan 2009-12 701 8. Bill Heinz 1984, 86-88 670 9. Eric Martinez 1995-98 667 10. Kris Goodman 2012-15 649 RUNS 1. Craig Conti 1983-86 221 2. Keith Noreen 1987-90 200 3. Rob Eddie 1983-86 142 9. Justin Toole 2006-09 137 5. Justin Toole 2006-09 137 10. lan Mattiace 1999-02 134 8. Rick Jenning 1984-86 169 9. Justin Toole 2006-09 137 10. lan Mattiace 1999-02 134 11. Eric Toole 2012-15 133						
4. Brad Carlson 1999-02 208 5. Mike Bradley 1988-91 204 6. Eric Toole 2012-15 200 7. Bill Heinz 1984, 86-88 194 Kris Goodman 2012-15 194 9. Mike McQuillan 2009-12 193 10. Rob Eddie 1983-86 190 11. Jake Mangler 2012-15 188 AT-BATS 1. Craig Conti 1983-86 781 2. Eric Toole 2012-15 776 3. lan Mattiace 1999-02 747 4. Jake Mangler 2012-15 774 5. Keith Noreen 1987-90 726 6. Brad Carlson 1999-02 723 7. Mike McQuillan 2009-12 701 8. Bill Heinz 1984, 86-88 670 9. Eric Martinez 1995-98 667 10. Kris Goodman 2012-15 649 RUNS 1. Craig Conti 1983-86 221 2. Keith Noreen 1987-90 200 3. Rob Eddie 1983-86 184 4. Randy Frakes 1985-87 174 5. John Knapp 1984-86 169 6. Bill Heinz 1984, 86-88 184 4. Randy Frakes 1985-87 174 5. John Knapp 1984-86 169 6. Bill Heinz 1984, 86-88 169 6. Bill Heinz 1983-86 144 8. Rick Jennings 1983-86 149 9. Justin Toole 2006-09 137 10. Lan Mattiace 1999-02 134 11. Eric Toole 2012-15 133						
5. Mike Bradley 1988-91 204 6. Eric Toole 2012-15 200 7. Bill Heinz 1984, 86-88 194 Kris Goodman 2012-15 194 9. Mike McQuillan 2009-12 193 10. Rob Eddie 1983-86 190 11. Jake Mangler 2012-15 188 AT-BATS 1. Craig Conti 1983-86 781 2. Eric Toole 2012-15 776 3. lan Mattiace 1999-02 747 4. Jake Mangler 2012-15 741 5. Keith Noreen 1987-90 726 6. Brad Carlson 1999-02 723 7. Mike McQuillan 2009-12 701 8. Bill Heinz 1984, 86-88 670 9. Eric Martinez 1995-98 667 10. Kris Goodman 2012-15 649 RUNS 1. Craig Conti 1983-86 221 2. Keith Noreen 1987-90 200 3. Rob Eddie 1983-86 184 4. Randy Frakes 1985-87 174 5. John Knapp 1984-86 169 6. Bill Heinz 1984-86 169 6. Bill Heinz 1984-86 169 6. Bill Heinz 1984-86 189 6. Bill Heinz 1984-86 169 7. Kevin Hoef 2006-09 137 10. lan Mattiace 1999-02 134 11. Eric Toole 2012-15 133						
6. Eric Toole 2012-15 200 7. Bill Heinz 1984, 86-88 194 Kris Goodman 2012-15 194 9. Mike McQuillan 2009-12 193 10. Rob Eddie 1983-86 190 11. Jake Mangler 2012-15 188 AT-BATS 1. Craig Conti 1983-86 781 2. Eric Toole 2012-15 776 3. lan Mattiace 1999-02 747 4. Jake Mangler 2012-15 774 4. Jake Mangler 2012-15 774 5. Keith Noreen 1987-90 726 6. Brad Carlson 1999-02 723 7. Mike McQuillan 2009-12 701 8. Bill Heinz 1984, 86-88 677 9. Eric Martinez 1995-98 667 10. Kris Goodman 2012-15 649 RUNS 1. Craig Conti 1983-86 221 2. Keith Noreen 1987-90 200 3. Rob Eddie 1983-86 184 4. Randy Frakes 1985-87 174 5. John Knapp 1984-86 169 6. Bill Heinz 1984, 86-88 158 7. Kevin Hoef 2006-09 137 10. lan Mattiace 1999-02 134 11. Eric Toole 2012-15 133						
7. Bill Heinz 1984, 86-88 194 Kris Goodman 2012-15 194 9. Mike McQuillan 2009-12 193 10. Rob Eddie 1983-86 190 11. Jake Mangler 2012-15 188 AT-BATS 1. Craig Conti 1983-86 781 2. Eric Toole 2012-15 776 3. Ian Mattiace 1999-02 747 4. Jake Mangler 2012-15 741 5. Keith Noreen 1987-90 726 6. Brad Carlson 1999-02 723 7. Mike McQuillan 2009-12 701 8. Bill Heinz 1984, 86-88 670 9. Eric Martinez 1995-98 667 10. Kris Goodman 2012-15 649 RUNS 1. Craig Conti 1983-86 221 2. Keith Noreen 1987-90 200 3. Rob Eddie 1983-86 184 4. Randy Frakes 1985-87 174 5. John Knapp 1984-86 169 6. Bill Heinz 1984, 86-88 184 6. Rick Jennings 1983-86 142 6. John Knapp 1983-86 142 6. Bill Heinz 1984, 86-88 169 6. Bill H						
No. Section		The state of the s				
### STORE CONTRICT NOT CONTRICT			7.			
10. Rob Eddie 1983-86 190 11. Jake Mangler 2012-15 188 AT-BATS 1. Craig Conti 1983-86 781 2. Eric Toole 2012-15 776 3. lan Mattiace 1999-02 747 4. Jake Mangler 2012-15 741 5. Keith Noreen 1987-90 272 6. Brad Carlson 1999-02 723 7. Mike McQuillan 2009-12 701 8. Bill Heinz 1984, 86-88 670 9. Eric Martinez 1995-98 667 10. Kris Goodman 2012-15 649 RUNS 1. Craig Conti 1983-86 221 2. Keith Noreen 1987-90 200 3. Rob Eddie 1983-86 184 4. Randy Frakes 1985-87 774 5. John Knapp 1984-86 169 6. Bill Heinz 1984, 86-88 158 7. Kevin Hoef 2006-09 143 8. Rick Jennings 1983-86 142 9. Justin Toole 2006-09 137 10. lan Mattiace 1999-02 134 11. Eric Toole 2012-15 133						
11. Jake Mangler 2012-15 188 AT-BATS 1. Craig Conti 1983-86 781 2. Eric Toole 2012-15 776 3. lan Mattiace 1999-02 747 4. Jake Mangler 2012-15 741 5. Keith Noreen 1987-90 726 6. Brad Carlson 1999-02 723 7. Mike McQuillan 2009-12 701 8. Bill Heinz 1984, 86-88 670 9. Eric Martinez 1995-98 667 10. Kris Goodman 2012-15 649 RUUS 1. Craig Conti 1983-86 221 2. Keith Noreen 1987-90 200 3. Rob Eddie 1983-86 184 4. Randy Frakes 1985-87 174 5. John Knapp 1984-86 169 6. Bill Heinz 1984, 86-88 158 7. Kevin Hoef 2006-09 143 8. Rick Jennings 1983-86 142 9. Justin Toole 2006-09 137 10. lan Mattiace 1999-02 134 11. Eric Toole 2012-15 133	<u> </u>		9.			
AT-BATS 1. Craig Conti 1983-86 781 2. Eric Toole 2012-15 776 3. lan Mattiace 1999-02 747 4. Jake Mangler 2012-15 741 5. Keith Noreen 1987-90 726 6. Brad Carlson 1999-02 723 7. Mike McQuillan 2009-12 701 8. Bill Heinz 1984, 86-88 670 9. Eric Martinez 1995-98 667 10. Kris Goodman 2012-15 649 RUNS 1. Craig Conti 1983-86 221 2. Keith Noreen 1987-90 200 3. Rob Eddie 1983-86 184 4. Randy Frakes 1985-87 174 5. John Knapp 1984-86 169 6. Bill Heinz 1984, 86-88 158 7. Kevin Hoef 2006-09 143 8. Rick Jennings 1983-86 142 9. Justin Toole 2006-09 137 10. lan Mattiace 1999-02 134 11. Eric Toole 2012-15 133	20 21 22	1	10.			
1. Craig Conti 1983-86 781 2. Eric Toole 2012-15 776 3. lan Mattiace 1999-02 747 4. Jake Mangler 2012-15 741 5. Keith Noreen 1987-90 726 6. Brad Carlson 1999-02 723 7. Mike McQuillan 2009-12 701 8. Bill Heinz 1984, 86-88 670 9. Eric Martinez 1995-98 667 10. Kris Goodman 2012-15 649 RUNS 1. Craig Conti 1983-86 221 2. Keith Noreen 1987-90 200 3. Rob Eddie 1983-86 184 4. Randy Frakes 1985-87 174 5. John Knapp 1984-86 169 6. Bill Heinz 1984, 86-88 158 7. Kevin Hoef 2006-09 143 8. Rick Jennings 1983-86 142 9. Justin Toole 2006-09 137 10. lan Mattiace 1999-02 134 11. Eric Toole 2012-15 133	<u> </u>		11.	Jake Mangler	2012-15	188
1. Craig Conti 1983-86 781 2. Eric Toole 2012-15 776 3. lan Mattiace 1999-02 747 4. Jake Mangler 2012-15 741 5. Keith Noreen 1987-90 726 6. Brad Carlson 1999-02 723 7. Mike McQuillan 2009-12 701 8. Bill Heinz 1984, 86-88 670 9. Eric Martinez 1995-98 667 10. Kris Goodman 2012-15 649 RUNS 1. Craig Conti 1983-86 221 2. Keith Noreen 1987-90 200 3. Rob Eddie 1983-86 184 4. Randy Frakes 1985-87 174 5. John Knapp 1984-86 169 6. Bill Heinz 1984, 86-88 158 7. Kevin Hoef 2006-09 143 8. Rick Jennings 1983-86 142 9. Justin Toole 2006-09 137 10. lan Mattiace 1999-02 134 11. Eric Toole 2012-15 133	26		Xe.			
2. Eric Toole 2012-15 776 3. lan Mattiace 1999-02 747 4. Jake Mangler 2012-15 741 5. Keith Noreen 1987-90 726 6. Brad Carlson 1999-02 723 7. Mike McQuillan 2009-12 701 8. Bill Heinz 1984, 86-88 670 9. Eric Martinez 1995-98 667 10. Kris Goodman 2012-15 649 RUNS 1. Craig Conti 1983-86 221 2. Keith Noreen 1987-90 200 3. Rob Eddie 1983-86 184 4. Randy Frakes 1985-87 174 5. John Knapp 1984-86 169 6. Bill Heinz 1984, 86-88 158 7. Kevin Hoef 2006-09 143 8. Rick Jennings 1983-86 142 9. Justin Toole 2006-09 137 10. lan Mattiace 1999-02 134 11. Eric Toole 2012-15 133	5	>)10			1002.07	701
3. lan Mattiace 1999-02 747 4. Jake Mangler 2012-15 741 5. Keith Noreen 1987-90 726 6. Brad Carlson 1999-02 723 7. Mike McQuillan 2009-12 701 8. Bill Heinz 1984, 86-88 670 9. Eric Martinez 1995-98 667 10. Kris Goodman 2012-15 649 RUNS 1. Craig Conti 1983-86 221 2. Keith Noreen 1987-90 200 3. Rob Eddie 1983-86 184 4. Randy Frakes 1985-87 174 5. John Knapp 1984-86 169 6. Bill Heinz 1984, 86-88 158 7. Kevin Hoef 2006-09 143 8. Rick Jennings 1983-86 142 9. Justin Toole 2006-09 137 10. lan Mattiace 1999-02 134 11. Eric Toole 2012-15 133		PMS	•			
8. Bill Heinz 1984, 86-88 670 9. Eric Martinez 1995-98 667 10. Kris Goodman 2012-15 649 RUNS 1. Craig Conti 1983-86 221 2. Keith Noreen 1987-90 200 3. Rob Eddie 1983-86 184 4. Randy Frakes 1985-87 174 5. John Knapp 1984-86 169 6. Bill Heinz 1984, 86-88 158 7. Kevin Hoef 2006-09 143 8. Rick Jennings 1983-86 142 9. Justin Toole 2006-09 137 10. lan Mattiace 1999-02 134 11. Eric Toole 2012-15 133	≥	THAT E				
8. Bill Heinz 1984, 86-88 670 9. Eric Martinez 1995-98 667 10. Kris Goodman 2012-15 649 RUNS 1. Craig Conti 1983-86 221 2. Keith Noreen 1987-90 200 3. Rob Eddie 1983-86 184 4. Randy Frakes 1985-87 174 5. John Knapp 1984-86 169 6. Bill Heinz 1984, 86-88 158 7. Kevin Hoef 2006-09 143 8. Rick Jennings 1983-86 142 9. Justin Toole 2006-09 137 10. lan Mattiace 1999-02 134 11. Eric Toole 2012-15 133						
8. Bill Heinz 1984, 86-88 670 9. Eric Martinez 1995-98 667 10. Kris Goodman 2012-15 649 RUNS 1. Craig Conti 1983-86 221 2. Keith Noreen 1987-90 200 3. Rob Eddie 1983-86 184 4. Randy Frakes 1985-87 174 5. John Knapp 1984-86 169 6. Bill Heinz 1984, 86-88 158 7. Kevin Hoef 2006-09 143 8. Rick Jennings 1983-86 142 9. Justin Toole 2006-09 137 10. lan Mattiace 1999-02 134 11. Eric Toole 2012-15 133	E					
8. Bill Heinz 1984, 86-88 670 9. Eric Martinez 1995-98 667 10. Kris Goodman 2012-15 649 RUNS 1. Craig Conti 1983-86 221 2. Keith Noreen 1987-90 200 3. Rob Eddie 1983-86 184 4. Randy Frakes 1985-87 174 5. John Knapp 1984-86 169 6. Bill Heinz 1984, 86-88 158 7. Kevin Hoef 2006-09 143 8. Rick Jennings 1983-86 142 9. Justin Toole 2006-09 137 10. lan Mattiace 1999-02 134 11. Eric Toole 2012-15 133	DH DH					
8. Bill Heinz 1984, 86-88 670 9. Eric Martinez 1995-98 667 10. Kris Goodman 2012-15 649 RUNS 1. Craig Conti 1983-86 221 2. Keith Noreen 1987-90 200 3. Rob Eddie 1983-86 184 4. Randy Frakes 1985-87 174 5. John Knapp 1984-86 169 6. Bill Heinz 1984, 86-88 158 7. Kevin Hoef 2006-09 143 8. Rick Jennings 1983-86 142 9. Justin Toole 2006-09 137 10. lan Mattiace 1999-02 134 11. Eric Toole 2012-15 133	Į,					
9. Eric Martinez 1995-98 667 10. Kris Goodman 2012-15 649 RUNS 1. Craig Conti 1983-86 221 2. Keith Noreen 1987-90 200 3. Rob Eddie 1983-86 184 4. Randy Frakes 1985-87 174 5. John Knapp 1984-86 169 6. Bill Heinz 1984, 86-88 158 7. Kevin Hoef 2006-09 143 8. Rick Jennings 1983-86 142 9. Justin Toole 2006-09 137 10. lan Mattiace 1999-02 134 11. Eric Toole 2012-15 133	4					
RUNS 1. Craig Conti 1983-86 221 2. Keith Noreen 1987-90 200 3. Rob Eddie 1983-86 184 4. Randy Frakes 1985-87 174 5. John Knapp 1984-86 169 6. Bill Heinz 1984, 86-88 158 7. Kevin Hoef 2006-09 143 8. Rick Jennings 1983-86 142 9. Justin Toole 2006-09 137 10. lan Mattiace 1999-02 134 11. Eric Toole 2012-15 133	_					
RUNS 1. Craig Conti 1983-86 221 2. Keith Noreen 1987-90 200 3. Rob Eddie 1983-86 184 4. Randy Frakes 1985-87 174 5. John Knapp 1984-86 169 6. Bill Heinz 1984, 86-88 158 7. Kevin Hoef 2006-09 143 8. Rick Jennings 1983-86 142 9. Justin Toole 2006-09 137 10. lan Mattiace 1999-02 134 11. Eric Toole 2012-15 133						
1. Craig Conti 1983-86 221 2. Keith Noreen 1987-90 200 3. Rob Eddie 1983-86 184 4. Randy Frakes 1985-87 174 5. John Knapp 1984-86 169 6. Bill Heinz 1984, 86-88 158 7. Kevin Hoef 2006-09 143 8. Rick Jennings 1983-86 142 9. Justin Toole 2006-09 137 10. lan Mattiace 1999-02 134 11. Eric Toole 2012-15 133	ELECTION OF THE PARTY OF THE PA		10.	Kris Goodman	2012-15	649
1. Craig Conti 1983-86 221 2. Keith Noreen 1987-90 200 3. Rob Eddie 1983-86 184 4. Randy Frakes 1985-87 174 5. John Knapp 1984-86 169 6. Bill Heinz 1984, 86-88 158 7. Kevin Hoef 2006-09 143 8. Rick Jennings 1983-86 142 9. Justin Toole 2006-09 137 10. lan Mattiace 1999-02 134 11. Eric Toole 2012-15 133			RIINS			
2. Keith Noreen 1987-90 200 3. Rob Eddie 1983-86 184 4. Randy Frakes 1985-87 174 5. John Knapp 1984-86 169 6. Bill Heinz 1984, 86-88 158 7. Kevin Hoef 2006-09 143 8. Rick Jennings 1983-86 142 9. Justin Toole 2006-09 137 10. lan Mattiace 1999-02 134 11. Eric Toole 2012-15 133				Craig Conti	1983-86	221
3. Rob Eddie 1983-86 184 4. Randy Frakes 1985-87 174 5. John Knapp 1984-86 169 6. Bill Heinz 1984, 86-88 158 7. Kevin Hoef 2006-09 143 8. Rick Jennings 1983-86 142 9. Justin Toole 2006-09 137 10. lan Mattiace 1999-02 134 11. Eric Toole 2012-15 133						
4. Randy Frakes 1985-87 174 5. John Knapp 1984-86 169 6. Bill Heinz 1984, 86-88 158 7. Kevin Hoef 2006-09 143 8. Rick Jennings 1983-86 142 9. Justin Toole 2006-09 137 10. lan Mattiace 1999-02 134 11. Eric Toole 2012-15 133						
5. John Knapp 1984-86 169 6. Bill Heinz 1984, 86-88 158 7. Kevin Hoef 2006-09 143 8. Rick Jennings 1983-86 142 9. Justin Toole 2006-09 137 10. lan Mattiace 1999-02 134 11. Eric Toole 2012-15 133)	The State of the S				
6. Bill Heinz 1984, 86-88 158 7. Kevin Hoef 2006-09 143 8. Rick Jennings 1983-86 142 9. Justin Toole 2006-09 137 10. lan Mattiace 1999-02 134 11. Eric Toole 2012-15 133						
7. Kevin Hoef 2006-09 143 8. Rick Jennings 1983-86 142 9. Justin Toole 2006-09 137 10. lan Mattiace 1999-02 134 11. Eric Toole 2012-15 133						
8. Rick Jennings 1983-86 142 9. Justin Toole 2006-09 137 10. lan Mattiace 1999-02 134 11. Eric Toole 2012-15 133						
9. Justin Toole 2006-09 137 10. lan Mattiace 1999-02 134 11. Eric Toole 2012-15 133		A STATE OF THE STA				
10. lan Mattiace 1999-02 134 11. Eric Toole 2012-15 133						
11. Eric Toole 2012-15 133						
	6					
HITS				Life foote	2012 13	133
	Salar Barrer		HITS			
1. Keith Noreen 1987-90 267	THE RESERVE		1.	Keith Noreen	1987-90	267
2. Mike McQuillan 2009-12 242			2.	Mike McQuillan	2009-12	242
3. Eric Toole 2012-15 239	1		3.	Eric Toole	2012-15	
4. Craig Conti 1983-86 237	Consequence.	CONTRACTOR OF THE PARTY OF THE	4.	Craig Conti	1983-86	
A STATE OF THE PARTY OF THE PAR	TOTAL SECTION AND THE SECTION	THE RESIDENCE OF STREET, STREE				

	5.	Brad Carlson	1999-02	226
	6.	Bill Heinz	1984, 86-88	222
		lan Mattiace	1999-02	222
	8.	Rob Eddie	1983-86	218
	9.	Jake Mangler	2012-15	215
	10.	John Knapp	1984-86	213
	11.	Justin Toole	2006-09	197
	12.	Rick Jennings	1983-86	195
		Randy Frakes	1985-87	195
		,		
	RBI			
	1.	Keith Noreen	1987-90	193
	2.	Jeff Gurtcheff	1983-86	189
	3.	Rob Eddie	1983-86	171
	4.	John Knapp	1983-86	165
	5.	Brian Mitchell	1996-99	152
	6.	Rick Jennings	1983-86	145
		Randy Frakes	1985-87	145
	8.	Jeremy Lewis	1992-95	135
	cinici			
	SINGL		2012 15	207
	1. 2.	Eric Toole Mike McQuillan	2012-15 2009-12	207 196
	2. 3.	Keith Noreen	1987-90	183
	٥.	Jake Mangler	2012-15	183
	5.	Craig Conti	1983-86	166
	5. 6.	Tim Gassmann	1980-83	150
	0. 7.	Justin Toole	2006-09	148
	7. 8.	Nick Roscetti	2000-09	147
	9.	Jake Yacinich	2013-10	142
	9. 10.	Tyler Peyton	2012-14	133
	11.	Rick Jennings	1983-86	132
	12.	Kris Goodman	2012-15	131
	13.	Rob Eddie	1983-86	126
	14.	Nick Fegen	1980-83	122
		menregen	1700 03	122
	DOUB	LES		
l	1.	Bill Heinz	1984, 86-88	54
l	2.	Brad Carlson	1999-02	54
l	3.	Brian Mitchell	1996-99	50
l	4.	lan Mattiace	1999-02	50
l	5.	John Knapp	1984-86	49
	6.	Rob Eddie	1983-86	45
1				

7.	Rick Jennings	1983-86	44
8.	Nick Fegen	1980-83	43
9.	Keith Noreen	1987-90	42
10.	Mike Bradley	1988-91	41
	•		
TRIPLI			
		1983-86	19
2.	Trevor Willis	2008-11	17
3.	Rob Eddie	1983-86	14
4.	Jason White	2004-07	13
	Bob Morris	1991-93	13
6.	Brad Trickey	1972-75	12
	Randy Frakes	1985-87	12
8.	Chris Hatcher	1988-90	11
номе	RUNS		
1.	Brad Carlson	1999-02	45
2.	Brian Mitchell	1996-99	43
3.	Tim Costo	1988-90	41
4.	Jeff Gurtcheff	1983-86	40
5.	Bill Heinz	1984, 86-88	
6.	Chris Hatcher	1988-90	37
	Keith Noreen	1987-90	37
	John Knapp	1984-86	37
9.	Rob Eddie	1983-86	33
10.	Randy Frakes	1985-87	31
TOTAL	BASES		
1.	Keith Noreen	1987-90	441
2.	Brad Carlson	1999-02	419
3.	Bill Heinz	1984, 86-88	
4.	John Knapp	1984-86	393
5.	Rob Eddie	1983-86	390
6.	Brian Mitchell	1996-99	371
7.	lan Mattiace	1999-02	368
8.	Tim Costo	1988-90	366
o. 9.	Chris Hatcher	1988-90	363
9. 10.	Craig Conti	1983-86	359
10.	craig Conti	1703-00	337
	N BASES		
1.	Craig Conti	1983-86	103
2.	Tony Burley	1979-81	83
3.	Tim Gassmann	1980-83	77

4.	Eric Toole	2012-15	70
5.	Lance Platz	1979-80	66
6.	Kurtis Muller	2008-10	63
7.	Caleb Curry	2007-08	56
8.	Travis Sweet	2005-07	49
	Tom Steinmetz	1974-77	49
10.	Curtis Reed	1991-94	47
11.	Justin Toole	2006-09	44
	Eric Martinez	1995-98	44
PITC	HING		
APPI	ARANCES		
1.	Nick Hibbing	2012-15	82
2.	Tim Gudex	2004-07	81
3.	Kurt Belger	1993-97	76
4.	Brent Glendinning	1993-96	63
5.	John DeJarld	1987-90	61
6.	Reed Pawelk	2000-03	59
7.	Mark Boland	1985-88	58
	Jarred Hippen	2009-12	58
9.	Tyler Radtke	2014-16	55
10.	Matt Dermody	2010-13	52
11.	Allen Rath	1987-90	51
	Mark Ewell	1972-75	51
	Calvin Mathews	2013-16	51
WIN:	5		
1.	Brett Backlund	1990-92	25
	John DeJarld	1987-90	25
	Allen Rath	1987-90	25
4.	Bill Drambel	1979-82	24
5.	Bob Stepp	1975-78	23
6.	Mark Ewell	1972-75	21
7.	Mike Darby	1982-85	20
8.	Jeremy Meccage	1995-98	19
9.	Colin Mattiace	1993-96	18
INNI	NGS PITCHED		
1.	Jared Hippen	2009-12	351.2
2.	Allen Rath	1987-90	303.1
3.	Matt Dermody	2010-13	291.0
4.	Mark Boland	1985-88	277.3

	C.	AREER	RECOR	D S
ī	5.	Brett Backlund	1990-92	259.1
	6.	Sasha Kuebel	2012-14	257.2
	7.	Jeremy Meccage	1995-98	249.2
	8.	John DeJarld	1987-90	246.2
	9.	Tyler Peyton	2014-16	239.0
	9.	Mike Darby	1982-85	230.0
	10.	Calvin Mathews	2013-16	223.2
	11.	Mark Ewell	1972-75	219.6
	STRIKI	OUTS		
	1.	Allen Rath	1987-90	246
	2.	Jarred Hippen	2009-12	244
	3.	Matt Dermody	2010-13	228
	4.	Brett Backlund	1990-92	211
	5.	Bob Stepp	1975-78	202
	6.	Mike Boddicker	1976-78	189
	7.	John DeJarld	1987-90	188
	8.	Mark Boland	1985-88	168
	9.	Tyler Peyton	2013-16	166
ľ	10.	Tom Steen	1973-76	164
	11.	Jim Koering	1967-69	163
	SAVES			
	1.	Kurt Belger	1993-97	22
	2.	Tim Gudex	2004-06	20
	3.	Reed Pawelk	2000-03	18
	4.	Nick Hibbing	2012-15	17
	5.	Kevin Lee	2008-11	14
	6.	Mike Schurz	2007-09	12
	7.	David Kot	1997-00	9

OFFENSIVE CAREER LEADERS

GAMES PLAYED 220, Craig Conti, 1983-86

AT BATS 781, Craig Conti, 1983-86

HITS 267, Keith Noreen, 1987-90

RUNS SCORED 221, Craig Conti, 1983-86

CAREER RECORDS

RBIS 193, Keith Noreen, 1987-90

GAME-WINNING RBI CAREER 27, Keith Noreen, 1987-90

TOTAL BASES 441, Keith Noreen, 1987-90

BATTING AVERAGE .400, Jeff Gurtcheff, 1986

SLUGGING PERCENTAGE .738, J. Gurtcheff, 1983-86

SINGLES 207, Eric Toole, 2012-15

DOUBLES 54, Bill Heinz, 1984, 86-88 54, Brad Calrson, 1999-02

TRIPLES 19, Craig Conti, 1983-86

HOME RUNS 45, Brad Carlson, 1999-2002

STOLEN BASES CAREER 103, Craig Conti, 1983-86 STOLEN BASE ATTEMPTS CAREER 121, Craig Conti, 1983-86

WALKS CAREER 127, Craig Conti, 1983-86

HIT-BY-PITCH CAREER 68, Kevin Hoef, 2006-09

SACRIFICE HITS CAREER 30, Kurt Vitense, 1998-01


SACRIFICE FLIES CAREER 15, Brian Mitchell, 1996-98 15, Caleb Curry, 2007-08

DEFENSIVE CAREER LEADERS

PUTOUTS CAREER 1,262, Brad Carlson, 1999-01

ASSISTS CAREER 528, Jake Mangler, 2012-15

DOUBLE PLAYS CAREER 174, Brad Carlson, 1999-02



PITCHING CAREER LEADERS

WINS CAREER 25, on three occasions (last by Brett Backlund)

INNINGS CAREER 351.2, Jarred Hippen, 2009-12

STRIKEOUTS CAREER 246, Allen Rath, 1987-90

ERA CAREER 2.12, Luke Vandermaten, 2015-16 2.29, Jim Koering, 1967-69

APPEARANCES CAREER 82, Nick Hlbbing, 2012-15

COMPLETE GAMES CAREER 23, Mark Boland, 1985-88

SHUTOUTS CAREER 6, Mike Boddicker, 1976-78

SAVES CAREER 22, Kurt Belger, 1993-97



INDIVIDUAL HITTING

AT BATS

8, 4 times, last vs. Sacramento State, 4/28/15 (Eric Toole, Jake Mangler, Kris Goodman, Joel Booker)

HITS

5, on 17 occasions (last by Joel Booker vs. Minnesota, 5/26/16)

RUNS

ECORDS

5

5, on three occasions (last by Austin Guzzo vs. Northwestern College, 3/8/16)

RUNS BATTED IN 10, Brian Wujcik at Illinois, 1989

TOTAL BASES
17, Bill Heinz at Minnesota, 1988

SINGLES

5, 4X, last by Joel Booker vs. Minnesota, 5/26/16

DOUBLES

3, on eight occasions (last by Nate Yoho vs. Penn State, 2004)

TRIPLES

2, on 14 occasions (last by Trevow Willis vs. Ohio State, 2010)

HOME RUNS

4, Bill Heinz vs. Minnesota, 1988

STOLEN BASES

5, Lance Platz at Purdue, 1979

STOLEN BASE ATTEMPTS 5, Lance Platz at Purdue, 1979

WALKS

4, on 10 occaasions (last by Mitchell Boe vs. Air Force, 4/13/16)

HIT-BY-PITCHES

3, 3X by Keith Brand, at UALR, vs. Maine, vs. Omaha, 2013

SACRIFICE HITS

3, twice (last by Keith Brand vs. South Dakota State, 2011)

SACRIFICE FLIES

2, on 14 occasions (last by Grant Klenovich at Missouri State, 3/20/16)

INDIVIDUAL DEFENSE

PUTOUTS

20, Steve Stumpff vs. Tulsa, 1975

ASSISTS

10 by Zach Daniels, at Minnesota, 4/3/16

DOUBLE PLAYS

5, Andy Lytle, Mike Best, 2003 vs. OSU

INDIVIDUAL PITCHING


INNINGS

13.2, Mark Ewell vs.Tulsa, 1975

STRIKEOUTS

(9 inn.) 17, on two occasions (last by Jim Magrane vs. Western Illinois, 1999)

(7 inn.) 16, Chuck Johnson vs. Central, 1979



JIM MAGRANE

Jake Mangler

Brian Mitchell

Steve Boros

Jeremy Lewis

Jeremy Lewis

Jay Polson

Tim Killeen

John Pratt

TIM

COSTO

1990 Tim Costo



2016	Joel Booker	87
2015	Eric Toole	77
2014	Jake Yacinich	76
2013	Eric Toole	59
2012	Mike McQuillan	63
2011	Mike McQuillan	66
2010	Kurtis Muller	83
2009	Ryan Durant	67
2008	Justin Toole	87
2007	Travis Sweet	85
2006	Nate Price	59
2005	Andy Lytle	76
2004	Nate Yoho	63
2003	Kyle Thousand	59
2002	Ian Mattiace	67
2001	Kurt Vitense	56
2000	Kurt Vitense	60
1999	Brad Carlson	77
1998	Terry Ramsey	56
1997	Eric Martinez	58
1996	C.J.Thieleke	54
1995	Matt Ostrom	62
1994	Matt Ostrom	68
1993	Cory Larsen	62
1992	Bob Morris	56
1991	Bob Morris	69
1990	Chris Hatcher	81
1989	Chris Hatcher	79
1988	Bill Heinz	66
1987	Keith Noreen	69
1986	John Knapp	91
1985	Rob Eddie	76
1984	John Knapp	64
1983	Craig Conti	47
	Tim Gassmann	47
1982	Nick Fegen	61
1981	Ed Garton	75

Lance Platz

Lance Platz

Jeff Leuders

Bob Rasley

Tim Hilinski

1973 Dave Marshall

1970 Gary Breshears

2016 Joel Booker

Jim Cox

1972 Ray Smith

1971 Jim Cox

Dave Marshall

Tom Steinmetz

1980

1978

1977

1976

THE RESERVE	Control with other commercial	1000000
2015	Tyler Peyton	11
	Jake Mangler	11
	Kris Goodman	11
2014	Dan Potempa	13
2013	Trevor Kenyon	8
2012	Chett Zeise	14
2011	Tyson Blaser	18
2010	Ryan Durant	18
2009	Wes Freie	14
2008	Caleb Curry	15
	Justin Toole	15
2007	Travis Sweet	13
2006	Nate Price	12
2005	Kris Welker	16
2004	Nate Yoho	15
2003	Kyle Thousand	17
2002	lan Mattiace	17
2001	Humes/Mattiace	13
2000	Kurt Vitense	15
1999	Brad Carlson	17
1998	Nate Frese	14

d			
1			
I	1997	Bill Stafford	15
	1996	Brian Mitchell	15
	1995	Matt Ostrom	13
	1994	Matt Ostrom	15
	1993	Cory Larsen	14
	1992	Bob Morris	17
	1991	Bob Morris	10
	1990	Tim Costo	15
	1989	Keith Noreen	15
	1988	Tim Costo	13
		Bill Heinz	13
	1987	Bill Heinz	18
	1986	John Knapp	24
	1985	Rob Eddie	18
	1984	John Knapp	14
ĺ	1983	Nick Fegen	11
ĺ	1982	Nick Fegen	13
	1981	Ed Garton	15
	1980	Ed Lash	11
	1979	Dave Hoeksema	16
ĺ	1978	Mike Boddicker	9

John Mahoney

	TRIPLE		
	2016	Tyler Peyton	4
	2015	Kris Goodman	5
	2014	Jake Yacinich	4
	2013	Taylor Zeutenhorst	2
ш	2012	Mike McQuillan	2
н		Ryan Rumpf	2
	2011	Trevor Willis	9
	2010	Kurtis Muller	6
	2009	Trevor Willis	3
	2008	Justin Toole	4
a l		T.J. Cataldo	4
		Kevin Hoef	4
	2007	Travis Sweet	4
	2006	Jason White	5
	2005	Jason White	4
8	2004	Jesse Brownell	4
		Jeff Gremley	4
2	2003	Lance Guyer	5
9	2002	Kyle Thousand	8
è	2001	Jim Reed	2
	2000	Brian Bucklin	5
5	1999	Andy Jansen	5
5	1998	Eric Martinez	2
3	1997	Eric Martinez	4
5	1996	C.J. Thieleke	3
4	1995	Matt Ostrom	4
7	1994	Curtis Reed	4
0	1993	three with	3
5	1992	three with	3
5	1991	Bob Morris	7
3	1990	Chris Hatcher	3
3	1000	Errol Shirer	3
8	1989	Chris Hatcher	7
4	1988	three with	3
8	1987	Randy Frakes	7 7
4	1986	Craig Conti	8
1	1985	Rob Eddie	
3	1984 1983	Craig Conti	7 4
5	1983 1982	Tim Gassmann	
1	1982	Dick Turelli Dick Turelli	5 4
6 9	1981	DICK TUREITI Lance Platz	4 7
9	1980		3
9	19/9	Jeff Lueders	3

1976 Mike Boddicker

1974 Tim Hilinski

1973 Tom Hilinski

1972 Ray Smith

1971 Jim Cox

1970 three with

Jon Brase

1975

			IN CALAIS IN TOOLS	KYLE THOUSAND
Del Ryan	3	1997	Brian Mitchell	20

4 2000	and the second s	district.			ä
	Del Ryan	3	1997	Brian Mitchell	2
1978	John Mahoney	6	1996	Colin Mattiace	
1977	Tom Steinmetz	4	1995	Jeremy Lewis	
1976	Bob Rasley	4		Matt Ostrom	
1975	Greg Fetter	3	1994	Jeremy Lewis	
1974	Brad Trickey	8	1993	Jay Polson	1
1973	three with	2	1992	Tim Killeen	1
1972	Tom Hurn	4	1991	John Pratt	1
1971	Ray Smith	6	1990	Tim Costo	1
1970	Gary Breshears	6	1989	Tim Costo	2
			1988	Chris Hatcher	1
HOME R	UNS			Bill Heinz	1
2016	Joel Booker	5	1987	Bill Heinz	1
2015	Kris Goodman	3	1986	John Knapp	2
	Nick Day	3	1985	Randy Frakes	1
2014	Taylor Zeutenhorst	9	1984	Lenny Turelli	1
2013	Kris Goodman	1	1983	Jim Drahozal	
	Nick Day	1	1982	Nick Fegen	
2012	Chett Zeise	4	1981	Ed Garton	1
2011	Mike McQuillan	2	1980	Ed Lash	
	Chett Zeise	2	1979	Ed Lash	
2010	Trevor Willis	5	1978	Jerry Blixt	
2009	Wes Freie	9	1977	Jeff Jones	1
2008	Caleb Curry	7	1976	Steve Stumpff	
2007	Jason White	10	1975	Bryan Jones	1
2006	four tied at	2	1974	Bryan Jones	
2005	Nate Yoho	8	1973	Tom DeAngelo	
2004	Nate Yoho	4		Bryan Jones	
2003	Lance Guyer	7	1972	Jim Sundberg	
2002	Brad Carlson	16	1971	Jim Cox	İ
2001	lan Mattiace	9	1970	Jim Cox	
2000	three tied at	5			

21 **RBI** 11 2016 Nick Roscetti

Brad Carlson

1998 Brian Mitchell

,	Jake Mangier	"	1989	HIII COSTO
4	Jake Mangler	45	1988	Chris Hato
3	Jake Yacinich	24	1987	Bill Heinz
	Kris Goodman	24	1986	John Knaj
2	Chett Zeise	25	1985	Jeff Gurto
1	Mike McQuillan	31	1984	Lenny Tur
0	Ryan Durant	46	1983	Nick Fege
9	Wes Freie	44	1982	Nick Fege
8	Caleb Curry	65	1981	Ed Garton
7	Dusty Napoleon	56	1980	Dave Hoel
6	Nate Price	33	1979	Dave Hoel
5	Kris Welker	46	1978	Del Ryan
4	Nate Yoho	48	1977	Del Ryan
3	Jeff Gremley	32	1976	Bob Ŕasle
2	Brad Carlson	54	1975	Bryan Jon
1	Alex Dvorsky	33	1974	Steve Stu
0	Brad Carlson	37	1973	Dave Mar
9	Brad Carlson	77	1972	Larry Sch
8	Brian Mitchell	49	1971	Jim Cox

44 2013 Eric Toole 64 2012 Mike McQuillan 2011 Trevor Willis 2010 Kurtis Muller 2009 Wes Freie

2015

1970 Gary Breshears

2016 Joel Booker

2014 Eric Toole

Eric Toole



42

23

35

32

42

48

32

44

32 57

33

2008	Justin Toole	63
2007	Jason White	70
2006	Nate Price	41
2005	Andy Lytle	46
2003	Kris Welker	35
2003	Kyle Thousand	42
2003	lan Mattiace	51
2002	lan Mattiace	30
2001	Brain Burks	34
1999	Andy Jansen	49
1998	Nate Frese	39
1997	Brian Mitchell	39
1996	C.J. Thieleke	42
1995	Matt Ostrom	43
1995	C.J. Thieleke	43
1994	Curtis Reed	48
1993	Jay Polson	46
1992	Brett Backlund	35
1772	Tim Killeen	35
1991	Danan Hughes	40
1221	Bob Morris	40
1990	Tim Costo	59
1989	Chris Hatcher	66
1988	Bill Heinz	43
1987	Randy Frakes	50
1986	John Knapp	80
1985	Craig Conti	68
1984	Craig Conti	50
	John Knapp	50
1983	Craig Conti	35
	Brian Charipar	35
1982	Tim Davis	42
1981	Tony Burley	70
1980	Dave Hoeksema	36
	Lance Platz	36
1979	Lance Platz	46
1978	John Mahoney	44
1977	Tom Steinmetz	56
1976	Bob Rasley	30
1975	Bryan Jones	45
1974	Tom Hilinski	40
1973	Tom Hilinski	22
	Brad Trickey	22
1972	Fred Mims	35
1971	Ray Smith	46
1970	Gary Breshears	43
	IBASES	
2016	Joel Booker	
2015	Fric Toole	

Jake Yacinich

Eric Toole

TRAVIS SWEET		3	3		
			1005	6 : 6 ::	21
2012	Mike McQuillan	14	1985	Craig Conti	
2011	Trevor Willis	12	1984	Craig Conti	34
2011 2010	Trevor Willis Kurtis Muller	12 30		Craig Conti Craig Conti	
2011	Trevor Willis Kurtis Muller Kurtis Muller	12	1984	Craig Conti	34
2011 2010 2009 2008	Trevor Willis Kurtis Muller Kurtis Muller Caleb Curry	12 30	1984 1983	Craig Conti Craig Conti	34 20
2011 2010 2009	Trevor Willis Kurtis Muller Kurtis Muller	12 30 19	1984 1983 1982	Craig Conti Craig Conti Tim Gassmann	34 20 25

2012	Mike McQuillan
2011	Trevor Willis
2010	Kurtis Muller
2009	Kurtis Muller
2008	Caleb Curry
2007	Travis Sweet
2006	Travis Sweet
2005	Andy Lytle
2004	Jeff Gremley
2003	Kyle Thousand
2002	lan Mattiace
2001	Bryce Coppleters
	lan Mattiace
2000	lan Mattiace
1999	Brian Burks
1998	Terry Ramsey
	Eric Martinez
1997	Eric Martinez
1996	Eric Martinez
1995	Eric Martinez
1994	Curtis Reed
1993	Matt Kraus
1992	Curtis Reed
1991	Danan Hughes
1990	Chris Hatcher
1989	Errol Shirer
1988	Chris Hatcher
1987	Bart Givens
1986	Craig Conti

25	1980	Lance Platz	29
22	1979	Lance Platz	37
20	1978	John Mahoney	9
14	1977	Tom Steinmetz	29
20	1976	Tom Steinmetz	8
20	1975	Tom Hilinski	14
8	1974	Tom Hilinski	11
8	1973	Tom Hilinski	12
7	1972	Fred Mims	11
12	1971	Ray Smith	8
7	1970	Dave Krull	22
7			
16	EARNEI	RUN AVERAGE	
9	(Min. 20	Innings)	
12	2016	Nick Gallagher	2.57
19	2015	Luke Vandermaten	1.06
14	2014	Jared Mandel	2.70
12	2013	Taylor Kaufman	2.68
16	2012	Nick Brown	2.61
17	2011	Tim Fangman	2.94
18	2010	Jarred Hippen	3.71
4	2009	Mike Schurz	4.50
7	2008	Jason Belk	4.08
28	2007	Brock Alberts	3.47
	2006	Tim Gudex	1.15
	2005	Tim Gudex	2.55

2001	Mitch Price	3.57
2000	Reed Pawelk	3.18
1999	Jim Magrane	4.43
1998	Jeremy Meccage	4.55
1997	David Kot	3.22
1996	Robert Holst	4.65
1995	Brent Glendinning	2.17
1994	Brent Glendinning	4.14
1993	Steve Weimer	2.70
1992	Brett Backlund	2.04
1991	Brett Backlund	3.88
1990	John DeJarld	2.56
1989	Brian Kennedy	2.51
1988	John DeJarld	2.03
1987	Allen Rath	3.32
1986	Scott Flynn	4.09
1985	Chuck Georgantas	4.05
1984	Ed Murphy	2.38
1983	Mike Hoeg	2.66
1982	Brian Hobaugh	2.15
1981	Mike Hoeg	2.52
1980	Brian Hobaugh	2.54
1979	Tom Mullen	2.26
1978	Rich Carlucci	2.98
1977	Rich Carlucci	2.90
1976	Mike Boddicker	0.79
1975	Craig Cordt	1.62
1974	Jim Linn	2.40
1973	Jim Linn	3.12
1972	Jim Wise	2.01
1971	Fernando Arango	1.33
1970	Chet Teklinski	2.37
WINS		
2016	Nick Gallagher	8
2015	Blake Hickman	9
2014	Sasha Kuebel	6
2013	Matt Dermody	7
2012	Sasha Kuebel	6

Jarred Hippen Matt Dermody

Zach Robertson

Jarred Hippen

Brock Alberts

Nick Erdman

Tim Gudex

Austin Seward

Nathan Johnson

Nathan Johnson Nathan Johnson Nick Jensen

2.15	1983
2.52	1982
2.54	1981
2.26	1980
2.98	1979
2.90	
0.79	1978
1.62	1977
2.40	
3.12	1976
2.01	1975
1.33	1974
2.37	1973
	1972
8	1971
9	
6	1970
7	
6	INNINGS
	2016
4	2016
4	2016
4	2015
4 8 3	2015 2014
4 8	2015 2014 2013
4 8 3 5	2015 2014 2013 2012 2011 2010
4 8 3 5 7	2015 2014 2013 2012 2011
4 8 3 5 7 6	2015 2014 2013 2012 2011 2010
4 8 3 5 7 6	2015 2014 2013 2012 2011 2010 2009

1994 1993

1991 1990 1988

3.36 3.38 2.16

					_
	Nathan Johnson	6 1	2007	Nick Erdman	
	Matt Hasz	5	2006	Jeff Maitland	
	Blackwell/Jensen	4	2005	Casey O'Rourke	
	Rvan Prahm	6	2004	Nathan Johnson	
	Jim Magrane	6	2003	Reed Pawelk	
	Jim Magrane	5	2002	Reed Pawelk	
	Jeremy Meccage	5	2001	Chad Blackwell	
	Jeremy Meccage	5	2000	Chad Blackwell	
	Colin Mattiace	5	1999	Jimmy Magrane	
	Matt Austin	6	1998	Jeremy Meccage	
	Colin Mattiace	6	1997	Nate Frese	
	Colin Mattiace	7	1996	Jeremy Meccage	
	Steve Weimer	7	1995	Jeremy Meccage	
	Brett Backlund	11	1994	Colin Mattiace	
	Brett Backlund	8	1993	Colin Mattiace	
	John DeJarld	11	1992	Brett Backlund	
	four with	7	1991	Brett Backlund	
	Allen Rath	6	1990	John DeJarld	
	Mark Boland	7	1989	John DeJarld	
	Chuck Georgantas	6	1988	Calvin Eldred	
	Chuck Georgantas	8	1987	Mark Boland	
	Jeff Ott	8	1986	Mark Boland	
	Mike Darby	6	1985	Mike Darby	
	three with	5	1984	Jeff Ott	
	Bill Drambel	8	1983	Jeff Ott	
	Tom Mullen	8	1982	Brian Hobaugh	
	Bill Drambel	6	1981	Bill Drambel	
	Chuck Johnson	6	1980	Tom Mullen	
	Rich Carlucci	8	1979	Chuck Johnson	
	Mike Boddicker	8	1978	Mike Boddicker	
	Bob Stepp	8	1977	Mike Boddicker	
	Bob Stepp	6	1976	Tom Steen	
	Mark Ewell	8	1975	Mark Ewell	
	Mark Ewell	8	1974	Mark Ewell	
	Jim Linn	4	1973	Mark Ewell	
	Bill Heckroth	8	1972	Bill Heckroth	
	Mark Tschopp	8	1971	Mark Tschopp	
	Bill Heckroth	4	1970	Chet Teklinski	
	Mark Tschopp	4			
	Mark Tschopp	5	STRIKE	DUTS	
			2016	C.J. Eldred	
GS	PITCHED		2015	Tyler Peyton	
	C.J. Eldred	94.1	2014	Sasha Kuebel	
	Tulor Douton	05.0	2012	Matt Darmady	

89.1

94.0

94.2

99.1

68.1

62.0

Matt Dermody

Jarred Hippen

Jarred Hippen

Jarred Hippen

Jarred Hippen

Brock Alberts

2012

2011

2010

2009

2008

2007

2006

Jarred Hippen

Matt Dermody

Jarred Hippen

Jarred Hippen

Brock Alberts

Steve Turnbull

Jeff Maitland

/1.2	2005
76.0	2004
69.2	2003
96.1	2002
66.2	2001
81.1	2000
64.0	1999
85.0	1998
107.2	1996
61.1	1996
66.1	1995
60.1	1994
	1994
66.1	1003
83.0	1993
75.7	1992
79.3	1991
102.0	1990
105.3	1989
87.7	1988
78.3	1987
87.2	1986
74.1	1985
70.1	1984
70.0	1983
72.0	1982
58.6	1981
65.6	1980
64.3	1979
60.0	1978
66.6	1977
65.6	1976
67.6	1975
73.6	1974
61.6	1973
53.0	1972
80.3	1971
60.3	1970
68.3	13/0
00.3	0.00
1000	4
63	
63	11/2
74	300
61	135
68	87
64	419
75	
71	

71.2	2005	Tim Gudex	47	
76.0	2003	Nathan Johnson	73	
69.2	2004	Nathan Johnson	53	
96.1	2003	Reed Pawelk	62	
66.2	2002	Chad Blackwell	46	
81.1	2001	Chad Blackwell	55	
64.0	2000 1999		110	
64.0 85.0		Jim Magrane	45	
	1998	Jeremy Meccage		
107.2	1996	Nate Frese	61	11117
61.1	1996	Matt Austin	46	
66.1	1995	Jeremy Meccage	55	/
60.1	1994	Kurt Belger	34	51
66.1		Brent Glendinning	34	1
83.0	1993	Steve Weimer	53	A .
75.7	1992	Brett Backlund	65	
79.3	1991	Brett Backlund	94	1/1/2
102.0	1990	John DeJarld	78	
105.3	1989	Calvin Eldred	64	
87.7	1988	Allen Rath	77	
78.3	1987	Allen Rath	76	
87.2	1986	Mark Boland	59	
74.1	1985	Mike Darby	51	
70.1	1984	Jeff Ott	49	
70.0	1983	Jeff Ott	50	
72.0	1982	Jeff Green	44	
58.6	1981	Mark Radosevich	56	
65.6	1980	Jeff Green	45	
64.3	1979	Chuck Johnson	61	
60.0	1978	Mike Boddicker	68	
66.6	1977	Mike Boddicker	84	
65.6	1976	Tom Steen	58	
67.6	1975	Mark Ewell	49	The second
73.6	1974	Tom Steen	41	
61.6	1973	Tom Steen	39	CALLES .
53.0	1972	Mark Tschopp	62	100000000000000000000000000000000000000
80.3	1971	Bill Heckroth	43	(3) PA 22 PA
60.3	1970	Chet Teklinski	58	Section 1
68.3				1611.51
00.5	(D) 650 N	Marie Contract	De la Consta	A STATE OF THE PARTY OF THE PAR
		The second second	-1227.5	Eleca 1800
63	-			THE REAL PROPERTY.
74	1631.15	199		1000
61	TO WHE	The state of the state of	THE STATE OF	CADIENDARIA
68	13873	100 1000 1100	2000	The state of the s
64	The same		A Second	And also the
75	N 18 15	WEST TO THE	The second of the second	
71		Property of	1000	CONTRACTOR OF THE PARTY OF THE
/		11 3 3 3 3 3 3 3 3	Mary Sant of	RS CONTRACTOR OF THE PARTY OF T

NATHAN JOHNSON

YEAR	COACH	W-L-T	BIG TEN
1890	none	2-1-0	
1891	none	3-0-0	
1892	none	2-1-0	
1893	none	3-9-0	
1894	none	not available	
1895	none	6-7-0	
1896	none	5-2-0	
1897	none	6-6-0	
1898	none	5-2-1	
1899	none	5-6-1	
1900	Knipe	13-2-0	
1901	Knipe	12-6-0	
	Williams		
	Williams		
	Chalmers		
1905	Chalmers	12-2-0	
1906	Griffith	9-5-0	8th
1907	Storey	8-4-0	10th
		7-9-0	
1909	Kirk	9-3-0	
1910	Green	8-6-0	7th
1911	Stewart	9-9-0	7th
1912	Stewart	7-3-1	6th
1913	Lindeman	8-8-0	8th
1914	Kent	10-6-0	7th
		12-3-2	
		9-6-0	
		4-6-1	
		7-5-0	
		10-6-0	
1920	Ashmore	8-4-1	3rd
1921	Ashmore	5-9-0	8th
1922	Ashmore	10-7-0	6th
1923	Barry	9-7-0	6th
		10-8-0	
		9-8-1	
		11-10-0	
		10-7-1	
		12-7-0	
		21-11-0	
	Vogel		
		7-10-0	9th
		5-9-0	

	COACH		
1933	. Vogel	. 12-10-0	T-4th
1934	. Vogel	. 18-12-1	T-5th
	. Vogel		
1936	. Vogel	. 16-6-0	3rd
	. Vogel		
1941	. Vogel	. 22-6-0	2nd
	. Vogel		
	. Davis		
	. Davis		
	. Davis		
	. Vogel		
1956	. Vogel	. 11-16-1	7th
	. Vogel		
1958	. Vogel	. 9-19-2	10th
1959	. Vogel	. 10-18-1	9th
	. Vogel		
	. Vogel		
	. Vogel		
	.Schultz		T-8th
	.Schultz		
	. Banks		
	. Banks		
	.Banks		
1973	.Banks	. 16-14-1	T-7th
1974	Banks	. 27-13-0	T-1st

	. COACH		
1975	. Banks	29-14-0	2nd
1976	. Banks	23-16-0	T-5th
1977	. Banks	40-14-0	T-4th
1978	. Banks	28-17-0	4th
	. Banks		
1980	. Banks	31-14-0	3rd
1981	. Banks	44-21-0	3rd*
1982	. Banks	31-23-0	5th*
	. Banks		
	. Broghamer		
2004	. Dahm	20-35	8th
	. Dahm		
	. Heller		
	. Heller		
	. Heller		
	. Treffer		
	k in western division		(155.)

				1	
COACH	VEADO	Way	LOCT	TIED	DCT
	YEARS				
	1925-42, 46-62				
	2004-13				
	1998-03				
	2014-present				
	1914-18				
the state of the s	1900-01				
, , , , , , , , , , , , , , , , , , ,	1904-05				
	1920-22				
, , , , , , , , , , , , , , , , , , , ,	1923-24				
	1902-03				
	1911-12				
	1943-45				
	1919				
	1906				
	1909				
	1910				
	1913				
L.J. Storey	1907	8	4	0	

*indicates rank in western division

NCAA TOURNAMENT

1972 **DISTRICT 4 PLAYOFFS**

Central Michigan 7, Iowa 2 Iowa 8, Northern Illinois 1 Iowa 4, Central Michigan 3 Iowa 4, Bowling Green 2 Iowa 7, Bowling Green 5

COLLEGE WORLD SERIES

Arizona State 2, Iowa 1 Temple 13, Iowa 9

1975

MIDWEST REGIONAL

Tulsa 3, Iowa 2 (14 innings) Texas A&M 9, Iowa 6

1990

NORTHEAST REGIONAL

Maine 4, Iowa 3 North Carolina 5, Iowa 3

2015 **SPRINGFIELD REGIONAL**

Iowa 3, Oregon 1 Missouri State 5, Iowa 3 Iowa 2, Oregon 1 (11 innings) Missouri State 3, Iowa 2

EFRICANT OF HISTS WORLD STRUKTON HISTORY

BIG TEN TOURNAMENT

1983 (Ann Arbor, Mich.)

Michigan 1, Iowa 0 Iowa 6, Michigan State 2 Iowa 2, Minnesota 0 Michigan 12, Iowa 3

1987 (Ann Arbor, Mich.)

Iowa 9, Michigan 4 Purdue 4, Iowa 0 Michigan 7, Iowa 1

1989 (Ann Arbor, Mich.)

#3 Illinois 8, #2 Iowa 7 #4 Ohio State 4, #2 Iowa 2

1990 (lowa City, lowa)

#1 Iowa 6, #4 Ohio State 4 #2 Illinois 11, #1 Iowa 7 #4 Ohio State 8, #1 Iowa 5 2002 (at Minnesota) #4 Indiana 7, #5 Iowa 4 #3 Michigan State 13, #5 Iowa 9

2005 (Champaign, III.)

#6 Minnesota 14, #3 Iowa 7 #4 Michigan 8, #3 Iowa 6

2007 (Ann Arbor, Mich.)

#5 Illinois 12, #4 Iowa 3 #6 Penn State 5, #4 Iowa 3

2010 (Columbus, Ohio)

#4 Iowa 7, #5 Purdue 4 #2 Michigan 18, #4 Iowa 4 #4 Iowa 8, #5 Purdue 3 #4 Iowa 11, #2 Michigan 8 #1 Minnesota 15, #4 Iowa 5

2014 (Omaha, Neb.)

#1 Indiana 5, #8 Iowa 2 #8 Iowa 2, #4 Minnesota 1 #5 Michigan 7, #8 Iowa 1

2015 (Minneapolis)

#2 Iowa 3, #7 Ohio State 2 #3 Michigan 8, #2 Iowa 5 #6 Indiana 10, #2 Iowa 2

2016 (Omaha, Neb.)

#8 Iowa 8, #1 Minnesota 2 #8 lowa 5, #4 Ohio State 4 (10 inn.) #8 Iowa 11, #6 Maryland 0 #4 Ohio State 8, #8 Iowa 7

IOWA'S BIG TEN CHAMPIONSHIP TEAMS

The University of Iowa baseball team has won eight Big Ten regular season championships in program history.

<u>Year</u>	B1G Record	<u>Year</u>	B1G Record
1927	7-3	1949	8-4
1938	7-3	1972	13-3
1939	8-3	1974	11-4
1942	10-2	1990	22-6



to advance to the championship game of the 2010 Big Ten Tourbament.

TEAM OFFENSE

GAMES

Season 65 in 1981

AT BATS

Game 64 vs. Sacramento State, 2015 Season 2.009 in 2015

HITS

Game 27 vs. Murray St. 1986 Season 623 in 1986

RUNS

Inning 15 vs. UNI (4th), 1985 Game 32 vs. Quincy, 1989 Season 548 in 1986

RBI

Game 32 vs. Quincy, 1989 Season 505 in 1986

TOTAL BASES

Game 47, vs. Tenn-Martin, 2009 Season 1,118 in 1986

BATTING AVERAGE

Season .351 in 1986

SLUGGING PERCENTAGE

Season .629 in 1986

SINGLES

Game 19 vs. Quincy, 1989 Season 436 in 2008

DOUBLES

Game 10 vs. Long Island, 2003 Season 141 in 1986

TRIPLES

Game 5 vs. Upper lowa, 1979 Season 31 in 1985

Season 31 in **HOME RUNS**

Game 8 vs. Murray State, 1986 Season 100 in 1986

STOLEN BASES

Game 10, on two occasions (last vs. Loras, 1980)

138 in 2008

STOLEN BASE ATTEMPTS

Game 10, on two occasions (last vs. Loras, 1980)

Season 176 in 2008

WALKS

Season

Game 16, 2X, last vs. Western Illinois, 5/5/15 Season 312 in 1981

HIT-BY-PITCHES

Game 7 at Arkansas Little Rock, 2013

Season 91 in 2013

SACRIFICE HITS

Game 5, 3X, last vs. West Virginia, 2013

Season 62 in 2012

SACRIFICE FLIES

Game 4, vs. Western Illinois, 2011

Season 33 in 2007

TEAM DEFENSE

PUTOUTS

Game 54 vs. Sacramento State, 4/28/15

Season 1,608 in 2015

ASSISTS

Game 21, two occasions

(last Southern Illinois, 2003)

Season 665 in 2000

DOUBLE PLAYS

Game 5, two occasions

(last vs. Ohio State, 2003)
<u>Season</u> 65 in 2000

TEAM PITCHING

WINS

Season 44 in 1981

WINNING PERCENTAGE - (min. 10 games) Season 85.4 in 1940 (20-3-1)

INNINGS

Season 537 1/3 in 2015

LONGEST GAME

17 innings vs. Sacramento State, 4/28/15 (W. 4-3)

STRIKEOUTS

Season 382 in 2016 379 in 1999

EARNED RUN AVERAGE

Season 2.95 in 2015 3.54 in 2016

COMPLETE GAMES

Season 28 in 1989

SHUTOUTS

Season 10, on two occasions (last in 1981)

SAVES

Season 19 in 2015

LOW-HIT GAMES


PERFECT GAME (9 INN.)

Bob Schauenberg

vs. Central (4-0), April 20,1965

PERFECT GAME (7 INN.)

Chad Blackwell vs. Northwestern (4-0), April 29, 2000



NO-HITTER (9 INN.)

Bill Ricke vs. Iowa State, 1933 Eugene Hinrichs vs. W. Illinois, 1936

NO-HITTER (7 INN.)

Lee Paterson vs. Luther, 1963 Tom Staack vs. Coe, 1967 Allan Schuette vs. Western III., 1970 Bill Drambel vs. Kansas State, 1979

ONE-HITTER (9 INN.)

Harold Manders vs. Notre Dame, 1937 Bob Faber vs. Chicago, 1942 Bill Schoof vs. Northwestern, 1954 Ron Reifert vs. Wisconsin, 1960 Ron Reifert vs. Luther, 1962 Tom Staack vs. Michigan State, 1966 Troy Wulf vs. SW Missouri State, 1998 Jared Hippen vs. Minnesota, 2011

IOWA AT DUANE BANKS FIELD 10-4 .714 1997 9-10 .474 17-3 .850 12-9 .571 1998 11-5 .688 9-15 .375 1999 22-5 .814 2000 9-11 .450 16-3 .842 5-11 2001 .313 18-4 .818 12-10-1 .543 2002 13-3 .813 6-11 .353 2003 15-7 .682 8-11 .421 2004 15-8 .652 2005 16-6 .727 17-8 .680 8-15 .348 2006 11-6 .647 16-6 .727 2007 15-5 .750 9-13 .409 2008 11-9 7-14 .550 2009 .333 12-8 1987 .600 2010 15-6 .714 1988 10-11 .476 7-13 .350 2011 1989 19-2 11-8 .579 .905 2012 15-7 .681 7-13 1990 2013 .350 14-8-1 10-10 .630 2014 .500 1992 21-20 .512 2015 17-3 .850 1993 14-9 .609 16-7 2016 10-10 1994 .500 **Totals** 557-373-2 .599 1995 17-4 .809 25-22 .532



10WABASEBALL



PPONENT W-L-T	(
IB1-0	(
kron 1-0	(
ir Force3-1	(
labama State0-0	(
Ibany1-0	(
mherst 1-0	ı
rizona19-89-2	ı
rizona State0-1	ı
rkansas Tech2-0	ı
rkansas 0-2	
rkansas-Little Rock2-3	Ī
rkansas State1-0	ľ
rk. Teachers4-2	ľ
rmour Tech1-0	Ì
rmy 0-2	i
ugustana (III.)11-0	ľ
ugustana (S.D)1-0	ľ
ugustana (3.0) 1-0 ustin Peay6-7	
aker1-0	
all State1-0	
aylor0-1	
elmont2-5	
eloit1-0	
ethune Cookman4-2	ŀ
oston College0-1	(
owling Green2-1	(
radley 42-40-2	(
riar Cliff0-0	(
rown0-2	(
ucknell3-0	
uffalo2-2	(
utler4-1	
al-Poly 2-0	ŀ
al-San Diego1-0	ŀ
anisius1-0	ŀ
arleton 10-3	ŀ
entenary1-2	ŀ
entral13-0	
entral Connecticut State2-1	
entral Michigan1-2	
hicago35-19-1	
hicago State1-0	
incinnati3-1	
linton1-0	
oastal Carolina0-1	
ochise3-0	
oe60-7-1	

College of Ozarks	2.0
Colorado State	
olumbia	
Concordia (III.)	2-1
Cornell College (lowa)	
reighton	
Dallas Baptist	
Partmouth	
Dayton	
DePaul	1-0
Orake	
Orexel	
Oubuque	
astern Illinois	
astern Kentucky	1-0
astern Michigan	
astern Washington	
mporia	1-0
vangel	
vansville	
lorida State	
Torida Southern	
ordham	
resno State	1-3
urman	
George Mason	
Georgetown	
Georgia State	
onzaga	0-2
Frand Canyon	
irand View	
Frinnell	
ławaii	
ławaii-Pacific	
Highland Park	
Hillsdale	
łoly Cross	0-1
louston Baptist	2-2
llinois	84-126-2
llinois Central	1-1
llinois-Chicago	
llinois College	0-1
llinois State	8-11
ndiana	
ndiana State	
PFW	2-1
owa Pre-Flight	2-0

lowa Wesleyan	0-0
Jacksonville (Fla.)	
Jacksonville State	
Kansas	
Kansas State	
Kean	
Kentucky	
Knox	
Lake Forest	
Leander-Clarke	1-0
Lehigh	2-0
Leplante-Chocate	1-0
Lewis	4-1
Lewis & Clark State	
Liberty	
Lipscomb	
Lombard	0-2
Long Island	
Loras	13-1
Louisiana-Lafayette	0-2
Louisiana State	
Louisiana Tech	
Louisville	
Luther	
Maine	
Mankato State	
Maryland	
Massachusetts	
Meiji	
Memphis	
Mercer	0-3
Mesa	
Miami (Fla.)	
Miami (Ohio)	
Michigan	
Michigan-Normal	3-1-1
Michigan State	
Middle Tennessee State	
Millsaps	
Milton	
Minnesota	
Minot State	
Mississippi	
Missississippi College	
Mississippi State	
Mississippi Valley State	1-0

-0	Missouri Baptist	1-0
-0	Missouri-St. Louis	1-0
-0	Missouri Western	
18	Morehead State	0-0
5	Monmouth	
-0	Morningside	3-1
-1	Mount St. Claire	
-4	Murray State	9-8
-1	Najoya	
-0	Nebraska	
-0	Nebraska Omaha	
-0	New Hampshire	
-1	New Mexico	
-2	New Mexico Highlands	
-1	New Mexico State	
-1	New Orleans	
-2	North Carolina	
-1	North Carolina State	
-1	North Dakota State	
-2	Northeastern Illinois	
-1	Northeastern Louisana	
-1	Northern Arizona	7_1
-3	Northern Colorado	
-5 15	Northern Florida	
-7	Northern Illinois	71-9
, -1	Northern Iowa	
-1 -2	Northwestern	
-2 -2	Northwestern (Iowa) College	
-z -1	Northwestern State	
- 1 - 3	Northwest Missouri State	6-7
-3 -3	Notre Dame	70 /11 1
-o -0	Oak Park	
-0 -0	Ohio State	
-u -1	Oklahoma	
- 1 13	Oral Roberts	
13 -1	Oregon	
- I - 1	Otterbein College	
- 1 - 2	Ottumwa	
-2 -2	Pennsylvania	
-2 -1	,	
	Penn State	
80	Pittsburgh	
-1 -4	Plymouth State	
	Point University	T-0
-2	Pt. Loma	
-4	Providence	
-0	Purdue	
7	Ouincy	5-2

... 15-39 Rice

Richmond	.0-0
Rider	
Rockford	1-0
Rockhurst	
Rush Medical	. 0-1
Rutgers	
Sacramento State	
Saint Louis	11-3
St. Ambrose	
St. Bonaventure	
St. Francis (III.)	
St. Francis (N.Y.)	1-0
St. John's	
Saint Joseph's	
St. Leo	. 0-1
St. Mary's (Kan.)	
St. Olaf (Minn.)	
St. Thomas (Minn.)	
St. Xavier (III.)	2-1
San Diego	
San Diego State	
Savannah State	
Seton Hall	
Shippensburg	
Simpson	
South Alabama	
South Dakota	
South Dakota State	
South Florida	.0-2
Southern Utah	
Southern Illinois	. 6-6
Southern Illinois-Edwardsville	
Southeast Missouri State	. 5-5
Southern Pacific RR	
Stetson	. 3-6
Southwestern Louisiana9	
Temple	
Tennessee-Martin	
Tennessee Tech	
Texas	
Texas A&M	0-4
Texas A&M-Corpus Christi	
Texas-Arlington	
Texas-Pan American	. 1-2
Texas-San Antonio	
Texas Tech	. 0-2
T.I. I.	2 1

Truman State	.7-0-
Tulane	4-
Tulsa	1-
UNLV	
Upper lowa	24-
U.S. International	1-
U.S. Sub Base	1-
U.S. Naval TD	1-
Utah	1-
Valparaiso	1-
Vanderbilt	2-
Vermont	4-
Villanova	1-
Vinton	1-
Virginia Tech	2-
Wabash	2-
Wartburg	22-
Waseda	2-
Washington (Mo.)	6-
Washington State	0-
Wayne State	5-
West Virginia	0-
Western Colorado	
Western Illinois 73	-27-
Western Kentucky	
Western Michigan10)-19-
Western State	4-
Wheaton	0-
Wichita State	0-1
	1-
Wilamette	
William Penn	
William Penn	19-
	19-1 1-1
William Penn	19- 1- 1-
William Penn William Patterson	19-1 1-1 1-1 69-7
William Penn William Patterson Winona State Wisconsin Wisconsin-LaCrosse	19- 1- 1- 69-7 4-
William Penn William Patterson Winona State Wisconsin Wisconsin-LaCrosse Wisconsin-Milwaukee Wisconsin-Platteville	19-1 1-1 69-7 4-1 . 8-10
William Penn William Patterson Winona State Wisconsin Wisconsin-LaCrosse Wisconsin-Milwaukee	19-1 1-1 69-7 4-1 . 8-10
William Penn William Patterson Winona State Wisconsin Wisconsin-LaCrosse Wisconsin-Milwaukee Wisconsin-Platteville West Virginia	19-1 1-1 69-7 4-1 . 8-10 1-1
William Penn William Patterson Winona State Wisconsin Wisconsin-LaCrosse Wisconsin-Milwaukee Wisconsin-Platteville	19-1 1-1 69-7 4-1 7-1 1-
William Penn William Patterson Winona State Wisconsin Wisconsin-LaCrosse Wisconsin-Milwaukee Wisconsin-Platteville West Virginia Wisconsin State	19-1 1-1 69-7 4-1 7-1 1-
William Penn William Patterson Winona State Wisconsin Wisconsin-LaCrosse Wisconsin-Milwaukee Wisconsin-Platteville West Virginia Wisconsin State Wright State	19-1 1-1 69-7 4-1 1- 1- 1-



1890 (2-1-0)	1896 (5-2-0)	1900 (13-2-0)	Upper Iowa L 4-7	Grinnell W 9	1908 (7-9-0	1)	1911 (9-9-0)		Ames L	4-5	Wisconsin L	8-12	Notre Dame	L 0-8	Purdue L 1-5	1925 (9-8-1)	Miss. St L 0-2)-2
Cornell W 9-6	Grinnell W 5-3	Cornell W 12-5	Knox L 5-8	Cornell W 5		L 3-6	Leander Clark	W 1-0	Grinnell W	11-3	Chicago W		Notre Dame	L 3-4	De Pauw W 7-2	St. Louis L 5-8	Mississippi L 0-3)-3
Cornell L 6-12	Toledo L 5-20	Bradley W 13-2	Lombard L 0-8	Cornell W 5	Coe	L 3-4	Chicago	L 1-8	diffileli W	11-5	Waseda W		Ames	L 1-4	Michigan L 1-7	Tulane W 5-1	C. 1	2-2
Vinton W 27-3	la. Agric. W 3-2	Knox W 14-7	Illinois L 1-16	1905 (12-2-0)	Luther	W 6-1	Illinois	L 2-10	1914 (10-6-0)		Wisconsin W			W 10-8	Chicago L 6-11	Tulane W 6-4	Mr . M 43	-2
VIII(OII W 27-3	Grinnell W 12-4	Kansas W 10-3	Purdue L 2-5	Coe W 7		L 2-3	Illinois	L 2-10	Highland Park W	6-4	Purdue L	3-0 4-6		W 5-3	Wisconsin W 8-6	La. St W 4-3	100 1 4 4	-6
1891 (3-0-0)	Cornell W 15-4	Wisconsin L 6-11	Grinnell W 15-4	Chicago W 5		L 2-3	Ames	L 0-2	Chicago L	0-8	Indiana L			W 7-3	Wisconsin L 1-10	La. St T 4-4	Northwestern W 0.0)-6
Cornell W 15-2	Monmouth W 1-0	Knox W 14-5	Upper Iowa W 7-0	Northwestern W 7		L 4-0 L 2-5	Minnesota		Cornell W	4-3	Grinnell W			W 7-3 W 9-0	Michigan L 9-10	Illinois L 1-4	Notes Dones W 0.4	3-4
Grinnell W 7-4	Grinnell L 9-10	Bradley W 10-2	Ames L 0-2	Knox L 3		L 2-3	Morningside		St. Joe's W	7-6	Ames L		Cornell	W 5-0	Purdue W 7-4	Northwestern W 9-6	Minnesote W 2.1	3-1
Grinnell W 5-4	dillileii L 9-10	Illinois L 0-17	Cornell W 12-4	Nebraska L 1		W 7-2	Ames	L 7-8	Coe W	2-0		2-3 I 2-1	1920 (8-4-1)		Minnesota W 6-1	Chicago W 5-3	100 t T 4 4	-1
diffileff W 3-4	1897 (6-6-0)	Northwestern W 10-8	Minnesota L 2-3	Cornell W 4		W 5-0		W 1-0	St. Joe's W	3-1	dillileli W	2-1		W 1-0	Minnesota W 7-1	Illinois W 9-7		3-7
1892 (2-1-0)	Knox W 9-1	lowa Normal W 5-2	Coe W 5-0	Nebraska W 1		L 2-3		W 3-2	Minnesota L	2-8	1917 (4-6-1)			W 1-0 W 8-4	Willingsorg W /-1	Notre Dame L 2-5	N . D . W . 3.0	2-0
Grinnell W 7-5	Dubuque L 1-6	Minnesota W 11-7	COE W 3-0	lowa Normal W 9		W 5-2		W 5-2	Minnesota W	5-3	Chicago W	9-7	1	W 3-4	1923 (9-7-0)	Minnesota W 1-0	111111111111111111111111111111111111111)-6
Minnesota W 5-3	Grinnell W 18-10	Ames W 7-0	1903 (11-7-0)	Coe W 9		W 6-0		W 5-2	Ames L	1-2	Coe T	3-3	Purdue	T 1-1	Coe W 7-0	Northwestern W 4-1	1.1: 1. 3.0	s-9
la. Agric. L 2-10	Cornell W 13-4	Simpson W 9-6	Luther L 3-9	Grinnell W 5		W 7-1		W 3-2	Highland Park L	2-3	Indiana L			W 4-3	Coe W 8-0	Indiana L 1-2	N 11 1 N/ 01	3-4
ia. Agric. L 2-10	Ames W 10-2	Cornell W 15-2	Drake W 5-0	lowa Normal W 11		W 7-1 W 1-0		L 0-2	Northwestern L	5-6	Chicago L			W 4-3 W 5-0	Coe W 7-2	Minnesota L 6-7	M: 1: M 4.5	-3
1893 (3-9-0)	Monmouth W 21-0	Grinnell W 16-2	lowa Normal W 21-13	Luther W 4		W 1-0 L 1-3		W 2-0	Coe W	17-6	Illinois L			W 8-2	Illinois L 0-7	Michigan L 2-4	14: 1 14 14 -	-7
Luther L 0-12	Nebraska L 7-14	dillileli W 10-2	Upper lowa L 0-3	Grinnell W 2		L 1-3 L 0-2		L 3-5	Minnesota W	3-0	Cornell L			W 8-2 L 1-2	Carleton W 3-2	Ohio St L 0-3		
Luther L 3-8	Cornell L 5-6	1901 (12-6-0)	Drake W 5-2	Cornell W 4		L 0-2		W 4-0	Ames W	7-2	Northwestern W			W 12-3	Chicago W 13-2	Michigan W 8-4	4020 (42.7.0)	
Grinnell L 2-9	Oak Park L 3-8	Knox W 9-5	Nebraska W 7-3	Cornell W 4	1909 (9-3-0	1)	dillileli	W T-0	Grinnell W	6-1	Illinois L	7-8		L 8-9	Kansas L 5-7	Notre Dame L 1-4	C. I	j-0
Chicago L 2-6	Chicago L 6-10	Grinnell W 10-1	Coe W 6-3	1906 (9-5-0)	Morningsid		1912 (7-3-1)		Grinnell L	1-2	Illinois L	7-3 4-7		L 3-12	Kansas W 4-1	Notic Daille L 1-4	La. St W 13-1	3-1
Northwestern L 3-7	Grinnell L 3-9	Augustana S.D. W 8-1	Knox L 5-10	Luther W 10	, ,			L 3-5	dillileii L	1-2	Northwestern W		,	W 2-0	Illinois W 7-2	1926 (11-10-0)	La. St W 3-0	3-0
Wisconsin L 5-7	Grinnell W 5-3	Nebraska L 2-5	Cornell W 7-5	Minnesota L 2			Chicago		1915 (12-3-2)			11-7		L 2-3	Minnesota L 3-4	Coe W 6-4	Tulane L 1-2	-2
Coe W 14-7	Gillineii II 33	Ames W 21-3	Coe W 5-2	Minnesota L 1		W 3-1	3	W 5-4	Chicago T	5-5	7.IIIC3	,	Hotic Buile	2 2 3	Michigan L 6-7	Coe W 10-2	Tulana M C 1	j-1
Drake W 10-9	1888 (5-2-1)	Coe W 10-1	Luther W 5-0	Coe W 3		W 6-1	3	W 3-2	Penn W	9-1	1918 (7-5-0)		1921 (5-9-0)		Notre Dame L 0-1	Miss. St W 4-2	Att Co. 1 F. C.	6-8
la. Agric. W 5-4	Cornell W 7-4	lowa Normal W 7-6	Ames L 0-5	Nebraska W 3		L 5-6		W 5-3	Minnesota L	2-7	, ,	8-3		W 7-1	Michigan L 4-7	Mississippi W 6-5	Washington W 2.7	5-2
Wisconsin L 6-15	Missouri L 6-8	Minnesota L 2-8	Simpson W 10-1	Cornell W 3		W 9-4	Ames	L 1-6	Cornell W		Cornell W		Northwestern		Notre Dame L 2-3	Miss. St L 4-12	10:10	- 7
la. Agric. L 2-10	Missouri W 13-5	Simpson W 8-4	Drake W 15-0	Coe W 10		W 1-0		W 7-2	Northwestern W	14-4	Cornell W		1	L 3-5	Chicago W 2-1	Mississippi W 2-0	110 . 111 .	5-4
Drake L 2-4	Cornell L 3-4	Grinnell W 17-12	Ames L 3-7	Grinnell W 1		L 0-1		W 5-4	Chicago W	7-4	Indiana W			L 2-12	Minnesota W 3-1	Illinois L 3-8	N d d M dd c	-8
	Upper Iowa W 7-2	Knox W 6-2	Upper Iowa W 4-0	Cornell L 3		L 5-6		W 1-0	Cornell W	7-0	Chicago W			W 7-3		Northwestern L 7-11	Indiana W C 1	-1
1894	Luther W 5-3	Bradley W 11-5	Grinnell L 1-2	Iowa Normal W 14	Drake	W 8-7	Grinnell	W 4-2	Dubuque W	5-1	Illinois L			L 2-4	1924 (10-8-0)	Carleton L 8-2	14: . 14 3.4	<i>-</i> 1
No scores of record	Highland W 3-2	Chicago L 3-9	Grinnell L 4-7	Ames L 2-	Cornell	W 5-2	Illinois	T 1-1	Minnesota W	9-7	Ames L			W 5-3	Purdue W 8-4	Notre Dame L 1-5	Michigan L 1-6	-6
	Grinnell T 7-7	Minnesota L 0-5		Simpson W 7					Minnesota L	0-3	Ames W		Michigan	L 4-9	Northwestern W 8-1	Northwestern L 2-5	Notre Dame W 6-5	j - 5
1895 (6-7-0)		lowa Normal W 9-1	1904 (12-4-0)	Ames W 3	1910 (8-6-0	0)	1913 (8-8-0)		Ames T	2-2	Notre Dame W	2-1	Illinois	L 2-5	Minnesota L 1-6	Notre Dame W 3-2	Illinois L 0-4) - 4
Grinnell L 7-13	1899 (5-6-1)	Coe W 14-4	Missouri W 2-1	Grinnell L 2	Coe	W 3-0	Chicago	L 7-12	Purdue W	9-0	Michigan L	0-2	Indiana	L 4-5	Illinois L 4-5	Chicago W 18-0	Illinois W 4-2	-2
Grinnell W 15-5	Knox W 2-0	Coe L 1-3	Kansas L 5-9		Morningsid	e W 6-0	Wabash	W 3-2	Upper Iowa W	4-0	Notre Dame L	3-4	Indiana	L 1-3	Illinois L 4-6	St. Louis W 3-2	Wisconsin L 6-9	-9
la. Agric. W 14-4	Upper Iowa W 7-4	Illinois L 3-4	Kansas L 6-10	1907 (8-4-0)	Beloit	W 5-2	Indiana	L 2-4	Northwestern L	0-4	Michigan L	2-7	Michigan	L 2-10	Minnesota L 4-9	Illinois L 4-11	Northwestern W 4-3	-3
Illinois L 8-10	Highland Park W 8-4		Iowa Normal W 12-0	Missouri L 3	Wisconsin	L 1-6	Illinois	L 1-6	Coe W	5-1			Northwestern	W 4-2	Michigan L 2-3	Minnesota L 1-5	Minnesota L 0-2	-2
Wabash W 11-0	Upper Iowa L 5-6	1902 (7-13-0)	Simpson W 11-10	St. Thomas (MN) L 5	3 Illinois	L 0-5	Coe	W 8-2	Grinnell W	5-1	1919 (10-6-0)		Chicago	L 4-7	Michigan L 1-5	Michigan L 5-6		
Lake Forest L 3-6	Luther W 11-1	Grinnell W 8-4	Ames L 6-7	Minnesota L 0	St. Joe's (Dub	.) L 1-2	Minnesota	L 3-4	Grinnell W	5-2	Coe W	5-4			Notre Dame W 3-2	Carleton W 5-4	1929 (21-11-0)	
Rush. Med. Ctr. L 17-19	Cornell L 1-2	Iowa Normal W 11-4	Missouri W 4-0	Iowa State W 11	Minnesota	W 4-3	Illinois	L 3-4			Coe W	4-2	1922 (10-7-0)		Notre Dame L 6-9	Michigan L 3-5	St. Mary's (KS) L 3-4	-4
Northwestern W 8-7	Nebraska L 1-5	Knox L 2-8	Iowa Normal W 10-4	Iowa Normal W 4	. Minnesota	L 1-2	Cornell	W 4-1	1916 (9-6-0)		Chicago W	6-5	Iowa Teachers	W 7-0	Chicago W 3-1	Minnesota L 0-11		
Chicago L 6-38	Highland Park L 2-3	Cornell L 8-9	Cornell W 7-0	Nebraska W 5	. Ames	W 1-0	Ames	W 3-2	Emporia W	2-1	Purdue W	7-6	Cornell	W 12-1	Coe W 5-2	Indiana W 12-7		
Cornell W 8-6	Grinnell T 3-3	Nebraska L 2-7	Minnesota W 4-0	Grinnell W 4	. Ames	L 3-4	St. Joe's	W 9-4	Chicago L	1-3	Illinois W	4-3	Coe	W 12-8	Coe W 13-3		Miss. Coll. W 8-2	
Michigan L 4-16	Grinnell L 10-11	Coe L 5-8	Grinnell W 6-3	Cornell W 2	Wisconsin	L 0-1	Minnesota	W 9-6	Iowa Normal W	8-0	Cornell W	5-4	Upper Iowa	W 8-3	Coe W 10-6	1927 (10-7-1)	Miss. Coll. W 12-3	
Nebraska W 5-4	Cornell L 1-6	Iowa Normal W 12-3	Simpson W 6-1	Cornell W 6	Minnesota 2	W 5-2	Nebraska	W 7-4	Cornell W	3-0	Illinois L	3-4	Upper Iowa	L 0-5	Cornell W 4-1	Miss. Coll. L 3-8		
Illinois L 3-4	Iowa Normal W 8-5	Minnesota L 1-6	Coe W 10-5	Grinnell W 2	Cornell	W 4-3	Cornell	L 2-6	Cornell L	1-3	Michigan L	1-8	Coe	W 10-1	Meiji (Japan) W 8-2	Miss. Coll. L 5-6		
		Luther L 5-15	Ames L 0-1	lowa State W 9	Cornell	W 3-0	Grinnell	L 1-3	Ames W	5-4	Michigan L	1-11	Illinois	L 5-6	Chicago W 9-7		Washington W 8-3	
				Minnesota L 1											Northwestern L 0-1		Monmouth W 11-0	-0



Illinois L 1-3	1931 (7-10-0)	Notre Dame L 0-2	W. Michigan L 3-10	1937 (13-15-0)	Minnesota	L 2-3	Illinois	L 3-4	Minnesota W	19-2	Ottumwa NAS L	12-15	Luther	W 8-0	LaPlant-Choate W	9-3	Luther	W 9-0	1953 (15-10-1)	
Notre Dame W 13-7	Luther W 3-2	Northwestern W 9-4	Carleton W 3-2	La. St L 4-5	Wisconsin	L 3-4	Wisconsin	W 5-0	Minnesota W		Illinois L	2-4	Minnesota	W 8-7	Purdue W	6-1	Luther	L 6-5	Arizona	L 9-10
Northwestern W 7-3	Luther W 8-3	Northwestern L 1-5	W. Illinois W 12-5	La. St L 4-6		W 5-2	Wisconsin	W 4-3	Notre Dame W		Illinois L	0-4	Minnesota	L 0-2	Purdue L	3-6	Notre Dame	L 0-3	Arizona	L 4-5
Illinois L 0-5	Luther L 4-5	Carleton W 3-0	Bradley W 4-1	La. Tech W 10-1	Chicago	W 14-6	Chicago	W 14-3	Notre Dame W	4-1	Northwestern W		Bradley	L 7-11	Rockford W	14-7	Notre Dame	L 10-11	Arizona	L 7-10
Notre Dame L 2-7	Luther W 11-10	Wisconsin W 8-1	Bradley W 5-4	La. Tech W 6-3	Chicago	W 6-0	Chicago	W 12-2	Indiana L	0-7	Northwestern W		Northwestern	W 4-3	Indiana W	7-2	Northwestern	L 3-9	Arizona	W 15-12
Northwestern W 9-5	lowa Teachers W 3-2	Wisconsin W 4-3	Notre Dame W 11-1	St. Louis W 16-1	Ohio St	W 3-2	Northwestern	L 5-13	Indiana W	15-10	Minnesota L	1-4	Northwestern	L 1-2	Indiana L	4-5	Northwestern	L 4-8	Arizona	L 6-7
Minnesota W 5-3	lowa Teachers W 4-2	Upper Iowa L 3-8	Notre Dame L 3-5	Bradley W 5-3	Minnesota	W 10-6	Northwestern	L 3-4	Northwestern W	5-1	Minnesota W	6-4			Wisconsin W	3-2	Michigan	W 4-3	Arizona	W 7-3
Meiji (Japan) L 4-5	Northwestern L 6-10	lowa St W 4-0	Northwestern L 2-3	Bradley W 8-5	Minnesota	L 5-6	Michigan St	W 8-4	Northwestern W	12-1			1948 (15-12-0)		Wisconsin W	7-6	Michigan	W 9-8	W. Michigan	W 6-5
Meiji (Japan) W 8-3	Michigan L 5-12	lowa St W 7-1	Northwestern W 4-3	Wheaton L 3-5			Michigan St	W 4-0	W. Michigan W	5-0	1946 (11-6-0)		La. Tech	W 2-0	Minnesota W	2-0	Mankato St	W 7-1	W. Michigan	L 0-2
Chicago W 8-1	Notre Dame L 4-10	Iowa St W 5-1	Wisconsin L 1-3	Chicago W 8-1	1939 (19-5-0)		Western St	W 4-3	Chicago W	1-0	Iowa Preflight W	4-1	La. Tech	L 1-2	Minnesota W	9-4	Michigan St	W 5-8	Notre Dame	T 4-4
Iowa Teachers W 12-5	Chicago L 7-10	Iowa St W 3-0	Wisconsin W 3-1	Chicago L 6-7	Millsaps	W 14-3	Western St	W 6-4	Chicago W	8-0	Luther W	7-0	Ark. Teach	W 14-4	Northwestern L	8-10	Michigan St	L 9-12	Notre Dame	L 2-8
Michigan L 1-2	Northwestern L 0-7		Chicago L 4-5	Michigan W 3-2	Millsaps	W 1-0	Minnesota	W 7-2	Michigan St W	9-2	Luther W	7-1	Ark. Teach	L 7-11	Northwestern W	20-3	Minnesota	L 1-6	Diddicy	W 5-4
Chicago W 5-3	Wisconsin L 1-2	1934 (18-12-1)	Chicago L 6-7	Michigan L 3-5	Millsaps	W 4-0	Minnesota	W 8-3	Wisconsin L	4-7	Bradley L	2-4	Ark. St	W 15-2			Minnesota	L 2-3		W 6-1
Minnesota W 8-3	Chicago L 8-9	Western III. W 7-0	Luther W 12-5	Luther L 1-4	La. Tech	L 8-12			Wisconsin W	4-3	Bradley W	5-0	Washington	W 6-1	1950 (19-6-0)		Illinois	W 4-3	Edition .	W 6-1
Indiana W 5-0	Michigan L 0-2	Bradley W 9-3	Carleton W 3-1	Minnesota L 2-4	La. Tech	W 8-5	1941 (22-6-0)		Ohio St W	10-1	Iowa Preflight W	6-0	Luther	W 17-0	Washington W	6-5	Illinois	L 2-5		W 10-7
Butler W 3-2	Minnesota L 2-4	Bradley W 10-8	Minnesota W 6-5	Minnesota L 3-5	La. Tech	W 9-3	La. Tech	W 8-2	Ohio St W	7-5	Purdue W	6-3	Luther	W 7-0	Ark. Teach W	13-3	Wisconsin	L 1-9		L 2-3
Cincinnati L 6-7	Notre Dame W 8-1	lowa State W 6-2	Minnesota L 5-6	Wisconsin W 5-1	St. Louis	W 10-1	La. Tech	W 8-5			Purdue W	5-1	Bradley	L 3-6	Ark.Teach L	0-1	Wisconsin	W 5-0	gu	W 4-2
Boston L 1-11	Minnesota W 8-4	Iowa State W 15-1	Minnesota L 3-5	Wisconsin L 4-6	Purdue	L 1-4	SW La.	W 11-8	1943 (8-4-0)		Minnesota L	4-7	Bradley	W 5-3	Ark.Poly W	6-4	W. Michigan	L 3-4		W 5-3
Holy Cross L 3-8		Iowa State W 5-1	Minnesota L 6-7	Western St L 1-6	Illinois	W 12-2	SW La.	W 2-1	Upper Iowa W	8-1	Minnesota L	7-10	Michigan	L 2-5	Ark. Poly W	7-1				W 11-3
U.S. Sub Base W 11-3	1932 (5-9-0)	Iowa State W 5-2	Mich. Normal W 4-2	Northwestern W 4-3	Illinois	L 0-8	La. St	L 3-4	W. Illinois W	7-1	Wisconsin L	1-6	Michigan	L 7-9	Coll. of Ozarks W	18-3	1952 (12-14-0)			W 8-3
U.S. Naval T.S. W 9-3	Luther L 6-7	Iowa Teachers W 20-3	Mich. Normal W 4-0	Northwestern W 7-3	Luther	W 11-4	La. St	W 3-2	Michigan W		Notre Dame L	0-3	Notre Dame	L 7-8	Coll. of Ozarks W	16-1	Arizona	L 0-3	indiana .	W 1-0
Providence W 2-1	Luther L 5-6	Chicago W 4-1	W. Michigan L 0-3	Minnesota L 0-8	Carleton	W 18-5	Notre Dame	W 3-0	Michigan L	3-7	Notre Dame L	4-9	Notre Dame	W 4-3	St. Louis W	11-8	Arizona	L 4-11	Wisconsin	L 2-5 W 7-3
Amherst W 7-3	Northwestern W 13-10	Chicago L 3-5	Michigan St W 5-2	Minnesota L 0-6		W 11-2	Notre Dame	L 2-4	Northwestern W		Chicago W			W 7-1	Illinois W	6-3	Arizona	W 8-6	Northwestern	" / 3
	Iowa Teachers W 5-0	Luther W 6-2	Michigan St L 4-5	Notre Dame W 4-1	Minnesota	W 5-0	Upper Iowa	W 4-3	Northwestern W		Chicago W		Northwestern	W 3-1	Illinois L	0-11	Arizona	L 3-4	Northwestern Object	W 6-0
1930 (12-9-0)	Carleton L 10-11	Carleton L 4-8		Notre Dame L 2-3	Chicago	W 8-6	Indiana	W 9-3	Wisconsin W		Northwestern W		Minnesota	W 5-4	Bradley W	1-0	Arizona	L 2-7	Ohio St Ohio St	W 10-2 L 1-2
Missouri W 14-0	Mich. Normal L 11-15	Minnesota W 10-3	1936 (16-6-0)	Michigan St L 1-3	Chicago	W 9-6	Indiana	W 6-5	Wisconsin L	1-4	Northwestern W	5-1	Minnesota	W 4-3	Bradley L	2-6	Arizona	L 3-8	100	L 1-2 L 3-7
Texas A&M L 6-9	Michigan St L 4-12	Minnesota L 4-8	Illinois Coll. L 11-12	Michigan St W 7-5	Luther	W 14-6	Luther	W 5-3	Minnesota L	3-7			Wisconsin	L 3-4	Indiana L	4-5		W 7-2		L 3-/
Texas L 0-9	Michigan St L 3-4	Monmouth W 9-2	W. Illinois W 5-0	Western St L 0-8	Luther	W 11-3	Minnesota	L 3-4	Minnesota L	2-5	1947 (13-11-1)		W. Michigan	L 5-8	Indiana W	6-1		W 3-2	4054 (40 45 4)	
Texas L 9-14	Wisconsin W 2-1	Northwestern L 8-10	Bradley W 18-8	Western St W 3-2		W 1-0	Minnesota	L 2-3	Chicago W		SW La. W		W. Michigan	L 4-6	Purdue W	6-5	Bradley	W 5-2		W 7-6
S. Pacific RR W 6-2	Wisconsin L 1-2	Northwestern W 5-0	Bradley W 11-3			W 7-3	Chicago	W 12-1	Chicago W	18-2	SW La. T		Ohio St	W 10-5	Michigan St W	5-3	Bradley	L 2-10	W. Michigan	T 6-6
M.K. & T. RR W 3-2	Notre Dame L 5-7	Notre Dame W 7-6	Northwestern W 7-4	1938 (12-12-0)		W 8-4	Chicago	W 12-1	4044 (2.5.0)		La. St W		Ohio St	L 1-4	Michigan St L	6-7	Luther	W 11-7	Arizona	L 3-4
Concordia Sem. L 1–6	Notre Dame W 5-4	Notre Dame L 2-17	Northwestern W 8-1	Bradley W 14-6	Notre Dame	L 0-1	Northwestern	L 2-3	1944 (3-5-0)	44.4	La. Tech L	1-4	La. Tech	W 11-3	Wisconsin L	5-6	Minnesota	L 0-6		W 3-2
lowa Teachers W 4-1	Minnesota L 8-9	Carleton W 8-2	Chicago W 3-2	Bradley W 10-9		W 8-0	Northwestern	W 8-7	Chicago W		La. Tech L	8-9	La. Tech	W 7-3	Wisconsin W	9-3	Minnesota	W 6-1	Asiana	L 5-6
Bradley W 3-2	Minnesota W 8-7	Wisconsin L 2-9	Chicago W 9-1 Luther W 7-1	Concordia W 17-3 Millsaps L 4-7	Wisconsin	L 1-8	Luther	W 9-0 W 4-3	Chicago W	11-3 1-7	Concordia W W. Michigan W		Purdue Purdue	L 3-9 L 3-7	Minnesota W Minnesota W	3-0 7-1	Minnesota W. Illinois	L 0-4 W 7-0		L 9-17
Nebraska L 0-2	1033 (13 10 0)	Wisconsin L 5-8			1940 (20-3-1)		Luther Wisconsin		Wisconsin L	1-7 0-7			Purdue	L 3-/	Minnesota W Northwestern W	7-1 6-0		W /-0 L 3-10	Arizona	L 5-6
Nebraska W 3-2	1933 (12-10-0)	Minnesota W 3-1	Carleton W 9-3 Minnesota W 5-2	Millsaps L 2-4 La. Tech L 0-2	1940 (20-3-1) SW La.	W 6-4	Wisconsin	W 6-0 W 4-1	Michigan L Michigan L	2-20	Purdue W Purdue W		1949 (14-8-0)			6-0 15-2	Michigan Michigan St	W 4-1		W 13-1
Drake W 6-3	W. Michigan L 3-5	Minnesota W 4-3	Wisconsin W 8-6	La. Tech L 1-3	SW La.	W 3-0	Michigan St	W 4-1 W 3-2	W. Michigan L	2-20 3-4	Luther W		1949 (14-8-0) Bradley	W 5-4	W. Michigan W	3-0	Michigan St	W 4-1 L 0-1	Illinois	L 5-6
Notre Dame L 4-5	W. Michigan L 3-9	Michigan L 1-2	Wisconsin L 8-10	La. Tech L 2-8	SW La.	W 18-1	Michigan St	W 5-2	Northwestern W		Wisconsin W		Bradley	W 3-4 L 5-12	W. Michigan W	6-3	Purdue	L 0-1	Purdue	W 9-5
Lake Forest W 15-2	Michigan St L 0-4	Mich. Normal W 7-5 Mich Normal T 5-5	Minnesota W 4-1	Missouri L 2-8		W 10-7	W. Michigan	W 3-2 L 1-5	Northwestern L	1-0 1-16	Wisconsin L	4-3 4-5	Notre Dame	W 8-1	vv. Michigan W	U-3	Purdue	L 2-3	Purdue	W 7-1
Luther L 2-4	Hillsdale W 5-2		Minnesota W 3-0	Northwestern W 5-2	La. Tech	W 7-4	W. Michigan	W 5-4	Northwestern L	1-10	Notre Dame L	2-3	Notre Dame	VV 8-1 L 3-4	1951 (11-13-0)		Coe	W 12-1	Minnesota	W 3-2
Carleton W 4-1 Luther W 4-3	Upper Iowa W 4-1 Monmouth L 5-6	W. Michigan L 2-8 W. Michigan L 3-5	N. Illinois W 16-2	Northwestern W 7-2	La. Tech	T 2-2	Ohio St	W 5-4 W 6-0	1945 (4-6-0)		Michigan L	1-10	W. Michigan	L 3-4 L 4-5	SW La. L	1-6	Wisconsin	L 4-7	Minnesota	L 1-6
		•	Notre Dame W 10-5	Notre Dame W 13-9	Bradley	W 15-8	Ohio St	W 5-0	Ottumwa NAS W	14-5	Michigan L	3-7	W. Michigan	L 4-3	SW La. W	12-7	Wisconsin	W 5-2	Minnesota	L 0-7
mode paine 2 10	Luther L 4-6 Carleton W 9-1	Michigan St L 0-6 Michigan St L 1-6	Michigan L 6-8	Notre Dame L 1-2	Luther	W 9-3	Offic St	VI J-1	Wisconsin L	3-4	Ohio St L	2-3	Monmouth	W 4-0	La. Tech L	3-4	Ohio St	W 5-1	W. Illinois	W 10-1
Lake Forest W 7-6 Amour Tech W 21-1	Carieton W 9-1 Minnesota L 3-20	Michigan St L 1-6	Western St W 10-2	Michigan St L 2-5	Luther	W 1-0	1942 (15-2-1)		Wisconsin L		Ohio St W		Clinton	W 7-1	Ark. Teach W		Illinois	L 1-4	Michigan St	L 3-6
Amour lech W Z1-1		1935 (13-12-0)	Western St L 1-5	Michigan St W 5-3	Purdue	W 2-0	Luther	W 14-1	Wisconsin		La. Tech L	5-6	Illinois	W 3-0	Ark. Teach W	13-0	Illinois	W 4-3	Mishinga	L 3-8
		1935 (13-12-0) W. Michigan L 3-6		Luther L 6-8	Illinois	W 7-4	Bradley	T 6-6			La. Tech W		Illinois	L 12-13	La. Tech W	12-9	IMITOIS	11 113	Michigan	L 1-2
	Notre Dame L 5-8	w. Michigan L 3-6		L 0-0	-IIIIIOS		Drauley	0			- Zar reen	10 3		12 13	- Larreen W	12 7			Ohio St	L 2-8



Indiana	W	11-3	Notre Dame	W	6-1	Luther	W	11-8	Illinois	L	4-7	Indiana	L	2-9	W. Illinois	W	10-6	Minnesota	L	2-9	Arizona L	4-6	Wayne St	W	5-1	Arizona	L	3-4	Grand Canyon	L 2-4	Arizona		. 1-5	Grand Canyon	W	11-5
Indiana	L	2-6	Bradley	L	2-6	W. Illinois	W	4-3	Illinois	W	4-3	Indiana	L	6-8	W. Illinois	W	15-0	Minnesota	L	0-4	Arizona L	4-8	Michigan	L	0-2	Arizona	L 3	3-14	Arizona	L 7-20	Arizona		1-10	Wyoming	L	4-5
Notre Dame	W	18-1	Bradley	W	7-2	W. Illinois	W	5-1	Minnesota	L	1-3	Wisconsin	W	5-4	W. Illinois	W	11-6	Minnesota	L	0-2	Arizona L	4-18	Michigan	W	6-4	Grand Canyon	L	4-6	Arizona	W 8-4	Cochise	V	N 3-2	Arizona	L	1-10
Notre Dame	L	1-4	Northwestern	L	1-2	W. Illinois	T	4-4	Minnesota	L	1-2	Northwestern	L	1-6	W. Illinois	W	6-3	Michigan St	W	5-4	Luther W	7-0	Michigan St	W	3-0	Grand Canyon	L	3-7	Arizona	L 5-11	Arizona		3-4	Arizona		9-2
Wisconsin	L	4-21	Wisconsin	L	0-2	Bradley	L	1-2	Minnesota	L	3-5	Northwestern	W	7-6	W. Illinois	W	7-5	Michigan	W	6-2	Luther L	2-4	Michigan St	W	4-3	Arizona	L	1-7	Tulsa	W 7-5	Arizona	V	N 6-1	Arizona		6-7
Northwestern	W	2-0	Purdue	W	2-1	Bradley	L	7-10	Michigan St	W	4-1	Illinois	L	0-4	Bradley	L	4-5	Michigan	L	3-5	Luther W	4-0	Drake	W	15-3	Arizona	L	0-1	Arizona	L 2-5	Arizona		4-11	Arizona		13-22
Northwestern	L	0-2	Illinois	W	9-0	Bradley	L	0-3	Michigan St	W	2-0	Purdue	L	8-19	Bradley	L	9-10	Ohio St	L	0-3	Luther W	7-0	Drake	W	4-2	Arizona	L 3	-11	Cochise	W 6-3	Grand Ca	nyon V	N 9-4	N. Arizona		10-8
			Illinois	L	7-8	W. Michigar	n T	7-7				Purdue	W	10-6	Bradley	L	7-8	Indiana	W	10-6	Coe W	2-0	Indiana	W	6-0	Cochise	W	8-5	Arizona	L 2-6	Wyomin	g V	N 10-5	Drake		19-1
1955 (6-18-0)			Minnesota	L	0-7	Ohio St	L	3-7	1960 (7-17-0	0)		Coe	W	6-3	Bradley	W	8-7	Indiana	L	1-2	Coe W	5-0	Indiana	L	4-6	Arizona	L 2	2-12	Arizona	L 6-7	W. Colo.	У	N 21-2			3-1
Arizona	L	5-6	Minnesota	L	7-17	Indiana	L	3-6	Luther	W	11-4	Minnesota	L	2-5	Bradley	L	0-6	Wisconsin	W	5-4	Northwestern W	9-0	Ohio St	L	1-2	Arizona	L	4-8	Arizona	L 4-15	Wyomin	ا	. 7-11	Cornell		4-0
Arizona	L	7-27	Minnesota	L	8-18	Indiana	L	5-6	Arizona	L	5-11	Minnesota	L	2-3	Bradley	W	8-4	Northwestern	W	14-4	Wisconsin L	1-6	Ohio St	L	0-1	Minot St	W	3-1	Arizona	L 1-5	W. Colo.	У	N 15-2			7-2
Arizona	L	2-3	Michigan	L	2-6	Wisconsin	L	3-4	Arizona	L	6-18	Minnesota	L	0-7	Luther	W	20-4	Northwestern	W	11-2	Wisconsin W	2-0				Minot St	L	1-3	Iowa St	W 1-0	Drake	ľ	. 7-8			1-3
Arizona	L	6-7	Michigan St	W	5-3	Northweste	rn L	2-5	Arizona	L	6-23				Luther	W	9-0				Wayne St L	2-4	1968 (19-11-1)			Monmouth	W	2-1	Minot St	W 2-0	Drake		N 11-1	Obia Ca		0-1
Arizona	W	18-17	Michigan St	W	8-3	Northweste	rn W	1-0	Arizona	L	1-15	1962 (13-16-1))		Luther	W	5-0	1965 (13-12-0))		Wayne St W		W. Illinois	L	0-2	Monmouth		5-2	Minot St	W 10-0	Michigai	n V		01		2-3 9-3
Arizona	L	1-4	Indiana	W	2-1	Illinois	W	8-7	Arizona	L	6-7	W. Illinois		10-3	Minnesota	W	3-2	Luther	W	10-1	Purdue W		W. Illinois	W	4-1	Creighton		5-0	Minot St	W 2-1	Michigai		1-2	1. 10		9-3 7-3
W. Michigan	L	0-1	Ohio St	L	3-5	Purdue	W	3-2	Arizona	L	5-10	W. Illinois	L	5-10	Minnesota	L	8-9	Luther	W	11-1	Northern III. W		W. Illinois	W	3-0	Creighton		5-1	Minot St	W 14-0	Michiga		. 6-7		W	/-3 1-2
W. Michigan	L	5-6	Ohio St	T	4-4	Purdue	L	2-4	Luther	W	6-2	W. Illinois	L	3-4	Minnesota	W	2-1	Arizona	L	0-2	Minnesota L	1-8	W. Illinois	W	7-1	Upper Iowa		4-1	Cornell	W 5-1	Michiga	St L	. 0-2	LIMIT	ı	1-2 1-8
Bradley	L	2-4				Minnesota	L	1-5	Luther	W	4-3	W. Illinois		10-8	Michigan St		8-16	Arizona	I.	1-12	Minnesota L	0-7	Luther	W	7-0	Upper Iowa		2-7	Cornell	W 7-1	lowa St		. 1-4	UNI	W	10-5
Purdue	L	3-4	1957 (9-10-0)			Minnesota	L	1-4	Bradley	L	1-3	W. Illinois		10-10	Indiana	W	6-5	Arizona	L	7-9	Minnesota L	0-3	Luther	W	3-1	Ohio St		0-4	W. Illinois	L 6-9	lowa St		N 2-1	Miskins.		3-9
W. Illinois	W	3-1	Arizona	W	10-7	Minnesota	L	1-6	Bradley	L	0-16	Luther	W	9-0	Ohio St	W	11-3	Arizona	L	3-10	Michigan W		Luther	W	11-0	Ohio St		3-7	W. Illinois	W 6-5	Loras		N 5-1	Mishimo		1-0
Minnesota	W	7-3	Arizona	L	3-4	Michigan St	: L	2-5	Bradley	L	3-7	Luther	W	21-1	Ohio St	W	3-1	Arizona	L	0-6	Michigan St. L	2-4	Luther	W	1-0	Indiana		2-1	W. Illinois	W 3-0	Loras		N 11-2	c . i.		4-5
Minnesota	L	2-5	Arizona		13-22	Michigan	L	3-7	Michigan	L	0-6	Luther	L	6-7	Northwestern	W	6-5	Arizona	L	0-2	Michigan St L	0-1	N. Illinois	W	1-0	Indiana		3-0	W. Illinois	W 6-0	Cornell		N 17-3	Creighton		6-9
Minnesota	L	5-11	Arizona		15-16	Michigan	L	5-6	Indiana	L	2-4	Bradley	W	3-2	Wisconsin	W	15-9	Central	W	4-0	Indiana L	3-4	Ohio St	L	3-5	Coe		7-2	Upper Iowa	W 7-0	Cornell		N 7-1	Illinois	W	5-4
Luther	W	3-2	Arizona	L	6-12				Northwester		5-11	Bradley	W	4-3	Wisconsin	L	7-8	Bradley	L	1-3	10(7/10 13 1)		Ohio St	W W	2-0	Coe		4-0	Upper Iowa	L 3-5	Indiana		N 6-2 N 5-3	Illinois		3-0
Michigan	L	2-4	Arizona	L	6-8	1959 (10-18	3-1)		Wisconsin	W	2-0	Bradley		8-10	Illinois	W	6-7	Illinois	W	2-5	1967 (19-12-1) Luther W	1-0	Indiana Indiana	W	2-1	Wisconsin		1-3	Michigan	L 2-7 W 4-1	Indiana		N 5-3 N 7-3	December		4-0
Michigan St	L	6-9	Luther	W	3-1	Arizona		6-6	Wisconsin Coe	W W	2-1 5-2	Bradley	L	9-12 5-7	Illinois	VV	9-5	N. Illinois Minnesota	W	4-0 5-3	Luther W Luther L	1-0 3-5	Central	W	3-5 3-0	Wisconsin Northwestern		2-5 5-0	Michigan Michigan St	w 4-1 L 1-7	Ohio St Ohio St		N 7-3 N 6-0	Dd.	W	12-1
Michigan St	L	1-2	Wisconsin	W	3-1	Arizona	W	12-9	Purdue	VV	2-1	Bradley Bradley	W	5-1	1964 (13-16-1	١		Minnesota	ı	0-1	Luther T	0-0	Central	W	5-0 5-0	Northwestern		5-6	Michigan St	W 4-3	N. Illinoi		N 6-0 - 5-7	Minneson	W	3-2
Indiana	W	4-2	W. Illinois	L	2-10	Arizona	L	3-12	Illinois	W	4-1	W. Illinois	W	8-5	Arizona	т	7-7	Minnesota	W	3-2	Bradley W		Wisconsin	ı	3-5	N. Illinois		4-6	Coe	W 9-6	N. Illinoi	_	. 3-7 N 14-4	Minnes	W	6-2
Ohio St		5-7	Illinois	W	3-2	Arizona	L	3-9	Illinois	ı	2-3	W. Illinois	VV I	6-7	Arizona	W	5-0	Coe	W	5-2 5-0	Bradley L	0-1	Wisconsin		0-10	N. Illinois		2-3	Coe	W 22-3	Northwe		. 3-8	140	W	10-2
Ohio St	W	10-0 4-6	Purdue	W	9-19	Arizona	L W	6-7 10-4	Minnesota	i	3-17	Michigan	ı	6-9	Arizona	1	8-9	Michigan St	''	3-4	Simpson W		Northwestern	W	6-1	Illinois		1-3	Indiana	W 9-3	Northwe			\A/: : -	W	4-0
Northwestern	L	4-0 1-4	Purdue	W	9-6 3-2	Arizona W. Illinois	W	5-4	Minnesota	i	0-7	Michigan St	W	13-10	Arizona	W	14-6	Michigan	i	3-4	Simpson W		Northwestern	ï	1-2	Illinois		5-3	Indiana	W 17-3	Wisconsi			Northwestern	W	6-1
Wisconsin	L	2-3	Minnesota Minnesota	W	5-2 6-4	W. Illinois	VV I	3-4 6-7	Minnesota	ī	0-8	Michigan St	ï	5-7	Arizona	ï	3-10	Michigan	W	2-1	Northwestern W		Illinois	i	0-4	Purdue		9-5	Ohio St	L 1-3	Wisconsi		. 2-3	Northwestern	W	10-8
Wisconsin	- L	2-3	Michigan St	VV I	6-4 5-6	W. Illinois	W	6- <i>7</i> 3-2				Indiana	W	8-6	Arizona	ī	0-4	Cornell	W	6-2	Wisconsin L	0-8	Illinois	W	1-0	Purdue		4-2	Ohio St	L 0-8	Upper lo		N 8-1	W. Illinois	L	3-4
1956 (11-16-1))		Michigan 30		3-0 8-9	Luther	W	5-2 5-4	1961 (8-16-0	0)		Ohio State	L	1-8	Luther	W	10-0	Ohio St	L	0-3	Wisconsin L	4-5	Wayne St	W	4-0	Drake		1-1	N. Illinois	W 21-9	Upper lo			W. Illinois	L	4-5
Arizona	,	7-13	Ohio St	W	4-3	Bradley	- "	5-6	Arizona	L	3-8	Ohio State	L	4-7	Luther	W	23-0	Indiana	W	10-0	Coe W		Wayne St	W	2-1	Drake		6-2	N. Illinois	W 16-6	lowa St		5-11	**NCAA Playoffs	s:**	
Arizona		0-20	Indiana	W	1-0	Bradley		3-4	Arizona	L	12-13	Wisconsin	L	2-7	W. Illinois	L	2-4	Wisconsin	W	2-0	Coe L	0-1	Minnesota	L	6-9	Minnesota		0-8		W 3-0	Iowa St		N 8-4	C. Michigan	L	2-7
Arizona		7-8	Indiana	L	1-8	Bradley		1-6	Arizona	L	0-15	Wisconsin	W	4-3	W. Illinois	L	5-13	Northwestern	W	10-0	Purdue L	2-3	Minnesota	L	1-5	Minnesota		6-5	Northwestern	L 2-4	Purdue		7-8	N. Illinois	W	8-1
Arizona	Ĺ	3-5	maranu			W. Michigar	ı L	5-6	Arizona	L	4-6	Purdue	L	4-5	W. Illinois	L	1-4	Northwestern	W	6-2	Purdue W	6-0	Simpson	W	2-0	Penn	W	3-1	Wisconsin	L 0-1	Purdue	No.	N 6-5	C. Michigan	W	4-3
Arizona	L	2-4	1958 (9-19-2)			W. Michigar		2-6	Arizona	L	7-11	Illinois	L	2-6	Bradley	W	4-0				Illinois L	2-3	Simpson	W	8-3	Penn	W	4-0	Purdue	W 15-2	Illinois		N 5-4	Bowling Green	W	4-2
Arizona	l.	2-5	Arizona	Ĺ	4-11	Indiana	Ĺ	4-6	Arizona	L	5-6	Illinois	L	0-1	Bradley	L	6-13	1966 (14-15-0))		Illinois W	7-0	Drake	L	1-2	Michigan St	L	0-5	Purdue	L 1-5	Illinois		2-4	Bowling Green	W	7-5
W. Michigan	W	6-4	Arizona	L	0-8	Ohio St	L	8-9	Luther	W	8-4	Minnesota	W	4-1	Bradley	L	2-4	W. Illinois	L	5-6	N. Illinois W	4-2	Drake	W	5-2	Michigan St	L 5	5-14	Illinois	L 2-3	Warburg	V	N 3-2	**World Series:*	**	
W. Illinois	W	13-3	Arizona	L	6-7	Ohio St	L	2-7	W. Illinois	L	4-5	Minnesota	L	3-4	Coe	W	11-4	W. Illinois	W	5-4	N. Illinois W	13-4	Michigan St	L	2-5	Michigan	L	2-3	Illinois	L 3-8	Wartbur	g V	N 4-3	Arizona St		1-2
Luther	W	9-0	Arizona	L	6-16	Northweste	rn L	5-6	W. Illinois	W	14-13	Minnesota	W	5-1	Illinois	W	8-2	W. Illinois	W	4-1	Minnesota L	3-9	Michigan St	T	4-4	Michigan	L	6-7	Minnesota	L 1-2	Minneso	ta l	2-3	Temple	L	9-13
Luther	W	11-3	Arizona	W	9-7	Wisconsin	L	1-4	Bradley	W	4-0				Purdue	L	4-6	Arizona	L	2-7	Minnesota W	4-2							Minnesota	L 4-5	Minnesota	(For.) V	N 7-0			
Notre Dame	L	4-5	Arizona	W	8-3	Wisconsin	W	3-2	Michigan St	L	2-3	1963 (20-9-0)			Purdue	L	0-3	Arizona	W	6-5	Wayne St W	6-2	1969 (21-24-0)			1970 (24-22-0)								1973 (16-14-1)		
			Luther	W	6-2		W	7-3	Ohio St	W	6-5	W. Illinois	W	7-3				Arizona	L	1-6			Luther	W	2-1	Grand Canyon	L 1	-11	1971 (28-17-0)		1972 (25	-17-0)		Wyoming		7-10
																																		Arizona	W	3-2



Arizona		5-8	Minnesota	W	4-3	Wartburg		4-1	Michigan	L	3-14	Michigan St	L	3-4	W. Illinois	W	5-1	Loras	W	5-3	Milton V	W 3-1	Murray St	L	0-7	Northwestern	L	0-3	Grandview	W	1-0	Wartburg	L	5-8	W. Michigan	W 5-4	
N. Arizona	Ţ	7-7	Minnesota	L	2-8	Wartburg	W	9-1	Michigan	L	7-8	Michigan	W	3-1	Lewis	W	17-5	Central	W	7-2	Milton V	V 5-2	Indiana St	W	6-3	Northwestern	W	5-1	Iowa St	L	2-3	Central	W	7-5 \	W. Michigan	W 8-2	
W. Colo.	W		Wisconsin St	L	3-4	Indiana	W	10-4	Illinois	W	3-0	Michigan	L	1-8	Lewis	L	2-12	Central	W	5-0	UNI V	V 1-0	Murray St	L	8-9	Northwestern	L	7-8	Iowa St	W	3-2	Central	W	6-3	Murray St	L 3-7	
Luther	W		Wisconsin St	W	6-0	Indiana	W	5-3	Illinois	W	2-0	St. Francis	W	3-1	Lewis	W	2-1	Illinois	W	3-1	UNI V	W 6-0	KY Wesleyan	W	22-2	Northwestern	W	7-5	Wisconsin	W	5-2	Creighton	W	₇₋₃ L	20.03	W 12-1	
Luther	W		Michigan	L	2-11	Ohio St	W	9-8	Purdue	L	1-5	Wartburg	W	10-0	William Penn	W	10-1	Illinois	W	5-4	Luther V	V 5-4	Murray St	L	9-14				Wisconsin	L 8	3-9	Creighton	L	₁₋₅ L	Loras	W 5-1	
Cornell	W		Michigan	W	8-1	Ohio St	L	6-7	Purdue	W	1-0	Wartburg	W	3-0	William Penn	W	23-1	Purdue	W	16-10	Luther V	W 6-0	SE Missouri	W	6-2	1982 (31-23)			Wisconsin	L ()-1	Creighton	W	2-1 ^N	NW Mo.	L 2-9	
Cornell	W		Michigan St	W	9-8	Cornell	W	9-1	Creighton	L	0-2	Illinois	W	9-7	Upper Iowa	W	4-0	Purdue	W	15-4	Purdue V	W 4-3	Murray St	W	16-11	Kansas St	W	6-5	Wisconsin	L	7-8	Creighton	L	1-6 N	NW Mo.	L 5-7	
Minnesota	L	4-14	Michigan St	W	10-4	Cornell	W	12-3	Creighton	L	4-6	Illinois	L	4-5	Upper Iowa	W	12-2	Luther	W	2-0	Purdue V	V 10-2	Murray St	L	4-11	Kansas St	L	4-8	Minnesota	W 8	3-1	Iowa St	L	4-10 l	UW-Platteville	W 17-1	
Minnesota	W	4-3	Drake	W	7-0	Iowa St	W	11-0	Wisconsin	W	2-0	Purdue	W	8-7	Illinois	W	3-1	Luther	W	5-0	Illinois L	. 9-10	Monmouth	W	20-3	Kansas St	L	6-14	Minnesota	W 10)-6	Iowa St	W	10-1 l	UW-Platteville	W 22-0	
UNI	L	4-7	Drake	W	10-2	Iowa St	W	8-0	Wisconsin	L	3-4	Purdue	W	9-1	Illinois	W	3-1	Wartburg	W	15-0	Illinois L	. 2-3	Monmouth	W	4-2	Baker Univ.	W	12-4	Minnesota	L	I-2	Coe	W	17-8 l	UNI	L 1-5	
UNI	L	10-11	Indiana	W	12-8	Northwestern	L	2-3	Northwestern	n W	9-2	Augustana	W	7-1	Purdue	W	5-1	Wartburg	W	18-3	W. Illinois V	V 10-5	Creighton	W	7-2	Missouri	L	0-4	Minnesota	W	1-2	Wisconsin	W	11-9 l	UNI	L 0-4	
Michigan St	L	1-5	Indiana	W	9-1	Northwestern	W	13-9	Northwestern	n W	8-7	Augustana	W	10-1	Purdue	L	0-2	Ohio St	L	2-7	W. Illinois V	V 12-7	Creighton	W	5-1	Missouri	L	3-11	Northwestern	W	1-0	Wisconsin	L	0-1 I	lllinois	L 2-3	
Michigan St	L	1-2	Ohio St	W	5-0	Wisconsin	W	4-2	Indiana	L	2-3	Central	W	7-2	Ohio St	L	6-7	Ohio St	W	2-1	Loras V	V 8-1	Creighton	L	3-4	N.M. Highlands	W	10-1	Northwestern	L :	5-9	Wisconsin	W	11-9 l	lllinois	L 1-7	
Michigan	W	2-1	Ohio St	W	0-1	Wisconsin	W	5-3	Indiana	L	3-7	Central	W	20-2	Ohio St	W	11-0	Indiana	W	10-2	Loras L	. 7-8	Creighton	W	6-3	N.M. Highlands	W	9-2	Northwestern	L '	I-5	Wisconsin	L	0-12	illillois	W 14-8	
Michigan	W	2-0	Iowa St	W	7-6	Central	W	21-0	Iowa St	W	4-3	Wisconsin	L	2-9	Indiana	L	5-6	Indiana	W	2-1	Indiana V	V 10-5	Luther	W	8-1	Bradley	L	5-7	Northwestern	L !	5-6	St. Ambrose	W	13-9		W 9-7	
Drake	W	6-5	Iowa St	L	5-8	Central	W	11-4	Iowa St	W	4-1	Wisconsin	W	2-1	Iowa St	W	12-5	Minnesota	W	7-3	Indiana L	. 1-4	Luther	W	12-3	SW Mo.	L	1-6	Big Ten Finish	5th		Northwestern	L	0-2		W 12-6	
Drake	W	8-7	Northwestern	W	3-0	Purdue	W	5-3	Minnesota	W	2-1	Northwestern	W	8-7	Iowa St	L	2-7	Minnesota	L	1-5	Ohio State V	W 6-2	Milton	W	7-2	S. Illinois	W	7-3				Northwestern	W	2-0	Lutifei	W 14-7	
Ohio St	L	5-8	Northwestern	W	6-2	Purdue	W	10-3	Minnesota	L	1-2	Northwestern	W	7-3	Cornell	W	12-0	Wisconsin	L	5-8	Ohio State V	V 9-5	Illinois	W	9-8	Toledo	W	8-6	1983 (32-21-1)			Northwestern	W 1	16-10		W 14-4	
Ohio St	L	1-12	Wisconsin	L	2-3	Illinois	W	4-1	Big Ten	5th		William Penn	W	7-1	Coe	W	14-2	Wisconsin	L	2-3	Coe V	V 8-4	Illinois	L	2-10	New Mexico	L	3-5	Evangel (for.)	W	2-0	Northwestern	L	2-3	William Felli	W 11-3	
Indiana	W	2-1	Wisconsin	W	8-7	Illinois	W	8-4				William Penn	W	5-0	Minnesota	L	5-6	Coe	W	9-5	Coe V	V 5-1	William Penn	W	8-0	Bradley	W	4-2	Mo. Western)-0	Minnesota	L	5-13	William Penn	W 6-3	
Indiana	W	2-0	UNI	W	5-3	**NCAA Playo	ffs:**		1977 (40-14)			Iowa St	L	6-7	Minnesota	W	6-1	Coe		13-7	Northwestern V		William Penn	W	6-0	SW Mo.	L	1-4	Evangel	W 12		Minnesota	L	4-0	Wartburg	W 14-5	
Wisconsin	L	5-6	UNI	L	2-8	Tulsa	L	2-3	St. Louis	W	10-3	Iowa St	W	7-1	Wisconsin	W	5-2	Northwestern	W	6-3	Northwestern V	V 6-5	UW- Platteville	e W	5-1	Bradley	W	3-1	SMS		5-9	Michigan	L	0-1	Wartburg	W 27-1	
Wisconsin	L	2-6	Illinois	W	5-4	Texas A&M	L	6-9	St. Louis	W	9-1	Ohio St	L	0-6	Wisconsin	L	5-6	Northwestern		9-3	Wartburg V	V 10-2	UW- Platteville		5-0	New Mexico	L	1-11	SMS	L ()-2	Michigan St		6-2	St. Ambrose	W 23-6	
Northwesterr	ı W	12-7	Illinois	L	3-4	Big Ten	2nd		SEM0	L	6-9	Ohio St	L	1-2	UNI	W	21-1	Upper Iowa		13-0	Wartburg V	V 11-1	Loras	W	3-0	UW-Platteville		15-4	SMS	L 1-		Minnesota		2-0	Wisconsin	W 9-5	
Northwesterr	ı L	4-8							SEM0	W	14-5	Indiana	W	8-6	UNI	W	11-4	Upper Iowa		19-3	Wisconsin V	V 6-1	Loras	W	4-3	Loras		11-0	Hawaii Pacific		5-2	Michigan	L	12-3	Wisconsin	W 9-8	
Illinois	L	0-2	1975 (29-14)			1976 (23-16)			Memphis St	W	6-3	Indiana	W	10-1	Northwestern	W	3-1	Iowa St		16-6	Wisconsin L	. 2-3	N.E. Mo.	W	15-7	Loras		3-2	Hawaii Pacific			Big Ten Finish	2nd		Wisconsin	L 6-11	
Illinois	L	5-6	Memphis St	W	7-3	Buffalo	L	2-15	Memphis St	L	2-6	Minnesota	W	6-2	Northwestern	W	5-1	Iowa St	W	13-2	Minnesota L	. 5-7	W. Illinois	W	6-3	Milton	W	9-3	Cal Poly		3-2				Wisconsin	L 2-7 W 17-5	
Purdue	W	11-3	Mississippi St	L	8-11	Missouri	W	4-2	Mississippi	W	11-10	Minnesota	L	1-10	Michigan	L	1-10	Michigan	L	1-3	Minnesota V		W. Illinois	W	5-3	Milton	L	4-5	Hawaii	L 3-		1984 (31-26)				W 17-5 L 4-7	
Purdue	W	7-5	Vanderbilt	W	6-0	Michigan	L	5-6	Illinois Circle	W	7-0	Big Ten Finish	4th		Michigan	W	1-0	Michigan	L	1-2	Michigan St. V		Iowa State	L	10-12	Luther		5-1	Nagoya-Japan	W 10		Evangel	L	3-0	UNI	W 8-6	
			Illinois St	W	5-0	Missouri	L	6-13	Murray St	L	2-9				Big Ten Finish	4th		Big Ten Finish	5th		Michigan St. V		Iowa State	L	8-9	Luther		13-4	Wichita St	L 8-		Western Mo.	L	4-8	Coe Northwestern	W 8-6 W 10-6	
1974 (27-13)			New Orleans	L	1-4	Michigan	W	8-6	Illinois Circle	W	9-3	1978 (28-17)									Big Ten Finish 3	Brd	Wisconsin	W	3-0	William Penn		3-0	Wichita St	L 7-		Evangel	W 1	13-12	Northwestern	W 10-6 W 6-5	
Wyoming	W		Illinois St	L	1-2	Buffalo	L	5-16	Murray St	W	12-6	Colorado St		2-13	1979 (32-12)			1980 (31-14)					Wisconsin	W	5-3	William Penn	W	3-0	Nagoya-Japan		1-2	SMS	W	11-0	Northwestern	W 17-3	
Wyoming	W	10-8	New Orleans	W	8-6	Buffalo	W	6-5	Illinois Circle	W	14-1	New Mexico	W	8-1	Missouri	L	5-7	SMS	L	4-6	1981 (44-21)		Wisconsin	W	5-3	Illinois	L	0-9	Cal Poly		3-2	SMS	L	1-2	Northwestern	L 1-12	
Arizona	L	4-13	Tulane	W	15-4	Missouri	L	4-8	Murray St	W	4-1	Tulsa	L	4-7	Missouri	L	4-5	Mesa	L	5-9	. 5.	V 9-0	Wisconsin	W	8-4	Illinois	L	0-2	Hawaii		5-4	SMS	L	3-8	Minnesota	L 1-12	
Arizona	L	3-7	S. Alabama	L	1-5	Michigan	L	3-5	Louisville	L	7-10	Wyoming	L	5-6	Missouri	L	2-6	Mesa		10-7		N 8-1	Wartburg	W	7-5	Illinois		5-7	UW-Platteville		9-3	New Hampshire		6-1	Minnesota	L 0-4	
Arizona	L	0-23	S. Alabama	L	5-8	Buffalo	W	9-2	III. Central	L	8-11	New Mexico	L	3-8	E. Michigan	L	1-3	Neb-Omaha		10-8	Wis-LaCrosse V		Wartburg	W	15-0	Illinois		0-12	UW-Platteville	W 13		Columbia	W	9-4	Minnesota	L 1-3	
Arizona	L	6-11	Missouri	W	3-1	Missouri	L	6-11	III. Central		11-2	N.M. Highland	W	12-3	Arkansas	L	4-7	New Mexico		7-16	Wis-LaCrosse V		UNI	W	14-1	W. Illinois		6-4	William Penn		3-0	Vermont	W	13-6		W 6-4	
Oklahoma		4-8	New Orleans	W	7-2	Cornell	W	9-0	Louisville	W	15-12	New Mexico N.M. Highland	L W	6-14	E. Michigan	L W	0-3	Neb-Omaha		21-0	Wis-LaCrosse V Wis-LaCrosse V		Coe	W	4-3	W. Illinois	W W	2-1	William Penn		5-0	Stetson		2-0		انهير	
W. Colo.	W		N. Illinois	W	5-2	Cornell	W	2-1	Cornell		12-0		W	8-1	Kansas St		4-0	New Mexico	W	6-11			Coe		4-11	Iowa St	W	7-6	Illinois	L 4-		Mercer	L	0-4 0-10	1985 (40-20)		
W. Colo.	W		N. Illinois	L	4-7	Luther	W	2-1	Cornell	W	2-1	New Mexico		3-7	Kansas St	W	1-0	Neb-Omaha		5-4	Missouri L	. 3-4	Minnesota		0-7	lowa St	W	5-9	Illinois		7-3	Stetson				W 3-2	
W. Colo.	W		Minnesota	W	8-0	Luther	W	3-1	UNI	W	7-2	Wyoming Now Movice	L W	3-7	Kansas St	W	6-0 7-4	Neb-Omaha	W	6-3		V 5-3	Minnesota	L W	11-18	Wartburg		13-6	Illinois		5-2	Vermont		′ ′ .		W 3-0	
Wartburg	W		Minnesota	L	2-12	UNI	W	17-5		W	24-6	New Mexico	W	8-3 4-6	Kansas St UNI	"	/-4 11-1	Texas-El Paso New Mexico	ı —	7-8	Missouri L	. 1-5 . 1-2	Minnesota Minnesota	VV	10-9 4-8	Wartburg UNI		15-0 8-7	Illinois Luther	W 1	9-8	Mercer		10-20		W 8-5	
Warrburg	W		W. Illinois	L	1-2	UNI	W	13-1	Lewis	W	8-6 4-2	Tulsa	ı		UNI	W			ı	2-3 2-4	Missouri L	. 1-2 V 14-4		W	4-8 14-0	UNI			Luther	W 12		Mercer Brown		0-10	SMS	L 5-17	
Cornell	W		W. Illinois	L	6-7	W. Illinois	W	14-1	Lewis Luther	W	4-2 5-4	Wyoming	W	4-5 11-4	UNI	W	2-0	Iowa St		2-4 3-4	Murray St V W. Kentuckv L	v 14-4 . 1-9	Central	W	9-0		W	12-0						4-9		W 8-4	
Cornell	W		Luther	W	14-3	W. Illinois	W	4-1	Luther	W	5-4 24-3	W. Illinois W. Illinois	W	9-1	UNI	W	9-3 14-1	lowa St William Penn	W	3-4 3-2		. 1-9 . 3-15	Central	W I	9-0 3-16	Grandview	VV	Z-1	Grandview Grandview		1-9)-2	Vermont Murray St		0-12		W 8-2	
Luther	W		Luther	W	4-0	Michigan St	W	5-1		W L	24-3 4-5		W			W	14-1	William Penn William Penn		3-2 7-3	Murray St L		lowa St	L	3-16 1-13				Wartburg)-2)-4	Murray St		10-11		W 13-11	
Luther	W	20-2	UNI	W	5-3	Michigan St	W	12-11	Michigan St		4-3	W. Illinois	VV	9-0	Loras	VV	1-0	willialli rellli	VV	7-5	Murray St V	V 2-0	lowa St	L	1-15				wartburg	VV	/ -4	Murray St	L	2 13		W 13-12	



Harl	14/	5 A	N		- I	Constitution	14/	20.0	Northwestern	n I	2-8	Mankato St		7-13	UMass	W	6-1	#Ohio St		2-4	Indiana W	7-2	Indiana		4-5	Mankato St		2-6	NE IIIIinois	W	6-3	NE Mo. St	W	14-2	W. Illinois		12-17
Utah New Mexico	W	5-4 0-4	Northwestern Northwestern	L :	-7	Grandview Grandview	W W	20-8 18-7	Northwestern		5-0	Mankato St	W	9-7	Dartmouth	W	8-1	# - Big Ten Tour	nament	2-4	Indiana W	11-7	Indiana		0-8	Indiana		5-2	C. Conn. St		7-4	NE Mo. S.	T	4-4	Grand View		6-7
Wyoming	W	7-2	Northwestern			St. Ambrose	W	22-6	St. Ambrose		13-7	Qunicy Coll.	ï	6-8	Xavier	W	15-6	" Dig ich loui	nument		Indiana L	0-3	Indiana		4-5	Indiana	Ĺ	3-4	Youngstown St		9-5		W	9-5	Michigan St	L	5-6
Missouri	,,	8-9	Northwestern	L 0-	'	lowa St	W	11-2	Iowa St	Ü	6-7	Indiana	W	4-1	St. Xavier	W	8-3	1990 (38-19)			Iowa St W	4-3	Indiana		5-21	Indiana	W	3-2	Illinois		6-4	E. Illinois	Ĺ	0-3	Michigan St	L	10-13
Utah	i	4-6	1986 (29-27)			Iowa St	ï	8-12	Kansas	W	15-2	Indiana	W	3-1	UMass	L	4-5	Missouri	L	1-11	Iowa St L	4-5	Minnesota		6-1	Indiana	L	2-7	Illinois		4-0	S. Illinois	L	3-4	Michigan St	L	1-7
New Mexico	ī	13-27	SEMO	L 1-	13	UNI	W	15-8	Kansas	W	11-10	Indiana	W	6-5	Dartmouth	W	8-1	Missouri	L	3-4	Wisconsin W	8-1	Minnesota	L	3-6	UNI	W	3-2	Illinois	L	1-2	Missouri	L	3-5	Michigan St	W	15-6
NM Highland	W	16-15	SEMO	L 13-			L	7-10	Kansas	L	8-9	Indiana	L	1-5	Mankato St	W	5-3	Missouri	W	7-3	Wisconsin L	2-3	Wisconsin	L	2-3	Upper Iowa	W	15-0	Illinois		13-8	Missouri	L	3-4			
NM Highland	W	17-3	SEM0	W 21		Wisconsin	Ĺ	6-7	Grand View	L	1-2	UNI	W	13-1	Mankato St	W	9-1	NW Mo. St	W	7-3	Wisconsin W	10-8	Wisconsin	W	6-0	Illinois	W	1-0	Ohio St	L	5-6	Missouri	L	0-10	1995 (29-24)		
New Mexico	L	3-12	SEM0	W 15		Wisconsin	Ĺ	4-10	Grand View	W	5-4	Minnesota	W	6-3	Quincy Coll.	W	10-0	SMS	W	7-4	Wisconsin W	14-3	Wisconsin	W	3-1	Illinois	L	2-16	Ohio St	L	0-4	Augustana	W	8-4	Missouri	W	9-7
New Mexico	L	10-21		W 27		Wisconsin	L	3-13	Augustana	W	9-8	Minnesota	L	0-1	Quincy Coll.	W	32-0	SMS	L	5-9	#Ohio St W	6-4	Wisconsin	W	7-0	Illinois	L	5-6	Ohio St	W	4-2	Washington, MO	W	8-0	Missouri		6-0
NM St	L	6-8	Evangel	L 9-	10	Coe	W	18-0	Coe College	W	14-4	W. Illinois	W	14-9	W. Illinois	W	12-4	SMS	W	6-3	#Illinois L	7-11	Minnesota	L	1-2	Illinois	L	2-4	Ohio St	W	1-0	Mississippi	L	1-3	Missouri		5-4
William Penn	W	13-7	Missouri West.	W 4	-3	Minnesota	W	7-5	Wisconsin	W	3-1	Illinois	L	1-2	Grand View	W	10-3	Bradley	W	8-7	#Ohio St L	5-8	Minnesota	L	3-6	W. Illinois	W	15-1	St. Olaf	W	11-4	Memphis	L	3-0	Kansas	L	3-4
William Penn	W	3-2	SW Mo. St	L 6	-7	Minnesota	L	8-10	Wisconsin	W	7-2	Illinois	L	4-8	Grand View	L	7-8	Bradley	L	2-4	*Maine L	3-4	Ohio St	L	2-5	St. Ambrose	W	11-2	UNI	W	10-3	SEM0	L	3-4	Kansas		0-6
Mankato St	W	7-2	SW Mo. St	W 13-	11	Minnesota	L	5-10	Wisconsin	W	15-7	Illinois	L	2-5	UNI	W	7-1	Wm. Patterson	W	13-4	*North Carolina L	3-5	Ohio St	W	8-6	St. Ambrose	W	9-4	Indiana	L	0-12	SEM0	L	1-2	Kansas	W	7-6
Mankato St	W	4-2	SW Mo. St	L 1	-4				Wisconsin	L	7-8	Illinois	L	4-7	Augustana	W	17-0	UIC	W	18-9			Ohio St	L	2-4	Purdue	W	2-1	Indiana	L	2-9	St. Louis	W	7-6	Kansas St	4.5	4-7
Wartburg	W	8-4	UMass	W 11	-6	1987 (29-28)			UNI	W	6-4	UNI	W	19-10	Indiana	W	5-1	Mo. Baptist	W	9-8	# - Big Ten Tournamen	nt	Ohio St	L	3-6	Purdue	W	7-2	Indiana	L	2-3	Northwestern	W	4-2	Kansas St		6-2
Wartburg	W	14-6	Shippensburg	W 6	-1	Missouri	L	7-8	UNI	L	5-6	Minnesota	W	4-1	Indiana	W	13-1	Kean College		5-0	* - NCAA Playoffs		Iowa St		18-1	Purdue		2-5	Indiana		5-0	Northwestern	W	1-0	Kansas St		3-7
NW Mo. St	W	8-3	Brown	L 5	-7	Missouri	L	11-28	Iowa St	L	2-12	Minnesota	W	17-3	Indiana	W	10-6	Rider		10-6			Iowa St		7-6	Purdue		5-1	Upper Iowa		2-1	Northwestern	W	6-1	Baylor		7-12
NW Mo. St	W	8-1	Rider	L 11-	17	Missouri	L	1-2	Iowa St	L	6-10	Purdue	W	5-2	Indiana	W	7-3	UIC	W	4-2	1991 (26-28-1)		Iowa St		4-16	Ohio St		2-0	Minnesota		1-12	Northwestern	L	3-6	UT-Arlington		4-2
St. Francis	W	7-3	Virginia Tech	W 4	-3	Missouri	L	0-11	Minnesota	L	2-4	Purdue	L	3-11	Minnesota	W	9-8	UNI	W	9-4	Missouri W	4-2	Northwestern		1-5	Ohio St		3-4	Minnesota		17-4	Mankato St		9-10	UT-Arlington		9-3 3-9
St. Francis	L	5-16	Stetson	L 4-	10	SMS	L	6-10	Minnesota	W	6-3	Purdue	W	7-5	Minnesota	L	4-5	W. Illinois	L	4-5	Missouri L	0-5	Northwestern		6-7	Ohio St		0-1	W. Illinois		0-3	Purdue	W	8-7	Michigan Michigan		5-4
St. Xavier	L	3-6	Rider	L 3-	14	SMS	W	7-2	Minnesota	L	0-3	Purdue	W	2-1	Illinois	W	5-4	Augustana		16-2	Missouri L	2-13	Northwestern		10-7	Ohio St		7-6	St. Ambrose		8-4	Purdue	L	3-9	Michigan		3- 4 4-0
St. Xavier	W	12-5	Virginia Tech	W 11		SMS	L	5-6	Minnesota	L	8-15	Michigan St	W	3-2	Illinois	W	7-2	UNI		13-4	SMS L	3-5	Northwestern		9-7	Iowa St		0-3	Michigan St		15-1	Purdue	W	10-8	Michigan		2-3
Grandview	W	5-2	Stetson	L 2-		SMS		18-13	#Michigan	W	9-4	Michigan St	W	5-2	Illinois		3-13	Michigan	W	4-0	N. Illinois W	16-3	Illinois		12-7	lowa St		5-6	Michigan St		7-3	Purdue	W	8-5	Mankato St		22-3
Grandview	W	16-7	Rider	W 13			W	8-4	#Purdue		0-4	Michigan St	W	4-3	Illinois		13-14	Michigan	W	2-1	St. Louis L	3-6	Illinois		2-12	Grand View		11-6	Michigan St		2-10	UNI	L	3-7	Minnesota		3-0
Iowa St	L	7-10	Virginia Tech		-5	Grand Canyon	L	8-10	#Michigan	. L	1-7	Michigan St	L	1-2	UNI	W	11-2	Michigan	L W	1-3	Bradley L	10-11	Illinois		4-5	Grand View		12-2	Michigan St		8-6	UNI	W	5-4	Minnesota		5-3
Iowa St	W	5-2	Augustana	W 11			W	12-11	# - Big Ten Cha	iampionsni	ıps	lowa St	w	6-5	Wisconsin	W	11-9	Michigan		9-0	Bradley W	4-2	Illinois	L	1-7	Michigan St		7-6	UNI		13-4	Minnesota	L	1-6 1-10	Minnesota		5-4
Augustana	W	10-2	Murray St	W 26		Lewis & Clark	L	5-8	1000 (20. 25)	١		Wisconsin	L	0-12	Wisconsin	W	8-7	Minnesota	W W	13-0	South Florida L South Florida L	0-11 8-10	1992 (26-28)			Michigan St		0-10	Purdue		4-0 8-4	Minnesota Minnesota	L W	4-2	Minnesota		1-5
Augustana		18-12	Murray St	W 10		Lewis & Clark	L	7-12	1988 (29-25) NW Mo.	W	17-4	Wisconsin Wisconsin	L	1-2 1-2	Wisconsin Wisconsin	W	3-2 22-3	Minnesota Ohio St		8-6 4-1	St. Leo Coll. L	6-10 6-7	N. Illinois		3-4	Michigan St Michigan St		3-5 2-3	Purdue Purdue		8-4 2-6	Minnesota	VV	1-4	NDSU		17-3
Illinois	W	8-7	Murray St	W 14		Willamette	W	18-9	SMS	VV I	0-3	Wisconsin	W	8-2	Minnesota	W	2-0	Ohio St		3-2	UIC W	7-3	S. Illinois		8-5	lowa St		2-3	Purdue		8-12	IINI	W		NDSU	W	9-1
Illinois	L W	7-14 13-12	Murray St	L 15- W 23		Utah Grand Canvon		6-8 7-13	SMS	W	11-2	Grand View	w	8-2	Minnesota	,,	2-3	Ohio St		9-1	Fla. Southern W	7-3 7-2	E. Kentucky		9-1	Iowa St	1	5-7	Grand View		5-6	Michigan	W		NE Mo. St	W	16-5
Illinois Illinois	VV	13-12 4-9	Luther Luther	W 23		Mankato St	L	7-13 3-5	Evangel		16-10	Northwestern	ï	3-7	Michigan St	W	7-5	Ohio St		4-11	Bowling Green L	5-12	SMS		8-9	Minnesota		5-6	Grand View		13-0	Michigan	ï		Purdue	L	2-8
St. Ambrose	W	4-9 17-1	Illinois		- 	Mankato St	W	3-3 8-4	SMS	W	3-2	Northwestern	i	2-3	Michigan St	ï	2-3	Minnesota		5-3	W. Illinois W	5-0	SMS		5-7	Minnesota		1-10	Grand View		6-2	Michigan	ī	1-5	Purdue	L	6-7
Wisconsin	W	2-1	Illinois	W 13		Quincy Coll.		4-5	San Diego St	Ü	2-9	Northwestern	ī	2-18	Michigan St	Ĺ	1-9	Minnesota	W	3-2	W. Illinois W	7-2	SMS		3-4	Minnesota	Ĺ	1-5	Grand View		6-3	Michigan	W		Purdue	W	3-1
Wisconsin	W	9-8	Illinois	L 8-		Quincy Coll.	W	7-6	San Diego St		6-2	Northwestern	W	7-1	Michigan St	Ĺ	4-6	Northwestern	W	8-1	W. Illinois L	7-17	SMS		1-5		Ĺ	3-4	lowa St		2-3	Iowa St	W	8-2	Purdue	L	2-11
Wisconsin	W	8-7	Illinois		-6	NW Mo.	w	3-2	UC-San Diego) W	6-3				Purdue	L	1-5	Northwestern	W	6-2	Mankato St W	5-4	Canisus	W 1	18-3				Iowa St		0-4	Iowa St	L	3-6	Iowa St	W	7-2
Wisconsin	W	7-6	Cornell	W 11		NW Mo.	W	17-6	San Diego	L	4-11	1989 (37-20)			Purdue	W	12-7	Northwestern	W	6-5	Mankato St T	4-4	C. Conn. St	W	9-5	1993 (32-20)			Iowa St	W	7-6	Penn St	L	4-6	Illinois		6-2
UNI	W	20-5	Northwestern		-6	Luther	W	16-1	San Diego	L	3-7	Kentucky	W	17-6	Purdue	W	3-2	Northwestern	L	7-8	UNI W	5-2	C. Conn. St	L 9	9-12	SMS	W	6-4	Iowa St	L	4-6	Penn St	L	4-8	Illinois	L	6-14
Grandview	W	5-1	Northwestern		-6	Luther	W	8-0	Point Loma	L	2-9	Maine	W	5-2	Purdue	W	6-0	Iowa St	L	5-12	UNI W	7-3	Plymouth St	W 2	23-0	SMS	W	7-3	Northwestern	W	3-1	Penn St	L	13-14	Illinois		3-11
Grandview	L	3-5	Northwestern	L (-5	Wartburg	W	20-1	U.S. Int'l	W	6-2	Texas A&M	L	1-7	Iowa St	W	5-4	Iowa St	L	15-18	Michigan W	7-6	Winona St	W 1	11-5	SMS	W	7-2	Northwestern	L	3-5	Penn St	W	16-2	Illinois		3-4
Coe	W	9-3	Northwestern		-6	Illinois	W	8-7	U.S. Int'l	L	7-8	Maine	L	12-14	Iowa St	L	3-6	Bradley	L	3-16	Michigan W	6-5	Mankato St	L	2-9	SMS	L	3-4	Northwestern	L	1-3	Iowa St	L	4-8	Grand View		22-4
Minnesota	L	2-10	Quincy	W 7	-0	Illinois	W	5-2	Maine	L	4-5	Kentucky	L	4-12	Northwestern	L	2-3	Illinois	W	9-8	Michigan W	8-1	Northwestern	W	5-3	Kansas	L	6-7	Northwestern	L	4-7	Illinois	W	6-5	UNI		0-6
Minnesota	W	12-4	Quincy	W 13	-5	Illinois	L	8-10	Wash St	L	2-6	Texas A&M	L	4-7	Northwestern	L	2-4	Illinois	W	10-9	Michigan L	6-7	Northwestern	W 13	3-10	Kansas	W	9-5				Illinois	W	8-7	lowa St		1-6
Minnesota	L	5-11	Iowa St	L 5	i-7	Illinois	W	6-3	Florida St	L	0-8	UMass	W	11-8	Northwestern	W	3-1	Illinois	W	6-4	Augustana W	11-1	Northwestern	L	3-4	Youngstown St	W	11-8	1994 (22-32)			Illinois	L	4-7	Michigan St	W	4-0
Minnesota	L	5-8	Iowa St	W 8	-7	Northwestern	L	1-3	Minnesota	W	7-6	S. Alabama	W	15-2	Northwestern	L	4-8	Illinois	W	4-3	Grand View W	9-0	Northwestern	W 1	14-3	Bucknell	W	12-5	NE Illinois	W	6-2	Illinois		9-11	Michigan St	W	6-4
Northwestern	W	11-2	Wartburg	W 19	-8	Northwestern	W	3-2	Augustana	W	9-2	Wright St	W	3-1	#Illinois	L	7-8	Indiana	L	3-4	Grand View W	9-0	Mankato St	L	2-9	Vermont	W	13-2	NE Illinois	L	3-6	Illinois St	L	9-10	Michigan St		1-3
																																			Michigan St	W	3-2



Northwestern	L	2-5	UNI	W	8-6	St. Ambrose	W	17-1	Penn St	W	6-2	UNI	W	17-16	Illinois	L	1-15	Lehigh	W	8-0	Long Island W	5-4	Illinois	W	8-5	Minnesota	W	4-3	UNI	L 8-9	Indiana	W	V 7-6	IPFW	W	5-1
Northwestern	L	3-7	Iowa St	W	15-14	UW-Mil.	L	0-1	Penn St	L	9-15	Minnesota	L	3-5	Illinois	L	7-9	Lehigh	W	7-6	Long Island W	11-7	Illinois	W	5-3	Minnesota	W 1	1-10	Northwestern	W 3-0	Indiana	W	V 3-2	IPFW		0-1
Northwestern	W	6-1	Purdue	L	4-7	UW-Mil.	L	1-2	St. Ambros	e W	3-0	Minnesota	L	3-5	Illinois	L	8-10	St. Rose	L	2-3	Maine L	3-11	#Indiana	L	4-7	Minnesota	L	3-7	Northwestern	W 10-4	Indiana	ľ	7-11	IPFW		11-1
Northwestern	L	5-6	Purdue	W	6-5	Purdue	L	6-7	St. Ambros	e L	7-8	Minnesota	L	5-9	Illinois	W	5-4	N. Illinois	W	6-0	Beth. Cookman L	6-9	#Michigan St	L 9-	-13	Illinois	W	6-4	Northwestern	L 2-8	NDSU	W	V 4-1	Illinois St		3-7
Illinois St	W	9-3	Purdue	W	4-3	Purdue	L	3-4	Illinois	L	4-16	Minnesota	L	5-13	N. Illinois	L	2-4	Maine	L	1-5	Beth. Cookman W	5-4	# - Big Ten Tourna	ament		Illinois	W	5-4	Northwestern	L 0-3	Penn St	W	V 6-5	Ohio St		5-12
St. Ambrose	L	1-6	Purdue	W	6-1	Purdue	W	10-4	Illinois	L	5-9	W. Illinois	W	13-7	Ohio St	L	1-2	Michigan	L	3-4	David Lipscomb L	7-12				Illinois	L	3-9	Minnesota	L 2-3	Penn St	Ţ	4-5	Ohio St		7-1
UW-Mil.	W	10-4	Illinois St	L	2-7	Purdue	L	3-5	Illinois	L	8-10	Purdue	L	8-12	Ohio St	W	4-2	Iowa St	L	3-5	Beth. Cookman W	11-7	2003 (18-29)			Illinois	L	4-6	Minnesota	L 2-3	Penn St	W	V 13-3	Ohio St		4-6
UW-Mil.	W	6-4	St. Ambrose	L	2-7	UNI	L	9-14	Illinois	L	0-10	Purdue	L	1-3	Ohio St	W	10-4	Ohio St	L	4-7	NebOmaha W	4-1	Wichita State	L :	2-3				Minnesota	L 6-7	Penn St	W	V 10-3	Ohio St		1-15
Penn St	L	0-2	UW-Mil.	L	5-8	Minnesota	L	5-12	UNI	L	3-6	Purdue	L	8-10	Ohio St	L	1-11	Ohio St	L	1-8	Illinois St L	6-14	Wichita State	L 2-	-13	2004 (20-35)			Minnesota	W 8-4	UNI	Ļ	6-8	Illinois St		2-5
Penn St	L	1-3	UW-Mil.	L	0-2	Minnesota	L	5-13	Iowa St	L	6-10	Purdue	W	10-9	Iowa St	W	16-3	Ohio St	L	5-6	Michigan L	0-3	S. Illinois	W 1	3-1	Centenary	W	11-5	Purdue	W 9-2	W. Illinois	Ļ	1-4	Penn St		6-1
Penn St	W	15-1	Minnesota	W	6-5	Minnesota	L	1-2	Northwest	ern L	9-11	Bradley	L	6-10	Purdue	L	4-5	Ohio St	W	7-1	Michigan L	0-6	S. Illinois	L	2-4	Centenary	L	3-7	Purdue	L 4-6	Northwes	tern L	5-6	Penn St		11-3
Penn St	W	10-9	Minnesota	L	1-5	Minnesota	L	11-19	Northwest	ern L	0-18	Bradley	W	6-5	Purdue	W	2-0	Iowa St	W	8-1	Michigan W	7-4	S. Illinois	L	3-5	Centenary	L	8-13	Purdue	W 8-3	Northwes	tern L	4-8	Penn St		2-1
			Minnesota	L	6-9	Michigan St	L	5-6	Northwest	ern L	1-8	Illinois	L	3-8	Purdue	W	5-4	Penn St	L	1-3	Michigan L	1-4	Fordham	W	6-2	SMS	L	5-8	Purdue	L 7-11	Northwes	tern L	6-7	Penn St		10-11
1996 (25-22)			Minnesota	L	2-3	Michigan St	L	3-4	Northwest	ern L	1-8	Illinois	L	4-12	Purdue	W	1-0	Penn St		7-6	Mt. St. Claire W	5-3	Maine		3-1	SMS		5-17	Illinois State	W 8-2	Northwes			Nebraska		14-16
Eastern Illinois	W	10-7				Michigan St	W	4-1	Bradley	W	8-2	Illinois	L	2-3	Iowa St		1-15	Penn St		0-1	Bradley W	4-3	Maine		6-8	SMS		2-13	Illinois	L 8-11	UW-Mil.	W	• .	Minnesota		0-9
Eastern Illinois	W	8-7	1997 (17-30)			Michigan St	L	10-11	Bradley	L	6-7	Illinois	L	3-4	UNI		3-10	Penn St		0-3	Indiana L	7-10			3-0	Maine		5-3	Illinois	L 6-8	UW-Mil.	W	V 8-2	Minnesota		2-5 3-1
Eastern Illinois	L	3-7	Arkansas	L	6-26				Bradley	W	13-8	UNI	L	5-6	Penn St		11-15	Mt. Mercy		8-9	Indiana L	1-5			9-1	Maine		2-3	Illinois	W 9-8	Minnesot		2-3	Minnesota		
Tenn. Tech	L	2-4	UT-Arlington	L	1-11	1998 (19-27)						Penn St	L	1-9	Penn St	L	2-15	Illinois		3-8	Indiana L	1-6	. oranam		5-3	Stetson		9-7	Illinois	W 7-3	Minnesot			Minnesota NDSU		1-12 8-11
St. Louis	W	22-5	Kansas St	L	6-9	Michigan St	W	3-2	1999 (22-3			Penn St	L	0-10	Penn St	L	0-3	Illinois		2-0	Indiana W	17-13	Beth. Cookman		-12	UMass		2-4			Minnesot			NDSU		13-8
Ohio St	W	5-2	Mississippi	L	1-13	Providence	L	8-11	Kansas Stat		4-9	Penn St	W	4-1	Penn St	L	1-8	Illinois		7-0	N. Illinois W	11-9			9-5	Bucknell		9-3	2005 (28-29)		Minnesot			Illinois		3-12
Ohio St	W	8-5	Mississippi	L	6-11	Troy State	L	8-22	Kansas Sta		4-5	Penn St	L 	10-15	Minnesota	L	5-8	Illinois		3-4	Ohio St L	1-7	Michigan		0-4	Miami (OH)		9-3	Troy	L 1-6	Purdue	W		Illinois		3-12
Ohio St	L	2-7	Memphis	L	1-3	S. Illinois	L	2-6	Air Force	W	12-6	Rockhurst	W	7-5	Minnesota	L	1-2	UNI		5-10	Ohio St L	1-2	Michigan		5-9	Dartmouth	W	4-3	MTSU	L 9-11	Purdue	الحك	7-8	Illinois		2-10
Ohio St	L	3-12	Butler	W	9-3	S. Illinois	L	1-7	Air Force	L	9-10	Rockhurst	W	2-1	Minnesota	L ·	1-13	Minnesota)-12	Ohio St W	5-4	Michigan		-20	Army	L	2-6	SMS	W 11-1	Purdue		3-4	Illinois		17-3
Mankato St	W	3-2	SMS	L	0-5	SMS	L	14-15	NW Louisia		1-9	Rockhurst	W	9-8	Minnesota	L	2-8	Minnesota		3-8	Ohio St L	1-11	N. Illinois		-15	W. Illinois		2-4	SMS	L 6-8	Purdue	7	3-10	UNI		2-4
Mankato St	L	3-4	N. Illinois	W	6-2	SMS	W	3-0	SW Louisia	na W	8-6	Northwestern	W	3-0	UNI	W	6-4	Minnesota		1-11	Illinois St L	4-7	Indiana		2-4	N. Colorado		0-5	SMS	L 7-8	Illinois	W		Northwestern		5-9
Northwestern		4-1	Ohio St	L	10-15	Loras	W	22-5	lowa St	L	5-8 6-7	Northwestern	L	4-6 6-7	Northwestern	L W	4-8	Minnesota		3-9 6-8	Purdue L Purdue W	2-4 9-3	Indiana		2-4 1-5	Minnesota		7-19	Toledo Rider	W 13-9 W 16-2	Illinois	L W	0-3	Northwestern		8-9
Northwestern		4-7	Ohio St	L	1-2	Loras	W	14-0	St. Louis St. Louis		6-7 5-7	Northwestern Northwestern	L	6-7 4-7	Northwestern Northwestern	W	4-0 6-3	UNI Northwestern		0-8 2-13	Purdue W Purdue W	9-3 3-0	Indiana Indiana		1-5 8-5	N. Illinois Michigan St		4-2 0-1	Rider	W 16-2 W 20-4	Illinois Illinois	W		Northwestern		6-7
Northwestern		0-1	Ohio St	W	8-1	Luther	W	9-0	Rutgers		1-10	Northwestern	L	4-/	Northwestern	W	8-6	Northwestern		1-3	Purdue W	3-0 3-2			o-3 1-4	Michigan St		0-1 4-5	N. Florida	W 20-4 L 4-5	Minnesot		7-14	Northwestern	W	16-2
Northwestern		9-8	Ohio St	L	2-9	Luther	W W	13-3	St. Francis	W		2000 (19-35)			Truman St	W	4-1	Northwestern		2-0	W. Illinois W	14-1	Ohio St		1-4	Michigan St		3-6	UIC	L 1-2	Michigan:		6-8	Indiana	W	3-2
Luther	W	23-4	Missouri		4-11	Michigan St	VV	7-2	Rider	,,,	2-6	Belmont		1-3	UIC		9-14	Northwestern		9-2	UNI W	6-4	Ohio St		1-6	Michigan St		1-12	UIC	L 4-5	,	n Tournam		Indiana	W	4-3
NE Mo. St	W	14-4 1-6	Missouri Northwestern	W	5-24 6-5	Michigan St	L W	0-4 16-5	Vermont	W		at Belmont		1-4	UIC		5-9	Truman St		2-5	Michigan St W	14-3			5-9	Illinois St		1-12	Wichita St	L 1-6	" big ici	Journalli	-	Indiana	W	6-0
Penn State Penn State		1-5	Northwestern	VV	0-5 0-6	Michigan St Michigan St	W	9-1	Rutgers	W		at Belmont	i	1-2	UIC	Ī.	7-15	Bradley		6-5	Michigan St W	4-3		L 9.		I-Cubs (exh)		2-4	Wichita St	L 6-17	2006 (23-	-33)		Indiana	L	5-10
Penn State	W	7-4	Northwestern	W	5-3	Creighton	ı	9-1 6-14	Drexel		12-10	Wichita St	L	2-10	Michigan	L	2-6	UIC		5-11	Michigan St L	0-3	Purdue		5-9	Michigan		6-5	Wichita St	L 3-7	Austin Pe		V 12-10	Purdue	W	4-2
Penn State	1	3-7	Northwestern	W	4-3	Minnesota	ĺ	5-11	Miami	W		Wichita St	L	4-13	Michigan	L	0-3	UIC		3-4	UNI T	1-1			5-4	Michigan		0-6	Illinois St	L 2-5	Illinois St.			Purdue	L	0-1
Grand View		8-24	Truman St	W	18-0	Minnesota		0-3	Iowa St	W		Wichita St	L	6-16	Michigan	W	3-2	UIC		1-4	Northwestern L	3-7	Purdue		-18	Michigan		0-4	Michigan St	L 1-3	Dayton	 W		Purdue	W	2-0
UNI		8-24	Penn St	ï	5-11	Minnesota	Ĺ	5-14	St. Ambros	. W		Northwestern	L	0-4	Michigan	W	8-5	Purdue		1-8	Northwestern W	12-9			9-8	Michigan		1-2	Michigan St	W 7-6	LA-Lafaye	tte l	9-14	Purdue	L	2-4
Indiana	W	5-2	Penn St	W	7-6	Minnesota	L	0-1	Michigan	L	3-6	Evansville	L	4-5				Purdue		1-3	Northwestern L	0-1	Michigan St	W	6-2	UNI	L	6-8	Michigan St	L 5-11	Evansville	. W	V 6-4	UNI	L	5-6
Indiana	Ĺ	1-7	Penn St		15-21	Iowa St	L	3-8	Michigan	W		Butler	W	5-2	2001 (19-29)			Purdue		2-1	Northwestern W	9-6	Michigan St	L 3	-11	Indiana	W	7-3	Michigan St	W 10-7	N'westerr	n St W	V 2-0	Michigan		1-2
Grand View	W	7-6	UNI	L	1-5	Purdue	L	7-12	Michigan	L	1-9	C. Michigan	L	3-9	Belmont	L	1-2	Purdue)-10	UW-Mil. L	6-8	Michigan St	W	4-1	Indiana	L	4-5	Nebraska	L 1-6	UTSA		1-3	Michigan		0-1
W. Illinois	W	19-2	W. Illinois	W	11-5	Purdue	W	8-0	Michigan	L	12-13	Illinois	L	2-6	Belmont	L	1-2				UW-Mil. L	3-7	Michigan St	L 7-	-11	Indiana	W	12-7	Michigan	W 13-12	Notre Dan	ne l	2-16	Michigan	L	1-4
Iowa St	W	6-5	W. Illinois	W	2-0	Purdue	W	8-7	Iowa St	L	5-6	Butler	W	4-3	Belmont	W	13-7	2002 (26-29-1)			Minnesota W	5-3	Northwestern	L 3-	-18	Indiana	L	9-25	Michigan	L 2-4	LA-Lafaye	tte l	2-3	Michigan	L	1-3
Michigan St	W	7-6	Grand View	W	4-2	Purdue	W	8-2	Grand View	W		Rider	W	14-0	Dayton	W	7-4	Belmont	W	1-0	Minnesota L	2-5	Northwestern	L	1-6	UNI	L	3-8	Michigan	W 5-3	Notre Dan	ne L	2-6			
Michigan St		11-3	Creighton	L	4-12	Grand View	L	2-4	Michigan S	t L	4-5	Notre Dame	L	2-3	Evansville	L	3-8	Vanderbilt	L	1-2	Minnesota L	5-8	Northwestern	W	4-0	Penn St	W	6-3	Michigan	W 7-6	S. Illinois	W	V 4-3	2007 (31-23)		
Michigan St	L	4-6	Creighton	W	5-4	Grand View	W	7-4	Michigan S	t W	7-1	Rider	W	6-3	Beth. Cookman	W	9-8	SMS	L	5-9	Minnesota W	12-6	Northwestern	L	6-7	Penn St	L	1-2	UNI	W 9-7	Notre Dan	ne L	5-7	UALR		2-8
Michigan St	W	4-2	Creighton	W	9-6	Penn St	W	3-2	Michigan S	t W	15-5	Butler	L	4-5	Beth. Cookman	W	5-3	SMS	L 2	2-12	Illinois L	4-5	Bradley	L :	2-5	Penn St	L	1-4	N. Illinois	L 8-7	S. Illinois	W	V 15-9	UALR		9-6
Iowa St	Į.	3-12	Creighton	W	9-8	Penn St	W	5-4	Michigan S	t W	10-1	Mt. St. Clare	W	7-0	Fordham	W	7-6	SMS	L	4-5	Illinois W	6-4	Minnesota			Penn St	W	6-2	Indiana	W 6-0	Notre Dan	ne W	V 10-8	Notre Dame	W	8-1
			,																																	

	***	42.0					1	Indiana	1 40	I Michigan Ct		1.20 I	Towns ARAM CC	W	10 0 I	Coastal Carolina		0-1	2013 (22-27)	Purdue	W 2-1 (11)	Ohio State	1	2-3 1	Northwestern	W 4-3	Maryland	L	1-4
Nebraska		12-8	Michigan L	2-7	Michigan St	L 10- W 10		Indiana Nebraska	L 4-8 L 5-8	Michigan St. Illinois	L 1	11-26 8-9	Texas A&M-CC Texas A&M-CC	W	10-9 4-5		-	3-12	Austin Peay L 2-4	Purdue Purdue	W 2-1(11) W 9-5(10)	Upper Iowa	W			W 13-4	N. Illinois	W	12-3
Fresno St		10-13	Michigan L	. 2-7	UNI		• •	Northwestern	L 3-8	Illinois	W	6-4	Notre Dame	W	4-3	Virginia Tech	i	3-4	Austin Peay W 13-1	Purdue	W 9-3 (10) W 5-4	Illinois	Ĺ		Northwestern	L 1-4	at Minnesota	L	1-4
Fresno St		6-14 2-4	#Illinois L #Penn State L		Minnesota Minnesota		٠,		W 10-1	Illinois	W	4-2	Notre Dame		11-2	Akron	W	17-3	Austin Peay L 1-6	Turuuc	W J-4	Illinois	L	1-5	Northern Illinois	W 4-3 (11)	at Minnesota	W	6-3
Fresno St Dallas Baptist	W	17-13	# - Big Ten Tournam		Minnesota			W. Illinois	W 20-7	Milwaukee		9-3	Gonzaga		1-9		L	3-4	#14 Oklahoma L 1-3	2014 (30-23)		Illinois	L	2-4	#25 Nebraska	W 4-3	at Minnesota	L	3-6
Fresno St.		10-8	# - big leli loulilalli	lent	Minnesota	vv (UNI	W 5-4	Indiana	ï	1-4	Gonzaga		2-7			16-15	New Mexico W 6-2 (10)	Austin Peay	W 11-5	Purdue	W	10-3	#25 Nebraska	W 3-2 (10)	Milwaukee	W	9-1
Dallas Baptist		5-18	2008 (22-33)		Valparaiso		.,	Michigan St	L 10-15	Indiana	i	3-4	W. Illinois		2-4	Georgetown	Ĺ	1-6	Texas A&M CC W 4-2	Austin Peay	W 15-13	Purdue	L	4-6	#25 Nebraska	W 5-1	Illinois	W 4-	3 (10)
NDSU	W	6-5	Albany W	V 8-3	Penn St		5-6	Michigan St	L 4-15	Indiana	L 1	2-21	W. Illinois		5-4	Illinois State	L	6-10	ArkLittle Rock L 2-5	Austin Peavy	L 4-7	Purdue	W	17-5	Sacramento St.	W 4-3 (18)	Illinois	L	4-10
	W	8-0	Notre Dame L	13-14	Penn St		5-6	Michigan St	L 5-14	W. Illinois		6-5	W. Illinois		6-2	Eastern Illinois	W	2-1	W. Illinois W 7-3	Miss. Valley St.	W 9-4	#8 Indiana	L	2-5	at Michigan	W 13-7	Illinois	W	4-3
NDSU	W	5-3	Liberty L		Penn St	L 9-		UNI	L 3-9	N. Illinois	L	2-13	S. Dak. St.		4-7	Bucknell	W	8-6	ArkLittle Rock L 3-9	St. Bonaventure	e W 2-0	Minnesota	W	2-1	at Michigan	L 5-11	Air Force	W	9-7
NDSU	W	9-7	Xavier W		Penn St	L 8-	-11	Creighton	L 3-12	Michigan	W	5-2	S. Dak. St.	L	5-10	Long Island	L	3-5	Wichita State L 3-5	Ball State	W 16-6	Michigan	L		at Michigan	W 2-0	Air Force	W	22-2
Illinois St	W	15-3	Vanderbilt W	V 6-3	Ohio St	W	4-3	Minnesota	L 3-4	Michigan	W	5-3	Michigan St	L	2-7	Jacksonville St.	W	6-3	Maine W 9-2	Nebraska-Omal	na W 7-1				Western Illinois			L	1-7
Ohio St	L	7-12	Kansas L	5-9	Ohio St	L 2-	-12	Minnesota	L 9-26	Michigan	L	5-7	Michigan St	L	1-7	Army	L	1-5	Georgetown W 7-2	Stetson	W 5-1	2015 (41-18)			Minnesota	W 7-3	at Indiana	L	2-8
Ohio St	L	2-6	Missouri St L	. 3-6	Ohio St	W	7-4	Minnesota	L 3-12	Nebraska	W	5-2	Michigan St	W	19-7	Grand View	W	20-1	West Virginia W 6-4 (12)	Maine	W 13-12	vs. Kansas State	L	' ´ I .	Minnesota	W 10-2		W 6-	` '
Ohio St	W	8-0	Missouri St L	3-8	Ohio St	L 7	7-9	Milwaukee	W 11-4	Creighton	L 1	0-15	Coe	W	14-1	Northwestern	W	3-2	Omaha L 6-9	Furman	W 8-2	vs. Saint Louis		T-2	Minnesota	W 7-1	#18 Michigan		4-8
Ohio St	L	7-16	Missouri St L	5-12				Penn State	L 6-8	Minnesota	W	11-4	Illinois	L	3-4	Northwestern	L	0-3	Omaha W 4-1	Kansas State	L 2-3	vs. George Maso			at Rutgers	L 3-5	#18 Michigan	L W	9-12
Penn St	L	1-6	Rutgers L	. 6-8	2009 (16-35)			Penn State	L 4-5	Minnesota	L	2-12	Illinois	W	7-4	Northwestern	W	3-1	Omaha L 6-7	Kansas State	L 2-5	vs. ArkLittle Roc		, ,	at Rutgers	W 10-3	#18 Michigan		8-3
Penn St	W	1-0	Rutgers W	V 9-2	Illinois	L S	3-8	Penn State	W 5-3	Minnesota	L	1-6	Illinois	L	7-11	NebOmaha	L	1-3	Northwestern L 1-2 (13)	Kansas State	L 8-12	vs. Missouri Stat		0 3	at Rutgers	L 2-3 W 3-2	Grand View Kansas State	W	3-0 2-3
Penn St	W	6-2	Rutgers W	V 16-14	St. Johns	L 3-	-18	Ohio State	L 4-13	Coe	W	16-6	Kansas	L	5-12	Indiana	L	7-10	Northwestern W 2-1	Georgetown	W 13-1		W	٧ ـ ا	vs. Ohio State vs. Indiana	W 3-2 L 2-10	Kansas State	W	2-3
Nebraska	L	6-7	Stetson L	. 6-9	Georgetown	W		Ohio State	L 4-5	Penn State	L	2-6	Indiana	L	1-2	Indiana	W	4-0	Northwestern L 1-5	Saint Joseph's	W 9-7		W	٠. ا	vs. Michigan	L 2-10 L 5-8	Kansas State	VV I	2-1
Minnesota	L	8-9	Stetson W		Stetson	L 0-		Ohio State	L 6-8	Penn State	W	9-3	Indiana	W	2-1	Indiana	L	5-10	#19 Indiana L 5-16	Georgetown	L 1-10	vs. Cincinnati at M. Tenn. St.	W 5-0	(13)	vs. Oregon	W 3-1	W. Illinois	W	10-4
Minnesota	L	2-3	W. Illinois W		Striidodilla	L 9-		2040 (20 20)		Penn State		13-9	Indiana	L	0-6	S. Dak. St.	W	6-2	#19 Indiana L 6-9	Otterbein Univ.		at M. Tenn. St.	W W		at #10 Missouri St.		at Ohio State	ï	0-6
Minnesota	L	6-9	N. Illinois L	4-5	S. Illinois		3-8	2010 (30-28)	W 10.11	Ohio State		7-5	W. Illinois		14-8	S. Dak. St.	W	11-4	#19 Indiana L 4-6	Nebraska	W 2-1	at M. Tenn. St.	ı	· ' '		W 2-1 (11)	at Ohio State	W	12-0
Minnesota	W	8-7	Michigan L	3-4	Austin Peay			Illinois State	W 19-11	Ohio State		4-3	Michigan		13-7	Nebraska Nebraska	W	4-3 4-9	W. Illinois W 10-6	Nebraska	L 1-5 W 8-4	AIR	W	٠,	at #10 Missouri St.		at Ohio State	L	0-3
UNI		10-15	Michigan L	3-5	Austin Peay			Austin Peay	L 8-13 W 6-3	Ohio State St. Ambrose		6-11 8-0	Michigan Michigan		1-2 2-5	Nebraska Nebraska	1	8-9	Nebraska L 5-12 Nebraska L 8-12	Nebraska Bradley	W 8-4 L 0-7	at H. Baptist	ï	1-7			Michigan St.	L	1-5
	W	4-3	Michigan L	3-6	Austin Peay			Rutgers West Virginia	W 6-3 L 5-9	Purdue		δ-0 7-2	Nebraska		2-5 3-7	W. Illinois	W	8-7	Nebraska L 8-12 Nebraska W 6-5	Michigan	U 0-7	at H. Baptist	Ĺ	1-5	2016 (30-26)		Michigan St.	W	3-1
Illinois Illinois	L W	2-6 10-9	Michigan L Illinois St L	. 2-3 . 6-7	Louisville Louisville		- ' I	Villanova	W 11-2	Purdue		7-2 5-1	Minnesota		0-1	S. Dak. St.	W	6-1	Kansas L 3-8	Michigan	VV 3-2 L 2-4	at H. Baptist	W	7-2	at #31 D. Baptist	L 1-5	Michigan St.	W	5-1
Illinois	W	10-9	Purdue L		Louisville			Kansas	L 1-8	Purdue		12-9	Minnesota	i	4-5	Bradley	ï	3-7	Kansas State W 6-1	Michigan	L 5-6	at H. Baptist	W	7-2	at #31 D. Baptist	L 3-7	at W. Illinois	W	10-2
Illinois		17-12	Purdue M					Kansas	W 5-3	Purdue		7-4	Minnesota	W	7-1	Penn State	Ĺ	2-5	Kansas State L 4-11	Bradley	W 6-2	at Kansas	L	3-4	at #31 D. Baptist	L 1-4	at Penn St.	W	3-2
	W	16-6	Purdue L		Austin Peay		3 0	Kansas	L 4-8	Michigan		4-18	Milwaukee		3-4	Penn State	L	0-2	Kansas State L 3-5	#24 Indiana	L 3-6	at Kansas	W	6-4	vs. Indiana St.	L 3-11	at Penn St.	W	8-0
		15-10	Purdue L		W. Illinois		• •	Kansas	L 7-15	Purdue		8-3	Penn State		11-4	Penn State	W	4-2	Omaha W 3-0	#24 Indiana	L 3-14	at Kansas	W	6-2	vs. Dartmouth	W 4-1	at Penn St.	L 4-	
Northwestern	W	13-8	Coe W		W. Illinois			Texas	L 1-2	Michigan	W	11-8	Penn State	L	2-3	Bradley	L	3-7	Penn State L 7-8	#24 Indiana	L 3-5	Bradley	L	2-5		W 15-3	vs. Minnesota		8-2
Northwestern	W	14-10	Indiana L		W. Illinois			Texas	L 1-3	Minnesota	L	5-15	Penn State	W	2-1	Minnesota	L	4-5	Penn State W 5-2	Kansas	W 5-3	#19 Indiana	W	2 0		L 1-2 (11)	vs. Ohio St.	W 5-	` '
W. Illinois	W	9-3	Indiana W	V 12-11	Coe	W 8	8-2	Texas	L 2-5				Ohio State	W	7-0	Minnesota	L	3-4	Penn State L 4-7	Kansas	W 12-7	#19 Indiana	W	, ,	at S. Illinois	W 7-5	vs. Maryland	W	11-0
Upper Iowa	W	16-5	Indiana W	V 13-10	Michigan	L S	3-4	Texas	L 0-18	2011 (20-32)			Ohio State	W	9-8	Minnesota	W	5-4	N. Illinois W 3-2	Northwestern	L 13-14	#19 Indiana		10 0	ac 51 111111015	L 1-6	vs. Ohio St.	L	7-8
Indiana	W	3-2	Indiana W	V 10-5	Michigan	W 2	2-1	UTSA	L 2-4	West Virginia	L	0-5	Ohio State	L	4-10	Milwaukee	W	10-9	Minnesota W 10-9 (10)	Northwestern	W 8-1	Grand View	W	, ,	N'western Colleg				
Indiana	W	10-2	Creighton W	V 8-3	Michigan	L :	5-7	UTPA	L 4-7	Pittsburgh	L	2-3	Creighton	L	3-5	Michigan	L	0-11	Minnesota L 2-10	Northwestern	W 5-0	at W. Illinois		J 10	vs. Omaha	L 2-3			
Indiana	W	9-0	Northwestern L	. 5-13	Upper Iowa	W 1		UTPA	L 2-13	Seton Hall	L	0-2	Purdue	L	3-6	Michigan	L	2-8	Minnesota L 5-9	Western Illinois	L 6-8	at Purdue	W	´ '	vs. Seton Hall	L 1-7 W 14-4			
Purdue	L	4-13	Northwestern W	V 8-3	Illinois State	L (٠, ١	UTPA	W 10-3	S. Utah	W	8-3	Purdue		2-6		W	7-2	Milwaukee L 3-10	Minnesota	L 3-4	at Purdue		10-5	vs. Sav. St. vs. Point	W 14-4 W 7-1			
Purdue		6-11	Northwestern L		Purdue		,	W. Illinois	W 4-3	Kansas	L	2-5	Purdue	L	2-5	Michigan St.	L	0-6	Michigan L 4-5	Minnesota	W 11-5	at Purdue	W	7 '	vs. roiiit at #19 Missouri St				
Purdue	W	6-5	Northwestern L	7-9	Purdue		,	W. Illinois	W 10-9	Georgia St.		6-10	2042 (24-4-)			Michigan St.	W	2-1	Michigan W 4-3 (12)	Minnesota	W 7-6	Milwaukee		J T	at #19 Missouri St				
	W	10-9	UW-Mil. L	. 5-13	Purdue		10	W. Illinois	W 11-2	Miss. State		5-3	2012 (23-27)			Michigan St.	L	3-7	Michigan L 3-4	South Dakota St		at #16 Maryland at #16 Maryland		1 10	at #19 Missouri St				
UNI	W	5-4	UNI W		Kansas			S. Dak. St.	L 10-12	Miss. State		7-6	Pittsburgh		7-5	Creighton	W	5-4	Omaha L 5-6	South Dakota St		at #16 Maryland		,	Bradley	W 7-6			
W. Illinois	L	2-9	Michigan St W		Kansas		· /	S. Dak. St.	W 6-5	Georgia St.	W	3-2	Notre Dame		2-5	Purdue		8-11	Michigan State W 6-2	South Dakota S		at # 10 Maryland at Bradley	- W		Maryland	W 7 0			
Michigan	L	3-4	Michigan St L	3-6	Indiana		2 0	Michigan St.	W 5-3	Texas Tech	L	7-9	West Virginia	L	3-4	Purdue	W	6-1	Michigan State W 2-1	Ohio State	L 4-9	,	W		Maryland	W 4-1			
Michigan	W	8-6	Michigan St L	7-16	Indiana	['	1-5	Michigan St.	L 2-16	Texas Tech	L	4-6				Purdue	W	7-6	Michigan State L 2-4	Ohio State	W 17-2	Cornell College	W	9-1	Marylallu	W 4-1			



HOTELS/MOTELS

Alexis Park Inn and Suites, 1165 S. Riverside Drive, Iowa City	337-8665	Holiday Inn Express, 970 25th Ave., Coralville	625-5000
Amana Colonies Holiday Inn, I-80, Exit 225, Amana	688-1175	Holiday Inn, 1200 1st Ave., Coralville	351-5049
Americinn, 2597 Holiday Road, Coralville	625-2400	Homewood Suites by Hilton, 921 E. 2nd Ave., Coralville	338-3410
Baymont Inn & Suites, 200 6th Street, Coralville	337-9797	Hotel Vetro Studio Suites, 201 S. Linn St., Iowa City, IA	337-4961
Best Western Cantebury Inn, 704 1st Ave., Coralville	351-0400	Iowa House Hotel, 121 Iowa Memorial Union, Iowa City	335-3513
Big Ten Inn, 707 1st Ave., Coralville	351-6131	Marriott Hotel and Conference Center, 300 East 9th Street, Coralville	688-4000
Candlewood Suites, 2491 Holiday Road, Coralville	625-2200	Quality Inn, 209 W. 9th Street, Coralville	351-8144
Clarion Highlander Hotel & Conference Center, 2525 N. Dodge St., Iowa City	354-2000	Residence Inn, 2681 James Street, Coralville	338-6000
Comfort Inn and Suites, 2431 James Street, Coralville	338-3400	Riverside Golf Resort, 3184 Hwy. 22, Riverside, IA	648-1234
Comfort Inn, 209 9th St., Coralville	351-8144	Sheraton Iowa City Hotel, 210 S. Dubuque St., Iowa City	337-4058
Country Inn and Suites by Carlson, 2571 Heartland Place, Coralville	545-8464	Sleep Inn and Suites, 485 Madison Ave., N., North Liberty	665-2700
Days Inn, 205 2nd Street, Coralville	354-4400	Suburban Extended Stay Hotel, 2491 Holiday Road, Coralville	625-2200
Fairfield Inn, 214 9th Street, Coralville	337-8382	Super 8 Motel, 611 1st Ave., Coralville	337-8388
Hampton Inn, 1200 1st Ave., Coralville	351-6600	The Hotel at Kirkwood Center, 7725 Kirkwood Blvd. SW, Cedar Rapids	848-8700
Hampton Inn, 4 Sturgis Corner Drive, Iowa City	339-8000	Travel Lodge, 2216 N. Dodge St., Iowa City	351-1010
Heartland Inn, 87 2nd Street, Coralville	351-8132	The second secon	

RESTAURANTS

KESIAUKAN IS			
30hop, 900 E. 2nd Ave., Coralville	351-3800	Chipotle Mexican grill, 201 S. Clinton Street, #12, Iowa City	338-1194
Agave Bar & Grill, 2781 Oakdale Blvd., Coralville	665-2524	Chop House, 223 E. Washington St., Iowa City	359-1078
Airliner, 22 S. Clinton, Iowa City	351-9259	Colony Inn Restaurant, 741 47th Ave., Amana	622-6270
Applebee's, 200 12th St., Coralville	358-1986	Culvers Frozen Custard, 2591 Heartland Place, Coralville	545-8255
Atlas World Grill, 127 Iowa Ave., Iowa City	341-7700	Divot's Bar and Grill, 1900 Country Club Drive, Coralville	248-9303
Backpocket Brewing, 903 Quarry Road, Coralville	466-4444	Donnelley's, 110 E. College Street, Iowa City	338-7355
Bandana's Bar-B-Q, 807 1st Ave., Coralville	512-6444	Edgewater Grille, 300 E. 9th Street, Coralville	887-5018
Basta, 121 Iowa Avenue, Iowa City	337-2010	El Dorado, 102 Second Street, Coralville	688-5237
Blackstone, 502 Westbury Drive, Suite 1, Iowa City	338-1770	El Ranchero, 21 Sturgis Drive, Iowa City	338-4324
Bluebird Diner, 330 E. Market St., Iowa City	351-1470	Flannigan's Bar & Grill, 501 1st Ave., Coralville	351-1904
Bo-James, 118 E. Washington St., Iowa City	337-4703	Givanni's Café, 109 E. College St., Iowa City	338-5967
Bobby's Live on 965, Hwy. 965, North Liberty	665-4800	Graze, 115 E. College Street, Iowa City	887-5477
Bob's Your Uncle Pizza Café, 2208 N. Dodge St., Iowa City	331-7400	Gus' Food & Spirits, 2421 Coral Court, Coralville	545-4290
Bread Garden Bakery & Café, 224 S. Clinton, Iowa City	354-4246	Hamburg Inn, 214 N. Linn St., Iowa City	337-5512
Brothers Bar & Grill, 125 W. Dubuque, Iowa City	338-6373	House of Lords Restaurant & Pub, 704 1st Ave., Coralville	351-0400
Bruegger's Bagel Bakery, 404 1st Avenue, Coralville	337-2243	HuHot Mongolian Grill, 917 25th Ave., Coralville	358-9100
Buffalo Wild Wings, 201 Clinton Street, Iowa City	887-9464	Hunan Restaurant, 118 2nd St., Coralville	338-8886
Buffalo Wild Wings, 2500 Corridor Way, Coralville	338-9464	IHOP, 2435 James Street, Coralville	248-1122
Carl and Ernies Good Time Pub and Grub, 161 Hwy. 1 West, Iowa City	337-4422	Iowa River Power Company, 501 1st Ave., Coralville	351-1904
Carlos O'Kelly's, 1411 S. Waterfront Drive, Iowa City	354-5800	Jimmy Jack's Rib Shack, 1940 Lower Muscatine Road, Iowa City	354-7427
Charlotte's, 745 Community Drive, North Liberty	626-2295	Joseph's Steakhouse, 212 S. Clinton St., Iowa City	358-0776
Cheddars, 2824 Commerce Drive, Coralville	545-3131	Konomi, 843 Quarry Road, #140, Coralville	351-2290
Chili's, 2651 2nd St., Coralville	351-1488	Kyodai Japanese Grill, 575 Cameron Way, North Liberty	626-2111

Cava Mexican Restaurant, 1810 Coral St., Coralville	358-2324
nn Street Café, 121 N. Linn St., Iowa City	337-7370
nghorn Steak House, 2671 James Street, Coralville	338-2011
cky's Irish Pub, 11 S. Dubuque St., Iowa City	338-6860
dtown Family Restaurant, 1069 Hwy. 1, Iowa City	351-9323
ll Restaurant, 120 E. Burlington Street, Iowa City	351-9529
ondo's Tomato Pie, 516 E. 2nd St., Coralville	337-3000
onicas, 302 2nd Street, Coralville	338-7400
oboji Grill, 1857 Lower Muscatine Rd., Iowa City	248-1155
d Capitol Brew Works & Public House, 525 S. Gilbert St., Iowa City	337-3422
d Chicago, 78 Second Street, Coralville	248-1220
ve Garden, 925 25th Ave., Coralville	339-9100
is'Tailgators, 450 1st Ave., Coralville	356-6914
Yoke Inn, 4420 220 Trail, Amana	1-800-233-3441
gliai's Pizza, 302 E. Bloomington St., Iowa City	351-5073
nchero's Mexican Grill, 901 25th Ave., Coralville	248-3256
nchero's Mexican Grill, 965 S. Riverside Drive, Iowa City	887-2600
nchero's Mexican Grill, 32 S. Clinton, Iowa City	338-6311
inton's Bar & Deli, 215 E. Washington, Iowa City	354-7074
inton's Bar & Deli, 2500 Corridor Way, Ste. 5, Coralville	625-2221
d Lobster, 2671 2nd Street, Coralville	338-6400
d Pepper Deli and Grill, 517 S. Riverside Drive, Iowa City	337-5270
d's Ale House, 515 S. Dubuque St., North Liberty	626-2100
ver City Beefstro, 1210 1st Ave., Coralville	351-1551
	444

Rocky O'Brien's Public House, 720 Pacha Pkwy., Ste. 8, North Liberty 665-2010 The Saloon, 112 E. College St., lowa City 354-3837 Sam's Pizza, 441 S. Gilbert St., Iowa City 337-8200 Sanctuary Restaurant & Pub, 405 S. Gilbert St., Iowa City 351-5692 Short's Burger and Shine, 18 S. Clinton St., Iowa City 337-4678 Short's Burgers East Side, 521 Westbury Dribe, Iowa City 338-7743 Sports Column, 12 S. Dubuque Street, Iowa City 356-6902 Steak and Shake, 2806 Commerce Drive, Coralville 545-5472 Stella, 1006 Melrose Ave., Iowa City 887-5564 Summit Restaurant & Bar, 10 S. Clinton St., lowa City 354-7482 Sushi Popo, 725 Mormon Trek Blvd., Iowa City 338-7676 Takanami, 219 Iowa Avenue, Iowa City 351-5125 Teddy's Bigger Burgers, 324 E. Washington St., Iowa City 354-6888 Texas Road House, 2520 Corridor Way, Coralville 354-3489 The Three Samurai, 1801 2nd St., Coralville 337-3340 Two Dogs Pub, 1705 W. 1st Ave., lowa City 337-9047 Vesta, 849 Quarry Road, Coralville 338-3782 Vine Tavern, 330 E. Prentiss St., Iowa City 354-8767 Vine Tavern & Eatery, 39 2nd St., Coralville 338-7770 Vito's Italian American Restaurant, 118 E. College St., Iowa City 338-1393 354-9424 Which Wich, 925 25th Ave., Coralville 337-9424 Which Wich, 23 S. Dubuque Street, Iowa City Wig and Pen Pizza Pub, 1220 Hwy. 6 West, Coralville 354-2767 Wildwood Smokehouse & Saloon, 4919 B Walleye Drive, Iowa City 338-2211