

Abby Emmert Sr., 5-9, Guard



Kristi Smith Jr., 5-6, Guard



Kachine Alexander Fr., 5-9, Guard



Kelsey Cermak Fr., 6-1, Forward



Jeneé Graham Jr., 5-10, Forward



Wendy Ausdemore Jr., 6-2, Forward



Johanna Solverson Sr., 6-2, Forward



Stacy Schlapkohl Sr., 6-3, Center



Nicole VanderPol Jr., 6-1, Forward



Megan Skouby Jr., 6-6, Center



JoAnn Hamlin So., 6-3, F/C



Lindsey Nyenhuis Jr., 5-7, Guard



Krista VandeVenter Sr., 6-2, Forward



Lisa Bluder **Head Coach**



Jan Jensen **Associate Head Coach**



Jenni Fitzgerald **Assistant Coach**



Shannon Gage Assistant Coach



Chuck Evans Director of Operations



2006-07 Record

14-16 Overall, 6-10 in the Big Ten (tied for eighth place)

Postseason: none

Head Coach: Lisa Bluder Birthdate: April 16, 1961

Education: B.A. - Northern Iowa, 1983 Bluder at lowa: 127-87 (.593), seven years

Career: 483-229 (.678), 23 years

Letterwinners Returning (10)

*Kristi Smith, Jr., G, 5-6 (13.4 ppg, 2.2 rpg, 4.1 apg) *Wendy Ausdemore, Jr., F, 6-2 (12.7 ppg, 4.7 rpg, 2.4 apg) *Megan Skouby, Jr., C, 6-6 (13.2 ppg, 4.5 rpg, 1.4 bpg) *Krista VandeVenter, Sr., F, 6-1 (7.7 ppg, 6.2 rpg, 2.1 apg) ^Johanna Solverson, Sr., F, 6-2 (10.9 ppg, 3.9 rpg, 4.1 apg) Stacy Schlapkohl, Sr., C, C, 6-3 (5.9 ppg, 2.5 rpg, 0.7 apg) Nicole VanderPol, Jr., F, 6-1 (5.2 ppg, 2.9 rpg, 0.4 apg) *Jeneé Graham, Sr., F, 5-10 (5.1 ppg, 7.8 rpg, 3.0 apg) Lindsey Nyenhuis, Jr., G, 5-7 (4.7 ppg, 1.5 rpg, 1.1 apg) Abby Emmert, Sr., G, 5-9 (3.8 ppg, 1.2 rpg, 1.5 apg)

- * 2005-06 starters
- ^ 2004-05 starter that missed last season due to injury

Letterwinners Lost (0)

Newcomers (3)

Kachine Alexander, Fr., 5-9, F, Minneapolis, MN (Benilde-St.Margaret's HS) Kelsey Cermak, Fr., 6-1, G, Norwalk, IA (Norwalk HS) JoAnn Hamlin, C, 6-3, Douglass, KS (Douglass HS/Kansas State)

Letterwinners By Experience

3-year Letterwinners (5): Abby Emmert, Jeneé Graham, Stacy Schlapkohl, Johanna Solverson, Krista VandeVenter

2-year Letterwinners (5): Wendy Ausdemore, Lindsey Nyenhuis,

Megan Skouby, Kristi Smith, Nicole VanderPol

Student-athlete Breakdown

Seniors (5): Abby Emmert, Jeneé Graham,

Stacy Schlapkohl, Johanna Solverson, Krista VandeVenter

Juniors (5): Wendy Ausdemore, Lindsey Nyenhuis, Megan Skouby,

Kristi Smith, Nicole VanderPol Sophomores (1): JoAnn Hamlin

Freshman (2): Kachine Alexander, Kelsey Cermak

In-Season Birthdays

JoAnn Hamlin, November 2 Nicole VanderPol, January 1 Kachine Alexander, February 28 Krista VandeVenter, March 4

By Height

5-6: Kristi Smith

5-7: Lindsey Nyenhuis

5-9: Kachine Alexander, Abby Emmert

5-10: Jeneé Graham

6-1: Kelsey Cermak, Nicole VanderPol

6-2: Wendy Ausdemore, Johanna Solverson, Krista VandeVenter

6-3: JoAnn Hamlin, Stacy Schlapkohl

6-6: Megan Skouby

By State

Iowa (5): Wendy Ausdemore, Kelsey Cermak, Abby Emmert,

Stacy Schlapkohl, Nicole VanderPol

Illinois (2): Jeneé Graham, Johanna Solverson

Colorado (1): Kristi Smith Kansas (1): JoAnn Hamlin Michigan (1): Lindsey Nyenhuis

Minnesota (2): Kachine Alexander, Krista VandeVenter

Ohio (1): Megan Skouby



Head Coach Lisa Bluder amassed 483 career victories in 23 years of coaching. Entering the 2007-08 season, she is only 17 wins shy from reaching milestone victory No. 500.



Despite the individual records and accolades established, the lowa women's basketball team was extremely disappointed with the end results a year ago. The Hawkeyes failed to reach the post-season for the first time in Head Coach Lisa Bluder's seven-year tenure and the team has expectations to return to the NCAA Tournament and contend for a Big Ten championship.

"Our expectation every year is to be playing in the NCAA Tournament," said Bluder. "Since we didn't accomplish that last year, we feel even more driven to return this year, especially having a team with five seniors. I think whenever you have seniors, there's an added incentive to have excellence and success. Our team definitely feels that way. I feel something different with this team and it's because of the senior leadership."

Leadership, experience and depth are three strong characteristics of the 2007-08 Iowa Hawkeves. Although the Hawkeves return everyone from last season. Bluder thinks the team will have a very different look, in a positive way.

"In addition to having a wealth of experience returning, we add four new players in freshmen Kelsey Cermak and Kachine Alexander and experienced leaders in sophomore JoAnn Hamlin and senior Johanna Solverson," commented Bluder. "We have a great blend of experience plus veteran players that now have the opportunity to compete."

Solverson, who becomes lowa's second student-athlete to receive a sixth year of eligibility, returns after missing the last two years with consecutive ACL injuries. Before her setbacks, the Lake Zurich, IL, native averaged 8.5 points, 4.3 rebounds, 3.0 assists and 1.7 steals. Since her arrival on campus in 2002, Bluder has seen Solverson develop into a leader.

"She has matured a lot," said Bluder. "The one thing that stands out in my mind is that her teammates voted her captain this year, which speaks volumes to the confidence they have in her and what she is going to bring to our team this year."

Hamlin transferred to lowa after playing her freshman year at Kansas State. The 6-3 forward/center started 31-of-33 games for the Wildcats, averaging 10.0 points and 4.6 rebounds playing against strong competition in the Big XII Conference. The addition of Hamlin bolsters lowa's frontcourt. Bluder sees Hamlin having an immediate impact on the league and believes her competitiveness will assist this year's Hawkeye squad.

"She's strong, an excellent rebounder and can run the floor and get out for fast breaks really well," said Bluder. "She also has a very nice shooting touch around the basket and can extend out to 3-point range. I think what makes her most difficult to defend is that she hates to lose."

Adding four players to Iowa's returning experienced letterwinners gives Coach Bluder one of her deepest lowa teams.

"As long as we stay healthy I feel we have the potential to be very deep," said Bluder. "We have two people at every position and it hasn't been that way recently. We've had to use players at multiple positions in the past and I don't think it's going to be that way this year."

Anchoring the returnees are junior all-Big Ten performers Wendy Ausdemore, Megan Skouby and Kristi Smith.

Ausdemore returns for her junior year after being named to the all-Big Ten third team and breaking four school records a year ago. After a slow start, the 6-2 small forward finished strong and was the team scoring leader during conference play (15.2). The improvement she made from her freshman to sophomore year was staggering. Ausdemore made 40 more 3-pointers (62), averaged 5.9 points (12.7) better and dished out 31 more assists than her freshman campaign. The Neola, IA, native was one of three lowa sharp-shooters, converting 90 percent (55-61) from the foul line and 42 percent (62-149) from 3-point range. Her 3-point percentage ranked 14th-best in the country.

Ausdemore wasn't the only starter to make significant strides from her freshman to sophomore year. Smith, lowa's 5-6 point guard, earned third team allconference laurels after leading the Hawkeyes in scoring (13.4), assists (124), free throws made (109) and attempted (127) and 3-point field goal percentage (.495, 45-91). The native of Thornton, CO, became the first underclassman to amass over 400 points and 100 assists in a single-season.

Bluder has always enjoyed coaching a scoring point guard and looks for more of the same from Smith in 2007-08.

"Kristi's scoring ability is one of her strengths," said Bluder. "I want her to continue to look for her shot. I think Kristi's ability to score is highly impressive because she can score a number of ways. She did a really good job of leading our team last year. She grew up quite a bit from her freshman year. I believe she can get even better. I think she can dictate what the offense is doing and really take control on the floor."

Bluder believes lowa had the best sophomore class in the Big Ten and Ausdemore and Smith had a huge part to do with that.

"The jump Kristi and Wendy made from their freshman year was amazing," commented Bluder. "Both are tremendous 3-point shooters and incredible offensive threats. Both grew so much, confidence-wise, from their freshman to sophomore years and understand what it takes to succeed."

One area of emphasis the coaching staff would like to improve this season is the transition offense.

"With the added depth this year, we concentrated on our transition offense during summer practices and I think we can become a even more up-tempo team," said Bluder.

In addition to pushing the ball up the floor, the team focused on improving its defense and rebounding in the off-season. According to Bluder, the team made a number of defensive changes to its player and zone defenses.

"We definitely need to improve our defense and rebounding," Bluder said. "We can be so much better in those areas and they will help us win games and contend for a Big Ten championship. We needed to make changes and the players were excited about the changes. They've done a good job of being excited about learning and instituting them."

Improving the defense and rebounding means lowa's frontcourt will need to improve on their numbers from last year. Returning are centers Skouby and Stacy Schlapkohl and forwards Krista VandeVenter, Nicole VanderPol and Jeneé Graham.

Skouby, the Big Ten Freshman of the Year in 2006, returns for her junior year after being named MVP of the WBCA Classic and Hawkeye Challenge and earning honorable mention all-Big Ten recognition. The 6-6 center averaged 13.2 points and 4.5 rebounds last year, despite suffering a broken bone to her non-shooting hand midway through the Big Ten schedule.

"I look for Megan to have a really good year," commented Bluder. "Megan received all-Big Ten honors a year ago, but she can get better and grow. I think she understands that. She was injured at a crucial time last year, and was never really at her best after that. Again, if we can stay healthy and if Megan continues to understand how good she can be, I think she can be an all-Big Ten first team performer."

VandeVenter and Graham will be in their final season in an lowa uniform. VandeVenter, who was lowa's leading rebounder entering last season, suffered a shoulder injury and missed the first seven games. The Osseo, MN, native returned and had a productive year, averaging 7.7 points and 6.2 rebounds. VandeVenter underwent successful surgery to repair her injured shoulder in late March, and according to Bluder is on track to be back for competitive workouts in October.

"Krista has missed and will miss a lot of individual time, but I really don't think that will impact her," Bluder said. "Being a senior, I believe she will pick up right where she left off prior to her injury."

While VandeVenter was sidelined last year, Graham picked up the rebounding slack. The 5-10 forward, led the Black and Gold in rebounding (7.8) and posted double digit rebounds 11 times.

Schlapkohl and VanderPol spent a majority of last season coming off the bench, but did receive some starts throughout the year. Schlapkohl, who was a team captain last season, started 14 games and finished the season averaging 5.9 points and 2.5 rebounds.

VanderPol started five contests and concluded the season averaging 5.2 points and 2.9 rebounds. The Grundy Center, IA, native played her best basketball in February, posting career highs in seven statistical categories in the last two games. She also earned the team's Coaches Award, which is emblematic of the player who represents the team on-and-off the court in a positive manner and demonstrates a tremendous work ethic.

As a team, lowa ranked second and fifth in the country in 3-point field goal accuracy and free throw percentage, respectively. With everyone returning, Bluder expects the Hawkeye's excellent perimeter shooting to continue.

Adding depth to the Hawkeye perimeter are senior Abby Emmert and sophomore Lindsey Nyenhuis. Nyenhuis, an off guard, drained 39 triples last season to rank third on the team. She averaged 4.7 points as a reserve. Emmert averaged 3.8 points last year and sank 10 treys. Emmert, who can play point or off guard, joins Solverson as lowa's captains for 2007-08.

Bluder believes the Big Ten is balanced as ever and sees the race for the championship being wide open.

"I see more balance within our conference and a lot of returning experience." said Bluder. "It's going to be a very competitive conference this year. I believe we have an excellent chance of doing well."


In addition to the balance across the league, the landscape of the Big Ten has changed as four teams have changed head coaches.

"Coaches have styles they play and with four new coaches in the league we have to have to figure out their style of play and how they coach," commented Bluder. "I think it's going to be difficult preparing for those teams. Usually you only have one new coach entering the league. With so many, there's going to be a lot of adjustments that need to be made."

lowa hosts 18 games in 2007-08, more than ever before. Bluder believes with the talent on this year's roster coupled with an attractive home slate, Hawkeye fans can expect a fun atmosphere at Carver-Hawkeye Arena.

"I see our marketing office having a bigger role this year in getting more fans in the seats and establishing a fun environment in the arena," said Bluder."

To read more of Bluder's pre-season comments, visit the University of lowa's women's basketball page on : hawkeyesports.com





Abby Emmert #3

Senior • 5-9 • Guard Winterset, IA • Winterset HS

Hawk Item... team co-captain this season.

2006-07 as a Junior... averaged 3.8 points, 1.5 assists and 1.2 rebounds in 30 games... collected two assists in six of the last ten contests... tallied eight points, two rebounds

and two assists in season-opening win over Missouri State... recorded two points and one assist in victory over Kansas... netted seven points and had an assist in win over Indiana State... collected eight points, six assists and two rebounds in triumph over Quinnipiac... scored all of her 10 points in the second half and snagged four rebounds in win at Creighton... posted a career-high 17 points (4-6 FG, 6-6 FT) in loss to lowa State... tallied four points, four rebounds and three assists in victory over Samford... recorded two points and two rebounds in loss at UW-Green Bay... registered two points and two rebounds in loss at Rutgers... collected nine points, two rebounds and one assist in win at Drake... tallied three assists, two rebounds and two points in victory at Minnesota... dished out four assists in home loss to #7 Ohio State... tallied two points, an assist and a rebound in victory at Indiana... recorded three points, two rebounds and an assist in home loss to #20 Michigan State... recorded four points and two assists in home overtime loss to Minnesota... registered two points and two assists in road loss at Penn State... posted three points, a rebound and an assist in road defeat at #5 Ohio State... netted six points and dished out two assists in home win over Michigan... collected four points, two rebounds and two steals in road loss at Wisconsin... scored six points and dished out two assists in loss to Illinois... recorded two assists and two rebounds in home victory over Penn State... registered three points, two rebounds and a steal in loss at #15 Purdue... tallied three points, three assists and a rebound in home win over Wisconsin... scored eight points and had an assist and a rebound in loss to Indiana in the first round of the Big Ten Tournament.

2005-06 as a Sophomore... ranked fourth in team assists (58)... converted 80.0 percent (32-40) from the foul line... scored three points or more 16 times... dished out three or more assists ten times... collected three assists. two points and two steals in win over UW-Milwaukee... posted eight points and three rebounds in a career-high 38 minutes in double overtime loss at Louisiana Tech... recorded four points and equaled a career high with four assists in loss to #22 Oklahoma... grabbed four rebounds and dished out a career-high seven assists in win over Rider... dished out a game-high four assists and scored two points in win over UW-Green Bay... collected three points and three rebounds in win over Vermont... registered three points, two rebounds, one assist and one block at Iowa State... tallied four points and two assists in win over Drake... netted all of her seven points in the second half and also collected two steals in win at Northern Iowa... recorded

three points, two assists and one steal in win over Creighton... collected two points, two rebounds and one assist at Indiana... scored eight points and dished out three assists in home win over Illinois... registered four points on a perfect 2-2 shooting from the field and grabbed one rebound in win at Michigan... tallied seven points, three assists and two rebounds in home loss to #8 Ohio State... recorded three points, two rebounds and two assists in road win at Northwestern... collected three points, five assists, one rebound and one steal in home loss to #12 Minnesota... equaled a career high in free throws made (6) and attempted (6) and dished out two assists in home win over Northwestern... registered two points, four assists and one rebound in two-point loss at #14 Michigan State... scored five points and dished out two assists in home win over Michigan... collected two assists and one steal in victory at Illinois... amassed seven points (3-3 FG), two rebounds and one assist in NCAA First Round loss to #20 BYU.

2004-05 as a Freshman... started the first 14 games of the season at guard... grabbed two or more rebounds 15 times... ranked sixth on the team in assists (37)... collected four rebounds, four assists and two points vs. S. Illinois... recorded four points, four assists and two rebounds vs. Missouri... registered three rebounds and corralled five rebounds vs. Oklahoma... dished out three assists and pulled down a career and gamehigh eight rebounds in win over UNI... grabbed four rebounds and scored two points in win over Marquette... collected three rebounds, two steals and two assists in overtime win at Creighton... scored four points and collected two assists and two rebounds at Drake... netted three points and collected three rebounds and one steal vs. Western Illinois... recorded two rebounds, one assist and one steal at UW-Milwaukee... pulled down two rebounds at #6 Michigan State... collected one defensive rebound at #5 Ohio State... netted a career-high five points and grabbed one rebound in home win over Michigan... dished out three assists and collected a career-high four steals in win at Northwestern... tallied one rebound and one assist in home loss to #2 Ohio State... collected two rebounds and one steal in home loss to #9 Michigan State... registered one steal, one assist and one rebound in comeback win at Michigan... scored a career-high nine points on a perfect 3-3 shooting from beyond the arc and also collected one steal in home win over Illinois... totaled eight points, three assists and one steal in Big Ten Tournament triumph over Michigan... recorded three points, one rebound and one assist vs. Arkansas State in the WNIT guarterfinals.

High School... four-time all-conference selection... Winterset High School career leader in scoring and assists... first team all-district and lowa Newspaper Association (INA) and Des Moines Register first team all-state her senior year... first team all-state Iowa Girl's Coaches Association (IGCA) her junior and senior seasons ... second team INA all-state her junior year... third team Des Moines Register all-state selection her junior year, averaging 19.2 points and 5.0 assists... second team IGCA all-state and a second team INA all-state choice as a sophomore... a starter all four years.

Personal... born on September 2, 1985... parents are Gary and Nancy Emmert... brother is Drew... communication studies major.

Emmert Off the Court

Nickname: Gail, Sukie

Hobbies: Talking, laughing, riding my moped and being creative

Favorite Other Sport: Softball, football Favorite Male Athlete: Bryan Mattison Favorite Female Athlete: Summer Downs

Favorite Movie: Garden State

Favorite Actress: Rachel McAdams, Rachel Bilson

Favorite Actor: Shia Labeouf Favorite Store: New Pioneer Co-op Favorite Restaurant: Kaji

Favorite Band/Musician: Journey, Ray Lamontagne, Rilo Kiley Favorite TV Shows: Live From Abbey Road, Project Runway, The Hills

Best Player I've Faced: Kristin Haynie Favorite Class/Subject: Storytelling
Favorite Food/Meal: Turkey Apple Harvest wrap

Favorite Web Site: isis.uiowa.edu Favorite Pro Team: Boston Red Sox

Famous Person(s) I've Met: The band The Killers and Mr. Belding

Favorite midnight snack: Cereal

If I could tour with any band or musician: The Killers Favorite spot on campus: The damn by the reservoir

Favorite technological gadget: iPod My teammates say I am: Neat My impulse buy(s) is: CD's Favorite Comedian: Sara Silverman

Personal Bests

Points: 17, vs. Iowa State, 11/30/06 8, vs. Northern Iowa, 12/5/04 Rebounds:

4, three times, last vs. lowa State, 11/30/06 FGM:


FGA: 9, at Creighton, 11/26/06

6, three times, last vs. Iowa State, 11/30/06 FTM:

7, vs. Indiana State, 11/15/06 FTA: 7, vs. Rider, 11/26/05 Assists: 4, at Northwestern, 2/10/05 Steals:

Blocks: 1, four times, last at Iowa State, 12/8/05

38, at Louisiana Tech, 11/22/05 Minutes:



CAREER STAT YEAR Fresh. Soph. Junior TOTALS	G/GS 32/14 29/8 30/0 91/22	FG-A 17-50 26-80 38-110 81-240	PCT .340 .325 .345 .338	3-PT 3-6 6-21 10-33 19-60	PCT .500 .286 .303 .317	FT-A 12-18 32-40 29-42 73-100	PCT .667 .800 .690	RB 58 29 36 123	AVG 1.8 1.0 1.2 1.4	PF-FO 30-0 33-1 52-0 115-1	AS 37 58 45 140	TO 41 43 48 132	BK 3 1 0 4	ST 15 15 8 38	PTS 49 90 115 254	AVG 1.5 3.1 3.8 2.8
BIG TEN TOU	IRNAMENT S	STATISTICS														
YEAR	G/GS	FG-A	PCT	3-PT	PCT	FT-A	PCT	RB	AVG	PF-FO	AS	TO	BK	ST	PTS	AVG
Fresh.	2/0	1-3	.333	0-2	.000	6-6	1.000	3	1.5	0-0	4	4	0	1	8	4.0
Soph.	1/0	0-1	.000	0-0	.000	0-0	.000	0	0.0	0-0	0	1	0	0	0	0.0
Junior	1/0	3-5	.600	2-4	.500	0-0	.000	1	1.0	1-0	1	2	0	0	8	8.0
TOTALS	4/0	4-9	.444	2-6	.333	6-6	1.000	4	1.0	1-0	5	7	0	1	16	4.0
NCAA STATI	ISTICS															
YEAR	G/GS	FG-A	PCT	3-PT	PCT	FT-A	PCT	RB	AVG	PF-FO	AS	TO	BK	ST	PTS	AVG
Soph.	1/0	3-3	1.000	0-1	.000	0-2	.000	2	2.0	1-0	1	0	0	0	7	7.0
WNIT STATIS	STICS															
YEAR	G/GS	FG-A	PCT	3-PT	PCT	FT-A	PCT	RB	AVG	PF-FO	AS	TO	BK	ST	PTS	AVG
Fresh.	4/0	3-7	.429	0-0	.000	1-4	.250	5	1.3	3-0	2	4	0	0	7	1.8



Jeneé Graham #24

Senior • 5-10 • Forward Bolingbrook, IL • Bolingbrook HS

Hawk Item... ranks sixth in single-season rebounds (234) among lowa juniors... posted career highs in every statistic her junior season... two-time academic all-Big Ten selection.

2006-07 as a Junior... Academic all-Big Ten selection... averaged 5.1 points, 7.8 rebounds and

3.0 assists, starting all 30 games... ranked first in team rebounding (234) and second in assists (91)... pulled down double-digit rebounds 11 times... posted double figures in points five times... dished out four or more assists 14 times... posted team highs in rebounding 16 times, assists 12 times, steals seven times, blocks four times and scoring once... notched two double-doubles (Iowa State and Northern Iowa)... ranked first in assist/turnover ratio (1.49), fifth in rebounding (7.8) and defensive rebounding (5.33), 10th in offensive rebounding (2.47) and 12th in assists (3.03) in Big Ten all games rankings... ranked 12th in defensive rebounding (3.94) and assists (2.94) and 16th in rebounding (5.9) in Big Ten Conference games only rankings... played all 40 minutes and scored seven points, grabbed a game-high 10 rebounds and also collected three steals, two blocks and two assists in season-opening win over Missouri State... grabbed a game-high 10 rebounds and registered three points and four assists in victory over Kansas... corralled a game and career-high 14 rebounds and netted eight points in win over Indiana State... snagged a game-high 10 rebounds, dished out a career-high seven assists and scored four points in only 23 minutes in triumph over Quinnipiac... registered five rebounds, two points and two assists in victory over Florida International... pulled down a game-high 14 rebounds, scored seven points and dished out four assists in loss to Louisiana Tech... tallied 10 points and posted game highs in rebounds (9) and assists (4) in win at Creighton... notched her first career double-double (10 points, 10 rebounds) and also dished out five assists in loss to lowa State... recorded game highs in rebounds (12) and assists (5) and netted eight points in victory over Samford... controlled a game-high 12 rebounds and collected five points and two assists in loss at UW-Green Bay... registered five rebounds and a game-high four assists in loss at Rutgers... netted a career-high 14 points and corralled a game-high 11 rebounds in collecting her second career double-double in loss to Northern Iowa... tallied seven points and collected a game-high 11 rebounds in win at Drake... pulled down a team-high seven rebounds and collected three points, two assists and two steals in victory at Minnesota... recorded four assists, five rebounds and a steal in home loss to #7 Ohio State... corralled a game-high nine rebounds and had an assist in home loss to #10 Purdue... registered seven rebounds, four points, two steals and two assists in win at Northwestern... cleared seven rebounds, collected a game-high five assists and scored three points in victory at Indiana... scored 10 of her 11 points in the first half and collected three rebounds, an assist and a steal in home loss to #20 Michigan State... collected six rebounds, two points and two steals in road loss at #21 Michigan State... recorded four points, three rebounds and a game-high five assists in home overtime defeat to Minnesota... posted 11 rebounds, six points and a game-high four assists in road loss at Penn State... equaled a career high with seven assists, grabbed five rebounds and scored two points in home win over Michigan... grabbed a team-high six rebounds and collected four points and four assists in road loss at Wisconsin... tallied six points, four rebounds and two steals in loss to Illinois... collected five rebounds, four points, three assists and two steals in home victory over Penn State... netted 12 points, grabbed five rebounds and dished out four assists in home win over Wisconsin... controlled seven rebounds and scored four points in loss to Indiana in first round of Big Ten Tournament.

2005-06 as a **Sophomore...** Academic all-Big Ten selection... played in 19 games... did not see a lot of game action due to injuries to her knee and ankle...

corralled three rebounds or more seven times... tallied four points, grabbed three rebounds and dished out a career-high six assists in win over UW-Milwaukee... collected three rebounds, two points and one steal in double overtime loss at Louisiana Tech... registered two rebounds and one assist in loss to #22 Oklahoma... recorded three rebounds, two steals and one assist in win over Rider... grabbed five rebounds and dished out three assists in win over UW-Green Bay... collected two assists and two rebounds in win over Vermont... collected five rebounds and two assists in win over Drake... tallied one rebound and one assist in win at Michigan... recorded three rebounds, two assists and one steal in road win at Northwestern... registered one assist and one steal in home win over Northwestern... controlled two offensive rebounds in home win over Michigan... played 20 minutes and collected six rebounds, three assists and two points in NCAA First Round loss to #20 BYU.

2004-05 as a Freshman... grabbed two or more rebounds in 24-of-30 games played... started her first collegiate game at Michigan State... started four games... collected two rebounds and two points vs. Southern Illinois... collected two rebounds, one point and one assist vs. Missouri... grabbed three rebounds and registered two points vs. Oklahoma... scored three points and dished out two assists in win over UNI... grabbed four rebounds, scored five points and blocked one shot in overtime win at Creighton... pulled down five rebounds in win at Drake... corralled two rebounds and collected one steal vs. Western Illinois... hauled in two rebounds and dished out one assist at UW-Milwaukee... netted four points and corralled three rebounds in home win over Indiana... scored two points, grabbed three rebounds and collected a career-high two steals in victory at Illinois... posted career bests in points (11), rebounds (7), field goals made (4) and attempted (6), free throws made (3) and attempted (6) and also dished out two assists vs. Penn State... collected three rebounds, one point, one steal and a career-high three assists at #6 Michigan State... tallied four points, four rebounds and two assists while playing a career-high 29 minutes at #5 Ohio State... registered nine points, six rebounds and two steals in home win vs. Northwestern... hauled in two rebounds and collected an assist and a steal at #23 Purdue... recorded three rebounds, two points, one assist and one steal in home win over Michigan... tallied two points, two rebounds and two steals at #10 Minnesota... scored three points, grabbed two rebounds and rejected one shot vs. Wisconsin... matched a career high with seven rebounds, recorded two points and attempted first career 3-pointer in win at Northwestern... collected one assist and one steal in home loss to #9 Michigan State... registered two rebounds, two points and one assist in comeback win at Michigan... recorded two points, two rebounds and one assist in home win over Illinois... totaled two points, two rebounds and one assist in Big Ten Tournament triumph over Michigan... collected one assist, one rebound and a career-high three steals vs. Creighton in the WNIT first round... tallied three rebounds, two points and two steals at Nebraska in the WNIT Second Round.

High School... Bolingbrook High School Gatorade Player of the Year her senior year where her team finished with a 28-2 record... 2003 Street & Smith All-America Honorable Mention... started three years; missed her junior year after suffering a torn ACL at a summer camp in 2002... selected to the Champaign News Gazette all-State second team, Chicago Sun Times all-Area team and Chicago Tribune all-State honorable mention team her senior campaign... IBCA third team allstate... averaged 10.0 points, 9.0 rebounds and 3.0 steals her freshman year... averaged 13.5 points, 8.5 rebounds and 4.5 steals her sophomore season and 12.7 points, 7.0 rebounds, 5.0 assists and 4.0 steals her senior campaign... named all-conference SICA North, second team all-area and all-state honorable mention by the Champaign News-Gazette her sophomore year... selected to the Plainfield all-tournament team her sophomore season and named Co-MVP her senior season... selected to the top 10 all-area freshman team and was all-conference honorable mention her freshman season... named to the SICA all-Academic team... played with three time state champions AAU Illinois Jaguars for three years... advanced to nationals with the Illinois Jaguars and finished ninth, seventh, and fourth consecutively... lettered in volleyball for two years.

Personal... born on July 30, 1986... parents are Otha and Sarah Graham... communication studies major.

Graham Off the Court

Nickname: J or Nee Nee Hobbies: Reading and shopping Favorite Other Sport: Softball Favorite Female Athlete: Crystal Smith Favorite Male Athlete: Jermaine O'Neal Favorite Pro Team: Miami Heat Favorite Movie: Love and Basketball

Favorite Actress: Sanaa Lathan and Halle Berry

Favorite Actor: Denzel Washington Favorite Band/Musician: T.I. Favorite Store: Forever 21

Favorite Restuarants: The Vine and Hu Hot Favorite TV Show: SportsCenter Favorite Food/Meal: Cheese Fries Favorite Class/Subject: English Favorite midnight snack: Sandwich

If I could tour with any band or musician: T.I.

Favorite city: Chicago

Favorite technological gadget: iPod

Favorite Cartoon and/or Cartoon Character: Empire's New School

Nobody knows how much I love to: Read

My teammates say I am: Crazy My impulse buy(s) is: Clothes Favorite Comedian: Bernie Mac

Personal Bests

Points: 14, vs. Northern Iowa, 12/19/06

14, twice, last vs. Louisiana Tech, 11/21/06 Rebounds:

FGM: 6, vs. Northern Iowa, 12/19/06 FGA: 9, vs. Northern Iowa, 12/19/06 4, twice, last vs. Wisconsin, 2/25/07 FTM:

6, vs. Penn State, 1/6/05 FTA:

7, twice, last vs. Michigan, 2/8/07 Assists: 3, twice, last vs. Missouri State, 11/11/06 Steals:

Blocks: 2, vs. Missouri State, 11/11/06 40, vs. Missouri State, 11/11/06 Minutes:



CAREER STA	ATISTICS															
YEAR	G/GS	FG-A	PCT	3-PT	PCT	FT-A	PCT	RB	AVG	PF-FO	AS	TO	BK	ST	PTS	AVG
Fresh.	30/4	22-44	.500	0-1	.000	17-27	.630	77	2.6	31-0	24	25	3	21	61	2.0
Soph.	19/0	4-14	.286	0-0	.000	1-3	.333	38	2.0	10-0	22	10	0	7	9	0.5
Junior	30/30	57-133	.429	0-5	.000	38-54	.704	234	7.8	75-0	91	61	7	28	152	5.1
TOTALS	79/34	83-191	.435	0-6	.000	56-84	.667	349	4.4	116-0	137	96	10	56	222	2.8
BIG TEN TO	URNAMEN'	r Statistic	S													
	G/GS	FG-A	PCT	3-PT	PCT	FT-A	PCT	RB	AVG	PF-FO	AS	TO	BL	ST	PTS	AVG
Fresh.	1/0	0-1	.000	0-0	.000	2-2	1.000	2	2.0	1-0	2	1	0	0	0	0.0
Soph.	1/1	2-3	.667	0-0	.000	0-0	.000	7	7.0	1-0	1	2	0	1	4	4.0
TOTALS	2/1	2-4	.500	0-0	.000	2-2	1.000	9	4.5	2-0	3	3	0	1	4	1.3
NCAA STA																
	G/GS	FG-A	PCT	3-PT	PCT	FT-A	PCT	RB	AVG	PF-FO	AS	TO	BL	ST	PTS	AVG
Soph.	1/0	1-1	1.000	0-0	.000	0-1	.000	6	6.0	2-0	3	0	0	0	2	2.0
WNIT STATIS	STICS															
	G/GS	FG-A	PCT	3-PT	PCT	FT-A	PCT	RB	AVG	PF-FO	AS	TO	BL	ST	PTS	AVG
Fresh.	4/0	0-0	.000	0-0	.000	1-1	1.000	4	1.0	5-0	4	2	0	6	2	0.5



Stacy Schlapkohl #40

Senior • 6-3 • Center Durant, IA • Durant HS

Hawk Item... team co-captain her junior year.

2006-07 as a Junior... averaged 5.9 points and 2.5 rebounds in 30 games, including 14 starts... ranked fourth on the team in field goals made (67)... scored double figures eight

times... started her first game of the season at #5 Ohio State (Feb. 4) after starting center, Megan Skouby, broke a bone in her non-shooting hand... tallied six points (3-5 FG) in lowa's season-opening win over Missouri State... registered 11 points (3-5 FG, 5-6 FT), including two key baskets late in the game, and grabbed four rebounds in victory over Kansas... netted a game and career-high 24 points and also corralled five rebounds in win over Indiana State... posted 16 points, two steals and two rebounds in triumph over Quinnipiac... scored seven points and collected six rebounds and two assists in victory over Florida International... recorded 11 points and seven rebounds in loss to Louisiana Tech... tallied 12 points and collected two assists in win at Creighton... collected 15 points, two rebounds and two assists in loss to Iowa State... registered eight points and five rebounds in victory over Samford... scored six points and grabbed three rebounds in loss at UW-Green Bay... grabbed three rebounds and had two points in loss at Rutgers... scored four points and collected a rebound and a block in win at Drake... tallied two points, two assists and a block in home loss to #10 Purdue... recorded 10 points and two rebounds in victory at Indiana... registered three points, a rebound, an assist and a steal in home loss to #20 Michigan State... collected five points, two rebounds and one steal in road loss at #21 Michigan State... grabbed four rebounds, blocked one shot and scored one point in home overtime defeat to Minnesota... posted nine points and a game-high six rebounds in her first start of the season in road defeat at #5 Ohio State... scored 11 points, collected two steals and equaled a career high with eight rebounds in home win over Michigan... recorded seven points, two rebounds and matched a career high with two steals in road loss at Wisconsin.

2005-06 as a Sophomore... started all 11 of lowa's non-conference games before sustaining a season-ending ACL injury to her right knee in the first half vs. Creighton on Dec. 23... netted 10 points or more in four contests... tallied a team-high 12 points and collected two steals in win over UW-Milwaukee... collected nine points and four rebounds in double overtime loss at Louisiana Tech... netted six points and registered one rebound in loss to #22 Oklahoma... scored 10 points and collected two rebounds and two steals in win over Rider... registered five points and grabbed seven rebounds in win over UW-Green Bay... recorded 12 points and seven rebounds in win over Vermont... played a career-high 32 minutes, collecting four points, two rebounds, two assists and one block vs. #6 Rutgers... tallied four points, three rebounds and one assist at lowa State... scored 14 points on 6-8 shooting from the field and 2-2 from the foul line and grabbed a career-high eight rebounds in win over Drake... grabbed five rebounds and dished out two assists in win at Northern Iowa... blocked one shot and grabbed one rebound in only five minutes of action before leaving the game to injury in win over Creighton.

2004-05 as a Freshman... played in 31-of-33 games... grabbed two or more rebounds nine times... tallied two points, two rebounds and one steal vs. Southern Illinois... scored five points and pulled down two rebounds vs. Missouri... scored eight points on a perfect 4-4 shooting from the field, corralled two rebounds and had one assist and one steal vs. Florida... registered five points, including three from the free throw line in win over lowa State... scored a career-high 18 points on 6-7 shooting from the field and 6-6 from the foul line, and collected two steals and three rebounds in win over UNI... tallied two points, two rebounds, one assist and one block in win over Marguette... netted four points on 2-3 shooting from the field vs. Western Illinois... recorded two points, one block and one rebound at UW-Milwaukee... scored five points, blocked one shot and pulled down a career-high five rebounds in victory at Illinois... registered two points, one assist and one rebound at #6 Michigan State... recorded two defensive rebounds and one block at #5 Ohio State... netted six points (2-2 FG, 2-3 FT) and blocked one shot in home win over Michigan... scored three points and corralled four rebounds vs. Wisconsin... collected two points, one steal, one rebound and one assist in win at Northwestern... tallied two points, two rebounds and one assist in home loss to #2 Ohio State... registered three points and one rebound in home loss to #9 Michigan State... scored two points (1-1 FG) in home win over Illinois... played a career-high 23 minutes and scored 12 crucial points on 6-8 shooting (.750) from the field off the bench to help lift Iowa past Nebraska in the WNIT Second Round.

High School... Durant High School record holder in eight statistical categories: career rebounds (901), single season rebounds (261), career points (1,542), single season field goal percentage (.688), career field goal percentage (.652), single season points (508), points in a game (36) and single season scoring average (21.2)... two-time captain, all-state and alldistrict selection... three-time first team all-conference selection... two-time first team Des Moines Register... Quad City Times Player of the Year and Female Athlete of the Year... Iowa Prep Report Class 2A Player of the Year... 2004 Gatorade All-Star Basketball Game co-MVP... three-time Iowa Girls Coaches Association first team all-district... received a school record 17 letters in four sports; four-year letterwinner in basketball, track and volleyball and a five-year letterwinner in softball... team captain and earned plaque for most track points scored her senior year... first team all-conference and alldistrict as a first baseman on her high school softball team all four years... an all-state pick two years... team captain her senior year and received the Big Stick Award for career batting average (.418)... played ASA softball for four years... two-time captain of her volleyball squad... first team allconference three seasons and second team one year... an all-state and all-district volleyball performer two years... holds then school record for average kills per game and digs per game... academic all-conference in all four sports... National Honor Society member... received an honor medal for finishing in the top 10 percent in her class.

Personal... born on April 6, 1986... parents are Merle and Rhonda Schlapkohl... brother is Scott... communication studies and health and sports studies major and will have an entrepreneur certificate.

Schlapkohl Off the Court

Nickname: Stace

Hobbies: Reading, jigsaw puzzles, any sports

Favorite Other Sport: Volleyball Favorite Male Athlete: Lance Armstrong Favorite Female Athlete: Lisa Fernandez Favorite Movie: John Tucker Must Die Favorite Actress: Julia Stiles, Julia Roberts

Favorite Actor: Vince Vaughn Favorite Store: Target Favorite Restaurant: Panera

Favorite Band/Musician: Keith Urban, Rascal Flatts

Famous Person I've Met: Janet Reno Favorite TV Show: Dancing with the Stars Favorite Class/Subject: English

Favorite Food/Meal: Peanut Butter, fruit, salad

Favorite midnight snack: Jello

Favorite spot on campus: The view from the capital

Favorite technological gadget: My nano iPod or my cell phone


Nobody knows how much I love to: Free read My teammates say I am: The team mom My impulse buy(s) is: Jewelry

Personal Bests

Points: 24, vs. Indiana State, 11/15/06 8, twice, last vs. Michigan, 2/8/07 Rebounds: 9, vs. Indiana State, 11/15/06 FGM:

15, twice, last vs. Quinnipiac, 11/17/06 FGA: 6, twice, last vs. Indiana State, 11/15/06 FTM: 10, vs. Indiana State, 11/15/06 FTA: 2, eight times, last vs. Purdue, 1/3/07 Assists: 2, six times, last at Wisconsin, 2/11/07 Steals: Blocks: 1, sixteen times, last vs. Illinois, 2/15/07

32, vs. Rutgers, 12/4/05 Minutes:



CAREER ST.	ATISTICS															
YEAR	G/GS	FG-A	PCT	3-PT	PCT	FT-A	PCT	RB	AVG	PF-FO	AS	TO	BK	ST	PTS	AVG
Fresh.	31/0	28-60	.467	0-0	.000	30-39	.769	34	1.1	22-0	6	25	7	6	86	2.8
Soph.	11/11	30-58	.517	0-0	.000	16-26	.615	42	3.8	22-1	9	17	4	4	76	6.9
Junior	30/14	67-157	.427	0-0	.000	43-66	.652	75	2.5	41-0	20	47	5	10	177	5.9
TOTALS	72/25	125-275	.455	0-0	.000	89-131	.679	151	2.1	85-1	35	89	16	20	339	4.7
BIG TEN TO	URNAMEN	T STATISTICS	3													
	G/GS	FG-A	PCT	3-PT	PCT	FT-A	PCT	RB	AVG	PF-FO	AS	TO	BK	ST	PTS	AVG
Fresh.	1/0	0-1	.000	0-0	.000	2-2	1.000	0	0.0	0-0	0	0	0	0	2	2.0
Junior	1/0	0-0	.000	0-0	.000	0-0	.000	1	1.0	0-0	0	1	0	0	0	0.0
TOTALS	2/0	0-1	.000	0-0	.000	2-2	1.000	1	0.5	0-0	0	1	0	0	2	1.0
WNIT STAT	TISTICS															
	G/GS	FG-A	PCT	3-PT	PCT	FT-A	PCT	RB	AVG	PF-FO	AS	TO	BK	ST	PTS	AVG
Fresh.	3/0	6-10	.600	0-0	.000	0-0	.000	1	0.3	3-0	1	3	0	0	12	4.0



Johanna Solverson #34

Senior • 6-2 • Forward Lake Zurich, IL • Lake Zurich HS

Hawk Items... team co-captain this season... suffered two ACL injuries, her first the summer of 2005 and the second the summer of 2006... missed the entire 2005-06 season due to an ACL injury to her right knee... ranks first in all-time lowa freshman steals (57), second in 3-pointers made (30), fourth in blocks (17), fifth in assists (66) and seventh in scoring (285)... ranks second in lowa

junior single season assists (136) and tied for fifth in steals (70)... enters the 2007-08 season ranked eighth in 3-pointers made (83), ninth in assists (284), 20th in rebounding (408) and 29th in scoring (802)... scored double figures 34 times in her career, including 17 times her junior season.

2004-05 as a Junior... became only the second lowa player to amass over 350 points, 125 assists and rebounds and 70 steals in a single season... led lowa in scoring five times... dished out five assists or more ten of the last 17 contests... named to the Hawkeye Challenge all-Tournament Team... tied Carver-Hawkeye Arena record for 3-point field goal percentage in a game (4-4) vs. Southern Illinois... ranked second on the team and ninth in Big Ten steals (2.12)... ranked third in Big Ten and led league juniors in assists (4.12)... ranked second in assists (4.69) in conference games only... ranked third on the team in scoring (10.9) and fourth in rebounding (3.9)... ranked 23rd in Big Ten scoring (10.9)... posted double figures 17 times this season, including four of the last five contests... grabbed three or more rebounds in 27-of-33 contests... scored a team-high 16 points on a perfect 6-6 shooting from the field, including 4-4 from beyond the arc vs. Southern Illinois... tallied nine points, five rebounds, three assists and three steals vs. Missouri... registered 10 points, six rebounds, four assists and two steals vs. #21 Oklahoma... scored six points and collected a game-high four steals in win over Northern Iowa... tied a career high with 21 points, bolstered by 12 points beyond the arc, grabbed four rebounds an dished out two assists in win over Marquette... totaled 13 points, four rebounds, three assists and two steals in overtime win at Creighton... tallied 10 points, three rebounds, two assists and a game-high six assists in win at Drake... netted a team-high 19 points, bolstered by a career night at the foul line (11-13), and collected five rebounds and team highs in assists (5) and blocks (4) vs. Western Illinois... posted career bests in points (23), field goals made (10) and attempted (21) and steals (6) at UW-Milwaukee... registered 13 points, five rebounds, three assists and three steals in home win over Indiana... posted seven points, five rebounds, two steals and dished out a gamehigh seven assists in victory at Illinois... tallied a team-high 18 points and grabbed four rebounds vs. Penn State... collected four rebounds, four points, five assists and three steals at #6 Michigan State... recorded 15 points, three rebounds, two assists and one steal at #5 Ohio State... registered three points, five assists, two steals and two rebounds in home win vs. Northwestern... posted eight points, five assists, two steals and two rebounds at #23 Purdue... grabbed a team-high eight rebounds, scored six points and collected a game-high five assists in home win over Michigan... tallied four points, two rebounds, six assists, one block and one steal at #14 Minnesota... collected seven points, four rebounds, two steals and a game-high five assists vs. Wisconsin... recorded 14 points, three rebounds, three assists and two steals in win at Northwestern... recorded six points, three rebounds, two steals and a game-high six assists in home loss to #2 Ohio State... scored eight points and collected two steals and a team-high five assists in home loss to #9 Michigan State... grabbed seven rebounds, collected three steals, dished out a game and career-high 10 assists and netted 15 of her 18 points in the second half in comeback win at Michigan... tallied seven points, four assists and three rebounds in home win over Illinois... posted eight points, three assists and two rebounds in road victory at Indiana... totaled seven rebounds, four points and two assists in Big Ten Tournament triumph over Michigan... amassed 20 points, three rebounds, four assists and three steals in Big Ten Tournament loss to #23 Penn State... recorded 11 points, three rebounds, three assists and two steals vs. Creighton in the WNIT first round... collected 18 points, six assists, five rebounds and two steals at Nebraska in the WNIT second round... tallied three points, three rebounds, three steals and two assists vs. Arkansas State in the WNIT quarterfinals... posted 14 points, two steals and two rebounds and dished out a game-high eight assists at Southwest Missouri State in the WNIT semifinals.

2003-04 as a Sophomore... played in 28 games... did not play vs. Kansas State due to an injured left ankle, breaking a consecutive starting streak of 34 games... collected multiple steals in eight games... led team in rebounding nine times... ranked 12th in Big Ten assists (2.93) and 22nd in rebounding (5.2)... ranked second on the team in rebounding (5.2) and free throw percentage (27-33, .818), third in steals (1.07) and assists (2.93) and fourth in scoring (5.6)... scored five points and pulled down a team-high eight rebounds in win at

Illinois... tallied five points, three rebounds and two blocks at Purdue... netted 11 points, seven rebounds, one block, one assist and one steal vs. Penn State... collected six points, three rebounds and one steal in 20-point home win over No. 11 Minnesota... dished out five assists and collected three assists in overtime win at Wisconsin... recorded her first career double-double vs. Ohio State, collecting 12 rebounds and scoring a season-high 17 points and tied a career high making three 3-pointers (3-4, .750)... pulled down a game-high nine rebounds, collected five assists and scored three points in home loss to Purdue... registered six points, seven rebounds and four assists in upset win at Michigan State... collected a game-high eight assists and grabbed four rebounds in win at Northwestern... posted eight points and six rebounds in win over Michigan... scored five points, pulled down a team-high 10 rebounds, blocked a career-high four shots and dished out six assists in home victory over Wisconsin... netted five points and two rebounds at Minnesota... tallied 16 points on a perfect 6-6 shooting from the field, including 3-3 from 3-point range and 1-1 from the free throw line at Penn State... registered two points and four rebounds at Missouri... posted two points and six rebounds in home win over Illinois... collected four points, two rebounds, two steals and two assists vs. Creighton... scored four points, grabbed a team-high four rebounds and collected three steals in win over Drake... posted six points and two rebounds at UNI... dished out a career-high nine assists, grabbed a game-high nine rebounds and scored six points at Marquette... collected 10 points, four assists, two steals and a team-high nine rebounds in double overtime loss at lowa State... scored seven points and collected a career-high 13 rebounds vs. Saint Joseph's... posted 10 points, two rebounds, four assists and two steals vs. Butler... netted six points, grabbed a team-high seven rebounds and collected three steals vs. Houston.

2002-03 as a Freshman... selected to the All-Big Ten Freshmen Team... ranked second on the team in steals (57) and three-pointers made (30), third in scoring (8.6) and fourth in assists (66)... ranked 15th in the Big Ten in steals (1.73)... selected to the KCRG-TV9 Hawkeye Challenge All-Tournament Team... collected three steals or more in 11 games... scored in double figures in 13 contests, including all three Big Ten Tournament contests... collected eight points and five rebounds in WNIT Second Round win over Marguette... scored six points and grabbed eight rebounds in WNIT First Round win over Saint Louis... averaged 13.3 ppg and 6.7 rpg in three Big Ten Tournament games... posted team highs in points (16), rebounds (8) and steals in the semifinals of the Big Ten Tournament vs. Purdue... registered 14 points and pulled down four rebounds in Iowa's quarterfinal win over Minnesota in the Big Ten Tournament... netted 10 points, grabbed eight rebounds and dished out three assists in the first round of the Big Ten Tournament vs. Northwestern... tallied two points, two rebounds, one steal and three assists vs. Purdue... scored nine points, collected four rebounds, three assists and two steals vs. Michigan State... collected nine points, three steals and matched career bests in rebounds (9), assists (5) and blocked shots (2) in a career-high 36 minutes of action in win at Wisconsin... registered 11 points, collected four rebounds, four assists, three steals and one block in win over Penn State... posted 11 points, two assists and one rebound at Indiana... led Iowa in scoring at Illinois with 13 points, while also collecting six rebounds, two steals and one assist... netted seven points, grabbed five rebounds, collected one block and one steal in eight-point win at Michigan... grabbed two rebounds, blocked one shot and collected one steal vs. Illinois... registered five points, one rebound and one steal vs. Indiana... tallied 13 points, collected six rebounds and four assists and registered a career-high five steals in a career-high 34 minutes of action vs. Wisconsin... posted 10 points, five rebounds and three steals vs. Northwestern... registered a team-high 19 points and grabbed six rebounds at Minnesota... tallied 11 points and collected three steals vs. Missouri... scored eight points, grabbed four rebounds and collected three steals at Drake... collected a career-high nine rebounds, dished out four assists and scored seven points vs. Denver... started her first collegiate game at Creighton where she scored seven points and grabbed three rebounds... swiped four steals and four assists vs. ISU... pulled down six rebounds and scored 11 points vs. South Alabama... recorded 12 points vs. NC State... scored eight points, grabbed four rebounds, blocked two shots and collected three steals vs. Northern Iowa... netted a game-high 21 points (8-10 FG, 2-3 FT) and collected three steals vs. Charlotte.

High School... named to the womenscollegehoops.com Top 21 Freshmen of Impact for 2002-03... competed in both the Women's Basketball Coach's Association All-Star Game and the McDonald's All-American Game her senior year... scored seven points in both the WBCA All-Star Game and the McDonald's All-American Game... a first team all-State and all-conference selection her senior year... a Nike all-American and a Street & Smith all-America honorable mention her junior season... averaged 17.9 ppg and 7.2 rpg her senior year at Lake Zurich High School... averaged 17.0 points and 7.0 rebounds her junior year... selected to the Chicago Sun Times, Chicago Tribune and Daily Herald all-Area teams... played with former Hawkeyes Morgan Kasperek and Lindsay Richards on the Illinois Hustle AAU Team that was a four-time Illinois State Champion and also advanced to the Final Four National AAU Tournament three times (1998, 1999 and 2000).

Personal... born on May 9, 1984... parents are Pete and Cindy Solverson and Sarah White... brothers are Thor, Mike, Pat and A.J... earned a bachelor's degree in health and sports studies in May, 2006... father played football for Drake University and the Washington Redskins.

Solverson Off the Court

Nickname: Grandma

Hobbies: Taking pictures and sleeping Favorite Other Sport: Football Favorite Male Athlete: Steve Nash Favorite Female Athlete: Crystal Smith Favorite Pro Team: Phoenix Suns Favorite Movie: Thomas Crown Affair Favorite Actress: Julia Roberts Favorite Actor: Martin Lawrence Favorite Store: TJ Maxx

Favorite Restaurant(s): Los Portales or El Ranchero

Favorite Band/Musician: Lil Wayne Famous Person I've Met: Bob Barker Best Player I've Faced: Ann Strothers Favorite TV Show(s): Scrubs Favorite Class/Subject: Math

Favorite Food/Meal: Turkey sandwiches and eggs with salsa

Favorite Web Site: shockwave.com Favorite midnight snack: Fruit popsicles

If I could tour with any band or musician: Dave Matthews

Favorite spot on campus: My apartment

Favorite city: Indianapolis

Favorite technological gadget: Cell phone

Favorite Cartoon and/or Cartoon Character: Family Guy

Nobody knows how much I love to: Eat Favorite Comedian: Robin Williams


Personal Bests

Points: 23, at UW-Milwaukee, 12/28/04 Rebounds: 13, vs. Saint Joseph's, 11/28/03 10, at UW-Milwaukee, 12/28/04 FGM: 21, at UW-Milwaukee, 12/28/04 FGA: 11, vs. Western Illinois, 12/21/04 FTM 13, vs. Western Illinois, 12/21/04 FTA: 10, at Michigan, 2/19/05 Assists:

6, twice, last at UW-Milwaukee, 12/28/04 Steals:

4, vs. Wisconsin, 1/18/04 Blocks:

Minutes: 36, twice, last at Iowa State, 12/3/03



CAREER ST.	ATISTICS															
YEAR	G/GS	FG-A	PCT	3-PT	PCT	FT-A	PCT	RB	AVG	PF-FO	AS	TO	BK	ST	PTS	AVG
Fresh.	33/27	106-279	.380	30-107	.280	43-56	.768	134	4.1	83-1	66	98	17	57	285	8.6
Soph.	28/21	57-173	.329	17-64	.266	27-33	.818	146	5.2	78-2	82	87	14	30	158	5.6
Junior	33/33	134-304	.441	36-119	.303	55-79	.696	128	3.9	70-1	136	116	10	70	359	10.9
TOTALS	94/81	297-756	.393	83-290	.286	125-168	.744	408	4.3	231-4	284	301	41	157	802	8.5
IUIALS	94/01	291-130	.393	03-290	.200	123-100	./44	400	4.3	231-4	204	301	41	137	002	0.0
BIG TEN TO	NIDNIA MENI	T STATISTICS														
				2 DT	DCT	FT A	DOT	DD	AVC	DE E0	4.0	то	DI	СТ	DTC	A)//C
YEAR	G/GS	FG-A	PCT	3-PT	PCT	FT-A	PCT	RB	AVG	PF-FO	AS	TO	BK	ST	PTS	AVG
Fresh.	3/3	13-31	.419	5-11	.455	9-14	.643	20	6.7	7-0	8	13	3	5	40	13.3
Soph.	1/1	1-6	.167	1-3	.333	3-4	.750	3	3.0	3-0	1	2	0	0	6	6.0
Junior	2/2	10-19	.526	1-6	.167	3-5	.600	10	5.0	4-0	6	7	0	4	24	12.0
TOTALS	6/6	24-56	.429	7-24	.292	15-23	.652	33	5.5	14-0	15	22	3	9	70	11.7
NCAA Tou	JRNAMENT	STATISTICS														
YEAR	G/GS	FG-A	PCT	3-PT	PCT	FT-A	PCT	RB	AVG	PF-FO	AS	TO	BK	ST	PTS	AVG
Soph.	1/1	0-6	.000	0-3	.000	0-0	.000	3	3.0	0-0	4	1	1	0	0	0.0
	., .							-	• • • • • • • • • • • • • • • • • • • •			·		_	-	
WNIT STAT	TISTICS															
YEAR	G/GS	FG-A	PCT	3-PT	PCT	FT-A	PCT	RB	AVG	PF-FO	AS	TO	BK	ST	PTS	AVG
Fresh.	3/3	7-23	.304	2-10	.200	1-2	.500	16	5.3	10-0	4	7	1	2	17	5.7
Junior	4/4	19-39	.487	6-14	.429	2-3	.667	13	3.3	10-0	19	9	2	9	46	11.5
	., .											_				
TOTALS	7/7	26-62	.419	8-24	.333	3-5	.600	29	4.1	20-0	23	16	3	11	63	9.0



Krista VandeVenter #51

Senior • 6-2 • Forward Osseo, MN • Osseo HS

Hawk Items... team co-captain her junior year... only lowa player to start 62 games her first two seasons, starting every game... lowa single-season freshman rebounding leader (252), ranks third in steals (36), fifth in blocks (16) and tied for fifth in assists (66)... lowa single-season sophomore steals leader (61) and ranks fourth in rebounding (237)... enters the 2007-08 season ranked 11th in lowa career rebounding (632)... scored exactly a combined 500 points her first two seasons...

posted seven career double-doubles... invited and participated in the USA Basketball Women's National Team Trials at the U.S. Olympic Training Center in Colorado Springs, May 19-22, 2005... two-time academic all-Big Ten selection.

2006-07 as a Junior... Academic all-Big Ten selection... dislocated her right shoulder in lowa's first exhibition game on Nov. 1 and missed the first seven games... averaged 7.7 points, 6.2 rebounds and 2.1 assists, in 23 games, including 18 starts... posted team highs in steals nine times, rebounds seven times, blocks four times and scoring three times... ranked 11th in offensive rebounding (2.35) and 16th in rebounding (6.2) in Big Ten all games rankings... ranked sixth in offensive rebounding (2.81), eighth in rebounding (7.1), 10th in defensive rebounding (4.31), 12th in minutes played (33.56), 13th in assists (2.69) and 15th in steals (1.57) in Big Ten Conference games only rankings... snagged three rebounds and one steal in first game action of the year in loss to lowa State... corralled five rebounds and scored two points in limited minutes in victory over Samford... collected three points, three rebounds and a block in loss at UW-Green Bay... tallied seven points, two rebounds and two assists in loss at Rutgers... netted 10 points and collected four rebounds, three steals and a block in loss to Northern Iowa... started her first game of the season and scored a game and career-high 23 points on a perfect 8-8 shooting from the field and 7-9 from the foul line and also collected seven rebounds, two assists and a steal in win at Drake... recorded 10 points, three rebounds, two blocks and a steal in victory at Minnesota... netted 11 points, grabbed a teamhigh seven rebounds and matched a career high with six assists in home loss to #7 Ohio State... registered eight rebounds, three assists, two steals and two points in home loss to #10 Purdue... tallied six rebounds, two points, three assists and a team-high three steals in win at Northwestern... cleared a career-high 15 rebounds and netted five points in victory at Indiana... grabbed a gamehigh nine rebounds and scored six points in home loss to #20 Michigan State... collected a teamhigh 13 points, five rebounds and two steals in road loss at #21 Michigan State... recorded nine points, seven rebounds, three assists and two steals in home overtime defeat to Minnesota... posted her first double-double of the season and seventh of her career, recording game highs in points (20) and rebounds (13) in road loss at Penn State... registered two points, four rebounds and two assists in road defeat at #5 Ohio State... hauled in a game-high 14 rebounds and collected eight points, four assists and two steals in home win over Michigan... cleared a game-high 10 rebounds and collected seven points and two steals in loss to Illinois... tallied six points, five rebounds, four steals and equaled a career high with six assists in home victory over Penn State... recorded nine points, three rebounds and two assists in loss at #15 Purdue... posted 11 points, four assists and four rebounds in home win over Wisconsin... recorded eight points, five rebounds and a game-high two steals in loss to Indiana in the first round of the Big Ten Tournament.

2005-06 as a Sophomore... Academic all-Big Ten selection... Honorable Mention all-Big Ten selection by the media and lowa's women's basketball honoree for the Big Ten Sportsmanship Award... named to the KCRG-TV9 Hawkeye Challenge All-Tournament team... recorded three double-doubles (Iowa State, Minnesota and Northwestern)... led Iowa in rebounding in 21 of its 29 games... ranked third in Big Ten rebounding (8.2), second in defensive rebounding (5.9), seventh in steals (2.1), 10th in offensive rebounds (2.28), 11th in minutes played (32.59) and 15th field goal percentage (.462)... ranked first in team rebounding (8.2), second in assists (84) and steals (61) and third in scoring (8.9)... ranked first in Big Ten sophomore rebounding (8.2), second in steals (2.18), fourth in assists (2.96) and sixth in blocks (0.64)... pulled down double digit rebounds nine times... collected two steals or more 16 times and dished out two or more assists 20 times... tallied a team-high 12 points and collected six rebounds, three assists and two steals in win over UW-Milwaukee... posted team highs in rebounds (11) and assists (5) and also netted five points, blocked two shots and collected two steals playing in a career-high 45 minutes in double overtime loss at Louisiana Tech... collected seven points, two assists and a team-high 11 rebounds in loss to #22 Oklahoma... scored four points and collected five rebounds, five assists and two steals in win over Rider... recorded eight points, six rebounds and two blocks in win over UW-Green Bay... registered seven points, three assists and one block and grabbed a game-high eight rebounds in win over Vermont... collected 15 points, two blocks, three steals, two assists and grabbed a team-high six rebounds vs. #6 Rutgers... tallied 12 points and posted team highs in rebounds (14), assists (4) and steals (2) at Iowa State... amassed 14 points, seven rebounds, four steals and four assists in win over Drake... recorded a game-high 13 rebounds and collected three points, three assists and three steals in win at Northern lowa... scored 16 of her 18 points in the second half, and collected game highs in rebounds (9) and steals (6) in win over Creighton... collected six points, four assists and posted team highs in rebounds (8) and steals (3) playing all 40 minutes at Indiana... netted all of her 13 points in the second half and posted game highs in rebounds (7) and assists (6) in home win

over Illinois... tallied 13 points, three rebounds and three steals in win at Michigan... registered 17 points and posted team highs in rebounds (9) and steals (5) in home win over #9 Michigan State... grabbed a team-high eight rebounds and collected three steals, three points and three assists in home loss to #8 Ohio State... pulled down seven rebounds, dished out four assists, scored two points and blocked one shot in road win at Northwestern... corralled a game-high 13 rebounds and collected four assists and four steals in win at Wisconsin... collected 15 points, 12 rebounds, four assists and three steals in home loss to #12 Minnesota... tallied eight points, three rebounds, two assists and one steal at Penn State... recorded 12 points, seven rebounds, three steals and two assists in victory over #8 Purdue... posted a double-double (13 points, 13 rebounds) and dished out four assists in home win over Northwestern... registered six points, four rebounds and one steal in loss at #7 Ohio State... pulled down a game-high 11 rebounds and collected four assists, two points and one steal in two-point loss at #14 Michigan State... controlled a game-high 12 rebounds and netted six points in home win over Michigan... tallied six points, seven rebounds, five assists and three steals in victory at Illinois... netted 11 points and collected six rebounds, three assists and two steals in home win over Indiana... recorded eight points, three rebounds, two assists and two steals in Big Ten Tournament quarterfinals loss to #16 Michigan State... amassed ten points, eight rebounds and one assist in NCAA First Round loss to BYU.

2004-05 as a Freshman... named to the all-Big Ten Freshman Team... ranked first in Big Ten Freshman rebounding in overall (7.6) and conference (6.8) games... ranked first on the team and fifth in the Big Ten in rebounding (7.6)... ranked fifth in Big Ten offensive rebounds (2.76)... ranked fourth on the team in assists (66) and scoring (7.3)... led lowa in rebounding 17 times... scored double figures seven times... recorded two steals or more in 12 games... recorded three double-doubles (Creighton, Illinois, Arkansas State)... registered nine points and a team-high seven rebounds vs. Southern Illinois... tallied five points, two steals and a game-high nine rebounds vs. Missouri... grabbed a team-high six rebounds and collected three assists and four points vs. Florida... matched a season-high in points and grabbed a season and game-high 11 rebounds vs. #21 Oklahoma... posted 10 points, eight rebounds, two blocks and two steals in win over lowa State... scored five points and grabbed six rebounds in win over UNI... recorded six points, three assists and a gamehigh eight rebounds in win over Marquette... posted career bests in points (19), rebounds (14), field goals made (8) and attempted (11) and minutes played (39) in overtime win at Creighton... contributed eight points, nine rebounds, two steals and three assists in win at Drake... netted six of her eight points from the foul line, collected seven rebounds and two assists vs. Western Illinois... hauled in eight rebounds, scored two points and collected one assist and one block in win at UW-Milwaukee... grabbed six rebounds, scored two points and tallied two assists and one steal in home win vs. Indiana... collected eight points and eight rebounds in victory at Illinois... scored eight points for the second straight game, dished out two assists and also pulled down five rebounds vs. Penn State... registered six points, five rebounds, one steal and one assist at #6 Michigan State... tallied seven points and five rebounds at #5 Ohio State... collected eight points, a game-high nine rebounds and matched a career high with six assists in home win vs. Northwestern... posted six points, six rebounds, three assists and a career-high three blocks in home win over Michigan... registered eight points, four rebounds, two assists and collected a career-high four steals at #14 Minnesota... scored eight of her 11 points in the first 2:32 and also grabbed a game-high nine boards vs. Wisconsin... hauled in a game-high seven rebounds, scored four points and blocked one shot in win at Northwestern... collected six rebounds, four points, four assists and two steals in home loss to #2 Ohio State... scored eight points, grabbed five rebounds, collected three steals and matched a career high with three blocks in home loss to #9 Michigan State... netted 10 points, grabbed eight rebounds and collected two assists and two steals in comeback win at Michigan... posted her second career double-double when scored 12 points and hauled in a game-high 11 rebounds in home win over Illinois... corralled eight rebounds and collected one steal, one assist and two points in road victory at Indiana... totaled five points, six rebounds, one steal and one assist in Big Ten Tournament triumph over Michigan... amassed eight rebounds, three points, one assist and one steal in Big Ten Tournament loss to #23 Penn State... recorded four points and pulled down a game-high 10 rebounds vs. Creighton in the WNIT first round... grabbed a team-high six rebounds, scored five points and collected two steals at Nebraska in the WNIT second round... tallied 15 points, 12 rebounds, three assists and two steals vs. Arkansas State in the WNIT quarterfinals... posted nine points, nine rebounds, three assists and three steals at Southwest Missouri State in the WNIT semifinals.

High School... four-year starter and letterwinner... runner-up Miss Minnesota Basketball as a senior... Street & Smith all-American Honorable Mention as a senior... Osseo High School Female Athlete of the Year her senior year... Gatorade Minnesota Player of the Year, Minneapolis Star Tribune all-Metro first team, Pioneer Press all-State first team, Pioneer Press all-Defensive first team, Minnesota State High School Coaches all-State first team, Minnesota Basketball News all-State first team her senior season... holds her high school's career scoring record for boys and girls (2,014)... led the Metro Area in scoring her senior year (24.1 points)... scored 79 points in her high school's final two section tournament games to lead the team to the Section 5AAAA title... led her conference in scoring and rebounding her junior year (18.5 points, 10.0 rebounds)... three-time all-conference selection... two-time Osseo High School team captain... named to the Pre-season Star Tribune Top 20 and Minnesota Basketball News Top 10 her junior season... Associated Press all-state honorable mention, second team all-metro and Minnesota Girls Basketball Coaches all-state first team pick her junior season... five-year AAU state champion... four-year volleyball letterwinner... a two-time volleyball all-conference honoree... volleyball team captain her senior season... holds the high school volleyball record for blocks... National Honor Society member... maintained a perfect 4.0 GPA during high school... 2004 Valedictorian (first in 549 class size).

Personal... born on March 4, 1986... parents are Kevin and Lori VandeVenter... sisters are Kelsy and Danielle... exercise science major.

VandeVenter Off the Court

Nickname: K-Dogg, KV, Vandy Hobbies: Sleeping and eating Favorite Other Sport: Volleyball

Favorite Pro Team: Minnesota Timberwolves Favorite Male Athlete: Kevin Garnett Favorite Movie: Blue Crush Favorite Store: Grocery Store

Favorite Restaurant: Taco Bell Favorite TV Show: Friends Favorite Class/Subject: Science Favorite Food/Meal: Anything on the grill Favorite Web Site: facebook.com Favorite Female Athlete: Crystal Smith Favorite Actress: Jennifer Aniston Favorite Actor: Paul Walker

Famous Person I've Met: Kevin McHale

Favorite midnight snack: Mint Chocolate Chip Ice Cream

Favorite spot on campus: lowa River

Favorite city: Minneapolis

Favorite technological gadget: My Computer

Nobody knows how much I love to: Nap while a football game is on TV

My teammates say I am: The Coolest My impulse buy(s) is: Tank Tops and Candy Favorite Comedian: Abby Emmert

Personal Bests

Points: 23, at Drake, 12/22/06 15, at Indiana, 1/11/07 Rebounds: 9, vs. Creighton, 12/23/05 FGM:

14, three times, last vs. Ohio State, 12/31/06 FGA: 8, twice, last at Penn State, 1/28/07 FTM:


10, at Purdue, 1/23/05 FTA:

6, five times, last vs. Penn State, 2/18/07 Assists:

6, vs. Creighton, 12/23/05 Steals:

Blocks: 3, twice, last vs. Michigan State, 2/17/05

45, at Louisiana Tech, 11/22/05 Minutes:



CAREER STA	ATISTICS															
YEAR	G/GS	FG-A	PCT	3-PT	PCT	FT-A	PCT	RB	AVG	PF-FO	AS	TO	BK	ST	PTS	AVG
Fresh.	33/33	86-191	.450	0-0	.000	70-106	.660	252	7.6	52-0	66	78	16	33	242	7.3
Soph.	29/29	104-225	.462	0-0	.000	50-82	.610	237	8.2	52-1	84	73	18	61	258	8.9
Junior	23/18	61-157	.389	0-0	.000	54-72	.750	143	6.2	45-0	49	65	10	30	176	7.7
TOTALS	85/80	251-573	.438	0-0	.000	174-260	.669	632	7.4	149-1	199	216	44	127	676	8.0
BIG TEN TO	OURNAMEN'	T STATISTICS	3													
	G/GS	FG-A	PCT	3-PT	PCT	FT-A	PCT	RB	AVG	PF-FO	AS	TO	вк	ST	PTS	AVG
Fresh.	2/2	3-7	.429	0-0	.000	2-4	.500	14	7.0	5-0	2	5	0	1	8	4.0
Soph.	1/1	2-3	.667	0-0	.000	4-6	.667	3	3.0	2-0	2	2	0	2	8	8.0
Junior	1/1	4-9	.444	0-0	.000	0-0	.000	5	5.0	1-0	1	2	0	2	8	8.0
TOTALS	4/4	9-19	.474	0-0	.000	6-10	.600	21	5.3	8-0	5	9	0	5	24	6.0
NCAA STA	TISTICS															
	G/GS	FG-A	PCT	3-PT	PCT	FT-A	PCT	RB	AVG	PF-FO	AS	то	BK	ST	PTS	AVG
Soph.	1/1	5-11	.455	0-0	.000	0-0	.000	8	8.0	4-0	1	2	0	0	10	10.0
WNIT STAT	TISTICS															
	G/GS	FG-A	PCT	3-PT	PCT	FT-A	PCT	RB	AVG	PF-FO	AS	TO	BK	ST	PTS	AVG
Fresh.	4/4	13-27	.481	0-0	.000	7-11	.636	37	9.3	7-0	7	13	1	7	33	8.3



Wendy Ausdemore #32

Junior • 6-2 • Forward Neola, IA • Tri-Center HS

Hawk Items... broke the lowa single-season free throw percentage (.902, 55-61) and conference-season free throw percentage (.975, 39-40) records her sophomore season... her 97.5 percent free throw shooting during Big Ten play her sophomore year ranks second in conference history... sank a Carver-Hawkeye Arena record (by an lowa player) six 3-point-

ers vs. Penn State on Feb. 18, 2007... broke the Iowa sophomore single-season 3pointers made record (62), previously held by Lindsey Meder (60); the 62 treys rank third in a single-season at lowa... ranks seventh in lowa single-season 3-point field goal percentage when she shot at a 41.6 percent clip her sophomore year... ranks 10th in Iowa single-season sophomore scoring (383)... posted career highs in every statistical category her sophomore year... ranks fifth in Iowa single-season 3-pointers made (20) for a freshman... scored double figures in 27 career contests, including 21 times her sophomore season... enters the 2007-08 season ranked ninth in Iowa career 3-pointers made (82).

2006-07 as a Sophomore... averaged 13.2 points, 4.7 rebounds and 2.4 assists, starting all 30 games... led the team in scoring (15.2), free throw percentage (.975, 39-40) and 3-pointers made (40) and attempted (77) and ranked second in field goal percentage (.494, 82-166) during conference play... earned all-Big Ten third team laurels by the coaches, honorable mention recognition by the media and lowa's women's basketball nominee for the Big Ten Sportsmanship Award... named to the WBCA Classic and Hawkeye Challenge All-Tournament teams... named to the Academic All-District second team... Academic all-Big Ten selection... honored with Iowa's Most Improved Player Award... netted double figures 21 times, including scoring 20 points or more six times... ranked 14th in the country in 3-point field goal percentage... posted team highs in blocks and scoring eight times, assists five times, rebounds four times and steals three times... averaged 19.6 points and 4.4 rebounds the last five games of the regular season... missed only one free throw (39-40) during the 16-game conference season, a percentage that ranks second-best in Big Ten history during league play... converted 55-61 from the foul line for the season, breaking the school percentage record (.902)... made at least one triple the last 16 regular season games... sank two 3-pointers or more 19 times, including in 12-of-16 Big Ten contests... ranked second in 3-point field goal percentage (.416), fourth in 3-pointers made (2.07), 14th in field goal percentage (.439) and minutes played (32.07) and 16th in scoring (12.7) in Big Ten all games rankings... ranked first in free throw percentage (.975), second in 3-point field goal percentage (.519) and 3-pointers made (2.5), fifth in scoring (15.2), seventh in field goal percentage (.494) and 13th in minutes played (33.38) in Big Ten Conference games only rankings... tied the Carver-Hawkeye Arena record for most 3-pointers made (5) by an lowa player vs. Quinnipiac... bested her five triples by draining six on eight attempts in the regular season finale vs. Wisconsin to break the Carver-Hawkeye Arena record by an lowa player... tallied 15 points, grabbed six rebounds and collected three assists in season-opening win vs. Missouri State... scored 12 points and collected six rebounds and four assists in victory over Kansas... netted 19 points and collected eight rebounds and a game-high five assists in win over Indiana State... scored 23 points, bolstered by 5-7 shooting from 3-point range and also collected five rebounds and five assists in triumph over Quinnipiac... registered 10 points, eight rebounds and a career-high three blocks in victory over Florida International... recorded seven points and five rebounds in loss to Louisiana Tech... collected 12 points, three assists, three rebounds and a game-high two blocks in win at Creighton... recorded five points, three rebounds and four assists in loss to lowa State... tallied seven points and four rebounds in victory over Samford... scored 10 points and grabbed four rebounds in loss at UW-Green Bay... grabbed a team-high six rebounds and scored 15 points and collected three assists in loss at Rutgers... registered two points, two rebounds and two assists in win at Drake... netted 23 points on 7-9 shooting from the field, including 4-5 from 3-point range, and 5-5 from the foul line and grabbed five rebounds in victory at Minnesota... tallied 10 points, two steals, one rebound and one assist in home loss to #7 Ohio State... scored 12 points and collected six rebounds and two assists in home loss to #10 Purdue... recorded 13 points, five rebounds and three assists in win at Northwestern... netted

a game-high 22 points and cleared six rebounds, playing a career-high 39 minutes in victory at Indiana... scored a team-high 12 points, grabbed six rebounds and equaled a career high with a game-high five assists in home loss to #20 Michigan State... registered six points and four assists in road loss at #21 Michigan State... posted her first career double-double, scoring 14 points and grabbing a game-high 11 rebounds, and dished out four assists in playing a career-high 44 minutes in home overtime defeat to Minnesota... tallied 12 points, on 4-8 shooting from behind the 3-point arc, and corralled five rebounds in road loss at Penn State... netted a team-high 12 points and collected two assists in road defeat at #5 Ohio State... scored all nine points in the second half and collected four rebounds, three assists and two steals in home win over Michigan... posted a then-career high in points (27) and equaled career highs in free throws made (6) and attempted (6) and field goals made (9) in road loss at Wisconsin... recorded career highs in points (29) and free throws made (8) and attempted (8), matched a career high in steals (3) and also collected five rebounds in loss to Illinois... collected 13 points, four rebounds and matched a career high with three blocks in home victory over Penn State... grabbed a team-high seven rebounds and scored five points in loss at #15 Purdue... shared a team-high of 24 points, bolstered by 6-8 shooting from behind the arc and 6-6 from the foul line, and collected five rebounds and three assists in home win over Wisconsin.

2005-06 as a Freshman... first Hawkeye to start the season sinking her first 19 free throw attempts and converted 95.0 percent (38-40) from the foul line, ranking first among Big Ten freshmen... lowa was 11-4 when she scored seven points or more... scored in 27 of lowa's 29 games, including netting seven points or more 15 times... recorded double figures six times... tallied nine points and collected two assists and two steals in win over UW-Milwaukee... netted seven points and recorded three assists, one rebound and one steal in loss to #22 Oklahoma... collected eight points, four rebounds, three assists and two blocks in win over Rider... registered 10 points in win over UW-Green Bay... scored eight points and grabbed two rebounds in win over Vermont... recorded two points, two rebounds and three assists vs. #6 Rutgers... grabbed five rebounds and netted two points at Iowa State... tallied four points, three rebounds and three assists in win over Drake... amassed seven points, three rebounds and two steals in win at Northern Iowa... collected eight points, bolstered by a perfect 6-6 from the foul line, five rebounds and two assists in win over Creighton... registered seven points, two assists and two rebounds at Indiana... collected 14 points, two blocks and two steals in home win over Illinois... tallied four points, four rebounds and two assists in win at Michigan... scored three points in home win over #9 Michigan State... recorded four points, five rebounds and three assists in home loss to #8 Ohio State... posted seven points and career highs in assists (4) and steals (3) in road win at Northwestern... netted six points and collected four rebounds and two assists in home loss to #12 Minnesota... tallied 12 points, four rebounds, one assist and one steal at Penn State... registered career highs in points (23), field goals made (7) and attempted (14), free throws made (6) and attempted (6) and minutes played (37) in victory over #8 Purdue... scored eight points and grabbed four rebounds in home win over Northwestern... recorded four points, two assists, two steals and one rebound in two-point loss at #14 Michigan State... collected five points and one rebound in home win over Michigan... amassed 14 points (5-9 FG, 2-2 FT) and collected two rebounds, one assist, one block and one steal in victory at Illinois... tallied 12 points and three rebounds in Big Ten Tournament guarterfinals loss to #16 Michigan State... netted five points and pulled down three rebounds in NCAA First Round loss to #20 BYU.

High School... named 2005 Miss Iowa Basketball... Tri-Center High School's Basketball MVP all four years... two-time first team all-state and all-conference selection... named the Southwest Iowa (SWI) Player of the Year and Female Athlete of the Year her senior season... Class 2A State Tournament team captain... named the state tournament MVP after posting 31 points and 10 rebounds in championship game... averaged 19.4 points, 8.5 rebounds, 3.4 assists her senior year... established school records for season scoring (542) and 3-point field goal percentage (.490)... her 49 percent shooting from beyond the arc ranked second in the state... named the 2003 SWI Volleyball Player of the Year... earned second team all-state and first team all-conference volleyball recognition in 2003... also lettered in track and field... 2004 state discus champion and 2005 Drake Relays discus champion... named the 2004 AAU 17-and under Outstanding Amateur Athlete... state finalist for the Wendy's High School Heisman and McDonald's all-American team nominee... member of the National Honor Society... class president... state scholar and valedictorian of her class.

Personal... born on September 22, 1986... parents are Gary and Sue Ausdemore... brother is Ben... business major.

Ausdemore Off the Court

Nickname: Roo, Deez

Hobbies: Listening to music, playing sports, scrap booking

Favorite Other Sport: Volleyball Favorite Female Athlete: Kristi Smith Favorite Movie: Hope Floats Favorite Actress: Kate Hudson Favorite Actor: Will Ferrell Favorite Store: Target

Favorite Restaurant: Olive Garden Favorite Band/Musician: Rascal Flatts Famous Person I've Met: George W. Bush Favorite TV show: Whose Line is it Anyway?

Favorite Class/Subject: Math

Favorite Food: Steak and mashed potatoes Favorite Web Site: hawkeyesports.com Favorite midnight snack: Chips and Salsa

If I could tour with any band or musician: Rascal Flatts

Favorite spot on campus: Hillcrest, C-Store

Favorite city: Denver

Favorite technological gadget: Cell phone

Favorite Cartoon and/or Cartoon Character: Franklin

Nobody knows how much I love to: Sing in the car on long road trips


My impulse buy is: Clothes Favorite Comedian: Ryan Stiles

Personal Bests

29, vs. Illinois, 2/15/07 Points: 11, vs. Minnesota, 1/25/07 Rebounds: FGM: 9, twice, last vs. Illinois, 2/15/07 FGA: 17, vs. Indiana State, 11/15/06 8, vs. Illinois, 2/15/07 FTM: FTA: 8, vs. Illinois, 2/15/07

Assists: 5, three times, last vs. Michigan State, 1/14/07

Steals: 3, twice, last vs. Illinois, 2/15/07 3, twice, last vs. Penn State, 2/18/07 Blocks: 44, vs. Minnesota, 1/25/07 Minutes:



CAREER STA	TISTICS															
YEAR	G/GS	FG-A	PCT	3-PT	PCT	FT-A	PCT	RB	AVG	PF-FO	AS	TO	BK	ST	PTS	AVG
Fresh.	29/0	69-155	.445	20-58	.345	38-40	.950	74	2.6	42-0	42	59	8	19	196	6.8
Soph.	30/30	132-301	.439	62-149	.416	55-61	.902	140	4.7	68-3	73	86	15	20	381	12.7
TOTALS	59/30	201-456	.441	82-207	.396	93-101	.921	214	3.6	110-3	115	145	23	39	577	9.8
		_														
BIG TEN TOU																
	G/GS	FG-A	PCT	3-PT	PCT	FT-A	PCT	RB	AVG	PF-FO	AS	TO	BK	ST	PTS	AVG
Fresh.	1/0	5-8	.625	1-4	.250	1-1	1.000	3	3.0	1-0	0	6	0	1	12	12.0
Soph.	1/0	0-9	.000	0-5	.000	0-0	.000	6	6.0	2-0	3	3	0	1	0	0.0
TOTALS	2/0	5-17	.294	1-9	.111	1-1	1.000	9	4.5	3-0	3	9	0	2	12	6.0
NCAA STAT	ISTICS															
	G/GS	FG-A	PCT	3-PT	PCT	FT-A	PCT	RB	AVG	PF-FO	AS	TO	BK	ST	PTS	AVG
Fresh.	1/0	1-4	.250	0-1	.000	3-3	1.000	3	3.0	0-0	0	0	0	0	5	5.0



Lindsey Nyenhuis #50

Junior • 5-7 • Guard Grand Rapids, MI • Forest Hills Northern HS

2006-07 as a Sophomore... averaged 4.7 points, 1.2 rebounds and 1.1 assists in 29 contests... ranked third on the team in 3-pointers made (39) and percentage (.355) and second in 3-pointers attempted (110)... made two 3-pointers or more 14 times,

including six of the last eight contests... averaged 7.3 points the last seven regular season games... ranked 11th in 3-pointers made (1.34) in Big Ten all games rankings... ranked 12th in 3-pointers made (1.34) in Big Ten all games rankings... scored eight points and collected two rebounds and two assists in season-opening win over Missouri State... tallied six points in 2-2 shooting from 3-point range and collected two steals in victory over Kansas... grabbed three rebounds and had an assist in win over Indiana State... netted 12 points on 4-5 shooting from beyond the arc and also collected three assists and four rebounds in triumph over Quinnipiac... scored nine points, draining all three of her second half 3-point attempts, and collected three rebounds and two assists in victory over Florida International... recorded six points and two assists in loss to Louisiana Tech... collected four rebounds and two points in win at Creighton... registered six points and three offensive rebounds in victory over Samford... matched a then-career high with three assists in loss at Rutgers... netted three points and grabbed four rebounds in loss to Northern Iowa... scored eight points and collected three rebounds and two assists in win at Drake... had three points in home loss to #7 Ohio State... scored six points and dished out a career-high four assists in home loss to #10 Purdue... recorded five points, two rebounds and a steal in home loss to #20 Michigan State... tallied two points and one assist in road loss at #21 Michigan State... registered three points and a steal in home overtime defeat to Minnesota... posted 11 points and collected a team-best two steals in road defeat at #5 Ohio State... scored eight points and had a rebound and an assist in home win at Michigan... drained both 3-point attempts for six points and added an assist and a steal in road loss at Wisconsin... tallied four points and an assist in loss to Illinois... netted a career-high 13 points, bolstered by a perfect 4-4 shooting from 3-point range, in home victory over Penn State... collected three points and a rebound and an assist in home win over Wisconsin... recorded six points and had a rebound and an assist in loss to Indiana in the first round of the Big Ten Tournament.

2005-06 as a Freshman... played 14 games, including nine of the last ten... missed pre-season practice and first five games due to a foot injury... grabbed one rebound in three minutes of action in win over Vermont... scored six points on 2-3 shooting from 3-point range in four minutes of action in win over Drake... tallied three points in 1-3 shooting from behind the arc at Indiana... grabbed one rebound in one minute of action in win at Michigan... posted career highs in points (11), field goals made (3) and attempted (4), free throws made (2) and attempted (2), rebounds (3) and minutes played (12) in road win at Northwestern... collected three points and one steal at Penn State... dished out one assist in victory over #8 Purdue... tallied three points, one assist and one steal in home win over Northwestern.. netted two points on her only field goal attempt and dished out an assist in twopoint loss at #14 Michigan State... recorded two points, one assist and one steal in 12 minutes of action in home win over Michigan... collected an assist in victories against Illinois and Indiana.

High School... all-State honorable mention her junior and senior years playing for Forest Northern High School... selected third team all-state by the Michigan Coaches Association her senior year... two-time second team *Grand Rapids Press* all-area honoree... three-time all-conference selection... two-time team captain... averaged 17 points, 4 assists, 3 rebounds and 2 steals her senior year... first girl in school history to reach 1,000 points... McDonalds all-America nominee... played for the Western Lakers AAU team for eight years... her AAU team won six-of-seven state championships and finished in the "Sweet 16" three times at AAU Nationals... honor roll student all four years... member of the National Honor Society... four-year academic letterwinner... also lettered in track and bowling.

Personal... born on April 16, 1987... parents are Monnie and Tom Nyenhuis... brother is Chris... English and education major.

Nyenhuis Off the Court

Nickname: Niner, Nine, Nines

Hobbies: Dancing and hanging out with friends

Favorite Other Sport: Golf Favorite Male Athlete: Steve Nash Favorite Female Athlete: Crystal Smith Favorite Pro Team: Detroit Pistons Favorite Movie: Love and Basketball Favorite Actress: Rachel McAdams Favorite Actor: Matthew McConaughey

Favorite Store: Finish Line

Favorite Restaurant: Ruth's Chris Steakhouse Favorite Band/Musician: NSYNC/Usher Best Player I've Faced: Katie Gearlds

Favorite TV Show: The Hills Favorite Class/Subject: English

Favorite Food/Meal: Caesar Salad prepared tableside

Favorite Web Site: facebook.com

Famous Person I've Met: 2006 American Idol Cast

Favorite midnight snack: Popsicles

If I could tour with any band or musician: Justin Timberlake/Usher

Favorite city: Grand Rapids, MI

Favorite technological gadget: The little robotic dogs

My impulse buy(s) is: My cellphone, random stuffed animals & aviator sunglasses

Personal Bests

Points: 13, vs. Penn State, 2/18/07

Rebounds: 4, three times, last vs. Northern Iowa, 12/19/06 FGM: 4, three times, last vs. Penn State, 2/18/07

FGA: 11, vs. Missouri State, 11/11/06 FTM: 2, at Northwestern, 1/15/06


FTA: 2, three times, last vs. Penn State, 2/18/07

Assists: 4, vs. Purdue, 1/3/07

Steals: 2, twice, last at Ohio State, 2/4/07

Blocks:

29, vs. Quinnipiac, 11/17/06 Minutes:



CAREER ST	ATISTICS															
YEAR	G/GS	FG-A	PCT	3-PT	PCT	FT-A	PCT	RB	AVG	PF-FO	AS	TO	BK	ST	PTS	AVG
Fresh.	14/0	10-25	.400	8-21	.381	2-2	1.000	6	0.4	4-0	6	4	0	3	30	2.1
Soph.	29/0	48-131	.366	39-110	.355	2-4	.500	44	1.5	19-0	32	15	0	10	137	4.7
TOTALS	43/0	58-156	.372	47-131	.359	4-6	.667	50	1.2	23-0	38	19	0	13	167	3.9
BIG TEN TO	OURNAMEN'	T STATISTIC	S													
	G/GS	FG-A	PCT	3-PT	PCT	FT-A	PCT	RB	AVG	PF-FO	AS	TO	BK	ST	PTS	AVG
Soph.	1/0	2-6	.333	2-6	.333	0-0	.000	1	1.0	1	1	1	0	0	6	6.0



Megan Skouby #44

Junior • 6-6 • Center Mentor, OH • Mentor HS

Hawk Items... is the tallest women's basketball player in lowa history... enters the 2007-08 season ranked sixth in lowa career blocks (84) and 31st in scoring (757)... ranks second in lowa single-season freshman scoring (414) and blocks (47)... her 55.1 percent field goal shooting her freshman year ranks 12th in lowa single-season history... scored

double figures in 40 career games... invited and participated in the USA Basketball Women's National Team Trials at the U.S. Olympic Training Center in Colorado Springs, May 18-21, 2006.

2006-07 as a Sophomore... ranked first in team blocks (1.4), second in scoring (13.2), field goal percentage (.462, 123-266) and free throws made (97) and attempted (114) and fourth in rebounding (4.5)... competed in 26 games, including 13 starts... earned all-Big Ten honorable mention accolades... only sophomore named to the pre-season all-Big Ten team... named Most Valuable Player of the WBCA Classic... named Most Valuable Player of the KCRG-TV9 Hawkeye Challenge... named to Naismith Trophy Watch List... missed four Big Ten games after suffering a broken bone in her non-shooting hand during practice on Feb. 3... scored double figures 18 times, including 20 points or more three times... posted team highs in blocks 18 times, scoring six times, steals four times and rebounds twice... ranked 27th in the country in free throw percentage... ranked third in free throw percentage (.851), seventh in blocks (1.42) and 12th in scoring (13.2)... ranked sixth in free throw percentage (.857), eighth in blocks (1.25), 14th in field goal percentage (.439) and 15th in scoring (12.5) in Big Ten Conference games only rankings... tallied 15 points, dished out a career-high five assists and collected six rebounds and four blocks in season-opening win over Missouri State... registered a game-high 17 points and pulled down eight rebounds in victory over Kansas... netted 11 of her 17 points from the foul line in win over Indiana State... posted 22 points and five rebounds in triumph over Quinnipiac... recorded 21 points, two steals, two blocks and two rebounds in victory over Florida International... collected team highs in points (16) and blocks (4) and also grabbed nine rebounds in loss to Louisiana Tech... tallied eight points and seven defensive rebounds in win at Creighton... scored 12 points, snagged seven rebounds and collected two assists and two blocks in loss to lowa State... registered a game-high 14 points and collected four assists, two blocks and two rebounds in victory over Samford... scored a game-high 19 points and corralled four rebounds in loss at Rutgers... recorded 10 points, six rebounds and a block in loss to Northern Iowa... tallied 16 points and collected three rebounds and a game-high three blocks in win at Drake... netted nine points, pulled down a team-high seven rebounds, blocked three shots and collected a game and careerhigh three steals in victory at Minnesota... registered 19 points and four rebounds in home loss to #7 Ohio State... scored 10 points and grabbed two rebounds in home loss to #10 Purdue... recorded a game and season-high 25 points and tied a career high with nine rebounds in only 29 minutes of action in win at Northwestern... scored 14 of her 15 points in the second half, blocked a team-high two shots and equaled a career high with nine rebounds in victory at Indiana... posted 11 points, six rebounds, a block, an assist and a steal in home loss to #20 Michigan State... collected eight points, four rebounds and three assists in road loss at #21 Michigan State... tallied 14 points and five rebounds in home overtime defeat to Minnesota... netted 19 points, grabbed four rebounds and collected three assists and a gamehigh two blocks in road loss at Penn State... returned to action, with a soft cast on her non-shooting hand, scoring seven points and collecting four assists and two blocks coming off the bench in home victory over Penn State... scored seven points and rejected two shots in limited action in home win over Wisconsin.

2005-06 as a Freshman... consensus Big Ten Freshman of the Year, recognized on the league's second team by the media and third team by the coaches and was

also honored on the all-freshman team... named to the Women's Basketball News Service Freshman All-America Team... played in all 29 games, including 18 starts... ranked fourth in Big Ten blocked shots (1.62) and field goal percentage (.551) and 10th in scoring (14.3)... highest ranked Big Ten rookie in conference scoring, since Penn State's Kelly Mazzante averaged 19.7 points in 2000-01... ranked first in Big Ten freshman scoring (14.3), blocks (1.62) and field goal percentage (.551) and third in rebounding (5.0)... led lowa in scoring 12 times, including ten of the last 16 games... netted double figures 23 times, including the last 16 contests... averaged 16.7 points, 5.8 rebounds and 1.61 blocks in her 18 starts... scored 11 points or more 20 times and blocked two shots or more 11 times... tallied a teamhigh 12 points and blocked a game-high three shots in win over UW-Milwaukee... collected six rebounds, four points and three blocks in double overtime loss at Louisiana Tech... scored all of her 11 points in the second half and also corralled six rebounds in loss to #22 Oklahoma... netted 11 points and collected three rebounds, two assists, two blocks and two steals in win over Rider... registered 11 points, six rebounds and two blocks in win over UW-Green Bay... recorded six points, six rebounds, two assists, one block and one steal in win over Vermont... tallied two points and two rebounds vs. #6 Rutgers... scored eight points and corralled three rebounds at lowa State... netted 19 points on 9-11 shooting from the field and 1-2 from the foul line and collected two rebounds in win over Drake... amassed eight points, three blocks, two steals and two rebounds in win at Northern lowa... scored a game-high 22 points and pulled down four rebounds in win over Creighton... recorded 10 points, seven rebounds and two blocks in her first career start at Indiana... tallied six points, four rebounds and two assists in home win over Illinois... collected eight rebounds, five blocks and scored a team-high 20 points in win at Michigan... recorded career highs in points (27), field goals made (12) and attempted (20), assists (3) and minutes played (36) and matched a career high with three free throws made in home win over #9 Michigan State... collected 11 points, two rebounds, one assist and one steal in home loss to #8 Ohio State... registered a team-high 18 points and collected four rebounds, one assist and one block in road win at Northwestern... scored a game-high 23 points and pulled down six rebounds in win at Wisconsin... netted a game-high 20 points and grabbed four rebounds in home loss to #12 Minnesota... recorded 12 points, five rebounds and two blocks at Penn State... tallied 19 points and posted career bests in rebounds (9), blocks (5) and free throws made (9) and attempted (11) in victory over #8 Purdue... amassed a game-high 16 points, pulled down six rebounds and blocked two shots in home win over Northwestern... collected 18 points, four rebounds and two assists in loss at #7 Ohio State... posted 17 points, nine rebounds, two assists and one block in two-point loss at #14 Michigan State... scored a team-high 14 points, bolstered by 8-10 shooting at the foul line, and controlled five rebounds in home win over Michigan... amassed 18 points, six rebounds, two blocks, one assist and one steal in victory at Illinois... netted 11 of her team-high 19 points at the free throw line and controlled five rebounds in home win over Indiana... recorded team bests in points (13) and rebounds (7) in Big Ten Tournament quarterfinals loss to #16 Michigan State... scored a team-high 19 points and collected six rebounds, two steals and two assists in NCAA First Round loss to #20 BYU.

High School... helped lead her high school to three straight Division I District championships... named the Cleveland Plain Dealer Basketball Player of the Year her senior year... two-time News Herald Player of the Year... News Herald and Plain Dealer first team all-star... two-time first team Associated Press all-State team honoree... AP Ohio co-Player of the Year as a senior... averaged 23.6 ppg, 12.3 rpg and 5.0 bpg, while shooting 66 percent from the field and 82 percent from the foul line her senior season... team co-captain her final two years... named an AP all-state honorable mention her freshman year... recognized as a two-time Street & Smith all-America honorable mention... selected to the AP third all-state team her sophomore season... her high school posted an 86-15 record her four years, including a 44-7 mark her final two seasons... attended the USA Basketball Youth Development Festival the summer of 2004... McDonald's all-American nominee... also lettered in volleyball her freshman through junior years.

Personal... born on October 16, 1986... parents are Mark and Kellee Skouby... brother is Andrew... sister is Katherine... elementary education major... grandfather played basketball for Ohio State.

Skouby Off the Court

Nickname: Double M, Skouby wan Kenobi, Skoubs Hobbies: Reading, writing and surfing the Internet Favorite Other Sport: Fast pitch softball Favorite Male Athlete: Michael Jordan

Favorite Female Athlete: Misty May and Marion Jones

Favorite Movie: The King and I Favorite Actress: Angelina Jolie Favorite Actor: Matt Damon Favorite Store: Spencers Favorite Restaurant: Olive Garden Favorite Band/Musician: Gwen Stefani

Famous Person I've Met: LeBron James, Diana Taurasi, Crystal Smith

Favorite TV Show: Gilmore Girls

Favorite Class/Subject: Chemistry and Psychology Favorite Food/Meal: Pizza and Sloppy Joes

Best Player I've Faced: Courtney Paris and Jessica Davenport

Favorite midnight snack: Ice cream

If I could tour with any band or musician: Sting

Favorite city: San Francisco

Favorite technological gadget: Cell phone

Favorite Cartoon and/or Cartoon Character: Scooby Doo

Nobody knows how much I love to: Write

My teammates say I am: Crazy
My impulse buy(s) is: I like to save my money
Favorite Comedian: Ellen Degeneres

Personal Bests

Points: 27, Michigan State, 1/9/06

Rebounds: 9, five times, last at Indiana, 1/11/07 FGM: 12, vs. Michigan State, 1/9/06 20, vs. Michigan State, 1/9/06 11, twice, last vs. Indiana State, 11/15/06 FGA:

FTM: 13, twice, last vs. Indiana State, 11/15/06 FTA:

5, vs. Missouri State, 11/11/06 Assists: 3, at Minnesota, 12/28/06 Steals: 5, twice, last vs. Purdue, 2/2/06 Blocks:

42, vs. Purdue, 2/2/06 Minutes:



CAREER ST	ATISTICS															
YEAR	G/GS	FG-A	PCT	3-PT	PCT	FT-A	PCT	RB	AVG	PF-FO	AS	TO	BK	ST	PTS	AVG
Fresh.	29/18	161-292	.551	0-0	.000	92-123	.748	146	5.0	89-4	23	44	47	14	414	14.3
Soph.	26/23	123-266	.462	0-0	.000	97-114	.851	117	4.5	69-3	31	45	37	13	343	13.2
TOTALS	55/41	284-558	.509	0-0	.000	189-237	.797	263	4.8	158-7	54	89	84	27	757	13.8
BIG TEN TO	OURNAMEN'	T STATISTICS	3													
YEAR	G/GS	FG-A	PCT	3-PT	PCT	FT-A	PCT	RB	AVG	PF-FO	AS	TO	BK	ST	PTS	AVG
Fresh.	1/1	3-5	.600	0-0	.000	7-8	.875	7	7.0	4-0	0	2	1	1	13	13.0
Soph.	1/0	3-8	.375	0-0	.000	0-0	.000	2	2.0	1-0	0	0	1	0	6	6.0
TOTALS	2/1	6-13	.462	0-0	.000	7-8	.875	9	4.5	5-0	0	2	2	1	19	9.5
NCAA STA	ATISTICS															
YEAR	G/GS	FG-A	PCT	3-PT	PCT	FT-A	PCT	RB	AVG	PF-FO	AS	TO	BK	ST	PTS	AVG
Fresh.	1/1	6-12	.500	0-0	.000	7-9	.778	6	6.0	5-0	2	2	1	2	19	19.0



Kristi Smith #11

Junior • 5-6 • Guard Thornton, CO • Horizon HS

Hawk Items... became the first lowa underclassman to amass over 400 points and 100 assists in a singleseason, a feat that has only been accomplished four other times by two other Hawkeye all-Americans (Jolette Law and Michelle Edwards)... shot a 49.5 percent clip behind the 3-point arc and 85.8 percent clip from the foul line her sophomore year,

a percentage that ranks second-best and fifth-best in lowa single-season history, respectively... ranks third in Iowa single-season sophomore 3-pointers made (45) and assists (124) and ninth in scoring (402)... ranks second in Iowa single-season freshman assists (82), fourth in 3-pointers made (22) and fifth in scoring (206)... became only the 22nd lowa player to amass 400 points or more in a single-season when she netted 402 her sophomore year... established career highs in every statistic her sophomore year... scored double figures 29 career times, including 23 times her sophomore year.

2006-07 as a Sophomore... ranked first in team scoring (13.4), assists (124), free throws made (109) and attempted (127) and 3-point field goal percentage (.495, 45-91)... started all 30 games... earned all-Big Ten third team recognition by the coaches and media... named to the WBCA Classic All-Tournament team... averaged 15.8 points and 5.2 assists the last six games of the regular season... made 32 of her last 50 (.640) 3-point field goal attempts of the regular season... sank at least one 3-pointer in 14 of the last 15 regular season contests... posted double figures 23 times, including 20 points or more a team-best seven times... posted team highs in steals 16 times, assists 14 times, scoring 12 times, blocks twice and rebounds once... ranked 21st in the country in free throw percentage (.858)... ranked first in 3-point field goal percentage (.495), second in free throw percentage (.858), third in assists (4.13), sixth in minutes played (33.97), seventh in assist/turnover ratio (1.27), 10th in scoring (13.4) and 3-pointers made (1.5) and 15th in steals (1.63) in Big Ten all games rankings... ranked high in eight statistical categories in Big Ten Conference games only rankings: first in 3-point field goal percentage (.593), second in assists (4.69), fourth in minutes played (35.62) and assist/turnover ratio (1.44), fifth in 3pointers made (2.0) and free throw percentage (.862), seventh in scoring (15.0) and 13th in field goal percentage (.439)... netted 20 points, bolstered by a career-best 11-12 from the foul line, and collected two steals and a game-high six assists in season-opening win over Missouri State... registered 10 points, three steals, two assists and two rebounds in victory over Kansas... tallied seven of her 11 points from the foul line and collected four assists in win over Indiana State... posted four points, three steals and five assists in triumph over Quinnipiac... scored a career-high 21 points, bolstered by 7-10 shooting from the field and 7-7 from the foul line, and also dished out a career-high nine assists in victory over Florida International... collected 10 points and two assists in loss to Louisiana Tech... recorded a game-high 15 points and snagged four defensive rebounds in win at Creighton... netted 15 points and two steals in loss to Iowa State... registered nine points, three rebounds and two assists in victory over Samford... scored 12 of her team-high 16 points in the second half and also grabbed four rebounds in loss at UW-Green Bay... tallied eight points, three assists, two steals and two rebounds in loss at Rutgers... collected 10 points, four rebounds, four assists and two steals in loss to Northern lowa... posted four points, three rebounds, four assists and had no turnovers in win at Drake... dished out a career-high 10 assists, scored seven points and collected a gamehigh three steals in victory at Minnesota... tallied a team-high 21 points, collected a career-high five steals and dished out a game-high seven assists in home loss to #7 Ohio State... scored a team-high 24 points, grabbed five rebounds and had seven assists and only one turnover in home loss to #10 Purdue... recorded 11 points, five assists, three rebounds and two steals in win at Northwestern... netted 12 of her 14 points in the second half and collected four assists and two rebounds in victory at Indiana... posted 10 points, two assists and a steal in home loss to #20 Michigan State... collected a team-high 13 points and grabbed a team and career-high seven rebounds in road loss at #21 Michigan State... registered a team and career-high 25

points, scoring 21 points after the first half, and grabbed four rebounds in 40 minutes of action in home overtime defeat to Minnesota... tallied 12 points, three assists and a team-high two steals in road loss at Penn State... scored eight points and dished out a team-high three assists in road defeat at #5 Ohio State... recorded a teamhigh 16 points, bolstered by 4-4 shooting from behind the 3-point arc, and collected five assists and two rebounds in home win over Michigan... netted 12 points and collected a team-high five assists in road loss at Wisconsin... posted 11 points and dished out a team-high six assists in loss to Illinois... netted a team-high 21 points and collected four assists and two steals in home victory over Penn State... scored all of her team-high 11 points in the first half and also collected team highs in steals (3) and assists (5) in loss at #15 Purdue... shared a team-high with 24 points, tied a career high with 11 free throws made and attempted a career-high 13 foul shots, and collected a game-high four steals and a team-high six assists in win over Wisconsin... tallied nine points and had a team-high three assists in loss to Indiana in first round of the Big Ten Tournament.

2005-06 as a Freshman... played in all 29 games, including starting the last 21 at point guard... ranked second in team assists (82) and 3-pointers made (22), third in steals (29) and free throw percentage (.837), first in 3-point field goal percentage (.415), fourth in field goals made (74) and fifth in scoring (206)... scored five points or more in 23 times... posted double digits five of the last nine contests... ranked eighth in assist/turnover ratio (1.31) and 13th in assists (3.19) during conference play... collected eight points, four rebounds, two assists and three steals in win over UW-Milwaukee... netted five points and recorded on steal in double overtime loss at Louisiana Tech... tallied seven points and registered two steals, one assist and one rebound in loss to #22 Oklahoma... recorded five points, three assists, one rebound and one steal in win over Rider... amassed 10 points and four assists in win over UW-Green Bay... registered eight points, three assists and one rebound in win over Vermont... collected eight points, four rebounds and two assists vs. #6 Rutgers... scored six points and dished out three assists at lowa State... recorded four points. four assists and two rebounds in her first career start in win over Drake... tallied six points and two assists in win at Northern Iowa... registered three assists, one point and two steals in win over Creighton... netted seven points and dished out six assists at Indiana... collected eight points, four assists and three rebounds in home win over Illinois... amassed eight points, two assists and one steal in win at Michigan... recorded seven points and collected six assists and three steals in home win over #9 Michigan State... tallied three points, one steal and one assist in home loss to #8 Ohio State... registered five points, five assists and three rebounds in road win at Northwestern... scored four points in win at Wisconsin... registered six points, four rebounds, four assists and two steals at Penn State... posted career bests in field goals made (6) and attempted (10) and minutes played (42) in scoring 15 points in victory over #8 Purdue... amassed 10 points on a perfect shooting night (3-3 FG, 2-2 FT), three rebounds, four assists and two steals in home win over Northwestern... recorded 13 points, four rebounds and dished out a career-high eight assists in loss at #7 Ohio State... tallied five points and two assists in two-point loss at #14 Michigan State... scored 11 points and collected five rebounds, three steals and two assists in home win over Michigan... registered five points, two steals and grabbed a personalbest six rebounds in victory at Illinois... netted a career-high 18 points, bolstered by a perfect 8-8 from the foul line, and also collected four rebounds and four assists in home win over Indiana... recorded nine points, four assists, three rebounds and two steals in Big Ten Tournament guarterfinals loss to #16 Michigan State.

High School... four-year starter for Horizon High School... a two-time all-state and all-Colorado Class 5A all-tournament team honoree... a four-time all-conference and academic all-conference selection... named the Northglenn-Thornton Sentinel Player of the Year her senior season... named her team's Most Valuable Player and Offensive Player of the Year her senior season... a two-time captain... helped her high school reach the Final Four her junior and senior years, including posting a 24-2 record and were the state runners-up her senior season... averaged 19.2 points, 3.6 assists and 3.8 steals and led Colorado state in free throw percentage (.870) her senior year... played on the Boulder Rockies AAU team coached by Kim LaLonde... also lettered in soccer two years.

Personal... born on September 15, 1987... parents are Drew and Lisa Smith... brother is Jason... business major.

Smith Off the Court

Nickname: K. Smith, Smitty, Smee, Tiny Tot

Hobbies: Eating, sleeping, shopping, hanging out with friends and watching movies

Favorite Other Sport: Golf and soccer Favorite Female Athlete: Mia Hamm Favorite Pro Team: Denver Nuggets

Favorite Movie: There are so many... I can't pick just one

Favorite Actress: Jessica Biel Favorite Actor: Brad Pitt

Favorite Store: Abercrombie & Fitch Favorite Restaurant: Cheesecake Factory Favorite Band/Musician: The Fray, Colbie Caillet Famous Person I've Met: Jamie Cavey

Favorite TV Show: Scrubs, Simple Life Favorite Food/Meal: My mom's Mexican food Favorite Web Site: facebook.com

Favorite midnight snack: Chips and Salsa Favorite spot on campus: Taco Bell (lowa City)

Favorite technological gadget: A tie between my cell phone and iPod Favorite Cartoon and/or Cartoon Character: Mighty Mouse

Nobody knows how much I love to: Buy perfume


My impulse buy(s) is: Seasons of the Simply Life, hot dogs and Big Mac's

Personal Bests

Points: 25, vs. Minnesota, 1/25/07 Rebounds: 7, at Michigan State, 1/21/07 FGM: 9, vs. Purdue, 1/3/07 FGA: 15, vs. Penn State, 2/18/07 11, twice, last vs. Wisconsin, 2/25/07 FTM: 13, vs. Wisconsin, 2/25/07 FTA: 10, at Minnesota, 12/28/06 Assists: 5, vs. Ohio State, 12/31/06 Steals:

Blocks: 1, three times, last vs. Minnesota, 1/25/07

42, vs. Purdue, 2/2/06 Minutes:



CAREER ST.	ATISTICS															
YEAR	G/GS	FG-A	PCT	3-PT	PCT	FT-A	PCT	RB	AVG	PF-FO	AS	TO	BK	ST	PTS	AVG
Fresh.	29/21	74-156	.474	22-53	.415	36-43	.837	61	2.1	45-0	82	73	1	29	206	7.1
Soph.	30/30	124-284	.437	45-91	.495	109-127	.858	66	2.2	82-3	124	98	2	49	402	13.4
TOTALS	59/51	198-440	.450	67-144	.465	145-170	.853	127	2.2	127-3	206	171	3	78	608	10.3
BIG TEN TO	OURNAMEN'	T STATISTICS	3													
YEAR	G/GS	FG-A	PCT	3-PT	PCT	FT-A	PCT	RB	AVG	PF-FO	AS	TO	BK	ST	PTS	AVG
Fresh.	1/0	3-6	.500	2-3	.667	1-2	.500	3	3.0	3-0	4	5	0	2	9	9.0
Soph.	1/1	4-14	.286	0-4	.000	1-1	1.000	0	0.0	3-0	3	1	0	1	9	9.0
TOTALS	2/1	7-20	.350	2-7	.286	2-3	.667	3	1.0	6-0	7	6	0	3	18	9.0
NCAA STA	TISTICS															
YEAR	G/GS	FG-A	PCT	3-PT	PCT	FT-A	PCT	RB	AVG	PF-FO	AS	TO	BK	ST	PTS	AVG
Fresh.	1/0	1-3	.333	0-1	.000	0-0	.000	3	3.0	1-0	0	4	0	1	2	2.0



Nicole VanderPol #43

Junior • 6-1 • Forward Grundy Center, IA • Grundy Center HS

2006-07 as a Sophomore... averaged 5.2 points and 2.9 rebounds in 28 games, including five starts... led lowa in field goal percentage (.491, 56-114)... honored with lowa's Coaches Award... started three of the last four games... averaged 11.5 points

and 5.3 rebounds the last six games of the season... lowa's leading rebounder the last two contests of the year... started her first collegiate game and collected a steal in season-opening win over Missouri State... registered two points and one steal in victory over Kansas... grabbed three rebounds, scored two points and collected one assist and one steal in win over Indiana State... posted four points and recorded career highs in steals (3), rebounds (6) and assists (2) in triumph over Quinnipiac... snagged six rebounds and scored two points in victory over Florida International... tallied two points and one assist in loss to Louisiana Tech... scored six points and snagged a defensive rebound in win at Creighton... netted six points and corralled five rebounds in victory over Samford... matched a career-high 10 points and grabbed two rebounds in loss to Northern Iowa... recorded four points, two rebounds and a steal in win at Drake... tallied four points (2-2 FG), four rebounds, two steals and an assist in victory at Minnesota... scored three points in home loss to #7 Ohio State... netted two points and had two rebounds in home loss to #10 Purdue... registered five points and two offensive rebounds in win at Northwestern... posted two points and a rebound in home loss to #20 Michigan State... collected eight points, three rebounds and a block in road loss at #21 Michigan State... recorded four points and four rebounds in home overtime defeat to Minnesota... scored five points, including making her first career 3-pointer, and collected two assists and two rebounds in road defeat at #5 Ohio State... netted six points and corralled four rebounds in home win over Michigan... posted then-career highs in points (15) and field goals attempted (9), recorded career highs in free throws made (5) and attempted (6) and minutes played (26) and also collected five rebounds in road loss at Wisconsin... registered four points, five rebounds, a block and an assist in loss to Illinois... started her third game of the season, matching a then-career high with 15 points (6-8 FG, 3-4 FT) and collecting three rebounds and two steals in home victory over Penn State... tallied six points and two rebounds in loss at #15 Purdue... started her fourth game of the year, and posted career highs in points (17), rebounds (8) and field goals made (7) and attempted (11) in home win over Wisconsin... posted team highs in scoring (12) and rebounding (9) in loss to Indiana in the first round of the Big Ten Tournament.

2005-06 as a Freshman... missed nine conference games after suffering a partial tear to her medial collateral ligament in her left knee in lowa's win at Northwestern on Jan. 15... scored in 13 contests... converted 76.2 percent (16-21) from the foul line and 55.6 percent (15-27) from the field... tallied two points and grabbed four rebounds in win over UW-Milwaukee... netted two points in two minutes of action in loss to #22 Oklahoma... scored a season-high 10 points and grabbed two rebounds in win over Rider... recorded two points and two rebounds in win over UW-Green Bay... collected six points, two rebounds and one assist in win over Drake... recorded two points, four rebounds and one block in win at Northern Iowa... scored three points on a traditional 3-point play and also grabbed three rebounds in win over Creighton... tallied two points and four rebounds at Indiana... registered four points, four rebounds, one assist and one steal in a career-high 18 minutes of action in home win over Illinois... recorded two points and two rebounds in win at Michigan... collected six points, two rebounds and one assist in home loss to #8 Ohio State... scored two points, grabbed three rebounds and blocked one shot in road win at Northwestern... sank both free throw attempts and controlled one rebound in home win over Indiana.

High School... four-year starter for Grundy Center High School... holds school record in career rebounds and points... her high school won the 2005 Class 2A state tournament title... first team all-state her junior and senior seasons... four-year all-district selection... four-year first team all-conference, including being named MVP as a freshman and junior... 2005 Class 2A Player of the Year... averaged 14.0 points, 10.0 rebounds, 4.0 steals and 4 assists her senior campaign... reached career point No. 1,000 her junior season... Class 2A all-tournament team honoree her junior and senior years... Des Moines Register first team allstate selection her as a junior and senior... team MVP her senior year... averaged 19.1 points and 9.7 rebounds in leading the Spartans to a runner-up finish at the 2004 Class 2A state tournament... holds the Class 2A state tournament single game rebounding record (19)... also lettered in tennis and volleyball... all-conference tennis selection all four years... four-year volleyball starter... first team all-state volleyball honoree her junior and senior seasons... volleyball team MVP and captain her senior year... volleyball all-district and first team all-conference all four years... named her conference's volleyball MVP her junior and senior years... Class 2A volleyball all-tournament team honoree as a senior... placed fifth in doubles at state tennis meet her freshman and senior seasons... McDonald's all-America nominee... academic all-conference honoree as a senior... member of the National Honor Society.

Personal... born on January 1, 1987... parents are Steve and Barb VanderPol... sisters are Tara and Ellie... uncle David Murphy played football for lowa (1985-86)... communication studies major.

VanderPol Off the Court

Nickname: Colie, Nic, and Nickel

Hobbies: Shopping at Target with my sisters, spending time with my family, watching football, watching chick-flick movies, spending time with my teammates!

Favorite Other Sport: Volleyball and Tennis

Favorite Male Athlete: Michael Jordan, Lance Armstrong

Favorite Female Athlete: Mia Hamm Favorite Pro Team: Green Bay Packers Favorite Movie: Two Weeks Notice Favorite Actress: Julia Roberts Favorite Actor: Hugh Grant Favorite CD: Kelly Clarkson Favorite Store: Super Target Favorite Restaurant: P.F. Changs Favorite Band/Musician: The Killers

Famous Person I've Met: David, the guitarist for The Killers

Best Player I've Faced: Jessica Davenport

Favorite TV Show(s): The Today Show, Regis and Kelly, The Nanny

Favorite Food/Meal: Anything my dad grills

Favorite Web Site: niketown.com

Favorite midnight snack: Taco Bell-Crunch Wrap Supreme If I could tour with any band or musician: Kelly Clarkson

Favorite city: Chicago, New York City

Nobody knows how much I love to: Sing in my car!


Favorite Comedian: Niner

Personal Bests

Points: 17, vs. Wisconsin, 2/25/07 Rebounds: 9, vs. Indiana, 3/1/07 FGM: 7, vs. Wisconsin, 2/25/07 FGA: 11, vs. Wisconsin, 2/25/07 5, at Wisconsin, 2/11/07 FTM: 6, at Wisconsin, 2/11/07 FTA: 2, twice, at Ohio State, 2/4/07 Assists: 3, vs. Quinnipiac, 11/17/06 Steals:

1, five times, last at Michigan State, 1/21/07 Blocks:

Minutes: 26, at Wisconsin, 2/11/07



YEAR .	G/GS	FG-A	PCT	3-PT	PCT	FT-A	PCT	RB	AVG	PF-FO	AS	TO	BK	ST	PTS	AVG
Fresh.	18/0	15-27	.556	0-0	.000	16-21	.762	33	1.9	17-0	4	7	2	2	46	2.6
Soph.	28/5	56-114	.491	1-2	.500	32-43	.744	81	2.9	62-1	11	31	3	12	145	5.2
TOTALS	46/5	71-141	.504	1-2	.500	48-64	.750	115	2.5	79-1	15	38	5	14	191	4.2
RIC TEN T	OLIDNIA MENI	CTATISTIC	c													
BIG TEN TO			S													
BIG TEN TO	OURNAMEN'	T STATISTIC	s PCT	3-PT	PCT	FT-A	PCT	RB	AVG	PF-FO	AS	TO	BK	ST	PTS	AVG
			_	3-PT 0-0	PCT .000	FT-A 0-0	PCT .000	RB 0	AVG 0.0	PF-FO 0-0	AS 0	TO 0	BK 0	ST 0	PTS 0	AVG 0.0
BIG TEN TO Fresh. Soph.	G/GS	FG-A	PCT	* * *				RB 0 9					BK 0 1	ST 0 0	PTS 0 12	



JoAnn Hamlin #45

Sophomore • 6-3 • Forward/Center Douglass, KS • Winfield HS

Hawk Items... transferred to lowa after playing freshman year at Kansas State... wore the number 40 with the Wildcats... played for one season under assistant coach and former lowa standout Jennie Lillis.

2005-06 as a Freshman as Kansas State... played in 33 games of the season with 31 starts at center... the 31 starts were the fifth-most in the nation among freshmen... scored double figures 15 times... also reached the 20-point plateau four times... one of two players to hit over 50 percent of their shots from the floor (52.5)... ranked seventh in the Big 12 Conference in field goal percentage, which was ninthbest in the nation among freshmen... named to the Fall 2005 Big 12 Commissioner's Honor Roll... averaged 10 points., 4.6 rebounds, had a total of 22 blocks and 26 steals in 33 games... in her collegiate debut, scored a game-high 24 points including the first 12 of the game in the team's season-opening win over Detroit... made her first career start vs. Detroit, converting her first four field goal attempts of the game and added three free throws in the first six and a half minutes of play... shot 7-of-9 from the field (.778) and converted 10-of-12 free throws (.833) in only 22 minutes of action against the Titans... registered her first career double-double with 10 points and a career-high 10 rebounds at Wyoming... recorded her second career 20-point game with a game-high 22 on 11-14 shooting (.786) against Saint Joseph's in the championship game of the Commerce Bank Wildcat Classic... one of three Kansas State players to score in double figures at Creighton ending the game with 10 points... turned in her second straight double-digit contest with 12 points vs. UNC- Wilmington in the opening game of the Saint Peter's College Holiday Classic... saw her first career Big 12 start vs. Texas Tech with eight points and eight rebounds... registered a team-high 10 points and five rebounds at Texas A&M... had a career-high three blocks and shot a season-best 80 percent from the field (4-5) against the Aggies... fouled out with six points and three rebounds in only 12 minutes of play vs. Colorado... recorded a league season-best 18 points on 6-9 shooting from the floor with five rebounds at Texas... made six of Kansas State's eight points in overtime against the Longhorns... scored 11 points and grabbed four rebounds at Iowa State... notched a game and season-high 23 points in league play against Missouri... shot 61.1 percent on 11-18 shooting from the field in an overtime loss to the

Tigers... recorded 10 points and six rebounds before fouling out with 16 seconds left in regulation against Nebraska... had a near double-double with 11 points and nine rebounds at Colorado... snapped a four-game double digit scoring streak with eight points and eight rebounds against lowa State ... fouled out for the fifth time with eight points and three rebounds at Nebraska... registered 12 points and a career-high four blocked shots against 10th-seeded Kansas in the first round of the Big 12 Championship... connected on all six of her field goal attempts to turn in her best shooting percentage (1.000) of the season from the floor... poured in 16 points against Idaho State in the WNIT First Round... tied a career-high with three steals against the Bengals... fell one point short of a double-double with nine points and a career and season-high 12 rebounds against Fresno State in the WNIT Second Round... posted 20 points on 8-13 field goals versus Nebraska in the WNIT Third Round... turned in 15 points in an overtime victory over Western Kentucky in the WNIT Semifinals.

High School... four-year letterwinner and starter in basketball under coach Dave Bertholf at Winfield High School... holds the school records for career points (1,609), rebounds (785), blocks (210) and steals (157)... also holds the school's single-game records for points (36), free throws made (10), offensive rebounds (8), defensive rebounds (16), rebounds (21), blocks (9) and steals (6)... KBCA all-state first team selection as a senior... two-time all-state first team Class 5A... second team selection as a sophomore and honorable mention as a freshman... led the Vikings to their first 5A sub-state basketball championship in 13 years in 2003... three-time first team all-league selection... three-time Blue Collar Player of the Year... second team all-league pick as a freshman... also lettered in volleyball, golf and track and field... holds the school record in the shot put, discus and javelin... placed first in the shot put at the state 5A championships as a junior... finished fourth at state in the discus as a sophomore and third in the shot put as a freshman... golf team won league championship in 2003... member of the Kansas Belles basketball team that won the girls' under-19 AAU national championship in Orlando the summer of 2005... garnered MVP as well as all-tournament team honors at the event... Honor Roll student.

Personal... born on November 2, 1986... parents are Steve and Cathy Hamlin... sisters are Jane, June and Joy... health and sports studies major... sister Joy played volleyball for Kansas State volleyball team.

Hamlin Off the Court

Nickname: Joe

Hobbies: Hanging out with friends and family, watching movies

Favorite Other Sport: Track

Favorite Male Athlete: Michael Jordan Favorite Female Athlete: Mia Hamm Favorite Pro Team: Kansas City Chiefs

Favorite Movie(s): Top Gun, Pretty Woman, Pure Country

Favorite Actress: Julia Roberts

Favorite Actor(s): Denzel Washington, Jim Carrey

Favorite Restaurant: Diary Queen

Favorite Band/Musician: George Strait, 50 Cent, The Killers

Best Player I've Faced: Sophia Young

Favorite TV Show(s): CSI, Everybody Loves Raymond, Will & Grace

Favorite Food/Meal: Steak, corn and salad

Favorite Web Site: nike.com

Favorite midnight snack: Ramen Noodles Favorite Cartoon and/or Cartoon Character: Taz

My impulse buy(s) is: Shoes Favorite Comedian: Chris Farley




24, vs. Detroit, 11/20/05 Points: Rebounds: 12, vs. Fresno State, 3/22/06 FGM: 11, twice, last vs. Missouri, 2/1/06

FGA: 18, vs. Missouri, 2/1/06 10, vs. Detroit, 11/20/05 FTM: 12, vs. Detroit, 11/20/05 FTA: Assists: 3, vs. Iowa State, 2/11/06

3, three times, last vs. Idaho State, 3/17/06 Steals:

Blocks: 4, vs. Kansas, 3/7/06

35, three times, last vs. Western Kentucky, 3/28/06 Minutes:



CAREER S YEAR Fresh.	TATISTICS G/GS 33/31	FG-A 139-265	PCT .525	3-PT 0-2	PCT .000	FT-A 52-77	PCT .675	RB 152	AVG 4.6	PF-FO 110-6	AS 19	TO 62	BK 22	ST 26	PTS 330	AVG 10.0
BIG TEN T	OURNAMEN	T STATISTICS	8													
YEAR	G/GS	FG-A	PCT	3-PT	PCT	FT-A	PCT	RB	AVG	PF-FO	AS	TO	BK	ST	PTS	AVG
Fresh.	2/2	10-16	.625	0-0	0.000	1-2	.500	15	7.5	8-1	0	4	5	1	21	10.5
WNIT STA	ATISTICS															
YEAR	G/GS	FG-A	PCT	3-PT	PCT	FT-A	PCT	RB	AVG	PF-FO	AS	TO	BK	ST	PTS	AVG
Fresh.	5/5	30-52	.577	0-0	.000	8-16	.500	27	5.4	17-0	3	9	2	10	68	13.6
Freshman	year statis	tics at Kans	sas State													



Kachine Alexander #21

Freshman • 5-9 • Guard Minneapolis, MN • Benilde-St. Margaret HS

High School... first team all-state and second team all-metro honoree as a senior... named 2007 Conference Player of the Year... finalist for 2007 Miss Minnesota Basketball... earned first team Pioneer Press All-Defensive team accolades her senior season... four-time all-

conference honoree... McDonald's All-American nominee... recipient of the 2007 Athena Award, which is emblematic of the Most Outstanding Athlete... served as her high school's team captain her senior season... 2006 Dicks Sporting Goods All-Tournament team... named to the Minnesota Girls Basketball Coaches Association All-Star and Inner City All-Star teams... earned her high school team's Best Defensive Player Award her freshman and sophomore years... netted a school single-game record 32 points and also collected 18 rebounds, seven assists and four steals in the same game her senior year... scored over 1,000 career points... her high school team was four-time conference champions and won the Minnesota State AAA Championship in 2006... honorable mention all-state and named state tournament MVP her junior year... averaged 12.8 points, 8.0 rebounds, 3.5 steals and 3.0 assists in 29 starts her junior year... a four-year captain of the Minnesota Triple Threat AAU Team... also lettered in volleyball... allconference selection her junior and senior years and an honorable mention honoree her freshman and sophomore seasons... her high school team were conference champions her sophomore season... academic all-conference her freshman and sophomore seasons.

Personal... born on February 28, 1989... parents are Jennifer Davis and Peter Alexander... sports medicine major.



Nickname: Kash

Hobbies: Playing basketball and hanging out with friends

Favorite Other Sport: Volleyball Favorite Male Athlete: Magic Johnson

Favorite Pro Teams: Detroit Pistons, Miami Hear, Detroit Shock and Houston Comets

Favorite Female Athlete: Katie Smith Favorite Movie: Love and Basketball Favorite Actress: Mo' Nique Favorite Actor: Denzel Washington Favorite Store: Dots

Favorite Restaurant: Cheng Heng Favorite Band/Musician: Jagged Edge

Favorite TV Shows: America's Next Top Model, CSI Miami, Without a Trace, Burn

Notice and Law & Order SVU Best Player I've Faced: Kristi Smith Favorite Class/Subject: Math


Favorite Food/Meal: Moms homemade lasagna

Favorite Web Site: myspace.com Famous Person I've Met: Kevin Garnett Favorite midnight snack: Popcorn

If I could tour with any band or musician: Bow Wow or Chris Brown

Favorite spot on campus: Hillcrest Cafeteria Favorite technological gadget: Cell phone My teammates say I am: Funny and unique

My impulse buy(s) is: Shoes






Kelsey Cermak #22

Freshman • 6-1 • Forward Norwalk, IA • Norwalk HS

High School... three-time first team all-state selection... four-time first team all-conference and all-district honoree... McDonald's High School All-American nominee... four-year starter and MVP of Norwalk High School... school record holder for career scoring (1,751)

and single-season steals (90)... her high school team were crowned conference champions her senior year... averaged 17.2 points, 7.4 rebounds and 2.8 steals in 26 starts for her high school team that won the lowa state and conference championship her junior season... averaged 18.9 points, 7.0 rebounds and 3.6 steals her sophomore campaign... her high school placed second in its conference her freshman and sophomore seasons... played for IBCA lowa Select the summers of 2005 and 2006... also lettered in tennis... honor roll student.

Personal... born on October 31, 1988... parents are Barry and Cindy Cermak... open major.



Cermak Off the Court

Nickname: KC

Hobbies: Playing sports, boating, hanging out with friends and family and shopping

Favorite Other Sport: Tennis
Favorite Male Athlete: Michael Jordan Favorite Female Athlete: Crystal Smith Favorite Movie: Love and Basketball, Top Gun

Favorite Actress: Jennifer Aniston Favorite Actor: Matthew McConaughey

Favorite Store: Finishline

Favorite Restaurant: Outback, Taco Bell Favorite Band/Musician: Journey

Favorite TV Shows: Friends, Greys Anatomy, Price is Right

Favorite Class/Subject: Math

Favorite Food/Meal: Pasta and shrimp Favorite Web Site: hawkeyesports.com Famous Person I've Met: Kenny Chesney Favorite midnight snack: Ice Cream

If I could tour with any band or musician: Justin Timberlake

Favorite spot on campus: Carver Hawkeye Arena Favorite technological gadget: Cell phone and Ipod


My impulse buy(s) is: Shoes

2005-06 Opponent	Min.	FG-FGA	PCT	3-PT. FG	PCT	FT-FTA	PCT	REB	PF	Α	ТО	BLK	STL	PTS
UW-Milwaukee	20	4-6	.667	1-3	.333	0-0	.000	0	0	2	2	1	2	9
at Louisiana Tech	12	0-2	.000	0-1	.000	0-0	.000	1	0	0	1	0	0	0
vs. Oklahoma	15	2-4	.500	0-0	.000	3-3	1.000	1	3	3	5	0	1	7
vs. Rider	23	3-6	.500	2-3	.667	0-0	.000	4	0	3	2	2	1	8
UW-Green Bay	17	3-8	.375	2-5	.400	2-2	1.000	1	2	1	4	0	0	10
Vermont	18	3-5	.600	2-3	.667	0-0	.000	2	2	0	1	0	1	8
Rutgers at Iowa State	24	1-1	1.000	0-0 0-1	.000	0-0	.000	2	3	3	3	0 1	0	2
at iowa State Drake	15 17	1-5 2-3	.200 .667	0-1 0-1	.000	0-0 0-0	.000 .000	5 3	2 2	2	0 2	0	0 1	2 4
at Northern Iowa	18	2-3 3-4	.750	0-1	.000	0-0 1-1	1.000	3	1	3 1	1	0	2	7
Creighton	18	1-3	.333	0-0	.000	6-6	1.000	5	2	2	1	0	1	8
at Indiana	23	2-7	.286	1-3	.333	2-2	1.000	2	2	2	2	0	0	7
llinois	29	5-7	.714	2-3	.667	2-2	1.000	3	3	2	2	2	1	14
at Michigan	16	1-2	.500	0-0	.000	2-2	1.000	4	0	2	3	0	0	4
Michigan State	15	1-7	.143	1-5	.200	0-0	.000	0	2	0	1	0	0	3
Ohio State	24	2-7	.286	0-2	.000	0-0	.000	5	1	3	3	0	1	4
at Northwestern	18	3-4	.750	0-0	.000	1-2	.500	4	0	4	3	0	3	7
at Wisconsin	15	1-1	1.000	0-0	.000	0-0	.000	1	3	0	0	0	0	2
Minnesota	20	1-4	.250	0-1	.000	4-4	1.000	4	3	2	2	0	0	6
at Penn State	25	4-10	.400	2-5	.400	2-2	1.000	4	1	1	2	0	1	12
Purdue	37	7-14	.500	3-4	.750	6-6	1.000	4	2	0	3	0	0	23
Northwestern	24	4-9	.444	0-1	.000	0-0	.000	4	2	1	4	0	0	8
at Ohio State	10	0-1 2-6	.000	0-1 0-2	.000	1-2 0-0	.500 .000	2	0	0 2	1	0	0 2	4
at Michigan State Michigan	19 21	2-6 2-6	.333	0-2 1-3	.333	0-0	.000	1	1	0	2	0	0	5
at Illinois	21	5-9	.556	2-5	.400	2-2	1.000	2	2	1	0	1	1	14
Indiana	14	0-2	.000	0-0	.000	0-0	.000	0	1	2	0	1	0	0
				1-4	.250	1-1	1.000	3	1	0	6	0	1	12
vs. Michigan State	20	5-8	.020	1-4		1-1								
	20 19	5-8 1-4	.625 .250	0-1		3-3			0	0	0	0	0	5
vs. Michigan State vs. BYU Totals = 29 Games	20 19 567		.250 . 445		.000		1.000 .950	3 74	0 42	0 42	0 59	0 8	0 19	5 196
vs. BYU	19 567	1-4 69-155	.250 .445	0-1 20-58	.000 .345	3-3 38-40	1.000 .950	3 74	42		59	8	19	196
vs. BYU Totals = 29 Games 2006-07 Opponent	19 567 Min .	1-4 69-155 FG-FGA	.250 .445 PCT	0-1 20-58 3-PT. FG	.000 .345	3-3 38-40 FT-FTA	1.000 .950	3 74 REB	42 PF	42 A	59 TO	8 BLK	19 STL	196 PTS
vs. BYU Totals = 29 Games 2006-07 Opponent vs. Missouri State	19 567 Min . 37	1-4 69-155 FG-FGA 6-13	.250 .445 PCT .462	0-1 20-58 3-PT. FG 3-10	.000 .345 PCT .300	3-3 38-40 FT-FTA 0-0	1.000 .950 PCT	3 74 REB 6	42	A 3	TO 2	BLK 0	19 STL 1	196 PTS 15
vs. BYU Totals = 29 Games 2006-07 Opponent vs. Missouri State vs. Kansas	19 567 Min. 37 35	1-4 69-155 FG-FGA 6-13 5-12	.250 .445 PCT .462 .417	0-1 20-58 3-PT. FG 3-10 2-5	.000 .345 PCT .300 .400	3-3 38-40 FT-FTA 0-0 0-0	1.000 .950 PCT .000	3 74 REB 6 6	42 PF	A 3 4	TO 2 4	8 BLK	19 STL 1	196 PTS 15 12
vs. BYU Totals = 29 Games 2006-07 Opponent vs. Missouri State vs. Kansas Indiana State	19 567 Min. 37 35 38	1-4 69-155 FG-FGA 6-13 5-12 7-17	.250 .445 PCT .462 .417 .412	0-1 20-58 3-PT. FG 3-10 2-5 2-8	.000 .345 PCT .300 .400 .250	3-3 38-40 FT-FTA 0-0 0-0 3-3	1.000 .950 PCT .000 .000	3 74 REB 6 6 8	PF 1 1 1 1	A 3 4 5	TO 2 4 0	8 BLK 0 1	19 STL 1 1 0	196 PTS 15 12 19
vs. BYU Totals = 29 Games 2006-07 Opponent vs. Missouri State vs. Kansas Indiana State Quinnipiac	19 567 Min. 37 35 38 30	1-4 69-155 FG-FGA 6-13 5-12 7-17 8-12	.250 .445 PCT .462 .417 .412 .667	0-1 20-58 3-PT. FG 3-10 2-5 2-8 5-7	.000 .345 PCT .300 .400 .250 .714	3-3 38-40 FT-FTA 0-0 0-0 3-3 2-2	1.000 .950 PCT .000 .000 1.000	3 74 REB 6 6 8 5	PF 1 1 3	A 3 4 5 5	TO 2 4 0 2	8 BLK 0 1 1 0	19 STL 1 1 0	196 PTS 15 12 19 23
vs. BYU Totals = 29 Games 2006-07 Opponent vs. Missouri State vs. Kansas Indiana State Quinnipiac Florida International	19 567 Min. 37 35 38 30 33	1-4 69-155 FG-FGA 6-13 5-12 7-17 8-12 3-11	.250 .445 PCT .462 .417 .412 .667 .273	0-1 20-58 3-PT. FG 3-10 2-5 2-8 5-7 0-2	.000 .345 PCT .300 .400 .250 .714	3-3 38-40 FT-FTA 0-0 0-0 3-3 2-2 4-6	1.000 .950 PCT .000 .000 1.000 1.000	3 74 REB 6 6 8 5 8	PF 1 1 3 4	A 3 4 5	TO 2 4 0 2 4	8 BLK 0 1 1 0 3	19 STL 1 0 1	196 PTS 15 12 19 23 10
vs. BYU Totals = 29 Games 2006-07 Opponent vs. Missouri State vs. Kansas Indiana State Quinnipiac Florida International Louisiana Tech	19 567 Min. 37 35 38 30 33 36	1-4 69-155 FG-FGA 6-13 5-12 7-17 8-12 3-11 2-8	.250 .445 PCT .462 .417 .412 .667 .273 .250	0-1 20-58 3-PT. FG 3-10 2-5 2-8 5-7 0-2 0-4	.000 .345 PCT .300 .400 .250 .714 .000	3-3 38-40 FT-FTA 0-0 0-0 3-3 2-2 4-6 3-4	1.000 .950 PCT .000 .000 1.000 1.000 .667 .750	3 74 REB 6 6 8 5 8 5 5	PF 1 1 3 4 2	A 3 4 5 1 2	TO 2 4 0 2 4 4 4	8 BLK 0 1 1 0 3 0	19 STL 1 1 0 1 1	196 PTS 15 12 19 23 10 7
vs. BYU Totals = 29 Games 2006-07 Opponent vs. Missouri State vs. Kansas Indiana State Quinnipiac Florida International Louisiana Tech at Creighton	19 567 Min. 37 35 38 30 33 36 37	1-4 69-155 FG-FGA 6-13 5-12 7-17 8-12 3-11 2-8 5-11	.250 .445 PCT .462 .417 .412 .667 .273 .250 .455	0-1 20-58 3-PT. FG 3-10 2-5 2-8 5-7 0-2 0-4 2-4	.000 .345 PCT .300 .400 .250 .714 .000 .000	3-3 38-40 FT-FTA 0-0 0-0 3-3 2-2 4-6 3-4 0-0	1.000 .950 PCT .000 .000 1.000 1.000 .667 .750	3 74 REB 6 6 8 5 8 5 3	PF 1 1 1 3 4 4 2 4	A 3 4 5 1	TO 2 4 0 2 4	8 BLK 0 1 1 0 3	19 STL 1 0 1	196 PTS 15 12 19 23 10 7 12
vs. BYU Totals = 29 Games 2006-07 Opponent vs. Missouri State vs. Kansas Indiana State Quinnipiac Florida International Louisiana Tech at Creighton Iowa State	19 567 Min. 37 35 38 30 33 36 37 27	1-4 69-155 FG-FGA 6-13 5-12 7-17 8-12 3-11 2-8	.250 .445 PCT .462 .417 .412 .667 .273 .250 .455 .125	0-1 20-58 3-PT. FG 3-10 2-5 2-8 5-7 0-2 0-4 2-4 1-4	.000 .345 PCT .300 .400 .250 .714 .000	3-3 38-40 FT-FTA 0-0 0-0 3-3 2-2 4-6 3-4	1.000 .950 PCT .000 .000 1.000 1.000 .667 .750 .000 1.000	3 74 REB 6 6 8 5 8 5 3 3 3	PF 1 1 3 4 2	A 3 4 5 1 2 3	TO 2 4 0 2 4 4 4 2	8 BLK 0 1 1 0 3 0 2	19 STL 1 1 0 1 1 0	196 PTS 15 12 19 23 10 7
vs. BYU Totals = 29 Games 2006-07 Opponent vs. Missouri State vs. Kansas Indiana State Quinnipiac Florida International Louisiana Tech at Creighton Iowa State Samford	19 567 Min. 37 35 38 30 33 36 37	1-4 69-155 FG-FGA 6-13 5-12 7-17 8-12 3-11 2-8 5-11 1-8	.250 .445 PCT .462 .417 .412 .667 .273 .250 .455	0-1 20-58 3-PT. FG 3-10 2-5 2-8 5-7 0-2 0-4 2-4	.000 .345 PCT .300 .400 .250 .714 .000 .000 .500	3-3 38-40 FT-FTA 0-0 0-0 3-3 2-2 4-6 3-4 0-0 2-2	1.000 .950 PCT .000 .000 1.000 1.000 .667 .750	3 74 REB 6 6 8 5 8 5 3	PF 1 1 1 3 4 2 4 2	A 3 4 5 5 1 2 3 4	TO 2 4 0 2 4 4 4 2	8 BLK 0 1 1 0 3 0 2 0	19 STL 1 1 0 1 1 0 1	196 PTS 15 12 19 23 10 7 12 5
vs. BYU Totals = 29 Games 2006-07 Opponent vs. Missouri State vs. Kansas Indiana State Quinnipiac Florida International Louisiana Tech at Creighton Iowa State Samford at UW-Green Bay	19 567 Min. 37 35 38 30 33 36 37 27 22	1-4 69-155 FG-FGA 6-13 5-12 7-17 8-12 3-11 2-8 5-11 1-8 3-9	.250 .445 PCT .462 .417 .412 .667 .273 .250 .455 .125 .333	0-1 20-58 3-PT. FG 3-10 2-5 2-8 5-7 0-2 0-4 2-4 1-4 1-6	.000 .345 PCT .300 .400 .250 .714 .000 .000 .500 .250	3-3 38-40 FT-FTA 0-0 0-0 3-3 2-2 4-6 3-4 0-0 2-2 0-0	1.000 .950 PCT .000 .000 1.000 1.000 .667 .750 .000 1.000	3 74 REB 6 6 8 5 8 5 3 3 4	PF 1 1 1 3 4 2 4 2 4	A 3 4 5 5 1 2 3 4	TO 2 4 0 2 4 4 2 1 1	8 BLK 0 1 1 0 3 0 2 0	19 STL 1 0 1 1 0 1 0 0	196 PTS 15 12 19 23 10 7 12 5 7
vs. BYU Totals = 29 Games 2006-07 Opponent vs. Missouri State vs. Kansas Indiana State Quinnipiac Florida International Louisiana Tech at Creighton Iowa State Samford at UW-Green Bay at Rutgers	19 567 Min. 37 35 38 30 33 36 37 27 22 27 36 20	1-4 69-155 FG-FGA 6-13 5-12 7-17 8-12 3-11 2-8 5-11 1-8 3-9 4-11 5-8 0-3	.250 .445 PCT .462 .417 .412 .667 .273 .250 .455 .125 .333 .364 .625 .000	0-1 20-58 3-PT. FG 3-10 2-5 2-8 5-7 0-2 0-4 2-4 1-4 1-6 2-9 4-6 0-2	.000 .345 PCT .300 .400 .250 .714 .000 .500 .250 .167 .222 .667	3-3 38-40 FT-FTA 0-0 0-0 3-3 2-2 4-6 3-4 0-0 2-2 0-0 0-0 1-2 1-2	1.000 .950 PCT .000 .000 1.000 1.000 .667 .750 .000 1.000 .000 .500	3 74 REB 6 6 8 5 8 5 3 3 4 4	PF 1 1 1 3 4 2 4 2 4	A 3 4 5 1 2 3 4 1 1	TO 2 4 0 2 4 4 2 1 1 5	8 BLK 0 1 1 0 3 0 2 0	19 STL 1 0 1 1 0 1 0 0	196 PTS 15 12 19 23 10 7 12 5 7 10
vs. BYU Totals = 29 Games 2006-07 Opponent vs. Missouri State vs. Kansas Indiana State Quinnipiac Florida International Louisiana Tech at Creighton Iowa State Samford at UW-Green Bay at Rutgers Northern Iowa at Drake	19 567 Min. 37 35 38 30 33 36 37 27 22 27 36 20 22	1-4 69-155 FG-FGA 6-13 5-12 7-17 8-12 3-11 2-8 5-11 1-8 3-9 4-11 5-8 0-3 1-3	.250 .445 PCT .462 .417 .412 .667 .273 .250 .455 .125 .333 .364 .625 .000 .333	0-1 20-58 3-PT. FG 3-10 2-5 2-8 5-7 0-2 0-4 2-4 1-4 1-6 2-9 4-6 0-2 0-0	.000 .345 PCT .300 .400 .250 .714 .000 .000 .500 .250 .167 .222 .667 .000	3-3 38-40 FT-FTA 0-0 0-0 3-3 2-2 4-6 3-4 0-0 2-2 0-0 0-0 1-2 1-2 0-0	1.000 .950 PCT .000 .000 1.000 1.000 .667 .750 .000 1.000 .000 .500 .500	3 74 REB 6 6 8 5 8 5 3 4 4 6 1 2	PF 1 1 1 3 4 2 4 2 4 2 1 1	A 3 4 5 5 1 2 3 4 1 1 3 1 2	TO 2 4 0 2 4 4 2 1 1 5 5 1 2	8 BLK 0 1 1 0 3 0 2 0 0 0 1 1	19 STL 1 0 1 1 0 1 0 0 1	196 PTS 15 12 19 23 10 7 12 5 7 10 15 1
vs. BYU Totals = 29 Games 2006-07 Opponent vs. Missouri State vs. Kansas Indiana State Quinnipiac Florida International Louisiana Tech at Creighton lowa State Samford at UW-Green Bay at Rutgers Northern Iowa at Drake at Minnesota	19 567 Min. 37 35 38 30 33 36 37 27 22 27 36 20 22 32	1-4 69-155 FG-FGA 6-13 5-12 7-17 8-12 3-11 2-8 5-11 1-8 3-9 4-11 5-8 0-3 1-3 7-9	.250 .445 PCT .462 .417 .412 .667 .273 .250 .455 .125 .333 .364 .625 .000 .333 .778	0-1 20-58 3-PT. FG 3-10 2-5 2-8 5-7 0-2 0-4 2-4 1-4 1-6 2-9 4-6 0-2 0-0 4-5	.000 .345 PCT .300 .400 .250 .714 .000 .000 .500 .250 .167 .222 .667 .000 .000	3-3 38-40 FT-FTA 0-0 0-0 3-3 2-2 4-6 3-4 0-0 2-2 0-0 0-0 1-2 1-2 0-0 5-5	1.000 .950 PCT .000 .000 1.000 .667 .750 .000 1.000 .000 .500 .500 .000	3 74 REB 6 6 8 5 8 5 3 4 4 6 6 1	PF 1 1 1 3 4 2 4 2 1 5 2 0	A 3 4 5 5 1 2 3 4 1 1 3 1 2 0	TO 2 4 0 2 4 4 2 1 1 5 5 1 2 5	8 BLK 0 1 1 0 3 0 2 0 0 1 1 0 0 0 0	19 STL 1 0 1 1 0 0 0 0 1 0 0 1	196 PTS 15 12 19 23 10 7 12 5 7 10 15 1 2 23
vs. BYU Totals = 29 Games 2006-07 Opponent vs. Missouri State vs. Kansas Indiana State Quinnipiac Florida International Louisiana Tech at Creighton Iowa State Samford at UW-Green Bay at Rutgers Northern Iowa at Drake at Minnesota Ohio State	19 567 Min. 37 35 38 30 33 36 37 27 22 27 36 20 22 32 31	1-4 69-155 FG-FGA 6-13 5-12 7-17 8-12 3-11 2-8 5-11 1-8 3-9 4-11 5-8 0-3 1-3 7-9 4-5	.250 .445 PCT .462 .417 .412 .667 .273 .250 .455 .125 .333 .364 .625 .000 .333 .778 .800	0-1 20-58 3-PT. FG 3-10 2-5 2-8 5-7 0-2 0-4 2-4 1-6 2-9 4-6 0-2 0-0 4-5 2-3	.000 .345 PCT .300 .400 .250 .714 .000 .500 .250 .167 .222 .667 .000 .000 .800 .667	3-3 38-40 FT-FTA 0-0 0-0 3-3 2-2 4-6 3-4 0-0 2-2 0-0 0-0 1-2 1-2 0-0 5-5 0-0	1.000 .950 PCT .000 .000 1.000 .667 .750 .000 1.000 .000 .500 .500 .000	3 74 REB 6 6 8 5 8 5 3 4 4 6 1 2 5 1	PF 1 1 1 3 4 2 4 2 1 5 2	A 3 4 5 5 1 2 3 4 1 1 3 1 2 0 1	TO 2 4 0 2 4 4 2 1 1 5 5 1 2 5 4	8 BLK 0 1 1 0 3 0 2 0 0 1 1 0 0 0 0 0	19 STL 1 0 1 1 0 0 0 0 0 1 0 0 1 1 0 0 1 1 0 0 1 1 0 0 0 0 0 0 0 0 0 0 0 0 0	196 PTS 15 12 19 23 10 7 12 5 7 10 15 1 2 23 10
vs. BYU Totals = 29 Games 2006-07 Opponent vs. Missouri State vs. Kansas Indiana State Quinnipiac Florida International Louisiana Tech at Creighton Iowa State Samford at UW-Green Bay at Rutgers Northern Iowa at Drake at Minnesota Ohio State Purdue	19 567 Min. 37 35 38 30 33 36 37 27 22 27 36 20 22 32 31 35	1-4 69-155 FG-FGA 6-13 5-12 7-17 8-12 3-11 2-8 5-11 1-8 3-9 4-11 5-8 0-3 1-3 7-9 4-5 5-9	.250 .445 PCT .462 .417 .412 .667 .273 .250 .455 .125 .333 .364 .625 .000 .333 .778 .800	0-1 20-58 3-PT. FG 3-10 2-5 2-8 5-7 0-2 0-4 2-4 1-6 2-9 4-6 0-2 0-0 4-5 2-3 2-4	.000 .345 PCT .300 .400 .250 .714 .000 .500 .250 .167 .222 .667 .000 .000 .800 .667	3-3 38-40 FT-FTA 0-0 0-0 3-3 2-2 4-6 3-4 0-0 2-2 0-0 0-0 1-2 1-2 0-0 5-5 0-0 0-0	1.000 .950 PCT .000 .000 1.000 .667 .750 .000 1.000 .000 .500 .500 .000 1.000	3 74 REB 6 6 8 5 8 5 3 4 4 6 1 2 5 1 6	PF 1 1 1 3 4 2 4 2 1 5 2 0	A 3 4 5 5 1 2 3 4 1 1 3 1 2 0 1 2	TO 2 4 0 2 4 4 2 1 1 5 5 1 2 5 4 2	8 BLK 0 1 1 0 3 0 2 0 0 1 1 0 0 0 0 0 0	19 STL 1 0 1 1 0 0 0 0 1 0 0 1 1 0 0 1 1 0 0 1 0 0 0 0 0 0 0 0 0 0 0 0 0	196 PTS 15 12 19 23 10 7 12 5 7 10 15 1 2 23 10 12
vs. BYU Totals = 29 Games 2006-07 Opponent vs. Missouri State vs. Kansas Indiana State Quinnipiac Florida International Louisiana Tech at Creighton lowa State Samford at UW-Green Bay at Rutgers Northern Iowa at Drake at Minnesota Ohio State Purdue at Northwestern	19 567 Min. 37 35 38 30 33 36 37 27 22 27 36 20 22 32 31 35 30	1-4 69-155 FG-FGA 6-13 5-12 7-17 8-12 3-11 2-8 5-11 1-8 3-9 4-11 5-8 0-3 1-3 7-9 4-5 5-9 5-7	.250 .445 PCT .462 .417 .412 .667 .273 .250 .455 .125 .333 .364 .625 .000 .333 .778 .800 .556 .714	0-1 20-58 3-PT. FG 3-10 2-5 2-8 5-7 0-2 0-4 2-4 1-6 2-9 4-6 0-2 0-0 4-5 2-3 2-4 2-3	.000 .345 PCT .300 .400 .250 .714 .000 .500 .250 .167 .222 .667 .000 .000 .800 .667	3-3 38-40 FT-FTA 0-0 0-0 3-3 2-2 4-6 3-4 0-0 2-2 0-0 0-0 1-2 1-2 0-0 5-5 0-0 0-0 1-2	1.000 .950 PCT .000 .000 1.000 1.000 .667 .750 .000 1.000 .000 .500 .500 .000 1.000 .000	3 74 REB 6 6 8 5 8 5 3 3 4 4 6 1 2 5 1 6 5	PF 1 1 1 3 4 2 4 2 1 5 2 0 2 1 1 1	A 3 4 5 5 1 2 3 4 1 1 3 1 2 0 1 2 3	TO 2 4 0 2 4 4 2 1 1 5 5 1 2 5 4 2 3	8 BLK 0 1 1 0 3 0 2 0 0 1 1 0 0 0 0 0 0	19 STL 1 0 1 1 0 0 0 1 0 0 1 0 0 1 0 0 0 1 0 0 0 0 0 0 0 0 0 0 0 0 0	196 PTS 15 12 19 23 10 7 12 5 7 10 15 1 2 23 10 12 13
vs. BYU Totals = 29 Games 2006-07 Opponent vs. Missouri State vs. Kansas Indiana State Quinnipiac Florida International Louisiana Tech at Creighton Iowa State Samford at UW-Green Bay at Rutgers Northern Iowa at Drake at Minnesota Ohio State Purdue at Northwestern at Indiana	19 567 Min. 37 35 38 30 33 36 37 27 22 27 36 20 22 32 31 35 30 33 30 33 36 37 37 39 30 30 30 30 30 30 30 30 30 30	1-4 69-155 FG-FGA 6-13 5-12 7-17 8-12 3-11 2-8 5-11 1-8 3-9 4-11 5-8 0-3 1-3 7-9 4-5 5-9 5-7 7-15	.250 .445 PCT .462 .417 .412 .667 .273 .250 .455 .125 .333 .364 .625 .000 .333 .778 .800 .556 .714	0-1 20-58 3-PT. FG 3-10 2-5 2-8 5-7 0-2 0-4 2-4 1-6 2-9 4-6 0-2 0-0 4-5 2-3 2-4 2-3 4-7	.000 .345 PCT .300 .400 .250 .714 .000 .500 .250 .167 .222 .667 .000 .000 .800 .667 .500 .667	3-3 38-40 FT-FTA 0-0 0-0 3-3 2-2 4-6 3-4 0-0 2-2 0-0 0-0 1-2 1-2 0-0 5-5 0-0 0-0 1-2 4-4	1.000 .950 PCT .000 .000 1.000 1.000 .667 .750 .000 1.000 .500 .500 .000 1.000 .000	3 74 REB 6 6 8 5 8 5 3 3 4 4 6 1 2 5 1 6 5 6	PF 1 1 1 3 4 2 4 2 1 5 2 0	A 3 4 5 5 1 2 3 4 1 1 2 0 1 2 3 2	TO 2 4 0 2 4 4 2 1 1 5 5 1 2 5 4 2 3 0	8 BLK 0 1 1 0 3 0 2 0 0 1 1 0 0 0 0 0 0 0	19 STL 1 0 1 1 0 0 0 1 0 0 1 0 0 1 0 0 0 0 1 0 0 0 0 0 0 0 0 0 0 0 0 0	196 PTS 15 12 19 23 10 7 12 5 7 10 15 1 2 23 10 12 13 22
vs. BYU Totals = 29 Games 2006-07 Opponent vs. Missouri State vs. Kansas Indiana State Quinnipiac Florida International Louisiana Tech at Creighton Iowa State Samford at UW-Green Bay at Rutgers Northern Iowa at Drake at Minnesota Ohio State Purdue at Northwestern at Indiana Michigan State	19 567 Min. 37 35 38 30 33 36 37 27 22 27 36 20 22 31 35 30 33 36 37 37 35 36 37 37 35 36 37 37 38 30 30 30 30 30 30 30 30 30 30	1-4 69-155 FG-FGA 6-13 5-12 7-17 8-12 3-11 2-8 5-11 1-8 3-9 4-11 5-8 0-3 1-3 7-9 4-5 5-9 5-7 7-15 3-11	.250 .445 PCT .462 .417 .412 .667 .273 .250 .455 .125 .333 .364 .625 .000 .333 .778 .800 .556 .714 .467 .273	0-1 20-58 3-PT. FG 3-10 2-5 2-8 5-7 0-2 0-4 2-4 1-6 2-9 4-6 0-2 0-0 4-5 2-3 2-4 2-3 4-7 1-4	.000 .345 PCT .300 .400 .250 .714 .000 .500 .250 .167 .222 .667 .000 .000 .800 .667 .500 .667 .571	3-3 38-40 FT-FTA 0-0 0-0 3-3 2-2 4-6 3-4 0-0 2-2 0-0 0-0 1-2 1-2 0-0 5-5 0-0 0-0 1-2 4-4 5-5	1.000 .950 PCT .000 .000 1.000 1.000 1.000 .000 .000	3 74 REB 6 6 8 5 8 5 3 3 4 4 6 1 2 5 1 6 5 6 6	PF 1 1 1 3 4 2 4 2 1 5 2 0 2 1 1 1	A 3 4 5 5 1 2 3 4 1 1 2 0 1 2 3 2 5	TO 2 4 0 0 2 4 4 4 2 1 1 5 5 5 1 2 5 4 2 3 0 2	8 BLK 0 1 1 0 3 0 2 0 0 1 1 0 0 0 0 0 0 0 0	19 STL 1 0 1 1 0 0 0 0 1 0 0 1 0 0 0 0 0 0 0 0 0 0 0 0 0	196 PTS 15 12 19 23 10 7 12 5 7 10 15 1 2 23 10 12 13 22 12
vs. BYU Totals = 29 Games 2006-07 Opponent vs. Missouri State vs. Kansas Indiana State Quinnipiac Florida International Louisiana Tech at Creighton lowa State Samford at UW-Green Bay at Rutgers Northern Iowa at Drake at Minnesota Ohio State Purdue at Northwestern at Indiana Michigan State at Michigan State	19 567 Min. 37 35 38 30 33 36 37 27 22 27 36 20 22 32 31 35 30 39 35 30 33 36 37 37 38 30 31 31 32 33 34 35 36 37 37 38 30 30 31 31 32 33 36 37 37 38 30 30 30 30 30 30 30 30 30 30	1-4 69-155 FG-FGA 6-13 5-12 7-17 8-12 3-11 2-8 5-11 1-8 3-9 4-11 5-8 0-3 1-3 7-9 4-5 5-9 5-7 7-15 3-11 2-11	.250 .445 PCT .462 .417 .412 .667 .273 .250 .455 .125 .333 .364 .625 .000 .333 .778 .800 .556 .714 .467 .273 .182	0-1 20-58 3-PT. FG 3-10 2-5 2-8 5-7 0-2 0-4 2-4 1-6 2-9 4-6 0-2 0-0 4-5 2-3 2-4 2-3 4-7 1-4 2-5	.000 .345 PCT .300 .400 .250 .714 .000 .500 .250 .167 .222 .667 .000 .800 .667 .500 .667 .571 .250 .400	3-3 38-40 FT-FTA 0-0 0-0 3-3 2-2 4-6 3-4 0-0 2-2 0-0 0-0 1-2 1-2 0-0 5-5 0-0 0-0 1-2 4-4 5-5 0-0	1.000 .950 PCT .000 .000 1.000 1.000 1.000 .000 .000	3 74 REB 6 6 8 5 8 5 3 3 4 4 6 1 2 5 1 6 5 6 6 1	PF 1 1 1 3 4 2 4 4 2 1 5 2 0 2 1 1 2 4 1	A 3 4 5 5 1 2 3 4 1 1 2 0 1 2 3 2 5 4	TO 2 4 0 2 4 4 2 1 1 5 5 1 2 5 4 2 3 0 2 6	8 BLK 0 1 1 0 3 0 2 0 0 1 1 0 0 0 0 0 0 0 0 0 0	19 STL 1 0 1 1 0 0 0 0 1 0 0 0 1 0 0 0 0 0 0 0 0 0 0 0 0 0	196 PTS 15 12 19 23 10 7 12 5 7 10 15 1 2 23 10 12 13 22 12 6
vs. BYU Totals = 29 Games 2006-07 Opponent vs. Missouri State vs. Kansas Indiana State Quinnipiac Florida International Louisiana Tech at Creighton Iowa State Samford at UW-Green Bay at Rutgers Northern Iowa at Drake at Minnesota Ohio State Purdue at Northwestern at Indiana Michigan State Minnesota Michigan State Minnesota	19 567 Min. 37 35 38 30 33 36 37 27 22 27 36 20 22 32 31 35 30 33 44	1-4 69-155 FG-FGA 6-13 5-12 7-17 8-12 3-11 2-8 5-11 1-8 3-9 4-11 5-8 0-3 1-3 7-9 4-5 5-7 7-15 3-11 2-11 4-9	.250 .445 PCT .462 .417 .412 .667 .273 .250 .455 .125 .333 .364 .625 .000 .333 .778 .800 .556 .714 .467 .273 .182 .444	0-1 20-58 3-PT. FG 3-10 2-5 2-8 5-7 0-2 0-4 2-4 1-6 2-9 4-6 0-2 0-0 4-5 2-3 2-4 2-3 4-7 1-4 2-5 2-6	.000 .345 PCT .300 .400 .250 .714 .000 .500 .250 .167 .222 .667 .000 .800 .667 .571 .250 .400 .333	3-3 38-40 FT-FTA 0-0 0-0 3-3 2-2 4-6 3-4 0-0 2-2 0-0 0-0 1-2 1-2 0-0 5-5 0-0 0-0 1-2 4-4 5-5 0-0 4-4	1.000 .950 PCT .000 .000 1.000 1.000 .667 .750 .000 1.000 .500 .500 .500 1.000 .000	3 74 REB 6 6 8 5 8 5 3 3 4 4 6 1 2 5 1 6 5 6 6 1 11	PF 1 1 1 3 4 2 4 4 2 1 5 2 0 2 1 1 2 4 1 0	A 3 4 5 5 1 2 3 4 1 1 2 0 1 2 3 2 5 4 4	TO 2 4 0 2 4 4 2 1 1 5 5 1 2 5 4 2 3 0 2 6 2	8 BLK 0 1 1 0 3 0 2 0 0 1 1 0 0 0 0 0 0 0 0 0 0 0	19 STL 1 0 1 1 0 0 0 0 1 0 0 1 0 0 0 0 0 0 0 0 0 0 0 0 0	196 PTS 15 12 19 23 10 7 12 5 7 10 15 1 2 23 10 12 13 22 12 6 14
vs. BYU Totals = 29 Games 2006-07 Opponent vs. Missouri State vs. Kansas Indiana State Quinnipiac Florida International Louisiana Tech at Creighton Iowa State Samford at UW-Green Bay at Rutgers Northern Iowa at Drake at Minnesota Ohio State Purdue at Northwestern at Indiana Michigan State at Michigan State Minnesota at Penn State	19 567 Min. 37 35 38 30 33 36 37 27 22 27 36 20 22 32 31 35 30 33 44 36	1-4 69-155 FG-FGA 6-13 5-12 7-17 8-12 3-11 2-8 5-11 1-8 3-9 4-11 5-8 0-3 1-3 7-9 4-5 5-9 5-7 7-15 3-11 2-11 4-9 4-12	.250 .445 PCT .462 .417 .412 .667 .273 .250 .455 .125 .333 .364 .625 .000 .333 .778 .800 .556 .714 .467 .273 .182 .444	0-1 20-58 3-PT. FG 3-10 2-5 2-8 5-7 0-2 0-4 2-4 1-4 1-6 2-9 4-6 0-2 0-0 4-5 2-3 2-4 2-3 4-7 1-4 2-5 2-6 4-8	.000 .345 PCT .300 .400 .250 .714 .000 .000 .500 .250 .167 .222 .667 .000 .000 .800 .667 .571 .250 .400 .333 .500	3-3 38-40 FT-FTA 0-0 0-0 3-3 2-2 4-6 3-4 0-0 2-2 0-0 0-0 1-2 1-2 0-0 5-5 0-0 0-0 1-2 4-4 5-5 0-0 4-4 0-0	1.000 .950 PCT .000 .000 1.000 1.000 1.000 .000 .000	3 74 REB 6 6 8 5 8 5 3 3 4 4 6 1 2 5 1 6 5 6 6 1	PF 1 1 1 3 4 2 4 4 2 1 5 2 0 2 1 1 2 4 1 0 2	A 3 4 5 5 1 2 3 4 1 1 2 0 1 2 3 2 5 4 4 1	TO 2 4 0 2 4 4 2 1 1 5 5 1 2 5 4 2 3 0 2 6 2 2	8 BLK 0 1 1 0 3 0 2 0 0 1 1 0 0 0 0 0 0 0 0 0 0	19 STL 1 0 1 1 0 0 0 0 1 0 0 0 1 0 0 0 0 0 0 0 0 0 0 0 0 0	196 PTS 15 12 19 23 10 7 12 5 7 10 15 1 2 23 10 12 13 22 12 6 14 12
vs. BYU Totals = 29 Games 2006-07 Opponent vs. Missouri State vs. Kansas Indiana State Quinnipiac Florida International Louisiana Tech at Creighton Iowa State Samford at UW-Green Bay at Rutgers Northern Iowa at Drake at Minnesota Ohio State Purdue at Northwestern at Indiana Michigan State at Michigan State Minnesota at Penn State at Ohio State	19 567 Min. 37 35 38 30 33 36 37 27 22 27 36 20 22 32 31 35 30 33 44 36 31	1-4 69-155 FG-FGA 6-13 5-12 7-17 8-12 3-11 2-8 5-11 1-8 3-9 4-11 5-8 0-3 1-3 7-9 4-5 5-9 5-7 7-15 3-11 2-11 4-9 4-12 5-12	.250 .445 PCT .462 .417 .412 .667 .273 .250 .455 .125 .333 .364 .625 .000 .333 .778 .800 .556 .714 .467 .273 .182 .444 .333 .417	0-1 20-58 3-PT. FG 3-10 2-5 2-8 5-7 0-2 0-4 2-4 1-6 2-9 4-6 0-2 0-0 4-5 2-3 2-4 2-3 4-7 1-4 2-5 2-6 4-8 2-5	.000 .345 PCT .300 .400 .250 .714 .000 .000 .500 .250 .167 .222 .667 .000 .667 .500 .667 .571 .250 .400 .333 .500 .400	3-3 38-40 FT-FTA 0-0 0-0 3-3 2-2 4-6 3-4 0-0 2-2 0-0 0-0 1-2 1-2 0-0 5-5 0-0 0-0 1-2 4-4 5-5 0-0 4-4 0-0 0-0	1.000 .950 PCT .000 .000 1.000 1.000 .667 .750 .000 .000 .500 .500 .000 1.000 .000 .	3 74 REB 6 6 8 5 8 5 3 3 4 4 6 1 2 5 1 6 5 6 6 1 11 5 1	PF 1 1 1 3 4 2 4 4 2 1 5 2 0 2 1 1 2 4 1 0	A 3 4 5 5 1 2 3 4 1 1 2 0 1 2 3 2 5 4 4 1 2	TO 2 4 0 2 4 4 2 1 1 5 5 1 2 5 4 2 3 0 2 6 2 2 2 2	8 BLK 0 1 1 0 3 0 2 0 0 1 1 0 0 0 0 0 0 0 0 0 0 0	19 STL 1 0 1 1 0 0 0 0 0 0 0 0 0 0 0 0 0	196 PTS 15 12 19 23 10 7 12 5 7 10 15 1 2 23 10 12 13 22 12 6 14 12 12
vs. BYU Totals = 29 Games 2006-07 Opponent vs. Missouri State vs. Kansas Indiana State Quinnipiac Florida International Louisiana Tech at Creighton Iowa State Samford at UW-Green Bay at Rutgers Northern Iowa at Drake at Minnesota Ohio State Purdue at Northwestern at Indiana Michigan State at Michigan State Minnesota at Penn State at Ohio State Michigan	19 567 Min. 37 35 38 30 33 36 37 27 22 27 36 20 22 32 31 35 30 33 44 36 31 31 31 32 33 34 35 36 37 37 38 30 31 31 32 33 34 35 36 37 37 38 30 30 31 31 31 31 31 31 31 31 31 31	1-4 69-155 FG-FGA 6-13 5-12 7-17 8-12 3-11 2-8 5-11 1-8 3-9 4-11 5-8 0-3 1-3 7-9 4-5 5-9 5-7 7-15 3-11 2-11 4-9 4-12 5-12 4-8	.250 .445 PCT .462 .417 .412 .667 .273 .250 .455 .125 .333 .364 .625 .000 .333 .778 .800 .556 .714 .467 .273 .182 .444 .333 .417	0-1 20-58 3-PT. FG 3-10 2-5 2-8 5-7 0-2 0-4 2-4 1-4 1-6 2-9 4-6 0-2 0-0 4-5 2-3 2-4 2-3 4-7 1-4 2-5 2-6 4-8 2-5 1-3	.000 .345 PCT .300 .400 .250 .714 .000 .000 .500 .250 .167 .222 .667 .000 .667 .500 .667 .571 .250 .400 .333 .500 .400 .333	3-3 38-40 FT-FTA 0-0 0-0 3-3 2-2 4-6 3-4 0-0 2-2 0-0 0-0 1-2 1-2 0-0 5-5 0-0 0-0 1-2 4-4 5-5 0-0 4-4 0-0 0-0 0-0	1.000 .950 PCT .000 .000 1.000 1.000 1.000 .000 .000	3 74 REB 6 6 8 5 8 5 3 3 4 4 6 1 2 5 1 6 5 6 6 1 11	PF 1 1 1 3 4 2 4 4 2 1 5 2 0 2 1 1 2 4 1 0 2 3 0	A 3 4 5 5 1 2 3 4 1 1 2 0 1 2 3 2 5 4 4 1	TO 2 4 0 2 4 4 2 1 1 5 5 1 2 5 4 2 3 0 2 6 2 2 2 3	8 BLK 0 1 1 0 3 0 0 2 0 0 1 1 0 0 0 0 0 0 0 0 1 1 1	19 STL 1 0 1 1 0 0 0 0 1 0 0 0 1 0 0 0 0 0 0 0 0 0 0 0 0 0	196 PTS 15 12 19 23 10 7 12 5 7 10 15 1 2 23 10 12 13 22 12 6 14 12 12 9
vs. BYU Totals = 29 Games 2006-07 Opponent vs. Missouri State vs. Kansas Indiana State Quinnipiac Florida International Louisiana Tech at Creighton Iowa State Samford at UW-Green Bay at Rutgers Northern Iowa at Drake at Minnesota Ohio State Purdue at Northwestern at Indiana Michigan State at Michigan State Minnesota at Penn State at Ohio State Minnesota di Creighton Authority Michigan State Minnesota at Penn State at Ohio State Michigan at Wisconsin	19 567 Min. 37 35 38 30 33 36 37 27 22 27 36 20 22 32 31 35 30 33 44 36 31 31 32 33 34 35 36 37 37 38 30 31 31 32 33 34 35 36 37 37 38 30 30 31 31 32 33 34 35 36 37 37 38 30 30 31 31 31 31 31 31 31 31 31 31	1-4 69-155 FG-FGA 6-13 5-12 7-17 8-12 3-11 2-8 5-11 1-8 3-9 4-11 5-8 0-3 1-3 7-9 4-5 5-9 5-7 7-15 3-11 2-11 4-9 4-12 5-12	.250 .445 PCT .462 .417 .412 .667 .273 .250 .455 .125 .333 .364 .625 .000 .333 .778 .800 .556 .714 .467 .273 .182 .444 .333 .417 .500 .600	0-1 20-58 3-PT. FG 3-10 2-5 2-8 5-7 0-2 0-4 2-4 1-6 2-9 4-6 0-2 0-0 4-5 2-3 2-4 2-3 4-7 1-4 2-5 2-6 4-8 2-5	.000 .345 PCT .300 .400 .250 .714 .000 .000 .500 .250 .167 .222 .667 .000 .667 .500 .667 .571 .250 .400 .333 .500 .400	3-3 38-40 FT-FTA 0-0 0-0 3-3 2-2 4-6 3-4 0-0 2-2 0-0 0-0 1-2 1-2 0-0 5-5 0-0 0-0 1-2 4-4 5-5 0-0 4-4 0-0 0-0 6-6	1.000 .950 PCT .000 .000 1.000 1.000 1.000 .000 .000	3 74 REB 6 6 8 5 8 5 3 3 4 4 6 1 2 5 1 6 5 6 6 1 11 5 1 4 1	PF 1 1 1 3 4 2 4 4 2 1 5 2 0 2 1 1 2 4 1 0 2 3	A 3 4 5 5 1 2 3 4 1 1 2 0 1 2 3 2 5 4 4 1 2 3	TO 2 4 0 2 4 4 2 1 1 5 5 1 2 5 4 2 3 0 2 6 2 2 2 2	8 BLK 0 1 1 0 3 0 2 0 0 1 1 0 0 0 0 0 0 0 0 0 0 0	19 STL 1 0 1 1 0 0 0 0 0 1 2 0 0 0 0 0 1 1 2 0 0 0 0 0 0 0 0 0 0 0 0 0	196 PTS 15 12 19 23 10 7 12 5 7 10 15 1 2 23 10 12 13 22 12 6 14 12 12 9 27
vs. BYU Totals = 29 Games 2006-07 Opponent vs. Missouri State vs. Kansas Indiana State Quinnipiac Florida International Louisiana Tech at Creighton Ilowa State Samford at UW-Green Bay at Rutgers Northern Iowa at Drake at Minnesota Ohio State Purdue at Northwestern at Indiana Michigan State at Michigan State Minnesota at Penn State at Ohio State Minnesota di Penn State at Ohio State Minnesota at Penn State at Ohio State Michigan at Wisconsin Illinois	19 567 Min. 37 35 38 30 33 36 37 27 22 27 36 20 22 32 31 35 30 33 44 36 31 31 31 32 33 34 35 36 37 37 38 30 31 31 32 33 34 35 36 37 37 38 30 30 31 31 31 31 31 31 31 31 31 31	1-4 69-155 FG-FGA 6-13 5-12 7-17 8-12 3-11 2-8 5-11 1-8 3-9 4-11 5-8 0-3 1-3 7-9 4-5 5-9 5-7 7-15 3-11 2-11 4-9 4-12 5-12 4-8 9-15	.250 .445 PCT .462 .417 .412 .667 .273 .250 .455 .125 .333 .364 .625 .000 .333 .778 .800 .556 .714 .467 .273 .182 .444 .333 .417	0-1 20-58 3-PT. FG 3-10 2-5 2-8 5-7 0-2 0-4 2-4 1-4 1-6 2-9 4-6 0-2 0-0 4-5 2-3 2-4 2-3 4-7 1-4 2-5 2-6 4-8 2-5 1-3 3-6	.000 .345 PCT .300 .400 .250 .714 .000 .000 .500 .250 .167 .222 .667 .000 .667 .571 .250 .400 .333 .500 .400 .333 .500	3-3 38-40 FT-FTA 0-0 0-0 3-3 2-2 4-6 3-4 0-0 2-2 0-0 0-0 1-2 1-2 0-0 5-5 0-0 0-0 1-2 4-4 5-5 0-0 4-4 0-0 0-0 0-0	1.000 .950 PCT .000 .000 1.000 1.000 1.000 .000 .000	3 74 REB 6 6 8 5 8 5 3 3 4 4 6 1 2 5 1 6 5 6 6 1 11 5 1 4	PF 1 1 1 3 4 2 4 4 2 1 5 2 0 2 1 1 2 4 1 0 2 3 0 5	A 3 4 5 5 1 2 3 4 1 1 2 0 1 2 3 2 5 4 4 1 2 3 1	TO 2 4 0 2 4 4 2 1 1 5 5 1 2 5 4 2 3 0 2 6 2 2 2 3 5	8 BLK 0 1 1 0 3 0 0 2 0 0 1 1 0 0 0 0 0 0 0 1 1 1 0	19 STL 1 0 1 1 0 0 0 0 0 1 2 0 0 0 0 0 1 1 2 1 1 1 1 1 1 1 1 1 1 1 1 1	196 PTS 15 12 19 23 10 7 12 5 7 10 15 1 2 23 10 12 13 22 12 6 14 12 12 9
vs. BYU Totals = 29 Games 2006-07 Opponent vs. Missouri State vs. Kansas Indiana State Quinnipiac Florida International Louisiana Tech at Creighton Iowa State Samford at UW-Green Bay at Rutgers Northern Iowa at Drake at Minnesota Ohio State Purdue at Northwestern at Indiana Michigan State at Michigan State Minnesota at Penn State at Ohio State Michigan at Wisconsin Illinois Penn State	19 567 Min. 37 35 38 30 33 36 37 27 22 27 36 20 22 32 31 35 30 33 44 36 31 35 39 39 30 31 31 32 32 33 34 35 36 37 37 38 30 30 31 31 32 33 34 35 36 37 37 38 30 30 30 30 30 30 30 30 30 30	1-4 69-155 FG-FGA 6-13 5-12 7-17 8-12 3-11 2-8 5-11 1-8 3-9 4-11 5-8 0-3 1-3 7-9 4-5 5-9 5-7 7-15 3-11 2-11 4-9 4-12 5-12 4-8 9-15 9-16	.250 .445 PCT .462 .417 .412 .667 .273 .250 .455 .125 .333 .364 .625 .000 .556 .714 .467 .273 .182 .444 .333 .417 .500 .600	0-1 20-58 3-PT. FG 3-10 2-5 2-8 5-7 0-2 0-4 2-4 1-4 1-6 2-9 4-6 0-2 0-0 4-5 2-3 2-4 2-3 4-7 1-4 2-5 2-6 4-8 2-5 1-3 3-6 3-5	.000 .345 PCT .300 .400 .250 .714 .000 .000 .500 .250 .167 .222 .667 .000 .667 .571 .250 .400 .333 .500 .400 .333 .500 .600	3-3 38-40 FT-FTA 0-0 0-0 3-3 2-2 4-6 3-4 0-0 2-2 0-0 0-0 1-2 1-2 0-0 5-5 0-0 0-0 1-2 4-4 5-5 0-0 4-4 0-0 0-0 6-6 8-8	1.000 .950 PCT .000 .000 1.000 1.000 1.000 .000 .000	3 74 REB 6 6 8 5 8 5 3 3 4 4 6 1 2 5 1 6 5 6 6 1 11 5 1 4 1 5	PF 1 1 1 3 4 2 4 4 2 1 5 2 0 2 1 1 2 4 1 0 2 3 0 5	A 3 4 5 5 1 2 3 4 1 1 3 1 2 0 1 2 3 1 3 1 3	TO 2 4 0 2 4 4 2 1 1 5 5 1 2 5 4 2 3 0 2 6 2 2 2 3 5 5	8 BLK 0 1 1 0 3 0 0 0 1 1 0 0 0 0 0 0 0 0 0 0	19 STL 1 0 1 1 0 0 0 0 0 0 0 0 0 0 0 0 0	196 PTS 15 12 19 23 10 7 12 5 7 10 15 1 2 23 10 12 13 22 12 6 14 12 12 9 27 29
vs. BYU Totals = 29 Games 2006-07 Opponent vs. Missouri State vs. Kansas Indiana State Quinnipiac Florida International Louisiana Tech at Creighton Iowa State Samford at UW-Green Bay at Rutgers Northern Iowa at Drake at Minnesota Ohio State Purdue at Northwestern at Indiana Michigan State at Michigan State at Michigan State dichigan at Visconsin Illinois Penn State at Purdue	19 567 Min. 37 35 38 30 33 36 37 27 22 27 36 20 22 32 31 35 30 33 44 36 31 37 39 35 30 31 32 33 34 35 36 37 37 38 30 31 31 32 33 34 35 36 37 37 38 30 30 30 30 30 30 30 30 30 30	1-4 69-155 FG-FGA 6-13 5-12 7-17 8-12 3-11 2-8 5-11 1-8 3-9 4-11 5-8 0-3 1-3 7-9 4-5 5-9 5-7 7-15 3-11 2-11 4-9 4-12 5-12 4-8 9-15 9-16 6-10 2-7 6-10	.250 .445 PCT .462 .417 .412 .667 .273 .250 .455 .125 .333 .364 .625 .000 .556 .714 .467 .273 .182 .444 .333 .417 .500 .600 .563 .600	0-1 20-58 3-PT. FG 3-10 2-5 2-8 5-7 0-2 0-4 2-4 1-6 2-9 4-6 0-2 0-0 4-5 2-3 2-4 2-3 4-7 1-4 2-5 2-6 4-8 2-5 1-3 3-6 3-5 1-1	.000 .345 PCT .300 .400 .250 .714 .000 .000 .500 .250 .167 .222 .667 .000 .800 .667 .571 .250 .400 .333 .500 .400 .333 .500 .600 1.000	3-3 38-40 FT-FTA 0-0 0-0 3-3 2-2 4-6 3-4 0-0 2-2 0-0 0-0 1-2 1-2 0-0 5-5 0-0 0-0 1-2 4-4 5-5 0-0 4-4 0-0 0-0 6-6 8-8 0-0	1.000 .950 PCT .000 .000 1.000 1.000 1.000 .000 .000	3 74 REB 6 6 8 5 8 5 3 3 4 4 6 1 2 5 1 6 5 6 6 1 11 5 1 4 1 5 4	PF 1 1 1 3 4 2 4 4 2 1 5 2 0 2 1 1 2 4 1 0 2 3 0 5	A 3 4 5 5 1 2 3 4 1 1 3 1 2 0 1 2 3 1 3 1 3	TO 2 4 0 2 4 4 2 1 1 5 5 1 2 5 4 2 3 0 2 6 2 2 2 3 5 5 3	8 BLK 0 1 1 0 3 0 0 0 1 1 0 0 0 0 0 0 0 0 1 1 1 0 0 0 0 0 0 0 0 0 0 0 0 0 0 0 0 0 0 0 0	19 STL 1 0 1 1 0 0 0 0 0 0 0 0 0 0 0 0 0	196 PTS 15 12 19 23 10 7 12 5 7 10 15 1 2 23 10 12 13 22 12 6 14 12 12 9 27 29 13
vs. BYU Totals = 29 Games	19 567 Min. 37 35 38 30 33 36 37 27 22 27 36 20 22 31 35 30 33 34 35 30 31 35 36 37 27 22 27 36 20 21 32 33 34 35 36 37 37 37 38 30 30 31 31 31 31 31 31 31 31 31 31	1-4 69-155 FG-FGA 6-13 5-12 7-17 8-12 3-11 2-8 5-11 1-8 3-9 4-11 5-8 0-3 1-3 7-9 4-5 5-9 5-7 7-15 3-11 2-11 4-9 4-12 5-12 4-8 9-15 9-16 6-10 2-7	.250 .445 PCT .462 .417 .412 .667 .273 .250 .455 .125 .333 .364 .625 .000 .556 .714 .467 .273 .182 .444 .333 .417 .500 .600 .563 .600 .286	0-1 20-58 3-PT. FG 3-10 2-5 2-8 5-7 0-2 0-4 2-4 1-4 1-6 2-9 4-6 0-2 0-0 4-5 2-3 2-4 2-3 4-7 1-4 2-5 2-6 4-8 2-5 1-3 3-6 3-5 1-1 1-4	.000 .345 PCT .300 .400 .250 .714 .000 .000 .500 .250 .167 .222 .667 .000 .800 .667 .571 .250 .400 .333 .500 .400 .333 .500 .600 1.000 .250	3-3 38-40 FT-FTA 0-0 0-0 3-3 2-2 4-6 3-4 0-0 2-2 0-0 0-0 1-2 1-2 0-0 5-5 0-0 0-0 1-2 4-4 5-5 0-0 4-4 0-0 0-0 6-6 8-8 0-0 0-0	1.000 .950 PCT .000 .000 1.000 1.000 1.000 .000 .000	3 74 REB 6 6 8 5 8 5 3 3 4 4 6 1 2 5 1 6 5 6 6 1 11 5 1 4 1 5 4 7	PF 1 1 1 3 4 2 4 2 1 5 2 0 2 1 1 2 4 1 0 2 3 0 5 3 5 1	A 3 4 5 5 1 2 3 4 1 1 3 1 2 0 1 2 3 1 3 0 1	TO 2 4 0 2 4 4 2 1 1 5 5 1 2 5 4 2 3 0 2 6 2 2 2 3 5 5 3 6	8 BLK 0 1 1 0 3 0 0 0 1 1 0 0 0 0 0 0 0 0 1 1 1 0 0 0 0 0 0 0 0 0 0 0 0 0 0 0 0 0 0 0 0	19 STL 1 0 1 1 0 0 0 0 0 0 0 0 0 0 0 0 0	196 PTS 15 12 19 23 10 7 12 5 7 10 15 1 2 23 10 12 13 22 12 6 14 12 12 9 27 29 13 5

ABBY EMMERT														
2004-05														
Opponent	Min.	FG-FGA	PCT	3-PT. FG	PCT	FT-FTA	PCT	REB	PF	Α	TO	BLK	STL	PTS
Southern Illinois	23	1-3	.333	0-0	.000	0-0	.000	4	0	4	1	0	0	2
Missouri	25	1-2	.500	0-0	.000	2-2	1.000	2	1	4	3	0	1	4
vs. Florida	24	1-2	.500	0-0	.000	0-0	.000	2	0	3	0	0	0	2
vs. Oklahoma	27	0-2	.000	0-0	.000	0-0	.000	5	3	3	2	1	0	0
Iowa State	20	1-3	.333	0-0	.000	1-2	.500	1	4	1	2	0	1	3
Northern Iowa	26	0-1	.000	0-0	.000	0-0	.000	8	1	3	1	1	0	0
Marquette	15	1-1	1.000	0-0	.000	0-0	.000	4	2	1	1	1	0	2
at Creighton	21	0-0	.000	0-0	.000	0-0	.000	3	1	2	1	0	2	0
at Drake	17	2-4	.500	0-0	.000	0-0	.000	2	1	2	4	0	0	4
Western Illinois	25	1-2	.500	0-0	.000	1-2	.500	3	2	0	1	0	1	3
at UW-Milwaukee	23	0-2	.000	0-0	.000	0-0	.000	2	1	1	1	0	1	0
Indiana	18	0-0	.000	0-0	.000	0-0	.000	1	3	0	2	0	0	0
at Illinois	12	0-3	.000	0-0	.000	0-0	.000	0	0	2	1	0	0	0
Penn State	9	0-0	.000	0-0	.000	0-0	.000	0	0	0	4	0	0	0
at Michigan State	4	0-0	.000	0-0	.000	0-0	.000	2	0	0	2	0	0	0
at Ohio State	9	0-0	.000	0-0	.000	0-0	.000	1	0	0	1	0	0	0
Northwestern	3	0-1	.000	0-0	.000	0-0	.000	0	0	0	0	0	0	0
Michigan	10	2-4	.500	0-0	.000	1-2	.500	1	1	0	1	0	0	5
at Minnesota	6	0-1	.000	0-0	.000	0-0	.000	0	1	0	1	0	1	0
Wisconsin	4	0-1	.000	0-1	.000	0-0	.000	1	1	0	1	0	0	0
at Northwestern	15	0-2	.000	0-0	.000	0-0	.000	2	0	3	0	0	4	0
Ohio State	13	0-0	.000	0-0	.000	0-0	.000	1	0	1	1	0	0	0
Michigan State	14	0-1	.000	0-0	.000	0-0	.000	2	2	0	0	0	1	0
at Michigan	15	0-1	.000	0-0	.000	0-0	.000	1	1	1	1	0	1	0
Illinois	16	3-4	.750	3-3	1.000	0-0	.000	1	2	0	0	0	1	9
at Indiana	11	0-0	.000	0-0	.000	0-0	.000	1	0	0	1	0	0	0
vs. Michigan	15	1-3	.333	0-2	.000	6-6	1.000	3	0	3	3	0	1	8
vs. Penn State	3	0-0	.000	0-0	.000	0-0	.000	0	0	1	1	0	0	0
Creighton	14	1-4	.250	0-0	.000	0-0	.000	0	0	1	1	0	0	0
at Nebraska	5	0-1	.000	0-0	.000	0-0	.000	3	0	0	1	0	0	0
vs. Arkansas State	11	1-1	1.000	0-0	.000	1-4	.250	1	1	1	0	0	0	3
at SW Missouri State	7	1-1	1.000	0-0	.000	0-0	.000	1	1	0	1	0	0	2
	-											_		
Totals = 32 Games	460	17-50	.340	3-6	.500	12-18	.667	58	30	37	41	3	15	49
Totals = 32 Games	-							58	30	37	41	3	15	49
Totals = 32 Games 2005-06	460	17-50	.340	3-6	.500	12-18	.667							
Totals = 32 Games 2005-06 Opponent	460 Min.	17-50 FG-FGA	.340 PCT	3-6 3-PT. FG	.500 PCT	12-18 FT-FTA	.667 PCT	REB	PF	Α	то	BLK	STL	PTS
Totals = 32 Games 2005-06 Opponent UW-Milwaukee	Min. 21	17-50 FG-FGA 1-3	.340 PCT .333	3-6 3-PT. FG 0-0	.500 PCT .000	12-18 FT-FTA 0-0	.667 PCT .000	REB 1	PF 1	A 3	TO 3	BLK 0	STL 2	PTS 2
Totals = 32 Games 2005-06 Opponent UW-Milwaukee at Louisiana Tech	Min. 21 38	17-50 FG-FGA 1-3 2-7	.340 PCT .333 .286	3-6 3-PT. FG 0-0 0-1	.500 PCT .000 .000	12-18 FT-FTA 0-0 4-4	.667 PCT .000	REB 1 0	PF 1 5	A 3 3	TO 3 4	BLK 0 0	STL 2 0	PTS 2 8
Totals = 32 Games 2005-06 Opponent UW-Milwaukee at Louisiana Tech vs. Oklahoma	Min. 21 38 27	17-50 FG-FGA 1-3 2-7 2-5	.340 PCT .333 .286 .400	3-6 3-PT. FG 0-0 0-1 0-2	.500 PCT .000 .000	12-18 FT-FTA 0-0 4-4 0-0	.667 PCT .000 1.000 .000	REB 1 0 1	PF 1 5	A 3 3 4	TO 3 4 2	BLK 0 0	STL 2 0 1	PTS 2 8 4
Totals = 32 Games 2005-06 Opponent UW-Milwaukee at Louisiana Tech vs. Oklahoma vs. Rider	Min. 21 38 27 20	17-50 FG-FGA 1-3 2-7 2-5 0-2	.340 PCT .333 .286 .400 .000	3-6 3-PT. FG 0-0 0-1 0-2 0-1	.500 PCT .000 .000 .000	12-18 FT-FTA 0-0 4-4 0-0 0-0	.667 PCT .000 1.000 .000 .000	REB 1 0	PF 1 5 1 0	A 3 3 4 7	TO 3 4 2 2	BLK 0 0 0 0	STL 2 0 1 3	PTS 2 8 4 0
Totals = 32 Games 2005-06 Opponent UW-Milwaukee at Louisiana Tech vs. Oklahoma vs. Rider UW-Green Bay	Min. 21 38 27 20 23	17-50 FG-FGA 1-3 2-7 2-5 0-2 1-3	.340 PCT .333 .286 .400 .000 .333	3-6 3-PT. FG 0-0 0-1 0-2 0-1 0-0	.500 PCT .000 .000 .000 .000	12-18 FT-FTA 0-0 4-4 0-0 0-0 0-0	.667 PCT .000 1.000 .000 .000 .000	REB 1 0 1 4	PF 1 5 1 0	A 3 3 4 7 4	TO 3 4 2 2 4	BLK 0 0 0 0 0	STL 2 0 1 3 1	PTS 2 8 4 0 2
Totals = 32 Games 2005-06 Opponent UW-Milwaukee at Louisiana Tech vs. Oklahoma vs. Rider UW-Green Bay Vermont	Min. 21 38 27 20 23 15	17-50 FG-FGA 1-3 2-7 2-5 0-2 1-3 1-3	.340 PCT .333 .286 .400 .000 .333 .333	3-6 3-PT. FG 0-0 0-1 0-2 0-1 0-0 1-1	.500 PCT .000 .000 .000 .000 .000 .000	FT-FTA 0-0 4-4 0-0 0-0 0-0 0-0	.667 PCT .000 1.000 .000 .000 .000 .000	REB 1 0 1 4 1 0	PF 1 5 1 0 1	A 3 3 4 7 4 3	TO 3 4 2 2 4 2	BLK 0 0 0 0 0 0	STL 2 0 1 3 1 0	PTS 2 8 4 0 2 3
Totals = 32 Games 2005-06 Opponent UW-Milwaukee at Louisiana Tech vs. Oklahoma vs. Rider UW-Green Bay Vermont Rutgers	Min. 21 38 27 20 23 15	17-50 FG-FGA 1-3 2-7 2-5 0-2 1-3 1-3 0-0	.340 PCT .333 .286 .400 .000 .333 .333 .000	3-6 3-PT. FG 0-0 0-1 0-2 0-1 0-0 1-1 0-0	.500 PCT .000 .000 .000 .000 .000 .000 .000 .0	FT-FTA 0-0 4-4 0-0 0-0 0-0 0-0 0-0	.667 PCT .000 1.000 .000 .000 .000 .000 .000	REB 1 0 1 4 1 0 0 0	PF 1 5 1 0 0 1 3	A 3 3 4 7 4 3 0	TO 3 4 2 2 4 2 2	BLK 0 0 0 0 0 0	STL 2 0 1 3 1 0 0	PTS 2 8 4 0 2 3 0
Totals = 32 Games 2005-06 Opponent UW-Milwaukee at Louisiana Tech vs. Oklahoma vs. Rider UW-Green Bay Vermont Rutgers at lowa State	Min. 21 38 27 20 23 15 14 21	17-50 FG-FGA 1-3 2-7 2-5 0-2 1-3 1-3 0-0 1-4	.340 PCT .333 .286 .400 .000 .333 .333 .000 .250	3-6 3-PT. FG 0-0 0-1 0-2 0-1 0-0 1-1 0-0 1-3	.500 PCT .000 .000 .000 .000 .000 .000 .000 .0	FT-FTA 0-0 4-4 0-0 0-0 0-0 0-0 0-0 0-0 0-0	.667 PCT .000 1.000 .000 .000 .000 .000 .000 .00	REB 1 0 1 4 1 0 2	PF 1 5 1 0 0 1 3 0	A 3 3 4 7 4 3 0 1	TO 3 4 2 2 4 2 2 2 2	BLK 0 0 0 0 0 0 0	STL 2 0 1 3 1 0 0 0 0	PTS 2 8 4 0 2 3 0 3
Totals = 32 Games 2005-06 Opponent UW-Milwaukee at Louisiana Tech vs. Oklahoma vs. Rider UW-Green Bay Vermont Rutgers at lowa State Drake	Min. 21 38 27 20 23 15 14 21	17-50 FG-FGA 1-3 2-7 2-5 0-2 1-3 1-3 0-0 1-4 1-3	.340 PCT .333 .286 .400 .000 .333 .333 .000 .250 .333	3-6 3-PT. FG 0-0 0-1 0-2 0-1 0-0 1-1 0-0 1-3 0-1	.500 PCT .000 .000 .000 .000 .000 .000 .000 .0	FT-FTA 0-0 4-4 0-0 0-0 0-0 0-0 0-0 0-0 0-0 2-2	.667 PCT .000 1.000 .000 .000 .000 .000 .000 .00	REB 1 0 1 4 1 0 0 2 1	PF 1 5 1 0 0 1 3 0 0 0	A 3 3 4 7 4 3 0 1 2	TO 3 4 2 2 4 2 2	BLK 0 0 0 0 0 0	STL 2 0 1 3 1 0 0 0 0 0 0	PTS 2 8 4 0 2 3 0 3 4
Totals = 32 Games 2005-06 Opponent UW-Milwaukee at Louisiana Tech vs. Oklahoma vs. Rider UW-Green Bay Vermont Rutgers at Iowa State Drake at Northern Iowa	Min. 21 38 27 20 23 15 14 21	17-50 FG-FGA 1-3 2-7 2-5 0-2 1-3 1-3 0-0 1-4	.340 PCT .333 .286 .400 .000 .333 .333 .000 .250	3-6 3-PT. FG 0-0 0-1 0-2 0-1 0-0 1-1 0-0 1-3	.500 PCT .000 .000 .000 .000 .000 .000 .000 .0	FT-FTA 0-0 4-4 0-0 0-0 0-0 0-0 0-0 0-0 0-0	.667 PCT .000 1.000 .000 .000 .000 .000 .000 .00	REB 1 0 1 4 1 0 2	PF 1 5 1 0 0 1 3 0	A 3 3 4 7 4 3 0 1	TO 3 4 2 2 4 2 2 2 2 2 2	BLK 0 0 0 0 0 0 0	STL 2 0 1 3 1 0 0 0 0	PTS 2 8 4 0 2 3 0 3
Totals = 32 Games 2005-06 Opponent UW-Milwaukee at Louisiana Tech vs. Oklahoma vs. Rider UW-Green Bay Vermont Rutgers at lowa State Drake	460 Min. 21 38 27 20 23 15 14 21 15	17-50 FG-FGA 1-3 2-7 2-5 0-2 1-3 1-3 0-0 1-4 1-3 1-2	.340 PCT .333 .286 .400 .000 .333 .333 .000 .250 .333 .500	3-6 3-PT. FG 0-0 0-1 0-2 0-1 0-0 1-1 0-0 1-3 0-1 1-1	.500 PCT .000 .000 .000 .000 .000 .000 .000 .0	FT-FTA 0-0 4-4 0-0 0-0 0-0 0-0 0-0 0-0 0-0 2-2 4-4	.667 PCT .000 1.000 .000 .000 .000 .000 .000 .00	REB 1 0 1 4 1 0 0 2 1 1	PF 1 5 1 0 0 1 3 0 0 2	A 3 3 4 7 4 3 0 1 2 2	TO 3 4 2 2 4 2 2 2 2 0	BLK 0 0 0 0 0 0 0 0 1 0 0 0 0 0 0 0 0 0 0	STL 2 0 1 3 1 0 0 0 0 0 0	PTS 2 8 4 0 2 3 0 3 4 7
Totals = 32 Games 2005-06 Opponent UW-Milwaukee at Louisiana Tech vs. Oklahoma vs. Rider UW-Green Bay Vermont Rutgers at Iowa State Drake at Northern Iowa Creighton	460 Min. 21 38 27 20 23 15 14 21 15 18 20	17-50 FG-FGA 1-3 2-7 2-5 0-2 1-3 1-3 0-0 1-4 1-3 1-2 0-2	.340 PCT .333 .286 .400 .000 .333 .333 .000 .250 .333 .500 .000	3-6 3-PT. FG 0-0 0-1 0-2 0-1 0-0 1-1 0-0 1-3 0-1 1-1 0-0	.500 PCT .000 .000 .000 .000 .000 .000 .000 .0	FT-FTA 0-0 4-4 0-0 0-0 0-0 0-0 0-0 0-0 2-2 4-4 3-4	.667 PCT .000 1.000 .000 .000 .000 .000 .000 .00	REB 1 0 1 4 1 0 0 2 1 1 2	PF 1 5 1 0 0 1 3 0 0 2 1	A 3 3 4 7 4 3 0 1 2 2 2	TO 3 4 2 2 4 2 2 2 2 0 1	BLK 0 0 0 0 0 0 0 0 1 0 0 0 0 0 0 0 0 0 0	STL 2 0 1 3 1 0 0 0 0 0 2 1	PTS 2 8 4 0 2 3 0 3 4 7 3
Totals = 32 Games 2005-06 Opponent UW-Milwaukee at Louisiana Tech vs. Oklahoma vs. Rider UW-Green Bay Vermont Rutgers at Iowa State Drake at Northern Iowa Creighton at Indiana	460 Min. 21 38 27 20 23 15 14 21 15 18 20 18	17-50 FG-FGA 1-3 2-7 2-5 0-2 1-3 1-3 0-0 1-4 1-3 1-2 0-2 1-3	.340 PCT .333 .286 .400 .000 .333 .333 .000 .250 .333 .500 .000 .333	3-6 3-PT. FG 0-0 0-1 0-2 0-1 0-0 1-1 0-0 1-3 0-1 1-1 0-0 0-0	.500 PCT .000 .000 .000 .000 .000 .000 .000 .0	FT-FTA 0-0 4-4 0-0 0-0 0-0 0-0 0-0 0-0 0-0 2-2 4-4 3-4 0-0	.667 PCT .000 1.000 .000 .000 .000 .000 .000 .00	REB 1 0 1 4 1 0 0 2 1 1 2 2	PF 1 5 1 0 0 1 3 0 0 2 1 1 1	A 3 3 4 7 4 3 0 1 2 2 1	TO 3 4 2 2 4 2 2 2 2 0 1 0	BLK 0 0 0 0 0 0 0 0 0 0 0 0 0 0 0 0 0 0 0	STL 2 0 1 3 1 0 0 0 0 2 1 0	PTS 2 8 4 0 2 3 0 3 4 7 3 2
Totals = 32 Games 2005-06 Opponent UW-Milwaukee at Louisiana Tech vs. Oklahoma vs. Rider UW-Green Bay Vermont Rutgers at lowa State Drake at Northern lowa Creighton at Indiana Illinois at Michigan	Min. 21 38 27 20 23 15 14 21 15 18 20 18	17-50 FG-FGA 1-3 2-7 2-5 0-2 1-3 1-3 0-0 1-4 1-3 1-2 0-2 1-3 3-6	.340 PCT .333 .286 .400 .000 .333 .300 .250 .333 .500 .000 .333 .500	3-6 3-PT. FG 0-0 0-1 0-2 0-1 0-0 1-1 0-0 1-3 0-1 1-1 0-0 0-0 0-0	.500 PCT .000 .000 .000 .000 .000 .000 .000 .0	FT-FTA 0-0 4-4 0-0 0-0 0-0 0-0 0-0 0-0 2-2 4-4 3-4 0-0 2-2	.667 PCT .000 1.000 .000 .000 .000 .000 .000 .0	REB 1 0 1 4 1 0 0 2 1 1 2 2 0	PF 1 5 1 0 0 1 3 0 0 2 1 1 0 0	A 3 3 4 7 4 3 0 1 2 2 1 3	TO 3 4 2 2 4 2 2 2 2 0 1 0 2	BLK 0 0 0 0 0 0 0 0 0 0 0 0 0 0 0 0 0 0 0	STL 2 0 1 3 1 0 0 0 0 2 1 0 1	PTS 2 8 4 0 2 3 0 3 4 7 3 2 8
Totals = 32 Games 2005-06 Opponent UW-Milwaukee at Louisiana Tech vs. Oklahoma vs. Rider UW-Green Bay Vermont Rutgers at lowa State Drake at Northern Iowa Creighton at Indiana Illinois	Min. 21 38 27 20 23 15 14 21 15 18 20 18 16 8	17-50 FG-FGA 1-3 2-7 2-5 0-2 1-3 1-3 0-0 1-4 1-3 1-2 0-2 1-3 3-6 2-2	.340 PCT .333 .286 .400 .000 .333 .333 .000 .250 .333 .500 .000 .333 .500 1.000	3-6 3-PT. FG 0-0 0-1 0-2 0-1 0-0 1-1 0-0 1-3 0-1 1-1 0-0 0-0 0-0 0-0	.500 PCT .000 .000 .000 .000 .000 .000 .000 .0	FT-FTA 0-0 4-4 0-0 0-0 0-0 0-0 0-0 0-0 0-0 2-2 4-4 3-4 0-0 2-2 0-0	.667 PCT .000 1.000 .000 .000 .000 .000 .000 .0	REB 1 0 1 4 1 0 0 2 1 1 2 2 0 1 0	PF 1 5 1 0 0 1 3 0 0 2 1 1 0 0 0	A 3 3 4 7 4 3 0 1 2 2 1 3 0	TO 3 4 2 2 4 2 2 2 1 0 1 0 2 0	BLK 0 0 0 0 0 0 0 0 0 0 0 0 0 0 0	STL 2 0 1 3 1 0 0 0 0 0 2 1 1 0 1 0 0	PTS 2 8 4 0 2 3 0 3 3 4 7 7 3 2 8 4
Totals = 32 Games 2005-06 Opponent UW-Milwaukee at Louisiana Tech vs. Oklahoma vs. Rider UW-Green Bay Vermont Rutgers at lowa State Drake at Northern lowa Creighton at Indiana Illinois at Michigan Michigan State	Min. 21 38 27 20 23 15 14 21 15 18 20 18 16 8 8	17-50 FG-FGA 1-3 2-7 2-5 0-2 1-3 1-3 0-0 1-4 1-3 1-2 0-2 1-3 3-6 2-2 0-0	.340 PCT .333 .286 .400 .000 .333 .333 .000 .250 .333 .500 .000 .333 .500 1.000 .000	3-6 3-PT. FG 0-0 0-1 0-2 0-1 0-0 1-1 0-0 1-3 0-1 1-1 0-0 0-0 0-0 0-0	.500 PCT .000 .000 .000 .000 .000 .000 .000 .0	FT-FTA 0-0 4-4 0-0 0-0 0-0 0-0 0-0 0-0 0-0 2-2 4-4 3-4 0-0 2-2 0-0 0-0	.667 PCT .000 1.000 .000 .000 .000 .000 .000 .0	REB 1 0 1 4 1 0 0 2 1 1 2 2 0 1	PF 1 5 1 0 0 0 1 3 0 0 2 1 1 0 0 0 0 0	A 3 3 4 7 4 3 0 1 2 2 1 3 0 0	TO 3 4 2 2 4 2 2 2 1 0 1 0 2 0 0	BLK 0 0 0 0 0 0 0 0 0 0 0 0 0 0 0 0 0 0 0	STL 2 0 1 3 1 0 0 0 0 0 2 1 1 0 1 0 0	PTS 2 8 4 0 2 3 0 3 3 4 7 7 3 2 2 8 4 0
Totals = 32 Games 2005-06 Opponent UW-Milwaukee at Louisiana Tech vs. Oklahoma vs. Rider UW-Green Bay Vermont Rutgers at lowa State Drake at Northern lowa Creighton at Indiana Illinois at Michigan Michigan State Ohio State	Min. 21 38 27 20 23 15 14 21 15 18 20 18 16 8 8 24	17-50 FG-FGA 1-3 2-7 2-5 0-2 1-3 1-3 0-0 1-4 1-3 1-2 0-2 1-3 3-6 2-2 0-0 2-6	.340 PCT .333 .286 .400 .000 .333 .333 .000 .250 .333 .500 .000 .333 .500 1.000 .000 .333	3-6 3-PT. FG 0-0 0-1 0-2 0-1 0-0 1-1 0-0 1-3 0-1 1-1 0-0 0-0	.500 PCT .000 .000 .000 .000 .000 1.000 .000 1.000 .000 .000 .000 .000 .000 .000 .000 .000 .000	FT-FTA 0-0 4-4 0-0 0-0 0-0 0-0 0-0 0-0 2-2 4-4 3-4 0-0 2-2 0-0 0-0 2-4	.667 PCT .000 1.000 .000 .000 .000 .000 .000 .0	REB 1 0 1 4 1 0 0 2 1 1 2 2 0 1 0 2	PF 1 5 1 0 0 1 3 0 0 2 1 1 0 0 0 1	A 3 3 4 7 4 3 0 1 2 2 1 3 0 0 3	TO 3 4 2 2 4 2 2 2 0 1 0 2 0 0 1	BLK 0 0 0 0 0 0 0 0 0 0 0 0 0 0 0 0 0 0 0	STL 2 0 1 3 1 0 0 0 0 0 2 1 1 0 1 0 0	PTS 2 8 4 0 2 3 0 3 4 7 7 3 2 2 8 4 0 7
Totals = 32 Games 2005-06 Opponent UW-Milwaukee at Louisiana Tech vs. Oklahoma vs. Rider UW-Green Bay Vermont Rutgers at lowa State Drake at Northern lowa Creighton at Indiana Illinois at Michigan Michigan State Ohio State at Northwestern	Min. 21 38 27 20 23 15 14 21 15 18 20 18 16 8 8 24 17	17-50 FG-FGA 1-3 2-7 2-5 0-2 1-3 1-3 0-0 1-4 1-3 1-2 0-2 1-3 3-6 2-2 0-0 2-6 1-6	.340 PCT .333 .286 .400 .000 .333 .333 .000 .250 .333 .500 .000 .333 .500 1.000 .000 .333 .167	3-6 3-PT. FG 0-0 0-1 0-2 0-1 0-0 1-1 0-0 1-3 0-0 0-0 0-0	.500 PCT .000 .000 .000 .000 .000 1.000 .000 1.000 .000 .000 .000 .000 .000 .000 .000 .000 .000 .000 .000	FT-FTA 0-0 4-4 0-0 0-0 0-0 0-0 0-0 0-0 2-2 4-4 3-4 0-0 2-2 0-0 0-0 2-4 0-0	.667 PCT .000 1.000 .000 .000 .000 .000 .000 .0	REB 1 0 1 4 1 0 0 2 1 1 2 2 0 1 0 2 2	PF 1 5 1 0 0 0 1 3 0 0 0 1 1 2	A 3 3 4 7 4 3 0 1 2 2 1 3 0 0 3 2	TO 3 4 2 2 4 2 2 2 2 0 1 1 0 2 0 0 1 0	BLK 0 0 0 0 0 0 0 0 0 0 0 0 0 0 0 0 0 0 0	STL 2 0 1 3 1 0 0 0 0 0 2 1 1 0 0 0 1 1 1	PTS 2 8 4 0 2 3 0 3 4 7 7 3 2 2 8 4 0 7 3
Totals = 32 Games 2005-06 Opponent UW-Milwaukee at Louisiana Tech vs. Oklahoma vs. Rider UW-Green Bay Vermont Rutgers at lowa State Drake at Northern lowa Creighton at Indiana Illinois at Michigan Michigan State Ohio State at Northwestern at Wisconsin	Min. 21 38 27 20 23 15 14 21 15 18 20 18 16 8 8 24 17 18	17-50 FG-FGA 1-3 2-7 2-5 0-2 1-3 1-3 0-0 1-4 1-3 1-2 0-2 1-3 3-6 2-2 0-0 2-6 1-6 0-4	.340 PCT .333 .286 .400 .000 .333 .333 .000 .250 .000 .333 .500 .000 .333 .500 .000 .333 .167 .000	3-6 3-PT. FG 0-0 0-1 0-2 0-1 0-0 1-1 0-0 1-3 0-1 1-1 0-0 0-0	.500 PCT .000 .000 .000 .000 .000 1.000 .000 1.000 .000 .000 .000 .000 .000 .000 .000 .000 .000 .000 .000 .000	FT-FTA 0-0 4-4 0-0 0-0 0-0 0-0 0-0 0-0 2-2 4-4 3-4 0-0 2-2 0-0 0-0 2-4 0-0 3-4	.667 PCT .000 1.000 .000 .000 .000 .000 .000 .0	REB 1 0 1 4 1 0 0 2 1 1 2 2 0 1 0 2 2	PF 1 5 1 0 0 0 1 3 0 0 0 1 1 2 2 2	A 3 3 4 7 4 3 0 1 2 2 1 3 0 0 3 2 1	TO 3 4 2 2 4 2 2 2 0 1 0 0 1 0 1	BLK 0 0 0 0 0 0 0 0 0 0 0 0 0 0 0 0 0 0 0	STL 2 0 1 3 1 0 0 0 0 0 2 1 1 0 0 0 1 1 1	PTS 2 8 4 0 2 3 0 3 4 7 7 3 2 2 8 4 0 0 7 3 3 3
Totals = 32 Games 2005-06 Opponent UW-Milwaukee at Louisiana Tech vs. Oklahoma vs. Rider UW-Green Bay Vermont Rutgers at lowa State Drake at Northern Iowa Creighton at Indiana Illinois at Michigan Michigan State Ohio State at Northwestern at Wisconsin Minnesota	Min. 21 38 27 20 23 15 14 21 15 18 20 18 16 8 8 24 17 18 21	17-50 FG-FGA 1-3 2-7 2-5 0-2 1-3 1-3 0-0 1-4 1-3 1-2 0-2 1-3 3-6 2-2 0-0 2-6 1-6 0-4 1-5	.340 PCT .333 .286 .400 .000 .333 .333 .000 .250 .000 .333 .500 1.000 .333 .167 .000 .200	3-6 3-PT. FG 0-0 0-1 0-2 0-1 0-0 1-1 0-0 1-3 0-1 1-1 0-0 0-0	.500 PCT .000 .000 .000 .000 .000 1.000 .000 1.000 .000 .000 .000 .000 .000 .000 .000 .000 .000 .000 .000 .000	FT-FTA 0-0 4-4 0-0 0-0 0-0 0-0 0-0 0-0 2-2 4-4 3-4 0-0 2-2 0-0 0-0 2-4 0-0 3-4 1-2	.667 PCT .000 1.000 .000 .000 .000 .000 .000 .0	REB 1 0 1 4 1 0 0 2 1 1 2 2 0 1 0 2 1 1 1 1 1 1 1 1	PF 1 5 1 0 0 0 1 3 0 0 0 1 1 2 2 2 2	A 3 3 4 7 4 3 0 1 2 2 1 3 0 0 3 2 1 5	TO 3 4 2 2 4 2 2 1 0 1 0 1 0 1 2	BLK 0 0 0 0 0 0 0 0 0 0 0 0 0 0 0 0 0 0 0	STL 2 0 1 3 1 0 0 0 0 0 2 1 1 0 0 0 1 1 0 0 1 1	PTS 2 8 4 0 2 3 0 3 4 7 3 2 8 4 0 7 3 3 3 3
Totals = 32 Games 2005-06 Opponent UW-Milwaukee at Louisiana Tech vs. Oklahoma vs. Rider UW-Green Bay Vermont Rutgers at lowa State Drake at Northern Iowa Creighton at Indiana Illinois at Michigan Michigan State Ohio State at Northwestern at Wisconsin Minnesota at Penn State	Min. 21 38 27 20 23 15 14 21 15 18 20 18 16 8 8 24 17 18 21 7	17-50 FG-FGA 1-3 2-7 2-5 0-2 1-3 1-3 0-0 1-4 1-3 1-2 0-2 1-3 3-6 2-2 0-0 2-6 1-6 0-4 1-5 0-0	.340 PCT .333 .286 .400 .000 .333 .333 .000 .250 .000 .333 .500 1.000 .333 .167 .000 .200 .000	3-6 3-PT. FG 0-0 0-1 0-2 0-1 0-0 1-1 0-0 1-3 0-1 1-1 0-0 0-0	.500 PCT .000 .000 .000 .000 .000 .000 1.000 .000 1.000 .000 .000 .000 .000 .000 .000 .000 .000 .000 .000 .000 .000	FT-FTA 0-0 4-4 0-0 0-0 0-0 0-0 0-0 0-0 2-2 4-4 3-4 0-0 2-2 0-0 0-0 3-4 1-2 0-0	.667 PCT .000 1.000 .000 .000 .000 .000 .000 1.000 1.000 1.000 1.000 .000 .000 .000 .000 .000 .000 .000 .000 .000 .000 .000 .000 .000 .000 .000 .000 .000 .000 .000 .000	REB 1 0 1 4 1 0 0 2 1 1 2 2 0 1 0 2 1 1 0 0	PF 1 5 1 0 0 0 1 3 0 0 0 1 1 2 2 2 0 0	A 3 3 4 7 4 3 0 1 2 2 1 3 0 0 3 2 1 5 0	TO 3 4 2 2 4 2 2 2 0 1 0 0 1 0 1 2 2	BLK 0 0 0 0 0 0 0 0 0 0 0 0 0 0 0 0 0 0 0	STL 2 0 1 3 1 0 0 0 0 0 2 1 1 0 0 0 1 1 0 0 1 0 0 1 0 0 0 0	PTS 2 8 4 0 2 3 0 3 4 7 7 3 2 2 8 4 0 0 7 3 3 3 0 0
Totals = 32 Games 2005-06 Opponent UW-Milwaukee at Louisiana Tech vs. Oklahoma vs. Rider UW-Green Bay Vermont Rutgers at lowa State Drake at Northern Iowa Creighton at Indiana Illinois at Michigan Michigan State Ohio State at Northwestern at Wisconsin Minnesota at Penn State Purdue	Min. 21 38 27 20 23 15 14 21 15 8 20 18 16 8 8 24 17 18 21 7 3	17-50 FG-FGA 1-3 2-7 2-5 0-2 1-3 1-3 0-0 1-4 1-3 1-2 0-2 1-3 3-6 2-2 0-0 2-6 1-6 0-4 1-5 0-0 1-1	.340 PCT .333 .286 .400 .000 .333 .333 .000 .250 .333 .500 1.000 .333 .467 .000 .200 .000 1.000	3-6 3-PT. FG 0-0 0-1 0-2 0-1 0-0 1-1 0-0 1-3 0-1 1-1 0-0 0-0	.500 PCT .000 .000 .000 .000 .000 .000 1.000 .000 .000 .000 .000 .000 .000 .000 .000 .000 .000 .000 .000 .000 .000	FT-FTA 0-0 4-4 0-0 0-0 0-0 0-0 0-0 0-0 2-2 4-4 3-4 0-0 2-2 0-0 0-0 3-4 1-2 0-0 0-0	.667 PCT .000 1.000 .000 .000 .000 .000 .000 1.000 1.000 1.000 1.000 1.000 .000 .500 .000 .750 .500 .000 .000	REB 1 0 1 4 1 0 0 2 1 1 2 0 1 0 2 1 1 0 1 1 1 1 0 1	PF 1 5 1 0 0 0 1 3 0 0 0 2 1 1 1 0 0 0 0 1 2 2 2 0 0 0 0	A 3 3 4 7 4 3 0 1 2 2 1 3 0 0 3 2 1 5 0 1	TO 3 4 2 2 4 2 2 2 0 1 0 0 1 0 1 2 2 4	BLK 0 0 0 0 0 0 0 0 0 0 0 0 0 0 0 0 0 0 0	STL 2 0 1 3 1 0 0 0 2 1 1 0 1 0 0 1 1 0 0 0 0	PTS 2 8 4 0 2 3 0 3 4 7 3 2 8 4 0 7 3 3 3 0 2
Totals = 32 Games 2005-06 Opponent UW-Milwaukee at Louisiana Tech vs. Oklahoma vs. Rider UW-Green Bay Vermont Rutgers at lowa State Drake at Northern Iowa Creighton at Indiana Illinois at Michigan Michigan State Ohio State at Northwestern at Wisconsin Minnesota at Penn State Purdue Northwestern	Min. 21 38 27 20 23 15 14 21 15 8 20 18 16 8 8 24 17 18 21 7 3 14	17-50 FG-FGA 1-3 2-7 2-5 0-2 1-3 1-3 0-0 1-4 1-3 1-2 0-2 1-3 3-6 2-2 0-0 2-6 1-6 0-4 1-5 0-0 1-1 0-1	.340 PCT .333 .286 .400 .000 .333 .333 .000 .250 .333 .500 1.000 .000 .333 .167 .000 .200 .000 1.000 .000	3-6 3-PT. FG 0-0 0-1 0-2 0-1 0-0 1-1 0-0 1-3 0-1 1-1 0-0 0-0	.500 PCT .000 .000 .000 .000 .000 .000 .000 .0	FT-FTA 0-0 4-4 0-0 0-0 0-0 0-0 0-0 0-0 2-2 4-4 3-4 0-0 2-2 0-0 0-0 3-4 1-2 0-0 0-0 6-6	.667 PCT .000 1.000 .000 .000 .000 .000 .000 1.000 1.000 1.000 .000 .000 .000 .000 .000 1.000 .000 .500 .000 .750 .500 .000 .000	REB 1 0 1 4 1 0 0 2 1 1 2 0 1 0 2 1 1 1 0 1 1	PF 1 5 1 0 0 0 1 3 0 0 0 2 1 1 1 0 0 0 0 1 2 2 2 0 0 0 2	A 3 3 4 7 4 3 0 1 2 2 1 3 0 0 3 2 1 5 0 1 2	TO 3 4 2 2 4 2 2 0 1 0 0 1 0 1 2 2 4 1	BLK 0 0 0 0 0 0 0 0 0 0 0 0 0 0 0 0 0 0 0	STL 2 0 1 3 1 0 0 0 0 0 2 1 1 0 0 1 1 0 0 0 0 0 0 0	PTS 2 8 4 0 2 3 0 3 4 7 3 2 8 4 0 7 3 3 3 0 2 6
Totals = 32 Games 2005-06 Opponent UW-Milwaukee at Louisiana Tech vs. Oklahoma vs. Rider UW-Green Bay Vermont Rutgers at lowa State Drake at Northern Iowa Creighton at Indiana Illinois at Michigan Michigan State Ohio State at Northwestern at Wisconsin Minnesota at Penn State Purdue Northwestern at Ohio State	Min. 21 38 27 20 23 15 14 21 15 18 20 18 16 8 8 24 17 18 21 7 3 14 6	17-50 FG-FGA 1-3 2-7 2-5 0-2 1-3 1-3 0-0 1-4 1-3 1-2 0-2 1-3 3-6 2-2 0-0 2-6 1-6 0-4 1-5 0-0 1-1 0-1 0-0	.340 PCT .333 .286 .400 .000 .333 .333 .000 .250 .333 .500 1.000 .333 .167 .000 .200 .000 1.000 .000 .000	3-6 3-PT. FG 0-0 0-1 0-2 0-1 0-0 1-1 0-0 1-3 0-1 1-1 0-0 0-0	.500 PCT .000 .000 .000 .000 .000 .000 .000 .0	FT-FTA 0-0 4-4 0-0 0-0 0-0 0-0 0-0 0-0 2-2 4-4 3-4 0-0 2-2 0-0 0-0 3-4 1-2 0-0 0-0 6-6 2-2	.667 PCT .000 1.000 .000 .000 .000 .000 .000 1.000 1.000 1.000 1.000 .500 .000 .750 .000 .750 .000 .750 .000 .00	REB 1 0 1 4 1 0 0 2 1 1 2 0 1 0 2 1 1 1 0 1 1	PF 1 5 1 0 0 0 1 3 0 0 0 2 1 1 0 0 0 1 2 2 2 0 0 0 2 0 0	A 3 3 4 7 4 3 0 1 2 2 1 3 0 0 3 2 1 5 0 1 2 0	TO 3 4 2 2 4 2 2 0 1 0 0 1 0 1 2 2 4 1 0	BLK 0 0 0 0 0 0 0 0 0 0 0 0 0 0 0 0 0 0 0	STL 2 0 1 3 1 0 0 0 0 0 1 1 0 0 0 0 0 0 0 0 0	PTS 2 8 4 0 2 3 0 3 4 7 3 2 8 4 0 7 3 3 0 2 6 0
Totals = 32 Games 2005-06 Opponent UW-Milwaukee at Louisiana Tech vs. Oklahoma vs. Rider UW-Green Bay Vermont Rutgers at lowa State Drake at Northern Iowa Creighton at Indiana Illinois at Michigan Michigan State Ohio State at Northwestern at Wisconsin Minnesota at Penn State Purdue Northwestern at Ohio State at Morthwestern at Honio State at Penn State	Min. 21 38 27 20 23 15 14 21 15 18 20 18 16 8 8 24 17 18 21 7 3 14 6 14	17-50 FG-FGA 1-3 2-7 2-5 0-2 1-3 1-3 0-0 1-4 1-3 1-2 0-2 1-3 3-6 2-2 0-0 2-6 1-6 0-4 1-5 0-0 1-1 0-1 0-0 1-2	.340 PCT .333 .286 .400 .000 .333 .300 .250 .333 .500 .000 .333 .500 1.000 .000 .333 .167 .000 .000 .200 .000 .000 .000 .000 .00	3-6 3-PT. FG 0-0 0-1 0-2 0-1 0-0 1-1 0-0 1-3 0-1 1-1 0-0 0-0	.500 PCT .000 .000 .000 .000 .000 .000 .000 .0	FT-FTA 0-0 4-4 0-0 0-0 0-0 0-0 0-0 0-0 2-2 4-4 3-4 0-0 2-2 0-0 0-0 3-4 1-2 0-0 0-0 6-6 2-2 0-0	.667 PCT .000 1.000 .000 .000 .000 .000 .000 1.000 1.000 1.000 1.000 .500 .000 .500 .000 1.000 1.000 .000	REB 1 0 1 4 1 0 0 2 1 1 2 0 1 0 2 1 1 0 1 1 0 1	PF 1 5 1 0 0 0 1 3 0 0 0 2 1 1 0 0 0 1 2 2 2 0 0 0 2 0 3	A 3 3 4 7 4 3 0 1 2 2 1 3 0 0 3 2 1 5 0 1 2 0 4	TO 3 4 2 2 4 2 2 2 0 0 1 0 0 1 2 2 4 1 0 0 0	BLK 0 0 0 0 0 0 0 0 0 0 0 0 0 0 0 0 0 0 0	STL 2 0 1 3 1 0 0 0 0 0 1 1 0 0 0 0 0 0 0 0 0	PTS 2 8 4 0 2 3 0 3 4 7 3 2 8 4 0 7 3 3 3 0 2 6 0 2
Totals = 32 Games 2005-06 Opponent UW-Milwaukee at Louisiana Tech vs. Oklahoma vs. Rider UW-Green Bay Vermont Rutgers at lowa State Drake at Northern Iowa Creighton at Indiana Illinois at Michigan Michigan State Ohio State at Northwestern at Wisconsin Minnesota at Penn State Purdue Northwestern at Ohio State at Mothigan State Ohio State	Min. 21 38 27 20 23 15 14 21 15 18 20 18 16 8 8 24 17 18 21 7 3 14 6 14 18	17-50 FG-FGA 1-3 2-7 2-5 0-2 1-3 1-3 0-0 1-4 1-3 1-2 0-2 1-3 3-6 2-2 0-0 2-6 1-6 0-4 1-5 0-0 1-1 0-1 0-0 1-2 1-3	.340 PCT .333 .286 .400 .000 .333 .300 .250 .333 .500 .000 .333 .500 1.000 .000 .333 .167 .000 .000 .200 .000 .000 .500 .333	3-6 3-PT. FG 0-0 0-1 0-2 0-1 0-0 1-1 0-0 1-3 0-1 1-1 0-0 0-0 0-0 0-0 0-0 0-0 0-0 0-0	.500 PCT .000 .000 .000 .000 .000 .000 .000 .0	FT-FTA 0-0 4-4 0-0 0-0 0-0 0-0 0-0 0-0 0-0 2-2 4-4 3-4 0-0 2-2 0-0 0-0 3-4 1-2 0-0 0-0 6-6 2-2 0-0 3-4	.667 PCT .000 1.000 .000 .000 .000 .000 .000 .00	REB 1 0 1 4 1 0 0 2 1 1 2 0 1 0 2 1 1 0 1 1 1 1	PF 1 5 1 0 0 0 1 3 0 0 0 2 1 1 0 0 0 0 1 2 2 2 0 0 0 2 0 3 4	A 3 3 4 7 4 3 0 1 2 2 1 3 0 0 3 2 1 5 0 1 2 0 4 2	TO 3 4 2 2 4 4 2 2 2 0 0 1 0 0 1 2 2 4 1 0 0 4	BLK 0 0 0 0 0 0 0 0 0 0 0 0 0 0 0 0 0 0 0	STL 2 0 1 3 1 0 0 0 0 0 1 1 0 0 0 0 0 0 0 0 0	PTS 2 8 4 0 2 3 0 3 4 7 3 2 8 4 0 7 3 3 3 0 2 6 0 2 5
Totals = 32 Games 2005-06 Opponent UW-Milwaukee at Louisiana Tech vs. Oklahoma vs. Rider UW-Green Bay Vermont Rutgers at lowa State Drake at Northern Iowa Creighton at Indiana Illinois at Michigan Michigan State Ohio State at Northwestern at Wisconsin Minnesota at Penn State Purdue Northwestern at Ohio State at Michigan State Unorthwestern at Ohio State at Penn State Unorthwestern at Ohio State at Michigan State Michigan State Michigan State Michigan State Michigan at Illinois	Min. 21 38 27 20 23 15 14 21 15 18 20 18 16 8 8 24 17 18 21 7 3 14 6 14 18 16	17-50 FG-FGA 1-3 2-7 2-5 0-2 1-3 1-3 0-0 1-4 1-3 1-2 0-2 1-3 3-6 2-2 0-0 2-6 1-6 0-4 1-5 0-0 1-1 0-1 0-0 1-2 1-3 0-3	.340 PCT .333 .286 .400 .000 .333 .333 .000 .250 .333 .500 .000 .333 .500 1.000 .000 .333 .167 .000 .000 .200 .000 1.000 .000 .500 .333 .000	3-6 3-PT. FG 0-0 0-1 0-2 0-1 0-0 1-1 0-0 1-3 0-1 1-1 0-0 0-0 0-0 0-0 0-0 0-0 0-0 0-0	.500 PCT .000 .000 .000 .000 .000 .000 .000 .0	FT-FTA 0-0 4-4 0-0 0-0 0-0 0-0 0-0 0-0 0-0 2-2 4-4 3-4 0-0 2-2 0-0 0-0 3-4 1-2 0-0 0-0 6-6 2-2 0-0 3-4 0-0	.667 PCT .000 1.000 .000 .000 .000 .000 .000 .00	REB 1 0 1 4 1 0 0 2 1 1 2 2 0 1 0 1 1 0 1 1 1 1	PF 1 5 1 0 0 0 1 3 0 0 2 1 1 0 0 0 1 2 2 2 0 0 0 2 0 3 4 0	A 3 3 4 7 4 3 0 1 2 2 1 3 0 0 3 2 1 5 0 1 2 0 4 2 2	TO 3 4 2 2 4 4 2 2 2 0 0 1 0 0 1 2 2 4 1 0 0 4 0 0	BLK 0 0 0 0 0 0 0 0 0 0 0 0 0 0 0 0 0 0 0	STL 2 0 1 3 1 0 0 0 0 0 1 1 0 0 0 0 0 0 1 1	PTS 2 8 4 0 2 3 0 3 4 7 3 2 8 4 0 7 3 3 3 0 2 6 0 2 5 0
Totals = 32 Games 2005-06 Opponent UW-Milwaukee at Louisiana Tech vs. Oklahoma vs. Rider UW-Green Bay Vermont Rutgers at lowa State Drake at Northern Iowa Creighton at Indiana Illinois at Michigan Michigan State Ohio State at Northwestern at Wisconsin Minnesota at Penn State Purdue Northwestern at Ohio State at Michigan State di Northwestern at Hilinois at Michigan State Urdue Northwestern at Ohio State at Michigan State Michigan State Michigan at Illinois Indiana	Min. 21 38 27 20 23 15 14 21 15 18 20 18 16 8 8 24 17 18 21 7 3 14 6 14 18 16 2 5 16	17-50 FG-FGA 1-3 2-7 2-5 0-2 1-3 1-3 0-0 1-4 1-3 1-2 0-2 1-3 3-6 2-2 0-0 2-6 1-6 0-4 1-5 0-0 1-1 0-1 0-0 1-2 1-3 0-3 0-0	.340 PCT .333 .286 .400 .000 .333 .333 .000 .250 .333 .500 .000 .333 .167 .000 .200 .000 .1000 .000 .500 .333 .000 .000	3-6 3-PT. FG 0-0 0-1 0-2 0-1 0-0 1-1 0-0 1-3 0-1 1-1 0-0 0-0	.500 PCT .000 .000 .000 .000 .000 .000 .000 .0	FT-FTA 0-0 4-4 0-0 0-0 0-0 0-0 0-0 0-0 0-0 2-2 4-4 0-0 2-2 0-0 0-0 2-4 0-0 3-4 1-2 0-0 0-0 6-6 2-2 0-0 0-0 3-4 0-0 0-0 0-0	.667 PCT .000 1.000 .000 .000 .000 .000 .000 1.000 1.000 1.000 1.000 .750 .000 .750 .500 .000 1.000 1.000 1.000 1.000 .750 .500 .000 1.000 1.000 1.000 1.000 1.000 1.000	REB 1 0 1 4 1 0 0 2 1 1 2 2 0 1 0 2 1 1 0 1 1 0 0 2 2 2 1 1 0 2 2 2 1 1 0 2 2 2 1 1 0 2 2 2 1 1 0 2 2 2 1 1 0 2 2 2 1 1 0 2 2 2 1 1 0 2 2 2 1 1 0 2 2 2 1 1 0 2 2 2 1 1 0 2 2 2 1 1 0 2 2 2 1 1 0 2 2 2 1 1 0 2 2 2 1 1 0 2 2 2 1 1 0 2 2 2 1 1 0 2 2 2 1 1 0 2 2 2 1 1 0 2 2 2 1 1 0 2 2 2 1 1 0 2 2 2 1 1 0 2 2 2 1 1 0 2 2 2 2	PF 1 5 1 0 0 1 3 0 0 0 1 2 2 0 0 0 2 0 3 4 0 0 1 0 1	A 3 3 4 7 4 3 0 1 2 2 1 3 0 0 3 2 1 5 0 4 2 2 0 0 1	TO 3 4 2 2 4 2 2 2 0 1 0 2 0 0 1 0 1 2 2 4 1 0 0 1 1 0 1 1 0 1	BLK 0 0 0 0 0 0 0 0 0 0 0 0 0	STL 2 0 1 3 1 0 0 0 0 0 1 1 0 0 0 0 0 0 0 0 0	PTS 2 8 4 0 2 3 0 3 4 7 3 2 8 4 0 7 3 3 3 0 2 6 0 0 7
Totals = 32 Games 2005-06 Opponent UW-Milwaukee at Louisiana Tech vs. Oklahoma vs. Rider UW-Green Bay Vermont Rutgers at lowa State Drake at Northern Iowa Creighton at Indiana Illinois at Michigan State Ohio State at Northwestern at Wisconsin Minnesota at Penn State Purdue Northwestern at Ohio State at Michigan State di Ohio State at Henn State Purdue Northwestern at Ohio State at Michigan State Michigan State Michigan State Michigan at Illinois Indiana vs. Michigan State	Min. 21 38 27 20 23 15 14 21 15 18 20 18 16 8 8 24 17 18 21 7 3 14 6 14 18 16 2 5	17-50 FG-FGA 1-3 2-7 2-5 0-2 1-3 1-3 0-0 1-4 1-3 1-2 0-2 1-3 3-6 2-2 0-0 2-6 1-6 0-4 1-5 0-0 1-1 0-1 0-1 0-1 0-1 0-1 0-0 0-1	.340 PCT .333 .286 .400 .000 .333 .333 .000 .250 .333 .500 .000 .333 .167 .000 .200 .000 .1000 .000 .500 .333 .000 .000 .000 .000 .	3-6 3-PT. FG 0-0 0-1 0-2 0-1 0-0 1-1 0-0 1-3 0-1 1-1 0-0 0-0	.500 PCT .000 .000 .000 .000 .000 .000 .000 .0	FT-FTA 0-0 4-4 0-0 0-0 0-0 0-0 0-0 0-0 0-0 0-0	.667 PCT .000 1.000 .000 .000 .000 .000 .000 1.000 1.000 1.000 1.000 1.000 .500 .000 .500 .000 .750 .500 .000 1.000 1.000 1.000 1.000 .000	REB 1 0 1 4 1 0 0 2 1 1 2 2 0 1 0 2 1 1 0 1 1 0 0 1 1 0 0 0	PF 1 5 1 0 0 1 3 0 0 0 2 1 1 0 0 0 0 1 2 2 2 0 0 0 2 2 0 3 4 0 1 0 0 0 1 0 0 0 1 0 0 0 0 0 0 0 0 0	A 3 3 4 7 4 3 0 1 2 2 1 3 0 0 3 2 1 5 0 1 2 0 4 2 2 0 0	TO 3 4 2 2 4 2 2 2 0 1 0 2 0 0 1 0 1 2 4 1 0 0 4 0 1 1	BLK 0 0 0 0 0 0 0 0 0 0 0 0 0	STL 2 0 1 3 1 0 0 0 0 1 1 0 0 1 1 0 0 0 1 1 0 0 0 0 0 0 0 0 0 0 0 0 0 0 0 0 0 0 0 0	PTS 2 8 4 0 2 3 0 3 4 7 3 2 8 4 0 7 3 3 0 2 6 0 0 0 0

INDIVIDUAL CAREER GAME-BY-GAME STATS

2006-07														
Opponent	Min.	FG-FGA	PCT	3-PT. FG	PCT	FT-FTA	PCT	REB	PF	Α	TO	BLK	STL	PTS
vs. Missouri State	17	4-5	.800	0-0	.000	0-0	.000	2	2	2	2	0	0	8
vs. Kansas	13	1-2	.500	0-0	.000	0-0	.000	0	0	1	0	0	1	2
Indiana State	20	1-2	.500	1-2	.500	4-7	.571	1	3	1	1	0	0	7
Quinnipiac	24	2-6	.333	0-1	.000	4-4	1.000	2	1	6	3	0	1	8
Florida International	15	0-2	.000	0-0	.000	0-0	.000	1	4	0	3	0	0	0
Louisiana Tech	22	0-5	.000	0-1	.000	0-0	.000	0	4	1	2	0	0	0
at Creighton	24	4-9	.444	0-0	.000	2-3	.667	4	0	1	1	0	1	10
Iowa State	21	4-6	.667	3-4	.750	6-6	1.000	1	0	1	1	0	0	17
Samford	18	1-2	.500	0-1	.000	2-2	1.000	4	0	3	3	0	0	4
at UW-Green Bay	13	1-3	.333	0-0	.000	0-0	.000	2	0	0	2	0	0	2
at Rutgers	10	0-2	.000	0-0	.000	2-2	1.000	2	3	0	2	0	0	2
Northern Iowa	12	0-2	.000	0-0	.000	0-0	.000	0	2	0	1	0	0	0
at Drake	18	3-4	.750	1-1	1.000	2-5	.400	2	2	1	0	0	0	9
at Minnesota	17	1-6	.167	0-3	.000	0-0	.000	2	4	3	1	0	0	2
Ohio State	13	0-2	.000	0-1	.000	0-0	.000	0	1	4	0	0	0	0
Purdue	7	0-4	.000	0-3	.000	0-0	.000	0	0	1	3	0	1	0
at Northwestern	14	0-1	.000	0-0	.000	0-0	.000	0	2	2	2	0	0	0
at Indiana	13	1-5	.200	0-1	.000	0-0	.000	1	1	1	0	0	0	2
Michigan State	14	1-4	.250	1-2	.500	0-0	.000	2	4	1	2	0	0	3
at Michigan State	10	0-1	.000	0-1	.000	0-0	.000	0	2	0	3	0	1	0
Minnesota	12	2-4	.500	0-2	.000	0-1	.000	0	3	2	1	0	0	4
at Penn State	11	0-3	.000	0-1	.000	2-2	1.000	0	0	2	0	0	0	2
at Ohio State	14	1-3	.333	0-0	.000	1-2	.500	1	2	1	2	0	0	3
Michigan	19	2-7	.286	1-2	.500	1-2	.500	0	1	2	2	0	0	6
at Wisconsin	16	1-4	.250	0-0	.000	2-2	1.000	2	2	1	1	0	2	4
Illinois	19	3-4	.750	0-0	.000	0-0	.000	1	1	2	3	0	0	6
Penn State	22	0-2	.000	0-0	.000	0-2	.000	2	3	2	1	0	0	0
at Purdue	13	1-2	.500	1-1	1.000	0-0	.000	2	2	0	3	0	1	3
Wisconsin	14	1-3	.333	0-2	.000	1-2	.500	1	2	3	1	0	0	3
vs. Indiana	20	3-5	.600	2-4	.500	0-0	.000	1	1	1	2	0	0	8
Totals = 30 Games	475	38-110	.345	10-33	.303	29-42	.690	36	52	45	48	0	8	115






JENEÉ GRAHAM														
2004-05														
Opponent	Min.	FG-FGA	PCT	3-PT. FG	PCT	FT-FTA	PCT	REB	PF	Α	TO	BLK	STL	PTS
Southern Illinois	12	1-1	1.000	0-0	.000	0-0	.000	2	1	0	2	0	1	2
Missouri	4	0-1	.000	0-0	.000	1-2	.500	2	1	1	1	0	0	1
vs. Florida	8	1-1	1.000	0-0	.000	0-0	.000	2	0	0	0	0	0	2
vs. Oklahoma	6	1-1	1.000	0-0	.000	0-0	.000	3	2	0	0	0	0	2
Northern Iowa	16	1-2	.500	0-0	.000	1-2	.500	2	1	2	1	0	1	3
at Creighton	20	2-2	1.000	0-0	.000	1-2	.500	4	2	0	1	1	1	5
at Drake	11	0-2	.000	0-0	.000	0-0	.000	5	0	0	1	0	0	0
Western Illinois	10	0-2	.000	0-0	.000	0-0	.000	2	0	0	1	0	1	0
at UW-Milwaukee	12	0-0	.000	0-0	.000	0-0	.000	2	1	1	0	0	0	0
Indiana	9	2-2	1.000	0-0	.000	0-0	.000	3	0	0	0	0	0	4
at Illinois	14	1-1	1.000	0-0	.000	0-2	.000	3	0	0	0	0	2	2
Penn State	20	4-6	.667	0-0	.000	3-6	.500	7	1	2	0	1	1	11
at Michigan State	24	0-3	.000	0-0	.000	1-2	.500	3	1	3	2	0	1	1
at Ohio State	29	2-3	.667	0-0	.000	0-0	.000	4	2	2	4	0	0	4
Northwestern	24	3-5	.600	0-0	.000	3-3	1.000	6	2	1	2	0	2	9
at Purdue	15	0-0	.000	0-0	.000	0-0	.000	2	4	1	2	0	1	0
Michigan	14	0-1	.000	0-0	.000	0-0	.000	3	2	1	1	0	1	0
at Minnesota	10	1-2	.500	0-0	.000	0-0	.000	2	1	0	0	0	2	2
Wisconsin	8	0-0	.000	0-0	.000	3-4	.750	2	1	0	3	1	0	3
at Northwestern	15	1-4	.250	0-1	.000	0-0	.000	7	1	2	1	0	0	2
Ohio State	4	0-0	.000	0-0	.000	0-0	.000	0	1	0	0	0	0	0
Michigan State	3	0-0	.000	0-0	.000	0-0	.000	0	0	1	0	0	1	0
at Michigan	5	1-2	.500	0-0	.000	0-0	.000	2	0	1	0	0	0	2
Illinois	13	1-1	1.000	0-0	.000	0-0	.000	2	0	1	0	0	0	2
at Indiana	3	0-1	.000	0-0	.000	0-0	.000	1	1	0	1	0	0	0
vs. Michigan	17	0-1	.000	0-0	.000	2-2	1.000	2	1	1	0	0	0	2
Creighton	15	0-0	.000	0-0	.000	0-0	.000	1	2	1	1	0	3	0
at Nebraska	12	0-0	.000	0-0	.000	2-2	1.000	3	1	0	1	0	2	2
vs. Arkansas State	5	0-0	.000	0-0	.000	0-0	.000	0	1	1	0	0	1	0
at SW Missouri State	6	0-0	.000	0-0	.000	0-0	.000	0	1	2	0	0	0	0
Totals = 30 Games	364	22-44	.500	0-1	.000	17-27	.630	77	31	24	25	3	21	61
2005-06														
Opponent	Min.	FG-FGA	PCT	3-PT. FG	PCT	FT-FTA	PCT	REB	PF	Α	TO	BLK	STL	PTS
UW-Milwaukee	21	2-4	.500	0-0	.000	0-0	.000	3	2	6	2	0	1	4
at Louisiana Tech	6	1-1	1.000	0-0	.000	0-0	.000	3	0	0	2	0	1	2
vs. Oklahoma	12	0-1	.000	0-0	.000	0-0	.000	2	0	1	0	0	0	0
vs. Rider	11	0-1	.000	0-0	.000	0-0	.000	3	1	1	1	0	2	0
UW-Green Bay	13	0-1	.000	0-0	.000	1-2	.500	5	0	3	1	0	0	1
Vermont	11	0-2	.000	0-0	.000	0-0	.000	2	0	2	0	0	0	0
at Iowa State	1	0-0	.000	0-0	.000	0-0	.000	0	0	0	0	0	0	0
Drake	7	0-1	.000	0-0	.000	0-0	.000	5	3	2	1	0	0	0
at Northern Iowa	2	0-0	.000	0-0	.000	0-0	.000	ĺ	0	0	0	0	0	Ō
at Indiana	2	0-0	.000	0-0	.000	0-0	.000	1	0	0	1	0	0	0
Illinois	5	0-0	.000	0-0	.000	0-0	.000	0	Ö	0	1	Ö	1	Ö
at Michigan	4	0-0	.000	0-0	.000	0-0	.000	1	0	1	0	Ö	0	Ö
Michigan State	1	0-0	.000	0-0	.000	0-0	.000	0	0	0	0	0	Ö	Ő
at Northwestern	12	0-0	.000	0-0	.000	0-0	.000	3	2	2	1	0	1	0
at Wisconsin	3	0-0	.000	0-0	.000	0-0	.000	0	0	0	0	0	Ó	0
Minnesota	4	0-0	.000	0-0	.000	0-0	.000	1	0	0	0	0	0	0
Northwestern	5	0-0	.000	0-0	.000	0-0	.000	0	0	1	0	0	1	0
Michigan	6	0-1	.000	0-0	.000	0-0	.000	2	0	0	0	0	0	0
vs. BYU	20	1-1	1.000	0-0	.000	0-0	.000	6	2	3	0	0	0	2
Totals = 19 Games	146	4-14	.286	0-0 0-0	.000	1-3	.333	38	10	22	1 0	0	7	9
iolais – 13 Gailles	140	4-14	.200	U - U	.000	1-3	.333	30	10	22	10	U	1	J

INDIVIDUAL CAREER GAME-BY-GAME STATS

2006-07														
Opponent	Min.	FG-FGA	PCT	3-PT. FG	PCT	FT-FTA	PCT	REB	PF	Α	TO	BLK	STL	PTS
vs. Missouri State	40	2-6	.333	0-1	.000	3-4	.750	10	4	2	1	2	3	7
vs. Kansas	34	0-1	.000	0-0	.000	3-4	.750	10	3	4	2	0	1	3
Indiana State	34	3-4	.750	0-0	.000	2-2	1.000	14	1	2	4	0	1	8
Quinnipiac	23	1-2	.500	0-0	.000	2-4	.500	10	3	7	1	0	0	4
Florida International	27	1-2	.500	0-0	.000	0-0	.000	5	1	2	3	0	0	2
Louisiana Tech	39	3-7	.429	0-0	.000	1-2	.500	14	1	4	5	0	0	7
at Creighton	32	4-8	.500	0-0	.000	2-2	1.000	9	0	4	3	0	1	10
Iowa State	36	5-5	1.000	0-0	.000	0-0	.000	10	2	5	0	1	1	10
Samford	32	3-6	.500	0-1	.000	2-3	.667	12	2	5	0	0	1	8
at UW-Green Bay	36	1-6	.167	0-0	.000	3-4	.750	12	3	2	3	0	1	5
at Rutgers	33	0-1	.000	0-0	.000	0-0	.000	5	4	4	1	0	0	0
Northern Iowa	34	6-9	.667	0-0	.000	2-2	1.000	11	4	2	5	1	1	14
at Drake	33	2-5	.400	0-0	.000	3-4	.750	11	2	0	2	0	0	7
at Minnesota	32	1-5	.200	0-0	.000	1-2	.500	7	3	2	1	0	2	3
Ohio State	35	0-2	.000	0-0	.000	0-2	.000	5	2	4	2	0	1	0
Purdue	24	0-2	.000	0-0	.00	0-0	.000	9	0	1	6	1	0	0
at Northwestern	33	2-6	.333	0-0	.000	0-0	.000	7	4	2	3	0	2	4
at Indiana	33	1-4	.250	0-0	.000	1-2	.500	7	2	5	2	0	1	3
Michigan State	29	4-5	.800	0-0	.000	3-4	.750	3	3	1	3	0	1	11
at Michigan State	27	1-2	.500	0-0	.000	0-2	.000	6	4	1	2	0	2	2
Minnesota	34	2-5	.400	0-0	.000	0-0	.000	3	3	5	1	0	1	4
at Penn State	32	1-4	.250	0-0	.000	4-4	1.000	11	2	4	0	0	1	6
at Ohio State	26	0-4	.000	0-0	.000	0-0	.000	6	4	1	1	0	0	0
Michigan	32	1-4	.250	0-0	.000	0-0	.000	5	3	7	0	0	1	2
at Wisconsin	31	0-3	.000	0-0	.000	0-0	.000	6	3	4	2	1	0	0
Illinois	26	3-7	.429	0-1	.000	0-0	.000	4	3	1	0	1	2	6
Penn State	23	1-3	.333	0-0	.000	2-2	1.000	5	3	3	1	0	2	4
at Purdue	24	3-6	.500	0-2	.000	0-0	.000	5	1	2	3	0	0	6
Wisconsin	30	4-6	.667	0-0	.000	4-5	.800	5	4	4	2	0	1	12
vs. Indiana	24	2-3	.667	0-0	.000	0-0	.000	7	1	1	2	0	1	4
Totals = 30 Games	928	57-133	.429	0-5	.000	38-54	.704	234	75	91	61	7	28	152







LINDSEY NYENH	UIS													
2005-06														
Opponent	Min.	FG-FGA	PCT	3-PT. FG	PCT	FT-FTA	PCT	REB	PF	Α	TO	BLK	STL	PTS
Vermont	3	0-0	.000	0-0	.000	0-0	.000	1	0	0	0	0	0	0
Drake	4	2-3	.667	2-3	.667	0-0	.000	1	0	0	1	0	0	6
at Indiana	3	1-3	.333	1-3	.333	0-0	.000	0	0	0	0	0	0	3
at Michigan	1	0-1	.00	0-1	.000	0-0	.000	1	0	0	0	0	0	0
at Northwestern	12	3-4	.750	3-3	1.000	2-2	1.000	3	0	0	3	0	0	11
at Penn State	5	1-3	.333	1-2	.500	0-0	.000	0	0	0	0	0	1	3
Purdue	5	0-1	.000	0-1	.000	0-0	.000	0	1	1	0	0	0	0
Northwestern	9	1-3	.333	1-3	.333	0-0	.000	0	1	1	0	0	1	3
at Ohio State	3	0-0	.000	0-0	.000	0-0	.000	0	0	0	0	0	0	0
at Michigan State	5	1-1	1.000	0-0	.000	0-0	.000	0	0	1	0	0	0	2
Michigan	12	1-3	.333	0-2	.000	0-0	.000	0	2	1	0	0	1	2
at Illinois	2	0-0	.000	0-0	.000	0-0	.000	0	0	1	0	0	0	0
Indiana	8	0-1	.000	0-1	.000	0-0	.000	0	0	1	0	0	0	0
vs. Michigan State	4	0-2	.000	0-2	.000	0-0	.000	0	0	0	0	0	0	0
Totals = 14 Games	7 6	10-25	.400	8-21	.381	2-2	1.000	6	4	6	4	0	3	30
Iotals - 14 Gailles	70	10-23	.400	0-21	.501	2-2	1.000	U	4	U	4	U	3	30
2006-07														
Opponent	Min.	FG-FGA	PCT	3-PT. FG	PCT	FT-FTA	PCT	REB	PF	Α	TO	BLK	STL	PTS
vs. Missouri State	19	3-11	.273	2-8	.250	0-0	.000	2	1	2	0	0	0	8
vs. Kansas	9	2-2	1.000	2-2	1.000	0-0	.000	2	0	0	1	0	2	6
Indiana State	18	0-5	.000	0-4	.000	0-0	.000	3	1	1	0	0	0	0
Quinnipiac	29	4-6	.667	4-5	.800	0-0	.000	4	2	3	0	0	1	12
Florida International	15	3-3	1.000	3-3	1.000	0-0	.000	3	1	2	1	0	0	9
Louisiana Tech	20	2-7	.286	2-7	.286	0-0	.000	0	0	2	0	0	1	6
at Creighton	9	1-3	.333	0-1	.000	0-0	.000	4	1	0	2	0	0	2
Iowa State	12	0-5	.000	0-5	.000	0-0	.000	3	0	2	1	0	0	0
Samford	11	2-4	.500	2-4	.500	0-0	.000	3	2	0	0	0	0	6
at UW-Green Bay	15	0-5	.000	0-5	.000	1-2	.500	0	0	0	0	0	1	1
at Rutgers	14	0-2	.000	0-2	.000	0-0	.000	0	0	3	0	0	0	0
Northern Iowa	13	1-3	.333	1-2	.500	0-0	.000	4	1	1	0	0	0	3
at Drake	13	3-6	.500	2-4	.500	0-0	.000	3	2	2	0	0	0	8
at Minnesota	3	0-1	.000	0-1	.000	0-0	.000	0	2	0	0	0	0	0
Ohio State	4	1-2	.500	1-2	.500	0-0	.000	0	0	0	0	0	0	3
Purdue	16	2-6	.333	2-6	.333	0-0	.000	2	0	4	2	0	0	6
at Northwestern	5	0-1	.000	0-1	.000	0-0	.000	1	0	1	0	0	0	0
Michigan State	11	2-7	.286	1-5	.200	0-0	.000	2	0	0	0	0	1	5
	12	2-7 1-4	.250	0-2	.000	0-0	.000	0	1	1	0	0	0	2
at Michigan State		1-4	.500	1-2	.500	0-0		0	1	0	1	0	1	3
Minnesota	5						.000		'	-	'	•		U
at Penn State	4	0-3	.000	0-3	.000	0-0	.000	0	0	0	1	0	0	0
at Ohio State	20	4-8	.500	3-7	.429	0-0	.000	3	0	0	1	0	2	11
Michigan	8	3-7	.429	2-6	.333	0-0	.000	1	1	1	0	0	0	8
at Wisconsin	9	2-2	1.000	2-2	1.000	0-0	.000	0	0	1	0	0	1	6
Illinois	13	2-6	.333	0-3	.000	0-0	.000	0	1	1	0	0	0	4
Penn State	16	4-5	.800	4-4	1.000	1-2	.500	0	1	0	2	0	0	13
at Purdue	16	2-6	.333	2-6	.333	0-0	.000	2	0	3	1	0	0	6
Wisconsin	6	1-3	.333	1-2	.500	0-0	.000	1	0	1	1	0	0	3
vs. Indiana	13	2-6	.333	2-6	.333	0-0	.000	1	1	1	1	0	0	6
Totals = 29 Games	358	48-131	.366	39-110	.355	2-4	.500	44	19	32	15	0	10	137

STACY SCHLAPI	COHL													
2004-05														
Opponent	Min.	FG-FGA	PCT	3-PT. FG	PCT	FT-FTA	PCT	REB	PF	Α	TO	BLK	STL	PTS
Southern Illinois	13	0-1	.333	0-0	.000	0-0	.000	2	1	0	0	0	1	2
Missouri	15	1-2	.500	0-0	.000	3-4	.750	2	0	0	1	0	0	5
vs. Florida	15	4-4	1.000	0-0	.000	0-0	.000	2	0	1	1	0	1	8
vs. Oklahoma	8	0-0	.000	0-0	.000	0-0	.000	1	2	0	3	0	0	0
Iowa State	7	1-1	1.000	0-0	.000	3-3	1.000	1	3	0	0	0	0	5
Northern Iowa	16	6-7	.857	0-0	.000	6-6	1.000	3	2	0	2	1	2	18
Marquette	10	0-1	.000	0-0	.000	2-4	.500	2	0	1	2	1	0	2
at Creighton	4	0-1	.000	0-0	.000	0-0	.000	0	2	0	0	1	0	0
at Drake	9	0-2	.000	0-0	.000	0-0	.000	0	0	0	0	0	1	0
Western Illinois	9	2-3	.667	0-0	.000	0-0	.000	0	1	0	1	0	0	4
at UW-Milwaukee	9	1-4	.250	0-0	.000	0-0	.000	1	1	0	0	1	0	2
Indiana	4	0-2	.000	0-0	.000	0-0	.000	1	0	0	0	0	0	0
at Illinois	15	1-3	.333	0-0	.000	3-4	.750	5	0	0	2	1	0	5
Penn State	13	0-2	.000	0-0	.000	1-2	.500	0	2	0	0	0	0	1
at Michigan State	11	0-2	.000	0-0	.000	2-4	.500	1	0	1	0	0	0	2
at Ohio State	10	0-0	.000	0-0	.000	0-0	.000	2	0	0	2	1	0	0
Northwestern	4	0-0	.000	0-0	.000	0-0	.000	1	0	0	2	0	0	0
at Purdue	3	0-1	.000	0-0	.000	0-0	.000	0	0	0	0	0	0	0
Michigan	11	2-2	1.000	0-0	.000	2-3	.667	1	0	0	0	1	0	6
at Minnesota	6	0-1	.000	0-0	.000	0-0	.000	0	1	0	0	0	0	0
Wisconsin	13	0-2	.000	0-0	.000	3-4	.750	4	1	0	1	0	0	3
at Northwestern	9	1-2	.500	0-0	.000	0-0	.000	1	2	1	3	0	1	2
Ohio State	5	0-1	.000	0-0	.000	2-2	1.000	2	0	1	0	0	0	2
Michigan State	4	1-1	1.000	0-0	.000	1-1	1.000	1	0	0	1	0	0	3
at Michigan	3	0-0	.000	0-0	.000	0-0	.000	0	0	0	0	0	0	0
Illinois	8	1-1	1.000	0-0	.000	0-0	.000	0	1	0	1	0	0	2
at Indiana	4	0-1	.000	0-0	.000	0-0	.000	0	0	0	0	0	0	0
vs. Michigan	9	0-1	.000	0-0	.000	2-2	1.000	0	0	0	0	0	0	2
Creighton	6	0-2	.000	0-0	.000	0-0	.000	0	0	0	1	0	0	0
at Nebraska	23	6-8	.750	0-0	.000	0-0	.000	0	2	0	2	0	0	12
vs. Arkansas State	4	0-0	.000	0-0	.000	0-0	.000	1	1	1	0	0	0	0
Totals = 31 Games	280	28-60	.467	0-0	.000	30-39	.769	34	22	6	25	7	6	86
2005-06														
Opponent	Min.	FG-FGA	PCT	3-PT. FG	PCT	FT-FTA	PCT	REB	PF	Α	TO	BLK	STL	PTS
UW-Milwaukee	21	4-8	.500	0-0	.000	4-4	1.000	2	3	1	3	0	2	12
at Louisiana Tech	24	4-7	.571	0-0	.000	1-2	.500	4	5	0	2	0	0	9
vs. Oklahoma	23	2-4	.500	0-0	.000	2-2	1.000	1	0	0	1	0	0	6
vs. Rider	20	4-6	.667	0-0	.000	2-2	1.000	2	4	0	2	1	2	10
UW-Green Bay	21	2-3	.667	0-0	.000	1-2	.500	7	0	0	0	0	0	5
Vermont	25	4-7	.571	0-0	.000	4-8	.500	7	1	0	1	0	0	12
Rutgers	32	2-5	.400	0-0	.000	0-2	.000	2	3	2	2	1	0	4
at Iowa State	19	2-3	.667	0-0	.000	0-0	.000	3	1	1	4	0	0	4
Drake	24	6-8	.750	0-0	.000	2-2	1.000	8	1	2	1	1	0	14
at Northern Iowa	18	0-5	.000	0-0	.000	0-0	.000	5	3	2	1	0	0	0
	5	0-2	.000	0-0	.000	0-2	.000	1	1	1	0	1	0	0
Creighton	Ü	0-2	.000	0-0	.000	0-2	.000							

2006-07														
Opponent	Min.	FG-FGA	PCT	3-PT. FG	PCT	FT-FTA	PCT	REB	PF	Α	TO	BLK	STL	PTS
vs. Missouri State	14	3-5	.600	0-0	.000	0-0	.000	1	0	0	2	0	0	6
vs. Kansas	21	3-5	.600	0-0	.000	5-6	.833	4	2	1	1	0	0	11
Indiana State	27	9-15	.600	0-0	.000	6-10	.600	5	2	2	2	0	1	24
Quinnipiac	28	8-15	.533	0-0	.000	0-0	.000	2	0	1	7	0	2	16
Florida International	27	3-8	.375	0-0	.000	1-2	.500	6	0	2	1	0	0	7
Louisiana Tech	27	4-9	.444	0-0	.000	3-5	.600	7	3	1	3	0	0	11
at Creighton	18	5-6	.833	0-0	.000	2-2	1.000	1	4	2	3	0	0	12
Iowa State	35	6-12	.500	0-0	.000	3-5	.600	2	3	2	3	0	0	15
Samford	25	2-6	.333	0-0	.000	4-6	.667	5	2	1	1	1	0	8
at UW-Green Bay	23	1-5	.200	0-0	.000	4-4	1.000	3	3	0	3	0	0	6
at Rutgers	13	1-3	.333	0-0	.000	0-0	.000	3	1	0	2	0	0	2
Northern Iowa	17	0-3	.000	0-0	.000	0-0	.000	3	1	0	2	0	0	0
at Drake	11	1-2	.500	0-0	.000	2-4	.500	1	0	0	1	1	0	4
at Minnesota	5	0-0	.000	0-0	.000	0-0	.000	1	0	0	1	0	0	0
Ohio State	8	0-1	.000	0-0	.000	0-0	.000	2	1	0	2	0	0	0
Purdue	12	0-2	.000	0-0	.000	2-2	1.000	0	2	2	1	1	0	2
at Northwestern	12	1-4	.250	0-0	.000	1-2	.500	0	2	0	1	0	0	3
at Indiana	13	4-7	.571	0-0	.000	2-3	.667	2	1	0	0	0	0	10
Michigan State	12	1-3	.333	0-0	.000	1-2	.500	1	0	1	0	0	1	3
at Michigan State	12	2-4	.500	0-0	.000	1-2	.500	2	0	0	1	0	1	5
Minnesota	18	0-3	.000	0-0	.000	1-3	.333	4	0	1	0	1	0	1
at Penn State	5	0-0	.000	0-0	.000	0-0	.000	1	1	0	1	0	0	0
at Ohio State	28	4-12	.333	0-0	.000	1-1	1.000	6	4	1	3	0	0	9
Michigan	31	4-11	.364	0-0	.000	3-5	.600	8	3	0	1	0	2	11
at Wisconsin	17	3-8	.375	0-0	.000	1-2	.500	2	2	1	1	0	2	7
Illinois	17	1-5	.200	0-0	.000	0-0	.000	0	2	1	0	1	1	2
Penn State	5	0-0	.000	0-0	.000	0-0	.000	0	0	0	1	0	0	0
at Purdue	4	0-1	.000	0-0	.000	0-0	.000	2	1	0	2	0	0	0
Wisconsin	5	1-2	.500	0-0	.000	0-0	.000	0	1	1	0	0	0	2
vs. Indiana	3	0-0	.000	0-0	.000	0-0	.000	0	0	1	0	0	0	0
Totals = 14 Games	493	67-157	.427	0-0	.000	43-66	.652	75	41	20	47	5	10	177







MEGAN SKOUBY															
2005-06															
Opponent	Min.	FG-FGA	PCT	3-PT. FG	PCT	FT-FTA	PCT	REB	PF	Α	TO	BLK	STL	PTS	
UW-Milwaukee	18	6-8	.750	0-0	.000	0-0	.000	1	1	1	1	3	0	12	
at Louisiana Tech	19	1-2	.500	0-0	.000	2-6	.333	6	5	1	0	3	0	4	
vs. Oklahoma	16	4-11	.364	0-0	.000	3-3	1.000	6	3	0	3	1	2	11	
vs. Rider	20	5-7	.714	0-0	.000	1-2	.500	3	2	2	2	2	2	11	
UW-Green Bay	19	4-6	.667	0-0	.000	3-3	1.000	6	4	0	0	2	0	11	
Vermont	14	2-4	.500	0-0	.000	2-3	.667	6	3	2	0	1	1	6	
Rutgers	8	1-1	1.000	0-0	.000	0-0	.000	2	0	0	0	0	0	2	
at Iowa State	21	4-7	.571	0-0	.000	0-0	.000	3	3	0	0	1	0	8	
Drake	17	9-11	.818	0-0	.000	1-2	.500	2	4	0	1 1	1	0	19	
at Northern Iowa	22	4-7 11-18	.571	0-0 0-0	.000	0-0	.000	2	2 1	0	0	3 1	2 0	8	
Creighton at Indiana	32 19	5-9	.611 .556	0-0	.000	0-0 0-2	.000	4 7	2	0 1	4	2	0	22 10	
											1				
Illinois	16	2-8	.250	0-0	.000	2-3	.667	4	4 1	2 0	2	1	0	6	
at Michigan	32	9-16 12-20	.563	0-0	.000	2-4	.500	8	-	-	3	5	-	20 27	
Michigan State	36		.600	0-0	.000	3-4 1-2	.750	8	2	3 1		2	0 1		
Ohio State	25	5-14	.357	0-0	.000		.500	2	5		5	-	-	11	
at Northwestern	33	8-16	.500	0-0	.000	2-2	1.000	4	2	1	2 1	1	0	18	
at Wisconsin	33	8-18	.444	0-0	.000	7-7	1.000	6	2	0	•	0	0	23	
Minnesota	29	9-11	.818	0-0	.000	2-4	.500	4	4	0	2	1	1 0	20	
at Penn State Purdue	36 42	6-8 5-10	.750 .500	0-0 0-0	.000	0-2 9-11	.000 .818	5 9	5 3	0	1	2 5	0	12 19	
Northwestern	28	5-10 7-12	.583	0-0	.000	9-11 2-2	1.000	6	3 4	1	1	2	0	16	
at Ohio State	20 38	7-12 6-8	.565 .750	0-0	.000	2-2 6-6	1.000		4	2	3	1	0	18	
	36 25	5-13	.750	0-0	.000	7-10	.700	4 9	3	2	ა 1	1	0	17	
at Michigan State	25 26	3-13 3-11	.273	0-0	.000	8-10	.800	5	3 4	0	1	1	0	17	
Michigan at Illinois	30	7-13	.538	0-0	.000	4-5	.800	6	3	1	1	2	1	18	
Indiana	28	4-6	.667	0-0	.000	4-5 11-13	.846	5	4	1	2	1	1	19	
vs. Michigan State	31	4-0 3-5	.600	0-0	.000	7-8	.875	7	4	0	2	1	1	13	
vs. BYU	29	6-12	.500	0-0	.000	7-8 7-9	.778	6	5	2	2	1	2	19	
Totals = 29 Games	742	161-292	.551	0-0	.000	92-123	.748	146	89	23	44	47	14	414	
2006-07															
Opponent	Min.	FG-FGA	PCT	3-PT. FG	PCT	FT-FTA	PCT	REB	PF	Α	TO	BLK	STL	PTS	
vs. Missouri State	33	5-11	.455	0-0	.000	5-5	1.000	6	2	5	3	4	1	15	
vs. Kansas	33 37	5-11 5-12	.417	0-0	.000	3-3 7-7	1.000	8	2	1	4	0	0	17	
Indiana State	23	3-12	.429	0-0	.000	11-13	.846	3	4	1	0	1	0	17	
Quinnipiac	29	8-14	.571	0-0	.000	6-10	.600	5	0	0	0	1	1	22	
Florida International	34	9-17	.529	0-0	.000	3-4	.750	2	3	1	1	2	2	21	
Louisiana Tech	28	7-13	.538	0-0	.000	2-2	1.000	9	5	1	3	4	0	16	
at Creighton	33	2-3	.667	0-0	.000	2-2 4-4	1.000	7	4	1	2	0	0	8	
Iowa State	25	5-14	.357	0-0	.000	2-4	.500	7	3	2	2	2	0	12	
Samford	25	7-12	.583	0-0	.000	0-0	.000	2	4	4	3	2	1	14	
at UW-Green Bay	21	0-1	.000	0-0	.000	0-0	.000	0	1	0	1	0	1	0	
at Rutgers	25	5-9	.556	0-0	.000	9-10	.900	4	3	0	2	1	0	19	
Northern Iowa	19	4-8	.500	0-0	.000	2-2	1.000	6	3	0	4	1	0	10	
at Drake	29	6-14	.429	0-0	.000	4-4	1.000	3	4	0	0	3	0	16	
at Minnesota		3-10	.300	0-0	.000	3-3	1.000	7	3	0	0	3	3	9	
	35							4	3	1	1	1	1	19	
	35 31			0-0	OOO	5-5	1 ()()()								
Ohio State	31	7-13	.538	0-0 0-0	.000	5-5 2-2	1.000 1.000		1	1		1	•		
Ohio State Purdue	31 28	7-13 4-13	.538 .308	0-0	.000	2-2	1.000	2	1	1	3	•	0	10	
Ohio State Purdue at Northwestern	31 28 29	7-13 4-13 10-17	.538 .308 .588	0-0 0-0	.000	2-2 5-5	1.000 1.000	2 9	1 2	1 0 1	3	1 1	0	10 25	
Ohio State Purdue at Northwestern at Indiana	31 28 29 27	7-13 4-13 10-17 6-13	.538 .308 .588 .462	0-0 0-0 0-0	.000 .000 .000	2-2 5-5 3-4	1.000 1.000 .750	2 9 9	1 2 5	1	3 0 2	1	0	10 25 15	
Ohio State Purdue at Northwestern at Indiana Michigan State	31 28 29 27 28	7-13 4-13 10-17 6-13 4-8	.538 .308 .588 .462 .500	0-0 0-0 0-0 0-0	.000 .000 .000	2-2 5-5 3-4 3-4	1.000 1.000 .750 .750	2 9 9 6	1 2 5 3	1 0 1 1	3 0 2 2	1 1 2 1	0 0 0 1	10 25 15 11	
Ohio State Purdue at Northwestern at Indiana Michigan State at Michigan State	31 28 29 27 28 28	7-13 4-13 10-17 6-13 4-8 2-8	.538 .308 .588 .462 .500	0-0 0-0 0-0 0-0 0-0	.000 .000 .000 .000	2-2 5-5 3-4 3-4 4-4	1.000 1.000 .750 .750 1.000	2 9 9 6 4	1 2 5 3 0	1 0 1	3 0 2	1 1 2 1 0	0 0 0 1 1	10 25 15 11 8	
Ohio State Purdue at Northwestern at Indiana Michigan State at Michigan State Minnesota	31 28 29 27 28 28 27	7-13 4-13 10-17 6-13 4-8 2-8 5-10	.538 .308 .588 .462 .500 .250	0-0 0-0 0-0 0-0 0-0 0-0	.000 .000 .000 .000 .000	2-2 5-5 3-4 3-4 4-4 4-4	1.000 1.000 .750 .750 1.000 1.000	2 9 9 6 4 5	1 2 5 3 0 5	1 0 1 1 3 0	3 0 2 2 1 1	1 1 2 1 0	0 0 0 1 1	10 25 15 11 8 14	
Ohio State Purdue at Northwestern at Indiana Michigan State at Michigan State Minnesota at Penn State	31 28 29 27 28 28 27 36	7-13 4-13 10-17 6-13 4-8 2-8 5-10 6-13	.538 .308 .588 .462 .500 .250 .500	0-0 0-0 0-0 0-0 0-0 0-0 0-0	.000 .000 .000 .000 .000 .000	2-2 5-5 3-4 3-4 4-4 4-7-10	1.000 1.000 .750 .750 1.000 1.000	2 9 9 6 4 5	1 2 5 3 0	1 0 1 1 3 0 3	3 0 2 2 1 1 5	1 1 2 1 0 0 2	0 0 0 1 1 0	10 25 15 11 8 14 19	
Ohio State Purdue at Northwestern at Indiana Michigan State at Michigan State Minnesota at Penn State Penn State	31 28 29 27 28 28 27 36 19	7-13 4-13 10-17 6-13 4-8 2-8 5-10 6-13 2-6	.538 .308 .588 .462 .500 .250 .500 .462 .333	0-0 0-0 0-0 0-0 0-0 0-0 0-0	.000 .000 .000 .000 .000 .000 .000	2-2 5-5 3-4 3-4 4-4 4-4 7-10 3-4	1.000 1.000 .750 .750 1.000 1.000 .700 .750	2 9 9 6 4 5	1 2 5 3 0 5 3 1	1 0 1 1 3 0	3 0 2 2 1 1 5 3	1 1 2 1 0 0 2 2	0 0 0 1 1 0 0	10 25 15 11 8 14 19 7	
Ohio State Purdue at Northwestern at Indiana Michigan State at Michigan State Minnesota at Penn State Penn State at Purdue	31 28 29 27 28 28 27 36 19 21	7-13 4-13 10-17 6-13 4-8 2-8 5-10 6-13 2-6 3-6	.538 .308 .588 .462 .500 .250 .500 .462 .333 .500	0-0 0-0 0-0 0-0 0-0 0-0 0-0 0-0	.000 .000 .000 .000 .000 .000 .000	2-2 5-5 3-4 3-4 4-4 4-4 7-10 3-4 0-0	1.000 1.000 .750 .750 1.000 1.000 .700 .750	2 9 9 6 4 5 4 1	1 2 5 3 0 5 3 1 2	1 0 1 1 3 0 3 4 1	3 0 2 2 1 1 5 3 2	1 1 2 1 0 0 2 2 0	0 0 0 1 1 0 0	10 25 15 11 8 14 19 7 6	
Ohio State Purdue at Northwestern at Indiana Michigan State at Michigan State Minnesota at Penn State Penn State at Purdue Wisconsin	31 28 29 27 28 28 27 36 19 21	7-13 4-13 10-17 6-13 4-8 2-8 5-10 6-13 2-6 3-6 2-6	.538 .308 .588 .462 .500 .250 .500 .462 .333 .500	0-0 0-0 0-0 0-0 0-0 0-0 0-0 0-0 0-0	.000 .000 .000 .000 .000 .000 .000 .00	2-2 5-5 3-4 3-4 4-4 7-10 3-4 0-0 3-4	1.000 1.000 .750 .750 1.000 1.000 .700 .750 .000	2 9 9 6 4 5 4 1 1	1 2 5 3 0 5 3 1	1 0 1 1 3 0 3 4 1	3 0 2 2 1 1 5 3 2	1 1 2 1 0 0 2 2 0	0 0 0 1 1 0 0 1 0	10 25 15 11 8 14 19 7 6 7	
Ohio State Purdue at Northwestern at Indiana Michigan State at Michigan State Minnesota at Penn State Penn State at Purdue	31 28 29 27 28 28 27 36 19 21	7-13 4-13 10-17 6-13 4-8 2-8 5-10 6-13 2-6 3-6	.538 .308 .588 .462 .500 .250 .500 .462 .333 .500	0-0 0-0 0-0 0-0 0-0 0-0 0-0 0-0	.000 .000 .000 .000 .000 .000 .000	2-2 5-5 3-4 3-4 4-4 4-4 7-10 3-4 0-0	1.000 1.000 .750 .750 1.000 1.000 .700 .750	2 9 9 6 4 5 4 1	1 2 5 3 0 5 3 1 2 2	1 0 1 1 3 0 3 4 1	3 0 2 2 1 1 5 3 2	1 1 2 1 0 0 2 2 0	0 0 0 1 1 0 0	10 25 15 11 8 14 19 7 6	

KRISTI SMITH														
2005-06														
Opponent	Min.	FG-FGA	PCT	3-PT. FG	PCT	FT-FTA	PCT	REB	PF	Α	TO	BLK	STL	PTS
UW-Milwaukee	18	3-3	1.000	0-0	.000	2-4	.500	4	4	2	1	0	3	8
at Louisiana Tech vs. Oklahoma	12 12	2-3 3-5	.667 .600	1-1 1-3	1.000 .333	0-0 0-0	.000 .000	1 1	0 1	0 1	0 2	0	1 2	5 7
vs. Rider	21	3-3 2-5	.400	0-1	.000	1-1	1.000	1	2	3	3	0	1	5
UW-Green Bay	17	4-6	.667	2-2	1.000	0-1	.000	Ö	1	4	3	0	Ö	10
Vermont	25	1-3	.333	1-1	1.000	5-6	.833	1	3	3	2	0	0	8
Rutgers	26	4-8	.500	0-2	.000	0-0	.000	4	1	2	2	0	0	8
at Iowa State	19	2-6	.333	2-3	.667	0-0	.000	1	2	3	3	0	0	6
Drake at Northern Iowa	25	2-6	.333	0-0	.000	0-0	.000	2	3 1	4	2	0	0	4
Creighton	22 20	3-5 0-1	.600 .000	0-0 0-1	.000	0-0 1-2	.000 .500	0	1	2	2 5	0	0 2	6 1
at Indiana	22	3-6	.500	1-1	1.000	0-0	.000	0	2	6	2	0	0	7
Illinois	24	4-9	.444	0-3	.000	0-0	.000	3	1	4	2	0	0	8
at Michigan	33	3-9	.333	1-1	1.000	1-1	1.000	0	3	2	0	0	1	8
Michigan State	32	2-5	.400	1-2	.500	2-2	1.000	1	0	6	5	0	3	7
Ohio State at Northwestern	16 21	1-5 2-6	.200 .333	1-4 0-1	.250 .000	0-0 1-1	.000 1.000	0	0	1	1 3	0	1	3 5
at Wisconsin	21	2-6 1-4	.333 .250	0-1 0-1	.000	1-1 2-2	1.000	3 1	0	5 1	2	0	0	5 4
Minnesota	19	1-3	.333	0-1	.000	0-0	.000	2	0	1	4	0	0	2
at Penn State	33	3-6	.500	0-2	.000	0-0	.000	4	3	4	2	0	2	6
Purdue	42	6-10	.600	1-2	.500	2-2	1.000	4	1	1	4	0	1	15
Northwestern	26	3-3	1.000	2-2	1.000	2-2	1.000	3	0	4	5	0	2	10
at Ohio State	33	4-7	.571	1-3	.333	4-5	.800	4	3	8	3	0	0	13
at Michigan State	26 22	2-6 3-6	.333 .500	1-4 1-4	.250 .250	0-0 4-4	.000 1.000	0 5	3 0	2 2	3 0	0	0 3	5 11
Michigan at Illinois	24	3-0 2-4	.500	1-4	1.000	0-0	.000	6	2	0	1	0	2	5
Indiana	38	4-7	.571	2-4	.500	8-8	1.000	4	3	4	2	1	1	18
vs. Michigan State	35	3-6	.500	2-3	.667	1-2	.500	3	3	4	5	0	2	9
vs. BYU	25	1-3	.333	0-0	.000	0-0	.000	3	1	0	4	0	1	2
Totals = 29 Games	709	74-156	.474	22-53	.415	36-43	.837	61	45	82	73	1	29	206
2006-07														
Opponent	Min.	FG-FGA	PCT	3-PT. FG	PCT	FT-FTA	PCT	REB	PF	A	то	BLK	STL	PTS
Opponent vs. Missouri State	30	4-7	.571	1-3	.333	11-12	.917	3	2	6	3	0	2	20
Opponent vs. Missouri State vs. Kansas	30 36	4-7 3-5	.571 .600	1-3 0-0	.333	11-12 4-6	.917 .667	3 2	2 2	6 2	3 7	0	2	20 10
Opponent vs. Missouri State vs. Kansas Indiana State	30 36 27	4-7 3-5 2-5	.571 .600 .400	1-3 0-0 0-2	.333 .000 .000	11-12 4-6 7-8	.917 .667 .875	3	2 2 4	6 2 4	3 7 1	0	2 3 1	20 10 11
Opponent vs. Missouri State vs. Kansas	30 36	4-7 3-5	.571 .600	1-3 0-0	.333	11-12 4-6	.917 .667	3 2 1	2 2	6 2	3 7	0 0 0	2	20 10
Opponent vs. Missouri State vs. Kansas Indiana State Quinnipiac Florida International Louisiana Tech	30 36 27 20 39 25	4-7 3-5 2-5 2-4 7-10 2-8	.571 .600 .400 .500 .700	1-3 0-0 0-2 0-0 0-0 1-2	.333 .000 .000 .000 .000 .500	11-12 4-6 7-8 0-1 7-7 5-6	.917 .667 .875 .000 1.000 .833	3 2 1 1 2	2 2 4 5 2 5	6 2 4 5 9 2	3 7 1 5 2	0 0 0 0 0	2 3 1 3 2 1	20 10 11 4 21 10
Opponent vs. Missouri State vs. Kansas Indiana State Quinnipiac Florida International Louisiana Tech at Creighton	30 36 27 20 39 25 34	4-7 3-5 2-5 2-4 7-10 2-8 2-5	.571 .600 .400 .500 .700 .250 .400	1-3 0-0 0-2 0-0 0-0 1-2 2-2	.333 .000 .000 .000 .000 .500 1.000	11-12 4-6 7-8 0-1 7-7 5-6 9-10	.917 .667 .875 .000 1.000 .833	3 2 1 1 2 1 4	2 2 4 5 2 5 2	6 2 4 5 9 2	3 7 1 5 2 1 5	0 0 0 0 0	2 3 1 3 2 1 0	20 10 11 4 21 10 15
Opponent vs. Missouri State vs. Kansas Indiana State Quinnipiac Florida International Louisiana Tech at Creighton lowa State	30 36 27 20 39 25 34 29	4-7 3-5 2-5 2-4 7-10 2-8 2-5 6-11	.571 .600 .400 .500 .700 .250 .400	1-3 0-0 0-2 0-0 0-0 1-2 2-2 3-5	.333 .000 .000 .000 .000 .500 1.000 .600	11-12 4-6 7-8 0-1 7-7 5-6 9-10 0-0	.917 .667 .875 .000 1.000 .833 .900	3 2 1 1 2 1 4	2 2 4 5 2 5 2 4	6 2 4 5 9 2 2	3 7 1 5 2 1 5 3	0 0 0 0 0	2 3 1 3 2 1 0 2	20 10 11 4 21 10 15
Opponent vs. Missouri State vs. Kansas Indiana State Quinnipiac Florida International Louisiana Tech at Creighton Iowa State Samford	30 36 27 20 39 25 34 29	4-7 3-5 2-5 2-4 7-10 2-8 2-5 6-11 4-8	.571 .600 .400 .500 .700 .250 .400 .545	1-3 0-0 0-2 0-0 0-0 1-2 2-2 3-5 1-4	.333 .000 .000 .000 .000 .500 1.000 .600	11-12 4-6 7-8 0-1 7-7 5-6 9-10 0-0	.917 .667 .875 .000 1.000 .833 .900 .000	3 2 1 1 2 1 4 1 3	2 4 5 2 5 2 4 3	6 2 4 5 9 2 2 1 3	3 7 1 5 2 1 5 3 5	0 0 0 0 0 0	2 3 1 3 2 1 0 2 1	20 10 11 4 21 10 15 15
Opponent vs. Missouri State vs. Kansas Indiana State Quinnipiac Florida International Louisiana Tech at Creighton lowa State Samford at UW-Green Bay	30 36 27 20 39 25 34 29 32 34	4-7 3-5 2-5 2-4 7-10 2-8 2-5 6-11 4-8 4-7	.571 .600 .400 .500 .700 .250 .400 .545 .500	1-3 0-0 0-2 0-0 0-0 1-2 2-2 3-5 1-4 2-4	.333 .000 .000 .000 .000 .500 1.000 .600 .250	11-12 4-6 7-8 0-1 7-7 5-6 9-10 0-0 0-0 6-7	.917 .667 .875 .000 1.000 .833 .900 .000 .000	3 2 1 1 2 1 4 1 3 4	2 2 4 5 2 5 2 4	6 2 4 5 9 2 2 1 3	3 7 1 5 2 1 5 3 5 4	0 0 0 0 0	2 3 1 3 2 1 0 2 1 1	20 10 11 4 21 10 15 15 9
Opponent vs. Missouri State vs. Kansas Indiana State Quinnipiac Florida International Louisiana Tech at Creighton Iowa State Samford	30 36 27 20 39 25 34 29	4-7 3-5 2-5 2-4 7-10 2-8 2-5 6-11 4-8	.571 .600 .400 .500 .700 .250 .400 .545	1-3 0-0 0-2 0-0 0-0 1-2 2-2 3-5 1-4	.333 .000 .000 .000 .000 .500 1.000 .600	11-12 4-6 7-8 0-1 7-7 5-6 9-10 0-0	.917 .667 .875 .000 1.000 .833 .900 .000	3 2 1 1 2 1 4 1 3	2 4 5 2 5 2 4 3 3	6 2 4 5 9 2 2 1 3	3 7 1 5 2 1 5 3 5	0 0 0 0 0 0 0	2 3 1 3 2 1 0 2 1	20 10 11 4 21 10 15 15
Opponent vs. Missouri State vs. Kansas Indiana State Quinnipiac Florida International Louisiana Tech at Creighton lowa State Samford at UW-Green Bay at Rutgers Northern Iowa at Drake	30 36 27 20 39 25 34 29 32 34 38 36 34	4-7 3-5 2-5 2-4 7-10 2-8 2-5 6-11 4-8 4-7 3-10 3-10 2-7	.571 .600 .400 .500 .700 .250 .400 .545 .500 .571 .300 .300	1-3 0-0 0-2 0-0 0-0 1-2 2-2 3-5 1-4 2-4 2-7 1-3 0-1	.333 .000 .000 .000 .000 .500 1.000 .600 .250 .500 .286 .333	11-12 4-6 7-8 0-1 7-7 5-6 9-10 0-0 0-0 6-7 0-0 3-4 0-0	.917 .667 .875 .000 1.000 .833 .900 .000 .000 .857 .000 .750	3 2 1 1 2 1 4 1 3 4 2	2 2 4 5 2 5 2 4 3 3 4	6 2 4 5 9 2 2 1 3 1 3 4 4	3 7 1 5 2 1 5 3 5 4 5	0 0 0 0 0 0 0 0 0	2 3 1 3 2 1 0 2 1 1 2 2 1 2	20 10 11 4 21 10 15 15 9 16 8 10 4
Opponent vs. Missouri State vs. Kansas Indiana State Quinnipiac Florida International Louisiana Tech at Creighton lowa State Samford at UW-Green Bay at Rutgers Northern lowa at Drake at Minnesota	30 36 27 20 39 25 34 29 32 34 38 36 34 36	4-7 3-5 2-5 2-4 7-10 2-8 2-5 6-11 4-8 4-7 3-10 3-10 2-7 3-12	.571 .600 .400 .500 .700 .250 .400 .545 .500 .571 .300 .300 .286	1-3 0-0 0-2 0-0 0-0 1-2 2-2 3-5 1-4 2-4 2-7 1-3 0-1	.333 .000 .000 .000 .000 .500 1.000 .600 .250 .500 .286 .333 .000	11-12 4-6 7-8 0-1 7-7 5-6 9-10 0-0 0-0 6-7 0-0 3-4 0-0 1-3	.917 .667 .875 .000 1.000 .833 .900 .000 .000 .857 .000 .750	3 2 1 1 2 1 4 1 3 4 2 4 3 1	2 2 4 5 2 5 2 4 3 3 4 2 2	6 2 4 5 9 2 2 1 3 1 3 4 4	3 7 1 5 2 1 5 3 5 4 5 4 0 4	0 0 0 0 0 0 0 0 0	2 3 1 3 2 1 0 2 1 1 2 2 1 2 3 3 3 2 3 3 3 3 3 3 3 3 3	20 10 11 4 21 10 15 15 9 16 8 10 4 7
Opponent vs. Missouri State vs. Kansas Indiana State Quinnipiac Florida International Louisiana Tech at Creighton lowa State Samford at UW-Green Bay at Rutgers Northern lowa at Drake at Minnesota Ohio State	30 36 27 20 39 25 34 29 32 34 38 36 34 36 37	4-7 3-5 2-5 2-4 7-10 2-8 2-5 6-11 4-8 4-7 3-10 3-10 2-7 3-12 7-13	.571 .600 .400 .500 .700 .250 .400 .545 .500 .571 .300 .286 .250	1-3 0-0 0-2 0-0 0-0 1-2 2-2 3-5 1-4 2-4 2-7 1-3 0-1 0-4 2-3	.333 .000 .000 .000 .000 .500 1.000 .600 .250 .500 .286 .333 .000	11-12 4-6 7-8 0-1 7-7 5-6 9-10 0-0 0-0 6-7 0-0 3-4 0-0 1-3 5-5	.917 .667 .875 .000 1.000 .833 .900 .000 .000 .857 .000 .750 .000 .333 1.000	3 2 1 1 2 1 4 1 3 4 2 4 3 1 2	2 2 4 5 2 5 2 4 3 3 4 2 2 1 0	6 2 4 5 9 2 2 1 3 1 3 4 4 10 7	3 7 1 5 2 1 5 3 5 4 5 4 0 4 2	0 0 0 0 0 0 0 0 0 0	2 3 1 3 2 1 0 2 1 1 2 2 0 3 5 5	20 10 11 4 21 10 15 15 9 16 8 10 4 7
Opponent vs. Missouri State vs. Kansas Indiana State Quinnipiac Florida International Louisiana Tech at Creighton lowa State Samford at UW-Green Bay at Rutgers Northern Iowa at Drake at Minnesota Ohio State Purdue	30 36 27 20 39 25 34 29 32 34 38 36 34 36 37 38	4-7 3-5 2-5 2-4 7-10 2-8 2-5 6-11 4-8 4-7 3-10 3-10 2-7 3-12 7-13 9-14	.571 .600 .400 .500 .700 .250 .400 .545 .500 .571 .300 .286 .250 .538 .643	1-3 0-0 0-2 0-0 0-0 1-2 2-2 3-5 1-4 2-4 2-7 1-3 0-1 0-4 2-3 4-6	.333 .000 .000 .000 .000 .500 1.000 .600 .250 .500 .286 .333 .000 .000	11-12 4-6 7-8 0-1 7-7 5-6 9-10 0-0 0-0 6-7 0-0 3-4 0-0 1-3 5-5 2-2	.917 .667 .875 .000 1.000 .833 .900 .000 .000 .857 .000 .750 .000 .333 1.000	3 2 1 1 2 1 4 1 3 4 2 4 3 1 2 5	2 2 4 5 2 5 2 4 3 3 4 2 2 1 0 4	6 2 4 5 9 2 2 1 3 1 3 4 4 10 7	3 7 1 5 2 1 5 3 5 4 5 4 0 4 2 1	0 0 0 0 0 0 0 0 0 0	2 3 1 3 2 1 0 2 1 1 2 2 0 3 5 2 0 3 5 2 2 0 3 5 2 0 3 5 2 0 3 5 2 2 0 3 5 2 2 0 3 5 2 2 2 2 2 2 2 2 2 2 2 2 2 2 3 5 2 2 2 2	20 10 11 4 21 10 15 15 9 16 8 10 4 7 21 24
Opponent vs. Missouri State vs. Kansas Indiana State Quinnipiac Florida International Louisiana Tech at Creighton lowa State Samford at UW-Green Bay at Rutgers Northern lowa at Drake at Minnesota Ohio State	30 36 27 20 39 25 34 29 32 34 38 36 37 38 37	4-7 3-5 2-5 2-4 7-10 2-8 2-5 6-11 4-8 4-7 3-10 3-10 2-7 3-12 7-13 9-14 5-10	.571 .600 .400 .500 .700 .250 .400 .545 .500 .571 .300 .286 .250 .538 .643	1-3 0-0 0-2 0-0 0-0 1-2 2-2 3-5 1-4 2-4 2-7 1-3 0-1 0-4 2-3 4-6 1-2	.333 .000 .000 .000 .000 .500 1.000 .600 .250 .500 .286 .333 .000 .000	11-12 4-6 7-8 0-1 7-7 5-6 9-10 0-0 0-0 6-7 0-0 3-4 0-0 1-3 5-5	.917 .667 .875 .000 1.000 .833 .900 .000 .000 .857 .000 .750 .000 .333 1.000 1.000	3 2 1 1 2 1 4 1 3 4 2 4 3 1 2 5 3	2 2 4 5 2 5 2 4 3 3 4 2 2 1 0	6 2 4 5 9 2 2 1 3 1 3 4 4 10 7	3 7 1 5 2 1 5 3 5 4 0 4 2 1 3	0 0 0 0 0 0 0 0 0 0	2 3 1 3 2 1 0 2 1 1 2 2 0 3 5 5	20 10 11 4 21 10 15 15 9 16 8 10 4 7
Opponent vs. Missouri State vs. Kansas Indiana State Quinnipiac Florida International Louisiana Tech at Creighton lowa State Samford at UW-Green Bay at Rutgers Northern Iowa at Drake at Minnesota Ohio State Purdue at Northwestern at Indiana	30 36 27 20 39 25 34 29 32 34 38 36 34 36 37 38	4-7 3-5 2-5 2-4 7-10 2-8 2-5 6-11 4-8 4-7 3-10 3-10 2-7 3-12 7-13 9-14	.571 .600 .400 .500 .700 .250 .400 .545 .500 .571 .300 .286 .250 .538 .643	1-3 0-0 0-2 0-0 0-0 1-2 2-2 3-5 1-4 2-4 2-7 1-3 0-1 0-4 2-3 4-6	.333 .000 .000 .000 .000 .500 1.000 .600 .250 .500 .286 .333 .000 .000	11-12 4-6 7-8 0-1 7-7 5-6 9-10 0-0 0-0 6-7 0-0 3-4 0-0 1-3 5-5 2-2 0-0	.917 .667 .875 .000 1.000 .833 .900 .000 .000 .857 .000 .750 .000 .333 1.000	3 2 1 1 2 1 4 1 3 4 2 4 3 1 2 5	2 2 4 5 2 5 2 4 3 3 4 2 2 1 0 4 0	6 2 4 5 9 2 2 1 3 1 3 4 4 10 7 7 5	3 7 1 5 2 1 5 3 5 4 5 4 0 4 2 1	0 0 0 0 0 0 0 0 0 0 0 0 0 0	2 3 1 3 2 1 0 2 1 1 2 2 0 3 5 2 2 2 2 2 2 2 2 2 2 2 2 2 2 2 2 2 2	20 10 11 4 21 10 15 15 9 16 8 10 4 7 21 24
Opponent vs. Missouri State vs. Kansas Indiana State Quinnipiac Florida International Louisiana Tech at Creighton lowa State Samford at UW-Green Bay at Rutgers Northern Iowa at Drake at Minnesota Ohio State Purdue at Northwestern at Indiana Michigan State at Michigan State	30 36 27 20 39 25 34 29 32 34 38 36 37 38 37 35 31 38	4-7 3-5 2-5 2-4 7-10 2-8 2-5 6-11 4-8 4-7 3-10 3-10 2-7 3-12 7-13 9-14 5-10 3-4 2-9 5-11	.571 .600 .400 .500 .700 .250 .400 .545 .500 .571 .300 .286 .250 .538 .643 .500 .750 .222	1-3 0-0 0-2 0-0 0-0 1-2 2-2 3-5 1-4 2-4 2-7 1-3 0-1 0-4 2-3 4-6 1-2 2-2 2-2	.333 .000 .000 .000 .000 .500 1.000 .600 .250 .500 .286 .333 .000 .000 .667 .500 1.000 1.000	11-12 4-6 7-8 0-1 7-7 5-6 9-10 0-0 0-0 6-7 0-0 3-4 0-0 1-3 5-5 2-2 0-0 6-6 4-4 2-2	.917 .667 .875 .000 1.000 .833 .900 .000 .000 .857 .000 .750 .000 1.000 1.000 1.000	3 2 1 1 2 1 4 1 3 4 2 4 3 1 2 5 3 3 2	2 2 4 5 2 5 2 4 3 3 4 2 2 1 0 4 0 4	6 2 4 5 9 2 2 1 3 1 3 4 4 10 7 7 5 4 2 2	3 7 1 5 2 1 5 3 5 4 0 4 2 1 3 2 6 3 2 6 3	0 0 0 0 0 0 0 0 0 0 0 0 0 0 0	2 3 1 3 2 1 0 2 1 1 2 2 0 3 5 2 2 1 2 1 2 1	20 10 11 4 21 10 15 15 9 16 8 10 4 7 21 24 11 14 10 13
Opponent vs. Missouri State vs. Kansas Indiana State Quinnipiac Florida International Louisiana Tech at Creighton lowa State Samford at UW-Green Bay at Rutgers Northern Iowa at Drake at Minnesota Ohio State Purdue at Northwestern at Indiana Michigan State at Minnesota	30 36 27 20 39 25 34 29 32 34 38 36 37 38 37 35 31 38 40	4-7 3-5 2-5 2-4 7-10 2-8 2-5 6-11 4-8 4-7 3-10 3-10 2-7 3-12 7-13 9-14 5-10 3-4 2-9 5-11 7-16	.571 .600 .400 .500 .700 .250 .400 .545 .500 .571 .300 .286 .250 .538 .643 .500 .750 .222 .455	1-3 0-0 0-2 0-0 0-0 1-2 2-2 3-5 1-4 2-7 1-3 0-1 0-4 2-3 4-6 1-2 2-2 2-2 1-1	.333 .000 .000 .000 .000 .500 1.000 .600 .250 .500 .286 .333 .000 .000 .667 .500 1.000 1.000	11-12 4-6 7-8 0-1 7-7 5-6 9-10 0-0 0-0 6-7 0-0 3-4 0-0 1-3 5-5 2-2 0-0 6-6 4-4 2-2 7-8	.917 .667 .875 .000 1.000 .833 .900 .000 .000 .750 .000 .333 1.000 1.000 1.000 1.000	3 2 1 1 2 1 4 1 3 4 2 4 3 1 2 5 3 2 0 7 4	2 2 4 5 2 5 2 4 3 3 4 2 2 1 0 4 0 4 0 4 1	6 2 4 5 9 2 2 1 3 1 3 4 4 10 7 7 5 4 2 2 1	3 7 1 5 2 1 5 3 5 4 5 4 0 4 2 1 3 2 6 3 5 5 4 5 5 6 6 3 5 6 6 3 5 7 6 7 8 7 8 7 8 7 8 7 8 7 8 7 8 7 8 7 8	0 0 0 0 0 0 0 0 0 0 0 0 0 0 0 0 0 0 0	2 3 1 3 2 1 0 2 1 1 2 2 0 3 5 2 2 1 1 0 0 0 0 0 0 0	20 10 11 4 21 10 15 15 9 16 8 10 4 7 21 24 11 14 10 13 25
Opponent vs. Missouri State vs. Kansas Indiana State Quinnipiac Florida International Louisiana Tech at Creighton Iowa State Samford at UW-Green Bay at Rutgers Northern Iowa at Drake at Minnesota Ohio State Purdue at Northwestern at Indiana Michigan State at Minnesota at Penn State	30 36 27 20 39 25 34 29 32 34 38 36 37 38 37 35 31 38 40 36	4-7 3-5 2-5 2-4 7-10 2-8 2-5 6-11 4-8 4-7 3-10 3-10 2-7 3-12 7-13 9-14 5-10 3-4 2-9 5-11 7-16 4-12	.571 .600 .400 .500 .700 .250 .400 .545 .500 .571 .300 .286 .250 .538 .643 .500 .750 .222 .455 .438	1-3 0-0 0-2 0-0 0-0 1-2 2-2 3-5 1-4 2-4 2-7 1-3 0-1 0-4 2-3 4-6 1-2 2-2 2-2 1-1 4-6 2-6	.333 .000 .000 .000 .000 .500 1.000 .600 .250 .500 .286 .333 .000 .000 .667 .500 1.000 1.000	11-12 4-6 7-8 0-1 7-7 5-6 9-10 0-0 0-0 6-7 0-0 3-4 0-0 1-3 5-5 2-2 0-0 6-6 4-4 2-2 7-8 2-2	.917 .667 .875 .000 1.000 .833 .900 .000 .000 .750 .000 .333 1.000 1.000 1.000 1.000 1.000	3 2 1 1 2 1 4 1 3 4 2 4 3 1 2 5 3 2 0 7 4 0 0 7	2 2 4 5 2 5 2 4 3 3 4 2 2 1 0 4 0 4 3 4 1 5	6 2 4 5 9 2 2 1 3 1 3 4 4 10 7 7 5 4 2 2 1 3	3 7 1 5 2 1 5 3 5 4 0 4 2 1 3 2 6 3 5 2	0 0 0 0 0 0 0 0 0 0 0 0 0 0 0 0 0 0 0	2 3 1 3 2 1 0 2 1 1 2 2 0 3 5 2 1 0 0 2 1 1 0 0 0 2 1	20 10 11 4 21 10 15 15 9 16 8 10 4 7 21 24 11 14 10 13 25 12
Opponent vs. Missouri State vs. Kansas Indiana State Quinnipiac Florida International Louisiana Tech at Creighton lowa State Samford at UW-Green Bay at Rutgers Northern Iowa at Drake at Minnesota Ohio State Purdue at Northwestern at Indiana Michigan State at Minnesota at Penn State at Ohio State	30 36 27 20 39 25 34 29 32 34 38 36 37 38 37 35 31 38 40 36 33	4-7 3-5 2-5 2-4 7-10 2-8 2-5 6-11 4-8 4-7 3-10 3-10 2-7 3-12 7-13 9-14 5-10 3-4 2-9 5-11 7-16 4-12 2-5	.571 .600 .400 .500 .700 .250 .400 .545 .500 .571 .300 .286 .250 .538 .643 .500 .750 .222 .455 .438 .333	1-3 0-0 0-2 0-0 0-0 1-2 2-2 3-5 1-4 2-7 1-3 0-1 0-4 2-3 4-6 1-2 2-2 2-2 1-1 4-6 2-6 2-3	.333 .000 .000 .000 .000 .500 1.000 .600 .250 .500 .286 .333 .000 .000 .667 .500 1.000 1.000 1.000	11-12 4-6 7-8 0-1 7-7 5-6 9-10 0-0 0-0 6-7 0-0 3-4 0-0 1-3 5-5 2-2 0-0 6-6 4-4 2-2 7-8 2-2 2-2	.917 .667 .875 .000 1.000 .833 .900 .000 .000 .750 .000 .333 1.000 1.000 1.000 1.000 1.000	3 2 1 1 2 1 4 1 3 4 2 4 3 1 2 5 3 2 0 7 4 0 0 1	2 2 4 5 2 5 2 4 3 3 4 2 2 1 0 4 0 4 0 4 1	6 2 4 5 9 2 2 1 3 1 3 4 4 10 7 7 5 4 2 2 1 3 3 3 3 3 3 3 3 3 3 3 3 3 3 3 3 3	3 7 1 5 2 1 5 3 5 4 0 4 2 1 3 2 6 3 5 2 6	0 0 0 0 0 0 0 0 0 0 0 0 0 0 0 0 0 0 0	2 3 1 3 2 1 0 2 1 1 2 2 0 3 5 2 1 0 0 2 1 1 0 0 0 0 1	20 10 11 4 21 10 15 15 9 16 8 10 4 7 21 24 11 14 10 13 25 12 8
Opponent vs. Missouri State vs. Kansas Indiana State Quinnipiac Florida International Louisiana Tech at Creighton lowa State Samford at UW-Green Bay at Rutgers Northern Iowa at Drake at Minnesota Ohio State Purdue at Northwestern at Indiana Michigan State at Michigan State Minnesota at Penn State at Ohio State Michigan	30 36 27 20 39 25 34 29 32 34 38 36 37 38 37 35 31 38 40 36 33 31	4-7 3-5 2-5 2-4 7-10 2-8 2-5 6-11 4-8 4-7 3-10 3-10 2-7 3-12 7-13 9-14 5-10 3-4 2-9 5-11 7-16 4-12 2-5 6-12	.571 .600 .400 .500 .700 .250 .400 .545 .500 .571 .300 .286 .250 .538 .643 .500 .750 .222 .455 .438 .333 .400	1-3 0-0 0-2 0-0 0-0 1-2 2-2 3-5 1-4 2-7 1-3 0-1 0-4 2-3 4-6 1-2 2-2 2-2 1-1 4-6 2-6 2-3 4-4	.333 .000 .000 .000 .000 .500 1.000 .600 .250 .500 .286 .333 .000 .000 .667 .500 1.000 1.000 1.000 .667 .333 .667	11-12 4-6 7-8 0-1 7-7 5-6 9-10 0-0 0-0 6-7 0-0 3-4 0-0 1-3 5-5 2-2 0-0 6-6 4-4 2-2 7-8 2-2 2-2 0-0	.917 .667 .875 .000 1.000 .833 .900 .000 .000 .857 .000 .750 .000 1.000 1.000 1.000 1.000 1.000 1.000	3 2 1 1 2 1 4 1 3 4 2 4 3 1 2 5 3 2 0 7 4 0 0 1 1 2	2 2 4 5 2 5 2 4 3 3 4 2 2 1 0 4 0 4 3 4 1 5	6 2 4 5 9 2 2 1 3 1 3 4 4 10 7 7 5 4 2 2 1 3 3 5 5 5 5 7 5 7 5 7 5 7 5 7 5 7 5 7 5	3 7 1 5 2 1 5 3 5 4 0 4 2 1 3 2 6 3 5 2	0 0 0 0 0 0 0 0 0 0 0 0 0 0 0 0 0 0 0	2 3 1 3 2 1 0 2 1 1 2 2 0 3 5 2 1 0 0 2 1 1 0 0 0 2 1	20 10 11 4 21 10 15 15 9 16 8 10 4 7 21 24 11 14 10 13 25 12 8 16
Opponent vs. Missouri State vs. Kansas Indiana State Quinnipiac Florida International Louisiana Tech at Creighton lowa State Samford at UW-Green Bay at Rutgers Northern Iowa at Drake at Minnesota Ohio State Purdue at Northwestern at Indiana Michigan State at Minnesota at Penn State at Ohio State	30 36 27 20 39 25 34 29 32 34 38 36 37 38 37 35 31 38 40 36 33	4-7 3-5 2-5 2-4 7-10 2-8 2-5 6-11 4-8 4-7 3-10 3-10 2-7 3-12 7-13 9-14 5-10 3-4 2-9 5-11 7-16 4-12 2-5	.571 .600 .400 .500 .700 .250 .400 .545 .500 .571 .300 .286 .250 .538 .643 .500 .750 .222 .455 .438 .333	1-3 0-0 0-2 0-0 0-0 1-2 2-2 3-5 1-4 2-7 1-3 0-1 0-4 2-3 4-6 1-2 2-2 2-2 1-1 4-6 2-6 2-3	.333 .000 .000 .000 .000 .500 1.000 .600 .250 .500 .286 .333 .000 .000 .667 .500 1.000 1.000 1.000	11-12 4-6 7-8 0-1 7-7 5-6 9-10 0-0 0-0 6-7 0-0 3-4 0-0 1-3 5-5 2-2 0-0 6-6 4-4 2-2 7-8 2-2 2-2	.917 .667 .875 .000 1.000 .833 .900 .000 .000 .750 .000 .333 1.000 1.000 1.000 1.000 1.000	3 2 1 1 2 1 4 1 3 4 2 4 3 1 2 5 3 2 0 7 4 0 0 1	2 2 4 5 2 5 2 4 3 3 4 2 2 1 0 4 0 4 3 4 1 5 2 1	6 2 4 5 9 2 2 1 3 1 3 4 4 10 7 7 5 4 2 2 1 3 3 3 3 3 3 3 3 3 3 3 3 3 3 3 3 3	3 7 1 5 2 1 5 3 5 4 0 4 2 1 3 2 6 3 5 2 6 4	0 0 0 0 0 0 0 0 0 0 0 0 0 0 0 0 0 0 0	2 3 1 3 2 1 0 2 1 1 2 2 0 3 5 2 1 0 0 2 1 1 0 0 0 0 1	20 10 11 4 21 10 15 15 9 16 8 10 4 7 21 24 11 14 10 13 25 12 8
Opponent vs. Missouri State vs. Kansas Indiana State Quinnipiac Florida International Louisiana Tech at Creighton lowa State Samford at UW-Green Bay at Rutgers Northern Iowa at Drake at Minnesota Ohio State Purdue at Northwestern at Indiana Michigan State at Michigan State at Michigan State at Penn State at Ohio State Minnesota Ohio State Purdue at Northwestern at Indiana Michigan State at Michigan State Minnesota at Penn State at Ohio State Michigan at Wisconsin Illinois Penn State	30 36 27 20 39 25 34 29 32 34 38 36 37 35 31 38 40 36 33 31 37 35 35 35	4-7 3-5 2-5 2-4 7-10 2-8 2-5 6-11 4-8 4-7 3-10 3-10 2-7 3-12 7-13 9-14 5-10 3-4 2-9 5-11 7-16 4-12 2-5 6-12 5-11 2-12 7-15	.571 .600 .400 .500 .700 .250 .400 .545 .500 .571 .300 .286 .250 .538 .643 .500 .750 .222 .455 .438 .333 .400 .500 .455 .500	1-3 0-0 0-2 0-0 0-0 1-2 2-2 3-5 1-4 2-7 1-3 0-1 0-4 2-3 4-6 1-2 2-2 2-2 1-1 4-6 2-6 2-3 4-4 0-1 2-4 2-3	.333 .000 .000 .000 .000 .500 1.000 .600 .250 .500 .286 .333 .000 .000 .667 .500 1.000 1.000 1.000 .667 .333 .667 1.000	11-12 4-6 7-8 0-1 7-7 5-6 9-10 0-0 0-0 6-7 0-0 3-4 0-0 1-3 5-5 2-2 0-0 6-6 4-4 2-2 7-8 2-2 2-2 0-0 2-3 5-6 5-7	.917 .667 .875 .000 1.000 .833 .900 .000 .000 .857 .000 .750 .000 1.000 1.000 1.000 1.000 1.000 1.000 1.000 1.000 1.000	3 2 1 1 2 1 4 1 3 4 2 4 3 1 2 5 3 2 0 7 4 0 1 2 1 2 2 1 2 2 1 2 2 2 2 1 2 2 2 2 2	2 2 4 5 2 5 2 4 3 3 4 2 2 1 0 4 0 4 3 1 5 2 1 4 3 2 1 4 3 2 1 4 3 2 1 4 3 2 1 4 3 2 1 4 3 2 1 4 3 2 1 4 3 2 1 4 3 2 1 4 3 2 1 4 3 2 1 3 2 1 4 3 2 1 3 2 1 4 3 2 1 3 2 1 3 2 1 3 2 1 3 2 1 3 2 1 3 2 1 3 2 1 3 2 1 3 2 1 3 2 1 3 2 1 3 2 1 3 2 1 3 2 1 3 2 1 3 2 1 3 2 1 3 2 1 3 2 1 3 2 1 3 2 1 3 2 1 3 2 1 3 2 1 3 2 1 3 2 1 3 2 1 3 2 1 3 2 1 3 2 1 3 2 1 2 1	6 2 4 5 9 2 2 1 3 1 3 4 4 10 7 7 5 4 2 2 1 3 5 6 6 4 6 6 7 7 5 6 6 7 7 7 7 8 7 7 7 7 8 7 7 7 7 8 7 8 7	3 7 1 5 2 1 5 3 5 4 5 4 0 4 2 1 3 2 6 3 5 2 6 4 3 1 1	0 0 0 0 0 0 0 0 0 0 0 0 0 0 0 0 0 0 0	2 3 1 3 2 1 0 2 1 1 2 2 0 3 5 2 2 1 0 0 2 1 1 0 0 2 1 1 0 0 2 1 1 1 0 0 2 1 1 1 0 0 2 1 1 1 0 0 2 1 1 1 1	20 10 11 4 21 10 15 15 9 16 8 10 4 7 21 24 11 14 10 13 25 12 8 16 12 11 21
Opponent vs. Missouri State vs. Kansas Indiana State Quinnipiac Florida International Louisiana Tech at Creighton lowa State Samford at UW-Green Bay at Rutgers Northern Iowa at Drake at Minnesota Ohio State Purdue at Northwestern at Indiana Michigan State at Michigan State at Michigan State at Penn State at Ohio State Minnesota Ohio State Purdue at Northwestern at Indiana Michigan State at Michigan State Minnesota at Penn State at Ohio State Michigan at Wisconsin Illinois Penn State at Purdue	30 36 27 20 39 25 34 29 32 34 38 36 37 35 31 38 40 36 33 31 37 35 35 35 35	4-7 3-5 2-5 2-4 7-10 2-8 2-5 6-11 4-8 4-7 3-10 3-10 2-7 3-12 7-13 9-14 5-10 3-4 2-9 5-11 7-16 4-12 2-5 6-12 5-11 2-12 7-15 3-8	.571 .600 .400 .500 .700 .250 .400 .545 .500 .571 .300 .286 .250 .538 .643 .500 .750 .222 .455 .438 .333 .400 .500 .467 .375	1-3 0-0 0-2 0-0 0-0 1-2 2-2 3-5 1-4 2-7 1-3 0-1 0-4 2-3 4-6 1-2 2-2 2-2 1-1 4-6 2-6 2-3 4-4 0-1 2-4 2-3 3-6	.333 .000 .000 .000 .000 .500 1.000 .600 .250 .500 .286 .333 .000 .000 .667 .500 1.000 1.000 .667 .333 .667 1.000 .500	11-12 4-6 7-8 0-1 7-7 5-6 9-10 0-0 0-0 6-7 0-0 3-4 0-0 1-3 5-5 2-2 0-0 6-6 4-4 2-2 7-8 2-2 2-2 0-0 2-3 5-6 5-7 2-2	.917 .667 .875 .000 1.000 .833 .900 .000 .000 .750 .000 .333 1.000 1.000 1.000 1.000 1.000 1.000 1.000 .875 1.000 1.000 .875 1.000	3 2 1 1 2 1 4 1 3 4 2 4 3 1 2 5 3 2 0 7 4 0 1 2 1 2 1 2 1 2 1 1 2 1 2 1 2 1 2 1 2	2 2 4 5 2 5 2 4 3 3 4 2 2 1 0 4 0 4 3 1 5 2 1 1 4 3 2 1 1 4 3 2 1 1 4 3 2 1 1 1 4 3 2 1 1 1 1 1 2 1 1 1 1 1 1 1 1 1 1 1 1	6 2 4 5 9 2 2 1 3 1 3 4 4 10 7 7 5 4 2 2 1 3 5 6 6 4 5 5 6 6 4 5 5 6 6 6 7 5 6 6 7 5 6 7 5 6 6 7 5 6 7 5 7 5	3 7 1 5 2 1 5 3 5 4 5 4 0 4 2 1 3 2 6 3 5 2 6 4 3 1 1 7	0 0 0 0 0 0 0 0 0 0 0 0 0 0 0 0 0 0 0	2 3 1 3 2 1 0 2 1 1 2 2 0 3 5 2 2 1 0 0 2 1 1 0 0 2 1 1 0 0 2 1 1 1 0 0 2 1 1 1 0 0 2 1 1 1 0 0 2 1 1 1 1	20 10 11 4 21 10 15 15 9 16 8 10 4 7 21 24 11 14 10 13 25 12 8 16 12 11 21
Opponent vs. Missouri State vs. Kansas Indiana State Quinnipiac Florida International Louisiana Tech at Creighton lowa State Samford at UW-Green Bay at Rutgers Northern Iowa at Drake at Minnesota Ohio State Purdue at Northwestern at Indiana Michigan State at Michigan State at Michigan State di Hohio State Minnesota Ohio State Purdue at Northwestern at Indiana Michigan State at Michigan State di Michigan at Wisconsin Illinois Penn State at Purdue Wisconsin	30 36 27 20 39 25 34 29 32 34 38 36 37 35 31 38 40 36 33 31 37 35 35 35 35 36	4-7 3-5 2-5 2-4 7-10 2-8 2-5 6-11 4-8 4-7 3-10 3-10 2-7 3-12 7-13 9-14 5-10 3-4 2-9 5-11 7-16 4-12 2-5 6-12 5-11 2-12 7-15 3-8 6-9	.571 .600 .400 .500 .700 .250 .400 .545 .500 .571 .300 .286 .250 .538 .643 .500 .750 .222 .455 .438 .333 .400 .500 .455 .500	1-3 0-0 0-2 0-0 0-0 1-2 2-2 3-5 1-4 2-7 1-3 0-1 0-4 2-3 4-6 1-2 2-2 2-2 1-1 4-6 2-6 2-3 4-4 0-1 2-4 2-3 3-6 1-1	.333 .000 .000 .000 .000 .500 1.000 .600 .250 .500 .286 .333 .000 .000 .667 .500 1.000 1.000 .667 .333 .667 1.000 .500 .500	11-12 4-6 7-8 0-1 7-7 5-6 9-10 0-0 0-0 6-7 0-0 3-4 0-0 1-3 5-5 2-2 0-0 6-6 4-4 2-2 7-8 2-2 2-2 0-0 2-3 5-6 5-7 2-2 11-13	.917 .667 .875 .000 1.000 .833 .900 .000 .000 .750 .000 .333 1.000 1.000 1.000 1.000 1.000 1.000 1.000 1.000 .667 .833 .714	3 2 1 1 2 1 4 1 3 4 2 4 3 1 2 5 3 2 0 7 4 0 1 2 1 2 1 2 1 2 2 1 2 2 1 2 2 1 2 2 1 2 2 1 2 2 1 2 2 1 2 2 1 2 2 1 2 2 1 2 2 1 2 2 1 2 2 1 2 2 1 2 2 2 2 1 2 2 1 2 2 1 2 2 1 2 2 2 2 1 2 2 2 1 2 2 2 2 2 2 2 2 2 2 2 2 2 2 2 2 2 2 2 2	2 2 4 5 2 5 2 4 3 3 4 2 2 1 0 4 0 4 3 2 1 4 3 2 1 4 3 2 1 4 4 3 2 1 4 4 3 2 1 4 4 3 2 1 4 4 3 2 1 4 4 3 2 1 4 4 3 2 1 4 4 4 3 2 1 4 4 3 2 1 4 4 3 2 1 4 4 3 2 1 4 4 4 3 2 1 4 4 3 2 1 4 4 3 2 1 4 4 3 2 1 4 4 3 2 1 4 4 3 2 1 4 4 3 2 1 4 4 3 2 1 4 4 3 2 1 4 3 2 1 4 3 2 1 4 3 2 1 4 3 2 1 4 3 2 1 4 3 2 1 4 3 2 1 4 3 2 1 4 3 2 1 4 3 2 1 4 3 2 1 4 3 2 1 2 1 4 3 2 1 4 3 2 1 4 3 2 1 4 3 2 1 3 2 1 4 3 2 1 2 1 3 2 1 2 1 3 2 1 4 1 2 1 4 3 2 1 4 3 2 1 4 1 4 1 4 3 2 1 4 1 4 3 2 1 1 4 1 4 1 2 1 1 4 1 2 1 2 1 2 1 1 4 1 4	6 2 4 5 9 2 2 1 3 1 3 4 4 10 7 7 5 4 2 2 1 3 5 6 6 4 5 6 6 6 7 6 7 6 7 6 7 6 7 6 7 6 7 6 7 6	3 7 1 5 2 1 5 3 5 4 5 4 0 4 2 1 3 2 6 3 5 2 6 4 3 1 1 7 2	0 0 0 0 0 0 0 0 0 0 0 0 0 0 0 0 0 0 0	2 3 1 3 2 1 0 2 1 1 2 2 0 3 5 2 2 1 0 0 2 1 1 0 0 2 1 1 0 0 2 1 1 0 0 2 1 1 0 0 2 1 1 0 0 2 1 1 1 0 2 1 1 1 0 2 1 1 1 1	20 10 11 4 21 10 15 15 9 16 8 10 4 7 21 24 11 14 10 13 25 12 8 16 12 11 21 21
Opponent vs. Missouri State vs. Kansas Indiana State Quinnipiac Florida International Louisiana Tech at Creighton lowa State Samford at UW-Green Bay at Rutgers Northern Iowa at Drake at Minnesota Ohio State Purdue at Northwestern at Indiana Michigan State at Michigan State at Michigan State at Penn State at Ohio State Minnesota Ohio State Purdue at Northwestern at Indiana Michigan State at Michigan State Minnesota at Penn State at Ohio State Michigan at Wisconsin Illinois Penn State at Purdue	30 36 27 20 39 25 34 29 32 34 38 36 37 35 31 38 40 36 33 31 37 35 35 35 35	4-7 3-5 2-5 2-4 7-10 2-8 2-5 6-11 4-8 4-7 3-10 3-10 2-7 3-12 7-13 9-14 5-10 3-4 2-9 5-11 7-16 4-12 2-5 6-12 5-11 2-12 7-15 3-8	.571 .600 .400 .500 .700 .250 .400 .545 .500 .571 .300 .286 .250 .538 .643 .500 .750 .222 .455 .438 .333 .400 .500 .467 .375	1-3 0-0 0-2 0-0 0-0 1-2 2-2 3-5 1-4 2-7 1-3 0-1 0-4 2-3 4-6 1-2 2-2 2-2 1-1 4-6 2-6 2-3 4-4 0-1 2-4 2-3 3-6	.333 .000 .000 .000 .000 .500 1.000 .600 .250 .500 .286 .333 .000 .000 .667 .500 1.000 1.000 .667 .333 .667 1.000 .500	11-12 4-6 7-8 0-1 7-7 5-6 9-10 0-0 0-0 6-7 0-0 3-4 0-0 1-3 5-5 2-2 0-0 6-6 4-4 2-2 7-8 2-2 2-2 0-0 2-3 5-6 5-7 2-2	.917 .667 .875 .000 1.000 .833 .900 .000 .000 .750 .000 .333 1.000 1.000 1.000 1.000 1.000 1.000 1.000 .875 1.000 1.000 .875 1.000	3 2 1 1 2 1 4 1 3 4 2 4 3 1 2 5 3 2 0 7 4 0 1 2 1 2 1 2 1 2 1 1 2 1 2 1 2 1 2 1 2	2 2 4 5 2 5 2 4 3 3 4 2 2 1 0 4 0 4 3 1 5 2 1 1 4 3 2 1 1 4 3 2 1 1 4 3 2 1 1 1 4 3 2 1 1 1 1 1 2 1 1 1 1 1 1 1 1 1 1 1 1	6 2 4 5 9 2 2 1 3 1 3 4 4 10 7 7 5 4 2 2 1 3 5 6 6 4 5 5 6 6 4 5 5 6 6 6 7 5 6 6 7 5 6 7 5 6 6 7 5 6 7 5 7 5	3 7 1 5 2 1 5 3 5 4 5 4 0 4 2 1 3 2 6 3 5 2 6 4 3 1 1 7	0 0 0 0 0 0 0 0 0 0 0 0 0 0 0 0 0 0 0	2 3 1 3 2 1 0 2 1 1 2 2 0 3 5 2 2 1 0 0 2 1 1 0 0 2 1 1 0 0 2 1 1 1 0 0 2 1 1 1 0 0 2 1 1 1 0 0 2 1 1 1 1	20 10 11 4 21 10 15 15 9 16 8 10 4 7 21 24 11 14 10 13 25 12 8 16 12 11 21

JOHANNA SOLV	ERSO	N												
2002-03 Opponent	Min.	FG-FGA	РСТ	3-PT. FG	PCT	FT-FTA	PCT	REB	PF	Α	то	BLK	STL	PTS
IUPUI	8	2-5	.400	0-3	.000	2-2	1.000	0	2	3	3	0	2	6
Charlotte	21	8-10	.800	3-4	.750	2-3	.667	2	4	2	2	1	3	21
Northern Iowa	19	3-9	.333	0-2	.000	2-2	1.000	4	3	2	1	2	3	8
vs. NC State	29	5-10	.500	2-3	.667	0-0	.000	4	2	0	3	0	0	12
vs. South Alabama	16	4-5	.800	1-1	1.000	2-2	1.000	6	1	2	2	0	3	11
Iowa State	22	2-5	.400	2-4	.500	1-2	.500	1	3	4	4	1	4 1	7
at Creighton Denver	16 29	3-9 2-8	.333 .250	1-3 1-6	.333 .167	0-0 2-2	.000 1.000	3 9	2	2 4	3 0	0	2	7 7
at Drake	29	2-6 3-5	.600	2-2	1.000	0-0	.000	4	3 1	1	1	1	3	8
Missouri	22	4-7	.571	1-3	.333	2-2	1.000	2	1	1	3	1	3	11
at Kansas State	16	0-1	.000	0-1	.000	3-3	1.000	1	2	0	3	0	1	3
at Penn State	24	2-6	.333	0-0	.000	0-0	.000	5	2	1	5	1	0	4
at Minnesota	29	7-16	.438	2-4	.500	3-4	.750	6	3	1	5	0	1	19
Northwestern	23	4-16	.250	1-8	.125	1-1	1.000	5	2	2	4	0	3	10
Wisconsin	34	4-14	.286	1-3	.333	4-4	1.000	6	2	4	3	0	5	13
at Purdue	18	1-6 4-9	.167 .444	1-3 1-4	.333 .250	0-0	.000 .000	2	4	0	5	0	1 0	3
at Ohio State Indiana	32 17	4-9 2-6	.333	1-4	.333	0-0 0-0	.000	3 1	2	5 0	3 3	0	1	9 5
Illinois	11	2-6 0-7	.000	0-3	.000	0-0	.000	2	0	0	2	1	1	0
at Michigan	32	3-7	.429	0-3	.000	1-3	.333	5	4	1	4	1	1	7
at Illinois	31	6-11	.545	1-3	.333	0-0	.000	6	3	1	5	Ö	2	13
at Indiana	27	5-12	.417	1-5	.200	0-0	.000	1	2	2	0	0	0	11
Penn State	31	4-10	.400	0-3	.000	3-4	.750	4	4	4	4	1	3	11
Minnesota	21	1-6	.167	0-2	.000	0-0	.000	1	2	1	2	1	1	2
at Wisconsin	36	3-11	.273	0-2	.000	3-4	.750	9	2	5	4	2	3	9
Michigan State	21	3-7	.429	1-4	.250	2-2	1.000	4	4	3	2	0	2	9
Purdue vs. Northwestern	23 28	1-7 3-9	.143 .333	0-3 1-3	.000 .333	0-0 3-3	.000 1.000	2 8	5 2	3 3	2 5	0 1	1 0	2 10
vs. Minnesota	26 25	5-9 5-10	.500	1-3 2-3	.333 .667	3-3 2-4	.500	o 4	2	ა 1	2	1	1	14
vs. Purdue	31	5-10 5-12	.417	2-5 2-5	.400	4-7	.571	8	3	4	6	1	4	16
Saint Louis	23	3-9	.333	0-2	.000	0-0	.000	8	2	1	1	1	0	6
Marguette	15	3-9	.333	2-6	.333	0-0	.000	5	4	0	4	0	0	8
Creighton	21	1-5	.200	0-2	.000	1-2	.500	3	4	3	2	0	2	3
Totals = 33 Games	773	106-279	.380	30-107	.280	43-56	.768	134	83	66	98	17	57	285
2003-04														
Opponent	Min.	FG-FGA	PCT	3-PT. FG	PCT	FT-FTA	PCT	REB	PF	A	TO	BLK	STL	PTS
Butler Houston	17 29	4-7 2-8	.571 .250	1-2 2-6	.500 .333	1-2 0-0	.500 .000	2 7	4	4 2	2 6	1 1	2	10 6
vs. Saint Joseph's	29 25	2-o 3-13	.231	2-6 1-6	.333 .167	0-0	.000	13	ა 1	2	4	1	ა 1	7
at Florida International	11	0-1	.000	0-0	.000	2-2	1.000	2	3	1	0	0	0	2
at Iowa State	36	5-16	.313	0-5	.000	0-0	.000	9	5	4	6	0	2	10
at Marquette	22	2-4	.500	0-1	.000	2-2	1.000	9	3	9	1	1	0	6
at Northern Iowa	16	2-6	.333	0-2	.000	2-2	1.000	2	2	0	3	0	1	6
Drake	21	2-4	.500	0-1	.000	0-0	.000	4	2	2	5	1	3	4
Creighton	16	2-4	.500	0-1	.000	0-0	.000	2	2	2	4	1	2	4
at Missouri	18	0-6	.000	0-1	.000	2-2	1.000	4	2	1	1	0	0	2
Illinois	19 21	1-2 6-6	.500	0-0	.000	0-0	.000	6 3	2	1 1	4	0	0 1	2 16
at Penn State at Minnesota	21	6-6 2-5	1.000 .400	3-3 1-2	1.000 .500	1-1 0-0	1.000 .000	3 2	3 4	2	2 7	0	0	16 5
Indiana	24 16	∠-5 1-5	.200	0-2	.000	0-0 0-1	.000	2	3	1	2	0	1	2
Wisconsin	26	1-5	.200	1-2	.500	2-2	1.000	10	2	6	2	4	3	5
Michigan	15	3-8	.375	0-2	.000	2-2	1.000	6	3	3	2	0	0	8
	24	1-4	.250	0-1	.000	0-0	.000	4	2	8	6	0	1	2
at Northwestern	47		.667	0-1	.000	2-2	1.000	7	2	4	7	0	1	6
at Michigan State	18	2-3			_	0.0	1.000	12	4	6	2	^	^	17
at Michigan State Ohio State	18 35	6-13	.462	3-4	.750	2-2						0	0	
at Michigan State Ohio State Purdue	18 35 27	6-13 1-5	.462 .200	1-2	.500	0-0	.000	9	4	5	5	0	1	3
at Michigan State Ohio State Purdue at Wisconsin	18 35 27 18	6-13 1-5 0-7	.462 .200 .000	1-2 0-3	.500 .000	0-0 0-1	.000 .000	9 2	1	5	5 1	0	1	3 0
at Michigan State Ohio State Purdue at Wisconsin at Indiana	18 35 27 18 10	6-13 1-5 0-7 1-2	.462 .200 .000 .500	1-2 0-3 0-1	.500 .000 .000	0-0 0-1 0-0	.000 .000 .000	9 2 2	1 4	5 1	5 1 2	0 0 0	1	3 0 2
at Michigan State Ohio State Purdue at Wisconsin at Indiana Minnesota	18 35 27 18 10 16	6-13 1-5 0-7 1-2 1-4	.462 .200 .000 .500 .250	1-2 0-3 0-1 1-1	.500 .000 .000 1.000	0-0 0-1 0-0 3-4	.000 .000 .000 .750	9 2 2 3	1 4 5	5 1 1	5 1 2 2	0 0 0 0	1	3 0 2 6
at Michigan State Ohio State Purdue at Wisconsin at Indiana Minnesota Penn State	18 35 27 18 10 16	6-13 1-5 0-7 1-2 1-4 4-8	.462 .200 .000 .500 .250	1-2 0-3 0-1 1-1 0-2	.500 .000 .000 1.000 .000	0-0 0-1 0-0 3-4 3-4	.000 .000 .000 .750	9 2 2 3 7	1 4 5 3	5 1 1 1	5 1 2 2 1	0 0 0 0	1 3 0 1	3 0 2 6 11
at Michigan State Ohio State Purdue at Wisconsin at Indiana Minnesota Penn State at Purdue	18 35 27 18 10 16 19 24	6-13 1-5 0-7 1-2 1-4 4-8 2-5	.462 .200 .000 .500 .250 .500 .400	1-2 0-3 0-1 1-1 0-2 1-2	.500 .000 .000 1.000 .000 .500	0-0 0-1 0-0 3-4 3-4 0-0	.000 .000 .000 .750 .750	9 2 2 3 7 3	1 4 5	5 1 1	5 1 2 2	0 0 0 0	1 3 0 1 1	3 0 2 6 11 5
at Michigan State Ohio State Purdue at Wisconsin at Indiana Minnesota Penn State at Purdue at Illinois	18 35 27 18 10 16	6-13 1-5 0-7 1-2 1-4 4-8	.462 .200 .000 .500 .250	1-2 0-3 0-1 1-1 0-2	.500 .000 .000 1.000 .000	0-0 0-1 0-0 3-4 3-4	.000 .000 .000 .750	9 2 2 3 7	1 4 5 3	5 1 1 1 2	5 1 2 2 1 3	0 0 0 0 1 2	1 3 0 1	3 0 2 6 11
at Michigan State Ohio State Purdue at Wisconsin at Indiana Minnesota Penn State at Purdue	18 35 27 18 10 16 19 24 20	6-13 1-5 0-7 1-2 1-4 4-8 2-5 2-10	.462 .200 .000 .500 .250 .500 .400	1-2 0-3 0-1 1-1 0-2 1-2 1-5	.500 .000 .000 1.000 .000 .500	0-0 0-1 0-0 3-4 3-4 0-0	.000 .000 .000 .750 .750 .000	9 2 2 3 7 3 8	1 4 5 3 3	5 1 1 1 2 3	5 1 2 2 1 3 4	0 0 0 0 1 2	1 3 0 1 1 1 2	3 0 2 6 11 5
at Michigan State Ohio State Purdue at Wisconsin at Indiana Minnesota Penn State at Purdue at Illinois vs. Michigan State	18 35 27 18 10 16 19 24 20	6-13 1-5 0-7 1-2 1-4 4-8 2-5 2-10 1-6	.462 .200 .000 .500 .250 .500 .400 .200	1-2 0-3 0-1 1-1 0-2 1-2 1-5 1-3	.500 .000 .000 1.000 .000 .500 .200	0-0 0-1 0-0 3-4 3-4 0-0 0-0 3-4	.000 .000 .000 .750 .750 .000 .000	9 2 2 3 7 3 8 3	1 4 5 3 3 3	5 1 1 1 2 3 1	5 1 2 2 1 3 4 2	0 0 0 0 1 2 0	1 3 0 1 1 1 2 0	3 0 2 6 11 5 5

2004-05														
Opponent	Min.	FG-FGA	PCT	3-PT. FG	PCT	FT-FTA	PCT	REB	PF	Α	TO	BLK	STL	PTS
Southern Illinois	21	6-6	1.000	4-4	1.000	0-0	.000	3	1	4	3	0	6	16
Missouri	25	4-6	.667	1-1	1.000	0-0	.000	5	1	3	2	1	3	9
vs. Florida	18	2-9	.222	0-1	.000	0-2	.000	3	3	2	2	1	1	4
vs. Oklahoma	30	4-11	.364	1-5	.200	1-4	.250	6	2	4	6	0	2	10
Iowa State	29	5-10	.500	1-5	.200	1-2	.500	6	3	3	3	0	1	12
Northern Iowa	15	3-6	.500	0-0	.000	0-0	.000	3	2	1	3	0	4	6
Marquette	32	8-15	.533	4-8	.500	1-2	.500	4	2	2	2	1	0	21
at Creighton	31	5-13	.385	0-2	.000	3-4	.750	4	2	3	2	0	2	13
at Drake	30	5-14	.357	0-4	.000	0-0	.000	3	3	6	3	1	2	10
Western Illinois	32	4-11	.364	0-1	.000	11-13	.846	5	1	5	6	0	4	19
at UW-Milwaukee	33	10-21	.476	1-7	.143	2-4	.500	5	1	3	0	0	6	23
Indiana	30	5-11	.455	1-3	.333	2-2	1.000	5	1	3	1	0	3	13
at Illinois	25	2-7	.286	0-4	.000	3-4	.750	5	4	7	5	0	2	7
Penn State	26	6-11	.545	2-5	.400	4-5	.800	4	2	1	2	0	0	18
at Michigan State	32	1-9	.111	1-2	.500	1-2	.500	4	3	5	5	0	3	4
at Ohio State	26	5-8	.625	2-4	.500	3-3	1.000	3	1	2	5	0	1	15
Northwestern	19	0-1	.000	0-1	.000	3-4	.750	2	1	5	6	0	2	3
at Purdue	33	3-6	.500	1-2	.500	1-2	.500	2	1	5	7	1	2	8
Michigan	22	2-8	.250	0-5	.000	2-3	.667	8	2	5	3	1	1	6
at Minnesota	22	1-4	.250	0-3	.000	2-2	1.000	2	4	6	6	1	1	4
Wisconsin	23	3-8	.375	1-5	.200	0-0	.000	4	5	5	2	1	2	7
at Northwestern	24	6-10	.600	2-3	.667	0-0	.000	3	2	3	1	0	2	14
Ohio State	23	2-8	.250	2-7	.286	0-0	.000	3	3	6	3	0	2	6
Michigan State	18	2-7	.286	0-2	.000	4-4	1.000	1	2	5	6	0	2	8
at Michigan	27	6-15	.400	4-9	.444	2-4	.500	7	2	10	7	0	3	18
Illinois	21	3-6	.500	0-3	.000	1-2	.500	3	1	4	3	0	0	7
at Indiana	26	2-5	.400	1-3	.333	3-3	1.000	2	1	3	6	0	0	8
vs. Michigan	16	2-7	.286	0-3	.000	0-1	.000	7	0	2	3	0	1	4
vs. Penn State	35	8-12	.667	1-3	.333	3-4	.750	3	4	4	4	0	3	20
Creighton	26	5-8	.625	1-2	.500	0-0	.000	3	1	3	3	1	2	11
at Nebraska	34	7-12	.583	3-5	.600	1-2	.500	5	1	6	2	0	2	18
vs. Arkansas State	16	1-6	.167	0-2	.000	1-1	1.000	3	4	2	1	0	3	3
at SW Missouri State	25	6-13	.462	2-5	.400	0-0	.000	2	4	8	3	1	2	14
Totals = 33 Games	845	134-304	.441	36-119	.303	55-79	.696	128	70	136	116	10	70	359






NICOLE VANDER	POL													
2005-06														
Opponent	Min.	FG-FGA	PCT	3-PT. FG	PCT	FT-FTA	PCT	REB	PF	Α	TO	BLK	STL	PTS
UW-Milwaukee	10	0-1	.000	0-0	.000	2-2	1.000	4	0	0	2	0	0	2
at Louisiana Tech	0+	0-0	.000	0-0	.000	0-0	.000	0	0	0	0	0	0	0
vs. Oklahoma	2	0-1	.000	0-0	.000	2-2	1.000	0	0	0	0	0	0	2
vs. Rider	9	4-4	1.000	0-0	.000	2-2	1.000	2	2	0	0	0	0	10
UW-Green Bay	8	0-1	.000	0-0	.000	2-4	.500	2	3	0	0	0	0	2
Vermont	5	0-0	.000	0-0	.000	1-2	.500	0	2	0	1	0	0	1
at Iowa State	3	0-0	.000	0-0	.000	0-0	.000	1	0	0	0	0	0	0
Drake	12	3-4	.750	0-0	.000	0-0	.000	2	0	1	0	0	0	6
at Northern Iowa	5	1-1	1.000	0-0	.000	0-0	.000	4	1	1	0	1	0	2
Creighton	6	1-1	1.000	0-0	.000	1-1	1.000	3	2	0	0	0	1	3
at Indiana	11	1-3	.333	0-0	.000	0-0	.000	4	1	0	0	0	0	2
Illinois	18	1-2	.500	0-0	.000	2-4	.500	4	2	1	1	0	1	4
at Michigan	7	1-1	1.000	0-0	.000	0-0	.000	2	4	0	3	0	0	2
Michigan State	4	0-0	.000	0-0	.000	0-0	.000	0	0	0	0	0	0	0
Ohio State	15	3-6	.500	0-0	.000	0-0	.000	2	0	1	0	Ö	0	6
at Northwestern	3	0-2	.000	0-0	.000	2-2	1.000	3	Ö	0	Ö	1	Ö	2
Indiana	2	0-0	.000	0-0	.000	2-2	1.000	1	Ö	Ö	0	0	Ö	2
vs. Michigan State	1	0-0	.000	0-0	.000	0-0	.000	0	0	0	0	0	Ö	0
Totals = 18 Games	121	15-27	.556	0-0	.000	16-21	.762	34	17	4	7	2	2	46
2006-07														
	Min.	FG-FGA	PCT	3-PT. FG	PCT	FT-FTA	PCT	REB	PF	Α	TO	BLK	STL	PTS
Opponent vs. Missouri State	10	0-2	.000	0-1	.000	0-0	.000	0	3	0	0	0	1	0
vs. Kansas	15	1-3	.333	0-1	.000	0-0	.000	0	2	0	0	0	1	2
Indiana State	13	1-3 1-4	.250	0-0	.000	0-0	.000	3	4	1	1	0	1	2
	17	1- 4 2-4	.500	0-0	.000	0-0	.000	3 6	1		1	0	3	
Quinnipiac Florida International	10	2- 4 1-3	.333	0-0	.000	0-0 0-1	.000	6	1	2 0	2	0	0	4 2
Louisiana Tech	3	1-3 1-1	.333 1.000	0-0	.000	0-1	.000	0	0	1	1	0	0	2
		1-1		0-0		0-0 4-4		1	4	0	•	0	0	
at Creighton	13		.250		.000		1.000	-	1	1	2 1	-	-	6
Samford	15	3-6	.500	0-0	.000	0-0	.000	5			-	0	0	6
at UW-Green Bay	5	0-1	.000	0-0	.000	0-0	.000	1	0	0	1	0	0	0 10
Northern Iowa	13	4-7	.571	0-0	.000	2-4	.500	2	2	0	0	-	-	
at Drake	10	1-4	.250	0-0	.000	2-2	1.000	2	3	0	1	0	1	4
at Minnesota	11	2-2	1.000	0-0	.000	0-0	.000	4	0	1	0 1	0	2	4
Ohio State	4	1-3	.333	0-0	.000	1-1	1.000	0	1	0		0	0	3
Purdue	6	1-1	1.000	0-0	.000	0-0	.000	2	1	0	0	0	0	2
at Northwestern	8	1-2	.500	0-0	.000	3-4	.750	2	2	0	2	0	0	5
at Indiana	5	0-3	.000	0-0	.000	0-0	.000	1	0	0	3	0	0	0
Michigan State	10	1-2	.500	0-0	.000	0-1	.000	1	3	0	0	0	0	2
at Michigan State	11	3-6	.500	0-0	.000	2-3	.667	3	1	0	1	1	0	8
Minnesota	11	2-2	1.000	0-0	.000	0-0	.000	4	2	0	2	0	0	4
at Penn State	5	0-1	.000	0-0	.000	0-0	.000	0	3	0	0	0	0	0
at Ohio State	15	1-3	.333	1-1	1.000	1-2	.500	2	5	2	3	0	1	4
Michigan	14	2-5	.400	0-0	.000	2-2	1.000	4	3	0	1	0	0	6
at Wisconsin	26	5-9	.556	0-0	.000	5-6	.833	5	3	0	1	0	0	15
Illinois	15	2-5	.400	0-0	.000	0-0	.000	5	4	1	1	1	0	4
Penn State	21	6-8	.750	0-0	.000	3-4	.750	3	4	1	2	0	2	15
at Purdue	23	3-4	.750	0-0	.000	0-0	.000	2	2	0	1	0	0	6
Wisconsin	28	7-11	.636	0-0	.000	3-4	.750	8	3	1	2	0	0	17
vs. Indiana	27	4-8	.500	0-0	.000	4-5	.800	9 81	4 62	0 11	1 31	1	0 12	12
Totals = 28 Games	364	56-114	.491	1-2	.500	32-43	.744					3		145

VDICTA.	3 / A B	IDEY/	ENTER	
KRISTA	VAL	ADEV	ENIEK	

2004-05														
Opponent	Min.	FG-FGA	PCT	3-PT. FG	PCT	FT-FTA	PCT	REB	PF	Α	TO	BLK	STL	PTS
Southern Illinois	25	3-8	.375	0-0	.000	3-5	.600	7	1	2	4	0	0	9
Missouri	28	2-8	.250	0-0	.000	1-2	.500	9	2	6	1	0	2	5
vs. Florida	31	1-6	.167	0-0	.000	2-4	.500	6	1	3	3	0	1	4
vs. Oklahoma	30	4-7	.571	0-0	.000	1-4	.250	11	2	1	3	1	2	9
Iowa State	30	2-6	.333	0-0	.000	6-8	.750	8	1	1	3	2	2	10
Northern Iowa	21	2-5	.400	0-0	.000	1-4	.250	6	2	1	2	1	1	5
Marquette	29	2-6	.333	0-0	.000	2-4	.500	8	0	3	1	0	0	6
at Creighton	39	8-11	.727	0-0	.000	3-5	.600	14	2	2	6	0	2	19
at Drake	32	4-10	.400	0-0	.000	0-0	.000	9	0	3	2	1	2	8
Western Illinois	32	1-2	.500	0-0	.000	6-6	1.000	7	2	2	2	0	0	8
at UW-Milwaukee	30	1-5	.200	0-0	.000	0-0	.000	8	2	1	3	1	0	2
Indiana	27	1-5	.200	0-0	.000	0-0	.000	6	2	2	2	0	1	2
at Illinois	30	2-5	.400	0-0	.000	4-6	.667	8	1	0	1	0	0	8
Penn State	23	4-6	.667	0-0	.000	0-0	.000	5	1	2	1	1	0	8
at Michigan State	26	3-6	.500	0-0	.000	0-1	.000	5	0	1	1	0	1	6
at Ohio State	29	3-9	.333	0-0	.000	1-2	.500	5	0	0	0	0	0	7
Northwestern	36	4-6	.667	0-0	.000	0-0	.000	9	2	6	1	0	0	8
at Purdue	28	2-2	1.000	0-0	.000	8-10	.800	6	3	0	1	1	0	12
Michigan	29	2-2	1.000	0-0	.000	2-2	1.000	6	2	3	4	3	1	6
at Minnesota	37	2-6	.333	0-0	.000	4-4	1.000	4	1	2	2	0	4	8
Wisconsin	22	4-6	.667	0-0	.000	3-4	.750	9	4	1	2	0	0	11
at Northwestern	29	1-4	.250	0-0	.000	2-2	1.000	7	0	1	1	1	0	4
Ohio State	35	1-5	.200	0-0	.000	2-2	1.000	6	1	4	4	0	2	4
Michigan State	37	4-5	.800	0-0	.000	0-0	.000	5	3	4	4	3	3	8
at Michigan	35	3-6	.500	0-0	.000	4-6	.667	8	2	2	1	0	2	10
Illinois	29	3-5	.600	0-0	.000	6-8	.750	11	2	3	4	0	0	12
at Indiana	25	1-5	.200	0-0	.000	0-2	.000	8	1	1	1	0	1	2
vs. Michigan	29	2-5	.400	0-0	.000	1-2	.500	6	2	1	2	0	1	5
vs. Penn State	36	1-2	.500	0-0	.000	1-2	.500	8	3	1	3	0	1	3
Creighton	22	1-2	.500	0-0	.000	2-2	1.000	10	2	0	1	0	0	4
at Nebraska	33	2-5	.400	0-0	.000	1-2	.500	6	3	1	3	0	2	5
vs. Arkansas State	36	6-10	.600	0-0	.000	3-5	.600	12	0	3	5	1	2	15
at SW Missouri State	38	4-10	.400	0-0	.000	1-2	.500	9	2	3	4	0	3	9
Totals = 33 Games	998	86-191	.450	0-0	.000	70-106	.660	252	52	66	78	16	36	242





INDIVIDUAL CAREER GAME-BY-GAME STATS

2005-06														
Opponent	Min.	FG-FGA	PCT	3-PT. FG	PCT	FT-FTA	PCT	REB	PF	Α	TO	BLK	STL	PTS
UW-Milwaukee	16	5-7	.714	0-0	.000	2-4	.500	6	2	3	0	1	2	12
at Louisiana Tech	45	1-5	.200	0-0	.000	3-7	.429	11	2	5	5	2	2	5
vs. Oklahoma	30	3-6	.500	0-0	.000	1-2	.500	11	3	2	4	1	0	7
vs. Rider	17	2-4	.500	0-0	.000	0-0.	000	5	1	5	2	Ó	2	4
UW-Green Bay	24	4-7	.571	0-0	.000	0-0.	.000	6	2	1	2	2	0	8
Vermont	24	3-7	.429	0-0	.000	1-3	.333	8	2	3	3	1	0	7
												-		, 15
Rutgers	36	6-14	.429	0-0	.000	3-3	1.000	6	2	2	2	2	3	
at Iowa State	30	4-8	.500	0-0	.000	4-6	.667	14	2	4	2	0	2	12
Drake	20	6-8	.750	0-0	.000	2-2	1.000	7	1	4	2	1	4	14
at Northern Iowa	35	0-8	.000	0-0	.000	3-5	.600	13	2	3	5	0	3	3
Creighton	37	9-14	.643	0-0	.000	0-0	.000	9	1	2	3	0	6	18
at Indiana	40	3-7	.429	0-0	.000	0-0	.000	8	2	4	4	0	3	6
Illinois	36	5-8	.625	0-0	.000	3-4	.750	7	1	6	3	1	1	13
at Michigan	33	5-8	.625	0-0	.000	3-5	.600	3	3	0	3	0	3	13
Michigan State	37	6-10	.600	0-0	.000	5-6	.833	9	0	1	2	1	5	17
Ohio State	38	1-7	.143	0-0	.000	1-4	.250	8	2	3	0	2	3	3
at Northwestern	29	1-6	.167	0-0	.000	0-0	.000	7	1	4	1	1	0	2
at Wisconsin	38	1-8	.125	0-0	.000	0-0	.000	13	1	4	3	0	4	2
Minnesota	37	6-12	.500	0-0	.000	3-3	1.000	12	3	4	0	1	3	15
at Penn State	33	4-10	.400	0-0	.000	0-0	.000	3	3	2	2	0	1	8
Purdue	37	5-8	.625	0-0	.000	2-2	1.000	7	0	2	4	1	3	12
Northwestern	29	5-9	.556	0-0	.000	3-5	.600	13	1	4	3	0	1	13
at Ohio State	35	2-5	.400	0-0	.000	2-2	1.000	4	5	0	2	0	1	6
at Michigan State	36	1-4	.250	0-0	.000	0-2	.000	11	0	4	3	0	1	2
Michigan	31	2-7	.286	0-0	.000	2-4	.500	12	0	1	1	1	1	6
at Illinois	38	3-8	.375	0-0	.000	0-1	.000	7	3	5	6	0	3	6
Indiana	36	4-6	.667	0-0	.000	3-6	.500	6	1	3	2	0	2	11
				0-0	.000	4-6	.667		2	2	2	0	2	8
vs. Michigan State vs. BYU	31 37	2-3 5-11	.667 .455	0-0 0-0				3	2 4	2 1	2	0	2 0	8 10
vs. Michigan State	31	2-3	.667		.000	4-6	.667	3			2 2 73			
vs. Michigan State vs. BYU	31 37	2-3 5-11	.667 .455	0-0	.000	4-6 0-0	.667 .000	3 8	4	1	2	0	0	10
vs. Michigan State vs. BYU Totals = 29 Games 2006-07	31 37	2-3 5-11	.667 .455 . 462	0-0	.000	4-6 0-0	.667 .000	3 8 237	4	1	2	0	0	10 258
vs. Michigan State vs. BYU Totals = 29 Games 2006-07 Opponent	31 37 945	2-3 5-11 104-225	.667 .455 . 462	0-0 0-0 3-PT. FG	.000 .000 .000	4-6 0-0 50-82 FT-FTA	.667 .000 .610	3 8 237 REB	4 52	1 84 A	2 73	0 18	0 61	10 258 PTS
vs. Michigan State vs. BYU Totals = 29 Games 2006-07	31 37 945 Min. 14	2-3 5-11 104-225 FG-FGA 0-1	.667 .455 . 462 PCT .000	0-0 0-0	.000 .000 .000 .000	4-6 0-0 50-82 FT-FTA 0-0	.667 .000 .610 PCT .000	3 8 237 REB 3	4 52	1 84	2 73 TO	0 18 BLK	0 61 STL	10 258 PTS 0
vs. Michigan State vs. BYU Totals = 29 Games 2006-07 Opponent lowa State Samford	31 37 945 Min. 14 13	2-3 5-11 104-225 FG-FGA	.667 .455 . 462 PCT .000	0-0 0-0 3-PT. FG 0-0	.000 .000 .000	4-6 0-0 50-82 FT-FTA 0-0 2-2	.667 .000 .610 PCT .000 1.000	3 8 237 REB 3 5	4 52	1 84 A 0	2 73 TO 1	0 18 BLK 0	0 61 STL 1	10 258 PTS 0 2
vs. Michigan State vs. BYU Totals = 29 Games 2006-07 Opponent lowa State Samford at UW-Green Bay	31 37 945 Min. 14 13 26	2-3 5-11 104-225 FG-FGA 0-1 0-3 1-2	.667 .455 .462 PCT .000 .000	0-0 0-0 3-PT. FG 0-0 0-0 0-0	.000 .000 .000 .000 PCT .00 .000	4-6 0-0 50-82 FT-FTA 0-0 2-2 1-2	.667 .000 .610 PCT .000 1.000	3 8 237 REB 3 5 3	4 52	1 84 A 0 1 0	2 73 TO 1 1	0 18 BLK 0 1	0 61 STL 1 0	10 258 PTS 0 2 3
vs. Michigan State vs. BYU Totals = 29 Games 2006-07 Opponent lowa State Samford at UW-Green Bay at Rutgers	31 37 945 Min. 14 13 26 31	2-3 5-11 104-225 FG-FGA 0-1 0-3 1-2 2-6	.667 .455 .462 PCT .000 .000 .500	0-0 0-0 3-PT. FG 0-0 0-0 0-0 0-0	.000 .000 .000 .000 PCT .00 .000 .000	4-6 0-0 50-82 FT-FTA 0-0 2-2 1-2 3-3	.667 .000 .610 PCT .000 1.000 .500 1.000	3 8 237 REB 3 5 3 2	4 52 PF 1 1 1	1 84 A 0 1 0 2	2 73 TO 1 1 1 4	0 18 BLK 0 1 1 0	0 61 STL 1 0 0	10 258 PTS 0 2 3 7
vs. Michigan State vs. BYU Totals = 29 Games 2006-07 Opponent lowa State Samford at UW-Green Bay at Rutgers Northern lowa	31 37 945 Min. 14 13 26 31 27	2-3 5-11 104-225 FG-FGA 0-1 0-3 1-2 2-6 3-5	.667 .455 .462 PCT .000 .000 .500 .333 .600	0-0 0-0 3-PT. FG 0-0 0-0 0-0 0-0 0-0	.000 .000 .000 .000 PCT .00 .000 .000	4-6 0-0 50-82 FT-FTA 0-0 2-2 1-2 3-3 4-4	.667 .000 .610 PCT .000 1.000 .500 1.000	3 8 237 REB 3 5 3 2 4	4 52	1 84 A 0 1 0 2 0	2 73 TO 1 1 1 4 2	0 18 BLK 0 1 1 0	0 61 STL 1 0	10 258 PTS 0 2 3 7 10
vs. Michigan State vs. BYU Totals = 29 Games 2006-07 Opponent lowa State Samford at UW-Green Bay at Rutgers Northern lowa at Drake	31 37 945 Min. 14 13 26 31 27 30	2-3 5-11 104-225 FG-FGA 0-1 0-3 1-2 2-6 3-5 8-8	.667 .455 .462 PCT .000 .000 .500 .333 .600 1.000	0-0 0-0 3-PT. FG 0-0 0-0 0-0 0-0 0-0	.000 .000 .000 .000 PCT .00 .000 .000 .000	4-6 0-0 50-82 FT-FTA 0-0 2-2 1-2 3-3 4-4 7-9	.667 .000 .610 PCT .000 1.000 .500 1.000 1.000 .778	3 8 237 REB 3 5 3 2 4 7	4 52 PF 1 1 1 0	1 84 A 0 1 0 2 0 2	2 73 TO 1 1 1 4 2 4	0 18 BLK 0 1 1 0	0 61 STL 1 0 0 0 3	10 258 PTS 0 2 3 7 10 23
vs. Michigan State vs. BYU Totals = 29 Games 2006-07 Opponent lowa State Samford at UW-Green Bay at Rutgers Northern lowa at Drake at Minnesota	31 37 945 Min. 14 13 26 31 27 30 29	2-3 5-11 104-225 FG-FGA 0-1 0-3 1-2 2-6 3-5 8-8 5-8	.667 .455 .462 PCT .000 .000 .500 .333 .600 1.000 .625	0-0 0-0 3-PT. FG 0-0 0-0 0-0 0-0 0-0 0-0 0-0	.000 .000 .000 .000 .000 .000 .000 .00	4-6 0-0 50-82 FT-FTA 0-0 2-2 1-2 3-3 4-4 7-9 0-0	.667 .000 .610 PCT .000 1.000 .500 1.000 1.000 .778	3 8 237 REB 3 5 3 2 4 7 3	4 52 PF 1 1 1 0	1 84 A 0 1 0 2 0 2 0 2 0	2 73 TO 1 1 1 4 2 4 8	0 18 BLK 0 1 1 0	0 61 STL 1 0 0 0 3 1	10 258 PTS 0 2 3 7 10 23 10
vs. Michigan State vs. BYU Totals = 29 Games 2006-07 Opponent lowa State Samford at UW-Green Bay at Rutgers Northern lowa at Drake at Minnesota Ohio State	31 37 945 Min. 14 13 26 31 27 30 29 37	2-3 5-11 104-225 FG-FGA 0-1 0-3 1-2 2-6 3-5 8-8 5-8 5-14	.667 .455 .462 PCT .000 .000 .500 .333 .600 1.000 .625 .357	0-0 0-0 3-PT. FG 0-0 0-0 0-0 0-0 0-0 0-0 0-0	.000 .000 .000 .000 .000 .000 .000 .00	4-6 0-0 50-82 FT-FTA 0-0 2-2 1-2 3-3 4-4 7-9 0-0 1-5	.667 .000 .610 PCT .000 1.000 .500 1.000 1.000 .778 .000 .200	3 8 237 REB 3 5 3 2 4 7 3 7	4 52 PF 1 1 1 1 0 4 1 4	1 84 A 0 1 0 2 0 2 0 6	2 73 TO 1 1 1 4 2 4 8 0	0 18 BLK 0 1 1 0 1 0 2	0 61 STL 1 0 0 0 3 1 1	10 258 PTS 0 2 3 7 10 23 10 11
vs. Michigan State vs. BYU Totals = 29 Games 2006-07 Opponent lowa State Samford at UW-Green Bay at Rutgers Northern lowa at Drake at Minnesota Ohio State Purdue	31 37 945 Min. 14 13 26 31 27 30 29 37 34	2-3 5-11 104-225 FG-FGA 0-1 0-3 1-2 2-6 3-5 8-8 5-8 5-14 1-6	.667 .455 .462 PCT .000 .000 .500 .333 .600 1.000 .625 .357 .167	0-0 0-0 3-PT. FG 0-0 0-0 0-0 0-0 0-0 0-0 0-0 0-	.000 .000 .000 .000 .000 .000 .000 .00	4-6 0-0 50-82 FT-FTA 0-0 2-2 1-2 3-3 4-4 7-9 0-0 1-5 0-0	.667 .000 .610 PCT .000 1.000 .500 1.000 1.000 .778 .000 .200	3 8 237 REB 3 5 3 2 4 7 3 7 8	4 52 PF 1 1 1 0 4 1 4	1 84 A 0 1 0 2 0 2 0 6 3	2 73 TO 1 1 1 4 2 4 8 0 3	0 18 BLK 0 1 1 0 1 0 2 0	0 61 STL 1 0 0 0 3 1 1 1 2	10 258 PTS 0 2 3 7 10 23 10 11 2
vs. Michigan State vs. BYU Totals = 29 Games 2006-07 Opponent lowa State Samford at UW-Green Bay at Rutgers Northern lowa at Drake at Minnesota Ohio State Purdue at Northwestern	31 37 945 Min. 14 13 26 31 27 30 29 37 34 32	2-3 5-11 104-225 FG-FGA 0-1 0-3 1-2 2-6 3-5 8-8 5-8 5-14 1-6 0-8	.667 .455 .462 PCT .000 .000 .500 .333 .600 1.000 .625 .357 .167	0-0 0-0 3-PT. FG 0-0 0-0 0-0 0-0 0-0 0-0 0-0 0-	.000 .000 .000 .000 .000 .000 .000 .00	4-6 0-0 50-82 FT-FTA 0-0 2-2 1-2 3-3 4-4 7-9 0-0 1-5 0-0 2-2	.667 .000 .610 PCT .000 1.000 .500 1.000 .778 .000 .200 .000	3 8 237 REB 3 5 3 2 4 7 3 7 8 6	4 52 PF 1 1 1 1 0 4 1 4 1 2	1 84 A 0 1 0 2 0 2 0 6 3 3 3	2 73 TO 1 1 1 4 2 4 8 0 3 1 1	0 18 BLK 0 1 1 0 1 0 2 0 1	0 61 STL 1 0 0 0 3 1 1 1 2 3	10 258 PTS 0 2 3 7 10 23 10 11 2 2
vs. Michigan State vs. BYU Totals = 29 Games 2006-07 Opponent lowa State Samford at UW-Green Bay at Rutgers Northern lowa at Drake at Minnesota Ohio State Purdue at Northwestern at Indiana	31 37 945 Min. 14 13 26 31 27 30 29 37 34 32 35	2-3 5-11 104-225 FG-FGA 0-1 0-3 1-2 2-6 3-5 8-8 5-8 5-14 1-6 0-8 1-6	.667 .455 .462 PCT .000 .000 .500 .333 .600 1.000 .625 .357 .167 .000	0-0 0-0 3-PT. FG 0-0 0-0 0-0 0-0 0-0 0-0 0-0 0-	.000 .000 .000 .000 .000 .000 .000 .00	4-6 0-0 50-82 FT-FTA 0-0 2-2 1-2 3-3 4-4 7-9 0-0 1-5 0-0 2-2 3-4	.667 .000 .610 PCT .000 1.000 .500 1.000 .778 .000 .200 .000 1.000	3 8 237 REB 3 5 3 2 4 7 3 7 8 6 15	4 52 PF 1 1 1 0 4 1 4	1 84 A 0 1 0 2 0 0 6 3 3 3 3 3	2 73 TO 1 1 1 4 2 4 8 0 3 1 6	0 18 BLK 0 1 1 0 1 0 2 0 1 0	0 61 STL 1 0 0 0 3 1 1 1 2 3 1 1	10 258 PTS 0 2 3 7 10 23 10 11 2 2 5
vs. Michigan State vs. BYU Totals = 29 Games 2006-07 Opponent lowa State Samford at UW-Green Bay at Rutgers Northern lowa at Drake at Minnesota Ohio State Purdue at Northwestern at Indiana Michigan State	31 37 945 Min. 14 13 26 31 27 30 29 37 34 32 35 30	2-3 5-11 104-225 FG-FGA 0-1 0-3 1-2 2-6 3-5 8-8 5-8 5-14 1-6 0-8 1-6 3-6	.667 .455 .462 PCT .000 .000 .500 .333 .600 1.000 .625 .357 .167 .000 .167	0-0 0-0 3-PT. FG 0-0 0-0 0-0 0-0 0-0 0-0 0-0 0-	.000 .000 .000 .000 .000 .000 .000 .00	4-6 0-0 50-82 FT-FTA 0-0 2-2 1-2 3-3 4-4 7-9 0-0 1-5 0-0 2-2 3-4 0-3	.667 .000 .610 PCT .000 1.000 .500 1.000 .778 .000 .200 .000 1.000 .750 .000	3 8 237 REB 3 5 3 2 4 7 3 7 8 6 15 9	4 52 PF 1 1 1 1 0 4 1 4 1 2	1 84 A 0 1 0 2 0 2 0 6 3 3 3 1 1	2 73 TO 1 1 1 4 2 4 8 0 3 1 6 3	0 18 BLK 0 1 1 0 1 0 2 0 1 0 1	0 61 STL 1 0 0 0 3 1 1 1 2 3 1 1 1	10 258 PTS 0 2 3 7 10 23 10 11 2 2 5 6
vs. Michigan State vs. BYU Totals = 29 Games 2006-07 Opponent lowa State Samford at UW-Green Bay at Rutgers Northern lowa at Drake at Minnesota Ohio State Purdue at Northwestern at Indiana Michigan State at Michigan State	31 37 945 Min. 14 13 26 31 27 30 29 37 34 32 35 30 29	2-3 5-11 104-225 FG-FGA 0-1 0-3 1-2 2-6 3-5 8-8 5-8 5-14 1-6 0-8 1-6 3-6 5-9	.667 .455 .462 PCT .000 .000 .500 .333 .600 1.000 .625 .357 .167 .000 .167 .500	0-0 0-0 3-PT. FG 0-0 0-0 0-0 0-0 0-0 0-0 0-0 0-0 0-0 0-	.000 .000 .000 .000 .000 .000 .000 .00	4-6 0-0 50-82 FT-FTA 0-0 2-2 1-2 3-3 4-4 7-9 0-0 1-5 0-0 2-2 3-4 0-3 3-4	.667 .000 .610 PCT .000 1.000 .500 1.000 .778 .000 .200 .000 1.000 .750	3 8 237 REB 3 5 3 2 4 7 3 7 8 6 15 9 5	4 52 PF 1 1 1 1 0 4 1 4 1 2 3 1 1 1	1 84 A 0 1 0 2 0 2 0 6 3 3 3 1 1 1	2 73 TO 1 1 1 4 2 4 8 0 3 1 6 3 2	0 18 BLK 0 1 1 0 1 0 2 0 1 0 1 1 0	0 61 STL 1 0 0 0 3 1 1 1 2 3 1 1 2	10 258 PTS 0 2 3 7 10 23 10 11 2 5 6 13
vs. Michigan State vs. BYU Totals = 29 Games 2006-07 Opponent lowa State Samford at UW-Green Bay at Rutgers Northern lowa at Drake at Minnesota Ohio State Purdue at Northwestern at Indiana Michigan State at Michigan State Minnesota	31 37 945 Min. 14 13 26 31 27 30 29 37 34 32 35 30 29 34	2-3 5-11 104-225 FG-FGA 0-1 0-3 1-2 2-6 3-5 8-8 5-8 5-14 1-6 0-8 1-6 3-6 5-9 2-8	.667 .455 .462 PCT .000 .000 .500 .333 .600 1.000 .625 .357 .167 .000 .167 .500	0-0 0-0 0-0 3-PT. FG 0-0 0-0 0-0 0-0 0-0 0-0 0-0 0-0 0-0 0-	.000 .000 .000 .000 .000 .000 .000 .00	4-6 0-0 50-82 FT-FTA 0-0 2-2 1-2 3-3 4-4 7-9 0-0 1-5 0-0 2-2 3-4 0-3 3-4 5-7	.667 .000 .610 PCT .000 1.000 .500 1.000 .778 .000 .200 .000 1.000 .750 .000 .750	3 8 237 REB 3 5 3 2 4 7 3 7 8 6 15 9 5 7	4 52 PF 1 1 1 0 4 1 4 1 2 3 1 1 2	1 84 A 0 1 0 2 0 6 3 3 3 1 1 3	2 73 TO 1 1 1 4 2 4 8 0 3 1 6 3 2 4	0 18 BLK 0 1 1 0 2 0 1 0 1 0 1 0 1	0 61 STL 1 0 0 0 3 1 1 1 2 3 1 1 2 2 2	10 258 PTS 0 2 3 7 10 23 10 11 2 5 6 13 9
vs. Michigan State vs. BYU Totals = 29 Games 2006-07 Opponent lowa State Samford at UW-Green Bay at Rutgers Northern lowa at Drake at Minnesota Ohio State Purdue at Northwestern at Indiana Michigan State at Michigan State Minnesota at Penn State	31 37 945 Min. 14 13 26 31 27 30 29 37 34 32 35 30 29 34 35	2-3 5-11 104-225 FG-FGA 0-1 0-3 1-2 2-6 3-5 8-8 5-8 5-14 1-6 0-8 1-6 3-6 5-9 2-8 6-12	.667 .455 .462 PCT .000 .000 .500 .333 .600 1.000 .625 .357 .167 .000 .167 .500 .556 .250	0-0 0-0 0-0 3-PT. FG 0-0 0-0 0-0 0-0 0-0 0-0 0-0 0-0 0-0 0-	.000 .000 .000 .000 .000 .000 .000 .00	4-6 0-0 50-82 FT-FTA 0-0 2-2 1-2 3-3 4-4 7-9 0-0 1-5 0-0 2-2 3-4 0-3 3-4 5-7 8-9	.667 .000 .610 PCT .000 1.000 .500 1.000 .778 .000 .200 .000 1.000 .750 .000 .750 .714	3 8 237 REB 3 5 3 2 4 7 3 7 8 6 15 9 5 7	4 52 PF 1 1 1 1 0 4 1 4 1 2 3 1 1 1	1 84 A 0 1 0 2 0 2 0 6 3 3 3 1 1 3 1	2 73 TO 1 1 1 4 2 4 8 0 3 1 6 3 2 4 3	0 18 BLK 0 1 1 0 2 0 1 0 1 0 1 0 0 1	0 61 STL 1 0 0 0 3 1 1 1 2 3 1 1 2 2 0	10 258 PTS 0 2 3 7 10 23 10 11 2 5 6 13 9 20
vs. Michigan State vs. BYU Totals = 29 Games 2006-07 Opponent lowa State Samford at UW-Green Bay at Rutgers Northern lowa at Drake at Minnesota Ohio State Purdue at Northwestern at Indiana Michigan State at Michigan State dinnesota at Penn State at Ohio State	31 37 945 Min. 14 13 26 31 27 30 29 37 34 32 35 30 29 34 35 33	2-3 5-11 104-225 FG-FGA 0-1 0-3 1-2 2-6 3-5 8-8 5-8 5-14 1-6 0-8 1-6 3-6 5-9 2-8 6-12 0-3	.667 .455 .462 PCT .000 .000 .500 .333 .600 1.000 .625 .357 .167 .000 .167 .500 .556 .250	0-0 0-0 0-0 3-PT. FG 0-0 0-0 0-0 0-0 0-0 0-0 0-0 0-0 0-0 0-	.000 .000 .000 .000 .000 .000 .000 .00	4-6 0-0 50-82 FT-FTA 0-0 2-2 1-2 3-3 4-4 7-9 0-0 1-5 0-0 2-2 3-4 0-3 3-4 5-7 8-9 2-2	.667 .000 .610 PCT .000 1.000 .500 1.000 .778 .000 .200 .000 1.000 .750 .000 .750 .714 .889 1.000	3 8 237 REB 3 5 3 2 4 7 3 7 8 6 15 9 5 7	4 52 PF 1 1 1 1 0 4 1 2 3 1 1 2 4 1	1 84 A 0 1 0 2 0 6 3 3 3 1 1 3 1 2	2 73 TO 1 1 1 4 2 4 8 0 3 1 6 3 2 4 3 4	0 18 BLK 0 1 1 0 2 0 1 0 1 0 1 0 0 1 0 0 0 0 0 0	0 61 STL 1 0 0 0 3 1 1 1 2 3 1 1 2 2 0 0 0	10 258 PTS 0 2 3 7 10 23 10 11 2 5 6 13 9 20 2
vs. Michigan State vs. BYU Totals = 29 Games 2006-07 Opponent lowa State Samford at UW-Green Bay at Rutgers Northern lowa at Drake at Minnesota Ohio State Purdue at Northwestern at Indiana Michigan State at Michigan State at Penn State at Ohio State All Chio State Michigan Michigan	31 37 945 Min. 14 13 26 31 27 30 29 37 34 32 35 30 29 34 35 33 34	2-3 5-11 104-225 FG-FGA 0-1 0-3 1-2 2-6 3-5 8-8 5-8 5-14 1-6 0-8 1-6 3-6 5-9 2-8 6-12 0-3 2-7	.667 .455 .462 PCT .000 .000 .500 .333 .600 1.000 .625 .357 .167 .000 .167 .500 .556 .250 .500	0-0 0-0 0-0 3-PT. FG 0-0 0-0 0-0 0-0 0-0 0-0 0-0 0-0 0-0 0-	.000 .000 .000 .000 .000 .000 .000 .00	4-6 0-0 50-82 FT-FTA 0-0 2-2 1-2 3-3 4-4 7-9 0-0 1-5 0-0 2-2 3-4 0-3 3-4 5-7 8-9 2-2 4-5	.667 .000 .610 PCT .000 1.000 .500 1.000 .778 .000 .200 .000 1.000 .750 .000 .750 .714 .889 1.000	3 8 237 REB 3 5 3 2 4 7 3 7 8 6 15 9 5 7 13 4 14	4 52 PF 1 1 1 1 0 4 1 4 1 2 3 1 1 2 4 1 2	1 84 A 0 1 0 2 0 2 0 6 3 3 3 1 1 3 1 2 4	2 73 TO 1 1 1 4 2 4 8 0 3 1 6 3 2 4 3 4 4	0 18 BLK 0 1 1 0 2 0 1 0 1 0 0 1 0 0 0 0 0 0 0 0	0 61 STL 1 0 0 0 3 1 1 1 2 2 0 0 0 2	10 258 PTS 0 2 3 7 10 23 10 11 2 2 5 6 13 9 20 2 8
vs. Michigan State vs. BYU Totals = 29 Games 2006-07 Opponent lowa State Samford at UW-Green Bay at Rutgers Northern lowa at Drake at Minnesota Ohio State Purdue at Northwestern at Indiana Michigan State at Michigan State at Penn State at Ohio State Minnesota at Penn State at Ohio State Michigan at Wisconsin	31 37 945 Min. 14 13 26 31 27 30 29 37 34 32 35 30 29 34 35 33 34 37	2-3 5-11 104-225 FG-FGA 0-1 0-3 1-2 2-6 3-5 8-8 5-8 5-14 1-6 0-8 1-6 3-6 5-9 2-8 6-12 0-3 2-7 1-6	.667 .455 .462 PCT .000 .000 .500 .333 .600 1.000 .625 .357 .167 .000 .167 .500 .556 .250 .500	0-0 0-0 0-0 3-PT. FG 0-0 0-0 0-0 0-0 0-0 0-0 0-0 0-0 0-0 0-	.000 .000 .000 .000 .000 .000 .000 .00	4-6 0-0 50-82 FT-FTA 0-0 2-2 1-2 3-3 4-4 7-9 0-0 1-5 0-0 2-2 3-4 0-3 3-4 5-7 8-9 2-2 4-5 0-0	.667 .000 .610 PCT .000 1.000 .500 1.000 .778 .000 .200 .000 1.000 .750 .000 .750 .714 .889 1.000 .800	3 8 237 REB 3 5 3 2 4 7 3 7 8 6 15 9 5 7 13 4 14 1	4 52 PF 1 1 1 1 0 4 1 2 3 1 1 2 4 1 2 2 2	1 84 A 0 1 0 2 0 6 3 3 3 1 1 3 1 2 4 3	2 73 TO 1 1 1 4 2 4 8 0 3 1 6 3 2 4 3 4 4 2	0 18 BLK 0 1 1 0 2 0 1 0 1 0 0 0 0 0 0 0 0 0 0 0	0 61 STL 1 0 0 0 3 1 1 1 2 2 0 0 0 2 1	10 258 PTS 0 2 3 7 10 23 10 11 2 5 6 13 9 20 2 8 2
vs. Michigan State vs. BYU Totals = 29 Games 2006-07 Opponent lowa State Samford at UW-Green Bay at Rutgers Northern lowa at Drake at Minnesota Ohio State Purdue at Northwestern at Indiana Michigan State at Michigan State at Michigan State dit Penn State at Ohio State Minnesota at Penn State at Ohio State Michigan at Wisconsin Illinois	31 37 945 Min. 14 13 26 31 27 30 29 37 34 32 35 30 29 34 35 33 34 37 36	2-3 5-11 104-225 FG-FGA 0-1 0-3 1-2 2-6 3-5 8-8 5-8 5-14 1-6 0-8 1-6 3-6 5-9 2-8 6-12 0-3 2-7 1-6 3-9	.667 .455 .462 PCT .000 .000 .500 .333 .600 1.000 .625 .357 .167 .000 .556 .250 .500 .000 .286 .167	0-0 0-0 0-0 3-PT. FG 0-0 0-0 0-0 0-0 0-0 0-0 0-0 0-0 0-0 0-	.000 .000 .000 .000 .000 .000 .000 .00	4-6 0-0 50-82 FT-FTA 0-0 2-2 1-2 3-3 4-4 7-9 0-0 1-5 0-0 2-2 3-4 0-3 3-4 5-7 8-9 2-2 4-5 0-0 1-1	.667 .000 .610 PCT .000 1.000 .500 1.000 .778 .000 .200 .000 1.000 .750 .000 .750 .714 .889 1.000 .800 .000	3 8 237 REB 3 5 3 2 4 7 3 7 8 6 15 9 5 7 13 4 14 1 10	4 52 PF 1 1 1 1 0 4 1 4 1 2 3 1 1 2 4 1 2 2 2 2	1 84 A 0 1 0 2 0 2 0 6 3 3 1 1 3 1 2 4 3 1	2 73 TO 1 1 1 4 2 4 8 0 3 1 6 3 2 4 3 4 4 2 0	0 18 BLK 0 1 1 0 2 0 1 0 1 0 0 0 0 0 0 0 0 0 0 0	0 61 STL 1 0 0 0 3 1 1 1 2 2 0 0 0 2 1 2	10 258 PTS 0 2 3 7 10 23 10 11 2 2 5 6 13 9 20 2 8 2 7
vs. Michigan State vs. BYU Totals = 29 Games 2006-07 Opponent lowa State Samford at UW-Green Bay at Rutgers Northern lowa at Drake at Minnesota Ohio State Purdue at Northwestern at Indiana Michigan State at Michigan State at Michigan State at Penn State at Ohio State Minnesota at Penn State at Ohio State Michigan at Wisconsin Illinois Penn State	31 37 945 Min. 14 13 26 31 27 30 29 37 34 32 35 30 29 34 35 33 34 37 36 32	2-3 5-11 104-225 FG-FGA 0-1 0-3 1-2 2-6 3-5 8-8 5-8 5-14 1-6 0-8 1-6 3-6 5-9 2-8 6-12 0-3 2-7 1-6 3-9 2-4	.667 .455 .462 PCT .000 .000 .500 .333 .600 1.000 .625 .357 .167 .000 .167 .556 .250 .500 .000 .286 .167 .333	0-0 0-0 0-0 3-PT. FG 0-0 0-0 0-0 0-0 0-0 0-0 0-0 0-0 0-0 0-	.000 .000 .000 .000 .000 .000 .000 .00	4-6 0-0 50-82 FT-FTA 0-0 2-2 1-2 3-3 4-4 7-9 0-0 1-5 0-0 2-2 3-4 0-3 3-4 5-7 8-9 2-2 4-5 0-0 1-1 2-3	.667 .000 .610 PCT .000 1.000 .500 1.000 .778 .000 .200 .000 1.000 .750 .750 .714 .889 1.000 .800 .000 1.000	3 8 237 REB 3 5 3 2 4 7 3 7 8 6 15 9 5 7 13 4 14 1 10 5	4 52 PF 1 1 1 1 0 4 1 2 3 1 1 2 4 1 2 2 3 3	1 84 A 0 1 0 2 0 2 0 6 3 3 1 1 3 1 2 4 3 1 6	2 73 TO 1 1 1 4 2 4 8 0 3 1 6 3 2 4 3 4 4 2 0 5	0 18 BLK 0 1 1 0 2 0 1 0 1 0 0 0 0 0 0 0 0 0 0 0	0 61 STL 1 0 0 0 3 1 1 1 2 2 0 0 0 2 1 2 4	10 258 PTS 0 2 3 7 10 23 10 11 2 2 5 6 13 9 20 2 8 2 7 6
vs. Michigan State vs. BYU Totals = 29 Games 2006-07 Opponent lowa State Samford at UW-Green Bay at Rutgers Northern lowa at Drake at Minnesota Ohio State Purdue at Northwestern at Indiana Michigan State at Michigan State at Michigan State at Penn State at Ohio State Minnesota at Penn State at Ohio State Michigan at Wisconsin Illinois Penn State at Purdue	31 37 945 Min. 14 13 26 31 27 30 29 37 34 32 35 30 29 34 35 33 34 37 36 32 33	2-3 5-11 104-225 FG-FGA 0-1 0-3 1-2 2-6 3-5 8-8 5-8 5-14 1-6 0-8 1-6 3-6 5-9 2-8 6-12 0-3 2-7 1-6 3-9 2-4 3-7	.667 .455 .462 PCT .000 .000 .500 .333 .600 1.000 .625 .357 .167 .000 .167 .500 .556 .250 .500 .000 .286 .167 .333 .500 .429	0-0 0-0 0-0 3-PT. FG 0-0 0-0 0-0 0-0 0-0 0-0 0-0 0-0 0-0 0-	.000 .000 .000 .000 .000 .000 .000 .00	4-6 0-0 50-82 FT-FTA 0-0 2-2 1-2 3-3 4-4 7-9 0-0 1-5 0-0 2-2 3-4 0-3 3-4 5-7 8-9 2-2 4-5 0-0 1-1 2-3 3-3	.667 .000 .610 PCT .000 1.000 .500 1.000 .778 .000 .200 .000 1.000 .750 .714 .889 1.000 .800 .000 1.000	3 8 237 REB 3 5 3 2 4 7 3 7 8 6 15 9 5 7 13 4 14 1 10 5 3	4 52 PF 1 1 1 1 0 4 1 2 3 1 1 2 4 1 2 2 3 4 1	1 84 A 0 1 0 2 0 2 0 6 3 3 1 1 3 1 2 4 3 1 6 2	2 73 TO 1 1 1 4 2 4 8 0 3 1 6 3 2 4 3 4 4 2 0 5 2	0 18 BLK 0 1 1 0 2 0 1 0 1 0 0 0 0 0 0 0 0 0 0 0	0 61 STL 1 0 0 0 3 1 1 1 2 2 0 0 0 2 1 2 4 0	10 258 PTS 0 2 3 7 10 23 10 11 2 2 5 6 13 9 20 2 8 2 7 6 9 9 9 9 9 9 9 9 9 9 9 9 9
vs. Michigan State vs. BYU Totals = 29 Games 2006-07 Opponent lowa State Samford at UW-Green Bay at Rutgers Northern lowa at Drake at Minnesota Ohio State Purdue at Northwestern at Indiana Michigan State at Michigan State at Michigan State dit Penn State at Ohio State Minnesota at Penn State at Ohio State Michigan at Wisconsin Illinois Penn State at Purdue Wisconsin	31 37 945 Min. 14 13 26 31 27 30 29 37 34 32 35 30 29 34 35 33 34 37 36 32 33 37 36 37 37	2-3 5-11 104-225 FG-FGA 0-1 0-3 1-2 2-6 3-5 8-8 5-8 5-14 1-6 0-8 1-6 3-6 5-9 2-8 6-12 0-3 2-7 1-6 3-9 2-4 3-7 4-10	.667 .455 .462 PCT .000 .000 .500 .333 .600 1.000 .625 .357 .167 .000 .167 .556 .250 .500 .000 .286 .167 .333 .500 .429 .400	0-0 0-0 0-0 0-0 0-0 0-0 0-0 0-0 0-0 0-0	.000 .000 .000 .000 .000 .000 .000 .00	4-6 0-0 50-82 FT-FTA 0-0 2-2 1-2 3-3 4-4 7-9 0-0 1-5 0-0 2-2 3-4 0-3 3-4 5-7 8-9 2-2 4-5 0-0 1-1 2-3 3-3 3-4	.667 .000 .610 PCT .000 1.000 .500 1.000 .778 .000 .200 .000 1.000 .750 .714 .889 1.000 .800 .000 1.000 .667 1.000	3 8 237 REB 3 5 3 2 4 7 3 7 8 6 15 9 5 7 13 4 14 1 10 5 3 4	4 52 PF 1 1 1 1 0 4 1 2 3 1 1 2 4 1 2 2 3 3	1 84 A 0 1 0 2 0 2 0 6 3 3 1 1 3 1 2 4 3 1 6 2 4	2 73 TO 1 1 1 4 2 4 8 0 3 1 6 3 2 4 3 4 4 2 0 5 2 3	0 18 BLK 0 1 1 0 2 0 1 0 1 0 0 0 0 0 0 0 0 0 0 0	0 61 STL 1 0 0 0 3 1 1 1 2 2 0 0 0 2 1 2 4 0 1	10 258 PTS 0 2 3 7 10 23 10 11 2 2 5 6 13 9 20 2 8 2 7 6 9 11
vs. Michigan State vs. BYU Totals = 29 Games 2006-07 Opponent lowa State Samford at UW-Green Bay at Rutgers Northern lowa at Drake at Minnesota Ohio State Purdue at Northwestern at Indiana Michigan State at Michigan State at Michigan State at Penn State at Ohio State Minnesota at Penn State at Ohio State Michigan at Wisconsin Illinois Penn State at Purdue	31 37 945 Min. 14 13 26 31 27 30 29 37 34 32 35 30 29 34 35 33 34 37 36 32 33	2-3 5-11 104-225 FG-FGA 0-1 0-3 1-2 2-6 3-5 8-8 5-8 5-14 1-6 0-8 1-6 3-6 5-9 2-8 6-12 0-3 2-7 1-6 3-9 2-4 3-7	.667 .455 .462 PCT .000 .000 .500 .333 .600 1.000 .625 .357 .167 .000 .167 .500 .556 .250 .500 .000 .286 .167 .333 .500 .429	0-0 0-0 0-0 3-PT. FG 0-0 0-0 0-0 0-0 0-0 0-0 0-0 0-0 0-0 0-	.000 .000 .000 .000 .000 .000 .000 .00	4-6 0-0 50-82 FT-FTA 0-0 2-2 1-2 3-3 4-4 7-9 0-0 1-5 0-0 2-2 3-4 0-3 3-4 5-7 8-9 2-2 4-5 0-0 1-1 2-3 3-3	.667 .000 .610 PCT .000 1.000 .500 1.000 .778 .000 .200 .000 1.000 .750 .714 .889 1.000 .800 .000 1.000	3 8 237 REB 3 5 3 2 4 7 3 7 8 6 15 9 5 7 13 4 14 1 10 5 3	4 52 PF 1 1 1 1 0 4 1 2 3 1 1 2 4 1 2 2 3 4 1	1 84 A 0 1 0 2 0 2 0 6 3 3 1 1 3 1 2 4 3 1 6 2	2 73 TO 1 1 1 4 2 4 8 0 3 1 6 3 2 4 3 4 4 2 0 5 2	0 18 BLK 0 1 1 0 2 0 1 0 1 0 0 0 0 0 0 0 0 0 0 0	0 61 STL 1 0 0 0 3 1 1 1 2 2 0 0 0 2 1 2 4 0	10 258 PTS 0 2 3 7 10 23 10 11 2 2 5 6 13 9 20 2 8 2 7 6 9 9 9 9 9 9 9 9 9 9 9 9 9

2006-07 REVIEW





LINDSEY NYENHUIS

In This Section...

Results	122
Statistics	123
Game-by-Game Statistics	124-125
Highs and Lows	126
lowa Record When	
Review Notes	128-129
Big Ten Review	132
Big Ten Statistical Leaders	133
Box Scores and Summaries	134-148