





Facts/Information/Contents _____ 1-2 President Bruce Harreld ______3 Director of Athletics Chair Gary Barta ____ 4-6 Head Coach - Kirk Ferentz ______ 7-9 Coaching & Football Support Staff ____ 10-33 2018 Iowa Roster ______ 34-39 2018 Squad Information ______ 40-41 2018 Pronunciation Guide _____41 2018 Depth Chart______42 2018 Season Preview ______ 43-47 2018 Hawkeye Returnee Bios _____ 48-87 2018 Hawkeye Newcomer Bios _____ 88-91 2017 Statistics & Review_____ 92-107 2017 Final Notes ______ 108-111 2017 Honors and Awards______ 112-114 2017 Game Summaries ______ 115-120 2018 Composite Big Ten Schedule _____121 2018 Hawkeye Huddles ______121 SID Directory 122 2018 Opponents 123-126 Iowa Football History 127-132 Overtime Results/Night Games/vs. No. 1__ 132

Day-by-Day Results Annual Team Statistics	134-	-136
All-Time Coaches Records/Series Res		
All-Time Series Results		
All-Time Series Results vs. Conference		-
Homecoming Results		
Iowa Bowl Results/Recaps		
Iowa Bowl Records		163
Iowa in the National Rankings	164-	-167
Heisman Trophy		168
Retired Numbers		
National & Big Ten Awards		
Kinnick Stadium Wall of Honor		173
Consensus All-Americans	174-	-177
Hall of Fame		178
Iowa's All-Time Team		
All-Americans	180-	-181
Academic Honors		
All-Big Ten/Big Ten Honors	184-	-185
Iowa Captains/MVPs	186-	-188
NFL Draft		
Active Pro Players		

Table of Contents

All-Time Players in the NFL	193-195
Hawkeyes in the Super Bowl	195
All-Star Games	196-197
Iowa TV Appearances	198-200
Yearly Scores	201-208
Traditions	209
Yearly Record	210-212
Lettermen	213-221
Kinnick Stadium/Attendance	222-224
Kinnick Stadium Records	225
Individual Records	226-227
Team Records	228-229
Individual Bests	230-237
Team Bests	238-239
Year-By-Year Leaders	240-243
Longest Plays/TD Returns	
Media Outlets	247
Media Information	248-249
lowa City Directory	250
Hawkeye Visions	251
Iowa Athletic Communications	252

Credits

The University of Iowa Athletic Department

Steve Roe, Traci Wagner, Matt Weitzel

Design:

Matt Ellison, Art Director Traci Wagner, Athletic Communications

Contributors:

James Allan, Chris Brewer and Darren Miller

Photographers:

Brian Ray, UI Athletics Department Photographer; Darren Miller, UI Director of New Media; Jeff Becker; Chris Donahue; Bill Adams, Valica Boudry, Tom Jorgensen, Tim Schoon, Rachel Zucker, University Communications and Marketing.

Printer:

Cedar Graphics, Hiawatha, Iowa

To Order:

Media guides are available from the Hawkeye Fan Shop (319-337-4850), and the Iowa Hawk Shop/University Book Store (319-335-3179).

Intercollegiate Athletics Mission Statement

The mission of the Department of Athletics is to provide the administrative and coaching support, facilities, resources, and equipment necessary for student athletes to graduate from The University of Iowa while participating in broad-based championship-caliber athletic competition. The overall well-being of the participant and the integrity of the program will be paramount in all that we do.

UI Nondiscrimination Statement

The University of Iowa prohibits discrimination in employment, educational programs, and activities on the basis of race, creed, color, religion, national origin, age, sex, pregnancy, disability, genetic information, status as a U.S. veteran, service in the U.S. military, sexual orientation, gender identity, associational preferences, or any other classification that deprives the person of consideration as an individual. The university also affirms its commitment to providing equal opportunities and equal access to university facilities. For additional information on nondiscrimination policies, contact the Director, Office of Equal Opportunity and Diversity, the University of lowa, 202 Jessup Hall, Iowa City, IA, 52242-1316, 319-335-0705 (voice), 319-335-0697 (TDD), diversity@uiowa.edu.

UI Accessibility Statement

Individuals with disabilities are encouraged to attend all University of Iowa sponsored events. If you are a person with a disability who requires a reasonable accommodation in order to participate in this program, please contact the UI Athletics Ticket office (319-335-9309) or UI Athletics Event Management (319-335-9247).

On The Covers

The outside back cover features the 2018 Iowa Leadership Group. Front row (L-R): Jake Gervase, Aaron Mends, Nate Stanley. Second row (L-R): Nick Easley, Toren Young, Parker Hesse. Third row (L-R): Amani Hooker, Brady Ross, Amani Jones. Back row (L-R): Matt Nelson, Keegan Render, Anthony Nelson.

Janua City Janua 52242



2018 Schedule

	Date	Opponent	Location	Time, TV
#&	Sept. 1	Northern Illinois	lowa City	2:30 p.m., BTN
%	Sept. 8	Iowa State	lowa City	4 p.m., FOX
	Sept. 15_	Northern Iowa _	lowa City	6:30 p.m., BTN
	Sept. 22_	Wisconsin	lowa City	TBA
	Oct. 6	at Minnesota	Minneapolis, Minn	_ 3:30/4 p.m., TBA
	Oct. 13	at Indiana	Bloomington, Ind. 11 a.m	., ABC/ESPN/ESPN2
*	Oct. 20	Maryland	lowa City	11 a.m., TBA
	Oct. 27	at Penn State	State College, Pa	TBA
	Nov. 3	at Purdue	West Lafayette, Ind	TBA
\$	Nov. 10 _	Northwestern _	lowa City	TBA
	Nov. 17 _	at Illinois	Champaign, Ill	TBA
	Nov. 23 _	Nebraska	lowa City	11 a.m., FOX
41	:L. Cll.	D 0 F f+ 14	/ /	ć F! 14/!

#-Varsity Club Day; &-Fryfest Weekend; *-Homecoming; \$-Family Weekend; %-lowa Corn Cy-Hawk Series

NOTE: Times listed are central time and subject to change

2017 Results (8-5 overall, 4-5 Big Ten)

	Date	Opponent	Result	Score
	Sept. 2	Wyoming	W	24-3
+	Sept. 9	at lowa State	W	44-41 (OT)
	Sept. 16	North Texas	W	31-14
*	Sept. 23	#4 Penn State	L	21-19
*	Sept. 30	at Michigan State	L	17-10
*	Oct. 7	Illinois	W	45-16
*	Oct. 21	at Northwestern	L	17-10 (OT)
*	Oct. 28	Minnesota	W	17-10
*	Nov. 4	#3 Ohio State	W	55-24
*	Nov. 11	at #6 Wisconsin	L	38-14
*	Nov. 18	Purdue	L	24-15
*	Nov. 24	at Nebraska	W	56-14
#	Dec. 27	Boston College (n)	W	27-20
	Jawa Corn Cu	Hawk Sorios * Rig Ton Con	foranco aamo	

⁺⁻lowa Corn Cy-Hawk Series; *-Big Ten Conference game;

Fall Schedule

Saturday, Aug. 11	Kid's Day in Kinnick
Monday, Aug. 20	First day of fall classes
Saturday, Sept. 1	First game vs. Northern Illinois

Iowa Quick Facts

Location:	Iowa City, Iowa 52242
Enrollment:	33,564
Founded:	1847
President:	Bruce Harreld
Athletic Director:	Gary Barta
Nickname:	Hawkeyes
Colors:	Gold and Black
Conference:	Big Ten (West Division)
School song:	On Iowa
Mascot:	Herky the Hawk
Stadium:	Kinnick Stadium (1929)
Capacity:	69,250
Surface:	Fieldturf
Head Coach:	Kirk Ferentz
Career Record:	155-118 (22 years)
Record at Iowa:	143-97 (19 years)
Big Ten Record:	86-68
Offense:	Multiple
Defense:	4-3

Lettermen Returning/Lost:	43/25
Offense:	21/13
Defense:	19/11
Specialists:	3/1
Lettermen Breakdown:	43
Three-year:	6
	6 17

Starters Returning/Lost:	15/10
Offense:	7/4
Defense:	6/5
Specialists:	2/1
·	
Squad Breakdown by class:	122
Seniors:	13
Juniors:	28
Sophomores:	25

Redshirt Freshmen: _____ 17 Freshmen:_____

Big Ten Conference Football Divisions

West Division	East Division
Illinois	Indiana
IOWA	Maryland
Minnesota	Michigan
Nebraska	Michigan State
Northwestern	Ohio State
Purdue	Penn State
Wisconsin	Rutgers

Iowa Athletic Communications

Office - - (319) 335-9411

Press Box - - (319) 335-9466/9467

Director/FB Contact: Steve Roe 319-339-0980 (H); 319-430-6346 (C)

Secondary Football: Matt Weitzel 319-430-8176 (C);

Chris Brewer 319-325-3483 (C)

Staff: James Allan, Brandee Britt, Jack Rossi, Traci Wagner

Credential Application: hawkeyesports.com/media

Overnight Mailing Address: Athletic Communications

Suite 300, Carver-Hawkeye Arena

One Elliott Dr.

Iowa City, IA 52242

IOWA VIDEO HIGHLIGHTS - Each Tuesday, Iowa offers video highlights of Coach Kirk Ferentz' weekly news conference, plus player clips & highlights. To be placed on the email list to receive these highlights, please contact Matt Nelson (matt-nelson@hawkeyesports.com). The video will normally be emailed by 3 p.m. CT.

IOWA ON THE INTERNET - Updated information on the University of lowa football team and all athletic programs is also available on the University of lowa's athletic department home page on the Internet, **hawkeyesports.com**. During the season, live game stats are available on the Internet through the lowa home page. Fans can also access information via twitter: @HawkeyeFootball and @thelowaHawkeyes.

E-MAIL SERVICE AVAILABLE - If you wish to receive game notes, game statistics and season statistics via e-mail, contact the Big Ten Conference (http://office.bigten.org/media), prior to the start of the season to sign up to receive information. Releases are e-mailed each Monday and all game stats, coaches' quotes and season stats are available each Saturday following the game.

MEDIA INFORMATION - Additional information concerning game day operations at Kinnick Stadium and information for obtaining media credentials for lowa home games can be found on pages 252-253 of this guide. To apply for credentials, visit online at: hawkeyesports.com/ media. The 2018 lowa Football media guide is also available through the UI Athletic Communications office and on the UI's official website, hawkeyesports.com.

ALL INTERVIEWS SHOULD BE ARRANGED THROUGH THE IOWA ATHLETIC COMMUNICATIONS OFFICE.

^{#-2017} New Era Pinstripe Bowl, Bronx, New York





Bruce Harreld President, The University of Iowa

Bruce Harreld became the 21st president of the University of Iowa on November 2, 2015. He received a Bachelor of Engineering degree from Purdue University and a Master of Business Administration degree from Harvard University.

President Harreld served on the faculty of Harvard Business School from 2008–2014, with dual appointments to the entrepreneurial and strategy units. He was faculty chair of the Building New Businesses in Established Organizations program. As a faculty member, he taught in numerous executive programs in Cambridge, Qatar, Mumbai, and Shanghai. He also has been an adjunct professor at Northwestern University in the Kellogg School of Management, developing the first-ever MBA course on Strategic Use of Information Technology.

President Harreld has served in several corporate leadership positions. As senior vice president and division president of Kraft General Foods, he led the strategic unit that formulated strategy and executed acquisitions for this multibillion-dollar company. As president and board member of Boston Market Company, he, along with five other partners, led the organization from 20 stores in the Boston area to over 1,100 stores nationally. As senior vice president of IBM, President Harreld worked with the CEO and senior management team to chart the organization's transformation from near bankruptcy, led the business transformation team that streamlined operations and reintegrated the global organization, and led the strategy unit that was responsible for the formulation and execution of the company's overall strategy. President Harreld has also served as a consultant, advising public, private, and military organizations on leadership, organic growth, and strategic renewal, including serving as manager, vice president, and member of the board of the Boston Consulting Group.

President Harreld is the author or coauthor of numerous articles and book chapters in such journals and magazines as the Harvard Business Review, California Management Review, and Financial Executive, and books and monographs such as Leading Sustainable Change: An Organizational Perspective (Oxford University Press, 2015) and Core Curriculum Strategy Reading: Executive Strategy (Harvard Business Publishing, 2014). He has also authored or coauthored several case studies for Harvard Business Publishing.

President Harreld has received several awards, including the Accenture Award for best business article of the year and the Distinguished Industrial Engineer and Distinguished Engineering Awards from Purdue University.

President Harreld is married to Mary Gillilan Harreld, an attorney. They have four children and six grandchildren.







Gary A. Barta Henry B. and Patricia B. Tippie **Director of Athletics Chair**

Gary Barta is in his 13th year as the director of athletics at the University of Iowa, where he occupies the Henry B. and Patricia B. Tippie Director of Athletics Chair. The position was recently endowed by the Tippies, longtime supporters of the University of Iowa and Hawkeye Athletics. Henry B. Tippie earned his UI degree

in 1952 and was presented an honorary degree in 2011.

Barta was recognized by the National Association of Collegiate Directors of Athletics (NACDA) as a 2015-16 Under Armour Athletics Director of the Year. In 2016, Barta received a contract extension keeping him in Iowa City through 2021.

2017-18 Hawkeye Athletics Highlights

Win •

Football: lowa football closed the season with a win in the New Era Pinstripe Bowl, winning eight or more games for the third consecutive season. The Hawkeyes have won 28 games over the past three seasons, matching the third best three-year win total in school history. Head coach Kirk Ferentz has earned 143 career victories at lowa, matching the school record held by Hayden Fry. Along with the bowl victory, lowa also won three of four rivalry trophy games. Senior linebacker Josey Jewell and junior defensive back Josh Jackson each earned consensus All-America honors.

Women's Basketball: Iowa made its 17th postseason tournament appearance in Lisa Bluder's 18 seasons as head coach. Iowa compiled a 24-8 overall record, marking the 11th 20-win season under Bluder. The Hawkeves made their 25th NCAA Tournament appearance, earning a No. 6 seed in the Kansas City region. The Hawkeyes finished the season ranked in the top 15 nationally in seven categories. Junior Megan Gustafson registered one of the best seasons in program history. The Port Wing, Wisconsin, native averaged 25.7 points, 12.8 rebounds, and shot 67 percent from the field in 32 contests this season. Gustafson was named an All-American by seven different media outlets, including first-team distinction by Sports Illustrated. The Big Ten Player of the Year and unanimous first-team All-Big Ten selection was the NCAA Statistical Champion in points per game, field goal percentage, and field goals made.

Men's Basketball: Head coach Fran McCaffery, who won his 400th career game as a head coach in 2018, has led the Hawkeyes to postseason tournaments six of the last seven seasons (3 NCAA, 3 NIT). He is the first coach in program history to win 18 or more games in six consecutive years (2012-17). Iowa is one of only four teams to have finished in the first division of the Big Ten Conference five of the last six seasons (Michigan State, Ohio State, and Wisconsin).

Wrestling: The Hawkeyes placed third at the NCAA Championships, earning one individual national title and crowing five All-Americans. It marked the 10th time in the last 11 years the Hawkeyes won a team trophy at the national tournament. Freshman Spencer Lee won the 125-pound NCAA title, and Brandon Sorensen became the 20th fourtime All-American in school history. Michael Kemerer, Alex Marinelli, and Sam Stoll also earned All-America honors. The Hawkeyes won the Dan Gable Traveling Trophy for the eighth consecutive year by running their win streak against Iowa State to 14 duals.

Rowing: Fifth-year head coach Andrew Carter led Iowa to its second straight appearance at the NCAA Championships in 2018, with the Hawkeyes placing 11th in the nation for their highest finish in program history. The Hawkeyes placed fourth at the Big Ten Championships with a school-record 111 points. Sophomore Contessa Harold

was named Big Ten Co-Athlete of the Year, and two additional Hawkeyes - senior Kaelynn Heiberg and sophomore Hunter Koenigsfeld were named to the All-Big Ten team. The Hawkeves reached as high as No. 7 in the national rankings, their highest ranking in program history. Carter was named the Collegiate Rowing Coaches Association (CRCA) Region 4 Coach of the Year.


Baseball: Rick Heller and the Iowa baseball team posted its fifth straight 30-win season, finishing 33-20 in 2018. The Hawkeyes qualified for the Big Ten Tournament for a record fifth straight season. Senior Tyler Cropley earned second-team All-America honors by Collegiate Baseball and four Hawkeyes earned All-Big Ten recognition, including three first-team selections.

Track & Field: Joey Woody's track and field team sent 13 athletes to compete in 16 events at the NCAA Outdoor Championships. The women set a school record with a 13th place finish, scoring 19 points behind All-America performances by Jahisha Thomas and Laulauga Tausaga. Thomas, the Big Ten's Field Athlete of the Year, placed third in the long jump and sixth in the triple jump. Tausaga placed fourth in both the discus and shot put, including a school record-setting attempt on her first throw. The men's team won the Hy-Vee Cup at the Drake Relays for the second straight year.

Women's Gymnastics: lowa's successful regular season and fourthplace finish at the Big Ten Championships pushed the Hawkeyes into NCAA Regional competition for the fourth consecutive year. The Hawkeyes ended their season with a sixth-place finish at NCAA Regionals.

Men's Tennis: Iowa won 16 matches in 2018, tying for the fourth most in program history. One of the 16 victories came on the road at No. 14 Dartmouth on February 24, 2018, the highest ranked win in Iowa history. In the four years that Ross Wilson has served as head coach, the Hawkeyes have won 56 matches, ninth most in a four-year span in program history.

Swimming & Diving: The lowa men's swimming and diving team posted a 38th-place finish at the NCAA Championships.





Do It Right

- UI Athletics Department: 100 percent self-sustaining financially; no tax dollars or institutional funding.
- Student-athletes annually participate in over 4,000 appearances resulting in the accumulation of more than 10,000 hours of community service and programing. Student-athletes participate in several service and educational programming opportunities throughout the year.
- Within the Hawkeye Life Program, student-athletes gain experiences in six areas, including Leadership, Community Engagement, Academic Success, Career Development, Health & Well-Being, and Diversity & Inclusion. 2017-18 highlights:
 - 20th Anniversary: ISAAC Day of Caring 250+ student-athletes assist area agencies with spring clean-up, landscaping, sustainability projects, etc. This service opportunity is in collaboration with United Way of Johnson & Washington
 - A new partnership was formed with the UI Stead Family Children's Hospital and the Child Life Special Visitors Program. In the fall, student-athletes volunteer on the 12th floor of the Children's Hospital visiting with patients and families during home and away football games. During the spring, student-athletes volunteer on "Hawk Night" each Monday, where they meet with youth patients and play games and activities in their Activities Therapy Gym and/or spend time with families in patients' rooms.
 - Continued collaboration with Iowa City and Coralville schools with the Hawkeye P.R.I.D.E. and Fuel Up to Play 60 programs
 - Iowa Student Athlete Advisory Committee (ISAAC) raised nearly \$2000 for Dance Marathon in 2017-18.
 - Multicultural Focus Group (MFG) continued its annual Adopt-a-Family holiday initiative. Student-athletes donated toys, clothing items, and supplies to an area family in need.
- Tenth anniversary: Iowa Football/University of Iowa Children's Hospital "Kid Captain" program
- The University of Iowa Athletics Department and the UI Stead Family Children's Hospital facilitated the "Kinnick Wave" during home football games, creating national recognition, including the Disney Spirit Award being presented to the Iowa football program.


"It is an honor and a privilege to serve as Director of Athletics at the University of Iowa. Our stated goal and day-to-day approach is to Win. Graduate. Do It Right. We have great people in place -- our student-athletes, our coaches, and our entire staff -- to continue to build on our previous success. We have the best fans in the United States supporting our programs, and we continue to raise the bar in a number of areas. For Hawkeye athletics, the best is yet to come."

Henry B. and Patricia B. Tippie Director of Athletics Chair Gary A. Barta



Graduate

- · Hawkeye student-athletes set all-time highs with a 90 percent Graduation Success Rate (GSR) and 77 percent Federal Graduation Rate (FGR) for a four-class average. UI student-athletes rank higher than the national average in GSR and FGR. For the past two seasons, lowa's GSR was among the top three scores within the Big
- Six UI programs posted a perfect GSR score, including rowing, field hockey, men's golf, volleyball, women's golf, and women's
- · Hawkeye student-athletes have an average GPA of 3.0 in each of the last three academic years.
- lowa has the third-highest GSR in the Big Ten Conference.
- 249 Iowa student-athletes earned Academic All-Big Ten recognition for the 2017-18 school year.
- · 74 Big Ten Conference Distinguished Scholars
- · 272 Dean's List and 17 President's List honorees
- · Junior football player Anthony Nelson earned first-team Academic All-America honors, while junior Parker Hesse earned second-team honors.
- Men's & Women's Cross Country: Teams were named 2017 USTFCCCA All-Academic Team.
- · Rowing: Five student-athletes earned CRCA National Scholar Athlete recognition.
- Women's Soccer: Team earned the NSCAA Team Academic Award.
- Women's Swimming & Diving: Team named a CSCAA Scholar All-America team.
- · Wrestling's Michael Kemerer, Spencer Lee, Alex Marinelli, and Brandon Sorensen were named NWCA Academic All-Americans.



The Barta Family (I-r): Luke, Madison, Connie, and Gary.

Fan Support

- In 2017-18, Iowa ranked in the top 25 in home attendance for football and women's basketball, and 28th nationally in men's basketball. Iowa once again lead the nation in wrestling home attendance.
- lowa ranked 22nd in the nation in football home attendance in 2017 (66,337).
- lowa ranked 28th in the nation in men's basketball home attendance in 2017-18 (12,026).
- lowa ranked 13th in the nation in women's basketball home attendance in 2017-18 (5,452).
- lowa led the nation in wrestling home attendance in 2017-18 (8,996). The Hawkeyes have led the nation in attendance for 12 straight seasons.

Barta's involvement in the UI campus and the greater Iowa City community extends beyond his position as director of the UI's Intercollegiate Athletics programs. He is a member of the President's Cabinet, comprised of vice presidents and other campus leaders that provide counsel to the UI's president.

Barta remains active at the conference and national level. He serves on the NCAA Council, Rose Bowl Management Committee, and is currently involved in the NCAA Transfer Working Group. He is also regularly involved in NACDA (National Association of Collegiate Directors of Athletics) and LEAD1 (formerly known as the Division IA Athletic Directors Association).

From a community standpoint, Barta is currently serving on the United Way of Johnson & Washington Counties Board of Directors. He is a long-standing member of the Partnership for Alcohol Safety Committee and has been a regular participant in numerous Chamber and Convention & Visitors Bureau initiatives during his tenure.

Barta earned a bachelor of science degree in mass communication and broadcast journalism from North Dakota State in 1987. He was an option quarterback for Bison football squads that won the Division II NCAA National Championship in 1983, 1985, and 1986.

Barta, and wife, Connie, have a son, Luke (20), and a daughter, Madison (18). He was born September 4, 1963, in Minneapolis.

Barta's Administrative Career			
Position	Years		
Henry B. and Patricia B. Tippie Director of Athletics Chair, Iowa	Aug. 1, 2006-Present		
Athletic Director, Wyoming	2003-2006		
Senior Associate A.D., Washington	1996-2003		
Director of Athletics Development/External Relations, Northern Iowa	1990-1996		
Associate Director of Development, North Dakota State	1988-1990		





Kirk Ferentz **Head Football Coach** 20th Year at Iowa

Kirk Ferentz is in his 20th year as head football coach at the University of Iowa, and his 29th season overall at the University. With Iowa's 27-20 win over Boston College in the 2017 Pinstripe Bowl, Ferentz recorded win No. 143 as Iowa's head coach, matching Hayden Fry as the winningest football coach in program history.

With the start of the 2018 season, Ferentz will match Fry as the longest tenured head football coach in lowa history, as Fry also led the Hawkeyes for 20 seasons (1979-98). Ferentz is the longest tenured head football coach in the nation. Ferentz and Fry are believed to be the only head coaches to lead a Division I football program for 20 years, consecutively.

Under Ferentz' leadership the Iowa football program in 2017 made its 15th bowl game appearance since 2001. That success has been achieved with strong commitments to the program, the University of lowa, and the ideals that represent Hawkeye football - hard work, determination, player development and character, on and off the field.

The Hawkeyes have won 28 games over the past three seasons, matching the third best three-year win total in school history. Ferentz has guided the Hawkeyes to eight wins or more in 10 seasons since 2002.

On the field, Ferentz's approach can be described as smart, tough, and physical. Off the field, academics and character development are a focus. In 2018, the University of Iowa outperformed its peers nationally in the classroom for the eighth consecutive year, according to data released by the NCAA.

lowa's 8-5 record in 2017 included wins in three of four trophy games, with victories over Iowa State, Minnesota and Nebraska, plus the bowl win to conclude the season. The Hawkeyes have won 10 of 12 trophy games over the past three seasons. Iowa also began November with a 55-24 win over third-ranked Ohio State. Nine of Iowa's 12 regular season opponents were bowl eligible (posting an 8-1 record) as the Hawkeyes faced one of the strongest schedules in the nation.

lowa closed the 2016 regular season with three straight wins, including two over ranked opponents. Iowa posted a 6-3 record in Big Ten play to tie for second place in the West Division and finished the season at 8-5 overall.

Highlights of the year included lowa defeating second-ranked Michigan and 15th-ranked Nebraska in the final month of the season, as well as earning a January bowl invitation for the 10th time during the Ferentz era. Iowa closed the year with an appearance in the Outback Bowl for the fifth time under Ferentz.

The lowa football program enjoyed a historic season in 2015, posting a final 12-2 record. Ferentz led the 2015 Hawkeyes to a perfect regular season, setting a school record with 12 wins. The Hawkeyes won the Big Ten Conference West Division (8-0) before falling to Michigan State, 16-13, in a close championship game. The Hawkeyes earned their sixth invitation to the Rose Bowl, which was lowa's first appearance in Pasadena in 25 years.

Ferentz was recognized with both the Hayes-Schembecher and Dave McClain Big Ten Conference Coach of the Year awards in 2015. He was named Eddie Robinson (FWAA) and Woody Hayes national Coach of the Year (Columbus Touchdown Club), and received the Dodd Trophy, presented by the Bobby Dodd Coach of the Year Foundation. He was also named the American Football Coaches Association (AFCA) Region 3 Coach of the Year.

Coaching History

Ferentz' coaching career began as a student assistant (1977) at his alma mater, the University of Connecticut. The next two years (1978-79) were spent at Worcester Academy, where he also taught English literature. He then served as a graduate assistant offensive line coach at the University of Pittsburgh during the 1980 season. That Pittsburgh team (coached by Jackie Sherrill) finished with an 11-1 record and a number two national ranking.

Ferentz joined Hayden Fry's Iowa staff as the offensive line coach in 1981, which became lowa's first winning seasons in 19 years. The season was highlighted by the Hawkeyes winning a conference title and earning a Rose Bowl berth - both of which had not occurred in 20 years.

He continued as Iowa's offensive line coach through the 1989 season and had great success coaching offensive lines that, to date, have anchored four of lowa's highest scoring offenses. In addition, eight of lowa's top 10 offensive teams, in terms of yards gained per game, have operated with Ferentz as the head coach or offensive line coach. And lowa's top nine passing teams of all time have occurred with Ferentz as the head coach, or offensive line coach.

Ferentz was named head coach of the University of Maine Black Bears in 1990 and held that position for three years before being hired by Bill Belichick and the Cleveland Browns to coach the offensive line. He remained with the organization after it moved to Baltimore and became the Baltimore Ravens, serving as assistant head coach and offensive line coach. In all, he worked six years with the Cleveland Browns/Baltimore Ravens of the National Football League.

He rejoined the Hawkeyes as head coach in 1999. Now in his 20th season, Ferentz joins Hayden Fry (1979-98), as lowa's longest tenured head football coach.

Personal History

Off the field, family is the top priority for Ferentz. Ferentz and his wife, Mary, have been married for 39 years. They have five children: Brian, Kelly, Joanne, James, and Steven. They also have three granddaughters (Presley, Blakely and Connolly), and two grandsons (John and Forest). All five of their children graduated from City High School in Iowa City and earned degrees from the University of Iowa; and each of the boys had the incredible experience of playing football at the University of lowa with their father as head coach.

Kirk and Mary are very enthusiastic supporters of the University of Iowa Stead Family Children's Hospital. They serve as advocates for the Children's Hospital, hosting and speaking at events across the state to raise awareness and support for the hospital. Kirk and Mary established the "Ferentz Family Pediatric Research and Education Endowment Fund" in 2007. In honor of their granddaughter, Mary and Kirk donated more than \$1 million in 2017 to establish the Savvy Elizabeth Ferentz Neonatology Research Fund. In addition, the Iowa Women's Football Academy has donated more than \$2.2 million to the UI Stead Family Children's Hospital, which opened across the street from Kinnick Stadium in December, 2016.



Ferentz has also been involved in supporting a number of community and university-related initiatives, including serving as the honorary chair of the University of Iowa's United Way campaign. Kirk and Mary have also contributed generously to the University of Iowa, including donations to the University's College of Liberal Arts. Another significant gift was a \$500,000 commitment to support the Iowa Football Legacy Campaign, which included two key projects benefitting the Hawkeye football program; the indoor practice facility; and the Stew and LeNore Hansen Football Performance Center.

Ferentz was born August 1, 1955, in Royal Oak, Michigan. He attended Upper St. Clair High School in Pittsburgh, Pennsylvania, and graduated from the University of Connecticut in 1978 with a bachelor's degree in English Education. He was a football captain and an academic all-Yankee Conference linebacker at Connecticut.

Ferentz received the Distinguished Alumnus Award from the Neag School of Education at the University of Connecticut in May, 2009. He was inducted into the Upper St. Clair High School Hall of Fame in September, 2002, and the Western Chapter of the Pennsylvania Sports Hall of Fame in May, 2003.

Career Record

Overall: 155-118 (22 years) At lowa: 143-97 (19 years) **Big Ten:** 86-68

- Tied for fifth all-time in the Big Ten in overall wins (143) and ranks sixth in conference wins (86)
- Tied for first all-time at Iowa in coaching victories (Hayden Fry, 143)
- · One of just seven Big Ten coaches ever to guide a team to 10 wins or more in three straight seasons

Year-By-Year Record at Iowa

Year	Overall	(Pct.)	_ Big Ten _	(Pct.)	Bowl
2017	8-5	615	4-5	444	Pinstripe
2016	8-5	615	6-3	667	Outback
2015	12-2	857	8-0	_ 1.000 _	Rose
2014	7-6	538	4-4	500	TaxSlayer
2013	8-5	615	5-3	625	Outback
2012	4-8	333	2-6	250	
2011	7-6	538	4-4	500	Insight
2010	8-5	615	4-4	500	Insight
2009	11-2	846	6-2	750	Orange
2008	9-4	692	5-3	625	Outback
2007	6-6	500	4-4	500	
2006	6-7	462	2-6	250	Alamo
2005	7-5	583	5-3	625	Outback
2004	10-2	833	7-1	875	Capital One
2003	10-3	769	5-3	625	Outback
2002	11-2	846	8-0	_ 1.000 _	Orange
2001	7-5	583	4-4	500	Alamo
2000	3-9	250	3-5	375	
1999	1-10	091	0-8	000	
Overall _	143-97	596	86-68	559	_ 15 bowl games

Coaching Career

Team	Position, Years_
lowa	116 1000
Baltimore/Cleveland	OL, 1993-98
Maine	HC, 1990-92
lowa	OL, 1981-89
Pittsburgh	GA, 1980
Worcester Academy	OL, DC, 1978-79
Connecticut	SA, 1977

Coaching Honors

- · 2015 Eddie Robinson FWAA Coach of the Year
- 2015 Dodd Trophy Coach of the Year
- 2015 Woody Hayes Coach of the Year (Columbus Touchdown Club)
- 2015 AFCA Region 3 Coach of the Year
- 2015 Dave McClain Big Ten Coach of the Year
- 2015 Hayes-Schembecher Big Ten Coach of the Year
- 2015 Paul "Bear" Bryant Coach of the Year Finalist
- 2015 Maxwell Club George Munger Coach of the Year Finalist
- 2015 Associated Press Big Ten Coach of the Year
- · 2009 AFCA Regional Coach of the Year
- 2009 Dave McClain Big Ten Coach of the Year
- 2004 Big Ten Conference Coach of the Year
- 2002 Associated Press national Coach of the Year
- 2002 Walter Camp national Coach of the Year
- · 2002 Big Ten Conference Coach of the Year
- · Joins Bo Schembechler (Michigan) in being named Big Ten Coach of the Year more than three times

Post-Season Success

- · Has guided lowa to 15 bowl appearances in 19 seasons
 - 2017 Pinstripe Bowl
- · 2009 Outback Bowl
- 2017 Outback Bowl
- · 2006 Alamo Bowl
- 2016 Rose Bowl
- · 2006 Outback Bowl
- 2015 TaxSlayer Bowl
- 2005 Capital One Bowl
- 2014 Outback Bowl
- · 2004 Outback Bowl

- 2011 Insight Bowl
- 2003 Orange Bowl
- 2010 Insight Bowl
- · 2001 Alamo Bowl
- 2010 Orange Bowl
- Seven bowl victories ranks third all-time among Big Ten coaches
- lowa appeared in four straight January bowls, 2002-05; four straight from 2013-16, and 10 overall under Ferentz
- · lowa was one of just eight schools in the nation to appear in six January bowl games between 2002-09
- lowa appeared in six straight bowl games between 2001 and 2006, the second longest bowl streak in school history

In The Final Rankings

2015 _	5th (CFP)	_ 9th (AP) _	10th (Coaches)
2009 _		_ 7th (AP) _	7th (USA Today)
2008 _		_20th (AP)_	20th (USA Today)
2004 _		_ 8th (AP) _	8th (USA Today)
2003 _		_ 8th (AP) _	8th (USA Today)
2002		8th (AP)	8th (USA Today)



As Iowa Offensive Line Coach

Overall record of 73-33-4 in nine seasons

- · 1988 Peach Bowl
- 1987 Holiday Bowl
- 1986 Rose Bowl
- · 1986 Holiday Bowl
- 1984 Freedom Bowl
- · 1983 Gator bowl
- · 1982 Peach Bowl
- 1982 Rose Bowl

Assistant Coach Recognition

- Jim Reid, FootballScoop Linebacker Coach of the Year, 2013
- LeVar Woods, FootballScoop Linebacker Coach of the Year, 2013
- Norm Parker, AFCA Assistant Coach of the Year, 2011
- Norm Parker, Frank Broyles Award Finalist, 2005
- Norm Parker, Frank Broyles Award Finalist, 2004
- Ron Aiken, AFCA Assistant Coach of the Year, 2002

National Honors

- Eight Hawkeyes have earned national Player of the Year honors on nine occasions
 - Josey Jewell, 2017 Lott IMPACT Trophy
 - Desmond King, 2015 Jim Thorpe Award
 - Brandon Scherff, 2014 Outland Trophy
 - Shonn Greene, 2008 Doak Walker Award
 - Robert Gallery, 2003 Outland Trophy
 - Brad Banks, 2002 Davey O'Brien Award
 - Brad Banks, 2002 Associated Press Player of the Year
 - Dallas Clark, 2002 John Mackey Award
 - Nate Kaeding, 2002 Lou Groza Award
 - Brad Banks, 2002 Heisman Trophy Runner-up
 - · Joe Moore Offensive Line Award, 2016

Consensus All-Americans (10)

- DB Josh Jackson, 2017
- LB Josey Jewell, 2017
- DB Desmond King, 2015
- · OL Brandon Scherff, 2014
- · OL Eric Steinbach, 2002
- DE Adrian Clayborn, 2010
- RB Shonn Greene, 2008 OL Robert Gallery, 2003
- PK Nate Kaeding, 2003
- TE Dallas Clark, 2002

First Team All-Americans (17)

- DB Josh Jackson, 2017 *
- LB Josey Jewell, 2017 *
- DB Desmond King, 2016
- DB Desmond King, 2015 *
- OL Brandon Scherff, 2014 *
- OL Riley Reiff, 2011
- DE Adrian Clayborn, 2010
- LB Pat Angerer, 2009
- OL Bryan Bulaga, 2009

- RB Shonn Greene, 2008
- OL Robert Gallery, 2003
- PK Nate Kaeding, 2003
- QB Brad Banks, 2002
- TE Dallas Clark, 2002
- PK Nate Kaeding, 2002 • OL Bruce Nelson, 2002
- OL Eric Steinbach, 2002
- * unanimous, consensus

NFL Draft Highlights

- Seven first round selections
- Nine second round selections
- 66 NFL Draft selections overall
- 89% of lowa's senior starters the last 16 years were selected in the NFL Draft or signed to an NFL free agent contract
- lowa ranks third among Big Ten leaders in number of players drafted (37) over the past 10 years

First Round NFL Draft Selections

- OL Brandon Scherff, 2014 (5th selection, Washington)
- OL Riley Reiff, 2012 (23rd selection, Detroit)
- DL Adrian Clayborn, 2011 (20th selection, Tampa Bay)
- OL Bryan Bulaga, 2010 (23rd selection, Green Bay)
- LB Chad Greenway, 2006 (17th selection, Minnesota)
- OL Robert Gallery, 2004 (2nd selection, Oakland)
- TE Dallas Clark, 2003 (24th selection, Indianapolis)

NFL All-Pro Honors (9)

- DB Bob Sanders, 2007 NFL Defensive Player of the Year
- DL Mike Daniels (Green Bay)
- DL Aaron Kampman (Green Bay)
- DB Micah Hyde (Buffalo)
- PK Nate Kaeding (San Diego)
- OL Brandan Scherff (Washington) DB Bob Sanders (Indianapolis)
 - OL Marshal Yanda (Baltimore)
- TE Dallas Clark (Indianapolis)
- LB Chad Greenway (Minnesota)

Big Ten Honors

Big Ten Most Valuable Player (2)

- RB Shonn Greene, 2008
- QB Brad Banks, 2002

Big Ten Offensive Player of the Year (2)

- RB Shonn Greene, 2008
- · QB Brad Banks, 2002

Big Ten Defensive Player of the Year (1)

· LB Josey Jewell, 2017

Big Ten Player of the Year, by Position (12)

- Josh Jackson, 2017 (defensive back)
- Josey Jewell, 2017 (linebacker)
- Desmond King, 2015 (defensive back)
- Brandon Scherff, 2014 (offensive line)
- Micah Hyde, 2012 (defensive back)
- Marvin McNutt, Jr., 2011 (wide receiver)
- Bryan Bulaga, 2009 (offensive line)
- Shonn Greene, 2008 (running back)
- Mitch King, 2008 (defensive line) Robert Gallery, 2003 (offensive line)
- Brad Banks, 2002 (quarterback)
- Eric Steinbach, 2002 (offensive line)

Academic Honors

Academic All-America Honors (15)

- Anthony Nelson, first team Academic All-America, 2017
- Parker Hesse, second team Academic All-America, 2017
- Jordan Lomax, second team Academic All-America, 2015
- Mark Weisman, second team Academic All-America, 2014
- James Morris, NFF National Scholar-Athlete Award, 2013
- · James Morris, first team Academic All-America, 2013 · Mike Klinkenborg, first team Academic All-America, 2007
- Adam Shada, first team Academic All-America, 2007
- Mike Klinkenborg, first team Academic All-America, 2006
- Adam Shada, first team Academic All-America, 2006 · Mike Elgin, first team Academic All-America, 2006
- · Mike Elgin, first team Academic All-America, 2005
- Nate Kaeding, second team Academic All-America, 2002
- · Aaron Kampman, first team Academic All-America, 2001

• Aaron Kampman, second team Academic All-America, 2000

Academic All-Big Ten honorees (294)



Brian Ferentz Offensive Coordinator & Tight Ends Coach Seventh Year at Iowa

Brian Ferentz, a three-year letterman as an offensive lineman at the University of Iowa, was named offensive coordinator following the 2016 season. He coached Hawkeye running backs in 2017 and will coach tight ends in 2018. Ferentz served as Iowa's offensive line coach for five seasons (2012-16) and served as run game coordinator in 2015 and 2016.

Brian joined the Hawkeye staff after spending the previous four years with the NFL's New England Patriots. He was recently recognized by ESPN.com as one of the top assistant coaches in the Big Ten Conference under the age of 40.

lowa has won a combined 28 games over the past three seasons, matching the third-best total in school history over any three year period. The Hawkeyes won eight games in 2017, including a 27-20 win over Boston College in the Pinstripe Bowl. In addition to the bowl victory the Hawkeyes won three of four rivalry trophy games while facing one of the toughest schedules in the nation.

The Hawkeyes posted a perfect 12-0 regular season record in 2015, winning the West Division of the Big Ten Conference. Iowa participated in the 2016 Rose Bowl Game and the 2015 Big Ten Championship and ended the season in the top 10 in the final national rankings.

Along with winning the 2017 Pinstripe Bowl, Iowa also participated in the 2017 Outback Bowl, 2016 Rose Bowl Game, 2015 TaxSlayer Bowl and 2014 Outback Bowl. The Hawkeyes have ranked in the final top 10 of both major polls five times in the past 16 seasons.

lowa has appeared in 10 January bowl games since 2001 and has recorded January bowl wins over Florida (2004 Outback), LSU (2005 Capital One), South Carolina (2009 Outback) and Georgia Tech (2010 Orange).

lowa has won 132 games over the past 16 seasons, including 79 Big Ten games. Along with the 2015 division title, the Hawkeyes earned a share of the Big Ten title in both 2002 and 2004 and tied for second in 2009. Iowa has finished in the Big Ten's first division in 15 of the past 17 years.

The 2017 Iowa offense featured 1,000-yard rusher in senior Akrum Wadley, and a first-year starting quarterback in sophomore Nate Stanley, who totaled 26 touchdown passes while passing for over 2,400 yards. Senior offensive lineman Sean Welsh earned first team All-Big Ten honors, while redshirt freshman lineman Alaric Jackson earned freshman All-America recognition.

Junior center James Daniels declared for the 2018 NFL Draft and was a second round selection of the Chicago Bears. Senior tackles Ike Boettger and Boone Myers, who both missed the majority of the season due to injury, signed free agent contracts following the draft.

The Iowa offensive line earned the 2016 Joe Moore Award, which is presented to the best offensive line in college football. Iowa boasted two players who rushed for over 1,000 yards in the same season for the first time in school history, as junior Akrum Wadley and senior LeShun Daniels, Jr., each surpassed 1,000 yards. Iowa was a finalist for the award in 2015.

Four members of lowa's 2016 offensive line earned All-Big Ten recognition, including Boettger, Cole Croston, Daniels, and Welsh. Croston signed a free agent contract with the New England Patriots following the 2017 NFL Draft and was on the active roster the entire 2017 season. In 2015, quard Jordan Walsh earned first team all-Big Ten honors, while center Austin Blythe was one of three finalists for the Rimington Award and a second team selection.

lowa's offense in 2015 averaged 30.9 points and 386.1 yards total offense, including 181.7 rushing and 204.4 passing yards per game. lowa ranked in the top 25 nationally in fourth down conversions, fewest penalties and fewest turnovers.

Left tackle Brandon Scherff won the 2014 Outland Trophy, was the Rimington-Pace Offensive Lineman of the Year in the Big Ten and earned unanimous consensus All-America honors. Scherff was the fifth player selected in the 2015 NFL Draft (Washington Redskins), while right tackle Andrew Donnal was selected by the St. Louis Rams in the fourth round. Scherff was named to the NFL Pro Bowl in 2017.

lowa's offensive line in 2013 led the way for an offense that averaged 377 yards total offense, including 180 rushing yards and 197 passing yards. The Hawkeye offensive line allowed just 15 sacks in 13 games, a total that led the Big Ten and tied for 12th best in the nation. Iowa won eight games while participating in the 2014 Outback Bowl.

lowa's offensive line featured the same five starters in all 13 games in 2013, with four of those Hawkeyes earning Big Ten honors. Scherff was a first team selection, while right tackle Brett Van Sloten was second team and Blythe and left guard Conor Boffeli each were named honorable mention. Iowa led the Big Ten and ranked eighth in the nation in fewest penalties per game. Boffeli and Van Sloten signed NFL free agent contracts immediately following the 2014 NFL Draft.

Senior center James Ferentz and senior tackle/guard Matt Tobin led lowa's offensive line in 2012, as both players earned all-Big Ten recognition. In addition, Blythe earned FWAA Freshman All-America honors. Iowa's offensive line put together a string of four consecutive games without allowing a quarterback sack and allowed less than two sacks in six of 12 games overall.

Brian, the son of head coach Kirk Ferentz, served as New England's tight ends coach in 2011, helping the Patriots win the AFC championship and a spot in the 2012 Super Bowl. Brian was an offensive assistant coach in 2010, working exclusively with the tight ends. He spent 2009 as a coaching assistant after serving as a scouting assistant for the Patriots during the 2008 season.

Under his direction, two Patriot rookie tight ends made a big impact in 2010. The New England duo ranked first and second, among all rookie tight ends with 10 and six touchdown catches, respectively. They became the first pair of rookie tight ends with at least five touchdowns in the same season in NFL history. Rob Gronkowski's 10 touchdown receptions rank second in NFL history for a rookie tight end, as only Mike Ditka (12) had more touchdowns as a rookie.

Gronkowski set additional records in 2011, including individual records for receiving touchdowns by a tight end (17), total touchdowns by a tight end (18) and receiving yards by a tight end (1,327). As a tandem, the Patriot tight ends also set three NFL single season records: total touchdowns by a tight end tandem (24), receptions by a tight end tandem (169) and total yards by a tight end tandem (2,237).



Brian played both offensive guard and center during his lowa career. He earned honorable mention All-Big Ten honors as a senior in 2005, and was academic All-Big Ten in 2003. He was a team captain as a senior and played on lowa teams that were among the most successful in school history. Brian was part of two Big Ten championship teams (2002 and 2004).

Ferentz started at center in every game as a senior in 2005. He started eight games at right guard in 2004 as the Hawkeyes earned a share of the Big Ten title and a bid to the Capital One Bowl. Iowa won each of the eight games he started after he missed the first four games of the year due to injury. Ferentz earned the starting center position as a sophomore and started five games before missing the second half of the season due to injury.

During his tenure as a player, lowa participated in the BCS FedEx Orange Bowl, two Outback Bowls, and a Capital One Bowl, compiling an overall record of 38-12. The Hawkeyes defeated Florida in the 2004 Outback Bowl and defending national champion LSU in the 2005 Capital One Bowl.

Ferentz was a member of Iowa's Leadership Council and as a senior was the recipient of the Hayden Fry "Extra Heartbeat Award". The annual award goes to the Hawkeye player who gives extraordinary effort on the field. He was recognized with the "Next Man In" award as a junior.

Brian was selected to participate in the 2006 Hula Bowl following his Hawkeye career. He signed a free agent contract with Atlanta and was a member of the Falcons practice squad in 2006. He was with the New Orleans Saints throughout their 2007 training camp.

He earned his bachelor's degree in history from lowa in 2006.

Ferentz was born March 28, 1983, in Iowa City. He and his wife, Nikki, have two daughters, Presley and Connolly, and a son, John.

Fere	ntz' Coaching Career
<u>Team</u>	Position, Years
lowa	OC, TE, 2018-Present
lowa	OC, RB, 2017
lowa	OL, Run Game Coordinator, 2015-16
lowa	OL, 2012-2014
New England	TE's, 2011
	Off. Ast., TE's, 2010
	Coaching Ast., 2009
	Scouting Ast., 2008



Phil Parker **Defensive Coordinator & Secondary Coach** 20th Year at Iowa

Phil Parker, who served as defensive backs coach at the University of Iowa for 13 seasons, is in his seventh season as defensive coordinator. He returned to coaching lowa's defensive secondary in 2013 as well. Parker was named by Rivals.com in March, 2011, as a first team member of its College Football Assistant Coach Dream Team.

lowa has won a combined 28 games over the past three seasons, matching the third-best total in school history over any three year period. The Hawkeyes won eight games in 2017, including a 27-20 win over Boston College in the Pinstripe Bowl. In addition to the bowl victory the Hawkeyes won three of four rivalry trophy games while facing one of the toughest schedules in the nation.

The Hawkeye defense led the nation with 21 interceptions in 2017, led by defensive back Josh Jackson, who led the nation individually with eight interceptions to match lowa's single-season record. Jackson and linebacker Josey Jewell each earned unanimous consensus All-America honors. The Hawkeyes ranked 17th in the nation in scoring defense (19.9), allowing less than 20 points per game for the third consecutive season. Iowa matched a school record with four interception return touchdowns.

Jackson, in his first year as a starter, also led the nation in passes defended, ranked second in interception return yards and return touchdowns, and ranked fourth in pass break-ups. He had two interception returns for touchdowns and tied lowa's single-game record with three interceptions in a 55-24 win over third-ranked Ohio State.

Jewell led the Big Ten in tackles for the second time in three seasons (he was second as a junior) and ranked fourth in the nation in tackles per game (11.3). He was named the Big Ten Conference linebacker and defensive Player of the Year, while Jackson was named the conference defensive back of the year. Jewell also earned the Lott IMPACT Trophy and was a finalist for the Nagurski Trophy, while Jackson was a finalist for the Thorpe Award.

Jackson declared for the 2018 NFL Draft following his junior season and was a second round selection of the Green Bay Packers. Jewell was a fourth round selection of the Denver Broncos.

Jewell also led the Hawkeye defense in 2016, along with All-America defensive back Desmond King. The Hawkeyes ranked 13th in the nation in scoring defense and red zone defense, 19th in pass efficiency defense, and 23rd in total defense.

The Hawkeyes posted a perfect 12-0 regular season record in 2015, winning the West Division of the Big Ten Conference. Iowa participated in the 2016 Rose Bowl Game and the 2015 Big Ten Championship and ended the season in the top 10 in the final national rankings.

Along with winning the 2017 Pinstripe Bowl, Iowa also participated in the 2017 Outback Bowl, 2016 Rose Bowl Game, 2015 TaxSlayer Bowl and 2014 Outback Bowl. The Hawkeyes have ranked in the final top 10 of both major polls five times in the past 16 seasons.



lowa has appeared in 10 January bowl games since 2001 and has recorded January bowl wins over Florida (2004 Outback), LSU (2005 Capital One), South Carolina (2009 Outback) and Georgia Tech (2010 Orange).

lowa has won 132 games over the past 16 seasons, including 79 Big Ten games. Along with the 2015 division title, the Hawkeyes earned a share of the Big Ten title in both 2002 and 2004 and tied for second in 2009. Iowa has finished in the Big Ten's first division in 15 of the past 17 years.

The play of the defense has been a key part of Iowa's success. Three Hawkeyes have earned Big Ten Defensive Back of the Year honors in the last six seasons, including Jackson in 2017, King in 2015 and Micah Hyde in 2012. King earned first team All-Big Ten honors in both 2015 and 2016, and was a unanimous consensus All-American in 2015. King was a fifth round selection in the 2017 NFL Draft.

lowa led the Big Ten and ranked 10th in the nation with 19 interceptions in 2015, with four of those being returned for touchdowns. The Hawkeyes were also among the national leaders in pass break-ups (ninth), turnover margin (11th), turnovers gained (13th), and rushing defense (15th).

lowa ranked second in the Big Ten and seventh nationally in pass defense in 2014 with a defensive line-up that included three new linebackers and two first-year starters in the secondary. Seven Hawkeye defensive players earned all-Big Ten recognition.

The Hawkeyes collected eight wins in 2013, including a 5-3 Big Ten record to tie for second in the Legends Division. Iowa earned a spot in the 2014 Outback Bowl behind a defense that ranked among the national leaders in total defense (sixth), first downs allowed (seventh) pass defense (ninth), scoring defense (ninth), pass efficiency defense (17th) and rushing defense (19th).

Cornerback B.J. Lowery, a first team selection, was one of eight Hawkeye defensive players to earn all-Big Ten recognition in 2013, while King was named to several All-Freshman honor teams as a true freshman.

Following the 2012 season, Hyde was named the recipient of the Tatum-Woodson Defensive Back of the Year in the Big Ten Conference, earning first team All-Big Ten honors. Hyde was selected by Green Bay in the fifth round of the NFL Draft and has had five very productive seasons in the NFL.

lowa's secondary in 2011 was led by senior Shaun Prater, who earned first team all-Big Ten honors for the second straight season, while Hyde earned second team honors. Over the past nine seasons, lowa ranks among the national leaders with 149 interceptions. Prater was selected by Cincinnati in the fifth round of the 2012 NFL Draft, while Jordan Bernstine was selected by Washington in the seventh round.

The defensive secondary played a key role in lowa's success in 2010. lowa was second in the Big Ten in pass efficiency defense (115.1) and interceptions (19), lowa tied for 11th in the nation in interceptions, returning four thefts for touchdowns. Prater and safety Tyler Sash were both named first team all-Big Ten, while Brett Greenwood earned second team honors and Hyde was honorable mention.

Sash started the final 34 games of his career and ranks fifth in career interceptions. He declared for the NFL following his junior season in 2010 and was a sixth round selection of the New York Giants. Sash earned a Super Bowl ring in his rookie season with the Giants in 2011.

In 2009, Iowa ranked third in the nation in pass efficiency defense and fourth in pass defense, while leading the Big Ten in both categories. The Hawkeyes tied for fifth nationally with 21 interceptions while ranking eighth in scoring defense and 10th in total defense. Sash and cornerback Amari Spievey both earned first team all-Big Ten recognition, while Greenwood was a second team selection. Spievey declared for the NFL Draft following his junior season in 2009 and was selected in the third round by the Detroit Lions.

In 2008, Iowa ranked fourth in the nation while tying a school record with 23 interceptions. The Hawkeyes led the Big Ten and ranked fifth nationally in pass efficiency defense (98.3) and scoring defense (13.0). Spievey earned second team all-conference honors, while Bradley Fletcher and Greenwood claimed honorable mention recognition. Fletcher was selected by St. Louis in the third round of the 2009 NFL Draft.

Under Parker's direction, safety Bob Sanders became the ninth Iowa player to earn first team all-Big Ten honors for three seasons (2001, 2002, and 2003). Sanders earned second team All-America honors in 2003 and was taken by Indianapolis in the second round of the 2004 NFL Draft. He ranks 11th in career tackles (348). Sanders earned all-Pro recognition with the Colts in 2005 and was selected to the Pro Bowl. He was a key contributor again in 2006 as the Colts won the Super Bowl. He was named the NFL's Defensive Player of the Year in 2007 and was again an all-Pro selection.

Senior cornerback Charles Godfrey led the lowa secondary in 2007, recording five interceptions and 65 tackles. He earned second team all-Big Ten honors. Godfrey was selected in the third round of the 2008 NFL Draft, being selected by the Carolina Panthers. He enjoyed an eight-year NFL career.

In 2006, senior safeties Marcus Paschal and Miguel Merrick combined for 149 tackles to lead the Hawkeye secondary. Paschal was a second team all-Big Ten selection and signed a free agent contract with Philadelphia. Merrick signed a free agent contract with San Diego.

In 2005, senior cornerback Antwan Allen was the only player in the nation to start in four straight January bowl games. He ended his career with 235 tackles and eight interceptions. Jovon Johnson, at the opposite corner, also started throughout his career. He ranks third in career interceptions (17) and had 181 career tackles. Johnson played with the Pittsburgh Steelers and New York Jets in the NFL before a productive career in the Canadian Football League. He was the CFL's Most Outstanding Defensive Player in 2011, becoming the first defensive back to win the award. He is a two-time CFL All-Star.

Safeties Derek Pagel and Sean Considine joined the Iowa program as walk-ons and earned their way into the starting line-up. Each helped the Hawkeyes win a Big Ten title as seniors and both were NFL Draft selections. Pagel earned second team all-Big Ten honors in 2002 was selected in the fifth round of the 2003 draft. Considine was a fourth round selection in 2005 after earning honorable mention all-Big Ten recognition. He joined the Baltimore Ravens in 2012 and played a key role on special teams for the Super Bowl champions.



In 1999, Iowa's secondary was led by the play of safety Matt Bowen. Bowen led the team in tackles as both a junior and senior. He was voted second team all-Big Ten and was a sixth round selection of the St. Louis Rams in the NFL Draft. Bowen played several seasons in the NFL (Washington and Buffalo) following his college career.

Parker was the defensive backfield coach at Toledo for 11 seasons prior to joining the Iowa staff. During his tenure at Toledo, Parker coached 10 all-conference selections and helped the Rockets win conference division championships in 1997 and 1998. Three of his Toledo players, Darren Anderson, Clarence Love and Kelly Herndon, went on to play in the NFL. Anderson and Love were NFL Draft selections, while Herndon signed as a free agent and played in the 2006 Super Bowl with Seattle. In 1998, Toledo ranked 19th in the nation in scoring defense.

Toledo won Mid-American Conference championships in 1990 and 1995 and competed in the 1995 Las Vegas Bowl. Toledo ranked 12th in the nation in total defense in 1990 and ninth in pass efficiency defense and 11th in rushing defense in 1992. In 1995 Toledo completed an undefeated season and was ranked 22nd in the final UPI poll and 24th in the CNN poll after leading the nation in turnover margin. Toledo also finished second to perennial power Marshall twice when Parker was a member of the Rocket staff.

Parker served as a graduate assistant coach for one year at Michigan State. He was on the Spartan staff in 1987 when MSU won the Big Ten title and defeated Southern California in the 1988 Rose Bowl.

Phil was a standout defensive back at Michigan State, earning first team all-Big Ten honors in 1983, 1984 and 1985. Parker was named defensive MVP at Michigan State in 1983 and 1985 and was invited to the Hula Bowl following his senior season. During his MSU career the Spartans competed in the 1984 Cherry Bowl and the 1985 All-American Bowl. Parker was named Most Valuable Player in the Cherry Bowl.

Parker earned his B.S. degree from Michigan State in 1986.

Parker was born March 13, 1963, in Lorain, Ohio. Phil and his wife, Sandy, have two children, Tyler and Paige.

Parker's Coaching Career	
<u>Team</u>	Position, Years
lowa	DC, DB, 2013-present
lowa	DC, 2012
lowa	DB, 1999-2011
Toledo	DB, 1988-98
Michigan State	GA, 1987



Kelvin Bell Recruiting Coordinator Assistant Defensive Line Coach Sixth Year at Iowa

Kelvin Bell, a former member of the University of Iowa football team, was named recruiting coordinator and defensive assistant coach in February, 2016. He assists with coaching the defensive line. Bell held the position of director of on-campus recruiting for the previous two

years. He served as a graduate assistant coach for two years (2012-13) with the Hawkeyes, assisting with special teams.

In his previous position, Bell assisted in all aspects of prospect identification, assisted the coaching staff in off-campus recruiting efforts, and coordinated all aspects of on-campus recruiting activities.

lowa has won a combined 28 games over the past three seasons, matching the third-best total in school history over any three year period. The Hawkeyes won eight games in 2017, including a 27-20 win over Boston College in the Pinstripe Bowl. In addition to the bowl victory the Hawkeyes won three of four rivalry trophy games while facing one of the toughest schedules in the nation.

The Hawkeyes posted a perfect 12-0 regular season record in 2015, winning the West Division of the Big Ten Conference. Iowa participated in the 2016 Rose Bowl Game and the 2015 Big Ten Championship and ended the season in the top 10 in the final national rankings.

Along with winning the 2017 Pinstripe Bowl, Iowa also participated in the 2017 Outback Bowl, 2016 Rose Bowl Game, 2015 TaxSlayer Bowl and 2014 Outback Bowl. The Hawkeyes have ranked in the final top 10 of both major polls five times in the past 16 seasons.

lowa has appeared in 10 January bowl games since 2001 and has recorded January bowl wins over Florida (2004 Outback), LSU (2005 Capital One), South Carolina (2009 Outback) and Georgia Tech (2010 Orange).

lowa has won 132 games over the past 16 seasons, including 79 Big Ten games. Along with the 2015 division title, the Hawkeyes earned a share of the Big Ten title in both 2002 and 2004 and tied for second in 2009. lowa has finished in the Big Ten's first division in 15 of the past 17 years.

The 2017 Iowa defense ranked 17th in the nation in scoring defense (19.9), allowing less than 20 points per game for the third consecutive season. Sophomore end Anthony Nelson earned second team All-Big Ten and first team Academic All-America honors, while senior tackle Nathan Bazata was honorable mention All-Big Ten.

The 2016 Hawkeyes ranked 13th in the nation in scoring defense and red zone defense, 19th in pass efficiency defense, and 23rd in total defense. Tackle Jaleel Johnson earned first team All-Big Ten honors, while Bazata and end Parker Hesse earned honorable mention recognition.

Johnson and Faith Ekakitie, also a senior tackle in 2016, have moved to the professional football ranks. Johnson was a fourth round selection of the Minnesota Vikings in the 2017 NFL Draft, while Ekakitie was the first player selected in the 2017 CFL Draft (Winnipeg).

Bell interned with four NFL organizations (Minnesota Vikings, 2013; New York Giants, 2014; Miami Dolphins and Cincinnati Bengals, 2015) as part of the Bill Walsh Minority Coaching Fellowship.



Bell joined the lowa staff after serving as an assistant coach at Trinity International University, where he served as the offensive line coach and run game coordinator in 2011. Two of his offensive linemen earned all-conference honors in 2011.

Bell served two seasons (2008-09) as offensive line coach at Wayne State College in Wayne, Nebraska. He helped lead the Wildcats to their first-ever appearance in the NCAA Division II playoffs in 2008 while posting a two-year record of 17-6. Bell coached five offensive linemen who went on to earn all-conference, all-region and All-America honors.

Before coaching at WSC, Bell coached the offensive line at Cornell College for two seasons (2006-2007). He gained his first coaching experience at Regina High School in Iowa City (2004-06), where he served as junior high coach, varsity weight room supervisor, and assistant varsity coach. Regina earned its first-ever state football championship in 2005 after reaching the semifinals in 2004.

Bell first joined the lowa program as a defensive lineman in 2000. He redshirted in his first year at lowa and later had his career cut short due to injury. As a prep, he earned first team all-conference honors for three straight seasons as an offensive and defensive lineman. He earned all-district, all-region and all-county recognition as a senior.

Bell earned his B.A. in mathematics, with a computer science concentration, from the University of Iowa in 2005. He earned his master's degree in sports management in 2014.

Bell is a native of Olive Branch, Mississippi. His wife's name is Natalee.

Bell's Coaching Career		
<u>Team</u>	Position, Years	
lowa	AC, RC, 2016-present	
lowa	OCR, 2014-15	
lowa	GA, 2012-13	
Trinity International	OL/RGC, 2011	
Wayne State	OL, 2008-09	
Cornell College	OL, 2006-07	
Regina High School (Iowa City)	AC, 2004-06	



Kelton Copeland Wide Receivers Coach Second Year at Iowa

Kelton Copeland was named wide receivers coach at the University of Iowa in February, 2016. Copeland joined the Hawkeye coaching staff after coaching at Northern Illinois the previous four seasons.

The Hawkeyes won eight games in 2017, including a 27-20 win over Boston College in the Pinstripe Bowl. In addition to the bowl victory the Hawkeyes won three of four rivalry trophy games while facing one of the toughest schedules in the nation.

Wide receiver Matt VandeBerg played his final two seasons under Copeland for the Hawkeyes, returning from injury as a junior to record 28 receptions for 384 yards and two touchdowns in 2017. He had at least one reception in his final 32 games. His 134 career receptions rank 10th in school history and he ranks 15th in career receiving yards (1,686).

Copeland served as wide receivers coach and specials teams coordinator at Northern Illinois in 2016 after coaching the NIU running backs from 2013-15. Northern Illinois had a first team all-conference selection at both wide receiver and as return specialist while leading the conference in both kickoff returns and kickoff coverage in 2016.

In 2015, Northern Illinois running back Joel Bouagnon earned first team all-conference honors after rushing for 1,285 yards and 18 touchdowns. NIU averaged 190.1 rushing yards per game while playing in the conference title game for the sixth straight year and earning an eighth straight bowl invitation.

The Northern Illinois offense rushed for 3,488 yards and 36 touchdowns in 2014, as three running backs each averaged over five yards per carry. In 2013 the Huskies featured two players who each rushed for over 1,000 yards, including quarterback Jordan Lynch, a Heisman Trophy finalist.

Copeland joined the Northern Illinois staff after coaching wide receivers at South Dakota for two seasons (2011-12).

He was on the staff at Coffeyville Community College from 2007-10, coaching wide receivers (2008-10) and the defensive secondary (2007). Coffeyville advanced to the Region IV playoffs in three different seasons, while boasting one of the top offenses in the Javhawk Conference in 2010.

Copeland coached defensive backs at Northwood University in 2006, helping Northwood reach the Division II playoffs. He was on the coaching staff at Emporia State University from 2003-05, coaching linebackers, running backs, and wide receivers, while also working with special teams. He also served as an assistant strength and conditioning coach.

As a player at Emporia State from 1999-02, Copeland was the starting quarterback and a team captain for three seasons. He set school records for rushing yards by a quarterback in a season and career, leading the team in total offense as both a junior and senior. He ranked third all-time in total offense and fourth in passing yards following his final season.

A native of Miami, Florida, Copeland attended Southridge High School. He graduated from Emporia State University in 2003 with a bachelor's degree in recreation.

Copeland was born June 9, 1980. He is married to the former Bridgette Eldridge, and the couple has three daughters, Marlea, Devyn and Kabryn.

Copeland's Coaching Career	
Team Position, Years	
lowa	WR, 2017-present
Northern Illinois	WR, ST, 2016
Northern Illinois	RB, 2013-15
South Dakota	WR, 2011-12
Coffeyville CCWR, 2008-10	
Coffeyville CCDB, 2007	
Northwood UniversityDB, 2006	
Emporia StateLB,WR, RB, 2003-05	





Derrick Foster Running Backs Coach First Year at Iowa

Derrick Foster was named assistant football coach at the University of Iowa in January, 2018. Foster joined the Hawkeye coaching staff after coaching at Samford University the past two seasons.

Foster served as running backs coach and running game coordinator at Samford University in Birmingham, Alabama in 2015 and 2016. He has coached wide receivers and running backs at Tennessee, Northwestern State University, and Valdosta State University.

Foster was an assistant coach at Northwestern State University in Louisiana for three seasons, where he coached running backs in 2013 and wide receivers in 2014 and 2015. While at Northwestern State, Foster tutored some of the top receivers in program history.

Under Foster's tutelage, Ed Eagan set the school single-season receptions record with 73, including single-game marks of 13 catches and 238 receiving yards. Foster was instrumental in helping Bryant Mitchell make his way to the Canadian Football League's Edmonton Eskimos and guided Cody Jones to a productive junior campaign in Jones' second season as a full-time wide receiver.

Foster was an assistant coach at Tennessee in 2012, assisting the offensive coordinator and assisting as running backs coach. The Volunteers finished third in the Southeastern Conference in total offense with 5,711 yards. He held office recruiting duties for junior colleges in California, Texas, Kansas, New York, Arizona, and Illinois.

Foster's coaching career began at Valdosta State in 2011, where he assisted head coach David Dean, and offensive coordinator Robby Brown, while working with the punt and return teams. He worked with wide receivers and helped produce an All-Gulf South Conference selection; he coached Seantavius Jones, now a receiver with the Kansas City Chiefs.

Foster was a three-year starting receiver at Southwest Baptist College in Missouri, where he produced a record-shattering 2007 campaign. He ranked sixth in the conference with 44 catches in 2007. Foster played in 41 of 44 games and had 93 career receptions. As a prep, he was a 1,000-yard rusher at Goshen (Alabama) High School, where he was an All-County running back.

Foster is a native of Goshen, Alabama. He earned a bachelor's degree in sport management from Southwest Baptist in 2010 and a master's in public administration from Valdosta State University in 2013.

Foster was born March 6, 1986. He is married to the former Bianca Cooper.

Foster's Coaching Career		
<u>Team</u>	Position, Years	
lowa	RB, 2018-present	
Samford	RB, RGC, 2016-17	
Northwestern State	WR, 2014-15	
Northwestern StateRB, 2013		
TennesseeAC, 2012		
Valdosta StateAC, 2011		



Reese Morgan **Defensive Line Coach** 19th Year at Iowa

Reese Morgan, one of the most successful high school coaches in Iowa prep history, is in his 19th year as a member of the University of lowa coaching staff. He is in his seventh year as Iowa's defensive line coach. Morgan served as Iowa's offensive line coach for nine seasons after spending the first three years on the staff

as tight ends coach and recruiting coordinator.

lowa has won a combined 28 games over the past three seasons, matching the third-best total in school history over any three-year period. The Hawkeyes won eight games in 2017, including a 27-20 win over Boston College in the Pinstripe Bowl. In addition to the bowl victory the Hawkeyes won three of four rivalry trophy games while facing one of the toughest schedules in the nation.

The Hawkeyes posted a perfect 12-0 regular season record in 2015, winning the West Division of the Big Ten Conference. Iowa participated in the 2016 Rose Bowl Game and the 2015 Big Ten Championship and ended the season in the top 10 in the final national rankings.

Along with winning the 2017 Pinstripe Bowl, Iowa also participated in the 2017 Outback Bowl, 2016 Rose Bowl Game, 2015 TaxSlayer Bowl and 2014 Outback Bowl. The Hawkeyes have ranked in the final top 10 of both major polls five times in the past 16 seasons.

lowa has appeared in 10 January bowl games since 2001 and has recorded January bowl wins over Florida (2004 Outback), LSU (2005 Capital One), South Carolina (2009 Outback) and Georgia Tech (2010 Orange).

lowa has won 132 games over the past 16 seasons, including 79 Big Ten games. Along with the 2015 division title, the Hawkeyes earned a share of the Big Ten title in both 2002 and 2004 and tied for second in 2009. Iowa has finished in the Big Ten's first division in 15 of the past 17 years.

The 2017 lowa defense ranked 17th in the nation in scoring defense (19.9), allowing less than 20 points per game for the third consecutive season. Sophomore end Anthony Nelson earned second team All-Big Ten and first team Academic All-America honors, while senior tackle Nathan Bazata was honorable mention All-Big Ten.

The Hawkeyes in 2016 ranked 13th in the nation in scoring defense and red zone defense, 19th in pass efficiency defense, and 23rd in total defense. Defensive tackle Jaleel Johnson earned first team All-Big Ten honors, Bazata and end Parker Hesse earned honorable mention recognition.

Johnson and Faith Ekakitie, also a senior tackle in 2016, have moved to the professional football ranks. Johnson was a fourth round selection of the Minnesota Vikings in the 2017 NFL Draft, while Ekakitie was the first player selected in the 2017 CFL Draft (Winnipeg).

lowa ranked fourth in the Big Ten and 15th in the nation in rushing defense in 2015, and was also among national leaders in pass break-ups (ninth), interceptions (10th), turnover margin (11th), and turnovers gained (13th). Johnson earned honorable mention all-Big Ten honors in 2015.



The lowa defense ranked seventh in the nation in pass defense and 22nd in total defense in 2014. Iowa led the Big Ten and ranked second in the nation in fewest penalties and penalty yards. Tackles Carl Davis and Louis Trinca-Pasat, along with end Drew Ott, were each named second team All-Big Ten. Davis was selected in the third round (Baltimore) of the 2015 NFL Draft, while Trinca-Pasat signed a free agent contract with St. Louis immediately following the draft.

The Hawkeyes won eight games in 2013, including five in the Big Ten to tie for second in the Legends Division. Iowa earned a spot in the 2014 Outback Bowl behind a solid defense that ranked among the national leaders in total defense (sixth), first downs allowed (seventh) pass defense (ninth), scoring defense (ninth), pass efficiency defense (17th) and rushing defense (19th).

Among the reasons for lowa's history of success has been the play of lowa's offensive line, working under the direction of Morgan. With two new starters in 2011, the Hawkeye offensive line led the way as lowa's offense featured a 3,000-yard passing quarterback and a running back and wide receiver who each gained over 1,300 yards.

Morgan has coached three Outland Trophy winners, an award presented each year to the top interior offensive lineman in college football. Brandon Scherff, who was recruited and coached by Morgan his first two years at Iowa, earned the 2014 Outland Trophy. Following the 2003 season, Robert Gallery became lowa's third Outland Trophy winner. As the head coach at Benton Community HS, Morgan coached Chad Hennings, the 1987 winner, who was a defensive tackle at the Air Force Academy. Hennings is a member of the College Football Hall of Fame.

In his last five seasons as lowa's offensive line coach (2007-11), Morgan coached a Hawkeye player who would go on to be a first round selection in the NFL Draft.

Junior tackle Riley Reiff earned first team all-Big Ten honors in 2011, along with earning All-America recognition from several outlets. In addition, senior guard Adam Gettis was named second team all-Big Ten and junior center James Ferentz and senior tackle Markus Zusevics earned honorable mention recognition.

Reiff declared for the NFL Draft following his junior season and was selected in the first round by the Detroit Lions. As the 23rd overall selection, Reiff became lowa's third first round selection in three years. In addition, Gettis was selected in the fifth round by Washington and Zusevics signed an NFL free agent contract with New England the day after the draft. Iowa has had at least one offensive lineman selected in 10 of the last 13 NFL Drafts.

lowa's offensive line featured three first-year starters in 2010. Still, the Hawkeyes ranked among the national leaders in fewest penalties, fewest penalty yards, QB sacks allowed and fewest turnovers. Guard Julian Vandervelde and Reiff earned second team all-Big Ten honors. Vandervelde was selected in the fifth round of the 2011 NFL Draft by Philadelphia.

In 2009, tackle Bryan Bulaga was named Big Ten Offensive Lineman of the Year, earning first team all-conference honors. Dace Richardson returned to earn first team honors after missing over a year and a half due to injury.

Bulaga declared for the NFL Draft following his junior season in 2009 and was the 23rd player selected in the 2010 NFL Draft when he was taken by the Green Bay Packers. Tackle Kyle Calloway was selected in the sixth round by the Buffalo Bills. Bulaga earned a starting spot at right tackle for the Super Bowl champion Packers as a rookie, becoming the youngest player ever to start in the Super Bowl.

lowa, in 2008, ranked third in the Big Ten and 26th nationally in rushing yards per game (188.7). Iowa featured running back Shonn Greene, who earned the Doak Walker Award as the top running back in the nation. Greene was the only running back in the nation to rush for over 100 yards in every game during the 2008 season.

Senior Seth Olsen led the way for the Hawkeyes in 2008, earning first team all-Big Ten honors and All-America recognition. Center Rob Bruggeman and tackles Calloway and Bulaga all earned second team all-conference recognition. Olsen was selected in the fourth round of the 2009 NFL Draft by Denver. Bruggeman signed a free agent contract with Tampa Bay immediately following the draft.

The 2006 Hawkeyes ranked third in the Big Ten in total offense (just a yard behind second place Ohio State) and second in pass offense. In 2005, Iowa boasted the Big Ten's leading rusher and the league's best red zone offense.

In the 2007 NFL Draft, Marshal Yanda (Baltimore) was selected in the third round and Mike Elgin (New England) was a seventh round selection. In addition, Mike Jones signed a free agent contract with the San Diego Chargers. Jones was a first team all-Big Ten selection, while Yanda earned second team honors. Elgin was a first team academic All-American in each of his final two seasons.

Yanda has started at both guard and tackle for the Ravens over the past 11 seasons. He played a key role in Baltimore's drive to the 2013 Super Bowl championship and is a six-time Pro Bowl selection. Yanda was named the second-ever winner of the prestigious Bruce Matthews award following the 2014 season, an honor bestowed upon the top offensive lineman in the NFL.

In 2005, the Hawkeyes averaged 30 points a game behind quarterback Drew Tate and Big Ten rushing leader Albert Young. Senior center Brian Ferentz started the final 20 games of his career in 2004 and 2005 and signed a free agent contract with Atlanta immediately following the 2006 NFL Draft.

Due to a number of injuries to lowa running backs in 2004, lowa developed one of the most dangerous passing attacks in the nation. The Hawkeyes scored 23 points or more in the final five games of the season, including 30 points in wins over Wisconsin and LSU. For the year, lowa ranked second in the Big Ten in passing offense, pass efficiency and red zone offense.

Right tackle Pete McMahon was the lone senior in 2004 in the offensive line. Facing two of the more-highly regarded defensive ends in the nation in Iowa's final two games, McMahon led by example by controlling his opponents, who were both first round selections in the NFL Draft. McMahon was taken in the NFL Draft by the Oakland Raiders.



Anchored by consensus All-American and Outland Trophy winner Robert Gallery at left tackle, lowa's offensive line had four new starters to start the 2003 season. By the end of the year, in which the Hawkeyes won 10 games and featured RB Fred Russell with over 1,300 rushing yards, the offensive line had meshed together as one of lowa's strong points. The Hawkeyes ended the season by rushing for over 200 yards in a win at Wisconsin and in the Outback Bowl win over Florida. Gallery was the second player selected in the 2004 NFL Draft.

As tight ends coach in 2002, Morgan coached tight end Dallas Clark to consensus All-America honors. Clark was also named winner of the John Mackey Award, which goes annually to college football's top tight end. Clark was named to at least seven first team All-America teams. Clark earned a Super Bowl championship with the Indianapolis Colts and earned all-Pro honors in 2009. Clark had 31 receptions for 343 yards and three touchdowns for the Baltimore Ravens in 2013 before retiring from the NFL in June 2014.

Morgan became part of the lowa staff after eight years as head coach at West HS in Iowa City. West won state Class 4A (largest class in the state) titles in 1995, 1998 and 1999. Morgan left the program with a 26-game winning streak.

Between 1994 and 1999 his West High School teams were 62-7, while his overall record at West was 67-20. He has totaled 146 career prep victories and is a member of the Iowa High School Coach's Hall of Fame. He also served as Assistant Principal and Dean of Students at West.

Reese also served as a teacher (1973-92), assistant football coach (1973-77) and head football coach (1978-91) at Benton Community High School. He led Benton Community into the state playoffs on three occasions.

Morgan attended St. Mary's High School in Lorain, Ohio. He lettered three times in football and one year in track and field. Reese was a four-year letterman (linebacker) at Wartburg College and was team captain as a senior in 1971.

Morgan earned his B.A. degree in education from Wartburg and earned a master's degree in educational administration from the University of Northern Iowa.

Morgan was born June 22, 1950. Reese and his wife, Jo, have two daughters, Jessica and Caitlin, along with granddaughters Morgan and Hayden, and grandsons Cade and Jace.

Morgan's Coaching Career	
<u>Team</u>	Position, Years
lowa	DL, 2012-present
lowa	OL, 2003-2011
lowa	RC, 2000-02
West HS	HC, 1992-99
Benton Community HS	HC, 1978-91
Benton Community HS	AC, 1973-77



Ken O'Keefe **Quarterbacks Coach** 15th year at lowa

Ken O'Keefe was named University of Iowa quarterbacks coach in February, 2017, returning to the lowa coaching staff after previously serving as offensive coordinator for 13 seasons (1999-2011). O'Keefe also served as Iowa's quarterback coach for 12 seasons, after coaching Hawkeye wide receivers in his first year on the staff.

The Hawkeyes won eight games in 2017, including a 27-20 win over Boston College in the Pinstripe Bowl. In addition to the bowl victory the Hawkeyes won three of four rivalry trophy games while facing one of the toughest schedules in the nation.

lowa has appeared in 10 January bowl games since 2001 and has recorded January bowl wins over Florida (2004 Outback), LSU (2005 Capital One), South Carolina (2009 Outback) and Georgia Tech (2010 Orange).

lowa has won 132 games over the past 16 seasons, including 79 Big Ten games. Along with the 2015 division title, the Hawkeyes earned a share of the Big Ten title in both 2002 and 2004 and tied for second in 2009. Iowa has finished in the Big Ten's first division in 15 of the past 17 years.

lowa was bowl eligible in the final 11 seasons O'Keefe was previously on staff, ranking in the top 10 in the final national rankings on four occasions. The Hawkeyes won Big Ten titles in 2002 and 2004 and placed second in 2009. Iowa won six bowl games between 2001 and 2010 with O'Keefe on staff, along with the Pinstripe Bowl last December.

lowa's offense in 2017 was sparked by the play of sophomore quarterback Nate Stanley, who earned honorable mention All-Big Ten in his first year as a starter. Stanley passed for 2,437 yards, with 26 touchdowns and just six interceptions. The 26 scoring strikes ranks second best in a single season at lowa and the 2,437 yards ranks 14th for a single season.

Additional top performing lowa quarterbacks tutored by O'Keefe include Kyle McCann, Brad Banks, Nathan Chandler, Drew Tate, Ricky Stanzi, and James Vandenberg. That group owns five of the top 10 single-season passing performances in school history. Tate (second), Stanzi (third), Vandenberg (seventh), McCann (ninth) and Banks (12th) rank among lowa's career passing leaders.

As a senior in 2001, McCann led the Hawkeyes to their first bowl game under Ferentz, a win over Texas Tech in the Alamo Bowl. McCann ranked second in the Big Ten in pass efficiency in 2001 while completing 66.3 percent of his attempts and passing for over 2,000 yards in his only season as a starter.

The following season, senior Brad Banks led the Hawkeyes to a share of the Big Ten title. Banks placed second in Heisman Trophy balloting, while winning the Davey O'Brien Award as the top quarterback in the nation. He was the Associated Press Player of the Year and was named Most Valuable Player in the Big Ten Conference after leading the nation in pass efficiency.



Seven Iowa players were named to the All-Big Ten first offensive unit in 2002. That included players named Offensive Player of the Year (Banks), and Offensive Lineman of the Year (Eric Steinbach). Four offensive players, Banks, Steinbach, tight end Dallas Clark and center Bruce Nelson, earned first team All-America honors.

Nathan Chandler took over for Banks in 2003 and promptly guided the Hawkeyes to a 10-3 overall record, including a win over Florida in the 2004 Outback Bowl. Chandler passed for over 2,000 yards in his only season as a starter.

Drew Tate burst on the scene as a sophomore in 2004, leading lowa to a share of the Big Ten title. He earned first team All-Big Ten honors while passing for over 2,700 yards and 20 touchdowns. Tate is second in career passing yards (8,292), TD passes (61), completions (665), attempts (1,090), and total offense (8,427). He also completed a 56-yard scoring strike on the last play of the game to lead lowa to a win over LSU in the 2005 Capital One Bowl.

Stanzi set lowa's school record for passing efficiency (157.6) in 2010, passing for over 3,000 yards and 25 touchdowns, with just six interceptions. He passed for over 2,400 yards in his first full season as a starter in 2009, leading lowa to a second place finish in the Big Ten and to an Orange Bowl win over Georgia Tech.

In O'Keefe's final season at Iowa, he worked with Vandenberg, who was in his first year as a starter. Vandenberg passed for 3,083 yards and 28 touchdowns, with both totals ranking third-best for a single season in school history.

Offensive linemen Bryan Bulaga and Dace Richardson, along with tight end Tony Moeaki, earned first team All-Big Ten honors in 2009. Bulaga was named Big Ten Offensive Lineman of the Year. Bulaga was a first round selection in the 2010 NFL Draft, while Moeaki was a third round selection.

lowa's offense in 2008 featured the Doak Walker Award winner in running back Shonn Greene. Iowa ranked fourth in the Big Ten in both rushing offense and pass efficiency while averaging over 370 yards total offense per game. The Hawkeyes ranked second in scoring offense (30.3) and first downs, and third in time of possession.

Along with being honored as the top running back in the nation, Greene was named the Big Ten Conference Offensive Player of the Year. Greene (third round), OL Seth Olsen (fourth) and TE Brandon Myers (sixth) were all selected in the 2009 NFL Draft.

From 2004-06 Tate ranked as one of the nation's top signal callers. He ranks high in the lowa record book for just about every passing stat. Tate signed a free agent contract with the St. Louis Rams following his Hawkeye career, and has a lengthy and productive career in the Canadian Football League.

The 2006 Hawkeyes finished second in Big Ten pass offense and third in total offense. Under O'Keefe's direction, the 2005 Hawkeyes ranked first in the Big Ten in red zone offense and third in passing offense (258.7). In 2004, lowa ranked second in the Big Ten in passing offense, passing efficiency, and red zone offense, posting a 10-2 record while winning the Big Ten title.

Twenty Hawkeye offensive players under O'Keefe were selected in the NFL Draft. Four of the top seasons in Iowa history, for average passing yards per game, occurred under O'Keefe's direction.

O'Keefe left lowa following the 2011 season and has been a member of the Miami Dolphins staff for the past five seasons. He was named Miami's wide receivers coach in February, 2012, and served in that role prior to being named senior offensive assistant in 2015. He served as senior football research analyst in 2016.

Under O'Keefe, wide receiver Jarvis Landry set the Miami's rookie record with 84 receptions in 2014, the fourth-most by any player in a single season in team history. Landry surpassed that mark with 110 receptions in 2015 and caught more passes (194) than any other player in league history during the first two seasons of their career.

Wide receiver Brian Hartline had the two best seasons of his sevenyear career under O'Keefe. Hartline totaled 74 receptions for 1,083 yards in 2012, and added 76 receptions for 1,016 yards and a careerhigh four touchdowns in 2013.

O'Keefe was the head coach at Fordham University in 1998. He served as head coach at Allegheny College for eight seasons (1990-97). His career head coaching record of 83-17-1 included a 79-10-1 mark at Allegheny, where his team won five North Coast Athletic Conference titles and the 1990 NCAA Division III national title. O'Keefe led Allegheny to four undefeated regular seasons (1990, 1991, 1994 and 1996), and six NCAA playoff appearances. He was named NCAA Division III Coach of the Year in 1990.

In 1985, O'Keefe coached Fort Worth (Texas) Country Day School. From 1978-84, he led Worcester (Mass.) Academy to a 37-11 record and three New England Class A prep championships. O'Keefe started his coaching career as an assistant coach at the University of New Haven from 1976-77.

O'Keefe earned his B.A. degree in history from John Carroll University in 1975, where he played football and baseball. He was a three-year starter at wide receiver while at John Carroll.

O'Keefe was born Aug. 18, 1953, in Milford, Connecticut. He and his wife, Joanne, have two children, Meghan and Brendan.

O'Keefe's Coaching Career Team **Position, Years** lowa QB, 2017-present Miami Dolphins ____ 2012-16 OC, QB, 2000-2011 lowa lowa OC, WR, 1999 Fordham _____ _HC, 1998 Allegheny College _____ HC, 1990-97 Allegheny College _____ OL, OC, 1986-89 High school coach _____ 1978-85 New Haven AC, 1976-77





Tim Polasek Offensive Line Coach **Second Year at Iowa**

Tim Polasek (PAWL-uh-seck) was named offensive line coach at the University of Iowa in February, 2017. Polasek joined the Hawkeye coaching staff after serving as offensive coordinator and running backs coach at North Dakota State for the previous three seasons.

The Hawkeyes won eight games in 2017, including a 27-20 win over Boston College in the Pinstripe Bowl. In addition to the bowl victory the Hawkeyes won three of four rivalry trophy games while facing one of the toughest schedules in the nation.

Due to injuries to returning senior starters Boone Myers and Ike Boettger, the Hawkeye offensive line included a redshirt freshman at left tackle and a true freshman at right tackle for the majority of the season. The offensive line paved the way for running back Akrum Wadley (1,109) to surpass 1,000 rushing yards for the second straight season, while sophomore quarterback Nate Stanley passed for 2,437 yards and 26 touchdowns.

Senior guard Sean Welsh earned first team All-Big Ten honors, junior center James Daniels earned honorable mention recognition and redshirt freshman Alaric Jackson was named first team Freshman All-America by the Football Writers Association of America (FWAA).

Daniels declared for the 2018 NFL Draft and was a second round selection of the Chicago Bears. Boettger and Myers, who both missed the majority of the season due to injury, signed free agent contracts following the draft.

North Dakota State posted a 12-2 mark in 2016, falling in the FCS semifinals to eventual national champion James Madison. The Bison averaged 240.9 rushing yards and 407.9 yards total offense per game, as running backs Lance Dunn and King Frazier combined to rush for 1,875 yards.

In 2015, Polasek directed a Bison offense that ranked second in the Missouri Valley Football Conference with 432.3 total yards per game. NDSU won its fourth straight FCS national championship with a 15-1 record and won the conference with a 7-1 mark.

NDSU's offense flourished with first-year starting quarterback Carson Wentz rushing for more yards than any Bison QB since the veeroption days of the mid-1990s, and All-America running back John Crockett adding nearly 400 receiving yards to his school-record 1,994 rushing yards.

North Dakota State's hard-nosed rushing attack helped NDSU rank second nationally in time of possession (34:03), third in first downs (343) and fifth in third-down conversion percentage (.483). The Bison averaged 5.2 yards per carry and rushed for 235.2 yards per game.

Polasek coached tight ends and fullbacks at Northern Illinois in 2013. The Huskies posted a 12-2 record, advancing to the Mid-American Conference championship game and earning a bid to the Poinsettia Bowl.

Polasek coached at North Dakota State from 2006-12, coaching running backs (2006-12), and tight ends and fullbacks (2010-12). He also served as special teams coordinator from 2010-12.

Polasek was an assistant coach at Wisconsin-Stevens Point for three seasons before initially joining the staff at North Dakota State. He coached defensive backs (2005), wide receivers/tight ends (2003-04) and quarterbacks (spring 2003). He was the special teams coordinator in 2004-05 and passing game coordinator in 2003-04.

Polasek attended Concordia University in Wisconsin, where he is the all-time leading passer. He set single-game, single-season and career records for touchdown passes, passing yards, completions and completion percentage. He was the Badger-Illini Conference Player of the Year in 2000. Polasek was a two-time first team all-conference selection in (2000-01) after earning second team honors in 1999. He was a team captain for two seasons and is a member of the Concordia Hall of Fame.

Polasek graduated from Concordia University in 2002 with a bachelor's degree in physical education. He earned his master's degree from Wisconsin-Stevens Point in 2005.

Polasek was born Aug. 8, 1979, and is a native of Iola, Wisconsin. His wife's name is Jill.

Polasek's Coaching Career		
Team Position, Years		
lowa	OL, 2017-present	
North Dakota State	OC, RB, 2012-16	
Northern Illinois	TE, FB, 2013	
North Dakota State	TE, FB, STC, 2010-2012	
North Dakota State	RB, 2006-12	
Wisconsin-Stevens Point	DB, 2005	
Wisconsin-Stevens Point	WR, TE, 2003-04	
Wisconsin-Stevens PointQB, 2003		



Seth Wallace **Assistant Defensive Coordinator Linebackers Coach Eighth Year at Iowa**

Seth Wallace was named linebackers coach at the University of Iowa in January, 2016, and was named assistant defensive coordinator in July, 2017. He served as lowa's recruiting coordinator in 2014 and 2015, while also coaching cornerbacks and nickelbacks in 2015,

and working with the defensive line in 2014. Wallace previously served as a graduate assistant coach on the lowa staff for three seasons (2006-08).

lowa has won a combined 28 games over the past three seasons, matching the third-best total in school history over any three year period. The Hawkeyes won eight games in 2017, including a 27-20 win over Boston College in the Pinstripe Bowl. In addition to the bowl victory the Hawkeyes won three of four rivalry trophy games while facing one of the toughest schedules in the nation.

The Hawkeye defense led the nation with 21 interceptions in 2017, led by defensive back Josh Jackson, who led the nation individually with eight interceptions to match lowa's single-season record. Jackson and linebacker Josey Jewell each earned unanimous consensus All-America honors. The Hawkeyes ranked 17th in the nation in scoring defense (19.9), allowing less than 20 points per game for the third consecutive season. Iowa matched a school record with four interception return touchdowns.

Jewell led the Big Ten in tackles for the second time in three seasons (he was second as a junior) and ranked fourth in the nation in tackles per game (11.3). He earned unanimous consensus All-America honors and was named the Big Ten Conference linebacker and defensive Player of the Year. Jewell earned the Lott IMPACT Trophy and the Jack Lambert Trophy, and was a finalist for the Nagurski Trophy.

Jewell also led the Hawkeye defense in 2016, along with All-America defensive back Desmond King. The Hawkeyes ranked 13th in the nation in scoring defense and red zone defense, 19th in pass efficiency defense, and 23rd in total defense.

Jewell became the third Iowa Hawkeye selected in the 2018 NFL Draft when he was selected in the fourth round by the Denver Broncos. Ben Niemann, also a three-year starter for the Hawkeyes, signed a free agent contract with Kansas City immediately following the draft.

The Hawkeyes posted a perfect 12-0 regular season record in 2015, winning the West Division of the Big Ten Conference. Iowa participated in the 2016 Rose Bowl Game and the 2015 Big Ten Championship and ended the season in the top 10 in the final national rankings.

Along with winning the 2017 Pinstripe Bowl, Iowa also participated in the 2017 Outback Bowl, 2016 Rose Bowl Game, 2015 TaxSlayer Bowl and 2014 Outback Bowl. The Hawkeyes have ranked in the final top 10 of both major polls five times in the past 16 seasons.

lowa has appeared in 10 January bowl games since 2001 and has recorded January bowl wins over Florida (2004 Outback), LSU (2005 Capital One), South Carolina (2009 Outback) and Georgia Tech (2010 Orange).

lowa has won 132 games over the past 16 seasons, including 79 Big Ten games. Along with the 2015 division title, the Hawkeyes earned a share of the Big Ten title in both 2002 and 2004 and tied for second in 2009. Iowa has finished in the Big Ten's first division in 15 of the past 17 years.

Jewell led the lowa defense in 2016, ranking second in the conference in tackles while earning second team All-Big Ten honors for the second consecutive season. The Hawkeyes ranked 13th in the nation in scoring defense and red zone defense, 19th in pass efficiency defense, and 23rd in total defense.

lowa ranked first in the Big Ten and 10th in the nation in pass interceptions in 2015, while also ranking in the top 20 nationally in pass break-ups, turnover margin, turnovers gained, and rushing defense. Seven defensive players earned All-Big Ten recognition.

In 2014, Wallace assisted with an Iowa defense that ranked seventh in the nation in pass defense and 22nd in total defense. Iowa led the Big Ten and ranked second in the nation in fewest penalties and penalty yards. Senior tackles Carl Davis and Louis Trinca-Pasat, along with junior end Drew Ott were each named second team All-Big Ten.

Wallace returned to the Iowa staff from Valdosta State University, where he served as defensive coordinator from 2010-13. Wallace coached the Valdosta State defensive line in 2013 and the defensive backs from 2009-2012. He joined the Valdosta State staff after his three-year stint with the lowa program.

In his 17 seasons coaching on the collegiate level, Wallace has served as both offensive and defensive coordinator, coached defensive backs, defensive line and wide receivers, along with holding special teams duties in 13 of the 17 seasons.

lowa won the Outback Bowl following the 2008 season and also played in the 2006 Alamo Bowl. Valdosta State appeared in the NCAA Division II playoffs in 2010 and won the national title in 2012, while Coe College advanced to the Division III quarterfinals in 2002. He has coached 13 players who have earned All-America recognition and 16 players who have gone on to play professional football.

Wallace helped Valdosta State win the 2012 NCAA Division II national title with a 12-2 overall record. Valdosta State won the 2010 Gulf South Conference title and advanced to the NCAA playoffs. Since 2010, Valdosta State has ranked in the top 25 percent nationally in several defensive categories, including scoring defense, pass efficiency defense, red zone defense, interceptions and turnovers gained.

In both 2010 and 2011, Valdosta State ranked in the top three in the conference in seven defensive categories. The Valdosta State defense scored seven touchdowns and recorded three safeties. Valdosta State special teams led the league in kickoff coverage in 2010 and ranked second in 2011.

During his previous time on the lowa coaching staff, Wallace worked with the lowa defense, primarily the defensive secondary. The Hawkeyes posted a 9-4 record in 2008, including a win over South Carolina in the 2009 Outback Bowl, Iowa ranked fourth in the nation while tying a school record with 23 interceptions in 2008. Iowa led the Big Ten and ranked fifth nationally in pass efficiency defense (98.3) and scoring defense (13.0). Iowa also led the Big Ten in fewest touchdowns allowed, turnovers gained, pass efficiency defense and punt return defense.



Wallace also gained college coaching experience at Lake Forest College (2003-05) in Lake Forest, Illinois, and Coe College (2001-02) in Cedar Rapids, Iowa. He was offensive coordinator at Lake Forest in 2004 and 2005 as the team set school records for passing offense and total offense.

Lake Forest posted an 8-2 record in 2004 after a 7-3 mark the previous season. Wallace was defensive secondary coach and special teams coordinator in 2003 as Lake Forest led the conference in scoring defense, pass defense and total defense.

Wallace began his coaching career at Coe College in 2001, serving as wide receivers and tight ends coach, while assisting with special teams for two seasons. Coe posted a 10-2 record in 2002, winning the lowa Conference title while ranking 14th nationally in Division III. The 10 wins set a school record for single season victories as Coe ranked first in the league in total offense in 2002 and first in passing offense in 2001. The Kohawks ranked first in the league and second in the nation in kickoff returns in 2001 and first and 11th in that category, respectively, the following season.

Wallace attended Grinnell High School in Grinnell, Iowa, and was a four-year letterman (1997-2000) in football at Coe College. He was a team captain and twice earned all-conference honors as a wide receiver at Coe. He led the league in receiving in 2000 and ranks in the top four at Coe in season and career receiving. Wallace led the nation in punt returns in 1997 and is Coe's career leader. He earned all-state honors as a prep and competed in the Iowa Shrine Bowl following his senior season.

Wallace earned his bachelor's degree in physical education from Coe College in 2001 and his master's degree in sports management from the University of Iowa in 2008.

Wallace was born Jan. 8, 1979, in Danville, Kentucky. He and his wife, Erica, have a son, Landry, and a daughter, Maci.

Wallace's Coaching Career	
Team	Position, Years
lowa	
lowa	
lowa	
Valdosta State	 -, -
Valdosta State	
Valdosta State	DB, 2009-12
lowa	GA, 2006-08
Lake Forest	OC, ST, 2004-05
Lake Forest	DB, ST, 2003
	WR, TE, ST, 2001-02



LeVar Woods Special Teams Coordinator 11th Year at Iowa

LeVar Woods, a three-year football letterman at the University of Iowa and a veteran of seven seasons in the National Football League, was named special teams coordinator in March, 2017, after previously assisting with the Hawkeye special teams. Woods will handle all phases of lowa's special teams after coaching

Hawkeye tight ends the last three seasons. Woods coached lowa linebackers for three seasons (2012-14) and previously served as an administrative assistant with the lowa program (2008-11).

lowa has won a combined 28 games over the past three seasons, matching the third-best total in school history over any three-year period. The Hawkeyes won eight games in 2017, including a 27-20 win over Boston College in the Pinstripe Bowl. In addition to the bowl victory the Hawkeyes won three of four rivalry trophy games while facing one of the toughest schedules in the nation.

The Hawkeyes posted a perfect 12-0 regular season record in 2015, winning the West Division of the Big Ten Conference. Iowa participated in the 2016 Rose Bowl Game and the 2015 Big Ten Championship and ended the season in the top 10 in the final national rankings.

Along with winning the 2017 Pinstripe Bowl, Iowa also participated in the 2017 Outback Bowl, 2016 Rose Bowl Game, 2015 TaxSlayer Bowl and 2014 Outback Bowl. The Hawkeyes have ranked in the final top 10 of both major polls five times in the past 16 seasons.

lowa has appeared in 10 January bowl games since 2001 and has recorded January bowl wins over Florida (2004 Outback), LSU (2005 Capital One), South Carolina (2009 Outback) and Georgia Tech (2010 Orange).

lowa has won 132 games over the past 16 seasons, including 79 Big Ten games. Along with the 2015 division title, the Hawkeyes earned a share of the Big Ten title in both 2002 and 2004 and tied for second in 2009. lowa has finished in the Big Ten's first division in 15 of the past 17 years.

lowa's special team highlights in 2017 included ranking sixth nationally in kick return defense (17.08), 15th in the nation in kickoff returns (24.44) and 25th in punt return defense (4.65). Iowa led the Big Ten in kickoff returns for the second straight season. Senior running back Akrum Wadley set an Iowa bowl record with 171 yards on five kickoff returns in the Pinstripe Bowl victory.

lowa tight ends also had an impressive season. Sophomore Noah Fant led all FBS tight ends with an average of 16.5 yards per catch, and his 11 touchdown receptions tied as the top figure among tight ends. The 11 touchdowns are also a record for lowa tight ends. In addition, redshirt freshman T.J. Hockenson added 24 receptions for 320 yards and three touchdowns. Fant earned third team All-Big Ten recognition.

Senior George Kittle led the Iowa tight ends in 2016 with 22 receptions for 314 yards, while sharing the team lead with four touchdown receptions. Despite missing two full games and parts of others due to injury, Kittle earned All-Big Ten honorable mention recognition. He participated in the Senior Bowl and the NFL Combine following the season and was selected by San Francisco in the fifth round of the 2017 NFL Draft.

lowa's special teams also performed well in 2016, led by return specialist Desmond King, who ranked second in the Big Ten in kickoff returns and third in punt returns. As a team lowa led the conference



and ranked seventh nationally in kickoff returns (25.9), while ranking second in the Big Ten and 11th nationally in punt returns (12.5).

lowa's offense in 2015 averaged 30.9 points and 386.1 yards total offense, including 181.7 rushing and 204.4 passing yards per game. lowa ranked in the top 25 nationally in fourth down conversions, fewest penalties and fewest turnovers.

lowa's tight end continued to play a key role in the offense in 2015, and Henry Krieger Coble and Kittle combined for 55 receptions for 695 yards and seven touchdowns. Krieger Coble signed a free agent contract with Denver following the 2016 NFL Draft. Jake Duzey, who missed the majority of his senior season in 2015 due to injury, earned an invitation to mini-camp with Indianapolis in 2017.

Woods coached Iowa linebackers in 2014, as the Hawkeye defense ranked seventh in the nation in pass defense and 22nd in total defense. Iowa led the Big Ten and ranked second in the nation in fewest penalties and penalty yards. In his first year as a starter, Quinton Alston ranked second on the team in tackles and earned second team all-Big Ten honors.

In 2013, Woods joined with Jim Reid in coaching three senior linebackers who served as the leaders of lowa's defense. Anthony Hitchens, Christian Kirksey, and James Morris each recorded over 100 tackles while earning all-Big Ten recognition. The trio each recorded over 250 career tackles and combined for 950 total tackles in helping lowa appear in three bowl games.

Kirksey was selected in the third round of the 2014 NFL Draft by Cleveland, while Hitchens was selected by Dallas in the fourth round. Hitchens and Kirksey have both been starters in the NFL the past two seasons. Morris signed an NFL free agent contract with New England immediately following the draft and was with the Super Bowl champions throughout the season. He spent the majority of the 2015 season with the New York Giants.

Due to the play of the Iowa defense, Reid and Woods were named by FootballScoop as national Linebackers Coaches of the Year. Iowa earned a spot in the 2014 Outback Bowl behind a solid defense that ranked among the national leaders in total defense (sixth), first downs allowed (seventh) pass defense (ninth), scoring defense (ninth), pass efficiency defense (17th) and rushing defense (19th). The Hawkeyes recorded eight wins, including five in the Big Ten to tie for second in the Legends Division.

Under the direction of Woods, Iowa's linebackers also held the top three spots on the tackle chart in 2012. Hitchens not only led Iowa in tackles, but also led the Big Ten and ranked sixth in the nation. Morris ranked third in the Big Ten and 13th nationally. Kirksey was third on the team in tackles, while ranking second in the nation with four recovered fumbles. He was also one of eight players in the nation with two touchdowns on interception returns.

Woods served as Iowa's defensive line coach in the 2011 Insight Bowl. Despite the loss to 14th-ranked Oklahoma, the Hawkeye defense held the Sooners to a season-low 275 yards total offense and just 114 net rushing yards. Iowa linemen recorded four tackles for loss, two sacks and an interception.

As an administrative assistant, Woods assisted the coaching staff in compiling statistical information, gathering information on opponents and recruits and assisting in the day to day operation of the football office.

During his NFL playing career, Woods played for Arizona, Chicago, Detroit and Tennessee. Woods signed with the Cardinals as a free agent in 2001 and spent the first four years of his career in Arizona.

In 88 career games Woods totaled 168 tackles, 2.5 QB sacks, four fumble recoveries and one forced fumble.

Woods teams with fellow NFL player Kyle Vanden Bosch (both are graduates of West Lyon HS in Inwood, Iowa) in hosting a youth football camp in their hometown. He has also founded the LeVar Woods Football Academy in Okoboji, Iowa, teaching fundamentals and techniques to youth and high school athletes.

During his stint with the Cardinals, Woods was named a finalist for both the Byron "Whizzer" White and Walter Payton Man of the Year awards, recognizing his contributions to charity.

Woods has been involved with several charitable organizations throughout his career, including the Garth Brooks Teammates for Kids foundation, Homeward Bound, Soup Kitchen, Youth Christmas shopping trips and, Milk and Cookies Youth Reading Program, along with speaking engagements to elementary school children. Woods has also been instrumental in developing the Hawkeye Readers youth reading program in conjunction with the Iowa City: UNESCO City of Literature, which helps promote the importance of literacy to children.

He has also been involved with the NFL's Executive and Entrepreneurship programs through the University of Pennsylvania's Wharton School of Business, the Kellogg Business School at Northwestern University and the Stanford School of Business.

Woods lettered as a member of the Hawkeye football team from 1998-2000. He was a two-year starter at outside linebacker, totaling 165 career tackles, including 18 tackles for loss and four sacks.

He was a team captain as a senior in 2000 and earned honorable mention All-Big Ten honors from both league coaches and media after recording 97 tackles. He was selected for the Blue-Gray All-Star game following his senior season.

Along with serving as defensive team captain, Woods was co-Most Valuable Player and the recipient of the Hayden Fry "Extra Heartbeat Award", given each year to the Hawkeye player who gives extraordinary effort on the field.

Woods attended West Lyon HS in Inwood, Iowa, where he earned all-state honors and was the Class 2A Player of the Year as a senior. He rushed for 1,226 yards and eight touchdowns as a senior, while totaling 50 tackles, nine OB sacks and two recovered fumbles as a defensive end.

He earned his degree in elementary education from the University of lowa in December, 2000.

Woods was born March 15, 1978, in Cleveland, Ohio. LeVar and his wife, Meghann, have three children, daughters Sydney and Whitney, and a son, Mason.

Woods' Coaching Career	
Team	Position, Years
lowa	STC, 2018-Present
lowa	TE, STC, 2017
lowa	TE, ST, 2015-17
lowa	LB, ST, 2012-14
lowa	AA, 2008-11





Chris Doyle Strength & Conditioning Coach 20th Year at Iowa

Chris Doyle is in his 20th year as strength and conditioning coach for the University of Iowa football program.

As the head of Iowa's strength and conditioning program, Doyle has helped the Hawkeye program participate in 15 bowl games since

2001, including 10 January bowl games. Iowa has recorded January bowl wins over Florida (2004 Outback), LSU (2005 Capital One), South Carolina (2009 Outback) and Georgia Tech (2010 Orange).

lowa has won a combined 28 games over the past three seasons. matching the third-best total in school history over any three year period. The Hawkeyes won eight games in 2017, including a 27-20 win over Boston College in the Pinstripe Bowl. In addition to the bowl victory the Hawkeyes won three of four rivalry trophy games while facing one of the toughest schedules in the nation.

The Hawkeyes posted a perfect 12-0 regular season record in 2015, winning the West Division of the Big Ten Conference. Iowa participated in the 2016 Rose Bowl Game and the 2015 Big Ten Championship and ended the season in the top 10 in the final national rankings.

Along with winning the 2017 Pinstripe Bowl, Iowa also participated in the 2017 Outback Bowl, 2016 Rose Bowl Game, 2015 TaxSlayer Bowl and 2014 Outback Bowl. The Hawkeyes have ranked in the final top 10 of both major polls five times in the past 16 seasons.

lowa has won 132 games over the past 16 seasons, including 79 Big Ten games. Along with the 2015 division title, the Hawkeyes earned a share of the Big Ten title in both 2002 and 2004 and tied for second in 2009. Iowa has finished in the Big Ten's first division in 15 of the past 17 years.

Doyle is a certified strength and conditioning specialist with the Collegiate Strength and Conditioning Association (CSCCa). Doyle was elected to serve as a member of the CSCCa Board of Directors at the organization's 16th annual national conference in 2016.

Doyle was presented with the certification of Master Strength and Conditioning Coach by the CSCCa in 2012. The certification is considered the highest honor that can be achieved in the coaching profession of Strength and Conditioning, and represents professionalism, knowledge, experience, expertise and longevity in the field.

He served as director of strength and conditioning for the University of Utah in 1998. Under Doyle's direction the Utah basketball team played in the national championship game.

Doyle was assistant strength and conditioning coach at the University of Wisconsin from 1996-98. He oversaw the training programs for football and hockey teams during this time. The Badger football team participated in two bowl games (Copper and Outback) and the hockey team won the WCHA championship during his tenure.

As a strength and conditioning professional, Doyle has tutored 206 student-athletes who have advanced to the professional ranks in the NFL, NHL and NBA. Iowa has had a total of 51 players selected in the past 14 NFL drafts.

Overall, 60 lowa players have been drafted in the past 16 years, with seven first round selections and 12 players being selected among the top 50 picks. In addition, 68 additional Hawkeye players signed free agent contracts in the past 13 years and five former walk-ons have been selected in the NFL Draft.

Doyle has mentored 74 former interns and assistants who have advanced in the field of Strength and Conditioning, with 30 becoming head strength and conditioning coaches.

Doyle served as offensive line coach at Holy Cross from 1992-95. He also worked as a graduate assistant at Notre Dame in 1991 and Syracuse in 1990. Notre Dame won the 1992 Sugar Bowl following the 1991 season and Syracuse won the 1990 Aloha Bowl.

Doyle was a three-year starter on the offensive line at Boston University from 1986-88. He served as a student assistant for the football program there in 1989.

Doyle earned his B.S. in human movement from Boston University in 1990 and his M.Ed. in education from Boston University in 1991.

Doyle was born June 30, 1968. Chris is from Quincy, Massachusetts, and attended Boston College High School. He was inducted into the Boston College High School Hall of Fame in 2004. Chris and his wife, Tia, have three sons, Declan, Donovan and Dillon. Declan is a student assistant football coach at the University of Iowa and Dillon is a freshman member of the Hawkeye football program. Donovan attends Harvard University, where he is a member of the wrestling team.

Doyle's Coaching Career	
Team	Position, Years
lowa	Head Strength & Conditioning Coach, 1999-present
Utah	Director of Strength & Conditioning, 1998
Wisconsin _	Assistant Strength Coach, 1996-97
Holy Cross_	Offensive Line Coach, 1992-95
Notre Dame	e Graduate Assistant, 1991
Syracuse	Graduate Assistant, 1990





Raimond Braithwaite Assistant Strength & Conditioning Coach 14th Year at Iowa

Raimond Braithwaite is in his 14th year as assistant strength and conditioning coach with the University of Iowa football program. Braithwaite was a member of the lowa staff from 2002-04 and rejoined the Hawkeye program after serving as the head strength and conditioning coach at Delaware State (2005-07).

lowa has won a combined 28 games over the past three seasons, matching the third-best total in school history over any three year period. The Hawkeyes won eight games in 2017, including a 27-20 win over Boston College in the Pinstripe Bowl. In addition to the bowl victory the Hawkeyes won three of four rivalry trophy games while facing one of the toughest schedules in the nation.

The Hawkeyes posted a perfect 12-0 regular season record in 2015, winning the West Division of the Big Ten Conference. Iowa participated in the 2016 Rose Bowl Game and the 2015 Big Ten Championship and ended the season in the top 10 in the final national rankings.

Along with winning the 2017 Pinstripe Bowl, Iowa also participated in the 2017 Outback Bowl, 2016 Rose Bowl Game, 2015 TaxSlayer Bowl and 2014 Outback Bowl. The Hawkeyes have ranked in the final top 10 of both major polls five times in the past 16 seasons.

lowa has appeared in 10 January bowl games since 2001 and has recorded January bowl wins over Florida (2004 Outback), LSU (2005 Capital One), South Carolina (2009 Outback) and Georgia Tech (2010 Orange).

lowa has won 132 games over the past 16 seasons, including 79 Big Ten games. Along with the 2015 division title, the Hawkeyes earned a share of the Big Ten title in both 2002 and 2004 and tied for second in 2009. Iowa has finished in the Big Ten's first division in 15 of the past 17 years.

At Delaware State, Braithwaite helped lead the Hornets to a 25-9 record in three seasons. In 2007, Delaware State finished 10-2, the best season in school history. The Hornets also won the Mid-Eastern Athletic Conference with a perfect 8-0 record. Delaware State was ranked as high as eighth during the season and finished the season ranked 15th after a loss to Delaware in the first round of the playoffs. Delaware State was 7-4 in 2005 and 8-3 in 2006.

Braithwaite assisted in opening a new 10,000 square-foot weight facility at Delaware State, which is one of the largest in the region. Delaware State was coached by Al Lavan, who served on the Baltimore Ravens staff with Iowa Coach Kirk Ferentz. Lavan finished as the runner-up for national Coach of the Year honors in 2007.

Braithwaite first joined the lowa football program after serving as a graduate assistant strength and conditioning coach at Florida State University during the 2002 spring. Braithwaite worked with the football and women's golf teams at Florida State, where his responsibilities included lifting technique instruction, organization of football lifting groups, assisting in the administration of torso development and dynamic warm-up to football lifting groups and assisting in the maintenance of equipment in the weight room facility.

Braithwaite served as an intern at Florida State during the fall of 2001, assisting in the instruction of workout programs for various FSU athletic teams, including football, softball and men's and women's golf.

Braithwaite earned a bachelor's degree in Sports Science from the University of West Florida in 1999 and earned his master's degree in Science in Exercise Physiology from Florida State University in 2001.

Raimond is a certified member of the Collegiate Strength and Conditioning Coaches Association (CSCCa).

Raimond was born Nov. 11, 1977, in Queens, New York. Raimond and his wife, Jenny, have four children, Conner, Cameron, Maxine, and Kingston.





Cody Myers **Assistant Strength & Conditioning Coach** Fifth Year at Iowa

Cody Myers is in his fifth year as an assistant strength and conditioning coach with the University of Iowa football program.

lowa has won a combined 28 games over the past three seasons, matching the third-best total in school history over any three year

period. The Hawkeyes won eight games in 2017, including a 27-20 win over Boston College in the Pinstripe Bowl. In addition to the bowl victory the Hawkeyes won three of four rivalry trophy games while facing one of the toughest schedules in the nation.

The Hawkeyes posted a perfect 12-0 regular season record in 2015, winning the West Division of the Big Ten Conference. Iowa participated in the 2016 Rose Bowl Game and the 2015 Big Ten Championship and ended the season in the top 10 in the final national rankings.

Along with winning the 2017 Pinstripe Bowl, Iowa also participated in the 2017 Outback Bowl, 2016 Rose Bowl Game, 2015 TaxSlayer Bowl and 2014 Outback Bowl. The Hawkeyes have ranked in the final top 10 of both major polls five times in the past 16 seasons.

lowa has appeared in 10 January bowl games since 2001 and has recorded January bowl wins over Florida (2004 Outback), LSU (2005 Capital One), South Carolina (2009 Outback) and Georgia Tech (2010 Orange).

Myers previously served as assistant coordinator of strength and conditioning at Coe College. He was an intern with the lowa football strength and conditioning program beginning in 2014.

At Coe, Myers designed and implemented strength and conditioning programs for the baseball and softball programs, while assisting with the football, volleyball, men's and women's basketball and wrestling teams.

Myers is a Certified Strength and Conditioning Coach Certified (SCCC) through the Collegiate Strength and Conditioning Coaches Association.

Myers is a veteran of the United States Marine Corps (2003-10) and a veteran of the Iraq War and the Global War on Terrorism. While serving, he held earned the rank of Corporal and held the positions of Fire Team Leader and Vehicle Commander. He conducted security operations and escorted high ranking officials.

Myers earned his Associate Degree from Kirkwood Community College and his bachelor's degree in physical education from Coe College in 2015. He earned a Masters of Science degree in exercise science in performance enhancement and injury prevention from California University of Pennsylvania.

Myers was born May 8, 1984, and is a native of Keosauqua, lowa, where he attended Van Buren High School. His wife's name is Nicole, and he has a son, Gunner, and a daughter, Hadley.



Mark Weisman Assistant Strength & Conditioning Coach Second year at Iowa

Mark Weisman is in his first year as assistant strength and conditioning assistant with the Iowa football program. Weisman, an Iowa football letterman from 2012-14, held the position of Refueling, Nutrition and Analytics Specialist in 2017.

Weisman is a Certified Strength and Conditioning Coach Certified (SCCC) through the Collegiate Strength and Conditioning Coaches Association.

lowa has won a combined 28 games over the past three seasons, matching the third-best total in school history over any three year period. The Hawkeyes won eight games in 2017, including a 27-20 win over Boston College in the Pinstripe Bowl. In addition to the bowl victory the Hawkeyes won three of four rivalry trophy games while facing one of the toughest schedules in the nation.

The Hawkeyes posted a perfect 12-0 regular season record in 2015, winning the West Division of the Big Ten Conference. lowa participated in the 2016 Rose Bowl Game and the 2015 Big Ten Championship and ended the season in the top 10 in the final national rankings.

Along with winning the 2017 Pinstripe Bowl, Iowa also participated in the 2017 Outback Bowl, 2016 Rose Bowl Game, 2015 TaxSlayer Bowl and 2014 Outback Bowl. The Hawkeyes have ranked in the final top 10 of both major polls five times in the past 16 seasons.

Weisman rushed for 2,602 yards and 32 touchdowns during his lowa career. He ranks third in career rushing touchdowns (32), fourth in career attempts (599), seventh in yards, and 11th in career scoring (198). He became the sixth lowa running back to lead the team in rushing three straight years and just the third player to rush for over 800 yards in three straight seasons.

As a senior he was one of three finalists for the Burlsworth Award. presented to the top former walk-on in the nation. He earned second team Academic All-America honors as a senior and was a three-time Academic All-Big Ten honoree. He was named the 2015 TaxSlayer Bowl Scholar Athlete and Iowa's recipient of the Big Ten Conference Sportsmanship Award.

Weisman was named a permanent team captain as a junior and senior. His team awards following his final season included the Forest Evashevski Scholastic Achievement Award, Brett Greenwood Award, Players Choice Award, and Team Hustle Award.

Weisman is a native of Buffalo Grove, Illinois, where he attended Stevenson High School. He earned first team all-state, all-area, and all-conference honors as a senior. He earned three letters in football, playing both fullback and running back, and three letters in track. Weisman rushed for 1,657 yards as a senior and 1,149 yards as a junior, with 38 rushing touchdowns in two seasons.

Weisman earned his bachelor's degree in health and human physiology from Iowa in 2014 and a Masters of Science Degree in Performance Enhancement & Injury Prevention from California University of Pennsylvania in 2017.

Weisman was born Oct. 28, 1991. He is single.



Paul Federici **Director of Football Operations** 15th Year at Iowa

Paul Federici is in his 15th season working with the University of Iowa football program. Federici is in his 10th year as director of football operations after serving as director of athletic training services for five years.

Federici coordinates many of the off the field logistics, as well as practice schedules and other football related items, for head coach Kirk Ferentz and the Hawkeye football program.

lowa has won a combined 28 games over the past three seasons, matching the third-best total in school history over any three year period. The Hawkeyes won eight games in 2017, including a 27-20 win over Boston College in the Pinstripe Bowl. In addition to the bowl victory the Hawkeyes won three of four rivalry trophy games while facing one of the toughest schedules in the nation.

The Hawkeyes posted a perfect 12-0 regular season record in 2015, winning the West Division of the Big Ten Conference. Iowa participated in the 2016 Rose Bowl Game and the 2015 Big Ten Championship and ended the season in the top 10 in the final national rankings.

Along with winning the 2017 Pinstripe Bowl, Iowa also participated in the 2017 Outback Bowl, 2016 Rose Bowl Game, 2015 TaxSlayer Bowl and 2014 Outback Bowl. The Hawkeyes have ranked in the final top 10 of both major polls five times in the past 16 seasons.

lowa has appeared in 10 January bowl games since 2001 and has recorded January bowl wins over Florida (2004 Outback), LSU (2005 Capital One), South Carolina (2009 Outback) and Georgia Tech (2010 Orange).

lowa has won 132 games over the past 16 seasons, including 79 Big Ten games. Along with the 2015 division title, the Hawkeyes earned a share of the Big Ten title in both 2002 and 2004 and tied for second in 2009. Iowa has finished in the Big Ten's first division in 15 of the past 17 years.

In his first season as director of football operations, Federici assisted with the planning, coordination and implementation of lowa's daily operation and travel plans as the Hawkeyes concluded the 2009 season with a 24-14 win in the 2010 FedEx Orange Bowl and a national ranking of seventh in the nation.

Federici has assisted in 13 bowl games during his career, including the 2001 Senior Bowl, 2005 Capital One Bowl, 2006, 2009, 2014 and 2017 Outback Bowls, 2006 Alamo Bowl, 2010 Orange Bowl, both the 2010 and 2011 Insight bowls, the 2015 TaxSlayer Bowl, 2016 Rose Bowl, and 2017 Pinstripe Bowl.

Federici also served as a championship team operations liaison at the 2015, 2016, 2017, and 2018 college football playoff national championship games.

Federici joined the Iowa Athletic Department staff in 2004 after serving as the Head Athletic Trainer for the Seattle Seahawks for five seasons. Prior to joining the Seahawks in January, 1999, Federici was the Head Athletic Trainer at Vanderbilt University from 1994-99.

As an Assistant Athletic Trainer at Vanderbilt from 1987-1993, Federici worked with football, baseball, men's basketball and men's and women's golf teams. He was named Head Athletic Trainer for the Commodores in 1994, and was recognized as the College Athletic Trainer of the Year by the Tennessee Athletic Trainers Society that year.

Certified by the National Athletic Trainers Association in 1985, Federici served as a test site administrator and host athletic trainer for the N.A.T.A. Board of Certification examinations from 1991-95. He has volunteered for the Tennessee State Amateur Games, the LPGA Sara Lee Tournament at Hermitage Golf Club, and the Senior PGA Bell South Tournament at Springhouse Golf Club. Federici was a case study presenter at the 2001 A.O.S.S.M. meeting in Phoenix, Ariz., as well as the 2002 N.A.T.A. June Symposium in Dallas, Texas.

While at Vanderbilt, Federici served on several athletic department committees, including the Mission/Vision planning team, the External Communications Committee, the Management Team of Department Heads and the Sports Nutrition Planning Team.

Federici earned his B.S. degree in Health Education from Penn State University in 1985 and his M.Ed. in Health Promotion/Education from Vanderbilt in 1991.

Federici was born in Findlay, Ohio, and grew up in Oakmont, Pennsylvania. He and his wife, Teddie, have a son, Noah.





Ben Hansen **Assistant Director of Football Operations** Sixth Year at Iowa

Ben Hansen is in his sixth year as assistant director of football operations at the University of Iowa. Hansen previously worked with the Iowa defensive line as a student assistant (2009-2011).

lowa has won a combined 28 games over the past three seasons, matching the third-best

total in school history over any three year period. The Hawkeyes won eight games in 2017, including a 27-20 win over Boston College in the Pinstripe Bowl. In addition to the bowl victory the Hawkeyes won three of four rivalry trophy games while facing one of the toughest schedules in the nation.

The Hawkeyes posted a perfect 12-0 regular season record in 2015, winning the West Division of the Big Ten Conference. Iowa participated in the 2016 Rose Bowl Game and the 2015 Big Ten Championship and ended the season in the top 10 in the final national rankings.

Along with winning the 2017 Pinstripe Bowl, Iowa also participated in the 2017 Outback Bowl, 2016 Rose Bowl Game, 2015 TaxSlayer Bowl and 2014 Outback Bowl. The Hawkeyes have ranked in the final top 10 of both major polls five times in the past 16 seasons.

lowa has appeared in 10 January bowl games since 2001 and has recorded January bowl wins over Florida (2004 Outback), LSU (2005 Capital One), South Carolina (2009 Outback) and Georgia Tech (2010 Orange).

Hansen served on the 2016 Rose Bowl Advisory Committee as the Hawkeyes were selected to play in the Rose Bowl following the Big Ten title game.

Prior to rejoining the Iowa program, Hansen served as a graduate teaching assistant while working towards his master's degree at the University of Tennessee. He served as a board member for Partners In Sports while earning his master's degree in sport management from Tennessee in 2013.

Hansen also served as an intern at Stanford University with facilities, operations and event management within the Cardinal Athletic Department.

In his previous stint with the lowa football program, Hansen worked with the defensive line in 2009 and 2010, as the Hawkeyes compiled a two-year record of 19-7. Iowa won the Orange Bowl following the 2009 season and the Insight Bowl following the 2010 campaign, defeating a ranked opponent in both contests.

Hansen also served as a youth basketball and football coach through the Mercer Aquatic Center in Iowa City. He earned his bachelor's degree in recreation management from lowa in 2010.

Hansen is a native of Hampton, Iowa, and graduated from Hampton-Dumont High School. As a prep he lettered in football, basketball and track.

Hansen was born Feb. 5, 1988, in Marshalltown, Iowa. He and his wife, Emily, have an infant son, Baylor.



Broderick Binns Director of Player Development Fifth Year at Iowa

Broderick Binns was named director of player development in April, 2016. A four-year letterman for the Hawkeyes during his playing career, Binns served on the Iowa coaching staff as a graduate assistant coach in 2014 and 2015, assisting with Hawkeye special teams.

lowa has won a combined 28 games over the past three seasons, matching the third-best total in school history over any three year period. The Hawkeyes won eight games in 2017, including a 27-20 win over Boston College in the Pinstripe Bowl. In addition to the bowl victory the Hawkeyes won three of four rivalry trophy games while facing one of the toughest schedules in the nation.

The Hawkeyes posted a perfect 12-0 regular season record in 2015, winning the West Division of the Big Ten Conference. Iowa participated in the 2016 Rose Bowl Game and the 2015 Big Ten Championship and ended the season in the top 10 in the final national rankings.

Along with winning the 2017 Pinstripe Bowl, Iowa also participated in the 2017 Outback Bowl, 2016 Rose Bowl Game, 2015 TaxSlayer Bowl and 2014 Outback Bowl. The Hawkeyes have ranked in the final top 10 of both major polls five times in the past 16 seasons.

lowa has appeared in 10 January bowl games since 2001 and has recorded January bowl wins over Florida (2004 Outback), LSU (2005 Capital One), South Carolina (2009 Outback) and Georgia Tech (2010 Orange).

Binns enjoyed a very successful playing career as a defensive end for the Hawkeyes from 2008-11. He earned second team All-Big Ten honors as a senior and earned the Roy J. Carver Most Valuable Player Award for defense. He was a three-year member of the lowa Leadership Group during his career.

lowa posted a 35-17 record from 2008-11, including a 3-1 record in bowl games. Iowa posted an 11-2 record in 2009, placing second in the Big Ten before defeating ACC champion Georgia Tech in the 2010 Orange Bowl. The Hawkeyes also defeated South Carolina in the 2009 Outback Bowl and Missouri in the 2010 Insight Bowl.

Binns started all 13 games as a senior, recording 32 solo tackles and 28 assists. He tied for team lead with eight pass break-ups and was second in tackles for loss (12-58) and QB sacks (5-36). He ranked among Big Ten leaders in pass break-ups, QB sacks (.4) and tackles for

He saw action in 12 games as a junior, with five starts. He recorded 17 solo tackles and 19 assists, along with an interception return for a touchdown at Arizona.

Binns started all 13 games in 2009 and was named honorable mention All-Big Ten by league media and earned the Coaches Appreciation Award for defense. He was named ESPN.com Big Ten Defensive Player of the Week versus Penn State following Iowa's 21-10 win over the fourth-ranked Nittany Lions in Happy Valley.



Binns saw action in all 13 games as a redshirt freshman in 2008, recording 20 total tackles, 2.5 tackles for loss and two pass break-ups. His career totals include 179 tackles, 13 sacks, 25.5 tackles for loss and 21 pass break-ups, four recovered fumbles and three caused fumbles. Binns is a native of St. Paul, Minnesota, where he twice earned allconference and all-state honors as a prep at Cretin-Derham High School. He was a team captain and completed his prep career with 157 tackles.

He earned his bachelor's degree in psychology from lowa in 2012. Binns was employed as a teacher and coach at Cretin-Derham prior to joining the lowa staff, coaching football, basketball and track. He is pursuing his master's degree in sports management.

Binns was born July 23, 1989. He and his wife, Kailey, have an infant daughter, Brooklynn Kay Binns.

Binns' Coaching Career	
Team lowa lowa	Position, Years DPD, 2016-present GA, 2014-16



Scott Southmayd **Director of Player Personnel** 17th Year at Iowa

Scott Southmayd is in his 17th season with the University of Iowa football program. He is in his fifh year as director of player personnel. Southmayd served as Iowa's quality control director for eight years (2006-13) and administrative assistant for four years (2002-05).

As lowa's director of player personnel, Southmayd is involved in many facets of the football program; with the focus being on assisting with lowa's recruiting efforts. His main responsibilities include prospect identification, roster management, and on-campus recruiting.

As Iowa's quality control director, Southmayd assisted the recruiting coordinator with the administration of the recruiting process, hosting prospective student-athletes during their visit to campus and gathering information on recruits. He also served as a liaison with other University administration and support areas.

As Iowa's administrative assistant, Southmayd assisted the coaching staff in compiling statistical information, gathering information on opponents and recruits and assisting in the day to day operation of the football office.

lowa has won a combined 28 games over the past three seasons, matching the third-best total in school history over any three year period. The Hawkeyes won eight games in 2017, including a 27-20 win over Boston College in the Pinstripe Bowl. In addition to the bowl victory the Hawkeyes won three of four rivalry trophy games while facing one of the toughest schedules in the nation.

The Hawkeyes posted a perfect 12-0 regular season record in 2015, winning the West Division of the Big Ten Conference. Iowa participated in the 2016 Rose Bowl Game and the 2015 Big Ten Championship and ended the season in the top 10 in the final national rankings.

Along with winning the 2017 Pinstripe Bowl, Iowa also participated in the 2017 Outback Bowl, 2016 Rose Bowl Game, 2015 TaxSlayer Bowl and 2014 Outback Bowl. The Hawkeves have ranked in the final top 10 of both major polls five times in the past 16 seasons.

lowa has appeared in 10 January bowl games since 2001 and has recorded January bowl wins over Florida (2004 Outback), LSU (2005 Capital One), South Carolina (2009 Outback) and Georgia Tech (2010 Orange).

lowa has won 132 games over the past 16 seasons, including 79 Big Ten games. Along with the 2015 division title, the Hawkeyes earned a share of the Big Ten title in both 2002 and 2004 and tied for second in 2009. Iowa has finished in the Big Ten's first division in 15 of the past 17 years.

Prior to coming to the University of Iowa, Southmayd was a student coach at Central College in Pella, Iowa from 1998 to 2001. While at Central, he coached the receivers and worked primarily with the offense. In that time span, Central won three Iowa Conference football championships and participated in four NCAA Division III playoffs. In the summer of 2001, Scott served as an intern with the University of Northern Iowa football program.

Southmayd graduated cumma laude from Central College in 2002 with a B.A. in general studies. While at Central, he was the recipient of the Marjorie Giles Leadership Award. Southmayd earned a master's degree in recreation sport management and leisure studies from the University of Iowa in 2004.

A native of Readlyn, Iowa, Southmayd attended Wapsie Valley High School and played on a state championship football team coached by his father, Jerry Southmayd. Scott was awarded the National Football Foundation and College Football Hall of Fame Iowa High School Scholar-Athlete Award in 1998.

Southmayd was born in Waverly, Iowa. Scott and his wife, Elizabeth, have three children, sons Landon and Carter, and a daughter, Hannah.

Southmayd's Coaching Career **Team** Position, Years DPP, 2014-present lowa Iowa QC, 2006-13 AA, 2002-05 Iowa Central College SA, 1998-2001





Max Allen **Director of New Media** Fifth Year at Iowa

Max Allen is in his fifth year as lowa football's director of new media. He served as an administrative assistant for the Hawkeyes during the 2013 season.

lowa has won a combined 28 games over the past three seasons, matching the third-best

total in school history over any three year period. The Hawkeyes won eight games in 2017, including a 27-20 win over Boston College in the Pinstripe Bowl. In addition to the bowl victory the Hawkeyes won three of four rivalry trophy games while facing one of the toughest schedules in the nation.

The Hawkeyes posted a perfect 12-0 regular season record in 2015, winning the West Division of the Big Ten Conference. Iowa participated in the 2016 Rose Bowl Game and the 2015 Big Ten Championship and ended the season in the top 10 in the final national rankings.

Along with winning the 2017 Pinstripe Bowl, Iowa also participated in the 2017 Outback Bowl, 2016 Rose Bowl Game, 2015 TaxSlayer Bowl and 2014 Outback Bowl. The Hawkeyes have ranked in the final top 10 of both major polls five times in the past 16 seasons.

Allen works closely with the lowa football staff regarding design and production of print and electronic recruiting materials, management of football specific social media, and works with UI Athletics External Relations regarding football specific activities.

He joined the Iowa program from the University of Colorado, where he held the position of assistant director of player personnel for three years. At Colorado he assisted with on-campus recruiting and coordinated the freshman enrollment process. Allen also spent one season as an operations intern with the Buffalo football program.

Allen graduated from Colorado in 2010, earning his bachelor's degree in business (finance).

Allen is a native of Durango, Colorado, and graduated from Durango High School. As a prep he lettered in football and baseball.

Allen was born Jan. 31, 1988.



Tyler Barnes **Director of Recruiting** Seventh Year at Iowa

Tyler Barnes was named director of recruiting in April, 2016. Barnes previously served on the lowa staff in student assistant (2009-10). graduate assistant (2011), and administrative assistant (2012) capacities. As director of recruiting, Barnes has a lead role in all aspects of prospect identification, assisting the

coaching staff in off-campus recruiting efforts, and coordinating all aspects of on-campus recruiting activities.

lowa has won a combined 28 games over the past three seasons, matching the third-best total in school history over any three year period. The Hawkeyes won eight games in 2017, including a 27-20 win over Boston College in the Pinstripe Bowl. In addition to the bowl victory the Hawkeyes won three of four rivalry trophy games while facing one of the toughest schedules in the nation.

The Hawkeyes posted a perfect 12-0 regular season record in 2015, winning the West Division of the Big Ten Conference. Iowa participated in the 2016 Rose Bowl Game and the 2015 Big Ten Championship and ended the season in the top 10 in the final national rankings.

Along with winning the 2017 Pinstripe Bowl, Iowa also participated in the 2017 Outback Bowl, 2016 Rose Bowl Game, 2015 TaxSlayer Bowl and 2014 Outback Bowl. The Hawkeyes have ranked in the final top 10 of both major polls five times in the past 16 seasons.

lowa has appeared in 10 January bowl games since 2001 and has recorded January bowl wins over Florida (2004 Outback), LSU (2005 Capital One), South Carolina (2009 Outback) and Georgia Tech (2010 Orange).

Barnes rejoined the low a staff after serving on the Vanderbilt University football staff for three years. He held the position of director of player personnel for two years after serving as co-recruiting coordinator in 2013.

In his previous roles at Iowa, Barnes assisted the coaching staff in compiling statistical information, and gathering information on opponents and recruits, while assisting in the day to day operations of the football program. He has also assisted with Iowa football camps and coaching clinics.

Barnes earned his bachelor's degree from the University of Iowa in 2009, with a double major in Finance and Sports Studies. He earned his master's degree from Iowa in Recreation and Sports Management in 2011.

Barnes is a native of Decatur, Illinois, and a graduate of MacArthur HS.

Tyler was born May 14, 1985, in Peoria, Illinois. Tyler and his wife, Joanne, have a daughter, Blakely.



Martin Hopkins Graduate Assistant Sixth Year at Iowa

Martin Hopkins is in his third year as a graduate assistant coach with the lowa football program. He assists with the defensive backs after working with the lowa linebacker positions the past two seasons. He previously served as a student assistant (2013-14) and football analyst (2015) within the program. In 2013, he

worked with the tight ends, in 2014 he worked with the offensive line, and in 2015 he worked with defense and special teams.

lowa has won a combined 28 games over the past three seasons, matching the third-best total in school history over any three year period. The Hawkeyes won eight games in 2017, including a 27-20 win over Boston College in the Pinstripe Bowl. In addition to the bowl victory the Hawkeyes won three of four rivalry trophy games while facing one of the toughest schedules in the nation.

The Hawkeyes posted a perfect 12-0 regular season record in 2015, winning the West Division of the Big Ten Conference. Iowa participated in the 2016 Rose Bowl Game and the 2015 Big Ten Championship and ended the season in the top 10 in the final national rankings.

Along with winning the 2017 Pinstripe Bowl, Iowa also participated in the 2017 Outback Bowl, 2016 Rose Bowl Game, 2015 TaxSlayer Bowl and 2014 Outback Bowl. The Hawkeyes have ranked in the final top 10 of both major polls five times in the past 16 seasons.

The Hawkeye defense led the nation with 21 interceptions in 2017, led by defensive back Josh Jackson, who led the nation individually with eight interceptions to match lowa's single-season record. Jackson and linebacker Josey Jewell each earned unanimous consensus All-America honors. The Hawkeyes ranked 17th in the nation in scoring defense (19.9), allowing less than 20 points per game for the third consecutive season. Iowa matched a school record with four interception return touchdowns.

Jewell led the Big Ten in tackles for the second time in three seasons (he was second as a junior) and ranked fourth in the nation in tackles per game (11.3). He earned unanimous consensus All-America honors and was named the Big Ten Conference linebacker and defensive Player of the Year. Jewell earned the Lott IMPACT Trophy and the Jack Lambert Trophy, and was a finalist for the Nagurski Trophy.

Hopkins earned his bachelor's degree in entrepreneurial management from the University of Iowa Tippie College of Business in 2013, with a minor in health and sports studies. He is currently pursuing his master's degree in sports and recreation management.

Hopkins was born March 21, 1991, and is a native of Chicago. He is single.



Joe Pawlak **Graduate Assistant Third Year at Iowa**

Former Northern Illinois standout Joe Pawlak is in his third year as a graduate assistant coach with the Iowa football program. He assists with the Hawkeye offense.

lowa has won a combined 28 games over the past three seasons, matching the third-best total in school history over any three year

period. The Hawkeyes won eight games in 2017, including a 27-20 win over Boston College in the Pinstripe Bowl. In addition to the bowl victory the Hawkeyes won three of four rivalry trophy games while facing one of the toughest schedules in the nation.

Due to injuries to returning senior starters Boone Myers and Ike Boettger, the Hawkeye offensive line included a redshirt freshman at left tackle and a true freshman at right tackle for the majority of the season. The offensive line paved the way for running back Akrum Wadley (1,109) to surpass 1,000 rushing yards for the second straight season, while sophomore quarterback Nate Stanley passed for 2,437 yards and 26 touchdowns.

Senior guard Sean Welsh earned first team All-Big Ten honors and junior center James Daniels earned honorable mention recognition. Redshirt freshman Alaric Jackson was named first team Freshman All-America by the Football Writers Association of America (FWAA).

The lowa offensive line earned the 2016 Joe Moore Award, which is presented to the best offensive line in college football. Iowa boasted two players who rushed for over 1,000 yards in the same season for the first time in school history, Wadley and senior LeShun Daniels, Jr., each surpassed 1,000 yards.

Pawlak served as a graduate assistant on the Northern Illinois coaching staff for two years, working with the offense. The Huskies posted an 8-6 record in 2015 and an 11-3 record in 2014. Northern Illinois played in the Mid-American Conference championship game in six straight seasons. NIU earned a spot in the 2014 Boca Raton Bowl and the 2015 Poinsettia Bowl.

Following his playing career, Pawlak spent in the NIU Strength and Conditioning Center, working with several different Northern Illinois sports teams.

A three-year starter at NIU, Pawlak started the final 41 games of his career and played in 52 total games. As a member of the 2011 Mid-American Conference championship team, he was part of an offensive line that allowed just 12 sacks to rank 10th in the nation for fewest sacks allowed.

In 2011, Pawlak and the NIU offense broke 12 single-season records, including passing yards (3,386), touchdowns (67), net yards gained (6,664) and yards per game (476). Northern Illinois posted identical 11-3 records in 2010 and 2011, winning the 2010 Humanitarian Bowl and the 2011 GoDaddy.com Bowl.

Pawlak earned all-conference honors in 2010 and earned academic all-conference recognition in 2011.

Pawlak earned his bachelor's degree in sociology in 2011 and a master's degree in sports management in 2013, both from Northern Illinois. Pawlak is pursuing a master's degree in leisure and recreational sports management at lowa.

Pawlak was born Nov. 28, 1988. He is single.





Josh Sinagoga **Graduate Assistant** First year at lowa

Josh Sinagoga is in his first year as a graduate assistant coach with the lowa football program. He assists with the Hawkeye offense.

Sinagoga joins the lowa staff from Central Michigan, where he was a graduate assistant coach (2016-17), working with quarterbacks,

running backs, and wide receivers over the past two seasons. He was a quality control assistant at Central Michigan in 2015 and a graduate assistant coach at Northwood University in Midland, Michigan, in 2014.

Sinagoga played quarterback at Northwood University, serving as team captain as a senior. He was voted a team leader for four years, was nominated to the 2013 Allstate Good Works Team, and earned conference All-Academic recognition for four years.

Sinagoga earned his bachelor's degree in entertainment and sports promotion management from Northwood University in 2012, and his MBA from Central Michigan University in 2015. He is currently pursuing his Leadership Graduate Certificate.

Sinagoga was born in 1990 and is a native of Madison Heights, Michigan, where he attended De La Salle High School in Warren, Michigan.



Shane Viilo **Graduate Assistant** Fourth year at Iowa

Shane Viilo is in his fourth year with the University of Iowa football program. Viilo is in his first season as a graduate assistant coach after serving as a student assistant from 2015-2017. He has worked with the lowa linebackers the past three seasons and will continue to work with the Hawkeye defense.

lowa has won a combined 28 games over the past three seasons, matching the third-best total in school history over any three-year period. The Hawkeyes won eight games in 2017, including a 27-20 win over Boston College in the Pinstripe Bowl. In addition to the bowl victory the Hawkeyes won three of four rivalry trophy games while facing one of the toughest schedules in the nation.

The Hawkeyes posted a perfect 12-0 regular season record in 2015, winning the West Division of the Big Ten Conference. Iowa participated in the 2016 Rose Bowl Game and the 2015 Big Ten Championship and ended the season in the top 10 in the final national rankings.

The Hawkeye defense led the nation with 21 interceptions in 2017, led by defensive back Josh Jackson, who led the nation individually with eight interceptions to match lowa's single-season record. Jackson and linebacker Josey Jewell each earned unanimous consensus All-America honors. The Hawkeyes ranked 17th in the nation in scoring defense (19.9), allowing less than 20 points per game for the third consecutive season. Iowa matched a school record with four interception return touchdowns.

Viilo earned his bachelor's degree in sport and recreation management from the University of Iowa in 2016, with a coaching and sport instruction concentration. He also attended Central Michigan University (2012-15). He is currently pursuing his master's degree in sports and recreation management.

Viilo was born February 6, 1994. He is a native of Drummond Island, Michigan, and attended DeTour High School in DeTour Village, Michigan. He is single.



Tyler Parker **Football Analyst** Fifth Year at Iowa

Tyler Parker is in his third year as a football analyst with the University of Iowa football program. Tyler previously served as a defensive student assistant in 2015 and as a recruiting student assistant in 2014.

lowa has won a combined 28 games over the past three seasons, matching the third-best total in school history over any three year period. The Hawkeyes won eight games in 2017, including a 27-20 win over Boston College in the Pinstripe Bowl. In addition to the bowl victory the Hawkeyes won three of four rivalry trophy games while facing one of the toughest schedules in the nation.

The Hawkeyes posted a perfect 12-0 regular season record in 2015, winning the West Division of the Big Ten Conference. Iowa participated in the 2016 Rose Bowl Game and the 2015 Big Ten Championship and ended the season in the top 10 in the final national rankings.

Along with winning the 2017 Pinstripe Bowl, Iowa also participated in the 2017 Outback Bowl, 2016 Rose Bowl Game, 2015 TaxSlayer Bowl and 2014 Outback Bowl. The Hawkeyes have ranked in the final top 10 of both major polls five times in the past 16 seasons.

lowa has appeared in 10 January bowl games since 2001 and has recorded January bowl wins over Florida (2004 Outback), LSU (2005 Capital One), South Carolina (2009 Outback) and Georgia Tech (2010 Orange).

lowa has won 132 games over the past 16 seasons, including 79 Big Ten games. Along with the 2015 division title, the Hawkeyes earned a share of the Big Ten title in both 2002 and 2004 and tied for second in 2009. Iowa has finished in the Big Ten's first division in 15 of the past 17 years.

Parker is a graduate of West High School in Iowa City. He earned his Bachelor of Science degree from the University of Iowa in 2016. Parker was born Dec. 7, 1993. He is single.



Austin Showalter **Football Analyst Eighth Year at Iowa**

Austin Showalter is in his fourth year as a football analyst with the University of Iowa football program. Austin previously served as an office assistant with the Hawkeye football program in 2011 and was a graduate assistant coach from 2012-14.

lowa has won a combined 28 games over the past three seasons, matching the third-best total in school history over any three year period. The Hawkeyes won eight games in 2017, including a 27-20 win over Boston College in the Pinstripe Bowl. In addition to the bowl victory the Hawkeyes won three of four rivalry trophy games while facing one of the toughest schedules in the nation.

The Hawkeyes posted a perfect 12-0 regular season record in 2015, winning the West Division of the Big Ten Conference. lowa participated in the 2016 Rose Bowl Game and the 2015 Big Ten Championship and ended the season in the top 10 in the final national rankings.

Along with winning the 2017 Pinstripe Bowl, Iowa also participated in the 2017 Outback Bowl, 2016 Rose Bowl Game, 2015 TaxSlayer Bowl and 2014 Outback Bowl. The Hawkeyes have ranked in the final top 10 of both major polls five times in the past 16 seasons.


lowa has appeared in 10 January bowl games since 2001 and has recorded January bowl wins over Florida (2004 Outback), LSU (2005 Capital One), South Carolina (2009 Outback) and Georgia Tech (2010 Orange).

As a graduate assistant Showalter worked with the Hawkeye offensive line, as Iowa participated in January bowl events following both the 2013 and 2014 seasons.

As an office assistant in 2011, Austin worked with offensive coordinator Ken O'Keefe and graduate assistant David Raih in the day-to-day preparation for practice, as well as other office duties.

Prior to working with the Iowa football program, Showalter served as an assistant football coach at Xavier HS in Cedar Rapids from 2006-10. During that time Xavier win the Class 4A state championship in 2007. Showalter is a native of Cedar Rapids and graduated from Xavier HS. He earned his bachelor's degree in Health and Sport Studies from the University of Iowa in 2008. Showalter has earned master's degrees from Iowa both in Health and Sport Studies (2011), and Sports Management (2014).

Austin was born Aug. 21, 1985. His wife's name is Tia.



Kevin Spencer **Football Analyst Second Year at Iowa**

Kevin Spencer is in his second year as a football analyst with the University of Iowa football Spencer joined the Hawkeye program. coaching staff after coaching special teams with the San Diego Chargers of the NFL for four

lowa's special teams in 2017 ranked sixth in the nation in kickoff return coverage (17.1) 15th in kickoff returns (24.4), and 25th in punt return coverage (4.7).

lowa has won a combined 28 games over the past three seasons, matching the third-best total in school history over any three year period. The Hawkeyes won eight games in 2017, including a 27-20 win over Boston College in the Pinstripe Bowl. In addition to the bowl victory the Hawkeyes won three of four rivalry trophy games while facing one of the toughest schedules in the nation.

Overall, Spencer coached in the NFL for 26 seasons, coaching with Cleveland, Oakland, Indianapolis, Pittsburgh, and Arizona, along with San Diego. Spencer was named the NFL's Special Teams Coach of the Year in 2003.

Spencer was a member of the Steelers coaching staff when Pittsburgh won the Super Bowl following the 2005 season, while the Cardinals won the NFC championship in 2008.

In Indianapolis, Spencer coached Terrence Wilkins during his rookie season as Wilkins had two punt returns and one kickoff return for touchdowns, being named to several all-rookie teams. Spencer worked with Antwaan Randle-El while with the Steelers as Randle-El set a team record with four punt returns for touchdowns under Spencer's guidance.

In 2010 in Arizona, Spencer coached LaRod Stephens-Howling in 2010 as Stephens-Howling led the NFL with 1,542 kickoff return yards. Also in 2010, Patrick Peterson tied an NFL record with four punt return touchdowns as a rookie with the Cardinals. Peterson was also the first player in NFL history with four punt returns of 80-plus yards.

Spencer began his coaching career as a graduate assistant at Cortland State in 1975. He was the head coach at Wesleyan University in Connecticut for five seasons and began his NFL coaching career with Cleveland in 1991.

Spencer is a native of Queens, New York. He played football and lacrosse at Springfield (Mass.) College. He earned a bachelor's degree from Springfield College and a master's degree from Cortland State.

Spencer and his wife, Rosemarie, have two sons, Timothy and Jack.



Matt Aponte Defensive Student Assistant



Tony Berger Assistant Athletic Trainer



Parker Dilley Assistant Director, Football Video Operations



Declan Doyle Offensive Student Assistant



Rita Foley Secretary to the Head Coach



Kevin Foor Athletic Equipment Manager



Zach Grant Assistant Director, HawkVision Productions



Russ Haynes Athletic Trainer



Kelly Koch Equipment Room



Andy Kromphardt Assistant Director, HawkVision Productions



Brandon Labath Offensive Student Assistant



Mike Moriarity Director, HawkVision Productions



Greg Morris Athletic Equipment Manager



Matt Nelson Associate Director, HawkVision Productions



Terry Noonan Assistant Athletic Director for Sports Medicine & Performance



Jerry Palmer Assistant Director, HawkVision Productions



Dr. Andrew Peterson Primary Care Team Physician



Kammy Powell Associate Director, Athletic Training Services Head Football Athletic Trainer



Bob Rahfeldt Director, Football Video Operations



Cole Reese Assistant Athletic Trainer



Chris Ruth Director, HawkVision Digital & Big Screen Content



Krisanne Ryther Recruiting Operations & Special Events Coordinator



Chris Slauson Secretary to Athletic Training Services



Sara Smith Assistant Athletic Trainer



Trisha Stortz Associate Director, Video Graphic Design



Miles Taylor Defensive Student Assistant



Amy Thomas



Dr. Brian Wolf Recruiting Secretary Director, UI Sports Medicine Center Head Team Physician Orthopedic Surgeon



No.		Name	Pos.	Ht.	Wt.	Yr.	Hometown	High School/Previous
47	•	Lane Akre	FB	6-0	242	Jr.	Geneseo, III.	Geneseo
47		Nick Anderson	LB	6-2	225	Jr.	Waukee, Iowa	Waukee/Iowa Western
61	*	Cole Banwart	OL	6-4	296	So.	Ottosen, Iowa	Algona
44		Seth Benson	LB	6-1	205	Fr.	Sioux Falls, S.D.	Washington
42	*	Shaun Beyer	TE	6-5	240	So.	Shellsburg, Iowa	Cedar Rapids Kennedy
20		Julius Brents	DB	6-2	180	Fr.	Indianapolis, Ind.	Warren Central
90	***	Sam Brincks	DE	6-5	275	Sr.	Carroll, Iowa	Kuemper
83		Blair Brooks	WR	6-2	180	Fr.	Cedar Rapids, Iowa	Marion
16		Kyshaun Bryan	RB	5-10	198	#Fr.	Fort Lauderdale, Fla.	St. Thomas Aquinas
45		Ben Campos	LB	6-1	225	#Fr.	West Des Moines, Iowa	Valley
39		John Carlson	LB	6-3	200	Fr.	Bondurant, Iowa	Bondurant-Farrar
32		Djimon Colbert	LB	6-1	234	#Fr.	Shawnee Mission, Kan.	Bishop Miege
18 19		Drew Cook Max Cooper ^	TE WR	6-5 6-0	250 185	Jr. So.	lowa City, Iowa Waukesha, Wis.	Regina Catholic Memorial
15		Dallas Craddieth	DB	6-0	197	Fr.	St. Louis, Mo.	Hazelwood Central
3		Trey Creamer	DB	6-0	190	#Fr.	Cartersville, Ga.	Cartersville
23	*	Dominique Dafney	WR	6-2	225	Jr.	West Des Moines, Iowa	Valley/Iowa Western
41		Colton Dinsdale	LB	5-11	215	Jr.	Reinbeck, Iowa	Gladbrook-Reinbeck/Iowa Western
43		Dillon Doyle	LB	6-3	227	Fr.	Iowa City, Iowa	West
1	*	Keith Duncan	PK	5-11	180	So.	Weddington, N.C.	Weddington
67		Levi Duwa	OL	6-3	270	#Fr.	Kalona, Iowa	Mid-Prairie
1	*	Wes Dvorak	DB	6-0	197	Jr.	Parkston, SD	Parkston/Morningside
84	*	Nick Easley	WR	5-11	205	Sr.	Newton, Iowa	Newton/Iowa Western
55		Luke Empen	OL	6-5	230	Fr.	Clinton, Iowa	Northeast Goose Lake
94	*	A.J. Epenesa ^	DE	6-5	277	So.	Glen Carbon, Ill.	Edwardsville
13		Joe Evans	LB	6-2	210	Fr.	Ames, Iowa	Ames
22		Samson Evans	WR	6-1	205	Fr.	Crystal Lake, III.	Prairie Ridge
54	**	Matt Fagan	OL	6-5	265	Fr.	Council Bluffs, Iowa	St. Albert
87	**	Noah Faldman	TE TE	6-5 6-4	241	Jr.	Omaha, Neb.	Omaha South
86 76	***	Noah Feldman Dalton Ferguson	OL	6-4	230 308	#Fr. Sr.	West Liberty, Iowa Solon, Iowa	West Liberty Solon
30		Henry Geil	RB	6-4 6-1	215	Fr.	Green Bay, Wis.	Preble
2		Ryan Gersonde ^	P	6-4	198	So.	Milwaukee, Wis.	Marquette
30	**	Jake Gervase	DB	6-1	212	Sr.	Davenport, Iowa	Assumption
57		Chauncey Golston	DL	6-5	265	So.	Detroit, Mich.	East English Village Prep
14		Kyle Groeneweg	WR	5-10	186	Sr.	Inwood, Iowa	West Lyon/Univ. of Sioux Falls
8	*	Matt Hankins ^	DB	6-1	185	So.	Lewisville, Tex.	Marcus
40	***	Parker Hesse	DE	6-3	261	Sr.	Waukon, Iowa	Waukon
48	**	Jack Hockaday ^	LB	6-1	235	Sr.	Forsyth, III.	Maroa-Forsyth
38	*	T.J. Hockenson	TE	6-5	250	So.	Chariton, Iowa	Chariton
27	**	Amani Hooker ^	DB	6-0	210	Jr.	Minneapolis, Minn.	Park Center
73	*	Cody Ince	OL	6-5	260	Fr.	Balsam Lake, Wis.	Unity
77	*	Alaric Jackson	OL	6-7	320	So.	Detroit, Mich.	Renaissance
66 53	**	Dalles Jacobus Garret Jansen	DL DL	6-0 6-2	280 280	So. Jr.	Palo, Iowa Pella, Iowa	Cedar Rapids Kennedy Pella
75		Jeff Jenkins	OL	6-4	270	Fr.	Crystal Lake, III.	Prairie Ridge
12		D.J. Johnson	DB	6-0	170	Fr.	Indianapolis, Ind.	North Central
52	**	Amani Jones ^	LB	6-0	238	Jr.	Chicago, III.	Phillips
97		Jack Kallenberger	DL	6-5	272	Jr.	Bettendorf, Iowa	Bettendorf/Iowa Central
71		Mark Kallenberger	OL	6-6	282	#Fr.	Bettendorf, Iowa	Bettendorf
11		Connor Kapisak	QB	6-5	195	Fr.	South Windsor, Conn.	South Windsor
46	**	Austin Kelly	FB	5-11	245	Sr.	Hickory Hills, III.	Stagg
21	*	Ivory Kelly-Martin ^	RB	5-10	200	So.	Plainfield, III.	Oswego East
72		Coy Kirkpatrick	OL	6-4	290	#Fr.	Madrid, Iowa	Madrid
46		Logan Klemp	LB	6-3	210	Fr.	Jewell, Iowa	South Hamilton
28		Jack Koerner	DB	6-0	200	#Fr.	Des Moines, Iowa	Dowling
46	**	Tommy Kujawa	TE	6-3	230	#Fr.	Greendale, Wis.	Greendale
95	**	Cedrick Lattimore ^	DL	6-3	295	Jr.	Redford, Mich.	East English Village Prep
65 82		Tyler Linderbaum	DL W/P	6-2 6-2	270 170	Fr. Fr.	Solon, Iowa Largo, Fla.	Solon
45		Calvin Lockett Joe Ludwig	WR FB	6-0	170 233	#Fr.	Middleton, Wis.	Largo Middleton
2		Peyton Mansell	QB	6-2	233	#Fr.	Belton, Tex.	Belton
13		Henry Marchese	WR	6-3	195	#Fr.	Vernon Hills, III.	Stevenson
25		Jayden McDonald	LB	6-1	220	Fr.	Suwanee, Ga.	North Gwinnett
31	***	Aaron Mends	LB	6-0	228	Sr.	Kansas City, Mo.	Winnetonka



No.		Name	Pos.	Ht.	Wt.	Yr.	Hometown	High School/Previous
26		Kaevon Merriweather	DB	6-2	195	Fr.	Belleville, Mich.	Belleville
18		John Milani	DB	6-0	201	Jr.	Iowa City, Iowa	West
60		Jake Morrison	DE	6-2	205	Fr.	Waukee, lowa	Waukee
33		Riley Moss	DB	6-0	185	Fr.	Ankeny, Iowa	Centennial
98	**	Anthony Nelson	DE	6-7	271	Jr.	Waukee, Iowa	Waukee
96	***	Matt Nelson	DE	6-8	295	Sr.	Cedar Rapids, Iowa	Xavier
59		Nathan Nelson	DE	6-3	230	Fr.	Waukee, Iowa	Waukee
58		Jake Newborg	OL	6-3	290	Jr.	Inwood, Iowa	West Lyon
49	*	Nick Niemann	LB	6-4	232	So.	Sycamore, III.	Sycamore
54		Daviyon Nixon	DT	6-3	306	So.	Kenosha, Wis.	Indian Trail/Iowa Western
11	**	Michael Ojemudia	DB	6-1	199	Jr.	Farmington Hills, Mich.	Harrison
40		Turner Pallissard	FB	6-1	220	Fr.	Frankfort, III.	Lincoln-Way East
68	**	Landan Paulsen	OL	6-5	305	Jr.	Moville, Iowa	Woodbury Central
66	**	Levi Paulsen	OL	6-5	305	Jr.	Moville, Iowa	Woodbury Central
7		Spencer Petras	QB	6-5	227	Fr.	San Rafael, Calif.	Marin Catholic
79 38		Jack Plumb Monte Pottebaum	OL LB	6-8 6-0	250 210	Fr. Fr.	Green Bay, Wis.	Bay Port
38 89		Nico Ragaini	WR	6-0	191	Fr. Fr.	Larchwood, Iowa East Haven, Conn.	West Lyon Notre Dame/Avon Old Farms Prep
7	*	Colten Rastetter	P	6-0 6-1	213	гг. Jr.	Guttenberg, Iowa	Clayton Ridge
, 91	**	Miguel Recinos	K	6-1	193	Sr.	Mason City, Iowa	Mason City
91	*	Brady Reiff	DL	6-3	272	Jr.	Parkston, S.D.	Parkston
69	***	Keegan Render	OL	6-4	307	Sr.	Indianola, lowa	Indianola
59	**	Ross Reynolds	OL	6-4	295	Sr.	Waukee, Iowa	Waukee
36		Mitch Riggs	LB	6-1	230	Fr.	West Des Moines, Iowa	Dowling
16		Terry Roberts	DB	5-10	171	Fr.	Erie, Pa.	Cathedral Prep
36	**	Brady Ross	FB	6-0	245	Jr.	Humboldt, Iowa	Humboldt
56		Brian Sadler	OL	6-1	285	Fr.	Jesup, Iowa	Jesup
10		Mekhi Sargent	RB	5-10	210	So.	Key West, Fla.	Key West/Iowa Western
17		Ryan Schmidt	QB	6-5	235	Jr.	Marion, Iowa	Linn-Mar
64		Kyler Schott	OL	6-2	290	#Fr.	Coggon, Iowa	North Linn
74		Austin Schulte	DL	6-4	275	So.	Pella, Iowa	Pella
48		Bryce Schulte	TE	6-3	244	#Fr.	Cedar Rapids, Iowa	Xavier
99		Noah Shannon	DL	6-1	300	Fr.	Aurora, III.	Oswego
94		Caleb Shudak	PK	5-8	179	So.	Council Bluffs, Iowa	Lewis Central
93		Brandon Simon	DE	6-0	250	So.	Newark, N.J.	Don Bosco Prep
12		Brandon Smith ^	WR	6-3	219	So.	Lake Cormorant, Miss.	Lake Cormorant
6	*	Ihmir Smith-Marsette ^	WR	6-1	175	So.	Newark, N.J.	Weequahic
70		Kyle Sorensen	OL	6-6	250	Fr.	Waukee, Iowa	Waukee
84	v	Austin Spiewak	LS	6-1	232	So.	Palatine, III.	Fremd
4	*	Nate Stanley ^	QB	6-4	242	Jr.	Menomonie, Wis.	Menomonie
8	*	Kordell Stillmunkes	RB	5-9	180	Fr.	Hazel Green, Wis.	Cuba City
9	*	Geno Stone ^	DB	5-11	209	So.	New Castle, Pa.	Senior
81		Ben Subbert	TE	6-3	235	Fr.	Williamsburg, lowa	Williamsburg
50		Jackson Subbert	LS	6-3	240	Jr. ۳۲۰	Williamsburg, Iowa	Williamsburg
41 19		Drew Thomas Mike Timm	WR LB	6-0 6-1	189 220	#Fr. Fr.	Humboldt, Iowa Delafield, Wis.	Humboldt Kettle Moraine
3		Tyrone Tracy, Jr.	WR	6-0	187	Fr.	Camby, Ind.	Decatur Central
4		Josh Turner	DB	5-11	188	#Fr.	Delray Beach, Fla.	American Heritage
85	*	Nate Vejvoda	TE	6-5	250	۳۱۱. Jr.	Homer Glen, Ill.	Providence Catholic
35		Barrington Wade	LB	6-1	233	So.	Skokie, III.	Niles North
92		John Waggoner	DL	6-5	245	Fr.	Des Moines, Iowa	Dowling
34	**	Kristian Welch ^	LB	6-3	238	Jr.	Iola, Wis.	Iola-Scandinavia
39	**	Nate Wieting	TE	6-4	250	Jr.	Rockford, III.	Lutheran
78		Trey Winters	OL	6-5	315	Fr.	Ankeny, Iowa	Centennial
74	*	Tristan Wirfs ^	OL	6-5	320	So.	Mount Vernon, Iowa	Mount Vernon
80	**	Devonte Young ^	WR	6-0	203	Jr.	Waldorf, Md.	North Point
28	*	Toren Young	RB	5-11	221	So.	Madison, Wis.	Monona Grove

* - - indicates letters won; ^ - - redshirt year still available; # - - redshirt freshman

Players: 122							
Seniors: 13 Juniors: 28 Sophomores: 25	Redshirt Freshmen:17 Freshmen:39						

Returning Lettermen: 43							
3-yr. Lettermen: 6 2-yr. Lettermen: 17 1-yr. Lettermen: 20	Offense: 21 Defense: 19 Specialty: 3						



o.	*	Name	Pos.	Ht.	Wt.	Yr.	Hometown	High School/Previous
1	*	Keith Duncan	PK	5-11	180	So.	Weddington, N.C.	Weddington
1	^	Wes Dvorak	DB OB	6-0 6-2	197 210	Jr. #Fr.	Parkston, SD	Parkston/Morningside Belton
2		Peyton Mansell Ryan Gersonde ^	QB P	6-4	198	Fri.	Belton, Tex. Milwaukee, Wis.	Marquette
2 3		Trey Creamer	DB	6-0	190	#Fr.	Cartersville, Ga.	Cartersville
,		Tyrone Tracy, Jr.	WR	6-0	187	Fr.	Camby, Ind.	Decatur Central
1	*	Nate Stanley ^	QB	6-4	242	Jr.	Menomonie, Wis.	Menomonie
, -		Josh Turner	DB	5-11	188	#Fr.	Delray Beach, Fla.	American Heritage
5	*	Ihmir Smith-Marsette ^	WR	6-1	175	So.	Newark, N.J.	Weequahic
7	*	Colten Rastetter	P	6-1	213	Jr.	Guttenberg, Iowa	Clayton Ridge
7		Spencer Petras	QB	6-5	227	Fr.	San Rafael, Calif.	Marin Catholic
3	*	Matt Hankins ^	DB	6-1	185	So.	Lewisville, Tex.	Marcus
3		Kordell Stillmunkes	RB	5-9	180	Fr.	Hazel Green, Wis.	Cuba City
	*	Geno Stone ^	DB	5-11	209	So.	New Castle, Pa.	Senior
)		Mekhi Sargent	RB	5-10	210	So.	Key West, Fla.	Key West/Iowa Western
Т	**	Michael Ojemudia	DB	6-1	199	Jr.	Farmington Hills, Mich.	Harrison
		Connor Kapisak	QB	6-5	195	Fr.	South Windsor, Conn.	South Windsor
		Brandon Smith ^	WR	6-3	219	So.	Lake Cormorant, Miss.	Lake Cormorant
		D.J. Johnson	DB	6-0	170	Fr.	Indianapolis, Ind.	North Central
		Henry Marchese	WR	6-3	195	#Fr.	Vernon Hills, III.	Stevenson
		Joe Evans	LB	6-2	210	Fr.	Ames, Iowa	Ames
		Kyle Groeneweg	WR	5-10	186	Sr.	Inwood, Iowa	West Lyon/Univ. of Sioux Falls
		Dallas Craddieth	DB	6-0	197	Fr.	St. Louis, Mo.	Hazelwood Central
		Kyshaun Bryan	RB	5-10	198	#Fr.	Fort Lauderdale, Fla.	St. Thomas Aquinas
		Terry Roberts	DB	5-10	171	Fr.	Erie, Pa.	Cathedral Prep
		Ryan Schmidt	QB	6-5	235	Jr.	Marion, Iowa	Linn-Mar
		Drew Cook	TE	6-5	250	Jr.	Iowa City, Iowa	Regina
		John Milani	DB	6-0	201	Jr.	Iowa City, Iowa	West
		Max Cooper ^	WR	6-0	185	So.	Waukesha, Wis.	Catholic Memorial
		Mike Timm	LB	6-1	220	Fr.	Delafield, Wis.	Kettle Moraine
		Julius Brents	DB	6-2	180	Fr.	Indianapolis, Ind.	Warren Central
	*	lvory Kelly-Martin ^	RB	5-10	200	So.	Plainfield, III.	Oswego East
		Samson Evans	WR	6-1	205	Fr.	Crystal Lake, III.	Prairie Ridge
	*	Dominique Dafney	WR	6-2	225	Jr.	West Des Moines, Iowa	Valley/Iowa Western
		Jayden McDonald	LB	6-1	220	Fr.	Suwanee, Ga.	North Gwinnett
		Kaevon Merriweather	DB	6-2	195	Fr.	Belleville, Mich.	Belleville
	**	Amani Hooker ^	DB	6-0	210	Jr.	Minneapolis, Minn.	Park Center
	*	Toren Young	RB	5-11	221	So.	Madison, Wis.	Monona Grove
		Jack Koerner	DB	6-0	200	#Fr.	Des Moines, Iowa	Dowling
	**	Jake Gervase	DB	6-1	212	Sr.	Davenport, Iowa	Assumption
		Henry Geil	RB	6-1	215	Fr.	Green Bay, Wis.	Preble
	***	Aaron Mends	LB	6-0	228	Sr.	Kansas City, Mo.	Winnetonka
		Djimon Colbert	LB	6-1	234	#Fr.	Shawnee Mission, Kan.	Bishop Miege
	**	Riley Moss	DB	6-0	185	Fr.	Ankeny, Iowa	Centennial
	**	Kristian Welch ^	LB	6-3	238	Jr.	lola, Wis.	Iola-Scandinavia
	**	Barrington Wade	LB	6-1	233	So.	Skokie, III.	Niles North
	A-A'	Brady Ross	FB	6-0	245	Jr.	Humboldt, Iowa	Humboldt
	*	Mitch Riggs	LB	6-1	230	Fr.	West Des Moines, Iowa	Dowling
		T.J. Hockenson Monte Pottebaum	TE	6-5 6-0	250	So.	Chariton, lowa	Chariton
	**		LB	6-0	210 250	Fr.	Larchwood, Iowa Rockford, III.	West Lyon Lutheran
		Nate Wieting John Carlson	TE LB	6-4 6-3	250	Jr. Fr.	Bondurant, lowa	Bondurant-Farrar
	***	Parker Hesse	DE	6-3	261	Sr.	Waukon, lowa	Waukon
		Turner Pallissard	FB	6-3 6-1	220	Fr.	Frankfort, III.	Lincoln-Way East
		Drew Thomas	WR	6-0	189	#Fr.	Humboldt, Iowa	Humboldt
		Colton Dinsdale	LB	5-11	215	#۲۱. Jr.	Reinbeck, Iowa	Gladbrook-Reinbeck/Iowa Weste
		Shaun Beyer	TE	6-5	240	So.	Shellsburg, Iowa	Cedar Rapids Kennedy
	*		1 L	6-3	240	Fr.	lowa City, Iowa	West
	*		IR	U-J	~~/		Sioux Falls, S.D.	
	*	Dillon Doyle	LB I R		205			
	*	Dillon Doyle Seth Benson	LB	6-1	205	Fr. #Fr		Washington Valley
	*	Dillon Doyle Seth Benson Ben Campos	LB LB	6-1 6-1	225	#Fr.	West Des Moines, Iowa	Valley
	**	Dillon Doyle Seth Benson Ben Campos Joe Ludwig	LB LB FB	6-1 6-1 6-0	225 233	#Fr. #Fr.	West Des Moines, Iowa Middleton, Wis.	Valley Middleton
		Dillon Doyle Seth Benson Ben Campos Joe Ludwig Austin Kelly	LB LB FB FB	6-1 6-1 6-0 5-11	225 233 245	#Fr. #Fr. Sr.	West Des Moines, Iowa Middleton, Wis. Hickory Hills, III.	Valley Middleton Stagg
		Dillon Doyle Seth Benson Ben Campos Joe Ludwig	LB LB FB	6-1 6-1 6-0	225 233	#Fr. #Fr.	West Des Moines, Iowa Middleton, Wis.	Valley Middleton



No.		Name	Pos.	Ht.	Wt.	Yr.	Hometown	High School/Previous
47		Nick Anderson	LB	6-2	225	Jr.	Waukee, Iowa	Waukee/lowa Western
48	**	Jack Hockaday ^	LB	6-1	235	Sr.	Forsyth, Ill.	Maroa-Forsyth
48		Bryce Schulte	TE	6-3	244	#Fr.	Cedar Rapids, Iowa	Xavier
49	*	Nick Niemann	LB	6-4	232	So.	Sycamore, III.	Sycamore
50		Jackson Subbert	LS	6-3	240	Jr.	Williamsburg, Iowa	Williamsburg
52	**	Amani Jones ^	LB	6-0	238	Jr.	Chicago, Ill.	Phillips
53	**	Garret Jansen	DL	6-2	280	Jr.	Pella, Iowa	Pella
54		Matt Fagan	OL	6-5	265	Fr.	Council Bluffs, Iowa	St. Albert
54		Daviyon Nixon	DT	6-3	306	So.	Kenosha, Wis.	Indian Trail/Iowa Western
55		Luke Empen	OL	6-5	230	Fr.	Clinton, lowa	Northeast Goose Lake
56		Brian Sadler	OL	6-1	285	Fr.	Jesup, Iowa	Jesup
57		Chauncey Golston	DL	6-5	265	So.	Detroit, Mich.	East English Village Prep
58		Jake Newborg	OL	6-3	290	Jr.	Inwood, Iowa	West Lyon
59	**	Ross Reynolds	OL	6-4	295	Sr.	Waukee, Iowa	Waukee
59		Nathan Nelson	DE	6-3	230	Fr.	Waukee, Iowa	Waukee
60	*	Jake Morrison	DE	6-2	205	Fr.	Waukee, Iowa	Waukee
61	*	Cole Banwart	OL	6-4	296	So.	Ottosen, Iowa	Algona
64		Kyler Schott	OL	6-2	290	#Fr.	Coggon, Iowa	North Linn
65 66	**	Tyler Linderbaum	DL	6-2	270	Fr.	Solon, Iowa	Solon
66		Levi Paulsen Dalles Jacobus	OL DL	6-5 6-0	305 280	Jr. So.	Moville, Iowa Palo, Iowa	Woodbury Central
67		Levi Duwa	OL	6-3	270	#Fr.	Kalona, Iowa	Cedar Rapids Kennedy Mid-Prairie
68		Landan Paulsen	OL	6-5	305	#rı. Jr.	Moville, Iowa	Woodbury Central
	***	Keegan Render	OL	6-4	307	Sr.	Indianola, Iowa	Indianola
70		Kyle Sorensen	OL	6-6	250	Fr.	Waukee, Iowa	Waukee
71		Mark Kallenberger	OL	6-6	282	#Fr.	Bettendorf, Iowa	Bettendorf
72		Coy Kirkpatrick	OL	6-4	290	#Fr.	Madrid, Iowa	Madrid
73		Cody Ince	OL	6-5	260	Fr.	Balsam Lake, Wis.	Unity
74	*	Tristan Wirfs ^	OL	6-5	320	So.	Mount Vernon, Iowa	Mount Vernon
74		Austin Schulte	DL	6-4	275	So.	Pella, Iowa	Pella
75		Jeff Jenkins	OL	6-4	270	Fr.	Crystal Lake, III.	Prairie Ridge
76	***	Dalton Ferguson	OL	6-4	308	Sr.	Solon, Iowa	Solon
77	*	Alaric Jackson	OL	6-7	320	So.	Detroit, Mich.	Renaissance
78		Trey Winters	OL	6-5	315	Fr.	Ankeny, Iowa	Centennial
79		Jack Plumb	OL	6-8	250	Fr.	Green Bay, Wis.	Bay Port
80	**	Devonte Young ^	WR	6-0	203	Jr.	Waldorf, Md.	North Point
81		Ben Subbert	TE	6-3	235	Fr.	Williamsburg, Iowa	Williamsburg
82		Calvin Lockett	WR	6-2	170	Fr.	Largo, Fla.	Largo
83		Blair Brooks	WR	6-2	180	Fr.	Cedar Rapids, Iowa	Marion
84	*	Nick Easley	WR	5-11	205	Sr.	Newton, Iowa	Newton/Iowa Western
84	*	Austin Spiewak	LS	6-1	232	So.	Palatine, III.	Fremd
85		Nate Vejvoda	TE TE	6-5 6-4	250	Jr.	Homer Glen, III.	Providence Catholic
86 87	**	Noah Feldman Noah Fant ^	TE	6-5	230	#Fr.	West Liberty, Iowa	West Liberty Omaha South
89		Nico Ragaini	WR	6-0	241 191	Jr. Fr.	Omaha, Neb. East Haven, Conn.	Notre Dame/Avon Old Farms Prep
	***	Sam Brincks	DE	6-5	275	Sr.	Carroll, Iowa	Kuemper
91	**	Miguel Recinos	K	6-1	193	Sr.	Mason City, Iowa	Mason City
91	*	Brady Reiff	DL	6-3	272	Jr.	Parkston, S.D.	Parkston
92		John Waggoner	DL	6-5	245	Fr.	Des Moines, Iowa	Dowling
93		Brandon Simon	DE	6-0	250	So.	Newark, N.J.	Don Bosco Prep
94	*	A.J. Epenesa ^	DE	6-5	277	So.	Glen Carbon, III.	Edwardsville
94		Caleb Shudak	PK	5-8	179	So.	Council Bluffs, Iowa	Lewis Central
95	**	Cedrick Lattimore ^	DL	6-3	295	Jr.	Redford, Mich.	East English Village Prep
	***	Matt Nelson	DE	6-8	295	Sr.	Cedar Rapids, Iowa	Xavier
97		Jack Kallenberger	DL	6-5	272	Jr.	Bettendorf, Iowa	Bettendorf/Iowa Central
98	**	Anthony Nelson	DE	6-7	271	Jr.	Waukee, Iowa	Waukee
99		Noah Shannon	DL	6-1	300	Fr.	Aurora, III.	Oswego

^{* - -} indicates letters won; ^ - - redshirt year still available; # - - redshirt freshman

Players: 122							
Seniors: 13 Juniors: 28 Sophomores: 25	Redshirt Freshmen:17 Freshmen:39						

Returning Lettermen: 45							
3-yr. Lettermen:6	Offense:21						
2-yr. Lettermen:19	Defense:19						
1-yr. Lettermen:20	Specialty:3						



	® ~	ZUIU MEDIA						
No.		Name	Pos.	Ht.	Wt.	Yr.	Hometown	High School/Previous
20		Julius Brents	DB	6-2	180	Fr.	Indianapolis, Ind.	Warren Central
15		Dallas Craddieth	DB	6-0	197	Fr.	St. Louis, Mo.	Hazelwood Central
3		Trey Creamer	DB	6-0	190	#Fr.	Cartersville, Ga.	Cartersville
1	*	Wes Dvorak	DB	6-0	197	Jr.	Parkston, SD	Parkston/Morningside
30	**	Jake Gervase	DB	6-1	212	Sr.	Davenport, Iowa	Assumption
8	*	Matt Hankins ^	DB	6-1	185	So.	Lewisville, Tex.	Marcus
27	**	Amani Hooker ^	DB	6-0	210	Jr.	Minneapolis, Minn.	Park Center
12		D.J. Johnson	DB	6-0	170	Fr.	Indianapolis, Ind.	North Central
28		Jack Koerner	DB	6-0	200	#Fr.	Des Moines, Iowa	Dowling
26		Kaevon Merriweather	DB	6-2	195	Fr.	·	Belleville
							Belleville, Mich.	
18		John Milani	DB	6-0	201	Jr.	lowa City, Iowa	West
33		Riley Moss	DB	6-0	185	Fr.	Ankeny, Iowa	Centennial
11	**	Michael Ojemudia	DB	6-1	199	Jr.	Farmington Hills, Mich.	Harrison
16		Terry Roberts	DB	5-10	171	Fr.	Erie, Pa.	Cathedral Prep
9	*	Geno Stone ^	DB	5-11	209	So.	New Castle, Pa.	Senior
4		Josh Turner	DB	5-11	188	#Fr.	Delray Beach, Fla.	American Heritage
47		Nick Anderson	LB	6-2	225	Jr.	Waukee, Iowa	Waukee/Iowa Western
44			LB	6-1	205	Fr.		
		Seth Benson					Sioux Falls, S.D.	Washington
45		Ben Campos	LB	6-1	225	#Fr.	West Des Moines, Iowa	Valley
39		John Carlson	LB	6-3	200	Fr.	Bondurant, Iowa	Bondurant-Farrar
32		Djimon Colbert	LB	6-1	234	#Fr.	Shawnee Mission, Kan.	Bishop Miege
41		Colton Dinsdale	LB	5-11	215	Jr.	Reinbeck, Iowa	Gladbrook-Reinbeck/Iowa Western
43		Dillon Doyle	LB	6-3	227	Fr.	Iowa City, Iowa	West
13		Joe Evans	LB	6-2	210	Fr.	Ames, Iowa	Ames
48	**	Jack Hockaday ^	LB	6-1	235	Sr.	Forsyth, III.	Maroa-Forsyth
52	**	Amani Jones ^	LB	6-0	238	Jr.	Chicago, III.	Phillips
46		Logan Klemp	LB	6-3	210	Fr.	Jewell, Iowa	South Hamilton
25		Jayden McDonald	LB	6-1	220	Fr.	Suwanee, Ga.	North Gwinnett
31	***	Aaron Mends	LB	6-0	228	Sr.	Kansas City, Mo.	Winnetonka
49	*	Nick Niemann	LB	6-4	232	So.	Sycamore, III.	Sycamore
38		Monte Pottebaum	LB	6-0	210	Fr.	Larchwood, Iowa	West Lyon
36			LB	6-1	230	Fr.	West Des Moines, Iowa	Dowling
		Mitch Riggs Mike Timm	LB			Fr.		Kettle Moraine
19				6-1	220		Delafield, Wis.	
35	~ ~	Barrington Wade	LB	6-1	233	So.	Skokie, III.	Niles North
34	**	Kristian Welch ^	LB	6-3	238	Jr.	Iola, Wis.	Iola-Scandinavia
90	***	Sam Brincks	DE	6-5	275	Sr.	Carroll, Iowa	Kuemper
94	*	A.J. Epenesa ^	DE	6-5	277	So.	Glen Carbon, Ill.	Edwardsville
57		Chauncey Golston	DL	6-5	265	So.	Detroit, Mich.	East English Village Prep
40	***	Parker Hesse	DE	6-3	261	Sr.	Waukon, Iowa	Waukon
66		Dalles Jacobus	DL	6-0	280	So.	Palo, Iowa	Cedar Rapids Kennedy
53	**	Garret Jansen	DL	6-2	280	Jr.	Pella, Iowa	Pella
97		Jack Kallenberger	DL	6-5	272	Jr.	Bettendorf, Iowa	Bettendorf/Iowa Central
	**							
95		Cedrick Lattimore ^	DL	6-3	295	Jr.	Redford, Mich.	East English Village Prep
65		Tyler Linderbaum	DL	6-2	270	Fr.	Solon, Iowa	Solon
60		Jake Morrison	DE	6-2	205	Fr.	Waukee, Iowa	Waukee
98	**	Anthony Nelson	DE	6-7	271	Jr.	Waukee, Iowa	Waukee
96	***	Matt Nelson	DE	6-8	295	Sr.	Cedar Rapids, Iowa	Xavier
59		Nathan Nelson	DE	6-3	230	Fr.	Waukee, Iowa	Waukee
54		Daviyon Nixon	DT	6-3	306	So.	Kenosha, Wis.	Indian Trail/Iowa Western
91	*	Brady Reiff	DL	6-3	272	Jr.	Parkston, S.D.	Parkston
56		Brian Sadler	DL	6-1	285	Fr.	Jesup, Iowa	Jesup
74		Austin Schulte	DL	6-4	275	So.	Pella, Iowa	Pella
99		Noah Shannon	DL	6-1	300	Fr.	Aurora, III.	Oswego
93		Brandon Simon	DE	6-0	250	So.	Newark, N.J.	Don Bosco Prep
92		John Waggoner	DL	6-5	245	Fr.	Des Moines, Iowa	Dowling
			DL		273		Des Monres, 10wa	
11		Connor Kapisak	QB	6-5	195	Fr.	South Windsor, Conn.	South Windsor
2		Peyton Mansell	QB	6-2	210	#Fr.	Belton, Tex.	Belton
7		Spencer Petras	QB	6-5	227	Fr.	San Rafael, Calif.	Marin Catholic
4	*	Nate Stanley ^	QB	6-4	242	Jr.	Menomonie, Wis.	Menomonie
17		Ryan Schmidt	QB	6-5	235	Jr.	Marion, Iowa	Linn-Mar
-		*	~-				,	

 $[\]hbox{*-- indicates letters won; \wedge-- redshirt year still available; $\#$-- redshirt freshman}$



							2010 M	LDIA GOIDL .
No.		Name	Pos.	Ht.	Wt.	Yr.	Hometown	High School/Previous
61	*	Cole Banwart	OL	6-4	296	So.	Ottosen, Iowa	Algona
67		Levi Duwa	OL	6-3	270	#Fr.	Kalona, Iowa	Mid-Prairie
							•	
55		Luke Empen	OL	6-5	230	Fr.	Clinton, Iowa	Northeast Goose Lake
54		Matt Fagan	OL	6-5	265	Fr.	Council Bluffs, Iowa	St. Albert
76	***	Dalton Ferguson	OL	6-4	308	Sr.	Solon, Iowa	Solon
73		Cody Ince	OL	6-5	260	Fr.	Balsam Lake, Wis.	Unity
77	*	Alaric Jackson	OL	6-7	320	So.	Detroit, Mich.	Renaissance
75		Jeff Jenkins	OL	6-4	270	Fr.	Crystal Lake, III.	Prairie Ridge
71			OL	6-6	282	#Fr.	Bettendorf, Iowa	Bettendorf
		Mark Kallenberger						
72		Coy Kirkpatrick	OL	6-4	290	#Fr.	Madrid, Iowa	Madrid
58		Jake Newborg	OL	6-3	290	Jr.	Inwood, Iowa	West Lyon
68		Landan Paulsen	OL	6-5	305	Jr.	Moville, Iowa	Woodbury Central
66	**	Levi Paulsen	OL	6-5	305	Jr.	Moville, Iowa	Woodbury Central
79		Jack Plumb	OL	6-8	250	Fr.	Green Bay, Wis.	Bay Port
69	***	Keegan Render	OL	6-4	307	Sr.	Indianola, Iowa	Indianola
	**							
59	~ ~	Ross Reynolds	OL	6-4	295	Sr.	Waukee, Iowa	Waukee
64		Kyler Schott	OL	6-2	290	#Fr.	Coggon, Iowa	North Linn
70		Kyle Sorensen	OL	6-6	250	Fr.	Waukee, Iowa	Waukee
78		Trey Winters	OL	6-5	315	Fr.	Ankeny, Iowa	Centennial
74	*	Tristan Wirfs ^	OL	6-5	320	So.	Mount Vernon, Iowa	Mount Vernon
42	*	Shaun Beyer	TE	6-5	240	So.	Shellsburg, Iowa	Cedar Rapids Kennedy
18		Drew Cook	TE	6-5	250	Jr.	Iowa City, Iowa	Regina
87	**	Noah Fant ^	TE	6-5	241	Jr.	Omaha, Neb.	Omaha South
86		Noah Feldman	TE	6-4	230	#Fr.	•	West Liberty
	*						West Liberty, Iowa	•
38	*	T.J. Hockenson	TE	6-5	250	So.	Chariton, Iowa	Chariton
46		Tommy Kujawa	TE	6-3	230	#Fr.	Greendale, Wis.	Greendale
48		Bryce Schulte	TE	6-3	244	#Fr.	Cedar Rapids, Iowa	Xavier
81		Ben Subbert	TE	6-3	235	Fr.	Williamsburg, Iowa	Williamsburg
85	*	Nate Vejvoda	TE	6-5	250	Jr.	Homer Glen, III.	Providence Catholic
39	**	Nate Wieting	TE	6-4	250	Jr.	Rockford, III.	Lutheran
		Nate Wetting	16	U T	230	51.	nockioia, iii.	Luttician
16		Kyshaun Bryan	RB	5-10	198	#Fr.	Fort Lauderdale, Fla.	St. Thomas Aquinas
30		Henry Geil	RB	6-1	215	Fr.	Green Bay, Wis.	Preble
21	*	Ivory Kelly-Martin ^	RB	5-10	200	So.	Plainfield, Ill.	Oswego East
								3
10		Mekhi Sargent	RB	5-10	210	So.	Key West, Fla.	Key West/Iowa Western
8		Kordell Stillmunkes	RB	5-9	180	Fr.	Hazel Green, Wis.	Cuba City
28	*	Toren Young	RB	5-11	221	So.	Madison, Wis.	Monona Grove
47		Lava - Alivia	- FD	<i></i>	242	I	C III	C
47		Lane Akre	FB	6-0	242	Jr.	Geneseo, III.	Geneseo
46	**	Austin Kelly	FB	5-11	245	Sr.	Hickory Hills, III.	Stagg
45		Joe Ludwig	FB	6-0	233	#Fr.	Middleton, Wis.	Middleton
40		Turner Pallissard	FB	6-1	220	Fr.	Frankfort, III.	Lincoln-Way East
36	**	Brady Ross	FB	6-0	245	Jr.	Humboldt, Iowa	Humboldt
		2.44)						
83		Blair Brooks	WR	6-2	180	Fr.	Cedar Rapids, Iowa	Marion
19		Max Cooper ^	WR	6-0	185	So.	Waukesha, Wis.	Catholic Memorial
23	*	Dominique Dafney	WR	6-2	225	Jr.	West Des Moines, Iowa	Valley/Iowa Western
84	*	Nick Easley	WR	5-11	205	Sr.	Newton, Iowa	Newton/Iowa Western CC
		•						
22		Samson Evans	WR	6-1	205	Fr.	Crystal Lake, III.	Prairie Ridge
14		Kyle Groeneweg	WR	5-10	186	Sr.	Inwood, Iowa	West Lyon/Univ. of Sioux Falls
82		Calvin Lockett	WR	6-2	170	Fr.	Largo, Fla.	Largo
13		Henry Marchese	WR	6-3	195	#Fr.	Vernon Hills, III.	Stevenson
89		Nico Ragaini	WR	6-0	191	Fr.	East Haven, Conn.	Notre Dame/Avon Old Farms Prep
12		Brandon Smith ^	WR	6-3	219	So.	Lake Cormorant, Miss.	Lake Cormorant
6	*	Ihmir Smith-Marsette ^	WR	6-1	175	So.	Newark, N.J.	Weequahic
41		Drew Thomas	WR	6-0	189	#Fr.	Humboldt, Iowa	Humboldt
3		Tyrone Tracy, Jr.	WR	6-0	187	Fr.	Camby, Ind.	Decatur Central
80	**	Devonte Young ^	WR	6-0	203	Jr.	Waldorf, Md.	North Point
1	*	Voith Durana	אַס	E 11	100	C-	Woddington N.C	Waddington
1	*	Keith Duncan	PK	5-11	180	So.	Weddington, N.C.	Weddington
2		Ryan Gersonde ^	Р	6-4	198	So.	Milwaukee, Wis.	Marquette
7	*	Colten Rastetter	Р	6-1	213	Jr.	Guttenberg, lowa	Clayton Ridge
91	**	Miguel Recinos	K	6-1	193	Sr.	Mason City, Iowa	Mason City
94		Caleb Shudak	PK	5-8	179	So.	Council Bluffs, Iowa	Lewis Central
84		Austin Spiewak	LS	6-1	232	So.	Palatine, III.	Fremd
50		Jackson Subbert	LS	6-3	240	Jr.	Williamsburg, lowa	Williamsburg
50		Jackson Subbert	L3	0-3	240	JI.	vviiliai ii sbuig, luwa	vviillattisbutg



Lettermen Information

Lettermen Returning (43)

Offense	(21)
---------	------

Ouarterback (1) **Nate Stanley** Running Back (2) Ivory Kelly-Martin **Toren Young**

Fullback (2) **Austin Kelly Brady Ross**

Shaun Beyer Tight End (5) Noah Fant T.J. Hockenson

Nate Vejvoda **Nate Wieting**

Wide Receiver (4) **Dominique Dafney Nick Easley**

Ihmir Smith-Marsette

Devonte Young

Offensive Line (7) Cole Banwart

Dalton Ferguson Alaric Jackson Levi Paulsen

Keegan Render Ross Reynolds

Tristan Wirfs

Defense (19)

Defensive End (4) *** Sam Brincks

A.J. Epenesa Parker Hesse

Anthony Nelson Garret Jansen Defensive Line (4) **

Cedrick Lattimore Matt Nelson

Brady Reiff

Linebacker (5) **Jack Hockaday**

Amani Jones

Aaron Mends Nick Niemann

Kristian Welch

Defensive Back (6)

Wes Dvorak Jake Gervase

Matt Hankins

Amani Hooker

Michael Ojemudia

Geno Stone

Specialists (3)

Kicker (2) Keith Duncan Miguel Recinos Punter (1) Colten Rastetter

Returning Lettermen Breakdown (43)

3-year Lettermen:	6
2-year Lettermen:	17
1-year Lettermen:	20

Lettermen Lost (25)

Offense (13)

Ouarterback (1) Tyler Wiegers Wide Receiver (2) Adrian Falconer Matt VandeBerg Running Back (2) * James Butler Akrum Wadley Fullback (1) Drake Kulick Offensive Line (5) Ike Boettger **James Daniels** Lucas LeGrand **Boone Myers** Sean Welch Tight End (2) Peter Pekar

Jon Wisnieski Defense (11) Defensive Tackle (3) Nathan Bazata **Daniel Gaffey** ** Jake Hulett *** Linebacker (4) Bo Bower Josey Jewell Ben Niemann Kevin Ward Defensive Back (4) Josh Jackson **Brandon Snyder** Manny Rugamba

Specialists (1)

Long Snapper (1) **** Tyler Kluver

Miles Taylor

* - - indicates letters earned

Starters Information

Starters Returning (13)

Reflects 2017 final game line-up. Number of 2017 starts in (), followed by career starts

Offense (7)

Quarterback Nate Stanley (13, 13) Tight End Noah Fant (7, 7) T.J. Hockenson (12, 12) Wide Receiver Nick Easley (11, 11) Offensive Line Alaric Jackson (12, 12) Keegan Render (13, 20) Tristan Wirfs (8, 8)

Defense (6)

Defensive End Anthony Nelson (13, 14) Parker Hesse (13, 34) Defensive Line Matt Nelson (7, 20) **Defensive Back** Jake Gervase (10, 10) Matt Hankins (2, 2) Amani Hooker (6, 6)

Starters Lost (10, includes 1 specialist)

Offense (4)

Akrum Wadley (12, 16) **Running Back** Wide Receiver Matt VandeBerg (12, 30) Offensive Line James Daniels (12, 25) Sean Welsh (13, 48)

Defense (5)

Defensive Line Nathan Bazata (13, 37) Linebacker Bo Bower (13, 39) Josey Jewell (12, 43) Ben Niemann (13, 40) Defensive Back Miles Taylor (9, 32)

Specialists (1)

Long Snapper Tyler Kluver (13, 13)

Others Returning with Starting Experience

Number of 2017 starts in (), followed by career starts

Offense (5)

Offensive Line Levi Paulsen (1, 2) Ross Reynolds (1, 1) Running Back Toren Young (1, 1) Tight End Nate Wieting (3, 5) Wide Receiver Ihmir Smith-Marsette (3, 3)

Defense (2)

Cedrick Lattimore (6, 6) Defensive Line **Defensive Back** Michael Ojemudia (3, 3)



	2018 Preseason Depth Chart by Class										
	Seniors (12)		Juniors (16)		Sophomores (17)	Redshirt Freshmen (6)					
DL	Sam Brincks	PK	Keith Duncan	OL	Cole Banwart	LB	Djimon Colbert				
WR	Nick Easley (11)	TE	Noah Fant (7)	TE	Shawn Beyer	DB	Trey Creamer				
OL	Dalton Ferguson	DB	Amani Hooker (6)	K	Keith Duncan	OL	Levi Duwa				
DB	Jake Gervase (10)	DL	Garret Jansen	DL	A.J. Epenesa	OL	Mark Kallenberger				
WR	Kyle Groeneweg	LB	Amani Jones	Р	Ryan Gersonde	QB	Peyton Mansell				
DL	Parker Hesse (34)	DL	Cedrick Lattimore (6)	DL	Chauncey Golston	DB	Josh Turner				
LB	Jack Hockaday	DL	Anthony Nelson (14)	DB	Matt Hankins (2)						
FB	Austin Kelly	DB	Michael Ojemudia (3)	TE	T.J. Hockenson (12)						
DL	Matt Nelson (20)	OL	Landan Paulsen	OL	Alaric Jackson (12)						
PK	Miguel Recinos	OL	Levi Paulsen (2)	RB	Ivory Kelly-Martin						
OL	Keegan Render (20)	Р	Colten Rastetter	LB	Nick Niemann						
OL	Ross Reynolds (1)	DL	Brady Reiff	WR	Brandon Smith						
		FB	Brady Ross (1)	WR	Ihmir Smith-Marsette (3)						
		QB	Nate Stanley (13)	DB	Geno Stone						
		LB	Kristian Welch	LB	Barrington Wade						
(Ca	areer starts in parenthesis	TE	Nate Wieting (5)	OL	Tristan Wirfs (8)						
(where applicable)			RB	Toren Young (1)						
					-						

		Pronuncia	tio	n Guide
#	Name	Pronunciation	#	Name
		FAIR-ints	26	Kaevon Merri
	Asst. Coach Brian Ferentz	FAIR-ints	18	John Milani _
	Asst. Coach Tim Polasek	PAWL-uh-seck	49	Nick Niemanı
47	Lane Akre	ACHE-ree	54	Daviyon Nixo
16		KEY-shaun	11	Michael Ojem
45		CAMP-os	40	Turner Palliss
32		JYE-mun	7	Spencer Petra
15		CRAD-ith	38	Monte Pottek
3	Trey Creamer	CREAM-ir	89	Nico Ragaini
54	A.J. Epenesa	EPP-uh-NESS-uh	7	Colten Rastat
30	Henry Geil		91	Miguel Recin
90		gir-SAUN-day	91	Brady Reiff
30		JIR-voss	64	Kyler Schott_
14		GROWN-uh-weg	74	Austin Schult
40		HESS-ee	6	Ihmir Smith-N
77		AH-lair-ick	84	Austin Spiewa
66	Dalles Jacobus	DALLAS juh-COE-bus	8	Kordell Stillm
11	Connor Kapisak	KAP-uh-sek	81	Ben Subbert
28	Jack Koerner	KERN-ir	50	Jackson Subb
86		KOO-yah-vuh	85	Nate Vejvoda
13		mar-CASE	39	Nate Wieting

#	Name	Pronunciation
26		KAY-vohn
18		muh-LON-ee
49	Nick Niemann	
54	Daviyon Nixon	
11		oh-jay-MOO-dee-uh
40	Turner Pallissard	PAL-is-ard
7	Spencer Petras	
38		POT-uh-bomb
89		ruh-GAIN-ee
7		RASS-tet-ir
91		muh-GEL ray-SEE-nos
91	Brady Reiff	REEF
64	Kyler Schott	SHOT
74	Austin Schulte	
6	Ihmir Smith-Marsette	AH-meer Smith MAR-set
84	Austin Spiewak	SPEE-wack
8	Kordell Stillmunkes	STILL-monk-us
81	Ben Subbert	SUE-birt
50		SUE-birt
85	Nate Vejvoda	vay-VO-duh
39	Nate Wieting	WHEAT-ing

For audio of each pronunciation, visit the lowa football roster page at hawkeyesports.com.

0	F	F	F	N	S	F
_			_			_

Pos.	No.		Name	Ht.	Wt.	Yr.	Hometown (Previous School)
SE	12		Brandon Smith ^	6-3	219	So.	Lake Cormorant, Miss. (Lake Cormorant)
	92		Kyle Groeneweg	5-10	186	Sr.	Inwood, Iowa (Univ. of Sioux Falls)
TE	87	**	Noah Fant ^	6-5	241	Jr.	Omaha, Neb. (Omaha South)
	42	*	Shaun Beyer	6-5	240	So.	Shellsburg, Iowa (Cedar Rapids Kennedy)
LT	77	*	Alaric Jackson	6-7	320	So.	Detroit, Mich. (Renaissance)
	71		Mark Kallenberger	6-6	282	#Fr.	Bettendorf, Iowa (Bettendorf)
LG	59	**	Ross Reynolds	6-4	295	Sr.	Waukee, Iowa (Waukee)
	68		Landan Paulsen	6-5	305	Jr.	Moville, Iowa (Woodbury Central)
C	69	***	Keegan Render	6-4	307	Sr.	Indianola, Iowa (Indianola)
	67		Levi Duwa	6-3	270	#Fr.	Kalona, Iowa (Mid-Prairie)
RG	61	*	Cole Banwart	6-4	296	So.	Ottosen, Iowa (Algona)
	66	**	Levi Paulsen	6-5	305	Jr.	Moville, Iowa (Woodbury Central)
RT	74	*	Tristan Wirfs ^	6-5	320	So.	Mount Vernon, Iowa (Mount Vernon)
	76	***	Dalton Ferguson	6-4	308	Sr.	Solon, Iowa (Solon)
TE	38	*	T.J. Hockenson	6-5	250	So.	Chariton, Iowa (Chariton)
	39	**	Nate Wieting	6-4	250	Jr.	Rockford, Ill. (Lutheran)
WR	84	*	Nick Easley	5-11	205	Sr.	Newton, Iowa (Iowa Western CC)
	6	*	Ihmir Smith-Marsette ^	6-1	175	So.	Newark, N.J. (Weequahic)
QB	4	*	Nate Stanley ^	6-4	242	Jr.	Menomonie, Wis. (Menomonie)
	2		Peyton Mansell	6-2	210	#Fr.	Belton, Texas (Belton)
RB	28	*	Toren Young	5-11	221	So.	Madison, Wis. (Monona Grove)
	21	*	Ivory Kelly-Martin ^	5-10	200	So.	Plainfield, III. (Oswego East)
FB	36	**	Brady Ross	6-0	245	Jr.	Humboldt, Iowa (Humboldt)
	46	**	Austin Kelly	5-11	245	Sr.	Hickory Hills, Ill. (Stagg)
PK	91	**	Miguel Recinos	6-1	193	Sr.	Mason City, Iowa (Mason City)
	1	*	Keith Duncan	5-11	180	So.	Weddington, N.C. (Weddington)

DEFENSE

Pos.	No.		Name	Ht.	Wt.	Yr.	Hometown (Previous School)
LE	98	**	Anthony Nelson	6-7	271	Jr.	Urbandale, Iowa (Waukee)
	90	***	Sam Brincks	6-5	275	Sr.	Carroll, Iowa (Kuemper)
LT	95	**	Cedrick Lattimore ^	6-3	295	Jr.	Redford, Mich. (East English Village)
	57		Chauncey Golston	6-5	265	So.	Detroit, Mich. (East English Village)
RT	96	***	Matt Nelson	6-8	295	Sr.	Cedar Rapids, Iowa (Xavier)
	91	*	Brady Reiff	6-3	272	Jr.	Parkston, S.D. (Parkston)
RE	40	***	Parker Hesse	6-3	261	Sr.	Waukon, Iowa (Waukon)
	94	*	A.J. Epenesa ^	6-5	277	So.	Glen Carbon, III. (Edwardsville)
OLB	49	*	Nick Niemann	6-4	232	So.	Sycamore, Ill. (Sycamore)
	35		Barrington Wade	6-1	233	So.	Skokie, III. (Niles North)
MLB	52	**	Amani Jones ^	6-0	238	Jr.	Chicago, Ill. (Phillips)
	48	**	Jack Hockaday ^	6-1	235	Sr.	Forsyth, III. (Maroa-Forsyth)
WLB	34	**	Kristian Welch ^	6-3	238	Jr.	Iola, Wis. (Iola-Scandinavia)
	32		Djimon Colbert	6-1	234	#Fr.	Shawnee Mission, Kan. (Bishop Miege)
LC	8	*	Matt Hankins ^	6-1	185	So.	Lewisville, Texas (Marcus)
	3		Trey Creamer	6-0	190	#Fr.	Cartersville, Ga. (Cartersville)
SS	27	**	Amani Hooker ^	6-0	210	Jr.	Minneapolis, Minn. (Park Center)
	9	*	Geno Stone ^	5-11	209	So.	New Castle, Pa. (Senior)
FS	30	**	Jake Gervase	6-1	212	Sr.	Davenport, Iowa (Assumption)
	9	*	Geno Stone ^	5-11	209	So.	New Castle, Pa. (Senior)
RC	11	**	Michael Ojemudia	6-1	199	Jr.	Farmington Hills, Mich. (Harrison)
	4		Josh Turner	5-11	188	#Fr.	Delray Beach, Fla. (American Heritage)
PT	2		Ryan Gersonde ^	6-4	198	So.	Milwaukee, Wisc. (Marquette)
OR	7	*	Colten Rastetter	6-1	213	Jr.	Guttenberg, Iowa (Clayton Ridge)

^{* --} Letters won, ^ -- Redshirt year still available, # -- Indicates redshirt freshman



University of Iowa head coach Kirk Ferentz, the longest-tenured head football coach in the nation, is in his 20th season. Ferentz joins Hall of Fame coach Hayden Fry as lowa's leader in longevity. No other Division I program has had back-to-back head coaches serve at least 20 years at the same school. Ferentz has matched Fry as lowa's winningest football coach with 143 victories, posting a 143-97 record with the Hawkeyes, including a 141-79 mark over the past 17 seasons.

lowa has won 28 games over the past three seasons, matching the third-best total in school history over any three-year period. The Hawkeyes won eight games in 2017, including a 27-20 victory over Boston College in the New Era Pinstripe Bowl. In addition to the bowl victory, the Hawkeyes won three of four rivalry trophy games, while facing one of the toughest schedules in the nation.

lowa's quest for a fourth-straight season with eight-or-more wins begins with the return of 15 starters and 45 lettermen. The returning starters include seven on offense, six on defense, and two specialists. The 45 returning lettermen include 21 on both offense and defense, to go with three specialists. Twenty-three lettermen are gone from 2017, including 13 on offense, nine on defense, and one specialist.

lowa returns starting quarterback Nate Stanley to lead the offense. Stanley started all 13 games as a sophomore in 2017, tossing 26 touchdown passes with six interceptions while passing for 2,437 yards. His top returning targets include wide receiver Nick Easley (51-530-4) and tight end Noah Fant (30-494-11).

Iowa's offense looks to replace running back Akrum Wadley, who surpassed 1,000 rushing yards for the second straight season in 2017. Wadley ranks fifth in Iowa history in career rushing yards and ninth in all-purpose yards.

The offensive line must replace guard Sean Welsh and center James Daniels, but returns three starters in guard Keegan Render and tackles Alaric Jackson and Tristan Wirfs. Jackson and Wirfs started the majority of games at tackle in 2017 because of injuries to seniors Ike Boettger and Boone Myers.

The Hawkeye defense will concentrate on replacing all three linebacker positions, as 2017 seniors Josey Jewell, Ben Niemann, and Bo Bower combined for 122 career starts and 872 career tackles. Also lost to graduation were tackle Nate Bazata and safety Miles Taylor, while cornerback Josh Jackson declared for the NFL Draft following his junior year.

Jewell led the lowa defense in tackles for the third straight season (he was fourth nationally), as he and Jackson earned unanimous consensus All-America recognition among their many postseason accolades. Jewell earned the Lott IMPACT Trophy and Jackson was a finalist for the Thorpe Award. Both were named Player of the Year for their position in the Big Ten, with Jewell being named the league's defensive Player of the Year.

lowa led the nation with 21 interceptions in 2017, led by Jackson, who led the nation individually with eight to match lowa's single-season record. The Hawkeyes ranked 17th in the nation in scoring defense (19.9 points per game), allowing less than 20 points per game for the third consecutive season. Iowa matched a school record with four interception returns for touchdowns.

lowa's special teams are led by the return of kicker Miguel Recinos. Long snapper Tyler Kluver must be replaced after handling all long snaps for the past four seasons. Fulltime positions for punt and kickoff returns are also open.

KIRK COMMENTS:

"We saw growth, individually and collectively, during the spring. Spring practice is not necessarily about having the team look game-ready, and we did not. It's more about trying to move everybody forward for evaluation of the entire team, especially the younger players who we haven't seen as much in game action. Overall, I was pleased; I thought the attitude and work ethic were good. We still have several things to figure out and improve on, but I think we are on the right track.

In contrast to a year ago, we do have a returning quarterback who has 13 games of starting experience under his belt. Last spring he was competing for the job. Not that he was not competing for the job this year, but Nate was really competing against himself more so than for the job. He had a much different perspective on spring practice.

From the passing game standpoint, we are a new team compared to a year ago. Two of our top three receivers were not here last spring. Nick Easley is a better player than he was a year ago. Both our tight ends are a year older. I am encouraged by the progress we have seen."

The lowa coaching staff has added running backs coach Derrick Foster as its 10th fulltime assistant coach. Brian Ferentz, who took over as offensive coordinator prior to the 2017 season, coaches tight ends after working with running backs in 2017. LeVar Woods was named special teams coordinator prior to last season and coordinates all facets of lowa's special teams.

Defensively, Phil Parker is in his seventh season as coordinator and will continue to coach defensive backs. Seth Wallace added the position of assistant defensive coordinator a year ago and is in his third year as linebackers coach. Veteran Reese Morgan coaches the defensive line, while Kelvin Bell, who is in his third year as recruiting coordinator, continues to assist with the defensive line.

KIRK COMMENTS:

"We were a new staff offensively, last year. We had two new coaches hired, and another coach (offensive coordinator) in a new position.

We had a lot of change, we were figuring out what we wanted to do and how we wanted to teach or present it. Beyond that, the coaches had to learn each other, how to work together, much like a team does. I think we saw our team doing the same thing on the field.

Now everybody has a season under their belts together. We had some tweaking, still the addition of Derrick and Brian moving to tight ends, but I think that was an easy transition. We had a chance to go back and look at what we did last year and improve upon it from a teaching standpoint; we know our team better now and we feel good about the direction we are heading.

The special teams coaching position is good. We had this plan in place since last February (29017). It's always been interesting to me in college football, where the specialists are on their own a lot by the nature of coaching responsibilities. It is healthy to have them operating like everyone else on the team, meeting together more frequently, more individualized attention, which is something you want for all your players. It makes more sense, a consistent voice and messaging. It gives them a better opportunity to see how their role fits into the bigger scheme of things. There are several positives."



Here is a look at the Hawkeyes, position-by-position:

QUARTERBACK

Stanley (6-foot-4, 242 pounds) started every game in 2017 and had an impressive first year as the signal caller. He completed 196-of-351 attempts for 2,437 yards and 26 touchdowns, with six interceptions. He had five touchdown passes in each outing while leading lowa to wins over lowa State and Ohio State. The 26 touchdowns are one shy of lowa's single-season record.

Redshirt freshman Peyton Mansell (6-2, 210) is listed as the backup to Stanley, ahead of true freshman Spencer Petras (6-5, 227), and junior Ryan Schmidt (6-5, 235). Mansell redshirted last fall, while Petras joined the team for the spring semester after signing in December. Schmidt is a walk-on who has not seen game action.

KIRK COMMENTS:

"There are growing pains you go through with a new player, especially with a critical position like quarterback. Nate maybe threw the quietest 26 touchdowns in Iowa history, maybe Big Ten history. He did not get a lot of credit for that.

Meanwhile, including ball security, he did good things last year and we saw continued growth and maturity, along with confidence, which isn't something you can hand someone. They have to earn that. Clearly, a year later, he is in much better position heading into his junior year.

A year ago we had Tyler Wiegers, who ended up being the backup, but with good experience. We had two players on equal terms, pretty much on equal footing. Now a year later, we have Nate, with 13 games of experience, and two players who have zero; Peyton was a redshirt last year and Spencer was in high school.

They both had good springs, both took major strides. They are going to have to continue to do that between now and September. One of the two will be our backup, the next guy will be the third guy, and you need three quarterbacks. It is imperative they both continue to improve and learn. No reason to think they won't."

RUNNING BACK

With Wadley and James Butler completing their careers, the Hawkeyes look to young running backs to carry the bulk of the action in the rushing attack. Wadley rushed for more than 1,000 yards in each of the past two seasons (1,109 yards and 10 TDs in 2017) and completed his career ranked fifth in career rushing yards, ninth in all-purpose yards, and 10th in career scoring. Despite missing four games, Butler was second on the team with 396 rushing yards in 2017.

Returning running backs include sophomores Toren Young (5-11, 221) and Ivory Kelly-Martin (5-10, 200), and redshirt freshman Kyshaun Bryan (5-10, 198). Young is listed ahead of Kelly-Martin heading into fall camp. Young rushed for 193 yards and two touchdowns in 2017 after redshirting his first year on campus. Kelly-Martin saw action as a true freshman in 2017, rushing for 184 yards and three scores. He averaged 21.3 yards on 21 kickoff returns and had one touchdown reception.

KIRK COMMENTS:

"In some ways, running back is a little like the receiver position. We lost Akrum Wadley who was dependable and a productive player the last couple of years; James Butler, despite injuries, was a senior, a veteran player we could count on. We liked what we saw of Ivory and liked what we saw of Toren. We think both are guys we can trust who can play winning football. Like the receiver group, we don't have enough depth at that position right now, and will open it up for the newcomers at that position and see how that pans out.

Both Toren and Ivory had good springs. The good news in our minds is that both can continue to improve. There are things that are learned and developed at that position. With more time and experience, we will see continued improvement from both players."

FULLBACK

Junior Brady Ross (6-0, 245) and senior Austin Kelly (5-11, 245) are returning lettermen and are listed first and second, respectively, on the fall depth chart. Ross has shared playing time over the past two seasons, and last year had one reception. Kelly has been used primarily on special teams.

Junior walk-on Lane Akre (6-0, 242), has not seen game action, while redshirt freshman Joe Ludwig, also a walk-on, moved to full-back from linebacker in the spring.

KIRK COMMENTS:

"We feel good about Brady coming back, both as a player and as a leader. Austin was out this spring, but he has the potential to be a guy who can play a key role back there. We moved Joe Ludwig from linebacker to fullback during the spring. I think he has found a home and can figure in the equation this fall."

TIGHT END

Fant and T.J. Hockenson return after making major contributions in 2017. Fant (6-5, 241) had 30 receptions for 494 yards and 11 touchdowns. He set an lowa tight end record for touchdown receptions and tied for the national lead among tight ends. His 16.5 average per catch also led all tight ends nationally.

Hockenson (6-5, 250) proved to be a reliable target as well, grabbing 24 receptions for 320 yards and three touchdowns in his first season. Fant is a junior, Hockenson is a sophomore, and both are listed as starters in a two-tight end set.

Listed behind Fant and Hockenson are junior Nate Wieting (6-4, 250) and sophomore Shaun Beyer (6-5, 240). Wieting made the first catch of his career to set up the go-ahead touchdown in the Pinstripe Bowl win. Wieting and junior Nate Vejvoda (6-5, 250) battled injuries throughout the 2017 season. Beyer saw his primary action on special teams in his first season while showing progress during bowl preparation.

KIRK COMMENTS:

"Noah and T.J. give us good receiving options, but they both were basically freshmen players last year. Noah got his feet wet the previous year, but didn't play a lot. Whereas last year, we counted on him a lot. We have two good players back at that position, good experience; both have a chance to be high-caliber players for us. They are different style of players, but they are both effective.

Shaun Beyer has improved a great deal. He impressed us in December and continued that throughout the spring. Nate Wieting has had injury issues, but he is a good option for us. Another player to mention is Drew Cook, he's about a year into his transition, and he has done a good job and grown into a tight end."



WIDE RECEIVER

Easley (5-11, 205) returns for his senior season after leading the Hawkeyes a year ago with 51 receptions for 530 yards and four touchdowns. Easley joined lowa from the junior college ranks and was able to contribute immediately. He is listed at wide receiver ahead of sophomore Ihmir Smith-Marsette. Smith-Marsette stepped in as a true freshman to grab 18 receptions for 187 yards and two touchdowns.

With the loss of Matt VandeBerg to graduation, Iowa looks to build depth and experience for several young players. VandeBerg was fourth on the team last season with 28 catches for 328 yards and two touchdowns, averaging 5.4 yards as lowa's primary punt returner.

Sophomore Brandon Smith (6-3, 219), who like Smith-Marsette, played as a true freshman last fall, is listed at split end ahead of senior Kyle Groeneweg (5-10, 186). Smith had three catches for 15 yards.

Groeneweg transferred from the University of Sioux Falls and redshirted in 2017. He played in 36 career games at USF, recording 36 receptions for 635 yards and six touchdowns. He also returned 38 punts for 508 yards and totaled 1,282 yards on 50 kickoff returns while totaling 2,513 all-purpose yards in three seasons.

KIRK COMMENTS:

"We do not have the depth that we need right now, and hopefully we will continue to develop. The positive is that we have confidence in three players. Weather it is Nick Easley, who is our most experienced player, or Smith-Marsette, or Smith. Both Ihmir and Brandon did good things last year, probably Ihmir featured a little more. A year later, they are both more confident. The confidence they get from playing, being through it once, is invaluable.

Nick emerged as a quality player last year; he is certainly the leader of that group. He is a guy we are counting on to have a great senior year.

The next player on the list is Kyle Groeneweg. He is new to our program, yet he is an older, fifth-year player. He did a nice job at Sioux Falls and a good job as a redshirt last year. He caught our eye in December and has a chance to have a productive season. We have other candidates on the roster, so that is encouraging. We also have new guys coming in; we will let them compete as well. Last year we had some freshmen play a prominent role. I can see us playing one or two of the incoming players again at that position to add depth and make the group stronger.

That will be an interesting position to watch in August to see who can help us among the newcomers and others on the roster who haven't stepped forward yet."

OFFENSIVE LINE

Three returning starters are among seven lettermen on the offensive line. The returning starters include Render (6-4, 307), a senior, and sophomores Jackson (6-7, 320) and Wirfs (6-5, 320).

Render has played guard and center during his career and is listed on the first line at center. He is listed ahead of redshirt freshman Levi Duwa (6-3, 270), who moved from defense in the spring. Render started all 13 games last season, 12 at guard and the opening game at center.

Jackson is listed ahead of redshirt freshman Mark Kallenberger (6-6, 282) at left tackle, while Wirfs is listed above senior Dalton Ferguson (6-4, 308) at right tackle. Jackson earned Freshman All-America honors while starting 12 games on the left side a year ago. Wirfs started the final seven regular-season games at right tackle before moving to the left side for the bowl game.

Senior Ross Reynolds (6-4, 295) is listed as the starter at left guard ahead of junior Landan Paulsen (6-5, 305), who had a productive spring session. Sophomore Cole Banwart (6-4, 296) played well in the spring and is listed ahead of junior Levi Paulsen (6-5, 305), who missed most of the spring because of injury, at right guard.

KIRK COMMENTS:

"Alaric and Tristan had to play last year mainly out of necessity. They both played as freshmen, Alaric being a redshirt, and Tristan as a true freshman. They did good things last year, and overall played pretty well.

We are excited about the potential they have. It's not the same as playing quarterback, but a little bit like that. At the tackle position, it's hard to give them experience, hard to give them confidence. We saw improvement from Alaric and Tristan in the spring. They are more confident in what they are doing; they practiced well this spring and made progress as we went through the spring.

Keegan doesn't have all of the nuances of playing center down yet, but he is on the right path and it's a matter of time. He handled the adjustment and we saw him ascending as a leader.

Moving to guard and talking about another senior, Ross Reynolds had a solid spring as well. Both Keegan and Ross are playing with a different confidence level than what we have seen prior to this year. That is the benefit of having two senior players at those positions.

Levi had injuries during the spring, but he was playing well early in the spring, and he has played and improved, and he has played both guard and tackle.

Cole fought through injuries this spring, but he has shown growth and improvement and he has position flexibility at guard and center.

Landan improved during the spring, did a good job. We worked Levi (Duwa) at center; he came over from defense last fall. He still has a lot of ground to cover because of injuries last fall, but I think he is a good prospect.

Dalton Ferguson was able to work the last two weeks of spring practice. He's coming off an injury, but did a good job and has been a dependable player. Mark Kallenberger improved this spring, I can envision Mark will be a good player for us, and he may enter into the guard race, though right now he is our first backup at tackle.

We have position flexibility with the younger players. The first thing we have to do is get them healthy; the second thing is to let them sort things out and see who can do what."

DEFENSIVE LINE

Three of four starters return to the defensive front, but the Hawkeyes lost an All-Big Ten player in Bazata, who started every game last season and 37 games in his career at tackle. Bazata led the end and tackle positions with 51 tackles last season, with 6.5 tackles for loss.

Senior Matt Nelson (6-8, 295) started the final seven games at the other tackle position a year ago, taking over for junior Cedrick Lattimore (6-3, 295), who started the first six games. Those two are on the top line at the tackle spots. Nelson made the move from end to tackle last fall and improved each week, but missed spring practice because of injury. Junior Brady Reiff (6-3, 272), who also moved from end to tackle, is listed behind Nelson on the right side. Sophomore Chauncey Golston (6-5, 265) can play both end and tackle and is listed behind Lattimore.



The end position includes returning starters in senior Parker Hesse (6-3, 261) on the right side and junior Anthony Nelson (6-7, 271) on the left. Hesse had 43 tackles, including 10.5 tackles for loss, along with a key interception in an overtime win at lowa State, and two forced fumbles.

Nelson recorded 9.5 tackles for loss and led the team with 7.5 sacks while recording 41 tackles. He added four pass breakups, two forced fumbles, and a key blocked field goal against Penn State. Nelson earned first-team Academic All-America honors, while Hesse was a second-team Academic All-America.

Senior Sam Brincks (6-5, 275) is behind Anthony Nelson and sophomore A.J. Epenesa (6-5, 277) is behind Hesse. Epenesa recorded 4.5 sacks among his 15 tackles in earning Freshman All-Big Ten recognition.

KIRK COMMENTS:

"We have the potential to rotate players as we did a year ago, we worked toward that in spring practice, and we practiced Sam and Chauncey at both inside and outside. Matt Nelson moved inside fulltime. If we were starting tomorrow, we would start Matt and Cedrick, they have both improved and done good things.

At the end positions, we feel good about Anthony Nelson and Parker; they are older and have playing experience. A.J. is a good prospect; he is growing and improving every practice. Sam and Chauncey are solid end prospects.

Inside, Sam and Chauncey are working both positions. You have Brady and Garret Jansen is the other player I would mention as a potential contributor. We have a chance to have nine or 10 bodies who are players who can help us, add to our depth, keep everybody fresh so they can perform at their best.

Chauncey did a good job this spring; the second half of spring he gained momentum, so that was good to see. For us to have a good football team, it is going to be all the guys in that secondand third-year tier that haven't played, the more of those guys who step up, the better off we will be.

More has been said about the loss of some of our other players from a year ago, but Bazata, who had little fanfare, was a valuable member of our team the past few years. Just a tough, hardnosed player who was unselfish. He is one of the reasons our linebackers have been so productive; it takes players like Nate. It is not that easy to replace someone like Nate. This group will do it, but it is going to be imperative that guys such as Lattimore, Golston, Reiff, players who are a little bit younger, show improvement in their game, and we saw that in the spring."

LINEBACKERS

It is no secret that the Hawkeyes need to fill a void at linebacker where three seniors in 2017 were three-year starters. Jewell, Niemann, and Bower combined for 122 starts and 872 tackles, each recording more than 200 career stops. Jewell earned the Lott IMPACT Trophy, was the Big Ten linebacker and defensive Player of the Year, and was a unanimous consensus All-American. Jewell was selected by Denver in the fourth round of the NFL Draft.

Jewell led the Big Ten in tackles (136) while ranking among the national leaders, and led the team with 13.5 tackles for loss. Bower was second on the team with 90 stops and Niemann added 80 tackles and two forced fumbles.

Heading into fall camp, junior Amani Jones (6-0, 238) is listed ahead of senior Jack Hockaday (6-1, 235) in the middle. Junior Kristian Welch (6-3, 238) is listed ahead of redshirt freshman Djimon Colbert (6-1, 234), who moved from defensive back to line-

backer, at the Will position. Sophomore Nick Niemann (6-4, 232) is ahead of sophomore Barrington Wade (6-1, 233) on the outside. Senior Aaron Mends (6-0, 228) was in the depth chart picture before suffering a spring injury that has him out indefinitely.

KIRK COMMENTS:

"We are on the right path. Amani has impressed us on special teams in the past. He impressed us this spring, certainly like the others, he has things to learn, but he made a good impression this spring.

Next on the list would be Nick, who is playing where his brother played on the outside. He has some intricacies he has to work on and improve on, but did a good job as well.

The rest of the guys, Kristian, Djimon, Jack, Barrington; they are all in contention at the Will position right now, we don't have that settled. Then we will work on the depth after that. A lot could change in August.

Aaron's injury is a tough break; he has had a series of tough breaks during his career. It's a loss of a player who had a chance to be a good player, but also a senior. That is always tough."

DEFENSIVE BACKS

For the second straight year, the Hawkeyes must replace an All-American performer in the defensive backfield. Jackson earned unanimous consensus All-America honors last season as a first-year starter. He was a finalist for the Thorpe Award and was the Big Ten Defensive Back of the Year. Jackson declared for the NFL Draft and was a second-round selection of the Green Bay Packers. Jackson led the nation and tied lowa's school record with eight interceptions in 2017 and the Hawkeyes led the nation with 21 interceptions, returning four thefts for touchdowns. Along with Jackson, the Hawkeyes must replace safety Miles Taylor, who started 32 career games, despite being hampered by injuries as a senior. Because of injuries, lowa returns a number of young secondary players who responded well after being forced into action.

Senior Jake Gervase (6-1, 212) stepped in and started 10 games last season, ranking fourth on the team with 58 tackles and second on the team to Jackson with three interceptions.

Junior Amani Hooker (6-0, 210) started three games at strong safety last season and has six career starts. Hooker had 56 stops and started the win over Ohio State with an interception return for a touchdown on the opening play of the game. He is ahead of sophomore Geno Stone (5-11, 209) at strong safety. Stone was forced into action as a true freshman and responded with 17 tackles and an interception.

The Hawkeyes return two players who have started at corner-back, including junior Michael Ojemudia (6-1, 199) and sophomore Matt Hankins (6-1, 185). Ojemudia is on the top line on the right side, while Hankins is the starter at left cornerback ahead of redshirt freshman Trey Creamer (6-0, 190).



KIRK COMMENTS:

"If you look at the safety position, we have four players who have good playing experience, Geno maybe hasn't played as much as the others, but he did good things last year as a freshman. Amani and Jake have done good things back there and have significant playing experience. We have depth and experience there.

The corner position is different. Having Josh move on after his junior year, even though he was a one-year starter, is a big loss. Not unlike losing Josey Jewell, you have two guys that played at a high level. To that point, Matt has played a little bit, and has played well. Michael also has experience, so we have two guys with experience and both did good things in the spring. It's important that they continue to improve and continue to play with consistency. Trey would be the next guy in contention. Like wide receiver and running back, we will let newcomers have a chance to come in and compete at the corner position.

It will make us a better special teams group if we pick up a few of the new guys; I can foresee a couple guys in the secondary contributing on special teams and be in competition for the two-deep. If we can add one or two linebackers to that equation that would be healthy for us."

SPECIAL TEAMS

lowa's special teams had productive return and coverage units a year ago as Woods assumed the position of special teams coordinator. The Hawkeyes ranked sixth in the nation in kickoff coverage (17.1), 15th in kickoff returns (24.4), and 25th in punt coverage (4.7). Iowa's 171 yards on kickoff returns played a large role in the Pinstripe Bowl win over Boston College.

Wadley averaged 30.1 yards on nine kickoff returns, but returning players Kelly-Martin (21.3) and Smith-Marsette (33.5) also showed promise in the kick return game. VandeBerg handled the majority of punt returns, but sophomore wide receiver Max Cooper (6-0, 185) gained experience in that role near the end of the season.

Recinos (6-1, 193) returns for his final season. He connected on all 44 PAT attempts and 11-of-13 field goals, with one of those misses being blocked. His longest kick of the season covered 48 yards and forced overtime in the closing minutes at Northwestern. He also was effective while handling all kickoff duties. Sophomore Keith Duncan (5-11, 180) redshirted last season after scoring 62 points (38-39 PATs, 9-11 FG) as a true freshmen in 2016.

The lowa punting game was inconsistent in 2017, as Rastetter (6-1, 213), a junior, averaged 37.8 yards on 55 punts and sophomore Ryan Gersonde (6-4, 198) averaged 42.5 yards on 13 punts in his first college season. Iowa had one touchback, while Rastetter, Gersonde, and Stanley (three punts) combined for 15 punts inside the 20 and 14 fair catches. Rastetter and Gersonde share the first line on the depth chart heading into the fall.

The Hawkeyes must replace long snapper Kluver, who had no miscues over the last four seasons while handling all snaps for punts, PATs, and field goals. Junior Jackson Subbert (6-3, 240) is listed ahead of Vejvoda at this key spot.

KIRK COMMENTS:

"This is something our players took a lot of pride in last year. We gained momentum early in the year and continued to build on that. I hope that we can pick up on that in August. It is critical to field position.

Miguel was a little like Nate at quarterback; he quietly had a good season under the radar. He would be the first to say he did not have a good spring a year ago. He came back in August and had a good preseason camp, won the job outright, and never looked back. He had a good season and we feel he can continue to build on that.

The punting situation is back and forth heading into camp. We will evaluate that in August and make a decision. The positive is that both have potential. Ryan had injuries last year that affected him, and Colten had consistency issues. It's a matter of both players getting themselves to perform consistently in practice and gaining everyone's confidence that they can get the job done. They are both capable; it's a matter of showing up on the field now, a little bit like what Miguel fought through a year ago from spring to summer.

Not to minimize this at all, but we lost a good deep snapper in Tyler Kluver. He did a nice job throughout his career. When you do not notice the long snapper, that's a good thing; he was dependable and effective. The three players competing right now are Jackson, Austin (Spiewak), and Nate (Vejvoda).

We have a number of candidates in the return game, which does not include the incoming guys, who we will evaluate. We think Ivory, Ihmir, and Kyle are candidates. Kyle seems to perform with ease, so that is three guys who are in the discussion, along with Max Cooper, who can field punts as well."

THE SCHEDULE

lowa's schedule begins with consecutive nonconference home games against Northern Illinois (Sept. 1), Iowa State (Sept. 8, Iowa Corn Cy-Hawk Series), and Northern Iowa (Sept. 15). Northern IIlinois and Iowa State participated in bowl games a year ago, while Northern Iowa advanced to the second round of the FCS playoffs. lowa's four conference home games include Wisconsin (Sept. 22), Maryland (Oct. 20, Homecoming), Northwestern (Nov. 10), and Nebraska (Nov. 23). Since 2002, the Hawkeyes have an 80-29 (.734) home record.

The Hawkeyes travel to Minnesota (Oct. 6), Indiana (Oct. 13), Penn State (Oct. 27), Purdue (Nov. 3), and Illinois (Nov. 17). Of the league opponents, Wisconsin, Northwestern, Penn State, and Purdue were involved in postseason play.

KIRK COMMENTS:

"It's unusual to open with four straight at home. They are all good teams; they all look good to me, which is the way college football has become. It will be challenging from the get-go. We have a lot of respect for the program at Northern Illinois, and Iowa State is coming off an eight-win, bowl-winning season. Northern Iowa is always a tough team. Then we jump right into the deep end in the Big Ten with Wisconsin coming to town. It's good to open with four home games, but each one is going to be a challenge."



47 - - Lane Akre (ACHE-ree) Fullback 6-0, 242, Junior Geneseo, Illinois (Geneseo HS)

2018 - - Not listed on depth chart following spring

2017 Honors -- Academic All-Big Ten ... 2017 -- Did not see any game action.

2016 - - Did not see any game action.

2015 - - Redshirted after joining the program as a walk-on.

High school honors - - Earned honorable mention all-state honors as a senior ... first-team all-conference as a senior and was named conference Player of the Year . . . captain of all-area team as a senior . . . first-team all-conference and all-area as a junior ... Career - - Three-year letterman as fullback and defensive lineman . . . helped prep team advance to state playoffs three straight years, including championship game his junior season, while posting 28-8 record . . . team captain as a senior . . . rushed 144 times for 756 yards as a senior, scoring nine touchdowns . . . collected 50 tackles and five sacks on defense . . . rushed 122 times for 847 yards as a junior, scoring 12 touchdowns . . . also lettered in baseball and wrestling.

Personal - - Born 9/05/96 . . . pre-business major . . . parents are Zina and Kent Akre . . . earned Academic All-State recognition as a prep . . . high school coach was Larry Johnsen.



47 - - Nick Anderson Linebacker 6-2, 225, Junior Waukee, Iowa (Waukee HS) Iowa Western CC

2018 - - Not listed on depth chart following spring practice.

Junior College - - Earned all-conference honors at Iowa Western . . . ranks seventh at Iowa Western for tackles in a season (80) . . . also recorded one

interception and two fumble recoveries . . . junior college coach was Scott Strohmeier.

High school honors - - Earned first-team all-conference honors as a senior . . . **Career - -** Two-year football letterman . . . prep team reached state semifinals as a junior and quarterfinals as a senior, posting combined 20-5 record . . . led team in tackles as a senior with 65 tackles, including 12 tackles for loss and three sacks . . . also recorded one interception and three forced fumbles . . . also lettered in track.

Personal - - Born 6/15/98 . . . pre-law major . . . academic all-conference as a prep and member of academic Honor Roll at Iowa Western . . . parents are Vicky Lee and Kevin Anderson . . . one of six players from Waukee on Iowa roster . . . high school coach was Scott Carlson.



61 - - *Cole Banwart Offensive Line 6-4, 296, Sophomore Ottosen, Iowa (Algona)

2018 - - Listed as first team right guard following spring practice.

2017 - - Saw action in 31-14 win over North Texas as offense gained 435 yards total offense . . . saw action in 45-16 win over Illinois as offense gained 441 yards total offense . . . saw action in 56-14 win at Nebraska

at offense rushed for 313 yards and gained 505 yards total offense.

2016 - - Redshirted.

High School honors -- First-team all-state as offensive lineman as a senior... first-team all-state as defensive lineman as a sophomore and junior... Career -- Four-year football letterman as offensive and defensive lineman... as a senior helped prep team win first playoff game since 2008... recorded 30 tackles as a senior, with 17 solo stops and 13 assists... had eight solo tackles for loss and four sacks... offense averaged 273.4 rushing yards and 325.3 yards total offense per game... collected 38 tackles as a junior, including 22 solo tackles and 16 assists... as a sophomore had 61 tackles, including 40 solo stops and 21 assists... collected 14 sacks and two fumble recoveries as a sophomore... 11 tackles as a freshman, including eight solo stops and two sacks... team captain as a senior... also lettered in baseball, basketball, golf and track.

Personal -- Born 8/21/97... open major ... earned first-team academic alldistrict honors... parents are Tina and Craig Banwart... high school coach was Andy Jacobson.



42 - - *Shaun Beyer **Tight End** 6-5, 240, Sophomore Shellsburg, Iowa (Cedar Rapids Kennedy)

Hawk-Item - - Moved from wide receiver to tight end following 2016 regular season.

2018 - - Listed as second team tight end following spring practice.

2017 Honors . . . Academic All-Big Ten . . . 2017 - -

Saw action in seven games, but had no statistics.

2016 - - Redshirted.

High School honors -- Earned elite first-team all-state honors as utility player as a senior... Class 4A team captain and Player of the Year... All-Metro Player of the Year... first-team all-conference as a junior and senior... second-team all-state as a junior... first-team all-district and all-metro as a junior... Career -- Three-year football letterman as tight end, wide receiver, linebacker, safety, and punter... had 43 receptions for 853 yards and 11 touchdowns as a senior, along with 60 rushing attempts for 682 yards and five touchdowns and completing 5-of-8 passes for 41 yards... averaged 44.6 yards on 36 punts, with a long of 76 yards... on defense recorded 45 solo tackles and 17 assists, with 13 tackles for loss and six sacks... also had one interception return for a touchdown... in 11 games as a junior, had 35 receptions for 471 yards and eight touchdowns, with 15 rushing attempts for 116 yards... averaged 33.2 yards on 34 punts... recorded 57 solo tackles and 32 assists, with two tackles for loss and one interception... played in four games as a sophomore, averaging 42.5 yards on four punts, with a long of 53 yards... helped prep team post school-best 13-1 record as a senior, while completing season as state runner-up... team advanced to second round of playoffs as a junior and quarterfinals as a sophomore... holds multiple school and Cedar Rapids metro records... team captain as a senior... also competed in track (high jump and hurdles), wrestling, and basketball.

Personal -- Born 11/11/96... biology major... earned academic All-Metro honors... parents are Dawn and Ken Beyer... one of three players from Cedar Rapids on Iowa roster . . . attended same high school as DL Dalles Jacobus . . . high school coach was Brian White.





90 - - ***Sam Brincks **Defensive End** 6-5, 275, Senior Carroll, Iowa (Kuemper HS)

2018 - - Listed as second team defensive end following spring practice.

2017 Honors - - Academic All-Big Ten . . . 2017 - -Collected 19 tackles, including five solo stops and 19 assists, along with one tackle for loss and one pass break-up...saw action in all 13 games...saw action

in 44-41 OT win at lowa State, recording career-best three assisted tackles . . . matched career-best with three tackles in 21-19 loss to #4 Penn State, including two solo stops and one assist . . . recorded one tackle for loss vs. PSU and added one QB pressure that resulted in an lowa interception . . . saw action in 17-10 loss at Michigan State, recording one assisted tackle . . . saw action in 45-16 win over Illinois, recording one solo tackle and one QB pressure . . . saw action in 17-10 OT loss at Northwestern, recording one pass break-up . . . saw action in 17-10 win over Minnesota, recording one assisted tackle as defense allowed just 281 yards total offense . . . saw action in 55-24 win over #3 Ohio State, recording one solo tackle and one assist . . . saw action in 38-14 loss at #6 Wisconsin . . . career-best four tackles at Wisconsin, including one solo tackle and three assists . . . saw action in 24-15 loss to Purdue, recording one assisted tackle... saw action in 56-14 win at Nebraska, recording one assisted tackle as defense allowed 67 rushing yards and just 267 yards total offense. .. saw action in 27-20 Pinstripe Bowl win over Boston College, recording two assisted tackles as defense allowed just 21 net rushing yards and 102 yards total offense in second half.

2016 - - Saw action in all 13 games, recording four assisted tackles, one pass break-up and one recovered fumble . . . saw action in 45-21 win over Miami, recording first fumble recovery of career . . . saw action in 42-3 win over lowa State as defense allowed just 291 yards total offense . . . collected two assisted tackles and first career pass break-up vs. ISU . . . saw action in 49-35 win at Purdue, recording one assisted tackle as defense allowed just 47 net rushing yards...saw action in 28-0 win at Illinois, recording one assisted tackle for loss.

2015 -- Saw action in 12 games, but had no statistics.

2014 - - Redshirted after joining the team as a walk-on.

High school honors - - Earned first team all-conference and all-state honors on offense as a junior and senior . . . was honorable mention all-conference as a sophomore . . . Career - - Three-year letterman as offensive lineman and defensive end . . . led team to Class 2-A state title as a senior with perfect 14-0 record as team compiled three-year record of 36-3 . . . set school record for sacks in a game (five) ... missed five games as a senior due to injury ... had 22.5 tackles and seven tackles for loss as a senior, with two fumble recoveries and an interception return for a touchdown . . . as a junior had 80 tackles, including 19 tackles for loss, 11.5 sacks and two fumble recoveries . . . had 44 tackles as a sophomore, with 15 tackles for loss, seven sacks and one fumble recovery... . team captain as a senior . . . also three year letterman in both basketball and track . . . two-time all-state selection in basketball.

Personal - - Born 10/20/95 ... pre-business major ... parents are Jodi and Rick Brincks . . . four-year member of prep Honor Roll . . . high school coach was Chad Klein.

Career Bests

Tackles:	4 at Wisconsin, 11/11/17
Solos:	2 vs. Penn State, 9/23/17
Assists:	3, twice, last at Wisconsin, 11/11/17
Tackle for Loss:	1 vs. Penn State, 9/23/17
Pass Break-Up:	1, twice, last at Northwestern, 10/21/17
QB Pressure:	1 vs. Illinois, 10/7/17
Fumble Recovery:	1 vs. Miami, 9/3/16



2016	Solo-Ast.	2017 Sol	o-Ast.
Miami	0-0	Wyoming	0-0
IA State	0-2	at IA State	0-3
NDSU	0-0	N. Texas	0-0
at Rutgers	0-0	PSU	2-1
N'western	0-0	at MSU	0-1
at Minn	0-0	Illinois	
at Purdue	0-1	at N'western	0-0
Wisconsin	0-0	Minnesota	0-1
at PSU	0-0	Ohio State	1-1
Michigan_	0-0	Wisconsin	1-3
at Illinois _	0-1	Purdue	0-1
Nebraska_	0-0	at Nebraska	0-1
Florida (n)	0-0	Boston C. (mn)	0-2
Totals	0-4	Totals	5-14

Career Statistics

Defense _Solo	Ast.	Total	T/Loss_	Sacks _	_ QBH _	_PBU_	_ FF _	RF
Freshman _ 0	0	0	0/0	0/0	0	0	0	0
Sophomore 0	4	4	5/0	0/0	0	1	0	1
Junior 5	_ 14 _	_ 19 _	1/2	0/0	2	1	0	0
Career 5	_18_	_ 23 _	_ 1.5/2	0/0	2	2	_ 0 _	1



16 - - Kyshaun Bryan (KEY-shaun) **Running Back** 5-10, 198, Redshirt Freshman Fort Lauderdale, Fla. (St. Thomas Aguinas HS)

2018 - - Not listed on depth chart following spring practice.

2017 - - Redshirted.

High school honors - - Played final season at St. Thomas Aguinas HS after previously attending

American Heritage HS in Plantation, Fla. . . . Career - - Four-year football letterman . . . member of back-to-back state championship teams as a freshman and sophomore before reaching second round as a junior . . . won state championship as a senior at St. Thomas Aquinas as team was ranked fifth in the nation . . . rushed 107 times for 737 yards and seven touchdowns as a senior . . . rushed 94 times for 646 yards and seven touchdowns as a junior rushed 96 times for 825 yards and seven touchdowns as a sophomore

Personal - - Born 7/13/98... business major... parents are Barbara Chery and Everton Bryan . . . high school coach was Roger Harriott.



45 - - Ben Campos (CAMP-os) Linebacker 6-1, 225, Redshirt Freshman West Des Moines, Iowa (Valley HS)

2018 - - Not listed on depth chart following spring practice.

2017 - - Redshirted after joining the program as a walk-on.

High school honors - - Selected to participate in Iowa Shrine Bowl following prep career . . . Career - - Three-year football letterman as linebacker and defensive end ... also earned three letters in track and two in wrestling.

Personal - - Born 8/11/98... open major... earned academic recognition all four years as a prep . . . parents are Michelle and James Campos . . . one of three players from West Des Moines on Iowa roster . . . attended same high school as WR Dominique Dafney . . . high school coach was Gary Swensen.



32 - - Djimon Colbert (JYE-mun) Linebacker 6-1, 234, Redshirt Freshman Shawnee Mission, Kan. (Bishop Miege HS)

Hawk-Item - - Moved from defensive back to linebacker prior to 2018 spring practice.

2018 - - Listed as second team weakside linebacker following spring practice.

2017 - - Redshirted.

High school honors - - Earned honorable mention all-state honors as a senior ... first-team all-metro as a senior ... earned first-team all-state honors on defense as a junior, and was second-team all-state on offense . . . honorable mention all-state as a sophomore . . . first-team all-conference as a sophomore and junior . . . second-team all-conference as a freshman, while earning Midwest Freshman of the Year honors from Scout.com . . . Career - - five-year letterman as wide receiver and defensive back . . . member of prep team that won state title as a senior with 12-1 overall record . . . recorded 58 tackles, 14 pass break-ups and three interceptions as a senior . . . recorded 54 tackles, 14 pass break-ups and three interceptions as a junior, while also recording 581 receiving yards and six touchdowns . . . totaled 315 receiving yards as a sophomore, while recording 48 tackles, three interceptions and 10 pass breakups on defense . . . team captain as a junior.

Personal - - Born 8/20/98... open major... three-year member of prep Honor Roll . . . parents are LaTisha Austin and Travis Colbert . . . high school coach was Jon Holmes.



18 - - Drew Cook **Tight End** 6-5, 250, Junior Iowa City, Iowa (Regina HS)

Hawk Item - - Moved from quarterback to tight end during 2017 spring practice.

2018 - - Not listed on depth chart following spring practice.

2017 - - Did not see any game action.

2016 Honors - - Team Leader Award, offense . . . 2016 - - Did not see any game action

2015 Honors - - Team Leader Award, offense . . . 2015 - - Redshirted.

High school honors -- Named Class 1A first-team all-state as a junior and senior by the Des Moines Register and Iowa Newspaper Association . . . MVP of Class 1A state championship game as a junior and senior . . . named Class 1A Player of the Year by Cedar Rapids Gazette and Offensive Player of the Year by Iowa City Press-Citizen as a senior . . . nominated for Ed Thomas Mr. Football Award . . . Career - - Four-year letterman for prep team that won four consecutive state championships, posting 27-1 record his final two seasons . . . member of team that set state record with 56-game winning streak . . . school records include touchdowns responsible for in a season (50 TDs as a senior), and 399 passing yards in state quarterfinals . . . team captain as a senior . . . completed 150-of-230 pass attempts (65 percent) for 2,504 yards and 31 touchdowns as a senior, with three interceptions . . . rushed for 706 yards and 16 touchdowns and had three receiving touchdowns . . . in championship game as a senior, completed 13-of-16 pass attempts for 175 yards and one touchdown, with one interception, while also rushing six times for 50 yards, catching a 24-yard scoring reception and punting once for 43 yards . . . as a junior completed 183-of-267 pass attempts (68 percent) for 2,563 yards and 22 touchdowns, with three interceptions . . . rushed for 440 yards and five touchdowns . . . in championship game as a junior, completed 13-of-13 pass attempts for 177 yards and one touchdown, while rushing for 46 yards and one touchdown. . . as a sophomore completed 29-of-52 pass attempts (55.8 percent) for 356 yards and three touchdowns, with no interceptions, and completed 4-of-6 passes for 37 yards as a freshman . . . also four-year letterman in basketball, earning all-state honors . . . represented Iowa in the Iowa Basketball Coaches Association Rising Seniors event in Indianapolis.

Personal - - Born 8/30/96 . . . business major . . . parents are Tracy and Marv Cook . . . four-year member of Gold Honor Roll . . . his father, Marv Cook, earned consensus All-America honors as lowa's tight end in 1988 . . . one of three players from Iowa City on Iowa roster . . . high school coach was his father, Marv Cook.



19 - - Max Cooper ^ **Wide Receiver** 6-0, 185, Sophomore Waukesha, Wisconsin (Catholic Memorial HS)

Hawk Item - - One of 10 true freshmen to see action in 2017.

2018 - - Not listed on depth chart following spring practice.

2017 - - Saw action in six games . . . first action of career in 31-14 win over North Texas as offense gained 435 yards total offense, but had no statistics . . . saw action in 56-14 win at Nebraska, recording one punt return for 12 vards.

High school honors - - Earned first-team all-conference, all-region, and allarea honors as a senior . . . honorable mention all-state as a junior . . . firstteam all-conference and all-region as a junior . . . Career - - Three-year football letterman as quarterback and defensive back . . . holds school records for receptions, yards, and receiving touchdowns in a season and career . . . helped prep team post two-year record of 25-3, while reaching state championship game as a junior and winning state title as a senior . . . recorded 50 receptions for 1,024 yards and 17 touchdowns as a senior, including four receptions for 78 yards and one touchdown in Division 3 championship game . . . collected 40 receptions for 865 yards and 14 touchdowns as a junior, with 93 yards on kickoff returns and 186 yards on punt returns . . . as a sophomore had 15 receptions for 150 yards and three touchdowns, with 129 yards on kickoff returns and 121 yards on punt returns . . . team captain as a senior . . . lettered in basketball (3), baseball (1), lacrosse (1), and track (4) ... member of 400-meter relay team that won 2016 state title . . . state qualifier in long jump.

Personal - - Born 4/16/99 in Indianapolis . . . business major . . . carried a 3.93 prep GPA ... parents are Sharon and Steve Cooper ... high school coach was Bill Young.

Career Punt Return Rests

Number	1 at Nebraska, 11/24/17
Yards:	12 at Nebraska, 11/24/17
Long:	12 at Nebraska, 11/24/17

Game-By-Game Stats

Receiving					Punt Returns				
2017	No.	_Yds	TD_	Lng	2017	_ No	Yds.	$TD_{_}$	Lng
Wyoming _	DNP_				Wyoming	_DNP			
at IA State _	DNP_				at IA STate	_DNP			
N. Texas	0	0	_0 _		N. Texas	0	0	0 _	
PSU	DNP_				PSU	_DNP			
at MSU	DNP_				at MSU	_DNP			
Illinois	0	0	_0 _		Illinois	0	0	0 _	
at N'western	_0 _	0	_0 _		at N'western_	0	0	0 _	
Minnesota_	DNP_				Minnesota	_DNP			
Ohio State_	DNP_				Ohio State	_DNP			
at Wisconsin	DNP_				at Wisconsin_	_DNP			
Purdue	0	0	_0 _		Purdue	0	0	0 _	
at Nebraska_	0	0	_0 _		at Nebraska _	1_	12 _	0 _	_ 12
Boston C. (n)	_0 _	0	_0 _		Boston C. (n)_	0	0	0 _	
Totals	0	0	_0 _		Totals	_1_	_12 _	0 _	_ 12

Career Statistics

Punt Returns ₋	No	Yds	Avg	TD	Lng
Freshman	1	12	12.0	0	12





3 - - Trey Creamer (CREAM-ir) **Defensive Back** 6-0, 190, Redshirt Freshman Cartersville, Ga. (Cartersville HS)

2018 - - Listed as second team left cornerback following spring practice.

2017 - - Redshirted.

High school honors - - Earned first-team all-state and all-conference honors as a senior . . . Career -

- Three-year letterman as running back and defensive back . . . led team in rushing as a senior . . . helped prep team post undefeated records as a junior and senior, winning back-to-back state championships with consecutive 15-0 seasons . . . rushed 123 times for 711 yards and 17 touchdowns as a senior, along with 37 receptions for 538 yards and four touchdowns . . . carried 59 times for 440 yards and eight touchdowns as a junior, with 13 receptions for 195 yards and two touchdowns.

Personal - - Born 3/04/98 . . . sports management major . . . mother is Cynthia Jordan . . . high school coach was Joey King.



23 - - *Dominique Dafney **Wide Receiver** 6-2, 225, Junior West Des Moines, Iowa (Valley HS) (Iowa Western CC)

Hawk-Item - - Joined Iowa program after attending Iowa Western CC . . . did not see action in 2016.

2018 - - Not listed on depth chart following spring practice.

2017 Honors - - Academic All-Big Ten . . . 2017 - - Saw action in all 13 games ... recorded one solo tackle on special teams in 24-3 win over Wyoming ... saw action in 17-10 loss at Michigan State, recording one assisted tackle on special teams . . . saw action on special teams in 17-10 win over Minnesota, recording one assisted tackle . . . saw action on special teams in 38-14 loss at #6 Wisconsin, recording one solo tackle . . . saw action in 56-14 win at Nebraska, recording one assisted tackle on special teams.

High school honors - - Earned elite all-state and first team all-state honors as a senior . . . all-district first team as a junior . . . Career - - Four-year letterman as wide receiver . . . helped prep team post two-year mark of 20-5 as a junior and senior . . . team won conference division title three straight seasons . . . team reached state quarterfinals in 2012 and 2014 and reached semifinals in 2013 ... 58 receptions for 898 yards and 12 touchdowns as a senior, an average of 15.5 yards per catch . . . 33 receptions for 445 yards and 10 touchdowns as a junior, an average of 13.5 per catch . . . rushed four times for 84 yards . . . team captain as a senior . . . holds school records for receptions (58) and receiving yards (898) in a season . . . holds school records for receiving touchdowns in a game (3) and career (22) . . . four-year basketball letterman, helping team reach state championship game in 2013...also lettered in track.

Personal - - Born 6/03/97 in Charlotte, NC . . . health and human physiology major ... earned academic all-conference honors for three years ... parents are Lonnie and Darrin Dafney . . . one of three players from West Des Moines on lowa roster . . . high school coach was Gary Swenson.



41 - - Colton Dinsdale Linebacker 5-11, 215, Junior Reinbeck, Iowa (Gladbrook-Reinbeck HS) **Iowa Western CC**

2018 - - Not listed on depth chart following spring practice.

Junior College - - Earned second-team all-region honors by the ICCAC . . . NJCAA All-Academic . . . played just four games as a freshman due to injury

... recorded 47 tackles as a senior, with one sack, one interception and one pass break-up...team participated and won the Graphic Edge Bowl in 2017.

High school honors - - Named to Des Moines Register Elite All-State team as a senior on defense . . . lowa Newspaper Association first-team all-state and captain of Class A all-state team as a senior . . . selected to participate in Iowa Shrine Bowl . . . recipient of IHSAA Bernie Saggau Award . . . finalist for Ed Thomas Mr. Football Award . . . also first-team all-district as wide receiver ... first-team all-district on offense as a senior and first-team all-district on defense as a sophomore . . . second-team all-district as a freshman receiver, while being named state of lowa Freshman of the Year by lowaprep.com . . . Career - - Four-year football letterman while playing linebacker, fullback, running back, wide receiver and return specialist . . . prep team reached state playoffs as a freshman and sophomore . . . team reached state title game as a junior and won state championship as a senior . . . holds career school records for receiving yards, receiving touchdowns, and tackles . . . recorded 94.5 tackles as a senior, including 51 solo stops and 43.5 assists, with eight tackles for loss, one sack, and one interception return for a score . . . rushed 25 times for 350 yards and had 36 receptions for 579 yards as a senior, with 14 total touchdowns . . . averaged 47.2 yards on KO returns and 22 yards per punt return, with three return touchdowns . . . totaled 58 tackles as a junior, including 32 solo stops and 26 assists, with seven tackles for loss, 1.5 sacks, two interceptions and one fumble return for a 67-yard touchdown . . . on offense totaled 358 rushing yards and 324 receiving yards, with eight touchdowns. . . as a sophomore totaled 54 tackles, including 34 solo stops and 20 assists, with eight tackles for loss, two interceptions and one recovered fumble . . . on offense had 35 rushing yards and 376 receiving yards, with four touchdowns... . as a freshman recorded 29.5 tackles, with six tackles for loss, one sack and one interception, while gaining 18 rushing yards and 588 receiving yards, while scoring five touchdowns...team captain as a junior and senior...also lettered in basketball, soccer and track.

Personal - - Born 8/13/97 . . . civil engineering major . . . earned first-team All-Academic honors for three straight years . . . Academic All-State by Iowa Football Coaches Association as a senior . . . parents are Lora and Kirk Dinsdale . . . high school coach was John Olson . . . junior college coach was Scott Strohmeier.

43 - - Dillon Doyle Linebacker 6-3, 227, Freshman Iowa City, Iowa (West HS)

Hawk Item - - Enrolled in 2018 spring semester and participated in spring practice.

2018 - - Not listed on depth chart following spring practice.

High school honors - - Finalist for Gatorade Player of the Year as a senior . . . preseason Butkus High School Watch List as a senior . . . named to All-lowa Elite football team as a senior . . . district Defensive Player of the Year as a senior . . . first-team all-district as junior and senior . . . Career - - Two-year letterman as linebacker and tight end . . . helped prep team post two-year record of 22-4 in final two seasons, reaching state championship game each year . . . recorded 73 tackles as a senior, with 12 tackles for loss, two sacks, and three fumble recoveries . . . on offense recorded 19 receptions for 242 yards and four touchdowns, along with 28 yards on three punt returns . . . 85 tackles as a junior, with five tackles for loss, one sack, and one interception ... had 12 receptions for 152 yards and three touchdowns as a junior ... team captain as a senior... competed in high jump and sprints for prep track team.

Personal - - Born 4/19/2000 . . . open major . . . member of National Honor Society with a 4.0 GPA throughout prep career ... academic all-conference ... parents are Tia and Chris Doyle . . . father is head strength and condition coach for Iowa football program . . . one of three players from Iowa City on Iowa roster ... high school coach was Garrett Hartwig.



1 - - *Keith Duncan ^ Kicker 5-11, 180, Sophomore Weddington, North Carolina (Weddington HS)

Hawk-Item - - One of 10 true freshmen to see action in 2016 . . . only walk-on true freshman to see action.

2018 - - Listed as second team kicker following spring practice.

2017 - - Redshirted.

2016 Honors - - Coaches Appreciation Award, special teams . . . named Big Ten Conference Special Teams Player of the Week vs. Michigan after connecting on 2-of-2 field goals, including the game-winner on the final play of the game ... 2016 - - Handled majority of PAT and field goal attempts throughout the season . . . connected on 38-39 PAT attempts (one blocked) and 9-11 field goal attempts, scoring 65 points . . . handled all PAT and field goal attempts in 45-21 win over Miami... handled all PAT attempts in 42-3 win over Iowa State, converting all six attempts, but had no field goal attempts ... handled all PAT attempts in 23-21 loss to North Dakota State, converting all three attempts, with no field goal attempts . . . handled all PAT attempts in 14-7 win at Rutgers, making both PAT kicks, with no field goal attempts ... handled all PAT and field goal duties in 38-31 loss to Northwestern ... connected on all four PAT attempts and only field goal attempt (24 yards) vs. Northwestern to remain perfect through five games . . . saw action in 14-7 win at Minnesota, converting on both field goal attempts . . . remained perfect on the season with field goals of 22 and 28 yards and Minnesota ... lowa converted two-point conversion following only touchdown ... handled all PAT attempts in 49-35 win at Purdue, connecting on all seven PAT attempts to remain perfect on the season . . . saw action in 17-9 loss to #10 Wisconsin . . . connected on 2-3 field goal attempts vs. Wisconsin, including a best of 41 yards . . . also connected from 25 yards, while his first miss of the season came from 38 yards . . . saw action in 41-14 loss at #12 Penn State, connecting on both PAT attempts, while not attempting a field goal . . . saw action in 14-13 win over #2 Michigan, connecting on both field goal attempts . . . connected on game-winning field goal from 33 yards on final play of the game to provide winning margin . . . also connected on 25yard field goal in the third quarter to provide an 11-10 advantage . . . handled all PAT attempts in 28-0 win at Illinois, and had no field goal attempts . . .

handled all PAT attempts in 40-10 win over #15 Nebraska . . . connected on 4-5 PATs vs. Nebraska, with win attempt being blocked . . . handled all field goal attempts in 30-3 Outback Bowl loss to #17 Florida, connecting from 36 yards and missing from 30 yards.

High School honors - - Named to MaxPreps first team All-America team as a senior . . . first team all-state as a senior by Associated Press, Charlotte Observer and NC Preps ... All- UCHSF ... Chris Sailer All-American and winner of Chris Sailer Award ... Union County SCC Special Teams Player of the Year ... semifinalist for National Kicker of the Year \dots Touchdown Club Student Athlete of the Year . . . Charlotte Kicker of the Year as a junior and senior . . . South Charlotte Sports Report Gridiron Great ... Union Power Gridiron Clash MVP ... first team all-state (NC Preps) and all-county as a junior, and MaxPreps second team All-American . . . second team all-conference as a sophomore . . . Career - - Four-year varsity kicker, scoring 367 career points . . . helped prep team win three conference titles in four seasons . . . team reached state title game as a junior and regional championship as a senior . . . connected on 22-of-29 field goal attempts as a senior with a long of 54 yards, and five of over 50 yards, with the seven misses coming from 53-yards and beyond ... did not miss from 50-yards and in (17-17) . . . made all 60 PAT attempts while scoring 126 points ... as a junior made 17-22 field goal attempts, with a long of 48 yards, and 60-62 PAT kicks while scoring 111 points ... scored 73 points as a sophomore, making 7-9 field goals and all 52 PAT attempts . . . as a freshman made all five field goal attempts and 42-45 PAT kicks, with three blocks, while scoring 57 points . . . records include state records for consecutive PATs (104), season field goals (22), career field goals (51), and most field goals over 50 yards in a season (5) ... holds county records for season and career field goals, season and career scoring, and season and career touchbacks.

Personal - - Born 2/19/98 in Arlington, Texas . . . biomedical science major . . . member of National Society of High School Scholars, National Youth Leadership Forum, Washington, D.C. Law & CSI, National Academy of Future Scientists Award of Excellence and Weddington HS Excelsior Award ... parents are Jennifer and Stuart Duncan . . . high school coach was Tim Carson.

Career Bests

Field Goals:	2, twice, last vs. Wisconsin, 10/22/16
FG Attempts:	_ 3 vs. Wisconsin, 10/22/16
Long:	_ 41 vs. Wisconsin, 10/22/16
PATs:	_ 7 at Purdue, 10/15/16
PAT Attempts:	_ 7 at Purdue, 10/15/16

Career Statistics

Scoring	FGs	Lng _	PATs	Points
Freshman	9-11 _	41	38-39 _	62
Sophomore	0-0		0-0	

Field Goals	_ 1-19 _	20-29 _	30-39 _	_ 40-49 _	_50+_	Total _	BIk
Freshman	0-0	6-6	2-4	1-1	_ 0-0 _	9-11 _	
Sophomore	0-0	0-0	0-0	0-0	_ 0-0 _		
Career	_ 0-0 _	6-6	2-4	1-1	_ 0-0 _	9-11 _	



67 - - Levi Duwa Offensive Line 6-3, 270, Redshirt Freshman Kalona, Iowa (Mid-Prairie HS)

Hawk Item -- Moved from defensive line to offensive line following 2017 season.

2018 - - Listed as second team center following spring practice.

2017 - - Redshirted.

High school honors - - Earned first-team all-state honors from the lowa Newspaper Association as a senior, after earning second team honors as a junior . . . led Class 2A in sacks as a junior . . . earned first team-all-conference honors for three straight seasons ... team defensive MVP as a junior and senior ... Career - - Three-year football letterman as defensive end and tight end ... missed second half of senior season because of injury ... helped team reach state playoffs as a junior and senior . . . holds school records for sacks in a season (11.5) and career (19) ... recorded 20 solo tackles an 19 assists while playing in just five games as a senior, with 10 tackles for loss and three sacks . ..also recorded 13 receptions for 128 yards and two touchdowns ... recorded 75 tackles as a junior, including 37 solo stops and 38 assists, with 22.5 tackles for loss and 11.5 sacks . . . as a junior had 20 receptions for 359 yards and three touchdowns \dots recorded 60 tackles as a sophomore, with 25 solo stops and 35 assists, including 11 tackles for loss and three sacks . . . as a sophomore had 13 receptions for 186 yards and four touchdowns . . . team captain as a senior . . . also lettered in wrestling (4) and track (4) . . . placed second at state wrestling championships as a junior, before missing senior season due to injury . . . placed third in shot put at Drake Relays and state championships as a junior ... multiple qualifier for Drake Relays and state championships during prep career in both shot put and discus.

Personal -- Born 8/01/98 ... elementary education major ... earned academic all-district honors . . . member of Silver Honor Roll . . . parents are Margo and Jared Duwa ... high school coach was Pete Cavanagh.



1 - - *Wes Dvorak **Defensive Back** 6-0, 197, Junior Parkston, South Dakota (Parkston HS) (Morningside College)

Hawk Item - - Missed majority of 2018 spring practice due to injury.

2018 - - Not listed on depth chart following spring

2017 - - Saw action in all 13 games . . . recorded one solo tackle for first career stop in 55-25 win over #3 Ohio State. . . saw action in 56-14 win at Nebraska, recording one assisted tackle as defense allowed 67 rushing yards and just 267 yards total offense.

2016 - - Redshirted after joining the team as a walk-on . . . did not see any game action.

Honors - - Earned first team all-state and all-conference honors as a junior and senior... honorable mention Gatorade Player of the Year as a senior... Career - - Three-year letterman as running back and defensive back . . . helped prep team win state title as a senior after placing second in the state the previous season . . . undefeated in final season . . . team captain as a senior . . . also lettered in wrestling and track.

Personal - - Born 2/06/97 . . . business management major . . . father is Robert Dvorak...attended same high school as DL Brady Reiff...high school coaches were Eric Norden and Sean Spurrell.

Career Bests

Tackles:	1, twice, last at.Nebraska, 11/24/17
Solos:	1 vs, Ohio State, 11/4/17
Assists:	1 at Nebraska, 11/24/17

Game-by-Game Defensive Stats

2017	Solo-Ast.	2017 So	lo-Ast.
Wyoming _	0-0	Minnesota	0-0
at IA State	0-0	Ohio State	1-0
N. Texas	0-0	at Wisconsin	0-0
PSU	0-0	Purdue	0-0
at MSU	0-0	at Nebraska	0-1
Illinois	0-0	Boston C. (n)	0-0
at N'wester	n 0-0	Totals	1-1

Career Statistics

Defense _Solo	Ast.	Total	T/Loss	_ Sacks _	_ In-Yds. _.	_PBU_	_ FF _	RF
Freshman _ 0	0	0	0/0	0/0	0-0	0	0	0
Sophomore 1_	1_	2	0/0 _	0/0	0-0	0	0	0
Career 1	_ 1 _	_ 2 _	0/0	0/0	0-0	0	_ 0 _	0



84 - - *Nick Easley **Wide Receiver** 5-11, 205, Senior Newton, Iowa (Newton HS) Iowa Western CC

2018 - - Listed as first team wide receiver following spring practice.

2017 Honors - - Team Hustle Award, offense ... 2017 -- Led team in receptions and receiving yards with 51 catches for 530 yards and four touchdowns . . . saw

action in 24-3 win over Wyoming . . . led team with four receptions for 77 yards vs. Wyoming, including a 45-touchdown reception . . . started at wide receiver in 44-41 OT win at Iowa State as offense gained 497 yards total offense . . . led team in receptions at Iowa State with seven catches for 48 yards, including a 10-yard scoring reception . . . started at wide receiver in 31-14 win over North Texas as offense gained 435 yards total offense . . . led team in receiving for third straight game with five receptions for 37 yards . . . started at wide receiver in 21-19 loss to #4 Penn State . . . two receptions for 27 yards vs. Penn State, including 21-yard scoring reception for lowa's first touchdown . . . started at wide receiver in 17-10 loss at Michigan State . . . two receptions for 33 yards at MSU . . . started at wide receiver in 45-16 win over Illinois . . . led team with seven receptions vs. Illinois, good for 59 yards and one touchdown . . . scoring reception covered five yards for lowa's first score of the game . . . started at wide receiver in 17-10 OT loss at Northwestern . . . four receptions for 45 yards, with a long of 26 yards at Northwestern . . . saw action in 17-10 win over Minnesota ... led team with five receptions for 49 yards vs. Minnesota, with a long of 25 yards coming in opening touchdown drive . . . started at wide receiver in 55-24 win over #3 Ohio State as offense gained 487 yards total offense . . . three receptions for 27 yards vs. Ohio State, with a long of 14 yards . . . started at wide receiver in 38-14 loss at #6 Wisconsin, recording two receptions for 19 yards and first career rushing attempt for five yards . . . started at wide receiver in 24-15 loss to Purdue . . . led team with five receptions for 60 yards vs. Purdue, with a long of 21 yards . . . saw action in 56-14 win at Nebraska as offense rushed for 313 yards and gained 505 yards total offense . . . four receptions for 17 yards at Nebraska, with a long of nine yards, along with one rushing attempt for six yards . . . started at wide receiver in 27-20 Pinstripbe Bowl win over Boston College, recording one reception for 32 yards.

Junior College - - Attended Iowa Western CC . . . earned first team NJCAA All-America honors as a sophomore . . . first team all-conference as a freshman and sophomore ... totaled 954 receiving yards, second most in school history for a single season, as a sophomore, and ranks fifth in career receiving yards ... helped team reach bowl game in consecutive years ... team captain as a sophomore.



High school honors - - Earned second team all-state honors as a senior wide receiver, and was third team as punter . . . first team all-district as a junior and senior . . . **Career** - - Three-year letterman in both football and basketball . . . helped team advance to state playoffs as a senior . . . holds school records for touchdown receptions in a game, season and career . . . holds school record for career receiving yards . . . team captain as a senior.

Personal - - Born 1/14/97...secondary education major...parents are Allison Lemke and John Easley...high school coach was Ed Ergenbright...junior college coach was Scott Strohmeier.

Career Receiving Bests

Number:	7, twice, last vs. Illinois, 10/7/17
Yards:	77 vs. Wyoming, 9/02/17
Touchdowns:	1, four times, last vs. Illinois, 10/7/17
Long:	45 vs. Wyoming, 9/02/17

Career Rushing Bests

Number:	1, twice, last at Nebraska, 11/24/17
Yards:	6 at Nebraska, 11/24/17
Long:	6 at Nebraska, 11/24/17

Game-By-Game Receiving Stats

дате-ву-да	iiiie K	eceivii	าย วเผ	ILS
2017	No.	_Yds	TD_	_ Lng
Wyoming	_4 _	_ 77 _	_1_	45
at IA State	_7 _	_ 48 _	_1_	12
N. Texas	_5 _	_ 37 _	0	12
PSU	_2 _	_ 27 _	_1_	21
at MSU	_2 _	_ 33 _	0	32
Illinois	_7 _	_ 59 _	_1_	11
at N'western	_4 _	_ 45 _	_0 _	26
Minnesota	_5 _	_ 49 _	0	25
Ohio State	_3 _	_ 27 _	_0 _	14
at Wisconsin	_2 _	_ 19 _	0	10
Purdue	_5 _	_ 60 _	_0 _	21
at Nebraska_	_4 _	_ 17 _	0	9
Boston C. (n)	_1 _	_ 32 _	0	32
Totals	51	530	4	45

Career Statistics

Receiving	No	Yds	_Avg	TD	Lng
Junior	51	_530	_10.4	_ 4	_ 45



94 - - *A.J. Epenesa ^
(EPP-uh-NESS-uh)
Defensive End
6-5, 277, Sophomore
Edwardsville, Illinois (Edwardsville HS)

Hawk Item - - One of two true freshmen named to 2017 Leadership Group . . . one of 10 true freshmen to see action in 2017.

2018 Honors - - Preseason fourth-team All-Big Ten by Athlon Sports . . . **2018** - - Listed as second team

defensive end following spring practice.

2017 Honors - Big Ten Conference All-Freshman team by BTN.com . . . 2017 -- Recorded 15 tackles, including eight solo stops and seven assists, along with 5.5 tackles for loss, 4.5 sacks, one pass break-up and one forced fumble . . . saw action in all 13 games . . . recorded one solo tackle and one assist, with one sack in 24-3 opening win over Wyoming . . . saw action in 44-41 OT win at lowa State, recording one sack and one QB pressure . . . recorded one solo tackle in 21-19 loss to #4 Penn State, which was a QB sack that forced a fumble recovered by lowa . . . also credited with three QB pressures . . . recorded career-best three tackles in 17-10 loss at Michigan State, with one solo tackle and two assists . . . also had one 15-yard pass reception to convert a fourth down opportunity . . . saw action at defensive end in 45-16 win over Illinois, recording one solo tackle and one assist . . . saw action in 17-10 OT loss at Northwestern, recording two QB pressures . . . saw action in 17-10 win over Minnesota, recording two assisted tackles and one QB pressure as defense allowed just 281 yards total offense . . . saw action in 55-24 win over #3 Ohio State, recording one pass

break-up . . . recorded one solo tackle in 38-14 loss at #6 Wisconsin, a sack for minus five yards . . . recorded career-best two solo tackles, including one sack, along with one QB pressure in 24-15 loss to Purdue . . . recorded one solo tackle, which was a tackle for loss, in 56-14 win at Nebraska.

High school honors - - Earned All-America recognition during final three years of prep career . . . earned first-team all-state and all-conference honors for three straight years, and was also named first-team all-conference as a freshman . . . selected to compete in U.S. Army All-American Bowl and Polynesian Bowl . . . named defensive MVP of Polynesian Bowl after recording five tackles, including two sacks and two forced fumbles ... Career - - Earned four letters in football, basketball, and track . . . led prep team to state playoffs four straight years, with overall record of 40-6... helped prep team win three straight conference championships ... recorded 31 solo tackles and 26 assists as a senior, with 13 tackles for loss, five sacks, 14 quarterback pressures and nine blocked kicks . . . team captain as a senior . . . scored over 1,000 career points for prep basketball team . . . earned All-America recognition in track . . . set Illinois state record with discus throw of 205-11 as a junior . . . won state discus title as a senior . . . scored 37 career points in three trips to state track championships, earning two individual gold and two team gold medals . . . averaged scoring and rebounding double-double in basketball as a senior.

Personal - - Born 9/15/98 in Oak Park, Kansas . . . communications major . . . parents are Stephanie and Eppy Epenesa . . . father is an lowa football letterman . . . high school coach was Matt Martin.

Career Bests

Tackles:	_ 3 at Michigan State, 9/30/17
Solos:	2 vs. Purdue, 11/18/17
Assists:	2, twice, last vs. Minnesota, 10/28/17
QB Sacks:	1, five times, last vs. Purdue, 11/18/17
Tackles for Loss:	1, five times, last at Nebraska, 11/24/17
Forced Fumble:	1 vs. Penn State, 9/23/17
Pass Break-Up:	1 vs. Ohio State, 11/4/17
QB Pressures:	_ 3 vs. Penn State, 9/23/17

Game-by-Game Defensive Stats

2017	Solo-Ast.	2017 Sol	o-Ast.
Wyoming _	1-1	Minnesota	0-2
at IA State	0-1	Ohio State	0-0
N. Texas	0-0	at Wisconsin	1-0
PSU	1-0	Purdue	2-0
at MSU	1-2	at Nebraska	1-0
Illinois	1-1	Boston C. (n)	0-0
at N'wester	n 0-0	Totals	8-7

Career Statistics

Detense _	2010	_ ASt	lotal_	I/LOSS	Sacks_	ın-ras.	PBU	QBH.		KF
Freshman .	8 _	7	_ 15	5.5/25	4.5/24_	_ 0-0	1_	8 _	_ 1_	_ 0



87 - - **Noah Fant ^ **Tight End** 6-5, 241, Junior Omaha, Neb. (Omaha South)

Hawk-Item - - Led the nation's tight ends with 16.5 yards per catch average, and 11 touchdown receptions, which is also an lowa tight end record . . . one of 10 true freshmen to see action in 2016.

2018 Honors - - Preseason first-team All-America by NFLDraftScouts.com and Athlon Sports... preseason

first-team All-Big Ten by Athlon Sports \dots 2018 - - Listed as first team tight end following spring practice.

2017 Honors - - Third team All-Big Ten by league coaches and media . . . third team All-Big Ten by Phil Steele . . . 2017 - - Recorded 30 receptions for 494 yards and 11 touchdowns . . . started at tight end in 24-3 win over Wyoming . . . two receptions for 29 yards vs. Wyoming, with both receptions resulting in a touchdown . . . first reception resulted in a fourth down conversion for a score ... also had one rushing attempt for -4 yards ... started at tight end in 44-41 OT win at Iowa State as offense gained 497 yards total offense . . . tied careerhigh with three receptions at Iowa State, gaining career-best 30 yards . . . saw action in 31-14 win over North Texas as offense gained 435 yards total offense ... two receptions for 30 yards vs. North Texas, including a 23-yard reception on fourth down to put lowa in front 17-14... started at tight end in 21-19 loss to #4 Penn State, recording one reception for 13 yards . . . started at tight end in 17-10 loss at Michigan State, recording two receptions for 21 yards . . . saw action in 45-16 win over Illinois . . . three receptions for career-high 78 yards vs. Illinois, with a long of 41 yards . . . also had one rushing attempt for three yards ... saw action in 17-10 OT loss at Northwestern ... matched career-high with three receptions for 31 yards at Northwestern, including seven-yard scoring reception in the second quarter . . . started at tight end in 17-10 win over Minnesota . . . three receptions for 67 yards and a touchdown vs. Minnesota ... 45-yard scoring reception in third quarter is longest reception of career started at tight end in 55-24 win over #3 Ohio State as offense gained 487 yards total offense . . . career-high four receptions for 54 yards vs. Ohio State, with a long of 25 yards . . . touchdown receptions covered 25 and three yards ... started at tight end in 24-15 loss to Purdue ... two receptions for 17 yards vs. Purdue, including a six-yard scoring reception . . . recorded three receptions for career-best 116 yards and two touchdowns in 56-14 win at Nebraska . . . scoring receptions covered four and 68 yards ... had two receptions for eight yards in 27-20 Pinstripe Bowl win over Boston College, including touchdown reception for lowa's first touchdown of the game.

2016 - - Saw action in 11 games, recording nine receptions for 70 yards and one touchdown . . . saw action in 42-3 win over lowa State, recording one reception for two yards as offense gained 435 yards total offense . . . saw action in 14-7 win at Minnesota, recording one reception for four yards ... saw action in 49-35 win at Purdue as offense rushed for 365 net rushing yards and gained 520 yards total offense . . . career-best two receptions for 15 yards at Purdue, including first career touchdown on five-yard reception . . . saw action in 17-9 loss to #10 Wisconsin, recording one reception for 14 yards, longest of his career . . . saw action in 28-0 win at Illinois, recording career-best three receptions for 25 yards as offense rushed for 262 yards and gained 342 yards total offense . . . saw action in 40-10 win over #25 Nebraska as offense gained 264 net rushing yards and 408 yards total offense... one reception for 10 yards vs. Nebraska resulted in a key first down in a second half touchdown drive.

High School honors -- Earned first-team all-state and all-metro honors as a senior... was named all-metro tight end MVP and named to Super Six squad... second-team all-state and first-team all-metro as a junior... all-metro and allstate honorable mention as a sophomore... Career -- Played both tight end and defensive end... holds school records for receptions in a season and career, and touchdowns in a season and career... team captain as a junior and senior... also competed in track (sprints, high jump, triple jump) and basketball.

Personal -- Born 11/20/97... biology major... named Greater Omaha Scholar-Athlete... parents are Kathy and Willie Fant... high school coach was Chris Fant.

Career Receiving Best	's
Number:	4 vs. Ohio State, 11/4/17
Yards:	116 at Nebraska, 11/24/17
Touchdowns:	2, three times, last at Nebraska, 11/24/17
Long:	68 at Nebraska, 11/24/17
Career Rushing Bests	
Attempts:	1, twice, last vs. Illinois, 10/7/17
Yards:	3 vs. Illinois, 10/7/17
Long:	3 vs. Illinois, 10/7/17

Game-By-Game Receiving Stats						
2016	No.	_Yds	_TD_	_ Lng		
Miami _	0 _	0	0 _			

2016	_No.	_Yds	TD_	_ Lng
Miami	0 _	0	0	
IA State	1 _	2	0	2
NDSU	DNP.			
at Rutgers _	DNP.			
N'western _	0	0	0	
at Minn	1 _	4	0	4
at Purdue _	2 _	_ 15 _	_1 _	10
Wisconsin _	1 _	_ 14 _	_0 _	14
at PSU	0 _	0	0	
Michigan	0	0	0	
at Illinois	3 _	_ 25 _	_0 _	10
Nebraska	1 _	_ 10 _	_0 _	10
Florida	0 _	0	0	
Totals	9 _	_ 70 _	_1 _	14

2017	No.	_Yds.	TD_	Lng
Wyoming	_ 2 _	29 _	_2 _	_ 27
at IA State	_ 3 _	30 _	_0 _	_ 12
N. Texas	_ 2 _	30 _	_1_	_ 23
PSU	_ 1 _	13 _	_0 _	_ 13
at MSU	_ 2 _	21 _	_0 _	_ 11
Illinois	_ 3 _	78 _	_0 _	_ 41
at N'western	_ 3 _	31 _	_1_	_ 17
Minnesota	_ 3 _	67 _	_1_	_ 45
Ohio State	_ 4 _	54 _	_2 _	_ 25
at Wisconsin	_ 0 _	0	_0 _	
Purdue	_ 2 _	17 _	_1_	_ 11
at Nebraska	_ 3 _	_ 116_	_2 _	_ 68
Boston C. (n)	_ 2 _	8	0 _	8
Totals	30	494	11_	_68

Game-By-Game Rushina Stats

		,	-
No.	_Yds	TD_	_ Lng
_1 _	4	_0 _	
_0 _	0	_0 _	
_0 _	0	_0 _	
_0 _	0	_0 _	
_1 _	3	_0 _	3
_0 _	0	_0 _	
_0 _	0	_0 _	
_0 _	0	_0 _	
_0 _	0	_0 _	
_0 _	0	_0 _	
_0 _	0	_0 _	
_0 _	0	_0 _	
_2 _	1	_0 _	3
	No1	No Yds 1	No. Yds. TD 1 -4 0 0 0 0 0 0 0 0 0 0 0 0 0 1 3 0 0 0 0<

Career Statistics

Career

Receiving	No	Yds	Avg	TD	Lng
Freshman	9	70	7.8	1	14
Sophomore	30	494	16.5	11	68
Career	39	564	14.5	12	68
Rushing	No	Yds	Avg	TD	Lng
Freshman	0	0		0	
Sophomore	2	-1		0	3



86 - - Noah Feldman

Tight End 6-4, 230, Redshirt Freshman West Liberty, Iowa (West Liberty HS)

Hawk-Item - - Joined team for 2018 spring practice as a walk-on.

2018 - - Not listed on depth chart following spring practice.

High school honors - - Earned first-team all-district honors as a senior, while being voted "Mr. Football" by teammates . . . named honorable mention all-district as a junior . . . Career - - Three-year football letterman as tight end and defensive end . . . holds school career records for receptions and receiving yards . . . totaled 37 receptions for 507 yards and five touchdowns as a senior . . . recorded 27.5 tackles, including nine tackles for loss and 7.5 sacks . . . also had 71 punt return yards and 172 yards on kickoff returns . . . 14 receptions for 140 yards and two touchdowns as a junior, along with 21 tackles on defense, including eight tackles for loss . . . 21 receptions for 208 yards and one touchdown as a sophomore . . . team captain as a junior and senior...also earned four letters in track and three in basketball and baseball.

Personal - - Born 12/11/98 . . . mechanical engineering major . . . member of Principal's Honor Roll four straight years ... parents are Jana and Andy Feldman ... high school coach was Jason Iske.



76 - - ***Dalton Ferguson Offensive Line 6-4, 308, Senior Solon, Iowa (Solon HS)

Hawk Item - - Suffered major knee injury during spring practice.

2018 - - Listed as second team right tackle following spring practice.

2017 - - Missed the first nine games of the season due to spring practice injury . . . saw action in 55-24 win over #3 Ohio State in first action of the season . . . saw action in 24-15 loss to Purdue . . . saw action in 56-14 win at Nebraska as offense rushed for 313 yards and gained 505 yards total offense.

2016 - - Saw action in 12 games, primarily on special teams . . . saw action in 45-21 win over Miami as offense gained 404 yards total offense . . . saw action in 42-3 win over lowa State as offense gained 435 yards total offense ... saw action on special teams in 23-21 loss to North Dakota State ... saw action on special teams in 14-7 win at Rutgers . . . saw action on special teams in 38-31 loss to Northwestern . . . saw action on special teams in 14-7 win at Minnesota . . . saw action in 49-35 win at Purdue, as offense rushed for 365 net rushing yards and gained 520 yards total offense . . . saw action on special teams in 17-9 loss to #10 Wisconsin . . . saw action on special teams in 14-13 win over #2 Michigan . . . saw action in 28-0 win at Illinois at offense rushed for 262 yards and gained 342 yards total offense . . . saw action in 40-10 win over #15 Nebraska as offense rushed for 264 net yards and gained 408 yards total offense . . . saw action on special teams in 30-3 Outback Bowl loss to #17 Florida.

2015 - - Saw first action of career in 62-16 win over North Texas as offense gained 488 yards total offense . . . saw action on special teams in 40-10 win at Northwestern as offense rushed for 294 yards and gained 492 yards total offense . . . saw action on special teams in 31-15 win over Maryland . . . saw action on special teams in 35-27 win at Indiana . . . saw action on special teams in 40-35 win over Minnesota . . . saw action in 40-20 win over Purdue . . . saw action on special teams in 28-20 win at Nebraska . . . did not see action in 16-13 loss to Michigan State . . . saw action on special teams in 45-16 Rose Bowl loss to Stanford.

2014 - - Redshirted after joining the program as a walk-on.

High school honors - - Earned first team all-state and all-district honors as a senior first team all-district on both offense and defense as a junior . . . second team all-district on offense as a sophomore . . . Career - - Three-year letterman as offensive lineman and defensive lineman . . . team captain as a junior and senior...helped prep team post three-year record of 27-6...also earned three letters in both track and baseball and one letter in basketball . . . tossed shot put over 60 feet at state meet.

Personal - - Born 03/08/96 . . . education major . . . parents are Diane and Mike Ferguson . . . member of prep Honor Roll and academic all-district . . . attended same high school as DL Tyler Linderbaum . . . high school coach was Kevin Miller.



2 - - Ryan Gersonde ^ (gir-SAUN-day) **Punter** 6-4, 198, Sophomore Milwaukee, Wisconsin (Marquette Univ. HS)

Hawk Item - - One of 10 true freshmen to see action in 2017.

2018 - - Listed as co-first team punter following spring practice.

2017 - - Averaged 42.5 yards on 13 punts, with a long of 61 yards . . . saw first action of career in 45-16 win over Illinois, handling all punting duties . . . averaged 37.7 yards on three punts vs Illinois, with a long of 43 yards and one punt inside the 20...saw action in 17-10 OT loss at Northwestern...averaged 52.6 yards on six punts, with a long of 61 yards, four punts over 50 yards and one punt inside the 20 . . . shared punting duties in 17-10 win over Minnesota ... averaged 353.2 yards on five punts vs. Minnesota, with a long of 50 yards ... did not see action in 55-24 win over #3 Ohio State ... did not see action in 38-14 loss at #6 Wisconsin . . . did not see action in 24-15 loss to Purdue . . . did not see action in 56-14 win at Nebraska . . . did not see action in 27-20 Pinstripe Bowl win over Boston College.

High school honors - - Earned All-America honors as a senior . . . first-team allconference, all-region, and all-state as a senior . . . first team all-conference as a junior after earning second team honors as a sophomore . . . Career - - Threeyear football letterman as punter and wide receiver . . . helped prep team post three-year record of 28-8, with three state playoff appearances . . . averaged 40 yards per punt as a senior, with eight punts inside the 20... team captain as a senior...also lettered in basketball.

Personal - - Born 10/02/98 ... business major ... three-year member of prep Honor Roll \dots parents are Stacy and Tim Gersonde \dots high school coach was Jeff Mazurczak.

Career Puntina Bests

Punts:	_ 5, twice, last vs. Minnesota, 10/28/17
Average:	_ 52.6 (5) at Northwestern, 10/21/17
Long:	61 at Northwestern, 10/21/17

Game-hy-Game Punting

Guille-by-Guille i ulitting							
2017	No	Yds Avg Lng					
Wyoming	_ DNP						
at IA State	_ DNP						
N. Texas	_ DNP						
PSU	_ DNP						
at MSU	_ DNP						
Illinois	_ 3	11337.7 43					
at N'western _	_ 5	26352.6 61					
Minnesota	_ 5	17635.2 50					
Ohio State	_ DNP						
at Wisconsin _	_ DNP						
Purdue	_ DNP						
at Nebraska	_ DNP						
Boston C. (n) _	_ DNP						
Totals	_ 13	552					

Career Statistics

Punting _	No	_Yds	_Avg	Lng	50+	_ In-20 _	_TB _	_ Blk_	FC
Freshman	13	552	42.5	61	4	2	1	0	2



30 - - **Jake Gervase (JIR-voss) **Defensive Back** 6-1, 212, Senior Davenport, Iowa (Assumption HS)

Hawk Item - - Tied Pinstripe Bowl record with one interception.

2018 - - Listed as co-first team free safety following spring practice.

2017 Honors - - Academic All-Big Ten for second year . . . Next Man In Award, defense . . . 2017 - - Collected 58 total tackles, including 31 solo stops and 27 assists . . . also had three interceptions and six pass break-ups . . . started at free safety for first career start in 24-3 win over Wyoming as defense allowed just 233 yards total offense . . . recorded careerbest four tackles, with two solo tackles and two assists, including one tackle for loss on a fourth down attempt, and one pass break-up... started at free safety in 44-41 OT win at Iowa State . . . recorded career-best six tackles at Iowa State, including four solo tackles and two assists, along with one pass break-up \dots started at free safety in 31-14 win over North Texas, recording one solo tackle ... saw action in 17-10 loss at Michigan State, recording one assisted tackle ... saw action in 45-16 win over Illinois, recording career-best two pass break-ups ... started at free safety in 17-10 OT loss at Northwestern ... matched careerbest with six tackles at Northwestern, including five solo tackles and one assist ... started at free safety in 17-10 win over Minnesota as defense allowed just 281 yards total offense . . . career-best eight tackles vs. Minnesota, with five solo stops and three assists . . . first career interception came in the end zone to stop a scoring threat, and he also added one pass break-up... started at free safety in 55-24 win over #3 Ohio State . . . six tackles vs. Ohio State, including three solo stops and three assists . . . started at free safety in 38-14 loss at #6 Wisconsin . . . recorded six tackles at Wisconsin, including one solo tackle and five assists, along with second interception of the season . . . started at free safety in 24-15 loss to Purdue . . . seven tackles vs. Purdue, including three solo stops and four assists, with one tackle for loss and one pass break-up . . . started at free safety in 56-14 win at Nebraska as defense allowed 67 rushing yards and just 267 yards total offense . . . five tackles at Nebraska, including three solo stops and two assists . . . started at free safety in 27-20 Pinstripe Bowl win over Boston College as defense allowed just 21 net rushing yards and 102 yards total offense in second half . . . matched career-high with eight tackles vs. Boston College, including four solo stops and four assists . . . collected interception and 29-yard return on third play of the game that led to opening field goal . . . also had one tackle for loss.

2016 Honors - - Academic All-Big Ten . . . Team Hustle Award, special teams ... Academic All-Big Ten ... 2016 - - Saw action in all 13 games, primarily on special teams, recording four solo tackles . . . recorded two solo tackles in 45-21 win over Miami . . . recorded two solo tackles as defense allowed just 90 net rushing yards and 217 yards total offense in 40-10 win over #15 Nebraska.

2015 - - Saw action in six game . . . recorded one assisted tackle in 62-16 win over North Texas . . . recorded one solo tackle in 40-35 win over Minnesota.

2014 - - Redshirted after joining the program as a walk-on.

High school honors - - Named to Des Moines Register Elite all-state team as a defensive back as a senior . . . conference Player of the Year on offense and co-Player of the Year on defense as a senior . . . first team all-conference at quarterback and defensive back as a senior, along with honorable mention punter . . . Player of the Year and captain of All-Metro team as a senior . . . first team all-conference on defense as a junior and third team on offense . . . third team all-conference on defense as a sophomore ... Career - - Three-year letterman at defensive back, quarterback and punter . . . set school, conference and state records in Class 3A with 16 career interceptions . . . team captain as a senior... as a senior recorded 53.5 tackles, including 47 solo stops, and eight interceptions . . . on offense completed 73-149 pass attempts for 1,006 yards and 10 touchdowns, while rushing 150 times for 985 yards and seven scores ... as a junior recorded 44.5 tackles and five interceptions, while completing

96-159 pass attempts for 1,268 yards and 13 touchdowns and rushing 146 times for 946 yards and 11 touchdowns . . . collected 48.5 tackles and three interceptions as a sophomore, while rushing for 166 yards and passing for 85 yards . . . also enjoyed outstanding baseball career as a prep, while also earning varsity letters in basketball, wrestling and track . . . first team all-state in baseball as a senior by Iowa Newspaper Association, and named to coaches association 16-player Super Team . . . led team to Class 3A state championship ... held .398 batting average, with 21 RBI and 33 stolen bases in 39 games ... named Class 3A Baseball Player of the Year by Sports Spotlight.

Personal - - Born 9/18/95 . . . finance major . . . parents are Sheila and Steve Gervase . . . high school coach was Wade King.

Career Bests

Tackles:	8, twice, last vs. Boston College, 12/27/17
Solos:	5, twice, last vs. Minnesota, 10/28/17
Assists:	5 at Wisconsin, 11/11/17
Interception:	1, three times, last vs. Boston College, 12/27/17
Pass Break-Ups:	2 vs. Illinois, 10/7/17
Tackles for Loss:	1, three times, last vs. Boston College, 12/27/17

Game-by-Game Defensive Stats

2015 :	Solo-Ast.	2016	Solo-Ast.	2017	Solo-Ast.
IIIState	0-0	Miami	2-0	Wyoming _	2-2
at IAState	0-0	IA State	0-0	at IA State _	4-2
Pitt	DNP	NDSU	0-0	N. Texas	1-0
North TX	0-1	at Rutgers_	0-0	PSU	0-0
at Wisconsin	DNP	N'western_	0-0	at MSU	0-1
Illinois	DNP	at Minn	0-0	Illinois	0-0
at N'western	DNP	at Purdue _	0-0	at N'westerr	າ 5-1
Maryland	DNP	Wisconsin_	0-0	Minnesota_	5-3
at Indiana _	DNP	at PSU	0-0	Ohio State_	3-3
Minnesota_	1-0	Michigan _	0-0	Wisconsin _	1-5
Purdue	0-0	at Illinois_	0-0	Purdue	3-4
at Nebraska	0-0	Nebraska _	2-0	at Nebraska	3-2
MSU (n)	DNP	Florida (n)_	0-0	Boston C. (n) 4-4
Stanford (n)	DNP	Totals	4-0	Totals	31-27
Totals	1-1				

Career Statistics

Defense _	Solo	_ Ast	_Total	T/Loss	_Sacks	_ Int-Yds	_PBU _	_FF	_ RF
Freshman	_ 1	1	2	0/0 _	0/0	0-0	0	0	0
Sophomore	e 4	0	4	0/0 _	0/0	0-0	0	0	0
Junior	_31 _	_ 27 _	58 _	3/7 _	0/0 _	3-29	6	0	0
Career	_36 _	_ 28 _	64_	3/7 _	0/0 _	3-29	6	_ 0_	0

57 - Chauncey GolstonDefensive Line 6-5, 265, Sophomore Detroit, Mich. (East English Village Prep)

Hawk Item - - Spent time at both end and tackle positions during 2018 spring practice.

2018 - - Listed as second team left tackle following spring practice.

2017 - - Saw action in 12 games . . . recorded one solo tackle in 45-16 win over Illinois . . . saw action in 56-14 win at Nebraska, recording one solo tackle as defense allowed 67 rushing yards and just 267 yards total offense.

2016 - - Redshirted.

High School honors -- First-team all-state, all-metro, and all-city as a senior... honorable mention all-city as a junior... **Career** -- Helped prep team reach state playoffs three straight years while winning 23 total games... recorded 43 tackles as a senior, with nine sacks... recorded 53 tackles as a junior with 13 sacks... team captain as a junior and senior.

Personal -- Born Feb. 10, 1998... open major... mother is Linda Golston... member of National Honor Society... earned academic All-America recognition... one of two players from Detroit on Iowa roster... attended same high school as DL Cedrick Lattimore... high school coach was Rod Oden.

Career Bests

Tackles:	1, twice, last at Nebraska, 11/24/17
Solos:	1, twice, last at Nebraska, 11/24/17

Game-by-Game Defensive Stats

2017	Solo-Ast.	2017	Solo-Ast.
Wyoming _	0-0	Minnesota	0-0
at IA State	0-0	Ohio State	0-0
N. Texas	0-0	at Wisconsi	n 0-0
PSU	0-0	Purdue	0-0
at MSU	DNP	at Nebraska	a 1-0
Illinois	1-0	Boston C. (r	n) 0-0
at N'wester	n 0-0	Totals	2-0

Career Statistics

Defense _	_Solo	_ Ast	_ Total	T/Loss	_Sacks _	QBH	_ PBU _	_FF _ F	₹F
Freshman	_ 2	0	2	0/0 _	0-0	0	0	0	0



14 - - Kyle Groeneweg Wide Receiver 5-10, 186, Senior Inwood, Iowa (West Lyon HS) University of Sioux Falls

2018 - - Listed as second team split end following spring practice.

2017 Honors - Team Leader Award, offense . . . Team Leader Award, special teams . . . **2017** - - Sat out 2017 season after transferring from University of Sioux Falls.

Career - Played in 36 games at USF... totals include 36 receptions for 635 yards and six TDs... also had 12 carries for 88 rushing yards... returned 38 punts for 508 yards... accumulated 50 kickoff returns for 1,282 yards and two touchdowns (25.6 average)... scored eight career touchdowns, including six by reception and two by kickoff return (long of 99 yards vs. Wayne State, 11/3/15)... totaled 2,513 all-purpose yards (88 rushing, 635 receiving, 508 punt return, and 1,282 kickoff return)... earned NSIC first team honors and was named to Don Hansen Super Region 3 third team honors in 2016.

2016 Honors - - Named All-NSIC first-team as a return specialist for NSIC champions . . . named third-team on the Don Hansen All Super Region 3 squad . . . named Special Teams Player of the Year . . . **2016** - - Totaled 24 receptions

for 402 yards and five touchdowns . . . averaged 16.8 yards per reception and 30.9 yards per game . . . ranked seventh in NCAA DII and first in the NSIC in combined returns with 891 kick and punt return yards . . . ranked sixth in the NSIC and 42nd nationally in kick returns with 25.5 average . . . totaled 23 KO returns for 587 yards (45.2 yards per game) . . . recorded 23 punt returns for 304 yards 13.2 yards per return) to lead the NSIC and rank 16th in NCAA DII. ... rushed seven times for 77 yards, with a long of 26 yards vs. Upper lowa ... season-best five receptions for 43 yards vs. Southwest Minnesota State . . . had a season and ca-reer-best 108 receiving yards vs. Upper lowa . . . recorded a career-high 237 all-purpose yards vs. Upper lowa, with season best 26 rushing yards, 108 receiving yards, 39 kick return yards and 64 punt return yards. .. had a 39-yard touchdown reception vs. St. Cloud State ... hauled in 56yard touchdown reception against Augustana in Key to the City victory . . . two touchdown receptions, including a career-best 74 yard reception against Upper lowa . . . also hauled in a 28-yard touch-down reception in second round NCAA DII playoff loss to Harding . . . registered season-high 182 yards in returns vs. Concordia St. Paul, including season-high of six punt returns for 120 yards . . . in same game vs CSP had season-best 53-yard punt return along with 55-yard kickoff return . . . six times had a kick return of more than 30 yards . . . recorded a season-high 96 yards in kickoff re-turns, including a season-best 62-yard return, against Bemidji State . . . recorded a 51-yard return vs. Harding in second round of playoffs.

2015 - - Played in 12 games . . . caught six passes for 168 yards (28 yards per catch) . . . had two carries for 17 yards . . . returned 24 kickoffs for 654 yards and two touchdowns . . . his two kick return touchdowns ranked second in NSIC and third in Division II . . . had a return of 99 yards vs. Wayne State . . . also returned 14 punts for 193 yards, with a best of 42 yards vs. Upper lowa . . . combined kick return yardage ranked third in NSIC and 13th in Division II . . . had four kick re-turns for 146 yards, including an 88-yard touchdown, vs. Upper lowa . . . named NSIC Special Teams Player of the Week after returning kickoff for a school record 99-yard touchdown and compiling 183 yards in punt and kickoff returns against Wayne State.

2014 - - Played in 10 games for 11-1 nationally ranked team . . . caught seven passes for 65 yards, with a long of 33 yards . . . one punt return for 11 yards . . . also had three kickoff returns for 41 yards, including a long of 28.

High School Honors - - Starred for state champion West Lyon HS football team in 2013, leading squad to 14-0 record . . . two catches for 41 yards in a 49-7 win over Brooklyn BGM in 2013 state title game . . . West Lyon posted 46-7 record in his career, also winning state title in 2010 . . . as a senior had 62 rushes for 475 yards and 12 touchdowns, with 18 receptions for 381 yards and six touchdowns . . . recorded three interceptions and 21 tackles on defense . . . as return specialist had seven kickoff returns for 178 yards and eight punt returns for 134 yards and one touchdown . . . during final three years had 213 rushing attempts for 1,325 yards and 17 touchdowns . . . also had 28 receptions for 543 yards and eight touchdowns . . . also had 32 returns (punts or kickoffs) for 624 yards and one touchdown . . . also participated in basketball, track, and baseball.

Personal - - Born 11/1/95 . . . business management major . . . parents are Pam and Bill Groeneweg . . . attended same high school as DB Brandon Snyder, DB Jaden Snyder, and OL Jake Newborg . . . high school coach was Jay Roseboom.





8 - - *Matt Hankins ^ **Defensive Back** 6-1, 185, Sophomore Lewisville, Texas (Marcus HS)

Hawk Item - - One of 10 true freshmen to see action in 2017 . . . first career start came in win at Nebraska.

2018 - - Listed as first team left cornerback following spring practice.

2017 - - Recorded 21 tackles, including 10 solo stops and 11 assists, along with two pass break-ups

... recorded one solo tackle in 24-3 opening win over Wyoming... recorded one assisted tackle in 44-41 OT win at Iowa State . . . recorded one solo tackle in 31-14 win over North Texas . . . recorded one solo tackle in 17-10 loss at Michigan State . . . recorded one solo tackle in 45-16 win over Illinois . . . saw action in 17-10 win over Minnesota, recording one assisted tackle as defense allowed just 281 yards total offense . . . career-best three tackles in 24-15 loss to Purdue, with one solo stop and two assists . . . started at cornerback in 56-14 win at Nebraska as defense allowed 67 rushing yards and just 267 yards total offense . . . career-best five tackles vs. Nebraska, including two solo stops and three assists, to go with one pass break-up . . . started at cornerback in 27-20 Pinstripe Bowl win over Boston College as defense allowed just 21 net rushing vards and 102 vards total offense in second half . . . career-best seven tackles vs. Boston College, including three solo stops and four assists, to go with one pass break-up.

High school honors - - Selected to participate in All-America Bowl following prep career . . . unanimous first-team all-district selection as a senior . . . firstteam all-district as a junior . . . Career - - Three-year letterman . . . helped prep team advance to state playoffs as a junior...27 solo tackles and six assists as a senior, with six pass break-ups ... 34 solo tackles and 18 assists as a junior, with 13 pass break-ups, five tackles for loss, and two interceptions . . . recorded 20 solo stops and four assists as a sophomore, with nine pass break-ups . . . team captain as a senior.

Personal - - Born 2/22/99 . . . business major . . . parents are Glennis and Darryl Hankins . . . high school coach was Gerry Stanford.

Career Bests

Tackles:	7 vs. Boston College, 12/27/17
Solos:	3 vs. Boston College, 12/27/17
Assists:	4 vs. Boston College, 12/27/17
Pass Break-Up:	1, twice, last vs. Boston College, 12/27/17

Game-by-Game Defensive Stats

2017	Solo-Ast.	2017 So	lo-Ast.
Wyoming	1-0	Minnesota	0-1
at IA State	0-1	Ohio State	0-0
N. Texas	1-0	at Wisconsin_	_ DNP
PSU	0-0	Purdue	1-2
at MSU	1-0	at Nebraska _	2-3
Illinois	1-0	Boston C. (n)_	3-4
at N'wester	n 0-0	Totals	10-11

Career Statistics

Defense _	Solo	Ast.	Total	T/Loss_	Sacks	_IN-YD_	_ QBH _	PBU	_ FF RF	í
Freshman	10	11	21	0/0	0/0	0-0	0	2	0 0	



40 - - ***Parker Hesse (HESS-ee) **Defensive End** 6-3, 261, Senior Waukon, Iowa (Waukon HS)

Hawk Item - - Earned undergraduate degree during spring semester of 2017... one of four juniors named to 2017 Leadership Group.

2018 Honors - - Named to Allstate Good Works Team preseason Watch List . . . preseason fourth-team All-Big Ten by Athlon Sports . . . 2018 - - Listed as first

team right defensive end following spring practice.

2017 Honors - - Second-team CoSIDA Academic All-America . . . named to CoSIDA Academic All-America All-District team . . . Academic All-Big Ten for third year . . . Team Hustle Award, defense . . . 2017 - - Recorded 43 tackles, including 24 solo stops and 19 assists, with 10.5 tackles for loss and four sacks . . . also had one interception, three pass break-ups, two forced fumbles and one recovered fumble . . . started at defensive end in 24-3 win over Wyoming as defense allowed just 233 yards total offense . . . recorded one solo stop and two assists vs. Wyoming, along with one tackle for loss and one QB pressure . . . started at defensive end in 44-41 OT win at lowa State...led team with careerbest seven tackles at lowa State, including five solo stops and two assists, with on tackle for loss and one OB pressure . . . fourth quarter interception and 13 yard return led to game-tying field goal . . . started at defensive end in 31-14 win over North Texas . . . recorded three solo tackles and one assist vs. North Texas, two tackles for loss, and one sack and forced fumble . . . started at defensive end in 21-19 loss to #4 Penn State . . . recorded three solo tackles vs. Penn State, including two tackles for loss . . . credited with one forced fumble and one pass break-up vs. PSU . . . started at tight end in 17-10 loss at Michigan State . . . recorded two assisted tackles vs. MSU, including a shared tackle for loss . . . started at defensive end in 45-16 win over Illinois, recording two assisted tackles . . . started at defensive end in 17-10 OT loss at Northwestern . . . four tackles at Northwestern, with two solo stops and two assists, including a shared tackle for loss and one sack . . . started at defensive end in 17-10 win over Minnesota as defense allowed just 281 yards total offense . . . recorded five tackles, including three solo tackles and two assists . . . recorded two tackles for loss and one sack vs. Minnesota . . . started at defensive end in 55-24 win over #3 Ohio State, recording one solo tackle . . . started at defensive end in 38-14 loss at #6 Wisconsin, recording three solo tackles and one assist . . . started at defensive end in 24-15 loss to Purdue, recording two assisted tackles and one QB pressure . . . started at defensive end in 56-14 win at Nebraska as defense allowed 67 rushing yards and just 267 yards total offense . . . two tackles at Nebraska, including one solo tackle and one assist . . . one sack and one pass break-up at Nebraska . . . started at defensive end in 27-20 Pinstripe Bowl win over Boston College as defense allowed just 21 net rushing yards and 102 yards total offense in second half . . . recorded four tackles vs. Boston College, including two solo stops and two assists . . . recorded a shared tackle for loss, one sack, and one pass break-up . . . recovered fourth quarter fumble that led to game-winning touchdown.

2016 Honors - - Team Hustle Award, defense . . . Academic All-Big Ten for second year . . . honorable mention All-Big Ten by Big Ten coaches and media ... 2016 Preseason Honors - - Preseason fourth team All-Big Ten by Athlon Sports . . . 2016 - - Started all 12 games in which he played, missing one game due to injury . . . collected 37 tackles, including 18 solo stops and 19 assists . . . recorded eight tackles for loss, five sacks, three pass break-ups and one recovered and one forced fumble . . . started at defensive end in 45-21 win over Miami . . . recorded a 28-yard fumble return in the first quarter before leaving the game due to injury . . . did not see action in 42-3 win over lowa State due to injury . . . started at defensive end in 23-21 loss to North Dakota State, recording two solo tackles and one pass break-up... started at defensive end in 14-7 win at Rutgers as defense allowed just one touchdown . . . set career-bests with 2.5 tackles for loss and two sacks among his four tackles . . . started at defensive end in 38-31 loss to Northwestern . . . recorded five tackles vs. Northwestern, including three solo stops and two assists, with a shared tackle for loss . . . started at defensive end in 14-7 win at Minnesota as defense allowed just 102 net rushing yards and 268 yards total offense . . . recorded two solo tackles and two assists at Minnesota, with one tackle for loss . . . started at defensive end in



49-35 win at Purdue as defense allowed just 47 net rushing yards . . . recorded three solo tackles and two assists at Purdue, with a shared sack and one pass break-up... started at defensive end in 17-9 loss to #10 Wisconsin, recording three assisted tackles and one QB pressure . . . started at defensive end in 41-14 loss at #12 Penn State . . . recorded five tackles at PSU, including two solo stops and three assists, along with 1.5 tackles for loss . . . started at defensive end in 14-13 win over #2 Michigan as defense allowed just 201 yards total offense . . . recorded one solo tackle and one assist vs. Michigan, including a QB sack . . . also had a forced fumble and one QB pressure . . . started at defensive end in 28-0 win at Illinois as defense allowed 61 rushing yards and 198 yards total offense . . . two tackles at Illinois, including one tackle for loss . . . started at weakside linebacker in 40-10 win over #15 Nebraska, recording one solo tackle and one assist as defense allowed just 90 net rushing yards and 217 yards total offense . . . started at defensive end in 30-3 Outback Bowl loss to Florida, recording two solo stops, one assist and one pass break-up.

2015 Honors - - Next Man In Award, defense . . . Academic All-Big Ten . . . Big Ten Conference All-Freshman team by BTN.com . . . named Big Ten Conference Freshman of the Week for his play in 28-20 win at Nebraska . . . 2015 - - Started eight games at defensive end and played in all 14 contests . . . recorded 44 tackles, including 24 solo stops and 20 assists, along with three tackles for loss, two QB sacks and an interception return for a touchdown . . . saw first action of career in 31-14 win over Illinois State, as defense allowed 35 net rushing yards and 231 yards total offense ... recorded one solo tackle and one assist vs. Illinois State, including one tackle for loss and a QB sack . . . saw action in 31-17 win at lowa State as defense allowed no points and just 66 yards total offense in the second half . . . recorded career-best three tackles at ISU, including two solo tackles and one assist . . . first career start at defensive end in 27-24 win over Pitt, recording one assisted tackle and one QB pressure as defense allowed just 55 net rushing yards and 282 yards total offense . . . saw action in 62-16 win over North Texas, recording career-best six tackles, including two solo stops and four assists . . . saw action in 10-6 win at Wisconsin, recording one assisted tackle as defense allowed no touchdowns and just 320 yards total offense . . . saw action in 29-20 win over Illinois as defense allowed just 46 net rushing yards . . . recorded two solo tackles vs. Illinois, and also recovered fourth guarter fumble that led to final field goal . . . started at defensive end in 40-10 win at Northwestern as defense allowed just 51 net rushing yards and 198 yards total offense . . . recorded one assisted tackle and first fumble recovery of career at Northwestern . . . started at defensive end in 31-15 win over Maryland . . . matched career-best with six tackles vs. Maryland, including four solo stops and two assists, along with one tackle for loss and a pass breakup . . . started at defensive end in 35-27 win at Indiana, recording four solo tackles and one assist . . . started at defensive end in 40-35 win over Minnesota, recording one assisted tackle . . . started at defensive end in 40-20 win over Purdue . . . recorded one solo tackle and three assists vs. Purdue, including one QB sack . . . started at defensive end in 28-20 win at Nebraska . . . matched career-high with six tackles at Nebraska, with three solo stops and three assists ... also had first career interception and four-yard return for a touchdown ... started at defensive end in 16-13 loss to Michigan State, recording three solo tackles and one assist . . . started at defensive end in 45-16 Rose Bowl loss to Stanford, recording two solo tackles and one pass break-up.

2014 - - Redshirted . . . moved from linebacker to defensive end late in the season.

High school honors - - First team all-state by Des Moines Register and Iowa Newspaper Association as a senior . . . second team all-state as a junior . . . named district MVP on offense as a senior . . . first team all-district in final three years as a prep . . . selected to participate in Iowa Shrine Game . . . Career - -Helped prep team post 21-5 mark his last two seasons, winning two playoff games as a junior and advancing to state title game as a senior . . . scored 334 career points on offense . . . recorded 59 tackles as a senior, with three sacks and two interceptions . . . completed 93-153 pass attempts for 1,439 yards and 16 touchdowns, while rushing 173 times for 1,273 yards and 23 touchdowns. ... averaged 40.6 yards per punt as a senior . . . recorded 74 tackles as a junior, with 12 tackles for loss, one sack and two interceptions . . . on offense rushed 121 times for 1,174 yards and 17 touchdowns, while completing 22-42 passes for 450 yards and four scores . . . recorded 71 tackles as a sophomore, with two sacks and one interception . . . completed 13-22 passes for 164 yards and two touchdowns, while rushing 41 times for 205 yards and four touchdowns ... team captain as a senior ... earned three letters in football while playing quarterback, running back, wide receiver and defensive end . . . four-year letterman in basketball, baseball and track . . . starter on baseball team that reached state tournament as a freshman . . . qualified for state track meet as a sophomore and junior.

Personal - - Born 5/26/95 in LaCrosse, Wisconsin . . . biology major . . . parents are Marcia and Perry Hesse . . . member of National Honor Society . . . high school coach was Chad Beerman.

Career Bests

Tackles:	_ 7 at Iowa State, 9/09/17
Solos:	_ 5 at Iowa State, 9/09/17
Assists:	_ 4 vs. North Texas, 9/26/15
Tackle for Loss:	_ 2.5 vs. Rutgers, 9/24/16
QB Sack:	_ 2 vs. Rutgers, 9/24/16
Forced Fumble:	1, four times, last vs. Penn State, 9/23/17
Recovered Fumble:	1, three times, last vs. Boston College, 12/27/17
Interception:	1, twice, last at Iowa State, 9/09/17
Touchdown:	_ 1 at Nebraska, 11/27/15
Pass Break-Up:	1, eight times, last vs. Boston College, 12/27/17

Game-by-Game Defensive Stats

2015 Se	olo-Ast.	2016	Solo-Ast.	2017 Sc	olo-Ast.
IIIState	1-1	Miami	0-0	Wyoming	1-2
at IAState	2-1	IA State	INJ	at IA State	5-2
Pitt	0-1	NDSU	2-0	N. Texas	3-1
North TX	2-4	at Rutgers_	2-2	PSU	3-0
at Wisconsin _	0-1	N'western_	3-2	at MSU	0-2
Illinois	2-0	at Minn	2-2	Illinois	0-2
at N'western _	0-1	at Purdue _	3-2	N'western	2-2
Maryland	4-2	Wisconsin_	0-3	Minnesota	3-2
at Indiana	4-1	at PSU	2-3	Ohio State	1-0
Minnesota	0-1	Michigan _	1-1	at Wisconsin _	3-1
Purdue	1-3	at Illinois_	0-2	Purdue	0-2
at Nebraska_	3-3	Nebraska _	1-1	at Nebraska_	1-1
MSU (n)	3-1	Florida (n)_	2-1	Boston C. (n) _	2-2
Stanford (n)_	2-0	Totals	16-17	Totals	24-19
Totals	24-20				

Career Statistics

Solo	Ast.	Total	T/Loss_	Sacks	IN-YD-TD	QBH_	PBU	FF	RF
_24 _	_ 20 _	_ 44 .	3/12	_3/12_	1-4-1	1	2	_ 1 _	_ 1
18 _	_ 19 _	_ 37 .	8/36	_5/30_	0-0-0	2	3	_ 1 _	_ 1
_24 _	_ 19 _	_ 43	10.5/47	_4/30_	1-13-0 _	3	3	_ 2 _	_ 1
_66 _	_ 58 _	_124	21.5/95	12/72	_ 2-17-1 _	6	_ 8 _	_ 4 _	_ 3
	_24 _ 18 _ _24 _	_24 20 _ 2 18 19 _ _24 19 _	24 20 44 2 18 19 37 24 19 43	_2420 443/12 21819 378/36 2419 4310.5/47	_24 20 443/123/12_ 218 19 378/365/30_ _24 19 4310.5/474/30_	_2420 443/123/121-4-1 1819378/365/300-0-0 241943	_2420443/123/121-4-11 21819378/365/300-0-02 _241943	_2420443/123/121-4-112 = 1819378/365/300-0-023 _241943	Solo Ast. Total T/Loss_Sacks IN-YD-TD QBH_PBU FF _24 _20 _44 _3/12 _3/12 _1-4-1 _1 _2 _1 _8 18 _19 _37 _8/36 _5/30 _0-0-0 _2 _3 _1 _24 _19 _43 _10.5/47 _4/30 _1-13-0 _3 _3 _2 _66 _58 _124 _21.5/95 _12/72 _2-17-1 _6 _8 _4





48 - - **Jack Hockaday ^ Linebacker 6-1, 235, Senior Forsyth, Illinois (Maroa-Forsyth HS)

2018 - - Listed as second team middle linebacker following spring practice.

2017 - - Saw action in seven games . . . saw action in 45-16 win over Illinois, recording one solo tackle and one QB pressure . . . saw action in 55-24 win over #3 Ohio State, recording one solo tackle and one assist.

... saw action in 38-14 loss at #6 Wisconsin, but had no statistics ... did not see action in final two regular season games due to illness.

2016 - - Saw action in all 13 games, recording seven solo tackles and four assists, two forced fumbles and one pass break-up . . . saw action in 45-21 win over Miami . . . recorded threee solo stops and three assists vs. Miami, along with one forced fumble and one pass break-up . . . saw action in 14-7 win at Minnesota, recording one assisted tackle as defense allowed just 102 net rushing yards and 268 yards total offense . . . saw action in 49-35 win at Purdue, recording two solo tackles as defense allowed just 47 net rushing yards . . . saw action in 14-13 win over #2 Michigan as defense allowed just 201 yards total offense \ldots recorded solo tackle and a forced fumble on opening kickoff of the second half vs. Michigan, leading to go-ahead field goal . . . saw action in 28-0 win at Illinois, recording one solo tackle as defense allowed just 61 net rushing yards and 198 yards total offense.

2015 - - Saw action in eight games . . . recorded one assisted tackle in 31-15 win over Maryland . . . recorded one solo tackle in 35-27 win at Indiana.

High school honors - - Earned first-team all-state honors as a junior and senior . . . first-team all-conference linebacker as a senior and County Player of the Year . . . first-team all-conference at quarterback and defensive back as a sophomore and junior, while being named County Player of the Year both years . . . Career - - Set Illinois state record for career total yards from scrimmage (11,506) . . . four-year letterman while playing linebacker, quarterback, defensive back, and wide receiver . . . prep team earned state championship in 2012 and reached championship game in 2014 . . . team reached state semifinals in 2011 and 2013, posting four-year record of 46-7 ... team captain as a junior and senior ... started at wide receiver and safety as a freshman . . . recorded 106 tackles as a senior with six interceptions and seven forced fumbles . . . on offense rushed 281 times for 2,016 yards and 32 touchdowns, while passing for 1,943 yards and 18 touchdowns... recorded 60 tackles and six interceptions as a junior, while rushing 122 times for 822 yards and 28 touchdowns and completing 125-of-187 pass attempts for 2,156 yards and 30 touchdowns, with two interceptions . . . collected 60 tackles and seven interceptions as a sophomore, while rushing 160 times for 1,007 yards and 22 touchdowns and completing 193-of-270 pass attempts for 2,529 yards and 28 touchdowns, with four interceptions . . . as a freshman collected 50 tackles and three interceptions on defense while catching 51 passes for 704 yards and seven touchdowns . . . also lettered for prep basketball team.

Personal - - Born 8/22/96 . . . open major . . . parents are Cheryl and John Hockaday . . . four-year member of prep Honor Roll . . . high school coach was Josh Jostes.

Career Bests

Tackles:	6 vs. Miami, 9/03/16
Solos:	3 vs. Miami, 9/03/16
Assists:	3 vs. Miami, 9/03/16
Forced Fumble:	1, twice, last vs. Michigan, 11/12/16
Pass Break-Ups:	1 vs. Miami, 9/03/16

Game-by-Game Defensive Stats

2015	Solo-Ast.	2016	Solo-Ast.	2017	Solo-Ast.
IIIState	DNP	Miami	3-3	Wyoming _	INJ
at IAState	DNP	IA State	0-0	at IA State _	0-0
Pitt	DNP	NDSU	0-0	N. Texas	DNP
North TX	DNP	at Rutgers_	0-0	PSU	DNP
at Wisconsir	n DNP	N'western_	0-0	at MSU	DNP
Illinois	DNP	at Minn	0-1	Illinois	1-0
at N'western	n 0-0	at Purdue _	2-0	at N'western	0-0
Maryland	0-1	Wisconsin_	0-0	Minnesota_	0-0
at Indiana _	1-0	at PSU	0-0	Ohio State_	1-1
Minnesota_	0-0	Michigan _	1-0	at Wisconsin	0-0
Purdue	0-0	at Illinois_	1-0	Purdue	DNP
at Nebraska	0-0	Nebraska _	0-0	at Nebraska	DNP
MSU (n)	0-0	Florida (n)_	0-0	Boston C. (n	0-0
Stanford (n)	0-0	Totals	7-4	Totals	2-1
Totals	1-1				

Career Statistics

Defense _Solo	_ Ast	_ Total	T/Loss	_Sacks _	_ Int-Yds.	_ PBU _	_ FF	_RF
Freshman _ 1	1	2	0/0 _	0/0 _	0-0	0	0	_ 0
Sophomore 7	4	11 _	0/0 _	0/0 _	0-0	1	2	_ 0
Junior 2	1	3	0/0 _	0/0 _	0-0	0	0	_ 0
Career10 _	6	16_	0/0 _	0/0 _	0-0	1	2	_ 0



38 - - *T.J. Hockenson **Tight End** 6-5, 250, Sophomore Chariton, Iowa (Chariton)

2018 - - Listed as first team tight end in two tight end set following spring practice.

2017 Honors - - Academic All-Big Ten . . . honorable mention Big Ten Conference All-Freshman team by BTN.com...2017 -- Recorded 24 receptions for 320 yards and three touchdowns... one of two tight ends in the starting line-up in 24-3 win over Wyoming, but

had no statistics . . . saw action in 44-41 OT win at Iowa State as offense gained 497 yards total offense . . . first receptions of career at lowa State, grabbing two receptions for 41 yards, one on a critical third down and the second to the one-yard line to set up a touchdown . . . started at tight end in 31-14 win over North Texas as offense gained 435 yards total offense . . . three receptions for 29 yards vs. North Texas, including an eight-yard scoring reception for first career touchdown . . . started at tight end in 21-19 loss to #4 Penn State, but had no statistics . . . started at tight end in 17-10 loss at Michigan State . . . three receptions for 46 yards at MSU, with a long of 22 yards . . . started at tight end in 45-16 win over Illinois . . . two receptions for 41 yards vs. Illinois, with a long of 24 yards . . . started at tight end in 17-10 OT loss at Northwestern, recording two receptions for 18 yards . . . one of three tight ends in starting line-up in 17-10 win over Minnesota . . . two receptions for 26 yards vs. Minnesota, with a long of 22 yards on opening touchdown drive . . . one of two tight ends in the starting line-up in 55-24 win over #3 Ohio State as offense gained 487 yards total offense . . . led team with five receptions for 71 yards vs. Ohio State, with two touchdowns, all career highs . . . scoring receptions covered 10 and two yards . . . started at tight end in 38-14 loss at #6 Wisconsin, recording one reception for six yards . . . one of two tight ends in starting line-up in 24-15 loss to Purdue . . . three receptions for 33 yards vs. Purdue, with a long of 16 yards . .. started at tight end in 56-14 win at Nebraska, but had no statistics as offense rushed for 313 yards and gained 505 yards total offense . . . started at tight end in 27-20 Pinstripe Bowl win over Boston College, recording one reception for nine yards.

2016 - - Redshirted.

High School honors -- Named elite all-state first team as a senior... first-team all-state as a sophomore and junior... first- team all-district as sophomore, junior, and senior after earning honorable mention all-district as a freshman... Career -- Four-year football letterman as tight end and defensive back, helping team reach state playoffs as a senior... holds school records for receiving yards in a game, season, and career... also holds records for touchdown receptions in a season and career... recorded 85 catches for 1,219 yards and 17 touchdowns



as a senior, while recording 39 tackles, four sacks, and two interceptions on defense... as a junior totaled 73 receptions for 1,116 yards and 18 touchdowns, while collecting 22 tackles and one interception on defense... recorded 60 catches for 931 yards and 10 touchdowns as a sophomore, with 15 tackles, two interceptions and one touchdown on defense... 20 receptions for 294 yards and four touchdowns as a freshman... team captain as a junior and senior.

Personal -- Born 7/03/97... open major... parents are Teri and Tod Hockenson... high school coach was Curt Smyser.

Career Receiving Bests

Number:	5 vs. Ohio State, 11/4/17
Yards:	71 vs. Ohio State. 11/4/17
Touchdowns:	2 vs. Ohio State, 11/4/17
Lona:	24, three times, last vs. Ohio State, 11/4/17

Game-By-Game Receiving Stats

2017	No.	_Yds	_TD_	_ Lng
Wyoming	_0 _	0	0 _	
at IA State	_2 _	_ 41 _	_0 _	24
N. Texas	_3 _	_ 29 _	_1_	12
PSU	_0 _	0	0 _	
at MSU	_3 _	_ 46 _	_0 _	22
Illinois	_2 _	_ 41 _	0 _	24
at N'western	_2 _	_ 18 _	0	9
Minnesota	_2 _	_ 26 _	0 _	22
Ohio State_	_5 _	_ 71 _	_2 _	24
at Wisconsin	_1 _	6_	0 _	6
Purdue	_3 _	_ 33 _	0 _	16
at Nebraska_	_0 _	0	0 _	
Boston C. (n)	_1 _	9	0 _	9
Totals	24_	_320_	_3 _	24

Career Statistics

Receiving_	No	Yds	Avg	TD	Lng
Freshman _	24	320	13.3	3	24

27 - - **Amani Hooker ^ **Defensive Back** 6-0, 210, Junior Minneapolis, Minn. (Park Center)

Hawk-Item - - One of 10 true freshmen to see action in 2016.

2018 - - Listed as first team strong safety following spring practice.

2017 Honors - - Named to Associated Press All-Bowl team following his performance in Pinstripe Bowl win over Boston College . . . 2017 - - Recorded 56 tackles, with 41 solo stops and 15 assists . . . also had two interceptions and one touchdown return, and two pass break-ups . . . saw action in 24-3 win over Wyoming, but had no statistics as defense allowed just 233 yards total offense . . . saw action in 44-41 OT win at lowa State, but had no statistics . . . saw action in 31-14 win over North Texas . . . recorded careerbest three tackles vs. North Texas, including two solo stops and one assist . . . started at free safety in 21-19 loss to #4 Penn State for first career start . . . career-best 13 tackles vs. Penn State, including 11 solo stops and two assists, along with one pass break-up...started at free safety in 17-10 loss at Michigan State . . . five tackles vs. MSU, including four solo stops and one assisted tackle . . . saw action in 45-16 win over Illinois . . . recorded six solo tackles vs. Illinois, while collecting first career interception in Iowa end zone to stop an Illinois scoring threat . . . also had one rush for 18 yards while converting a fake punt, which led to an lowa touchdown . . . started at strong safety in 17-10 OT loss at Northwestern . . . recorded seven tackles and one pass breakup at Northwestern, including four solo stops and three assists . . . started at strong safety in 17-10 win over Minnesota as defense allowed just 281 yards total offense . . . recorded six tackles vs. Minnesota, including five solo tackles and one assist . . . started at strong safety in 55-24 win over #3 Ohio State . . .

returned pass interception 30 yards for first career touchdown on the opening play of the game vs. Ohio State, while also contributing one solo tackle and three assists . . . did not see action in 38-14 loss at #6 Wisconsin due to injury . .

. did not see action in 24-15 loss to Purdue due to injury . . . did not see action in 56-14 win at Nebraska due to injury . . . started at strong safety in 27-20 Pinstripe Bowl win over Boston College as defense allowed just 21 net rushing yards and 102 yards total offense in second half . . . led team with 12 tackles vs. Boston College, including eight solo stops and four assists, including two touchdown-saving tackles that held Boston College to field goals.

2016 -- Saw action in all 13 games, primarily on special teams, recording three solo tackles and one assist . . . saw action in 14-7 win at Minnesota, recording one assisted tackle as defense allowed just 102 net rushing yards and 268 yards total offense . . . saw action in 14-13 win over #2 Michigan, recording one solo tackle as defense allowed just 201 yards total offense . . . saw action in 28-0 win at Illinois, recording one solo tackle as defense allowed just 61 net rushing yards and 198 yards total offense . . . saw action in 30-3 Outback Bowl loss to #17 Florida, recording one solo tackle.

High School honors - - Conference MVP as a senior . . . earned first-team allstate honors as a senior and was finalist for "Mr. Football" . . . second-team all-state as a junior and third-team all-state as a sophomore . . . first-team all-conference for three straight season . . . Career - - Played defensive back, quarterback, running back, and wide receiver as a prep . . . set school record for interceptions in a season (11) . . . helped team post 9-3 record as a senior, while reaching state playoffs . . . team captain as a senior . . . also lettered in basketball.

Personal -- Born 6/14/98... business major... parents are Janice Hooker and Ray Hooker... high school coach was Paul Strong.

Game-by-Game Defensive Stats

2016	Solo-Ast.	2017 S	olo-Ast.
Miami	0-0	Wyoming	0-0
IA State	0-0	at IA State	0-0
NDSU	0-0	N. Texas	2-1
at Rutgers	0-0	PSU	11-2
N'western	0-0	at MSU	
at Minn	0-1	Illinois	6-0
at Purdue	0-0	at N'western_	4-3
Wisconsin	0-0	Minnesota	5-1
at PSU	0-0	Ohio State	1-3
Michigan_	1-0	at Wisconsin_	INJ
at Illinois _	1-0	Purdue	INJ
Nebraska_	0-0	at Nebraska _	INJ
Florida (n)	1-0	Boston C. (n)_	8-4
Totals	3-1	Totals	_ 41-15

Career Bests

Tackles:	13 vs. Penn State, 9/23/17
Solos:	11 vs. Penn State, 9/23/17
Assists:	4 vs. Boston College, 12/27/17
Interceptions:	1, twice, last vs. Ohio State, 11/4/17
Touchdowns:	1 vs. Ohio State, 11/4/17
Pass Break-Up:	1, twice, last at Northwestern, 10/21/17

Career Statistics

Defense _	Solo .	_ Ast	_ Total	T/Loss _	_Sacks	Int-YdsTD	PBU	FF _	RF
Freshman	_ 3	1	4	0/0	0/0 _	0-0-0	_ 0	0	_ 0
Sophomor	e 41 _	_ 15 _	56 _	0/0	0/0 _	2-30-1	_ 2	0	_ 0
Career	_44 _	_ 16 _	60_	0/0	0/0 _	2-30-1	_ 2	0	_ 0





77 - - *Alaric Jackson (AH-lair-ick) Offensive Line 6-7, 320, Sophomore Detroit, Mich. (Renaissance)

2018 - - Listed as first team left tackle following spring practice.

2017 Honors - - Academic All-Big Ten . . . first team freshman All-America by FWAA ... Big Ten Conference All-Freshman team by BTN.com ... 2017 - - Started at left tackle and played every offensive down in 24-3

win over Wyoming . . . started at left tackle and played every offensive down in 44-41 OT win at Iowa State as offense gained 497 yards total offense . . . started at left tackle in 31-14 win over North Texas as offense gained 435 yards total offense . . . started at left tackle and played every offensive down in 21-19 loss to #4 Penn State . . . started at left tackle and played every offensive down in 17-10 loss at Michigan State . . . started at left tackle in 45-16 win over Illinois as offense gained 441 yards total offense . . . started at left tackle and played every offensive down in 17-10 OT loss at Northwestern . . . started at left tackle and played every offensive down in 17-10 win over Minnesota . . . started at left tackle and played every offensive down in 55-24 win over #3 Ohio State as offense gained 487 yards total offense . . . started at left tackle and played every offensive down in 38-14 loss at #6 Wisconsin . . . started at left tackle and played every offensive down in 24-15 loss to Purdue . . . started at left tackle and played every offensive down in 56-14 win at Nebraska, as offense rushed for 313 yards and gained 505 yards total offense \dots did not see action in 27-20 Pinstirpe Bowl win over Boston College.

2016 - - Redshirted.

High School honors -- Named first-team all-state and all-city and listed as Top 10 player in the state of Michigan... third- team all-state as a junior... Career -- Played offensive and defensive line... helped prep team advance to state playoffs as a junior... set school record for sacks in a season... team captain as a senior... also participated for prep basketball, soccer, baseball, and track teams.

Personal -- Born 7/14/98, in Windsor, Ontario, Canada... sports medicine major... mother is Dionne Jackson... one of two players from Detroit on Iowa roster . . . high school coach was Lou Beatty.



66 - - Dalles Jacobus **Defensive Line** 6-0, 280, Sophomore Palo, Iowa (Cedar Rapids, Kennedy HS)

2018 - - Not listed on depth chart following spring

2017 - - Did not see any game action.

2016 - - Redshirted after joining the team as a walk-

High School honors - - Earned first team all-state and all-district honors as a senior . . . named district Defensive Player of the Year as a senior . . . Career - - Two-year football letterman as offensive and defensive lineman . . . helped prep team reach state playoffs as a junior and senior, posting a 13-1 record his senior season . . . team captain as a senior . . . recorded 40 tackles as a senior, including 22 tackles for loss . . . on offense scored five touchdowns on 12 rushing attempts . . . also participated in track and field, wrestling and baseball as a prep... won state shot put title as a senior, hitting winning throw on final attempt.

Personal - - Born 9/23/98 . . . open major . . . parents are Shelley and Eric Jacobus . . . attended same high school as TE Shaun Beyer . . . high school coach was Brian White.



53 - - **Garret Jansen Defensive Line 6-2, 280, Junior Pella, Iowa (Pella HS)

2018 - - Not listed on depth chart following spring

2017 Honors - - Academic All-Big Ten for second year ... 2017 - - Saw action in all 13 games ... recorded one assisted tackle in 17-10 loss at Michigan State ... recorded two solo tackles in 17-10 OT loss at

Northwestern . . . recorded one solo tackle as defense allowed just 281 yards total offense in 17-10 win over Minnesota . . . saw action in 55-24 win over #3 Ohio State, recording one pass break-up and one QB pressure.

2016 Honors - - Academic All-Big Ten . . . 2016 - - Saw action in 12 games, primarily on special teams, recording two solo tackles and one assist . . . recorded two solo tackles and one assist as defense allowed just 291 yards total offense in 42-3 win over Iowa State.

2015 - - Redshirted.

High school honors - - Named to Des Moines Register Elite All-State team as a senior . . . named first-team all-state as a junior by Des Moines Register and lowa Newspaper Association . . . earned second-team all-state honors from Des Moines Register as a sophomore . . . first-team all-district selection for three straight seasons ... Career - - Four-year varsity starter and four-year letterman ... team captain as a senior ... helped prep team win state title as a senior, collecting three solo tackles, one tackle for loss and one pass break-up in title game victory ... recorded 59.5 tackles as a senior, with 25.5 tackles for loss and five sacks . . . also lettered in basketball, baseball, and track . . . participated in Drake Relays in discus throw in 2013 and 2014, placing seventh in 2014 . . . state qualifier in discus as sophomore and junior.

Personal - - Born 11/26/96 . . . communication disorders major . . . parents are Lisa and Ron Jansen . . . member of National Honor Society, serving as treasurer . . . member of prep Honor Roll . . . academic all-district for three years . . . academic all-state as a senior . . . received Iowa Bankers Association Outstanding Student Athlete Achievement Award . . . member of awardwinning production team for school paper and earned first place in 2014 IHSPA page design competition . . . one of two players from Pella on Iowa roster . . . attended same high school as DE Austin Schulte . . . high school coach was Jay McKinstrey.

Career Bests

Tackles:	3 vs. Iowa State, 9/10/16
Solos:	2, twice, last at Northwestern, 10/21/17
Assists:	1, twice, last at Michigan State, 9/30/17
Pass Break-Ups:	1 vs. Ohio State, 11/4/17
OB Pressures:	1 vs. Ohio State, 11/4/17

Game-by-Game Defensive Stats

Game-by-Game Defensive Stats							
2016	Solo-Ast.	2017	Solo-Ast.				
Miami	0-0	Wyoming	0-0				
IA State	2-1	at IA State	0-0				
NDSU	0-0	N. Texas	0-0				
at Rutgers	0-0	PSU	0-0				
N'western	0-0	at MSU	0-1				
at Minn	0-0	Illinois	0-0				
at Purdue	0-0	at N'western					
Wisconsin	0-0	Minnesota _	1-0				
at PSU	DNP	Ohio State _	0-0				
Michigan_	0-0	at Wisconsin	0-0				
at Illinois _	0-0	Purdue	0-0				
Nebraska_	0-0	at Nebraska	0-0				
Florida (n)	0-0	Boston C. (n)	0-0				
Totals	2-1	Totals	3-1				

Career Statistics

Defense _Solo	_ Ast	_ Total	T/Loss	_Sacks _	_ Int-Yds	_PBU_	FF _	RF
Freshman _ 2	1	3	0/0 _	0/0	0-0	0	0	0
Sophomore 3	1	4	0/0 _	0/0	0-0	1	0	0
Career 5	1	7 _	0/0 _	0/0	0-0	1	_ 0_	_ 0



52 - - **Amani Jones ^ Linebacker 6-0, 238, Junior Chicago, Ill. (Phillips)

Hawk-Item - - One of 10 true freshmen to see action in 2016 . . . one of four sophomores named to 2017 Leadership Group.

2018 - - Listed as first team middle linebacker following spring practice.

2017 Honors - - Team Hustle Award, defense . . . 2017 - - Saw action in 12 games . . . recorded one solo tackle as defense allowed just 233 yards total offense in 24-3 win over Wyoming . . . recorded one assisted tackle in 44-41 OT win at Iowa State . . . recorded one solo tackle in 31-14 win over North Texas . .. recorded one assisted tackle in 21-19 loss to #4 Penn State ... recorded one kickoff return in 17-10 loss at Michigan State for 15 yards . . . recorded careerbest two tackles in 45-16 win over Illinois, including one solo tackle and one assist . . . recorded one solo tackle in 17-10 OT loss at Northwestern . . . recorded one solo tackle as defense allowed just 281 yards total offense in 17-10 win over Minnesota . . . recorded one assisted tackle as defense allowed just 21 net rushing yards and 102 yards total offense in second half in 27-20 Pinstripe Bowl win over Boston College.

2016 - - Saw action in all 13 games, recording one solo tackle while playing primarily on special teams . . . saw action in 49-35 win at Purdue, recording one solo tackle as defense allowed just 47 net rushing yards.

High School honors -- Earned all-state honors as a junior... named to Sun Times All-Public League football team as senior... Career -- Member of the Class 4A state championship football team in 2015 -- the first Chicago Public Schools team in history to win a state football title... missed part of senior season because of injury... led team to the 4A state title game as a junior, posting a game-best 14 tackles... team finished with a 12-2 record... team captain as a senior... also ran track (4x400, 4x200, 4x100, and open 400).

Personal -- Born 7/22/98... criminal justice/sociology major... mother is Marie Parker... high school coach was Troy MacAllister.

Career Bests

Tackles:	2 vs. Illinois, 10/7/17
Solos:	1, four times, last vs. Illilnois, 10/7/17
Assists:	1, three times, last vs. Illinois, 10/7/17

Game-By-Game Defensive Stats

2016	Solo-Ast.	2017	Solo-Ast.
Miami	0-0	Wyoming	1-0
IA State	0-0	at ISU	0-1
NDSU	0-0	N. Texas	1-0
at Rutgers _	0-0	PSU	0-1
N'western _	0-0	at MSU	
at Minn	0-0	Illinois	
at Purdue _	1-0	at N'western	1-0
Wisconsin _	0-0	Minnesota _	1-0
at PSU	0-0	Ohio State _	0-0
Michigan	0-0	at Wisconsin	DNP
at Illinois _	0-0	Purdue	0-0
Nebraska	0-0	at Nebraska _	0-0
Florida	0-0	Boston C. (n)	0-1
Totals	1-0	Totals	5-4

Career Statistics

Defense _Solo	_ Ast	_ Total	T/Loss	_Sacks _	QBH	_ PBU _	RF	_Blk
Freshman _ 1_	0	1	0/0 _	0/0	0	0	0	0
Sophomore 5_	4	9	0/0 _	0/0	0	0	0	0
Career6_	4	10	0/0	0/0	0	0	0	0



97 - - Jack Kallenberger **Defensive Line** 6-5, 272, Junior Bettendorf, Iowa (Bettendorf HS) **Iowa Central CC**

Hawk Item - - Joined team for fall, 2017 after playing two seasons in junior college . . . sat out the 2017 season as transfer.

2018 - - Not listed on depth chart following spring practice.

Junior College - - Played two seasons at Iowa Central CC . . . earned first team all-conference and all-region honors as a sophomore . . . recorded 57 tackles as a sophomore, including nine tackles for loss and eight sacks . . . team captain.

High school honors -- Earned first team all-state honors as a senior ... **Career** - - Helped prep team reach state semifinals as a junior and senior . . . led state in sacks as a senior... team captain as a senior.

Personal - - Born 2/13/97 ... education major ... parents are Melissa and Jay Kallenberger . . . high school coach was Aaron Wiley . . . one of four sets of brothers on Iowa roster . . . brother of OL Mark Kallenberger . . . junior college coach was Kevin Twait.



71 - - Mark Kallenberger **Offensive Line** 6-6, 282, Redshirt Freshman Bettendorf, Iowa (Bettendorf HS)

2018 - - Listed as second team left tackle following spring practice.

2017 - - Redshirted.

High school honors - - Earned first-team all-state honors as a junior and senior . . . nominated for

Army All-American Bowl following senior season . . . first-team all-district and all-metro as a junior and senior . . . second-team all-district and honorable mention all-metro as a sophomore . . . Career - - Played offensive tackle while helping prep team post three-year mark of 31-5 over three seasons, reaching staff playoffs three straight years . . . team captain as a senior . . . also lettered in basketball.

Personal - - Born 4/01/99 . . . business major . . . earned academic all-district recognition . . . parents are Melissa and Jay Kallenberger . . . one of four sets of brothers on lowa roster . . . brother of DL Jack Kallenberger . . . high school coach was Aaron Wiley.





46 - - **Austin Kelly **Fullback** 5-11, 245, Senior Hickory Hills, Illinois (Stagg HS)

2018 - - Listed as second team fullback following spring practice.

2017 Honors - - Academic All-Big Ten . . . 2017 - - Saw action in all 13 games \dots recorded one KO return for seven yards in 17-10 loss at Michigan State.

2016 - - Saw action in all 13 games, primarily on special teams . . . caught one pass for five yards as offense rushed for 365 net rushing yards and gained 520 yards total offense in 49-35 win at Purdue.

2015 - - Saw first action of career in 31-14 win over Illinois State, but had no statistics.

2014 - - Redshirted after joining the program as a walk-on.

High school honors - - Earned first team all-conference and all-area honors as a senior and junior . . . all-conference selection as a sophomore and freshman . . . Career - - three-year letterman at fullback and defensive end . . . completed career as second leading rusher in school history . . . as a senior had 129 rushing attempts for 962 yards and seven touchdowns . . . rushed 136 times for 730 yards and five touchdowns as a junior, along with six receptions for $86\,$ yards . . . team captain in both football and basketball as a senior . . . two-year basketball letterman.

Personal - - Born 9/27/96 . . . business major . . . mother is Kristyn Kelly . . . earned Academic All-State recognition . . . high school coach was Mike Fahey.

Career Receiving Bests

Receptions:	1 at Purdue, 10/15/16
Yards:	5 at Purdue, 10/15/16
Long:	5 at Purdue, 10/15/16

Career KO Return Bests

Number:	1, twice, last at Michigan State, 9/30/17
Yards:	7 at Michigan State, 9/30/17
Long:	7 at Michigan State, 9/30/17

2015 Game-By-Game Stats

Rushing	_No	_Yds	TD_	Lng	Receiving	_ No	Yds.	TD	Lng
IIIState	0_	_ 0	_0 _		IIIState	0	_ 0_	0	
at IAState	DNP				at IAState	_DNP			
Pitt	DNP				Pitt	_DNP			
North TX	DNP				North TX	_DNP			
at Wisconsin	DNP				at Wisconsin_	_DNP			
					Illinois	_DNP			
at N'western	DNP				at N'western_	_DNP			
Maryland	DNP				Maryland	_DNP			
at Indiana	DNP				at Indiana	_DNP			
Minnesota	DNP				Minnesota	_DNP			
Purdue	DNP				Purdue	_DNP			
at Nebraska_	DNP				at Nebraska	DNP			
MSU (n)	DNP				MSU (n)	DNP			
Stanford (n)	DNP				Stanford (n)	DNP			
Totals					Totals		_ 0_	_0 _	

IOW	A FOOT	BALL	
2018	MEDIA	GUIDE	7

		2							
2016 Game-l	By-Ga	ame St	ats						
Rushing	No.	_Yds.	_TD_	_ Lng	Receiving	_ No	_Yds.	TD_{-}	Ln
Miami	_0 _	0_	0 _		Miami				
IA State					IA State				
NDSU	0	0	0		NDSU	0	0	0	
at Rutgers	_0 _				at Rutgers	_ 0 _	_ 0_		-
N'western					N'western				
at Minn			0 -	_	at Minn	$ ^{\circ}$ $^{-}$		0 _	
at Millin.			0 -						
at Purdue	^ _		0 -		at Purdue	_ ' _	_ ^ _	_0 _	>
Wisconsin	_0 _	0 _	0_		Wisconsin				
at PSU	_0 _	0 _	0 _		at PSU				
Michigan	_0 _	0 _	0 _		Michigan	0	0	0 _	
at Illinois					at Illinois				
Nebraska	_0 _	0	0 _		Nebraska	0	0	0 _	
Florida (n)	_0 _	0	0 _		Florida (n)	0	0	0	
Totals	_0 _	0 _	0 _		Totals				
2017 Game-	Bv-G	ame S	tats						
Rushing	No.	Yds.	TD	_ Lng	Receiving	_ No	_Yds.	TD_	Ln
Wyoming	_0 _	0_	0 _		Wyoming	0_	0	0 _	
at IA State	_0 _	0	0 _		at IA State	0	0	0 _	
N. Texas	_0	0	0		N. Texas				
PSU	0	0	_ 0 _		PSU	0	0	0	
at MSU					at MSU				
Illinois	_0 _		0_	_	Illinois			0	
Minnesota			0 -	_	Minnesota				
Obia Ctata			0 -						
Ohio State	^ _		0 -		Ohio State		_ 0_	_0 -	
at Wisconsin					at Wisconsin_				
Purdue	_0 _	0 _	0 _		Purdue	0	0	_0 _	
at Nabracka	Λ	0	0 _		at Nebraska _	0	0	0 _	
								^	
					Boston C. (n)_	0	0		
Boston C. (n)	_0 _	0	0 _		Boston C. (n)_ Totals				
at Nebraska_ Boston C. (n) Totals	_0 _	0	0 _		Boston C. (n)_				
Boston C. (n) Totals Game-By-Ga 2016	_0 _ _0 _ ime K _No	0 0 O Retu _Yds	0 _ 0 _ <i>urns</i> _ TD_	 _ Lng	Boston C. (n)_ Totals 2017	0 _ No	0 _ Yds.	_0 _ TD_	Ln
Boston C. (n) Totals Game-By-Ga 2016 Miami	_0 _ _ 0 _ ime K _No	0 _ 0 _ O Retu _ Yds. 0 _	0 _ 0 _ <i>urns</i> TD_ 0 _	 _ Lng 	Boston C. (n)_ Totals 2017 Wyoming	0 _ No 0	0 _ Yds. 0	_ 0 _ TD 0 _	Ln
Boston C. (n) Totals Game-By-Ga 2016 Miami	_0 _ _ 0 _ ime K _No	0 _ 0 _ O Retu _ Yds. 0 _	0 _ 0 _ <i>urns</i> TD_ 0 _	 _ Lng 	Boston C. (n)_ Totals 2017 Wyoming	0 _ No 0	0 _ Yds. 0	_ 0 _ TD 0 _	Ln
Boston C. (n) Totals Game-By-Ga 2016 Miami IA State	_0 _ _ 0 _ 	0 0 (O Retu _ Yds 0 0	0 _ 0 _ <i>urns</i> T D _ 0 _	 _ Lng 	Boston C. (n)_ Totals 2017 Wyoming at IA State	0 No. _ 0 0	0 _ Yds. 0 0	0 _ TD_ 0 _ 0 _	 Lr
Boston C. (n) Totals Game-By-Ga 2016 Miami IA State NDSU	_0 _ _ 0 _ _ nme K _ No. _ _1 _ _0 _ _0 _	0 0 (O Retu Yds 0 0	0 _ _ 0 _ <i>urns</i> _ TD 0 _ 0 _	 _ Lng 	Z017	0 No. _ 0 0	0 _ Yds. 0 0	0 TD000	Ln
Boston C. (n) Totals Game-By-Ga 2016 Miami IA State NDSU at Rutgers	_0 _ _ 0 _ _nme K _No _1 _ _0 _ _0 _ _0 _	0 0 0 0 (O Retu _ Yds _ 0 _ 0 _ 0 _ 0	0 _ 0 _ 0 _ 0 _ 0 _ 0 _ 0 _	_ Lng 	ZO17	0 No. _ 0 0 0	0 _ Yds. 0 0 0	TD_ 0 _ 0 _ 0 _ 0 _	Ln
Boston C. (n) Totals Game-By-Ga 2016 Miami IA State NDSU at Rutgers N'western	_0 _ _0 _ nme K _No _1 _ _0 _ _0 _ _0 _ _0 _	0 0 0 0 0 0 0 0 _	0rns _TD0000000	_ Lng 	ZO17	_ No. _ 0 0 0 0 0 0 0 0 1 1 1	Vds. 0 0 0 0	TD_ 0 0 0 0	Ln
Boston C. (n) Totals Game-By-Ga 2016 Miami IA State NDSU at Rutgers N'western at Minn	_0 _ _ 0 _ _ nme K _ No. _ _1 _ _0 _ _0 _ _0 _ _0 _ _0 _	0 0 0 0 0 0 0 0 _	0	_ Lng 	PSUat MSU	0 0 0 0 10	_ Yds. _ 0 _ 0 _ 0 _ 0 _ 7 _ 0	TD_ 0 0 0 0 0 0	Ln
Boston C. (n) Totals Game-By-Ga 2016 Miami IA State NDSU at Rutgers N'western at Minn. at Purdue	_0 _ _ 0 _ _ nme K _ No. _ _1 _ _0 _ _0 _ _0 _ _0 _ _0 _ _0 _	0 0 0 0 0 0 0 0 _	0rnsTD00000000000	_ Lng	Boston C. (n)_ Totals 2017 Wyoming at IA State N. Texas PSU at MSU Illinois at N'western	0 No 0 0 0 1 0 0	_ Yds. _ 0 0 0 0 7 0 0 0 0 0 0 0	TD_ 0 0 0 0 0 0	Ln
Boston C. (n) Totals Game-By-Ga 2016 Miami IA State NDSU at Rutgers N'western at Minn. at Purdue Wisconsin	_0 _ _0 _ mme K _No _1 _ _0 _ _0 _ _0 _ _0 _ _0 _ _0 _ _0	0	0	_ Lng	Boston C. (n)_ Totals 2017 Wyoming at IA State N. Texas PSU at MSU Illinois at N'western_ Minnesota			TD_ 0 0 0 0 0 0 0	Ln
Boston C. (n) Totals Game-By-Ga 2016 Miami IA State NDSU at Rutgers N'western at Minn. at Purdue Wisconsin at PSU	0 0 nme K No 1 0 0 0 0 0 0 0 0	0	0	_ Lng	Boston C. (n)_ Totals 2017 Wyoming at IA State N. Texas PSU at MSU Illinois at N'western Minnesota Ohio State			TD_ 0 0 0 0 0 0 0	Ln
Boston C. (n) Totals Game-By-Ga 2016 Miami IA State NDSU at Rutgers N'western at Minn. at Purdue Wisconsin at PSU Michigan	0 0 1 0 0 0 0 0 0 0 0 0 0	0 0 0 0 0 0 0 0 _			Boston C. (n)_ Totals 2017 Wyoming at IA State N. Texas PSU at MSU Illinois at N'western Minnesota Ohio State at Wisconsin			TD0000000	Ln
Boston C. (n) Totals Game-By-Ga 2016 Miami IA State NDSU at Rutgers N'western at Minn. at Purdue Wisconsin at PSU Michigan	0 0 1 0 0 0 0 0 0 0 0 0 0	0 0 0 0 0 0 0 0 _			Boston C. (n)_ Totals 2017 Wyoming at IA State N. Texas PSU at MSU Illinois at N'western Minnesota Ohio State at Wisconsin Purdue	_ No O	_ Yds 0 0 0 0 0 7 0	TD0	Ln
Boston C. (n) Totals Game-By-Ga 2016 Miami IA State NDSU att Rutgers N'western att Minn. at Purdue Wisconsin at PSU Michigan attlllinois	0me K _No1000000000000000000000000000000	0 0 0 0 0 0 0 0 _		_ Lng	Boston C. (n)_ Totals 2017 Wyoming at IA State N. Texas PSU at MSU Illinois at N'western Minnesota Ohio State at Wisconsin Purdue	_ No O	_ Yds 0 0 0 0 0 7 0	TD0	Ln
Game-By-Ga 2016 Miami IA State N'westernat Minn at Purdue Wisconsinat PSU Michiganat Illinois Nebraska	0 	0 0 0 0 0 0 0 0 _		_ Lng	Boston C. (n)_ Totals 2017 Wyoming at IA State N. Texas PSU at MSU Illinois at N'western Minnesota Ohio State at Wisconsin	_ No O	_ Yds 0 0 0 0 7 0	TD0	Lr
Game-By-Ga 2016 Miami IA State NDSU at Rutgers N'western at Hinn. At Purdue Wisconsin at PSU Michigan at Illinois Nebraska Florida (n)	_00000000	0 0 0 0 0 0 0 0		_ Lng	Boston C. (n)_ Totals 2017 Wyoming at IA State N. Texas PSU at MSU Illinois at N'western Minnesota Ohio State at Wisconsin Purdue at Nebraska			TD_ 0 _ 0 _ 0 _ 0 _ 0 _ 0 _ 0 _ 0	Lr
Game-By-Ga 2016 Miami A State NDSU at Rutgers N'western at Minn. at Purdue Wisconsin at PUSU Michigan at Illinois Nebraska Florida (n) Totals	_00			_ Lng	Boston C. (n)_ Totals 2017				Lr
Boston C. (n) Totals Game-By-Ga 2016 Miami IA State NDSU at Rutgers N'western at Minn. at Purdue Wisconsin at Purdue Mischigan at Illinois Nebraska Florida (n) Totals Career Statis Rushing	_00			Lng	Boston C. (n)_ Totals 2017				Ln
Boston C. (n) Totals Game-By-Ga 2016 Miami IA State NDSU at Rutgers N'western at Minn. at Purdue Wisconsin at Purdue Mischigan at Illinois Nebraska Florida (n) Totals Career Statis Rushing	_00			Lng	Boston C. (n)_ Totals 2017				Ln
Boston C. (n) Totals Game-By-Ga 2016 Miami IA State NDSU at Rutgers N'western at Minn. at Purdue Wisconsin at PSU Michigan at Illinois Nebraska Florida (n) Totals Career Statis Rushing Freshman	_0			Lng	Boston C. (n)_ Totals				
Boston C. (n) Totals Game-By-Ga 2016 Miami IA State NDSU at Rutgers N'western at Minn. at Purdue Wisconsin at PSU Michigan at Illinois Nebraska Florida (n) Totals Career Statis Rushing Freshman Sophomore					Boston C. (n)_ Totals				Lr
Boston C. (n) Totals Game-By-Ga 2016 Miami	0	0			Boston C. (n)_ Totals				Lr
Boston C. (n) Totals Game-By-Ga 2016 Miami IA State NDSU at Rutgers N'western at Rurdue Wisconsin at PSU Michigan at Illinois Nebraska Florida (n) Totals Career Statis Rushing Freshman Sophomore Junior Career					Boston C. (n) Totals 2017 Wyoming				Lng
Boston C. (n) Totals Game-By-Ga 2016 Miami JA State NDSU at Rutgers N'western at Rundue Wisconsin at PSU Michigan at Illinois Nebraska Florida (n) Totals Career Statis Rushing Freshman Sophomore Junior Career Receiving Freshman Freshman					Boston C. (n) Totals 2017 Wyoming at IA State N. Texas PSU at MSU Illinois at N'western Minnesota Ohio State at Wisconsin Purdue at Nebraska Boston C. (n) Totals Avg. Avg. Avg.				Lng
Boston C. (n) Totals Game-By-Ga 2016 Miami JIA State NDSU at Rutgers N'western at Rurdue Wisconsin at Purdue Mischigan at Illinois Nebraska Florida (n) Totals Career Statis Rushing Freshman Sophomore Junior Career Receiving Freshman					Boston C. (n) Totals 2017 Wyoming at IA State N. Texas PSU at MSU Illinois at N'western Minnesota Ohio State at Wisconsin Purdue at Nebraska Boston C. (n) Totals Avg. Avg. Avg.				Lng
Boston C. (n) Totals Game-By-Ga 2016 Miami JIA State NDSU at Rutgers N'western at Rurdue Wisconsin at PSU Michigan at Illinois Nebraska Florida (n) Totals Career Statis Rushing Freshman Sophomore Junior Career Receiving Freshman Sophomore					Boston C. (n) Totals 2017 Wyoming at IA State N. Texas PSU at MSU Illinois at N'western Minnesota Ohio State at Wisconsin Purdue at Nebraska Boston C. (n) Totals Avg. 5.0				Lng
Boston C. (n) Totals Game-By-Ga 2016 Miami IA State NDSU Ait Hurdue Wisconsin At Purdue Wisconsin At Purdue Wisconsin At Policy Michigan At Illinois Nebraska Florida (n) Totals Career Statis Rushing Freshman Sophomore Junior Sophomore Junior Junior Junior					Boston C. (n) Totals 2017 Wyoming at IA State N. Texas PSU at MSU Illinois at N'western Minnesota Ohio State at Wisconsin Purdue at Nebraska Boston C. (n) Totals Avg. Avg. Avg.				Lng
Boston C. (n) Totals Game-By-Ga 2016 Miami IA State NDSU at Rutgers N'western at Minn. at Purdue Wisconsin at PSU Michigan at Illinois Nebraska Florida (n) Totals Career Statis Rushing Freshman Sophomore Junior Career Receiving Freshman Sophomore Junior Career KO Returns KO Returns					Boston C. (n)_ Totals_ 2017_ Wyoming				Lng
Boston C. (n) Totals Game-By-Ga 2016 Miami IA State NDSU at Rutgers N'western at Minn. at Purdue Wisconsin at PSU Michigan at Illinois Nebraska Florida (n) Totals Career Statis Rushing Freshman Sophomore Junior Career Receiving Freshman Sophomore Junior Career KO Returns KO Returns					Boston C. (n)_ Totals_ 2017_ Wyoming				Lng
Boston C. (n) Totals Game-By-Ga 2016 Miami IA State NDSU at Rutgers N'western at Minn. at Purdue Wisconsin at PSU Michigan at Illinois Nebraska Florida (n) Totals Career Statis Rushing Freshman Sophomore Junior Career KO Returns Freshman Career KO Returns Freshman Freshman					Boston C. (n)_ Totals				Lng
Boston C. (n) Totals Game-By-Ga 2016 Miami IA State N'Western at Rutgers N'western at Purdue Wisconsin at PSU Michigan at Illinois Nebraska Florida (n) Totals Career Statis Rushing Freshman Sophomore Junior Career Receiving Freshman Sophomore Junior Career KO Returns Freshman Sophomore Sophomore Sophomore Sophomore Sophomore Sophomore Sophomore Sophomore Sophomore					Boston C. (n)_ Totals_ 2017_ Wyoming				Lng



21 - - *Ivory Kelly-Martin ^ **Running Back** 5-10, 200, Sophomore Plainfield, Illinois (Oswego East HS)

Hawk Item - - One of 10 true freshmen to see action in 2017 . . . first true freshman to rush for two touchdowns in a game since 2010 . . . attended Nazareth Academy as freshman and sophomore before completing final two years of prep career at Oswego East.

2018 - - Listed as second team running back following spring practice.

2017 - - Rushed 20 times for 184 yards and three touchdowns, with four receptions for 25 yards and one score . . . saw action in all 13 games . . . recorded two KO returns for 39 yards in 44-41 OT win at Iowa State, with a long of 24 yards . . . also recorded one solo tackle on special teams . . . rushed 11 times for 74 yards and two touchdowns in 31-14 win over North Texas, with scoring runs of two and six yards . . . also had two KO returns for 44 yards, with a long of 23 yards . . . recorded two pass receptions for 12 yards in 21-19 loss to #4 Penn State, along with three KO returns for 67 yards . . . one reception for 10 yards in 17-10 loss at Michigan State, along with one rushing attempt for minus two yards . . . two KO returns for 56 yards at MSU, with a long of 35 yards . . . two rushing attempts for 22 yards in 45-16 win over Illinois, along with one reception for a three-yard touchdown . . . recorded one KO return for 28 yards in 17-10 OT loss at Northwestern . . . returned three kickoffs for 62 yards, with a long of 23 yards, in 17-10 win over Minnesota . . . also had one assisted tackle on special teams . . . saw action in 55-24 win over #3 Ohio State as offense gained 487 yards total offense ... two kickoff returns for 38 yards vs. Ohio State, with a long of 20 yards . . . saw action in 38-14 loss at #6 Wisconsin, recording three KO returns for 53 yards and one solo tackle on special teams ... saw action in 24-15 loss to Purdue, recording one KO return for 17 yards ... saw action in 56-14 win at Nebraska as offense rushed for 313 yards and gained 505 yards total offense . . . rushed six times for a career-best 90 yards at Nebraska, with a long of 57 yards . . . scored on a five yard run.

High school honors - - Earned first-team all-conference and all-state (247sports.com) honors as a senior, being named conference offensive MVP ... named Chicago Tribune West Athlete of the Month in December ... earned Pioneer Press All-America recognition and first-team all-conference honors as a junior . . . second-team all-state by the Chicago Tribune as a junior . . . Career - - Four-year football letterman as running back and defensive back ... helped prep football teams post four-year record of 43-7, winning state titles as a sophomore (Nazareth Academy) and junior (Oswego East) . . . as a senior had 159 rushing attempts for 1,360 yards and 22 touchdowns, with 19 pass receptions for 287 yards and four touchdowns . . . rushed for 2,036 yards and 36 touchdowns as a junior on 190 rushing attempts, while also scoring two touchdowns on special team returns ... had 90 rushing attempts for 698 yards and 10 touchdowns as a freshman . . . set school record at Nazareth Academy with six rushing touchdowns in a game . . . at East, set record for longest rushing touchdown (96 yards) in state championship game . . . team captain as a senior . . . also lettered in track (1) as sprinter and hurdler, wrestling (1), and volleyball (1).

Personal - - Born 10/7/98 . . . business management/leadership major . . . earned academic All-America recognition . . . parents are Idaly and Jamar Kelly ... high school coach at Nazareth Academy was Tim Racki; coach at Oswego East was Tyson LeBlanc.

Career Rushina Bests

Attempts:	11 vs. North Texas, 9/16/17
Yards:	90 at Nebraska, 11/24/17
Touchdowns:	2 vs. North Texas, 9/16/17
Long:	57 at Nebraska, 11/24/17

Career Receiving Bests

Receptions:	2 vs. Penn State, 9/23/17
Yards:	12 vs. Penn State, 9/23/17
Touchdowns:	1 vs. Illinois, 10/7/17
Long:	10 at Michigan State, 9/30/17

Career KO Return Bests

Returns:	_ 3, three times, last at Wisconsin, 11/11/17
Yards:	_ 67 vs. Penn State, 9/23/17
Long:	_ 35 at Michigan State, 9/30/17

2017 Game-By-Game Stats

Rushing	No.	_Yds	_TD_	_ Lng	Receiving	No.	_Yds.	TD_	Lng
Wyoming	0 _	0	0 _		Wyoming	0_	0	0 _	
at IA State	0 _	0_	0 _		at IA State	0	0	0 _	
N. Texas	_ 11_	_ 74 _	2 _	23	N. Texas	0_	0	0 _	
PSU	0 _	0_	0 _		PSU	2	12 _	0 _	_ 6
at MSU	1 _	2	0 _		at MSU	1_	10 _	0 _	_10
Illinois	2 _	_ 22 _	0 _	11	Illilnois	1_	3	_1_	_ 3
at N'western	_0 _	0_	0 _		at N'western_	0	0	0 _	
Minnesota_	0 _	0	0 _		Minnesota	0_	0	0 _	
Ohio State_	0 _	0_	0 _		Ohio State	0	0	0 _	
at Wisconsin	_0 _	0	0 _		at Wisconsin_	0	0	0 _	
Purdue	0 _	0_	0 _		Purdue	0	0	0 _	
at Nebraska_	6 _	_ 90 _	1 _	57	at Nebraska _	0	0	0 _	
Boston C. (n)	_0 _	0_	0 _		Boston C. (n)_	0_	0	0 _	
Totals	_ 20_	_184	_3 _	57	Totals	4_	25 _	_1_	_10

KO Returns_	No.	_Yds	_TD_	_ Lng
Wyoming	_0 _	0	0 _	
at IA State	_2 _	_ 39 _	0 _	24
N. Texas	_2 _	_ 44 _	0 _	23
PSU	_3 _	_ 67 _	0 _	30
at MSU	_2 _	_ 56 _	0 _	35
Illinois	_0 _	0	0 _	
at N'western	_1 _	_ 28 _	0 _	28
Minnesota	_3 _	_ 62 _	0 _	23
Ohio State	_2 _	_ 38 _	0 _	20
at Wisconsin	_3 _	_ 53 _	0 _	21
Purdue	_1 _	_ 17 _	0 _	17
at Nebraska_	_0 _	0	0 _	
Boston C. (n)	_0 _	0	0 _	
Totals	19_	_404	0 _	35

Career Statistic	cs				
Rushing	No	Yds	Avg	TD	Lng
Freshman	20	184	9.2	3	57
Receiving	No	Yds	Avg	TD	Lng
Freshman	4	25	6.2	1	10
KO Returns	No	Yds	Avg	TD	Lng
Freshman	19	404	21.2	0	35



72 - - Coy Kirkpatrick **Offensive Line** 6-4, 290, Redshirt Freshman Madrid, Iowa (Madrid HS)

2018 - - Not listed on depth chart following spring practice.

2017 - - Redshirted.

High school honors - - Named first-team all-state by Iowa Newspaper Association and Des Moines

Register as a senior . . . selected to lowa Shrine Bowl . . . earned second-team all-state honors as a junior . . . earned first-team all-district honors for three straight years ... Career - - Four-year football letterman as defensive lineman, offensive lineman, and fullback . . . helped prep team reach state playoffs four straight years, with combined record of 31-12, including 9-2 mark as a senior . . . team captain as a senior . . . also lettered in basketball (3), track (3), and baseball (1) . . . earned all-conference and all-district honors in track as a freshman, sophomore, and junior \ldots placed fifth in the state as a freshman in the shot put, while qualifying for the Drake Relays . . . placed fourth in the state in shot put as a sophomore while also competing in Drake Relays . . . placed fourth at the Drake Relays in the shot as a junior and eighth in the discus . . . placed second in the state in discus as a junior.

Personal -- Born 1/24/99... environmental science major... earned Excellence in Academic Achievement Award ... parents are Natalie and Craig Kirkpatrick . .. high school coaches were Randy Hinkel and Steve Perkins.



28 - - Jack Koerner (KERN-ir) **Defensive Back** 6-0, 200, Redshirt Freshman Des Moines, Iowa (Dowling HS)

2018 - - Not listed on depth chart following spring

2017 Honors - - Team Leader Award, special teams ... 2017 - - Redshirted after joining the team as a

High school honors - - Earned first-team all-state honors as a senior . . . firstteam all-conference as a junior and senior . . . Career - - Two-year football letterman as defensive back and wide receiver . . . helped prep team win state titles as a junior and senior, with combined three-year record of 40-2...team captain as a senior . . . also lettered in baseball.

Personal - - Born 8/24/98 . . . business major . . . parents are Gail and Gary Koerner . . . attended same high school as QB Ryan Boyle . . . high school coach was Tom Wilson.



86 - - Tommy Kujawa (KOO-yah-vuh) **Tight End** 6-3, 230, Redshirt Freshman

2018 - - Not listed on depth chart following spring

2017 - - Redshirted after joining the program as a walk-on.

High school honors - - Need . . . **Career - -** Played running back, tight end and wide receiver as a senior . . . rushed for 658 yards and had 270 receiving yards, despite missing four games due to injury . . .

Personal - - Born 6/24/98 . . . pre-business major . . . parents are Marybeth and Tommy Kujawa, Sr. . . . high school coach was Rob Stoltz.



95 - - **Cedrick Lattimore ^ **Defensive Line** 6-3, 295, Junior Redford, Mich. (East English Village Prep)

Hawk-Item - - One of 10 true freshmen to see action in 2016.

2018 - - Listed as first team left tackle following spring practice.

2017 - - Saw action in all 13 games with six starts at defensive tackle . . . started at defensive tackle in 44-41 OT win at lowa State, recording one QB pressure . . . started at defensive tackle in 31-14 win over North Texas, recording career-best two tackles, including one solo stop and one assist . . . recorded two assisted tackles in 21-19 loss to #4 Penn State, including a shared sack and tackle for loss . . . started at defensive tackle in 17-10 loss at Michigan State, recording one assisted tackle... saw action in 17-10 OT loss at Northwestern, recording one solo tackle, one assist and one QB pressure . . . posted career-best three solo tackles in 17-10 win over Minnesota as defense allowed just 281 yards total offense, including one sack . . . recorded one assisted tackle in 55-24 win over #3 Ohio State . . . recorded one assisted tackle in 24-15 loss to Purdue. . . matched career-high with three tackles in 27-20 Pinstripe Bowl win over Boston College as defense allowed just 21 net rushing yards and 102 yards total offense in the second half.

2016 - - Saw action in six games, recording one solo tackle . . . saw action in 28-0 win at Illinois as defense allowed just 61 net rushing yards and 198 yards total offense . . . recorded first career tackle at Illinois, a QB sack for a loss of four vards that also forced a fumble.

High School honors -- Named to state Dream Team and a Top 10 Player in the State as a senior... earned first-team all-state and all-city honors as a senior... all-state honorable mention as a junior... Career -- Played both defensive end and tackle as a prep, helping team post 16-7 mark in final two seasons... set school record with 17 sacks as a senior... also lettered in basketball.

Personal -- Born 2/06/98... sports medicine major... parents are Carla Spivey and Cedrick Lattimore, Sr.... attended same high school as DL Chauncey Golston ... high school coach was Rod Oden.

Career Bests

Tackles:	3, twice, last vs. Boston College, 12/27/17
Solo:	3 vs. Minnesota, 10/28/17
Assists:	3 vs. Boston College, 12/27/17
Tackles for Loss	1, twice, last vs. Minnesota, 10/28/17
QB Sacks:	1, three times, last vs. Minnesota, 10/28/17
Forced Fumble:	1 at Illinois, 11/19/16
QB Pressure:	1, twice, last at Northwestern, 10/21/17

Game-By-Game Defensive Stats

2016	Solo-Ast.	2017 Sol	o-Ast.
Miami	0-0	Wyoming	0-0
IA State	0-0	at IA State	0-0
NDSU	DNP	N. Texas	1-1
at Rutgers	DNP	PSU	0-2
N'western	DNP	at MSU	0-1
at Minn	DNP	Illinois	0-0
at Purdue	0-0	at N'western	1-1
Wisconsin	DNP	Minnesota	3-0
at PSU	0-0	Ohio State	0-1
Michigan_	DNP	at Wisconsin	0-0
at Illinois _	1-0	Purdue	0-1
Nebraska_	DNP	at Nebraska	0-0
Florida (n)	0-0	Boston C. (n)	0-3
Totals	1-0	Totals	5-10

Career Statistics

Defense _:	Solo _	_Ast	_Total	T/Loss	Sack	_PBU_	_QBH	FF	_ RF _	BLK
Freshman _	_ 1	0	1	1/4	_ 1/4 _	0	0	_ 1 _	0	_ 0
Sophomore	5	_ 10	15	_ 1.5/4_	1.5/4	0	2	_0_	0	_ 0
Career	6	10 _	16	_ 2.5/8	2.5/8	0	2	_ 1 _	_ 0 _	_ 0



42 - - Joe Ludwig Fullback 6-0, 233, Redshirt Freshman Middleton, Wis. (Middleton HS)

2018 - - Not listed on depth chart following spring practice.

2017 Honors - - Team Leader Award, defense . . . 2017 - - Redshirted after joining the team as a walk-on.

High school honors - - Earned honorable mention all-state honors as a junior and senior . . . first-team all-conference as a junior and senior . . . Career - - Three-year letterman as linebacker and defensive back . . . team captain as a senior . . . helped prep team post three-year record of 26-7 ... also lettered in baseball and track.

Personal - - Born 12/6/98 in Fresno, California . . . exercise science major . . . parents are Jill and Andy Ludwig . . . high school coach was Tim Simon.



2 - - Peyton Mansell (MAN-sell) **Ouarterback** 6-2, 210, Redshirt Freshman Belton, Texas (Belton HS)

2018 - - Listed as second team quarterback following spring practice.

2017 Honors - - Team Leader Award, offense . . . **2017 - -** Redshirted.

High school honors - - Earned honorable mention all-state recognition as a senior . . . named district

MVP as a senior . . . first-team all-conference as a junior, while being named offensive Newcomer of the Year . . . Career - - Two-year letterman, leading team to state playoffs as a junior and senior \ldots holds school records for rushing yards and total offense in a game, along with most points scored in a season. .. completed 70.1 percent of pass attempts as a senior, passing for 2,526 yards and 33 touchdowns . . . averaged 9.4 yards per completion, with a passing rating of 131.5 . . . also rushed 165 times for 1,134 yards and 15 touchdowns, bringing total offense to 3,660 yards and 48 touchdowns . . . passed for 1,708 yards and 20 touchdowns as a junior, along with rushing for 714 yards . . . team captain as a senior . . . also a two-year letterman in track.

Personal - - Born 1/18/99 in Colorado Springs, Colorado . . . pre-medicine major . . . earned academic all-district and all-state recognition . . . parents are Kim and Mike Mansell . . . high school coach was Bob Shipley.



13 - - Henry Marchese (mar-CASE) Wide Receiver 6-3, 195, Redshirt Freshman Vernon Hills, III. (Stevenson HS)

2018 - - Not listed on depth chart following spring practice.

2017 - - Redshirted.

High school honors - - Earned second-team allstate honors as a junior and senior . . . first-team all-conference and all-area as a junior and senior

... Career - - Three-year letterman as wide receiver . . . helped prep team advance to state playoffs three straight years, including state championship as a sophomore... prep team compiled a three-year mark of 29-6... holds school single-season records for receptions (63), yards (1,053), and touchdowns (16).. . also recorded 303 yards on kickoff and punt returns . . . as a junior recorded 59 receptions for 981 yards and nine touchdowns . . . collected eight receptions for 137 yards and three touchdowns as a sophomore . . . team captain as a junior and senior . . . two-year baseball letterman.

Personal - - Born 10/23/98 . . . general management major . . . three-year member of prep Honor Roll . . . parents are Julie and John Marchese . . . his father John, played football at Iowa . . . high school coach was Bill McNamara.



31 - - ***Aaron Mends Linebacker 6-0, 228, Senior Kansas City, Missouri (Winnetonka HS)

Hawk Item - - Suffered major injury during spring practice and is out of action indefinitely.

2017 - - Saw action in all 13 games . . . matched career-best with two tackles at in 44-41 OT win at lowa State, recording one solo tackle and one assist ... recorded one solo tackle and one assist to match

career high in 55-24 win over #3 Ohio State . . . recorded one assisted tackle as defense allowed 67 rushing yards and just 267 yards total offense in 56-14 win at Nebraska.

2016 - - Saw action in 12 games, recording two solo tackles and two assists, including one QB sack . . . saw action in 45-21 win over Miami, recording one assisted tackle . . . saw action in 42-3 win over lowa State, recording one solo tackle and one assist as defense allowed just 291 yards total offense . . . recorded one solo tackle on a QB sack in 30-3 Outback Bowl loss to #17 Florida.

2015 - - Saw action in 13 games, recording four tackles and a blocked punt ... saw action in 31-14 win over Illinois State, recording two assisted tackles as defense allowed 35 net rushing yards and 231 yards total offense . . . saw action in 62-16 win over North Texas, recording one solo tackle . . . saw action in 31-15 win over Maryland, recording a blocked punt in the second quarter that led directly to lowa touchdown . . . saw action in 28-20 win at Nebraska, recording one QB pressure . . . saw action in 16-13 loss to Michigan State, recording one assisted tackle, which was a sack and tackle for loss.

2014 - - Redshirted.

High school honors - - first team all-conference and all-state as a senior . . . first team all-conference, second team all-metro and third team all-state as a junior . . . first team all-conference and first team all-district as a sophomore . .. Career - - Career totals include 210 tackles on defense, with 1,790 rushing yards and 140 receiving yards and 29 total touchdowns ... recorded 50 tackles as a senior, with 4.5 tackles for loss and three sacks, with one forced fumble and a pass break-up . . . rushed 69 times for 285 yards and five touchdowns, while collecting six receptions for 28 yards . . . collected 74 tackles as a junior, including 38 solo and 36 assists, with 7.5 sacks, 5.5 tackles for loss, one forced fumble, one pass break-up and one blocked kick \dots rushed 131 times for 758 yards and 14 touchdowns . . . as a sophomore collected 60 tackles, including 30 solo and 30 assists, with six tackles for loss and three sacks, with one forced fumble . . . rushed 125 times for 747 yards and nine touchdowns . . . collected 26 tackles as a freshman . . . team captain as a junior and senior.

Personal - - Born 10/13/95 . . . health science major . . . parents are Anne and Othello Mends ... high school coach was Sterling Edwards.

Career Bests

Tackles:	2, four times, last vs. Ohio State, 11/4/17
Solo:	1, five times, last vs. Ohio State, 11/4/17
Assists:	2 vs. Illinois State, 9/05/15
QB Sack:	1, twice, last vs. Florida, 1/02/17
Tackle for loss:	1 vs. Florida, 1/02/17
QB Pressure:	1 at Nebraska, 11/27/15
Blocked Punt:	1 vs. Maryland, 10/31/15



Game-By-Game Defensive Stats

2015 Solo-Ast.	2016	Solo-Ast.	2017	Solo-Ast.
IIIState0-2	Miami	0-1	Wyoming _	0-0
at IAState0-0	IA State	1-1	at IA State _	1-1
Pitt0-0	NDSU	0-0	N. Texas	0-0
North TX 1-0	at Rutgers	0-0	PSU	0-0
at Wisconsin0-0	N'western	0-0	at MSU	0-0
Illinois0-0	at Minn	0-0	Illinois	0-0
at N'western DNP	at Purdue	0-0	at N'westerr	n 0-0
Maryland0-0	Wisconsin	0-0	Minnesota_	0-0
at Indiana0-0	at PSU	DNP	Ohio State_	1-1
Minnesota0-0	Michigan	0-0	at Wisconsir	n 0-0
Purdue0-0	at Illinois	0-0	Purdue	0-0
at Nebraska0-0	Nebraska	0-0	at Nebraska	0-1
MSU (n) 0-1	Florida (n)	1-0	Boston C. (n) 0-0
Stanford (n)0-0	Totals	2-2	Totals	2-3
Totals1-3				

Career Statistics

Defense _	Solo	_ Ast	_Total	T/Loss	Sack	_PBU_	_QBH	FF	RF	BLK
Freshman _	_ 1 _	3	4	5/2 _	_ 1/2 _	0	1	_ 0 _	0_	_ 1
Sophomore	2_	2	4	1/8 _	_ 1/8 _	0	0	_ 0 _	0_	_ 0
Junior	_ 2_	3	5	0/0 _	_ 0/0 _	0	0	_ 0 _	0_	_ 0
Career	_ 5_	8	13_	1.5/10	_2/10_	0_	_1_	_ 0 _	0_	_ 1



18 - - John Milani (muh-LAH-nee) **Defensive Back** 6-0, 201, Junior Iowa City, Iowa (West HS)

2018 - - Not listed on depth chart following spring practice.

2017 Honors - - Academic All-Big Ten . . . 2017 - -Saw action in three games . . . recorded one assisted tackle for first career stop as defense allowed 67 rushing yards and just 267 yards total offense in 56-

14 win at Nebraska.

2016 - - Did not see any game action.

2015 - - Redshirted after joining the program as a walk-on.

High school honors - - District Defensive Player of the Year as a senior . . . earned first-team all-state and all-district honors as a senior . . . Career - - Twoyear letterman as defensive back . . . team captain as a senior . . . helped prep reach second round of state playoffs as a junior and third round as a senior . . . recorded 132 tackles and two interceptions as a senior . . . recorded 67 tackles and three interceptions as a junior . . . also earned letters in wrestling (four)

Personal - - Born 10/01/96 ... health and human physiology major ... parents are Marty and Jim Milani . . . earned academic all-conference recognition . . . one of three players from lowa City on the lowa roster . . . high school coach was Garrett Hartwig.

Career Bests

Tackles:	at Nebraska, 1/24/1/
Assists:_	1 at Nebraska, 11/24/17

Game-By-Game Defensive Stats

2017	Solo-Ast.	2017	Solo-Ast.
Wyoming _	DNP	Minnesota .	0-0
at IA State	DNP	Ohio State	DNP
N. Texas	DNP	at Wisconsir	n DNP
PSU	DNP	Purdue	0-0
at MSU	DNP	at Nebraska	0-1
Illinois	DNP	Boston C. (n) DNP
at N'wester	n 0-0	Totals	0-1

Career Statistics

Defense _Solo	o _ Ast	Total	T/Loss	Sack	_PBU_	_QBH	FF	_RF _	BLK
Freshman _ 0_	0	0	0/0 _	_ 0/0 _	0	0	_0_	_ 0	_ 0
Sophomore 0_	1	1	0/0 _	_ 0/0 _	0	0	_ 0 _	_ 0	_ 0
Career0	1	_ 1 _	0/0 _	_ 0/0 _	0	0	_ 0 _	_ 0	_ 0



98 - - **Anthony Nelson **Defensive End** 6-7, 271, Junior Urbandale, Iowa (Waukee HS)

Hawk Item - - Tied Pinstripe Bowl record with two sacks . . . one of four sophomores named to 2017 Leadership Group.

2018 Honors - - Named to Lott IMPACT Trophy preseason Watch List . . . preseason second-team All-Big Ten by Athlon Sports . . . 2018 - - Listed as first

team left end following spring practice.

2017 Honors - - First Team CoSIDA Academic All-America . . . Academic All-Big Ten for second year . . . named to CoSIDA Academic All-America All-District team ... third team All-Big Ten by league media . . . honorable mention All-Big Ten by league coaches . . . preseason third team All-Big Ten by Athlon Sports . . . 2017 - -Recorded 41 tackles, including 21 solo tackles and 20 assists . . . led team with 7.5 sacks, while also collecting 9.5 tackles for loss, four pass break-ups, two forced fumbles and a blocked field goal . . . started at defensive end in 24-3 win over Wyoming, recording two solo tackles . . . started at defensive end in 44-41 OT win at Iowa State . . . recorded four tackles at Iowa State, including two solo stops, two assists and one sack . . . started at defensive end in 31-14 win over North Texas, but had no statistics while seeing limited action due to injury . . . started at defensive end in 21-19 loss to #4 Penn State . . . recorded five tackles vs. Penn State, including four solo tackles and one assist . . . credited with three sacks and 2.5 tackles for loss vs. PSU, along with a blocked field goal, two pass break-ups and one QB pressure . . . started at defensive end in 17-10 loss at Michigan State ... matched career-best with six tackles at MSU, including two solo stops and four assists, with 1.5 tackles for loss and one sack . . . started at defensive end in 45-16 win over Illinois . . . recorded three tackles vs. Illinois, with one solo stop and two assists . . . recorded one sack and one tackle for loss, along with a forced fumble on the opening play of the game . . . started at defensive end in 17-10 OT loss at Northwestern...recorded five tackles at Northwestern, including four solo stops and one assist, along with one tackle for loss and three QB pressures . . . started at defensive end in 17-10 win over Minnesota as defense allowed just 281 yards total offense . . . recorded four tackles vs. Minnesota, including two solo stops and two assists, along with one sack to end Minnesota's final possession of the game . . . started at defensive end in 55-24 win over #3 Ohio State, recording one assisted tackle . . . started at defensive end in 38-14 loss at #6 Wisconsin, recording one solo tackle and two assists . . . started at defensive end in 24-15 loss to Purdue, but had no statistics . . . started at defensive end in 56-14 win at Nebraska as defense allowed 67 rushing yards and just 267 yards total offense . . . two tackles at Nebraska, including one solo stop and one assist, along with two pass break-ups and two QB pressures . . . started at defensive end in 27-20 Pinstripe Bowl win over Boston College as defense allowed just 21 net rushing yards and 102 yards total offense in second half... matched careerbest with six tackles vs. Boston College, including two solo stops and four assists ... recorded two sacks and 1.5 tackles for loss vs. Boston College ... first sack resulted in forced fumble in the fourth quarter that was recovered by teammate and led to game-winning touchdown . . . second sack came in final minute of

2016 Honors - - Academic All-Big Ten . . . Big Ten Conference Freshman of the Week following 45-21 win over Miami . . . 2016 - - Played on all 13 games, with one start . . . recorded 33 tackles, including 15 solo stops and 18 assists . . . second on team in sacks (7-39) and tackles for loss (8-43), while adding two forced fumbles, one pass break-up and three QB pressures . . . recorded two solo tackles and four assists in 45-21 win over Miami, including 3 sacks and 2.5 tackles for loss . . . had one pass break-up and two forced fumbles, with both turnovers leading to lowa touchdowns . . . started at defensive end in 42-3 win over lowa State as defense allowed just 291 yards total offense ... recorded one solo tackle and one assist vs. ISU, including one sack for four yards . . . recorded two assisted tackles and one QB pressure in 23-21 loss to North Dakota State... saw action in 14-7 win at Rutgers as defense allowed just one touchdown ... matched career-



high with six tackles at Rutgers, including four solo tackles and two assists . . . recorded one solo tackle and two assisted tackles in 38-31 loss to Northwestern ... saw action in 14-7 win at Minnesota as defense allowed just 102 net rushing yards and 268 yards total offense . . . recorded two assisted tackles at Minnesota, including a shared QB sack . . . recorded one solo tackle for minus three yards as defense allowed just 47 net rushing yards in 49-35 win at Purdue . . . recorded one solo tackle in 17-9 loss to #10 Wisconsin . . . recorded one solo tackle and one assist in 41-14 loss at #12 Penn State ... saw action in 14-13 win over #2 Michigan, recording one assisted tackle as defense allowed just 201 yards total offense ... saw action in 28-0 win at Illinois as defense allowed just 61 net rushing yards and 198 yards total offense . . . recorded three tackles at Illinois, including one solo stop and two assists, along with one tackle for loss . . . saw action in 40-10 win over #15 Nebraska, as defense allowed just 90 net rushing yards and 217 yards total offense . . . recorded two solo tackles and one assist vs. Nebraska, including one sack and one QB pressure . . . recorded one solo tackle for a QB sack and one OB pressure in 30-3 Outback Bowl loss to #17 Florida.

2015 - - Redshirted.

High school honors - - Named to Des Moines Register Elite all-state team as a senior and first-team all-state by Iowa Newspaper Association . . . Class 4A Western Iowa Defensive Player of the Year as a senior and named to Elite Western Iowa team . . . first team all-district as a senior . . . Career - - Two-year starter at defensive end ... team captain as a senior ... recorded 33 solo tackles and 18 assists, with 21.5 tackles for loss and 7.5 sacks as a senior, with five forced/recovered fumbles and 12 pass break-ups . . . recorded 29 solo tackles and 12 assists as a junior, with 7.5 tackles for loss, five sacks, five forced fumbles, four recovered fumbles, and 12 pass break-ups . . . also member of prep basketball team, serving as team captain . . . earned first-team all-conference honors as a junior . . . averaged 14.1 points and 9.3 rebounds per game as a junior, as team posted 18-5 record while winning district and conference titles.

Personal - - Born 3/04/97 ... open major ... parents are Christy and Jeff Nelson . . . father Jeff played football at Iowa . . . brother of freshman DL Nathan Nelson ... one of four sets of brothers on lowa roster ... one of six players from Waukee on lowa roster . . . earned academic all-district honors as a junior and senior . . . recorded over 100 hours of community service as part of Silver Cord organization . . . high school coach was Scott Carlson.

Career Bests

Tackles:	6, four times, last vs. Boston College, 12/27/17
Solos:	4, three times, last at Northwestern, 10/21/17
Assists:	4, three times, last vs. Boston College, 12/27/17
Tackles for Loss:	2.5, twice, last vs. Penn State, 9/23/17
QB Sacks:	3, twice, last vs. Penn State, 9/23/17
Caused Fumble:	2 vs. Miami, 9/03/16
Pass Break-up:	2, twice, last at Nebraska, 11/24/17
QB Pressure:	3 at Northwestern, 10/21/17
Blocked FG:	1 vs. Penn State, 9/23/17

Game-By-Game Defensive Stats

2016	Solo-Ast.	2017	Solo-Ast.
Miami	2-4	Wyoming	2-0
IA State	1-1	at IA State	2-2
NDSU	0-2	N. Texas	0-0
at Rutgers	4-2	PSU	4-1
N'western	1-2	at MSU	
at Minn	0-2	Illinois	1-2
at Purdue	1-0	at N'western	4-1
Wisconsin	1-0	Minnesota _	2-2
at PSU	1-1	Ohio State _	0-1
Michigan_	0-1	at Wisconsin	1-2
at Illinois _	1-2	Purdue	0-0
Nebraska_	2-1	at Nebraska	1-1
Florida (n)	1-0	Boston C. (n)	2-4
Totals	15-18	Totals	21-20

Career Statistics

Defense _	Solo _	_Ast	_ Total_	T/Loss	Sacks	_PBU _	QBH _	_FF_	RF
Freshman _	_15	_ 18 _	33	8/43	7/39	1	3	_ 2_	0
Sophomore	e 21	_ 20 _	41	9.5/42	_ 7.5/39 _	4	7	_ 2_	0
Career	36	38	74	17.5/85	14.5/78	5	10	4	0



96 - - *** Matt Nelson Defensive Line 6-8, 295, Senior Cedar Rapids, Iowa (Xavier HS)

Hawk Item - - Missed spring practice due to injury.

2018 - - Listed as first team right tackle following spring practice.

2017 Honors - - Academic All-Big Ten . . . 2017 - -Recorded 23 tackles, including 10 solo stops and

13 assists . . . also had two tackles for loss, one sack and three pass breakups . . . saw action in 24-3 win over Wyoming, recording one QB pressure as defense allowed just 233 yards total offense . . . saw action in 44-41 OT win at Iowa State, recording three solo tackles . . . saw action in 31-14 win over North Texas, recording two assisted tackles . . . saw action in 21-19 loss to #4 Penn State, recording one solo tackle and one assist . . . saw action in 17-10 loss at Michigan State, recording one solo tackle . . . saw action in 45-16 win over Illinois, recording one solo tackle and one pass break-up . . . started at defensive tackle in 17-10 OT loss at Northwestern, for first start at this position ... four tackles vs. Northwestern, including two solo stops and two assists, with one sack and one tackle for loss... started at defensive tackle in 17-10 win over Minnesota as defense allowed just 281 yards total offense . . . recorded two solo tackles vs. Minnesota, including one tackle for loss . . . started at defensive tackle in 55-24 win over #3 Ohio State, recording one assisted tackle and one pass break-up . . . started at defensive tackle in 38-14 loss at #6 Wisconsin, but had no statistics . . . started at defensive tackle in 24-15 loss to Purdue, recording one assisted tackle . . . started at defensive tackle in 56-14 win at Nebraska as defense allowed 67 rushing yards and just 267 yards total offense ... recorded one assisted tackle and one pass break-up at Nebraska ... started at defensive tackle in 27-20 Pinstripe Bowl win over Boston College as defense allowed just 21 net rushing yards and 102 yards total offense in second half. . . recorded career-best five assisted tackles and one QB pressure vs. Boston College.

2016 Honors - - Academic All-Big Ten for second year . . . 2016 - - Started all 13 games, recording 19 solo tackles and 24 assists . . . season totals include 6.5 tackles for loss, six sacks and two recovered fumbles . . . started at defensive end in 45-21 win over Miami . . . recorded two solo tackles and two assists vs. Miami, along with a fumble recovery and four-yard return . . . started at defensive end in 42-3 win over lowa State as defense allowed just 291 yards total offense \dots recorded two solo stops and one assist vs. ISU, including one sack for seven vards . . . started at defensive end in 23-21 loss to North Dakota State . . . matched career-best with five tackles vs. NDSU, including one solo stop and four assists, and one sack . . . started at defensive end in 14-7 win at Rutgers as defense allowed just one touchdown . . . career-high six tackles at Rutgers, including four solo tackles, three tackles for loss and two sacks . . . started at defensive end in 38-31 loss to Northwestern, recording one assisted tackle, along with his second fumble recovery of the season that led to an lowa touchdown . . . started at defensive end in 14-7 win at Minnesota, recording one solo tackle and one assist as defense allowed just 102 net rushing yards and 268 yards total offense . . . started at defensive end in 49-35 win at Purdue, as defense allowed just 47 net rushing yards . . . recorded two solo tackles and one assist at Purdue, including a shared sack . . . started at defensive end in 17-9 loss at #10 Wisconsin, recording one solo tackle and two assists . . . started at defensive end in 41-14 loss at #12 Penn State . . . recorded two solo tackles and two assists at PSU, including one sack . . . started at defensive end in 14-13 win over #2 Michigan, recording two assisted tackles as defense allowed just 201 yards total offense . . . started at defensive end in 28-0 win at Illinois as defense allowed just 61 net rushing yards and 198 yards total offense . . . recorded five tackles at Illinois, including one solo stop and four assists . . . started at defensive end in 40-10 win over #15 Nebraska, recording three solo tackles and two assists as defense allowed just 90 net rushing yards and 217 yards total offense . . . started at defensive end in 30-3 Outback Bowl loss to #17 Florida, but had no statistics.

2015 Honors - - Academic All-Big Ten . . . 2015 - - Saw action in 13 games, recording 14 tackles, with 1.5 tackles for loss, one QB sack and one forced and one recovered fumble . . . saw first action of career in 31-14 win over Illinois State, recording one solo tackle and one assist as defense allowed 35 net yards rushing and 231 yards total offense ... saw action in 31-17 win at Iowa State, but had no statistics as defense allowed no points and just 66 yards total offense in



the second half...did not see action in 27-24 win over Pitt...saw action in 62-16 win over North Texas, recording two solo tackles . . . saw action in 10-6 win at Wisconsin, recording one assisted tackle as defense allowed no touchdowns and just 320 yards total offense . . . saw action in 29-20 win over Illinois, but had no statistics as defense allowed just 46 net rushing yards . . . saw action in 40-10 win at Northwestern, but had no statistics as defense allowed just 51 net rushing yards and 198 yards total offense . . . saw action in 31-15 win over Maryland, but had no statistics . . . saw action in 35-27 win at Indiana, but had no statistics . . . saw action in 40-35 win over Minnesota, recording one assisted tackle . . . saw action in 40-20 win over Purdue . . . career-best five tackles in win over Purdue, including four solo stops and one assist, with a caused and recovered fumble . . . saw action in 28-20 win at Nebraska, but had no statistics ... saw action in 16-13 loss to Michigan State, recording one solo tackle ... saw action in 45-16 Rose Bowl loss to Stanford . . . recorded one solo stop and one assist vs. Stanford, including first career QB sack and 1.5 tackles for loss.

2014 - - Redshirted.

High school honors - - Named to Elite All-State team as a senior and first team all-state as a junior . . . first team all-conference as a senior and second team all-conference as a junior . . . selected for lowa Shrine Bowl . . . Career - - Twoyear letterman as defensive end and tight end ... helped prep team post twoyear record of 25-2 while reaching Class 4-A state title game in consecutive years ... recorded 43 tackles as a senior, with 13 tackles for loss and nine sacks ... collected 47 tackles as a junior, with 19 tackles for loss and 11 sacks ... recorded 13 receptions for 146 yards and four touchdowns as a senior, with 14 receptions for 162 yards and eight scores as a junior . . . team captain as a senior...three-year basketball letterman.

Personal - - Born 12/19/95 . . . biology major . . . mother is Julie Palmer and father is Jay Nelson ... Academic All-State ... four-year member of prep Honor Roll . . . one of three players from Cedar Rapids on Iowa roster . . . attended same high school as TE Bryce Schulte ... high school coach was Duane Schulte.

Career Bests

Tackles:	6 at Rutgers, 9/24/16
Solos:	4, twice, last at Rutgers, 9/24/16
Assists:	5 vs. Boston College, 12/27/17
Tackles for Loss:	3 at Rutgers, 9/24/16
QB Sacks:	2 at Rutgers, 9/24/16
Pass Break-Ups:	1, three times, last at Nebraska, 11/24/17
Caused Fumble:	1 vs. Purdue, 11/21/15
Recovered Fumble:	1, three times, last vs. Northwestern, 10/01/16

Game-By-Game Defensive Stats

2015 Solo-Ast.	2016	Solo-Ast.	2017 Sol	o-Ast.
IIIState1-1	Miami	2-2	Wyoming	0-0
at IAState0-0	IA State	2-1	at IA State	3-0
PittDNP	NDSU	1-4	N. Texas	0-2
North TX 2-0	at Rutgers_	4-2	PSU	1-1
at Wisconsin0-1	N'western_	0-1	at MSU	1-0
Illinois0-0	at Minn	1-1	Illinois	1-0
at N'western 0-0	at Purdue	2-1	N'western	2-2
Maryland0-0	Wisconsin	1-2	Minnesota	2-0
at Indiana0-0	at PSU	2-2	Ohio State	0-1
Minnesota0-1	Michigan	0-2	at Wisconsin	0-0
Purdue4-1	at Illinois	1-4	Purdue	0-1
at Nebraska0-0	Nebraska	3-2	at Nebraska	0-1
MSU (n) 1-0	Florida (n)	0-0	Boston C. (n)	0-5
Stanford (n) 1-1	Totals	19-24	Totals	_10-8
Totals9-5				

Career Statistics

Defense _Solo	_Ast	_Total_	T/Loss	Sacks_	_PBU _	_QBH_	_FF _F	RF
Freshman _ 9	5	14	_ 1.5/4 _	1/2	0	0	_ 1_ 1	-0
Sophomore 19 _	_ 24 _	43	6.5/35	6/33 _	0	0	_ 0_ 2	2-4
Junior10 _	_ 13 _	23	2/7	1/5	3	2	_ 0_ 0)-0
Career38 _	_ 42 _	80	10/45	8/40 _	3	2	_ 1_ 3	-4



58 - - Jake Newborg **Offensive Line** 6-3, 290, Junior Inwood, Iowa (West Lyon HS)

Hawk-Item - - Moved from offensive line to defensive line in 2016 . . . returned to offensive line prior to 2018 spring practice.

2018 - - Not listed on depth chart following spring practice.

2017 -- Saw first action of career in 45-16 win over Illinois, but had no statistics.

2016 - - Did not see any game action.

2015 - - Redshirted.

High school honors - - Named to Des Moines Register Elite All-State team on offense as a senior . . . named Class 1-A first-team all-state on defense as a junior and senior . . . earned third-team all-state honors as a sophomore . . . named District Defensive Most Valuable Player as a senior . . . first-team alldistrict for three-straight years . . . selected to compete in Iowa Shrine Bowl . . . Career - - Four-year letterman as offensive and defensive lineman . . . helped prep team advance to state playoffs four-straight years . . . team won state title in 2013 and returned to championship game in 2014 while posting fouryear record of 44-8 . . . team captain as a senior . . . on offense, helped team rush for over 4,600 yards as a junior and senior . . . on defense, recorded 36 tackles as a senior, including 10 sacks and one fumble recovery ... collected 25 solo tackles and nine sacks as a junior, with one fumble recovery . . . collected 57 tackles as a sophomore, with one pass interception . . . also four-year track letterman, placing third in the state in discus as a junior . . . three-year letterman in basketball and lettered one season in golf.

Personal - - Born 11/19/96 . . . education/business major . . . parents are Emma and Mike Newborg . . . attended same high school as DB Brandon Snyder, DB Jaden Snyder, and WR Kyle Groeneweg . . . high school coach was Jav Rozeboom.



49 - - *Nick Niemann (KNEE-mun) Linebacker 6-4, 232, Sophomore Sycamore, III. (Sycamore)

Hawk Item - - One of two redshirt freshmen named to 2017 Leadership Group.

2018 - - Listed as first team outside linebacker following spring practice.

2017 Honors -- Academic All-Big Ten ... **2017 --** Saw

action in all 13 games . . . recorded one solo tackle for his first career statistic in 44-41 OT win at lowa State . . . recorded one assisted tackle in 21-19 loss to #4 Penn State . . . recorded one solo tackle as defense allowed just 281 yards total offense in 17-10 win over Minnesota . . . recorded one solo tackle in 55-24 win over #3 Ohio State . . . saw action in 27-20 Pinstripe Bowl win over Boston College, recording one solo tackle as defense allowed just 21 net rushing yards and 102 yards total offense in the second half.

2016 Honors - - Team Leader Award, defense ... 2016 - - Redshirted.

High School honors -- First-team all-state and all-conference as a senior . . . named Defensive Player of the Year in Northern Illinois Big 12 Conference... Daily Chronicle Player of the Year ... honorable mention all-conference as a junior ... Career -- Two-year letterman as linebacker and tight end . . . as a senior recorded 94 tackles with eight tackles for loss and four sacks, while also recording14 receptions for 366 yards . . . totaled 81 tackles as a junior with three tackles for loss, along with nine receptions on offense for 276 yards and three touchdowns ... helped prep team reach state quarterfinals as a junior and returned to the playoffs as a senior . . . teamed with older brother as a sophomore to help team advance to state semifinals . . . team captain as a senior.



Personal -- Born 12/02/97, in Waterloo, lowa . . . open major . . . parents are Lou Ann and Jay Niemann . . . first-team academic all-state honors and member of National Honor Society . . . father Jay is assistant football coach at Rutgers . . . high school coach was Joe Ryan.

Game-By-Game Defensive Stats

2017	Solo-Ast.	2017	Solo-Ast.
Wyoming	0-0	Minnesota _	1-0
at IA State	1-0	Ohio State _	1-0
N. Texas	0-0	at Wisconsin	0-0
PSU	0-1	Purdue	0-0
at MSU	0-0	at Nebraska	0-0
Illilnois	0-0	Boston C. (n)	1-0
at N'wester	n 0-0	Totals	4-1

Career Bests

Tackles:	1, five times, last vs. Boston College, 12/27/17
Solos:	1, four times, last vs. Boston College, 12/27/17
Acciete.	1 vs. Penn State 9/23/17

Career Statistics

Defense	_Solo	_ Ast	_ Total_	T/Loss	Sacks_	_PBU _	BLK	_FF_	RF
Freshman	_ 4	1	5	0/0	0/0	0	0	0	0



54 - - Daviyon Nixon (DAVE-ee-un) **Defensive Line** 6-3, 306, Sophomore Kenosha, Wis. (Indian Trail HS) **Iowa Western Community College**

Hawk Item - - Played one season at Iowa Western Junior College before joining lowa program for spring semester.

2018 - - Will use 2018 as a redshirt year.

Junior college - - Second-team all-conference in only season at Iowa Western. .. recorded 44 tackles, with nine tackles for loss and five sacks in helping team post 11-1 record and earn invitation to Graphic Edge Bowl . . . junior college coach was Scott Strohmeier.

High school honors - - Earned first-team all-state and all-conference honors as a senior . . . named Most Improved as a junior and senior . . . earned Coaches Hustle Award as a junior and senior . . . second-team all-conference as a junior ... Career - - Four-year football letterman as tackle and end ... helped prep team advance to state playoffs for three straight years . . . recorded 45 tackles in eight games as a senior, with eight tackles for loss, six sacks, four forced fumbles, and seven pass break-ups . . . collected 56 tackles in nine games as a junior, with 10 tackles for loss, nine sacks, five forced fumbles, and six pass break-ups . . . team captain as a junior and senior . . . also four-year letterman in basketball.

Personal - - Born 12/13/98 . . . criminal justice major . . . parents are Danielle and Rodney Nixon and Chwanda and Kacey Frierson-Nixon . . . high school coach was Mike McKay.



11 - - **Michael Ojemudia (oh-jay-MOO-dee-uh) **Defensive Back** 6-1, 199, Junior Farmington Hills, Michigan (Harrison HS)

2018 - - Listed as first team right cornerback following spring practice.

2017 - - Recorded 29 tackles, including 20 solo stops and nine assists, and one pass break-up . . . started at cornerback in 24-3 win over Wyoming as defense

allowed just 233 yards total offense . . . recorded career-best three solo tackles vs. Wyoming . . . career-high four tackles in 44-41 OT win at Iowa State, with one solo tackles and three assists, along with one pass break-up...saw action in 31-14 win over North Texas, recording one solo tackle . . . saw action in 21-19 loss to #4 Penn State, recording one solo tackle . . . started at cornerback in 17-10 loss at Michigan State . . . recorded career-high eight tackles at MSU, including four solo tackles and four assists . . . started at cornerback in 45-16 win over Illinois . . . recorded six solo tackles vs. Illinois . . . saw action in 17-10 OT loss at Northwestern, recording one solo tackle . . . saw action in 17-10 win over Minnesota, recording one assisted tackle as defense allowed just 281 yards total offense . . . saw action in 55-24 win over #3 Ohio State, recording one solo tackle . . . saw action in 38-14 loss at #6 Wisconsin, recording one assisted tackle . . . saw action in 24-15 loss to Purdue, recording one solo tackle ... saw action in 27-20 Pinstripe Bowl win over Boston College, recording one solo tackle as defense allowed just 21 net rushing yards and 102 yards total offense in second half.

2016 - - Saw action in all 13 games, recording three solo tackles, two assists and one pass break-up . . . recorded two assisted tackles in 45-21 win over Miami . . . saw action in 42-3 win over lowa State as defense allowed just 291 yards total offense . . . two solo tackles and one pass break-up vs. ISU . . . recorded one solo tackle in 23-21 loss to North Dakota State.

2015 - - Redshirted.

High school honors - - Named to All-County Dream Team as a senior . . . selected to participate in Border Classic (Michigan vs. Ohio) for Team Michigan ... Career - - Four-year letterman as linebacker and tight end ... team captain as a senior . . . helped prep team reach state regionals as a junior and semifinals as a senior, posting two-year record of 20-5 . . . led team with 105 tackles as a senior, along with three interceptions . . . recorded 80 tackles as a junior while forcing eight fumbles ... also lettered in track, competing in hurdle events and earning all-state honors in 110-meter hurdles.

Personal - - Born 9/12/97 . . . mechanical engineering major . . . parents are Bose and Dennis Ojemudia . . . member of prep Honor Roll . . . high school coach was John Herrington.

Career Bests

Tackles:	8 at Michigan State, 9/30/17
Solos:	6 vs. Illinois, 10/7/17
Assists:	4 at Michigan State, 9/30/17
Pass Break-Ups:	1 at Iowa State, 9/09/17

Game-By-Game Defensive Stats

2016	Solo-Ast. 2017 So		olo-Ast.
Miami	0-2	Wyoming	3-0
IA State	2-0	at IA State	1-3
NDSU	1-0	N. Texas	1-0
at Rutgers	0-0	PSU	1-0
N'western	0-0	at MSU	
at Minn	0-0	Illinois	6-0
at Purdue	0-0	at N'western_	1-0
Wisconsin	0-0	Minnesota	0-1
at PSU	0-0	Ohio State	1-0
Michigan_	0-0	at Wisconsin_	0-1
at Illinois _	0-0	Purdue	1-0
Nebraska_	0-0	at Nebraska _	0-0
Florida (n)	0-0	Boston C. (n)_	1-0
Totals	3-2	Totals	20-9

Career Statistics

Defense _Solo	_Ast.	_ Total	T/Loss	_ Sacks	_QBH	PBU	BLK_	FF_	RF
Freshman _ 3_	2 _	5	0/0 _	0/0 _	_ 0-0 _	_ 1	0	_0 _	_ 0
Sophomore 20	9_	29 _	0/0 _	0/0 _	_ 0-0 _	_ 2	0	_0 _	_ 0
Career23	11	34_	0/0 _	0/0 _	_ 0-0 _	_ 2	0_	_0_	_ 0



68 - - Landan Paulsen Offensive Line 6-5, 305, Junior Moville, Iowa (Woodbury Central HS)

2018 - - Listed as second team left guard following spring practice.

2017 Honors - - Academic All-Big Ten . . . 2017 - - Saw action on special teams in 27-20 Pinstripe Bowl win over Boston College.

2016 - - Saw first action of career in 42-3 win over lowa State as offense gained 435 yards total offense.

2015 - - Redshirted.

High school honors -- Named to Des Moines Register Elite All-State team as an offensive lineman as a senior . . . named Class A first-team all-state as a senior by Des Moines Register and Iowa Newspaper Association . . . All-Northwest Iowa and all-district first team as a senior, along with being named district offensive $\ensuremath{\mathsf{MVP}} \ldots$ selected to compete in Iowa Shrine Bowl following senior season and nominee for U.S. Army All-American Bowl . . . as a junior, was secondteam all-state by Des Moines Register, first-team all-district and third-team all-Northwest Iowa . . . first-team all-district and fourth-team All-Northwest lowa as a sophomore . . . Career - - Four-year letterman as offensive guard and defensive tackle . . . team captain for final three prep seasons . . . helped prep team reach playoffs as a freshman, sophomore and senior, with 10-2 record in final prep season as team reached state quarterfinals . . . recorded 49 tackles as a senior, with 17 tackles for loss, three sacks, and two fumble recoveries ... recorded 35 tackles as a junior ... collected 52 tackles as a sophomore, with five tackles for loss, one sack, and one fumble recovery \dots as a freshman recorded 14 tackles, including two tackles for loss and one sack, along with one blocked punt... also lettered in wrestling (4), track (3), and baseball (2)... placed second at the Class 1A state wrestling tournament as a junior.

Personal - - Born 10/10/96... health and human physiology major... parents are Michelle and Dan Paulsen . . . member of National Honor Society . . . earned first-team academic all-state recognition as a junior and all-district honors as a senior . . . member of high Honor Roll . . . twin brother Levi is also an offensive lineman for Iowa football team ... one of four sets of brothers on Iowa roster . .. high school coach was Kelly Manker.



66 - - **Levi Paulsen Offensive Line 6-5, 305, Junior Moville, Iowa (Woodbury Central HS)

2018 - - Listed as second team right guard following spring practice.

2017 Honors - - Academic All-Big Ten for second year... 2017 - - Saw action in 11 games... on special teams in 24-3 win over Wyoming . . . saw action on special teams in 44-41 OT win at Iowa State as

offense gained 497 yards total offense \dots saw action in 31-14 win over North Texas as offense gained 435 yards total offense . . . saw action in 21-19 loss to #4 Penn State . . . saw action in 17-10 loss at Michigan State . . . saw action in 45-16 win over Illinois as offense gained 441 yards total offense . . . saw action on special teams in 17-10 OT loss at Northwestern . . . saw action on special teams in 17-10 win over Minnesota . . . saw action in 55-24 win over #3 Ohio State as offense gained 487 yards total offense ... saw action on special teams in 38-14 loss at #6 Wisconsin . . . started at right tackle and played every offensive down in 27-20 Pinstripe Bowl win over Boston College.

2016 Honors - - Academic All-Big Ten . . . 2016 - - Saw action in nine games, with one start at right guard . . . saw action in 45-21 win over Miami as offense gained 404 yards total offense . . . saw action in 42-3 win over lowa State as offense gained 435 yards total offense . . . saw action at both guard and tackle in 49-35 win at Purdue as offense rushed for 365 yards net rushing yards and gained 520 yards total offense . . . started at right guard in 28-0 win at Illinois as offense rushed for 262 yards and gained 342 yards total offense . . . saw action in 40-10 win over #15 Nebraska as offense rushed for 264 net yards and gained 408 yards total offense.

2015 - - Redshirted.

High school honors - - Named to Des Moines Register Elite All-State team as a defensive lineman as a senior . . . named Class A first-team all-state as a senior by Des Moines Register and Iowa Newspaper Association . . . All-Northwest Iowa and all-district first team as a senior, along with being named district defensive MVP . . . selected to compete in Iowa Shrine Bowl following senior season and nominee for U.S. Army All-American Bowl . . . as a junior, was second-team all-state by Des Moines Register, first-team all-district and second-team All-Northwest lowa . . . first-team all-state as a sophomore by Des Moines Register and first-team all-district . . . also third-team all-state by lowa Newspaper Association and third-team All-Northwest Iowa . . . Career - - Four-year letterman as offensive tackle and defensive end . . . team captain for final three prep seasons . . . helped prep team reach playoffs as a freshman, sophomore, and senior, with 10-2 record in final prep season as team reached state quarterfinals . . . recorded 56 tackles as a senior, with 28 tackles for loss, two sacks, two fumble recoveries, and one touchdown . . . recorded 30 tackles as a junior, with one sack . . . collected 52 tackles as a sophomore, with five tackles for loss and two fumble recoveries . . . as a freshman recorded 35 tackles, including four tackles for loss and one sack . . . also lettered in wrestling (4), track (3) and baseball . . . posted an undefeated regular season on the mat as a junior and won state Class 1A heavyweight title as a senior.

Personal - - Born 10/10/96 . . . engineering major . . . parents are Michelle and Dan Paulsen . . . member of National Honor Society and earned academic alldistrict recognition . . . member of high Honor Roll . . . twin brother Landan is also an offensive lineman for lowa football team ... one of four sets of brothers on Iowa roster . . . high school coach was Kelly Manker.



Hawk Item - - Enrolled in 2018 spring semester and participated in spring practice.

2018 - - Not listed on depth chart following spring practice.

High school honors - - Named Metro Player of the Year and conference Player of the Year as a senior . . . team Most Valuable Player as a senior . . . first-team all-conference and team offensive MVP as a junior . . . Career - - Three-year football letterman . . . helped prep team post three-year mark of 35-5 while participating in state playoffs all three seasons . . . holds school records for passing yards in a game (502) and season (4,157) ... passing touchdowns in a game (5) and season (50), and single-game completion percentage (100 percent) . . . records for season yards and season touchdowns previously held by current NFL quarterback Jared Goff . . . completed 199of-312 pass attempts (63.8%) as a senior, passing for 4,157 yards and 50 touchdowns, with two interceptions . . . also rushed for 223 yards and nine touchdowns . . . passed for 502 yards and four touchdowns in leading team to 59-56 win in Section Championship as a senior . . . completed 172-of-305 attempts (56%) as a junior, passing for 3,036 yards and 33 touchdowns, with eight interceptions . . . also rushed for 310 yards and seven touchdowns . . . team captain as a senior . . . also earned four letters in track, competing in sprints, hurdles, and shot put.

Personal - - Born 11/18/99 . . . open major . . . parents are Sarah and Adam Petras . . . high school coach was Mazi Moayed.



89 - - Nico Ragaini (ruh-GAIN-ee) **Wide Receiver** 6-0, 191, Freshman East Haven, Conn. (Notre Dame HS/Avon Old Farms Prep)

Hawk Item - - Attended Avon Old Farms Prep School for one semester following high school career . enrolled for 2018 spring semester and participated in spring practice.

2018 - - Not listed on depth chart following spring

practice.

High school honors - - Two-time Male Athlete of the Year in New Haven . . . earned All-New England recognition at prep school . . . earned all-state honors for final three high school seasons after starting as a wide receiver as a freshman ... named to Walter Camp all-state team as a junior and senior ... Career -- Fouryear football letterman as wide receiver and defensive back, helping prep team win 26 games in final three seasons . . . career totals include 3,345 receiving yards in four seasons . . . set state record for career receptions (222) . . . 46 receptions for 923 yards and nine touchdowns in prep school . . . as a senior recorded 59 receptions for 988 yards . . . totaled 1,591 all-purpose yards and scored 13 touchdowns . . . added 41 tackles and two interceptions on defense . . . collected 64 receptions for 903 yards as a junior, totaling 1,708 all-purpose yards . . . as a sophomore recorded 71 receptions for 1,036 yards and 14 touchdowns . . . 28 receptions for 418 yards and two touchdowns as a freshman... also participated in lacrosse and indoor track as a prep ... holds school lacrosse records for career assists (109) and points (180) . . . earned all-state recognition in track on 4 x 400-meter relay unit . . . team captain as a senior.

Personal - - Born 1/26/99 ... exercise science major ... National Honor Society parents are Josanna and Gianni Ragaini . . . high school coach was Tom Marcucci ... prep school coach was Bill Mella.



7 - - *Colten Rastetter (RASS-tet-ir) Punter 6-1, 213, Junior **Guttenberg, Iowa (Clayton Ridge HS)**

Hawk Item - - Tied Pinstripe Bowl record for punts

2018 - - Listed as co-first team punter following spring practice.

2017 Honors - - Academic All-Big Ten . . . 2017 - -

Averaged 37.8 yards on 55 punts, with a long of 55 yards . . . had five punts of 50 yards or more, with 11 punts inside the 20, 10 fair catches, and no touchbacks . . . handled all punting and held for all placements in 24-3 win over Wyoming . . . averaged 38.2 yards on four punts vs. Wyoming, with a long of 42 yards, one punt inside the 20, and did not allow any return yards . . . handled all punting duties and held for all placements in 44-41 OT win at lowa State . . . averaged 39.7 yards on seven punts at lowa State, with a long of 44 yards . . . two punts inside the 20 at lowa State while allowing no return yards . . . handled all punting duties and held for all placements in 31-14 win over North Texas . . . one punt for 47 yards vs. North Texas, allowing no return yards ... handled all punting duties and held for all placements in 21-19 loss to #4 Penn State \dots averaged 41.1 yards on seven punts, with a long of 53 yards two punts inside the 20, with just one return for four yards ... handled all punting duties and held for all placements in 17-10 loss at Michigan State . . . averaged 37.8 yards on six punts at MSU, with a long of 49 yards and one punt inside the 20... also completed only pass attempt for 15 yards and a first down on fourth down play . . . held for all placements in 45-16 win over Illinois . . . saw action in 17-10 OT loss at Northwestern, with one punt for a career-long 55 yards, while also holding for all placements . . . shared punting duties and help for all placements in 17-10 win over Minnesota . . . averaged 40.8 yards on four punts, with a long of 47 yards and two punts inside the 20... handled punting duties and held for all placements in 55-24 win over #3 Ohio State . . . averaged 39 yards on two punts vs. Ohio State, with a long of 42 yards . . . also completed pass attempt from field goal formation for 18 yard gain, leading to lowa touchdown, and had one rushing attempt for seven yards from punt formation . . . handled all punting duties and held for all placements in 38-14 loss at #6 Wisconsin . . . averaged 40.2 yards on career-high nine punts, with a long of 52 yards . . . handled all punting duties and held for all placements in 24-156 loss to Purdue . . . averaged 29.7 yards on six punts, with a long of 42 yards and one punt inside the 20 . . . handled all punting duties and held for all placements in 56-14 win at Nebraska . . . averaged 27 yards on two punts at Nebraska, with a long of 34 yards . . . handled all punting duties and held for all placements in 27-20 Pinstripe Bowl win over Boston College . . . averaged 32.5 yards on six punts vs. Boston College, with a long of 41 yards and two punts inside the 20 and allowing minus two yards on one return.

2016 - - Recorded one punt for 42 yards . . . saw action in 42-3 win over lowa State, booting the first punt of his career 42 yards . . . saw action in 14-7 win at Minnesota, holding for one field goal attempt . . . saw action in 17-9 loss to #10 Wisconsin, holding on successful 47-yard field goal . . . saw action in 14-13 win over #2 Michigan, holding on one field goal attempt.

2015 -- Redshirted after joining the program as a walk-on.

High school honors - - Earned first-team all-state and all-district honors as punter and wide receiver as a senior . . . earned first-team all-district honors as a wide receiver and was district MVP as punter as a junior . . . second-team all-state punter and district MVP as a sophomore . . . team MVP as a senior . . . Career - - Four-year letterman as punter, wide receiver and linebacker . . . team captain as a junior and senior . . . set school records for touchbacks in a game and punting average for a season . . . helped team advance to state playoffs as a sophomore and junior . . . three-year career punting average of 40.2 yards, with a long of 69 yards . . . scored 143 career points, including five field goals, with a long of 39 yards . . . also lettered in basketball, baseball and track.

Personal - - Born 2/10/97 . . . sports management major . . . parents are Julie and Thor Rastetter . . . member of National Honor Society . . . earned academic all-state recognition four straight years . . . high school coaches were Nick Brewer and Chad Harbaugh.



Career Punting Bests

Punts:	9 at Wisconsin, 11/11/17
Average:	55.0 (1) at Northwestern, 10/21/17
Lona:	55 at Northwestern, 10/21/17

Game-by-Game Punting

2017	No.	Yds.	Avg.	Lng
Wyoming	4	153	38.2	_42
at IA State	_7	_ 278	_39.7	_44
N. Texas	_1	_ 47	_47.0	_47
PSU	_7	_ 288	_41.1	_53
at MSU	_6	227	_37.8	_49
Illinois	_0	_ 0		
at N'western _	_1	_ 55	_55.0	_55
Minnesota	_4	_ 163	_40.8	_47
Ohio State	_2	_ 78	_39.0	_42
at Wisconsin _	_9	_ 362	_40.2	_52
Purdue	_6	_ 178	_29.7	_42
at Nebraska	_2	_ 54	_27.0	_34
Boston C. (n) _	_6	_ 195	_32.5	_42
Totals	_55 _	_ 2,078	_37.8 _	_55

Punting _	No	Yds	_ Avg.	Lng _	50+	_ In-20 _	TB	Blk_	. FC
Freshman	_ 1	_ 42	_ 42.0	42_	0	0	0	_ 0	_ 1
Sophomore	e 55	2,078 _	_ 37.8	55_	5	11	0	_ 0	10
Career	_56	2,120 _	_ 37.9	55_	5	_ 11 _	0	_ 0	. 11



91 - - **Miguel Recinos (muh-GEL ray-SEE-nos) Kicker 6-1, 193, Senior Mason City, Iowa (Mason City HS)

2018 Honors - - Preseason third-team All-Big Ten by Athlon Sports . . . 2018 - - Listed as first team kicker following spring practice.

2017 Honors - - Academic All-Big Ten . . . Reggie Roby Special Teams Award, specialist . . . 2017 - - Ranked second on the team in scoring with 77

points . . . converted all 44 PAT attempts and 11-13 field goals, with one being blocked...32 of 70 kickoffs were touchbacks...handled all PAT and field goal attempts, along with KO duties, in 24-3 win over Wyoming \dots connected on all three PAT attenpts in win over Wyoming, and added a 44-yard field goal on his only attempt . . . three of five kickoffs were touchbacks . . . handled all PAT and field goal attempts, along with KO duties, in 44-41 OT win at lowa State . . . connected on only field goal attempt at lowa State, converting from 23 yards to tie the game with 5:16 remaining . . . added PAT to tie the game with 1:09 to play to force overtime . . . averaged 62.9 yards on sevek KO's, with two touchbacks . . . handled all PAT and field goal attempts, along with all KO duties, in 31-14 win over North Texas . . . converted only field goal attempt from 42 yards, while also connecting on all four PAT attempts... averaged 64.5 yards on six kickoffs, with four touchbacks . . . handled all PAT and field goal attempts, along with KO duties, in 21-19 loss to #4 Penn State . . . made only PAT attempt vs. Penn State, while only field goal attempt (36 yards) was blocked. .. averaged 65.5 yards on five kickoffs, with one touchback ... handled all PAT and field goal attempts, along with KO duties, in 17-10 loss at Michigan State ... converted only PAT attempt and connected on only field goal attempt, that from 43 yards in the fourth quarter . . . also averaged 59.3 yards on three kickoffs, with two touchbacks . . . handled all PAT and field goal attempts in 45-16 win over Illinois, along with KO duties . . . connected on all six PAT attempts vs. Illinois, along with a 37-yard field goal on his only attempt . . . also averaged 65 yards on seven kickoffs, with six touchbacks and one successful onside kick ... handled all PAT and field goal attempts in 17-10 OT loss at Northwestern, along with KO duties ... connected on career-long 48-yard field goal with 1:30 remaining to force overtime . . . also missed earlier from 37 yards . . . averaged 61.7 yards on three Kickoffs, with two touchbacks . . . handled all PAT, KO and field goal attempts in 17-10 win over Minnesota . . . connected on both PAT attempts and added a 32-yard field goal on his only attempt ... averaged 60.8 yards on four kickoffs . . . handled all PAT, KO and field goal attempts in 55-24 win over #3 Ohio State . . . connected on career-best 7-7 PAT attempts vs. Ohio

State, while adding two field goals from 30 yards on only two attempts. averaged 62.8 yards on 10 kickoffs, with four touchbacks . . . handled all PAT attempts and kickoffs in 38-14 loss at #6 Wisconsin . . . connected on both PAT attempts at Wisconsin, while averaging 64.7 yards on three kickoffs . . . handled all PAT and kickoff duties in 24-15 loss to Purdue . . . connected on only PAT attempt vs. Purdue, and had no field goal attempts . . . averaged 65 yards on two kickoffs, with two touchbacks . . . handled all PAT and kickoff duties in 56-14 win at Nebraska . . . converted career-best eight PAT attempts at Nebraska, and had no field goal attempts . . . averaged 63.7 yards on nine kickoffs, with six touchbacks . . . handled all PAT, field goal and kickoff duties in 27-20 Pinstripe Bowl win over Boston College . . . connected on field goals of 24 and 38 yards, and all three PAT attempts vs. Boston College . . . 38 yard field goal gave lowa a 20-17 advantage early in the fourth quarter.

2016 Honors - - Academic All-Big Ten . . . **2016 - -** Connected on one of three field goal attempts while seeing limited action . . . saw action in 14-7 win at Minnesota . . . attempted first field goal attempt of the season, missing from 50 yards . . . connected on first field goal of his career from 47-yards in his only attempt in 17-9 loss to #10 Wisconsin . . . saw action in 14-13 win over #2 Michigan, missing a 46-yard field goal on his only attempt.

2015 - - Was 2-2 on PAT attempts in 62-16 win over North Texas, and averaged 61.5 yards on two kickoffs, with no touchbacks.

2014 - - Redshirted after joining the team as a walk-on.

High school honors - - Earned all-state honors as a senior . . . Career - -Connected on 10-16 field goal attempts as a senior, with a long of 58 yards . . . also made 18-20 PAT attempts . . . had 34 touchbacks and also carried a 43.7 yard punting average.

Personal - - Born 8/07/95 . . . chemistry major . . . parents are Paula and Rene` Recinos . . . high school coach was Justin Penner.

Career Bests

Field Goals:	_ 2, twice, last vs. Boston College, 12/27/17
FG Attempts:	2, three times, last vs. Boston College, 12/27/17
Long:	_ 48 at Northwestern, 10/21/17
PATs:	_ 8 at Nebraska, 11/24/17
PAT Attempts:	_ 8 at Nebraska, 11/24/17

Career Statistics

Scoring	FGs	Lng _	PATs	_Points
Freshman	0-0		2-2	2
Sophomore	1-3	47	0-0	3
Junior	11-13 _	48	44-44	77
Career	12-16_	48	46-46 _	82

Field Goals	1-19 _	20-29 _	30-39 _	_ 40-49 _	_50+_	Total_	Blk
Freshman	0-0	0-0	0-0	0-0	_ 0-0 _	0-0	
Sophomore	0-0	0-0	0-0	1-2	_ 0-1 _	1-3	
Junior	0-0	2-2	5-7	4-4	_ 0-0 _	11-13_	1
Career	0-0	2-2	5-7	5-6	_ 0-1 _	_ 12-16 .	_ 1



91 - - *Brady Reiff (REEF) **Defensive Line** 6-3, 272, Junior Parkston, South Dakota (Parkston HS)

Hawk Item - - Joined program for 2015 spring practice . . . moved from end to tackle following 2016 regular season.

2018 - - Listed as second team right tackle following spring practice.

2017 Honors - - Academic All-Big Ten . . . 2017 - - Recorded 13 tackles, with one tackle for loss and one sack . . . collected one interception, one forced fumble and three pass break-ups . . . saw action in all 13 games . . . saw action in 24-3 win over Wyoming as defense allowed just 233 yards total offense . . . recorded first career interception and five yard return, along with one assisted tackle . . . saw action in 44-41 OT win at lowa State, recording one solo tackle and one QB pressure . . . recorded career-best two tackles in 21-19 loss to #4 Penn State, with one solo tackle, one assist and one pass break-up...recorded one solo tackle, one pass break-up and a caused fumble in 55-14 win over #3 Ohio State . . . recorded career-high four tackles in 38-14 loss at #6 Wisconsin, including one solo stop and three assists . . . first career sack at Wisconsin . . . saw action in 24-15 loss to Purdue, recording one assisted tackle and one pass break-up... saw action in 56-14 win at Nebraska, recording one assisted tackle as defense allowed 67 rushing yards and just 267 yards total offense. .. saw action in 27-20 Pinstripe bowl win over Boston College, recording two assisted tackles as defense allowed just 21 net rushing yards and 102 yards total offense in the second half.

2016 - - Saw action in seven games, recording one assisted tackle. . . saw action in 28-0 win at Illinois, recording one shared tackle for loss for first career stop, as defense allowed just 61 net rushing yards and 198 yards total offense.

2015 - - Redshirted.

High school honors - - Earned first-team all-state honors as a junior and senior . . . named to Elite 45 squad as a junior and senior . . . Career - - Played defensive end, linebacker, tight end and wide receiver during prep career . . . team captain as a junior and senior . . . helped prep team reach state championship game as a junior . . . won state title as a senior, the first ever football state title for Parkston High School . . . also competed in wrestling and track...two-time state wrestling champion at 220 pounds...state Wrestler of the Year as a sophomore . . . qualified for state track meet in open 200, and 4 x 100, 4 x 200 and medley relay units.

Personal - - Born 3/25/96 . . . open major . . . parents are Jo and Tom Reiff . . . brother of former Iowa All-American offensive lineman Riley Reiff . . . attended same high school as DB Wes Dvorak . . . high school coach was Eric Norden.

Career Bests

Tackles:	_ 4 at Wisconsin, 11/11/17
Solos:	1, four times, last at Wisconsin, 11/11/17
Assists:	_ 3 at Wisconsin, 11/11/17
QB Sacks:	_ 1 at Wisconsin, 11/11/17
Tackle for Loss:	_ 1 at Wisconsin, 11/11/17
Forced Fumble:	_ 1 vs. Ohio State, 11/4/17
Interception:	_ 1 vs. Wyoming, 9/02/17
Pass Break-up:	1, three times, last vs. Purdue, 11/18/17

Game-By-Game Defensive Stats

2016	Solo-Ast.	2017 Sol	o-Ast.
Miami	0-0	Wyoming	0-1
IA State	0-0	at IA State	1-0
NDSU	DNP	N. Texas	0-0
at Rutgers	DNP	PSU	1-1
N'western	DNP	at MSU	0-0
at Minn	DNP	Illinois	0-0
at Purdue	0-0	at N'western	0-0
Wisconsin	0-0	Minnesota	0-0
at PSU	0-0	Ohio State	1-0
Michigan_	DNP	at Wisconsin	1-3
at Illinois _	0-1	Purdue	0-1
Nebraska_	DNP	at Nebraska	0-1
Florida (n)	0-0	Boston C. (n)	0-2
Totals	0-1	Totals	4-9

Career Statistics

Defense _Solo	_ Ast	Total	T/Loss	_Sacks	Int-Yds.	PBU	_QBH	FF.	_RF
Freshman _ 0	1	1	_ 0.5/1_	0/0	0-0	0 _	0	_0_	0
Sophomore 4	9	13	1/4 _	1/4	1-5	3 _	1	_1_	0
Career 4	_ 10 _	14	_ 1.5/5_	1/4	1-5	3 _	1_	. 1 .	0



69 - - ***Keegan Render **Offensive Line** 6-4, 307, Senior Indianola, Iowa (Indianola HS)

2018 Honors - - Named to Rimington Trophy $preseas on \, Watch \, List \dots preseas on \, third\text{-}team \, All\text{-}Big$ Ten by Athlon Sports . . . 2018 - - Listed as first team center following spring practice.

2017 - - Started at center and played every offensive down in 24-3 win over Wyoming . . . started at left

guard and also saw action at right guard in 44-41 OT win at Iowa State as offense gained 497 yards total offense . . . started at right guard in 31-14 win over North Texas as offense gained 435 yards total offense . . . started at right guard and played every offensive down in 21-19 loss to #4 Penn State . . . started at right guard and played every offensive down in 17-10 loss at Michigan State ... started at left guard in 45-16 win over Illinois as offense gained 441 yards total offense . . . started at left guard and played every offensive down in 17-10 OT loss at Northwestern . . . started at left guard in 17-10 win over Minnesota . . . started at left guard and played every offensive down in 55-24 win over Ohio State as offense gained 487 yards total offense . . . started at left guard in 38-14 loss at #6 Wisconsin . . . started at left guard in 24-15 loss to Purdue . . . started at left guard in 56-14 win at Nebraska as offense rushed for 313 yards and gained 505 yards total offense . . . started at left guard in 27-20 Pinstripe Bowl win over Boston College.

2016 - - Saw action in all 13 games, with seven starts at left guard and one start at right guard . . . saw action in 45-21 win over Miami as offense gained 404 yards total offense . . . saw extensive action at right guard in 42-3 win over lowa State as offense gained 435 yards total offense . . . started at right guard and played every offensive down in 23-21 loss to North Dakota State . . . saw action on special teams in 14-7 win at Rutgers ... saw action on special teams in 38-31 loss to Northwestern . . . saw action on special teams in 14-7 win at Minnesota . . . started at left guard for second career start in 49-35 win at Purdue, as offense rushed for 365 net rushing yards and gained 520 yards total offense . . . started at left guard and played every offensive down in 17-9 loss to #10 Wisconsin . . . started at left guard and played every offensive down in 41-14 loss at #12 Penn State . . . started at left guard and played every offensive down in 14-13 win over #2 Michigan . . . started at left guard in 28-0 win at Illinois as offense rushed for 262 net yards and gained 342 yards total offense ... started at left guard in 40-10 win over #15 Nebraska as offense rushed for 264 net yards and gained 408 yards total offense . . . saw action in 30-2 Outback Bowl loss to #17 Florida.

2015 - - Saw action in 31-14 win over Illinois State as offense gained 431 yards total offense and allowed no sacks . . . saw action in 31-17 win at lowa State as offense gained 260 net rushing yards and 475 yards total offense . . . saw action in 27-24 win over Pitt as offense gained 363 yards total offense . . . saw action in 62-16 win over North Texas as offense gained 488 yards total offense . . . saw action on special teams in 10-6 win at Wisconsin . . . saw action on special teams in 29-20 win over Illinois as offense rushed for 278 yards and gained 478 yards total offense . . . saw action in 40-10 win at Northwestern as offense rushed for 294 yards and gained 492 yards total offense . . . saw action on special teams in 31-15 win over Maryland . . . saw action on special teams in 35-27 win at Indiana as offense rushed for 234 yards and gained 467 yards total offense . . . saw action on special teams in 40-35 win over Minnesota as offense rushed for 272 yards and gained 506 yards total offense \dots saw action in 40-20 win over Purdue . . . saw action on special teams in 28-20 win at Nebraska . . . saw action on special teams in 16-13 loss to Michigan State . . . saw action on special teams in 45-16 Rose Bowl loss to Stanford.

2014 - - Redshirted.

High school honors - - Named to Elite All-State first team as a senior and junior...first team all-state as a senior by Iowa Newspaper Association... Most Valuable Offensive Lineman four straight years . . . first team all-conference three straight years after earning honorable mention as a freshman ... Career - - Four-year football letterman as offensive and defensive lineman . . . helped prep team reach state playoffs in three of four seasons ... recorded 21 tackles as a senior, with 10 tackles for loss, one sack and one fumble recovery . . . 34 tackles as a junior, including 14 tackles for loss and four sacks . . . 14 tackles, including two tackles for loss, and one interception as a freshman . . . played right tackle on offense four straight seasons . . . team captain as a senior . . . also earned three letters in track and one in basketball, while also competing for prep baseball team.

Personal - - Born 11/23/95 . . . open major . . . parents are Karen and Terry Render . . . earned three academic letters as a prep . . . high school coach was Eric Kluver.



59 - - **Ross Reynolds Offensive Line 6-4, 295, Senior Waukee, Iowa (Waukee HS)

2018 - - Listed as first team left guard following spring practice.

2017 - - Started at left guard in 24-3 win over Wyoming for first career start . . . saw action at left guard in 44-41 OT win at Iowa State as offense gained 497 yards total offense . . . saw action in 31-14 win

over North Texas as offense gained 435 yards total offense . . . saw action at left guard in 21-19 loss to #4 Penn State . . . saw action at left guard in 17-10 loss at Michigan State . . . saw action at left guard in 45-16 win over Illinois as offense gained 441 yards total offense . . . saw action in 17-10 OT loss at Northwestern ... saw action in 17-10 win over Minnesota ... saw action in 55-24 win over #3 Ohio State as offense gained 487 yards total offense . . . saw action at left guard in 38-14 loss at #6 Wisconsin . . . saw action at left guard in 24-15 loss to Purdue ... saw action in 56-14 win at Nebraska as offense rushed for 313 yards and gained 505 yards total offense . . . saw action at left guard in 27-20 Pinstripe bowl win over Boston College.

2016 - - Saw action in four games . . . saw action in 45-21 win over Miami as offense gained 404 yards total offense . . . saw action in 42-3 win over lowa State as offense gained 435 yards total offense . . . saw action in 28-0 win at Illinois as offense rushed for 262 yards and gained 342 yards total offense . . . saw action in 40-10 win over #15 Nebraska as offense rushed for 264 net yards and gained 408 yards total offense.

2015 - - Saw first action of career in 62-16 win over North Texas as offense gained 488 yards total offense.

2014 - - Redshirted.

High school honors - - Named to elite all-state team as a senior and competed in Iowa Shrine Bowl following senior season . . . first team all-state by Iowa Preps and Sports Spotlight . . . first team all-district and All-Dallas County . . . earned first team all-district and All-Dallas County honors as a junior . . . Career - - Three-year varsity starter and letterman at left tackle . . . team captain as a senior . . . helped team post 25-7 record in three seasons . . . won district title and reached state quarterfinals as a senior after also reaching the playoffs as sophomore and junior . . . also lettered three years in track . . . named to Elite All-State track team . . . placed second in state in shot put as a senior as team won Class 4-A state track title . . . set school record in shot put by nearly three feet and holds third best throw in discus . . . district and conference shot put champion and district champion in discus as a senior . . . qualified for Drake Relays as a senior in both shot put and discus... named Waukee HS Thrower of the Year as sophomore and senior . . . as a junior placed sixth at state in discus after also qualifying for Drake Relays . . . district champion and state qualifier in discus as a sophomore.

Personal - - Born 9/14/95 . . . business major . . . parents are Leslie and John Brightwell . . . member of prep Honor Roll last three years . . . earned the Waukee Foundation Award . . . one of six players from Waukee on Iowa roster . .. high school coach was Scott Carlson.



36 - - **Brady Ross **Fullback** 6-0, 245, Junior Humboldt, Iowa (Humboldt HS)

Hawk-Item - - Moved from linebacker to fullback prior to 2016 spring practice . . . one of four sophomores named to 2017 Leadership Group.

2018 - - Listed as first team fullback following spring practice.

2017 Honors - - Academic All-Big Ten for second year . . . 2017 - - Saw action in all 13 games . . . had one pass reception for five yards in 17-10 win over Minnesota . . . recorded one solo tackle on special teams in 55-24 win over #3 Ohio State...recorded one solo tackle in 38-14 loss at #6 Wisconsin...recorded one solo tackle and one assist in 27-20 Pinstripe Bowl win over Boston College.

2016 Honors - - Academic All-Big Ten . . . 2016 - - Saw action in all 13 games ... one rushing attempt for yards, one reception for six yards and two kickoff returns for 14 yards . . . recorded one solo tackle on special teams in 42-3 win over Iowa State . . . recorded first career KO return for 13 yards in 23-21 loss to North Dakota State. . . recorded first career pass reception for six yards in 14-7 win at Rutgers . . . recorded one solo tackle in 14-7 win at Minnesota . . . saw action in 49-35 win at Purdue, as offense rushed for 365 net rushing yards and gained 520 yards total offense . . . one KO return for one yard at Purdue . .. recorded one solo tackle on special teams in 41-14 loss at #12 Penn State . . . recovered a fumble on special teams that led to go-ahead field goal in third quarter in 14-13 win over #2 Michigan . . . saw action in 28-0 win at Illinois at offense rushed for 262 yards and gained 342 yards total offense . . . recorded first rushing attempt of his career for two yards at Illinois.

2015 Honors - - Team Leader Award, defense . . . 2015 - - Redshirted after joining the program as a walk-on.

High school honors - - Named first-team all-district and all-state linebacker as a senior by Des Moines Register and Iowa Newspaper Association . . . selected to compete in Iowa Shrine Bowl . . . first-team all-district and allstate by Des Moines Register as a junior running back, while earning district offensive MVP honors . . . first-team all-state linebacker as a junior by lowa Newspaper Association . . . second team all-state linebacker by Des Moines Register as a sophomore ... first-team all-district running back as a sophomore ... earned team "Bad Cat" Award for three straight years ... Career - - Threeyear letterman as running back and linebacker, helping team post 22-10 record over final three years while advancing to state playoffs each season. .. team captain as a senior . . . holds school records for most 100-yard rushing games (15), most points scored (302), most touchdowns (46), career rushing attempts (512) and career rushing yards (3,068) . . . rushed for 439 yards and nine touchdowns, while collecting 47 tackles on defense, as a senior, missing several games due to injuries . . . rushed for 1,248 yards and 17 touchdowns as



a junior, while recording 89 tackles (54 solo) . . . rushed for 1,381 yards and 18 touchdowns as a sophomore, while recording 105 tackles (72 solo) on defense ... earned Radio Iowa Player of the Week honors as a sophomore after rushing 22 times for 230 yards and collecting 10 tackles in a game . . . also earned four letters in basketball and three in track.

Personal - - Born 2/20/96 . . . business major . . . parents are Becky Ross and the late Todd Ross ... academic all-district as a junior and senior ... four-year member of prep Honor Roll . . . attended same high school as WR Drew Thomas ... high school coach was Greg Thomas.

Career Rushing Bests

Attempts:	1 at Illinois, 11/19/16
Yards:	2 at Illinois, 11/19/16
Long:	2 at Illinois, 11/19/16

Career Receiving Bests

Receptions:	_ 1 at Rutgers, 9/24/16
Yards:	_ 6 at Rutgers, 9/24/16
Long:	6 at Rutgers, 9/24/16

Career KO Return Bests

Attempts:	1, twice, last at Purdue, 10/15/16
Yards:	13 vs. North Dakota State, 9/17/16
Long:	13 vs. North Dakota State, 9/17/16

2016 Game-By-Game Stats

Rushing				Lng
Miami	0 _	0	0_	
IA State	0 _	0	0_	
NDSU	0 _	0	0_	
at Rutgers _	0 _	0	0	
N'western _	0 _	0	0_	
at Minn	0 _	0	0	
at Purdue _	0 _	0	0_	
Wisconsin _	0 _	0	0_	
at PSU	0 _	0	0	
Michigan	0 _	0	0_	
at Illinois	1 _	2	0	2
Nebraska	0 _	0	0	
Florida (n) _				
Totals	1 _	2	_ 0 _	2

Receiving	No.	_Yds	_ TD_	Lng
Miami	0 _	0	0 _	
IA State	0 _	0 _	0 _	
NDSU	0 _	0	0 _	
at Rutgers	1 _	6 _	0 _	6
N'western	0 _	0 _	0 _	
at Minn	0 _	0	0 _	
at Purdue	0 _	0 _	0 _	
Wisconsin	0 _	0	0 _	
at PSU	0 _	0 _	0 _	
Michigan	0 _	0	0 _	
at Illinois	0 _	0 _	0 _	
Nebraska	0 _	0	0 _	
Florida (n)	0 _	0 _	0 _	
Totals	1_	6 _	0 _	_ 6

KO Returns	_No.	_Yds	_TD_	LNG
Miami	0 _	0	0_	
A State	0 _	0	0_	
NDSU	1 _	_ 13 _	0_	13
at Rutgers _	0 _	0	0_	
N'western _	0 _	0	0_	
at Minn	0 _	0	0_	
at Purdue _	1 _	1	0_	1
Wisconsin _	0 _	0	0_	
at PSU	0 _	0	0_	
Michigan	0 _	0	0_	
at Illinois	0 _	0	0_	
Nebraska	0 _	0	0_	
Florida (n) _	0 _	0	0_	
Totals	2 _	_ 14 _	_ 0 _	_ 13

2017 Game-By-Game Stats

Rushing	No.	_Yds	_TD_	Lng	Receiving	No.	_Yds	_TD_	Lng
Wyoming	_0 _	0	0		Wyoming	0 _	0	0 _	
at IA State	_0 _	0	0		at IA State	0 _	0	0 _	
N. Texas	_0 _	0	0		N. Texas	0 _	0	0 _	
PSU	_0 _	0	0		PSU	0 _	0	0 _	
at MSU	_0 _	0	0		at MSU	0 _	0	0 _	
Illinois	_0 _	0	0		Illinois	0 _	0	0 _	
at N'western	_0 _	0	0		at N'western_	0 _	0	0 _	
Minnesota	_0 _	0	0		Minnesota	_ 1 _	5 _	0 _	_ 5
Ohio State	_0 _	0	0		Ohio State	0 _	0	0 _	
at Wisconsin	_0 _	0	0		at Wisconsin_	0 _	0	0 _	
Purdue	_0 _	0	0		Purdue	0 _	0	0 _	
at Nebraska_	_0 _	0	0		at Nebraska _	0 _	0	0 _	
Boston C. (n)	_0 _	0	0		Boston C. (n)_	0 _	0	0 _	
Totals	_0_	0	_ 0 _		Totals	_1_	5	_0_	_ 5

Career Statistics

Rushing	No	Yds	Avg	TD	Lng
Freshman	1	2	2.0	0	2
Sophomore	0	0		0	
Career	1	2	2.0	0	2
Receiving	No	Yds	Avg	TD	Lng
Freshman	1	6	6.0	0	6
Sophomore	1	5	5.0	0	5
Career	2	11	5.5	0	6
KO Returns	No	Yds	Avg	TD	Lng
Freshman	2	14	7.0	0	13
Sophomore	0	0		0	
Career					



10 - - Mekhi Sargent (muh-KYE) **Running Back** 5-10, 210, Sophomore **Key West, Florida (Key West HS)** Iowa Western CC

Hawk Item - - Joined Iowa program after one season at Iowa Western Community College.

Junior College - - Earned first-team JUCO All-America honors . . . selected as NJCAA offensive co-Most Valuable Player... totaled 205 rushing attempts

for 1,449 yards in 10 games ... also collected 12 receptions for 91 yards while totaling 16 total touchdowns (14 rushing).

High school honors - - Earned All-America honors as a senior . . . earned first-team all-state honors as a senior after earning third-team honors as a sophomore and junior . . . first-team all-conference for three straight years . . . Career - - Four-year football letterman as running back and defensive back ... prep team posted 16-4 record in final two seasons while advancing to state playoffs both years . . . holds prep records for rushing yards in a season (2,094) and career (4,821), total offense in a season (2,261) and career (4,684), touchdowns in a season (27) and career (49), and scoring in a season (172) and career (304) ... team captain for three years ... 171 rushing attempts for 2,094 yards and 27 touchdowns as a senior . . . 107 rushing attempts for 1,147 yards and 16 touchdowns as a junior . . . rushed for 1,080 yards and six touchdowns on 156 attempts as a sophomore . . . earned two letters in sprint events for prep track team.

Personal - - Born 10/08/97 . . . open major . . . mother is Yolanda Gardner . . . high school coach was Johnny Hughes . . . junior college coach was Scott Strohmeier.





15 - - Ryan Schmidt Ouarterback 6-5, 235, Junior Marion, Iowa (Linn-Mar HS)

2018 - - Not listed on depth chart following spring

2017 Honors - - Academic All-Big Ten . . . 2017 - - Did not see any game action.

2016 - - Did not see any game action.

2015 - - Redshirted after joining the program as a walk-on.

High school honors - - Earned second-team all-state honors as a senior . . . named district Offensive Player of the Year and Metro Player of the Year as a senior, while being selected for lowa Shrine Bowl . . . earned first-team allconference and all-metro honors as a junior . . . Career - - Two-year letterman at quarterback...team captain as a senior...led team to 9-2 mark in final prep season and into state playoffs . . . set school record for touchdown passes in a game with four (twice) . . . as a senior completed 104-of-184 pass attempts for 1,541 yards and 14 touchdowns, while rushing 149 times for 658 yards and 21 touchdowns...as a junior completed 110-of-195 attempts for 1,716 yards and 12 touchdowns, while rushing 107 times for 179 yards and six touchdowns . . . also lettered in basketball (3) and baseball (1).

Personal - - Born 10/30/96 . . . business major . . . parents are Allison and Rick Schmidt . . . father Rick was a three-year lowa football letterman . . . earned Academic Honors with Distinction four straight years . . . high school coach was Bob Forsyth.



64 - - Kyler Schott (SHOT) Offensive Line 6-2, 290, Redshirt Freshman Coggan, Iowa (North Linn HS)

2018 - - Not listed on depth chart following spring

2017 - - Redshirted after joining the program as a walk-on.

High school honors - - Earned first-team all-state honors as a senior . . . earned first-team all-district honors three straight years, including being named district MVP as a senior ... Career - - Four-year football letterman as offensive lineman and linebacker . . . team captain as a junior and senior . . . also lettered in wrestling (4), track (2) and baseball (2).

Personal - - Born 10/27/98 . . . criminal justice major . . . parents are Dawn and David Schott . . . high school coach was Jared Collam.



74 - - Austin Schulte Defensive Line 6-4, 275, Sophomore Pella, Iowa (Pella)

2018 - - Not listed on depth chart following spring practice.

2017 - - Did not see any game action.

2016 - - Redshirted.

High School honors -- Earned third-team all-state honors as a junior by the Iowa Newspaper Association... Career -- Played both linebacker and tight end while earning three letters in football... team won state title his junior and senior seasons... three-year combined record of 39-1... helped team reach state playoffs four straight years... missed senior season after being injured in first game of the season... recorded six solo tackles, three assists, and one pass reception before being injured... recorded 36 solo tackles and 35 assists as a junior with 15.5 tackles for loss and 4.5 sacks... had five receptions on offense for 77 yards and two touchdowns... recorded 38 tackles as a sophomore, including 4.5 tackles for loss and 1.5 sacks... team captain as a senior... also lettered in basketball, baseball, and track.

Personal -- Born 4/08/98... engineering major... earned academic all-district recognition... parents are Carol and Matthew Schulte... one of two players from Pella on Iowa roster . . . attended same high school as DL Garret Jansen . . . high school coach was Jay McKinstrey.



48 - - Bryce Schulte **Tight End** 6-3, 244, Redshirt Freshman Cedar Rapids, Iowa (Xavier HS)

2018 - - Not listed on depth chart following spring

2017 - - Redshirted after joining the program as a walk-on.

High school honors - - Earned first-team all-state honors by the Iowa Newspaper Association as a senior, along with first-team all-metro and all-district honors . . . first-team all-district and all-metro as a junior . . . second-team all-district and all-metro as a sophomore . . . District Player of the Year as a junior and senior . . . Career - - Four-year letterman at quarterback and linebacker . . . team captain as a senior . . . holds school records for passing yards, touchdowns and completion percentage . . . helped prep team reach state playoffs four straight years, with combined record of 42-6 . . . held top quarterback rating in the state as a senior (192.6), while passing for 1,598 yards and 22 touchdowns, with two interceptions . . . also earned four letters in baseball, basketball and track.

Personal - - Born 9/23/98 . . . pre-law major . . . parents are Sherry and Duane Schulte . . . one of three players from Cedar Rapids on Iowa roster . . . high school coach was his father, Duane Schulte.



94 - - Caleb Shudak Kicker 5-8, 179, Sophomore Council Bluffs, Iowa (Lewis Central HS)

2018 - - Not listed on depth chart following spring

2017 Honors -- Academic All-Big Ten ... 2017 -- Did not see any game action.

2016 - - Redshirted after joining the team as a walk-on.

High School honors - - Earned second team all-state honors as a senior, along with first team all-city and second team all-district honors . . . first team alldistrict, all-city and all-Western lowa as a freshman, sophomore and junior . .. honorable mention all-state as a freshman . . . Career - - Four-year football letterman as kicker, running back, linebacker and defensive back . . . team captain as a senior . . . helped prep team reach state playoffs four straight years with combined 30-15 record . . . connected on 5-of-8 field goals as a senior, with a long of 50 yards . . . also made all 27 PAT attempts and recorded 31 touchbacks on 34 kickoffs . . . recorded 21 tackles on defense and 18 receptions for 201 yards and one touchdown . . . as a junior connected on 4-7 field goals, with a long of 53 yards, while making all 53 PAT kicks and recording 37 touchbacks . . . also had 31 tackles and three interceptions, along with 27 receptions for 316 yards and a touchdown and 650 yards in KO returns . . . as a sophomore made 7-11 field goals, with a long of 48 yards, and was 26-28 on PATs ... recorded 37 tackles on defense and 14 rushing attempts for 68 yards and nine receptions for 51 yards...connected on 7-9 field goals as a freshman, with a long of 43 yards, and was 34-36 on PATs . . . also lettered in swimming (4), tennis (2), track (1) and baseball (3).

Personal - - Born 11/19/97 . . . civil engineering major . . . National Honor Society officer . . . Top Honor Roll student throughout prep career . . . threeyear academic letterwinner . . . parents are Trudi and Jeff Shudak . . . father Jeff was a PK at Iowa State . . . high school coach was Jim Duggan.



93 - - Brandon Simon **Defensive End** 6-0, 250, Sophomore Newark, N.J. (Don Bosco Prep)

2018 - - Not listed on depth chart following spring practice.

2017 - - Did not see any game action.

2016 - - Redshirted.

High School honors -- Named first team all-state in New Jersey as a senior by USA Today, MSG Varsity.com, and NJ.com . . . named defensive line MVP at Rivals Camp in New Jersey . . . first team all-metro as a senior by MSG Varsity.com . . . two-time All-Non-Public Group selection... earned first-team defensive honors as a senior, second-team as a junior... second team All-Big North Conference by northjersey.com . . . second team All-Bergen County by Bergen County Coaches Association . . . Career -- Led team to the 2015 Non-Public Group 4 state championship, posting a 9-3 record... team captain as a senior.

Personal -- Born 10/07/97... majoring in pre-law/business... parents are Katrice and Gerry Simon... one of two players from Newark on Iowa roster... high school coach was Greg Toal.



12 - - Brandon Smith ^ Wide Receiver 6-3, 219, Sophomore Lake Cormorant, Mississippi (Lake Cormorant HS)

Hawk Item - - One of 10 true freshmen to see action in 2017

2018 - - Listed as first team split end following spring practice.

2017 - - Saw action in nine games . . . caught first career pass for two yards in 31-14 win over North Texas . . . recorded one reception for eight yards in 17-10 loss at Michigan State. . . recorded one reception for five yardsin 17-10 OT loss at Northwestern.

High school honors - - Earned first-team all-state honors as a junior and senior . . . named 5A Region I Most Valuable Offensive Player of the Year as a junior and senior . . . named a Dandy Dozen selection as one of top 12 players in the state as a senior . . . selected to Benard Blackwell All-Star game . . . earned firstteam all-conference honors as a sophomore ... **Career - -** Three-year letterman as wide receiver and punter . . . helped team reach state playoffs as a junior and senior with combined record of 17-10 ... holds school records for career receptions, receiving yards, and touchdowns . . . high school totals include 206 receptions for 3,672 yards and 41 receiving touchdowns . . . 80 receptions for 1,509 yards and 19 touchdowns as a senior, with one rushing touchdown . . . totaled 1,382 yards and 15 touchdowns on 78 receptions as a junior, with one passing touchdown . . . recorded 47 receptions for 750 yards and seven touchdowns as a sophomore . . . team captain as a senior . . . also four-year track letterman . . . career best high jump of 6-8 as a senior . . . won state championship in high jump (6-6) as a senior after placing second as a junior.

Personal - - Born 12/10/98... open major... Honors graduate... parents are Tyjauna and Roy Smith . . . high school coach was Nick Nester.

Career Receiving Bests

Receptions:	1, three times, last at Northwestern, 10/21/17
Yards:	8 at Michigan State, 9/30/17
Long:	8 at Michigan State, 9/30/17

2017 Game-By-Game Stats

Receiving_	No.	_Yds	TD_	_ Lng				
Wyoming _	DNP							
at IA State	0	0	0					
N. Texas	_1_	2	0	2				
PSU	0	0	0					
at MSU	_1_	8	0	8				
Illinois	0	0	0					
at N'western	_1 _	5	0	5				
Minnesota_	0	0_	0					
Ohio State_								
at Wisconsin	DNP							
Purdue	0	0_	0					
at Nebraska_	0	0	0					
Boston C. (n)	Boston C. (n) DNP							
Totals	3	15	0	8				

Career Statistics

Receiving	No	Yds	Avg	TD	Lng
Freshman	3	15	5.0 _	0_	8





6 - - *Ihmir Smith-Marsette ^ (AH-meer Smith MAR-set) Wide Receiver 6-1, 175, Sophomore Newark, New Jersey (Weequahic HS)

Hawk Item - - One of 10 true freshmen to see action

2018 - - Listed as second team wide receiver following spring practice.

2017 Honors - - Honorable mention Big Ten Conference All-Freshman team by BTN.com . . . 2017 - - Recorded 18 receptions for 187 yards and two touchdowns, along with seven rushing attempts for 41 yards and four kickoff returns for 134 yards . . . saw action in 24-3 win over Wyoming, recording one rushing attempt for four yards . . . started at wide receiver in 44-41 OT win at lowa State at offense gained 497 yards total offense . . . four receptions for 36 yards at Iowa State, including two touchdown receptions . . .firsts career score came on 15-yard reception in fourth quarter . . . had second touchdown on five-yard reception in overtime to secure the lowa win . . . also had one rushing attempt for seven yards . . . saw action in 31-14 win over North Texas as offense gained 435 yards total offense . . . one rushing attempt for no gain vs. North Texas . . . saw action in 21-19 loss to #4 Penn State, recording two receptions for 37 yards . . . saw action in 17-10 loss at Michigan State . . . one reception for 31 yards at MSU . . . saw action in 45-16 win over Illinois, recording one reception for seven yards as offense gained 441 yards total offense . . . saw action in 17-10 OT loss at Northwestern . . . two receptions for six yards at Northwestern, along with four rushing yards on two attempts . . . started at wide receiver in 17-10 win over Minnesota . . . one pass reception for eight yards and one rushing attempt for 17 yards vs. Minnesota . . . saw action in 55-24 win over #3 Ohio State, recording two receptions for seven yards as offense gained 487 yards total offense . . . also had first career kickoff return for six yards . . . started at wide receiver in 38-14 loss at #6 Wisconsin, but had no statistics . . . saw action in 24-15 loss to Purdue . . . two receptions for 29 yards vs. Purdue, with a long of 16 yards, along with one rushing attempt for four yards . . . saw action in 56-14 win at Nebraska as offense rushed for 313 yards and gained 505 yards total offense . . . three receptions for 26 yards at Nebraska, along with recovering one lowa fumble to maintain possession . . . 74-yard kickoff return to start third quarter led to go-ahead touchdown . . . did not see action in 27-20 Pinstripe Bowl win over Boston College due to injury.

High school honors - - Helped prep team claim 2016 state championship with 12-0 record... Career - - Lettered in both football and track...recorded 18 tackles on defense, with two interceptions and one touchdown . . . scored two kickoff return and one punt return touchdown as a senior . . . collected five receptions for 110 yards and two touchdowns as a junior, along with one punt return touchdown and one interception return for a touchdown . . . competes in hurdle events in track.

Personal - - Born 8/29/99 . . . open major . . . one of two players from Newark on Iowa roster . . . high school coach was Brian Logan.

Career Receiving Bests

Receptions:	4 at Iowa State, 9/09/17
Yards:	37 vs. Penn State, 9/23/17
Touchdowns:	2 at Iowa State, 9/09/17
Long:	31 at Michigan State, 9/30/17

Career Rushing Bests

Attempts:	2 at Northwestern, 10/21/17
Yards:	17 vs. Minnesota, 10/28/17
Long:	17 vs. Minnesota, 10/28/17

Career KO Return Bests

Returns:	_ 2 at Nebraska, 11/24/17
Yards:	75 at Nebraska, 11/24/17
Long:	74 at Nebraska, 11/24/17

IOW	A	FO	OT	'B <i>I</i>	\L]	L	
2018	M I	: D :	[A	G V	I D	E	725

			2	0 1	8 M	EDIA G	U I	D E		
ı	2017 Game-By-Game Stats									
ı	Receiving				Lng	Rushing	No.	Yds.	TD	Lng
ı	Wyoming					Wyoming				
ı	at IA State					at IA State	1	7	0 _	7
ı	North Texas_	_0	0	0		N. Texas	1	0	0 _	
ı	PSU	_2	37	0	29	PSU	0 _	0	0 _	
ı	at MSU	_1.	31	0	31	at MSU	0 _	0	0 _	
ı	Illinois	_1.	7 _	0	7	Illinois	0 _	0	0 _	
ı	at N'western	_2 .	6_	0	7	at N'western_	2 _	4	0 _	6
ı	Minnesota					Minnesota _				
ı	Ohio State					Ohio State _				
ı	at Wisconsin					at Wisconsin_				
ı	Purdue	_2	29	0	16	Purdue				
ı	at Nebraska_	_3	26	0	14	at Nebraska _				
ı	Totals	18	187	2	31	Totals	7_	41 _	_0_	_ 17
ı					_					
ı	KO Returns_									
ı	Wyoming									
ı	at IA State									
ı	North Texas_	_0	0_	0						
ı	PSU									
ı	at MSU	_0	0_	0						
ı	Illinois at N'western	_0	0_	0						
ı										
ı	Minnesota									
ı	Ohio State	_ ' .	0_	0	0					
ı	at Wisconsin _. Purdue			0						
ı	at Nebraska_									
ı	Boston C. (n)				/4					
ı	Totals			0	74					
ı	iotais		134	•	/~					
ı	Career Statis	tics								
ı			No.		Yds.	Avg		TD		Lna
						10.4				
	Duching		No		Vda	Avg		TD		lne
						A vg. 5.9				
	i iesiiiiaii		_ ′ _		#1_	5.9		U		_ 17
	KO Returns_					Avg				
п			4			22.5				74

_134 __

Freshman

33.5



84 - - Austin Spiewak Long Snapper 6-1, 232, Sophomore Rolling Meadows, Illinois (Fremd HS)

2018 - - Not listed on depth chart following spring practice.

2017 - - Did not see any game action.

2016 - - Redshirted after joining the team as a walk-on.

High School honors - - Earned All-Area special mention as a senior . . . nationally ranked long snapper as a senior by Kohl's, earning second place honors in Kohl's Midwest Showcase following senior season ... placed in top 10 in 2015 Kohl's National Scholarship Invite Only Camp . . . Career - - Earned three letters in football as center, linebacker and long snapper . . . helped prep team reach state playoffs as a junior and senior . . . recorded 35 tackles as a senior.

Personal - - Born 7/02/98 . . . business major . . . earned Illinois High School Association Academic Award as a senior . . . parents are Kristin and Phil Spiewak . . . grandfather Gary Grouwinkel competed in 1957 and 1959 Rose Bowl games for Iowa . . . high school coach was Lou Sponsel.



4 - - *Nate Stanley ^ **Ouarterback** 6-4, 242, Junior Menomonie, Wis. (Menomonie)

Hawk-Item - - Tied Kinnick Stadium record with five touchdown passes vs. Ohio State . . . only lowa quarterback to have two five-passing touchdown games in the same season . . . 26 touchdown passes ranked third in the Big Ten and tied for 18th nationally ... 26 touchdown passes ranks as second-best single season total at lowa . . . 2,437 passing yards ranks

14th best in single season at lowa . . . 2,322 yards total offense ranks 18th best in single season at lowa ... one of 10 true freshmen to see action in 2016 ... one of four sophomores named to 2017 Leadership Group.

2018 - - Listed as first team quarterback following spring practice.

2017 Honors - - Academic All-Big Ten . . . Permanent Team Captain, offense ... Coaches Appreciation Award, offense ... honorable mention All-Big Ten by league media . . . named Rose Bowl Game Big Ten Offensive Player of the Week vs. Ohio State . . . named Manning Award national Player of the Week vs. Ohio State . . . co-Big Ten Conference Offensive Player of the Week vs. Iowa State . . . named Manning Award Star of the Week and named to Davey O'Brien Award "Great 8" vs. lowa State . . . 2017 - - Started all 13 games . . . completed 196-351 attempts (55.8%) for 2,437 yards and 26 touchdowns, with six interceptions . . . started at quarterback and played every offensive down in 24-3 win over Wyoming . . . completed 8--15 pass attempts for 125 yards and three touchdowns, with one interception . . . scoring tosses covered 2, 27 and 45 yards . . . started at quarterback and played every offensive down in 44-41 OT win at lowa State . . . completed 27-41 pass attempts for 333 yards and five touchdowns at Iowa State, with no interceptions . . . 46-yard scoring strike tied the game with 1:09 remaining and five-yard touchdown pass in OT provided the winning margin . . . also had scoring passes of 10, 17 and 15 yards while leading team on four scoring drives that covered 89 yards or more ... started at guarterback in 31-14 win over North Texas as offense gained 435 yards total offense . . . completed 16-27 pass attempts for 197 yards and two touchdowns, with no interceptions . . . scoring strikes covered eight and 23 yards . . . season-long 68 yard completion led to lowa's first touchdown . . . 23-yard scoring strike came on fourth down play to give lowa the lead for good . . . started at quarterback in 21-19 loss to #4 Penn State . . . completed 13-22 passes for 191 yards and two touchdowns, with no interceptions . . . scoring strikes covered 21 and 70 yards . . . started at quarterback and played every offensive down in 17-10 loss at Michigan State...completed 16-31 pass attempts for 197 yards, with no interceptions . . . started at quarterback in 45-

16 win over Illinois . . . completed 17-32 pass attempts for 247 yards and three touchdowns vs. Illinois, with one interception . . . scoring strikes covered 5, 2 and 39 yards . . . started at quarterback and played every offensive down in 17-10 OT loss at Northwestern . . . completed 19-33 pass attempts for 223 yards and a touchdown, with one interception . . . scoring strike covered seven yards . . . led team on 39-yard scoring drive for game-tying field goal with 1:30 remaining to force overtime . . . started at quarterback and played every offensive down in 17-10 win over Minnesota . . . completed 15-27 passes for 190 yards and a touchdown vs. Minnesota, with one interception . . . scoring strike covered 45 yards . . . also had three rushing attempts for 15 yards . . . started at quarterback and played every offensive down in 55-24 win over #3 Ohio State . . . completed 20-31 pass attempts for 226 yards vs. Ohio State, with no interceptions . . . scoring strikes covered 10, 25, three, two and two yards . . . also had first punt of career for 47 yards . . . started at quarterback and played every offensive down in 38-14 loss at #6 Wisconsin . . . completed 8-24 pass attempts for 41 yards at Wisconsin, with one interception . . . started at quarterback and played every offensive down in 24-15 loss to Purdue . . . connected on 16-33 pass attempts for 176 yards and one touchdown vs. Purdue, with one interception . . . scoring strike covered six yards . . . also had one punt for 31 yards, downed at the Purdue three yard line . . . started at quarterback in 56-14 win at Nebraska as offense rushed for 313 yards and gained 505 yards total offense... completed 13-20 pass attempts for 192 yards and two touchdowns at Nebraska, with no interceptions . . . scoring strikes covered four and 68 yards, while also rushing for four yards with no sacks . . . started at quarterback in 27-20 Pinstripe Bowl win over Boston College . . . completed 8-15 pass attempts for 99 yards and one touchdown ... completed eight-yard scoring strike in the second quarter . . . key 17-yard completion to the one-yard line late in the game led to game-winning touchdown . . . also had one punt for 33 yards.

2016 - - Saw action in seven games, completing five of nine pass attempts for 62 yards . . . first action of career in 45-21 win over Miami, with an incomplete pass on his only attempt . . . completed one of two pass attempts for two yards in 42-3 win over lowa State . . . completed 2-2 passes for 45 yards on drive that led to Iowa's final touchdown in 23-21 loss to North Dakota State... saw action for just one play in 14-7 win at Minnesota . . . completed 2-3 pass attempts for 15 yards in 49-35 win at Purdue, with a long of 10 yards . . . saw action in 30-3 Outback Bowl loss to #17 Florida, throwing one incomplete pass.

High School honors -- Earned honorable mention all-state honors as a senior . . . first-team all-conference and all-region as a senior... honorable mention all-state and first-team all-conference as a sophomore... Career -- Four-year letterman as quarterback, defensive back, and punter... missed majority of junior season because of injury... helped prep team win 24 games in three seasons and advance to state playoffs four straight years... passed for 1,728 vards and 16 touchdowns as a senior with four interceptions... rushed 44 times for 213 yards and three touchdowns, while averaging 44.9 yards per punt... passed for 670 yards and six touchdowns before being injured as a junior, while rushing for 95 yards and one touchdown... as a sophomore threw for 1,276 yards and 14 touchdowns, while rushing for 60 yards and one touchdown... also averaged 45.6 yards per punt... punted for varsity squad as a freshman, averaging 44 yards per punt... holds school records for passing yards (3,674) and career touchdowns (36)... team captain as a junior and senior... also fouryear starter in both basketball and baseball.

Personal -- Born 8/26/97... physical therapy major... member of National Honor Society... earned academic all-state recognition... parents are Donita and Jay Stanley... high school coach was Joe La Buda.

Career Passing Bests

Completions:	27 at Iowa State, 9/09/17
Attempts:	41 at Iowa State, 9/09/17
Yards:	333 at Iowa State, 9/09/17
Touchdowns:	5, twice, last vs. Ohio State, 11/4/17
Long:	70 vs. Penn State, 9/23/17

Career Rushing Bests

Attempts:	8 vs. Purdue, 11/18/17
Yards:	15 vs. Minnesota, 10/28/17
Long:	8 at Michigan State, 9/30/17





:-by-G	airie .	iuis				
Com.	At.	_ Yds.	TD	Int. Lng	Rushing No. Yds. TD Ln	ıg
0 _	_1_	0	0_	_ 0	Miami000	
1 _	_ 2 _	2	0_	_ 02	IA State000	-
2 _	_ 2 _	45 _	_0_	_ 0_ 37	NDSU000	
					at Rutgers _ DNP	
_ DNP.					N'western _ DNP	
					at Minn000	
2 _	_ 3 _	15 _	0_	_ 0_ 10	at Purdue000	
_ DNP					Wisconsin _ DNP	
_ DNP					at PSU DNP	
_ DNP.					Michigan DNP	
0 _	_ 0 _	0	0_	_ 0	at Illinois000	
_ DNP.					Nebraska DNP	
0 _	_1_	0	0_	_ 0	Florida (n)000	
5 _	_9_	62 _	0	_ 0_ 37	Totals000	٠-
	Com. 0 _ 1 _ 2 _ DNP. 0 _ 2 _ DNP. 0 _ 2 _ DNP. DNP. DNP. DNP. DNP. 0 _ DNP. 0 _ DNP.	Com. At. 0 1 1 2 2 2 2 DNP DNP 0 0 2 3 DNP	0 1 0 1 0 1 1 0 1 1 1 1 1 1 1 1 1 1 1 1	Com. At Yds. TD _0 _ 1 _ 0 _ 0 _1 _ 2 _ 2 _ 0 _2 _ 2 _ 45 _ 0 _ DNP	Com. At Yds. TD Int. Lng 0 _ 1 _ 0 _ 0 _ 0 _ 0 1 _ 2 _ 2 _ 0 _ 0 _ 2 2 _ 2 _ 45 _ 0 _ 0 _ 37 DNP DNP 0 _ 0 _ 0 _ 0 _ 0 _ 0 2 _ 3 _ 15 _ 0 _ 0 _ 10 DNP DNP DNP DNP DNP DNP DNP DNP 0 _ 0 _ 0 _ 0 _ 0 _ 0 DNP 0 _ 0 _ 0 _ 0 _ 0 _ 0 DNP 0 _ 0 _ 0 _ 0 _ 0 _ 0	Com. At Yds. TD Int. Lng Rushing No. Yds. TD Lng 01 000

2017 Game-By-Game Stats								
Passing Com. At Yds. TD Int. Lng Rushing	No.	Yds.	TD	Ln				
Wyoming8 _ 15 _ 1253 1_ 45 Wyoming	_4 _	-23	_0_	4				
at IA State 27 41 3335 0 46 at IA State	_2 _	_2 _	_0_	3				
N. Texas 16_ 27 _ 1972_ 0_ 68	_2 _	5 _	_0_	5				
PSU 13_ 22 _ 1912_ 0_ 70	_4 _	_2 _	_0_	4				
at MSU 16_ 31 _ 1970_ 0_ 32 at MSU	_6 _	7 _	_0_	8				
Illinois 17_ 32 _ 2473_ 1_ 41 Illinois	_3 _	_1 _	_0_	6				
at N'western 19_ 33 _ 2231 1_ 61 at N'western	_3 _	9 _	_0_	3				
Minnesota 15_ 27 _ 1901 1_ 45	_3 _	_ 15_	_0_	7				
Ohio State 20 31 2265 0 25 Ohio State	_2 _	3 _	_0_					
at Wisconsin _8 _ 24410_ 1_ 10 at Wisconsin _	_5 _	-35	_0_	2				
Purdue 16_ 33 _ 1761_ 1_ 21	_8 _	-38	_0_	5				
at Nebraska _ 13 _ 20 _ 192 _ 2 _ 0 _ 68 at Nebraska _	_2 _	_4 _	_0_	2				
Boston C. (n) _8 _ 15991_ 0_ 32 Boston C. (n) _	_5 _	-19	_0_	3				
Totals196 351 2,437 26 _ 6 _ 70 Totals	49	-115	0	_ 8				

Career Statistics

Passing	_ Com	At	Pct	Yds	TD	Int	_ Lng
Freshman	5	9	556	62	0	0	37
Sophomore_	196	_ 351 _	558	2,437	26	6	70
Career	201	360	.558	2.499	26	6	70

Rushing	At	Yds	Avg	TD	Lng
Freshman	0	0		0	
Sophomore	49	115		0	8
Career	49	115		0	8



9 - - *Geno Stone ^ **Defensive Back** 5-11, 209, Sophomore New Castle, Pennsylvania (Senior HS)

2018 - - Listed as second team strong safety following spring practice.

2017 Honors - - Next Man In Award, special teams ... 2017 - - One of 10 true freshmen to see action . .. recorded five solo tackles and 12 assists, with one interception and 19 yard return . . . saw action in all

13 games . . . recorded one solo tackle for first career statistic in 44-41 OT win at lowa State . . . recorded one solo tackle and two assists in 21-19 loss to #4 Penn State . . . recorded first career interception, with 19-yard return, along with one assisted tackle in 45-16 win over Illinois . . . recorded one solo tackle in 17-10 win over Minnesota...recorded two assisted tackles in 55-24 win over #3 Ohio State . . . career-best eight tackles in 56-14 win at Nebraska, including two solo stops and six assists . . . saw action in 27-20 Pinstripe bowl win over Boston College, recording one assisted tackle as defense allowed just 21 net rushing yards and 102 yards total offense in second half.

High school honors - - Earned first-team all-state honors as a senior defensive back . . . first-team all-conference on defense and as athlete as a senior, while being named defensive MVP . . . earned first-team all-conference honors on defense and second-team honors on offense as a junior . . . Career - - Threeyear letterman as wide receiver, quarterback, and defensive back . . . team captain as a senior . . . helped prep team post 8-5 record as a senior, as team advanced to playoffs for three straight years ... scored five touchdowns and recorded three pass interceptions in regional semifinal . . . set school and conference record with 10 pass interceptions in a season, and set school record with 17 career interceptions . . . recorded 97 tackles as a senior, with 13 tackles for loss, three sacks and 10 interceptions, while scoring two defensive touchdowns and two punt return touchdowns . . .totaled 718 rushing yards and 14 touchdowns and 1,447 passing yards and 16 touchdowns as a senior . . . recorded 69 tackles as a junior, with six interceptions, two defensive touchdowns and two punt return touchdowns . . . also had 471 receiving yards and six touchdowns and 188 rushing yards and two touchdowns . . . as a sophomore had 34 tackles and one interception on defense, while passing for 397 yards and two touchdowns, rushing for 89 yards and one touchdown, and totaling 181 yards and three touchdowns as a receiver . . . also lettered in basketball (3) and track (3) in sprints and jumps.

Personal - - Born 4/19/99 . . . business major . . . carried a 3.5 prep GPA . . . mother is Erin Stone . . . high school coach was Joe Cowart.

Career Bests

Tackles:	_ 8 at Nebraska, 11/24/17
Solos:	_ 2 at Nebraska, 11/24/17
Assists:	_ 6 at Nebraska, 11/24/17
Interceptions:	1 vs. Illinois, 10/7/17

Game-By-Game Defensive Stats

2017	Solo-Ast.	2017	Solo-Ast.
Wyoming .	0-0	Minnesota _	1-0
at IA State	1-0	Ohio State	0-2
N. Texas	0-0	at Wisconsir	n 0-0
PSU	1-2	Purdue	0-0
at MSU		at Nebraska	2-6
Illinois	0-1	Boston C. (n) 0-1
at N'wester	n 0-0	Totals	5-12

Career Statistics

Defense _	_Solo _	Ast	_ Total	T/Loss	_Sacks	In-Yds	PBU	FF	_ RF
Freshman	_ 5	12 _	17	0/0	0/0 _	1-19	_ 0	0_	0



50 - - Jackson Subbert (SUE-birt) **Long Snapper** 6-3, 240, Junior Williamsburg, Iowa (Williamsburg HS)

2018 - - Listed as first team long snapper following spring practice.

2017 Honors -- Academic All-Big Ten ... 2017 -- Did not see any game action.

2016 - - Did not see any game action.

2015 - - Redshirted after joining the program as a walk-on.

High school honors - - Earned all-conference honors as a senior . . . selected to compete in Iowa Shrine Bowl, as South team recorded 37-24 victory . . . Career - - Three-year letterman as long snapper, tight end and defensive end ... team captain as a senior ... helped prep team post 30-5 overall record his final three seasons, including 11-1 mark as a senior, while reaching state playoffs each season . . . as a senior recorded 13 receptions for 222 yards and four touchdowns . . . on defense recorded 36 solo tackles and 36 assists, with 10 tackles for loss and three sacks . . . also lettered in basketball, baseball and golf . . . four-time state golf qualifier.

Personal - - Born 9/30/96 . . . business major . . . parents are Heather and Todd Subbert . . . member of National Honor Society . . . earned academic allconference recognition as a junior and senior . . . brother of TE Ben Subbert . . . one of four sets of brothers on lowa roster... high school coach was Curt Ritchie.



41 - - Drew Thomas Wide Receiver 6-0, 189, Redshirt Freshman Humboldt, Iowa (Humboldt HS)

2018 - - Not listed on depth chart following spring

2017 - - Redshirted after joining the program as a walk-on.

High school honors - - Earned first-team all-district for final three years of prep career . . . selected to compete in Iowa Shrine Bowl following prep career . . . Career - - Three-year letterman at quarterback . . . team captain as a senior . . . helped prep team reach state playoffs as a junior and senior . . . holds school records for pass completions, touchdowns and total offense . . . also earned four letters in track and three in basketball.

Personal - - Born 6/06/98 . . . business major . . . earned academic all-district recognition and was four-year member of prep Honor Roll . . . parents are Michelle and Greg Thomas . . . attended same high school as FB Brady Ross . . . high school coach was his father, Greg Thomas.



4 - - Josh Turner Defensive Back 5-11, 188, Redshirt Freshman Delray Beach, Fla. (American Heritage HS)

2018 - - Not listed on depth chart following spring practice.

2017 - - Redshirted.

High school honors - - Earned first-team all-county honors as a senior . . . Career - - Lettered in football

and track . . . helped prep team advance to state championship game as a sophomore and junior . . . recorded 53 tackles and 17 pass break-ups as a senior, with one rushing touchdown, one kickoff return touchdown, two forced fumbled and two recovered fumbles . . . recorded 33 tackles and 12 pass break-ups as a junior, with two fumble recoveries, one interception and one forced fumble . . . team captain as a senior . . . also competed for prep rugby team.

Personal - - Born 10/28/98 . . . business major . . . parents are Bridgette Valentine-Turner and Leroy Turner . . . high school coach was Keith Hindsley.



85 - - *Nate Vejvoda (vay-VO-duh) **Tight End** 6-5, 250, Junior Homer Glen, Illinois (Providence Catholic HS)

2018 - - Not listed on offensive depth chart following spring practice ... listed as second team long snapper following spring practice.

2017 Honors - - Academic All Big Ten for second year ... 2017 - - Did not see any game action.

2016 Honors - - Academic All-Big Ten . . . 2016 - - Saw action in six games, but had no statistics.

2015 - - Redshirted.

High school honors - - Named first-team all-conference in the Chicago Catholic League as a senior . . . named second-team all-area as wide receiver and named all-area honorable mention as tight end . . . Career - - Four-year letterman as tight end, wide receiver and long snapper . . . team captain as a sophomore and senior . . . helped prep team advance to state playoffs as a junior . . . helped team post 13-1 record while winning state championship as a senior . . . recorded 44 receptions for 638 yards and eight touchdowns as a senior . . . as a junior recorded 24 receptions for 352 yards and three touchdowns . . . also a four-year letterman in basketball.

Personal - - Born 9/06/96 ... engineering major ... parents are Nancy and Greg Vejvoda... named to Class 7A all-state academic team for football... four-year member of First Honor Roll . . . member of National Honor Society . . . high school coach was Mark Caglionese.





35 - - Barrington Wade Linebacker 6-1, 233, Sophomore Skokie, Illinois (Niles North HS)

2018 - - Listed as second team outside linebacker following spring practice.

2017 - - Did not see any game action.

2016 - - Redshirted.

High School honors -- Earned honorable mention All-America recognition... first-team all-state as a senior, earning MVP and Sportsmanship Award... named Chicago Tribune first-team all-state as a senior... first-team all-conference for three straight seasons... Career -- Played both running back and linebacker... helped prep team advance to third round of state playoffs as a senior... team captain for three seasons... also competed in football and track.

Personal -- Born 3/16/98... open major... parents are Christine Thurmond and Barrington Wade, Sr... high school coach was Mark Egofske.



34 - - **Kristian Welch ^ Linebacker 6-3, 238, Junior Iola, Wis. (Iowa-Scandinavia)

Hawk-Item - - One of 10 true freshmen to see action

2018 - - Listed as first team weakside linebacker following spring practice.

2017 - - Saw action in 11 games . . . saw action in 45-16 win over Illinois, matching career-best with two tackles, including one solo stop and one assist . . . saw action in 17-10 OT loss at Northwestern, recording one assisted tackle...saw action in 56-14 win at Nebraska as defense allowed 67 rushing yards and just 267 yards total offense . . . career-high three tackles at Nebraska, including two solo tackles and one assist . . . first career interception and 33 yard return at Nebraska.

2016 - - Saw action in all 13 games, recording two solo tackles and one assist ... saw first action of career in 45-21 win over Miami, recording one assisted tackle . . . saw action in 14-7 win at Rutgers but had no statistics as defense allowed just one touchdown . . . saw action in 40-10 win over #15 Nebraska, recording career-best two solo tackles as defense allowed just 90 net rushing yards and 217 yards total offense.

High School honors -- Earned all-state and all-region honors as a senior... first-team all-conference linebacker and running back as a junior and senior... honorable mention all-conference linebacker as a sophomore... team defensive MVP as a senior... Career -- Played both linebacker and running back, helping team reach state playoffs for three straight years... rushed 85 times for 1,000 yards and 10 touchdowns as a senior, while recording 75 tackles on defense... rushed 120 times for 1,300 yards and 13 touchdowns as a junior with 65 tackles on defense... as a sophomore rushed 100 times for 980 yards and nine touchdowns, while compiling 45 tackles... rushed 15 times for 200 yards and a touchdown as a freshman... team captain as a junior and senior... also competed for prep basketball team, serving as team captain and earning team MVP honors.

Personal -- Born 5/24/98... open major... earned academic High Honors throughout prep career... parents are Mary and Tim Welsh... high school coach was Scott Frickson.

Career Bests

Tackles:	3 at Nebraska, 11/24/17
Solos:	2 vs. Nebraska, 11/25/16
Assists:	2 at Nebraska, 11/24/17
Interception:	1 at Nebraska, 11/24/17

Game-By-Game Defensive Stats

2016	Solo-Ast.	2017 Solo	-Ast.
Miami	0-1	Wyoming	DNP
IA State	0-0	at IA State	DNP
NDSU	0-0	N. Texas	_ 0-0
at Rutgers	0-0	PSU	_ 0-0
N'western	0-0	at MSU	_ 0-0
at Minn	0-0	Illinois	_ 1-1
at Purdue	0-0	at N'western	_ 0-1
Wisconsin	0-0	Minnesota	_ 0-0
at PSU	0-0	Ohio State	_ 0-0
Michigan_	0-0	at Wisconsin	_ 0-0
at Illinois _	0-0	Purdue	_ 0-0
Nebraska_	2-0	at Nebraska	
Florida (n)	0-0	Boston C. (n)	_ 0-0
Totals	2-1	Totals	_ 2-4

Career Statistics

Defense _	Solo	_ Ast	Total	T/Loss	_Sacks _	In-Yds	_PBU _	FF _	RF
Freshman	_ 2	1	3	0/0	0/0	0-0	0	0	_ 0
Sophomor	e 2	4	6	0/0	0/0 _	1-33	0	0	_ 0
Career	_ 4	5	_ 9 _	0/0	0/0 _	1-33	0	0	_ 0



39 - - **Nate Wieting (WHEAT-ing) **Tight End** 6-4, 250, Junior Rockford, Illinois (Lutheran HS)

2018 - - Listed as second team tight end following spring practice.

2017 Honors - - Academic All-Big Ten . . . 2017 - -Saw action in five games and started at tight end in 27-20 Pinstripe Bowl win over Boston College . . . had one reception for 17 yards vs. Boston College, which

carried to one-yard line and set up game-winning touchdown in final minutes.

2016 Honors - - Academic All-Big Ten . . . 2016 - - Saw action in 10 games, with three starts, but had no statistics.

2015 Honors - - Team Leader Award, offense . . . 2015 - - Redshirted after joining the program as a walk-on.

High school honors - - Earned unanimous first-team all-conference honors as a senior after missing majority of junior season due to injury . . . secondteam all-conference as a sophomore . . . Career - - Starter on both offense and defense (defensive back) as a sophomore and senior, earning four varsity letters despite missing majority of junior season due to injury . . . team captain as a senior for top-ranked team in Class 4A . . . helped prep team win two conference championships and advance to state playoffs three straight years while posting three-year record of 31-5 . . . also lettered in basketball (4), volleyball (3) and track (2).

Personal - - Born 2/20/97 . . . biochemistry (pre-medicine) major . . . parents are Sue and Brian Wieting . . . earned academic all-state recognition as a sophomore and senior . . . named Illinois State Scholar . . . high school coach was Bruce Bazsali.

Career Receiving Bests

Receptions:	_ 1 vs. Boston College, 12/27/17				
Yards:	_ 17 vs. Boston College, 12/27/17				
Long:	_ 17 vs. Boston College, 12/27/17				

Game-By-Game Stats

2016	_No.	_Yds	TD_	Lng	2017	_ No	Yds.	TD_	Lng
Miami	0 _	0_	_0 _		Wyoming	_ INJ			
IA State	0 _	0_	_0 _		at IA State	_ INJ			
NDSU	0 _	0	_0 _		N. Texas	_ INJ			
at Rutgers _	DNP.				PSU	_ INJ			
N'western _	DNP.				at MSU	_DNP			
at Minn					Illinois	0	0	_0 _	
at Purdue _	0 _	0	0		at N'western_	0	0	0 _	
Wisconsin _	0 _	0	_0 _		Minnesota	0	0	_0 _	
at PSU	0 _	0_	_0 _		Ohio State	0	0	_0 _	
Michigan	0 _	0	0		at Wisconsin_	0	0	0 _	
at Illinois	0 _	0_	_0 _		Purdue	_DNP			
Nebraska	0 _	0	0		at Nebraska _	0	0	0 _	
Florida	0 _	0_	_0 _		Boston C. (n)_	1	17 _	_0 _	_ 17
Totals	0 _	0	_0 _		Totals	1_	_17 _	_0 _	_ 17

Career Statistics

Receiving	No	Yds	Avg	TD	Lng
Freshman	0	0		0	
Sophomore	1	17	17.0	0	17
Career	1	17	17.0	0	17



74 - - *Tristan Wirfs ^ **Offensive Lineman** 6-5, 320, Sophomore Mount Vernon, Iowa (Mount Vernon HS)

Hawk Item - - One of 10 true freshmen to see action in 2017 . . . first true freshman to start at either offensive tackle position in the Kirk Ferentz era . . . one of two true freshmen named to 2017 Leadership Group.

2018 - - Listed as first team right tackle following

spring practice.

2017 Honors - - Next Man In Award, offense . . . honorable mention Big Ten Conference All-Freshman team by BTN.com . . . 2017 - - Did not see action in 24-3 win over Wyoming . . . did not see action in 44-41 OT win at lowa State ... saw first action of career at right tackle in 31-14 win over North Texas as offense gained 435 yards total offense . . . did not see action in 21-19 loss to #4 Penn State . . . saw action on special teams in 17-10 loss at Michigan State . . . started at right tackle in 45-16 win over Illinois as offense gained 441 yards total offense . . . started at right tackle and played every offensive down in 17-10 OT loss at Northwestern . . . started at right tackle and played every offensive down in 17-10 win over Minnesota . . . started at right tackle and played every offensive down in 55-24 win over #3 Ohio State as offense gained 487 yards total offense . . . started at right tackle and played every offensive down in 38-14 loss at #6 Wisconsin . . . started at right tackle and played every offensive down in 24-15 loss to Purdue . . . started at right tackle and played every offensive down in 56-14 win at Nebraska, as offense rushed for 313 yards and gained 505 yards total offense . . . started at left tackle and played every offensive down in 27-20 Pinstripe Bowl win over Boston College.

High school honors - - Selected to U.S. Army All-American Bowl following prep career . . . named to Des Moines Register Elite all-state team as a senior . . . named captain of 2A lowa Newspaper Association all-state team as a senior.. . named district offensive line MVP and Class 2A Iowa Preps Offensive Lineman of the Year as a senior . . . named first-team all-district for three straight seasons ... Career - - Three-year football letterman as offensive and defensive lineman ... helped prep team post 20-6 mark his final two seasons while reaching state championship game as a senior . . . recorded 35 tackles as a senior, with three sacks and one fumble recovery . . . also had one interception for a touchdown and returned a blocked punt for a score... as a junior recorded 31 total tackles,

with two sacks . . . team captain as a senior . . . named by the Des Moines Register as All-lowa Boys High School Athlete of the Year in 2016-17 . . . also lettered in track (4) and wrestling (4) ... won state wrestling championship as a senior . . . state champion in discus and shot put as a junior and senior . . . also won state discus title as a sophomore ... just the fourth lowa male prep to win both shot and discus titles in consecutive years, and first to win three straight discus titles since the 1950's . . . earned Robert Kramme Award for most outstanding boys high school performer at 2017 Drake Relays . . . won both discus and shot put competition at 2017 Drake Relays, earning three Drake Relays titles as a prep... career-best 66-3 1/4 in shot put ranked sixth-best nationally as a senior and second best all-time in lowa.

Personal - - Born 1/24/99 ... open major ... member of prep Honor Roll ... mother is Sarah Wirfs . . . high school coach was Lance Pederson.



80 - - **Devonte Young ^ **Wide Receiver** 6-0, 203, Junior Waldorf, Maryland (North Point)

Hawk-Item - - One of 10 true freshmen to see action in 2016.

2018 - - Not listed on depth chart following spring practice.

2017 - - Saw action in 10 games . . . recorded one assisted tackle on special teams in 44-41 OT win at lowa State . . . recorded one solo tackle on special teams in 31-14 win over North Texas.

2016 - - Saw action in 12 games, but had no statistics.

High School honors -- Consensus first-team all-state selection as a senior defensive back... earned first-team all-conference and all-metro honors as a senior, while being named Conference Player of the Year... second-team allconference as a junior... first-team all-metro as a sophomore... Career -- Threeyear letterman as both wide receiver and safety... helped prep team advance to state playoffs as a sophomore (11-1 at Gwynn Park) and senior (10-1 at North Point)... conference champions as a senior while reaching regional semifinals... as a senior recorded 45 receptions for 802 yards and six touchdowns, with 15 rushing attempts for 201 yards and two touchdowns... also completed two pass attempts, one for a touchdown... recorded 40 tackles on defense as a senior with four interceptions... recorded 700 punt return yards, scoring two touchdowns, while also scoring on one fumble and one interception return... team captain as a senior... also competed for prep track team.

Personal -- Born 2/20/97... business major... parents are Angela and Jude Young... high school coach was Tom Petre.



28 - - *Toren Young **Running Back** 5-11, 221, Sophomore Madison, Wis. (Monona Grove HS)

Hawk Item - - One of two redshirt freshmen named to 2017 Leadership Group.

2018 - - Listed as first team running back following spring practice.

2017 Honors - - Academic All-Big Ten . . . 2017 - -Rushed 45 times for 193 yards and two touchdowns, while also having one

reception for 23 yards . . . saw action in 31-14 win over North Texas as offense gained 435 yards total offense . . . led rushing attack vs. North Texas with 19 rushing attempts for 78 yards, with a long of 15 yards . . . started at running back in 45-16 win over Illinois as offense gained 441 yards total offfense . . . rushed eight times for 32 yards vs. Illinois . . . saw action in 17-10 OT loss at Northwestern . . . first career reception at Northwestern for 23 yards, along with two rushing attempts for four yards . . . saw action in 55-24 win over #3 Ohio State as offense gained 487 yards total offfense . . . rushed five times for 47 yards vs. Ohio State, with a long of 34 yards . . . scored first career touchdown on a six-yard run in the fourth quarter . . . saw action in 38-14 loss at #6 Wisconsin . . . three rushing attempts for 11 yards at Wisconsin, with a long of five vards ... saw action in 24-15 loss to Purdue, but had no statistics ... saw action in 56-14 win at Nebraska, but had no statistics as offense rushed for 313 yards and gained 505 yards total offrense \ldots eight rushing attempts for 21 yards at Nebraska, ioncluding a three-yard touchdown . . . did not see action in 27-20 Pinstripe Bowl win over Boston College.

2016 Honors - - Team Leader Award, offense . . . 2016 - - Redshirted.

High School honors -- Named Blue-Grey All-American as a senior... conference and area Player of the Year as a senior... first-team all-state as a senior by The Associated Press and coaches... finalist for Elroy "Crazy Leg" Hirsch Award as a senior... first-team all-conference and all-region as a junior and senior... conference Player of the Year as a junior... first- team all-conference and honorable mention all-region as a sophomore... Career -- Helped prep team post 14-0 record and earn state championship as a sophomore... member of prep team that won conference title seven straight seasons... combined record of 18-5 in final two seasons while advancing to state playoffs four straight years... rushed 333 times for 2,779 yards and 28 touchdowns as a senior... recorded 194 rushing attempts for 1,123 yards and 15 touchdowns as a junior... as a sophomore rushed 173 times for 1,134 yards and 11 touchdowns... rushed five times for 83 yards as a freshman... team captain as a junior and senior... also competed for prep track team.

Personal -- Born 9/04/97... open major... mother is Tianna Parkinson... high school coaches were Michael Stassi and Brandon Beckwith.

	2 0	18	M I	EDIA G	UII	JE		® C
Career Rushing Be				_				
Attempts:								
Yards:		_		,				
Touchdowns:		_ ′		,	1/24/17	7		
Long:		_ 34 v	s. Ohio	State, 11/4/17				
Career Receiving E	Bests							
Receptions:		_ 1 at	Northw	vestern, 10/21/1	7			
Yards:								
Long:								
Game-By-Game St	tats							
Rushing				Receiving				
2017 No			_	2017			TD_{-}	Lng
Wyoming _ DNP _				at IA State	_			
at IA State _ DNP _				at IA State	_			
N. Texas 19				N. Texas			0 _	
PSU DNP _				PSU	_			
at MSU DNP _				at MSU				
Illinois8	_ 32 _	_0	_ 8	Illinois	0	_ 0_	0 _	
at N'western _2 _	4	_0	_ 3	at N'western_	1	23 _	0 _	_ 23
Minnesota_ DNP_				Minnesota				
Ohio State 5	_ 47 _	_1	_34	Ohio State	0	_ 0_	0 _	
at Wisconsin _3 _	_ 11 _	_0	_ 5	at Wisconsin_	0	_ 0_	0 _	
Purdue0	0	_0		Purdue	0	_ 0_	0 _	
at Nebraska8 _				at Nebraska _			0 _	
Boston C. (n) DNP_				Boston C. (n)_	_DNP			
Totals 45_	193_	_2	_34	Totals	1_	_23 _	0 _	_ 23
Causes Statistics								
Career Statistics Rushing	No		Vds	Ava	,	ח		Ina
Freshman								

___ No. ______Yds. _____

__1 __

__ 23____

_Avg.____

___23.0____

_TD _____ Lng _ 0___

Receiving_

Freshman _



44 - - Seth Benson Linebacker 6-1, 205, Freshman Sioux Falls, S.D. (Washington HS)

High school honors - - Named South Dakota Gatorade Player of the Year as a senior . . . first-team elite all-state as a junior and senior . . . first-team allconference as a junior and senior . . . Career - - Fouryear football letterman as linebacker, quarterback and running back . . . ranks fourth all-time at Washington HS with 236 career tackles . . . helped prep team win

three state championships, posting a three-year record of 35-1, including a 34game winning streak ... recorded 105 tackles as a senior, with 13 tackles for loss, six sacks and four caused fumbles . . . team captain as a senior . . . also lettered in basketball, track and baseball.

Personal -- Born 7/27/99... open major... earned academic all-state recognition with a 4.0 prep GPA . . . named Student of the Year as a freshman and junior . . . parents are JoElle and Chuck Benson ... high school coach was Chad Stadem.



20 - - Julius Brents **Defensive Back** 6-2, 180, Freshman Indianapolis, Ind. (Warren Central HS)

High school honors - - Earned first-team allconference honors three straight years ... named firstteam all-county as a junior and senior . . . named to All-USA Central Indiana squad as a senior . . . Career - - Lettered as defensive back while helping prep team post 25-10 record over final three years . . . collected 18 tackles, one interception, and three pass break-ups as

a senior . . . 20 tackles, two sacks, and three pass break-ups as a junior . . . recorded 25 tackles, two interceptions, and four pass break-ups as a sophomore . . . team captain as a senior ... also participated for prep track team.

Personal - - Born 1/18/2000 . . . sports management major . . . parents are Serena Fowlkes and Vontres Brents ... high school coach was Jason West.



15 - - Dallas Craddieth (CRAD-ith) **Defensive Back** 6-0, 197, Freshman St. Louis, Mo. (Hazelwood Central HS)

High school honors - - Named conference Defensive Player of the Year as a senior . . . first-team all-state as a senior . . . second-team all-state as a sophomore and junior . . . first-team all-conference as a sophomore, junior, and senior . . . second-team all-conference as a freshman . . . Newcomer of the Year as a freshman . . . Career - - Prep team advanced to state playoffs

four straight years, posting four-year record of 41-7 . . . recorded 66 tackles as a senior, with one sack . . . recorded four reception for 56 yards, with one receiving touchdown and one rushing touchdown, along with six returns for 158 yards ... as a junior recorded 78 tackles, with two sacks ... 13 receptions for 458 yards and five touchdowns as a junior, with 16 returns for 292 yards . . . collected 44 tackles as a sophomore, with four interceptions . . . scored seven total touchdowns, with 19 rushing yards, 300 receiving yards and 187 yards on returns . . . recorded 48 tackles and four interceptions as a freshman, with one touchdown . . . team captain as a senior . . . also lettered in basketball and track.

Personal - - Born 8/15/99 ... open major . . . member of National Honor Society and prep Honor Roll . . . mother is Keyisha Watson . . . high school coach was Brent Chojnacki.



22 - - Samson Evans Wide Receiver 6-1, 205, Freshman Crystal Lake, Ill. (Prairie Ridge HS)

High school honors - - Named Illinois Gatorade Player of the Year, and Chicago Sun-Times, Champaign News-Gazette, and Northwest Herald Player of the Year as a senior . . . earned first-team all-state and allconference honors as a junior and senior . . . named to Northwest Herald All-Area team three straight seasons . . . all-conference and all-state honorable

mention as a sophomore . . . Career - - four-year football letterman while playing quarterback, wide receiver, and linebacker, along with returning kicks and punts ... helped prep team win back-to-back state titles (28-0) as a junior and senior . .. career rushing total ranks seventh in state history ... holds school records for career rushing yards (6,386), career rushing touchdowns (111), career passing touchdowns (31), and career touchdowns (155) . . . career rushing touchdowns ranks third best in state history . . . rushed for 2,092 yards and 38 touchdowns as a senior, with 610 passing yards, eight scoring passes, and two kick return touchdowns . . . rushed for 2,211 yards and 42 touchdowns as a junior, with 814 passing yards and 14 touchdowns, with two kick return touchdowns . . . rushed for 1,929 yards and 28 touchdowns as a sophomore, while passing for 723 yards and nine touchdowns, with three kick return touchdowns . . . as a freshman rushed for 111 vards and three touchdowns, totaled 296 receiving vards and three touchdowns, and had three kick return touchdowns . . . team captain as a senior...two-year letterman in track while competing in long jump and sprints.

Personal -- Born 10/15/99... open major... parents are Nancy and Matt Evans. .. high school teammate of Iowa OL Jeff Jenkins ... high school coach was Chris Schremp.



30 - - Henry Geil (GILE) **Running Back** 6-1, 215, Freshman Green Bay, Wis. (Preble HS)

High school honors - - Earned first-team allconference and all-region honors as a senior . . . honorable mention all-conference as a junior . . . Career - - Four-year football letterman as running back and linebacker ... ranks second all-time at Preble HS career in rushing attempts, yards (2,119), and touchdowns (32) . . . team advanced to state playoffs

three straight seasons . . . rushed for 1,335 yards and 17 touchdowns as a senior, averaging 6.6 yards per carry . . . 131 rushing attempts for 784 yards and 14 touchdowns as a junior . . . recorded 12 receptions for 195 yards as a sophomore ... as a ninth grader rushed for 1,586 yards and 13 touchdowns ... team captain for three years ... also earned two letters in both baseball and track.

Personal -- Born 7/1/2000 . . . communications major . . . state forensic champion ... member of Diversity Leadership Club for three years, serving as president as a senior . . . three-year member of prep Honor Roll . . . Team Leadership Award . . . parents are Mary Schils and LeRoy Geil . . . one of two players from Green Bay on lowa roster ... high school coach was Timothy Larsen.





73 - - Cody Ince (INCE) **Offensive Line** 6-5, 250, Freshman Balsam Lake, Wis. (Unity HS)

High school honors - - Earned first-team allstate honors on offense and honorable mention recognition on defense as a senior . . . first-team allconference on both offense and defense as a junior and senior . . . all-region defensive end as a junior . . . honorable mention all-conference on defense as a freshman... Career - - Four-year football letterman as

offensive and defensive lineman . . . helped team reach third level of playoffs as a junior and senior, while winning nine games as a sophomore and senior . . . recorded 65 solo tackles and 36 assists as a senior, with 21 tackles for loss, four sacks, four forced fumbles, and one recovered fumble . . . 40 solo stops and 72 assists as a junior, with 19 tackles for loss, 5.5 sacks, and one fumble recovery for a touchdown . . . as a sophomore collected 23 solo tackles and 64 assists, with one tackle for loss ... 32 tackles as a freshman . . . team captain as a junior and senior...four-year letterman in baseball and three-year letterman in basketball.

Personal - - Born 12/18/99 . . . engineering major . . . earned academic all-state honors . . . parents are Tammy and Marty Ince . . . high school coach was Cory Nelson.



75 - - Jeff Jenkins Offensive Line 6-4, 270, Freshman Crystal Lake, III. (Prairie Ridge HS)

High school honors - - Named to Champaign News-Gazette all-state team as a senior . . . named to Northwest Herald All-Area team for three straight seasons . . . earned first-team all-state and all-conference honors as a junior and senior . . . allconference and all-state honorable mention as a sophomore . . . earned all-conference honors as a

 $freshman\dots \textbf{Career--} Four-year\ letterman\ as\ offensive\ and\ defensive\ line man\dots$. helped prep team post 28-0 record while winning state titles in junior and senior seasons . . . team posted 11-2 record as a sophomore . . . recorded 39 tackles as a senior, including eight tackles for loss, four sacks, and one interception . . . 38 tackles as a junior, with one tackle for loss and six sacks . . . 26 tackles as a sophomore, with six tackles for loss and five sacks . . . offensive unit averaged over 4.9 yards per rushing attempt for three straight seasons . . . team captain as a junior and senior . . . two-year track letterman in shot put.

Personal - - Born 6/7/2000. . . business major . . . parents are Jean and John Jenkins . . . high school teammate of Samson Evans . . . high school coach was Chris Schremp.



12 - - D.J. Johnson **Defensive Back** 6-0, 170, Freshman Indianapolis, Ind. (North Central HS)

High school honors - - Earned first-team allconference and all-county honors as a junior and senior . . . named Most Valuable Defensive Back as a senior . . . first-team all-conference as a sophomore . . . **Career - -** Four-year football letterman . . . team captain as a junior and senior . . . also lettered in basketball as member of prep team ranked first in the state and

25th nationally.

Personal - - Born 11/27/98... open major... mother is Lashanda Santiago... high school coach was Kevin O'Shea.



46 - - Logan Klemp Linebacker 6-3, 210, Freshman Jewell, Iowa (South Hamilton HS)

High school honors - - Named prep team Most Valuable Player for three straight years . . . named the Class 1A Player of the Year as a senior by the lowa Football Coaches Association (IFCA) . . . named Ames Tribune Player of the Year as a senior . . . earned firstteam all-state honors, district MVP honors on defense, and first-team all-district honors as a senior... second-

team all-state linebacker and first-team all-district running back as a junior, while being named to Ames Tribune All-Area team . . . second-team all-district running back as a sophomore ... second-team all-district linebacker as a freshman, while being named to Ames Tribune All-Area team . . . Career - - Played linebacker, running back and receiver while earning four letters ... helped team reach state playoffs as a senior with 8-2 overall record . . . holds school records for rushing yards in a game (294) and career scoring . . . recorded 82.5 tackles as a senior, including 12 tackles for loss and six sacks, to go with two interceptions ... rushed 188 times for 1,260 yards and 13 touchdowns as a senior, with 11 receptions for 131 yards and one touchdown...completed only pass attempt as a senior for 34yard touchdown . . . recorded 52 tackles as a junior, with 9.5 tackles for loss, five sacks and two recovered fumbles ... rushed for 889 yards and 10 touchdowns as a junior, with 218 receiving vards and two touchdowns . . . collected 60 tackles as a sophomore, including 6.5 tackles for loss and 2.5 sacks, with one interception ... rushed for 712 yards and four touchdowns ... as a freshman recorded 10.5 tackles, including four tackles for loss, 1.5 sacks, and six interceptions, with one touchdown . . . collected 11 receptions for 176 yards and two touchdowns as a freshman . . . four-year letterman in basketball and track . . . placed seventh in state in the shot put as a junior . . . team captain for final three prep seasons.

Personal - - Born 8/4/99 . . . elementary education major . . . earned Academic All-District honors as a junior and senior . . . Academic All-State as a senior . . . Rotary Leadership Club as a senior . . . named to prep Honor Roll four straight years . . . parents are Amy and Corey Klemp . . . high school coach was his father, Corey Klemp.



65 - - Tyler Linderbaum **Defensive Line** 6-2, 270, Freshman Solon, Iowa (Solon HS)

High school honors - - Named Iowa High School Male Athlete of the Year as a senior by the Des Moines Register . . . named U.S. Army All-American as a senior . .. named to All-lowa Elite football team as a senior . . . district defensive MVP as a junior and senior ... earned first-team all-state and all-district honors as offensive lineman as a junior and senior . . . first-team all-district

as a sophomore . . . Career - - three-year letterman as offensive and defensive lineman...team won district title as a junior and senior, while posting three-year record of 26-8 . . . recorded 37 tackles as a senior, with three tackles for loss and two sacks . . . recorded 44 tackles as a junior, with 28 solos, and seven tackles for loss, three sacks, and a fumble recovery . . . as a sophomore recorded 27.5 tackles, with six tackles for loss and four sacks . . . team captain as a senior . . . also earned four letters in baseball and three in wrestling and track... posted 53-10 wrestling mark as a junior, placing fifth in state tournament at heavyweight and placed third as as senior . . . qualified for Drake Relays in the shot put with a personal best of 54 feet as a junior... placed second in shot put and third in discus at state track meet as a senior... also plays baseball, ranking among team leaders in runs and hits as a junior and senior.

Personal - - Born 4/7/2000 . . . open major . . . parents are Lisa and Todd Linderbaum ... high school coach was Kevin Miller.



82 - - Calvin Lockett Wide Receiver 6-2, 170, Freshman Largo, Fla. (Largo HS)

High school honors - - Earned all-state honors as a senior . . . Career - - Played both wide receiver and defensive back, helping lead team to 8-3 record as a senior . . . recorded 13 receptions for 425 yards as a senior . . . 369 yards on 11 receptions as a junior . . . collected eight receptions for 256 yards as a sophomore . . . team captain as a senior.

Personal -- Born 5/10/2000... business major... grandmother is Patricia Green. .. high school coach was former Iowa defensive back Marcus Paschal.



25 - - Javden McDonald Linebacker 6-1, 220, Freshman Suwanee, Ga. (North Gwinnett HS)

High school honors - - Named Georgia High School Association (GHSA) Defensive Player of the Year . . named first-team all-state by GHSA and Atlanta Touchdown Club . . . earned first-team all-state, allregion and all-county honors as a senior . . . named Gwinnett Daily Post Defensive Player of the Year as a senior . . . named MVP at Rivals Camp and Nike

Opening . . . Career - - Helped prep team earn first-ever state title as a senior, winning 14 straight games after opening the season with a three-point loss . . . recorded 100 tackles as a senior, with 60 solo stops and 40 assists, including 12 tackles for loss and 12 sacks . . . recorded four interceptions and scored four touchdowns, while causing three fumbles and recovering two fumbles . . . rushed for 1,825 yards and passed for 1,825 yards as a senior...holds individual single-season school records for most defensive touchdowns (4) and tackles for loss (96) ... team also set single-season school records for defensive touchdowns (10) and sacks (60.5) ... team captain and Most Valuable Player as a senior ... also lettered in basketball and track.

Personal - - Born 11/28/99... business major... parents are Kristi McDonald and Jason McDonald ... high school coach was Bill Stewart.



26 - - Kaevon Merriweather (KAY-vohn) Defensive Back 6-2, 195, Freshman Belleville, Michigan (Belleville HS)

High school honors - - Earned second-team allconference honors and was defensive Player of the Year as a junior . . . Career - - Two-year letterman as defensive back . . . attended Romulus HS prior to attending Belleville HS as a senior . . . helped prep teams advance to state playoffs as a junior (Romulus)

and senior (Belleville), as team posted 11-1 mark as a senior...recorded 43 solo tackles and seven assists as a senior, with four tackles for loss and one sack . . . collected 34 tackles as a junior, with eight tackles for loss, and six pass break-ups ... also competed in basketball and track as a prep.

Personal - - Born 12/20/99 . . . business management and marketing major . . . earned Honor Roll recognition every semester for four years ... earned Certificate of Academic Achievement for maintaining 3.0 GPA... mother is LaTanya Franklin ... high school coach was Jermain Crowell.



79 - - Jack Plumb Offensive Line 6-8, 250, Freshman Green Bay, Wis. (Bay Port HS)

High school honors - - Honorable mention all-state as a senior ... earned first-team all-conference and allregion honors as a senior . . . honorable mention allconference as a junior . . . Career - - Four-year football letterman at tight end . . . helped prep team advance to state playoffs four straight years, with four-year record of 41-6... five receptions for 85 yards and two

touchdowns as a senior . . . 10 receptions for 200 yards and five touchdowns as a junior...team captain as a senior...also a four-year basketball letterman and earned two letters in track . . . is just the third basketball player in school history to score over 1,000 career points.

Personal - - Born 12/26/99 . . . sports management major . . . parents are Susie and John Plumb . . . one of two players from Green Bay on lowa roster . . . high school coach was Gary Westerman.



16 - - Terry Roberts **Defensive Back** 5-10, 171, Freshman Erie, Pa. (Cathedral Prep)

High school honors - - Earned first-team all-state, alldistrict and all-region honors as a senior as defensive back and wide receiver . . . earned first-team all-state, all-region, and all-district honors on defense as a junior . . . Career - - Three-year football letterman as defensive back and wide receiver and kick return specialist . . . prep team won state championships as

a junior and senior after finishing as runner-up during sophomore season . . . three-year team record of 42-2, with undefeated seasons as a junior and senior... . holds school record for receiving yards in a season with 1,237 yards . . . recorded 42 receptions for 1,237 yards and 16 touchdowns as a senior . . . on defense as a senior recorded 25 tackles, five interceptions, and seven pass break-ups \dots 13 receptions for 192 yards and two touchdowns as a junior, with 32 tackles and two interceptions on defense . . . recorded 23 tackles and four interceptions as a sophomore . . . averaged 15.7 yards on 13 punt returns and 24.9 yards on 11 kickoff returns as a senior . . . 20.2 yard average on five punt returns as a junior, with one touchdown, while averaging 19 yards on 13 kickoff returns.

Personal - - Born 8/8/2000 . . . sports management major . . . father is Terry Roberts . . . high school coach was Michael Mischler.





99 - - Noah Shannon Defensive Line 6-1, 300, Freshman Aurora, III. (Oswego HS)

High school honors - - Named to Champaign News-Gazette all-state team as a senior . . . named team MVP as both a junior and senior . . . first-team all-conference and all-state as a senior . . . second-team all-conference and all-state as a junior ... earned all-conference honors as a sophomore ... Career -- Played both tackle and end on defense and guard and tackle on offense

... prep team posted 21-3 record his final two seasons, winning conference title his sophomore and senior seasons . . . team reached state playoffs three straight seasons . . . recorded 46 tackles as a senior, with 15 tackles for loss, eight sacks and two forced fumbles . . . collected 56 tackles as a junior, including 11 tackles for loss and 3.5 sacks, to go with five forced fumbles and three pass break-ups. .. totaled 48 tackles as a sophomore, including seven tackles for loss, two sacks and two forced fumbles . . . team captain as junior and senior . . . also lettered in baseball.

Personal - - Born 3/16/2000 . . . open major . . . member of prep Honor Roll . . . parents are Sarah Real and Johann Shannon . . . high school coach was Brian Cooney.



3 - - Tyrone Tracy, Jr. Wide Receiver 6-1, 187, Freshman Camby, Ind. (Decatur Central HS)

High school honors - - Gatorade Player of the Year in Indiana . . . earned Offensive Player of the Year honors as a sophomore and senior . . . named to Indiana Football Digest Top 25 and Indiana Football Coaches Association (IFCA) Top 50 . . . first-team allcounty, all-midstate, and all-state for three straight years . . . first-team all-midstate and all-county as

a freshman . . . Career - - Four-year football letterman as running back, wide receiver, and defensive back...helped prep team post four-year record of 35-8. .. holds school records for receiving yards in a season (1,132) and career (2,643), becoming first player at Decatur Central with over 1,000 yards in a season . . . holds school records for receiving touchdowns in a season (16) and career (33), as well as total offensive touchdowns (70), total touchdowns (72), total points (444) and yards per rushing attempt in a season (11.5) and career (8.7) . . . as a senior rushed for 1,412 yards and 13 touchdowns, to go with 54 receptions for 1,132 yards and 17 touchdowns ... also had 135 yards on kickoff returns ... as a junior recorded 40 receptions for 651 yards and nine touchdowns, while rushing for 296 yards and four touchdowns and recording 83 yards on kickoff returns . . . as a sophomore rushed for 1,239 yards and 11 touchdowns, with 27 receptions for 680 yards and seven touchdowns . . . 336 kick return yards as a sophomore . .. rushed for 578 yards and nine touchdowns as a freshman, with 13 receptions for 180 yards and one touchdown, along with 202 kickoff return yards . . . team captain for three straight years . . . also earned four letters in basketball and three in track as sprinter and long jumper.

Personal - - Born 11/23/99 . . . open major . . . parents are Laverna and Tyrone Tracy, Sr. . . . high school coach was Kyle Enright.



92 - - John Waggoner **Defensive Line** 6-5, 245, Freshman Des Moines, Iowa (Dowling HS)

High school honors - - Named to Des Moines Register Elite Eight all-state team as a senior . . . named firstteam all-state by Des Moines Register and Iowa Newspaper Association (INA) as a senior . . . named INA first-team all-state team as a junior . . . first-team all-district as a junior and senior . . . Career - - Threeyear football letterman... member of prep team that

posted 37-2 record over three years, winning three straight state championships ... recorded 21.5 tackles as a senior, with 16 solo stops and 5.5 assists, including 11 tackles for loss and 5.5 sacks . . . also had six receptions on offense for 59 yards ... totaled 27 tackles as a junior, including 23 solo stops and four assists, with 12 tackles for loss, one fumble recovery, and one five-yard interception return for a touchdown . . . recorded 8.5 tackles as a sophomore, with three tackles for loss and one sack . . . team captain as a senior . . . also letter in soccer and basketball, earning second-team all-conference honors in basketball as a junior.

Personal - - Born 10/27/99 . . . business major . . . member of National Honor Society ... earned academic recognition four straight years as a prep ... parents are Julie and Brian Waggoner . . . high school coach was Tom Wilson.



Game-By-Game Results

					Big len		
Date	Opponent	W/L	Score	Record	Record	Time	Attendance
Sept. 2	Wyoming	W	24-3	1-0	0-0	2:57	68,075
Sept. 9	at Iowa State +	W	44-41 (OT)	2-0	0-0	3:53	61,500
Sept. 16	North Texas	W	31-14	3-0	0-0	3:26	65,668
Sept. 23	#4 Penn State *	L	19-21	3-1	0-1	3:31	66,205
Sept. 30	at Michigan State *	L	10-17	3-2	0-2	3:16	73,331
Oct. 7	Illinois *	W	45-16	4-2	1-2	3:24	69,894
Oct. 21	at Northwestern *	L	10-17 (OT)	4-3	1-3	3:10	40,036
Oct. 28	Minnesota *	W	17-10	5-3	2-3	3:20	66,292
Nov. 4	Ohio State *	W	55-24	6-3	3-3	3:33	67,669
Nov. 11	at #6 Wisconsin *	L	14-38	6-4	3-4	3:14	80,462
Nov. 18	Purdue *	L	15-24	6-5	3-5	2:03	60,554
Nov. 24	at Nebraska *	W	56-14	7-5	4-5	3:05	90,046
Dec. 27	vs. Boston College!	W	27-20	8-5	4-5	3:09	37,667

^{+ -} Iowa Corn Cy-Hawk Series, * - Big Ten Conference game, ! - New Era Pinstripe Bowl - Bronx, New York

Overall Record: 8-5 **Big Ten Record:** 4-5 **Home Record:** 5-2 Away Record: 2-3 Neutral Record: 1-0 Overall Attendance/Average: 809,732/67,478 **Home Attendance/Average:** 864,357/66,337 Away Attendance/Average: 307,708/69,07 Neutral Attendance/Average: 37,667/37,667

Score by Quarters_1st__ 2nd__ 3rd__ 4th __ OT _ Total lowa_______55 __99 ___84 __123 ___6 ___367 Opponents ______68 __66 __55 __60 __10 __259

			(PATs)		
SCORING	TD	FGs	Kick	Rush	Rcv	Pass	DXP	Saf	Pts
Wadley	13	-	-	-	-	-	-	-	78
Recinos	-	11-13	44-44	-	-	-	-	-	77
Fant	11	-	-	-	-	-	-	-	66
Easley	4	-	-	-	-	-	-	-	24
Kelly-Martin	4	-	-	-	-	-	-	-	24
Hockenson	3	-	-	-	-	-	-	-	18
Young, T.	2	-	-	-	-	-	-	-	12
Kulick	2	-	-	-	-	-	-	-	12
Vandeberg	2	-	-	-	-	-	-	-	12
Smith-Marsette	2	-	-	-	-	-	-	-	12
Jackson	2	-	-	-	-	-	-	-	12
Snyder	1	-	-	-	-	-	-	-	6
Butler	1	-	-	-	-	-	-	-	6
Hooker	1	-	-	-	-	-	-	-	6
Bazata	-	-	-	-	-	-	-	1	2
Stanley	-	-	-	-	-	0-3	-	-	0
Total	48	11-13	44-44	-	-	0-3	-	1	367
Opponents	30	16-22	29-29	0-1	-	-	-	1	259
PUNTING	No.	Yds	Avg	Long	ТВ	FC	120	50+	Blk
Rastetter	55	2078	37.8	55	0	10	11	5	0
Gersonde	13	552	42.5	61	1	4	2	5	0
Stanley	3	111	37.0	47	1	0	2	0	0
Total	71	2741	38.6	61	2	14	15	10	0
Opponents	66	2572	39.0	80	1	29	31	11	0
FIELD GOALS	FG-Att	Pct	01-19	20-29	30-39	40-49	50+	Lg	Blk
Recinos	11-13	84.6	0-0	2-2	5-7	4-4	0-0	48	1

FG SEQUENCE	IOWA	OPPONENTS
Wyoming	(44)	(49),47
lowa State	(23)	(24),(30)
North Texas	(42)	40
Penn State	36	(19),41,(21),31
Michigan State	(43)	(38),48
Illinois	(37)	(29),(24),(40)
Northwestern	37,(48)	(30)
Minnesota	(32)	(33)
Ohio State	_ (30),(30)	(27)
Wisconsin		(23)
Purdue Boilermakers		(27)
Nebraska		
Boston College	_ (24),(38)	(30),36,(24)

Total

Opponents

11-13 84.6

16-22 73.0

0-0

1-1

2-2

8-8

5-7

5-7

4-4

2-6

0-0

0-0

48

49

1

2



TEAM STATISTICS (All Games)

		Орр.
SCORING		
Points Per Game	28.2	19.9
Touchdowns	48	30
Field Goals-Attempts		
PATs-Attempts	44-47	29-30
FIRST DOWNS	226	244
Rushing		
Passing	106	130
Penalty		
RUSHING		
Rushing Attempts	481	455
Yards gained rushing		
Yards lost rushing		
Net yards Rushing		
Average Per Rush	3.8	4.1
Average Per Game	139.2	144.6
TDs Rushing		
PASSING		
Comp-Att-Int	199-355-6	257-459-21
Passing Yards		
Average Per Game		
Average Per Pass	7.0	6.0
Average Per Catch		
TDs Passing		
TOTAL OFFENSE		
Total Plays-Yards	834-4283	914-4647
Average Per Play		
Average Per Game	329.5	357.5
PUNTING		
Number-Yards	71-2741	66-2572
Average Per Punt		
Net Punt Average	36.9	36.8
MISCELLANEOUS		
Kickoff Returns: #-Yards	34-831	37-632
Kickoff Return Average		
Punt Returns: #-Yards		
Punt Returns Average	6.2	4.6
Int. Returns: #-Yards	21-423	
Int. Return Average	20.1	72
Fumbles-Lost	21-13	15-5
Penalties-Yards	66-534	1J-J 70_711
Average Per Game	60 554 41 1	54.7
Average Per Game Time of Possession/Game _	30:10	5 - ., 29·50
3rd-Down Conversions (%)	62/180 (34%)	65/188 (35%)
4th-Down Conversions (%)		
Sacks By-Yards		
Misc. Yards		23 173 -7

TEAM STATISTICS (Big Ten Games Only)

	lowa	Орр.
SCORING		
Points Per Game		
Touchdowns		
Field Goals-Attempts		
PATs-Attempts		
FIRST DOWNS	140	174
Rushing	61	78
Passing	70	84
Penalty		
RUSHING		
Rushing Attempts	301	339
Yards gained rushing	1379	1571
Yards lost rushing	210	157
Net yards Rushing	1169	1414
Average Per Rush	3.9	4.2
Average Per Game	129.9	157.1
TDs Rushing	12	7
PASSING		
Att-Comp-Int	140-257-5	175-317-15
Passing Yards	1719	1845
Average Per Game	191.0	205.0
Average Per Pass	6.7	5.8
Average Per Catch	12.3	10.5
TDs Passing	16	13
TOTAL OFFENSE		
Total Plays-Yards	558-2888	656-3259
Average Per Play	5.2	5.0
Average Per Game	320.9	362.1
PUNTING		
Number-Yards		
Average Per Punt	39.1	40.9
Net Punt Average	36.8	39.0
MISCELLANEOUS		
Kickoff Returns: #-Yards		
Kickoff Return Average		
Punt Returns: #-Yards		15-81
Punt Return Average	4.9	5.4
Int. Returns: #-Yards		
Int. Return Average		
Fumbles-Lost	14-8	11-3
Penalties-Yards	44-342	53-480
Average Per Game	49.0	39.1
Time of Possession/Game _ 3rd-Down Conversions (%)	28:39	31:21
3rd-Down Conversions (%)	_38/123 (31%)	48/133 (36%)
4th-Down Conversions (%)		
Sacks By-Yards		
Misc. Yards	0	0



RUSHING							TD	Long_	Avg/G
Wadley							10		85.3
		91							44.0
Young, T									
Kelly-Martin	13	20	186 _	2	184 _	9.2	3	57 _	14.2
Smith-Marsette	12	7	43	2	41	5.9	0	17	3.4
Hooker									1.8
Easley	13	2	11	0	11	5.5	0	6	0.8
Kulick	13	2	2	0	2	1.0	1	1	0.2
Fant	13	2	3	4	1	0.5	0	3	0.1
Rastetter	13	2	7	9	2	1.0	0	7	0.2
Team	7	8	0	26	26 _	3.2	0	0	3.7
Stanley	13	49	75	190	115 _	2.3	0	8	8.8
Total	13	481	2133 _	323	1810 _	3.8	17	57	139.2
Opponents									144.6
PASSING	G	Effic.	Cmp-	Att-Int	Pct.	Yds.	TD	Lna	Ava/G
Stanley									
Wiegers									
Rastetter									
Total									
Opponents									
TOTAL OFFENSE	G	Playe	Ruch	Dacc	Total	Avg/G			
Stanley									
Wadley									
Butler									
Young, T.									
Vally Martin	/	45	193 _	0	193 _	142			
Kelly-MartinSmith-Marsette	13	20	10 4 _	0	10 4 _	14.2			
Rastetter									
Hooker Easley									
Wiegers									
Kulick									
NullCK	13	2		0		0.2			
Fant Team	13	2	1	0	1	0.1			
Total									
Opponents	13	914	1880 _	_ 2/6/ _	4647 _	35/.5			
RECEIVING	G	No	Yds	Avg	TD	Long_	_ Avg/G		
Easley	13	51	530 _	10.4	4	45 _			
Fant							38.0		
VandeBerg									
Wadley									
Hockenson	13	24	320 _	13.3	3	24	24.6		
Smith-Marsette									
Butler	9	4	47	11.8	0	26	5.2		
Kelly-Martin									
Kulick									
Smith									
Young, T.									
Kluver									
Wieting							2.4		
Epenesa	13	1	15	15.0	0	15			
Pekar		1	9	9.0	0	9			
Ross		1			0				
Total									
Opponents	12	257	2767	10.8	19	74	212.8		



PUNT RETURNS								
VandeBerg								
Jackson					17			
Cooper								
Total								
Opponents	17	79	4.6 _	0	22			
KICK RETURNS	No.	Yds	Ava	TD	Long			
Kelly-Martin								
Wadley	9	10 1 271	21.5 30.1	0	33 72			
Smith-Marsette								
Kelly								
Jones								
Total	34	831	24.4	°	74			
Opponents								
INTERCEPTIONS	No	Vda	A	TD	Lana			
Jackson								
Gervase	3	29	9./	0				
Hooker	2	30	15.0 _	'	30			
Jewell								
Hesse								
Stone								
Welch								
Snyder]	89	89.0 _	1	89			
Niemann, B.	1	0	0.0	0	0			
Reiff								
Total								
Opponents	6	43	/.2 _	0	23			
ALL PURPOSE								
Wadley								
Kelly-Martin								
Easley								
Fant								
VandeBerg	13	0	384 _	75	0	0	459 _	35.3
Butler							443 _	
Smith-Marsette								
Hockenson	13	0	320 _	0	0	0	320 _	24.6
Young, T								
Jackson								
Snyder	1	0	0	0	0	89 _	89	89.0
Hooker								
Jewell						37	37	3.1
Welch		0	0				33	3.3
Kulick		2		0		0		
Gervase	13	0	0	0	0	29 _	29	2.2
Stone	11	0	0	0	0	19	19	1.7
Kluver		0	18	0	0	0	18	1.4
Wieting		0	17	0	0	0	17	2.4
Smith	10		15	0	0	0	15	1.5
Epenesa	13	0	15	0	0	0	15	1.2
Jones		0	0		15		15	1.2
Hesse	13	0	0	0			13	1.0
Cooper		0		12	0	0	12	2.0
Pekar	12	0	9	0	0	0	9	0.8
Kelly		0	0	0	7	0	7	0.5
Ross		0	5	0	0	0	5	0.4
Reiff	13		0	0	0	5	5	0.4
		_	^	0	0	0	-2	0.2
Rastetter		2	0					
Rastetter Team					0	0	26	3.7
	7		0		0		26 115 _	
Team	7 13	26	0 0	0 0	0	0		-8.8



DEFENSIVE STATISTICS

		Tac	kles			Sacks	Pass	Def		Fumbles		Blkd	
Player	GP	UT	AT	Total _	TFL _	_No-Yards	Int-Yds_	_ BrUp _	QBH_	_ Rcv-Yds _	FF	Kick	Saf
Jewell	12	69	67	136 _	_ 13.5-61	_ 4.5-44 _	2-37	11	3	1-0	1	·	
Bower	13	40	50	90	3.5-8	1.0-5	·	2	1	·	1	·	
Niemann, B	13	45	35	80	6.0-19	1.0-9	1-0	5	2	1-0	2	·	
Gervase	13	31	27	58	3.0-7	·	3-29	6	·	·	·	·	
Hooker	10	41	15	56	·	·	2-30	2	·	·	·	·	
Bazata	13	22	29	51	6.5-21	3.0-11 _	·	1	1	·	·	·	1
Jackson	13	34	14	48	0.5-0	·	8-168	18	·	·	1	1	
Taylor, M	12	31	16	47	·	·	·	1	1	·	·	·	
Hesse	13	24	19	43	_ 10.5-47	_ 4.0-30 _	1-13	3	3	1-0	2		
Nelson, A	13	21	20 _	41	9.5-42	7.5-39		4	7		2	1	
Rugamba													
Ojemudia													
Nelson, M.													
Hankins													
Brincks													
Stone													
Lattimore													
Epenesa													
Reiff						4.5-24 _ 1.0-4						·-	·
													<u> </u>
	13									·-			
Jones												·-	•
Welch												··	·
Niemann, N										·	·	·	<u> </u>
Mends									—· –	·	—· —	·-	<u> </u>
Dafney						·				·	—· —	·	·
Clayberg						·				·	—· —	·	<u> </u>
Kluver											—· —	··	<u> </u>
Ross						·					·	·	·
Jansen												·-	·
Kelly-Martin	13	2										·-	·
		2								·			·
Hockaday	6	2	1	3	·	·-	·	·	1	·	·	·-	·
Team	7	3	·	3	·	·-	·	·	·	·	·	·-	·
Young, D	10	1	1	2	·	·	·	·	·	·	·	·-	·
Dvorak	13	1	1	2	·	··	·	·	·	·	·	·	·
Hulett	4	1	1	2	·_	·	·	·	·	·	·	·	·
Golston	11 _	2	·	2	·	·	·	·	·	·	·	·	·
Milani	3	·	1	1	·	·	·	·	·	·	·		·
Daniels											·		·
Butler	9	1	·	1	·	·	·		·	1-0	1		
VandeBerg													
Recinos													
Wadley												·	
Boswell													
Total		503								5-0			
Opponents										13-82			



INDIVIDUAL

Points	18	Akrum Wadley at Nebraska, 11/24/17
Rushing Attempts	28	Akrum Wadley at Iowa State, 9/9/17
Yards Rushing	159 (19 att.)	Akrum Wadley at Nebraska, 11/24/17
Pass Attempts	41 (27 comp.)	Nate Stanley at Iowa State, 9/9/17
Pass Completions	27 (41 att.)	Nate Stanley at Iowa State, 9/9/17
Yards Passing	333 (27-of-41)	Nate Stanley at Iowa State, 9/9/17
Receptions	7	2X, last Nick Easley vs. Illinois, 10/7/17
Yards Receiving	116	Noah Fant at Nebraska, 11/24/17
Yards Total Offense	335	Nate Stanley at Iowa State, 9/9/17
All-Purpose Yards	283	Akrum Wadley vs. Boston College, 12/27/17
Yards Punt Returns	37	Matt VandeBerg vs. Wyoming, 9/2/17
Yards Kickoff Returns	171	Akrum Wadley vs. Boston College, 12/27/17
Field Goals Made	2	Miguel Recinos, 2X, last vs. Boston College, 12/27/17
Extra Points	8	Miguel Recinos at Nebraska, 11/24/17
Interceptions	3	Josh Jackson vs. Ohio State, 11/6/17
Tackles	16	Josey Jewell, 2X, last at Michigan State, 9/30/17
Sacks	2.5	Anthony Nelson vs. Penn State, 9/23/17
TFL's	3	Josey Jewell vs. Purdue, 11/18/17

TEAM OFFENSE (IOWA HIGHS)

Points	56	at Nebraska, 11/24/17
Rushing Attempts	59	vs. North Texas, 9/16/17
Net Yards Rushing	313 (47 att.)	at Nebraska, 11/24/17
Pass Attempts	41 (27 comp.)	at Iowa State, 9/9/17
Pass Completions	27 (41 att.)	at Iowa State, 9/9/17
Yards Passing	333 (27-of-41)	at Iowa State, 9/9/17
Yards Total Offense	505	at Nebraska, 11/24/17
Total Plays	. 82	at Iowa State, 9/9/17
First Downs	29	at Iowa State, 9/9/17

TEAM DEFENSE (OPPONENTS LOWS)

Points	3	vs. Wyoming, 9/2/17
	17	vs. North Texas, 9/16/17
Net Yards Rushing	59 (30 att.)	vs. Wyoming, 9/2/17
Pass Attempts	18 (11 comp.)	at Wisconsin, 11/11/17
Pass Completions	9 (29 att.)	vs. Minnesota, 10/28/17
Yards Passing	135 (11-18)	at Wisconsin, 11/11/17
Yards Total Offense	200	at Nebraska, 11/24/17
	46	vs. North Texas, 9/16/17
First Downs	12	at Nebraska, 11/24/17

LONGEST PLAYS

_ 57	Ivory Kelly-Martin at Nebraska, 11/24/17			
_ 70	Akrum Wadley vs. Penn State, 9/23/17			
_ 48	Miguel Recinos at Northwestern, 10/21/17			
_ 89	Brandon Snyder vs. Illinois, 10/7/17			
_ 23	Matt VandeBerg vs. Wyoming, 9/2/17			
_ 74	Ihmir Smith-Marsette at Nebraska, 11/24/17			
_ 99 (15 plays, 7:18)	at Nebraska, 11/24/17			
_ 77 (12 plays, 6:42)	vs. North Texas, 9/16/17			
	70 48 89 23 74			



n	E		ы	c	
u		_		~	_

Opponent	WR	TE/WR	LT	LG	C	RG	RT	QB	RB	RB/WR/FB	TE	
Wyoming	VandeBerg	Hockenson	Jackson	Reynolds	Render	Welsh	Boetgger	Stanley	Wadley	Butler	Fant	
at Iowa State	VandeBerg S	Smith-Marsette	Jackson	Render	Daniels	Welsh	Boetgger	Stanley	Wadley	Easley	Fant	
North Texas	VandeBerg	Easley	Jackson	Myers	Daniels	Render	Welsh	Stanley	Wadley	Kulick	Hockenson	
Penn State	VandeBerg	Hockenson	Jackson	Myers	Daniels	Render	Welsh	Stanley	Wadley	Easley	Fant	
at Michigan State	VandeBerg	Hockenson	Jackson	Myers	Daniels	Render	Welsh	Stanley	Wadley	Easley	Fant	
Illinois	VandeBerg	Easley	Jackson	Render	Daniels	Welsh	Wirfs	Stanley	Young	Kulick	Hockenson	
at Northwestern	VandeBerg	Easley	Jackson	Render	Daniels	Welsh	Wirfs	Stanley	Wadley	Kulick	Hockenson	
Minnesota S	Smith-Marsette	e Wieting	Jackson	Render	Daniels	Welsh	Wirfs	Stanley	Wadley	Fant	Hockenson	
Ohio State	VandeBerg	Easley	Jackson	Render	Daniels	Welsh	Wirfs	Stanley	Wadley	Fant	Hockenson	
at Wisconsin	VandeBerg	Easley	Jackson	Render	Daniels	Welsh	Wirfs	Stanley	Wadley S	Smith-Marsette	Hockenson	
Purdue	VandeBerg	Easley	Jackson	Render	Daniels	Welsh	Wirfs	Stanley	Wadley	Fant	Hockenson	
at Nebraska	VandeBerg	Easley	Jackson	Render	Daniels	Welsh	Wirfs	Stanley	Wadley	Kulick	Hockenson	
vs. Boston College	· VandeBerg	Easley	Wirfs	Render	Daniels	Welsh	Le. Paulsen	Stanley	Wadley	Wieting	Hockenson	
Consec. Starts	5	5	8	13	12	23	1	13	7	1	11	
Career Starts	30	11	8	20	25	48	2	13	16	5	12	

DEFENSE

<u>DEI ENGE</u>											
Opponent	RE	DT	DT	LE	OLB	MLB	WLB	CB	СВ	SS	FS
Wyoming	A. Nelson	Lattimore	Bazata	Hesse	Niemann	Jewell	Bower	Jackson	Ojemudia	Taylor	Gervase
at Iowa State	A. Nelson	Lattimore	Bazata	Hesse	Niemann	Jewell	Bower	Jackson	Rugamba	Taylor	Gervase
North Texas	A. Nelson	Lattimore	Bazata	Hesse	Niemann	Jewell	Bower	Jackson	Rugamba	Taylor	Gervase
Penn State	A. Nelson	Lattimore	Bazata	Hesse	Niemann	Jewell	Bower	Jackson	Rugamba	Taylor	Hooker
at Michigan State	A. Nelson	Lattimore	Bazata	Hesse	Niemann	Jewell	Bower	Jackson	Ojemudia	Taylor	Hooker
Illinois	A. Nelson	Lattimore	Bazata	Hesse	Niemann	Jewell	Bower	Jackson	Ojemudia	Taylor	Snyder
at Northwestern	A. Nelson	M. Nelson	Bazata	Hesse	Ward	Niemann	Bower	Jackson	Rugamba	Hooker	Gervase
Minnesota	A. Nelson	M. Nelson	Bazata	Hesse	Niemann	Jewell	Bower	Jackson	Rugamba	Hooker	Gervase
Ohio State	A. Nelson	M. Nelson	Bazata	Hesse	Niemann	Jewell	Bower	Jackson	Rugamba	Hooker	Gervase
at Wisconsin	A. Nelson	M. Nelson	Bazata	Hesse	Niemann	Jewell	Bower	Jackson	Rugamba	Taylor	Gervase
Purdue	A. Nelson	M. Nelson	Bazata	Hesse	Niemann	Jewell	Bower	Jackson	Rugamba	Taylor	Gervase
at Nebraska	A. Nelson	M. Nelson	Bazata	Hesse	Niemann	Jewell	Bower	Jackson	Hankins	Taylor	Gervase
vs. Boston College	A. Nelson	M. Nelson	Bazata	Hesse	Niemann	Jewell	Bower	Jackson	Hankins	Hooker	Gervase
Consec. Starts	13	7	15	24	40	6	26	14	2	1	7
Career Starts	14	20	37	34	40	43	39	14	2	6	10

|--|

	OFFENSE CA	AREER STAR	<u>TS</u>	DEFENSE	E CAREER STARTS
Quarterback	Nate Stanley (13)	Offensive Line	Ike Boettger (21) James Daniels (25)	Defensive End	Parker Hesse (34) Anthony Nelson (14)
Wide Receiver	Nick Easley (11) Ihmir Smith-Marsette (3)		Alaric Jackson (12) Lucas LeGrand (2)		Matt Nelson (19)
	Matt VandeBerg (30)		Boone Myers (25) Levi Paulsen (2)	Defensive Line	Nathan Bazata (37) Cedrick Lattimore (6)
Running Back	James Butler (1) Akrum Wadley (16)		Keegan Render (20) Ross Reynolds (1)		Matt Nelson (7)
Fullback	Toren Young (1) Drake Kulick (10)		Sean Welsh (48) Tristian Wirfs (8)	Linebacker	Bo Bower (39) Josey Jewell (43)
Tight End	Noah Fant (7)				Ben Niemann (40) Kevin Ward (1)
right Life	T.J. Hockenson (12)			Defend a Deal	. ,
	Peter Pekar (8) Nate Wieting (5)			Defensive Back	Jake Gervase (10) Matt Hankins (2)
					Amani Hooker (6) Josh Jackson (14)
					Michael Ojemudia (4) Manny Rugamba (11)
					Brandon Snyder (14) Miles Taylor (32)



						O TO M	FUIA	90111	
Game	Score	First Downs	Rushing Att-Net	Pass. Yards	Passing ComAttInt	Total Offense	Punts- Avg.	Fum Lost	Pen. Yds.
Wyoming	3	15	30-59	174	23-40-2	233	7-29.0	1-0	5-40
at Iowa	24	16	41-138	125	8-15-1	263	4-38.2	4-3	3-25
lowa (OT)	44	29	41-164	333	27-41-0	497	7-39.7	1-0	10-84
at Iowa State	41	22	26-120	347	25-46-1	467	5-47.2	0-0	2-15
North Texas	14	17	17-112	193	18-29-1	305	5-30.4	2-1	13-119
at Iowa	31	28	59-238	197	16-27-0	435	1-47.0	2-2	6-63
Penn State	21	29	51-295	284	31-48-1	579	4-39.8	2-1	8-90
at Iowa	19	11	23-82	191	13-22-0	273	7-41.1	1-1	3-25
lowa	10	11	25-19	212	17-32-0	231	6-37.8	4-2	7-47
at Michigan State	17	19	40-88	212	18-28-0	300	5-38.6	1-0	9-65
Illinois	16	20	30-200	246	22-45-3	446	2-44.0	1-1	5-50
at Iowa	46	20	38-191	250	18-34-1	441	3-37.7	2-1	3-18
lowa	10	14	33-89	223	19-33-1	312	6-53.0	0-0	6-50
at Northwestern (OT)	17	21	46-147	192	21-36-0	339	5-50.8	1-0	5-40
Minnesota	10	15	43-142	139	9-29-1	281	9-39.1	0-0	5-37
at Iowa	17	15	33-125	190	15-27-1	315	9-37.7	1-1	6-50
Ohio State	24	20	30-163	208	18-34-4	371	4-42.8	2-0	9-95
at Iowa	55	24	38-243	244	21-32-0	487	3-41.7	1-0	5-34
lowa	14	5	26-25	41	8-24-1	66	9-40.2	2-2	5-32
at Wisconsin	38	18	49-247	135	11-18-3	382	6-43.6	3-1	6-54
Purdue	24	20	29-65	229	22-37-0	294	6-31.8	1-0	3-30
at Iowa	15	17	38-82	176	16-33-1	258	7-29.9	1-1	6-56
lowa	56	23	47-313	192	13-20-0	505	2-27.0	2-0	3-30
at Nebraska	14	12	21-67	200	23-42-3	200	5-42.6	0-0	3-19
lowa	27	13	39-101	99	8-15-0	200	7-32.6	0-0	3-20
Boston College	20	16	43-175	208	16-27-2	383	4-35.5	1-1	6-57



	Times In 20	Times Scored	Total Pts	TDs	Rush TDs	Pass TDs	FGs Made	FGA	Failed to S Downs	core ir Int	nside 20 - Fum	- Half	Game
at lowa Wyoming	1 0	1 0	7 0	1 0	0	1 0	0 0	0 0	0 0	0 0	0	0	0 0
Iowa at Iowa State	6 5	6 5	37 27	5 3	1 1	4 2	2 2	0 0	0 0	0 0	0 0	0	0 0
at Iowa North Texas	5 1	3 1	21 7	3 1	2 0	1 1	0 0	0 0	0 0	0 0	1 0	1 0	0 0
at Iowa Penn State	1 5	0 4	0 19	0 2	0 1	0 1	0 2	1 1	0 0	0 0	0	0	0 0
lowa at Michigan State	2 3	1 2	7 10	1 1	1 0	0 1	0 1	0 1	0 0	0 0	1 0	0	0 0
at Iowa Illinois	7 4	5 3	31 13	4 1	1 1	3 0	1 2	0 0	1 0	0 1	1 0	0	0 0
lowa at Northwestern	3 2	1 2	7 10	1 1	0 1	1 0	0 1	1 0	0 0	0 0	0	1 0	0 0
at Iowa Minnesota	3 4	2	10 10	1 1	1 1	0 0	1 1	0 0	0 1	0 1	0 0	1 0	0 0
at Iowa Ohio State	7 1	7 1	41 3	5 0	1 0	4 0	2 1	0 0	0 0	0 0	0	0	0 0
lowa at Wisconsin	0 4	0 4	0 24	0 3	0 1	0 2	0 1	0 0	0	0 0	0 0	0	0 0
at Iowa Purdue	2 4	2 3	13 17	2 2	1 0	1 2	0 1	0 0	0 0	0 0	0	0 1	0 0
Iowa at Nebraska	7 2	6 1	42 7	6 1	5 0	1 1	0 0	0 0	1 1	0 0	0	0	0 0
lowa vs. Boston College	5 4	5 3	27 13	3 1	2 1	1	2 2	0 1	0 0	0 0	0	0	0 0
lowa Totals Opponent Totals	49 39	39 31	243 160	32 17	15 7	17 10	7 14	2	2 2	0 2	3 0	3 1	0 0

Iowa Percentage: 79.6% (39 of 49)

Opponent Percentage:

79.5% (31 of 39)



IOWA IN FINAL BIG TEN AND NCAA RANKINGS

TEAM RANKINGS

Category	_Stat	_B1G	_NCAA
Interceptions	21	1st	1st
KO Return Defense	_ 17.08	2nd	6th
KO Returns	_ 24.44	1st	15th
Turnovers Gained	26	2nd	_ 16th
Scoring Defense	_ 19.9	5th	17th
Fourth Down Conversions	636	4th	23rd
Fewest Penalty Yards/Game	_41.08	3rd	24th
Punt Return Defense	_ 4.65	3rd	_ 25th
Turnover Margin	7	2nd	26th
Fewest Penalty Yards	534	3rd	26th
Fewest Penalties/Game	_ 5.08	4th	_ 32nd
Total Defense	_ 357.5	9th	_ 36th
Red Zone Defense	800	4th	36th
Rushing Defense	_144.6	8th	_ 42nd
First Downs Defense	244	9th	_ 49th
Turnovers Lost	19	6th	61st
Time of Possession	_ 30:02	8th	66th
Scoring Offense	_ 28.2	5th	66th
Passing Yards Per Completion	_12.43	7th	69th
Tackles for Loss Allowed	_ 6.23	_ 10th	_ 83rd
Punt Returns	_ 6.15	_ 10th	88th
Passing Offense	_190.2	9th	_ 93rd
Completion Percentage	561	9th	93rd
Rushing Offense	_139.2	_ 11th	96th
Red Zone Offense	796	_ 12th	97th
Team Tackles for Loss	4.9	_ 10th _	98th
Third Down Conversions	344	8th	_ 104th
First Downs Offense	226	_ 10th	_ 106th
Total Offense	_ 329.5	_ 10th	_ 116th

INDIVIDUAL RANKINGS

Player	_Category	_ Stats	B1G _	NCAA
Josey Jewell	_Total Tackles	11.3	1st	4th
Josh Jackson	_Passes Defended	2.0	1st	1st
Josh Jackson	_Interceptions Per Game	6	1st	1st
Josey Jewell	_Solo Tackles	5.8	2nd	16th
Nate Stanley	_Passing TDs	26	3rd	21st
Ivory Kelly-Martin	_KO Returns	21.3	4th	63rd
Nate Stanley	_Passing Efficiency	135.2 _	4th	53rd
Akrum Wadley	_All Purpose YPG	_133.31 _	4th	22nd
Akrum Wadley	_Rushing Yards	1,109 _	5th	41st
Anthony Nelson	_Sacks	58	5th	50th
Akrum Wadley	_Rushing Yards Per Game	85.3	5th	47th
Ivory Kelly-Martin	_Combined Kick Returns	404	6th	81st
Nate Stanley	_Passing Yards Per Game	187.5 _	8th	67th
Nate Stanley	_Completions Per Game	15.08 _	8th	67th
Nate Stanley	_Completion Percentage	558	10th	88th
Miguel Recinos	Field Goals Per Game	85	10th	87th
Nick Easley	_Receptions Per Game	3.9	12th	119th
Akrum Wadley	_Scoring	6.0	11th	120th
Miguel Recinos	_Scoring	5.9	12th	136th
Akrum Wadley	_Rush Yards Per Carry	4.40	13th	121st

102 | Iowa Hawkeye Football

1-5-0 5-(-35)-0 8-23-0 3-11-0 1-(-9)-0
1-6-0 6-90-1 1-1-0 1-(-9)-0 0-5-0 2-4-0 19-159-3 8-21-1



BC	BC 0-9 0-9 1-6 0-9 1-6 0-9 0-9 1-6 0-9 0-9 0-9 0-9 1-6 0-9 0-1 0-1 0-1 0-1 0-1 0-1 0-1 0-1 0-1 0-1
NEB 1-12-12 2-31-17 3-43-17	NEB 2-1
PUR	PUR 1-2 1-2 3-4 3-4 3-4 3-1 3-1 3-1 3-1 3-1 3-1 3-1 3-1 3-1 3-1
0-0-0	WIS 8-3 8-3 8-3 8-3 8-3 8-3 8-3 8-3 8-3 8-3
0-0-0	OSU 2.2 2.2 3.2 3.2 3.2 3.2 3.3 3.4 3.5 3.6 3.7 3.2 3.2 3.2 3.2 3.2 3.2 3.2 3.2 3.2 3.2
MINN 4-9-5	MINN 0-1 0-1 0-1 0-1 0-1 0-1 0-1 0-1 0-1 0-1
NW 1-0-0	NW 4-2 8-4 8-4 1-0 1-0 1-0 1-0 1-0 1-0 1-0 1-0 1-0 1-0
2-11-11 2-11-11	10 10 10 10 10 10 10 10
0-0-0	MSU 2-6 2-6 0-3 0-3 0-1 0-1 1-0 0-1 1-0 0-1 0-1 1-0 0-1 1-0 1-0
PSU 1-4-4 1-4-4	PSU 3-2 3-2 4-3 4-3 4-3 1-0 1-0 1-0 1-1-2 1-1-5 0-1 1-1-1 1-1 1-1 1-1 1-1 1-1 1-1 1-1 1
NTEX	NTEX 1-1
18U 14-4 1-4-4	Section
Punt Returns (NoYdsLng) Player WYO Cooper Jackson VandeBerg 3-27-23	MYO WYO WYO 0-1 4-7 1-0 1-0 1-0 1-10 1-0 1-0 1-0 1-0 1-0 1-
Punt Return: Player Cooper Jackson VandeBerg Totals	Player WY WY Bazata Player Playe



Opponent	Plays	Yards	T.O.P.	Result	Qtr.	Play
Wyoming (4)	11	65	6:14	TD	2	Fant, 2-yd. pass from Stanley
	1	32	0:05	TD	2	Fant, 27-yd. pass from Stanley
	4	76	1:26	TD	3	Easley, 45-yd. pass from Stanley
	7	13	3:40	FG	4	Recinos, 44-yd. FG
Iowa Average Drive	5.8	46.5	3:11			·
at Iowa State (7)	10	76	4:34	TD	1	Easley, 10-yd. pass from Stanley
	10	91	5:04	TD	2	VandeBerg, 17-yd. pass from Stanley
	11	94	5:05	TD	3	Wadley, 1-yd. run
	11	92	5:15	TD	4	Smith-Marsette, 15-yd pass from Stanley
	4	0	0:53	FG	4	Recinos, 23-yd. FG
	7	89	1:52	TD	4	Wadley, 46-yd. pass from Stanley
	*5	25	0:00	TD	OT	Smith-Marsette, 5-yd. pass from Stanley
<u>Iowa Average Drive</u>	8.3	66.7	3:09	10	0.	simin maisette, s ya. pass nom stamey
iona Avelage Dilive	0.5	00.7	3.03			
vs. North Texas (5)	10	75	4:42	TD	1	Hockenson, 8-yd. pass from Stanley
	8	39	2:49	FG	2	Recinos, 42-yd. FG
	14	76	6:52	TD	3	Fant, 23-yd. pass from Stanley
	16	87	8:50	TD	4	Kelly-Martin, 2-yd. run
	10	43	3:59	TD	4	Kelly-Martin, 6-yd. run
Iowa Average Drive	11.6	64.0	5:10			
_						
vs. Penn State (3)	1	21	0:06	TD	2	Easley, 21-yd. pass from Stanley
	3	74	1:30	TD	4	Wadley, 70-yd. pass from Stanley
	3	80	1:00	TD	4	Wadley, 35-yd. run
lowa Average Drive	2.3	60.4	1:19			
at Michigan St. (2)	10	72	4:51	TD	2	Wadley, 9-yd. run
at Michigan 3t. (2)	8	45	4:56	FG	4	Recinos, 43-yd. FG
Iowa Average Drive	9.0	58.5	4:54	10	4	Necirios, 45-ya. i d
lowa Average Drive	9.0	30.3	7.57			
Illinois (6)	11	75	5:16	TD	1	Easley, 5-yd. pass from Stanley
	8	60	2:34	FG	2	Recinos, 37-yd. FG
	13	75	2:41	TD	2	Wadley, 2-yd. pass from Stanley
	7	75	3:21	TD	4	VandeBerg, 39-yd. pass from Stanley
	6	66	2:56	TD	4	Wadley, 18-yd. run
	3	4	0:39	TD	4	Kelly-Martin, 3-yd. pass from Wiegers
lowa Average Drive	8.0	59.2	3:08			
Northwestern (2)	Л	77	1,40	TD	2	Eant 7 vd nace from Stanlay
Northwestern (2)	4	77	1:48	TD	2	Fant, 7-yd. pass from Stanley
Janua Arraya Diri	11	39 50.0	4:00	FG	4	Recinos, 48-yd. FG
lowa Average Drive	7.5	58.0	3:14			
Minnesota (3)	5	80	2:23	TD	1	Wadley, 12-yd. run
14.1111C3Ota (3)	5	67	2:25	TD	3	Fant, 45-yd. pass from Stanley
	11	59	4:56	FG	4	Recinos, 33-yd. FG
Iowa Average Drive	7.0	68.7	3:01	1 0	-T	1.cc.1103, 33 yu. 1 G
iowa Average Dirive	7.0	00.7	J.U I			

Drive Analysis										
Distance Iowa Opponent Length TD FG TD FG										
(minus)										
0-9	1	3	0	1						
10-19	1	1	1	2						
20-29	4	0	3	1						
30-39	2	2	1	1						
40-49	5	1	1	0						
50-59	3	2	4	5						
60-69	6	2	7	2						
70-79	12	0	6	2						
80-89	6	0	5	2						
90-99	4	0	0	0						

Game Opening Drives

	lowa	Opponent
Game P	ts-Plys-Yds	Pts-Plys-Yds
Wyoming	0-3-4	0-3-4
at ISU	0-3-(-5)	0-5-21
N. Texas	0-12-77	7-6-80
Penn State	0-3-1	0-10-36
at MSU	0-5-8	7-7-75
Illinois	0-3-20	0-1-2
at N'west.	0-11-47	0-4-18
Minn.	7-5-80	0-3-0
Ohio St.	3-10-63	0-1-0
at Wisc.	0-3-4	0-4-16
Purdue	0-3-4	7-16-67
at Neb.	0-4-(-1)	0-6-25
vs. BC	3-4-0	0-3-11

Second Half **Opening Drives**

Game	lowa Pts-Plys-Yds	Opponent Pts-Plys-Yds
Wyoming	0-4-19	0-7-37
at ISU	0-3-4	0-3-2
N. Texas	7-14-76	0-8-34
Penn State	9 0-3-0	3-7-55
at MSU	0-12-62	0-9-63
Illinois	0-3-9	0-3-(-7)
at N'west.	0-5-14	0-3-(-5)
Minn.	7-5-67	0-3-8
Ohio St.	0-3-9	0-3-6
at Wisc.	0-3-(-6)	0-5-14
Purdue	0-3-4	7-3-75
at Neb.	7-5-22	0-3-9
vs. BC	0-3-1	0-3-4



Opponent	Plays	Yards	T.O.P.	Result	Qtr.	Play
Ohio State (8)	10	63	3:23	FG	1	Recinos, 30-yd. FG
	11	80	5:51	TD	2	Hockenson, 10-yd. pass from Stanley
	7	89	3:32	TD	2	Fant, 25-yd. pass from Stanley
	3	22	1:05	TD	2	Fant, 3-yd. pass from Stanley
	9	78	3:46	TD	3	Hockenson, 2-yd. pass from Stanley
	4	60	1:37	TD	4	Kulick, 2-yd. pass from Stanley
	4	9	1:15	FG	4	Recinos, 30-yd. FG
	5	47	2:54	TD	4	Young, 6-yd. run
<u>Iowa Average Drive</u>	6.6	56.0	3:10			
Wisconsin (0)						
Purdue (2)	9	50	4:37	TD	2	Wadley, 2-yd. run
	11	45	2:51	TD	4	Fant, 6-yd. pass from Stanley
<u>Iowa Average Drive</u>	10.0	47.6	3:44			
at Nebraska (8)	15	99	7:18	TD	1	Wadley, 20-yd. run
ac : reis : as : a (e)	11	75	5:53	TD	2	Fant, 4-yd. pass from Stanley
	5	22	2:21	TD	3	Wadley, 1-yd. run
	2	56	0:34	TD	3	Butler, 12-yd. run
	2	40	0:36	TD	3	Wadley, 29-yd. run
	2	68	0:19	TD	3	Fant, 69-yd. pass from Stanley
	7	39	4:33	TD	4	Young, 3-yd. run
	3	65	1:27	TD	4	Kelly-Martin, 5-yd. run
<u>Iowa Average Drive</u>	5.9	58.0	3:07			
vs. Boston College (5)	4	0	0:55	FG	1	Recinos, 24-yd. FG
vs. boston conege (s)	4	16	1:42	TD	2	Fant, 8-yd. pass from Stanley
	7	58	3:31	TD	3	Wadley, 5-yd. run
	10	55	4:38	FG	4	Recinos, 38-yd. FG
	3	45	1:13	TD	4	Kulick, 1-yd. run
lowa Average Drive	5.6	34.8	2:16			
Season Avg. (55)	7.2	56.8	3:33			(*OT drive not include in avg. TOP)

LONGEST DRIVES

Plays: 16 plays vs. North Texas (87 yards, 8:50)

Yards: 99 at Nebraska (15 plays, 7:18)

Time of Possession: 8:50 vs. North Texas (16 plays, 87 yards)

						3rd E	own A	.nd						
IOWA														
Yards	WYO	ISU	UNT	PSU	MSU	ILL	NW	MINN	OSU	WIS	PUR	NEB	ВС	TOTAL
1-3	2-3	2-4	4-6	0-1	2-3	2-3	3-5	1-3	0-4	3-6	3-6	1-3	1-3	24-50
4-6	1-2	0-0	0-0	1-3	2-6	1-4	4-5	1-4	1-2	0-3	0-1	1-6	1-4	13-40
7-9	0-3	0-1	5-7	0-4	2-5	1-2	1-4	0-3	0-2	0-2	1-3	1-2	2-4	14-42
10-14	0-0	2-6	1-1	1-3	0-2	0-2	0-2	1-4	0-1	0-3	1-4	0-2	0-4	7-37
15+	1-2	1-2	0-0	0-1	0-2	0-1	0-2	0-0	0-0	0-2	1-2	0-0	0-1	3-15
Total	4-13	7-15	11-18	3-11	4-14	7-15	5-17	3-14	5-12	0-13	7-16	4-11	2-11	62-180
						OP	PONEN	ITS						
Yards	WYO	ISU	UNT	PSU	MSU	ILL	NW	MINN	OSU	WIS	PUR	NEB	ВС	TOTAL
1-3	2-4	0-1	2-4	3-6	3-6	3-4	3-5	5-9	3-5	2-4	3-5	2-3	3-5	32-58
4-6	1-5	2-3	0-1	3-5	0-1	3-5	1-4	1-2	1-3	2-4	2-3	2-5	4-7	22-48
7-9	2-5	1-6	0-1	0-2	0-4	0-2	1-3	0-3	0-1	2-2	2-4	2-4	0-3	10-40
10-14	1-2	0-2	0-1	1-4	2-3	1-2	0-3	0-5	0-1	0-2	0-2	1-3	1-2	7-32
15+	0-1	0-0	0-2	0-0	0-0	0-1	1-2	0-1	0-1	0-1	0-2	0-0	0-0	1-11
Total	5-18	4-14	0-6	6-18	5-14	8-16	4-16	4-16	4-10	5-13	7-15	5-15	8-17	65-190



A kickoff was returned for a TD ...

by Iowa - - Jordan Cotton (92 yards), vs. Penn State, 10/21/12 by an opponent - - Will Likely (100 yards), Maryland, 10/31/15

A punt was returned for a TD ...

by Iowa - - Riley McCarron (returned 55 yards on PR), at Illinois, 11/19/16 by Iowa - - Paki O'Meara (returned 42 yards after block), vs. E. Illinois, 9/4/10 by an opponent - - Christian McCaffrey (63 yards), Stanford, 1/1/16 by an opponent - - Tremaine McCollum (returned six yards after block), Florida, 1/2/06

Two punts were returned for a TD . . .

by Iowa - - Kevonte Martin-Manley (83 and 63 yards), vs. W. Michigan, 9/21/13

A punt was blocked . . .

by Iowa - - Aaron Mends vs. Maryland, 10/31/15 by an opponent - - Eric Murray at Minnesota, 11/8/14

A punt was blocked and returned for a TD...

by Iowa -- Ben Niemann vs. Northwestern, 11/1/14 by an opponent -- Ryan Lewis (block), Pat Amara, Jr., return (TD) vs. Pittsburgh, 9/19/15

A field goal was blocked...

by Iowa - - Anthony Nelson vs. Penn State, 9/23/17 by an opponent - - Troy Apke, Penn State, 9/23/17

An interception was returned for a TD . . .

by Iowa - - Brandon Snyder (89 yards) vs. Illinois, 10/7/17

by an opponent - - Chauncey Gardner, Jr., (58 yards), vs. Florida, 1/2/17

Two interceptions were returned for a TD...

by Iowa (individual) - - Josh Jackson (43 yards, 52 yards) at Wisconsin, 11/11/17

by Iowa (team) -- Josey Jewell (34 yards), Bo Bower (88 yards) vs. North Texas, 9/26/15

A fumble was returned for a TD . . .

by Iowa - - Christian Kirksey (52 yards), vs. Northern Illinois, 8/31/13 by an opponent - - Blake Dueitt (35 yards), vs. Ball State, 9/6/14

A blocked PAT attempt was returned for a score . . .

by Iowa - - D.J. Johnson (99 yards), at Penn State, 9/28/02 by an opponent - - Jason Simmons (85 yards), at Ohio State, 11/2/91

Iowa recovered an onside kick ...

by Iowa - - first quarter vs. Illinois, 10/7/17

A safety was scored . . .

by Iowa - - Nathan Bazata sacks Elijah Sinclar vs. Purdue, 11/18/17 by an opponent - - Shareef Miller TFL on Akrum Wadley rush vs. Penn State, 9/23/17

A player rushed for over 200 yards . . .

by Iowa - - Akrum Wadley (26-204), at Northwestern, 10/17/15 by an opponent - - Saguon Barkley (28-211), Penn State, 9/23/17

A player passed for over 300 yards ...

by Iowa - - Nate Stanley (333), at Iowa State, 9/9/17

by an opponent - - Jacob Park (347), Iowa State, 9/9/17

A player scored four TDs . . .

by Iowa - - Akrum Wadley (4 rush), at Northwestern, 10/17/15 by an opponent - - Darnell Autry (3 rush, 1 rec.), Northwestern, 11/9/96

A team rushed for over 400 yards . . .

by lowa - - vs. Tulsa (408 yards), 9/13/97 by an opponent - - Indiana (433 yards), 9/30/00

A team passed for over 400 yards ...

by Iowa - - vs. Indiana (426 yards), 10/23/99 by an opponent - - Purdue (458 yards), 10/15/16

A team gained over 600 yards of total offense . . .

by Iowa - - vs. Minnesota (613 yards), 11/19/05 by an opponent - - Wisconsin (604 yards), 11/13/99

A team scored over 50 points . . .

by Iowa - - at Nebraska (56 points), 11/24/17 by an opponent - - at Minnesota (51 points), 11/8/14

A team was held under 75 yards rushing . . .

by Iowa - - at Nebraska (21-67 yards), 11/24/17 by an opponent - - at Wisconsin (26-25 yards), 11/11/17

A team was held under 100 yards passing . . .

by Iowa - - at Nebraska (97 yards), 11/27/15 by an opponent - - vs. Boston College (99 yards), 12/27/17

A team was held under 200 yards of total offense . . .

by Iowa - - at Illinois (198 yards), 11/19/16) by an opponent - - vs. Boston College (200 yards), 12/27/17

lowa scored 3 or more non-offensive touchdowns . . .

by Iowa - - vs. Western Michigan (2 punts, 2 interceptions), 9/21/13

Largest Margins

	lo	wa Vid	ctories
Opponent, year	Score	Mar.	Oppone
Iowa Teachers, 1914	95-0	95	Illinois, 19
Coe, 1908	92-0	92	Cornell, 1
lowa Wesleyan, 1890	91-0	91	Illinois, 1
Cornell, 1904	88-0	88	Drake, 19
Cornell, 1913	76-0	76	Upper lo
Des Moines, 1905	72-0	72	Western
Northwestern, 1913	78-6	72	Ball State
Grinnell, 1904	69-0	69	Coe, 1893
Iowa Teachers, 1900	68-0	68	Purdue, 1
Northern Iowa, 1997	66-0	66	Utah Stat
Northwestern, 1981	64-0	64	Minneso
Cornell, 1920	63-0	63	Ripon, 19
Indiana, 1997			Iowa Stat
UTEP, 1986	69-7	62	Northern
Grinnell, 1900	63-2	61	Cincinna
Washington (Mo.), 1902	61-0	61	Kansas S
Knox, 1922	61-0	61	Northwe
Cornell, 1894	60-0	60	Kent Stat
Indiana, 1913			Minneso
North Dakota St., 1947	59-0	59	Northern

Opponent, year	Score	Mar.
Illinois, 1985	59-0	59
Cornell, 1891	64-6	58
Illinois, 1899	58-0	58
Drake, 1985	58-0	58
Upper Iowa, 1900	57-0	57
Western Michigan, 2013	59-3	56
Ball State, 2005	56-0	56
Coe, 1893	56-0	56
Purdue, 1922	56-0	56
Utah State, 1957	70-14	56
Minnesota, 2008	55-0	55
Ripon, 1928	61-6	55
lowa State, 1985	57-3	54
Northern Illinois, 1986	57-3	54
Cincinnati, 1990	63-10	53
Kansas State, 1959	53-0	53
Northwestern, 2002	62-10	52
Kent State, 2001	51-0	51
Minnesota, 1983	61-10	51

58-7

51

Northern Illinois, 1991_

Iowa Defeats							
Opponent, year	Score	Mar.					
Michigan, 1902	_ 0-107	107					
Illinois, 1902	0-80	80					
Minnesota, 1903	0-75	75					
Minnesota, 1916	0-67	67					
Ohio State, 1950	_ 21-83	62					
Denver A.C., 1893	0-58	58					
Nebraska, 1980	0-57	57					
Michigan, 1971	7-63	56					
Michigan, 1970	0-55	55					
USC, 1976	0-55	55					
Kansas, 1895	0-54	54					
Minnesota, 1936	0-52	52					
Notre Dame, 1967	6-56	50					
Illinois, 1973	0-50	50					

20 by Texas Tech.....11-29-01



МО	ST POINTS	MOST RUSHING YARDS FEWEST PASSES COMP., OPPONENT	
1.	62 vs. North Texas 9-25-15	1. 376 vs. Akron8-31-02 1. 2 by Georgia Tech	1-5-10
	62 vs. Northwestern11-9-02	2. 365 at Purdue	9-1-12
3.	59 vs. Western Michigan9-21-13	365 vs. Minnesota11-16-02 6 by lowa State	
	59 vs. Northwestern11-10-01	4. 318 at Purdue11-9-13 4. 7 by LSU	1-1-14
5.	57 vs. Akron8-31-02	5. 313 at Nebraska11-24-17 7 by Indiana	
6.	56 at Nebraska11-24-17	6. 304 at Illinois 7 by Northwestern	0-27-12
	56 vs. Ball State9-3-05	7. 301 vs. Illinois	9-8-07
	56 vs. Buffalo9-6-03	8. 300 vs. Utah State9-21-02 7 by Buffalo	9-6-03
		9. 298 vs. Missouri State9-7-13 9. 8 by Nebraska1	
FEV	VEST POINTS ALLOWED	10. 294 at Northwestern10-17-15 8 by Ball State	9-26-10
1.	0 at Illinois11-19-16	11. 9 by Minnesota1	0-28-17
	0 vs. Ball State9-26-10	FEWEST RUSHING YARDS ALLOWED 9 by Northwestern	
	0 vs. Minnesota11-21-09	113 vs. Kent State9-4-04 9 by Maine9 9 by Maine	
	0 at Minnesota11-22-08	2. 7 at Minnesota	
	0 vs. Florida International9-6-08	3. 10 vs. Montana 9-2-06 9 by Minnesota	0-23-04
	0 vs. Syracuse9-8-07	4. 14 vs. Miami (Ohio)9-7-02	
	0 vs. Ball State9-3-05	5. 19 vs. Wisconsin10-12-05 FEWEST PASSING YARDS ALLOWED	
	0 vs. Kent State9-1-01	1. 12 vs. Georgia Tech	1-5-10
	0 vs. Northern Illinois9-18-99	MOST PASSES ATTEMPTED 2. 54 vs. Northern Illinois	
		1 61 vs. Indiana10-23-99 3. 56 vs. Ball State	9-26-10
МО	ST FIRST DOWNS	2. 56 at Maryland10-18-14 4. 58 vs. Buffalo	
1.	30 vs. Kent State9-1-01	3. 55 vs. Ball State	1-23-12
2.	29 at Iowa State9-9-17	55 vs. Florida1-1-06 6. 72 at Purdue	9-27-14
	29 vs. Indiana9-30-00	5. 51 vs. Minnesota	
	29 vs. Indiana10-23-99	6. 48 vs. Pittsburgh9-17-11 8. 74 vs. Maryland1	
5.	28 vs. North Texas9-16-17	7. 47 vs. Michigan State11-12-11 9. 75 vs. Northwestern	
	28 at Purdue11-9-13	8. 46 vs. Michigan State10-5-13 10. 79 vs. Syracuse	
	28 vs. Louisiana-Monroe 9-24-11	46 vs. Purdue11-6-04	
	28 vs. Ball State9-26-10	10. 45 vs. Oklahoma12-30-11 MOST TOTAL OFFENSE	
	28 at Indiana10-11-08	45 vs. Ohio State10-30-99 1. 613 vs. Minnesota1	1-19-05
	28 vs. Minnesota11-19-05	2. 602 vs. Northwestern	
	28 vs. Buffalo9-6-03	MOST PASSES COMPLETED 3. 593 vs. Akron	
		1. 36 vs. Indiana	
FEV	VEST FIRST DOWNS ALLOWED	2. 35 vs. Ball State9-6-14 5. 562 vs. Ball State	
1.	5 vs. Syracuse9-8-07	3. 32 at Maryland	
2.	6 vs. Eastern Illinois9-4-10	32 vs. Florida1-1-06 7. 546 at Minnesota	
	6 at Minnesota11-22-08	5. 31 vs. Northern Iowa8-30-14	
	6 vs. Penn State10-23-04	31 vs. Pittsburgh9-17-11 FEWEST TOTAL YARDS ALLOWED	
5.	8 vs. Ball State9-26-10	7. 30 vs. Indiana9-30-00 1. 103 vs. Syracuse	9-8-07
٥.	8 vs. Arizona9-19-09	8. 29 vs. Ohio State10-30-99 2. 110 vs. Kent State	
7.	9 at Purdue9-27-14	9. 28 vs. Minnesota11-20-99 3. 112 vs. Ball State	
	9 vs. Western Michigan9-21-13	4. 134 at Minnesota	
	9 vs. Georgia Tech1-5-10	MOST PASSING YARDS 5. 144 vs. Montana	
	9 vs. Penn State10-25-03	1. 426 vs. Indiana	
	2 13.1 CITI 3 CACC10 23-03	2. 399 vs. Pittsburgh9-17-11	5 05
МО	ST RUSHING ATTEMPTS	3. 380 vs. Indiana	
1.	60 at Iowa State9-14-13	4. 377 vs. Minnesota11-19-05 1. 53.0 at Northwestern1	ი-21-17
١.	60 vs. Kent State9-4-04	5. 364 at Minnesota11-18-06 2. 51.5 vs. Western Michigan	
3.	59 vs. North Texas9-16-17	6. 357 vs. Purdue	
٥.	59 vs. Northwestern11-10-01	4. 50.2 vs. Penn State	
5.	58 vs. Western Michigan9-21-13	FEWEST PASSES ATT., OPPONENT 5. 50.0 vs. Wisconsin	
٥.	58 vs. Missouri State9-7-13	1. 9 by Georgia Tech1-5-10 6. 49.2 vs. LSU	
7.	56 vs. Minnesota11-16-02	2. 10 by Northwestern	
7. 8.	55 at Illinois11-15-14	3. 13 by Nebraska	9-7-02
9.	53 at Purdue10-15-16	13 by lowa State9-11-99 MOST TIME OF POSSESION	
۶.	53 vs. Minnesota11-17-01	5. 14 by Wisconsin11-22-14 1. 41:53 vs. Kent State	0_/_0/
11	52 at Purdue11-9-13	14 by Minnesota	
11.	32 at 1 arate11-9-13	14 by Northwestern	
EEV	VEST RUSHING ATT., OPPONENT		
		14 by Nebraska	
1.	17 by North Texas9-16-17	9. 15 by Nebraska9-4-99 5. 38:18 vs. Missouri State	
2	17 by Miami (Ohio)9-7-02	10. 16 by Northern Illinois9-1-12 6. 38:07 at Indiana	
3.	19 by Kent State9-4-05	16 by Wisconsin11-13-99 7. 38:03 at lowa State	
4.	20 by Western Michigan9-21-13	8. 37:56 vs. Arizona	
	20 by Michigan State10-30-10	9. 37:37 at Minnesota	
	20 by Michigan10-26-02	10. 37:36 vs. Nebraska1	
	20 by Utah State9-21-02	11. 37:22 at Northwestern1	U-17-15



Pos.	No		Name
SE	89	***	Matt VandeBerg
	12		Brandon Smith ^
TE	87	*	Noah Fant ^
	39	*	Nate Wieting
LT	74		Tristan Wirfs ^
	79	***	Sean Welsh
LG	69	**	Keegan Render
	59	*	Ross Reynolds
C	78	**	James Daniels ^
	69	**	Keegan Render
RG	79	***	Sean Welsh
	68		Landan Paulsen
RT	66	*	Levi Paulsen
	79	***	Sean Welsh
TE	38		T.J. Hockenson
	86	*	Peter Pekar
WR	84		Nick Easley
	6		Ihmir Smith-Marsette ^
QB	4		Nate Stanley ^
	8	*	Tyler Wiegers
RB	25	**	Akrum Wadley
	20		James Butler
FB	45	*	Drake Kulick
	36	*	Brady Ross
PK	91	*	Miguel Recinos
	3	*	Keith Duncan ^

DEFENSE

Pos.	No.		Name
LE	98	*	Anthony Nelson
	90	**	Sam Brincks
LT	96	**	Matt Nelson
	95	*	Cedrick Lattimore ^
RT	99	**	Nathan Bazata
	91		Brady Reiff
RE	40	**	Parker Hesse
	94		A.J. Epenesa ^
OLB	44	***	Ben Niemann ^
	26	**	Kevin Ward
MLB	43	***	Josey Jewell
	34	*	Kristian Welch ^
WLB	41	***	Bo Bower
	31	**	Aaron Mends
LC	15	**	Josh Jackson
	11	*	Michael Ojemudia
SS	27	*	Amani Hooker ^
	9		Geno Stone ^
FS	30	*	Jake Gervase
	9		Geno Stone ^
RC	8		Matt Hankins ^
	5	*	Manny Rugamba ^
PT	7		Colten Rastetter
OR	2		Ryan Gersonde ^

^{* -} letters won, ^ - redshirt available

Iowa's depth chart for the 2017 New Era Pinstripe Bowl. Players listed in bold do not return for the 2018 season.

IOWA DEFEATS BOSTON COLLEGE AT PINSTRIPE BOWL

The University of Iowa (8-5) defeated Boston College (7-6), 27-20, at the New Era Pinstripe Bowl at Yankee Stadium in New York City on Wednesday, Dec. 27.

The Hawkeyes improved to 15-15-1 in 31 bowl game appearances.

lowa was bowl eligible for the 16th time under head coach Kirk Ferentz, and has posted a 7-8 record in 15 bowl appearances under Ferentz. Since the 2001 season, only Ohio State and Wisconsin have won more bowl games (including the FBS championship game) than lowa among Big Ten Teams.

REINVENTING THE STADIUM WAVE

The University of Iowa football program was chosen to receive the prestigious 2017 Disney Sports Spirit Award after launching a heart-warming tradition at its home games this season that is touching the lives of scores of young patients at the university's Stead Family Children's Hospital.

Disney Sports Vice President Faron Kelley presented the prestigious award to lowa head coach Kirk Ferentz at The Home Depot College Football Awards presented by GILDAN, on Dec. 7 at the College Football Hall of Fame in Atlanta.

In a tradition that started at the 2017 season opener, fans inside Kinnick Stadium and patients and families inside the UI Stead Family Children's Hospital exchanged waves at the end of the first quarter of each home game.

The UI Stead Family Children's Hospital opened in 2017. It is connected to the south end of the University of Iowa Hospitals and Clinics and overlooks Kinnick Stadium from the southeast grandstands. During lowa football home games, patients and their families can watch the game from the top floor (Level 12), one of the highest vantage points in Iowa City.

The wave highlights the relationship between the football team and the hospital. The Hawkeyes' "Touchdowns for Kids" campaign has long been a fundraiser and during every game, a "Kid Captain" from the hospital receives special recognition from the Hawkeye football program.

JACKSON AND JEWELL: CONSENSUS ALL-AMERICANS

DB Josh Jackson and LB Josey Jewell and junior defensive back Josh Jackson were named unanimous consensus first team All-Americans. The defensive duo garnered first team All-America honors from the American Football Coaches Association (AFCA), Walter Camp Foundation, Football Writers Association of America (FWAA), the Associated Press, and Sporting News.

They also earned first team All-America honors from USA Today, SBNation.com, College Sports Madness, College Football News, ESPN.com, and Phil Steele.

Jewell and Jackson are the 24th and 25th consensus All-Americans in Iowa history. This year marks the fifth time in program history that a pair of Hawkeyes earned consensus All-America honors in the same season. Jewell and Jackson join Robert Gallery and Nate Kaeding (2003), Eric Steinbach and Dallas Clark (2002), Chuck Long and Larry Station (1985), and Andre Tippett and Reggie Roby (1981).

JACKSON AND JEWELL RECOGNIZED AS NATION'S BEST

Senior LB Josey Jewell and junior DB Josh Jackson were recognized as the best players in the country at their respective positions by the Touchdown Club of Columbus. Jewell was the recipient of the Jack Lambert Award as the best linebacker in the nation and Jackson was the recipient of the Jack Tatum Award as the best defensive back in the nation.

Jewell led the Big Ten and ranks fourth in the nation with 11.3 tackles per game. He led the Big Ten and ranks 10th nationally with 136 tackles. He had a career-high and team-best 13.5 tacklesfor-loss, and a career-high 4.5 sacks. He had two of lowa's NCAA-best 21 interceptions.

Jackson led the country in interceptions (8) and passes defended (26). He has 18 pass breakups, fourth in the NCAA. He ranks third in the country in interception return yards (168).

FERENTZ TIES FRY, MOVES UP BIG TEN CHARTS

Kirk Ferentz (143-97) tied Hayden Fry (143-89-6) as the Hawkeyes' all-time winningest football coach with a 27-20 win at the Pinstripe Bowl. Ferentz has 143 overall wins and 86 Big Ten wins as lowa's head coach. The 86 conference wins rank sixth among the conference's all-time winningest coaches in Big Ten games.

Ferentz's 143 wins in all games coached as a member of the Big Ten Conference rank fifth in league history. He was at least eight wins in three straight seasons and owns a 28-12 mark from 2015-17.

Both Ferentz (143, 86) and Fry (143, 96) rank in the top six in overall wins and Big Ten wins. Only lowa and Michigan have two coaches ranked in the top 10 of both win categories (Bo Schembechler 194, 143; and Lloyd Carr 122, 81).

lowa is the only school in the country to have just two head football coaches since 1979.



FERENTZ TOPS IN LONGEVITY

Kirk Ferentz completed his 19th season as Iowa's head football coach. He is the longest tenured active head coach in college football. Ferentz was named Iowa head coach on Dec. 2, 1998. Gary Patterson of TCU is No. 2 in coaching tenure. Patterson's first year with the Horned Frogs was 2001. Among Big Ten coaches, only Pat Fitzgerald (2006) and Mark Dantonio (2007) have been at their current schools for 10 seasons or more. Iowa is the only school to have just two head football coaches since 1979.

BIG TEN PERFECTION

University of Iowa head coach Kirk Ferentz has twice navigated the Big Ten regular season schedule with an undefeated record. The Hawkeyes were 8-0 in 2002 and shared the Big Ten championship with Ohio State. The Hawkeyes were 8-0 in 2015, winning the Big Ten West Division title.

Since 1954, when the conference schedule expanded to seven games, only six Big Ten coaches, including Ferentz, have multiple undefeated Big Ten seasons.

Coach (School)	Record	Year
Duffy Daugherty (MSU)	7-0	1965
Duffy Daugherty (MSU)	7-0	1966
Kirk Ferentz (lowa)	8-0	2002
Kirk Ferentz (lowa)	8-0	2015
Woody Hayes (OSU)	7-0	1954
Woody Hayes (OSU)	7-0	1957
Woody Hayes (OSU)	7-0	1968
Woody Hayes (OSU)	7-0	1970
Woody Hayes (OSU)	8-0	1975
Urban Meyer (OSU)	8-0	2012
Urban Meyer (OSU)	8-0	2013
Urban Meyer (OSU)	8-0	2014
Bo Schembechler (Michigan)	8-0	1971
Bo Schembechler (Michigan)	8-0	1980
Bo Schembechler (Michigan)	8-0	1989
Jim Tressel (OSU)	8-0	2002
Jim Tressel (OSU)	8-0	2006

IN THE RANKINGS / STRENGTH OF SCHEDULE

The Hawkeyes played the fifth toughest schedule in college football, per the Jeff Sagarin ratings. Iowa's 13 opponents in 2017 had a combined record of 106-62 (.623).

Nine opponents advanced to a bowl game, and eight of the nine won their respective bowl game. lowa's three nonconference opponents (Wyoming, Iowa State, North Texas) were a combined 25-14. Iowa played three top 10 teams, losing to No. 4 Penn State on the final play of the game, and at No. 6 Wisconsin. The Hawkeyes biggest win of the year was a 55-24 victory over No. 3 Ohio State at Kinnick

Five of Iowa's 2017 opponents are ranked in the final AP poll – No. 5 Ohio State, No. 7 Wisconsin, No. 8 Penn State, No. 15 Michigan State, and No. 17 Northwestern.

These are lowa's most recent wins versus nationally-ranked opponents:

Home: 55-24 over #3 Ohio State, 11/4/17

40-10 over #15 Nebraska, 11/25/16

14-13 over #2 Michigan, 11/12/16

40-10 over #20 Northwestern, 10/17/15 Road:

10-6 over #18 Wisconsin, 10/3/15

38-28 over #24 Michigan, 10/16/10

Neutral: 27-24 over #12 Missouri, Insight Bowl, 12/28/10

24-14 over #9 Georgia Tech, Orange Bowl, 1/5/10 30-25 over #11 LSU, Capital One Bowl, 1/1/05

HAWKEYE HISTORY

lowa has played 1,233 games since beginning football in 1889. lowa's overall record is 641-553-39 (.535). That includes a 400-219-16 (.643) record in home games, a 241-334-23 (.421) record in games away from Iowa City, a 324-374-25 (.465) mark in Big Ten games and a 284-184-15 (.607) record in Kinnick Stadium.

JEWELL WINS LOTT IMPACT TROPHY

LB Josey Jewell was named the 2017 Lott IMPACT Trophy winner by the Pacific Club IMPACT Foundation on Dec. 11.

The trophy, given to the nation's best defensive IMPACT player, was presented at the Pacific Club in Newport Beach, California, by Ronnie Lott. In addition, Jewell earned \$25,000 for the university's general scholarship fund. Jewell is the eighth player to earn a national player of the year award on nine occasions under head coach Kirk Ferentz.

Jewell, a native of Decorah, Iowa, earned first-team honors by Big Ten coaches and media, Associated Press, and Walter Camp. Former lowa linebacker James Morris was a finalist for the award in 2013, while former defensive back Desmond King was a semifinalist in 2016.

10 HAWKEYES EARN ALL-BIG TEN HONORS

Junior DB Josh Jackson, senior LB Josey Jewell, and senior OL Sean Welsh earned first-team All-Big Ten honors in 2017. Jewell was named the conference's defensive player of the year and linebacker of the year, and Jackson was named defensive back of the year.

Jackson, Jewell, and Welsh were three of 10 Hawkeyes named to an all-conference team. Sophomore TE Noah Fant, sophomore DE Anthony Nelson, and senior RB Akrum Wadley earned third-team accolades, and senior DE Nathan Bazata, junior C James Daniels, senior LB Ben Niemann, and sophomore QB Nate Stanley were named honorable mention.

FINISH STRONG

lowa outscored its opponents 123-60 in the fourth quarter. QB Nate Stanley had a 137.4 passing efficiency in the fourth quarter and overtime (135.4 overall). The numbers include 46 completions in 84 attempts for 599 yards, seven touchdowns and two interceptions. Iowa scored points in the final four minutes to tie the game or take the lead against Iowa State, Penn State, Northwestern, and Boston College.

BIG TEN BOWL GAMES SINCE 2001

The Hawkeyes gained bowl eligibility for the 16th time in the 17 seasons. Iowa has posted a 7-8 bowl record under head coach Kirk Ferentz. Since the 2001 season, only Ohio State and Wisconsin have won more bowl games (including the FBS championship game), than lowa. The following is the record for Big Ten teams in bowl games since 2001:

Team	Record	Pct.	Team	Record	Pct.
Ohio State	9-7	.563	Maryland	5-5	.500
Wisconsin	8-8	.500	Minnesota	5-7	.417
IOWA	7-8	.467	Purdue	4-5	.445
Penn State	7-7	.500	Michigan	4-10	.286
Rutgers	6-3	.667	Northwestern	3-7	.300
Michigan State	6-6	.500	Illinois	2-3	.400
Nebraska	6-8	.429	Indiana	0-3	.000

JOSEY JEWELL EARNS NATIONAL AND BIG TEN RECOGNITION

Senior LB Josey Jewell won the Lott IMPACT Trophy, presented to the nation's best defensive IMPACT player. He was one of five finalists for the Bronko Nagurski Trophy and was named the Nagurski-Woodson Defensive Player of the Year and Butkus-Fitzgerald Linebacker of the Year by the Big Ten Conference. He led the Big Ten and ranked third in the nation with 11.3 tackles per game.



Jewell had a single-season career-high 136 tackles this season, tops in the Big Ten and 10th nationally. He missed the Northwestern game due to injury, snapping a streak of 37 consecutive starts.

- · Unanimous Consensus All-American.
- Jewell has a career-high and team-best 13.5 tackles-for-loss, and a career-high 4.5 sacks. He had two of lowa's NCAA-best 21 interceptions.
- Jewell is the third Hawkeye in program history to have three seasons with at least 115 tackles (Larry Station 83, 84, 85; Abdul Hodge 03, 04, 05). Jewell has led the team in tackles in each of the last three seasons (126 in 2015, 124 in 2016, 136 in 2017).
- Jewell has 437 career tackles, fourth all-time in program history behind Abdul Hodge (453), Andre Jackson (465), and Larry Station (492). He passed Brad Quast (435) at the Pinstripe Bowl.
- Jewell had 22 career games with double-digit tackles, including nine in 2017. He matched his career high with 16 tackles vs. Penn State and at Michigan State.
- Jewell was named Walter Camp, Lott IMPACT, and Bednarik Award national and Big Ten Conference Defensive Player of the Week following Iowa's 24-3 win over Wyoming on Sept. 2. He led Iowa with 14 tackles, including seven solo stops.
- Jewell was named Lott IMPACTTrophy Player of the Week after registering 13 tackles, three pass breakups, and two sacks against Purdue.
- PJewell was named Big Ten co-Defensive Player of the Week, Bronko Nagurski Defensive Player of the Week, Bednarik Award, and College Sports Madness Defensive Player of the Week following his performance vs. No. 4 Penn State. He matched his career best with 16 tackles, including 11 solo stops. He added three tackles for loss, two pass break-ups, and a recovered fumble. His fifth career interception and 33-yard return in the second quarter led to lowa's first touchdown of the game.
- Jewell was named midseason first team All-American by five media outlets, including Associated Press, ESPN.com, CBSSports.com, Sporting News, and The All-American.

JOSH JACKSON EARNS NATIONAL AND BIG TEN RECOGNITION

Junior DB Josh Jackson was named Tatum-Woodson Defensive Back of the Year by the Big Ten Conference. He is the third Hawkeye to earn the honor in the award's seven-year history (Micah Hyde, 2012; Desmond King, 2015). He was one of three finalists for the Jim Thorpe Award, presented annually to the best defensive back in college football.

- Announced Jan. 3 he would forgo senior season and enter the 2018 NFL Draft.
- · Unanimous Consensus All-American.
- Jackson led the country in interceptions (8) and passes defended (26). He had 18 pass breakups, tied for fourth in the NCAA. He ranks third in interception return yards (168).
- Jackson's eight interceptions tied the school record for single-season interceptions -- Desmond King (2015), Lou King (1981), and Nile Kinnick (1939).
- Jackson was named Big Ten Conference Co-Defensive Player of the Week after returning two interceptions for touchdowns against Wisconsin (43, 52).
- Jackson was named Walter Camp National Defensive Player of the Week and Big Ten Conference Defensive Player of the Week after tying a school record with three interceptions in Iowa's 55-24 win over No. 3 Ohio State on Nov. 4.
- Jackson started all 13 games in 2017 after entering the year with one career start. He was a wide receiver in lowa's 2015 spring camp.

WADLEY AMONG THE FOUR HORSEMEN

Senior RB Akrum Wadley is the fourth Hawkeye in program history to produce back-to-back 1,000-yard rushing seasons. Wadley rushed for 1,109 yards in 2017. He rushed for 1,081 yards in 2016. The other Hawkeyes with back-to-back 1,000-yard seasons include Sedrick Shaw (1,002 in 1994; 1,477 in 1995; 1,116 in 1996), Ladell Betts (1,090

in 2000; 1,060 in 2001), and Fred Russell (1,264 in 2002; 1,355 in 2003).

Wadley also had at least 25 receptions in each of the last two seasons. He is one of 11 players in Big Ten history with consecutive seasons of 1,000-plus rushing yards and 25-plus receptions (2017: 1,021/26 | 2016: 1,081/36).

TIGHT ENDS MOVE THE CHAINS

Second-year tight ends Noah Fant (sophomore) and T.J. Hockenson (redshirt freshman) combined for 54 receptions this season. Among those 54 receptions, all but eight resulted in a touchdown (14) or first down (32).

Fant led all FBS tight ends with 16.5 yards per catch. He had 30 receptions, including a team-high 11 touchdowns, tied for most in the country among FBS tight ends. The 11 touchdowns were a single-season record for an lowa tight end, and the most by a Hawkeye since Marvin McNutt caught 12 touchdown passes in 2012.

Hockenson had 24 receptions, including three touchdowns and 17 catches that resulted in a first down. TE Nate Wieting contributed with one catch on the season. His first career reception took lowa to the 1-yard line and set up FB Drake Kulick's eventual game-winning touchdown at the Pinstripe Bowl.

WADLEY NAMED MVP, MOVES UP CAREER CHARTS

RB Akrum Wadley was named Pinstripe Bowl MVP. He had an lowa bowl record 171 kickoff return yards. The previous record was held by C.J. Jones (169 vs. USC, 2003 Orange Bowl). His 72-yard KO return at the end of the first quarter was a career-long.

- Wadley finished the game with a career-high 283 all-purpose yards (88 rushing, 24 receiving, 171 kickoff return). He has 3,904 career all-purpose yards, ninth most in program history (2,872 rush, 761 receiving, 271 KO returns).
- Wadley rushed 22 times for 88 yards against Boston College. He has 536 career carries for 2,872 rushing yards, fifth all-time.
- Wadley had one rushing touchdown in the bowl win (5 yards). He
 has 28 career rushing touchdowns, fourth all-time, 35 career touchdowns, tying Sedrick Shaw for second all-time, and 210 career points,
 10th all-time.

STANLEY CONNECTS ON 26 TDs, CHASES SINGLE-SEASON RECORD

QB Nate Stanley threw an 8-yard touchdown to TE Noah Fant at the Pinstripe Bowl to tie Brand Banks (26) for most touchdowns in a single season. Stanley was one touchdown throw shy of matching Chuck Long for lowa's single-season school record. Long threw 27 touchdowns in 1985. Stanley's 26 touchdown passes rank third in the Big Ten and tie for 21st in the nation.

Stanley threw five touchdown passes in a game twice this season (at lowa State, vs. Ohio State). He is the first Hawkeye to have two five-touchdown passing games in the same season. Stanley's five TD passes against Ohio State tied a Kinnick Stadium record (Chuck Long in 1985, Fred Riddle in 1963).

In program history, only Stanley and Chuck Long have two career games with five or more touchdowns. Long threw six TDs against Texas in 1984 and six against Northwestern in 1985.

Stanley threw 12 touchdowns in the first four games of the season, becoming the first quarterback in program history to throw 12 touchdown passes in their first four starts. The four-game stretch was lowa's best since Chuck Hartlieb threw 12 touchdowns over a four-game stretch in 1987. Chuck Long threw 14 touchdowns in the first four games in 1985.

Stanley threw three touchdowns in his first career start Week 1. The last quarterback to do that was Ricky Stanzi (3, vs. Florida Atlantic in 2008). Since, 1999, the only other quarterback to throw three or more touchdowns in his first career start under Ferentz was Jon Beutjer (4, at Indiana in 2000).



Stanley threw for five touchdowns and 333 yards against lowa State in Week 2, becoming the first lowa quarterback with 300-plus passing yards and five-plus touchdown passes since Chuck Hartlieb vs. Northwestern in 1987.

VANDEBERG SETS PROGRAM RECORD FOR GAMES PLAYED

Senior WR Matt VandeBerg played in all 13 games this season, raising his career total to 54, one more than Desmond King for most games played in program history. VandeBerg ended his career having at least one reception in 32 consecutive games played. He has 134 career receptions, 10th most in program history, and 1,686 career receiving yards, 15th in program history.

VandeBerg missed lowa's final nine games of 2016 due to a foot injury sustained in practice on Sept. 26. He played in the first four games of the season, leading the team in receptions, receiving yards, and receiving touchdowns (19-284-3 TDs) before the injury. On Dec. 21, 2016, the Big Ten Conference granted the University of Iowa's medical hardship waiver request on behalf of VandeBerg and granted the wide receiver a fifth year of eligibility.

TAKEAWAYS AND SCORING DEFENSE

lowa led the nation with 21 interceptions. The Hawkeyes had four pick-sixes this season, tied for fourth in the country (Brandon Snyder 89 vs. Illinois; Amani Hooker 30 vs. Ohio State; Josh Jackson 43 vs. Wisconsin; Josh Jackson 52 vs. Wisconsin). The four pick-sixes ties a team single-season record (1995, 2010, 2015, 2017). Jackson led the country with eight interceptions.

lowa ranked No. 17 nationally in scoring defense, allowing 19.9 points per game. The Hawkeyes are one of nine teams to rank in the top 25 in scoring defense in each of the last three seasons (Alabama, Clemson, Iowa, Michigan, Northwestern, Ohio State, San Diego State, Washington, Wisconsin).

2 HAWKEYES EARN ACADEMIC ALL-AMERICA HONORS

DE Anthony Nelson was named a CoSIDA first team Academic All-American and DE Parker Hesse was named a CoSIDA second team Academic All-American. The announcement was made Dec. 14 by the College Sports Information Directors of America (CoSIDA). Both are members of Iowa's 2017 Leadership Group.

Hesse is a junior from Waukon, Iowa (Waukon). He carries a 3.72 GPA and has earned his degree in Interdepartmental Studies. He was named Academic All-Big Ten in 2015. 2016, and 2017. Hesse earned honorable mention All-Big Ten honors in 2016 and was named to the Big Ten All-Freshman team by BTN.com in 2015.

Nelson (6-foot-7, 260 pounds) is a sophomore from Urbandale, Iowa (Waukee). He earned Academic All-Big Ten honors in 2016 and 2017. Nelson holds a 3.89 GPA and is an accounting major.

FRESHMEN STEP INTO STARTING ROLES ON O-LINE

The Hawkeyes entered the season with seven players returning on what was the top offensive line in the country in 2016, but seasonending injuries to senior tackles Ike Boettger and Boone Myers cleared the depth chart for redshirt freshman Alaric Jackson and true freshman Tristan Wirfs.

Jackson started every regular season game at left tackle, but did not play in the Pinstripe Bowl. He was named a first team Freshman All-American by the Football Writers Association of America.

Wirfs started the last seven regular season games at right tackle, and started at left tackle in Jackson's absence at the Pinstripe Bowl. Wirfs is the first true freshman in Ferentz's 19 seasons to start at offensive tackle, and only the fourth true freshman under Ferentz to ever start on the offensive line. Center James Daniels, a junior in 2017, made two starts at left guard in 2015. The other two true freshman include Byran Bulaga in 2007 (5 games at LG) and Mike Jones in 2003 (seven games at left guard).

MYERS JOINS BOETTGER ON INJURED LIST

Senior offensive lineman Boone Myers underwent ankle surgery during the week prior to lowa's win over Minnesota and missed the remainder of the season. Myers joined fellow senior lke Boettger on the injured list, as Boettger suffered an Achilles injury in Week 2 at lowa State and was ruled out for the season. Myers had 25 career starts, while Boettger started 21 times in his career.

BRANDON SNYDER CAMEO APPEARANCE

Six months after suffering an ACL injury during spring camp, FS Brandon Snyder returned the lineup on Oct. 7 to help lowa defeat Illinois, 45-16. Snyder started the contest and contributed with three tackles, two pass breakups, and one interception, an 89-yard pick six that halted Illinois' potential go-ahead touchdown drive.

The 89-yard interception return for a touchdown ties for the sixth longest in school history and was lowa's longest play this season. lowa has had at least one pick-six every year since 2009.

The game was Snyder's only appearance of the season. He was sidelined again against Northwestern, Minnesota, and Ohio State due to injury, and head coach Kirk Ferentz announced on Nov. 7 he would miss the rest of the season due to the same injury suffered in spring camp.

RUSH THE BUCKEYES

RB Akrum Wadley and RB James Butler combined for 192 rushing yards on 30 attempts in Iowa's 55-24 win against No. 3 Ohio State. The duo averaged 6.4 yard per attempt. RB Toren Young added 47 yards rushing on five attempts, including a six-yard touchdown rush in the fourth quarter.

Wadley added 40 yards on three receptions to total 158 all-purpose yards on the day.

NEW JERSEY PREPS LEAVE MARK ON CY-HAWK SERIES

Senior RB Akrum Wadley and true freshman WR Ihmir Smith-Marsette, both graduates of Weequahic (WEEK-way) High School in Newark, New Jersey, combined for four touchdowns in Iowa's 44-41 overtime win at Iowa State on Sept. 9. Wadley turned a short crossing route into a 46-yard touchdown reception in the final minutes of the fourth quarter to tie the game, 38-38, and Smith-Marsette caught a five-yard touchdown pass in the first overtime to win the game, 44-

Wadley completed the game with 118 rushing yards on a careerhigh 28 attempts, four receptions for 72 yards and three KO returns for 70 yards. Smith-Marsette finished his first career start with four receptions, 36 yards, and two touchdowns, including a 15-yard diving score in the fourth quarter, and one rushing attempt for seven yards.

FRESH LEGS

Running backs Toren Young and Ivory Kelly-Martin carried the ball for the first time in their careers Week 3 when RB Akrum Wadley and RB James Butler each left the North Texas game with injuries.

Young, a redshirt freshman, finished the game with a team-high 19 carries for a team-best 78 yards. Kelly-Martin, a true freshman, finished with 74 yards on 11 carries and two touchdowns (2, 6). Kelly-Martin is the first lowa true freshman with two or more rushing touchdowns in a game since Marcus Coker in 2010 (vs Missouri).

The rookies combined for 152 yards on 30 carries and two rushing touchdowns. Iowa's seniors, Wadley and Butler, had 98 yards rushing on 24 carries.



COACH KIRK FERENTZ

Bobby Dodd Trophy Coach of the Week vs. Ohio State

TFAM

FWAA National Team of the Week vs. Ohio State

LANE AKRE

Academic All-Big Ten

NATHAN BAZATA

Academic All-Big Ten (fourth year)
Coaches Appreciation Award, defense
Honorable mention All-Big Ten by Big Ten coaches and media
Preseason third-team All-Big Ten by College Sports Madness
Preseason fourth-team All-Big Ten by Athlon Sports

SHAUN BEYER

Academic All-Big Ten

BRANDON BISHOP

Academic All-Big Ten

IKE BOETTGER

Preseason Senior Bowl Watch List

BO BOWER

Brett Greenwood Award, defense

SAM BRINCKS

Academic All-Big Ten

JAMES BUTLER

Coaches Appreciation Award, offense Preseason Senior Bowl Watch List

DOMINIQUE DAFNEY

Academic All-Big Ten

JAMES DANIELS

Academic All-Big Ten

Honorable mention All-Big Ten by Big Ten coaches and media Rimington Award Preseason Watch List Outland Trophy Preseason Watch List Preseason fourth-team All-America by Athlon Sports

Preseason second-team All-Big Ten by Athlon Sports Preseason second-team All-Big Ten by College Sports Madness

NICK EASLEY

Team Hustle Award, offense

A.J. EPENESA

Big Ten Conference All-Freshman team by BTN.com

NOAH FANT

Third-team All-Big Ten by Big Ten coaches and media Third-team All-Big Ten by Phil Steele

DANIEL GAFFEY

Team Leader Award, defense

JAKE GERVASE

Academic All-Big Ten (second year) Next Man In Award, defense

KYLE GROENEWEG

Team Leader Award, offense Team Leader Award, special teams

PARKER HESSE

Second-team CoSIDA Academic All-American CoSIDA Academic All-America All-District team Academic All-Big Ten Team Hustle Award, defense

T.J. HOCKENSON

Academic All-Big Ten

Honorable mention Big Ten Conference All-Freshman team by BTN.com

AMANI HOOKER

Associated Press All-Bowl team

JAKE HULETT

Academic All-Big Ten

ALARIC JACKSON

First team Freshman All-America by Football Writers Association of America (FWAA)

Big Ten Conference All-Freshman team by BTN.com

JOSH JACKSON

Permanent Team Captain, defense

Hayden Fry Award, defense

Unanimous Consensus All-America

First-team All-America by AFCA, Associated Press, FWAA, Sporting News, Walter Camp, College Sports Madness, CollegeFootballNews. com, ESPN.com, SBNation.com, USA Today, Phil Steele

Tatum-Woodson Defensive Back of the Year in the Big Ten Conference First-team All-Big Ten by Big Ten coaches and media

First-team All-Big Ten by Phil Steele

Jack Tatum Award presented by Touchdown Club of Columbus

One of three finalists for Jim Thorpe Award

Big Ten co-Defensive Player of the Week vs. Wisconsin

Bednarik Award national defensive Player of the Week vs. Ohio State Walter Camp Foundation national defensive Player of the Week vs. Ohio State

National defensive Player of the Week vs. Ohio State by College Sports

Big Ten co-Defensive Player of the Week vs. Ohio State Bednarik Award Semifinalist

GARRET JANSEN

Academic All-Big Ten (second year)



JOSEY JEWELL

Permanent Team Captain, defense Roy J. Carver Most Valuable Player, defense Hayden Fry Award, defense

Iron Hawk Award

2017 Lott IMPACT Trophy

Unanimous Consensus All-America

Academic All-Big Ten (third year)

First-team All-America by AFCA, Associated Press, FWAA, Sporting News, Walter Camp, College Sports Madness, College Football News. com, ESPN.com, SBNation.com, USA Today, Phil Steele

Nagurski-Woodson Defensive Player of the Year in the Big Ten Conference

Butkus-Fitzgerald Linebacker of the Year in the Big Ten Conference Big Ten Defensive Player of the Year by CollegeFootballNews.com

First-team All-Big Ten by Big Ten coaches and media

First-team All-Big Ten by Phil Steele

Jack Lambert Award presented by Touchdown Club of Columbus Lott IMPACT Trophy national Defensive Player of the Week vs. Purdue

One of five finalists for Bronko Nagurski Trophy

One of 10 finalists for NCAA Senior CLASS Award

Semifinalist for Bednarik Award and Butkus Award

Midseason first-team All-American by Associated Press, ESPN.com, CBSSports.com, Sporting News and The All-American

Bronko Nagurski Trophy national Defensive Player of the Week vs. Penn State

Bednarik Award national Defensive Player of the Week vs. Penn State Big Ten Conference Co-Defensive Player of the Week vs. Penn State Big Ten Defensive Player of the Week vs. Penn State by College Sports Madness

Walter Camp national Defensive Player of the Week vs. Wyoming Bednarik Award national Defensive Player of the Week vs. Wyoming Lott IMPACT Trophy national Defensive Player of the Week vs.

Big Ten Conference Defensive Player of the Week vs. Wyoming Big Ten Defensive Player of the Week vs. Wyoming by College Sports Madness

Preseason first-team All-America by Associated Press

Big Ten Conference Preseason Watch List

Preseason Watch List for Lott IMPACT Trophy, Bednarik Award, Butkus Award, Bronko Nagurski Trophy, and Wuerffel Trophy

Preseason first-team All-America by Athlon Sports and College Sports Madness

Preseason second-team All-America by SI.com

Preseason Senior Bowl Watch List

Named #29 on Sports Illustrated top 100 college football players Preseason first-team All-Big Ten by Athlon Sports and College Sports Madness

AMANIJONES

Team Hustle Award, special teams

AUSTIN KELLY

Academic All-Big Ten

TYLER KLUVER

Second-team All-Big Ten specialist by Phil Steele Reggie Roby Special Teams Award, specialist Coaches Appreciation Award, special teams

JACK KOERNER

Team Leader Award, special teams

DRAKE KULICK

Academic All-Big Ten (second year) Comeback Player of the Year

JOE LUDWIG

Team Leader Award, defense

PEYTON MANSELL

Team Leader Award, offense

JOHN MILANI

Academic All-Big Ten

BOONE MYERS

Brett Greenwood Award, offense Preseason third-team All-Big Ten by College Sports Madness Preseason fourth-team All-Big Ten by Athlon Sports

ANTHONY NELSON

First-team CoSIDA Academic All-America CoSIDA Academic All-America All-District team Academic All-Big Ten (second year) Third-team All-Big Ten by Big Ten media Honorable mention All-Big Ten by Big Ten coaches Preseason third-team All-Big Ten by Athlon Sports

MATT NELSON

Academic All-Big Ten (third year)

BEN NIEMANN

Academic All-Big Ten (second year) Coaches Appreciation Award, defense Honorable mention All-Big Ten by Big Ten coaches and media Preseason fourth team All-Big Ten by Athlon Sports

NICK NIEMANN

Academic All-Big Ten

LANDAN PAULSEN

Academic All-Big Ten

LEVI PAULSEN

Academic All-Big Ten (second year)

PETER PEKAR

Academic All-Big Ten (second year)

COLTEN RASTETTER

Academic All-Big Ten

MIGUEL RECINOS

Academic All-Big Ten (second year) Reggie Roby Special Teams Award, specialist

BRADY REIFF

Academic All-Big Ten

BRADY ROSS

Academic All-Big Ten (second year)

MANNY RUGAMBA

Preseason fourth team All-Big Ten by Athlon Sports



RYAN SCHMIDT

Academic All-Big Ten

CALEB SHUDAK

Academic All-Big Ten

IHMIR SMITH-MARSETTE

Honorable mention Big Ten Conference All-Freshman team by BTN.com

BRANDON SNYDER

Academic All-Big Ten (third year)

JACOB SOBOTKA

Academic All-Big Ten

NATE STANLEY

Academic All-Big Ten

Permanent Team Captain, offense

Coaches Appreciation Award, offense

Honorable mention All-Big Ten by Big Ten media

Manning Award national Player of the Week vs. Ohio State

Rose Bowl Game Big Ten Offensive Player of the Week vs. Ohio State

Manning Award "Star of the Week" vs. Ohio State

Co-Big Ten Conference Offensive Player of the Week vs. Iowa State

CFPA honorable mention national Performer of the Week vs. Ohio State

Manning Award "Star of the Week" vs. Iowa State

Davey O'Brien Award "Great 8" recognition vs. Iowa State

GENO STONE

Next Man in Award, special teams

JACKSON SUBBERT

Academic All-Big Ten

MILES TAYLOR

Big Ten Conference Sportsmanship Award Team Hustle Award, defense

MATT VANDEBERG

Academic All-Big Ten (third year) Comeback Player of the Year

Preseason Senior Bowl Watch List

Preseason fourth team All-Big Ten by Athlon Sports

NATE VEJVODA

Academic All-Big Ten (second year)

AKRUM WADLEY

Pinstripe Bowl Most Valuable Player

SI.com All-Bowl team

Roy J. Carver Most Valuable Player, offense

Third-team All-Big Ten by Big Ten coaches and media

Third-team All-Big Ten by Phil Steele

Senior Bowl

Big Ten Conference Co-Offensive Player of the Week vs. Nebraska

Big Ten Offensive Player of the Week vs. Nebraska by College Sports

Paul Hornung Award Honor Roll vs. Iowa State

Maxwell Award Preseason Watch List

Doak Walker Award Preseason Watch List

Preseason second team All-Big Ten by Athlon Sports

Preseason second team All-Big Ten by College Sports Madness

Preseason Senior Bowl Watch List

KEVIN WARD

Academic All-Big Ten (third year) Permanent Team Captain, special teams

Hayden Fry Award, special teams

Reggie Roby Special Teams Award, overall

SEAN WELSH

Permanent Team Captain, offense

Hayden Fry Award, offense

First-team All-Big Ten by Big Ten media

First-team All-Big Ten by CollegeFootballNews.com

Second-team All-Big Ten by Big Ten coaches and Phil Steele

Senior Bowl

Outland Trophy Preseason Watch List

Preseason second team All-America by Sl.com

Preseason third team All-America by Athlon Sports

Preseason third team All-America by College Sports Madness

Preseason first team All-Big Ten by Athlon Sports

Preseason first team All-Big Ten by College Sports Madness

Preseason Senior Bowl Watch List

TYLER WIEGERS

Academic All-Big Ten

NATE WIETING

Academic All-Big Ten

TRISTAN WIRFS

Honorable mention Big Ten Conference All-Freshman team by BTN.com Next Man In Award, offense

JON WISNIESKI

Academic All-Big Ten

Forest Evashevshi Scholastic Achievement Award

TOREN YOUNG

Academic All-Big Ten



Iowa 24, Wyoming 3

Sept. 2, 2017, Kinnick Stadium -- Iowa City, Iowa

Wyoming	0	_3	_0	_ 0	 _ 3
lowa	0	14	_7	_ 3	 _ 24

GAME RECAP

lowa scored the final 24 points in a 24-3 season-opening victory over Wyoming in Kinnick Stadium. The Hawkeyes improved to 3-0 all-time against the Cowboys.

Wyoming scored the first points of the game on a Cooper Rothe 49-yard field goal. The Cowboys forced four Hawkeye turnovers, however the field goal was the only points of the day the lowa defense surrendered.

lowa closed the half with touchdown passes of two and 27 yards from QB Nate Stanley to TE Noah Fant.

Stanley threw his third touchdown in the third period, connecting with WR Nick Easley on a 45-yard strike to extend lowa's advantage to 21-3. Easley finished the game with a game-best 77 catches on four receptions.

Miguel Recinos split the uprights from 44 yards in the fourth quarter.

Stanley's three touchdown passes are the most by a Hawkeye in a season opener since Drew Tate had six against Montana in 2006. The sophomore signal caller finished the contest completing 8-of-15 passes for 125 yards.

RB Akrum Wadley rushed 24 times for a game-high 116 yards. The senior tailback topped the 100-yard rushing plateau for the 10th time in his career. Wadley is the second player in the Kirk Ferentz era to rush for 100-plus yards in back-to-back season openers (Fred Russell, 2002-03).

lowa's defense held Wyoming to 233 total yards, including 59 yards rushing, sacked quarterback Josh Allen seven times, and intercepted him twice. CB Josh Jackson and DL Brady Reiff each recorded their first career interceptions in the fourth quarter. Wyoming did not run a single play in the red zone and was just six of 20 on third and fourth down conversion attempts.

lowa's linebacking trio of Josey Jewell, Ben Niemann, and Bo Bower combined for 38 tackles. Niemann's 13 stops are a career high, while Jewell had a game-best 14 tackles, including two sacks, and Bower had 11. Jewell was named Walter Camp national and Big Ten Conference Defensive Player of the Week for his efforts. lowa used nine first-time starters in the season opener, six on offense and three on

SCORING SUMMARY

Second Quarter

defense.

WYO -- Cooper Rothe, 49-yard field goal

IA -- Noah Fant, 2-yard pass from Nate Stanley (Recinos kick)

IA -- Noah Fant, 27-yard pass from Nate Stanley (Recinos kick)

Third Quarter

IA -- Nick Easley, 45-yard pass from Nate Stanley (Recinos)

Fourth Quarter

IA -- Miguel Recinos, 44-yard field goal

Attendance: 68,075

IOWA	TEAM STATS	WYO
16	First Downs	15
41-138	Rushes-Yards	30-59
125	Passing Yards	174
8-15-1	Com-Att-Int	23-40-2
56-263	Total Offense	70-233
4-38.2	Punts-Avg	7-29.0
4-3	Fumbles-Lost	1-0
3-25	Penalties-Yards	5-40
28:54	Possession Time	31:06

INDIVIDUAL LEADERS

RUSHING:

IOWA: Wadley 24-116; Butler 10-47 WYOMING: Hall 9-30; Overstreet 7-24

PASSING:

IOWA: Stanley 8-15-125, 3 TD, 1 INT WYOMING: Allen 23-40-174, 0 TD, 2 INT

RECEIVING:

IOWA: Easley 4-77; Fant 2-29; VandeBerg 2-19 WYOMING: Conway 7-47; Okwoli 4-41; Johnson 3-22

TACKLES:

IOWA: Jewell 14; Niemann 13; Bower 11

WYOMING: Granderson 10; Wingard 8; Wilson 6; Ortiz 6

Iowa 44. Iowa State 41 (OT)

Sept. 9, 2017, Jack Trice Stadium, Ames, Iowa

lowa	7	7	7	17	6	 44
lowa State	7	3	14	14	3	 41

GAME RECAP

lowa rallied from a 10-point fourth quarter deficit to edge in-state rival lowa State 44-41 (OT) for the third straight time at Jack Trice Stadium. The Hawkeyes retained possession of the Cy-Hawk Trophy.

Trailing 38-31, QB Nate Stanley drove the Hawkeyes 89 yards in seven plays for the game-tying score with 1:09 remaining in the fourth quarter. Stanley connected with RB Akrum Wadley, who dodged five defenders before reaching the end zone from 46 yards to even the score, 38-38.

lowa's defense held the Cyclones to a 30-yard field goal on the first possession of overtime before Stanley threw a dart to WR Ihmir Smith-Marsette for a 5-yard TD and the win.

Stanley completed 27-of-41 passes to nine different targets for 333 yards with five touchdowns and no interceptions. He is the first Iowa QB with 300-plus passing yards and five-plus TD passes since Chuck Hartlieb versus Northwestern in 1987. Stanley engineered four touchdown drives over 89 yards, three of which covered 91 yards or more. His efforts earned the sophomore signal caller Big Ten Co-Offensive Player of the Week honors.

Wadley amassed a game-best 260 yards of total offense, rushing the ball 28 times for 118 yards and a score and catching four passes for 72 yards and a touchdown. He added 70 yards on three kickoff returns.

In his first career start, Smith-Marsette had four receptions for 36 yards and two touchdowns, including the game-winner. He also had one rush for seven yards. WR Nick Easley is the first player under Kirk Ferentz to have a TD reception in each of his first two career games. He had a career and team-high seven receptions for 48 yards and one touchdown. WR Matt VandeBerg had three receptions for 42 yards and one touchdown. He is the only player in the Ferentz era to have a receiving TD in three different games against the Cyclones.

Five Hawkeyes set career highs in tackles: DE Parker Hesse (7), FS Jake Gervase (6), DB Josh Jackson (6), DB Michael Ojemudia (4), and DE Sam Brincks (3). Josey Jewell shared the team lead in tackles with seven. In addition to his seven tackles, Hesse intercepted his second career pass at the line of scrimmage, which lead to a field goal to tie the game, 31-31, with 5:16 left in the fourth period.

The game featured three ties and three lead changes. A combined 31 points were scored in the fourth quarter (17 by Iowa; 14 by Iowa State).

SCORING SUMMARY

First Quarter

ISU -- Allen Lazard, 5-yard pass from Jacob Park (Owens kick)

IA -- Nick Easley, 10-yard pass from Nate Stanley (Recinos kick)

Second Quarter

ISU -- Garrett Owens, 24-yard field goal

IA -- Matt VandeBerg, 17-yard pass from Nate Stanley (Recinos kick)

Third Quarter

IA -- Akrum Wadley, 1-yard run (Recinos kick)

ISU -- Allen Lazard, 3-yard pass from Jacob Park (Owens kick)

ISU -- Hakeem Butler, 30-yard pass from Jacob Park (Owens kick)

Fourth Ouarter

ISU -- David Montgomery, 7-yard run (Owens kick)

IA -- Ihmir Smith-Marsette, 15-yard pass from Nate Stanley (Owens kick)

IA -- Miguel Recinos, 23-yard field goal

ISU -- Hakeem Butler, 74-yard pass from Jacob Park (Owens kick)

IA -- Akrum Wadley, 46-yard pass from Nate Stanley (Recinos kick)

Overtime

ISU -- Garrett Owens, 30-yard field goal

IA -- Ihmir Smith-Marsette, 5-yard pass from Nate Stanley

Attendance: 61,500

IOWA	TEAM STATS	ISU
29	First Downs	22
41-164	Rushes-Yards	26-120
497		347
27-41-0	Com-Att-Int	25-46-1
82-497	Total Offense	72-467
7-39.7	Punts-Avg	5-47.2
1-0	Fumbles-Lost	
10-84		2-15
37:07	Possession Time	22:53

INDIVIDUAL LEADERS

RUSHING:

IOWA: Wadley 28-118; Butler 10-37 ISU: Montgomery 20-112; Warren 4-15

PASSING:

IOWA: Stanley 27-41-333, 5 TD, 0 INT ISU: Park 25-46-347, 4 TD, 1 INT

RECEIVING:

IOWA: Easley 7-48; Wadley 4-72; Smith-Marsette 4-36 ISU: Lazard 6-23; Butler 5-128; Montogomery 5-53

TACKLES:

IOWA: Hesse 7; Jewell 7; Gervase 6; Jackson 6 ISU: Spears 17; Lanning 11; Edwards 10; Peavy 9



Iowa 31, North Texas 14 Sept. 16, 2017, Kinnick Stadium, Iowa City, Iowa

North Texas	7	7	0	0	 14
lowa	7	3	7	14	 31

GAME RECAP

lowa scored 21 unanswered second-half points in registering a 31-14 victory over North Texas inside Kinnick Stadium to remain unbeaten. The Hawkeyes begin the season 3-0 for the seventh time under head coach Kirk Ferentz.

The Hawkeyes' ground attack stifled the Mean Green; lowa rushed 59 times for 238 yards. lowa maintained possession for 40:45, the second most under Ferentz (Kent State, 2004).

North Texas capitalized on two lowa personal foul penalties on its final drive of the first half, resulting in a 13-yard TD pass to take a 14-10 advantage over the home team at half.

It was all Hawkeyes in the second half as lowa scored touchdowns on its first three possessions, while its fourth possession ended with the Hawkeyes in victory formation at the 2-yard line. All four of Iowa's touchdown drives were 10 plays or more, with its third score covering 87 yards in 8:50.

QB Nate Stanley completed 16-of-27 passes for 197 yards and two touchdowns. The sophomore signal caller has thrown 10 touchdowns over the first three games, the best three-game stretch in the Ferentz era. It is lowa's best three-game stretch since Chuck Hartlieb threw 11 touchdowns over a three-game stretch in 1987.

lowa had three players rush for 70 yards or more: Toren Young (19 carries, 78 yards), Ivory Kelly-Martin (11 attempts, 74 yards, 2TDs), and James Butler (16 carries, 74 yards). Kelly-Martin and Young each carried the ball for the first time in their careers. Kelly-Martin is the first true freshman with two rushing touchdowns in a game since Marcus Coker in 2010 (Missouri).

RB Akrum Wadley had two catches for a team-best 80 yards and rushed eight times for 24 yards. His 3-yard rush in the first quarter pushed the senior tailback over 2,000 career yards. Wadley left the game in the second period and did not return due to injury.

Tight ends T.J. Hockensen (8 yards) and Noah Fant (23 yards) caught lowa's first two touchdowns.

Defensively, Josh Jackson blocked a field goal, intercepted his second pass of the season, had two pass break-ups and was credited with three tackles.

SCORING SUMMARY

First Quarter

UNT -- Jeffery Wilson, 41-yard run (Moore kick)

IA -- T.J. Hockenson, 8-yard pass from Nate Stanley (Recinos kick)

Second Quarter

IA -- Miguel Recinos, 42-yard field goal

UNT -- Jalen Guyton, 13-yard pass from Quinn Shanbour (Moore kick)

Third Quarter

IA -- Noah Fant, 23-yard pass from Nate Stanley (Recinos kick)

Fourth Quarter

IA -- Ivory Kelly-Martin, 2-yard run (Recinos kick)

IA -- Ivory Kelly Martin, 6-yard run (Recinos kick)

Attendance: 65,668

N. TEXAS	TEAM STATS	IOWA
17	First Downs	28
17-112	Rushes-Yards	59-238
193	Passing Yards	197
18-29-1	Com-Att-Int	16-27-0
46-305	Total Offense	86-435
5-30.4	Punts-Avg	1-47.0
2-1	Fumbles-Lost	2-2
13-119	Penalties-Yards	6-63
19:15	Possession Time	40:45

INDIVIDUAL LEADERS

RUSHING:

IOWA: Young 19-78; Kelly-Martin 11-74; Butler 16-74

UNT: Wilson 12-96; Shanbour 1-12

PASSING:

IOWA: Stanley 16-27-197, 2 TD, 0 INT

UNT: Fine 16-26-167, 1 TD, 1 INT; Shanbour 2-2-26, 1 TD, 0 INT

RECEIVING:

IOWA: Easley 5-37; Hockenson 3-29; VandeBerg 3-19

UNT: Smiley 4-74; Wilson 4-17; Darden 3-30

TACKLES:

IOWA: Jewell 7; Taylor 6; Rugamba 5; Hesse 4 UNT: Muhammad 13; McDonald 10

#4 Penn State 21, Iowa 19

Sept. 23, 2017, Kinnick Stadium, Iowa City, Iowa

Penn State	3	_2	10	_6	 _21
lowa	0	_7	0	_12	 _ 19

GAME RECAP

Penn State QB Trace McSorley completed a 7-yard touchdown pass to TE Juwan Johnson as time expired to lift the Nittany Lions to a narrow 21-19 victory over lowa at Kinnick Stadium in primetime.

Despite being outgained 579 to 273 in total offense and Penn State amassing 99 plays, the Hawkeyes fought the fourth-ranked team to the wire in both team's conference opener. The game featured four lead changes, including two in the final two minutes of the contest.

Trailing 5-0 in the second quarter, LB Josey Jewell intercepted McSorley and returned the theft 33 yards to the Penn State 21-yard line. lowa scored on the next play, a 21-yard pass play from QB Nate Stanley to WR Nick Easley. lowa had one snap inside Penn State territory in the first half and made it count as the Hawkeyes led 7-5 at halftime.

The Nittany Lions scored 10 points in the third quarter on a 21-yard field goal and a Saguon Barkley 8-yard rush.

RB Akrum Wadley scored two fourth quarter touchdowns; first a career-long 70-yard pass play from Stanley, then a 35-yard run with 1:42 remaining.

Penn State drove 80 yards and scored the game-winner on its 12th and final play. Wadley (80 rush, 75 receiving) totaled 155 yards of lowa's 273 total offense. Stanley completed 13-of-22 passes for 191 yards and two scores, connecting on 12 of his final 14 attempts.

In addition to the interception, Jewell had a game-high 16 tackles to match his career high. He also had a personal-best three tackles for loss and added two pass break-ups. He was named Big Ten co-Defensive Player of the Week. DB Amani Hooker had 13 tackles in his first career start, while DB Manny Rugamba had a career-high nine stops.

Barkley paced the Nittany Lions, accumulating a school single-game record 358 all-purpose yards.

The loss snaps lowa's Big Ten opener winning streak at five. lowa's last conference opening loss was in 2011 at Penn State.

SCORING SUMMARY

First Quarter

PSU -- Tyler Davis, 19-yard field goal

Second Quarter

PSU -- Shareef Miller, safety

IA -- Nick Easley, 21-yard pass from Nate Stanley (Recinos kick)

Third Quarter

PSU -- Tyler Davis, 21-yard field goal

PSU -- Saquon Barkley, 8-yard run (Davis kick)

Fourth Quarter

IA -- Akrum Wadley, 70-yard pass from Nate Stanley (Recinos kick)

IA -- Akrum Wadley, 35-yard run (Stanley, pass failed)

PSU -- Juwan Johnson, 7-yard pass from Trace McSorley (team rush failed)

Attendance: 66,205

PSU	TEAM STATS	IOWA
29	First Downs	11
51-295	Rushes-Yards	23-82
284	Passing Yards	191
	Com-Att-Int	13-22-0
99-579	Total Offense	45-273
4-39.8	Punts-Avg	7-41.1
2-1	Fumbles-Lost	1-1
8-90	Penalties-Yards	3-25
39:39	Possession Time	20:21

INDIVIDUAL LEADERS

RUSHING:

IOWA: Wadley 19-80

PSU: Barkley 28-211; McSorley 17-61

PASSING:

IOWA: Stanley 13-22-191, 2 TD, 0 INT

PSU: McSorley 31-48-284, 1 TD, 1 INT

RECEIVING:

IOWA: Wadley 4-75; Smith-Marsette 2-37

PSU: Barkley 12-94; Johnson 7-92; Gesicki 5-25

TACKLES:

IOWA: Jewell 16; Hooker 13; Rugamba 9

PSU: Cabinda 6; Miller 5; Allen 5



Michigan State 17, Iowa 10

Sept. 30, 2017, Spartan Stadium, East Lansing, Michigan

lowa	0	7	0	3	 10
Michigan State	14	3	0	0	 17

GAME RECAP

Michigan State scored 14 first-quarter points and held on for a 17-10 victory over lowa inside Spartan Stadium. The win snapped a two-game losing streak to the Hawkeyes in East Lansing, Michigan.

WR Felton Davis caught touchdown passes of six and 22 yards in the first quarter to give the Spartans an early 14-point cushion. Davis finished the contest with a game-best nine catches for 114 yards and two scores.

lowa's Akrum Wadley crossed the goal line from nine yards away with 12:15 remaining in the second quarter for the Hawkeyes' only touchdown of the game. The senior tailback finished the game with 47 all-purpose yards (30 rushing, 17

The Spartans led 17-7 at half after Matt Coghlin split the uprights on a 38yard field goal with 43 seconds left in the second quarter. lowa's Miguel Recinos converted a 43-yard field goal with 9:08 left in the fourth period for the only scoring in the second half.

Both teams passed for 212 yards, while Michigan State outgained Iowa 88-19 on the ground. lowa's average starting position was its own 22-yard line, starting four drives inside its own 10-yard line. Michigan State benefited from a shorter field most of the game, with its average field position being its 39-yard line. The Spartans also recovered two Hawkeye fumbles on their side of the field, one of those in the

LB Josey Jewell led the Hawkeye defense again, equaling a career high with 16 tackles (10 solo), including three for loss and 0.5 sacks. He also forced a fumble. CB Michael Ojemudia, who started for the injured Manny Rugamba, totaled a personalbest eight stops.

Nine different Hawkeyes caught a pass, including DE A.J. Epenesa, who caught a 15-yard pass from punter Colten Rastetter, OB Nate Stanley completed 16-of-31 passes for 197 yards. TE T.J. Hockenson posted career highs in receptions (3) and receiving yards (46).

lowa's last four trips to Michigan State have resulted in one-possession games (2-2).

SCORING SUMMARY

First Ouarter

MSU -- Felton Davis, 22-yard pass from Brian Lewerke (Coghlin kick) MSU -- Felton Davis 6-yard pass from Brian Lewerke (Coghlin kick)

Second Ouarter

IA -- Akrum Wadley, 9-yard run (Recinos kick) MSU -- Matt Coghlin, 38-yard field goal

Fourth Quarter

IA -- Miguel Recinos, 43-yard field goal

Attendance: 73,331

IOWA	TEAM STATS	MSU
11	First Downs	19
25-19	Rushes-Yards	40-88
212	Passing Yards	212
17-32-0	Com-Att-Int	18-28-0
57-231	Total Offense	68-300
6-37.8	Punts-Avg	5-38.6
4-2	Fumbles-Lost	1-0
7-47	Penalties-Yards	9-65
26:26	Possession Time	33:34

INDIVIDUAL LEADERS

RUSHING:

IOWA: Wadley 17-30

MSU: Lewerke 12-42; Scott 14-28

PASSING:

IOWA: Stanley 16-31-197, 0 TD, 0 INT MSU: Lewerke 18-28-212, 2 TD, 0 INT

RECEIVING:

IOWA: Hockenson 3-46; VandeBerg 3-31; Wadley 3-17

MSU: Davis 9-114; Sokol 2-24; Stewart 2-11

IOWA: Jewell 16: Oiemudia 8, Bazata 8 MSU: Bachie 9; Willis 6; Frey 5; Dowell 5

Iowa 45, Illinois 16

Oct. 7, 2017, Kinnick Stadium, Iowa City, Iowa

Illinois	3	10	3	_ 0	 16
lowa	7	10	7	_21	 45

GAME RECAP

lowa scored 35 of the game's final 38 points in a 45-16 rout over Illinois on Homecoming inside Kinnick Stadium. The 45 points are the most by the Hawkeyes against Illinois since 1985 (59 points).

QB Nate Stanley threw three touchdowns, while RB Akrum Wadley scored two touchdowns (one rush, one receiving) to spark the Hawkeye offense.

Illinois led 13-10 after Chase McLaughlin's second of three field goals with 2:49 left in the second quarter. A fake punt on lowa's ensuing offensive possession ultimately ended with a Wadley 2-yard scoring reception with eight seconds remaining in the first half.

Midway through the third period, a Fighting Illini scoring threat was thwarted when FS Brandon Snyder returned an interception 89 yards for a touchdown. Snyder's return tied Shaun Prater for the sixth longest interception return in school history. Snyder, who was playing in his first game of the season after returning from an ACL injury, also had three tackles and two pass break-ups.

lowa, who has beaten Illinois nine of the last 10 games and four straight, reached the end zone three more times in the fourth quarter. WR Matt VandeBerg caught a 39-yard touchdown pass, Ivory Kelly-Martin had a 3-yard score, and Wadley crossed the goal line from 18 yards away.

Wadley finished the contest with a game-best 129 all-purpose yards, including 115 rushing yards, moving the tailback into 10th all-time in lowa career rushing. Stanley completed 17-of-32 passes for 247 yards. The Hawkeye signal caller was intercepted on his 15th pass attempt, breaking a streak of 147 attempts without an interception. WR Nick Easley equaled a personal best with seven receptions for 59 yards and a touchdown.

lowa's defense collected four takeaways; interceptions by Geno Stone, Amani Hooker and Snyder, and a Ben Niemann fumble recovery. Linebacker Josey Jewell and Bo Bower tied for the team lead with 10 tackles each.

SCORING SUMMARY

First Quarter

ILL -- Chase McLaughlin, 29-yard field goal

IA -- Nick Easley, 5-yard pass from Nate Stanley (Recinos kick)

Second Ouarter

IA -- Miguel Recinos, 37-yard field goal

ILL -- RaVon Bonner, 2-yard run (McLaughlin kick)

ILL -- Chase McLaughlin, 24-yard kick

IA -- Akrum Wadley, 2-yard pass from Nate Stanley (Recinos kick)

Third Quarter

IA -- Brandon Snyder, 89-yard interception return (Recinos kick)

ILL -- Chase McLaughlin, 40-yard field goal

Fourth Quarter

IA -- Matt VandeBerg, 39-yard pass from Nate Stanley (Recinos kick)

IA -- Akrum Wadley, 18-yard run (Recinos kick)

IA -- Ivory Kelly-Martin, 3-yard pass from Tyler Wiegers (Recinos kick)

Attendance: 69,894

ILL	TEAM STATS	IOWA
	First Downs	
30-200	Rushes-Yards	38-191
246	Passing Yards	250
	Com-Att-Int	18-34-1
75-446	Total Offense	72-441
2-44.0	Punts-Avg.	3-37.7
1-1	Fumbles-Lost	2-1
5-50		3-18
31:40	Possession Time	28:20

INDIVIDUAL LEADERS

RUSHING:

IOWA: Wadley 23-115; Young 8-32 ILL: Epstein 7-83; Corbin 7-61

PASSING:

IOWA: Stanley 17-32-247, 3 TD, 1 INT; Wiegers 1-2-3, 1 TD, 0 INT

ILL: George, Jr. 22-45-246, 0 TD, 3 INT

RECEIVING:

IOWA: Easley 7-59; Fant 3-78; VandeBerg 2-48

ILL: Green 4-28; Dorsey 3-75; Turner 3-45; Smalling 3-44

TACKLES:

IOWA: Jewell 10; Bower 10; Hooker 6; Ojemudia 6 ILL: Nelson 8; Hobbs 5; Phillips 5; Watson 5



Northwestern 17, Iowa 10 (OT)

Oct. 21, 2017, Ryan Field, Evanston, Illinois

lowa	0	7	0	3	0	 10
Northwestern _	0	0	7	3	7	 17

GAME RECAP

A 1-yard touchdown run in overtime by Northwestern QB Clayton Thorson was the difference in a 17-10 lowa loss at Ryan Field in Evanston, Illinois.

Just before halftime, the Hawkeyes broke a scoreless tie when QB Nate Stanley connected with TE Noah Fant on a 7-yard TD reception. A Stanley to WR Matt VandeBerg career-long 61-yard reception on the first play of the drive set the table for the only scoring of the first half. The Fant touchdown marked the first time in seven games that lowa scored the first points of the game.

The home team evened the score when Jeremy Larkin crossed the goal line from six yards away midway through the third quarter. The Wildcats took a 10-7 advantage with 8:07 left in the fourth period on a Charlie Kuhbander 30-yard field goal.

lowa PK Miguel Recinos split the uprights on a career-long 48-yard field goal with 90 seconds remaining in regulation to tie the game.

After Northwestern scored the go-ahead touchdown on the first possession of overtime, lowa's offensive possession stalled on the 18-yard line to end the game.

Stanley completed 19-of-33 passes for 223 yards and one touchdown. RB Akrum Wadley rushed 26 times for a team-high 90 yards. VandeBerg had three catches for a season-best 90 yards receiving. The 90 yards are the most by a Hawkeye receiver this season. WR Nick Easley had a team-high four receptions for 45 yards.

Defensive starters Brandon Snyder and Josey Jewell did not play due to injury. Jewell's absence was the first in 38 games. He had started the previous 37 contests. Replacing Snyder and Jewell in the starting lineup were Jake Gervase and Kevin Ward, respectively.

LB Bo Bower (11) and LB Kevin Ward (4) set career highs in tackles, while LB Ben Niemann moved to Jewell's position and recorded 11 tackles. DT Nathan Bazata had a career-high 1.5 sacks. DL Matt Nelson started for the first time this season and for the first time in his career at defensive tackle.

Punter Ryan Gersonde punted a career-high five times. He had a career long 61-yard punt and averaged 52.6 yards per punt. Four punts were 50-plus yards, and one was downed inside the 20-yard line.

SCORING SUMMARY

Second Quarter

IA -- Noah Fant, 7-yard pass from Nate Stanley (Recinos kick)

Third Quarter

NW -- Jeremy Larkin, 6-yard run (Kuhbander kick)

Fourth Quarter

NW -- Charlie Kuhbander, 30-yard field goal

IA -- Miguel Recinos, 48-yard field goal

Overtime

NW -- Clayton Thorson, 1-yard run (Kuhbander kick)

Attendance: 40,036

TEAM STATS	IOWA
First Downs	14
Rushes-Yards	33-89
Passing Yards	223
Total Offense	66-312
Punts-Avg	6-53.0
Fumbles-Lost	0-0
Penalties-Yards	6-50
Possession Time	30:44
	First Downs Rushes-Yards Passing Yards Com-Att-Int Total Offense Punts-Avg. Fumbles-Lost Penalties-Yards

INDIVIDUAL LEADERS

RUSHING:

IOWA: Wadley 26-90

NW: Jackson 25-93; Larkin 7-32

PASSING:

IOWA: Stanley 19-33-223, 1 TD, 1 INT NW: Thorson 21-36-192, 0 TD, 0 INT

RECEIVING:

IOWA: Easley 4-45; VandeBerg 3-90; Fant 3-31 NW: Wilson 5-47; Jackson 5-38; Skowronek 4-40

TACKLES:

IOWA: Bower 12; Niemann 11; Hooker 7 NW: Hall 9; Fisher 9; Mayo 7

Iowa 17, Minnesota 10

Oct. 28, 2017, Kinnick Stadium, Iowa City, Iowa

Minnesota	_ 0	0	0	10	 10
lowa	_ 7	0	7	3	 17

GAME RECAP

lowa led start to finish and retained possession of Floyd of Rosedale with a 17-10 victory over Minnesota inside Kinnick Stadium. The win marked lowa's eighth straight over the Golden Gophers in Iowa City since 2001.

It did not take the Hawkeyes long to strike first, driving 80 yards in five plays on the opening possession of the game. RB Akrum Wadley rushed 12 yards for the game's first score. The senior tailback finished the contest with a team-best 70 rushing yards.

After a scoreless second period, lowa extended its advantage to 14-0 on a TE Noah Fant career-long 45-yard touchdown reception from QB Nate Stanley.

Minnesota cut the deficit in half with a RB Kobe McCrary 1-yard scoring run. lowa and Minnesota traded field goals later in the fourth quarter. The Golden Gophers had a final opportunity to even the score, but only gained three yards deep inside their own territory and turned the ball over on downs with under one minute to play. DE Anthony Nelson ended Minnesota's final drive with a sack, lowa's fourth of the night.

Stanley completed 15-of-27 passes for 190 yards and one touchdown, while WR Nick Easley had a team-best five receptions for 49 yards for the Hawkeyes.

Minnesota QB Demry Croft completed 9-of-29 passes for 139 yards. WR Tyler Johnson had a game-high 92 receiving yards on four catches for the visitors.

Defensively, lowa held Minnesota to a season low in points. lowa's defense pitched a first-half shutout for the second straight week. It was the first time this year that the Golden Gophers were shutout in the first half.

LB Josey Jewell returned to the starting lineup after missing the previous week due to injury. Jewell led the team with 11 tackles. FS Jake Gervase recorded a careerhigh eight stops, and recorded his first career interception. DB Josh Jackson, the Big Ten leader in pass break-ups, had a career-high four against the Golden Gophers.

Four of lowa's first five Big Ten games this season have been decided by seven points or fewer.

lowa improved to 2-0 this season in rivalry trophy games, also retaining possession of the Cy-Hawk Trophy (lowa State).

SCORING SUMMARY

First Quarter

IA -- Akrum Wadley, 12-yard run (Recinos kick)

Third Quarter

IA -- Noah Fant, 45-yard pass from Nate Stanley (Recinos kick)

Fourth Quarter

MINN -- Kobe McCrary, 1-yard run (Carpenter kick)

IA -- Miguel Recinos, 32-yard field

MINN -- Emmit Carpenter, 33-yard field goal

Attendance: 66,292

MINN	TEAM STATS	IOWA
15	First Downs	
43-142	Rushes-Yards	33-125
139	Passing Yards	190
	Com-Att-Int	15-27-1
72-281	Total Offense	60-315
9-39.1	Punts-Avg	9-37.7
0-0	Fumbles-Lost	1-1
5-37	Penalties-Yards	6-50
31:13	Possession Time	28:47

INDIVIDUAL LEADERS

RUSHING:

IOWA: Wadley 16-70; Butler 11-28 MINN: Smith 15-82; Brooks 9-46

PASSING:

IOWA: Stanley 15-27-190, 1 TD, 1 INT MINN: Croft 9-29-139, 0 TD, 1 INT

RECEIVING:

IOWA: Easley 5-49; Fant 3-67; Hockenson 2-26

MINN: Johnson 4-92; Smith 2-15

TACKLES:

IOWA: Jewell 11; Gervase 8; Hooker 6; Niemann 6 MINN: Barber 12; Celestin 8; Martin 5; Harris 5



Iowa 55, #3 Ohio State 24

Nov. 4, 2017, Kinnick Stadium, Iowa City, Iowa

Ohio State	_ 10	7	0	7	 24
lowa	_ 10	_ 21	7	17	 55

GAME RECAP

lowa safety Amani Hooker returned an interception 30 yards on the first play from scrimmage to ignite an offensive explosion by the Hawkeyes in a 55-24 rout over third-ranked Ohio State in Kinnick Stadium. The win garnered the Hawkeyes FWAA National Team of the Week honors.

The 55 points and 31-point margin of victory are the most ever by lowa in the 65-game series against Ohio State, and largest margin of victory over an AP-Top 5 opponent in school history. The win also made lowa bowl eligible for the 16th time in the last 17 seasons.

Nate Stanley tied a Kinnick Stadium single-game record with five touchdown passes, tying Chuck Long (1985) and Fred Riddle (1963). Stanley also became the first quarterback in the country to throw for five touchdowns and no interceptions against the Buckeyes over the last 20 years. The sophomore signal caller completed 20-of-31 passes for 226 yards. Four of Stanley's touchdown throws went to tight ends and the fifth to a fullback covering 2, 2, 3, 10, and 25 yards. Stanley was named the Manning Award national Quarterback of the Week.

TE Noah Fant caught four passes for 54 yards and two scores, while TE T.J. Hockensen had a team-high five receptions for 71 yards and two touchdowns. FB Drake Kulick caught lowa's fifth touchdown pass, the first of his career, in the fourth

lowa's defense was stout, limiting the Buckeyes to 371 yards of total offense (200 yards below their season average), 24 points (22 points below their season average), and collecting four interceptions. CB Josh Jackson accounted for three of the four picks, tying Grant Steen and Tyler Sash for the most in Iowa single-game history. Jackson's efforts earned the junior Walter Camp National Defensive Player of the Week and Big Ten Co-Defensive Player of the Week accolades.

LB Josey Jewell led the team with 11 tackles and one pass breakup in the end

RB Akrum Wadley rushed a game-high 20 times for 118 yards, marking his 13th career 100-yard rushing game. He added 40 yards receiving on three catches. RB James Butler tied his season high with 74 yards rushing on 10 carries. PK Miguel Recinos was perfect on the day totaling 13 points (7 PAT, 2 FG).

SCORING SUMMARY

First Quarter

IA -- Amani Hooker, 30-yard interception return (Recinos kick) OSU -- Terry McLaurin, 29-yard pass from J.T. Barrett (Nuernberger kick) IA -- Miguel Recinos, 30-yard field goal OSU -- Sean Nuernberger, 27-yard field goal

Second Quarter

IA -- T.J. Hockensen, 10-yard pass from Nate Stanley (Recinos kick) OSU -- Johnnie Dixon, 44-yard pass from J.T. Barrett (Nuernberger kick) IA -- Noah Fant, 25-yard pass from Nate Stanley (Recinos kick)

IA -- Noah Fant, 3-yard pass from Nate Stanley (Recinos kick)

Third Quarter

IA -- T.J. Hockensen, 2-yard pass from Nate Stanley (Recinos kick) **Fourth Quarter**

IA -- Drake Kulick, 2-yard pass from Nate Stanley (Recinos kick)

IA -- Miguel Recinos, 30-yard field goal

OSU -- Johnnie Dixon, 22-yard pass from J.T. Barrett (Nuernberger kick)

IA -- Toren Young, 6-yard run (Recinos kick)

Attendance: 67,669

OSU	TEAM STATS	IOWA
20	First Downs	24
30-163	Rushes-Yards	38-243
208	Passing Yards	244
	Com-Att-Int	21-32-0
64-371	Total Offense	70-487
4-42.8	Punts-Avg	3-41.6
2-0	Fumbles-Lost	1-0
9-95	Penalties-Yards	5-34
25:09	Possession Time	34:51

INDIVIDUAL LEADERS

RUSHING:

IOWA: Wadley 20-118: Butler 10-74 OSU: Barrett 14-63; Dobbins 6-51 PASSING:

IOWA: Stanley 20-31-226, 5 TD, 0 INT OSU: Barrett 18-34-208, 3 TD, 4 INT

RECEIVING:

IOWA: Hockensen 5-71; Fant 4-54; Wadley 3-40 OSU: Dobbins 5-25; Dixon 4-81; Hill 3-41

TACKLES:

IOWA: Jewell 11: Niemann 7: Gervase 6 OSU: Fuller 10; Webb 9; Baker 8

#6 Wisconsin 38, #25 Iowa 14

Nov. 11, 2017, Camp Randall Stadium, Madison, Wisconsin

lowa	7	0	7	0	 14
Wisconsin	3	_ 14	7	14	 38

GAME RECAP

No. 6 Wisconsin posted a 38-14 victory over No. 25 lowa to remain unbeaten and retain possession of the Heartland Trophy on a cold afternoon at Camp Randall

The Badgers outgained the Hawkeyes 382 to 66 yards in total offense en route to clinching the Big Ten West Division. Iowa's offense was only able to move the chains five times and rushed for a season-low 25 yards. The game featured seven turnovers; four by Wisconsin and three by Iowa.

For the second consecutive week, lowa scored the game's first points on a picksix, this one by DB Josh Jackson. The junior, who was tabbed Big Ten Co-Defensive Player of the Week, intercepted Wisconsin QB Alex Hornibrook and returned the theft 43 yards on the fourth play from scrimmage.

Wisconsin answered with 17 straight points on a Rafael Gaglianone 23-yard field goal and back-to-back WR Kendric Pryor touchdowns (25-yard rush, 12-yard reception).

Jackson collected his second pick-six on Wisconsin's first possession of the second half. Jackson returned his second interception of the game 52 yards to cut the lowa deficit to 17-14 with 11:18 remaining in the third quarter. The Badgers closed out the game by adding three touchdowns.

lowa's defense collected four takeaways (three interceptions, one fumble) with Jackson being involved in three of the four. In addition to the two interceptions, Jackson forced his first career fumble. Jackson is the first Hawkeye to return two interceptions for touchdowns in a Big Ten game. The interceptions were Jackson's sixth and seventh of the season, tying for fourth among the program's single-season leaders. FS Jake Gervase was responsible for the third interception, collecting his second interception of the season in the first period.

LB Josey Jewell had a game-high 12 tackles, marking his 20th career game with double-digit tackles. Jewell's 12 stops helped the senior surpass 400 tackles in his career.

QB Nate Stanley completed 8-of-24 passes for 41 yards, while RB James Butler had a team-best 30 rushing yards on eight attempts.

The loss to Wisconsin marked the first game this season that lowa lost a traveling trophy game; won at Iowa State (Cy-Hawk) and at home versus Minnesota (Floyd of Rosedale).

SCORING SUMMARY

First Ouarter

IA -- Josh Jackson, 43-yard interception return (Recinos kick)

UW -- Rafael Gaglianone, 23-yard field goal

Second Quarter

UW -- Kendric Pryor, 25-yard run (Gaglianone kick)

UW -- Kendric Pryor, 12-yard pass from Alex Hornibrook (Gaglianone kick)

IA -- Josh Jackson, 52-yard interception return (Recinos kick)

UW -- Leon Jacobs, 21-yard fumble return (Gaglianone kick)

Fourth Quarter

UW -- Bradrick Shaw, 8-yard run (Gaglianone kick)

UW -- A.J. Taylor, 5-yard pass from Alex Hornibrook (Gaglianone kick)

Attendance: 80,462

IOWA	TEAM STATS	WISC
5	First Downs	18
26-25	Rushes-Yards	49-247
41		135
8-24-1	Com-Att-Int	11-18-3
50-66	Total Offense	67-382
9-40.2	Punts-Avg	5-43.6
2-2	Fumbles-Lost	3-1
5-32		6-54
21:33	Possession Time	38:27

INDIVIDUAL LEADERS

RUSHING:

IOWA: Butler 8-30; Wadley 8-23 WISC: Taylor 29-157; Shaw 10-47

PASSING:

IOWA: Stanley 8-24-41, 0 TD, 1 INT WISC: Hornibrook 11-18-135, 2 TD, 3 INT

RECEIVING:

IOWA: Easley 2-19; VandeBerg 2-14 WISC: Davis 4-74; Fumagalli 3-21

TACKLES:

IOWA: Jewell 12, Bower 11: Niemann 8 WISC: Connelly 9; Edwards 5; Van Ginkel 4; Jacobs 4



Purdue 24, Iowa 15

Nov. 18, 2017, Kinnick Stadium, Iowa City, Iowa

Purdue	7	_0	14	_ 3	 _24
lowa	0	_9	_0	_6	 _ 15

GAME RECAP

Purdue scored two touchdowns in the opening four minutes of the third quarter to record a 24-15 win over lowa on Senior Day in Kinnick Stadium.

The Purdue victory stopped a four-game losing streak in the series. The game was played in cold and windy conditions, with wind gusts of 20-25 mph.

Purdue scored the only points in the first quarter on its opening drive, capping a 67-yard drive with a five-yard scoring strike from Elijah Sindelar to D.J. Knox. The scoring drive was aided by a roughing the punter penalty on the Hawkeyes.

lowa scored its first points in the second quarter, as senior defensive tackle Nathan Bazata sacked Sindelar in the end zone for a safety, lowa's first of the season. lowa took over on at the 50 following the safety, and promptly drove to the end zone to take a 9-7 advantage that would carry into halftime.

Senior RB Akrum Wadley scored on a two-yard run, as he gained 28 of the 50 yards on the drive. A key play for the Hawkeyes was an 18-yard completion from QB Nate Stanley to WR Matt VandeBerg on a fourth down coversion.

Purdue took control early in the third quarter, scoring on a 42-yard strike from Sindelar to Anthony Mahoungou less than one minute into the period. Following an lowa three-and-out, the Sindelar to Mahoungou combination struck for a 16-yard touchdown to give the Boilers a 21-9 advantage.

lowa's offense drove to the Purdue 42 early in the fourth period, but an interception off a tipped pass stopped the drive.

Purdue scored its final points on a J.D. Dellinger field goal after the Boilermakers recovered an lowa fumble on a punt return at the lowa 16 yard line.

Freshman Ihmir Smith-Marsette gave lowa a lift with a 53-yard kickoff return, and the Hawkeyes concluded the drive with a fourth down conversion as Stanley completed a six-yard scoring strike to TE Noah Fant.

Purdue covered lowa's onside kick with 1:04 remaining and ran out the clock to secure the win.

Senior LB Josey Jewell led the Hawkeye defense with 13 tackles, three tackles-for-loss and three pass break-ups.

Wadley led the lowa offense with 78 yards on 22 carries, while Stanley completed 16-of-33 attempts for 176 yards.

SCORING SUMMARY

First Quarter

PUR -- D.J. Knox, 5-yard pass from Elijah Sindelar (Dellinger kick)

Second Quarter

IA -- Nathan Bazata, safety

IA -- Akrum Wadley, 2-yard run (Recinos kick)

Third Quarter

PUR -- Anthony Mahoungou, 42-yard pass from Elijah Sindelar (Dellinger kick) PUR -- Anthony Mahoungou, 16-yard pass from Elijah Sindelar (Dellinger kick)

Fourth Quarter

PUR -- J.D. Dellinger, 27-yard field goal

IA -- Noah Fant, 6-yard pass from Nate Stanley (team pass failed)

Attendance: 60,554

PUR	TEAM STATS	IOWA
20	First Downs	17
29-65	Rushes-Yards	38-82
229	Passing Yards	176
	Com-Att-Int	16-33-1
66-294	Total Offense	71-258
6-31.8	Punts-Avg	7-29.9
1-0	Fumbles-Lost	1-1
3-30	Penalties-Yards	6-56
26:17	Possession Time	33:43

INDIVIDUAL LEADERS

RUSHING:

IOWA: Wadley, 22-78; Butler 7-38 PUR: Jones 14-74; Sparks 2-7

PASSING:

IOWA: Stanley 16-33-176, 1 TD, 1 INT PUR: Sindelar 22-37-229, 3 TD, 0 INT

RECEIVING:

IOWA: Easley 5-60; Hockensen 3-33; Smith-Marsette 2-29 PUR: Mahoungou 7-135; Burgess 3-22; Hopkins 3-21

TACKLES:

IOWA: Jewell 13; Niemann 8; Bower 7; Gervase 7 PUR: Thieneman 12, Bentley 8; Hunte 7

Iowa 56, Nebraska 14

Nov. 24, 2017, Memorial Stadium, Lincoln, Nebraska

lowa	7	_7	_ 28	_14	 _56
Nebraska	7	_7	0	_ 0	 _14

GAME RECAP

lowa's offense exploded for a season-high 56 points, including 49 unanswered, in a 56-14 rout over Nebraska at Memorial Stadium in Lincoln, Nebraska. lowa retained possession of the Heroes Trophy for the third consecutive year with the victory.

The 56 points are the most scored by lowa and the 42-point margin is the largest margin of victory by lowa in series history.

The Hawkeyes totaled 505 yards of total offense, including a season-best 313 yards rushing. The 313 yards rushing are the fourth most in a single-game in the Kirk Ferentz era.

RB Akrum Wadley and TE Noah Fant combined for five of lowa's eight touchdowns. Wadley rushed 19 times for a season-high 159 yards, scoring on runs of one, 20, and 29 yards. Wadley's 20-yard TD run completed a season-best 99-yard drive in 15 plays. Wadley, whose efforts earned the senior Big Ten Co-Offensive Player of the Week honors, surpassed 1,000 yards rushing for the season in the second half of the contest. Fant caught three passes for 116 yards and touchdown receptions of four and 68 yards.

lowa trailed 14-7 late in the second quarter before closing the first half with a touchdown and scoring on its first three offensive possessions of the second half to grab control of the game.

Freshman RB Ivory Kelly-Martin rushed for a season-best 90 yards on six carries, while James Butler rushed for 36 yards, including his first career TD as a Hawkeye -- a 12-yard carry in the third period.

QB Nate Stanley completed 13-of-20 passes for 192 yards, two touchdowns and no interceptions. Stanley increased his season touchdown pass total to 25, which ties James Vandenberg for third in a single-season in program history.

lowa's defense held the Cornhuskers to 94 yards, including 20 rushing yards, and three first downs in the second half. Hawkeye linebackers collected three interceptions to raise lowa's season total to a national-best 19 interceptions.

LB Josey Jewell amassed eight tackles, including one for loss, intercepted his second pass of the season and sixth of his career, and totaled a game-best three pass break-ups. LB Ben Niemann and LB Kristian Welch collected the other two interceptions.

SCORING SUMMARY

First Quarter

NEB -- Morgan Stanley, 14-yard pass from Tenner Lee (Brown kick)

IA -- Akrum Wadley, 20-yard run (Recinos kick)

Second Quarter

NEB -- Morgan Stanley, 28-yard pass from Tenner Lee (Brown kick)

IA -- Noah Fant, 4-yard pass from Nate Stanley (Recinos kick)

Third Quarter

IA -- Akrum Wadley, 1-yard run (Recinos kick)

IA -- James Butler, 12-yard run (Recinos kick)

IA -- Akrum Wadley, 29-yard run (Recinos kick)

IA -- Noah Fant, 68-yard pass from Nate Stanley (Recinos kick)

Fourth Quarter

IA -- Toren Young, 3-yard run (Recinos kick)

IA -- Ivory Kelly-Martin, 5-yard run (Recinos kick)

Attendance: 90,046

IOWA	TEAM STATS	NEB
23		
47-313		21-67
192		200
13-20-0		23-42-3
	Total Offense	
2-27.0	Punts-Avg	5-42.6
2-0	Fumbles-Lost	0-0
3-30	Penalties-Yards	3-19
33:09	Possession Time	26:51

TACKLES:

Davis 6

IOWA: Jewell 8; Stone 8; Gervase 5;

NEB: Kalu 8; Young 8; Weber 7;

Hankins 5: Bower 5

INDIVIDUAL LEADERS

RUSHING:

IOWA: Wadley 19-159; Butler 6-90 NEB: Wilbon 7-39; Bradley 9-19

PASSING:

IOWA: Stanley 13-20-192, 2 TD, 0 INT NEB: Lee 22-41-205, 2 TD, 3 INT

RECEIVING:

IOWA: Easley 4-17; Fant 3-116; Smith-Marsette 3-26 NEB: Morgan 7-74; Hoppes 4-37; Wilbon 4-18

NOTE: 2017 New Era Pinstripe Bowl summary appears on p. 166.

B1G SCHEDULE/HAWKEYE HUDDLE INFORMATION



August 30

New Mexico State at Minnesota Northwestern at Purdue

August 31

Utah State at Michigan State Western Kentucky at Wisconsin

September 1 Northern Illinois at Iowa

Kent State at Illinois Indiana at Florida International Texas at Maryland (Landover, Maryland) Michigan at Notre Dame Akron at Nebraska Oregon State at Ohio State Appalachian State at Penn State **Texas State at Rutgers**

September 8 **Iowa State at Iowa**

Western Illinois at Illinois Virginia at Indiana Maryland at Bowling Green Western Michigan at Michigan Michigan State at Arizona State Fresno State at Minnesota Colorado at Nebraska Duke at Northwestern Rutgers at Ohio State Penn State at Pittsburgh Eastern Michigan at Purdue New Mexico at Wisconsin

September 15 Northern Iowa at Iowa

South Florida at Illinois (Chicago) Ball State at Indiana Temple at Maryland SMU at Michigan Miami, Ohio at Minnesota Troy at Nebraska Akron at Northwestern Ohio State vs. TCU (Arlington, Texas) Kent State at Penn State Missouri at Purdue **Rutgers at Kansas** BYU at Wisconsin

September 22 Wisconsin at Iowa

Michigan State at Indiana Nebraska at Michigan Penn State at Illinois Tulane at Ohio State Boston College at Purdue **Buffalo at Rutgers**

September 29

Indiana at Rutgers Minnesota at Maryland Michigan at Northwestern C. Michigan at Michigan State Ohio State at Penn State Purdue at Nebraska

October 6

Iowa at Minnesota

Indiana at Ohio State Maryland at Michigan Northwestern at Michigan State Illinois at Rutgers Nebraska at Wisconsin

October 13 Iowa at Indiana

Rutgers at Maryland Wisconsin at Michigan Michigan State at Penn State Minnesota at Ohio State Purdue at Illinois Nebraska at Northwestern

October 20 Maryland at Iowa

Penn State at Indiana Michigan at Michigan State Ohio State at Purdue Northwestern at Rutgers Illinois at Wisconsin Minnesota at Nebraska

October 27 **Iowa at Penn State**

Indiana at Minnesota Illinois at Maryland Purdue at Michigan State Wisconsin at Northwestern

November 3 lowa at Purdue

Michigan State at Maryland Penn State at Michigan Nebraska at Ohio State Notre Dame at Northwestern **Rutgers at Wisconsin** Minnesota at Illinois

November 10 Northwestern at Iowa

Maryland at Indiana Michigan at Rutgers Ohio State at Michigan State Wisconsin at Penn State Illinois at Nebraska Purdue at Minnesota

November 17 Iowa at Illinois

Indiana at Michigan Ohio State at Maryland Michigan State at Nebraska Penn State at Rutgers Northwestern at Minnesota Wisconsin at Purdue

November 23 Nebraska at Iowa

November 24

Purdue at Indiana Maryland at Penn State Michigan at Ohio State Rutgers at Michigan State Illinois at Northwestern Minnesota at Wisconsin

December 1

Big Ten Championship Game (Indianapolis, Indiana)

Hawkeye Huddles

The National I-Club hosts free, pre-game receptions prior to all away football games and prior to any Bowl game. The Hawkeye Huddles are open to all Hawkeye fans and include cash refreshments, snacks, door prizes, Herky, and the Iowa Cheerleaders. The Huddles usually begin three hours prior to kick-off (but no earlier than 9:00 a.m.) and last for two hours. For more details on our huddles and other Hawkeye events visit jointheiclub.com.

October 6 - Minnesota

Huddle Time: Noon-2 p.m. (CT) Game Time: 2:30 or 3 p.m. (CT)

Location: Graduate Hotel (615 Washington SE, Minneapolis, MN)

October 13 - Indiana Huddle Time: 8-10 a.m. (CT)

Game Time: 11 a.m. (CT)

Location: Indiana Memorial Union (900 E 7th St., Bloomington, IN)

October 27 - Penn State Huddle Time/Game Time: TBA

Location: Nittany Lion Inn (200 W. Park Ave., State College, PA)

November 3 - Purdue

Huddle Time/Game Time: TBA

Location: Rankin Track & Field (1205 W. Stadium Ave., West Lafayette, IN)

November 17 - Illinois

Huddle Time: Noon-2 p.m. (CT)

Game Time: TBA

Location: Illinois Activities & Recreation Center (201 E. Peabody Dr., Champaign, IL)



Iowa

Football Contacts:	Steve Roe
	Matt Weitzel
E-mail:	steven-roe@uiowa.edu
	matthew-weitzel@uiowa.edu
Web Site:	hawkeyesports.com
Office Phone:	(319) 335-9411
Roe Cell Phone:	(319) 430-6346
Weitzel Cell Phone:	(319) 430-8176
Press Row Phone:	(319) 335-9466
Home Game Credentials:	hawkeyesports.com/media

Illinois

Kent Brown
Derek Neal
kwbrown3@illinois.edu
drneal@illinois.edu
fightingillini.com
(217) 333-1391
(217) 493-9795
(309) 241-0804
(217) 333-1227
FightingIllini.com/media

Indiana

Jeff Keag
jkeag@indiana.edu
IUHoosiers.com
(812) 855-6209
(812) 219-2925
(812) 855-2754

iuhoosiers.com/sports/2015/7/14/GEN_Media_Relations.aspx

Iowa State

Football Contact:	Mike Green
E-mail:	mgreen@iastate.edu
Web Site:	cyclones.com
Office Phone:	(515) 294-3372
Cell Phone:	(515) 460-5804

Maryland

Football Contact:	Dustin Semonavick
E-mail:	dustin@umd.edu
Web Site:	umterps.com
Office Phone:	(301) 314-7065
Cell Phone:	(757) 544-8393

Minnesota

Football Contact:	Paul Rovnak
E-mail:	psrovnak@umn.edu
Web Site:	www.gophersports.com
Office Phone:	(612) 625-9379
Cell Phone:	(651) 592-5741
Press Row Phone:	(612) 626-6076
Home Game Credentials:	GopherSports.com/media

Nebraska

Keith Mann
kmann@huskers.com
huskers.com
(402) 472-2263
(402) 540-0274

Northern Illinois

Football Contacts:	Donna Turner
	Joe Summins
E-mail:	donnaturner@niu.edu
	jsummins@niu.edu
Web Site:	niuhuskies.com
Office Phone:	(815) 753-9513
Turner Cell Phone:	(815) 793-5474
Summins Cell Phone:	(630) 965-5213

Northern Iowa

Football Contact:	TBA
Secondary Football Contact:	Michelle Van Dorn
E-Mail:	michelle-vandorn@uni.edu
Web Site:	unipanthers.com
Office Phone:	(319) 273-5545
Van Dorn Cell Phone:	(310- 290-5301

Northwestern

Football Contact:	Paul Kennedy
E-mail:	pkennedy@northwestern.edu
Web Site:	NUsports.com
Office Phone:	(847) 467-2028
Cell Phone:	(312) 497-5990

Penn State

Football Contact:	Kristina Petersen
E-mail:	kap18@psu.edu
Web Site:	goPSUsports.com
Office Phone:	(814) 865-2497
Cell Phone:	(814) 883-4581
Press Row Phone:	(814) 863-1121
Home Game Credentials:	GoPSUsports.com/media

Purdue

Football Contact:	Matt Rector
E-mail:	rector@purdue.edu
Web Site:	purduesports.com
Office Phone:	(765) 494-3196
Cell Phone:	(765) 237-1330
Press Row Phone:	(765) 494-9079 or 9080
Home Game Credentials:	www.sportssystems.com/purdue

Wisconsin

Football Contact:	Brian Lucas
E-mail:	bml@athletics.wisc.edu
Web Site:	uwbadgers.com
Cell Phone:	(608) 513-3987



Northern Illinois University

Sept. 1 - Kinnick Stadium Iowa City, Iowa - FRYFest (2:30 p.m.)

School Facts

Location: DeKalb, Illinois Enrollment: 21,138 Nickname: Huskies Colors: Cardinal & Black Conference: Mid-American Acting President: Dr. Lisa Freeman **Director of Athletics:** Sean T. Frazier Stadium: Huskie Stadium

Capacity: 23,595 Playing Surface: FieldTurf

Coaches Information

Head Coach: Rod Carey Alma Mater (Year): Indiana (1993)

School Record (Years): 44-24 (6th) Career Record (Years): 44-24 (6th) Coaching Staff (Assignments):

Mike Uremovich (Off. Coordintor/Tight Ends) Jeff Knowles (Def. Coordinator/Linebackers)

Melvin Rice (Cornerbacks) Steve Crutchley (Wide Receivers) Walter Stewart (Defensive Line) Craig Harmon (Quarterbacks) Tyler Yelk (Safeties) Jake Landry (Running Backs) Joe Tripodi (Offensive Line) Dan Sabock (Special Teams)

Media Relations

Football Contact: Donna Turner E-Mail: donnaturner@niu.edu **Secondary Contact:** Joe Summins E-Mail: jsummins@niu.edu Office Phone: 815-753-9513 Website: niuhuskies.com

SID Mailing Address: 1525 W. Lincoln Hwy,

DeKalb, IL 60115

Radio Play-By-Play Announcer (Phone):

Bill Baker (630-212-8685) Radio Color Analyst (Phone):

Mark Lindo (630-217-2603)

Series History

Iowa leads series: 8-1 At Iowa City: 6-1 At DeKalb: 0-0 Neutral Site: 1-0

Current Streak: Northern Illinois -- 1 Largest Iowa win: 57-3, 1986

Largest Northern Illinois win: 30-27, 2013 Highest scoring game: UI, 54-20, 1993 Lowest scoring game: UI, 16-3, 2007

Squad Information

Offensive Formation: Multiple **Defensive Formation: 4-3** 2017 Record: 8-5

Conference Record/Division Finish:

6-2/T-2nd-West 2017 Postseason:

Duke (L, 14-36) in Quick Lane Bowl **Lettermen Returning/Lost:** 54/28 Starters Returning/Lost: 17/9

Iowa State University

Sept. 8 - Kinnick Stadium Iowa City, Iowa - Iowa Corn Cy-Hawk Series (4 p.m.)

School Facts

Location: Ames, lowa Enrollment: 36,321 Nickname: Cyclones Colors: Cardinal & Gold Conference: Big 12

President: Dr. Wendy Wintersteen **Director of Athletics:** Jamie Pollard Stadium: Jack Trice Stadium

Capacity: 61,500

Playing Surface: Natural Grass

Coaches Information

Head Coach: Matt Campbell

Alma Mater (Year): Mount Union (2002) School Record (Years): 11-14 (3rd) Career Record (Years): 46-29 (7th) Coaching Staff (Assignments):

Jon Heacock (Defensive Coord./Safeties)

Jeff Myers (Offensive Line)

Nate Scheelhaase (Running Backs)

Alex Golesh (Tight Ends/Recruiting Coordinator)

Bryan Gasser (Wide Receivers) Joel Gordon (Quarterbacks) Tyson Veidt (Linebackers) Eli Rasheed (Defensive Line) D.K. McDonald (Cornerbacks) Joe Houston (Special Teams)

Rudy Wade (Director of Strength & Conditioning)

Athletic Communications

Football Contact: Mike Green E-Mail: mgreen@iastate.edu **Office Phone:** 515-294-3372 Website: cyclones.com

SID Mailing Address: 1800 S. Fourth St., Jacobson Building, Ames, IA 50011-1140 Radio Network: Cyclone Radio Network

(Learfield)

Play-By-Play Announcer (Phone): John Walters (515-294-9318)

Color Analyst (Phone): Eric Heft (515-729-4781)

Series History

lowa leads series: 43-22 At Iowa City: 24-14 **At Ames: 19-8**

Current Streak: lowa -- 3 Largest lowa win: 57-3, 1985 Largest Iowa State win: 31-0, 1978

Highest scoring game: ISU, 44-41 (3OT) in 2011; Iowa, 44-41 (OT) in 2017 Lowest scoring game: ISU, 2-0 in 1906;

UI, 2-0 in 1910

Squad Information

Offensive Formation: Spread **Defensive Formation:** Multiple

2017 Record: 8-5

Conference Record/Finish: 5-4/T-5th 2017 Postseason: #19 Memphis (W, 21-20) in

Autozone Liberty Bowl Lettermen Returning/Lost: 46/19 **Starters Returning/Lost: 17/13**

University of Northern Iowa

Sept. 15 - Kinnick Stadium Iowa City, Iowa (6:30 p.m.)

School Facts

Location: Cedar Falls, Iowa Enrollment: 11, 907 Nickname: Panthers Colors: Purple & Old Gold

Conference: Missouri Valley Football

President: Dr. Mark Nook

Director of Athletics: David Harris

Stadium: UNI-Dome **Capacity: 16,324** Playing Surface: Turf

Coaches Information

Head Coach: Mark Farley

Alma Mater (Year): UNI (1987/1994) School Record (Years): 142-72 (18th year) Career Record (Years): 142-72 (18th year)

Coaching Staff (Assignments): John Bond (Quarterbacks) David Braun (Defensive Line) Nick Danielson (Tight Ends) Jeremiah Johnson (Safeties) Pat McCann (Wide Receivers) D.J. Vokolek (Linebackers) Ryan Clanton (Offensive Line) Aairon Savage (Defensive Backs)

Media Relations

Football Contact: TBA

Secondary Football Contact: Michelle Van Dorn

E-Mail: michelle-vandorn@uni.edu Office Phone: (319) 273-5545 Website: unipanthers.com

SID Mailing Address: NW Upper UNI-Dome;

Cedar Falls, Iowa; 50614-0312 Radio Network: Panther Sports Network

(1540 KXEL)

Play-By-Play Announcer: Gary Rima Color Analyst: Scott Peterson

Series History

lowa leads series: 16-1 At lowa City: 15-0 At Cedar Falls: 0-1 Current Streak: lowa -- 15 **Largest Iowa win:** 62-16, 2015 Largest UNI win: 95-0, 1914

Highest scoring game: UI, 95-0, 1914 Lowest scoring game: UNI, 11-5, 1898; UI, 16-0,

1901; UI, 11-5, 1904

Squad Information

Offensive Formation: Pro Style **Defensive Formation:** 4-2-5

2017 Record: 8-5

Conference Record/Finish: 6-2 (3rd) 2017 Postseason: at South Dakota State (L, 22-37) in second round of FCS Playoffs

Lettermen Returning/Lost: 40/13 Starters Returning/Lost: 22/10



University of Wisconsin

Sept. 22 - Kinnick Stadium Iowa City, Iowa (TBA)

School Facts

Location: Madison, Wisconsin

Enrollment: 43,338 Nickname: Badgers Colors: Cardinal & White

Conference (Division): Big Ten (West) Chancellor: Rebecca M. Blank **Director of Athletics:** Barry Alvarez Stadium: Camp Randall Stadium

Capacity: 80,321

Playing Surface: FieldTurf

Coaches Information

Head Coach: Paul Chryst

Alma Mater (Year): Wisconsin (1988) School Record (Years): 34-7 (4th) Career Record (Years): 53-26 (7th) Coaching Staff (Assignments):

Joe Rudolph (Offensive Coord./Offensive Line) Jim Leonhard (Def. Coord./Defensive Backs) Bobby April III (Outside Linebackers) Bob Bostad (Inside Linebackers) Inoke Breckterfield (Defensive Line) Jon Budmayr (Quarterbacks)

Ted Gilmore (Offensive Pass Game Coordinator/ Wide Receivers)

Chris Haering (Special Teams) John Settle (Running Backs) Mickey Turner (Tight Ends)

Ross Kolodziej (Head Strength & Conditioning)

Athletic Communications

Football Contact: Brian Lucas E-Mail: bml@athletics.wisc.edu **Office Phone:** (608) 263-5052 Website: uwbadgers.com

SID Mailing Address: 1440 Monroe St.,

Madison, WI 53711

Radio Network: Badger Sports Network Play-By-Play Announcer (Phone): Matt Lepay (608-345-4068)

Color Analyst (Phone): Mike Lucas (608-212-4224)

Series History

lowa trails series: 43-46-2 **At Iowa City:** 24-19-1 At Madison: 19-27-1 Current Streak: Wisconsin -- 2

Largest Iowa win: 41-0, 1968 Largest Wisconsin win: 44-0, 1894 Highest scoring game: UI, 45-28 in 1975 Lowest scoring game: UI, 6-0 in 1942;

UW, 6-0 in 1925

Squad Information

Offensive Formation: Multiple **Defensive Formation:** 3-4

2017 Record: 13-1

Conference Record/Division Finish:

9-0/1st-West

2017 Postseason: #11 Miami (W, 34-24) in

Orange Bowl

Lettermen Returning/Lost: 44/13 Starters Returning/Lost: 13/9 124 | Iowa Hawkeye Football

University of Minnesota

Oct. 6 - TCF Bank Stadium

Minneapolis, Minnesota (2:30/3 p.m.)

School Facts

Location: Minneapolis, Minnesota

Enrollment: 51.48 Nickname: Golden Gophers Colors: Maroon & Gold

Conference (Division): Big Ten (West)

President: Eric Kaler

Director of Athletics: Mark Coyle Stadium: TCF Bank Stadium

Capacity: 50,805

Plaving Surface: FieldTurf

Coaches Information

Head Coach: P.J. Fleck

Alma Mater (Year): Northern Illinois (2004)

School Record (Years): 5-7 (2nd) Career Record (Years): 35-29 (6th) Coaching Staff (Assignments): Kirk Ciarrocca (Offensive Coordinator/

Quarterbacks)

Robb Smith (Defensive Coord./Linebackers) Rob Wenger (Special Teams Coordinator) Jahmile Addae (Defensive Backs) Kenni Burns (Running Backs)

Brian Callahan (Offensive Line) Clay Patterson(Tight Ends) Joe Rossi (Defensive Line) Matt Simon (Wide Receivers)

Marcus West (Defensive Line Pass Rush Specialist) Dan Nichol (Head Strength and Conditioning)

Athletic Communications

Football Contact: Paul Rovnak E-Mail: psrovnak@umn.edu Office Phone: (612) 625-9379 Website: gophersports.com

SID Mailing Address: Athletic Communications, 244 BFAB, 516 15th Ave. SE, Minneapolis, MN

Radio Network: Gopher Sports Properties

(KFAN 100.3 FM)

Play-By-Play Announcer (Phone):

Mike Grimm (952-693-6224)

Color Analyst (Phone):

Darrell Thompson (612-616-8261)

Series History

lowa trails series: 47-62-2 At Iowa City: 30-23-1 At Minneapolis: 17-39-1 Current Streak: lowa -- 3 Largest Iowa win: 55-0, 2008 Largest Minnesota win: 75-0, 1903 Highest scoring game: UI, 49-42 in 1994 Lowest scoring game: UI, 6-0 in 1918

Squad Information

Offensive Formation: Multiple **Defensive Formation:** 4-3

2017 Record: 5-7

Conference Record/Division Finish:

2-7/6th-West

Lettermen Returning/Lost: 39/27 Starters Returning/Lost: 14/12

Indiana University

Oct. 13 - Memorial Stadium Bloomington, Indiana (11 a.m.)

School Facts

Location: Bloomington, Indiana

Enrollment: 48,514 Nickname: Hoosiers Colors: Cream & Crimson Conference: Big Ten (East) President: Michael A. McRobbie **Director of Athletics:** Fred Glass Stadium: Memorial Stadium

Capacity: 52,656

Playing Surface: FieldTurf

Coaches Information

Head Coach: Tom Allen

Alma Mater (Year): Maranatha Baptist (1992)

School Record (Years): 5-8 (2nd) Career Record (Years): 5-8 (2nd) Coaching Staff (Assignments):

Mike DeBord (Associate Head Coach/Offensive

Coordinator/Tight Ends)

Mark Hagen (Assistant Defensive Coordinator/

Defensive Line)

Mike Hart (Running Backs)

Grant Heard (Passing Game Coordinator/Wide Receivers)

Darren Hiller (Run Game Coordinator/Offensive

William Inge (Special Teams Coordinator) Brandon Shelby (Cornerbacks) Nick Sheridan (Quarterbacks) Kasey Teegardin (Safeties)

Kane Wommack (Linebackers)

Media Relations

Football Contact: Jeff Keag **E-Mail:** jkeag@indiana.edu Office Phone: (812) 855-6209 Website: iuhoosiers.com

SID Mailing Address: IU Media Relations, Simon Skjodt Assembly Hall, 1001 E. 17th

Street, Bloomington, IN 47408

Radio Network: IU Radio Network (Learfield) Play-By-Play Announcer (Phone):

Don Fischer (317-882-4848) **Color Analyst (Phone):**

Buck Suhr (812-955-6209)

Series History

lowa leads series: 44-28-4 At Iowa City: 24-10-3 At Bloomington: 20-18-1 Current Streak: lowa -- 2 Largest Iowa win: 62-0, 1997

Largest Indiana win: 32-0, 1944; 52-20, 1945 Highest scoring game: IU, 45-34, in 1988 Lowest scoring game: Tie, 0-0 in 1931 & 1934

Squad Information

Offensive Formation: Multiple **Defensive Formation:** Multiple

2017 Record: 5-7

Conference Record/Division Finish:

2-7/T-6th-East

Lettermen Returning/Lost: 53/29 Starters Returning/Lost: 16/11



University of Maryland

Oct. 20 - Kinnick Stadium lowa City, Iowa - Homecoming (11 a.m.)

School Facts

Location: College Park, Maryland

Enrollment: 38,140 **Nickname:** Terrapins

Colors: Red, White, Black & Gold **Conference (Division):** Big Ten (East)

President: Wallace D. Loh **Director of Athletics:** TBA **Stadium:** Maryland Stadium

Capacity: 54,000 Playing Surface: FieldTurf

Coaches Information

Head Coach: DJ Durkin

Alma Mater (Year): Bowling Green (2001) School Record (Years): 10-15 (2) Career Record (Years): 11-15 (3*) Coaching Staff (Assignments):

Matt Canada (Off. Coordinator/Quarterbacks)

Andy Buh (Defensive Coordinator)

Chris Beatty (Associate Head Coach/Co-Off. Coordinator/Wide Receivers)

Jimmy Brumbaugh (Co-Defensive Coordinator/ Defensive Line)

Chuck Heater (Safeties)

Matt Barnes (Linebackers/Special Teams Coord.)

Aazaar Abdul-Rahim (Cornerbacks) Bryan Stinespring (Offensive Line) Jafar Williams (Running Backs) Dave Bucar (Tight Ends)

Media Relations

Football Contact: Dustin Semonavick

E-Mail: dustin@umd.edu **Office Phone:** 301-314-7065 **Website:** umterps.com

SID Mailing Address: 2724 XFINITY Center

College Park, MD 20742

Radio Network: Maryland Radio Network Play-By-Play Announcer: Johnny Holliday

Color Analyst: Tim Strachan

Series History

Series is tied: 1-1 At Iowa City: 1-0 At College Park: 0-1 Current Streak: Iowa -- 1 Largest Iowa win: 31-15, 2015 Largest Maryland win: 38-31, 2014 Highest scoring game: MD, 38-31, 2014 Lowest scoring game: UI, 31-15, 2014

Squad Information

Offensive Formation: Multiple Defensive Formation: Multiple

2017 Record: 4-8

Conference Record/Division Finish:

2-7/T-6th-East

Lettermen Returning/Lost: 48/25 **Starters Returning/Lost:** 13/9

*Interim head coach at Florida for 2015 Birmingham Bowl

Penn State University

Oct. 27 - Beaver Stadium University Park, Pennsylvania (TBA)

School Facts

Location: University Park, Pennsylvania

Enrollment: 46,610 Nickname: Nittany Lions Colors: Blue & White

Conference (Division): Big Ten (East)

President: Dr. Eric Barron

Director of Athletics: Sandy Barbour

Stadium: Beaver Stadium **Capacity:** 106,572

Playing Surface: Natural Grass

Coaches Information

Head Coach: James Franklin

Alma Mater (Year): East Stroudsburg (1995) School Record (Years): 36-17 (5th) Career Record (Years): 60-32 (8th) Coaching Staff (Assignments):

Brent Pry (Defensive Coordinator/Linebackers) Ricky Rahne (Offensive Coordinator/Quarterbacks) Phil Galiano (Special Teams Coordinator/

Assistant Defensive Line)

Tim Banks (Co-Defensive Coordinator/Safeties)
Tyler Bowen (Offensive Recruiting Coordinator/
Tight Ends)

Davie Corley (Wide Receivers)

Matt Limegrover (Run Game Coordinator/

Offensive Line)

Ja'Juan Seider (Running Backs)

Terry M. Smith (Assistant Head Coach/Defensive Recruiting Coordinator/Cornerbacks)

Sean Spencer (Associate Head Coach/Run Game Coordinator/Defensive Line)

Athletic Communications

Football Contact: Kristina Petersen

E-Mail: kap18@psu.edu **Cell Phone:** 814-883-4581 **Website:** GoPSUsports.com

SID Mailing Address: 101-D Bryce Jordan Center, University Park, PA 16802

Play-By-Play Announcer (Phone): Steve Jones (814-574-3648)

Color Analyst: Jack Ham

Series History

lowa trails series: 12-15-0 At lowa City: 5-9 At University Park: 7-6 Current Streak: Penn State -- 4 Largest lowa win: 24-3, 2010 Largest Penn State win: 61-21, 1994 Highest scoring game: PSU, 61-21 in 1994 Lowest scoring game: UI, 6-4 in 2004

Squad Information

Offensive Formation: RPO **Defensive Formation:** Multiple

2017 Record: 11-2

Conference Record/Division Finish:

7-2/T2nd-East

2017 Postseason: Washington (W, 35-28) in

Playstation Fiesta Bowl Lettermen Returning/Lost: 39/22 Starters Returning/Lost: 13/14

Purdue University

Nov. 3 - Ross-Ade Stadium West Lafayette, Indiana (TBA)

School Facts

Location: West Lafayette, Indiana

Enrollment: 38,788 **Nickname:** Boilermakers **Colors:** Old Gold & Black

Conference (Division): Big Ten (West) President: Mitchell E. Daniels, Jr. Director of Athletics: Mike Bobinski

Stadium: Ross-Ade Stadium

Capacity: 62,500

Playing Surface: Bermuda Grass

Coaches Information

Head Coach: Jeff Brohm

Alma Mater (Year): Louisville (1993) School Record (Years): 7-6 (2nd) Career Record (Years): 37-16 (4th) Coaching Staff (Assignments):

Brian Brohm (Co-Offensive Coord./Quarterbacks)
Nick Holt (Co-Defensive Coor./Linebackers)
Tony Levine (Special Teams Coordinator/
Co-Offensive Coordinator/Tight Ends
Anthony Poindexter (Co-Def. Coord./Secondary)
JaMarcus Shephard (Passing Game Coordinator/

Wide Receivers)

Chris Barclay (Running Backs) Derrick Jackson (Cornerbacks) Reggie Johnson (Defensive Line) Dale Williams (Offensive Line)

 $Just in \,Lovett\,(Director\,of\,FB\,Strength\,\&\,Conditioning$

Athletic Communications

Football Contact: Matt Rector E-Mail: rector@purdue.edu Office Phone: (765) 494-3202 Website: purduesports.com

SID Mailing Address: Mackey Arena, Room 2235, 900 John R. Wooden Drive, West

Lafayette, IN 47907

Radio Network: Purdue Sports Network Play-By-Play Announcer (Phone): Tim Newton (765-427-5494)

Color Analyst (Phone): Pete Quinn (317-777-8013)

Series History

lowa trails series: 38-47-3 At lowa City: 21-20-2 At West Lafayette: 17-27-1 Current Streak: Purdue -- 1 Largest lowa win: 56-0, 1922 Largest Purdue win: 58-13, 1980 Highest scoring game: UI, 49-35, 2016 Lowest scoring game: Tie, 0-0 in 1938

Squad Information

Offensive Formation: Multiple Defensive Formation: Multiple

2017 Record: 7-6

Conference Record/Division Finish:

4-5/T-3rd-West

2017 Postseason: Arizona (W, 38-35) in Foster

Farms Bowl

Lettermen Returning/Lost: 53/18 **Starters Returning/Lost:** 13/9



Northwestern University

Nov. 10 - Kinnick Stadium Iowa City, Iowa - Family Weekend (TBA)

School Facts

Location: Evanston, Illinois Enrollment: 8.688 Nickname: Wildcats

Color: Purple

Conference (Division): Big Ten (West) President: Morton O. Schapiro

Vice President for Athletics & Recreation:

Jim Phillips Stadium: Ryan Field **Capacity:** 47,130

Playing Surface: Natural Grass

Coaches Information

Head Coach: Pat Fitzgerald

Alma Mater (Year): Northwestern (1997) School Record (Years): 87-65 (13th) Career Record (Years): 87-65 (13th) Coaching Staff (Assignments):

Matt MacPherson (Assistant Head Coach/

Defensive Backs)

Mike Hankwitz (Defensive Coordinator) Mick McCall (Offensive Coord./Quarterbacks) Lou Ayeni (Running Backs/Recruiting Coord.)

Adam Cushing (Offensive Line) Jeff Genyk (Special Teams Coordinator) **Bob Heffner (Superbacks)**

Marty Long (Defensive Line) Tim McGarigle (Linebackers) Dennis Springer (Wide Receivers)

Jay Hooten (Director of Sports Performance-FB)

Athletic Communications

Football Contact: Paul Kennedy **E-Mail:** pkennedy@northwestern.edu **Office Phone:** (847) 467-2028

Website: NUsports.com

SID Mailing Address: 1501 Central Street,

Evanston, IL 60208

Radio Network: WGN Radio AM-720 Play-By-Play Announcer (Phone): Dave Eanet (312) 222-2141

Color Analyst (Phone): Ted Albrecht (847) 446-8700

Series History

lowa leads series, 50-26-3 At Iowa City: 26-10 **At Evanston: 24-16-3**

Current Streak: Northwestern -- 2 **Largest lowa win:** 78-6, 1913 Largest Northwestern win: 44-6, 1932 Highest scoring game: UI, 68-34 in 1968 Lowest scoring game: Tie, 0-0 in 1935

Squad Information

Offensive Formation: Spread **Defensive Formation:** 4-3 2017 Record: 10-3

Conference Record/Division Finish:

7-2/2nd-Fast

2017 Postseason: Kentucky (W, 24-23) in Franklin American Mortgage Music City Bowl

University of Illinois

Nov. 17 - Memorial Stadium Champaign, Illinois - (TBA)

School Facts

Location: Urbana-Champaign, Illinois

Enrollment: 44,880 Nickname: Fighting Illini Colors: Orange & Blue

Conference (Division): Big Ten (West)

President: Timothy Killeen Chancellor: Robert J. Jones

Director of Athletics: Josh Whitman

Stadium: Memorial Stadium

Capacity: 60,670

Playing Surface: FieldTurf

Coaches Information

Head Coach: Lovie Smith Alma Mater (Year): Tulsa (1980) School Record (Years): 5-9 (3rd) Career Record (Years): 5-19 (3rd) Coaching Staff (Assignments):

Hardy Nickerson (Assistant Head Coach/ Defensive Coordinator/Linebackers)

Rod Smith (Offensive Coordinator/Quarterbacks) Gill Byrd (Passing Game Coordinator/Safeties) Bob Ligashesky (Special Teams Coordinator)

Donnie Abraham (Cornerbacks) Luke Butkus (Offensive Line) Austin Clark (Defensive Line) Andrew Hayes-Stoker (Wide Receivers) Cory Patterson (Tight Ends) Thad Ward (Running Backs)

Joey Boese (Head FB Strength & Conditioning Coach)

Athletic Communications

Football Contacts: Kent Brown & Derek Neal

E-Mails: kwbrown3@illinois.edu, drneal@illinois.edu

Office Phone: (217) 333-1391 Website: FightingIllini.com

SID Mailing Address: 1700 S Fourth St.,

Champaign, IL 61820

Radio Network: Fighting Illini Sports Network

Play-By-Play Announcer (Phone): Brian Barnhart (217) 840-9915

Color Analyst (Phone):

Martin O'Donnell (217) 649-1811

Series History

lowa trails series: 33-38-2 **At Iowa City:** 18-18-2 At Champaign: 14-20 Neutral: 1-0

Current Streak: lowa -- 4 Largest lowa win: 59-0, 1985 Largest Illinois win: 80-0, 1902 Highest scoring game: UI, 54-28, 1990 Lowest scoring game: Tie, 0-0, 1936

Squad Information

Offensive Formation: Multiple **Defensive Formation:** 4-3 2017 Record: 2-10

Conference Record/Division Finish:

0-9/7th-West

Lettermen Returning/Lost: 41/18 Starters Returning/Lost: 16/8

University of Nebraska

Nov. 23 - Kinnick Stadium

Iowa City, Iowa - Hy-Vee Heroes Game (11 a.m.)

School Facts

Location: Lincoln, Nebraska

Enrollment: 2,079 Nickname: Cornhuskers Colors: Scarlet & Cream

Conference (Division): Big Ten (West)

Chancellor: Ronnie Green **Director of Athletics: Bill Moos**

Stadium: Memorial Stadium/Tom Osborne Field

Capacity: 85,458

Playing Surface: FieldTurf

Coaches Information

Head Coach: Scott Frost

Alma Mater (Year): Nebraska (1997) School Record (Years): First Season Career Record (Years): 19-7 (3rd) Coaching Staff (Assignments): Erik Chinander (Defensive Coordinator)

Troy Walters (Offensive Coordinator/

Wide Receivers)

Greg Austin (Offensive Line) Sean Beckton (Tight Ends) Mike Dawson (Defensive Line)

Jovan Dewitt (Outside Linebackers/Special Teams)

Travis Fisher (Defensive Backs) Ryan Held (Running Backs) Barrett Ruud (Inside Linebackers) Mario Verduzco (Quarterbacks)

Zach Duval (Head Football Strength Coach)

Athletic Communications

Football Contact: Keith Mann E-Mail: kmann@huskers.com Office Phone: 402-472-2263 Website: huskers.com

SID Mailing Address: Athletic Communications, One Memorial Stadium, P.O. Box 880123,

Lincoln, NE 68588-0123

Radio Network: IMG/Husker Sports Network

Play-By-Play Announcer (Phone): Greg Sharpe (402-742-8628) Color Analyst (Phone):

Matt Davison (402-742-8600)

Series History

lowa trails series: 15-29-3 At lowa City: 7-10 At Lincoln: 4-15-1 Neutral: 4-4-2 Current Streak: lowa -- 2

Largest lowa win: 30-0, 1899; 40-10, 2016 Largest Nebraska win: 57-0, 1980 Highest scoring game: UN, 51-7 in 1915 Lowest scoring game: Tie, 0-0 in 1896

Squad Information

Offensive Formation: Multiple **Defensive Formation:** Multiple

2017 Record: 4-8

Conference Record/Division Finish:

3-6/5th-West

Lettermen Returning/Lost: 51/26 Starters Returning/Lost: 15/10



- **1889** Played first intercollegiate game.
- 1899 Admitted to Western Conference of Big Ten on Dec. 1. First undefeated season (8-0-1) was recorded under Coach Alden Knipe. Hawkeyes posted shutouts in every game except 5-5 tie with Chicago.
- **1900 -** Second consecutive undefeated season highlighted by five shutouts to open the year. A 5-5 tie at Northwestern was only blemish.
- **1901 -** Loss to Minnesota ended string of 23 games in a row without defeat.
- 1919 Lester Belding became lowa's first consensus All-American.
- 1921 First unbeaten and untied team (7-0) won an outright Big Ten title under direction of Coach Howard Jones. Aubrey Devine was the consensus All-American quarterback. Recognized as national champions by at least one researcher (Parke Davis).
- 1922 Another perfect season (7-0) included outright conference championship and selection of consensus All-American FB Gordon Locke.
- **1923 -** Loss to Illinois ended string of 20 straight victories.
- 1939 Dr. Eddie Anderson coached the legendary Ironmen team to 6-1-1 mark. Halfback Nile Kinnick was recipient of the Heisman, Maxwell and Walter Camp Trophies.
- 1955 Guard Calvin Jones received the Outland Award and was consensus All-American for the second year in a row.
- 1956 Won the Big Ten race and appeared in first Rose Bowl for Coach Forest Evashevski. Finished 9-1 in all games and beat Oregon State at Pasadena. Recognized as national champions by the College Football Researchers Association.
- 1957 Consensus All-American tackle Alex Karras received the Outland Award.
- 1958 Big Ten champions again and defeated California in the Rose Bowl. Recognized as national champions by the Football Writers Association and earned Grantland Rice Trophy by Look Magazine. Led the nation in total offense. Consensus All-American Randy Duncan was named the Helms Foundation Player of the Year and received Walter Camp Trophy.
- 1960 Shared Big Ten title with Minnesota and compiled 8-1 record. Recognized as national champions by three different researchers (Berryman, Boand, Litkenhous), and Sagarin.
- 1963 Notre Dame game was cancelled following the assassination of President Kennedy.
- **1964 -** Some 28 Iowa and Big Ten offensive records were broken despite 3-6 season.
- 1968 Set Big Ten scoring and total offense marks. Ed Podolak rushed for an Iowa-record 286 yards (17 attempts) against Northwestern.
- 1972 Iowa Stadium was renamed Kinnick Stadium in honor of Iowa's Heisman Trophy winner of 1939. AstroTurf was installed.

- 1981 Coach Hayden Fry's third season produced a Big Ten co-championship and Rose Bowl berth, earning lowa's first winning season in 19 years. DE Andre Tippett and P Reggie Roby were consensus All-Americans.
- 1982 Fourth straight first division Big Ten finish and a 28-22 Peach Bowl win over Tennessee.
- 1983 Offense breaks 35 school records on way to 9-3 mark and third straight bowl trip (Gator) under Coach Hayden Fry.
- 1984 Played in a postseason bowl game for the fourth straight year, defeating Texas 55-17 in the inaugural Freedom Bowl. Shut out Michigan for the first time since 1929 and won first game in 28 years at Purdue.
- 1985 Won a school-record 10 games enroute to the Big Ten championship and played in the Rose Bowl (vs. UCLA) for the second time in five seasons. Spent five weeks ranked No. 1 in the nation. QB Chuck Long (winner of the Maxwell Trophy and Davey O'Brien Quarterback Award) and Larry Station were consensus All-Americans.
- 1986 Champion of the ninth annual Holiday Bowl with a 39-38 triumph over San Diego State. A 9-3 overall mark helped Hayden Fry's Hawkeyes win at least eight games for the sixth consecutive season.
- 1987 Ten victories tied the school record and included Holiday Bowl triumph over Wyoming (20-19). Six-game winning streak to end the year earned lowa its fifth consecutive Top 20 finish.
- 1988 Iowa played North Carolina State in the Peach Bowl, the school's eighth straight postseason appearance. A 6-4-3 season set an Iowa record for ties. TE Mary Cook was a consensus All-American.
- 1989 A natural grass playing surface (PAT) was installed in Kinnick Stadium.
- 1990 The capacity of Kinnick Stadium was expanded to 70,220. lowa earned its third Big Ten title and Rose Bowl berth under Hayden Fry, posting an 8-4 overall record. Iowa's "Road Warriors" earned the trip to Pasadena by defeating Michigan State, Michigan and Illinois, all on the road. Hawkeyes ended season ranked 18th nationally. RB Nick Bell was named Big Ten MVP.
- 1991 Iowa tied the school record of 10 wins, posting a 10-1-1 record. The only loss came at the hands of Big Ten champion Michigan as the Hawkeyes were 7-1 in league play. The Hawkeyes made their third appearance in the Holiday Bowl, which ended in a 13-13 tie with BYU. DE Leroy Smith earned consensus All-America status and was named Big Ten Defensive Player of the Year. Iowa ended the season ranked 10th nationally by both the AP and CNN/USA Today.
- 1992 Iowa appeared in its second Kickoff Classic and hosted No. 1 Miami (FL) in first night game ever played in Kinnick Stadium. Iowa's fifth place Big Ten finish was the 13th first-division finish for Iowa in 14 seasons under Hayden Fry.
- **1993** lowa closed the regular season with four straight wins to earn an invitation to the inaugural Alamo Bowl in San Antonio, Texas. Iowa lost to California (37-3) in the bowl game and ended the season with a 6-6 record. lowa's 21-3 win over Minnesota in the season finale not only assured the bowl invitation, but was also win No. 200 in the coaching career of Hayden Fry.



1994 - lowa again closed the season fast, earning three wins and a tie in the last four games to post a 5-5-1 mark. The Hawkeyes fought back from injuries at the quarterback position to score 98 points in the final two games, wins over Northwestern and Minnesota. Five lowa quarterbacks were injured during the year.

1995 - Following the trend of the past few seasons, lowa closed fast, winning its final two games of the regular season to earn an invitation to the Sun Bowl. lowa ended the year in fine fashion, racing past Pac-10 co-champion Washington 38-18 in the Sun Bowl and ending the year with an 8-4 record, including a 4-4 Big Ten mark. lowa was ranked in the top 25 in the final polls by the *Associated Press, UPI* and *CNN/USA Today*.

1996 - Iowa posted a 9-3 record, including a 27-0 win over Texas Tech in the Builder's Square Alamo Bowl. The Hawkeyes posted a 6-2 Big Ten record, earning a tie for third place with Penn State. Iowa ended the season ranked 18th in the nation in both the AP poll and the *CNN/USA Today* coaches poll. PR Tim Dwight and DT Jared DeVries earned All-America honors and RB Sedrick Shaw rushed for over 1,000 yards for the third consecutive season.

1997 - If ever the Hawkeyes had a season that could have been, 1997 would be the year. Iowa posted a 7-5 overall record (4-4 in the Big Ten) and participated in the Norwest Sun Bowl, earning its third straight bowl invitation. But narrow road losses at national champion Michigan (28-24), Wisconsin (13-10) and Northwestern (15-14) put a damper on what could have been a great season. RB Tavian Banks, WR Tim Dwight and DT Jared DeVries earned All-America honors and Dwight led the nation in punt returns.

1998 - On Nov. 25, 1998, Hayden Fry announced his retirement as head coach after a successful 20-year career with the Hawkeyes. Fry had a record of 143-89-6 at lowa and a 232-178-10 mark over his 37 seasons as a college head football coach.

lowa struggled to a 3-8 record on the field, with five of the eight losses coming to teams ranked in the final top 25. Three Hawkeye losses came at the hands of teams ranked in the top six in the country.

lowa was led on offense by three freshmen, as QB Kyle McCann led the team in passing, RB Ladell Betts led the team in rushing and WR Kahlil Hill led the team in receiving. Senior DT Jared DeVries earned consensus All-America honors.

1999 - Kirk Ferentz began a new coaching era as lowa finished the season with a 1-10 record while facing what was regarded as the fourth strongest schedule in the nation. Three of lowa's losses went down to the final play of the game, with the Hawkeyes allowing a score at Northwestern and failing to score from inside the 10-yardline in home losses to Indiana and Minnesota.

2000 - Iowa opened the season in the Eddie Robinson Classic against Kansas State on Aug. 26, marking the earliest date ever for an Iowa football game. The Hawkeyes, facing the sixth-strongest schedule in the nation, posted a 3-9 overall record. The Hawkeyes won their first overtime game ever, 26-23 at Penn State, in double overtime. A late season 27-17 win over Northwestern forced the Wildcats to share the Big Ten title. Iowa finished strong, winning two of final three games to set the table for the success of 2001 and 2002.

2001 - lowa opened the season with three straight wins and ended the season winning three of its final four games, including a 19-16 victory over Texas Tech in the Alamo Bowl. The Hawkeyes posted an overall 7-5 record and tied for fourth in the Big Ten with a 4-4 mark. All five of lowa's setbacks came by less than 10 points. lowa led the Big Ten in scoring (32. 6) as Coach Kirk Ferentz led lowa to a bowl win in just his third season.

2002 - lowa posted a perfect 8-0 record in Big Ten play to earn a share of the conference title with Ohio State. After a 3-1 start in non-conference play, the Hawkeyes began league play with a 42-35 overtime win at Penn State and went on to earn the league title in Coach Kirk Ferentz' fourth year. lowa posted a final mark of 11-2 after a loss to Southern California in the 2003 Orange Bowl in Miami. lowa earned its first-ever Bowl Championship Series invitation.

Ferentz earned Big Ten and national Coach of the Year honors, while 11 Hawkeyes were named first team all-Big Ten. QB Brad Banks placed second in the voting for the Heisman Trophy and was the Big Ten Conference MVP. Banks was also the Associated Press Player of the Year and earned the Davey O'Brien Award as the top quarterback in the nation. OL Eric Steinbach was the Big Ten Lineman of the year, while TE Dallas Clark earned the John Mackey Award and PK Nate Kaeding earned the Lou Groza award.

lowa averaged over 37 points a game in leading the Big Ten in scoring for the second straight season, while the Hawkeye defense ranked fifth in the nation against the run.

2003 - For the first time in school history, lowa won 10 or more games in consecutive seasons after posting a 10-3 mark in 2003, putting an exclamation mark on the season with a 37-17 win over Florida in the 2004 Outback Bowl.

lowa's 21 wins over the past two seasons are the most ever for lowa football in a two-year period. The Hawkeyes finished the season ranked eighth in the final polls, the first back-to-back top 10 finishes for lowa football since the 1950's. Coupled with the 2003 Orange Bowl, lowa also has played in January bowl games in consecutive seasons for the first time in the history of the program.

The Hawkeyes opened the season with four straight wins in non-conference play. After a loss at Michigan State, lowa returned home for a 30-27 win over Michigan, handing the Wolverines their only loss in Big Ten play. After a loss at Purdue in early November, lowa closed the regular season with wins over Minnesota and Wisconsin. The bowl win over Florida gave the Hawkeyes three straight wins over ranked opponents.

Offensive tackle Robert Gallery was named a consensus All-American and became lowa's third Outland Trophy winner as the nation's top interior lineman. PK Nate Kaeding was also a first team All-American for the second straight season, becoming lowa's all-time scoring leader while setting 14 school records during his career.



2004 - Winning its last eight games of the season, lowa posted a 10-2 record, sharing the Big Ten Conference title for the second time in three seasons. The Hawkeves defeated Wisconsin in Kinnick Stadium on the final day of the regular season to earn the title share with Michigan.

Playing in its third straight January bowl game, lowa scored a thrilling 30-25 win over defending national champion LSU in the 2005 Capital One Bowl. The Hawkeyes scored the winning touchdown on a 56-yard pass from QB Drew Tate to senior WR Warren Holloway on the final play of the game.

lowa started the season with a 2-2 mark before making its championship run. The win over Wisconsin increased lowa's winning streak to 18 straight home games and 13 straight conference games, both school records.

Tate, DE Matt Roth, LB Chad Greenway and LB Abdul Hodge were named first team All-Big Ten, while Coach Kirk Ferentz was named Big Ten Conference Coach of the Year for the second time in three seasons.

2005 - lowa finished the 2005 season with a 7-5 record and in a third place tie in the Big Ten standings. A pair of heartbreaking, last minute losses to Michigan and Northwestern is all that separated lowa from at least a piece of its third league title in four years. The Hawkeyes' success earned them their second Outback Bowl appearance in three years.

Despite a year of triumphs and disappointments, lowa finished the year as one of only four teams in the nation to have played in January bowl games the last four years.

LB Chad Greenway, DB Jovon Johnson and DE Kenny Iwebema were named All-Big Ten first team, while LB Abdul Hodge, RB Albert Young and PK Kyle Schlicher earned second team accolades.

2006 - lowa started the season winning five of its first six games and becoming a fixture in the nation's top 20. The second half of the season was just the opposite as injuries took their toll and the Hawkeyes dropped five of their final six regular season contests.

But, Iowa did well enough to get invited to its sixth straight bowl game and came excruciatingly close to an upset of the defending national champion Texas Longhorns in the Alamo Bowl, before succumbing (26-24). The game was played before the biggest sports crowd ever to witness a sporting event in the Alamodome.

OL Mike Jones was named to the coaches first All-Big Ten team. OL Marshal Yanda, LB Mike Klinkenborg, TE Scott Chandler and DB Marcus Paschal were second team choices.

lowa was the only team in the country to have three players (OL Mike Elgin, DB Adam Shada and LB Mike Klinkenborg) represented on the first academic All-America team.

2007 - Iowa finished the season with a 6-6 overall record. Iowa finished tied for fifth in the Big Ten with a 4-4 mark. After starting the season with a 2-4 record, lowa won four of its last six and just missed being selected for a bowl game. The Hawkeyes were bowl eligible for the seventh straight season and finished in the Big Ten's upper division for the sixth time in seven years. Iowa broke the school record for fewest turnovers in a season (13).

DT Mitch King earned first team All-Big Ten accolades by the coaches and second team honors by the media. CB Charles Godfrey was recognized on the second team by the coaches and was an honorable mention honoree by the media.

lowa's offense isn't making any excuses, but. . . at least 11 players who appeared on the spring, or early fall, two-deep are either off the roster or were injured for a significant amount of time. The lowa offense could have looked much different with some of the following names on the two-deep: WR Andy Brodell, OL Dace Richardson, OL Rob Bruggeman, OL Bryan Bulaga, OL Alex Kanellis, TE Tony Moeaki, WR Colin Sandeman, WR Dominique Douglas, WR Anthony Bowman, WR Trey Stross and RB Shonn Greene.

2008 - Led by a great group of 15 seniors, lowa won five of its last six games and earned a spot in the prestigious Jan. 1 Outback Bowl against South Carolina, winning 31-10.

The 2008 Hawkeyes finished the season with a 9-4 record and were ranked 20th in both final major polls. The Outback Bowl champions became the fourth lowa team in the last seven years to win at least nine games. The Hawkeyes also played in a January bowl game for the fifth time in seven years.

Along the way, running back Shonn Greene broke seven school records and three school individual bowl records en route to becoming a consensus All-American and won the Doak Walker Award as the nation's top running back. Greene also was named the Big Ten's Most Valuable Player. On the defensive side, Mitch King also earned All-America honors and was named Big Ten Defensive Lineman of the Year.

The Hawkeyes tied for fourth (5-3 league record) and wound up as the league's only winner in the bowl season. lowa's four losses came by a combined 12 points.

lowa ranked in the top 20, nationally, in six statistical categories (5th - Pass efficiency defense, scoring defense and fewest penalty yards; 9th - rushing defense; 12th - total defense; 19th - red zone defense).

2009 - The 2009 Hawkeyes will be remembered as one of the most entertaining, talented and successful teams in Hawkeye history. The 11 wins equal (2002) the program record for victories in a season. The regular season win total of 10 was achieved for only the fourth time. For the first time ever, the Hawkeyes won their first nine games of a season. And, for the sixth time in eight years, lowa played in a January bowl game. And, more importantly, lowa won a BCS caliber bowl game for the first time since 1959.

lowa posted an 11-2 overall record and a 6-2 Big Ten mark, good enough for a second place tie with Penn State. The Hawkeyes won at least nine games for the fifth time in the last eight years and won 10 games or more for the seventh time in school history.

In addition to Iowa's 24-14 win over ninth-ranked Georgia Tech in the FedEx Orange Bowl, the Hawkeyes posted road wins at Penn State, Wisconsin, Michigan State and Iowa State. An overtime loss at eventual league champion Ohio State was the only road blemish. A seven-point home loss to Northwestern was lowa's only other loss. The Hawkeyes posted four wins by three points or less for the first time in school history.

Another road block during the 2009 season was an unusually high number of injuries to several starters. The loss of two offensive linemen, tight end, quarterback, running backs, receivers, defensive backs and a linebacker were all part of the scenario lowa's coaching staff had to deal with. All of the above mentioned positions lost starters for at least part of the season.

The Hawkeyes ranked seventh in both major polls at the conclusion of the season, the highest final ranking for the program since 1960.

Individually, several Hawkeyes reaped the rewards of the successful season. Defensive end Adrian Clayborn was named MVP of the FedEx Orange Bowl. Coach Kirk Ferentz was named Big Ten Coach of the Year for the third time. Offensive tackle Bryan Bulaga was picked as the league's Offensive Lineman of the Year. He joined Dace Richardson (OL), Tony Moeaki (TE), Clayborn (DE), Pat Angerer (LB), Tyler Sash (DB) and Amari Spievey (DB) on the first All-Big Ten team. Six Hawkeyes were selected in the 2010 NFL Draft.



2010 - Iowa concluded the season with a 27-24 win over 12thranked Missouri in the Insight Bowl. The Hawkeyes earned their second straight bowl victory over a top-15 opponent and won three consecutive bowl games for the first time in school history.

The Insight Bowl win over the Tigers marked Iowa's fourth 2010 victory over a ranked opponent, the most by an lowa team since 2003. Iowa played seven ranked opponents in 2010, the most for the Hawkeyes under Kirk Ferentz.

lowa posted a 7-5 regular season record, including a 4-4 mark in Big Ten Conference play (fourth). The Hawkeyes placed in the first division of the Big Ten for the ninth time in the last 10 years.

lowa's record came against one of the toughest schedules in the nation. In each of lowa's five losses, the Hawkeyes were either tied or leading in the fourth quarter. The five losses came by a total of 18 points and the four league losses were by a collective 11 points. lowa's most impressive wins were a 37-6 win over Michigan State, which shared the Big Ten title while posting an 11-2 overall record, and the Insight Bowl win over Missouri (10-3), which tied for the North Division title in the Big 12 Conference.

Sophomore DB Micah Hyde was named defensive Player of the Game, as his 72-yard interception return for a touchdown in the fourth quarter provided lowa's winning margin.

Four Hawkeyes earned first team all-Big Ten honors, including DE Adrian Clayborn, DB Tyler Sash, DB Shaun Prater and WR Derrell Johnson-Koulianos. Clayborn earned consensus All-America honors and was a finalist for both the Rotary Lombardi Award and the Ted Hendricks Award. Quarterback Ricky Stanzi was a finalist for the Johnny Unitas Golden Arm Award. Punter Ryan Donahue was one of three finalists for the Ray Guy Award.

2011 - Iowa completed the season with a 7-6 overall record and a 4-4 mark in Big Ten play. The Hawkeyes were bowl eligible for the 11th straight season, dropping a 31-14 decision to Oklahoma in the 2011 Insight Bowl at Tempe, Arizona.

lowa posted a 3-1 mark in nonconference action, with the only blemish being a three-overtime loss at Iowa State. The Hawkeyes were 1-3 against ranked opponents. Iowa defeated 13th-ranked Michigan (24-16) and lost to 13th-ranked Michigan State (37-21), both at home. Iowa lost at 22nd-ranked Nebraska (20-7) and to 14thranked Oklahoma at the Insight Bowl.

Iowa's offense was led by senior WR Marvin McNutt, Jr., and junior QB James Vandenberg. McNutt set single-season (1,315) and career (2,861) records for receiving yards and touchdowns (12 and 28). His 82 receptions tied the single-season record. Vandenberg threw for 3,022 yards and 25 touchdowns, completing 58.7% of his pass attempts. Marcus Coker's rushing total of 1,384 yards ranks fourth best for a single season at lowa.

Sophomore linebackers James Morris and Christian Kirksey led the Hawkeyes in tackles, each with 110. Senior DT Mike Daniels (13.5-63) and senior DE Broderick Binns (12-58) led the team in tackles for loss. Junior CB Micah Hyde and sophomore safety Tanner Miller each had three interceptions and Hyde matched Binns with eight pass break-ups.

McNutt was named the top receiver in the Big Ten Conference, while McNutt, OL Riley Reiff and DB Shaun Prater earned first team all-Big Ten recognition. For the third straight year, lowa had six players selected in the annual NFL draft, including Reiff, who gave the Hawkeyes a first round selection for the third straight year.

2012 - Iowa posted a 4-8 overall record, including a 2-6 mark in Big Ten play. The Hawkeyes were the only team in the nation to play in six games decided by three points or less during the regular season, posting a 2-4 mark in those games. Iowa had two games decided by a single point (1-1) and won at Michigan State in overtime. In two losses, at home to Central Michigan and Purdue, the visitors scored the winning points on a field goal on the final play.

The Hawkeyes played nine games against teams that were selected for bowl games, in addition to an eight-win Penn State team.

The Hawkeyes started fast in Big Ten play, earning a win over previously undefeated Minnesota (31-13) and the double-overtime win at Michigan State (19-16).

Senior DB Micah Hyde led the Iowa defense by earning the Tatum-Woodson Award as the top defensive back in the Big Ten. Hyde was a first team All-Big Ten selection, while senior center James Ferentz earned second team honors.

Junior linebackers Anthony Hitchens led the team in tackles (124), while junior linebacker Christian Kirksey was third in tackles (95) had two pass interceptions and four recovered fumbles.

The lowa offense was led by sophomore running backs Mark Weisman and Damon Bullock, despite the fact that both battled injuries throughout the season. Weisman played in 10 games and rushed for 815 yards and eight scores. Quarterback James Vandenberg passed for 2,249 yards and seven touchdowns.

Hyde was drafted in the fifth round of the NFL Draft by the Green Bay Packers.

2013 - lowa finished the season 8-5 overall and 5-3 in the Big Ten. The Hawkeyes placed second in the Legends Division. Iowa accepted an invitation to play in the 2014 Outback Bowl in Tampa, Florida, dropping a 21-14 decision to No. 14 LSU.

The 2014 Outback Bowl marked Iowa's 11th both appearance overall, and seventh January bowl appearance, since 2001. Iowa's 2013 schedule included eight bowl teams, including two teams that competed in BCS bowl games. With the 8-5 final record, lowa was one of six BCS conference teams to have improved by four victories or more from 2012.

lowa's five losses were to teams that finished with a combined record of 56-12, for a winning percentage of .824. The Hawkeyes earned four road wins, their highest total since 2009 (4). Iowa won three of four trophy games, winning at Iowa State, Minnesota and Nebraska, while falling to Wisconsin in Iowa City.

lowa rushed for 2,339 rushing yards, its highest single-season total since 2008 (2,453). Junior Mark Weisman led the ground game with 975 yards and eight touchdowns on 227 attempts. Quarterback Jake Rudock completed 204-346 attempts for 2,383 yards and 18 touchdowns, while junior Kevonte Martin-Manley led the receivers with 40 receptions for 388 yards and five scores.

Three Hawkeye linebackers recorded over 100 tackles (Anthony Hitchens 112, James Morris 107, Christian Kirksey 104). It is the first time in program history three players recorded 100 tackles (tackles became official stat in 1968). Hitchens and junior OT Brandon Scherff were named the Roy J. Carver Most Valuable Players.

Three Hawkeyes were selected in the 2014 NFL Draft, including tight end C.J. Fiedorowicz (Houston, third round), Kirksey (Cleveland, third round) and Hitchens (Dallas, fourth round).



2014 - lowa posted a 7-6 overall record, including a 4-4 record in Big Ten play. The Hawkeyes were bowl eligible for the 13th time in the last 14 seasons, dropping a 45-28 decision to Tennessee in the 2015 TaxSlaver Bowl in Jacksonville, Florida.

lowa posted a 3-1 record in non-conference action, defeating Northern Iowa, Pittsburgh and Ball State while dropping a 20-17 decision to Iowa State on the final play of the game. In conference action the Hawkeyes lost a two-point decision to West Division champion Wisconsin and an overtime contest to Nebraska.

The Hawkeyes had three road wins, marking the first time in the Ferentz era lowa has had back-to-back winning seasons on the road. Offensive tackle Brandon Scherff became lowa's fourth recipient of the Outland Trophy, which goes annually to the top offensive lineman in college football. Scherff was named the Rimington-Pace Offensive Lineman of the Year in the Big Ten and was a unanimous consensus All-American.

Second team all-Big Ten honors went to OL Austin Blythe, LB Quinton Alston, DT Carl Davis, and DT Louis Trinca-Pasat and DL Drew Ott. TE Jake Duzey, SS John Lowdermilk, FS Jordan Lomax, DB Desmond King, WR Tevaun Smith and RT Andrew Donnal earned honorable mention.

Three Hawkeyes were selected in the 2015 NFL Draft. OL Brandon Scherff was selected by Washington in the first round, being the fifth player taken in the draft. DL Carl Davis was selected by Baltimore in the third round and OL Andrew Donnal was a fourth round selection of the St. Louis Rams.

2015 - Iowa opened the season 12-0 for the first time in school history, winning the Big Ten Conference West Division. The 12 wins are a program record, and the 12-game winning streak ranked fourth all-time (20, 1920-23; 14, 1899-00; 13, 2008-09). The Hawkeyes completed the year with a 12-2 record, falling in the Big Ten title game to Michigan State (19-16) and dropping a 45-16 decision to Stanford in the 2016 Rose Bowl.

lowa finished the season ranked No. 9 in the Associated Press poll. It is the fifth time since 2002 lowa has finished the season ranked in the top 10 (7th in 2009, 8th in 2004, 8th in 2003, 8th in 2002), and the 13th time in program history.

Head coach Kirk Ferentz was named Big Ten Coach of the Year for the fourth time in his career (2002, 2004, 2009, 2015). Ferentz was also named Eddie Robinson and Woody Hayes national Coach of the Year and earned the Bobby Dodd Award.

The Hawkeyes were 5-0 in true road games with a pair of wins over ranked opponents (#18 Wisconsin; #20 Northwestern). Iowa was one of only five schools with multiple road wins over ranked opponents. Junior QB C.J. Beathard became the only quarterback in school history to win his first 13 career starts, and one of only three Power 5 quarterbacks to win each of their first 13 career starts since 2010.

Junior DB Desmond King became the 23rd consensus All-American in school history and the eighth different Hawkeye under Kirk Ferentz to earn consensus All-America honors. King tied the singleseason school record (Lou King, 1981; Nile Kinnick, 1939) with eight interceptions. He also earned the Jim Thorpe Award, which goes to the top defensive back in the nation. Iowa scored 93 points off turnovers and led the Big Ten with 19 interceptions.

Jordan Canzeri (256 vs. Illinois), Akrum Wadley (204 at Northwestern), and LeShun Daniels (195 vs. Minnesota) each rushed for at least 195 yards in a single game, making low the first FBS team. since LSU in 1997 to have at least three different players rush for 195plus yards in a single game in the same season.

2016 - Iowa posted an overall 8-5 record, making its fourth straight appearance in a January bowl game. The Hawkeyes finished the regular season with three straight wins, tied for second in the Big Ten Conference West Division, and played in a bowl game for the 14th time in the last 16 seasons. The Hawkeyes fell to Florida, 30-3, at the 2017 Outback Bowl. It was Iowa's fifth Outback Bowl appearance and 10th January bowl game under Kirk Ferentz. The Hawkeyes allowed only 11 first downs in the game, tying an Outback Bowl record.

lowa's stretch run in November included home wins over No. 2 Michigan (14-13) and No. 15 Nebraska (40-10). Earlier in the year the Hawkeyes won trophy games over Iowa State (42-3) and at Minnesota (14-7).

Senior defensive back Desmond King earned first team All-America honors for the second straight season to highlight lowa's individual awards. Senior defensive tackle Jaleel Johnson joined King as a first team selection on the All-Big Ten honor squad, while junior linebacker Josey Jewell was a second team selection for the second consecutive season.

lowa's offensive line earned the Joe Moore Award, presented to the best offensive line in college football. That group led the way as two lowa running backs, senior LeShun Daniels, Jr., and junior Akrum Wadley, each rushed for over 1,000 yards.

Jewell led the Hawkeye defense for the second straight year, recording 124 tackles. King and sophomore Brandon Snyder each had three interceptions. King is the only Big Ten player in the last 20 years to have 12 or more interceptions and 1,500 or more combined kickoff and return yards. King had 14 career interceptions, tied for fourth most in program history, and 1,962 combined return yards on kickoff and punt returns. The combined punt and kick return yards rank third all-time in school history.



2017 - Iowa posted an 8-5 overall record for the second straight season, concluding the season with a 27-20 win over Boston College in the New Era Pinstripe Bowl. The Hawkeyes posted a three-year mark of 28-12, matching the third highest win total over any threeyear span in school history. Iowa advanced to postseason play for the 15th time in the last 17 seasons while posting a 4-5 Big Ten record (T-3rd, West Division).

The season highlights included a 55-24 win over No. 3 Ohio State in Kinnick Stadium, and a 56-14 win at Nebraska to close the regular season. With wins over Minnesota and at Iowa State, the Hawkeyes won three of four trophy games. In addition to the win over Ohio State, Iowa lost to No. 4 Penn State on the final play of the game, and lost to No. 6 Wisconsin in Madison. Three of Iowa's five losses came by seven points or less, while the Hawkeyes split a pair of overtime contests (won at Iowa State, lost at Northwestern).

Senior linebacker Josey Jewell and junior defensive back Joshua Jackson led the Iowa defense. Both Jewell and Jackson earned unanimous consensus All-America honors. Jewell earned the Lott IMPACT Trophy and was a finalist for the Nagurski Trophy. Jackson was one on three finalists for the Jim, Thorpe Award. Jackson led the nation with eight interceptions, while Jewell led the team in tackles and completed his career in fourth place on the career tackle chart.

Jewell was named defensive Player of the Year and Linebacker of the Year in the Big Ten, while Jackson was named the Defensive Back of the Year.

Senior offensive lineman Sean Welsh joined Jackson and Jewell in earning first-team All-Big Ten honors. Junior defensive end Anthony Nelson was named first-team CoSIDA Academic All-America, while junior defensive end Parker Hesse earned second team honors.

Senior running back Akrum Wadley led the Hawkeye offense, rushing for over 1,000 yards for the second consecutive season. Wadley was named MVP of the Pinstripe Bowl after collecting 283 allpurpose yards. Wadley ended his career ranked fifth in career rushing and ninth in all-purpose yards.

The lowa defense allowed just 19.9 points per game and led the nation with 21 pass interceptions. The Hawkeyes had four interception returns for touchdowns.

HAWKEYES AT NIGHT

lowa has hosted 16 night games in Kinnick Stadium's history, holding a 11-5 record in those contests. The Hawkeyes have won five of their last six night games in Kinnick Stadium, including winning two games in both 2015 and 2016, and splitting two night games in 2017. Below is a list of night games in Kinnick Stadium:

Date	Opponent	Result	Start Time
Sept. 5, 1992	Miami, Florida	L, 24-7	7 p.m.
Sept. 18, 1999	Northern Illinois	W, 24-0	5 p.m.
Sept. 14, 2002	Iowa State	L, 36-31	5 p.m.
Sept. 20, 2003	Arizona State	W, 21-2	5 p.m.
Sept. 30, 2006	Ohio State	L, 38-17	7 p.m.
Sept. 8, 2007	Syracuse	W, 35-0	7 p.m.
Oct. 10, 2009	Michigan	W, 30-28	7 p.m.
Oct. 2, 2010	Penn State	W, 24-3	7 p.m.
Oct. 15, 2011	Northwestern	W, 41-31	6 p.m.
Oct. 20, 2012	Penn State	L, 38-14	7 p.m.
Sept. 19, 2015	Pittsburgh	W, 27-24	7 p.m.
Nov. 14, 2015	Minnesota	W, 40-35	7 p.m.
Sept. 10, 2016	Iowa State	W, 42-3	6:30 p.m.
Nov. 12, 2016	Michigan	W, 14-13	7 p.m.
Sept. 23, 2017	Penn State	L, 21-19	6:30 p.m.
Oct. 28, 2017	Minnesota	W, 17-10	5:30 p.m.

IOWA VS. TOP-RANKED OPPONENTS

lowa has played 11 games (0-10-1) against top-ranked opponents in its history. Below is a list of lowa's games vs. top-ranked foes:

Game	Date	Result, Score
Ohio State at Iowa	Sept. 30, 2006	L, 38-17
Iowa at Nebraska	Sept. 23, 2000	L, 42-13
Miami at Iowa	Sept. 5, 1992	L, 24-7
Iowa at Ohio State	Oct. 11, 1975	L, 49-0
Iowa at Ohio State	Nov. 17, 1973	L, 55-13
Michigan State at Iowa	Nov. 6, 1965	L, 35-0
Iowa at Notre Dame	Nov. 21, 1964	L, 28-0
Ohio State at Iowa	Oct. 31, 1964	L, 21-19
Iowa at Notre Dame	Nov. 21, 1953	T, 14-14
Iowa at Notre Dame	Nov. 19, 1949	L, 28-7
Minnesota at Iowa	Nov. 15, 1941	L, 34-13

IOWA IN OVERTIME

lowa holds a 7-5 record in overtime games. Iowa won its first overtime contest, defeating Penn State 26-23 on Nov. 4, 2000, in State College, Pennsylvania. The Hawkeyes are 3-4 in single overtime, 3-0 in double overtime and 1-1 in triple overtime. Iowa is 2-2 in overtime in Kinnick Stadium and 5-3 in overtime road games. Following are lowa's overtime games:

Date 11/04/00 9/28/02 10/22/05 9/09/06 10/27/07 11/14/09 9/10/11 10/13/12 10/26/13 11/28/14	Result W, 26-23 W, 42-35 L, 23-20 W, 20-13 W, 34-27 L, 27-24 L, 44-41 W, 19-16 W, 17-10 L, 37-34	OT's Double Single Single Triple Double Single Triple Double Single Single Single	Ohio State Iowa State	Columbus, Ohio Ames, Iowa E. Lansing, Mich. Iowa City
	,		Northwestern	J .



							2 U	18	М	EDIA GU.	I D E '	
9/1 (3-0)			10/20 ((6-	10)		1	11/10	8) (-9)		
2001 * Kent State	W	51-0	1893		Augustana	W	34-0	1894	*	Grinnell	W	6-0
2007 Northern Illinois (n) W	16-3	1917 *		Grinnell	L	0-10	1900		Michigan	W	28-5
2012 Northern Illinois (n	-	18-17	1923 *		Illinois (h)	Ĺ	6-9	1906	*	Coe	W	15-12
2012 Northern Illinois (II	i) vv	10-17						1917				
- (- ()			1928 *		Ripon	W	61-6			South Dakota	W	35-0
9/8 (3-2)			1934		lowa State	L	6-31	1928		Ohio State	W	14-7
1979 * Indiana	L	26-30	1945 *		Indiana	L	20-52	1934	*	Purdue	L	6-13
1984 * Iowa State	W	59-21	1951 *		Michigan (h)	L	0-21	1945		Illinois	L	7-48
2001 * Miami, Ohio	W	44-19	1956 *	*	Hawaii	W	34-0	1951		Illinois	L	13-40
2007 * Syracuse	W	35-0	1962	١	Wisconsin	L	14-42	1956		Minnesota	W	7-0
2012 * Iowa State	L	6-9	1973 *	*	Minnesota (h)	L	23-31	1962		Minnesota	L	0-10
			1979 *		Minnesota (h)	L	7-24	1973		Wisconsin	L	7-35
9/15 (2-4)			1984 *		Michigan	W	26-0	1979		Ohio State	L	7-34
1973 * Michigan	L	7-31	1990		Michigan	W	24-23	1984	*	Michigan State	L	16-17
1979 Oklahoma	Ĺ	6-21	2001 *		Indiana	W	42-28	1990		Ohio State	L	26-27
			ı									
1984 * Penn State	L	17-20	2007		at Purdue	L	6-31	2001	v	Northwestern	W	59-16
1990 * Cincinnati	W	63-10	2012 *	^	Penn State	L	14-38	2007		Minnesota	W	21-16
2007 at Iowa State	L	13-15						2012	*	Purdue	L	24-27
2012 * Northern Iowa	W	27-16	10/27 (
			1894	(Chicago	Τ	18-18	11/17	7 (9	-7)		
9/22 (1-5)			1906 *	*	Missouri	W	26-4	1898	*	Simpson	W	12-0
1973 UCLA	L	18-55	1917	١	Wisconsin	L	0-20	1900	*	Grinnell	W	63-2
1979 * Nebraska	L	21-24	1923	(Ohio State	W	20-0	1917		Northwestern	L	14-25
1984 Ohio State	L	26-45	1928 *		Minnesota (h)	W	7-6	1923		Minnesota	W	7-20
1990 * Iowa State	W	45-35	1934 *		Minnesota (h)	L	12-48		*	Wisconsin	L	0-13
2007 at Wisconsin	L	13-17	1945		Notre Dame	Ĺ	0-56	1945		Minnesota	W	20-19
2012 * Central Michigan	L	31-32	1951		Ohio State	L	21-47	1951	<u>.</u>	Wisconsin	L	7-34
			1956		Purdue	W	21-20	1956		Ohio State	W	6-0
10/6 (10-6)			1962 *		Purdue (h)	L	3-26	1962	*	Michigan	W	28-14
1900 * Iowa Teachers	W	68-0	1973		Illinois	L	0-50	1973		Ohio State	L	13-55
1913 * Cornell	W	76-0	1979	١	Wisconsin	W	24-13	1979	*	Michigan State	W	33-23
1917 * Cornell	W	22-13	1984		Indiana	W	24-20	1984		Minnesota	L	17-23
1923 * Knox	W	44-3	1990 *	*	Northwestern (h)	W	56-14	1990	*	Purdue	W	38-9
1928 * Monmouth	W	26-0	2001 *		Michigan	L	26-32	2001	*	Minnesota	W	42-24
1934 Northwestern	W	20-7	2007 *		Michigan State	W 2	27-20 (2 OT)	2007	*	Western Michigan	L	19-28
1945 Ohio State	L	0-42	2012		at Northwestern	L	17-28	2012		at Michigan	Ĺ	17-42
1951 Purdue	Ĺ	30-34	2012	•	at Northwestern	_	17 20	2012		aciviicingan	_	17 72
	W	14-13	11/2/6	. 0	2)			11/2:	, (0	E 2)		
1956 * Oregon State			11/3 (6		-	14/	14 12	11/23	0)	Nebraska		10.20
1962 * Southern Cal	L	0-7	1894 *		Kansas	W	14-12	1893			L	18-20
1973 * Arizona	L	20-23	1906		Wisconsin	L	4-18	1907		Iowa State	L	14-20
1979 Illinois	W	13-7			Great Lakes	L	14-23			Wisconsin (h)	L	10-28
1984 Northwestern	W	31-3			Michigan	W	3-9		*	Northwestern	W	23-7
1990 Michigan State	W	12-7	1928 *	* (South Dakota	W	19-0	1928		Michigan	T	0-0
2001 Purdue	L	14-23	1934	- 1	Indiana	Τ	0-0	1935		Northwestern	T	0-0
2007 at Penn State	L	7-27	1945 *	* 1	Wisconsin (h)	L	7-27	1940	*	Illinois	W	18-7
			1951 *	*	Minnesota	Т	20-20	1957		Notre Dame	W	21-13
10/13 (12-5)			1956 *	*	Michigan (h)	L	14-17	1963			nceled	
1894 * Cornell	W	60-0			Ohio State	W	28-14	1968		Illinois	W	37-13
1900 * Simpson	W	47-0	1973 *		Purdue	L	23-48	1974		Michigan State	L	21-60
1917 Nebraska	L	0-47	1973		Purdue	L	14-20	1985	*	Minnesota	W	31-9
			ı									
1923 * Purdue	W	7-0	1984 *		Wisconsin	T	10-10	1991			W	23-8
1928 Chicago	W	13-0	1990		Illinois	W	54-28	1996		Minnesota	W	43-24
1934 Nebraska	L	13-14	2001		Wisconsin	L	28-34			Nebraska	L	7-13
1945 Purdue	L	0-40	2007		at Northwestern	W	28-17	2013	*	Michigan	W	24-21
1951 * Pittsburgh	W	34-17	2012	ě	at Indiana	L	21-24					
1956 * Wisconsin	W	13-7					l	12/1	(1-	0)		
1962 Indiana	W	14-10					l	1984		Hawai'i	W	17-6
1973 Northwestern	L	15-31					l					
1979 Northwestern	W	58-6					l	* 0	lo	wa City		
1984 Purdue	W	40-3					l			icates Homecoming	aame	
1990 * Wisconsin	W	30-10					l	(11)	u	.cates riornecoming	ganne	
		28-31					l					
2001 Michigan State	L											
2007 * Illinois	W	10-6										
2012 at Michigan State	VV	19-16 (201)										
			l				I					

•							_	_	_
	Points	First	Rushing	Passing	Passing	Total Yds.	Punts-	Fum	Pen.
Year	Total-PPG	Downs	Att-Yds-YPG	Com-At-Int-TD	Yards-YPG	Plays-Yds-YPG	Avg.	Lost	Yds.
2017	367-28.2	226	481-1810-139.2	199-355-6-27	2473-190.2	836-4283-329.5	71-38.6	21-13	66-534
Opp.	259-19.9	244	455-1880-144.6	257-459-21-19	2767-212.8	914-4647-357.5	66-39.0	15-5	79-711
2016	324-24.9	217	502-2234-171.8	175-310-10-17	1991-153.2	812-4225-325.0	78-40.9	13-2	65-537
Орр.	245-18.8	236	492-1947-149.8	202-401-9-18	2618-201.4	893-4565-351.2	80-38.6	15-9	67-522
2015	433-30.9	284	568-2544-181.7	227-369-5-17	2862-204.4	973-5406-386.1	68-39.7	19-11	73-683
Opp.	285-20.4	270	469-1700-121.4	265-493-19-17	3074-219.6	962-4774-341.0	76-40.8	15-8	89-824
2014	367-28.5	280	514-2120-163.1	265-437-7-21	3081-237.0	951-5201-5.5	65-37.8	21-15	46-384
Орр.	333-25.6	219	495-2188-168.3	189-352-13-18	2287-175.9	847-4475-5.3	79-39.1	11-3	83-775
2013	342-26.3	256	557-2339-179.9	213-375-15-19	2562-197.1	932-4901-377.0	65-40.0	13-7	52-425
Opp.	246-18.9	207	466-1669-128.4	217-395-13-20	2271-174.7	861-3940-303.1	89-40.8	17-8	60-559
2012	232-19.3	209	404-1476-123.0	223-389-8-7	2249-187.4	793-3725-310.4	68-37.3	14-3	55-491
Орр.	275-22.9	237	473-1945-162.1	224-353-10-16	2634-219.5	826-4579-381.6	58-40.0	19-13	64-585
2011	358-27.5	266	454-1790-137.7	240-412-8-25	3052-234.8	866-4842-372.5	53-41.2	18-10	62-463
Opp.	310-23.8	278	549-2028-156.0	256-413-10-21	2898-222.9	962-4926-378.9	62-42.0	26-9	83-701
2010	376-28.9	261	449-1929-148.4	226-357-6-26	3049-234.5	806-4978-382.9	56-43.6	12-5	64-486
Орр.	221-17.0	249	407-1320-101.5	298-479-19-12	2297-230.5	886-4317-332.1	71-40.9	11-5	85-753
2009	301-23.2	232	454-1485-114.2	213-392-20-19	2887-222. 1	846-4372-336.3	61-40.9	11-8	57-447
Орр.	200-15.4	195	285-1607-123.6	190-383-21-9	1988-152.9	844-3595-276.5	78-40.6	20-9	72-619
2008	394-30.3	269	515-2453-188.7	187-320-11-16	2362-181.7	835-4815-370.4	51-40.9	20-13	53-34.3
Орр.	169-13.0	215	397-1222-94.0	256-463-23-9	2656-197.3	860-3787-291.3	76-39.9	17-9	65-46.5
2007	222-18.5	203	438-1515-126. 2	199-376-7-17	2281-190.1	814-3796-316.3	87-40.8	13-6	67-579
Орр.	225-18.8	227	454-1464-122.0	247-426-14-13	2750-229.2	880-4214-351.2	75-40.8	19-7	61-487
2006	310-23.8	261	432-1865-143.5	248-423-19-21	3118-239.8	855-4983-383.3	56-37.6	21-12	65-581
Орр.	269-20.7	250	480-1737-133.6	241-423-14-20	2732-210.2	903-4469-343.8	66-40.9	17-6	65-575
2005	360-30.0	272	436-2096-174.7	245-404-8-23	3093-257.8	840-5189-432.4	58-38.4	15-9	52-447
Орр.	240-20.0	256	470-1512-126.0	276-445-10-18	3080-256.7	915-4592-382.7	73-40. 9	14-6	65-500
2004	292-24.3	199	428-871-72.6	239-385-14-20	2881-240. 1	813-3752-312.7	66-39.9	17-5	91-675
Орр.	211-17.6	202	392-1110-92.5	234-424-17-15	2416-201.3	816-3526-293.8	67-41. 2	22-15	59-485
2003	373-28.7	223	535-2241-172.4	171-320-10-19	2095-161. 2	855-4336-333.5	82-40.4	20-11	81-636
Орр.	210-16. 2	220	480-1205-92.7	257-462-13-11	2884-221.8	942-4089-314.5	93-39.8	22-12	71-651
2002	484-37. 2	270	553-2784-214. 2	182-314-5-27	2734-210.3	867-5518-424.5	53-39.5	17-11	103-873
Орр.	256-19.7	282	416-1065-81.9	300-535-20-15	3554-273.4	951-4619-355.3	78-39.4	22-11	73-559
2001	391-32.6	242	488-2104-175.3	210-323-13-20	2618-218. 2	811-4722-393.5	49-35.7	17-8	78-595
Орр.	258-21.5	211	437-1405-117.1	208-377-13-15	2496-208.0	814-3901-325.1	70-40. 2	15-8	61-491
2000	203-16. 9	200	403-1090-90.8	230-404-11-16	2580-215.0	807-3670-305.8	74-42.5	22-9	78-652
Орр.	330-27.5	263	521-2331-194.3	216-381-9-21	2960-246.7	902-5291-440.9	56-39.8	21-8	73-646
1999	162-14.7	177	339-1028-93.5	202-376-9-6	2275-206.8	715-3303-300.3	73-41.9	20-8	59-451
Орр.	347-31.5	253	545-2698-245.3	167-296-6-23	2399-218.1	841-5097-463.4	50-40.1	12-7	69-656
1998	172-15.6	171	406-1470-80.9	153-303-15-6	2045-185.9	709-2935-266.8	77-39.3	17-8	71-600
Opp.	287-26. 1	212	473-2374-187.3	158-296-12-14	2328-211.6	769-4388-398.9	63-40.0	21-12	89-760
1997	411-34.3	211	522-2604-217.0	143-271-11-24	2263-188.6	793-4867-405.6	57-41.7	22-12	69-560
Opp.	159-13. 2	81	469-1816-119.1	151-336-22-13	1875-156.3	805-3304-275.3	90-37. 2	22-12	76-678
1996	339-28.3	103	523-2154-179.5	168-293-12-12	2120-176.7	816-4274-356. 2	59-43. 1	22-10	74-595
	243-20.3	97	464-1690-140.8	169-361-17-13	2007-167.3	825-3697-308. 1	77-41. 2	34-16	60-456
Opp. 1995	368-30.7	131	559-2398-199.8	176-309-16-15	2613-217.8	868-5011-417.6	54-41. 5	21-8	95-857
Opp.	259-21.6	91	455-1503-125.3	186-354-18-15	2493-207.8	809-3996-333	65-39.7	18-9	66-577
1994	307-27.9	116	474-2431-221	142-264-13-12	2045-185.9	738-4476-406.9	42-39.7	24-16	75-734
Opp.	324-29.5	137	519-2415-219.6	130-249-9-12	1777-161.6	768-4192-381.1	50-38.6	20-13	67-552
1993	214-17.8	88	452-1296-108	195-330-12-11	2276-189.7	782-3572-297.7	66-40.9	24-10	62-565
Opp.	293-24.4	130	559-2277-189.8	164-319-18-9	2064-172	878-4341-361.8	52-36.8	25-10	64-588
1992	243-20.3	94	491-1566-130.5	247-416-13-18	2723-226.9	907-4289-357.4	64-37.1	20-10	66-551
Opp.	278-23. 2	106	461-2047-170.6	184-320-18-11	2135-177.9	781-4182-348.5	60-38.7	26-14	82-664
1991	343-28.6	116	514-2128-177.3	218-346-13-19	2697-224.8	860-4825-402.1	54-32.5	15-8	57-501
Opp.	179-14.9	95	483-1464-122	160-306-12-13	1953-162.8	789-3417-284.8	72-35.5	22-11	58-495
1990	427-35.6	147	577-2699-224.9	196-322-11-17	2456-204.7	899-5155-429.6	52-35. 2	32-16	65-552
Орр.	288-24	84	432-1317-109.8	204-374-13-16	2404-200. 3	806-3721-310.1	69-38.7	29-18	87-660
1989	197-17.9	201	402-1323-120.3	196-352-17-13	2455-223. 2	754-3778-343.5	59-37	36-21	55-459
Opp.	278-25.3	215	480-1611-146.5	182-319-12-13	2233-203	799-3844-349.5	58-39.2	20-15	56-427
1988	336-25.9	278	495-1741-133.9	290-470-14-18	3752-288.6	965-5493-422.5	61-36.1	24-16	70-581
Орр.	236-18. 2	223	586-2186-168. 2	161-326-17-11	2104-161.9	912-4290-330	73-37.7	36-18	67-537



	Points	First	Rushing	Passing	Passing	Total Yds.	Punts-	Fum	Pen.
Year	Total-PPG	Downs	Att-Yds-YPG	Com-At-Int-TD	Yards-YPG	Plays-Yds-YPG	Avg.	Lost	Yds.
1987	380-29.2	278	484-1695-141.3	276-448-13-23	3796-292	971-5585-429.6	59-38.8	33-18	69-576
Орр.	250-19. 2	194	521-1514-116.5	150-311-22-14	2288-176	883-3802-292.5	73-38.1	25-17	82-674
1986	391-32.6	248	517-2260-188.3	186-324-14-20	2731-227.6	841-4991-415.9	52-40.5	21-14	81-689
Opp.	214-17.8	187	461-1246-103.8	168-325-23-14	2200-183.3	786-3446-287. 2	74-41.4	26-16	56-540
1985 Opp	440-36. 7 167-13. 9	284 195	467-1896-158. 0 489-1446-120. 5	276-420-16-30 188-347-19-9	3611-300.9 2116-176.3	887-5507-458. 9 836-3562-296. 8	46-38.6 79-37.7	20-13 27-15	60-463 59-420
Opp. 1984	359-27.6	279	607-2105-161.9	226-348-16-23	3053-234.8	955-5158-396.8	79-37.7	33-19	70-596
Орр.	201-15.5	199	474-1308-118.9	204-385-19-15	2231-171.6	859-3539-272. 2	64-41.4	29-18	64-504
1983	380-31.7	270	532-2408-200.7	194-346-14-20	3239-269.9	878-5647-470.6	52-37.2	25-12	84-710
Орр.	189-15.8	226	460-1593-132.8	205-413-21-12	2441-203.4	873-4034-336.2	81-40.7	23-11	63-581
1982	229-19.1	224	556-2101-175.1	163-265-12-11	1873-156. 1	821-3974-331.2	68-43.8	27-14	66-587
Орр.	230-19. 2	219	419-1441-120.1	226-409-20-10	2572-214. 2	828-4013-334.4	61-42. 2	22-14	58-535
1981	260-23.6	182	520-2153-195.7	109-214-10-7	1422-129.3	734-3575-325	57-45.4	21-14	84-666
Opp.	129-11.7	161	421-956-86.9	156-315-21-7	1834-166.7	736-2790-253.6	71-35.1	30-15	55-489
1980 Opp	154-14 238-21. 6	174 204	451-1486-135. 1 517-1651-150. 1	154-320-13-12 141-285-14-12	1918-174. 4 1913-173. 9	771-3404-309. 5 802-3564-324	67-37. 6 65-37. 2	44-21 27-13	62-685 64-649
Opp. 1979	239-21.7	204	526-2130-193.6	124-248-14-12	1669-151.7	774-3799-345.4	54-37. 5	26-18	55-538
Opp.	216-19.6	206	525-1881-171	145-282-16-9	1843-167.5	807-3724-338.5	49-36.1	38-20	49-470
1978	125-11.4	144	522-1366-124.1	90-220-17-4	1083-98.5	742-2449-222.6	85-36.6	32-19	63-658
Орр.	291-26.5	215	547-2054-186.7	138-270-8-21	1947-177	817-4001-363.7	63-37.8	37-16	64-665
1977	171-15.5	160	540-1562-142	100-197-16-6	1276-116	737-2838-258	74-35.4	23-12	60-642
Орр.	229-20.8	194	566-1992-181.1	96-189-9-14	1500-136.4	755-3492-317.5	57-35.5	44-26	57-459
1976	161-14.6	172	562-2144-194.9	60-163-15-5	972-88.4	725-3116-283.3	56-35.6	39-16	64-652
Opp.	234-21.3	181	546-2072-188.4	90-204-12-8	1151-104.6	750-3223-293	62-35.3	14-6	55-841
1975 Opp	182-16. 5 279-25. 4	166 223	559-2406-218. 7 615-2458-223. 5	33-125-10-3 90-169-6-7	597-54. 3 1282-116. 5	684-3003-273 784-3740-340	56-37. 9 41-37. 9	51-14 29-12	51-550 55-498
Opp. 1974	157-14.3	192	574-1982-180. 2	88-187-13-6	1193-108.5	761-3175-288.6	56-36.7	33-20	51-413
Opp.	308-28	202	586-3180-289.1	50-130-6-7	723-65.7	716-3903-354.8	46-35.8	28-18	48-503
1973	140-12.7	158	492-1599-145.4	84-217-15-5	1126-102.4	709-2725-247.7	65-35.4	43-27	46-438
Орр.	401-36.5	242	748-3848-349.8	48-107-11-7	716-65.1	855-4564-414.9	40-37.6	30-14	53-547
1972	109-9.9	135	537-1629-148. 1	72-175-15-2	825-75	712-2454-223.1	75-35.2	36-17	54-504
Орр.	208-18.9	200	626-2724-247.6	72-172-11-6	989-89. 9	798-3293-299. 4	56-34.9	48-24	48-415
1971	121-11	134	413-897-81.5	126-282-14-9	1495-135.9	695-2392-217.5	80-35.7	21-10	45-447
Opp.	379-34.5	278	719-3572-324.7	94-197-8-8	1400-127.3	916-4972-452	48-36.1	47-22	67-588
1970 Opp	129-11. 7 259-23. 5	154 221	529-1935-175. 9 565-2858-259. 8	67-176-10-4 91-183-4-11	860-78. 2 1146-104. 2	705-2795-254. 1 748-4004-364	69-36. 5 48-37	25-15 33-16	45-403 56-505
Opp. 1969	255-25.5	238	474-2155-215.5	142-30913	2088-208.8	783-4243-424.3	51-36.3	27-18	43-455
Opp.	275-27.5	217	580-2205-220.5	117-23512	1614-161.4	815-3819-381.9	51-39.4	26-19	52-578
1968	322-32. 2	236	530-2528-252.8	123-22913	1876-187.6	759-4404-440.4	52-36.5	27-15	58-497
Орр.	289-28.9	237	621-2819-281.9	85-2026	1283-128.3	823-4102-410.2	56-36.6	18-10	38-452
1967	161-16. 1	180	423-1294-129.4	140-2979	1748-174.8	720-3042-304. 2	71-31.1	22-12	34-289
Орр.	277-27.7	190	564-2544-254.4	95-17710	1311-131.1	741-3855-385.5	56-36.5	16-10	53-487
1966	86-8.6	135	408-1385-138.5	91-226-21-3	1210-121.0	634-2595-259.5	63-34.8	28-13	41-393
Opp.	253-25.3	188	463-1990-199.0	127-234-11-13	1603-160.3	697-3593-359.3	53-35.0	24-10	51-537
1965 Opp.	94-9. 4 92-9. 2	128 155	355-848-84. 8 518-1710-171. 0	115-288-27-4 92-174-8-6	1241-124. 1 1069-106. 9	643-2089-208. 9 692-2779-277. 9	65-39.6 63-37.3	20-11 26-13	52-454 50-487
1964	170-18.9	156	263-736-81.7	154-321- 14-9	2125-236. 1	584-2873-319. 2	40-32.4	30-21	44-432
Орр.	209-23. 2	174	491-1663-184.7	82-173-10-8	1154-128. 2	664-2817-313.0	36-35.6	30-20	54-489
1963	126-15.8	111	333-1047-130.9	75-183-9-12	1165-145.6	526-2212-276.5	54-35.7	16-6	37-349
Орр.	112-14.0	116	384-1329-166.1	78-155-7-6	921-115.1	539-2250-281.3	47-37.5	28-17	37-375
1962	127-14. 1	132	410-1560-173.3	86-169-15-8	985-109.4	579-2545-282.8	44-34.5	20-18	39-395
Орр.	166-18.4	124	378-1308-145.3	81-170-9-6	1057-117.4	548-2365-262.7	52-36.7	16-11	42-380
1961	215-23.9	150	402-1509-167.7	94-172-17-9	1319-146.5	574-2828-314. 2	44-32.8	21-14	51-425
Opp.	162-18.0	124	413-1493-165.8	59-154-11-8	858-95.3	567-2351-261. 2	45-34.1	27-15	47-375
1960 Opp	234-26.0	143 129	439-2284-253.8	39-98-7-4 71-140-12-1	511-56. 7	537-2795-310.5	42-32. 7 47-37. 7	23-11 27-14	42-349
Opp. 1959	108-12. 0 223-25. 8	175	424-1492-165. 7 440-2151-239. 0	71-149-12-1 104-192-8-8	573-63. 6 1248-138. 6	573-2319-257. 7 632-3399-377. 6	47-37. 7 31-33. 4	34-19	42-389 51-478
Opp.	100-11.1	113	393-1037-115. 2	74-172-13-5	1098-122.0	565-2135-237.2	48-36.2	24-14	36-388
1958	272-29.3	217	498-2554-255.4	124-219-11-12	1617-161.7	717-4171-417. 1	36-31.3	36-20	53-536
Орр.	146-14.6	153	466-1707-170.7	84-200-15-8	1213-121.3	666-2920-292.0	51-33.9	28-18	37-321



_ 6	Delate	Fit	Develoi e e	D	D	T-4-1V-1-	D	F	D
Voor	Points Total-PPG	First Downs	Rushing Att-Yds-YPG	Passing Com-At-Int-TD	Passing Yards-YPG	Total Yds. Plays-Yds-YPG	Punts- Avg.	Fum	Pen. Yds.
Year 1957	263-29. 2	174	453-2170-241.1	77-146-17-11	1303-144.7	599-3473-385.8	19-32. 9	Lost 30-18	46-429
				70-169-14-4	967-107.4		48-34.0		
Opp.	112-12. 4 219-21. 9	119 149	372-1014-112.6	52-118-7-9		541-1981-220. 1 617-2956-328. 4	43-34. 9	27-13 25-17	39-419 39-327
1956 Opp	84-8. 4	149	499-2374-263. 7 472-1451-161. 2	74-153-15-6	582-64. 6 913-101. 4	625-1981-220.1	43-34. 9 52-34. 7	25-17 27-16	39-327 49-476
Opp. 1955		157	470-1937-215. 2	64-126-12-9	942-104.6	596-2879-319.8	39-34. 7	36-18	44-436
	166-17. 4 173-19. 2	125	362-1479-164. 3	52-122-10-12	975-108.3	484-2454-272.6	40-37.8	26-15	43-377
Opp. 1954	192-21.3	136	442-2083-231.4	49-105-8-4	677-75.2	713-2613-290.4	4-37.0	30-20	N/A
	141-15.7	118	400-1496-166. 2	48-119-7-5	913-101.4	519-2091-232.4	4-37.0 20- N/A	26-17	N/A N/A
Opp. 1953	187-20.8	138	456-2147-238.6	51-115-12-7	586-65.1	571-2733-303.6	42-40. 2	31-16	55-475
Opp.	91-10.1	122	367-1050-116.7	82-181-18-9	1208-134. 2	548-2528-250.9	46-39.1	21-13	48-417
1952	121-13.4	133	458-1560-173.3	73-181-20-8	985-109.4	639-2545-282.7	54-38.7	30-16	52-485
Opp.	210-24.4	159	460-1650-183.3	106-202-9-13	1523-169. 2	662-3173-352.5	51-43.0	32-21	78-677
1951	161-17.8	131	465-1692-188.0	83-188-14-11	1153-128.1	653-2845-316.1	64-37.8	30-16	69-538
Орр.	233-25.9	144	434-1400-155.5	93-173-15-13	1508-167.5	607-2908-323.1	60-33.8	30-18	50-213
1950	121-13.4	124	425-1650-183.3	65-198-23-9	994-110.4	623-2644-293.7	58-40. 9	32-18	58-543
Орр.	201-22.3	120	410-1242-138.0	74-163-16-13	1107-123.0	573-2349-261.0	68-37.3	23-14	60-530
1949	184-20.4	115	365-1475-163.8	66-194-16-13	1037-115. 2	559-2512-279.1	51-36.4	32-18	52-438
Opp.	247-30.9	137	491-2015-223.8	73-158-13- N/A	1098-122.0	649-3113-345.8	44-40.5	32-20	60-513
1948	127-14.1	100	334-1028-128.5	66-170-14- N/A	1157-144.6	504-2185-273.1	56-37.8	27-16	32-262
Орр.	142-15.7	112	421-1742-217.8	44-115-13- N/A	780-86. 7	536-2522-315. 2	54-36.5	17-13	42-322
1947	145-18.1	97	359-1030-114.4	77-168-14-11	1092-121.3	547-2122-235.7	61-37.0	20-9	44-302
Орр.	179-22.4	123	407-1865-207. 2	54-135-11- N/A	626-69.5	542-2491-276.7	36-34.0	31-21	32-294
1946	129-14.3	100	437-1807-200.7	39-91-12-3	352-39. 1	528-2159-239.8	46-33. 1	23-17	46-353
Орр.	92-10. 2	97	407-1217-135. 2	47-106-16- N/A	590-65.5	513-1806-200.6	59-33.8	28-17	49-402
1945	74-8. 2	89	335-874-97.1	65-184-11-7	912-101.3	519-1786-198.4	74-28.0	27-14	48-357
Орр.	310-34.4	103	445-2310-256.6	33-80-16- N/A	512-56.8	525-2822-313.5	57-32.6	20-10	47-494
1944	53-6.6	58	299-904-113.0	21-69-7-1	205-25.6	973-1111-138.9	52-34. 1	26-19	46-296
Орр.	240-30.0	89	413-1900-237.5	19-62-11- N/A	535-66.9	475-2435-304.4	38-36.8	15-10	70-570
1943	83-10.4	80	313-1011-126.4	40-123-11- N/A	613-76.6	436-1624-203.0	45-35.6	29-15	39-246
Орр.	153-19.1	93	383-1511-188.9	43-104-14- N/A	693-86.6	487-2204-275.5	53-32.3	20-13	52-466
1942	147-18.4	98	400-1402-140. 2	45-122-12- N/A	929-92.9	522-2331-233.1	68-36.3	29-15	44-327
Орр.	135-16.9	136	507-1692-169. 2	47-134-14- N/A	655-65.5	641-2347-234.7	69-34.7	19-7	45-373
1941	91-11.4	86	388-1156-144.5	32-95-14- N/A	431-53.9	483-1587-198.4	80-28.3	21-10	37-280
Орр.	99-12.4	93	382-1365-170.6	24-89-12-N/A	365-45.6	471-1730-216.3	71-31.5	19-12	33-340
1940	125-15.6	76	376-1161-145.1	19-95-11-N/A	317-39.6	471-1478-184.8	82-35.4	23-8	43-352
Орр.	98-10.8	73	N/A-1052-131.5	41-113-12-N/A	596-74.5	N/A-1648-206.0	76-32.1	29-15	33-246
1939	130-16.3	69	318-1014-126.8	36-100-16-N/A	749-93.6	418-1763-220.4	80-38.5	14-7	30-248
Орр.	91-11.4	82	N/A-1074-134.3	39-107-13-N/A	605-75.6	N/A-1679-209.9	76-34.1	14-4	29-264
1938	46-5.8	71	283-820-102.5	48-115-15-N/A	535-66.9	398-1355-169.4	62-41.7	23-12	33-318
Орр.	135-16.9	87	N/A-1446-180.8	43-122-24-N/A	564-70.5	N/A-2010-251.3	64-37.8	26-17	26-245
1937	36-4.5	77	N/A-943-117. 9	43-121-9-N/A	676-84. 5	N/A-1619-202.4	N/A-43	20-10	26-195
Орр.	120-15.0	67	N/A -950-118.8	27-68-22-N/A	517-64.6	N/A-1467-183.4	N/A-36. 2	18-11	19-194
1936	85-10.6	79	N/A-1382-172.8	26-75-13-2	430-53.8	N/A-1812-226. 5	N/A-38	N/A	N/A-225
Орр.	103-12.9	82	N/A-1448-181.0	39-86-10-N/A	569-71.1	N/A-2017-252. 1	N/A-36	N/A	N/A-155
1935	122-15.3	73	316-1644-205.5	22-73-15-4	343-42.9	N/A-1987-248.4	N/A-36	N/A	N/A-305
Opp.	39-4.9	61	N/A-971-121.4	26-89-16-3	845-105.6	N/A-1616-202.0	N/A-35	N/A	N/A-242
1934	98-12.3								
Орр.	153-19. 1								
1933	131-16.4								
Opp.	56-7.0								
1932	62-7.8								
Орр.	171-21.4								
1931	7-0.9								
Орр.	131-16.4								
1930	88-11.0								
Орр.	74-9.3								

Note: Detailed statistical records were not available prior to 1935, N/A= Not Available



All-Time Coaches Records

Ranked	According	to Total	Victories
Italineu	ACCUI UIII9	to iotai	AICTOLICS

		Ove	rall	Big 1	Гen
Name	Years	W-L	Pct.	W-L	Pct.
Hayden Fry	1979-98	143-89-6	.613	96-61-5	.608
Kirk Ferentz	1999-pr.	143-97-0	.596	86-68	.558
Forest Evashevski	1952-60	52-27-4	.651	33-21-2	.607
Howard Jones	1916-23	42-17-1	.708	21-12-0	.636
Eddie Anderson	1939-42, 1946-49	35-33-2	.514	21-24-2	.468
Burt Ingwersen	1924-31	33-27-4	.547	11-20-4	.371
Alden Knipe	1899-1902	29-11-4	.705	2-6-1	.278
John Chalmers	1903-05	24-8-0	.750	1-6-0	.143
Jess Hawley	1910-15	24-18-0	.571	8-11-0	.278
Bob Commings	1974-78	18-37-0	.327	13-27	.325
Jerry Burns	1961-65	16-27-2	.378	8-15-1	.354
Ray Nagel	1966-70	16-32-1	.340	11-22-2	.343
Ossie Solem	1932-36	15-21-4	.425	5-16-4	.280
A. E. Bull	1896	7-1-1	.833		
Mark Catlin	1906-08	7-10-0	.412	1-3-0	.250
Leonard Raffensperger	1950-51	5-10-3	.361	2-9-1	.208
Otto Wagonhurst	1897	4-4-0	.500		
Roger Sherman	1894	4-4-1	.500		
Frank Lauterbur	1971-73	4-28-1	.136	3-22-1	.135
No head coach	1889-91	4-4-0	.500		
E. A. Dalton	1892	3-2-1	.583		
Ben Donnelly	1893	3-4-0	.429		
John Griffith	1909	2-4-1	.357	0-1-0	.000
Clem Crowe	1945	2-7-0	.222	1-5-0	.167
Irl Tubbs	1937-38	2-13-1	.156	1-8-1	.150
Slip Madigan	1943-44	2-13-1	.156	0-10-1	.045

Ranked According to Overall Game Winning Percentage

		Overali		big ien	
Name	Years	W-L	Pct.	W-L	Pct.
A. E. Bull	1896	7-1-1	.833		
John Chalmers	1903-05	24-8-0	.750	1-6-0	.143
Howard Jones	1916-23	42-17-1	.708	21-12-0	.636
Alden Knipe	1899-1902	29-11-4	.705	2-6-1	.278
Forest Evashevski	1952-60	52-27-4	.651	33-21-2	.607
Hayden Fry	1979-98	143-89-6	.613	96-51-5	.648
Kirk Ferentz	1999-pr.	143-97-0	.596	86-68	.558
E. A. Dalton	1892	3-2-1	.583		
Jess Hawley	1910-15	24-18-0	.571	8-11-0	.278
Burt Ingwersen	1924-31	33-27-4	.547	11-20-4	.371
Eddie Anderson	1939-42, 1946-49	35-33-2	.514	21-24-2	.468
Roger Sherman	1894	4-4-1	.500		
Otto Wagonhurst	1897	4-4-0	.500		
No head coach	1889-91	4-4-0	.500		
Ben Donnelly	1893	3-4-0	.429		
Ossie Solem	1932-36	15-21-4	.425	5-16-4	.280
Mark Catlin	1906-08	7-10-0	.412	1-3-0	.250
Jerry Burns	1961-65	16-27-2	.378	8-15-1	.354
Leonard Raffensperge	r1950-51	5-10-3	.361	2-9-1	.208
Ray Nagel	1966-70	16-32-1	.340	11-22-2	.343
John Griffith	1909	2-4-1	.357	0-1-0	.000
Bob Commings	1974-78	18-37-0	.327	13-27	.325
Clem Crowe	1945	2-7-0	.222	1-5-0	.167
Slip Madigan	1943-44	2-13-1	.156	0-10-1	.045
Irl Tubbs	1937-38	2-13-1	.156	1-8-1	.150
Frank Lauterbur	1971-73	4-28-1	.136	3-22-1	.135

All-Time Series Results

_					
	First Gam		Team Fi		ne W-L-T
Air Force	1958	0-0-1	2 03 111011103 111107 1	1896	1-0-0
Akron	2002	1-0-0	Detroit	1930	1-0-0
Arkansas	1925	1-0-0	Doane	1895	0-1-0
Arkansas State	2009	1-0-0	Drake	1896	12-3-0
Arizona	1966	6-7-0	Eastern Illinois	2010	1-0-0
Arizona State	1997	1-2-0	Florida	1983	1-3-0
Augustana	1894	2-0-0	Florida International	2008	1-0-0
Ball State	2005	3-0-0	George Washington	1931	1-1-0
Berg AAF	1945	1-0-0	Georgia Tech	2009	1-0-0
Boston College	2017	1-0-0	Great Lakes	1917	0-4-0
Boston University	1948	1-0-0	Grinnell	1889	11-5-1
Bradley Tech	1930	5-0-0	Hawaii	1956	3-1-0
Buffalo	2003	1-0-0	Idaho	1964	1-0-0
Butler	1924	1-0-0	Illinois	1899	33-38-2
Brigham Young	1991	0-0-1	Illinois State	2015	1-0-0
California	1958	3-1-0	Indiana	1912	44-28-4
Camp Dodge	1918	0-0-1	Iowa Preflight	1943	0-2-0
Camp Grant	1942	1-0-0	Iowa State	1894	43-22-0
Carleton	1936	1-0-0	Iowa Wesleyan	1890	1-0-0
Carroll	1926	2-0-0	Kansas	1891	4-6-0
Centenary	1930	0-1-0	Kansas State	1951	5-1-0
Central Michigan	1994	2-1-0	Kent State	2001	2-0-0
Chicago	1894	3-9-2	Knox	1892	6-0-1
Cincinnati	1990	1-0-0	Lawrence	1924	1-0-0
Coe	1892	9-0-0	Louisiana-Monroe	2011	1-0-0
Colgate	1935	1-1-0	Louisiana State	2005	1-1-0
Colorado	1988	0-2-0	Luther	1893	1-0-0
Colorado Teachers	1926	1-0-0	Maine	2008	1-0-0
Cornell	1891	13-1-0	Marquette	1930	1-1-0
Denver	1927	1-0-0	Maryland	2014	1-1-0
Denver Athletic Clu	ıb 1893	0-1-0	Miami, Fla.	1950	0-4-0
Des Moines	1905	1-0-0	Miami, OH	2001	4-0-0

<u>Team</u>	First Gar	ne W-L-T
Michigan	1900	15-41-4
Michigan State	1953	23-22-2
Minnesota	1891	47-62-2
Missouri	1892	6-7-0
Missouri State	2013	1-0-0
Monmouth	1905	4-0-0
Montana	1954	2-0-0
Morningside	1908	4-0-0
Nebraska	1891	16-29-3
New Mexico State	1995	1-0-0
North Carolina Stat	te 1965	0-3-0
North Dakota	1926	
North Dakota State	1946	2-1-0
Northern Illinois	1985	8-1-0
Northern Iowa	1898	16-1-0
Mandana at ann	4007	=
Northwestern	1897	50-26-3
Notre Dame	1921	
		8-13-3
Notre Dame	1921 2015	8-13-3
Notre Dame North Texas	1921 2015	8-13-3 2-0-0 15-47-3
Notre Dame North Texas Ohio State	1921 2015 1922	8-13-3 2-0-0 15-47-3 0-2-0
Notre Dame North Texas Ohio State Oklahoma	1921 2015 1922 1979	8-13-3 2-0-0 15-47-3 0-2-0 1-1-0
Notre Dame North Texas Ohio State Oklahoma Oklahoma State	1921 2015 1922 1979 1923	8-13-3 2-0-0 15-47-3 0-2-0 1-1-0 1-2-0
Notre Dame North Texas Ohio State Oklahoma Oklahoma State Oregon	1921 2015 1922 1979 1923 1949	8-13-3 2-0-0 15-47-3 0-2-0 1-1-0 1-2-0 7-5-0
Notre Dame North Texas Ohio State Oklahoma Oklahoma State Oregon Oregon State	1921 2015 1922 1979 1923 1949 1956	8-13-3 2-0-0 15-47-3 0-2-0 1-1-0 1-2-0 7-5-0 0-1-0
Notre Dame North Texas Ohio State Oklahoma Oklahoma State Oregon Oregon State P & S	1921 2015 1922 1979 1923 1949 1956 1897	8-13-3 2-0-0 15-47-3 0-2-0 1-1-0 1-2-0 7-5-0 0-1-0 1-0-0
Notre Dame North Texas Ohio State Oklahoma Oklahoma State Oregon Oregon State P & S Parsons	1921 2015 1922 1979 1923 1949 1956 1897 1895	8-13-3 2-0-0 15-47-3 0-2-0 1-1-0 1-2-0 7-5-0 0-1-0 1-0-0
Notre Dame North Texas Ohio State Oklahoma Oklahoma State Oregon Oregon State P & S Parsons Penn College	1921 2015 1922 1979 1923 1949 1956 1897 1895	8-13-3 2-0-0 15-47-3 0-2-0 1-1-0 1-2-0 7-5-0 0-1-0 1-0-0 2-0-0 12-15-0
Notre Dame North Texas Ohio State Oklahoma Oklahoma State Oregon Oregon State P & S Parsons Penn College Penn State	1921 2015 1922 1979 1923 1949 1956 1897 1895 1895 1930	8-13-3 2-0-0 15-47-3 0-2-0 1-1-0 1-2-0 7-5-0 0-1-0 1-0-0 2-0-0 12-15-0
Notre Dame North Texas Ohio State Oklahoma Oklahoma State Oregon Oregon State P & S Parsons Penn College Penn State Pittsburgh	1921 2015 1922 1979 1923 1949 1956 1897 1895 1895 1930	8-13-3 2-0-0 15-47-3 0-2-0 1-1-0 1-2-0 7-5-0 0-1-0 1-0-0 2-0-0 12-15-0 4-3-0 38-47-3
Notre Dame North Texas Ohio State Oklahoma Oklahoma State Oregon Oregon State P & S Parsons Penn College Penn State Pittsburgh Purdue	1921 2015 1922 1979 1923 1949 1956 1897 1895 1895 1930 1931	8-13-3 2-0-0 15-47-3 0-2-0 1-1-0 1-2-0 7-5-0 0-1-0 1-0-0 2-0-0 12-15-0 4-3-0 38-47-3 1-0-0

2016

Rutgers

Team	First Gan	ne W-L-T
St. Louis	1905	2-1-0
San Diego State	1986	1-0-0
Simpson	1898	4-0-0
South Carolina	2008	1-0-0
South Dakota	1917	8-0-0
Southeast Oklahon	na 1924	1-0-0
Southern Cal	1925	2-7-0
Stanford	2016	0-1-0
Syracuse	1975	3-1-0
Temple	1936	1-0-0
Tennessee	1982	1-2-0
Tennessee Tech	2011	1-0-0
Texas	1984	1-1-0
Texas A&M	1931	0-1-0
Texas El Paso	1986	1-0-0
Texas Christian	1958	2-1-0
Texas Tech	1996	2-0-0
Tulsa	1989	3-1-0
UCLA	1938	3-6-0
Upper Iowa	1898	2-0-0
Utah	1978	0-1-0
Utah State	1957	2-0-0
Wabash	1925	2-0-0
Washington	1937	3-3-0
Washington State	1953	3-1-1
Washington, Mo.	1902	4-0-0
Western Michigan	2000	1-2-0
Wilton	1896	2-0-0
Wisconsin		43-46-2
Wyoming	1953	3-0-0
Yale	1922	1-0-0

2018 opponents listed in boldface



Air Force (Series tied, 0-0-1)		California (Iowa leads, 3-1)	1	Cornell (Iowa leads, 13-1)	
10/04/1958 T 13-13	home	1/01/1959 W 38-12 (#16)Pasader	na, CA	10/24/1891 W 64-6	home
		9/26/1959 W 42-12	away	10/13/1894 W 60-0	away
Akron (Iowa leads, 1-0)		9/30/1961 W 28-7		9/27/1903 W 6-0	home
8/31/2002 W 57-21	home	12/31/1993 L 3-37 San Anton	nio, TX	10/01/1904 W 88-0	
			, I	10/09/1909 W 3-0	
Arkansas (Iowa leads, 1-0)		Camp Dodge (Series tied, 0-0-1)		10/21/1911 L 0-3	
10/03/1925 W 25-0	home	11/23/1918 T 0-0	away	10/12/1912 W 31-0	
10,03,1323 11 23 0		11/23/1910 1 0 0		10/15/1913 W 76-0	
Arkansas State (Iowa leads, 1-0)		Camp Grant (Iowa leads, 1-0)		10/10/1914 W 49-0	
10/03/09 W 24-21	home	10/10/1942 W 33-16	homo	10/02/1915 W 33-0	
10/03/09 W 24-21	1101116	10/10/1942 W 33-10	. IIIIIIII		
Arizona (loura trails 6.7)		Carloton Collogo (lowa loads 1.0)		10/07/1916 W 31-6	
Arizona (lowa trails, 6-7)	L	Carleton College (lowa leads, 1-0)		10/06/1917 W 22-13	
9/17/1966 W 31-20	home	9/26/1936 W 14-0	home	10/19/1918 W 34-0	
10/04/1969 W 31-19	home			10/09/1920 W 63-0	home
10/03/1970 L 10-17		Carroll (Iowa leads, 2-0)	.		
10/06/1973 L 20-23		10/30/1926 W 21-0		Denver (Iowa leads, 1-0)	
9/24/1977 L 7-41	home	9/29/1929 W 46-0	home	10/29/1927 W 15-0	home
9/30/1978 L 3-23	away				
10/04/1980 L 3-5		Centenary (Iowa trails, 0-1)		Denver Athletic Club (Iowa trails, 0)-1)
9/25/1982 W 17-14		10/11/1930 L 12-19	home	10/15/1893 L 0-58	away
9/12/1987 W 15-14					. ,
9/07/1996 W 21-20		Central Michigan (Iowa leads, 2-1)		Des Moines (Iowa leads, 1-0)	
9/19/1998 L 11-35 (#16)		1	home	11/11/1905 W 72-0	home
9/19/2009 W 27-17			home		
9/18/2010 L 27-34 (#24)		9/22/2012 L 31-32	·	Des Moines YMCA (Iowa leads, 1-0	1
), 10,2010 L 2,-34 (#24)	away)/22/2012 L 31-32	nonie	11/21/1896 W 34-0	
Arizona State (Iowa trails, 2-1)		Chicago (lows trails 3.0.3)		11/21/1070 W 34-U	away
	ELD TV	Chicago (lowa trails, 3-9-2)		Detect (Learn Leads 4.0)	
12/31/1997 L 7-17 (#16)		10/27/1894 T 18-18		Detroit (Iowa leads, 1-0)	
9/20/2003 W 21-2 (#16)		10/10/1896 L 0-6		11/01/1930 W 7-3	away
9/18/2004 L 7-44	away	10/08/1898 L 0-36			
		10/07/1899 T 5-5		Doane (Iowa trails, 0-1)	
Augustana (Iowa leads, 2-0)		11/02/1900 W 17-0		10/12/1895 L 0-10	home
10/20/1894 W 34-0		10/15/1904 L 0-39	away		
9/27/1904 W 33-2	home	10/07/1905 L 0-42	away	Drake (lowa leads, 12-3)	
		10/19/1912 L 14-34	away	10/03/1896 W 32-0	home
Ball State (Iowa leads, 3-0)		10/22/1913 L 6-23	away	11/13/1897 W 16-0	
9/03/2005 W 56-0	home	10/17/1914 L 0-7		10/15/1898 L 5-18	
9/25/2010 W 45-0		11/15/1919 L 6-9	away	10/26/1900 W 26-0	home
9/06/2014 W 17-13		10/23/1920 L 0-10	away	10/11/1901 W 6-5	
3/ 00/ 2011 <u> </u>		10/13/1928 W 13-0		10/11/1902 W 12-0	
Berg AAF (Iowa leads, 1-0)		10/15/1938 W 27-14		10/10/1903 W 22-6	
9/29/1945 W 14-13	homo	10/13/1938 W 27-14	. away	10/06/1904 W 17-0	1101116
9/29/1945 W 14-13	nome	Circles of the sector of the s			
Destan Cellene (leans leade 4.0)		Cincinnati (lowa leads, 1-0)		11/18/1905 W 44-0	
Boston College (lowa leads, 1-0)	Na. V	9/15/1990 W 63-10	nome	10/26/1907 W 25-4	
12/27/2017 W 27-20	_inew York			11/14/1908 L 6-12	
		Coe (Iowa leads, 9-0)		11/06/1909 L 14-17	
Boston University (Iowa leads, 1-0)		10/21/1892 W 48-0		11/12/1910 W 21-0	
11/20/1948 W 34-14	away	10/08/1893 W 56-0		9/27/1941 W 25-8	
			home	9/14/1985 W 58-0	home
Bradley Tech (Iowa leads, 5-0)		9/29/1903 W 16-0	home		
9/27/1930 W 38-12	home		home	Eastern Illinois (Iowa leads, 1-0)	
10/1/1932 W 31-7			home	9/04/1910 W 37-7	home
10/7/1933 W 38-0			home		
9/28/1935 W 26-0			home	Florida (Iowa trails, 3-1)	
10/9/1937 W 14-7		10/12/1918 W 27-0		12/30/1983 L 6-14 (#11) Jack	sonville FI
				1/1/2004 W 37-17 (#17)	,
Buffalo (Iowa leads, 1-0)		Colgate (Series tied, 1-1)		1/2/2006 L 24-31 (#16)	
	homo	_	homa		
9/06/2003 W 56-7	nome	10/12/1935 W 12-6		1/2/2017 L 3-30	rampa, FL
Dutley (level 1 - 4 - 6 - 6)		10/22/1938 L 0-14	home	Plantida Indanos et anal (1)	1.0\
Butler (lowa leads, 1-0)		Colon de (Lorente H. C.C.)		Florida International (lowa leads, 1	-
11/08/1924 W 7-0	home	Colorado (Iowa trails, 0-2)	. 1	9/06/2008 W 42-0	home
		9/17/1988 L 21-24			
BYU (Series tied, 0-0-1)		9/26/1992 L 12-28 (#10)	away	George Washington (Series tied, 1	-
12/30/1991 T 13-13 San	Diego, CA			10/31/1931 W 7-0	home
		Colorado Teachers (Iowa leads, 1-0)		10/28/1932 L 6-21	
		10/02/1926 W 24-0	home		
				Georgia Tech (Iowa leads, 1-0)	
				1/05/2010 W 24-14 (#9)	Miami, FL
138 Jowa Hawkeye Footh	all				,



			1 44/00/4040 114			
Great Lakes (Iowa			11/23/1968 W 37-13		10/23/1954 W 27-14	away
11/03/1917 L			11/22/1969 W 40-0		10/08/1955 W 20-6	home
9/28/1918 L	0-10	home	11/21/1970 W 22-16		9/29/1956 W 27-0	away
10/03/1942 L	0-25	home	11/20/1971 L 0-31	away	10/12/1957 W 47-7	away
9/25/1943 L	7-21	awav	11/25/1972 W 15-14		10/11/1958 W 34-13	home
			10/27/1973 L 0-50		10/14/1961 W 27-8	
Grinnell (Iowa lead	lc 11 ₋ 5 ₋ 1)		10/26/1974 W 14-12		10/13/1962 W 14-10	31/10111
		2111211				
11/16/1889 L	0-24	away	9/11/1975 L 12-27		10/12/1963 W 37-26	
10/18/1890 L			9/11/1976 L 6-24		10/10/1964 W 21-20	
11/07/1891 L			10/06/1979 W 13-7		10/30/1965 L 17-21	
11/16/1892 W _	18-12	home	10/11/1980 L 14-20	home	10/29/1966 W 20-19	home
11/11/1893 L	14-36	away	10/31/1981 L 7-24	away	10/14/1967 L 17-21	away
11/10/1894 W _			10/30/1982 W 14-13	home	10/12/1968 L 34-38	home
11/14/1896 W _			10/01/1983 L 0-33		11/08/1969 W 28-17	
11/20/1897 W _			9/29/1984 W 21-16		11/07/1970 W 42-13	home
11/12/1898 T			11/09/1985 W 59-0		11/13/1971 L 7-14	nome
11/11/1899 W _			11/08/1986 L 16-20		11/18/1972 L 8-16	away
11/16/1900 W _			11/04/1989 L 7-31 (#8)	home	10/18/1975 W 20-10	
11/16/1901 W _	17-11	home	11/03/1990 W 54-28 (#5)	away	10/16/1976 L 7-14	home
10/24/1903 W			10/19/1991 W 24-21 (#13)_		11/05/1977 L 21-24	
11/12/1904 W _			10/17/1992 W 24-14		11/11/1978 L 14-34	
11/04/1905 W _			10/16/1993 L 3-49		9/08/1979 L 26-30	
					0/13/1000 W 16.7	1101116
10/14/1916 W _			10/15/1994 L 7-47		9/13/1980 W 16-7	away
10/20/1917 L	0-10	home	11/04/1995 L 7-26		10/10/1981 W 42-28	
			11/02/1996 W 31-21		10/09/1982 W 24-20	away
Hawai'i (Iowa lead:			9/27/1997 W 38-10	home	10/29/1983 W 49-3	home
10/20/1956 W _	34-0	home	9/26/1998 W 37-14		10/27/1984 W 24-20	
12/01/1984 W _	17-6	away	11/06/1999 L 24-40	home	10/31/1987 W 29-21 (#11)	home
9/03/1988 L			10/14/2000 L 0-31	awav	10/29/1988 L 34-45	
9/07/1991 W _			11/01/2003 W 41-10		11/09/1991 W 38-21 (#25)	home
3/0//1331 <u> </u>	33 10		10/30/2004 W 23-13		11/07/1992 W 14-0	
Idaha (lawa laada)	I 0)					
Idaho (Iowa leads			10/01/2005 W 35-7		10/09/1993 L 10-16	away
9/26/1964 W _	34-24	home	9/23/2006 W 24-7		10/08/1994 L 20-27	
			10/13/2007 W 10-6 (#18)		10/14/1995 W 22-13	
Illinois (Iowa trails			11/01/2008 L 24-27	away	10/12/1996 W 31-10	away
11/30/1899 W _	58-0	away	11/15/2014 W 30-14	away	10/25/1997 W 62-0	home
11/09/1901 L			10/10/2015 W 29-20		10/17/1998 L 7-14	away
11/27/1902 L	0-80	awav	11/19/2016 W 28-0		10/23/1999 L 31-38	home
11/21/1903 W _			10/7/2017 W 45-16		9/30/2000 L 33-45	
11/19/1904 L			10///2017 11 13 10		10/20/2001 W 42-28	home
11/09/1907 W _			Illinois State (Iowa leads, 1-0-0)		10/19/2002 W 24-8	
				la a a	10/15/2002 W 24-0	away
11/07/1908 L			9/5/2015 W 31-14	nome	10/15/2005 W 38-21	nome
10/26/1918 L					10/14/2006 L 28-31	
10/18/1919 L	7-9	away	Indiana (Iowa leads, 44-28-4)		9/29/2007 L 20-38	
10/23/1920 L	3-20	away	11/09/1912 W 13-6	away	10/11/2008 W 45-9	away
10/15/1921 W _	14-2	home	11/08/1913 W 60-0	home	10/31/2009 W 42-24	home
10/21/1922 W _			10/02/1920 W 17-7		11/06/2010 W 18-13	
10/20/1923 L			11/12/1921 W 41-0		10/22/2011 W 45-24	
11/01/1924 L			10/17/1931 T 0-0		11/03/2012 L 21-24	
			10/17/1931 1 0-0 10/15/1932 L 0-12	1101116		
10/17/1925 W _					10/11/2014 W 45-29	
10/16/1926 L			11/03/1934 T 0-0		11/7/2015 W 35-27	away
11/05/1927 L			11/02/1935 T 6-6			
10/20/1929 T			10/31/1936 L 6-13	away	Iowa Preflight (Iowa trails, 0-2)	
10/26/1935 W _	19-0	away	11/13/1937 L 0-3 (#17)	home	10/09/1943 L 0-25	home
10/17/1936 T			11/12/1938 L 3-7		11/25/1944 L 6-30	
11/23/1940 W _			10/07/1939 W 32-29			
11/08/1941 W _			10/19/1940 L 6-10		lowa State (lowa leads, 43-22)	
			11/01/1941 W 13-7		10/01/1894 L 8-16	home
10/17/1942 L						
11/06/1943 L	10-19	nome	10/24/1942 W 14-13	away	10/26/1895 L 0-24	
10/14/1944 L			10/16/1943 T 7-7		10/05/1897 L 0-6	
11/10/1945 L			10/28/1944 L 0-32 (#17)		10/28/1899 W 5-0	
11/02/1946 L			10/20/1945 L 20-52 (#8)	home	10/18/1901 W 12-0	home
10/04/1947 L			10/19/1946 W 13-0 (#18)		11/01/1902 W 12-6	home
11/06/1948 L			10/11/1947 W 27-14		10/29/1904 W 10-6	
10/08/1949 L			10/02/1948 L 0-7		11/24/1905 W 8-0	
11/11/1950 L			10/15/1949 W 35-9		11/23/1906 L 0-2	home
1 1/ 1 1/ 1 2 JU L			10/13/1949 W 33-9 10/07/1950 L 7-20	101116	11/24/1907 L 14-20	
	1 3-200 (# 1)			avvav		avvaV
11/10/1951 L						
	13-33	home	10/04/1952 L 13-20 10/24/1953 W 19-13	away	11/13/1909 W 16-0 11/05/1910 W 2-0	home

11/10/1011		0.0	l
11/18/1911_	_	0-9	nome
11/16/1912_	_ vv	20-7	away
11/15/1913 _	_ W	45-7	home
11/14/1914 _	_ W	26-6	away
11/13/1915 _	_ L	0-16	home
11/18/1916 _	_ W	19-16	away
11/24/1917 _	_ W	6-3	home
11/09/1918_	_ W	21-0	home
		10-0	
		14-10	
		27-7	
		6-31	
9/17/1977	W	12-10	home
		0-31 (#20)	
9/29/1979		30-14	home
		7-10	
		12-23	
9/19/1981	_	12-23	away
9/18/1982	_	7-19	nome
9/10/1983	_ vv	51-10	away
		59-21	
		57-3	
9/13/1986	_ W	43-7	home
		48-9	
9/24/1988	_ W	10-3	home
9/23/1989	_ W	31-21	away
		45-35	
		29-10	
9/12/1992	_ W	21-7	home
9/11/1993		31-28	
		37-9	
9/16/1995	_ W	27-10	away
9/14/1996	_ W	38-13	home
9/20/1997	_ W	63-20	away
9/12/1998	_ L	9-27	home
9/11/1999	_ L	10-17	away
9/16/2000	_ L	14-24	home
		14-17	
9/14/2002	_ L	31-36	home
9/13/2003	W	40-21	away
9/11/2004	W	17-10	home
		3-23	
9/16/2006	W	27-17	home
		13-15	
9/13/2008		17-5	
		35-3	
9/11/2010	_ W	35-7	home
9/10/2011	- ''	41-44 (3OT)	21//21/
9/08/2011	_	6-9	away
9/14/2012	_	0-9 27-21	7110111
0/12/2013	_ vv	17-20	avvay
		31-17	
9/10/2016	_ VV	42-3	nome
9/9/201/	_ vv	44-41 (OT)	away
		laada 10)	

Iowa Wesleyan (Iowa leads, 1-0)

11/01/1890 __ W ___ 91-0 ____

Kansas (Iowa trails, 4-6)

iowa cialis, 4	0,	
891 W 1	18-14	away
892 L 4	4-24	away
893 L 2	24-35	away
894 W 1	14-12	home
895 L (0-54	away
896 W 6	5-0	home
897 L (0-56	away
908 L 5	5-10	home
009 L 7	7-20	away
960 W 2	21-7 (#19)	home

Kansas State (Iowa leads, 5-1)

9/29/1951	VV _	16-0	home
9/24/1955 _	W	28-7	home
10/31/1959	W	53-0	home
9/26/1987_	W	38-13 _	home
9/10/1988_	W _	45-10 _	away
8/26/2000	L	7-27 (#8	8)Kansas City, MO

Kent State (Iowa leads, 2-0)

9/01/2001	. W	51-0	_home
9/04/2004	W	39-7	home

Knox (lowa leads, 6-0-1)

10/29/1892 W _	44-0	home
10/01/1898 T_	0-0	away
11/18/1899 W _	33-0	away
11/02/1901 W _	23-6	home
10/01/1921 W _	52-14	home
10/07/1922 W _	61-0	home
10/06/1923 W _	44-3	home

Lawrence (lowa leads, 1-0)

0/1	8/1924	1 W	13-5		home
-----	--------	-----	------	--	------

Louisiana Monroe (Iowa leads, 1-0)

9/24/2011 ___ W ___ 45-17 _____home

LSU (Series tied, 1-1)

1/01/2005	W _	30-25 (#	‡12)_	Orlando, FL
1/01/2014	L	14-21 (#	[‡] 14)	Tampa, FL

Luther (Iowa leads, 1-0)

10/22/1893 _	_ W _	32-0	home

Maine (Iowa leads, 1-0)

8/30/2008 ___ W ___ 46-3 _____home

Marquette (Series tied, 1-1)

11/08/1930	. L	0-7	away
9/25/1948	W	14-12	home

Maryland (Series tied, 1-1)

10/18/2014	L	31-38	away
10/31/2015	W	31-15	home

Miami, OH (Iowa leads 4-0)

9/08/2001	W	44-19	home
9/07/2002 _	W	29-24	away
8/30/2003 _	W	21-3	home
0/2/2016	۱۸/	45-21	home

Miami, FL (Iowa trails, 0-4)

11/24/1950 L	6-14 (#14)	away
11/18/1966 L	0-44	away
9/29/1990 L	21-48 (#10)	away
9/05/1992 I	7-24 (#1)	home

Michigan (Iowa trails, 15-41-4)

11/10/1900	W	28-5	away
11/28/1901	L	0-50	away
11/08/1902	L	0-107	away
11/03/1923	L	3-9	home
11/01/1924	W	9-2	away
11/22/1928	L	7-10	away
11/23/1929	T	0-0	away
11/11/1933	L	6-10	away
10/23/1937	L	6-7	home
10/14/1939	L	7-27	away
10/04/1941	I	0-6	away

L 11/20/1042		14 20 (#0)	
10/05/1942_	_	14-28 (#9)	away
		7-14 0-21	away
10/20/1951_		0-21 13-14 (#5)	nome
10/10/1953 _		13-14 (#3) 13-14 (#11)	away
		13-14 (#11)	away
	_	21-33 (#3)	away
11/03/1956 _	_	14-17 (#17)	nome
11/02/1957 _	_ I	21-21 (#12) 37-14	away
11/01/1958_	_ vv	3/-14	away
11/18/1961 _	_ L	14-23	away
11/1//1962_	_ VV	28-14	nome
	_	21-21	away
11/14/1964_		20-34 (#6)	
11/15/1969 _		6-51 (#14)	
11/14/1970_	_	0-55 (#5)	away
11/06/19/1_		7-63 (#3)	away
11/11/1972_		0-31 (#4)	
9/15/1973		7-31 (#5)	
9/14/1974		7-24 (#6)	
		6-23 (#6)	
		0-34 (#8)	
10/1//1981_	_ W _	9-7 (#5)	away
10/16/1982_		7-29	home
10/22/1983 _	_ L	13-16 (#10)	away
10/20/1984 _	_ W _	26-0	home
		12-10 (#2)	
10/18/1986_		17-20 (#4)	away
10/17/1987 _	_ 뉴	10-37	away
10/15/1988_	- !	17-17 (#15)	nome
		12-26 (#5)	
		24-23 (#10)	
10/05/1991_		24-43 (#7)	
10/03/1992 _		28-52 (#4)	
10/02/1993 _		7-24(#8)	away
10/01/1994_		14-29 (#7)	nome
10/18/199/_		24-28 (#5)	away
10/03/1998_		9-12 (#25)	home
10/2//2001 _	_ L	26-32 (#8)	home
10/26/2002 _	_ W _	34-9 (#8)	away
		30-27(#9)	
9/25/2004	_	17-30 (#18)	away
		20-23 (OT)	
10/21/2006 _	_ L	6-20 (#2)	away
		30-28	
10/16/2010 _	_ W	38-28	away
11/05/2011_	_ W _	24-16 (#13)	home
11/1//2012_	_ L	17-42 (#23)	away
		24-21	
11/12/2016_	_ vv	14-13 (#2)	nome

Michigan State (Iowa leads, 23-22-2)

		9/26/1953	_ L	7-21 (#2)	_home
	away	9/25/1954	W	14-10 (#7)	_home
	away	10/10/1959	W	37-8	_home
)	_ away	10/08/1960	W	27-15 (#13)	_ away
	_home	11/06/1965	_ L	0-35 (#1)	_home
		11/05/1966	_ L	7-56 (#2)	_ away
		10/25/1969	W	19-18	_home
	_ away	10/24/1970	_ L	0-37	_ away
	_ away	10/23/1971	_ L	3-34	_ away
	_ away	10/28/1972	_ T	6-6	_home
	_home	11/24/1973	_ L	6-15	_home
	_ away	11/23/1974	_ L	21-60 (#14)	_ away
	_ away	11/22/1975	_ L	23-27	_home
	_ away	11/20/1976	W	30-17	_ away
	_ away	11/19/1977	_ L	16-22	_home
	_home	11/25/1978	_ L	7-42 (#14)	_ away
	_ away	11/17/1979	W	33-23	_home
	_ away	11/22/1980	_ W	41-0	_ away



11/21/1981 W 36-	7home	11/17/1945 V	V 20-19	home	11/08/2014 L	14-51 a	way
11/20/1982 W 24-	18 away	11/16/1946 L	6-16	awav	11/14/2015 W	_ 40-35hc	ome
11/12/1983 W 12-			V 13-7(#20)	, , , , , , , , , , , , , , , , , , ,		14-7 a	
11/10/1984 L 16-			21-28 (#14)_		10/28/2017 W	_ 17-10nc	ome
10/05/1985 W 35-:		11/05/1949 <u> </u>	7-55	away			
10/04/1986 W 24-:	21 (#17) away	11/04/1950 V	V 13-0	away	Missouri (Iowa trail	s, 6-7)	
10/03/1987 L 14-			Γ 20-20			_ 0-22 a	wav
10/01/1988 T 10-			7-17		11/19/1902	_ 34-12hc	omo
10/07/1989 L 14-	17 (#24)home		V 27-0 (#15)			_ 6-32 a	
10/06/1990 W 12-	7 (#18) away	11/13/1954 L	20-22 (#13)_	away	11/18/1895 L	_ 0-34 a	way
10/23/1993 L 10-2			V 26-0		11/09/1896 W	_ 12-0 a	wav
10/22/1994 W 19-			V 7-0 (#6)			0-6 a	
					11/20/1902 L	_ 0-0 a	way
10/07/1995 W 21-			V 44-20		11/14/1903 W	16-0 a	way
10/05/1996 W 37-		11/08/1958 <u> </u>	V 28-6	away	10/27/1906 W	_ 24-4hc	ome
10/02/1999 L 3-49	9 (#14) away	11/07/1959 V	V 33-0	home	10/19/1907 W	_ 21-6hc	ome
10/07/2000 W 21-		11/05/1960 I	10-27 (#3)	awav		_ 5-10 a	
10/13/2001 L 28-1			9-16 (#5)		10/30/1909 L	12-13 br	ome
10/12/2002 W 44-			0-10 (#10)			_ 0-5 a	
9/27/2003 L 10-		11/09/1963 V	V 27-13	home	12/28/2010 W	_ 27-24 (#14)Tempe	, AZ
10/02/2004 W 38-	16home	11/07/1964 L	13-14	away			
10/27/2007 W 34-:			3-14		Missouri State (low	a leads. 1-0)	
10/04/2008 L 13-			0-17		9/07/2013 W		ome
					J/U//2013 VV	_ 20 17IIC	SILIE
10/24/2009 W 15-			0-10				
10/30/2010 W 37-			V 35-28		Monmouth (Iowa le		
11/12/2011 L 21-	37 (#13)home	11/01/1969 L	8-35	home	9/30/1905 W	_ 40-0hc	ome
10/13/2012 W 19-	16 (2 OT) away		T 14-14		10/01/1927 W		ome
10/05/2013 L 14-2			14-19		10/07/1928 W		ome
		10/10/19/1 [14 42	1101116	10/07/1920 W	_ 20-0110	
12/5/2015 L 13-			14-43		10/06/1929 W	_ 46-0nc	ome
9/30/2017 L 10-	17away	10/20/1973 <u> </u>	23-31	home			
		10/19/1974 L	17-23	away	Montana (Iowa lead	ds, 1-0)	
Minnesota (Iowa trails, 4	[7-62-2]		7-31		10/02/1954 W	48-6 hc	ome
11/02/1891 L 4-4			V 22-12		9/02/2006 W		ome
10/26/1001	21101116				J/02/2000 W	_ +1 /110	JIIIC
10/26/1901 L 0-10			V 18-6				
10/25/1902 L 0-3	4home		20-22		Morningside (Iowa		
10/17/1903 L 0-7:	5 away	10/20/1979 L	7-24	home	10/24/1908 W	16-0 a	way
11/24/1904 L 0-1		10/25/1980 L	6-24	awav		12-0hc	
10/21/1905 L 0-3			10-12			11-5 a	
10/21/1909 L 0 3	1 away	10/27/1001 1	10 12	1101110			
10/02/1909 L 0-4			V 21-16		10/09/1915 W	17-6 a	way
10/28/1911 L 6-2	4 away		V 61-10				
10/26/1912 L 7-5	6 away	11/17/1984 L	17-23	away	Nebraska (Iowa tra	ils, 16-29-3)	
10/24/1914 L 0-7	home		V 31-9		11/25/1891 W	22-0 Omaha	ı, NE
10/23/1915 L 13-:			V 30-27			10-10 Omaha	
11/04/1916 L 0-6			V 34-20			18-20 Omaha	
					11/25/1895 L	_ 18-20 Omana	1, INE
11/02/1918 W 6-0	home		V 31-22		11/29/1894 L	0-36 Omaha	ı, NE
10/25/1919 W 9-6	away	11/25/1989 L	7-43	home	11/19/1895 L	0-6 Omaha	ı, NE
11/13/1920 W 28-	7 home	11/24/1990 L	24-31	awav	11/26/1896 T	0-0 Omaha	a, NE
11/05/1921 W 41-			V 23-8			6-0 Omaha	
						_ 0-6Council Bluff:	
11/11/1922 W 28-			13-28				
11/17/1923 L 7-20			V 21-3			6-5Council Bluff	
10/25/1924 W 13-		11/19/1994 V	V 49-42	away		30-0 Omaha	
11/14/1925 L 0-33		11/25/1995 _ V	V 45-3	home	10/31/1903 L_	_ 6-17hc	ome
11/06/1926 L 0-4		11/23/1996 V	V 43-24	awav	11/05/1904 I	_ 6-17 a	wav
10/22/1927 L 0-3			V 31-0			8-11hc	
10/24/1928 W 7-6		11/21/1998 L	7-49	away		_ 6-6 a	
11/09/1929 W 9-7		11/20/1999 <u> </u>	21-25 (#17)_	home		_ 0-12 a	
10/24/1931 L 0-3	4 away	11/18/2000 L	24-27	away	11/21/1914 L	_ 7-16hc	ome
10/22/1932 L 6-2			V 42-24		11/20/1915 I	7-52 a	wav
10/28/1933 L 7-19			V 45-21			17-34hc	
10/28/1934 L 12-			V 40-22 (#19)_			0-47 a	
11/09/1935 L 6-1			V 29-27			12-0 a	
11/07/1936 L 0-53	2 (#2) away	11/19/2005 V	V 52-28	home	10/04/1919 W	18-0hc	ome
11/06/1937 L 10-:			24-34			12-7hc	
11/05/1938 L 0-2			V 21-16			_ 0-7 ai	
11/18/1939 W 13-		11/22/2008 V	V 55-0	away		13-14hc	
10/26/1940 L 6-3-	4 (#6) away		V 12-0			_ 6-7 a	
11/15/1941 L 13-:	34 (#1)home	11/27/2010 L	24-27	away	10/14/1934 L_	_ 13-14 a	way
11/14/1942 L 7-2			21-22			0-28 (#11) a	
11/13/1943 L 14-:			V 31-13			_ 0-14hc	
11/18/1944 L 0-4	6home	T 9/28/2013 V	V 23-7	away l		6-14 (#12) a	
					loves Her	vkovo Egothall	1 1 1



11/22/1941 L			Northwestern (Iowa leads, 50-26-	3)	11/03/2007 W	28-17	away
9/26/1942 W	_ 27-0	home	10/16/1897 W 12-6	away	9/27/2008 L	17-22	home
11/20/1943 W			11/23/1900 T 5-5	away	11/07/2009 L	10-17	home
11/04/1944 W	27-6	home	10/08/1910 L 5-10		11/13/2010 L	17-21	awav
11/24/1945 L	6-13	away	11/25/1911 W 6-0		10/15/2011 W		
10/12/1946 W			10/29/1913 W 78-6	away	10/27/2012 L	17-28	away
9/22/1979 L			11/07/1914 W 27-0		10/26/2013 W		
9/20/1980 L			10/16/1915 W 9-6		11/01/2014 W		
9/12/1981 W		home	11/11/1916 L 13-20		10/17/2015 W		
9/11/1982 L		away	11/17/1917 L 14-25		10/1/2016 L		
9/04/1999 L	_		11/16/1918 W 23-7		10/21/2017 L	10-17 (OT)	away
9/23/2000 L	_ 13-42 (#1)	away	11/08/1919 W 14-7	away			
11/25/2011 L	_ 7-20 (#22)	away	11/06/1920 W 20-0	home	Notre Dame (Iowa	trails, 8-13-3)	
11/23/2912 L	7-13 (#17)	home	11/19/1921 W 14-0	away	10/08/1921 W	10-7	home
11/29/2013 W		away	11/25/1922 W 37-3		11/11/1939 W		
11/28/2014 L	34-37 (OT)		11/24/1923 W 17-14		11/16/1940 W		
11/27/2015 W			11/20/1926 L 6-13		10/27/1945 L		
11/25/2016 W			11/29/1927 L 0-12		10/26/1946 L		
11/24/2017 W	_ 56-14	away	11/21/1931 L 0-19		10/25/1947 L		
			11/19/1932 L 6-44		10/23/1948 L	_ ` '	
New Mexico State (10/07/1933 W 7-0		11/19/1949 L		
9/30/1995 W	_ 59-21	home	10/06/1934 W 20-7	away	11/18/1950 T		
			11/23/1935 T 0-0	away	11/24/1951 T		
North Carolina Stat	e (lowa trails, 0-:	3)	10/03/1936 L 7-18		11/22/1952 L		
11/20/1965 L			11/25/1939 T 7-7		11/21/1953 T	_ ` /	away
12/31/1988 L			10/22/1949 W 28-21 (#13)		11/20/1954 L		away home
8/29/1992 L		,	11/15/1952 W 39-14		11/20/1954 L 11/19/1955 L		away
0/29/1992 L	_ 14-24 L. Nutile	eriora, N.J	10/26/1057 W 6.0	away			
			10/26/1957 W 6-0		11/24/1956 W		
North Dakota (Iowa		_	10/25/1958 W 26-20		11/23/1957 W		
10/09/1926 W	_ 40-7	home	10/03/1959 L 10-14 (#2)		11/22/1958 W		
			10/01/1960 W 42-0 (#6)		11/21/1959 L		
North Dakota State	(lowa leads, 2-1)	10/23/1965 L 0-9	away	11/19/1960 W	28-0	away
9/21/1946 W	39-0	home	10/22/1966 L 15-24	home	11/25/1961 W		
9/20/1947 W	59-0	home	11/11/1967 L 24-39	awav	11/24/1962 L	12-35	awav
9/17/2016 L			11/09/1968 W 68-34		11/21/1964 L		
J/ 17/2010 L	_ 21 23		10/09/1971 L 3-28		10/07/1967 L		
North Texas (Iowa I	oads 1-0)		10/14/1972 W 23-12		10/05/1968 L		
		h a ma a		, ,	10/03/1906 L	20-31 (#3)	1101116
9/26/2015 W			10/13/1973 L 15-31				
9/16/2017 W	_ 31-14	home	10/12/1974 W 35-10		Ohio State (Iowa tr		
			11/01/1975 W 24-21		11/18/1922 W		
Northern Illinois (Id	wa leads, 8-1)		10/30/1976 W 13-10	home	11/27/1923 W		
9/21/1985 W	_ 48-20	home	9/10/1977 W 24-0	home	10/14/1924 T	0-0	home
9/20/1986 W	57-3	home	9/16/1978 W 20-3	home	10/24/1925 W	15-0	away
9/28/1991 W	58-7	home	10/13/1979 W 58-6	awav	10/23/1926 L	6-23	home
11/06/1993 W			10/18/1980 W 25-3		10/08/1927 L		
9/18/1999 W			10/03/1981 W 64-0		11/10/1928 W		
	_		10/03/1981 W 04-0 10/02/1982 W 45-7		10/13/1929 L		
10/28/2006 W					10/13/1929 L	_ 0-/	away
9/01/2007 W			10/08/1983 W 61-21		11/24/1934 L		
9/01/2012 W			10/06/1984 W 31-3	away	10/07/1944 L		away
8/31/2013 L	_ 27-30	home	10/26/1985 W 49-10		10/06/1945 L		
			10/25/1986 W 27-20		10/18/1947 T	13-13	away
Northern Iowa (Iow	a leads, 16-1)		11/07/1987 W 52-24	away	10/09/1948 W	14-7 (#11)	away
11/05/1898 L		away	11/05/1988 W 35-10		10/28/1950 L		
9/23/1899 W			10/28/1989 W 35-22		10/27/1951 L		
10/06/1900 W			10/27/1990 W 56-14		10/25/1952 W		
10/05/1901 W			11/16/1991 W 24-10		10/16/1954 L		
10/04/1902 W			11/14/1992 W 56-14		11/12/1955 L		
10/03/1903 W			11/13/1993 W 23-19		11/17/1956 W		
10/22/1904 W			11/12/1994 W 49-13		11/16/1957 L		
10/28/1905 W	_ 41-5	home	11/11/1995 L 20-31 (#14)	away	11/15/1958 L		
10/07/1912 W	_ 35-7		11/09/1996 L 13-40 (#18)	home	11/14/1959 W	16-7	away
			11/15/1997 L 14-15		11/12/1960 W		
10/08/1913 W			10/10/1998 W 26-24		11/04/1961 L	13-29 (#5)	away
10/08/1913 W 10/03/1914 W			10/16/1999 L 21-23		11/03/1962 W		
10/03/1914 W	34-13				11/03/1962 W 11/02/1963 L		
10/03/1914 W 9/09/1995 W				nome l	11/07/1963	3-7 (#9)	away
10/03/1914 W 9/09/1995 W 9/06/1997 W	_ 66-0		11/11/2000 W 27-17 (#12)				
10/03/1914 W 9/09/1995 W 9/06/1997 W 9/17/2005 W	_ 66-0 _ 45-21	home	11/10/2001 W 59-16	away	10/31/1964 L	19-21 (#1)	
10/03/1914 W 9/09/1995 W 9/06/1997 W	_ 66-0 _ 45-21	home	11/10/2001 W 59-16 11/09/2002 W 62-10	away home	10/31/1964 L 11/13/1965 L	19-21 (#1) 0-38	away
10/03/1914 W 9/09/1995 W 9/06/1997 W 9/17/2005 W	_ 66-0 _ 45-21 _ 17-16	home home	11/10/2001 W 59-16	away home	10/31/1964 L	19-21 (#1) 0-38	away

10/19/1895 __ W ___ 28-0 _

					2 (118	MEDI	A GUIDE	
11/16/1968 L	_ 27-33 (#2)	home	Penn College (Iowa	leads, 2-0)		11/01/	1947 L_	0-21 (#16)	away
9/11/1971 L			11/28/1895 W	14-12	away	10/16/	1948 L_	13-20	home
9/16/1972 L	_ 0-21 (#3)	away	10/14/1899 W	35-0	home	10/01/	1949 W	21-7	away
11/17/1973 L		,						33-21	
11/16/1974 L	_ 10-35 (#4)	home	Penn State (Iowa tr	ails, 12-13)		10/06/	1951 L_	30-34	away
10/11/1975 L	_ 0-49 (#1)	away	11/15/1930 W			10/11/	1952 L_	14-41 (#16)	away
10/09/1976 L			9/25/1971 L					26-0	
10/15/1977 L			9/30/1972 L					25-14 (#8)	
10/21/1978 L			9/29/1973 L					20-20	
11/10/1979 L			9/28/1974 L					21-20	
11/15/1980 L			9/27/1975 L	_ ` '				7-14 (#14)	
9/24/1983 W			9/25/1976 W					21-14 (#10)_	
9/22/1984 L			9/17/1983 W					0-9	
11/02/1985 L			9/15/1984 L	_ ` '				3-26	
11/01/1986 L			9/18/1993 L					0-14	
11/14/1987 W			9/17/1994 L					14-19	
11/12/1988 T			10/21/1995 L					14-17 (#6)	
11/11/1989 L			10/19/1996 W					0-35	
11/10/1990 L			10/09/1999 L					22-41 (#7)	
11/02/1991 W			11/04/2000 W 9/29/2001 W					15-44 (#7)	
10/31/1992 L								31-35 (#17)_	
10/28/1995 L 10/26/1996 L			9/28/2002 W 10/25/2003 W			10/17/	1970 L_ 1071 I	3-24 13-45	home
10/26/1996 L 10/04/1997 L			10/23/2003 W 10/23/2004 W					13-45 0-24	
11/14/1998 L			10/06/2007 L					0-24 23-48	
			11/08/2008 W					14-38	
10/30/1999 L 10/21/2000 L			9/26/2009 W			11/02/	1974 L_ 1075	14-36 18-19	away
10/18/2003 L			10/02/2010 W			11/13/	1973 <u> </u>	0-21	away home
10/16/2004 W			10/02/2010 W 10/08/2011 L					21-34	
9/24/2005 L			10/20/2012 L					7-34 (#17)	
9/30/2006 L			11/5/2016 L					14-20 (#15)	
11/14/2009 L			9/23/2017 W					13-58 (#17)	
11/20/2010 L				, ()				33-7	
10/19/2013 L			Pittsburgh (Iowa le	ads, 4-3)		11/06/	1982 L	7-16	awav
11/4/2017 W		,	10/03/1931 L		home			31-14	
	_ , ,		10/13/1951 W					40-3 (#14)	
Oklahoma (Iowa tra	nils, 0-2)		9/26/1952 L					27-24	
9/15/1979 L		away	9/20/2008 L					42-14	
12/30/2011 L	_ 14-31 (#19)Te	mpe, AZ	9/17/2011 W					38-14	
			9/20/2014 W	24-20	away			31-7	
Oklahoma State (Se	eries tied, 1-1)		9/19/2015 W	27-24	home			24-0	
9/29/1923 W	_ 29-0					11/17/	1990 W	38-9	
10/04/1930 L	_ 0-6	home	Purdue (Iowa trails				1991 W		away
			10/22/1910 W				1992 L_	16-27	home
Oregon (Iowa trails,	, 1-2)		11/11/1911 W				1993 W		
10/29/1949 W			11/06/1915 L				1994 T_		
9/16/1989 L			10/21/1916 W					35-17(#18)	
9/24/1994 L	_ 18-40	away	10/21/1921 W			1		14-36	
			10/28/1922 W				2001 L_		
Oregon State (lowa			10/13/1923 W					31-28	
10/06/1956 W		home	11/16/1929 L					14-27 (#16)	
1/01/1957 W			10/18/1930 L	0-20	nome			23-21	
9/24/1960 W			11/14/1931 L					34-17	
9/29/1962 W			11/12/1932 L					47-17	
9/25/1965 W		,	11/18/1933 W			1	2007 L_		
9/24/1966 L			11/10/1934 L	6-13	home		2008 W		home
9/30/1967 L			11/16/1935 L					31-21	
9/21/1968 W			11/14/1936 L				2012 L_		
9/20/1969 L			10/30/1937 L				2013 W		
9/19/1970 L	_		10/29/1938 T			1		24-10	
9/18/1971 L			11/04/1939 W					40-20	
9/23/1972 W	_ וו־כו	home	11/02/1940 L 10/25/1941 L					49-35 15-24	
P & S (Iowa trails, 0-	.1)		10/25/1941 L 10/31/1942 W			11/18/4	2017 L_	13-24	nome
10/23/1897 L		home	10/31/1942 W 10/23/1943 L			Ripor	College (Io	wa leads, 1-0)	
10/23/103/ L	_ 0-14		10/23/1943 L 10/21/1944 L				_	61-6	home
Parsons College (Io	wa leads 1-0)		10/21/1944 L 10/13/1945 L			10/20/	1 720 W	01-0	1101116
. arsons conege (10)	vva ieaus, i-U)		10/13/1343 L	∪ ¬∪ (π 1)/	avvay	I			

9/28/1946 ___ W ___ 16-0 _____home



Rush College (Series tied, 1-1)		Tennessee Tech (Iowa leads, 1-0)		Washington State	(Iowa leads, 3-1-	1)
10/29/1898 L 11-15	awav	9/3/2011 W 34-7	home	10/03/1953 W _		
10/21/1899 W 17-0	home			10/05/1957 W _		
10/21/1033 W 1/ 0	1101116	Texas (Series, tied, 1-1)		9/28/1963 T	20 13	hom
Destruction (Leave Leader 4.0)						
Rutgers (Iowa leads, 1-0)		12/26/1984 W 55-17 (#19) Ar		9/18/1965 L		
9/24/2016 W 14-7	away	12/30/2006 L 24-26 (#18) San	Antonio, TX	9/27/1969 W _	61-35	hom
Saint Louis (Iowa leads, 2-1)		Texas A&M (Iowa trails, 0-1)		Washington, MO (lowa leads, 4-0)	
11/30/1905 W 31-0	away	10/10/1931 L 0-29	away	11/15/1902 W _	61-0	awa
11/29/1906 L 0-39				11/26/1903 W _	12-2	awa
10/10/1925 W 41-0		Texas-El Paso (lowa leads, 1-0)		11/19/1910 W _		
10/10/1923 W 41-0	1101116	9/27/1986 W 69-7	home	9/19/1942 W _		
San Diego State (Iowa leads, 1-0)						
12/30/1986 W 39-38 San	Diego, CA	Texas Christian (Iowa leads, 2-1)		Western Michigan		
		9/27/1958 W 17-0	home	9/09/2000 L	21-27	home
Simpson College (Iowa leads, 4-0)		9/23/1967 W 24-9		11/17/2007 L		
11/17/1898 W 12-0	home	9/28/1968 L 17-28		9/21/2013 W _		
10/12/1900 W 47-0		3,20,1300 1,20	avvay	3/21/2013 11 _		
		Toyas Tosh (lows lands 2.0)		Wilton (Januaria - Ja	2.0)	
10/18/1902 W 10-0		Texas Tech (lowa leads, 2-0)		Wilton (lowa leads		
11/06/1903 W 35-2	home	12/29/1996 W 27-0 San Ant	onio, Texas	11/04/1896 W _		
		12/29/2001 W 19-16 San Ant	onio, Texas	10/02/1897 W _	22-4	home
South Carolina (Iowa leads, 1-0)				l		
1/1/2009 W 31-10	Tampa, FL	Tulsa (lowa leads, 3-1)		Wisconsin (Iowa tr		
		9/30/1989 W 30-22	home	10/29/1894 L		
South Dakota (Iowa leads, 8-0)		9/04/1993 W 26-25	home	11/03/1906 L	4-18	awa
11/10/1917 W 35-0	home	9/21/1996 L 20-27		11/02/1907 L		
11/01/1919 W 26-13		9/13/1997 W 54-16		11/23/1911 L		
		9/13/1997 W 34-10	1101116			
11/03/1928 W 19-0				11/04/1912 L		
9/29/1934 W 34-0		UCLA (lowa trails, 3-6)		11/27/1917 L		
10/05/1935 W 47-2	home	9/23/1938 L 3-27	away	11/15/1924 W _	21-7	away
10/10/1936 W 33-7	home	9/26/1947 L 7-22	away	11/07/1925 L	0-6	home
9/30/1939 W 41-0		9/24/1949 L 25-41		11/13/1926 L		
10/05/1940 W 46-0		10/21/1955 L 13-33 (#7)		11/12/1927 W _		
10,03,13.10 11 10 0	1101116	9/22/1973 L 18-55 (#18)		11/17/1928 L	0.12	home
South and Oldshama (laura landa d				11/1//1920 L	0-13	1101116
Southeast Oklahoma (Iowa leads, 1		9/21/1974 W 21-10 (#12)		10/26/1929 W _		
10/04/1924 W 43-0	home	*10/01/1977 _ L 16-34		10/08/1932 L		
		9/26/1981 W 20-7 (#6)	home	10/21/1933 W _		
Southern Cal (lowa trails, 2-7)		1/01/1985 L 28-45 (#14)Pas	sadena, CA	10/16/1937 L	6-13	away
11/21/1925 L 0-18	awav	* Iowa was awarded a forfeit		10/08/1938 L		
9/29/1950 W 20-14				10/28/1939 W _		
10/07/1961 W 35-34	away	Upper Iowa (Iowa leads, 2-0)		10/12/1940 W _	30-12	home
			hamas	10/12/1340 W _	JU-12	1101116
10/06/1962 L 0-7		10/22/1898 W 23-5		10/18/1941 L	0-23	awa
9/26/1970 L 0-48	home	9/28/1900 W 57-0	home	10/07/1942 W _		home
10/05/1974 L 3-41	away	1		10/02/1943 L	5-7	home
10/04/1975 L 16-27	home	Utah (Iowa trails, 0-1)		11/11/1944 L	7-26	awa
10/02/1976 L 0-55		10/07/1978 L 9-13	home	11/03/1945 L		
1/02/2003 L 17-38				11/09/1946 W _		
1/ 02/ 2003 L 1/ -30	_1111011111, 1 L	Litab State (lower loads 2.0)				
Charles I (I am)		Utah State (lowa leads, 2-0)		11/08/1947 L		
Stanford (lowa trails, 0-1)		9/28/1957 W 70-14		10/30/1948 W _		
1/1/2016 L 16-45 (#5) Pas	adena, CA	9/21/2002 W 48-7	home	11/12/1949 L	13-35	away
Syracuse (Iowa leads, 3-1)		Wabash College (Iowa leads, 2-0)				
9/20/1975 L 7-10	away	10/31/1925 W 28-7	home			
9/18/1976 W 41-3		10/15/1927 W 38-0				
		10/13/192/ W 38-U	home			
9/09/2006 W 20-13 (2 OT)		1				
9/08/2007 W 35-0	home	Washington (Series tied, 3-3)				
		9/25/1937 L 0-14	away			
Temple (lowa leads, 1-0)		10/05/1963 W 17-7				
11/21/1936 W 25-0 (#20)	away	10/03/1964 W 28-18 (#10)				
, Σι, 1, 250 ΨΨ 25 ⁻ U (π20)	away					
T		1/01/1981 L 0-28 (#16) Pas				
Tennessee (Iowa trails, 1-2)		1/01/1990 L 34-46 Pas	sadena, CA			

12/29/1995 __ W ___ 38-18 (#20)__ El Paso, TX

10/05/1957	W	20-13	home
9/28/1963	Т	14-14	home
9/18/1965		0-7	home
9/27/1969	W	61-35	home
Washington.	MO (lowa leads, 4-0)	
11/15/1902	W	61-0	away
11/26/1903	_ W _	12-2	away
11/19/1910	_ W _	12-2 38-0	away
9/19/1942	- W -	26-7	away
3/13/13 4 2	_ vv _	20-7	1101116
Western Mic	hiaan	(lowa trails, 1-2)	
		21-27	home
11/17/2007		19-28	home
0/21/2012	_	59-3	none
9/21/2013	_ vv _	39-3	
Wilton (lowa	loade	2.0)	
			homo
11/04/1090 _	_ vv _	27-0 22-4	nome
10/02/109/ _	_ vv _	22-4	
Wissonsin (la		ails, 43-46-2)	
			2111211
10/29/1894 _		0-44 4-18	away
11/03/1900_		4-18	dwdy
11/02/1907 _		5-6	nome
11/23/1911_		0-12	away
11/04/1912_		10-28	nome
11/2//191/_	_ L	0-20	away
11/15/1924_	_ W _	21-7	away
11/07/1925 _	_	0-6	home
11/13/1926 _	_ L	10-20 16-0	away
11/12/1927 _	_ W _	16-0	away
11/17/1928_	_ L	0-13	home
10/26/1929 _	_ W _	14-0	away
10/08/1932 _	_ L	0-34 26-7	away
10/21/1933 _	_ W _	26-7	home
10/16/1937 _	_ L	6-13	away
10/08/1938 _	_ L	13-31	home
10/28/1939 _	_ W _	19-13	away
10/12/1940 _	_ W _	30-12	home
10/18/1941_	_ L	0-23	away
10/07/1942 _	_ W _	0-23 6-0	home
10/02/1943	L	5-7	home
11/11/1944	_ L	7-26	away
11/03/1945	_ L	7-27	home
11/09/1946	W	21-7 (#15)	awav
11/08/1947	_ L _	14-46 (#19)	awav
10/30/1948	W	19-13	home
11/12/1949	L	13-35	awav

12/31/1982 __ W ___ 28-22 ____ Atlanta, GA 8/30/1987 __ L ___ 22-23East Rutherford, N.J

1/2/2015 ____ L___ 28-45 __ Jacksonville, FL

		0-14 (#15)	
11/17/1951 _	_ L	7-34 (#8)	away
		13-42 (#12)	
10/31/1953 _	_ L	6-10	away
10/30/1954_	_ W	13-7 (#8)	home
10/01/1955 _	_ L	14-37 (#17)	away
10/13/1956_	_ W	13-7	home
		21-7 (#13)	
10/18/1958_	_ W	20-9 (#4)	away
		16-25	
10/15/1960 _	_ W	28-21 (#12)	home
10/21/1961 _	_ W	47-15	home
10/20/1962 _	_ L	14-42 (#10)	away
10/19/1963_	_ L	7-10 (#2)	home
10/17/1964_	_ L	21-31	away
10/02/1965 _	_ L	13-16	away
10/01/1966_	_ L	0-7	home
10/21/1967 _	_ T	21-21	away
10/19/1968_	_ W	41-0	home
		17-23	
		24-14	
10/30/1971 _	_ W	20-16	home
11/04/1972 _	_ L	14-16	away
11/10/1973 _	_ L	7-35	away
11/09/1974_	_ L	15-28	home
		45-28	
		21-38	
11/12/1977 _	_ W	24-8	away
11/18/1978_	_ W	38-24	home
10/27/1979 _	_ W	24-13	away
11/01/1980_	_ W	22-13	home
11/14/1981 _	_ W	17-7	away
11/13/1982_	_ W	28-14	home

11/05/1983_	_ W _	34-14	away
		10-10	
		23-13	
10/11/1986_	_ W _	17-6	home
10/10/1987 _	_ W _	31-10	away
10/08/1988 _	_ W _	31-6	home
10/14/1989 _	_ W _	31-24	away
10/13/1990 _		30-10	
10/12/1991 _	_ W _	10-6	away
10/10/1992 _	_ W _	23-22	home
11/18/1995 _	_ W _	33-20	away
		31-0	
11/08/1997 _	_ L	10-13	away
		0-31 (#9)	
11/13/1999 _	_ L	3-41 (#9)	away
10/28/2000 _	_ L	7-13	home
11/03/2001 _	_ L	28-34	away
		20-3	
		27-21	
		30-7 (#9)	
		20-10 (#19)	
11/11/2006 _	_ L	21-24 (#16)	home
		13-17 (#9)	
		38-16	
10/17/2009 _	_ W _	20-10	away
10/23/2010 _	_ L	30-31 (#10)	home
		9-28 (#22)	
11/22/2014 _	_ L	24-26 (#14)	home
10/3/2015	_ W _	10-6 (#19)	away
		9-17 (#10)	
11/11/2017 _	_ L_	14-38 (#6)	away

Wyoming (lowa leads, 3-0)					
10/17/1953 W	21-7	home			
12/30/1987 W	20-19	_ San Diego, CA			
9/2/2017 W	24-3				
Yale (Iowa leads, 1-0)					
10/14/1922 W	6-0	away			
NOTE: Numbers in parentheses is AP ranking of					

NOTE: Numbers in parentheses is AP ranking of opponent when game was played

Iowa Records vs. Major Conferences

W-L-T

Conference USA __

North Texas _____

Tulsa ____

Totals (.438)_

W-L-T

2-0-0

3-1-0

28-37-1

Atlantic Coast	W-L-T
Boston College	1-0-0
Georgia Tech	1-0-0
Miami, FL	
North Carolina State	0-3-0
Pittsburgh	4-3-0
Syracuse	3-1-0
Totals (.450)	
American Athletic	W-L-T
American Athletic Cincinnati	
Cincinnati	1-0-0
	1-0-0 1-0-0
Cincinnati	1-0-0 1-0-0 2-0-0
Cincinnati Temple Totals (1.000)	1-0-0 1-0-0 2-0-0 W-L-T
Cincinnati Temple Totals (1.000)	1-0-0 1-0-0 2-0-0 W-L-T 1-0-0

Illinois	33-38-2
Indiana	44-28-4
Maryland	
Michigan	
Michigan State	23-22-2
Minnesota	47-62-2
Nebraska	
Northwestern	50-26-3
Ohio State	15-47-3
Penn State	12-15-0
Purdue	38-47-3
Rutgers	1-0
\\/:	12 16 2
Wisconsin	43-40-2
Totals (.461)	43-40-2 342-402-28
Totals (.461)	342-402-28
Totals (.461)	342-402-28
Totals (.461)	342-402-28 W-L-T
Totals (.461) Big 12 Iowa State Kansas	342-402-28W-L-T 43-22-0 4-6-0
Totals (.461) Big 12 lowa State	342-402-28W-L-T 43-22-0 4-6-0
Big 12 lowa State Kansas State State	W-L-T 43-22-0 4-6-0 5-1-0
Totals (.461) Big 12 Iowa State Kansas	W-L-T 43-22-0 4-6-0 5-1-0 0-2-0
Big 12lowa StateKansas StateOklahoma	W-L-T 43-22-0 4-6-0 5-1-0 0-2-0 1-1-0
Big 12lowa State Kansas State Oklahoma Oklahoma State Okl	W-L-T 43-22-0 4-6-0 5-1-0 0-2-0 1-1-0 1-1-0
Big 12 lowa State Kansas State Oklahoma Oklahoma State Texas Texas	W-L-T _ 43-22-0 _ 4-6-0 _ 5-1-0 _ 0-2-0 _ 1-1-0 _ 1-1-0 _ 2-1-0

Big Ten _

Tulbu	
Texas-El Paso	1-0-0
Totals (.857)	
Mid-American	W-L-T
Akron	1-0-0
Ball State	3-0-0
Buffalo	1-0-0
Central Michigan	2-1-0
Kent State	2-0-0
Miami, OH	4-0-0
Northern Illinois	8-1-0
Western Michigan	
Totals (.900)	_ 22-4-0
Pacific-12	
Pacific-12	
	5-6-0
Arizona	5-6-0 1-2-0
Arizona Arizona State California	5-6-0 1-2-0 3-1-0
Arizona Arizona State	5-6-0 1-2-0 3-1-0 0-2-0
ArizonaArizona State	5-6-0 1-2-0 3-1-0 0-2-0 1-2-0 7-5-0
ArizonaArizona State California Colorado Oregon	5-6-0 1-2-0 3-1-0 0-2-0 1-2-0 7-5-0
ArizonaArizona State	5-6-0 1-2-0 3-1-0 0-2-0 1-2-0 7-5-0 2-7-0
Arizona Arizona State California Colorado Oregon Oregon State Southern California	5-6-0 1-2-0 3-1-0 0-2-0 1-2-0 7-5-0 2-7-0 0-1-0
Arizona Arizona State California Colorado Oregon Oregon State Southern California Stanford	5-6-0 1-2-0 3-1-0 0-2-0 1-2-0 7-5-0 2-7-0 0-1-0 3-6-0
Arizona Arizona State California Colorado Oregon Oregon State Southern California Stanford UCLA	5-6-0 1-2-0 3-1-0 0-2-0 1-2-0 7-5-0 2-7-0 0-1-0 3-6-0 0-1-0

Southeastern	W-L-T
Arkansas	1-0-0
Florida	1-3-0
Louisiana State	
Missouri	6-7-0
South Carolina	
Tennessee	1-2-0
Texas A&M	0-1-0
Totals (.500)	11-14-0
Mountain West	W-L-T
Air Force	0-0-1
Hawai'i	3-1-0
San Diego State	
Utah State	2-0-0
Wyoming	3-0-0
Totals (.864)	9-1-1
Independents	W-L-T
Notre Dame	
Brigham Young	
Idaho	
New Mexico State	
Marquette	1-1-0
Saint Louis	
Totals (.464)	



® C / Z U I U		
	Opponent	
Nov. 23, 1912	Wisconsin	L, 10-28
Nov. 15, 1913	lowa State	W, 45-7
Oct. 24, 1914	Minnesota	L, 0-7
Nov. 13, 1915	lowa State	_L, 0-16
Nov. 25, 1916	Nebraska	_L, 17-34
	lowa State	
	Minnesota	
	lowa State	
	Minnesota	
	Illinois	
Nov. 11. 1922	Minnesota	W. 28-14
	Illinois	
	Minnesota	
	Illinois	
	Minnesota	
Nov. 5, 1920	Illinois	L, 0-41
Oct 27 1020	Minnesota	_L, U-14
	Illinois	
	Penn State	
	Indiana	
Oct. 22, 1932	Minnesota	_L, 6-21
	Wisconsin	
	Minnesota	
	Minnesota	
	Illinois	
Nov. 6, 1937	Minnesota	L, 10-35
	Wisconsin	
	Minnesota	
Nov. 2, 1940	Purdue	_L, 6-21
Nov. 1, 1941	Indiana	W, 13-7
	Wisconsin	
	Illinois	
	Purdue	
	Wisconsin	
	Illinois	
	Indiana	
	Purdue	
	Indiana	
	Purdue	
Oct. 20, 1951		L, 0-21
	Ohio State	
	Indiana	
Nov. 6, 1954	Purdue	
	Purdue	
	Michigan	
Oct. 19, 1957		
	Northwestern	
	Michigan State	
	Purdue	
	Wisconsin	
	Purdue	
	Indiana	
	Purdue	
	Purdue	
	Northwestern	
	Purdue	
	Indiana	
	Michigan State	
	Purdue	
	Northwestern	
Oct. 28, 1972	Michigan State	_T, 6-6

Date	Opponent	Result
Oct. 20, 1973	Minnesota	 _L, 23-31
Oct. 12, 1974	Northwestern	_W, 35-10
	Minnesota	
	Indiana	
	Ohio State	
Oct. 28, 1978	Purdue	_L, 7-34
Oct. 20, 1979	Minnesota	_L, 7-24
Oct. 18, 1980	Northwestern	W, 25-3
	Indiana	
Oct. 2, 1982	Northwestern	_W, 45-7
Oct. 8, 1983	Northwestern	_W, 61-21
Sept. 29, 1984	Illinois	W, 21-16
Oct. 5, 1985	Michigan State	_W, 35-31
Oct. 11, 1986	Wisconsin	_W, 17-6
Oct. 24, 1987	Purdue	_W, 38-14
Oct. 8, 1988	Wisconsin	W, 31-6
	Michigan	
Oct. 27, 1990	Northwestern	_W, 56-14
Oct. 19, 1991	Illinois	_W, 24-21
Oct. 24, 1992	Purdue	_L, 16-27
Oct. 16, 1993	Illinois	_L, 3-49
Oct. 8, 1994	Indiana	_L, 20-27
Oct. 14, 1995	Indiana	_W, 22-13
Oct. 5, 1996	Michigan State	_W, 37-30
	Indiana	
Oct. 10, 1998	Northwestern	_W, 26-24
	Indiana	
	Michigan State	
	Penn State	
	Purdue	
	Michigan	
	Michigan State	
	Illinois	
	Purdue	
	Indiana	
	Northwestern	
	Michigan	
	Penn State	
	Indiana	
	Minnesota	
	Michigan State	
	Indiana	
	Illinois	
	Northwestern	
	Illinois	
Totals		_58-43-5

Homecoming Record vs. All Opponents

Opponent	W-L-T
Illinois	
Indiana	
lowa State	3-1-0
Michigan	
Michigan State	
Minnesota	7-9-0
Nebraska	0-1-0
Northwestern	7-4-0
Ohio State	
Penn State	3-0-0
Purdue	
Wisconsin	6-3-0
Totals	58-43-5



Iowa Bowl Results 15-15-1

Bowl:	_Score
2017 New Era Pinstripe:	_lowa 27, Boston College 20
2017 Outback:	_Florida 30, Iowa 3
2016 Rose:	
2015 TaxSlayer:	_Tennessee 45, Iowa 28
2014 Outback:	_LSU 21, lowa 14
2011 Insight:	_Oklahoma, 31, Iowa 14
2010 Insight:	_lowa 27, Missouri 24
2010 Orange:	_lowa 24, Georgia Tech 14
2009 Outback:	_lowa 31, South Carolina 10
2006 Alamo:	_Texas 26, Iowa 24
2006 Outback:	_Florida 31, Iowa 24
2005 Capital One:	
2004 Outback:	_lowa 37, Florida 17
2003 Orange:	_USC 38, Iowa 17
2001 Alamo:	_lowa 19, Texas Tech 16
1997 Sun:	_Arizona State 17, Iowa 7
1996 Alamo:	_lowa 27, Texas Tech 0
1995 Sun:	
1993 Alamo:	
1991 Holiday:	_lowa 13, Brigham Young 13
1991 Rose:	_Washington 46, lowa 34
1988 Peach:	
1987 Holiday:	_lowa 20, Wyoming 19
1986 Holiday:	_lowa 39, San Diego State 38
1986 Rose:	
1984 Freedom:	
1983 Gator:	_Florida 14, Iowa 6
1982 Peach:	
1982 Rose:	
1959 Rose:	
1957 Rose:	_lowa 35, Oregon State 19

1957 Rose Bowl

Iowa -- 35, Oregon State -- 19 Jan. 1, 1957, Rose Bowl, Pasadena, Calif.

lowa	14	7	7	7 3	5
Oregon State	0	6	6	71	9

GAME RECAP

Switching from the mighty defensive role they played all season (which included four shutouts), Iowa put on a great offensive show to defeat Oregon State 35-19 in the 43rd Rose Bowl.

It was the school's first bowl appearance. Iowa assumed an early lead on game MVP Kenny Ploen's 49-yard run. Ploen also completed 9-of-10 passes. Collins Hagler scored two TDs and totaled a game-best 85 rushing yards.

lowa played Oregon State during the regular season and had also won that encounter, 14-13.

The Rose Bowl win was the Big Ten's 10th win in 11 games against its west coast opponents. Over 15,000 Hawkeye fans attended the game.

SCORING SUMMARY

IA -- Ploen 49-yard run (Prescott kick)

IA -- Hagler 9-yard run (Prescott kick)

OSU -- Berry 3-yard run (kick failed)

IA -- Happel 5-yard run (Prescott kick)

IA -- Hagler 66-yard run (Prescott kick)

OSU -- Beamer 1-yard run (kick failed)

IA -- Gibbons 16-yard pass from Ploen (Prescott kick)

OSU -- Hammack 35-yard pass from Francis (Beamer run)

Attendance: 97,126

IOWA	TEAM STATISTICS	OSU
16	First Downs	16
48-301	Rushes-yards	46-166
107	Passing yards	130
11-15-1	Passes	10-14-0
63-408	Total offense	
2-36	Punts-average	3-35
3-3		
5-50		

INDIVIDUAL LEADERS RUSHING

IOWA: Hagler 10-85, Dobrino 4-64, Ploen 8-59 OSU: Francis 15-73, Beamer 7-31

PASSING

IOWA: Ploen 9-10-0-83 OSU: Francis 10-12-0-130

RECEIVING

IOWA: Gibbons 5-61, Harris 2-21 OSU: Hammack 4-65, Beamer 2-31

1959 Rose Bowl

Iowa -- 38, California -- 12 Jan. 1, 1959, Rose Bowl, Pasadena, Calif.

lowa	7	13	12	6	38
California	0	0	6	6	12

GAME RECAP

Bob Jeter ran for 194 yards on nine carries, earned Player-of-the-Game honors and led lowa to a 38-12 win over California in the 45th Rose Bowl.

Over 18,000 lowa fans made the trip to Pasadena. Head Coach Forest Evashevski had to get out of his sickbed to lead lowa to its second Rose Bowl win in three years.

Willie Fleming tallied twice for the winners. Fleming had 85 yards (nine attempts) on the ground.

The Hawkeyes set Rose Bowl records for total offense (516) and rushing offense (429). Jeter's 21.6 yards per carry average and his 81-yard TD run were Rose Bowl records.

SCORING SUMMARY

IA -- Duncan 2-yard run (Prescott kick)

IA -- Langston 7-yard pass from Duncan (Prescott kick)

IA -- Horn 4-yard run (kick failed)

CAL -- Hart 1-yard run (pass failed)

IA -- Fleming 37-yard run (pass failed)

IA -- Jeter 81-yard run (pass failed)

IA -- Fleming 7-yard run (pass failed)

CAL -- Hart 17-yard pass from Kapp (run failed)

Attendance: 98,297

lowa	TEAM STATISTICS	CAL
24	First Downs	20
55-429	Rushes-yards	53-214
87		130
9-14-0		9-20-2
72-516		
3-41	Punts-average	5-37
3-1		2-2
5-55	Penalties-yards	5-35

INDIVIDUAL LEADERS RUSHING

IOWA: Jeter 9-194, Fleming 9-85, Gravel 3-45, Nocera 9-37 CAL: Olguin 9-62, Patton 9-45, Kapp 10-34

PASSING

IOWA: Duncan 5-7-0-50, Ogiego 4-5-0-37 CAL: Kapp 8-17-1-126

RECEIVING

IOWA: Prescott 3-31 CAL: Hart 4-61, Garvin 1-31

1982 Rose Bowl

Washington -- 28, Iowa -- 0 Jan. 1, 1982, Rose Bowl, Pasadena, Calif.

Washington	0	13	0	15	28
lowa	0	_0	0	_0	0

GAME RECAP

Washington's Jacque Robinson rushed for 142 yards and two touchdowns as the Huskies blanked Iowa 28-0 in the 68th Rose Bowl game.

One of the key plays was late in the first half when lowa tried to convert a fourth-and-seven situation at Washington's 40-yard line. Pete Gales' pass was incomplete, and the Huskies moved the ball downfield and scored with 0:19 left for a 13-0 halftime lead.

lowa's offense turned the ball over five times while Washington had just one turnover.

SCORING SUMMARY

W -- Robinson 1-yard run (Nelson kick)

W -- Coty 1-yard run (pass failed)

W -- Robinson 34-yard run (Skansi pass from Pelleur)

W -- Cowan 3-yard run (Nelson kick)

Attendance: 105,611

WASH	TEAM STATISTICS	IOWA
22	First Downs	14
51-186	Rushes-yards	43-180
142	Passing yards	84
15-29-1		10-21-3
80-328		
7-36	Punts-average	
0-0	Fumbles-lost	2-2
3-28	Penalties-yards	6-73

INDIVIDUAL LEADERS

RUSHING

IOWA: Granger 13-80, Bohannon 10-44 UW: Robinson 20-142

PASSING

IOWA: Gales 4-7-1-51, Bohannon 6-14-2-33 UW: Pelleur 15-29-1-142

RECEIVING

IOWA: Brown 6-52 UW: Skansi 4-69, Allen 5-68



1982 Peach Bowl

lowa -- 28, Tennessee -- 22 Dec. 31, 1982, Fulton County Stadium, Atlanta, Ga.

lowa	0	21	7	0	28
Tennessee	7	0	12	3	22

GAME RECAP

A brilliant passing performance by Chuck Long led the Hawkeyes to a 28-22 Peach Bowl win over Tennessee. Long completed 14 of 17 first half passes for 231 yards and three touchdowns.

lowa led 21-7 at the intermission. Long had 304 yards passing and 306 yards total offense, both Peach Bowl records.

Dave Moritz tied the bowl game record with eight receptions, all in the first half. Nineteen Peach Bowl records were tied or broken. Iowa WR Ronnie Harmon had a

The Peach Bowl was the first non-Rose Bowl postseason game in school history.

SCORING SUMMARY

TN -- Cockrell 6-yard run (Reveiz kick)

IA -- Moritz 57-yard pass from Long (Nichol kick)

IA -- Harmon 18-yard pass from Long (Nichol kick)

IA -- Harmon 8-yard pass from Long (Nichol kick)

TN -- Coleman 10-yard run (kick failed)

IA -- Phillips 2-yard run (Nichol kick)

TN -- Gault 19-yard pass from Cockrell (pass failed)

TN -- Reveiz 27-yard field goal

Attendance: 50,134

IOWA	TEAM STATISTICS	TENN
24	First Downs	23
43-110		38-154
304	Passing yards	221
19-26-1	Passes	22-41-0
69-414	Total offense	79-375
5-35	Punts-average	5-45
1-1	Fumbles-lost	2-1
3-30	Penalties-yards	7-47

INDIVIDUAL LEADERS

RUSHING

IOWA: Gill 16-70, Phillips 10-34 UT: Coleman 11-103, Furnas 12-52

PASSING

IOWA: Long 19-26-1-304 UT: Cockrell 22-41-0-221

RECEIVING

IOWA: Moritz 8-168, Harmon 3-44, Gill 3-39 UT: Wilson 7-62, Duncan 3-52, Miller 2-30

1983 Gator Bowl

Florida -- 14, Iowa -- 6 Dec. 30, 1983, Gator Bowl, Jacksonville, Fla.

lowa	0	3	3	0	6
Florida	_7	7	0	0	14

GAME RECAP

Cold weather stalled a couple of high-powered offenses in the 39th annual Gator Bowl as Florida defeated Iowa 14-6. The wind chill at game time was 13 degrees

The Hawkeyes and Gators combined for six interceptions, 19 penalties and only seven of 31 third down conversions in the ragged contest.

The play of the game took place with 1:08 left in the first half. Tom Nichol, attempting to punt out of his own end zone, misplayed a high snap and Florida's Doug Drew covered it for a touchdown. Nichol scored the Hawkeyes' only points on a pair of short field goals. Owen Gill led the Hawkeye offense with 83 yards rushing.

SCORING SUMMARY

UF -- Anderson 1-yard run (Raymond kick)

IA -- Nichol 32-yard field goal

UF -- Drew fumble recovery in end zone (Raymond kick)

IA -- Nichol 31-yard field goal

Attendance: 81,293

IOWA	TEAM STATISTICS	FLORIDA
16	First Downs	14
40-114		44-168
167		
13-30-4		9-23-2
70-281		
2-40		
2-1		
7-44	Penalties-yards	12-105

INDIVIDUAL LEADERS

RUSHING

IOWA: Gill 10-83, Granger 9-37, Phillips 13-33 UF: Anderson 17-84, Williams 10-68

PASSING

IOWA: Long 13-28-4-167 UF: Peace 9-22-2-92

RECEIVING

IOWA: Harmon 6-90 UF: Dixon 5-55

1984 Freedom Bowl

Iowa -- 55, Texas -- 17 Dec. 26, 1984, Anaheim Stadium, Anaheim, Calif.

Texas	0	17	0	0	17
lowa	14	10	31	0	55

GAME RECAP

Chuck Long's passing performance surpassed all previous bowl games as the Hawkeyes blasted Texas 55-17 in the inaugural Freedom Bowl. Long completed 29 of 39 passes for 461 yards and six TDs despite a steady rain throughout the game.

lowa scored 31 unanswered points in the third quarter. Long's third quarter totals were 12-14 passes for 241 yards and four touchdowns. Both Robert Smith (4 catches, 115 yards) and Bill Happel (8, 104) had over 100 yards receiving.

SCORING SUMMARY

IA -- Hayes 6-yard pass from Long (Nichol kick)

IA -- Flagg 11-yard pass from Long (Nichol kick)

TX -- Bryant 11-yard pass from Dodge (Ward kick)

IA -- Bush 1-yard run (Nichol kick)

TX -- Harris 1-yard pass from Dodge (Ward kick)

TX -- Ward 46-yard field goal

IA -- Nichol 27-yard field goal

IA -- Nichol 35-yard field goal

IA -- Happel 33-yard pass from Long (Nichol kick)

IA -- Smith 49-yard pass from Long (Nichol kick)

IA -- Helverson 4-yard pass from Long (Nichol kick)

IA -- Hayes 15-yard pass from Long (Nichol kick)

Attendance: 24.093

TEXAS	TEAM STATISTICS	IOWA
15	First Downs	28
35-115	Rushes-yards	41-91
185	Passing yards	469
17-34-2	Passes	
69-300		81-560
5-43		
3-3	Fumbles-lost	5-2
6-50	Penalties-yards	

INDIVIDUAL LEADERS

RUSHING

IOWA: Gill 17-61. UT: Orr 12-67, Johnson 8-56

PASSING

IOWA: Long 29-39-0-461 UT: Dodge 16-32-2-180

IOWA: Smith 4-115, Happel 8-104, Flagg 5-71, Hayes 3-70 UT: Bryant 3-50, Duhon 1-47, Moerschell 4-40, Harris 6-37

1986 Rose Bowl

UCLA -- 45, Iowa -- 28 Jan. 1, 1986, Rose Bowl, Pasadena, Calif.

UCLA	10	14	7	14	45
lowa	_7	_3	7	11	28

GAME RECAP

UCLA freshman tailback Eric Ball paved the way for the Bruins' 45-28 upset victory over Big Ten champion lowa.

Ball, who didn't start, rambled for 227 yards on 22 carries. Ball scored on runs of 30, 40, six and 32 yards. Iowa QB Chuck Long completed 29 of 37 attempts for 319 vards and one score.

The Hawkeyes turned the ball over five times, including four times in the first half, as UCLA built a 24-10 lead. RB Ronnie Harmon caught a career-high 11 passes for 102 yards and Rob Houghtlin added field goals of 24 and 52 yards.

The teams combined for 889 yards of total offense and 54 first downs.

SCORING SUMMARY

IA -- Hudson 1-yard run (Houghtlin kick)

UCLA -- Ball 30-yard run (Lee kick)

UCLA -- Lee 42-yard field goal

IA -- Houghtlin 24-yard field goal

UCLA -- Ball 40-yard run (Lee kick)

UCLA -- Ball 6-yard run (Lee kick) IA -- Long 4-yard run (Houghtlin kick)

UCLA -- Sherrard 6-yard pass from Stevens (Lee kick)

UCLA -- Ball 32-yard run (Lee kick)

IA -- Houghtlin 52-yard field goal UCLA -- Stevens 1-yard run (Lee kick)

IA -- Happel 11-yard pass from Long (K. Harmon run)

Attendance: 103,292

UCLA	TEAM STATISTICS	IOWA
29	F: . D	25
55-299	Rushes-yards	34-82
189		319
16-26-1	Passes	29-38-1
81-488		72-401
2-38	Punts-average	
3-2	Fumbles-lost	4-4
6-36	Penalties-yards	5-40

INDIVIDUAL LEADERS

RUSHING

IOWA: R. Harmon 14-55, Hudson 13-53 UCLA: Ball 22-227, Green 13-46, Farr 5-42

PASSING

IOWA: Long 29-37-1-319 UCLA: Stevens 16-26-1-189

RECEIVING

IOWA: R. Harmon 11-102, Happel 6-89, Flagg 3-55, Smith 4-44 UCLA: Dorrell 3-59, Sherrard 4-48, Tennell 3-30



1986 Holiday Bowl

Iowa -- 39, San Diego State -- 38 Dec. 30, 1986, Jack Murphy Stadium, San Diego, Calif.

lowa	_ 7	6	8	18	39
San Diego State	_6	_ 15	7	10	38

GAME RECAP

Rob Houghtlin's 41-yard field goal as time expired culminated an 18-point blitz in the final 8:39 and helped lowa down San Diego State 39-38 in the ninth annual

The Hawkeyes stormed back on a pair of Mark Vlasic TD throws in the final period to take a 36-35 lead. SDSU's Kevin Rahill booted a 21-yard FG with 0:47 left to give the Aztecs a 38-36 advantage.

Kevin Harmon returned the ensuing kickoff to the SDSU 37-yard line, and Houghtlin kicked the game winner four plays later. Iowa was able to win only after converting two-point conversions following two of its final three touchdowns.

SCORING SUMMARY

IA -- Bayless 5-yard run (Houghtlin kick)

SDSU -- Hardy 6-yard pass from Santos (kick failed)

SDSU -- Jackson 44-yard pass from Santos (Hardy run)

IA -- Vlasic 1-yard run (kick failed)

SDSU -- Gilbreath 28-yard pass from Santos (Rahill kick)

SDSU -- Gilmore 1-yard run (Rahill kick)

IA -- Hudson 1-yard run (Smith pass from Vlasic)

SDSU -- Hardy 6-yard run (Rahill kick)

IA -- Cook 29-yard pass from Vlasic (Flagg pass from Hartlieb)

IA -- Flagg 4-yard pass from Vlasic (Houghtlin kick)

SDSU -- Rahill 21-yard field goal

IA -- Houghtlin 41-yard field goal

Attendance: 59,473

IOWA	TEAM STATISTICS	SDSU
21	First Downs	17
41-141	Rushes-yards	36-117
222	Passing yards	298
15-29-1	Passes	21-33-2
	Total offense	
4-43	Punts-average	5-47
2-1	Fumbles-lost	0-0
4-17	D 101 1	7-70

INDIVIDUAL LEADERS

RUSHING

IOWA: Bayless 19-110, Hudson 9-43 SDSU: Hardy 26-83, Gilmore 7-35

PASSING

IOWA: Vlasic 15-28-1-222 SDSU: Santos 21-33-2-298

RECEIVING

IOWA: Flagg 4-66, Early 3-57, Cook 2-51 SDSU: Jackson 2-89, Gilbreath 5-87, Gilmore 9-70

1987 Holiday Bowl

lowa -- 20, Wyoming -- 19 Dec. 30, 1987, Jack Murphy Stadium, San Diego, Calif.

lowa	_ 0	7	0	13	20
Wyoming	12 _	7	0	0	19

GAME RECAP

lowa's defense and special teams scored two touchdowns and FB David Hudson tallied on a short run in the fourth period to rally the Hawkeyes to a 20-19 triumph over Wyoming in the 10th Holiday Bowl.

Merton Hanks deflected a second-period punt, the first of his two blocked kicks, and Jay Hess covered it in the end zone for a score. Anthony Wright cut the lead to 19-13 with a 33-yard interception return.

Greg Worker's 52-yard FG attempt was blocked by Hanks with 46 seconds left to preserve the victory.

Wright, who added six tackles, was Iowa's game MVP. Wyoming had a 12-0 lead before Hess got the Hawkeyes on the scoreboard, but Iowa still trailed 19-7 at halftime before pitching a shutout in the second half.

SCORING SUMMARY

W -- Worker 43-yard field goal

W -- Worker 38-yard field goal

W -- Loving 15-yard pass from Burnett (pass failed)

IA -- Hess 10-yard blocked punt return (Houghtlin kick)

W -- Abraham 3-yard run (Worker kick)

IA -- Wright 33-yard interception return (Houghtlin kick)

IA -- Hudson 1-yard run (pass failed)

Attendance: 61.892

IOWA	TEAM STATISTICS	WYOMING
17	First Downs	19
36-94	Rushes-yards	21-43
237	Passing yards	332
	Passes	28-51-1
71-331	Total offense	72-375
8-42	Punts-average	6-30
1-1	Fumbles-lost	0-0
6-57	Penalties-yards	7-61

INDIVIDUAL LEADERS

RUSHING

IOWA: Harmon 12-47, Hudson 10-43 UW: Abraham 14-39

PASSING

IOWA: Hartlieb 21-35-0-237 UW: Burnett 28-51-1-332

RECEIVING

IOWA: Flagg 6-93, Watkins 4-72, Cook 6-43

UW: Sargent 8-106, Loving 5-63, Wood 4-51, Joseph 4-42

1988 Peach Bowl

N. C. State -- 28, Iowa -- 23 Dec. 31, 1988, Fulton County Stadium, Atlanta, Ga.

lowa	_ 3	7	7	6	23
N. C. State	_7_	21	0	0	28

GAME RECAP

lowa couldn't overcome seven turnovers, including three interceptions by North Carolina State's Michael Brooks, in a 28-23 loss in the Peach Bowl.

NC State jumped out to a 28-3 lead before the Hawkeyes staged a furious comeback with 20 unanswered points. Chuck Hartlieb passed for 428 yards -- 122 to Marv Cook and 101 and two TDs to Deven Harberts -- in the catch-up effort.

The Hawkeyes trailed 28-3 just 15 minutes into the game before Hartlieb worked his magic.

The Wolfpack also committed seven turnovers, losing five fumbles. Freshman Tyrell Jackson scored two TDs for NC State.

SCORING SUMMARY

NCSU -- Davenport 1-yard run (Hartman kick)

IA -- Murphy 30-yard field goal

NCSU -- Peebles 75-yard pass from Montgomery (Hartman kick)

NCSU -- Jackson 2-yard run (Hartman kick)

NCSU -- Jackson 30-yard run (Hartman kick)

IA -- Harberts 8-yard pass from Hartlieb (Murphy kick)

IA -- Harberts 22-yard pass from Hartlieb (Murphy kick)

IA -- Smith 7-yard pass from Hartlieb (pass failed)

Attendance: 44,635

IOWA	TEAM STATISTICS	NCSU
21	First Downs	24
19-46	Rushes-yards	72-236
428		195
30-51-4		11-23-2
70-447		95-401
6-36		
4-3	Fumbles-lost	8-5
4-44	Penalties-yards	4-40

INDIVIDUAL LEADERS

RUSHING

IOWA: Saunders 6-22

NCSU: Jackson 17-86, Crite 13-53

IOWA: Hartlieb 30-51-4-428 NCSU: Montgomery 7-10-1-152

RECEIVING

IOWA: Cook 8-122, Harberts 6-101, Bass 4-67

NCSU: Peebles 2-91

1991 Rose Bowl

Washington -- 46, Iowa -- 34 Jan. 1, 1991, Rose Bowl, Pasadena, Calif.

lowa	0	_7	7	20	34
Washington	10	23	6	_7	46

GAME RECAP

lowa charged back from a 33-7 halftime deficit to pull within 13 (39-26) with 5:07 left, but Washington held on to defeat the Hawkeyes 46-34.

Nick Bell gained 64 yards to go over 1,000 for the season (1,009) and Tony Stewart became lowa's all-time leading rusher (2,562).

The receiving corps was a bright spot for lowa, combining for 315 yards on 17 catches. Mike Saunders led Iowa's receivers with five catches for 99 yards and Bell totaled 85 vards on three receptions.

Bell and QB Matt Rodgers both rushed for two touchdowns.

SCORING SUMMARY

UW -- Hanson 23-yard field goal

UW -- Hall 27-yard return of blocked punt (Hanson kick)

IA -- Bell 15-yard run (Skillett kick)

UW -- Hanson 38-yard field goal

UW -- Mincy 37-yard return of interception (run failed)

UW -- Brunell 5-yard run (Hanson kick)

UW -- Bailey 22-yard pass from Brunell (Hanson kick)

IA -- Rodgers 7-yard run (Skillett kick)

UW -- Brunell 20-yard run (run failed)

IA -- Rodgers 9-yard run (run failed) IA -- Bell 20-yard run (run failed)

UW -- Bailey 31-yard pass from Brunell (Hanson kick)

IA -- Saunders 12-yard pass from Rodgers (Velicer pass from Rodgers)

Attendance: 101,273

WASH	TEAM STATISTICS	IOWA
19	First Downs	19
40-222	Rushes-yards	39-139
163	Passing yards	315
	Passes	17-37-4
65-385	Total Offense	76-454
4-42	Punts-average	6-33
3-1	Fumbles-lost	4-1
5-45		8-55
30:30	Possession time	29:30

INDIVIDUAL LEADERS

RUSHING

IOWA: Bell 11-64, Montgomery 4-26, Stewart 7-21 UW: Lewis 19-128, Bryant 3-47, Brunell 10-28

IOWA: Rodgers 15-34-3-196, Hughes 1-1-0-66, Titley 1-1-0-53 UW: Brunell 14-22-1-163

RECEIVING

IOWA: Saunders 5-99, Bell 3-85, Filloon 1-53 UW: Bailey 2-53, Turner 3-36, Pierce 4-32



1991 Holiday Bowl

Iowa -- 13, Brigham Young -- 13 Dec. 30, 1991, Jack Murphy Stadium, San Diego, Calif.

lowa	6	7	0	_0	_13
BYU	0	6	0	_7	_13

GAME RECAP

lowa's attempt to become the winningest team in Hawkeye history came up just short at the hands of Ty Detmer and Brigham Young.

The 1990 Heisman Trophy winner passed for 350 yards in rallying the Cougars back from a 13-0 halftime deficit. Iowa built its lead on two touchdown runs by Mike Saunders. Saunders joined lowa's exclusive 1,000-yard in a season club. He had 103 yards on 19 carries in the Holiday Bowl to give him 1,022 for the season and 1,476 career rushing yards.

lowa QB Matt Rodgers completed 19 of 28 passes for 221 yards. Jon Filloon caught a career-high seven passes for 107 yards in his final game as a Hawkeye. All-American defensive end Leroy Smith was injured in the first half and never returned to the lowa lineup.

BYU had a chance to win the game with under 30 seconds to play. The Cougars had a first down on the Iowa 18-yard line with the score tied. However, Detmer's final pass was intercepted by Carlos James at the goal line.

Teddy Jo Faley led Iowa's defenders with 14 tackles, including 13 solo stops. The Hawkeyes finished the season ranked 10th in both the AP and CNN/USA Today polls with a 10-1-1 record.

SCORING SUMMARY

IA -- Saunders 13-yard run (kick failed)

IA -- Saunders 5-yard run (Skillett kick)

BYU -- Tuipulotu 9-yard pass from Detmer (kick failed)

BYU -- Anderson 29-yard pass from Detmer (Kauffman kick)

Attendance: 60,646

BYU	TEAM STATISTICS	IOWA
26	First Downs	20
	Rushes-yards	33-125
350	Passing yards	221
29-44-1	Passes	19-28-1
2-88		
0-0	Fumbles-lost	0-0
7-60	Penalties-yards	7-61
32:23	Possession time	27:37

INDIVIDUAL LEADERS

RUSHING

IOWA: Saunders 19-103, Montgomery 7-35 BYU: Willis 13-61, Tuipulotu 12-44

PASSING

IOWA: Rodgers 19-28-1-221 BYU: Detmer 29-44-1-350

RECEIVING

IOWA: Filloon 7-107, Hughes 5-48, Cross 3-31 BYU: Tuipulotu 8-85, Rex 6-71, Drage 5-62, Nowatzke 3-60

TACKLES

IOWA: Faley 14, Polly 8, Blue 6, Clark 6, Derby 6 BYU: Hansen 9, Mitchell 9, Arnold 8, Biegel 6

1993 Alamo Bowl

California -- 37, Iowa -- 3 Dec. 31, 1993, Alamodome, San Antonio, Texas

lowa	0	_0	3	0	3
California	6	17	7	.7	37

GAME RECAP

California exploded for 17 points in the second quarter and defeated lowa 37-3 in the inaugural Alamo Bowl.

The Golden Bears built a 9-0 lead on three field goals by Doug Brien, then expanded their advantage to 16-0 on a six-yard touchdown pass from Dave Barr to Mike Caldwell.

lowa's deficit increased when Jerrott Willard picked off a Paul Burmeister pass and ran it 61 yards for a score just before halftime. Iowa's only points in the second half came on a 42-yard field goal by Brion Hurley in the third quarter.

lowa finished the season with a 6-6 record. A bright spot was punter Nick Gallery, who averaged 43 yards on eight punts. Harold Jasper had four pass receptions for 55 yards to lead lowa's receivers. Larry Blue received the Alamo Bowl Sportsmanship Award.

The game marked Coach Hayden Fry's first return to his home state for a game since he took the lowa job 15 years earlier.

SCORING SUMMARY

Cal -- Brien 37-yard field goal

Cal -- Brien 20-yard field goal

Cal -- Brien 30-yard field goal

Cal -- Caldwell 6-yard pass from Barr (Brien kick)

Cal -- Willard 61-yard interception return (Brien kick)

IA -- Hurley 42-yard field goal

Cal -- Uwaezuoke 34-yard pass from Barr (Brien kick)

Cal -- Remington 12-yard pass from Barr (Brien kick)

Attendance: 45,716

CAL	TEAM STATISTICS	IOWA
	First Downs	5
55-179	Rushes-yards	21-20
266	Passing yards	70
	Total offense	90
21-28-0	Passes	6-17-1
2-42	Punts-average	8-43
3-1		
5-35	Penalties-yards	10-74
43:14	Possession time	16:46

INDIVIDUAL LEADERS

RUSHING

IOWA: Kahl 5-27, King 5-19, Shaw 4-14

CAL: Chapman 24-89, Edwards 6-42, Rutherford 10-40

PASSING

IOWA: Burmeister 6-17-1-37 CAL: Barr 21-28-0-266

RECEIVING

IOWA: Jasper 4-55, Dean 2-15

CAL: Caldwell 5-80, Uwaezuoke 2-55, Chapman 5-50

IOWA: Dailey 16, Sether 10, Hilliard 9

CAL: Willard 6, Spears 5



1995 Sun Bowl

Iowa -- 38, Washington -- 18 Dec. 29, 1995, Sun Bowl Stadium, El Paso, Texas

lowa	_ 10 _	11	10	7	38
Washington	_0	0	6	12	18

GAME RECAP

lowa jumped out to the early lead and didn't look back, defeating Pac-10 cochampion Washington, 38-18, in the 62nd annual Sun Bowl.

Sedrick Shaw started the lowa scoring by taking a handoff and running 58 yards for a touchdown only 1:52 into the game.

Kickers Brion Hurley and Zach Bromert each added a pair of field goals. A snap over the punter's head led to a safety and a 21-0 halftime lead for the Hawkeyes. Hurley kicked his third field goal of the day from 50 yards out as lowa's lead climbed to 24 in the third quarter.

Washington got on the board for the first time at the 8:37 mark of the third quarter when Shane Fortney hit Jerome Pathon on a 30-yard touchdown pass.

lowa fullback Michael Burger scored on runs of eight- and one-yard to increase the score to 38-6 before Washington added two late scores.

The lowa defense recorded four sacks while forcing three fumbles.

Hawkeye running backs Shaw (135) and Tavian Banks (122) each rushed for over 100 yards. The win moved lowa's final record to 8-4.

SCORING SUMMARY

IA -- Shaw 58-yard run (Bromert kick)

IA -- Hurley 49-yard field goal

IA -- Safety, punt snap out of endzone

IA -- Bromert 33-yard field goal

IA -- Hurley 47-yard field goal

IA -- Hurley 50-yard field goal

W -- Pathon, 30-yard pass from Fortney (pass failed)

IA -- Burger 8-yard run (Bromert kick)

IA -- Burger 1-yard run (Bromert kick)

W -- Coleman 3-yard pass from Huard (pass failed)

W -- Conwell 20-yard pass from Huard (run failed)

Attendance: 49.116

IOWA	TEAM STATISTICS	UW
18	First Downs	14
	Rushes-yards	29-96
135	Passing yards	250
421	Total offense	346
26-11-2	Passes	37-19-0
5-39.4	Punts-average	7-27. 1
1-0	Fumbles-lost	3-3
12-106	Penalties-yards	8-58
35:32	Possession time	24:28

INDIVIDUAL LEADERS

IOWA: Shaw 21-135, Banks 13-122, Burger 7-39

UW: Neal 9-65, Shehee 8-38

PASSING

IOWA: Sherman 24-11-1-135

UW: Huard 26-14-0-194, Fortney 11-5-0-56

RECEIVING

IOWA: Slutzker 4-66, Dwight 3-40

UW: Conwell 4-71, Pathen 4-62, Coleman 3-33

TACKLES

IOWA: Rollins 8, Diaco 6, Jackson 6

UW: Aleaga 14, Devers 9, Jensen 9, Malloe 9, Davis 9

1996 Alamo Bowl

Iowa -- 27, Texas Tech -- 0 Dec. 29, 1996, Alamodome, San Antonio, Texas

owa	6	11	0	10	27
Texas Tech	0	0	0	0	0

GAME RECAP

In its first trip back to San Antonio since losing to California 37-3 in the inaugural 1993 Alamo Bowl, Iowa's defense put on a clinic in stopping the run - one runner in

lowa's group of run-stoppers, headed by sophomore linebackers Matt Hughes and Vernon Rollins, held Doak Walker Award winner and 2,000-yard rusher Byron Hanspard to 64 yards rushing on 18 attempts. In the process the Hawkeyes shut down Texas Tech for a dominating 27-0 win.

Hanspard's longest run of the evening was 17 yards, as Iowa controlled the line of scrimmage and limited the Red Raiders to 60 yards total rushing.

The victory was lowa's second shutout of the season (the Hawkeyes also blanked Wisconsin 31-0). And while Hanspard was held in check throughout, Iowa senior Sedrick Shaw was unstoppable as he rushed for 113 yards on 20 carries and one touchdown. Shaw's second touchdown run was impressive, as he broke three tackles enroute to the end zone.

Matt Sherman led a consistent lowa offense with 126 yards passing - 105 to wide receiver Tim Dwight. The Hawkeye ground attack churned for 217 yards. Hughes finished with eight tackles, while Rollins added five.

Sophomore Jared DeVries finished with two sacks and five tackles, three for a loss. Shaw and DeVries were named offensive and defensive MVP's, respectively.

SCORING SUMMARY

IA -- Sherman 1-yard run (Bromert rush failed)

IA -- Shaw 20-yard run (Knipper pass reception)

IA -- Bromert 36-yard field goal

IA -- Bromert 26-yard field goal

IA -- Filer 14-yard run (Bromert kick)

Attendance: 55,677

IOWA	TEAM STATISTICS	TTU
23	First Downs	13
52-217	Rushes-yards	31-61
139		
356	Total offense	206
10-17	Passes	14-32
0-0	Fumbles-lost	0-0
8-78		
34:56	Possession time	25:04

INDIVIDUAL LEADERS

RUSHING

IOWA: Shaw 20-113, Filer 4-41, Banks 13-30, Granquist 4-25 TTU: Hanspard 18-64, Lethridge 12- (-4)

IOWA: Dwight 6-105, Knipper 1-17, Willock 1-13 TTU: Hart 4-46, McKenzie 3-38, DuBuc 3-20

PASSING

IOWA: Sherman 9-16-126, Driscoll 1-1-13 TTU: 13-28-1-139. Cavazos 1-4-6

TACKLES

IOWA: Hughes 8, DeVries 5, Rollins 5, Ennis-Inge 5 TTU: Brown 7, Reagor 6, Jones 5, Johnson 5



1997 Sun Bowl

Arizona State -- 17, Iowa -- 7 Dec. 31, 1997, Sun Bowl Stadium, El Paso, Texas

Arizona State	0	10	7	0	17
lowa	0	0	0	7	7

GAME RECAP

An incredible defensive effort by Arizona State, it picked apart Iowa's ninthranked offense and earned the Sun Devils a 17-7 win in the Norwest Sun Bowl.

The Sun Devil offense overshadowed Iowa, as ASU rushed for 268 yards and compiled 377 yards total offense. RB Tavian Banks sparked the offense unit on Iowa's second possession, breaking loose for a 26-yard run to the ASU 30. Unfortunately, for Iowa, ASU held the nation's fourth-best rusher to only 52 yards in the game.

In the second quarter ASU set a seven-play, 55-yard scoring drive into motion, and never looked back. The Sun Devils recovered an lowa fumble late in the first half and added a field goal for a 10-0 halftime advantage.

lowa was able to score on a six-play, 87-yard scoring drive, under the direction of quarterback Randy Reiners, late in the fourth quarter.

Linebackers Raj Clark and Matt Hughes led the Iowa defense, each recording 12 tackles, while CB Ed Gibson added 11. Jared DeVries contributed nine tackles, two tackles for loss and one sack.

Iowa punter Jason Baker was named Sun Bowl Special Teams MVP after averaging 48. 9 yards per punt, including a Sun Bowl-record 76-varder.

SCORING SUMMARY

ASU -- Jackson 35-yard pass from Campbell (Nycz kick)

ASU -- Nycz 20-yard field goal

ASU -- Martin 1-yard run (Nycz kick)

IA -- Carter 26-yard pass from Reiners (Bromert kick)

Attendance: 49,104

IOWA	TEAM STATISTICS	ASU
10	First Downs	18
30-19	Rushes-Yards	61-268
190	Passing Yards	109
209	Total Yards	377
12-27-0	Passes	5-11-0
8-48.9	Punts-Average	9-36. 1
0-0	Fumbles-Lost	0-0
7-44	Penalities-Yards	11-90
24:31	Possession Time	35:29

INDIVIDUAL LEADERS

RUSHING

IOWA: Banks 14-52, Thein 3-5, Burger 1-1 ASU: Martin 27-169, Redmond 13-50

PASSING

IOWA: Sherman 8-22-0-120, Reiners 4-5-0-70 ASU: Campbell 5-11-0-109

RECEIVING

IOWA: Gibson 3-79, Dwight 3-51, Banks 2-12 ASU: Jackson 2-44, Mitchell 1-41

TACKLES

IOWA: Clark 12, Hughes 12, Gibson 11, Cooks 10, LaFleur 10 ASU: Jackson 7, Staat 6

2001 Alamo Bowl

lowa -- 19, Texas Tech -- 16 December 29, 2001, Alamodome, San Antonio, Texas

Texas Tech	0	3	7	6	16
lowa	3	7	3	6	19

GAME RECAP

Nate Kaeding kicked a 47-yard field goal with 44 seconds to play in the game and defensive back Bob Sanders intercepted a Texas Tech pass in the endzone on the final play as Iowa defeated the Red Raiders 19-16 in the 2001 Alamo Bowl. The Hawkeves ended the season with a 7-5 overall record with the bowl victory. The crowd of 65,232 marked the second largest crowd in Alamo Bowl history.

The Hawkeye drove 53 yards in eight plays for the final score of the game, which was the fourth field goal of the day for Kaeding. Texas Tech had tied the score at 16-16 with 2:05 remaining before lowa's game winning drive. Iowa QB Kyle McCann accounted for most of the yardage in the final scoring drive. He compleded three straight passes for 41 totals yards and then scrambled for 16 yards to the Tech 26-yardline to set up Kaeding's game winning kick.

Kaeding tied an lowa record with the four field goals, which came from 36, 31, 46 and 47 yards. lowa took an early 10-0 lead in the first half, using a ball control offense to keep the Red Raider passing attack on the sidelines. Tech got on the scoreboard on the final play of the half on a 50-yard field goal and tied the score at 10-10 on its first possession of the third quarter.

An interception by lowa's Derrick Pickens led to an lowa field goal for a 13-10 advantage and good field position led to Kaeding's 46-yard effort that put lowa in front 16-10. Pickens was named the Outstanding Defensive Player of the Game, while RB Aaron Greving earned that award for offense. Filling in for the injured Ladell Betts, Greving rushed 25 times for 115 yards, including a one-yard scoring run for Iowa's only touchdown. McCann completed 19-26 passes for 161 yards, with

Along with the interception on the final play of the game, Sanders led the lowa defense with 11 tackles. Grant Steen added eight stops and Benny Sapp had seven tackles and an interception. lowa's defense held Texas Tech to just 80 net rushing yards.

SCORING SUMMARY

IA -- Kaeding 36-yard field goal

IA -- Greving 1-yard run (Kaeding kick)

TTU -- Greathouse 50-yard field goal

TTU -- Walker 20-yard pass from Kingsbury (Treece kick)

IA -- Kaeding 31-yard field goal

IA -- Kaeding 46-yard field goal

TTU -- Treece 23-yard field goal

TTU -- Treece 37-yard field goal

IA -- Kaeding 47-yard field goal

Attendance: 65,232

TTU	TEAM STATISTICS	IOWA
20	First Downs	20
20-80	Rushes-Yards	44-178
309	Passing Yards	161
49-29-3	Passes (A-C-I)	26-19-0
389	Total Offense	339
5-37. 2	Punts-Average	5-36.0
0-0	Fumbles-Lost	1-0
5-35	Penalties-Yards	5-26
24:57	Possession Time	35:03

INDIVIDUAL LEADERS

RUSHING

TTU: Kingsbury 9-42, Williams 9-30

IOWA: Greving 25-115, Allen 7-36, McCann 7-26

PASSING

TTU: Kingsbury 29-49-309 IOWA: McCann 19-26-161

RECEIVING

TTU: Peters 8-60, Glover 6-77, Welker 6-62, Francis 5-90 IOWA: Hill 6-49, Clark 4-30, Dodge 4-26, Allen 3-38

TACKLES

TTU: Sailor 12, Hawkins 9

IOWA: Sanders 10, Steen 8, Meyer 7, Sapp 7



2003 Orange Bowl

Southern California -- 38, Iowa -- 17 January 2, 2003, Orange Bowl, Pro Player Stadium, Miami, Fla.

lowa	_ 10	0	0	7	17
Southern Cal	_7	3	14	14	38

GAME RECAP

Southern Cal's big second half lifted the Trojans past lowa, 38-17 in the 2003 FedEx Orange Bowl. lowa, which saw its nine-game winning streak come to an end, completed the season with an 11-2 overall record and an eighth place ranking in the final polls.

Hawkeye C. J. Jones opened the game by returning the kickoff an Orange Bowl record 100 yards, giving Iowa an early 7-0 lead. The Trojans quickly answered with a four-play, 79-yard drive that ended with a Justin Fargas four-yard run.

lowa and USC each added 35-yard field goals before the half. lowa had an opportunity to take the lead, but a seven-play, 41-yard drive stalled on the USC one-yard line as the half ended and USC blocked an lowa field goal attempt on the final play.

USC controlled the second half by scoring touchdowns on its first three possessions. USC's defense stifled the Hawkeyes. Heisman Trophy winning QB Carson Palmer led USC by completing 21 of 31 passes for 303 yards and one touchdown. He was named the Orange Bowl MVP. Fargas became only the second Hawkeye opponent to eclipse 100 rushing yards as he gained 122 in 20 attempts. His rushing numbers included a 50-yard scoring scamper that marked the longest run against the lowa defense all season.

QB Brad Banks completed 15-36 passes for 204 yards and one touchdown. Banks threw 103 consecutive passes without an interception before USC's Jason Leach picked one off in the fourth quarter. Banks also rushed eight times for 36 yards. His 423 rushing yards is an lowa record for quarterbacks in a season.

WR Maurice Brown and TE Dallas Clark led the lowa receivers. Brown had six receptions for 63 yards and a touchdown, while Clark tallied four receptions for 97 yards. Brown's 18-yard touchdown reception in the fourth quarter broke the school record for TD receptions in a season. Jones ran back four kickoffs for 169 yards, which is an Orange Bowl record and an lowa bowl game record for return yards.

Defensive backs Bob Sanders and Derek Pagel led lowa's defensive unit recording 13 and 10 tackles, respectively. The lowa defense sacked Palmer four times, which included DE Matt Roth's team-leading 11th sack in the second guarter.

SCORING SUMMARY

IA -- Jones 100-yard kickoff return (Kaeding kick)

USC -- Fargas 4-yard run (Killeen kick)

IA -- Kaeding 35-yard field goal

USC -- Killeen 35-yard field goal

USC -- Williams 18-yard pass from Palmer (Killeen kick)

USC -- Fargas 50-yard run (Killeen kick)

USC -- McCullough 5-yard run (Killeen kick)

USC -- Byrd 6-yard run (Killeen kick)

IA -- Brown 18-yard pass from Banks (Kaeding kick)

Attendance: 75,971

USC	TEAM STATISTICS	IOWA
	First Downs	18
49-247	Rushes-Yards	22-119
303	Passing Yards	204
21-31-0	Passes (C-A-I)	15-36-1
550	Total Offense	323
2-37.5	Punts-Average	5-42. 6
	Fumbles-Lost	2-1
6-45	Penalties-Yards	13-85
38:06	Possession Time	21:54

INDIVIDUAL LEADERS

RUSHING

IOWA: Russell 9-45, Banks 8-36 USC: Fargas 20-122, McCullough 12-76

PASSING

IOWA: Banks 15-36-204 USC: Palmer 21-31-303

RECEIVING

IOWA: Clark 4-97, Brown 6-6 USC: Williams 6-99, Colbert 6-81

TACKLES

IOWA: Sanders 13, Pagel 10, Worthy 7, Cole 7 USC: Pollard 6, Grootegoed 6, Allmond 5

2004 Outback Bowl

lowa -- 37, Florida -- 17 January 1, 2004, Raymond James Stadium, Tampa, Fla.

lowa	7	13	14	3	37
Florida	7	_0	3	7	17

GAME RECAP

After falling behind 7-0 in the first quarter, lowa scored 27 unanswered points en route to a 37-17 triumph over No. 17 Florida in the 2004 Outback Bowl. The victory was lowa's first over the Gators and its first January bowl win since the 1959 Rose Bowl. After allowing an early Florida touchdown, lowa scored on three of its next four possessions to end the half.

WR Maurice Brown caught a three-yard touchdown pass from QB Nathan Chandler to even the game at 7-7 late in the first quarter. PK Nate Kaeding converted a 47-yard field goal to give lowa the lead, and the Hawkeyes followed with a Chandler five-yard scoring run. A 32-yard Kaeding field goal gave lowa a 20-7 halftime lead.

lowa maintained momentum in the second half after holding Florida to a threeand-out on its first possession. Matt Melloy blocked the Florida punt and also recovered it in the end zone for a touchdown. It marked the first time in lowa bowl history that a Hawkeye player both blocked and recovered a punt for a touchdown.

The Gators added a field goal on their next possession, but two possessions later lowa RB Fred Russell, who was named Outback Bowl MVP, scampered 34 yards for a touchdown to give lowa a commanding 34-10 advantage. Kaeding added a 38-yard field goal to end lowa's scoring.

Russell finished with 204 all-purpose yards. He carried the ball 21 times for 150 yards and one touchdown and returned three kickoffs for 54 yards. Chandler completed 13-25 passes for 170 yards, one passing touchdown, one rushing score and no interceptions. Brown caught six passes for 96 yards and one score.

Defensively, lowa held the Gators to an Outback Bowl record-low 57 rushing yards, marking the eighth time in 2003 that the Hawkeyes held their opponents to 75 yards or less on the ground. DB Sean Considine collected a game-high nine tackles (three solo, six assists). LB Abdul Hodge registered eight stops (three solo, five assists). DTTyler Luebke, DE Matt Roth and DE Howard Hodges each recorded one sack

SCORING SUMMARY

UF -- Kight 70-yard pass from Leak (Leach kick)

IA -- Brown 3-yard pass from Chandler (Kaeding kick)

IA -- Kaeding 47-yard field goal

IA -- Chandler 5-yard run (Kaeding kick)

IA -- Kaeding 32-yard field goal

IA -- Melloy 0-yard blocked punt return (Kaeding kick)

UF -- Leach 48-yard field goal

IA -- Russell 34-yard run (Kaeding kick)

IA -- Kaeding 38-yard field goal

UF -- Baker 25-yard pass from Leak (Leach kick)

Attendance: 65.372

IOWA	TEAM STATISTICS	UF
22	First Downs	16
49-328	Rushes-Yards	28-57
170	Passing Yards	268
408	Total Offense	325
	Passes	22-41-1
	Punts-Average	
1-0	Fumbles-Lost	1-0
3-15		4-43
34:10	Possession Time	25:50

INDIVIDUAL LEADERS

RUSHING

IOWA: Russell 21-150, Lewis 12-45 UF: Carthon 10-44, Fason 4-23

PASSING

IOWA: Chandler 13-25-170 UF: Leak 22-41-268

RECEIVING

IOWA: Brown 6-96, Hinkel 3-44 UF: Perez 7-70, Small 3-37

TACKLES

IOWA: Considine 9, Hodge 8 UF: Crowder 8, Thomas 7, Bailey 7



2005 Capital One Bowl

Iowa -- 30, Louisiana State -- 25 January 1, 2005, Florida Citrus Bowl, Orlando, Fla.

LSU	0	12	0	13	_25
lowa	7	_7	3	13	_30

GAME RECAP

Fifth-year senior Warren Holloway caught an improbable 56-yard game-winning touchdown pass from QB Drew Tate as time expired to lift Iowa to a thrilling 30-25 triumph over 11th-ranked LSU in the 2005 Capital One Bowl. The 56-yard bomb on the final play was arguably the best finish in bowl history. The reception was Holloway's first career touchdown.

Iowa grabbed an early 7-0 lead when Tate connected with WR Clinton Solomon on a 57-yard score on its first possession. The 57-yarder tied lowa's longest touchdown reception in a bowl game (Dave Moritz from Chuck Long in the 1982 Peach Bowl). LSU cut the Hawkeye lead to 7-6 on a pair of field goals midway through the second quarter. Iowa extended its lead to 14-6 when Miguel Merrick blocked a punt and Sean Considine returned the ball seven yards for a touchdown. The Tigers answered on their next possession with a 74-yard touchdown run, but failed to convert the extra point.

PK Kyle Schlicher scored the only points of the third quarter on a 19-yard field goal to stretch lowa's lead to 17-12. RB Margues Simmons scored on a four-yard run with 12:48 remaining to give the Hawkeyes a 24-12 advantage. LSU rallied with a pair of touchdown passes to WR Skyler Green (22 and three yards) as the Tigers took their first lead of the game, 25-24, with 46 seconds left.

Tate drove lowa to the 44-yard line before throwing the pass to Holloway as the final seconds clicked off the clock. The victory gave lowa its 10th win of the year, marking the third straight season the Hawkeyes have collected 10 wins or more.

Tate was named the Capital One Bowl MVP, while DL Jonathan Babineaux was recognized as lowa's Defensive MVP. Tate completed 20-32 passes for 287 yards and two touchdowns. The scoring passes of 56 and 57 yards marked the first time an lowa quarterback has tossed two touchdowns over 50 yards in a bowl game.

WR Ed Hinkel caught a career and game-high 10 passes for 93 yards, one reception shy of an lowa bowl record. Solomon caught four passes for 81 yards and one score, while Holloway caught four passes for 72 yards and one touchdown.

Defensively, Iowa recorded 10 tackles for loss, including five sacks. LB Abdul Hodge racked up a game-high 15 tackles (10 solo), including 2.5 sacks. LB Chad Greenway tallied nine tackles (seven solo), including one for loss. Babineaux registered seven tackles (five solo), including 4. 5 for loss and 2. 5 sacks. Additionally, the Hawkeyes' special teams blocked two punts, including returning one for a touchdown.

lowa finished the season ranked eighth for the third consecutive year. The Hawkeyes finished in the top 10 three straight seasons for only the second time ever (1956-58).

SCORING SUMMARY

IA -- Solomon 57-yard pass from Tate (Schlicher kick)

LSU -- Jackson 29-yard field goal

LSU -- Jackson 47-yard field goal

IA -- Considine 7-yard blocked punt return (Schlicher kick)

LSU -- Broussard 74-yard run (Jackson kick failed)

IA -- Schlicher 19-yard field goal

IA -- Simmons 4-yard run (Schlicher kick)

LSU -- Green 22-yard pass from Russel (Jackson kick)

LSU -- Green 3-yard pass from Russel (Russel pass failed)

IA -- Holloway 56-yard pass from Tate (no PAT attempted)

Attendance: 70,229

LSU	TEAM STATISTICS	IOWA
19	First Downs	16
36-167	Rushes-Yards	29-47
228	Passing Yards	287
	Total Offense	
23-35-1	Passes	20-32-2
6-30. 2	Punts-Average	6-49. 2
1-0	Fumbles-Lost	1-0
5-42	Penalties-Yards	9-50
34:12	Possession Time	25:48

INDIVIDUAL LEADERS

RUSHING

IOWA: Simmons 13-35, Mickens 5-14 LSU: Broussard 13-109, Addai 11-27

PASSING

IOWA: Tate 20-32-2-287

LSU: Russell 12-15-0-128, Randall 10-15-1-89 LSU: Daniels 7, Turner 7

RECEIVING

IOWA: Hinkel 10-93, Solomon 4-81 LSU: Bowe 8-122, Green 6-59

TACKLES

IOWA: Hodge 15, Greenway 9

2006 Outback Bowl

Florida -- 31, Iowa -- 24 January 2, 2006, Raymond James Stadium, Tampa, Fla.

lowa	0	_7	0	17	24
Florida	7	.17	7	_0	_31

GAME RECAP

Florida scored the game's first 17 points and held off a late lowa surge to defeat the Hawkeyes 31-24 in the 2006 Outback Bowl. The Gators blocked and returned an lowa punt for a score on lowa's first possession to take a 7-0 advantage. Florida then added a 21-yard field goal and returned an interception 60 yards to take a 17-0 lead with 1:57 left in the first half.

lowa scored its first points on a 20-yard touchdown pass from QB Drew Tate to WR Clinton Solomon. However, the Gators answered the Hawkeye score with a touchdown with one second left in the period to take a 24-7 halftime advantage.

Florida added a 38-yard touchdown pass for the only score of the third quarter, but Iowa rallied to score 17 fourth-quarter points to make for an exciting finish. WR Ed Hinkel caught touchdown passes of four and 14 yards from Tate, while PK Kyle Schlicher converted a 45-yard field goal to cut the Florida lead to 34-21 with 1:24 left. lowa's comeback fell short as the Hawkeyes failed to recover an onside kick. On the previous play, lowa recovered the onside kick, only to be flagged for an offside penalty.

Tate completed 32-55 passes for 346 yards and three scores; the 32 pass completions and 55 attempts established lowa bowl records. Hinkel caught a team-high nine passes for 87 yards and tied an lowa bowl record with two touchdown receptions. Damian Sims tied an lowa bowl record with five kickoff returns for 107 yards.

Florida QB Chris Leak completed 25-40 passes for 278 yards and two TDs. Leak's two touchdown passes went to Outback Bowl MVP, WR Dallas Baker, who caught 10 passes for 147 yards.

LB Abdul Hodge amassed an Outback Bowl and Iowa bowl record 19 tackles (14 solo) to lead the Hawkeye defense. DB Antwan Allen and DB Marcus Paschal each added 10 tackles, while LB Chad Greenway recorded nine stops. Allen became the first lowa player to start in four January bowl games.

SCORING SUMMARY

UF -- McCollum 6-yard blocked punt return (Hetland kick)

UF -- Hetland 21-yard field goal

UF -- Brown 60-yard interception return (Hetland kick)

IA -- Solomon 20-yard pass from Tate (Schlicher kick)

UF -- Baker 24-yard pass from Leak (Hetland kick)

UF -- Baker 38-yard pass from Leak (Hetland kick) IA -- Hinkel 4-yard pass from Tate (Schlicher kick)

IA -- Hinkel 14-yard pass from Tate (Schlicher kick)

IA -- Schlicher 45-yard field goal

Attendance: 65,881

IOWA	TEAM STATS	UF
23		
20-64		
346		
410		447
32-55-1	Passes	25-40-0
6-30.7		
0-0		1-1
8-60	Penalties-Yards	5-30
24:35	Possession Time	35:25

INDIVIDUAL LEADERS

RUSHING

IOWA: Young 13-34, Tate, 3-24 UF: Moore 13-88, Wynn 8-34

PASSING

IOWA: Tate 32-55-1-346 UF: Leak 25-40-0-278

RECEIVING

IOWA: Solomon 7-96, Chandler 7-89 UF: Baker 10-147, Jackson 7-76

IOWA: Hodge 19, Allen 10, Paschal 10 UF: Webb 10, Brown 7, Herring 7



2006 Alamo Bowl

Texas -- 26, Iowa -- 24 December 30, 2006, Alamodome, San Antonio, Texas

Texas	3	7	10	6	26
lowa	14	0	7	3	24

GAME RECAP

Texas outscored Iowa 23-10 in the final three periods en route to a 26-24 Alamo Bowl victory over the Hawkeyes in front of a bowl-record 65,875 fans in the Alamodome. Iowa sprinted out of the gates, scoring touchdowns on its first two possessions. RB Albert Young scored on a one-yard run and WR Andy Brodell caught a 63-yard touchdown pass from QB Drew Tate. The 63-yard pass is the longest TD pass in Iowa bowl history.

After a Texas field goal, lowa looked to stretch its lead to 21-3 on a nine-yard touchdown reception by TE Scott Chandler, but a flag negated the score. Texas intercepted a Tate pass in the end zone on the very next play. The Longhorns took advantage of lowa's misfortune and turned the turnover in seven points. Iowa took a 14-10 lead into the half.

The Longhorns scored the next 10 points on a 43-yard field goal and a 72-yard touchdown pass to grab a 20-14 advantage midway through the third period. lowa quickly answered with a four-play, 68-yard drive that culminated with a 23-yard touchdown reception by Brodell.

Texas responded with a touchdown on the following possession to go up 26-21. lowa added a PK Kyle Schlicher 38-yard field goal late in the fourth quarter to cut the deficit to 26-24. The Longhorns became the first team to win the Alamo Bowl when trailing at the half.

Tate completed 15-25 passes for 274 yards and two touchdowns. Brodell tied an lowa bowl record with two touchdown receptions and matched a career high with 159 receiving yards on six receptions. Furthermore, the 159 yards is an Alamo Bowl receiving record, besting Michigan's Amani Toomer's 135 yards set in 1995.

Texas QB Colt McCoy was named the Most Outstanding Offensive Player. McCoy completed 26-40 passes for 308 yards and two scores.

Four Hawkeyes recorded seven tackles or more. DB Miguel Merrick had a teamhigh eight tackles. DB Charles Godfrey and LB Ed Miles each were credited with seven stops.

SCORING SUMMARY

IA -- Young 1-yard run (Schlicker kick)

IA -- Brodell 63-yard pass from Tate (Schlicher kick)

UT -- Bailey 27-yard field goal

UT -- Sweed 20-yard pass from McCoy (Bailey kick)

UT -- Bailey 43-yard field goal

UT -- Charles 72-yard pass from McCoy (Bailey kick)

IA -- Brodell 23-yard pass from Tate (Schlicker kick)

UT -- Young 2-yard run (Bailey kick)

IA -- Schlicher 38-yard field goal

Attendance: 65,875

IOWA	TEAM STATS	UT
17		
34-89	Rushes-Yards	21-70
274		308
	Total Offense	61-378
15-25-1	Passes	26-40-0
5-42. 4	Punts-Average	6-37.8
2-1	Fumbles-Lost	2-1
8-53	Penalties-Yards	6-60
30:56	Possession Time	29:04

INDIVIDUAL LEADERS

RUSHING

IOWA: Young 13-64, Sims, 12-26 UT: Charles 4-26, Shipley 1-14

PASSING

IOWA: Tate 15-25-1-274 UT: McCoy 26-40-0-308

RECEIVING

IOWA: Brodell 6-159, Douglas 3-40 UT: Finley 8-46, Cosby 7-59

TACKLES

IOWA: Merrick 8, Godfrey 7, Milles 7, Gabelmann 7 UT: Miller 11, Griffin 10, Derry 6

2009 Outback Bowl

Iowa -- 31, South Carolina -- 10 January 1, 2009, Raymond James Stadium, Tampa, Fla.

South Carolina	0	0	0	10	10
lowa	14	_7	10	_0	31

GAME RECAP

lowa forced five South Carolina turnovers and scored the game's first 31 points en route to a convincing 31-10 victory at the 2009 Outback Bowl in Raymond James Stadium. This game marked lowa's third appearance in six years at the Outback Bowl. lowa finished the season winning six of its last seven games and pushed its all-time bowl record to 12-10-1.

RB Shonn Greene was named the bowl's Most Valuable Player after rushing for 121 yards and three touchdowns on 29 carries. The 29 attempts, three rushing scores and 18 points are new lowa bowl records. Greene finished his junior campaign with a school single-season record 20 rushing touchdowns and 1,850 rushing yards. Additionally, he rushed for over 100 yards in all 13 games, also an lowa singleseason record.

QB Ricky Stanzi completed 13-19 passes for 147 yards and a touchdown. He completed a six-yard touchdown to WR Trey Stross on Iowa's opening drive. Iowa's tight ends combined for seven receptions and 92 yards - Brandon Myers had four catches for 49 yards, while Tony Moeaki had three for 43 yards.

lowa led 21-0 at halftime on two Greene one-yard runs and Stross' six-yard touchdown reception. PK Daniel Murray converted an 18-yard field goal and Greene scored his third touchdown from 11 yards out to stretch lowa's cushion to 31-0. The Gamecocks scored the final 10 points on a 10-yard pass and a 48-yard field goal.

Defensively, Iowa collected three interceptions, which tied an Iowa bowl record, and recovered two fumbles. Four of the five South Carolina miscues came in the first 30 minutes. SS Tyler Sash tied an Outback Bowl and Iowa bowl record with two thefts. He returned the two interceptions 74 total yards, which is an lowa bowl record. DB Bradley Fletcher recorded the other interception in the end zone and also forced a fumble. LB A. J. Edds recovered both South Carolina fumbles. LB Pat Angerer had six tackles and a sack and LB Jeremiha Hunter was credited with four tackles, including two for loss, and a pass break-up.

lowa dominated time of possession, controlling the ball for 35:54, compared to only 24:06 for South Carolina.

SCORING SUMMARY

IA - - Stross, 6-yard pass from Stanzi (Murray kick)

IA - - Greene, 1-yard run (Murray kick)

IA - - Greene, 1-yard run (Murray kick)

IA - - Murray, 18-yard field goal

IA - - Greene, 11-yard run (Murray kick)

SC - - Cook, 10-yard pass from Smelley (Succop kick)

SC - - Succop, 48-yard field goal

Attendance: 55,117

sc	TEAM STATISTICS	IOWA
	First Downs	22
14-43	Rushes-Yards	47-181
270	Passing Yards	147
	Total Offense	66-328
26-50-3	Passes	13-19-2
2-42. 5	Punts-Average	2-44.0
	Fumbles-Lost	2-1
10-100	Penalties-Yards	6-50
24:06		35:54

INDIVIDUAL LEADERS

RUSHING

IOWA: Greene 29-121, Hampton 12-54 SC: Garcia 5-25, Maddox 3-17

PASSING

IOWA: Stanzi 13-19-1-147 SC: Garcia 9-18-0-79, Smelley 16-31-1-179

RECEIVING

IOWA: Myers 4-49, Moeaki 3-43 SC: McKinley 6-86, Barnes 5-40

TACKLES

IOWA: Angerer 6, five others with four SC: Brinkley 11, Norwood 9, Culliver 7



2010 FedEx Orange Bowl

lowa -- 24, Georgia Tech -- 14 Jan. 5, 2010, Land Shark Stadium, Miami, Fla.

lowa	14	0	3	7	24
Georgia Tech	_7	0	7	0	14

GAME RECAP

lowa turned in another dominating defensive performance in defeating ninthranked Georgia Tech, 24-14, in the 2010 FedEx Orange Bowl, The Hawkeyes won their second straight January bowl game and evened their record at 1-1 in BCS

The lowa defense limited Georgia Tech to 155 yards total offense, including just 12 passing yards. The Yellow Jackets entered the game ranked second in the nation in rushing offense. Georgia Tech was held to just 32 net yards on 20 offensive plays

lowa guarterback Ricky Stanzi, after missing the final two games of the regular season due to injury, completed his first eight pass attempts in leading the Hawkeyes to a 14-0 advantage in the first period. Stanzi connected with TE Tony Moeaki for a 54-yard gain to set up the first score of the game, a four-yard completion to WR Marvin McNutt.

lowa added a second touchdown on its next possession, as Stanzi connected with WR Colin Sandeman on a 21-yard scoring play. Stanzi completed 17-29 passes for 231 yards and the two scores.

Georgia Tech used a pass interception return for its only points of the first half, leaving lowa with a 14-7 advantage at the break. The Hawkeyes increased the advantage to 17-7 late in the third period on a 33-yard field goal by Daniel Murray.

After Tech narrowed the margin to 17-14 early in the final period, lowa again turned to its defense. Senior LB A. J. Edds had a pass interception and the lowa defense forced another Tech punt with 4:54 remaining. Freshman RB Brandon Wegher sealed the win with a 32-yard scoring run with 1:56 left to play.

Wegher ended the game with 113 rushing yards on 16 carries. Moeaki had 85 yards on four receptions, Sandeman had four receptions for a career-best 53 yards and Derrell Johnson-Koulianos had four receptions for 63 yards before leaving the game in the second quarter due to injury.

DE Adrian Clayborn had nine solo tackles and was named the Most Valuable Player. Senior LB Pat Angerer added 10 tackles and Clayborn had two QB sacks.

SCORING SUMMARY

IA - - Marvin McNutt, four-yard pass from Ricky Stanzi (Murray kick)

IA - - Colin Sandeman, 21-yard pass from Stanzi (Murray kick)

GT - - Jerrard Tarrant, 40-yard int. return (Blair kick)

IA - - Daniel Murray, 33-yard field goal

GT - - Anthony Allen, one-yard run (Blair kick)

IA - - Brandon Wegher, 32-yard run (Murray kick)

Attendance: 66,131

IOWA	TEAM STATS	GA TECH
21	First Downs	9
40-172	Rushes-Yards	41-143
231	Passing Yards	12
17-29-1	Passes	2-9-1
69-403	Total Offense	50-155
4-36.0	Punts-Avg	7-49.1
2-1	Fumbles-Lost	0-0
4-25	Penalties-Yards	9-68
32:23		27:37

INDIVIDUAL LEADERS

RUSHING

IOWA: Wegher 16-113-1 TD; Robinson 14-59 GA TECH: Dwyer 14-49; Nesbitt 20-46

PASSING

IOWA: Stanzi 17-29-1-2TDs GATECH: Nesbitt 2-9-1

IOWA: Moeaki 4-85; Johnson-Koulianos 4-63; Sandeman 4-53-1 GATECH: Dwyer 2-12

TACKLES

IOWA: Angerer 10; Clayborn 9 GA TECH: Burnett 8: Tarrant 6

2010 Insight Bowl

Iowa 27, Missouri 24 Dec. 28, 2010, Sun Devil Stadium, Tempe, Ariz.

Missouri	3	7	14	·	0	24
lowa	7	10	3		7	27

GAME RECAP

lowa used record setting performances on both offense and defense to earn a 27-24 win over 12th-ranked Missouri in the 2010 Insight Bowl. The win was the third straight bowl victory for the Hawkeyes and the fourth of the season (in eight games) against a nationally-ranked opponent.

Freshman RB Marcus Coker was the key player for the lowa offense, rushing 33 times for 219 yards and two touchdowns. Both the rushing attempts and yards established lowa bowl records.

Sophomore DB Micah Hyde scored the winning points with 5:32 remaining in the game on a 72-yard interception return for a touchdown. That set an lowa bowl record and ranks as the eighth longest return in school history.

Following Hyde's touchdown, Missouri drove to the Iowa 46 on its next possession, but a pass attempt on fourth-and-six was incomplete and lowa's offense maintained possession for the final 2:15. Iowa ended the game at the onevard line as time expired.

lowa won the toss and elected to start the game on offense. Coker gave the Hawkeyes an early 7-0 advantage with a one-yard scoring run to complete the opening drive. Missouri responded with a field goal on its first drive, but Coker added a 62-yard scoring run early in the second period to give Iowa a 14-3 advantage.

The Hawkeyes added a 34-yard Mike Meyer field goal later in the period before Missouri scored on a 10-yard run to cut lowa's halftime advantage to 17-10. Brett Greenwood's interception in the end zone ended Missouri's final drive just before halftime

lowa's only offensive points of the second half came midway through the third period when Meyer added a 21-yard field goal for a 20-10 advantage, capping a 93yard scoring drive. The Tigers cut the lead to 20-17 later in the third quarter and took their first advantage at 24-20 with under a minute left in the period.

Hyde's interception return, the fourth for the Hawkeyes in 13 games, was the only scoring in the final quarter.

Stanzi complemented Coker's rushing effort by completing 11-21 passes for 200 yards. Colin Sandeman (4-44) and Reisner (3-50) led Iowa's receivers.

The lowa defense was led by Greenwood, who collected 11 tackles to go with his second quarter interception. DB Shaun Prater added nine tackles and LB James Morris had seven. DL Karl Klug and DL Christian Ballard each collected a QB sack.

SCORING SUMMARY

IA - - Marcus Coker, one-yard run (Mike Meyer kick)

MIZZOU - - Grant Ressel, 23-yard field goal

IA - - Marcus Coker, 62-yard run (Mike Meyer kick)

IA - - Mike Meyer, 34-yard field goal

MIZZOU - - Henry Josey, 10-yard run (Grant Ressel kick)

IA - - Mike Meyer, 21-yard field goal

MIZZOU - - Blaine Gabbert, seven-yard run (Grant Ressel kick)

MIZZOU - - Michael Egnew, three-yard pass from B. Gabbert (G. Ressel kick)

IA - - Micah Hyde, 72-yard interception return (Mike Meyer kick)

Attendance: 53,453

MIZZOU	TEAM STATS	IOWA
24	Score	27
32	First Downs	19
29-78	Rushes-Yards	37-225
434	Passing Yards	200
	Passes	11-21-2
86-512	Total Offense	58-425
4-42.0	Punts-Avg	3-44. 7
3-0	Fumbles-Lost	0-0
5-48		3-19
29:49	Possession Time	30:11

INDIVIDUAL LEADERS

RUSHING

IOWA: Coker 33-219; Stanzi 2-9 MIZZOU: Lawrence 6-40; Moore 6-32

PASSING

IOWA: Stanzi 11-21-2-200 MIZZOU: Gabbert 41-57-2-434

RECEIVING

IOWA: Sandeman 4-44; Reisner 3-50 MIZZOU: Moe 15-152; Jackson 9-129

TACKLES

IOWA: Greenwood 11; Prater 9 MIZZOU: Ebner 9; Jackson 7; Rutland 7



2011 Insight Bowl

Oklahoma 31, Iowa 14 Dec. 30, 2011, Sun Devil Stadium, Tempe, Ariz.

lowa	0	0	0	14	14
Oklahoma	7	7	7	10	31

GAME RECAP

lowa rallied in the second half, closing to within a touchdown with 6:56 remaining, but 14th-ranked Oklahoma controlled the ball over the second half of the final period in recording a 31-14 win at the 2011 Insight Bowl.

Oklahoma built a 21-0 advantage before lowa got its offense going in the second half. lowa used a 16-play drive that consumed 7:50, scoring on a 5-yard pass from QB James Vandenberg to TE C. J. Fiedorowicz on the second play of the final quarter.

After holding Oklahoma to three plays on consecutive possessions, the lowa offense drove 78 yards in 12 plays, cutting the deficit to 21-14 on a 9-yard pass from Vandenberg to RB Jordan Canzeri. Oklahoma was able to drive to the Iowa 21 before adding a field goal with 2:33 remaining for a 24-14 advantage. After lowa failed on a fourth down attempt, the Sooners added a final touchdown in the closing minute

Oklahoma took a 7-0 lead in the first period, covering five yards in two plays following a pass interception. Oklahoma's only extended offensive drive of the second quarter covered 66 yards in 13 plays as the Sooners led 14-0 at halftime.

lowa's defense held the Sooners to just 89 yards total offense in the first half. Oklahoma, which entered the game ranked fourth in the nation in total offense, was held to 275 yards total offense, its lowest output of the season.

Vandenberg completed 23-44 passes for 216 yards and two scores, with one interception. Canzeri led lowa's ground attack with 58 yards on 22 carries and he added six pass receptions for 28 yards and a touchdown. WR Marvin McNutt, Jr. recorded four receptions for 46 yards. He tied lowa's single-season reception record with 82 catches in 13 games.

The Iowa defense was led by senior LB Tyler Nielsen with eight tackles, while LB Christian Kirksey added seven. Senior DT Mike Daniels recorded three tackles for loss and two QB sacks among his five tackles and senior DE Broderick Binns recorded lowa's only pass interception.

SCORING SUMMARY

OU - - Blake Bell, 4-yard run (Mike Hunnicutt kick)

OU - - Blake Bell, 4-yard run (Mike Hunnicutt kick)

OU - - Trent Ratterree, 3-yard pass from Landry Jones (Mike Hunnicutt kick)

IA - - C. J. Fiedorowicz, 5-yard pass from James Vandenberg (Mike Meyer kick)

IA - - Jordan Canzeri, 9-yard pass from James Vandenberg (Mike Meyer kick)

OU - - Mike Hunnicutt, 35-yard field goal

OU - - Blake Bell, 21-yard run (Mike Hunnicutt kick)

Attendance: 54,247

IOWA	TEAM STATS	OU
14	Score	31
21	First Downs	16
37-76	Rushes-Yards	37-114
216	Passing Yards	161
	Passes	16-25-1
82-292	Total Offense	62-275
6-44.3	Punts-Avg	6-50.3
1-0	Fumbles-Lost	0-0
6-36	Penalties-Yards	6-45
33:14	Possession Time	26:46

INDIVIDUAL LEADERS

RUSHING

IOWA: Canzeri 22-58: White 4-20 OU: Bell 10-51-3 TDs; Clay 9-44

PASSING

IOWA: Vandenberg 23-44-1-216-2 TDs OU: Jones 16-25-1-161-1 TD

IOWA: Canzeri 6-28-1 TD; Davis 5-76; McNutt, Jr. 4-46

OU: Jackson 3-45: Stills 3-31

TACKLES

IOWA: Nielsen 8; Kirksey 7 OU: Jefferson 7; Fleming 7

2014 Outback Bowl

LSU 21, Iowa 14

Jan. 1, 2014, Outback Bowl, Raymond James Stadium, Tampa, Fla.

lowa	_0	_0	7	_7	14
LSU	_7	_7	0	7	21

GAME RECAP

No. 14 LSU scored 14-first-half points and ultimately held on to defeat lowa, 21-14, at the 2014 Outback Bowl in Tampa.

The Tigers drove 77 yards on the first possession of the game to grab a 7-0 advantage. It marked the first offensive touchdown allowed in the opening period by Iowa since the season opener against Northern Illinois (Aug. 31).

In the second quarter, LSU capitalized on a Kevonte Martin-Manley fumbled punt at the 39-yard line, scoring seven plays later on a 14-yard rush to take a 14-0

John Lowdermilk provided a spark in the third quarter, intercepting QB Anthony Jennings and returning his first career theft 71 yards to the 1-yard line. The 71-yard interception return is the 12th-longest in school history. Three plays later RB Mark Weisman scored on a 2-yard rush to cut the deficit to 14-7.

Midway through the fourth quarter, lowa marched inside the LSU red zone, but a fourth down interception at the LSU 8-yard line thwarted a game-tying scoring drive.

LSU scored its third touchdown on a Jeremy Hill 37-yard rush, his second score of the game, with 1:50 left to play.

lowa's Jordon Cotton returned the ensuing kickoff a career-long 96 yards to the LSU 4-yard line. The 96-yard kickoff return is the eighth-longest return in school history and longest non-touchdown kickoff return in lowa annals. Two plays later, QB C.J. Beathard connected with Martin-Manley in the end zone for a 4-yard touchdown for the final score. Iowa was unable to recover the ensuing onside kick.

QB Jake Rudock completed 9-of-22 passes for 102 yards before leaving in the third period due to injury. Beathard completed 4-of-7 passes for 55 yards and a score.

Weisman rushed 18 times for 37 yards, while TE C.J. Fiedorowicz caught a gamehigh four passes for 46 yards.

Cotton's 42.7 kickoff return average on three attempts broke the Outback Bowl record for kickoff return average.

lowa's defense did a good job containing Jennings and the LSU offense, collecting seven tackles for loss, including four sacks, and an interception. LB James Morris recorded eight tackles and reached 400 career tackles in his career -- becoming only the sixth Hawkeye to accomplish that feat.

SCORING SUMMARY

LSU -- Anthony Jennings, 2-yard run (Delahoussaye kick)

LSU -- Jeremy Hill, 14-yard run (Delahoussaye kick)

IA -- Mark Weisman, 2-yard run (Meyer kick)

LSU -- Jeremy Hill, 37-yard run (Delahoussaye kick)

IA -- Kevonte Martin-Manley, 4-yard pass from C.J. Beathard (Meyer kick)

Attendance: 51,296

IOWA	TEAM STATS	LSU
	First Downs	
37-76	Rushes-Yards	51-220
157	Passing Yards	82
13-30-2	Com-Att-Int	7-20-1
67-233	Total Offense	71-302
7-40.3	Punts-Avg	10-46.9
2-1	Fumbles-Lost	0-0
2-10		6-53
25:06	Possession Time	34:54

INDIVIDUAL LEADERS

RUSHING

IOWA: Weisman 18-37; Canzeri 7-34 LSU: Hill 28-216

IOWA: Rudock 9-22-102, 1 INT; Beathard 4-7-55, 1 TD LSU: Jennings 7-19-82, 1 INT

RECEIVING

IOWA: Fiedorowicz 4-46; Duzey 3-58 LSU: Odell 2-35; Jarvis 2-21

TACKLES

IOWA: Kirksey 10; Morris 8 LSU: Loston 6; Welter 6; Mills 6



2015 TaxSlayer Bowl

Tennessee 45, Iowa 28 Jan. 2, 2015, EverBank Field, Jacksonville, Fla.

lowa	0	7	0	21	28
Tennessee	21	14	7	3	45

GAME RECAP

Tennessee scored the game's first 28 points en route to a 45-28 win over lowa at the TaxSlayer Bowl in Jacksonville, Florida.

RB Mark Weisman rushed for two scores, while QB C.J. Beathard threw for two touchdowns to account for lowa's scoring. Weisman scored on runs of three and one yard in the second and fourth quarters, respectively. The Hawkeye senior finished his career with 32 rushing touchdowns, one shy of the school record held by Sedrick Shaw and Tavian Banks.

Beathard connected with TE Ray Hamilton (31 yards) and WR Matt VandeBerg (18 yards) in the fourth period. Beathard finished the game completing 13-of-23 passes for 145 yards. The two passing touchdowns were a single-game career best.

WR Kevonte Martin-Manley caught three passes for 23 yards. His third reception broke the school record for career catches by a Hawkeye with 174. He finished his career with 1,799 career receiving yards, No. 13 all-time. The bowl game was the 51st career game for the Hawkeye senior; Martin-Manley joins five other players to play in 51 career games during the Kirk Ferentz era.

Jordan Canzeri led the Hawkeye ground attack, rushing 12 times for 120 yards -his second career 100-yard game. His game totals pushed him over the 1,000 yards rushing, becoming the 45th lowa player to accomplish the feat.

LB Josey Jewell led all players with a career-best 14 tackles and was named Iowa's TaxSlayer Bowl MVP. Jewell, a redshirt freshman, made his fourth career start. LB Quinton Alson (11) and CB Desmond King (10) also reached doubledigits in tackles. CB Maurice Fleming (five) and LB Ben Niemann (four) recorded career bests in tackles.

CB Desmond King recorded his second career interception in the third quarter (37-yard return). lowa's defense has had at least one interception in six straight bowl games.

SCORING SUMMARY

UT -- Hurd, 3-yard run (Medley kick)

UT -- Hurd, 29-yard run (Medley kick)

UT -- Wharton, 49-yard pass from Marlin Lane (Medley kick)

UT -- Dobbs, 8-yard run (Medley kick)

IA -- Mark Weisman, 3-yard run (Koehn kick)

UT -- Person, 19-yard pass from Joshua Dobbs (Medley kick)

UT -- Dobbs, 11-yard run (Medley kick)

IA -- Mark Weisman, 1-yard run (Koehn kick)

UT -- Medley, 28-yard field goal

IA -- Ray Hamilton, 31-yard pass from C.J. Beathard (Koehn kick)

IA -- Matt VandeBerg, 18-yard pass from C.J. Beathard (Koehn kick)

Attendance: 56,310

IOWA	TEAM STATS	UT
23	First Downs	27
35-244	Rushes-Yards	51-283
177		178
	Com-Att-Int	17-22-1
66-421	Total Offense	73-461
6-35.8	Punts-Avg	4-37.2
1-1	Fumbles-Lost	0-0
4-37	Penalties-Yards	4-55
27:52	Possession Time	32:08

INDIVIDUAL LEADERS

RUSHING:

IOWA: Canzeri 12-120: Beathard 8-82 UT: Hurd 16-122; Dobbs 13-76

PASSING:

IOWA: Beathard 13-23-145, 2 TD, 1 INT; Rudock 2-8-32 UT: Dobbs 16-21-129, 1 TD, 1 INT

RECEIVING:

IOWA: Hamilton 3-51; Martin-Manley 3-23 UT: Pearson 7-75

TACKLES:

IOWA: Jewell 14; King 10; Lowdermilk 8 UT: Reeves-Maybin 13; McNeil 7

2016 Rose Bowl

#6 Stanford 45, #5 Iowa 16 Jan. 1, 2016, Rose Bowl Stadium, Pasadena, California

Stanford	21	14	3	_7	_45
lowa	_0	_0	3	13	_16

GAME RECAP

Stanford raced out to a 38-0 advantage and ultimately defeated lowa, 45-16, in the 2016 Rose Bowl. The 45 points were the most the nationally-ranked Hawkeyes allowed in 14 games.

The Cardinal scored their first four touchdowns four different ways -- pass, run, interception return, and punt return. Heisman runner-up Christian McCaffrey totaled 368 all-purpose yards, including a 75-yard scoring reception on the first play from scrimmage and a 63-yard punt return in the second peri-od.

Stanford QB Kevin Hogan completed 12-of-21 passes for 223 yards and accounted for four touch-downs (three passing and one rushing).

lowa was held to 287 yards of total offense, including a season-low 48 yards rushina.

lowa quarterback C.J. Beathard completed 21-of-33 passes for 239 yards passing and two touch-downs. Beathard threw a pair of fourth-quarter scores, first a 36-yard to WR Matt VandeBerg and then a 31-yard pass to RB Akrum Wadley. VandeBerg finished the contest with a team-high four receptions for 64 yards.

Running backs LeShun Daniels and Akrum Wadley rushed for 37 and 33 yards, respectively.

Junior DB Desmond King had 182 all-purpose yards, returning seven kickoffs for 144 yards and 38 yards on one punt. He also collected five tackles on defense.

SS Miles Taylor and LB Josey Jewell led the team in tackles, each being credited with seven stops. Jewell also collected an interception, his fourth of the season and second in as many games.

Senior center Austin Blythe made his 45th consecutive start and appeared in his 50th career game. He became the 12th player to play 50 or more games under Kirk

SCORING SUMMARY

STAN -- Christian McCaffrey, 75-pass from Kevin Hogan (Ukropina kick)

STAN -- Kevin Hogan, 8-yard run (Ukropina kick)

STAN -- Quenton Meeks, 66-yard interveption return (Ukropina kick)

STAN -- Christian McCaffrey, 63-yard punt return (Ukropina kick)

STAN -- Michael Rector, 31-pass from Kevin Hogan (Ukropina kick)

STAN -- Conrad Ukropina, 31-yard field goal

IA -- Marshall Koehn, 39-yard field goal

IA -- Matt VandeBerg, 36-yard pass from C.J. Beathard (PAT attempt failed)

IA -- Akrum Wadley, 31-yard pass from C.J. Beathard (Koehn kick)

STAN -- Michael Rector, 42-yard pass from Kevin Hogan (Ukropina kick)

Attendance: 94,268

STAN	TEAM STATS	IOWA
19	First Downs	18
34-206	Rushes-Yards	38-48
223	Passing Yards	239
	Com-Att-Int	21-33-1
55-429	Total Offense	71-287
3-36.3	Punts-Avg	6-38.3
1-0	Fumbles-Lost	2-1
10-70		7-50
27:09	Possession Time	32:51

INDIVIDUAL LEADERS

RUSHING:

STAN: McCaffrey 18-172; Wright 5-30 IOWA: Daniels 10-37; Wadley 9-33

PASSING:

STAN: Higan 12-21-223, 3 TD, 1 INT IOWA: Beathard 21-33-239, 2TD, 1 INT

STAN: McCaffrey 4-105; Hooper 3-23; Rector 2-73 IOWA: VandeBerg 4-64; Mitchell 4-41; Wadley 3-60

TACKLES:

STAN: Shittu 10; Martinez 9 IOWA: Taylor 7; Jewell 7; King 5



2017 Outback Bowl

#17 Florida 30, Iowa 3 Jan. 2, 2017, Raymond James Stadium, Tampa, Florida

Florida	_ 3	7	7	13	30
lowa	_ 3	0	0	0	3

GAME RECAP

No. 17 Florida scored the game's final 30 points in a 30-3 victory over lowa at Raymond James Stadium in the 2017 Outback Bowl. It marked the third time in 11 years that Iowa faced Florida in the Outback Bowl.

The Hawkeye defense intercepted the Gators on their first two drives, converting the second interception into three points as a result of a Keith Duncan 36-vard field goal.

Florida evened the score at 3-3 later in the first quarter on an Eddy Pineiro 44yard field goal.

The Gators scored a touchdown late in the second period to take a 10-3 advantage into halftime. Mark Thompson caught his only pass of the game from QB Austin Appleby and took the reception 85 yards for a touchdown.

Florida added two touchdowns and a pair of field goals in the second half.

lowa quarterback C.J. Beathard completed 7-of-23 passes for 55 yards and three interceptions. RB Akrum Wadley totaled 136 all-purpose yards, rushing for a game-high 115 yards on 22 attempts and catching a team-best four balls for 21 yards. It marked the fourth game this season that the Hawkeye tailback led the squad in receiving.

Defensively, Josey Jewell had a game-high 10 tackles, including one sack. The Hawkeye linebacker finished the season with 100-plus tackles for the second straight year (124).

DB Desmond King appeared in his 53rd career game and made his 51st career start, both program records. King recorded an interception on Florida's second possession. It was King's 14th career interception, tying Damien Robinson for fourth all-time.

lowa's second defensive theft came from FS Brandon Snyder. Both Snyder and King finished the 2016 season with three interceptions apiece.

Appleby finished the contest completing 14-of-35 passes for 222 yards, two touchdowns, and two interceptions. RB Jordan Scarlett rushed for a team-best 94 vards on 14 carries

SCORING SUMMARY

IA -- Keith Duncan, 36-yard field goal

FLA -- Eddy Pineiro, 44-vard field goal

FLA -- Mark Thompson, 85-yard pass from Austin Appleby (Pineiro kick)

FLA -- DeAndre Goolsby, 6-yard pass from Austin Appleby (Pineiro kick)

FLA -- Chauncey Gradner, 58-yard interception return (Pineiro kick)

FLA -- Eddy Pineiro, 25-yard field goal

FLA -- Eddy Pineiro, 48-yard field goal

Attendance: 51,119

FLA	TEAM STATS	IOWA
11	First Downs	
32-109	Rushes-Yards	41-171
222	Passing Yards	55
	Com-Att-Int	7-24-3
57-331	Total Offense	65-226
4-45.5	Punts-Avg	7-39.3
1-0	Fumbles-Lost	1-0
8-60	Penalties-Yards	1-10
28:45	Possession Time	31:15

INDIVIDUAL LEADERS

RUSHING:

FLA: Scarlett 14-94: Perine 7-19 IOWA: Wadley 22-115; Daniels 15-45

PASSING:

FLA: Appleby 14-25-222, 2 TD, 2 INT IOWA: Beathard 7-23-55, 0 TD, 3 INT

RECEIVING:

FLA: Callaway 7-55; Goolsby 2-27; Thompson 1-85 IOWA: Wadley 4-21; Kittle 1-18; McCarron 1-11

TACKLES:

FLA: Harris 9; McMillian 7; Joseph 6 IOWA: Jewell 10; King 5; Snyder 5

2017 New Era Pinstripe Bowl

Iowa 27, Boston College 20 Dec. 27, 2017, Yankee Stadium, Bronx, New York

lowa	3	7	7	10	27
Boston College	7	10	0	3	20

GAME RECAP

lowa forced three turnovers and RB Akrum Wadley amassed a career-high 283 all-purpose yards in a 27-20 lowa victory in the New Era Pinstripe Bowl at Yankee Stadium. The win snapped lowa's five-game bowl losing streak.

Wadley, who was named Pinstripe Bowl MVP, totaled an Iowa bowl record 171 yards on five kickoff returns. He also totaled 88 rushing yards and 24 yards receiving.

The game was played in frigid temperatures, 23 degrees at kickoff with wind chills in the lower teens, and is the coldest Pinstripe Bowl on record. The Hawkeyes totaled 200 yards of offense, its lowest total in a bowl game win in program history.

Jake Gervase intercepted his third pass of the season on the third play from scrimmage, which resulted in a Miguel Recinos 24-yard field goal for the game's first score.

Boston College RB A.J. Dillon, who rushed a game-high 32 times for 157 yards, scored his only touchdown on a 4-yard run with five seconds left in the first period. lowa answered on its next possession with a TE Noah Fant 8-yard scoring reception from QB Nate Stanley. The TD pass was the 26th for Stanley, tying Brad Banks (2002) for second most in a single season in program annals. The score was set up by Wadley's 72-yard kickoff return, a career best.

The Eagles closed the half scoring 10 straight points -- a 39-yard pass play and a 30-yard field goal -- to take a 17-10 advantage into halftime.

Wadley scored his 35th career touchdown, which tied Sedrick Shaw for second most in program history, on a 5-yard rush midway through the third guarter to even the score.

Both teams traded field goals in the fourth guarter before the lowa defense collected two turnovers in the final five minutes. With the game tied (20-20), DE Anthony Nelson sacked QB Darius Wade and forced a fumble that DE Parker Hesse recovered in Boston College territory. Three plays later, FB Drake Kulick scored his first career rushing touchdown on a 1-yard plunge into the end zone for the eventual game-winning score.

All-American CB Josh Jackson helped seal the win by collecting his eighth interception of the season, tying a school single-season record, on Boston College's next possession. DB Amani Hooker led Iowa's defense with 12 tackles, including two touchdown-saving stops. He was named to the Associated Press All-Bowl teams for his efforts.

WR Matt VandeBerg played in his 54th career game, more than any other player in school history. VandeBerg ended his career having at least one reception in 32 consecutive games played.

SCORING SUMMARY

IA -- Miguel Recinos, 24-yard field goal

BC -- A.J. Dillon, 4-yard run (Lichtenberg kick)

IA -- Noah Fant, 8-yard pass from Nate Stanley (Recinos kick)

BC -- Tommy Sweeney, 39-yard pass from Darius Wade (Lichtenberg kick)

BC -- Colton Lichtenberg kick, 30-yard field goal

IA -- Akrum Wadley, 5-yard run (Recinos kick)

IA -- Miguel Recinos, 38-yard field goal

BC -- Colton Lichtenber, 24-yard field goal IA -- Drake Dulick, 1-yard run (Recinos kick)

Attendance: 37,667

IOWA	TEAM STATS	ВС
13	First Downs	16
39-101	Rushes-Yards	43-175
99	Passing Yards	208
8-15-0	Com-Att-Int	16-27-2
54-200	Total Offense	70-383
7-32.6	Punts-Avg	6-35.5
0-0	Fumbles-Lost	1-1
3-20	Penalties-Yards	6-57
27:25	Possession Time	32:35

INDIVIDUAL LEADERS

RUSHING:

IOWA: Wadley 22-88; Butler 10-32 BC: Dillon 32-157; Hilliman 4-16

PASSING:

IOWA: Stanley 8-15-99, 1 TD, 0 INT BC: Wade 16-27-208, 1 TD, 2 INT

IOWA: Wadley 2-24; Fant 2-8; Easley 1-32 BC: Sweeney 7-137; Callinan 3-20; White 2-27

IOWA: Hooker 12; Jewell 11; Bazata 9; Gervase 8 BC: Harris 9; Jones 9; Smith 8; Allen 7



Individual Rec	ords
Offense Rushing	
_	33, Marcus Coker vs. Missouri ('10 Insight)
	219 Marcus Coker vs. Missouri ('10 Insight)
	3, Shonn Greene vs. South Carolina ('09 Outback)
Passing Attempts	55, Drew Tate vs. Florida ('06 Outback)
Completions	32, Drew Tate vs. Florida (00 Outback)
	461, Chuck Long vs. Texas ('84 Freedom)
	6, Chuck Long vs. Texas ('84 Freedom)
	, , , , , , , , , , , , , , , , , , , ,
Total Offense	58, Drew Tate vs. Florida ('06 Outback)
	481, Chuck Long vs. Texas ('84 Freedom)
	6, Chuck Long vs. Texas (64 Freedom)
	o, chack zong vs. rexas (o r recaon)
Receiving	11.0
	11, Ronnie Harmon vs. UCLA ('86 Rose)
	168, Dave Moritz vs. Tennessee ('82 Peach)
TOUCHUOWIIS	2, Andy Brodell vs. Texas ('06 Alamo) 2, Ed Hinkel vs. Florida ('06 Outback)
	2, Deven Harberts N.C. State ('88 Peach)
	2, Jonathan Hayes vs. Texas ('84 Freedom)
	2, Ronnie Harmon vs. Tennessee ('82 Peach)
Scoring	
	3, Shonn Greene vs. South Carolina ('09 Outback)
	18, Shonn Greene vs. South Carolina ('09 Outback)
<u>Defense</u>	
	19, Abdul Hodge vs. Florida ('06 Outback)
	7, Sean Ridley vs. Wyoming ('87 Holiday)
Most QB Sacks	2.5, Jonathan Babineaux vs. LSU ('05 Capital One)
Later and Process	2.5, Abdul Hodge vs. LSU ('05 Capital One)
interceptions	2, Tyler Sash vs. South Carolina ('09 Outback)
	2, Devon Mitchell vs. Florida ('83 Gator) 2, Tork Hook vs. N.C. State ('88 Peach)
Interception Yards	74, Tyler Sash vs. South Carolina ('09 Outback)
merception raids	7 1, Tyler Sush VS. South Carolina (05 Gatisacity
Special Teams PATs	
	7, Tom Nichol vs. Texas ('84 Freedom)
Attempted	7, Tom Nichol vs. Texas ('84 Freedom)
Field Goals	
	4, Nate Kaeding vs. Texas Tech ('01 Alamo)
Attempted	5, Nate Kaeding vs. Texas Tech ('01 Alamo)
Punting	
	8, Nick Gallery vs. California ('93 Alamo)
	8, Jason Baker vs. Arizona State ('97 Sun)
Yards	391, Jason Baker vs. Arizona State ('97 Sun)
Average	52.0, Nick Gallery vs. Texas Tech ('96 Alamo)
Punt Returns	
	4, Ramon Ochoa vs. Florida ('04 Outback)
	4, Tim Dwight vs. Arizona State ('97 Sun)
Yards	50, Ramon Ochoa vs. Florida ('04 Outback)
Average (min. 3 ret.) _	12.5, Ramon Ochoa vs. Florida ('04 Outback)
Kickoff Returns	
	7, Desmond King vs. Stanford ('16 Rose)
	_ 171, Akrum Wadley vs. Boston College ('17 Pinstripe)
Average	42.7, Jordan Cotton vs. LSU ('14 Outback)

Rushing	
	55 vs. California ('59 Rose)
	429 vs. California ('59 Rose)
	5 vs. California ('59 Rose)
Passing	
	55 vs. Florida ('06 Outback)
	32 vs. Florida ('06 Outback)
	469 vs. Texas ('84 Freedom)
Touchdowns	6 vs. Texas ('84 Freedom)
Total Offense	
	82 vs. Oklahoma ('11 Insight)
Yards	560 vs. Texas ('84 Freedom)
Scoring	
Touchdowns	7 vs. Texas ('84 Freedom)
PATs	7 vs. Texas ('84 Freedom)
	5 vs. Washington ('95 Sun)
Points	55 vs. Texas ('84 Freedom)
Defense	
	0 vs. Texas Tech ('96 Alamo)
	155 vs. Georgia Tech ('10 Orange)
Fewest Rushing Total	43 vs. South Carolina ('09 Outback)
Fowert Passing Vards	43 vs. Wyoming ('87 Holiday) 12 vs. Georgia Tech ('10 Orange)
	7 vs. N. C. State ('88 Peach)
	3 vs. South Carolina ('09 Outback)
interceptions	3 vs. Texas Tech ('01 Alamo)
Fumble Recoveries	5 vs. N. C. State ('88 Peach)
Longest Plays	
Run	81 yards, Bob Jeter vs. California ('59 Rose)
Pass Completion	66 yards, Matt Rodgers to Danan Hughes
	vs. Washington ('91 Rose)
TD Reception	63 yards, Drew Tate to Andy Brodell
V: -l ff D - t	vs. Texas ('06 Alamo) 100 yards, C.J. Jones vs. USC ('03 Orange)
RICKOTT KETURN	38 yards, Desmond King vs. Stanford ('16 Rose)
Interception Return	72 yards, Micah Hyde vs. Missouri (`10 Insight)
Fumble Return	25 yards, Bill Happel vs. Oregon State ('57 Rose)
Punt	76 yards, Jason Baker vs. Arizona State (97 Sun)
	52 yards, Rob Houghtlin vs. UCLA ('86 Rose)
	. , ,

Team Records

Hawkeyes Set Records in Bowl Games

Running back Akrum Wadley set Pinstripe Bowl records for kickoff returns (5) and KO return yards (171) in the 2017 Pinstripe Bowl win over Boston College.

In addition, DE Anthony Nelson tied tie Pinstripe Bowl record with two QB sacks, P Colten Rastetter tied the record for most punts (6), and DB Jack Gervase and DB Josh Jackson tied the bowl record with one interception.

Kickoff returner C.J. Jones set an Orange Bowl record when he returned the opening kickoff 100 yards for a touchdown against Southern California in the 2003 Orange Bowl.

Kickoff returner Jordan Cotton set an Outback Bowl record for KO return average when he averaged 42.7 yards (3 for 128 yards) per return in the 2014 Outback Bowl vs. LSU.

Linebacker Abdul Hodge broke the Outback Bowl record for most tackles when he registered 19 against Florida in 2006.

Punters Nick Gallery (1996) and Jason Baker (1997) established bowl records for longest punt in two of lowa's bowl games. Gallery had a 59-yard punt in the 1996 Alamo Bowl and Baker had a 76-yard punt in the 1997 Sun Bowl.

IOWA FOOTBALL 2018 MEDIA GUIDE

IOWA FOOTBALL IN THE NATIONAL RANKINGS

Following is a yearby-year listing of final football rankings that included University of Iowa.

Associated Press

1939

- 1. Texas A&M
- 2. Tennessee
- Southern California 3.
- 4. Cornell
- 5. Tulane
- Missouri 6.
- 7. **UCLA**
- 8. Duke
- 9. IOWA
- 10. Duquesne
- 11. Boston College
- 12. Clemson
- 13. Notre Dame
- 14. Santa Clara
- 15. Ohio State
- 16. Georgia Tech
- 17. Fordham
- 18. Nebraska
- 19. Oklahoma
- 20. Michigan

1953

- 1. Maryland
- Notre Dame 2.
- 3. Michigan State
- 4. Oklahoma
- 5. **UCLA**
- Rice 6.
- 7. Illinois
- 8. Georgia Tech
- **IOWA** 9.
- 10. West Virginia
- 11. Texas
- 12. Texas Tech
- 13. Alabama
- 14. Army
- 15. Wisconsin
- 16. Kentucky
- 17. Auburn
- 18. Duke
- 19. Stanford
- 20. Michigan

1956

- 1. Oklahoma
- Tennessee
- **IOWA** 3.
- Georgia Tech 4.
- Texas A&M 5. Miami (FL) 6.
- Michigan 7.
- Syracuse 8.
- Michigan State 9.
- 10. Oregon State
- 11. Baylor
- 12. Minnesota

- 13. Pittsburgh
- 14. Texas Christian
- 15. Ohio State
- 16. Navv
- 17. George Washington
- 18. Southern California
- 19. Clemson
- 20. Colorado

1957

- 1. Auburn
- Ohio State
- Michigan State
- Oklahoma
- Navy
- 6. IOWA
- Mississippi 7.
- 8. Rice
- Texas A&M
- 10. Notre Dame
- 11. Texas
- 12. Arizona State
- 13. Tennessee
- 14. Mississippi State
- 15. North Carolina State
- 16. Duke
- 17. Florida
- 18. Army
- 19. Wisconsin 20. Virginia Military

- 1958 1. Louisiana State
- 2. IOWA
- 3. Army
- Auburn
- Oklahoma
- 6. Air Force
- 7. Wisconsin
- Ohio State 8.
- Syracuse 9.
- 10. Texas Christian
- 11. Mississippi
- 12. Clemson
- 13. Purdue
- 14. Florida
- 15. South Carolina
- 16. California
- 17. Notre Dame
- 18. Southern Methodist
- 19. Oklahoma State
- 20. Rutgers

1960

- 1. Minnesota
- Mississippi
- 3. IOWA
- Navv
- Missouri
- Washington 6.
- Arkansas 7.
- Ohio State 8. Alabama
- 10. Duke
- 11. Kansas

- 12. Baylor
- 13. Auburn
- 14. Yale
- 15. Michigan State
- 16. Penn State
- 17. New Mexico State
- 18. Florida
- 19. Syracuse
- 19. Purdue

1981

- Clemson
- 2. Texas
- 3. Penn State
- Pittsburgh
- Southern Methodist
- Georgia 6.
- Alabama 7.
- Miami (FL) 8.
- North Carolina
- 10. Washington
- 11. Nebraska
- 12. Michigan
- 13. Brigham Young 14. Southern California
- 15. Ohio State
- 16. Arizona State
- 17. West Virginia

18. IOWA

- 19. Missouri 20. Oklahoma

2.

- 1983
- 1. Miami (FL) Nebraska
- 3. Auburn
- 4. Georgia
- 5. Texas 6. Florida
- 7. **Brigham Young**
- 8. Michigan
- Ohio State 9.
- 10. Illinois
- 11. Clemson
- 12. Southern Methodist

13. Air Force

- **14. IOWA**
- 15. Alabama
- 16. West Virginia
- 17. UCLA 18. Pittsburgh
- 19. Boston College
- 20. East Carolina

- 1984 **Brigham Young**
- Washington
- 3. Florida
- Nebraska 4. **Boston College**
- Oklahoma 6.

Oklahoma State

8. Southern Methodist 9. UCI A

7.

10. Southern California

- 11. South Carolina
- 12. Maryland
- 13. Ohio State
- 14. Auburn 15. Louisiana State

16. IOWA

- 17. Florida State
- 18. Miami (FL)
- 19. Kentucky
- 20. Virginia

- 1985
- Oklahoma
- Michigan Penn State
- 4. Tennessee
- 5. Florida
- 6. Texas A&M
- 7. LICIA
- 8. Air Force 9. Miami (FL)

- 10. IOWA
- 11. Nebraska 12. Arkansas
- 13. Alabama
- 14. Ohio State 15. Florida State
- 16. Brigham Young
- 17. Baylor
- 18. Maryland 19. Georgia Tech

20. Louisiana State

3.

- 1986
- Penn State
- Miami (FL)

Oklahoma

- 4. Arizona State
- 5. Nebraska
- Auburn 6.
- 7. Ohio State
- 8. Michigan
- Alabama
- 10. Louisiana State 11. Arizona
- 12. Baylor

14. UCLA

15. Arkansas **16. IOWA**

13. Texas A&M

- 17. Clemson
- 18. Washington 19. Boston College 20. Virginia Tech
- 1987 Miami (FL)
- Oklahoma
- Syracuse Louisiana State Nebraska

Auburn

Florida State

8. Michigan State 9. UCLA

6.

7.

- 10. Texas A&M
- 11. Oklahoma State
- 12. Clemson
- 13. Georgia 14. Tennessee
- 15. South Carolina

16. IOWA

- 17. Notre Dame
- 18. Southern California
- 19. Michigan 20. Arizona State

- 1990
- 1. Colorado
- Georgia Tech
- Miami (FL) Florida State
- Washington
- Notre Dame 6. Michigan
- 8. Tennessee
- Clemson
- 10. Houston 11. Penn State
- 12 Texas
- 13. Florida
- 14. Louisville 15. Texas A&M 16. Michigan State
- 17. Oklahoma **18. IOWA**
- 19. Auburn 20. Southern California
- 21. Mississippi
- 22. Brigham Young 23. Virginia 24. Nebraska

25. Illinois

- <u>199</u>1
- 1. Miami (FL)
- 2. Washington 3. Penn State
- 4. Florida State Alabama

5.

6.

8.

Michigan 7. Florida California

East Carolina

- **10. IOWA** 11. Syracuse
- 12. Texas A&M 13. Notre Dame Tennessee
- 15. Nebraska 16. Oklahoma
- 17. Georgia 18. Clemson
- 19. UCLA 20. Colorado
- 21. Tulsa 22. Stanford
- 23. Brigham Young 24. North Carolina State
- 25. Air Force

IOWA FOOTBALL IN THE NATIONAL RANKINGS



1995

- 1. Nebraska
- Florida 2.
- Tennessee
- Florida State
- 5. Colorado
- 6. Ohio State
- 7. Kansas State
- 8. Northwestern
- 9. Kansas
- 10. Virginia Tech
- 11. Notre Dame
- 12. Southern Cal
- 13. Penn State
- 14. Texas
- 15. Texas A&M
- 16. Virginia
- 17. Michigan
- 18. Oregon
- 19. Syracuse
- 20. Miami
- 21. Alabama
- 22. Auburn
- 23. Texas Tech
- 24. Toledo
- **25. IOWA**

1996

- 1. Florida
- 2. Ohio State
- Florida State 3.
- 4. Arizona State
- **Brigham Young**
- Nebraska
- 7. Penn State
- Colorado Tennessee
- 10. North Carolina
- 11. Alabama
- 12. LSU
- 13. Virginia Tech
- 14. Miami (FL)
- 15. Northwestern
- 16. Washington
- 17. Kansas State

18. IOWA

- 19. Notre Dame
- 20. Michigan
- 21. Syracuse
- 22. Wyoming
- 23. Texas
- 24. Auburn
- 25. Army

2002

- 1. Ohio State
- 2. Miami (FL)
- Georgia
- 4. USC
- 5. Oklahoma
- 6. Texas
- Kansas State 7.
- 8. IOWA
- Michigan
- 10. Washington State

- 11. Alabama
- 12. North Carolina State
- 13. Marvland
- 14. Auburn
- 15. Boise State
- 16. Penn State
- 17. Notre Dame
- 18. Virginia Tech
- 19. Pittsburgh
- 20. Colorado
- 21. Florida State
- 22. Virginia 23. Texas Christian
- 24. Marshall
- 25. West Virginia

2003

- 1. Southern Cal
- 2. Louisiana State
- 3. Oklahoma
- 4. Ohio State
- 5. Miami
- 6. Michigan
- Georgia
- **IOWA**
- Washington State
- 10. Miami, OH
- 11. Florida State
- 12. Texas
- 13. Mississippi
- 14. Kansas State
- 15. Tennessee
- 16. Boise State
- 17. Maryland
- 18. Purdue
- 19. Nebraska 20. Minnesota
- 21. Utah
- 22. Clemson
- 23. Bowling Green
- 24. Florida
- 25. Texas Christian

2004

- 1. Southern Cal
- Auburn
- 3. Oklahoma
- 4. Utah
- 5. Texas
- 6. Louisville
- 7. Georgia
- 8. IOWA
- 9. California 10. Virginia Tech
- 11. Miami
- 12. Boise State
- 13. Tennessee
- 14. Michigan 15. Florida State
- 16. LSU
- 17. Wisconsin
- 18. Texas Tech
- 19. Arizona State
- 20. Ohio State 21. Boston College

- 22. Fresno State
- 23. Virginia
- 24. Navv
- 25. Pittsburgh

2008

- 1. Florida
- Utah 2.
- 3. USC 4. Texas
- 5. Oklahoma
- 6. Alabama
- 7. TCU
- 8. Penn State
- 9 Ohio State
- 10. Oregon
- 11. Boise State
- 12. Texas Tech
- 13. Georgia
- 14. Mississippi 15. Virginia Tech
- 16. Oklahoma State
- 17. Cincinnati
- 18. Oregon State
- 19. Missouri

20. IOWA

- 21. Florida State
- 22. Georgia Tech
- 23. West Virginia
- 24. Michigan State 25. BYU

2009

- 1. Alabama
- 2. Texas
- 3. Florida
- 4. **Boise State**
- 5. Ohio State
- 6. TCU 7. IOWA
- Cincinnati
- 8.
- 9. Penn State
- 10. Virginia Tech
- 11. Oregon
- 12. Brigham Young 13. Georgia Tech
- 14. Nebraska
- 15. Pittsburgh
- 16. Wisconsin
- 17. LSU
- 18. Utah
- 19. Miami, FL 20. Mississippi
- 21. Texas Tech

22. USC

23. Central Michigan 24. West Virginia

25. Clemson

2015

4.

- Alabama 1.
- 2. Clemson 3. Stanford
- 5. Oklahoma

Ohio State

- 6. Michigan State
- 7. TCU
 - Houston
- 8.
- 9. **IOWA**
- 10. Ole Miss
- 11. Notre Dame
- 12. Michigan
- **Baylor** 13.
- Florida State 14.
- North Carolina
- 16. LSU
- 17. Utah
- Navy
- Oregon Oklahoma State
- Wisconsin
- Tennessee 22
- 23 Northwestern
- 24. Western Kentucky
- 25. Florida

United Press International

Not available. Iowa ranked 9th

- 1953
- 1. Maryland 2. Notre Dame
- 3. Michigan State
- 4. **UCLA** 5. Oklahoma
- 6. Rice
- 7. Illinois Texas
- Georgia Tech
- **10. IOWA**
- 11. Alabama
- 12. Texas Tech
- 13. West Virginia 14. Wisconsin
- 15. Kentucky
- 16. Army 17. Stanford
- 18. Duke
- 19. Michigan 20. Ohio State
- 1. Oklahoma

1955

- 2. Michigan State
- 3. Maryland 4. UCLA
- 5. Ohio State 6. Texas Christian
- Georgia Tech 8. Auburn
- 9. Notre Dame 10. Mississippi 11. Pittsburgh
- 12. Southern Cal 13. Michigan

- 14. Texas A&M
- 15. Army
- 16. Duke
- 17. West Virginia
- 18. Miami (FL)

19. IOWA

- 20. Navy
- 20. Stanford 20. Miami (OH)

1956

- Oklahoma 1.
- Tennessee
- 3. IOWA
- Georgia Tech
- Texas A&M Miami (FL)
- 7. Michigan
- 8. Syracuse 9. Minnesota
- 10. Michigan State
- 11. Baylor
- 12. Pittsburgh 13. Oregon State
- 14. Texas Christian 15. Southern California
- 16. Wyoming 17. Yale
- 18. Colorado 19. Navy 20. Duke
- 1957
- 1. Ohio State Auburn
- Michigan State

4.

6.

5. IOWA

Oklahoma

Mississippi

Navy 7. Rice

10. Texas A&M

- Notre Dame
- 11. Texas 12. Arizona State 13. Army
- 14. Duke 15. Wisconsin
- 16. Tennessee 17. Oregon 18. Clemson
- 19 LICIA 20. North Carolina State

1958

2. IOWA

7

3. Armv Auburn

1. Louisiana State

- Oklahoma Wisconsin 6.
- Ohio State 8. Air Force
- 10. Syracuse





- 12. Mississippi
- 13. Clemson
- 14. Notre Dame
- 15. Florida
- 16. California
- 17. Northwestern
- 18. Southern Methodist
- * - Only 18 teams ranked

1960

- Minnesota 1.
- 2. IOWA
- Mississippi
- 4. Missouri
- Washington 5.
- Navy 6.
- Arkansas 7.
- Ohio State 8.
- 9. Kansas
- 9. Alabama
- 11. Duke
- 12. Baylor
- 13. Michigan State
- 14. Auburn
- 15. Purdue
- 16. Florida
- 17. Texas
- 18. Yale
- 19. New Mexico State
- 20. Tennessee

1981

- 1. Clemson
- Pittsburgh
- Penn State 3.
- 4. Texas
- Georgia 5.
- Alabama 6.
- Washington 7.
- North Carolina 8.
- Nebraska 9.
- 10. Michigan
- 11. Brigham Young
- 12. Ohio State
- 13. Southern Cal
- 14. Oklahoma

15. IOWA

- 16. Arkansas
- 17. Mississippi State
- 18. West Virginia
- 19. Southern Mississippi
- 20. Missouri

1983

- 1. Miami (FL)
- Nebraska
- 3. Auburn
- 4. Georgia
- Texas 5.
- Florida 6.
- **Brigham Young** 7.
- Ohio State 8.
- Michigan 9.
- 10. Illinois

- 10. Arizona
- 12. Alabama

11. Southern Methodist

- 13. UCLA
- **14. IOWA**
- 15. Air Force
- 16. West Virginia
- 17. Penn State
- 18. Oklahoma State
- 19. Pittsburgh
- 20. Boston College

<u>1984</u>

- 1. Brigham Young
- 2. Washington
- Nebraska
- **Boston College**
- Oklahoma State
- Oklahoma 6.
- 7. Florida
- Southern Methodist 8.
- Southern Cal
- 10. UCLA
- 11. Maryland
- 12. Ohio State
- 13. South Carolina
- 14. Auburn

15. IOWA

- 16. Louisiana State
- 17. Virginia
- 18. West Virginia
- 19. Kentucky
- 20. Florida State

1985

- 1. Oklahoma
- Michigan
- Penn State
- Tennessee
- 5. Air Force
- UCLA 6.
- Texas A&M 7.
- Miami (FL) 8.

IOWA 9.

- 10. Nebraska
- 11. Ohio State
- 12. Arkansas
- 13. Florida State
- 14. Alabama
- 15. Baylor
- 16. Fresno State
- 17. Brigham Young
- 18. Georgia Tech
- 19. Maryland
- 20. Louisiana State

1986

- 1. Penn State
- Miami (FL)
- Oklahoma
- Nebraska
- Arizona State
- Ohio State
- Michigan Auburn 8.
- Alabama

- 11. Louisiana State
- 12. Texas A&M
- 13. Baylor
- 14. UCLA
- **15. IOWA**
- 16. Arkansas
- 17. Washington
- 18. Boston College
- 19. Clemson
- 20. Florida State

- Miami (FL)
- Florida State
- Oklahoma
- 4. Syracuse
- Louisiana State
- Nebraska 6.
- 7. Auburn
- Michigan State 8.
- Texas A&M
- 10. Clemson
- 11. UCLA
- 12. Oklahoma State
- 13. Tennessee
- 14. Georgia

15. South Carolina

- **15. IOWA**
- 17. Southern California
- 18. Michigan
- 19. Texas 20. Indiana

- 1990
- Georgia Colorado 2.
- 3. Miami (FL)
- 4. Florida State
- Washington 5.
- Notre Dame 6.
- 7. Tennessee 8. Michigan
- 9. Clemson
- 10. Penn State
- 11. Texas 12. Louisville
- 13. Texas A&M
- 14. Michigan State

15. Virginia

- **16. IOWA**
- 17. Nebraska 17. Brigham Young
- 19. Auburn
- 20. San Jose State 21. Syracuse

22. Southern Cal

25. Virginia Tech

23. Mississippi 24. Illinois

USA Today Coaches Poll

1991

- 1. Washington
- Miami (FL)
- 3.
- Penn State 4. Florida State
- Alabama
- Michigan
- California
- Florida

East Carolina

- **10. IOWA**
- 11. Syracuse
- 12. Notre Dame
- 13. Texas A&M
- 14. Oklahoma
- 15. Tennessee 16. Nebraska
- 17. Clemson
- 18. UCLA
- 19. Georgia
- 20. Colorado
- 21. Tulsa
- 22. Stanford
- 23. Brigham Young
- 24. Air Force 25. North Carolina State

- 1995
- Nebraska
- Tennessee
- 3. Florida 4. Colorado
- 5. Florida State
- 6. Kansas State
- 7 Northwestern
- 8. Ohio State Virginia Tech
- 10. Kansas
- 11. Southern Cal
- 12. Penn State
- 13. Notre Dame 14. Texas
- 15. Texas A&M
- 16. Syracuse 17. Virginia
- 18. Oregon 19. Michigan
- 20. Texas Tech 21. Auburn

22. IOWA

23. East Carolina 24. Toledo 25. Louisiana State

- 1. Florida
- Ohio State 2.
- Florida State 3.
- Arizona State
- **Brigham Young**
- 6. Nebraska
- Penn State 7.
- 8. Colorado
- Tennessee
- 10. North Carolina
- 11. Alabama 12. Virginia Tech
- 13. Louisiana State
- 14. Miami (FL)
- 15. Washington
- 16. Northwestern
- 17. Kansas State
- **18. IOWA**
- 19. Syracuse
- 20. Michigan 21. Notre Dame
- 22. Wyoming
- 23. Texas 24. Army 25. Auburn

- 2002 1. Ohio State
- Miami (FL)
- 3. Georgia Southern California
- Oklahoma Kansas State
- 7. Texas
- 8. IOWA
- 9. Michigan 10. Washington State
- 11. North Carolina State
- 12. Boise State 13. Maryland
- 14. Virginia Tech 15. Penn State
- 16. Auburn 17. Notre Dame
- 18. Pittsburgh 19. Marshall 20. West Virginia
- 21. Colorado 22. Texas Christian 23. Florida State
- 24. Florida 25. Virginia

IOWA FOOTBALL IN THE NATIONAL RANKINGS



2003

- 1. Louisiana State
- 2. Southern Cal
- 3. Oklahoma
- 4. Ohio State
- 5. Miami
- 6. Georgia
- 7. Michigan
- 8. IOWA
- 9. Washington State
- 10. Florida State
- 11. Texas
- 12. Miami, OH
- 13. Kansas State
- 14. Mississippi
- 15. Boise State
- 16. Tennessee
- 17. Minnesota
- 18. Nebraska
- 19. Purdue
- 20. Maryland
- 21. Utah
- 22. Clemson
- 23. Bowling Green
- 24. Texas Christian
- 25. Florida

2004

- 1. Southern Cal
- 2. Auburn
- 3. Oklahoma
- 4. Texas
- 5. Utah
- 6. Georgia
- 7. Louisville
- 8. IOWA
- 9. California
- 10. Virginia Tech
- 11. Miami
- 12. Michigan
- 13. Boise State
- 14. Florida State
- 15. Tennessee
- 16. LSU
- 17. Texas Tech
- 18. Wisconsin
- 19. Ohio State
- 20. Arizona State
- 21. Boston College
- 22. Fresno State
- 23. Virginia
- 24. Navy
- 25. Florida

2008

- 1. Florida
- USC 2.
- 3. Texas
- 4. Utah
- 5. Oklahoma
- 6. Alabama
- TCU 7.
- 8. Penn State
- 9. Oregon
- 10. Georgia
- 11. Ohio State
- 12. Texas Tech
- 13. Boise State
- 14. Virginia Tech
- 15. Mississippi
- 16. Missouri
- 17. Cincinnati
- 18. Oklahoma State
- 19. Oregon State

20. IOWA

- 21. BYU
- 22. Georgia Tech
- 23. Florida State
- 24. Michigan State
- 25. California

2009

- 1. Alabama
- 2. Texas
- 3. Florida
- 4. Boise State
- 5. Ohio State
- 6. TCU
- 7. IOWA
- 8. Penn State
- 9. Cincinnati
- 10. Virginia Tech
- 11. Oregon
- 12. Brigham Young
- 13. Georgia Tech
- 14. Nebraska
- 15. Pittsburgh
- 16. Wisconsin
- 17. LSU
- 18. Utah
- 19. Miami (FL)
- 20. USC
- 21. Mississippi
- 22. West Virginia
- 23. Texas Tech
- 24. Central Michigan
- 25. Oklahoma State

- Alabama 1.
- Clemson 2.
- 3. Stanford
- 4. Ohio State
- 5. Oklahoma
- Michigan State 6.
- TCU 7.
- 8. Houston
- 9. Ole Miss

10. IOWA

- 11. Michigan
- 12. Notre Dame
- 13. Baylor
- 14. Florida State
- 15. North Carolina
- 16. Utah
- 17. LSU
- 18. Navy
- 19. Oklahoma State
- 20. Oregon
- 21. Wisconsin
- 22. Northwestern
- 23. Tennessee
- 24. Georgia 25. Florida

Iowa in the Top 25

Since the wire services began running football polls, Iowa has finished the season ranked in the nation's Top Twenty-five 23 times. Additionally, the Hawkeyes were named national champions by the Football Writers Association in 1958, and by various rating services in 1921, 1956 and 1960. Here are lowa's Top Twenty-five finishes by the Associated Press, United Press International and the coaches

2015	No. 8 by AP and No. 10 by USA Today
2009	No. 7 by AP and ESPN/USA Today
2008	No. 20 by AP and ESPN/USA Today
2004	No. 8 by AP and ESPN/USA Today
2003	No. 8 by AP and ESPN/USA Today
2002	No. 8 by AP and ESPN/USA Today
1996	No. 18 by AP and CNN/USA Today
1995	No. 22 by CNN/USA Today/No. 25 by A
1991	No. 10 by AP and CNN/USA Today
1990	No. 16 by UPI/No. 18 by AP
1987	No. 15 by UPI/No. 16 by AP
1986	No. 15 by UPI/No. 16 by AP
1985	No. 9 by UPI/No. 10 by AP
1984	No. 15 by UPI/No. 16 by AP
1983	No. 14 by both wire services
1981	No. 15 by UPI/No. 18 by AP
1960	No. 2 by UPI/No. 3 by AP
1958	No. 2 by both wire services
1957	No. 5 by UPI/No. 6 by AP
1956	No. 3 by both wire services
1955	No. 19 by UPI
1953	No. 9 by AP/No. 10 by UPI
1939	No. 9 by both wire services

The Heisman Trophy, honoring the most outstanding college football player in the United States, is presented by the Downtown Athletic Club of New York each year. Iowa's Nile Kinnick earned the Heisman Trophy in 1939.

Iowa's Nile Kinnick (1939) and Navy's Roger Staubach (1963) are the only veterans to win the Heisman Trophy. As part of its 2008 Memorial Day tribute to veterans, ESPN named Kinnick as one of its top ten college athletes to serve in the armed forces.

Along with Kinnick earning the award in 1939, lowa has had a player finish in the Top 10 in the voting on nine other occasions, including the 2002 season when QB Brad Banks placed second in the balloting. Banks became the fourth lowa player to place second in the voting, joining Alex Karras in 1957, Randy Duncan in 1958 and Chuck Long in 1985.

In 2008, RB Shonn Greene placed sixth in the voting and was the top vote getter among all running backs. Greene's sixth place finish is the highest for an Iowa running back. He was a consensus All-American and received the Doak Walker Award as the top running back in the nation.

Following are Hawkeye players who have placed in the top 10 in Heisman Trophy voting:

HB Nile Kinnick 1939 Heisman Trophy

OL Cal Jones 10th in 1955

QB Kenny Ploen 9th in 1956

DL Alex Karras 2nd in 1957

QB Randy Duncan 2nd in 1958

QB Chuck Long 7th in 1984 2nd in 1985


WR Tim Dwight 7th in 1997

OB Brad Banks 2nd in 2002

RB Shonn Greene 6th in 2008



Running back Shonn Greene placed sixth in the voting for the 2008 Heisman Trophy, becoming the most recent Hawkeye to place in the top ten in Heisman votina.



Acceptance Speech

"Thank you very, very, kindly, Mr. Holcombe. It seems to me that everyone is letting their superlatives run away with them this evening, but none the less, I want you to know that I'm mighty, mighty, happy to accept this trophy this evening.


Every football player in these United States dreams about winning that trophy, and of this fine trip to New York. Every player considers that trophy the acme in recognition of this kind. And the fact that I am actually receiving this trophy tonight almost overwhelms me, and I know that all of those boys who have gone before me must have felt somewhat the same way.

From my own personal viewpoint, I consider my winning this award as indirectly, a great tribute to the new coaching staff at the University of Iowa, headed by Dr. Eddie Anderson, and to my teammates sitting back in Iowa City. A finer man and a better coach never hit these United States, and a more courageous bunch of boys, never graced the gridirons of the Midwest, than that lowa team in 1939. I wish that they might all be with me tonight to receive this trophy. They certainly deserve it.

I want to take this grand opportunity to thank collectively, all the sportswriters and all the sportscasters, and all those who have seen fit, have seen their way clear to cast a ballot in my favor for this trophy. And I also want to take this opportunity to thank Mr. Prince and his committee, the Heisman award committee, and all those connected with the Downtown Athletic Club for this trophy, and for the fine time that they're showing me. And not only for that, but for making this fine and worthy trophy available to the football players of this country.

Finally, if you will permit me, I'd like to make a comment which in my mind, is indicative, perhaps, of the greater significance of football, and sports emphasis in general in this country, and that is, I thank God I was warring on the gridirons of the Midwest, and not on the battlefields of Europe. I can speak confidently and positively that the players of this country, would much more, much rather struggle and fight to win the Heisman award, than the Croix de Guerre.

Thank you. "



Nile Kinnick Halfback Adel, Iowa

No single player or team captured the imagination of Hawkeye fans more than Nile Kinnick and his legendary Ironmen team

of 1939. Kinnick, a stalwart on the playing field and in the classroom was THE model Iowa football player.

As a student, Kinnick was senior class president. He was a member of Phi Beta Kappa, the national scholastic honor society.


Maintaining a 3.4 GPA while participating in two sports, Kinnick earned a degree from the College of Commerce in 1940. He enrolled in the Iowa Law College.

As a player, his achievements are unmatched in Hawkeye history. He culminated a brilliant career in 1939 by winning the Heisman, Walter Camp and Maxwell Trophies as the nation's top player.

He made virtually every all-America team and was the Big Ten MVP. Nile is a member of Iowa's all-time football team and was named its outstanding player.

Kinnick was the spirit of Coach Eddie Anderson's Ironmen unit of '39. The Hawkeyes' 6-1-1 mark included a 7-6 upset of Notre Dame when Kinnick scored every point. He also punted 16 times for 731 yards, both lowa records, versus the Fighting Irish.

Kinnick died in the Caribbean sea in a crash of his fighter plane while on a training flight June 2, 1943, as an ensign in the United States Navy.



Cal Jones Lineman Steubenville, Ohio

Jersey No. 62 was never worn more proudly than the three seasons Cal Jones donned it at Iowa.

One of the most

intimidating linemen to wear the old gold and black, Jones was a three-time first team all-Big Ten guard. He made 22 all-American teams during his career, including a record 15 in 1954.

As team captain in 1955, Jones earned the prestigious Outland Trophy, given to the nation's top interior lineman. He was a consensus all-American twice, one of only two at lowa. Cal is an elected member of the National Football Foundation. and Helms Athletic Foundation Halls of Fame.

Jones most recently was inducted into the inaugural class of Iowa Lettermen's Club Hall of Fame. He was also chosen to the Iowa all-time football team in 1989.

A physical education major at lowa, Jones earned a 3.0 grade-point average. He earned praise from Coach Forest Evashevski, who called him "the greatest lineman I ever coached."

The two-way guard was part of the "Steubenville Trio" (along with Frank Gilliam and Eddie Vincent) to come to Iowa from Steubenville, Ohio in the mid-1950s.

Jones died as a result of a plane crash in Canada on Dec. 9, 1956.



Throughout the years, a number of lowa football players have been honored by winning national awards for their outstanding play on the football field.

Under Kirk Ferentz, eight Hawkeyes have combined to win nine individual national awards, recognizing those players as the best at their position. In addition, lowa's offensive line was recognized with the 2016 Joe Moore Award, an annual award presented to the best offensive line in college football.

Linebacker Josey Jewell earned the Lott IMPACT Trophy in 2017, named in honor of Ronnie Lott. Desmond King earned the Jim Thorpe Award in 2015 as the best defensive back in the nation, while Josh Jackson was one of three finalists for the Thorpe Award in 2017. Both Jewell and Jackson earned unanimous consensus All-America honors in 2017. Jackson tied lowa's single-season record with eight interceptions, while Jewell ranks fourth in career tackles (436). Jewell was named Nagurski-Woodson Big Ten Defensive Player of the Year and the Butkus-Fitzgerald Linebacker of the Year, while Jackson earned the Big Ten's Tatum-Woodson Defensive Back of the Year award.

King earned unanimous consensus All-America honors as a junior and was named the Tatum-Woodson Big Ten Defensive Back of the Year in addition to winning the Thorpe Award. King also won the Jack Tatum Award, presented by the Touchdown Club of Columbus. King repeated as a first team All-American in 2016 and was a semifinalist for the Thorpe Award, the Bednarik Award and the Lott IMPACT Trophy.

In 2014, senior offensive left tackle Brandon Scherff was the recipient of the Outland Trophy, emblematic of the best offensive lineman in the nation. Scherff is the fourth lowa football player to earn the award, and the second under coach Kirk Ferentz. The native of Denison, lowa, also earned unanimous consensus All-America recognition and was named the Rimington-Pace Offensive Lineman of the Year in the Big Ten Conference.

Jewell was one of five finalists for the Butkus Award in 2016 as a junior, after leading the team in tackles for the second straight season. Senior center Austin Blythe was one of three finalists for the 2015 Rimington Award, presented annually to the top center in the nation.

In 2013, senior Linebacker James Morris gathered several honors for his play on the field and his performance in the classroom. On the field, Morris was second team All-Big Ten and fourth team All-America (Phil Steele). He was a finalist for the Lott IMPACT Trophy and the Wuerffel Trophy.

In the classroom, he was a Capital One first team Academic All-American. He was named a National Football Foundation National Scholar-Athlete, earning an \$18,000 post-graduate scholarship. Morris also earned an NCAA Post-Graduate Scholarship and earned the Big Ten Conference Sportsmanship Award.

Following the 2010 season, several Hawkeyes were candidates for national awards. DE Adrian Clayborn, who earned consensus All-America recognition, was a finalist for the Lombardi Award and the Ted Hendricks Award. QB Ricky Stanzi was a finalist for the Johnny Unitas Golden Arm Award and the Premier Player of College Football Award, while P Ryan Donahue was one of three finalists for the Ray Guy Award.

While posting an 11-2 overall record in 2009 and earning a victory in the FedEx Orange Bowl, the Hawkeyes gathered several postseason awards and honors. Bryan Bulaga was named the Offensive Lineman of the Year in the Big Ten and DE Adrian Clayborn was named national Defensive Performer of the Year by the College Football Performance Awards. Bulaga and Clayborn joined five teammates in earning first team all-Big Ten honors.

In 2008, running back Shonn Greene earned consensus all-America honors and was named the recipient of the Doak Walker Award, which goes annually to the top running back in the nation. Greene established an lowa single season rushing record and was the only running back in the nation to gain over 100 yards in every game. Greene was also named the Offensive Player of the Year in the Big Ten Conference. He placed sixth in the voting for the Heisman Trophy.

While Greene led the lowa offense in 2008, tackle Mitch King was the leader of another standout Hawkeye defensive unit. King was named as the 2008 Big Ten Conference Defensive Lineman of the Year.

Offensive tackle Robert Gallery in 2003 was the recipient of the Outland Trophy. Gallery was named the Big Ten Lineman of the Year and was named a consensus all-American. He was lowa's third Outland Trophy recipient and was the second player selected in the 2004 NFL Draft.

PK Nate Kaeding earned the Lou Groza Award as the top kicker in the nation in 2002. He also earned consensus all-America honors as a senior in 2003 and was one of three finalists for the Groza Award. Kaeding earned all-Pro recognition during his professional career and enjoyed a nine-year NFL career.

Also in 2002, Dallas Clark earned the John Mackey Award as the top tight end in the nation and QB Brad Banks was recognized with the Davey O'Brien Award as the top signal caller in the nation. Clark was named to the NFL's all-Pro team in 2009 as well.

Following the 2007 season, linebacker Mike Klinkenborg was named a National Football Foundation Scholar-Athlete, earning an \$18,000 post-graduate scholarship. A two-time first team academic all-American, Klinkenborg was also a finalist for the Draddy Award.

Along with having three players earn Player of the Year awards for their positions (QB Brad Banks, TE Dallas Clark and PK Nate Kaeding) in 2002, lowa had a total of 11 players earn first team all-Big Ten honors. In addition to earning the Davey O'Brien Award as the top quarterback, Banks was named Associated Press National Player of the Year, placed second in the Heisman Trophy voting and was named the Most Valuable Player and Offensive Player of the Year in the Big Ten Conference. Banks was also a finalist for the Maxwell Award and the Walter Camp Football Foundation Player of the Year.

Center Bruce Nelson in 2002 was a finalist for the Rimington Award, which goes to the top center in the nation, while Clark and OL Eric Steinbach earned consensus all-America honors. The 2002 and 2003 seasons marked just the third and fourth seasons in which lowa has had more than one consensus selection. Steinbach, in 2002, preceded Gallery as the Big Ten Lineman of the Year.

In addition to the player honors, Ferentz has earned national recognition as well. In 2015, Ferentz was named the Eddie Robinson and Woody Hayes national Coach of the Year, while also earning the Bobby Dodd Trophy. Ferentz was both the Dave McClain and Hayes-Schembechler Big Ten Coach of the Year. The conference honor is the fourth for Ferentz in his career (2002, 2004, 2009).

Ferentz was also named national Coach of The Year by the Walter Camp Football Foundation and the Associated Press in 2002. The American Football Coaches Association (AFCA) selected Ron Aiken as the 2002 national Assistant Coach of the Year. Norm Parker, lowa's defensive coordinator, was a finalist for the Broyles Award, which recognizes the nations top Division I assistant coach, in both 2004 and 2005.

Outland Trophy

The Outland Trophy, selected by the Football Writers Association of America, honors the outstanding interior lineman each season.

Cal Jones, 1955 Alex Karras, 1957 Robert Gallery, 2003 Mike Devlin, Semifinalist, 1992 Brandon Scherff, 2014



Maxwell Award

Selected by the Maxwell Football Club of Philadelphia, this award is presented each season to the nation's outstanding college football player.

Nile Kinnick, 1939 Chuck Long, 1985 Brad Banks, Finalist, 2002 Shonn Greene, Semifinalist, 2008 Ricky Stanzi, Semifinalist, 2010

Davey O'Brien Award

Presented by the Davey O'Brien Educational and Charitable Trust of Fort Worth, Texas, this award honors the No. 1 quarterback in the nation each season.

Chuck Long, 1985 Brad Banks, 2002 Ricky Stanzi, Semifinalist, 2009 Ricky Stanzi, Semifinalist, 2010

Associated Press National Player of the Year

Presented by the Associated Press, this award honors the college football Player of the Year, as selected by a panel of sportswriters throughout the nation.

Brad Banks, 2002

Lou Groza Award

The Lou Groza Collegiate Place-Kicker Award goes each year to the top kicker in the nation. The award is presented by the Palm Beach County Sports Commission and is determined by a national voting panel of approximately 300 sportswriters, sportscasters, college conference officials, Division I-A head football coaches, professional football kickers and previous finalists. Along with winning the award in 2002, Nate Kaeding was one of three finalists for the 2003 award.

Nate Kaeding, 2002 Nate Kaeding, One of three finalists, 2003 Kyle Schlicher, Semifinalist, 2005 Mike Meyer, Semifinalist, 2011 Mike Meyer, Semifinalist, 2012

Walter Camp Player of the Year

Randy Duncan, National Back of the Year, 1958 Brad Banks, Finalist, 2002 Desmond King, Finalist, 2015

John Mackey Award

Presented by the Nassau County Sports Commission, the John Mackey Award goes each year to the best tight end in the nation. The winner must demonstrate outstanding athletic abilities, be in good academic standing and exhibit positive sportsmanship qualities.

Dallas Clark, 2002 Tony Moeaki, Semifinalist, 2009 Allen Reisner, Semifinalist, 2010

Defensive Performer of the Year

This national award is presented by the College Football Performance Awards and is based on weekly defensive performance.

Adrian Clayborn, 2009

Bronko Nagurski Trophy

Pat Angerer, Finalist, 2009 Josey Jewell, Finalist, 2017

Rimington Award

Bruce Nelson, Finalist, 2002 Austin Blythe, Finalist, 2015

Butkus Award

Larry Station, Second, 1985 Chad Greenway, Semifinalist, 2005 Josev Jewell, Finalist, 2016 Josey Jewell, Semifinalist, 2017

Ted Hendricks Award

Adrian Clayborn, Finalist, 2010

Doak Walker Award

Albert Young, Semifinalist, 2005 Shonn Greene, 2008

Rotary Lombardi Award

Jeff Drost, Semifinalist, 1986 Mike Devlin, Semifinalist, 1992 Jared DeVries, Semifinalist, 1998 Robert Gallery, Semifinalist, 2003 Adrian Clayborn, Finalist, 2010 Brandon Scherff, Semifinalist, 2014

Chuck Bednarik Defensive Player of the Year

Chad Greenway, Semifinalist, 2005 Pat Angerer, Semifinalist, 2009 Adrian Clayborn, Semifinalist, 2010 Desmond King, Semifinalist, 2016 Joshua Jackson, Semifinalist, 2017 Josey Jewell, Semifinalist, 2017

Lott IMPACT Trophy

Chad Greenway, Quarterfinalist, 2005 Abdul Hodge, Quarterfinalist, 2005 James Morris, Finalist, 2013 Desmond King, Semifinalist, 2016 Josey Jewell, 2017

Jim Thorpe Award

Merton Hanks, Semifinalist, 1990 Bob Sanders, Quarterfinalist, 2003 Tyler Sash, Semifinalist, 2009 Tyler Sash, Semifinalist, 2010 Desmond King, 2015 Desmond King, Semifinalist, 2016 Joshua Jackson, Finalist, 2017

Ray Guy Award

Ryan Donahue, Semifinalist, 2009 Ryan Donahue, Finalist, 2010

Mosi Tatupu Special Teams Player of the Year

Kahlil Hill, 2001

Wuerffel Trophy

James Morris, Finalist, 2013

Burlsworth Trophy

Mark Weisman, Finalist, 2014

Johnny Unitas Golden Arm Award

Ricky Stanzi, Finalist, 2010

Jack Lambert Award (Touchdown Club of Columbus)

Josey Jewell, 2017

Jack Tatum Award (Touchdown Club of Columbus)

Desmond King, 2015 Joshua Jackson, 2017



Joe Moore Award (Most Outstanding Offensive Line)

lowa, 2016

Silver Football Award as Most Valuable Player in the Big Ten

Willis Glassgow (HB, 1929)

Joe Laws (QB, 1933)

Nile Kinnick (HB, 1939)

Bill Reichardt (FB, 1951)

Ken Ploen (QB, 1956)

Randy Duncan (QB, 1958)

Chuck Long (QB, 1985)

Nick Bell (RB, 1990)

Brad Banks (QB, 2002)

Shonn Greene (RB, 2008)

Big Ten Athlete of the Year

Chuck Long, 1986

Big Ten Offensive Player of the Year

Chuck Long (QB, 1985)

Nick Bell (RB, 1990)

Matt Rodgers (QB, 1990)

Tavian Banks (RB, 1997)

Brad Banks (QB, 2002)

Shonn Greene (RB, 2008)

Big Ten Defensive Player of the Year

Leroy Smith (DE, 1991)

Big Ten Offensive Lineman of the Year

Mike Haight, 1985

Dave Croston, 1986

Mike Devlin, 1992

Eric Steinbach, 2002

Robert Gallery, 2003

Bryan Bulaga, 2009

Rimington-Pace Offensive Lineman of the Year

Brandon Scherff, 2014

Richter-Howard Big Ten Receiver of the Year

Marvin McNutt, Jr., 2011

Big Ten Defensive Lineman of the Year

Paul Hufford, 1984

Dave Haight, 1987

Leroy Smith, 1991

Jared DeVries, 1997

Mitch King, 2008

Nagurski-Woodson Big Ten Defensive Player of the Year

Josey Jewell, 2017

Tatum-Woodson Big Ten Defensive Back of the Year

Micah Hyde, 2012

Desmond King, 2015

Joshua Jackson, 2017

Butkus-Fitzgerald Linebacker of the Year

Josey Jewell, 2017

National Football Foundation Scholar-Athlete

John Hendricks, 1968

Bobby Elliott, 1975

Mike Flagg, 1987

Derek Rose, 1998

Mike Klinkenborg, 2007

James Morris, 2013

Draddy Award/Campbell Trophy

John Hendricks, Finalist, 1968

Bobby Elliott, Finalist, 1975

Mike Flagg, Finalist, 1987

Mike Elgin, Semifinalist, 2006

Derek Rose, Finalist, 1998

Mike Klinkenborg, Finalist, 2007

Matt Kroul, Semifinalist, 2008

James Morris, Finalist, 2013

AFCA Academic Achievement Award

This is a team award

Honorable Mention: 1998, 2000, 2001, 2004, 2006

Grantland Rice Trophy

Presented to the National Champion, the top-ranked team in the final Grantland Rice Super 16 Poll.

Iowa 1958 (Head Coach: Forest Evashevski, Record: 8-1-1)

AFCA Coach of the Year

Dr. Eddie Anderson, 1939

Kirk Ferentz, Region Three, 2002

Kirk Ferentz, Region Three, 2009

Kirk Ferentz, Region Three, 2015

Walter Camp Coach of the Year

Kirk Ferentz, 2002

Associated Press Coach of the Year

Kirk Ferentz, 2002

FWAA Eddie Robinson Coach of the Year

Kirk Ferentz, 2002 (1 of 4 Finalists)

Kirk Ferentz, 2004 (1 of 6 Finalists)

Kirk Ferentz, 2015

Bobby Dodd Trophy

Kirk Ferentz, 2015

Amos Alonzo Stagg Award

Hayden Fry, 2005

Big Ten Coach of the Year

(named by coaches, 1982-91)

Hayden Fry, 1990

Hayden Fry, 1991

Hayes-Schembechler Big Ten Conference Coach of the Year

Kirk Ferentz, 2015

Dave McClain Big Ten Coach of the Year

(named by media since 1972)

Hayden Fry, 1981

Hayden Fry, 1990

Kirk Ferentz, 2002

Kirk Ferentz, 2004

Kirk Ferentz, 2009

Kirk Ferentz, 2015

Broyles Award (Assistant Coach of the Year)

Norm Parker, 2005 (one of six Finalists)

Norm Parker, 2004 (one of six Finalists)

AFCA Assistant Coach of the Year

Ron Aiken, 2002

Norm Parker, 2011

KINNICK STADIUM WALL OF HONOR



The University of Iowa Athletics Department established the "Kinnick Stadium Wall of Honor" prior to the start of the 2013 season.

Nine former Hawkeyes have their name and jersey number displayed on the lowest ribbon adjacent the letters of the Paul W. Brechler Press Box. The numbers coincide with the jersey number each player wore their senior season.

To be considered for inclusion on the Kinnick Stadium Wall of Honor, former UI football players must be a member of the UI Varsity Club Hall of Fame, and meet one of the following three criteria:

- Member of both the National Football Foundation College Football Hall of Fame and the Helms Athletic Foundation Hall of Fame* 1.
- 2. Member of one of the two above mentioned nationally recognized Halls of Fame, and a consensus All-American
- 3. Two-time Consensus All-American

#1 – Aubrey Devine (1919-21)

Devine won the Big Ten Conference Medal for Excellence in athletics and academics, and was guarterback and captain of Iowa's 1921 Big Ten championship team. He led the Hawkeyes in rushing, passing, and scoring in 1919 and 1920. He drop-kicked a field goal to beat Notre Dame, 10-7, in 1921, as Iowa earned a share of its first mythical national championship.

#25 - Randy Duncan (1956-58)

Duncan won Big Ten and Iowa MVP honors when he led the Hawkeyes to a Rose Bowl title in 1959. He finished second in the 1958 Heisman Trophy balloting. Duncan was a two-time all-conference pick, earned Walter Camp and Player of the Year honors from three organizations, and was the No. 1 pick in the 1958 NFL draft. Iowa shared the mythical national title in both 1956 and 1958, while also earning the Grantland Rice Award in 1958, symbolic of the national football championship.

#62 - Calvin Jones (1953-55)

Jones was named to 22 All-America teams in his career and in 1955 was named winner of the Outland Trophy, awarded to the nation's top interior lineman. He was lowa's first two-time consensus All-American, and his No. 62 jersey is one of only two numbers retired by the Hawkeyes.

#77 – Alex Karras (1956-57)

Karras was a Rose Bowl champion and a consensus All-American in 1957. He was the first two-time AP All-American in Iowa history and a winner of the Outland Trophy, awarded to the nation's top interior lineman. Karras was Heisman Trophy runner-up in 1957, and a member of the inaugural class of the Iowa Lettermen's Club Hall of Fame.

#24 - Nile Kinnick (1937-39)

Kinnick won the only Heisman Trophy in school history when he swept the Heisman, Maxwell and Walter Camp awards in 1939. He was the Big Ten MVP for Iowa's legendary 1939 Ironmen team. He was a Phi Beta Kappa scholar and senior class president, his No. 24 jersey is one of two retired numbers at lowa, and in 1972 the Hawkeyes' stadium was named in his honor.

#1 - Gordon Locke (1920-22)

Locke primarily played fullback during his Hawkeye career, but in 1922 he was a Walter Camp first team All-America quarterback, and he's listed as a defensive back on lowa's all-time football team. He scored 72 points as a senior to set a then-Big Ten record, and was awarded the Big Ten Medal of Honor (1923).

#16 - Chuck Long (1982-85)

Long quarterbacked the Hawkeyes to the 1986 Rose Bowl, the same year he became the first player in NCAA history to pass for more than 10,000 career yards. He finished runner-up in the closest Heisman Trophy contest in the award's history in 1985, and previously held the NCAA record for consecutive completions with 22 at Indiana (1984). Long was named a first team All-Big Ten performer three times, including 1985 when he was named conference MVP.

#15 - Duke Slater (1918-21)

Fred "Duke" Slater was a seven-time letterman at the University of Iowa, competing in football and track from 1918-21. He was an All-Big Ten tackle for the Hawkeyes from 1919-21, and an All-America track and field athlete from 1920-21. He is a member of Iowa's all-time team. In 1928, Slater earned his law degree from the University of Iowa, and in 1951 he became the first black player inducted into the inaugural College Football Hall of Fame.

#36 – Larry Station (1982-85)

Station was named a consensus All-American in 1984 and 1985, becoming just the second Hawkeye in program history to earn multiple honors. He is the only player in school history to lead the team in tackles four times, and in 1985 finished his career with the all-time tackles record (492). Station started the final 42 games of his career, earned All-America mention in each of his four seasons, and is a linebacker on Iowa's all-time football team. He was a finalist for the Lombardi and Butkus awards in 1985, and was a three-time first team All-Big Ten honoree. He is lowa's most recent induction into the College Football Hall of Fame.

^{*}The Helms Athletic Foundation is no longer active, rendering it invalid for future consideration.



Twenty-five University of Iowa football players have earned Consensus All-America status, an honor bestowed to any player that appears on three of the five media outlets that determine All-America teams. Two players -- OL Calvin Jones (1954, 1955) and LB Larry Station (1984, 1985) -- were honored on more than one occasion.

Of the 25 players honored, eight earned Unanimous status by being recognized by each of the five media outlets used in the consensus selection process. Those players include QB Randy Duncan (1958); Station (1985); QB Chuck Long (1985); TE Dallas Clark (2002); OL Brandon Scherff (2014); DB Desmond King (2015); DB Josh Jackson (2017); and LB Josey Jewell (2017).

The media outlets used in determining consensus status include: American Football Coaches Association (AFCA); Associated Press; Football Writers Association of America (FWAA); Sporting News; and the Walter Camp Foundation.



LESTER BELDING End - 1919 Mason City, Iowa

The University of Iowa's first consensus All-American . . . earned first team All-American honors as a sophomore . . . an Eckersall All-America pick in 1919 (third team), 1920 (second) and 1921 (third) . . . first Hawkeye named to a major All-American team . . . three-time first team all-Big Ten selection . . . starred in track at Iowa and

captained team in 1921... one of the nation's premier collegiate pass catchers of his era.



24 - NILE KINNICK Halfback - 1939 Adel, Iowa

Voted the best player in Iowa history by fan vote . . . member of Iowa Lettermen's Club Hall of Fame . . . won the Heisman, Maxwell and Walter Camp trophies in 1939 . . . Phi Beta Kappa scholar and senior class president . . . lowa's stadium was renamed in his honor in 1972 . . . Big Ten MVP for the legendary Ironmen team . . . his No. 24 is one

of two retired numbers at lowa ... member of Helms Foundation Hall of Fame.



AUBREY DEVINE Quarterback - 1921 Des Moines, Iowa

Member of Iowa Lettermen's Club Hall of Fame . . . on lowa's all-time football team . . . won Big Ten Conference Medal for Excellence in athletics and academics . . . inducted to National Football Foundation Hall of Fame three-time first team all-Big Ten ... captain of 1921 Big Ten championship team . . . led Hawkeyes in rushing, passing and scoring in

1919 and 1920 . . . drop-kicked a FG to beat Notre Dame 10-7 and break the Irish' 20-game winning streak in 1921.



62 - CAL JONES Lineman - 1954 and 1955 Steubenville, Ohio

First two-time consensus All-American in Iowa history . . . winner of the Outland Trophy in 1955, awarded to nation's top interior lineman . . . named to 22 All-America teams in his career...his No. 62 is one of two retired numbers at Iowa . . . an OL on Iowa's all-time team . . . a three-time first team all-Big Ten pick... named to Iowa Lettermen's Club Hall


of Fame (1989) . . . member of the Helms Foundation Hall of Fame.



GORDON LOCKE Fullback - 1922 Denison, Iowa

Member of National Football, Helms Athletic Foundation and Iowa Lettermen's Club Halls of Fame . . . a DB on Iowa's all-time football team . . . although he played primarily FB, Locke was a Walter Camp first team All-American QB in 1922 . . . scored 72 points as senior to set a Big Ten record that stood for 12 years . . . awarded Big Ten Medal of Honor

in 1923 ... team captain in 1922 ... earned law degree from lowa.




77 - ALEX KARRAS **Lineman - 1957** Gary, Indiana

Consensus All-American (making 10 teams) in 1957 . . . won Outland Trophy given to the nation's top interior lineman . . . twice an AP All-American, the first two-time pick in Iowa history . . . two-time first team all-Big Ten pick at tackle . . . named to school's all-time football team . . . member of inaugural class of the Iowa Lettermen's Club Hall of Fame . .

. played on the Hawkeyes' 1956 Rose Bowl champions . . . former NFL star with Detroit Lions.





25 - RANDY DUNCAN Quarterback - 1958 Des Moines, Iowa

Won Big Ten and Iowa MVP honors in 1958 when he led the Hawkeyes to the Rose Bowl . . . that team won the Grantland Rice Award, symbolic of the national football championship . . . second in 1958 Heisman Trophy balloting . . . won Walter Camp Trophy and was college Player-of-the-Year by three organizations . . . two-time


all-conference quarterback ... led the Big Ten in passing as a senior ... the No. 1 choice in the 1958 NFL Draft ... member of National Football Foundation Hall of Fame.



99 - ANDRE TIPPETT Defensive End - 1981 **Newark, New Jersey**

First consensus All-American for Coach Hayden Fry . . . two-time first team all-Big Ten ... played for Iowa's 1981 Rose Bowl squad. ... a team captain in 1981 ... a DE on Iowa's all-time football team . . . holds lowa record for tackles for lost yardage in a season (20 tackles for 153 yards in 1980) . . . led Big Ten in tackles for loss (20) as a junior . . . enjoyed

lengthy NFL career at New England, where he was a five-time all-Pro selection.



7 - REGGIE ROBY **Punter - 1981** Waterloo, Iowa

Consensus All-American punter as a junior in 1981 . . . first team All-American honors in 1982 . . . broke a 32-year-old NCAA record for punting average in a season (49. 8 in 1981) ... also established national career average record . . . nation's leading punter twice in career . . . two-time first team all-Big Ten . . . punted for nearly four-and-a-half miles as a


collegian . . . an NFL veteran with Miami, Washington and Tampa Bay ... earned all-Pro mention.



36 - LARRY STATION Linebacker - 1984 & 1985 Omaha, Nebraska

One of just two Hawkeyes to gain consensus All-American honors twice . . . academic All-American . . . only player in lowa history to lead squad in tackles four times . . . set school career tackle record (492) . . . started his last 42 games ... finalist for Lombardi and Butkus awards in 1985 . . . three-time first team all-Big Ten pick . . . earned All-America

mention all four years at lowa ... LB on lowa's all-time team ... drafted by Pittsburgh Steelers.




16 - CHUCK LONG

Quarterback - 1985 Wheaton, Illinois

Runner-up for Heisman Trophy in closest race in the award's history . . . won Maxwell Trophy, given to nation's top college player. .. first QB in NCAA history to pass for more than 10,000 career yards . . . previously held NCAA record for consecutive completions (22 vs. Indiana, 1984) . . . three-time all-Big Ten first team . . . Big Ten MVP as senior . . .

threw bowl game-record six TD passes vs. Texas in Freedom Bowl . . . first-round NFL Draft selection by Detroit.



84 - MARV COOK Tight End - 1988 West Branch, Iowa

A 1988 consensus All-America pick at TE . . . named to lowa's all-time team . . . Hawkeves' all-time leading receiver among TEs (126 catches) . . . two-time Iowa MVP . . . twice first team all-Big Ten . . . academic all-conference as junior . . . his 28-yard TD reception with six seconds left keyed lowa's first win at Ohio State (in 1987) since 1959 . . . Big Ten leader

in receptions (1988) . . . drafted by New England Patriots and was a two-time all-Pro selection.



8 - LEROY SMITH Defensive End - 1991 Sicklerville, New Jersey

Consensus All-American at defensive end for lowa's 10-1-1 team in 1991 . . . first team all-Big Ten and voted league Defensive Player of the Year by Big Ten coaches . . . set Big Ten record with 18 QB sacks as a senior, breaking 14-year old record . . . holds Iowa records for QB sacks in a season (18) and sacks in a game (had five in 16-9 win at Ohio State) . . . third

defensive player to earn consensus honors under Hayden Fry at Iowa.



6 - TIM DWIGHT Wide Receiver/Return Specialist - 1997 **Iowa City, Iowa**

Consensus All-American as return specialist who finished seventh in Heisman Trophy voting . . . led the nation in punt return average (16.7)... set Iowa and Big Ten record for career punt return yardage with 1,102 yards . . . also holds Big Ten record for career punt return TDs (five) and tied league mark with three punt return TDs in 1997 . . . ranks

second at lowa in career receiving yards (2,271) and sixth in receptions (139) . . . second special teams consensus pick under Hayden Fry and first-ever consensus selection at Iowa from Iowa City.



94 - JARED DEVRIES **Defensive Tackle - 1998** Aplington, lowa

Consensus All-American after being named first team All-American by the American Football Coaches Association, Walter Camp and The Sporting News . . . voted as co-Most Valuable Player and was selected first team all-Big Ten by both Big Ten coaches and Big Ten media . . . holds Iowa records for tackles for loss in a season (22) and career (78) and

career QB sacks (42) . . . a four-year starter, he recorded 260 career tackles . . . was Big Ten Defensive Lineman of the Year in 1997 and earned MVP honors in the 1995 Sun Bowl and 1996 Alamo Bowl.



44 - DALLAS CLARK Tight End - 2002 Livermore, Iowa

Consensus All-American after being named first team All-America by the Football Writers Association of America, American Football Coaches Association, Walter Camp, Associated Press, The Sporting News, ESPN and CNN-SI... won the John Mackey Award as the nation's best tight end . . . first team all-Big Ten by league coaches and Big Ten

media . . . finished career in 17th place on career receiving list with 1,281 yards on 81 receptions in just two seasons at tight end ... came to lowa as a walk-on linebacker and was drafted in first round of the 2003 NFL Draft by Indianapolis following his junior season.



56 - ERIC STEINBACH Offensive Guard - 2002 **Lockport, Illinois**

Consensus All-American after being named first team All-America by the American Football Coaches Association, Walter Camp Foundation, Associated Press, The Sporting News and ESPN . . . honored as the 2002 Big Ten Offensive Lineman of the Year . . . first team all-Big Ten by league coaches and Big Ten media in 2002 and first team all-Big Ten

by coaches in 2001 . . . named co-Most Valuable Player on offense . . . started all 13 games in 2002 at left guard for a Hawkeye line that yielded only 12 sacks, a Big Ten best . . . as junior and senior was part of Iowa offense that led the Big Ten in scoring in consecutive seasons ... first player selected in the second round of the NFL Draft when he was taken by the Cincinnati Bengals.



78 - ROBERT GALLERY Offensive Tackle - 2003 Masonville, Iowa

Consensus All-American after being named first team all-America by American Football Coaches Association, Walter Camp Foundation, Football Writers Association of America, Associated Press, The Sporting News and ESPN . . . earned Outland Trophy. which signifies nation's best interior lineman ... Big Ten Conference Offensive Lineman of

the Year . . . earned first team all-Big Ten honors and was academic all-Big Ten for third straight year . . . earned co-Most Valuable Player honors and was permanent team captain on offense . . . recipient of Hayden Fry "Extra Heartbeat" award after leading Iowa to share of 2002 Big Ten title and January bowl games following the 2002 and 2003 seasons.



95 - NATE KAEDING Place-kicker - 2003 Coralville, Iowa

Consensus All-American after being named first team all-America by American Football Coaches Association, the Associated Press, College Football News and ESPN . . . one of three finalists for Lou Groza Award in 2003 after winning the award as the top kicker in the nation in 2002 . . . first team all-Big Ten ... earned academic all-Big Ten honors

for third straight season and was District VII academic all-American ... selected as permanent team captain for special teams and was special teams co-Player of the Year . . . recipient of Hayden Fry "Extra Heartbeat" award after leading lowa to share of 2002 Big Ten title and January bowl games following the 2002 and 2003 seasons.



23 - SHONN GREENE **Running Back - 2008** Sicklerville, New Jersey

Consensus all-American after being named first team all-America by American Football Coaches Association, Football Writers Association of America, espn. com, Walter Camp Foundation, Associated Press and The Sporting News. . . won the Doak Walker Award, which is given annually to the nation's top collegiate running back. . . received the

Chicago Tribune's Silver Football Award, emblematic of the Big Ten Conference's Most Valuable Player. . . became lowa's first consensus all-America running back since Nile Kinnick in 1939. . . became the first lowa running back to rush for over 100 yards in all 13 games in a single-season. . . Greene was the only running back in the nation to eclipse 100 yards rushing in every game in 2008. . . finished the season ranked second nationally in rushing yardage.





94 - ADRIAN CLAYBORN Defensive End - 2010 St. Louis, Missouri

Consensus All-American after being named first team All-America by American Football Coaches Association and Walter Camp . . . named third team All-American by the Associated Press and Phil Steele's College Football . . . was finalist for Rotary Lombardi Award and Ted Hendricks Award and a semifinalist for the Chuck Bednarik Award.

... earned first team all-Big Ten honors for second year ... named a Permanent Team Captain and winner of Hayden Fry "Extra Heartbeat" Award . . . three-year starter at defensive end, helping lowa post three-year record of 28-11, including three straight bowl victories for first time in school history . . . first round NFL Draft selection (20th selection overall) by Tampa Bay Buccaneers.



68 - BRANDON SCHERFF Offensive Tackle - 2014 Denison, Iowa

Unanimous Consensus All-American after being named first team All-America by American Football Coaches Association, Football Writers Association of America, Associated Press, Walter Camp Foundation, and Sporting News . . . was also first team All-America by SI.com, USA Today, Phil Steele, CBSSports.com, Scout.com, and College

Sports Madness . . . became fourth player in lowa history to earn the Outland Trophy as the best offensive lineman in the nation . . . semifinalist for Rotary Lombardi Award . . . named Rimington-Pace Offensive Lineman of the Year in the Big Ten Conference ... earned first team All-Big Ten honors for second straight season . . . Most Valuable Player and Permanent Team Captain, and Coaches Appreciation Award, offense . . . Hayden Fry "Extra Heartbeat" Award and Iron Hawk Award . . . started all 26 games over his final two seasons at left tackle ... had 36 career starts while playing both tackle and guard ... first round NFL Draft selection (fifth selection overall) by the Washington Redskins.



14 - DESMOND KING **Defensive Back - 2015** Detroit, Michigan

Unanimous Consensus All-American after being named first team All-America by American Football Coaches Association (AFCA), Football Writers Association of America (FWAA), Associated Press, Walter Camp Foundation, and Sporting News . . . was also first team All-America by ESPN. com, SI.com, USA Today, Athlon Sports, Phil

Steele, CBSSports.com, Scout.com, and College Sports Madness . . . became first player in Iowa history to earn the Jim Thorpe Award as the best defensive back in the nation . . . earned Jack Tatum Award as best defensive back in the nation from Touchdown Club of Columbus ... named Tatum-Woodson Big Ten Conference Defensive Back of the Year . . . earned first team All-Big Ten honors . . . one of five finalists for Walter Camp Player of the Year . . . has started 37 games in three seasons and will stay in school for senior season in 2016 . . . is the sixth Hawkeye to earn consensus All-America honors as a junior (Calvin Jones, Reggie Roby, Larry Station, Dallas Clark, Shonn Greene) ... tied school record and ranked second nationally with eight pass interceptions.



15 - JOSH JACKSON **Defensive Back - 2017** Corinth, Texas

Unanimous Consensus All-American after being named first team All-America by American Football Coaches Association (AFCA), Football Writers Association of America (FWAA), Associated Press, Walter Camp Foundation, and Sporting News . . . also named first team All-America by College Madness, CollegeFootballNews. Sports

com, ESPN.com, SBNation.com, USA Today, and Phil Steele . . . seventh Hawkeve to earn consensus All-America honors as a junior (Calvin Jones, Reggie Roby, Larry Station, Dallas Clark, Shonn Greene, Desmond King) tied Iowa single-season record with eight interceptions . . . led the nation in interceptions (8) and passes defended (18), ranked second in return touchdowns (2), third in return yards (168) and fourth in pass break-ups (18) . . . named the Tatum-Woodson Defensive Back of the Year in the Big Ten and earned the Jack Tatum Award presented by the Touchdown Club of Columbus . . . one of three finalists for the Jim Thorpe Award.



43 - JOSEY JEWELL Linebacker - 2017 Decorah, Iowa

Unanimous Consensus All-American after being named first team All-America by American Football Coaches Association (AFCA), Football Writers Association of America (FWAA), Associated Press, Walter Camp Foundation, and Sporting News . . . also named first team All-America by College Sports Madness, CollegeFootballNews.com,

ESPN.com, SBNation.com, USA Today, and Phil Steele . . . recipient of the Lott IMPACT Trophy . . . named Nagurski-Woodson Defensive Player of the Year in the Big Ten, and the Butkus-Fitzgerald Linebacker of the Year . . . recipient of the Jack Lambert Award presented by the Touchdown Club of Columbus . . . finalist for the Bronko Nagurski Trophy . . . led the team in tackles for three straight seasons and ranks fourth in career tackles (436) . . . ranked fourth in the nation in tackles per game (11.3) as a senior . . . one of three Hawkeyes ever to record more than 115 tackles in three different seasons . . . three-year permanent team captain.



NATIONAL FOOTBALL FOUNDATION COLLEGE HALL OF FAME

lowa football is well represented in college football Halls of Fame, including the National Football Foundation, the Helms Athletic Foundation and the College Football Hall of Fame.

Seven men have been named to the Halls of both foundations: Howard Jones, coach; Nile Kinnick, player; Gordon Locke, player; Fred (Duke) Slater, player; Dr. Edward Anderson, coach; Edward (Slip) Madigan, coach; Calvin Jones, player.

Four men have been named to the Hall of the Helms Foundation: Calvin Jones, player; Ossie Solem, coach; Emlen Tunnell, professional player; Eric Wilson, publicist.

Aubrey Devine, Randy Duncan, Alex Karras, Chuck Long and Larry Station have been named to the National Football Foundation Hall as players, while Earl Banks was inducted on the merits of his long-time coaching tenure at Morgan State. Former lowa Coach Forest Evashevski was honored into the Hall of Fame in December of 2000 in New York City and Hayden Fry (2003) is the latest lowa coach to be inducted.

Evashevski coached lowa from 1952-60, compiling a 42-27-4 record. The Hawkeyes finished in the top five nationally in 1956, 1957, 1958 and 1960 under Evashevski, who later served as lowa's Athletic Director.

Fry was inducted as a member of the 2003 Hall of Fame class at the 46th annual awards dinner on Dec. 9, 2003, at the Waldorf Astoria in New York City. Fry was officially enshrined at the Hall in South Bend, Indiana, in August, 2004. The College Football Hall of Fame is now located in Atlanta, Georgia. Fry is lowa's winningest head coach with 143 wins. He led the Hawkeyes to three Big Ten titles and Rose Bowl appearances and coached the Hawkeyes in 14 bowl games.

National Football Foundation College Football Hall of Fame

Eddie Anderson, Head Coach (1939-42, 1946-49), Inducted 1971
Earl Banks, as Head Coach, Morgan State (1960-73), Inducted 1992
Aubrey "Aub" Devine, Quarterback (1919-21), Inducted 1997
Randy Duncan, Quarterback (1956-58), Inducted 1997
Forest "Evy" Evashevski, Head Coach (1952-60), Inducted 2000
Hayden Fry, Head Coach (1979-98), Inducted 2003
Calvin Jones, Guard (1953-55), Inducted 1980
Howard Jones, Head Coach (1916-23), Inducted 1951
Alex Karras, Tackle (1955-57), Inducted 1991
Nile Kinnick, Halfback (1937-39), Inducted 1951
Gordon Locke, Fullback (1920-22), Inducted 1960
Chuck Long, Quarterback (1981-85), Inducted 1974
Duke Slater, Tackle (1918-21), Inducted 1951
Larry Station, Linebacker (1982-85), Inducted, 2009

NATIONAL IOWA VARSITY CLUB HALL OF FAME

Inductees are selected by a vote of the National Iowa Varsity Club Hall of Fame Advisory Committee. All former Hawkeye athletes who meet the established Varsity Club Hall of Fame Criteria for their sport, and completed their eligibility at least 10 years prior to selection, are eligible for the Hall of Fame.

A coach or administrator must have retired or left the university at least five years prior to selection. A maximum of seven inductees may be selected to the Hall of Fame each year.

Listed below are each of the 52 inductees who have played football for the Hawkeyes or served as lowa's head football coach, or assistant coach. Listed below each name are the years they coached or competed for the lowa football program. Several of the Hall of Fame members also competed in other sports.

Bill Brashier

Assistant Football Coach 1979-1995

Forest Evashevski

Head Football Coach 1952-60

John Hayden Fry

Head Football Coach 1978-98

Howard Jones

Head Football Coach 1916-23

Brad Banks

Football, 2001-02

Irving "Stub" Barron

Football, 1913-15 Wrestling, 1914-16

Fred Becker Football, 1916

Lester Belding Football, 1918-21

Track, 1920-22

Craig Clemons

Football, 1969-71

Marv Cook

Football, 1985-88

Al Couppee

Football, 1939-41

Dick Crayne

Football, 1933-35 Track, 1934

Frank Cuhel

Football, 1927-28 Track, 1926, 1927-28

Aubrey Devine

Football, 1919-21 Basketball, 1920-22 Track, 1920-22

Jared DeVries

Football, 1995-98

Jack Dittmer

Football, 1946-49 Baseball, 1947-50 Basketball, 1950

Randy Duncan

Football, 1956-58

Tim Dwight

Football, 1994-97 Track, 1996-99

Mick Enich

Football, 1938-40

Robert Gallery Football, 2000-03

Jim Gibbons

Football, 1955-57

Willis Glasgow Football, 1927-29 Baseball, 1927-29

Dave Haight

Football, 1985-88

Homer Harris

Football, 1935-37

Jerry Hilgenberg Football, 1951-53

Baseball, 1952-53

Bob Jeter

Football, 1957-59

Calvin Jones

Football, 1953-55

Nate Kaeding

Football, 2000-03

Alex Karras

Football, 1956-57

Nile Kinnick

Football, 1937-39 Basketball, 1938

Paul Krause

Football, 1961-63 Baseball, 1962-63

Joe Laws

Football, 1931-33 Baseball, 1932-33

Gordon Locke

Football, 1920-22

Chuck Long

Football, 1982-85

Emerson "Spike" Nelson

Football, 1925-27 Track, 1926-28

John Niland

Football, 1963-65

Don Norton

Football, 1957-59

Kenny Ploen

Football, 1954-56 Track, 1955

Erwin Prasse

Football, 1937-39 Basketball, 1938-40 Baseball, 1938-40

William Reichardt

Football, 1949-51

Mike Reilly

Football, 1961-63

Bob Sanders Football, 2000-03

Francis William "Zud"

Schammel

Football, 1938-40

Ozzie Simmons

Football, 1932, 1933

Duke Slater

Football, 1918-21 Track, 1919-21

Larry Station

Football, 1982-85

Walter "Stub" Stewart

Football, 1907-09 Basketball, 1908-10 Baseball, 1908-10

Andre Tippett

Football, 1979-81

Sherwyn Thorson

Football, 1959-61 Wrestling, 1960, 1962

Emlen Tunnell

Football, 1946-47

Samuel Clyde Williams

Football, 1898-1901 Baseball, 1898-1901 Track, 1900-02

Bashir Yamini

Track, 1996-99 Football, 1998-99



In conjunction with the 100 years of Hawkeye football celebration in 1989, Iowa fans selected an all-time team. The squad features 11 players on offense and defense, two kickers and 15 special mention players who received strong fan support.

Nile Kinnick, the 1939 Heisman, Walter Camp and Maxwell Trophy winner, was voted the most outstanding player in school history.

Most Outstanding Player - Nile Kinnick, halfback

Offense

Pos	Player	Years
E	Marv Cook	1985-88
E	Jim Gibbons	1955-57
OL	Mike Enich	1938-40
OL	Calvin Jones	1953-55
OL	Jerry Hilgenberg	1951-53
OL	John Niland	1963-65
OL	Fred "Duke" Slater	1918-21
QB	Chuck Long	1982-85
RB	Ozzie Simmons	1934-36
RB	Aubrey Devine	1919-21
RB	Ronnie Harmon	1982-85
PK	Rob Houghtlin	1985-87

Special Mention

OL	Dave Croston	1984-86
OL	Joe Devlin	1973-75
QB	Randy Duncan	1956-58
RB	Larry Ferguson	1959-62
RB	Joe Laws	1931-33
RB	Ed Podolak	1966-68
RB	Bill Reichardt	1949-51
E	Erwin Prasse	1937-39

Defense

Delelise		
Pos	Player	Years
	Frank Gilliam	
E	Andre Tippett	1979-81
DL	Mark Bortz	1979-82
DL	Dave Haight	1985-88
DL	Alex Karras	1956-57
LB	Mike Reilly	1961-63
LB	Larry Station	1982-85
DB	Craig Clemons	1969-71
DB	Willis Glassgow	1927-29
DB	Gordon Locke	1920-22
DB	Ken Ploen	1954-56
P	Reggie Roby	1979-82

Special Mention

E .	Lester Belding	_1918-21
LB	Wally Hilgenberg	_1961-63
DB	Devon Mitchell	_1982-85
DE	Joe Mott	_1985-88
LB	Brad Quast	_1986-89
DB	Bill Reichardt	_1949-51
DB	Bobby Stoops	_1979-82
DB	Mike Stoops	_1981-84

Gannett News Selects All-Time Team

The Gannett News Service, in conjunction with the start of the year 2000, selected a University of Iowa All-time Football Team.

Offense

Pos	Player	Years
WR	Tim Dwight	1994-97
OL	Duke Slater	1918-21
OL	Alex Karras	1956-57
C	Jerry Hilgenberg	1951-53
OL	John Niland	1963-65
OL	John Alt	1980-83
TE	Marv Cook	1985-88
QB	Chuck Long	1981-85
RB	Nile Kinnick	1937-39
RB	Ronnie Harmon	1982-85
FB	Bill Reichardt	1949-51

Defense

Pos.	Player	Years
DL		1918-21
DL	Mike Enich	1938-40
DL	Calvin Jones	1953-55
DL	Jared DeVries	1995-98
DL	Dave Haight	1983-85
	Andre Tippett	
LB	Larry Station	1982-85
LB	Leroy Smith	
DB	Paul Krause	1961-63
DB	Willis Glassgow	1927-29
DB	Gordon Locke	1920-22

Chicago Sun-Times Names Iowa's Best

In October, 1961, Chicago Sun-Times sports reporter Jack Clarke selected an all-time team of Iowa Hawkeyes who played between 1919 and 1961. Following is that list of players:

Pos.	_ Player	Year
	Lester Belding	1919
Tackle	Duke Slater	1921
Guard	Calvin Jones	1954
Center	Jerry Hilgenberg	1953
Guard	Francis Schammel	1934
Tackle	Alex Karras	1956
End	Erwin Prasse	1939
Back	Aubrey Devine	1921
Back	Nile Kinnick	1939
Back	Willis Glassgow	1929
Back	Gordon Locke	1921



	2018 MEDIA	GUIDE			
Year	Player, Position	Teams	Year	Player, Position	Teams
1916	Fred Becker, T	(Eck)	1988	Marv Cook, TE*	(UPI, K, FN, G, CT)
1919	Lester Belding, E*	(Men)		Dave Haight, NG	(WC, FN)
1921	Duke Slater, T	(Eck, R)	1990	Merton Hanks, DB	(NEA)
	Aubrey Devine, QB*	(C, FW, Eck)	1991	Leroy Smith, DE*	(AP, K)
	Gordon Locke, FB	(R)	1992	Mike Devlin, C	(K, FBW)
1922	Gordon Locke, FB*	(C, Eck, R)	1996	Tim Dwight, WR	(FBW)
1925	Dick Romey, E	(LM)	1997	Tim Dwight, WR*	(AP, TSN, FBW, FBC)
1926	Emerson Nelson, T	(NYS)	1998	Jared DeVries, DT*	(FBC, TSN, WC)
1928	Peter Westra, T	(F, NEA)	2002	Brad Banks, QB	(WC)
1929	Willis Glassgow, HB	(GR, NEA, FA, NYS, CP)		Dallas Clark, TE*	(FBW, FBC, WC, AP, TSN,
1933	Francis Schammel, G	(AP, UP, NANA)		•	ESPN, CNNSI)
1935	Ozzie Simmons, HB	(TSN)		Nate Kaeding, PK	(FBW, TSN, CNNSI, ESPN)
1939	Nile Kinnick, TB*	(Col, AP, UP, INS, NYS, NEA,		Bruce Nelson, C	(FBW, CNNSI)
		H, A-AB, CP, NYDN, TSN)		Eric Steinbach, OG*	(FBC, WC, AP, TSN, ESPN)
1940	Mike Enich, T	(NYN, TSN)	2003	Robert Gallery, OT*	(AP, WC, FBC, FWAA,
1953	Jerry Hilgenberg, C	(L, FBW)		,,,,,,,,,,,,,,,,,,,,,,,,,,,,,,,,,,,,,,,	TSN, ESPN)
.,,,,	Cal Jones, G	(NBC)		Nate Kaeding, PK*	(AP, CFN, FBC, ESPN)
1954	Cal Jones, G*	(ABC, L, TSN, AAB, UP, Jet,	2008	Shonn Greene, RB*	(AP, ESPN, FWAA, WC, TSN)
1751	carsorres, c	NEA, CP, CBS, FBW, NYN,	2009	Pat Angerer, LB	(FWAA, CFN)
		A-P, MP, PSN, G-R, WR)	-007	Bryan Bulaga, OL	(TSN)
1955	Cal Jones, G*	(UP, TSN, L, NYN, Jet,	2010	Adrian Clayborn, DE*	(AFCA, WC)
1755	car sories, c	WR, FBW, A-AB)	2011	Riley Reiff, OL	(PFW)
1956	Alex Karras, T	(AP, H, L, NBC, FBW, CP)	2014	Brandon Scherff, OL*	(AFCA, FWAA, AP, WC,
1750	Ken Ploen, QB	(NBC, ABC, FL)	2011	Dianaon Schem, GE	TSN, CNNSI, PS, USA,
1957	Alex Karras, T*	(AP, UP, INS, L, H, NEA,			CBS, Scout, CSM)
1557	Alex Railas, I	NBC, TSN, FBW, A-P, CP)	2015	Desmond King, DB *	(WC, AP, AFCA, FWAA,
	Jim Gibbons, E	(UP, H, TSN, T, L, FBW,	2013	Desiriona King, DD	TSN, ESPN, ATH, USA, SI,
	31111 G1000113, E	NYDN)			PFF, PS, CSM)
1958	Randy Duncan, QB*	(AP, UPI, NEA, TSN, L,	2016	Desmond King, DB	(ATH, CSM, PFF, SI, USA)
1750	narray Darream, QD	FBW, Helms, NYDN, FBC)	2017	Josh Jackson, DB*	(AFCA, AP, FWAA, TSN,
	Curt Merz, E	(L, NBC, FBW)	2017	303113ack3011, DD	WC, CSM, CFN, ESPN, SB,
1959	Don Norton, E	(L, NBC, FBW)			USA, PS)
1960	Larry Ferguson, HB	(L, FBW)		Josey Jewell, LB*	(AFCA, AP, FWAA, TSN,
1700	Mark Manders, G	(L, FBW, NYN, TSN)		JOSEY JEWEII, LD	WC, CSM, CFN, ESPN, SB,
1961	Bill VanBuren	(TSN)			USA, PS)
1963	Mike Reilly, G	(L, FBW)			03N, 1 3)
1964	Karl Noonan, E	(NEA, FD)			
1965	John Niland, G	(TSN, Time)	* Indic	ates consensus all-Americ	can
1703	Dave Long, DE	(NYN)	l mare	ates consensus an Americ	
1971	Craig Clemons, CB	(NEA, TSN, Time)			
1975	Rod Walters, T	(TSN, Time, NEA)			
1773	Joe Devlin, G	(TSN, Time)			
1979	Dennis Mosley, RB	(CF)			
1981	Andre Tippett, DE*	(AP, UPI, FBW, FN, WTBS)			
.,,,,	Reggie Roby, P*	(AP, UPI, FN, WC, WTBS)			
1982	Reggie Roby, P	(WC)			
1984	Jon Hayes, TE	(G)			
	Larry Station, LB*	(AP, UPI, WC, K)			
1985	Ronnie Harmon, RB	(FN, Miz)			
	Chuck Long, QB*	(AP, UPI, FN, FBW, K, Merc,			
	· · · · · · · · · · · · · · · · · · ·	WC, TSN, S-H, G, Miz)			
	Larry Ctation I D*	(AD LIDE EN EDW/ V			

1986

Larry Station, LB*

Dave Croston, OT

(AP, UPI, FN, FBW, K, Merc, WC, S-H, Miz)

(FBW, TSN, CPN)



		_
Year	Player, Position	Teams
1912	James Trickey, T	(C)
1916	Fred Becker, T	(n/a)
1919	Duke Slater, T	(C, Eck)
1920	Lester Belding, E	(Eck)
1921	Gordon Locke, FB	(Eck)
1022	Duke Slater, T	(C, FW)
1922	Max Kadesky, E John Hancock, T	(C) (BE)
1924 1925	Dick Romey, E	(GR)
1925	Emerson Nelson, T	(BE, AP)
1928	Willis Glassgow, HB	(CP, NANA)
1920	Peter Westra, T	(NYS, NANA)
1929	Willis Glassgow, HB	(UP)
1933	Joe Laws, QB	(Col, NANA)
	Francis Schammel, G	(H)
1934	Ozzie Simmons, HB	(INS, NANA)
1935	Ozzie Simmons, HB	(NEA, NANA, AP)
1939	Erwin Prasse, E	(UP)
1940	Mike Enich, T	(UP)
1948	William Kay, T	(AP)
1951	Bill Reichardt, FB	(A-P)
1953	Jerry Hilgenberg, C	(AP)
1954	Cal Jones, G	(AP)
1955	Cal Jones, G	(NEA, AP)
1956	Alex Karras, T	(UP, NEA)
	Ken Ploen, QB	(AP)
	Frank Gilliam, E	(NEA)
	Donald Suchy, C	(CP, INS)
1957	Jim Gibbons, E	(CP)
1959	Don Norton, E	(TSN, NEA)
1960	Mark Manders, G	(AP, FBC, ABC)
1062	Wilburn Hollis, QB	(ABC)
1963	Mike Reilly, G	(AP)
1964	John Niland, G	(NEA)
1065	Karl Noonan, E John Niland, G	(AP) (AP)
1965 1971	Craig Clemons, CB	(CP, US)
1971	Dennis Mosley, RB	(UPI)
1980	John Harty, DT	(UPI, NEA)
1981	Andre Tippett, DE	(NEA)
1701	Pat Dean, NG	(UPI)
1982	Reggie Roby, P	(UPI, NEA)
1702	Mark Bortz, DT	(UPI)
1983	Larry Station, LB	(FN)
	Joel Hilgenberg, C	(TSN)
1984	Ronnie Harmon, RB	(TSN)
1986	Dave Croston, OT	(UPI, G)
1987	Dave Haight, NG	(TSN)
1988	Marv Cook, TE	(AP)
1990	Nick Bell, RB	(FN)
1991	Leroy Smith, DE	(FN)
1996	Tim Dwight, WR	(TSN)
1997	Tavian Banks, RB	(FN)
1997	Jared DeVries, DT	(AP, FN)

Year	Player, Position	Teams
1998	Jared DeVries, DT	(AP)
2002	Brad Banks, QB	(AP, TSN, CNNSI)
	Nate Kaeding, PK	(AP)
	Eric Steinbach, OG	(CNNSI)
	Colin Cole, DT	(TSN, CNNSI)
2003	Bob Sanders, SS	(AP)
2004	Chad Greenway, LB	(CNNSI)
	Matt Roth, DE	(AP, WC)
2005	Chad Greenway, LB	(AP, WC, CNNSI)
2008	Mitch King, DT	(AP, WC, ESPN. com)
	Seth Olsen, OT	(TSN)
2009	Pat Angerer, LB	(AP, WC)
	Bryan Bulaga, OL	(AP, WC)
2013	Brandon Scherff, OL	(FWAA, PS)
2016	Desmond King, DB	(AP, FWAA, PS, SB, WC)

AWARDS KEY

A-AB -- All American Board; ABC -- television; AFCA -- American Football Coaches Association; AP -- Associated Press; A-P -- All Players; ATH - Athlon Sports, BE -- Billy Evans; CBS -- radio; CF -- Citizen's Foundation; CFN -- College Football News; Col Colliers; CNNSI -- Sports Illustrated; CP -- Central Press; CPN -- College & Pro Newsweekly; CSM -- College Sports Madness; CT -- Chicago Tribune; Eck -- Eckersall; ESPN; F -- Farrell; FA -- Football Annual; FBC -- Football Coaches; FD -- Football Digest; FL -- Frank Leahy; FN -- Football News; FW -- Football World; FWAA -- Football Writers Association of America; G -- Gannett; GR -- Grantland Rice; G-R -- Gridiron Record; H --Hearst; Helms -- Helms Foundation; INS -- International News Service; Jet -- Jet Magazine; K -- Kodak; L -- Look; LM -- Liberty Magazine; Men -- Frank Menke Syndicate; Merc -- Mercedes; Miz -- Mizlou; MP -- Metropolitan Papers; NBC -- television; NANA -- North American Newspaper Alliance; NEA -- News Enterprise Association; NYDN -- New York Daily News; NYN -- New York News; NYS -- New York Sun; PFW - Pro Football Weekly; PS -- Phil Steele Publications; PFF -- ProFootballFocus. com; PSN -- Pitts Smith News; R -- Reed; SB -- SB Nation; Scout -- Scout.com; SI - Sports Illustrated.com; S-H -- Scripps Howard; T -- Today; Time -- Time Magazine; TSN -- The Sporting News; UP -- United Press; UPI -- United Press International; US --Universal Sports; USA -- USA Today; WC -- Walter Camp; WR -- Williamson Rating, WTBS -- television.



Academic **All-Americans**

Year	Name, Position
1952	Bill Fenton, E *
1953	Bill Fenton, E *
	Jerry Hilgenberg, C
1971	Dave Triplett, RB #
1974	Bob Elliott, DB #
1975	Bob Elliott, DB *
1983	Larry Station, LB #
1985	Larry Station, LB *
1987	Chuck Hartlieb, QB #
1992	Jason Olejniczak, DB#
1993	Jason Olejniczak, DB
1997	Matt Reischl, OL #
1999	Aaron Kampman, DL
	Thad Sheldon, OL
	Rob Thein, RB
2000	Aaron Kampman, DL#
	Andrew Lightfoot, OL
2001	Aaron Kampman, DL*
	Andrew Lightfoot, OL
2002	Jared Clauss, DL
	Nate Kaeding, PK#
	Andrew Lightfoot, OL
2003	Jared Clauss, DL
	Nate Kaeding, PK
2004	Kody Asmus, OL
	Mike Elgin, OL
	Sean Considine, DB
2005	Mike Elgin, OL *
	Andy Fenstermaker, P
	Mike Klinkenborg, LB
	Adam Shada, DB
2006	Mike Elgin, OL *
	Mike Klinkenborg, LB *
	Adam Shada, DB *
2007	Mike Klinkenborg, LB *
	Anton Narinskiy, DL
	Adam Shada, DB *
2008	Rob Bruggeman, OL
	Anton Narinskiy, DL
	Julian Vandervelde, OL
2009	Julian Vandervelde, OL
2010	Tyler Nielsen, LB
	Jeff Tarpinian, LB Julian Vandervelde, OL
2011	Steve Bigach, DL
2011	Tyler Nielsen, LB
	James Vandenberg, QE
2012	Steve Bigach, DL
2012	James Morris, LB
	James Vandenberg, QE
2013	James Morris, LB *
	Jake Rudock, QB
	Brett Van Sloten, OL
2014	Jordan Lomax, DB
	Mark Weisman, RB #
2015	Jordan Lomax, DB #
2017	Parker Hesse, DL #
	Anthony Nelson, DL *

* - - First Team honorees # - - Second Team honorees *Includes all-district selections*

<u> </u>		·
١	G	UIDE
	Year	Name, Position
	1953	
	1933	Jerry Hilgenberg, C
	1954	
	1955	·
		·
	1956	
	1966	•
	4067	Tony Williams, HB
	1967	
	1968	.,
	1969	, ,,
		Steve Penney, R
		Kerry Reardon, WB
	1970	.,
		Kerry Reardon, WB
	1971	
	1974	,
		Bob Elliott, DB
		Jim Hilgenberg, C
		Brandt Yocum, TE
	1975	Dennis Armington, LB
		Bob Elliott, DB
		Jim Hilgenberg, C
		Nick Quartaro, PK
		Brandt Yocum, TE
	1976	Rod Sears, DB
	1978	
		Tim Gutshall, LB
		Mario Pace, DB
	1980	
		Brad Webb, DE
	1981	
		Brad Webb, DE
	1983	
	1984	
	.,,,,	Larry Station, LB
	1985	
	1,703	Bill Happel, WR
		Rob Houghtlin, PK
		Larry Station, LB
	1986	
	1900	
		Mike Flagg, TE
		J. J. Puk, LB
	1007	Mark Vlasic, QB
	1987	,
		Mike Flagg, TE
		Chuck Hartlieb, QB
		J. J. Puk, LB

National Football Foundation Scholar-Athletes

Herb Wester, OL

Greg Fedders, OL Chuck Hartlieb, QB

1988 Mike Ertz, OL

1989 Mike Ertz, OL

Year	Name, Position
1968	John Charles Hendricks
1975	Bob Elliott
1987	Mike Flagg
1998	Derek Rose
2007	Mike Klinkenborg
2013	James Morris

Aca	demic All-Big Ten
Year	Name, Position
1990	Mike Dailey, LB
	Teddy Jo Faley, LB
	Jim Hartlieb, QB
	Mike Martens, WR
	Jason Olejniczak, DB Matt Whitaker, TE
1991	Mike Dailey, LB
	Teddy Jo Faley, LB
	Jim Hartlieb, QB
	Mike Martens, WR
	Jason Olejniczak, DB
	Matt Whitaker, TE
1992	Jim Hartlieb, QB
	Jason Olejniczak, DB Matt Whitaker, TE
1993	Jeff Andrews, DE
	Matt Eyde, QB
	Jason Olejniczak, DB
1994	Eric Hilgenberg, DE
	Josh McKillip, FB
	Jeff Westhoff, LB
1995	Trevor Bollers, FB
	Michael Burger, TE Aaron Granquist, FB
	Kory Hauser, QB
	Eric Hilgenberg, DE
	Matt Hughes, LB
	Aron Klein, DL
	Matt Reischl, OL
	Todd Romano, PK
	Derek Rose, OL Ted Serama, OL
	Jeff Westhoff, LB
	John Wilder, OL
	Chris Zdzienicki, DL
1996	Trevor Bollers, FB
	Michael Burger, RB
	Bill Ennis-Inge, DE
	Aaron Granquistm FB
	Matt Hughes, LB Aron Klein, DL
	Matt Reischl, OL
	Derek Rose, OL
	Ted Serama, OL
	Rob Thein, RB
1997	Plez Atkins, DB
	Trevor Bollers, FB Michael Burger, FB
	Matt Hughes, LB
	Aron Klein, DL
	Matt Reischl, OL
	Derek Rose, OL
	Rob Thein, RB
1998	Jay Bickford, OL
	Michael Burger, FB Mike Dolezal, LB
	Ryan Hansen, DB
	Matt Hughes, LB
	Kevin Kasper, WR
	Aron Klein, DL
	Kyle McCann, QB
	Roger Meyer, LB Matt Reischl, OL
	Derek Rose, OL
	Thad Sheldon, DL
	Ioo Slattery DR

Joe Slattery, DB Matt Stockdale, DB

Rob Thein, RB

Year	Name, Position
1999	Ryan Barton, WR
	Jay Bickford, OL
	A. J. Blazek, OL Jay Dittman, DL
	Mike Dolezal, LB
	Ryan Hansen, DB
	Aaron Kampman, LB
	Kevin Kasper, WR
	Roger Meyer, LB Thad Sheldon, DL
	Joe Slattery, DB
	Matt Stockdale, DB
	Rob Thein, RB
2000	Ryan Barton, WR
	A. J. Blazek, OL
	Jared Clauss, DL Mike Dolezal, LB
	Ryan Hansen, DB
	Aaron Kampman, DL
	Kevin Kasper, WR
	Andrew Lightfoot, OL
	Roger Meyer, LB
	Bruce Nelson, C Matt Stockdale, DB
	Pete Traynor, OL
	Tony Burrier, LB
2001	Jeremy Allen, FB
	Tony Burrier, LB
	Jared Clauss, DL
	Sean Considine, DB Mike Dolezal, LB
	Robert Gallery, OT
	Erik Jensen, TE
	Nate Kaeding, PK
	Aaron Kampman, DL
	Andrew Lightfoot, OL Kyle McCann, QB
	Roger Meyer, LB
	Bruce Nelson, C
	Matt Stockdale, DB
2002	Tony Burrier, LB
	Jared Clauss, DL
	Sean Considine, DB Adam Densmore, OL
	Robert Gallery, OT
	Erik Jensen, TE
	Nate Kaeding, PK
	Will Lack, OL
	Andrew Lightfoot, OL John Mickelson, OL
	John Morscheiser, DL
	Bruce Nelson, C
	Pete Traynor, OL
2003	Kody Asmus, LS
	Nathan Chandler, QB Jared Clauss, DL
	Sean Considine, DB
	Brian Ferentz, OL
	Robert Gallery, OT
	Jacob Gancarczyk, LB
	Erik Jensen, TE
	Nate Kaeding, PK Ryan Majerus, TE
	Matt Melloy, WR
	Tom Povak I R

Tom Revak, LB



Year

2017

Name, Position Year Kody Asmus, LS 2004 C. J. Barkema, TE Sean Considine, DB Mike Elain, C Mike Humpal, LB Ryan Majerus, TE Matt Melloy, WR Alex Willcox, DL **2005** C. J. Barkema, TE Andrew Becker, DB Bret Chinander, LB Mike Elgin, OG Andy Fenstermaker, P Mike Humpal, LB Mike Klinkenborg, LB Matt Kroul, DL Ryan Majerus, TE Matt Melloy, WR Daniel Olszta, LS Cy Phillips, QB Kevin Sherlock, FB Adam Shada, DB Paul Wilson, FB 2006 Mike Elgin, OG Andy Fenstermaker, P Mike Humpal, LB Mike Klinkenborg, LB Matt Kroul, DL Ryan Majerus, TE Daniel Olszta, LS Adam Shada, DB 2007 Rob Bruggeman, OL A. J. Edds, LB Bryon Gattas, LB Brett Greenwood, DB Mike Humpal, LB Mike Klinkenborg, LB Matt Kroul, DL Bryan Mattison, DE Gavin McGrath, LB Brett Morse, FB Jayme Murphy, DB Daniel Murray, PK Anton Narinskiy, DL Daniel Olszta, LS Michael Sabers, TE Adam Shada, DB Jeff Tarpinian, LB Julian Vandervelde, OL 2008 Wes Aeschliman, OL Rob Bruggeman, OL A. J. Edds, LB Matt Kroul, DT Nick Kuchel, WR Gavin McGrath, LB Brett Morse, FB Jayme Murphy, RB Daniel Murray, PK Anton Narinskiy, DL Tyler Nielsen, LB Seth Olsen, OL Michael Sabers, TE Andy Schulze, LS Jeff Tarpinian, LB

Julian Vandervelde, OL

Year Name, Position 2009 A. J. Edds, LB Josh Koeppel, OL Nick Kuchel, WR Travis Meade, DL Brett Morse, FB Jayme Murphy, RB Daniel Murray, PK Tyler Nielsen, LB Jack Swanson, DB Jeff Tarpinian, LB James Vandenberg, QB Julian Vandervelde, OL Jason White, DB 2010 Steve Bigach, DL Justin Greiner, DB Josh Koeppel, OL Nick Kuchel, WR Nolan MacMillan, OL Brett Morse, FB Daniel Murray, PK Tyler Nielsen, LB Ross Petersen, LB Colin Sandeman, WR Jack Swanson, DB Jeff Tarpinian, LB Brett Van Sloten, OL James Vandenberg, QB Julian Vandervelde, OL Jason White, DB 2011 Steve Bigach, DL Eric Guthrie, P Casey Kreiter, LS James Morris, LB Nick Nielsen, WR Tyler Nielsen, LB Woody Orne, OL Terrance Pryor, LB Steven Staggs, WR Kyle Steinbrecher, DB Jack Swanson, DB Brett Van Sloten, OL James Vandenberg, QB Jason White, RB 2012 Quinton Alston, LB Steve Bigach, DL Marcus Collins, LB Cole Fisher, OLB Casey Kreiter, LS James Morris, LB Nick Nielsen, WR Travis Perry, LB Don Shumpert, WR Steven Staggs, WR Jack Swanson, DB Louis Trinca-Pasat, DL Brett Van Sloten, OL James Vandenberg, QB Mark Weisman, FB

Name, Position Year 2013 Conor Boffeli, OL Cole Fisher, LB George Kittle, TE Casey Kreiter, LS Jordan Lomax, DB Nolan MacMillan, OL Riley McCarron, WR James Morris, LB Drew Ott, DL Travis Perry, LB Jake Rudock, QB Don Shumpert, WR Louis Trinca-Pasat, DL Brett Van Sloten, OL Mark Weisman, RB 2014 Nathan Bazata, DL Ike Boettger, OL Jake Duzey, TE Cole Fisher, LB George Kittle, TE Jordan Lomax, DB Riley McCarron, WR Drew Ott, DL Travis Perry, LB Macon Plewa, FB Jake Rudock, OB Louis Trinca-Pasat, DL Matt VandeBerg, WR Ryan Ward, OL Mark Weisman, RB 2015 Nathan Bazata, DL Adam Cox, FB Jake Duzey, TE Cole Fisher, LB Parker Hesse, DE Josey Jewell, LB George Kittle, TE Jordan Lomax, DB Riley McCarron, WR Matt Nelson, DE Drew Ott, DL Travis Perry, LB Macon Plewa, FB Brandon Snyder, DB Matt VandeBerg, WR Kevin Ward, DB 2016 Nathan Bazata, DL C.J. Beathard, OB Jake Gervase, DB Parker Hesse, DE Garret Jansen, DL Josey Jewell, LB George Kittle, TE Drake Kulick, FB Riley McCarron, WR Anthony Nelson, DE Matt Nelson, DE Ben Niemann, LB Levi Paulsen, OL Peter Pekar, TE Miguel Recinos, K Brady Ross, FB Brandon Snyder, DB Nate Vejvoda, TE

> Kevin Ward, LB Ryan Ward, OL Sean Welsh, OL

Name, Position Lane Akre, FB Nathan Bazata, DL Shaun Beyer, TE Brandon Bishop, WR Sam Brincks, DL Sam Cook, RB Dominique Dafney, WR James Daniels, OL Jake Gervase, DB Parker Hesse, DL T.J. Hockenson, TE Jake Hulett, DL Garret Jansen, DL Josey Jewell, LB Austin Kelly, LB Drake Kulick, FB John Milani, DB Anthony Nelson, DL Matt Nelson, DL Ben Niemann, LB Nick Niemann, LB Landan Paulsen, OL Levi Paulsen, OL Peter Pekar, TE Colten Rastetter, P Miguel Recinos, K Brady Reiff, DL Brady Ross, FB Ryan Schmidt, QB Caleb Shudak, K Brandon Snyder, DB Jacob Sobotka, LB Nate Stanley, QB Jackson Subbert, LS Matt VandeBerg, WR Nate Vejvoda, TE Kevin Ward, LB Tyler Wiegers, QB Nate Wieting, TE Jon Wisnieski, TE Toren Young, RB



5	IOWA I
7	2018 M
Year	Name, Position
1900	Clyde Williams, QB
	Joe Warner, T
1912	James Trickey, T
1913	Ralph McGinnis, FB
1916	Fred Becker, T
1918	Harry Hunzelman, G
	Ronald Reed, E
1919	Fred Slater, T
	Fred Lohman, FB
	Lester Belding, E
	Aubrey Devine, QB
1920	Fred Slater, T
	Aubrey Devine, QB
	Lester Belding, E
1921	Fred Slater, T
	Aubrey Devine, QB
	Gordon Locke, FB
	Lester Belding, E
	John Heldt, C
	Chester Mead, G
	Max Kadesky, E
1922	Gordon Locke, FB
	Paul Minick, G

В Paul Minick, G George Thompson, T 1923 Lowell Otte, E 1924 Lowell Otte, E

John Hancock, T Leland Parkin, QB William Fleckenstein, G 1925 Richard Romey, E

1926 Emerson Nelson, T 1927 Emerson Nelson, T

1928 Peter Westra, T Richard Brown, C Fred Roberts, G Willis Glassgow, HB

1929 Fred Roberts, G Willis Glassgow, HB

1933 Joe Laws, OB Francis Schammel, G 1934 Ozzie Simmons, HB

1935 Ozzie Simmons, HB

1937 Nile Kinnick, TB Robert Lannon, E

1938 Erwin Prasse, E

1939 Erwin Prasse, E Nile Kinnick, HB Mike Enich, T

1940 Mike Enich, T

1942 Tom Farmer, QB

1946 Earl Banks, G Dick Hoerner, FB

1948 William Kay, T

1950 Bill Reichardt, FB

1951 Bill Reichardt, FB

1952 Bill Fenton, E

1953 Cal Jones, G Jerry Hilgenberg, C

1954 Cal Jones, G

1955 Cal Jones, G Eddie Vincent, HB

1956 Alex Karras, T Ken Ploen, QB Donald Suchy, C Frank Gilliam, E

Year Name, Position

1957 Alex Karras, T Jim Gibbons, E Frank Bloomquist, G Randy Duncan, QB

1958 Randy Duncan, QB Willie Fleming, HB

1959 Don Norton, E Bill Lapham, C Bob Jeter, HB

1960 Mark Manders, G Larry Ferguson, HB Wilburn Hollis, QB

1962 Larry Ferguson, HB

1963 Mike Reilly, G Wally Hilgenberg, G

1964 Gary Snook, QB Karl Noonan, E

1965 John Niland, G.

1968 Ed Podolak, TB Jon Meskimen, G

1969 Jon Meskimen, G 1971 Craig Clemons, CB

1973 Brian Rollins, SE

1974 Earl Douthitt, DB 1975 Rod Walters, T

Joe Devlin, G **1977** Tom Rusk, LB

1979 Dennis Mosley, RB Leven Weiss, LB Jay Hilgenberg, C

1980 Andre Tippett, DE

1981 Mark Bortz, DT Mel Cole, LB Pat Dean, NG Ron Hallstrom, OT Reggie Roby, P Andre Tippett, DE Lou King, CB

1982 Mark Bortz, DT Reggie Roby, P Bobby Stoops, DB

1983 John Alt, OT Paul Hufford, DT Chuck Long, QB Dave Moritz, WR Larry Station, LB

Mike Stoops, DB 1984 Ronnie Harmon, RB Paul Hufford, DT George Little, DT Chuck Long, QB Devon Mitchell, DB

Larry Station, LB Mike Stoops, DB 1985 Jeff Drost, DT

Mike Haight, OT Ronnie Harmon, RB Rob Houghtlin, K Chuck Long, QB Jay Norvell, DB Hap Peterson, NG Larry Station, LB

1986 Rick Bayless, RB Dave Croston, OT Jeff Drost, DT Dave Haight, NG Bob Kratch, OG

Year Name, Position

1987 Kerry Burt, DB Marv Cook, TE Quinn Early, WR Dave Haight, NG Chuck Hartlieb, OB Rob Houahtlin, K

1988 Marv Cook, TE Dave Haight, NG Deven Harberts, WR Chuck Hartlieb, QB Bob Kratch, OT Joe Mott, DE Brad Ouast, LB

1989 Jim Johnson, DL Brad Quast, LB

1990 Nick Bell, RB Melvin Foster, LB Merton Hanks, DB Jim Johnson, DT Matt Rodgers, OB Matt Ruhland, DT Michael Titley, TE

1991 Rob Baxley, OT John Derby, LB Mike Devlin, C Ron Geater, DT Danan Hughes, WR Matt Rodgers, OB Mike Saunders, RB Leroy Smith, DE

1992 Alan Cross, TE Scott Davis, OT Mike Devlin, C Carlos James DR Mike Wells, DT

1993 Mike Wells, DT

1995 Nick Gallery, P

1996 Jared DeVries, DT Nick Gallery, P Damien Robinson, DB Sedrick Shaw, RB Ross Verba, OT

1997 Tavian Banks, RB Jared DeVries, DL Tim Dwight, WR/KR Mike Goff, OL

1998 Jared DeVries, DT

2001 Aaron Kampman, DL Bob Sanders, DB

Eric Steinbach, OL 2002 Brad Banks, QB Fred Barr, LB Dallas Clark, TE Colin Cole, DT Robert Gallery, OT Howard Hodges, DE Nate Kaeding, PK Bruce Nelson, C Fred Russell, RB Bob Sanders, SS

Eric Steinbach, OG 2003 Robert Gallery, OT Abdul Hodge, LB Nate Kaeding, PK Matt Roth, DE Bob Sanders, DB

Year Name, Position

2004 Matt Roth, DE Chad Greenway, LB Drew Tate, QB Abdul Hodge, LB Jonathan Babineaux, DL

2005 Chad Greenway, LB Kenny Iwebema, DL Jovon Johnson, DB

2006 Mike Jones, OL 2007 Mitch King, DT

2008 Shonn Greene, RB Mitch King, DT Brandon Myers, TE

Seth Olsen, OL 2009 Pat Angerer, LB Bryan Bulaga, OL Adrian Clayborn, DL Tony Moeaki, TE Dace Richardson, OL Tyler Sash, DB Amari Spievev, DB

2010 Adrian Clayborn, DL Derrell Johnson-Koulianos, WR Shaun Prater, DB Tyler Sash, DB

2011 Marvin McNutt, Jr., WR Shaun Prater, DB Rilev Reiff, OL

2012 Micah Hyde, DB

2013 C.J. Fiedorowicz, TE B.J. Lowery, DB Brandon Scherff, OL

2014 Brandon Scherff, OL

2015 Desmond King, DB Jordan Walsh, OL

2016 Jaleel Johnson, DL Desmond King, DB

2017 Joshua Jackson, DB Josey Jewell, LB Sean Welsh, OL



Second Team All-Big Ten

- Year Name, Position 1948 Bob McKenzie, E
- 1949 Jack Dittmer, E
- 1953 Bill Fenton, E
- 1954 Frank Gilliam, E John Hall, T Earl Smith, B Eddie Vincent, B
- 1955 Eddie Vincent, B
- 1957 Robert Cummings, G Richard Klein, T
- 1958 Gary Grouwinkel, G Ray Jauch, HB Curt Merz, E
- 1959 Bill Lapham, C Ray Jauch, HB
- 1960 Sherwyn Thorson, G
- 1961 Bill Van Buren, C Al Hinton, T Sherwyn Thorson, G Cloyd Webb, E
- 1962 Earl McQuiston, G
- 1963 Paul Krause, HB Cloyd Webb, E
- 1964 John Niland, OG
- 1965 Bill Briggs, DT Dan Hilsabeck, LB
- 1966 Dick Gibbs, DB Dave Moreland, LB
- **1967** Al Bream, E Silas McKinnie, FB Steve Wilson, DB
- 1968 Al Bream, E Steve Wilson, DB
- 1969 Craig Clemons, DB Larry Ely, LB Ray Manning, E Layne McDowell, DT
- 1970 Craig Clemons, DB Layne McDowell, DT Levi Mitchell, HB John Muller, OT
- 1971 John Muller, OT
- 1972 John Muller, OT **Earl Douthitt** Andre Jackson, LB Rick Penny, DB
- 1973 Earl Douthitt, DB
- 1974 Joe Devlin, OG Lynn Heil, E
- 1975 Dave Bryant, MG Andre Jackson, LB Brandt Yocum, E
- **1976** Tom Rusk, LB
- 1977 John Harty, DT Tom Rusk, LB
- **1978** Tom Rusk, LB Brad Reid, WR John Harty, DT
- 1979 John Harty, DT Reggie Roby, P
- 1980 Keith Chapelle, WR Pat Dean, MG Jay Hilgenberg, C Andre Tippet, E
- 1981 Todd Simonsen, LB

- Year Name, Position 1982 John Alt, OT
- Joel Hilgenberg, C Brett Miller, OT Eddie Phillips, RB Larry Station, LB
- 1983 Joel Hilgenberg, C Joe Levelis, OG Tony Wanckett, DL
- 1984 Owen Gill, RB Jonathon Hayes, TE Mike Haight, OT Keith Hunterm DB Kevin Spitzig, LB
- 1985 Mike Flagg, TE Bill Happel, WR Tom Humphrey, OG Devon Mitchell, DB
- 1986 Mike Flagg, TE Rob Houghtlin, PK
- **1987** Dick Sistrunk, DB
- 1988 Jeff Koeppel, OLB
- 1989 Jeff Koeppel, OLB Bill Anderson, OG Merton Hanks, DB Matt Ruhland, DL
- 1990 Rob Baxley, OT Nick Bell, RB John Derby, LB Mike Devlin, C Matt Ruhland, DL Mike Titley, TE
- 1991 Rob Baxley, OT John Derby, LB Alan Cross, TE Ron Geater, DL Mike Devlin, C Matt Rodgers, QB
- 1992 Mike Devlin, C Alan Cross, TE Scott Davis, OT Mike Ferroni, OG Danan Hughes, WR Carlos James, DB
- 1993 Larry Blue, DE Nick Gallery, P Matt Purdy, G Mike Wells, DL
- 1994 Matt Purdy, G Parker Wildeman, DL
- 1995 Matt Purdy, G Bobby Diaco, LB Scott Slutzker, TE
- 1996 Jared DeVries, DL Tim Dwight, WR Tom Knight, DB Damien Robinson, DB Matt Sherman, QB
- 1997 Tim Dwight, WR Plez Atkins, DB Derek Rose, C
- 1998 Eric Thigpen, DB
- 1999 Ladell Betts, RB Matt Bowen, DB
- 2000 Ladell Betts, RB Kevin Kasper, WR

- Year Name, Position
- 2001 Ladell Betts, RB Aaron Kampman, DL David Porter, OT Bob Sanders, DB Eric Steinbach, OG
- 2002 David Porter, OT Fred Barr, LB Howard Hodges, DL Nate Kaeding, K Derek Pagel, DB Fred Russel, RB Grant Steen, LB
- 2003 Howard Hodges, DL Fred Russel, RB Chad Greenway, LB Abdul Hodge, LB
- 2004 Abdul Hodge, LB Jonathon Babineaux, DL Clinton Soloman, WR Drew Tate, QB
- 2005 Abdul Hodge, LB Jovon Johnson, DB Kyle Schlicher, K Albert Young, RB
- 2006 Scott Chandler, TE Mike Jones, OG Mike Klinkenborg, LB Marcus Paschal, DB Marshal Yanda, OT
- 2007 Charles Godfrey, DB Mike Humpal, LB Mitch King, DL Bryan Mattison, DL
- 2008 Pat Angerer, LB Rob Bruggeman, OL Bryan Bulaga, OL Kyle Calloway, OL Ryan Donahue, P Matt Kroul, DL Brandon Myers, TE Amari Speivey, DB
- 2009 Kyle Calloway, OL Ryan Donahue, P A. J. Edds, LB Rafael Eubanks, OL Brett Greenwood, DB Derrell Johnson-Koulianos, WR Tony Moeaki, TE Dace Richardson, OL

Amari Spievey, DB

- Year Name, Position
- 2010 Brett Greenwood, DB Jeremiha Hunter, LB Marvin McNutt, Jr., WR Riley Reiff, OL Allen Reisner, TE Karl Klug, DT Julian Vandervelde, OL
- 2011 Broderick Binns, DL Marcus Coker, RB Mike Daniels, DL Adam Gettis, OL Micah Hyde, CB
- 2012 James Ferentz, OL
- 2013 Carl Davis, DL Anthony Hitchens, LB Mike Meyer, PK James Morris, LB Brett Van Sloten, OL
- 2014 Ouinton Alston, LB Austin Blythe, OL Carl Davis, DL Drew Ott, DL Louis Trinca-Pasat, DL
- 2015 C.J. Beathard, QB Austin Blythe, OL Josey Jewell, LB Marshall Koehn, PK
- 2016 Josey Jewell, LB Jaleel Johnson, DL Desmond King, RS
- 2017 Sean Welsh, OL

Third Team All-Big Ten

- Year Name, Position 2015 Jordan Canzeri, RB
 - Jordan Lomax, DB Nate Meier, DE
- 2016 Ron Coluzzi, P Akrum Wadley, RB Sean Welsh, OL James Daniels, OL Cole Croston, OL
- 2017 Noah Fant, TE Anthony Nelson, DL Akrum Wadley, RB

Note: Individual Big Ten award winners are listed on p. 176.



Year 1889	Name, Position Martin Sampson, HB	Year 1919	Name, Position Fred Lohman, FB	Year 1957	Name, Position Jim Gibbons, E	Year 1978	Name, Position Jon Lazar, FB Tom Rusk, LB
1890	Arthur Smith, QB	1920	William Kelly, QB	1958	John Nocera, FB		Tim Gutshall, LB Dave Becker, DB
1891	Frank Pierce, QB	1921	Aubrey Devine, HB	1959	Don Norton, E Ray Jauch, HB	1979	Jim Molini, DE
1892	Allen Sanford, HB	1922	Gordon Locke, FB	1960	Jerry Mauren, HB		Mario Pace, DB Sam Palladino, OT Cedric Shaw, DB Jim Swift, TE Kent Ellis, DB
1893	Lloyd Elliott, FB	1923	Glenn Miller, HB	1961	Bill Van Buren, C		
1894	Prince Sawyer, QB	1924	Leland Parkin, QB		Wilburn Hollis, QB	1980	
1895	Kalita Leighton, G	1925	Harold Griffen, C	1962	Larry Ferguson, HB		John Harty, DT Dean McKillip, FB
1896	Iver Iverson, C	1926	Paul Smith, E	1963	Paul Krause, HB Wally Hilgenberg, G		Matt Petrzelka, OT Bryan Skradis, DE
1897	J. Walker, G	1927	Emerson Nelson, T	1964	Tony Giacobazzi, E		Phil Suess, QB
1898	Samuel Hobbs, FB	1928	Richard Brown, C	1965	Karl Noonan, FL	1981	Tracy Crocker, DB Pete Gales, QB Bruce Kittle, OT Andre Tippett, DE Brad Webb, DE
1899	Moray Eby, T	1929	Willis Glassgow, HB	1966	Dick Gibbs, DB		
1900	John Griffith, FB	1930	Grover Higdon, G		Dan Hilsabeck, LB		
1901	Clyde Williams, QB	1931	Oliver Sansen, FB	1967	Tony Williams, DB Silas McKinnie, TB	1982	Mark Bortz, DT Norm Granger, FB
1902	H.S. Hollenbeck, G	1932	Marcus Magnussen, C	1968	Ed Podolak, TB		Mike Hufford, TE Brett Miller, OT
1903	C.H. Coulthard, E	1933	Tom Moore, C		Steve Wilson, DB		Bobby Stoops, DB
1904	Nyle Jones, HB	1934	Russell Fisher, HB	1969	Jon Meskimen, OL Larry Ely, LB	1983	Norm Granger, FB Jon Roehlk, OG Dave Strobel, DE
1905	A.E. McGowan, FB	1935	Richard Crayne, FB	1970	Ray Manning, TE	1004	Owen Gill, RB
1906 1907	George Allen, HB R.A. White, E	1936	John Hild, HB Ted Osmaloski, C	1971	Dan McDonald, LB	1984	Jonathan Hayes, TE Paul Hufford, DT
1907	Charles Kirk, FB	1937	Homer Harris, E	19/1	Geoff Michelosen, OB Craig Clemons, DB		Keith Hunter, DB Kevin Spitzig, LB
1909	H.R. Gross, T	1938	Jack Eicherly, HB	1972	Craig Darling, OL Dave Harris, TB	1985	Mike Haight, OT
1910	M.W. Hyland, E	1939	Erwin Prasse, E		Dave Simms, LB	1303	Ronnie Harmon, RB Chuck Long, QB
1911	J.R. Murphy, FB HB	1940	Mike Enich, T	1973	Dan Dickel, DE Brian Rollins, SE		Hap Peterson, NG Larry Station, LB
1912	Henry Hanson, G	1941	William Diehl, C		Roger Jerrick, C	1986	Dave Croston, OT
1913	Ralph McGinnis, FB	1943	Robert Liddy, G William Barbour, E	1974	Dan McCarney, OG Earl Douthitt, DB		George Davis, LB Jeff Drost, DT
1914	A.H. Gunderson, E	1952	Bill Fenton, E	1975	Andre Jackson, LB		Ken Sims, DB Mark Vlasic, QB
1915	Irving Barron, T	1953	Andrew Hough, T		Brandt Yocom, TE	1987	Kerry Burt, DB
1916	Charles Laun, FB	1954	George Broeder, FB	1976	Tom Grine, TE Jim Caldwell, DB		Quinn Early, WR Mike Flagg, TE
1917	J.E. Davis, HB	1955	Calvin Jones, G	1977	Jim Hilgenberg, C		Dave Haight, NG J.J. Puk, LB
1918	Ronald Reed, E	1956	Richard Deasy, T Donald Suchy, C		Dean Moore, LB		Herb Wester, OT

					2018 M
Year 1988	Name, Position Marv Cook, TE Dave Haight, NG Chuck Hartlieb, QB Bob Kratch, OT Jim Reilly, LB	Year 1999	Name, Position Matt Bowen, DB Scott Pospisil, DL Randy Reiners, QB Travis Senters, LB Rob Thein, FB	Year 2008	Name, Position Rob Bruggeman, OL Shonn Greene, RB Mitch King, DL Matt Kroul, DL Gavin McGrath, LB
1989	Bill Anderson, OL Richard Bass, FB Jeff Koeppel, DL Tom Poholsky, QB Brad Quast, LB Anthony Wright, DB	2000	Jason Baker, P A.J. Blazek, OL Anthony Herron, DL Kevin Kasper, WR LeVar Woods, LB	2009	Pat Angerer, LB Adrian Clayborn, DE A.J. Edds, LB Tony Moeaki, TE Ricky Stanzi, QB
1990	Greg Aegerter, OL Merton Hanks, DB Jim Johnson, DL Tony Stewart, RB	2001	Ladell Betts, RB Aaron Kampman, DL Kyle McCann, QB Derek Pagel, DB Matt Stockdale, DB	2010	Adrian Clayborn, DE Brett Greenwood, DB Karl Klug, DT Brett Morse, FB Ricky Stanzi, QB
1991	Rob Baxley, OL John Derby, LB Matt Rodgers, QB Leroy Smith, DE	2002	Brad Banks, QB Fred Barr, LB Colin Cole, DT Nate Kaeding, PK Bruce Nelson, C	2011	Mike Daniels, DL Eric Guthrie, P Marvin McNutt, Jr. WR Tyler Nielsen, LB James Vandenberg, QB
1992	Mike Devlin, C Bret Bielema, DL	2003	Robert Gallery, OT Howard Hodges, DE	2012	James Ferentz, OL Christian Kirksey, LB
1993	Larry Blue, DE Paul Burmeister, QB Mike Wells, DT		Nate Kaeding, PK Fred Russell, RB Bob Sanders, DB		Mike Meyer, PK James Morris, LB James Vandenberg, QB
1994 1995	John Hartlieb, LB Harold Jasper, WR Ryan Terry, RB Parker Wildeman, DL Lloyd Bickham, DL	2004	Jonathan Babineaux, DL Matt Roth, DE Ed Hinkel, WR Sean Considine, DB Pete McMahon, OL David Bradley, P	2013	Christian Kirksey, LB Casey Kreiter, LS James Morris, LB Brett Van Sloten, OL Mark Weisman, RB
	Chris Jackson, DB Matt Purdy, OL Casey Wiegmann, OL	2005	Brian Ferentz, OL Ed Hinkel, WR Marcus Schnoor, RB	2014	Quinton Alston, LB Brandon Scherff, OL Louis Trinca-Pasat, DL Mark Weisman, RB
1996	Bill Ennis-Inge, DE Tom Knight, DB Sedrick Shaw, RB Ross Verba, OL	2006	Chad Greenway, LB Abdul Hodge, LB Marshal Yanda, OL	2015	C.J. Beathard, QB Austin Blythe, OL Josey Jewell, LB
1997	Kerry Cooks, DB Tim Dwight, WR Jon LaFleur, DT		Mike Elgin, OL Miguel Merrick, DB Mike Klinkenborg, LB Bryan Mattison, DE	2016	Jordan Lomax, DB Drew Ott, DE C.J. Beathard, QB
1998	Matt Sherman, QB Michael Burger, FB Jared DeVries, DT	2007	Tom Busch, FB Mike Humpal, LB Bryan Mattison, DE		LeShun Daniels, Jr., RB Josey Jewell, LB Desmond King, DB Ron Coluzzi, P
	Matt Hughes, LB Derek Rose, OL		Daniel Olszta, OL Albert Young, RB	2017	Joshua Jackson, DB Josey Jewell, LB Nate Stanley, QB Kevin Ward, LB Sean Welsh, OL



′	® C	72018 MEDIA	A GUI	DE			
Year 1924		Name, Position Leland Parkin, QB	Year 1970	Name, Position Dave Clement, LB	Year 1991	Name, Position Rob Baxley, OL	Year 2005
1925		Donald Graham, FB	1971	Craig Clemons, DB		Gary Clark, DB	
1926		Nick Kutsch, HB	1972	Dan Dickel, DE		Rod Davis, DL John Derby, LB	
1927		Emerson Nelson, T	1973	Brian Rollins, SE		Jon Filloon, WR	2006
1928		Willis Glassgow, HB	1974	Rob Fick, QB		Ron Geater, DT Eddie Polly, DB	
1929	*	Willis Glassgow, HB	1975	Andre Jackson, LB		Matt Rodgers, QB	2007
1930		Oliver Sansen, FB	1976	Butch Caldwell, QB		Mike Saunders, RB Jeff Skillett, K	2008 *
1931		Oliver Sansen, FB		Tom Grine, TE		Leroy Smith, DL	2008
1932		Joe Laws, HB	1977	Dean Moore, LB Rod Sears, DB		Dave Turner, OL Brian Wise, DB	2009
1933	*	Joe Laws, HB	1978	Brad Reid, SE	1992	Mike Devlin, C	
1934		Dick Crayne, FB	1979	Dennis Mosley, RB		Carlos James, DB Mike Wells, DT	2010
1935		Dick Crayne, FB	1980	Keith Chappelle, WR	1993	Larry Blue, DE	2011
1936		Homer Harris, E	1981	Mel Cole, LB	1993	Paul Burmeister, QB	
1937		Bob Lannon, E	1982	Bobby Stoops, DB		Harold Jasper, WR Mike Wells, DT	2012
1938	v	Erwin Prasse, E	1983	Norm Granger, FB	1994	Kent Kahl, FB	2042
1939	*	Nile Kinnick, HB		Chuck Long, QB Dave Moritz, WR	1354	Marquis Porter, DB	2013
1940		Mike Enich, T William Diehl, C	1984	Ronnie Harmon, RB		Parker Wildeman, DL	2014
1941 1942		Tom Farmer, QB	1985	Nate Creer, DB	1995	Bobby Diaco, LB Sedrick Shaw, RB	
1942		Bob Liddy, G		Mike Haight, OT		Casey Wiegmann, C	2015
1944		Bob Snyder, C		Bill Happel, SE Ronnie Harmon, TB	1996	Tim Dwight, WR	2016
1945		Arthur Johnson, FB		Scott Helverson, WB		Damien Robinson, DB Sedrick Shaw, RB	2016
1946		William Kay, T	*	Tom Humphrey, OG Chuck Long, QB		Ross Verba, OT	
1947		Harold Schoener, E		George Millett, DE	1997	Tavian Banks, RB	2017
1948		Al DiMarco, QB		Devon Mitchell, DB Jay Norvell, DB		Kerry Cooks, DB Jared DeVries, DL	
1949		Jack Dittmer, E		Kelly O'Brien, OG Hap Peterson, NG		Tim Dwight, WR	* won
1950		Harold Bradley, T		Larry Station, LB	1998	Jared DeVries, DL Derek Rose, C	Trophy
1951	*	Bill Reichardt, FB	1986	Rick Bayless, RB	1999	Ladell Betts, RB	
1952		William Fenton, E	1987	Marv Cook, TE	1,,,,,	Matt Bowen, DB	
1953		William Fenton, E		Dave Haight, NG Chuck Hartlieb, QB	2000	Kevin Kasper, WR	
1954		Warren Lawson, C	1988	Marv Cook, TE		LeVar Woods, LB	
1955		Jerry Reichow, QB		Joe Mott, DE	2001	Ladell Betts, RB Bob Sanders, DB	
1956	*	Ken Ploen, QB	1989	Richard Bass, FB	2002 *	Brad Banks, QB	
1957	v	Bob Commings, G	1990	Jim Johnson, DT Greg Aegerter, OL		C. J. Jones, WR Andrew Lightfoot, OG	
1958		Randy Duncan, QB	*	Nick Bell, RB		Bruce Nelson, C	
1959 1960		Don Norton, E Bernie Wyatt, HB		Melvin Foster, LB Merton Hanks, DB		David Porter, OT Ben Sobieski, OG	
1961		Al Hinton, T		Jim Johnson, DL		Eric Steinbach, OG	
1962		Larry Ferguson, HB		Mike Miller, OL Matt Ruhland, DL		Fred Barr, LB Scott Boleyn, DB	
1963		Mike Reilly, G		Sean Smith, WR		Colin Cole, DT	
1964		Karl Noonan, FL		Tony Stewart, RB Michael Titley, TE		D. J. Johnson, DB Derek Pagel, DB	
1965		Dave Long, DE		Michael Hacy, 12	2003	Robert Gallery, OT	
1966		Dick Gibbs, DB			-305	Bob Sanders, DB	
1967		Silas McKinnie, TB			2004	Drew Tate, QB	
1968		Ed Podolak, TB				Jonathan Babineaux, DL	
1969		Larry Ely, LB					

Year 2005	Name, Position Abdul Hodge, LB Chad Greenway, LB Ed Hinkel, WR Albert Young, RB
2006	Mike Klinkenborg, LB Marshal Yanda, OL
2007	Mike Humpal, LB Albert Young, RB
2008	Shonn Greene, RB Mitch King, DT
2009	Pat Angerer, LB Ricky Stanzi, QB
2010	Karl Klug, DL Ricky Stanzi, QB
2011	Broderick Binns, DL Marvin McNutt, Jr. , WR
2012	James Ferentz, OL Micah Hyde, DB
2013	Anthony Hitchens, LB Brandon Scherff, OL
2014	Brandon Scherff, OL Louis Trinca-Pasat, DL
2015	C.J. Beathard, QB Desmond King, DB
2016	C.J. Beathard, QB LeShun Daniels, Jr., RB Josey Jewell, DB
2017	Josey Jewell, LB Akrum Wadley, RB
*	 Chicago Tribuno Silvor

on Chicago Tribune Silver hy given to Big Ten MVP



		2 0	IO MEDIA GUIDE
1936 NFL Draft	1948 AAFC Draft	- 1	1959 NFL Draft
	B Rd. 9 Lou King, Buffalo	QB	Rd. 1 Randy Duncan, Green Bay (1st) QB
na. 1 Diek erayne, brooklyn (101)	na. y Lou King, bundlo	ζ,	Rd. 6 Mac Lewis, Chicago Cardinals OT
			, 3
1938 NFL Draft	1949 NFL Draft		Rd. 7 Mitch Ogiego, Washington
Rd. 5 Bob Lawson, Philadelphia	Rd. 4 Bill Kay, New York Giants	OL	Rd. 28 Fred Long, Baltimore
•	Rd. 11 Jim Cozad, Los Angeles Rams	OL	
1020 NEL Dueft	Rd. 18 Webb Halbert, Chicago Cardinals		1960 NFL Draft
1939 NFL Draft	DISCRILO N. VIC.	HB	Rd. 2 Bob Jeter, Green Bay DB/HB
Rd. 16 Frank Balazs, Green Bay	B Rd. 25 Raiph Doran, New York Giants	ПВ	
			Rd. 3 Curt Merz, Philadelphia E
1940 NFL Draft	1949 AAFC Draft		Rd. 5 Don Norton, Philadelphia E
	B Rd. 25 Joe Grothus, Baltimore	OL	Rd. 18 Charley Lee, Pittsburgh T
			Rd. 19 Bob Hain, Philadelphia
Rd. 9 Erwin Prasse, Detroit	E LAGEONEL Don't		•
Rd. 20 Henry Luebcke, Green Bay	L 1950 NFL Draft		1960 AFL Draft
	Rd. 9 Don Winslow, Washington	OL	
1941 NFL Draft			1st pick Bob Hain, L. A. Chargers
	1951 NFL Draft		1st pick Don Horn, L. A. Chargers
Nu. 10 Mike Lilicii, Green bay		OB	1st pick Ray Jauch, Buffalo
	Rd. 25 Glenn Drahn, Philadelphia	QB	1st pick Bob Jeter, L. A. Chargers DB/HB
1942 NFL Draft	Rd. 30 Jerry Faske, San Francisco		1st pick Curt Merz, New York Titans E
	В		•
	1952 NFL Draft		1st pick Don Norton, Minneapolis E
	· = · · ·	DD	1st pick Olen Treadway, Denver
Rd. 20 Al Couppee, Washington	B Rd. 7 Bill Reichardt, Green Bay	RB	
	Rd. 8 Hubert Johnson, Washington		1961 NFL Draft
1943 NFL Draft			
	B 1954 NFL Draft		Rd. 14 Willie Fleming, Philadelphia HB
		OL	Rd. 19 Bernie Wyatt, Pittsburgh HB
Rd. 8 Bill Parker, Cleveland			Exp. Bill Lapham, Minnesota C
Rd. 16 Bill Burkett, Brooklyn	E Rd. 12 Don Chelf, Baltimore	G	
	Rd. 14 Jim Head, Cleveland		1961 AFL Draft
1945 NFL Draft	Rd. 16 Dusty Rice, New York Giants	HB	
	oL		Rd. 10 Charley Lee, Houston T
	1955 NFL Draft		
Rd. 3 Forest Masterson, Chicago Bears	~	Т	1962 NFL Draft
Rd. 12 Ben Trickey, Detroit	Rd. 3 John Hall, Cleveland		Rd. 4 Larry Ferguson, Detroit RB
Rd. 14 Chuck Uknes, Cleveland	Rd. 16 Don Suchy, Cleveland	OL	
Rd. 16 Jim Keane, Chicago Bears	E Rd. 20 Lou Matykiewicz, Pittsburgh	LB	•
Rd. 17 Dick Hoerner, Cleveland	B Rd. 29 Dick Klein, Chicago Bears	Т	Rd. 9 Wilburn Hollis, St. Louis QB
Rd. 17 Bruno Niedziela, Chicago Bears	Т		Rd. 13 Bill Whisler, San Francisco E
Rd. 19 Sam Vacanti, New York Giants	1956 NFL Draft		
			1962 AFL Draft
Rd. 21 Ted Curren, Brooklyn	B Rd. 4 Jerry Reichow, Detroit	QB	
	Rd. 5 Jim Freeman, L. A. Rams		Rd. 3 Sherwyn Thorson, Boston OL
1946 NFL Draft	Rd. 9 Cal Jones, Detroit	OL	Rd. 6 Al Hinton, Dallas Texans T
Rd. 11 Tom Hand, Green Bay	Rd. 6 Eddie Vincent, L. A. Rams		Rd. 13 Wilburn Hollis, New York Titans QB
nd. 11 Tolli Halld, Green bay	Rd. 12 Roger Swedberg, San Francisco		Rd. 17 Larry Ferguson, Oakland HB
	na. 12 noger sweaperg, sarri raneiseo		Rd. 23 Bill VanBuren, Houston C
1947 NFL Draft			Rd. 32 Bernie Wyatt, Houston HB
Rd. 13 Bob Sullivan, Boston	B 1957 NFL Draft		Tib
Rd. 21 Hal Schoener, N. Y. Giants	E Rd. 7 Frank Gilliam, Green Bay	Е	4042 NEL D. C
	Rd. 10 Don Dobrino, Washington	НВ	1963 NFL Draft
, 3	DIACLE NE DUILLE	LB	Rd. 10 Earl McQuiston, Green Bay OL
Rd. 29 Herb Schoener, Washington FB			Rd. 12 Bill Perkins, Dallas Cowboys FB/E
	Rd. 19 Ken Ploen, Cleveland	QB	Rd. 14 Joe Williams, New York Giants FB
1947 AAFC Draft			Rd. 15 Matt Szykowny, Pittsburgh QB
Rd. 16 Bruno Niedziela, Chicago Rockets	T 1958 NFL Draft		na. 13 matt 32ykowiny, Fittsburgii QB
_	B Rd. 1 Alex Karras, Detroit (10th)	DT	
		T	1964 NFL Draft
		Ė	Rd. 2 Paul Krause, Washington DB
,, s	- DI 44 D'III I DI II I I I		Rd. 4 Wally Hilgenberg LB
Dick Hoerner, Cleveland	B Rd. 14 Bill Lapham, Philadelphia	С	Rd. 4 Mike Reilly, Chicago Bears LB
	Rd. 17 Bill VanBuren, Philadelphia	OL	
1948 NFL Draft	Rd. 18 John Burroughs, Philadelphia	Т	Rd. 12 Bob Sherman, Pittsburgh B
	Rd 26 Frank Bloomquist Washington	OL	Rd. 13 Cloyd Webb, Chicago Bears DE
	'L		Rd. 17 Gus Kasapis, Chicago Bears T
Rd. 21 Dick Woodward, N. Y. Giants	C		-
Rd. 25 Jim Shoat, Boston			
	1	ı	



1964 AFL Draft		1975 NFL draft		1987 NFL Draft	
Rd. 5 Mike Reilly, Buffalo	LB	Rd. 7 Earl Douthitt, Chicago	DB	Rd. 3 Dave Croston, Green Bay	OL
Rd. 8 Wally Hilgenberg, Denver	LB	-		Rd. 3 Chris Gambol, Indianapolis	OL
Rd. 11 Cloyd Webb, Buffalo	DE	1976 NFL Draft		Rd. 4 Mark Vlasic, San Diego	QB
Rd. 12 Paul Krause, Denver	DB	Rd. 1 Rod Walters, Kansas City (14th)	OL	Rd. 8 Jeff Drost, Green Bay	DL
		Rd. 2 Joe Devlin, Buffalo	OL		
1965 NFL Draft		Rd. 2 Jim Jensen, Dallas	RB	1988 NFL Draft	
Rd. 20 Tony Giacobazzi, St. Louis	Е	Rd. 7 Rod Wellington, Kansas City	RB	Rd. 3 Quinn Early, San Diego	WR
		Rd. 9 Warren Peiffer, New Orleans	DT	Rd. 4 Kevin Harmon, Seattle	RB
1966 NFL Draft		Exp. Earl Douthitt, Tampa Bay	DB	Rd. 5 Herb Wester, Cincinnati	OL
Rd. 1 John Niland, Dallas (5th)	OG	Exp. Larry Ely, Tampa Bay	LB	Rd. 10 Joe Schuster, Philadelphia	DL
Rd. 3 Al Randolph, San Francisco	DB	_		_	
Rd. 3 Dave Long, St. Louis	DE	1978 NFL Draft		1989 NFL Draft	
Rd. 4 Gary Snook, St. Louis	QB	Rd. 9 Dean Moore, San Francisco	LB	Rd. 3 Marv Cook, New England	TE
Rd. 5 Bill Briggs, New York Giants	DE	Rd. 10 Barry Tomasetti, Dallas	DL	Rd. 3 Bob Kratch, New York Giants	OL
Rd. 11 Cliff Wilder, New York Giants	E			Rd. 3 Joe Mott, New York Jets	LB
Exp. Dave Recher, Atlanta	С	1979 NFL Draft		Rd. 12 Chuck Hartlieb, Houston	QB
Exp. Bob Sherman, Atlanta	В	Rd. 9 Tom Rusk, New York Giants	LB	1000 NEL D. (1	
1000 AEL Durch		Rd. 12 Dave Becker, Chicago	DB	1990 NFL Draft	01
1966 AFL Draft	DE			Rd. 7 Bill Anderson, Chicago	OL
Rd. 6 Dave Long, Houston	DE	1980 NFL Draft		Rd. 10 Brad Quast, New York Jets	LB
Rd. 13 John Niland, Oakland	OG	Rd. 9 Dennis Mosley, Minnesota	RB	4004 NEL D. (1	
1000 AFL Dodobint Durch		Rd. 9 Jim Swift, Seattle	TE	1991 NFL Draft	20
1966 AFL Redshirt Draft				Rd. 2 Nick Bell, LA Raiders	RB
Rd. 6 Joe Beauchamp, San Diego		1981 NFL Draft		Rd. 5 Merton Hanks, San Francisco Rd. 10 Michael Titley, Miami	DB TE
1067 NEL /AEL Dueft		Rd. 2 John Harty, San Francisco	DL	Rd. 10 Michael Hiley, Miami Rd. 11 Tony Stewart, Seattle	RB
1967 NFL/AFL Draft	_	Rd. 11 Keith Chappelle, Atlanta	WR	ind. IT forty stewart, seattle	ווט
Rd. 7 Bob Ziolkowski, Green Bay Rd. 13 Rich Gibbs, San Francisco	T DB	Rd. 11 Matt Petrzelka, San Diego	OL	1992 NFL Draft	
Nu. 13 NICII GIDDS, Sali Flaticisco	DB	1002 NEL D \$4		Rd. 7 Ron Geater, Denver	DL
1969 NFL/AFL Draft		1982 NFL Draft	OI.	Rd. 8 Mike Saunders, Pittsburgh	RB
Rd. 2 Ed Podolak, Kansas City	RB	Rd. 1 Ron Hallstrom, Green Bay (22nd) Rd. 2 Andre Tippett, New England	OL LB	Rd. 11 Rob Baxley, Phoenix	OL
Rd. 14 Al Bream, Kansas City	WR	nd. 2 Andre rippett, New England	LD	Rd. 12 Matt Rodgers, Buffalo	QB
NG. 14 Al Diealli, Nalisas City	VVIN	1983 NFL Draft			~-
1970 NFL Draft		Rd. 5 Brett Miller, Atlanta	OL	1993 NFL Draft	
Rd. 4 Paul Laaveg, Washington	OL	Rd. 6 Reggie Roby, Miami	P	Rd. 5 Mike Devlin, Buffalo	OL
Rd. 6 Mike Cilek, Cleveland	QB	Rd. 8 Mark Bortz, Chicago	OL	Rd. 6 Scott Davis, New York Giants	OL
Rd. 13 Rich Stepanek, Atlanta	OL	Na. 6 Mark Bortz, Cricago	OL	Rd. 7 Danan Hughes, Kansas City	WR
Rd. 16 Larry Ely, Cincinnati	LB	1984 NFL Draft			
, ,,		Rd. 1 John Alt, Kansas City (21st)	OL	1994 NFL Draft	
1971 NFL Draft		Rd. 4 Joel Hilgenberg, New Orleans	OL	Rd. 4 Mike Wells, Minnesota	DL
Rd. 6 Kerry Reardon, Kansas City	DB	Rd. 5 Norm Granger, Dallas	FB		
Rd. 9 Tim Sullivan, Minnesota	FB	Rd. 6 Joe Levelis, Dallas	OL	1995 NFL Draft	
Rd. 10 Layne McDowell, Boston	OL	Rd. 10 Dave Moritz, San Francisco	SE	Rd. 6 Fritz Fequiere, Denver	OL
				·	
1972 NFL Draft		1985 NFL Draft		1996 NFL Draft	
Rd. 1 Craig Clemons, Chicago (12th)	DB	Rd. 2 Owen Gill, Seattle	FB	Rd. 3 Scott Slutzker, Indianapolis	TE
Rd. 6 Charles Bolden, Dallas	DB	Rd. 2 Jon Hayes, Kansas City	TE		
Rd. 9 Larry Horton, Chicago	DT	Rd. 3 George Little, Miami	DL	1997 NFL Draft	
_		Rd. 8 Dave Strobel, Cincinnati	DE	Rd. 1 Tom Knight, Arizona (9th)	DB
1973 NFL Draft				Rd. 1 Ross Verba, Green Bay (30th)	OL
Rd. 7 John Muller, Green Bay	OL	1986 NFL Draft		Rd. 3 Sedrick Shaw, New England	RB
Rd. 8 Craig Darling, Minnesota	OL	Rd. 1 Chuck Long, Detroit (12th)	QB	Rd. 4 Damien Robinson, Philadelphia	DB
Rd. 8 Bill Windauer, Baltimore	DT	Rd. 1 Ronnie Harmon, Buffalo (16th)	RB		
Rd. 15 Charles Cross, Pittsburgh	DB	Rd. 1 Mike Haight, New York Jets (22nd)		1998 NFL Draft	
1074 NEL D		Rd. 4 Devon Mitchell, Detroit	DB	Rd. 3 Mike Goff, Cincinnati	OL
1974 NFL Draft		Rd. 11 Larry Station, Pittsburgh	LB	Rd. 4 Tavian Banks, Jacksonville	RB
Rd. 7 Dan Dickel, Baltimore	LB			Rd. 4 Tim Dwight, Atlanta	WR
				Rd. 5 Kerry Cooks, Minnesota	DB

1999	NFL Draft		2009	NFL Draft	
Rd. 3	Jared DeVries, Detroit	DL	Rd. 3	Shonn Greene, New York Jets	RB
Rd. 6	Eric Thigpen, Atlanta	DB	Rd. 3	Bradley Fletcher, St. Louis	DB
			Rd. 4	Seth Olsen, Denver	OL
2000	NFL Draft		Rd. 6	Brandon Myers, Oakland	TE
	Austin Wheatley, New Orleans	TE			
Rd. 6	Matt Bowen, St. Louis	DB	2010	NFL Draft	
110.0	Mate Bowerly St. Louis		Rd. 1	Bryan Bulaga, Green Bay (23rd)	OL
2004	NEL D		Rd. 2	Pat Angerer, Indianapolis	LB
	NFL Draft		Rd. 3	Amari Spievey, Detroit	DB
Rd. 6	Kevin Kasper, Denver	WR	Rd. 3	Tony Moeaki, Kansas City	TE
			Rd. 4	A. J. Edds, Miami	LB
2002	NFL Draft		Rd. 6	Kyle Calloway, Buffalo	OL
Rd. 2	Ladell Betts, Washington	RB	ita. o	Tyle canonay, banaio	0_
Rd. 5	Aaron Kampman, Green Bay	DL	2011	NFL Draft	
Rd. 6	Kahlil Hill, Atlanta	WR			DE
			Rd. 1	Adrian Clayborn, Tampa Bay (20th)	DE
2003	NFL Draft		Rd. 4	Christian Ballard, Minnesota	DL
Rd. 1	Dallas Clark, Indianapolis (24th)	TE	Rd. 5	Ricky Stanzi, Kansas City	QB
	Eric Steinbach, Cincinnati	OL	Rd. 5	Karl Klug, Tennessee	DL
	Bruce Nelson, Carolina	C	Rd. 5	Julian Vandervelde, Philadelphia	OL
Rd. 5	Derek Pagel, New York Jets	DB	Rd. 6	Tyler Sash, New York Giants	DB
Rd. 5	Ben Sobieski, Buffalo	OL		-	
	zen zezhen, zanare	-		NFL Draft	
2004	NFL Draft		Rd. 1	Riley Reiff, Detroit (23rd)	OL
Rd. 1	Robert Gallery, Oakland (2nd)	\circ	Rd. 4	Mike Daniels, Green Bay	DL
	•	OL DB	Rd. 5	Adam Gettis, Washington	OL
	Bob Sanders, Indianapolis		Rd. 5	Shaun Prater, Cincinnati	DB
	Nate Kaeding, San Diego	PK	Rd. 6	Marvin McNutt, Jr., Philadelphia	WR
Rd. 7	Jared Clauss, Tennessee	DL	Rd. 7	Jordan Bernstine, Washington	DB
Rd. 7	Erik Jensen, St. Louis	TE			
			2013	NFL Draft	
	NFL Draft		Rd. 5	Micah Hyde, Green Bay	DB
	Matt Roth, Miami	DE		, ,	
	Jonathan Babineaux, Atlanta	DL	2014	NFL Draft	
Rd. 4	Sean Considine, Philadelphia	DB		C.J. Fiedorowicz, Houston	TE
Rd. 6	Tony Jackson, Seattle	TE	Rd. 3		LB
Rd. 6	Pete McMahon, Oakland	OL	Rd. 4	Anthony Hitchens, Dallas	LB
			Nu. 4	Antifoliy Interieris, Dallas	LD
2006	NFL Draft		2045	NEL D. C.	
Rd. 1	Chad Greenway, Minnesota (17th)	LB		NFL Draft	
Rd. 3	Abdul Hodge, Green Bay	LB	Rd. 1	Brandon Scherff, Washington (5th	
	-			Carl Davis, Baltimore	
2007	NFL Draft		Rd. 4	Andrew Donnal, St. Louis	OL
Rd. 3	Marshal Yanda, Baltimore	OL			
Rd. 4	Scott Chandler, San Diego	TE	2016	NFL Draft	
Rd. 7	Mike Elgin, New England	OL	Rd. 7	Austin Blythe, Indianapolis	OL
110. 7	Mike Eight, New England	OL			
2000	NEL Duoff		2017	NFL Draft	
	NFL Draft	-	Rd. 3	C.J. Beathard, San Francisco	QB
Rd. 3	Charles Godfrey, Carolina	DB	Rd. 4	Jaleel Johnson, Minnesota	DL
Rd. 4	Ken Iwebema, Arizona	DE	Rd. 5	George Kittle, San Francisco	TE
Rd. 6	Mike Humpal, Pittsburgh	LB	Rd. 5	Desmond King, Los Angeles	DB
			2019	NFL Draft	
			Rd. 2	James Daniels, Chicago	OL
			Rd. 2	Josh Jackson, Green Bay	DB
			Rd. 4	Josey Jewell, Denver	LB
			nu. 4	Josey Jewell, Delivel	LD

Iowa Draft Selections Under Kirk Ferentz (66)

5

By Position	
Offensive Line:	17
Tight End:	9
Wide Receiver:	3
Running Back:	2
Quarterback:	2
Defensive Backs:	13
Defensive Line:	11
Linebackers:	8
Kickers:	1
By Round	
First Round:	7
Second Round:	9
Third Round:	12
Fourth Round:	11
Fifth Round:	12
Sixth Round:	10

Seventh Round:



Player	Pos	Current Team	NFL Service
C.J. Beathard			1 year
	OL	Los Angeles Rams	
Bryan Bulaga	OL	Green Bay Packers	9 years
		New England Patriots	
Cole Croston	OL	New England Patriots	1 year
James Daniels	OL	Chicago Bears	1st year
Mike Daniels	DL	Green Bay Packers	7 years
Carl Davis	DL		
Andrew Donnal	OL		
James Ferentz	OL	New England Patriots	5 years
Adam Gettis	OL	Tampa Bay Buccaneers	7 years
Anthony Hitchens	LB	Kansas City Chiefs	4 years
Micah Hyde	DB	Buffalo Bills	6 years
Josh Jackson	DB	Green Bay Packers	1st year
Josey Jewell	LB	Denver Broncos	1st year
Jaleel Johnson	DL	Minnesota Vikings	1 year
Desmond King	DB	Los Angeles Chargers	1 year
Christian Kirksey	LB	Cleveland Browns	4 years
		San Francisco 49'ers	
Marshall Koehn	K	New York Giants	2 years
Casey Kreiter	LS	Denver Broncos	3 years
Henry Krieger Coble	TE	Los Angeles Rams	2 years
Greg Mabin	DB	San Francisco 49'ers	1 year
Riley McCarron	WR	New England Patriots	1 year
Riley Reiff	OL	Minnesota Vikings	7 years
Brandon Scherff	OL	Washington Redskins	4 years
Tevaun Smith	WR	Jacksonville Jaguars	
Matt Tobin	OL	New England Patriots	6 years
Marshal Yanda	OL	Baltimore Ravens	12 years

Free Agents

Player	Pos	Current Team	CFL Service
Ike Boettger	OL	Buffalo Bills	1st year
Bo Bower		Denver Broncos	1st year
James Butler	RB		1st year
Karl Klug	DL		8 years
Boone Myers	OL		1st year
Ben Niemann	LB	Kansas City Chiefs	1st year
Matt VandeBerg	WR	<u> </u>	1st year
Akrum Wadley	RB	Tennessee Titans	1st year

Hawkeyes in the Canadian Football League

Player	Pos	Current Team	CFL Service
Faith Ekakitie	DL	Winnipeg	1 year
Jovon Johnson	DB	Winnipeg	10 years
Nolan MacMillan	Ol	Ottawa	4 years



Name	_Pos.	_Teams	Years
		_Bears	
John Alt	OL	Chiefs	1984 96
Jeremy Allen	_ FB_	Vikings	_2002-03
		_Colts	
		_Falcons	
Frank Balaz	B_	_Packers	_1939-41
Jason Baker	_	_49ers, Chiefs, Colts & Panthers_ _Vikings	_2001-11
Christian Bailard	_ DL .	_Vikings	2011-12
lavian Banks	_ Kb_		1002 02
		_Cardinals	
		_Vikings	
Dave Recker	_ QD .	_ 49ers _Bears	1980
		_Rock Island	
		_Raiders	
		Redskins	
		Redskins, Saints	
*Austin Blythe	OL	_Colts & Rams	2016-
Conor Boffeli	OL	Bears & Browns	2014-15
Mark Bortz	OL	_Bears	1983-94
		Rams, Packers, Redskins & Bills	
Harold Bradley	G _	Browns & Eagles	1954-58
Bill Briggs	DE	_Browns & Eagles _Redskins	1966-67
Andy Brodell	WR	 _Packers	2009
Rob Bruggeman	_ OL _	_Buccaneers, Falcons, Chiefs	2009-11
*Bryan Bulaga	_ OL _	_Packers	2010-
Kyle Calloway	_ OL _	_Bills	2010
		_Chiefs	
		_Giants	
Nathan Chandler	_ QB	_Bills	2004
Scott Chandler	_ TE_	_Chargers, Cowboys, Bills &	
	_	Patriots	_2007-15
		_Bills	
		_Colts, Buccaneers, Ravens	
Jared Clauss	_ DL .	_Titans	_2004-06
*Adrian Clayborn	_ DE	_Buccaneers, Falcons & Patrio	ts 2011-
Craig Clemons			_19/2-//
		_Vikings, Packers, Seahawks &	11.13 15
		Panthers 2003-	,
Many Cook	_ Ub . TE	_Eagles, Jaguars, Ravens _Patriots, Bears & Rams	_ZUUD-1Z 1090_05
Mary Cooks	_ UB _ IE_	_ Patriots, Bears & Rams _ Vikings, Packers & Seahawks 19	_ 1707- 000 _ 1707- 0001
		_ vikings, Packers & Seanawks Ts _ Redskins	
		Brooklyn	
		_Patriots	
Dave Croston	_ OL .	Packers	1987 89
LeShun Daniels, Jr.	RB	_ Packers _ Redskins	2017
		_Bears	
		_Packers	
		Ravens	
Keenan Davis	WR	Browns & Dolphins	2013
Scott Davis	OL	Giants	1993-97
John Derby	_ _ LB	 _Lions	_ _1992-93
Joe Devlin	_ OL _	_Bills	1976-89
Mike Devlin	_ OL _	_Bills & Cardinals	1993-99
Jared DeVries	DL		999-2010
Dan Dickel	_ LB_	_Lions19 _Colts & Lions19	_1974-78
Ryan Donahue	P _	_Lions	2011
*Andrew Donnal	_ OL	_Rams & Ravens	2015-
Earl Douthitt	_ DB	_Bears	1975
Jeff Drost	_ DL .	_Packers	_1987-88
Randy Duncan	_ DL _ QB _	_Packers _Cowboys	_1987-88 1961

2 (1 1 8	MEDIA GUIDE	
Name	Pos.	Teams	Years
		_Falcons, Chargers, Patriots &	00 2006
*A.J. Edds	LB_	Jets19 _ Dolphins, Colts, Patriots &	
		Jets2010-201	2, 2014
		_Chargers, Saints, Bills & Jets	
		_Patriots & Colts	
Harold Ely	G _	Bears	1932
Larry Ely	_ LB	_Bengals & Bears1970-	71, 1975
Dick Evans	E_	_Packers	1940, 43
lom Farmer	_ KB	_Rams & Redskins	1946-48
Shipley Farroh	_G_	Steelers Falcons	1938
		_Texans, Broncos & Patriots	
Carry Ferguson	_ KB	_Lions	1963
C.J. Fledorowicz	_ IE	_Texans _Buffalo	1025
Darrell Fisher	_ ПВ .	_Bears	1025 20
Zaran Flamistar	G	_Bears _Redskins, Patriots & Raiders	1925-30
Pob Foodisk	_ DB .	_Rams & Eagles _Minneapolis & Rock Island	1022 24
Mos Env	U	_New York Yankees	1027
Nick Callory	_ D		1007.00
Pobort Gallory	۲_		2004-11
Chris Cambol	_ OL .		1007-01
Ron Gostor	DI.	_ Broncos	1007-91
*Adam Gettis	_ DL .	_Giants, Redskins, Steelers &	1992
Addin dettis	_	Buccaneers	2012-
Bill Glasgow	HB	Portsmouth & Chicago Cardina	_ ls 1931
lim Gibbons	- · · · · · · · · · · · · · · · · · · ·	Lions	1958-68
Damon Gibson	WR	_Lions _Bengals & Browns	1998-99
Owen Gill	FB.	_Seahawks, Rams & Buccaneers	1985-87
Charles Godfrev	DB	_Falcons & Panthers	2008-15
		_Cowboys	
Shonn Greene	RB		 2009-14
Chad Greenway	LB	Vikings	2006-16
Glen Greenwood	НВ	Bears	1924
		Packers	
Lorin Haggerty	_ FB	_Brooklyn	1930
Mike Haight	OL		1986-92
John Hall	T	Giants	1955
Ron Hallstrom	OL	_Packers & Eagles	1982-93
Merton Hanks	_ DB _	_49ers & Seahawks	1991-99
Kevin Harmon	RB_	_Seahawks & Chiefs	1988-89
Ronnie Harmon	RB_	_Bills, Chargers & Oilers	1986-97
Chuck Hartlieb	_ QB	Oilers	1989
John Harty	_ DL _	_49ers	1981-86
Jonathan Hayes	_ TE_	_Chiefs & Steelers	1985-96
John Heidt	C	_Columbus	1923, 26
Anthony Herron	_ DL _	_Lions	2001-03
Brad Herman	_ TE_	_Patriots	2012
		Bears, Browns & Saints	
		_Saints	
Wally Hilgenberg	_ LB	_Lions & Vikings	1964-79
		_Falcons & Seahawks	
		_Colts	
		_Cowboys & Chiefs	
		_Packers, Bengals & Panthers	
		_Chargers	
DICK Hoerner	_ KR_	_Rams	194/-51
Larry Horton	ַ ער ַ	Bears	19/2-/3
Danan Hugnes	_ WK .		1993-98
wiike numpai	_ rr_	_Steelers	2008



Name	_Pos.	_Teams	Years
Jeremiha Hunter	_ LB	_Saints _ Packers & Bills	2011
*Micah Hyde	_ DB _	Packers & Bills	2013-
Ken Iwebema	_ DE _	_Cardinals	_2008-11
		_Seahawks & Giants	
Erik Jensen	_ TE_	_Rams & Steelers	_2004-05
Ernie Jensen	T	_Cleveland _Cowboys, Broncos & Packers 1976	1931
Jim Jensen	_ RB	Cowboys, Broncos & Packers 1976	-77, 79-82
Leo Jensvold	_ QB _	_Bears	1931
		Packers & Bears	
D.J. Johnson	_ DB _	_Jets	_2004-06
*Josh Jackson	_ DB _	Packers	2017-
*Josey Jewell	_ LB_	Broncos	2018-
*Jaleel Johnson	_ DL _	_Vikings	2018-
C.J. Jones	_ WR _	_Browns, Seahawks, Bengals &	
		Broncos20	003-2009
Mike Jones	_ OL _	_Chargers & Bears	_2007-08
Max Kadesky	E	_Rock Island	1923
Nate Kaeding	_ PK	_Chargers	_2004-12
Aaron Kampman	_ DL _	Packers & Jaguars	2002-11
Alex Karras	_ DT _	_Lions	_1958-70
Kevin Kasper	_ WR _	Broncos, Cardinals, Patriots &	
		Seahawks	_2001-07
Jim Keane	E	Bears & Packers	_1946-52
Matt Kelsh	E	Brooklyn	1930
		_Chargers	
Mitch King	DL	Titans, Colts, Saints	2009-11
*Christian Kirksey	LB	_Titans, Colts, Saints _ Browns	2014-
*George Kittle	TE	49ers	2017-
		Bears, Steelers, Patriots & Raiders	
		Titans	
Tom Knight	DB	Cardinals, Patriots & Ravens 19	997-2003
*Marshall Koehn	PK	_Cardinals, Patriots & Ravens_19 _ Bengals & Giants	2017-
Bob Kratch	OL	Giants & Patriots	1989-96
		Redskins & Vikings	
		Broncos	
*Henry Krieger Cobl	e TE	Broncos, Colts & Rams	2016-
Matt Kroul	DL/OL	 . Jets	2009-11
Daul Lagues	00	6 11:	
Paul Laaveg	US	Redskins	1970-75
		_Redskins Eagles & Vikings	_1970-75
Bill Lapham	C	_Eagles & Vikings	_1970-75 _1960-61
Bill Lapham Larry Lawrence	C _ _ QB _	_Eagles & Vikings _Raiders & Buccaneers	_1970-75 _1960-61 _1974-76
Bill Lapham Larry Lawrence Joe Laws	C _ _ QB _ _ QB _	_Eagles & Vikings _Raiders & Buccaneers _Packers	_1970-75 _1960-61 _1974-76 _1934-45
Bill Lapham Larry Lawrence Joe Laws George Lewis	C QB _ QB _ LB	_Eagles & Vikings _Raiders & Buccaneers _Packers _Dolphins	_1970-75 _1960-61 _1974-76 _1934-45 2005
Bill Lapham Larry Lawrence Joe Laws George Lewis Mac Lewis	C _ QB _ _ QB _ _ LB _ OT _	_Eagles & Vikings _Raiders & Buccaneers _Packers _Dolphins _Bears	_1970-75 _1960-61 _1974-76 _1934-45 2005 1958
Bill Lapham Larry Lawrence Joe Laws George Lewis Mac Lewis George Little	C _ _ QB _ _ QB _ _ LB _ OT _ _ DL _	_Eagles & Vikings _Raiders & Buccaneers _Packers _Dolphins _Bears _Dolphins	_1970-75 _1960-61 _1974-76 _1934-45 2005 1958 _1985-88
Bill Lapham Larry Lawrence Joe Laws George Lewis Mac Lewis George Little Chuck Long	C _ _ QB _ _ QB _ _ LB _ OT _ _ DL _	_Eagles & Vikings _Raiders & Buccaneers _Packers _Dolphins _Bears _Dolphins _Lions & Rams	_1970-75 _1960-61 _1974-76 _1934-45 2005 1958 _1985-88 _1986-94
Bill Lapham Larry Lawrence Joe Laws George Lewis Mac Lewis George Little Chuck Long Dave Long	C _ _ QB _ _ QB _ _ LB _ OT _ _ DL _ _ QB _ _ DE _	Eagles & Vikings	_1970-75 _1960-61 _1974-76 _1934-45 2005 1958 _1985-88 _1986-94 _1966-72
Bill Lapham Larry Lawrence Joe Laws George Lewis Mac Lewis George Little Chuck Long Dave Long Tyler Luebke	C _ QB _ _ LB _ OT _ _ DL _ _ QB _ _ DE _ _ DL _	Eagles & Vikings	_1970-75 _1960-61 _1974-76 _1934-45 2005 1958 _1985-88 _1986-94 _1966-72 2005
Bill Lapham Larry Lawrence Joe Laws George Lewis Mac Lewis George Little Chuck Long Dave Long Tyler Luebke Greg Mabin	C _ QB _ _ QB _ _ LB _ OT _ _ DL _ _ QB _ _ DE _ _ DL _ _ DB _	Eagles & Vikings Raiders & Buccaneers Packers Dolphins Bears Dolphins Lions & Rams Cardinals & Saints Bells & 49ers	_1970-75 _1960-61 _1974-76 _1934-45 2005 1958 _1985-88 _1986-94 _1966-72 2005 2017-
Bill Lapham Larry Lawrence Joe Laws George Lewis Mac Lewis George Little Chuck Long Dave Long Tyler Luebke Greg Mabin Forest Masterson	C QB QB LB OT DL QB DE DL DB C C	Eagles & Vikings Raiders & Buccaneers Packers Dolphins Bears Dolphins Lions & Rams Cardinals & Saints Redskins Bills & 49ers Bears	_1970-75 _1960-61 _1974-76 _1934-45 2005 1958 _1985-88 _1986-94 _1966-72 2005 2017- 1945
Bill Lapham Larry Lawrence Joe Laws George Lewis Mac Lewis George Little Chuck Long Dave Long Tyler Luebke Greg Mabin Forest Masterson Gus Mastrogny	C QB _ QB _ LB OT _ DL _ QB _ DE _ DL _ DB _ C E E E E E E E	Eagles & Vikings Raiders & Buccaneers Packers Dolphins Bears Dolphins Lions & Rams Cardinals & Saints Redskins Bills & 49ers Bears Bears Bears	_1970-75 _1960-61 _1974-76 _1934-45 2005 1958 _1985-88 _1986-94 _1966-72 2005 2017- 1945 1931
Bill Lapham Larry Lawrence Joe Laws George Lewis Mac Lewis George Little Chuck Long Dave Long Tyler Luebke Greg Mabin Forest Masterson Gus Mastrogny	C QB _ QB _ LB OT _ DL _ QB _ DE _ DL _ DB _ C E E E E E E E	Eagles & Vikings Raiders & Buccaneers Packers Dolphins Bears Dolphins Lions & Rams Cardinals & Saints Redskins Bills & 49ers Bears Bears Bears	_1970-75 _1960-61 _1974-76 _1934-45 2005 1958 _1985-88 _1986-94 _1966-72 2005 2017- 1945 1931
Bill Lapham Larry Lawrence Joe Laws George Lewis Mac Lewis George Little Chuck Long Dave Long Tyler Luebke Greg Mabin Forest Masterson Gus Mastrogny Bryan Mattison *Riley McCarron	C QB _ QB _ LB _ OT _ DL _ QB _ DE _ DL _ DB _ C E _ DE/OL _ WR _	Eagles & Vikings Raiders & Buccaneers Packers Dolphins Bears Lions & Rams Cardinals & Saints Redskins Bills & 49ers Bears Bears Jets, Ravens, Rams, Chiefs Patriots	_1970-75 _1960-61 _1974-76 _1934-45 2005 1958 _1986-94 _1966-72 2005 2017- 1945 1931 _2008-12 2017-
Bill Lapham Larry Lawrence Joe Laws George Lewis Mac Lewis George Little Chuck Long Dave Long Tyler Luebke Greg Mabin Forest Masterson Gus Mastrogny Bryan Mattison *Riley McCarron Jeremy McKinney	C QB _ _ QB _ LB _ OT _ _ DL _ DB _ _ DE _ DL _ _ DB _ C E _ _ DE/OL _ WR _ OL _	Eagles & Vikings	_1970-75 _1960-61 _1974-76 _1934-45 2005 1958 _1986-94 _1966-72 2005 2017- 1945 1931 2008-12 2017- 1998-02
Bill Lapham Larry Lawrence Joe Laws George Lewis Mac Lewis George Little Chuck Long Dave Long Tyler Luebke Greg Mabin Forest Masterson Gus Mastrogny Bryan Mattison *Riley McCarron Jeremy McKinney Pete McMahon	C QB _ QB _ LB _ OT _ DL _ QB _ DE _ DL _ DB _ C _ E _ DE/OL _ WR _ OL _ O	Eagles & Vikings	_1970-75 _1960-61 _1974-76 _1934-45 2005 1958 _1986-94 _1966-72 2005 2017- 1945 1931 2008-12 2017- 1998-02
Bill Lapham Larry Lawrence Joe Laws George Lewis Mac Lewis George Little Chuck Long Dave Long Tyler Luebke Greg Mabin Forest Masterson Gus Mastrogny Bryan Mattison *Riley McCarron Jeremy McKinney Pete McMahon	C QB _ QB _ LB _ OT _ DL _ QB _ DE _ DL _ DB _ C _ E _ DE/OL _ WR _ OL _ O	Eagles & Vikings	_1970-75 _1960-61 _1974-76 _1934-45
Bill Lapham Larry Lawrence Joe Laws George Lewis Mac Lewis George Little Chuck Long Dave Long Tyler Luebke Greg Mabin Forest Masterson Gus Mastrogny Bryan Mattison *Riley McCarron Jeremy McKinney Pete McMahon Marvin McNutt, Jr.	C QB _	Eagles & Vikings Raiders & Buccaneers Packers Dolphins Bears Dolphins Lions & Rams Cardinals & Saints Redskins Bills & 49ers Bears Jets, Ravens, Rams, Chiefs Rams, Browns, Texans & Cowboys Raiders & Browns Eagles, Dolphins, Panthers & Redskins	_1970-75 _1960-61 _1974-76 _1934-45
Bill Lapham Larry Lawrence Joe Laws George Lewis Mac Lewis George Little Chuck Long Dave Long Tyler Luebke Greg Mabin Forest Masterson Gus Mastrogny Bryan Mattison *Riley McCarron Jeremy McKinney Pete McMahon Marvin McNutt, Jr. Miguel Merrick	C QB _ QB _ LB _ OT _ DL _ QB _ DE _ DL _ DB _ C _ DE/OL _ WR _ OL _ OL _ WR _ DB _ DB _ C _ DE/DL _ WR _ OL _ OL _ WR _ DB _ D	Eagles & Vikings	_1970-75 _1960-61 _1974-76 _1934-45 2005 1958 _1985-88 _1986-94 _1966-72 2005 2017 1945 1931 _2008-12 20171998-02 _2005-06 _2012-14 2007
Bill Lapham Larry Lawrence Joe Laws George Lewis Mac Lewis George Little Chuck Long Dave Long Tyler Luebke Greg Mabin Forest Masterson Gus Mastrogny Bryan Mattison *Riley McCarron Jeremy McKinney Pete McMahon Marvin McNutt, Jr. Miguel Merrick Bus Mertes	C QB _ QB _ LB _ OT _ DL _ QB _ DE _ DE _ DE _ C E _ DE/OL _ WR _ OL _ OL _ WR _ DB _ B _ B _ B _ B _ B _ B	Eagles & Vikings Raiders & Buccaneers Packers Dolphins Bears Dolphins Lions & Rams Cardinals & Saints Bells & 49ers Bears Bears Jets, Ravens, Rams, Chiefs Patriots Rams, Browns, Texans & Cowboys Raiders & Browns Eagles, Dolphins, Panthers & Redskins Chargers Bears, Dons, Colts, & Giants	_1970-75 _1960-61 _1974-76 _1934-45 2005 1958 _1985-88 _1986-94 _1966-72 2005 2017 1945 1931 _2008-12 20171998-02 _2005-06 _2012-14 2007 _1945-50
Bill Lapham Larry Lawrence Joe Laws George Lewis Mac Lewis George Little Chuck Long Dave Long Tyler Luebke Greg Mabin Forest Masterson Gus Mastrogny Bryan Mattison *Riley McCarron Jeremy McKinney Pete McMahon Marvin McNutt, Jr. Miguel Merrick Bus Mertes Curt Merz	C QB _ QB _ LB _ OT _ DL _ QB _ DE _ DE _ DE _ OL _ WR _ OL _ OL _ WR _ DB _ B _ B _ E _ E _ E _ E _ E _ E _ E _	Eagles & Vikings Raiders & Buccaneers Packers Dolphins Bears Dolphins Lions & Rams Cardinals & Saints Bills & 49ers Bears Bears Jets, Ravens, Rams, Chiefs Patriots Rams, Browns, Texans & Cowboys Raiders & Browns Eagles, Dolphins, Panthers & Redskins Chargers Bears, Dons, Colts, & Giants Texans & Chiefs	
Bill Lapham Larry Lawrence Joe Laws George Lewis Mac Lewis George Little Chuck Long Dave Long Tyler Luebke Greg Mabin Forest Masterson Gus Mastrogny Bryan Mattison *Riley McCarron Jeremy McKinney Pete McMahon Marvin McNutt, Jr. Miguel Merrick Bus Mertes Curt Merz Ed Miles	C QB _ QB _ LB _ OT _ DL _ DE _ DE _ OL _ OL _ WR _ OL _ OL _ WR _ DB _ E _ E _ LB _ E _ LB _ LB _ LB _ LB _	Eagles & Vikings Raiders & Buccaneers Packers Dolphins Bears Dolphins Lions & Rams Cardinals & Saints Bills & 49ers Bears Bears Jets, Ravens, Rams, Chiefs Patriots Rams, Browns, Texans & Cowboys Raiders & Browns Eagles, Dolphins, Panthers & Redskins Chargers Bears, Dons, Colts, & Giants Texans & Chiefs Dolphins & Falcons	
Bill Lapham Larry Lawrence Joe Laws George Lewis Mac Lewis George Little Chuck Long Dave Long Tyler Luebke Greg Mabin Forest Masterson Gus Mastrogny Bryan Mattison *Riley McCarron Jeremy McKinney Pete McMahon Marvin McNutt, Jr. Miguel Merrick Bus Mertes Curt Merz Ed Miles Brett Miller	C QB QB LB OT DL DB C OL WR OL OL WR DB E LB CL CL LB CL CL CL CL CL CL WR OL OL WR OL OL WR DB E LB CL C	Eagles & Vikings Raiders & Buccaneers Packers Dolphins Bears Dolphins Lions & Rams Cardinals & Saints Bills & 49ers Bears Bears Jets, Ravens, Rams, Chiefs Patriots Rams, Browns, Texans & Cowboys Raiders & Browns Eagles, Dolphins, Panthers & Redskins Chargers Bears, Dons, Colts, & Giants Texans & Chiefs Dolphins & Falcons Falcons, Chargers and Jets	
Bill Lapham Larry Lawrence Joe Laws George Lewis Mac Lewis George Little Chuck Long Dave Long Tyler Luebke Greg Mabin Forest Masterson Gus Mastrogny Bryan Mattison *Riley McCarron Jeremy McKinney Pete McMahon Marvin McNutt, Jr. Miguel Merrick Bus Mertes Curt Merz Ed Miles Brett Miller Jim Miller	C QB _ QB _ LB _ OT _ DL _ QB _ DE _ DE _ C _ E _ DE/OL _ WR _ OL _ OL _ WR _ DB _ B _ E _ LB _ CL _ G _ G _ G _ G _ G _ G	Eagles & Vikings Raiders & Buccaneers Packers Dolphins Bears Dolphins Lions & Rams Cardinals & Saints Redskins Bills & 49ers Bears Jets, Ravens, Rams, Chiefs Patriots Rams, Browns, Texans & Cowboys Raiders & Browns Eagles, Dolphins, Panthers & Redskins Chargers Bears, Dons, Colts, & Giants Texans & Chiefs Dolphins & Falcons Falcons, Chargers and Jets Falcons 19	
Bill Lapham Larry Lawrence Joe Laws George Lewis Mac Lewis George Little Chuck Long Dave Long Tyler Luebke Greg Mabin Forest Masterson Gus Mastrogny Bryan Mattison *Riley McCarron Jeremy McKinney Pete McMahon Marvin McNutt, Jr. Miguel Merrick Bus Mertes Curt Merz Ed Miles Brett Miller Jim Miller Paul Minnick	C QB _ QB _ LB _ OT _ DL _ QB _ DE _ DE _ OL _ OL _ WR _ OL _ OL _ WR _ DB _ B _ B _ E _ LB _ OL _ G _ G _ G _ G _ G _ G _ G _ G _ G _	Eagles & Vikings Raiders & Buccaneers Packers Dolphins Bears Dolphins Lions & Rams Cardinals & Saints Bills & 49ers Bears Bears Jets, Ravens, Rams, Chiefs Patriots Rams, Browns, Texans & Cowboys Raiders & Browns Eagles, Dolphins, Panthers & Redskins Chargers Bears, Dons, Colts, & Giants Texans & Chiefs Dolphins & Falcons Falcons, Chargers and Jets	

Name	_Pos.	Teams	Years
Tony Mooaki	G_ 	_Rock Island _Chiefs, Bills, Seahawks, Falcons	1920 - 0.
iony wioeaki	'[_Crilers, bills, Searlawks, Falcons Bears	
Dean Moore	I R	49ers	
		_ Patriots, Giants & Cowboys	
loe Mott	LD_	_1 attiots, diants & compays lets & 49ers	1989-93
Brandon Myers	 	_ Jets & 49ers _ Raiders, Giants & Buccaneers_	2009-16
Denny Myers	 	_Bears	1931
Bruce Nelson	· _	Panthers	2003-05
Don Nelson	G	Brooklyn	1937
Bruno Niedziela	т _	Chicago Rockets (AAFC)	1947
John Niland	OG	_Chicago Rockets (AAFC) _Cowboys & Eagles	1966-76
Jerry Niles	B		_1946-47
John Nocera	LB_	_Eagles & Broncos	_1959-63
Karl Noonan	E		_1966-72
Don Norton	E _	_Chargers _Bears	_1960-66
Jay Norvell	LB_	_Bears	_1986-88
Seth Olsen	OL	_Broncos, Vikings, Colts	_2009-12
Forrest Olson	G _	_New York Yankees	1927
Glenn Olson	HB	_Cleveland	1940
Lowell Otte	E _	_Buffalo _Jets	1927
Derek Pagel	DB	_Jets	_2003-05
		_Packers, Redskins & Eagles 19	
Marcus Paschal	DB	_Eagles, Falcons, Ravens	_2007-11
Warren Peiffer	DT	_Saints, Raiders	_1976-77
Bill Perkins	FB_	_Jets _Cleveland	1963
Carl Pignatelli	FB_	_Cleveland	1931
		_Chiefs	
		_Packers & Bills	
Scott Pospisil	DL _	_Chargers	_2002-03
Shaun Prater	DB	_Bengals, Eagles, Vikings &	
		Cardinals	_2012-16
		_Patriots	
Derek Price			1996
Alvin Randolph		_49ers, Packers, Bengals, Viking	
// Dl	-	Lions & Bills	
		_Chiefs _Eagles	_1971-76
		_	
			1952 1956-64
*Riley Reiff	CJ_	Bears & Vikings Lions & Vikings	2012-
Allen Reisner	OL .		2012 - 2011-16
		Portsmouth	
Damien Robinson	 DB	Buccaneers, Jets & Seahawks1	_1730 32 997-2004
Derreck Robinson	DI	_Chargers, Dolphins, Cowboys	8 8
		Browns	
Regaie Roby	Р	Dolphins, Redskins, Buccaneer	rs,
55 ,		Oilers & 49ers	
Matt Rodgers	QB	Bills	
George Rogge	E	Chicago Cardinals & St. Louis	_1931-34
Matt Roth	DE	_Chicago Cardinals & St. Louis _Dolphins & Browns	2005-11
Eric Rothwell	OL	Chiefs	2004
Fred Russell	RB_	Dolphins, Bears & Rams	_2004-06
Bob Sanders	DB	_Colts & Chargers	_2004-10
Ollie Sansen	FB_	_Brooklyn	_1932-35
Tyler Sash	DB	_Brooklyn _Giants	_2011-12
Francis Schammel	G _	_Packers	1937
*Brandon Scherff _	OL	Redskins	2015-
Vin Schleusner	T _	Portsmouth	_1930 31
Herm Schneidman _	B _	_Packers _Eagles	_ 1935 39
Joe Schuster	DL .	_Eagles	_1988 89
Sedrick Shaw	RB_	_Patriots, Browns	_1997-99
Rob Shorman	R	_Steelers	1964 65



Name	_Pos.	Teams	Years
		_49ers	
		_Redskins	
Fred Slater	T	_Milwaukee, Rock Island &	
		Chicago Cardinals	1922-31
Scott Slutzker	TE	_Colts & Saints	1996-99
Bob Smith	B	_Lions	1949-54
*Tevaun Smith	WR	_Colts & Jaguars	2016-
Ben Sobieski	OL _	Bills & 49ers	2003-05
Clinton Solomon	WR	_Rams	2006-07
Amari Spievey	_ DB	_Lions	2010-12
Ricky Stanzi	QB	_Chiefs, Jaguars, Giants, Lions &	&
		Browns	2011-15
Larry Station	LB	_Steelers	
Grant Steen	_OLB	_Patriots	2004
Eric Steinbach	_ OL .	_Bengals & Browns	2003-11
Bob Sullivan	HB	_Pittsburgh & Brooklyn	1947-48
*Jeff Tarpinian	LB	Patriots, Texans	2011-14
Drew Tate	QB	_Rams	2007
Ryan Terry	RB	_Cardinals	1995
George Thompson	G_	_Rock Island	1923-25
Andre Tippett	_ LB_	_Patriots	1982-93
		_Eagles, Seahawks & Patriots	

Name	_Pos.	Years
		_Packers1944-46
		_Rams2016-
Emlen Tunnell	_ DB	_Giants & Packers1948-61
James Vandenberg	_ QB	
Julian Vandervelde	_ OL .	_Eagles2011-16
Ross Verba	_ OL .	Packers, Browns & Lions1997-05
Mark Vlasic	QB	_Chargers, Chiefs, Buccaneers1987-93
Rod Walters	_ OL	Chiefs1976, 78-80
		_Lions & Bears1994-01
Austin Wheatley	TE	_Saints & Cowboys2000-01
Casey Wiegmann	_ OL	_Colts, Jets, Bears, Chiefs &
		Broncos 1996- 2011
Bill Windauer	_ DT	_Colts, Dolphins, Giants & Falcons 1973-76
LeVar Woods	LB	_Cardinals, Bears & Lions2001-07
Dick Woodward	C _	_Giants & Redskins1950-51, 53
Kevin Worthy	LB	_Rams 2004
Guido Wyland	G _	_Rock Island 1920
Bashir Yamini	WR	_Titans, Cowboys & Panthers2000-01
*Marshal Yanda	_ OL	Ravens 2007-
Jim Youel	B	_Redskins1946-48
Markus Zusevics	OL	Patriots2012-13

*On 2018 NFL roster or selected in 2018 NFL Draft. Does not include 2018 free agents.

Player	Team	_ Super Bowl	Player	Team	Super Bowl
Jonathan Babineaux	Atlanta	LI	C.J. Jones	New England	XLII
Mark Bortz	Chicago	XX	Kevin Kasper	New England	XXXIX
Bryan Bulaga	Green Bay	XLV	Bob Kratch	NY Giants/New England	XXV, XXXI
Dallas Clark	Indianapolis	XLI, XLIV	Paul Krause	Minnesota	IV, VIII, IX, XI
Adrian Clayborn	Atlanta	LI	Paul Laaveg	Washington	VII
Sean Considine	Baltimore	XLVI	Riley McCarron	New England	LII
Cole Croston	New England	LII	Curt Merz	Kansas City	I
Mike Devlin	Buffalo	XXVIII	Tony Moeaki	Seattle	XLVII
Tim Dwight	Atlanta	XXXIII	James Morris	New England	XLVII
James Ferentz	Denver/New England_	L, LII	Bruce Nelson	Carolina	XXXVIII
Melvin Foster	Dallas	XXVII	John Niland	Dallas	V, VI
Charles Godfrey	Atlanta	LI	Karl Noonan	Miami	V, VI
Merton Hanks	San Francisco	XXIX	Ed Podolak	Kansas City	IV
Ronnie Harmon	San Diego	XXIX	Mike Reilly	Minnesota	IV
John Harty	San Francisco	XVI	Reggie Roby	Miami	XIX
Jonathan Hayes	Pittsburgh	XXX	Matt Rodgers	Buffalo	XXVII
Jay Hilgenberg	Chicago	XX	Bob Sanders	Indianapolis	_ XLI, XLIV
Wally Hilgenberg	Minnesota	_ IV, VIII, IX, XI	Tyler Sash	New York Giants	XLVI
	Arizona		Jeff Tarpinian	New England	XLVI
Erik Jensen	Pittsburgh	XL	Andre Tippett	New England	XX
Jim Jensen	Denver	XII	Ross Verba	Green Bay	XXXI
Bob Jeter	Green Bay		Marshal Yanda	Baltimore	XLVI



1947 Lou King, QB 1949 Bob McKenzie, E Don Winslow, T 1951 Bill Reichardt, FB 1955 Roger Swedberg, T Roger Wiegmann, FB 1959 John Sawin, T 1960 Jerry Mauren, HB Sherwyn Thorson, G 1961 Bernie Wyatt, HB 1963 Lonnie Rogers, HB Gus Kasapis, T 1965 Dave Long, DE Bill Briggs, DT 1968 Al Bream, E Barry Crees, WB 1969 Mike Cilek, QB Paul Laaveg, OT Melvin Morris, T 1971 Craig Clemons, DB Bill Windauer, DT 1972 Jerry Nelson, MG 1975 Rick Penney, DB Dave Bryant, NG 1977 Barry Tomasetti, OT Jim Hilgenberg, C 1979 Dennis Mosley, RB Cedric Shaw, DB Jim Molini, DE 1980 John Harty, DT Jay Hilgenberg, C Keith Chappelle, WR 1989 Bill Anderson, OL Jeff Koeppel, NG 1992 Alan Cross, TE Jeff Nelson, DT Ted Velicer, OT 1999 Matt Bowen, DB Zeron Flemister, TE Tarig Holman, DB 2000 Jason Baker, P Anthony Herron, DL Kevin Kasper, WR LeVar Woods, LB

Challenge Bowl

1977 Tom McLaughlin, QB

Coaches' All-Star

1961 Mark Manders, G
 1962 Al Hinton, T
 Sherwyn Thorson, G
 1963 Larry Ferguson, HB
 1964 Wally Hilgenberg, G
 Gary Fletcher, C
 1976 Mark Fetter, FB

College Football All-Star Classic

2013 Greg Castillo, DB Matt Tobin, OL James Vandenberg, QB

East-West Shrine

1925

1930 Willis Glassgow, HB
1931 Harold Ely, T
1934 Joe Laws, HB
Francis Schammel, G

Wesley Fry, FB

1936 Dick Crayne, HB1941 Mike Enich, T

Ray Murphy, FB 1942 Al Couppee, QB 1943 Bill Burkett, E

1944 William Baughman, C 1948 Harold Shoener, E

Bob Smith, HB 1949 Dick Woodard, C

1953 Don Chelf, T Jerry Hilgenberg, C

1954 George Broeder, FB John Hall, T

1955 Jerry Reichow, QB Calvin Jones, G

1957 Jim Gibbons, E Alex Karras, T

1959 Bob Jeter, HB Ray Jauch, HB Don Norton, E

1960 Mark Manders, G1961 Bill Van Buren, C

1962 Larry Ferguson, HB Earl McQuiston, G

1963 Mike Reilly, G

Paul Krause, HB **1965** Karl Noonan, FL

John Niland, G **1968** Ed Podolak, TB

1969 Larry Ely, LB1970 Kerry Reardon, SE

1975 Rod Walters, OT

1979 Jim Swift, TE

1981 Ron Hallstrom, OL1982 Reggie Roby, P

Mark Bortz, DT

1983 Joe Levelis, OT

1985 Scott Helverson, WB

1988 Bob Kratch, OL1989 Bill Anderson, OL

1990 Melvin Foster, LB Tony Stewart, RB

1991 Mike Saunders, RB

Leroy Smith, DE **1992** Mike Devlin, C

Danan Hughes, WR 1993 Mike Wells, DT

1995 Casey Wiegmann, OL

1997 Kerry Cooks, DB 1998 Derek Rose, C Eric Thigpen, DB 2000 Jason Baker, P 2002 Kahlil Hill, WR Aaron Kampman, DL 2003 Brad Banks, QB Eric Steinbach, OL 2004 Jared Clauss, DT 2005 Pete McMahon, OL Derreck Robinson, DE 2007 Drew Tate, QB 2008 Kenny Iwebema, DE Bryan Mattison, DE 2009 Seth Olsen, OL Bradley Fletcher, CB 2010 Kyle Calloway, OL 2011 Ryan Donahue, P Karl Klug, DL 2012 Shaun Prater, DB Markus Zusevics, OL 2013 Keenan Davis, WR James Ferentz, OL Micah Hyde, DB 2015 Jordan Lomax, DB

Grid Iron Classic

1999 Zeron Flemister, TE
2003 Fred Barr, LB

C. J. Jones, WR
2004 Maurice Brown, WR

Nathan Chandler, QB

Kevin Worthy, LB
2005 David Bradley, P

Hula Bowl

1955 George Broeder, FB 1956 Calvin Jones, G 1957 Frank Gilliam, E 1958 Alex Karras, T Jim Gibbons, E 1959 Randy Duncan, QB 1960 Ray Jauch, HB 1961 Mark Manders, G Charles Lee, T 1962 Bill Van Buren, C 1963 Larry Ferguson, HB Earl McQuiston, G 1964 Mike Reilly, G Wally Hilgenberg, G 1965 Tony Giacobazzi, E

1965 Tony Giacobazzi,1966 Karl Noonan, FLJohn Niland, OG

1967 Silas McKinnie, TB1968 Ed Podolak, TB

1969 Larry Ely, LB 1970 Kerry Reardo

1970 Kerry Reardon, SE1978 Dave Becker, DB1979 Dennis Mosley, RB

1980 Keith Chappelle, SE Jay Hilgenberg, C 1981 Andre Tippett, DE 1983 John Alt, OT Norm Granger, FB Joel Hilgenberg, C 1984 Owen Gill, FB 1986 Ken Sims, DB 1987 Kerry Burt, DB Mike Flagg, TE 1988 Marv Cook, TE Chuck Hartlieb, QB 1990 Nick Bell, RB Merton Hanks, DB 1991 Leroy Smith, DE 1992 Mike Devlin, C Alan Cross, TE Danan Hughes, WR 1994 Fritz Fequiere, OL 1995 Matt Purdy, OL Casey Wiegmann, OL 1996 Bill Ennis-Inge, DE 1997 Tavian Banks, RB 1998 Eric Thigpen, FS Matt Bowen, DB 1999 Zeron Flemister, TE Bashir Yamini, WR 2000 Kevin Kasper, WR 2002 Kahlil Hill, WR Jerry Montgomery, DL 2003 Brad Banks, QB Derek Pagel, DB David Porter, OL 2004 Fred Russell, RB

Tony Jackson, TE

Antwan Allen, DB

Brian Ferentz, OL

2005

2006



| Tribune All-Star

Japa	n Bowl
1979	Dave Holsclaw, PK
1980	Keith Chappelle, WR
	Jay Hilgenberg, C
	John Harty, DT
1981	Andre Tippett, DE
1982	Brett Miller, OT
1983	John Alt, OT
	Joel Hilgenberg, C
1984	Owen Gill, FB
1985	Bill Happel, WR
	Ronnie Harmon, TB
	Chuck Long, QB
	Larry Station, LB
1986	Dave Croston, OT
	Jeff Drost, DT
	Robert Smith, WR
	Mark Vlasic, QB
1987	Quinn Early, WR
	Mike Flagg, TE
	Kevin Harmon, RB
1988	Marv Cook, TE
	Dave Haight, NG
	Chuck Hartlieb, QB
1989	Brad Quast, LB
1990	Nick Bell, RB
	Matt Ruhland, DL
1991	Ron Geater, DT
	Matt Rodgers, QB
	Mike Saunders, RB
1992	Mike Devlin, C
	Danan Hughes, WR

11016	ii-ooutii
1948	Bill Kay, T
1953	Bill Fenton, E
	George Rice, HB
1954	Warren Lawson, C
	Lou Matykiewicz, E
1955	Jim Freeman, E
1957	Frank Bloomquist, G
	Bob Commings, G
	Frank Rigney, T
1959	Don Horn, FB
	Curt Merz, E
	Bill Lapham, C
1960	Lloyd Humphreys, C
1961	Bill Whisler, E
1962	Bill Perkins, FB
1963	Cloyd Webb, E
	Gary Fletcher, C
	Wally Hilgenberg, G
1964	Tony Giacobazzi, E
	Phillip Deutsch, T
1969	Jon Meskimen, G
1970	Layne McDowell, DT
	Tim Sullivan, FB
1972	Craig Darling, OG

| North-South

Seni	or bowi	HILIDU
1952	Bill Reichardt, FB	1934
1954	Jerry Hilgenberg, C	1936
	Don Chelf, T	1939
1956	Jerry Reichow, QB	1940
	Jim Freeman, E	
1958	Jim Gibbons, E	
	Alex Karras, T	1941
	Frank Rigney, T	1942
1960	Bill Lapham, C	
	Don Norton, E	
	Olen Treadway, QB	1943
	Curt Merz, E	
1964	Paul Krause, E	
1970	Layne McDowell, DT	1945
1971	Craig Clemons, DB	1947
1975	Rod Walters, OT	1949
	Jim Jensen, HB	
1979	Jim Swift, TE	1950
1983	Joel Hilgenberg, C	1952
1995	Scott Slutzker, TE	1954
1996	Sedrick Shaw, RB	
	Ross Verba, DB	1956
1997	Tim Dwight, WR	
	Mike Goff, OL	1958
1998	Jared DeVries, DT	
	Matt Hughes, LB	1959
2002	Ladell Betts, RB	1960
2003	Colin Cole, DT	1963
	Eric Steinbach, OL	1964
	Bruce Nelson, C	
2004	Maurice Brown, WR	
	Nate Kaeding, PK	1966
	Bob Sanders, DB	
2005	Jonathan Babineaux, DL	1969
	Sean Considine, DB	1972
	Matt Roth, DE	1976
2006	Chad Greenway, LB	
200-	Abdul Hodge, LB	
2007	Scott Chandler, TE	
2005	Marshal Yanda, OL	
2008	Charles Godfrey, DB	
2009	Mitch King, DT	
7010	A LEGGGIR	

2010 A. J. Edds, LB

2011 Christian Ballard, DL Adrian Clayborn, DL

2012 Mike Daniels, DL

2014 Carl Davis, DL

2016

2017

2015 Austin Blythe, OL

2013 C.J. Fiedorowicz, TE

Ricky Stanzi, QB

Marvin McNutt, Jr., WR

Christian Kirksey, LB

Louis Trinca-Pasat, DL

Henry Krieger Coble, TE

C.J. Beathard, QB

Jaleel Johnson, DL

Desmond King, DB

Akrum Wadley, RB Sean Welsh, OL

Senior Bowl

11100	iiic Aii-otai
1934	Joe Laws, HB
1936	Dick Crayne, FB
1939	Frank Balazs, FB
1940	Nile Kinnick, HB
	Floyd Dean, HB
	Dick Evans, E
1941	Ken Pettit, E
1942	Bill Diehl, C
	Bill Green, RB
	Jim Walker, T
1943	Tom Hand, C
	Jim Youell, QB
	Bob Penaluna, G
1945	Stan Mohrbacher, T
1947	Bruno Niedziela, T
1949	Bill Kay, T
	Al DiMarco, QB
1950	Don Winslow, G
1952	Bill Reichardt, FB
1954	Jerry Hilgenberg, C
	Bill Fenton, E
1956	Jerry Reichow, QB
	Edward Vincent, HB
1958	Jim Gibbons, E
	Alex Karras, T
1959	Charles Lewis, T
1960	Bill Lapham, C
1963	Larry Ferguson, HB
1964	Wally Hilgenberg, G
	Mike Reilly, G
	Paul Krause, HB
1966	Al Randolph, DB
	John Niland, OG
1969	Ed Podolak, HB
1972	Craig Clemons, DB
1976	Joe Devlin, OG
	Jim Jensen, HB
	Rod Walters, OT

King Classic 1989 Brad Quast, LB

Las Vegas Classic

2004 Grant Steen, LB

All-Star Honors

Jerry Reichow

Most Valuable Player, 1955 East-West Shrine Game

Paul Krause

Most Valuable Player, 1964 Senior Bowl

Craig Clemons

Best Defensive Back, 1971 Senior Bowl

Fred Russell

Team MVP, 2004 Hula Bowl

Carl Davis

Practice Player of the Week, defense, 2015 Senior Bowl



lowa football has been a popular choice for football fans, as lowa's attendance figures would indicate. But the Hawkeyes have also been a favorite for television viewers as well, as nearly all of lowa's football games in recent seasons have been selected for television. Iowa football games were televised on five different networks seven out of the last eight seasons (2008, 2009, 2011, 2012, 2013, 2014, 2015). In 2010, all 13 games were televised by ABC, ESPN or the Big Ten Network. Every lowa game over the past 15 seasons has been televised, with 137 games being carried to a national audience. All 12 of Iowa's regular season games during the 2016 season will again be televised. The Hawkeyes have a 210-139-5 overall television record, and during one stretch (1955 to 1959) went 10 games without a defeat.

1953 (1-0)	Network
10/24_ lowa 19, Indiana 13	NBC
1954 (1-0)	Network
9/25 lowa 14, Michigan State 10) ABC
1955 (1-1) 10/29_ Michigan 33, lowa 21	Network
10/29_ Michigan 33, lowa 21	NBC
11/5 lowa 26, Minnesota 0	CBS
1956 (3-0)	Network
9/29 lowa 27, Indiana 0	NBC
11/10_ lowa 7, Minnesota 0	NBC
1/1 lowa 35, Oregon State 19 _	NBC
1957 (1-0-1) 11/2 lowa 21, Michigan 21	Network
11/2 lowa 21, Michigan 21	NBC
11/23_ Iowa 21, Notre Dame 13	NBC
1958 (3-0)	Network
10/18_ Iowa 20, Wisconsin 9	NBC
11/22_ lowa 31, Notre Dame 21_	
1/1 lowa 38, California 12	NBC
1959 (1-1)	
10/10_ lowa 37, Michigan State 8	
10/24_ Purdue 14, Iowa 7	ABC
1960 (2-0)	Network
10/15_ lowa 28, Wisconsin 21	ABC
11/12_ Iowa 35, Ohio State 12	ABC
1961 (1-1)	Network
10/7 lowa 35, Southern Cal 34 _	ABC
11/11_ Minnesota 16, lowa 9	ABC
1964 (1-0)	Network
10/3 lowa 28, Washington 18	NBC
1965 (1-1)	Network
9/25 lowa 27, Oregon State 7	
11/6 Michigan State 35, Iowa 0	NBC
1969 (2-0)	Network
10/25_ lowa 19, Michigan State 18	
11/8 lowa 28, Indiana 17	ABC
1971 (0-1)	Network
1971 (0-1)	ABC
1977 (1-1)	Network
9/17 lowa 12, lowa State 10	ABC
10/28_ Purdue 34, Iowa 7	

efeat.	
1981 (1-2)	Network
10/24 _ Minnesota 12, Iowa 10	ABC
11/14_ lowa 17, Wisconsin 7	
1/1 Washington 28, lowa 0	
1982 (3-0)	Notwork
10/9 lowa 24, Indiana 20	CDC
10/30_ lowa 14, Illinois 13	CD3
12/31_ lowa 28, Tennessee 22	CBS
1983 (2-2)	Network
9/10 lowa 51, lowa State 10	
9/24 lowa 20, Ohio State 14	CBS
10/22_ Michigan 16, lowa 13	
12/31_ Florida 14, Iowa 6	ABC
1984 (5-3-1)	Network
9/8 lowa 59, lowa State 21	REG
9/22 Ohio State 45, Iowa 26	CBS
9/29 lowa 21, Illinois 16	
10/20 lowa 26, Michigan 0	CBS
10/27_ lowa 24, Indiana 20	RFG
11/3 lowa 10, Wisconsin 10	
11/10_ Michigan State 17, Iowa 16	
11/17_ Minnesota 23, Iowa 17	
11/17_ Willinesota 25,10Wa 17	11.20
12/26 Iowa 55. Texas 17	METRO
12/26_ lowa 55, Texas 17	
1985 (5-2)	Network
1985 (5-2) 9/28 lowa 57, lowa State 3	Network RAYCOM
1985 (5-2)	Network RAYCOM CBS
1985 (5-2)	Network RAYCOM CBS CBS
1985 (5-2)	Network RAYCOM CBS CBS CBS
1985 (5-2)	Network RAYCOM CBS CBS CBS CBS
1985 (5-2)	Network RAYCOM CBS CBS CBS CBS
1985 (5-2)	Network RAYCOM CBS CBS CBS CBS
1985 (5-2)	Network RAYCOM CBS CBS CBS CBS NBC
1985 (5-2)	Network RAYCOM CBS CBS CBS CBS WTBS NBC
1985 (5-2)	Network RAYCOM CBS CBS CBS WTBS NBC
1985 (5-2)	Network RAYCOM CBS CBS CBS WTBS NBC Network WTBS CBS
1985 (5-2) 9/28 lowa 57, lowa State 3 10/5 lowa 35, Michigan State 31 10/19 _ lowa 12, Michigan 10 11/2 Ohio State 22, lowa 13 11/16 _ lowa 27, Purdue 24 11/23 _ lowa 31, Minnesota 9 1/1 UCLA 45, lowa 28 1986 (4-2) 9/13 lowa 43, lowa State 7 10/4 lowa 24, Michigan State 21 10/18 Michigan 20, lowa 17	Network RAYCOM CBS CBS CBS WTBS NBC Network WTBS CBS CBS
1985 (5-2) 9/28 lowa 57, lowa State 3 10/5 lowa 35, Michigan State 31 10/19 _ lowa 12, Michigan 10 11/2 Ohio State 22, lowa 13 11/16 _ lowa 27, Purdue 24 11/23 _ lowa 31, Minnesota 9 1/1 UCLA 45, lowa 28 1986 (4-2) 9/13 lowa 43, lowa State 7 10/4 lowa 24, Michigan State 21 10/18 Michigan 20, lowa 17	Network RAYCOM CBS CBS CBS WTBS NBC Network WTBS CBS CBS
1985 (5-2)	Network RAYCOM CBS CBS CBS WTBS NBC Network WTBS CBS CBS WTBS WTBS
1985 (5-2)	Network RAYCOM CBS CBS CBS WTBS NBC Network WTBS CBS CBS WTBS MTBS MTBS MTBS MTBS MTBS MTBS MTBS
1985 (5-2)	Network RAYCOM CBS CBS CBS WTBS NBC Network WTBS CBS WTBS WTBS MTBS REG Network
1985 (5-2) 9/28 lowa 57, lowa State 3 10/5 lowa 35, Michigan State 31 10/19 lowa 12, Michigan 10 11/2 Ohio State 22, lowa 13 11/16 lowa 27, Purdue 24 11/23 lowa 31, Minnesota 9 1/1 UCLA 45, lowa 28 1986 (4-2) 9/13 lowa 43, lowa State 7 10/4 lowa 24, Michigan State 21 10/18 Michigan 20, lowa 17 11/1 Ohio State 31, lowa 10 11/22 lowa 30, Minnesota 27 12/30 lowa 39, San Diego State 38 1987 (4-3) 8/30 Tennessee 23, lowa 22	Network RAYCOM — CBS — CBS — CBS — WTBS — NBC Network — WTBS — CBS — WTBS — CBS — WTBS — CBS — WTBS — WTBS — WTBS — WTBS — WTBS — MEG Network — ABC
1985 (5-2) 9/28 lowa 57, lowa State 3 10/5 lowa 35, Michigan State 31 10/19 lowa 12, Michigan 10 11/2 Ohio State 22, lowa 13 11/16 lowa 27, Purdue 24 11/23 lowa 31, Minnesota 9 1/1 UCLA 45, lowa 28 1986 (4-2) 9/13 lowa 43, lowa State 7 10/4 lowa 24, Michigan State 21 10/18 Michigan 20, lowa 17 11/1 Ohio State 31, lowa 10 11/22 lowa 30, Minnesota 27 12/30 lowa 39, San Diego State 38 1987 (4-3) 8/30 Tennessee 23, lowa 22 9/19 lowa 48, lowa State 9	Network RAYCOM CBS CBS CBS WTBS NBC Network WTBS CBS WTBS WTBS MTBS MTBS MTBS MTBS MTBS MTBS MTBS M
1985 (5-2) 9/28 lowa 57, lowa State 3 10/5 lowa 35, Michigan State 31 10/19 lowa 12, Michigan 10 11/2 Ohio State 22, lowa 13 11/16 lowa 27, Purdue 24 11/23 lowa 31, Minnesota 9 1/1 UCLA 45, lowa 28 1986 (4-2) 9/13 lowa 43, lowa State 7 10/4 lowa 24, Michigan State 21 10/18 Michigan 20, lowa 17 11/1 Ohio State 31, lowa 10 11/22 lowa 30, Minnesota 27 12/30 lowa 39, San Diego State 38 1987 (4-3) 8/30 Tennessee 23, lowa 22 9/19 lowa 48, lowa State 9 10/3 Michigan St. 19, lowa 14	Network RAYCOM CBS CBS CBS WTBS NBC Network WTBS CBS WTBS WTBS MTBS MTBS MTBS MTBS MTBS MTBS MTBS M
1985 (5-2) 9/28 lowa 57, lowa State 3 10/5 lowa 35, Michigan State 31 10/19 lowa 12, Michigan 10 11/2 Ohio State 22, lowa 13 11/16 lowa 27, Purdue 24 11/23 lowa 31, Minnesota 9 1/1 UCLA 45, lowa 28 1986 (4-2) 9/13 lowa 43, lowa State 7 10/4 lowa 24, Michigan State 21 10/18 Michigan 20, lowa 17 11/1 Ohio State 31, lowa 10 11/22 lowa 30, Minnesota 27 12/30 lowa 39, San Diego State 38 1987 (4-3) 8/30 Tennessee 23, lowa 22 9/19 lowa 48, lowa State 9 10/3 Michigan St. 19, lowa 14 10/17 Michigan 37, lowa 10	Network RAYCOM — CBS — CBS — CBS — WTBS — NBC Network — WTBS — CBS — WTBS — ABC — ABC — ABC — ABC — ABC
1985 (5-2) 9/28 lowa 57, lowa State 3 10/5 lowa 35, Michigan State 31 10/19 lowa 12, Michigan 10 11/2 Ohio State 22, lowa 13 11/16 lowa 27, Purdue 24 11/23 lowa 31, Minnesota 9 1/1 UCLA 45, lowa 28 1986 (4-2) 9/13 lowa 43, lowa State 7 10/4 lowa 24, Michigan State 21 10/18 Michigan 20, lowa 17 11/1 Ohio State 31, lowa 10 11/22 lowa 30, Minnesota 27 12/30 lowa 39, San Diego State 38 1987 (4-3) 8/30 Tennessee 23, lowa 22 9/19 lowa 48, lowa State 9 10/3 Michigan St. 19, lowa 14 10/17 Michigan 37, lowa 10 10/24 lowa 38, Purdue 14	Network RAYCOM CBS CBS CBS CBS WTBS NBC Network WTBS CBS WTBS WTBS WTBS WTBS WTBS WTBS WTBS WT
1985 (5-2) 9/28 lowa 57, lowa State 3 10/5 lowa 35, Michigan State 31 10/19 lowa 12, Michigan 10 11/2 Ohio State 22, lowa 13 11/16 lowa 27, Purdue 24 11/23 lowa 31, Minnesota 9 1/1 UCLA 45, lowa 28 1986 (4-2) 9/13 lowa 43, lowa State 7 10/4 lowa 24, Michigan State 21 10/18 Michigan 20, lowa 17 11/1 Ohio State 31, lowa 10 11/22 lowa 30, Minnesota 27 12/30 lowa 39, San Diego State 38 1987 (4-3) 8/30 Tennessee 23, lowa 22 9/19 lowa 48, lowa State 9 10/3 Michigan St. 19, lowa 14 10/17 Michigan 37, lowa 10	Network RAYCOM CBS CBS CBS CBS WTBS NBC Network WTBS CBS WTBS WTBS WTBS WTBS WTBS WTBS WTBS WT

ll televis	ion record, and during or	ne stretch
1988 (3	3-3-3)	Network
9/3	Hawaii 27, Iowa 24	REG
9/24	Iowa 10, Iowa State 3	BIG TEN
	lowa 10, Michigan State 10	
10/15	lowa 17, Michigan 17	ABC
10/22	lowa 17, Michigan 17 lowa 31, Purdue 7	BIG TEN
10/29	Indiana 45, Iowa 34	ABC
11/12	Iowa 24, Ohio State 24	BIG TEN
	lowa 31, Minnesota 22	
	N. C. State 28, Iowa 23	
1989 (1	I-3)	Network
	lowa 31, Iowa State 21	
	Michigan 26, lowa 12	
11/4	Illinois 31. Iowa 7	ABC
11/11_	Illinois 31, Iowa 7 Ohio State 28, Iowa 0	ESPN
1990 (4	1-2)	Network
9/22	Iowa 45, Iowa State 35	REG
10/20	lowa 24, Michigan 23	ESPN
	lowa 54, Illinois 28	
11/10	Ohio State 27, Iowa 26	ABC
	Iowa 38, Purdue 9	
Jan. 1_	Washington 46, lowa 34	ABC
1991 (6	5-1-1)	Network
9/7	Iowa 53, Hawaii 10	ESPN
	lowa 29, Iowa State 10	
10/5	Michigan 43, lowa 24	ABC
10/19	lowa 24, Illinois 21	ABC
10/26	Iowa 24, Illinois 21 Iowa 31, Purdue 21	ESPN
11/2	lowa 16, Ohio State 9	ABC
	lowa 38, Indiana 21	
	lowa 13, BYU 13	
1992 (2	2-5)	Network
	N. C. State 24, Iowa 14	
	Miami (FL) 24, Iowa 7	
	lowa 21, Iowa State 7	
	Colorado 28, Iowa 12	
10/3	Michigan 52, lowa 28	ABC
	lowa 24, Illinois 14	
10/31_	Ohio State 38, Iowa 15	ABC
1993 (1	1-4)	Network
9/11	I -4) lowa 31, lowa State 28	ABC
9/18	Penn State 31, Iowa 0	ABC
	Michigan 24, lowa 7	
	Michigan State 24, Iowa 10	
	California 37, Iowa 3	
1994 (1-2)Network		
9/10	lowa 37, Iowa State 9	ABC
9/17	Penn State 61, Iowa 21	ESPN2
	Michigan 29, lowa 14	



	1	
1995 (5-4) Network 9/16 lowa 27, lowa State 10 REG	2000 (3-7) 8/26 Kansas State 27, Iowa 7 FOX	2004 (10-2) Network 9/4 lowa 39, Kent State 7 E-REG
10/7 lowa 21, Michigan St. 7 BIG TEN	9/16 Iowa State 24, Iowa 14 E-REG	9/11 lowa 17, lowa State 10 E-REG
10/14_ lowa 22, Indiana 13 ESPN2	9/23 Nebraska 42, Iowa 13 ABC	9/18 Arizona State 44, Iowa 7 E-REG
10/21_ Penn State 41, Iowa 27 ABC	9/30 Indiana 45, Iowa 33 E-REG	9/25 Michigan 30, lowa 17 ABC
10/28 Ohio State 56, Iowa 35 ESPN	10/7 lowa 21, Michigan State 16 _ E-REG	10/2 lowa 38, Michigan State 16 _ E-REG
11/4 Illinois 26, Iowa 7 ESPN	10/21_ Ohio State 38, Iowa 10 E-REG	10/16_ lowa 33, Ohio State 7 ABC
11/11 Northwestern 31, Iowa 20 _ BIG TEN	10/28 Wisconsin 13, Iowa 7 E-REG	10/23 _ lowa 6, Penn State 4 ESPN2
11/18 lowa 33, Wisconsin 20 ESPN2	11/4 lowa 26, Penn St. 23 (2 OT) E-REG	10/30_ lowa 23, Illinois 13 E-REG
12/29 lowa 38, Washington 18 CBS	11/11_ Iowa 27, Northwestern 17 E-REG	11/6 Iowa 23, Purdue 21 ESPN
-	11/18 _ Minnesota 27, Iowa 24 E-REG	11/13_ Iowa 29, Minnesota 27 ESPN
1996 (8-3)Network		11/20 lowa 30, Wisconsin 7 ESPN
9/7 Iowa 21, Arizona 20 ESPN	2001 (6-5)Network	1/1 lowa 30, LSU 25 ABC
9/14 lowa 38, lowa State 13 ABC	9/1 Iowa 51, Kent State 0 E-REG	
9/21 Tulsa 27, Iowa 20 REG	9/8 lowa 44, Miami, OH 19 E-REG	2005 (7-5)Network
10/5 lowa 37, Michigan State 30 _ ESPN2	9/29 lowa 24, Penn State 18 ESPN	9/4 Iowa 56, Ball State 0 E-REG
10/19_ Iowa 21, Penn State 20 ESPN2	10/6 Purdue 23, lowa 14 ESPN	9/10 lowa State 23, lowa 3 ABC
10/26_ Ohio State 38, Iowa 26 ABC	10/13 _ Michigan St. 31, lowa 28 ESPN2	9/17 lowa 45, Northern lowa 21 E-REG
11/2 lowa 31, Illinois 21 BIG TEN	10/20_ lowa 42, Indiana 28 E-REG	9/24 Ohio State 31, Iowa 6 ABC
11/9 Northwestern 40, Iowa 13 ABC	10/27_ Michigan 32, Iowa 26 ABC	10/1 lowa 35, Illinois 7 E-REG
	11/3 Wisconsin 34, lowa 28 E-REG	
11/16_ lowa 31, Wisconsin 0 ESPN		10/8 lowa 34, Purdue 17 ESPN 10/15 _ lowa 38, Indiana 21 E-REG
11/23	11/10 lowa 59, Northwestern 16 E-REG	
12/20_ Iowa 27, Texas Tech 0 ESPN	11/24_ lowa State 17, lowa 14FOX	10/22 _ Michigan 23, lowa 20 (OT) ABC
1007 (5.5)	12/29_ Iowa 19, Texas Tech 16 ESPN	11/5 Northwestern 28, Iowa 27 ESPN
1997 (5-5)Network		11/12 Iowa 20, Wisconsin 10 ESPN
9/6 lowa 66, Northern lowa 0 E-REG	2002 (11-2)Network	11/19
9/20 lowa 63, lowa State 20 ABC	8/31 lowa 57, Akron 21 E-REG	1/2 Florida 31, Iowa 24 ESPN
9/27 lowa 38, Illinois 10 ESPN2	9/7 lowa 29, Miami, OH 24 E-REG	
10/4 Ohio State 23, Iowa 7 ABC	9/14 lowa State 36, lowa 31 ESPN2	2006 (6-7)Network
10/18_ Michigan 28, lowa 24 ESPN	9/21 Iowa 48, Utah State 7 E-REG	9/2 Iowa 41, Montana 7ESPNU
10/25_ lowa 62, Indiana 0 E-REG	9/28 lowa 35, Penn State 28 (OT) ESPN	9/9 Iowa 20, Syracuse 13 (2 OT) ABC
11/1 lows 25 Durdus 17 ECDNS	1 10/E lows 21 Durdus 20 ECDN	9/16 Iowa 27, Iowa State 17 ESPN
11/1 Iowa 35, Purdue 17 ESPN2	10/5 Iowa 31, Purdue 28 ESPN	
11/8 Wisconsin 13, Iowa 10 ESPN	10/12_ lowa 44, Michigan State 16 ESPN	9/23 lowa 24, Illinois 7 E-REG
	10/12_ lowa 44, Michigan State 16 ESPN 10/19_ lowa 24, Indiana 6 E-REG	
11/8 Wisconsin 13, Iowa 10 ESPN	10/12_ lowa 44, Michigan State 16 ESPN	9/23 lowa 24, Illinois 7 E-REG
11/8 Wisconsin 13, Iowa 10 ESPN 11/15 _ Northwestern 15, Iowa 14 ESPN2 12/31 Arizona State 17, Iowa 7 CBS	10/12_ lowa 44, Michigan State 16 ESPN 10/19_ lowa 24, Indiana 6 E-REG	9/23 lowa 24, Illinois 7 E-REG 9/30 Ohio State 38, lowa 17 ABC 10/7 lowa 47, Purdue 17 ESPNU 10/14 _ Indiana 31, lowa 28 ESPN2
11/8 Wisconsin 13, lowa 10 ESPN 11/15 _ Northwestern 15, lowa 14 ESPN2 12/31 Arizona State 17, lowa 7 CBS 1998 (3-6) Network	10/12_ lowa 44, Michigan State 16 ESPN 10/19_ lowa 24, Indiana 6 E-REG 10/26_ lowa 34, Michigan 9 E-REG	9/23 lowa 24, Illinois 7 E-REG 9/30 Ohio State 38, lowa 17 ABC 10/7 lowa 47, Purdue 17 ESPNU 10/14 _ Indiana 31, lowa 28 ESPN2 10/21 _ Michigan 20, lowa 6 ABC
11/8 Wisconsin 13, Iowa 10 ESPN 11/15 _ Northwestern 15, Iowa 14 ESPN2 12/31 Arizona State 17, Iowa 7 CBS	10/12 Iowa 44, Michigan State 16 ESPN 10/19 Iowa 24, Indiana 6 E-REG 10/26 Iowa 34, Michigan 9 E-REG 11/2 Iowa 20, Wisconsin 3 ESPN	9/23 lowa 24, Illinois 7 E-REG 9/30 Ohio State 38, lowa 17 ABC 10/7 lowa 47, Purdue 17 ESPNU 10/14 _ Indiana 31, lowa 28 ESPN2
11/8 Wisconsin 13, lowa 10 ESPN 11/15 _ Northwestern 15, lowa 14 ESPN2 12/31	10/12 Iowa 44, Michigan State 16 ESPN 10/19 Iowa 24, Indiana 6 E-REG 10/26 Iowa 34, Michigan 9 E-REG 11/2 Iowa 20, Wisconsin 3 ESPN 11/9 Iowa 62, Northwestern 10 ESPN2	9/23 lowa 24, Illinois 7 E-REG 9/30 Ohio State 38, lowa 17 ABC 10/7 lowa 47, Purdue 17 ESPNU 10/14 _ Indiana 31, lowa 28 ESPN2 10/21 _ Michigan 20, lowa 6 ABC
11/8 Wisconsin 13, lowa 10 ESPN 11/15 _ Northwestern 15, lowa 14 ESPN2 12/31 Arizona State 17, lowa 7 CBS 1998 (3-6) Network 9/5 lowa 38, C. Michigan 0 E-REG 9/12 _ lowa State 27, lowa 9 ESPN2	10/12 Iowa 44, Michigan State 16 ESPN 10/19 Iowa 24, Indiana 6 E-REG 10/26 Iowa 34, Michigan 9 E-REG 11/2 Iowa 20, Wisconsin 3 ESPN 11/9 Iowa 62, Northwestern 10 ESPN 11/16 Iowa 45, Minnesota 21 ESPN	9/23 lowa 24, Illinois 7 E-REG 9/30 Ohio State 38, Iowa 17 ABC 10/7 lowa 47, Purdue 17 ESPNU 10/14 _ Indiana 31, Iowa 28 ESPN2 10/21 _ Michigan 20, Iowa 6 ABC 10/28 _ Iowa 24, N. Illinois 21 ESPNU 11/4 Northwestern 21, Iowa 7 E-REG
11/8 Wisconsin 13, lowa 10 ESPN 11/15 _ Northwestern 15, lowa 14 ESPN2 12/31 Arizona State 17, lowa 7 CBS 1998 (3-6) Network 9/5 lowa 38, C. Michigan 0 E-REG 9/12 _ lowa State 27, lowa 9 ESPN2 9/19 Arizona 35, lowa 11 FOX	10/12 Iowa 44, Michigan State 16 ESPN 10/19 Iowa 24, Indiana 6 E-REG 10/26 Iowa 34, Michigan 9 E-REG 11/2 Iowa 20, Wisconsin 3 ESPN 11/9 Iowa 62, Northwestern 10 ESPN 11/16 Iowa 45, Minnesota 21 ESPN 1/2 USC 38, Iowa 17 ABC	9/23 lowa 24, Illinois 7 E-REG 9/30 Ohio State 38, lowa 17 ABC 10/7 lowa 47, Purdue 17 ESPNU 10/14 _ Indiana 31, lowa 28 ESPN2 10/21 _ Michigan 20, lowa 6 ABC 10/28 _ lowa 24, N. Illinois 21 ESPNU 11/4 _ Northwestern 21, lowa 7 E-REG 11/11 _ Wisconsin 24, lowa 21 ESPN
11/8 Wisconsin 13, lowa 10 ESPN 11/15 _ Northwestern 15, lowa 14 ESPN2 12/31 Arizona State 17, lowa 7 CBS 1998 (3-6) Network 9/5 lowa 38, C. Michigan 0 E-REG 9/12 _ lowa State 27, lowa 9 ESPN2 9/19 Arizona 35, lowa 11 FOX 9/26 lowa 37, Illinois 14 E-REG	10/12 Iowa 44, Michigan State 16 ESPN 10/19 Iowa 24, Indiana 6 E-REG 10/26 Iowa 34, Michigan 9 E-REG 11/2 Iowa 20, Wisconsin 3 ESPN 11/9 Iowa 62, Northwestern 10 ESPN 11/16 Iowa 45, Minnesota 21 ESPN 1/2 USC 38, Iowa 17 ABC	9/23 lowa 24, Illinois 7
11/8 Wisconsin 13, lowa 10 ESPN 11/15 _ Northwestern 15, lowa 14 ESPN2 12/31 Arizona State 17, lowa 7 CBS 1998 (3-6) Network 9/5 lowa 38, C. Michigan 0 E-REG 9/12 _ lowa State 27, lowa 9 ESPN2 9/19 Arizona 35, lowa 11 FOX 9/26 _ lowa 37, Illinois 14 E-REG 10/3 Michigan 12, lowa 9 ABC	10/12	9/23 lowa 24, Illinois 7 E-REG 9/30 Ohio State 38, lowa 17 ABC 10/7 lowa 47, Purdue 17 ESPNU 10/14 _ Indiana 31, lowa 28 ESPN2 10/21 _ Michigan 20, lowa 6 ABC 10/28 _ lowa 24, N. Illinois 21 ESPNU 11/4 _ Northwestern 21, lowa 7 E-REG 11/11 _ Wisconsin 24, lowa 21 ESPN
11/8 Wisconsin 13, lowa 10 ESPN 11/15 Northwestern 15, lowa 14 ESPN2 12/31 Arizona State 17, lowa 7 CBS 1998 (3-6) Network 9/5 lowa 38, C. Michigan 0 E-REG 9/12 lowa State 27, lowa 9 ESPN2 9/19 Arizona 35, lowa 11 FOX 9/26 lowa 37, Illinois 14 E-REG 10/3 Michigan 12, lowa 9 ABC 10/10 lowa 26, Northwestern 24 ESPN2	10/12_ lowa 44, Michigan State 16ESPN 10/19_ lowa 24, Indiana 6	9/23 lowa 24, Illinois 7
11/8 Wisconsin 13, Iowa 10	10/12_ lowa 44, Michigan State 16ESPN 10/19_ lowa 24, Indiana 6	9/23 lowa 24, Illinois 7 E-REG 9/30 Ohio State 38, lowa 17 ABC 10/7 lowa 47, Purdue 17 ESPNU 10/14 Indiana 31, lowa 28 ESPN2 10/21 Michigan 20, lowa 6 ABC 10/28 lowa 24, N. Illinois 21 ESPNU 11/4 Northwestern 21, lowa 7 E-REG 11/11 Wisconsin 24, lowa 21 ESPN 11/18 Minnesota 34, lowa 24 ESPN 12/30 Texas 26, lowa 24 ESPN Network
11/8 Wisconsin 13, Iowa 10	10/12_ lowa 44, Michigan State 16ESPN 10/19_ lowa 24, Indiana 6	9/23 lowa 24, Illinois 7
11/8 Wisconsin 13, Iowa 10	10/12_ lowa 44, Michigan State 16ESPN 10/19_ lowa 24, Indiana 6	9/23 lowa 24, Illinois 7
11/8 Wisconsin 13, lowa 10 ESPN 11/15 Northwestern 15, lowa 14 ESPN2 12/31 Arizona State 17, lowa 7 CBS 1998 (3-6) Network 9/5 lowa 38, C. Michigan 0 E-REG 9/12 lowa State 27, lowa 9 ESPN2 9/19 Arizona 35, lowa 11 FOX 9/26 lowa 37, Illinois 14 E-REG 10/3 Michigan 12, lowa 9 ABC 10/10 lowa 26, Northwestern 24 ESPN2 10/17 Indiana 14, lowa 7 E-REG 10/24 Wisconsin 31, lowa 0 ABC 11/14 Ohio State 45, lowa 14 ABC	10/12_ lowa 44, Michigan State 16ESPN 10/19_ lowa 24, Indiana 6	9/23 lowa 24, Illinois 7
11/8 Wisconsin 13, lowa 10 ESPN 11/15 _ Northwestern 15, lowa 14 ESPN2 12/31	10/12_ lowa 44, Michigan State 16ESPN 10/19_ lowa 24, Indiana 6	9/23 lowa 24, Illinois 7
11/8 Wisconsin 13, lowa 10 ESPN 11/15 Northwestern 15, lowa 14 ESPN2 12/31 Arizona State 17, lowa 7 CBS 1998 (3-6) Network 9/5 lowa 38, C. Michigan 0 E-REG 9/12 lowa State 27, lowa 9 ESPN2 9/19 Arizona 35, lowa 11 FOX 9/26 lowa 37, Illinois 14 E-REG 10/3 Michigan 12, lowa 9 ABC 10/10 lowa 26, Northwestern 24 ESPN2 10/17 Indiana 14, lowa 7 E-REG 10/24 Wisconsin 31, lowa 0 ABC 11/14 Ohio State 45, lowa 14 ABC 1999 (1-8) Network 9/4 Nebraska 42, lowa 7 ABC	10/12_ lowa 44, Michigan State 16ESPN 10/19_ lowa 24, Indiana 6	9/23 lowa 24, Illinois 7 E-REG 9/30 Ohio State 38, lowa 17 ABC 10/7 lowa 47, Purdue 17 ESPNU 10/14 Indiana 31, lowa 28 ESPN2 10/21 Michigan 20, lowa 6 ABC 10/28 lowa 24, N. Illinois 21 ESPNU 11/4 Northwestern 21, lowa 7 E-REG 11/11 Wisconsin 24, lowa 21 ESPN 11/18 Minnesota 34, lowa 24 E-REG 12/30 Texas 26, lowa 24 ESPN 2007 (6-6) Network 9/1 lowa 16, N. Illinois 3 ESPNU 9/8 lowa 35, Syracuse 0 BTN 9/15 lowa State 15, lowa 13 VERSUS 9/22 Wisconsin 17, lowa 13 ABC 9/29 Indiana 38, lowa 20 BTN
11/8 Wisconsin 13, lowa 10 ESPN 11/15 Northwestern 15, lowa 14 ESPN2 12/31 Arizona State 17, lowa 7 CBS 1998 (3-6) Network 9/5 lowa 38, C. Michigan 0 E-REG 9/12 lowa State 27, lowa 9 ESPN2 9/19 Arizona 35, lowa 11 FOX 9/26 lowa 37, Illinois 14 E-REG 10/3 Michigan 12, lowa 9 ABC 10/10 lowa 26, Northwestern 24 ESPN2 10/17 Indiana 14, lowa 7 E-REG 10/24 Wisconsin 31, lowa 0 ABC 11/14 Ohio State 45, lowa 14 ABC 1999 (1-8) Network 9/4 Nebraska 42, lowa 7 ABC 9/11 lowa State 17, lowa 10 FOX	10/12_ lowa 44, Michigan State 16ESPN 10/19_ lowa 24, Indiana 6	9/23 lowa 24, Illinois 7
11/8 Wisconsin 13, lowa 10 ESPN 11/15 Northwestern 15, lowa 14 ESPN2 12/31 Arizona State 17, lowa 7 CBS 1998 (3-6) Network 9/5 lowa 38, C. Michigan 0 E-REG 9/12 lowa State 27, lowa 9 ESPN2 9/19 Arizona 35, lowa 11 FOX 9/26 lowa 37, Illinois 14 E-REG 10/3 Michigan 12, lowa 9 ABC 10/10 lowa 26, Northwestern 24 ESPN2 10/17 Indiana 14, lowa 7 E-REG 10/24 Wisconsin 31, lowa 0 ABC 11/14 Ohio State 45, lowa 14 ABC 1999 (1-8) Network 9/4 Nebraska 42, lowa 7 ABC 9/11 lowa State 17, lowa 10 FOX 9/18 lowa 24, Northern Illinois 0 E-REG	10/12_ lowa 44, Michigan State 16ESPN 10/19_ lowa 24, Indiana 6	9/23 lowa 24, Illinois 7
11/8 Wisconsin 13, lowa 10 ESPN 11/15 Northwestern 15, lowa 14 ESPN2 12/31 Arizona State 17, lowa 7 CBS 1998 (3-6) Network 9/5 lowa 38, C. Michigan 0 E-REG 9/12 lowa State 27, lowa 9 ESPN2 9/19 Arizona 35, lowa 11 FOX 9/26 lowa 37, Illinois 14 E-REG 10/3 Michigan 12, lowa 9 ABC 10/10 lowa 26, Northwestern 24 ESPN2 10/17 Indiana 14, lowa 7 E-REG 10/24 Wisconsin 31, lowa 0 ABC 11/14 Ohio State 45, lowa 14 ABC 1999 (1-8) Network 9/4 Nebraska 42, lowa 7 ABC 9/11 lowa State 17, lowa 10 FOX 9/18 lowa 24, Northern Illinois 0 E-REG 10/2 Michigan State 49, lowa 3 E-REG	10/12_ lowa 44, Michigan State 16ESPN 10/19_ lowa 24, Indiana 6	9/23 lowa 24, Illinois 7 E-REG 9/30 Ohio State 38, lowa 17 ABC 10/7 lowa 47, Purdue 17 ESPNU 10/14 Indiana 31, lowa 28 ESPN2 10/21 Michigan 20, lowa 6 ABC 10/28 lowa 24, N. Illinois 21 ESPNU 11/4 Northwestern 21, lowa 7 E-REG 11/11 Wisconsin 24, lowa 21 ESPN 11/18 Minnesota 34, lowa 24 E-REG 12/30 Texas 26, lowa 24 ESPN 9/1 lowa 16, N. Illinois 3 ESPNU 9/8 lowa 35, Syracuse 0 BTN 9/15 lowa State 15, lowa 13 VERSUS 9/22 Wisconsin 17, lowa 13 ABC 9/29 Indiana 38, lowa 20 BTN 10/6 Penn State 27, lowa 7 ABC 10/13 lowa 10, Illinois 6 ESPN2 10/20 Purdue 31, lowa 6 ESPN2
11/8 Wisconsin 13, lowa 10 ESPN 11/15 Northwestern 15, lowa 14 ESPN2 12/31 Arizona State 17, lowa 7 CBS 1998 (3-6) Network 9/5 lowa 38, C. Michigan 0 E-REG 9/12 lowa State 27, lowa 9 ESPN2 9/19 Arizona 35, lowa 11 E-REG 10/3 Michigan 12, lowa 9 ABC 10/10 lowa 26, Northwestern 24 ESPN2 10/17 Indiana 14, lowa 7 E-REG 10/24 Wisconsin 31, lowa 0 ABC 11/14 Ohio State 45, lowa 14 ABC 1999 (1-8) Network 9/1 lowa State 17, lowa 10 FOX 9/18 lowa 24, Northern Illinois 0 E-REG 10/2 Michigan State 49, lowa 3 E-REG 10/9 Penn State 31, lowa 7 E-REG	10/12_ lowa 44, Michigan State 16ESPN 10/19_ lowa 24, Indiana 6	9/23 lowa 24, Illinois 7 E-REG 9/30 Ohio State 38, lowa 17 ABC 10/7 lowa 47, Purdue 17 ESPNU 10/14 Indiana 31, lowa 28 ESPN2 10/21 Michigan 20, lowa 6 ABC 10/28 lowa 24, N. Illinois 21 ESPNU 11/4 Northwestern 21, lowa 7 E-REG 11/11 Wisconsin 24, lowa 21 ESPN 11/18 Minnesota 34, lowa 24 E-REG 12/30 Texas 26, lowa 24 ESPN 9/1 lowa 16, N. Illinois 3 ESPNU 9/8 lowa 35, Syracuse 0 BTN 9/15 lowa State 15, lowa 13 VERSUS 9/22 Wisconsin 17, lowa 13 ABC 9/29 Indiana 38, lowa 20 BTN 10/6 Penn State 27, lowa 7 ABC 10/13 lowa 10, Illinois 6 ESPN2 10/20 Purdue 31, lowa 6 ESPN2 10/27 lowa 34, Michigan St. 27 (2 OT) ESPN2
11/8 Wisconsin 13, lowa 10	10/12_ lowa 44, Michigan State 16ESPN 10/19_ lowa 24, Indiana 6	9/23
11/8 Wisconsin 13, lowa 10 ESPN 11/15 Northwestern 15, lowa 14 ESPN2 12/31 Arizona State 17, lowa 7 CBS 1998 (3-6) Network 9/5 lowa 38, C. Michigan 0 E-REG 9/12 lowa State 27, lowa 9 ESPN2 9/19 Arizona 35, lowa 11 FOX 9/26 lowa 37, Illinois 14 E-REG 10/3 Michigan 12, lowa 9 ABC 10/10 lowa 26, Northwestern 24 ESPN2 10/17 Indiana 14, lowa 7 E-REG 10/24 Wisconsin 31, lowa 0 ABC 11/14 Ohio State 45, lowa 14 ABC 1999 (1-8) Network 9/4 Nebraska 42, lowa 7 ABC 9/11 lowa State 17, lowa 10 FOX 9/18 lowa 24, Northern Illinois 0 E-REG 10/2 Michigan State 49, lowa 3 E-REG 10/9 Penn State 31, lowa 7 E-REG 10/16 Northwestern 23, lowa 21 E-REG 10/30 Ohio State 41, lowa 11 E-REG	10/12_ lowa 44, Michigan State 16ESPN 10/19_ lowa 24, Indiana 6	9/23 Iowa 24, Illinois 7 E-REG 9/30 Ohio State 38, Iowa 17 ABC 10/7 Iowa 47, Purdue 17 ESPNU 10/14 Indiana 31, Iowa 28 ESPN2 10/21 Michigan 20, Iowa 6 ABC 10/28 Iowa 24, N. Illinois 21 ESPNU 11/4 Northwestern 21, Iowa 7 E-REG 11/11 Wisconsin 24, Iowa 21 ESPN 11/18 Minnesota 34, Iowa 24 E-REG 12/30 Texas 26, Iowa 24 ESPN 11/18 Iowa 16, N. Illinois 3 ESPNU 9/8 Iowa 35, Syracuse 0 BTN 9/15 Iowa State 15, Iowa 13 VERSUS 9/22 Wisconsin 17, Iowa 13 ABC 9/29 Indiana 38, Iowa 20 BTN 10/6 Penn State 27, Iowa 7 ABC 10/13 Iowa 10, Illinois 6 ESPN2 10/20 Purdue 31, Iowa 6 ESPN2 10/27 Iowa 34, Michigan St. 27 (2 OT) ESPN2 11/3 Iowa 28, Northwestern 17 ESPN2 11/10 Iowa 21, Minnesota 16 BTN
11/8 Wisconsin 13, lowa 10	10/12_ lowa 44, Michigan State 16ESPN 10/19_ lowa 24, Indiana 6	9/23
11/8 Wisconsin 13, lowa 10 ESPN 11/15 Northwestern 15, lowa 14 ESPN2 12/31 Arizona State 17, lowa 7 CBS 1998 (3-6) Network 9/5 lowa 38, C. Michigan 0 E-REG 9/12 lowa State 27, lowa 9 ESPN2 9/19 Arizona 35, lowa 11 FOX 9/26 lowa 37, Illinois 14 E-REG 10/3 Michigan 12, lowa 9 ABC 10/10 lowa 26, Northwestern 24 ESPN2 10/17 Indiana 14, lowa 7 E-REG 10/24 Wisconsin 31, lowa 0 ABC 11/14 Ohio State 45, lowa 14 ABC 1999 (1-8) Network 9/4 Nebraska 42, lowa 7 ABC 9/11 lowa State 17, lowa 10 FOX 9/18 lowa 24, Northern Illinois 0 E-REG 10/2 Michigan State 49, lowa 3 E-REG 10/9 Penn State 31, lowa 7 E-REG 10/16 Northwestern 23, lowa 21 E-REG 10/30 Ohio State 41, lowa 11 E-REG	10/12_ lowa 44, Michigan State 16ESPN 10/19_ lowa 24, Indiana 6	9/23 Iowa 24, Illinois 7 E-REG 9/30 Ohio State 38, Iowa 17 ABC 10/7 Iowa 47, Purdue 17 ESPNU 10/14 Indiana 31, Iowa 28 ESPN2 10/21 Michigan 20, Iowa 6 ABC 10/28 Iowa 24, N. Illinois 21 ESPNU 11/4 Northwestern 21, Iowa 7 E-REG 11/11 Wisconsin 24, Iowa 21 ESPN 11/18 Minnesota 34, Iowa 24 E-REG 12/30 Texas 26, Iowa 24 ESPN 11/18 Iowa 16, N. Illinois 3 ESPNU 9/8 Iowa 35, Syracuse 0 BTN 9/15 Iowa State 15, Iowa 13 VERSUS 9/22 Wisconsin 17, Iowa 13 ABC 9/29 Indiana 38, Iowa 20 BTN 10/6 Penn State 27, Iowa 7 ABC 10/13 Iowa 10, Illinois 6 ESPN2 10/20 Purdue 31, Iowa 6 ESPN2 10/27 Iowa 34, Michigan St. 27 (2 OT) ESPN2 11/3 Iowa 28, Northwestern 17 ESPN2 11/10 Iowa 21, Minnesota 16 BTN
11/8 Wisconsin 13, lowa 10	10/12_ lowa 44, Michigan State 16ESPN 10/19_ lowa 24, Indiana 6	9/23 Iowa 24, Illinois 7 E-REG 9/30 Ohio State 38, Iowa 17 ABC 10/7 Iowa 47, Purdue 17 ESPNU 10/14 Indiana 31, Iowa 28 ESPN2 10/21 Michigan 20, Iowa 6 ABC 10/28 Iowa 24, N. Illinois 21 ESPNU 11/4 Northwestern 21, Iowa 7 E-REG 11/11 Wisconsin 24, Iowa 21 ESPN 11/18 Minnesota 34, Iowa 24 E-REG 12/30 Texas 26, Iowa 24 ESPN 11/18 Iowa 16, N. Illinois 3 ESPNU 9/8 Iowa 35, Syracuse 0 BTN 9/15 Iowa State 15, Iowa 13 VERSUS 9/22 Wisconsin 17, Iowa 13 ABC 9/29 Indiana 38, Iowa 20 BTN 10/6 Penn State 27, Iowa 7 ABC 10/13 Iowa 10, Illinois 6 ESPN2 10/20 Purdue 31, Iowa 6 ESPN2 10/27 Iowa 34, Michigan St. 27 (2 OT) ESPN2 11/3 Iowa 28, Northwestern 17 ESPN2 11/10 Iowa 21, Minnesota 16 BTN
11/8 Wisconsin 13, lowa 10	10/12_ lowa 44, Michigan State 16ESPN 10/19_ lowa 24, Indiana 6	9/23 Iowa 24, Illinois 7 E-REG 9/30 Ohio State 38, Iowa 17 ABC 10/7 Iowa 47, Purdue 17 ESPNU 10/14 Indiana 31, Iowa 28 ESPN2 10/21 Michigan 20, Iowa 6 ABC 10/28 Iowa 24, N. Illinois 21 ESPNU 11/4 Northwestern 21, Iowa 7 E-REG 11/11 Wisconsin 24, Iowa 21 ESPN 11/18 Minnesota 34, Iowa 24 E-REG 12/30 Texas 26, Iowa 24 ESPN 11/18 Iowa 16, N. Illinois 3 ESPNU 9/8 Iowa 35, Syracuse 0 BTN 9/15 Iowa State 15, Iowa 13 VERSUS 9/22 Wisconsin 17, Iowa 13 ABC 9/29 Indiana 38, Iowa 20 BTN 10/6 Penn State 27, Iowa 7 ABC 10/13 Iowa 10, Illinois 6 ESPN2 10/20 Purdue 31, Iowa 6 ESPN2 10/27 Iowa 34, Michigan St. 27 (2 OT) ESPN2 11/3 Iowa 28, Northwestern 17 ESPN2 11/10 Iowa 21, Minnesota 16 BTN
11/8 Wisconsin 13, lowa 10	10/12_ lowa 44, Michigan State 16ESPN 10/19_ lowa 24, Indiana 6	9/23 Iowa 24, Illinois 7 E-REG 9/30 Ohio State 38, Iowa 17 ABC 10/7 Iowa 47, Purdue 17 ESPNU 10/14 Indiana 31, Iowa 28 ESPN2 10/21 Michigan 20, Iowa 6 ABC 10/28 Iowa 24, N. Illinois 21 ESPNU 11/4 Northwestern 21, Iowa 7 E-REG 11/11 Wisconsin 24, Iowa 21 ESPN 11/18 Minnesota 34, Iowa 24 E-REG 12/30 Texas 26, Iowa 24 ESPN 11/18 Iowa 16, N. Illinois 3 ESPNU 9/8 Iowa 35, Syracuse 0 BTN 9/15 Iowa State 15, Iowa 13 VERSUS 9/22 Wisconsin 17, Iowa 13 ABC 9/29 Indiana 38, Iowa 20 BTN 10/6 Penn State 27, Iowa 7 ABC 10/13 Iowa 10, Illinois 6 ESPN2 10/20 Purdue 31, Iowa 6 ESPN2 10/27 Iowa 34, Michigan St. 27 (2 OT) ESPN2 11/3 Iowa 28, Northwestern 17 ESPN2 11/10 Iowa 21, Minnesota 16 BTN



	NINWA FOOT	RAT.
7	IOWA FOOT	GUI
	9-4)N	
8/30	Iowa 46, Maine 3	BTN
9/6	lowa 46, Maine 3 lowa 42, Fla. International 0	BTN
9/13	lowa 17, Iowa State 5	BTN
9/20	Pittsburgh 21, Iowa 20	ESPN2
9/27	Pittsburgh 21, Iowa 20 Northwestern 22, Iowa 17 _	ESPN-C
	Michigan State 16, Iowa 13	
10/11_	lowa 45, Indiana 9	BTN
	lowa 38, Wisconsin 16	
11/1	Illinois 27, Iowa 24	ABC
11/8	lowa 24, Penn State 23	ABC
11/15_	lowa 22, Purdue 17	BTN
11/22_	lowa 55, Minnesota 0	BTN
1/1	lowa 31, South Carolina 10_	ESPN
2009 (11-2)N	letwork
	lowa 17, Northern Iowa 16_	
	Iowa 35, Iowa State 3	
9/19	lowa 27, Arizona 17	ABC
9/26	lowa 21, Penn State 10	ABC
10/3	lowa 24, Arkansas State 21_	_ESPN2
	lowa 30, Michigan 28	
10/17_	lowa 20, Wisconsin 10	ESPN
10/24_	lowa 15, Michigan State 13	BTN
10/31_	lowa 42, Indiana 24	ESPN
11/7	Northwestern 17, Iowa 10 _	ESPN
11/14_	Ohio State 27, Iowa 24 (OT)	ABC
11/21_	lowa 12, Minnesota 0	ESPN
1/5	lowa 24, Georgia Tech 14	FOX
2010 (8-5)N	letwork
9/4	lowa 37, Eastern Illinois 7	BTN
9/11	lowa 35, lowa State 7	ABC
9/18	Arizona 34, Iowa 27	ESPN
9/25	Iowa 45, Ball State 0	BTN
10/2	lowa 24, Penn State 3 lowa 38, Michigan 28	ESPN
10/16_	lowa 38, Michigan 28	ABC
10/23_	Wisconsin 31, lowa 30	ABC
	lowa 37, Michigan State 6	

2010 (8-5)		Network
9/4 lowa 37,	Eastern Illinois 7 _	BTN
9/11 lowa 35,	lowa State 7	ABC
9/18 Arizona 3	4, Iowa 27	ESPN
9/25 lowa 45,	Ball State 0	BTN
10/2 lowa 24,	Penn State 3	ESPN
10/16_ lowa 38,	Michigan 28	ABC
10/23_ Wisconsin	n 31, lowa 30	ABC
10/30_ lowa 37,	Michigan State 6	ABC
11/6 lowa 18,	Indiana 13	BTN
11/13_ Northwe	stern 21, Iowa 17	ESPN
11/20_ Ohio Stat	e 20, Iowa 17	ABC
11/27_ Minnesot	ta 27, Iowa 24	BTN
12/28_ lowa 27,	Missouri 24	ESPN

2011 (7	′-6)	Network
9/3	Iowa 34, Tennessee Tech 7	BTN
9/10	Iowa State 44, Iowa 41 (30)	Γ) FSN
9/17	lowa 31, Pittsburgh 27	ESPN2
9/24	lowa 45, ULM 17	BTN
10/8	Penn State 13, Iowa 3	ABC
10/15_	lowa 41, Northwestern 31	BTN
10/22_	lowa 45, Indiana 24	BTN
10/29_	Minnesota 22, Iowa 21	BTN
11/5	lowa 24, Michigan 16	ESPN
11/12_	Michigan State 37, Iowa 21	_ ESPN2
11/19_	Iowa 31, Purdue 21	BTN
11/25_	Nebraska 20, Iowa 7	ABC
12/30_	Oklahoma 31, Iowa 14	ESPN

2012 (4-8)	Network
9/1 lowa 18, N. Illinois 17	ESPNU
9/8 lowa State 9, lowa 6	BTN
9/15 lowa 27, Northern lowa 16	BTN
9/22 Central Michigan 32, lowa	31 BTN
9/29 lowa 31, Minnesota 13	ESPN2
10/13_ lowa 19, Michigan St. 16 (2	OT) ESPN
10/20_ Penn State 38, Iowa 14	BTN
10/27 Northwestern 28, Iowa 17	ESPN2
11/3 Indiana 24, Iowa 21	BTN
11/10_ Purdue 27, lowa 24	BTN
11/17_ Michigan 42, lowa 17	ESPN
11/23_ Nebraska 13, Iowa 7	ABC

2013 (8-5)Ne	twork
8/31 N. Illinois 30, Iowa 27	_ BTN
9/7 lowa 28, Missouri State 14	_ BTN
9/14 lowa 27, lowa State 21	_ FS1
9/21 lowa 59, W. Michigan 3	_ BTN
9/28 Iowa 23, Minnesota 7	_ ABC
10/5 Michigan State 26, lowa 14 _	ESPN2
10/19_ Ohio State 34, Iowa 24	_ ABC
10/26_ Iowa 17, Northwestern 10 (OT)) BTN
11/2 Wisconsin 28, lowa 9	_ ABC
11/9 Iowa 38, Purdue 14	_ BTN
11/23_ lowa 24, Michigan 21	BTN
11/29_ Iowa 38, Nebraska 17	_ ABC
1/1 LSU 21, lowa 14	ESPN

2014 (7-6)	Network
8/31 lowa 31, Northern lowa 23	BTN
9/6 lowa 17, Ball State 13	ESPN2
9/13 Iowa State 20, Iowa 17	ESPN
9/20 lowa 24, Pittsburgh 20	ESPNU
9/27 Iowa 24, Purdue 10	BTN
10/11_ lowa 45, Indiana 29	ESPNU
10/18_ Maryland 38, Iowa 31	ESPN2
11/1 lowa 48, Northwestern 7 _	BTN
11/8 Minnesota 51, lowa 14	ESPN2
11/15_ lowa 30, Illinois 14	BTN
11/22 Wisconsin 26, lowa 24	ABC
11/18_ Nebraska 37, Iowa 34 (OT)	ABC
1/2 Tennessee 45, lowa 28	ESPN

2015 (1	2-2)	Network
9/5	Iowa 31, Illinois State 14	BTN
9/12	Iowa 31, Iowa State 17	FOX
9/19	Iowa 27, Pittsburgh 24	BTN
9/26	Iowa 62, North Texas 16	ESPNU
10/3	lowa 10, Wisconsin 6	ESPN
10/10_	lowa 29, Illinois 20	ESPN2
10/17_	Iowa 40, Northwestern 10	ABC
10/31_	lowa 31, Maryland 15	ABC
11/7	Iowa 35, Indiana 27	ESPN
11/14_	Iowa 40, Minnesota 35	BTN
11/21_	Iowa 40, Purdue 20	ESPN2
11/27_	Iowa 28, Nebraska 20	ABC
12/5	Michigan State 16, Iowa 13	FOX
1/1	Stanford 45, Iowa 16	ESPN

Iowa's Record by Network

ADC:	41-55-1
ABC:	41-33-1
Big Ten:	
Big Ten Network:	29-11
CBS:	12-4-1
ESPN:	36-24-1
ESPN2:	
ESPN Regional:	28-16
ESPN Classic:	1-0
ESPNU:	9-1
FOX:	4-6
Fox Sports 1:	3-1
Metro:	1-0
Mislou:	0-1
NBC:	10-4-1
Raycom:	1-1
Regional:	8-4
Versus:	
WTBS:	3-1
Total:	226-149-5

2016 (8	3-5)	Network
9/3	lowa 45, Miami Ohio 21	ESPNU
9/10	lowa 42, Iowa State 3q	BTN
9/17	N. Dakota State 23, Iowa 21	_ ESPN2
9/24	Iowa 14, Rutgers 7	ESPN2
10/1	Northwestern 38, Iowa 31	ESPNU
10/8	lowa 14, Minnesota 7	ESPN2
10/15_	Iowa 49, Purdue 35	ESPN2
10/22_	Wisconsin 17, Iowa 9	ESPN
11/5	Penn State 41, Iowa 14	BTN
11/12_	lowa 14, Michigan 13	ABC
11/19_	lowa 28, Illinois 0	BTN
11/25_	Iowa 40, Nebraska 10	ABC
1/2	Florida 30, Iowa 3	ABC

•	·	
9/2	lowa 24, Wyoming 3	BTN
9/9	Iowa 44, Iowa State 41 (OT)	_ ESPN2
9/16	Iowa 31, North Texas 14	_ ESPN2
9/23	Penn State 21, Iowa 19	ABC
9/30	Michigan State 17, Iowa 10	FS1
10/7	lowa 45, Illinois 16	BTN
10/21_	Northwestern 17, Iowa 10 (O	T)ESPN2
10/28_	lowa 17, Minnesota 10	FS1
11/4	Iowa 55, Ohio State 24	ESPN
11/11_	Wisconsin 38, lowa 14	ABC
11/18_	Purdue 24, Iowa 15	BTN
11/24_	Iowa 56, Nebraska 14	FS1
12/28_	lowa 27, Boston College 20	ESPN

Network

2017 (8-5)_____

Legend

BTN -- Big Ten Network, Big Ten -- Big Ten Conference regional network, REG -- Iowa or opponent regional network, E-REG -- ESPN Regional, ESPN-C -- ESPN Classic, FS1 -- Fox Sports 1

No coach 1889 (0-1-0)		Coach Otto 1897 (4-4-0)	Wagonhurst		Coach Jo 1903 (9-2-0,	ohn Chalmers	
	nell 0-24		Wilton	22-4		/ *Cornell	6-0
11/10EGIIII	0 24	10/16 W	Northwestern			/ *Coe	
1890 (1-1-0)		10/10W _				/ *lowa Teachers	29-0
	nell 6-14	10/25 L	Kansas		10/9 W	/ *Drake	
	Medical 10-22	11/5 L *	lowa State		10/17L	Minnesota	
	Wesleyan 91-0	11/13 W	Drake	16-0		/Grinnell	
,2,		11/20 W *		16-12	10/31 L		
1891 (3-2-0)		11/25 L				/ *Simpson	35-2
	ell 64-6	11/25	rrebrusku			/Missouri	33 <u>2</u> 16-0
	esota 4-42	Coach Alde	n Knine			/ *Illinois	
	nell 4-6	1898 (3-4-2)	rampo		11/26W		
	aska 22-0	10/1 T	*Knox	0-0		,	
	as 18-14	10/8 L	Chicago		1904 (7-4-0,	0-3-0)	
		10/15 L *				/ *Coe	17-0
Coach E.A. Daltor	1	10/22 W *		23-5	9/28W	/ *Augustana	
1892 (3-2-1)		10/29 L	*Rush	11-15	10/1 W	/ *Cornell	
	48-0	11/5 L *	lowa Teachers			/Drake	17-0
10/29 W * Knox	44-0	11/12T	Grinnell	5 · · · 5 · 5	10/15 L		0-39
	as 4-24	11/17 W *			10/22W	/ *lowa Teachers	11-5
	ouri 0-22	11/24 W			10/29 W	/ *lowa State	10-6
	nell 18-12	,	rrebrusku		11/5L	Nebraska	
	aska 10-10	1899 (8-0-1)				/ *Grinnell	
11/2111001	25KG 10 10		lowa Teachers	22-0	11/19 L	Illinois	0-29
Coach Ben Donne	My	10/7 T	Chicago		11/24 L		
1893 (3-4-0)	;y	10/14 W *	Penn	35-0			
10/7WCoe	56-0	10/21W *	Rush		1905 (8-2-0,	0-2-0)	
	rer Ath. Club 0-58	10/28W *				/ *Coe	27-0
	er 32-0	11/4 W	Nebraska			/ *Monmouth	
	as 24-35	11/11 W *			10/7 L	Chicago	0-42
	nell 14-36	11/18 W *	Knox		10/21 L	Minnesota	
11/18W *Misso	ouri 34-12	11/30 W				/ *lowa Teachers	
	aska 18-20	11/30		50 0		/ *Grinnell	45-0
11/30 ENebi	33Ka 10-20	1900 (7-0-1, 2-0	-1)		11/11W	/ *Des Moines	72-0
Cooch Bower She		9/28 W *	•	57-0		/ *Drake	44-0
Coach Roger She	rman	10/6 W *	lowa Teachers		11/25 W		
1894 (4-4-1) 10/1 L *lowa	C+++ 0.16	10/13W *			11/30 W		
		10/19	lowa State				
	ell 60-0 ıstana 34-0	10/26 W *	Drake	26-0	Coach M	lark Catlin	
	ago 18-18	11/2 W	Chicago		1906 (2-3-0,	0-1-0)	
	onsin 0-44	11/10W	Michigan			/ *Missouri	26-4
11/3W *Kans	as 14-12	11/17W *	Grinnell	63-2	11/3 L		
	nell 6-0	11/29 T	Northwestern			/ *Coe	
	ouri 6-32				11/24 L		 0-2
11/29 L*Neb	racka 0-32	1901 (6-3-0, 0-3	-0)		11/29 L	St. Louis	
11/29 L Neb	1aska 0-30	10/5W *	lowa Teachers	16-0			
No cooch		10/12 W	Drake		1907 (3-2-0,	1-1-0)	
No coach		10/19 W *	lowa State		10/19 W	/ *Missouri	21-6
1895 (2-5-0)	0.10	10/26 L	Minnesota			/Drake	
	ne 0-10	10/30W *			11/2 L		
	ons 28-0	11/2 W *				/ *Illinois	
	State 0-24	11/9 L *			11/23 L		
11/2 LKans	as 0-52	11/16 W *	Grinnell		,25	5774 51416	20
	ouri 0-34	11/10W 11/28 L			1908 (2-5-0,	0-1-0)	
	College 14-12	11/20		0 30		/ *Coe	92-0
11/28 LNebr	aska 0-6	1902 (5-4-0, 0-3	-0)		10/17L		
		10/4W *		63-5		/Morningside	
Coach A.E. Bull		10/11 W *				. *Nebraska	
1896 (7-1-1)		10/18 W *			11/7 L		
	e 32-0	10/10W 10/25 L *			11/7 L		
	ago 0-6	11/1 W *				. *Kansas	
	as 6-0	11/8 L	Michigan		, 2 [5 10
4 4 4 1 4 1 1 1 1 1 1 1 1 1 1 1 1 1 1 1	n 27-0	11/6 L _ 11/15 W	Wichigan Washington (MO) _		Coach l	ohn Griffith	
	ouri 12-0	11/13W -	Washington (MO) _ Missouri_				
11/9WMisso		1 11/2U L			1909 (2-4-1,	U-1-U)	
11/9WMisso 11/14W*Grin	nell 15-6		Illinois	\cap \circ \cap	10/2	AA!	
11/9WMisso 11/14W*Grin		11/27L	Illinois	0-80	10/2L		0-41
11/9WMisso 11/14W*Grin 11/21W*D.M	nell 15-6		Illinois	0-80	10/9W	/ *Cornell	3-0
11/9 W Misso 11/14 W *Grin 11/21 W *D.M 11/26 T *Neb	nell 15-6 .YMCA 34-0		Illinois	0-80	10/9W 10/23T	/ *Cornell Nebraska	3-0 6-6
11/9 W Misso 11/14 W *Grin 11/21 W *D.M 11/26 T *Neb	nell 15-6 . YMCA 34-0 raska 0-0		Illinois	0-80	10/9W 10/23T 10/30L	/ *Cornell Nebraska *Missouri	3-0 6-6 12-13
11/9WMisso 11/14W*Grin 11/21W*D.M 11/26T*Neb	nell 15-6 . YMCA 34-0 raska 0-0		Illinois	0-80	10/9W 10/23 T 10/30 L 11/6 L	/ *Cornell Nebraska - *Missouri Drake	3-0 6-6 12-13 14-17
11/9 W Misso 11/14 W *Grin 11/21 W *D.M 11/26 T *Neb	nell 15-6 . YMCA 34-0 raska 0-0		Illinois	0-80	10/9W 10/23 T 10/30 L 11/6 L	/ *Cornell Nebraska *Missouri Drake / *lowa State	3-0 6-6 12-13 14-17 16-0

_Kansas _



Coach Jess Hawley		1918 (6-2-1, 2-1-0)		1925 (5-3-0, 2-2-	·0)	
1910 (5-2-0, 1-1-0)		9/28 L *Great Lakes	0-10	10/3W *	Arkansas	26-0
10/4W *Morningside	12-0	10/5 W Nebraska		10/10W *	St. Louis	
10/8 L Northwestern	5-10	10/12W *Coe		10/17W *	Illinois (h)	12-10
10/15 LMissouri	0-5	10/19W *Cornell	34-0	10/24 W		 15-0
10/22W *Purdue	16-0	11/2 L *Illinois	0-19	10/31 W *	Wabash	28-7
11/5Wlowa State	2-0	11/9W *Minnesota (h)	6-0	L *	Wisconsin	0-6
11/12W *Drake		11/16W *lowa State	21-0	11/14 L		
11/19WWashington (MO) _		11/23W *Northwestern			Southern Cal	
11/15WWashington (Mo)_	50 0	11/30TCamp Dodge		,2	southern car	0 10
1911 (3-4-0, 2-2-0)				1926 (3-5-0, 0-5-	.0)	
10/14W*Morningside	11-5	1919 (5-2-0, 2-2-0)			Colorado Teachers	24-0
10/21 L*Cornell	0-3	10/4W *Nebraska	18-0	10/9 W *	North Dakota	
10/28 LMinnesota		10/18 LIllinois		10/16L	Illinois	
11/4 LWisconsin		10/25 W Minnesota		10/10 L _	Ohio State	6-23
11/11WPurdue	11-0	11/1W *South Dakota		10/25 L 10/30 W *	Carroll	21-0
11/18 L *lowa State		11/8WNorthwestern	14-7	11/6 *	Minnesota (h)	0-41
11/25W *Northwestern		11/15 LChicago		11/13 L		
11/25WNorthwestern		11/22W *lowa State (h)			Northwestern	
1912 (4-3-0, 1-3-0)			10 0	11/20L	Northwestern	0 13
10/5W *lowa Teachers	35-7	1920 (5-2-0, 3-2-0)		1927 (4-4-0, 1-4-	.0)	
10/12W *Cornell		10/2WIndiana	1.4.7			32-6
10/12WComeii 10/19 LChicago		10/9W *Cornell	63-0	10/1VV 10/8 L *	Ohio State	
10/19 LMinnesota		10/16 LIllinois		10/15W *	Wabash	
10/20 LWillinesota	/-50	10/16 LChicago		10/13VV 10/22 L	Minnesota	
11/9WIndiana 11/16WIowa State	13-6	11/6W *Northwestern	20.0		Denver	15.0
				10/29W 11/5 L *	Denver	13-0
11/23 L *Wisconsin (h)	10-28	11/13W *Minnesota (h) 11/20WIowa State	28-7	11/5L 11/12 W	Illinois (h) Wisconsin	
1013 (5 3 0 3 1 0)		11/20W	14-10	11/12W _ 11/19L _		
1913 (5-2-0, 2-1-0)	45.2	1031 (7.0.0.5.0.0)			Northwestern	0-12
10/4W *lowa Teachers 10/6W *Cornell		1921 (7-0-0, 5-0-0) 10/1W *Knox	F2 14	1020/6 2 0 2 2	0)	
				1928 (6-2-0, 3-2-		26.0
10/18 LChicago	6-23	10/8W *Notre Dame			Monmouth	
10/25WNorthwestern		10/15W *Illinois (h)		10/13W _		13-0
11/8W *Indiana	60-0	10/29WPurdue		10/20W *		
11/15W *lowa State (h)		11/5WMinnesota			Minnesota (h)	
11/22 LNebraska	0-12	11/12W *Indiana	41-0	11/3W *	South Dakota	
		11/19WNorthwestern		11/10W _	Ohio State	14-7
1914 (4-3-0, 1-2-0)				11/17 L *	Wisconsin	0-13
10/3 W * lowa Teachers	95-0	1922 (7-0-0, 5-0-0)	14-0	11/17 L *	Ohio State Wisconsin Michigan	0-13
10/3W *lowa Teachers 10/10W *Cornell	49-0	1922 (7-0-0, 5-0-0) 10/7W *Knox	14-0	11/17L * 11/24L _	Wisconsin Michigan	0-13
10/3W *lowa Teachers 10/10W *Cornell 10/17 LChicago	49-0 0-7	1922 (7-0-0, 5-0-0) 10/7 W *Knox 10/14 WYale	14-0 61-0 6-0	11/17 L * 11/24 L _ 1929 (4-2-2, 2-2-	Wisconsin Michigan -2)	0-13 7-10
10/3W *lowa Teachers 10/10W *Cornell 10/17 LChicago 10/24 L *Minnesota (h)	49-0 0-7 0-7	1922 (7-0-0, 5-0-0) 10/7 W * Knox 10/14 W Yale 10/21 W Illinois	14-0 61-0 6-0 8-7	11/17 L * 11/24 L _ 1929 (4-2-2, 2-2- 9/28 W *	Wisconsin Michigan 	0-13 7-10 46-0
10/3W *lowa Teachers 10/10W *Cornell 10/17 LChicago 10/24 L *Minnesota (h) 11/7WNorthwestern	49-0 0-7 0-7 27-0	1922 (7-0-0, 5-0-0) 10/7 W *Knox 10/14 WYale 10/21 WIllinois 10/28 W *Purdue	14-0 61-0 6-0 8-7 56-0	11/17 L * 11/24 L 1929 (4-2-2, 2-2- 9/28 W * 10/5 W *	Wisconsin Michigan	0-13 7-10 46-0 46-0
10/3W *lowa Teachers 10/10W *Cornell 10/17 LChicago 10/24 L *Minnesota (h) 11/7WNorthwestern 11/14Wlowa State	49-0 0-7 0-7 27-0 26-6	1922 (7-0-0, 5-0-0) 10/7 W *Knox 10/14 WYale 10/21 WIllinois 10/28 W *Purdue 11/11 W *Minnesota (h)	14-0 61-0 6-0 8-7 56-0 28-14	11/17L * 11/24L 1929 (4-2-2, 2-2- 9/28W * 10/5W * 10/12L	Wisconsin	0-13 7-10 46-0 6-7
10/3W *lowa Teachers 10/10W *Cornell 10/17 LChicago 10/24 L *Minnesota (h) 11/7WNorthwestern	49-0 0-7 0-7 27-0 26-6	1922 (7-0-0, 5-0-0) 10/7 W *Knox 10/14 WYale 10/21 WIllinois 10/28 W *Purdue 11/11 W *Minnesota (h) 11/18 WOhio State	14-0 61-0 6-0 8-7 56-0 28-14 12-9	11/17L * 11/24L 1929 (4-2-2, 2-2- 9/28W * 10/5W * 10/12L 10/19T *	Wisconsin	0-13 7-10 46-0 6-7 7-7
10/3 W *lowa Teachers 10/10 W *Cornell 10/17 LChicago 10/24 L *Minnesota (h) 11/7 WNorthwestern 11/14 Wlowa State 11/21 L *Nebraska	49-0 0-7 0-7 27-0 26-6	1922 (7-0-0, 5-0-0) 10/7 W *Knox 10/14 WYale 10/21 WIllinois 10/28 W *Purdue 11/11 W *Minnesota (h)	14-0 61-0 6-0 8-7 56-0 28-14 12-9	11/17 L * 11/24 L _ 1929 (4-2-2, 2-2- 9/28 W * 10/5 W * 10/12 L _ 10/19 T * 10/26 W _	Wisconsin	0-13 7-10 46-0 6-7 7-7
10/3W *lowa Teachers 10/10W *Cornell 10/17 LChicago 10/24 L *Minnesota (h) 11/7 WNorthwestern 11/14 Wlowa State 11/21 L *Nebraska 1915 (3-4-0, 1-2-0)	49-0 0-7 0-7 27-0 26-6 7-16	1922 (7-0-0, 5-0-0) 10/7 W *Knox 10/14 WYale 10/21 WIllinois 10/28 W *Purdue 11/11 W *Minnesota (h) 11/18 WOhio State 11/25 W *Northwestern	14-0 61-0 6-0 8-7 56-0 28-14 12-9	11/17 L * 11/24 L _ 1929 (4-2-2, 2-2- 9/28 W * 10/5 W * 10/12 L _ 10/19 T * 10/26 W _ 11/9 W *	Wisconsin	0-13 7-10 46-0 6-7 7-7 14-0 9-7
10/3W *lowa Teachers 10/10W *Cornell 10/17 LChicago 10/24 L *Minnesota (h) 11/7 WNorthwestern 11/14 Wlowa State 11/21 L *Nebraska 1915 (3-4-0, 1-2-0) 10/2 W *Cornell	49-0 0-7 0-7 27-0 26-6 7-16	1922 (7-0-0, 5-0-0) 10/7 W	14-0 61-0 6-0 8-7 56-0 28-14 12-9 37-3	11/17 L * 11/24 L L 1929 (4-2-2, 2-2- 9/28 W * 10/5 W * 10/12 L L 10/19 T * 10/26 W L 11/9 W * 11/16 L	Wisconsin	0-13 7-10 46-0 6-7 7-7 14-0 9-7 0-7
10/3W *lowa Teachers	49-0 0-7 0-7 27-0 26-6 7-16 33-0 17-6	1922 (7-0-0, 5-0-0) 10/7 W	14-0 61-0 6-0 8-7 56-0 28-14 12-9 37-3	11/17 L * 11/24 L L 1929 (4-2-2, 2-2- 9/28 W * 10/5 W * 10/12 L L 10/19 T * 10/26 W L 11/9 W * 11/16 L	Wisconsin	0-13 7-10 46-0 6-7 7-7 14-0 9-7 0-7
10/3W *lowa Teachers	49-0 0-7 0-7 27-0 26-6 7-16 33-0 17-6 9-6	1922 (7-0-0, 5-0-0) 10/7	14-0 61-0 6-0 8-7 56-0 28-14 12-9 37-3 20-0 44-3	11/17 L * 11/24 L L 1929 (4-2-2, 2-2- 9/28 W * 10/5 W * 10/12 L L 10/19 T * 10/26 W L 11/9 W * 11/16 L	Wisconsin	0-13 7-10 46-0 6-7 7-7 14-0 9-7 0-7
10/3W	49-0 0-7 0-7 27-0 26-6 7-16 33-0 17-6 9-6 13-51	1922 (7-0-0, 5-0-0) 10/7	14-0 61-0 6-0 8-7 56-0 28-14 12-9 37-3 20-0 44-3 7-0	11/17 L * 11/24 L 1929 (4-2-2, 2-2- 9/28 W * 10/5 W * 10/12 L 10/19 T * 10/26 W 11/9 W * 11/16 L 11/23 T 1930 (4-4-0, 0-1-	Wisconsin Michigan Carroll Monmouth Ohio State Illinois (h) Wisconsin Minnesota Purdue Michigan	0-13 46-0 46-0 6-7 7-7 14-0 9-7 0-7 0-0
10/3	49-0 0-7 0-7 27-0 26-6 7-16 33-0 17-6 9-6 13-51 13-19	1922 (7-0-0, 5-0-0) 10/7	14-0 61-0 6-0 8-7 56-0 28-14 12-9 37-3 20-0 44-3 7-0 6-9	11/17 L * 11/24 L 1929 (4-2-2, 2-2- 9/28 W * 10/5 W * 10/12 L 10/19 T * 10/26 W 11/9 W * 11/16 L 11/23 T 1930 (4-4-0, 0-1-	Wisconsin Michigan Carroll Monmouth Ohio State Illinois (h) Wisconsin Minnesota Purdue Michigan Bradley Tech	0-13 46-0 46-0 6-7 7-7 14-0 9-7 0-0
10/3	49-0 0-7 0-7 27-0 26-6 7-16 33-0 17-6 9-6 13-51 13-19 0-16	1922 (7-0-0, 5-0-0) 10/7	14-0 61-0 6-0 8-7 56-0 28-14 12-9 37-3 20-0 44-3 7-0 6-9 20-0	11/17 L * 11/24 L 1929 (4-2-2, 2-2- 9/28 W * 10/5 W * 10/12 L 10/19 T * 10/26 W 11/9 W * 11/16 L 11/23 T 1930 (4-4-0, 0-1-	Wisconsin Michigan Carroll Monmouth Ohio State Illinois (h) Wisconsin Minnesota Purdue Michigan Bradley Tech	0-13 46-0 46-0 6-7 7-7 14-0 9-7 0-0
10/3	49-0 0-7 0-7 27-0 26-6 7-16 33-0 17-6 9-6 13-51 13-19 0-16	1922 (7-0-0, 5-0-0) 10/7	14-0 61-0 6-0 8-7 56-0 28-14 12-9 37-3 20-0 44-3 7-0 6-9 20-0 3-9	11/17 L * 11/24 L 1929 (4-2-2, 2-2- 9/28 W * 10/5 W * 10/12 L 10/19 T * 10/26 W 11/9 W * 11/16 L 11/23 T 1930 (4-4-0, 0-1- 9/27 W * 10/4 L * 10/11 L *	Wisconsin Michigan Carroll Monmouth Ohio State Illinois (h) Wisconsin Minnesota Purdue Michigan Bradley Tech Oklahoma A&M Centenary	0-13 46-0 46-0 6-7 14-0 9-7 0-7 0-0 38-12 0-6 12-19
10/3	49-0 0-7 0-7 27-0 26-6 7-16 33-0 17-6 9-6 13-51 13-19 0-16	1922 (7-0-0, 5-0-0) 10/7	14-0 61-0 6-0 8-7 56-0 28-14 12-9 37-3 20-0 44-3 7-0 6-9 20-0 3-9	11/17 L * 11/24 L 1929 (4-2-2, 2-2- 9/28 W * 10/5 W * 10/12 L 10/19 T * 10/26 W 11/9 W * 11/16 L 11/23 T 1930 (4-4-0, 0-1- 9/27 W * 10/4 L * 10/11 L * 10/18 L *	Wisconsin Michigan Carroll Monmouth Ohio State Illinois (h) Wisconsin Minnesota Purdue Michigan Bradley Tech Oklahoma A&M Centenary Purdue	0-13 7-10 46-0 6-7 7-7 0-7 0-7 0-0 38-12 0-6 12-19 0-20
10/3	49-0 0-7 0-7 27-0 26-6 7-16 33-0 17-6 9-6 13-51 13-19 0-16	1922 (7-0-0, 5-0-0) 10/7		11/17 L * 11/24 L _ 1929 (4-2-2, 2-2- 9/28 W * 10/5 W * 10/12 L _ 10/19 T * 10/26 W _ 11/9 W * 11/16 L _ 11/23 T _ 1930 (4-4-0, 0-1- 9/27 W * 10/4 L * 10/11 L * 10/18 L * 11/1 W _	Wisconsin Michigan Carroll Monmouth Ohio State Illinois (h) Wisconsin Minnesota Purdue Michigan Bradley Tech Oklahoma A&M Centenary Purdue Detroit	0-13 7-10 46-0 6-7 7-7 0-7 0-7 0-0 38-12 0-6 12-19 0-20 7-3
10/3	49-0 0-7 0-7 27-0 26-6 7-16 33-0 17-6 9-6 13-51 13-19 0-16 7-52	1922 (7-0-0, 5-0-0) 10/7		11/17 L * 11/24 L 1929 (4-2-2, 2-2- 9/28 W * 10/5 W * 10/12 L 10/19 T * 10/26 W 11/9 W * 11/16 L 11/23 T 1930 (4-4-0, 0-1- 9/27 W * 10/4 L * 10/11 L * 10/18 L *	Wisconsin Michigan Carroll Monmouth Ohio State Illinois (h) Wisconsin Minnesota Purdue Michigan Bradley Tech Oklahoma A&M Centenary Purdue Detroit	0-13 7-10 46-0 6-7 7-7 0-7 0-7 0-0 38-12 0-6 12-19 0-20 7-3
10/3	49-0 0-7 0-7 27-0 26-6 7-16 33-0 17-6 9-6 13-51 13-19 0-16 7-52	1922 (7-0-0, 5-0-0) 10/7		11/17 L * 11/24 L 1929 (4-2-2, 2-2- 9/28 W * 10/5 W * 10/12 L 10/19 T * 10/26 W 11/9 W * 11/16 L 11/23 T 1930 (4-4-0, 0-1- 9/27 W * 10/4 L * 10/11 L * 10/18 L * 11/1 W 11/18 L	Wisconsin Michigan Carroll Monmouth Ohio State Illinois (h) Wisconsin Minnesota Purdue Michigan Bradley Tech Oklahoma A&M Centenary Purdue Detroit	0-13 7-10 46-0 6-7 7-7 0-7 0-7 0-0 38-12 0-6 12-19 0-20 7-3 0-7
10/3	49-0 0-7 0-7 27-0 26-6 7-16 33-0 17-6 9-6 13-51 13-19 0-16 7-52	1922 (7-0-0, 5-0-0) 10/7		11/17 L * 11/24 L 1929 (4-2-2, 2-2- 9/28 W * 10/5 W * 10/12 L 10/19 T * 10/26 W 11/9 W * 11/16 L 11/23 T 1930 (4-4-0, 0-1- 9/27 W * 10/11 L * 10/11 L * 10/18 L * 11/11 W 11/8 L 11/15 W *	Wisconsin Michigan Carroll Monmouth Ohio State Illinois (h) Wisconsin Minnesota Purdue Michigan Bradley Tech Oklahoma A&M Centenary Purdue Detroit Marquette	0-13 7-10 46-0 6-7 7-7 14-0 9-7 0-7 0-0 38-12 0-6 12-19 0-20 7-3 0-7 19-0
10/3	49-0 0-7 0-7 27-0 26-6 7-16 33-0 17-6 9-6 13-51 13-19 0-16 7-52	1922 (7-0-0, 5-0-0) 10/7		11/17 L * 11/24 L 1929 (4-2-2, 2-2- 9/28 W * 10/5 W * 10/12 L 10/19 T * 10/26 W 11/9 W * 11/16 L 11/23 T 1930 (4-4-0, 0-1- 9/27 W * 10/11 L * 10/11 L * 10/18 L * 11/11 W 11/8 L 11/15 W *	Wisconsin Michigan Carroll Monmouth Ohio State Illinois (h) Wisconsin Minnesota Purdue Michigan Bradley Tech Oklahoma A&M Centenary Purdue Detroit Marquette Penn State (h)	0-13 7-10 46-0 6-7 7-7 14-0 9-7 0-7 0-0 38-12 0-6 12-19 0-20 7-3 0-7 19-0
10/3	49-0 0-7 0-7 27-0 26-6 7-16 33-0 17-6 9-6 13-51 13-19 0-16 7-52 31-6 17-7 24-6 0-67	1922 (7-0-0, 5-0-0) 10/7		11/17 L * 11/24 L 1929 (4-2-2, 2-2- 9/28 W * 10/5 W * 10/12 L 10/19 T * 10/26 W 11/9 W * 11/16 L 11/23 T 1930 (4-4-0, 0-1- 9/27 W * 10/11 L * 10/11 L * 10/18 L * 11/11 W 11/8 L 11/15 W *	Wisconsin Michigan Carroll Monmouth Ohio State Illinois (h) Wisconsin Minnesota Purdue Michigan Bradley Tech Oklahoma A&M Centenary Purdue Detroit Marquette Penn State (h) Nebraska	0-13 7-10 46-0 6-7 7-7 14-0 9-7 0-7 0-0 38-12 0-6 12-19 0-20 7-3 0-7 19-0
10/3	49-0 0-7 0-7 27-0 26-6 7-16 33-0 17-6 9-6 13-51 13-19 0-16 7-52 31-6 17-7 24-6 0-67 13-20	1922 (7-0-0, 5-0-0) 10/7		11/17 L * 11/24 L 1929 (4-2-2, 2-2-9/28 W * 10/5 W * 10/12 L 10/19 T * 10/26 W 11/9 W * 11/16 L 11/23 T 1930 (4-4-0, 0-1-9/27 W * 10/14 L * 10/11 L * 10/18 L * 11/11 W 11/18 L 11/15 W * 11/15 W * 11/22 W *	Wisconsin Michigan Carroll Monmouth Ohio State Illinois (h) Wisconsin Minnesota Purdue Michigan Bradley Tech Oklahoma A&M Centenary Purdue Detroit Marquette Penn State (h) Nebraska	0-13 7-10 46-0 6-7 7-7 0-7 0-0 38-12 0-6 12-19 0-20
10/3	49-0 0-7 0-7 27-0 26-6 7-16 33-0 17-6 9-6 13-51 13-19 0-16 7-52 31-6 17-7 24-6 0-67 13-20 19-16	1922 (7-0-0, 5-0-0) 10/7		11/17 L * 11/24 L 1929 (4-2-2, 2-2-9/28 W * 10/5 W * 10/12 L 10/19 T * 10/26 W 11/9 W * 11/16 L 11/23 T 1930 (4-4-0, 0-1-9/27 W * 10/14 L * 10/11 L * 10/18 L * 11/11 W 11/18 L 11/15 W * 11/15 W * 11/22 W *	Wisconsin Michigan Carroll Monmouth Ohio State Illinois (h) Wisconsin Minnesota Purdue Michigan Oh Bradley Tech Oklahoma A&M Centenary Purdue Detroit Marquette Penn State (h) Nebraska	0-13 7-10 46-0 6-7 7-7 0-7 0-0 38-12 0-6 12-19 0-20
10/3	49-0 0-7 0-7 27-0 26-6 7-16 33-0 17-6 9-6 13-51 13-19 0-16 7-52 31-6 17-7 24-6 0-67 13-20 19-16	1922 (7-0-0, 5-0-0) 10/7		11/17 L * 11/24 L 1929 (4-2-2, 2-2-9/28 W * 10/5 W * 10/12 L 10/19 T * 10/26 W 11/9 W * 11/16 L 11/23 T 1930 (4-4-0, 0-1-9/27 W * 10/14 L * 10/11 L * 10/18 L * 11/15 W * 11/15 W * 11/15 W * 11/15 W * 11/122 W * 1931 (1-6-1, 0-3-10/3 L * 10/10 L	Wisconsin Michigan Carroll Monmouth Ohio State Illinois (h) Wisconsin Minnesota Purdue Michigan Ol Bradley Tech Oklahoma A&M Centenary Purdue Detroit Marquette Penn State (h) Nebraska C1) Pittsburgh Texas A&M	0-13 7-10 46-0 6-7 14-0 9-7 0-0 38-12 0-6 12-19 0-20 7-3 0-7 19-0 12-7
10/3	49-0 0-7 0-7 27-0 26-6 7-16 33-0 17-6 9-6 13-51 13-19 0-16 7-52 31-6 17-7 24-6 0-67 13-20 19-16	1922 (7-0-0, 5-0-0) 10/7	14-0 61-0 6-0 8-7 56-0 28-14 12-9 37-3 20-0 44-3 7-0 6-9 20-0 3-9 7-20 17-14 43-0 0-0 13-5 13-0 0-36	11/17 L * 11/24 L 1929 (4-2-2, 2-2-9/28 W * 10/5 W * 10/12 L 10/19 T * 10/26 W 11/9 W * 11/16 L 11/23 T 1930 (4-4-0, 0-1-9/27 W * 10/14 L * 10/11 L * 10/18 L * 11/15 W * 11/15 W * 11/15 W * 11/15 W * 11/122 W * 1931 (1-6-1, 0-3-10/3 L * 10/10 L	Wisconsin Michigan Carroll Monmouth Ohio State Illinois (h) Wisconsin Minnesota Purdue Michigan Bradley Tech Oklahoma A&M Centenary Purdue Detroit Marquette Penn State (h) Nebraska C1) Pittsburgh Texas A&M Indiana (h)	
10/3	49-0	1922 (7-0-0, 5-0-0) 10/7	14-0 61-0 6-0 8-7 56-0 28-14 12-9 37-3 20-0 44-3 7-0 6-9 20-0 3-9 7-20 17-14 43-0 0-0 13-5 13-0 0-36 7-0	11/17 L * 11/24 L 1929 (4-2-2, 2-2- 9/28 W * 10/5 W * 10/12 L 10/19 T * 10/26 W 11/9 W * 11/16 L 11/23 T 1930 (4-4-0, 0-1- 9/27 W * 10/11 L * 10/18 L * 11/1 W 11/15 W * 11/15 W * 11/22 W * 1931 (1-6-1, 0-3- 10/3 L * 10/10 L 10/17 T * 10/24 L 11/24 L 11/24 L	Wisconsin Michigan Carroll Monmouth Ohio State Illinois (h) Wisconsin Minnesota Purdue Michigan Ol Bradley Tech Oklahoma A&M Centenary Purdue Detroit Marquette Penn State (h) Nebraska Texas A&M Indiana (h) Minnesota	0-13 7-10 46-0 6-7 14-0 9-7 0-0 38-12 0-6 12-19 0-20
10/3	49-0	1922 (7-0-0, 5-0-0) 10/7	14-0 61-0 6-0 8-7 56-0 28-14 12-9 37-3 20-0 44-3 7-0 6-9 20-0 3-9 7-20 17-14 43-0 0-0 13-5 13-0 0-36 7-0 21-7	11/17 L * 11/24 L 1929 (4-2-2, 2-2- 9/28 W * 10/5 W * 10/12 L 10/19 T * 10/26 W 11/9 W * 11/16 L 11/23 T 1930 (4-4-0, 0-1- 9/27 W * 10/11 L * 10/18 L * 11/1 W 11/15 W * 11/15 W * 11/22 W * 1931 (1-6-1, 0-3- 10/3 L * 10/10 L 10/17 T * 10/24 L 10/31 W *	Wisconsin Michigan Carroll Monmouth Ohio State Illinois (h) Wisconsin Minnesota Purdue Michigan Ol) Bradley Tech Oklahoma A&M Centenary Purdue Detroit Marquette Penn State (h) Nebraska Texas A&M Indiana (h) Minnesota George Washington	
10/3	49-0	1922 (7-0-0, 5-0-0) 10/7	14-0 61-0 6-0 8-7 56-0 28-14 12-9 37-3 20-0 44-3 7-0 6-9 20-0 3-9 7-20 17-14 43-0 0-0 13-5 13-0 0-36 7-0 21-7	11/17 L * 11/24 L 1929 (4-2-2, 2-2- 9/28 W * 10/5 W * 10/12 L 10/19 T * 10/26 W 11/9 W * 11/16 L 11/23 T 1930 (4-4-0, 0-1- 9/27 W * 10/11 L * 10/18 L * 11/1 W 11/15 W * 11/15 W * 11/22 W * 1931 (1-6-1, 0-3- 10/3 L * 10/10 L 10/17 T * 10/24 L 10/31 W *	Wisconsin Michigan Carroll Monmouth Ohio State Illinois (h) Wisconsin Minnesota Purdue Michigan Bradley Tech Oklahoma A&M Centenary Purdue Detroit Marquette Penn State (h) Nebraska Indiana (h) Minnesota George Washington Nebraska	0-137-1046-046-06-714-09-70-038-120-612-190-20
10/3	49-0	1922 (7-0-0, 5-0-0) 10/7	14-0 61-0 6-0 8-7 56-0 28-14 12-9 37-3 20-0 44-3 7-0 6-9 20-0 3-9 7-20 17-14 43-0 0-0 13-5 13-0 0-36 7-0 21-7	11/17 L * 11/24 L 1929 (4-2-2, 2-2- 9/28 W * 10/5 W * 10/12 L 10/19 T * 10/26 W 11//9 W * 11/16 L 11/23 T 1930 (4-4-0, 0-1- 9/27 W * 10/14 L * 10/11 L * 10/18 L * 11/15 W * 11/15 W * 11/15 W * 11/15 W * 11/10 L 11/15 W * 11/10 L 11/15 W * 11/10 L 10/17 T * 10/10 L 10/17 T * 10/24 L 10/31 W * 11/7 L 11/14 L 11/14 L	Wisconsin Michigan Carroll Monmouth Ohio State Illinois (h) Wisconsin Minnesota Purdue Michigan Bradley Tech Oklahoma A&M Centenary Purdue Detroit Marquette Penn State (h) Nebraska 11) Pittsburgh Texas A&M Indiana (h) Minnesota George Washington Nebraska Purdue	0-137-1046-046-046-06-714-09-70-038-120-612-190-207-30-719-012-7
10/3	49-0	1922 (7-0-0, 5-0-0) 10/7	14-0 61-0 6-0 8-7 56-0 28-14 12-9 37-3 20-0 44-3 7-0 6-9 20-0 3-9 7-20 17-14 43-0 0-0 13-5 13-0 0-36 7-0 21-7	11/17 L * 11/24 L 1929 (4-2-2, 2-2- 9/28 W * 10/5 W * 10/12 L 10/19 T * 10/26 W 11//9 W * 11/16 L 11/23 T 1930 (4-4-0, 0-1- 9/27 W * 10/14 L * 10/11 L * 10/18 L * 11/15 W * 11/15 W * 11/15 W * 11/15 W * 11/10 L 11/15 W * 11/10 L 11/15 W * 11/10 L 10/17 T * 10/10 L 10/17 T * 10/24 L 10/31 W * 11/7 L 11/14 L 11/14 L	Wisconsin Michigan Carroll Monmouth Ohio State Illinois (h) Wisconsin Minnesota Purdue Michigan Bradley Tech Oklahoma A&M Centenary Purdue Detroit Marquette Penn State (h) Nebraska Indiana (h) Minnesota George Washington Nebraska	0-137-1046-046-046-06-714-09-70-038-120-612-190-207-30-719-012-7
10/3	49-0	1922 (7-0-0, 5-0-0) 10/7	14-0 61-0 6-0 8-7 56-0 28-14 12-9 37-3 20-0 44-3 7-0 6-9 20-0 3-9 7-20 17-14 43-0 0-0 13-5 13-0 0-36 7-0 21-7	11/17 L * 11/24 L 1929 (4-2-2, 2-2- 9/28 W * 10/5 W * 10/12 L 10/19 T * 10/26 W 11//9 W * 11/16 L 11/23 T 1930 (4-4-0, 0-1- 9/27 W * 10/14 L * 10/11 L * 10/18 L * 11/15 W * 11/15 W * 11/15 W * 11/15 W * 11/10 L 11/15 W * 11/10 L 11/15 W * 11/10 L 10/17 T * 10/10 L 10/17 T * 10/24 L 10/31 W * 11/7 L 11/14 L 11/14 L	Wisconsin Michigan Carroll Monmouth Ohio State Illinois (h) Wisconsin Minnesota Purdue Michigan Bradley Tech Oklahoma A&M Centenary Purdue Detroit Marquette Penn State (h) Nebraska 1) Pittsburgh Texas A&M Indiana (h) Minnesota George Washington Nebraska Purdue	0-137-1046-046-046-06-714-09-70-038-120-612-190-207-30-719-012-7



Coach Ossi 1932 (1-7-0, 0-5				e Anderson		Coach Clem Crowe 1945 (2-7-0, 1-5-0)			
		21.7	1939 (6-1-1, 4-1		41.0		•-0) ⁻ Berg AAF	14 12	
10/1VV "	Bradley Tech	31-/	9/30W	South Dakota	41-0	9/29V	Berg AAF		
10/8L	Wisconsin	0-34	10//W ^	Indiana	32-29	10/6L	Ohio State		
10/15L	Indiana	0-12	10/14L _	Michigan		10/13L			
10/22L *	Minnesota (h)		10/28W	Wisconsin		10/20L *	Indiana		
10/28L			11/4W	Purdue		10/27L	Notre Dame		
11/5L *	Nebraska		11/11W *			11/3L *	Wisconsin (h)		
11/12L *	Purdue	0-18		Minnesota (h)		11/10L	Illinois	7-48	
11/19 L _	Northwestern	6-44	11/25T	Northwestern	7-7		Minnesota		
						11/24L	Nebraska	6-13	
1933 (5-3-0, 3-2			1940 (4-4-0, 2-3						
9/30W _	Northwestern			South Dakota		Coach Edd	ie Anderson		
10/7W *			10/12W *	Wisconsin	30-12	1946 (5-4-0, 3-3			
	Wisconsin (h)			Indiana		9/21W *	North Dakota St	39-0	
10/28 L _			10/26L				Purdue		
11/4W *	lowa State	27-7	11/2L *	Purdue (h)	6-21	10/5L	Michigan	7-14	
11/11L _		6-10	11/9L	Nebraska	6-14	10/12 W *		21-7	
11/18W	Purdue	14-6		Notre Dame		10/19W	Indiana	13-0	
	Nebraska			Illinois		10/15V	Notre Dame		
						11/2L		0-41	
1934 (2-5-1, 1-3	-1)		1941 (3-5-0, 2-4	-0)		11/2L 11/9W			
	South Dakota	34-0		Drake	25-8	11/3VV	Wisconsin		
	Northwestern			Michigan		11/16L	Minnesota	6-16	
10/13 I	Northwestern Nebraska	12.1/	10/4 L _	Wisconsin		4045/5555	. 4)		
	Iowa State		10/18 L _ 10/25 L			1947 (3-5-1, 2-3	-		
						9/20W *	North Dakota St	59-0	
10/27L *	Minnesota (h)	12-48	11/1W ^	Indiana (h)	13-/		UCLA		
11/3T		0-0	11/8W			10/4L *	=Illinois= =Indiana (h)	12-35	
11/10L *	Purdue	6-13	11/15L *	Minnesota	13-34	10/11W *	Indiana (h)	27-14	
11/24 L _	Ohio State	7-40	11/22L _	Nebraska	13-14	10/18T	Ohio State	13-13	
						10/25L	Notre Dame	0-21	
1935 (4-2-2, 1-2			1942 (6-4-0, 3-3	•		11/1L	Purdue		
	Bradley Tech			Washington (MO) _		11/8L	Wisconsin		
10/5W *			9/26W *	Nebraska	27-0		Minnesota	13-7	
10/12W *		12-6	10/3L *	Great Lakes	0-25				
10/26W _			10/10W *	Camp Grant	33-16	1948 (4-5-0, 2-4	I-O)		
11/2 T *	Indiana	6-6	10/17 L *	Illinois	7-12		Marquette	14-12	
	Minnesota (h)		10/24W		14-13	10/2L			
11/16L _	Purdue		10/31 W *	Purdue		10/2E			
	Northwestern		11/7 W *	Wisconsin (h)	6-0		Purdue (h)	12 20	
			11/14 L	Minnesota	7-27	10/10 L ³	r didde (ii)	13-20	
1936 (3-4-1, 0-4	-1)			Michigan		10/25L	Motre Dame	12-27	
	Carleton	14-0	,25			10/30W	VVISCONSIN		
	Northwestern		Coach Slip	Madian		11/6L	Illinois		
10/3 L _	South Dakota	33-7				11/13L *			
10/10VV	Illinois (h)	55-7	1943 (1-6-1, 0-4	•		11/20W	Boston Univ	34-14	
			9/25L		7-21				
10/31L	Indiana			Wisconsin		1949 (4-5-0, 3-3			
11/7L	Minnesota			lowa Preflight		9/24L *			
	Purdue		10/16T *	Indiana		10/1W	Purdue		
11/21W _	Temple	25-0	10/23L			10/8L *	Illinois	14-20	
			11/6L *		10-19	10/15W *		35-9	
Coach Irl T	ubbs		11/13L	Minnesota	14-33	10/22W *	Northwestern	28-21	
1937 (1-7-0, 0-5				Nebraska		10/29W *	Oregon		
9/25L _	Washington	0-14				11/5L	Minnesota		
10/9W *	Bradley Tech	14-7	1944 (1-7-0, 0-6	-0)		11/12L	Wisconsin		
10/16L	Wisconsin	6-13	10/7L		0-34		Notre Dame		
	Michigan		10/14 L					, 20	
10/30 L				Purdue (h)		Coach Los	nard Raffensper	aer	
11/6 L *			10/21 L	Indiana	0-32			ger	
	Indiana			Nebraska	27.6	1950 (3-5-1, 2-4		20.14	
	Nebraska		11/4VV	Nebraska		9/29W	Southern Cal		
11/20L		0-20	11/11L _	Wisconsin	/-26	10/7L			
1020/1 6 1 1 2	1)			Minnesota		10/14L *			
1938 (1-6-1, 1-3		דר כ	11/25L *	lowa Preflight	6-30	10/21W *	Purdue (h)		
	UCLA					10/28 L	Ohio State		
10/8L *	Wisconsin (h)	13-31				11/4W			
10/15 W	Chicago					11/11L *		7-21	
	Colgate						Notre Dame	14-14	
10/22 L *									
10/22 L * 10/29 T *	Purdue	0-0				I 11/24 L	Miami (FL)	0-14	
10/22 L * 10/29 T * 11/5 L _	Minnesota	0-28				11/24L	Miami (FL)	0-14	
10/22 L * 10/29 T * 11/5 L _ 11/12 L _	Minnesota	0-28 3-7				11/24L	Miami (FL)	0-14	

1951 (2-5-2, 0-5-	1)		1957 (7-1-1, 4-1			1963 (3-3-2, 2		
9/29W *	Kansas State	16-0	9/28W *		70-14	9/28T	*Washington State	14-14
10/6L	Purdue	30-34	10/5W *	Washington State	20-13	10/5W	Washington	17-7
10/13W *	Pittsburgh	34-17	10/12W	Indiana	47-7	10/12W	*Indiana (h)	37-26
10/20 L *	Michigan (h)	0-21	10/19W *	Wisconsin (h)	21-7	10/19 L	*Wisconsin	7-10
10/27 L	Ohio State	21-47	10/26W		6-0	10/26 L	Purdue	0-14
11/3T *	Minnesota	20-20	11/2T			11/2L	Ohio State	3-7
11/10 L	Illinois	13-40	11/9W *	fMinnesota		11/9W	*Minnesota	27-13
11/17 L _	Wisconsin	7-34	11/16L	Ohio State		11/16T	Michigan	21-21
11/24 T	Notre Dame	_ 20-20	11/23W	Notre Dame	21-13	11/23	Notre Dame	cancelled
Coach Fore	st Evashevski		1958 (8-1-1, 5-1			1964 (3-6-0, 1	-5-0)	
1952 (2-7-0, 2-5-				*TCU			*Idaho	
9/27 L	Pittsburgh	14-26	10/4T *				*Washington	
10/4L	Indiana	13-20	10/11W *	[†] Indiana	34-13		Indiana	
10/11L	Purdue	14-41	10/18W	Wisconsin	20-9	10/17 L	Wisconsin	21-31
10/18 L *	Wisconsin	13-42		Northwestern (h)		10/24 L	*Purdue (h)	14-19
10/25W *	Ohio State (h)	8-0	11/1W	Michigan	37-14		*Ohio State	
11/1L	Minnesota	7-17		Minnesota		11/7L	Minnesota	13-14
11/8 L *	Illinois	13-33		Ohio State		11/14 L	*Michigan	20-34
11/15W _	Northwestern	39-14		Motre Dame		11/21L	Notre Dame	0-28
11/22 L *	Notre Dame	0-27		%California (n)	38-12			
			% Rose Bowl a	t Pasadena, Calif.		1965 (1-9-0, 0		
1953 (5-3-1, 3-3-							*Washington State	
	Michigan State		1959 (5-4-0, 3-3			9/25W	Oregon State	27-7
10/3W *	Washington State	54-12	9/26W			10/2L	Wisconsin	13-16
10/10 L	Michigan		10/3 L *	Northwestern	10-14	10/9L	*Purdue (h)	14-17
10/17W *	Wyoming	21-7	10/10W *	Michigan State (h) _		10/16L	*Minnesota	
10/24W *	Indiana (h)	19-13	10/17 L	Wisconsin		10/23 L		
10/31 L	Wisconsin		10/24 L	Purdue		10/30 L	Indiana	17-21
11/7W	Purdue		10/31W *	Lansas State	53-0	11/6L	*Michigan State	0-35
11/14W *	Minnesota	27-0	11/7W *	Minnesota			Ohio State	
11/21T	Notre Dame	14-14	11/14W	Ohio State	16-7	11/20 L	*North Carolina St	20-28
			11/21 L *	Notre Dame	19-20			
1954 (5-4-0, 4-3-	0)					Coach Ra	y Nagel	
9/25W *	Michigan State	14-10	1960 (8-1-0, 5-1			1966 (2-8-0, 1		
10/2W *	Montana	48-6		Oregon State	22-12	9/17W	*Arizona	31-20
10/9L _	Michigan	13-14	10/1W	Northwestern	42-0	9/24L	*Oregon State	3-17
10/16 L _	Ohio State		10/8W			10/1L	*Wisconsin	
10/23W	Indiana	27-14		Wisconsin	28-21	10/8L	Purdue	0-35
10/30W *	Wisconsin	13-7	10/22W *		21-14	10/15 L	Minnesota	0-17
11/6W *	Wisconsin Purdue (h)	25-14	10/29W *	⁺ Kansas	21-7	10/22 L	*Northwestern (h)	15-24
11/13 L	Minnesota	20-22	11/5L	Minnesota	10-27	10/29W	*Indiana	20-19
11/20 L *	Notre Dame	18-34	11/12W *			11/5L	Michigan State	7-56
			11/19W	Notre Dame	28-0	11/12L	*Ohio State	10-14
1955 (3-5-1, 2-3-						11/18 L	Miami (FL)	0-44
9/24W *	Kansas State	28-7	Coach Jeri	ry Burns				
10/1L	Wisconsin	14-37	1961 (5-4-0, 2-4	I-O)		1967 (1-8-1, 0	-6-1)	
10/8W *	Indiana	20-6	9/30W *	California	28-7		*TX Christian	24-9
10/15 T *	Purdue (h)	20-20	10/7W			9/30L	*Oregon State	
10/21 L	UCLA	13-33	10/14W *	Indiana	27-8	10/7L	Notre Dame	6-56
10/29 L	Michigan	21-33	10/21W *	Lagrandian (H)	47-15	10/14 L	Indiana	17-21
11/5W *	Minnesota	26-0	10/28L	Purdue	0-9	10/21T	Wisconsin	21-21
11/12L _	Ohio State	10-20	11/4L	Ohio State	13-29	10/28 L		22-41
11/19 L			11/11L *	Minnesota	9-16	11/4L	*Minnesota	0-10
				Michigan		11/11L	Northwestern	
1956 (9-1-0, 5-1-	0)		11/25W *	Notre Dame	42-21	11/18 L		
9/29W _	Indiana	27-0				11/25 L	*Illinois	19-21
10/6W *	Oregon State		1962 (4-5-0, 3-3	3-0)				
10/13W *			9/29W *	Oregon State	28-8	1968 (5-5-0, 4	-3-0)	
10/20W *	Hawaii	34-0	10/6L *	_		9/21W	*Oregon State	21-20
10/27W	Purdue	21-20	10/13W	Indiana		9/28L		
11/3 L *	Michigan (h)		10/20L	Wisconsin		10/5L	*Notre Dame	28-51
11/10W _	Minnesota		10/27 L *	⁺ Purdue (h)			*Indiana (h)	34-38
11/17W *	Ohio State		11/3W *	Ohio State		10/19W	*Wisconsin	
11/24W *	Notre Dame	48-8	11/10 L	Minnesota		10/26 L		
	Oregon State (n)			Michigan		11/2W		
% Rose Bowl at		-		Notre Dame			*Northwestern	
	•				_		*Ohio State	
							Illinois	
			1			I		

1969 (5- 9/20			14-42	Coach Bob Commings 1974 (3-8-0, 2-6-0)		Coach Ha	-	
9/20 9/27	w *	_		9/14 LMichigan	7-24		*Indiana	26-30
0/4				9/21W *UCLA		9/15 L		
0/11	_ :	Wisconsin		9/28 L *Penn State			*Nebraska	
0/18	·	Purdue		10/5 LSouthern Cal		9/29 W		30-14
0/25				10/12W *Northwestern (h)		-,	Illinois	
1/1				10/19 LMinnesota		10/0W		
1/8				10/26W *Illinois	1/-12	10/13V 10/20 L		
1/15				11/2 LPurdue				
1/13							Wisconsin	24-13
1/22	vv	IIIIIIOIS	40-0					14-20
070 (2		· «\		11/16 L *Ohio State		11/10L		
970 (3-	•	•	14 21	11/23 LMichigan State	21-60	11/1/VV	*Michigan State	33-23
)/19				1075 (2.0.0.2.5.0)		4000/4 = 0 /		
		Southern Cal		1975 (3-8-0, 3-5-0)	42.27	1980 (4-7-0, 4		1.0
	L _		10-17	9/13 L *Illinois			Indiana	
0/10				9/20 LSyracuse	7-10		Nebraska	
	L *			9/27 L *Penn State			*lowa State	7-10
	_L .			10/4 L *Southern Cal		10/4L		3-:
	T .			10/11 LOhio State		10/11 L		14-20
1/7	W *	Indiana	42-13	10/18WIndiana	20-10	10/18W	*Northwestern (h) _	25-3
	L _	Michigan		10/25 L *Minnesota (h)		10/25 L	Minnesota	
I/21	w *	Illinois	22-16	11/1 WNorthwestern			*Wisconsin	
				11/8 W * Wisconsin		11/8 L	Purdue	
oack	Fran	nk Lauterbur		11/15 L Purdue		11/15 L	*Ohio State	
	10-0, 1-			11/22 L *Michigan State			Michigan State	
•	L L		21_52			· · · / vv		' '
	_			1976 (5-6-0, 3-5-0)		1981 (8-4-0, 6	5-2-0)	
				9/11 LIllinois	6 24		*Nebraska	10
	L *							
	_ L _		13-45	9/18W *Syracuse		9/19L	lowa State	12-2
	L *			9/25WPenn State		9/26W		20-
	L *			10/2 LSouthern Cal			Northwestern	
0/23	_L .			10/9 L *Ohio State		10/10W	*Indiana (h)	42-28
0/30	W *	Wisconsin	20-16	10/16 L *Indiana (h)			Michigan	
1/6	L	Michigan	7-63	10/23WMinnesota	22-12	10/24 L	*Minnesota	10-12
1/13	L *			10/30W *Northwestern	13-10	10/31 L	Illinois	7-24
1/20	L	Illinois		11/6 LWisconsin	21-38		*Purdue	33-7
				11/13 L *Purdue			Wisconsin	
972 (3-	7-1, 2-6	i-1)		11/20WMichigan State			*Michigan State	
	L		0-21				%Washington (n)	
/23				1977 (5-6-0, 3-5-0)			l at Pasadena, Calif.	
	:.		10-14	9/10W *Northwestern	24-0		,	
	_			9/17W *lowa State	12-10	1982 (8-4-0, 6	5-2-0)	
0// 0/14		Northwestern		9/24 L *Arizona		9/11 L	,	7_1
	vv - L			10/1W #UCLA			*lowa State	
								7-1: 17-14
0/28	T *		6-6		18-6	9/25W		
1/4		Wisconsin		10/15 L *Ohio State (h)			*Northwestern (h) _	
		Michigan		10/22 LPurdue			Indiana	
1/18	L _	Indiana	8-16	10/29 LMichigan			*Michigan	
/25	W *	Illinois	15-14	11/5 L *Indiana	21-24		Minnesota	
				11/12WWisconsin		10/30W		
973 (0-	11-0, 0-	·8-0)		11/19 L *Michigan State	16-22		Purdue	
	L *		7-31	#awarded forfeit by NCAA		11/13W	*Wisconsin	
							Michigan State	
				1978 (2-9-0, 2-6-0)	l		%Tennessee (n)	
	L *			9/16W *Northwestern	20-3		vl at Atlanta, Ga.	
	_ L			9/23 L *lowa State				
				9/30 Llowa state		1983 (9-3-0, 7	7-2-0)	
				10/7 L *Utah		9/10 W		51 1
	L							
	L *			10/14 LMinnesota			Penn State	
	_ <u>L</u> .			10/21 LOhio State		9/24W		
				10/28 L *Purdue (h)		10/1L		
				11/4 L *Michigan		10/8W	*Northwestern (h) _	
		Michigan State	6-15					
		Michigan State	6-15	11/11 LIndiana		10/15W		
1/17 1/24		Michigan State	6-15	11/11 LIndiana 11/18 W *Wisconsin			Michigan	13-1
		Michigan State	6-15	11/11 LIndiana	38-24		Michigan	13-1
		Michigan State	6-15	11/11 LIndiana 11/18 W *Wisconsin	38-24	10/22L 10/29W	Michigan *Indiana	13-10 49-:
		Michigan State	6-15	11/11 LIndiana 11/18 W *Wisconsin	38-24	10/22L 10/29W 11/5W	Michigan *Indiana Wisconsin	13-10 49- 34-1
		Michigan State	6-15	11/11 LIndiana 11/18 W *Wisconsin	38-24	10/22 L 10/29 W 11/5 W 11/12 W	Michigan*Indiana *Indiana Wisconsin Michigan State	13-1 49- 34-1 12-
		Michigan State	6-15	11/11 LIndiana 11/18 W *Wisconsin	38-24	10/22 L 10/29 W 11/5 W 11/12 W 11/19 W	Michigan *Indiana Wisconsin	13-10 49-1 34-14 12-0 61-10

% - - Gator Bowl at Jacksonville, Fla.



8	· / 2	Ū	18 MEDIA	6 V I	UЕ				
1984 (8-					1988 (6-4				
9/8	W	* _	lowa State	59-21				Hawaii	
9/15	L	* _	Penn State	17-20	9/10	W	_	Kansas State	_ 45-1
9/22			Ohio State		9/17	L	* _	Colorado	_ 21-2
9/29	W	* _	Illinois (h)	21-16	9/24	W	* _	lowa State	10-
10/6	W	_	Northwestern	31-3	10/1	T		Michigan State	10-1
			Purdue					Wisconsin (h)	
10/20	W	* _	Michigan	26-0	10/15	T	* _	Michigan	_ 17-1
10/27	W		Indiana	24-20	10/22	W	_	Purdue	31-
11/3	T	* _	Wisconsin	10-10	10/29	L	_	Indiana	_ 34-4
11/10	L	* _	Michigan State	16-17	11/5	W	* _	Northwestern	_ 35-1
11/17	L		Minnesota	17-23	11/12	T	* _	Ohio State	_ 24-2
12/1	W		Hawaii	17-6	11/19	W	_	Minnesota	_ 31-2
			Texas (n)					North Carolina St. (n) _	
			at Anaheim, Calif.					Atlanta, Ga.	
1985 (10	0-2-0.	7-1-	·O)		1989 (5-6	6-0. 3	3-5-0))	
			Drake	58-0				Oregon	6-4
9/21	w	* -	Northern Illinois	30 0 48-20	9/23		-	lowa State	31-2
9/21	v	-	lowa State	_ +0 20	9/30	w	*	Tulsa	30-2
10/5	v	*	lowa State Michigan State (h)	3/-3 35 - 31	10/7	v	* -	Michigan State	_ 30-2 1 <i>4</i> -1
10/3	v	-	Wisconsin	_ 33-31	10//		-	Wisconsin	_ 14-1 21.2
10/12	v	*	Michigan	23-13	10/14	vv	*	Michigan (h)	_ 31-2
			Northwestern					Northwestern	
11/2	L	*	Ohio State	13-22	11/4	— <u>-</u> -		Illinois	/-3
11/9	VV	^ -	Illinois	59-0		L	_	Ohio State	0-2
11/16	VV		Purdue	_ 2/-24	11/18	vv		Purdue	24-
			Minnesota		11/25	L	* -	Minnesota	/-4
			UCLA (n)	28-45					
% Rose	s Rowl	at P	asadena, Calif.		1990 (8-4				
					9/15	W	* -	Cincinnati	_ 63-1
1986 (9-					9/22	w	* -	lowa State	_ 45-3
			lowa State					Miami (FL)	
9/20	W	* _	Northern Illinois	57-3	10/6			Michigan State	12-
9/27	W	* _	UTEP	69-7	10/13	W	* -	Wisconsin	_ 30-1
10/4	W		Michigan State	24-21	10/20	W		Michigan	_ 24-2
10/11	W	* _	Wisconsin (h)	17-6	10/27	W	* _	Northwestern (h)	_ 56-1
10/18	L	_	Michigan	17-20	11/3	W	_	Illinois	_ 54-2
10/25	W	* _	Northwestern	27-20	11/10	L	* _	Ohio State	_ 26-2
11/1	L	* _	Ohio State	10-31	11/17	W	* _	Purdue	38-
11/8	L		Illinois	16-20	11/24	L		Minnesota	24-3
11/15_	W	*	Purdue	42-14	1/1	L	%	Washington (n)	34-4
11/22	W		Minnesota	 30-27				asadena, Calif.	_
			San Diego State (n)					,	
			at San Diego, Calif.	_	1991 (10	-1-1,	7-1	-0)	
		,	3.,					Hawaii	53-1
1987 (10	0-3-0.	6-2-	-0)		9/14		_	lowa State	
8/30			Tennessee (n)	22-23	9/28		*	Northern Illinois	
9/12		Ť –	Arizona		10/5		*	Michigan	24-4
9/12		_	lowa State		10/3			Wisconsin	
9/19		*	lowa State Kansas State	20 12	10/12		*	lllinois (h)	10-
			Kansas State Michigan State	30-13					
10/3		<i>"</i> –	wichigan State	_ 14-19	10/26			Purdue	_ 31-2
10/10		_	Wisconsin		11/2			Ohio State	16-
10/17			Michigan				* -	Indiana	_ 38-2
			Purdue (h)		11/16		_	Northwestern	_ 24-1
10/31	W	*	Indiana	29-21	I 11/23	W	*	Minnesota	23-
10/51_	\		Nauthoroataua		12/20		_	Pricham Vounce (n)	

D E						ALL	I IIVIL 3C	OKLS
_		2)		1 4002/6/		O)		
	4-3, 4-1-	-3) Hawaii	24.27	1993 (6-6				26.25
		Kansas State					State	
9/10	vv	Colorado	21_24	0/12	_ vv	* Ponn	State	31-20 1-31
9/24	L .	lowa State	10-3				igan	
10/1	Y	Michigan State	10-10	10/2	- <u>-</u>	India	na	10-16
10/8		Wisconsin (h)	31-6	10/16	_ ī	* Illino	is (h)	3-49
		Michigan					igan State	
10/22	·	Purdue	31-7	10/30	w	* Purdi	ue	26-17
10/29	: _	Indiana	34-45	11/6	_ w	* North	nern Illinois	54-20
11/5	*	Northwestern	35-10	11/13	W	North	nwestern	23-19
11/12	T *	Ohio State	24-24	11/20	W	* Minn	nwestern	21-3
11/19	W	Minnesota	_ _ 31-22	12/31	_ L	%Califo	ornia (n)	3-37
		North Carolina St. (n) _					Bowl at San Ant	
% Peac	ch Bowl, a	nt Atlanta, Ga.						
				1994 (5-5				
	6-0, 3-5-						ral Michigan _	
		Oregon					State	
9/23	W _	lowa State	_ 31-21	9/17	_ L	Penn	State	21-61
9/30	W *	Tulsa	_ 30-22	9/24	_ L	Oreg	on	18-40
10/7	L * .	Michigan State	_ 14-17	10/1	_ L	*Mich	igan	14-29
10/14	W	Wisconsin	_ 31-24	10/8	L	*India	igan na (h)	20-27
10/21	L *.	Michigan (h)	_ 12-26	10/15	L	Illino	is	7-47
10/28	W _	Northwestern	_ 35-22				igan State	
11/4	L * .	Illinois	7-31	10/29	_ T	Purd	ue	21-21
11/11	L _	Ohio State	0-28				nwestern	
11/18	W _	Purdue	24-0	11/19	W	Minn	esota	49-42
11/25	L *.	Minnesota	7-43					
4000 (0		•)		1995 (8-4				24.42
	4-0, 6-2-		62.10	9/9		*North	nern lowa	34-13
9/15	VV *.	Cincinnati	_ 63-10	9/16		lowa	State Mexico State_	2/-10
		lowa State						
9/29	L _	Miami (FL)	_ 21-48	10//		NIICN	igan State na (h)	21-/
10/6	VV	Michigan State	12-/	10/14	vv	"India	na (n)	22-13
10/13	VV ".	Wisconsin	_ 30-10	10/21	_ <u>-</u>	"Penn	State	27-41
10/20	vv	Michigan Northwestern (h)	_ 24-23	10/20		* Illino	State is	33-30 7.26
10/2/	vv	Illinois	_ 50-14 _ 51-20				nwestern	
11/10	vv	Ohio State	_ 3 4- 20	11/11	_ L		onsin	
		Purdue		11/25	_ w	* Minn	esota	33 20 45-3
11/24	<u>``</u>	Minnesota	30 J 24-31	12/29	_ w	% Wash	nington (n)	38-18
1/1		Washington (n)	34-46			at El Paso, Tex		50 10
		Pasadena, Calif.	_ 31 10	70 34112	,0,,,,	at E11 030, 10	nas	
				1996 (9-3	3-0, 6	-2-0)		
1991 (10)-1-1, 7- 1	1-0)					na	21-20
9/7	w *	Hawaii	53-10	9/14	W	* lowa	State	38-13
9/14	W	lowa State	 29-10	9/21	_ L	Tulsa		20-27
		Northern Illinois		10/5	W	*Mich	igan State (h)	37-30
10/5	L *	Michigan	_ 24-43	10/12		India	na	31-10
10/12		Wisconsin		10/19	W	Penn	State	21-20
10/19	W *	Illinois (h)	_ 24-21	10/26	_ L	*Ohio	State	26-38
10/26	W _	Purdue	_ 31-21				is	
11/2	W _	Ohio State	16-9				nwestern	
11/9	W *	Indiana	_ 38-21	11/16	W	*Wisco	onsin	31-0
11/16	W	Northwestern	_ 24-10				esota	
		Minnesota					Tech (n)	
		Brigham Young (n)	_ 13-13	%Build	ers Sq	juare Alamo	Bowl at San Ant	onio, Texas
% Holi	day Bowl	at San Diego, Calif.						
				1997 (7-5				
	7-0, 4-4-			9/6	_W	*North	nern Iowa	66-0
	L \$.	N.C. State (n)	_ 14-24	9/13	_W	*Tulsa		54-16
9/5		Miami (FL)					State	
9/12	w *.	lowa State	21-/	9/2/	vv	^IIIIno	is	38-10
9/26		Colorado		10/4	_ ¦	Ohio	State	/-23
10/3		Michigan	_ 28-52	10/18	_ L	iVlich	igan	24-28
10/10	VV ~ .	Wisconsin	_ 23-22	10/25		*india	na (h) ue	62-0
		Illinois Purdue (h)					ue nnsin	

Wisconsin

11/15 ____ L ____Northwestern _____ 14-15

12/31 ____ L % __Arizona State (n) ____ 7-17

11/22____W * ___Minnesota____

% -- Norwest Sun Bowl at El Paso, Texas

11/7_

12/30

W

11/21____W * ___Minnesota_

_W % __Wyoming (n) _

\$ - - Kickoff Classic at East Rutherford, N.J.

% - - Holiday Bowl at San Diego, Calif.

_Northwestern _____ 52-24

_____ 34-20 __ 20-19

__ 16-27

_ 13-28

_____ 14-0

_Purdue (h) _

10/31 ____ L * ___Ohio State _____ 15-38

____Indiana _____

___Minnesota____

___Northwestern _____ 56-14

L

____W *

L

\$ - - Kickoff Classic at East Rutherford, N.J.

10/24

11/14

11/21_

11/7_____W

____Ohio State _____ 29-27



9/5	W	* _	Central Michigan	38-0
9/12	L	* _	lowa State	9-27
9/19	L	_	Arizona	11-35
9/26	W	_	Illinois	37-14
10/3	L	* _	Michigan	
10/10	W	* _	Northwestern (h)	26-24
10/17	L		Indiana	7-14
10/24	L	* _	Wisconsin	0-31
10/31	L	_	Purdue	14-36
11/14	L	* _	Ohio State	14-45
11/21	- 1		Minnesota	7-49

9/4	L	*	_#5 Nebraska	_ 7-42
9/11	L		_lowa State	10-17
9/18	W	*	_Northern Illinois	_ 24-0
10/2	L		_#14 Michigan State	_ 3-49
10/9	L	*	_#2 Penn State	_ 7-31
10/16	L		_Northwestern	21-23
10/23	L	*	_Indiana (h)	31-38
10/30	L		_#21 Ohio State	11-41
11/6	L	*		24-40
11/13	L		_#9 Wisconsin	_ 3-41
11/20	L	*	_#17 Minnesota	21-25

2000 (3-9-0, 3-5-0)

8/26L	\$	#8 Kansas State (n)	_ 7-27				
9/9L	*	Western Michigan	21-27				
9/16L	*	lowa State	14-24				
9/23L	_	#1 Nebraska	13-42				
9/30L		Indiana	33-45				
10/7W	*	#25 Michigan State (h)	21-16				
10/14 L	_	Illinois	_ 0-31				
10/21L	*	#13 Ohio State	10-38				
10/28 L	*	Wisconsin	_ 7-13				
11/4W	_	Penn State (2 OT)	26-23				
11/11W	*	#18 Northwestern	27-17				
11/18 L		Minnesota	24-27				
\$ Eddie Robinson Classic at Kansas City, Mo.							

2001 (7-5-0, 4-4-0)

9/1	W	* -	Kent State	51-0		
9/8	W	* _	Miami (OH)	44-19		
9/29	W	* _	Penn State (h)	24-18		
10/6	L	_	#18 Purdue	14-23		
10/13	L	_	Michigan State	28-31		
10/20	W	* _	Indiana	42-28		
10/27	L	* _	#8 Michigan	26-32		
11/3	L	_	Wisconsin	28-34		
11/10	W	_	Northwestern	59-16		
11/17	W	* _	Minnesota	42-24		
11/24	L	_	lowa State	14-17		
12/29	W	%	Texas Tech (n)	19-16		
% SYLVANIA Alamo Bowl at San Antonio, Texas						

2002 (11-2-0, 8-0-0)

2002 (11	2002 (11-2-0, 8-0-0)						
8/31	W	* _	Akron	_ 57-21			
9/7	W		Miami (OH)	_ 29-24			
9/14	L	* _	lowa State	_ 31-36			
9/21	W	* _	Utah State	48-7			
9/28	W		#12 Penn State (OT) _	_ 42-35			
10/5	W	* _	Purdue (h)	_ 31-28			
10/12	W	* _	Michigan State	_ 44-16			
10/19	W	_	Indiana	24-8			
10/26	W	_	#8 Michigan	34-9			
11/2	W	* _	Wisconsin	20-3			
11/9	W	* _	Northwestern	_ 62-10			
11/16	W		Minnesota	_ 45-21			
1/2/03 _	L	%	#5 Southern Cal (n)	_ 17-38			
% FedE	x Ora	nge	Bowl at Miami, Fla.				

2003 (10-3-0, 5-3-0)

2003(10	50,	,,,	•)				
8/30	W	*	Miami (OH)	21-3			
9/6	_W	*	Buffalo	56-7			
9/13	_W		_lowa State	_ 40-21			
9/20	_W	*	#16 Arizona State	21-2			
9/27	_ L		Michigan State	_ 10-20			
10/4	_W	*	#9 Michigan (h)	30-27			
10/18	_ L		#8 Ohio State	_ 10-19			
10/25	_W	*	Penn State	_ 26-14			
11/1	W	*	Illinois	_ 41-10			
11/8	_ L		#14 Purdue	14-27			
11/15	W	*	#17 Minnesota	_ 40-22			
11/22	_W		Wisconsin	27-21			
1/1/04	W	% _	#17 Florida (n)	37-17			
% Outback Bowl at Tampa, Fla.							

2004 (10-2-0, 7-1-0)

9/4	$_{\sf W}$	*Kent State	39-7				
9/11	$_{\sf W}$	*lowa State	17-10				
9/18	L	Arizona State	7-44				
9/25	_ L	#18 Michigan	17-30				
10/2	$_{\sf W}$	*Michigan State (h) _	38-16				
10/16	$_{\sf W}$	*#23 Ohio State	33-7				
10/23	$_{\sf W}$	Penn State	6-4				
10/30	$_{\sf W}$	Illinois	23-13				
11/6	$_{\sf W}$	*Purdue	23-21				
11/13	$_{W}$	Minnesota	29-27				
11/20	$_{\sf W}$	*#9 Wisconsin	30-7				
1/1/05	$_{\sf W}$	%#11 LSU (n)	30-25				
% Capital One Bowl at Orlando, Fla.							

2005 (7-5-0, 5-3-0)

9/3	W	*Ball State	56-0
9/10	_ L	lowa State	3-23
9/17	W	*Northern Iowa	45-21
9/24	_ L	#8 Ohio State	6-31
10/1	W	*Illinois (h)	35-7
10/8	W	Purdue	34-17
10/15	W	*Indiana	38-21
10/22	_ L	*Michigan (OT)	20-23
11/5	_ L		
11/12	W	#19 Wisconsin	20-10
11/19	W	*Minnesota	52-28
1/2	_ L	%#16 Florida (n)	24-31
% Outb	ack B	owl at Tampa, Fla.	
	9/10 9/17 9/24 10/1 10/8 10/15 10/22 11/5 11/12 11/19 1/2	9/10 L 9/17 W 9/24 L 10/1 W 10/8 W 10/15 W 10/22 L 11/5 L 11/12 W 1/2 L	9/3 W * Ball State 9/10 L lowa State 9/17 W * Northern lowa 9/24 L #8 Ohio State 10/1 W * Illinois (h) 10/8 W Purdue 10/15 W * Indiana 10/22 L * Michigan (OT) 11/5 L Northwestern 11/12 W #19 Wisconsin 11/19 W * Minnesota 1/2 L % #16 Florida (n) % Outback Bowl at Tampa, Fla.

2006 (6-7-0, 2-6-0)

9/2V	V *	Montana	41-7
9/9V	V	Syracuse (2 OT)	20-13
9/16V	V *	_lowa State	27-17
9/23V	V	Illinois	24-7
9/30 l	*	#1 Ohio State	17-38
10/7V	V *	Purdue (h)	47-17
10/14 l		_Indiana	28-31
10/21 l		#3 Michigan	6-20
10/28V	V *	_Northern Illinois	24-14
11/4 l	*	_Northwestern	7-21
11/11 l	*	#15 Wisconsin	21-24
11/18 l		_Minnesota	24-34
12/30 l	_ % _	#16 Texas (n)	24-26
% Alamo E	Bowl at S	San Antonio, Texas	

2007 (6-6-0, 4-4-0)

9/1	W	%Northern Illinois (n)	_ 16-3				
9/8	W	*Syracuse	_ 35-0				
9/15	L	lowa State	13-15				
9/22	L	#7 Wisconsin	13-17				
9/29	L	*Indiana	20-38				
10/6	L	Penn State	7-27				
10/13	W	*#18 Illinois	_ 10-6				
10/20	L	Purdue	6-31				
10/27	W	*Michigan State (2 OT)_	34-27				
11/3	W	Northwestern	28-17				
11/10	W	*Minnesota	21-16				
11/17	L	*Western Michigan	19-28				
% Soldier Field at Chicago, III.							

2008 (9-4-0, 5-3-0)

8/30	_W	*Maine	46-3				
9/6	_W						
9/13	_W	*lowa State	17-5				
9/20	_ L	Pittsburgh	_ 20-21				
9/27	_ L	*Northwestern	_ 17-22				
10/4	_ L	Michigan State	_ 13-16				
10/11	_W	Indiana	45-9				
10/18	_W	*Wisconsin	_ 38-16				
11/1	_ L	Illinois	_ 24-27				
11/8	_W	*#3 Penn State	_ 24-23				
11/15	_W	*Purdue	_ 22-17				
11/22	_W	Minnesota	55-0				
1/1	_W	%South Carolina (n)	_ 31-10				
% Outback Bowl at Tampa, Fla.							

2009 (11-2-0, 6-2-0)

9/5	W	*	Northern lowa	_ 17-16
9/12	W		lowa State	35-3
9/19	W	*	Arizona	_ 27-17
9/26	W		#4 Penn State	_ 21-10
10/3	W	*	Arkansas State	_ 24-21
10/10	W	*	Michigan	_ 30-28
10/17	W		Wisconsin	_ 20-10
10/24	W		Michigan State	_ 15-13
10/31	W	*	Indiana	_ 42-24
11/7	_ L	*	Northwestern	_ 10-17
11/14	_ L		# 8 Ohio State (OT)	_ 24-27
11/21	W	*	Minnesota	_ 12-10
1/5	W	% _	#9 Georgia Tech (n)	_ 24-14
% FedE	x Ora	nge E	Bowl, at Miami, Fla.	

2010 (8-5-0, 4-4-0) 9/4______ W *___ Eastern Illinois

9/4	٧V	" Eastern IIIInois	3/-/
9/11	W	*lowa State	35-7
9/18	L	#18 Arizona	27-34
9/25	W	*Ball State	45-0
10/2	W	*#20 Penn State (h)	24-3
10/16	W	#24 Michigan	_ 38-28
10/23	L	*#10 Wisconsin	_ 30-31
10/30	W	*#5 Michigan State	37-6
11/6	W	Indiana	_ 18-13
11/13	L	Northwestern	_ 17-21
11/20	L	*#7 Ohio State	_ 17-20
11/27	L	Minnesota	_ 24-27
12/28	W	%#12 Missouri (n)	_ 27-24
% Insiaht	Вог	vl. at Tempe. Ariz.	

2011 (7-6-0, 4-4-0)								
9/3	_W	*	_Tennessee Tech	_ 34-7				
9/10	_ L		_lowa State 41-44	(3 OT)				
9/17	_W	*	_Pittsburgh	31-27				
9/24	_W	*	_Louisiana-Monroe	45-17				
10/8	_ L		_Penn State	_ 3-13				
10/15	_W	*	_Northwestern	41-31				
10/22	_W	*	_Indiana	45-24				
10/29	_ L		_Minnesota	21-22				
11/5	_W	*	_#13 Michigan	24-16				
11/12	_ L	*	_#13 Michigan State	21-37				
11/19	_W		_Purdue	31-21				
11/25	_ L		_#22 Nebraska	_ 7-20				
12/30	_ L		_#14 Oklahoma (n)	14-31				
% Insigl	ht Bo	wl, at	Tempe, Ariz.					

2012 (4-8-0, 2-6-0)

9/1	W	%Northern Illinois (n)	18-17
9/8	L	*lowa State	6-9
9/15	W	*Northern Iowa	27-16
9/22	L	*Central Michigan	31-32
9/29	W	*Minnesota (h)	31-13
10/13	W	Michigan State _ 19-16	(2OT)
10/20	L	*Penn State	14-38
10/27	L	Northwestern	17-28
11/3	L	Indiana	21-24
11/10	L	*Purdue	24-27
11/17	L	#21 Michigan	_ 17-4
11/23	L	*#14 Nebraska	_ 7-13
% Soldie	r Fie	'd at Chicago, III.	

2013 (8-5-0, 5-3-0)

2013 (0 3	0, 5	, ,	•,	
8/31	L	*	Northern Illinois	27-30
9/7	$_{\sf W}$	*	Missouri State	28-14
9/14	$_{\sf W}$	_	lowa State	27-21
9/21	$_{\sf W}$	*	Western Michigan	59-3
9/28	$_{\sf W}$	_	Minnesota	23-7
10/5	_ L	* .	Michigan State (h)	14-26
10/19	_ L	_	#3 Ohio State	24-34
10/26	$_{\sf W}$	* .	Northwestern	17-10 (OT)
11/2	L	*	Wisconsin	9-28
11/9	$_{\sf W}$	_	Purdue	38-14
11/23	$_{\sf W}$	*	Michigan	24-21
11/29	$_{\sf W}$	_	Nebraska	38-17
1/1	L	%	LSU (n)	14-21
% Outho	ack F	Зои	ıl at Tampa. Fla.	

2014 (7-6-0, 4-4-0)

8/31\	Ν	*	_Northern lowa	31-23
9/06\	Ν	*	_Ball State	17-13
9/13	L	*	_lowa State	17-20
9/20\	Ν		_Pittsburgh	24-20
9/27\	Ν		_Purdue	24-10
10/11\	Ν	*	_Indiana (h)	45-29
10/18	L		_Maryland	31-38
11/01\	Ν	*	_Northwestern	48-7
11/08	L		_Minnesota	14-51
11/15\	Ν		_Illinois	30-14
11/22	L	*	_#14 Wisconsin	24-26
11/28	L	*	_Nebraska	34-37 (OT)
1/02	L	% _	_Tennessee (n)	28-45
% TaxSlay	er E	Bowl o	at Jacksonville, Fla.	

2015 (12-2-0, 8-0-0)

9/5	_ W	* Illinois State	31-14					
9/12	$_{W}$	Iowa State	31-17					
9/19	_ W	* Pittsburgh	27-24					
9/26	$_{W}$	* North Texas	62-16					
10/3	_ W	#18/19 Wisconsin	_ 10-6					
10/10	_W	* Illinois (h)	29-20					
10/17	_ W	#20/21 Northwestern _	40-10					
10/31	_ W	* Maryland	31-15					
11/7	$_{W}$	Indiana	35-27					
11/14	_ W	* Minnesota	40-35					
11/21	_W	* Purdue	40-20					
11/27	_ W	Nebraska	28-20					
12/5	L	\$ #5/5 Michigan State	13-16					
1/1	L	% #5/6 Stanford	16-45					
\$ Big Ten	\$ Big Ten Championship Game at Indianapolis, Ind.							

2016 (8-5-0, 6-3-0)

% -- Rose Bowl at Pasadena, Calif.

9/3	$_{W}$	*	_Miami Ohio	45-21
9/10	$_{W}$	*	_lowa State	_ 42-3
9/17	_ L	*	_ North Dakota State	21-23
9/24	$_{\sf W}$		_Rutgers	_ 14-7
10/1	L	*	Northwestern (h)	31-38
10/8	$_{\sf W}$		Minnesota	_ 14-7
10/15	$_{W}$		_ Purdue	49-35
10/22	L	*	_#10 Wisconsin	_ 9-17
11/5	_ L		_#12 Penn State	14-41
11/12	$_{\sf W}$	*	_ #2 Michigan	14-13
11/19	$_{W}$		Illinois	_ 28-0
11/25	$_{W}$	*	_#15 Nebraska	40-10
1/2	_ L	% _	_#17 Florida	_ 3-30
% Outbo	ack B	owl a	t Tampa, Fla.	

2017 (8-5, 4-5)

9/2	$_{W}$	* Wyoming 24-3
9/9	_ W	lowa State 44-41 (OT)
9/16	_ W	* North Texas 31-14
9/23	_ L	* #4 Penn State 19-21
9/30	_ L	Michigan State 10-17
10/7	_ W	* Illinois (h) 45-16
10/21	_ L	Northwestern 10-17 (OT)
10/28	_ W	* Minnesota 17-10
11/4	_ W	* #3 Ohio State 55-24
11/11	_ L	#6 Wisconsin 14-38
11/28	_ L	* Purdue 15-24
11/24	_ W	Nebraska 56-14
12/27	_ W	% Boston College (n) 27-20
% Pinstr	ipe B	Powl at Bronx, NY.

* - - at Iowa City

(h) - - indicates Homecoming game

Floyd of Rosedale

Iowa vs. Minnesota

To the winner of the lowa-Minnesota football game goes possession of a statue of a pig named "Floyd of Rosedale."

A bet in 1935 between Minnesota Governor Floyd B. Olson and Iowa Governor Clyde Herring gave birth to Floyd of Rosedale. Tensions between the two state universities had been running high and a wager was made in an effort to relieve the situation.



After Iowa lost the 1935 game, Herring presented Olson with Floyd of Rosedale, a full-blooded champion pig and a brother of BlueBoy from Will Rogers' movie State Fair. Olson gave the pig to the University of Minnesota and commissioned St. Paul sculptor Charles Brioscho to capture Floyd's image.

The result is a bronze pig 21 inches long and 15 inches high and weighs in at 98.3 pounds. Floyd currently resides in Iowa City as a result of Iowa's 17-10 victory last season in Kinnick Stadium. Minnesota holds a 42-39-2 advantage in the series with Floyd of Rosedale on the line. The winning university is entitled to keep the trophy until it loses the annual battle.

Cy-Hawk Trophy Iowa vs. Iowa State

When The University of Iowa resumed its football series with lowa State in 1977, the Des Moines Athletic Club donated a trophy to be awarded to the winner of the annual in-state battle.

The original Cy-Hawk Trophy featured a football player in the classic running back pose and a likeness of both Herky the Hawkeye and Cy the Cardinal. A new Cy-Hawk Trophy, selected through a fan vote, was introduced for the 2012 contest, which is a part of the lowa Corn Cy-Hawk Series.



The Hawkeyes hold a 43-22 advantage in the series that began in 1894, including a 27-13 margin since 1977 when the Cy-Hawk Trophy was first awarded. Iowa retained possession of the trophy with a 44-41 overtime victory last season in Ames. The winning university is entitled to keep the trophy until it loses the annual battle.

Heartland Trophy

Iowa vs. Wisconsin

The Heartland Trophy was inaugurated in 2004 and goes each year to the winner of the football battle between Iowa and Wisconsin.

The trophy was designed and crafted by artist and former lowa football player Frank Strub. The trophy, which is a bull mounted on a walnut base (native to both Wisconsin and Iowa), has been

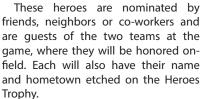


inscribed with the scores of all games in the long-time series. The teams have met 91 times, with Wisconsin holding a 46-43-2.

Wisconsin leads the series, 7-5, since the inception of the Heartland Trophy in 2004. The trophy resides in Madison following Wisconsin's 38-14 win in Madison last season. The winning university is entitled to keep the trophy until it loses the annual battle.

The Heroes Game Iowa vs. Nebraska

The Heroes Game was created to highlight the border rivalry between Iowa and Nebraska. The institutions annually honor one citizen from each of their respective states who are admired for their brave deeds and noble qualities.





Nebraska holds a 29-16-3 advantage in the all-time series. The trophy resides in Iowa City after Iowa's 56-14 victory in Lincoln last season.

Herky and the Hawkeyes

The University of Iowa borrowed its athletic nickname from the state of Iowa many years ago.

The name Hawkeye was originally applied to a hero in a fictional novel, The Last of the Mohicans, written by James Fenimore Cooper. Author Cooper had the Delaware Indians bestow the name on a white scout who lived with them.

In 1838, 12 years after the book was published, people in the territory of lowa acquired the nickname, chiefly through the efforts of Judge David Rorer of Burlington and James Edwards of Fort Madison.

Edwards, editor of the Fort Madison Patriot, moved his paper to Burlington in 1843 and renamed it the Burlington Hawk Eye. The two men continued their campaign to popularize the name and territorial officials eventually gave it their formal approval.

The Hawkeye nickname gained a tangible symbol in 1948 when a cartoon character, later to be named Herky the Hawk, was hatched. The creator was Richard Spencer III, instructor of journalism.

The impish hawk was an immediate hit and he acquired a name through a statewide contest staged by the athletic department. John Franklin, a Belle Plaine alumnus, was the man who suggested Herky.

Since his birth, Herky has symbolized lowa athletics and epitomized University life. He even donned a military uniform during the Korean War and became the insignia of the 124th Fighter Squadron.

During the mid 1950s Herky came to life at a football game as the lowa mascot. Since then Herky has been a familiar figure at lowa athletic events.





			Overall Games						g Ten Games	
Year	Coach	W-L-T	Home	Away		Def. Avg.	W-L-T	Rank	Home	Awa
889	none	0-1-0	0-0-0	0-1-0	0.0	24. 0				
890	none	1-1-0	0-1-0	1-0-0	48.5	5.5				
891	none	3-2-0	1-1-0	2-1-0	22.4	13.6				
892	E. A. Dalton	3-2-1	2-0-0	121	20.7	11.3				
1893	Ben Donnelly	3-4-0	2-0-0	1-4-0	25.4	23.0				
1894	Roger Sherman	4-4-1	2-1-0	2-3-1	16. 2	17.6				
1895	none	2-5-0	0-2-0-	2-3-0	6.0	20.0				
1896	A. E. Bull	7-1-1	3-0-0	4-1-1	14.7	1.3				
1897	Otto Wagonhurst	4-4-0	2-2-0	2-2-0	8.3	13.0				
1898	Alden Knipe	3-4-2	2-1-0	1-3-2	7.4	10.6				
1899	Alden Knipe	8-0-1	5-0-0	3-0-1	24.6	0.6				
1900	Alden Knipe	7-0-1	5-0-0	2-0-1	38.9	1.5	2-0-1	1st	0-0-0	2-0-
1901	Alden Knipe	6-3-0	5-1-0	1-2-0	9.4	12.8	0-3-0	8th	0-1-0	0-2-
1902	Alden Knipe	5-4-0	2-1-0	3-3-0	13.4	26. 4	0-3-0	7th	0-0-0	0-3-
1903	John Chalmers	9-2-0	6-1-0	3-1-0	15.5	9.3	1-1-0	5th	1-0-0	0-1-
1904	John Chalmers	7-4-0	6-0-0	1-4-0	23. 4	9. 9	0-3-0	T7th	0-0-0	0-3-
1905	John Chalmers	8-2-0	6-0-0	2-2-0	30. 9	8.6	0-2-0	T7th	0-0-0	0-2-
1906	Mark Catlin	2-3-0	2-1-0	0-2-0	8.6	15. 0	0-1-0	7th	0-0-0	0-1-
1907	Mark Catlin	3-2-0	2-1-0	1-1-0	18. 0	9.6	1-1-0	4th	1-0-0	0-1-
1908	Mark Catlin	2-5-0	1-3-0	1-2-0	18. 9	9.3	0-1-0	6th	0-0-0	0-1-
1909	John Griffith	2-4-1	2-1-0	0-3-1	8.3	13. 9	0-1-0	7th	0-0-0	0-1-
1910	Jess Hawley	5-2-0	3-0-0	2-2-0	13. 4	2. 1	1-1-0	4th	1-0-0	0-1-
1911	Jess Hawley	3-4-0	1-2-0	2-2-0	4. 9	7.6	2-2-0	5th	1-0-0	1-2-
1912	Jess Hawley	4-3-0	2-1-0	2-2-0	18.6	19.7	1-3-0	7th	0-1-0	1-2-
1913	Jess Hawley	5-2-0	4-0-0	1-2-0	44. 3	7.3	2-1-0	T2nd	1-0-0	1-1-
1914	Jess Hawley	4-3-0	2-2-0	2-1-0	29. 1	5. 1	1-2-0	7th	0-1-0	1-1-
1915	Jess Hawley	3-4-0	1-1-0	2-3-0	13. 1	21.3	1-2-0	7th	1-0-0	0-2-
1916	Howard Jones	4-3-0	3-1-0	1-2-0	17. 3	22. 3	1-2-0	7th	1-0-0	0-2-
1917	Howard Jones	3-5-0	3-1-0	0-4-0	11.4	17.6	0-2-0	8th	0-0-0	0-2-
1918	Howard Jones	6-2-1	5-2-0	1-0-1	13. 7	4. 0	2-1-0	T4th	2-1-0	0-0-
1919	Howard Jones	5-2-0	3-0-0	2-2-0	12. 9	6.3	2-2-0	6th	0-0-0	2-2-
1920	Howard Jones	5-2-0	3-0-0	2-2-0	20. 3	7.7	3-2-0	5th	2-0-0	1-2-
1921	Howard Jones	7-0-0	4-0-0	3-0-0	26. 4	5. 1	5-0-0	1st	2-0-0	3-0-
1921	Howard Jones	7-0-0	4-0-0	3-0-0	29. 7	4.7	5-0-0	1st	3-0-0	2-0-
1923	Howard Jones	5-3-0	3-2-0	2-1-0	15. 5	6.9	3-3-0	6th	1-2-0	2-1-
	Burt Ingwersen	6-1-1	5-0-1	1-1-0	13. 3	6.3	3-1-1	3rd	1-0-1	2-1-
1924 1925	Burt Ingwersen Burt Ingwersen	5-3-0	3-0-1 4-1-0	1-1-0 1-2-0	15. 1	9.3	3-1-1 2-2-0	T4th	1-0-1 1-1-0	1-1-
1925 1926	•	3-3-0 3-5-0	4-1-0 3-1-0	0-4-0	15. 1 14. 1		2-2-0 0-5-0	T9th	0-2-0	0-3-
1926 1927	Burt Ingwersen	3-5-0 4-4-0	3-1-0 3-2-0	0-4-0 1-2-0	14. 1 13. 4	14. 6 10. 4	0-5-0 1-4-0	T9th T9th	0-2-0 0-2-0	
1927 1928	Burt Ingwersen	4-4-0 6-2-0	3-2-0 4-1-0	1-2-0 2-1-0		5.3			0-2-0 1-1-0	1-2- 2-1-
	Burt Ingwersen				18.4		3-2-0	T4th		
1929	Burt Ingwersen	4-2-2	3-0-1	1-2-1	16.0	3.5	2-2-2	5th	1-0-1	1-2-
1930	Burt Ingwersen	4-4-0	3-3-0	1-1-0	11.0	9.3	0-1-0	9th	0-1-0	0-0-
1931	Burt Ingwersen	1-6-1	1-2-1	0-4-0	0.9	16.4	0-3-1	10th	0-1-1	0-2-
1932	Ossie Solem	1-7-0	1-3-0	0-4-0	7.8	21.4	0-5-0	10th	0-2-0	0-3-
1933	Ossie Solem	5-3-0	3-0-0	2-3-0	16.4	7.0	3-2-0	T5th	1-0-0	2-2-
1934	Ossie Solem	2-5-1	1-2-0	1-3-1	12.3	19. 1	1-3-1	9th	0-2-0	1-1-
1935	Ossie Solem	4-2-2	3-1-1	1-1-1	15.3	4.9	1-2-2	7th	0-1-1	1-1-
1936	Ossie Solem	3-4-1	2-1-1	1-3-0	10.6	12.9	0-4-1	T7th	0-1-1	0-3-
1937	Irl Tubbs	1-7-0	1-3-0	0-4-0	4. 5	15.0	0-5-0	10th	0-3-0	0-2-
1938	Irl Tubbs	1-6-1	0-3-1	1-3-0	5.8	16. 9	1-3-1	7th	0-1-1	1-2-
1939	Eddie Anderson	6-1-1	4-0-0	2-1-1	16. 3	11.4	4-1-1	2nd	2-0-0	2-1-
1940	Eddie Anderson	4-4-0	3-1-0	1-3-0	15.6	12. 3	2-3-0	6th	2-1-0	0-2-
1941	Eddie Anderson	3-5-0	2-1-0	1-4-0	11.4	12.3	2-4-0	6th	1-1-0	1-3-
1942	Eddie Anderson	6-4-0	5-2-0	1-2-0	14.7	13.5	3-3-0	T6th	2-1-0	1-2-
1943	Slip Madigan	1-6-1	0-3-1	1-3-0	10.4	19. 1	0-4-1	9th	0-2-1	0-2-0



			Overall Games			_ `		D:	Ten Game	
Year	Coach	W-L-T	Home	Away	Off Ave	Def. Avg.	W-L-T	Rank	Home	
1944	Slip Madigan	1-7-0	1-3-0	0-4-0	6. 6	30. 0	0-6-0	9th	0-2-0	Away 0-4-0
1944	Clem Crowe	2-7-0	2-2-0	0-4-0	8. 2	34.4	1-5-0	T9th	1-2-0	0-4-0
1945	Eddie Anderson	5-4-0	3-2-0	2-2-0	0. Z 14. 3	10. 2	3-3-0	4th	1-2-0	2-2-0
1946	Eddie Anderson	3-4-0	3-2-0 3-1-0	0-4-1	16.1	10. 2	2-3-1	T6th	2-1-0	0-2-1
1948	Eddie Anderson	4-5-0	2-3-0	2-2-0	14. 1	15.8	2-4-0	T5th	1-2-0	1-2-0
1949 1950	Eddie Anderson	4-5-0	3-2-0 1-2-1	1-3-0 2-3-0	20. 4 13. 4	27. 4 22. 3	3-3-0 2-4-0	T5th 6th	2-1-0 1-2-0	1-2-0 1-2-0
	Leonard Raffensperger					22. 3 25. 9			0-1-1	0-4-0
1951	Leonard Raffensperger		2-1-1	0-4-1	17.8		0-5-1	9th		
1952 1953	Forest Evashevski Forest Evashevski	2-7-0 5-3-1	1-3-0 4-1-0	1-4-0 1-2-1	13. 4 20. 8	24. 4 10. 1	2-5-0 3-3-0	7th T5th	1-2-0 2-1-0	1-3-0 1-2-0
1953	Forest Evashevski	5-4-0	4-1-0	1-3-0	21.3	15. 7	4-3-0	5th	3-0-0	1-2-0
1954	Forest Evashevski	3-4-0	3-0-1	0-5-0	17.4	19. 2	2-3-1	7th	2-0-1	0-3-0
1955	Forest Evashevski	9-1-0	5-1-0	4-0-0	21.9	8. 4	5-1-0	1st	2-0-1	3-0-0
1950	Forest Evashevski	7-1-0	4-0-0	3-1-1	29. 2	12.4	4-1-1	3rd	2-1-0	2-1-1
1957	Forest Evashevski	8-1-1	4-0-0 4-1-1	4-0-0	29. 2	14.6	5-1-0	1st	2-0-0	3-0-0
1958	Forest Evashevski	5-4-0	3-2-0	2-2-0	25.8	11.1	3-1-0	6th	2-1-0	1-2-0
1939	Forest Evashevski	3-4-0 8-1-0	5-0-0	3-1-0	26.0	12.0	5-1-0	1st	3-0-0	2-1-0
1960	Jerry Burns	5-4-0	4-1-0	3-1-0 1-3-0	23. 9	18.0	2-4-0	7th	2-1-0	0-3-0
1961	Jerry Burns	3-4-0 4-5-0	3-2-0	1-3-0	23. 9 14. 1	18.4	3-3-0	T5th	2-1-0 2-1-0	1-2-0
1962	Jerry Burns	4-3-0 3-3-2	3-2-0 2-1-1	1-3-0	15.8	14.0	3-3-0 2-3-1	8th	2-1-0 2-1-0	0-2-1
1963	Jerry Burns	3-6-0	2-1-1	1-3-0	18. 9	23. 2	1-5-0	9th	0-3-0	1-2-0
1964	Jerry Burns	1-9-0	2-3-0 0-5-0	1-3-0	9.4	9. 2	0-7-0	9th 10th	0-3-0	0-4-0
1965	Ray Nagel	2-8-0	2-4-0	0-4-0	9. 4 8. 6	25. 3	1-6-0	10th	1-3-0	0-4-0
1967	Ray Nagel	1-8-1	1-4-0	0-4-0	16.1	27.7	0-6-1	T9th	0-3-0	0-3-0
1967	Ray Nagel	5-5-0	3-3-0	2-2-0	32. 2	28.9	4-3-0	T5th	2-2-0	2-1-0
1969	Ray Nagel	5-5-0	3-3-0	2-2-0	25. 5	27.5	3-4-0	T5th	1-2-0	2-1-0
1909	Ray Nagel	3-5-0 3-6-1	3-2-0	0-4-1	12. 9	25.9	3-4-0	4th	3-1-0	0-2-1
1970	Frank Lauterbur	1-10-0	1-4-0	0-4-1	11.0	35.5	1-8-0	10th	1-3-0	0-2-1
1971	Frank Lauterbur	3-7-1	2-2-1	1-5-0	10.0	19.0	2-6-1	T8th	1-3-0	1-4-0
1972	Frank Lauterbur	0-11-0	0-5-0	0-6-0	12.7	36.5	0-8-0	T9th	0-4-0	0-4-0
1973	Bob Commings	3-8-0	3-3-0	0-5-0	12.7	28. 0	2-6-0	T7th	2-2-0	0-4-0
1975	Bob Commings Bob Commings	3-8-0	2-5-0	1-3-0	16.5	25. 4	3-5-0	T7th	1-3-0	2-2-0
1976	Bob Commings	5-6-0	2-3-0	3-3-0	14.6	21.3	3-5-0	T7th	1-3-0	2-2-0
1977	Bob Commings Bob Commings	5-6-0	3-4-0	2-2-0	15.0	20.8	3-5-0	T6th	1-3-0	2-2-0
1978	Bob Commings	2-9-0	2-4-0	0-5-0	11.4	23.4	2-6-0	8th	2-2-0	0-4-0
1979	Hayden Fry	5-6-0	2-4-0	3-2-0	21.7	19.6	4-4-0	5th	1-3-0	3-1-0
1980	Hayden Fry	4-7-0	2-4-0	2-3-0	14. 0	21.6	4-4-0	4th	2-2-0	2-2-0
1981	Hayden Fry	8-4-0	5-1-0	3-3-0	21.7	13. 1	6-2-0	T1st	3-1-0	3-1-0
1982	Hayden Fry	8-4-0	3-2-0	5-2-0	19.1	19. 2	6-2-0	3rd	3-1-0	3-1-0
1983	Hayden Fry	9-3-0	5-0-0	4-3-0	31.7	15.8	7-2-0	3rd	5-0-0	2-2-0
1984	Hayden Fry	8-4-1	3-2-1	5-2-0	27.6	15.5	5-3-1	T4th	2-1-1	3-2-0
1985	Hayden Fry	10-2-0	6-0-0	4-2-0	36.7	15.6	7-1-0	1st	4-0-0	3-1-0
1986	Hayden Fry	9-3-0	6-1-0	3-2-0	32.6	17.8	5-3-0	T3rd	3-1-0	2-2-0
1987	Hayden Fry	10-3-0	4-1-0	6-2-0	30.0	19.3	6-2-0	T2nd	3-1-0	3-1-0
1988	Hayden Fry	6-4-3	3-1-2	3-3-1	25. 9	17. 9	4-1-3	T3rd	2-0-2	2-1-1
1989	Hayden Fry	5-6-0	1-5-0	4-1-0	17. 9	25. 3	3-5-0	T6th	0-4-0	3-1-0
1990	Hayden Fry	8-4-0	5-1-0	3-3-0	35.6	24. 0	6-2-0	T1st	3-1-0	3-1-0
1991	Hayden Fry	10-1-1	5-1-0	5-0-1	28.6	14. 9	7-1-0	2nd	3-1-0	4-0-0
1992	Hayden Fry	5-7-0	3-3-0	2-4-0	20. 3	23. 2	4-4-0	5th	2-2-0	2-2-0
1993	Hayden Fry	6-6-0	4-2-0	2-4-0	17.8	24. 4	3-5-0	8th	2-2-0	1-3-0
1994	Hayden Fry	5-5-1	4-2-0	1-3-1	27.9	29.5	3-4-1	7th	2-2-0	1-2-1
1995	Hayden Fry	8-4-0	4-2-0	4-2-0	30.7	21.6	4-4-0	6th	2-2-0	2-2-0
1996	Hayden Fry	9-3-0	4-2-0	5-1-0	28.3	20.3	6-2-0	T3rd	2-2-0	4-0-0
1997	Hayden Fry	7-5-0	6-0-0	1-5-0	34.3	13.3	4-4-0	T6th	4-0-0	0-4-0
1998	Hayden Fry	3-8-0	2-4-0	1-4-0	15.6	26. 1	2-6-0	T7th	1-3-0	1-3-0



		(Overall Game:	S				В	ig Ten Game	5
Year	Coach	W-L-T	Home	Away	Off. Avg.	Def. Avg.	W-L-T	Rank	Home	Away
1999	Kirk Ferentz	1-10-0	1-5-0	0-5-0	14.7	31.5	0-8-0	11th	0-4-0	0-4-0
2000	Kirk Ferentz	3-9-0	2-4-0	1-5-0	16.9	27.5	3-5-0	8th	2-2-0	1-3-0
2001	Kirk Ferentz	7-5-0	5-1-0	2-4-0	32.6	21.5	4-4-0	T4th	3-1-0	1-3-0
2002	Kirk Ferentz	11-2-0	6-1-0	5-1-0	37.2	19.7	8-0-0	T1st	4-0-0	4-0-0
2003	Kirk Ferentz	10-3-0	7-0-0	3-3-0	28.7	16.2	5-3-0	T4th	4-0-0	1-3-0
2004	Kirk Ferentz	10-2-0	6-0-0	4-2-0	24.3	17.6	7-1-0	T1st	4-0-0	3-1-0
2005	Kirk Ferentz	7-5-0	5-1-0	2-4-0	30.0	20.0	5-3-0	T3rd	3-1-0	2-2-0
2006	Kirk Ferentz	6-7-0	4-3-0	2-4-0	23.8	20.7	2-6-0	T8th	1-3-0	1-3-0
2007	Kirk Ferentz	6-6-0	4-2-0	2-4-0	18.5	18.8	4-4-0	T-5th	3-1-0	1-3-0
2008	Kirk Ferentz	9-4-0	6-1-0	3-3-0	30.3	13.0	5-3-0	T-4th	3-1-0	2-2-0
2009	Kirk Ferentz	11-2-0	6-1-0	5-1-0	23. 2	15.4	6-2-0	T-2nd	3-1-0	3-1-0
2010	Kirk Ferentz	8-5-0	5-2-0	3-3-0	28.9	17.0	4-4-0	T-4th	4-0-0	0-4-0
2011	Kirk Ferentz	7-6-0	6-1-0	1-5-0	27.5	23.8	4-4-0	4th-Div.	3-1-0	1-3-0
2012	Kirk Ferentz	4-8-0	2-5-0	2-3-0	19.3	22.9	2-6-0	6th-Div.	1-3-0	1-3-0
2013	Kirk Ferentz	8-5-0	4-3-0	4-2-0	26.3	18.9	5-3-0	2nd-Div.	2-2-0	3-1-0
2014	Kirk Ferentz	7-6-0	4-3-0	3-3-0	28.2	25.6	4-4-0	4th-Div.	2-2-0	2-2-0
2015	Kirk Ferentz	12-2-0	7-0-0	5-2-0	30.9	20.4	8-0-0	1st-Div.	4-0-0	4-0-0
2016	Kirk Ferentz	8-5-0	4-3-0	4-2-0	24.9	18.8	6-3-0	2nd-Div.	2-2-0	4-1-0
2017	Kirk Ferentz	8-5-0	5-2-0	3-3-0	28.2	19.9	4-5-0	T3rd-Div	. 3-2-0	1-3-0
Totals		641-553-39	400-219-16	241-334-23	}	3	324-374-2	:5	178-144-13	146-230-12



-**A**-

Abraham, Ryan	1994
Adams, Mark	1987,88
Aegerter, Greg	1988,89,90
Aeschliman, Wes	2006,07,08
Age, Louis	1968
Ahlgren, Don	1956
Aiello, Sam	2000,01,03
Akin, Austin	1931
Akin, Paul	
Aldrich, Charles	1892,93,94
Alexander, Archie _ Alexander, Dave	1909,10,11
Alexander, Dave	1983,85,86,87
Allen, Antwan	
Allen George	1903 05 06
Allen Grea	1991 92 94
Allen, Greg19	998 99 2000 01
Allen, Joseph	1893 94
Allen, Robert	1937 38
Allendorf, Kevin	1989
Allison, Greg	1067 68 60
Allison, William	1907,00,09
Allison, William Alston, Quinton	1093 2011 12 13 1 <i>1</i>
Alt John	_2011,12,13,1 4 1000 01 02 02
Alt, John	_ 1,000,01,02,03 2011 12 12
Andress Phil	2011,12,13 1077
Ambrose, Phil Anderson, Bill	1006 07 00 00
Anderson, Richard	1935,36,37
Anderson, Robert	1965,66,67
Anderson, Ross Anderson, Tim	1940,41,47
Anderson, IIm	_1985,86,87,88
Andrews, Jeff	1993
Andruska, Bruno_	1938,39,40
Angel, Kevin	1985
Angerer, Pat Ankeny, Gerald	2006,08,09
Ankeny, Gerald	1939,40,41
Annis, Daryl Anttila, Jeff	1943
Anttila, Jeff	_1990,91,92,93
Arkeilpane, James_	1976,77,78
Armil, PaulArmington, Dennis	1926,27,28
Armington, Dennis	1974,75
Arzberger, Bob	1943
Ash, William	1932,34
Ash, William Asmus, Kody	2003,04
Atkins, Plez	1994,95,96,97
Atkinson, William _	1903,04
Audlehelm, Joe	2011

-B-

Babineaux, Jonathan 2000,02,	,03,04
Bachman, Jay	1983
Bailey, Bill 1981,	82,83
Bailey, Charles	1891
Bain, Ryan20	05,06
Baird, Burton	1911
Baker, Jason1997,98,99	,2000
Baker, Mark	1898
Balazs, Frank 1936,	37,38
Baldwin, Marty	1992
Ball, Marty 1979,	80,82
Ballard, Christian2007,08,	09,10
Balliet, Michael	1890
Barden, Mark	1970

Banks, Brad2001,02 Banks, Earl1946,47,48,49
Banks, Earl1946,47,48,49
Banks, Kirk 1982,84 Banks, Tavian 1994,95,96,97
Banks, Tavian 1994,95,96,97
Banton, Oscar1910,11
Banwart, Cole 2017
Barbera Kevin 1961
Barbour William 1942 43
Barbera, Kevin 1961 Barbour, William 1942,43 Barkema, C. J. 2002,04,05
Barnhart, Rod 1967,68,69
Barr, Fred1999,2000,01,02
Barron Irving 1939,2000,01,02
Barron, Irving 1913,14,15 Barton, Gregory 1967
Barton, Ryan 1998,99,2000
Dartolla Dal 1990,99,2000
Bartells, Del 1946 Bash, Roy 1968,69,70 Bass, Richard 1986,87,88,89
Basn, Roy 1968,69,70
Bass, Richard 1986,87,88,89
Bateman, Howard 1906
Bates, Jefferson1993,94
Bates, Toney 1993 Batterson, Tim 1985,86,87
Batterson, Tim 1985,86,87
Baughman, Bill 1943 Baxley, Rob 1988,89,90,91 Bayless, Rick 1984,85,86,87
Baxley, Rob1988,89,90,91
Bayless, Rick1984,85,86,87
Bazata, Nathan 2015,16,17
Beard, Jeff 1987 Beathard, C.J2013,14,15,16
Beathard, C.J2013,14,15,16
Becker, Andrew2004,05
Belleus, Walner 2004
Belleus, Walner 2004 Becker, Dave 1976,77,78
Becker, Fred 1916
Belding, Lester1918,19,20,21
Bell, Charles 1909
Bell, Nick 1988,89,90
Bell, Wendell 1970,71 Benda, Russell 1946,47 Benjamin, Wendell 1929,30
Benda, Russell 1946.47
Benjamin Wendell 1929.30
Bennett, Bernard 1950,51,52
Bennett, George 1993,94,95
Bennett, Mike 1985
Benschoter, Doug_1975,76,77,78
Renskin William 1944
Benskin, William 1944 Bergstrom, Wallace 1939
Bernstine, Jordan _2007,08,10,11
Berrie, Tyrone1985,86,87,88
Berry, John 1901,02,04 Betts, Ladell1998,99,2000,01
Detts, Laueii1996,99,2000,01
Beutjer, Jon 2000 Bevill, William 1967,68,69
Beviii, William 1967,68,69
Beyer, Shaun 2017 Bickford, Jay 1998,99 Bickham, Lloyd 1993,94,95
Bickford, Jay1998,99
Bickham, Lloyd 1993,94,95
Bielema, Bret1989,90,91,92
Bigach, Steve2011,12 Bilek, Guy1966,67
Bilek, Guy1966,67
Binns, Broderick2008,09,10,11
Bishop, Willie 1986
Bjork, Donald 1950
Blackburn, James 1915
Blackburn, James 1915 Blackmore, Ausman 1898
Blackmore, Ralph1896,97
Blaha, Bob1974,76
Blair, Fred 1892

	2018	
Blatcher, Phil	1978,79,80	,81
Blazek, A. J Bleeker, John Block, Lawrence	1999,20	000
Bleeker, John	 19	17
Block Lawrence	1917 18 19	20
Bloomquist Frank	1955 56	57
Bloomquist, Frank_ Blue, Larry	1080 01 02	,s,
Dlue, Larry	2006 07	دد,
Blum, Tyler Blythe, Austin	2000,07	1.5
Blytne, Austin	_2012,13,14	,15
Bobek, Jeff	19	080
Boddicker, Dan	19	183
Boettger, Ike	_2014,15,16	,17
Boettner, Scott Boffeli, Conor	19	975
Boffeli, Conor	2012	,13
Bohannon, Gordy	1979	,81
Bolan, Mike	1985	,86
Bolden, Charles	19	68
Boleyn, Scott Bollers, Trevor	2001	,02
Bollers, Trevor	_1994,96,97	,98
Bolton, Leonard _	1974	,75
Bonior, David	19	66
Boone, Pat	1992,93	,94
Rootha Charles	1052	53
Borchers, Kory	2001,02	,03
Borchers, Kory Bortz, Mark	1979,80,81	,82
Bostwick, Robert_	1949	,50
Boudreaux, Tyrone	19	92
Bowen, Carl	19	45
Rowen Carl T	10	113
Bowen, Donald Bowen, Matt Bower, Bo	1955.56	.57
Rowen Matt	1997 98	99
Bower Bo	2014 15 16	17
Bowers, Jacob	2011,13,10 20) 104
Bowersox, Mike		
Bowlin, Richard		
Bowleby Clifton	1933	115
Powisby, Circon	12	713
Bowlsby, Clifton Bowlsby, John Bradley, Bill	1070.00	01
Bradley, David	19/9,60	,O I
Bradley, Howard		
Bradley, Phil	1989,90	,91
Brady, Charles Brady, Mike	193/	,38
Brady, Mike	_1976,77,78	,79
Brandt, Duane	1949,50	,5 I
Bream, Allan	1966,67	,68
Breault, Steve		
Bremner, William_		
Brevi, Chris Briggs, Charles	20	04
Briggs, Charles	19	01
Briggs, William	1963,64	,65
Brincks, Sam	2015,16	,17
Bristol, Joe	1949,50	,51
Britzmann, Burt	1950,51	,52
Brockway, James_ Brodell, Andy	1898,19	00
Brodell, Andy	_2005,06,07	,08
Broeder, George	_1951,52,53	,54
Broghamer, Bill Bromert, Zach	19	83
Bromert, Zach	1995,96,97	,98
Brooks, Dave		
Brooks, Rick Brown, Corey	1996.97.98	,99
Brown, Greg	1987.88.89	.90
Brown, Jeff	1979 80	.81
Brown, John		
D. O WI 1, 301111	1,550	, , ,

Brown, Maurice_	2002,03
Brown, Mikkel	1999,2000
Brown, Steve	1984
Brown, Richard _	1926,27,28
Browne, Dave	1981,82
Brownlee, Sam _	2004,05,06
Brueckner, Carl _	1913,14
Bruggeman, Rob	
Brugman, Francis	1907
Bryant, Dave	1972,73,74,75
Buch, Doug	1989,90,91,92
Buch, Jeff	2000
Buckley, Roy	1903
Buckley, Fred	1901,02,03
D I I	1010 11 12
Budzik, Bernard_	1962,63,64
Buggs, Glenn	1981,82,83
Bulaga, Bryan	2007.08.09
Bullock, Damon	2011,12,13,14
Buntz, Andrew _	1949,50,51
Burger, Michael_	
Burke, Kenny	
Burke, Louis	1979,80
Burke, Mike	1986,87,88
Burkett, Charles	1943
Burkett, Bill Burks, Shanty	1940,41,42
Burks, Shanty	1973,74,75,77
Burmeister, Paul	1992,93
Burns, ?	1895
Burrell, Doug Burrier, Emmett_	1984,85
Burrier, Emmett_	1898,1900
Burrier, Tony	1999,2000,01,02
Burroughs, John	1955,56,58
Burt, Kerry	1984,85,86,87
Busch, Tom	2004,05,06,07
Bush, Fred	
Bush, Larry	1973,74
Busk, Russell	1937,38,39
Butler, Dave	
Butler, James	
Byard, Rich	1971
Bvers, Clar	1926
Byers, Herbert Byrd, Joseph	1944
Byrd, Joseph	1947

-C-

•	
Cabalka, Tom	1970,71,73
Caldwell, Butch	1972,73,75,76
Caldwell, Jim	1973,74,75,76
Calhoun, John	1960,61
Callaghan, Mark	1976,77
Calloway, Kyle	2007,08,09
Campbell, Johnny_	1972,73,74,75
Campbell, Vince	1981,82
Canzeri, Jordan	2011,13,14,15
Caplan, Arnold	1949,50,51
Carberry, Joseph	1913,14
Carberry, William	1906,07,08
Carlsen, John	1930
Carlsen, Oakley	1927,28
Carlson, Raymond	1946,47,48
Carr, Spencer	1893
Carroll, John	1983



, 6 , 5 l l	8 WEDI
Carter, Ricchard	1995,96,97
Case, Lyman	1930,31
Casev Tyler	1993
Cassady, Alan Castillo, Greg	1968 69 70
Castilla Grag	2000 10 11 12
Castillo, Gleg	2009,10,11,12
Cato, David	2008,09
Cavole, Racior	1968,69,70
Cervanak, William _	1961
Cervantes, Edgar_	_2000,01,02,03
Chalmers, Andrew	1904,05
Chalmers, Andrew Chambers, Brett	1994,95,96
Chambers Dave	1982 83
Chandler, Scott	2002.03
Chandler Scott	2002,05
Change In David	2003,04,03,00
Chaney, Jr. , Paul _	2007,09,10
Chappelle, Keith	19/9,80
Charlton, Clyde	1919
Chase, William Chatterton, Robert	1897
Chatterton, Robert	1926,27
Chelf, Donald	1951,52,53
Chinander, Bret	2005
Chinander, Erik	2002
Christensen, Jake	2006 07 08
Christian Vannan	2000,07,08
Christian, Kennon	
Christie, Malcolm	1987
Churchill, Ray	1968
Cilek, Mike	1967,68,69
Cilek, Mike Clark, Craig	_1984,85,86,87
Clark, Dallas	2000,01,02
Clark, Dallas Clark, Gary	1988.89.90.91
Clark, Jerry	1952 53
Clark, Raj	1007 08
Clark Dichard	1050
Clark, Richard Clauson, Richard Clauss, Jared	1959
Clauson, Richard_	1959,00
Clauss, Jared	_2000,01,02,03
Clayborn, Adrian_	
Clayton, Jeff	1972
Clearman, Eugene	1931
Clement, Dave	1968,69,70
Clemons, Craig	1969,70,71
Clemons, Homer_	1910 12
Cleveland, James	
Cmairel lamas	106465
Cmejrek, James	1904,03
Coast, Preston	1889
Coast, William	1898
Coast, William Coats, Billy	_1993,94,95,96
Cody, Jim	1978
Coker, Marcus	2010,11
Coldren, Clymer _	
Coldren, Paul	1895 96
Coldren, Stevens_	1804 05
Cole, Colin 19	
Cole, Mel	1979,80,81
Coleman, Jacody	
Collins, Benjamin _	
Collins, Marcus	2011,12
Collins, Tony Collins, William	1893.94
Coluzzi, Ron	2016
Comly, Ross	1000
Commack, Donald	1040 50 51
Commission DONAIG	1343,50,51
Commings, Bob	1953,56,5/
Commings, Bobby	Jr1977,78

GUIDE	
Conatser, Ron	1973
Conklin, Joe	2009
Connor, Edward	1907
Conrad, Carl	1938
Conrad, Carl Considine, Sean	2001,02,03,04
Converse, Willard	1894
Cook, Jesse	1976,77
Cook, Jesse Cook, Marv	1985,86,87,88
Cooks, Kerry	1994,95,96,97
Cooley, Clark Cooper, Darian	2012,13,15
Corbin, Zane	1981,82,83,84
Cotton, Jordan Cotton, Marshall	2012,13
Cotton, Marshall	1985,86,87
Coulthard, George	1900,03
Couppee, Al	1939,40,4
Cox, Adam	2013,15
Cox, Arthur	1889,90
Cozad, Jim	1943,46,47,48
Crain, Maurea	1990,91,92,93
Crank, Ernest	1992,93
Crayne, Dick	1933,34,35
Creer, Nate	1982,83,84,85
Crees, Barry	1966,67,68
Crocker, Tracy	1978,79,80,8
Crockett, Robbie	
Cronin, Ben	2003,04,05
Cross, Alan	1989,90,91,92
Cross, Alan Cross, Charles	1970,71,72
Cross, Clarence	1944
Crossley, James	1890
Crossley, James Croston, Cole	2014,15,16
Croston, Dave	1984,85,86
Croston, Jeff	
Crouse, Jim	
Crowe, Kyle	1986
Crull, Gary	1976,77
Cuhel, Frank	1926,27
Cummins, Cameror	า _ 1952,53,54
Cunningham, Alon	
19	98,99,2000,0
Cunningham, Rich Curran, Francis	1976,77
Curran, Francis	1940,41,42
Curran, Ted	1942,46,47
Curry, Paul	
Cutler, F. H.	
Cutting, Elmer	1895
-D-	
D (D	201

Dafney, Dominique _	2017
Dailey, Mike	_ 1990,92,93
Dallas, William	1944
Daniel, Lebron2	008,09,10,11
Daniels, Charles	1952
Daniels, James	_ 2015,16,17
Daniels Jr., LeShun _	2015,16
Daniels, Mike	_ 2009,10,11
Dalton, Harold	2007,08
Danner, David	1943
Danzy, Charles19	975,76,77,78
Darling, Craig	_ 1970,71,72
Dauber, Raymond	_ 1923,24,25
Davis, Bruce	_ 1974,75,76

	2008,09
Davis, Calvin	_2003,04,05,06
Davis, Carl	2012,13,14
Davis, Champ	2003.04.05.06
Davis, Chet	1987 88
Davis, George	1002 94 95 96
Davis, lan	
Davis, Jeff	
Davis, John	1915,16,17
Davis, Keenan	2009,10,11,12
Davis, Rod	
Davis, Scott	
Davis, Victor Davison, Derrick	1902
Davison, Derrick	1999,2000
Dawkins, Ma'Quan	
Dawson, Carl	1892
Day, David	1946
Day, Shane	
Deal, Chad	1997,98,99
Dean, Anthony	1001 02 03 04
Dean, Anthony	1027.55,74
Dean, Floyd	1937,38,39
Dean, Pat	_1978,79,80,81
DeAntona, Joseph	l963,64
Deasy, Richard	1954,55,56
Dee, Clarence	1934
Dee, James	
Dooms Oron	1898
Deems, Oren DeHeer, Floyd	1025 26 27
DeHeer, Floyd	1935,36,37
DellaVedova, Tullio	1931
DeNio, Earl	1914
Denning Charles	1040 50 51
Denning, Chanes _	1949,30,31
Denning, Charles _ Densmore, Adam	1949,30,31
Densmore, Adam _ Derby, A. J.	2002 2011
Densmore, Adam _ Derby, A. J.	2002 2011
Densmore, Adam _ Derby, A. J Derby, John	2002 2011 1988,89,90,91
Densmore, Adam _ Derby, A. J Derby, John Derby, Zach	2002 2011 _1988,89,90,91 2010,11,12
Densmore, Adam _ Derby, A. J Derby, John Derby, Zach DeProspero, David	2002 2011 _1988,89,90,91 2010,11,12 1949,50,51
Densmore, Adam _ Derby, A. J Derby, John _ Derby, Zach _ DeProspero, David Deutsch, Phillip _	2002 2011 _1988,89,90,91 2010,11,12 1949,50,51 1962,63,64
Densmore, Adam _ Derby, A. J Derby, John Derby, Zach DeProspero, David Deutsch, Phillip DeVilder, Jeff	2002 2011 _1988,89,90,91 2010,11,12 1949,50,51 1962,63,64 1977,78
Densmore, Adam _ Derby, A. J Derby, John Derby, Zach DeProspero, David Deutsch, Phillip DeVilder, Jeff	2002 2011 _1988,89,90,91 2010,11,12 1949,50,51 1962,63,64 1977,78
Densmore, Adam _ Derby, A. J Derby, John Derby, Zach DeProspero, David Deutsch, Phillip DeVilder, Jeff	2002 2011 _1988,89,90,91 2010,11,12 1949,50,51 1962,63,64 1977,78
Densmore, Adam _ Derby, A. J Derby, John _ Derby, Zach _ DeProspero, David Deutsch, Phillip _ DeVilder, Jeff _ Devine, Aubrey _ Devine, Glenn	2002 2011 _1988,89,90,91 2010,11,12 1949,50,51 1962,63,64 1977,78 1919,20,21 1919,20,21
Densmore, Adam _ Derby, A. J Derby, John _ Derby, Zach _ DeProspero, David Deutsch, Phillip _ DeVilder, Jeff _ Devine, Aubrey _ Devine, Glenn _ Devlin, Joe	2002 2011 _1988,89,90,91 2010,11,12 1949,50,51 1962,63,64 1977,78 1919,20,21 1919,20,21 1973,74,75
Densmore, Adam _ Derby, A. J Derby, John Derby, Zach DeProspero, David Deutsch, Phillip DeVilder, Jeff Devine, Aubrey Devine, Glenn Devlin, Joe Devlin, Mike	2002 2011 _1988,89,90,91 2010,11,12 1949,50,51 1962,63,64 1977,78 1919,20,21 1919,20,21 1973,74,75 1989,90,91,92
Densmore, Adam _ Derby, A. J Derby, John _ Derby, Zach _ DeProspero, David Deutsch, Phillip _ DeVilder, Jeff _ Devine, Aubrey _ Devine, Glenn _ Devlin, Joe _ Devlin, Mike _ DeVries, Jared _	
Densmore, Adam _ Derby, A. J Derby, John _ Derby, Zach _ DeProspero, David Deutsch, Phillip _ DeVilder, Jeff _ Devine, Aubrey _ Devine, Glenn _ Devlin, Joe _ Devlin, Mike _ DeVries, Jared _ Diaco, Bobby _	
Densmore, Adam _ Derby, A. J Derby, John _ Derby, Zach _ DeProspero, David Deutsch, Phillip _ DeVilder, Jeff _ Devine, Aubrey _ Devine, Glenn _ Devlin, Joe _ Devlin, Mike _ DeVries, Jared _ Diaco, Bobby _ DiBona, Shane	
Densmore, Adam _ Derby, A. J Derby, John _ Derby, Zach _ DeProspero, David Deutsch, Phillip _ DeVilder, Jeff _ Devine, Aubrey _ Devine, Glenn _ Devlin, Joe _ Devlin, Mike _ DeVries, Jared _ Diaco, Bobby _ DiBona, Shane	
Densmore, Adam _ Derby, A. J Derby, John Derby, Zach DeProspero, David Deutsch, Phillip DeVilder, Jeff Devine, Aubrey Devine, Glenn Devlin, Joe Devlin, Mike DeVries, Jared Diaco, Bobby DiBona, Shane DiCindio, William	
Densmore, Adam _ Derby, A. J Derby, John Derby, Zach DeProspero, David Deutsch, Phillip DeVilder, Jeff Devine, Aubrey Devine, Glenn Devlin, Joe Devlin, Mike DeVries, Jared Diaco, Bobby DiBona, Shane DiCindio, William Dick, Leo	
Densmore, Adam _ Derby, A. J Derby, John Derby, Zach DeProspero, David Deutsch, Phillip DeVilder, Jeff Devine, Aubrey Devine, Glenn Devlin, Joe Devlin, Mike DeVries, Jared Diaco, Bobby DiBona, Shane DiCindio, William Dick, Leo Dickel, Dan	
Densmore, Adam _ Derby, A. J Derby, John Derby, Zach DeProspero, David Deutsch, Phillip DeVilder, Jeff Devine, Aubrey Devine, Glenn Devlin, Joe Devlin, Mike DeVries, Jared Diaco, Bobby DiBona, Shane DiCindio, William _ Dick, Leo Dickel, Dan Dickerhoff, Del	
Densmore, Adam _ Derby, A. J Derby, John Derby, Zach DeProspero, David Deutsch, Phillip DeVilder, Jeff Devine, Aubrey Devine, Glenn Devlin, Joe Devlin, Mike Devlin, Aired Diaco, Bobby DiBona, Shane DiCindio, William _ Dick, Leo Dickel, Dan Dickerhoff, Del Dickerson, Voris	
Densmore, Adam _ Derby, A. J Derby, John Derby, Zach DeProspero, David Devine, Phillip Devine, Aubrey Devine, Glenn Devlin, Joe Devlin, Mike Devries, Jared Diaco, Bobby DiBona, Shane DiCindio, William Dick, Leo Dickerl, Dan Dickerson, Voris Diehl, John	
Densmore, Adam _ Derby, A. J Derby, John Derby, Zach DeProspero, David Deutsch, Phillip DeVilder, Jeff Devine, Glenn Devlin, Joe Devlin, Mike Devlin, Jared Diaco, Bobby DiBona, Shane DiCindio, William Dick, Leo Dickel, Dan Dickerhoff, Del Dickerson, Voris Diehl, John Diehl, Bill	
Densmore, Adam _ Derby, A. J Derby, John Derby, Zach DeProspero, David Deutsch, Phillip DeVilder, Jeff Devine, Glenn Devlin, Joe Devlin, Mike Devlin, Jared Diaco, Bobby DiBona, Shane DiCindio, William Dick, Leo Dickel, Dan Dickerhoff, Del Dickerson, Voris Diehl, John Diehl, Bill	
Densmore, Adam _ Derby, A. J Derby, John _ Derby, Zach _ DeProspero, David _ Devine, Aubrey _ Devine, Glenn _ Devlin, Joe _ Devlin, Mike _ DeVries, Jared _ Diaco, Bobby _ DiBona, Shane _ DiCindio, William _ Dick, Leo _ Dickel, Dan _ Dickerhoff, Del _ Dickerson, Voris _ Diehl, Bill _ Dillner, Mike _	
Densmore, Adam _ Derby, A. J Derby, John Derby, Zach DeProspero, David Devine, Caller, Jeff Devine, Glenn Devlin, Joe Devlin, Joe Devlin, Joe Diaco, Bobby DiBona, Shane DiCindio, William Dickel, Dan Dickerhoff, Del Dickerson, Voris Diehl, John Diehl, Bill Dillner, Mike DiMarco, Al Disser, Kelly	
Densmore, Adam _ Derby, A. J Derby, John Derby, Zach DeProspero, David Devine, Caller, Jeff Devine, Glenn Devlin, Joe Devlin, Joe Devlin, Joe Diaco, Bobby DiBona, Shane DiCindio, William Dickel, Dan Dickerhoff, Del Dickerson, Voris Diehl, John Diehl, Bill Dillner, Mike DiMarco, Al Disser, Kelly	
Densmore, Adam _ Derby, A. J Derby, John _ Derby, Zach _ DeProspero, David _ DeVilder, Jeff _ Devine, Aubrey _ Devine, Glenn _ Devlin, Joe _ Devlin, Mike _ DeVries, Jared _ Diaco, Bobby _ DiBona, Shane _ DiCindio, William _ Dick, Leo _ Dickel, Dan _ Dickerhoff, Del _ Dickerson, Voris _ Diehl, John _ Diehl, Bill _ Dillner, Mike _ DiMarco, Al _ Disser, Kelly _ Dittmer, Jack	
Densmore, Adam _ Derby, A. J Derby, John Derby, Zach DeProspero, David Deutsch, Phillip DeVilder, Jeff Devine, Glenn Devlin, Joe Devlin, Mike Devlin, Mike Diaco, Bobby DiBona, Shane DiCindio, William Dick, Leo Dickerl, Dan Dickerhoff, Del Dickerson, Voris Diehl, John Diehl, Bill Dillner, Mike Disser, Kelly Divis, Greq	
Densmore, Adam _ Derby, A. J Derby, John Derby, Zach DeProspero, David Deutsch, Phillip DeVilder, Jeff Devine, Glenn Devlin, Joe Devlin, Mike Devlin, Mike Diaco, Bobby DiBona, Shane DiCindio, William Dick, Leo Dickerl, Dan Dickerhoff, Del Dickerson, Voris Diehl, John Diehl, Bill Dillner, Mike Disser, Kelly Divis, Greg Dobrino, Don	
Densmore, Adam _ Derby, A. J Derby, John Derby, Zach DeProspero, David Deutsch, Phillip DeVilder, Jeff Devine, Aubrey Devine, Glenn Devlin, Joe Devlin, Mike DeVries, Jared Diaco, Bobby DiBona, Shane DiCindio, William Dick, Leo Dickerhoff, Del Dickerhoff, Del Dickerson, Voris Diehl, John Diehl, Bill Dillner, Mike DiMarco, Al Disser, Kelly Dittmer, Jack Divis, Greg Dobrino, Don Dodge, Tim	
Densmore, Adam _ Derby, A. J Derby, John Derby, Zach DeProspero, David Deutsch, Phillip DeVilder, Jeff Devine, Aubrey Devine, Glenn Devlin, Joe Devlin, Mike DeVries, Jared Diaco, Bobby DiBona, Shane DiCindio, William Dick, Leo Dickerhoff, Del Dickerhoff, Del Dickerson, Voris Diehl, John Diehl, Bill Dillner, Mike Dimarco, Al Disser, Kelly Dittmer, Jack Divis, Greg Dobrino, Don Dodge, Tim Doering, Dan Doering, Dan	
Densmore, Adam _ Derby, A. J Derby, John Derby, Zach DeProspero, David Deutsch, Phillip DeVilder, Jeff Devine, Aubrey Devine, Glenn Devlin, Joe Devlin, Mike Devries, Jared Diaco, Bobby DiBona, Shane DiCindio, William Dick, Leo Dickerhoff, Del Dickerhoff, Del Dickerson, Voris Diehl, John Diehl, Bill Dillner, Mike Dimarco, Al Disser, Kelly Dittmer, Jack Divis, Greg Dobrino, Don Dodge, Tim Doering, Dan Dolan, Bill Dolan, Bill	
Densmore, Adam _ Derby, A. J Derby, John Derby, Zach DeProspero, David Deutsch, Phillip DeVilder, Jeff Devine, Aubrey Devine, Glenn Devlin, Joe Devlin, Mike DeVries, Jared Diaco, Bobby DiBona, Shane DiCindio, William Dick, Leo Dickerhoff, Del Dickerhoff, Del Dickerson, Voris Diehl, John Diehl, Bill Dillner, Mike Dimarco, Al Disser, Kelly Dittmer, Jack Divis, Greg Dobrino, Don Dodge, Tim Doering, Dan Doering, Dan	

Donnal, Andrew 2012,13,14 Donnelly, William 1914,15,18 Donahue, Ryan 2007,08,09,10
Donatell, Tom 2010,11,12
Donovan, Ed 1973,74,75
Donovan, Louis1902,03
Doran, Ralph 1948
Dorsey, Don 1932
Dougherty, Richard1962,63
Douglas, Dominique 2006
Douglas, Jim 1970
Douglas, Tim1998,99
Douthitt, Earl 1972,73,74
Drahn, Glenn 1948,49,50
Drake, Hugh 1956,57,58
Draper, Sean2012,13,14,15
Driscoll, Ryan 1994,95,96
Drost, Jeff1983,84,85,86
Dull, Jed1996,97,98,99
Dumont, Jason1989,90,91,92
Duncan, Floyd1915,16
Duncan, Keith 2016
Duncan, Randy 1956,57,58
Dunham, Doug1977,78,79,80
Dunnigan, Pat 1967,68,69
Duprey, Mike 1994
Dutcher, Charles 1891
Duzey, Jake2012,13,14,15
Dvorak, Wes 2017
Dwight, Tim1994,95,96,97
Dye, Charles 1900
Dye, Tyrone1972,73,74,75
Dyer, Walter 1909

-E-

_	
Early, Quinn	_1984,85,86,87
Easley, Nick	2017
Eby, Moray	_1897,98,99,00
Edds, A. J	_2006,07,08,09
Ede, Mark	
Edmonds, Charles	1895,96
Edson, Willis	
Edwards, Justin	2006
Edwards, Michael	
Egan, George	
Ehret, James	
Eicherly, Jack	1936,37,38
Ejiasi, Chigozie	2001,02,03,04
Ekakitie, Faith	
Elbert, Donald	
Elgin, Jeff	
Elgin, Mike	2004,05,06
Elliott, Bob	
Elliott, Edward	
Elliott, Lloyd	1889,90,92,93
Ellis, Kent	1977,78,79,80
Ellis, Kevin	
Ellis, Thomas	
Ely, Asher	
Ely, Harold	
Ely, Larry	
Engeldiner, Karl	1922
English, Steve	
<u> </u>	



1945

George, Leon

Enich, Mike	1938,39,40
Ennis-Inge, Bill	_1993,94,95,96
Epenesa, A.J.	
Epenesa, Epenesa	
Epps, Herschel	1970
Erb, James	
Ertz, Mike	1988,89
Eshareturi, George	2004
Essy, Mark	
Estes, John	
Eubanks, Rafael	
Evans, Ben	
Evans, Gary	
Evans, Richard	
Evenden, John	
Ewen, Ettore	
Ewen, Roger	1959
Eyde, Matt	
•	
-F-	
Fagerlind, Paul	1944,45
Faind, Rod	
Fairchild, Ron	1949,50,51

Falconer, Adrian _____2015,16 Faley, Teddy Jo _____ 1990,91,92 Fant, Noah _____ 2016,17 Farmer, Thomas _____ 1940,41,42 Farrell, John______ 1970,71,72 Farroh, Mike _____1928,29 Farroh, Shipley _____1936,37 Faske, Jerold _____ 1948,49,50 Favrow, Jim _____ 1980 Fechter, Russell ______ 1946 Fedders, Greg _____ 1987,88,89 Fee, Joseph ____ ____1908,09 Fenstermaker, Andy _____2005,06 Fenton, Bill _____ 1951,52,53 Fequiere, Fritz _____ 1992,93,94 Ferentz, Brian _____ 2003,04,05 Ferentz, James _____ 2010,11,12 Ferentz, Steve _____2015,16 Ferguson, Dalton ____ 2015,16,17 Ferguson, James ______ 1942 Ferguson, Larry_____ 1959,60,62 Ferren, William _____ 1891 Ferroni, Mike _____1989,90,91,92 Ferry, Terry_____1964,65 Fetter, Mark_____1972,73,74,75 Feuerbach, Kerry_____1975,76 Fiedorowicz, C. J. _2010,11,12,13 Ficeli, John ______1965,66 Fick, Rob ______1971,74 Filer, Rodney _____1993,94,95,96 Filloon, Jon _____ 1988,90,91 Fischer, Alan ______ 1962 Fischer, Darrell _____1923,24 Fisher, Cole _____ 2013,14,15 Fisher, Hugh ______ 1962 Fisher, Raymond _____ 1931,32,33 Fisher, Russell _____1933,34 Flagg, Mike _____1984,85,86,87

Fleckenstein, Bill	1923,24
Fleming, Maurice _	2013,14,15
Fleming, Willie	1958
Flemister, Zeron	
Fletcher, Bradley	2005,06,07,08
Fletcher, Gary	
Flood, Bud	
Folland, Brian	1984
Follett, Mike	2002,03,04,05
Fontes, John	
Ford, John	
Forgy, Joe	2011
Forte, Jeff	1981
Fosdick, Robert	1915,16
Foster, Gerald	1931,33,34
Foster, Melvin	1987,88,89,90
Foster, Palmer	2013
Frantz, Tom	1979,80
Frantz, Mike	1974
Frazier, Chris	1992
Frazier, Jim	_1977,78,80,81
Freeman, James	1953,54,55
Freeman, Marshall	2003
Frey, Harry	
Fritzel, Carl	1906,07
Fry, Westley	1923,24,25
Fryauf, Donald	
Frye, George	
Frymire, Richard	1951,52
Fuahala, Hausia	1993,94
Fuhrman, John	1927,28,29
Furlong, Kevin	1957,58

-G-		
Gabelmann, Zach _2003,04,05,06		
Gaffey, Daniel 2017		
Gaglione, Joe 2012		
Gaines, Richard1895,96		
Gair, Anthony2013,14,15,16		
Gales, Pete1978,79,80,81		
Gallagher, Frank1936,37		
Gallagher, Jack 1933,34,35		
Gallagher, James 1917		
Gallagher, William B. 1937,39,40		
Gallagher, William F 1943		
Gallery, John 2005		
Gallery, Nick1993,94,95,96		
Gallery, Robert2000,01,02,03		
Galloway, Ledrue 1924		
Gambol, Chris1985,86		
Gancarczyk, Jacob 2003		
Gardner, Drew 2006,07,08		
Gardner, John 1895,96,97		
Garmon, Greg 2012		
Garretson, Herman1914,15		
Gates, Ben2004,05		
Gattas, Bryon2006,07		
Gaul, Tommy2013,14		
Gear, Bruce1983,84,85,86		
Geary, Chad2006,07,08,09		
Geater, Ron 1988,90,91		
Gehrke, Del 1964		
Geigel, Robert1946,47,48,49		

	1945
Gerleman, Loren_	1981,82
German, Burt	1891
Gervase, Jake	2016.17
Gettis, Adam	2010.11
Ghere, Jesse	
Ciacobarri Tony	1062.62.64
Giacobazzi, Tony_	1902,03,04
Gibbons, James	
Gibbs, Frank	1903
Gibbs, Richard	1965,66
Gibbs, Robert	1966,67,68
Gibson, Damon	
Gibson, Ed	
Giesen, Glen	1999
Gilbaugh, Greg	_19//,/8,/9,80
Gilleard, Burdell _ Gill, Owen	1940
Gill, Owen	_1981,82,83,84
Gillette, Charles	1892
Gilliam, Frank	1953.54.56
Gilson, Chad	
Gimm, Jonathan	2000 11 12
Giriiri, Joriatriari_	2009,11,12
Ginsberg, Louis	_1945,48,49,50
Glasener, Paul	1943
Glass, Bill	1983,84
Glassgow, Willis	1927,28,29
Glonek, Paul	
Gochenour, Ed	
Godfrey, Charles _	2004 05 06 07
Godfrey, Charles _	_2004,05,06,07
Goff, Mike	
Golden, Paul	1945
Goodman, Grant_	_1985,86,87,88
Gordenier, Sheldor	n1934,35
c A	
Gorrell, Andrew	1889
Gorrell, Andrew Graham, Donald	1889 1923.24.25
Gorrell, Andrew Graham, Donald Granger Norm	1889 1923,24,25
Granger, Norm	_1980,81,82,83
Granger, Norm Granquist, Aaron_	_1980,81,82,83 1995,96
Granger, Norm Granquist, Aaron_ Grant, Duane	_1980,81,82,83 1995,96 1966,67,68
Granger, Norm Granquist, Aaron_ Grant, Duane_ Grant, Marcus	_1980,81,82,83 1995,96 1966,67,68 2011
Granger, Norm Granquist, Aaron_ Grant, Duane_ Grant, Marcus	_1980,81,82,83 1995,96 1966,67,68 2011
Granger, Norm Granquist, Aaron_ Grant, Duane_ Grant, Marcus	_1980,81,82,83 1995,96 1966,67,68 2011
Granger, Norm Granquist, Aaron_ Grant, Duane Grant, Marcus Gray, Lee Grayson, Lemuel_	_1980,81,82,83 1995,96 1966,67,68 2011 2004 _1977,78,79,80
Granger, Norm Granquist, Aaron_ Grant, Duane_ Grant, Marcus Gray, Lee Grayson, Lemuel_ Gravel, William	_1980,81,82,83 1995,96 1966,67,68 2011 2004 _1977,78,79,80 1956,57,58
Granger, Norm Granquist, Aaron_ Grant, Duane_ Grant, Marcus Gray, Lee Grayson, Lemuel_ Gravel, William Green, Dennis	_1980,81,82,83 1995,96 1966,67,68 2011 2004 _1977,78,79,80 1956,57,58 1968,69,70
Granger, Norm Granquist, Aaron_ Grant, Duane_ Grant, Marcus Gray, Lee Grayson, Lemuel_ Gravel, William Green, Dennis Green, Jeff	_1980,81,82,83 1995,96 1966,67,68 2011 2004 _1977,78,79,80 1956,57,58 1968,69,70 1978
Granger, Norm Granquist, Aaron_ Grant, Duane Grant, Marcus Gray, Lee Grayson, Lemuel_ Gravel, William Green, Dennis Green, Jeff Green, Lester	_1980,81,82,83 1995,96 1966,67,68 2011 2004 _1977,78,79,80 1956,57,58 1968,69,70 1978 1954
Granger, Norm Granquist, Aaron_ Grant, Duane Grant, Marcus Gray, Lee Grayson, Lemuel_ Gravel, William Green, Dennis Green, Jeff Green, Lester	_1980,81,82,83 1995,96 1966,67,68 2011 2004 _1977,78,79,80 1956,57,58 1968,69,70 1978 1954
Granger, Norm Granquist, Aaron Grant, Duane Grant, Marcus Gray, Lee Grayson, Lemuel_ Gravel, William Green, Dennis Green, Jeff Green, Lester Green, Steve Green, Thomas	_1980,81,82,831995,96 1966,67,68 2011 2004 _1977,78,79,80 1956,57,58 1968,69,70 1978 1954 1988 1905
Granger, Norm Granquist, Aaron Grant, Duane Grant, Marcus Gray, Lee Grayson, Lemuel_ Gravel, William Green, Dennis Green, Jeff Green, Lester Green, Steve Green, Thomas	_1980,81,82,831995,96 1966,67,68 2011 2004 _1977,78,79,80 1956,57,58 1968,69,70 1978 1954 1988 1905
Granger, Norm Granquist, Aaron Grant, Duane Grant, Marcus Gray, Lee Grayson, Lemuel Gravel, William Green, Dennis Green, Jeff Green, Lester Green, Steve Green, Thomas Green, William C	_1980,81,82,831995,961966,67,6820112004 _1977,78,79,801956,57,581968,69,7019781954198819051939,40,41
Granger, Norm Granquist, Aaron Grant, Duane Gray, Lee Grayson, Lemuel Gravel, William Green, Dennis Green, Jeff Green, Steve Green, Thomas Green, William C Green, William F	_1980,81,82,831995,961966,67,6820112004 _1977,78,79,801956,57,581968,69,7019781954198819051939,40,411948,49,50
Granger, Norm Granquist, Aaron Grant, Duane Gray, Lee Grayson, Lemuel Gravel, William Green, Dennis Green, Jeff Green, Steve Green, Thomas Green, William C Green, William F	_1980,81,82,831995,961966,67,6820112004 _1977,78,79,801956,57,581968,69,7019781954198819051939,40,411948,49,50
Granger, Norm Granquist, Aaron Grant, Duane Grant, Marcus Gray, Lee Grayson, Lemuel Gravel, William Green, Dennis Green, Lester Green, Steve Green, Thomas Green, William C. Green, William F Greene, Chris Greene, Shonn	_1980,81,82,831995,961966,67,6820112004 _1977,78,79,801956,57,581968,69,7019781954198819051939,40,411948,49,5019922005,06,08
Granger, Norm Granquist, Aaron Grant, Duane Grant, Marcus Gray, Lee Grayson, Lemuel Gravel, William Green, Dennis Green, Lester Green, Steve Green, Thomas Green, William C. Green, William F Greene, Chris Greene, Shonn	_1980,81,82,831995,961966,67,6820112004 _1977,78,79,801956,57,581968,69,7019781954198819051939,40,411948,49,5019922005,06,08
Granger, Norm	_1980,81,82,831995,96 1966,67,68 2011 2004 _1977,78,79,80 1956,57,58 1968,69,70 1978 1954 1905 1939,40,41 1948,49,50 1992 2005,06,08 _2002,03,04,05 _2007,08,09,10
Granger, Norm	_ 1980,81,82,83 1995,96 1966,67,68 2011 2004 _ 1977,78,79,80 1956,57,58 1968,69,70 1978 1995 1995 1939,40,41 1948,49,50 1992 2005,06,08 _ 2002,03,04,05 2007,08,09,10 1917,18
Granger, Norm	_ 1980,81,82,83 1995,96 1966,67,68 2011 2004 _ 1977,78,79,80 1956,57,58 1968,69,70 1978 1995 1995 1939,40,41 1948,49,50 1992 2005,06,08 _ 2002,03,04,05 2007,08,09,10 1917,18
Granger, Norm	_ 1980,81,82,83 1995,96 1966,67,68 2011 2004 _ 1977,78,79,80 1956,57,58 1968,69,70 1978 1995 1995 1939,40,41 1948,49,50 1992 2005,06,08 _ 2002,03,04,05 2007,08,09,10 1917,18
Granger, Norm Granquist, Aaron Grant, Duane Grant, Marcus Gray, Lee Grayson, Lemuel Gravel, William Green, Dennis Green, Jeff Green, Lester Green, Steve Green, William C. Green, William F. Greene, Chris Greene, Shonn Greenway, Chad Greenwood, Brett Greenwood, Glen Greiner, Justin Greving, Aaron	_ 1980,81,82,83 1995,96 1966,67,68 2011 2004 _ 1977,78,79,80 1956,57,58 1968,69,70 1978 1995 1995 1939,40,41 1948,49,50 1992 2005,06,08 _ 2002,03,04,05 _ 2007,08,09,10 1917,18 2010 2000,01
Granger, Norm	_ 1980,81,82,83 1995,96 1966,67,68 2011 2004 _ 1977,78,79,80 1956,57,58 1968,69,70 1978 1995 1995 1939,40,41 1948,49,50 1992 2005,06,08 _ 2002,03,04,05 _ 2007,08,09,10 1917,18 2010 2000,01 1962,63
Granger, Norm Granquist, Aaron Grant, Duane Grant, Marcus Gray, Lee Grayson, Lemuel Gravel, William Green, Dennis Green, Jeff Green, Steve Green, William C. Green, William F. Greene, Chris Greene, Shonn Greenway, Chad Greenwood, Brett Greenwood, Glen Greiner, Justin Greving, Aaron Grier, Robert Griffen, Harold	_ 1980,81,82,83 1995,96 1966,67,68 2011 2004 _ 1977,78,79,80 1956,57,58 1968,69,70 1978 1995 1995 1939,40,41 1948,49,50 1992 2005,06,08 _ 2002,03,04,05 2007,08,09,10 1917,18 2010 2010 2000,01 1962,63 1923,24,25
Granger, Norm Granquist, Aaron Grant, Duane Grant, Marcus Gray, Lee Grayson, Lemuel Gravel, William Green, Dennis Green, Jeff Green, Steve Green, William C. Green, William F. Greene, Chris Greene, Shonn Greenway, Chad Greenwood, Brett Greenwood, Glen Greiner, Justin Greving, Aaron Grier, Robert Griffen, Harold	_ 1980,81,82,83 1995,96 1966,67,68 2011 2004 _ 1977,78,79,80 1956,57,58 1968,69,70 1978 1995 1995 1939,40,41 1948,49,50 1992 2005,06,08 _ 2002,03,04,05 2007,08,09,10 1917,18 2010 2010 2000,01 1962,63 1923,24,25
Granger, Norm Granquist, Aaron Grant, Duane Grant, Marcus Gray, Lee Grayson, Lemuel Gravel, William Green, Dennis Green, Jeff Green, Steve Green, Thomas Green, William F. Greene, Chris Greene, Shonn Greenway, Chad Greenwood, Brett Greenwood, Glen Greiner, Justin Greving, Aaron Grier, Robert Griffen, Harold Griffin, Festus Griffith, Dwight	_ 1980,81,82,83 1995,96 1966,67,68 2011 2004 _ 1977,78,79,80 1956,57,58 1968,69,70 1954 1995 1995 1939,40,41 1948,49,50 1992 2005,06,08 _ 2002,03,04,05 _ 2007,08,09,10 1917,18 2010 2010 2000,01 1962,63 1923,24,25 1896 1901,03,04
Granger, Norm	_ 1980,81,82,83 1995,96 1966,67,68 2011 2004 _ 1977,78,79,80 1956,57,58 1968,69,70 1978 1954 1905 1992 2005,06,08 _ 2002,03,04,05 _ 2007,08,09,10 1917,18 2010 2010 2000,01 1962,63 1923,24,25 1896 1901,03,04 1897,98,99,00
Granger, Norm Granquist, Aaron Grant, Duane Grant, Marcus Gray, Lee Grayson, Lemuel Gravel, William Green, Dennis Green, Lester Green, Steve Green, Thomas Green, William F. Greene, William F. Greene, Chris Greene, Shonn Greenwood, Glen Greenwood, Glen Greiner, Justin Greenwood, Glen Greiner, Harold Griffin, Festus Griffith, Dwight Griffith, John Grigsby, Herb	_ 1980,81,82,83 1995,96 1966,67,68 2011 2004 _ 1977,78,79,80 1956,57,58 1968,69,70 1978 1954 1905 1992 2005,06,08 _ 2002,03,04,05 _ 2007,08,09,10 1917,18 2010 2000,01 1962,63 1923,24,25 1896 1901,03,04 1897,98,99,00 2005,06
Granger, Norm Granquist, Aaron Grant, Duane Grant, Marcus Gray, Lee Grayson, Lemuel Gravel, William Green, Dennis Green, Lester Green, Steve Green, Thomas Green, William F. Greene, William F. Greene, Chris Greene, Shonn Greenwood, Glen Greenwood, Glen Greiner, Justin Greenwood, Glen Greiner, Harold Griffin, Festus Griffith, Dwight Griffith, John Grigsby, Herb	_ 1980,81,82,83 1995,96 1966,67,68 2011 2004 _ 1977,78,79,80 1956,57,58 1968,69,70 1978 1954 1905 1992 2005,06,08 _ 2002,03,04,05 _ 2007,08,09,10 1917,18 2010 2000,01 1962,63 1923,24,25 1896 1901,03,04 1897,98,99,00 2005,06
Granger, Norm	_ 1980,81,82,83 1995,96 1966,67,68 2011 2004 _ 1977,78,79,80 1956,57,58 1968,69,70 1978 1954 1905 1939,40,41 1948,49,50 1992 2005,06,08 _ 2002,03,04,05 _ 2007,08,09,10 1917,18 2010 2010 2000,01 1962,63 1923,24,25 1896 1901,03,04 1897,98,99,00 2005,06 1926,27,28

Griswold, Bryce	2009
Grogan, Tom	1981,82,83
Gross, Raymond	1907,08,09
Gross, Samuel	1913,14,15
Grothus, Joseph19	43,46,47,48
Grouwinkel, Gary	1956,57,58
Grubb, Frank	1915,16
Gruver, Bob	1967,69
Gunderson, Arthur	1912,13,14
Guthrie, Eric	2011
Gusolis, Frank	1894
Gustafson, Robert	1945
Gutshall, Tim	1976,77,78
Guy, Willie	1993,94,95
Guzowski, Anthony _	1946,47,48

Guzowski, Anthony	_ 1946,47,48
-н-	
Haganman, Kyle	2010
Hager, John	1979
Hagerty, Lorin	
Hagler, Collins	1955,56,57
Haight, Dave	1985.86.87.88
Haight, Mike	
Hain, Robert	
Hall, John	1952.53.54
Hall, Shane19	98.99.2000.01
Hall, Shelley	
Hallstrom, Ron	1981
Halliburton, James	1948
Haltom, Warren	
Haluska, Blake	
Hamilton, Chris	
Hamilton, Ray	2011 12 13 14
Hammann, Gregg_	2011,12,13,14 100 <i>1</i>
Hammond, Jack	1904
Hamman Jack	1945 2008
Hampton, Jewel	
Hancock, John	
Hand, Tom	1942,45
Hankins, Matt	2017
Hanks, Merton	
Hanlon, Thomas	
Hanna, Tim	
Hansen, James	1944
Hansen, Ryan	1998,99,2000
Hanson, Henry	
Hantelmann, Harol	d1930,31
Happel, Bill	
Happel, William	
Haralson, Aramis	
Harberts, Deven	1987,88
Hardt, Kim	1971
Hardy, Mike	2012,13,14
Harmon, Kevin	1985,86,87
Harmon, Ronnie	1982,83,84,85
Harrell, George	
Harrington, Herlyn	1979,80
Harris, Carl	1965
Harris, Carl Harris, Dave	1970,71,72
Harris, Fred	1955,56,57
Harris, Homer	
Harris, Sammie	
Harthorne, Romero	
Hartlieb, Chuck	
<u></u>	



7 2 0 1	8 M	E D	Ι
Hartlieb, Jim	_1989,9	0,91,9	2
Hartlieb, John			
Hartman, Craig			
Harty, Frank		198	0
Harty, John			
Hass, Wilmon Hastings, Irving		193	2
Hastings, Irving	190	16,07,0	8
Hatch, James		1952,5	4
Hatch, Toni		1955,5	6
Hauge, Gerhard _			
Haugo, Tom Haussman, Robert		1907,0	ŏ
Hawley, Ron	·	เชอ เกดว ด	0
Hawkins, Max	 .	1902,0 1939	n
Hawthorne, Georg	10	1988 R	a
Hay, Jim			
Hayes, Jonathan _	198	123 82 83 8	4
Hayes, John			
Hayes, Robert		189	4
Hayes, Tom	196	8.69.7	0
Hayman, Phillip		195	2
Haymen, Phil		197	3
Hazard, Charles	190	7,08,0	9
Head, James		195	
Headington, Rona			
Heald, Albert		189	0
Hearns, Greg			
Hedgeman, Erric_		1982,8	3
Hegg, Phil		197	6
Heil, Lynn	197	2,73,7	4
Heil, Lynn Heldt, John	_1918,1	9,20,2	1
Helgens, James		196	1
Helms, Jory		200	3
Helverson, Scott _		1984,8	5
Hendricks, John			
Hendryx, Richard			
Henlon, Jason			
Heppner, Joe			
Herbert, Vane		190	١
Herbst, Taylor Herington, Ken		200 107	9 N
Herman, Brad	2008.0	137 10 10 1	1
Herman Robert	_2000,0	19,10,1	7
Herman, Robert _ Herrera, Hugo		200	'n
Herrig. Carl		189	4
Herrig, Carl Herron, Anthony 1	997.98.9	02 99.200	0
Hess, Jack			
Hess, Jay			
Hess, John		189	4
Hesse, Parker	201	5,16,1	7
Hickman, Randall		1930,3	1
Higdon, Grover	·	1929,3	0
Hild, John	193	4,35,3	6
Hilgenberg, Eric _		1994,9	5
Hilgenberg, Jay	_1977,7	8,79,8	0
Hilgenberg, Jerry	195	1,52,5	3
Hilgenberg, Jim _	197	4,75,7	7
Hilgenberg, Joel _	_1980,8	1,82,8	3
Hilgenberg, Wally	196	1,62,6	3
Hill, Bobby Hill, Kahlil	197	5,78,7	9
Hill, Kahlil	_ 1998,2	2000,0	1
Hilliard, Loren Hilliard, Matt	1000.0	196	2
rıllıldı (I, IVIATT	_ 1990,9	'1,92,9	3

Hillyer, Jacob2012,13,14,15
Hilsabaeck, Daniel 1964,65,66
Hines, Don1925,26 Hinkel, Ed2002,03,04,05
Hinkel, Ed2002,03,04,05
Hinton, Alfred 1959,60,61 Hitchens, Anthony 2010,11,12,13
Litchens Anthony 2010 11 12 13
Hitchens, Anthony 2010,11,12,13
Hobbs, Darrell 1977,78 Hobbs, Samuel 1895,96,97,98
Hobbs Samuel 1895 96 97 98
1100005/50111001 1055/50/57/50
Hockaday, Jack2016,17
Hockenson, T.J 2017
Hockenson, T.J 2017 Hodge, Abdul 2002,03,04,05 Hodges, Howard 2000,01,02,03
110dge, Abdul2002,03,04,03
Hodges, Howard 2000,01,02,03
Hodoway, Stephen1964,66
Hoerlein, Hans 1910
Hoerner, Dick1942,46
Hoff, Robert 1948,49,50
Hoffman, Lloyd 1933
Hoinkes, Karl 1970
Hogarty, John 1979
1979
Holbrok, Frank1895,96
Hollenbeck, Henry1901,02
Hollis Wilburn 1050 60 61
1 101113, VVIIDUITI 1939,0U,0
Hollis, Wilburn 1959,60,61 Holloway, Warren 2002,03,04
Holman, Tarig 1997,98,99
Holmes, Bob1974,75
Holmes, Frank 1970,71,72
Holmes, George 1915
Tiolines, deolge1919
Holmstrom, Tim1977,78
Holsclaw, Dave 1977,78,79
Holtorf, Gene1976,79
Honnold, Brian 1991
Hook, Tork 1987,88,89
Hooker, Amani2016,17
Hooks, Mike1980,82,83,84
Hoover Dwight 1022 24 25
1 HOOVEL DWIGHT 1933.34.33
Hoover, Dwight 1933,34,35
Horn, Donald 1957,58,59
Horn, Donald 1957,58,59 Hornaday, Mike 1993
Horn, Donald 1957,58,59 Hornaday, Mike 1993
Horn, Donald 1957,58,59 Hornaday, Mike 1993 Hornok, Mark 1994
Horn, Donald 1957,58,59 Hornaday, Mike 1993 Hornok, Mark 1994 Horton, Larry 1970,71
Horn, Donald 1957,58,59 Hornaday, Mike 1993 Hornok, Mark 1994 Horton, Larry 1970,71
Horn, Donald 1957,58,59 Hornaday, Mike 1993 Hornok, Mark 1994 Horton, Larry 1970,71 Hosier, Scott 1993,94
Horn, Donald 1957,58,59 Hornaday, Mike 1993 Hornok, Mark 1994 Horton, Larry 1970,71 Hosier, Scott 1993,94 Hough, Andrew 1951,52,53
Horn, Donald 1957,58,59 Hornaday, Mike 1993 Hornok, Mark 1994 Horton, Larry 1970,71 Hosier, Scott 1993,94 Hough, Andrew 1951,52,53 Houghtlin, Rob 1985,86,87
Horn, Donald 1957,58,59 Hornaday, Mike 1993 Hornok, Mark 1994 Horton, Larry 1970,71 Hosier, Scott 1993,94 Hough, Andrew 1951,52,53 Houghtlin, Rob 1985,86,87 Houghton, Max 1912,13,14
Horn, Donald 1957,58,59 Hornaday, Mike 1993 Hornok, Mark 1994 Horton, Larry 1970,71 Hosier, Scott 1993,94 Hough, Andrew 1951,52,53 Houghtlin, Rob 1985,86,87 Houghton, Max 1912,13,14
Horn, Donald 1957,58,59 Hornaday, Mike 1993 Hornok, Mark 1994 Horton, Larry 1970,71 Hosier, Scott 1993,94 Hough, Andrew 1951,52,53 Houghtlin, Rob 1985,86,87 Houghton, Max 1912,13,14 House, Jason 1994,95,96,97
Horn, Donald 1957,58,59 Hornaday, Mike 1993 Hornok, Mark 1994 Horton, Larry 1970,71 Hosier, Scott 1993,94 Hough, Andrew 1951,52,53 Houghtlin, Rob 1985,86,87 Houghton, Max 1912,13,14 House, Jason 1994,95,96,97 Hoveland, Jason 2002
Horn, Donald 1957,58,59 Hornaday, Mike 1993 Hornok, Mark 1994 Horton, Larry 1970,71 Hosier, Scott 1993,94 Hough, Andrew 1951,52,53 Houghtlin, Rob 1985,86,87 Houghton, Max 1912,13,14 House, Jason 1994,95,96,97 Hoveland, Jason 2002 Howard, Joseph 1943
Horn, Donald 1957,58,59 Hornaday, Mike 1993 Hornok, Mark 1994 Horton, Larry 1970,71 Hosier, Scott 1993,94 Hough, Andrew 1951,52,53 Houghtlin, Rob 1985,86,87 Houghton, Max 1912,13,14 House, Jason 1994,95,96,97 Hoveland, Jason 2002 Howard, Joseph 1943
Horn, Donald 1957,58,59 Hornaday, Mike 1993 Hornok, Mark 1994 Horton, Larry 1970,71 Hosier, Scott 1993,94 Hough, Andrew 1951,52,53 Houghtlin, Rob 1985,86,87 Houghton, Max 1912,13,14 House, Jason 1994,95,96,97 Hoveland, Jason 2002 Howard, Joseph 1943 Howard, Sherman 1946
Horn, Donald 1957,58,59 Hornaday, Mike 1993 Hornok, Mark 1994 Horton, Larry 1970,71 Hosier, Scott 1993,94 Hough, Andrew 1951,52,53 Houghtlin, Rob 1985,86,87 Houghton, Max 1912,13,14 House, Jason 1994,95,96,97 Hoveland, Jason 2002 Howard, Joseph 1943 Howard, Sherman 1946 Howell, Lloyd 1899
Horn, Donald 1957,58,59 Hornaday, Mike 1993 Hornok, Mark 1994 Horton, Larry 1970,71 Hosier, Scott 1993,94 Hough, Andrew 1951,52,53 Houghtlin, Rob 1985,86,87 Houghton, Max 1912,13,14 House, Jason 1994,95,96,97 Hoveland, Jason 2002 Howard, Joseph 1943 Howard, Sherman 1946
Horn, Donald 1957,58,59 Hornaday, Mike 1993 Hornok, Mark 1994 Horton, Larry 1970,71 Hosier, Scott 1993,94 Hough, Andrew 1951,52,53 Houghtlin, Rob 1985,86,87 Houghton, Max 1912,13,14 House, Jason 1994,95,96,97 Hoveland, Jason 2002 Howard, Joseph 1943 Howard, Sherman 1946 Howell, Lloyd 1899 Hudson, David 1985,86,87,88
Horn, Donald 1957,58,59 Hornaday, Mike 1993 Hornok, Mark 1994 Horton, Larry 1970,71 Hosier, Scott 1993,94 Hough, Andrew 1951,52,53 Houghtlin, Rob 1985,86,87 Houghton, Max 1912,13,14 House, Jason 1994,95,96,97 Hoveland, Jason 2002 Howard, Joseph 1943 Howard, Sherman 1946 Howell, Lloyd 1899 Hudson, David 1985,86,87,88 Hudson, James 1943
Horn, Donald 1957,58,59 Hornaday, Mike 1993 Hornok, Mark 1994 Horton, Larry 1970,71 Hosier, Scott 1993,94 Hough, Andrew 1951,52,53 Houghtlin, Rob 1985,86,87 Houghton, Max 1912,13,14 House, Jason 1994,95,96,97 Hoveland, Jason 2002 Howard, Joseph 1943 Howard, Sherman 1946 Howell, Lloyd 1899 Hudson, David 1985,86,87,88 Hudson, James 1943 Huff, Terry 1964,67
Horn, Donald 1957,58,59 Hornaday, Mike 1993 Hornok, Mark 1994 Horton, Larry 1970,71 Hosier, Scott 1993,94 Hough, Andrew 1951,52,53 Houghtlin, Rob 1985,86,87 Houghton, Max 1912,13,14 House, Jason 1994,95,96,97 Hoveland, Jason 2002 Howard, Joseph 1943 Howard, Sherman 1946 Howell, Lloyd 1899 Hudson, David 1985,86,87,88 Hudson, James 1943 Huff, Terry 1964,67 Hufford, Joe 1976,77,78
Horn, Donald 1957,58,59 Hornaday, Mike 1993 Hornok, Mark 1994 Horton, Larry 1970,71 Hosier, Scott 1993,94 Hough, Andrew 1951,52,53 Houghtlin, Rob 1985,86,87 Houghton, Max 1912,13,14 House, Jason 1994,95,96,97 Hoveland, Jason 2002 Howard, Joseph 1943 Howard, Sherman 1946 Howell, Lloyd 1899 Hudson, David 1985,86,87,88 Hudson, James 1943 Huff, Terry 1964,67 Hufford, Joe 1976,77,78
Horn, Donald 1957,58,59 Hornaday, Mike 1993 Hornok, Mark 1994 Horton, Larry 1970,71 Hosier, Scott 1993,94 Hough, Andrew 1951,52,53 Houghtlin, Rob 1985,86,87 Houghton, Max 1912,13,14 House, Jason 2002 Howard, Joseph 1943 Howard, Sherman 1946 Howell, Lloyd 1899 Hudson, David 1985,86,87,88 Hudson, James 1943 Huff, Terry 1964,67 Hufford, Joe 1976,77,78 Hufford, Mike 1980,81,82,83
Horn, Donald 1957,58,59 Hornaday, Mike 1993 Hornok, Mark 1994 Horton, Larry 1970,71 Hosier, Scott 1993,94 Hough, Andrew 1951,52,53 Houghtlin, Rob 1985,86,87 Houghton, Max 1912,13,14 House, Jason 1994,95,96,97 Hoveland, Jason 2002 Howard, Joseph 1943 Howard, Sherman 1946 Howell, Lloyd 1899 Hudson, David 1985,86,87,88 Hudson, James 1943 Huff, Terry 1964,67 Hufford, Joe 1976,77,78 Hufford, Mike 1980,81,82,83 Hufford, Paul 1982,83,84
Horn, Donald 1957,58,59 Hornaday, Mike 1993 Hornok, Mark 1994 Horton, Larry 1970,71 Hosier, Scott 1993,94 Hough, Andrew 1951,52,53 Houghtlin, Rob 1985,86,87 Houghton, Max 1912,13,14 House, Jason 1994,95,96,97 Hoveland, Jason 2002 Howard, Joseph 1943 Howard, Sherman 1946 Howell, Lloyd 1899 Hudson, David 1985,86,87,88 Hudson, James 1943 Huff, Terry 1964,67 Hufford, Joe 1976,77,78 Hufford, Mike 1980,81,82,83 Hufford, Paul 1982,83,84
Horn, Donald 1957,58,59 Hornaday, Mike 1993 Hornok, Mark 1994 Horton, Larry 1970,71 Hosier, Scott 1993,94 Hough, Andrew 1951,52,53 Houghtlin, Rob 1985,86,87 Houghton, Max 1912,13,14 House, Jason 2002 Howard, Joseph 1943 Howard, Sherman 1946 Howell, Lloyd 1899 Hudson, David 1985,86,87,88 Hudson, James 1943 Huff, Terry 1964,67 Hufford, Joe 1976,77,78 Hufford, Mike 1980,81,82,83 Hufford, Paul 1982,83,84 Hughes, Danan 1989,90,91,92
Horn, Donald 1957,58,59 Hornaday, Mike 1993 Hornok, Mark 1994 Horton, Larry 1970,71 Hosier, Scott 1951,52,53 Hought, Andrew 1951,52,53 Houghtlin, Rob 1985,86,87 Houghton, Max 1912,13,14 House, Jason 2002 Howard, Joseph 1943 Howard, Sherman 1946 Howell, Lloyd 1899 Hudson, David 1985,86,87,88 Hudson, James 1943 Huff, Terry 1964,67 Hufford, Joe 1976,77,78 Hufford, Mike 1980,81,82,83 Hufford, Paul 1982,83,84 Hughes, Danan 1989,90,91,92 Hughes, Matt 1995,96,97,98
Horn, Donald 1957,58,59 Hornaday, Mike 1993 Hornok, Mark 1994 Horton, Larry 1970,71 Hosier, Scott 1993,94 Hough, Andrew 1951,52,53 Houghtlin, Rob 1985,86,87 Houghton, Max 1912,13,14 House, Jason 2002 Howard, Joseph 1943 Howard, Sherman 1946 Howell, Lloyd 1899 Hudson, David 1985,86,87,88 Hudson, James 1943 Huff, Terry 1964,67 Hufford, Joe 1976,77,78 Hufford, Mike 1980,81,82,83 Hufford, Paul 1982,83,84 Hughes, Danan 1989,90,91,92 Hughes, Matt 1995,96,97,98 Hughes, Thomas 1943
Horn, Donald 1957,58,59 Hornaday, Mike 1993 Hornok, Mark 1994 Horton, Larry 1970,71 Hosier, Scott 1993,94 Hough, Andrew 1951,52,53 Houghtlin, Rob 1985,86,87 Houghton, Max 1912,13,14 House, Jason 2002 Howard, Joseph 1943 Howard, Sherman 1946 Howell, Lloyd 1899 Hudson, David 1985,86,87,88 Hudson, James 1943 Huff, Terry 1964,67 Hufford, Joe 1976,77,78 Hufford, Mike 1980,81,82,83 Hufford, Paul 1982,83,84 Hughes, Danan 1989,90,91,92 Hughes, Matt 1995,96,97,98 Hughes, Thomas 1943
Horn, Donald 1957,58,59 Hornaday, Mike 1993 Hornok, Mark 1994 Horton, Larry 1970,71 Hosier, Scott 1993,94 Hough, Andrew 1951,52,53 Houghtlin, Rob 1985,86,87 Houghton, Max 1912,13,14 House, Jason 2002 Howard, Joseph 1943 Howard, Sherman 1946 Howell, Lloyd 1899 Hudson, David 1985,86,87,88 Hudson, James 1943 Huff, Terry 1964,67 Hufford, Joe 1976,77,78 Hufford, Mike 1980,81,82,83 Hufford, Paul 1982,83,84 Hughes, Danan 1989,90,91,92 Hughes, Matt 1995,96,97,98 Hughes, Thomas 1943 Hujsak, Jim 1989,90,91
Horn, Donald 1957,58,59 Hornaday, Mike 1993 Hornok, Mark 1994 Horton, Larry 1970,71 Hosier, Scott 1993,94 Hough, Andrew 1951,52,53 Houghtlin, Rob 1985,86,87 Houghton, Max 1912,13,14 House, Jason 2002 Howard, Joseph 1943 Howard, Sherman 1946 Howell, Lloyd 1899 Hudson, David 1985,86,87,88 Hudson, James 1943 Huff, Terry 1964,67 Hufford, Joe 1976,77,78 Hufford, Mike 1980,81,82,83 Hufford, Paul 1982,83,84 Hughes, Danan 1989,90,91,92 Hughes, Matt 1995,96,97,98 Hughes, Thomas 1943 Hujsak, Jim 1989,90,91 Hulett, Jake 2015,17
Horn, Donald 1957,58,59 Hornaday, Mike 1993 Hornok, Mark 1994 Horton, Larry 1970,71 Hosier, Scott 1993,94 Hough, Andrew 1951,52,53 Houghtlin, Rob 1985,86,87 Houghton, Max 1912,13,14 House, Jason 2002 Howard, Joseph 1943 Howard, Sherman 1946 Howell, Lloyd 1899 Hudson, David 1985,86,87,88 Hudson, James 1943 Huff, Terry 1964,67 Hufford, Joe 1976,77,78 Hufford, Mike 1980,81,82,83 Hufford, Paul 1982,83,84 Hughes, Danan 1989,90,91,92 Hughes, Matt 1995,96,97,98 Hughes, Thomas 1943 Hujsak, Jim 1989,90,91 Hulett, Jake 2015,17 Hull, John 1892
Horn, Donald 1957,58,59 Hornaday, Mike 1993 Hornok, Mark 1994 Horton, Larry 1970,71 Hosier, Scott 1993,94 Hough, Andrew 1951,52,53 Houghtlin, Rob 1985,86,87 Houghton, Max 1912,13,14 House, Jason 2002 Howard, Joseph 1943 Howard, Sherman 1946 Howell, Lloyd 1899 Hudson, David 1985,86,87,88 Hudson, James 1943 Huff, Terry 1964,67 Hufford, Joe 1976,77,78 Hufford, Mike 1980,81,82,83 Hufford, Paul 1982,83,84 Hughes, Danan 1989,90,91,92 Hughes, Matt 1995,96,97,98 Hughes, Thomas 1943 Hujsak, Jim 1989,90,91 Hulett, Jake 2015,17 Hull, John 1892
Horn, Donald 1957,58,59 Hornaday, Mike 1993 Hornok, Mark 1994 Horton, Larry 1970,71 Hosier, Scott 1993,94 Hough, Andrew 1951,52,53 Houghtlin, Rob 1985,86,87 Houghton, Max 1912,13,14 House, Jason 1994,95,96,97 Hoveland, Jason 2002 Howard, Joseph 1943 Howard, Sherman 1946 Howell, Lloyd 1899 Hudson, David 1985,86,87,88 Hudson, James 1943 Huff, Terry 1964,67 Hufford, Joe 1976,77,78 Hufford, Mike 1980,81,82,83 Hufford, Paul 1982,83,84 Hughes, Danan 1989,90,91,92 Hughes, Matt 1995,96,97,98 Hughes, Thomas 1943 Hujsak, Jim 1989,90,91 Hulett, Jake 2015,17 Hull, John 1892 Humpal, Mike 2005,06,07
Horn, Donald 1957,58,59 Hornaday, Mike 1993 Hornok, Mark 1994 Horton, Larry 1970,71 Hosier, Scott 1993,94 Hough, Andrew 1951,52,53 Houghtlin, Rob 1985,86,87 Houghton, Max 1912,13,14 House, Jason 1994,95,96,97 Hoveland, Jason 2002 Howard, Joseph 1943 Howard, Sherman 1946 Howell, Lloyd 1899 Hudson, David 1985,86,87,88 Hudson, James 1943 Huff, Terry 1964,67 Hufford, Joe 1976,77,78 Hufford, Mike 1980,81,82,83 Hufford, Paul 1982,83,84 Hughes, Danan 1989,90,91,92 Hughes, Matt 1995,96,97,98 Hughes, Thomas 1943 Hujsak, Jim 1989,90,91 Hulett, Jake 2015,17 Hull, John 1892 Humpal, Mike 2005,06,07 Humphrey, Tom 1984,85
Horn, Donald 1957,58,59 Hornaday, Mike 1993 Hornok, Mark 1994 Horton, Larry 1970,71 Hosier, Scott 1993,94 Hough, Andrew 1951,52,53 Houghtlin, Rob 1985,86,87 Houghton, Max 1912,13,14 House, Jason 1994,95,96,97 Hoveland, Jason 2002 Howard, Joseph 1943 Howard, Sherman 1946 Howell, Lloyd 1899 Hudson, David 1985,86,87,88 Hudson, James 1943 Huff, Terry 1964,67 Hufford, Joe 1976,77,78 Hufford, Mike 1980,81,82,83 Hufford, Paul 1982,83,84 Hughes, Danan 1989,90,91,92 Hughes, Matt 1995,96,97,98 Hughes, Thomas 1943 Hujsak, Jim 1989,90,91 Hulett, Jake 2015,17 Hull, John 1892 Humpal, Mike 2005,06,07

Hunter, Jack1945,46
Hunter, Jack1945,46 Hunter, Jeremiha _2007,08,09,10
Hunter, Keith1981,82,83,84
Huntertmark, Cody 2007
Huntrods, Clint2005,06
Hunzelman, Harry_1916,17,18,19
Hurley, Brion1993,94,95,96
Hutchinson, Rov 1952
Hutchinson, Roy 1952 Hyde, Micah2009,10,11,12
Hyland, Mike 1908,09,10
-1-
Ibanez, Raul1979,80
Ingersoll, Clarence1893,94
Inman, Donald1952,54
Ireland, Robert 1943
Irvine, Charles 1937,38 Iverson, Iver 1894,95,96 Iwebema, Kenny2004,05,06,07
Iverson, Iver 1894,95,96
Iwebema, Kenny2004,05,06,07
-J-
Jackson, Alaric2017
Jackson, Andre1972,73,74,75
Jackson, Andrew 1966,67,68 Jackson, Chris 1992,93,94,95
Jackson, Chris1992,93,94,95
Jackson, Dave 1974
Jackson, Dave 1974 Jackson, Josh 2015,16,17
Jackson, Mike 1976,77,79
Jackson, Tony2001,02,03,04
Jackson, Treye 1982
Jacobsen, Grover1914,15
Jagodinski, Shawn 1993
Jakoubek, Frank1934,36
James, Carlos 1990,91,92
Janda, Jon 1957
Jansen, Garrett2016,17
Jansen, Jeff1980,81 Jaqua, Franklin1920
Jasper, Harold 1991,92,93,94
•
Jauch, Ray 1957,58,59
Jaye, John 1976
Jehle, Kenneth 1955
Jenkins, Albert1916,17
Jenkison, Jerry 1957
Jensen, Erik2000,01,02,03
Jensen, Jim1972,73,74,75
Jensvold, Leo 1928,29,30
Jensvold, Lloyd 1929,30 Jerrick, Roger 1971,72,73
Jerrick, Roger 1971,72,73
Jeschke, Bob 1975
Jessen, Ernest 1926,27,28
Jeter, Bob 1957,58,59
Jewell, John1907 Jewell, Josey2014,15,16,17 Jewell, Walter1917
Jewell, Josey2014,15,16,17
Jewell, Walter 1917
Johnson, Arthur 1945
Johnson, Craig1971,73
Johnson, D. J1998,99,2001,02
Johnson, Fliza 1892
Johnson, Eliza 1892 Johnson, Jaleel 2014,15,16
Johnson, Jerry 1969,70,71
Johnson, Jim1987,88,89,90
Johnson, Jovon2002,03,04,05
2002,03,04,03

Johnson, Troy 2	2007,08,09,10
Johnson-Koulianos,	Derrell
2	2007,08,09,10
Johnston, Albert	1903
Johnston, Ubhert	1949,50,51
Jones, Amani	2016,17
Jones, C. J.	2001,02
Jones, Cal	1953,54,55
Jones, Charlie	1981
Jones, Jamar	1992,93
Jones, Kenny	1991
Jones, Mike2	2003,04,05,06
Jones, Nyle	1901,03,04
Jorden, R. E.	1904
Joseph, Straun	1981

Joseph, Straun	1981
	_ 1901
-K-	
= =).21.22
Kadesky, Max 1920 Kaeding, Nate 2000,01	.02.03
Kahl. Kent	993.94
Kahl, Kent1 Kaiser, Jim1970	71 72
Kaisershot, Quentin1	947 49
Kampman, Aaron	, ,,,,,
1998,99,2000,01	
Kane, Roger1	942 46
Kanellis, Alex2	005.06
Kanellis, Fldan	
Karras, Alex1	956 57
Karras, Paul	
Kasapis Gus 1061	_ 1930
Kasapis, Gus 1961 Kasper, Kevin 1998,9	02,03
Katz, Ralph1	9,2000 011 15
Kaufmann, Robert1	010 20
Kay, William1945,46	919,20 : 17 10
Koano lamos	1042
Keane, James	_ 19 4 2
Kelley, James 1934	1,33,38
Kellogg, Don1	983,84
Kelly, Austin2	
Kelly, Leo1	916,17
Kelly, William	
Kelly, William F.	_ 1897
Kelly William S 1918	
Kelly-Martin, Ivory	_ 2017
Kelso, Jack1	944,47
Kemp, Paul1	
Kennedy, Rick	
Kenny, John	
Kent, Ed 1904 Kent, Maurice 1904	_ 1983
Kent, Maurice 1904	1,05,06
Kepler, Richard1	
	_ 2016
Keppy, Myron1	986,87
Kerkhoff, Jared	
Kersten, William1	944,51
Kerwick, Joseph1	914,15
Kesselring, Kyle	_ 2005
Kidd, Dillon2	014,15
Killbreath, James	
Kimber, Lloyd	_ 1987
Kimble, Dalton1	964,65
Kimble, Dalton1 King, Cliff 1991	,92,93
King, Desmond 2013,14	l,15,16
King, Louis Jr1	946,47

10	407070004
King, Lou	
King, Mitch	
Kinnick, Nile	1937,38,39
Kirk, Archie	1912,13,14
Kirk, Carrol	
Kirkland, Tommy_	1972
Kirksey, Christian_	
Kittle, Bruce	_1977,78,79,81
Kittle, George	_2013,14,15,16
Klein, Aron	_1995,96,97,98
Klein, Richard	1956,57
Klimczak, Mike Kline, John	1974,75
Kline, John	1991,92,93
Klingenberg, Theo	
Klinkenborg, Mike	
Kloewer, Delmar _ Klug, Karl	1956,57
Klug, Karl	2008,09,10
Klumpar, Emil Kluver, Tyler	1936,37
Kluver, Tyler	_2014,15,16,17
Knapp, David	1890
Knapp, Karl	1904
Knight, Tom	
Knipper, Chris	
Knotts, Melvin	1957
Knowlton, Will	1906,07
Knutson, Thomas	1964,65,66
Koehn, Marshall _ Koeppel, Jeff	2014,15
Koeppel, Josh	
Kokolus, Harry	
Kooiker, Aaron	
Koranda, Shawn	2000
Kornbrath, Connor	2012,13,14
Kostrubala, Gary _	1984,85,86
Kouba, Lumir	1932
Kraguski, Paul	1923,24,25
Kramer, Jeff Kratch, Bob	1997,98
Kratch, Bob	_1985,86,87,88
Krause, Paul	1961,62,63
Kreamer, Robert	1962
Kreider, Andy	1992,93
Kreiter, Casey	2011,12,13
Kresensky, Walter	1909
Kresensky, Walter _ Kress, George	1953,55,56
Krga, Robert	1966
Krga, Robert Krieger Coble, Hen	ry
	2012,13,14,15
Krieher, Herman _	1977,78
Krill, William	
Kriz, Frank	1917
Kriz, Jerome	1931
Kriz, Leo	1921,22,23
Kroemer, Mike	1990
Kroul, Matt	2005,06,07.08
Krull, Dave	1969
Krull, Dave Kuchel, Nick	2009.10
Kuempel, Andy	
Kuhn, Marvin	1934
Kujawa, Paul	1989,90.91.92
Kulick, Drake	
Kutsch, Nocholas	
,	

-L-	
Laaveg, Paul	1967,68,69
Lack, Will	2002
Ladick, Gary LaFleur, Dan	1974,75
LaFleur, Dan	1972,73,74
LaFleur, Jon19	94,95,96,97
Lage, Robert	
Lagomarcino, James_	1944
Lagota, John	1965
Lamb, Bush	1935,36,37
Lamerton, William	189/
Lamot, Roger Lampkin, Marvin	1965,66
Lane, Coleman	1000 02 02
Lange, J. P.	1990,92,93
Langston, Jeff	1955,50,57
Lannon, Robert	
Lapham, William	
Larrabee, William	
Larsen, Blake	
Larsen, Gary	1965,66,67
Larson, Howard	1943
Laster, Richard19	46,47,48,49
Latta, George	1961,62,63
Latta, George Lattimore, Cedrick	2016,17
Laufenberg, Doug	1992,93
Laun, Charles	1915,16,17
Lauterbach, Robert	1942
Lavery, Michael	1966,67
Lawrence, James	
Lawrence, Larry	1968,69
Law, Nico	2011,12,13
Laws, Joe	
Lawson, Bobby	1976
Lawson, Bud19	1952,53,54
Lazar, Jon19	1050 50 60
Lee, Charles	
Lee, J. F Lee, Phil	1904
Lees, Paul	
Legler, Charles	
LeGrand, Lucas	
Leighton, Kalita	1894.95.96
Leinbaugh, Lyle	1952.53
Leppert, Wade	2008,09
Leonard, Aaron	
Leshyn, John	1958
Levelis, Joe	1981,82,83
Lewis, Edward	1889
Lewis, Farley20	1965
Lewis, Jermelle	
Lewis, Mac	1956,57,58
Leytze, Rudolph	1934,35
LeZotte, Robert	1962,64
Liddy, Robert	1942,43,46
Liggett, Eugene	1935,36
Lightfoot, Andrew	
1999,2000,01,02	1000
Linebarger, Tom	1026.27
Lindsov, Edwin	1051 52 52
Lindsey, Edwin	1751,52,53

	2010 14
Link, Dave	1970
Littig, Victor	
Little, Ernest	1900
Little, George	_1981,82,83,84
Locke, Gordon	1920,21,22
Loehlein, Harold _	1945
Loftin, Ryan	1996,97,98
Lohman, Fred	1918,19
Lomax, Jordan	_2011,13,14,15
Long, Chuck	_1982,83,84,85
Long, David	1963,64,65
Long, Jerry	
Long, Pat	
Longley, Earl	1920
Longley, Robert _	
Lopos, Mike	1974
Loufek, Robert	1931,32
Love Jordan, J. C.	
Lowdermilk, John	
Lowe, William	
Lowery, B. J.	
Luebcke, Henry	
Luebke, Tyler	
Lund, Ira	
Lutz, Richard	
Lynch, Lorin	
Lyon, Lynn	1961,62
-M-	•

-M-	
Mabin, Greg	2014,15,16
Mackey, Chris	1977
MacMillan, Nolan	2010,12,13
Macy, Clarence	1901
Mady, Hal	1992,93,94
Magnussen, Marcus _	1929,32
Maher, John	1940,41
Mahmens, Mark	1977,78,79
Maine, Ernest	1895
Maine, Ernest20	003,04,05,06
Major, Phillip	1965,66,67
Malmer, Clark	1971
Malone, Jerry	1984
Manders, Mark	1958,59,60
Manning, Ray	1968,69,70
Manson, Jason	2005,06
Mannino, Alfred	1942
Marchese, John	1985
Marciano, Peter19	986,87,88,89
Maresh, George	1901
Marsh, Rick	
Marshall, Ed	
Martens, Mike	
Martin, Dennis	1980
Martin, Richard	1943
Martin-Manley, Kevon	
20)11,12,13,14
Masden, Howard	1932
Mason, Wayne	
Massaquoi, Siaka	
Masterson, Forrest	1942,44
Mastrogany, Nick	1929,30
Matheson, Eldean	1953,54,55
Matson, Gordon	1934,36

пт	A	u	U .		E	٠,		®
Matt	er, I	Dan					197	5,76
Matt	ing	ly, D	ave				1	977
Matt	isor	n, Br	yan _.		20	04,0	05,0	5,07
Maty	/kie	wicz	, Lo	uis		195	52,5	3,54
Mau	ren,	, Ger	ald.				195	9,60
Mau Mau May	ro, J	lim				198	35,8	5,87
May	er, N	/like			19	75,7	76,7	7,78
May	han	, Da	ve_		19	78,7	79,8	0,81
Mazz	zeri,	Mai	rc _			198	36,8	7,88
Mazz McB	ride	, Da	niel				1	952
McC	ann	, Kyl	e _	19	998	,99,	200	0,01
McC	arn	ey, D	an			197	72,7	3,74
McC McC	arro	n, R	ilev		20	13,	, 14,1:	5.16
McC	artv	, Paı	. ر. ال			-,	198	2.83
McC McC	orm	ick.	Rva	n		199	97.9	8.99
McC	ullo	uch	. Bria	 an			199	3.94
McC	utcl	nen.	Will	ian			196	5.66
McD								
McD								
McD	0111	-U F	lovo	,			 193,	435
McD		د, . عال الم	norv					3,64
McD		دان, ۱۰ عال ا	arrv	, —		196	54.6	5 66
McD		oll I	avn			196	57,0. 58 6	9.70
McE								
McF								
McG	inn	ic D	alnh	alli		10	' 11 1	200
Mac	11111	15, No	aipn			19	11,1. 200	7.10
McG McG	lau	1, Ud	ا۱۱۱۷ 'ایار					989
McG	OW	ali, n	iarla iarla			100	I	909 4 0E
McG								
McG								
McH								
McIr	ntyr	e, Sc	ott .				192.	2,23
McK	ee,	HOW	ara _.	_		10	191:	5,16
McK								
McK								
McK								
McK								
McK	ınnı	e, Si	ias .			196	05,60	0,67
McK McL	ınst	ry, J	ame	'S _		101	I	946
MCL	aın,	Edw	/ın_			19:	3/,3	8,39
McL								
McL								
McL								
McL	aug	hlin,	Jor	dar	J [—]		200	7,08
McL								
McL								
McL								
McN								
McN								
McN	1illa	n, Ca	asey				2	012
McN McN	eil,	Harr	У _				1	896
McN								
McQ								
Mea								
Mea	de,	Trav	is _				200	7,09
Mee Meg	k, K	enne	eth .				1	954
Meg	ger	s, Fra	ank.				189	8,99
Meio	dling	aer, I	Briai	า			2	003
Meie	er, N	atha	n_			201	13,1	4,15
Meis	ter,	Mel	vin .				1	897
Mele	ende	ez, N	1arc	os_			196	8,70



®C'2010 MLDI
Melloy, Matt 2003,04,05
Meloy, Charles1911,12
Meltzer, Sam1931
Mendenhall, Leland 1916
Mendennali, Leland 1910
Mendenhall, Otho 1915
Mends, Aaron 2015,16,17
Menzel, Bruce 1992
Menzel, Bruce 1992 Merrick, Miguel 2003,04,05,06
Morton Francis 1021
Merten, Francis 1931
Mertes, Bus 1941
Merz, Curt 1957,58,59
Meskimen, Jon 1967,68,69
Mever Mike 2010 11 12 13
Meskimen, Jon 1967,68,69 Meyer, Mike 2010,11,12,13 Meyer, Richard 1948,50
Meyer, Richard1946,50
Meyer, Roger1998,99,2000,01
Meyers, Joseph1896,97 Michel, Phil1978,80
Michel, Phil 1978,80
Michelosen, Geoff 1969,70,71
Micheleson Joseph 1072 72 74
Michelosen, Jock 1972,73,74
Mickelson, John 2002
Mickens, Aaron 2001,02,04
Middleton, G. M 1897
Middleton, Pete 1990
Mielke, Ernest1958,59
Milerke, Efficient1936,39
Milani, James 1952 Miles, Edmond 2003,04,05,06
Miles, Edmond2003,04,05,06
Miller, Allan1958,59
Miller, Brett1981,82
Miller, Chris 1996
Miller, Craig 1968 Miller, Doug 1997,98,99
Miller, Doug 1997,98,99
Miller, Glenn 1921,22,23
Miller, Henry 1941
Miller, James 1968,69,70
Miller, Jairies 1900,09,70
Miller, John 1932
Miller, Leo1963,65
Miller, Mike 1988,89,90
Miller Robert 1944
Miller, Scott 1966,67,68
Miller, SCOTT 1900,07,00
Miller, Skip 1998 Miller, Tanner2010,11,12,13
Miller, Tanner2010,11,12,13
Millett, George 1982,83,85
Minick, Paul 1920,21,22
Mitchell Ir Dorrick 2015
Mitchell, Jr., Derrick 2015
Mitchell, Jr., Derrick 2015 Mitchell, Devon 1982,83,84,85
Mitchell, Jr., Derrick 2015 Mitchell, Devon1982,83,84,85 Mitchell, Levi 1969,70,71
Mitchell, Jr., Derrick 2015 Mitchell, Devon1982,83,84,85 Mitchell, Levi 1969,70,71
Mitchell, Jr., Derrick 2015 Mitchell, Devon 1982,83,84,85 Mitchell, Levi 1969,70,71 Mitchell, Mark 1994,95,96
Mitchell, Jr., Derrick 2015 Mitchell, Devon 1982,83,84,85 Mitchell, Levi 1969,70,71 Mitchell, Mark 1994,95,96 Mitchell, Robert 1964
Mitchell, Jr., Derrick 2015 Mitchell, Devon 1982,83,84,85 Mitchell, Levi 1969,70,71 Mitchell, Mark 1994,95,96 Mitchell, Robert 1964
Mitchell, Jr., Derrick 2015 Mitchell, Devon 1982,83,84,85 Mitchell, Levi 1969,70,71 Mitchell, Mark 1994,95,96 Mitchell, Robert 1964 Mix, Royce 1972,73 Mockmore Charles 1918 19
Mitchell, Jr., Derrick 2015 Mitchell, Devon 1982,83,84,85 Mitchell, Levi 1969,70,71 Mitchell, Mark 1994,95,96 Mitchell, Robert 1964 Mix, Royce 1972,73 Mockmore Charles 1918 19
Mitchell, Jr., Derrick 2015 Mitchell, Devon 1982,83,84,85 Mitchell, Levi 1969,70,71 Mitchell, Mark 1994,95,96 Mitchell, Robert 1964 Mix, Royce 1972,73 Mockmore Charles 1918 19
Mitchell, Jr., Derrick 2015 Mitchell, Devon 1982,83,84,85 Mitchell, Levi 1969,70,71 Mitchell, Mark 1994,95,96 Mitchell, Robert 1964 Mix, Royce 1972,73 Mockmore Charles 1918 19
Mitchell, Jr., Derrick 2015 Mitchell, Devon 1982,83,84,85 Mitchell, Levi 1969,70,71 Mitchell, Mark 1994,95,96 Mitchell, Robert 1964 Mix, Royce 1972,73 Mockmore, Charles 1918,19 Moeaki, Tony 2005,06,07,09 Moffitt, Howard 1931,32 Mohrbacher, Stanley 1943,44
Mitchell, Jr., Derrick 2015 Mitchell, Devon 1982,83,84,85 Mitchell, Levi 1969,70,71 Mitchell, Mark 1994,95,96 Mitchell, Robert 1964 Mix, Royce 1972,73 Mockmore, Charles 1918,19 Moeaki, Tony 2005,06,07,09 Moffitt, Howard 1931,32 Mohrbacher, Stanley 1943,44
Mitchell, Jr., Derrick 2015 Mitchell, Devon 1982,83,84,85 Mitchell, Levi 1969,70,71 Mitchell, Mark 1994,95,96 Mitchell, Robert 1964 Mix, Royce 1972,73 Mockmore, Charles 1918,19 Moeaki, Tony 2005,06,07,09 Moffitt, Howard 1931,32 Mohrbacher, Stanley 1943,44 Molinaro, Ryan 2002 Molini, Jim 1976,77,78,79
Mitchell, Jr., Derrick 2015 Mitchell, Devon 1982,83,84,85 Mitchell, Levi 1969,70,71 Mitchell, Mark 1994,95,96 Mitchell, Robert 1964 Mix, Royce 1972,73 Mockmore, Charles 1918,19 Moeaki, Tony 2005,06,07,09 Moffitt, Howard 1931,32 Mohrbacher, Stanley 1943,44 Molinaro, Ryan 2002 Molini, Jim 1976,77,78,79
Mitchell, Jr., Derrick 2015 Mitchell, Devon 1982,83,84,85 Mitchell, Levi 1969,70,71 Mitchell, Mark 1994,95,96 Mitchell, Robert 1964 Mix, Royce 1972,73 Mockmore, Charles 1918,19 Moeaki, Tony 2005,06,07,09 Moffitt, Howard 1931,32 Mohrbacher, Stanley 1943,44 Molinaro, Ryan 2002 Molini, Jim 1976,77,78,79
Mitchell, Jr., Derrick 2015 Mitchell, Devon 1982,83,84,85 Mitchell, Levi 1969,70,71 Mitchell, Mark 1994,95,96 Mitchell, Robert 1964 Mix, Royce 1972,73 Mockmore, Charles 1918,19 Moeaki, Tony 2005,06,07,09 Moffitt, Howard 1931,32 Mohrbacher, Stanley 1943,44 Molinaro, Ryan 2002 Molini, Jim 1976,77,78,79 Mollet, Gene 1975 Monroe, Gordon 1966
Mitchell, Jr., Derrick 2015 Mitchell, Devon 1982,83,84,85 Mitchell, Levi 1969,70,71 Mitchell, Mark 1994,95,96 Mitchell, Robert 1964 Mix, Royce 1972,73 Mockmore, Charles 1918,19 Moeaki, Tony 2005,06,07,09 Moffitt, Howard 1931,32 Mohrbacher, Stanley 1943,44 Molinaro, Ryan 2002 Molini, Jim 1976,77,78,79 Mollet, Gene 1975 Montgomery, Jerry 1966
Mitchell, Jr., Derrick 2015 Mitchell, Devon 1982,83,84,85 Mitchell, Levi 1969,70,71 Mitchell, Mark 1994,95,96 Mitchell, Robert 1964 Mix, Royce 1972,73 Mockmore, Charles 1918,19 Moeaki, Tony 2005,06,07,09 Moffitt, Howard 1931,32 Mohrbacher, Stanley 1943,44 Molinaro, Ryan 2002 Molini, Jim 1976,77,78,79 Mollet, Gene 1975 Monroe, Gordon 1966 Montgomery, Jerry 1998,99,2000,01
Mitchell, Jr., Derrick 2015 Mitchell, Devon 1982,83,84,85 Mitchell, Levi 1969,70,71 Mitchell, Mark 1994,95,96 Mitchell, Robert 1964 Mix, Royce 1972,73 Mockmore, Charles 1918,19 Moeaki, Tony 2005,06,07,09 Moffitt, Howard 1931,32 Mohrbacher, Stanley 1943,44 Molinaro, Ryan 2002 Molini, Jim 1976,77,78,79 Mollet, Gene 1975 Monroe, Gordon 1966 Montgomery, Jerry 1998,99,2000,01 Montgomery, Lew 1989,90,91,92
Mitchell, Jr., Derrick 2015 Mitchell, Devon 1982,83,84,85 Mitchell, Levi 1969,70,71 Mitchell, Mark 1994,95,96 Mitchell, Robert 1964 Mix, Royce 1972,73 Mockmore, Charles 1918,19 Moeaki, Tony 2005,06,07,09 Moffitt, Howard 1931,32 Mohrbacher, Stanley 1943,44 Molinaro, Ryan 2002 Molini, Jim 1976,77,78,79 Mollet, Gene 1975 Monroe, Gordon 1966 Montgomery, Jerry 1998,99,2000,01 Montgomery, Lew 1989,90,91,92 Montgomery, Marcus 1995
Mitchell, Jr., Derrick 2015 Mitchell, Devon 1982,83,84,85 Mitchell, Levi 1969,70,71 Mitchell, Mark 1994,95,96 Mitchell, Robert 1964 Mix, Royce 1972,73 Mockmore, Charles 1918,19 Moeaki, Tony 2005,06,07,09 Moffitt, Howard 1931,32 Mohrbacher, Stanley 1943,44 Molinaro, Ryan 2002 Molini, Jim 1976,77,78,79 Mollet, Gene 1975 Monroe, Gordon 1966 Montgomery, Jerry 1998,99,2000,01 Montgomery, Lew 1989,90,91,92 Montgomery, Marcus 1995
Mitchell, Jr., Derrick 2015 Mitchell, Devon 1982,83,84,85 Mitchell, Levi 1969,70,71 Mitchell, Mark 1994,95,96 Mitchell, Robert 1964 Mix, Royce 1972,73 Mockmore, Charles 1918,19 Moeaki, Tony 2005,06,07,09 Moffitt, Howard 1931,32 Mohrbacher, Stanley 1943,44 Molinaro, Ryan 2002 Molini, Jim 1976,77,78,79 Mollet, Gene 1975 Monroe, Gordon 1966 Montgomery, Jerry 1998,99,2000,01 Montgomery, Lew 1989,90,91,92

Moore, Joseph	1940
Moore, Robert	1934
Moore, Robert H	1927,28
Moore, Thomas	1959,60
Moore, Thomas W.	1931,32,33
Moran, Terrance	
Moreland, David	1964,65,66
Moritz, Dave	
Morris, James	
Morris, Melvin	
Morrissey, Ed	
Morrow, Diauntae_	2008
Morscheiser, John	2002
Morse, Brett	2007,08,09,10
Morton, Ray	1898,99,1900
Morton, Rod	1977,78,79
Moses, Dezman	
Moses, James	1964,65
Mosley, Dennis	1976,77,78,79
Mosley, Eugene	1959,60
Moss, David	1965
Mossbrucker, Trent	2008,12
Mott, Joe	1985,86,87,88
Moylan, Devan	2004,05,06,07
Mulherin, Mick	1992,93,94,95
Mullen, Scott	
Muller, John	1969,70,72
Mulligan, Terry	1964,65,66
Mullins, Michael	1965
Murphy, Bernard	
Murphy, Dave Murphy, George	1985,86
Murphy, George	1986,87,88,89
Murphy, James Jr	
Murphy, James Sr.	1909,10,11
Murphy, Jayme Murray, Daniel	2007,08,09
Murray, Daniel	2007,08,09,10
Myers, Boone	
Myers, Brandon	2005,06,07,08
Myers, Dennis	1927,28,29
Myers, Ed	1973,74
Myers, Harl	1892,93

Naber, Mearl	1948,49
Nardo, Tom	
Narinskiy, Anton	
Narum, Carl	1905
Nead, Wilbur	1937,38
Neal, Fred	1890
Neidig, Milo	1910
Nelson, Anthony	2016,17
Nelson, Bruce	1999,2000,01,02
Nelson, Donald_	1934,35,36
Nelson, Doug	
Nelson, Emerson	
Nelson, Irving	1928,29
Nelson, Jeff	
Nelson, Jerry	1969,70,72
Nelson, Mark	1971
Nelson, Matt	2015,16,17
Nelson, Elmo	1930,31
Nemmers, Brett_	1994
	2003

Neuman, Scott	1989
Newland, Jeffrey_	1966,67
Ney, John Nichol, Tom	_1981,82,83,84
Niedbala, William	
Niedziela, Bruno _	1942,46
Nielsen, Nick	2010,11,12
Nielsen, Tyler	_2008,09,10,11
Niemann, Ben	
Niemann, Nick	2017
Niland, John	1963,64,65
Niles, Jerry	1938,45
Noard, Galen	1967,68
Noble, Dudley	1950,51
Nocera, John	1956,57,58
Noonan, Karl	1963,64,65
Nordman, Gerald	1949,51
Nordmann, Don _	2010
Norgaard, Jens	1938,39
Norton, Donald	1957,58,59
Norvell, Jay	1985
Nourse, Craig	1964
Novack, Gerald	1958,59
Nugent, Clement	
Nubent, Lee	1917

-0)-
Oakes, Dave	1978,79,80,81
Oberland, Jared	
O'Brien, Kelly	1981,82,84,85
O'Brien, Willis	1909,10,11
Ochiltree, H. E	
Ochoa, Ramon _	2002,03
Odems, Demo	
O'Donnell, Jerry	1965,66
Ogiego, Mitchell	1958
O'Hara, Richard_	1964,65
O'Hare, Cody	1998,99,2000,01
Ojemudia, Micha	el2016,17
Olejniczak, Jason	
Olejniczak, Lon _	1979,80,82,83
Oliver, Chris	
Olsen, Seth	
Olson, Forrest	1923,24,26
Olson, Glenn	1936,37,38
Olszta, Daniel	2005,06,07
O'Meara, Paki	2007,08,09,10
O'Neal, Charles _	1926,27
Oostendorp, Joh	n 1992
Orne, Woody	
Ortlieb, Jon	1994,95,96
Osby, Don	1969,70,71
Osmaloski, Ted _	
Ott, Drew	2013,14, 15
Otte, M. Lowell _	1922,23,24
Otto, J. Robert	1941
Ousley, Bobby	
Outsey, Jameer_	

-P-

-P-
Pace, Mario1976,77,78,79
Page, Bernard 1932,33,34
Pagel, Derek1999,2000,01,02
Palladino, Sam1976,77,78,79
Palmer, Bart1999
Palmer, Chris1992,93
Palmer, George 1952
Palmer, John 1987,88,89
Pape, Oran1928,29
Paquette, Peter1966,67
Parker, Guerdon 1919,20,21
Parker, Jonathan 2015
Parker, William 1940,41,42
Parkin, Leland 1922,23,24
Parleman, Stanford 1973
Parsons, Charles 1912,13,14
Parsons, Lawrence 1932
Paschal, Marcus2003,04,05,06
Patterson, Cornelius1966,67
Patyk, John 1977
Paulsen, Joseph 1948,49,50
Paulsen, Levi2016,17
Paulson, Steve 1972
Payne, O. J 2002
Pedersen, Jim 1969
Pekar, Jim1980,81
Peiffer, Warren 1972,73,75
Pekar, Peter2016,17
Pellegrino, Orlando 1956
Pence, Lawrence 1898
Penaluna, Robert1941,42
Penney, Rick 1972,73,75
Penney, Steve 1969,70,71
Penningroth, Walter1911,13
Perkins, William 1960,61,62
Perrin, Delbert1940,50
Perrine, James 1908
Perry, Dayton 1960,61,62
Perry, Travis 2012,13,14,15
Person, George 1978
Person, Nate1979,80
Petersen, Ronald 1949,50,51
Petersen, Ross2007,10
Peterson, Frank 1917
Peterson, Hap1982,83,84,85
Peterson, Tariq 1997,98,99 Petrzelka, Matt 1977,78,79,80
Petrzeika, Matt 1977,78,79,80
Pettit, Kenneth 1938,39,40
Phillips, Cy 2005
Phillips, Eddie1980,81,82,83
Phillips, Mark1974,75
Phillips, Michael1967,68
Phillips, Robert A 1951,52,53
Phillips, Robert 1946,47,48
Pickens, Derrick2000,01
Pierce, Charles1956,57
Pierce, Frank 1889,90,91
Pignatelli, Carl1927,29
Pipkins, James1987,88
Piro, Doug 1976
Plate, Scott1990,91,92,93
Plewa, Macon 2013,14,15
,

Ploen, Ken	1954.55.56
Podolak, Charles _	1970 71
DI-I-I- E-I	1066 67 60
Podolak, Ed Poholsky, Tom	1900,07,08
Poholsky, Tom	_1986,87,88,89
Polite, Eddie	1984
Pollio, Henry	2000
Polly, Ed	1988 89 90 91
Poluga, Cheter	1000,00,70,70
Poluga, Cheter	1936
Porter, Bo Porter, David	1992,93,94
Porter, David	2000,01,02
Pospisil Scott	1999
Postler, Austin	2008
Postler, Paul	1079 70 90 91
Powell, Damond _	
Powell, William	
Powers, Howard _	1895
Powers, Milton	1889.90
Poynton, Jim	1987 88 89
Pracco Erwin	1027,00,00
Prasse, Erwin	1937,36,39
Prater, Shaun	
Prescott, Robert _	
Price, Derek	1994,95
Price, Ken	1968 70
Pritchard, Irving _	
Principala, inviling _	1004.05.06
Pryor, Richard	1984,85,86
Pryor, Shalor	1997
Pryor, Terrance	2011
Pugh, Jevon	2007
Puk, J. J	1986.87
Pudder, Emery	1060,61
Pudder, Emery	1900,01
Purdy, Matt	
Pyles, Arthur	1917,19
Pyles, Arthur	1917,19
-Q-	
-Q-	
-Q- Quartaro, Nick	1974,75,76
-Q- Quartaro, Nick Quast, Brad	1974,75,76 _1986,87,88,89
-Q- Quartaro, Nick	1974,75,76 _1986,87,88,89
Quartaro, Nick Quast, Brad Quest, Matt	1974,75,76 _1986,87,88,89 1992,93
-Q- Quartaro, Nick Quast, Brad Quest, Matt -R-	1974,75,76 _1986,87,88,89 1992,93
Quartaro, NickQuast, BradQuest, Matt	1974,75,76 _1986,87,88,89 1992,93 1932,33,34
Quartaro, NickQuast, BradQuest, Matt	1974,75,76 _1986,87,88,89 1992,93 1932,33,34
Quartaro, NickQuast, BradQuest, MattRadloff, FredRaih, David	1974,75,76 _1986,87,88,89 1992,93 1932,33,34 2002
Quartaro, Nick Quast, Brad Quest, Matt -R- Radloff, Fred Raih, David Raitt, Travis	1974,75,76 1986,87,88,89 1992,93 1932,33,34 2002 1998
Quartaro, Nick Quast, Brad Quest, Matt Radloff, Fred Raih, David Raitt, Travis Randolph, Alvin	1974,75,76 _1986,87,88,89 1992,93 1932,33,34 2002 1998 1964,65
Quartaro, Nick Quast, Brad Quest, Matt	1974,75,76 1986,87,88,89 1992,93 1932,33,34 2002 1998 1964,65 2017
Quartaro, Nick Quast, Brad Quest, Matt -R- Radloff, Fred Raih, David Raitt, Travis Randolph, Alvin Rastetter, Colton Rath, Gordon	1974,75,76 _1986,87,88,89 1992,93 1932,33,34 2002 1998 1964,65 2017 1920
Quartaro, Nick Quast, Brad Quest, Matt -R- Radloff, Fred Raih, David Raitt, Travis Randolph, Alvin Rastetter, Colton Rath, Gordon Rathjen, Wil	1974,75,76 _1986,87,88,89 1992,93 1932,33,34 2002 1998 1964,65 2017 1920 2014
Quartaro, Nick Quast, Brad Quest, Matt -R- Radloff, Fred Raih, David Raitt, Travis Randolph, Alvin Rastetter, Colton Rath, Gordon Rathjen, Wil	1974,75,76 _1986,87,88,89 1992,93 1932,33,34 2002 1998 1964,65 2017 1920 2014
Quartaro, Nick Quast, Brad Quest, Matt -R- Radloff, Fred Raih, David Raitt, Travis Randolph, Alvin Rastetter, Colton Rath, Gordon Rathjen, Wil Rathke, Scott	1974,75,76 _1986,87,88,89 1992,93 1932,33,34 2002 1998 1964,65 2017 1920 2014 2001
Quartaro, Nick Quast, Brad Quest, Matt -R- Radloff, Fred Raih, David Raitt, Travis Randolph, Alvin Rastetter, Colton Rath, Gordon Rathjen, Wil Rathke, Scott Reardon, Bill	1974,75,76 _1986,87,88,89 1992,93 1932,33,34 2002 1998 1964,65 2017 1920 2014 2001 2001 1993,94,95,96
Quartaro, Nick Quast, Brad Quest, Matt -R- Radloff, Fred Raih, David Raitt, Travis Randolph, Alvin Rastetter, Colton Rath, Gordon Rathjen, Wil Rathke, Scott Reardon, Bill Reardon, Jerry	1974,75,76 1986,87,88,89 1992,93 1992,93 1992,93 2002 1998 1964,65 2017 1920 2014 2001 1993,94,95,96 1970,71,72
Quartaro, Nick Quast, Brad Quest, Matt -R- Radloff, Fred Raih, David Raitt, Travis Randolph, Alvin Rastetter, Colton Rath, Gordon Rathjen, Wil Rathke, Scott Reardon, Bill Reardon, Jerry Reardon, Kerry Reardon, Kerry	1974,75,76 1986,87,88,89 1992,93 1992,93 1992,93 2002 1998 1964,65 2017 1920 2014 2001 1993,94,95,96 1970,71,72 1968,69,70
Quartaro, Nick Quast, Brad Quest, Matt -R- Radloff, Fred Raih, David Raitt, Travis Randolph, Alvin Rastetter, Colton Rath, Gordon Rathjen, Wil Rathke, Scott Reardon, Bill Reardon, Jerry	1974,75,76 1986,87,88,89 1992,93 1992,93 1992,93 2002 1998 1964,65 2017 1920 2014 2001 1993,94,95,96 1970,71,72 1968,69,70
Quartaro, Nick Quast, Brad Quest, Matt -R- Radloff, Fred Raih, David Raitt, Travis Randolph, Alvin Rastetter, Colton Rath, Gordon Rathjen, Wil Rathke, Scott Reardon, Bill Reardon, Jerry Reardon, Kerry Recher, David	1974,75,76 _1986,87,88,89 1992,93 1932,33,34 2002 1998 1964,65 2017 2014 2001 1993,94,95,96 1970,71,72 1968,69,70 1962,63,64
Quartaro, Nick Quast, Brad Quest, Matt -R- Radloff, Fred Raih, David Raitt, Travis Randolph, Alvin Rastetter, Colton Rath, Gordon Rath, Gordon Rathjen, Wil Rathke, Scott Reardon, Bill Reardon, Jerry Reardon, Kerry Recher, David Recinos, Miguel	1974,75,76 1986,87,88,89 1992,93 1992,33,34 2002 1998 1964,65 2017 1920 2014 2001 1993,94,95,96 1970,71,72 1968,69,70 1962,63,64 2016,17
Quartaro, Nick Quast, Brad Quest, Matt -R- Radloff, Fred Raih, David Raitt, Travis Randolph, Alvin Rastetter, Colton Rath, Gordon Rathjen, Wil Rathke, Scott Reardon, Bill Reardon, Jerry Reardon, Kerry Recher, David Recinos, Miguel Redman, Matt	1974,75,76 1986,87,88,89 1992,93 1992,93 1992,93 1998 1964,65 2017 1920 2014 2001 1993,94,95,96 1970,71,72 1968,69,70 1962,63,64 2016,17 1997
Quartaro, Nick Quast, Brad Quest, Matt -R- Radloff, Fred Raih, David Raitt, Travis Randolph, Alvin Rastetter, Colton Rath, Gordon Rathjen, Wil Rathke, Scott Reardon, Bill Reardon, Jerry Reardon, Kerry Recher, David Recinos, Miguel Redman, Matt Reed, Ronald	1974,75,76 1986,87,88,89 1992,93 1992,93 1932,33,34 2002 1998 1964,65 2017 1920 2014 2001 1970,71,72 1968,69,70 1962,63,64 2016,17 1997 1916,17,18
Quartaro, Nick Quast, Brad Quest, Matt -R- Radloff, Fred Raih, David Raitt, Travis Randolph, Alvin Rastetter, Colton Rath, Gordon Rathjen, Wil Rathke, Scott Reardon, Bill Reardon, Jerry Reardon, Kerry Recher, David Recinos, Miguel Redman, Matt Reed, Ronald Reedquist, Lawren	1974,75,76 _1986,87,88,89 1992,93 1932,33,34 2002 1998 1964,65 2017 1920 2014 2001 _1993,94,95,96 1970,71,72 1968,69,70 1962,63,64 2016,17 1997 1916,17,18 ce 1928,29
Quartaro, Nick Quast, Brad Quest, Matt -R- Radloff, Fred Raih, David Raitt, Travis Randolph, Alvin Rastetter, Colton Rath, Gordon Rathjen, Wil Rathke, Scott Reardon, Bill Reardon, Kerry Recher, David Recinos, Miguel Redman, Matt Reed, Ronald Reedquist, Lawren Rees, Bob	1974,75,76 _1986,87,88,891992,931932,33,34200219981964,652017192020142001 _1993,94,95,961970,71,721968,69,701962,63,642016,1719971916,17,18 ce1928,291990,91,92
Quartaro, Nick Quast, Brad Quest, Matt -R- Radloff, Fred Raih, David Raitt, Travis Randolph, Alvin Rastetter, Colton Rath, Gordon Rathjen, Wil Rathke, Scott Reardon, Bill Reardon, Kerry Recher, David Recinos, Miguel Redman, Matt Reed, Ronald Reedquist, Lawren Rees, Bob Reichardt, Doug Reinast, Brad Recinos, Rougel Redman, Matt Reed, Ronald Reedquist, Lawren Rees, Bob Reichardt, Doug	1974,75,76 _1986,87,88,891992,931932,33,34200219981964,652017192020142001 _1993,94,95,961970,71,721968,69,701962,63,642016,1719971916,17,18 ce1928,291990,91,921974,75
Quartaro, Nick Quast, Brad Quest, Matt -R- Radloff, Fred Raih, David Raitt, Travis Randolph, Alvin Rastetter, Colton Rath, Gordon Rathjen, Wil Rathke, Scott Reardon, Bill Reardon, Kerry Recher, David Recinos, Miguel Redman, Matt Reed, Ronald Reedquist, Lawren Rees, Bob Reichardt, Doug Reinast, Brad Recinos, Rougel Redman, Matt Reed, Ronald Reedquist, Lawren Rees, Bob Reichardt, Doug	1974,75,76 _1986,87,88,891992,931932,33,34200219981964,652017192020142001 _1993,94,95,961970,71,721968,69,701962,63,642016,1719971916,17,18 ce1928,291990,91,921974,75
Quartaro, Nick Quast, Brad Quest, Matt -R- Radloff, Fred Raih, David Raitt, Travis Randolph, Alvin Rastetter, Colton Rath, Gordon Rathjen, Wil Rathke, Scott Reardon, Bill Reardon, Kerry Recher, David Recinos, Miguel Redman, Matt Reed, Ronald Reedquist, Lawren Rees, Bob Reichardt, Doug Reinast, Brad Recinos, Rougel Redman, Matt Reed, Ronald Reedquist, Lawren Rees, Bob Reichardt, Doug	1974,75,76 _1986,87,88,891992,931932,33,34200219981964,652017192020142001 _1993,94,95,961970,71,721968,69,701962,63,642016,1719971916,17,18 ce1928,291990,91,921974,75
Quartaro, Nick Quast, Brad Quest, Matt -R- Radloff, Fred Raih, David Raitt, Travis Randolph, Alvin Rastetter, Colton Rath, Gordon Rathjen, Wil Rathke, Scott Reardon, Bill Reardon, Jerry Recher, David Recinos, Miguel Redman, Matt Reed, Ronald Reedquist, Lawren Rees, Bob Reichardt, Doug Reichardt, Doug Reichardt, Bill Riechow, Garet	1974,75,76 1986,87,88,89 1992,93 1932,33,34 2002 1998 1964,65 2017 1920 2014 2001 1993,94,95,96 1970,71,72 1968,69,70 1962,63,64 2016,17 1997 1916,17,18 ce1928,291990,91,921974,751949,50,511953,54,55
Quartaro, Nick Quast, Brad Quest, Matt -R- Radloff, Fred Raih, David Raitt, Travis Randolph, Alvin Rastetter, Colton Rath, Gordon Rathjen, Wil Rathke, Scott Reardon, Bill Reardon, Jerry Recher, David Recinos, Miguel Redman, Matt Reed, Ronald Reedquist, Lawren Rees, Bob Reichardt, Doug Reichardt, Doug Reichardt, Doug Reichardt, Bill Riechow, Garet Reichow, William	1974,75,76 _1986,87,88,891992,931992,19981964,65201720142001 _1993,94,95,961970,71,721968,69,701962,63,642016,1719971916,17,18 ce1928,291990,91,921974,751949,50,511953,54,551954,55
Quartaro, Nick Quast, Brad Quest, Matt -R- Radloff, Fred Raih, David Raitt, Travis Randolph, Alvin Rastetter, Colton Rath, Gordon Rathjen, Wil Rathke, Scott Reardon, Bill Reardon, Jerry Reardon, Kerry Recher, David Recinos, Miguel Redman, Matt Reed, Ronald Reedquist, Lawren Rees, Bob Reichardt, Doug Reichardt, Doug Reichardt, Bill Riechow, Garet Reichow, William Reid, Brad	1974,75,761986,87,88,891992,931992,
Quartaro, Nick Quast, Brad Quest, Matt -R- Radloff, Fred Raih, David Raitt, Travis Randolph, Alvin Rastetter, Colton Rath, Gordon Rathjen, Wil Rathke, Scott Reardon, Bill Reardon, Jerry Recher, David Recinos, Miguel Redman, Matt Reed, Ronald Reedquist, Lawren Rees, Bob Reichardt, Doug Reichardt, Doug Reichardt, Bill Riechow, Garet Reichow, William Reid, Brad Reiff, Brady	1974,75,761986,87,88,891992,931992,93
Quartaro, Nick Quast, Brad Quest, Matt -R- Radloff, Fred Raih, David Raitt, Travis Randolph, Alvin Rastetter, Colton Rath, Gordon Rathjen, Wil Rathke, Scott Reardon, Bill Reardon, Jerry Reardon, Kerry Recher, David Recinos, Miguel Redman, Matt Reed, Ronald Reedquist, Lawren Rees, Bob Reichardt, Doug Reichardt, Doug Reichardt, Bill Riechow, Garet Reichow, William Reid, Brad	1974,75,76 1986,87,88,89 1992,93 1932,33,34 2002 1998 1964,65 2017 1920 2014 2001 1993,94,95,96 1970,71,72 1968,69,70 1962,63,64 2016,17 1997 1916,17,18 ce 1928,29 1990,91,92 1974,75 1949,50,51 1953,54,55 1954,55 1977,78,79

Reilly, Jim1985,86,87,88
Reilly, Mike 1961,62,63
Reinhardt, Franklin 1965 Reiners, Randy 1997,98,99
Reiners, Randy 1997,98,99
Reischl, Matt1995,96,97,98
Reisen, Jacob 2012
Reisner, Allen2007,08,09,10
Reister, Harold 1951.52
Render, Keegan 2015,16,17
Renn, Iom 19/6,77,79
Repass, Maurice 1910
Restelli, William1964,65
Revak, Tom 2003
Reynolds, Robert 1947
Reynolds, Ross2016,17
Ricciardulli, Tony 1980
Ricciardulli, Tony 1980 Rice, George 1951,52,53
Rice, Harry1925,26
Rich, Fred 1974
Richards, Joe1933,34
Richardson, Burt 1991 Richardson, Dace 2005,06,09
Richardson, Dace 2005,06,09
Rickards, Robbertto1999,2000
Riddle, Fred1962,63
Ridley, Sean 1987
Rigg, George 1892
Rigney, Frank 1955,56,57
Rigtrup, Keith 1997 Riley, Donald 1949,50,51
Riley, Donald 1949,50,51
Riley, Tom 1980
Rinderknecht, Reed 1991
Ringer, William 1960
Ritchie, Joe 1971
Roberson, Ernie 1971,72,73
Roberts, Fred 1927,28,29
Roberts, Jay1962,63 Roberts, Jermire2002,03
Robertson, Cornelius 1983
Robinson, Adam2009,10
Robinson, Damien 1993,94,95,96
Robinson, Derreck 2001,02,03,04
Robinson, Leonard 1893
Robshaw, James 1962
Roby, Reggie 1979,80,81,82
Rockwood, Merle 1904,05,06
Rodawig, Don 1925
Rodgers, Matt1988,89,90,91
Roehlk, Jon1980,81,82,83
Rogers, Alexander1930,31
Rogers Alfred 1893
Rogers, Brad 2010,11,12
Rogers, Felton1960,61
Rogers, Lonnie 1961,62,63
Rogers, Matt 1998
Rogge, George1929,30
Roland, Charles1965,66
Roland, Charles 1965,66 Rollins, Brian 1971,72,73 Rollins, Vernon 1995,96,97,99
Rollins, Vernon1995,96,97,99
Romano, Todd1992,93,94,95
Romey, Richard 1923,24,25
Rook, Robert 1933
Roos, Nate 2005
Rose, Bill 1970

Poso Dorok	
DUSE, DELEK	1996,97,98
Rose, Kenneth	
Ross, Bill	19/8
Ross, Brady	
Ross, Thomas	1966
Roth, Matt	2001.02.03.04
Pothwoll Fric	2003
Rothwell, Eric Roussell, Mark	2003
Roussell, Mark	1992,93,94
Rowell, Chris	2008,09
Ruck, Fred	1949,50,51
Rudock, Jake	2013.14
Developed Lebe	2013,11
Rudolph, John Rugamba, Manny _	1987
Rugamba, Manny _	2016,17
Ruhland, Matt	1988,89,90
Rusk, Tom	1975 76 77 78
Punta Jorny	1077
Runta, Jerry Russell, Fred	13//
Russell, Fred	2001,02,03
Russo, Robert Ryan, Karlin	1960
Ryan, Karlin	1963,64,65
Ryan, Ron	1988 90
D. d. D.	1,000,00
Ryther, Bryan	2006
-S-	
Sabers, Michael	2007 08
Caidat Ed	1000.00
Saidat, Ed Salter, Bob	1998,99
Salter, Bob	1973,74,75
Sambo, Mike	1974,77
Sampson, Martin _	1889 90
Samuelson, Loe	1931,32
Sandeman, Colin _	2007,08,09,10
Sanders, Bob	2000,01,02,03
Sanford, Allen	
	10001
Jangster, Jannes	1950,51
Sangster, William _	1950,51 1943
Sangster, William _ Sansen, Oliver	1950,51 1943 1929,30,31
Sangster, Villiam Sansen, Oliver Santos, Moses	1950,51 1943 1929,30,31 1988.89.90.91
Sangster, William _ Sansen, Oliver Santos, Moses	1943 1929,30,31 .1988,89,90,91
Sangster, William _ Sansen, Oliver Santos, Moses	1943 1929,30,31 .1988,89,90,91
Sangster, William _ Sansen, Oliver Santos, Moses Sapp, Benny Sash, Tyler	1943 1929,30,31 2000,01 2000,01 2008,09,10
Sangster, William _ Sansen, Oliver Santos, Moses Sapp, Benny Sash, Tyler	1943 1929,30,31 2000,01 2000,01 2008,09,10
Sangster, William _ Sansen, Oliver Santos, Moses Sapp, Benny Sash, Tyler Saunders, Eddie Saunders, Mike	1943 1929,30,31 1988,89,90,91 2000,01 2008,09,10 1972 1988,89,90,91
Sangster, William _ Sansen, Oliver Santos, Moses Sapp, Benny Sash, Tyler Saunders, Eddie Saunders, Mike	1943 1929,30,31 1988,89,90,91 2000,01 2008,09,10 1972 1988,89,90,91
Sangster, William _ Sansen, Oliver Santos, Moses Sapp, Benny Sash, Tyler Saunders, Eddie Saunders, Mike	1943 1929,30,31 1988,89,90,91 2000,01 2008,09,10 1972 1988,89,90,91
Sangster, William _ Sansen, Oliver Santos, Moses Sapp, Benny Sash, Tyler Saunders, Eddie Saunders, Mike	1943 1929,30,31 1988,89,90,91 2000,01 2008,09,10 1972 1988,89,90,91
Sangster, William _ Sansen, Oliver _ Santos, Moses _ Sapp, Benny _ Sash, Tyler _ Saunders, Eddie _ Saunders, Mike _ Sawin, John _ Sawyer, Emmett _ Sawyer, Prince _	19431929,30,31 1988,89,90,912000,011972 1988,89,90,911958,5919521892,93,94
Sangster, William _ Sansen, Oliver _ Santos, Moses _ Sapp, Benny _ Sash, Tyler _ Saunders, Eddie _ Saunders, Mike _ Sawin, John _ Sawyer, Emmett _ Sawyer, Prince _ Scanlon, George _	19431929,30,31 1988,89,90,912000,011972 1988,89,90,911958,5919521892,93,94
Sangster, William _ Sansen, Oliver _ Santos, Moses _ Sapp, Benny _ Sash, Tyler _ Saunders, Eddie _ Saunders, Mike _ Sawin, John _ Sawyer, Emmett _ Sawyer, Prince _ Scanlon, George _	19431929,30,31 1988,89,90,912000,011972 1988,89,90,911958,5919521892,93,94
Sangster, William _ Sansen, Oliver Santos, Moses Sapp, Benny Sash, Tyler Saunders, Eddie Saunders, Mike Sawin, John Sawyer, Emmett Sawyer, Prince Scanlon, George Scantlebury, Wilbur	
Sangster, William _ Sansen, Oliver Santos, Moses Sapp, Benny Sash, Tyler _ Saunders, Eddie Saunders, Mike Sawin, John Sawyer, Emmett Sawyer, Prince Scanlon, George Scantlebury, Wilbur Schaefer, Alan	
Sangster, William _ Sansen, Oliver Santos, Moses Sapp, Benny Sash, Tyler Saunders, Eddie Saunders, Mike Sawin, John Sawyer, Emmett Sawyer, Prince Scanlon, George Scantlebury, Wilbur Schaefer, Alan Schammel, Francis	
Sangster, William _ Sansen, Oliver Santos, Moses Sapp, Benny Sash, Tyler Saunders, Eddie Saunders, Mike Sawin, John Sawyer, Emmett Sawyer, Prince Scanlon, George Scantlebury, Wilbur Schaefer, Alan Schammel, Francis	
Sangster, William _ Sansen, Oliver Santos, Moses Sapp, Benny Sash, Tyler Saunders, Eddie Saunders, Mike Sawin, John Sawyer, Emmett Sawyer, Prince Scanlon, George Scantlebury, Wilbur Schaefer, Alan Schammel, Francis Scheel, Jay Schenk, Albert	
Sangster, William _ Sansen, Oliver Santos, Moses Sapp, Benny Sash, Tyler Saunders, Eddie Saunders, Mike Sawin, John Sawyer, Emmett Sawyer, Prince Scanlon, George Scantlebury, Wilbur Schaefer, Alan Schammel, Francis Scheel, Jay Schenk, Albert	
Sangster, William _ Sansen, Oliver Santos, Moses _ Sapp, Benny Sash, Tyler Saunders, Eddie Saunders, Mike Sawin, John Sawyer, Emmett Sawyer, Prince Scanlon, George Scantlebury, Wilbur Schaefer, Alan Schammel, Francis Scheel, Jay Schenk, Albert Scherff, Brandon	
Sangster, William _ Sansen, Oliver Santos, Moses _ Sapp, Benny Sash, Tyler Saunders, Eddie Saunders, Mike Sawin, John Sawyer, Emmett Sawyer, Prince Scanlon, George Scantlebury, Wilbur Schaefer, Alan Schammel, Francis Scheel, Jay Schenk, Albert Scherff, Brandon	
Sangster, William _ Sansen, Oliver _ Santos, Moses _ Sapp, Benny _ Sash, Tyler _ Saunders, Eddie _ Saunders, Mike _ Sawin, John _ Sawyer, Emmett _ Sawyer, Prince _ Scanlon, George _ Scantlebury, Wilbur Schaefer, Alan _ Schammel, Francis Scheel, Jay _ Schenk, Albert _ Scherff, Brandon _ Schick, Dave _ Schilling, Scott	
Sangster, William _ Sansen, Oliver _ Santos, Moses _ Sapp, Benny _ Sash, Tyler _ Saunders, Eddie _ Saunders, Mike _ Sawin, John _ Sawyer, Emmett _ Sawyer, Prince _ Scanlon, George _ Scantlebury, Wilbur Schaefer, Alan _ Schammel, Francis Scheel, Jay _ Schenk, Albert _ Scherff, Brandon _ Schick, Dave _ Schilling, Scott	
Sangster, William _ Sansen, Oliver _ Santos, Moses _ Sapp, Benny _ Sash, Tyler _ Saunders, Eddie _ Saunders, Mike _ Sawin, John _ Sawyer, Emmett _ Sawyer, Prince _ Scanlon, George _ Scantlebury, Wilbur Schaefer, Alan _ Schammel, Francis Scheel, Jay _ Schenk, Albert _ Scherff, Brandon _ Schick, Dave _ Schilling, Scott	
Sangster, William _ Sansen, Oliver _ Santos, Moses _ Sapp, Benny _ Sash, Tyler _ Saunders, Eddie _ Saunders, Mike _ Sawin, John _ Sawyer, Emmett _ Sawyer, Prince _ Scanlon, George _ Scantlebury, Wilbur Schaefer, Alan _ Schammel, Francis Scheel, Jay _ Schenk, Albert _ Scherff, Brandon _ Schick, Dave _ Schilling, Scott	
Sangster, William _ Sansen, Oliver Santos, Moses _ Sapp, Benny _ Sash, Tyler _ Saunders, Eddie _ Saunders, Mike _ Sawin, John _ Sawyer, Emmett _ Sawyer, Prince Scanlon, George _ Scantlebury, Wilbur Schaefer, Alan Schammel, Francis Scheel, Jay _ Schenk, Albert _ Scherff, Brandon _ Schick, Dave _ Schilling, Scott _ Schirmer, John _ Schleusner, Vincent Schlicher, Kyle _	
Sangster, William _ Sansen, Oliver Santos, Moses Sapp, Benny Sash, Tyler _ Saunders, Eddie Saunders, Mike Sawin, John Sawyer, Emmett _ Sawyer, Prince Scanlon, George Scantlebury, Wilbur Schaefer, Alan Schammel, Francis Scheel, Jay Schenk, Albert Scherff, Brandon Schick, Dave Schilling, Scott Schirmer, John Schleusner, Vincent Schlicher, Kyle Schlickman, Greg	
Sangster, William _ Sansen, Oliver _ Santos, Moses _ Sapp, Benny _ Sash, Tyler _ Saunders, Eddie _ Saunders, Mike _ Sawin, John _ Sawyer, Emmett _ Sawyer, Prince _ Scanlon, George _ Scantlebury, Wilbur Schaefer, Alan _ Schammel, Francis Scheel, Jay _ Scherff, Brandon _ Schick, Dave _ Schilling, Scott _ Schirmer, John _ Schleusner, Vincent Schlicher, Kyle _ Schlickman, Greg _ Schmidt, Christian	
Sangster, William _ Sansen, Oliver _ Santos, Moses _ Sapp, Benny _ Sash, Tyler _ Saunders, Eddie _ Saunders, Mike _ Sawin, John _ Sawyer, Emmett _ Sawyer, Prince _ Scanlon, George _ Scantlebury, Wilbur Schaefer, Alan _ Schammel, Francis Scheel, Jay _ Scherff, Brandon _ Schick, Dave _ Schilling, Scott _ Schirmer, John _ Schleusner, Vincent Schlicher, Kyle _ Schlickman, Greg _ Schmidt, Christian	
Sangster, William _ Sansen, Oliver Santos, Moses Sapp, Benny Sash, Tyler Saunders, Eddie Saunders, Mike Sawin, John Sawyer, Emmett Sawyer, Prince Scanlon, George Scantlebury, Wilbur Schaefer, Alan Schammel, Francis Scheel, Jay Schenk, Albert Scherff, Brandon Schick, Dave Schilling, Scott Schirmer, John Schleusner, Vincent Schlicher, Kyle Schlickman, Greg Schmidt, Christian Schmidt, Marvin	
Sangster, William _ Sansen, Oliver Santos, Moses Sapp, Benny Sash, Tyler Saunders, Eddie Saunders, Mike Sawin, John Sawyer, Emmett Sawyer, Prince Scanlon, George Scantlebury, Wilbur Schaefer, Alan Schammel, Francis Scheel, Jay Schenk, Albert Scherff, Brandon Schilling, Scott Schilling, Scott Schilling, Scott Schlicken, Kyle Schlickman, Greg Schmidt, Christian Schmidt, Marvin Schmidt, Rick Schmidt, Rick	
Sangster, William _ Sansen, Oliver Santos, Moses Sapp, Benny Sash, Tyler Saunders, Eddie Saunders, Mike Sawin, John Sawyer, Emmett Sawyer, Prince Scanlon, George Scantlebury, Wilbur Schaefer, Alan Schaefer, Alan Scheel, Jay Schenk, Albert Scherff, Brandon Schilling, Scott Schilling, Scott Schilling, Scott Schlicken, Kyle Schlickman, Greg Schmidt, Christian Schmidt, Marvin Schmidt, Rick Schmitt, Bob	
Sangster, William _ Sansen, Oliver _ Santos, Moses _ Sapp, Benny _ Sash, Tyler _ Saunders, Eddie _ Saunders, Mike _ Sawin, John _ Sawyer, Emmett _ Sawyer, Prince _ Scanlon, George _ Scantlebury, Wilbur Schaefer, Alan _ Schammel, Francis Scheel, Jay _ Schenk, Albert _ Scherff, Brandon _ Schick, Dave _ Schilling, Scott _ Schirmer, John _ Schleusner, Vincent Schlicher, Kyle _ Schlickman, Greg _ Schmidt, Christian Schmidt, Marvin _ Schmidt, Rick _ Schmitt, Bob _ Schneidman, Herm	
Sangster, William _ Sansen, Oliver _ Santos, Moses _ Sapp, Benny _ Sash, Tyler _ Saunders, Eddie _ Saunders, Mike _ Sawin, John _ Sawyer, Emmett _ Sawyer, Prince _ Scanlon, George _ Scantlebury, Wilbur Schaefer, Alan _ Schammel, Francis Scheel, Jay _ Schenk, Albert _ Scherff, Brandon _ Schick, Dave _ Schilling, Scott _ Schirmer, John _ Schleusner, Vincent Schlicher, Kyle _ Schlickman, Greg _ Schmidt, Christian Schmidt, Marvin _ Schmidt, Rick _ Schmitt, Bob _ Schneidman, Herm	
Sangster, William _ Sansen, Oliver _ Santos, Moses _ Sapp, Benny _ Sash, Tyler _ Saunders, Eddie _ Saunders, Mike _ Sawin, John _ Sawyer, Emmett _ Sawyer, Prince _ Scanlon, George _ Scantlebury, Wilbur Schaefer, Alan _ Schammel, Francis Scheel, Jay _ Schenk, Albert _ Scherff, Brandon _ Schick, Dave _ Schilling, Scott _ Schirmer, John _ Schleusner, Vincent Schlicher, Kyle _ Schlickman, Greg _ Schmidt, Christian Schmidt, Marvin _ Schmidt, Rick _ Schmitt, Bob _ Schneidman, Herm Schnoor, Marcus _	
Sangster, William _ Sansen, Oliver _ Santos, Moses _ Sapp, Benny _ Sash, Tyler _ Saunders, Eddie _ Saunders, Mike _ Sawin, John _ Sawyer, Emmett _ Sawyer, Prince _ Scanlon, George _ Scantlebury, Wilbur Schaefer, Alan _ Schammel, Francis Scheel, Jay _ Schenk, Albert _ Scherff, Brandon _ Schick, Dave _ Schilling, Scott _ Schirmer, John _ Schleusner, Vincent Schlicher, Kyle _ Schlickman, Greg _ Schmidt, Christian Schmidt, Marvin _ Schmidt, Rick _ Schmitt, Bob _ Schneidman, Herm	

•	DIA GOIL	
	Schoonover, Bill	1970,71
	Schuette, Alan	1969
	Schuette, Alan Schultz, Bill	1973 74 75 76
	Schultz Dan	1075, 1,75,76
	Schultz, Dan Schulze, Andrew	2007.00.00.10
	Schuster, Joe	1983,84,86,87
	Schweizer, Edsel Schwin, Frederick _	1942
	Schwin, Frederick _	1903,04,05
	Schwind, Mike	1992
	Scott, Doug	1991
	Scott, Homer	1916.18
	Scott, William	
	Scott, William	1076 77
	Sears, Rod Secl, William	1022 24 25
	Seci, William	1933,34,35
	Seidel, Aaron	1907,08
	Seidel, Earl	1905
	Sennott, Tim	1983,84,85
	Senters, Travis	1997,98,99
	Serama, Ted	
	Sessi Geno	1957
	Sessi, Geno Sether, Scott	1002 03
	Seure Deministr	1057
	Sgro, Dominick	1957
	Shada, Adam	
	Shakoor, Damani _	1994,95
	Shambaugh, Georg	je 1892
	Shaw, Cedric	1976,77,78,79
	Shaw, Sedrick	1993.94.95.96
	Shay, Zach	1998
	Sheehan, Dan	19/3/15
	Sheeler, Ernie	
	Sheets, Wallace	1956
	Sheldon, Thad	1998,99
	Shelton, Adolphus Sherlock, Kevin	2002,05
	Sherlock, Kevin	2005
	Sherman, Matt	
	Sherman, Robert	
	Shipanick, Donald_	1958 59
	Shoaf, James	1940,47,46
	Shoener, Harold	1946,47
	Shoener, Herbert _	1946,47
	Shrader, ?	1898
	Shuck, Terry	1954,55
	Shuck, Terry Shumpert, Don	2010.12.13
	Shuttleworth, V. Cra	aven
	1920,21,22	
	Sibert, Mike	1002
	Cilt. F	1000 01 02
	Siberts, Frank	
	Sibery, Donald	
	Signor, Austin	2006,07
	Simmons, Don	1935,36
	Simmons, Don Simmons, Eric	2014,15
	Simmons, Marques	2004.05
	Simmons, Ozzie	1934 35 36
	Cimms Davis	1070 71 72
	Simms, Dave	19/0,/1,/2
	Simons, Obern	
	Simonsen, Todd	
	Simpson, Gary	1963,64,65
	Sims, Bob	1971,72
	Sims, Damian	2004,05,06,07
	Sims, Ken	
	Sindlinger, Mark	1083 84 85 86
	Cictrumk Duriaht	00,00, וי ט,כטכּ ו ₋ 1006 ח
	Sistrunk, Dwight	
	Six, Norman	1954,55



C 2 U 18 M E U I
Skelley, lke 1926 Skillett, Jeff 1988,89,90,91
Skillett, Jeff1988,89,90,91
Skogman, Kyle 1970,72,73 Skradis, Bryan 1977,78,79,81
Skradis, Bryan1977,78,79,81
Slater, Duke1918,19,20,21
Slattery, Joe 1998,99 Sleeper, Colin 2011,12
Sleeper, Colin 2011,12
Slowik Fric 1991
Slutzker, Scott1992,93,94,95
Smeltzer, Charles 1890
Smeltzer, Charles
Smith Arthur 1889 90
Smith, Arthur 1889,90 Smith, Bob 1946,47
Smith, Cameron 2000
Smith, Chris2000,01,02,03
Smith, Don1926,27
Smith Farl 1953 54 55
Smith, Frederick1937,38
Smith, Gavin 2013
Smith, Jerminic 2015,16
Smith John 1076
Smith, John 1976
Smith, John James 1946
Smith, Leroy 1989,90,91
Smith, Narty 1973
Smith, Nelson1944,45
Smith, Paul1925,26
Smith, P. B1901 Smith, Robert1983,84,85,86
Smith, Robert1983,84,85,86
Smith, Sean1988,90 Smith, Tevaun2012,13,14,15
Smith, Tevaun2012,13,14,15
Smith, Tom 1969
Smith, William 1965,66,67
Smith, Willie Ray 1962
Smith-Marsette, Ihmir 2017
Snider, Herman 1938,39,40
Snook, Gary 1963,64,65
Snyder, Brandon2015,16
Snyder, Robert 1944,47,48
Sobieski, Ben 1997,98, 2001,02
Sodergren, Chuck1976,77
Soliday, Jason 1990
Solomon, Clinton 2002,04,05
Solomon, Richard 1969,70,71
Somodi, Richard1965,66
Sorensen, Robert 1964
Spaan, James 1958
Spading, Kyle 2009
Spanjers, Peter 1950,51,52
Speaker, John 1974
Spearman, Reggie2013,14
Spears, Melvin2015
Spievey, Amari2008,09
Spitzig, Kevin1980,81,83,84
Spranger Mark 1094 95 96
Spranger, Mark 1984,85,86 Spurbeck, Wayne 1945
Staak, John1941,42
Stanley Nate 2011,12
Stanley, Nate 2017
Stanton, James1895,96
Stanzi, Ricky 2008,09,10
Station, Larry1982,83,84,85
Stauss, William 1940,41,42
Stearnes, Robert 1951,52,53,54

Stech, Roger Steen, Grant	1974,75,77
Steen, Grant	_2000,01,02,03
Steinbach, Eric _19	999,2000,01,02
Steinbrecher, Kyle_	2011
Steinke, Dan	1974
Stemlar, Tom Stepanek, Richard_	1981
Stepanek, Richard_	1967,68,69
Stephens, Roger	1943
Stevenson, Mike	1978
Stewart, Tony Stewart, Walter	_1987,88,89,90
Stewart, Walter	1907,08,09
Stiles, FrankStockdale, Matt_19	1891,92
Stockdale, Matt_19	998,99,2000,01
Stoik, Tony Stoltenberg, Walter	1969
Stoltenberg, Walter	r 1904
Stone, Andrew	2015
Stone, Geno Stoops, Bobby	2017
Stoops, Bobby	_1979,80,81,82
Stoops, Mark	
Stoops, Mike	1981,83,84
Streff lack	1904 05 06
Strobel, Dave	1981,82,84
Strobel, DaveStross, Trey	_2006,07,08,09
Stutsman, Isaac	1907,08
Stutsman, John	1931,32
Suchy, Donald	1954,55,56
Suchomel, Todd	1980
Suess, Phil	1978,79,80
Sullivan, Eddie	
Sullivan, Robert	1946
Sullivan, Robert Sullivan, Tim	1967,68,70
Sunderman, Frank	1971,72
Swain, Gary	1965
Swaney, Harold	1931,33
Swanson, Jack	_2009,10,11,12
Swartzendruber, D	
Swedberg, Rodger	1953,54,55
Swenson, Roger Swift, Jim Sykes, Joseph	1968
Swift, Jim	_1976,77,78,79
Sykes, Joseph	1918,20
Synhorst, John	1918
Szykowny, Matthew	м_ 1960,61,62
-т-	

Tarpinian, Jeff _____2007,08,09,10 Tate, Drew _____2003,04,05,06 Taylor, Miles_____2014,15,16,17 Taylor, Tyrone ______ 1986 Tedore, John _____ 1946,47,48 Terlouw, Kyle______ 2015 Terrell, Charles 1903 Terrell, Henry 1943 Terry, Ryan______ 1992,93,94 Teyro, George _____ 1932,33,34 Theer, Richard ______1956,57 Thein, Rob_____1996,97,98,99 Thiele, Richard ______1966 Thigpen, Eric _____ 1995,96,97,98 Thomas, Brice ______1928,29 Thomas, Charles _____1895,96 Thomas, Floyd_______ 1910 Thomas, John ______ 1977 Thomas, Sidney _____ 1972,73,74

Thomas, Steve	1986,87
Thompson, Arthur	1906
Thompson, Dale	
Thompson, George	1920,21,22
Thompson, Rich	1976
Thorson, Sherwyn	1959,60,61
Thurtle, Philp	1931
Tillison, Lance	2007,08,10
Tippett, Andre	1979,80,81
Titley, Michael	1989,90
Tobin, Matt	2011,12
Tofson, Duane	1955
Tollefson, Charles	1938,39,40
Tomasetti, Barry	1975,76,77
Tompkins, Nelson	1930,31
Tompras, George	1965
Towle, ?	1897
Towner, John	1949,50,51
Townsend, James	2004
Townsend, Orville	
Trappe, Christoph	2000
Traynor, John	2003
Traynor, Pete	2000,01,02
Treadway, Olen	1957,58,59
Trickey, Ben	1941,42
Trickey, James	1910,11,12
	1931
Trinca-Pasat, Louis	2012,13,14
Triplett, Dave	1970,71
Triplett, Orle	1916
Trippeer, Kyle	1998,2000
Tucker, Donald	1960
Tunnell, Emlen	1946,47
Tupper, William	1905
Turici, Richard	1961,62
Turner, Austin	1949,50,51
Turner, Dave	1988,90,91
Turner, Milton	1978
Turner, Stephen	1958
Tyrrell, William	1893
Tyson, Demetrius	1976

Ucman, Joseph ____ Uhlenhake, Clay ___1979,80,81,82 Uknes, Charles ______ 1942 Urban, Albert _____ 1942

Urchek, Mark______ 1972 _____1892 _____2000,01 Ure, Samuel____ Uselman, Joe____ Usinowicz, Paul_____ 1965,66,67

-V-

Vacanti, Sam	1942
Van Briesen, B. J.	1999
Van Buren, William 1955,	60,61
Vande Walle, Curtis	1965
VandeBerg, Matt2013,14,	15,17
Vandenberg, James 2009, 10,	11,12
Vandervelde, Julian 2007, 08,	09,10
Vang, Scott	1990
Van Meter, Harold	1912
VanOosterhout, Peter18	92,93

Van Sloten, Brett _ 2	010,11,12, 13
Vazquez, Steve1	975,76,77,78
Veit, Eugene	1956,57
Vejvoda, Nathan	2016
Velicer, Ted1	989,90,91,92
Verba, Ross1	993,94,95,96
Vincent, Eddie	_ 1953,54,55
Vlasic, Mark	_ 1984,85,86
Vollenweider, Henry	1939,41
Voltmer, Carl	1926
VonLackum, Hermar	າ1911,12
VonLackum, John	1917
Vrieze, Jon1	983,84,85,86

-W-			
Wadley, Akrum	2015,16,17		
Wagler, Scott			
Wagnen, Dave			
Wagner, Steve			
Wahls, Jason			
Walding, Lynn			
Walker, Cornelius	1934 35 36		
Walker, David	2003.05		
Walker, James	1030 /0 /1		
Walker, James C			
Walker, James H.			
Walker, Marion	1072.74		
Walker, Steve	19/3,/4		
Wallace, Robert	1962		
Wallace, Tom Walsh, Jordan	1968		
Walsh, Jordan	_2012,13,14,15		
Walters, Rod			
Wanket, Tony	1983,84		
Ward, Brian	1978		
Ward, Kevin	2015,16,17		
Ward, Ryan	2014.15.16		
Ward, Tom	1987,88		
Ward, Tom Warner, Joseph	_ 1898,99,1900		
Warrington, John _	1930		
Warrington, John _ Waschek, Jim	1971,72,73		
Washburn, Roy	1905,06		
Washington, Lester	r 1972,73,74		
Washington, Nate_	1973,75,76		
Watkins, David	1960,61		
Watkins, David Watkins, Travis	1987,88,89		
Watters, Bert	1899,1900,03		
Waugh, Harry Webb, Brad	1943		
Webb, Brad	1978.79.80.81		
Webb, Chris	1993.94		
Webb, Cloyd	1961.62.63		
Webb, Ivory			
Webb, Scott	2000 01 02		
Webber, Harold	1934		
Weeks, Seth			
Wegher, Brandon _			
Wehrle, Roger	1963		
Weiland, Frank	1901 1985		
Weires, Bill Weisman, Mark	1905		
Weiss Lover	1076 77 70 70		
Weiss, Leven	19/0,//,/8,/9		
Welch, Kristian			
Weller, Wendell			
Welk, Steve	1973		



Wellington, Rod _	1973,74,75
Wells, Mike	_1990,91,92,93
Welsh, Sean	_2014,15,16,17
Welt, Anthony	1964
Welt, Anthony Wendling, Mike	1971,72
Werner, Jon	1991
Wessels, Ladd	1989
Wester, Herb	1984,85,86,87
Westhoff, Jeff	1995
Weston, Lee	1965
Westra, Peter	1927,28,29
Wheatley, Austin_	1997,98,99
Whipka, Joe	1970
Whisler, Bill	1959,60,61
Whisler, Bill Whitaker, Matt	1990,91,92
White, Edward H.	1904
White, Edward S	1893
White, Ike	
White, J. D	1989
White, Jason	2009,10,11
White, Roy	1904,05,07
Wiegers, Tyler	2015,17
Wiegmann, Casev	1993.94.95
Wiegmann, Roger_	1953,54,55
Wienke, John	2011,12
Wiese, Marlin	1964
Wieting, Nate Wildeman, Parker _	2016,17
Wildeman, Parker _	1993,1994
Wilder, Clifford	1963
Wilkes, Troy	1989
Wilkins, Glen	1903
Willcox, Alex	2004,05,07
Willer, James	1930
Willet, James	1956
Willey, Dan	1977,78,79
Williams, Chester	1960
Williams, Dan	2001
Williams, Dwayne _	1979,80
Williams, Fred	1898
Williams, Hermon_	1894
Williams, Jerry Williams, Joel	1961
Williams, Joel	1960,61

Williams, John	
Williams, Lranzie	1951
Williams, Louis 1962,	,63,64
Williams, Reggie19	94,95
Williams, Richie	2005
Williams, Samuel 1898,99,19	
Williams, Tony 1965	,66,67
Williams, Virgil	1959
Willis, Joe19	76,77
Willis, Ernest 1995, Willock, Richard 1995,	1914
Willock, Richard 1995,	,96,97
Wilson, Marcus 1913,	2006
Wilson, Max 1913,	,14,15
Wilson, Paul	2005
Wilson, Paul 1949,	,50,51
Wilson, Steve1966,	,67,68
Wilson, Vincent	1999
Wilson, Vincent 1969,	.70.72
Winslow, Donald1944,47	.48.49
Winton, James 19	60.62
Winton, James 19 Winston, Nate 1974,	.75.76
Wirfs, Tristan	2017
Wirfs, Tristan 1984,85,	.86.87
Wischmeier, Robert	1944
Wise, Brian1988,89	90.91
Wisnieski, Jon	2017
Wojan, Steve 1974,	76 77
Woodard Ralph 1945 47	48 49
Woodard, Ralph1945,47, Woodard, Richard _ 1944,46,	47 48
Woodhause, Donald A19	
Woodhouse, Donald E.	1949
Woodland Tom	1978
Woodland, Tom Woods, LeVar 1998,99	2000
Woolston Frank	201 02
Woolston, Frank18 Worthy, Kevin2000,01,	02 03
Wozniak, Ben19	79 70
Wright, Anthony 1986,87,	22 20
Wright, Ben	
Wright Roncon	1904
Wright, Benson Wright, Charles	1007
Wyatt, Bernie 1959,	60.61
Wyland, Guido	1916

-Y-		
Yacullo, Mike	1981,82	
Yamini, Bashir	1998,99	
Yanda, Marshal	2005,06	
Yauck, Robert	1960,61	
Yegge, John Paul	1926,27	
Yelton, Bob	1942	
Yocom, Brandt	1972,74,75	
Yoder, Scott	1997	
Youel, James	_ 1940,41,42	
Young, Albert	_ 2005,06,07	
Young, Devonte	2016,17	
Young, Earl	1926,27	
Young, Harry	1971	
Young, Toren	2017	

-Z-	
Zaehringer, Paul	1943
Zaun, Drew	2014
Zdzienicki, Chris	1997
Zender, Robert	1947
Zinn, Donald	1960
Ziolkowski, Robert19	63,64
Zollman, Philip	1892
Zusevics, Markus 2009,	10,11



Kinnick Stadium, home for the Iowa football team, served its 88th season of hosting Hawkeye football games in 2017. Currently the 22nd largest college owned stadium in the nation, Kinnick Stadium ranks as one of college football's finest facilities and is routinely filled on Saturdays each fall.

The \$89 million Kinnick Edge project, currently underway, will provide enhancements to the north end zone of Kinnick Stadium. The latest upgrade includes over 1,600 indoor and outdoor club seats as part of an entirely new north end zone. All outdoor seating areas of the north end zone will be available in 2018, with the entire project on schedule to be completed prior to the start of the 2019 campaign.

The Kinnick Edge project includes new restrooms, concourse areas, upgraded concession locations and food options, and new videoboards. As part of the overall project, a new playing surface was installed prior to the 2017 season.

A two-year, \$90 million restoration and renovation project for the stadium was completed prior to the start of the 2006 season. The project, which was the largest such undertaking ever for lowa athletics, included an entirely new south end zone and a new press and hospitality facility. The south end zone project, which included new locker rooms, training room and media facilities for the Hawkeye football team on game days, was completed prior to the 2005 season. The Paul J. Brechler Press Box, a completely new four-level press and hospitality facility, opened for the 2006 season. The facility extends the full length of the west side of the stadium. It includes 47 private viewing suites and over 1,000 club seats.

The south end zone renovation also provided a new entry plaza (Krause Family Plaza) to the south entrance, wider seats throughout most of the stadium, new and upgraded restroom facilities and concession areas, and an upgraded sound system.

lowa draws sellout crowds for a majority of all home games, including 68 of the last 100 games over the last 16 seasons. Iowa had a sellout streak of 36 straight games snapped in its 2008 home finale.

lowa ranked 22nd in home attendance in 2017 with its average of 66,337, and annually ranks among the top 25 schools in the nation in home attendance. Big Ten Conference football games in 2017 drew over 6.2 million fans, surpassing six million fans for the sixth straight year. The Big Ten annually ranks first or second nationally in home attendance.

Construction on the original 53,000-seat stadium was completed Oct. 5, 1929, at a cost of \$497,151.42. Original construction took six months, but it has undergone several facelifts since. Seats were added to the south end zone in 1956, raising the capacity to 60,000. The north end zone was enclosed and capacity increased to 66,000 prior to the 1983 season. With three more expansion projects completed since, the seating capacity at Kinnick Stadium reached 70,585. Kinnick Stadium has 20 miles of bleacher seats and is 79 rows high on each side. The seating upgrades that are part of the Kinnick Edge project will reduce the capacity to 69,250 in 2018.

Beside the expansions, an artificial surface was installed in 1972. That carpet was replaced in 1981. Prior to the 1989 season a natural grass playing field, Prescription Athletic Turf, was installed. The playing surface was replaced with new sod prior to the 1997 season and during the 2005 season.

The playing surface was replaced prior to the 2009 season, this time with state-of-the-art Field Turf, and replaced again prior to the 2017 season. Permanent practice lights were installed prior to the 2012 season and upgraded to provide broadcast-quality lighting prior to the 2015 season.

The playing surface in Kinnick Stadium in 2017 featured an Iowa logo for the first time since the conclusion of the 1980 football season, as the Tigerhawk was installed at midfield on the new FieldTurf playing surface. The stadium playing surface was without a University logo since a block "I" adorned the center of the field from 1972 through 1980. Artificial turf was first installed prior to the 1972 season and the block "I" appeared at midfield until a new surface was installed prior to the 1981 season, without a logo at midfield.



The original five floor press box was constructed in 1958 at a cost of \$490,628.62, and was located between the 25 yard lines on the west side of the stadium. Between 1995 and 1999, the Kinnick Stadium press box underwent a \$3 million improvement and renovation project, which included the addition of 18 private viewing suites and the remodeling of all five levels. The original press box was demolished in December, 2005.

Spectators attending home games of the Iowa Hawkeyes enjoy all the benefits of watching a game on television, thanks to the installation of all new and expanded video boards and scoreboards prior to the 2013 season. The \$9 million upgrade included large scale, HD video display units, which offer spectators live game action, instant replays and other features. In addition to the expanded main board in the south end zone, two additional video boards and a video ribbon were added to the south end zone. Upgraded scoreboards will be in place prior to the 2019 season, with a large jumbotron on the north end matching the current south end.

Kinnick Stadium has a rich history, beginning with a 46 0 Hawkeye win over Monmouth in the facility's first game. The Hawkeyes tied Illinois 7 7 in the dedication game Oct. 19, 1929.

In 1972, the name was changed from Iowa Stadium to Kinnick Stadium in honor of Iowa's 1939 Heisman Trophy winner, Nile Kinnick. His No. 24 jersey was retired by the school due to his success as a scholarathlete at the University.

lowa's all time record in Kinnick Stadium is 285-182-15. lowa's longest home winning streak of 22 games spanned the 2002 to 2005 seasons. The Hawkeyes have had 12 undefeated home seasons, including 2003, 2004 and 2015. lowa posted a 6-1 home record in 2002, 2008, 2009 and 2011.

The school's all-time home total attendance record was set in 2006 (494,095 fans) and matched in both 2010 and 2011. The average per game record (70,585) was established in 2005 and matched in 2006, 2007, 2010 and 2011. lowa's record season attendance mark for all games is 905,840 set in 1990, a 75,487 per game average.

KINNICK STADIUM YEAR-BY-YEAR ATTENDANCE

	Home	Home	Season	Season		Home	Home	_Season _	Season
Year_	_Total	_Avg	_ Total	Avg.	Year_	_Total			
	_ 84,000				1977	_ 377,410_	_53,916	_ 651,869	_59,261
1935	_ 116,000_	23,200	_ 193,000	_24,125	1978	_ 319,289_	_53,214	_ 595,281	_54,116
1936	_ 64,000	16,000	_ 186,200	_23,275		_ 358,245_			
1938	_ 64,000	16,000	_ 152,000	_19,000	1980	_ 359,750_	_59,958	_ 668,008	_60,728
1939	_ 129,500_	_32,375	_ 234,500	_29,313	1981	_ 360,381_	_60,064	_ 801,550	_66,796
	_ 106,700_				1982	_ 297,766_	_59,553	_ 692,455	_57,705
1941	_ 88,200	_29,400	_ 199,539	_24,942		_ 330,610_			
1942	_ 110,400_	15,771	_ 179,043	_17,904	1984	_ 396,784_	_66,131	_ 764,793	_58,830
1943	_ 41,200	10,300	_ 106,849	_12,831	1985	_ 396,773_	_66,129	827,795	_68,983
1944	_ 42,200	10,550	_ 111,056	_13,882	1986	_ *472,041	_67,434	_ 852,604	_71,050
1945	_ 64,100	16,025	_ 212,502	_23,611	1987	_ 338,500_	_67,700	_ 769,187	_59,168
	_ 197,811_				1988	_ 406,200_	_67,700	_ 773,190	_59,476
1947	_ 187,844_	_46,961	_ 488,752	_54,306		_ 406,200_			
1948	_212,708_	_42,542	_ 356,542	_39,616	1990	_ 414,349_	_69,058	*905,840	_*75,487
1949	_ 218,021_	_43,604	_ 356,352	_39,594	1991	_ 420,424_	_70,071	_ 772,358	_64,363
1950	_ 222,921_	_44,584	_ 456,473	_50,719	1992	_ 420,234_	_70,039	_ 797,025	_66,419
1951	_ 157,883_	_39,471	_ 392,563	_43,618		_ 403,842_			
1952	_ 181,164_	_45,291	_ 349,467	_38,829	1994	_ 409,516_	_68,253	_ 691,637	_62,876
1953	_211,109_	_42,222	_ 406,570	_45,174	1995	_ 410,226_	_68,371	804,265	_67,022
1954	_ 245,421_	_49,084	_ 491,608	_54,623	1996	_ 416,425_	_69,404	_ 741,004	_61,750
1955	_201,072_	_50,268	_ 545,025	_60,558	1997	_ 405,788_	_67,631	824,701	_68,725
1956	_ 306,478_	_51,079	_ 534,550	_53,455	1998	_ 409,981_	_68,330	644,541	_58,595
1957	_ 203,709_	_50,927	_ 500,856	_55,651	1999	_ 380,786_	_63,464	_ 711,744	_64,704
1958	_ 329,673_	_54,912	_ 630,262	_63,026	2000	_ 366,737_	_61,123	_ 688,495	_57,375
1959	_ 279,400_	_55,880	_ 518,894	_57,655	2001	_ 387,987_	_64,665	_ 687,476	_57,290
1960	_ 264,100_	_52,820	_ 506,590	_56,288	2002	_ 452,498_	_64,643	872,788	_67,138
1961	_ 290,250_	_58,050	_ 516,360	_57,373	2003	_ 460,584_	_65,798	_ 896,753	_68,891
1962	_ 281,216_	_56,212	_ 478,828	_53,203		_ 422,382_			
1963	_ 230,200_	_57,550	_ 463,096	_57,887		_ 423,510_			
	_ 266,391_					_ 494,095_			
	_ 263,700_					_ 423,510_			
1966	_ 278,628_	_46,438	_ 498,688	_49,869	2008	_ 491,186_	_70,169	_ 834,519	_64,194
	_ 241,993_					_ 491,499_			
	_ 294,126_					_ 494,095_			
1969	_ 301,287_	_50,218	_ 504,083	_50,408	2011	_ 494,095_	_*70,585	880,168	_67,705
	_ 248,643_					_ 493,315_			
	_ 233,150_					_ 469,872_			
	_ 220,833_					_ 472,584_			
	_ 217,846_					_ 441,992_			
	_ 291,600_					_ 487,591_			
	_ 320,690_				2017	_ 464,357_	_66,337	_ 847,399	_65,185
1976	_ 267,327_	_53,465	_ 614,382	_55,853					
ı									

*indicates lowa record. No attendance figures were kept for the 1929-1933 and 1937 seasons.

Largest Home Crowds *Following 1990 expansion*

Attend.	Opponent	Date
70 585	Opponent Michigan	11/12/16
70,585	Wisconsin	10/22/16
70,585	Wisconsin North Dakota State _	9/17/16
70,585	North Bakota State _ lowa State	9/10/16
70,585	lowa State Minnesota	11/14/15
	lowa State	
70,585	Michigan State	11/12/11
70,585	Michigan State Michigan	11/5/11
70,585	Indiana	10/22/11
70,585	Indiana Northwestern	10/22/11
	Louisiana-Monroe	
70,585	Dittshurah	9/17/11
70,585	Pittsburgh Tennessee Tech	9/8/11
70,585	Ohio State	11/20/10
70,585	Michigan State	10/30/10
	Wisconsin	
70,585	Penn State	10/2/10
70,585	Penn State Ball State	9/25/10
70,585	lowa State	9/11/10
70,585	Eastern Illinois	9/04/10
	Minnesota	
70,585	Northwestern Indiana	10/31/09
70,585	Michigan	10/31/09
70,585	Arizona	9/19/09
	Penn State	
70,585	Wisconsin Northwestern	9/27/08
70,505	lowa State	9/13/08
70,585	FL International	9/6/08
70 585	Maine	8/30/08
70,585	Western Michigan Minnesota	11/17/07
70,585	Minnesota	11/10/07
70,585	Michigan State	10/27/07
	Illinois	
	Indiana	
70,585	Svracuse	9/8/07
70.585	Syracuse Wisconsin	11/11/06
70.585	Northwestern	11/4/06
70,585	Northwestern Northern Illinois	10/28/06
	Purdue	
	Ohio State	
70,585	lowa State	9/16/06
	Montana	
70,585	Minnesota	11/19/05
	Michigan	
70,585	Indiana	10/15/05
70,585	Illinois	10/1/05
70,585	Northern Iowa	9/17/05
	Ball State	
	Wisconsin	
70,397	Purdue	11/6/04
70,397	Purdue Ohio State	10/16/04
70,397	Michigan State	10/2/04
70,397	lowa State	9/11/04
	Kent State	
70,397	Minnesota	11/15/03
70,397	Illinois	11/1/03
70,397	Penn State	_ 10/25/03

Attend	_ Opponent	Date
	Michigan	
	Arizona State	
70,397	Wisconsin	11/2/02
70,397	lowa State	9/14/02
70,397	Michigan	10/27/01
70,397	lowa State	9/16/00
70,397	Nebraska	9/4/99
	Wisconsin	
70,397	Northwestern	10/10/98
70,397	Michigan	10/3/98
70,397	lowa State	9/12/98
70,397	Purdue	11/1/97
70,397	Illinois	9/29/97
70,397	Northwestern	11/9/96
70,397	_ Ohio State	10/26/96
70,397	Michigan State	10/5/96
	lowa State	
70,397	Illinois	11/4/95
70,397	Penn State	10/21/95
70,397	Northern Iowa	9/9/95
70,397	Michigan	10/1/94
70,397	lowa State	9/10/94
70,397	Illinois	10/16/93
70,397	Penn State	9/18/93
	_ Ohio State	
70,397	Purdue	10/24/92
70,397	Wisconsin	10/10/92
	lowa State	
70,397	Miami (FL)	9/5/92
70,389	Iowa State	9/22/90

Largest Home Crowds Prior to 1990 expansion

Attend.	Oppopopt	Date
	_ Opponent	
67,700		
67,700	_ Illinois	11/4/89
67,700		10/21/89
67,700	Michigan State	10/7/89
67,700	Tulsa	9/30/89
67,700	Oregon	9/16/89
67,700	_ Ohio State	11/12/88
67,700	Northwestern	11/5/88
67,700	Michigan	10/15/88
67,700		
67,700	lowa State	9/24/88
67,700	_ Colorado	9/17/88
67,700	Minnesota	11/21/87
67,700	Indiana	10/31/87
67,700		10/24/87
67,700	Michigan State	10/3/87
67,700	Kansas State	9/26/87
67,700		10/11/86
67,700	Iowa State	9/13/86

Largest Home Crowds

Prior to 1983 expansion					
Attend.	Opponent	Date			
60,160	Nebraska	9/12/1981			
60,150	Wisconsin	10/21/1961			
60,145	Iowa State	9/27/1980			
60,114	Purdue	11/7/1981			
60,103	Michigan State	11/21/1981			

Largest Road Crowds

Attend	Opponent	Date
112,784	_Michigan	10/16/10
111,496		
111,428	_Michigan	
110,923		10/21/06
109,316		
108,951	Penn State	
108,247		
108,062		
106,505	_Michigan	10/18/97
106,194		
106,192	_Michigan	10/3/92
105,915		
105,897		
*105,611		
105,517	_Michigan	10/20/90
105,455		
105,423	_Michigan	
105,406	_Michigan	
105,225		
105,044	Ohio State	10/18/03
104,617	_Michigan	10/29/77
104,559	_Michigan	10/22/83
103,497	Penn State	10/8/11
*103,292	UCLA	1/1/86
*101,273	_ Washington	
*98,297		
*97,126	Oregon State	1/1/57

*Rose Bowl



Individual Scoring Points _____ 30 ___ by Mike Northington, Purdue, 11/3/73

TDs ______ 5 ____ by Mike Northington, Purdue, 11/3/73 PATs 9 by Jeff Skillett vs. Cincinnati, 9/15/90 FGs 5 by David Fuess, Tulsa, 9/30/89

Rushing

Attempts	48	by Sean Glover, Indiana, 10/14/95
Yards	314	by Tavian Banks vs. Tulsa, 9/13/97
TDs	5	by Mike Northington, Purdue, 11/3/73

Paccina

Passing		
Attempts	60	by Scott Mullen vs. Indiana, 10/23/99
	60	by Eric Hunter, Purdue, 11/17/90
Completions_	37	by Blake Powers, Indiana, 10/15/05
Yards	433	by Gino Torretta, Miami (FL), 9/5/92
TDs	5	by Nate Stanley vs. Ohio State, 11/4/17
TDs	5	by Nate Stanley vs. Ohio State, 11/4/17 by Chuck Long vs. Northern Illinois, 9/21/85
TDs		
	5	by Chuck Long vs. Northern Illinois, 9/21/85 by Fred Riddle vs. Indiana, 10/12/63

Receiving

Catches	_ 14	by Dan Bitson, Tulsa, 9/30/89
Yards	235	by Dan Bitson, Tulsa, 9/30/89
TDs	4	by Ed Hinkel vs. Minnesota, 11/19/05

Total Offense

Plays	_ 74	by Scott Mullen vs. Indiana, 10/23/99
Yards	473	by Scott Mullen vs. Indiana, 10/23/99
*TDR	5	by Nate Stanley vs. Ohio State, 11/4/17
	5	by Brad Banks vs. Northwestern, 11/2/02
	5	by Chuck Long vs. Michigan State, 10/5/85
	5	by Chuck Long vs. Northern Illinois, 9/21/85
	5	by Mike Northington, Purdue, 11/3/73
	5	by Fred Riddle vs. Indiana, 10/12/63

^{*}indicates touchdowns responsible for

Team

Icaiii		
Scoring		
Points	70	vs. Utah State, 9/28/57
TDs		vs. Utah State, 9/28/57
	10	vs. Texas-El Paso, 9/27/86
PATs	9	vs. Cincinnati, 9/15/90
FGs		
Rushing		
	82	vs. South Dakota, 10/5/40
Yards	595	by Minnesota, 10/28/34
		vs. Cincinnati, 9/15/90
Passing		
Attempts	61	vs. Indiana, 10/23/99
Completions		
		vs. Northwestern, 10/8/83
		vs. Northern Illinois, 9/21/85
		vs. North Carolina State, 11/20/65
Total Offense		
Plays	104	by Notre Dame, 10/5/68
		vs. Northwestern, 10/8/83
Miscellaneous		
First Downs	36	vs. Washington State, 9/27/69
		by Notre Dame, 11/22/52
Longest Plays		
Run	96	by Eddie Vincent vs. Purdue, 11/6/54
		by Brad Banks to Dallas Clark,
D . D .	0.4	vs. Purdue, 10/5/02
		by Bob Longley vs. Oregon, 10/29/49
Kickoff Return	100	Notre Dame, 11/25/61
Interception Poturn	100	by Rod Woodson, Purdue, 11/15/86
		by Dayton Perry vs. Purdue, 10/22/60
Blocked FG Return	00	by Jim Walker vs. Wisconsin, 10/12/40
blocked FG Return	0/_	
Dunt	06	Northern Illinois, 9/18/99
ruiil	90	by George O'Brien, Wisconsin, 10/18/52
Field Goal	٥/	
	- 7	vs. Pittsburgh, 9/19/15
	5/	by Lee Pistor, Arizona, 9/24/77



NOTE: The lowa football records and best performances, compiled by the lowa Athletic Communications Office, begin with the 1939 season, commonly called the "Modern Era" of Big Ten and NCAA athletics. **Throughout the records section, players listed in bold face are current lowa players.**

Scoring		Touchdowns	
Points		Game	_ 4 on seven occasions
Game	_ 24 on 11 occasions		(last by Akrum Wadley at Northwestern, 10/17/2015)
	(last by Akrum Wadley at Northwestern, 10/17/2015)	Season	_ 20 by Shonn Greene, 2008
Season	_ 120 by Shonn Greene, 2008	Career	_ 33 by Tavian Banks, 1994-97
	120 by Nate Kaeding, 2002		33 by Sedrick Shaw, 1993-96
Career	_ 373 by Nate Kaeding, 2000-03		
		Receiving	1
Kicking Points		Receptions	
Game	_ 17 by Kyle Schlicher at Minnesota, 11/13/2004		_ 13 by Kevin Kasper at Ohio State, 10/30/1999
Season	_ 120 by Nate Kaeding, 2002		13 by Nick Bell at Indiana, 10/29/1988
Career	_ 367 by Nate Kaeding, 2000-03		_ 82 by Marvin McNutt, Jr., 2011
			82 by Kevin Kasper, 2000
Touchdowns		Career	_ 174 by Kevonte Martin-Manley, 2011-14
	_ 4 on 11 occasions		
	(last by Akrum Wadley at Northwestern, 10/17/2015)	Yards Gained	
	_ 20 by Shonn Greene, 2008		_ 256 by Quinn Early vs. Northwestern, 11/7/1987
Career	_ 36 by Tavian Banks, 1994-97	Season	_ 1,315 by Marvin McNutt, Jr., 2011
			_ 2,861 by Marvin McNutt, Jr., 2008-2011
Cons. Carries	_ 3 by Aaron Greving vs. Kent State, 9/1/2001		
		Touchdowns	
Field Goals		Game	_ 4 by Ed Hinkel vs. Minnesota, 11/19/2005
	_ 5 by Kyle Schlicher at Minnesota, 11/13/2004		4 by Quinn Early vs. Northwestern, 11/7/1987
	_ 21 by Kyle Schlicher, 2004		_ 12 by Marvin McNutt, Jr., 2011
	21 by Rob Houghtlin, 1987	Career	_ 28 by Marvin McNutt, Jr., 2008-2011
	_ 67 by Nate Kaeding, 2000-03		
Consecutive	_ 22 by Nate Kaeding, 2001-02	Passing	
		Attempts	
FG Attempts		Game	_ 60 by Scott Mullen vs. Indiana, 10/23/1999
Game	_ 5 by Mike Meyer vs. Northern Illinois, 9/01/2012		60 by Chuck Hartlieb vs. Indiana, 10/29/1988
	5 by Mike Meyer at Indiana, 11/06/2010	Season	_ 460 by Chuck Hartlieb, 1988
	5 by Kyle Schlicher at Minnesota, 11/13/2004	Career	_ 1,203 by Chuck Long, 1981-85
	_ 30 by Rob Houghtlin, 1987		
Career	_ 83 by Nate Kaeding, 2000-03	Completions	
DATe Mede		Game	_ 44 by Chuck Hartlieb vs. Indiana, 10/29/1988
PATs Made	9 on two occasions	Season	_ 288 by Chuck Hartlieb, 1988
			_ 782 by Chuck Long, 1981-85
Sassan	(last by Zach Bromert vs. Iowa State, 9/20/1997) _ 57 by Nate Kaeding, 2002	Consecutive _	_ 22 by Chuck Long vs. Indiana, 1984
	_ 37 by Nate Raeding, 2002 _ 167 by Nate Kaeding, 2000-03		
	_ 107 by Nate Raeding, 2000-03 _ 122, Mike Meyer, 2010-13	Completion Po	•
consecutive	_ 122, Wilke Weyer, 2010-13		_ 100 by Brad Banks (10-10) vs. Northwestern, 11/09/2002
PAT Attempts			_ 67.1 by Chuck Long (216 of 322), 1984
-	9 on six occasions	Career	_ 65.0 by Chuck Long (782 of 1,203), 1981-85
Guine	(last by Zach Bromert vs. Indiana, 10/25/1997)		
Season	_ 58 by Nate Kaeding, 2002	Yards Gained	550 L. C. L. L. L. L. L. L. 10/20/1000
	_ 169 by Nate Kaeding, 2000-03		_ 558 by Chuck Hartlieb vs. Indiana, 10/29/1988
			_ 3,738 by Chuck Hartlieb, 1988
Rushing		Career	_ 10,461 by Chuck Long, 1981-85
Attempts		T	
•	43 by Jordan Canzeri vs. Illinois, 10/10/2015	Touchdowns	7 by Church Hartlich vs. Northwestern 11/7/1007
	_ 43 by Social Canzell vs. fillinois, 10, 10, 2013 _ 316 by Sedrick Shaw, 1995		7 by Chuck Hartlieb vs. Northwestern, 11/7/1987 27 by Chuck Long, 1985
	_ 310 by Sedrick Shaw, 1993 _ 837 by Sedrick Shaw, 1993-96		_ 27 by Chuck Long, 1985 _ 74 by Chuck Long, 1981-85
	_ 03/ by scaller shaw, 1993-90	Career	_ /# by Cliuck Lolly, 1901-03
Yards Gained		Pass Efficiency	v (since 1979)
	_ 314 by Tavian Banks vs. Tulsa, 9/13/1997		_ 157.63 by Ricky Stanzi, 2010
	_ 1,850 by Shonn Greene, 2008		_ 155.53 by Ricky Starizi, 2010 _ 155.53 by Brad Banks, 2001-02
	_ 4,156 by Sedrick Shaw, 1993-96		_ 133.33 Dy Diau Daliks, 2001-02
	,.55 %, 5641161(51141), 1555 56		



Total Offense

	-		-
Va	rde	Gaiı	har

Game_____ 516 by Chuck Hartlieb vs. Indiana, 10/29/1988

Season_____ 3,530 by Chuck Hartlieb, 1988 Career _____ 10,254 by Chuck Long, 1981-85

Punt Returns

Number

9 by Nile Kinnick vs. Indiana, 10/7/1939 Game

Season_____ 40 by Ramon Ochoa, 2003 Career _____ 124 by Peter Marciano, 1986-89

Yards Returned

Game_____ 201 by Nile Kinnick vs. Indiana, 10/7/1939

Season_____ 495 by Ramon Ochoa, 2003 Career _____ 1,102 by Tim Dwight, 1994-97

Touchdowns

Game______ 2 by Kevonte Martin-Manley vs. W. Michigan, 9/21/2013

Season_____ 3 by Tim Dwight, 1997 Career 5 by Tim Dwight, 1994-97

Kickoff Returns

Number

Game_____ 9 by Tim Dwight vs. Ohio State, 10/28/1995

Season_____ 43 by Earl Douthitt, 1973 Career _____ 78 by Earl Douthitt, 1972-74

Yards Returned

Game_____ 187 by Sid Thomas vs. Michigan State, 11/23/1974

Season_____ 994 by Earl Douthitt, 1973 Career 1,762 by Earl Douthitt, 1972-74

Touchdowns

Game______ 1, on several occasions

(last by Jordan Cotton vs. Penn State, 10/20/12)

Season______1, on several occasions

(last by Jordan Cotton vs. Penn State, 10/20/12)

Career _____ 2 by Derrell Johnson-Koulianos, 2009 and 2010

2 by Kahlil Hill, 1998 and 2000

Punting

Number

Game_____ 16 by Nile Kinnick vs. Notre Dame, 11/11/1939

#Season_____ 86 by Ryan Donahue, 2007

Career _____ 272 by Jason Baker, 1997-00

Yards

Game_____ 731 by Nile Kinnick vs. Notre Dame, 11/11/1939

Season_____ 3,533 by Ryan Donahue, 2007

Career _____ 11,304 by Jason Baker, 1997-00

Game (min. 4) _ 55.8 by Reggie Roby vs. Nebraska, 9/12/1981

Season______ 49.8 by Reggie Roby, 1981 Career ______ 45.4 by Reggie Roby, 1979-82

- - Big Ten Record

Interceptions

Return Yards

Season_____ 203, Tyler Sash, 2009 Career _____ 392, Tyler Sash, 2008-10

N	u	m	b	er	
14	u		v	CI.	

Game______ 3, Josh Jackson vs. Ohio State, 11/4/2017

3. Tyler Sash at Iowa State, 9/12/2009

*3, Grant Steen at Indiana, 10/19/2002

_ 8 by Desmond King, 2015

8 by Lou King, 1981

8 by Nile Kinnick, 1939

18 by Devon Mitchell, 1982-85 Career ___ 18 by Nile Kinnick, 1937-39

Touchdowns

Game____ ___ 2 by Josh Jackson at Wisconsin, 11/11/17

2 by B.J. Lowery vs. Western Michigan, 9/21/13

Season_ 2 by Josh Jackson at Wisconsin, 11/11/17

2 by B.J. Lowery, 2013

2 by Christian Kirksey, 2012

2 by Micah Hyde, 2010

2 by Tom Knight, 1995 2 by Plez Atkins, 1995

Career _____ 3 by Desmond King, 2013-16

3 by Tom Knight, 1992, 1994-96

* - - ties NCAA record for a linebacker

Tackles

Number

___ 29 by Dave Clement vs. Oregon State, 9/19/1970 Game

Season_____ 171 by Andre Jackson, 1972

Career _____ 492 by Larry Station, 1982-85

Solos

Game_____ 18 by George Davis vs. Minnesota, 11/17/1984

Season_____ 105 by Tom Rusk, 1977

Career _____ 308 by Larry Station, 1982-85

Assists

Game_____ 22 by Dave Clement vs. Oregon State, 9/19/1970

Season_____ 88 by Andre Jackson, 1972

Career _____ 220 by James Morris, 2010-13

For Loss

Game_____ 6 (23 yds.) by Leroy Smith vs. Ohio State, 11/2/1991 Season_____ 25 (93 yds.) by Jonathan Babineaux, 2004

Career _____ 79 (409 yds.) by Jared DeVries, 1995-1998

For Loss (yardage)

Game 53 (4 tackles) by Ron Geater vs. Purdue, 10/25/1991 Season_____ 153 (20 tackles) by Andre Tippett, 1980

Career _____ 409 (79 tackles) by Jared DeVries, 1995-1998

QB Sacks

Game_____ 5 (21 yds.) by Leroy Smith vs. Ohio State, 11/2/1991

Season_____ 18 (101 yds.) by Leroy Smith, 1991

Career _____ 43 (323 yds.) by Jared DeVries, 1995-1998

Blocked Kicks

Game_____ 2 by Kenny Iwebema vs. Syracuse, 9/8/2007

2 by Kenny Iwebema vs. Illinois, 10/1/2005

2 by Sean Considine at Iowa State, 9/13/2003

2 by Maurea Crain vs. Minnesota, 11/21/1992

2 by Merton Hanks vs. Wyoming, 12/30/1987

Season_____ 5 by Jim Caldwell, 1973

Career _____ 7 by Merton Hanks, 1987-90



Scoring

Points

Game_____ 70 vs. Utah State, 9/28/1957

Season_____ 484 in 2002 Per game_____ 48.5 in 1890

Touchdowns

Game 10 vs. Texas-El Paso, 9/27/1986 10 vs. c __ 60 in 2002 10 vs. Utah State, 9/28/1957

Season

Field Goals

Game_____ 5 at Minnesota, 11/13/2004 5 vs. Washington, 12/29/1995 5 vs. Washington, 12/29/19 Season______ 21 in 2004, 2002 and 1987

PATs Made

Game_____ 9 vs. lowa State, 9/20/1997 9 vs. Cincinnati, 9/15/1990

___ 57 in 2002 Season____

Rushina

Attempts

_____ 82 at Minnesota, 11/2/1968 Game____ 82 vs. South Dakota, 10/5/1940

Season_____ 607 in 1984

Yards Gained

Game_____ 517 vs. Minnesota, 11/19/1983

Season_____ 2,784 in 2002 Per game_____ 255.4 in 1958

Yards/Attempt

Game_____ 11.0 vs. Minnesota, 11/19/1983 Season_____ 5.3 in 1997

Touchdowns

Game_____ 9 vs. Cincinnati, 9/15/1990 Season______ 38 in 1990

Passing

Attempts

Game_____ 62 at Indiana, 10/29/1988

Season______ 470 in 1988

Completions

Game_____ 44 at Indiana, 10/29/1988

Season_____ 290 in 1988

Completion Percentage

Game_____ 1.000 (12-12) vs. Northwestern, 11/9/2002

Season______ .657 (276-420) in 1985

Yards Gained

Game_____ 584 at Northwestern, 11/7/1987

Season_____ 3,796 in 1987 Per game_____ 300.9 in 1985

Touchdowns

Game_____ 7 at Northwestern, 11/7/1987

Season______ 30 in 1985

Total Offense

Plays

Game_____ 101 at Minnesota, 11/2/1968

Season 971 in 1987

Yards Gained

Game_____ 713 vs. Northwestern, 10/8/1983

Season_____ 5,647 in 1983

Per game 470.6 in 1983

First Downs

Number

Game_____ 36 vs. Washington State, 9/27/1969

Season_____ 284 in 1985

Per game_____ 23.7 in 1985

Kickoff Returns

Number

Season_____ 64 in 1973

Yards Returned

Season______ 1,381 in 1973 Per return _____ 29.0 in 1941

Punt Returns

Number

Season___ ___ 48 in 2003

Yards Returned

Season_____ 636 in 1997 Per return ____ 17.0 in 1940

Punting

Number

____ 16 vs. Notre Dame, 11/11/1939 Game___

Season_____ 87 in 2007

Yards

Game_____ 731 vs. Notre Dame, 11/11/1939 Season______ 3,551 (87 punts, 40.8 avg.) in 2007

Yards/Punt

Game_____ 55.8 vs. Nebraska, 9/12/1981

Season_____ 45.5 in 1981



Scoring

Points

Game______ 0 on 51 occasions (last at Illinois, 11/19/2016)

Season_____ 5 in 1899

Per game_____ 0.6 in 1899

Touchdowns

Game______ 0 on 65 occasions (last vs. Wyoming, 9/2/2017)

Season 1 in 1899

Rushing

Attempts

Game_____ 17 at Purdue, 11/18/1989

Season_____ 362 in 1955

Yards Gained

Game_____ (-73) at Purdue, 11/18/1989

Season_____ 950 in 1937 Per game_____ 79.7 in 1981

Yards/Attempt

Game_____ (-4.2) at Purdue, 11/18/1989

Season 2.4 in 1981

Touchdowns

Game______ 0 on many occasions (last vs. Nebraska, 11/24/2017)

Season_____ 1 in 1899

Passing

Attempts

1 vs. South Dakota, 10/5/1940 Game

1 at Notre Dame, 10/27/1945

62 in 1944 Season

Completions

Game______ 0 on many occasions

2 vs. Georgia Tech, 1/5/2010 2 vs. Purdue, 10/24/1992 2 vs. Michigan State, 10/3/1987

Season_____ 19 in 1944

Completion Percentage

Game______ .000 on many occasions

.200 vs. Michigan State, 10/3/1987

___ .270 in 1941 Season

Yards Gained

Game_____ -7 vs. Notre Dame, 10/23/1948

Season_____ 365 in 1941 Per game_____ 45.6 in 1941

Touchdowns

Game______ 0 on many occasions (last vs. Minnesota, 10/28/2017)

Season______ 0 on many occasions

First Downs

Number

Game_____ 2 vs. South Dakota, 10/5/1940

2 vs. Nebraska, 11/4/1944

Season_____ 67 in 1937

Per game_____ 8.4 in 1937

Tackles

For Loss

Game______ 16 vs. Northwestern (-92 yards), 11/16/1991 Season_____ 114 in 1995

OB Sacks

Game_____ 9 at Purdue (-74 yards), 11/18/1989 Season____ 61 in 1991

Turnovers

Interceptions

Game_____ 7 vs. Wisconsin, 11/13/1982

Season_____ 23 in 2008 (13 games)

23 in 1987 (13 games)

23 in 1986 (12 games)

Fumbles Recovered

Game_____ 7 at Purdue, 10/1/1949

Season_____ 26 in 1977

Total Offense

Plays

_____ 39 vs. Wyoming, 10/17/1953 Game_

Season______ 475 in 1944

Yards Gained

Game_____ 49 at Northwestern, 10/6/1984

Season______ 1,467 in 1937 Per game_____ 183.3 in 1937



Rushing (min. 175 yards)

110	g (170 3	ui uj	· /
	Name	Att-Yds	$_{\sf TDs}_{\sf L}$	Opponent Date
1.	Tavian Banks	_ 29-314 _	4	Tulsa9/13/1997
2.	Ed Podolak	_ 17 286	_ 2 _	Northwestern 11/9/1968
3.	Jordan Canzeri _	_43-256 _	4	Illinois 10/10/2015
4.	Marcus Coker	_32-252 _	2	Minnesota 10/29/2011
5.	Sedrick Shaw	_42-250 _	1	Michigan State 10/7/1995
6.	Phil Blatcher	_ 27 247	_ 2 _	Michigan State _ 11/21/1981
7.	Dennis Mosley _	_ 39 229	2	lowa State 9/29/1979
8.	Marcus Coker	_ 33-219 _	_ 2 _	Missouri12/28/2010
9.	Mark Weisman _	_ 27-217 _	3	Central Michigan 9/22/2012
	Shonn Greene	_25-217 _	4	Wisconsin 10/18/2008
	Nick Bell	_31-217 _	3	Wisconsin 10/14/1989
12.	Sedrick Shaw	_41-214 _	3	Wisconsin 11/18/1995
13.	Shonn Greene	_ 30-211 _	2	Purdue11/15/2008
14.	Akrum Wadley _	_ 26-204 _	4	Northwestern 10/17/2015
	Tavian Banks	_ 18-204 _	2	Northern Iowa 9/6/1997
16.	Albert Young	_ 38-202 _	2	Northwestern 11/5/2005
				Indiana 10/18/1975
18.	Eddie Phillips	_ 36-198 _	1	Minnesota 10/23/1982
19.	LeShun Daniels, J	r.26-195 _	3	Minnesota 11/14/2015 Minnesota 11/16/2002
20.	Fred Russell	_ 17-194 _	1	Minnesota 11/16/2002
	Tony Stewart	32-194	0	Iowa State 9/24/1988
	Bob Jeter	_ 9-194	1	California 1/1/1959
23.	Frank Holmes	_34-193 _	2	Oregon State 9/23/1972
24.	Ronnie Harmon	_ 28-191 _	3	Illinois9/29/1984
25.				Northwestern 10/25/1986
				Northwestern 10/22/1949
27.				lowa State 9/14/1996
				lowa State 9/19/1987
29.				Missouri State 9/7/2013
30.	Albert Young	_ 34-179 _	_ 2	Michigan State _ 10/27/2007
31.	Sedrick Shaw	_ 32-178 _	1	lowa State 9/16/1995
				Minnesota 9/29/2012
				Purdue10/15/2016
	Jeff Brown	_ 31-176 _	0	Indiana9/13/1980
35.	Dennis Green	_ 18 175	_ 2	Texas Christian 9/28/1968

Receiving (min. 150 yards)

Re	ceiving (mii	1. IOU J	yarc	15 <i>)</i>	
	Name	No-Yds	$TDs_{_}$	Opponent	Date
1.	Quinn Early	10 256	4	Northwestern	11/7/1987
2.	Deven Harberts _	11 233	_ 1	Indiana	10/29/1988
3.	Bill Happel	9 207	_ 3	N. Illinois	9/21/1985
4.	Dave Moritz	11 192	_ 2	Indiana	10/29/1983
5.	Keith Chappelle _	12 191	_ 2	Illinois	10/11/1980
6.	Tim Dwight	8-188	_ 1	Northwestern	11/9/1996
7.	Tim Dwight	8-187	_ 3	Iowa State	11/20/1997
8.	Marvin McNutt, Jr.	6-184	_ 3	Indiana	10/22/2011
9.	D. Johnson-Koulia	nos7-181_	_ 1	Minnesota	11/22/2008
10.	Dave Moritz	8 168	_1	Tennessee	12/31/1982
11.	Scott Slutzker	8-167	_ 0	Penn State	10/21/1995
12.	Clinton Solomon	5-166	_ 2	Purdue	10/8/2005
13.	Jim Gibbons	9 164	_ 2	Minnesota	11/9/1957
14.	Al Bream	12 160	_ 2	Illinois	11/25/1967
15.	Andy Brodell	6-159	_ 2	Texas	12/30/2006
	Andy Brodell	7-159	_ 1	Minnesota	11/18/2006
	Marv Cook	9 159	_1	Ohio State	11/14/1987
18.	Clinton Solomon	9-157	_ 1	Minnesota	11/13/2004
	Dave Triplett	7 157	_ 1	Wisconsin	10/30/1971
20.	Marvin McNutt, Jr.	4-155	_ 1	Indiana	10/31/2009
	Karl Noonan	10 155	_ 1	Wisconsin	10/17/1964
	Emlen Tunnell	6 155	_ 3	Indiana	10/11/1947

Receiving (min. 150 yards) - Continued

	Name	No-Yds	_TDs_	Opponent_	Date
23.	Scott Helverson _	8 154	_ 2	Iowa State _	9/28/1985
24.	Marvin McNutt, Jr.	. 9-151	_ 2	Purdue	11/19/2011
	Ed Hinkel	7-151	4	Minnesota_	11/19/2005
	Jack Dittmer	5 151	2	Boston U	11/20/1948

Passing (min. 300 yards)

Name Comp-Att Yds. TDs Opponent Date							
	Name C	omp-Att	Yds.	TDs	Opponent	Date	
1.	Chuck Hartlieb						
2.	Chuck Hartlieb	25 32 _	_471 _	_7 _	Northwestern	_ 11/7/1987	
3.	Chuck Long						
4.	Chuck Hartlieb	30 51 _	_428 _	_3 _	N.C. State	12/31/1988	
5.	Scott Mullen	36-60	426	_0_	Indiana	10/23/1999	
6.	Chuck Long						
7.	James Vandenber	g31-48	_399 _	_ 1 _	Pittsburgh	9/17/2011	
	Chuck Long	19 26 _	_399 _	_6_	Northwestern	10/26/1985	
9.	Jon Beutjer	30-47	_380 _	_4 _	Indiana	9/30/2000	
	Chuck Long	30 39 _	_380 _	_4_	Michigan Stat	e 10/5/1985	
11.	Matt Sherman	21-28	374	_2_	Penn State	10/21/1995	
12.	Chuck Long	17 21	_369 _	_4_	Purdue	10/13/1984	
13.	Chuck Hartlieb	27 43 _	_362 _	_1_	Michigan	10/17/1987	
14.	Chuck Hartlieb	24 40 _	_360 _	_2_	Ohio State	11/12/1988	
15.	Drew Tate	19-33	_357 _	_3 _	Purdue	10/8/2005	
16.	Drew Tate	26-36	354	_ 2 _	Minnesota	11/18/2006	
17.	Drew Tate	19-32	_351_	_4_	Minnesota	11/19/2005	
18.	Drew Tate	32-55	346	_ 3 _	Florida	1/2/2006	
19.	Chuck Long	16 30 _	345	_ 2 _	Penn State	9/17/1983	
20.	Drew Tate	25-37	340	_1_	Michigan Stat	e 10/2/2004	
	Scott Mullen	28-51	340	_ 3 _	Minnesota	11/20/1999	
22.	Ricky Stanzi	13-26	337	_ 2 _	Indiana	10/31/2009	
23.	Matt Sherman	18-37	_334 _	_2_	Ohio State	10/28/1995	
24.	Nate Stanley	27-41_	333	_5 _	Iowa State	9/9/2017	
	Drew Tate	24-39	333	_2_	Minnesota	11/13/2004	
	Chuck Hartlieb	20 37	333	_1_	Ohio State	11/14/1987	
27.	Drew Tate	26-39	_331 _	_3 _	Ohio State	10/16/2004	
28.	Matt Sherman	19-24	_331 _	_3 _	Northwestern	11/12/1994	
29.	Chuck Hartlieb	26 41	328	_ 2 _	Minnesota	11/21/1987	
30.	Jake Rudock	33-52	322	_2_	Ball State	9/6/14	
31.	Pete Gales	23 46	321	_1_	Purdue	11/8/1980	
32.	Chuck Long	29 37	_319 _	_ 1 _	UCLA	1/1/1986	
33.	Jake Rudock	32-56	_317 _	_2 _	Maryland	10/18/14	
	Chuck Hartlieb	19 34 _	317	_ 3 _	Purdue	10/24/1987	
35.	Mike Cilek						
36.	Scott Mullen	23-34	314	_ 2 _	W. Michigan _	9/9/2000	
37.	Jake Rudock	20-30	311	_ 2 _	Wisconsin	11/22/14	
38.	Gary Snook	26 49 _	_310 _	_2_	Purdue	10/24/1964	
39.	Gary Snook	18 36 _	_309 _	_ 2 _	Minnesota	11/7/1964	
40.	Jake Christensen_	24-42	308	_ 3 _	Indiana	9/29/2007	
	Jim Hartlieb	25-39	_308 _	_3 _	Michigan	10/3/1992	
42.	Chuck Long	19 26 _	_304 _	_ 3 _	Tennessee	12/31/1982	
	Olen Treadway						



Total Offense (min. 350 yards)

	Name	Rush	Pass	Total	Opponent	Date
1.	Chuck Hartlieb	_ (42)	558_	_516_	Indiana	10/29/1988
2.	Chuck Long	20 _	461_	_ 481 _	Texas	12/26/1984
3.	Scott Mullen	47 _	426_	_ 473 _	Indiana	10/23/1999
4.	Chuck Hartlieb	1	471_	_472 _	Northwestern	_ 11/7/1987
5.	Chuck Hartlieb	_ (18)	428_	_410_	N.C. State	12/31/1988
6.	Chuck Long	6	399_	_ 405 _	Northwestern	10/26/1985
7.	Chuck Long	_ (22)	420_	_ 398 _	Northwestern	_ 10/8/1983
8.	James Vandenberg	J (-8) _	399_	_ 391 _	Pittsburgh	_9/17/2011
9.	Jon Beutjer	10 _	380_	_ 390 _	Indiana	_9/30/2000
10.	Chuck Long	5	380_	_ 385 _	Michigan State	e 10/5/1985
11.	Pete Gales	50 _	321_	_ 371 _	Purdue	_11/8/1980
12.	Drew Tate	24 _	346_	_ 370 _	Florida	1/2/2006
13.	Drew Tate	12 _	357_	_ 369 _	Purdue	_ 10/8/2005
14.	Drew Tate	11 _	354_	_ 365 _	Minnesota	11/18/2006
15.	Ricky Stanzi	24 _	337_	_ 361 _	Indiana	10/31/2009
16.	Chuck Long	_ (9)_	369_	_ 360 _	Purdue	10/13/1984
17.	Jake Rudock	36 _	322_	_ 358 _	Ball State	9/6/14
18.	Drew Tate	5	351_	_ 356 _	Minnesota	11/19/2005
19.	Drew Tate	24 _	331_	_ 355 _	Ohio State	10/16/2004

Scoring

	Name	Points	TDs-PAT	Opponent	Date
1.	Akrum Wadley	24	4-0	Northwestern _	_10/17/2015
	Jordan Canzeri _	24	4-0	Illinois	_10/10/2015
	Shonn Greene	24	4-0	Wisconsin	_10/18/2008
	Ed Hinkel	24	4-0	Minnesota	_11/19/2005
	Tavian Banks	24	4-0	Iowa State	9/20/1997
	Tavian Banks	24	4-0	Tulsa	9/13/1997
	Mike Saunders _	24	40	Indiana	11/9/1991
	Quinn Early	24	40	Northwestern _	11/7/1987
	Owen Gill	24	40	Iowa State	9/10/1983
	Dennis Mosley _	24	40	Indiana	9/8/1979
	Larry Lawrence	24	40	Minnesota	11/2/1968
12.	Nile Kinnick	23	35	South Dakota	9/30/1939

13. 38 players tied with 18 (last time by Akrum Wadley at Nebraska, 11/24/2017)

Interceptions

	Name	INT	Opponent	Date
1.	Josh Jackson	3	Ohio State	11/4/2017
	Tyler Sash	3	Iowa State	9/12/2009
	Grant Steen	3	Indiana	10/19/2002

Interceptions Returns for Touchdowns

	Name	TDs	_Opponent	Date
1.	Josh Jackson	_2 (43 & 52 yards	_Wisconsin	11/11/17
	B.J. Lowery	2 (35 & 13 yards)	Western Michigan	9/21/2013

Punt Returns for Touchdowns

	Name	TDs	Opponent	Date
1.	K. Martin-Manley	2 (83 & 63 yds.)	W. Michigan	9/21/13

Tackles (min. 20 tackles)

lackies (IIIIII. 20 tackies)						
				Opponent Date		
1.	Dave Clement_	29 _	7 22	Oregon State9/19/1970		
2.	Bobby Diaco	26 _	10-16	Indiana10/14/1995		
3.	Dave Brooks	26 _	13 13	Illinois11/21/1970		
4.	Bob Sanders	25 _	14-11	Indiana10/20/2001		
5.				Minnesota10/15/1966		
6.	Greg Allison	22 _	7 15	Purdue10/26/1968		
	Andre Jackson	22 _	13 9	Michigan State _ 10/28/1972		
8.	Mike Phillips	21 _	7 14	Purdue10/26/1968		
	Andre Jackson	21 _	8 13	Ohio State 9/16/1972		
	Andre Jackson	21 _	11 10	Purdue11/15/1975		
				Minnesota 11/17/1984		
	Jim Reilly	21 _	147	Indiana 10/29/1988		
13.	Abdul Hodge	20 _	14-6	Michigan 10/22/2005		
	Dave Clement_	20 _	11 9	Illinois11/21/1970		
	Andre Jackson	20 _	15 5	Minnesota 10/21/1972		
	Andre Jackson	20 _	13 7	Michigan 9/15/1973		
				UCLA9/22/1973		
	Bob Salter	20 _	128	Ohio State 11/17/1973		
	Tom Rusk	20 _	164	UCLA 10/1/1977		
	Larry Station	20 _	13 7	Purdue10/15/1983		
	George Davis	20 _	18 2	Minnesota 11/17/1984		
	Larry Station	20 _	173	Michigan State 10/5/1985		
	Dave Haight	20 _	146	Michigan 10/18/1986		
	Brad Quast	20 _	128	lowa State 9/24/1988		
	Melvin Foster _	20 _	13 7	Michigan State 10/6/1990		
	Eric Thigpen	20 _	11-9	Wisconsin 10/24/1998		



Rushing (min. 700 yards)

	Name	_ Att-Yards _	_ Avg	TDs	Year
1.	Shonn Greene	307-1,850 _	6.0	20	2008
2.	Tavian Banks	_ 260-1,691 _	6.5	17	1997
3.	Sedrick Shaw	316-1,477 _	4.7	15	1995
4.	Marcus Coker	281-1,384 _	4.9	15	2011
5.	Fred Russell	282-1,355 _	4.8	7	2003
6.	Albert Young	_ 249-1,334 _	5.4	8	2005
7.	Dennis Mosley	270-1,267 _	4.7	12	1979
8.	Fred Russell	220-1,264 _	5.7	9	2002
9.	Ronnie Harmon	223-1,166 _	5.2	9	1985
10.	Rick Bayless	_ 216-1,150 _	5.3	10	1986
11.	Sedrick Shaw	_ 224-1,116 _	5.0	9	1996
12.	Akrum Wadley	252-1,109 _	4.4	10	2017
13.	Ladell Betts	232-1,090 _	4.7	5	2000
14.	Akrum Wadley	168-1,081 _	6.4	10	2016
15.	Ladell Betts	222-1,060 _	4.8	10	2001
16.	LeShun Daniels, Jr	213-1,058 _	5.0	10	2016
17.	Tony Stewart	215-1,036 _	4.8	8	1988
18.	Mike Saunders	216-1,022 _	4.7	10	1991
19.	Nick Bell	166-1,009 _	6.1	12	1990
20.	Sedrick Shaw Jordan Canzeri	170-1,002 _	5.9	7	1994
21.	Jordan Canzeri	183-984	5.4	12	2015
22.	Mark Weisman	227-975	4.3	8	2013
23.	Albert Young				
24.	Adam Robinson	203-941	4.6	10	2010
25.	Ed Podolak	154-937	6.1	8	1968
26.	Owen Gill	199-920	4.6	4	1984
27.	Ronnie Harmon	190-907	4.8	11	1984
28.	Levi Mitchell	205-900	4.4	3	1970
29.	Ladell Betts	189-857	4.5	5	1999
30.	Tony Stewart	157-844	5.4	3	1990
31.	Adam Robinson	181-834	4.6	5	2009
32.	Mark Weisman	159-815	5.1	8	2012
33.	Mark Weisman	213-812	3.8	16	2014
34.	Eddie Phillips	166-806	4.9	5	1982
35.	Owen Gill	129-798	6.2	10	1983
36.	Albert Young				
	Eddie Phillips	162-778	4.8	8	1983
38.					
	Bill Reichardt				
40.	Kevin Harmon	151-715	4.7	6	1987
41.	Jermelle Lewis	123-709	5.8	8	2002

Passing (min. 1,500 yards)

	Name	Comp-Att	_Pct	_ Yards _	_TDs	Year
1.	Chuck Hartlieb					
2.	Chuck Long					
3.	Chuck Hartlieb	_ 217-334	.650 _	_ 3,092 _	19	1987
4.	James Vandenberg_	_ 232-404	.574 _	_ 3,022 _	25	2011
5.	Ricky Stanzi					
6.	Chuck Long					
7.	Drew Tate					
8.	C.J. Beathard					
9.	Drew Tate	_ 233-375	.621 _	_ 2,786 _	20	_ 2004
10.	Drew Tate					
11.	Chuck Long	_ 157-265	.592 _	_ 2,601 _	14	_ 1983
12.	Brad Banks					
13.	Matt Sherman					
14.	· · · · · · · · · · · · · · · · · · ·					
15.	Jake Rudock	_ 213-345	.617 _	_ 2,436 _	16	_ 2014
16.						
17.	Jake Rudock					
18.		_ 185-283	654 _	_ 2,275 _	14	_ 1991
19.	Jake Christensen	_ 198-370	535 _	_ 2,269 _	17	_ 2007
20.	James Vandenberg_					
21.	Matt Rodgers	_ 187-310	603 _	_ 2,228 _	15	_ 1990
22.	Matt Rodgers					
23.						
24.						
25.	Nathan Chandler					
26.		_ 167-252	663 _	_ 2,028 _	16	_ 2001
27.	Ricky Stanzi					
28.						
29.	Matt Sherman					
30.						
	Chuck Long					
32.	Jim Hartlieb	_ 144-226	.637 _	_ 1,579 _	12	_ 1992



Receiving (min. 600 yards)

	Name	_ No-Yards _	Avg.	TDs	_Year
1.	Marvin McNutt, Jr.	82-1,315	_ 16.0 _	12	_2011
2.	Keith Chappelle	64-1,037	_ 16.2 _	6 _	_1980
3.	Kevin Kasper	82-1,010	_ 12.3 _	7 _	_2000
4.	Quinn Early	63-1,004	_ 15.9 _	_ 10 _	_1987
5.	Maurice Brown	48-966	20.1	_ 11 _	_2002
6.	Karl Noonan	59-933	_ 15.8 _	4 _	_1964
7.	Dave Moritz	50-912	18.2	5 _	_1983
8.	Clinton Solomon	58-905	15.6	6 _	_2004
9.	Bill Happel Deven Harberts	56-901	_ 16.1 _	8 _	_1985
10.	Deven Harberts	53-880	16.6	6 _	_1988
11.	Marvin McNutt, Jr.	53-861	16.2	8 _	_2010
12.	Kahlil Hill	59-841	_ 14.3 _	8 _	_2001
13.	Tim Dwight	46-816	_ 17.7 _	9 _	_1995
14.	Marv Cook	49-803	_ 16.4 _	2 _	_1987
15.	Clinton Solomon	46-800	_ 17.4 _	7 _	_2005
16.	Marv Cook	63-767	12.2	3 _	_1988
17.	Danan Hughes Tim Dwight	43-757	_ 17.6 _	8 _	_1991
18.	Tim Dwight	51-751	_ 14.7 _	4 _	_1996
19.	Derrell Johnson-Koulianos	45-750	_ 16.7 _	2 _	_2009
20.	Derrell Johnson-Koulianos	46-745	_ 16.2 _	_ 10 _	_2010
21.	Ed Hinkel Dallas Clark	63-744	_ 11.8 _	7 _	_2004
22.	Dallas Clark	43-742	_ 17.3 _	4 _	_2002
23.	Kerry Reardon	43-738	_ 17.2 _	6 _	_1969
24.	Ronnie Harmon	35-729	_ 20.8 _	5 _	_1983
25.	Andy Brodell	39-724	_ 18.6 _	5 _	_2006
26.	Keenan Davis	50-713	_ 14.3 _	4 _	_2011
27.	Al Bream	55-704	_ 12.8 _	5 _	_1967
	Tim Dwight	42-704	_ 16.8 _	8 _	_1997
29.	Matt VandeBerg	65-703	_ 10.8 _	4 _	_2015
	Scott Helverson	54-703	_ 13.0 _	5 _	_1985
31.	Ronnie Harmon	60-699 _	_ 11.7 _	1 _	_1985
32.	Marvin McNutt, Jr.	34-674	19.8	8	2009
33.	Kevin Kasper Dominique Douglas Derrell Johnson-Koulianos	60-664	_ 11.1 _	3 _	_1999
34.	Dominique Douglas	49-654 _	_ 13.3 _	2 _	_2006
	Derrell Johnson-Koulianos	44-639 _	_ 14.5 _	3 _	_2008
36.	Bill Happel	47-632	_ 13.4 _	3 _	_1984
37.	Harold Jasper	33-621	_ 18.8 _	2 _	_1994
38.	Kahlil Hill	58-619	10.7	5	2000
39.	Dave Moritz	41-605	_ 14.8 _	3 _	_1982
40.	Alan Cross	55-600	_ 10.9 _	5 _	_1992
	Jim Mauro		_ 20.0 _	5 _	_1986

Total Offense (min. 1,600 yards)

	tai Onense (iii		oo yare			
	Name	_ Rush _	Pass	_ Total _	_ TDR* _	_ Year
1.	Name Chuck Hartlieb	_ (-208) _	_ 3,738 _	_ 3,530 _	18	_ 1988
2.	Chuck Long	_ (-125) _	_ 3,297 _	_ 3,172 _	29 _	_ 1985
3.	James Vandenberg_					
4.	C.J. Beathard					
5.	Ricky Stanzi					
6.	Brad Banks	423	_ 2,573 _	_ 2,996 _	31	_ 2002
7.	Chuck Hartlieb					
8.	Drew Tate	41	_ 2,828 _	_ 2,869 _	23	_ 2005
9.	Drew Tate					
10.	Chuck Long	_ (-154) _	_ 2,871 _	_ 2,717 _	26	1984
11.	Drew Tate	(-76)	_ 2,786 _	_ 2,710 _	22	2004
12.	Jake Rudock	176	_ 2,436 _	_ 2,612 _	19	2014
13.	Jake Rudock	218	_ 2,383 _	_ 2,601 _	23	2013
14.	Chuck Long	(-60)	_ 2,601 _	_ 2,541 _	19	1983
15.	Matt Rodgers	140	_ 2,275 _	_ 2,415 _	18	1991
16.	Matt Sherman	_ (-153) _	_ 2,546 _	_ 2,393 _	15	1995
17.	Ricky Stanzi	(-31)	_ 2,417 _	_ 2,386 _	17	2009
18.	Nate Stanley	_(-115)_	_ 2,437 _	_ 2,322 _	26	2017
19.	Matt Rodgers	64	_ 2,228 _	_ 2,292 _	24	1990
20.	Jake Christensen	0	_ 2,269 _	_ 2,269 _	18	2007
21.	James Vandenberg_	16	_ 2,249 _	_ 2,265 _	11	2012
22.	Nathan Chandler					
23.	Matt Rodgers	(-74)	_ 2,222 _	_ 2,148 _	14	1989
24.	Kyle McCann	78	_ 2,028 _	_ 2,106 _	19	2001
25.	Larry Lawrence	406	1 680	2 086	15	1969
26.	Gary Snook Ricky Stanzi	(-18)	_ 2,062 _	_ 2,044 _	15	1964
27.	Ricky Stanzi	20	_ 1,956 _	_ 1,976 _	14	2008
28.	C.J. Beathard	(-13)	_ 1,929 _	_ 1,916 _	19	2016
29.	Paul Burmeister	_ (-257) _	_ 2,152 _	_ 1,895 _	13	1993
	Shonn Greene	_ 1,850 _	0	_ 1,850 _	20	2008
31.	Chuck Long	121	_ 1,678 _	_ 1,799 _	15	1982
32.						
	Tavian Banks	_ 1,691 _	0	_ 1,691 _	17	1997
	Jim Hartlieb					
	R touchdowns resn					

*TDR - - touchdowns responsible for



Scoring (min. 70 points)

30	Name		TDs-PAT-FG	Year
1.	Shonn Greene	120	20-0-0	2008
	Nate Kaeding			
3.	Tavian Banks	 114	 19-0-0	1997
4.	Nate Kaeding	106	1-40-20	2003
5.	Rob Houghtlin			
6.	Rob Houghtlin			
7.	Mark Weisman	96	16-0-0	2014
	Dennis Mosley			
9.	Marshall Koehn			
10.	Kyle Schlicher			
11.	Kyle Schlicher			
	Sedrick Shaw	92	15-1-0	1995
13.	Marcus Coker	90	15-0-0	2011
14.	Mike Meyer	89	0-41-16	2013
	Daniel Murray	89	0-32-19	2009
	Tom Nichol			
17.	Mike Meyer	86	0-44-14	2011
	Tom Nichol	86	0-44-14	1983
19.	Nate Kaeding	85	0-49-12	2001
	Nick Bell	84	14-0-0	1990
21.	Jeff Skillett	83	0-47-12	1990
22.	Rob Houghtlin	81	0-39-14	1986
	Akrum Wadley			
	Akrum Wadley			
	Jordan Canzeri			
	Mike Saunders			
27.	Miguel Recinos	77	0-44-11	2017
28.	Mike Meyer			
29.	Marshall Koehn			
30.	Mike Meyer			
	Zach Bromert			
	Ronnie Harmon			
	Marvin McNutt, Jr			
34.	Kyle Schlicher	71	0-32-13	2006
35.	Trent Mossbrucker	70	0-31-13	2008

Interceptions (min. 6 interceptions)

• `			,	
Name	_No-Yards	Avg	TDs	Year
Josh Jackson	8-168	21.0	2	2017
Desmond King	8-118	14.8	1	2015
Lou King	8-62	7.8	0	1981
Nile Kinnick	8-52	6.5	0	1939
Kerry Burt	7-15	2.1	0	1987
Jay Norvell	7-93	13.3	0	1985
Steve Wilson	7-83	11.9	0	1967
Tyler Sash	6-203	33.8	1	2009
Jovon Johnson	6-81	13.5	0	2003
Damien Robinson_	6-99	16.5	0	1996
Plez Atkins	6-96	16.2	2	1995
Mike Stoops	6-154	25.7	0	1983
Rod Sears	6-50	8.3	0	1976
	Josh Jackson Desmond King Lou King Nile Kinnick Kerry Burt Jay Norvell Steve Wilson Tyler Sash Jovon Johnson Damien Robinson Plez Atkins Mike Stoops	Desmond King 8-118 Lou King 8-62 Nile Kinnick 8-52 Kerry Burt 7-15 Jay Norvell 7-93 Steve Wilson 7-83 Tyler Sash 6-203 Jovon Johnson 6-81 Damien Robinson 6-99 Plez Atkins 6-96 Mike Stoops 6-154	Josh Jackson 8-168 21.0 Desmond King 8-118 14.8 Lou King 8-62 7.8 Nile Kinnick 8-52 6.5 Kerry Burt 7-15 2.1 Jay Norvell 7-93 13.3 Steve Wilson 7-83 11.9 Tyler Sash 6-203 33.8 Jovon Johnson 6-81 13.5 Damien Robinson 6-99 16.5 Plez Atkins 6-96 16.2 Mike Stoops 6-154 25.7	Josh Jackson 8-168 21.0 2 Desmond King 8-118 14.8 1 Lou King 8-62 7.8 0 Nile Kinnick 8-52 6.5 0 Kerry Burt 7-15 2.1 0 Jay Norvell 7-93 13.3 0 Steve Wilson 7-83 11.9 0 Tyler Sash 6-203 33.8 1 Jovon Johnson 6-81 13.5 0 Damien Robinson 6-99 16.5 0 Plez Atkins 6-96 16.2 2 Mike Stoops 6-154 25.7 0

Tackles (min. 115 tackles)

	Name		Solo-Ast	Year
1.	Andre Jackson	171	83 88	1972
2.	Abdul Hodge	158	98-60	2005
3.	Chad Greenway			
4.	Pat Angerer	145	48-97	2009
5.	Abdul Hodge	141	84-57	2003
6.	Dave Clement	140	75 65	1970
	Jim Reilly	139	82 57	1988
	Jim Reilly Dave Simms	139	84 55	1971
9.	Larry Station	138	81 57	1983
	Tom Rusk	138	105 33	1977
11.	Larry Station			
12.	Josey Jewell	136	69-67	2017
13.	Matt Hughes	136	92-44	1996
14.	Bobby Diaco	134	62-72	1995
15.	Brad Quast	133	78 55	1988
16.	Chad Greenway			
17.	Mike Dailey	131	82-49	1993
18.	Dave Brooks	130	75 55	1970
19.	Mike Klinkenborg	129	61-68	2006
	George Davis	129	82 47	1986
	Larry Station			
22.	Dan LaFleur	127	75 52	1973
23.		126	62-64	2015
	Vernon Rollins	126	77-49	1996
	Dave Haight	126	81 45	1987
	Andre Jackson	126	83 43	1975
	Mel Cole	125	72 53	1980
28.	Josey Jewell	124	58-66	2016
	Anthony Hitchens			
	Rod Barnhart	124	70 54	1967
31.	Mike Humpal	123	46-77	2007
32.		122	78-44	2001
	Mike Phillips	119	77 42	1968
34.	Dave Simms	117	63 54	1972
35.	Cole Fisher	116	60-56	2015
	Abdul Hodge	116	79-37	2004
	Fred Barr	116	73-43	2001
	Bobby Diaco	116	67-49	1994
	Melvin Foster			
40.	Dan LaFleur		74 41	1974



Rushing (min. 1,000 yards)

NameAtt-Yards AvgTDsYears 1. Sedrick Shaw837-4,1565.0 331993-96							
	Name	Att-Yards _	_ Avg	TDs	Years		
1.	Sedrick Shaw	837-4,156 _	5.0	33	1993-96		
2.	Ladell Betts						
3.	Albert Young	660-3,173 _	4.8	23	2004-07		
4.	Tavian Banks	505-2,977 _	5.9	33	1994-97		
5.	Akrum Wadley Fred Russell	536-2,872 _	5.4	28	2014-17		
6.	Fred Russell	514-2,760 _	5.4	17	2001-03		
7.	Mark Weisman	599-2,602 _	4.3	32	2012-14		
8.	Tony Stewart	532-2,562 _	4.8	17	1987-90		
9.	Owen Gill	489-2,556 _	5.2	22	1981-84		
10.	Ronnie Harmon Shonn Greene	443-2,271 _	5.1	22	1982-85		
11.	Shonn Greene	376-2,228 _	5.9	22	_2005-06, 08		
12.	Eddie Phillips	465-2,177	4.7	19_	1980-83		
13.	Dennis Mosley						
14.	Jordan Canzeri	390-2,073	5.3	14 2	011, 2013-15		
15.	Marcus Coker						
16.	Levi Mitchell	425-1,927	4.5	10	1969-71		
17.	LeShun Daniels, Jr	408-1.888	4.6	19	2013-2016		
18.	Adam Robinson						
19.	Nick Bell						
20.	Ed Podolak	407-1 710	3.3	14	1966-68		
21.	Ed Podolak Bill Reichardt	187 1,718 <u>_</u> 384-1 665	43	_ ··_	1949-51		
22.	Jim Jensen	367-1,663 _ 367-1,661	1.5 4 5	0	1972-75		
23.	David Hudson						
24.	Tim Sullivan						
25.							
26.	Rick Bayless Damian Sims	317 1,501 _ 279-1 504	¬.,,	13	2004-07		
27.	Mike Saunders	275 1,504 _ 300-1 /176	J.¬	_ 15_	1088-01		
28.	Ryan Terry						
29.	Silas McKinnie						
30.	Eddio Vincont	23 4 -1,330 _ 234-1,330 _	5.5	10	1052 55		
31.	Eddie Vincent Larry Ferguson	22/-1,3/3 _ 215_1_207	0.0	11	1955-55		
32.	Jerry Faske	213-1,29/ _	0.0	_ 10_	1049 50		
33.	Jon Lazar						
33.							
	Kevin Harmon	243-1,151 _	4./	12	1984-87		
35.	Jermelle Lewis Bill Green	220-1,130 _	5.1	10	2002-04		
36.	Name Coassan	299-1,135 _	3.8	_ 13_	1939-41		
37.	Norm Granger						
38.	Lew Montgomery	266-1,093 _	4.1	_ !/_	1989-92		
39.	Damon Bullock	290-1,074 _	3./	4	2011-14		
40.	Marvin Lampkin	256-1,066 _	4.2	5_	1989-92		
41.	Phil Blatcher						
	Butch Caldwell						
43.	George Rice	238-1,050 _	4.4	12	1951-53		
44.	George Broeder						
45.	Bob Jeter						
46.	Ray Jauch						
47.	Mark Fetter	242-1,006 _	4.2	6	1972-75		

NOTE: Players listed in boldface are current players.

Total Offense (min. 2,500 yards)

	Name		_	•	Years
1.	Chuck Long				
2.	Drew Tate				
3.	Ricky Stanzi				
4.	Matt Rodgers				
5.	Chuck Hartlieb				
6.	C.J. Beathard				
7.	Matt Sherman				
8.	James Vandenberg_				
9.	Jake Rudock				
10.	Kyle McCann				
11.	Sedrick Shaw				
12.					
13.					
14.	Brad Banks				
15.	Ladell Betts				
16.	Larry Lawrence				
17.	Jake Christensen				
	Tavian Banks				
19.	Randy Duncan	104	2,615	2,719	1956-58
20.	Butch Caldwell				
21.	Scott Mullen				
22.	Paul Burmeister	(-265) _	2,943 _	_ 2,678	1991-93
23.	Tony Stewart				
24.	•				
	Nate Stanley				

Passing (min. 2,000 yards)

		oo jara	υ,			
	Name	Comp-Att	Pct.	Yards_	TDs	Years
1.	Chuck Long				74_	1981-85
2.	Drew Tate	_665-1,090	.610	8,292_	61_	2003-06
3.	Ricky Stanzi	_ 542-907 _	.598	7,377 _	56_	2007-10
4.	Chuck Hartlieb	_ 512-802 _	.638	6,934_	37_	1986-88
5.	Matt Rodgers	_ 550-905 _	.608	6,725 _	41_	1988-91
6.	Matt Sherman	_ 448-776 _	.577	6,399_	_ 43_	1994-97
7.	James Vandenberg_	_ 507-888 _	.571	5,786_	35_	2009-12
8.	C.J. Beathard	454-782 _	.581	5,562_	40_	2013-16
9.	Jake Rudock	417-691 _	.604	4,819_	_ 34	2012-14
10.	Kyle McCann	_ 357-603 _	.592	4,349_	_ 23	1998-01
11.	Gary Snook	_ 280-631 _	.443	3,738_	20_	1963-65
12.	Brad Banks	_ 213-362 _	.588	3,155 _	30_	2001-02
13.	Larry Lawrence	_ 201-395 _	.509	2,987_	17_	1968-69
14.	Jake Christensen	_ 257-468 _	.549	2,950 _	_ 21	2006-08
15.	Paul Burmeister	_ 242-419 _	.578	2,943 _	_ 16_	1990-93
16.	Scott Mullen	229-428 _	.535	2,625 _	_ 11	1997-00
17.	Randy Duncan	_ 186-328 _	.564	2,615 _	23_	1956-58
18.	Nate Stanley	201-360_	.558	2,499	26_	2016-pr.
19.	Ed Podolak	_ 172-398 _	.432	2,316_	8 _	1966-68
20.	Nathan Chandler	_ 177-327 _	.541	2,201_	_ 19_	2002-03
21.	Phil Suess	_ 175-325 _	.538	2,196 _	_ 12_	1977-80
22.	Jim Hartlieb	_ 181-291 _	.622	2,064	_ 17_	1989-92
23.	Matt Szykowny	_ 155-290 _	.534	2,038_	_ 14	1960-62
24.	Randy Reiners	_ 142-279 _	.509	2,008 _	_ 16_	1996-99



Receiving (min. 1,000 yards)

	Name			TDc	Voars
1.	Marvin McNutt, Jr.	170 2 061	16 0	20	2009 2011
1. 2.	D. Johnson-Koulianos	170-2,001_	10.0	20_ 17	2007 10
2. 3.					1994-97
3. 4.	Tim Dwight				
4. 5.	Danan Hughes				1989-92
5. 6.	Ronnie Harmon				1982-85
0. 7.	Kevin Kasper				
7. 8.	Dave Moritz Kahlil Hill	152 1 902	17.3	_9_	1,000-03
o. 9.	Clinton Solomon	_ 132-1,092_ _ 110_1 961	15.4	1/	2002 2004-05
9. 10.	Harold Jasper	_ 110-1,004_ 107 1 062	17.0	0	2002, 2004-03
11.	Quinn Early	107-1,003_	17.4	_0 _ 12	100/ 07
12.	Marv Cook				
13.	Kevonte Martin-Manley	_ 120-1,023_ 	10.2	_U_ 12	2011-14
14.	Travis Watkins				1986-89
15.	Bill Happel				1982-85
16.	Matt VandeBerg				2013-17
17.	Al Bream				
18.	Ed Hinkel	_ 135-1588	11.8	_ ′ - 15	2002-05
19.	Maurice Brown	84-1.515	18.0	15	2000-03
20.	Tevaun Smith	102-1.500	14.7	7	2012-15
21.	Karl Noonan				
22.	Keenan Davis				
23.	Scott Chandler				
24.	Robert Smith				
25.	Andy Brodell				
26.	Keith Chappelle	86-1,377	16.0	9	1979-80
27.	Kerry Reardon Dallas Clark Bill Schultz	81-1,361 _	16.8	11_	1968-70
28.	Dallas Clark	81-1,281 _	15.8	_8_	2001-02
29.	Bill Schultz	57-1,272 _	22.3	_9 _	1973-76
30.	Scott Slutzker	95-1,261 _	13.3	_5 _	1992-95
31.	Alan Cross	96-1,259 _	13.1	_8_	1989-92
32.	Mike Flagg				
33.	Deven Harberts				
34.	Jon Filloon				
35.	Scott Helverson				
36.	Jim Gibbons	69-1,099 _	15.9	11_	1955-57
37.	Barry Crees Cloyd Webb	66-1,069 _	16.2	_2 _	1966-68
38.	Cloyd Webb	61-1,029 _	16.9	10_	1961-63

All-Purpose Yards (min. 2,500 yards)

	Name	Rush	_ Rec_	_PR_	_KR_	Total	Year
1.	Sedrick Shaw	4,225	_ 438 _	0	_ 380_	5,043	1993-96
2.	Ronnie Harmon	2,271	2,045	7	662_	4,985	1982-85
3.	Tim Dwight	_ 322 _	2,271	1,102_	1,195	4,890	1994-97
4.	Ladell Betts	3,686	_ 702 _	0	9	4,397	1998-01
5.	D. Jn-Koulianos_	65 _	2,616	0	1,575	4,256	2007-10
6.	Tavian Banks	2,977	_ 388 _	5	785_	4,155	1994-97
7.	Albert Young	3,173	_ 703 _	0	245_	4,121	2004-07
8.	Kahlil Hill	9	1,892	_556 _	1,509	3,966	1998-01
9.	Akrum Wadley _	2,872	_ 761 _	0	271_	3,904	2014-17
10.	Danan Hughes _	_ (-3) _	2,216	0	1,161	3,374	1989-92
11.	Tony Stewart	2,562	_ 387 _	0	399_	3,348	1991-94
12.	Harold Jasper	0	1,863	_532 _	938_	3,333	1991-94
13.	Levi Mitchell	1,927	_ 459 _	0	881_	3,267	1969-71
14.	Fred Russell	2,760	45 _	0	337_	3,142	2001-03
15.	Owen Gill	2,544	_ 475 _	0	0	3,019	1981-84
16.	Marvin McNutt, J	r. 63 _	2,861	0	0	2,924	2008-11
17.	Jordan Canzeri _	2,073	_ 420 _	0	258_	2,751	2011, 13-15
18.	Dennis Mosley _	2,133	_ 339 _	0	278_	2,750	1976-79
19.	Eddie Phillips	2.177	430	13	39	2,659	1980-83

Scoring (min. 100 points)

00	Name (IIIIIII 100 p		TD- DAT CC	Vaava
	Name			
1.	Nate Kaeding			
2.	Mike Meyer			
3.	Rob Houghtlin	290	0-128-54	1985-87
4.	Tom Nichol	277	0-142-45	1981-84
5.	Kyle Schlicher	260	0-107-51	2004-06
6.	Tavian Banks	218	36-1-0	1994-97
	Zach Bromert			
8.	Sedrick Shaw			
	Jeff Skillett	214	0-112-34	1988-91
10.	Akrum Wadley	210	35-0-0	2014-17
11.	Mark Weisman	198	33-0-0	2011-14
12.	Tim Dwight			
	Ronnie Harmon			
14.	Marshall Koehn			
15.	David Hudson	166	27-2-0	1985-88
16.	Marvin McNutt, Jr	168	28-0-0	2008-11
17.	Ladell Betts	162	27-0-0	1998-01
18.	Daniel Murray			
19.	Albert Young			
20.	Mike Saunders	144	24-0-0	1988-91
	Nick Bell	132	22-0-0	1988-90
	Owen Gill	132	22-0-0	1981-84
23.	Danan Hughes	128	21-1-0	1989-92
24.	George Rice	126	21-0-0	1951-53
25.	Eddie Phillips	120	20-0-0	1980-83
26.	Jordan Canzeri	119	17-0-0	_2011, 13-15
27.	LeShun Daniels, Jr			
28.	D. Johnson-Koulianos	114	19-0-0	2007-10
	Shonn Greene	114	19-0-0	_2005-06, 08
	Kahlil Hill	114	19-0-0	1998-01
	Tony Stewart	114	19-0-0	1987-90
32.	Dennis Mosley	108	18-0-0	1976-79
	Marcus Coker			
34.	Nick Quartaro	106	0-55-17	1974-76
35.	Ed Hinkel	102	17-0-0	2002-05
	Fred Russell	102	17-0-0	2000-03
	Lew Montgomery			
	Robert Smith			
39.	Wilburn Hollis			
				_



Interceptions (min. 8 interceptions)

••••	Name		-	•	Years
1.	Devon Mitchell				
	Nile Kinnick				
3.	Jovon Johnson				
4.	Desmond King				
	Damien Robinson_				
6.	Tyler Sash				
7.	Brett Greenwood				
	Steve Wilson				
	Plez Atkins				
	Brad Quast				
11.	Tom Knight				
	Merton Hanks				
	Kerry Burt	10-46	4.6	0	1984-87
	Lou King				
15.	Mike Stoops	9-194	21.6	0	1981-84
	Scott Plate	9-60	6.7	0	1990-93
	Rod Sears	9-166	18.4	1	1975-77
	Craig Clemons	9-23	2.6	0	1969-71
19.	Josh Jackson	8-168	21.0	2	2015-17
	Micah Hyde	8-142	17.8	2	2009-12
	Antwan Allen	8-78	9.8	0	2002-05
	Tarig Holman	8-36	4.5	0	1996-99
	Jason Olejniczak	8-43	5.4	1	1990-93
	Nate Creer	8-60	7.5	0	1982-85
	Bobby Stoops	8-80	10.0	0	1979-82
	Jim Caldwell	8-68	8.5	0	1973-76
	Rick Penney	8-100	12.5	0	1972-75

Tackles (min. 200 tackles)

	Name	Total	Solo	Ast	Years
1.	Larry Station				
2.	Andre Jackson	465	275	190	1972-75
3.	Abdul Hodge	453	289	164	2002-05
4.	Josey Jewell				
5.	Brad Quast				
6.	Chad Greenway	416	252	164	2002-05
7.	James Morris				
8.	Fred Barr	376	217	159	1999-02
9.	Tom Rusk	361	247	114	1975-78
10.	Matt Hughes	354	206	148	1995-98
11.	Bob Sanders	348	235	113	2000-03
12.	Dave Haight				
13.	Aaron Kampman				
14.	Melvin Foster	337	155	182	1987-90
15.	Bobby Diaco	334	175	159	1992-95
16.	George Davis	330	216	114	1983-86
17.	Christian Kirksey	315	151	164	2010-13
18.	Mike Wells	313	185	128	1990-93
	Damien Robinson	291	183	108	1993-96
20.	Jason Olejniczak	275	176	99	1990-93
21.	Todd Simonsen	272	152	120	1979-81
22.	Anthony Hitchens	270	125	145	2010-13
	Rick Penney	270	178	92	1972-75
24.	Jeremiha Hunter				
25.	Pat Dean	266	170	96	1978-81
26.	Rod Barnhart	264	165	99	1967-69
27.	Desmond King	263	174	89	2013-16
28.	John Derby	262	151	111	1988-91
29.	Craig Clemons				
30.	Jared DeVries				
31.	Dave Simms	256	147	109	1971-72
32.	Dave Bryant				

Tackles	(min. 200	tackles) - Cor	ntinued
Mama		Total	Cala	A at

	Name	Total	Solo	Ast.	Years
33.	Pat Angerer	248	87	161	2006-09
	Merton Hanks	248	166	82	1987-90
35.	Dan LaFleur				
36.	Jim Johnson	245	145	100	1987-90
37.	Mel Cole	244	144	100	1978-81
38.	Leven Weiss	240	158	82	1976-79
39.	Micah Hyde	237	153	84	2009-12
	Vernon Rollins				
41.	Antwan Allen	235	174	61	2002-05
	Kevin Spitzig	235	146	89	1980-84
43.	Bo Bower				
	Matt Kroul	234	84	150	2005-08
45.	Dave Brooks	232	134	98	1969-70
	John Harty	232	136	96	1977-80
47.	Mark Bortz	231	126	105	1979-82
48.	Bobby Stoops	230	129	101	1979-82
49.	Brett Greenwood	229	117	112	2007-10
	Roger Meyer	229	140	89	1998-01
51.	Mitch King	228	123	105	2005-08
52.	Mike Klinkenborg	224	104	120	2004-07
53.	Tanner Miller	222	118	104	2010-13
	Matt Bowen	222	142	80	1996-99
55.	A.J. Edds	221	72	149	2006-09
	Earl Douthitt				
57.	Layne McDowell				
58.	Matt Hilliard	219	126	93	1990-93
59.	Tyler Sash	217	109	108	2008-10
60.	Shanty Burks	215	151	64	1973-77
61.	Colin Cole	213	138	75	1999-02
62.	Jeff Drost	212	137	75	1983-86
63.	Parker Wildeman	211	122	89	1991-94
64.	Eddie Polly	209	120	89	1988-915
	Jim Reilly	209	129	80	1985-88
66.	Ed Miles	207	119	88	2003-06
	Brian Wise	207	136	71	1988-91
68.	Jon LaFleur	206	119	87	1994-97
69.	Leroy Smith				
70.	Miguel Merrick	202	142	60	2003-06
	Mike Dailey				
72.	Ben Niemann	201	109	92	2014-17
73.	Jordan Lomax	200	98	102	2012-15
	Larry Blue				
	Mike Dolezal	200	113	87	1998-01



Rushing Offense

	Opponent	Att-Yds	TD	Date
1.	Minnesota	47-517	7	_ 11-19-1983
2.	Washington State	65-464	6	9-27-1969
3.	Cincinnati	67-455	9	9-15-1990
4.	Wisconsin	69-439	5	11-8-1975
5.	Northwestern	49-431	6	11-9-1968
6.	California	55-429	5	1-1-1959
7.	Notre Dame	45-409	6	_ 11-24-1956
8.	Tulsa	51-408	4	9-13-1997
9.	Michigan State	63-397	3	_ 11-21-1981
10.	Washington State	51-396	7	10-3-1953

Passing Offense

	Opponent	Co-Att	Yds	TD	Date
1.	Northwestern	32-44	584	7	11-7-1987
2.	Northwestern	28-43	575	5	10-8-1983
3.	Indiana	44-62	558	3	_ 10-29-1988
4.	Texas	30-40	469	6	_ 12-26-1984
5.	Purdue	20-29	438	4	_ 10-13-1984
6.	N.C. State	30-51		3	_ 12-31-1988
7.	Indiana	36-61	426	0	_ 10-23-1999
8.	Indiana	25-39	409	3	_ 10-29-1983
9.	Northwestern	19-26	399	6	_ 10-26-1985
10.	Pittsburgh	31-48	399	3	9-17-2011

Total Offense

	Opponent	Rush-Pass	Total	Date
1.	Northwestern	138-575	713	10-8-1983
2.	Washington State	464-232	696	9-27-1969
3.	Northwestern	90-584	674	11-7-1987
4.	Cincinnati	455-207	662	9-15-1990
5.	Northern Iowa	379-279	658	9-6-1997
	Indiana	249-409	658	10-29-1983
7.	Minnesota	517-139	656	11-19-1983
8.	Utah State	320-328	648	9-28-1957
9.	Northwestern	431-208	639	11-9-1968
10.	Tulsa	408-217	625	9-13-1997

Scoring Offense

	Opponent	Score	Date
1.	Northern Iowa		10-3-1914
2.	Coe	92-0	10-10-1908
3.	Iowa Wesleyan	91-0	11-1-1890
4.	Cornell	88-0	10-1-1904
5.	Northwestern	78-6	10-29-1913
6.	Cornell	76-0	10-15-1913
7.	Des Moines	72-0	11-11-1905
8.	Utah State	70-14	9-28-1957
9.	Texas-El Paso	69-7	9-27-1986
	Grinnell	69-0	11-12-1904

Rushing Defense

	Opponent	Att-Yds	TD	Date
1.	Purdue	17-(-73)	0	_ 11-18-1989
2.	Drake	27-(-36)	0	9-14-1985
3.	Texas-El Paso	29-(-30)	0	9-27-1986
	Indiana	28-(-30)	0	_ 10-12-1957
5.	Purdue	21-(-22)	1	_ 11-17-1990
6.	Kansas State	31-(-21)	0	9-29-1951
7.	Wisconsin	20-(-18)	1	11-18-1995
8.	Kent State	19-(-13)	0	9-4-2004
	Indiana	27-(-13)	0	11-7-1992
10.	Iowa State	30-(-11)	0	9-6-1997
	Iowa State	30-(-11)	0	9-13-1986

Passing Defense

	Opponent	Co-Att	Yds	Int_	Date
1.	Notre Dame	1-8	(-7)	3	_ 10-23-1948
2.	Minnesota	0-4	0	0	_ 10-21-1972
	Purdue	0-3	0	1	_ 10-26-1968
	Ohio State	0-3	0	0	_ 11-12-1955
	Kansas State	0-8	0	2	9-24-1955
	Nebraska	2-6	0	2	_ 11-24-1945
	Wisconsin	0-5	0	1	11-3-1945
	Notre Dame	0-1	0	0	_ 10-27-1945
	Great Lakes	0-4	0	0	10-3-1942
	Michigan	0-4	0	0	10-4-1941

Total Defense

	Opponent	Rush-Pass	Total	Date
1.	Northwestern	19-30	49	10-6-1984
2.	Kansas State	67-0	67	9-24-1955
3.	Kansas State	(-21)-89	68	9-29-1951
4.	Cincinnati	23-46	69	9-15-1990
5.	N. Dakota St.	40-36	76	9-21-1946
6.	Northwestern	6-72	78	10-3-1981
	Hawaii	67-11	78	10-20-1956
8.	Wisconsin	36-46	82	10-12-1991
9.	Kansas State	11-70	81	10-31-1959
	Minnesota	59-22	81	11-14-1953

Scoring Defense

0, on 51 occasions (last at Illinois, 11/19/2016)



Rushing Offense

	Year	G	Att-Yards	TDs	Avg/G
1.	1960 _	9	439-2,284	29	253.8
2.	1968 _	10	530-2,528	32	252.8
3.	1957 _	9	453-2,170	27	241.1
4.	1959 _	9	440-2,151	24	239.0
5.	1953 _	9	456-2,147	21	238.6
6.	1954 _	9	442-2,083		231.4
7.	1990 _	12	577-2,699	38	224.9
8.	1994 _	11	474-2,431	26	221.0
9.	1975 _	11	559-2,406	18	218.7
10.	1997 _	12	552-2,604	25	217.0

Rushing Defense

	Year	G	Att-Yards	TDs	Avg/G
1.	1981 _	12	421-956	7	79.7
2.	2002 _	13	416-1065	17	81.9
3.	2004 _	12	392-1,110	8	92.5
4.	2003 _	13	480-1,205	10	92.7
5.	2008 _	12	383-1,179	7	98.2
6.	1984 _	13	474-1,308	7	100.6
7.	2010 _	13	407-1,320	13	101.5
8.	1986 _	12	461-1,246	9	103.8
9.	1990 _	12	432-1,317	16	109.8
10.	1957 _	9	372-1,014	12	112.7

Passing Offense

	Year	_ G	Co-Att	Yards	Avg/G
1.	1985	12	276-420	3,611	300.9
2.	1987	_ 13	276-448	3,796	292.0
3.	1988	_ 13	290-470	3,752	288.6
4.	1983	_ 12	194-346	3,239	269.9
5.	2005	_ 12	245-404	3,093	257.8
6.	2004	12	239-385	2,881	240.1
7.	2006	13	248-423	3,118	239.8
8.	2014	_ 13	265-437	3,081	237.0
9.	1964	_ 9	154-321	2,125	236.1
10.	1984	13	226-348	3,053	234.8
	2011	13	240-412	3,052	234.8

Passing Defense

газ	Silig	Delelise			
	Year	G	Co-Att	 Yards	Avg/G
1.	1973	11	48-107	 716	65.1
2.	1946	9	47-106	 490	65.5
3.	1974	11	50-130	 723	65.7
4.	1947	9	54-135	 626	69.6
5.	1948	9	44-115	 780	86.7
6.	1972	11	78-172	 989	89.9
7.	1960	9	71-149	 827	91.9
8.	1961	9	59-154	 858	95.3
9.	1956	10	74-153	 913	101.4
10.	1976	11	90-204	 1,151	104.6

Total Offense

	Year	G	Rush-Pass	Total	Avg/G
1.	1983 _	12	2,408-3,239	5,647	470.6
2.	1985 _	12	1,896-3,611	5,507	458.9
3.	1968 _	10	2,528-1,876	4,404	440.4
4.	2005 _	12	2,096-3,093	5,189	432.4
5.	1990 _	12	2,699-2,456	5,155	429.6
	1987 _	13	1,789-3,796	5,585	429.6
7.	2002 _	13	2,784-2,734	5,518	424.5
8.	1969 _	10	2,155-2,088	4,243	424.3
9.	1988 _	13	1,741-3,752	5,493	422.5
10.	1995 _	12	2,398-2,613	5,011	417.6

Total Defense

Year	G	Rush-Pass	Total	Avg/G
1946	9	1,217-590	1,806	200.7
1957	9	1,014-967	1,981	220.1
1956	10	1,285-783	2,068	229.8
1981	12	956-1,834	2,790	232.5
1959	9	1,037-1,098	2,135	237.2
1953	9	1,050-1,208	2,528	250.9
1960	9	1,492-827	2,319	257.7
1950	9	1,242-1,107	2,349	261.0
1961	9	1,493-858	2,351	261.2
1962	9	1,308-1,057	2,365	262.8
1962	9	1,308-1,057	2,365	262.8
	1946	1946 9 1957 9 1956 10 1981 12 1959 9 1960 9 1961 9 1962 9 1962 9	1946 9 1,217-590 1957 9 1,014-967 1956 10 1,285-783 1981 12 956-1,834 1959 9 1,050-1,098 1953 9 1,050-1,208 1960 9 1,492-827 1950 9 1,242-1,107 1961 9 1,493-858 1962 9 1,308-1,057	1946 9 1,217-590 1,806 1957 9 1,014-967 1,981 1956 10 1,285-783 2,068 1981 12 956-1,834 2,790 1959 9 1,037-1,098 2,135 1953 9 1,050-1,208 2,528 1960 9 1,492-827 2,319 1950 9 1,242-1,107 2,349 1961 9 1,493-858 2,351 1962 9 1,308-1,057 2,365

Scoring Offense (since 1940)

			/	
	Year	G	Pts	Avg/G
1.		13		
2.	1985	12	440	36.7
3.	1990	12	427	35.6
4.	1997 _	12	411	34.3
5.	2001	12	391	32.6
	1986 _	12		
7.	1968	10	322	32.2
8.	1983	12	380	31.7
9.	2015 _	14	433	30.9
10.	1995	12	368	30.7

Scoring Defense (since 1940)

	Year	G`	Pts	Avg/G
1.			84	_
2.	1953	9	91	10.1
3.	1946	9	92	10.2
4.	1959	9	100	11.1
5.	1960	9	108	12.0
6.	1940	8	98	12.3
	1941	8	99	12.3
8.	1957	9	112	12.4
9.	2008	13	169	
	1981	12	157	13.0



Rushing

(ranked according to net yards gained)

Year _Player	Δtt-Vds	TDs
1933 _Dick Crayne	_Att-143_ 161-655	_ 103 7
1934 _Dick Crayne	_101 033_ 128-432	, 7
1935 _Ozzie Simmons	113-580	, 5
1936 _Ozzie Simmons	98-592	5
1937 _Nile Kinnick	95-214	2
1938 _Jerry Niles	51-176	2
1939 _Nile Kinnick	106-374	5
1940 _Bill Green	115-483	5
1941 Bill Green	114-420	5
1942 _Charles Uknes 1943 _Bill Gallagher	_84-445	4
1943 _Bill Gallagher	_72-314	2
1944 _Bill Kersten	_106-301_	1
1945 _Arthur Johnson		
1946 _Bob Smith		
1947 _Bob Smith	_110-395_	5
1948 _Jerry Faske	_73-491	2
1949 _Ralph Doran	_53-342	4
1950 _Bill Reichardt	_138-585_	0
1951 _Bill Reichardt	_178-737_	2
1952 _George Broeder	_86-311	3
1953 _George Broeder 1954 _Eddie Vincent	_96-410	3
1954 _Eddie Vincent	_95-618	5
1955 _Eddie Vincent	_73-381	5
1956 _Ken Ploen	_86-487	6
1957 _Collins Hagler 1958 _Ray Jauch	_67-456	3
1958 _Ray Jauch	_76-524	2
1959 _Bob Jeter	_108-609_	4
1960 _Larry Ferguson	_90-665	6
1961 _Bill Perkins	_62-380	2
1962 _Larry Ferguson	_113-547_	3
1963 _Bobby Grier	_98-406	0
1964 _Dalton Kimble	_68-284	6
1965 _Silas McKinnie		
1966 _Silas McKinnie	_124-516_	1
1967 _Silas McKinnie	_166-588_	9
1968 _Ed Podolak	_154-937_	8
1969 _Steve Penney		
1970 _Levi Mitchell	_205-900_	3
1971 _Levi Mitchell	_149-623_	3
1972 _Dave Harris	_136-621_	4
1973 _Jim Jensen	_111-509_	5
1974 _Jim Jensen	_163-659_	1
1975 _Dave Schick		
1976 _Jon Lazar	_95-392	3
1977 _Jon Lazar		
1978 _Jon Lazar	_108-423_	1
1979 _Dennis Mosley		
1980 _Jeff Brown		
1981 _Phil Blatcher	_145-708_	8
1982 _Eddie Phillips	_166-806_	5
1983 _Owen Gill	_129-798_	10
1984 _Owen Gill		
1985 _Ronnie Harmon		
1986 _Rick Bayless	_216-1,150	_ 10
1987 _Kevin Harmon	_151-715_	6
1988 _Tony Stewart	_215-1,036	8
1989 _Nick Bell	_117-603_	4
1990 _Nick Bell		
1991 _Mike Saunders	_216-1,022	_ 10

Year	_Player	_Att-Yds TDs
	_Marvin Lampkin	
1993	_Ryan Terry	_157-664 5
1994	_Sedrick Shaw	_170-1,002 7
1995	_Sedrick Shaw	_316-1,477 _ 15
1996	_Sedrick Shaw	_224-1,116 9
1997	_Tavian Banks	_260-1,691 _ 17
1998	_Ladell Betts	_188-6795
1999	_Ladell Betts	_189-857 5
2000	_Ladell Betts	_232-1,090 5
2001	_Ladell Betts	_222-1,060 _ 10
2002	_Fred Russell	_220-1,264 9
2003	_Fred Russell	_282-1,355 7
2004	_Sam Brownlee	_94-2270
2005	_Albert Young	_249-1,334 8
2006	_Albert Young	_178-779 7
2007	_Albert Young	_206-9686
	_Shonn Greene	
2009	_Adam Robinson	_181-834 5
2010	_Adam Robinson	203-941 10
2011	_Marcus Coker	281-1,384 15
2012	_Mark Weisman	_159-815 8
2013	_Mark Weisman	_227-975 8
2014	_Mark Weisman	_213-812 16
2015	_Jordan Canzeri	_183-984 12
2016	_Akrum Wadley	_168-1081 10
2017	_Akrum Wadley	_252-1,109 _ 10

Passing

(ranked according to yards gained)

Year _Player	_Com-Att Yards
1943 _Roger Stephens	
1944 _Dick Woodard	
1945 _Jerry Niles	63 889
1946 _Emlen Tunnell	28-58 228
1947 _Al DiMarco	49-100 644
1948 _Al DiMarco	
1949 _Glenn Drahn	51-145 735
1950 _Glenn Drahn	55-168 835
1951 _Burt Britzmann _	68-150942
1952 _Burt Britzmann _	
1953 _Lou Matykiewicz	18-44 234
1954 _Jerry Reichow	34-73 386
1955 _Jerry Reichow	48-88 722
1956 _Ken Ploen	33-64 386
1957 _Randy Duncan _	70-1191,124
1958 _Randy Duncan _	106-179_1,397
1959 _Olen Treadway _	86-1471,014
1960 _Wilburn Hollis	
1961 _Matt Szykowny _	79-1201,078
1962 _Matt Szykowny _	59-115 737
1963 _Gary Snook	34-90 667
1964 _Gary Snook	151-311_2,062
1965 _Gary Snook	95-2301,009
1966 _Ed Podolak	
1967 _Ed Podolak	79-1621,014
1968 _Larry Lawrence _	88-1561,307
1969 _Larry Lawrence _	
1970 _Roy Bash	32-70 473
1971 _Frank Sundermar	1109-235_1,297
1972 _Kyle Skogman	24-57 356
1973 _Butch Caldwell _	

Year	_Player	Com-Att	Yards
1974	_Rob Fick _Tom McLaughlin_	79-165	1,059
1975	Tom McLaughlin	23-87	358
1976	 _Butch Caldwell	 37-101	616
1977	 _Tom McLaughlin	78-152	1,081
1978	Jeff Green	41-103	556
	Phil Suess		
1980	Phil Suess	87-166	1,031
1981	Gordy Bohannon	72-142	999
	_Chuck Long		
	_Chuck Long		
	_Chuck Long		
1985	_Chuck Long	260-388	_3,297
1986	_Mark Vlasic	108-180	_1,456
1987	_Chuck Hartlieb	217-334	_3,092
1988	_Chuck Hartlieb	288-460	_3,738
1989	_Matt Rodgers	178-312	_2,222
1990	Matt Rodgers	187-310	2,228
1991	Matt Rodgers	185-283	_2,275
1992	_Jim Hartlieb	144-226	_1,579
1993	_Paul Burmeister _	184-309	_2,152
1994	_Ryan Driscoll	78-154_	_1,018
1995	_Matt Sherman	170-295	_2,546
	_Matt Sherman		
1997	_Matt Sherman	82-158_	_1,199
1998	_Kyle McCann	86-159_	_1,179
	_Scott Mullen		
2000	_Scott Mullen	74-141_	877
2001	_Kyle McCann	167-252	_2,028
2002	_Brad Banks _Nathan Chandler	170-294	_2,573
2003	_Nathan Chandler	165-307	_2,040
2004	_Drew Tate	233-375	_2,786
2005	_Drew Tate	219-352	_2,828
2006	_Drew Tate	207-352	_2,623
2007	_Jake Christensen_	198-370	_2,269
2008	_Ricky Stanzi _Ricky Stanzi	150-254	_1,956
2009	_Ricky Stanzi	171-304	_2,417
2010	Ricky Stanzi _James Vandenberg	221-345	_3,004
2011	_James Vandenberg	237-404	_3,022
2012	_James Vandenberg	g223-389	_2,249
2013	_Jake Rudock	204-306	_2,383
2014	_Jake Rudock	213-345	_2,436
2015	_C.J. Beathard	223-362	_2,809
2016	_C.J. Beathard	170-301	_1,929
2017	_Nate Stanley	196-351	2,437



Receiving

(ranked according to yards gained)

Voor	_Player	No-Vds	TDc
	_Bill Barbour		
1944	_John Stewart	10 175 7-46	· 1
1945	_Harold Loehlein _	11-165	· 1
1946	Dick Hoerner	6-72	0
1947	Emlen Tunnell	12-262	4
	Bob McKenzie		
	Bob McKenzie		
1950	_Bill Reichardt	11-95	0
1951	_Fred Ruck	25-274	2
	_Dan McBride		
	_Frank Gilliam		
1954	_Frank Gilliam	15-223	1
1955	_Jim Gibbons	16-257	3
1956	_Jim Gibbons	17-255	4
	_Jim Gibbons		
	_Don Norton		
1959	_Don Norton	30-428	4
1960	_Felton Rogers	8-96	0
1961	_Cloyd Webb	25-425	4
	_Paul Krause		
1963	_Cloyd Webb	24-424	4
1964	_Karl Noonan	59-933	4
1965	_Karl Noonan	43-545	0
1966	_Al Bream	30-418	<u>'</u>
1967	_Al Bream	55-/03	5
1968	_Ray Manning	35-420	ɔ
1909	_Kerry Reardon _Kerry Reardon	43-738	2
1970	 _Dave Triplett	27-430 20 426	
1971	_Brian Rollins	20 -4 20	ɔ
	Brian Rollins		
	Bill Schultz		
1975	_Bill Schultz	8-238	'
1976	Tom Grine	0 230 12-195	
1977	Mike Brady	26-357	0
	_Jon Lazar		
	Brad Reid		
1980	 _Keith Chappelle	64-1,037	6
1981	Jeff Brown	20-301	2
1982	_Dave Moritz	41-605	3
1983	_Dave Moritz	50-912	5
1984	_Bill Happel	47-632	3
	_Ronnie Harmon _		
1986	_Jim Mauro	30-600	5
	_Quinn Early		
	_Marv Cook		
	_Travis Watkins		
1990	_Danan Hughes	29-410	5
	_Danan Hughes		
	_Alan Cross		
	_Harold Jasper		
1994	_Harold Jasper	33-621	2
1995	_Tim Dwight _Tim Dwight	46-816	9
1996	_IIM DWIGht	51-/51 	4
	_Tim Dwight		
	_Kahlil Hill		
	_Kevin Kasper		
2000	_Kevin Kasper _Kahlil Hill	ŏ∠-1,U1U _ ŏ∠-1,U1U _	/
∠UU I	_NAHIII	J7-041	ŏ

Year _	Player	No-Yds _	_TDs
	Maurice Brown	48-966	11
2003 _	Maurice Brown	33-507	4
2004 _	Clinton Solomon	63-905	6
2005 _	Clinton Solomon	46-800	7
2006 _	_Andy Brodell	39-724	5
2007 _	D. Johnson-Koulianos	38-482	2
2008 _	D. Johnson-Koulianos	44-639	3
2009 _	D. Johnson-Koulianos	45-750	2
2010 _	_Marvin McNutt, Jr	53-861	8
2011 _	_Marvin McNutt, Jr	82-1,315_	12
2012 _	K. Martin-Manley	52-571	2
	Keenan Davis	47-571	1
2013	K. Martin-Manley	40-388	5
2014	Tevaun Smith	43-596	3
2015	Matt VandeBerg	65-703	4
2016	Riley McCarron	42-517	4
2017	Nick Easley	51-530 _	4

Scoring

(ranked according to points scored)

Year _Player	TD-FG-PAT	Pts
1933 _Dick Crayne	7-0-0	42
1934 _Dick Crayne	7-0-0	42
1935 _Dick Crayne		
1936 _Ozzie Simmons_		
1937 _Nile Kinnick	2-0-0	12
1938 _Jerry Niles	2-0-4	16
1939 _Nile Kinnick	5-0-11	41
1940 _Bill Green		
1941 _Bill Green		
1942 _Bill Burkett		
1943 _Roger Stephens		
1944 _Nelson Smith	3-0-0	18
1945 _Art Johnson	3-0-0	18
1946 _Bob Sullivan	2-1-10	25
1947 _Bob Smith	5-0-0	30
1948 _Jack Dittmer	5-0-0	30
1949 _Bill Reichardt	4-0-20	44
1950 _Jerry Faske	4-0-0	24
1951 _George Rice	9-0-0	54
1952 _George Broeder		
Dan McBride	3-0-0	18
1953 _George Rice		
1954 _Earl Smith		
1955 _Eddie Vincent		
1956 _Ken Ploen	6-0-2	38
1957 _Bob Prescott	3-1-21	42
1958 _Willie Fleming	11-0-0	66
1959 _Don Horn	7-0-0	42
1960 _Wilburn Hollis	11-0-1	68
1961 _Joe Williams	9-0-0	54
1962 _Larry Ferguson _	3-0-0	18
1963 _Paul Krause		
1964 _Dalton Kimble	8-0-0	48
1965 _Bob Anderson	0-6-10	28
1966 _Bob Anderson	0-5-9	24
1967 _Silas McKinnie	9-0-1	56
1968 _Larry Lawrence _	10-0-0	60
1969 _Alan Schuette	0-7-24	45
1970 _Tim Sullivan 1971 _Harry Kokolus	6-0-0	36
1971 _Harry Kokolus	0-4-13	25

Year Player TD-FG-PAT Pts 1972 Dave Harris 4-0-0 24 Frank Holmes 4-0-0 24 1973 Jim Jensen 6-0-4 40 1974 Rod Wellington 5-0-0 30 1975 Nick Quartaro 0-7-19 40 1976 Nick Quartaro 0-7-18 39 1977 Dave Holsclaw 0-9-12 39 1978 Brad Reid 6-0-0 36 1979 Dennis Mosley 16-0-0 96 1980 Keith Chappelle 6-0-0 36 1981 Tom Nichol 0-11-26 59 1982 Tom Nichol 0-14-44 86 1984 Tom Nichol 0-16-41 89 1985 Rob Houghtlin 0-19-48 105 1986 Rob Houghtlin 0-14-39 81 1987 Rob Houghtlin 0-14-39 81 1987 Rob Houghtlin 0-14-39 81 <	Year	Player	TD-FG-PAT	Pts
Frank Holmes	1972	Dave Harris	4-0-0	24
1973 _ Jim Jensen		Frank Holmes	4-0-0	24
1974 _ Rod Wellington 5-0-0 30 1975 _ Nick Quartaro 0-7-19 40 1976 _ Nick Quartaro 0-7-18 39 1977 _ Dave Holsclaw 0-9-12 39 1978 _ Brad Reid 6-0-0 36 1979 _ Dennis Mosley 16-0-0 96 1980 _ Keith Chappelle 6-0-0 36 1981 _ Tom Nichol 0-11-26 59 1982 _ Tom Nichol 0-4-31 43 1983 _ Tom Nichol 0-14-44 86 1984 _ Tom Nichol 0-16-41 89 1985 _ Rob Houghtlin 0-19-48 105 1986 _ Rob Houghtlin 0-14-39 81 1987 _ Rob Houghtlin 0-14-39 81 1987 _ Rob Houghtlin 0-21-41 104 1988 _ Jeff Skillett 0-11-31 64 1989 _ George Murphy 0-4-23 35 1990 _ Nick Bell 14-0-0 84 1991 _ Mike Saunders 13-0-0 78 1992 _ Danan Hughes 6-0-1 38 1993 _ Todd Rom	1973			
1975 _ Nick Quartaro 0-7-19 40 1976 _ Nick Quartaro 0-7-18 39 1977 _ Dave Holsclaw 0-9-12 39 1978 _ Brad Reid 6-0-0 36 1979 _ Dennis Mosley 16-0-0 96 1980 _ Keith Chappelle 6-0-0 36 1981 _ Tom Nichol 0-11-26 59 1982 _ Tom Nichol 0-4-31 43 1983 _ Tom Nichol 0-14-44 86 1984 _ Tom Nichol 0-16-41 89 1985 _ Rob Houghtlin 0-19-48 105 1986 _ Rob Houghtlin 0-14-39 81 1987 _ Rob Houghtlin 0-14-39 81 1987 _ Rob Houghtlin 0-21-41 104 1988 _ Jeff Skillett 0-11-31 64 1989 _ George Murphy 0-4-23 35 1990 _ Nick Bell 14-0-0 84 1991 _ Mike Saunders 13-0-0 78 1992 _ Danan Hughes 6-0-1 38 1993 _ Todd Romano 0-19-10 49 1994 _ Kent Kahl	1974	_Rod Wellington_	5-0-0	30
1976 _ Nick Quartaro	1975	_Nick Quartaro	0-7-19	40
1977 _Dave Holsclaw 0-9-12 39 1978 _Brad Reid 6-0-0 36 1979 _Dennis Mosley 16-0-0 96 1980 _Keith Chappelle 6-0-0 36 1981 _Tom Nichol 0-11-26 59 1982 _Tom Nichol 0-14-44 86 1983 _Tom Nichol 0-16-41 89 1985 _Rob Houghtlin 0-19-48 105 1986 _Rob Houghtlin 0-19-48 105 1986 _Rob Houghtlin 0-14-39 81 1987 _Rob Houghtlin 0-21-41 104 1988 _Jeff Skillett 0-11-31 64 1989 _George Murphy 0-4-23 35 1990 _Nick Bell 14-0-0 84 1991 _Mike Saunders 13-0-0 78 1992 _Danan Hughes 6-0-1 38 1993 _Todd Romano 0-19-10 49 1994 _Kent Kahl 9-0-0 54 1995 _Sedrick Shaw 15-0-1 92 1996 _Tavian Banks 10-0-1 62 1997 _Tavian Banks 19-	1976	_Nick Quartaro	0-7-18	39
1978 _Brad Reid				
1979 _Dennis Mosley 16-0-0 96 1980 _Keith Chappelle 6-0-0 36 1981 _Tom Nichol 0-11-26 59 1982 _Tom Nichol 0-4-31 43 1983 _Tom Nichol 0-14-44 86 1984 _Tom Nichol 0-16-41 89 1985 _Rob Houghtlin 0-19-48 105 1986 _Rob Houghtlin 0-14-39 81 1987 _Rob Houghtlin 0-21-41 104 1988 _Jeff Skillett 0-11-31 64 1989 _George Murphy 0-4-23 35 1990 _Nick Bell 14-0-0 84 1991 _Mike Saunders 13-0-0 78 1992 _Danan Hughes 6-0-1 38 1993 _Todd Romano 0-19-10 49 1994 _Kent Kahl 9-0-0 54 1995 _Sedrick Shaw 15-0-1 92 1996 _Tavian Banks 10-0-1 62 1997 _Tavian Banks 19-0-0 114 1998 _Ladell Betts 5-0-0 30 Zach Bromert 0-18-4	1978	Brad Reid	6-0-0	36
1980 _Keith Chappelle 6-0-0 36 1981 _Tom Nichol 0-11-26 59 1982 _Tom Nichol 0-4-31 43 1983 _Tom Nichol 0-14-44 86 1984 _Tom Nichol 0-16-41 89 1985 _Rob Houghtlin 0-19-48 105 1986 _Rob Houghtlin 0-21-41 104 1987 _Rob Houghtlin 0-21-41 104 1988 _Jeff Skillett 0-11-31 64 1989 _George Murphy 0-4-23 35 1990 _Nick Bell 14-0-0 84 1991 _Mike Saunders 13-0-0 78 1992 _Danan Hughes 6-0-1 38 1993 _Todd Romano 0-19-10 49 1994 _Kent Kahl 9-0-0 54 1995 _Sedrick Shaw 15-0-1 92 1996 _Tavian Banks 10-0-1 62 1997 _Tavian Banks 19-0-0 114 1998 _Ladell Betts 5-0-0 30 Zach Bromert 0-18-4 30 Kahlil Hill 5-0-0	1979	_Dennis Mosley _	16-0-0	96
1982 _Tom Nichol 0-4-31 43 1983 _Tom Nichol 0-14-44 86 1984 _Tom Nichol 0-16-41 89 1985 _Rob Houghtlin 0-19-48 105 1986 _Rob Houghtlin 0-14-39 81 1987 _Rob Houghtlin 0-21-41 104 1988 _Jeff Skillett 0-11-31 64 1989 _George Murphy 0-4-23 35 1990 _Nick Bell 14-0-0 84 1991 _Mike Saunders 13-0-0 78 1992 _Danan Hughes 6-0-1 38 1993 _Todd Romano 0-19-10 49 1994 _Kent Kahl 9-0-0 54 1995 _Sedrick Shaw 15-0-1 92 1996 _Tavian Banks 10-0-1 62 1997 _Tavian Banks 19-0-0 114 1998 _Ladell Betts 5-0-0 30 Zach Bromert 0-18-4 30 Kahlil Hill 5-0-0 30 1999 _Tim Douglas 0-6-19 37 2000 _Nate Kaeding 0-12-29 <	1980	_Keith Chappelle _	6-0-0	36
1983 _Tom Nichol 0-14-44 86 1984 _Tom Nichol 0-16-41 89 1985 _Rob Houghtlin 0-19-48 105 1986 _Rob Houghtlin 0-14-39 81 1987 _Rob Houghtlin 0-21-41 104 1988 _Jeff Skillett 0-11-31 64 1989 _George Murphy 0-4-23 35 1990 _Nick Bell 14-0-0 84 1991 _Mike Saunders 13-0-0 78 1992 _Danan Hughes 6-0-1 38 1993 _Todd Romano 0-19-10 49 1994 _Kent Kahl 9-0-0 54 1995 _Sedrick Shaw 15-0-1 92 1996 _Tavian Banks 10-0-1 62 1997 _Tavian Banks 19-0-0 114 1998 _Ladell Betts 5-0-0 30 Zach Bromert 0-18-4 30 Kahlil Hill 5-0-0 30 2001 _Nate Kaeding 0-14-20 62 2001 _Nate Kaeding 0-12-49 85 2002 _Nate Kaeding 0-21-57	1981	_Tom Nichol	0-11-26	59
1984 _Tom Nichol	1982	_Tom Nichol	0-4-31	43
1985 _Rob Houghtlin 0-19-48	1983	_Tom Nichol	0-14-44	86
1986 _Rob Houghtlin 0-14-39	1984	_Tom Nichol	0-16-41 _	89
1987 _Rob Houghtlin 0-21-41	1985	_Rob Houghtlin _	0-19-48	_ 105
1988 _ Jeff Skillett 0-11-31 64 1989 _ George Murphy 0-4-23 35 1990 _ Nick Bell 14-0-0 84 1991 _ Mike Saunders 13-0-0 78 1992 _ Danan Hughes 6-0-1 38 1993 _ Todd Romano 0-19-10 49 1994 _ Kent Kahl 9-0-0 54 1995 _ Sedrick Shaw 15-0-1 92 1996 _ Tavian Banks 10-0-1 62 1997 _ Tavian Banks 19-0-0 114 1998 _ Ladell Betts 5-0-0 30 Xach Bromert 0-18-4 30 Kahlil Hill 5-0-0 30 1999 _ Tim Douglas 0-6-19 37 2000 _ Nate Kaeding 0-14-20 62 2001 _ Nate Kaeding 0-12-49 85 2002 _ Nate Kaeding 0-21-57 120 2003 _ Nate Kaeding 1-20-40 106 2004 _ Kyle Schlicher 0-21-29 92 2005 _ Kyle Schlicher 0-17-43 94 2006 _ Kyle Schlicher	1986	Rob Houghtlin	0-14-39	81
1988 _ Jeff Skillett 0-11-31 64 1989 _ George Murphy 0-4-23 35 1990 _ Nick Bell 14-0-0 84 1991 _ Mike Saunders 13-0-0 78 1992 _ Danan Hughes 6-0-1 38 1993 _ Todd Romano 0-19-10 49 1994 _ Kent Kahl 9-0-0 54 1995 _ Sedrick Shaw 15-0-1 92 1996 _ Tavian Banks 10-0-1 62 1997 _ Tavian Banks 19-0-0 114 1998 _ Ladell Betts 5-0-0 30 Xach Bromert 0-18-4 30 Kahlil Hill 5-0-0 30 1999 _ Tim Douglas 0-6-19 37 2000 _ Nate Kaeding 0-14-20 62 2001 _ Nate Kaeding 0-12-49 85 2002 _ Nate Kaeding 0-21-57 120 2003 _ Nate Kaeding 1-20-40 106 2004 _ Kyle Schlicher 0-21-29 92 2005 _ Kyle Schlicher 0-17-43 94 2006 _ Kyle Schlicher	1987	_Rob Houghtlin _	0-21-41	_ 104
1990 _Nick Bell	1988	_Jeff Skillett	0-11-31	64
1991 _Mike Saunders 13-0-0 78 1992 _Danan Hughes 6-0-1 38 1993 _Todd Romano 0-19-10 49 1994 _Kent Kahl 9-0-0 54 1995 _Sedrick Shaw 15-0-1 92 1996 _Tavian Banks 10-0-1 62 1997 _Tavian Banks 19-0-0 114 1998 _Ladell Betts 5-0-0 30 Xach Bromert 0-18-4 30 Kahlil Hill 5-0-0 30 1999 _Tim Douglas 0-6-19 37 2000 _Nate Kaeding 0-12-49 85 2001 _Nate Kaeding 0-12-49 85 2002 _Nate Kaeding 0-21-57 120 2003 _Nate Kaeding 1-20-40 106 2004 _Kyle Schlicher 0-21-29 92 2005 _Kyle Schlicher 0-17-43 94 2006 _Kyle Schlicher 0-13-32 71 2007 _Albert Young 7-0-0 42 2008 _Shonn Greene 20-0-0 120 2009 _Daniel Murray 0-19-32 <td></td> <td></td> <td></td> <td></td>				
1991 _Mike Saunders 13-0-0 78 1992 _Danan Hughes 6-0-1 38 1993 _Todd Romano 0-19-10 49 1994 _Kent Kahl 9-0-0 54 1995 _Sedrick Shaw 15-0-1 92 1996 _Tavian Banks 10-0-1 62 1997 _Tavian Banks 19-0-0 114 1998 _Ladell Betts 5-0-0 30 Xach Bromert 0-18-4 30 Kahlil Hill 5-0-0 30 1999 _Tim Douglas 0-6-19 37 2000 _Nate Kaeding 0-12-49 85 2001 _Nate Kaeding 0-12-49 85 2002 _Nate Kaeding 0-21-57 120 2003 _Nate Kaeding 1-20-40 106 2004 _Kyle Schlicher 0-21-29 92 2005 _Kyle Schlicher 0-17-43 94 2006 _Kyle Schlicher 0-13-32 71 2007 _Albert Young 7-0-0 42 2008 _Shonn Greene 20-0-0 120 2009 _Daniel Murray 0-19-32 <td>1990</td> <td>_Nick Bell</td> <td>14-0-0</td> <td> 84</td>	1990	_Nick Bell	14-0-0	84
1993 _Todd Romano 0-19-10 49 1994 _Kent Kahl 9-0-0 54 1995 _Sedrick Shaw 15-0-1 92 1996 _Tavian Banks 10-0-1 62 1997 _Tavian Banks 19-0-0 114 1998 _Ladell Betts 5-0-0 30 Xach Bromert 0-18-4 30 Kahlil Hill 5-0-0 30 1999 _Tim Douglas 0-6-19 37 2000 _Nate Kaeding 0-12-49 85 2001 _Nate Kaeding 0-12-49 85 2002 _Nate Kaeding 0-21-57 120 2003 _Nate Kaeding 1-20-40 106 2004 _Kyle Schlicher 0-21-29 92 2005 _Kyle Schlicher 0-17-43 94 2006 _Kyle Schlicher 0-13-32 71 2007 _Albert Young 7-0-0 42 2008 _Shonn Greene 20-0-0 120 2009 _Daniel Murray 0-19-32 89 2010 _Mike Meyer 0-14-31 73 2011 _Marcus Coker 15-0-0 <td>1991</td> <td>_Mike Saunders _</td> <td>13-0-0</td> <td> 78</td>	1991	_Mike Saunders _	13-0-0	78
1994 _Kent Kahl 9-0-0 54 1995 _Sedrick Shaw 15-0-1 92 1996 _Tavian Banks 10-0-1 62 1997 _Tavian Banks 19-0-0 114 1998 _Ladell Betts 5-0-0 30 Kahlil Hill 5-0-0 30 Kahlil Hill 5-0-0 30 1999 _Tim Douglas 0-6-19 37 2000 _Nate Kaeding 0-12-49 85 2001 _Nate Kaeding 0-12-49 85 2002 _Nate Kaeding 0-21-57 120 2003 _Nate Kaeding 1-20-40 106 2004 _Kyle Schlicher 0-21-29 92 2005 _Kyle Schlicher 0-17-43 94 2006 _Kyle Schlicher 0-13-32 71 2007 _Albert Young 7-0-0 42 2008 _Shonn Greene 20-0-0 120 2009 _Daniel Murray 0-19-32 89 2010 _Mike Meyer 0-14-31 73 2011 _Marcus Coker 15-0-0 90 2012 _Mike Meyer 0-17-25				
1995 _ Sedrick Shaw				
1996 _Tavian Banks 10-0-1 62 1997 _Tavian Banks 19-0-0 114 1998 _Ladell Betts 5-0-0 30 Zach Bromert 0-18-4 30 Kahlil Hill 5-0-0 30 1999 _Tim Douglas 0-6-19 37 2000 _Nate Kaeding 0-14-20 62 2001 _Nate Kaeding 0-12-49 85 2002 _Nate Kaeding 0-21-57 120 2003 _Nate Kaeding 1-20-40 106 2004 _Kyle Schlicher 0-21-29 92 2005 _Kyle Schlicher 0-17-43 94 2006 _Kyle Schlicher 0-13-32 71 2007 _Albert Young 7-0-0 42 2008 _Shonn Greene 20-0-0 120 2009 _Daniel Murray 0-19-32 89 2010 _Mike Meyer 0-14-31 73 2011 _Marcus Coker 15-0-0 90 2012 _Mike Meyer 0-17-25 76 2013 _Mike Meyer 0-16-41 89 2014 _Mark Weisman 16-0-0 96 2015 _Marshall Koehn 0-16-47 95 </td <td>1994</td> <td>_Kent Kahl</td> <td>9-0-0</td> <td> 54</td>	1994	_Kent Kahl	9-0-0	54
1997 _Tavian Banks 19-0-0 114 1998 _Ladell Betts 5-0-0 30 Zach Bromert 0-18-4 30 Kahlil Hill 5-0-0 30 1999 _Tim Douglas 0-6-19 37 2000 _Nate Kaeding 0-14-20 62 2001 _Nate Kaeding 0-12-49 85 2002 _Nate Kaeding 0-21-57 120 2003 _Nate Kaeding 1-20-40 106 2004 _Kyle Schlicher 0-21-29 92 2005 _Kyle Schlicher 0-17-43 94 2006 _Kyle Schlicher 0-13-32 71 2007 _Albert Young 7-0-0 42 2008 _Shonn Greene 20-0-0 120 2009 _Daniel Murray 0-19-32 89 2010 _Mike Meyer 0-14-31 73 2011 _Marcus Coker 15-0-0 90 2012 _Mike Meyer 0-17-25 76 2013 _Mike Meyer 0-16-41 89 2014 _Mark Weisman 16-0-0 96 2015 _Marshall Koehn 0-16-47 95 2016 _Akrum Wadley 13-0-0 78 </td <td>1995</td> <td>_Sedrick Shaw</td> <td>15-0-1</td> <td> 92</td>	1995	_Sedrick Shaw	15-0-1	92
1998 _Ladell Betts	1996	_Tavian Banks	10-0-1	62
Zach Bromert 0-18-4 30 Kahlil Hill 5-0-0 30 1999 _Tim Douglas 0-6-19 37 2000 _Nate Kaeding 0-14-20 62 2001 _Nate Kaeding 0-21-57 120 2003 _Nate Kaeding 1-20-40 106 2004 _Kyle Schlicher 0-21-29 92 2005 _Kyle Schlicher 0-17-43 94 2006 _Kyle Schlicher 0-13-32 71 2007 _Albert Young 7-0-0 42 2008 _Shonn Greene 20-0-0 120 2009 _Daniel Murray 0-19-32 89 2010 _Mike Meyer 0-14-31 73 2011 _Marcus Coker 15-0-0 90 2012 _Mike Meyer 0-17-25 76 2013 _Mike Meyer 0-16-41 89 2014 _Mark Weisman 16-0-0 96 2015 _Marshall Koehn 0-16-47 95 2016 _Akrum Wadley 13-0-0 78				
Kahlil Hill 5-0-0 30 1999 _Tim Douglas 0-6-19 37 2000 _Nate Kaeding 0-14-20 62 2001 _Nate Kaeding 0-12-49 85 2002 _Nate Kaeding 0-21-57 120 2003 _Nate Kaeding 1-20-40 106 2004 _Kyle Schlicher 0-21-29 92 2005 _Kyle Schlicher 0-17-43 94 2006 _Kyle Schlicher 0-13-32 71 2007 _Albert Young 7-0-0 42 2008 _Shonn Greene 20-0-0 120 2009 _Daniel Murray 0-19-32 89 2010 _Mike Meyer 0-14-31 73 2011 _Marcus Coker 15-0-0 90 2012 _Mike Meyer 0-17-25 76 2013 _Mike Meyer 0-16-41 89 2014 _Mark Weisman 16-0-0 96 2015 _Marshall Koehn 0-16-47 95 2016 _Akrum Wadley 13-0-0 78	1998			
1999 _Tim Douglas				
2000 Nate Kaeding 0-14-20 62 2001 Nate Kaeding 0-12-49 85 2002 Nate Kaeding 0-21-57 120 2003 Nate Kaeding 1-20-40 106 2004 Kyle Schlicher 0-21-29 92 2005 Kyle Schlicher 0-17-43 94 2006 Kyle Schlicher 0-13-32 71 2007 Albert Young 7-0-0 42 2008 Shonn Greene 20-0-0 120 2009 Daniel Murray 0-19-32 89 2010 Mike Meyer 0-14-31 73 2011 Marcus Coker 15-0-0 90 2012 Mike Meyer 0-17-25 76 2013 Mike Meyer 0-16-41 89 2014 Mark Weisman 16-0-0 96 2015 Marshall Koehn 0-16-47 95 2016 Akrum Wadley 13-0-0 78		Kahlil Hill	5-0-0	30
2001 _Nate Kaeding				
2002 _Nate Kaeding				
2003 _Nate Kaeding				
2004 _Kyle Schlicher				
2005 _Kyle Schlicher0-17-4394 2006 _Kyle Schlicher0-13-3271 2007 _Albert Young7-0-042 2008 _Shonn Greene				
2006 _Kyle Schlicher				
2007 _Albert Young 7-0-0 42 2008 _Shonn Greene 20-0-0 120 2009 _Daniel Murray 0-19-32 89 2010 _Mike Meyer 0-14-31 73 2011 _Marcus Coker 15-0-0 90 2012 _Mike Meyer 0-17-25 76 2013 _Mike Meyer 0-16-41 89 2014 _Mark Weisman 16-0-0 96 2015 _Marshall Koehn 0-16-47 95 2016 _Akrum Wadley 13-0-0 78				
2008 _Shonn Greene 20-0-0 120 2009 _Daniel Murray 0-19-32 89 2010 _Mike Meyer 0-14-31 73 2011 _Marcus Coker 15-0-0 90 2012 _Mike Meyer 0-17-25 76 2013 _Mike Meyer 0-16-41 89 2014 _Mark Weisman 16-0-0 96 2015 _Marshall Koehn 0-16-47 95 2016 _Akrum Wadley 13-0-0 78				
2009 _Daniel Murray 0-19-32 89 2010 _Mike Meyer 0-14-31 73 2011 _Marcus Coker 15-0-0 90 2012 _Mike Meyer 0-17-25 76 2013 _Mike Meyer 0-16-41 89 2014 _Mark Weisman 16-0-0 96 2015 _Marshall Koehn 0-16-47 95 2016 _Akrum Wadley 13-0-0 78	2007	_Albert Young	7-0-0	42
2010 _Mike Meyer 0-14-31 73 2011 _Marcus Coker 15-0-0 90 2012 _Mike Meyer 0-17-25 76 2013 _Mike Meyer 0-16-41 89 2014 _Mark Weisman 16-0-0 96 2015 _Marshall Koehn 0-16-47 95 2016 _Akrum Wadley 13-0-0 78				
2011 _Marcus Coker15-0-090 2012 _Mike Meyer0-17-2576 2013 _Mike Meyer0-16-41 89 2014 _Mark Weisman16-0-0 96 2015 _Marshall Koehn0-16-47 95 2016 _Akrum Wadley13-0-0 78	2009	_Daniel Murray	0-19-32	89
2012 _Mike Meyer	2010	_Mike Meyer	0-14-31	73
2013 _Mike Meyer				
2014 _Mark Weisman16-0-0 96 2015 _Marshall Koehn0-16-47 95 2016 _Akrum Wadley13-0-0 78				
2015 _Marshall Koehn0-16-47 95 2016 _Akrum Wadley13-0-0 78	2013	_Mike Meyer	0-16-41	89
2016 _Akrum Wadley13-0-0 78	2014	_Mark Weisman	16-0-0	96
2016 _Akrum Wadley13-0-0 78 2017 _Akrum Wadley13-0-0 78	2015	_Marshall Koehn	0-16-47	95
2017 _Akrum Wadley13-0-0 78	2016	_Akrum Wadley	13-0-0	78
	2017	_Akrum Wadley _	13-0-0	/8



Interceptions

(ranked according to number)

Year _Player	_No-Yards _	Avg
1954 _Jerry Reichow	2-0	0.0
1955 _Jerry Reichow	3-10	3.3
1956 _Bill Happel	4-94	_ 23.5
1957 _Collins Hagler	4-29	7.3
1958 _Don Horn	4-15	3.8
1959 _Ray Jauch	3-68	_ 22.7
1960 _Bernie Wyatt		
1961 _not available		
1962 _not available		
1963 _not available		
1964 _lvory McDowell_	4-14	3.5
1965 _not available		
1966 _Dick Gibbs	5-68	_ 13.6
1967 _Steve Wilson	7-83	11.9
1968 _Steve Wilson		
1969 _Chris Hamilton _	3-34	_ 11.3
1970 _Craig Clemons _	3-0	0.0
1971 _Craig Clemons _	4-23	5.8
1972 _Rick Penney	5-77	_ 15.4
1973 _Earl Douthitt		
1974 _Jim Caldwell	2-27	_ 13.5
1975 _Bob Elliott	2-0	0.0
1976 _Rod Sears	6-50	8.3
1977 _Rod Sears	3-116	_ 38.7
1978 _Dave Becker	3-12	4. 0
1979 _Kent Ellis		
Bobby Stoops	3-16	5.3
1980 _Tracy Crocker	3-62	_ 20.7
1981 _Lou King	8-62	7.8
1982 _Bobby Stoops		
1983 _Mike Stoops		
1984 _Devon Mitchell _		
1985 _Jay Norvell	7-93	_ 13. 3
1986 _Keaton Smiley 1987 _Kerry Burt	5-45	9.0
1987 _Kerry Burt	7-15	2. 1
1988 _Brad Quast	4-151	_ 37.8
Tork Hook	4-37	9.3
1989 _Brad Quast		
1990 _Merton Hanks	4-27	6.8

Year	_Player	No-Yards _	Avg
1991	_Carlos James Gary Clark	2-30	_ 15.0
	Gary Clark	2-5	2.5
	Scott Plate	2-4	2.0
	Eddie Polly	2-3	1.5
1992	_Carlos James	4-61	_ 15.3
1993	_Scott Plate	5-56	_ 11.2
1994	_Marquis Porter	3-32	_ 10.7
1995	_Plez Atkins	6-97	_ 16.2
	_Damien Robinson		
1997	_Eric Thigpen	3-30	_ 10.0
1998	Tarig Holman	3-0	0.0
	Eric Thigpen	3-17	5.7
1999	_Tarig Holman	3-30	_ 10.0
2000	_Ryan Hansen	3-58	_ 19.3
2001	_Bob Sanders	4-24	6.0
2002	_Derek Pagel	4-89	_ 22.2
	Jovon Johnson	4-71	_ 17.8
2003	_Jovon Johnson	6-81	_ 13.5
2004	_Antwan Allen	4-54	_ 13.5
	lovon Johnson	1_12	3 3
2005	_Jovon Johnson	3-18	6.0
	Adam Shada	3-9	3.0
2006	_Adam Shada	3-113	_ 37.7
	Miguel Merrick	3-7	2.3
	Mike Humpal _Charles Godfrey _	3-0	0.0
2007	_Charles Godfrey _	5-33	6.6
2008	_Tyler Sash	5-147	_ 29.4
	Pat Angerer	5-134	6.8
2009	_Tyler Sash	6-203	_ 33.8
2010	_Brett Greenwood _ _Tanner Miller	5-23	4.6
2011	_Tanner Miller	3-114	38.0
	Micah Hyde	3-0	0.0
2012	_Christian Kirksey_	2-86	_ 43.0
	Tom Donatell		
	Greg Castillo	2-2	1.0
2013	James Morris	4-29	7.3
2014	Desmond King	3-72	24.0
	John Lowdermilk	3-48	16.0
2015	Desmond King	8-118	14.8
2016	Desmond King	3-41	13.7
	Desmond King Brandon Snyder	3-5	1.7

Note: Players listed in boldface are current players.

Year _Player	No-Yards	Avg
1991 _Carlos James	2-30	15.0
	2-5	
Scott Plate_	2-4	2.0
Eddie Polly	2-3	1.5
1992 _Carlos James	4-61	15.3
1993 _Scott Plate		
1994 _Marquis Port	er 3-32	10.7
1995 _Plez Atkins	6-97	_ 16. 2
1996 _Damien Robi	nson6-99	16.5
1997 _Eric Thigpen		
1998 _Tarig Holmar	n 3-0	0.0
Eric Thigpen	3-17	5.7
1999 _Tarig Holmar	า3-30	10.0
2000 _Ryan Hansen		
2001 _Bob Sanders	4-24	6.0
2002 _Derek Pagel_	4-89	_ 22. 2
	on4-71	
2003 _Jovon Johnso		
2004 _Antwan Aller		
Jovon Johnso	on4-13	3.3
2005 _Jovon Johnson	on3-18	6.0
Adam Shada	3-9	3.0
2006 _Adam Shada	3-113	_ 37.7
Miguel Merri	ck3-7	2.3
Mike Humpa	l3-0	0.0
2007 _Charles Godf		
2008 _Tyler Sash	5-147	_ 29.4
Pat Angerer_	5-134	6.8
2009 _Tyler Sash		
2010 _Brett Greenw	ood 5-23	4.6
2011 _Tanner Miller	3-114	_ 38.0
Micah Hyde_	3-0	0.0
2012 _Christian Kirk		
	l2-18	
Greg Castillo	2-2	1.0
2013 James Morris	54-29	7.3
2014 Desmond Kir	ng3-72	24.0
John Lowder	milk3-48	16.0
2015 Desmond Kir	ng8-118 ng3-41	14.8
2016 Desmond Kir	ng3-41	13.7
Brandon Sny	yder3-5	

_____8-168 _____21.0

2017 Josh Jackson_

Tackles

(ranked according to total tackles)

Year Player Solo-At Total 1966 Dave Moreland 60-34 94 1967 Rod Barnhart 74-50 124 1968 Mike Phillips 77-42 119 1969 Dave Brooks 59-43 102 1970 Dave Clement 75-65 140 1971 Dave Simms 84-55 139 1972 Andre Jackson 83-88 171 1973 Dan LeFleur 75-52 127 1974 Dan LeFleur 74-41 115 1975 Andre Jackson 83-43 126 1976 Tom Rusk 105-33 138 1976 Tom Rusk 105-33 138 1977 Tom Rusk 105-33 138 1977 Tom Rusk 105-33 138 1979 Leven Weiss 72-40 112 1980 Mel Cole 72-53 125 1981 Mery Station 81-57 138 <	Vear	Dlavor	Solo-At	Total
1967 _Rod Barnhart 74-50 124 1968 _Mike Phillips 77-42 119 1969 _Dave Brooks 59-43 102 1970 _Dave Clement 75-65 140 1971 _Dave Simms 84-55 139 1972 _Andre Jackson 83-88 171 1973 _Dan LeFleur 75-52 127 1974 _Dan LeFleur 74-41 115 1975 _Andre Jackson 83-43 126 1976 _Tom Rusk 71-43 114 1977 _Tom Rusk 105-33 138 1978 _Tom Rusk 68-38 106 1979 _Leven Weiss 72-40 112 1980 _Mel Cole 72-53 125 1981 _Mel Cole 56-38 94 1982 _Larry Station 81-57 138 1983 _Larry Station 81-57 138 1984 _Larry Station 81-57 138 1985 _Larry Station 81-57 138 1984 _Larry Station 81-57 139 1985 _Larry Station 81-57 1				
1968 _Mike Phillips 77-42 119 1969 _Dave Brooks 59-43 102 1970 _Dave Clement 75-65 140 1971 _Dave Simms 84-55 139 1972 _Andre Jackson 83-88 171 1973 _Dan LeFleur 75-52 127 1974 _Dan LeFleur 74-41 115 1975 _Andre Jackson 83-43 126 1976 _Tom Rusk 105-33 138 1976 _Tom Rusk 105-33 138 1977 _Tom Rusk 105-33 138 1978 _Tom Rusk 68-38 106 1979 _Leven Weiss 72-40 112 1980 _Mel Cole 72-53 125 1981 _Mel Cole 56-38 94 1982 _Larry Station 51-37 88 1983 _Larry Station 81-57 138 1984 _Larry Station 85-52 137 1985 _Larry Station 81-57 138 1984 _Larry Station 81-57 138 1985 _Larry Station 81-57 138<	1067	_Dave Moreland	00-3 4	12/
1969 Dave Brooks 59-43 102 1970 Dave Clement 75-65 140 1971 Dave Simms 84-55 139 1972 Andre Jackson 83-88 171 1973 Dan LeFleur 75-52 127 1974 Dan LeFleur 74-41 115 1975 Andre Jackson 83-43 126 1976 Tom Rusk 105-33 138 1978 Tom Rusk 105-33 138 1978 Tom Rusk 105-33 138 1978 Tom Rusk 68-38 106 1979 Leven Weiss 72-40 112 1980 Mel Cole 72-53 125 1981 Mel Cole 56-38 94 1982 Larry Station 81-57 138 1981 Larry Station 81-57 138 1982 Larry Station 81-57 138 1983 Larry Station 81-57 139 </td <td></td> <td></td> <td></td> <td></td>				
1970 Dave Clement 75-65 140 1971 Dave Simms 84-55 139 1972 Andre Jackson 83-88 171 1973 Dan LeFleur 75-52 127 1974 Dan LeFleur 74-41 115 1975 Andre Jackson 83-43 126 1976 Tom Rusk 71-43 114 1977 Tom Rusk 105-33 138 1978 Tom Rusk 68-38 106 1979 Leven Weiss 72-40 112 1980 Mel Cole 72-53 125 1981 Mel Cole 72-53 125 1982 Larry Station 81-57 138 1983 Larry Station 81-57 138				
1971 _ Dave Simms 84-55 139 1972 _ Andre Jackson 83-88 171 1973 _ Dan LeFleur 75-52 127 1974 _ Dan LeFleur 74-41 115 1975 _ Andre Jackson 83-43 126 1976 _ Tom Rusk 105-33 138 1978 _ Tom Rusk 68-38 106 1979 _ Leven Weiss 72-40 112 1980 _ Mel Cole 72-53 125 1981 _ Mel Cole 56-38 94 1982 _ Larry Station 51-37 88 1983 _ Larry Station 81-57 138 1984 _ Larry Station 81-57 138 1985 _ Larry Station 91-38 129 1986 _ George Davis 82-47 129 1987 _ Dave Haight 81-45 126 1988 _ Jim Reilly 82-57 139 1989 _ Melvin Foster 38-78 116 1990 _ Melvin Foster 38-78 116 1990 _ Melvin Foster 36-51 107 1991 _ John Derby 69-3				
1973 Dan LeFleur 75-52 127 1974 Dan LeFleur 74-41 115 1975 Andre Jackson 83-43 126 1976 Tom Rusk 71-43 114 1977 Tom Rusk 105-33 138 1978 Tom Rusk 68-38 106 1979 Leven Weiss 72-40 112 1980 Mel Cole 72-53 125 1981 Mel Cole 56-38 94 1982 Larry Station 51-37 88 1983 Larry Station 81-57 138 1984 Larry Station 91-38 129 1985 Larry Station 91-38 129 1986 George Davis 82-47 129 1987 Dave Haight 81-45 126 1988 Jim Reilly 82-57 139 1989 Melvin Foster 38-78 116 1990 Melvin Foster 56-51 107	1071	_Dave Ciernent	/	120
1973 Dan LeFleur 75-52 127 1974 Dan LeFleur 74-41 115 1975 Andre Jackson 83-43 126 1976 Tom Rusk 71-43 114 1977 Tom Rusk 105-33 138 1978 Tom Rusk 68-38 106 1979 Leven Weiss 72-40 112 1980 Mel Cole 72-53 125 1981 Mel Cole 56-38 94 1982 Larry Station 51-37 88 1983 Larry Station 81-57 138 1984 Larry Station 91-38 129 1985 Larry Station 91-38 129 1986 George Davis 82-47 129 1987 Dave Haight 81-45 126 1988 Jim Reilly 82-57 139 1989 Melvin Foster 38-78 116 1990 Melvin Foster 56-51 107	1072	_Dave Similis	04-33	171
1974 Dan LeFleur 74-41 115 1975 Andre Jackson 83-43 126 1976 Tom Rusk 71-43 114 1977 Tom Rusk 105-33 138 1978 Tom Rusk 68-38 106 1979 Leven Weiss 72-40 112 1980 Mel Cole 72-53 125 1981 Mel Cole 56-38 94 1982 Larry Station 51-37 88 1983 Larry Station 81-57 138 1984 Larry Station 91-38 129 1986 George Davis 82-47 129 1987 Dave Haight 81-45 126 1988 Jim Reilly 82-57 139 1989 Melvin Foster 38-78 116 1990 Melvin Foster 56-51 107 1991 John Derby 69-38 107 1992 Jason Olejniczak 46-53 99				
1975 Andre Jackson 83-43 126 1976 Tom Rusk 71-43 114 1977 Tom Rusk 105-33 138 1978 Tom Rusk 68-38 106 1979 Leven Weiss 72-40 112 1980 Mel Cole 72-53 125 1981 Mel Cole 56-38 94 1982 Larry Station 51-37 88 1983 Larry Station 81-57 138 1984 Larry Station 91-38 129 1985 Larry Station 91-38 129 1986 George Davis 82-47 129 1987 Dave Haight 81-45 126 1988 Jim Reilly 82-57 139 1989 Melvin Foster 38-78 116 1990 Melvin Foster 56-51 107 1991 John Derby 69-38 107 1992 Jason Olejniczak 46-53 99 1993 Mike Dailey 82-49 131				
1976 _Tom Rusk				
1978 _Tom Rusk	19/5	_Andre Jackson	83-43	126
1978 _Tom Rusk	19/6	_Tom Rusk	/1-43	114
1979 _ Leven Weiss	19//	_Tom Rusk	105-33_	138
1980 _Mel Cole				
1981 _ Mel Cole _56-38 _94 1982 _ Larry Station _51-37 _88 1983 _ Larry Station _81-57 _138 1984 _ Larry Station _91-38 _129 1985 _ Larry Station _91-38 _129 1986 _ George Davis _82-47 _129 1987 _ Dave Haight _81-45 _126 1988 _ Jim Reilly _82-57 _139 1989 _ Melvin Foster _38-78 _116 1990 _ Melvin Foster _56-51 _107 1991 _ John Derby _69-38 _107 1992 _ Jason Olejniczak _46-53 _99 1993 _ Mike Dailey _82-49 _131 1994 _ Bobby Diaco _67-49 _116 1995 _ Bobby Diaco _62-72 _134 1996 _ Matt Hughes _92-44 _136 1997 _ Matt Hughes _60-50 _110 1998 _ Matt Bowen _76-33 _109 2000 _ LeVar Woods _58-39 _97 2001 _ Bob Sanders _78-44 _122 2002 _ Fred Barr _58-56 _114 2003 _ Abdul H				
1982 _Larry Station 51-37 88 1983 _Larry Station 81-57 138 1984 _Larry Station 85-52 137 1985 _Larry Station 91-38 129 1986 _George Davis 82-47 129 1987 _Dave Haight 81-45 126 1988 _Jim Reilly 82-57 139 1989 _Melvin Foster 38-78 116 1990 _Melvin Foster 56-51 107 1991 _John Derby 69-38 107 1992 _Jason Olejniczak 46-53 99 1993 _Mike Dailey 82-49 131 1994 _Bobby Diaco 62-72 134 1995 _Bobby Diaco 62-72 134 1996 _Matt Hughes 92-44 136 1997 _Matt Hughes 60-50 110 1998 _Matt Bowen 54-38 92 1999 _Matt Bowen 76-33 109 2000 _LeVar Woods 58-39 97 2001 _Bob Sanders 78-44 122 2002 _Fred Barr 58-56 114 2003 _Abdul Hodge 84-57 141				
1983 _Larry Station 81-57 138 1984 _Larry Station 85-52 137 1985 _Larry Station 91-38 129 1986 _George Davis 82-47 129 1987 _Dave Haight 81-45 126 1988 _Jim Reilly 82-57 139 1989 _Melvin Foster 38-78 116 1990 _Melvin Foster 56-51 107 1991 _John Derby 69-38 107 1992 _Jason Olejniczak 46-53 99 1993 _Mike Dailey 82-49 131 1994 _Bobby Diaco 67-49 116 1995 _Bobby Diaco 62-72 134 1996 _Matt Hughes 92-44 136 1997 _Matt Hughes 60-50 110 1998 _Matt Bowen 76-33 109 2000 _LeVar Woods 58-39 97 2001 _Bob Sanders 78-44 122 2002 _Fred Barr 58-56 114 2003 _Abdul Hodge 84-57 141 2004 _Abdul Hodge 98-60 158 2005 _Abdul Hodge 98-60 158				
1984 _Larry Station 85-52 137 1985 _Larry Station 91-38 129 1986 _George Davis 82-47 129 1987 _Dave Haight 81-45 126 1988 _Jim Reilly 82-57 139 1989 _Melvin Foster 38-78 116 1990 _Melvin Foster 56-51 107 1991 _John Derby 69-38 107 1992 _Jason Olejniczak 46-53 99 1993 _Mike Dailey 82-49 131 1994 _Bobby Diaco 67-49 116 1995 _Bobby Diaco 62-72 134 1996 _Matt Hughes 92-44 136 1997 _Matt Hughes 60-50 110 1998 _Matt Bowen 54-38 92 1999 _Matt Bowen 76-33 109 2000 _LeVar Woods 58-39 97 2001 _Bob Sanders 78-44 122 2002 _Fred Barr 58-56 114 2003 _Abdul Hodge 84-57 141 2004 _Abdul Hodge 98-60 158 2005 _Abdul Hodge 98-60 158 <				
1985 _ Larry Station91-38 129 1986 _ George Davis82-47 129 1987 _ Dave Haight81-45 126 1988 _ Jim Reilly82-57 139 1989 _ Melvin Foster88-78 116 1990 _ Melvin Foster				
1986 _ George Davis 82-47 129 1987 _ Dave Haight 81-45 126 1988 _ Jim Reilly 82-57 139 1989 _ Melvin Foster 38-78 116 1990 _ Melvin Foster 56-51 107 1991 _ John Derby 69-38 107 1992 _ Jason Olejniczak 46-53 99 1993 _ Mike Dailey 82-49 131 1994 _ Bobby Diaco 67-49 116 1995 _ Bobby Diaco	1984	_Larry Station	85-52	137
1987 _ Dave Haight	1985	_Larry Station	91-38	129
1988 _ Jim Reilly	1986	_George Davis	82-47	129
1989 _ Melvin Foster				
1990 _Melvin Foster56-51 107 1991 _John Derby69-38 107 1992 _Jason Olejniczak46-53 99 1993 _Mike Dailey82-49 131 1994 _Bobby Diaco67-49 116 1995 _Bobby Diaco				
1991 _ John Derby				
1991 _ John Derby	1990	_Melvin Foster	56-51	107
1993 _Mike Dailey				
1994 _Bobby Diaco 67-49 116 1995 _Bobby Diaco 62-72 134 1996 _Matt Hughes 92-44 136 1997 _Matt Hughes 60-50 110 1998 _Matt Bowen 54-38 92 1999 _Matt Bowen 76-33 109 2000 _LeVar Woods 58-39 97 2001 _Bob Sanders 78-44 122 2002 _Fred Barr 58-56 114 2003 _Abdul Hodge 84-57 141 2004 _Abdul Hodge 98-60 158 2005 _Abdul Hodge 98-60 158 2006 _Mike Klinkenborg 61-68 129 2007 _Mike Klinkenborg 46-77 123 2008 _Pat Angerer 45-62 107 2009 _Pat Angerer 48-97 145 2010 _Jeremiha Hunter 29-61 90 2011 _James Morris 52-58 110 Christian Kirksey 62-48 110 2012 _Anthony Hitchens 56-68 124 2013 _Anthony Hitchens 54-58 103 2015 _Josey Jewell 62-64 126	1992	_Jason Olejniczak	46-53	99
1994 _Bobby Diaco 67-49 116 1995 _Bobby Diaco 62-72 134 1996 _Matt Hughes 92-44 136 1997 _Matt Hughes 60-50 110 1998 _Matt Bowen 54-38 92 1999 _Matt Bowen 76-33 109 2000 _LeVar Woods 58-39 97 2001 _Bob Sanders 78-44 122 2002 _Fred Barr 58-56 114 2003 _Abdul Hodge 84-57 141 2004 _Abdul Hodge 98-60 158 2005 _Abdul Hodge 98-60 158 2006 _Mike Klinkenborg 61-68 129 2007 _Mike Klinkenborg 46-77 123 2008 _Pat Angerer 45-62 107 2009 _Pat Angerer 48-97 145 2010 _Jeremiha Hunter 29-61 90 2011 _James Morris 52-58 110 Christian Kirksey 62-48 110 2012 _Anthony Hitchens 56-68 124 2013 _Anthony Hitchens 54-58 103 2015 _Josey Jewell 62-64 126	1993	_Mike Dailey	82-49	131
1995 _Bobby Diaco				
1996 _Matt Hughes 92-44 136 1997 _Matt Hughes 60-50 110 1998 _Matt Bowen 54-38 92 1999 _Matt Bowen 76-33 109 2000 _LeVar Woods 58-39 97 2001 _Bob Sanders 78-44 122 2002 _Fred Barr 58-56 114 2003 _Abdul Hodge 84-57 141 2004 _Abdul Hodge 79-37 116 2005 _Abdul Hodge 98-60 158 2006 _Mike Klinkenborg 61-68 129 2007 _Mike Klinkenborg 46-77 123 2008 _Pat Angerer 45-62 107 2009 _Pat Angerer 48-97 145 2010 _Jeremiha Hunter 29-61 90 2011 _James Morris 52-58 110 Christian Kirksey 62-48 110 2012 _Anthony Hitchens 56-68 124 2013 _Anthony Hitchens 54-58 112 2014 _John Lowdermilk 58-45 103 2015 _Josey Jewell 62-64 126 2016 _Josey Jewell 58-66 124	1995	_Bobby Diaco	62-72	134
1997 _Matt Hughes 60-50 110 1998 _Matt Bowen 54-38 92 1999 _Matt Bowen 76-33 109 2000 _LeVar Woods 58-39 97 2001 _Bob Sanders 78-44 122 2002 _Fred Barr 58-56 114 2003 _Abdul Hodge 84-57 141 2004 _Abdul Hodge 79-37 116 2005 _Abdul Hodge 98-60 158 2006 _Mike Klinkenborg 61-68 129 2007 _Mike Klinkenborg 46-77 123 2008 _Pat Angerer 45-62 107 2009 _Pat Angerer 48-97 145 2010 _Jeremiha Hunter 29-61 90 2011 _James Morris 52-58 110 Christian Kirksey 62-48 110 2012 _Anthony Hitchens 56-68 124 2013 _Anthony Hitchens 54-58 112 2014 _John Lowdermilk 58-45 103 2015 _Josey Jewell 62-64 126 2016 _Josey Jewell 58-66 124	1996	_Matt Hughes	92-44	136
1998 _Matt Bowen54-3892 1999 _Matt Bowen76-33109 2000 _LeVar Woods58-3997 2001 _Bob Sanders78-44122 2002 _Fred Barr58-56114 2003 _Abdul Hodge84-57116 2004 _Abdul Hodge98-60		Matt Hughes	60-50	110
1999 _Matt Bowen 76-33 109 2000 _LeVar Woods 58-39 97 2001 _Bob Sanders 78-44 122 2002 _Fred Barr 58-56 114 2003 _Abdul Hodge 84-57 141 2004 _Abdul Hodge 79-37 116 2005 _Abdul Hodge 98-60 158 2006 _Mike Klinkenborg 61-68 129 2007 _Mike Klinkenborg 46-77 123 2008 _Pat Angerer 45-62 107 2009 _Pat Angerer 48-97 145 2010 _Jeremiha Hunter 29-61 90 2011 _James Morris 52-58 110 Christian Kirksey 62-48 110 2012 _Anthony Hitchens 56-68 124 2013 _Anthony Hitchens 54-58 112 2014 _John Lowdermilk 58-45 103 2015 _Josey Jewell 62-64 126 2016 _Josey Jewell 58-66 124	1998	Matt Bowen	 54-38	92
2000 _LeVar Woods 58-39 97 2001 _Bob Sanders 78-44 122 2002 _Fred Barr 58-56 114 2003 _Abdul Hodge 84-57 141 2004 _Abdul Hodge 79-37 116 2005 _Abdul Hodge 98-60 158 2006 _Mike Klinkenborg 61-68 129 2007 _Mike Klinkenborg 46-77 123 2008 _Pat Angerer 45-62 107 2009 _Pat Angerer 48-97 145 2010 _Jeremiha Hunter 29-61 90 2011 _James Morris 52-58 110 Christian Kirksey 62-48 110 2012 _Anthony Hitchens 56-68 124 2013 _Anthony Hitchens 54-58 112 2014 _John Lowdermilk 58-45 103 2015 _Josey Jewell 62-64 126 2016 _Josey Jewell 58-66 124				
2001 _Bob Sanders				
2002 _Fred Barr		Bob Sanders	78-44	122
2003 _Abdul Hodge84-57141 2004 _Abdul Hodge79-37116 2005 _Abdul Hodge98-60158 2006 _Mike Klinkenborg61-68129 2007 _Mike Klinkenborg46-77123 2008 _Pat Angerer48-97145 2010 _Jeremiha Hunter29-6190 2011 _James Morris		Fred Barr	58-56	114
2004 _Abdul Hodge	2003	Abdul Hodge	84-57	141
2005 _Abdul Hodge98-60158 2006 _Mike Klinkenborg61-68129 2007 _Mike Klinkenborg46-77123 2008 _Pat Angerer45-62107 2009 _Pat Angerer48-97145 2010 _Jeremiha Hunter29-6190 2011 _James Morris52-58110				
2006 _Mike Klinkenborg61-68129 2007 _Mike Klinkenborg46-77123 2008 _Pat Angerer45-62107 2009 _Pat Angerer48-97145 2010 _Jeremiha Hunter29-6190 2011 _James Morris52-58110 Christian Kirksey62-48110 2012 _Anthony Hitchens56-68124 2013 _Anthony Hitchens54-58112 2014 _John Lowdermilk58-45103 2015 _Josey Jewell62-64126 2016 _Josey Jewell58-66124		Abdul Hodge	,75	
2007 _Mike Klinkenborg46-77			50 60	
2008 _Pat Angerer 45-62 107 2009 _Pat Angerer 48-97 145 2010 _Jeremiha Hunter 29-61 90 2011 _James Morris 52-58 110 Christian Kirksey 62-48 110 2012 _Anthony Hitchens 56-68 124 2013 _Anthony Hitchens 54-58 112 2014 _John Lowdermilk 58-45 103 2015 _Josey Jewell 62-64 126 2016 _Josey Jewell 58-66 124	2007	_Mike Klinkenborg _	01 00 46-77	123
2009 _Pat Angerer 48-97 145 2010 _Jeremiha Hunter 29-61 90 2011 _James Morris 52-58 110 Christian Kirksey 62-48 110 2012 _Anthony Hitchens 56-68 124 2013 _Anthony Hitchens 54-58 112 2014 _John Lowdermilk 58-45 103 2015 _Josey Jewell 62-64 126 2016 _Josey Jewell 58-66 124				
2010 _Jeremiha Hunter 29-61 90 2011 _James Morris 52-58 110 Christian Kirksey 62-48 110 2012 _Anthony Hitchens 56-68 124 2013 _Anthony Hitchens 54-58 112 2014 _John Lowdermilk 58-45 103 2015 _Josey Jewell 62-64 126 2016 _Josey Jewell 58-66 124				
2011 _James Morris 52-58 110 Christian Kirksey 62-48 110 2012 _Anthony Hitchens 56-68 124 2013 _Anthony Hitchens 54-58 112 2014 _John Lowdermilk 58-45 103 2015 _Josey Jewell 62-64 126 2016 _Josey Jewell 58-66 124	2009	Jeremiha Hunter	1 0-57	۱۳۵
Christian Kirksey 62-48 110 2012 _Anthony Hitchens 56-68 124 2013 _Anthony Hitchens 54-58 112 2014 _John Lowdermilk 58-45 103 2015 _Josey Jewell 62-64 126 2016 _Josey Jewell 58-66 124	2010	_Jeremina numer	29-01	110
2012 _Anthony Hitchens 56-68 124 2013 _Anthony Hitchens 54-58 112 2014 _John Lowdermilk 58-45 103 2015 _Josey Jewell 62-64 126 2016 _Josey Jewell 58-66 124	2011	_Jairies Morris	52-56	110
2013 _ Anthony Hitchens 54-58 112 2014 _ John Lowdermilk 58-45 103 2015 _ Josey Jewell 62-64 126 2016 _ Josey Jewell 58-66 124	2012	Anthony Hitchons	02- 4 0	110
2014 _John Lowdermilk58-45 103 2015 _Josey Jewell62-64 126 2016 _Josey Jewell58-66 124	2012	_Anthony Hitchens _	50-08	1124
2015 _Josey Jewell62-64126 2016 _Josey Jewell58-66124	2013	_Antinony mitchens _	54-58	102
2015 _Josey Jewell 62-64 126 2016 _Josey Jewell 58-66 124 2017 _Josey Jewell 69-67 136	2014	_John Lowdermilk _	58-45	103
2017 _Josey Jewell58-66 124 2017 _Josey Jewell69-67 136	2015	_Josey Jewell	02-64	126
2017 _Josey Jewell69-67 136	2016	_Josey Jewell	58-66	124
	2017	_roseA remell	69-6/	136



Quarterback Sacks

Yr.	Player	Sacks-Yds.
1986	Dave Haight	
1987	Mike Burke	
1988	Joe Mott	9-69
1989	Jim Johnson	12-70
	Rod Davis	7-35
1990	Matt Ruhland	7-65
1991	Leroy Smith	18-101
1992	Larry Blue	10-72
1993	Larry Blue	11-73
1994	Parker Wildeman	10-67
	Bill Ennis-Inge	12-76
1995	Jared DeVries	12-92
1996	Jared DeVries	13-104
1997	Jared DeVries	8-85
1998	Jared DeVries	10-69
1999	Scott Pospisil	
2000	Derrick Pickens	7-26
2001	Aaron Kampman	9-34
2002	Matt Roth	10-54
2003	Matt Roth	12-83
2004	Jonathan Babineaux	
2005	Kenny lwebema	7-38
2006	Bryan Mattison	
2007	Bryan Mattison	
2008	Mitch King	4. 0-37
2009	Adrian Clayborn	
2010	Karl Klug	
2011	Mike Daniels	
2012	Joe Gaglione	
2013	James Morris	
2014	Drew Ott	
2015	Nate Meier	7.0-44
2016	Jaleel Johnson	7.5-50
2017	Anthony Nelson	7.5-39

Tackles For Loss

Yr.	Player	Tackles-Yds.
1967	Greg Allison	
1968	William Bevil	2-15 *
1,700	Daniel McDonald	2-7*
	Layne McDowell	2-1 <i>4</i> *
1969	Daniel McDonald	7-52 *
1970	Jerry Nelson	
1971	Craig Clemons	3-8 *
12/1	Richard Solomon	3-5 *
	Harry Young	3-5 *
1972	Dan Dickel	5-30 *
1972	Dan Dickel	5-30 11 ₋ 30
1973		
1975	Lynn Heil Dave Bryant	15-52
1975	Doug Benschoter	
1970	Jim Molini	10-69
19//	Steve Vazquez	0.38
1978	Davo Pockor	9-30
1976	Dave Becker Bryan Skradis	
1980	Andro Tinnott	20 152
1980	Andre Tippett	20-155
	Andre Tippett	
1982	Mark Bortz	10-50
1983 1984	Tony Wancket	10-01
1984	Vernon Little	13-81 15-65
1005	Jeff Drost	15-65
1985	Larry Station	
1006	Jeff Drost	
1986	Dave Haight	11-53
1987	Dave Haight	14-50
1988	Joe Mott	21-79
1989	Jim Johnson	21-111
1990	Rod Davis	
1991	Leroy Smith	22-119
1992	Mike Wells	17-62
1993	Mike Wells	17-70
1994	Parker Wildeman	
1995	Jared DeVries	
1996	Jared DeVries	
1997	Jared DeVries	19-81
1998	Jared DeVries	
1999	Scott Pospisil Jerry Montgomery	9-34
2000	Jerry Montgomery	
2001	Aaron Kampman	
2002	Colin Cole	18-61
2003	Jovon Johnson Jonathan Babineaux	16-92
2004	Jonathan Babineaux	25-93
2005	Abdul Hodge	
2006	Mitch King	
2007	Bryan Mattison	
2008	Mitch King	4.0-3/
2009	Adrian Clayborn	20.0-107
2010	Karl Klug	13.0-67
2011	Mike Daniels	
2012	James Morris	9. 0-40
2012	Joe Gaglione	9.0-32
2013	James Morris	18.0-68
2014	Drew Ott	12.0-54
2015	Nate Meier	
2016	Jaleel Johnson	
2017	Josey Jewell	13.5-61
* - not	all aames included	

^{* -} not all games included



Eddie Vincent vs. Purdue, 11/6/1954
Royce Mix vs. Illinois, 11/25/1972
Larry Ferguson vs. Ohio State, 11/12/1960
Tavian Banks vs. Iowa State, 9/14/1996
Rick Bayless vs. Northern Illinois, 9/20/1986
Ed Podolak vs. Northwestern, 10/22/1966
Ronnie Harmon vs. Iowa State, 9/8/1984
Larry Ferguson vs. Oregon State, 9/24/1960
Tavian Banks vs. Iowa State, 9/20/1997
Tom Smith vs. Washington State, 9/27/1969
Bob Jeter vs. California, 1/1/1959
Sedrick Shaw vs. Central Michigan, 9/3/1994
Eddie Phillips vs. Minnesota, 11/19/1983
Brad Reid vs. Wisconsin, 11/18/1978
Butch Caldwell vs. Michigan State, 11/24/1973
James Hatch vs. Illinois, 11/8/1952
Dennis Mosley vs. Iowa State, 9/17/1977
Jim Jensen vs. Indiana, 10/18/1975
Akrum Wadley vs. Nebraska, 11/25/2016
Akrum Wadley at Purdue, 10/15/2016
Jordan Canzeri vs. Illinois, 10/10/2015
Adam Robinson vs. Iowa State, 9/11/2010
Shonn Greene vs. Purdue, 11/15/2008

Pass

133
Banks to Clark vs. Purdue, 10/5/2002
Hartlieb to Early vs. Northwestern, 11/7/1987
Vlasic to Early vs. Northwestern, 10/25/1986
Stanzi to McNutt, Jr., vs. Indiana, 10/31/2009
Long to Smith vs. Northwestern, 10/26/1985
Vandenberg to McNutt, Jr., vs. Tennessee Tech, 9/3/2011
Snook to Nourse vs. Minnesota, 11/7/1964
Grogan to Smith vs. Northwestern, 10/8/1983
Beathard to T. Smith vs. Michigan State, 12/05/2015
Rudock to Duzey at Ohio State, 10/19/2013
Beathard to T. Smith vs. North Texas, 9/26/2015
Sunderman to Triplett vs. Wisconsin, 10/30/1971
Szykowny to Ferguson vs. Wisconsin, 10/20/1962
Duncan to Sessi vs. Utah State, 9/28/1957
Vandenberg to McNutt, Jr., vs. Indiana, 10/22/2011
Tate to Solomon at Purdue, 10/8/2005
Caldwell to Schultz vs. Ohio State, 11/17/1973
Lawrence to Reardon vs. Arizona, 10/4/1969
Beathard to McCarron vs. Nebraska, 11/25/2016
Long to Harmon vs. Penn State, 9/17/1983
Farmer to Mertes to Couppee vs. Minnesota, 11/15/1941
Riddle to Krause vs. Indiana, 10/12/1963
Dobrino to Smith vs. Notre Dame, 11/20/1954
McCann to Hill vs. Indiana, 10/20/2001
Mullen to Hill vs. Western Michigan, 9/16/2000
Suess to Mosley vs. Wisconsin, 10/27/1979

NOTE: Players listed in boldface are current players.

Kickoff Return

100	C.J. Jones vs. Southern California, 1/2/2003
100	Joe Williams vs. Notre Dame, 11/25/1961
100	George Rice vs. Purdue, 10/6/1951
99	Derrell Johnson-Koulianos at Ohio State, 11/14/2009
99	Norm Granger vs. Indiana, 10/10/1981
99	Bill Reichardt vs. Oregon, 10/29/1949
97	Dave Schick vs. Northwestern, 11/1/1975
96	Jordan Cotton vs. LSU, 1/01/14
95	Kerry Reardon vs. Northwestern, 11/9/1968
94	Jermelle Lewis vs. Michigan State, 10/12/2002
92	Jordan Cotton vs. Penn State, 10/20/2012
92	Levi Mitchell vs. Washington State, 9/27/1969
92	Henry Vollenweider vs. South Dakota, 9/30/1939
90	Kahlil Hill vs. Michigan State, 10/7/2000
88	Derrell Johnson-Koulianos at Minnesota, 11/27/2010
88	Kahlil Hill vs. Central Michigan, 9/5/1998
88	Dick Hoerner vs. Michigan, 11/28/1942
86	Tim Dodge at Michigan State, 10/2/1999
77	Desmond King vs. Wisconsin, 10/22/2016
77	Bill Burkett vs. Nebraska, 11/9/1940
76	Kahlil Hill vs. Penn State, 9/29/2001
75	Ricchard Carter vs. Iowa State, 9/14/1996
74	Ihmir Smith-Marsette at Nebraska, 11/24/17
72	Akrum Wadley vs. Boston College, 12/27/17

Punt	Return
95	Bill Happel at Minnesota, 11/17/1984
94	Bob Longley vs. Oregon, 10/29/1949
92	Tim Dwight vs. Indiana, 10/25/1997
90	Jovon Johnson vs. Ball State, 9/3/2005
89	Peter Marciano vs. Minnesota, 11/22/1986
86	Tim Dwight vs. Ohio State, 10/26/1996
83	Kevonte Martin-Manley vs. W. Michigan, 9/21/2013
83	Walner Belleus at Arizona State, 9/18/2004
83	Tim Dwight vs. Penn State, 10/19/1996
82	Paul Krause vs. Michigan, 11/17/1962
81	Andy Brodell vs. Iowa State, 9/13/2008
80	Gerald Mauren vs. Notre Dame, 11/21/1959
76	Earl Smith vs. Ohio State, 10/16/1954
72	Willie Fleming vs. Michigan, 11/1/1958
70	Ramon Ochoa vs. Buffalo, 9/6/2003
68	_Harold Jasper vs. Oregon, 9/24/1994
67	_Tony Collins vs. Illinois, 9/27/1997
65	C.J. Jones vs. Michigan, 10/27/2001
64	Karl Noonan vs. Oregon State, 9/25/1965
63	Kevonte Martin-Manley vs. W. Michigan, 9/21/2013
62	Kahlil Hill vs. Central Michigan, 9/5/1998
61	Tim Dwight vs. Michigan, 10/18/1997
58	Ed Hinkel vs. Northwestern, 11/2/2002
57	_Kahlil Hill vs. Illinois, 9/26/1998
56	Andy Brodell vs. Northern Illinois, 9/1/2007
55	Riley McCarron at Illinois, 11/19/2016
55	Robert Smith vs. Purdue, 10/15/1983
54	Ed Hinkel vs. Penn State, 9/28/2002
51	C.J. Jones vs. Kent State, 9/1/2001
49	Ed Hinkel at Arizona State 9/18/2004
48	Kahlil Hill vs. Northwestern, 11/10/2001
44	Desmond King vs. Nebraska, 11/25/2016
44	Tim Dwight vs. Minnesota, 11/22/1997
42	Paki O'Meara vs. Eastern Illinois, 9/04/2010



Interception Return

98	Adam Shada vs. Purdue, 10/7/2006
98	Tanner Miller vs. Northwestern, 10/15/2011
94	Brad Quast at Kansas State, 9/10/1988
94	Bobby Stearns vs. Montana, 10/2/1954
90	Rod Sears vs. Purdue, 10/22/1977
89	Brandon Snyder vs. Illinois, 10/7/17
89	Shaun Prater vs. Tennessee Tech, 9/3/2011
88	Desmond King vs. Maryland, 10/31/2015
88	Bo Bower vs. North Texas, 9/26/2015
86	Tyler Sash vs. Indiana, 10/31/2009
85	Dick Gibbs vs. Indiana, 10/30/1965
81	Brian Wise vs. Kansas State, 9/10/1988
72	Micah Hyde vs. Missouri, 12/28/2010
71	John Lowdermilk vs. LSU, 1/01/14
70	Matt Bowen vs. Indiana, 10/25/1997
68	Christian Kirksey vs. Minnesota, 9/29/2012
66	Micah Hyde vs. Michigan State, 10/30/2010
62	Derek Pagel vs. Michigan State, 10/12/2002
60	J.P. Lange vs. Indiana, 10/25/1997
60	Tom Knight vs. Indiana, 10/14/1995
58	Tyler Sash at Minnesota, 11/22/2008
57	Amari Spievey at Minnesota, 11/22/2008
57	Tom Knight vs. Indiana, 10/12/1996
52	Josh Jackson at Wisconsin, 11/11/17
52	James Morris vs. Tennessee Tech, 9/3/2011
51	Sean Considine at Penn State 10/23/2004
49	James Morris vs. Iowa State, 9/08/2012
48	Tyler Sash vs. South Carolina, 1/1/2009
47	Joe Slattery vs. Illinois, 9/26/1998
45	Tyler Sash vs. South Carolina, 1/1/2009
43	Josh Jackson at Wisconsin, 11/11/17

Fumble Return

84	Dayton Perry vs. Purdue, 10/22/1960
72	Kevin Worthy vs. Akron, 8/31/2002
52	Christian Kirksey vs. Northern Illinois, 8/31/2013
51	Kerry Cooks vs. Iowa State, 9/10/1994
47	Abdul Hodge vs. Penn State, 10/25/2003
45	Christian Kirksey vs. Penn State, 10/20/2012

Blocked Field Goal Return

87	LeVar Woods vs. Northern Illinois, 9/18/1999
85	Antwan Allen vs. Purdue, 10/05/2002

Blocked PAT Return

99 _____D.J. Johnson vs. Penn State, 9/28/2002

Field Goal

58	_Tim Douglas vs. Illinois, 9/26/1998
57	_Marshall Koehn vs. Pittsburgh, 9/19/2015
56	_Tom Nichol vs. Michigan, 10/22/1983
55	_Nate Kaeding vs. Minnesota, 11/15/2003
55	_Nate Kaeding vs. Penn State, 9/28/2002
55	_Rob Houghtlin vs. Iowa State, 9/19/1987
54	Brion Hurley vs. Iowa State, 9/14/1996
53	_Todd Romano vs. Tulsa, 9/4/1993
52	_Marshall Koehn vs. Pittsburgh, 9/21/14
52	_Rob Houghtlin vs. UCLA, 1/1/1986
51	_Nate Kaeding vs. Purdue, 10/05/2002
51	_Nate Kaeding vs. Utah State, 9/21/2002
51	_Tim Douglas vs. Illinois, 9/26/1998
51	_Tim Douglas vs. Illinois, 9/26/1998
51	Brion Hurley vs. Michigan State, 10/5/1996
51	_Dave Holsclaw vs. Michigan State, 11/19/1977
50	_Mike Meyer vs. Northern Illinois, 9/01/2012
50	_Mike Meyer vs. Iowa State, 9/10/2011
50	_Nate Kaeding at Wisconsin, 11/22/2003
50	Brion Hurley vs. Minnesota, 11/23/1996
50	Brion Hurley vs. Washington, 12/29/1995
50	Brion Hurley vs. Wisconsin, 11/18/1995
50	_Brion Hurley vs. Michigan State, 10/7/1995
50	_Rob Houghtlin vs. Northern Illinois, 9/21/1985
48	_Miguel Recinos at Northwestern, 10/21/17

Punt

82	Ryan Donahue vs. Michigan State, 10/27/2007
79	Jason Baker vs. Illinois, 9/26/1998
79	Joe Heppner vs. Wisconsin, 11/10/1973
76	Ryan Donahue vs. Northwestern, 11/3/2007
76	Jason Baker vs. Arizona State, 12/31/1997
75	David Bradley vs. Minnesota, 11/15/2003
75	Nick Gallery vs. Indiana, 10/14/1995
74	Jason Baker vs. Illinois, 10/14/2000
73	Ryan Donahue at Northwestern, 11/13/2010
73	Ryan Donahue vs. Northwestern, 11/07/2009
73	Nick Gallery vs. Ohio State, 10/26/1996
73	Nile Kinnick vs. Indiana, 10/7/1939
71	Ryan Donahue vs. Wisconsin, 10/23/2010
70	Nick Gallery vs. Purdue, 10/30/1993
70	Gary Kostrubala vs. Michigan State, 10/5/1985
69	Jason Baker vs. Iowa State, 9/16/2000
69	Nick Gallery vs. Indiana, 10/12/1996
69	Reggie Roby vs. Purdue, 11/7/1981
69	Dan Matter vs. Illinois, 9/11/1976
68	Ryan Donahue at Purdue, 10/20/2007
61	Ryan Gersonde at Northwestern, 10/21/17

83 ____Lonnie Rogers vs. Oregon State, 9/26/1962



Kickoff Returns

100C.J. Jones vs. Southern California, 1/2/2003
100Joe Williams vs. Notre Dame, 11/25/1961
100George Rice vs. Purdue, 10/6/1951
99Derrell Johnson-Koulianos at Ohio State, 11/14/2009
99Norm Granger vs. Indiana, 10/10/1981
99Bill Reichardt vs. Oregon, 10/29/1949
97Dave Schick vs. Northwestern, 11/1/1975
95Kerry Reardon vs. Northwestern, 11/9/1968
94Jermelle Lewis vs. Michigan State, 10/12/2002
92Jordan Cotton vs. Penn State, 10/20/2012
92Levi Mitchell vs. Washington State, 9/27/1969
92Henry Vollenweider vs. South Dakota, 9/30/1939
90Kahlil Hill vs. Michigan State, 10/7/2000
88Derrell Johnson-Koulianos at Minnesota, 11/27/2010
88Kahlil Hill vs. Central Michigan, 9/5/1998
88Dick Hoerner vs. Michigan, 11/28/1942
77Bill Burkett vs. Nebraska, 11/9/1940
43Ernest Crank vs. Northwestern, 11/14/1992

Punt Returns		
(Does not include blocked punt returns)		
95Bill Happel vs. Minnesota, 11/17/1984		
94Bob Longley vs. Oregon, 10/29/1949		
92Tim Dwight vs. Indiana, 10/25/1997		
90Jovon Johnson vs. Ball State, 9/3/2005		
89Peter Marciano vs. Minnesota, 11/22/1986		
86Tim Dwight vs. Ohio State, 10/26/1996		
83Kevonte Martin-Manley vs. W. Michigan, 9/21/2013		
83Walner Belleus at Arizona State, 9/18/2004		
83Tim Dwight vs. Penn State, 10/19/1996		
82Paul Krause vs. Michigan, 11/17/1962		
81Andy Brodell vs. Iowa State, 9/13/2008		
80Gerald Mauren vs. Notre Dame, 11/21/1959		
76Earl Smith vs. Ohio State, 10/16/1954		
72Willie Fleming vs. Michigan, 11/1/1958		
68Harold Jasper vs. Oregon, 9/24/1994		
67Tony Collins vs. Illinois, 9/27/1997		
65C.J. Jones vs. Michigan, 10/27/2001		
64Karl Noonan vs. Oregon State, 9/25/1965		
63Kevonte Martin-Manley vs. W. Michigan, 9/21/2013		
62Kahlil Hill vs. Central Michigan, 9/5/1998		
61Tim Dwight vs. Michigan, 10/18/1997		
58Ed Hinkel vs. Northwestern, 11/2/2002		
57Kahlil Hill vs. Illinois, 9/26/1998		
55Riley McCarron at Illinois, 11/19/2016		
55Robert Smith vs. Purdue, 10/15/1983		
44Tim Dwight vs. Minnesota, 11/22/1997		

Interception Returns

98	Tanner Miller vs. Northwestern, 10/15/2011
98	Adam Shada vs. Purdue, 10/7/2006
94	Brad Quast vs. Kansas State, 9/10/1988
94	Bobby Stearns vs. Montana, 10/2/1954
90	Rod Sears vs. Purdue, 10/22/1977
89	Brandon Snyder vs. Illinois, 10/7/17
89	Shaun Prater vs. Tennessee Tech, 9/3/2011
88	Desmond King vs. Maryland, 10/31/2015
88	Bo Bower vs. North Texas, 9/26/2015
86	Tyler Sash vs. Indiana, 10/31/2009
85	Dick Gibbs vs. Indiana, 10/30/1965
81	Brian Wise vs. Kansas State, 9/10/1988
72	Micah Hyde vs. Missouri, 12/28/2010
70	Matt Bowen vs. Indiana, 10/25/1997
68	Christian Kirksey vs. Minnesota, 9/29/2012
66	Micah Hyde vs. Michigan State, 10/30/2010
62	Derek Pagel vs. Michigan State, 10/12/2002
60	J.P. Lange vs. Indiana, 10/25/1997
60	Tom Knight vs. Indiana, 10/14/1995
57	Amari Spievey at Minnesota, 11/22/2008
57	Tom Knight vs. Indiana, 10/12/1996
52	Josh Jackson at Wisconsin, 11/11/17
47	_Joe Slattery vs. Illinois, 9/26/1998
47	_Jovon Johnson vs. Northern Iowa, 9/17/2005
47	Chad Greenway vs. Kent State, 9/04/2004
47	Chris Smith vs. Miami, OH, 9/08/2001
43	Josh Jackson at Wisconsin, 11/11/17
41	Desmond King at Purdue, 10/15/2016
35	Desmond King vs. Indiana, 10/11/2014
35	B.J. Lowery vs. Western Michigan, 9/21/2013
34	Josey Jewell vs. North Texas, 9/26/2015
34	Jason Olejniczak vs. Wisconsin, 10/13/90
33	Shaun Prater vs. Penn State, 10/2/2010
31	Plez Atkins vs. Northern Iowa, 9/09/95
30	Amani Hooker vs. Ohio State, 11/4/17
28	Tom Knight at Northwestern, 11/11/95
23	Plez Atkins vs. New Mexico State, 9/30/95
20	Broderick Binns at Arizona, 9/18/2010
18	Christian Kirksey at Indiana, 11/03/2012
17	John Lowdermilk vs. Nebraska, 11/28/2014
13	B.J. Lowery vs. Western Michigan, 9/21/2013
4	Parker Hesse at Nebraska, 11/27/2015

Fumble Returns

84	Dayton Perry vs. Purdue, 10/22/1960
72	Kevin Worthy vs. Akron, 8/31/2002
52	Christian Kirksey vs. Northern Illinois, 8/31/2013
51	Kerry Cooks vs. Iowa State, 9/10/1994
9	Micah Hyde vs. Purdue, 11/10/2012

Blocked Field Goal Returns

87	LeVar Woods vs. Northern Illinois, 9/18/1999
85	Antwan Allen vs. Purdue, 10/05/2002

Blocked PAT Return

99 _____D.J. Johnson vs. Penn State, 9/28/2002



NEWSPAPERS

Associated Press

Telephone: 515-243-3281 or 1-800-453-2113 505 5th Ave., Suite 1000 Des Moines, Iowa 50309 Sports Editor: Luke Meredith E-mail: Imeredith@ap.org Iowa City office: 319-337-5615

The Burlington Hawk Eye

Box 10, 800 S. Main St. Burlington, lowa 52601-0010 Telephone: 319-754-8461 Sports Editor/ Football Writer: John Bohnenkamp E-mail: jbohnenkamp@thehawkeye.com

Cedar Rapids Gazette

Telephone: 319-398-8258 500 Third Ave. SE Cedar Rapids, Iowa 52401 Football Writer: Marc Morehouse E-mail:

marc.morehouse@thegazette.com

Columnist: Mike Hlas E-mail: mike.hlas@thegazette.com

Daily Iowan

Telephone: 319-335-5848 E131 AJB University of Iowa Iowa City, Iowa 52242 Sports Editor: Pete Ruden E-mail: peter-ruden@uiowa.edu

Des Moines Register

Telephone: 515-284-8162 400 Locust St., Suite 500 Des Moines, Iowa 50309 Football Writer: Chad Leistikow E-mail: cleistik@dmreg.com

Iowa City Press Citizen

Telephone: 319-339-7367 123 N. Linn St., Suite 2E Iowa City, Iowa 52245 Football Writer: Mark Emmert E-mail: MEmmert@dmreg.com

Moline Dispatch

Telephone: 800-272-6397 or 309-757-4974 1720 Fifth Ave. Moline, Illinois 61265 Football Writer: Marc Nesseler E-mail: nesseler@qconline.com

Quad City Times

Telephone: 1-800-¬437-4648 500 E. Third St. Davenport, Iowa 52801 Football Writer: Steve Batterson E-mail: <u>sbatterson@actimes.com</u> Sports Columnist: Don Doxsie E-mail: <u>ddoxsie@gctimes.com</u> Sports Editor: Adam Soebbing E-mail: <u>asoebbing@actimes.com</u>

Waterloo Courier

Telephone: 319-291-1469/1-800-798-1702 100 E. 4th Street Waterloo, Iowa 50704 Football Writer: Doug Newhoff Doua.Newhoff@wcfcourier.com

TELEVISION

KCCI-TV (CBS)

Telephone: 515-247-8811 888 Ninth St. Des Moines, Iowa 50309 Sports Director: TBA E-mail: sports@kcci.com

KCRG-TV (ABC)

Telephone: 319-398-8325 or 365-9999 or 1-800-332-5443 501 Second Ave. SE Cedar Rapids, Iowa 52401 Sports Director: Scott Saville E-mail: scott.saville@kcrg.com

KGAN-TV (CBS)

Telephone: 319-730-6153 600 Old Marion Road NE Cedar Rapids, Iowa 52402 Interim Sports Director: Zach Hanley E-mail: <u>zrhanley@sbqtv.com</u>

KWQC-TV (NBC)

Telephone: 563-383-7079 805 Brady St. Davenport, Iowa 52803 Sports Director: Joey Donia E-mail: news@kwqc.com

KWWL-TV (NBC)

Telephone: 319-291-1290 or 1-800-484-9639 500 E. 4th St. Waterloo, Iowa 50703 Sports Director: Rick Coleman E-mail: <u>rcoleman@kwwl.com</u>

WHBF-TV (CBS)

Telephone: 309-786-5441, ext. 150 231 18th St. Rock Island, Illinois 61201 Sports Director: Jay Kidwell Iowa Reporter: Adam Rossow E-mail: arossow@whbf.com

WHO-TV (NBC)

Telephone: 515-242-3739 or 1-800-835-1313 1801 Grand Ave. Des Moines, Iowa 50308 Sports Director: Keith Murphy E-mail: Sports@whotv.com

WOI-TV (ABC)

Telephone: 515-457-9645, ext. 137 3903 West Town Parkway West Des Moines, Iowa 50266 Sports Director: Jon Schaeffer E-mail: jschaeffer@weareiowa.com

WQAD-TV (ABC)

Telephone: 309-736-3325 or 736-3300 3003 Park 16th St. Moline, Illinois 61265 Sports Director: Matt Randazzo E-mail: <u>matt.randazzo@wqad.com</u>

RADIO

KCJJ

Telephone: 319-354-1242 PO Box 2118 Iowa City, Iowa 52244 Sports: Richard Podhaisky E-mail: kcjjam@gmail.com

KGYM

Telephone: 319-363-2061 1110 26th Ave. SW Cedar Rapids, Iowa 52404 Sports Director: Scott Unash E-mail: scott.unash@1600espn.com

KKRQ

Telephone: 319-3395-0530 iHeartMedia Cedar Rapids/Iowa City Senior VP of Programming: JJ Cook E-mail: JJCook@iheartmedia.com

KMRY

Telephone: 319-393-1450 1957 Blairs Ferry Road NE Cedar Rapids, Iowa 52402 Sports: Jim Ecker

E-Mail: Sports@kmryradio.com

KRUI

Telephone: 319-335-9525 379 IMU

Iowa City, Iowa 52242 Sports Director: Camden Palmisano E-mail: cpalmisano@krui.fm

KXIC

Telephone: 319-354-9500 1 Stephen Atkins Drive Iowa City, Iowa 52240 Program Director: Mark Pitz E-mail: MarkPitz@iheartmedia.com

KXNO

Telephone: 515-245-8900 2141 Grand Ave. Des Moines, Iowa 50312 Program Director: Andrew Downs E-mail: AndrewDowns@iheartmedia.com

RADIO IOWA

Telephone: 515-282-1984 2700 Grand Ave., Suite 103 Des Moines, Iowa 50312 Sports Director: Todd Kimm E-mail: <u>tkimm@learfield.com</u> Reporter: Dar Danielson E-mail: <u>DDanielson@learfield.com</u>

WHO

Telephone: 515-245-8900 2141 Grand Ave. Des Moines, Iowa 50312 Program Director: Mike Dorwart E-mail: mike@WHORadio.com

WMT

Telephone: 319-395-0530 or 1-800-933-7767 600 Old Marion Rd. NE Cedar Rapids, Iowa 52402 Program Director: Randy Lee E-mail: RandyLee@wmtradio.com Sports: Andy Petersen E-mail: andypetersen@iheartmedia.com

WEBSITES

AllHawkeyes.com

Editor: Pat Harty E-Mail:

AllHawkeyesPat@gmail.com Telephone: 319-359-8603

HawkeyesMic.com

Editor/Publisher: John Patchett E-Mail: john@hawkeyesmic.com Reporter/Contributor: Tyler Tjelmeland E-Mail: tyler@hawkeyesmic.com Reporter/Contributor: Jack Brandsgard E-Mail:

jbrandsgard@hawkeyesmic.com Telephone: 319-800-9100 or

866-744-2957

HawkeyeNation.com

Iowa Reporter: Rob Howe E-Mail: <u>robhowehn@gmail.com</u> Telephone: 319-621-4850

HawkeyeReport.com

Editor: Tom Kakert E-mail: Tkakert@aol.com Telephone: 563-508-4641

TheAthletic.com

Writer: Scott Dochterman E-Mail:

scottdochterman@gmail.com Cell Phone: (816) 752-0780

Voice of the Hawkeyes

Editor: Todd Brommelkamp E-mail:

editor@voiceofthehawkeyes.com Telephone: 319-530-2272



The Iowa Hawkeyes play their home football games in Kinnick Stadium (capacity 69,250), located on the west campus in the heart of the University's athletic complex. It is a few minutes drive from Interstate 80 and 380 and is less than 30 minutes from the Eastern Iowa Airport in Cedar Rapids.

The Paul J. Brechler Press Box is on the west side and accessible by elevator or stairs. The facility is named in honor of the former UI athletic director (1947-60). It was completed prior to the 2006 season as part of the two-year, \$90 million renovation of Kinnick Stadium.

The four-level facility extends from goal line to goal line. The media section, including the press section, radio and television booths and game management operations, are located on the fourth level. Level one includes private suites and indoor club seating, level two includes outdoor club seating and level three is private suites.

Refreshments and snacks are available throughout each game. A pregame meal is served for the media, as well as sandwiches postgame.

Ferentz Conferences/Interview Requests - Coach Kirk Ferentz holds a media conference each Tuesday during the season in the Stew and LeNore Hansen Football Performance Center. Players are also available, upon request, each Tuesday.

Player requests must be made following each game, either after a Saturday game or by 9 a.m. (CT) Sunday morning, for the following week. Out of town media should contact the UI Athletic Communications office on Mondays to arrange telephone interviews.

Coach Ferentz is available each Tuesday during the Big Ten Conference coaches tele-conference (11:40 a.m., CT), and, is also available via tele-conference for visiting media outlets. Those tele-conferences are held each Tuesday. Contact UI Athletic Communications for the tele-conference times, phone number and passcode.

Credentials - Season and single-game credential requests for lowa football may be requested online. Please apply for credentials at hawkeyesports.com/media, or contact Traci Wagner (traci-wagner@uiowa.edu, 319-335-9411) for instructions. Season requests must be received by Aug. 17 to assure a season seat in the press box.

Once a credential request is submitted, you will receive an automatic reply stating that your request has been received. You will receive another notification when your request has been approved or denied. Credentials will be mailed if the request is received 10 days prior to a game. Credentials may also be picked up in the Athletic Communications office before 2 p.m. on the Friday prior to game day, or left at the media Will Call gate (Gate I, northeast corner) at Kinnick Stadium on game day. Late requests that cannot be picked up in advance will not include parking.

Reporters may not use a credential to cover the game for another newspaper, television station, radio station or internet site. Failure to comply will result in both agencies credentials being revoked for the entire season.

Credential language, which appears on all credentials issued for Iowa football, is printed on the following page of this guide. All rules and regulations listed are enforced by the University of lowa Athletics Department and the Big Ten Conference.

Parking - Requests for parking should be made when requesting credentials online. Media parking is located in Ramp 3 at the northeast corner of Kinnick Stadium (corner of Hawkins Drive and Evashevski Drive), or Ramp 4, east of the southeast corner of the stadium (South Grand Avenue).

To access Ramp 3 (address is 800 Evashevski Drive, Iowa City), you must approach Ramp 3 from the north on Hawkins Drive, as Hawkins Drive is closed to traffic between Evashevski Drive and Melrose Avenue 2.5 hours prior to kickoff.

For best access to Ramp 4 (address is 39 South Hospital Drive), use Melrose Avenue from the west, turn left on South Grand Avenue, and turn left into Ramp 4. From the east, use Grand Avenue from Riverside Drive and turn right into Ramp 4 from South Grand

Television stations needing satellite truck parking must contact Traci Wagner (319-335-9411) early in the week prior to that Saturday's game, to make arrangements.

Media Entrances - Members of the media are encouraged to enter Kinnick Stadium at the northeast corner of the stadium (Gate I, immediately across from Ramp 3) and proceed through the north and west concourses to elevator F, located at the midway point of the west stands. Media may also enter through Gate F on the west side of Kinnick Stadium.

Photo/TV Credentials - Photo credentials must be requested following the same guidelines as mentioned above. A photographer's room is located at the northwest corner of the Kinnick Stadium playing field. Photo credentials must be presented in order to receive a vest for sideline photography. Entrance to the photo room is through the tunnel in the middle of the west concourse. From the playing field, the photo room may be accessed though the tunnel at the northwest corner of the field.

Photo vests much be checked out from the photo room and worn to allow access to the playing field. Vests must be returned to the photographer's room 10-15 minutes following the conclusion of each game.

Television stations are not allowed to video tape from the press box. TV camera personnel on the sidelines must adhere to all sideline policies.

Services - Complete play-by-play, halftime statistics, final team and individual stats, complete defensive stats, drive charts, participation charts and quotes from both head coaches are available following each home game. Stat Broadcast is available for each home game via livestats.hawkeyesports.com/.

The Kinnick Stadium press facility closes four hours following the conclusion of postgame press conferences.

Telephones - lowa provides a limited number of telephones in the main press box area for use on a first-come, first-serve basis. Media requiring their own phone lines should call 319-335-2945 and ask for a work order clerk.

High Speed Internet Access - Hard wire high speed internet access is available at every media seat in the Kinnick Stadium press box. Wireless internet access is available, with a username and password, both in the press box and in the postgame interview rooms. Please ask for IT assistance in the press box should you need wireless access on game day.



Postgame Information via E-Mail - All game statistics, notes, and quotes are e-mailed from Kinnick Stadium following Iowa home games when requested. This information is filed in PDF format and is sent within 30-45 minutes following home games. To receive this information, contact a member of the lowa Athletic Communications staff. This information is also posted on the lowa website, hawkeyesports.com, following each home game throughout the season.

Press Conference Transcripts - Transcripts of Tuesday press conferences and home game postgame press conferences with Coach Kirk Ferentz, are provided by ASAP Transcripts. Transcripts of Ferentz press conferences are available for download via hawkeyesports.com and e-mail. Hard copy transcripts of press conferences following home games are also distributed to members of the media.

Accommodations - A directory of hotels, motels, restaurants and available air transportation can be found on page 254 of this guide. The UI Athletic Communications office does reserve a block of rooms at the Radisson Inn in Coralville, and those are available on a first-come, first-serve basis. Contact Rhonda Wetjen in the UI Athletic Communications office (319-335-9411) for reservations.

Postgame Interviews - Members of the media should contact Steve Roe or Matt Weitzel with player requests prior to leaving the press box. UI Athletic Communications staff will be departing the press box with approximately five minutes remaining in the game.

Both team locker room facilities are located beneath the south end zone stands. All player and coaches interviews will take place in the designated media rooms. You may follow a member of the UI Athletic Communications staff from the press box or ask for directions on getting to the postgame media rooms.

Both head coaches are available (in different interview rooms) following the cooling off period, with player interviews to follow. Coach Ferentz' postgame comments are televised on the monitors in the media section of the Brechler press box. Quotes from both head coaches are distributed following the interview sessions.

The lowa locker room is closed to the media. Selected lowa players are available in the lowa interview room.

Field Access - Credentialed members of the media are allowed field access up to one hour prior to kickoff. Members of the media are not allowed field access during the game until five minutes or less remain in the contest. Members of the media will be held at the northwest corner of the playing field until under two minutes remain, and will then be allowed to proceed immediately to the north end zone for postgame interviews.

Recruit Interviews - The University of Iowa is committed to full compliance with NCAA Division I rules, and per NCAA Rule 13.10.1, members of the media are not allowed to have any type of in-person, face-to-face contact with a prospective student-athlete and/ or interview a prospective student-athlete (either by telephone or any other communication medium) while that prospective student-athlete is vising the University of Iowa in conjunction with our athletics programs (i.e., official or unofficial visits).

Any violation of this rule falls solely on the University of Iowa. Therefore, if a member of the media is unable to adhere to this rule and becomes a liability, the University of Iowa will retain the right to revoke media credentials.

The Hawkeye Radio Network - Fans of the University of Iowa following the Hawkeyes on radio can tune in on their favorite station throughout the state of Iowa and the Midwest.

The radio voice of the Hawkeyes is Gary Dolphin, a Cascade, lowa native who handles all play-by-play action of both lowa football and men's basketball. In addition, Dolphin also serves as the host of the weekly coach's shows during the season with football Coach Kirk Ferentz and men's basketball Coach Fran McCaffery. Dolphin is a three-time Iowa Sportscaster of the Year. He is in his 22nd year of broadcasting lowa football and basketball on the Hawkeye Radio Network. Dolphin, overall, is in his 46th year of play-by-play broadcasting, which includes seven years of broadcasting basketball games for Northwestern University. He served as the Network Television Coordinator for the Chicago Bears from 1989-99.

Dolphin is joined on all University of Iowa football broadcasts by former Hawkeye and NFL great Ed Podolak. A native of Atlantic, lowa, Podolak was a three-year letterman for the Hawkeyes (1966-68) as a quarterback and running back. He enjoyed a lengthy professional career with the Kansas City Chiefs and is a member of the Chiefs Hall of Fame. He has been a part of Iowa football broadcasts for 36 years and over 435 games. Iowa's sideline reporter is Rob Brooks, son of Hall of Fame broadcaster, Bob Brooks.

The Hawkeye Radio Network, a production of Learfield Communications, Inc. of Jefferson City, Missouri, blankets the state of lowa and bordering states with more than 50 stations providing live coverage. The Hawkeyes can also be heard on the World Wide Web (hawkeyesports.com) via Hawkeye All-Access, and on Sirius and XM satellite radio.

Credential Language - The following is the information printed on the University of Iowa game day media credential. All rules and regulations listed are enforced by the University of Iowa Athletics Department and the Big Ten Conference.

This working credential is subject in all respects to the Media Credential Criteria and Policies set forth by the Big Ten Conference as in effect from time to time. This working credential is issued for the sole purpose of providing facility access to an accredited agency's employee who has a legitimate working function (media or game service) in conjunction with this event. It is non-transferable and nonassignable and any duplication or alteration of this document is prohibited. Any unauthorized use of this credential subjects the bearer to ejection from the facility and prosecution for criminal trespass. Any secondary use of any picture, photograph, audio description, video, film/tape, drawing or other description of a game taken or made by the accredited organization or individual to whom this credential has been issued (including, but not limited to use in delayed editorial or non-editorial advertising, sales promotion or merchandising) is prohibited without prior specific written approval of the Big Ten Conference. Nothing in these terms and conditions authorizes or allows bearer to violate any of the trademarks, copyright and other proprietary rights of the Big Ten Conference. A maximum of two minutes (2:00) of game video footage (without audio) may be utilized during the seven days following the conclusion of the game solely within regularly scheduled bona fide news programming distributed via television, including such television programming simulcast on the internet, wireless or other forms of media, but otherwise may not be distributed on the internet, wireless or other forms of media.

ACCEPTANCE OF THIS CREDENTIAL CONSTITUTES AGREEMENT BY THE BEARER AND HIS OR HER ORGANIZATION TO ABIDE BY THE FOREGOING CONDITIONS.



Air Transportation from Eastern Iowa Airport

Allegiant Air	702-505-8888	Frontier Airlines	800-432-1359	
American Airlines		United Airlines		
Delta Airlines				
Hotels/Motels - Area Code is 319				
Alexis Park Inn & Suites, 1165 S. Riverside [337-8665			
Americinn, 2597 Holiday Road, Coralville	625-2400			
Baymont Inn & Suites, 200 6th St., Coralvill	337-9797			
Clarion Highlander Hotel, 2525 N. Dodge S	354-2000			
Comfort Inn & Suites, 214 W. 9th St., Coral	337-8382			
Comfort Suites, 2431 James St., Coralville_	338-3400			
Coralville Marriott Hotel and Conference C	688-4000			
Country Inn & Suites, 2571 Heartland Pl., C	545-8464			
Days Inn & Suites, 704 1st Ave., Coralville _	351-0400			
Dutch Country Inn, 110 E. Ave., Kalona	656-3611			
Fairfield Inn & Suites, 214 9th St., Coralville				
Graduate Iowa City, 210 S. Dubuque St., Io	wa City		337-4058	
Hampton Inn, 1200 1st Ave., Coralville	351-6600			
Hampton Inn, 4 Sturgis Corner Dr., Iowa Ci				
Heartland Inn, 87 2nd St., Coralville	351-8132			
Heritage Inn Amana Colonies, 2185 U Ave.				
Hilton Garden Inn, 328 S. Clinton St., Iowa	248-6100			
Holiday Inn Express Hotel & Suites, 970 25				
Home 2 Suites, 740 Coral Ridge Ave., Coral	337-5011			
Homewood Suites by Hilton, 921 E. 2nd St	338-3410			
HotelVetro Studio Suites, 201 S. Linn St., Io	337-4961			
Hyatt Place Iowa City Downtown, 255 E. Co	481-5800			
Iowa House Hotel, 121 Iowa Memorial Uni	335-3513			
MainStay Suites, 2491 Holiday Rd., Coralvil	625-2200			
Quality Inn, 209 W. 9th St., Coralville	351-8144			
Radisson Hotel, 1220 1st Ave., Coralville	351-5049			
Ramada Williamsburg, 2211 U Ave., Willian	668-1175			
Residence Inn by Marriott, 2681 James St.,	338-6000			
Riverside Golf Resort, 3184 Hwy. 22, Rivers	648-1234			
Sleep Inn & Suites, 485 Madison Ave. N, No	665-2700			
Springhill Suites, 1001 25th Ave., Coralville	625-1001			
Super 8 Motel, 611 1st Ave., Coralville	337-8388			
The Hotel at Kirkwood Center, 7725 Kirkwo	848-8700			

Dining Options

For complete listings of restaurants in the lowa City-Coralville area, please visit:

http://www.thinkiowacity.com/restaurants
http://downtowniowacity.com/eat-drink



Travel Lodge, 2216 N. Dodge St., Iowa City_

In Memory George Kampling

George Kampling, longtime sports editor of the Clinton Herald, passed away on December 24, 2017. He was 87.

Kampling became the sports editor at the Clinton Herald in 1970, and

held that position until his retirement in 1995. He served as the sports information director at Mt. St. Clare College following his retirement from the Herald.

Kampling was a clerk with the US Post Office in lowa City during the 1960s, while also serving as a newspaper stringer for AP, UPI, Sports Illustrated, and several newspapers. Kampling was born in Hannibal, Missouri.



In Memory Larry Cot<u>ler</u>

Larry Cotlar, longtime Des Moines sports radio personality and Drake University men's basketball broadcaster, lost his life June 30, 2018. He was 66.

351-1010

Cotlar's professional career began in 1974 after earning his degree from the University of Missouri. He began doing talk radio in 1981. He published his

autobiography, called "The Biggest Rolodex in Sports".

Cotlar was named the 2007 lowa Sportscaster of the Year. Along with Drake basketball, his "Cotlar and Company" talk show aired on KXNO radio in Des Moines. He began broadcasting Drake men's basketball games in 2005-06, and was part of Drake football broadcasts from 2013-17.

Cotlar is survived by his wife, Deb Brewer-Cotlar, and sons Zac Couture, and Zachery Brewer.



The Hawkeye Visions Endowment Program: Hawkeye Visions is an on-going campaign, which seeks to build an endowment capable of covering the cost, via earnings, of UI student-athlete scholarships. The program currently includes over 200 scholarships ranging from fully endowed scholarships, partially endowed, in development or scholarships pledged via an estate gift. The following Visionary and Leadership Scholarships will be awarded for the 2018-19 academic year.

Visionary Level Scholarships

Beth and Bob Allsop Point Guard Scholarship John and Ruth Beckman Scholarships Ray Carlson Lineman Scholarship Mark Falb Quarterback Scholarship Bill and John Fenton Football Scholarship

George C. and Nora Foerstner Memorial and Alex A. and JoAnn F. Meyer

Football Scholarships

Russ and Ann Gerdin Family Football Scholarships Russ and Ann Gerdin Family Men's Basketball Scholarships Russ and Ann Gerdin Family Women's Basketball Scholarship Russ and Ann Gerdin Family Wrestling Scholarship

Russ and Ann Gerdin Family Athletic Scholarship

Leonard A. and Marlene S. Hadley Center Football Scholarship Mike "Hammer" Hammond Football Scholarship Fund Robert G. and Annalee Jacoby Hockridge Wrestling Scholarship

Jim and Rhonda Juhlin Men's Basketball Scholarship

Nile Kinnick Leadership Scholarship Mary Lee Hawkeye Spirit Scholarships Gus and Theo Mastrogany End Scholarship Robert W. and Jean C. Ottilie Athletic Scholarships Ned and Reba Postels Family Men's Basketball Scholarship

James Rohweder Baseball Second Baseman Scholarship James Rohweder Softball Second Baseman Scholarship

Keith and Justine Schulte "6th-Man" Men's Basketball Scholarship

John and Peg Slusher Softball Catcher Scholarship Roland and Esther Smith Men's Athletic Scholarships Roland and Esther Smith Women's Athletic Scholarships

Arthur E. Stanley Football Scholarships

Chris Street Memorial Men's Basketball Scholarship

Dale L. Tieden Football Scholarships

Henry B. and Patricia B. Tippie Athletic Scholarships Dr. Virginia M. Weimar Women's Basketball Scholarship Jim and Susan Woods Offensive Lineman Scholarship

Leadership Level Scholarships

Dr. C.F. "Larry" and Lois Barrett Football Scholarship Micheal and Patricia Beal Women's Basketball Scholarship P. Sue Beckwith, M.D., Women's Basketball Scholarship

P. Sue Beckwith, M.D., Rowing Scholarship

Warren and Harriet Berman Family Football Scholarship

Warren and Harriet Berman Family Men's Basketball Scholarship

Mike Boddicker Baseball Scholarship Lester Bookey Memorial Scholarship Patty and Tom Buroker Football Scholarship Tom and Lori Cardella Football Scholarship B. W. "Wayne" Carpenter Football Scholarship Carver Scholarship/Slater Award

Gene and Jennie Clay Football Scholarship

John and Mary Ann Colloton Men's Basketball Scholarship

John and Mary Ann Colloton Football Scholarship

John and Mary Ann Colloton Women's Basketball Scholarship

John and Mary Ann Colloton Wrestling Scholarship Catherine Nacke Cooper Men's Basketball Scholarship

Brad and Peggy Davis Golf Scholarship

Tom and Shari Davis Men's Basketball Manager Scholarship

Doran Family Gymnastics Scholarship C. W. "Bump" Elliott Football Scholarship Dr. Brent and Ellen Feller Men's Basketball Scholarship

John Ferentz Memorial Football Scholarship Fitzgerald Family Women's Basketball Scholarship

Hayden Fry Captain's Scholarship

Eugene and Pat Gauron Women's Tennis Scholarship

Al Grady Memorial Football Scholarship Carol Haupert Football Scholarship

Donald W. and Marilyn Heineking Baseball Scholarship Donald W. and Marilyn Heineking Football Scholarship

Donald W. and Marilyn Heineking Men's Cross Country/Track Scholarship Donald W. and Marilyn Heineking Men's Basketball Manager's Scholarship

Donald W. and Marilyn Heineking Softball Scholarship Donald W. and Marilyn Heineking Volleyball Scholarship Donald W. and Marilyn Heineking Women's Basketball Scholarship

Donald W. and Marilyn Heineking Wrestling Scholarship

Theo and Glenda Hitchens Football Scholarship Theo and Glenda Hitchens Men's Basketball Scholarship James Hoak Men's Golf Scholarship

Iowa Style Wrestling Scholarship Richard O. Jacobson Football Scholarship Johnson County I-Club Football Scholarship Johnson County I-Club Wrestling Scholarship

Bud and Georgia Johnson Women's Basketball Scholarship

Bud and Georgia Johnson Volleyball Scholarship

Nile Kinnick Memorial Scholarships Nile Kinnick Scholarship for Women

Ron Kirchhoff Men's Basketball Scholarship

Don and Joyce Klimes Football Scholarship

W. A. Krause Football Scholarship

Gary Kurdelmeier Wrestling Scholarship Robert and Dorothy Lee Scholarship

Michael and Chelle Lehman Volleyball Scholarship Jack and Ailene Liechty Men's Golf Scholarship

Jack and Ailene Liechty Football Scholarship

Jack and Ailene Liechty Men's Basketball Scholarship Jack and Ailene Liechty Women's Basketball Scholarship

Linn County I-Club Football Scholarship

Brad and Anne Lohaus Men's Basketball Scholarship

Paul Mason Memorial Scholarship

Kirk and Diane Mellecker Family Men's Tennis Scholarship Bob and Jo Lynne Meskimen Family Football Scholarship Monday Morning Quarterback Club Football Scholarship

Terry and Susan Mulligan Football Scholarship Terry and Susan Mulligan Men's Swimming Scholarship

Bucky O'Connor Men's Basketball Scholarship Bucky O'Connor Men's Golf Scholarship Dennis and Donna Oldorf Athletic Scholarship Robert and Ruth Olson Football Scholarship Bob and Dorothy Otto Football Scholarship Dave Paulson Baseball Scholarship

Whitey and Grace Piro Football Scholarship William and Kay Pitlik Wrestling Scholarship William and Kay Pitlik Football Scholarships William and Kay Pitlik Softball Scholarship

William and Kay Pitlik Women's Basketball Scholarship William and Kay Pitlik Field Hockey Scholarship Polk County I-Club Football Scholarship Polk County I-Club Softball Scholarship Rigler Family Football Scholarship **Bob Root Memorial Football Scholarship** Stella Wolff Sanford Women's Scholarship

Douglas D. Schnoebelen Women's Basketball Scholarship John and Dorothy Sill Wrestling Scholarship Val, Marilyn and Gary Skarda Family Baseball Scholarship

Professor Ralph I. and Barbara G. Stephens Women's Basketball Scholarship

Marshall Stewart Athletic Scholarship

Dennis and Janice Oliver Strang Football Scholarship

John Streif Men's Basketball Scholarship Ben Trickey Memorial Scholarship

Raymond K. and Susan K. Vawter Football Scholarship

W. David Ward Football Scholarship George Wine Sports Information Scholarship Earl and Edna Yoder Football Scholarship

The Hawkeye Visions Endowment Program: Investing in a Winning Future!

To make a gift or for more information about the Hawkeye Visions Endowment Program, please contact Director of Development Sloane Tyler at (319-467-3410), Sloane.Tyler@foriowa.org or (800) 648-6973. Please visit jointheiclub.com for more information. The UI Center for Advancement is the preferred channel of support for private contributions to all areas of the University of Iowa.

Athletic Endowed Scholarship Gift Levels

Visionary Scholarship

\$400,000 example: The Jane Doe Women's Basketball Point Guard Scholarship

Leadership Scholarship

\$200,000 example: The Doe Family Women's Basketball Scholarship

Sustaining Scholarship

\$50,000 example: The John and Jane Doe Athletic Scholarship

*For a complete list of ALL named, endowed scholarships currently awarded, please visit www.jointheiclub.com.

The Athletic Communications Office is located in Suite \$300 in Carver-Hawkeye Arena. The office phone number is 319/335-9411.

Your hosts in the Paul J. Brechler Press Box include UI Athletic Communications staff members Steve Roe, James Allan, Chris Brewer, Brandee Britt, Jack Rossi, Traci Wagner and Matthew Weitzel, along with Darren Miller, Director of Content, and Brian Ray, UI athletics photographer. The Athletic Communications staff also includes interns Ashlynn Bauer and Hannah Ossman, and student staff members Andrew Breitfelder, Seth Goodman, Rob McColaugh, Anne Riley, Shane Sturtz, Grace Tafolla, and Bailey Turner.

Roe was named Director of Athletic Communications in July, 2011, after serving as interim director for one year.

He joined the Hawkeye staff in 1990 and was named associate director in 1997. The Iowa City native earned his bachelor's degree from Buena Vista University and his master's degree from Northeast Louisiana University. He is the author of "HAWKEYES FOR LIFE", published in 2007. Steve and his wife, Janet, have a daughter, Nike, and a son, James, two granddaughters, Teagan (13) and Lydia (5), and a grandson, Jack (8). Both Nike (law degree) and James (bachelor's degree) earned degrees from the University of Iowa.

Wagner is in her 20th year as an assistant after previously serving as a student assistant for four years and as an intern for two years. A native of Iowa Falls, Wagner earned her bachelor's degree in 1997 with a double major in journalism and communication studies. Traci and her husband, Jason, have a son, Nick, and a daughter, Sydney.

Weitzel was named associate director in July, 2012, after serving as assistant director since 1998. Weitzel graduated from the University of Iowa in 1997 with a bachelor's degree in journalism and mass communication, with an emphasis in business. The native of Mundelein, Illinois, was a student in the sports information office for three years. Weitzel and his wife Carrie live in Iowa City.

Brewer was named associate director in 2016 after serving as an assistant director since 2009. He was named Division I Wrestling Sports Information Director of the Year by the National Wrestling Media Association (NWMA) in 2016. In 2004, the Iowa City native earned his English degree from the University of Iowa and served as a graduate assistant with the Detroit Lions media relations department. He and his wife, Brooke, have a daughter, Elyse, and a son, Del.

Miller was named director of athletic content in 2016 after serving as director of new media in the University of Iowa athletics department for 10 years. Prior to that, Miller spent nearly 20 years working in the newspaper and sports information professions. He is a 1984 graduate of Tipton (Iowa) High School and a 1988 graduate of Wartburg College, majoring in communication arts (journalism/public relations). Miller and his wife, Ann, have four children: Ashley, Melissa, Brittney and Kyle, and one grandson, Ryker.

Allan was named associate director of content in 2016 following seven years as a full-time assistant. It is Allan's second stint in the office, as he served as a student assistant from 2000-04. Allan re-



Steve Roe



James Allan



Chris **Brewer**



Brandee Britt



Darren Miller



Brian Ray



Jack Rossi



Traci Wagner



Matthew Weitzel

turned to lowa City after serving as the sports information director at the University of Missouri-Kansas City from 2005-10, and as the athletics media relations intern at Texas Christian University in 2004-05. The Hampton, lowa, native earned his bachelor's degree in journalism from the University of Iowa in May, 2004. He and his wife, Mary Ann, have four children, Jonathan, Will, Eleanor, and Olivia.

Britt became a fulltime member of the lowa staff in 2015. She served as a student assistant in the Athletic Communications office during her four years as an undergraduate. Britt, a native of Plano, Illinois, earned her bachelor's degree from Iowa in journalism and sports studies in 2015.

Ray joined the UI athletics department in December, 2013, as the athletics department photographer. Ray previously was the lowa City chief photographer and senior visual journalist for the Cedar Rapids Gazette and is a Davenport, Iowa native. Ray earned a bachelor's degree from lowa in journalism and psychology in 2002. Brian and his wife, Joanna, have a son, Boston, and a daughter, Joslynn.

Rossi joined the staff as a fulltime member in June. He served as a student assistant in the Athletic Communications office as an undergraduate and has been an intern the past two years. Rossi is a native of Gurnee, Illinois, and earned his bachelor's degree from lowa in Journalism in 2016.



George Wine Scholarship Benefits University of Iowa Student Interns

Dr. Barrie Anderson, spouse of former University of Iowa Sports Information Director George Wine, has established the George Wine Memorial Scholarship Fund. The fund provides a scholarship each semester to a

senior student intern who is employed in the UI Athletic Communications office. The recipient of the scholarship in 2018-19 is senior Shane Sturtz. Wine served as Iowa's Sports Information Director from 1968-1993.



