

2011-12 IOWA BASKETBALL 5 C H E D U L E

DATE Sun., Nov. 6 Fri., Nov. 11 Mon., Nov. 14 Thurs., Nov. 17 Sun., Nov. 20 Wed., Nov. 23 **Sat., Nov. 26** Tues., Nov. 29 Sat., Dec. 3 Tues., Dec. 6 Fri., Dec. 9 Sat., Dec. 17 Mon., Dec. 19 Thurs., Dec. 22 Wed., Dec. 28 Sat., Dec. 31 Wed., Jan. 4 Sat., Jan. 7 Tues., Jan. 10 **Sat., Jan. 14** Tues., Jan. 17 Thurs., Jan. 26 Sun., Jan. 29 Wed., Feb. 1 Sat., Feb. 4 Thurs., Feb. 9

Thurs., Feb. 16 Sun., Feb. 19 Thurs., Feb. 23 Sun., Feb. 26 Wed., Feb. 29 Sat., March 3 Thurs.-Sun., Mar. 8-11

OPPONENT NW Missouri State (Exhibition) Chicago State ^ North Carolina A&T ^ **Northern Illinois** vs. Creighton % Campbell ^ **IPFW** Clemson# **Brown** at Northern Iowa at Iowa State * Drake **Central Arkansas Boise State** Purdue at Wisconsin at Minnesota **Ohio State** at Michigan State Michigan at Purdue Nebraska at Indiana Minnesota **Penn State** at Northwestern at Penn State Indiana Wisconsin at Illinois at Nebraska Northwestern

SITE **IOWA CITY IOWA CITY IOWA CITY IOWA CITY** Des Moines, Iowa **IOWA CITY IOWA CITY IOWA CITY IOWA CITY** Cedar Falls, Iowa Ames, Iowa **IOWA CITY IOWA CITY IOWA CITY IOWA CITY** Madison, Wis. Minneapolis, Minn. **IOWA CITY** East Lansing, Mich. **IOWA CITY** West Lafayette, Ind. IOWA CITY Bloomington, Ind. **IOWA CITY IOWA CITY** Evanston, III. State College, Pa. **IOWA CITY IOWA CITY** Champaign, III. Lincoln, Neb. **IOWA CITY** Indianapolis, Ind. Dayton, Ohio

TIME TV BTN.com 3:30 p.m. 7 p.m. BTN.com 7 p.m. BTN.com 7 p.m. BTN.com 3 p.m. BTN 7 p.m. BTN.com Noon MC/BTN.com **ESPNU** 8:15 p.m. 2 p.m. BTN.com PSN 7 p.m. CTN 7 p.m. BTN 8 p.m. 7 p.m. MC/BTN.com 7:30 p.m. MC/BTN.com 8:30 p.m. BTN Noon BTN 8 p.m. BTN 2 p.m. BTN BTN 6 p.m. BTN Noon 7 p.m. BTN **ESPNU** 6 p.m. BTN 5 p.m. 7:30 p.m. BTN 2 p.m. **ESPNU ESPNU** 8 p.m. **ESPNU** 7 p.m. TBD CBS/BTN 8 p.m. ESPN/ESPN2 5 p.m. BTN **ESPNU** 8 p.m. 1:30 p.m. BTN

Note: All times listed are central time

^ - - Dale Howard Classic Preliminary Games

Tues-Wed., Mar. 13-14

Thurs.-Sun., Mar. 15-18

Thurs.-Sun., Mar. 22-25 Sat.-Mon., Mar. 31-Apr. 2

* - - Iowa Corn Cy-Hawk Series

Keys: BTN - - Big Ten Network PSN - - Panther Sports Network % - - Dale Howard Classic # - - Big Ten / ACC Challenge

at NCAA Tournament, First/Second Rounds at NCAA Tournament Regional Finals

at Big Ten Tournament

at NCAA Final Four

at First Four

MC - - Mediacom CTN - - Cyclone Television Network BTN.com - - streamed video at BTN.com

New Orleans, La.

QUICK FACTS | CONTENTS | CREDITS

CONTENTS

Information		Personnel	
2012 Schedule	1	Radio/TV Roster	_ 102
Quick Facts/Contents/Credits	2	Roster/Pronunciation	_ 103
Iowa Basketball Tradition	3	Outlook	_ 104
UI Foundation Visions		At a Glance	_ 107
Hotel/Restaurant Directory	203	lowa Storylines	_ 108
Media Information	204	Player Biographies	_ 110
lowa Media Outlets	206	Individual Game-by-Game Stats	_ 134
Hawkeye Staff		Review	
President Sally Mason	6	Statistics & Results	_ 140
Director of Athletics Gary Barta	7	2011 Review Notes	_ 147
Coach Fran McCaffery	8		
Basketball Staff	23	Opponents	
		2011-12 Opponents (Alphabetically)	_ 150
Iowa Basketball Program		All-Time Series Results	_ 158
Hawkeye Basketball	4		
Carver-Hawkeye Arena	32	Records/History	
Iowa Athletic Facilities		lowa's Final Four Teams	_ 160
Quoting the Hawkeyes	44	Iowa's Big Ten Champions	_ 161
Hawkeye Parents	46	All-Americans	_ 163
Hawkeye Style	49	All-Big Ten	_ 164
Player Development	50	Academic Honors	165
Hawkeyes in USA Basketbal	52	Chris Street Award	_ 166
An NBA Career	54	MVPs	_ 168
Big Ten Tournament Success	59	NBA Draft	_ 169
Big Ten Conference	60	Retired Jerseys	_ 170
Television Exposure	62	All-Time Lettermen	_ 171
Hawkeyesports.com/Web Sites	64	Hawkeyes by Jersey Number	_ 174
In the Spotlight Iowa Basketball Travel	66	Individual Records	_ 176
Iowa Basketball Travel	68	Team Records	_ 177
A Total Program	70	Individual Leaders	178
East Coast All-Stars	72	Team Leaders	181
		Season Leaders	182
The University		Tournament Records	184
Community Involvement	74	Carver-Hawkeye Arena Records	185
Consider the Community		1,000-Point Club	186
Top Programs/Iowa Campus	78	Tournament History	_192
The University of Iowa	80	Yearly Record	_196
Iowa Sets the Pace	81	rear-by-rear leam Statistics	198
A Quality Education	82	Coaching Records	201
Gerdin Athletic Learning Center	85		
Life Skills	86		
Academic Majors			
Academic Services			
Iowa Produces Leaders	92		



Iowa Basketball Quick Facts

General Information

Location: Iowa City, Iowa 52242 Founded: 1847 Enrollment: 30,893

Nickname: Hawkeyes Mascot: Herky the Hawk Colors: Black and Gold (PMS 116) Conference: Big Ten

Championships: 10/most recent, 2006

Tournament

Staff Information

President: Sally Mason **Director of Athletics:** Gary Barta **Head Coach:** Fran McCaffery Career Record: 170-117, .592 (15 years) Record at lowa: 11-20 (.355), 1 year Big Ten Record: 4-14 (.222), 1 year **Best Time to Call Coach McCaffery:**

Mornings, contact Sports Information Assistant Coaches: Kirk Speraw, Sherman

Dillard, Andrew Francis

Director of Basketball Operations: Jerry

Strom

Video Coordinator: Ryan Bowen Administrative Assistant: Drew Speraw Basketball Secretaries: Shelly Deutsch and Pam Culver

Trainer/Travel Coordinator: John Streif Basketball Office Telephone: (319) 335-9444 or (800)-424-6677

Basketball Office Fax: (319) 335-9800

Basketball Information

All-Time Record: 1,577-1048 (.601) **Big Ten Record:** 703-718 (.495) **Arena:** Carver-Hawkeye (15,500)

Opened: 1983

Iowa in Carver-Hawkeye Arena: 348-111

(.758, 29 years)

Big Ten Record in CHA: 162-89 (.645) Ticket Prices: check hawkeyesports.com

NCAA Appearances: 22

Most Recent: 2006, lost to Northwestern State

64-63 in first round

NCAA Tournament Record: 27-24 Final Four Appearances: 1955 (4th); 1956

(2nd); 1980 (4th) **NIT Appearances:** Five

Most Recent: 2004, lost at Saint Louis in first

round

NIT Record: 4-5

Big Ten Championships: Eight

Most Recent: 2006 Tournament/1979 Reg.

All-Americans: 17 All-Big Ten: 23

Academic All-Big Ten: 41

2010-11 Record: 11-20, 4-14 Big Ten (10th) Starters Returning/Lost: 4/1

Lettermen Returning/Lost: 11/3

Newcomers: 5

Basketball Office

N215 Carver-Hawkeye Arena, Iowa City, Iowa 52242

(319) 335-9444

Athletic Communications

S300 Carver-Hawkeye Arena One Elliott Drive lowa City, Iowa 52242 Office - - (319) 335-9411 FAX - - (319) 335-9417 Press Row - - (319) 335-7284

Basketball Contact: Matthew Weitzel (Asst. Athletic Communications) Secondary Contacts: Steve Roe (Athletic Communications Director), Phil Haddy (Special Assistant) and Patrick Sojka

(Graduate Assistant)

Assistants: Traci Wagner, Aaron Blau,

Chris Brewer, James Allan

Administrative Assistant: Theresa Walenta

Internet Address: hawkeyesports.com E-Mail: matthew-weitzel@uiowa.edu

steven-roe@uiowa.edu

patrick-sojka@uiowa.edu

University of Iowa Nondiscrimation Statement

The University of Iowa prohibits discrimination in employment, educational programs, and activities on the basis of race, national origin, color, creed, religion, sex, age, disability, veteran status, sexual orientation, gender identity, or associational preference. The University also affirms its commitment to providing equal opportunities and equal access to University facilities. For additional information contact the Office of Equal Opportunity and Diversity, (319) 335-0705.

CREDITS

The Iowa Spirit

Iowa Traditions

Publisher: The University of Iowa Athletic Department

Matt Weitzel, Steve Roe, Theresa Walenta, Jerry Strom and Pam Culver **Editors:**

Design: Matt Elllison, Director, Graphic Design

Mindy Gardner, Assistant Director, Graphic Design

Phil Haddy, Aaron Blau, Chris Brewer, Traci Wagner and Patrick Sojka **Contributors:**

Linda Edge-Dunlap, Miranda Meyer and Mike Stenerson, University Photographic Service; Darren Miller; All Sports; Lloyd Bender; Elio Castoria; Chris Donahue; Ian Halperin; **Photographers:**

Ron Hoskins; NBAE/Getty Images/Joe Murphy, Otto Kitsinger; Dave Eggen; Bob Rasmus; University Relations Photo Unit; NBA Photos; USVI Department of Tourism; Siena Sports Information;

UNC Greensboro Sports Information; Lehigh Sports Information; Justin Casterline; Cliff Jette; Matt Holst; Michael Crouse; Eldon Lindsey.

Printer: J & A Printing, Hiawatha, Iowa

lowa Basketball Action Guides are available from Herky's Locker Room. For more information call Herky's Locker Room (319) 338-2144. To Order:

2011-12 THE UNIVERSITY OF IOWA ONE OF THE NATIONS VERY BEST

lowa City, lowa. It is the home for one of the nation's leading public universities, the University of Iowa.

It's also the home of one of the nation's most successful college basketball programs, the lowa Hawkeyes.

Friends and fans of the University of Iowa basketball program support Hawkeye basketball because Iowa can boast of some of the most exciting, most successful, and most recognized teams in college basketball.

HERE IS A SAMPLING OF IOWA'S MOST RECENT SUCCESS:

lowa basketball posted seven straight winning seasons between 2000-07, including 25 victories in 2006, second most in school history. Along with winning the 2006 Big Ten Conference Tournament, lowa placed second during the regular season, just one game from first place.

The Hawkeyes won all 17 home games in 2006, posting the first-ever perfect record in Carver-Hawkeye Arena. lowa has posted a 71-31 record in Carver-Hawkeye Arena over the past six seasons.

lowa advanced to the NCAA Tournament in both 2005 and 2006.

lowa has appeared in the NCAA Tournament 19 times over the past 33 years. The Hawkeyes have made three appearances in the NCAA Final Four and have advanced to the Sweet 16 three times since 1987.

The six winningest seasons in lowa basketball history, 30 wins in 1987, 25 wins in 2006, 24 wins in 1988 and 23 wins in 1989, 1993, 1996 and 2001, are an indication of the past successes of lowa basketball. With 20 or more wins in eight of the past 16 seasons, Hawkeye fans are confident of bigger and better things to come.

Leading the Hawkeye program is Coach Fran McCaffery, who guided his three former teams to championships and five NCAA Tournaments. He was tabbed the 2009 MAAC Coach of the year and 2010 NABC District I Coach of the Year. In 15 seasons as a college head coach, Fran McCaffery's teams have averaged 17 wins per year. While at Siena, the Saints averaged over 22 victories during his five-year tenure.

IOWA BASKETBALL: GREAT SUCCESS AND GREAT TRADITION


During the 2001-02 season, the University of Iowa celebrated 100 Years of Basketball. Iowa's basketball history includes 73 winning seasons, including 23 years in which the Hawkeyes have won 20 or more games.


ESPN released its 2009 college basketball encyclopedia and inside it included its ESPN/ Sagarin all-time rankings. The University of Iowa's success on the court garnered the program a ranking on No. 10 in the country!

lowa basketball teams have advanced to the NCAA Tournament 22 times, advancing to the NCAA Final Four in 1955, 1956 and 1980. In fact, lowa is one of just 40 Division I programs to advance to the NCAA Tournament on more than 20 occasions. In addition, lowa has made five appearances in the NIT postseason tournament.

The start of the lowa basketball program can be traced back to January 18, 1896. On that date, lowa City was the site of the first college basketball game played with five players on a side. The historic event took place in Close Hall on the University of lowa campus. In that first game, the University of Chicago defeated lowa 15-12, with neither team using any substitutes.

From that first game in 1896, the lowa basketball program has been recognized as one of the best in the nation. *Street & Smith's* magazine recently selected its "100 Greatest College Basketball Programs of All Time". In its special publication, the magazine recognized the lowa program as No. 40 among over 300 Division I programs.







SALLY MASON

PRESIDENT, THE UNIVERSITY OF IOWA



THE UNIVERSITY OF IOWA

Sally Mason became the 20th President of The University of lowa on August 1, 2007. She holds a full professorship with tenure in the Department of Biology in the College of Liberal Arts and Sciences.

In her first two years at the UI, President Mason has begun a sustainable university initiative, which makes sustainability a central priority of all aspects of the University enterprise—its operations, its academic mission, and its greater responsibilities to society. An unexpected priority for President Mason was the historic flooding of the UI campus and the greater community in 2008, and her leadership helped bring the campus community together to preserve as much of the University's resources as possible and rebuild essential facilities in time to open the campus for a full complement of fall semester courses. Currently, she is overseeing campus rebuilding, especially the renewal of an arts campus for the 21st century.

The daughter of an immigrant family and the first child to attend college, President Mason received her B.A. in zoology from The University of Kentucky in 1972, her M.S. from Purdue University in 1974, and her Ph.D. in cellular, molecular, and developmental biology from The University of Arizona in 1978. She subsequently spent two years at Indiana University in Bloomington doing postdoctoral research before joining The University of Kansas in 1981. A strong advocate of undergraduate education, she received awards for outstanding undergraduate advising and teaching, and she was awarded a prestigious Kemper Teaching Fellowship. During her 21 years at Kansas, President Mason served as a full professor in the Department of Molecular Biosciences, Acting Chair of the Department of Physiology and Cell Biology, and Associate Dean in the

College of Liberal Arts and Sciences. In 1995, she was appointed Dean of the College of Liberal Arts and Sciences, the largest academic unit on the University of Kansas campus. President Mason served as Provost of Purdue University from 2001-2007, where she was responsible for planning, managing, and reviewing all academic programs at Purdue's West Lafayette campus and four affiliated branch campuses throughout Indiana.

President Mason is the author of many scientific papers and has obtained a number of research grants from the National Science Foundation, the National Institutes of Health, the Wesley Research Foundation, and the Lilly Endowment. Her research interests have focused on the developmental biology, genetics, and biochemistry of pigment cells and pigments in the skin of vertebrates. She has served as President of both the PanAmerican Society for Pigment Cell Research and the Council of Colleges of Arts and Sciences, and she has served as Chair of the Advisory Committee to the National Science Foundation Directorate for Education and Human Resources (EHR) and the Executive Committee of the National Association of State Universities and Land-Grant Colleges (NASULGC), now the Association of Public and Land-grant Universities (APLU), Chief Academic Officers Group. She also served on the Executive Committee of the Committee on Institutional Cooperation (CIC) from 2003-2007 and was appointed by the President of the United States to the National Medal of Science Selection Committee for two terms from 2006-2011. In 2008-2009, President Mason co-chaired the Task Force on National Energy Policy and Midwestern Competitiveness of the Chicago Council on Global Affairs. Its report, Embracing the Future: The Midwest and a New National Energy Policy, was published in June 2009 and had an immediate impact on the national debate over how climate change legislation will impact Midwestern economic competitiveness.

President Mason is married to Ken Mason, an educator and textbook author who teaches biological sciences at The University of Iowa.

"Welcome to a new season of Iowa Hawkeye basketball! My husband Ken and I are enthusiastic fans, and we can't wait to cheer the lowa Black and Gold on to victory in 2011-12.

We are thrilled that our basketball program is under the leadership and guidance of Fran McCaffery and his experienced staff. Coach McCaffery has more than three decades of successful collegiate coaching experience that includes a championship pedigree, and we are excited to watch him lead our superb young student-athletes. He already has built a solid foundation at lowa and we are eager for him, and his staff, to guide the Hawkeyes back to championship contention and postseason prominence.

In academics, in athletics, and in community service, our men's basketball team represents the very best in intercollegiate athletics. We are proud of how our student-athletes' dedication and hard work in the classroom and on the court exemplify the UI spirit. Coach McCaffery likewise has an impeccable reputation for leading his team to excel in all ways, and I am confident that he will continue that commitment with the Hawkeyes.

The enthusiasm for great ambitions and new possibilities is all around us on campus. We remain one of the top men's basketball programs nationwide in attendance, and I expect that our loyal and passionate fans will be rewarded this year with a great season of basketball excitement.

As lowa men's basketball strives for new levels of success, I will be there to support our fine student-athletes and coaches. I am proud to be a Hawkeye, and I hope you will join me for what promises to be another exciting season at Carver-Hawkeye Arena."

SALLY MASON PRESIDENT THE UNIVERSITY OF IOWA

GARY BARTA

DIRECTOR OF ATHLETICS



Gary Barta is in his sixth year as director of athletics at the University of lowa – and his 25th year in athletics administration riding a wave of momentum. Cause for that energy is the fact the Hawkeyes enjoyed record-setting performances in the classroom and on the playing field, the completion of the second-largest

construction project in the history of intercollegiate athletics at the UI, and the breaking of ground on a new indoor practice facility for the Hawkeye football program.

With respect to the UI academic momentum, Barta expects the graduation rates for student-athletes made public this fall to be among the highest ever achieved at the UI. Those numbers are also expected to compare favorably with the UI's Big Ten Conference and national peers in the high profile sports of football, and men's and women's basketball.

In May, the NCAA confirmed that all 24 of lowa's teams exceeded the Academic Progress Rate (APR) benchmark for the third straight year and honored a school-record four UI teams — men's cross country, softball, men's tennis and women's tennis — that ranked in the top 10 percent of their sport, based on their most-recent multi-year APR.

Competitively, the UI set a school record with 510 points scored in the 2011 Learfield Directors' Cup. This success was driven in great measure by another successful season for the UI football team — which won a record third straight bowl game, 27-24, over Missouri in the Insight Bowl; a third-place finish at the NCAA championships by lowa's wrestling program; a fourth straight appearance in the NCAA postseason by the women's basketball program; strong performances by the UI's men's and women's track and field teams; and a school-record 10th place finish at the national championship by the UI men's qolf team.

The highlight of the Ul's year in Big Ten Conference competition was the first league title in men's track and field in 44 years. Larry Wieczorek's squad climbed to the top of the podium by dominating the final day of competition on the Ul's Cretzmeyer Track.

In addition to the competitive success the Hawkeyes recorded in 2010-11, the UI also experienced tremendous success at the turnstiles. Iowa entered the 2010 home football season with all seven home games sold out.

Attendance at home games of first-year men's basketball coach Fran McCaffery soared 23 percent — the fifth-highest increase by percentage in the country and the largest by a team that did not advance to postseason play. Attendance at women's basketball games increased by almost 60 percent. Iowa ended the year ranked 13th — the program's highest finish in more than a decade.

As always, success at the gate provides Barta the financial resources to meet the mandate of lowa's institutional leadership: Operate the intercollegiate athletics program with integrity, with a commitment to academic excellence, and without any support from tax dollars, i.e. be "self-sustaining."

Inherent in Barta's charge is to provide the more than 650 studentathletes who compete in the 24 intercollegiate athletics programs at the UI the best opportunity for success, including training and competition facilities that compare favorably or exceed those offered by peer institutions. The 2010-11 season marked the first for the men's and women's swimming and diving teams in the UI's \$69 million Campus Recreation and Wellness Center.

In late summer 2011, the UI completed a \$47 million revitalization of Carver-Hawkeye Arena. That project includes the construction of a practice facility for men's and women's basketball and volleyball, a 10,000-square-foot strength training and cardiovascular center, and an expansion to the Dan Gable Wrestling Complex, in addition

to new locker room and support facilities for men's and women's basketball, wrestling and volleyball programs, and office space for the majority of lowa administrative and coaching staffs.

The Carver project includes the installation of a statue of Gable at the facility's main entrance. That project will be completed in time for thousands of fans of the sport of wrestling to enjoy when the UI stages the 2012 USA Wrestling Olympic Team Trials in April 2012 — an event that represents not only the UI's commitment to its nationally-respected wrestling program, but Barta's desire to strike partnerships when success would be mutually beneficial.

The UI Department of Athletics will break ground on Phase I of a two-phase project for the UI football program in the fall of 2011. Phase I includes the construction of a new indoor practice facility; Phase II includes construction of all football operations areas including locker rooms, team meeting rooms, athletic medical training space, video operations, and coaches offices and meeting rooms. Funded entirely through private support, the project is an important next phase of the master facilities plan for Hawkeye football. It will be constructed adjacent to the Ron and Margaret Kenyon Outdoor Practice Facility and immediately west of Kinnick Stadium.

Barta's involvement in the UI campus community extends beyond intercollegiate athletics. He is a member of the President's Cabinet comprised of vice presidents and other campus leaders that provide counsel to UI President Sally Mason. That group was instrumental in the UI's response to record-setting flooding that besieged the campus and the lowa City and Coralville community in June 2008.

Barta also represents the UI and the Hawkeyes at the conference and national level. During his first five years at the UI, he has participated in the creation and implementation of the Big Ten

Network, the expansion of the Big Ten Conference and realignment of athletics conferences nationally, and the Big Ten's postseason bowl game agreements that were successfully implemented in 2010.

Nationally, Barta remains active in the Division IA Athletics Directors Association, the National Association of College Directors of Athletics, and currently serves on the NCAA Football Committee Board of Directors.

Barta often suggests to his staff that "Hope is not a strategy," which is why he is currently overseeing a comprehensive review of the strategic plan for the UI Athletics Department and has worked with the UI's leadership on a long-term financial plan.

Another favorite saying of his is, "Vision without resources is irrelevant." Over the course of his career he has been directly involved in raising hundreds of millions of dollars in support of intercollegiate athletics. This has remained a primary focus during his tenure at lowa, where private support for the Hawkeyes continues to flourish despite a challenging economy.

In recent years, the department has received a long list of commitments to assist in capital projects and scholarship support, including gifts of \$5 million each from long-time friends of the UI — Dale and Marilyn Howard, Bruce Rastetter and Richard O. Jacobson.

Under Barta's leadership — and thanks to a talented athletics development staff — the UI has seen year-over-year improvement in annual giving in spite of the difficult economic environment and has generated more than \$20 million of

philanthropic and corporate sponsorship support for the Carver-Hawkeye Arena project.

As the director of athletics at the University of Wyoming for three years, seven different UW coaches were named Mountain West Conference Coach of the Year. He also spearheaded a fund-raising effort that netted the Cowboy athletics program \$11 million in private support and \$11 million in matching state fund.


As the senior associate athletics director at the University of Washington, he directed the "Campaign for the Student-Athlete," was a participant in the design, construction and/or renovation of several UW athletics facilities, including Bank of America Arena and the Dempsey Indoor Practice Facility. In addition to almost doubling the amount of annual private support received by UW, Barta also managed the department's external relations division, a task that included corporate sponsorship and radio contracts.

His responsibilities at Washington expanded over time to include hiring of coaching and administrative staff and coordinating the schedule for the Huskies men's basketball program.

The roots of his development experience extend to his first two positions: director of athletics development and external relations at the University of Northern Iowa and director of development at his alma mater, North Dakota State University.

Barta earned a bachelor of science degree in mass communication and broadcast journalism from NDSU in 1987. He was an option quarterback for Bison football squads that won the Division II NCAA National Championship in 1983, 1985 and 1986.

Barta, and his wife, Connie, have a son, Luke (13) and a daughter, Madison (11). He was born Sept. 4, 1963, in Minneapolis.



The Barta family (I-r): Gary, Madison, Connie and Luke.



In his first year as the University of lowa head men's basketball coach, Fran McCaffery brought enthusiasm and excitement back to the Hawkeye basketball program. After 15 seasons as a head coach, he has posted a record of 262-197 (.571).

Fans flocked to Mediacom Court at Carver-Hawkeye Arena in 2011 to watch the Hawkeyes; lowa's attendance increased by 20 percent from the previous year. McCaffery guided lowa to two victories over top-50 RPI teams, including sixth-ranked Purdue. Iowa had a number of near-misses, falling five times by three points, including two in overtime, and twice by five points. McCaffery coached newcomers Melsahn Basabe and Bryce Cartwright to All-Big Ten status.

McCaffery, who has nearly three decades of collegiate basketball coaching experience, was named the University of Iowa's 22nd head men's basketball coach on Monday, March 29, 2010. McCaffery, 51, came to lowa after spending five successful seasons at Siena.

McCaffery's five years at Siena have been the best in its 70-year history. He led the Saints on an incredible run that ended with three straight Metro Atlantic Athletic Conference championships and NCAA Tournament appearances. In so doing, Siena became the only program in the country to win its regular season and postseason title 2008-2010.

McCaffery's Saints owned a 112-51 record in his five years with the program. After orchestrating the fifth greatest turnaround in Division I play his first year, McCaffery led Siena to a 20-win season and a MAAC Championship game appearance in his second. In 2007-08, Siena took its biggest step forward under his direction, earning the MAAC regular-season and tournament championship, as well as an NCAA Tournament first round win over Vanderbilt. In 2008-09, Siena repeated the feat, winning the regular-season title outright before capturing the tournament crown. The Saints went on to defeat Ohio State 74-72 in double overtime in one of the tournament's most exciting games.

In 2010, McCaffery led Siena to its fourth straight 20-win season, something never before achieved in program history. Siena ran away with the league title, clinching the No. 1 seed in the tournament on Feb. 8 with four conference games remaining. The Saints came from behind in each of their three MAAC Tournament games, culminating with a 72-65 overtime win against Fairfield in the MAAC Championship. Siena's bid for a third consecutive NCAA Tournament first round victory was ended by No. 4 seed Purdue in Spokane, Wash. Down 15 points with five minutes left, the Saints rallied to within three points with one minute remaining, but eventually fell 72-64. For his efforts, he was named the NABC District I Coach of the Year.

The 2009 MAAC Coach of the Year is the third winningest coach, by percentage, in league history (68-22, .756). He is the only coach to guide a MAAC program to two NCAA Tournament wins.

In 2008, McCaffery became just the 31st coach (15th active) to take three different programs to the "Big Dance", and he is the first to do so with three programs from one-bid leagues (conference's that sent just one team the year his program advanced). He also boasts a 100% graduation rate among student-athletes he has recruited who have exhausted their eligibility during his tenure.

In 2008-09, the Siena program enjoyed unprecedented success. McCaffery challenged the Saints with the most difficult schedule in program history and Siena responded by equaling a program-record with 27 wins. For the second straight year, the Saints captured the hearts of college basketball fans across the country by advancing to the second round of the NCAA Tournament with a breathtaking 74-72 double-overtime win over Ohio State in Dayton, Ohio. In the second round, Siena nearly scored an upset of epic proportions, leading top overall seed Louisville late in the second half. Siena became a household name as the team performed against the country's elite under the spotlight of 10 nationally televised games. Siena claimed its second straight MAAC Tournament title and finished the season ranked 28th in the ESPN/USA Today Coaches Poll and 19th in the final RPI. The Saints received votes in the Associated Press top-25 poll eight times and in the ESPN/USA Today Coaches' poll six times during the season.

The 2007-08 season will also go down as one of the most memorable in Siena basketball history. The regular-season featured a home win over No. 20 Stanford, a third straight victory over cross-town rival Albany before over 13,000 fans in the annual Albany Cup and a BracketBusters Saturday win at WAC Champion Boise State. The Saints also rallied to earn a share of the MAAC regular-season

title and the No. 1 seed in the MAAC Tournament with late season wins at contenders Rider and Marist, as well as a Senior Day home victory over Niagara. But it was Siena's postseason run that would turn the season into a breakthrough year.

After rallying from 17 points down in a semifinal win over Loyola, Siena pounded Rider in the MAAC title game on its home floor to earn the MAAC's automatic bid. Less than two weeks later, McCaffery put together the perfect game plan and Siena led from start to finish in an 83-62 victory over Vanderbilt. Many considered the victory the greatest in school history, challenged at the time only by the program's 1989 upset of Stanford in the NCAA first round. Despite a second round loss to Villanova, McCaffery and the Saints had made a statement the college basketball world could not ignore: Siena Basketball had arrived.

McCaffery inherited a depleted Siena team that was picked last in the 10-team MAAC in 2005-2006. Instead, the Saints finished conference play in fourth place, earning a bye to the quarterfinals of the MAAC Tournament.

Siena showed steady improvement under McCaffery's tutelage in 2006-2007, posting a 20-12 overall record and tying for third place in the MAAC with a 12-6 finish. McCaffery's Saints were the highest scoring team in the league, and they peaked at the right time, winning seven of their last eight regular-season games and advancing to play for the league championship with a semifinal upset of top-seed Marist.

McCaffery orchestrated the turnaround with stellar recruiting and bold vision. His first recruit - senior Kenny Hasbrouck - graduated as the most important player in program history. He was named MAAC Rookie of the Year as a freshman, MAAC second team and all-Tournament team as a sophomore, collegeinsider.com Mid Major Player of the Year, MAAC first team and MAAC Tournament MVP as a junior and MAAC Player of the Year, MAAC Tournament MVP, NABC All-District and MAAC first team as a senior. He signed an NBA contract with the Miami Heat after a successful stint with the Rio Grande Valley Vipers of the NBA Development League.



The McCaffery family (clockwise from top left): Connor, Fran, Margaret, Patrick, Jonathan and Marit.



His second class (first full class) is widely regarded as the best in program history. Edwin Ubiles, Alex Franklin and Ronald Moore finished their four-year careers with a 97-38 (.719) overall record, three MAAC Championships in four title game appearances, three straight NCAA Tournament appearances and two NCAA Tournament First Round victories. Ubiles is a two-time MAAC first team, NABC All District first team and MAAC Tournament team selection and the 2007 MAAC co-Rookie of the Year. Alex Franklin, a two-time NABC All District selection, earned 2008 and 2009 MAAC second team and MAAC Tournament team honors. He won the 2010 MAAC Player of the Year award (Siena's second straight) and the 2010 MAAC Tournament MVP. Ronald Moore, the pulse of the team, earned 2009 MAAC second team and 2010 MAAC first team honors as well as a spot on the 2010 MAAC Tournament team. He became the MAAC's all-time assists leader in the 2010 MAAC Championship game, surpassing Marist's Jared Jordan (813).

In total, four Saints were named to either the first or second All-MAAC team in 2009, newcomer Kyle Downey was an All-Rookie selection and Clarence Jackson was named MAAC Sixth Man of the Year.

McCaffery was introduced as Siena's 14th head men's basketball coach on April 1, 2005. For over 20 years, he has enjoyed great success coaching Division I basketball and developing student-athletes on and off the court. McCaffery has recruited and coached several players who have gone on to play basketball professionally, some at the highest level.

McCaffery took over at Siena from UNC-Greensboro, where he posted a 90-87 record in six seasons. In his first year at the helm, Greensboro compiled a 15-13 record overall and a 9-7 Southern Conference mark, good for third place in the North Division. It was the 18th-most improved record nationally among NCAA Division I teams.

In McCaffery's second season, he guided the Spartans to unprecedented heights with a 19-12 record and the 2001 SoCon Tournament Championship. The Spartans defeated Chattanooga, 67-66, in the finals and received the SoCon's automatic bid to the NCAA Tournament. The following year (2001-2002) McCaffery led the Spartans to their first 20win season since joining the conference. It marked the first time the program claimed a share of the SoCon North Division title as well. After falling to eventual tournament champion Davidson in the conference tournament semifinals, the Spartans were awarded a berth into the 2002 NIT, where they lost to eventual champion Memphis.

In his final year in Greensboro, McCaffery brought the Spartans to the brink of the NCAA Tournament before a SoCon Championship game loss to Chattanooga. He led UNCG to a victory over Davidson in the semifinals, defeating a team that had been 16-0 in conference play. A big part of that success was SoCon Freshman of the Year Kyle Hines. Hines set UNCG and SoCon records for blocked shots, and also broke several other UNCG single-game and freshman single-season marks.

McCaffery spent the 11 years prior to his arrival at Greensboro at the University of Notre Dame as an assistant coach and recruiting coordinator, working on the staffs of Richard "Digger" Phelps and John MacLeod.

Among the players he recruited to play for Notre Dame were Pat Garrity, CoSIDA Academic All-American of the Year in 1998, and Troy Murphy, the Big East Player of the Year in 2000 and an eventual first-round NBA draft pick. Garrity was also a first-round NBA draft pick and the Big East Player of the Year in 1997. In addition to Murphy and Garrity, McCaffery was involved in recruiting NBA First Round picks LaPhonso Ellis (1992 Draft, #5 Denver), Monty Williams (1994 Draft, #24 New York) and Ryan Humphrey (2002 Draft, #19-Utah Jazz).

He helped the Irish to NCAA Tournament appearances in 1989 and 1990. Notre Dame reached the NIT finals in 1992, losing to Virginia in overtime, and advanced to the quarterfinals of the event in 1997.


At 26, McCaffery was the nation's youngest Division I head coach when he was hired Sept. 11, 1985, at Lehigh. McCaffery capped his three-year tenure with the Engineers with a 21-win season and an NCAA berth in 1988.

In three seasons as head coach at Lehigh, he compiled a 49-39 overall record and guided the team to the NCAA Tournament in 1988. At the time he was the youngest head coach to reach the NCAA Tournament. His Lehigh teams had two winning seasons in three years and the 1987-88 squad's 21-10 record remains the best in program history. Lehigh had just four winning seasons in the 55 years prior to his arrival.

McCaffery was assistant coach and recruiting coordinator at Lehigh from 1983-85 and helped the team to its first NCAA Tournament appearance in 1985. As recruiting coordinator, he helped sign Darren Queenan '88, who remains Lehigh's all-time leading scorer. Queenan was second in the nation in scoring in 1988, and went on to play in the

McCaffery was assistant varsity coach and head sub-varsity coach at his alma mater, Pennsylvania, during the 1982-83 season. At Penn, he worked for Craig Littlepage, who is now the director of athletics at the University of Virginia.

McCaffery lettered three years as point guard on the men's basketball team at Pennsylvania as one of the first transfers to play for the Quakers. He earned a bachelor of science degree from The Wharton School of Finance and Commerce in 1982. In 1985 he received his master's degree in education from Lehigh.



In three seasons as a player he helped lead Penn to a pair of NCAA Tournament appearances and Ivy League titles and one berth in the NIT. As a senior in 1981-82 he led the Ivy League in steals and assists and was voted the team's most inspirational player.

Recruited as the successor at point guard to Skip Brown at Wake Forest, McCaffery played one season at Wake Forest, 1977-78, helping the Demon Deacons to a 19-10 record. Nicknamed "White Magic," he started 11 of 28 games as coach Carl Tacy's team finished runner-up in the ACC Tournament to eventual NCAA runner-up Duke. Wake defeated North Carolina twice in three meetings and won five of the eight games it played at the Greensboro Coliseum.

McCaffery, a Philadelphia native who attended LaSalle High School, and his wife Margaret have four children: sons, Connor, Patrick and Jonathan and a daughter, Marit. The McCaffery's have been actively involved in Coaches vs. Cancer and American Cancer Society's Relay For Life.

Notable players recruited and/or coached as an assistant at Notre Dame

Pat Garrity: Big East Player of the Year 1997; second team All-America in 1998; Academic All-American of the Year in 1998 and a two-time Academic All-American; selected #19 in the 1998 NBA Draft by Milwaukee

Troy Murphy: Big East Player of the Year in 2000 and co-Big East Player of the Year in 2001; Big East Rookie of the Year in 1999; two-time consensus first team All-American and All-Big East honoree; selected #14 in the 2001 NBA Draft by Golden State

LaPhonso Ellis: Only Notre Dame player to lead the team in blocks each of his four seasons; Selected #5 in the 1992 NBA Draft by Denver

Monty Williams: Selected #24 in the 2002 NBA Draft by Utah

Notable player recruited and coached at Lehigh

Darren Queenan: Co-East Coast Conference Player of the Year in 1987; Lehigh's alltime leading scorer and ranked second in the country in scoring in 1988; one of the most prolific scorers in NCAA history, he is one of only eight players to have amassed 2,700 points and 1,000 rebounds; four-time first team all-conference honoree; Played 16 years professionally overseas.

Mike Polaha: 1988 Sporting News All-American; Two-time All-East Coast Conference honoree (1987-88); only Lehigh player to score 1,400 points and have more than 400 rebounds and assists.

Mike Androlewicz: 1986 first team All-East Coast Conference selection.

Notable player recruited and coached at UNC-Greensboro

Kyle Hines: 2005 Southern Conference Freshman of the Year; 2007 Southern Conference Player of the Year, becoming the first player from UNC Greensboro to earn the honor; All-American in 2007; three-time USBWA All-District selection; one of only four players to garner All-Southern Conference accolades; one of only six players in NCAA history to ever record 2,000 points, 1,000 rebounds and 300 blocks in a career.

Demetrius Cherry: 1999 Southern Conference Preseason Player of the Year; two-time first team all-league accolades

Courtney Eldridge: 2002 All-Southern Conference honoree. **David Schuck:** 2002 All-Southern Conference honoree. Ronnie Burrell: 2005 All-Southern Conference honoree. Jay Joseph: 2001 Southern Conference Rookie of the Year.

Notable Players Recruited and/or Coached at Siena

Kenny Hasbrouck: 2006 MAAC Rookie of the Year; 2008 collegeinsider.com Mid Major Player of the Year; 2009 MAAC Player of the Year and NABC All-District. Hasbrouck, who has his number retired, was McCaffery's first recruit at Siena. He became Siena's first player to ever make an NBA roster when he signed with the Miami Heat as a free agent in 2010. Currently, he is playing overseas in Spain.


Edwin Ubiles: 2007 MAAC co-Freshman of the Year; two-time NABC District 1 selection; 2010 first team all-league honoree; ranks third in all-time career scoring at Siena

Ronald Moore: 2010 first team all-MAAC selection; led the country in assists, was a Bob Cousey Award finalist and an NABC All-District honoree in 2010, and is the MAAC's all-time assists leader.

Alex Franklin: 2010 MAAC Player of the Year and was tabbed NABC All-District and named to the ECAC second team.

Ryan Rossiter: 2011 MAAC Player of the Year; 2011 NABC District 1 honoree; 2011 honorable mention All-American (seventh in program history); two-time All-MAAC selection; became program's all-time leading rebounder; ranked second in the country in rebounding in 2011.

Antoine Jordan: first team All-MAAC in 2006



THE MCCAFFERY FILE

Coaching Experience:

1982-83	Assistant Coach, Penn
1983-85	Assistant Coach, Lehigh
1985-88	Head Coach, Lehigh (youngest head coach in America at age 26)
1988-99	Assistant Coach, Notre Dame
1999-05	Head Coach, UNC-Greensboro
2005-10	Head Coach, Siena
2010-present	Head Coach, University of Iowa

Coaching Honors

MAAC Coach of the Year, 2009 NABC District I Coach of the Year, 2009-10

Playing Experience

1977-78	Wake Forest, one-year letterman
1979-82	Penn, three-year letterman

Education

LaSalle High School, 1977

Bachelor of Science in Economics, The Wharton School (Penn), 1982

Master of Education, Lehigh, 1985

Date of Birth:

May 23, 1959

Family:

Wife:	Margaret (Nowlin)
Children	Connor John
	Patrick Dickerson
	Jonathan Francis Nowli
	Marit Katherine

HEAD COACH FRAN MCCAFFERY IN POSTSEASON PLAY

YEAR 1987-88 Lehigh NCAA	OPPONENT Temple	W/L L	SCORE 73-87	SITE Hartford, CT
2000-01 UNCG NCAA	Stanford	L	60-89	San Diego, CA
2001-02 UNCG NIT	Memphis	l	62-82	Memphis, TN
2007-08 Siena NCAA	Vanderbilt Villanova	W L	83-62 72-84	Tampa, FL Tampa, FL
2008-09 Siena NCAA	Ohio State Louisville	W L	74-72 72-79	Dayton, OH Dayton, OH
2009-10 Siena NCAA	Purdue	ı	64-72	Spokane, WA
NCAA NIT Overall	2-5 in five appe 0-1 in one appe 2-6 in six appea	earance		

FRAN M'CAFFERY'S COACHING RECORD

THAIT III CALLER	I J COACIIING NECO	
All Games	262-197	
	home	158-50
	away	87-130
	neutral	
Non-Conference Games	119-94	
	home	67-11
	away	24-59
	neutral	5-9
Conference Games	143-103	
	home	84-39
	away	59-64
Tournament Games	31-29	
	NCAA	2-5
	NIT (pre and postseason)	
	Conference	
	In-season	6-12
Miscellaneous		
	Overtime games	
	Decided by three points or less	29-31

FRAN MCAFFERY HIGHLIGHTS

IOWA

- Helped raise lowa's attendance in his first year 20% from the previous season. The boast in attendance ranked fifth best in the country.
- Coached Melsahn Basabe to unprecedented numbers for an lowa rookie. Basabe became the first Hawkeye freshman to amass over 340 points, 200 rebounds and 40 blocks.
 - Coached new point guard Bryce Cartwright to new heights. Cartwright led the Big Ten in assists, becoming only the sixth time a Hawkeye has
 accomplished the feat since 1975.

SIENA

- McCaffery's five years at Siena (112-51) were the best in its 70-year storied history.
- McCaffery led the Saints to three straight Metro Atlantic Athletic Conference Championships and NCAA Tournament appearances. In so doing, Siena
 became the only program in the country to win its regular season and postseason title the last three years.
 - In 2010, McCaffery led Siena to its fourth straight 20-win season, something never before done in program history.
 - McCaffery, the 2009 MAAC Coach of the Year, is the third winningest coach by percentage in league history (68-22, .756).
 - McCaffery is the only coach to guide a MAAC program to two NCAA Tournament wins.
- In 2008, McCaffery became just the 31st coach (15th active) to take three different programs to the "Big Dance", and he is the first to do so with three
 programs from one-bid leagues (conference's that sent just one team the year his program advanced).
 - McCaffery led Siena to a perfect 17-0 home record in each of his last two seasons.

UNC GREENSBORO

- In the 2001-02 season, McCaffery led the Spartans to their first 20-win season since joining the Southern Conference.
- McCaffery coached the 2001-02 Spartans to a share of the Southern Conference North Division title for the first time in program history.
 - McCaffery's UNCG squads own the two highest-scoring seasons in program history.
 - McCaffery is the only coach in UNCG history to win 11 games at home in a single season.

LEHIGH

- At 26, McCaffery was the nation's youngest Division I head coach when he was hired Sept. 11, 1985.
- McCaffery coached two winning seasons in three years (Lehigh had just four winning seasons in the 55 years prior to his arrival).
 - McCaffery coached the 1987-88 Mountain Hawks to a 21-10 record, which remains the best in program history.
 - McCaffery led Lehigh to the NCAA Tournament in 1988 and was the youngest head coach to do so at the time.
- McCaffery was assistant coach and recruiting coordinator at Lehigh from 1983-85 and helped the team to its first NCAA Tournament appearance in 1985.
 - As assistant coach and recruiting coordinator, he helped sign Darren Queenan '88, who remains Lehigh's all-time leading scorer.



WHAT OTHERS ARE SAYING ABOUT IOWA COACH FRAN MCAFFERY:

"We are thrilled to have Fran McCaffery lead our men's basketball program. From the first day I met Coach McCaffery he said, 'I want to be the coach at lowa.' He is a proven winner, a leader, has competed for championships and will continue to do so. Coach McCaffery is committed to student-athletes, their personal lives, and their education. Every one of his student-athletes who has completed their eligibility has graduated."

GARY BARTA Director of Athletics University of Iowa

"Coach McCaffery adds a different flavor and is good for the Big Ten Conference." This is going to be a very attractive program for highly skilled players. He comes in with a system that advocates putting the biscuit in the basket, putting points on the board. That's going to be fun. There's no doubt in my mind that when Fran gets this thing going, lowa City is going to be on fire. He's going to get players, not just because of his system but because he can coach. They're going to score in the 90s, or the high 80s."

GUS JOHNSON College Basketball Analyst, CBS and BTN

"Coach McCaffery did one of the best coaching jobs in the Big Ten this season

WAYNE LARRIVEE College Basketball Announcer, BTN

"I was really impressed watching lowa the other day. I thought they paid attention to (Fran McCaffery) and did what he wanted them to do."

BRENT MUSBURGER College Basketball Announcer, ESPN

"Fran McCaffery is a good solid hire for the University of Iowa. Iowa has been hoping for a winner and I believe one has arrived. He's won at Lehigh, UNC-Greensboro and Siena -- if you can win at those places, you can win anywhere. His teams are enjoyable to watch with their style of play; he lets his kids play free. If lowa fans give Fran a little time, he'll get the Hawkeyes back to the NCAA Tournament on a yearly basis."

DOUG GOTTLIEB College Basketball Analyst, ESPN

"Fran McCaffery is a fine basketball coach, and an even finer person. He can teach the game, identify and attract talent, and he is a man of great substance and integrity. Iowa made a great hire in McCaffery."

JAY BILAS College Basketball Analyst, ESPN

"Fran McCaffery is a great hire for lowa. He was a great assistant coach and has done a great job in making Siena the Gonzaga of the east. He will bring back the traditions of lowa basketball."

DIGGER PHELPS College Basketball Analyst, ESPN Former Head Coach, Notre Dame "I think lowa made an outstanding choice. Fran McCaffery-coached teams are well coached and very well organized."

RONNIE LESTER **UI AII-American**

"lowa hired a class act. Respected by his coaching peers, Coach McCaffery is a proven winner who rebuilt the Siena Saints program in quick fashion by being a relentless recruiter who instilled an up tempo style that fans loved and players embraced. During the search process he expressed his vision for the future of the Hawkeye program, while understanding the proud tradition of University of Iowa Basketball."

BOBBY HANSEN UI Final Four Member, 1980 **World Champion, Chicago Bulls Hawkeye Radio Network Analyst**

"Fran is a tireless worker, who is going to go out and grind, and that's someone lowa needed. He won't be afraid to say, 'Hey, this guy is a top-10 recruit and we're going after him because we're lowa'. I think that's the way it should be. I want the program to be at the level where I chose lowa over Notre Dame, Kentucky, Michigan and Michigan State. I believe Fran is going to go out and do the work that he's always done. He'll identify kids he feels can take us to the next level; I'm pretty happy about it."

KENYON MURRAY Iowa Hawkeye Lettermen (1993-96) **BTN College Basketball Analyst**

"The number one thing about Fran, is that he has a great feel for the game, and, he understands players. He and I spent a lot of time in traversing the state of lowa, trying to get lowa kids to come to Notre Dame. Fran has a great knack for setting an offense and he is a great defensive coach. He has great relationships with his players. This is a great fit for lowa and a great fit for Fran."

JOHN MACLEOD Former Head Coach, Notre Dame Former Head Coach, Golden State

"I have been impressed with Coach McCaffery's consistent success, most recently at Siena. His teams are well prepared and his development of players, particularly on the perimeter, should fit in well with the young roster in lowa City.

SHON MORRIS College Basketball Analyst, BTN

"I think Fran McCaffery is a good choice for lowa and I think lowa is a good choice for Fran. I hope he does well. He guided Siena to NCAA Tournament appearances three straight years and posted good tournament wins over Vanderbilt (2008) and Ohio State (2009)."

JOHN FEINSTEIN Sportswriter and author

COACHING HISTORY

FRAN MCCAFFERY'S RECORD VS. ALL OPPONENTS

Onnonet		Onnonont	Dogovel
Opponent	Record 1-1	Opponent Massachusetts	Record 0-1
Albany	1-1 5-0	Memphis	0-1 0-2
	J-0 1-1	Michigan	0 2 0-2
Annalachian State	'7-	Michigan State	0 2 1-2
American Appalachian State Arkansas Arkansas	0-1	Middle Tennessee	1-1
Ball State	1-0	Minnesota	0-4
Boise State Bridgewater	2-0	Missouri	0-1
Bridgewater	1-0	Monmouth	1-0
Brown	2-0	Montreat	1-0
Duckiicii		Mount St. Mary's	1-0
витаю	-	Muhlenberg	3-0
Butler	0-1	NC State Nebraska	0-1 0-1
CampbellCanisiusCharleston		New Mexico	0-1 0-1
Charleston	R) 10-1	Niagara	9-3
		NJIT	
Chattanooga Coastal Carolina			
College of Charleston	1-4	Norfolk State North Carolina A&T Northeastern	2-1
Columbia	2-1	Northeastern	 2-1
Columbia Connecticut	0-1	Northwestern	0-2
Cornell	1-1	Northern Iowa	2-1
Dartmouth	2-0	Ohio State	1-3
Daviusuii	U=/	Oklahoma State	0-1
Delaware	5-4	Penn	1-1
Dickinson Drake	2-0	Penn State	2-1
Drake	1-0	Pittsburgh	0-1
Drexel	2-5	Princeton	0-3
DukeEast Carolina	0-1	Purdue Rider	1-2 12-6
East Tennessee State	I-I // Ω	Robert Morris	12-0 1-0
Flon	4-0 		
ElonEvansville	1 -3	Saint Joseph's Saint Peter's	11-2
Fairfield	10-5	Siena	
Farleigh Dickinson Florida Southern	1-0	SIU-Edwardsville	1-0
Florida Southern	1-0	Southern Mississippi	1-0
FordhamFurman	1-0	South Dakota State	0-1
Furman	3-4	St. Francis, Pa	1-0
Georgia Southern	3-4	St. John's	0-1
Georgia Tech Greensboro College Guilford Harvard	0-2	Stanford	1-2
Greensboro College	1-0	Syracuse	0-3
Guilford	4-0	Temple	0-2
Harvard	3-0 0-2	Tennessee Tennessee State	0-1 2-0
High Point		Texas A&M	
Hofstra	3-J 3_1	The Citadel	0-1 5-1
Holy Cross Idaho State Illinois	J-1 1-0	Towson State	7-0
Illinois	0-2	UAB	
Indiana		UNC Asheville	2-0
Indiana Iona Iowa	9-1	Vanderbilt	1-1
lowa	0-2		
Iowa State James Madison Kansas	0-1	Villanova	0-2
James Madison	1-2	VMI	7-1
Kansas	0-2	VMIWagnerWake ForestWest Virginia	1-0
Kenyon	1-0	Wake Forest	0-3
Lafayette	4-4	West Virginia Western Carolina	0-2
Kenyon Lafayette Liberty Long Beach State Louisiana Tech	2-0	Wishita State	7-6
Louisiana Manros	U- I	Wichita State	0-1 1-0
Louisiana Tech	I-U 1.0	WilkesWilliam & Mary	1-0 1-0
Louisville	1 -0 	Winthron	1-0 2-0
Louisville Loyola Manhattan	0-1 7 - 4	Winthrop Wisconsin	2-0 0-2
Manhattan	11-3	Wofford	
Marist	7-4	Xavier	0 3 0-1
Marist Marquette Maryland	0-2	Xavier Youngstown Totals	 1-0
Maryland	0-2	Totals	262-197



Fran McCaffery coached lowa to a pair of wins over Indiana, including a last second victory at Assembly Hall in Bloomington, in 2011.

COACHING HISTORY

FRAN M'CAFFERY'S YEAR-BY-YEAR COACHING RECORD

YEAR 1982-83 1983-85 1985-88 1988-99	POSITION Assistant Coach Assistant Coach Head Coach Assistant Coach	SCHOOL Penn Lehigh Lehigh Notre Dame (Two NCAA bids and two NIT bids)	HEAD COACH Craig Littlepage Tom Schneider Digger Phelps John MacLeod	RECORD 17-9 16-42 49-40 155-166
1999-05	Head Coach	UNC-Greensboro		90-87
2005-10	Head Coach	Siena		112-51
2010-11	Head Coach	Iowa		11-20

AS A COLLEGIATE HEAD COACH

		OVERALL	CONFERENCE				
YEAR	SCHOOL	W-L	PCT.	W-L	PCT.	FINISH	POSTSEASON
1985-86	Lehigh	13-15	.464			5th	
1986-87	Lehigh	15-14	.517			T-3rd	
1987-88	Lehigh	21-10	.677	8-6	.571	T-4th	NCAA First Round
1999-00	UNCĞ	15-13	.536	9-7	.563	3rd	
2000-01	UNCG	19-12	.704	10-6	.625	2nd	NCAA First Round
2001-02	UNCG	20-11	.645	11-5	.688	T-1st	NIT (0-1)
2002-03	UNCG	7-22	.241	3-13	.188	6th	
2003-04	UNCG	11-17	.393	7-9	.438	T-3rd	
2004-05	UNCG	18-12	.600	9-7	.563	2nd	
2005-06	Siena	15-13	.536	10-8	.556	4th	
2006-07	Siena	20-12	.625	12-6	.667	T-3rd	
2007-08	Siena	23-11	.676	13-5	.722	T-1st	NCAA Second Round
2008-09	Siena	27-8	.771	16-2	.889	1st	NCAA Second Round
2009-10	Siena	27-7	.794	17-1	.944	1st	NCAA First Round
2010-11	lowa	11-20	.355	4-14	.222	10th	
15-year Total		262-197	.571				

CAREER:

Head Coach, College: 262-197 (.571) in 15 seasons; five NCAA and one NIT bid Assistant Coach, College: 188-217 (.464) in 14 seasons; two NCAA and two NIT bids



Coach McCaffery and the Iowa Hawkeyes boasted the fifth-largest average attendance increase in 2011.

COACHING HISTORY

FRAN MCCAFFERY BY THE NUMBERS

YEAR-BY-	YEAR N	UMBERS			1											
YEAR		RECORD	НОМЕ	AWAY	/ N	IEUTRAL	CONF.	NON-CON		NOV.	DEC.	JAN.	FEB		MAR.	OT
1985-86		13-15	10-4	3-9		0-2	6-8	7-7		1-2	3-2	7-3	2-7		0-1	1-0
1986-87		15-14	8-4	5-8		2-2	8-6	7-8		1-0	3-4	6-4	4-5		1-1	4-1
1987-88		21-10	11-2	7-7		3-1	8-6	13-4		1-1	5-3	8-2	4-3		3-1	
1999-00		15-13	9-4	6-8		0-1	9-7	6-6		2-1	4-3	5-5	4-3		0-1	1-0
2000-01		19-12	11-1	5-10		3-1	10-6	9-6		1-2	4-3	8-2	3-4		3-1	1-0
2001-02 2002-03		20-11 7-22	10-1 6-7	8-9 1-14		2-1 0-1	11-5 3-13	9-6 4-9		2-1 3-1	4-3 0-7	7-3 2-6	6-2 2-7		1-2 0-1	 0-2
2002-03		7-22 11-17	6-7 7-5	1-1 4 4-11		0-1	3-13 7-9	4-9 4-8		3-1 2-1	0-7 2-6	2-6 2-5	2-7 5-4		0-1 0-1	0-2 0-2
2003-04		18-12	7-5 11-2	5-10		2-0	9-7	4-6 9-5		2-1 3-1	2-0 4-3	2-3 6-3	3-4 3-4		0-1 2-1	0-2 1-0
2004-03		15-12	10-4	5-10 5-9		2-0	10-8	9-3 5-5		1-2	4-3 4-2	0-3 4-6	6-2		0-1	2-0
2003-00		20-12 (R		8-7		2-1	12-6	8-6		2-3	4-2 4-2	5-5	7-1		2-1	1-3
2000-07		23-12	13-4	9-6		1-1	13-5	10-6		2-3	5-1	6-3	5-3		5-1	1-0
2007-08		27-8	17-0	9-7		1-1	16-2	11-6		2-3	6-1	9-1	5-2		5-1 5-1	2-0
2009-10		27-7	17-0	10-6		0-1	17-1	10-6		4-2	5-2	10-0	5-2		3-1	2-0
2010-11		11-20	8-8	2-9		1-3	4-14	7-6		3-4	4-2	1-7	2-5		1-2	0-2
Totals		262-197	158-50	87-130		17-17	143-103	119-94		30-27	57-44	86-55	63-5		26-17	16-10
YEAK-BY-	YEAKSI	TATISTICS A	AS A HEAI	DCOACH												
Year	G	FG-A	PCT	3-PT-A	PCT	FT-A	PCT	REB	AVG	PF-D	AS	TO	BK	ST	PTS	AVG
1985-86	28	806-1617	.498			460-667	.690	960	34.3	503-10	442	400	75	219	2072	74.0
0pp.	28	826-1671	.494	02 270	220	357-479	.745	920	32.9	569-19	440	414	80	188	2009	71.8
1986-87	29 29	762-1721 855-1761	.443	82-279 98-262	.329 .374	622-833 428-614	.747 .697	1137 1003	39.2 34.6	583-19 677-32	337 473	422 378	60 99	175 204	2228 2236	76.8 77.1
Орр. 1987-88	31	892-1820	.486 .490		.37 4 .411	632-873	.097 .724	1149	3 4 .0	580-13	473 474	376 365	99 67	204	2543	82.0
0pp.	31	870-1856	.490 .469	127-309	.404	463-629	.724	1039	33.5	716-30	441	405	72	143	2543	82.0
1999-00	28	706-1549	.456	139-380	.366	456-618	.738	1027	36.7	501-11	379	463	87	176	2007	71.7
Opp.	28	733-1645	.446	191-528	.362	367-554	.662	924	33.0	526-X	419	397	83	233	2024	72.3
2000-01	31	773-10 4 3	.444	184-480	.383	552-718	.769	1049	33.8	648-20	414	475	118	271	2282	73.6
Орр.	31	756-1756	.431	190-495	.384	531-770	.690	1144	36.9	648-X	367	516	118	234	2233	72.0
2001-02	31	763-1705	.448	188-519	.362	524-702	.746	1097	35.4	557-12	448	501	116	253	2238	72.2
Орр.	31	768-1826	.421		.341	404-603	.670	1113	35.9	586-X	418	504	124	249	2122	68.5
2002-03	28	757-1650	.459	160-483	.331	369-507	.728	972	34.7	525-12	377	474	120	236	2043	73.0
Орр.	28	762-1715	.444	189-563	.336	390-566	.689	1035	37.0	472-X	406	444	101	257	2103	75.1
2003-04	28	757-1650	.459	160-483	.331	369-507	.728	972	34.7	525-12	377	474	120	236	2043	73.0
Орр.	28	762-1715	.444	189-563	.336	390-566	.689	1035	37.0	472-X	406	444	101	257	2103	75.1
2004-05	30	776-1732	.448	133-438	.304	485-702	.691	1087	36.2	476-8	352	524	178	276	2170	72.3
Орр.	30	815-1934	.421	223-612	.364	333-495	.673	1189	39.6	568-X	444	518	124	281	2186	72.9
2005-06	28	693-1624	.427	222-588	.378	476-627	.759	947	33.8	442-11	387	371	61	229	2084	74.4
Орр.	28	770-1704	.452	207-588	.352	293-428	.685	1064	38.0	523-X	454	433	118	203	2040	72.9
2006-07	32	890-1872	.475	189-555	.341	468-672	.696	1128	35.2	542-11	484	430	91	244	2437	76.2
Орр.	32	840-1962	.428	241-708	.340	361-522	.692	1171	36.6	612-X	484	471	99	219	2282	71.3
2007-08	34	928-2058	.451	239-626	.382	518-752	.689	1148	33.8	526-6	489	385	119	320	2613	76.9
Орр.	34	913-2021	.452	256-692	.370	338-520	.650	1297	38.1	667-X	481	587	123	183	2420	71.2
2008-09	35	1007-2157	.467	184-558	.330	511-769	.665	1273	36.4	521-10	534	462	159	309	2709	77.4
0рр.	35	935-2141	.437	236-696	.339	356-522	.682	1287	36.8	663-X	530	592	128	233	2462	70.3
2009-10	34	930-2048	.454	160-498	.321	534-793	.673	1310	38.5	471-5	486	418	119	297	2554	75.1
Opp.	34	870-2032	.428	209-637	.328	277-434	.638	1168	34.4	630-X	469	517	113	208	2226	65.5
2010-11	31	766-1743	.439	146-465	.314	406-601	.676	1085	35.0	512-9	423	447	89	208	2084	67.2
Орр.	31	768-1749	.439	212-639	.332	362-489	.740	1045	33.7	551-11	466	445	106	215	2110	68.1
GAMES DE	CIDED	BY 10 POIN	ITS OR LE	:55												
			H J VILL												T0=1	
MARGIN	1	2		3	4	5		6	7	8		9	10		TOTAL	
Wins	10	7		12	7	9		6	6	9		4	8		76	
Losses	9	7		14	11	9		7	3	9		6	14		89	

GAME-BY-GAME RESULTS

LEHIGH

1985-8	36 (13-15, 6-8)			
Date	Opponent	W/L	Score	Location
Nov. 25	Kenyon		83-53	Bethlehem, PA
Nov. 26	at Princeton		67-69	Princeton, NJ
Nov. 30	at Siena		57-71	Albany, NY
Dec. 4	Manhattan		85-69	Bethlehem, PA
Dec. 6	vs. UAB (HC)		61-71	lowa City, IA
Dec. 7	at Iowa (HC)		68-89	lowa City, IA
Dec. 11	Dickinson		93-68	Bethlehem, PA
Dec. 30	Muhlenberg		86-72	Bethlehem, PA
Jan. 2	at Columbia		90-84	New York, NY
Jan. 4	Drexel		79-66	Bethlehem, PA
Jan. 6	at Harvard		82-75	Boston, MA
Jan. 11	Lafayette		82-72	Bethlehem, PA
Jan. 13	Fairfield		68-71	Bethlehem, PA
Jan. 18	at Towson State		70-69	Towson, MD
Jan. 20	Robert Morris		54-53	Bethlehem, PA
Jan. 22	Delaware		70-71	Bethlehem, PA
Jan. 25	at Rider		68-69	Lawrenceville, NJ
Jan. 29	Bucknell		85-75	Bethlehem, PA
Feb. 1	Hofstra		74-77	Bethlehem, PA
Feb. 5	at Drexel		77-84	Philadelphia, PA
Feb. 8	at Lafayette		79-80	Easton, PA
Feb. 10	Towson State		71-54	Bethlehem, PA
Feb. 12	Marquette		63-77	Bethlehem, PA
Feb. 15	at Delaware		73-89	Newark, DE
Feb. 19	Rider	W	80-77 (ot)	Bethlehem. PA
Feb. 22	at Bucknell		80-84	Lewisburg, PA
Feb. 24	at Hofstra		60-62	Hempstead, NY
Mar. 1	vs. Lafayette (ECCT)		57-58	Towson, MD

1986-8	7 (15-14, 8-6)			
Date	Opponent	W/L	Score	Location
Nov. 29	Harvard	W	99-98 (ot)	Bethlehem. PA
Dec. 1	Dickinson	W	69-52	Bethlehem, PA
Dec. 3	at Marquette		66-83	Milwaukee, WI
Dec. 8	Princeton		62-72	Bethlehem, PA
Dec. 10	at Penn State	W	73-70	University Park, PA
Dec. 22	Muhlenberg	W	92-71	Bethlehem, PA
Dec. 29	vs. Texas A&M (MC)		60-80	Storrs, CT
Dec. 30	at Connecticut (MC)	L	57-71	Storrs, CT
Jan. 2	vs. St. Francis, Pa. (WLKF)	W	74-72	Lakeland, FL
Jan. 3	at Florida Southern (WLKF)	W	74-72 (ot)	Lakeland, FL
Jan. 6	Columbia	L	78-90	Bethlehem, PA
Jan. 8	at Fairfield	L	63-64	Fairfield, CT
Jan. 12	at Wake Forest	L	51-74	Winston-Salem, NC
Jan. 14	Hofstra	W	80-68	Bethlehem, PA
Jan. 17	at Drexel	L	74-76	Philadelphia, PA
Jan. 24	Towson State	W	77-75	Bethlehem, PA
Jan. 28	at Delaware	W	65-60	Newark, DE
Jan. 31	Rider	W	93-90 (ot)	Bethlehem. PA
Feb. 2	at Lafayette	W	83-77	Easton, PA
Feb. 4	Bucknell	L	87-92	Bethlehem, PA
Feb. 7	at Hofstra	L	69-71	Hempstead, NY
Feb. 11	Drexel	L	67-70	Bethlehem, PA
Feb. 14	Lafayette	W	79-78	Bethlehem, PA
Feb. 18	at Towson State	W	83-76	Towson, MD
Feb. 21	Delaware	W	98-79	Bethlehem, PA
Feb. 24	at Rider	L	76-82	Lawrenceville, NJ
Feb. 28	at Bucknell	L_	70-72	Lewisburg, PA
Mar. 6	vs. Drexel (ECCT)	W	109-98 (2 ot)	Towson, MD
Mar 7	vs Rucknell (FCCT)		100-103 (2 ot)	Towson MD

1987-88 (21-10, 8-6)							
Date	Opponent	W/L	Score	Location			
Nov. 28	at Penn	W	96-75	Philadelphia, PA			
Nov. 30	at Vanderbilt		91-102	Nashville, TN			
Dec. 2	Muhlenberg	W	109-82	Bethlehem, PA			
Dec. 4	at Nebraska (CC)		66-71	Lincoln, NE			
Dec. 5	vs. Ball State (CC)	W	72-64	Lincoln, NE			
Dec. 7	Penn State	W	79-72	Bethlehem. PA			
Dec. 9	at Princeton		82-95	Princeton, NJ			
Dec. 23	Wilkes	W	116-64	Bethlehem, PA			
Dec. 29	at Rider		82-89	Lawrenceville, NJ			
Dec. 30	Monmouth	W	72-59	Bethlehem, PA			
Jan. 2	Fairfield	W	100-77	Bethlehem, PA			
Jan. 5	at Columbia	W	77-65	New York, NY			
Jan. 7	Brown	W	102-92	Bethlehem, PA			
Jan. 9	at Bucknell	W	83-76	Lewisburg, PA			
Jan. 12	at Harvard	W	62-59	Boston, MA			
Jan. 16	Rider	W	91-65	Bethlehem, PA			
Jan. 20	at Hofstra	W	77-63	Hempstead, NY			
Jan. 23	Drexel	L	85-91	Bethlehem, PA			
Jan. 27	Lafayette	L	64-66	Bethlehem, PA			
Jan. 30	at Towson State	W	71-65	Towson, MD			
Feb. 3	Delaware	W	86-75	Bethlehem. PA			
Feb. 10	Bucknell	W	79-72	Bethlehem, PA			
Feb. 13	Hofstra	W	96-72	Bethlehem, PA			
Feb. 17	at Drexel	L	86-94	Philadelphia, PA			
Feb. 20	at Lafayette	L	68-73	Easton, PA			
Feb. 24	Towson State	W	77-63	Bethlehem, PA			
Feb. 27	at Delaware	L	67-79	Newark, DE			
Mar. 5	vs. Bucknell (ECCT)	W	83-79	Towson, MD			
Mar. 6	vs. Lafayette (ECCT)	W	67-65	Towson, MD			
Mar. 8	at Towson State (ECCT)	W	84-78	Towson, MD			
Mar. 18	vs. Temple (NCAA)		73-87	Hartford, CT			

UNC GREENSBORO

1999-0	U(15-13, 9-/)			
Date	Opponent	W/L	Score	Location
Nov. 20	at James Madison		64-77	Harrisonburg, VA
Nov. 27	Northeastern	W	70-56	Greensboro, NC
Nov. 29	Elon	W	77-66	Greensboro, NC
Dec. 1	at Coastal Carolina	W	78-76	Conway, SC
Dec. 4	Guilford	W	88-63	Greensboro, NC
Dec. 6	Norfolk State	W	80-74	Greensboro, NC
Dec. 15	at Wake Forest (25th)		62-71	Winston-Salem, NC
Dec. 18	at Evansville		42-71	Evansville, IN
Dec. 21	at Winthrop	W	93-88 (2 ot)	Rock Hill, SC
Dec. 28	at Georgia Tech		73-97	Atlanta, GA
Jan. 4	VMI	W	82-71	Greensboro, NC
Jan. 8	Davidson	W	63-60	Greensboro, NC
Jan. 10	at Georgia Southern		71-78	Statesboro, GA
Jan. 15	at Western Carolina		81-87	Cullowhee, NC
Jan. 17	East Tennessee State		58-60	Greensboro, NC
Jan. 19	North Carolina AT&T		71-80	Greensboro, NC
Jan. 22	College of Charleston		59-73	Greensboro, NC
Jan. 24	at VMI		75-61	Lexington, VA
Jan. 29	at Davidson		77-55	Davidson, NC
Jan. 31	Furman	W	79-69	Greensboro, NC
Feb. 3	at Wofford		63-76	Spartanburg, SC
Feb. 9	at Appalachian State		66-81	Boone, NC
Feb. 12	at Chattanooga	W	74-70	Chattanooga, TN
Feb. 14	Western Carolina	W	75-53	Greensboro, NC
Feb. 19	at East Tennessee State	W	81-78	Johnson City, TN
Feb. 22	Appalachian State		69-78	Greensboro, NC
Feb. 26	The Citadel	W	75-58	Greensboro, NC
Mar 2	vs Furman (SC)		61_77	Greenville SC

FRAN MCAFFERY GAME-BY-GAME RESULTS

2000-01	(19-12, 10-6)				
Date	Opponent		W/L	Score	Location
Nov. 17	at Minnesota			61-81	Minneapolis, MN
Nov. 21	Guilford			81-54	Greensboro, NC
Nov. 25	at West Virginia			71-85	Morgantown, WV
Dec. 1	at Northeastern			77-89	Boston, MA
Dec. 3	at Saint Peter's		W	79-73	Jersey City, NJ
Dec. 5	at NC State			76-77	Raleigh, NC
Dec. 9	at Norfolk State		W	82-70	Norfolk, VA
Dec. 22	Winthrop		W	78-63	Greensboro, NC
Dec. 28	at East Carolina			92-104	Greenville, NC
Dec. 31	UNC Asheville		W	77-76 (ot)	Greensboro, NC
Jan. 3	at The Citadel		L	68-70	Charleston, SC
Jan. 6	Davidson		W	69-68	Greensboro, NC
Jan. 8	Appalachian State		W	78-62	Greensboro, NC
Jan. 13	at Furman		(L	52-70	Greenville, SC
Jan. 15	at VMI	//		73-69	Lexington, VA
Jan. 17	North Carolina AT&T			67-55	Greensboro, NC
Jan. 20	Chattanooga	di i		84-83	Greensboro, NC
Jan. 22	Wofford			80-56	Greensboro, NC
Jan. 27	at Davidson	R)		63-61	Davidson, NC
Jan. 29	East Tennessee State	_		77-67	Greensboro, NC
Feb. 3	at College of Charleston			70-77	Charleston, SC
Feb. 5	VMI			79-58	Greensboro, NC
Feb. 10	Western Carolina			95-81	Greensboro, NC
Feb. 13	at East Tennessee State			75-84	Johnson City, TN
Feb. 17	Georgia Southern			68-72	Greensboro, NC
Feb. 19	at Appalachian State		W	63-60	Boone, NC
Feb. 24	at Western Carolina			58-63	Cullowhee, NC
Mar. 2	vs. Western Carolina (SC)		W	91-69	Greenville, SC
Mar. 3	vs. Davidson (SC)		W	73-68	Greenville, SC
Mar. 4	vs. Chattanooga (SC)		W	67-66	Greenville, SC
Mar. 15	vs. Stanford (NCAA, 2nd)			60-89	San Diego, CA

2001-0	2 (20-11, 11-5)			
Date	Opponent	W/L	Score	Location
Nov. 19	at UNC Asheville	W	75-49	Asheville, NC
Nov. 24	at Middle Tennessee		58-74	Murfreesboro, TN
Nov. 27	at Elon	W	70-55	Elon, NC
Dec. 1	Saint Peter's	W	77-61	Greensboro, NC
Dec. 5	East Carolina	W	56-54	Greensboro, NC
Dec. 8	Delaware	W	65-50	Greensboro, NC
Dec. 10	at Arkansas		74-89	Fayetteville, AR
Dec. 20	Norfolk State	W	84-69	Greensboro, NC
Dec. 22	at New Mexico	L	69-83	Albuquerque, NM
Dec. 29	at Ohio State	L	54-85	Columbus, OH
Jan. 2	at Chattanooga		74-77	Chattanooga, TN
Jan. 5	Appalachian State	W	87-63	Greensboro, NC
Jan. 8	at VMI	W	80-74	Lexington, VA
Jan. 12	at Georgia Southern	W	79-67	Statesboro, GA
Jan. 14	East Tennessee State	W	104-92	Greensboro, NC
Jan. 16	North Carolina AT&T	W	85-67	Greensboro, NC
Jan. 19	at Western Carolina	L	77-87	Cullowhee, NC
Jan. 23	Davidson	L	57-58	Greensboro, NC
Jan. 26	at Wofford	W	81-76	Spartanburg, SC
Jan. 28	College of Charleston	W	63-52	Greensboro, NC
Feb. 2	Western Carolina	W	80-75	Greensboro, NC
Feb. 5	at Davidson	L	48-53	Davidson, NC
Feb. 9	The Citadel	W	81-68	Greensboro, NC
Feb. 12	at East Tennessee State	L	76-90	Johnson City, TN
Feb. 16	VMI	W	74-71	Lexington, VA
Feb. 18	at Appalachian State	W	83-68	Boone, NC
Feb. 23	Furman	W	70-67	Greenville, SC
Feb. 28	vs. Wofford (SC)	W	70-41	N. Charleston, SC
Mar. 1	vs. Chattanooga (SC)	W	67-57	N. Charleston, SC
Mar. 2	vs. Davidson (SC)	L	58-68	N. Charleston, SC
Mar. 14	at Memphis (NIT)	L	62-82	Memphis, TN

2002-03	(7-22, 3-13)			
Date	Opponent	W/L	Score	Location
Nov. 19	Wagner	W	84-65	Greensboro, NC
Nov. 22	at Kansas (2nd)		66-105	Lawrence, KS
Nov. 25	American	W	80-79	Greensboro, NC
Nov. 30	Middle Tennessee	W	70-58	Greensboro, NC
Dec. 3	at Alabama (3rd)		61-89	Tuscaloosa, AL
Dec. 7	at West Virginia		54-65	Morgantown, WV
Dec. 10	at Syracuse		65-92	Syracuse, NY
Dec. 15	Elon		57-58	Greensboro, NC
Dec. 19	at Delaware		71-74	Newark, DE
Dec. 21	at Norfolk State		70-75	Norfolk, VA
Dec. 31	at High Point		74-81	High Point, NC
Jan. 4	at East Tennessee State		94-96 (ot)	Johnson City, TN
Jan. 7	Chattanooga		56-72	Greensboro, NC
Jan. 11	at Appalachian State		60-91	Boone, NC
Jan. 13	VMI	W	76-57	Greensboro, NC
Jan. 18	Georgia Southern		78-83	Greensboro, NC
Jan. 22	Guilford	W	83-71	Greensboro, NC
Jan. 25	at Davidson	L	72-83	Davidson, NC
Jan. 27	Western Carolina		62-63	Greensboro, NC
Feb. 1	Wofford	W	85-79	Greensboro, NC
Feb. 3	at College of Charleston	L	69-71	Charleston, SC
Feb. 8	at Western Carolina	L	63-75	Cullowhee, NC
Feb. 11	Davidson	L	77-84	Greensboro, NC
Feb. 15	at The Citadel	W	67-66	Charleston, SC
Feb. 17	East Tennessee State	L	73-75	Greensboro, NC
Feb. 22	at VMI	L	60-61	Lexington, VA
Feb. 24	Appalachian State	L	68-71	Greensboro, NC
Feb. 27	at Furman	L	74-78 (ot)	Greenville, SC
Mar. 5	vs. Wofford (SC)	L	73-77	N. Charleston, SC

2003-0)4 (11-17 <i>,</i> 7-9)			
Date	Opponent	W/L	Score	Location
Nov. 21	at Indiana		64-71	Bloomington, IN
Nov. 25	at Campbell	W	78-66	Buies Creek, NC
Nov. 29	Greensboro College	W	69-41	Greensboro, NC
Dec. 3	Furman	W	73-65	Greensboro, NC
Dec. 6	at American	L	45-65	Washington, DC
Dec. 9	Campbell	W	79-61	Greensboro, NC
Dec. 13	High Point		72-85	Greensboro, NC
Dec. 18	at Coastal Carolina		72-77	Conway, SC
Dec. 21	at Missouri (10th)		98-106	Columbia, MO
Dec. 23	at Maryland (24th)		58-85	College Park, MD
Dec. 28	at Villanova		63-84	Villanova, PA
Jan. 5	at Chattanooga		70-76	Chattanooga, TN
Jan. 10	East Tennessee State		68-72	Greensboro, NC
Jan. 13	College of Charleston		70-72	Greensboro, NC
Jan. 17	at Appalachian State	W	74-61	Boone, NC
Jan. 19	at Western Carolina		69-80	Cullowhee, NC
Jan. 24	The Citadel	W	75-66	Greensboro, NC
Jan. 31	at Davidson		69-80	Davidson, NC
Feb. 2	at East Tennessee State		65-86	Johnson City, TN
Feb. 7	Elon		67-53	Greensboro, NC
Feb. 9	at Wofford		85-80	Spartanburg, SC
Feb. 14	Chattanooga		74-87	Greensboro, NC
Feb. 17	Appalachian State		60-82	Greensboro, NC
Feb. 21	at Georgia Southern		80-79	Statesboro, GA
Feb. 23	Western Carolina		78-65	Greensboro, NC
Feb. 25	Liberty		74-63	Greensboro, NC
Feb. 28	at Elon		108-112 (3 ot)	Elon, NC
Mar 2	vs Wofford (SC)		92 95 (at)	N Charlecton SC

FRAN MCAFFERY GAME-BY-GAME RESULTS

2004-0	5 (18-12, 9-7)			
Date	Opponent	W/L	Score	Location
Nov. 19	Montreat	W	98-67	Greensboro, NC
Nov. 23	Coastal Carolina		79-73	Greensboro, NC
Nov. 27	at Duke (9th)		44-98	Durham, NC
Nov. 30	Bridgewater		92-55	Greensboro, NC
Dec. 3	vs. Southern Mississippi (HC)		79-78	lowa City, IA
Dec. 4	at Iowa (HC, 23rd)		58-83	Iowa City, IA
Dec. 16	Guilford		96-65	Greensboro, NC
Dec. 18	at Liberty		74-69	Lynchburg, VA
Dec. 20	William & Mary		84-62	Greensboro, NC
Dec. 23	at Wisconsin		53-85	Madison, WI
Dec. 29	at Minnesota		59-94	Minneapolis, MN
Jan. 5	Wofford		61-44	Greensboro, NC
Jan. 8	at Appalachian State		84-77	Boone, NC
Jan. 10	at Furman		65-82	Greenville, SC
Jan. 15	Western Carolina		66-54	Greensboro, NC
Jan. 18	East Tennessee State		79-76 (ot)	Greensboro, NC
Jan. 22	at The Citadel		78-68	Charleston, SC
Jan. 24	at College of Charleston		67-79	Charleston, SC
Jan. 29	Chattanooga		62-57	Greensboro, NC
Jan. 31	at Elon		50-54	Elon, NC
Feb. 5	Davidson		69-78	Greensboro, NC
Feb. 8	Georgia Southern		79-85	Greensboro, NC
Feb. 12	at East Tennessee State		78-105	Johnson City, TN
Feb. 14	at Chattanooga		68-82	Chattanooga, TN
Feb. 19	Appalachian State		92-73	Greensboro, NC
Feb. 22	Elon		69-60	Greensboro, NC
Feb. 25	at Western Carolina		79-76	Cullowhee, NC
Mar. 3	vs. Georgia Southern (SC)	W	73-71	Chattanooga, TN
Mar. 4	vs. Davidson (SC)	W	73-68	Chattanooga, TN
Mar. 5	at Chattanooga (SC)		62-66	Chattanooga, TN

SIENA

2005-0	6 (15-13, 10-8)			
Date	Opponent	W/L	Score	Location
Nov. 21	at Penn		77-82	Philadelphia, PA
Nov. 25	at Syracuse		77-96	Syracuse, NY
Nov. 28	Fordham	W	64-54	Albany, NY
Dec. 1	Holy Cross	W	68-63	Albany, NY
Dec. 3	Albany	W	82-74 (ot)	Albany, NY
Dec. 9	at Niagara	W	76-75	Niagara, NY
Dec. 11	at Canisius	L	50-67	Buffalo, NY
Dec. 23	at Massachusetts	L	69-78	Amherst, MA
Dec. 28	Youngstown	W	75-67	Albany, NY
Jan. 2	at Vermont	W	76-65	Burlington, VT
Jan. 5	at Fairfield	L	79-81	Fairfield, CT
Jan. 7	Rider	W	85-62	Albany, NY
Jan. 13	Marist	L	77-85	Albany, NY
Jan. 15	at Manhattan	L	74-77	Riverdale, NY
Jan. 19	Saint Peter's	W	77-69	Albany, NY
Jan. 22	Canisius	W	76-55	Albany, NY
Jan. 24	lona	L	78-85	Albany, NY
Jan. 28	at Marist	L	75-82	Poughkeepsie, NY
Jan. 30	Manhattan	L	58-63	Albany, NY
Feb. 2	at Loyola	W	89-83	Baltimore, MD
Feb. 4	at Saint Peter's		63-81	Jersey City, NJ
Feb. 7	Fairfield	W	58-47	Albany, NY
Feb. 12	at Rider	W	92-73	Lawrenceville, NJ
Feb. 14	Loyola	W	85-69	Albany, NY
Feb. 18	at Hofstra	L	62-76	Hempstead, NY
Feb. 23	at Iona	W	82-76	New Rochelle, NY
Feb. 25	Niagara	W	98-92 (2 ot)	Albany, NY
Mar. 4	Saint Peter's (MAAC)	L	62-63	Albany, NY

	- (
	7 (20-12, 12-6)			
Date	Opponent	W/L	Score	Location
Nov. 11	at Stanford		72-92	Stanford, CA
Nov. 18	at Holy Cross		57-65	Worcester, MA
Nov. 22	at Dartmouth	W	83-69	Hanover, NH
Nov. 27	at NJIT	W	64-40	Newark, NJ
Nov. 29	Hofstra		80-84	Albany, NY
Dec. 2	Albany	W	76-75 (2 ot)	Albany, NY
Dec. 6	Niagara	W	81-69	Albany, NY
Dec. 9	Rider	W	87-79	Albany, NY
Dec. 23	at Buffalo		64-69	Buffalo, NY
Dec. 28	Tennessee State	W	81-69	Albany, NY
Dec. 30	at Maryland		75-94	College Park, MD
Jan. 3	at Canisius	W	78-60	Buffalo, NY
Jan. 5	at Niagara	W	92-81	Niagara, NY
Jan. 9	Loyola		87-94 (ot)	Albany, NY
Jan. 11	Canisius	W	70-48	Albany, NY
Jan. 15	Marist	L	75-84 (ot)	Albany, NY
Jan. 19	Fairfield	L	67-72	Albany, NY
Jan. 21	at Manhattan	W	80-69	Riverdale, NY
Jan. 23	NJIT	W	87-63	Albany, NY
Jan. 27	at Rider	Ļ	78-84	Lawrenceville, NJ
Jan. 29	at Loyola	L	71-72	Baltimore, MD
Feb. 1	lona	W	61-60	Albany, NY
Feb. 4	Saint Peter's	W	66-50	Albany, NY
Feb. 9	at lona	W	71-53	New Rochelle, NY
Feb. 11	at Saint Peter's	W	82-65	Jersey City, NJ
Feb. 14	at Fairfield	W	69-64	Fairfield, CT
Feb. 17	James Madison (BB)	W	77-66	Albany, NY
Feb. 22	Manhattan	W	78-61	Albany, NY
Feb. 24	at Marist	L L	88-98 (ot)	Poughkeepsie, NY
Mar. 3	vs. Manhattan (MAAC)	W	75-72	Bridgeport, CT
Mar. 4	vs. Marist (MAAC)	W	86-78	Bridgeport, CT
Mar. 5	vs. Niagara (MAAC)	L	79-83	Bridgeport, CT

2007-08 (23-11, 13-5)						
Date	Opponent	W/L	Score	Location		
Nov. 9	at James Madison		88-100	Harrisonburg, VA		
Nov. 12	at Syracuse (NIT)		89-97	Syracuse, NY		
Nov. 13	Farleigh Dickinson (NIT)	W	88-66	Syracuse, NY		
Nov. 17	Stanford (20th)	W	79-67	Albany, NY		
Nov. 25	at Cornell		77-83	Ithaca, NY		
Dec. 1	Albany	W	75-71	Albany, NY		
Dec. 7	at Fairfield	W	74-61	Fairfield, CT		
Dec. 9	lona	W	81-76	Albany, NY		
Dec. 22	Holy Cross	W	84-77	Albany, NY		
Dec. 28	Saint Joseph's		68-74	Albany, NY		
Dec. 31	Dartmouth	W	89-54	Albany, NY		
Jan. 3	at Memphis		58-102	Memphis, TN		
Jan. 6	Saint Peter's	W	79-56	Albany, NY		
Jan. 8	Fairfield		52-53	Albany, NY		
Jan. 11	at Niagara	W	94-84	Niagara, NY		
Jan. 13	at Canisius	W	72-44	Buffalo, NY		
Jan. 17	Manhattan	W	69-56	Albany, NY		
Jan. 21	Canisius		77-49	Albany, NY		
Jan. 24	at Loyola		56-85	Baltimore, MD		
Jan. 27	at Iona		64-51	New Rochelle, NY		
Feb. 2	Rider		75-89	Albany, NY		
Feb. 4	Marist		76-72	Albany, NY		
Feb. 8	at Marist		97-88 (ot)	Poughkeepsie, NY		
Feb. 10	at Rider		80-77	Lawrenceville, NJ		
Feb. 16	Loyola		76-83	Albany, NY		
Feb. 18	at Manhattan		72-73	Riverdale, NY		
Feb. 23	at Boise State (BB)	W	93-70	Boise, ID		
Feb. 29	Niagara	W	94-78	Albany, NY		
Mar. 2	at Saint Peter's	W	77-64	Jersey City, NJ		
Mar. 8	Manhattan (MAAC)	W	66-58	Albany, NY		
Mar. 9	Loyola (MAAC)	W	65-63	Albany, NY		
Mar. 10	Rider (MAAC)	W	74-53	Albany, NY		
Mar. 21	vs. Vanderbilt (NCAA, 16th)	W	83-62	Tampa, FL		
Mar. 23	vs. Villanova (NCAA)		72-84	Tampa, FL		

GAME-BY-GAME RESULTS

		IΟ\

- /					
2008-09	(27-8, 16-2)				
Date	Opponent		W/L	Score	Location
Nov. 17	Boise State		W	82-52	Albany, NY
Nov. 22	Cornell		W	74-56	Albany, NY
Nov. 27	vs. Tennessee (OSC, 12th)			64-78	Lake Buena Visa, FL
Nov. 28	vs. Wichita State (OSC)			70-72	Lake Buena Vista, FL
Nov. 30	vs. Oklahoma State (OSC)			68-77	Lake Buena Vista, FL
Dec. 3	at Loyola		W	75-68	Baltimore, MD
Dec. 6	Albany		W	71-64	Albany, NY
Dec. 9	Marist		W	77-60	Albany, NY
Dec. 17	at Pittsburgh (3rd)		LV.	66-79	Pittsburgh, PA
Dec. 23	Buffalo		W	71-60	Albany, NY
Dec. 28	at Saint Joseph's		W	75-74	Philadelphia, PA
Dec. 30	at Holy Cross			83-71	Worcester, MA
Jan. 1	Fairfield			87-81	Albany, NY
Jan. 4	Saint Peter's			65-52	Albany, NY
Jan. 6	at Kansas			84-91	Lawrence, KS
Jan. 9	Rider	R)		91-81	Albany, NY
Jan. 11	at Manhattan	9		68-64	Riverdale, NY
Jan. 15	at Marist			91-85 (ot)	Poughkeepsie, NY
Jan. 17	at Fairfield			78-62	Fairfield, CT
Jan. 24	Niagara			82-65	Albany, NY
Jan. 26	lona			69-68	Albany, NY
Jan. 29	Canisius			91-73	Albany, NY
Feb. 2	at Saint Peter's		W	74-63	Jersey City, NJ
Feb. 7	at Rider			88-90	Lawrenceville, NJ
Feb. 9	Loyola		W	73-60	Albany, NY
Feb. 12	Manhattan		W	93-69	Albany, NY
Feb. 16	at lona		W	75-60	New Rochelle, NY
Feb. 21	Northern Iowa (BB)		W	81-75	Albany, NY
Feb. 27	at Niagara			85-100	Niagara, NY
Mar. 1	at Canisius		W	78-74	Buffalo, NY
Mar. 7	Canisius (MAAC)		W	77-52	Albany, NY
Mar. 8	Fairfield (MAAC)		W	80-65	Albany, NY
Mar. 9	Niagara (MAAC)		W	77-70	Albany, NY
Mar. 20	vs. Ohio State (NCAA)		W	74-72 (2 ot)	Dayton, OH
Mar. 22	vs. Louisville (NCAA, 1st)			72-79	Dayton, OH

2009-10 (27-7, 17-1)								
Date	Opponent	W/L	Score	Location				
Nov. 13	at Tennessee State	W	85-69	Nashville, TN				
Nov. 17	Northeastern	W	59-53	Albany, NY				
Nov. 21	at Temple	L	69-73	Philadelphia, PA				
Nov. 24	Delaware	W	90-56	Albany, NY				
Nov. 27	vs. St. John's (PHC)	L	68-77	Philadelphia, PA				
Nov. 28	vs. Brown (PHC)	W	99-79	Philadelphia, PA				
Dec. 2	at Georgia Tech (23rd)	L	61-74	Atlanta, GA				
Dec. 5	Albany	W	83-54	Albany, NY				
Dec. 7	at Iona	W	73-60	New Rochelle, NY				
Dec. 12	at UNI	L	65-82	Cedar Falls, IA				
Dec. 23	Rider	W	84-62	Albany, NY				
Dec. 29	Saint Joseph's	W	92-75	Albany, NY				
Dec. 31	Saint Peter's	W	64-53	Albany, NY				
Jan. 2	Mount St. Mary's	W	79-76 (ot)	Albany, NY				
Jan. 4	at Loyola	W	76-56	Baltimore, MD				
Jan. 9	Niagara	W	83-65	Albany, NY				
Jan. 11	Canisius	W	82-70	Albany, NY				
Jan. 16	at Fairfield	W	81-73	Fairfield, CT				
Jan. 18	Manhattan	W	83-68	Albany, NY				
Jan. 21	Loyola	W	67-61	Albany, NY				
Jan. 24	at Manhattan	W	66-58	Riverdale, NY				
Jan. 28	at Saint Peter's	W	66-58	Jersey City, NJ				
Jan. 30	at Marist	W	79-60	Poughkeepsie, NY				
Feb. 5	lona	W	88-68	Albany, NY				
Feb. 8	Fairfield	W	69-67	Albany, NY				
Feb. 12	at Niagara	L	74-87	Niagara, NY				
Feb. 14	at Canisius	W	74-57	Buffalo, NY				
Feb. 20	at Butler (BB, 20th)	L	53-70	Indianapolis, IN				
Feb. 26	at Rider	W	80-54	Lawrenceville, NJ				
Feb. 28	Marist	W	76-51	Albany, NY				
Mar. 6	Manhattan (MAAC)	W	78-61	Albany, NY				
Mar. 7	Rider (MAAC)	W	72-62	Albany, NY				
Mar. 8	Fairfield (MAAC)	W	72-65 (ot)	Albany, NY				
Mar. 19	vs. Purdue (NCAA, 10th)	L	64-72	Spokane, WA				

	2010-11	(11-20, 4-14)			
	Date	Opponent	W/L	Score	Location
	Nov. 14	South Dakota State		69-79	Iowa City, IA
	Nov. 16	UL-Monroe	W	68-40	Iowa City, IA
	Nov. 19	vs. Xavier (PJ)		73-86	St. Thomas, USVI
	Nov. 20	vs. Alabama (PJ)	W	55-47	St. Thomas, USVI
	Nov. 22	vs. Long Beach State (PJ)		72-78	St. Thomas, USVI
	Nov. 26	SIU-Edwardsville	W	111-50	lowa City, IA
ð	Nov. 30	at Wake Forest		73-76	Winston-Salem, NC
ı	Dec. 4	Idaho State	W	70-53	lowa City, IA
ı	Dec. 7	Northern Iowa	W	51-39	Iowa City, IA
	Dec. 10	Iowa State		72-75	lowa City, IA
	Dec. 18	at Drake	W	59-52	Des Moines, IA
	Dec. 21	Louisiana Tech	W	77-58	Iowa City, IA
	Dec. 29	Illinois (23rd)		77-87	Iowa City, IA
	Jan. 4	Ohio State (2nd)	L	68-73	lowa City, IA
	Jan. 9	at Purdue (10th)	L	52-75	West Lafayette, IN
	Jan. 12	Northwestern		71-90	lowa City, IA
	Jan. 16	at Minnesota (25th)	L	59-69	Minneapolis, MN
	Jan. 19	at Ohio State (1st)	L	48-70	Columbus, OH
	Jan. 23	Indiana	W	91-77	Iowa City, IA
	Jan. 26	at Penn State	L	51-65	State College, PA
	Jan. 30	at Michigan	L	73-87	Ann Arbor, MI
	Feb. 2	Michigan State	W	72-52	Iowa City, IA
	Feb. 5	at Indiana	W	64-63	Bloomington, IN
	Feb. 9	Wisconsin (13th)	L	59-62 (ot)	Iowa City, IA
	Feb. 13	Minnesota (25th)	L	45-62	Iowa City, IA
	Feb. 17	at Northwestern	L	70-73	Evanston, IL
	Feb. 19	Michigan	L	72-75 (ot)	Iowa City, IA
	Feb. 26	at Illinois	L	68-81	Champaign, IL
	Mar. 2	at Michigan State	L	66-85	East Lansing, MI
	Mar. 5	Purdue (6th)	W	67-65	Iowa City, IA
	Mar. 10	vs. Michigan State (BTT)		61-66	Indianapolis, IN

BTT - - Big Ten Tournament CC - - Cornhusker Classic CC -- Cornhusker Classic
HC -- Hawkeye Classic
HC -- East Coast Conference Tournament
MAAC -- Metro Atlantic Athletic Conference Tournament
MC -- Mutual Classic
NCAA -- NCAA Tournament
NIT -- National Invitational Tournament

PHC -- Philly Hoops Classic
PJ -- Paradise Jam
OSC -- Old Spice Classic
SC -- Southern Conference Tournament
WLKF -- WLKF Classic

Note: Number in parenthesis following opponent is national ranking

KIRK SPERAW



Kirk Speraw is in his second year as an assistant coach at lowa. Speraw, who has over three decades of coaching experience, assists in all aspects of the program including recruiting, opponent scouting, practices, player development and game preparation.

In his first season with the Hawkeyes, Speraw helped rejuvenate the lowa basketball program. Iowa's attendance increased by 20 percent and helped coach the Hawkeyes to two victories over top-50 RPI teams, including sixth-ranked Purdue. Speraw also helped mentor Melsahn Basabe and Bryce Cartwright to all-Big Ten status.

Speraw, who is a Sioux City, lowa, native was a two-time Hawkeye letterman (1978-79) who played for head coach Lute Olson. He was a member of the 1978-79 squad that won 20 contests and a Big Ten title. As a senior, he was named the team's most inspirational

As both an assistant and head coach, Speraw has mentored dozens of players who have played professionally, including Hawkeyes Ronnie Lester, Steve Krafcisin, Vince Brookins, Steve Waite, Kenny Arnold, Kevin Boyle, Mark Gannon and Bobby Hansen.

Speraw began his coaching career with the Hawkeyes, serving as a graduate assistant with lowa's 1979-80 team that advanced to the Final Four. The Hawkeyes went 23-8 that season. Speraw then moved to Denver University, where he was an assistant coach and recruiting coordinator for two years (1980-82).

Speraw joins the Hawkeyes after serving 17 years as head coach at the University of Central Florida (1993-2010). Speraw is the school's winningest coach with a 279-233 record. During his tenure, 18 of his players received all-league honors, including four first team honorees. Additionally, since the start of the 1993-94 season, 54 of Speraw's student-athletes earned academic allconference recognition.

His tenure included four NCAA Tournament berths (1994, '96, '04 and '05). In 2006-07, he was recognized as Conference USA Coach of the Year after guiding the Knights to 22 victories and a second place league finish. His most successful season at UCF was in 2003-04, when the Knights finished 25-6, received votes in the top 25 and won the Atlantic Sun championship, earning an automatic bid to the NCAA Tournament.

Prior to his head coaching job at UCF, he served as an assistant coach at the University of Florida for three seasons (1990-93) under Head Coach Lon Kruger. While on the Florida staff, the Gators participated in two NIT's, including advancing to the semifinals in 1992.

Prior to his three years in Gainesville, Speraw was the head coach at Pensacola Junior College (PJC) from 1987-90. At PJC, he led the Pirates to an 82-21 record and three consecutive Panhandle Conference titles. His 1989-90 team won 31 games and finished fifth nationally. The team's success that year earned Speraw national

recognition. He was tabbed the NABC/Kodak National Junior Col<u>lege Coach</u> of the Year, as well as the state's Coach of the Year.

Speraw also had a coaching stop at Florida Southern, serving as an assistant from 1982-87. The Moccasins posted a 100-46 record and made four appearances in the Division II NCAA Tournament, including a third-place finish in 1986.

Speraw and his wife, Tracy (an Iowa City native), have two sons, Drew and Dustin, and two daughters, Brooke and Bailey. Drew played for his dad at Central Florida for four years and is currently the graduate manager for the lowa men's basketball team. Brooke is currently a University of lowa

MCCAFFERY ON SPERAW

"Kirk has been a valuable asset to our staff. He was born and raised in lowa, and played and worked for Coach Lute Olson on some pretty good teams, including lowa's 1980 Final Four team. Kirk was involved in a lot of success at lowa. He's had a very distinguished career in his own right as an assistant with Lon Kruger at Florida and then having tremendous success at Central Florida as a head coach. Kirk is somebody who really understands the institution and the Big Ten. He brings a wealth of knowledge and is also someone that really understands the game, and relates incredibly well with the players."



The Speraw family (I-r): Bailey, Dustin, Brooke, Tracy, Drew and Kirk.

HERMAN DILLARD



Sherman Dillard is in his second year with the University of Iowa men's basketball staff bringing a wealth of expertise on and off the court.

In his first season with the Hawkeyes, Dillard helped rejuvenate the lowa basketball program. Iowa's attendance increased by 20 percent and helped coach the Hawkeyes to two victories over top-50 RPI teams, including sixth-ranked Purdue. Dillard also helped mentor Melsahn Basabe and Bryce Cartwright to all-Big Ten status.

Dillard has over two decades of coaching experience, serving as a college assistant or head coach for 26 years. He spent his first 15 years as an assistant coach at three institutions. Dillard began his coaching career under Head Coach Lefty Driesell at Maryland, spending six seasons (1979-85). He helped coach the Terrapins to four 20-plus win seasons and six postseason appearances, including five NCAA Tournament berths. The 1980, 1984 and 1985 squads reached the Sweet 16, while the 1984 team won the ACC Tournament.

He then spent three years at California (1985-88) under Lou Campanelli, who was his collegiate coach at James Madison. The Bears posted two third-place Pac-10 finishes and two NIT appearances during his tenure in Berkeley. After three seasons at California, he returned to the ACC and Georgia Tech for six seasons (1988-94). While in Atlanta, he helped Head Coach Bobby Cremins lead the Yellow Jackets to six winning seasons and postseason appearances. Georgia Tech played in five NCAA Tournaments, including the Final Four in 1990 and Sweet 16 in 1992.

Dillard received his first head coaching opportunity at Indiana State of the Missouri Valley Conference (1994-97). During his three seasons in Terre Haute, the Sycamores improved each season and posted a 29-52 record. He then left Indiana State to return to his alma mater. He replaced Driesell, who served as head coach the previous nine seasons (1988-97). Dillard was the Dukes' head coach for seven years (1997-2004). He posted a 93-106 record, sharing a league title and recording three first-division finishes in the Colonial Athletic Association (CAA). During his tenure, he earned CAA Coach of the Year and NABC District Coach of the Year laurels. His 10-year head coaching record stands at 122-158.

Dillard, a three-time academic all-American and four-time honorable mention all-American by the Associated Press, played guard at James Madison (1973-78). He led the Dukes in scoring in each of his four years (missed 1976-77 with an injury) and was the team's top rebounder as a freshman. Dillard is the second-leading scorer (2,065 points) in James Madison history, and his academic excellence merited him an NCAA postgraduate scholarship. After his collegiate career, he was drafted by the Indiana Pacers in the 1978 NBA Draft. Additionally, Dillard was honored as a CAA "Legend" in 2009.

Dillard worked as a basketball marketing representative for Nike for six years (2004-10). He served as Global Camp Director, responsible for administrative and operational facets of a series of highly acclaimed camps and academies sponsored by Nike. Those camps included the Nike All-America Camp and select skills academies hosted by NBA stars such as Kobe Bryant, Steve Nash, Vince Carter, Amaré Stoudemire and LeBron James (until January, 2009).

Dillard is a 1978 magna cum laude James Madison graduate earning a bachelor's degree in physical education and minor in business, and is a member of the school's sports hall of fame.

Dillard and his wife Dena have two sons, Ben (18) and Langston (16). His son Ben is a freshman on the UALR basketball team.

MCCAFFERY ON DILLARD

"Sherman is somebody who has been at a lot of different places in the business. He's been an assistant, a head coach, coached at different levels, in different parts of the country, and has also worked for Nike. Sherman is somebody that when you get to know him, you instantly like him. When someone comes from such a varied background they have connections that reach throughout the country. He knows people all over that will help us in recruiting and in so many different ways. He has a great way about him. Sherman connects with the Hawkeye fans and is very well-liked by our players as well."



The Dillard family (I-r): Ben, Sherman, Dena and Langston.

ANDREW FRANCIS



Andrew Francis is in his second year as an assistant coach with the Hawkeyes and fifth season on head coach Fran McCaffery's staff. He was the first hire for McCaffery at lowa, joining the staff on April 8, 2010.

In his first season with the Hawkeyes, Francis helped rejuvenate the lowa basketball program. Iowa's attendance increased by 20 percent and helped coach the Hawkeyes to two victories over top-50 RPI teams, including sixth-ranked Purdue. Francis also helped mentor Melsahn Basabe and Bryce Cartwright to all-Big Ten status.

Francis served three years on McCaffery's staff as an assistant coach at Siena (2008-10). While on the Saints' coaching staff, he helped quide Siena to three straight conference titles and NCAA Tournament berths, and four consecutive 20-plus win seasons. Francis helped coach six all-conference student-athletes, two Player of the Year honorees and the league's Sixth Man of the Year.

He arrived at the Siena program after a two year stint at Villanova University, where he served as an administrative assistant/video coordinator on Jay Wright's staff.

While at Siena, Francis assisted in all aspects of the program, including: recruiting, player development and scouting.


A Brooklyn, NY, native, Francis joined the Wildcats' staff in August, 2005. He assisted the program in a variety of roles while directing the video operations of the basketball office.

Francis is a 1992 graduate of Brooklyn's Abraham Lincoln High School. He played basketball at Fulton Montgomery Community College in Johnstown, NY, before completing his college career under Coach Sidney Green at Long Island University-Southampton. Francis graduated in 1998 with a degree in marketing and management.

After a knee injury ended his professional playing career, Francis became a volunteer assistant coach at Concordia College. From 2003-05, he served as the head women's coach at Mt. St. Vincent College, compiling a 26-27 record. In addition, he served as a volunteer assistant coach for the Westchester Wildfire of the United States Basketball League.

MCCAFFERY ON FRANCIS

"I think the greatest example of what someone thinks of another coach is when he has a chance at hiring him a second time. Andrew was the first hire I made when I came to lowa. That speaks what I think of him as a person before even getting into his coaching background. He is the total package. Andrew is going to be a tremendous head coach when he gets his opportunity because he really knows the game, is a relentless recruiter, and relates very well prospects and their parents. His relationship is genuine with the student-athletes and recruited he ultimately coaches. Andrew also understands all the peripheral parts of coaching. He really brings a wealth of knowledge to the program."



RRY STROM



A longtime member of the Athletic Department and the lowa basketball staff, Jerry Strom is in his 31st season as a member of the University of lowa basketball staff.

Strom joined the lowa staff in 1981 as a graduate assistant coach under Lute Olson. He served in that capacity for two years prior to being promoted to his basketball administrative position in 1983.

Strom works closely with the Hawkeye basketball staff, helping to coordinate and carry out the day-to-day activities of lowa basketball program. Strom helped implement and was tournament director for lowa's Hawkeye Challenge for 26 years, and for six years did color commentary with Jim Zabel for Iowa basketball on the Palmer Radio Network.

When Jerry first joined the lowa staff he implemented the school's first lowa Basketball Coaches Clinic, as well as bringing in and directing the 1988 national 19-and-under A.A.U. Tournament, held in lowa City. He has been a member of six basketball staffs that have competed in 23 NCAA and NIT tournaments.

Strom has served on the lowa athletic department's Student Athlete Assistance Program. He is a 33-year member of the National Association of Basketball Coaches (NABC) and has served on a number of NABC committees.

Strom came to lowa from Monmouth College, where he was assistant to the athletic director, as well as assistant basketball and baseball coach from 1979-81. The 1979 Monmouth baseball squad competed in the NCAA Division III College World Series and the Monmouth basketball team won the Midwest Conference basketball championship.

Strom was athletic director, head basketball and track coach at Martin Luther King High School in New York City for four years. His 1976 King squad won the New York City Thru-way City League championship and his track squads were three-time League city champions.

Strom graduated from Fontanelle (IA) High School, where he earned all-state honors in basketball, football and baseball, as well as being selected to Iowa Boys State. He attended Concordia (NE) College, where he played basketball, baseball and golf. Jerry earned his master's degree (athletic administration) from Western Illinois in 1980 and worked towards his doctoral degree at lowa.

Jerry was born March 1, 1953. He and his wife, Melody, have a daughter (Jessica, 24) and a son (Justin, 23).



The Strom family (I-r): Justin, Melody, Jerry, Jessica and son-in-law Dan.

RYAN BOWEN




Ryan Bowen is in his second season as the University of Iowa's video coordinator and administrative assistant.

Bowen played in 120 games as a Hawkeye (1994-98), scoring 1,090 points (9.1 avg.), which ranks 33rd at lowa and collected 804 rebounds (6.7 avg.). He is lowa's career field goal percentage leader, shooting at a 57.5% clip (397-690). Bowen, who was a two-time all-Big Ten performer, is lowa's single-season record holder in steals per game, averaging 2.8 per contest in 1998. The Fort Madison, lowa, native also holds the school record for career steals (208) and ranks fourth in career blocks (124) and eighth in career rebounding (804).

Bowen, who was the 1997 Chris Street Award winner, led the Hawkeyes in rebounding (9.1), steals (1.9) and field goal percentage (.553) his junior campaign. As a senior, he averaged 14.4 points and led the team in rebounding (8.7), steals (2.5), blocks (1.3) and field goal percentage (.603).

Bowen concluded an 11-year run playing professionally overseas and in the National Basketball Association (NBA). The 6-9, 225-pound forward was a second round draft pick of the Denver Nuggets in the 1998 NBA Draft. He began his career in Turkey (1998-99) before playing five seasons with the Nuggets (1999-2004). Bowen was then picked up by the Houston Rockets, playing two seasons (2004-06). After recovering from hip surgery, he played a partial season in Israel (2007). He then signed with the New Orleans Hornets, playing two seasons (2007-09). Bowen competed in one game for the Oklahoma City Thunder this past November

Bowen and his wife, Wendy, have three children, a daughter Isabel (10) and sons Benjamin (seven) and Zachary (six). Wendy was a UI Dance Team member for three years.



The Bowen family (clockwise from left): Benjamin, Ryan, Wendy, Isabel and Zachary.

STREIF | SPERAW SUPPORT STAFF



JOHN STREIF ASSISTANT ATHLETIC TRAINER TRAVEL COORDINATOR

John Streif serves as assistant athletic trainer and travel coordinator at the University of Iowa.

Streif joined the training staff in 1972 and assumed the position of travel coordinator in 1980. He also serves as a member of lowa's Athlete Assistance Program.

A native of Manchester, Iowa, Streif joined the Iowa staff after serving as assistant athletic trainer at West Point Military Academy from 1970-72. Streif also served three summers as assistant athletic trainer at the Detroit Lions preseason camps.

Streif was recognized in June, 2001 with the Athletic Training Service award and in 2000 received his 25-years of Service award. He received the Hall of Honor Award from the lowa Athletic Trainers Society in 2008.

Streif was honored in May, 2010 with the first PRO-CATS Quality of Life Award, presented by the College Athletic Trainers Society at the annual national convention.

Streif received the University of Iowa Hospitals and Clinics Above and Beyond the Call of Duty Recognition Award in January, 2007 and the David J. Skorton Staff Excellence Award for Public Service in July, 2006. John also received the 2009 Honorable Mention Award: Educator of Character, from Character Counts in Iowa.

Former lowa basketball letterman Ronnie Lester donated \$100,000 to the UI Foundation to support the Carver-Hawkeye Arena Enhancements Campaign. Lester has requested to have the athletic training facilities within the renovated Carver-Hawkeye Arena named in honor of John Streif.

Streif was honored in 1994 with the development of the John Streif Endowed Scholarship, a scholarship that was established by former lowa basketball players. The 1997 lowa basketball team voted Streif co-winner of the annual Chris Street Award.

Coach Kirk Ferentz and the Hawkeye football team presented Streif with the game ball following lowa's 19-16 win over Texas Tech in the 2001 Alamo Bowl. He was also presented the Bump Elliott Appreciation Award by the 2003

Hawkeye football team.



Streif traveled to Europe during the summer of 1993 and South America in 1994 with the Big Ten men's basketball all-star teams. In addition, John has coordinated several overseas tours for the lowa basketball program and hosted overseas alumni tours for the University of Iowa Alumni Association.

He served as travel coordinator and trainer for the People-to-People Sports basketball team, which toured overseas in 1995 and 1996, and in 1997 he assisted a team of current and former lowa basketball players on a six-game overseas tour.

John holds certification from the National Athletic Trainers Association, Inc. and is a member of the Iowa Athletic Trainers Society and the College Athletic Trainers Society.

Streif earned his bachelor's degree in therapeutic recreation from lowa in 1970.



DREW SPERAW ADMINISTATIVE ASSISTANT

Drew Speraw is in his second year as a graduate manager on the University of Iowa basketball staff, his first year as the administrative assistant.


Speraw played for his father, Kirk, at the University of Central Florida from 2005-10; he


redshirted in 2007. Speraw, who was team captain as a senior, played in a total of 66 career games. He shot at a 39 percent clip from 3-point range during his collegiate career.

Speraw attended Oviedo High School, in Orlando, where he was a two-year basketball lettermen, helping the Lions to a 24-5 overall as a senior as the team advanced to the Florida Class 6A Elite Eight. Speraw also competed on the AAU level for the Seminole Shooters. He was also a two-year lettermen in football, serving as the starting quarterback in 2004.

Speraw earned his bachelor's degree in finance in the summer of 2009 from Central Florida. He will be earning a master's degree in sports and fitness with a concentration in sport leadership and coaching in December 2010 from UCF. Speraw is also pursuing another master's degree in business administration at lowa.

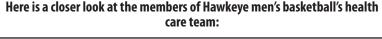
Speraw was born June 1, 1986 in Lakeland, Florida.





UNIVERSITY OF IOWA SPORTS MEDICINE

SUPPORT STAFF



UI Sports Medicine

University of Iowa Hospitals and Clinics

Serving the needs of lowa basketball and all the Hawkeye teams since 1975, the UI Sports Medicine team helps athletes and active people of all ages and skill levels heal from injuries and train for better performance, as well as oversee their regular health care needs. Linking experts from across the University, including specialists in orthopaedics, athletic training, rehabilitation, and primary care, UI Sports Medicine provides the full spectrum of care for everyone from the active child to the veteran weekend warrior, from the beginner to the professional athlete. UI Sports medicine is now located in a new clinic that opened a year ago at the Institute of Orthopaedics, Sports Medicine, and Rehabilitation, and consolidates the expertise offered by different specialties and brings them at one convenient location.

Backed by the Department of Orthopaedics and Rehabilitation, which is ranked among *US News World Report* magazine's top orthopaedic departments in the United States, the UI Sports Medicine team is dedicated to improving the understanding, prevention, treatment, and rehabilitation of patients with sports- and activity-related injuries. Orthopaedic surgeon Ned Amendola, M.D., director of UI Sports Medicine Center and of Student Health Athletic Services, said the sports medicine team's overall success depends on the following principles:

- · Ensuring the best possible overall long-term health of athletes
- · Injury prevention
- · Efficient personalized treatment and rehabilitation following injury
- Clear communication between the physician, athlete, training staff, parents, and coaches to ensure the best possible recovery with minimal delay

BRIAN WOLF, MD, M.S.



Dr. Wolf is the head team physician for the men's and women's basketball teams.

Brian Wolf was born in Davenport, IA, and graduated from Alleman High School in Rock Island, IL. He received his undergraduate degree from Loyola University in Chicago, where he was a four-year scholarship member of their Division I basketball team. He received his medical degree from Loyola University's Stritch School of Medicine in 1997, and completed his orthopaedic residency at UI Hospitals and Clinics in 2002.

From 2002 to 2003, he completed a fellowship in sports medicine and shoulder surgery at the Hospital for Special

Surgery in New York City, where he also served as an associate team physician for St. John's University athletics. Upon returning to lowa, Dr. Wolf completed a Master's degree in clinical research in the University of lowa's College of Public Health. He is a Fellow of the American Academy of Orthopaedic Surgeons, and a member of the American Orthopaedic Society for Sports Medicine, the Arthroscopy Association of North America, the Mid-America Orthopaedic Association, the lowa Orthopaedic Society and the Alpha Omega Alpha medical honor society.

Dr. Wolf, now an assistant professor in the UI Department of Orthopaedics and Rehabilitation, began work with the sports medicine service and the Hawkeye basketball team in August 2003. He is also the head team physician for UI baseball, softball, tennis, swimming, gymnastics, and rowing. He has a special interest in shoulder, knee, and elbow injuries.

Dr. Wolf and his wife Laura have two sons, Jack (11) and B.J. (9), and a daughter Lucy (6).

GEORGE PHILLIPS, MD



George Phillips was born in Sumter, SC, and graduated from Irmo High School in Columbia, SC. He received his undergraduate degree from Duke University, his medical degree from the University of South Carolina School of Medicine in 1998 and completed his residency at the University of Kentucky Children's Hospital in 2001. He then completed a fellowship in primary care sports medicine at the University of Kentucky in 2002, where he also served as a team physician for women's basketball, men's and women's soccer, women's volleyball, and women's gymnastics. He is board certified by the American Board of Pediatrics, and holds a Certificate of Added Qualifications in Sports Medicine.

Dr. Phillips is a fellow of the American Academy of Pediatrics and the current President for its Iowa Chapter. He is also a member of the American College of Sports Medicine, American Medical Society for Sports Medicine, and the Iowa Medical Society Committee on Sports Medicine.

An associate professor in the UI Department of Pediatrics, Dr. Phillips' clinical interests include sports medicine, post-concussion syndrome, and nutritional supplements/ergogenic aids. Dr. Phillips also holds a secondary appointment in the UI College of Public Health, where he works with a team of researchers investigating the epidemiology of sports injuries that result in hospitalization. He joined the medical staff for the Hawkeye men's basketball team in July 2003.

Dr. Phillips and his wife, Robin, have a son Carter (8), and daughters Kelsey (6) and Allison (2).

IOWA BASKETBALL STAFF

SUPPORT STAFF



IOWA BASKETBALL SUPPORT STAFF

(I-r): Video Intern Tyler Vanderloo from Sioux City, Iowa. 2011-12 Basketball Managers Evan Hammes from Keota, Iowa; Tom O'Connor from Crystal Lake, III., Head Manager Michael Molony from Bernard, Iowa; Benjamin Grimley from Naperville, III.; Jordan Decker from Dubuque, Iowa; Dillon O'Connell from Maquoketa, Iowa.



NICK BENDER Graduate Assistant Athletic Trainer



SHELLY DEUTSCH Secretary



PAM CULVER Secretary

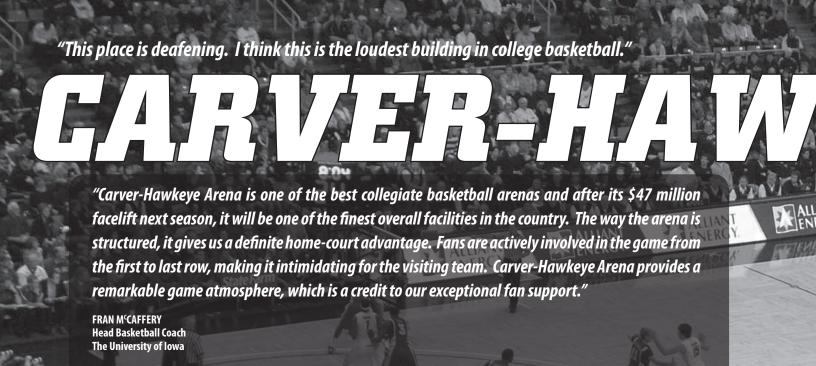


MIKE MORIARITY Director of Video Productions



JERRY PALMER Assistant Director, Video Productions

INTERES HAWWES Carver-Hawkeye Arena 34 Carver-Hawkeye Renovation **lowa Facilities** 36 What the Hawkeyes are Saying 44 Why Parents Like lowa 2011-12 IOTA BASKETBALL 46 The Iowa Family 48 Basketball, Hawkeye Style _ 49 **Player Development** 50 **USA Basketball and the Hawkeyes** 52 A Professional Career 54 **Big Ten Tournament Success** 59 The Big Ten Conference_ 60 52 **Television Exposure** Hawkeyesports.com/Web Sites 64 In the Spotlight_ 66 An Opportunity to See the World 68 Iowa's Total Program 70 Senior Duo Travel to Estonia **72**



When Sports Illustrated magazine surveyed sports fans in the state of Iowa as part of its 50th anniversary, Carver-Hawkeye Arena was named as the "Hot Spot" for sporting events in the state.

Carver-Hawkeye Arena, one of the 25 largest university-owned facilities in the nation, serves as Iowa's home basketball arena. Opened in January of 1983, the building seats 15,500 for basketball. A \$47 million addition and renovation project, has just been completed this past September, which will enhance what is arguably one of the top college basketball facilities in the nation. The renovation includes:

A new practice complex

A state-of-the-art, 10,000-square foot strength and conditioning center

Renovation and expansion of the Dan Gable Wrestling Complex

New locker rooms for men's and women's basketball, wrestling and volleyball

Capacity crowds have been the rule rather than the exception at Mediacom Court at Carver-Hawkeye Arena. Over six million basketball fans have viewed games in Carver-Hawkeye Arena the past 28-and-a-half seasons. On Feb. 14, 2009, lowa hosted Purdue and the 14,665 fans in attendance helped the Black and Gold top the six million mark in Carver-Hawkeye Arena history. Iowa played 60 consecutive home games in front of sellout crowds and more recently had a streak of 41 consecutive sell outs for regular season games. The single-game record of 15,570 was set against Indiana in 1987.

lowa has posted a 71-31 record on Mediacom Court at Carver-Hawkeye Arena over the past six seasons. The Hawkeyes posted a perfect 17-0 mark in 2005-06, the first undefeated home season ever in Carver-Hawkeye Arena and the first perfect home season since 1966.

The Hawkeyes have won 75 percent (348-111) of their home games since the building opened. lowa had a 15-game home court winning streak in 1986-87 and won 43

straight non-conference home games prior to a 79-76 loss to NCAA runner-up Duke during the 1994 season. lowa is a staggering 184-25 (.880) in non-conference games on Mediacom Court at Carver-Hawkeye Arena, including a perfect 8-0 three seasons ago.

The Hawkeyes are 52-13 (.800) in non-conference home games over the past eight seasons.

The multi-purpose facility also serves as home to Hawkeye wrestling, gymnastics and volleyball and has been the site of numerous concerts, commencements, sports camps and other events.

Fans enjoy an unobstructed view from each of the theatre seats. The building won a design award from the American Institute of Architects in 1984.

In a poll of 70 members of the media, conducted by the Lafayette, IN, *Courier Journal*, Carver-Hawkeye Arena was voted as the top arena in the Big Ten. The lowa pep band and the media section in Carver-Hawkeye were also voted best in the league.

Named for the late Roy Carver, a long-time supporter of the University, the building has 20,000 square feet of floor space when the lower level seats are retracted. The 42 rows of seating are divided in 28 lettered sections. A 100-seat press section for print and radio media is located in sections BB-CC.

Connected to the Arena is an athletic office building, which is four levels high and occupies over 60,000 square feet. Athletic department coaches and administrators have offices in the building. The administrative portion of Carver-Hawkeye Arena will be remodeled and expanded in the current renovation project.

The arena features six locker rooms, including the permanent men's basketball locker room, along with fully-equipped weight training and athletic training facilities. Within the last four years, the Hospitality Room has been remodeled, allowing for the men's basketball team to have training table meals in the arena, just down the hall from the locker room.



Carver-Hawkeye Arena is constantly being improved. The renovation project includes improved concourse space and additional rest rooms, premium seating opportunities with expanded hospitality and entertainment areas and a new, high-speed patron

New scoreboards and video walls were installed prior to the 2006-07 season. The new state-of-the-art equipment features two video walls with live action and instant replay capabilities. The video walls on each side of the arena measure 80 feet in length and feature 288 x 512 LED Matrix display areas. The scoreboards at each end of the court are 48 feet in length and feature a 256 x 72 Led Matrix display area, along with the usual scoreboard display areas for scores, time remaining and team and individual statistics.

The Arena cost \$18,402,962 to build and was completed in three years. It was financed from private contributions from lowa athletic department supporters. The first event (Jan. 3) in the Arena was a 1983 wrestling dual vs. Oklahoma (a 35-7 lowa victory). The initial basketball game was a 61-59 loss to Michigan State on Jan. 5, 1983.

Carver-Hawkeye Arena has hosted the Big Ten and NCAA wrestling championships and Big Ten and NCAA regional and national gymnastics championships. The 1984 U.S. Olympic wrestling trials were held in Carver-Hawkeye and the 1984 U.S. Olympic basketball team also played an exhibition contest in the facility. The National Duals wrestling tournament was held in Carver-Hawkeye in 1998 and 1999. Iowa hosted the 1995 NCAA wrestling championships, in which the Hawkeyes won the national crown while setting tournament attendance records, and the 2001 NCAA finals. Coming in April 2012, Carver-Hawkeye Arena will host the U.S. Olympic Wrestling Trials.

Two years ago, all eyes were on Iowa City and Carver-Hawkeye Arena as the Iowa-Iowa State wrestling match attracted a national-record 15,955 fans. lowa won the meet 20-15.

After selecting his top five home basketball facilities in the nation for his book on the Top 100 Division I Basketball Arenas, Bill Kintner, a.k.a. CigarBoy, selected lowa's Carver-Hawkeye Arena as one of four facilities to earn Honorable Mention recognition.

"This place is deafening. I think this is the loudest building in college basketball. I have never heard the sound level like it is in here."

MIKE PATRICK **ESPN**

"Carver-Hawkeye Arena is one of the most attractive sites in college basketball. Constantly filled to capacity, the atmosphere can be as taxing for visiting squads as any place in America."

MIKE SHERIDAN **Basketball Times**

"I was swept away by Carver-Hawkeye Arena in Iowa City. Bright lights, lots of people. When the lights go down and the announcer starts in, it's big time college basketball in that huge hole in the ground.

All those people, some 15,500 in all, seem to be right on top of the action."

DICK JOHNSON Mason City Globe Gazette

"To me the key to this basketball game today was the lowa fans. They stayed with their team; they really picked their team up when it needed it. It's a tremendous thing to watch, fans staying with their team."

BILLY PACKER College Basketball Analyst





In September 2011, the University of Iowa completed a \$47 million revitalization of Carver-Hawkeye Arena. That project includes the construction of a practice facility for men's and women's basketball and volleyball, a 10,000-square-foot strength training and cardiovascular center, and an expansion to the Dan Gable Wrestling Complex, in addition to new locker room and support facilities for men's and women's basketball, wrestling and volleyball programs, and office space for the majority of lowa administrative and coaching staffs.

Carver-Hawkeye Arena's four-story, 75,000-square foot addition has been named the Dale and Marilyn Howard Family Pavilion, named after the Howard's gave a multi-million dollar contribution to the athletic department.

"The Howard's have done so much for our program and the UI Athletics Department," said lowa head coach Fran McCaffery. "Their generosity has helped pave the way for this beautiful state-of-the-art facility that our program desperately needed. Everything from the offices, locker room, practice gym to the weight room, is first class. We are extremely thankful for the Howard's contribution and are so proud to name the new addition after Dale and Marilyn Howard."

Matt Gatens is entering his final season with the Hawkeyes and is ecstatic for the new additions and amenities to Carver-Hawkeye Arena.

"The new facilities are first class," said Gatens. "After two years of construction, it's good to finally be able to use the facility in our training efforts. It's nice to be able to have a practice gym where we can come over and get extra shots up at our leisure. It's great to be a Hawkeye!"

The addition of the practice facility eliminates the need to have student-athletes in the sports of men's basketball, women's basketball and volleyball practice and train at unusual or irregular times of day or at times which are typically reserved for classes. The flexibility created by the practice space also positively impacts the potential for use of the arena for other University and community-related events such as concerts.

The revitalization of the arena also extends into spaces used by the general public on game days and nights, including renovation of select concessions and restroom facilities, and the creation of hospitality and meeting spaces combined with club facilities for fans of the Hawkeyes who choose to participate in a variety of premium seating options similar to that which are available in the Paul W. Brechler Press Box at Kinnick Stadium.



"Today, more than 25 years after its construction, Carver-Hawkeye Arena remains a great facility for spectators. However, in order to remain competitive, some of the public spaces and many of the training and competition spaces needed significant updating and enhancement."

GARY BARTA
UI DIRECTOR OF ATHLETICS

CARVER-HAWKEYE ARENA – A SHOWCASE FOR IOWA BASKETBALL IOWA'S FACILITIES

Facilities play an important role in helping today's student-athlete enjoy his collegiate experience and develop his potential to its fullest. The facilities available to the members of the lowa basketball program at The University of Iowa compare very favorably with the nation's finest and, in many cases, set the standard of excellence by which others are measured. lowa's current \$47 million renovation of Carver-Hawkeye Arena has enhanced lowa's basketball facilities in every way.

Carver-Hawkeye Arena - A Showcase For Iowa Basketball

In January 1983, the Hawkeyes played their first game in \$18 million Carver-Hawkeye Arena, located on the western edge of The University of Iowa campus. The 15,500-seat, oval-shaped arena is one of the finest facilities for basketball in the world and is one of the 25 largest university-owned arenas in





The locker area features large individual lockers for all Hawkeye players. The locker area in the lowa locker room was expanded in the fall of 2011, with each player being provided an expanded area. The area now features all brand new lockers for each student-athlete.

lowa's Carver-Hawkeye Arena has a seating capacity of 15,500 and lowa basketball annually ranks among the national leaders in home attendance. The "Hawks Nest" student section plays an active role in supporting Hawkeye basketball in Carver-Hawkeye Arena.

As beautiful as Carver-Hawkeye Arena is, the lowa basketball program is constantly looking to improve the facility. Take, for example, lowa's basketball locker room and lounge. Furnished with large, wooden lockers for each player's personal and game use, the lowa locker room was expanded and remodeled with the new renovation project, allowing more room for all players.

The players lounge features plush carpeting, a high-quality sound system and two large flat screen televisions, helping make the lowa locker room the envy of most collegiate basketball programs. And, lowa's parquet playing floor gives the lowa basketball program a Boston Celtics look.

In a survey of Division I men's basketball coaches, conducted by Sporting News, the locker room facilities in lowa's Carver-Hawkeye Arena earned the highest percentage of votes in the "Best Locker rooms" category.



(Above) The lowa locker room features a team meeting area, where the Hawkeyes can go over scouting reports and scout opponents for upcoming games.

(Below) lowa's basketball locker room was completely remodeled as part of the new renovation project that was completed in the fall of 2011. New spacious lockers, a new players lounge that provides the student-athletes an opportunity to relax before and after workouts and games and a new spacious theater room.



IOWA

IOWA

UNIVERSITY OF IOWA EQUIPMENT AND APPAREL PROVIDED BY NIKE.



"All you have to do is bring kids into this arena and if they can't get turned on by the beauty of the arena and the excitement of Big Ten basketball, then there is something wrong."

DICK VITALE ESPN and ABC Sports

Not only is Carver-Hawkeye Arena superb for the players, but it's also an outstanding facility for the thousands of fans who cheer the Hawkeyes to victory each game night. Spectators have an unobstructed view of the playing floor and the lighting and sound systems are among the finest in the country.

In addition, new scoreboards and video boards were installed prior to the 2006-07 season, adding more color and excitement to each home game in Carver-Hawkeye Arena. A new playing surface was installed prior to the 2000-01 season. The current renovation project will include improved concourse areas and additional rest rooms, along with premium seating and expanded hospitality and entertainment areas.





The Iowa basketball program has won numerous regular season Big Ten titles and has participated in the Final Four three times. The Hawkeyes won the Big Ten Conference Tournament in both 2001 and 2006 and have had several former players compete in the NBA.

"The lowa locker room is fabulous, it's better than the New York Knicks' at Madison Square Garden."

SECRET SERVICE AGENT Following President Bill Clinton's visit to lowa City




lowa's new practice gym is state-of-the art with all the amenities a collegiate basketball student-athlete needs. The new facility was completed in the fall of 2011.

"The new practice facility is great! It's a tremendous asset to be able to practice and get shots up in our free time in a gym that is as nice as this. We are extremely thankful to those who helped make this facility a reality."

ZACH M^cCABE Sophomore forward







WE HAVE FOUR GOALS IN OUR STRENGTH AND CONDITIONING PROGE

INCREASE ATHLETIC PERFORMANCE

- Improve your game

 Your acceleration and speed up and down the court

 Your range of shots and passes

Explosiveness

• In particular your vertical jump and speed and your ability to reproduce them over and over.

- DECREASE RATE OF INJURY

 You can significantly reduce your risk of joint and tendon injuries with a properly designed strength and conditioning program.

 • You can increase efficiency and recovery.

INCREASE SELF CONFIDENCE

Our players should feel as though you have prepared thoroughly and can play at a high level through the season.

- IMPROVE MENTAL TOUGHNESS

 You have to go through tough things to be tough. Challenge the body and mind to get out of its comfort zone.

 Being mentally tough is not getting too high or too low.

 Perform at high level consistently.

RUSTY BURNEY Strength and Conditioning Coach University of Iowa





We work very hard on our strength and conditioning as university of loward basketball players that the more explosive the player, the more aggressively he will play for you. Explosive that the basket more, rebound more, play to defense and have more stamina in the last minutes of the game. Another key complements our explosiveness is paying strict attention to our movement patterns, and recovery methods. These three things allow us to take care of our bodies to the fallow us to come back day after day and consistently be an explosive, attacking player.

We work very hard on our strength and conditioning as University of Iowa basketball players. We believe that the more explosive the player, the more aggressively he will play for you. Explosively conditioned basketball players tend to attack the basket more, rebound more, play tougher on defense and have more stamina in the last minutes of the game. Another key component that complements our explosiveness is paying strict attention to our movement patterns, flexibility, and recovery methods. These three things allow us to take care of our bodies to the fullest and

STRENGTH & CONDITIONING

CARVER-HAWKEYE ARENA STRENGTH AND CONDITIONING FACILITY

The new Carver Hawkeye Arena strength and conditioning facility is located on the ground floor beneath the new basketball practice gym and has 10,000 square feet of functional space. The room includes 14 combination rack/platform stations made by PowerLift. Other features include: customized bumper plates and dumbbells with tiger hawk logo, Eleiko Olympic lifting barbells and seven power rack stations for specialized strength work. Another feature is a 45-yard turf area for warm-up and speed/agility/plyometric sessions. Specialized equipment such as safety squat machines and unloaded treadmills have been added to help the injured athlete return to competition sooner. Another benefit for Hawkeye student-athletes will be a cardiovascular area consisting of Keiser bikes, Woodway treadmills, and Versa Climbers.



Rusty Burney, a Pella, lowa native, was named an assistant strength and conditioning coach in February 2009. He designs individualized and sport specific strength and conditioning programs for men's basketball, track and field, and baseball. Burney came to the University of lowa from Colgate University, where he served as the Head Strength and Conditioning Coach since June 2005. Burney was responsible for the strength and conditioning of 23 Division I athletic teams. While at Colgate, Burney trained six football All-Americans and numerous NHL Draft picks and professional hockey players. Colgate football won the 2005 and 2008 Patriot League titles and the 2005-06 ECAC Hockey League title. Burney also designed student-athlete competitions for the Lift for Life event to raise money for the Uplifting Athletes organization to benefit rare diseases. Prior to Colgate, Burney was on staff at the University of Tulsa where he served as assistant coordinator of strength and conditioning since 2001. At Tulsa, he was part of the 2001-02 and 02-03 WAC Men's Basketball Champion teams as well as the 2002 Tulsa football team that saw Division IA's biggest turnaround in wins from the previous season. Burney has also served as a graduate assistant strength coach at the University of Arkansas and an intern at Brigham Young University.

Burney is a 1997 graduate of Central College in Iowa, where he completed a bachelor's degree in physical education.

He holds CPR, CSCS, SCCC and USAW Level I Club Coach certifications.

UNIVERSITY OF IOWA HEALTH CARE

FOR MORE THAN 160 YEARS, UNIVERSITY OF IOWA HEALTH CARE PARTNERS HAVE PIONEERED AN IMPRESSIVE ARRAY OF MEDICAL ACHIEVEMENTS.

There are big changes underway directly east of Kinnick Stadium just on the other side of Hawkins Drive. Construction of a new University of Iowa Children's Hospital began in the summer of 2011, and will be designed and built as a healing environment that improves the health and well-being of children and their families across lowa and beyond.

University of Iowa Children's Hospital ranks among the top children's hospitals in the country, according to U.S.News & World Report's 2011-2012 edition of "Best Children's Hospitals." UI Children's Hospital also achieved the distinction of being ranked in all ten specialties, including the areas of orthopedics (24); nephrology (28); pulmonology (29); neonatology (31); cardiology and heart surgery (32); urology (35); gastroenterology (37); cancer (43); neurology and neurosurgery (46) and diabetes and endocrinology (48).

University of Iowa Athletics and UI Children's Hospital have a longstanding relationship. One example is the tradition of Hawkeye student-athletes, both past and present, who frequently visit patients at the children's hospital, often forming lasting relationships with children and their families.

Pediatric services are just one of the many examples of the myriad benefits that lowans and others receive from the world-class health sciences expertise available from the University of Iowa's integrated academic medical center, University of Iowa Health Care, a partnership that includes:

- University of Iowa Hospitals and Clinics, one of the nation's top-ranked teaching
- University of Iowa Roy J. and Lucille A. Carver College of Medicine, an internationally recognized medical school
- University of Iowa Physicians and its network of outreach services to Iowans across the state

For more than 160 years, University of Iowa Health Care partners have pioneered an impressive array of medical achievements. Researchers in the UI Carver College of Medicine led breakthroughs in areas such as blood banking and buffered aspirin. That legacy of bold innovation continues today through efforts such as the use of cochlear implants that help the deaf to hear and cancer treatments that supercharge the patient's own immune system to more aggressively attack tumor cells.



UI Hospitals and Clinics provides a host of services that are not available at other hospitals in the state, including lowa's only total artificial heart program, the state's most advanced Neonatal Intensive Care Unit for critically ill infants, and only National Cancer Institute (NCI)-designated comprehensive cancer center, Holden Comprehensive Cancer Center. The Department of Emergency Medicine is home to lowa's only emergency medicine residency program. The UI Trauma Center is the only facility in lowa verified by the American College of Surgeons as a Level 1 Trauma Center for both adults and children affected by the most severe, traumatic injuries.

University of Iowa Health Care specialists rank high when it comes to serving patients. UI Hospitals and Clinics has been nationally ranked by U.S.News & World Report since 1990. More than 300 UI physicians appear on the "America's Best Doctors" database. UI Hospitals and Clinics was also the first hospital in Iowa to earn the prestigious Magnet Award that recognizes excellence in nursing care.

This combination of a dedication to innovative research and devotion to excellent service helps achieve patient-centered outcomes that are unsurpassed. Teams of University of lowa Health Care professionals are using techniques based on medical evidence to reduce mortality, decrease errors and maximize the quality of care received by patients.

ATHLETICS TRAINING FACILITY

THE CARVER-HAWKEYE ARENA ATHLETIC TRAINING FACILITY HAS BEEN COMPLETELY REMODELED




Carver-Hawkeye Arena's athletic training facility will be remodeled by January 2012, allowing for the best care possible for Hawkeye student-athletes. The athletic training facility will be expanded and upgraded as part of the \$47 million renovation of Carver-Hawkeye Arena.

Ronnie Lester, former All-American basketball player at the University of Iowa, made a \$100,000 gift to the UI Foundation to support the Carver-Hawkeye Arena Enhancements Campaign. At the request of Lester, the UI Department of Intercollegiate Athletics will name the training room at the remodeled Carver-Hawkeye Arena in honor of longtime UI athletic trainer John Streif.

"John Streif has been a terrific friend to me for more than 30 years. He has worked tirelessly to support me and numerous other athletes for over four decades now," said Lester, a 1981 UI graduate who was a member of the Hawkeye men's basketball team from 1977 to 1980. "His dedication to the Hawkeyes is legendary, and I'm honored to name the training room for him."

When you hear what the current Hawkeyes have to say about the University of Iowa and the Hawkeye basketball program, you know, at lowa you'll find the very best.



"When I came to lowa City on my unofficial visit, the summer before my senior year, I loved it; everything from the fans, the campus and the overall environment! I knew this is where I wanted to call my home for the next four to five years.

Other than being able to play in arguably the best conference in the country (Big Ten), lowa also has an excellent academic program to offer. I have really become comfortable with Coach Fran McCaffery and his staff. I want to help get lowa basketball back to the level it was when my father (Roy) and B.J. (Armstrong) were here."


ROY DEVYN MARBLE Sophomore Guard Southfield, Michigan


"Right away I could see how passionate the new coaching staff was and how much they want to succeed. As a freshman, my teammates helped me with the transition from high school basketball to college. My teammates are great; they want to win and are guys I can relate to.

I chose lowa because of the coaching staff and the fans. Growing up in lowa, and being a Hawkeye fan my whole life, I am aware of the energy that the fans can bring to the game. Along with having energy, the fans are loyal. I have been at games at Carver-Hawkeye when the stands are packed, and it's a spectacular experience. Those fans help make lowa a tough team to play at home. I am excited to be a part of something that I have loved for so long.

I thought that getting used to college was going to be more difficult than it really was. With th help of those at the Learning Center I was able to take summer classes before my first semeste Whenever I had a question or problem with homework, those at the learning cente always there to help me. This helped me in getting used to college teaching."

ERIC MAY Junior Guard/Forward Dubuque, Iowa





'Coach McCaffery is the first coach that believed in me. He's had confidence in me from day one and is the first coach that believed that I could play at this level. Last season he let me play; he's confident in my game. It's great to play for a coach who preaches to you that you have the talent, you can make it, have enough to get it done and have a winning mentality. It's the confidence that he has in me and the rest of the team that makes him such a great coach. If your coach has confidence in you, that player is going to blossom.'

MELSAHN BASABE Sophomore Forward Glen Cove, New York



"Growing up in lowa City and being around the University of lowa my entire life made it an easy decision for me to choose to play basketball for the Hawkeyes. This is a great community with great people and very passionate and loyal fans.

It has been a lot of fun getting to know Coach McCaffery and the new staff. They are a great group of guys and very knowledgeable about the game as well. They are a staff that has been around the game for many years and have been successful at different places. It's great knowing Coach has turned around three other programs in a short period of time as that is what I wish to do here at lowa. Also, having someone like Ryan Bowen who played here and knows what being a Hawkeye is all about, as well as having NBA experience, is awesome. I am very excited about the opportunity to play for Coach McCaffery and this staff and also building lasting relationships.

"I love Carver-Hawkeye Arena and now that we have added a new practice facility and other amentities, the future is bright for the basketball program. Carver-Hawkeye Arena provides a great home court advantage on game night. It's loud and the fans are right on top of the action. It's a very tough place for visiting teams. Playing in front of 15,000 Hawkeye fans is a great experience."

MATT GATENS Senior Guard Iowa City, Iowa

"When I first visited the University of Iowa I knew right away it was the place for me. I could tell right away the coaches wanted to get this program back to where it belonged. I also noticed that the players wanted to succeed and it really made me want to be a Hawkeye.

One of the many reasons I chose lowa was because of the tremendous fan support. I grew up a huge Hawkeye fan and I love that the fans are so loyal and passionate about their team. I am so excited to be able to play in Carver-Hawkeye Arena and have that type of home court advantage. We have the best fans in the country and I know that place will be rocking again.

Not only did I choose lowa because of basketball, but also because of its outstanding academics. I took summer school before my first semester and was amazed at how much help I was able to get. It made my transition from high school to college so much easier."

ZACH MCCABE Sophomore Forward Sioux City, Iowa

GINSIII SI WAR RABINAS LIKAS TOWA

When student-athletes leave home to continue their basketball career and pursue a college degree, parents of those student-athletes want to know their son is enjoying all aspects of the collegiate environment. Parents of current and former Hawkeyes speak highly of the University of Iowa and the Hawkeye basketball program.

B.J. Armstrong continued his basketball career after an outstanding college career with the Hawkeyes. A first round selection in the NBA Draft, Armstrong helped the Chicago Bulls win three world championships in the 1990's during his 11-year NBA career. Armstrong was voted as a starter in the 1994 NBA all-star game.

Following his playing career Armstrong served as special assistant to the Executive Vice-President of Basketball Operations with the Bulls. He later served as an NBA analyst on ESPN and was a regular contributor to ESPN. com.

Armstrong currently serves as Vice-President of Basketball for the Wasserman Media Group, which is based in Los Angeles. Armstrong prepares clients for pre-draft workouts with NBA teams and identifies current NBA coaches to workout with WMG clients in preparation for predraft workouts with NBA organizations.

Devan Bawinkel, a 2010 University of Iowa graduate, earned his communication studies degree. Bawinkel's parents, Mary and Dave, were on hand to see Devan collect his diploma this past May.

"We always told B.J. that there's more to life than dribbling a basketball, choose a school you'd be happy with if you weren't involved with athletics.

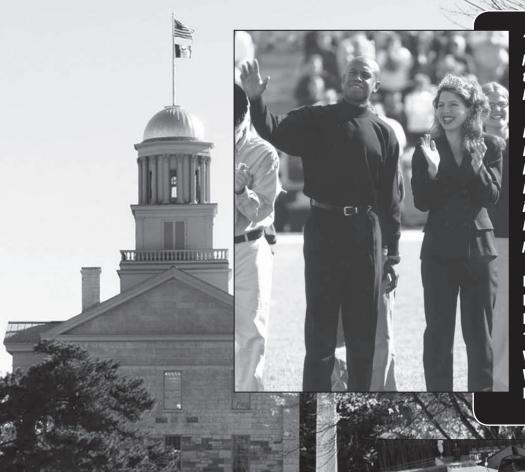
"We traveled to Michigan, Indiana, Illinois, and all over the Midwest, and there were always lowa fans in the stands to cheer on the Hawkeyes. They support the basketball team at home and on the road. lowa fans love basketball.

"We were pleased that B.J. decided to get away from the big city atmosphere and felt the experience of moving away from home would be good for him. The friendly people living in lowa City sure made the transition an easy one. They are very special people who care about their community, their university and the lowa basketball program."

MR. AND MRS. BENJAMIN ARMSTRONG

Parents of B.J. Armstrong, a member of the three-time World Champion Chicago Bulls who retired from the NBA following the 2000 season.






"My best memories of lowa are the people, they were just fabulous, so warm, they made me feel comfortable. I couldn't have gone into a better situation.

I try to keep in touch with all the guys.
It's good to see how much the university
has grown and how things have changed.
Iowa basketball will always have a place
in my heart. I love the University of
Iowa and know what it has meant to me
personally."

B.J. ARMSTRONG Honored by UI Alumni Association as Distinguished Young Alumni in 1993 1994 NBA All-Star Vice President of Basketball Wasserman Media Group Los Angeles, California



Olivet Looby, mother of 2008 senior Kurt Looby, wasn't able to visit lowa City from her home in Antigua very often during Kurt's playing career, but she was on hand in May, 2008 to see Kurt receive his degree from the University of lowa.



134



Chicago native Cyrus Tate, a 2009 Hawkeye senior, shares a moment at Senior Day with his mother, Katherine, and father, Winfred.

"I think the lowa family is extremely unique; there's an incredible closeness. It's my desire to continually get to know the former Hawkeye players and make them feel welcome when they come back."

IOWA HEAD COACH | FRAN M'CAFFERY

HANTHE YE. FAMILY ATMOSPHERE



Mike Street (left) and former lowa Coach Tom Davis (right) at the Chris Street Memorial Golf Tournament.

When student-athletes join the basketball program at the University of Iowa, they do more than join a group of coaches and players. They join a program that exists as a family. The University of Iowa basketball program is a family of coaches and staff who combine with current and former student-athletes in creating one large family that is Iowa basketball.

It is that family atmosphere that helps the student-athletes endure the demands of the classroom, the daily workouts, the injuries, the frustrations, the setbacks, and enjoy the fruits of their labor, the beaches of Hawaii and the Virgin Islands, the sites of a summer tour in Australia, the personal victories over the daily challenges, the victories on the court, the Big Ten Tournament championship memories, and, at the end of the line, the college degree.

The lowa basketball team has a lot of fun together, both on and off the court. Through the travels of the regular season and the trips that are made outside the course of the regular season, Hawkeye student-athletes spend a large amount of time during their careers with the lowa coaching staff and their families, while also getting to know the former Hawkeye players who have remained in lowa City and Eastern lowa to establish their career after earning a degree from the University of lowa.

Members of the lowa basketball program take part in a summer tour once every four years, where players and coaches have the chance to travel around the world to work on their basketball skills in exhibition basketball games while discovering the cultures of other countries. In 2009, members of the Hawkeye program traveled to Greece and Italy.

CHRIS STREET GOLF OUTING KEEPS ALL HAWKEYES TOGETHER

The lowa Basketball Golf Classic in memory of Chris Street is held each fall to honor one of lowa's all-time great basketball players. A full field of over 240 golfers each year includes a number of basketball celebrities who return to lowa City each fall for a day of golf and friendship that provides funding for one of lowa's 16 endowed scholarships.



Former Hawkeye basketball players Ryan Bowen, J.R. Koch, Jess Settles and Kent McCausland pose for a photo with Coach Fran McCaffery at the 2010 Chris Street Memorial Tournament.



Assistant Coach Andrew Francis and former Hawkeye players pose for a photo with the lowa Spirit Squad on the 10th tee at the 2011 Chris Street Memorial Golf Tournament.

"We want to play an up-tempo style, push the ball, attack the basket and catch the defense off balance."

Playing with passion and a love of the game: pushing the ball and aggressively attacking the basket; finding the open teammate; changing defense and disrupting the rhythm of the opponents; sinking the open 3-pointer; and helping out teammates

BASKETEBALL HAWKEYE STYLE

When you add those components together, they add up to lowa basketball, a style of basketball that is all-out fun for 40 minutes, a style of play that is exciting to watch, but more importantly, a style of basketball that players love to play.

As the lowa Hawkeyes head into the 2011-12 season, the second year under Coach Fran McCaffery and his coaching staff, lowa basketball is in the midst of a new era that features exciting and fun basketball that players enjoy playing and fans enjoying watching.

"Hawkeye fans will enjoy our style of basketball. We are going to compete and play the game the right way. We want to play an up-tempo style, push the ball, attack the basket and catch the defense off balance. We want to score in the 80s and 90s. Defensively, we will want to change defenses and disrupt rhythm. We want to give Hawkeye fans an exciting style of basketball to watch. Our players are going to have fun and enjoy what they do on the floor.

"We have a solid foundation and a tremendous environment to work with as we look to build on our 22 NCAA Tournament appearances and two Big Ten Tournament championships. We embrace the Hawkeye tradition and look forward to the challenges ahead."

FRAN MCCAFFERY Head Coach University of Iowa

Fran McCaffery, who has 33 years of Division I basketball experience, took over the lowa basketball program in 2010 after rebuilding three basketball programs as a head coach. McCaffery became just the 31st coach (15th active) to take three different programs to the NCAA Tournament. He is the first to do so with three programs (Lehigh, UNC-Greensboro and Siena) from one-bid leagues.

McCaffery has one of the most experienced coaching staffs in the nation at the University of Iowa. Kirk Speraw, Sherman Dillard and Andrew Francis have over six decades of combined coaching experience.

During his most recent stint at Siena, McCaffery led the Saints to three straight regular season championships and NCAA Tournament appearances. In doing so, Siena became the only program in the nation to win its regular season and postseason title the last three years.

McCaffery guided Siena to three consecutive NCAA Tournament appearances the last three seasons, advancing to the second round in 2008 and 2009, notching wins over Vanderbilt and Ohio State.

In five seasons as the head coach at Siena, McCaffery led his team to an average of better than 22 victories per year, including back-to-back 27-win campaigns in 2009 and 2010. McCaffery was recognized for his team's success being named 2009 MAAC Coach of the Year and 2010 NABC District I Coach of the Year.

McCaffery has served as a head coach for 15 seasons. Ten of his 15 teams boasted third place or better finishes in their respective conference, including capturing league titles four times. McCaffery coached teams have competed in five NCAA Tournaments and one NIT.

CONSIDER THESE FACTS ABOUT FRAN MCCAFFERY AND HIS COACHING CAREER:

He was named MAAC Coach of the Year in 2009 and District I Coach of the Year in 2010 by the National Association of Basketball Coaches


In 15 seasons as a college head coach, Fran McCaffery's teams have averaged 18 wins per year. While at Siena, the Saints averaged over 22 victories during his five-year tenure.

Every student-athlete that completed their eligibility under Head Coach Fran McCaffery has graduated and earned a degree.

In 15 seasons as a head coach, has led his teams to five conference tournament championships and six postseason appearances.

Fran McCaffery's first head coaching position was at Lehigh. Hired in 1985 when he was 26 years-old, McCaffery was the nation's youngest Division I head coach.

He led Siena to perfect 17-0 home records in each of his last two seasons. Also, McCaffery is the only coach in UNCG history to win 11 games at home in a single season.



Melsahn Basabe was named to the All-Big Ten Freshman team and was an honorable mention all-conference honoree his first year in a Hawkeye uniform.

Commitment to Excellence

The lowa basketball program is committed to excellence. The lowa coaching staff provides the teaching, resources and total commitment necessary for Hawkeye student-athletes to reach their fullest potential, both on the court and in their pursuit of a complete education.

Working with the coaching staff on a daily basis throughout the year, members of the lowa basketball program are able to take advantage of the state-of-theart facilities, all located within Carver-Hawkeye Arena, so that full potential is reached.

Head Coach Fran McCaffery, along with all members of the coaching staff, strength and conditioning staff, athletic training staff, and academic advisors, work with lowa student-athletes on a daily basis, assuring that each individual receives the assistance they need to meet and exceed their goals and expectations.

This commitment to develop Hawkeye players to their fullest potential begins immediately at the start of each fall semester. Prior to the official start of practice in Óctober, players and coaches work on basketball fundamentals and strength and conditioning right from the start of the semester.

The lowa commitment to reach full potential continues at the end of each season. During the spring semester, following a short break at the end of the season, strength training and conditioning and basketball fundamental drills continue through the spring and summer

lowa has one of the most experienced coaching staff's in the country. Coach McCaffery has nearly 30 years of Division I college basketball coaching experience, while he is complemented by over six decades of combined coaching experience from assistant coaches Kirk Speraw, Sherman Dillard and



Assistant Coach Kirk Speraw gives direction during a preseason workout.





Assistant Coach Andrew Francis works on post drills with sophomore Melsahn Basabe.



Assistant Coach Sherman Dillard works with lowa's perimeter players in preparation for the 2011-12 season.



The Black and Gold have held a big part in representing the Red, White and Blue over the years. Twenty former Hawkeye standouts have enjoyed the opportunity to represent the United States of America. These former lowa basketball players were selected to play for one of eight USA teams. The list is highlighted by Carl Cain and Charles Darling, who comprised one-sixth of the 1956 U.S.A. Olympic team. The duo helped lead the United States to the 1956 Olympic gold medal.

In addition, three former Hawkeye coaches, Tom Davis, Lute Olson and George Raveling, have coached for U.S.A. Basketball. Davis and Olson both served as U.S. Olympic Festival head coaches and Raveling was an assistant coach on the 1984 U.S.A. Olympic team that won the gold medal.

Most recently, Hawkeye sophomore Melsahn Basabe was invited to the USA U19 Training Camp in Colorado Springs in the summer of 2011.





IOWA'S USA BASKETBALL PLAYERS

U.S. Olympic Team

Carl Cain (1956) Charles Darling (1956)

USA Tournament of the Americas/World Championship Qualifying Team

Matt Bullard (1989) Russ Millard (1997)

USA Pan American Games Team

Ronnie Lester (1979) Greg Stokes (1983)

USA World University Games Team

B.J. Armstrong (1987) Kevin Boyle (1981) Greg Brunner (2005) Matt Bullard (1989)

USA U21 World Championship Team

Reggie Evans (2001)

USA U19 World Championship/Junior World Championship Team

Bob Hansen (1979)

USA Basketball Junior National Select Team (competes in the Nike Hoop Summit versus a world select team) Luke Recker (1997)

U.S. Olympic Festival

Andre Banks (1982) Bryan Boyle (1982) Steve Carfino (1981) Bob Hansen (1979) Ed Horton (1985) Roy Marble (1985) Michael Payne (1981) Kevin Smith (1991) Greg Stokes (1982, 1981) Jess Settles (1994) Andre Woolridge (1994)

IOWA'S USA BASKETBALL HEAD COACHES

Tom Davis Iowa 1985 U.S. Olympic Festival (W) 0-4 Fourth Lute Olson Iowa 1981 U.S. Olympic Festival (MW) 1-3

IOWA'S USA BASKETBALL ASSISTANT COACHES

George Raveling Iowa 1984 Olympics 8-0 Gold



Melsahn Basabe was invited to the USA U19 **Training Camp in Colorado Springs this past** summer.

PROFESSIONAL BASKETBALL and the lowe Hawkeyes

Former Hawkeyes Matt Bullard, B.J. Armstrong and Bob Hansen have all won NBA championships. A successful career in the NBA and professional basketball is an opportunity that awaits Hawkeye basketball players.

The lowa basketball program has been well represented in the NBA championship over the years. In fact, former Hawkeyes have won 13 world championships while in the NBA. That list includes Don Nelson, Fred Brown, John Johnson, B.J. Armstrong, Bob Hansen and Matt Bullard. From point guards to the big guys in the middle, lowa basketball continues to prepare its student-athletes for an opportunity to compete in the NBA and professional basketball leagues around the world.

More than 10 former Hawkeye players are currently active in professional basketball leagues in foreign countries and as many as 40 former University of lowa players have played overseas in the last 25 years.

Continuing the tradition, lowa has had five players selected in the first two rounds of the NBA Draft over the past 14 years, including 2007 senior Adam Haluska, a first team all-Big Ten selection who was selected by New Orleans. Furthermore, lowa is also one of five major basketball programs to have as many as three former players who have had their NBA jerseys retired.

CONSIDER A PROFESSIONAL BASKETBALL CAREER

When a student-athlete excels on the basketball court at the University of Iowa, he gets noticed. He gets noticed by the thousands of fans in Carver-Hawkeye Arena and arenas where the Hawkeyes play; by the vast number of media who follow the Iowa basketball program; by the millions of college basketball fans watching the Hawkeyes on nationally televised games; and by scouts for the franchises of the National Basketball Association.

1 - B.J. ARMSTRONG, AN NBA ALL-STAR

B.J. Armstrong had an outstanding career at lowa, ranking second in career assists and three-point field goals. B.J. was a 1989 first round draft choice of the Chicago Bulls and the 18th player selected overall. Armstrong was a three-time all-Big Ten selection and 1989 all-American.

Armstrong moved into the starting line-up as Chicago's point guard in 1993 as the Bulls won their third straight NBA championship. Armstrong led the NBA in 3-point field goal percentage (.453) that season and was a starting guard in the NBA All-Star Game in 1994. Armstrong retired from the NBA following the 2000 season. He is a member of lowa's all-Century team.

Armstrong is currently the Vice President of Basketball for the Wasserman Media Group, where his role includes assisting potential NBA Draft selections in preparing for the NBA Draft and assisting in developing WMG's NBA Draft strategy.

"Playing in the Big Ten as a member of the basketball team at the University of Iowa certainly enhanced my opportunities for an NBA career. The Big Ten Conference offers a student-athlete the very best in facilities and competition."

B.J. ARMSTRONG

Vice-President of Basketball, Wasserman Media Group Member of three world championships (1990-93) with the Chicago Bulls NBA All-Star, 1994


2 - MATT BULLARD

A two-year starter for the Iowa Hawkeyes, Matt Bullard spent nine seasons with the Houston Rockets before moving to the Charlotte (now New Orleans) Hornets prior to the 2001 season. Bullard, a long-range shooting specialist, earned his NBA championship ring when the Rockets claimed the 1994 NBA championship. Bullard's career 3-point field goal percentage ranks among NBA leaders.

Now retired from the NBA, Bullard serves as an analyst for Houston Rocket games, putting his University of Iowa communications degree to good use. He reached the finals of ESPN's "Dream Job" competition, in which ESPN interviewed former professional athletes for the opportunity to be an ESPN anchorman.


3 - ACIE EARL


Center Acie Earl enjoyed an outstanding senior season in 1993, leading the Hawkeyes into the second round of the NCAA Tournament and a 23-9 overall record. Earl was selected in the first round of the NBA Draft by the Boston Celtics, the 19th selection overall.











1 - BOB HANSEN

Bob Hansen, a member of the 1992 NBA champion Chicago Bulls, was a four-year letterman at lowa and member of the 1980 Final Four team. Hansen played a key role for Chicago in the 1992 playoffs, helping spark a fourth quarter rally while subbing for Michael Jordan in the sixth and final game of the championship series. Hansen serves as color analyst for the Hawkeye Radio Network on all lowa men's basketball games.

2 - RYAN BOWEN

After a stellar four-year career with the Hawkeyes, Ryan Bowen was selected by Denver in the second round of the 1998 NBA Draft. Joining the Nuggets after one season of professional basketball in Turkey, Bowen was a very popular team member in Denver. He played in 52 games for the Nuggets in 2003-04 and started 31 games the previous season. Bowen joined the Houston Rockets in 2005, starting six games while playing in 66 outings. Bowen started three games for the Rockets in the 2005 playoffs. He started 19 of the 68 games in which he played for the Rockets in 2006 before missing the majority of the 2007 season due to injury.

Bowen joined New Orleans prior to the 2007-08 season and re-signed with the Hornets for the 2008-09 season. Bowen shot 49% from the field while seeing action in 53 games in his first season in New Orleans as the Hornets advanced to the NBA playoffs. In total, Bowen played 11 seasons of professional basketball. The native of Fort Madison is now on the lowa basketball staff as its video coordinator.

3 - REGGIE EVANS

Signing as a free agent with Seattle prior to the 2002-03 season, Reggie Evans made an immediate impact in the NBA. Working his way into the starting line-up, Evans started 60 games as a rookie. Evans led Seattle in rebounds per game (6.6 avg.) and ranked seventh in the NBA in rebounds per 48 minutes (15.6) as a rookie. In his second season he played in 75 games averaging 5.4 rebounds per outing.

In 2005, Evans started all 79 games in which he played, including 11 playoff games, averaging 9.3 rebounds per game. He ranked 12th in the NBA in rebound average and for the second time in three seasons led the league in rebounds per minute (18.8).

Evans averaged 5.9 points and 6.7 rebounds in 41 games in 2006 before being traded to Denver, where he played in 26 games and averaged 5.2 points and 8.7 rebounds. Evans played in 66 games for the Nuggets in 2007, with 11 starts. He averaged seven rebounds and 4.9 points per game while shooting 54.4% from the field.

Evans played in Philadelphia for two seasons (2007-09). He started 68 games, averaging 6.1 rebounds and 4.3 points a game in his two years with the 76'ers. Evans increased those averages to 6.8 points and 7.8 rebounds in the 2008 playoffs. A year ago, he played 28 games for his fourth NBA team, the Toronto Raptors. Overall, Evans has averaged 6.7 rebounds per game in his nine-year NBA career.


"I used to like to get up early in the morning and go to the (lowa) football games. I could go on and on about the University of lowa because that was the best time in my whole life."

REGGIE EVANS Nine-year NBA veteran

4 - RICKY DAVIS

Choosing to pursue a professional career after his freshman year at lowa, Ricky Davis was a first round selection of the Charlotte Hornets in the 1998 NBA Draft. After spending the first two years of his NBA career with Charlotte, Davis played in Miami before coming into his own with Cleveland. Davis was traded to the Boston Celtics during the 2003-04 season. He averaged 14.4 points and 4.5 rebounds a game in 2004, playing 22 games in Cleveland and 57 games with the Celtics. He led Cleveland in scoring at 20.6 points per game in 2003. Spending the entire 2005 season in Boston, Davis averaged 16 points and three rebounds per outing. In 2006, Davis averaged 19.1 points and 4.6 rebounds in the final 36 games of the season after being traded to Minnesota. In 2007, Davis averaged 17 points, 4.8 assists and 3.9 rebounds while starting all 81 games in which he played for the Timberwolves, averaging over 37 minutes a game.

Davis returned to Miami for the 2007–08 season, starting 47 games while playing in all 82 games for the Heat. He averaged 13.8 points, 4.3 rebounds and 3.4 assists per game. Davis played 36 games for the Los Angeles Clippers in 2008–09 before signing a professional contract in March 2010, to play overseas in Turkey.





ANDRE WOOLRIDGE

1 - JARED REINER

Despite missing the second half of his senior season due to injury, Jared Reiner signed a free agent contract with the Chicago Bulls and spent his entire rookie season in Chicago. Reiner saw action throughout the season and earned two starts during the year. Reiner also played for San Antonio, Phoenix, Milwaukee and Minnesota in the NBA. Reiner played professional basketball overseas in Germany and Spain, and most recently in Puerto Rico in 2010.

As a Hawkeye senior in 1997, point guard Andre Woolridge led the Big Ten Conference in both scoring and assists, becoming the first player in Big Ten history to lead the league in both categories. Woolridge continued his professional basketball career overseas for 11 years. He is a member of lowa's all-Century team.

2 - DEAN OLIVER

Dean Oliver signed a free agent contract with Golden State prior to the 2001-02 NBA season, and saw action in 20 games during his rookie season. Oliver was a three-time MVP during his lowa career. He is one of three players in Big Ten history to surpass 1,500 career points, 500 assists and 200 steals. After missing the majority of the 2003-04 season due to injury, Oliver resumed his professional basketball career by competing in one of the top professional leagues in Europe. He played for a professional team in Belgium. He is now an assistant coach at North Dakota.

3 - KEVIN GAMBLE

Kevin Gamble, a key member in lowa's record-shattering 30-5 season in 1987, enjoyed a lengthy NBA career after being drafted by the Portland Trailblazers. In 1991, Gamble played a key role as a starter for the Boston Celtics, ranking among the NBA's leaders in field goal percentage. He was voted the second most improved player in the NBA in 1990-91.




In three years as a Hawkeye Adam Haluska scored 1,578 points, best among all lowa players who played three seasons. Haluska led the Big Ten Conference in scoring (20.5) as a senior, earning first team all-Big Ten honors before being selected by New Orleans in the second round of the 2007 NBA Draft. He averaged 18.7 points a game while closing the 2008 season with the lowa Energy in the NBA Developmental League. He also played Israel a couple years ago. Last fall, Haluska signed a free agent contract with the Dallas Mavericks. He now works for Stryker.


Haluska also excelled in the classroom, being named the Academic all-American of the Year in Division I basketball as a senior while three times earning academic all-America recognition.


"I will forever remember my days as a Hawkeye and I will always consider myself blessed to have worn Iowa on my jersey. There is no better place to play big time college basketball. The people and fans of lowa made my college experience one that I will never forget."


ADAM HALUSKA 2007 Iowa MVP Second Round NBA Draft **New Orleans Hornets**
















GREG BRUNNER

After a stellar career at lowa in which he totaled 1,516 points and 990 rebounds, Greg Brunner enjoyed two productive seasons playing professionally in Belgium. The native of Charles City, IA, helped the 2006 Hawkeyes win the Big Ten Conference Tournament while posting a 25-9 overall record. He has continued his professional career overseas in Italy.

1 - JEFF HORNER

Jeff Horner, another senior in 2006 and lowa's career assist leader, played in Belgium in 2007, averaging 9.7 points and 3.1 assists in helping his team reach the championship game. Horner completed his Hawkeye career with 1,502 points and 612 assists. He was named Most Outstanding Player after leading lowa to the 2006 Big Ten Tournament title. Horner last played for the lowa Energy in the NBA Developmental League, averaging 11.5 points, 6.3 assists and 4.5 rebounds per game. He is currently the head boys coach at West Des Moines Valley High School.

2 - DOUG THOMAS

Forward Doug Thomas left his mark as a senior in 2006, earning "Sixth Man of the Year" honors in the Big Ten Conference while helping the Hawkeyes win 25 games and the Big Ten Conference Tournament. Thomas competed in Switzerland in 2007 before being invited to camp with the NBA's Phoenix Suns. He averaged 10.4 points and 6.3 rebounds while playing in the NBA Developmental League in 2008. Thomas played for Reno in the Developmental League the past two seasons.

A CAREER IN THE NBA

Additional lowa basketball standouts have enjoyed NBA careers beyond their playing days. Former Hawkeye Don Nelson, a long time general manager and head coach of the Dallas Mavericks, returned in 2006-07 as the head coach of the Golden State Warriors. Nelson retired as the Dallas head coach following the 2005 season after leading his team to the NBA playoffs in each of his last five seasons. Nelson led the Warriors to an excellent season in 2007, including a playoff series win over the Dallas Mavericks, marking the first win ever for an eight seed over a top-seeded team.

Former Iowa all-American Ronnie Lester served as vice-president of the Los Angeles Lakers, while former Hawkeye Jimmy Rodgers was an assistant coach with the NBA world champion Chicago Bulls.

DON NELSON

Don Nelson, lowa's MVP in three successive seasons, also had a great career as a player in the NBA, scoring more than 10,000 points for the Boston Celtics. In 31 years as an NBA coach he was honored as Coach of the Year three different times. Nelson is the NBA's all-time winningest coach (1,335) and ranks second in games coached (2,398).

Nelson was the head coach of Dream Team II, guiding the United States to the Gold medal at the 1994 World Championships. In 2001, he was selected to lowa's all-Century team.

"The Big Ten was rated the No. 1 conference in the country when I played at Iowa and is still considered the premier league to NBA scouts."

DON NELSON

3 - RONNIE LESTER

Ronnie Lester earned all-American honors at Iowa while leading the Hawkeyes to the 1979 Big Ten title and the 1980 Final Four. Following his NBA playing career Lester remained in the NBA. He was an NBA scout for 14 years and later became vice-president for the Los Angeles Lakers. Lester, the 10th player selected in the 1980 NBA Draft, is a member of the National Iowa Varsity Club Hall of Fame and Iowa's all-Century team.

4 - BRAD LOHAUS

Brad Lohaus found new life as a Hawkeye senior in 1987. The seven-foot Lohaus led lowa in rebounding and blocked shots, in addition to being one of five Hawkeyes to average in double figures as lowa posted a school-record 30 victories

Lohaus was drafted by the Boston Celtics in the second round of the 1987 NBA Draft. Lohaus enjoyed a lengthy NBA career, spending five seasons in the middle of his career with the Milwaukee Bucks. He concluded his playing career with the San Antonio Spurs. The Lohaus family has established an endowed scholarship that goes to a member of the Hawkeye basketball team each season.

GREG STOKES

Greg Stokes was selected in the second round (33rd overall pick) by the Philadelphia 76ers in the 1985 NBA Draft. The 6-10 forward/center played two seasons for the 76ers and Sacramento Kings. After his stint in the NBA, Stokes played professionally in Italy and Australia. A three-team all-Big Ten honoree, Stokes ranks third in Hawkeye career scoring and second in blocked shots. His son is a redshirt freshman on the lowa basketball team and his daughter Kiah is a freshman on Connecticut's women's basketball team.

HAWKEYES IN PROFESSIONAL BASKETBALL

lowa has had a number of other former players continue their careers professionally overseas. More than 25 former Hawkeyes have played professional basketball overseas in the past 25 years, including lowa's most recent graduate, Jarryd Cole who is playing in Iceland.

Don Nelson Achieves Milestone Victory in 2010

UIGRADALL-TIME WINNINGEST COACH IN NBA KISTORY

When Don Nelson left the University of lowa after the 1962 season, his 1,522 points were the most ever scored by a Hawkeye men's basketball player. When Nelson retired from coaching in the National Basketball Association, his victory total is also unmatched.

When the Golden State Warriors defeated Minnesota, 116-107, on April 7, 2010 in Minneapolis, Nelson surpassed Lenny Wilkins as the NBA's winningest coach. In 31 seasons with Milwaukee, Golden State, New York and Dallas, Nelson has compiled a career record of 1,335-1,063 (55.7 winning percentage). He was named coach of the year three times.

"It's such a great feeling," Nelson told reporters after the milestone win. "This is probably why we end up coaching, for moments like this."

Nelson remains No. 10 on the UI career scoring charts and his points per game average (21.2) is better than any former Hawkeye in the top 21 in career points. Sam Williams (No. 22 in points, 1,176) averaged 24 points per game from 1966-68 and John Johnson (No. 23 in points, 1,172) averaged 23.9 points per game from 1968-70.

Playing for head coach Sharm Scheuerman, Nelson led the Hawkeyes to a 14-10 record in 1959-60 and followed that with an 18-6 mark in 1960-61. During Nelson's senior season (1961-62), lowa posted its third consecutive winning season at 13-11.

Nelson was born in Muskegon, MI, and moved to Rock Island, IL, where he had a successful high school playing career. He was a two-time All-American at the UI and was drafted by the Chicago Zephyrs with the first pick of the third round in the 1962 NBA Draft. He also played for the Los Angeles Lakers and the Boston Celtics. It was with the Celtics where Nelson was part of five NBA champion teams: 1966, '68, '69, '74 and '76. His jersey No. 19 was retired by Boston in 1978 (Nelson wore No. 15 with the Hawkeyes).

Nelson's first head coaching job in the NBA was with the Bucks in 1976. He coached there for 11 seasons (nine winning seasons, 43 playoff victories) before joining Golden State for the 1988-89 season. The Warriors made the playoffs four times from 1989-94. Nelson coached one season with the New York Knicks, but he resigned after 59 games (and 34 wins). From 1997-2005 Nelson was on the bench in Dallas before resigning during the 2004-05 season while the Mavericks had a record of 42-22. He began his second shift with Golden State in 2006.

With Nelson as head coach, the Bucks won seven straight Midwest/Central Division championships from 1979-86. The Mavericks won the Midwest Division in 2002-03. Nelson coached Milwaukee in three conference finals and Dallas in one. In 2003, Nelson and the Mavericks were ousted by eventual champion San Antonio, 4-2.

Nelson still holds the UI record with 21 free throw attempts against Indiana on Feb. 17, 1962. His career-high in points was 39 against Wisconsin in 1962. During his final two seasons, Nelson led the Hawkeyes in points, rebounds, field goal percentage and free throw percentage.



SUGGEST IN THE POST

Along with winning Big Ten Conference tournament titles in 2001 and 2006, the lowa Hawkeyes have posted an overall 13-12 record in the postseason tournament. Along with the two championships, the Hawkeyes also reached the title game in 2002. The 13 tournament victories are the fifth most in the league.

5EA5UN

Under the direction of Coach Fran McCaffery, Siena won three consecutive MAAC regular season and tournament championships, earning automatic berths to the NCAA Tournament. In doing so, Siena became the only program in the country to win its regular season and postseason title the last three years. Coach McCaffery led the Saints to 23 victories in 2008, and 27 in both 2009 and 2010, advancing to the NCAA Tournament Second Round in 2008 and 2009.

The University of Iowa basketball team has proven it knows what it takes to be ready to play when tournament time approaches at the end of the season. As the second seed in 2006, lowa defeated Minnesota and Michigan State to advance to the title game. In the championship, lowa defeated regular season champion Ohio State for the second time in two meetings, as the teams met just once during the regular season. In the title game, lowa rallied from a 37-34 halftime deficit for a 67-60 win.

lowa is one of five Big Ten teams to have won more than one tournament title and only four teams have earned more appearances in the title contest.


Not only did the Hawkeyes win four games in four days to win the 2001 Big Ten Tournament in Chicago, but they nearly repeated the feat in 2002 in Indianapolis, reaching the championship game for the second straight season before falling to Ohio State in the title game.

lowa's run to the 2001 Big Ten Tournament championship saw the Hawkeyes become the first team in the history of the event to win four games in four days. The sixth seed at the start of the event, lowa became the lowest seed to earn the tournament title.

In 2002, as the ninth-seeded team at the start of the tournament, the Hawkeyes almost repeated their remarkable run through the rest of the Big Ten. lowa began play in the 2002 tournament with an 87-72 win over Purdue, and followed that with a 58-56 win over Wisconsin in the quarterfinals. The third win was a 62-60 decision over Indiana, a team that had defeated lowa twice during the regular season and would go on to play in the NCAA championship game. The streak ended with an 81-64 loss to Ohio State.

The Hawkeyes nearly returned to the final game in 2005. After opening with a convincing 71-52 win over Purdue, Iowa advanced to the semi-finals with a 71-69 win over Michigan State, one of two Big Ten teams that would advance to the Final Four. It was more of the same in the semi-finals as lowa rallied to tie Wisconsin in the final seconds. Only a last-second, 30foot heave for the winning basket by the Badgers kept lowa from overtime and a possible win that would have matched the Hawkeyes against topranked Illinois in the tournament championship.

McCaffery, in his second season at lowa, knows what it takes to win. He became just the 31st coach (15th active) to take three different programs to the NCAA Tournament after winning their conference tournament. Furthermore, McCaffery is the first to do so with three programs (Lehigh, UNC-Greensboro and Siena) from one-bid leagues. In his 15 seasons as a head coach, he has led his teams to five conference tournament championships and six postseason appearances.





The Big Ten Conference personifies big-time college basketball. The Big Ten has always been considered one of the premier basketball conferences in America. An average of six teams from the Big Ten have been invited to the NCAA Tournament over the past 11 years, including a high of seven Big Ten Conference teams in 1994, 1999, 2001 and 2009.

Two Big Ten teams advanced to the Final Four in 1999, 2000 and 2005. Furthermore, the Big Ten has been represented at the Final Four, four of the last seven seasons. Michigan State has reached the pinnacle of college basketball four times the last decade, including winning the championship in 2000 and finishing runner-up in 2009. Three other Big Ten squads earned runner-up honors the past decade: Indiana (2002), Illinois (2005) and Ohio State (2007).

The Big Ten Conference has had 208 teams participate in the NCAA Championships since the tournament's inception. Big Ten Conference teams have made 41 Final Four appearances, which ranks second close behind the Atlantic Coast Conference (42 appearances) for the most among all leagues. The Big Ten ranks second with 314 NCAA Tournament victories and second with 10 NCAA titles. The conference boasts a winning percentage in NCAA Tournament play that is well over 60 percent. In a testimony to the balance of power in the Big Ten, the Big Ten is the only conference, since 1990, to advance five different programs to the Final Four.

The Big Ten has led the nation in attendance each year since 1977, a streak of 35 straight years. In each of the past 19 years, well over two million fans have watched Big Ten basketball games, with the total reaching more than 2.4 million in each of the past five seasons.

Overall, a staggering nine Big Ten schools ranked among the top 50 in the country in home attendance last season, including the lowa Hawkeyes.

lowa Consistently Among Nation's Best

Over the past 32 seasons, Iowa has been a fixture in the Associated Press Top 20, making an appearance in the national rankings in 25-of-32 seasons. In fact, only six teams in the nation have appeared in the AP Top 20 each year more than the Iowa Hawkeyes.

The Big Ten Conference: An NCAA Tournament Leader

While some conferences boast recent NCAA Tournament success, the Big Ten has long been a dominant force in postseason play. The Big Ten ranks among the leaders in NCAA Tournament victories, Final Four appearances and NCAA Tournament winning percentage. Just take a look at the numbers and judge the strength of the Big Ten as an NCAA Tournament leader yourself.

NCAA FINAL FOUR APPEARANCES

Atlantic Coast	42
Big Ten	41
Pac 10	33

NCAA TOURNAMENT CHAMPIONSHIPS

Pac 10	15
Atlantic Coast	12
Big Ten	10

BIG TEN NCAA TOURNAMENT APPEARANCES

32 yrs. 1980-2011

1.	Indiana	26
2.	Illinois	23
	Purdue	23
4.	Michigan State	21
	IOWA	19

Big Ten Tournament

The Big Ten announced that starting in 2012 the conference tournament will rotate locations. Indianapolis and Conseco Fieldhouse will host exciting tournament action in 2012, 2014 and 2016 while the United Center in Chicago will entertain all 12 teams in 2013 and 2015.

Quality Competition: Another Big Ten Bonus

It is often said that in order to be the best, you have to play the best. If one of your goals is to develop your athletic talent to its fullest potential, you'll probably never be successful unless you seek the highest level of competition. That competition is available at the University of

At lowa, you'll compete in the Big Ten Conference - - annually one of the toughest college basketball conferences in the country today - - and face the challenge of matching your talents against the toughest competition in collegiate basketball week in and week out. Furthermore, the league becomes even stronger this season as the Big Ten has added Nebraska to the conference.

"The addition of Nebraska is an extremely exciting development for the Big Ten, and especially for Hawkeye student-athletes, coaches, and supporters. I expect lowa and Nebraska to quickly develop a healthy athletic rivalry that will stir the passions of our respective fans and captivate the region and the nation. Much of what makes college athletics great involves the rivalries that develop over the years, and the Hawkeyes and Cornhuskers are a natural to grow into one of the nation's next marquee rivalries."

Gary Barta Director of Athletics

LEGENDS

















The Big Ten Conference has annually been regarded as the strongest basketball conference in the nation. lowa's regular season schedule, as well, ranks as one of the strongest in the nation.

Each year, the Big Ten Conference showcases its strength, and its depth. Big Ten co-

Big Ten teams won 12 games in the 2005 NCAA Tournament, advancing two teams to the Final Four for the third time in the last 12 years. Big Ten teams won eight NCAA Tournament games two of the last three years.

lowa's non-conference schedule is always filled with challenging tests. Along with taking part in the annual Big Ten/ACC Challenge, lowa annually plays additional college basketball powers from other major conferences. Below are a few of the teams the Hawkeyes have faced recently:

Alabama
Arizona
Arizona State
Arkansas
Boston
Connecticut
Duke
Georgia Tech

Iowa State
Kansas
Kansas State
Kentucky
Maryland
Missouri
North Carolina
North Carolina Stat

Stanford
Tennessee
Texas
Texas Tech
Wake Forest
West Virginia
Virginia Tech
Xavier

The Hawkeyes and the National Polls

lowa has been a fixture in the national rankings, moving to the very top in 1987, while opening the season with 18 straight wins. The Hawkeyes began the 2005-06 season in the rankings, and quickly made a name for themselves with a win over ninth-ranked Kentucky and a narrow loss to second-ranked Texas in the Guardians (CBE) Classic.

Hawkeyes Annually	Appear in Nation's Best Tournan	nents

Throughout the years, Iowa has made its mark in "Big Time" tournaments around the world. The Hawkeyes won the Maui Invitational in 1987-88, the Great Alaska Shootout in 1986-87, the San Juan Thanksgiving Shootout in 1992-93 and the San Juan Christmas Shootout in 1997-98. Iowa was second at the Maui Invitational in 2005, the Rainbow Classic in 1994-95, The Great Alaska Shootout in 1995-96, the IKON Coaches vs. Cancer Classic in 2000 and the Guardians (CBE) Classic in 2002 and 2006.

to the island in 2010, and competed in the Last Vegas Invitational in 2008.

In 2005, Iowa placed second in the Guardians (CBE) Classic, falling to second-ranked Texas in the championship game. Iowa had advanced to the title game with a 67-63 win over ninth-ranked Kentucky.

In 2004, Iowa placed second in the EA Sports Maui Invitational, falling to North Carolina, the eventual national champion, in the title game after defeating Louisville and Texas, respectively, in the first two rounds.

As part of the Big Ten/ACC Challenge in 2002, Iowa met defending NCAA champion Duke at the United Center in Chicago, playing in front of a crowd of over 17,000 fans and a national television audience. The Hawkeyes hosted NC State in the 2005 Big Ten/ACC Challenge and Wake Forest in 2006. Iowa will once again entertain an ACC opponent this season when Clemson visits Mediacom Court and Carver-Hawkeye Arena. The contest will be televised to a national cable audience on ESPNU.

lowa opened the 1999 season in New York's Madison Square Garden by taking part in the IKON Coaches vs. Cancer Classic. Along with the Maui Invitational early in the 2005 season, Iowa competed in the Rainbow Classic in Honolulu in 2002.



CONSIDER FIRE TELEVISION EXPOSURE

"Having the conference's own television network is fantastic on so many different levels. It allows our loyal and passionate fan base to follow the Hawkeyes, and the conference, throughout the country. The network has a positive impact on our fundraising and national recruiting efforts. It's beneficial for a recruit's family to know that they can watch their son play anytime and watch additional and archived content on the network's website.

"Fans have the opportunity to follow the Hawkeyes like never before with games televised nationally on CBS, ESPN, ESPN2, ESPNU and the BTN. Also, the creation of new and enhanced media has given the Hawkeyes even more exposure, like the recent additions of espn3.com and bigtennetwork.com."

FRAN MCCAFFERY Head Basketball Coach University of Iowa The lowa Hawkeye basketball program annually ranks among the national leaders in home attendance. In addition to the fans in Carver-Hawkeye Arena, Hawkeye basketball on television is also very popular around the state, the Midwest and the country.

Every home game of all 11 Big Ten teams will appear on television for the fifth straight year. Overall, no fewer than 200 men's basketball games, including home, away and neutral sites, will be featured on CBS, an ESPN platform (ESPN, ESPN2 or ESPNU) or the Big Ten Network, beginning with exhibition games in November. Hawkeye fans will be able to watch every Hawkeye game (home and away) either on television or streamed online.

Under current contract agreements, Big Ten Conference men's basketball is guaranteed the following:

Through the 2016-17 season, Big Ten teams will have a minimum of 24 regular season appearances on CBS, plus the semifinals and championship of the Big Ten Tournament.

In 2007, the Big Ten Conference signed a 10-year national rights contract with ABC/ESPN. The current agreement includes approximately 60 men's basketball games to air on an ESPN network.

Beginning with the inaugural year in 2007-08, more than 105 regular season men's basketball games will be televised on the Big Ten Network each season.

"The Big Ten Conference has been our highest-rated college basketball conference for the last decade."

LOREN MATTHEWS Senior vice-president, ESPN

While the centerpiece of lowa's television package is live coverage of Hawkeye games, "lowa Basketball with Fran McCaffery" is a very successful spin-off show that debuts locally in lowa and then is rebroadcasted during the week on the Big Ten Network. The weekly show featuring lowa's head coach offers fans of the lowa basketball program across the state the opportunity to view highlights from previous games and meet the coaching staff and student-athletes.

Television exposure is one of the keys to developing and maintaining a program of national stature, and at the University of Iowa a studentathlete is guaranteed virtually unparalleled attention from regional and national television audiences.



CBS announcers Kevin Harlan (left) and Bill Raftery (right) prepare for a national telecast from Iowa's Carver-Hawkeye Arena.



ABOUT THE BIG TEN NETWORK:

The Big Ten Network is devoted to covering a wide array of programming to one of the premier collegiate conferences in the country. The network is the ultimate destination for Big Ten fans and alumni across the country. The network provides unmatched access to an extensive schedule of league competitions, events and shows; classic games; nightly studio shows; original programs in academics, arts and sciences and campus activities. Sports programming includes live coverage in stunning high-definition of more events than ever before, along with news, highlights and detailed analysis, all complemented by hours of university-produced campus programming. The Big Ten Network reaches 75 million homes nationwide through distribution arrangements with more than 300 cable and satellite providers.

Furthermore, the Big Ten Network has expanded its coverage of live event, streaming an additional 300+ events, including select basketball games, on its website **BTN.com**. All football and men's basketball games broadcast on the Network will be available internationally on **bigtenticket.com**.

BELOW IS A LISTING OF LIVE EVENTS SPECIFIC TO BASKETBALL:

- Through the creation of the Big Ten Network, every home Big Ten basketball game is produced
- Each Big Ten men's basketball team makes approximately 10-20 appearances a season on the Big Ten Network
- The network televises 105 basketball games, including Big Ten Tournament contests, all of which are produced in high definition
- The Journey, which is a behind-the-scenes look at teams and individual story lines from around the league.
- The network streams a select number of non-conference and exhibition games live on BTN.com
- Some of the top hosts, announcers and basketball analysts in the nation work for the Big Ten Network, many with Big Ten and/or Midwest ties. Some of the faces on the network include former Hawkeye Kenyon Murray, former Buckeye Jim Jackson, former Spartan Steve Smith, former Illini Kendall Gill, former Wildcat Shon Morris, Northwestern graduate Dave Revsine, former Indiana Coach Dan Dakich, and talented play-by-play announcers Wayne Larrivee, Gus Johnson, Tom Hamilton and more.
- The network has a set on-site at the Big Ten Men's Basketball Tournament in Indianapolis, with anchors providing coverage and analysis of all the action

"The Big Ten Network has been a great addition to the conference! It's incredible that every single one of our games is televised across America to our fans. It's great for our close families and friends to be able to watch us from the other side of the country. Family of mine miles away, who have never watched or been interested in Hawkeye basketball, are now fans simply because they can watch us on the Big Ten Network. It's a great feeling when your extended family is calling and texting after the games. The network does a great job of showcasing our team and university in a way that has never been done before. I also enjoy being able to easily watch and study the other teams in our conference on a nightly basis by simply watching the network."

Matt Gatens Senior



Gus Johnson and former Hawkeye Kenyon Murray call a game from Carver-Hawkeye Arena last year. Murray has called a number of games as an analyst for the BTN.

WEBSITE COVERAGE

hawkeyebasketball.com

The official web site of the University of Iowa department of athletics is *hawkeyesports.com*. lowa fans can obtain information, video, stats, photos and more of the lowa basketball program at this location.

For detailed information on the success of the lowa basketball program and information (including video highlights) and video tours of the UI campus, visit hawkeyebasketball.com, lowa's video interactive website. The site was re-launched in November, 2011 with new photos, video, etc.... it has everything the diehard Hawkeye fan and recruit is looking for about the history and tradition of the Hawkeyes.

With its inception in September, 1996, the University of lowa athletic department was one of the first intercollegiate departments to develop a web site dedicated to athletics. The site includes information on all men's and women's athletic programs, ticket information, latest news releases and links that provide information concerning all aspects of the University of Iowa.

Since its inception, the lowa web site has been recognized as the best college football site by The National Football Report and recognized with a national award from the Newspaper Association of America.

hawkeyesports.com has a fresh look after the entire site was re-designed, including all pages with Hawkeye men's basketball, and re-launched in September, 2010. The new and improved site has more information and video/audio for the diehard Hawkeye fan. This re-design includes expansion of content in all forms, including editorial, photography, video and audio.

Fans can obtain a wealth of up-to-date information about the Hawkeyes on its web site. Fans can access live stats, box scores, play-by-play, photo galleries, coach and bio information, records, videos and more.

Every Hawkeye game can be heard live and archived over the internet via "Hawkeye All-Access" subscription service. "Hawkeye All-Access" gives fans a chance to listen to games, call-in shows and watch Coach McCaffery news conferences.

Additionally, media and fans can also keep track of the latest news and updates of the Hawkeyes via social media and the men's basketball twitter and facebook fan pages. Become a fan of Iowa Men's Basketball on facebook at facebook.com/hawkeyehoops and follow tweets on the Hawkeyes @iowahoops to get all the latest updates.



THE HAWKEYESPORTS.COM SITE HAS THE **FOLLOWING FEATURES:**

History of Iowa Basketball

Information on current and former Hawkeye players

Weekly Multimedia clips of Coach McCaffery news conferences

Information on current and former Hawkeye coaches

Hawkeye Media Guide

Photo of the Day from Iowa Basketball

Game Notes throughout the Season

"Live Stats" during each game, featuring up to the minute play-by-play descriptions and individual and team statistics during each lowa game

Complete Game Reports, including Statistics, Play-by-Play, Game Notes and Coaches comments, following each Iowa game

Complete Season Statistics, including all individual and team statistical information, throughout the

Complete history and records of the lowa basketball program

Duke-North Carolina to h

Podcasts



CITIES

Video tour of the University of Iowa

RESNATION

Video tour of lowa's new facilities, locker room and arena

An introduction to members of the lowa basketball staff

Features on University of Iowa athletic and academic facilities

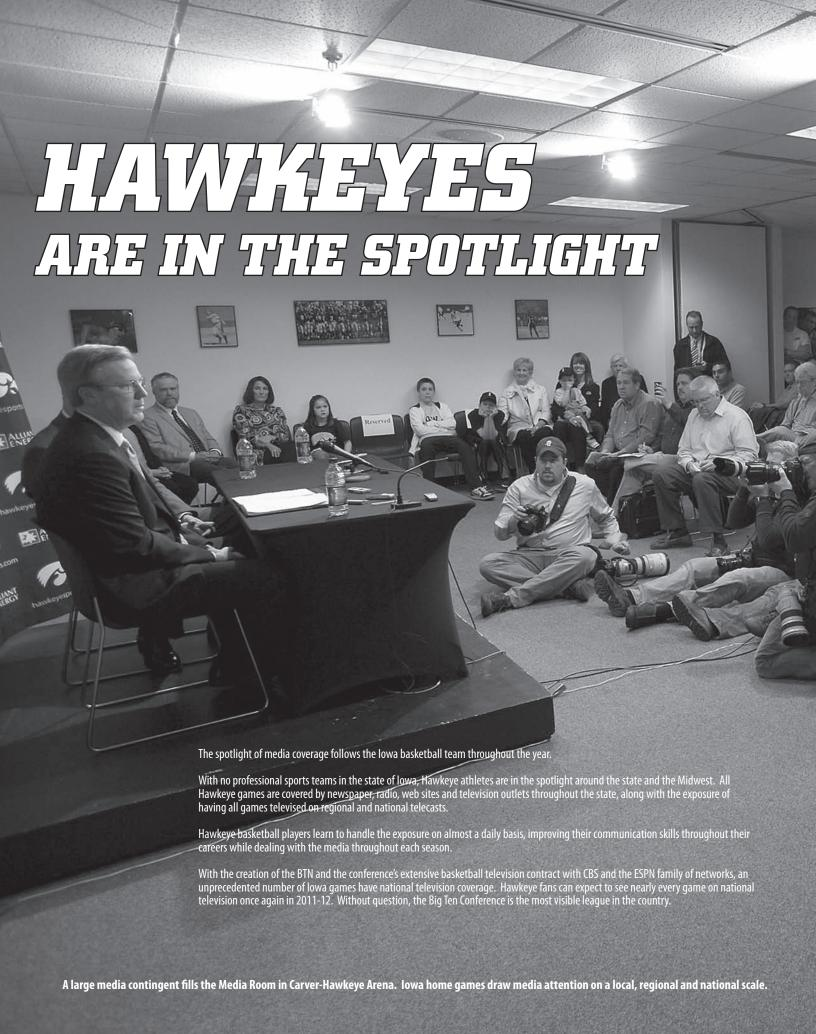
Information on lowa's total athletic program


Additional feature information on the lowa basketball program, along with information on current and former Hawkeye players











Jarryd Cole talks about lowa's thrilling 67-65 win over sixth-ranked Purdue with ESPNs Dan Dakich last season in lowa City.





Andrew Brommer visits with members of the media during Media Day activities on Mediacom Court at Carver-Hawkeye Arena. Hawkeye players are exposed to local, regional and national news media throughout each season.

Matt Gatens (left), Jarryd Cole (middle) and Coach McCaffery (right) answer questions at a Big Ten Tournament postgame news conference.

As a member of the basketball program at the University of Iowa, education often expands beyond the classroom to various parts of the United States and the world.

Over the years, the lowa basketball team has visited Alaska, Australia, Greece, Hawaii, London, Paris, Hong Kong, San Juan, Puerto Rico, the French Riviera, Switzerland, Italy, Belgium, Amsterdam, England, the Great Wall of China, the Virgin Islands and other exciting parts of the world.

Three years ago, lowa competed in a tournament in Las Vegas and traveled to Greece and Italy over the summer for a tour of exhibition games

Every four years the lowa basketball team is permitted to take an overseas exhibition trip during the summer. On their most recent trip, members of the lowa program traveled to Italy and Greece during a three-game, 10-day exhibition tour, visiting Rome and Athens. Because a trip can be taken every four years, every Hawkeye player has the opportunity to experience travel abroad as part of their total University of Iowa experience.

During the regular season, lowa annually takes part in some of the top college basketball tournaments in the nation. Last year the Black and Gold returned to the Caribbean and competed in the eight-team Paradise Jam held in St. Thomas, Virgin Islands. Iowa played three games against challenging competition.

The Hawkeyes participated in the Paradise Jam in the 2006-07 campaign. lowa started the 2005-06 season by competing in the Guardians Classic for the second time in five seasons. After winning two games on their home floor, the Hawkeves advanced to the Final Four of the event that also included Kentucky, Texas and West Virginia, lowa advanced to the title game with a win over ninth-ranked Kentucky before second-ranked Texas handed lowa its first loss of the year in the title game.

The Hawkeye basketball team returned to Hawaii during the 2005 season, placing second in the EA Sports Maui Invitational. Facing a tournament field that included Louisville, North Carolina, Stanford, Texas, Tennessee and Brigham Young, the Maui Invitational is one of the top tournaments of the year. The Hawkeyes defeated Louisville and Texas in the first two rounds before a loss to North Carolina, the eventual national champion, in the championship game.


lowa took part in the Rainbow Classic in 2001, placing third in the eight team tournament in Honolulu, Hawaii. The Hawkeyes won the Maui Invitational in 1987, placed second in the Rainbow Classic in 1995 and also competed in the Maui Invitational in 1997.

In 1999-2000, Iowa opened the season in the IKON Coaches vs. Cancer Classic, playing two games in Madison Square Garden in New York City, competing against Connecticut, Stanford and Duke. Iowa defeated Connecticut, the defending NCAA champion, in the first round before falling to Stanford in the championship game.

During the 1998 summer, the Hawkeyes spent nearly two weeks in England, playing games against professional clubs there. Yet, more than basketball was being played. The Hawkeyes were able to develop relationships and experience cultures that transcend beyond the basketball court.



When the Hawkeyes travel they do so by charter flight, which allows for the safest and easiest travel possible to and from road games. The Hawkeyes are able to return to lowa City immediately following road contests.



Andrew Brommer (left) and Matt Gatens (right) and their teammates enjoyed a snorkeling trip in the Virgin Islands last year.

Hawkeye players and fans routinely can expect visits to exciting and fun destinations for holiday tournaments.

A TOTAL PROGRAM

IOWA RANKS AMONG BIG TEN LEADERS

Some universities have successful teams. At the University of Iowa, you'll be a member of one of the most successful, most progressive athletic departments in America today. lowa's athletic facilities are constantly being improved and upgraded, including a \$47 million renovation project in Carver-Hawkeye Arena, the home of lowa basketball. The project was completed in September 2011.

State Falli

The men's basketball team has had seven winning seasons in the past 11 years, making six postseason appearances in that time. lowa's women's basketball team shared the Big Ten Conference regular season title in 2008, finished runner-up at the 2010 Big Ten Tournament and has advanced to postseason play in 10 of the last 11 seasons, including advancing to the second round of the NCAA Tournament two years ago.

The Hawkeye football team has won 78 games over the past nine seasons, competing in eight bowl games during that span, six of which were premiere January bowl games in the state of Florida. The football team has won a school record three consecutive bowl games (Outback, Orange and Insight). Last year, an interception return for a touchdown was the difference in lowa's thrilling win over Missouri.

The Hawkeye wrestling squad dominated its sport three of the last four years, winning Big Ten Conference regular season dual and postseason tournament titles in 2008, 2009 and 2010. The Hawkeyes, under fifth-year Coach Tom Brands, marched through the national tournament, claiming their 21st, 22nd and 23rd national team crowns the past 38 seasons.

In addition to women's basketball and wrestling, lowa's nationally-recognized field hockey program won its third-straight Big Ten Tournament title three years ago and advanced to the NCAA Final Four. lowa's track and field squad had a tremdendous run in 2010 and 2011, winning the Big Ten outdoor championship and placing eighth at the NCAA indoor championships. Furthermore, the lowa men's golf team finished second at the Big Ten Championships and advanced to its second NCAA Championships in three years, placing 10th in 2011.

Along with the success on the playing fields, lowa's student-athletes also excel in areas of academics and community service. In 2006, lowa was the only Division I football program in the nation to have three players named to the academic all-America first team. In men's basketball, 2007 senior Adam Haluska, a second round selection in the NBA Draft, was named the Division I Academic all-American of the Year.

IOWA BASKETBALL

lowa basketball has posted seven winning seasons in the last 11 years, capped by NCAA Tournament appearances in 2005 and 2006. The Hawkeyes have posted a 71-31 home record over the last six seasons.

IOWA WRESTLING

Led by 10 all-Americans, the Hawkeye wrestling squad repeated its accomplishments of 2008 and 2009, winning Big Ten Conference and NCAA team titles. Iowa has won 12 NCAA titles in the past 21 years and has claimed 30 Big Ten titles over the past 37 seasons. Head Coach Tom Brands was tabbed Big Ten Coach of the Year for the second-straight year, while Matt McDonough was honored as the league's top freshman in 2010.

IOWA FOOTBALL

The Hawkeye football team enjoyed another successful season under Coach Kirk Ferentz, who was recognized as Big Ten Coach of the Year for the third time in the last nine seasons in 2009. Ferentz and the lowa Hawkeyes are one of only four college football programs in the nation to win a bowl game in each of the last three seasons. Iowa's 78 victories over the last nine seasons are second most in the Big Ten and 16th best in the country.





GARTING OVERSEAS

Senior Duo Travels Overseas to Estonia

This past summer seniors Bryce Cartwright and Matt Gatens had the opportunity to travel and play abroad with the East Coast All-Stars in Estonia. The backcourt duo were two of five Big Ten players who played on the squad. Cartwright and Gatens joined Anthony Johnson of Purdue, Minnesota's Elliott Eliason and Mike Bruesewitz of Wisconsin.

In addition to sightseeing and experiencing a different culture, the Hawkeye duo saw action in four games, splitting time with their other eight teammates. Gatens averaged 8.8 points, 3.8 rebounds, 1.8 assists and 1.8 steals, while Cartwright averaged 6.8 points, 2.5 assists and 1.5 steals.



INTERES HAWWES UNIVERSITY OF TOTAL **Community Involvement** 74 **Iowa City Community** 76 Top Programs/Iowa Campus **78 University of Iowa** 80 **A Quality Education** 82 **Academic Majors** 87 **Academic Services** 88 **Iowa Produces Leaders** 92 The Hawkeye Spirit 96 "Hawks Nest" Student Section 98 **Hawkeye Traditions** 100

INTRICOMMUNITY

COMMUNITY ACTIVITIES

Members of the University of Iowa basketball team and members of the basketball staff are very involved in charitable events and organizations throughout the Iowa City community.

The lowa staff and players are frequent visitors to patients at the UI Hospitals & Clinics and the Ronald McDonald House, located next to Carver-Hawkeye Arena on the lowa campus. The basketball program provides hundreds of autographed items each year (such as basketballs, schedule cards, schedule posters, etc...), which generate funds for a variety of charities.

In addition, lowa's preseason exhibition game each season is presented by the Children's Miracle Network to benefit the Children's Hospital of Iowa.



Jarryd Cole and Matt Gatens, and women's basketball student-athlete Kachine Alexander, had a fun afternoon visiting Camp Courageous in Monticello, lowa interacting with campers.

"I believe community service activities are very important. The state of lowa does so much to support our program, we believe community service activities are a great way to give back and show how much we appreciate their support.

We have a saying in the UI Department of Athletics, 'Today's Hawkeyes Are Tomorrow's Leaders' and we take great pride in helping mold our studentathletes into leaders, on and off the court."

FRAN M^cCAFFERY Head Basketball Coach The University of Iowa





CHRISTOPHER KEYES Editor **Midwest Magazine** August, 2007

CONSIDER THE COMMUNITY

"lowa City is unlike any other place in the state, both because of its regional beauty and because of its independent, serendipitous spirit.

There's nothing like feeling the crisp air as one tours the Big Ten campus, just as there's no other feeling like walking the shores along Lake MacBride, north of town. This is an ideal location for a weekend trip filled with sights, sounds, shopping and plenty of activities on any given weekend."

lf there is a star in lowa, lowa City is it." **DES MOINES SUNDAY REGISTER**

Some universities offer the large city atmosphere. Others offer the college town experience. The University of lowa is uniquely situated to offer studentathletes the very best of both of these different worlds.

Once the state capital, lowa City is considered one of the truly great college towns in America. The city swells with excitement on game day when nearly 16,000 Hawkeye fans from across the state and Midwest converge on Carver-Hawkeye Arena to cheer the Hawkeyes to another victory.

Carver-Hawkeye Arena, the home of lowa basketball with a seating capacity of 15,500, is the site of performances and concerts by some of the more popular entertainers and musicians. Stars to pass through lowa City in recent years include the following:

> **Red Hot Chili Peppers** The Backstreet Boys Goo Goo Dolls **Tina Turner Bill Cosby Paul Simon James Taylor Bob Dylan Brooks & Dunn**

Elton John Kansas **Billy Joel Foo Fighters** Metallica Whitney Houston Garth Brooks

lowa City's downtown area is alive and thriving. Restaurants, shops and sidewalk cafes face onto pedestrian malls full of people watchers, street entertainers and food vendors.

Attractive in size and friendliness, lowa City is big in the sense that it offers all the advantages and conveniences of much larger metropolitan areas like summer and permanent employment opportunities, live entertainment and concerts, fine dining and shopping, industry and commerce.

lowa City is known regionally for the excellence of small bands that originate here and its resident comedy troupes.


lowa City is located in the heart of eastern lowa, within easy driving distance of several major Midwestern cities including the state capital, Des Moines, as well as Chicago, St. Louis, Kansas City, Minneapolis and Milwaukee.

lowa City ranks as the top town in the Midwest in Midwest magazine's annual list of the "30 Best Towns in America."

"I think most people around the country would be really surprised, if they haven't been to lowa City, to

come here and see how cosmopolitan it is, how many things there are to do here in lowa City. The people here could not be nicer."

TERRY GANNON AND TIM BRANT ABC-TV Sports



Olympic gold medalist Shawn Johnson, actor Ashton Kutcher and actress Demi Moore were courtside in Iowa City recently to cheer on the Hawkeyes.

IOWA CITY: THE BEST PLACE TO LIVE

"If lowa City were a student, it would be class valedictorian. This heartland university town consistently scores top scores on countless lists: Forbes `Best Small Places for Business and Careers`; Men's Journal's list of sexy, healthy and safe places to live; USA Today's `Best Educated Cities`: Útne Reader's `Most Enlightened Towns`; AARP's best college towns in which to retire; and the Milken Institute's best small metro economy. And the town's pride, the University of lowa, scored tops on Kaplan's best value for your tuition dollar, noting its outstanding medical

RICH KARLGAARD Columnist Forbes Magazine

Each year, The University of Iowa boasts a student population that includes young men and women from all 50 states and more than 100 foreign countries among its 30,000 students.

Diversity is also true among the student-athletes who come to lowa City to play basketball. At lowa, high school all-Americans from some of the nation's biggest metropolitan areas work side-by-side with all-state picks from states in "America's Heartland" and elsewhere to help keep the Hawkeyes among the nation's best.

The record shows that Hawkeyes don't just grow up in Iowa — they come from virtually all parts of the country.

The State of lowa ranks as the fifth best state to raise a family, according to a recent study released by the Children's Rights Council, a Washington, D.C. based organization.

According to a recent study by Forbes Magazine, lowa City ranks third among small cities on a national list of best places to do business and advance careers.

Here's a sampling of how the University of Iowa and the Iowa City community rank:

No. 2 for small metropolitan cities by Best Places for Business and Careers

No. 3 nationally for Most Educated Metropolitan Area

No. 3 "Best Place in Nation to Retire" by Fortune

No. 3 Best Educated City in the nation, by USA Today

No. 4 for public education, regardless of size, by Expansion Management magazine Ranked No. 5 in Best Smaller Metros by Forbes Magazine, April, 2007

No. 8 "Up and Coming Tech Cities"

No. 6 most sexy, healthy and safe place to live, by Men's Journal

No. 9 nationally for "Up and Coming Set" for a Metro Area, by American Demographics

One of 10 Most Affordable Places to Live and Work, by Sperling's Best Places, March, 2007

"Best Town in the Midwest", by Outside Magazine

No. 10 Coolest College Town, by Outside Magazine

No. 11 metro area for companies to relocate or expand, by Expansion Management magazine

Listed as one of "50 Best Places to Live and Play", by National Geographic Adventure Magazine, September,

No. 21 "Best Places to Live and Launch" by Fortune

America's Healthiest City: No. 1 in Midwest region and No. 25 nationally

GONSIDER THE COMMUNITY

IOWA AMONG TOP DIVISION I PROGRAMS

The University of Iowa annually earns high ratings in a major survey by The Sporting News, in which all U.S. colleges who participate in NCAA Division I sports in both football and men's basketball are graded according to various standards, ranging from on-field to academic performance.

The magazine ranks over 100 universities, based on number of sports each school sponsors, their success rates, graduation rates for students in all sports and Title IX compliance. The ratings cover the last four years of graduating classes, and include GPAs and SAT scores for incoming freshmen.

The *Sporting News* recently ranked lowa City as the best college football city in America. lowa City is ranked among the top 50 cities overall among "Best Sport Cities" and ranked as the top sports community in the state.

Schools are also rated on such factors as fan support, attendance, merchandise sold and size of athletic budget. Graduation rates are used and points awarded for winning regular season and post season championships.

'ESPN GameDay" the popular pre-game show which airs each Saturday during the college football season, made a recent stop in lowa City, airing from the lowa campus prior to a prime time football game in Iowa's Kinnick Stadium.

Outside Magazine Ranks University of Iowa and Iowa City among the Best in the Nation

Outside Magazine ranks the top 40 "Best College Towns" in the nation. Among those rankings, the University of Iowa and the Iowa City area earned a No. 10 ranking.

"lowa City is one of the 10 most literate and enliahtened towns in the nation. This city, set on the winding lowa River, is a pocket of sophistication with the feel of small-town America. Locally run bookstores, ethnic restaurants, cafe`s with gallery space, and organic grocers line the brick streets, and summers are a whirl of jazz musicians, artists and food vendors.

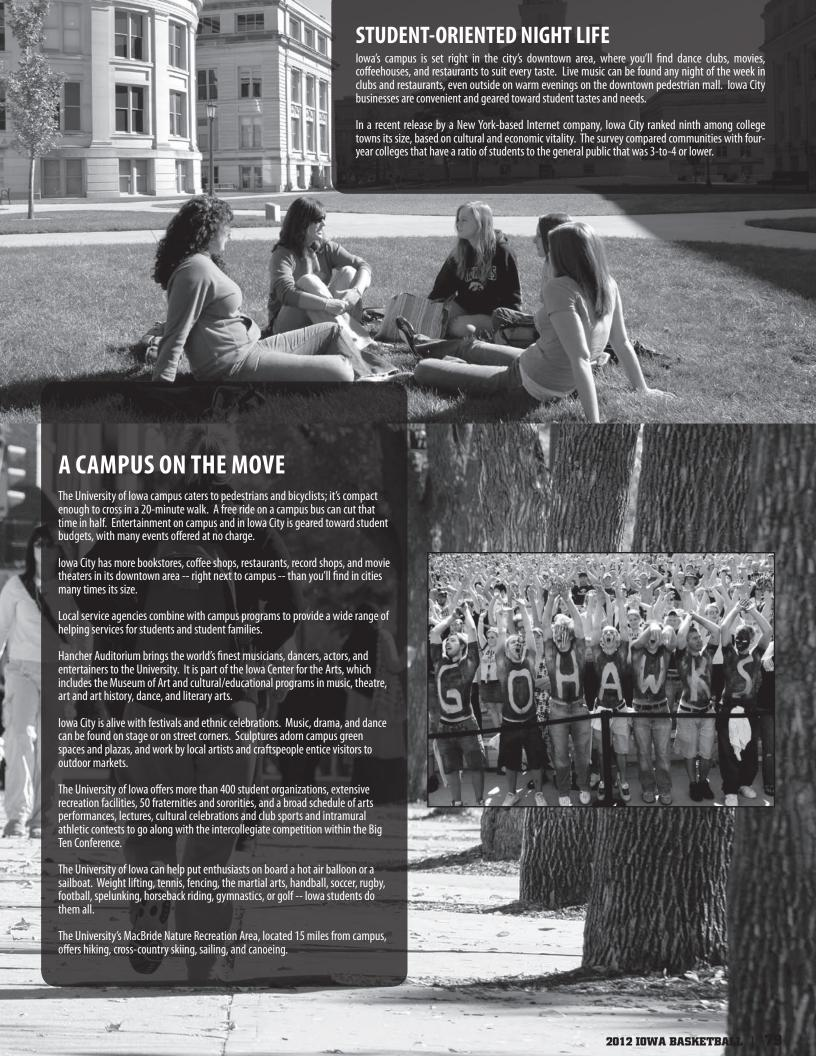
... move to lowa City. Some of the happiest people in the world live in lowa City"

OUTSIDE MAGAZINE

"lowa City is one of the great college campuses in the country. l love coming to lowa City!"

PARTEURINE.

MARK JONES ESPN Broadcaster



Building on a rich tradition of excellence and innovation, the University of Iowa is educating more than 30,000 students annually, preparing them for success immediately following graduation, as well as continued achievements throughout their lives.

The University of Iowa offers more than 100 areas of undergraduate and graduate study, including seven professional degree programs, through its 11 colleges: the colleges of Liberal Arts and Sciences, Business, Dentistry, Education, Engineering, Law, Medicine, Nursing, Pharmacy and Public Health, and the Graduate College. The University also provides oncampus and distance learning opportunities through its division of Continuing Education.

Long recognized as one of the nation's leading centers for the arts, creative writing, space physics, hydraulics, basic health and science research, and communication studies, the University of lowa is also developing new strengths in informatics, nanoscience, simulation technology, and other fields.

The University of Iowa has maintained its tradition as an innovator with its pioneering work in speech pathology, science and medicine. It's also known internationally for being home of one of the nation's largest public university owned hospitals.

CULTURAL DIVERSITY AT THE UNIVERSITY OF IOWA

The University of Iowa has worked hard to assure that students of all races, creeds, and backgrounds are represented in the student body. In the past five years, lowa has moved aggressively towards its goal of creating communities of African American, Hispanic/Latino (a), Asian American, and Native American students, and making the University a stimulating, welcoming place.

The Center for Diversity and Enrichment is a coordinated university-wide resource for creating and maintaining this campus diversity and providing opportunities for all University students interested in other cultures. Scholarships, fellowships, and support programs help to make this possible. International Programs bring together scholars from around the world and UI students looking to expand their perspectives by studying abroad or exploring global issues on campus.

The University of Iowa has been recognized by Kaplan/Newsweek College Catalogue as one of the top schools in the country for supporting diversity.

U.S. News & World Report, in its yearly rankings, has ranked the University of Iowa 24th among American public national universities for undergraduate education. Iowa ranks in the top 15% of some 161 public universities across the country.

The University of Iowa is listed among "America's Best Value Colleges" by The Princeton Review. Iowa is cited for its "excellent academics, generous financial aid packages and low costs".

In its 2010 rankings of America's Best Graduate Schools, released in April, U.S. News & World Report ranks five Iowa programs as best in the nation among public universities. Overall, UI has 21 graduate programs ranked in the top 10 nationally.

"The University of Iowa not only boasts a beautiful campus, it offers its students a broad range of academic programs, an abundance of social activities and a sense of belonging. With its combination of quality academics, mammoth resources, renowned specialty programs, and extensive research opportunities, this Midwest school is anything but featureless."

The Fiske Guide to Colleges

DID YOU KNOW ...

H

UI offers the lowest undergraduate resident tuition in the Big Ten Conference

38 percent of UI students are from out of state

Five Iowa graduate programs rank number one in the nation, according to America's Best Graduate Schools, produced by U.S. **News & World Report**. In addition, the Iowa Writer's Workshop is ranked number one in the nation by U.S. News & World Report, Writer's Digest and Poets & Writers.

With over 30,000 students in a city of roughly 75,000, UI offers a different atmosphere than many other universities in the Big Ten or the Midwest.

Kiplinger's Personal Finance Magazine ranks the University of lowa as one of the 10 best values among public universities nationwide, based on tuition costs, average scores on college entrance exams, student-to-teacher ratio and graduation rates.

THE UNIVERSITY OF TOWARD FOR THE PAGE

As a leader in higher education and service, the University of lowa is one of 60 members of the select Association of American Universities. The AAU is involved in formation of national policies related to research and graduate and professional education.

As the first university to accept creative work in lieu of theses for graduate degrees in theater, writing, music, and art,

As the first university to admit men and women on an equal basis.

As the home of one of the nation's largest university-owned teaching hospitals.

As the "writing university," home of the pioneering lowa Writers' Workshop, nationally recognized programs in nonfiction and playwriting, and the International Writing Program.

Where Iowa graduates have earned 15 Pulitzer Prizes.

Where the Gallup Poll was developed and perfected by George H. Gallup, while he was a student and later, a journalism teacher at the University of Iowa.

As having graduated 18 Rhodes Scholars.

With the Master of Fine Arts program rated sixth best visual arts program in the nation — fourth best among nonspecialty schools, by US News & World Report.

With the world's first educational television station.

As the birthplace of speech pathology discipline- and where the undergraduate program is ranked at the top nationally.

In physical therapy — ranked fifth in overall quality of doctoral programs.

With jazz receiving the top award at the Notre Dame Festival four times and numerous performances at international jazz festivals.

With the oldest dental college, law school, university natural history museum and neurology department west of the Mississippi River.

As the home of modern educational testing.

Where the butterfly stroke in swimming was originated.

As the home of world-renowned hydraulic research programs.

As the nerve center for writing reform and a leader in preparing future educators to teach school children how to write, according to *Time* magazine.

With its music education program, ranked fourth in quality by the National Association of Music Executives of State Universities.

Where mass communication was established as an interdisciplinary graduate field by Wilbur Schramm and where the first two Ph.D.'s were awarded in mass communication in 1948.

As home to the University Hygienic Laboratory, which is one of the leading environmental quality and public health laboratories.

CONSTITES THE OPPORTUNI FOR A OUALITY

A quality education is one of the highest priorities at the University of Iowa. Just over 90 percent of Johnson County residents have graduated from high school, and in lowa City nearly half of all residents have earned bachelor's degrees. In fact, census statistics indicate Johnson County is the 10th "smartest" county in the nation, based on percentage of residents holding bachelor's degrees

The University of Iowa represents a strong presence in the community while enhancing the quality of life in Iowa City.

Your aspiration may be a career in medicine, law or education. Regardless of the specific career field, it's important to identify the college baske program that places a high priority on academics and allows you to take full advantage of the tremendous educational opportunities available.

At the University of Iowa, student-athletes learn quickly that academic success is the highest priority.



"We expect our student-athletes to perform at the highest level not only on the court, but in the classroom. An education is of the utmost importance at the University of lowa and leaving the University of lowa with a degree and becoming community leaders is paramount for our student-athletes.

"Student-athletes have all resources available to them on campus to excel in both athletics and academics. Our student-athletes are surrounded by support from our administration, academic advisors, teachers and coaches, in an effort to provide an elite learning environment that is conducive to reaching the highest level of success in all phases of their academic pursuits."

FRAN MCCAFFERY | Head Basketball Coach | The University of Iowa

MINITE IN THE GLASSROOM

Adam Haluska, a Hawkeye senior in 2007, earned national recognition as a University of Iowa student-athlete, both on the basketball court and in the classroom. A native of Carroll, Iowa, Haluska elevated his game in his final year, leading the Big Ten Conference in scoring while earning first team all-Big Ten recognition.

While he averaged over 20 points per game on the court, Haluska was even more impressive in his academic pursuits. He was a three-time Academic All-American, concluding his college career by being named the Academic All-American of the Year for Division I men's basketball. Along with earning his degree from the University of Iowa, Haluska was drafted in the second round of the 2007 NBA Draft.

In 2006, lowa was the only Division I program in the nation to have two players earn academic all-America status, as Greg Brunner joined Haluska in earning the national honor.

Annual graduation rates released by the NCAA show that lowa annually ranks among the leaders in the Big Ten Conference in graduation rates among its student-athletes. lowa's graduation rate among student-athletes has ranked above the graduation percentage compiled by the entire student body in each of the past 15 years.

Under the direction of Fran McCaffery, academic performance of the members of the men's basketball program is monitored closely.

"Education is a priority at the University of Iowa. Our studentathletes' academic performance is constantly monitored by academic advisors and the coaching staff. The resources are available for our student-athletes to succeed in the classroom and reach their academic potential.

The coaching staff is in constant communication with our student-athletes to make sure they are on the right academic path."

FRAN M^cCAFFERY Head Basketball Coach The University of Iowa







TODAY'S -[AWKEYES

"The Gerdin Athletic Learning Center is an outstanding facility. It helps us stay focused and concentrated on our studies. Having an academic facility like the Gerdin Center is needed to assist us throughout the year. We are extremely thankful to be surrounded by a staff that is there to help us excel in our studies and guide us on the right path."

Junior Guard/Forward Dubuque, Iowa

ATHLETICS AND ACADEMICS

At The University of Iowa, a strong relationship has been developed between athletics and academics, where basketball coaches and athletes work hand-in-hand with academic deans and professors, assuring the studentathlete the best possible opportunities to excel in the classroom and in athletics.

From the first visit for any prospective student-athlete, to the completion of their academic and athletic career at lowa, academic personnel play a large role in the career of Hawkeye student-athletes. Beginning with the on-campus visits, student-athletes are introduced to professors in their selected field of study, and are able to establish a relationship and develop an understanding of the academic setting in which they will be involved.

THE RUSSELL AND ANN GERDIN ATHLETIC **LEARNING CENTER**

The University of Iowa Russell and Ann Gerdin Athletic Learning Center, opened in the fall of 2003, is the latest project to be added to lowa's facilities. The Learning Center is a multi-level, 20,000-square foot facility, which provides one all-purpose area for the academic pursuits for lowa's male and female student-athletes.

The Learning Center features an auditorium, two classrooms, study lounges for freshmen and upperclass student-athletes, a computer lab, a teaching lab, the athletic library, office space for lowa's Academic Student Services staff and a display area to recognize the academic accomplishments of lowa's student-athletes.

"The Gerdin Academic Learning Center is one of the best academic facilities in the nation. The facility provides our student-athletes an outstanding learning environment in one central, convenient location to assist them in achieving academic excellence.

The University of Iowa's diverse educational fields appeal to students with varied interests. Earning a degree from such a distinguished University is an accomplishment that can open a number of doors. There is a national respect for University of Iowa graduates."

FRAN MCAFFERY **Head Basketball Coach** The University of Iowa

The University of Iowa Athletic Department is committed to provide educational experiences and services to develop well-balanced lifestyles for student-athletes. The Athletic Student Services staff is committed to help the student-athlete derive maximum benefits from their athletics and college experience. Learning about who you are, acquiring self-understanding, a positive self-image, learning decision-making and coping skills to deal with the pressures and stresses of growing up all lead to a high quality of life as a student and an athlete at lowa.

TRANSITION SEMINAR

The Transition Seminar runs for 12 weeks (90 minutes per week) at the beginning of the fall semester. This seminar, which is attended by all new students, explores personal and academic issues stemming from the transition from high school to college and adjustment issues that are unique to student-athletes. Its purpose is to help student-athletes improve their performance and persistence at lowa.

These are highly interactive sessions with emphasis on group discussion in order for the student-athletes to learn from each other. Some of the topics are: introduction to the University library, personal and academic goal-setting, time management, personal responsibility and accountability, substance abuse, relating to professors, study skills, diversity and ethics.

EDUCATIONAL PROGRAMS

Throughout the year, Athletic Student Services sponsors and conducts educational programs. These are seminars, speakers, workshops and short courses on issues of personal growth and life skills, with a primary focus on alcohol and other drugs. These programs, which are often topics suggested by student-athletes, appeal to a variety of audiences, including specific teams, age groups (i.e., freshmen, fourth-year seniors) or department-wide.

Subjects that have been addressed in the past include alcohol and self-esteem, healthy intimacy, sexual assault, personal responsibility and accountability, communicating with coaches, stress management, racial diversity, time management, learning strategies and transitions from college to professional life.

CAREER GUIDANCE AND DEVELOPMENT

Planning a meaningful career and a fulfilling life is an ongoing process of expanding and narrowing choices, beginning when the student-athlete arrives on campus and continuing throughout their college career and lifetime. This process includes learning about who you are (e.g., your values, abilities and interests) and using that information to choose courses leading eventually to an academic major by the end of the second year.

The process continues with "building a resume" and exploring other college and community activities (e.g., campus organizations, student government, community service, church involvement). An important step is to learn about the world of work, growing industries, employment forecasts and how the student-athlete interests and abilities fit. Summer internships, fieldwork and volunteering are all valuable experiences that lead to reasonable decisions about a career.

As the student-athlete approaches their senior year, they need to explore their options for life after graduation (i.e., full time work, graduate or professional school or professional sports). Those decisions will require further planning, whether it is to develop a job strategy and resume, or to apply to graduate schools and take entrance exams.

Athletic Student Services offers individual consultation, career development seminars and workshops, referrals to other campus offices and special events, such as the Senior Student-Athlete Recognition Banquet in Des Moines for graduating student-athletes. This event is an opportunity for graduating seniors to be recognized by the governor for their contributions to the people of lowa and to meet and network with professional and business executives across the state of lowa.

Athletic counselors and staff members from Athletic Student Services help student-athletes identify their choices, clarify their plans and refer them for further assistance to other student service offices on campus.

CAREER PLANNING TIMETABLE

All the activity in career planning boils down to the tasks of expanding and narrowing . . . and of exploring and choosing.

First Year: EXPLORING

Get to know who you are: interests, skills, work values through inventories and assessments Get introduced to the Discover Software Program

Take a variety of introductory courses to learn about academic programs

Explore college majors with athletics counselor, academic adviser, faculty, family, and friends Investigate the academic departments, their admission requirements, and required courses/prerequisites

Take 7C:081, Making a Vocational Educational Choice for two credits

Attend a career exploration workshop

Visit Career Development Services, 315 Calvin Hall, to find out sources of career information Volunteer on campus or in the community

Second Year: NARROWING

Get involved in a campus activity; join a campus organization

Take 7C:081, Making a Vocational Educational Choice for two credits

Work with academic advisors/athletics counselors to identify academic majors that

fit your academic performance, interests and skills

Begin to define the things that are important to you in a job

Learn as much as you can about available careers, occupations, employment outlook

Talk to professionals in the field you are considering

Research in the Career Development Services

Attend a workshop on choosing a major

Attend Careers Day in September

Investigate internships and seek out summer jobs and volunteer work related to

your career interest

Draft a resume

Choose a major; apply to an academic department

Attend the Summer Jobs Fair in February

Volunteer on campus or in the community

Third Year: FOCUS

Determine a graduation plan with advisor; tentative graduation date, degree requirements, required internships, field experiences, student teaching

Begin to network: Get to know faculty, professionals, and former teammates in interest

Explore graduate or professional school possibilities after graduation

Identify career goals based on skills, interests, and work values

Update/add to your resume

Seek out a summer internship, quality work experience related to interest area

Attend Careers Day in September. Distribute resume and meet employers

Take leadership role in campus activity/organization

Attend the Summer Jobs Fair in February

Volunteer on campus or in the community

Fourth Year: TAKE ACTION

Request and get a graduation analysis. Are you ready to graduate?

Develop a job search strategy

Take an inventory of skills and abilities you have developed and make sure you can speak to what you can do

Refine, finalize resume

Attend workshops on writing resumes, interviews, job search process

Register at Business and Liberal Arts, Engineering or Education Placement Office for oncampus interviews

Research employers, companies to interview

Attend Career Day in September. Distribute final resume and meet employers

Attend Polk County Senior Recognition Banquet and continue to network

Step-up networking activities and talk to faculty, employers, friends and former teammates Complete all graduate/professional school applications; register and take graduate entrance exams

Attend senior transition workshops

TO CHOOSE EROM AT THE UNIVERSELY OF TOWA

University of lowa students have more than 100 programs to choose from when deciding on a field of study. And, they can take their time in selecting a course of study or career. One out of four students begin their college career as an open major prior to selecting a major once their college career is underway.

In addition to your major, UI students can enhance their education with a second major, a minor, or a certificate. Many majors also have emphasis areas. And a number of pre-professional options can help prepare for further study.

College of Liberal Arts and Sciences

Actuarial Science

African American Studies

American Studies

Ancient Civilization

Anthropology

Art

- Ceramics Drawing Graphic Design
- Intermedia Jewelry & Metalsmithing
- Painting Photography Printmaking
- Sculpture Three-Dimensional Design Art History

Asian Languages & Literature

• Chinese • Hindi • Japanese • Sanskrit

Astronomy

Athletic Training

Biochemistry

Biology

- Cell & Developmental Biology
- Comprehensive Biology Evolution
- Genetics & Biotechnology Neurobiology
- Physiology & Molecular Biology of Plants Chemistry

Cinema

Classical Languages

Communication Studies

Comparative Literature

Foreign Language & Literature

- Literature & Arts

Computer Science

Dance

Economics English

• Creative Writing • English Literature

Environmental Sciences

- Biosciences Chemical Sciences
- Geosciences
 Hydrosciences

French

Geography

· Environmental Studies · Geographic

Information Science • Geography & Social

Change

Geoscience

German

Health & Sport Studies

• Health Promotion • Sport Studies

History

Informatics

- Art Biological Sciences Economics
- · Geography · Health Sciences · Human-
- Computer Interaction Individualized
- · Information Science · Linguistics · Music

 Sociology Integrative Physiology Interdepartmental Studies

International Studies

- African Studies Caribbean Studies
- Development East Asian Studies
- European Studies Global Artistic Tradition
- & Change Global Health Global Resources
- & the Environment Human Rights
- · International Business · International

Communication & Information • International Politics & International Relations

- Latin American Studies
 Middle East & Muslim World Studies • Postcolonial & Diasporic Studies
- Russian, East European & Eurasian Studies
- · South Asian Studies · War, Peace & Security

Italian

Journalism & Mass Communication Leisure Studies

- · Therapeutic Recreation
- Linquistics
- Linguistics
- Teaching English as a Second Language

Mathematics

Microbiology

Music

- Composition Music History Music Therapy
- · Performance (Brass & Woodwinds, Keyboard, Organ, Percussion, Piano, Strings, Voice)

Open Major

Philosophy

Physics

Physics, Applied

Political Science

Portuguese

Psychology

Religious Studies

Russian

Science Education

Social Work

Sociology

Spanish

Speech & Hearing Science

Statistics

- Math Statistics Statistical Computing
- · Statistics in Business, Industry,

Government & Research

Theatre Arts

Women's Studies

Open Major

The open major is a popular first-year option, giving students five semesters to choose a

Tippie College of Business

Accounting

Economics

Finance

Management

Management Information Systems Marketing

College of Dentistry

Oral Health Science

College of Education

Elementary Education

You can choose to specialize in at least one of the following:

- · Art · English as a Second Language
- · History · Language Arts · Mathematics · Music
- Reading Science Special Education

(Instructional Strategist I: Mild/Moderate) • Social Sciences (multiple social studies areas, including history) • Speech Communication/ Theatre

Secondary Education

You'll choose a major in any of the following content areas in the College of Liberal Arts and Sciences, and take selected course work in the College of Education: • Art • English

- Foreign Language (Chinese, French, German,
- Italian, Japanese, Latin, Russian, Spanish) • History • Mathematics • Music • Science (Biology, Chemistry, Earth Science, Physics & Science Education) • Social Sciences (Anthropology, Economics, Geography,
- Political Science, Psychology, Sociology) **Additional Endorsements**
- Athletic Coach • English as a Second Language
- Hearing Impaired Talented & Gifted

College of Engineering

One in three engineering students starts as an undeclared engineering major, which allows you to explore the vast opportunities in the college during your first three semesters. (You'll take the same courses as students who have declared a major, so there's no disadvantage to you.)

Biomedical

- Bioinformatics/Computational Biology
- Biomaterials Biosystems/Bioimaging
- Cardiovascular Biomechanics
- Entrepreneurship Musculoskeletal Biomechanics • Tissue Engineering

Chemical

- Biochemical Engineering Business
- Chemical Process Engineering Energy & Environment • Entrepreneurship • Polymers

Civil

- · Civil Engineering Practice · Engineering for a Sustainable World • Entrepreneurial
- Environmental Health Engineering
- Environmental Remediation & Control
- Management Structures, Mechanics & Materials • Transportation Engineering
- Urban & Regional Planning
- Water Resources Engineering

Electrical

• Computer Engineering • Electrical **Engineering • Information Engineering**

Industrial

- Computer & Information Systems
- Entrepreneurship Human Factors
- · Management · Medical Systems
- Product Design & Manufacturing

Mechanical

- · Energy & Environment
- · Manufacturing & Materials Processing
- Mechanical Engineering Design

College of Medicine

Clinical Laboratory Sciences **Nuclear Medicine Technology Radiation Sciences**

College of Nursing

Nursing

College of Pharmacy

Doctor of Pharmacy Six-year program (PharmD)

• Emphasis areas

The University of Iowa also offers preparatory programs for persons who will major in the following at another institution: Chiropractic, Mortuary Science, Optometry, Podiatric Medicine, and Veterinary Medicine.

AGOMMITMENT TO AGADEMIC SUCCESS



FRED MIMS Associate Athletic Director Director, Office of Student Services



DR. PETER GRAY Associate Director Men's Basketball Academic Coordinator Office of Student Services



NANCY PARKER Associate Director Office of Student Services and Director of Educational Programming and Life Skills

COMMITMENT TO ACADEMIC SUCCESS

many, the members of the University of Iowa basketball team are simply mpus celebrities who play before fans packed into arenas across the country.

owever, to the staff in Iowa's Office of Athletic Student Services, these young men e individuals confronted with the same routine problems of the ordinary college udent. Instead of talking jump shots and slam dunks, the Student Services aff works alongside the student-athletes in dealing with their "off-the-court"

The staff works with faculty advisors scheduling classes for each student-athlete, making certain each course is geared toward the educational and professional goals of that specific student-athlete. The office also provides tutors for studentathletes as well as assistance in finding summer and permanent employment opportunities in the area of their career ambitions.

Once on campus, every first-year student-athlete attends a series of lectures hat investigate the academic sphere at the University of Iowa. These discussion sessions help prepare the student-athlete on subjects as diverse as relaxing prior to an exam to the most effective way to study for an essay test.

irst-year student-athletes are also involved in special study sessions. The Student services staff oversees the program, but the entire coaching staff is actively involved in its day-to-day operation.

The Office of Student Services has proven most beneficial to student-athletes at the University of Iowa. For the student-athlete, the staff is a group of men and women who look beyond the immediate interests of college and athletics, concentrating instead on the long-term interests of the student-athlete.

"Athletic Student Services assist student-athletes in handling academic and social problems they may face. We want the studentathlete to feel comfortable with our staff to the extent that they can come to us and talk about anything.

We also push the student-athlete to excel, and on many occasions after a student-athlete leaves the University of Iowa, he'll call back and say how he appreciated the help and support we gave him when he was here."

FRED MIMS Associate Athletic Director **Director, Office of Athletic Student Services**


PREPARING FOR THE FUTURE

"For today's Hawkeyes to become tomorrow's leaders, securing meaningful work after football requires knowledge about the work world; mastering writing, speaking, research, problem solving and computer skills; summer work experiences, professional contacts and a job search plan. We offer programs and services that help the student-athlete acquire all of these."

NANCY PARKER | Iowa Athletic Department | Office of Student Services



Sophomore Melsahn Basabe gets some assistance with a tutor at the Gerdin Athletic Learning Center.



Getting the most out of your educational experience means preparing for the life that follows after basketball and college. At the University of lowa, student-athletes have access to support services which will assist them in securing employment in the career field that matches their interests, skills and education.

Working with the staff of the Iowa Athletic Department's Office of Student Services and the University's Career Center, student-athletes identify their interests and career options, select a program of appropriate academic study and explore the world of work through internships and the many resources available.

The Iowa Athletic Department assists student-athletes in making the transition from college to full time employment by introducing them to business and professional leaders during the annual Senior Student-Athlete Recognition Banquet in Des Moines. This "networking" often results in job interviews and, for many studentathletes, permanent employment.

University of lowa student-athletes are encouraged to participate in the Career Center's Career Leadership Academy, a variety of workshops on job search skills, resume writing, interviewing, relocation, employment and industry trends, conducted by staff from the Career Center and Athletic Student Services.

Former student-athletes and potential employers are invited to the University of lowa to discuss with student-athletes the world of work and how to effectively "market" themselves in an increasingly competitive workplace.

"There are countless resources on this campus for student-athletes." The Gerdin Athletic Learning Center is a wonderful place to get help on academics and get your work done in a quiet study area. The staff is incredible and does a great job of making sure we are on top of school work and will get us tutors and study groups when needed. The building is very modern; full of many computers available to you at any time throughout the week.

It's our responsibility to do the work and stay on top of things, but there is a great support system at this University that makes it that much easier to be successful at the college level. The team has structured study hours that help us bond, achieve more in the classroom and push each other towards excellence in academics."

> **MATT GATENS Senior Guard** lowa City, Iowa

STUDENT RETENTION PROGRAM

The graduation rate of student-athletes at the University of Iowa each year has been higher than the national average, exceeding that of the student body as a whole and ranking among the best in the Big Ten Conference and the nation.

However, the lowa Hawkeyes aren't known for resting on their laurels. That's why the lowa Athletic Department continues to seek ways to enhance existing academic support programs to increase the chance that all student-athletes at the University will reach their academic goals.

Essential to lowa's approach to this complex problem is a pro-active retention program. The program is founded on a strong principle: the longer a studentathlete attacks his academic challenges as hard as he attacks his daily practices and competition, the more likely that student-athlete will achieve academic success.

The goal of the retention program is to move a student-athlete from a passive to a pro-active position in the retention process; from observer to participant. The Retention Program has been designed to assist student-athletes who need extra support services in order to achieve academic success.


There are several reasons why the Ul's retention program has been successful. First, the program is under the direction of one full-time staff member.

Mrs. Susan Walker, who joined the lowa staff in 1982, earned both her bachelor's and master's degrees from the University of Iowa. Prior to heading the retention program Walker served 14 years as a counselor for lowa's football

Walker spearheads a support team which works directly with students, faculty and other academic staff members. lowa's student-athletes benefit from the ongoing efforts that one full-time specialist can put toward the program and their needs.

The UI program includes an "early warning system" which helps identify potential difficulties for the student-athletes. This process begins upon receipt of the college entrance exams and high school transcripts, and continues throughout the student-athletes' entire academic experience at the University

The Office of Student Services looks to other offices for assistance in providing a fully-integrated approach to student retention. Staff members encourage student-athletes to also take full advantage of the expertise available from faculty members and the numerous excellent campus-wide academic support systems.



of Iowa you need focus, organization and most of all hard work. Being a student-athlete makes that challenge even more demanding. Getting off to a good start and getting established academically is very important. As a freshman last year, I quickly realized how helpful my academic coordinator could be. He helped me with time management, scheduling tutors and answering questions.

It is a real advantage for us, as athletes, to have the assistance we do from the Student Services staff and the facilities at the Gerdin Learning Center. We are blessed to have the amount of resources here at lowa to prepare us for academic success."


ROY DEVYN MARBLE

Sophomore Guard/Forward Southfield, Michigan



"The Iowa Retention Program has been broadened each year as we have developed new initiatives in addressing the academic needs of the student-athletes. We spend a large amount of time in one-on-one meetings and developing individual educational plans."

SUE WALKER lowa Athletic Department Office of Student Services




THE UNIVERSITY OF IOWA PRODUCES LEADERS















When a student-athlete considers his future, he should consider prospects beyond basketball. He should consider where he wants to be in five, 10, 15 years from today and the best course of action for getting there. Also, he should decide early on to commit to excellence in every challenge undertaken.

Without a doubt, the men and women listed here took time to consider their future and the ways to get there. These former University of lowa undergraduates have gone on to become leaders in their chosen fields. They also pursued their academic studies as strongly as the lowa Hawkeyes go after a loose ball or rebound.

BUSINESS

Leland C. Adams

Former president, Amoco Production Co.

B.J. Armstrong, Iowa Letterman, 1986-89

Vice-President of Basketball, Wasserman Media Group NBA All-Star, 1994 Three-time NBA Champion, Chicago Bulls

John J. Balles

Former president, Federal Reserve Bank of San Francisco

Matthew Bucksbaum

Former CEO & Founder **General Growth Properties**

Arthur A. Collins

Founder, Collins Radio (Rockwell Collins)

Kathleen A. Dore

President, CanWest Media Works, Toronto,

Former Executive vice president and general manager, Bravo Television Network & the Independent Film Channel

John W. English

Former vice president and chief investment officer, Ford Foundation

Nolden Gentry lowa Letterman, '58, '59, '60

Attorney, Brick, Gentry, Bowers, Swartz, Stoltze, Scheling and Levis Des Moines, IA

Leonard Hadley

Former chairman and CEO, Maytag Corporation

H. John Hawkinson

Former president and director of funds, Kemper Financial Services Inc.

Richard O. Jacobson

President, Jacobson Warehouse Co.

Bill Krause

President, Krause Gentle Corp.

Richard Levitt

Chairman & CEO, Nellis Corporation

Frank N. Magid

President, Frank N. Magid Associates, Inc., Pioneer in market research and media consultation

John Pappajohn

Venture capitalist, entrepreneur; President, Equity Dynamics, Inc.

Gary Seamans

Chairman and CEO, Westell Technologies, Aurora, IL

Luther Smith

Aerospace Engineer, pilot Member, Tuskegee Airmen, 1942 World War II Purple Heart and Prisoner of War Medal

Henry B. Tippie

Director, Rollins, Inc. Chairman of the Board, Dover Motorsports & Dover Downs Entertainment

EDUCATION

Joseph N. Crowley

President, University of Nevada at Reno and former NCAA president

R. Wayne Duke

Former commissioner, Big Ten Conference

E.F. Lindauist

Co-founder, American College Testing (ACT) Program

John B. McLendon

First African-American coach inducted into The Basketball Hall of Fame

Eddie Robinson

Legendary football coach, Grambling State University

Wilbur Schramm

International authority on communications and founder, lowa Writers' Workshop

Richard Schultz

Former Executive Director, United States Olympic Committee; Former Executive Director, NCAA

James Van Allen

Space physicist

ENTERTAINMEN1

B.J. Armstrong, Iowa Letterman,

NBA All-Star, 1994

Three-time NBA Champion, Chicago Bulls Vice-President, Basketball, Wasserman Media Group

Diablo Cody

Best Original Screenplay Oscar Award for

Michele M. Crider

Recognized worldwide as a leading Has performed in all of Europe's major opera houses

Simon Estes

International opera star

John Falsev

Executive producer of television's "Northern Exposure" & "I'll Fly Away"

Jim Foster

Track and Cross Country Letterman Founder and Innovator, Arena Football

Al Jarreau

Grammy Award-winning singer

Mark Johnson

Film producer and Oscar Award winner for Rainman

Alex Karras

Former NFL All-Pro, Detroit Lions; actor, *Victor, Victoria*; Blazing Saddles; "Webster"

Barry Kemp

Television producer, creator of the hit series *Coach*

Shirley Rich Krohn

Casting director for Kramer vs. Kramer, Three Days of the Condor, Taps, Saturday Night Fever

Ashton Kutcher

Actor, That 70s Show, Punk'd and Two and a Half Men

Richard Maibaum

Writer of James Bond motion picture scripts

David Milch

Creator, Hill Street Blues, NYPD Blue and other television series
Three-time Emmy Award recipient
Founder, Redboard Productions

Marian Rees

Producer of television films
Owner, Marian Rees and Associates

Brandon Routh

Actor, Superman

Gene Wilder

Actor, Silver Streak, Young Frankenstein, Stir Crazy

GOVERNMENT

David Bonior

U.S. House of Representatives, Mt. Clemons, MI

Terry Branstad

Former Governor, state of Iowa

General Charles A. Horner

Architect of the US air war against Iraq during the Persian Gulf War/Desert Storm

Alan Larson

Assistant to Secretary of State for Economic, Business, and Agricultural Affairs

Ruth Van Roeckel McGregor

Chief Justice of the Arizona Supreme Court 2005 recipient, American Judicature Society's Dwight D. Opperman Award for Judicial Excellence

Mary Louise Smith

Noted political party leader and civil rights proponent

Juanita Kidd Stout

First African-American woman elected to a state Supreme Court

LITERATURE

Marvin Bell

lowa Poet Laureate
UI Writers Workshop faculty member
and mentor from 1965 until retirement
in 2005

Mildred Wirt Benson

Author of 23 Nancy Drew mysteries and first woman to receive master's degree in journalism at Iowa

T.C. Boyle

Author of 11 Novels & eight short story collections
Winner of numerous literary awards, including five 0. Henry Awards

John Irving

Writer, The World According to Garp; A Son of the Circus; Hotel New Hampshire; A Prayer for Owen Meany

W.P. Kinsella

Writer, Shoeless Joe

Margaret Walker

Writer, Jubilee

MEDIA

Alan Abelson

Editor, Barron's

Tom Brokaw

Former anchorman, NBC News

Paul Burmeister

Quarterback, 1992, 1993 Sports anchor/reporter The NFL Network

John Cochran

Correspondent, ABC News

Paul Conrad

Political cartoonist and three-time winner of the Pulitzer Prize

Wayne Drehs

General assignment writer, espn.com

Brett Dolan

Broadcaster, Houston Astros

George Gallup

Founder, The Gallup Poll

Charles Guggenheim

Documentary filmmaker, Peabody and Oscar award winner

Milo Hamilton

50 years in Broadcasting Voice of the Houston Astros

Harry Kalas

Broadcaster, Philadelphia Phillies

Bob Miller

Broadcaster, Los Angeles Kings

Herbert Nipson

Executive Editor, Ebony

Brian Ross

Correspondent, NBC News; Peabody and Emmy award winner

Mark Shapiro

Former Vice-President, ESPN

Carole Simpson

Anchor, ABC News

MEDICINE

Dr. Nancy Andreasen

Psychiatrist renowned for her research on schizophrenia, as well as creativity

James Bramson

Executive Director, American Dental Association

Dr. Johann L. Ehrenhaft

Pioneer in field of open heart surgery

Dr. Robert C. Hardin

Developed blood bank protocols during WW II based on seminal work on blood preservation

Dr. Don H. O'Donoghue

Sports medicine pioneer

Dr. Emory D. Warner

World recognized pathologist

PULITZER PRIZE WINNERS

Marquis Childs

1970, St. Louis Post Dispatch

Rita Dove

1987, Thomas and Beulah U.S. Poet Laureate

Jorie Graham

1996, The Dream of the Unified Field; New and Selected Poems

J. Tracy Kidder

1982, The Soul of a New Machine

James A. McPherson

1978, Elbow Room

Marilynne Robinson

2005, Gilead

Jane Smiley

1992, A Thousand Acres

Tennessee Williams

1948, A Streetcar Named Desire 1955, Cat on a Hot Tin Roof

FIRST ADVANCED DEGREES IN THE UNITED STATES

African-Americans who received advanced degrees from the University of Iowa, who were also the first in the United States to receive that particular degree:

Alexander Clark, Jr.

1879, law degree

Elizabeth Catlett

1940, master's in art

Lulu Johnson

1941, Ph.D. in history

Oscar Anderson Fuller

1942, Ph.D. in music

Lilia Ann Abron

1972, Ph.D. in chemical engineering

Lisa Portis

1989, Ph.D. in pharmacology

HAWKEYES EXCEL IN THE CLASSROOM

According to U.S. News & World Report rankings, the University of Iowa has the nation's top graduate programs in audiology, creative writing, nursing service administration, printmaking and speech-language pathology. Ten additional UI programs rank among the top 10 nationally.

U.S. NEWS & WORLD REPORTS America's Best Graduate Schools


TAKE A CLOSER LOOK

Serious about taking advantage of your educational opportunity and earning a degree? At the University of Iowa, the numbers are stacked in your favor.


lowa's student-athletes have outperformed the University's entire student population each year since the NCAA started requiring a report of student-athlete graduation rates.

Student-athletes with scholarships who enrolled in the University of Iowa in 2000-2001 graduated at a higher rate (72%) than non-student-athletes, according to a report filed by the University with the NCAA last spring. And, when Iowa students get their degree, they are finding a quick start to their careers. In recent years, graduates in lowa's largest colleges have had an 88 percent placement rate.

Over the past 26 years, basketball players at the University of Iowa have earned their degrees at a very high rate of success. From 1979 through 2011, over 88% of basketball players on scholarship at the University of Iowa have earned their college degree.



Greg Brunner (left) and Adam Haluska each earned CoSIDA academic all-America recognition in 2006. Haluska, as a senior, was named the 2007 CoSIDA Academic All-American of the Year for Division I men's basketball. He also earned first team all-Big Ten honors after leading the conference in scoring and was a second round selection in the NBA Draft.



Senior Jarryd Cole graduated from the University of Iowa in 2010. Cole earned his bachelor's degree in English.

HAWKEYES EARN ACADEMIC HONORS

When Luke Recker joined the lowa basketball program for his final two seasons, he brought more than his basketball skills. Recker, as a junior and senior, earned academic all-America honors. Recker was a three-time honoree on the academic all-Big Ten team.

Jared Reiner, who led the Big Ten in rebounding in 2003, earned academic all-Big Ten honors in each of his final three seasons, earning his business degree in four years.

Adam Haluska, a senior in 2007, is the latest example of a dedicated student-athlete. Haluska was a three-time academic all-Big Ten selection. He earned academic all-America honors for three consecutive years and as a senior was named the Division I men's Academic All-American of the Year.

In 2006, Haluska and Greg Brunner were members of the CoSIDA academic all-America team, giving the Hawkeye program the distinction of being the only Division I program in the nation with two players earning academic all-America recognition.



The University of Iowa borrowed its athletic nickname from the state of Iowa many years ago.

The name Hawkeye was originally applied to a hero in a fictional novel, *The Last of the Mohicans*, written by James Fenimore Cooper. Author Cooper had the Delaware Indians bestow the name on a white scout who lived with them.

In 1838, 12 years after the book was published, people in the territory of lowa acquired the nickname, chiefly through the efforts of Judge David Rorer of Burlington and James Edwards of Fort Madison.

Edwards, editor of the Fort Madison Patriot, moved his paper to Burlington in 1843 and renamed it the *Burlington Hawk-Eye*. The two men continued their campaign to popularize the name and territorial officials eventually gave it their formal approval.

The Hawkeye nickname gained a tangible symbol in 1948 when a cartoon character, later to be named Herky the Hawk, was hatched. The creator was Richard Spencer III, instructor of journalism.

The impish hawk was an immediate hit and he acquired a name through all statewide contest staged by the athletic department. John Franklin, a Belle Plaine alumnus, was the man who suggested Herky.

Since his birth over 50 years ago, Herky has symbolized lowa athletics and epitomized University life. He even donned a military uniform during the Korean War and became the insignia of the 124th Fighter Squadron.

During the mid-1950s Herky came to life at a football game as the lowa mascot. Since then Herky has been a familiar figure at lowa athletic events.

THE HANGEYE SPIRIT

The Hawkeyes established a record by winning all 17 home games in 2005-06, compiling the first perfect season in Carver-Hawkeye Arena. Iowa was nearly as impressive in 2006-07, posting a 14-2 home record. lowa boasts a 71-31 home mark over the past six seasons.

Great fans help produce great programs and that's true at lowa. Hawkeye fans are legendary.

Sometimes you can look at attendance figures and determine whether a basketball program has the support of the community. And sometimes you have to experience the atmosphere, color and pageantry in person. Rest assured, there's no lack of support or interest in the basketball program at The University of Iowa.

You've heard the phrase "standing room only." Well, there isn't even standing room when the Hawkeyes take the floor in Carver-Hawkeye Arena. Fans travel to lowa City from all over the state to fill Carver-Hawkeye Arena and be a part of "Hawkeye Hysteria."

lowa is one of the few basketball programs in America where a 15,500-seat arena has often been sold out on a season ticket basis. In addition, lowa is one of very few universities where basketball and football have often sold out on a season ticket basis. And there probably isn't another campus in the country where the fans have greater love and enthusiasm for their university and basketball team than lowa.

The love affair between the Hawkeyes and their fans never fails to amaze people unfamiliar with the lowa basketball program and the loyalty of the people of lowa.

Along with attracting over 70,000 fans for football games in Kinnick Stadium and over 15,000 for home basketball games, lowa wrestling also ranks among the national leaders in home attendance. Iowa wrestling has led the nation in dual meet attendance in each of the last four years. Iowa's dual meet against Iowa State in 2008 in Carver-Hawkeye Arena drew a national collegiate dual meet attendance record of 15,955 fans.

lowa also has drawn sellout crowds when playing exhibition and regular season games in the Quad Cities and Des Moines.

Featuring a senior dominated team in 2005-06, the Hawkeyes were bolstered at home games by a student section that more than doubled from the previous season and grew as the unbeaten home season gained momentum throughout Big Ten Conference play.

"The Hawks Nest can really influence the game by bringing volume to Carver-Hawkeye Arena. Carver-Hawkeye is a mad house. It is one of the toughest places to play in the Big Ten."

DAVE BARNETT Former ESPN Commentator



Every lowa <mark>basket</mark>ball game at Carver-Hawkeye Arena offers a great night of excitement and entertainment. The 15,500 Hawkeye fans, led by the "Hawks Nest" student section, the lowa pep band, cheerleaders and dance squad, provide a great home court advantage for the Hawkeyes.



HATNIKS NEST SUPPORTS IOWA BASKETBALL

When Sports Illustrated magazine polled the people of Iowa as part of its 50th anniversary, 58% of the fans named the Iowa Hawkeyes as their favorite team.

Since the beginning of the 1999-00 basketball season, lowa's student cheering section has been known as "The Hawks Nest" and has occupied eight sections around the south and west areas of Carver-Hawkeye Arena, with student seating beginning at floor level in all eight sections. In addition, approximately 50 seats have been placed on the floor of the Arena in front of the student sections to be used by student season ticket holders.

The "Hawks Nest" in 2011-12 once again consists of all University of lowa students who purchase season tickets. The development of the student support group has been fostered by the UI athletic department and the UI Student Alumni Ambassadors.

lowa students have shown their loyalty over the past five seasons, as the size of the "Hawks Nest" more than doubled during that time. Over 1,000 lowa students were members of the group as the Hawkeyes have posted a 71-31 home record over the last six seasons, including the first ever undefeated season in Carver-Hawkeye Arena (17-0) in 2005-06.

lowa boasted the fifth-highest bump in average attendance last season, increasing its attendance by 23 percent from the previous year. The "Hawks Nest" is the place to be for students cheering on their Hawkeyes over the winter.

HAWKS TXEC BOARD


"The University of Iowa has one of the most loyal, passionate and sophisticated fan bases in the country. Our basketball fans are extremely knowledgeable, support our team and understand good sportsmanship.

I remember bringing two of my former teams to lowa City, and Carver-Hawkeye Arena was as loud as any arena I had ever coached in. We want Carver-Hawkeye Arena to be rocking again! We want to instill the home-court advantage and make it a challenge for visitors. Our boisterous Hawks Nest provides the excitement, energy and enthusiasm of crazed lowa students supporting Hawkeye basketball.

Fans will have fun and take great pride in wearing Black and Gold at games in Carver-Hawkeye Arena!"

FRAN M^cCAFFERY Head Basketball Coach The University of Iowa

HAWKEYE PLAYERS APPRECIATE SUPPORT



IOWA BASKETBALL A WINNING TRADITION

From the first five-player basketball game ever played on the lowa campus in 1896, to lowa's winning Big Ten Tournament championships in 2001 and 2006, Iowa basketball has maintained a winning tradition and ranking among the top programs in the nation.

lowa's basketball success has included the following accomplishments over the past 109 years:

Seven winning seasons in the last 10 years, including Big Ten Tournament titles in 2001 and 2006. The Hawkeyes also finished second during the regular season in 2005-06. The Hawkeyes have advanced to postseason play in six of the past 10 years.

A record of 25-9 in 2006 as lowa posted the second-most victories in school history. That record included an 11-5 record in Big Ten play and the championship of the 2006 Big Ten Conference Tournament.

Seventy-three winning seasons in 109 years, including 23 seasons of at least 20 victories.

Participation in both the 2006 and 2005 NCAA Tournaments as Iowa posted back-to-back seasons of 20 or more wins, earning 46 victories over the two year period.

The championship of the Big Ten Conference postseason tournament in 2001 and a total of 23 wins, a total that ties the fourth highest victory total in school history.

A league-record winning streak of seven-straight games in the Big Ten Tournament in 2001 and 2002 as lowa played in the championship game in consecutive seasons.

Nine regular season Big Ten Conference championships, including back-to-back titles in 1955 and 1956.

Three appearances in the NCAA Final Four, including back-to-back appearances in 1955 and 1956.


An undefeated Big Ten title in 1970 with a perfect 14-0 conference record. That team averaged 102.9 points per game in Big Ten games, a league scoring record that still stands.

A Big Ten championship team in 1980 that saw lowa fight through injuries and make its third appearance in the NCAA Final Four.

A 30-win season in 1987 that saw the lowa Hawkeyes reach the No. 1 ranking in the national polls while advancing to the regional finals and just missing a fourth trip to the Final Four.

In the 1980's lowa basketball teams won at least 20 games in nine different seasons.

In the 1990's lowa basketball teams won at least 20 games in seven different seasons, including five straight seasons from 1995-99.



Matt Gatens and the Iowa Hawkeyes beat sixth-ranked Purdue 67-65 last season in the regular season finale in Iowa City.



Former Hawkeye football all-Americans, including TE Dallas Clark (left), PK Nate Kaeding (center) and OL Robert Gallery (right) returned to Carver-Hawkeye Arena to cheer on the Hawkeyes.

HAWWES TV/Radio Photo Roster 102 **Rosters/Pronunciation Guide** BASKARTIS ATT 103 2011-12 Outlook 104 Season at a Glance 107 **lowa Basketball Storylines** 108 **Iowa Player Bios** 110 **Career Individual Game-By-Game Statistics** 134

TV | RADIO ROSTER



0 **ABODUNRIN GABRIEL OLASENI** Center 6-10, 225, Freshman London, England Sunrise Christian Academy (Kansas)



MELSAHN BASABE Forward 6-7, 225, Sophomore Glen Cove, New York St. Mark's School



2 JOSH OGLESBY Guard 6-5, 190, Freshman Cedar Rapids, Iowa Washington HS




CODY COX Forward 6-4, 196, Sophomore Waterloo, Iowa Waterloo West HS



ROY DEVYN MARBLE Guard/Forward 6-6, 194, Sophomore Southfield, Michigan Lathrup HS



5 MATT GATENS Guard 6-5, 212, Senior Iowa City, Iowa Iowa City HS



13 **KYLE DENNING** Guard 6-2, 175, Freshman Cedar Falls, Iowa Northern University HS



14 STEVEN McCARTY Guard 6-0, 160, Sophomore Auburn Hills, Michigan West Bloomfield HS



15 **ZACH McCABE** Forward 6-7, 232, Sophomore Sioux City, Iowa Bishop Heelan HS



20 **ANDREW BROMMER** Forward 6-9, 247, Senior Rosemount, Minnesota Rosemount HS



BRYCE CARTWRIGHT Guard 6-1, 188, Senior Compton, California Dominguez HS Paris JC




25 **ERIC MAY** Guard/Forward 6-5, 217, Junior Dubuque, Iowa Wahlert HS



30 **AARON WHITE** Forward 6-8, 225, Freshman Strongsville, Ohio Strongsville HS



32 **BRANDEN STUBBS** Guard 6-2, 170, Sophomore Pleasant Hill, Iowa Des Moines Christian HS



34 DARIUS STOKES Forward 6-7, 203, Redshirt Freshman Cedar Rapids, Iowa Linn-Mar HS



35 **DEVON ARCHIE** Forward 6-9, 222, Senior Indianapolis, Indiana Ben Davis HS Vincennes IN CC



COACH FRAN McCAFFERY At Iowa: Second Year Career: 262-197 (15 years)

2011-12 IOWA ROSTER



NUMERICAL

No.		Name	Pos.	Ht.	Wt.	Yr.	Hometown	High School/CC
0		Abodunrin Gabriel Olaseni	C	6-10	225	Fr.	London, England	Sunrise Christian Academy (KS)
1	*	Melsahn Basabe	F	6-7	225	So.	Glen Cove, N.Y.	St. Mark's
2		Josh Oglesby	G	6-5	190	Fr.	Cedar Rapids, Iowa	Washington
3	*	Cody Cox	F	6-4	190	So.	Waterloo, Iowa	Waterloo West
4	*	Roy Devyn Marble	G/F	6-6	194	So.	Southfield, Mich.	Lathrup
5	***	Matt Gatens	G	6-5	212	Sr.	Iowa City, Iowa	lowa City
13		Kyle Denning	G	6-2	175	Fr.	Cedar Falls, Iowa	Northern University HS
14		Steven McCarty	G	6-0	160	So.	Auburn Hills, Mich.	West Bloomfield
15	*	Zach McCabe	F	6-7	232	So.	Sioux City, Iowa	Bishop Heelan
20	***	Andrew Brommer	F	6-9	247	Sr.	Rosemount, Minn.	Rosemount
24	*	Bryce Cartwright	G	6-1	188	Sr.	Compton, Calif.	Dominguez/Paris JC
25	**	Eric May	G/F	6-5	217	Jr.	Dubuque, Iowa	Wahlert
30		Aaron White	F	6-8	225	Fr.	Strongsville, Ohio	Strongsville
32	*	Branden Stubbs	G	6-2	170	So.	Pleasant Hill, Iowa	Des Moines Christian
34	*	Darius Stokes	F	6-7	190	FrRS	Cedar Rapids, Iowa	Linn-Mar
35	**	Devon Archie	F	6-9	222	Sr.	Indianapolis, Ind.	Ben Davis/Vincennes CC

ALPHABETICAL

No.	Name	Pos.	Ht.	Wt.	Yr.	Hometown	High School/CC
35 **	Archie, Devon	F	6-9	222	Sr.	Indianapolis, Ind.	Ben Davis/Vincennes, IN CC
1 *	Basabe, Melsahn	F	6-7	225	So.	Glen Cove, N.Y.	St. Mark's
20 ***	Brommer, Andrew	F	6-9	247	Sr.	Rosemount, Minn.	Rosemount
24 *	Cartwright, Bryce	G	6-1	188	Sr.	Compton, Calif.	Dominguez/Paris JC
3 *	Cox, Cody	F	6-4	190	So.	Waterloo, Iowa	Waterloo West
13	Denning, Kyle	G	6-2	175	Fr.	Cedar Falls, Iowa	Northern University HS
5 ***	Gatens, Matt	G	6-5	212	Sr.	lowa City, Iowa	Iowa City
4 *	Marble, Roy Devyn	G/F	6-6	194	So.	Southfield, Mich.	Lathrup
25 **	May, Eric	G/F	6-5	217	Jr.	Dubuque, Iowa	Wahlert
15 *	McCabe, Zach	F	6-7	232	So.	Sioux City, Iowa	Bishop Heelan
14	McCarty, Steven	G	6-2	160	Fr.	Auburn Hills, Mich.	West Bloomfield
2	Oglesby, Josh	G	6-5	190	Fr.	Cedar Rapids, Iowa	Washington
0	Olaseni, Abodunrin Gabriel	C	6-10	225	Fr.	London, England	Sunrise Christian Academy (KS)
34 *	Stokes, Darius	F	6-7	190	FrRS	Cedar Rapids, Iowa	Linn-Mar
32 *	Stubbs, Branden	G	6-2	170	So.	Pleasant Hill, Iowa	Des Moines Christian
30	White, Aaron	F	6-8	225	Fr.	Strongsville, Ohio	Strongsville

class reflects athletic eligibility * – denotes letters won

Head Coach: Fran McCaffery

Assistant Coaches: Kirk Speraw, Andrew Francis, Sherman Dillard

Director of Basketball Operations: Jerry Strom Video Coordinator: Ryan Bowen Administrative Assistant: **Drew Speraw**

PRONUNCIATION GUIDE

Kirk Speraw	_ SPEAR-awe	Josh Oglesby	OH-gulls-bee
Melsahn Basabe	_ Buh-SAH-bee	Abodunrin Gabriel Olaseni	_Uh-BOULDER-in Oh-Iah-SEHN-ee
Andrew Brommer	_ BRAU-mur		



2011-12 IOWA SEASON PREVIEW

"It's an exciting time for lowa basketball."

It's easy to note that head coach Fran McCaffery is looking forward to his second season in lowa City. All signs point to the lowa basketball team being on the rise.

Last year attendance increased by 23 percent, which was the fifth-best average attendance bump in the country. lowa's win total and statistics improved from 2010 to 2011. In addition to the Hawkeye fan base being energized by McCaffery's style of play, the University completed its \$47 million practice facility and renovation project of Carver-Hawkeye Arena in August.

"This is a first class facility top-to-bottom," said McCaffery. "It's a great asset for our players to be able to get in there and work on personal development. They can come in at any time to get shots up, work on their ball handling, post moves or anything basketball related."

lowa returns a wealth of experience in 2011-12, including 10 lettermen, and four starters. The Hawkeyes return 87 percent of their offensive production, including their top three scorers. Iowa also returns 81% of its rebounding and 92 percent of its assists.

Nineteen of lowa's 31 regular season games will be played on Mediacom Court at Carver-Hawkeye Arena. In fact, the Hawkeyes will not leave the state of lowa until their first Big Ten road game.

McCaffery praised Hawkeye fans for their support and believes 2011-12 will be even better.

"I thought our home crowds were terrific last season," said McCaffery. "The fans responded to how hard our kids worked, and I believe their support will be even better this year. With that many home games it is incumbent upon us to play well on our home court and collectively get off to a good start as we head into Big Ten play."

Getting off to a good start is imperative if the Hawkeyes want to make the postseason, which McCaffery says 'has to be the goal'.


Despite posting 11 wins, lowa made significant improvements and strides in a number of areas a year ago. The Hawkeyes lost five games by three points (two in overtime) and another two by five.

"We haven't been to the postseason in a few years, but we were able to compete with, and beat tournament teams," said McCaffery. "If we could do that last year, then certainly we can do it this year; we just have to perform on a more consistent basis."

Leading the Hawkeyes in 2012 will be a pair of senior guards and a sophomore forward. Point guard Bryce Cartwright (6-1, 188) and shooting guard Matt Gatens (6-5, 212) combined for 705 points (22.7 ppg) and 235 assists (7.6 apg), while forward Melsahn Basabe (6-7, 225) contributed 11 points and 6.8 rebounds per contest in 2011.

Gatens enters his senior campaign ranked 30th in lowa career scoring (1,103), sixth in career 3-pointers made (164) and Big Ten career free throw percentage (235-271, .867). McCaffery says the lowa City native had a great spring and summer and is primed for a terrific senior season.

"Matt's in the best shape of his life," said McCaffery. "As long as he stays healthy, I think his confidence is at an all-time



high. He's not a turnover guy and he defends well. I believe you are going to see him shoot the ball better from three this

Cartwright, who transferred to the Hawkeyes from Paris JC (Texas), directed lowa's offense a year ago and hit his stride when conference play began. The native of Compton, Calif., averaged 6.8 assists during Big Ten action to become only the sixth Hawkeye to lead the league in assists. Leading the Big Ten in assists in a year that had so many talented point guards was a testament to his growth and maturation. He was rewarded, being recognized as an honorable mention All-Big Ten selection.

"Bryce did everything we asked of him a year ago," said McCaffery. "He did so with a great attitude and unselfishness about him. We asked him to have the ball in his hands and be a late-clock guy and a late-game player. Bryce pushed

2011-12 IOWA SEASON PREVIEW

the ball and attacked the rim extremely well. This year, we want Bryce to be a better defender. He needs to put more pressure on the basketball."

Basabe burst onto the scene in his inaugural season, earning All-Big Ten Freshman team laurels and honorable mention all-league praise. The native of Glen Cove, N.Y., became the first Hawkeye freshman to amass over 340 points, 200 rebounds and 40 blocks in a season. McCaffery believes Basabe has what it takes to take his game to the next level.

"Melsahn has consistently been hitting the 16-17-foot jump shot this offseason, which I believe will be very helpful," McCaffery said. "The thing for Melsahn is to stay humble, hungry and become more consistent. If you look at his numbers, they were phenomenal last year. He has to take advantage of the experience he garnered and not get in foul trouble. We need him on the floor. I think you'll see his numbers increase significantly."

Speaking of rising numbers, McCaffery believes there are a handful of returnees who will see a spike in their statistics and have an impact on Hawkeye success in 2012.

"We have a few guys who I believe are in the position to have increased numbers this year," said McCaffery. "Roy Devyn Marble and Eric May had terrific springs and summers and their numbers are going to go up. Andrew Brommer's numbers are also going to improve."

Brommer (6-9, 247) played in all 31 games, averaging 3.1 points and 2.4 rebounds in 2011. The native of Rosemount, Minn., had offseason knee surgery, but has since recovered, putting himself in position for a breakout year.

"Andrew had a good summer, considering he had knee surgery, and really didn't get to start off with everybody else," McCaffery said. "He recognizes the opportunity he has to have a productive senior year because he had some great games for us last season."

May (6-5, 217) and Marble (6-6, 194) combined to start all 31 games at the three position a year ago. May, who started 25 games, averaged 7.8 points, 2.9 rebounds and ranked sixth in Big Ten steals (1.27). The Dubuque, lowa, native was an Academic All-Big Ten honoree and entertained fans with his speed, quickness and dunking ability.

Marble came on strong as the season progressed, starting six contests, including the last five. The Southfield, Mich., native averaged five points, 3.3 rebounds and 1.5 assists as a starter. Marble has bulked up and improved his versatility.

McCaffery enjoys the versatility on his roster and likes the different options it gives the team.

"We have a number of guys who can play more than one position," McCaffery said. "We have the ability to have many different combinations on the floor. You look down the bench and we can go any number of different ways."

With the luxury of having a deeper bench and more experienced guys, McCaffery will look for his team to press and run more than it did a year ago.

"I want to play faster and do more things defensively," said McCaffery. "That's always going to be a function of how deep we are and also how healthy we are as the season progresses."

lowa also returns sophomore Zach McCabe (6-7, 232) and senior Devon Archie (6-9, 222) who add depth to the front court. Archie saw action in 23 games, while McCabe played in all 31, with two starts. McCabe averaged 5.8 points and was the team's second-best free throw shooter, shooting at an 80 percent clip (37-46).

"The thing I like about Zach is that he has really worked on his body this summer," said McCaffery. "I wanted him to concentrate on getting inside, rebounding the ball and utilizing his low-post game."

lowa has three talented newcomers on its 2012 roster. They are guard Josh Oglesby (6-5, 190), center Gabe Olaseni (6-10, 225) and forward Aaron White (6-8, 225). McCaffery says each will make a contribution to the team.

"We'll take advantage of Aaron's skill set and play him at both forward positions," said McCaffery. "He has the versatility to play the perimeter and the post. Josh is going to play both guard positions because he can handle it, pass and can really shoot. He's going to be an integral part of what we are doing. Gabe, depending on how quickly he picks things up, can be a real factor early. The real beauty of it is that if he doesn't pick it up as guickly, we still have Brommer and Archie to get a lot of those minutes."

The Hawkeyes also return three non-scholarship student-athletes and welcome two more. Cody Cox (6-4, 190), Darius Stokes (6-7, 190) and Branden Stubbs (6-2, 190) return for their second year with the Black and Gold, while Kyle Denning (6-2, 175) and Steven McCarty (6-0, 160) join the team this season.

McCaffery is excited to start practice in October and year two in his rebuilding.

"It makes me feel a lot better

this year because not only do we have a number of guys returning we know we can count on but its year two with our system," McCaffery said. "Every drill, play call, motion offense, our transition game -- everything is not being taught from the very beginning. We can simulate our young guys into it, and I believe they will pick it up pretty quickly."



Melsahn Basabe averaged 11 points and 6.8 rebounds as a freshman last season. Basabe had six double-doubles a year ago, the second most of any league rookie.

2011-12 IOWA AT A GLANCE

2010-11 Record: 11-20

Big Ten Conference Record: 4-14 (10th)

2010-11 Postseason: N/A Starters Returning/Lost: 4/1 Lettermen Returning/Lost: 10/3

Head Coach: Fran McCaffery **Birthdate:** 5/23/59

Education: B.S. - - Pennsylvania (The Wharton School), 1982

Master of Education - - Lehigh, 1985 **Career Record:** 262-197 (.571, 15 years) McCaffery at lowa: 11-20 (.355), one year Big Ten Record: 4-14 (.222), one year

Best Time to Call: Mornings, contact Sports Information

Assistant Coaches:

Kirk Speraw, second year at lowa (lowa, 1980) Sherman Dillard, second year at Iowa (James Madison, 1978) Andrew Francis, second year at lowa (LIU-Southampton, 1998) **Director of Basketball Operations:**

Jerry Strom, 31st year at Iowa (Concordia College, NE, 1976)

Video Coordinator: Ryan Bowen (Iowa, 1998) **Administrative Assistant:**

Drew Speraw (Central Florida, 2009)

Basketball Secretaries: Shelly Deutsch, Pam Culver Trainer/Travel Coordinator: John Streif

Basketball Office

N215 Carver-Hawkeye Arena, Iowa City, IA 52242 Telephone: 319-335-9444 or 1-800-424-6677 Basketball Office Fax: 319-335-9800

Starters Returning (4):

Matt Gatens (G, 6-5, 212, Sr., 12.6 ppg, 2.4 rpg, 1.7 apg) Melsahn Basabe (F, 6-7, 225, So., 11.0 ppg, 6.8 rpg, 1.3 bpg) Bryce Cartwright (G, 6-1, 188, Sr., 10.9 ppg, 2.9 rpg, 5.9 apg) Roy Devyn Marble (G/F, 6-6, 194, So., 5.7 ppg, 2.4 rpg, 1.3 apg)

Lettermen Returning (6):

Eric May (G/F, 6-5, 217, Jr., 7.8 ppg, 2.9 rpg, 1.3 spg) Zach McCabe (F, 6-7, 232, So., 5.8 ppg, 3.6 rpg, 0.8 apg) Andrew Brommer (F, 6-9, 247, Sr., 3.1 ppg, 2.4 rpg, 0.7 apg) Branden Stubbs (G, 6-2, 170, So., 3.0 ppg, 0.3 rpg, 0.3 spg)* Devon Archie (F, 6-9, 222, Sr., 1.7 ppg, 2.9 rpg, 0.3 bpg) Cody Cox (F, 6-4, 196, So., 0.0 ppg, 0.0 rpg, 0.3 apg)*

Newcomers (5):

Kyle Denning (G, 6-2, 175, Fr., Cedar Falls, Iowa)* Steven McCarty (G, 6-0, 160, So., Bloomfield, Mich.)* Josh Oglesby (G, 6-5, 190, Fr., Cedar Rapids, Iowa) Abodunrin Gabriel Olaseni (C, 6-10, 225, Fr., London, England) Aaron White (F, 6-8, 225, Fr., Strongsville, Ohio)

Lettermen Lost (3):

Jarryd Cole (F/C, 6-7, 250, 8.0 ppg, 6.3 rpg, 0.5 apg) T.J. Sayre (F, 6-6, 220, 1.0 ppg, 0.0 rpg, 0.3 apg) Jordan Stoermer (G, 6-2, 185, 1.7 ppg, 0.8 rpg, 0.5 apg)*

Lettermen by Experience

3-year Lettermen (2): Andrew Brommer, Matt Gatens 2-year Lettermen (2): Devon Archie, Eric May

1-year Lettermen (7): Melsahn Basabe, Bryce Cartwright, Cody Cox, Roy Devyn Marble, Zach McCabe, Darius Stokes, Branden Stubbs

PERSONNEL BREAKDOWN

By Class

Seniors (4): Devon Archie, Andrew Brommer, Bryce Cartwright, Matt Gatens

Juniors (1): Eric May
Sophomores (6): Melsahn Basabe, Cody Cox, Roy Devyn Marble, Steven McCarty,
Zach McCabe, Branden Stubbs

Freshmen (5): Kyle Denning, Josh Oglesby, Abodunrin Gabriel Olaseni, Darius Stokes, **Aaron White**

By Height

6-0: Steven McCarty

6-1: Bryce Cartwright

6-2: Kyle Denning, Branden Stubbs

6-4: Cody Cox **6-5:** Matt Gatens, Eric May, Josh Oglesby

6-6: Roy Devyn Marble

6-7: Melsahn Basabe, Zach McCabe, Darius Stokes

6-8: Aaron White

6-9: Andrew Brommer, Devon Archie

6-10: Abodunrin Gabriel Olaseni

By State

California (1): Bryce Cartwright

Indiana (1): Devon Archie
Iowa (8): Cody Cox, Kyle Denning, Matt Gatens, Eric May, Zach McCabe, Josh Oglesby,
Darius Stokes, Branden Stubbs

Michigan (2): Roy Devyn Marble, Steven McCarty

Kansas (1): Abodunrin Gabriel Olaseni Minnesota (1): Andrew Brommer New York (1): Melshan Basabe Ohio (1): Aaron White

In Season Birthdays

Zach McCabe, Nov. 18 Abodunrin Gabriel Olaseni, Dec. 29 Darius Stokes, Jan. 30 Cody Cox, March 20

^{* - -} denotes non-scholarship student-athlete

2011-12 lowa boasted the fifth-largest increase in average attendance in 2011, averaging over 2,000 more Hawkeye fans per game than the previous year. | OWA STORYLINES



2011-12 IOWA STORYLINES



TEAM

lowa boasted the fifth-largest increase in average attendance in 2011, averaging over 2,000 more Hawkeye fans per game than the previous year.

lowa returns 87% of its offensive production, including its top three scorers. The Hawkeyes also return 81% of their rebounding and 92% of their assists.

lowa returnees have totaled a combined 226 starts; that number includes Bryce Cartwright's 20 starts at Fresno State his freshman season.

lowa's 2011-12 roster is comprised of 16 players: four seniors, one junior, six sophomores and five freshmen. The Hawkeyes added two non-scholarship athletes this season: Kyle Denning (6-2, 150) and Steven McCarty (6-0, 155).

lowa will play Ohio State, Michigan, Illinois and Michigan State once this season, while playing the remaining seven conference teams twice.

lowa will play 19 regular season home games and will not leave the state of lowa until its first conference road game at Wisconsin on Dec. 31. The Hawkeyes will play 10 of their 13 non-league games at home.

The Hawkeyes will be televised on an ESPN network seven times this season, the most since 2006-07. Iowa will be televised on ESPNU six times and ESPN or ESPN2 once during the regular season.

lowa has had a player named to the All-Big Ten Freshman team the last three seasons: Matt Gatens (2009); Eric May (2010); Melsahn Basabe (2011).

lowa swept Indiana for the second consecutive year in 2011, marking the first time the Hawkeyes accomplished the feat in back-to-back seasons since 1944-45.

lowa's bench was a major contributor in 2011. The Hawkeye reserves averaged 16.7 points, which ranked second best in the Big Ten.

The Hawkeyes had three players post double figures in 21 games, including four players netting 10 points or more in 13 contests in 2011.

lowa had a number of near-misses in 2011, losing five games by three points (two in overtime) and another two by five points.

lowa was 11-3 last year when having a better field goal percentage than its opponent.

INDIVIDUAL

Senior Bryce Cartwright, who was an honorable mention All-Big Ten honoree, ranked 19th in the nation in assists last year. He became one of only two Hawkeyes to be credited with eight assists or more in nine games (Andre Woolridge was the other Hawkeye).

Matt Gatens enters his senior season ranked sixth in Big Ten career free throw percentage (.867). He scored his 1,000th career point in a home game vs. Michigan State last season. Gatens led the team in scoring and 3-pointers, and ranked second in assists in 2011.

Matt Gatens has led lowa is free throw percentage the last three seasons. He can become the first Hawkeye to ever lead the team in that statistical category for straight years if he leads the team in 2012.

Sophomore Roy Devyn Marble started six games as a rookie, including the last five. He averaged five points, 3.3 rebounds and 1.5 assists as a starter.

Andrew Brommer, who is one of four seniors on the team, was a key contributor off the bench in 2011. He posted 12 points and blocked three shots at top-ranked Ohio State last

Junior Eric May collected a single-season best and led the team with 38 steals in 2011. He had seven steals vs. SIUE, which are the fourth most by an lowa player in a game.

Sophomore Zach McCabe played in all 31 games last year. McCabe ranked sixth in team scoring (5.8), third in rebounding (3.6) and was the team's second-best free throw shooter (80%).

Redshirt senior Devon Archie played in 23 games last year, providing valuable minutes off the bench. Archie notched his first career double-double vs. Xavier.

Sophomore Melsahn Basabe was named to the Big Ten All-Freshman team and was an honorable mention all-league honoree. He became the first lowa freshman to amass over 340 points, 200 rebounds and 40 blocks. Basabe was also one of only four freshmen in the country to have four or more 20-point, 10-rebound outbursts.

Freshman Josh Oglesby was the Class 4A Player of the Year and first team all-state, allconference, all-metro and all-area his senior season. Oglesby led the state with 87 triples

Freshman Aaron White averaged a double-double his senior year with 23.1 points and 10 rebounds per contest. White is the second-leading all-time scorer in Strongsville High School history.

Freshman Gabe Olaseni helped lead his team to the National Association of Christian Athletes national title. Olaseni was a NACA All-American, averaging 10 points, eight rebounds and four blocks.

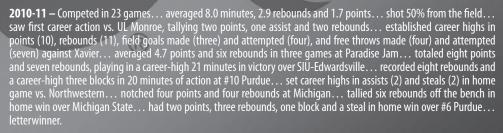
EVOI

FORWARD 6-9, 222, SENIOR INDIANAPOLIS, INDIANA **VINCENNES CC BEN DAVIS HS**









2009-10 — Red-shirted due to injury, did not compete.

Junior College — Attended Vincennes CC (Indiana) for two years... two-time team captain... averaged 6.8 points, six rebounds and 1.3 blocked shots as a sophomore while starting 19 of 30 games... shot 54.5% from the field in helping team post 22-9 record... scored 3.3 points and averaged 2.7 rebounds as a freshman, starting seven of 26 games as team posted 28-6 record... shot 54% from the field in first season.

High school — Played basketball for two years at Ben Davis High School... competed on the junior varsity as a junior... team advanced to the sectional championship his senior season.

Personal – Born 5/14/89... interdepartmental studies and recreation management major... parent is Toya Minor... high school coach was Curtis Wright... junior college coach was David Ragland.









ARCHIE'S FAVORITES
Movie: Public Enemies
TV Show: Martin
College Basketball Broadcaster/Analyst: Dick Vitale

Pro Team: Indianapolis Colts

Snack: Trolli eggs **Restaurant:** P.F. Chang's Web Site: worldstarhiphop.com

Band/Musician: Jay-Z Hobbies: playing video games, watching movies Technological Gadget: iPhone Celebrity: Keri Hilson

CAREER BESTS

Points: 10 vs. Xavier, 11/19/10 **Rebounds:** 11 vs. Xavier, 11/19/10

FGM: 3, 2x, last vs. SIU-Edwardsville, 11/26/10

FGA: 5 vs. SIUE, 11/26/10


3-pt FG: 3-pt FGA:

FTM 4 vs. Xavier, 11/19/10 FTA: 7 vs. Xavier, 11/19/10

Assists: 2, 2x, last vs. Northwestern, 1/12/11 Steals: 2 vs. Northwestern, 1/12/11

Blocks: 3 at Purdue, 1/9/11

21, vs. SIU-Edwardsville, 11/26/10 **Minutes:**



ANDREV

FORWARD 6-9, 247, SENIOR ROSEMOUNT, MINNESOTA **ROSEMOUNT HS**





2010-11 Honors - Shared the team's Most Improved Award with teammate Roy Devyn Marble... 2010-11 -Competed in all 31 games... averaged 3.1 points, shooting 52% from the field, and 2.4 rebounds... netted double figures twice... scored six points in season opener vs. South Dakota State... grabbed five rebounds and scored four in win over UL Monroe... rejected two shots against Xavier... collected a career-high three assists in victory over SIU-Edwardsville... posted a career high with 12 points against lowa State... equaled a career high with three assists in home game vs. #2 Ohio State... recorded six points and three rebounds at #10 Purdue... set or tied career highs in points (12), rebounds (six), field goals attempted (eight), blocks (three) and minutes (30) at #1 Ohio State... tallied five points and three rebounds in home win over Indiana... notched six points in home win over Michigan State... blocked a career-high four shots in home game vs. #25 Minnesota... letterwinner.

2009-10 — Played in 22 games... averaged 1.7 points and 1.3 rebounds... only missed six free throws (18-24, .750) after missing 17 his freshman campaign (5-22, .227)... led or shared team-high honors in steals four times... had career high two assists in win over Prairie View A&M... netted a career-high eight points on 3-4 shooting from the field and 2-2 from the free throw line and also collected two rebounds and a steal in home game vs. Minnesota... recorded a seasonhigh three rebounds against #10 Michigan State... tallied six points, including a career-high four free throws made, while playing a season-high 18 minutes in win over Tennessee State... matched season highs in rebounds (3) in home game vs. Michigan . . . established a career high with two steals in win over Indiana . . . letterwinner.

2008-09 — Saw action in 20 games, averaging 1.2 points and 1.2 rebounds... two rebounds and one block at Indiana... two points, two rebounds and one block at Purdue... two points, two blocks and key steal in final minute in win over Indiana... two points and three rebounds in win over Kansas State... five points and two rebounds vs. West Virginia... four points and two rebounds in win over Southeast Missouri State... two points in win at The Citadel... four rebounds and two blocked shots vs. Charleston Southern... letterwinner.

High school — Named first team all-state as a senior and honorable mention all-American by SuperPrep... first team all-conference as a senior, junior and sophomore, being a unanimous selection as a senior... one of 10 finalists for Minnesota's "Mr. Basketball" as a senior and selected for Minnesota all-star game... team MVP as a sophomore, junior and senior and team captain as a senior... scored 1,391 career points... holds school record for career blocked shots and ranks second on career scoring list... team captain and Most Valuable Player as a senior... averaged 18 points and 11 rebounds as a senior as team posted 13-14 overall record... shot 59% from the field as a senior and averaged four assists and three blocked shots per game... averaged 17 points, nine rebounds, three assists and three blocked shots per game as a junior... member of 43 Hoops AAU team for two seasons, helping team to 16-and-under title at Hoosier Shootout in July, 2006.

Personal – Born 6/28/89... informatics major... parents are Noreen and Rob Brommer... named to academic all-state team as a senior... earned A Honor Roll recognition as a prep... helped prep team earn academic section title as a junior... high school coaches were Mike Manning and Steve Bender.





BROMMER'S FAVORITES

Movie: The Fast and the Furious, The H TV Show(s): Entourage and The Fresh Prince of Bel-Air College Basketball Broadcaster/Analyst: Dick Vita Pro Team(s): Minnesota Vikings, Twins and Timberwol Snack: Cheetos and Gummy Bears

Restaurant: Blackstone and Red Lobster

Web Site: footlocker.com
Band/Musician: Lil Wayne and Drake
Hobbies: Hanging with friends and boating
Technological Gadget: iPod
Celebrity: Jessica Alba and Katt Williams


CAREER BESTS

12, 2x, last at Ohio State, 1/19/11 **Points:**

Rebounds: 6 at Ohio State, 1/19/17 FGM: 6 vs. lowa State, 12/10/10 FGA: 8 at Ohio State, 1/19/11

FTM: 4 vs. Tennessee State, 1/12/10 FTA: 8 vs. West Virginia, 11/28/08 Assists: 3, 2x, last vs. Ohio State, 1/4/11 2, 2x, last vs. Idaho State, 12/4/10 Steals: **Blocks:** 4 vs. Minnesota, 2/13/11

Minutes: 30 at Ohio State, 1/19/11



BRYCE **GUARD** 6-1, 188, SENIOR COMPTON, CALIFORNIA **DOMINGUEZ HS**





PARIS JC

Hawk Items — Represented the United States on the East Coast All-Star Team that competed in Estonia in August 2011... averaged 6.8 points and 2.5 assists with the East Coast All-Stars... became only the sixth Hawkeye to lead the Big Ten in assists since 1975... one of only two Hawkeyes to ever be credited with eight assists or more in four-straight games (Andre Woolridge in 1994-95)... one of two Hawkeye point guards to ever collect eight assists or more in nine games in a single-season (Andre Woolridge in 1997)... one of only two Hawkeyes to ever average better than 10.5 points and 5.8 assists in a single-season (Andre Woolridge in 1995, 1996 and 1997)... became first Hawkeye to ever lead the team in scoring (14), rebounding (7) and assists (6) in a Big Ten Tournament game (vs. Michigan State)... his 182 assists from last season rank as the fifth most in a single-season at lowa.

2010-11 Honors — Named Honorable Mention All-Big Ten by the media . . . earned the team's Top Playmaker Award . . . 2010-11 – Played in all 31 games, starting the last 26 at point guard... ranked first in team assists (182), third in scoring (10.9) and steals (28) and fourth in 3-pointers (19)... ranked 18th nationally in assists... ranked first in assists (6.83) during Big Ten play and third overall (5.87)... double figures in scoring 20 times... dished out five or more assists in 22 of last 25 games and eight assists or more in seven of the last 12... over the final 11 games, averaged 7.5 assists and a 2.3 assist/turnover ratio... made four first-half buzzer-beaters (lowa State, Drake, Illinois and Ohio State)... notched first career double-double in home win over Michigan State, tallying 12 points and a career-high 10 assists... set a career high with four steals vs. Long Beach State... dished out eight assists in win over Idaho State, also notching 15 points and two steals... recorded 19 points, a game-high seven assists and snagged six rebounds in win over Louisiana Tech... posted 10 points and a game-high eight assists in home game vs. #2 Ohio State... netted a career-high 25 points in home game vs. Northwestern, establishing personal highs in field goals made (9), free throws made (7) and free throws attempted (8)... tallied 10 points and a game-high seven assists at #1 Ohio State... in home win over Indiana, recorded seven points, five rebounds and five assists... collected eight assists at Penn State, adding nine points and two steals... credited with nine assists at Michigan, while recording no turnovers and scoring 11 points... in win at Indiana, notched 15 points and a game-high eight assists... had nine assists and 10 points at Northwestern... registered eight points, nine assists and five rebounds at Illinois... had 13 points and seven assists in home win over #6 Purdue... letterwinner.

2009-10 (Paris JC) — Averaged nine points and 3.5 assists in helping lead his team to a 27-6 overall record while winning the Region XIV North Zone title with a 17-3 mark... averaged 15.7 points, 3.3 assists and 2.3 rebounds in three contests en route to a runner-up finish at the Region XIV Tournament.

2008-09 (Fresno State) - Competed in all 34 contests, starting 20... averaged 4.9 points, 3.2 assists, 1.8 rebounds and 0.8 steals per contest... led the team in free-throw percentage, making 34-of-46 attempts (.739)... ranked second on the team in assists, and boasted the sixth-best assist/turnover ratio (1.6) and ninth-best assist average in the conference... netted double figures six times, including a career-high 20 points in a thrilling 90-87 overtime triumph at Cal Poly... averaged 5.4 points and 2.9 assists against league competition.

High school — Led his high school team to a 32-3 record, averaging 13 points and seven rebounds his senior season in 2008... tabbed first team CIF Southern Section and San Gabriel Valley League... recognized to MaxPreps National Division All Tournament team... McDonald's All-American nominee and earned the CIF Sportsmanship Award his senior campaign.

Personal – Born 8/14/90... communication studies major... parents are Anthony Cartwright and Jenise Henderson... finalist in the Christian Schools Math Olympics and Spelling Bee... attended the same high school as NBA player Tyson Chandler, Cedric Ceballos, Dennis Johnson and Tayshaun Prince.



CARTWRIGHT'S FAVORITES

Movie: Above the Rim TV Show: The Boondocks Pro Team: Oklahoma City Thunder Snack: Hershey's Cookies'N' Creme Restaurant: California Pizza Kitchen Web Site: facebook.com Band/Musician: Wale **Hobbies:** Words with friends Technological Gadget: iPod **Celebrity:** Chris Tucker

CAREER BESTS

Points: 25 vs. Northwestern, 1/12 **Rebounds:** 6, 3x, last vs. Purdue, 3/5 9 vs. Northwestern, 1/12/11 19 vs. La. Tech, 12/21/10 3, 2x, last vs. Minnesota, 2/13/11 FGM: FGA: 3-pt FG: 7 vs. Minnesota, 2/13/1 3-pt FGA: FTM: 7 vs. Northwestern, 1/12 8 vs. Northwestern, 1/12/11 FTA: **Assists:** 10 vs. Michigan State, 2/2/11 Steals: 4 vs. Long Beach State, 11/22/10 1, 3x, last vs. UL Monroe, 11/16/10 **Blocks:** Minutes: 44 at New Mexico State, 2/14/09



Hawk-Items — Represented the United States on the East Coast All-Star Team that competed in Tallinn, Estonia in August 2011... averaged 8.8 points and 3.8 rebounds with the East Coast All-Stars... team co-captain (2010-11)... enters his senior season with 63 career games in which he scored in double figures... set lowa single-season record for free throw percentage (.904) in 2009... ranks among lowa freshman leaders in free throw percentage (first), 3-point percentage (second) and points (seventh)... among Big Ten freshmen, ranked first in free throw percentage (.904), 3-point percentage (.403) and minutes (34.0), second in 3-point field goals (1.6) and third in scoring (10.8)... enters his senior percentage (.904) and the second in 3-point field goals (1.6) and third in scoring (10.8)... enters his senior percentage (.904) and third in scoring (10.8)... enters his senior percentage (.904) and third in scoring (10.8)... enters his senior percentage (.904) and third in scoring (10.8)... enters his senior percentage (.904) and third in scoring (10.8)... enters his senior percentage (.904) and third in scoring (10.8)... enters his senior percentage (.904) and third in scoring (10.8)... enters his senior percentage (.904) and third in scoring (10.8)... enters his senior percentage (.904) and third in scoring (10.8)... enters his senior percentage (.904) and third in scoring (10.8)... enters his senior percentage (.904) and third in scoring (10.8)... enters his senior percentage (.904) and third in scoring (10.8)... enters his senior percentage (.904) and third in scoring (10.8)... enters his senior percentage (.904) and third in scoring (10.8)... enters his senior percentage (.904) and third in scoring (10.8)... enters his senior percentage (.904) and third in scoring (10.8)... enters his senior percentage (.904) and third in scoring (10.8)... enters his senior percentage (.904) and third in scoring (10.8)... enters his senior percentage (.904) and third in scoring (10.8)... enters his senior percentage (.904) and third in scoring (10.8)... enters his senior percentage (.904) and third in scoring (10.8)... enters his senior percent sixth in Big Ten career free throw percentage (.867, 235-271), 30^{th} in lowa career scoring (1,103) and sixth in career 3-pointers made (164).

2010-11 Honors – Earned the team's Defensive Player Award... **2010-11** – Started all 29 games played, missed lowa's first two games due to injury. . . led the team in scoring (12.6), steals (1.3) and ranked second in assists (1.8) . . . NetScouts Big Ten Player of the Week (Dec. 23) . . . made at least one 3-pointer in 23 of the last 26 games... ranked first in Big Ten free throw accuracy (.874, 76-87) in all games and 10th in triples made (1.86), in league games only. . . ranked 28th in the country in free throw shooting (.874, 76-87) . . . posted double figures in 22 games, including 19 of the last 22 . . . returned to action and starting lineup against Xavier, tallying 15 points acree high with five steals in win over ldaho State; also had 14 points and five assists. . . netted 15 points against lowa State, making his first four field goal attempts, including three triples... notched a game-high 19 points in win at Drake, making seven field goals... recorded a season and game-high 22 points in win over Louisiana Tech, equaling a career high with five 3-pointers... played all 40 minutes, scoring 21 points in home game vs. #23 Illinois, matching a career high with five 3-pointers... notched 20 points in home game vs. Northwestern, matching a career high with five triples... had 13 points at #25 Minnesota, posting a career-high 21 field goal attempts and equaling a personal high with ten 3-point attempts... scored 19 points in home win over Indiana, making a career-high 11 free throws (11-12, .917)... recorded game highs in points (19) and steals (4) in home win over Michigan State... letterwinner.

2009-10 Honors — Honorable Mention All-Big Ten and academic all-Big Ten honoree . . . 2009-10 — Led or shared teamhigh honors in scoring a team-best 12 times, assists 15 times, steals 13 times and rebounding five times... led lowa with four 20-point scoring games... ranked third in Big Ten free throw percentage (.832, 84-of-101) and minutes played (36.7), ninth in 3-pointers (1.8), 12th in assists (3.3) and assist/turnover ratio (1.2) and 17th in scoring (12.3)... lowa's leading scorer (12.3), and best free throw (.832, 84-of-101) and 3-point (.328, 58-of-177) shooter... scored in double figures a team-best 20 times... notched a career high 25 points in win over Indiana... had seven assists vs. Virginia Tech in Big Ten/ACC Challenge... recorded 18 points, bolstered by matching a career high with five treys at UNI... led team with 20 points at lowa State and with 17 points at Michigan State... was the Hawkeyes' leading player in lowa's three games against in-state competition; playing 119-of-120 minutes and averaged 18.7 points, 5.3 rebounds, 3.3 assists and 4.0 three-pointers... dished out a career-high eight assists in win over Collina State... posted team highs in a spirit (14) reheards (0) and assists (22) in home agreement. points (14), rebounds (9) and assists (3) in home game vs. Minnesota; the nine rebounds were a season high... posted 21 points, eight rebounds and four assists in overtime loss to Michigan, setting a career-high in 3-pointers made (5)...

2008-09 Honors — Named to Big Ten Conference all-Freshman team and collegehoops.net All-Freshman fourth team... **2008-09** — only player to start all 32 games... scored in double figures in 21 games, leading the team in scoring in six games, in rebounds four games and assists eight games... 12 points, six rebounds and four assists in win over Penn State... 16 points, including 4-4 FT's in final minute to force overtime, along with six rebounds in win over Michigan... matched a then career-high with 22 points at Indiana... tallied a then career-high 22 points along with five rebounds at Ohio State... 11 points and a career-high 10 rebounds for first career double-double in win over Western Illinois... 14 points and two assists in win over Northern Iowa... letterwinner.

High school — Named Iowa's "Mr. Basketball" and Gatorade Player of the Year in Iowa as a senior... first team all-state as a senior and junior after earning second team honors as a sophomore... named EA Sports second team all-American and Athlon Sports and ESPN Top 100 all-American... named to *The Sporting News* Super 99 (ranked #52) all-America team and earned all-America recognition from Scout.com, Rivals.com and CBSSports.com... two-time NIKE all-American... led team to state Class 4-A state title as a senior with a 25-1 overall record... named captain of state tournament all-tournament team... earned first team all-conference recognition four straight years... led all scorers in state championship game with 24 points (13-13 FTs), while also collecting five rebounds... collected 51 points (19-20 FTs) and 14 rebounds in three games at state tournament... holds City High career records for points (1,928), free throws, free throw attempts, assists and games played... ranks 39th in career points among lowa high school players, including third best total in Class 4-A... holds career scoring record for Mississippi Valley Conference... career free throw percentage of 83% (582-702)... averaged 22.1 points, 6.1 rebounds and five assists as senior, shooting 39.7% from three-point range and 83.3% from the free throw line... averaged 23 points, seven rebounds and five assists as a junior, 20.3 points, seven rebounds and four assists as a sophomore and 18 points, 5.5 rebounds and four assists as a freshman... was team captain in each of final three seasons and was four-time team MVP... member of Martin Bros. Select 17-and-under team which placed second at Rumble in the Bronx tournament in New York prior to senior season... selected to compete in National Basketball Association Top 100 all-American Camp, Kobe Bryant's NIKE Skills Academy and the NIKE Lebron James Skills Academy... two-time invitee to the NIKE Basketball Jamboree in St. Louis and the NIKE all-American Basketball Camp in Indianapolis... also competed for prep golf team, earning first team all-state honors and all-conference (three years) honors.

Personal – Born 6/13/89... marketing major... carried a 3.76 GPA as a prep... parents are Julie and Mike Gatens... father is an lowa basketball letterman (1974-76) and mother is an lowa graduate and former Hawkeye cheerleader... two sisters (Nicole and Megan) both competed in athletics at lowa... made verbal commitment to lowa program while in ninth grade... high school coach was Andy Woodley.

GUARD 6-5, 212, SENIOR **IOWA CITY, IOWA IOWA CITY HS**





GATENS' FAVORITES

Movie: Wedding Crashers TV Show: Entourage

College Basketball Broadcaster/Analyst: Bob Knight

Pro Team: Chicago Cubs Snack: McDonalds McChicken Restaurant: Bob's Your Uncle Web Site: youtube.com Band/Musician: Zach Brown Band

Hobbies: Golf


Technological Gadget: iPod **Celebrity:** Vince Vaughn

CAREER BESTS

Points: 25 vs. Indiana, 2/28/10 **Rebounds:** 10 vs. Western Illinois, 12/27/08 FGM: 8 at Ohio State, 12/31/08 FGA: 21 at Minnesota, 1/16/11

5, 4x, last vs. Northwestern, 1/12/11 3-pt FG:

3-pt FGA: FTM: 11 vs. Minnesota, 2/13/11 11 vs. Indiana, 1/23/11 FTA: 12, 2x, last vs. Indiana, 1/23/11 Assists: 8 vs. SC State, 12/21/09 Steals: 5 vs. Idaho State, 12/4/10 **Blocks:** 2 vs. Michigan, 2/22/09 **Minutes:** 50 vs. Penn State, 3/7/09



GUARD 6-5, 217, JUNIOR

DUBUQUE, IOWA WAHLERT HS





Hawk Items — Ranks seventh in lowa freshman history in single-season blocks (26) and fourth in 3-pointers made (41)... enters his junior season with 23 career games scoring in double figures.

2010-11 Honors — Academic all-Big Ten Conference honoree... 2010-11 — Competed in all 30 games with 25 starts... missed only one game, lowa's home game vs. #2 Ohio State due to a groin injury... had two highlight reel half court alley oop dunks in win at Indiana (Feb. 5)... came off the bench in lowa's last five games... tied for first in team steals (38) and ranked fifth in scoring (7.8)... ranked sixth in the Big Ten in steals (1.27)... reached double digits in scoring 13 times... posted a career-high 20 points in season opener vs. South Dakota State... recorded nine points, six rebounds and three steals in win over UL Monroe... reached double digits in scoring in each of lowa's games at the Paradise Jam, tallying 11 vs. Xavier, 12 vs. Alabama and 15 vs. Long Beach State... made 75% (6-8) of his 3-point attempts in three games at Paradise Jam... collected a game-high seven steals in victory over SIU-Edwardsville, which ties for the fourth most in a single-game in lowa history; the seven thefts are the most by a Big Ten player in 2011... recorded a game-high six steals and a team-high 17 points at Wake Forest... tallied 11 points and six rebounds in win over Idaho State... had a game-high three steals vs. lowa State... notched 10 points, four rebounds and three assists in win over Louisiana Tech... recorded 12 points in home game vs. #23 Illinois... posted 16 points, three rebounds, two assists and two steals at #25 Minnesota... registered 11 points and five rebounds in home win over Indiana... tallied 11 points in win at Indiana... letterwinner.

2009-10 Honors — Named to Big Ten Conference all-Freshman team... **2009-10** — Saw action in all 32 games with 23 starts... started 22 of the last 24 contests, including the last 19... all-Big Ten Freshman team honoree by the Big Ten Conference and *Sporting News*... ranked first in team blocks (26) and steals (34), third in rebounds (4.6) and 3-pointers (41), and fourth in scoring (9.0)... became the first Hawkeye freshman to lead team in blocks since Ryan Bowen in 1995... amongst Big Ten freshmen, ranked first in blocks and steals, second in rebounding and fourth in scoring . . . led or shared team-high honors in blocks 15 times, steals 14 times, rebounding six times, scoring five times and assists four times... ranked ninth in Big Ten blocks, first among freshmen... tallied first career 3-pointer against Bowling Green, going 4-4 from long distance and recording a game-high 16 points... recorded first career double-double in first career start vs. Prairie View A&M, scoring 14 points and grabbing 11 rebounds... posted 10 of his 13 points in the second half in lowa's win over Drake; additionally, seven of his 13 points came at the free throw line, including shooting 3-of-4 in the final minute against the Bulldogs... set career highs in points (18), field goals made (seven) against South Carolina State... recorded 11 points, eight rebounds, three assists, two blocks and a career-high 38 minutes vs. #4 Purdue... posted team highs in points (9) and assists (3) and also collected eight rebounds at Illinois... registered career-highs in assists (4) and steals (3) in win over Tennessee State, while adding seven points and five rebounds... netted a team-high 16 points, bolstered by 4-7 from 3-point range, at #13 Ohio State... played a career-high 43 minutes in overtime loss to Michigan... tied career highs in points (18) and blocks (3) against #20 Ohio State, while setting career highs in 3-pointers made (5) and attempted (10) and total field goals attempted (12)... tied career highs in steals (3) at #6 Michigan State, while posting eight points and six rebounds... letterwinner.

High school – Earned first team all-state and all-conference honors in Class 3-A as a junior and senior... lowa Basketball Coaches Association (IBCA) Class 3-A Player of the Year... 2009 IBCA All-Star selection and Tournament MVP... career and single-game scoring leader at Wahlert... averaged 24.3 points and 9.1 rebounds as Wahlert posted an 18-7 record his senior campaign... led prep team to return trip to the state tournament before loss in the quarterfinals by eventual state runner-up... also averaged 2.9 assists, 1.9 steals and 1.5 blocked shots as a senior, while shooting 57.2% from the field, 36.8% from three-point range and 72% from the free throw line... served as team captain and named recipient of Ed Colbert Scholarship Award as team MVP... averaged 18.5 points, 6.5 rebounds, three assists and 2.5 steals as a junior as team posted a 24-3 record... led prep team to the 2008 Class 3-A state championship, hitting a 35-foot shot at the buzzer to lift team to a 70-67 win... averaged 18.7 points and 4.3 rebounds, shooting 50% from three-point range and 87.5% from the free throw line, in three games at the state tournament, where he was named captain of the all-tournament team... starter on basketball team as a sophomore, averaging 14 points and 7.2 rebounds as team posted a 16-7 overall record... earned first team all-conference recognition as one of the top prep quarterbacks in the state as a senior.

Personal – Born 8/1/90... business major... parents are Bill and Karen May... Eagle Excellence, US Marine Corp Athletic Excellence Presidents Academic Excellence and Gailen P. Thomas Memorial awards... high school coach was Tom English.



MAY'S FAVORITES Movie: Happy Gilmore TV Show: Entourage

College Basketball Broadcaster/Analyst: Gary

Dolphin

Pro Team: Green Bay Packers **Snack:** PB&J **Restaurant:** Any steakhouse

Web Site: hulu.com

Band/Musician: Red Hot Chili Peppers Hobbies: Fishing, Amusement Parks, Golfing Technological Gadget: Laptop


Celebrity: Charles Barkley

CAREER BESTS

20 vs. South Dakota State, 11/14/10 **Points:** 11 vs. Prairie View A&M, 12/5/09 Rebounds: FGM: 8, 2x, last at Wake Forest, 11/30/10 16 vs. South Dakota State, 11/14/10 5 vs. Ohio State, 1/27/10 10 vs. Ohio State, 1/27/10 FGA: 3-pt FG: 3-pt FGA: FTM: 4, 2x, last vs. Illinois, 12/29/10 FTA: 8 vs. Illinois, 12/29/10

Assists: 4 vs. Tennessee State, 1/12/10 Steals: 7 vs. SIU-Edwardsville, 11/26/10 3, 3x, last at Michigan, 1/30/10 **Blocks: Minutes:**

43 vs. Michigan, 2/16/10



MELSAHN

FORWARD 6-7, 225, SOPHOMORE **GLEN COVE, NEW YORK** ST. MARK'S SCHOOL

Hawk Items – Invited to the USA Basketball U19 Training Camp in the summer of 2011... became the first Big Ten player in over 15 years to post at least 20 points, 10 rebounds and 5 blocks in a game when he was credited with 22 points, 13 rebounds and 6 blocks vs. #2 Ohio State... only Hawkeye freshmen to ever amass over 340 points, 200 rebounds and 40 blocks and first lowa player to accomplish the feat since Ryan Bowen totaled 447 points, 271 rebounds and 41 blocks as a senior in 1997-98... his 210 rebounds in 2011 are the most ever for an lowa rookie, while his 41 blocks and 57% field goal percentage both rank third best... scored in double figures 17 career times.

2010-11 Honors — Named to the Big Ten Conference all-Freshman team and an all-conference honorable mention honoree by the media and coaches... earned the team's Best Rebounder and Freshman of the Year awards... **2010-11** — One of only two Hawkeyes and five Big Ten freshman to start all 31 games... ranked first in team rebounding (6.8), blocks (41) and free throws made (80) and attempted (112), and second in scoring (11.0)... first Hawkeye to score at least 20 points in at least five Big Ten games since Adam Haluska accomplished the feat in 2004-05... one of only four freshmen in the country to have four or more 20-point, 10-rebound outbursts (four)... posted six double-doubles (five against Big Ten competition), the second most by a Big Ten freshman... one of only seven Big Ten players with six or more double-doubles... reached double-digit rebounds seven times, the second most by a Big Ten freshman... ranked first among Big Ten freshmen in blocks (41), second in rebounding (6.8) and third in scoring (11.0)... ranked third in Big Ten field goal percentage (.572) and seventh in blocks (1.3)... recorded double-double against lowa State with 12 points and 14 rebounds, almost notching triple-double with seven blocks... scored 22 points, while grabbing 13 rebounds and blocking a game-high six shots, in home game vs. #2 Ohio State... registered a game-high 12 rebounds and two blocks, and netted six points in home game vs. Northwestern... notched game highs with 20 points and 13 rebounds at #25 Minnesota... had a double-double in home win over Indiana, recording 20 points and 10 rebounds, also set career-highs in assists (two) and steals (two)... recorded a career-high 25 points at Michigan to go along with eight rebounds, making a career-high nine field goals (9-11)... posted a double-double in win at Indiana, with 20 points and a game-high 13 rebounds... tallied a double-double in overtime loss to Wisconsin, recording 13 points and 11 rebounds in a career-high 37 minutes... missed only two shot attempts (8-10 FG, 3-3 FT), while posting game highs in scoring (19) and rebounding (8) in home game vs. Michigan... recorded 17 points, seven rebounds, two assists and two blocks at Illinois, including making all seven free throw attempts... netted 11 points and eight rebounds in home win over #6 Purdue... letterwinner.

High school – Team captain and all-league as a senior... averaged 13 points and nine rebounds for the NEPSAC Class C runner-up Lions in 2009-10... netted 30 points in his team's first 2010 playoff game... played for the highly-regarded New York Gauchos AAU squad during the summer of 2009.

Personal – Born 5/29/92... pre-business major... parents are Carlos Basabe and Aloha Wilks... high school coach was David Lubick.





BASABE'S FAVORITES

Movie: Friday

TV Show: America's Next Top Model

Pro Team: Any team with Amare Stoudemire or Stephen Jackson
Snack: Skittles
Restaurant: Vincent's & Goodies

Web Site: worldstarhiphop.com
Band/Musician(s): Young Jeezy, Meek Mill,

Gucci Mane, Lupe


Technological Gadget: iPod **Celebrity:** Floyd Mayweather Jr.

CAREER BESTS

25 at Michigan, 1/30/11 **Points: Rebounds:** 14 vs. lowa State, 12/10/10 FGM: 9 at Michigan, 1/30/11 FGA: 14 vs. Iowa State, 12/10/10

3-pt FG: 3-pt FGA:

FTM: 8, 2x, last at Indiana, 2/5/11 FTA: 11 vs. Ohio State, 1/4/11 **Assists:** 2, 2x, last at Illinois, 2/26/11 Steals: 2 vs. Indiana, 1/23/11 7 vs. Iowa State, 12/10/10 **Blocks: Minutes:** 37 vs. Wisconsin, 2/9/11



ROY DEVYI


GUARD/FORWARD 6-6, 194, SOPHOMORE SOUTHFIELD, MICHIGAN **LATHRUP HS**



2010-11 Honors – Shared the team's Most Improved Award with teammate Andrew Brommer... 2010-11 – Played in all 31 contests, starting six games, including the last five... averaged 5.7 points, 2.4 rebounds, 1.3 assists and 19.1 minutes in 31 contests... averaged 5.0 points, 3.3 rebounds and 1.5 assists, as a starter, in six games... posted double minutes in 31 contests... averaged 5.0 points, 3.3 rebounds and 1.5 assists, as a starter, in six games... posted double figures five times... tallied seven points and grabbed five rebounds in debut vs. South Dakota State... notched nine points and three rebounds in victory against UL-Monroe... scored 11 points against Long Beach State... netted 11 points and snagged five rebounds at Wake Forest... recorded seven points and four rebounds against lowa State, including sinking both 3-point attempts... scored five crucial points down the stretch in road win at Drake... tallied nine points and a career-high two steals in home game vs. #23 Illinois... notched a career-high 18 points in home win over Indiana, tallying personal bests in both field goals made (eight) and field goals attempted (13)... matched a career high at Penn State with two 3-pointers... registered 12 points at Michigan, equaling a career high with two triples... credited with a career-high four assists in home win over Michigan State... scored 11 points in home game vs. Michigan... notched seven points, four rebounds and two assists at Michigan State. . . collected a career-high seven rebounds, along with three assists and four points, in home win over #6 Purdue... letterwinner.

High school – Two-time team MVP for Lathrup HS... averaged 24.5 points, eight rebounds, four assists and 2.5 steals his senior year... named to the 2010 Oakland County Dream Team... OAA first team honoree his senior campaign... netted 40 points in a playoff game... competed in the 2010 Michigan All-Star Game... averaged 22 points, nine rebounds, four assists and two steals his junior season... first team all-state and Oakland Red first team selection as a junior... honored with the Most Promising Prospect Award and was named to the MVP All-Star team at the 2008 Five-Star Robert Morris Summer Camp where he averaged a triple-double (28 points, 11 rebounds and 10 assists)... averaged 21 points, seven rebounds, two assists and two steals for his Detroit Family AAU squad.

Personal – Born 9/21/92... pre-business major... parents are Joi Thrash and Roy Marble... high school coach was Michael Avery... father Roy, is a three-time all-Big Ten performer and lowa MVP, and the Hawkeyes' all-time leading scorer (2,116).



MARBLE'S FAVORITES

Movie: He Got Game


TV Show: Fresh Prince of Bel-Air Pro Team: Oklahoma City Thunder

Restaurant: Red Lobster
Web Site: twitter.com
Band/Musician: Jay-Z, Yo Gotti, Rick Ross and Jadakiss
Hobbies: Video games and surfing the Internet
Technological Gadget: iPhone

Celebrity: Floyd Mayweather and Kobe Bryant

CAREER BESTS

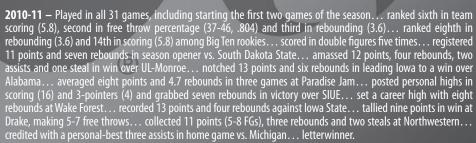
Points: 18 vs. Indiana, 1/23/11 **Rebounds:** 7 vs. Purdue, 3/5/11 8 vs. Indiana, 1/23/11 FGM: FGA: 13 vs. Indiana, 1/23/11 2, 3x, last at Michigan, 1/30/11 3-pt FG: 3-pt FGA: 3, 4x, last at Mich. State, 3/2/11 FTM: 5 vs. Long Beach State, 11/22/10 6, 3x, last at Mich. State, 3/2/11 FTA: **Assists:** 4 vs. Michigan State, 2/2/11 Steals: 2, 4x, last at Ohio State, 1/19/11 **Blocks:** 1, 2x, last at Illinois, 2/26/11 **Minutes:** 31, 2x, last at Mich. State, 3/2/11



ZACH

FORWARD 6-7, 232, SOPHOMORE **SIOUX CITY, IOWA BISHOP HEELAN HS**





High school — Helped lead Bishop Heelan HS to back-to-back state championships his junior and senior years... competed in four state tournaments... recognized on the state all-tournament team twice... three-time all-state, all-district, all-conference, all-city, all-Northwest and *Omaha World Herald* all-Western lowa honoree... named the Class 3A Player of the Year, Offensive Player of the Year by his team and was selected first team all-state, allleague, Northwest Iowa by the Omaha World Herald, first team by the Des Moines Register and captain of the state all-tournament team his senior campaign... averaged 19.1 points and 8.6 rebounds and dished out 126 assists his senior season... averaged 16.1 points, nine rebounds and 5.3 assists as a junior and 13.8 points and 6.8 rebounds his sophomore campaign... finished third in Sioux City career scoring with 1,317 points... basketball and football team captain... boasted a 35-4 record as a three-year starting quarterback... his team captured the state football title his junior year and finished runner-up as a sophomore... broke Sioux City's single-game (465 yards) and singleseason (2,461 yards) passing records his senior year... threw for 21 touchdowns his senior season... first team all-state quarterback in 2009 and third team all-state quarterback in 2007 and all-district, all-city and all-Northwest lowa in 2008... honor roll student.

Personal — Born 11/18/91... pre-business major... parents are Tim and Beth McCabe... high school coach was Tom Betz... father Tim played football at Morningside College.





MCCABE'S FAVORITES

Movies: Hangover II, No Strings Attached, Step Brothers,

TV Show(s): Entourage, That 70's Show

Pro Teams: Chicago Bulls, Indianapolis Colts
Snack: Snickers
Restaurant(s): Jimmy John's, Wig and Pen
Web Site: facebook.com
Band/Musician(s): Jason Alden, Zach Brown Band, Toby Keith, Chris Young, Eminem, Mac Miller, Wiz Khalifia

Hobbies: Hanging out with friends Technological Gadget(s): iPod, PS3


Celebrities: Megan Fox, Blake Griffin, Will Ferrell,

Zach Galifianakis

CAREER BESTS

16 vs. SIUE, 11/26/10 **Points: Rebounds:** 8 at Wake Forest, 11/30/10 6 vs. SIUE, 11/26/10 13 vs. SIUE, 11/26/10 FGM: FGA: 4 vs. SIUE, 11/26/10 3-pt FG: 3-pt FGA: 7 vs. SIUE, 11/26/10 FTM: 6 vs. Alabama, 11/20/10 FTA: 7 at Drake, 12/18/10 **Assists:** 3 vs. Michigan, 2/19/11 3 vs. Alabama, 11/20/10 Steals: **Blocks:** 1 at Purdue, 1/9/11

Minutes: 33 vs. South Dakota State, 11/14/10



FORWARD 6-4, 190, SOPHOMORE WATERLOO, IOWA **WATERLOO WEST HS**





Hawk Item — Non-scholarship athlete.


2010-11 — Saw action in three games... played a personal-high seven minutes in victory over SIU-Edwardsville, collecting an assist and a steal... letterwinner.

High school – Honorable mention all-conference selection . . . three-year basketball letterman for Waterloo West HS . . . team captain his senior season... academic honorable mention all-conference honoree.

Personal – Born 3/20/92... parents are Brad and Miki Cox... engineering major.

COX'S FAVORITES

Movie: Black Hawk Down
TV Show: Pardon the Interruption
Pro Team: Los Angeles Lakers
Snack: Granola Bar
Restaurant: Bourbon Street Web Site: espn.com
Band/Musician: Drake
Hobbies: Listening to music
Technological Gadget: iPod
Celebrity: Kobe Bryant



DARIUS

FORWARD 6-7, 190, REDSHIRT FRESHMAN CEDAR RAPIDS, IOWA LINN-MAR HS





Hawk Item — Non-scholarship athlete.


2010-11 — Red-shirted... letterwinner.


High school — Two-time lettermen for Linn-Mar High School, who boasted a 23-3 and 24-2 record his junior and senior seasons, respectively. . . averaged 5.7 points, three rebounds and one block, shooting at a 51-percent clip from the field his senior campaign. . . MVC Honorable Mention as a senior. . . four-year honor roll honoree.

Personal — Born 1/30/92... open major... parents are Greg Stokes and Julie Saddler... high school coach was Chris Robertson . . . father Greg, is a three-time all-Big Ten performer and ranks second in lowa career blocked shots (229) and third in scoring (1,768) playing from 1982-85 . . . sister Kiah is a freshman on the Connecticut women's basketball team.

STOKES' FAVORITES

Movie: Blue Streak
TV Show: SportsCenter
Pro Team: Denver Broncos
Restaurant: Cheesecake Factory
Band/Musician: Michael Jackson
Hobbies: Sports, movies and fishing
Celebrity: Beyoncé Knowles





BRANDE

GUARD 6-2, 170, SOPHOMORE PLEASANT HILL, IOWA DES MOINES CHRISTIAN HS





Hawk Item – Non-scholarship athlete.

2010-11 — Competed in four games... made all three field goal attempts, including two 3-pointers, and four free throws in scoring a personal-best 12 points in victory over SIU-Edwardsville... collected a steal and a rebound in win over UL-Monroe... letterwinner.

High school – Four-time all-conference and three-time all-state honoree at Des Moines Christian High School... 2010 lowa 2A Player of the Year... dished out 717 career assists, which is the second most by an lowa high school student-athlete... scored 2,145 career points, a total that ranks 20th best by an lowa high school student-athlete... two-time team captain... named team MVP as a senior... four-year starter at point guard for his high school team that posted a 93-11 combined record during his career... averaged 26.3 points, while shooting at a 61 percent clip from the field, and 6.6 assists his senior campaign... averaged 23.3 points and 7.6 assists as a junior... averaged 19.3 points, 7.7 assists his sophomore year... McDonald's All-American nominee... National Honor Society member.

Personal — Born 5/8/91... engineering major... parents are David and Danielle Stubbs... high school coach was his father, David Stubbs.



STUBBS' FAVORITES

Movie: Glory Road
TV Show: The Office
College Basketball Broadcaster/Analyst: Jay Bilas

Pro Team: Minnesota Vikings **Snack:** Reese's Peanut Butter Cups

Restaurant: Hu Hot Web Site: espn.com Band/Musician: Taylor Swift **Hobbies:** Jet skiing/water sports

Technological Gadget: Droid Celebrity: Michael Jordan

CAREER BESTS

Points: 12 vs. SIU-Edwardsville, 11/26/10 **Rebounds:** 1 vs. UL-Monroe, 11/16/10 **FGM:** 3 vs. SIU-Edwardsville, 11/26/10 FGA: 3 vs. SIU-Edwardsville, 11/26/10 3-pt. FG: 2 vs. SIU-Edwardsville, 11/26/10 3-pt. FGA: 2 vs. SIU-Edwardsville, 11/26/10 4 vs. SIU-Edwardsville, 11/26/10 FTM: 4 vs. SIU-Edwardsville, 11/26/10 FTA:

Assists:

Steals: 1 vs. UL-Monroe, 11/16/10

Blocks:

9 vs. SIU-Edwardsville, 11/26/10 Minutes:




CAR	66	D C		TIC.	TIC
CAR	EE	пэ	I VAN	шэ	

YEAR G/GS FG-A **PCT** 3-PT **PCT** FT-A **PCT** 0-D-RB **AVG** PF-DI AS TO BK **PTS AVG** Fresh. 4/0 .750 2-3 .667 4-4 1.000 0-1-1 0.3 0-0 12 3.0

IOSH 6-5, 190, FRESHMAN **CEDAR RAPIDS, IOWA WASHINGTON HS**





High school — Three-year starter and a senior captain for Washington High School... averaged a teambest 21.2 points and seven rebounds his senior season... led the state with 87 made 3-pointers in 2011... first team all-state, all-conference, all-metro (unanimous) and all-area his senior campaign... 2011 Class 4A Player of the Year... selected to play in the 2011 IBCA and Eastern lowa All-Star games... entered his senior season with a rivals.com rating of 118 in the country and considered the 36th-best shooting guard in the nation... averaged 16.3 points, five rebounds and two assists his junior campaign... tabbed second team all-state, all sub-state, and first team all-conference and all-metro in 2010... named his team's Offensive Player of the Year, ranked sixth in conference scoring, and first in 3-point percentage (third in the state) his junior year... averaged 12 points, three rebounds and two assists his sophomore campaign... an honorable mention all-conference honoree and was named the team's Clutch Performer of the Year and Co-Offensive Player of the Year in 2009... honorable mention all-league as a freshman... ranked seventh in the state in free throw percentage and 15th in 3-point percentage (2010)... also a member of the lowa Barnstormers, where he was recognized on five all-tournament teams, and helped the Barnstormers win five tournaments.

Personal – Born 4/1/92... sports management major... parents are Ted and Jane Oglesby... sister is Lindsey... high school coach was Brad Metzger.

OGLESBY'S FAVORITES

Movie: Hoosiers

TV Show: Two and a Half Men
College Basketball Broadcaster/Analyst: Dick Vitale
Pro Team: Oklahoma City Thunder
Snack: Cheez-Its
Restaurant: Hickory Park
Web Site: nikeid.com

Band/Musician: Dave Matthews Band

Hobbies: Reading and hanging out with friends



BODUNRIN GABRIEL

6-10, 225, FRESHMAN LONDON, ENGLAND **SUNRISE CHRISTIAN ACADEMY (KANSAS)**



High School -- Averaged 10.3 points, 8.3 rebounds, 4.2 blocks and 1.2 assists in 28 games his senior year... shot at a 72% clip from the field... helped Sunrise Christian Academy in Kansas to the National Association of Christian Athletes (NACA) Division I national title... NACA All-American... tabbed the Defensive MVP of the national tournament... recognized on the Colby Orange and Black All-Tournament team.

Personal — Born 12/29/1991... parents are Benson and Yvette Olaseni... journalism major... siblings include Folasade, Bamidele and Baderinna... high school coach was Kyle Linstead.





Movie: Borat
TV Show: Family Guy
College Basketball Broadcaster/Analyst: Dick Vitale
Pro Team: Chicago Bulls
Snack: Jaffa Cakes

Restaurant: Buffalo Wild Wings Web Site: facebook.com

Band/Musician(s): Lil Wayne

Hobbies: playing video games and watching movies
Technological Gadget: Blackberry and laptop
Celebrity: Will Smith





AARON

FORWARD 6-8, 225, FRESHMAN STRONGSVILLE, OHIO **STRONGSVILLE HS**





High school — Four-year lettermen and honor roll student... averaged a double-double his senior season with 23.1 points and 10 rebounds per contest... second-leading all-time scorer in Strongsville High School history... third team all-state, and first team Northeast Ohio Lakes all-District and all-conference in 2011... earned team MVP honors his junior and senior seasons... scored a team-high 19 points and was named MVP of the Ohio vs. Kentucky all-star games... tallied a team-high 26 points in the Ohio North-South All-Star game... *The Post's* 2011 Boys Basketball Player of the Year... entered his senior season as a preseason second team all-Ohio selection by *Rise Magazine*... helped his high school to back-to-back runner-up finishes and reach the district levels his sophomore and junior seasons... averaged 16 points, 11 rebounds, five assists and three blocks as a sophomore while being recognized on the second team all-conference and all-district squads... averaged 19.9 points, 15 rebounds, seven assists and five blocks while earning first team all-league and all-district accolades his junior campaign... tabbed MVP of a national holiday tournament in Orlando in 2010... also played AAU basketball the last two years with the Ohio Basketball Club.

Personal — Born 9/10/92... pre-business studies major... parents are Rick White and Deb Kuntz... has one brother, Brian . . . high school coach was Joe Lynch.



College Basketball Broadcaster/Analyst: Dick Vitale Pro Team: Cleveland Cavaliers Snack: Tortilla chips Restaurant: Chipotle Website: twitter.com

Band/Musician: John Legend Hobbies: pool and video games Technological Device: iPhone

Celebrity: Scottie Pippen and Dirk Nowitzki





KYLE 6-2, 175, FRESHMAN **CEDAR FALLS, IOWA NORTHERN UNIVERSITY HS**



High School - Three-year starter and three-time all-state, all-district, all-conference and all-metro honoree for High School — Three-year starter and three-time all-state, all-district, all-conference and all-metro honoree for Northern University High School basketball team... school record holder in career steals (261), assists (264) and 3-pointers (187) and single-season steals (114)... team captain and team MVP his senior year... 2010 NICL East Player of the Year and lowa Class 1A Player of the Year... led all classes in scoring at the 2010 state tournament with 77 points and was recognized on the all-tournament squad... 2010 IBCA All-Star selection... averaged 18.3 points, 4.1 steals and 3.1 assists in leading his team to a league championship and fourth place at state... his team captured both the state and conference championship his freshman year... a three-sport letterwinner, also lettering in football and baseball... two-time all-metro (2008 and 2009) and an all-state (2009) honoree as the team's quarterback... threw for a school-record 451 yards in a game and 2,205 yards in 2009... three-time all-state and four-time all-conference honoree playing shortstop and pitcher... 2011 Conference Pitcher of the Year... helped lead his baseball team to back-to-back league titles (2009 and 2010)... holds baseball school records in career hits (202), runs (162), stolen bases (117), and pitching wins (27) and strikeouts (250), and single-season hits (59), RBI (51), ERA (1.47)... recognized on the Honor Roll twice... wins (27) and strikeouts (250), and single-season hits (59), RBI (51), ERA (1.47)... recognized on the Honor Roll twice... 2011 Endeavour Award recipient.



Personal — Born 5/19/93... parents are Brent and Laurie Denning... open major... siblings include older brother Brad and younger sister Taylor... father played baseball at lowa Central... brother Brad played baseball at NIACC... cousin Scott played baseball for the Los Angeles Dodgers... high school coach was Paul Elser.

DENNING'S FAVORITES

Movie: Grown Ups
TV Show: South Park and Family Guy
College Basketball Broadcaster/Analyst: Dick Vitale **Pro Team:** Chicago Cubs, Denver Broncos and Phoenix Suns

Snack: Lemons **Restaurant:** Applebee's

Web Site: espn.com

Band/Musician(s): Eminem

Hobbies: Playing sports, hanging out with friends and family and watching

movies
Technological Gadget: Cell phone

Celebrity: Steve Nash



STEVEN

6-0, 160, FRESHMAN **AUBURN HILLS, MICHIGAN WEST BLOOMFIELD HS**



High School — Two-time team captain for West Bloomfield High School... led his team in assists his sophomore through senior seasons... named team MVP his senior year... averaged 14 points, five assists and three steals as a senior... averaged 11 points, six assists and four rebounds his junior campaign... averaged seven assists and five points as a sophomore... helped lead his team to a conference title and sixth place finish at state in 2008... member of the Powerstrok AAU squad... Five Star Camp All-Star and Champion... also lettered in cross country and track... Honor

Personal — Born 4/24/92... parents are Kenneth McCarty and Deborah Anderson... open major... siblings include older brother Kenny McCarty, Jr... father played basketball at Sacramento State... cousin is classmate and teammate Roy Devyn Marble... uncle is former Hawkeye Roy Marble... high school coach was Andre White.




MCCARTY'S FAVORITES Movie: Paid in Full TV Channel: BTN

Pro Team: Los Angeles Lakers **Snack:** Sugar babies

Restaurant: Ocean Prime

Web Site: worldstarrhiphop.com
Band/Musician(s): Maybach Music Group
Hobbies: Relaxing
Technological Gadget: iPad
Celebrity: Mike Epps







DEVON ARCHIE 2010-11															
Opponent	Min.	FG-FGA	PCT	3-PT. FG	PCT	FT-FTA	PCT	REB	PF	Α	TO	BLK	STL	PTS	
Louisiana Monroe	7	1-2	.500	0-0	.000	0-0	.000	2	0	1	0	0 0	0	2	
vs. Xavier	, 14	3-4	.750	0-0	.000	4-7	.571	11	3	0	1	0	0	10	
vs. Advier vs. Alabama	8	3- 4 1-3	.333	0-0	.000	4-7 0-2	.000	2	0	0	0	0	0	2	
vs. Long Beach State	10	1-1	1.000	0-0	.000	0-2	.000	5	0	2	0	1	1	2	
SIU Edwardsville	21	3-5	.600	0-0	.000	0-0 2-5	.400	5 7	1	0	-	0	1	8	
								1		-	2	-			
at Wake Forest	4	0-0	.000	0-0	.000	0-0	.000		0	0	0	0	0	0	
Idaho State	6	0-1	.000	0-0	.000	0-2	.000	4	0	0	2	0	0	0	
Iowa State	1	0-0	.000	0-0	.000	0-0	.000	0	0	0	0	0	0	0	
at Drake	2	0-0	.000	0-0	.000	0-0	.000	0	0	0	0	0	0	0	
Louisiana Tech	6	0-0	.000	0-0	.000	0-0	.000	1	1	0	0	0	0	0	
Illinois	1	0-0	.000	0-0	.000	0-0	.000	0	0	0	0	0	0	0	
Ohio State	1	0-0	.000	0-0	.000	0-0	.000	0	0	0	0	0	0	0	
at Purdue	20	1-2	.500	0-0	.000	0-0	.000	8	1	1	0	3	0	2	
Northwestern	11	1-1	1.000	0-0	.000	0-0	.000	0	2	2	0	1	2	2	
at Minnesota	5	0-0	.000	0-0	.000	0-0	.000	2	2	0	0	0	0	0	
at Ohio State	6	1-1	1.000	0-0	.000	0-0	.000	2	1	1	3	0	0	2	
Indiana	2	0-0	.000	0-0	.000	0-0	.000	2	1	0	0	0	0	0	
at Michigan	13	2-3	.667	0-0	.000	0-3	.000	4	1	0	0	0	0	4	
Michigan State	14	0-1	.000	0-0	.000	0-0	.000	6	0	Ö	1	1	Ö	0	
at Indiana	3	0-0	.000	0-0	.000	0-1	.000	0	1	0	i	0	0	0	
at Northwestern	10	1-2	.500	0-0	.000	0-2	.000	3	Ó	1	Ö	0	0	2	
Purdue	10	1-2	.500	0-0	.000	0-2	.000	3	1	0	0	1	1	2	
vs. Michigan State	9	0-4	.000	0-0	.000	0-1	.000	3	0	0	0	0	1	0	
Totals = 23 games	1 84	16-32	.500	0-0 0-0	.000 .000	6-23	.000 .261	66	15	8	1 0	7	6	38	
iviais = 25 gaines	8.0	10-32	.500	0-0	.000	0-23	.201	2.9	13	0	10	,	0	38 1.7	
	0.0							2.7						1./	
MELSAHN BASA	BE														
2010-11	J.														
	Min.	FG-FGA	PCT	3-PT. FG	PCT	FT-FTA	PCT	REB	PF	Α	TO	BLK	STL	PTS	
Opponent															
South Dakota State	24	1-5	.200	0-0	.000	2-2	1.000	9 11	4	0	4	1	0	4	
Louisiana Monroe	31	3-7	.429	0-0	.000	1-3	.333	11	4	0	4	3	0	7	
vs. Xavier	17	4-5	.800	0-0	.000	2-2	1.000	2	4	0	0	0	0	10	
vs. Alabama	11	0-1	.000	0-0	.000	0-4	.000	3	2	0	2	1	0	0	
vs. Long Beach State	16	2-3	.667	0-0	.000	1-2	.500	2	1	0	2	0	0	5	
SIU Edwardsville	21	3-5	.600	0-0	.000	7-8	.875	8	3	1	3	2	0	13	
at Wake Forest	28	6-9	.667	0-0	.000	1-1	1.000	8	2	0	2	2	1	13	
Idaho State	19	3-4	.750	0-0	.000	2-2	1.000	4	3	0	2	0	1	8	
Northern Iowa	27	6-8	.750	0-0	.000	2-6	.333	7	1	0	0	0	0	14	
Iowa State	31		.429	0-0	.000	0-4	.000	14	2	1	2	7	1	12	
	21	6-14	.429			ГС			4	_				_	
at Drake	21	6-14 2-5	.429	0-0	.000	5-6	.833	5	4	0	2	0	1	9	
				0-0 0-0	.000 .000	3-0 1-1	.833 1.000	5 3	3	0	2 1	0 2	1	9 7	
at Drake	21	2-5	.400						-	-		-			
at Drake Louisiana Tech	21 26 12	2-5 3-5	.400 .600 .400	0-0	.000 .000	1-1	1.000	3	3	0	1 1	2	i	7	
at Drake Louisiana Tech Illinois	21 26	2-5 3-5 2-5	.400 .600 .400 .538	0-0 0-0	.000 .000 .000	1-1 0-0	1.000 .000	3 2	3	0	1	2	1	7	
at Drake Louisiana Tech Illinois Ohio State at Purdue	21 26 12 32 19	2-5 3-5 2-5 7-13 1-5	.400 .600 .400 .538 .200	0-0 0-0 0-0 0-0	.000 .000 .000	1-1 0-0 8-11 6-6	1.000 .000 .727 1.000	3 2 13 3	3 3 3 0	0 0 0	1 1 2 4	2 0 6 0	1 0 0	7 4 22 8	
at Drake Louisiana Tech Illinois Ohio State at Purdue Northwestern	21 26 12 32 19 21	2-5 3-5 2-5 7-13 1-5 3-3	.400 .600 .400 .538 .200 1.000	0-0 0-0 0-0 0-0 0-0	.000 .000 .000 .000	1-1 0-0 8-11 6-6 6-6	1.000 .000 .727 1.000 1.000	3 2 13 3 12	3 3 3 0 1	0 0 0 0	1 1 2	2 0 6 0 2	1 0 0 0	7 4 22 8 6	
at Drake Louisiana Tech Illinois Ohio State at Purdue Northwestern at Minnesota	21 26 12 32 19 21 35	2-5 3-5 2-5 7-13 1-5 3-3 8-12	.400 .600 .400 .538 .200 1.000	0-0 0-0 0-0 0-0 0-0 0-0	.000 .000 .000 .000 .000	1-1 0-0 8-11 6-6 6-6 4-5	1.000 .000 .727 1.000 1.000 .800	3 2 13 3 12 13	3 3 3 0 1 4	0 0 0 0 0	1 1 2 4 3 1	2 0 6 0 2	1 0 0 0 0	7 4 22 8 6 20	
at Drake Louisiana Tech Illinois Ohio State at Purdue Northwestern at Minnesota at Ohio State	21 26 12 32 19 21 35 25	2-5 3-5 2-5 7-13 1-5 3-3 8-12 5-10	.400 .600 .400 .538 .200 1.000 .667	0-0 0-0 0-0 0-0 0-0 0-0 0-0	.000 .000 .000 .000 .000 .000	1-1 0-0 8-11 6-6 6-6 4-5 1-2	1.000 .000 .727 1.000 1.000 .800 .500	3 2 13 3 12 13 4	3 3 3 0 1 4 3	0 0 0 0 0 0	1 1 2 4 3 1 4	2 0 6 0 2 0	1 0 0 0 0 0	7 4 22 8 6 20 11	
at Drake Louisiana Tech Illinois Ohio State at Purdue Northwestern at Minnesota at Ohio State Indiana	21 26 12 32 19 21 35 25 28	2-5 3-5 2-5 7-13 1-5 3-3 8-12 5-10 7-10	.400 .600 .400 .538 .200 1.000 .667 .500	0-0 0-0 0-0 0-0 0-0 0-0 0-0 0-0	.000 .000 .000 .000 .000 .000	1-1 0-0 8-11 6-6 6-6 4-5 1-2 6-8	1.000 .000 .727 1.000 1.000 .800 .500	3 2 13 3 12 13 4 10	3 3 3 0 1 4 3 3	0 0 0 0 0 1 0 2	1 1 2 4 3 1 4 5	2 0 6 0 2 0 0 2	1 0 0 0 0 0 0	7 4 22 8 6 20 11 20	
at Drake Louisiana Tech Illinois Ohio State at Purdue Northwestern at Minnesota at Ohio State Indiana at Penn State	21 26 12 32 19 21 35 25 28 20	2-5 3-5 2-5 7-13 1-5 3-3 8-12 5-10 7-10 1-4	.400 .600 .400 .538 .200 1.000 .667 .500 .700	0-0 0-0 0-0 0-0 0-0 0-0 0-0 0-0 0-0	.000 .000 .000 .000 .000 .000 .000	1-1 0-0 8-11 6-6 6-6 4-5 1-2 6-8 2-2	1.000 .000 .727 1.000 1.000 .800 .500 .750 1.000	3 2 13 3 12 13 4 10 2	3 3 3 0 1 4 3 3	0 0 0 0 0 1 0 2	1 1 2 4 3 1 4 5	2 0 6 0 2 0 0 2	1 0 0 0 0 0 0 0 2	7 4 22 8 6 20 11 20 4	
at Drake Louisiana Tech Illinois Ohio State at Purdue Northwestern at Minnesota at Ohio State Indiana at Penn State at Michigan	21 26 12 32 19 21 35 25 28 20 32	2-5 3-5 2-5 7-13 1-5 3-3 8-12 5-10 7-10 1-4 9-11	.400 .600 .400 .538 .200 1.000 .667 .500 .700 .250	0-0 0-0 0-0 0-0 0-0 0-0 0-0 0-0 0-0	.000 .000 .000 .000 .000 .000 .000 .00	1-1 0-0 8-11 6-6 6-6 4-5 1-2 6-8 2-2 7-8	1.000 .000 .727 1.000 1.000 .800 .500 .750 1.000	3 2 13 3 12 13 4 10 2 8	3 3 0 1 4 3 3 1 2	0 0 0 0 0 1 0 2 1	1 1 2 4 3 1 4 5 1 0	2 0 6 0 2 0 0 2 0 2	1 0 0 0 0 0 0 0 2 1	7 4 22 8 6 20 11 20 4 25	
at Drake Louisiana Tech Illinois Ohio State at Purdue Northwestern at Minnesota at Ohio State Indiana at Penn State at Michigan Michigan State	21 26 12 32 19 21 35 25 28 20 32 20	2-5 3-5 2-5 7-13 1-5 3-3 8-12 5-10 7-10 1-4 9-11 2-6	.400 .600 .400 .538 .200 1.000 .667 .500 .700 .250 .818	0-0 0-0 0-0 0-0 0-0 0-0 0-0 0-0 0-0 0-0	.000 .000 .000 .000 .000 .000 .000 .00	1-1 0-0 8-11 6-6 6-6 4-5 1-2 6-8 2-2 7-8 0-0	1.000 .000 .727 1.000 1.000 .800 .500 .750 1.000 .875	3 2 13 3 12 13 4 10 2 8 3	3 3 3 0 1 4 3 3 1 2 3	0 0 0 0 0 1 0 2 1 0	1 1 2 4 3 1 4 5 1 0	2 0 6 0 2 0 0 2 0 2 2	1 0 0 0 0 0 0 0 2 1 1	7 4 22 8 6 20 11 20 4 25 4	
at Drake Louisiana Tech Illinois Ohio State at Purdue Northwestern at Minnesota at Ohio State Indiana at Penn State at Michigan Michigan State at Indiana	21 26 12 32 19 21 35 25 28 20 32 20 35	2-5 3-5 2-5 7-13 1-5 3-3 8-12 5-10 7-10 1-4 9-11 2-6 6-10	.400 .600 .400 .538 .200 1.000 .667 .500 .700 .250 .818 .333	0-0 0-0 0-0 0-0 0-0 0-0 0-0 0-0 0-0 0-0	.000 .000 .000 .000 .000 .000 .000 .00	1-1 0-0 8-11 6-6 6-6 4-5 1-2 6-8 2-2 7-8 0-0 8-9	1.000 .000 .727 1.000 1.000 .800 .500 .750 1.000 .875 .000	3 2 13 3 12 13 4 10 2 8 3 13	3 3 3 0 1 4 3 3 1 2 3 4	0 0 0 0 0 1 0 2 1 0 0	1 1 2 4 3 1 4 5 1 0 0	2 0 6 0 2 0 0 2 0 2 0 2 1	1 0 0 0 0 0 0 0 2 1 1 0	7 4 22 8 6 20 11 20 4 25 4 20	
at Drake Louisiana Tech Illinois Ohio State at Purdue Northwestern at Minnesota at Ohio State Indiana at Penn State at Michigan Michigan State at Indiana Wisconsin	21 26 12 32 19 21 35 25 28 20 32 20 35 37	2-5 3-5 2-5 7-13 1-5 3-3 8-12 5-10 7-10 1-4 9-11 2-6 6-10 6-11	.400 .600 .400 .538 .200 1.000 .667 .500 .700 .250 .818 .333 .600	0-0 0-0 0-0 0-0 0-0 0-0 0-0 0-0 0-0 0-0	.000 .000 .000 .000 .000 .000 .000 .00	1-1 0-0 8-11 6-6 6-6 4-5 1-2 6-8 2-2 7-8 0-0 8-9 1-1	1.000 .000 .727 1.000 1.000 .800 .500 .750 1.000 .875 .000	3 2 13 3 12 13 4 10 2 8 3 13	3 3 3 0 1 4 3 3 1 2 3 4 0	0 0 0 0 0 1 0 2 1 0 0 0	1 1 2 4 3 1 4 5 1 0 0 4 2	2 0 6 0 2 0 0 2 0 2 0 2 1 3	1 0 0 0 0 0 0 0 2 1 1 1 0	7 4 22 8 6 20 11 20 4 25 4 20 13	
at Drake Louisiana Tech Illinois Ohio State at Purdue Northwestern at Minnesota at Ohio State Indiana at Penn State at Michigan Michigan State at Indiana Wisconsin Minnesota	21 26 12 32 19 21 35 25 28 20 32 20 35 37	2-5 3-5 2-5 7-13 1-5 3-3 8-12 5-10 7-10 1-4 9-11 2-6 6-10 6-11 2-4	.400 .600 .400 .538 .200 1.000 .667 .500 .700 .250 .818 .333 .600 .454	0-0 0-0 0-0 0-0 0-0 0-0 0-0 0-0 0-0 0-0	.000 .000 .000 .000 .000 .000 .000 .00	1-1 0-0 8-11 6-6 6-6 4-5 1-2 6-8 2-2 7-8 0-0 8-9 1-1 0-0	1.000 .000 .727 1.000 1.000 .800 .500 .750 1.000 .875 .000 .889 1.000	3 2 13 3 12 13 4 10 2 8 3 13 11 4	3 3 3 0 1 4 3 3 1 2 3 4 0 5	0 0 0 0 0 1 0 2 1 0 0 0	1 1 2 4 3 1 4 5 1 0 0 4 2 1	2 0 6 0 2 0 0 2 0 2 2 0 2 2 0 2 2 0 2 0	1 0 0 0 0 0 0 0 2 1 1 1 0 0	7 4 22 8 6 20 11 20 4 25 4 20 13 4	
at Drake Louisiana Tech Illinois Ohio State at Purdue Northwestern at Minnesota at Ohio State Indiana at Penn State at Michigan Michigan State at Indiana Wisconsin Minnesota at Northwestern	21 26 12 32 19 21 35 25 28 20 32 20 35 37 17 20	2-5 3-5 2-5 7-13 1-5 3-3 8-12 5-10 7-10 1-4 9-11 2-6 6-10 6-11 2-4 6-11	.400 .600 .400 .538 .200 1.000 .667 .500 .700 .250 .818 .333 .600 .454	0-0 0-0 0-0 0-0 0-0 0-0 0-0 0-0 0-0 0-0	.000 .000 .000 .000 .000 .000 .000 .00	1-1 0-0 8-11 6-6 6-6 4-5 1-2 6-8 2-2 7-8 0-0 8-9 1-1 0-0 1-2	1.000 .000 .727 1.000 1.000 .800 .500 .750 1.000 .875 .000 .889 1.000	3 2 13 3 12 13 4 10 2 8 3 13 11 4 7	3 3 3 0 1 4 3 3 1 2 2 3 4 0 5 4	0 0 0 0 0 1 0 2 1 0 0 0 0	1 1 2 4 3 1 4 5 1 0 0 4 2 1	2 0 6 0 2 0 0 2 0 2 2 1 3 0 1	1 0 0 0 0 0 0 0 2 1 1 1 0 0	7 4 22 8 6 20 11 20 4 25 4 20 13 4 21	
at Drake Louisiana Tech Illinois Ohio State at Purdue Northwestern at Minnesota at Ohio State Indiana at Penn State at Michigan Michigan State at Indiana Wisconsin Minnesota at Northwestern Michigan	21 26 12 32 19 21 35 25 28 20 32 20 35 37 17 20 34	2-5 3-5 2-5 7-13 1-5 3-3 8-12 5-10 7-10 1-4 9-11 2-6 6-10 6-11 2-4 6-11 8-10	.400 .600 .400 .538 .200 1.000 .667 .500 .700 .250 .818 .333 .600 .454	0-0 0-0 0-0 0-0 0-0 0-0 0-0 0-0 0-0 0-0	.000 .000 .000 .000 .000 .000 .000 .00	1-1 0-0 8-11 6-6 6-6 4-5 1-2 6-8 2-2 7-8 0-0 8-9 1-1 0-0 1-2 3-3	1.000 .000 .727 1.000 1.000 .500 .750 1.000 .875 .000 .889 1.000 .500	3 2 13 3 12 13 4 10 2 8 3 13 11 4 7	3 3 3 0 1 4 4 3 3 1 2 3 4 0 5 4 0 0 5	0 0 0 0 0 0 1 1 0 2 1 0 0 0 0	1 1 2 4 3 1 4 5 1 0 0 4 2 1 0	2 0 6 0 2 0 0 2 0 2 2 2 1 3 0 0	1 0 0 0 0 0 0 0 2 1 1 1 0 0 0	7 4 22 8 6 20 11 20 4 25 4 20 13 4 13	
at Drake Louisiana Tech Illinois Ohio State at Purdue Northwestern at Minnesota at Ohio State Indiana at Penn State at Michigan Michigan State at Indiana Wisconsin Minnesota at Northwestern Michigan at Illinois	21 26 12 32 19 21 35 25 28 20 32 20 35 37 17 20 34 30	2-5 3-5 2-5 7-13 1-5 3-3 8-12 5-10 7-10 1-4 9-11 2-6 6-10 6-11 2-4 6-11 8-10 5-9	.400 .600 .400 .538 .200 1.000 .667 .500 .700 .250 .818 .333 .600 .454 .500 .545 .800	0-0 0-0 0-0 0-0 0-0 0-0 0-0 0-0 0-0 0-0	.000 .000 .000 .000 .000 .000 .000 .00	1-1 0-0 8-11 6-6 6-6 4-5 1-2 6-8 2-2 7-8 0-0 8-9 1-1 0-0 1-2 3-3 7-7	1.000 .000 .727 1.000 1.000 .500 .750 1.000 .875 .000 .889 1.000 .500 .500	3 2 13 3 12 13 4 10 2 8 3 13 11 4 7	3 3 3 0 1 4 4 3 3 1 2 3 4 0 5 4 0 0 5 4 0 0 0 0 0 0 0 0 0 0 0 0	0 0 0 0 0 0 1 1 0 2 1 0 0 0 0 0 0 0 0 0	1 1 2 4 3 1 4 5 1 0 0 4 2 1 0 1 5	2 0 6 0 2 0 0 2 0 2 2 1 3 0 1	1 0 0 0 0 0 0 0 2 1 1 1 0 0 0	7 4 22 8 6 20 11 20 4 25 4 20 13 4 13 19 17	
at Drake Louisiana Tech Illinois Ohio State at Purdue Northwestern at Minnesota at Ohio State Indiana at Penn State at Michigan Michigan State at Indiana Wisconsin Minnesota at Northwestern Michigan at Illinois at Michigan State	21 26 12 32 19 21 35 25 28 20 32 20 35 37 17 20 34 30 25	2-5 3-5 2-5 7-13 1-5 3-3 8-12 5-10 7-10 1-4 9-11 2-6 6-10 6-11 2-4 6-11 8-10 5-9 6-9	.400 .600 .400 .538 .200 1.000 .667 .500 .700 .250 .818 .333 .600 .454 .500 .545 .800	0-0 0-0 0-0 0-0 0-0 0-0 0-0 0-0 0-0 0-0	.000 .000 .000 .000 .000 .000 .000 .00	1-1 0-0 8-11 6-6 6-6 4-5 1-2 6-8 2-2 7-8 0-0 8-9 1-1 0-0 1-2 3-3 7-7 1-5	1.000 .000 .727 1.000 1.000 .800 .500 .750 1.000 .875 .000 .889 1.000 .500 .500	3 2 13 3 12 13 4 10 2 8 3 13 11 4 7 8 7	3 3 3 0 1 4 4 3 3 1 2 3 4 0 5 4 0 0 5 4 0 0 0 0 0 0 0 0 0 0 0 0	0 0 0 0 0 1 0 2 1 0 0 0 0 0 0 0 0 0 0 0	1 1 2 4 3 1 4 5 1 0 0 4 2 1 0 1 5 2	2 0 6 0 2 0 0 2 0 2 2 1 3 0 0 2 1	1 0 0 0 0 0 0 0 2 1 1 1 0 0 0 0 0	7 4 22 8 6 20 11 20 4 25 4 20 13 4 13 19 17 13	
at Drake Louisiana Tech Illinois Ohio State at Purdue Northwestern at Minnesota at Ohio State Indiana at Penn State at Michigan Michigan State at Indiana Wisconsin Minnesota at Northwestern Michigan at Illinois at Michigan State	21 26 12 32 19 21 35 25 28 20 32 20 35 37 17 20 34 30	2-5 3-5 2-5 7-13 1-5 3-3 8-12 5-10 7-10 1-4 9-11 2-6 6-10 6-11 2-4 6-11 8-10 5-9	.400 .600 .400 .538 .200 1.000 .667 .500 .250 .818 .333 .600 .454 .500 .545 .800	0-0 0-0 0-0 0-0 0-0 0-0 0-0 0-0 0-0 0-0	.000 .000 .000 .000 .000 .000 .000 .00	1-1 0-0 8-11 6-6 6-6 4-5 1-2 6-8 2-2 7-8 0-0 8-9 1-1 0-0 1-2 3-3 7-7 1-5 1-2	1.000 .000 .727 1.000 1.000 .500 .750 1.000 .875 .000 .889 1.000 .500 .500	3 2 13 3 12 13 4 10 2 8 3 13 11 4 7	3 3 3 0 1 4 4 3 3 1 2 3 4 0 5 4 0 0 5 4 0 0 0 0 0 0 0 0 0 0 0 0	0 0 0 0 0 0 1 1 0 2 1 0 0 0 0 0 0 0 0 0	1 1 2 4 3 1 4 5 1 0 0 4 2 1 0 1 5	2 0 6 0 2 0 0 2 0 2 2 1 3 0 1	1 0 0 0 0 0 0 0 2 1 1 1 0 0 0	7 4 22 8 6 20 11 20 4 25 4 20 13 4 13 19 17	
at Drake Louisiana Tech Illinois Ohio State at Purdue Northwestern at Minnesota at Ohio State Indiana at Penn State at Michigan Michigan State at Indiana Wisconsin Minnesota at Northwestern Michigan at Illinois at Michigan State	21 26 12 32 19 21 35 25 28 20 32 20 35 37 17 20 34 30 25	2-5 3-5 2-5 7-13 1-5 3-3 8-12 5-10 7-10 1-4 9-11 2-6 6-10 6-11 2-4 6-11 8-10 5-9 6-9	.400 .600 .400 .538 .200 1.000 .667 .500 .700 .250 .818 .333 .600 .454 .500 .545 .800	0-0 0-0 0-0 0-0 0-0 0-0 0-0 0-0 0-0 0-0	.000 .000 .000 .000 .000 .000 .000 .00	1-1 0-0 8-11 6-6 6-6 4-5 1-2 6-8 2-2 7-8 0-0 8-9 1-1 0-0 1-2 3-3 7-7 1-5	1.000 .000 .727 1.000 1.000 .800 .500 .750 1.000 .875 .000 .889 1.000 .500 .500	3 2 13 3 12 13 4 10 2 8 3 13 11 4 7 8 7	3 3 3 0 1 4 4 3 3 1 2 3 4 0 5 4 0 0 5 4 0 0 0 0 0 0 0 0 0 0 0 0	0 0 0 0 0 1 0 2 1 0 0 0 0 0 0 0 0 0 0 0	1 1 2 4 3 1 4 5 1 0 0 4 2 1 0 1 5 2	2 0 6 0 2 0 0 2 0 2 2 1 3 0 0 2 1	1 0 0 0 0 0 0 0 2 1 1 1 0 0 0 0 0	7 4 22 8 6 20 11 20 4 25 4 20 13 4 13 19 17 13	
at Drake Louisiana Tech Illinois Ohio State at Purdue Northwestern at Minnesota at Ohio State Indiana at Penn State at Michigan Michigan State at Indiana Wisconsin Minnesota at Northwestern Michigan at Illinois at Michigan State	21 26 12 32 19 21 35 25 28 20 32 20 35 37 17 20 34 30 25 31	2-5 3-5 2-5 7-13 1-5 3-3 8-12 5-10 7-10 1-4 9-11 2-6 6-10 6-11 2-4 6-11 8-10 5-9 6-9 5-10	.400 .600 .400 .538 .200 1.000 .667 .500 .250 .818 .333 .600 .454 .500 .545 .800	0-0 0-0 0-0 0-0 0-0 0-0 0-0 0-0 0-0 0-0	.000 .000 .000 .000 .000 .000 .000 .00	1-1 0-0 8-11 6-6 6-6 4-5 1-2 6-8 2-2 7-8 0-0 8-9 1-1 0-0 1-2 3-3 7-7 1-5 1-2	1.000 .000 .727 1.000 1.000 .800 .500 .750 1.000 .875 .000 .889 1.000 .000 .500 1.000	3 2 13 3 12 13 4 10 2 8 3 13 11 4 7 8 7	3 3 3 0 1 4 4 3 3 1 2 3 4 0 5 4 0 0 5 3 3 3 3	0 0 0 0 0 1 0 2 1 0 0 0 0 0 0 0 0 0 0 0	1 1 2 4 3 1 4 5 1 0 0 4 2 1 0 1 5 2 2 2	2 0 6 0 2 0 0 2 2 2 1 3 0 0 2 2 1 1 0 0 2 1	1 0 0 0 0 0 0 0 0 2 1 1 1 0 0 0 0 0 0 0	7 4 22 8 6 20 11 20 4 25 4 20 13 4 13 19 17 13 11	
at Drake Louisiana Tech Illinois Ohio State at Purdue Northwestern at Minnesota at Ohio State Indiana at Penn State at Michigan Michigan State at Indiana Wisconsin Minnesota at Northwestern Michigan at Northwestern Michigan at Illinois at Michigan State Purdue vs. Michigan State	21 26 12 32 19 21 35 25 28 20 32 20 35 37 17 20 34 30 25 31	2-5 3-5 2-5 7-13 1-5 3-3 8-12 5-10 7-10 1-4 9-11 2-6 6-10 6-11 2-4 6-11 8-10 5-9 6-9 5-10 3-5	.400 .600 .400 .538 .200 1.000 .667 .500 .250 .818 .333 .600 .454 .500 .545 .800	0-0 0-0 0-0 0-0 0-0 0-0 0-0 0-0 0-0 0-0	.000 .000 .000 .000 .000 .000 .000 .00	1-1 0-0 8-11 6-6 6-6 4-5 1-2 6-8 2-2 7-8 0-0 8-9 1-1 0-0 1-2 3-3 7-7 1-5 1-2 0-0	1.000 .000 .727 1.000 1.000 .800 .500 .750 1.000 .875 .000 .889 1.000 .500 1.000 .500	3 2 13 3 12 13 4 10 2 8 3 13 11 4 7 8 7	3 3 3 0 1 4 4 3 3 1 2 3 4 0 5 4 0 0 5 3 3 3 3 3 3 3 3 3 3 3 3 3 3 3 3 3	0 0 0 0 0 1 0 2 1 0 0 0 0 0 0 0 0 0 0 0	1 1 2 4 3 1 4 5 1 0 0 4 2 1 0 1 5 2 2 3	2 0 6 0 2 0 0 2 2 2 1 3 0 0 2 2 1 1 0 0 2	1 0 0 0 0 0 0 0 0 2 1 1 1 0 0 0 0 0 0 0	7 4 22 8 6 20 11 20 4 25 4 20 13 4 13 19 17 13 11 6	
at Drake Louisiana Tech Illinois Ohio State at Purdue Northwestern at Minnesota at Ohio State Indiana at Penn State at Michigan Michigan State at Indiana Wisconsin Minnesota at Northwestern Michigan at Northwestern Michigan at Illinois at Michigan State Purdue vs. Michigan State	21 26 12 32 19 21 35 25 28 20 32 20 35 37 17 20 34 30 25 31 14 759 24.5	2-5 3-5 2-5 7-13 1-5 3-3 8-12 5-10 7-10 1-4 9-11 2-6 6-10 6-11 2-4 6-11 8-10 5-9 6-9 5-10 3-5	.400 .600 .400 .538 .200 1.000 .667 .500 .250 .818 .333 .600 .454 .500 .545 .800	0-0 0-0 0-0 0-0 0-0 0-0 0-0 0-0 0-0 0-0	.000 .000 .000 .000 .000 .000 .000 .00	1-1 0-0 8-11 6-6 6-6 4-5 1-2 6-8 2-2 7-8 0-0 8-9 1-1 0-0 1-2 3-3 7-7 1-5 1-2 0-0	1.000 .000 .727 1.000 1.000 .800 .500 .750 1.000 .875 .000 .889 1.000 .500 1.000 .500	3 2 13 3 12 13 4 10 2 8 3 13 11 4 7 8 7 4 8 7	3 3 3 0 1 4 4 3 3 1 2 3 4 0 5 4 0 0 5 3 3 3 3 3 3 3 3 3 3 3 3 3 3 3 3 3	0 0 0 0 0 1 0 2 1 0 0 0 0 0 0 0 0 0 0 0	1 1 2 4 3 1 4 5 1 0 0 4 2 1 0 1 5 2 2 3	2 0 6 0 2 0 0 2 2 2 1 3 0 0 2 2 1 1 0 0 2	1 0 0 0 0 0 0 0 0 2 1 1 1 0 0 0 0 0 0 0	7 4 22 8 6 20 11 20 4 25 4 20 13 4 13 19 17 13 11 6 342	
at Drake Louisiana Tech Illinois Ohio State at Purdue Northwestern at Minnesota at Ohio State Indiana at Penn State at Michigan Michigan State at Indiana Wisconsin Minnesota at Northwestern Michigan at Illinois at Michigan State Purdue vs. Michigan State Totals = 31 games ANDREW BROM 2008-09	21 26 12 32 19 21 35 25 28 20 32 20 35 37 17 20 34 30 25 31 14 759 24.5	2-5 3-5 2-5 7-13 1-5 3-3 8-12 5-10 7-10 1-4 9-11 2-6 6-10 6-11 2-4 6-11 8-10 5-9 6-9 5-10 3-5 131-229	.400 .600 .400 .538 .200 1.000 .667 .500 .700 .250 .818 .333 .600 .454 .500 .545 .800 .556 .667 .500	0-0 0-0 0-0 0-0 0-0 0-0 0-0 0-0 0-0 0-0	.000 .000 .000 .000 .000 .000 .000 .00	1-1 0-0 8-11 6-6 6-6 4-5 1-2 6-8 2-2 7-8 0-0 8-9 1-1 0-0 1-2 3-3 7-7 1-5 1-2 0-0 80-112	1.000 .000 .727 1.000 1.000 .800 .500 .750 1.000 .875 .000 .889 1.000 .500 1.00 1.000 .200 .500	3 2 13 3 12 13 4 10 2 8 3 13 11 4 7 8 7 4 8 2 210 6.8	3 3 3 0 1 4 4 3 3 1 2 3 4 0 5 4 0 3 5 5 4 0 3 8 3 8 3 8 3 8 3 8 3 8 3 8 3 8 3 8 3	0 0 0 0 0 0 1 1 0 0 0 0 0 0 0 0 0 0 0 0	1 1 2 4 3 1 4 5 1 0 0 4 2 1 5 2 2 3 65	2 0 6 0 2 0 0 2 0 2 2 2 1 3 0 0 2 2 1 0 1 0 1 0 1 0 1 0 1 0 1 0 1 0	1 0 0 0 0 0 0 0 0 2 1 1 1 0 0 0 0 0 1 0 0 0 1 0 0 0 0	7 4 22 8 6 20 11 20 4 25 4 20 13 4 13 19 17 13 11 6 342 11.0	
at Drake Louisiana Tech Illinois Ohio State at Purdue Northwestern at Minnesota at Ohio State Indiana at Penn State at Michigan Michigan State at Indiana Wisconsin Minnesota at Northwestern Michigan at Illinois at Michigan State Purdue vs. Michigan State Totals = 31 games ANDREW BROM 2008-09 Opponent	21 26 12 32 19 21 35 25 28 20 32 20 35 37 17 20 34 30 25 31 14 759 24.5	2-5 3-5 2-5 7-13 1-5 3-3 8-12 5-10 7-10 1-4 9-11 2-6 6-10 6-11 2-4 6-11 8-10 5-9 6-9 5-10 3-5 131-229	.400 .600 .400 .538 .200 1.000 .667 .500 .250 .818 .333 .600 .454 .500 .545 .800 .556 .667 .500	0-0 0-0 0-0 0-0 0-0 0-0 0-0 0-0 0-0 0-0	.000 .000 .000 .000 .000 .000 .000 .00	1-1 0-0 8-11 6-6 6-6 4-5 1-2 6-8 2-2 7-8 0-0 8-9 1-1 0-0 1-2 3-3 7-7 1-5 1-2 0-0 80-112	1.000 .000 .727 1.000 1.000 .800 .500 .750 1.000 .875 .000 .889 1.000 .500 1.00 1.000 .200 .500 .000	3 2 13 3 12 13 4 10 2 8 3 13 11 4 7 8 7 4 8 2 210 6.8	3 3 3 0 1 4 4 3 3 1 2 3 4 0 5 4 0 3 5 3 8 3 8 3 8 8 8 8 8 8 9 8 8 8 8 8 8 8 8	0 0 0 0 0 0 1 1 0 0 0 0 0 0 0 0 0 0 0 0	1 1 2 4 3 1 4 5 1 0 0 4 2 1 1 5 2 2 3 6 5	2 0 6 0 2 0 0 2 2 2 1 3 0 0 2 2 1 1 0 4 1	1 0 0 0 0 0 0 0 2 1 1 1 0 0 0 0 0 1 1 0 0 0 1 0 0 1 0 0 0 0 1 0	7 4 22 8 6 20 11 20 4 25 4 20 13 4 13 19 17 13 11 6 342 11.0	
at Drake Louisiana Tech Illinois Ohio State at Purdue Northwestern at Minnesota at Ohio State Indiana at Penn State at Michigan Michigan State at Indiana Wisconsin Minnesota at Northwestern Michigan at Illinois at Michigan State Purdue vs. Michigan State Totals = 31 games ANDREW BROM 2008-09 Opponent Charleston Southern	21 26 12 32 19 21 35 25 28 20 32 20 32 20 35 37 17 20 34 30 25 31 14 759 24.5	2-5 3-5 2-5 7-13 1-5 3-3 8-12 5-10 7-10 1-4 9-11 2-6 6-10 6-11 2-4 6-11 8-10 5-9 6-9 5-10 3-5 131-229	.400 .600 .400 .538 .200 1.000 .667 .500 .700 .250 .818 .333 .600 .454 .500 .545 .800 .556 .667 .500	0-0 0-0 0-0 0-0 0-0 0-0 0-0 0-0 0-0 0-0	.000 .000 .000 .000 .000 .000 .000 .00	1-1 0-0 8-11 6-6 6-6 4-5 1-2 6-8 2-2 7-8 0-0 8-9 1-1 0-0 1-2 3-3 7-7 1-5 1-2 0-0 80-112	1.000 .000 .727 1.000 1.000 .800 .500 .750 1.000 .875 .000 .889 1.000 .500 1.000 .200 .500 .000 .714	3 2 13 3 12 13 4 10 2 8 3 13 11 4 7 8 7 4 8 2 210 6.8	3 3 3 0 1 4 4 3 3 1 2 3 4 0 5 4 0 3 5 5 4 0 3 8 3 8 3 8 3 8 3 8 3 8 3 8 3 8 3 8 3	0 0 0 0 0 0 1 1 0 0 0 0 0 0 0 0 0 0 0 0	1 1 2 4 3 1 4 5 1 0 0 4 2 1 1 0 1 5 2 2 2 3 6 5	2 0 6 0 2 0 0 2 2 0 2 2 1 3 0 0 2 2 1 1 0 4 1	1 0 0 0 0 0 0 0 2 1 1 1 0 0 0 0 0 0 0 1 1 0 0 0 0	7 4 22 8 6 20 11 20 4 25 4 20 13 4 13 19 17 13 11 6 342 11.0	
at Drake Louisiana Tech Illinois Ohio State at Purdue Northwestern at Minnesota at Ohio State Indiana at Penn State at Michigan Michigan State at Indiana Wisconsin Minnesota at Northwestern Michigan at Illinois at Michigan State Purdue vs. Michigan State Totals = 31 games ANDREW BROM 2008-09 Opponent	21 26 12 32 19 21 35 25 28 20 32 20 35 37 17 20 34 30 25 31 14 759 24.5	2-5 3-5 2-5 7-13 1-5 3-3 8-12 5-10 7-10 1-4 9-11 2-6 6-10 6-11 2-4 6-11 8-10 5-9 6-9 5-10 3-5 131-229	.400 .600 .400 .538 .200 1.000 .667 .500 .250 .818 .333 .600 .454 .500 .545 .800 .556 .667 .500 .600 .572	0-0 0-0 0-0 0-0 0-0 0-0 0-0 0-0 0-0 0-0	.000 .000 .000 .000 .000 .000 .000 .00	1-1 0-0 8-11 6-6 6-6 4-5 1-2 6-8 2-2 7-8 0-0 8-9 1-1 0-0 1-2 3-3 7-7 1-5 1-2 0-0 80-112	1.000 .000 .727 1.000 1.000 .800 .500 .750 1.000 .875 .000 .889 1.000 .500 1.00 1.000 .200 .500 .000	3 2 13 3 12 13 4 10 2 8 3 13 11 4 7 8 7 4 8 2 210 6.8	3 3 3 0 1 4 4 3 3 1 2 3 4 0 5 4 0 3 5 3 8 3 8 3 8 8 8 8 8 8 9 8 8 8 8 8 8 8 8	0 0 0 0 0 0 1 1 0 0 0 0 0 0 0 0 0 0 0 0	1 1 2 4 3 1 4 5 1 0 0 4 2 1 1 5 2 2 3 6 5	2 0 6 0 2 0 0 2 2 2 1 3 0 0 2 2 1 1 0 4 1	1 0 0 0 0 0 0 0 2 1 1 1 0 0 0 0 0 1 1 0 0 0 1 0 0 1 0 0 0 0 1 0	7 4 22 8 6 20 11 20 4 25 4 20 13 4 13 19 17 13 11 6 342 11.0	
at Drake Louisiana Tech Illinois Ohio State at Purdue Northwestern at Minnesota at Ohio State Indiana at Penn State at Michigan Michigan State at Indiana Wisconsin Minnesota at Northwestern Michigan at Illinois at Michigan State Purdue vs. Michigan State Totals = 31 games ANDREW BROM 2008-09 Opponent Charleston Southern	21 26 12 32 19 21 35 25 28 20 32 20 32 20 35 37 17 20 34 30 25 31 14 759 24.5	2-5 3-5 2-5 7-13 1-5 3-3 8-12 5-10 7-10 1-4 9-11 2-6 6-10 6-11 2-4 6-11 8-10 5-9 6-9 5-10 3-5 131-229	.400 .600 .400 .538 .200 1.000 .667 .500 .250 .818 .333 .600 .454 .500 .545 .800 .556 .667 .500	0-0 0-0 0-0 0-0 0-0 0-0 0-0 0-0 0-0 0-0	.000 .000 .000 .000 .000 .000 .000 .00	1-1 0-0 8-11 6-6 6-6 4-5 1-2 6-8 2-2 7-8 0-0 8-9 1-1 0-0 1-2 3-3 7-7 1-5 1-2 0-0 80-112	1.000 .000 .727 1.000 1.000 .800 .500 .750 1.000 .875 .000 .889 1.000 .500 1.000 .200 .500 .000 .714	3 2 13 3 12 13 4 10 2 8 3 13 11 4 7 8 7 4 8 2 210 6.8	3 3 3 0 1 4 4 3 3 1 2 3 4 0 5 4 0 3 5 3 8 3 8 3 8 8 9	0 0 0 0 0 0 1 1 0 0 0 0 0 0 0 0 0 0 0 0	1 1 2 4 3 1 4 5 1 0 0 4 2 1 1 0 1 5 2 2 2 3 6 5	2 0 6 0 2 0 0 2 2 0 2 2 1 3 0 0 2 2 1 1 0 4 1	1 0 0 0 0 0 0 0 2 1 1 1 0 0 0 0 0 0 0 1 1 0 0 0 0	7 4 22 8 6 20 11 20 4 25 4 20 13 4 13 19 17 13 11 6 342 11.0	
at Drake Louisiana Tech Illinois Ohio State at Purdue Northwestern at Minnesota at Ohio State Indiana at Penn State at Michigan Michigan State at Indiana Wisconsin Minnesota at Northwestern Michigan at Illinois at Michigan State Purdue vs. Michigan State Totals = 31 games ANDREW BROM 2008-09 Opponent Charleston Southern Texas-San Antonio	21 26 12 32 19 21 35 25 28 20 32 20 35 37 17 20 34 30 25 31 14 759 24.5	2-5 3-5 2-5 7-13 1-5 3-3 8-12 5-10 7-10 1-4 9-11 2-6 6-10 6-11 2-4 6-11 8-10 5-9 6-9 5-10 3-5 131-229	.400 .600 .400 .538 .200 1.000 .667 .500 .250 .818 .333 .600 .454 .500 .545 .800 .556 .667 .500 .600 .572	0-0 0-0 0-0 0-0 0-0 0-0 0-0 0-0 0-0 0-0	.000 .000 .000 .000 .000 .000 .000 .00	1-1 0-0 8-11 6-6 6-6 4-5 1-2 6-8 2-2 7-8 0-0 8-9 1-1 0-0 1-2 3-3 7-7 1-5 1-2 0-0 80-112	1.000 .000 .727 1.000 1.000 .800 .500 .750 1.000 .875 .000 .889 1.000 .500 1.000 .500 1.000 .714 PCT .000 .000	3 2 13 3 12 13 4 10 2 8 3 13 11 4 7 8 7 4 8 2 210 6.8	3 3 3 0 1 4 4 3 3 1 2 3 4 0 5 4 0 0 3 5 3 3 8 3 8 7 8 7 8 7 8 7 8 7 8 7 8 7 8 7	0 0 0 0 0 0 1 0 0 0 0 0 0 0 0 0 0 0 0 0	1 1 2 4 3 1 4 5 1 0 0 4 2 1 0 0 1 5 2 2 2 3 6 6 5 6 7 7 8 9 9 1 1 1 1 1 1 1 1 1 1	2 0 6 0 2 0 0 2 2 0 2 2 1 3 0 0 2 2 1 1 0 4 1	1 0 0 0 0 0 0 0 2 1 1 1 0 0 0 0 0 0 1 1 0 0 0 0	7 4 22 8 6 20 11 20 4 25 4 20 13 4 13 19 17 13 11 6 342 11.0	

vs. West Virginia	22	1-2	.500	0-0	.000	3-8	.375	2	4	0	0	1	0	5
vs. Kansas Štate	13	1-2	.500	0-0	.000	0-1	.000	3	5	0	0	0	0	2
at Boston College	13	0-0	.000	0-0	.000	0-1	.000	1	1	0	0	0	0	0
Bryant University	10	0-0	.000	0-0	.000	0-0	.000	1	0	0	1	0	0	0
Northern Iowa	4	0-0	.000	0-0	.000	0-0	.000	1	4	0	0	0	0	0
Iowa State	5	1-1	1.000	0-0	.000	0-1	.000	0	0	0	0	0	0	2
Western Illinois	5	0-1	.000	0-0	.000	0-0	.000	0	0	0	0	0	0	0
at Ohio State	10	0-0	.000	0-0	.000	0-0	.000	1	2	0	1	0	0	0
Indiana	13	0-0	.000	0-0	.000	2-6	.333	0	2	1	1	2	1	2
Minnesota	12	0-1	.000	0-0	.000	0-0	.000	0	1	0	1	1	0	0
at Michigan	13	0-0	.000	0-0	.000	0-0	.000	2	3	0	1	0	0	0
at Purdue	12	1-1	1.000	0-0	.000	0-0	.000	2	2	0	0	1	0	2
Wisconsin	2	1-1	1.000	0-0	.000	0-0	.000	1	1	0	Õ	0	0	2
Michigan State	1	0-0	.000	0-0	.000	0-0	.000	Ö	Ö	0	0	0	0	0
at Indiana	4	0-1	.000	0-0	.000	0-0	.000	2	0	0	1	1	0	Ö
at Wisconsin	i	0-0	.000	0-0	.000	0-0	.000	0	0	0	Ö	Ö	0	0
Totals = 20 games	179	9-17	.529	0-0	.000	5-22	.227	23	29	ž	7	ğ	2	23
iotais – 20 gaines	9.0	7 17	.527	0 0	.000	3 22	•221	1.2	27	-	,		-	1.2
2009-10														
Opponent	Min.	FG-FGA	PCT	3-PT. FG	PCT	FT-FTA	PCT	REB	PF	Α	TO	BLK	STL	PTS
Bowling Green	2	0-0	.000	0-0	.000	0-0	.000	0	0	0	0	0	0	0
vs. Texas	4	0-0	.000	0-0	.000	0-0	.000	1	0	0	2	0	0	0
Prairie View A&M	10	1-1	1.000	0-0	.000	1-2	.500	2	5	2	1	0	0	3
at Northern Iowa	12	0-0	.000	0-0	.000	0-0	.000	1	4	1	0	1	1	0
at Iowa State	2	0-1	.000	0-0	.000	0-0	.000	1	0	0	0	0	0	0
Minnesota	11	3-4	.750	0-0	.000	2-2	1.000	2	1	0	1	0	1	8
at Illinois	2	0-0	.000	0-0	.000	0-0	.000	0	0	0	0	0	0	0
Michigan State	14	1-2	.500	0-0	.000	2-4	.500	3	3	1	0	Ö	1	4
Tennessee State	18	1-1	1.000	0-0	.000	4-5	.800	2	2	i	Õ	0	Ö	6
Penn State	14	2-3	.667	0-0	.000	0-0	.000	2	2	i	1	0	0	4
at Michigan State	5	0-0	.000	0-0	.000	0-0	.000	0	2	0	Ó	0	0	0
at Indiana	2	0-0	.000	0-0	.000	0-0	.000	2	0	0	0	0	0	0
Ohio State	1	0-0	.000	0-0	.000	2-2	1.000	1	0	0	0	0	0	2
at Michigan	5	0-0	.000	0-0	.000	0-0	.000	0	0	0	1	0	0	0
								-	-	-		-	-	
Marthuactorn	6	ΛΛ			ΛΛΛ	רי	1 000				Λ	Λ	^	
Northwestern	6	0-0	.000	0-0	.000	2-2	1.000	0	1	1	0	0	0	2
at Purdue	10	0-1	.000	0-0	.000	0-0	.000	1	2	Ô	1	1	0	0
at Purdue Michigan	10 14	0-1 0-5	.000 .000	0-0 0-0	.000	0-0 2-2	.000 1.000	1	2	0	1	1	0	0 2
at Purdue Michigan at Northwestern	10 14 9	0-1 0-5 0-0	.000 .000 .000	0-0 0-0 0-0	.000 .000 .000	0-0 2-2 2-2	.000 1.000 1.000	1 3 1	2 2 5	0 0 1	1 0 1	1 1 1	0 1 1	0 2 2
at Purdue Michigan at Northwestern Indiana	10 14 9 10	0-1 0-5 0-0 0-0	.000 .000 .000	0-0 0-0 0-0 0-0	.000 .000 .000 .000	0-0 2-2 2-2 0-0	.000 1.000 1.000 .000	1 3 1 2	2 2 5 5	0 0 1 1	1 0 1 2	1 1 1 1	0 1 1 2	0 2 2 0
at Purdue Michigan at Northwestern Indiana at Wisconsin	10 14 9 10 9	0-1 0-5 0-0 0-0 1-2	.000 .000 .000 .000 .500	0-0 0-0 0-0 0-0 0-0	.000 .000 .000 .000	0-0 2-2 2-2 0-0 0-1	.000 1.000 1.000 .000 .000	1 3 1 2 0	2 2 5 5 0	0 0 1 1	1 0 1 2	1 1 1 1 0	0 1 1 2 0	0 2 2 0 2
at Purdue Michigan at Northwestern Indiana at Wisconsin at Minnesota	10 14 9 10 9	0-1 0-5 0-0 0-0 1-2 1-3	.000 .000 .000 .000 .500	0-0 0-0 0-0 0-0 0-0 0-0	.000 .000 .000 .000 .000	0-0 2-2 2-2 0-0 0-1 1-2	.000 1.000 1.000 .000 .000	1 3 1 2 0 2	2 2 5 5 0 2	0 0 1 1 0	1 0 1 2 1 0	1 1 1 1 0 1	0 1 1 2 0	0 2 2 0 2 3
at Purdue Michigan at Northwestern Indiana at Wisconsin at Minnesota vs. Michigan	10 14 9 10 9 13	0-1 0-5 0-0 0-0 1-2 1-3 0-3	.000 .000 .000 .000 .500 .333	0-0 0-0 0-0 0-0 0-0 0-1 0-0	.000 .000 .000 .000 .000 .000	0-0 2-2 2-2 0-0 0-1 1-2 0-0	.000 1.000 1.000 .000 .000 .500	1 3 1 2 0 2 2	2 2 5 5 0 2 2	0 0 1 1 0 0	1 0 1 2 1 0	1 1 1 1 0 1	0 1 1 2 0 0	0 2 2 0 2 3 0
at Purdue Michigan at Northwestern Indiana at Wisconsin at Minnesota	10 14 9 10 9 13 12 185	0-1 0-5 0-0 0-0 1-2 1-3	.000 .000 .000 .000 .500	0-0 0-0 0-0 0-0 0-0 0-0	.000 .000 .000 .000 .000	0-0 2-2 2-2 0-0 0-1 1-2	.000 1.000 1.000 .000 .000	1 3 1 2 0 2	2 2 5 5 0 2	0 0 1 1 0	1 0 1 2 1 0	1 1 1 1 0 1	0 1 1 2 0	0 2 2 0 2 3
at Purdue Michigan at Northwestern Indiana at Wisconsin at Minnesota vs. Michigan	10 14 9 10 9 13	0-1 0-5 0-0 0-0 1-2 1-3 0-3	.000 .000 .000 .000 .500 .333	0-0 0-0 0-0 0-0 0-0 0-1 0-0	.000 .000 .000 .000 .000 .000	0-0 2-2 2-2 0-0 0-1 1-2 0-0	.000 1.000 1.000 .000 .000 .500	1 3 1 2 0 2 2	2 2 5 5 0 2 2	0 0 1 1 0 0	1 0 1 2 1 0	1 1 1 1 0 1	0 1 1 2 0 0	0 2 2 0 2 3 0
at Purdue Michigan at Northwestern Indiana at Wisconsin at Minnesota vs. Michigan Totals = 22 games	10 14 9 10 9 13 12 185	0-1 0-5 0-0 0-0 1-2 1-3 0-3	.000 .000 .000 .000 .500 .333	0-0 0-0 0-0 0-0 0-0 0-1 0-0	.000 .000 .000 .000 .000 .000	0-0 2-2 2-2 0-0 0-1 1-2 0-0	.000 1.000 1.000 .000 .000 .500	1 3 1 2 0 2 2	2 2 5 5 0 2 2	0 0 1 1 0 0	1 0 1 2 1 0	1 1 1 1 0 1	0 1 1 2 0 0	0 2 2 0 2 3 0
at Purdue Michigan at Northwestern Indiana at Wisconsin at Minnesota vs. Michigan Totals = 22 games	10 14 9 10 9 13 12 185 8.4	0-1 0-5 0-0 0-0 1-2 1-3 0-3 10-26	.000 .000 .000 .000 .500 .333 .000	0-0 0-0 0-0 0-0 0-0 0-1 0-1	.000 .000 .000 .000 .000 .000	0-0 2-2 2-2 0-0 0-1 1-2 0-0 18-24	.000 1.000 1.000 .000 .000 .500 .000	1 3 1 2 0 2 2 2 28	2 2 5 5 0 2 2 38	0 0 1 1 0 0 0 9	1 0 1 2 1 0 0 1	1 1 1 1 0 1 1 7	0 1 1 2 0 0 0 0 7	0 2 2 0 2 3 0 38
at Purdue Michigan at Northwestern Indiana at Wisconsin at Minnesota vs. Michigan Totals = 22 games 2010-11 Opponent	10 14 9 10 9 13 12 185 8.4 Min.	0-1 0-5 0-0 0-0 1-2 1-3 0-3 10-26	.000 .000 .000 .000 .500 .333 .000 .385	0-0 0-0 0-0 0-0 0-0 0-1 0-0 0-1	.000 .000 .000 .000 .000 .000 .000	0-0 2-2 2-2 0-0 0-1 1-2 0-0 18-24	.000 1.000 1.000 .000 .000 .500 .000 . 750	1 3 1 2 0 2 2 2 28	2 2 5 5 0 2 2 38	0 0 1 1 0 0 0 9	1 0 1 2 1 0 0 0 11	1 1 1 1 0 1 1 7	0 1 1 1 2 0 0 0 0 7	0 2 2 0 2 3 0 38
at Purdue Michigan at Northwestern Indiana at Wisconsin at Minnesota vs. Michigan Totals = 22 games 2010-11 Opponent South Dakota State	10 14 9 10 9 13 12 185 8.4 Min.	0-1 0-5 0-0 0-0 1-2 1-3 0-3 10-26	.000 .000 .000 .000 .500 .333 .000 .385	0-0 0-0 0-0 0-0 0-0 0-1 0-0 0-1 3-PT. FG 0-0	.000 .000 .000 .000 .000 .000 .000	0-0 2-2 2-2 0-0 0-1 1-2 0-0 18-24	.000 1.000 1.000 .000 .000 .500 .000 . 750 PCT .500	1 3 1 2 0 2 2 28 REB 2	2 2 5 5 0 2 2 38	0 0 1 1 1 0 0 0 9	1 0 1 2 1 0 0 1 1 TO	1 1 1 1 0 1 1 7	0 1 1 2 0 0 0 7	0 2 2 0 2 3 0 38 PTS 6
at Purdue Michigan at Northwestern Indiana at Wisconsin at Minnesota vs. Michigan Totals = 22 games 2010-11 Opponent South Dakota State Louisiana Monroe	10 14 9 10 9 13 12 185 8.4 Min. 12 123	0-1 0-5 0-0 0-0 1-2 1-3 0-3 10-26	.000 .000 .000 .000 .500 .333 .000 .385 PCT .500 .667	0-0 0-0 0-0 0-0 0-0 0-1 0-1 3-PT. FG 0-0 0-0	.000 .000 .000 .000 .000 .000 .000 .00	0-0 2-2 2-2 0-0 0-1 1-2 0-0 18-24 FT-FTA 2-4 0-0	.000 1.000 1.000 .000 .000 .500 .000 . 750 PCT .500 .000	1 3 1 2 0 2 2 2 28 REB 2 5	2 2 5 5 0 2 2 38	0 0 1 1 1 0 0 0 9	1 0 1 2 1 0 0 11	1 1 1 1 1 0 1 1 7	0 1 1 2 0 0 0 7 STL 0 1	0 2 2 0 2 3 0 38
at Purdue Michigan at Northwestern Indiana at Wisconsin at Minnesota vs. Michigan Totals = 22 games 2010-11 Opponent South Dakota State Louisiana Monroe vs. Xavier	10 14 9 10 9 13 12 185 8.4 Min. 12 123 8	0-1 0-5 0-0 0-0 1-2 1-3 0-3 10-26	.000 .000 .000 .000 .500 .333 .000 .385 PCT .500 .667	0-0 0-0 0-0 0-0 0-0 0-1 0-1 3-PT. FG 0-0 0-0	.000 .000 .000 .000 .000 .000 .000 .00	0-0 2-2 2-2 0-0 0-1 1-2 0-0 18-24 FT-FTA 2-4 0-0 0-0	.000 1.000 1.000 .000 .000 .500 .000 . 750 PCT .500 .000	1 3 1 2 0 2 2 28 REB 2 5	2 2 5 5 5 0 2 2 2 38	0 0 1 1 1 0 0 0 9	1 0 1 2 1 0 0 11	1 1 1 1 1 0 1 1 7 BLK 0 0	0 1 1 2 0 0 0 0 7	0 2 2 0 2 3 0 38
at Purdue Michigan at Northwestern Indiana at Wisconsin at Minnesota vs. Michigan Totals = 22 games 2010-11 Opponent South Dakota State Louisiana Monroe vs. Xavier vs. Alabama	10 14 9 10 9 13 12 185 8.4 Min. 12 123 8	0-1 0-5 0-0 0-0 1-2 1-3 0-3 10-26 FG-FGA 2-4 2-3 0-2 0-1	.000 .000 .000 .000 .500 .333 .000 .385 PCT .500 .667 .000	0-0 0-0 0-0 0-0 0-0 0-1 0-0 0-1 3-PT. FG 0-0 0-0 0-0	.000 .000 .000 .000 .000 .000 .000 .00	0-0 2-2 2-2 0-0 0-1 1-2 0-0 18-24 FT-FTA 2-4 0-0 0-0 0-0	.000 1.000 1.000 .000 .000 .000 .500 .000 .750 PCT .500 .000 .000 .000	1 3 1 2 0 2 2 28 REB 2 5 2	2 2 5 5 0 2 2 38 PF 3 2 4 1	0 0 1 1 1 0 0 0 9	1 0 1 2 1 0 0 11 TO 1 2 1 2	1 1 1 1 0 1 1 7 8 BLK 0 0 0 0 0	0 1 1 2 0 0 0 0 7 STL 0 1 0 0	0 2 2 0 2 3 3 0 38
at Purdue Michigan at Northwestern Indiana at Wisconsin at Minnesota vs. Michigan Totals = 22 games 2010-11 Opponent South Dakota State Louisiana Monroe vs. Xavier vs. Alabama vs. Long Beach State	10 14 9 10 9 13 12 185 8.4 Min. 12 123 8 8	0-1 0-5 0-0 0-0 1-2 1-3 0-3 10-26 FG-FGA 2-4 2-3 0-2 0-1 3-4	.000 .000 .000 .500 .333 .000 .385 PCT .500 .667 .000	0-0 0-0 0-0 0-0 0-0 0-1 0-0 0-1 3-PT. FG 0-0 0-0 0-0	.000 .000 .000 .000 .000 .000 .000 .00	0-0 2-2 2-2 0-0 0-1 1-2 0-0 18-24 FT-FTA 2-4 0-0 0-0 0-0	.000 1.000 1.000 .000 .000 .000 .500 .000 .750 PCT .500 .000 .000 .000	1 3 1 2 0 2 2 28 REB 2 5 2	2 2 5 5 0 2 2 38 PF 3 2 4 1 0	0 0 1 1 1 0 0 0 9	1 0 1 2 1 0 0 11 1 TO 1 2 1 2 1	1 1 1 1 0 1 1 7 8LK 0 0 0 0 0 0	0 1 1 2 0 0 0 7 STL 0 0 0	0 2 2 0 2 3 3 0 38
at Purdue Michigan at Northwestern Indiana at Wisconsin at Minnesota vs. Michigan Totals = 22 games 2010-11 Opponent South Dakota State Louisiana Monroe vs. Xavier vs. Alabama vs. Long Beach State SIU Edwardsville	10 14 9 10 9 13 12 185 8.4 Min. 12 123 8 8 8	0-1 0-5 0-0 0-0 1-2 1-3 0-3 10-26 FG-FGA 2-4 2-3 0-2 0-1 3-4 1-3	.000 .000 .000 .500 .333 .000 .385 PCT .500 .667 .000 .000	0-0 0-0 0-0 0-0 0-1 0-1 0-0 0-1 3-PT. FG 0-0 0-0 0-0 0-0	.000 .000 .000 .000 .000 .000 .000 .00	0-0 2-2 2-2 0-0 0-1 1-2 0-0 18-24 FT-FTA 2-4 0-0 0-0 0-0 0-0 0-0 3-6	.000 1.000 1.000 .000 .000 .500 .000 .750 PCT .500 .000 .000 .000 .000	1 3 1 2 0 2 2 28 REB 2 5 2 1 2	2 2 5 5 0 2 2 38 PF 3 2 4 1 0 0	0 0 1 1 1 0 0 0 9	1 0 1 2 1 0 0 11 1 2 1 2 1 1 2 1 0 0 1 1 0 0 1 1 1 0 0 1 1 1 0 1	1 1 1 1 1 0 1 1 7 8 8 8 8 0 0 0 0 0 0 0 0 0 0 0 0 0 0 0	0 1 1 2 0 0 0 7 STL 0 1 0 0 0	0 2 2 0 2 3 3 0 38 PTS 6 4 0 0 6 5
at Purdue Michigan at Northwestern Indiana at Wisconsin at Minnesota vs. Michigan Totals = 22 games 2010-11 Opponent South Dakota State Louisiana Monroe vs. Xavier vs. Alabama vs. Long Beach State SIU Edwardsville at Wake Forest	10 14 9 10 9 13 12 185 8.4 Min. 12 123 8 8 8 8	0-1 0-5 0-0 0-0 1-2 1-3 0-3 10-26 FG-FGA 2-4 2-3 0-2 0-1 3-4 1-3 0-2	.000 .000 .000 .500 .333 .000 .385 PCT .500 .667 .000 .000 .750 .333 .000	0-0 0-0 0-0 0-0 0-1 0-1 0-0 0-1 3-PT. FG 0-0 0-0 0-0 0-0	.000 .000 .000 .000 .000 .000 .000 .00	0-0 2-2 2-2 0-0 0-1 1-2 0-0 18-24 FT-FTA 2-4 0-0 0-0 0-0 0-0 0-0 0-0 3-6 0-0	.000 1.000 1.000 .000 .000 .500 .750 PCT .500 .000 .000 .000 .000 .000 .000	1 3 1 2 0 2 2 28 REB 2 5 2 1 2 2	2 2 5 5 0 2 2 2 38 PF 3 2 4 1 0 0 0 2	0 0 1 1 1 0 0 0 9 A 0 1 0 0 0 1 1 1 0 0 1 1 1 0 0 1 1 1 0 0 1 1 1 0 0 1 1 1 1 0 1	1 0 1 2 1 0 0 11 1 TO 1 2 1 2 1	1 1 1 1 0 1 1 7 8LK 0 0 0 0 0 0	0 1 1 2 0 0 0 7 STL 0 1 0 0 0 0	0 2 2 0 2 3 0 38 PTS 6 4 0 0 6 5 0
at Purdue Michigan at Northwestern Indiana at Wisconsin at Minnesota vs. Michigan Totals = 22 games 2010-11 Opponent South Dakota State Louisiana Monroe vs. Xavier vs. Alabama vs. Long Beach State SIU Edwardsville at Wake Forest Idaho State	10 14 9 10 9 13 12 185 8.4 Min. 12 123 8 8 8 8 8 18 5	0-1 0-5 0-0 0-0 1-2 1-3 0-3 10-26 FG-FGA 2-4 2-3 0-2 0-1 3-4 1-3 0-2 1-2	.000 .000 .000 .500 .333 .000 .385 PCT .500 .667 .000 .000 .750 .333 .000	0-0 0-0 0-0 0-0 0-1 0-1 0-1 0-1 3-PT. FG 0-0 0-0 0-0 0-0 0-0	.000 .000 .000 .000 .000 .000 .000 .00	0-0 2-2 2-2 0-0 0-1 1-2 0-0 18-24 FT-FTA 2-4 0-0 0-0 0-0 0-0 3-6 0-0 1-5	.000 1.000 1.000 .000 .000 .500 .000 .750 PCT .500 .000 .000 .000 .000 .000 .000 .500 .000	1 3 1 2 0 2 2 28 REB 2 5 2 1 2 2 2	2 2 5 5 5 0 2 2 2 38 PF 3 2 4 1 0 0 0 2 2 2	0 0 1 1 1 0 0 0 9	1 0 1 2 1 0 0 11 1 70 1 2 1 2 1 0 0 0 1 1 2 1 0 0 0 1 1 0 0 0 0	1 1 1 1 1 0 1 1 7 7 8LK 0 0 0 0 0 0 0 1	0 1 1 2 0 0 0 7 STL 0 1 0 0 0 0 0	0 2 2 0 2 3 0 38 PTS 6 4 0 0 6 5 0 3
at Purdue Michigan at Northwestern Indiana at Wisconsin at Minnesota vs. Michigan Totals = 22 games 2010-11 Opponent South Dakota State Louisiana Monroe vs. Xavier vs. Alabama vs. Long Beach State SIU Edwardsville at Wake Forest Idaho State Northern Iowa	10 14 9 10 9 13 12 185 8.4 Min. 12 123 8 8 8 8 18 5 15	0-1 0-5 0-0 0-0 1-2 1-3 0-3 10-26 FG-FGA 2-4 2-3 0-2 0-1 3-4 1-3 0-2 1-2	.000 .000 .000 .500 .333 .000 .385 PCT .500 .667 .000 .000 .750 .333 .000	0-0 0-0 0-0 0-0 0-1 0-1 0-1 0-1 3-PT. FG 0-0 0-0 0-0 0-0 0-0 0-0 0-0	.000 .000 .000 .000 .000 .000 .000 .00	0-0 2-2 2-2 0-0 0-1 1-2 0-0 18-24 FT-FTA 2-4 0-0 0-0 0-0 0-0 3-6 0-0 1-5 0-0	.000 1.000 1.000 .000 .000 .500 .000 .750 PCT .500 .000 .000 .000 .000 .000 .000 .00	1 3 1 2 0 2 2 28 REB 2 5 2 1 2 2 2	2 2 5 5 5 0 2 2 38 PF 3 2 4 1 0 0 2 2 2	0 0 1 1 1 0 0 0 9	1 0 1 2 1 0 0 11 1 7 1 2 1 2 1 0 0 0 1 1 2 1 0 0 0 0 1 0 0 0 0	1 1 1 1 1 0 1 1 7 7 8 8 8 8 0 0 0 0 0 0 0 0 0 0 0 0 0 0	0 1 1 2 0 0 0 7 STL 0 1 0 0 0 0 0 0	0 2 2 0 2 3 0 38 PTS 6 4 0 0 6 5 0 0 3 2
at Purdue Michigan at Northwestern Indiana at Wisconsin at Minnesota vs. Michigan Totals = 22 games 2010-11 Opponent South Dakota State Louisiana Monroe vs. Xavier vs. Alabama vs. Long Beach State SIU Edwardsville at Wake Forest Idaho State Northern Iowa Iowa State	10 14 9 10 9 13 12 185 8.4 Min. 12 123 8 8 8 18 5 15 14	0-1 0-5 0-0 0-0 1-2 1-3 0-3 10-26 FG-FGA 2-4 2-3 0-2 0-1 3-4 1-3 0-2 1-2 1-2 6-7	.000 .000 .000 .000 .500 .333 .000 .385 PCT .500 .667 .000 .000 .750 .333 .000 .500	0-0 0-0 0-0 0-0 0-1 0-1 0-1 0-1 3-PT. FG 0-0 0-0 0-0 0-0 0-0 0-0 0-0 0-0	.000 .000 .000 .000 .000 .000 .000 .00	0-0 2-2 2-2 0-0 0-1 1-2 0-0 18-24 FT-FTA 2-4 0-0 0-0 0-0 0-0 3-6 0-0 1-5 0-0 0-2	.000 1.000 1.000 .000 .000 .500 .000 .750 PCT .500 .000 .000 .000 .000 .000 .000 .00	1 3 1 2 0 2 2 28 REB 2 5 2 1 2 2 2 4 2	2 2 5 5 5 0 2 2 2 388 PFF 3 2 4 4 1 0 0 0 2 2 2 2 3 3	0 0 1 1 1 0 0 0 9	1 0 1 2 1 0 0 11 1 70 1 2 1 2 1 0 0 0 1 1 2 1 0 0 0 1 1 0 0 0 0	1 1 1 1 1 0 1 1 7 7 8 8 8 8 0 0 0 0 0 0 0 0 0 0 0 0 0 0	0 1 1 2 0 0 0 7 STL 0 1 0 0 0 0 0 0 0 0 0 0 0 0 0 0 0 0 0	0 2 2 0 2 3 0 38 PTS 6 4 0 0 6 5 0 3 2 1 2
at Purdue Michigan at Northwestern Indiana at Wisconsin at Minnesota vs. Michigan Totals = 22 games 2010-11 Opponent South Dakota State Louisiana Monroe vs. Xavier vs. Alabama vs. Long Beach State SIU Edwardsville at Wake Forest Idaho State Northern Iowa Iowa State at Drake	10 14 9 10 9 13 12 185 8.4 Min. 12 123 8 8 8 18 5 15 14 16 6	0-1 0-5 0-0 0-0 1-2 1-3 0-3 10-26 FG-FGA 2-4 2-3 0-2 0-1 3-4 1-3 0-2 1-2 1-2 6-7 0-3	.000 .000 .000 .000 .500 .333 .000 .385 PCT .500 .667 .000 .750 .333 .000 .500 .500	0-0 0-0 0-0 0-0 0-1 0-1 0-1 3-PT. FG 0-0 0-0 0-0 0-0 0-0 0-0 0-0 0-0	.000 .000 .000 .000 .000 .000 .000 .00	0-0 2-2 2-2 0-0 0-1 1-2 0-0 18-24 FT-FTA 2-4 0-0 0-0 0-0 3-6 0-0 1-5 0-0 0-2 0-0	.000 1.000 1.000 .000 .000 .000 .500 .000 .750 PCT .500 .000 .000 .000 .000 .500 .000 .00	1 3 1 2 0 2 2 2 28 REB 2 5 2 1 2 2 2 4 0	2 2 5 5 5 0 0 2 2 2 388 PFF 3 2 4 4 1 0 0 0 2 2 2 2 3 1 1	0 0 1 1 1 0 0 0 9	1 0 1 2 1 0 0 1 1 2 1 0 0 0 1 1 0 0 0 1 1	1 1 1 1 0 1 1 7 7 8LK 0 0 0 0 0 0 0 1 0 0 1 0 0 1	0 1 1 2 0 0 0 7 7 STL 0 0 0 0 0 0 0 0 0 0 0 0 0 0 0 0 0 0 0	0 2 2 0 2 3 3 0 38 PTS 6 4 0 0 6 5 0 3 2 2 3 2 1 1 1 1 1 1 1 1 1 1 1 1 1 1 1
at Purdue Michigan at Northwestern Indiana at Wisconsin at Minnesota vs. Michigan Totals = 22 games 2010-11 Opponent South Dakota State Louisiana Monroe vs. Xavier vs. Alabama vs. Long Beach State SIU Edwardsville at Wake Forest Idaho State Northern Iowa Iowa State at Drake Louisiana Tech	10 14 9 10 9 13 12 185 8.4 Min. 12 123 8 8 8 18 5 15 14 16 6 6 15	0-1 0-5 0-0 0-0 1-2 1-3 0-3 10-26 FG-FGA 2-4 2-3 0-2 0-1 3-4 1-3 0-2 1-2 1-2 6-7 0-3 1-2	.000 .000 .000 .000 .500 .333 .000 .385 PCT .500 .667 .000 .000 .750 .333 .000 .500	0-0 0-0 0-0 0-0 0-0 0-1 0-0 0-1 0-1 0-0 0-1 3-PT. FG 0-0 0-0 0-0 0-0 0-0 0-0 0-0 0-0 0-0 0-	.000 .000 .000 .000 .000 .000 .000 .00	0-0 2-2 2-2 0-0 0-1 1-2 0-0 18-24 FT-FTA 2-4 0-0 0-0 0-0 3-6 0-0 1-5 0-0 0-2 0-0 1-2	.000 1.000 1.000 .000 .000 .000 .500 .000 .750 PCT .500 .000 .000 .000 .000 .500 .000 .200 .000 .0	1 3 1 2 0 2 2 2 2 8 REB 2 5 2 1 2 2 2 2 4 4 0 1	2 2 5 5 0 2 2 38 PF 3 2 4 1 0 0 0 2 2 2 3 3 1 3 3 1 3 3 3 3 3 1 3 3 3 3 3	0 0 1 1 1 0 0 0 9 A 0 1 0 0 0 1 1 3 1 2 2 0 0 0 0 0 0 0 0 0 0 0 0	1 0 1 2 1 0 0 1 1 2 1 0 0 0 1 1 0 0 0 1 2 2 1 0 0 0 1 2 2 1 0 0 0 1 2 2 1 0 0 0 0	1 1 1 1 1 0 1 1 7 7 8LK 0 0 0 0 0 0 0 1 1 0 0 1 1 0 0 0 0 0 0	0 1 1 2 0 0 0 7 STL 0 0 0 0 0 0 0 0 0 0 0 0 0 0 0 0 0 0 0	0 2 2 0 2 3 3 0 38 PTS 6 4 0 0 6 5 0 3 2 3 2 3 3 0 3 3 2 3 3 3 3 2 3 3 3 3
at Purdue Michigan at Northwestern Indiana at Wisconsin at Minnesota vs. Michigan Totals = 22 games 2010-11 Opponent South Dakota State Louisiana Monroe vs. Xavier vs. Alabama vs. Long Beach State SIU Edwardsville at Wake Forest Idaho State Northern Iowa Iowa State at Drake Louisiana Tech Illinois	10 14 9 10 9 13 12 185 8.4 Min. 12 123 8 8 8 18 5 15 14 16 6 6 15 12	0-1 0-5 0-0 0-0 1-2 1-3 0-3 10-26 FG-FGA 2-4 2-3 0-2 0-1 3-4 1-3 0-2 1-2 1-2 6-7 0-3 1-2 1-3	.000 .000 .000 .000 .500 .333 .000 .385 PCT .500 .667 .000 .000 .750 .333 .000 .500 .500	0-0 0-0 0-0 0-0 0-0 0-1 0-0 0-1 0-1 0-0 0-1 3-PT. FG 0-0 0-0 0-0 0-0 0-0 0-0 0-0 0-0 0-0 0-	.000 .000 .000 .000 .000 .000 .000 .00	0-0 2-2 2-2 0-0 0-1 1-2 0-0 18-24 FT-FTA 2-4 0-0 0-0 0-0 3-6 0-0 1-5 0-0 0-2 0-0 1-2 0-0	.000 1.000 1.000 .000 .000 .000 .500 .000 .750 PCT .500 .000 .000 .000 .000 .500 .000 .200 .000 .200 .000 .200 .000 .000 .000 .000 .000 .000 .000	1 3 1 2 0 2 2 2 2 8 REB 2 5 2 1 2 2 2 4 2 4 0 1 3	2 2 5 5 0 2 2 38 PF 3 2 4 1 0 0 2 2 2 3 3 3 3 3 3 3 3 3 3 3 3 3 3 3	0 0 1 1 1 0 0 0 9 A 0 1 1 0 0 0 1 1 2 2 0 0 0 1 1 1 0 0 0 0	1 0 1 2 1 0 0 1 1 2 1 0 0 0 1 1 0 0 0 1 1	1 1 1 1 0 1 1 7 7 8LK 0 0 0 0 0 0 0 1 0 0 1 0 0 1	0 1 1 2 0 0 0 7 7 STL 0 0 0 0 0 0 0 0 0 0 0 0 0 0 0 0 0 0 0	0 2 2 0 2 3 3 0 38 PTS 6 4 0 0 6 5 0 3 2 1 2 1 2 0 0 3 2 1 2 0 0 0 0 0 0 0 0 0 0 0 0 0 0 0 0 0
at Purdue Michigan at Northwestern Indiana at Wisconsin at Minnesota vs. Michigan Totals = 22 games 2010-11 Opponent South Dakota State Louisiana Monroe vs. Xavier vs. Alabama vs. Long Beach State SIU Edwardsville at Wake Forest Idaho State Northern Iowa Iowa State at Drake Louisiana Tech Illinois Ohio State	10 14 9 10 9 13 12 185 8.4 Min. 12 123 8 8 8 8 18 5 15 14 16 6 6 15 12 14	0-1 0-5 0-0 0-0 1-2 1-3 0-3 10-26 FG-FGA 2-4 2-3 0-2 0-1 3-4 1-3 0-2 1-2 1-2 1-2 1-2 1-3 0-3	.000 .000 .000 .500 .333 .000 .385 PCT .500 .667 .000 .000 .750 .333 .000 .500 .500 .500	0-0 0-0 0-0 0-0 0-0 0-1 0-0 0-1 3-PT. FG 0-0 0-0 0-0 0-0 0-0 0-0 0-0 0-0 0-0 0-	.000 .000 .000 .000 .000 .000 .000 .00	0-0 2-2 2-2 0-0 0-1 1-2 0-0 18-24 FT-FTA 2-4 0-0 0-0 0-0 0-0 3-6 0-0 1-5 0-0 0-2 0-0 1-2 0-0 0-0 0-0	.000 1.000 1.000 .000 .000 .500 .000 .750 PCT .500 .000 .000 .000 .000 .500 .000 .00	1 3 1 2 0 2 2 2 2 2 8 8 8 8 8 2 5 2 2 2 2 2 2 4 0 0 1 2 2 2 2 4 0 0 1 1 2 2 2 4 0 0 1 1 2 2 2 2 4 0 0 1 1 3 3 3 3 3 3 3 3 3 3 3 3 3 3 3 3	2 2 5 5 0 2 2 38 PF 3 2 4 1 0 0 0 2 2 2 3 3 4 4 1 3 3 4 4 4 4 1 3 3 4 4 4 4 4 4	0 0 1 1 0 0 0 9 A 0 1 0 0 0 1 3 1 2 2 0 0 0 0 0 0 0 0 0 0 0 0 0 0 0 0 0	10011211000111000112000000000000000000	1 1 1 1 1 0 1 1 7 7 8 8 8 8 0 0 0 0 0 0 0 1 0 0 0 1 0 0 0 0	0 1 1 1 2 0 0 0 7 7 STL 0 0 0 0 0 0 0 0 0 0 0 0 0 0 0 0 0 0 0	0 2 2 0 2 3 3 0 38 PTS 6 4 0 0 6 5 0 3 2 12 0 3 2 0 0 3 2 0 0 0 0 0 0 0 0 0 0 0 0
at Purdue Michigan at Northwestern Indiana at Wisconsin at Minnesota vs. Michigan Totals = 22 games 2010-11 Opponent South Dakota State Louisiana Monroe vs. Xavier vs. Alabama vs. Long Beach State SIU Edwardsville at Wake Forest Idaho State Northern Iowa Iowa State at Drake Louisiana Tech Illinois Ohio State at Purdue	10 14 9 10 9 13 12 185 8.4 Min. 12 123 8 8 8 8 18 5 15 14 16 6 15 12 14 15	0-1 0-5 0-0 0-0 1-2 1-3 0-3 10-26 FG-FGA 2-4 2-3 0-2 0-1 3-4 1-3 0-2 1-2 1-2 6-7 0-3 1-2 1-3 0-0 3-5	.000 .000 .000 .500 .333 .000 .385 PCT .500 .667 .000 .000 .750 .333 .000 .500 .500 .500 .333 .000	0-0 0-0 0-0 0-0 0-0 0-1 0-0 0-1 0-0 0-1 3-PT. FG 0-0 0-0 0-0 0-0 0-0 0-0 0-0 0-0 0-0 0-	.000 .000 .000 .000 .000 .000 .000 .00	0-0 2-2 2-2 0-0 0-1 1-2 0-0 18-24 FT-FTA 2-4 0-0 0-0 0-0 0-0 3-6 0-0 1-5 0-0 0-2 0-0 0-0 0-0	.000 1.000 1.000 .000 .000 .500 .000 .750 PCT .500 .000 .000 .000 .000 .000 .000 .00	1 3 1 2 0 2 2 2 2 8 8 8 8 8 2 5 2 2 2 2 4 2 4 0 0 1 3 3 3 3 3 3 3 3 3 3 3 3 3 3 3 3 3	PF 3 2 4 1 1 0 0 2 2 2 3 3 1 1 3 3 3 4 2	0 0 1 1 1 0 0 0 9 A 0 1 0 0 0 1 1 2 2 0 0 0 0 0 0 0 0 0 0 0	10011211111111111111111111111111111111	1 1 1 1 1 0 1 1 7 7 8LK 0 0 0 0 0 0 0 0 1 1 0 0 1 0 0 0 0 0 0	0 1 1 2 0 0 0 7 5TL 0 1 0 0 0 0 0 0 0 0 0 0 0 0 0 0 0 0 0	0 2 2 0 2 3 3 0 388 PTS 6 4 0 0 6 5 0 3 2 12 0 3 2 12 0 6 6 6 7 10 10 10 10 10 10 10 10 10 10 10 10 10
at Purdue Michigan at Northwestern Indiana at Wisconsin at Minnesota vs. Michigan Totals = 22 games 2010-11 Opponent South Dakota State Louisiana Monroe vs. Xavier vs. Alabama vs. Long Beach State SIU Edwardsville at Wake Forest Idaho State Northern Iowa Iowa State at Drake Louisiana Tech Illinois Ohio State	10 14 9 10 9 13 12 185 8.4 Min. 12 123 8 8 8 8 18 5 15 14 16 6 15 12 14 15 8	0-1 0-5 0-0 0-0 1-2 1-3 0-3 10-26 FG-FGA 2-4 2-3 0-2 0-1 3-4 1-3 0-2 1-2 1-2 6-7 0-3 1-2 1-3 0-0 3-5 0-0	.000 .000 .000 .500 .333 .000 .385 PCT .500 .667 .000 .000 .750 .333 .000 .500 .500 .500 .500 .500	0-0 0-0 0-0 0-0 0-0 0-1 0-0 0-1 0-0 0-1 3-PT. FG 0-0 0-0 0-0 0-0 0-0 0-0 0-0 0-0 0-0 0-	.000 .000 .000 .000 .000 .000 .000 .00	0-0 2-2 2-2 0-0 0-1 1-2 0-0 18-24 FT-FTA 2-4 0-0 0-0 0-0 0-0 0-0 1-5 0-0 0-2 0-0 0-0 0-2 0-0 0-2 0-2	.000 1.000 1.000 .000 .000 .500 .750 PCT .500 .000 .000 .000 .000 .000 .000 .00	1 3 1 2 0 2 2 2 2 2 8 8 8 8 8 2 5 2 2 2 2 2 2 4 0 0 1 2 2 2 2 4 0 0 1 1 2 2 2 4 0 0 1 1 2 2 2 2 4 0 0 1 1 3 3 3 3 3 3 3 3 3 3 3 3 3 3 3 3	PF 3 2 4 1 1 0 0 2 2 2 3 3 1 3 3 3 4 2 0 0	0 0 1 1 0 0 0 9 A 0 1 0 0 0 1 3 1 2 2 0 0 0 0 0 0 0 0 0 0 0 0 0 0 0 0 0	10011211000111000112000000000000000000	1 1 1 1 1 0 1 1 7 7 8 8 8 8 0 0 0 0 0 0 0 1 0 0 0 1 0 0 0 0	0 1 1 1 2 0 0 0 7 7 STL 0 0 0 0 0 0 0 0 0 0 0 0 0 0 0 0 0 0 0	0 2 2 0 2 3 3 0 38 PTS 6 4 0 0 6 5 0 3 2 12 0 3 2 0 0 3 2 0 0 0 0 0 0 0 0 0 0 0 0
at Purdue Michigan at Northwestern Indiana at Wisconsin at Minnesota vs. Michigan Totals = 22 games 2010-11 Opponent South Dakota State Louisiana Monroe vs. Xavier vs. Alabama vs. Long Beach State SIU Edwardsville at Wake Forest Idaho State Northern lowa Iowa State at Drake Louisiana Tech Illinois Ohio State at Purdue Northwestern at Minnesota	10 14 9 10 9 13 12 185 8.4 Min. 12 123 8 8 8 8 18 5 15 14 16 6 15 12 14	0-1 0-5 0-0 0-0 1-2 1-3 0-3 10-26 FG-FGA 2-4 2-3 0-2 0-1 3-4 1-3 0-2 1-2 1-2 6-7 0-3 1-2 1-3 0-0 3-5 0-0 0-0	.000 .000 .000 .000 .500 .333 .000 .385 PCT .500 .667 .000 .000 .750 .333 .000 .500 .500 .300 .500 .333 .000	0-0 0-0 0-0 0-0 0-0 0-1 0-0 0-1 0-0 0-1 3-PT. FG 0-0 0-0 0-0 0-0 0-0 0-0 0-0 0-0 0-0 0-	.000 .000 .000 .000 .000 .000 .000 .00	0-0 2-2 2-2 0-0 0-1 1-2 0-0 18-24 FT-FTA 2-4 0-0 0-0 0-0 0-0 1-5 0-0 0-2 0-0 0-0 0-0 0-2 0-0 0-2 0-0 0-2 0-0	.000 1.000 1.000 .000 .000 .000 .500 .000 .750 PCT .500 .000 .000 .000 .000 .000 .500 .000 .000 .000 .000 .000 .000 .000 .000 .000 .000 .000 .000 .000 .000 .000 .000 .000	1 3 1 2 0 2 2 2 2 8 8 8 8 8 2 5 2 2 2 2 4 2 4 0 0 1 3 3 3 3 3 3 3 3 3 3 3 3 3 3 3 3 3	PF 3 2 4 1 1 0 0 2 2 2 3 3 1 1 3 3 3 4 2	0 0 1 1 1 0 0 0 9 A 0 1 0 0 0 1 1 2 2 0 0 0 0 0 0 0 0 0 0 0	10011211000111000112000000000000000000	1 1 1 1 1 0 1 1 7 7 8LK 0 0 0 0 0 0 0 0 1 1 0 0 1 0 0 0 0 0 0	0 1 1 2 0 0 0 7 5TL 0 1 0 0 0 0 0 0 0 0 0 0 0 0 0 0 0 0 0	0 2 2 0 2 3 3 0 38 PTS 6 4 0 0 6 5 0 3 2 12 0 3 2 0 6 0 0 0 0 0 0 0 0 0 0 0 0 0 0 0 0 0
at Purdue Michigan at Northwestern Indiana at Wisconsin at Minnesota vs. Michigan Totals = 22 games 2010-11 Opponent South Dakota State Louisiana Monroe vs. Xavier vs. Alabama vs. Long Beach State SIU Edwardsville at Wake Forest Idaho State Northern Iowa Iowa State at Drake Louisiana Tech Illinois Ohio State at Purdue Northwestern	10 14 9 10 9 13 12 185 8.4 Min. 12 123 8 8 8 18 5 15 14 16 6 15 12 14 15 8 8	0-1 0-5 0-0 0-0 1-2 1-3 0-3 10-26 FG-FGA 2-4 2-3 0-2 0-1 3-4 1-3 0-2 1-2 1-2 6-7 0-3 1-2 1-3 0-0 0-3 1-2	.000 .000 .000 .500 .333 .000 .385 PCT .500 .667 .000 .000 .750 .333 .000 .500 .500 .500 .500 .500 .5	0-0 0-0 0-0 0-0 0-0 0-1 0-0 0-1 0-0 0-1 3-PT. FG 0-0 0-0 0-0 0-0 0-0 0-0 0-0 0-0 0-0 0-	.000 .000 .000 .000 .000 .000 .000 .00	0-0 2-2 2-2 0-0 0-1 1-2 0-0 18-24 FT-FTA 2-4 0-0 0-0 0-0 0-0 3-6 0-0 1-5 0-0 0-2 0-0 0-2 0-0 0-2 0-2 0-0 2-2	.000 1.000 1.000 .000 .000 .000 .500 .000 .750 PCT .500 .000 .000 .000 .000 .500 .000 .00	1 3 1 2 0 2 2 2 2 8 8 8 8 8 2 5 2 2 2 2 4 2 4 0 0 1 3 3 3 3 3 3 3 3 3 3 3 3 3 3 3 3 3	PF 3 2 4 1 1 0 0 2 2 2 3 3 1 3 3 3 4 2 0 0	0 0 1 1 1 0 0 0 9 A 0 1 0 0 0 1 1 2 2 0 0 0 0 0 0 0 0 0 0 0	10011211000111000112000000000000000000	1 1 1 1 1 0 1 1 7 7 8LK 0 0 0 0 0 0 0 0 1 1 0 0 1 0 0 0 0 0 0	0 1 1 1 2 0 0 0 7 7 STL 0 1 0 0 0 0 0 0 0 0 0 0 0 0 0 0 0 0 0	0 2 2 0 2 3 3 0 38 PTS 6 4 0 0 6 5 0 3 2 2 3 2 3 2 0 6 6 0 0 0 0 0 0 0 0 0 0 0 0 0 0 0 0
at Purdue Michigan at Northwestern Indiana at Wisconsin at Minnesota vs. Michigan Totals = 22 games 2010-11 Opponent South Dakota State Louisiana Monroe vs. Xavier vs. Alabama vs. Long Beach State SIU Edwardsville at Wake Forest Idaho State Northern Iowa Iowa State at Drake Louisiana Tech Illinois Ohio State at Purdue Northwestern at Minnesota at Ohio State Indiana	10 14 9 10 9 13 12 185 8.4 Min. 12 123 8 8 8 18 5 15 14 16 6 6 15 12 14 15 8 8	0-1 0-5 0-0 0-0 1-2 1-3 0-3 10-26 FG-FGA 2-4 2-3 0-2 0-1 3-4 1-3 0-2 1-2 1-2 6-7 0-3 1-2 1-3 0-0 0-3 0-5 0-6 0-7 0-3 1-2 1-3 0-3 1-3 0-3 1-3 0-3 1-3 0-1 1-3 0-1 1-3 0-1 1-3 0-1 1-3 0-1 1-3 0-1 1-3 0-1 1-3 0-1 1-3 0-1 1-3 0-1 1-3 0-1 1-3 0-1 1-3 0-1 1-3 0-1 0-1 0-1 0-1 0-1 0-1 0-1 0-1 0-1 0-1	.000 .000 .000 .000 .500 .333 .000 .385 PCT .500 .667 .000 .000 .750 .333 .000 .500 .500 .500 .500 .6600 .000 .00	0-0 0-0 0-0 0-0 0-0 0-1 0-0 0-1 0-0 0-1 3-PT. FG 0-0 0-0 0-0 0-0 0-0 0-0 0-0 0-0 0-0 0-	.000 .000 .000 .000 .000 .000 .000 .00	0-0 2-2 2-2 0-0 0-1 1-2 0-0 18-24 FT-FTA 2-4 0-0 0-0 0-0 3-6 0-0 0-2 0-0 1-2 0-0 0-0 0-2 0-2 0-2 0-1 1-1	.000 1.000 1.000 .000 .000 .000 .500 .000 .750 PCT .500 .000 .000 .000 .000 .000 .500 .000 .000 .000 .500 .000	1 3 1 2 0 2 2 2 2 8 8 8 8 8 8 2 5 2 2 4 2 4 0 1 3 3 3 3 3 3 4 0 1 1 1 2 1 2 1 1 2 1 1 1 1 1 1 1 1 1 1	PF 3 2 4 1 1 0 0 2 2 2 3 3 1 3 3 4 4 2 0 0 0	0 0 1 1 1 0 0 0 9 A 0 1 0 0 1 0 0 0 1 1 2 2 0 0 0 0 0 0 0 0	10011211000111000112000000000000000000	1 1 1 1 1 0 1 1 7 7 8 8 8 8 0 0 0 0 0 0 0 1 1 0 0 0 0 0 0 0	0 1 1 1 2 0 0 0 7 7 STL 0 1 0 0 0 0 0 0 0 0 0 0 0 0 0 0 0 0 0	0 2 2 0 2 3 3 0 38 PTS 6 4 0 0 6 5 0 3 2 12 0 3 2 0 6 0 0 0 0 0 0 0 0 0 0 0 0 0 0 0 0 0
at Purdue Michigan at Northwestern Indiana at Wisconsin at Minnesota vs. Michigan Totals = 22 games 2010-11 Opponent South Dakota State Louisiana Monroe vs. Xavier vs. Alabama vs. Long Beach State SIU Edwardsville at Wake Forest Idaho State Northern lowa Iowa State at Drake Louisiana Tech Illinois Ohio State at Purdue Northwestern at Minnesota at Ohio State	10 14 9 10 9 13 12 185 8.4 Min. 12 123 8 8 8 18 5 15 14 16 6 15 12 14 15 8 8	0-1 0-5 0-0 0-0 1-2 1-3 0-3 10-26 FG-FGA 2-4 2-3 0-2 0-1 3-4 1-3 0-2 1-2 1-2 6-7 0-3 1-2 1-3 0-0 0-3 1-2	.000 .000 .000 .500 .333 .000 .385 PCT .500 .667 .000 .000 .750 .333 .000 .500 .500 .500 .500 .500 .5	0-0 0-0 0-0 0-0 0-0 0-1 0-0 0-1 0-1 0-0 0-1 3-PT. FG 0-0 0-0 0-0 0-0 0-0 0-0 0-0 0-0 0-0 0-	.000 .000 .000 .000 .000 .000 .000 .00	0-0 2-2 2-2 0-0 0-1 1-2 0-0 18-24 FT-FTA 2-4 0-0 0-0 0-0 0-0 3-6 0-0 1-5 0-0 0-2 0-0 0-2 0-0 0-2 0-2 0-0 2-2	.000 1.000 1.000 .000 .000 .000 .500 .000 .750 PCT .500 .000 .000 .000 .000 .500 .000 .00	1 3 1 2 0 0 2 2 28 8 REB 2 5 2 1 2 2 4 2 4 0 1 1 3 3 3 0 1 6	PF 3 2 2 38 PF 3 2 4 1 0 0 2 2 2 3 3 1 3 3 4 2 0 0 0 0 0 0 0 0 0 0 0 0 0 0 0 0 0 0	0 0 1 1 1 0 0 0 9 A 0 1 0 0 0 1 1 2 2 2 0 0 0 0 0 0 0 0 0 0	10011211000111000112000000000000000000	1 1 1 1 1 0 1 1 7 7 8LK 0 0 0 0 0 0 0 1 1 0 0 1 0 0 0 0 0 0 0	0 1 1 2 0 0 0 0 7 7 STL 0 0 0 0 0 0 0 0 0 0 0 0 0 0 0 0 0 0 0	0 2 2 0 2 3 3 0 38 PTS 6 4 0 0 6 5 0 3 2 12 0 3 2 0 12 0 0 12 0 0 0 0 0 0 0 0 0 0 0 0 0
at Purdue Michigan at Northwestern Indiana at Wisconsin at Minnesota vs. Michigan Totals = 22 games 2010-11 Opponent South Dakota State Louisiana Monroe vs. Xavier vs. Alabama vs. Long Beach State SIU Edwardsville at Wake Forest Idaho State Northern Iowa Iowa State at Drake Louisiana Tech Illinois Ohio State at Purdue Northwestern at Minnesota at Ohio State Indiana	10 14 9 10 9 13 12 185 8.4 Min. 12 123 8 8 8 18 5 15 14 16 6 6 15 12 14 15 8 8	0-1 0-5 0-0 0-0 1-2 1-3 0-3 10-26 FG-FGA 2-4 2-3 0-2 0-1 3-4 1-3 0-2 1-2 1-2 6-7 0-3 1-2 1-3 0-0 0-3 0-5 0-6 0-7 0-3 1-2 1-3 0-3 1-3 0-3 1-3 0-3 1-3 0-1 1-3 0-1 1-3 0-1 1-3 0-1 1-3 0-1 1-3 0-1 1-3 0-1 1-3 0-1 1-3 0-1 1-3 0-1 1-3 0-1 1-3 0-1 1-3 0-1 1-3 0-1 0-1 0-1 0-1 0-1 0-1 0-1 0-1 0-1 0-1	.000 .000 .000 .000 .500 .333 .000 .385 PCT .500 .667 .000 .000 .750 .333 .000 .500 .500 .500 .500 .6600 .000 .00	0-0 0-0 0-0 0-0 0-0 0-1 0-0 0-1 0-1 0-0 0-1 3-PT. FG 0-0 0-0 0-0 0-0 0-0 0-0 0-0 0-0 0-0 0-	.000 .000 .000 .000 .000 .000 .000 .00	0-0 2-2 2-2 0-0 0-1 1-2 0-0 18-24 FT-FTA 2-4 0-0 0-0 0-0 3-6 0-0 0-2 0-0 1-2 0-0 0-0 0-2 0-2 0-2 0-1 1-1	.000 1.000 1.000 .000 .000 .000 .500 .000 .750 PCT .500 .000 .000 .000 .000 .000 .500 .000 .000 .000 .500 .000	1 3 1 2 0 2 2 2 2 8 REB 2 5 2 1 2 2 2 4 2 4 0 1 3 3 3 0 0 1 6 6 3	PF 3 2 2 38 PF 3 2 4 1 0 0 0 2 2 2 3 3 4 4 1 0 0 0 0 0 0 0 0 0 0 0 0 0 0 0 0 0	0 0 1 1 1 0 0 0 9 9 A 0 1 0 0 0 0 1 3 1 2 2 0 0 0 0 0 0 0 0 0 0 0 0 0 0 0 0 0	10011211000111000112000000000000000000	1 1 1 1 1 0 1 1 7 7 8 8 8 8 8 8 9 0 0 0 0 0 0 0 1 1 0 0 0 0 0 0 0 0 0 0	0 1 1 2 0 0 0 0 7 STL 0 0 0 0 0 0 0 0 0 0 0 0 0 0 0 0 0 0 0	0 2 2 0 2 3 3 0 38 8 PTS 6 4 0 0 6 5 0 3 2 12 0 3 2 0 12 0 0 12 0 0 0 0 0 0 0 0 0 0 0 0 0
at Purdue Michigan at Northwestern Indiana at Wisconsin at Minnesota vs. Michigan Totals = 22 games 2010-11 Opponent South Dakota State Louisiana Monroe vs. Xavier vs. Alabama vs. Long Beach State SIU Edwardsville at Wake Forest Idaho State Northern Iowa Iowa State Aurthern Iowa Iowa State at Drake Louisiana Tech Illinois Ohio State at Purdue Northwestern at Minnesota at Ohio State Indiana at Penn State	10 14 9 10 9 13 12 185 8.4 Min. 12 123 8 8 8 18 5 15 14 16 6 6 15 12 14 15 8 8	0-1 0-5 0-0 0-0 1-2 1-3 0-3 10-26 FG-FGA 2-4 2-3 0-2 0-1 3-4 1-3 0-2 1-2 1-2 6-7 0-3 1-2 1-3 0-0 3-5 0-0 0-0 5-8 2-2 2-2	.000 .000 .000 .000 .500 .333 .000 .385 PCT .500 .667 .000 .000 .750 .333 .000 .500 .500 .500 .500 .333 .000 .500 .5	0-0 0-0 0-0 0-0 0-0 0-1 0-0 0-1 0-1 0-0 0-1 3-PT. FG 0-0 0-0 0-0 0-0 0-0 0-0 0-0 0-0 0-0 0-	.000 .000 .000 .000 .000 .000 .000 .00	0-0 2-2 2-2 0-0 0-1 1-2 0-0 18-24 FT-FTA 2-4 0-0 0-0 0-0 0-0 3-6 0-0 0-2 0-0 1-2 0-0 0-0 0-2 0-0 0-2 0-1 1-3 1-3	.000 1.000 1.000 .000 .000 .000 .500 .000 .750 PCT .500 .000 .000 .000 .000 .500 .000 .00	1 3 1 2 0 0 2 2 28 REB 2 5 2 1 2 2 4 4 2 4 0 0 1 3 3 3 0 0 1 6 6 3 3 3	PF 3 2 4 1 1 0 0 2 2 2 3 3 1 3 3 4 4 2 0 0 0 3 3 4 1 1	0 0 1 1 1 0 0 0 9 A 0 1 1 0 0 0 1 1 3 1 2 2 0 0 0 0 0 0 0 0 0 0 0 0 0 0 0 0 0	10011211111111111111111111111111111111	1 1 1 1 1 0 1 1 7 7 8 8 8 8 0 0 0 0 0 0 0 0 1 1 0 0 0 0 0 0	0 1 1 2 0 0 0 7 7 STL 0 0 0 0 0 0 0 0 0 0 0 0 0 0 0 0 0 0 0	0 2 2 0 2 3 3 0 38 8 PTS 6 4 0 0 6 5 0 3 2 12 0 3 2 0 6 0 0 0 0 0 0 0 0 0 0 0 0 0 0 0 0 0
at Purdue Michigan at Northwestern Indiana at Wisconsin at Minnesota vs. Michigan Totals = 22 games 2010-11 Opponent South Dakota State Louisiana Monroe vs. Xavier vs. Alabama vs. Long Beach State SIU Edwardsville at Wake Forest Idaho State Northern Iowa Iowa State at Drake Louisiana Tech Illinois Ohio State at Purdue Northwestern at Minnesota at Ohio State Indiana at Penn State at Michigan	10 14 9 10 9 13 12 185 8.4 Min. 12 123 8 8 8 18 5 15 14 16 6 6 15 12 14 15 8 8	0-1 0-5 0-0 0-0 1-2 1-3 0-3 10-26 FG-FGA 2-4 2-3 0-2 0-1 3-4 1-3 0-2 1-2 1-2 6-7 0-3 1-2 1-3 0-0 3-5 0-0 0-0 5-8 2-2 2-2 2-2 0-0	.000 .000 .000 .000 .500 .333 .000 .385 PCT .500 .667 .000 .000 .750 .333 .000 .500 .500 .500 .500 .500 .6000 .000 .	0-0 0-0 0-0 0-0 0-0 0-1 0-0 0-1 0-1 0-0 0-1 3-PT. FG 0-0 0-0 0-0 0-0 0-0 0-0 0-0 0-0 0-0 0-	.000 .000 .000 .000 .000 .000 .000 .00	0-0 2-2 2-2 0-0 0-1 1-2 0-0 18-24 FT-FTA 2-4 0-0 0-0 0-0 0-0 3-6 0-0 1-5 0-0 0-2 0-0 0-2 0-0 0-2 0-2 0-0 1-2 1-1 1-3 0-0	.000 1.000 1.000 .000 .000 .000 .500 .000 .750 PCT .500 .000 .000 .000 .000 .500 .000 .00	1 3 1 2 0 2 2 2 2 2 8 8 8 8 8 2 5 2 2 2 2 4 0 1 3 3 3 0 1 6 1 6 1 1 6 1 1 6 1 1 6 1 1 6 1 1 6 1 1 6 1 1 6 1	PF 3 2 4 1 0 0 2 2 2 3 3 1 1 3 3 4 4 2 0 0 0 3 3 4 4 1 2	0 0 0 1 1 1 0 0 0 9 9 A 0 1 0 0 0 1 3 1 2 2 0 0 0 0 0 0 0 0 0 0 0 0 0 0 0 0 0	10011211111111111111111111111111111111	1 1 1 1 1 0 1 1 7 7 8 8 8 8 0 0 0 0 0 0 0 0 1 1 0 0 0 0 0 0	0 1 1 1 2 0 0 0 7 7 STL 0 0 0 0 0 0 0 0 0 0 0 0 0 0 0 0 0 0 0	0 2 2 0 2 3 3 0 388 PTS 6 4 0 0 6 5 0 0 3 2 1 2 0 0 6 0 0 0 0 0 0 0 0 0 0 0 0 0 0 0 0
at Purdue Michigan at Northwestern Indiana at Wisconsin at Minnesota vs. Michigan Totals = 22 games 2010-11 Opponent South Dakota State Louisiana Monroe vs. Xavier vs. Alabama vs. Long Beach State SIU Edwardsville at Wake Forest Idaho State Northern Iowa Iowa State at Drake Louisiana Tech Illinois Ohio State at Purdue Northwestern at Minnesota at Ohio State Indiana at Penn State at Michigan Michigan State	10 14 9 10 9 13 12 185 8.4 Min. 12 123 8 8 8 18 5 15 14 16 6 6 15 12 14 15 8 8 9 14	0-1 0-5 0-0 0-0 1-2 1-3 0-3 10-26 FG-FGA 2-4 2-3 0-2 0-1 3-4 1-3 0-2 1-2 1-2 6-7 0-3 1-2 1-3 0-0 3-5 0-0 0-0 5-8 2-2 2-2 2-2 0-0 3-4	.000 .000 .000 .000 .500 .333 .000 .385 PCT .500 .667 .000 .000 .750 .333 .000 .500 .500 .500 .500 .6000 .000 .00	0-0 0-0 0-0 0-0 0-0 0-1 0-0 0-1 0-1 0-0 0-1 3-PT. FG 0-0 0-0 0-0 0-0 0-0 0-0 0-0 0-0 0-0 0-	.000 .000 .000 .000 .000 .000 .000 .00	0-0 2-2 2-2 0-0 0-1 1-2 0-0 18-24 FT-FTA 2-4 0-0 0-0 0-0 0-0 3-6 0-0 1-5 0-0 0-2 0-0 1-2 0-0 0-2 0-2 0-0 2-2 1-1 1-3 0-0 0-0 0-0	.000 1.000 1.000 .000 .000 .000 .500 .000 .750 PCT .500 .000 .000 .000 .000 .000 .000 .00	1 3 1 2 0 2 2 2 2 8 8 8 8 8 2 5 2 2 2 2 4 4 0 1 3 3 3 0 1 6 1 6 1 6 1 6 1 6 1 6 1 6 1 6 1 6 1	PF 3 2 4 1 0 0 0 2 2 2 3 3 1 1 3 3 3 4 2 0 0 0 3 3 4 4 1 2 1	0 0 0 1 1 0 0 0 0 9 A 0 1 0 0 0 0 1 1 2 2 0 0 0 0 0 0 0 0 0 0	10011211000111111111111111111111111111	1 1 1 1 1 1 0 1 1 7 7 8 8 8 8 0 0 0 0 0 0 0 0 0 1 1 0 0 0 0 0	0 1 1 1 2 0 0 0 0 7 7 STL 0 0 0 0 0 0 0 0 0 0 0 0 0 0 0 0 0 0 0	0 2 2 2 0 0 2 3 3 0 388 PTS 6 4 0 0 0 6 5 0 0 3 2 12 0 0 6 0 0 0 12 5 5 0 0 6 0 0 0 6 0 0 0 6 0 0 0 0 0 0 0



Minnesota at Northwestern Michigan at Illinois at Michigan State Purdue vs. Michigan State Totals = 31 games	27 11 15 10 13 5 10 388 12.5	1-1 0-0 1-3 1-2 0-0 1-1 1-3 41-72	1.000 .000 .333 .500 .000 1.000 .333	0-0 0-0 0-0 0-0 0-0 0-0 0-0 0-0	.000 .000 .000 .000 .000 .000	0-0 0-0 0-0 1-2 2-2 0-0 0-0 14-33	.000 .000 .000 .500 1.000 .000 .000	3 3 5 0 2 2 2 74 2.4	3 2 4 0 5 4 1 66	1 0 0 0 0 0 0 0 0	3 1 2 0 1 0 1 30	4 0 0 0 2 0 0 15	1 0 1 0 0 0 0	2 0 2 3 2 2 2 96 3.1	
BRYCE CARTWR 2008-09 (at Fresno S Opponent Sacramento State at St. Mary's at San Diego State Seattle Oregon State UNLV at Pacific Cal State Bakersfield Montana Northern Colorado USC Upstate vs. Creighton vs. Saint Louis at Cal Poly New Mexico State San Jose State at Utah State at Nevada Louisiana Tech at San Jose State Houston Baptist Utah State at Hawai'l Boise State at Louisiana Tech at New Mexico State Houston Baptist Utah State at Louisiana Tech at New Mexico State Houston Baptist Utah State at Hawai'l Boise State at Louisiana Tech at New Mexico State Hawai'l at UC Davis Nevada Idaho at Boise State at Idaho vs. Hawai'l vs. Utah State Totals = 34 games		FG-FGA 1-2 1-4 1-2 0-0 1-3 1-3 1-3 1-3 1-5 1-3 1-2 3-4 0-0 0-1 8-9 0-6 1-4 1-2 4-8 5-9 3-6 4-8 3-9 2-9 4-9 0-6 1-8 0-3 5-10 0-5 1-3 3-6 0-0 0-0 1-3 58-155	PCT .500 .250 .500 .000 .333 .333 .200 .333 .500 .750 .500 .556 .500 .550 .500 .333 .222 .444 .000 .125 .000 .500 .000 .333 .500 .000 .333 .500 .000 .333 .500 .000 .333 .574	3-PT. FG 1-2 0-1 0-0 0-0 0-2 1-2 0-1 1-3 0-0 1-2 1-2 0-0 0-1 3-3 0-3 0-2 0-0 1-3 2-4 2-4 1-2 0-3 1-2 0-3 0-3 0-4 0-2 1-4 0-2 0-1 0-2 0-0 0-1 1-2 17-65	PCT .500 .000 .000 .500 .000 .000 .000 .00	FT-FTA 2-2 0-0 0-0 0-0 0-0 2-2 0-0 0-2 2-2 1-2 0-0 0-0 0-0 1-2 0-0 0-0 1-1 0-0 0-0 1-1 0-0 0-0 4-4 3-4 0-0 6-6 2-4 2-3 4-4 2-2 2-2 0-4 0-0 0-0 0-0 0-0 0-0 0-0 0-0 0-0 0-0	PCT 1.000 .000 .000 .000 1.000 .000 .000 .	REB 2 2 1 0 2 4 1 2 4 1 0 0 3 1 1 2 1 6 1 4 1 0 4 2 1 2 1 6 1 6 1 8	PF 0 3 0 1 0 4 1 0 0 0 0 0 0 0 2 1 0 1 2 2 1 1 1 1 0 0 0 2 45	A 3 2 0 0 5 8 7 6 3 4 3 0 1 1 1 1 1 4 4 8 3 0 6 6 3 5 8 8 9 9 9 9 9 9 9 9 9 9 9 9 9	TO 0 2 0 2 2 3 3 3 6 1 5 0 0 0 1 1 2 4 0 3 2 1 3 3 7 3 3 3 1 3 0 1 0 68	BLK 0 0 0 0 0 0 0 0 0 0 0 0 0 0 0 0 0 0 0	STL 1 0 0 0 2 0 1 0 1 2 0 0 0 1 1 1 1 1 1	PT 5 2 2 0 4 3 2 3 4 4 4 7 0 0 20 0 2 2 100 12 8 13 9 5 14 2 4 4 13 2 2 6 0 0 3 3 167 4.9	
2010-11 (lowa) Opponent South Dakota State Louisiana Monroe vs. Xavier vs. Alabama vs. Long Beach State SIU Edwardsville at Wake Forest Idaho State Northern Iowa Iowa State at Drake Louisiana Tech Illinois Ohio State at Purdue Northwestern at Minnesota at Ohio State Indiana at Penn State at Michigan	Min. 25 16 22 18 30 21 21 37 35 33 30 37 30 35 29 38 33 36 30 35 30	FG-FGA 1-7 3-6 3-12 3-6 8-16 5-8 5-10 6-12 2-8 2-11 3-6 7-19 6-12 4-11 2-10 9-16 3-10 5-13 2-7 4-13 5-10	PCT .143 .500 .250 .500 .500 .500 .500 .500 .500	3-PT. FG 0-1 1-3 0-3 1-1 1-3 0-0 1-3 0-1 1-2 0-2 0-2 1-4 0-2 2-3 0-0 0-1 0-1 0-1 1-2 1-6 1-2	PCT .000 .333 .000 1.000 .333 .000 .333 .000 .500 .000 .000	FT-FTA 0-0 0-1 3-4 3-3 0-2 1-2 2-2 3-4 3-6 2-4 1-2 4-4 1-2 0-0 0-1 7-8 4-5 0-0 2-4 0-0 0-0	PCT .000 .000 .750 1.000 .500 .500 .500 .000 .875 .800 .000 .500 .500 .500 .000 .000 .500 .000 .000 .000 .000 .000 .000 .000 .000	REB 4 0 1 3 3 1 2 3 2 2 5 6 3 1 1 1 1 5 2 1	PF 1 0 2 0 2 1 3 2 1 1 1 0 2 0 2 3 1 1 1 2 3 1 1	A 4 4 2 2 4 5 8 6 7 7 5 8 3 5 7 5 8 9	TO 3 3 3 1 3 2 2 3 4 5 3 6 4 2 3 5 6 3 0	BLK 0 1 0 0 0 0 0 0 0 0 0 0 0 0 0 0 0 0 0	STL 0 1 0 1 4 2 0 2 0 0 2 1 1 1 1 2 0 0 0 0 0 0 0 0 0	PT 2 7 9 10 17 11 13 15 8 6 7 19 13 10 4 25 10 10 7 9 11	

	-4/5/2019	ACCEPTED.				STREET, SQUARE VALUE OF	STARL PROPERTY AND								8
Michigan State	37	6-12	.500	0-2	.000	0-0	.000	3	1	10	4	0	0	12	
at Indiana Wisconsin	33 42	5-11 5-15	.455 .333	1-3 1-2	.333 .500	4-5 3-3	.800 1.00	2	0 3	8 4	4 2	0	1 0	15 14	
Minnesota	39	4-11	.364	3-7	.429	0-0	.000	3	0	7	5	0	0	11	
at Northwestern	35	5-12	.417	0-1	.000	0-0	.000	3	1	9	4	0	0	10	
Michigan	38	3-13	2.31	0-4	.000	2-2	1.000	5	2	8	5	0	1	8	
at Illinois at Michigan State	32 28	3-10 5-11	.300 .455	1-3 0-0	.333 .000	1-1 1-2	1.000 .500	5 4	2 1	9 6	4	0	2	8 11	
Purdue	26	5-8	.625	1-2	.500	2-5	.400	6	2	7	2	0	0	13	
vs. Michigan State	33	5-15	.333	1-2	.500	3-3	1.000	7	1	6	3	0	0	14	
Totals = 31 games	964	134-341	.393	19-69	.275	52-75	.693	90	42	182	102	1	28	339	
	31.1							2.9						10.9	
CODY COX															
2010-11	Min.	FG-FGA	PCT	3-PT. FG	PCT	FT-FTA	PCT	REB	PF		TO	BLK	STL	PTS	
Opponent Louisiana Monroe	min. 1	01	.000	3-P1. FG 0-0	.000	0-0	.000	KEB	0	A 0	0	BLK	91F	0	
SIU Edwardsville	7	0-2	.000	0-1	.000	0-0	.000	0	0	1	0	Ö	1	0	
Northwestern	1	0-0	.000	0-0	.000	0-0	.000	0	1	0	0	0	0	0	
Totals = 3 games	9 3.0	0-3	.000	0-1	.000	0-0	.000	0 0.0	1	1	0	0	1	0 0.0	
	3.0							0.0						0.0	
MATT GATENS															
2008-09 Opponent	Min.	FG-FGA	PCT	3-PT. FG	PCT	FT-FTA	PCT	REB	PF	Λ	TO	BLK	STL	PTS	
Opponent Charleston Southern	MI n. 32	FG-FGA 4-6	.667	3-71. FG 3-3	1.000	FI-FIA 4-4	1.000	KEB	PF	A 5	TO 2	O BLK	31L 1	15	
Texas-San Antonio	35	3-5	.600	0-2	.000	4-5	.800	5	2	7	3	0	i	10	
at The Citadel	35	4-7	.571	3-5	.600	2-2	1.000	3	2	6	0	0	4	13	
Oakland University	35	2-6	.333	1-3	.333	0-0	.000	4	1 1	2	6	0	0	5	
SE Missouri State vs. West Virginia	22 22	4-7 2-4	.571 .500	2-3 1-2	.667 .5000	2-2 1-1	1.000 1.000	3	1 5	3 2	1 3	1 0	0	12 6	
vs. Kansas State	18	2-4	.500	1-1	1.000	0-0	.000	1	5	1	1	0	0	5	
at Boston College	35	4-7	.571	2-3	.667	2-2	1.000	4	3	3	1	0	1	12	
Bryant University	28	6-12	.500	3-6	.500	4-4	1.000	5	1	4	1	0	1	19	
Northern Iowa Iowa State	35 31	5-8 2-6	.625 .333	4-5 0-2	.800 .000	0-0 2-2	.000 1.000	2 6	2 1	2 1	0	0	0 1	14 6	
at Drake	31	1-7	.143	0-2	.000	2-2	1.000	2	3	1	3	0	Ó	4	
Western Illinois	37	3-9	.333	1-4	.250	4-4	1.000	10	0	1	2	1	0	11	
at Ohio State	36	8-12	.667	4-7	.571	2-2	1.000	5	3	1	0	0	2	22	
Indiana Minnesota	26 37	2-4 4-5	.500 .800	1-1 3-4	1.000 .750	1-1 0-0	1.000 .000	3 5	4	2	1 2	1 0	0	6 11	
at Michigan	37	4-8	.500	1-3	.333	2-2	1.000	8	3	1	1	1	0	11	
at Purdue	34	4-10	.400	3-5	.600	0-0	.000	5	1	1	2	1	1	11	
Wisconsin	44	2-7	.286	1-5	.200	9-12	.750	5	3	0	0	1	0	14	
at Penn State Michigan State	30 39	2-5 4-13	.400 .308	1-3 3-8	.333 .375	4-4 2-2	1.000 1.000	5 4	4 2	3 2	0 2	0	1 3	9 13	
at Illinois	40	3-8	.375	2-6	.333	2-2	1.000	2	4	2	1	Ö	0	10	
at Indiana	39	7-15	.467	3-9	.333	5-6	.833	4	4	0	1	1	0	22	
Northwestern	25	3-6	.500	3-6	.500	4-4	1.000	2	4	0	2	0	1	13	
at Wisconsin Purdue	29 40	2-7 2-13	.286 .154	0-2 0-4	.000 .000	2-2 0-0	1.000 .000	1 1	2	0 2	3 1	0	1 1	6 4	
Michigan	45	4-10	.400	1-4	.250	7-9	.778	6	2	3	3	2	Ö	16	
at Michigan State	40	3-6	.500	0-2	.000	3-3	1.000	1	3	2	2	0	2	9	
at Northwestern Ohio State	29 40	5-11 4-8	.455 .500	1-5 2-4	.200 .500	0-0 1-2	.000 .500	4	2	3	3 0	0	0 2	11 11	
Penn State	50	4-6 3-12	.250	2-4	.250	1-2 4-4	1.000	6	3	4	0	1	0	12	
vs. Michigan	31	1-01	.100	0-3	.000	0-0	.000	2	2	1	4	0	3	2	
Totals = 32 games	1087	109-258	.422	52-129	.403	75-83	.904	121 3.8	82	71	51	10	26	345 10.8	
2009-10	34.0							3.0						10.0	
Opponent	Min.	FG-FGA	PCT	3-PT. FG	PCT	FT-FTA	PCT	REB	PF	Α	TO	BLK	STL	PTS	
Texas-San Antonio	39	2-9	.222	1-6	.167	4-4	1.000	2	3	3	5	0	0	9	
Duquesne Bowling Green	33 36	2-12 3-8	.167 .375	2-6 2-4	.333 .500	3-3 6-6	1.000 1.000	8 6	2	2	1 3	0	2 1	9 14	
vs. Texas	31	5-16	.373	1-6	.167	0-0	.000	4	2	1	3	0	2	11	
vs. Wichita State	35	3-8	.375	0-2	.000	2-3	.667	3	3	3	3	0	1	8	
NC Central	38	7-12	.583	2-6	.333	0-0	.000	7	1	4	2	0	0	16	
Virginia Tech Prairie View A&M	37 32	1-5 3-7	.200 .429	0-3 2-4	.000 .500	4-4 4-4	1.000 1.000	6 5	3 2	7 4	1 4	0	1 4	6 12	
at Northern Iowa	39	7-11	.636	4-6	.667	0-2	.000	5	2	2	4	0	0	18	
at Iowa State	40	6-14	.429	4-8	.500	4-6	.667	2	4	3	2	0	0	20	
Drake	40	5-8	.625	4-6	.667	4-4	1.000	9	2	5	0	0	1	18	
South Carolina State	39	7-13	.538	4-6	.667	2-2	1.000	5	3	8	2	0	2	20	



Purdue Minnesota at Illinois Michigan State Tennessee State Penn State at Michigan State at Indiana Ohio State at Michigan Illinois at Ohio State Northwestern at Purdue Michigan at Northwestern Indiana at Wisconsin at Minnesota vs. Michigan Totals = 32 games	40 35 34 34 40 37 35 37 38 35 37 33 35 45 37 38 37 38 37 38 37 38 37 37 38 45 37 37 37 37 37 37 37 37 37 37 37 37 37	2-6 4-14 3-13 6-12 3-10 3-9 6-16 2-9 2-7 2-9 4-12 3-9 4-10 8-13 4-13 8-14 3-11 3-9 3-10 125-338	.333 .286 .231 .500 .300 .333 .375 .222 .286 .222 .333 .444 .100 .615 .308 .571 .273 .333 .300	2-3 2-7 1-8 1-5 1-5 2-7 1-5 2-6 2-6 1-6 3-6 1-4 2-5 1-5 5-7 0-6 2-7 1-5 2-6 0-5 58-177	.667 .286 .125 .200 .200 .286 .200 .333 .333 .167 .500 .250 .400 .200 .714 .000 .286 .200 .333 .000 .333	0-2 4-4 1-1 3-4 5-5 6-6 4-5 1-2 0-0 0-0 1-2 3-4 6-6 0-0 0-0 7-9 7-10 0-0 2-2 1-1 84-101	.000 1.000 1.000 1.000 .750 1.000 .800 .500 .000 .500 .750 1.000 .000 .778 .700 .000 1.000 1.000 1.000 1.000 1.000 1.000 1.000	3 9 4 0 6 4 3 4 1 1 4 3 6 4 8 8 8 2 0 2 4 1 38 4 4 8 8 8 8 8 8 8 8 8 8 8 8 8 8 8 8	3 1 2 0 1 1 2 4 4 2 3 2 1 1 2 3 3 3 1 2 4 7 0 0 2 4 7 7 7 7 7	1 3 2 5 5 4 3 1 3 4 6 2 3 1 4 4 4 2 1 3 4 4 4 4 1 1 1 1 1 1 1 1 1 1 1 1 1 1	5 4 5 4 3 0 6 3 3 0 2 5 2 2 2 2 1 1 2 2 3 8 8 8 8 8 8 8 8 8 8 8 8 8 8 8 8 8	0 0 0 0 0 1 0 0 0 0 0 0 0 0 0 0 0 0 0 0	0 0 1 1 1 0 2 2 0 0 0 0 0 1 1 2 1 1 0 0 2 1 1 1 0 0 1 1 0 0 1 0 1	6 14 8 16 12 14 17 7 6 5 12 10 16 3 21 15 25 7 10 7 3 92 12.3	
2010-11 Opponent	Min.	FG-FGA	PCT	3-PT. FG	PCT	FT-FTA	PCT	REB	PF	Α	TO	BLK	STL	PTS	
vs. Xavier	27	4-10	.400	1-5	.200	6-6	1.000	4	1	3	1	0	0	15	
vs. Alabama	34	0-4	.000	0-2	.000	4-4	1.000	4	3	0	2	0	1	4	
vs. Long Beach State SIU Edwardsville	20 24	2-9 3-7	.222 .429	0-3 1-3	.000 .333	0-0 5-6	.000 .833	2 4	2	2 4	1 4	0	1 2	4 12	
at Wake Forest	20	3-7 2-9	.429	1-3 2-6	.333	0-0	.000	1	2	4	1	0	0	6	
Idaho State	33	6-15	.400	1-10	.100	1-1	1.000	3	1	5	2	0	5	14	
Northern Iowa	33	2-8	.250	1-6	.167	1-2	.500	4	1	2	0	0	0	6	
Iowa State	36	5-10	.500	3-7	.429	2-2	1.000	4	2	2	0	0	1	15	
at Drake	38	7-13	.538	3-8	.375	2-3	.667	3	1	1	5	0	3	19	
Louisiana Tech	37	5-10	.500	5-9	.556	7-8	.875	2	1	2	2	0	3	22	
Illinois Ohio State	40	7-14 5-8	.500 .625	5-10 4-7	.500 .571	2-2 0-0	1.000 .000	1 1	2 1	4 2	2 4	0	1 1	21 14	
at Purdue	36 36	5-8 4-10	.625	4-7 1-3	.333	0-0 4-4	1.000	2	1	3	1	1	2	13	
Northwestern	39	6-10	.600	5-8	.625	3-3	1.000	2	i	0	2	1	2	20	
at Minnesota	37	5-21	.238	3-10	.300	0-0	.000	0	2	1	1	1	1	13	
at Ohio State	28	4-11	.364	0-2	.000	0-0	.000	3	0	0	2	0	1	8	
Indiana	34	3-8	.375	2-5	.400	11-12	.917	3	2	3	1	0	3	19	
at Penn State	36	4-10	.400	2-5	.400	0-0	.000	3	2	2	0	0	1	10	
at Michigan	32	4-99 6 11	.444	1-3	.333	2-2	1.000	0	2	0	1	0	0	11	
Michigan State at Indiana	36 36	6-11 2-7	.545 .286	2-3 1-4	.667 .250	5-5 2-3	1.000 .667	3 2	0 1	2 1	2 1	0	4 1	19 7	
Wisconsin	38	4-12	.333	0-4	.000	2-3	1.000	2	1	0	0	0	0	10	
Minnesota	27	2-11	.182	2-11	.182	0-0	.000	0	2	2	0	0	0	6	
at Northwestern	35	4-8	.500	3-4	.750	1-3	.333	5	2	3	2	0	1	12	
Michigan	39	4-11	.364	2-7	.286	3-4	.750	3	5	1	4	0	1	13	
at Illinois	36	5-13	.385	2-8	.250	2-3	.667	1	1	2	0	0	2	14	
at Michigan State Purdue	36 34	4-11 4-9	.364 .444	0-5 1-2	.000 .500	5-6 4-4	.833 1.000	2 5	2	1 0	0 1	0	0	13 13	
vs. Michigan State	35	5-10	.500	1-3	.333	2-2	1.000	2	3	1	0	0	1	13	
Totals = 29 games	972	118-299	.995	54-163	.331	76-87	.874	71	44	53	42	3	38	366	
,	33.5							2.4						12.6	
ROY DEVYN MAF	RBLE														
Opponent	Min.	FG-FGA	PCT	3-PT. FG	PCT	FT-FTA	PCT	REB	PF	Α	TO	BLK	STL	PTS	
South Dakota State	16	2-5	.400	1-1	1.000	2-3	.667	5	1	0	0	0	0	7	
Louisiana Monroe	17	4-6	.667	1-2	.500	0-1	.000	3	1	0	2	0	1	9	
vs. Xavier	11	0-3	.000	0-1	.000	0-2	.000	1	0	1	0	0	0	0	
vs. Alabama	13	1-3	.333	0-1	.000	2-5	.400	1	1 1	2	0	0	1	4	
vs. Long Beach State SIU Edwardsville	23 18	3-6 2-4	.500 .500	0-2 0-1	.000 .000	5-5 3-3	1.000 1.000	2 4	0	0 3	0 1	0	0 1	11 7	
at Wake Forest	31	2-4 5-10	.500	0-1	.000	3-3 1-3	.333	5	2	2	1	0	1	11	
	٠.	2 10	.500			. 3	.555	,	-	-	•	•	•	•••	

Idaho State Northern Iowa Iowa State at Drake Louisiana Tech Illinois Ohio State at Pudue Northwestern at Minnesota at Ohio State Indiana at Penn State at Michigan State at Indiana Wisconsin Minnesota at Northwestern Michigan at Illinois at Michigan State Purdue vs. Michigan State Totals = 31 games	9 8 16 18 15 21 24 25 24 8 19 20 20 27 13 14 11 28 30 31 29 27 593 19.1	2-3 1-2 2-5 1-4 1-4 4-8 0-2 3-10 3-7 0-1 0-4 8-13 2-6 4-9 1-3 1-4 3-5 2-7 0-2 5-8 1-5 2-9 1-9 2-4 66-174	.667 .500 .400 .250 .250 .500 .000 .300 .429 .000 .615 .333 .444 .333 .250 .600 .286 .000 .625 .200 .222 .111	1-2 0-0 2-2 0-0 0-1 1-3 0-1 0-1 0-3 0-1 0-0 1-2 2-2 2-3 0-1 0-1 0-0 0-2 0-0 0-1 0-0 0-3 0-2 0-0 11-41	.500 .000 1.000 .000 .000 .000 .000 .000	1-1 0-0 1-*3 3-4 1-2 0-2 0-0 0-0 1-6 0-0 0-0 1-4 0-0 2-2 0-0 1-1 0-1 3-6 0-0 1-1 0-0 3-6 2-3 2-2 35-66	1.000 .000 .333 .750 .500 .000 .000 .000 .000 .167 .000 .250 .000 1.000 .000 1.000 .500 .000 1.000 .500 .667 1.000 .530	1 0 4 2 3 2 3 2 1 4 2 1 2 0 2 0 3 1 2 4 4 7 0 7 0 7	2 0 0 1 0 0 0 4 3 2 1 2 2 2 2 2 2 2 2 3 1 3 1 3 2 1 4 1 3 2 1 1 3 1 3 1 4 1 4 1 3 1 4 1 4 1 3 1 4 1 4	1 0 1 2 2 1 1 2 2 1 0 3 4 0 0 2 0 0 1 1 2 3 3 1 4 1	1 0 1 1 1 2 2 1 1 1 1 0 2 0 1 1 1 1 2 3 1 3 2 344	0 0 0 0 0 0 0 0 0 0 0 0 0 0 0 0 0 0 0	1 1 1 1 0 2 0 2 2 0 0 2 0 0 1 0 0 0 1 0 0 0 0	6 2 7 5 3 9 0 6 7 0 0 18 6 12 2 3 6 7 0 11 2 7 4 6 6 17 8	
ERIC MAY 2009-10 Opponent Texas-San Antonio Duquesne Bowling Green vs. Texas vs. Wichita State NC Central Virginia Tech Prairie View A&M at Northern Iowa at Iowa State Drake South Carolina State Purdue Minnesota at Illinois Michigan State Tennessee State Penn State at Michigan State at Michigan State at Indiana Ohio State at Michigan Illinois at Ohio State Northwestern at Purdue Michigan at Northwestern Indiana at Wisconsin at Minnesota vs. Michigan Totals = 32 games	Min. 28 30 24 20 27 22 29 29 24 14 23 33 38 36 37 36 36 33 33 34 36 32 32 35 30 34 43 33 31 31 31 31 32 36 991 31.0	FG-FGA 5-10 1-7 5-7 1-4 2-7 3-8 1-3 6-11 3-8 0-3 3-6 7-11 4-8 4-12 3-10 2-7 3-5 2-12 3-6 4-6 6-12 3-12 2-8 6-10 3-6 2-8 3-9 4-11 4-8 3-6 4-8 2-10 104-259	PCT .500 .143 .714 .250 .286 .375 .333 .545 .375 .000 .500 .636 .500 .333 .300 .286 .600 .167 .500 .667 .500 .250 .250 .600 .500 .250 .333 .364 .500 .500 .500 .500 .500 .500 .500 .50	3-PT. FG 0-3 0-3 4-4 0-2 1-6 0-2 1-2 1-4 2-6 0-1 0-3 2-5 1-4 1-4 2-7 1-3 1-8 2-5 1-2 5-10 0-4 1-6 4-7 2-5 2-6 1-5 0-7 1-3 2-4 2-5 0-4 41-143	PCT .000 .000 .1000 .000 .167 .500 .250 .286 .333 .333 .125 .400 .500 .500 .500 .500 .500 .500 .50	FT-FTA 3-4 1-4 2-5 2-2 4-4 3-3 0-0 1-2 0-0 0-0 7-10 2-3 2-2 4-6 1-2 0-0 0-0 1-2 0-0 0-0 1-2 2-2 0-0 0-0 1-1 1-1 0-0 0-0 0-0 38-57	PCT .750 .250 .400 1.000 1.000 1.000 .000 .500 .000 .667 1.000 .500 .000 .500 .000 .500 .000 .500 .000 .500 .000 .500 .000 .500 .000 .500 .000 .500 .000 .500 .000 .500 .000 .500 .000 .500 .000 .500 .000	REB 7 5 2 5 4 4 3 11 3 8 8 8 8 8 5 5 2 6 4 3 7 7 1 4 7 4 4 2 3 0 3 147 4.6	PF 3 0 0 0 3 1 1 1 4 2 4 4 1 2 2 4 4 4 5 5 3 2 4 4 2 3 3 0 3 3 1 74	A 3 2 2 1 0 2 3 3 0 0 1 1 3 3 0 4 2 1 0 0 0 1 1 1 3 2 0 0 1 1 4 4 4 4 4	TO 3 2 2 2 3 2 4 1 0 0 1 3 5 3 2 4 1 2 3 0 2 2 1 0 1 3 2 1 0 5 9	BLK 0 2 0 1 1 0 0 3 0 0 2 1 0 1 1 0 0 1 1 0 0 1 1 0 0 1 1 0 0 1 1 0 0 0 1 0 0 0 0 0 0 0 0 0 0 0 0 0	STL 1 1 2 1 1 1 0 1 1 0 1 0 1 1 1 2 0 1 0 1 0 3 1 1 1 2 0 0 3 1 1 1 2 1 2 0 0 0 3 1 1 1 2 1 2 0 0 0 3 4 4 4 4 4 4 4 4 4 4 4 4	PTS 13 3 16 4 9 9 3 14 8 0 13 18 11 13 9 5 7 6 8 9 18 8 5 16 8 9 9 8 10 4 287 9.0	
2010-11 Opponent South Dakota State Louisiana Monroe vs. Xavier	Min. 34 27 32	FG-FGA 8-16 4-7 4-13	PCT .500 .571 .308	3-PT. FG 1-4 1-1 1-1	PCT .250 1.000 1.000	FT-FTA 3-4 0-0 2-3	PCT .750 .000 .667	REB 4 6 6	PF 1 1 3	A 0 1 2	TO 3 4 2	BLK 1 0 0	STL 2 3 1	PTS 20 9 11	



vs. Alabama	29	5-10	.500	2-3	.667	0-2	.000	4	1	0	5	1	1	12	
vs. Long Beach State	25	5-6	.833	3-4	.750	2-4	.500	2	1	0	2	0	0	15	
SIU Edwardsville	22	5-7	.714	1-2	.500	2-4	.500	3	i	3	0	0	7	13	
at Wake Forest	36	8-13	.615	0-0	.000	1-1	1.000	3	0	2	3	0	6	17	
Idaho State	29	4-13	.308	2-4	.500	1-2	.500	6	1	2	0	1	1	11	
Northern Iowa	35	3-9	.333	1-3	.333	2-2	1.000	5	2	2	2	1	0	9	
Iowa State	28	1-6	.167	0-1	.000	0-0	.000	5	0	3	4	0	3	2	
at Drake	21	2-6	.333	1-4	.250	0-0	.000	4	2	1	4	0	0	5	
Louisiana Tech	30 27	4-10 3-8	.400 .375	2-6	.333 .500	0-0 4-8	.000 .500	4	1 0	3 0	3 2	0	0	10 12	
Illinois at Purdue	27 17	3-0 1-4	.250	2-4 1-2	.500	4-6 0-0	.000	2 2	1	0	2	0	0	3	
Northwestern	15	0-3	.000	0-0	.000	0-0	.000	0	0	0	1	0	0	0	
at Minnesota	34	6-10	.600	3-4	.750	1-1	1.000	3	4	2	2	Õ	2	16	
at Ohio State	18	0-2	.000	0-1	.000	0-0	.000	1	1	0	1	0	0	0	
Indiana	27	4-5	.800	0-0	.000	3-4	.750	5	3	0	3	1	1	11	
at Penn State	22	1-6	.167	1-2	.500	0-0	.000	2	1	0	2	0	1	3	
at Michigan	19	1-6	.167	1-3	.333	0-0	.000	2	2	2	1	0	1	3	
Michigan State at Indiana	24 32	4-5 5-8	.800 .625	0-0 0-1	.000 .000	3-4 1-2	.750 .500	1 2	2	1 1	3 0	1 2	0 2	11 11	
Wisconsin	26	1-6	.167	0-1	.000	0-0	.000	1	0	2	0	1	1	2	
Minnesota	2	2-6	.333	1-5	.200	0-0	.000	3	1	2	2	0	2	5	
at Northwestern	20	1-5	.200	0-2	.000	0-0	.000	1	0	0	1	0	0	2	
Michigan	18	1-3	.333	0-1	.000	1-3	.333	2	5	1	1	0	0	3	
at Illinois	15	1-4	.250	1-3	.333	1-2	.500	0	2	1	1	0	0	4	
at Michigan State	19	1-3	.333	0-2	.000	2-2	1.000	1	2	2	2	0	0	4	
Purdue	19 21	1-4 2-4	.250 .500	0-0 1-2	.000 .500	1-2 2-3	.500 .667	5 3	2	3	3 1	0	1 3	3 7	
vs. Michigan State Totals = 30 games	749	2-4 88-208	.500 .423	1-2 26-66	.300 .394	2-3 32-53	.604	88	1 41	2 38	60	9 9	38	234	
iotais — 30 gaines	25.0	00 200	.423	20 00	.574	J2 JJ	.004	2.9	71	30	00	,	30	7.8	
ZACH MCCABE															
2010-11			242		247		200					B1.1/			
Opponent	Min.	FG-FGA 4-7	PCT .571	3-PT. FG	PCT .500	FT-FTA 2-2	PCT 1.000	REB 7	PF 3	A 0	TO 3	BLK	STL	PTS	
South Dakota State Louisiana Monroe	33 21	4-7 4-10	.400	1-2 2-5	.400	2-2 2-3	.667	4	3	2	3	0	0 1	11 12	
vs. Xavier	18	2-3	.667	2-3	1.000	1-2	.500	2	5	0	0	0	0	7	
vs. Alabama	26	3-7	.429	1-2	.500	6-6	1.000	6	3	Ö	1	Ö	3	13	
vs. Long Beach State	31	1-8	.125	0.3	000	2.2	((7	,	3	0	2	0	^		
VJ. Long Deach State	J 1	1 0	.123	0-2	.000	2-3	.667	6	2	U	2	U	0	4	
SIU Edwardsville	16	6-13	.462	4-7	.571	0-0	.000	7	1	0	0	0	1	16	
SIU Edwardsville at Wake Forest	16 26	6-13 3-12	.462 .250	4-7 1-6	.571 .167	0-0 2-3	.000 .667	7 8	1	0	0	0	1 2	16 9	
SIU Edwardsville at Wake Forest Idaho State	16 26 27	6-13 3-12 2-5	.462 .250 .400	4-7 1-6 0-2	.571 .167 .000	0-0 2-3 2-2	.000 .667 1.000	7 8 4	1 4 4	0 1 2	0 3 0	0 0 0	1 2 2	16 9 6	
SIU Edwardsville at Wake Forest Idaho State Northern Iowa	16 26 27 16	6-13 3-12 2-5 0-1	.462 .250 .400 .000	4-7 1-6 0-2 0-1	.571 .167 .000 .000	0-0 2-3 2-2 0-0	.000 .667 1.000 .000	7 8 4 4	1 4 4 1	0 1 2 0	0 3 0 1	0 0 0 0	1 2 2 0	16 9 6 0	
SIU Edwardsville at Wake Forest Idaho State Northern Iowa Iowa State	16 26 27 16 17	6-13 3-12 2-5 0-1 4-8	.462 .250 .400 .000 .500	4-7 1-6 0-2 0-1 3-5	.571 .167 .000 .000	0-0 2-3 2-2 0-0 2-2	.000 .667 1.000 .000 1.000	7 8 4 4 4	1 4 4 1 5	0 1 2 0	0 3 0 1 1	0 0 0 0	1 2 2 0 0	16 9 6 0 13	
SIU Edwardsville at Wake Forest Idaho State Northern Iowa	16 26 27 16	6-13 3-12 2-5 0-1	.462 .250 .400 .000	4-7 1-6 0-2 0-1	.571 .167 .000 .000	0-0 2-3 2-2 0-0	.000 .667 1.000 .000	7 8 4 4	1 4 4 1	0 1 2 0	0 3 0 1	0 0 0 0	1 2 2 0	16 9 6 0	
SIU Edwardsville at Wake Forest Idaho State Northern Iowa Iowa State at Drake	16 26 27 16 17 27	6-13 3-12 2-5 0-1 4-8 2-4	.462 .250 .400 .000 .500	4-7 1-6 0-2 0-1 3-5 0-2	.571 .167 .000 .000 .600	0-0 2-3 2-2 0-0 2-2 5-7	.000 .667 1.000 .000 1.000 .714	7 8 4 4 4 3	1 4 4 1 5	0 1 2 0 0	0 3 0 1 1 2	0 0 0 0 0	1 2 2 0 0	16 9 6 0 13 9	
SIU Edwardsville at Wake Forest Idaho State Northern Iowa Iowa State at Drake Louisiana Tech Illinois Ohio State	16 26 27 16 17 27 11 341 26	6-13 3-12 2-5 0-1 4-8 2-4 1-2 23-8 3-9	.462 .250 .400 .000 .500 .500 .500 .250	4-7 1-6 0-2 0-1 3-5 0-2 1-2 1-5 1-4	.571 .167 .000 .000 .600 .000 .500 .200	0-0 2-3 2-2 0-0 2-2 5-7 0-0 1-1 1-1	.000 .667 1.000 .000 1.000 .714 .000 1.000	7 8 4 4 4 3 3 3 2	1 4 4 1 5 2 5 2 2	0 1 2 0 0 1 2 1 1	0 3 0 1 1 2 0 3	0 0 0 0 0 0 0	1 2 2 0 0 1 1 1 1	16 9 6 0 13 9 3 6	
SIU Edwardsville at Wake Forest Idaho State Northern Iowa Iowa State at Drake Louisiana Tech Illinois Ohio State at Purdue	16 26 27 16 17 27 11 341 26 23	6-13 3-12 2-5 0-1 4-8 2-4 1-2 23-8 3-9 2-4	.462 .250 .400 .000 .500 .500 .500 .250 .333 .500	4-7 1-6 0-2 0-1 3-5 0-2 1-2 1-5 1-4 0-1	.571 .167 .000 .000 .600 .000 .500 .200 .250	0-0 2-3 2-2 0-0 2-2 5-7 0-0 1-1 1-1 0-0	.000 .667 1.000 .000 1.000 .714 .000 1.000 1.000	7 8 4 4 4 3 3 3 2 4	1 4 4 1 5 2 5 2 2 0	0 1 2 0 0 1 2 1 1 1	0 3 0 1 1 2 0 3 0 3	0 0 0 0 0 0 0 0	1 2 2 0 0 1 1 1 1	16 9 6 0 13 9 3 6 8	
SIU Edwardsville at Wake Forest Idaho State Northern Iowa Iowa State at Drake Louisiana Tech Illinois Ohio State at Purdue Northwestern	16 26 27 16 17 27 11 341 26 23 9	6-13 3-12 2-5 0-1 4-8 2-4 1-2 23-8 3-9 2-4 0-3	.462 .250 .400 .000 .500 .500 .500 .250 .333 .500	4-7 1-6 0-2 0-1 3-5 0-2 1-2 1-5 1-4 0-1	.571 .167 .000 .000 .600 .000 .500 .200 .250 .000	0-0 2-3 2-2 0-0 2-2 5-7 0-0 1-1 1-1 0-0 0-0	.000 .667 1.000 .000 1.000 .714 .000 1.000 1.000 .000	7 8 4 4 4 3 3 3 2 4 2	1 4 4 1 5 2 5 2 2 0 0	0 1 2 0 0 1 2 1 1 1 2 2	0 3 0 1 1 2 0 3 0 3	0 0 0 0 0 0 0 0 0	1 2 2 0 0 1 1 1 1 0 0	16 9 6 0 13 9 3 6 8 4	
SIU Edwardsville at Wake Forest Idaho State Northern Iowa Iowa State at Drake Louisiana Tech Illinois Ohio State at Purdue Northwestern at Minnesota	16 26 27 16 17 27 11 341 26 23 9 24	6-13 3-12 2-5 0-1 4-8 2-4 1-2 23-8 3-9 2-4 0-3 0-4	.462 .250 .400 .000 .500 .500 .500 .250 .333 .500 .000	4-7 1-6 0-2 0-1 3-5 0-2 1-2 1-5 1-4 0-1 0-1	.571 .167 .000 .000 .600 .000 .500 .200 .250 .000	0-0 2-3 2-2 0-0 2-2 5-7 0-0 1-1 1-1 0-0 0-0	.000 .667 1.000 .000 1.000 .714 .000 1.000 1.000 .000	7 8 4 4 4 3 3 3 2 4 2 4	1 4 4 1 5 2 5 2 2 0	0 1 2 0 0 1 2 1 1 2 2 1	0 3 0 1 1 2 0 3 0 3 0 3	0 0 0 0 0 0 0 0 0 0	1 2 2 0 0 1 1 1 1 0 0	16 9 6 0 13 9 3 6 8 4 0	
SIU Edwardsville at Wake Forest Idaho State Northern Iowa Iowa State at Drake Louisiana Tech Illinois Ohio State at Purdue Northwestern	16 26 27 16 17 27 11 341 26 23 9	6-13 3-12 2-5 0-1 4-8 2-4 1-2 23-8 3-9 2-4 0-3	.462 .250 .400 .000 .500 .500 .500 .250 .333 .500	4-7 1-6 0-2 0-1 3-5 0-2 1-2 1-5 1-4 0-1	.571 .167 .000 .000 .600 .000 .500 .200 .250 .000	0-0 2-3 2-2 0-0 2-2 5-7 0-0 1-1 1-1 0-0 0-0	.000 .667 1.000 .000 1.000 .714 .000 1.000 1.000 .000	7 8 4 4 4 3 3 3 2 4 2	1 4 4 1 5 2 5 2 2 0 0	0 1 2 0 0 1 2 1 1 1 2 2	0 3 0 1 1 2 0 3 0 3	0 0 0 0 0 0 0 0 0	1 2 2 0 0 1 1 1 1 0 0	16 9 6 0 13 9 3 6 8 4	
SIU Edwardsville at Wake Forest Idaho State Northern Iowa Iowa State at Drake Louisiana Tech Illinois Ohio State at Purdue Northwestern at Minnesota at Ohio State	16 26 27 16 17 27 11 341 26 23 9 24 21 17	6-13 3-12 2-5 0-1 4-8 2-4 1-2 23-8 3-9 2-4 0-3 0-4 2-6	.462 .250 .400 .000 .500 .500 .250 .333 .500 .000 .000 .333 .333	4-7 1-6 0-2 0-1 3-5 0-2 1-2 1-5 1-4 0-1 0-1 1-3 0-1 1-3	.571 .167 .000 .000 .600 .000 .500 .200 .250 .000 .000 .333 .000	0-0 2-3 2-2 0-0 2-2 5-7 0-0 1-1 1-1 0-0 0-0 0-0	.000 .667 1.000 .000 1.000 .714 .000 1.000 1.000 .000 .000	7 8 4 4 3 3 3 2 4 2 4 2	1 4 4 1 5 2 5 2 2 0 0 2	0 1 2 0 0 1 2 1 1 2 2 1	0 3 0 1 1 2 0 3 0 3 3 0 3 3 1 2 2	0 0 0 0 0 0 0 0 0 0	1 2 2 0 0 1 1 1 1 0 0 0	16 9 6 0 13 9 3 6 8 4 0 0	
SIU Edwardsville at Wake Forest Idaho State Northern Iowa Iowa State at Drake Louisiana Tech Illinois Ohio State at Purdue Northwestern at Minnesota at Ohio State Indiana at Penn State at Michigan	16 26 27 16 17 27 11 341 26 23 9 24 21 17 15 20	6-13 3-12 2-5 0-1 4-8 2-4 1-2 23-8 3-9 2-4 0-3 0-4 2-6 1-3 1-3 2-5	.462 .250 .400 .000 .500 .500 .250 .333 .500 .000 .000 .333 .333 .333	4-7 1-6 0-2 0-1 3-5 0-2 1-2 1-5 1-4 0-1 1-3 1-3 0-1 1-3	.571 .167 .000 .000 .600 .000 .500 .200 .250 .000 .000 .000 .333 .000	0-0 2-3 2-2 0-0 2-2 5-7 0-0 1-1 1-1 0-0 0-0 0-0 0-0 0-0 3-4 0-0 0-0	.000 .667 1.000 .000 1.000 .714 .000 1.000 .000 .000 .000 .000 .750 .000	7 8 4 4 3 3 3 2 4 2 4 2 3 2 4	1 4 4 1 5 2 5 2 2 0 0 2 1 3 2 0	0 1 2 0 0 1 1 2 1 1 2 2 1 0 0 1 1 2 1	0 3 0 1 1 2 0 3 0 3 3 0 3 3 1 2 2 3 3	0 0 0 0 0 0 0 0 0 0 0 0 0 0 0 0 0 0 0	1 2 2 0 0 1 1 1 1 0 0 0 1 0 0 1 1 0 0 0 0	16 9 6 0 13 9 3 6 8 4 0 0 5 5 5 3 4	
SIU Edwardsville at Wake Forest Idaho State Northern Iowa Iowa State at Drake Louisiana Tech Illinois Ohio State at Purdue Northwestern at Minnesota at Ohio State Indiana at Penn State at Michigan Michigan State	16 26 27 16 17 27 11 341 26 23 9 24 21 17 15 20 13	6-13 3-12 2-5 0-1 4-8 2-4 1-2 23-8 3-9 2-4 0-3 0-4 2-6 1-3 1-3 2-5 2-4	.462 .250 .400 .000 .500 .500 .500 .250 .333 .500 .000 .000 .333 .333 .333 .400	4-7 1-6 0-2 0-1 3-5 0-2 1-2 1-5 1-4 0-1 0-1 1-3 0-1 1-3 0-2 1-3	.571 .167 .000 .000 .600 .000 .500 .200 .250 .000 .000 .000 .333 .000 .333	0-0 2-3 2-2 0-0 2-2 5-7 0-0 1-1 1-1 0-0 0-0 0-0 0-0 3-4 0-0 0-0 0-0	.000 .667 1.000 .000 1.000 .714 .000 1.000 .000 .000 .000 .000 .750 .000	7 8 4 4 3 3 3 2 4 2 4 2 3 2 4 2 4 2	1 4 4 1 5 2 5 2 2 0 0 0 2 1 3 2 0 3	0 1 2 0 0 1 1 2 1 1 2 2 1 0 0 1 1 2 1 0 0 1 1 0 0 1 1 0 0 1 1	0 3 0 1 1 2 0 3 0 3 3 0 3 1 2 2 0 3 0 3	0 0 0 0 0 0 0 0 0 0 0 0 0 0 0 0 0 0 0	1 2 2 0 0 1 1 1 1 0 0 0 1 0 0 1 0 0 0 1	16 9 6 0 13 9 3 6 8 4 0 0 5 5 3 4 5	
SIU Edwardsville at Wake Forest Idaho State Northern Iowa Iowa State at Drake Louisiana Tech Illinois Ohio State at Purdue Northwestern at Minnesota at Ohio State Indiana at Penn State at Michigan Michigan State at Indiana	16 26 27 16 17 27 11 341 26 23 9 24 21 17 15 20 13	6-13 3-12 2-5 0-1 4-8 2-4 1-2 23-8 3-9 2-4 0-3 0-4 2-6 1-3 1-3 2-5 2-4 0-0	.462 .250 .400 .000 .500 .500 .500 .250 .333 .500 .000 .000 .333 .333 .333 .400	4-7 1-6 0-2 0-1 3-5 0-2 1-2 1-5 1-4 0-1 0-1 1-3 0-1 1-3 0-2 1-3 0-0	.571 .167 .000 .000 .600 .000 .500 .200 .250 .000 .000 .000 .333 .000 .333 .000	0-0 2-3 2-2 0-0 2-2 5-7 0-0 1-1 1-1 0-0 0-0 0-0 0-0 3-4 0-0 0-0 0-0 0-0	.000 .667 1.000 .000 1.000 .714 .000 1.000 .000 .000 .000 .000 .000	7 8 4 4 3 3 3 2 4 2 4 2 3 2 4 2 4 2 0	1 4 4 1 5 2 5 2 2 0 0 2 1 3 2 0	0 1 2 0 0 1 1 2 1 1 2 2 1 0 0 1 1 2 0 0 0 1 1 0 0 0 0	0 3 0 1 1 2 0 3 0 3 0 3 1 2 2 0 3 0 1 1 1 2 0 1 1 1 2 1 1 1 1 2 1 1 1 1 1	0 0 0 0 0 0 0 0 0 0 0 0 0 0 0 0 0 0 0	1 2 2 0 0 1 1 1 1 0 0 0 1 0 0 1 0 0 1 0	16 9 6 0 13 9 3 6 8 4 0 0 5 5 3 4 5	
SIU Edwardsville at Wake Forest Idaho State Northern Iowa Iowa State at Drake Louisiana Tech Illinois Ohio State at Purdue Northwestern at Minnesota at Ohio State Indiana at Penn State at Michigan Michigan State at Indiana Wisconsin	16 26 27 16 17 27 11 341 26 23 9 24 21 17 15 20 13 10 16	6-13 3-12 2-5 0-1 4-8 2-4 1-2 23-8 3-9 2-4 0-3 0-4 2-6 1-3 1-3 2-5 2-4 0-0 0-2	.462 .250 .400 .000 .500 .500 .250 .333 .500 .000 .000 .333 .333 .400 .500	4-7 1-6 0-2 0-1 3-5 0-2 1-2 1-5 1-4 0-1 0-1 1-3 0-1 1-3 0-2 1-3 0-0 0-0	.571 .167 .000 .000 .600 .000 .500 .200 .250 .000 .000 .333 .000 .333 .000	0-0 2-3 2-2 0-0 2-2 5-7 0-0 1-1 1-1 0-0 0-0 0-0 0-0 0-0 0-0 0-0	.000 .667 1.000 .000 1.000 .714 .000 1.000 .000 .000 .000 .000 .750 .000 .000	7 8 4 4 3 3 3 2 4 2 4 2 3 2 4 2 4 2 5 5	1 4 4 1 5 2 5 2 2 0 0 0 2 1 3 2 0 3	0 1 2 0 0 1 1 2 1 1 2 2 1 0 0 1 1 2 1 0 0 1 1 0 0 1 1 0 0 0 1	0 3 0 1 1 2 0 3 0 3 0 3 1 2 2 3 0 1 1 4 4 1 2 4 1 1 4 1 4 1 1 1 1 4 1 1 1 1	0 0 0 0 0 0 0 0 0 0 0 0 0 0 0 0 0 0 0	1 2 2 0 0 1 1 1 1 0 0 0 1 0 0 1 0 0 0 0	16 9 6 0 13 9 3 6 8 4 0 0 5 5 3 4 5	
SIU Edwardsville at Wake Forest Idaho State Northern Iowa Iowa State at Drake Louisiana Tech Illinois Ohio State at Purdue Northwestern at Minnesota at Ohio State Indiana at Penn State at Michigan Michigan State at Indiana	16 26 27 16 17 27 11 341 26 23 9 24 21 17 15 20 13	6-13 3-12 2-5 0-1 4-8 2-4 1-2 23-8 3-9 2-4 0-3 0-4 2-6 1-3 1-3 2-5 2-4 0-0	.462 .250 .400 .000 .500 .500 .250 .333 .500 .000 .000 .333 .333 .400 .500 .000	4-7 1-6 0-2 0-1 3-5 0-2 1-2 1-5 1-4 0-1 0-1 1-3 0-1 1-3 0-2 1-3 0-0	.571 .167 .000 .000 .600 .000 .500 .200 .250 .000 .000 .333 .000 .333 .000 .333	0-0 2-3 2-2 0-0 2-2 5-7 0-0 1-1 1-1 0-0 0-0 0-0 0-0 3-4 0-0 0-0 0-0 0-0	.000 .667 1.000 .000 1.000 .714 .000 1.000 .000 .000 .000 .000 .000	7 8 4 4 3 3 3 2 4 2 4 2 3 2 4 2 4 2 0	1 4 4 1 5 2 5 2 2 0 0 0 2 1 3 2 0 3	0 1 2 0 0 1 1 2 1 1 2 2 1 0 0 1 1 2 0 0 0 1 1 0 0 0 0	0 3 0 1 1 2 0 3 0 3 0 3 1 2 2 0 1 1 2 1 2 1 1 2 1 1 1 2 1 1 1 1	0 0 0 0 0 0 0 0 0 0 0 0 0 0 0 0 0 0 0	1 2 2 0 0 1 1 1 1 0 0 0 1 0 0 1 0 0 1 0	16 9 6 0 13 9 3 6 8 4 0 0 5 5 3 4 5 2 0 2	
SIU Edwardsville at Wake Forest Idaho State Northern Iowa Iowa State at Drake Louisiana Tech Illinois Ohio State at Purdue Northwestern at Minnesota at Ohio State Indiana at Penn State at Michigan Michigan State at Indiana Wisconsin Minnesota	16 26 27 16 17 27 11 341 26 23 9 24 21 17 15 20 13 10 16 9	6-13 3-12 2-5 0-1 4-8 2-4 1-2 23-8 3-9 2-4 0-3 0-4 2-6 1-3 1-3 2-5 2-4 0-0 0-2 0-2	.462 .250 .400 .000 .500 .500 .250 .333 .500 .000 .000 .333 .333 .400 .500 .000	4-7 1-6 0-2 0-1 3-5 0-2 1-2 1-5 1-4 0-1 0-1 1-3 1-3 0-1 1-3 0-2 1-3 0-0 0-0	.571 .167 .000 .000 .600 .000 .500 .200 .250 .000 .000 .333 .000 .333 .000 .000 .0	0-0 2-3 2-2 0-0 2-2 5-7 0-0 1-1 1-1 0-0 0-0 0-0 0-0 0-0 0-0 0-0	.000 .667 1.000 .000 1.000 714 .000 1.000 1.000 .000 .000 .000 .000	7 8 4 4 4 3 3 3 3 2 4 2 4 2 3 2 4 2 0 5 0 0 0 0 0 0	1 4 4 1 5 2 5 2 2 0 0 2 1 3 2 0 3 4 1 1	0 1 2 0 0 1 1 2 1 1 2 2 1 0 1 1 0 0 1 1 0 0 1 0 1	0 3 0 1 1 2 0 3 0 3 0 3 1 2 3 0 1 1 2 3 0 1 1 2 3 0 1 1 1 2 3 0 1 1 1 1 2 3 0 1 1 1 1 1 1 1 1 1 1 1 1 1 1 1 1 1 1	0 0 0 0 0 0 0 0 0 0 0 0 0 0 0 0 0 0 0	1 2 2 0 0 1 1 1 1 1 0 0 0 1 0 0 1 0 0 1 0 0 0 0 1 0 0 0 0 0 0 1 0	16 9 6 0 13 9 3 6 8 4 0 0 5 5 5 3 4 5 2 0 2 11 2 2	
SIU Edwardsville at Wake Forest Idaho State Northern Iowa Iowa State at Drake Louisiana Tech Illinois Ohio State at Purdue Northwestern at Minnesota at Ohio State Indiana at Penn State at Michigan Michigan State at Indiana Wisconsin Minnesota at Northwestern Michigan at Horthwestern Michigan at Illinois	16 26 27 16 17 27 11 341 26 23 9 24 21 17 15 20 13 10 16 9 24 20 17	6-13 3-12 2-5 0-1 4-8 2-4 1-2 23-8 3-9 2-4 0-3 0-4 2-6 1-3 1-3 2-5 2-4 0-0 0-2 0-2 5-8 1-6 2-6	.462 .250 .400 .000 .500 .500 .500 .250 .333 .500 .000 .000 .333 .333 .400 .500 .000 .000	4-7 1-6 0-2 0-1 3-5 0-2 1-2 1-5 1-4 0-1 1-3 0-1 1-3 0-2 1-3 0-0 0-0 0-2 1-3 0-4 1-3	.571 .167 .000 .000 .600 .000 .500 .200 .250 .000 .000 .000 .333 .000 .333 .000 .333 .000 .333	0-0 2-3 2-2 0-0 2-2 5-7 0-0 1-1 1-1 0-0 0-0 0-0 0-0 0-0 2-2 0-0 2-2 0-1 0-0 0-0	.000 .667 1.000 .000 1.000 .714 .000 1.000 .000 .000 .000 .000 .000 .	7 8 4 4 3 3 3 2 4 2 4 2 0 5 0 3 1 5	1 4 4 1 5 2 5 2 2 0 0 2 1 3 2 0 3 4 1 1 1	0 1 2 0 0 1 1 2 1 1 2 2 1 0 0 1 1 2 2 1 0 0 1 0 0 1 0 0 0 0	0 3 0 1 1 2 0 3 0 3 0 3 1 2 3 0 1 4 3 2 1 1 1 1 1 1 1 1 1 1 1 1 1 1 1 1 1 1	0 0 0 0 0 0 0 0 0 0 0 0 0 0 0 0 0 0 0	1 2 2 0 0 1 1 1 1 0 0 0 1 0 0 1 0 0 0 0	16 9 6 0 13 9 3 6 8 4 0 0 5 5 5 3 4 5 2 0 2 11 2 2 5 5 5 5 5 7 7 8 7 8 7 8 7 8 7 8 7 8 7 8	
SIU Edwardsville at Wake Forest Idaho State Northern Iowa Iowa State at Drake Louisiana Tech Illinois Ohio State at Purdue Northwestern at Minnesota at Ohio State Indiana at Penn State at Michigan Michigan State at Indiana Wisconsin Minnesota at Northwestern Michigan State at Northwestern	16 26 27 16 17 27 11 341 26 23 9 24 21 17 15 20 13 10 16 9 24 20 17	6-13 3-12 2-5 0-1 4-8 2-4 1-2 23-8 3-9 2-4 0-3 0-4 2-6 1-3 1-3 2-5 2-4 0-0 0-2 0-2 5-8 1-6 2-6 1-6	.462 .250 .400 .000 .500 .500 .500 .250 .333 .500 .000 .000 .333 .333 .400 .500 .000 .000 .000	4-7 1-6 0-2 0-1 3-5 0-2 1-2 1-5 1-4 0-1 1-3 1-3 0-1 1-3 0-2 1-3 0-0 0-0 0-2 1-3 0-4 1-3 0-2	.571 .167 .000 .000 .600 .000 .500 .250 .000 .000 .000 .333 .000 .333 .000 .000 .333 .000 .333	0-0 2-3 2-2 0-0 2-2 5-7 0-0 1-1 1-1 0-0 0-0 0-0 3-4 0-0 0-0 2-2 0-0 2-2 0-1 0-0 0-0 4-5	.000 .667 1.000 .000 1.000 .714 .000 1.000 .000 .000 .000 .000 .000 .	7 8 4 4 3 3 3 2 4 2 4 2 3 2 4 2 0 5 0 0 3 1	1 4 4 1 5 2 5 2 2 0 0 2 1 1 3 2 0 3 4 1 1 1 1 2 1 1 1 1 2 3 1	0 1 2 0 0 1 1 2 1 1 1 2 2 1 0 0 1 1 1 0 0 1 1 0 0 0 1 1 0 0 0 0	0 3 0 1 1 2 0 3 0 3 3 0 3 1 2 3 0 1 4 3 0 1 1 0	0 0 0 0 0 0 0 0 0 0 0 0 0 0 0 0 0 0 0	1 2 2 0 0 1 1 1 1 0 0 0 1 0 0 1 0 0 1 0 0 0 0 1 0	16 9 6 0 13 9 3 6 8 4 0 0 5 5 5 3 4 5 2 0 2 11 2 6	
SIU Edwardsville at Wake Forest Idaho State Northern Iowa Iowa State at Drake Louisiana Tech Illinois Ohio State at Purdue Northwestern at Minnesota at Ohio State Indiana at Penn State at Indiana Wisconsin Minnesota at Northwestern Michigan State at Northwestern Michigan State at Morthwestern	16 26 27 16 17 27 11 341 26 23 9 24 21 17 15 20 13 10 16 9 24 20 17 17	6-13 3-12 2-5 0-1 4-8 2-4 1-2 23-8 3-9 2-4 0-3 0-4 2-6 1-3 1-3 2-5 2-4 0-0 0-2 0-2 5-8 1-6 2-6 1-6 1-5	.462 .250 .400 .000 .500 .500 .500 .250 .333 .500 .000 .000 .333 .333 .400 .500 .000 .000 .625 .167 .333 .167	4-7 1-6 0-2 0-1 3-5 0-2 1-2 1-5 1-4 0-1 0-1 1-3 0-1 1-3 0-2 1-3 0-0 0-0 0-2 1-3 0-4 1-3 0-2 1-3	.571 .167 .000 .000 .600 .000 .500 .250 .000 .000 .333 .000 .333 .000 .000 .333 .000 .333 .000 .333	0-0 2-3 2-2 0-0 2-2 5-7 0-0 1-1 1-1 0-0 0-0 0-0 3-4 0-0 0-0 2-2 0-0 2-2 0-1 0-0 0-0 4-5 0-0	.000 .667 1.000 .000 1.000 .714 .000 1.000 .000 .000 .000 .000 .000 .	7 8 4 4 3 3 3 2 4 2 4 2 0 5 0 3 1 5 6 1	1 4 4 1 5 2 5 2 2 0 0 2 1 3 2 0 3 4 1 1 1 2 3 1	0 1 2 0 0 1 1 2 1 1 1 2 2 1 0 0 1 1 0 0 1 1 0 0 0 1 1 0 0 0 0	0 3 0 1 1 2 0 3 0 3 3 0 3 1 2 3 0 1 4 3 2 1 1 2 1 1 2 1 1 1 1 2 1 1 1 1 1 1 1	0 0 0 0 0 0 0 0 0 0 0 0 0 0 0 0 0 0 0	1 2 2 0 0 1 1 1 1 0 0 0 1 0 0 1 0 0 0 1 0	16 9 6 0 13 9 3 6 8 4 0 0 5 5 3 4 5 2 0 2 11 2 5 6 3 3 4 5 5 5 5 6 6 6 7 7 8 7 8 7 8 7 8 7 8 7 8 7 8 7 8	
SIU Edwardsville at Wake Forest Idaho State Northern Iowa Iowa State at Drake Louisiana Tech Illinois Ohio State at Purdue Northwestern at Minnesota at Ohio State Indiana at Penn State at Michigan Michigan State at Indiana Wisconsin Minnesota at Northwestern Michigan at Illinois at Michigan State Purdue vs. Michigan State	16 26 27 16 17 27 11 341 26 23 9 24 21 17 15 20 13 10 16 9 24 20 17 17	6-13 3-12 2-5 0-1 4-8 2-4 1-2 23-8 3-9 2-4 0-3 0-4 2-6 1-3 1-3 2-5 2-4 0-0 0-2 0-2 5-8 1-6 2-6 1-6 1-5 2-5	.462 .250 .400 .000 .500 .500 .500 .250 .333 .500 .000 .000 .333 .333 .400 .500 .000 .000 .625 .167 .333 .167	4-7 1-6 0-2 0-1 3-5 0-2 1-2 1-5 1-4 0-1 0-1 1-3 0-1 1-3 0-2 1-3 0-0 0-0 0-2 1-3 0-4 1-3 0-2 1-4 1-3	.571 .167 .000 .000 .600 .000 .500 .250 .000 .000 .333 .000 .333 .000 .000 .0	0-0 2-3 2-2 0-0 2-2 5-7 0-0 1-1 1-1 0-0 0-0 0-0 3-4 0-0 0-0 2-2 0-0 2-2 0-1 0-0 0-0 4-5 0-0 0-0	.000 .667 1.000 .000 1.000 .714 .000 1.000 .000 .000 .000 .000 .000 .	7 8 4 4 3 3 3 2 4 2 4 2 0 5 0 3 1 5 6 1 4	1 4 4 1 5 2 5 2 2 0 0 2 1 3 2 0 3 4 1 1 1 1 2 3 3 1 1 1 2 0 2 0 2 1 1 1 1 1 1 2 0 2 1 1 1 1	0 1 2 0 0 1 1 2 1 1 1 2 2 1 0 0 1 1 0 0 1 1 0 0 0 1 0 0 0 0	0 3 0 1 1 2 0 3 0 3 0 3 1 2 3 0 1 4 3 2 1 1 0 2 0 1 1 0 0 1 0 0 0 0 0 0 0 0 0	0 0 0 0 0 0 0 0 0 0 0 0 0 0 0 0 0 0 0	1 2 2 0 0 1 1 1 1 0 0 0 1 0 0 1 0 0 0 1 0	16 9 6 0 13 9 3 6 8 4 0 0 5 5 3 4 5 2 0 2 11 2 5 6 6 3 3 5 5 6 6 6 7 7 8 7 8 7 8 7 8 7 8 7 8 7 8 7 8	
SIU Edwardsville at Wake Forest Idaho State Northern Iowa Iowa State at Drake Louisiana Tech Illinois Ohio State at Purdue Northwestern at Minnesota at Ohio State Indiana at Penn State at Indiana Wisconsin Minnesota at Northwestern Michigan State at Northwestern Michigan State at Morthwestern	16 26 27 16 17 27 11 341 26 23 9 24 21 17 15 20 13 10 16 9 24 20 17 17	6-13 3-12 2-5 0-1 4-8 2-4 1-2 23-8 3-9 2-4 0-3 0-4 2-6 1-3 1-3 2-5 2-4 0-0 0-2 0-2 5-8 1-6 2-6 1-6 1-5	.462 .250 .400 .000 .500 .500 .500 .250 .333 .500 .000 .000 .333 .333 .400 .500 .000 .000 .625 .167 .333 .167	4-7 1-6 0-2 0-1 3-5 0-2 1-2 1-5 1-4 0-1 0-1 1-3 0-1 1-3 0-2 1-3 0-0 0-0 0-2 1-3 0-4 1-3 0-2 1-3	.571 .167 .000 .000 .600 .000 .500 .250 .000 .000 .333 .000 .333 .000 .000 .333 .000 .333 .000 .333	0-0 2-3 2-2 0-0 2-2 5-7 0-0 1-1 1-1 0-0 0-0 0-0 3-4 0-0 0-0 2-2 0-0 2-2 0-1 0-0 0-0 4-5 0-0	.000 .667 1.000 .000 1.000 .714 .000 1.000 .000 .000 .000 .000 .000 .	7 8 4 4 3 3 3 2 4 2 4 2 0 5 0 3 1 5 6 1	1 4 4 1 5 2 5 2 2 0 0 2 1 3 2 0 3 4 1 1 1 2 3 1	0 1 2 0 0 1 1 2 1 1 1 2 2 1 0 0 1 1 0 0 1 1 0 0 0 1 1 0 0 0 0	0 3 0 1 1 2 0 3 0 3 3 0 3 1 2 3 0 1 4 3 2 1 1 2 1 1 2 1 1 1 1 2 1 1 1 1 1 1 1	0 0 0 0 0 0 0 0 0 0 0 0 0 0 0 0 0 0 0	1 2 2 0 0 1 1 1 1 0 0 0 1 0 0 1 0 0 0 1 0	16 9 6 0 13 9 3 6 8 4 0 0 5 5 3 4 5 2 0 2 11 2 5 6 3 3 4 5 5 5 5 6 6 6 7 7 8 7 8 7 8 7 8 7 8 7 8 7 8 7 8	
SIU Edwardsville at Wake Forest Idaho State Northern Iowa Iowa State at Drake Louisiana Tech Illinois Ohio State at Purdue Northwestern at Minnesota at Ohio State Indiana at Penn State Indiana Wisconsin Michigan State at Indiana Wisconsin Minnesota at Northwestern Michigan State at Illinois at Michigan State Purdue vs. Michigan State Totals = 31 games	16 26 27 16 17 27 11 341 26 23 9 24 21 17 15 20 13 10 16 9 24 20 17 17 17 17 17 14 13 608 19.6	6-13 3-12 2-5 0-1 4-8 2-4 1-2 23-8 3-9 2-4 0-3 0-4 2-6 1-3 1-3 2-5 2-4 0-0 0-2 0-2 5-8 1-6 2-6 1-6 1-5 2-5	.462 .250 .400 .000 .500 .500 .500 .250 .333 .500 .000 .000 .333 .333 .400 .500 .000 .000 .625 .167 .333 .167	4-7 1-6 0-2 0-1 3-5 0-2 1-2 1-5 1-4 0-1 0-1 1-3 0-1 1-3 0-2 1-3 0-0 0-0 0-2 1-3 0-4 1-3 0-2 1-4 1-3	.571 .167 .000 .000 .600 .000 .500 .250 .000 .000 .333 .000 .333 .000 .000 .0	0-0 2-3 2-2 0-0 2-2 5-7 0-0 1-1 1-1 0-0 0-0 0-0 3-4 0-0 0-0 2-2 0-0 2-2 0-1 0-0 0-0 4-5 0-0 0-0	.000 .667 1.000 .000 1.000 .714 .000 1.000 .000 .000 .000 .000 .000 .	7 8 4 4 4 3 3 3 2 4 2 4 2 0 5 0 3 1 5 6 1 4 4 1	1 4 4 1 5 2 5 2 2 0 0 2 1 3 2 0 3 4 1 1 1 1 2 3 3 1 1 1 2 0 2 0 2 1 1 1 1 1 1 2 0 2 1 1 1 1	0 1 2 0 0 1 1 2 1 1 1 2 2 1 0 0 1 1 0 0 1 1 0 0 0 1 0 0 0 0	0 3 0 1 1 2 0 3 0 3 0 3 1 2 3 0 1 4 3 2 1 1 0 2 0 1 1 0 0 1 0 0 0 0 0 0 0 0 0	0 0 0 0 0 0 0 0 0 0 0 0 0 0 0 0 0 0 0	1 2 2 0 0 1 1 1 1 0 0 0 1 0 0 1 0 0 0 1 0	16 9 6 0 13 9 3 6 8 4 0 0 5 5 3 4 5 2 0 2 11 2 5 6 8 7 11 2 7 11 2 7 11 2 7 11 2 7 11 2 7 11 2 7 11 2 7 11 2 7 15 16 16 17 17 17 17 17 17 17 17 17 17 17 17 17	
SIU Edwardsville at Wake Forest Idaho State Northern Iowa Iowa State at Drake Louisiana Tech Illinois Ohio State at Purdue Northwestern at Minnesota at Ohio State Indiana at Penn State at Michigan Michigan State at Indiana Wisconsin Minnesota at Northwestern Michigan at Illinois at Michigan State Purdue vs. Michigan State Totals = 31 games	16 26 27 16 17 27 11 341 26 23 9 24 21 17 15 20 13 10 16 9 24 20 17 17 17 17 17 14 13 608 19.6	6-13 3-12 2-5 0-1 4-8 2-4 1-2 23-8 3-9 2-4 0-3 0-4 2-6 1-3 1-3 2-5 2-4 0-0 0-2 0-2 5-8 1-6 2-6 1-6 1-5 2-5	.462 .250 .400 .000 .500 .500 .500 .250 .333 .500 .000 .000 .333 .333 .400 .500 .000 .000 .625 .167 .333 .167	4-7 1-6 0-2 0-1 3-5 0-2 1-2 1-5 1-4 0-1 0-1 1-3 0-1 1-3 0-2 1-3 0-0 0-0 0-2 1-3 0-4 1-3 0-2 1-4 1-3	.571 .167 .000 .000 .600 .000 .500 .250 .000 .000 .333 .000 .333 .000 .000 .0	0-0 2-3 2-2 0-0 2-2 5-7 0-0 1-1 1-1 0-0 0-0 0-0 3-4 0-0 0-0 2-2 0-0 2-2 0-1 0-0 0-0 4-5 0-0 0-0	.000 .667 1.000 .000 1.000 .714 .000 1.000 .000 .000 .000 .000 .000 .	7 8 4 4 4 3 3 3 2 4 2 4 2 0 5 0 3 1 5 6 1 4 4 1	1 4 4 1 5 2 5 2 2 0 0 2 1 3 2 0 3 4 1 1 1 1 2 3 3 1 1 1 2 0 2 0 2 1 1 1 1 1 1 2 0 2 1 1 1 1	0 1 2 0 0 1 1 2 1 1 1 2 2 1 0 0 1 1 0 0 1 1 0 0 0 1 0 0 0 0	0 3 0 1 1 2 0 3 0 3 0 3 1 2 3 0 1 4 3 2 1 1 0 2 0 1 1 0 0 1 0 0 0 0 0 0 0 0 0	0 0 0 0 0 0 0 0 0 0 0 0 0 0 0 0 0 0 0	1 2 2 0 0 1 1 1 1 0 0 0 1 0 0 1 0 0 0 1 0	16 9 6 0 13 9 3 6 8 4 0 0 5 5 3 4 5 2 0 2 11 2 5 6 8 7 11 2 7 11 2 7 11 2 7 11 2 7 11 2 7 11 2 7 11 2 7 11 2 7 15 16 16 17 17 17 17 17 17 17 17 17 17 17 17 17	
SIU Edwardsville at Wake Forest Idaho State Northern Iowa Iowa State at Drake Louisiana Tech Illinois Ohio State at Purdue Northwestern at Minnesota at Ohio State Indiana at Penn State at Michigan State at Indiana Wisconsin Minnesota at Northwestern Michigan State at Indiana Wisconsin Minnesota at Northwestern Michigan State Totals = 31 games	16 26 27 16 17 27 11 341 26 23 9 24 21 17 15 20 13 10 16 9 24 20 17 17 17 14 13 608 19.6	6-13 3-12 2-5 0-1 4-8 2-4 1-2 23-8 3-9 2-4 0-3 0-4 2-6 1-3 1-3 2-5 2-4 0-0 0-2 0-2 5-8 1-6 2-6 1-6 1-5 2-5 59-169	.462 .250 .400 .000 .500 .500 .250 .333 .500 .000 .000 .333 .333 .400 .500 .000 .000 .000 .000 .400 .400	4-7 1-6 0-2 0-1 3-5 0-2 1-2 1-5 1-4 0-1 1-3 1-3 0-1 1-3 0-2 1-3 0-0 0-0 0-2 1-3 0-4 1-3 0-2 1-4 1-2 24-84	.571 .167 .000 .000 .600 .000 .500 .200 .250 .000 .000 .333 .000 .333 .000 .000 .0	0-0 2-3 2-2 0-0 2-2 5-7 0-0 1-1 1-1 0-0 0-0 0-0 0-0 3-4 0-0 0-0 2-2 0-0 2-2 0-1 0-0 0-0 4-5 0-0 0-0 37-46	.000 .667 1.000 .000 1.000 714 .000 1.000 1.000 .000 .000 .000 .000	7 8 4 4 4 3 3 3 2 4 2 4 2 0 5 0 3 1 5 6 1 1 1 1 1 1 1 1 3 3 6 6	1 4 4 1 5 2 5 2 2 0 0 2 1 3 2 0 3 4 1 1 1 2 3 6 6 9	0 1 2 0 0 1 1 2 1 1 1 2 2 1 1 0 0 1 1 0 0 1 1 0 0 0 0	0 3 0 1 1 2 0 3 0 3 0 3 1 2 3 0 1 4 3 2 0 1 1 1 0 2 0 1 0 1 0 0 1 0 1 0 0 1 0 0 1 0 0 1 0 0 1 0 0 1 0	0 0 0 0 0 0 0 0 0 0 0 0 0 0 0 0 0 0 0	1 2 2 0 0 1 1 1 1 1 0 0 0 1 0 0 1 0 0 1 0	16 9 6 0 13 9 3 6 8 4 0 0 5 5 5 3 4 5 2 0 2 11 2 5 6 3 7 7 8 7 8 7 8 7 8 7 8 7 8 8 7 8 7 8 7	
SIU Edwardsville at Wake Forest Idaho State Northern Iowa Iowa State at Drake Louisiana Tech Illinois Ohio State at Purdue Northwestern at Minnesota at Ohio State Indiana at Penn State at Michigan State at Indiana Wisconsin Minnesota at Northwestern Michigan State at Indiana Wisconsin Minnesota at Northwestern Michigan State Totals = 31 games	16 26 27 16 17 27 11 341 26 23 9 24 21 17 15 20 13 10 16 9 24 20 17 17 17 17 17 14 13 608 19.6	6-13 3-12 2-5 0-1 4-8 2-4 1-2 23-8 3-9 2-4 0-3 0-4 2-6 1-3 1-3 2-5 2-4 0-0 0-2 0-2 5-8 1-6 2-6 1-6 1-5 2-5	.462 .250 .400 .000 .500 .500 .500 .250 .333 .500 .000 .000 .000 .000 .000 .0	4-7 1-6 0-2 0-1 3-5 0-2 1-2 1-5 1-4 0-1 1-3 0-1 1-3 0-2 1-3 0-0 0-0 0-2 1-3 0-4 1-3 0-2 1-4 1-2 24-84	.571 .167 .000 .000 .600 .000 .500 .200 .250 .000 .000 .333 .000 .333 .000 .333 .000 .333 .000 .333 .000 .250 .250 .250 .250 .250 .250 .250	0-0 2-3 2-2 0-0 2-2 5-7 0-0 1-1 1-1 0-0 0-0 0-0 3-4 0-0 0-0 2-2 0-0 2-2 0-1 0-0 0-0 4-5 0-0 0-0	.000 .667 1.000 .000 1.000 .714 .000 1.000 .000 .000 .000 .000 .000 .	7 8 4 4 4 3 3 3 2 4 2 4 2 0 5 0 3 1 5 6 1 4 4 1	1 4 4 1 5 2 5 2 2 0 0 2 1 3 2 0 3 4 1 1 1 1 2 3 3 1 1 1 2 0 2 0 2 1 1 1 1 1 1 2 0 2 1 1 1 1	0 1 2 0 0 1 1 2 1 1 1 2 2 1 0 0 1 1 0 0 1 1 0 0 0 1 0 0 0 0	0 3 0 1 1 2 0 3 0 3 0 3 1 2 3 0 1 4 3 2 1 1 0 2 0 1 1 0 0 1 0 0 0 0 0 0 0 0 0	0 0 0 0 0 0 0 0 0 0 0 0 0 0 0 0 0 0 0	1 2 2 0 0 1 1 1 1 0 0 0 1 0 0 1 0 0 0 1 0	16 9 6 0 13 9 3 6 8 4 0 0 5 5 5 3 4 5 2 0 2 11 2 5 6 3 7 7 8 7 8 7 8 8 7 8 7 8 7 8 8 7 8 7 8	
SIU Edwardsville at Wake Forest Idaho State Northern Iowa Iowa State at Drake Louisiana Tech Illinois Ohio State at Purdue Northwestern at Minnesota at Ohio State Indiana at Penn State at Michigan State at Indiana Wisconsin Minnesota at Northwestern Michigan State at Indiana Wisconsin Minnesota at Northwestern Michigan State Totals = 31 games	16 26 27 16 17 27 11 341 26 23 9 24 21 17 15 20 13 10 16 9 24 20 17 17 17 14 13 608 19.6	6-13 3-12 2-5 0-1 4-8 2-4 1-2 23-8 3-9 2-4 0-3 0-4 2-6 1-3 1-3 2-5 2-4 0-0 0-2 0-2 5-8 1-6 2-6 1-6 1-5 2-5 59-169	.462 .250 .400 .000 .500 .500 .250 .333 .500 .000 .000 .333 .333 .400 .500 .000 .000 .000 .000 .400 .400	4-7 1-6 0-2 0-1 3-5 0-2 1-2 1-5 1-4 0-1 1-3 1-3 0-1 1-3 0-2 1-3 0-0 0-0 0-2 1-3 0-4 1-3 0-2 1-4 1-2 24-84	.571 .167 .000 .000 .600 .000 .500 .200 .250 .000 .000 .333 .000 .333 .000 .000 .0	0-0 2-3 2-2 0-0 2-2 5-7 0-0 1-1 1-1 0-0 0-0 0-0 0-0 3-4 0-0 0-0 2-2 0-0 2-2 0-1 0-0 0-0 4-5 0-0 0-0 37-46	.000 .667 1.000 .000 1.000 .714 .000 1.000 1.000 .000 .000 .000 .000	7 8 4 4 4 3 3 3 2 4 2 4 2 0 5 0 3 1 5 6 1 4 111 3.6	1 4 4 1 5 2 5 2 2 0 0 2 1 1 3 2 0 3 4 1 1 1 2 6 6 9	0 1 2 0 0 1 1 2 1 1 1 2 2 1 1 0 0 1 1 1 0 0 0 1 1 0 0 0 0	0 3 0 1 1 2 0 3 0 3 3 0 1 2 3 0 1 4 3 2 0 1 1 0 2 0 1 0 1 0 0 4 0 1 0 0 1 0 0 1 0 1 0 1 0	0 0 0 0 0 0 0 0 0 0 0 0 0 0 0 0 0 0 0	1 2 2 0 0 1 1 1 1 1 0 0 0 1 0 0 2 0 0 1 1 0 0 0 2 0 0 0 0	16 9 6 0 13 9 3 6 8 4 0 0 5 5 5 3 4 5 2 0 2 11 2 5 6 3 7 7 8 7 8 7 8 7 8 7 8 7 8 7 8 7 8 7 8	
SIU Edwardsville at Wake Forest Idaho State Northern Iowa Iowa State at Drake Louisiana Tech Illinois Ohio State at Purdue Northwestern at Minnesota at Ohio State Indiana at Penn State at Indiana Wisconsin Minnesota at Indiana Wisconsin Minnesota at Northwestern Michigan State at Indiana Wisconsin Minnesota at Northwestern Michigan State at Indiana Wisconsin Minnesota at Northwestern Michigan State at Indiana Wisconsin Minnesota at Northwestern Michigan at Illinois at Michigan State Purdue vs. Michigan State Totals = 31 games BRANDEN STUB 2010-11 Opponent Louisiana Monroe SIU Edwardsville at Wake Forest	16 26 27 16 17 27 11 341 26 23 9 24 21 17 15 20 13 10 16 9 24 20 17 17 17 14 13 608 19.6	6-13 3-12 2-5 0-1 4-8 2-4 1-2 23-8 3-9 2-4 0-3 0-4 2-6 1-3 1-3 2-5 2-4 0-0 0-2 0-2 5-8 1-6 2-6 1-5 2-5 59-169 FG-FGA 0-1 3-3 0-0	.462 .250 .400 .000 .500 .500 .500 .500 .250 .333 .500 .000 .000 .333 .333 .400 .500 .000 .000 .000 .625 .167 .333 .167 .200 .400 .349	4-7 1-6 0-2 0-1 3-5 0-2 1-2 1-5 1-4 0-1 0-1 1-3 0-1 1-3 0-2 1-3 0-0 0-0 0-2 1-3 0-4 1-3 0-2 1-4 1-2 24-84	.571 .167 .000 .000 .000 .600 .000 .500 .200 .250 .000 .000 .333 .000 .333 .000 .333 .000 .333 .000 .250 .500 .286	0-0 2-3 2-2 0-0 2-2 5-7 0-0 1-1 1-1 0-0 0-0 0-0 0-0 3-4 0-0 0-0 2-2 0-0 0-0 2-2 0-1 0-0 0-0 4-5 0-0 0-0 37-46	.000 .667 1.000 .000 1.000 .714 .000 1.000 1.000 .000 .000 .000 .000	7 8 4 4 4 3 3 3 2 4 2 4 2 0 5 0 5 6 1 4 111 3.6	1 4 4 4 1 5 2 5 2 2 0 0 0 2 1 3 3 2 2 0 3 4 1 1 1 2 2 3 3 1 0 2 2 69 PF 0 0 0 0 0	0 1 2 0 0 0 1 1 2 1 1 1 2 2 1 0 0 1 1 0 0 1 1 0 0 0 0	0 3 0 1 1 2 0 3 0 3 3 0 3 1 2 3 0 1 4 3 2 0 4 8 1 0 0 4 8 1 0 0 0 0 0 1 0 0 0 0 0 0 0 0 0 0 0 0	0 0 0 0 0 0 0 0 0 0 0 0 0 0 0 0 0 0 0	1 2 2 0 0 0 1 1 1 1 1 0 0 0 1 0 0 2 0 0 1 0 0 2 2 0 0 0 2 2 2 2	16 9 6 0 13 9 3 6 8 4 0 0 5 5 3 4 5 2 0 2 11 2 5 6 3 5 179 5.8 8	
SIU Edwardsville at Wake Forest Idaho State Northern Iowa Iowa State at Drake Louisiana Tech Illinois Ohio State at Purdue Northwestern at Minnesota at Ohio State Indiana At Penn State at Indiana Wisconsin Minnesota at Northwestern Michigan State at Indiana Wisconsin Minnesota at Northwestern Michigan at Illinois at Michigan State Purdue vs. Michigan State Purdue vs. Michigan State Totals = 31 games BRANDEN STUB 2010-11 Opponent Louisiana Monroe SIU Edwardsville at Wake Forest Northwestern	16 26 27 16 17 27 11 341 26 23 9 24 21 17 15 20 13 10 16 9 24 20 17 17 14 13 608 19.6 Min.	6-13 3-12 2-5 0-1 4-8 2-4 1-2 23-8 3-9 2-4 0-3 0-4 2-6 1-3 1-3 2-5 2-4 0-0 0-2 0-2 5-8 1-6 2-6 1-6 1-5 2-5 59-169 FG-FGA 0-1 3-3 0-0 0-0	.462 .250 .400 .000 .500 .500 .500 .500 .250 .333 .500 .000 .000 .333 .333 .400 .500 .000 .000 .625 .167 .333 .167 .200 .400 .349 PCT .000 1.000 .000 .000 .000	4-7 1-6 0-2 0-1 3-5 0-2 1-2 1-5 1-4 0-1 0-1 1-3 0-1 1-3 0-2 1-3 0-0 0-0 0-2 1-3 0-4 1-3 0-2 1-4 1-2 24-84 3-PT. FG 0-1 2-2 0-0 0-0	.571 .167 .000 .000 .600 .000 .500 .200 .250 .000 .000 .333 .000 .333 .000 .333 .000 .333 .000 .250 .500 .286	0-0 2-3 2-2 0-0 2-2 5-7 0-0 1-1 1-1 0-0 0-0 0-0 3-4 0-0 0-0 2-2 0-0 2-2 0-1 0-0 0-0 4-5 0-0 0-0 37-46	.000 .667 1.000 .000 1.000 .714 .000 1.000 1.000 .000 .000 .000 .000	7 8 4 4 4 3 3 3 2 4 2 4 2 0 5 0 5 0 1 1 5 6 1 4 1 1 1 1 3 3 6 1 6 1 7 8 1 8 1 8 1 8 1 8 1 8 1 8 1 8 1 8 1	1 4 4 4 1 5 2 5 2 2 0 0 0 2 1 3 3 2 2 0 3 4 4 1 1 1 2 2 3 3 1 0 2 2 69 PF 0 0 0 0 0 0 0 0	0 1 2 0 0 0 1 1 2 1 1 1 2 2 1 0 0 1 1 0 0 0 1 1 0 0 0 0	0 3 0 1 1 2 0 3 0 3 3 0 1 2 3 0 1 4 3 2 0 4 8 1 0 0 4 8 1 0 0 0 0 0 0 0 0 0 0 0 0 0 0 0 0 0 0	0 0 0 0 0 0 0 0 0 0 0 0 0 0 0 0 0 0 0	1 2 2 0 0 0 1 1 1 1 1 0 0 0 1 0 0 2 0 0 2 2 0 0 0 2 2 2 2	16 9 6 0 13 9 3 6 8 4 0 0 5 5 3 4 5 2 0 2 11 2 5 6 3 5 179 5.8 PTS 0 0 0 0 0 0 0 0 0 0 0 0 0	
SIU Edwardsville at Wake Forest Idaho State Northern Iowa Iowa State at Drake Louisiana Tech Illinois Ohio State at Purdue Northwestern at Minnesota at Ohio State Indiana at Penn State at Indiana Wisconsin Minnesota at Indiana Wisconsin Minnesota at Northwestern Michigan State at Indiana Wisconsin Minnesota at Northwestern Michigan State at Indiana Wisconsin Minnesota at Northwestern Michigan State at Indiana Wisconsin Minnesota at Northwestern Michigan at Illinois at Michigan State Purdue vs. Michigan State Totals = 31 games BRANDEN STUB 2010-11 Opponent Louisiana Monroe SIU Edwardsville at Wake Forest	16 26 27 16 17 27 11 341 26 23 9 24 21 17 15 20 13 10 16 9 24 20 17 17 17 14 13 608 19.6	6-13 3-12 2-5 0-1 4-8 2-4 1-2 23-8 3-9 2-4 0-3 0-4 2-6 1-3 1-3 2-5 2-4 0-0 0-2 0-2 5-8 1-6 2-6 1-5 2-5 59-169 FG-FGA 0-1 3-3 0-0	.462 .250 .400 .000 .500 .500 .500 .500 .250 .333 .500 .000 .000 .333 .333 .400 .500 .000 .000 .000 .625 .167 .333 .167 .200 .400 .349	4-7 1-6 0-2 0-1 3-5 0-2 1-2 1-5 1-4 0-1 0-1 1-3 0-1 1-3 0-2 1-3 0-0 0-0 0-2 1-3 0-4 1-3 0-2 1-4 1-2 24-84	.571 .167 .000 .000 .000 .600 .000 .500 .200 .250 .000 .000 .333 .000 .333 .000 .333 .000 .333 .000 .250 .500 .286	0-0 2-3 2-2 0-0 2-2 5-7 0-0 1-1 1-1 0-0 0-0 0-0 0-0 3-4 0-0 0-0 2-2 0-0 0-0 2-2 0-1 0-0 0-0 4-5 0-0 0-0 37-46	.000 .667 1.000 .000 1.000 .714 .000 1.000 1.000 .000 .000 .000 .000	7 8 4 4 4 3 3 3 2 4 2 4 2 0 5 0 5 6 1 4 111 3.6	1 4 4 4 1 5 2 5 2 2 0 0 0 2 1 3 3 2 2 0 3 4 1 1 1 2 2 3 3 1 0 2 2 69 PF 0 0 0 0 0	0 1 2 0 0 0 1 1 2 1 1 1 2 2 1 0 0 1 1 0 0 1 1 0 0 0 0	0 3 0 1 1 2 0 3 0 3 3 0 3 1 2 3 0 1 4 3 2 0 4 8 1 0 0 4 8 1 0 0 0 0 0 1 0 0 0 0 0 0 0 0 0 0 0 0	0 0 0 0 0 0 0 0 0 0 0 0 0 0 0 0 0 0 0	1 2 2 0 0 0 1 1 1 1 1 0 0 0 1 0 0 2 0 0 1 0 0 2 2 0 0 0 2 2 2 2	16 9 6 0 13 9 3 6 8 4 0 0 5 5 3 4 5 2 0 2 11 2 5 6 3 5 179 5.8 8	

HAWWES 2010-11 IOWA BASKETBALL REVIEW 2010-11 Statistics 142 2010-11 Results 143 **2010-11 Miscellaneous Statistics** 144 2010-11 Review Notes 147



2010-11 STATISTICS

SEASON REVIEW

^1	/FD	A I I	CAL	MEC.	44	20
W	/ CK	ALL	. GAI	MES:	- 11	I-ZU

				3-pt.													
Player	G-GS	FG-FGA	PCT	FG-FGA	PCT	FT-FTA	PCT	REB	AVG	PF-D	AST	TO	BK	ST	PTS	AVG	MIN
Gatens	29-29	118-299	.395	54-163	.331	76-87	.874	71	2.4	44-1	53	42	3	38	366	12.6	972
Basabe	31-31	131-299	.572	0-0	.000	80-112	.714	210	6.8	83-2	9	65	41	12	342	11.0	759
Cartwright	31-26	134-341	.393	19-69	.275	52-75	.693	90	2.9	42-0	182	102	1	28	339	10.9	694
Cole	31-31	92-162	.568	0-1	.000	63-93	.677	195	6.3	88-1	17	35	9	26	247	8.0	782
May	30-25	88-208	.423	26-66	.394	32-53	.604	88	2.9	41-1	38	60	9	38	234	7.8	749
McCabe	31-2	59-169	.349	24-84	.286	37-46	.804	111	3.6	69-3	24	48	1	22	179	5.8	608
Marble	31-6	66-174	.379	11-41	.268	35-66	.530	74	2.4	41-0	41	34	2	21	178	5.7	593
Payne	5-5	6-21	.286	3-14	.214	4-4	1.000	7	1.4	5-0	17	8	0	1	19	3.8	104
Brommer	31-0	41-72	.569	0-0	.000	14-33	.424	74	2.4	66-1	22	30	15	6	96	3.1	388
Stubbs	4-0	3-4	.750	2-3	.667	4-4	1.000	1	0.3	0-0	0	1	0	1	12	3.0	15
Stoermer	19-0	11-28	.393	7-23	.304	3-5	.600	15	0.8	13-0	9	5	1	6	32	1.7	115
Archie	23-0	16-32	.500	0-0	.000	6-23	.261	66	2.9	15-0	8	10	7	6	38	1.7	184
Sayre	2-0	1-11	1.000	0-0	.000	0-0	.000	0	0.0	0-0	2	1	0	2	2	1.0	8
Cox	3-0	0-3	.000	0-1	.000	0-0	.000	0	0.0	1-0	1	0	0	1	0	0.0	9
Team								83		4-0		6					
IOWA	31	766-1743	.439	146-465	.314	406-601	.676	1085	35.0	512-9	423	447	89	208	2084	67.2	6250
OPP.	31	768-1749	.439	212-639	.332	362-489	.740	1041	33.7	551-0	446	445	106	215	2110	68.1	6250

Score by Periods: **0T1** Total 2 1 2084 lowa 976 1095 13 961 1130 19 2210 Opponents

BIG TEN GAMES ONLY: 4-14 (10TH)

				3-pt.													
Player	G/GS	FG-FGA	PCT	FG-FGA	PCT	FT-FTA	PCT	REB	AVG	PF/D	AST	TO	BK	ST	PTS	AVG	MIN
Gatens	18-18	77-194	.397	36-101	.356	46-53	.868	38	2.1	27-1	27	24	3	21	236	13.1	635
Basabe	18-18	89-153	.582	0-0	.000	56-71	.789	132	7.3	47-2	7	38	23	7	234	13.0	473
Cartwright	18-18	81-205	.395	12-42	.286	27-38	.711	51	2.8	27-0	123	65	0	15	201	11.2	606
Cole	18-18	63-100	.630	0-1	.000	34-47	.723	107	5.9	55-1	12	15	5	17	160	8.9	486
Marble	18-5	40-115	.348	6-26	.231	14-32	.438	43	2.4	31-0	26	24	2	11	100	5.6	371
May	17-13	33-88	.375	10-31	.323	17-28	.607	33	1.9	26-1	17	27	5	11	93	5.5	380
McCabe	18-0	25-84	.298	8-44	.182	13-16	.813	49	2.7	28-0	16	32	1	11	71	3.9	326
Brommer	18-0	23-34	.676	0-0	.000	7-14	.500	45	2.5	42-1	12	18	10	3	53	2.9	240
Stoermer	9-0	4-8	.500	3-6	.500	0-1	.000	5	0.6	5-0	3	4	1	2	11	1.2	35
Archie	12-0	7-12	.583	0-0	.000	0-7	.000	30	2.5	10-0	5	5	6	3	14	1.2	96
Cox	1-0	0-0	.000	0-0	.000	0-0	.000	0	0.0	1-0	0	0	0	0	0	0.0	1
Stubbs	1-0	0-0	.000	0-0	.000	0-0	.000	0	0.0	0-0	0	0	0	0	0	0.0	1
Team								44		2-0		4					
IOWA	18	442-993	.445	75-241	.299	214-307	.697	557	32.1	301-6	348	256	56	101	1173	65.2	3650
OPP.	18	481-1017	.473	132-365	.362	217-293	.741	606	33.7	302-0	308	234	60	129	1311	72.8	3650

Score by Periods:	1	2	0T1	Total
lowa	544	616	13	1173
Opponents	599	693	19	1311

2010-11 RESULTS

SEASON REVIEW

Overall:	11-20 Big Te	n: 4-14 H	ome: 8-8	Away: 2-9	Neutral: 1-3		
DATE	OPPONENT	RESULT	ATTEND.	TOP SCORER	TOP REBOUNDER		
Nov. 14	South Dakota State						
Nov. 14 Nov. 16	Louisiana Monroe	L, 69-79 W, 68-40	11,700 9,023	Eric May, 20 Zach McCabe, 12	Melsahn Basabe, 9 Melsahn Basabe, 11		
Nov. 10	^ Xavier	v, 08-40 L, 73-86	9,023 3,122	Matt Gatens, 15			
		•	•	•	Devon Archie, 11		
Nov. 20 Nov. 22	^ Alabama ^ Long Beach State	W, 55-47 L, 72-78	2,348 3,893	Zach McCabe, 13	Zach McCabe, 6		
Nov. 22 Nov. 26	SIU Edwardsville			Bryce Cartwright, 17	Zach McCabe, 6		
		W, 111-50	11,698	Zach McCabe, 16	Melsahn Basabe, 8		
Nov. 30	# at Wake Forest	L, 73-76	9,086	Eric May, 17	Melsahn Basabe, 8		
D 04	11.1.6.4	W 70 F2	0.764	D C : 11.45	Zach McCabe, 8		
Dec. 04	Idaho State	W, 70-53	9,764	Bryce Cartwright, 15	Jarryd Cole, 7		
Dec. 07	Northern Iowa	W, 51-39	10,667	Melsahn Basabe, 14	Jarryd Cole, 15		
Dec. 10	Iowa State	L, 72-75	13,276	Matt Gatens, 15	Melsahn Basabe, 14		
Dec. 18	at Drake	W, 29-52	6,671	Matt Gatens, 19	Jarryd Cole, 11		
Dec. 21	Louisiana Tech	W, 77-58	10,334	Matt Gatens, 22	Jarryd Cole, 12		
Dec. 29	* Illinois	L, 77-87	15,500	Matt Gatens, 21	Jarryd Cole, 9		
Jan. 04	* Ohio State	L, 68-73	9,810	Melsahn Basabe, 22	Melsahn Basabe, 13		
Jan. 09	* at Purdue	L, 52-75	14,123	Matt Gatens, 13	Devon Archie, 8		
Jan.12	* Northwestern	L, 71-90	9,548	Bryce Cartwright, 25	Melsahn Basabe, 12		
Jan. 16	* at Minnesota	L, 59-69	14,625	Melsahn Basabe, 20	Melsahn Basabe, 13		
Jan. 19	* at Ohio State	L, 48-70	14,321	Andrew Brommer, 12	Andrew Brommer, 6		
Jan. 23	* Indiana	W, 91-77	11,860	Melsahn Basabe, 20	Melsahn Basabe, 10		
Jan. 26	* at Penn State	L, 51-65	6,625	Jarryd Cole, 11	Jarryd Cole, 4		
Jan. 30	* at Michigan	L, 73-87	12,978	Melsahn Basabe, 25	Melsahn Basabe, 8		
Feb. 02	* Michigan State	W, 72-52	12,185	Matt Gatens, 19	Jarryd Cole, 9		
Feb. 05	* at Indiana	W, 64-63	17,225	Melsahn Basabe, 20	Melsahn Basabe, 13		
Feb. 09	* Wisconsin	L, 59-62 (OT)	12,093	Bryce Cartwright, 14	Jarryd Cole, 12		
Feb. 13	* Minnesota	L, 45-62	12,759	Bryce Cartwright, 11	Jarryd Cole, 8		
Feb. 17	* at Northwestern	L, 70-73	5,124	Jarryd Cole, 17	Jarryd Cole, 8		
Feb. 19	* Michigan	L, 72-75(0T)	13,835	Melsahn Basabe, 19	Melsahn Basabe, 8		
Feb. 26	* at Illinois	L, 68-81	16,618	Melsahn Basabe, 17	Melsahn Basabe, 8		
Mar. 02	* at Michigan State	L, 66-85	14,797	Matt Gatens, 13	Zach McCabe, 6		
				Melsahn Basabe, 13	Jarryd Cole ,6		
Mar. 05	* Purdue	W, 67-65	12,132	Jarryd Cole, 16	Jarryd Cole, 10		
Mar. 10	\$ vs. Michigan State	L, 61-66	16,264	Bryce Cartwright, 14	Bryce Cartwright, 7		

 $[\]wedge$ = Paradise Jam, St. Thomas, US Virgin Islands

^{\$=\$} Big Ten Tournament, Indianapolis, IN

ATTENDANCE SUMMARY	GAMES	TOTALS	AVERAGE
Home	16	186,157	11,635
Away	11	132,193	12,018
Neutral	4	25,627	6,407
Totals	31	343,977	11,096

^{# =} ACC/Big Ten Challenge

^{*} = Conference Game

INDIVIDUAL AND TEAM BESTS

SEASON REVIEW

INDIVIDUAL HIGHS

Points:	25	Melsahn Basabe at Michigan
	25	Bryce Cartwright vs. Northwestern
Field Goals:	9 (11 att.)	Melsahn Basabe at Michigan
	9 (16 att.)	Bryce Cartwright vs. Northwestern
Field Goal Attempts:	21 (5 made)	Matt Gatens at Minnesota
Field Goal Percentage (5 att.):	1.000 (6-6)	Jarryd Cole vs. Michigan State
3-pt. Field Goals:	5 (8 att.)	Matt Gatens vs. Northwestern
•	5 (10 att.)	Matt Gatens vs. Illinois
	5 (9 att.)	Matt Gatens vs. Louisiana Tech
3-pt. Field Goal Attempts:	11 (2 made)	Matt Gatens vs. Minnesota
3-pt. Field Goal Percentage	1.000 (2-2)	Roy Devyn Marble, twice, last at Penn State
	1.000 (2-2)	Jordan Stoermer vs. SIU Edwardsville
	1.000 (2-2)	Branden Stubbs vs. SIU Edwardsville
	1.000 (2-2)	Zach McCabe vs. Xavier
Free Throws:	11 (12 att.)	Matt Gatens vs. Indiana
Free Throw Attempts:	12 (made 11)	Matt Gatens vs. Indiana
Free Throw Percentage (10 att.):	.917 (11-12)	Matt Gatens vs. Indiana
Rebounds:	15	Jarryd Cole vs. Northern Iowa
Assists:	10	Bryce Cartwright vs. Michigan State
Blocked Shots:	7	Melsahn Basabe vs. Iowa State
Steals:	7	Eric May vs. SIU Edwardsville

OPPONENT

111 vs. SIU Edwardsville **Points** 90 by Northwestern 37 (63 att.) vs. SIU Edwardsville Field Goals 33, twice, last by Michigan 71 (31 made) vs. Wake Forest **FG** Attempts 77 (made 31) by Long Beach State .667 (32-48) by Illinois .587 (37-63) vs. SIU Edwardsville FG Percentage 10 (18 att.) vs. SIU Edwardsville 3-pt. Field Goals 14, twice, last by Michigan 28 (6 made) vs. Minnesota 3-pt. FG Attempts 30, twice, last by Iowa State .556 (10-18) vs. SIU Edwardsville 3-pt. FG Percentage .722 (13-18) by Illinois Free Throws 30 (37 att.) by Xavier 27 (39 att.) vs. Indiana 39 (27 made) vs. Indiana FT Attempts 37, twice, last by Minnesota .889 (8-9) vs. Wisconsin FT Percentage 1.000 (2-2) SIU Edwardsville Rebounds 46 by Long Beach State 24 vs. SIU Edwardsville **Assists** 23 by Northwestern **Blocked Shots** 12 by Minnesota 11, four times, last by Minnesota 19 vs. SIU Edwardsville Steals 29 by SIU Edwardsville Turnovers 29 by Indiana Fouls

Fouls

TEAM LOWS

TEAM HIGHS

IOWA

48 vs. Purdue

7 vs. Iowa State

23 vs. Ohio State

29 vs. Xavier

IOWA	
45 vs. Minnesota	Points
15 (42 att.) vs. Alabama	Field Goals
42 (15 made) vs. Alabama	FG Attempts
.340 (16-47) vs. Minnesota	FG Percentage
0 (12 att.) at Michigan State	3-pt. Field Goals
7, three times, last at Purdue	3-pt. FG Attempts
.000 (0-12) at Michigan State	3-pt. FG Percentage
3 (4 att.) at Ohio State	Free Throws
4 (made 3) at Ohio State	FT Attempts
.400 (4-10) vs. Louisiana Monroe	FT Percentage
21 at Penn State	Rebounds
5 vs. Alabama	Assists
0, four times, last vs. Michigan	Blocked Shots
1 at Northwestern	Steals
8 vs. Northern Iowa	Turnovers

OPPONENT 39 by Northern Iowa 15, twice, last by Northern Iowa 39 (15 made) by Idaho State .273 (15-55) by Northern Iowa 2, three times, last by Minnesota 10 (made 2) by Minnesota .125 (2-16) by Alabama 2 (2 att.) by SIU Edwardsville 2 (2 made) by SIU Edwardsville .375 (3-8) by Northern Iowa 25 by Indiana 6, twice, last by Indiana 0, twice, last by Indiana 2 by Northern Iowa 7 by Purdue 11, twice, last by Northwestern

8 vs. SIU Edwardsville

SEASON AND CAREER BESTS SEASON REVIEW

CE	ΛC	ON	D	EC.	TC
JE	MЭ	VIV	D	Ľ	IJ

Player	Points	3-Pointers	Rebounds	Assists	Blocks	Steals
Devon Archie	10, vs. ULM		11, vs. Xavier	2, twice	3, at Purdue	2, vs. N'western
Melsahn Basabe	25, at Michigan		14, vs. Iowa State	2, twice	7, vs. Iowa State	2, vs. Indiana
Andrew Brommer	12, twice		6, at Ohio State	3, twice	4, vs. Minnesota	2 vs. Idaho State
Bryce Cartwright	25, vs. N'western	3, vs. Minnesota	7, vs. Mich. St.	10, vs. Mich. St.	1, vs. ULM	4, vs. LB State
Jarryd Cole	17, twice		15, vs. UNI	3, vs. Wisconsin	1, nine times	5, Mich. St.
Cody Cox				1, vs. SIUE		1, SIUE
Matt Gatens	22, LA Tech	7, twice	5, twice	5, vs. Idaho State	1, three times	5, vs. Idaho State
Roy Devyn Marble	18, vs. Indiana	2, three times	7, vs. Purdue	4, Mich. St.	1, twice	2, five times
Eric May	20, vs. SDSU	3, twice	6, three times	3, four times	2, at Indiana	7 vs. SIUE
Zach McCabe	16, SIUE	4, SIUE	8, at Wake Forest	3, vs. Michigan	1, at Purdue	3, vs. Alabama
T.J. Sayre	2, SIUE			2, SIUE		2, SIUE
Jordan Stoermer	8, twice	2, three times	3, twice	3, at Ohio State	1, vs. N'western	2, vs. SIUE
Darius Stokes						
Branden Stubbs	12, vs. SUIE	3, vs. SUIE	1 vs. ULM			1, vs. ULM

CAREER BESTS

Player	Points	3-Pointers	Rebounds	Assists	Blocks	Steals
Devon Archie	10, vs. ULM		11, vs. Xavier	2, twice	3, at Purdue	2, vs. N'western
Melsahn Basabe	25, at Michigan		14, vs. Iowa State	2, twice	7, vs. Iowa State	2, vs. Indiana
Andrew Brommer	12, twice		6, at Ohio State	3, twice	4, vs. Minnesota	2, twice
Bryce Cartwright	25, vs. N'western	3, vs. Minnesota	7, vs. Mich. St.	10, vs. Mich. St.	1, vs. ULM	4, vs. LB State
Jarryd Cole	30, Michigan, '10	1, twice	15, vs. UNI	3, vs. Wisconsin	2, five times	5, Mich. St.
Cody Cox				1, vs. SIUE		1, SIUE
Matt Gatens	25, Indiana, '10	7, twice	10, W. Illinois, '08	8, SC State, '09	2, Michigan, '09	5, vs. Idaho St
Roy Devyn Marble	18, vs. Indiana	2, three times	7, vs. Purdue	4, Mich. St.	1, twice	2, five times
Eric May	20, vs. SDSU	5, Ohio State, '10	11, PVAM, '09	4, Tenn. State, '10	3, three times	7 vs. SIUE
Zach McCabe	16, SIUE	4, SIUE	8, at Wake Forest	3, vs. Michigan	1, at Purdue	3, vs. Alabama
T.J. Sayre	2, SIUE			2, SIUE		2, SIUE
Jordan Stoermer	8, twice	2, three times	3, twice	3, at Ohio State	1, vs. N'western	2, vs. SIUE
Darius Stokes						
Branden Stubbs	12, vs. SUIE	3, vs. SUIE	1 vs. ULM			1, vs. ULM



The upstart Hawkeyes beat sixth-ranked Purdue 67-65 in Carver-Hawkeye Arena in the final regular season game of 2010-11.

THE LAST TIME...

SEASON REVIEW

THE LAST TIME A PLAYER ...

Had 30 or more points

Iowa – 30, Aaron Fuller vs. Michigan, 2/16/10 Opponent – 30, Tim Hardaway Jr., Michigan, 2/19/11

Made at least 90% of his FGA (10 att.)

Iowa – .909 (9-10), Luke Recker vs. Purdue, 3/07/02 Opponent – .923 (12-13), Greg Oden, Ohio State, 1/20/07

Made 100% of his FTA (10 att.)

Iowa — 1.000 (10-10), Jermain Davis vs. UTSA, 11/17/08 Opponent - 1.000 (10-10), Morris Smith IV, UTSA, 11/15/09

Had 15 or more rebounds

Iowa – 15, Jarryd Cole vs. Northern Iowa, 12/7/10 Opponent –15, Jon Leuer, Wisconsin, 2/9/11

Had 10 or more assists

Iowa – 10, Bryce Cartwright vs. Michigan State, 2/2/11 Opponent – 11, Darius Morris, Michigan, 1/30/11

Had 5 or more blocks

Iowa – 6, Melsahn Basabe vs. Ohio State, 1/4/11 Opponent – 7, Ralph Sampson III, Minnesota, 1/16/11

Had 5 or more steals

Iowa – 5, Jarryd Cole at Michigan State, 3/2/11 Opponent – 5, Devin Gibson, UTSA, 11/17/08

THE LAST TIME A TEAM ...

Scored 100 or more points

Iowa – 111 vs. SIU-Edwardsville, 11/26/10 Opponent - 106 by North Carolina, 11/24/04

Scored 40 or fewer points

Iowa – 40 at Wisconsin, 3/3/10 Opponent – 39 by Northern Iowa, 12/7/10

Won an overtime game

Iowa - 75-67 (2 OT) vs. Penn State, 3/07/09 Opponent - 62-59 (1 OT) Wisconsin, 2/9/11

Made at least 60% of its FGA (20 att.)


lowa - .653 (32-44) vs. Michigan, 2/4/06 Opponent – .667 (32-48) by Illinois, 12/29/2010

Made at least 50% of its 3-pt. FGA (8 att.)

lowa - .500 (12-24) vs. Northwestern, 2/10/10 Opponent - .500 (7-14) by Michigan State, 3/2/11

Made at least 90% of its FTA (10 att.)

lowa - .923 (12-13) at Michigan State, 2/25/09 Opponents – .909 (10-11) by Penn State, 1/26/11



Melsahn Basabe became the first Hawkeye freshman to amass over 340 points, 200 rebounds and 40 blocks in a season.

REVIEW NOTES

SEASON REVIEW



lowa ended its 2010-11 season with an 11-20 record and a 4-14 mark in conference play.

Freshman Melsahn Basabe, junior Bryce Cartwright and senior Jarryd Cole earned all-Big Ten recognition. Basabe was named to the coaches' all-freshman team and earned honorable mention all-conference laurels from both the media and coaches. Cartwright was tabbed honorable mention all-Big Ten by the media voters, while Cole earned the team's Big Ten Sportsmanship Award for the second consecutive season.

It marked the third straight year that lowa has had a student-athlete named to the coaches' all-freshman squad. In 2009, Matt Gatens was honored, while Eric May was recognized in 2010.

lowa's schedule, again, proved to be demanding, ranking 49th in the nation in schedule strength. Nineteen of lowa's 31 games were against teams that advanced to postseason play, including 14 contests against teams that advanced to the NCAA Tournament. Overall, 12 of lowa's 20 opponents advanced to postseason play, eight in the NCAA Tournament and four in the NIT.

lowa recorded Big Ten victories over sixth-ranked Purdue (67-65), Michigan State (72-52) and Indiana twice (91-77 and 64-63). The sweep of Indiana marked the first time the Hawkeyes swept the Hoosiers, in two games, in back-to-back seasons since 1944-45.

The Hawkeyes had a number of near-misses in 2011, losing five games by three points (two in overtime) and another two by five points.

Gatens led the team in scoring (12.6) and steals (1.3). Gatens has led the Hawkeyes in scoring the last two seasons. Basabe led the team in rebounding (6.8) and blocks (1.3), while Cartwright had the most assists (5.8).

Basabe and Cole were the only two Hawkeyes to start all 31 games.

DEFENSE STEPS UP IN VICTORIES

Defense was key in lowa's 11 victories, with 10 of the 11 teams scoring 65 points or less. Hawkeye opponents averaged only 54.2 points, shooting 35% from the field, including 23% from 3-point territory, in the 11 lowa wins. Furthermore, lowa averaged 8.4 steals, and boasted a +6.5 rebounding margin in victories.

BALANCED SCORING

lowa featured a balanced scoring attack, with at least three players scoring in double figures in 21 games, including four players scoring 10 points or more in 13 contests.

Seven different players led lowa in scoring and seven averaged more than 5.7 points per outing. Matt Gatens led Iowa in scoring (12.6), followed by Melsahn Basabe (11.0), Bryce Cartwright (10.9), Jarryd Cole (8.0), Eric May (7.8), Zach McCabe (5.8) and Roy Devyn Marble (5.7).

lowa's bench was a major contributor in 2011. The Hawkeye reserves averaged 16.7 points, which ranked second-best in the conference. Iowa's bench put up 58 points vs. SIUE, 42 against Long Beach State and 32 vs. lowa State.

Basabe shot a team-best 57% from the field, May shot a team-best 39% from 3-point range, while Gatens led the team in free throw shooting (87%).

IOWA INVOLVED IN CLOSE GAMES

lowa was 2-7 in games decided by five points or less, with five of the defeats coming by three points. Three of those losses came in the last five Big Ten games. Iowa stunned sixth-ranked Purdue (67-65) in the regular season finale in Iowa City on March 5 and clipped Indiana (64-63), in Bloomington, on Feb. 5 for its two narrow victories. The Hawkeyes also had possession with an opportunity to tie (Northwestern) or win (Wisconsin and Michigan), but ultimately fell short in those contests.

TWO HAWKEYES EARN ACADEMIC HONOR

It was announced after the season that senior T.J. Sayre and sophomore Eric May earned academic all-Big Ten accolades.

GATENS RANKS AMONG BIG TEN'S BEST FT SHOOTERS

Matt Gatens has converted 86.7% (235-271) of his free throw attempts. He currently is tied with Purdue's Jerry Sichting (.867, 273-315) for sixth in Big Ten career free throw percentage (minimum 200 made) behind Indiana's Steve Alford (.898, 535-596), Penn State's Joe Crispin (.885, 448-506), Wisconsin's Rick Olson (.870, 260-299) Penn State's Pete Lisicky (.868, 223-257) and Ohio State's Jamar Butler (.868, 231-266).

BASABE RANKS HIGH ON HAWKEYE ROOKIE CHARTS

Melsahn Basabe had a stellar rookie campaign in 2011 and ranks among some of the best lowa freshman of all-time in a number of statistical categories. Basabe scored 342 points (11.0 avg.), pulled down 210 rebounds (6.8 avg.) and blocked 41 shots (1.3 avg.). Also, he was 131-229 (.572) from the field and 80-112 (.714) from the foul line. Below is where Basabe ranks among lowa freshmen.

RANKING BASABE AMONG IOWA FRESHMEN

Rebounding	210	1st
Blocks	41	3rd
FG%	.572	3rd
FT Attempts	112	4th
FT Made	80	5th
Scoring	342	8th
FT%	.714	9th

COLE FINISHED HIS COLLEGIATE CAREER STRONG

Senior Jarryd Cole put up the best numbers of his career the last seven games, ranking first in team scoring (12.6), rebounding (6.9) and steals (1.0). He shot at a blistering 63% clip from the field (32-51) and 73% (24-33) from the foul line during that span.

The Kansas City native finished his home career by leading the Hawkeves to a 67-65 upset win over sixth-ranked Purdue in Iowa City on March 5. Colé notched his seventh career double-double, collecting 16 points and 10 rebounds.

Cole was the only senior scholarship athlete on the team. He played for two different head coaches and was recruited by a third at lowa.

BASABE ETCHED HIS NAME IN HAWKEYE RECORD BOOKS

Melsahn Basabe is the only Hawkeye rookie to ever amass over 340 points, 200 rebounds and 40 blocks. The native of Glen Cove, NY, finished his rookie campaign with 342 points, 210 rebounds and 41 blocks.

In fact, he is the first lowa player -- regardless of class -- to accomplish the feat since Ryan Bowen totaled 447 points, 271 rebounds and 41 blocks his senior season in 1997-98.

IOWA TIP-INS

- lowa returns 87.1% of its offensive production, including its top three scorers, in 2011-12. The Hawkeyes also return 81.4% of their rebounding and 91.5% of their assists.
- lowa saw an increase in its attendance numbers in 2010-11. Compared to 2009-10, the Hawkeyes averaged 2,085 more fans than a year ago, an increase of 20%. Iowa averaged 9,550 fans in 2010, compared to 11,635 in 2011.
- lowa collected two victories over top-50 RPI teams: Purdue (8) and Michigan State (48).
- Bryce Cartwright led Iowa in scoring (14), rebounding (7) and assists (6) in Iowa's Big Ten Tournament loss to Michigan State. The junior became the first Hawkeye to ever lead the team in those three statistical categories in a Big Ten Tournament contest. Cartwright became the first lowa player to accomplish that feat, in any game, since Matt Gatens paced the Hawkeyes in scoring (15), rebounding (8) and assists (4) in a loss at Northwestern in 2010.
- Only two points separated Matt Gatens (236) and Melsahn Basabe (234) during conference play. Both shot the basketball exceptionally well from the foul line in Big Ten action: Gatens ranked fourth (.868, 46-53), followed by Basabe in 12th (.789, 56-71).
- Matt Gatens (1,103) ranks fourth among Big Ten seniors-to-be in career scoring. Ohio State's William Buford (1,415) ranks first followed by Northwestern's John Shurna and Indiana's Verdell Jones III (1,115).
- Eric May averaged nine points (14-22, .636 FG and 8-12, .667 FT) and 3.3 rebounds in lowa's four Big Ten wins. Conversely, May averaged 4.4 points (19-66, .288 FG and 9-16, .563 FT) and 1.5 boards in lowa's 14 regular season conference defeats.
- lowa was 11-3 when having a better field goal percentage than the opposition and 8-2 when dishing out more assists.
- lowa ranked 38th in the country in fewest fouls per game (16.5). Individually, Bryce Cartwright ranked 18th in the country in assists (5.9), while Matt Gatens ranked 31st in free throw percentage (.871).

CARTWRIGHT TIES SCHOOL RECORD

Bryce Cartwright is one of only two Hawkeyes to ever dish out eight assists or more in four straight games. The junior collected eight or more at Penn State (8), at Michigan (9), vs. Michigan State (10) and at Indiana (8). The only other Hawkeye to record eight assists or more in four-straight contests was Andre Woolridge during the 1994-95 season. Woolridge was credited with eight helpers vs. Hawaii, nine vs. Arkansas, nine vs. Indiana and nine against Michigan State.

ATTACKING THE BASKET

lowa took advantage of strong post play and attacked the basket more in 2011. The Hawkeyes averaged 29.8 points per game in the paint. Iowa scored 30 or more paint points 18 times, including 11 of the last 14 outings -- at top-ranked Ohio State (36), Indiana (34), Michigan (30), Michigan State (30), Illinois (30) and Northwestern (40), and home vs. Michigan (40), Indiana (46), No. 13 Wisconsin (32), Michigan State (34) and Purdue (34). In 2009-10, the Hawkeyes averaged 23.2 points in the paint.

REVIEW NOTES

SFASON REVIEW

HAWKEYE FRESHMEN GRAB TOP SPOT

lowa freshmen Melsahn Basabe, Zach McCabe and Roy Devyn Marble averaged 12.7 rebounds per game, which is the best rebounding average by a Hawkeye freshman class. Jared Reiner, Glen Worley, Sean Sonderleiter, Cortney Scott and Brody Boyd averaged 11.7 boards in 2001. Michael Payne, Greg Stokes and Todd Berkenpas averaged 11.6 in 1982.

Additionally, the Hawkeye rookie trio averaged 22.5 points per game, which is the fifth-highest average of a Hawkeye freshman class since 1972-73. Ricky Davis and Dean Oliver rank first, averaging 23.8 points in 1997-98; Jess Settles and Chris Kingsbury are second, averaging 23.5 points during the 1993-94 campaign. Cully Payne, Brennan Cougill, Eric May, John Lickliter and Nick Neari averaged 22.7 points in 2010 to rank third, while Brian Garner, Wade Lookingbill, James Moses, Troy Skinner, Ray Thompson and Brig Tubbs are fourth with a 22.6 average in 1989.

IMPROVED STATISTICS

Comparing 2011 statistics to 2010, lowa put up improved numbers. The Hawkeyes averaged 6.7 more points, 3.0 rebounds, 2.5 steals and 0.9 blocks.

Statistic	10-11	09-10	Differential
Scoring	67.2	60.5	+6.7
Rebounding	35.0	32.0	+3.0
Steals	6.7	4.2	+2.5
Blocks	2.9	2.0	+0.9

CARTWRIGHT JOINS SELECT GROUP

Point guard Bryce Cartwright dished out 123 assists, during Big Ten play, becoming only the sixth Hawkeye since 1975 to lead the league in assists. Cartwright finished with 10 more assists than second place Darius Morris of Michigan (113).

Cartwright's 6.83 assists average is the highest by an lowa player since Cal Wulfsberg's 7.7 average in 1975.

Cartwright, who averaged 10.9 points and 5.8 assists, is one of only two lowa players to ever average better than 10.5 points and 5.8 assists in a single-season. Andre Woolridge is the other Hawkeye to accomplish the feat. Woolridge averaged 20.2 points and six assists in 1997; 13.1 points and six assists in 1996 and 14 points and 5.8 assists in 1995.

BASABE AMONG BIG TEN FRESHMEN ELITE

Melsahn Basabe was one of the Big Ten's top freshmen, being named to the coaches all-Big Ten Freshman team and earning honorable mention all-conference accolades by the media and coaches. He ranked first among conference rookies in blocks (1.3), second in rebounding (6.8) and double-doubles (6), and third in scoring (11.0). Basabe was one of only three Big Ten freshmen to average 10 points or more.

The rookie from Glen Cove, NY, put up 20 points or more a team-best five times, all against Big Ten squads (Ohio State - 22, Minnesota - 20, Indiana - 20, Michigan - 25 and Indiana - 20). The last time a Hawkeye freshman scored 20 or more in at least five games was Tyler Smith in 2006-07, only two of which came against Big Ten opponents. Furthermore, the last time a Hawkeye -- regardless of class -- posted five or more 20-point scoring outbursts against Big Ten competition was Adam Haluska, as a sophomore, in 2004-05 (Michigan State - 24; Northwestern - 20; Illinois - 20; Penn State - 22; Ohio State - 22).

The 6-7, 225-pound power forward reached double-digit rebounds in eight games, also the second most by a Big Ten freshman (Ohio State's Jared Sullinger had 19). He snagged a team-best 210 boards. Basabe corralled eight rebounds in the regular season finale to surpass Jess Settles as lowa's all-time leading freshman rebounder.

Not only is he lowa's all-time leading freshman rebounder, but he became only the fourth freshman to lead the Hawkeyes in rebounding (Tyler Smith led lowa in rebounding in 2007, Jess Settles in 1994 and Michael Payne in 1982). Basabe grabbed 210 rebounds in 2011.

Basabe, who was one of five Big Ten freshmen to start every game, was lowa's leading shot blocker (41) and rebounder (6.8). He led the team in rebounding a team-best 13 times, including eight of the last 18 outings.

Basabe rejected a team-best 41 shots, a total that is third best by a Hawkeye freshman.

Basabe shot 57.2% from the field, which led the team in 2011 and ranks third all-time by an lowa freshman, is the best shooting percentage by a Hawkeye -- regardless of class -- since Ryan Bowen shot 60.3% in 1998.

LEADING THE TEAM

Following is the number of times a player led lowa in scoring, rebounding, assists and steals. If two or more players tied for the team lead, all were credited for that game:

Player	Scoring	Rebounding	Assists	Steals
Eric May	2			12
Melsahn Basabe	9	13		1
Cully Payne			3	
Zach McCabe	3	4		3
Matt Gatens	8		4	9
Devon Archie		2	1	2
Jordan Stoermer				1
Jarryd Cole	3	12		6
Bryce Cartwright	6	1	28	5
Roy Devyn Marble			2	5
Andrew Brommer	1	1		

IOWA'S STATISTICAL COMPARISONS

	All Games	Big Ten	Home Games	Away Games	IA Wins	IA Losses
Record	11-20	4-14	8-8	3-12	11-0	0-20
Points	67.2	65.2	71.2	62.9	71.4	64.9
Opp. Pts	68.1	72.8	64.8	71.5	54.2	75.7
FG%	.439	.445	.460	.417	.475	.422
FG Def.	.439	.473	.412	.470	.354	.486
3-PT%	.314	.299	.337	.285	.344	.298
3-pt. Def.	.332	.362	.320	.346	.234	.390
FT%	.676	.697	.660	.695	.667	.683
REB	35.0	32.1	37.2	32.6	38.4	33.2
AST	13.6	13.8	15.3	11.9	15.0	12.9
T0	14.4	14.2	14.8	14.1	14.9	14.2
STL	6.7	5.6	7.4	5.9	8.4	5.8
BLK	2.9	3.1	3.4	2.3	2.9	2.9

DOUBLE YOUR PLEASURE

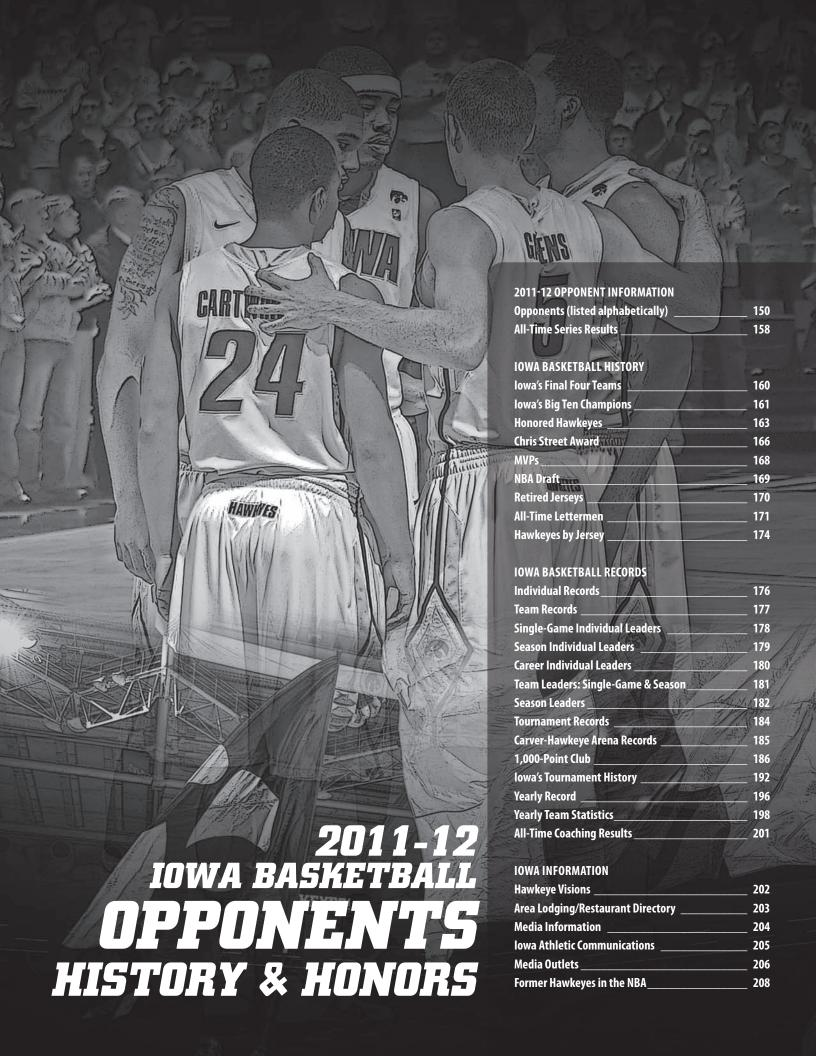
lowa had a Big Ten-best four players record double-doubles: Melsahn Basabe (6), Jarryd Cole (4), Bryce Cartwright and Devon Archie. Illinois was the only other team with four players to have posted double-doubles, while Wisconsin and Minnesota had three in 2011.

Basabe and Cole were two of 17 Big Ten players with multiple double-doubles. Furthermore, Basabe was one of only seven players with six or more double-doubles in the league, while Cole was one of 10 student-athletes with at least four double-doubles.

Cartwright notched his first career double-double, posting 12 points and a career-high 10 assists in a win over Michigan State (Feb. 2). Archie was credited with 10 points and 11 rebounds vs. Xavier (Nov. 19) for his first career double-double. Basabe collected 12 points and 14 rebounds against lowa State (Dec. 10), 22 points and 13 rebounds vs. No. 2 Ohio State (Jan. 4), game highs in points (20) and rebounds (13) at No. 25 Minnesota (Jan. 16), was credited with team highs in points (20) and rebounds (10) in lowa's home win vs. Indiana (Jan. 23), posted 20 points and 13 rebounds in lowa's victory at Indiana (Feb. 5) and registered 13 points and 11 rebounds vs. No. 13 Wisconsin (Feb. 9). Cole notched his double-doubles vs. Northern lowa (Dec. 7) with 10 points and 15 boards, against Louisiana Tech (Dec. 21) with 10 points and 12 rebounds, 13th-ranked Wisconsin (Feb. 9) with 10 points and 12 boards, and against sixth-ranked Purdue (March 5) with a team-high 16 points and 10 rebounds.

JARRYD COLE CAREER STATISTICS

YEAR	G/GS	FG-A	PCT	3-PT	PCT	FT-A	PCT	O-D-RB	AVG	PF-DI	AS	TO	BK	ST	PTS	AVG
Fresh.	13/6	36-54	.667	0-1	.000	14-31	.452	26-36-62	4.8	37-1	3	23	2	7	86	6.6
Soph.	32/9	46-68	.676	0-0	.000	25-41	.610	37-58-95	3.0	70-1	4	29	8	10	117	3.7
Junior	32/32	103-182	.566	2-6	.333	50-78	.641	65-100-165	5.2	101-5	16	50	14	14	258	8.1
Senior	31/31	92-162	.568	0-1	.000	63-93	.677	70-125-195	6.3	88-1	17	35	9	26	247	8.0
Career	108/78	277-466	594	2-8	.250	152-243	626	198-319-517	4.8	296-8	40	137	33	57	708	6.6





BOISE STATE | BROWN | CAMPBELL

2011-12 OPPONENTS

BOISE STATE

THURSDAY, DEC. 22, IOWA CITY, 7:30 P.M., BTN.COM/ **MEDIACOM**

School Facts

Location: Boise, Idaho Enrollment: 19,664 President: Dr. Robert Kustra Interim Athletic Director: Curt Apsey

Nickname: Broncos Colors: Blue and Orange Conference: Mountain West Arena: Taco Bell Arena, (12,480)

Coaching Staff

Head Coach: Leon Rice (Washington State, 1986)

Office: (208) 426-1952 At Boise State: 22-13 (1 year) Overall: 22-13 (1 year)

Associate Head Coach: Dave Wojcik Assistant Coaches: Jeff Linder, John Rillie

Sports Information

Basketball Contact: Joe Nickell Office: (208) 426-3868 Cell: (208) 631-5483 E-Mail: joenickell@boisestate.edu SID Fax: (208) 426-1778 Basketball Press Row: (208) 426-1503 Web Site: broncosports.com SID Mailing Address: 1910 University Drive, Boise, ID 83725

Series History

First Meeting

Team Information

2011 Overall Record: 22-13 2011 League Record (Finish): 10-6 (2nd) 2011 Postseason: CBl Semifinals Starters Returning/Lost: 2/3 Lettermen Returning/Lost: 5/9

Top Returnees (2010-11 Stats)

*Ryan Watkins (6-8, Jr., F, 5.7 ppg., 3.5 rpg.) Westly Perryman (6-1, Sr., G, 6.1 ppg., 2.6 rpg.) *Jeff Elorriaga (6-2, So., G, 6.1 ppg., 2.6 rpg.)

BROWN

SATURDAY, DEC. 3, IOWA CITY, 2 P.M., BTN.COM

School Facts

Location: Providence, RI Enrollment: 5,874 President: Ruth J. Simmons Athletic Director: Michael Goldberger Nickname: Bears Colors: Seal Brown, Cardinal Red, White Conference: Ivy League Arena: Pizzitola Sports Center (3,800)

Coaching Staff

Head Coach: Jesse Angel (Vermont, '84)

Office: (401) 863-1315 At Brown: 31-57 (3 years) Overall: 31-57 (3 years)

Associate Head Coach: T.J. Sorrentine

Assistant Coaches: Kenyon Spears, Ryan Schneider,

Margues Coleman

Sports Information

SID/Basketball Contact: Christopher Humm

Office: (401) 863-1095 Cell: (401) 413-1403

E-Mail: Christopher_Humm@Brown.edu

SID Fax: (401) 863-1436

Basketball Press Row: (401) 863-3208

Web Site: brownbears.com

SID Mailing Address: PO Box 1932, 235 Hope Street, Providence, RI 02912

Series History

Iowa leads series, 1-0 At Iowa City: 1-0 Iowa Biggest Margin: 109-61, 1988 McCaffery vs. Brown: 2-0

Team Information

2011 Overall Record: 11-17 2011 League Record (Finish): 4-10 (7th) 2011 Postseason: N/A Starters Returning/Lost: 3/2 Lettermen Returning/Lost: 7/4

Top Returnees (2010-11 Stats)

*Tucker Halpern (6-8, Jr., F, 12.6 ppg., 4.5 rpg.) *Sean McGonagill (6-1, So., G, 11.8 ppg., 4.4 rpg.)

CAMPBELL - DALE HOWARD CLASSIC WEDNESDAY, NOV. 23, IOWA CITY, 7 P.M., BTN.COM

School Facts

Enrollment: 5,801 President: Dr. Jerry M. Wallace Athletic Director: Bob Roller Nickname: Fighting Camels Colors: Orange and Black Conference: Big South

Location: Buies Creek, N.C.

Arena: Gore Arena/Pope Convocation Center (3,095)

Coaching Staff

Head Coach: Robbie Laing (Troy State, 1982) Office: (910) 893-1335

At Campbell: 84-150 (8 years) Overall: 84-150 (8 years) Associate Head Coach: Charles Baker Assistant Coaches: Brian Burg, Ryan Riddler

Sports Information

SID/Basketball Contact: Stan Cole Office: (910) 893-1331 Home: (910) 893-9413 Cell: (910) 814-7467 E-Mail: cole@campbell.edu SID Fax: (910) 893-1330 Basketball Press Row: (910) 814-5541

Web Site: gocamels.com

SID Mailing Address: PO Box 10, Buies Creek, NC 27506

Series History

First Meeting

Team Information

2011 Overall Record: 12-19 2011 League Record (Finish): 6-14 (8th) 2011 Postseason: N/A Starters Returning/Lost: 3/2 Lettermen Returning/Lost: 7/7

Top Returnees (2010-11 Stats)

*Eric Griffin (6-8, Sr., F, 13.2 ppg., 6.9 rpg.) *Lorne Merthie (6-2, Sr., G, 11.2 ppg., 2.7 rpg.) *Marvelle Harris (6-6, Sr., F, 5.8 ppg., 5.4 rpg.)

^{*}denotes returning starter

^{*}denotes returning starter

^{*}denotes returning starter

CENTRAL ARKANSAS | CHICAGO STATE | CLEMSON

2011-12 OPPONENTS

CENTRAL ARKANSAS MONDAY, DEC, 19, IOWA CITY, 7 P.M., BTN.COM

School Facts

Location: Conway, Ark. Enrollment: 13,000

Interim President: Tom Courtway Athletic Director: Brad Teague

Nickname: Bears Colors: Purple and Grav Conference: Southland Arena: Farris Center (6,000)

Coaching Staff

Head Coach: Corliss Williamson (Maryland, '03) Office: (501) 852-4100 At Central Arkansas: 5-24 (1 year) Overall: 5-24 (1 year) Associate Head Coach: Clarence Finley Assistant Coaches: Jonathan Jackson, Anthony Walker

Sports Information

Basketball Contact: Steve East Office: (501) 450-5743 Cell: (501) 339-8215 E-Mail: seast@uca.edu SID Fax: (501) 450-5740 Basketball Press Row: (501) 852-2673 Web Site: ucasports.com SID Mailing Address: PO Box 5004-UCA, 314 Western Ave., Conway, AR 72035-5740

Series History

First Meeting

Team Information

2011 Overall Record: 5-24 2011 League Record (Finish): 1-15 (6th, East Division) 2011 Postseason: N/A Starters Returning/Lost: 3/2 Lettermen Returning/Lost: 6/6

Top Returnees (2009-10 Stats)

*Mark Rutledge (6-4, Sr., G, 9.6 ppg., 4.2 rpg.) *Dewan Clayborn (5-11, Sr., G, 8.7 ppg., 2.4 rpg.)

CHICAGO STATE

FRIDAY, NOV. 11, IOWA CITY, 7 P.M., BTN.COM

School Facts

Location: Chicago, III. Enrollment: 7,235

President: Dr. Wayne D. Watson

Interim Athletic Director: Sonja Clayton-Pedersen

Nickname: Cougars Colors: Green and White Conference: Great West

Arena: Emil & Patricia Jones Convocation Center (7,000)

Coaching Staff

Head Coach: Tracy Dildy (UIC, 1991) Office: (773) 995-2312 At Chicago State: 6-26 (1 year) Overall: 6-26 (1 year) Associate Head Coach: James Farr Assistant Coach: Sean Pryor

Sports Information

SID/Basketball Contact: Corey Miggins Office: (773) 995-2217 Cell: (773) 414-5961 E-Mail: cmiggins@csu.edu SID Fax: (773) 995-3656 Web Site: gocsucougars.com SID Mailing Address: 9501 S. King Drive (JCC 1532), Chicago, IL 60628

Press Row Number: (773) 821-4961

Series History

Iowa leads series, 3-0 At Iowa City: 3-0 Iowa's Biggest Margin: 101-44, 1972

Team Information

2011 Overall Record: 6-26 2011 League Record (Finish): 3-9 (5th) 2011 Postseason: N/A Starters Returning/Lost: 0/5 Lettermen Returning/Lost: 3/10

Top Returnees (2010-11 Stats)

Jamill Harris (5-10, Sr., G, 3.3 ppg., 1.3 rpg.) Ardarius Simmons (5-10, Sr., G, 3.1 ppg., 1.2 rpg.)

CLEMSON

TUESDAY, NOV. 29, IOWA CITY, 8:15 P.M., ESPNU

School Facts

Location: Clemson, S.C. Enrollment: 19,453 President: James F. Barker Athletic Director: Dr. Terry Don Phillips Nickname: Tigers Colors: Clemson Orange and Regalia Conference: Atlantic Coast Arena: Littlejohn Coliseum (10,000)

Coaching Staff

Head Coach: Brad Brownell (Notre Dame, 1977) Office: (864) 656-1954 At Clemson: 22-12 (1 year) Overall: 189-97 (9 years) Associate Head Coach: Rick Ray Assistant Coaches: Mike Winiecki, Earl Grant

Sports Information

Associate SID/Basketball Contact: Philip Sikes Office: (864) 656-2114 Cell: (864) 525-4889 E-Mail: Philips@clemson.edu SID Fax: (864) 656-0299 Basketball Press Row: (864) 656-6833 Web Site: clemsontigers.com SID Mailing Address: 100 Perimeter Road, Clemson, SC 29633

Series History

lowa leads the series, 2-0 At Iowa City, 1-0 Neutral Site: 1-0 McCaffery vs. Clemson: 0-0 Sikes vs. Íowa: 0-0 Current Streak: Iowa - - 2 Iowa Biggest Margin: 80-68, 1981

Team Information

2011 Overall Record: 22-12 2011 League Record (Finish): 9-7 (T-4th) 2011 Postseason: NCAA Second Round Starters Returning/Lost: 3/2 Lettermen Returning/Lost: 6/4

Top Returnees (2010-11 Stats)

*Andre Young (5-9, Sr., G, 11.1 ppg., 3.0 rpg.) *Devin Booker (6-8, Jr., F/C, 8.1 ppg., 5.5 rpg.) *Tanner Smith (6-5, Sr., G, 7.8 ppg., 3.5 rpg.)

^{*}denotes returning starter

^{*}denotes returning starter

CREIGHTON | DRAKE | IPFW

2011-12 OPPONENTS

CREIGHTON

DALE HOWARD CLASSIC SUNDAY, NOV. 20, 3 P.M., DES MOINES, IOWA, BTN

School Facts

Location: Omaha, Neb. Enrollment: 7,622

President: Timothy R. Lannon, S.J. Athletic Director: Bruce Rasmussen

Nickname: Bluejays Colors: Blue and White Conference: Missouri Valley

Arena: CenturyLink Center Omaha (17,260)

Coaching Staff

Head Coach: Greg McDermott (Northern Iowa, "88)

Office: (402) 280-1795 At Creighton: 23-16 (1 year) Overall: 303-211 (17 years)

Assistant Coaches: Darian DeVries, Steve Lutz, Steve

Merfeld

Sports Information

Basketball Contact: Rob Anderson

Office: (402) 280-5544 Cell: (402) 660-5854

E-Mail: randerson@creighton.edu

SID Fax: (402) 280-2495

Basketball Press Row: (402) 599-6640

Web Site: gocreighton.com

SID Mailing Address: 2500 California Plaza, Omaha, NE

Series History

Iowa leads series, 14-10 At Iowa City: 11-5 At Omaha: 2-5 Neutral: 1-0

McCaffrey vs. Creighton: 0-0 McDermott vs. Iowa: 5-4 Current Streak: Iowa - 1

Iowa's Longest Winning Streak: 8, 1928-61 Creighton's Longest Winning Streak: 2, 4 times

Iowa's Biggest Margin: 77-38, 1949 Creighton's Biggest Margin: 98-73, 1970

Team Information

2011 Overall Record: 23-16 2011 League Record (Finish): 10-8 (T-4th) 2011 Postseason: CBI Finals

Starters Returning/Lost: 3/2 Lettermen Returning/Lost: 10/5

Top Returnees (2010-11 Stats)

*Doug McDermott (6-7, So., F, 14.9 ppg., 7.2 rpg.) *Antoine Young (6-0, Sr., G, 13.1 ppg., 2.6 rpg.)

*denotes returning starter

DRAKE

SATURDAY, DEC. 17, IOWA CITY, 8 P.M., BTN

School Facts

Location: Des Moines, Iowa Enrollment: 5,668

President: Dr. David Maxwell

Athletic Director: Sandy Hatfield Clubb

Nickname: Bulldogs Colors: Blue and White Conference: Missouri Valley Arena: Drake Knapp Center (7,152)

Coaching Staff

Head Coach: Mark Phelps (Old Dominion, 1996)

Office: (515) 271-3894 At Drake: 44-53 (3 years) Overall: 44-53 (3 years)

Assistant Coaches: Mike Gibson, Stan Johnson, Brett Nelson

Sports Information

Basketball Contact: Paul Kirk Office: (515) 271-3014 Cell: (515) 208-8281 E-Mail: paul.kirk@drake.edu SID Fax: (515) 271-3015 Basketball Press Row: (515) 271-4878 Website: godrakebulldogs.com SID Mailing Address: Drake Bell Center, 2507 University

Series History

Ave., Des Moines, IA 50311

Iowa leads series, 55-10 At Iowa City: 28-3 At Des Moines: 27-7 Current Streak: Iowa - 1 Iowa's Longest Win Streak: 27 (1979-06) Drake's Longest Win Streak: 3 (1968-69, 2007-08) Iowa's Biggest Margin: 101-59, 2001 Drake's Biggest Margin: 45-25, 1935

Team Information

2011 Overall Record: 13-18 2011 League Record (Finish): 7-11 (7th) 2011 Postseason: N/A Starters Returning/Lost: 4/1 Lettermen Returning/Lost: 11/1

Top Returnees (2010-11 Stats)

*Rayvonte Rice (6-4, Sr., G, 13.8 ppg., 4.8 rpg.) *Seth VanDeest (6-11, Jr., C, 8.4 ppg., 4.4 rpg.)

*denotes returning starter

IPFW

SATURDAY, NOV. 26, IOWA CITY, NOON, BTN.COM/ MEDIACOM

School Facts

Location: Fort Wayne, Ind. Enrollment: 14,156 Chancellor: Dr. Michael A. Wartell

Athletic Director: Tommy Bell Nickname: Mastodons Colors: Royal Blue and White Conference: Summit League

Facility: Allen County Memorial Coliseum (5,800)

Coaching Staff

Head Coach: Tony Jasick (Mars Hill, 2000)

Office: (260) 481-5480 At IPFW: First year Overall: First year

Assistant Coaches: Jon Coffman, Dan Bere, Azeez Ali

Sports Information

SID: Rudy Yovich Office: (260) 481-6646 Cell: (260) 705-3969 E-Mail: yovichr@ipfw.edu SID Fax: (260) 481-6002 Basketball Press Row: (260) 480-3779

Website: gomastodons.com

SID Mailing Address: 2101 East Coliseum Blvd., Fort Wayne,

IN 46805

Series History

First meeting

Team Information

2011 Overall Record: 18-12 2011 League Record (Finish): 11-7 (4th) 2011 Postseason: N/A Starters Returning/Lost: 3/2 Lettermen Returning/Lost: 6/4

Top Returnees (2010-11 Stats)

*Frank Gaines, (6-4, Jr., G, 14.8 ppg., 6.2 rpg.) *Trey McCorkle (6-10, Sr., F, 8.7 ppg., 3.6 rpg.)

ILLINOIS | INDIANA | IOWA STATE

2011-12 OPPONENTS

ILLINOIS

SUNDAY, FEB. 26, CHAMPAIGN, ILL., 5 P.M., BTN

School Facts

Location: Champaign, III. Enrollment: 41,918 President: Michael J. Hogan Athletic Director: Mike Thomas Nickname: Fighting Illini Colors: Orange and Blue Conference: Big Ten Facility: Assembly Hall (16,618)

Coaching Staff

Head Coach: Bruce Weber (Milwaukee, 1978) Office: (217) 333-3400 At Illinois: 193-86 (8 years) Overall: 296-140 (13 years) Associate Head Coach: Wavne McClain Assistant Coaches: Jay Price, Jerrance Howard Assistant to Head Coach: Gary Nottingham

Sports Information

SID/Basketball Contact: Derrick Burson Office: (217) 333-1391 Cell: (217) 766-7315 E-mail: Burson@illinois.edu SID Fax: (217) 333-5540 Basketball Press Row: (217) 333-1227 Website: fightingillini.com SID Mailing Address: 1700 South 4th Street, Champaign, IL, 61820

Series History

Illinois leads séries, 80-66 At Iowa City: 52-20 At Champaign: 14-60 McCaffery vs. Illinois: 0-2 Weber vs. Iowa: 12-2 Current Streak: Illinois - - 6 lowa's Longest Win Streak: 6 (1975-77) Illinois' Longest Win Streak: 6 (2008-11) lowa's Biggest Margin: 95-70, 1975 Illinois' Biggest Margin: 118-85, 1990

Team Information

2011 Overall Record: 20-14 2011 Big Ten Record (Finish): 9-9 (T-4th) 2011 Postseason: NCAA Third Round Starters Returning/Lost: 1/4 Lettermen Returning/Lost: 8/5

Top Returnees (2010-11 Stats)

*D.J. Richardson (6-3, Jr., G, 8.4 ppg., 1.8 rpg.) Brandon Paul (6-4, Jr., G, 9.0 ppg., 3.1 rpg.)

*denotes returning starter

INDIANA

SUNDAY, JAN. 29, BLOOMINGTON, IND., 5 P.M., BTN SUNDAY, FEB. 19, IOWA CITY, TBD, CBS/BTN

School Facts

Location: Bloomington, Ind. Enrollment: 42,347 President: Michael McRobbie Athletic Director: Fred Glass Nickname: Hoosiers Colors: Cream and Crimson Conference: Big Ten Facility: Assembly Hall (17,357)

Coaching Staff

Head Coach: Tom Crean (Central Michigan, 1989) Office: (812) 855-2238 At Indiana: 28-66 (3 years) Overall: 218-162 (12 years) Assistant Coaches: Tim Buckley, Bennie Seltzer, Steve McClain

Sports Information

SID/Basketball Contact: J.D. Campbell Office: (812) 855-9794 Cell: (812) 322-1437 E-mail: jc56@indiana.edu SID Fax: (812) 855-9401 Basketball Press Row: (812) 855-2754 Website: iuhoosiers.com SID Mailing Address: Media Relations Office, 1001 E. 17th Street, Bloomington, IN 47408

Series History

Indiana leads series, 94-72 At Iowa City: 43-39

At Bloomington: 27-55

Neutral Site: 2-0 McCaffery vs. Indiana: 1-1 Crean vs. lowa: 1-4 Current Streak: Iowa - - 3 lowa's Longest Win Streak: 7 (1966-70) Indiana's Longest Win Streak: 11 (1971-77) lowa's Biggest Margin: 90-61, 1979 Indiana's Biggest Margin: 102-49, 1975

Team Information

2011 Overall Record: 12-20 2011 League record (Finish): 3-15 (11th) 2011 Postseason: N/A Starters Returning/Lost: 4/1 Lettermen Returning/Lost: 13/2

Top Returnees (2010-11 Stats)

*Verdell Jones III (6-5, Sr., G, 12.9 ppg., 3.4 rpg.) *Christian Watford (6-8, Jr., F, 13.9 ppg., 5.7 rpg.)

*denotes returning starter

IOWA STATE UNIVERSITY

FRIDAY, DEC. 9, AMES, IOWA, 7 P.M., CTN

School Facts

Location: Ames, Iowa Enrollment: 29,887 President: Dr. Gregory L. Geoffroy Athletic Director: Jamie Pollard Nickname: Cyclones Colors: Cardinal and Gold Conference: Big 12 Arena: James H. Hilton Coliseum (14,356)

Coaching Staff

Head Coach: Fred Hoiberg (Iowa State, 1995) Office: (515) 294-8232 At Iowa State: 16-16 (1 year) Overall: 16-16 (1 year) Associate Head Coach: T.J. Otzelberger Assistant Coaches: Matt Abdelmassih, Cornell Mann

Sports Information

Assoc. SID/Basketball Contact: Mike Green Office: (515) 294-7019 Cell: (515) 460-5804 E-Mail: mgreen@iastate.edu SID Fax: (515) 294-0125 Basketball Press Row: (515) 294-6178 Website: cyclones.com SID Mailing Address: 1800 S. Fourth Street, Jacobson Bldg., Ames, IA 50011

Series History

Iowa leads series, 42-22

At Iowa City: 26-6 At Ames: 16-16 McCaffery vs. Iowa State: 0-1 Hoiberg vs. lowa: 1-0 Current Streak: Iowa State - 2 Iowa's Longest Win Streak: 10 (1910-16) Iowa State's Longest Win Streak: 3 (1984-86) Iowa's Biggest Margin: 78-51, 1993 Iowa State's Biggest Margin: 94-77, 1974

Team Information

2011 Overall Record: 16-16 2011 League Record (Finish): 3-13 (12th) 2011 Postseason: N/A Starters Returning/Lost: 2/3 Lettermen Returning/Lost: 5/6

Top Returnees (2010-11 Stats)

*Scott Christopherson (6-3, Sr., G, 13.7 ppg., 3.1 rpg.) *Melvin Ejim (6-6, Sr., F, 10.3 ppg., 6.7 rpg.)

MICHIGAN | MICHIGAN STATE | MINNESOTA

2011-12 OPPONENTS

MICHIGAN STATE

TUESDAY, JAN. 10, EAST LANSING, MICH., 6 P.M., BTN

School Facts

Location: East Lansing, Mich. Enrollment: 47,100 President: Dr. Lou Anna K. Simon Athletic Director: Mark Hollis Nickname: Spartans Colors: Green and White Conference: Big Ten

Facility: Breslin Center (14,797)

Coaching Staff

Head Coach: Tom Izzo (Northern Michigan, 1977)

Office: (517) 355-1643 At MSU: 383-161 (16 years) Overall: 383-161 (16 years)

Assistant Coaches: Dwayne Stephens, Mike Garland, Dane

Sports Information

Basketball Contact: Matt Larson Office: (517) 355-2271 Cell: (517) 927-6421 E-Mail: larson@ath.msu.edu SID Fax: (517) 353-9636 Basketball Press Row: (517) 353-1626

Website: msuspartans.com

SID Mailing Address: Z22 Breslin Center, East Lansing,

Michigan, 48824

Series History

MSU leads series, 64-53 At Iowa City: 34-21 At East Lansing: 17-41 Neutral: 2-2 McCaffery vs. Michigan State: 1-2 Izzo vs. Iowa: 22-9 Current Streak: Michigan State - - 2 lowa's Longest Win Streak: 5 (1950-52 and 1987-89) MSU's Longest Win Streak: 8 (1993-01) Iowa's Biggest Margin: 111-68, 1965 MSU's Biggest Margin: 81-49, 2007

Team Information

2011 Overall Record: 19-15 2011 League Record (Finish): 19-9 (T-4th) 2011 Postseason: NCAA Second Round Starters Returning/Lost: 2/3 Lettermen Returning/Lost: 5/5

Top Returnees (2010-11 Stats)

*Draymond Green (6-7, Sr., F, 12.6 ppg., 8.6 rpg.) *Keith Appling (6-1, So., G, 6.4 ppg., 2.8 rpg.)

MICHIGAN

SATURDAY, JAN. 14, IOWA CITY, 12 P.M., BTN

School Facts

Location: Ann Arbor, Mich. Enrollment: 41,924 President: Mary Sue Coleman Athletic Director: Dave Brandon Nickname: Wolverines Colors: Maize and Blue Conference: Big Ten Facility: Crisler Arena (13,751)

Coaching Staff

Head Coach: John Beilein (Wheeling Jesuit, 1975) Office: (734) 763-5504 At Michigan: 67-67 (4 years) Overall: 618-385 (33 years) Assistant Coaches: Jeff Meyer, Bacari Alexander, LaVall Jordan

Sports Information

Basketball SID: Tom Wywrot Office: (734) 647-1268 Cell: (734) 320-1148 E-Mail: twywrot@umich.edu SID Fax: (734) 647-1188 Basketball Press Row: (734) 998-7978

Website: mgoblue.com

SID Mailing Address: Athletic Media Relations, 1100 South

State Street, Ann Arbor, MI, 48109-2201

Series History

Michigan leads series, 89-57 At Iowa City: 35-35 At Ann Arbor: 22-49 Neutral: 0-5 Beilein vs. lowa: 8-2 McCaffrey vs. Michigan 0-2 Current Streak: Michigan - 6 lowa's Longest Win Streak: 5 (1942-47, 1951-53) Michigan's Longest Win Streak: 9 (1974-78) Iowa's Biggest Margin: 95-69, 1972 Michigan's Biggest Margin: 127-96, 1990

Team Information

2011 Overall Record: 21-14 2011 League Record (Finish): 9-9 (t-4th) 2010 Postseason: NCAA Third Round Starters Returning/Lost: 4/1 Lettermen Returning/Lost: 13/1

Top Returnees (2010-11 Stats)

*Zack Novak (6-4, Sr., F, 8.9 ppg, 5.8rpg) *Stu Douglass (6-3, Sr., G, 7.4 ppg, 3.0 rpg) *Tim Hardaway, Jr. (6-5, So., G, 13.9 ppg, 3.8 rpg) *Jordan Morgan (6-8, Jr., F, 9.2 ppg, 5.4 rpg)

MINNESOTA

WEDNESDAY, JAN. 4, MINNEAPOLIS, 8 P.M., BTN WEDNESDAY, FEB. 1, IOWA CITY, 7:30 P.M., ESPNU

School Facts

Location: Minneapolis, Minn. Enrollment: 50,883 President: Eric Kaler Athletic Director: Joel Maturi Nickname: Golden Gophers Colors: Maroon and Gold Conference: Big Ten Facility: Williams Arena (14,625)

Coaching Staff

Head Coach: Tubby Smith (High Point, 1973) Office: (612) 625-3085 At Minnesota: 80-53 (4 years) Overall: 467-198 (20 years) Associate Head Coach: Ron Jirsa Assistant Coaches: Vince Taylor, Saul Smith

Sports Information

Basketball Contact: Matt Slieter Office: (612) 625-4389 Cell Phone: (612) 236-8841 E-Mail: Slieter@umn.edu SID Fax: (612) 625-0359 Basketball Press Row: (612) 626-1308 Website: gophersports.com

SID Mailing Address: 244 Bierman, 516 15th Ave. S.E.,

Minneapolis, MN, 55455

Series History

Minnesota leads series, 100-88 At Iowa City: 52-40 At Minneapolis: 33-60 Neutral: 3-0 Current Streak: Minnesota - - 6 Iowa's Longest Win Streak: 6 (1943-46) Minnesota's Longest Win Streak: 9 (1935-40) lowa's Biggest Margin: 99-61, 1989 Minnesota's Biggest Margin: 47-10, 1902

Team Information

2011 Overall Record: 17-14 2011 League Record (Finish): 6-12 (9th) 2011 Postseason: N/A Starters Returning/Lost: 3/2 Lettermen Returning/Lost: 7/4

Top Returnees (2010-11 Stats)

*Ralph Sampson III (6-11, Jr., F, 10.2 ppg., 5.4 rpg.) *Trevor Mbakwe (6-8, Sr., F, 13.9 ppg., 10.5 rpg.)

^{*}denotes returning starter

^{*}denotes returning starter

^{*}denotes returning starter

NEBRASKA | NORTH CAROLINA AT&T | NORTHERN ILLINOIS

2011-12 OPPONENTS

NEBRASKA

THURSDAY, JAN. 26, IOWA CITY, 6 P.M., ESPNU WEDNESDAY, FEB. 29, LINCOLN, NEB., 8 P.M., ESPNU

School Facts

Location: Lincoln, Neb. Enrollment: 24,610

Chancellor: Harvey S. Perlman, J.D. Athletic Director: Tom Osborne Nickname: Cornhuskers, Huskers Colors: Scarlet and Cream

Conference: Big Ten

Arena: Bob Devaney Sports Center (13,595)

Coaching Staff

Head Coach: Doc Sadler Office: (402) 472-2265 At Nebraska: 89-71 (5 years) Overall: 137-89 (7 years)

Assistant Coaches: David Anwar, Wes Flanigan, Jeremy Cox

Sports Information

Basketball Contact: Shamus McKnight

Office: (402) 472-2263 Cell: (402) 540-0268

E-Mail: smcknight@huskers.com SID Fax: (402) 472-2005

Basketball Press Row: (402) 472-2279

Web Site: huskers.com

SID Mailing Address: One Memorial Drive, PO Box 880123,

Lincoln, NE 68588-0123

Series History

Iowa leads series, 12-7 At Iowa City: 8-2 At Lincoln: 4-5 McCaffery vs. Nebraska: 0-1 Sadler vs. lowa: 0-0 Current Streak: Iowa - 3 lowa's Longest Win Streak: 3 (1943-45, 1971-1976) Nebraska's Longest Win Streak: 2 (1941-42, 1956-70) Iowa's Biggest Margin: 61-35, 1945 Nebraska's Biggest Margin: 82-56, 1970

Team Information

2011 Overall Record: 19-13 2011 League Record (Finish): 7-9, (T-7th) 2011 Postseason: NIT First Round Starters Returning/Lost: 4/1 Lettermen Returning/Lost: 9/4

Top Returnees (2010-11 Stats)

*Jorge Brian Diaz (6-11, Jr., C, 10.5 ppg., 4.4 rpg.) *Toney McCray (6-6, Sr., G, 8.5 ppg; 4.3 rpg)

*denotes returning starter

NORTH CAROLINA A&T-DALE HOWARD CLASSIC MONDAY, NOVEMBER 14, IOWA CITY, 7 P.M., BTN.COM

School Facts

Location: Greensboro, N.C. Enrollment: 11,338

Chancellor: Dr. Harold L. Martin Athletic Director: Earl Hilton III

Nickname: Aggies Colors: Blue and Gold Conference: MEAC

Arena: Corbett Sports Center (5,700)

Coaching Staff

Head Coach: Jerry Eaves (Louisville, '86)

Office: (336) 334-7983 At NC A&T: 87-160 (8 years) Overall: 87-160 (8 years)

Assistant Coaches: Philip Stitt, Scott Bollwage, Walter

Booth

Sports Information

Basketball Contact: Brian Holloway

Office: (336) 334-7141 Cell: (336) 328-6719 E-Mail: bmhollow@ncat.edu SID Fax: (336) 334-7272 Basketball Press Row: (336) 334-7405

Web Site: ncataggies.com

SID Mailing Address: 1601 E. Market Street, Greensboro,

NC 27411

Series History

First Meeting

Team Information

2011 Overall Record: 15-17 2011 League Record (Finish): 9-7 (5th) 2011 Postseason: N/A Starters Returning/Lost: 4/1 Lettermen Returning/Lost: 9/3

Top Returnees (2010-11 Stats)

*Marc Hill (5-8, Sr., G, 10.8 ppg., 2.3 rpg.) *Nic Simpson (6-3, Sr., G, 13.3 ppg., 2.4 rpg.)

*denotes returning starter

NORTHERN ILLINOIS

THURSDAY, NOV.17, IOWA CITY, 7 P.M., BTN.COM

School Facts

Location: DeKalb, III. Enrollment: 23,850 President: Dr. John Peters Athletic Director: Jeff Compher Nickname: Huskies Colors: Cardinal and Black Conference: Mid-American

Arena: NIU Convocation Center (9,100)

Coaching Staff

Head Coach: Mark Montgomery (Michigan State, 2003)

Office: Contact SID At Northern Illinois: First year Overall: First year

Assistant Coaches: Jon Borovich, Todd Townsend, Lou

Dawkins

Sports Information

SID/Basketball Contact: Jeremy Reid Office: (815) 753-3706

Cell: (716) 867-1908 E-Mail: jreid1@niu.edu

Basketball Press Row: (815) 753-6767

Web Site: niuhuskies.com

SID Mailing Address: 209 Convocation Center, 1525 W.

Lincoln Hwy., DeKalb, IL 60115

Series History

Iowa leads series, 5-0 At Iowa City: 4-0 At DeKalb: 1-0 Iowa's Longest Win Streak: 5

Iowa Biggest Margin: 86-43, 1979

Team Information

2011 Overall Record: 9-21 2011 League Record (Finish): 5-11 (4th Western Division) 2010 Postseason: N/A Starters Returning/Lost: 1/4 Lettermen Returning/Lost: 5/7

Top Returnees (2010-11 Stats)

*Tim Toler (6-7, Sr., F, 9.9 ppg., 5.5 rpg.) Antone Christian (6-2, So., G, 6.2 ppg., 2.8 rpg.)

NORTHERN IOWA | NORTHWESTERN | OHIO STATE

2011-12 OPPONENTS

NORTHERN IOWA

TUESDAY, DEC. 6, CEDAR FALLS, IOWA, 7 P.M., PSN

School Facts

Location: Cedar Falls, Iowa Enrollment: 13,201 President: Dr. Benjamin Allen Athletic Director: Troy Dannen Nickname: Panthers Colors: Purple and Old Gold Conference: Missouri Valley Facility: McLeod Center (6,650)

Coaching Staff

Head Coach: Ben Jacobson (North Dakota, 1994)

Office: (319) 273-7609

At Northern Iowa: 109-57 (5 years)

Overall: 109-57 (5 years)

Assistant Coaches: P.J. Hogan, Ben Johnson, Erik Crawford

Sports Information

SID: Colin McDonough Office: (319) 273-5456 Cell: (319) 415-4059

E-Mail: colin.mcdonough@uni.edu

SID Fax: (319) 273-3602

Basketball Press Row: (319) 273-4121

Website: unipanthers.com

SID Mailing Address: UNI-Dome NW Upper, Cedar Falls, IA

50614-0314

Series History

Iowa leads series, 33-8 At Iowa City: 22-1 At Cedar Falls: 11-7 McCaffery vs. UNI: 2-1 Jacobson vs. Iowa: 1-3 Current Streak: Iowa - 1 Iowa's Longest Win Streak: 10 (1906-13) UNI's Longest Win Streak: 2 (2006-07) Iowa's Biggest Margin: 73-16, 1907 UNI's Biggest Margin: 77-66, 2004

Team Information

2011 Overall Record: 20-14 2011 League Record (Finish): 10-8 (4th) 2011 Postseason: First round CIT Starters Returning/Lost: 3/2 Lettermen Returning/Lost: 8/3

Top Returnees (2010-11 Stats)

*Johnny Moran (6-1, Sr., G, 9.6 ppg., 3.2 rpg.) *Anthony James (6-0, Jr., G, 12.4 ppg., 3.4 rpg.)

NORTHWESTERN

THURSDAY, FEB. 9, EVANSTON, ILL., 8 P.M., ESPNU SATURDAY, MARCH 3, IOWA CITY, 1:30 P.M., BTN

School Facts

Location: Evanston, III. Enrollment: 8,367 President: Morton O. Schapiro Athletic Director: Jim Phillips Nickname: Wildcats

Colors: Purple and White Conference: Big Ten

Facility: Welsh-Ryan Arena (8,117)

Coaching Staff

Head Coach: Bill Carmody (Union, 1970)

Office: (847) 491-7906

At Northwestern: 160-177 (11 years)

Overall: 252-201 (15 years)

Associate Head Coach: Tavaras Hardy Assistant Coaches: Fred Hill, Ivan Vujic

Sports Information

Basketball Contact: Nick Brilowski

Office: (847) 467-3831 Cell Phone: (847) 239-4127 E-mail: brilowski@northwestern.edu

SID Fax: (847) 491-8818

Basketball Press Row: (847) 491-8852/8853

Website: nusports.com

SID Mailing Address: 1501 Central Street, Evanston, IL

60208

Series History

Iowa leads series, 108-55 At Iowa City: 63-17 At Evanston: 44-38 Neutral Site: 1-0 McCaffery vs. Northwestern: 0-2

Carmody vs. Iowa: 10-10 Current Streak: Northwestern - 3 Iowa's Longest Win Streak: 14 (1978-85) Northwestern's Longest Win Streak: 8 (1913-17) Iowa's Biggest Margin: 116-77, 1995 Northwestern's Biggest Margin: 41-16, 1931

Team Information

2011 Overall Record: 20-14 2011 League Record (Finish): 7-11 (8th) 2011- Postseason: NIT Quarterfinals Starters Returning/Lost: 4/1 Letterman Returning/Lost: 9/4

Top Returnees (2010-11 Stats)

*John Shurna (6-8, Sr., F, 16.6 ppg., 4.9 rpg.) *Drew Crawford (6-5, Jr., G/F, 12.1 ppg., 4.7 rpg.)

*denotes returning starter

OHIO STATE

SATURDAY, JAN. 7, IOWA CITY, 2 P.M., BTN

School Facts

Location: Columbus, Ohio Enrollment: 53,715 President: Gordon Gee Athletic Director: Eugene Smith Nickname: Buckeyes Colors: Scarlet and Gray Conference: Big Ten Facility: Value Čity Arena (19,049)

Coaching Staff

Head Coach: Thad Matta (Butler, 1990) Office: (614) 292-0505 At Ohio State: 190-57 (y years) Overall: 292-88 (11 years) Associate Head Coach: Dave Dickerson Assistant Coaches: Jeff Boals, Chris Jent

Sports Information

Asst. AD-Comm.: Dan Wallenberg Basketball Contact: Dan Wallenberg Office: (614) 292-6861 Cell: (614) 266-4306 E-Mail: wallenberg.1@osu.edu SID Fax: (614) 292-8547

Basketball Press Row: (614) 688-5330 Website: ohiostatebuckeyes.com

SID Mailing Address: 124 St. John Arena, 410 Woody Hayes Drive, Columbus, OH 43210

Series History

Iowa leads series, 75-74 At Iowa City: 47-25 At Columbus: 26-46 Neutral: 2-3

McCaffery vs. Ohio State: 1-3 Matta vs. Iowa: 8-4 Current Streak: Ohio State - 6 Iowa's Longest Win Streak: 10 (1994-99)

Ohio State's Longest Win Streak: 4 (1929-33; 1936-39;

1960-62; 1980-81, 2008-10) Iowa's Biggest Margin: 90-56, 1967 Ohio State's Biggest Margin: 79-48, 2008

Team Information

2011 Overall Record: 34-3 2011 League Record (Finish): 16-2 (1st) 2011 Postseason: NCAA Sweet 16 Starters Returning/Lost: 2/3 Lettermen Returning/Lost: 7/5

Top Returnees (2010-11 Stats)

*Jared Sullinger (6-9, So., F, 17.2 ppg., 10.2 rpg.) *William Buford (6-6, Sr., G, 14.4 ppg., 3.9 rpg.)

^{*}denotes returning starters

PENN STATE | PURDUE | WISCONSIN

2011-12 OPPONENTS



SATURDAY, FEB. 4, IOWA CITY, 2 P.M., ESPNU THURSDAY, FEB. 16, STATE COLLEGE, PA., 7 P.M. (CT), **ESPNU**

School Facts

Location: University Park, Pa. Enrollment: 44,034 President: Dr. Graham Spanier Athletic Director: Tim Curley Nickname: Nittany Lions Colors: Blue and White Conference: Big Ten Facility: Bryce Jordan Center (15,261)

Coaching Staff

Head Coach: Patrick Chambers (Philadelphia University '94) Office: (814) 865-5494 At Penn State: First year Overall: 42-28 (2 years) Associate Head Coach: Eugene Burroughs Assistant Coaches: Keith Urgo, Brian Daly

Sports Information

Basketball Contact: Brian Siegrist Office: (814) 865-1757 Cell Phone: (814) 777-5126 E-Mail: tbs1@psu.edu SID Fax: (814) 863-3165 Basketball Press Row: (814) 863-3294 Website: gopsusports.com SID Mailing Address: 101D Bryce Jordan Center, University Park, PA 16802

Series History

Iowa leads series, 22-12 At Iowa City: 13-3 At University Park: 6-9 Neutral: 3-0 McCaffery vs. Penn State: 2-1 Chambers vs. Iowa: 0-0 Current Streak: Penn State - 1 Iowa's Longest Win Streak: 6 (2003-06) Penn State's Longest Win Streak: 4 (1994-96) Iowa's Biggest Margin: 82-53, 1955 Penn State's Largest Margin: 65-51, 2011

Team Information

2011 Overall Record: 19-15 2011 League Record (Finish): 9-9 (T-4th) 2011 Postseason: N/A Starters Returning/Lost: 1/4 Lettermen Returning/Lost: 5/4

Top Returnees (2010-11 Stats)

*Tim Frazier (6-1, Jr., G, 6.3 ppg., 3.9 rpg.) Jermaine Marshall (6-4, Sr., G, 2.5 ppg., 0.6 rpg.)

*denotes returning starter

PURDUE

WEDNESDAY, DEC. 28, IOWA CITY, 8:30 P.M., BTN TUESDAY, JAN. 17, WEST LAFAYETTE, IND., 7 P.M. (CT),

School Facts

Location: West Lafayette, Ind. Enrollment: 39,697 President: France Córdova Athletic Director: Morgan J. Burke Nickname: Boilermakers Colors: Old Gold and Black Conference: Big Ten Facility: Mackey Arena (14,123)

Coaching Staff

Head Coach: Matt Painter (Purdue, 1994) Office: (765) 494-3214 At Purdue: 138-64 (6 years) Overall: 163-69 (7 years) Associate Head Coach: Jack Owens Assistant Coaches: Micah Shrewsberry, Greg Gary

Sports Information

Basketball Contact: Cory Walton Office: (765) 494-3201 Cell: (765) 337-2063 E-Mail: cdwalton@purdue.edu SID Fax: (765) 494-5447 Basketball Press Row: (765) 494-6365 Website: purduesports.com SID Mailing Address: Mackey Arena, Room 2235, West Lafayette, IN 47907-1790

Series History

Purdue leads series, 83-71 At Iowa City: 48-26 At West Lafayette: 21-55 Neutral: 2-2 McCaffery vs. Purdue: 1-2 Painter vs. Iowa: 8-3 Current Streak: Iowa - 1 Iowa's Longest Win Streak: 6 (1953-57) Purdue's Longest Win Streak: 7 (1974-77, 2007-10) Iowa's Biggest Margin: 61-34, 1945 Purdue's Biggest Margin: 107-72, 1975

Team Information

2011 Overall Record: 26-8 2011 League Record (Finish): 14-4 (2nd) 2010 Postseason: NCAA 2nd Round Starters Returning/Lost: 3/2 Lettermen Returning/Lost: 10/4

Top Returnees (2010-11 Stats)

*Robbie Hummel (6-8, Sr., F, 15.7 ppg., 6.9 ppg.) *Lewis Jackson (5-9, Sr., G, 8.0 ppg., 4.0 apg.)

*denotes returning starters

WISCONSIN

SATURDAY, DEC. 31, MADISON, WI, NOON, BTN THURSDAY, FEB. 23, IOWA CITY, 8 P.M., ESPN/ESPN2

School Facts

Location: Madison, Wis. Enrollment: 42,099 Interim Chancellor: David Ward Athletic Director: Barry Alvarez Nickname: Badgers Colors: Cardinal & White Conference: Big Ten Conference Arena: Kohl Center (17,230)

Coaching Staff

Head Coach: Bo Ryan (Wilkes, PA College, 1969) Office: (608) 262-4597 At Wisconsin: 242-91 (10 years) Overall: 625-194 (27 years) Associate Head Coach: Greg Gard Assistant Coaches: Gary Close, Lamont Paris

Sports Information

Basketball Contact: Patrick Herb Office: (608) 890-2477 Cell: (608) 957-2085 E-Mail: pah@athletics.wisc.edu SID Fax: (608) 262-8184 Basketball Press Row: (608) 265-4333 Website: uwbadgers.com SID Mailing Address: 1440 Monroe Street, Madison, WI 53711

Series History Iowa leads series, 77-76

At Iowa City: 49-25 At Madison: 27-49 Neutral: 1-2 McCaffery vs. Wisconsin: 0-2 Ryan vs. Íowa: 14-4 Current Streak: Wisconsin - 3 Iowa's Longest Win Streak: 6 (3x, MR: 1986-89) Wisconsin's Longest Win Streak: 8 (1909-1919) Iowa's Biggest Margin: 101-48, 1986 Wisconsin's Biggest Margin: 67-40, 2010

Team Information

2011 Overall Record: 25-9 2011 League Record (Finish): 13-5 (3rd) 2011 Postseason: NCAA Sweet 16 Starters Returning/Lost: 2/3 Lettermen Returning/Lost: 11/6

Top Returnees (2010-11 Stats)

*Jordan Taylor (6-1, Sr., G, 18.1 ppg., 4.1 rpg.) *Josh Gasser (6-3, So., G, 5.9 ppg., 3.9 rpg.) Mike Bruesewitz (6-6, Jr., F, 4.6 ppg, 3.1 rpg.)

SERIES RECORDS

	1ST	LAST		ı	1ST	LAST		I	1ST	LAST	
SCH00L	MTG.	MTG.	W-L	SCHOOL	MTG.	MTG.	W-L	SCHOOL	MTG.	MTG.	W-L
Abilene Christian	1986	1986	1-0	Colgate	1990	2006	3-0	Hawaii Pacific	1986	1986	1-0
Air Force Academy	2005	2005	1-0	Colorado	1954	1996	4-3	Highland Park	1903	1913	4-1
Alabama	2007	2010	1-1	Colorado College	1949	1950	2-0	Holy Cross	1976	1976	1-0
Alabama-Birmingham	1999	1999	1-0	Colorado State	1954	1980	2-2	Houston	1969	1982	1-1
Alabama State	2002	2002	1-0	Concordia (MO)	1930	1930	0-1	Idaho	1982	1982	0-1
Alaska Anchorage	1987	1987	1-0	Connecticut	1996	2000	2-1	Idaho State	2008	2010	2-0
American-Puerto Rico	1993	1993	1-0	Coppin State	1999	2007	2-0	Illinois	1908	2011	66-80
Arizona	1958	1996	5-3	Cornell (IA)	1911	1924	16-4	Illinois State	1988	1988	0-1
Arizona State	1981	2007	1-2	Cornell (NY)	1958	2007	3-0	Illinois YMCA	1906	1906	0-1
Arkansas	1966	1999	3-2	Creighton	1922	2001	14-10	Illinois Wesleyan	1921	1985	3-1
Arkansas Little Rock	1985	1986	2-0	Dartmouth	1988	1994	2-0	Indiana	1909	2011	73-94
Arkansas State	1986	1986	0-1	Davidson	1969	1969	1-0	Indiana State	1941	1941	1-0
Army	1992	1992	1-0	Dayton	1980	1980	1-0	Iowa National Guard	1905	1913	2-1
Ashland (OH)	1971	1971	1-0	Delaware	1987	1987	1-0	lowa State	1905 1910	2010	42-22
	1902	1946	8-2	Denver	1937	1987	7-0	lowa Wesleyan	1912	1916	42-22 3-0
Augustana (IL)				DePaul				IPFW			
Augustana (SD)	1976	1976	1-0		1939	1995	2-1		2010	2010	0-0
Austin Peay	1997	1997	1-0	DePauw Des Maines Callege	1940	1952	4-0	Ithaca Jackson State	1949	1949	1-0
Baylor	1983	1983	1-0	Des Moines College	1903	1903	1-0		1989	1989	1-0
Boise State	2010	2010	0-0	Des Moines YMCA	1902	1913	3-5	Jacksonville	1970	1970	0-1
Boston College	1975	2009	0-2	Detroit Mercy	1941	2001	7-0	James Madison	1983	1983	1-0
Boston University	1985	2002	3-0	Drake	1909	2010	55-10	Kansas	1902	2000	7-3
Bowling Green	1968	2009	3-0	Drexel	1990	1990	1-0	Kansas City AC	1907	1907	0-1
Bradley	1930	2008	6-4	Dubuque YMCA	1902	1902	1-0	Kansas State	1947	2009	44
Brigham Young	1983	1987	2-0	Duke	1969	2002	1-7	Kent	1977	1979	3-0
BYU-Hawaii	1995	1995	1-0	Duquesne	1930	2009	2-2	Kentucky	1956	2006	3.5
Brown	1989	1989	1-0	Eastern Illinois	1989	2008	5-0	Knox	1922	1943	4-0
Bryant University	2009	2009	1-0	Eastern Michigan	1993	1993	1-0	Lafayette	1988	1988	1-0
Bucknell	1998	1998	1-0	Eastern Washington	2004	2004	1-0	LaSalle	1955	2007	21
Butler	1924	1992	6-6	East Tennessee State	1991	1996	2-0	Lawrence Tech	1950	1950	0-1
California	1952	1997	6-4	Evansville	1960	1966	5-2	Leander-Clarke	1912	1914	3-0
Cal Irvine	1987	1993	2-1	Fairfield	2006	2006	1-0	Lehigh	1986	1994	2-0
Cal Poly	1969	1969	1-0	Florida Atlantic	2003	2003	1-0	Lewis Institute	1906	1911	0-2
Cal State-Northridge	1978	1997	2-0	Florida Gulf Coast	2008	2008	1-0	Liberty	2003	2003	1-0
Cal Santa Barbara	1990	1990	1-0	Florida State	1988	2003	1-1	Lombard	1917	1922	2-1
Campbell	2010	2010	0-0	Furman	1986	1986	1-0	Long Beach State	1994	2010	1-1
Carleton	1911	1948	10-6	George Mason	1985	1985	1-0	Long Island	1995	1998	2-0
Carnegie Tech	1950	1950	1-0	George Washington	1996	1996	1-0	Loyola-Chicago	1936	1968	4-3
Cedar Rapids YMCA	1908	1908	2-0	Georgetown	1980	1980	1-0	Loyola-Marymount	1956	1987	2-0
Centenary	1992	2005	3-0	Georgia	1989	1998	1-1	Loyola-New Orleans	1957	1960	2-0
Central Conn. State	1993	1993	1-0	Georgia State	1985	2007	2-0	Los Angeles State	1962	1962	1-0
Central Arkansas	2010	2010	0-0	Georgia Tech	2001	2003	1-1	Louisiana-Monroe	1976	2010	4-1
Central Florida	1989	1989	1-0	Gonzaga	1985	1986	2-0	Louisiana Tech	1992	2010	3-0
Charleston Southern	2009	2009	1-0	Grambling State	1997	1997	1-0	Louisiana State	1964	2002	0-3
Chaminade	1991	1997	2-0	Grinnell	1902	1917	18-19	Louisville	1980	2005	2-2
Chicago	1905	1946	33-17	Hamline	1935	1935	1-0	Luther	1908	1910	3-0
Chicago State	1973	1998	3-0	Hardin Simmons	1971	1972	2-0	Mankato State	1978	1978	1-0
Cincinnati	1960	2005	2-6	Harvard	1948	1948	1-0	Marquette	1924	1983	10-7
Citadel	2007	2009	2-0	Haskall Indians	1909	1909	1-0	Maryland	1985	2000	0-2
Clemson	1963	1982	2-0	Hawaii	1970	2001	3-0	MD-Baltimore County	1990	1990	1-0
Coe	1905	1921	15-2	Hawaii Hilo	1986	1991	2-0	MD-Eastern Shore	1992	2008	4-0

SERIES RECORDS

	1ST	LAST		I	1ST	LAST		I	1ST	LAST	
SCH00L	MTG.	MTG.	W-L	SCH00L	MTG.	MTG.	W-L	SCH00L	MTG.	MTG.	W-L
McNeese State	1989	1989	1-0	Omaha	1949	1949	1-0	Syracuse	1958	1980	2-0
Mercer	2002	2002	1-0	Oral Roberts	1988	1988	1-0	Tampa	1986	1986	1-0
Memphis	1983	2002	2-0	Oregon	1950	1963	5-0	Temple	1956	1991	2-0
Miami (OH)	1958	1958	2-0	Oregon State	1958	1984	2-5	Tennessee	1968	2001	21
Michigan	1921	2011	57-89	Ottumwa	1913	1913	0-1	Tennessee-Chattanooga	2001	2001	1-0
Michigan State	1938	2011	53-64	Penn State	1955	2011	22-12	Tennessee State	2003	2010	2-0
Millikin	1921	1941	4-2	Pennsylvania	1955	1979	2-1	Tennessee Tech	1970	1970	1-0
Minnesota	1902	2011	88-100	Pepperdine	1965	1995	2-0	Texas	1992	2009	2-2
Minnesota A.C.	1902	1905	1-1	Pittsburgh	1928	1977	2-5	Texas Christian	1947	1949	2-0
Minnesota Duluth	1973	1973	1-0	Portland	1987	1987	1-0	Texas-El Paso	1966	1987	22
Mississippi State	1980	1993	2-0	Prairie View A&M	2009	2009	1-0	Texas-Pan American	1988	2007	3-0
Mississippi Valley State	1993	1993	1-0	Princeton	1948	1955	2-0	Texas-San Antonio	2006	2009	2-1
Missouri	1908	2004	10-7	Providence	1965	1965	0-1	Texas Southern	1990	2007	5-0
Missouri St. Louis	1987	1987	1-0	Puerto Rico-Mayaguez	1998	1998	1-0	Texas Tech	1959	2005	4-1
Monmouth (IL)	1930	1944	4-1	Purdue	1909	2011	71-83	Toledo	1938	2007	1-3
Monmouth (NJ)	1989	1989	1-0	Regis	1948	1948	1-0	Tulsa	2001	2003	2-0
Montana State	1947	2003	2-0	Rider	1987	1987	1-0	UCLA	1951	1991	5-3
Morehead State	1956	1996	3-0	Rice	1998	1998	1-0	U.S. International	1976	1976	1-0
Morgan State	1995	1995	1-0	Ripon	1943	1943	1-0	Upper Iowa	1902	1922	4-2
Navy	1983	1988	2-0	Robert Morris	2006	2006	1-0	Utah	1965	1965	0-1
Nebraska	1907	1977	12-7	Rockford	1921	1921	1-0	Utah State	1950	2008	2-1
Nebraska-Omaha	1981	1981	1-0	Rutgers	1989	1989	1-0	Valparaiso	2003	2006	2-0
Nevada-Las Vegas	1978	1990	1-3	Sacred Heart	1912	1912	1-0	Villanova	1962	2007	1-3
Nevada	1962	1981	3-0	St. Ambrose	1933	1934	2-0	Virginia	1997	1997	1-0
New Mexico	1977	1977	0-1	St. Bonaventure	1998	1998	1-0	VA Commonwealth	1975	1980	2-0
New York University	1960	1960	1-0	St. Francis (PA)	1970	1970	1-0	Virginia Tech	2007	2009	0-2
North Carolina	1989	2005	2-1	St. John's (NY)	1960	1970	1-1	Wabash	1925	1941	2-2
North Carolina AT&T	2010	2001	0-0	St. Joseph's (PA)	1912	1986	0-2	Wake Forest	1975	2010	0-4
North Carolina Central	2009	2009	1-0	Saint Louis	1926	2006	11-7	Washington	1956	1967	2-3
UNC Asheville	2004	2004	1-0	St. Mary's (CA)	1947	1955	3-0	Washington (M0)	1929	1957	9-1
UNC Charlotte	1973	1973	1-0	San Francisco	1956	1956	0-1	Washington State	1964	1964	1-0
UNC Greensboro	2005	2005	1-0	San Jose State	1975	1975	0-1	Wayne	1940	1940	0-1
North Carolina State	1957	2006	3-3	Santa Clara	1987	1987	1-0	Weber State	1998	1998	1-0
North Dakota	1924	1969	7-0	Seton Hall	1983	1983	1-0	West College	1902	1903	2-0
North Dakota State	1933	1933	0-1	Simpson	1913	1913	0-1	West Virginia	1957	2009	1-1
North Texas	1998	1998	1-0	South Alabama	1999	1999	1-0	Western Carolina	1995	2005	2-0
Northeastern	1987	1987	1-0	South Carolina	1972	1985	3-0	Western Illinois	1944	2009	8-0
Northern Colorado	2008	2008	1-0	South Carolina State	2009	2009	1-0	Western Michigan	1936	1952	22
Northern Illinois	1974	2004	5-0	South Dakota	1929	1965	10-0	Western Reserve	1949	1950	2-0
Northern Iowa	1906	2010	33-8	South Dakota State	1930	2010	7-2	Wichita State	1956	2009	4-4
Northern Michigan	1969	1969	1-0	South Florida	1992	1992	0-1	Wilton	1902	1903	2-0
Northwestern	1905	2011	108-55	SE Missouri State	2009	2009	1-0	Wisconsin	1909	2011	77-76
Northwestern St. (LA)	2006	2006	0-1	SIU-Edwardsville	2010	2010	1-0	Wisconsin Eau Claire	1981	1981	1-0
Notre Dame	1923	1991	5-8	SE Louisiana	2008	2008	1-0	Wisconsin-Green Bay	1974	2004	2-0
Oakland University	2009	2009	1-0	Southern California	1954	1984	5-2	Wisconsin-Milwaukee	1969	2001	2-0
Ohio State	1915	2011	75-74	Southern Illinois	1966	1993	3-1	Wyoming	1959	1974	3-2
Ohio University	1963	2000	51	Southern Methodist	1956	2002	5-1	Xavier	1938	2010	1-1
Old Dominion	2010	2010	0-0	Southern Mississippi	1998	2003	2-0				
Oklahoma	1952	1987	3-2	Southwest Texas State	1989	1989	1-0	2011-12 opponents listed	d in bold fac	e	

1935

2000

5-3

1930

Oklahoma State

1930

1-0

Stanford

IOWA FINAL FOUR TEAMS

1954-55 (19-7 OVERALL, 11-3 BIG TEN)

This years team won the Big Ten Championship and was lowa's first NCAA Tournament squad that won an outright conference title (11-3) before finishing fourth in the national tournament. Coach Bucky O'Connor's team became the first in lowa history to average more than 80 points per game. Bill Logan led the Hawkeyes in scoring (15.9) and rebounding (11.0).


Front (I-r): Augie Martel, Bill Seaberg, Les Hawthorne. Middle (I-r): Sharm Scheuerman, McKinley Davis, Doug Duncan, Bill Logan, Bill Schoof, Carl Cain, Roy Johnson. Back (I-r): Coach Bucky O'Connor, Tom Choules, Frank Sebolt, John Liston, Richard Ritter, Bob George, Jerry Ridley, Carter Crookham, Mgr. Bill Holman.



1955-56 (20-6 OVERALL, 13-1 BIG TEN)

The "Fabulous Five" -- Carl Cain, Bill Logan, Sharm Scheuerman, Bill Schoof and Bill Seaberg -- were NCAA runners-up, dropping an 83-71 decision to No. 1-ranked San Francisco. lowa lost its Big Ten opener before winning 13 consecutive games to take a second straight conference title. Cain was a first team All-American and Logan led the team in scoring and rebounding.


Front (I-r): Norman Paul, Gene Pitts, Tom Payne, Bob George, Bill Logan, Bill Schoof, Carl Cain, Sharm Scheuerman, Bill Seaberg. Back (I-r): Tom Rohovit, Augie Martel, Jim McConnell, Gregg Schroeder, Paul Rausch, Frank Sebolt, Carter Crookham, Les Hawthorne, Coach Bucky O'Connor.




1979-80 (23-10 OVERALL, 10-8 BIG TEN)

This lowa squad did not win the Big Ten title, but the 1979-80 Hawkeyes recovered from a rash of mid-season injuries to become the third lowa team to reach the NCAA Final Four. All-American Ronnie Lester averaged 14.7 points per game, despite missing 16 games with a knee injury.

Front (I-r): Sandy Blom, Ken Burmeister, Jim Rosborough, Lute Olson, Tony McAndrews, Wade Jones. Middle (I-r): Kevin Boyle, Mark Gannon, Mike Henry, Steve Waite, Steve Krafcisin, Mike Heller, Vince Brookins. Back (I-r): Randy Norton, Greg Boyle, Mike Arens, Jon Darsee, Bobby Hansen, Ronnie Lester, Kenny Arnold, Kirk Speraw, Tom Cummings.



BIG TEN CHAMPIONS



1922-23 (13-2 OVERALL, 11-1 BIG TEN)

The 1922-23 team won the school's first-ever Big Ten title, with 11 victories in 12 league contests. A 23-21 loss at Indiana in the regular-season finale allowed Wisconsin (whom the Hawkeyes did not play) to tie for the title. Hector Janse became the first Hawkeye sophomore to make the All-Western Conference team.

Front (I-r): Jack Funk, Clarence Duhm, Wayland Hicks, James Laude, Ed Voltmer. Back (I -r): Dr. W.R. Fieseler, Bill Swenson, Robert Burgitt, Hector Janse, Richard McGovney, Paul Barton, Coach Sam Barry.



1925-26 (12-5 OVERALL, 8-4 BIG TEN)

Coach Sam Barry took a Hawkeye squad that was picked for last in the Big Ten and guided it to a four-way share of the league title. After a 2-4 start, the Big Ten's top defensive team (21.4 point average) won a then-conference record six straight games. Captain Charles M^cConnell was an all-league selection.

Front (I-r): Pops Harrison, Gamble, Ralph Hogan, Charles McConnell, George VanDeusen, Fred Lawson, Armstrong. Back (I-r): Coach Sam Barry, Gordon Phillips, Keel, Harold Miller, Swenson, Smith, Dr. W.R. Fieseler.



1944-45 (17-1 OVERALL, 11-1 BIG TEN)

lowa's 1944-45 squad, under the direction of Coach Pops Harrison, won the school's first outright conference basketball championship. Brothers Herb and Clayton Wilkinson were first team all-conference selections. Herb Wilkinson and Dick Ives (the top scorer at 12.1 per game) combined to make five All-America teams.

Front (I-r): Bob Schulz, Clayton Wilkinson, Herbert Wilkinson, Ned Postels, Jack Spencer, Dick Ives, Murray Wier. Back (I-r): Coach Pops Harrison, Bruns, Cole, Selken, Dick Culberson, Ed Marsh, Bob Wischmeier, Jim Graham, Cabalka, Jack Wishmier, Bob Tedesky.




1967-68 (16-9 OVERALL, 10-4 BIG TEN)

The 1967-68 team shared the Big Ten title with Ohio State after winning six of its first eight league battles. Coach Ralph Miller's team led the Big Ten race before dropping its final conference game to Michigan (72-71). All-American Sam Williams (25.3 points and 10.3 rebounds per game) was named Big Ten Most Valuable Player.

Front (I-r): Dick Jensen, Glenn Vidnovic, Sam Williams, Dick Agnew, Huston Breedlove, Tom Schulze. Back (I-r): Dave Arkovich, Frank Nelson, Chad Calabria, Rolly McGrath, Jim Hodge, Chris Phillips, Ron Norman, Dave White.

BIG TEN CHAMPIONS



1969-70 (20-5 OVERALL, 14-0 BIG TEN)

The lowa "Six Pack" ran its way to a perfect 14-0 league mark and set many scoring records. The 1969-70 Hawkeyes, who won 17 of their last 18 games, are still the highest scoring team in Big Ten history (102.9 points per game). Iowa scored eclipsed the century mark 12 times. Four players averaged over 17 points, led by John Johnson (27.6).

Front (I-r): Chad Calabria, Glenn Vidnovic, John Johnson, Dick Jensen, Ben McGilmer, Tom Schulze, Jim Hodge. Back (I-r): Gary Lusk, Joe Miranda, Lynn Rowat, Omar Hazley, Tom Miller, Ken Grabinski, George Conway, Fred Brown.



1978-79 (20-8 OVERALL, 13-5 BIG TEN)

Lute Olson's Ione Big Ten championship squad tied for the title with Purdue and NCAA champion Michigan State. Ronnie Lester, the leading scorer (18.7 points per game), was All-Big Ten and All-American. The 20 wins tied an lowa season record and the 13 league victories still rank second in Hawkeye history.


Front (I-r): Greg Boyle, Dick Peth, Kirk Speraw, Ronnie Lester, Randy Norton, Tom Norman, Kenny Arnold. Back (I-r): Vince Brookins, William Mayfield, Steve Waite, Mike Henry, Steve Krafcisin, Kevin Boyle.



2000-01 (23-12 OVERALL, 7-9 BIG TEN)

Steve Alford's second lowa team won four games in four days to claim the 2001 Big Ten Tournament championship at the United Center in Chicago. Reggie Evans was named Most Outstanding Player after averaging 16 points and 12.8 rebounds in the four games. Freshman Brody Boyd led Iowa with 22 points in the 63-61 championship game win over Indiana. Iowa led the Big Ten at the midway point in the regular season before injuries took their toll. Evans earned honorable mention All-American honors after leading the nation in rebounding, free throws, free throw attempts, scoring, rebounding and double-doubles.

Front (I-r): Brian Jones, Sam Alford, Rich Walker, Steve Alford, Greg Lansing, Jerry Strom. Middle (I-r): Kyle Galloway, Duez Henderson, Jason Smith, Dean Oliver, Luke Recker, Ryan Hogan, Brody Boyd. Back (I-r): Glen Worley, Reggie Evans, Jared Reiner, Sean Sonderleiter, Cortney Scott, Jon Beutjer, Rod Thompson.



2005-06 (25-9, 11-5 BIG TEN)


lowa's senior dominated team posted a 17-0 record in Carver-Hawkeye Arena and won the 2006 Big Ten Conference Tournament in Indianapolis. The 25 wins marked the secondhighest number in school history as the Hawkeyes posted a sixth consecutive winning season under Coach Steve Alford. The Hawkeyes tied for second during the regular season, one game behind Ohio State, before defeating the Buckeyes in the title game of the postseason tournament. Senior guard Jeff Horner was named MVP of the Big Ten Tournament, while senior forward Greg Brunner was named to the all-tournament team.

Front row (I-r): Adam Haluska, Erek Hansen, Greg Brunner, Jeff Horner, Doug Thomas, Justin Wieck and Mike Henderson. Middle (I-r): Assistant Coach Brian Jones, Assistant Coach Greg Lansing, Associate Head Coach Craig Neal, Head Coach Steve Alford, Assistant Coach Rich Walker, Administrative Assistant Paul Weir and Basketball Administrator Jerry Strom. Back (I-r): Dan Bohall, J.R. Angle, Alex Thompson, Seth Gorney, Kurt Looby, Ryan Kennedy, Carlton Reed, Brett Wessels and Tony Freeman.

HAWKEYE ALL-AMERICANS



Fred Brown






Chuck Darling



Dick Ives



John Johnson



Kevin Kunnert




Ronnie Lester





Murray Wier



Herb Wilkinson



Sam Williams



Andre Woolridge

CONSENSUS ALL-AMERICANS

FIRST TEAM

Murray Wier, 1948 Chuck Darling, 1952

SECOND TEAM

Dick Ives, 1945 Herb Wilkinson, 1945

Andre Woolridge earned all-American honors as a senior after becoming the first player in Big Ten Conference history to lead the league in both scoring and assists.

ALL-AMERICANS

1934	Ben Selzer	CT (2nd), LD (2nd)
1944	Dave Danner	TSN (2nd)
	Dick Ives	CT (3rd), Pic (3rd)
1945	Dick Ives	Arg (1st), CT (2nd)
	Herb Wilkinson	Helms (1st), TSN (2nd), Arg (3rd)
1946	Herb Wilkinson	Helms (2nd), TSN (2nd)
	Dick Ives	True (3rd)
1947	Herb Wilkinson	Helms (2nd)
1948	Murray Wier	AP (1st), Helms (1st), SW (1st), RB (1st), True (2nd), CT (3rd)
1952	Chuck Darling	AP (1st), Col (1st), Helms (1st), INS (1st),
		Look (1st), UP (1st), Ath (2nd), CT (2nd)
	Bob Clifton	Look (3rd)
1955	Bill Seaberg	Helms (3rd)
1956	Carl Cain	CT (1st)
	Bill Logan	CT (2nd), Helms (2nd)
1961	Don Nelson	CT (2nd)
1962	Don Nelson	CT (2nd), AP (3rd), Helms (3rd), UP (3rd)
1967	Sam Williams	Helms (2nd)
1968	Sam Williams	Helms (1st), CT (2nd), AP (3rd)
1970	John Johnson	BN (1st), Helms (1st), Con (2nd), AP (3rd), UPI (3rd)
1971	Fred Brown	BN (1st), BW (1st), Helms (1st),
		Con (2nd), TSN (2nd), AP (3rd)
1973	Kevin Kunnert	Helms (1st)
1979	Ronnie Lester	CF (1st), AP (2nd), NABC (3rd), UPI (3rd)
1980	Ronnie Lester	CF (1st), TSN (2nd)
1997	Andre Woolridge	BT (1st), AP (3rd)
2006	Jeff Horner	AP (HM)

Key to Abbreviations

Adam Haluska


2007

AP -- Associated Press; Arg -- Argosy; Ath -- Athletic Publications; BN -- Basketball News; BT -- Basketball Times; BW -- Basketball Weekly; CF -- Citizens Foundation; Col -- Colliers; Con --Converse; **CT** -- Converse-Taylor; **Helms** -- Helms Foundation; **INS** -- International News Service; **LD** -- Literary Digest; Look -- Look Magazine; NABC -- National Association of Basketball Coaches; Pic -- Pic Magazine; **RB** — Radio Broadcasters; **SW** -- Sports Week; **True** -- True Magazine; **TSN** -- The Sporting News; **UP** -- United Press; **UPI** -- United Press International. Team is listed in parentheses (1st, 2nd or 3rd).

AP (HM)

ALL-BIG TEN HAWKEYES

ALL-TIME ALL-BIG TEN TEAM





Murray Wier (left) and Charles Darling (right) are members of the all-time All-Big Ten team. Wier (1948) and Darling (1952) also earned first team consensus All-America honors.

FIRST TE	AM
1939	Ben Stephens
1942	Milt Kuhl
1944	Dave Danner
1945	Herb Wilkinson
	Clayton Wilkinson
1946	Herb Wilkinson
1947	Herb Wilkinson
1948	Murray Wier
1952	Charles Darling
1955	Bill Logan
1956	Bill Logan
	Carl Cain
1959	Dave Gunther
1961	Don Nelson
1962	Don Nelson
1967	Sam Williams
1968	Sam Williams
1970	John Johnson
1971	Fred Brown
1978	Ronnie Lester
1979	Ronnie Lester
1981	Kevin Boyle
1985	Greg Stokes
1989	Ed Horton
1992	Acie Earl
1996	Jess Settles
400=	Andre Woolridge
1997	Andre Woolridge
2006	Greg Brunner
2007	Adam Haluska

SECOND		
1950	Frank Calsbeek	
1951	Frank Calsbeek	
	Chuck Darling	
1952	Bob Clifton	
1953	McKinley Davis	
1954	Carl Cain	
1955	Carl Cain	
	Bill Logan	
	Bill Seaberg	
	Milt Scheuerman	
1956	Bill Seaberg	
1958	Dave Gunther	
1965	Chris Pervall	
1966	George Peeples	
1968	Chad Calabria	
1970	Fred Brown	
	Glenn Vidnovic	
1972	Rick Williams	
	Kevin Kunnert	
1973	Kevin Kunnert	
1974	Candy LaPrince	
1976	Scott Thompson, cm	
1977	Bruce King, cm	
1978	Ron Lester, m	
1980	Kevin Boyle, cm	
1982	Michael Payne, cm	
1983	Greg Stokes, cm	
1984	Greg Stokes, cm	
1987	Roy Marble, cm	
1988	Roy Marble, c	
1988	B.J. Armstrong, cm	
1989	B.J. Armstrong, cm	
1991	Acie Earl, m	
1993	Acie Earl, cm	
1994	James Winters, c	
1995	Chris Kingsbury, m	
1998	Ryan Bowen, cm	
2001	Reggie Evans, cm	
2002	Reggie Evans, cm	
2005	Greg Brunner, cm	

THIRD 1	
1963	Dave Roach, 1963
1964	Jimmy Rodgers, 1964
1965	George Peeples, 1965
1966	Chris Pervall, 1966
1976	Dan Frost, c
1976	Bruce King, c
1980	Steve Krafcisin, c
1981	Vince Brookins, c
1982	Kevin Boyle, c
	Kenny Arnold, c
1983	Bob Hansen, c
1984	Steve Carfino, c
1986	Gerry Wright, c
1987	Brad Lohaus, c
1989	Roy Marble, c
1990	Les Jepsen, cm
1991	Acie Earl, c
1993	Val Barnes, cm
1994	James Winters, m
	Jess Settles, m
1995	Jess Settles, cm
	Andre Woolridge, m
1996	Russ Millard, cm
1997	Ryan Bowen, m
1999	Dean Oliver, cm
2000	Dean Oliver, c
2001	Dean Oliver, cm
2002	Luke Recker, cm
2003	Chauncey Leslie, m
2004	Jeff Horner, cm
	Pierre Pierce, cm
2006	Adam Haluska, c
	Jeff Horner, cm
2007	Tyler Smith, cm
2008	Tony Freeman, c

KEY TO VOTING

1948-1954	Second Team only chosen by conference coaches
1954-1956	Second Team only chosen by media
1957	Second and Third Team chosen by media
1958-1961	Second Team only chosen by media
1962-1966	Second and Third Team chosen by media
1967-1973	Second Team only chosen by media
1974	Second and Third Team (UPI only) chosen by medi
1975-1976	UPI-Coaches Selected Second and Third Teams — c
	AP selected a Second Team only — m
1977-1979	UPI-Coaches selected a Second Team only — c
	AP selected a Second Team only — m
1980-1989	UPI-Coaches selected second and third teams — c
	AP selected a Second Team only — m
1990-present	Coaches selected second and third teams — c
•	Media selected second and third teams — m

BIG TEN DEFENSIVE PLAYER OF THE YEAR

1992	Acie Earl
2006	Erek Hansen

BIG TEN SIXTH MAN OF THE YEAR

2006 **Doug Thomas**

BIG TEN FRESHMAN OF THE YEAR

1994 Jess Settles

BIG TEN ALL-FRESHMAN TEAM

2007	Tyler Smith
2009	Matt Gatens
2010	Eric May
2011	Melsahn Basak

MOST OUTSTANDING PLAYER, BIG TEN TOURNAMENT

2001	Reggie Evans
2006	Jeff Horner

ALL-TOURNAMENT TEAM, BIG TEN TOURNAMENT

2001	Reggie Evans (Most Outstanding Player)
2002	Luke Recker
	Reggie Evans
2006	Greg Brunner
	Jeff Horner (Most Outstanding Player)

ACADEMIC ALL-BIG TEN

ACADEMIC ALL-BIG TEN

1968	Rolly McGrath
1969	Chad Calabria
1971	Ken Grabinski
	Gary Lusk
1972	Neil Fegebank
1976	Scott Thompson
	Cal Wulfsberg
1977	Cal Wulfsberg
1979	Steve Waite
1980	Steve Waite
1981	Steve Waite
1990	Brig Tubbs
1991	Brig Tubbs
1992	Jim O'Connor
1994	Nate Koch
1995	Nate Koch
	Jess Settles
1996	Jess Settles
1997	Jason Bauer
1998	Jason Bauer

Jess Settles 1999 Jason Bauer Josiah Bilskemper Jess Settles **B.J. Terrones** Jason Smith

Ryan Luehrsmann Scott Rabenold

Bryce Peterson 2000 Kyle Galloway

Jason Smith 2001 Kyle Galloway Luke Recker

Jason Smith Luke Recker 2002

Jared Reiner

2003 Jared Reiner 2004 **Greg Brunner** Jared Reiner

Kurt Spurgeon Greg Brunner 2005

Adam Haluska 2006 Greg Brunner

Adam Haluska Jeff Horner Justin Wieck

2007 Adam Haluska **Brett Wessels**

2009 Jeff Peterson 2010 Devan Bawinkel

Matt Gatens 2011 Eric May

T.J. Sayre


ACADEMIC ALL-AMERICAN OF THE YEAR

2007 Adam Haluska

> (Right) Luke Recker was honored with Academic all-American recognition as both a junior and senior.

ACADEMIC ALL-AMERICA

1996 Jess Settles, second team 2001 Luke Recker, third team 2002 Luke Recker, third team 2005 Adam Haluska, All-District 2006 Greg Brunner, third team Adam Haluska, third team 2007 Adam Haluska, first team



(Left) Adam Haluska was a threetime Academic all-American and was named the Division I Academic all-American of the Year as a senior in 2007.



ADAM HALUSKA Three-time Academic All-America, 2005-2007 Academic All-American of the Year, 2007 First Team All-Big Ten, 2007 Academic All-Big Ten, 2005, 2006, 2007



GREG BRUNNER Academic All-America, 2006 First Team All-Big Ten, 2006 Academic All-Big Ten, 2004, 2005, 2006



JEFF HORNER Big Ten Tournament Most Outstanding Player, 2006 Academic All-Big Ten, 2006


CHRIS STREET AWARD

STREET

The Chris Street Award, named in honor of former Hawkeye Chris Street, is presented annually to "A Hawkeye player who best exemplifies the spirit, enthusiasm and intensity of Chris Street." Street died in an auto accident January 19, 1993, midway through his junior year.

I
er
n





Jarryd Cole became only the third multi-winner of the Chris Street Award when he earned the award in 2009 and 2011.

CHRIS STREET AWARD



Jim Bartels 1995



Jason Bauer 1999



Devan Bawinkel 2010



Ryan Bowen 1997



Brody Boyd 2004



Greg Brunner 2004



Jarryd Cole 2009 & 2011



Tony Freeman 2007



Adam Haluska 2005 & 2006



Duez Henderson 2002



Jeff Horner 2003



Wade Lookingbill 1993



Ryan Luehrsmann 2000



Darryl Moore 1998



Dean Oliver 2001



Jason Price 2000



Jess Settles 1994, 1996 & 1999



John Streif 1997



Cyrus Tate 2008

IOWA BASKETBALL M.V.P.'S

IOWA'S THREE-TIME MVP'S



Dave Gunther 1957, 1958, 1959




Don Nelson 1960, 1961, 1962



Ronnie Lester 1978, 1979, 1980



Andre Woolridge 1995, 1996, 1997



Roy Marble 1987, 1988, 1989




Acie Earl 1991, 1992, 1993




Jess Settles 1995, 1996, 1999



Dean Oliver 1999, 2000, 2001



Jeff Horner 2004, 2005, 2006



Reggie Evans played just two seasons (2001 and 2002) at lowa and shared team MVP honors each year. Evans led the nation in rebounding as a junior. Evans averaged 11.5 rebounds in his career and was named Most Valuable Player in the 2001 Big Ten Tournament after leading the Hawkeyes to the tournament title.

MOST VALUABLE PLAYERS

Jess Settles

				MOST	VALUABLE PLAY
1946 1947 1948	Herb Wilkinson Murray Wier Murray Wier	1968 1969 1970	Sam Williams John Johnson John Johnson	1988	B.J. Armstrong Bill Jones Roy Marble
1949 1950 1951	Charlie Mason Frank Calsbeek Frank Calsbeek	1971 1972	Fred Brown Kevin Kunnert Rick Williams	1989	B.J. Armstrong Ed Horton Roy Marble
1952 1953	Charles Darling Herb Thompson	1973 1974	Kevin Kunnert Candy LaPrince	1990 1991	Les Jepsen Acie Earl James Moses
1954 1955 1956	Carl Cain Bill Seaberg Carl Cain	1975 1976 1977	Dan Frost Scott Thompson Bruce King	1992 1993	Acie Earl Acie Earl
1957 1958	Dave Gunther Dave Gunther	1978 1979	Ronnie Lester Ronnie Lester Ronnie Lester	1994 1995	James Winters Jess Settles Andre Woolridge
1959 1960 1961	Dave Gunther Don Nelson Don Nelson	1980 1981 1982	Vince Brookins Kevin Boyle	1996	Russ Millard Jess Settles
1962 1963 1964	Don Nelson Jerry Messick Jimmy Rodgers	1983 1984 1985	Bob Hansen Steve Carfino Greg Stokes	1997 1998	Andre Woolridge Andre Woolridge Ryan Bowen
1965 1966	Jimmy Rodgers Dennis Pauling	1986	Michael Payne Andre Banks	1999	Kent McCausland Dean Oliver

2000	Jake Jaacks
	Dean Oliver
2001	Reggie Evans
	Dean Oliver
2002	Reggie Evans
	Luke Recker
2003	Chauncey Leslie
2004	Jeff Horner
	Pierre Pierce
2005	Greg Brunner
	Jeff Horner
2006	Greg Brunner
	Erek Hansen
	Jeff Horner
2007	Adam Haluska

EARNED CHICAGO TRIBUNE TROPHY AS BIG TEN MOST VALUABLE PLAYER

1948	Murray Wier
1952	Chuck Darling
1968	Sam Williams

1967

1987

Kevin Gamble Roy Marble


Gerry Jones

HAWKEYES IN THE NBA DRAFT

THE NBA DRAFT

The National Basketball Association (NBA) held its first draft of college-players in 1947. Here is a list of University of Iowa players drafted by NBA teams:

Year	Player, Team	Round	# Pick in Round	# Pick Overall
1947	Dick Ives, Pittsburgh	nouna	III Noullu	Overali
1747	Herb Wilkinson, St. Louis			
1948	Murray Wier, Ft. Wayne			
1951	Frank Calsbeek, Ft. Wayne			
1952	Bob Clifton, Fort Wayne			
	Charles Darling, Rochester			
1956	Carl Cain, Rochester			
	Bill Logan, Boston			
1959	Dave Gunther, Philadelphia	8	3	56
1960	Americus John-Lewis, St. Louis	7	6	54
1962	Don Nelson, Chicago	3	1	17
1966	George Peeples, Baltimore	4	5	35
1967	Gerry Jones, Los Angeles	13	4	137
1968	Sam Williams, Milwaukee	3	13	35
1969	Ben McGilmer, Seattle	6	3	74
1970	John Johnson, Cleveland	1	7	7
	Glenn Vidnovic, Cleveland	4	9	60
	Ben McGilmer, Baltimore	12	10	193
	Chad Calabria, Phoenix	14	7	210
1971	Fred Brown, Seattle	1	6	6
1973	Kevin Kunnert, Chicago	1	12	12
	Rick Williams, Boston	14	5	193
1976	Scott Thompson, Detroit	4	4	55
	Dan Frost, Milwaukee	4	8	59
1977	Bruce King, Detroit	4	14	80
1980	Ronnie Lester, Portland	1	10	10
1981	Steve Krafcisin, Atlanta	5	6	98
	Vince Brookins, Detroit	6	2	117
4003	Steve Waite, Boston	6	22	137
1982	Kenny Arnold, Dallas	5	4	96 127
1003	Kevin Boyle, Philadelphia	6	22	137
1983	Bob Hansen, Utah	3	7	54 166
1004	Mark Gannon, San Diego	8	4	166
1984 1985	Steve Carfino, Boston	6 2	23 9	139 33
1903	Greg Stokes, Philadelphia	3	10	55 57
1986	Michael Payne, Houston Andre Banks, Houston	5 5	19	112
1987	Brad Lohaus, Boston	2	22	45
1707	Kevin Gamble, Portland	3	17	63
	Gerry Wright, Detroit	5	19	111
1988	Jeff Moe, Utah	2	17	42
1989	B.J. Armstrong, Chicago	1	18	18
1707	Roy Marble, Atlanta	1	23	23
	Ed Horton, Washington	2	12	39
1990	Les Jepsen, Golden State	2	1	28
1993	Acie Earl, Boston	1	19	19
1996	Russ Millard, Phoenix	2	10	39
1998	Ricky Davis, Charlotte	1	21	21
	Ryan Bowen, Denver	2	26	55
1999	J.R. Koch, New York	2	17	46
2007	Adam Haluska	2	13	43




Former Hawkeye standouts B.J. Armstrong (lower) and Roy Marble (top) were first round selections in the 1998 NBA draft. Armstrong was the 18th player selected when he was taken by Chicago, while Marble followed closely behind as the 23rd player selected when he was taken by Atlanta.

FIRST BASKETBALL GAME PLAYED IN IOWA CITY

lowa City was the site of the first college basketball game played with five players on a side. The historic event took place in Close Hall on the University of lowa campus on January 18, 1896. In that first game, the University of Chicago defeated lowa 15-12, with neither team using any substitutes.


The game was arranged by Iowa professor H.F. Kallenberg, who had earlier attended Springfield College, and wrote James Naismith for a copy of the rules of the game, and Amos Alonzo Stagg, a friend of Kallenberg who had become the athletic director at Chicago.

RETIRED NUMBERS




10 B.J. ARMSTRONG

B.J. Armstrong's jersey was retired in 1992. Iowa's career assist leader, B.J. ranks third in career scoring and was a two-time Hawkeye MVP. A first round draft choice of the Chicago Bulls in 1989, B.J. played a vital role in Chicago's NBA titles in 1991 and 1992. Armstrong moved into Chicago's starting line-up in 1993 as the Bulls won their third straight NBA title. Armstrong concluded his NBA career with Chicago in 1999-00. Armstrong is a member of lowa's All-Century team.



12 RONNIE LESTER

Ronnie is Iowa's fifth all-time leading scorer with 1,675 points. Lester started 3 1/2 seasons before a knee injury shortened his senior season. He was the Hawkeyes' MVP three times, an All-Big Ten selection twice and an All-American in 1979-1980. He played in the NBA for Chicago and Los Angeles. Ronnie won a World Championship with the Los Angeles Lakers in 1985 and served as vicepresident of the Laker organization. Lester is a member of lowa's All-Century team.




21 CARL CAIN

Carl was a 1956 first team All-American and All-Big Ten for the Hawkeyes' national runners-up. A 1956 Olympian, Cain was forced into a reserve role for the United States because of a back injury. Carl was a two-time Iowa MVP and finished his career with 1,054 points. Cain is a member of Iowa's All-Century team.



22 BILL SEABERG

Bill was a starting guard on the "Fabulous Five" team that ended up as the NCAA runner-up in 1956. He was third team All-America by Helms and the Hawkeyes' MVP in 1955, when he averaged 13 points. Seaberg is a member of lowa's All-Century team.



31 BILL LOGAN

Bill, a member of the Hawkeyes' 1,000-point Club, topped the squad in scoring three times. A two-time All-Big Ten selection, Logan was second team All-America in 1956 according to Helms and Converse-Taylor. Bill helped lowa to a second place Big Ten finish as a sophomore and consecutive Final Four appearances his last two seasons. Logan is a member of lowa's All-Century team.




33 BILL SCHOOF

Bill played forward on the "Fabulous Five" team and scored 6.3 points per game. A three-year letterman, Schoof was a starter on lowa's 1955 and 1956 Final Four teams. In those two seasons he helped the Hawkeyes to a record of 39-13.




40 CHRIS STREET

Chris Street's number was retired following his untimely death in 1993. Street died in an auto accident 15 games into his junior season. A fixture in lowa's starting line-up since midway through his freshman season, Street was averaging 14.5 points and 9.5 rebounds per contest through 15 games and had recently earned MVP honors at the San Juan Shootout. Chris established an Iowa record by making 34 consecutive free



41 GREG STOKES

Greg, a three-year starter in the pivot, is the school's third all-time career scorer (1,768 points). Greg owns the school record for field goal percentage in a game (1.000, 11 of 11). After an All-Big Ten senior season (19.9 scoring norm), Greg was selected in the 1985 NBA draft by Philadelphia. Stokes is a member of Iowa's All-Century team.



46 SHARM SCHEUERMAN

Sharm made his mark at Iowa as an athlete and coach. He started on the "Fabulous Five" basketball team and lettered three times in basketball and baseball. After graduation in 1956, Sharm returned to coach his alma mater in 1959. His 1961 squad finished 18-6.

IOWA LETTERMEN

-A-		Calsbeek, Franklin	1949,50,51	Figg, James
Agnew, Richard	1966,67,68	Carfino, Steve		Filkins, D.C.
Anapol, Angelo		Carpenter, Robert		Finlayson, Robert
Anderson, Craig		Carter, John		Finley, Roger
Andrews, William		Cartwright, Bryce		Fort, Johnny
Angelino, Glenn		Casey, Bart		Fountain, Bruce
Angersola, Ken		Chapman, Tom Jr.		Freeman, Robert
Angle, J.R.		Chapman, Tom Sr.		Freeman, Tony
Archie, Devon		Clifton, Robert		Fritzel, John
Arens, Mike		Cochrane, Everett		Frohwein, George
Armstrong, B.J.		Colbert, Edward		Frost, Dan
Arnold, Kenny		Cole, Jarryd		Fullard, Ken
, , , <u></u>		Collins, James		Fuller, Aaron
-В-		Conway, George		Funk, Jack
Banazek, Kenneth	1964.65	Cotton, Kenneth		
Banks, Andre		Cougill, Brennan		-G-
Bannick, Edwin		Cox, Cody		Gaddis, Wally
Barko, John		Crawford, Josh		Galloway, Kyle
Barnes, Val		Culberson, Dick		Gamble, Kevin
Bartels, Jim		Calberson, Dick		Gannon, Mark
Barton, James		-D-		Gardner, Ray
Basabe, Melsahn		Danner, Dave	1944 46 47	Garner, Brian
Bastian, Edward		Darling, Charles		Gatens, Matt
Bastian, Howard		Darsee, Jon		Gatens, Mike
Bastian, Kenneth		David, Virgil		Geneva, Fred
Bauer, Jason		Davis, Jermain		Gentry, Nolden
Bawinkel, Devan				George, Robert
Bennett, P.J.		Davis, Keno Davis, McKinley		Givant, Todd
		•		
Berkenpas, Todd		Davis, Ricky		Glasper, Mon'ter
Berrien, Clifford		Davis, Rodell		Gomes, Marcelo
Berry, Harry		DeHeer, Floyd		Gorney, Seth
Beutjer, Jon		Dennard, Jerry		Gottschalk, Gary
Bilskemper, Josiah		Denoma, Mike		Gould, Joe
Blackmer, Ivan		Devine, Aubrey		Grabinski, Ken
Bobby, Albert		Diehl, Robert		Grafton, Jimmie
Bowen, Ryan		Dille, Glenn		Graham, Jim
Bohall, Dan		Dittmer, Jack		Greene, Herald
Boyd, Brody	2001,02,03,04	Dollmeyer, Greg	2003	Griffin, Rob
Boyle, Bryan		Drake, Terry		Griffith, Dwight
Boyle, Greg		Dress, Jack		Grim, John
Boyle, Kevin		DuBois, W.L.		Grissel, Earl
Bratten, Elmer		Duffe, Bernard		Grogan, Tom
Breedlove, Huston		Duhm, Clarence		Gunther, Dave
Brigham, Leon		Dull, J. Michael		Guzowski, Tony
Brock, Allen		Duncan, Douglas		
Brommer, Andrew		Dutton, Lawrence	1915,16,1/	-H-
Brookins, Vince		1.		Haberecht, Fred
Brown, B.A.		-E-	4000 00 00	Haberer, Brian
Brown, Fred		Earl, Acie		Hairston, John
Brown, Homer		Ely, Howard		Hakeman, Dennis
Brownlee, Jack		Epstein, S.		Hall, Eugene
Brunner, Greg		Eshleman, Harold		Hallstrom, Jim
Buckles, Kenneth		Evans, Dick		Haluska, Adam
Buckner, Chester		Evans, Reggie	2001,02	Hankins, Andrew
Bullard, Matt				Hansen, Bob
Burckheimer, I.A.		-F-		Hansen, Erek
Burgitt, Robert	1922,23	Farrell, Thomas		Hargrave, Clay
		Farroh, Mike		Harring, Richard
-(-		Fegebank, Neil		Harris, Norman
Cain, Carl	1954,55,56	Fermino, Joe	2000,01	Harrison, Lawrence

Calabria, Chad_

Figg, James	1930
Filkins, D.C	
Finlayson, Robert	
Finley, Roger	
Fort, Johnny	1984
Fountain, Bruce	
Freeman, Robert	1948
Freeman, Tony	2006,07,08
Fritzel, John	1995
Frohwein, George	1921,22
Frost, Dan	1975,76
Fullard, Ken	
Fuller, Aaron	
Funk, Jack	1923,24
-G-	
Gaddis, Wally	1936,37
Galloway, Kyle	1998,00,01
Gamble, Kevin	
Gannon, Mark	1980,81,82,83
Gardner, Ray	1912,13
Garner, Brian	1989
Gatens, Matt	
Gatens, Mike	
Geneva, Fred	
Gentry, Nolden	
George, Robert	1954,55,56
Givant, Todd	
Glasper, Mon'ter	
Gomes, Marcelo	
Gorney, Seth	
Gottschalk, Gary	
Gould, Joe	
Grabinski, Ken	
Grafton, Jimmie	
Graham, Jim	
Greene, Herald	
Griffin, Rob	
Griffith, Dwight	
Grim, John	
Grissel, Earl	
Grogan, Tom	
Gunther, Dave Guzowski, Tony	
duzowski, iony	1740,40,47
-Н-	
Haberecht, Fred	
Haberer, Brian	
Hairston, John	1974,75,76,77
Hakeman, Dennis	
Hall, Eugene	
Hallstrom, Jim	
Haluska, Adam	
Hankins, Andrew	
Hansen, Bob	
Hansen, Erek	
Hargrave, Clay	1976,77,78 1959
Harring, Richard Harris, Norman	
Harrison, Lawrence	
Harsha, Vince	
	1740,41,42

IOWA LETTERMEN

Hawthorne, Lester	1954,55,56	Kimm, Josh	2003	McGrath, Rolly
Hays, Donald		King, Bruce		Melhaus, Douglas
Hazley, Omar		King, Waymond	1981,82,83,84	Messick, Gerald
Hegg, Peer	1957	Kingsbury, Chris	1994,95,96	Metcalfe, Leonard
Hein, Richard	1941,42	Kingsbury, E.M.	1904	Millard, Russ
Heitman, Mike	1958,59,60	Kinnan, Robert	1928,29,30	Miller, Harold
Heller, Mike		Kinnick, Nile		Miller, Robert
Helmers, Greg		Koberg, Kerry		Miller, Thomas
Henderson, Duez		Koch, J.R.		Mims, Fred
Henderson, Mike		Koch, Nate		Miranda, Joe
Henry, Mike		Koser, M.		Moe, Jeff
Herwig, Lloyd		Kotlow, Jack		Moffitt, Howard
Hettrick, Gene		Krafcisin, Steve		Moore, Darryl
Hicks, Wayland		Kremer, Glenn		Moore, Larry
Hildreth, Reg		Krumbholz, Gueldner		Morgan, Michael
Hill, Kent		Kuhl, Milt		Morrissey, L.M.
Hill, Wendell		Kunkel, Fred		Moses, James
Hobbs, Robert		Kunnert, Kevin		Mowry, Joseph
Hodge, James				Mundt, Frank
Hogan, Ralph		-1-		Murray, Kenyon
Hogan, Ryan		LaPrince, Candy	1973 74	
Hohenhorst, Fred		Laude, James		-N-
Horner, Jeff		Lauer, C.F.		Nau, Earl
Horton, Ed		Lawson, Fred		Neari, Nick
Hughes, Tom		Leeka, Seward		Nelson, Donald
Humphrey, James		Leo, Richard		Nelson, Frank
Hyland, Mark		Leslie, Chauncey		Nelson, Irving
Tiylaliu, Mark	1909	Lester, Ronnie		Nesmith, Gene
- -		Lickliter, John		Nevin, John
Ingram, Michael	1000.00	Lind, Thomas		Newton
•				Nicolaus, Leo
Irvine, Howard Ives, Dick		Logan, William		
ives, DICK	1944,43,40,47	Lohaus, Brad		Norman, Ronald
-J-		Lohman, Carl Looby, Kurt		Norman, Tom
	1000.00	,		Norton, D.A.
Jaacks, Jacob		Lookingbill, Wade		Norton, Randy
Jacobson, L.M		Lorenz, Gary		Novak, Joel
Janse, Hector Jarnagin, Charles		Lorenzen, Al Luehrsmann, Ryan		-0-
-		· ·		"
Jebens, Herbert		Lundstedt, Robert		O'Brien, James
Jenkins, Albert		Lusk, Gary		O'Connor, Jim
Jensen, H.C.		Lyon, Terry	1903	Okey, Sam
Jensen, Richard		1		Oliver, Dean
Jepsen, Les		-M-	4044 47 40 40	Olson, Gary
Jessen, Joel		Magnusson, Floyd		Olson, Merrill
Jewell, Mark		Magnusson, Jim		Olsthoorn, Larry
John Lewis, Americus		Maiden, Sidney		1.
Johnson, Dennis		Marble, Roy		-P-
Johnson, John		Marble, Roy Devyn		Palmer, David
Johnson, Justin		Marsh, Ed		Parker, Larry
Johnson, Roy		Martel, Augustine		Parker, Tom
Johnson, Sam		Mason, Charles		Parsons, Charles
Jones, Bill		Mau, Robert		Parsons, Harry
Jones, Gerry		May, Eric		Pauling, Dennis
Jorgensen, Noble	1946,47	Mayfield, William		Payne, Cully
		Mays, Archie		Payne, Michael
-K-		McCabe, Zach	2011	Payne, Thomas
Kaufmann, Robert		McCausland, Kent		Peeples, George
Kelley, Scott	1977,78	McConnell, Charles	1925,26,27	Perkins, Lewis
Kelly, Jake		McConnell, Jim	1957,58	Perrine, J.O.
Kerwick, Joe		McGilmer, Benjamin		Pervall, Christopher

McGovney, Richard _

McGrath, Rolly	1966,67,68
Melhaus, Douglas	
Messick, Gerald	
Metcalfe, Leonard	1947,48
Millard, Russ	1993,94,95,96
Miller, Harold	
Miller, Robert	1953
Miller, Thomas	1969,70,71
Mims, Fred	1972
Miranda, Joe	
Moe, Jeff	
Moffitt, Howard	1932,33,34
Moore, Darryl	1997,98
Moore, Larry	1973,75
Morgan, Michael	1985,86,87,88
Morrissey, L.M.	1905,06,08
Moses, James	
Mowry, Joseph	1930,31
Mundt, Frank	1958,59
Murray, Kenyon	
-N- Nov. Ford	1958
Nau, Earl	
Neari, Nick	
Nelson, Donald	
Nelson, Frank	
Nelson, Irving	
Nesmith, Gene	
Nevin, John	
Newton	
Nicolaus, Leo	
Norman, Ronald	
Norman, Tom	
Norton, D.A.	1908
Norton, Randy	
Novak, Joel	1961,62
-0-	
O'Brien, James	1942,43
O'Connor, Jim	
Okey, Sam	
Oliver, Dean	
Olson, Gary	1964,65,66
Olson, Merrill	
Olsthoorn, Larry	
·	
-P- Dalmar David	2000.00
Palmer, David	
Parker, Larry	
Parker, Tom	
Parsons, Charles	
Parsons, Harry	
Pauling, Dennis	1964,65,66
Payne, Cully	
Payne, Michael	
Payne, Thomas	
Peeples, George	
Perkins, Lewis	
Perrine, J.O.	
Pervall, Christopher	
Peterson, Bryce	1999

Kewney, Lester _

IOWA LETTERMEN

Peterson, Jeff	2008,09	Seaberg, George	1957,58	-U-	
Peth, Dick	1976,77,78,79	Seaberg, William		Uknes, Charles	1943
Phelps, Van		Sebolt, Frank			
Philips, Chris	1967,68,69	Selzer, Ben	1932,33,34	-V-	
Phillips, Gordon	1926	Settles, Jess	1994,95,96,99	Vacanti, Sam	1943
Pierce, Pierre	2002,04	Shaw, Richard	1961,62,63	VanDeusen, George	1925,26,27
Plett, Charles	1939	Shay, Jason	1995	VanYsseldyk, Joe	1936,37,38
Plunkitt, Doyle	1928,29	Shimek, Frank	1920,21,22	Vaughan, Reggie	1973
Postels, Ned	1944,45,46	Siegel, Vic	1940,41,42	Venik, Harry	1967
Prasse, Erwin	1938, 39,40	Siglin, Paul	1940,41	Vidnovic, Glenn	1968,69,70
Price, Jason	1999,00	Simmons, Vernon	1997,98	Vollers, Robert	
Purcell, Thomas	1961	Skea, William	1963,64	VonLackum, John	1916,17,18
		Skillett, Kevin	1993,94,95	VonLackum, W.H.	1914,15,16
-R-		Skinner, Troy	1989,90,91,92		
Rabenold, Scott	1998	Smith, Floyd	1911	-W-	
Raffensperger, Leonard	1925	Smith, Jason	1999,00,01	Waite, Steve	1978,79,80,81
Ramos, Antonio	1999	Smith, Kevin	1991,92,93	Walsh, Matt	1936,37
Ramsell, William	1906	Smith, Tyler	2007	Walter, Donald	1944
Rand, Ben	2004	Snedeker, Dave	1984,85	Warren, Chris	2003
Range, Joey	1999	Soderquist, Rudy	1940,41,42	Washington, Bob	1958,59
Reaves, Michael	1985,86,87,88	Sonderleiter, Sean	2001,02,03	Washington, Nate	1974
Rebholz, Mike	1999	Spencer, Jack	1944,45,47,48	Watkins, John	1948
Recker, Luke	2001,02	Speraw, Kirk	1978,79	Webb, Jay	1990,91,92,93
Reddington, Joe	1961,62,63	Spradling, Robert	1929,30	Weiss, Albert	1949
Reed, Carlton	2005,06	Spurgeon, Kurt	2003,04	Westen, Kelly J.	
Reed, Dale	1990	Stange, Kurt		Wessels, Brett	2007
Reiner, Jared	2001,02,03,04	Stenger, William	1953	Wheeler, Bill	1940,41,42
Reinhardt, Julian		Stephens, Ben	1937,38,39	White, David	
Riddle, Fred		Stewart, Walter	1908,09,10	White, Michael	
Ridley, Gerald		Stoermer, Jordan		Wieck, Justin	
Riecks, Richard		Stokes, Darius		Wier, Murray	
Riegert, Marshall		Stokes, Greg		Wilcox, Francis	
Roach, David		Story, Sid		Wilkinson, Clayton	
Robinson, Alvin		Stover, S.K.		Wilkinson, Herbert	
Rodgers, James		Straatsma, Stan		Williams, Joe	
Rogers, A.		Street, Chris		Williams, John Carl	
Rogge, George		Stubbs, Branden		Williams, Rick	
Rosenthal, Sid		Suesens, Kenneth		Williams, Sam H.	
Ross, Charles		Sullinger, Harold		Williams, Sam W.	
Rost, Murray		Swaney, H.J.		Williamson, Charles	
Rowat, Lynn		Szykowny, Matthew	1961,62	Wilson, George	
Ruck, Fred		1.		Winters, James	
Rucker, Guy		-T-	2007.00.00	Wischmeier, Bob	
Runge, Dennis		Tate, Cyrus		Wishmier, Jack	
Ryden, Hugo	1909,10,11	Tedesky, Bob		Woods, Michael	
		Terrones, B.J.		Woolridge, Andre	
- \$ -	1011 12	Thomas, Doug		Wordlaw, Clarence	
Sallander, F.W.		Thomas, Floyd		Worley, Glen	
Schebler, Joseph		Thomas, Leon		Worth, Earl	
Schenck, C.P.		Thompson, Alex		Wright, Gerry	
Scheuerman, Milton		Thompson, Edwin		Wulfsberg, Cal	19/6,//
Schiff, Loren		Thompson, Herbert		7	
Schoof William		Thompson, Ray		-Z- Zagar Panald	1060
Schoof, William		Thompson, Rod		Zager, Ronald	1960
Schulto H H		Thompson, Scott			
Schulz Poh		Thomsen, Theron			
Schulze Thomas		Trickey, Ben			
Schulze, Thomas Schwartz, Frederic		Tubbs, Brig Tucker, Anthony			
Scott, Cortney		Twogood, Forest			
Scott Matt	200 I 1000	iwogoou, roiest	1721,20,27		

Scott, Matt_

HAWKEYES BY JERSEY

Carolind_nbmb 2007	0		6		14		21	
To Part Pa	•	2007	1 *			1002 04 05 06		1954,55,56
Table	Clawiola, Josii	2007	Audilis, Joilli					1934,33,30
Section 1906, 1907, 1908, 1909,	00		7			1704,03,00	Wiese, menard	
Table		2002	1	1052 52 54 55	1 -		22	
Seabab. Melahan 2011 2014 2016 201	MIIIIII, JUSII	2003	Davis, McKilliey	1932,33,34,33		1978.79.80.81	1	
Stanker (Metaban 1901 1905 19	1					.,, 0,, ,,00,0		1954,55,56
Devices Devi	=	2011	I	1051			Seabery, William	1934,33,30
Agency 1966, 1970 1980, 1980	,		Rost, Murray	1951		1974.75.76.77	122	
Johns John 1985,86,87,88 Johns John Joh			100					1000
Johns					1	·		1980
Lester, Current 2002.03 Agree, Windraid 1966.67.68 Armstrong B. J. 1968.67.88 Armstrong B. J. 1969.67.90 Armstrong B. J. 1969.67.90 Armstrong B. J. 1969.67.70 A						,,		1050 51 53
Section 1995 1986					1 '	1994,95,96		1950,51,52
Description 1992 1993 1994 1995	lucker, Anthony	2009,10				, , , , ,		
Adams, Drew 2007 3 2001, 20 2007 3 2007						1966,69,70		
Hogan, Ryan 2001.02 100,000,000 100,	_							
Horner, Jert 2003,04,07,06 Sommer, Jordan 2011 Smith, Kevin 1993,09,79 Sommer, Jordan 2011 Smith, Kevin 1993,09,79 Sommer, Jordan 2011 Smith, Kevin 1993,09,79 Sommer, Jordan 2007 Smith, Kevin 1993,09,79 Smith, Kevin		,						1978
Palmet, Joward 2008,019 Somemer, Jordan 2011 Someth, Kevin 1973,093 Somemer, Jordan 2011 Someth, Kevin 1978,093 Somemer, Jordan 2011 Someth, Kevin 1978,093 Somemer, Jordan 2017 Someth, Kevin 1978,093 Someth, Kevin 1979,093,094 Someth, Kevin 1971 Someth, Kevin 1984,80 Somethe, List Someth								1000 00 01 02
Sommit, Jordan 1991, 1971 1971 1971 1973, 29 1973, 29 1973, 29 1974, 2973 1974, 2973, 2974 1975, 2974 1975, 2974 1975, 2974 1975, 2974 1975, 2974 1975, 2974 1975, 2974 1975, 2974 1975, 2974, 2	•					2007		1999,00,01,02
3 Adams, Drew Manney, Mirk 1978, 79 Bonk, Mike Coolid. Joe Programs, Mirk 1978, 79 Bonk, Mike Coolid. Joe Programs of Many Service Prevention of Many Activity 1978, 89 Bonk, Mike Coolid. Joe Prevention of Many Activity 1978, 79 Bonk, Mike Coolid. Joe Programs of Many Activity 1979, 79 Bonk, Mike Coolid. Joe Prevention of Many Activity 1979, 79 Bonk, Mike Coolid. Joe Prevention of Many Activity 1979, 79 Bonk, Mike Coolid. Joe Prevention of Many Activity 1979, 79 Bonk, Mike Coolid. Joe Prevention of Many Activity 1979, 79 Bonk, Mike Coolid. Joe Prevention of Many Activity 1979, 79 Bonk, Mike Coolid. Joe Prevention of Many Activity 1979, 79 Bonk, Mike Coolid. Joe Prevention of Many Activity 1979, 79 Bonk, Mike Coolid. Joe Prevention of Many Activity 1979, 79 Bonk, Mike Coolid. Joe Price, Jason Price, Jason 1999, 192 Bonk, Sandie Price, Jason 1999, 192 Bonk, Andre 1998, 193, 194, 195, 195, 195, 195, 195, 195, 195, 195	Stoermer, Jordan	2011	1 '		1			1981
Marris, Drev 2007 2017 2018 2008 2009 10 2008 2	,				<u> </u>			
Adams, Drew			Wultsberg, Cal	1976,77	15			1965,67
Bauer, Jason 1997,98,99 1998,08 1997,08,99 1998,08 1997,08,99 1998,08 1997,000,000 1997,000,000 1997,000,000 1998,48 1998,08 1999,000 199	Adams, Drew					2009 10		1986,87,88,89
Bonk, Mike Gould, Joe 1971 Choiles, Tom Cox, Cody 2011 Cox, Cody 2010, Cox, Cody 2010, Cox, Cody 2011 Cox, Cody 2010, Cox, Cody 2011 Cox, Co	•	1997,98,99						1975,76
Choules, lom 1997 Choules, lom 1998, poly 2006, cody 2011 Freeman, Inny 2006,07.08 1981,82,83,84 50,4012, bab 1990,91.92 200,0014, key 200,007.08 1981,82,83,84 50,4012, bab 1990,91.92 200,0014, key 200,	Bonk, Mike		Boyd, Brody	2001,02,03,04				1962,63,64
Hodge, Jim 1969,70 Cox, Cody 2011 Carfino, Steve 1981,82,83,84 Schulz, Bob 194 Thomas, Doug 2016, Trank 1958, 194 Thomas, Doug 2016, Trank 1959, Tree, Pierre 2002,04 Norman, Ronald 1950 Reed, Dale 1990 Numer, Immigration 1973,75 More, Larry 1974,75 More, Larry 1974,75 More, Larry 1974,75 More, Larry 1974,75 More, Larry 1974,77 More, Larry 1974,77 More, Larry 1974,77 More, Larry 1974,77 More, Larry 1975,75	Gould, Joe	1971	Choules, Tom					1978,79
Pfeeland, nory 2006,07/86 Pfeeland, nory 1984,85 Pfeeland, nory 1984,85 Parling, Richard 1999 1993,94,95,66 Parling, Richard 1999 1997,17,172 Perkins, Lewis 1965,66,67 Perkins, Lewis 1965,66,67 Perkins, Lewis 1990 Nugent, Thomas 1967,68 Norman, Ronald 1967,68 Norman, Ronald 1967,68 Norman, Ronald 1967,68 Norman, Ronald 1968,66,76 Pauling, Denny 1964,65,66 Poels, Jason 1999,00 Poels, Jason 1990,00 Poels, Jason 1990,00 Poels, Jason 1970,77,72 Skillert, Kevin 1993,94,95 Poels, Jason 1983,84,85,86 Preese, Jim 2005,070,80,99 Preese, Jim 2006,070,80,99 Preese, Jim 2006,070,80,90 Pree	Hodge, Jim	1969,70	Cox, Cody	2011		,		1983,84
Fullard, Nem 1993,94,95,96 Payne, Cully 1993,94,95,96 Payne, Cully 2010,11 1995,056,66 Payne, Cully 1996,56,66 Pierce, Pierre 2002,04 Reed, Dale 1990 Reed, Dale 1990 Reed, Dale 1990 Price, Jason 1999,00 Price, Jason 1995,04,55,66 Price, Jason 1993,94,95,57 Skillett, Kerin 1993,94,95,57 Paul, Norman 1966,61,62 Paul, Norman 19	McAndrew, Jim		Freeman, Tony	2006,07,08			1 '	1945, 48, 49
Murray, Keryon 1993,49,59,69 Pairring, Richard 1997 1970,71,72 Gomes, Marcelo 1999,00 Perkins, Lewis 1965,66,67 Morman, Ronald 1967,68 Magnusson, Jim 1976 Magnusson, Jim 1978, January Magnusson, Jim 1978, January Magnusson, Jim 1978, January Magnusson, Jim 1976 Magnusson, Jim 1976 Magnusson, Jim 1976 Magnusson, Jim 1976 Magnusson, Jim 1978 Magnusson, Jim 1976 Magnusson, Jim 1978 Magnusson, Jim 1976 Magnusson, Jim 1978 Magnusson, J	Mundt, Frank	1958,59	Fullard, Ken	1984,85	1 '			2005,06
Payric, Lully Payric, Lully Payric, Lully Payric, Lully Payric, Lully Payric, Lully Payric, Payric, Payric, Lully Payric, Payric, Lully Payric, Payric, Payric, Lully Payric, Payric, Lully Payric, Payric, Payric, Payric, Payric, Lully Payric, Payr	Murray, Kenyon	1993,94,95,96	Harring, Richard		1 '		winters, James	1991,92,93,94
Pérkins, Jewis 1963,66,67 1973,75 1973	Payne, Cully	2010,11	Lusk, Gary	1970,71,72			1	
Pierce, Pierre 2002_04 Norman, Rohald 1967_68 1990 Nugent, Thomas 1967_68 Pauling, Denny 1964_65,66 Price, Jason 1999_00 1990_00 1960_61,62 2011 McCabe, Zach 2011 M	Perkins, Lewis	1965,66,67	Moore, Larry	1973,75		1777,00	1	
Nugent, Inomas 1990 Nuge	Pierce, Pierre	2002,04	Norman, Ronald	1967,68	1 '	1076		1970,71
Pauling, Jenny 194,65,66 196,62 196,63,64 196,63,67 196,63,68 196,63,68 196,63,68 196,63,68 196,63,68 196,63,68 196,63,68 196,63,68 196,63,68 196,63,68 196,63,68 196,63,64,65 196,63	Reed, Dale	1990	Nugent, Thomas					2011
Wester, Relly 1987 1985,86,	Sumpter, Cliff		Pauling, Denny	1964,65,66			1 '	2009
White, Dave 196,68 1985,86,87 1985,8	Westen, Kelly	1998	Price, Jason	1999,00				1970,71,72
See 1985,86,87	White, Dave	1967,68	Reaves, Michael	1985,86,87,88				1974
Skillett, Revin 1993,94,95 1988,90,91,92 2005,07,08,09 2005,07,08,09 2005,07,08,09 2005,07,08,09 2006,07,09,09 2006,07,09,09	Wright, Gerry	1985,86,87	Sebolt, Frank	1956,57			1 ,	1980,81,82,83
Angelino, Glenn 1971,72,73 Angle, J.R. 2005, 07,08,09 Banks, Andre 1983,84,85,86 Freese, Jim Garner, Brian 1989 Heitman, Mike 1958,59,60 Helgens, Jim Lensen, Richard 1968,69,70 Marble, Roy Devyn 2011 Marble, Roy Devyn 2011 Mays, Archie 1975,76 Pervall, Christopher 1965,66 Settles, Jess 1994,95,96,99 Voods, Mike 1960 Wordey, Glen 2001,02,03,04 Senger, William 1953 Bruns, Dennis Casey, Bart 1985,86,87 Gatens, Matt 2009,10,11 Gottschalk, Gary 1966,67 Hankins, Andrew 1962,63,64 Hankins, Andrew 1962,63,64 Ring, Waymond 1981,82,83,84 May Rober 1960 Nerick, Gerel 1990,90,011 Mescik, Gerald 1962,63 Margusson, Jim 1975,76 Paul, Norman 1950,51,52 Davis, McKinley 1952,53,54,55 Rorene, Herald (Skip) 1950,51,52 Davis, McKinley 1952,53,54,55 Radrel, Augystine 199 Morgan, Michael 1995 Mays, Archie 1975,76 Paul, Norman 1953 18 Mau, Robert 1953 19 Cochrane, Everett 1951,52 Hettrick, Gene 1953 13 Allen, Frank 1960 Fermino, Joe 2000,01 Fort, Johnny 1984 Gaisper, Mon'ter 1993,94,95,96 Hitchock, Neil Kewney, Lester 1960 Lusk, Paul 1970,71,72 Kennedy, Ryan Mescik, Gerald 1962,63 Miller, Robert 1953 Marker, Jave 1966,67 Morea, Herlad (Skip) 1961,52 Martel, Augustine 195 Martel, Augustine 195 Martel, Augustine 195 Martel, Augustine 1950,52,54 Maryleld, William 196 Morgan, Michael 1960,67 Morgan, Michael			Skillett, Kevin	1993,94,95	1 '	1970,79		1964,66
Angle, J.R. 2005, 07,08,09 Banks, Andre 1983,84,85,86 Freese, Jim Garner, Brian 1989 Heltman, Mike 1958,59,60 Helgens, Jim Jensen, Richard 1968,69,70 Marys, Archie 1975,76 Pervall, Christopher 1965,66 Sertles, Jess 1994,95,96,99 Stetles, Jess 1994,95,96,99 Stetles, Jess 1994,95,96,99 Stetles, Jess 1994,95,96,99 Stenger, William 1953 Woods, Mike 1960 Worley, Glen 2001,02,03,04 Fort, Johnny 1984 Gasep, Bart 1985,86,87 Bruns, Dennis Casey, Bart 1985,86,67 Hitchock, Neil Kewney, Lester Lusk, Paul 1977,71,72 Casey, Bart 1985,86,67 Hankins, Andrew 1962,63,64 Rankins, Andrew 1962,63,64 Rankins, Andrew 1962,63,64 Rankins, Andrew 1999 King, Waymond 1981,82,83,84 Marel, Augustine Mayfield, William 197 McConnell, Jim 199 McConnell, Jim 199 McConnell, Jim 199 Morgan, Michael 198 Morgan, Michael 198 Morgan, Michael 199 Morgan,	4		Skinner, Troy	1989,90,91,92	Wallel, DOD			2007,08
Angle, J.R. 2005, 07,08,09 Banks, Andre 1983,84,85,86 1983,84,85,86 1983,84,85,86 1983,84,85,86 1988,84,86 1988,84,86 19	Angelino, Glenn	1971.72.73	Szykowny, Matt	1961,62	16			1997,98,99,00
Banks, Andre 1983,84,85,86 Treese, Jim Garner, Brian 1989 Cahalan, Joe DeGunther, Dick Lester, Ronnie 1977,78,79,80 Maynusson, Jim 1976 Morgan, Michael 1995 Morgan, Mic			l			1050 51 53		1955,56,57
Freese, Jim Garner, Brian 1989 Cahalan, Joe Cahalan, Joe Cahalan, Mike 1958,59,60 DeGunther, Dick Lester, Ronnie 1977,78,79,80 Magnusson, Jim 1976 Sebolt, Frank 1955,57 Mays, Archie 1975,76 Pervall, Christopher 1965,66 Settles, Jess 1994,95,96,99 Tas Stenger, William 1953 Morgan, Michael 1953 Morgan, Michael 1954 Morgan, Michael 1958 Moses, James 1959 Moley, Glabert 1953 Morgan, Michael 1958 Mosed, Fall 1953 Morgan, Michael 1958 Morgan, Michael 1958 Morgan, Michael 1958 Morgan, Michael 1958 Moseder, Britar 1953 Moley, Glabert 1953 Moley, Glabert 1953 Moley, Glabert 1953 Thompson, Leon 1953 Thompson, Leon 1953 Thompson, Leon 1953 Thompson, Leon 1953 Thompson, Jeno			12				1 '	1976,77,78,79
Garner, Brian 1989 Cahalan, Joe DeGunther, Dick Lester, Ronnie 1977,78,79,80 Lester, Ronnie 1977,78,79,80 Magnusson, Jim 1976 Sebolt, Frank 1955,76 Williams, Joe 1957 May, Archie 1975,76 Williams, Joe 1957 May, Archie 1975,76 Williams, Joe 1957 May, Archie 1965,66 Settles, Jess 1994,95,96,99 Settles, Jess 1994,95,96,99 Settles, Jess 1960 Worley, Glen 2001,02,03,04 Fort, Johnny 1984 Fermino, Joe Fort, Johnny 1984 Hitchcok, Neil Kewney, Lester 1960 Lusk, Paul 1970,71,72 Kennedy, Ryan 1960,675 Wersel, Mark 1960,675 Mersick, Gerald 1962,63 Messick, Gerald 1981,82,83,84 King, Waymond 1981,82,83,84 King, Waymond 1981,82,83,84 Maker, Dave 1967,68 Mare Road 1967,68 Mare Road 1962,63 Mersel, Jared 2001,02,03,04 Wireck, Justin 2005,06 Warren, Chris 2003 Sumpter, Cliff Thompson, Herbert 1953 Mornan, Michael 1986, Mose, James 1986 Mose, James 1985 Mose, James 1986 Mose, James 1985 Mose, James 1985 Mose, James 1985 Mose, James 1986 Philips, Chris 1985 Mose, James 1986 Mose, James 1986 Mose, James 1985 Mose, James 1986 Philips, Chris 1985 Mose, James 1986 Mose, James 1986 Mose, James 1985 Mose, James	,	.,,,,,,,,,,,,,,,,,,,,,,,,,,,,,,,,,,,,,,	I		1 '	1952,53,54,55	1	1957,58
Heitman, Mike 1958,59,60 Lester, Ronnie 1977,78,79,80 Lester, Ronnie 1977,78,79,80 Lester, Ronnie 1977,78,79,80 Magnusson, Jim 1976 Marble, Roy Devyn 2011 Sebolt, Frank 1956,57 Williams, Joe 1957 Thompson, Leon 1953 Stenger, William 1953 Woods, Mike 1960 Fort, Johnny 1984 Glasper, Mon'ter 1993,94,95,96 Hitchcock, Neil Roetens, Matt 2009,10,11 Gatens, Matt 2009,10,11 Gatens, Matt 2009,10,11 Gatens, Matt 2009,10,11 Gottschalk, Gary 1966,67 Meari, Nick 2010 Maher, Dave 1962,63 Mark (Roy, Sam 1999 White, Dave 1967,68 Reiner, Jared 2001,02,03,04 Wirek, Justin 2005,06 Warren, Chris 2003 Warren, Chris 2003 Magnusson, Jim 1977,77,78,79,80 Magnusson, Jim 1977,78,79,80 Magnusson, Jim 1977,78,79,80 Magnusson, Jim 1977,78,79,80 Magnusson, Jim 1976,77,78,79,80 Magnusson, Jim 1976,77,78,79 Mog., Jeff 1985,86,87,88 May, Eric 2011 Magnusson, Jim 1976,77,78,79 Mog., Jeff 1985,86,87,88 Magnusson, Jim 1976,77,78,79 Mog., Jeff 1985,86,87,88 Magnusson, Jenonic 1976,77,78,79 Mog., Jeff 1985,86,87,88	•	1989			Paul, Norman			1985,86,87,88
Helgens, Jim	•		1				1 '	1989,90,91,92
Jensen, Richard 1968,69,70 Marghusson, Jim 1976 Sebolt, Frank 1956,57 Walliams, Joe 1957 Thompson, Leon 1975 Setriles, Jess 1994,95,96,99 Settles, Jess 1994,95,96,99 Stenger, William 1953 Woods, Mike 1960 Fort, Johnny 1984 Formino, Joe 2001,02,03,04 Fort, Johnny 1984 Gatens, Matt 2009,10,11 Gatens, Matt 2009,10,11 Gatens, Matt 2009,10,11 Gottschalk, Gary 1966,667 Hankins, Andrew 1962,63 Hankins, Andrew 1962,63 Hankins, Andrew 1962,63,64 King, Waymond 1981,82,83,84 Maher, Dave 1999 Wieck, Justin 2005,06 Warren, Chris 2003 Hankins, Valuer 1962,63 Marren, Chris 2003 Sumpter, Cliff Thompson, Herbert 1952 Thompson, Herbert 1953 Thompson, Herbert 1953 Thompson, Herbert 1953 Thompson, Herbert 1953 Thompson, Herbert 1954 Thompson, Herbert 1955 Thompson, Herbert 1956 Thompso	*	.,,,,,,,,	1 '	1977.78.79.80	1			1967,68,69
Marble, Roy Devyn 2011 Sebolt, Frank 1956,57 Mays, Archie 1975,76 Williams, Joe 1957 Pervall, Christopher 1965,66 Tochrane, Everett 1951,52 Settles, Jess 1994,95,96,99 Allen, Frank Hettrick, Gene 1953 Woods, Mike 1960 Fermino, Joe Fort, Johnny 1984 Bruns, Dennis Barnes, Val 1991,92,93 Berkenpas, Todd 198 Bruns, Dennis Kewney, Lester 1960 John-Lewis, Americus 1957 Gebhard, Bob Hankins, Americus 1957 Hankins, Americus 1953 Hankins, Americus 1966,67	J ,	1968.69.70			Mau, Robert	1953		2001,2002
Mays, Archie 1975,76 Williams, Joe 1957 19 Schantz, Mark Stark, Paul Thompson, Leon 1975,76 Schantz, Mark Stark, Paul Thompson, Leon 1975,76 Stark, Paul Thompson, Leon 1976,71 20	·						·	
Pervall, Christopher 1965,66 Settles, Jess 1994,95,96,99 Stenger, William 1953 Milen, Frank Fermino, Joe 2000,01 Fort, Johnny 1984 Gasepr, Mon'ter 1993,94,95,96 Hitchcock, Neil Gasepr, Matt 2009,10,11 Gatens, Matt 2009,10,11 Gottschalk, Gary 1966,67 Hankins, Andrew 1962,63 Maher, Dave 1962,63 Maher, Dave 1991,82,83,84 Maher, Dave 1999 Wieck, Justin 2005,06 Miles 1997 Miles 1998 More, Jeff 1998,99,00,01 Stark, Paul Thompson, Leon 1975 Stark, Paul Thompson, Leon 1976 Th	. , ,		1 '		19			
Settles, Jess 1994,95,96,99 13 Hettrick, Gene 1953 Inompson, Leon 197. Stenger, William 1953 Allen, Frank 200 2000,01 Barnes, Val 1991,92,93 Berkenpas, Todd 198 Worley, Glen 2001,02,03,04 Fort, Johnny 1984 Brommer, Andrew 2009,10,11 Gebhard, Bob Ghapman, Tom, Jr. 196 Bruns, Dennis Kewney, Lester 1960 Kewney, Lester 1960 Kennedy, Ryan Gebhard, Bob Gunther, Dave Gunther, Dave Hankins, Andrew 1957 Hankins, Andrew Hankins, Andrew 1960 Messick, Gerald 1962,63 Hestrick, Gene 1953 Hettrick, Gene 1953 1960 Chapman, Tom, Jr. 1960 Chapman, Tom, Jr. 1960 Chapman, Tom, Jr. Gebhard, Bob Gunther, Dave Hettrick, Gene 1957 Gunther, Dave Hettrick, Gene 1957 Hettrick, Gene 1957 Hettrick, Gene 1953 1960 Chapman, Tom, Jr. Gebhard, Bob Chapman, Tom, Jr. Hettrick, Gene 1953 Hettrick, Gene 1953	, .			.,,,,	Cochrane, Everett	1951,52		
Stenger, William 1953 Woods, Mike 1960 Formino, Joe 2000,01 Formino, Joe Formino, Joh Formino			13		Hettrick, Gene	1953	Thompson, Leon	1974,75
Woods, Mike 1960 Fermino, Joe Fort, Johnny 2000,01 2000,01 Barnes, Val Brommer, Andrew 1991,92,93 Berkenpas, Todd Chapman, Tom, Jr. 1986 5 Bruns, Dennis Hitchcock, Neil Kewney, Lester 1960 John-Lewis, Americus 1957 Gebhard, Bob Gunther, Dave Gunther, Dave 1960 Gatens, Matt Gottschalk, Gary 1966,67 Neari, Nick Nick Sing, Amdrew 2010 Messick, Gerald Niller, Robert 1953 Horton, Ed Liston, John May, Eric Schroeder, Gregg 1988,86,87,88 Moe, Jeff 1985,86,87,88 May, Eric Schroeder, Gregg 201 King, Waymond Maher, Dave Okey, Sam 1999 White, Dave Wite, Justin 1967,68 Rand, Ben Peth, Dick Warren, Chris 1976,777,78,79 Schroeder, Gregg Simmons, Vernon Sumpter, Cliff Thompson, Herbert 1952 Slater, Rav 1960 Warren, Chris Warren, Chris 2003 May, Eric Thompson, Herbert 1958	,		1					
Worley, Glen 2001,02,03,04 Fort, Johnny 1984 Barnes, Val 1991,92,93 Berkenpas, Todd 1986 Glasper, Mon'ter 1993,94,95,96 Hitchcock, Neil Surns, Dennis Casey, Bart 1985,86,87 Lusk, Paul 1970,71,72 Kennedy, Ryan Lusk, Paul 1962,63 Messick, Gerald 1962,63 Miller,Robert 1953 Liston, John Messick, Gardens, Matt 2009,10,11 Messick, Gerald 1962,63 Miller,Robert 1953 Liston, John May, Eric 2016 Maher, Dave 1981,82,83,84 Maher, Dave 1997,98,99 Metzel, Mark Wetzel, Mark Wetzel, Mark Witek, Justin 2005,06 Warren, Chris 2003 Sumpter, Cliff Thompson, Herbert 1953 Thompson, Herbert 1953 Thompson, Herbert 1953 Thompson, Herbert 1954 Thompson, Herbert 1955 Thompson, Herbert 1956 Thompson, Herbert				2000.01	20		25	
Formal Content of Co	·				1	1991 92 93	Berkenpas, Todd	1982,83,84,85
5 Hitchcock, Neil Darsee, Jon 1980,81,82 Gebhard, Bob Bruns, Dennis Kewney, Lester 1960 John-Lewis, Americus 1957 Gunther, Dave 195 Gasey, Bart 1985,86,87 Lusk, Paul 1970,71,72 Kennedy, Ryan Hankins, Andrew 196 Gottschalk, Gary 1966,67 Neari, Nick 2010 Miller,Robert 1953 Liston, John Hankins, Andrew 1962,63,64 Rucker, Guy 1997,98,99 Moe, Jeff 1985,86,87,88 May, Eric 201 King, Waymond 1981,82,83,84 Sayre, T.J. 2011 Oliver, Dean 1998,99,00,01 Reed, Carlton 200 Maher, Dave Wetzel, Mark Peth, Dick 1976,77,78,79 Schroeder, Gregg Simmons, Vernon 199 Reiner, Jared 2001,02,03,04 Wieck, Justin 2005,06 Warren, Chris 2003 Sumpter, Cliff Thompson, Herbert 195	money, dien	2001/02/03/01	1 ' '		1			1965,66,67
Bruns, Dennis Casey, Bart 1985,86,87 Casey, Bart 2009,10,11 Gatens, Matt 2009,10,11 Messick, Gerald 1962,63 Gottschalk, Gary 1966,67 Hankins, Andrew 1962,63,64 Rucker, Guy 1997,98,99 King, Waymond 1981,82,83,84 Maher, Dave Metzel, Mark Okey, Sam 1999 White, Dave 1967,68 Reiner, Jared 2001,02,03,04 Wieck, Justin 2005,06 Mohn-Lewis, Americus 1957 Kennedy, Ryan Messick, Gerald 1962,63 Miller, Robert 1953 Miller, Robert 1953 Miller, Robert 1953 Miller, Robert 1985,86,87,88 Moe, Jeff 1985,86,87,88 Moe, Jeff 1985,86,87,88 Moe, Jeff 1985,86,87,88 May, Eric 201 Note Peth, Dick 1976,77,78,79 Schroeder, Gregg Simmons, Vernon 1998, May, Eric Robert 1967,68 Warren, Chris 2003 Werzel, Mark 1967,68 Warren, Chris 2003 Sumpter, Cliff Thompson, Herbert 1958	5			1993,94,93,90	1		Gebhard, Bob	
Casey, Bart 1985,86,87				1060	1		Gunther, Dave	1957,58,59
Casens, Matt 2009,10,11 Messick, Gerald 1962,63 Messick, Gerald 1962,63 Miller,Robert 1953 Liston, John May, Eric 2010 Miller, Dave Okey, Sam 1999 White, Dave 1997, Messick, Gerald 1967,68 Rand, Ben 2004 Wirek, Justin 2005,06 Wisch, Jared 2001,02,03,04 Wieck, Justin 2005,06 Wisch, Jared 2001,02,03,04 Wisch, Jared 198, Faul 1970,77,77,78 Messick, Gerald 1962,63 Miller,Robert 1953 Liston, John May, Eric 2010 Miller,Robert 1953 Miller,Robert 1985,86,87,88 Oliver, Dean 1998,99,00,01 Peth, Dick 1976,77,78,79 Schroeder, Gregg Simmons, Vernon 1995,06,06 Warren, Chris 2003 Sumpter, Cliff Thompson, Herbert 1955 Messick, Gerald 1962,63 Miller,Robert 1953 Miller	•	1005 06 07			1	1737		1962,63,64
Gottschalk, Gary 1966,67 Neari, Nick 2010 Miller, Robert 1953 Liston, John May, Eric 2018, Mark, Maymond 1981,82,83,84 Sayre, T.J. 2011 Oliver, Dean 1998,99,00,01 Peth, Dick 1976,777,78,79 Wetzel, Mark Warren, Chris 2004 Willer, Robert 1967,68 Rand, Ben 2004 Simmons, Vernon 1998, Mark, Chris 2003 Sumpter, Cliff Thompson, Herbert 1958	,,				1 " '	1962 63	1 '	1986,87,88,89
Hankins, Andrew					1		1 '	
King, Waymond 1981,82,83,84 Sayre, T.J. 2011 Oliver, Dean 1998,99,00,01 Reed, Carlton 2005,06 Wetzel, Mark Peth, Dick 1976,77,78,79 Schroeder, Gregg Simmons, Vernon 1998, September 1967,68 Rand, Ben 2004 Warren, Chris 2003 Sumpter, Cliff Thompson, Herbert 1955,000 The company of the company					1 '			2010,11
Maher, Dave Wetzel, Mark Peth, Dick 1976,77,78,79 Schroeder, Gregg Simmons, Vernon 1986,02,03,04 Wieck, Justin 2005,06 Warren, Chris 2003 Sumpter, Cliff Thompson, Herbert 1956			1 '					2005,06
Okey, Sam 1999 White, Dave 1967,68 Rand, Ben 2004 Simmons, Vernon 1995 Reiner, Jared 2001,02,03,04 Wieck, Justin 2005,06 Warren, Chris 2003 Sumpter, Cliff Slater, Ray Thompson, Herbert 1995	J. ,	1701,02,83,84	1 ' '	2011	1 '			•
Reiner, Jared 2001,02,03,04 Wieck, Justin 2005,06 Warren, Chris 2003 Sumpter, Cliff Thompson, Herbert 195		1000	1 '	1067 60	1 '			1997,98
Slater, Ray Thompson, Herbert 195	**						1	,
		2001,02,03,04	wieck, Justin	2005,06	Maricii, Ciiris	2003		1951,52,53
		2005.06						1973
Thompson, Alex 2005,06 Vaugilaii, Neggie 197 Woolridge, Andre 1995,96,97 Vaugilaii, Neggie 197		,	1					* • -

HAWKEYES BY JERS

SEY	A Pa
	AND THE RESIDENCE OF THE PARTY

26	
Crookham, Carter	
Hegg, Peer	1957
Roeder, Dick	
nocaci, z ici	
27	
Darling, Charles	1950,51,52
28 Didloy Corold	1052 54 55
Ridley, Gerald	1953,54,55
29	
Hettrick, Gene	1953
30	
Arnold, Kenny	1954,55,56
Carter, John	1994,95
Chime, Phil	.,,,,
Frost, Dan	1975,76
•	
Galloway, Kyle	1998,00,01
Gordon, Robert	
Kitchen, Clyde	
Kelley, Jim	
Kelley, Scott	1977,78
Peterson, Jeff	2008,09
Purcell, Tom	1961
Spurgeon, Kurt	2003,04
	2003,04
Ursery, Kurt	1050 50
Washington, Bob	1958,59
31	
Dorsey, Benjamin	
Logan, William	1954,55,56
32	
Brookins, Vincent	1978,79,80,81
Brown, Fred	1970,71
•	
Dennard, Jerry	1982,83
Evans, Reggie	2001,02
Jarnagin, Charles	1952,53,54
Jewell, Mark	1987,88
Johnston, Larry	
Kelly, Jake	2008,09
McCausland, Kent	1996,97,98,99
Parker, Larry	1973,74,75,76
Pervall, Chris	
,	1965,66
Snedeker, Dave	1984,85
Stubbs, Branden	2011
Thompson, Ray	1989
Wordlaw, Clarence	1957,58,59
Worley, Glen	2001,02,03,04
33	
	1075 77
Frost, Terry	1975,76
M D · L D	
McBride, Dan	1969,70,71
McBride, Dan Miller, Thomas	1707,70,71
	1973,75
Miller, Thomas	
Miller, Thomas Moore, Larry	

a helper the	W. Valler I.
34	
Anderson, Craig	1981,82,83,84
Carpenter, Robert	1959
Hansen, Erek	2004,05,06
Jensen, Merle	200.,00,00
Koberg, Kerry	1998
Lickliter, John	2009,10
Lookingbill, Wade	1989,90,92,93
Mehlhaus, Doug	1962,63
Mittelberg, Kent	1702,03
Norman, Tom	1977,78,79
Range, Joey	1977,78,79
Smith, Tyler	2007
	2007
Stokes, Darius Thompson, Scott	2011 1974,75,76
	19/4,/3,/0
Toland, Trevor	
35	
Archie, Devon	2010,11
Border, Lee	
Boyle, Bryan	1983,84
Buckles, Kenneth	1952,53
Gamble, Kevin	1986,87
George, Robert	1954,55,56
Henderson, Mike	2004,2005,06,07
Rabenold, Scott	1998
Rathert, Keith	1770
Sullinger, Harold	1972
Juliliyel, Halola	1714
36	
36	1057.50
McConnell, Jim	1957,58
Ridley,Gerald	1953,54,55
37 Berry, Henry Davidson, Arny Meeker, Ray Pitts, Gene	
38	
Duncan, Douglas	1954,55
	1954,55 1959
Harring, Richard	לכלו
20	
Williams Ioo	1057
Williams, Joe	1957
40	
Boyle, Kevin	1979,80,81,82
Drake, Terry	1975,77,78
Hill, Kent	1985,86,87,88
Hazley, Omar	1969,70,71
Magnusson, Jim	1976
McCauley, Bob	
Perkins, Lewis	1965,66,67
Ritter, Richard	• • •
Seaberg, William	1954,55,56
Street, Chris	1991,92,93
Juccy chilis	1771//
41	
Reichow, Jerry	10545556
Seaberg, William	1954,55,56
Stokes, Greg	1982,83,84,85
42	
Bowen, Ryan	1995,96,97,98
Cuthpert, Curtis	
Dollmever Grea	2003

Dollmeyer, Greg

2003

Slaughter, Don

Hairston, John	1947,75,76,77
Henry, Mike	1978,79,80
McGrath, Rolly	1966,67,68
Novak, Joel	1961,62
Payne, Michael	
	1982,83,84,85
Payne, Thomas	1956
Phelps, Van	1977
Ramos, Antonio	1999
Riddle, Fred	1963,65
Rowat, Lynn	1971,72
Thomas, Leon	1974,75
Ward, Ivory	
Webb, Jay	1990,91,92,93
43	
Calabria, Chad	1968,69,70
Lorenz, Gary	1961,62
Phelps, Van	1977
	13//
Rosborough, Jim	
Smith, Jason	1999,00,01
Swift, Larry	
Tubbs, Brig	1989,90,91,92
Williams, Rick	1972,73
,	•
Washington, Nate	1974
44	
Banaszek, Kenneth	1964,65
	•
Bartels, Jim	1991,93,94,95
Brunner, Greg	2003,04,05,06
Cougill, Brennan	2010
Gannon, Mark	1980,81,82,83
Hargrave, Clay	1976,77,78
Heitman, Michael	1958,59,60
Koch, J.R.	1996,97,98,99
Kunnert, Kevin	1971,72,73
Leffingwell, Hugh	
Lenniqwen, nuqn	
	1985.86.87.88
Lorenzen, Al	1985,86,87,88
Lorenzen, Al McGilmer, Benjamin	1966,69,70
Lorenzen, Al McGilmer, Benjamin Nau, Earl	1966,69,70 1958
Lorenzen, Al McGilmer, Benjamin Nau, Earl Reddington, Joe	1966,69,70 1958 1961,62,63
Lorenzen, Al McGilmer, Benjamin Nau, Earl	1966,69,70 1958
Lorenzen, Al McGilmer, Benjamin Nau, Earl Reddington, Joe	1966,69,70 1958 1961,62,63
Lorenzen, Al McGilmer, Benjamin Nau, Earl Reddington, Joe Tate, Cyrus	1966,69,70 1958 1961,62,63 2007,08,09
Lorenzen, Al McGilmer, Benjamin Nau, Earl Reddington, Joe Tate, Cyrus Vidnovic, Glenn	1966,69,70 1958 1961,62,63 2007,08,09
Lorenzen, Al McGilmer, Benjamin Nau, Earl Reddington, Joe Tate, Cyrus Vidnovic, Glenn	1966,69,70 1958 1961,62,63 2007,08,09
Lorenzen, Al McGilmer, Benjamin Nau, Earl Reddington, Joe Tate, Cyrus Vidnovic, Glenn Worley, Glen	1966,69,70 1958 1961,62,63 2007,08,09 1968,69,70
Lorenzen, Al McGilmer, Benjamin Nau, Earl Reddington, Joe Tate, Cyrus Vidnovic, Glenn Worley, Glen	1966,69,70 1958 1961,62,63 2007,08,09 1968,69,70
Lorenzen, Al McGilmer, Benjamin Nau, Earl Reddington, Joe Tate, Cyrus Vidnovic, Glenn Worley, Glen 45 Gentry, Nolden Ingram, Michael	1966,69,70 1958 1961,62,63 2007,08,09 1968,69,70 1958,59,60 1989,90
Lorenzen, Al McGilmer, Benjamin Nau, Earl Reddington, Joe Tate, Cyrus Vidnovic, Glenn Worley, Glen 45 Gentry, Nolden Ingram, Michael Johnson, John	1966,69,70 1958 1961,62,63 2007,08,09 1968,69,70 1958,59,60 1989,90 1969,70
Lorenzen, Al McGilmer, Benjamin Nau, Earl Reddington, Joe Tate, Cyrus Vidnovic, Glenn Worley, Glen 45 Gentry, Nolden Ingram, Michael Johnson, John Moore, Darryl	1966,69,70 1958 1961,62,63 2007,08,09 1968,69,70 1958,59,60 1989,90 1969,70 1997,98
Lorenzen, Al McGilmer, Benjamin Nau, Earl Reddington, Joe Tate, Cyrus Vidnovic, Glenn Worley, Glen 45 Gentry, Nolden Ingram, Michael Johnson, John Moore, Darryl Peeples, George	1966,69,70 1958 1961,62,63 2007,08,09 1968,69,70 1958,59,60 1989,90 1969,70
Lorenzen, Al McGilmer, Benjamin Nau, Earl Reddington, Joe Tate, Cyrus Vidnovic, Glenn Worley, Glen 45 Gentry, Nolden Ingram, Michael Johnson, John Moore, Darryl	1966,69,70 1958 1961,62,63 2007,08,09 1968,69,70 1958,59,60 1989,90 1969,70 1997,98 1964,65,66
Lorenzen, Al McGilmer, Benjamin Nau, Earl Reddington, Joe Tate, Cyrus Vidnovic, Glenn Worley, Glen 45 Gentry, Nolden Ingram, Michael Johnson, John Moore, Darryl Peeples, George	1966,69,70 1958 1961,62,63 2007,08,09 1968,69,70 1958,59,60 1989,90 1969,70 1997,98 1964,65,66
Lorenzen, Al McGilmer, Benjamin Nau, Earl Reddington, Joe Tate, Cyrus Vidnovic, Glenn Worley, Glen 45 Gentry, Nolden Ingram, Michael Johnson, John Moore, Darryl Peeples, George Rogers, Vic	1966,69,70 1958 1961,62,63 2007,08,09 1968,69,70 1958,59,60 1989,90 1969,70 1997,98
Lorenzen, Al McGilmer, Benjamin Nau, Earl Reddington, Joe Tate, Cyrus Vidnovic, Glenn Worley, Glen 45 Gentry, Nolden Ingram, Michael Johnson, John Moore, Darryl Peeples, George Rogers, Vic Shaw,Richard Williams, John Carl	1966,69,70 1958 1961,62,63 2007,08,09 1968,69,70 1958,59,60 1989,90 1969,70 1997,98 1964,65,66
Lorenzen, Al McGilmer, Benjamin Nau, Earl Reddington, Joe Tate, Cyrus Vidnovic, Glenn Worley, Glen 45 Gentry, Nolden Ingram, Michael Johnson, John Moore, Darryl Peeples, George Rogers, Vic Shaw,Richard Williams, John Carl	1966,69,70 1958 1961,62,63 2007,08,09 1968,69,70 1958,59,60 1989,90 1969,70 1997,98 1964,65,66
Lorenzen, Al McGilmer, Benjamin Nau, Earl Reddington, Joe Tate, Cyrus Vidnovic, Glenn Worley, Glen 45 Gentry, Nolden Ingram, Michael Johnson, John Moore, Darryl Peeples, George Rogers, Vic Shaw,Richard Williams, John Carl	1966,69,70 1958 1961,62,63 2007,08,09 1968,69,70 1958,59,60 1989,90 1969,70 1997,98 1964,65,66
Lorenzen, Al McGilmer, Benjamin Nau, Earl Reddington, Joe Tate, Cyrus Vidnovic, Glenn Worley, Glen 45 Gentry, Nolden Ingram, Michael Johnson, John Moore, Darryl Peeples, George Rogers, Vic Shaw,Richard Williams, John Carl 46 Scheuerman, Milton	1966,69,70 1958 1961,62,63 2007,08,09 1968,69,70 1958,59,60 1989,90 1969,70 1997,98 1964,65,66 1961,62,63 1999,00
Lorenzen, Al McGilmer, Benjamin Nau, Earl Reddington, Joe Tate, Cyrus Vidnovic, Glenn Worley, Glen 45 Gentry, Nolden Ingram, Michael Johnson, John Moore, Darryl Peeples, George Rogers, Vic Shaw, Richard Williams, John Carl 46 Scheuerman, Milton	1966,69,70 1958 1961,62,63 2007,08,09 1968,69,70 1958,59,60 1989,90 1969,70 1997,98 1964,65,66 1961,62,63 1999,00
Lorenzen, Al McGilmer, Benjamin Nau, Earl Reddington, Joe Tate, Cyrus Vidnovic, Glenn Worley, Glen 45 Gentry, Nolden Ingram, Michael Johnson, John Moore, Darryl Peeples, George Rogers, Vic Shaw,Richard Williams, John Carl 46 Scheuerman, Milton	1966,69,70 1958 1961,62,63 2007,08,09 1968,69,70 1958,59,60 1989,90 1969,70 1997,98 1964,65,66 1961,62,63 1999,00
Lorenzen, Al McGilmer, Benjamin Nau, Earl Reddington, Joe Tate, Cyrus Vidnovic, Glenn Worley, Glen 45 Gentry, Nolden Ingram, Michael Johnson, John Moore, Darryl Peeples, George Rogers, Vic Shaw,Richard Williams, John Carl 46 Scheuerman, Milton 50 Bullard, Matt	1966,69,70 1958 1961,62,63 2007,08,09 1968,69,70 1958,59,60 1989,90 1969,70 1997,98 1964,65,66 1961,62,63 1999,00
Lorenzen, Al McGilmer, Benjamin Nau, Earl Reddington, Joe Tate, Cyrus Vidnovic, Glenn Worley, Glen 45 Gentry, Nolden Ingram, Michael Johnson, John Moore, Darryl Peeples, George Rogers, Vic Shaw,Richard Williams, John Carl 46 Scheuerman, Milton 50 Bullard, Matt Cole, Jarryd	1966,69,70 1958 1961,62,63 2007,08,09 1968,69,70 1958,59,60 1989,90 1969,70 1997,98 1964,65,66 1961,62,63 1999,00 1954,55,56
Lorenzen, Al McGilmer, Benjamin Nau, Earl Reddington, Joe Tate, Cyrus Vidnovic, Glenn Worley, Glen 45 Gentry, Nolden Ingram, Michael Johnson, John Moore, Darryl Peeples, George Rogers, Vic Shaw,Richard Williams, John Carl 46 Scheuerman, Milton 50 Bullard, Matt Cole, Jarryd Gatens, Mike	1966,69,70 1958 1961,62,63 2007,08,09 1968,69,70 1958,59,60 1989,90 1969,70 1997,98 1964,65,66 1961,62,63 1999,00 1954,55,56
Lorenzen, Al McGilmer, Benjamin Nau, Earl Reddington, Joe Tate, Cyrus Vidnovic, Glenn Worley, Glen 45 Gentry, Nolden Ingram, Michael Johnson, John Moore, Darryl Peeples, George Rogers, Vic Shaw,Richard Williams, John Carl 46 Scheuerman, Milton 50 Bullard, Matt Cole, Jarryd Gatens, Mike Heller, Mike	1966,69,70 1958 1961,62,63 2007,08,09 1968,69,70 1958,59,60 1989,90 1969,70 1997,98 1964,65,66 1961,62,63 1999,00 1954,55,56
Lorenzen, Al McGilmer, Benjamin Nau, Earl Reddington, Joe Tate, Cyrus Vidnovic, Glenn Worley, Glen 45 Gentry, Nolden Ingram, Michael Johnson, John Moore, Darryl Peeples, George Rogers, Vic Shaw,Richard Williams, John Carl 46 Scheuerman, Milton 50 Bullard, Matt Cole, Jarryd Gatens, Mike Heller, Mike McCausland, Mac	1966,69,70 1958 1961,62,63 2007,08,09 1968,69,70 1958,59,60 1989,90 1969,70 1997,98 1964,65,66 1961,62,63 1999,00 1954,55,56
Lorenzen, Al McGilmer, Benjamin Nau, Earl Reddington, Joe Tate, Cyrus Vidnovic, Glenn Worley, Glen 45 Gentry, Nolden Ingram, Michael Johnson, John Moore, Darryl Peeples, George Rogers, Vic Shaw,Richard Williams, John Carl 46 Scheuerman, Milton 50 Bullard, Matt Cole, Jarryd Gatens, Mike Heller, Mike McCausland, Mac Olsthoorn, Larry	1966,69,70 1958 1961,62,63 2007,08,09 1968,69,70 1958,59,60 1989,90 1969,70 1997,98 1964,65,66 1961,62,63 1999,00 1954,55,56
Lorenzen, Al McGilmer, Benjamin Nau, Earl Reddington, Joe Tate, Cyrus Vidnovic, Glenn Worley, Glen 45 Gentry, Nolden Ingram, Michael Johnson, John Moore, Darryl Peeples, George Rogers, Vic Shaw,Richard Williams, John Carl 46 Scheuerman, Milton 50 Bullard, Matt Cole, Jarryd Gatens, Mike Heller, Mike McCausland, Mac	1966,69,70 1958 1961,62,63 2007,08,09 1968,69,70 1958,59,60 1989,90 1969,70 1997,98 1964,65,66 1961,62,63 1999,00 1954,55,56
Lorenzen, Al McGilmer, Benjamin Nau, Earl Reddington, Joe Tate, Cyrus Vidnovic, Glenn Worley, Glen 45 Gentry, Nolden Ingram, Michael Johnson, John Moore, Darryl Peeples, George Rogers, Vic Shaw,Richard Williams, John Carl 46 Scheuerman, Milton 50 Bullard, Matt Cole, Jarryd Gatens, Mike Heller, Mike McCausland, Mac Olsthoorn, Larry	1966,69,70 1958 1961,62,63 2007,08,09 1968,69,70 1958,59,60 1989,90 1969,70 1997,98 1964,65,66 1961,62,63 1999,00 1954,55,56
Lorenzen, Al McGilmer, Benjamin Nau, Earl Reddington, Joe Tate, Cyrus Vidnovic, Glenn Worley, Glen 45 Gentry, Nolden Ingram, Michael Johnson, John Moore, Darryl Peeples, George Rogers, Vic Shaw,Richard Williams, John Carl 46 Scheuerman, Milton 50 Bullard, Matt Cole, Jarryd Gatens, Mike Heller, Mike McCausland, Mac Olsthoorn, Larry Robinson, Alvin	1966,69,70 1958 1961,62,63 2007,08,09 1968,69,70 1958,59,60 1989,90 1969,70 1997,98 1964,65,66 1961,62,63 1999,00 1954,55,56

51			
Breedlove, Huston	1966,67,68		
Denoma, Mike	1963,64,65		
Gomes, Marcelo	1999,00		
Jepsen, Les	1987,88,89,90		
Miranda, Joe	1969		
Mims, Fred	1972		
Petratis, Stan	1772		
Rebholz, Mike	1999		
Venik, Harry	1967		
venik, namy	1707		
52			
Angersola, Ken	1973		
Carver, Mike			
Crum, Fred			
Haberecht, Fred	1975,76		
Hallstom, Jim	1978		
Hegg, Peer	1957		
Looby, Kurt	2007,08		
Millard, Russ	1993,94,95,96		
Olson, Gary	1964,65,66		
Riddle, Fred	1963,65		
Runge, Dennis	1960,61		
Schulze, Tom	1969,70		
Scott, Cortney	2001		
Thomas, Leon	1974,75		
Waite, Steve	1978,79,80,81		
waite, sieve	1770,77,00,01		
53			
Collins, James	1972,73,74		
Gorney, Seth	2005,06,07,08		
Haberer, Brian	1998		
Lyon, Terry	1963		
Nielsen, Steve	.,,,,		
Sonderleiter, Sean	2001,02,03		
Williams, Sam H.	1967,68		
Worley, Glen	1707,00		
Zagar, Ronald	1960		
Lugui, Honara	1700		
54			
King, Bruce	1975,76,77		
Krafcisin, Steve	1979,80,81		
Lohaus, Brad	1983,84,86,87		
Rucker, Guy	1997,98,99		
55	4000 01 00 01		
Earl, Acie	1990,91,92,93		
Helmers, Greg	1995,96,97,98		
Rathert, Keith			
57			
Gunther, Dave	1957,58,59		
טעוונווכו, טמעל	דנ _י 0נ <i>, ונ</i> נו		

Note: Player jersey numbers were compiled recently and may not include some numbers from the early years of lowa basketball.

INDIVIDUAL RECORDS



Matt Gatens established an Iowa single-season free throw percentage record (.904, 75-83) as a freshman in 2008-09.

POINTS

Game 49, John Johnson vs. Northwestern, 2/24/70 699, John Johnson (27.9 avg), 1970 Season 2,116, Roy Marble (15.8 avg), 1986-89 Career

FIELD GOALS

20, John Johnson vs. Northwestern, 2/24/70 Game

289, John Johnson, 1970 Season Career 787, Roy Marble, 1986-89

FIELD GOAL ATTEMPTS

Game 33, John Johnson vs. Northwestern, 2/24/70

33, Fred Brown vs. Indiana, 1971

Season 535, Fred Brown, 1971 1,459, Roy Marble, 1986-89 Career

FIELD GOAL PERCENTAGE

(Min. of 10 FGA/game for single game record)

100.0, Greg Stokes (11-11) vs. Georgia State, 12/12/84 Game

60.9, Russ Millard (151-248), 1996 Season 57.5, Ryan Bowen (397-690), 1995-98 Career

3-PT, FIELD GOALS

Game 9, Chris Kingsbury vs. Long Island, 12/17/94

9, Chris Kingsbury vs. Drake, 11/29/94

Season 117, Chris Kingsbury, 1995 262, Jeff Horner, 2003-06 Career

3-PT. FIELD GOAL ATTEMPTS

19, Chris Kingsbury vs. Long Island, 12/17/94

Season 297, Chris Kingsbury, 1995 713, Jeff Horner, 2003-06 Career

3-PT. FIELD GOAL PERCENTAGE

(Min. of 1.5 made per game)

100%, Jeff Horner (6-6) vs. Penn State, 1/31/04 Game

100%, Jim Bartels (6-6) at Ohio State, 1/25/95 100%, Val Barnes (6-6) at Penn State, 2/22/93 100%, Val Barnes (5-5) vs. Centenary, 1/4/92

100%, Kent McCausland (5-5) vs. Western Illinois, 11/22/96

52.2%, Kent McCausland (70-134), 1997 Season 45.3%, Kent McCausland (214-472), 1996-99 Career

FREE THROWS

21, Don Nelson vs. Indiana, 2/17/62 Game 218, Reggie Evans, 2001 Season

Career 516, Roy Marble, 1986-89

FREE THROW ATTEMPTS

26, Dave Gunther vs. West Virginia, 12/29/56

346, Reggie Evans, 2001 Season 725, Acie Earl, 1990-93 Career

CONSECUTIVE FREE THROWS

15, Andre Woolridge vs. Northwestern, 3/8/97 Game Season 34, Chris Street (six games), 1/2 thru 1/16/93

FREE THROW PERCENTAGE

(Min. of 10 FTA/game)

100%, Glenn Vidnovic (13-13) vs. Purdue, 2/4/69 Game

> 100%, Luke Recker (12-12) vs. Kansas State, 12/22/01 100%, Val Barnes (12-12) vs. Ohio State, 2/18/92 100%, Roy Marble (12-12) vs. Northern Iowa, 12/6/88 100%, Sam Williams (12-12) vs. Ohio State, 3/4/67

100%, (11-11) on eight occasions (last by Luke Recker vs. Minnesota, 2/9/02)

100%, (10-10) on 11 occasions (last by Jermain Davis vs. vs. UTSA, 11/17/08)

90.4%, Matt Gatens (75-83) Season

Career 87.3, Luke Recker (185-212), 2001-02

85.8, Rick Williams (176-205), 1972-73 85.6, Glenn Vidnovic (339-396), 1968-70

REBOUNDS

30, Charles Darling vs. Wisc., 3/3/52 Game Season 416, Reggie Evans (11.9 avg), 2001

980, Greg Brunner (7.9 avg), 2003-06 Career

ASSISTS

16, Cal Wulfsberg vs. Ohio St., 1/24/76 Game Season 193, Andre Woolridge (6.0 avg), 1996 612, Jeff Horner (5.0 avg), 2003-06 Career

BLOCKED SHOTS

Game 9, Acie Earl vs. Wisconsin, 1/29/92 121, Acie Earl (4.0 avg), 1991-92 Season Career 365, Acie Earl (3.1 avg), 1990-93

STEALS

Season

Career

Game 9, Kenyon Murray vs. Ohio State, 2/18/95

> 9. Acie Earl vs. Texas Southern, 12/28/93 79, Ryan Bowen (2.5 avg), 1997-98 208, Ryan Bowen (1.7 avg), 1995-98

Note - Players listed in boldface are current players.

TEAM RECORDS • SCORING AVERAGES



POINTS

126 vs. Morgan State, 11/25/94 Game

126 at Oral Roberts, 12/30/87

77 at Michigan, 2/3/88 Half 3,181 (93.6 avg) in 1988 Season Average 98.7 (2,467 in 25 games) in 1970

FIELD GOALS

Game 52 (98 att.) vs. Notre Dame, 3/14/70

Season 1,141 (2,160 att.) in 1988

FIELD GOAL ATTEMPTS

Game 127 vs. Augustana, 12/1/45 Season 2,194 (1,140 made) in 1987

FIELD GOAL PERCENTAGE

Game 69.8 (37-53) vs. Northeastern, 11/30/86

Season 52.8 (1,141-2,160) in 1988

3-PT. FIELD GOALS

15 (20 att.) vs. Northwestern, 1/3/98 Game

15 (36 att.) vs. Long Island, 12/17/94

274 (743 att.) in 1995 Season

3-PT. FIELD GOAL ATTEMPTS

37 (10 made) vs. Texas, 11/23/09 Game

753 (239 made) in 2010 Season

3-PT. FIELD GOAL PERCENTAGE (MIN. 10 ATTEMPTS)

75.0 (15-20) vs. Northwestern, 1/3/98 Game

75.0 (9-12) vs. Northwestern, 3/5/87

41.9 (44-105) in 1983 Season

FREE THROWS

41 (43 att.) vs. Drake, 12/22/69 Game Season 753 (1,068 att.) in 2001

Consecutive 25 vs. Drake, 1969

FREE THROW ATTEMPTS

Game 61 (made 37) vs. Long Beach State, 12/4/93 Season 1,068 (made 753) in 2001

FREE THROW PERCENTAGE

100% (20-20) vs. Western Illinois, 11/19/04 Game

95.6% (22-23) vs. DePaul, 3/15/95

Season 78.0% (549-704) in 1970

REBOUNDS

77 vs. UM-Duluth, 12/30/72 Game Season 1,508 in 1987 (43.1 avg)

Average 51.5 (1134 in 22 games) in 1951

ASSISTS

34 vs. George Mason, 12/1/84 Game

Season 600 in 1985 and 1988

BLOCKED SHOTS

12 on three occasions Game

(last vs. St. Louis, 12/31/04)

174 in 2005 Season

STEALS

23 vs. Northern Iowa, 12/7/94 Game

23 vs. Northwestern, 2/22/86

365 in 1995 Season

TOP CAREER SCORING AVERAGES (MINIMUM TWO YEARS)

PLAYER, YEARS	GP	AVG	PTS	CAREER HIGH
Sam Williams, 1967-68	49	24.0	1,176	39 vs. Northwestern, 1967
John Johnson, 1969-70	49	23.9	1,172	49 vs. Northwestern, 1970
Fred Brown, 1970-71	48	22.7	1,091	37 vs. Purdue, 1971
Don Nelson, 1960-62	72	21.2	1,522	39 vs. Wisconsin, 1962
Dave Gunther, 1957-59	66	18.0	1,188	37 vs. Ohio State, 1959
Luke Recker, 2001-02	53	17.5	926	31 at Missouri, 12/15/01
Charles Darling, 1950-52	63	17.4	1,094	34, twice
Bruce King, 1975-77	80	17.0	1,361	42 vs. Pittsburgh, 1977
Ronnie Lester, 1977-80		16.9	1,675	31, twice
Gerry Jones, 1965-67	64	16.2	1,039	32 vs. Minnesota, 1966
Adam Haluska, 2005-07	98	16.2	1,578	36 vs. Georgia State, 2006-07
Dan Frost, 1975-76	49	16.1	790	29 vs. Bradley, 1976
Bill Logan, 1954-56	74	16.1	1,188	36 vs. Temple, 1956
Glenn Vidnovic, 1968-70	59	16.1	949	31 vs. Indiana, 1970
Kevin Kunnert, 1971-73	72	15.9	1,145	34 vs. Indiana, 1972
Roy Marble, 1986-89	134	15.8	2,116	37 vs. Illinois, 1989
Chad Calabria, 1968-70	74	15.8	1,168	31 vs. Notre Dame, 1970
Andre Woolridge, 1995-97		15.7	1,526	34 vs. Northwestern, 1997
Reggie Evans, 2001-02	69	15.3	1,054	30, twice
Acie Earl, 1990-93	116	15.3	1,779	36 vs. Wisconsin, 1993
George Peeples, 1964-66	68	15.1	1,025	32 vs. Purdue, 1965

SINGLE-GAME INDIVIDUAL LEADERS

			and a		
POI	NTS		FREE THROW ATTEMPTS		
1.	49	John Johnson vs. Northwestern, 2/24/70	1.	26	Dave Gunther vs. West Virginia, 12/29/56
2.	46	John Johnson vs. UW-Milwaukee, 12/7/68	2.	25	Don Nelson vs. Indiana, 2/17/62
3.	43	Dick Ives vs. Chicago, 2/5/44	3.	23	Bruce King vs. Pittsburgh, 12/30/76
4.	42	Bruce King vs. Pittsburgh, 12/30/76	4.	22	Reggie Evans vs. Purdue, 2/21/01
5.	40	Rick Williams vs. S. Carolina, 1/22/72	5.	21	Don Nelson vs. Indiana, 2/17/62
6.	39	Sam Williams vs. Northwestern, 1/21/67		21	Charles Darling vs. Minnesota, 1/19/52
	39	Don Nelson vs. Wisconsin, 1/6/62	7.	20	B.J. Armstrong vs. Florida State, 3/18/88
8.	38	John Johnson vs. Ohio State, 2/21/70		20	Don Nelson vs. Wisconsin, 1/4/60
	38	Chris Pervall vs. Illinois, 3/6/65		20	Nolden Gentry vs. Texas Tech, 12/13/58
10.	37	seven times (last by Roy Marble vs. Illinois, 3/8/89)	10.	19	Reggie Evans at Kansas State, 12/23/00
				19	Acie Earl vs. Iowa State, 12/14/92
FIEL	D GOALS		_	19	Dave Roach vs. St. Louis, 12/9/63
1.	20	John Johnson vs. Northwestern, 2/24/70	l		
2.	19	John Johnson vs. UW-Milwaukee, 12/7/68	REB	OUNDS	
3.	17	Bruce King vs. Michigan, 1/31/76	1.	30	Charles Darling vs. Wisconsin, 3/3/52
4.	16	John Johnson vs. Ohio State, 3/30/70	2.	25	Frank Allen vs. California, 12/28/60
	16	John Johnson vs. Ohio State, 2/21/70		25	Charles Darling vs. Purdue, 1/6/51
6.	15	seven times (last by Roy Marble vs. Michigan, 3/4/89)	4.	23	Greg Brunner vs. Minnesota, 1/18/06
			"	23	Kevin Kunnert vs. Drake, 12/27/72
EIEI	D COAL A	TTEMPTS	-	23	Kevin Kunnert vs. Illinois, 3/7/72
1.	33			23	John Johnson vs. Northwestern, 2/11/69
1.	33	Fred Brown vs. Indiana, 3/6/71		23	John Johnson vs. Cal-Poly, 11/30/68
		John Johnson vs. Northwestern, 2/24/70		23	Tom Harris vs. California, 12/28/60
4	33	Murray Wier vs. Illinois, 2/9/48		23	Nolden Gentry vs. Michigan, 1/4/58
4.	32	Fred Brown vs. Michigan, 2/9/71		23	Bill Logan vs. Michigan, 2/26/55
	32	Charles Darling vs. Indiana, 1/21/52		23	bili Logari vs. Michigan, 2/20/33
7	32	Murray Wier vs. Northwestern, 2/2/48	ASS	ICTC	
7.	31	six times (last by J. Johnson vs. N Dame, 3/14/70)	1.	16 16	Cal Wulfsberg vs. Ohio State, 1/24/76
2 D	T FIFI D C	OALC	— 1. 2.	15	B.J. Armstrong vs. Minnesota, 2/18/89
	T. FIELD G		3.	14	Ronnie Lester vs. Northwestern, 2/16/78
1.	9	Chris Kingsbury vs. Long Island, 12/17/94	4.	13	Cal Wulfsberg vs. Michigan, 1/31/76
	9	Chris Kingsbury vs. Drake, 11/29/94	5.	12	Dean Oliver vs. Chicago State, 11/14/97
3.	8	Devan Bawinkel vs. Ohio State, 3/3/09	ا ا	12	
	8	Justin Johnson vs. Ohio State, 2/2/08		12	Kevin Smith vs. Centenary, 1/4/92
	8	Justin Johnson vs. Indiana, 1/2/08			B.J. Armstrong vs. Georgia, 12/3/89
6.	7	on eight occasions (last by Anthony Tucker at The Citadel, 11/20/08)		12 12	B.J. Armstrong vs. Ohio State, 2/13/89
2.0		AAL ATTEMPTS	-1	IZ	Cal Wulfsberg vs. Drake, 12/21/76
3-P 1.	I. FIELD G 19	OAL ATTEMPTS Chris Kingsbury vs. Long Island, 12/17/94	BLO	CKED SHOT	rs
1. 2.	15	Justin Johnson vs. LA-Monroe, 12/30/07	1.	9	Acie Earl vs. Wisconsin, 1/29/92
3.	14		2.	8	Acie Earl at Drake, 1/4/93
٥.		Anthony Tucker vs. Virginia Tech, 12/1/09	-	8	Acie Earl vs. Duke, 3/21/92
	14	Adam Haluska vs. Citadel, 11/13/06 Chris Kingsbury vs. Wisconsin, 1/13/96		8	Acie Earl vs. Louisiana Tech, 12/7/91
,	14			8	Acie Earl vs. Maryland-Eastern Shore, 11/23/91
6.	13	on 13 occasions (last by Devan Bawinkel vs. Ohio State, 3/3/09)		8	Acie Earl vs. Northern Iowa, 12/4/90
		•	一 _{7.}	7	Melsahn Basabe vs. Iowa State, 12/10/10
	E THROW		''	7	Erek Hansen vs. Fairfield, 12/2/05
1.	21	Don Nelson vs. Indiana, 2/17/62		7	Erek Hansen vs. St. Louis, 12/31/04
2.	18	Bruce King vs. Pittsburgh, 12/30/76		7	Erek Hansen vs. Journal State, 12/10/04
3.	17	Dave Gunther vs. West Virginia, 12/29/56		7	Acie Earl vs. Michigan State, 2/27/93
4.	16	Adam Haluska vs. Northwestern, 2/15/07		/	ACIE Edit VS. Michigan State, 2/21/93
	16	Reggie Evans vs. Purdue, 2/21/01	CTE	A I C	
	16	Andre Woolridge vs. Northwestern, 3/8/97	STE		V U 01: C - 0/40/57
	16	B.J. Armstrong vs. Florida State, 3/18/88	1.	9	Kenyon Murray vs. Ohio State, 2/18/95
	16	Charles Darling vs. Minnesota, 1/19/52		9	Acie Earl vs. Texas Southern, 12/28/92
9.	15	Glenn Vidnovic vs. Indiana, 1/31/70	3.	8	Bill Jones vs. Dartmouth, 1/23/88
			4.	7	Eric May vs. SIU-Edwardsville, 11/26/10
				7	Jeff Horner vs. Western Illinois, 11/19/04
				7	Brody Boyd vs. Northern Illinois, 12/6/03
				7	Ryan Bowen vs. Northwestern, 1/3/98
			- 1	7	Andre Banks vs. Northwestern, 2/22/86

Note – Players in boldface are current players.

Andre Banks vs. Northwestern, 2/22/86 10 times (last by Brody Boyd vs. Purdue, 1/7/04)

SEASON INDIVIDUAL LEADERS

POII	POINTS					
1.	699	John Johnson (27.9 avg), 1970				
2.	675	Roy Marble (20.5 avg), 1989				
3.	662	Fred Brown (27.6 avg), 1971				
4.	645	Andre Woolridge (20.2 avg), 1997				
5.	638	Greg Stokes (19.9 avg), 1985				
6.	637	Adam Haluska (20.5 avg., 2007				
7.	632	Sam Williams (25.3 avg), 1968				
8.	604	Ed Horton (18.3 avg), 1989				
9.	600	Luke Recker (17.1 avg), 2002				
10.	596	B.J. Armstrong (18.6 avg), 1989				

FIEL	D GOALS	
1.	289	John Johnson, 1970
2.	268	Fred Brown, 1971
3.	262	Greg Stokes, 1985
4.	254	Scott Thompson, 1976
5.	250	Ed Horton, 1989
6.	241	Roy Marble, 1989
	241	Bruce King, 1976
8.	219	Greg Stokes, 1983
	219	Sam Williams, 1968
10.	216	Andre Woolridge, 1997

FIEL	D GOAL AT	TEMPTS
1.	535	Fred Brown, 1971
2.	517	Scott Thompson, 1976
3.	508	John Johnson, 1970
4.	489	Charles Darling, 1952
5.	479	Greg Stokes, 1985
6.	477	Bruce King, 1976
7.	475	Sam Williams, 1968
8.	472	Andre Woolridge, 1997
9.	466	Adam Haluska, 2007
10.	459	Roy Marble, 1989

3-PT	FIELD (GOALS
1.	117	Chris Kingsbury, 1995
2.	93	Justin Johnson, 2008
3.	92	Luke Recker, 2002
4.	90	Adam Haluska, 2007
5.	86	Jeff Horner, 2005
6.	74	Kent McCausland, 1998
7.	71	Jeff Moe, 1988
8.	70	Jeff Horner, 2006
	70	Kent McCausland, 1997
10.	65	Jeff Horner, 2004
	65	Dean Oliver, 2001
	65	Chris Kingsbury, 1996

3-PT	. FIELD GO	AL ATTEMPTS	
1.	297	Chris Kingsbury, 1995	
2.	269	Justin Johnson, 2008	
3.	248	Adam Haluska, 2007	
4.	223	Luke Recker, 2002	
5.	211	Jeff Horner, 2005	
	211	Chris Kingsbury, 1996	
7.	201	Jeff Horner, 2006	
8.	185	Adam Haluska, 2006	
9.	179	Dean Oliver, 2001	
10.	178	Brody Boyd, 2003	
	178	Jeff Moe, 1988	

	178	Jeff Moe, 1988
FREE	THROWS	
1.	218	Reggie Evans, 2001
2.	194	Sam Williams, 1968
3.	187	Reggie Evans, 2002
4.	186	Don Nelson, 1962
5.	178	Sam Williams, 1966
6.	176	Don Nelson, 1961
7.	172	Roy Marble, 1989
8.	167	Adam Haluska, 2007
9.	163	Glenn Vidnovic, 1969
10.	162	Acie Earl, 1992

FRE	FREE THROW ATTEMPTS				
1.	346	Reggie Evans, 2001			
2.	302	Reggie Evans, 2002			
3.	268	Don Nelson, 1961			
4.	265	Sam Williams, 1968			
5.	264	Don Nelson, 1962			
6.	243	Acie Earl, 1992			
7.	242	Acie Earl, 1991			
8.	232	Sam Williams, 1966			
9.	226	Roy Marble, 1989			
10.	218	Charles Darling, 1952			

REB	OUNDS	
1.	416	Reggie Evans (12.8 avg), 2001
2.	387	Charles Darling (17.6 avg), 1951
3.	378	Reggie Evans (11.1 avg), 2002
4.	353	Kevin Kunnert (14.7 avg), 1972
5.	350	Ed Horton (10.6 avg), 1989
6.	334	Kevin Kunnert (13.9 avg), 1973
7.	332	Bruce King (13.3 avg), 1977
8.	314	Greg Brunner (9.2 avg), 2006
9.	286	Acie Earl (8.9 avg), 1993
10.	285	Don Nelson (11.9 avg), 1962

ASSIS	TS	
1.	193	Andre Woolridge (6.0 avg), 1996
2.	192	Andre Woolridge (6.0 avg), 1997
3.	191	Cal Wulfsberg (6.6 avg), 1976
4.	190	Andre Woolridge (5.8 avg), 1995
5.	182	Bryce Cartwright (5.8 avg), 2011
6.	180	Jeff Horner (5.5 avg), 2005
7.	173	B.J. Armstrong (5.4 avg), 1989
8.	169	Jeff Horner (5.6 avg), 2006
9.	168	Dean Oliver (5.25 avg), 2001
10.	163	Ronnie Lester (6.0 avg), 1978

BLOC	KED SHOTS	
1.	121	Acie Earl (4.0 avg), 1992
2.	106	Acie Earl (3.3 avg), 1991
3.	89	Erek Hansen (2.6 avg), 2006
4.	88	Acie Earl (2.8 avg), 1993
5.	83	Erek Hansen (2.6 avg), 2005
6.	79	Greg Stokes (2.5 avg), 1983
7.	62	Greg Stokes (1.9 avg), 1985
8.	58	Greg Stokes (2.1 avg), 1984
9.	53	Kurt Looby (1.7 avg), 2007
10.	52	Michael Payne (1.7 avg), 1983

STE/	\LS	
1.	79	Ryan Bowen (2.5 avg), 1998
2.	72	Bill Jones (2.1 avg), 1988
3.	70	Jim Bartels (2.1 avg), 1995
4.	68	Brody Boyd (2.3 avg), 2004
5.	66	Andre Banks (2.1 avg), 1986
	66	Steve Carfino (2.4 avg), 1984
7.	62	Dean Oliver (2.1 avg), 2000
8.	61	B.J. Armstrong (1.8 avg), 1988
9.	60	Roy Marble (1.8 avg), 1988
10.	59	B.J. Armstrong (1.8 avg), 1989



CAREER INDIVIDUAL LEADERS

TS		3-41	. FIELV GU	OAL ATTEMPTS	A55	ISTS	
2,116	Roy Marble, 1986-89	1.	713	Jeff Horner, 2003-06	1.	612	Jeff Horner (5.0 avg), 2003-06
1,779	Acie Earl, 1990-93	2.	645	Chris Kingsbury, 1994-96	2.	575	Andre Woolridge (5.9 avg), 1995-97
1,768	Greg Stokes, 1982-85	3.	582	Adam Haluska, 2005-07	3.	561	Dean Oliver (4.5 avg), 1998-01
1,705		4.	544	Brody Boyd, 2001-04	4.	517	B.J. Armstrong (4.0 avg), 1986-89
1,675	Ronnie Lester, 1977-80	5.	472	Kent McCausland, 1996-99	5.	480	Ronnie Lester (4.8 avg), 1977-80
1,611	Jess Settles, 1994-97, 1999	6.	469	Matt Gatens, 2008-pre.	6.	358	Mon'ter Glasper (2.9 avg), 1993-96
1,578		7.	465	Dean Oliver, 1998-01	7.	352	Kenny Arnold (3.2 avg), 1979-82
1,561	Dean Oliver, 1998-01	8.	374	James Moses, 1989-92	8.	339	Andre Banks (2.9 avg), 1983-86
1,525	Andre Woolridge, 1995-97	9.	368	Justin Johnson, 2007-08	9.	335	Kevin Boyle (2.8 avg), 1979-82
1,522	Don Nelson, 1960-62	10.	332	Luke Recker, 2001-02	10.	325	Steve Carfino (2.8 avg), 1981-84
GOALS		- FRE	E THROWS		- <u>Blo</u>	CKED SHO	TS
787	Rov Marble, 1986-89	1.	516		1.	365	Acie Earl (3.1 avg), 1990-93
							Greg Stokes (1.9 avg), 1982-85
							Erek Hansen (2.4 avg), 2004-06
	*			*			Ryan Bowen (1.0 avg), 1995-98
							Michael Payne (1.0 avg), 1982-85
							Greg Brunner (0.8 avg), 2003-06
				, ·			Kurt Looby (1.5 avg), 2007-08
							Glen Worley (0.7 avg), 2001-04
					0.		J.R. Koch (0.7 avg), 1996-99
530	Don Nelson, 1960-62	10.	372	Sam Williams, 1967-68	10.	90	Jared Reiner (0.8 avg), 2001-04
COAL AT	TEMDTS	— 	F THROW	ATTEMDTC	- CTE	ΛΙC	
							Ryan Bowen (1.7 avg), 1995-98
				· · · · · · · · · · · · · · · · · · ·			Dean Oliver (1.6 avg), 1998-01
	•						Kenyon Murray (1.6 avg), 1993-96
	<i>y</i> ,			•			Roy Marble (1.4 avg), 1986-89
•	*			, ·			Steve Carfino (1.6 avg), 1981-84
•	•			*			B.J. Armstrong (1.4 avg), 1986-89
	· ·						Jeff Horner (1.3 avg), 2003-06
-	J.						Jim Bartels (1.6 avg), 1991-95
•				<i>3</i> ,			Mon'ter Glasper (1.3 avg), 1993-96
1,105	Jeff Horner, 2003-06	10.	497	Sam Williams, 1967-68	10.	144	Jess Settles (1.4 avg), 1994-99
EIELD CO	A I C	_	UIINDC		- -	AEC DI AVE	n
				Grog Brupper (7.8 avg.) 2002-06			Roy Marble, 1986-89
	The state of the s						Ed Horton, 1986-89
	3 2				4.		Jeff Moe, 1985-88
	•				1		B.J. Armstrong, 1986-89
	•						Brody Boyd, 2001-04
							* *
							Greg Brunner, 2003-06 Glen Worley, 201-04
161			807		/.		
120	Luko Pockor 2001 02						
139 138	Luke Recker, 2001-02 Justin Johnson, 2007-08	8. 9.	804 794	Ryan Bowen (6.7 avg), 1995-98 Reggie Evans (11.5 avg), 2001-02	9.	126 125	Dean Oliver, 1998-01 J.R. Koch, 1996-99
	1,779 1,768 1,705 1,675 1,611 1,578 1,561 1,525 1,522 DGOALS 787 705 642 622 583 581 573 560 553 530 DGOAL AT 1,459 1,321 1,294 1,265 1,213 1,205 1,213 1,205 1,1186 1,185 1,171 FIELD GO 262 226 214 212 193 164	1,779 Acie Earl, 1990-93 1,768 Greg Stokes, 1982-85 1,705 B.J. Armstrong, 1986-89 1,675 Ronnie Lester, 1977-80 1,611 Jess Settles, 1994-97, 1999 1,578 Adam Haluska, 2005-07 1,561 Dean Oliver, 1998-01 1,525 Andre Woolridge, 1995-97 1,522 Don Nelson, 1960-62 DGOALS 787 Roy Marble, 1986-89 705 Greg Stokes, 1982-85 642 Acie Earl, 1990-93 622 Ronnie Lester, 1977-80 583 B.J. Armstrong, 1986-89 581 Jess Settles, 1994-99 573 Bruce King, 1975-77 560 Ed Horton, 1986-89 553 Greg Brunner, 2003-06 530 Don Nelson, 1960-62 DGOAL ATTEMPTS 1,459 Roy Marble, 1986-89 1,321 Ronnie Lester, 1977-80 1,294 Greg Stokes, 1982-85 1,265 Acie Earl, 1990-93 1,213 Dean Oliver, 1998-01 1,205 James Moses, 1989-92 1,195 Bruce King, 1975-77 1,186 Jess Settles, 1994-99 1,185 B.J. Armstrong, 1986-89 1,171 Jeff Horner, 2003-06 Chris Kingsbury, 1994-96 214 Kent McCausland, 1996-99 212 Adam Haluska, 2005-07 193 Brody Boyd, 2001-04 164 Matt Gatens, 2008-pre.	1,779	1,779	1,779	1,779	1,779

Note – Players in boldface are current players.

TEAM LEADERS: SINGLE GAME & SEASON

POINTS

- 126 vs. Morgan State, 11/25/95 1. 126 vs. Oral Roberts, 12/30/87
- 124 vs. UC-Irvine, 12/5/87 3.
- 121 vs. Centenary, 1/4/92 4. 121 vs. Notre Dame, 3/14/70
- 6. 119 vs. Wisconsin, 2/10/70
- 7. 116 vs. Northwestern, 2/9/95 116 vs. Northwestern, 2/24/70 116 vs. UW-Milwaukee, 12/7/68
- 10. 115 at Northwestern, 3/7/70

FIELD GOALS

- 1. 52 vs. Notre Dame, 3/14/70 50 vs. Nevada-Reno, 12/9/80 2. 3. 48 vs. Northwestern, 2/24/70
- 4. 47 on three occasions

FIELD GOAL ATTEMPTS

- 127 vs. Augustana, 12/1/45
- 115 vs. S. Dakota State, 12/2/46 2.
- 3. 108 vs. Minn.-Duluth, 12/30/72
- 4. 104 vs. UCLA, 12/23/50
- 5. 100 vs. Creighton, 12/11/48

FIELD GOAL PERCENTAGE

- 69.8 (37-53) vs. Northeastern, 11/30/86
- 67.5 (27-40) vs. Air Force, 12/28/04 2.
- 3. 66.7 (30-45) vs. MD-Baltimore County, 12/15/90
 - 66.7 (28-42) vs. Ohio State, 2/18/84
- 66.1 (37-56) at Northern Iowa, 12/10/91 5.
- 66.1 (43-65) vs. Holy Cross, 12/27/75

3-PT. FIELD GOALS

- 15 vs. Prairie View A&M, 12/5/09 1.
 - 15 vs. Northwestern, 1/3/98
 - 15 vs. Long Island, 12/17/94
- 4. 14 at Ohio State, 12/31/08
 - 14 vs. North Carolina, 11/24/04
 - 14 vs. Penn State, 1/31/04 14 vs. Michigan State, 3/8/95
 - 14 vs. Drake, 11/29/94
 - 14 vs. Oral Roberts, 12/30/87

3-PT. FIELD GOAL ATTEMPTS

- 37 vs. Texas, 11/23/09
- 2. 36 vs. Long Island, 12/17/94
- 3. 33 vs. Ohio State, 1/9/08
- 4. 32 vs. Michigan, 3/01/00
 - 32 vs. Cal-Irvine, 12/29/93
- 6. 31 at Penn State, 2/28/07
 - 31 vs. Michigan State, 3/8/95
 - 31 vs. Minnesota, 2/2/94

3-PT. FIELD GOAL PCT. (MIN. 10 ATT.)

- 75.0%(15-20) vs. Northwestern, 1/3/98 75.0% (9-12) at Northwestern, 3/5/87
- 3. 73.3% (11-15) vs. So. Miss., 12/22/97
- 4. 70.0% (7-10) vs. East Tenn. State, 3/14/91 70.0% (7-10) at Drake, 11/29/88
- 6. 68.4% (13-19) vs. Michigan, 2/4/06
- 66.7% (10-15) vs. Bucknell, 12/28/97 7. 66.7% (8-12) vs. Michigan State, 1/5/91 66.7% (12-18) at Minnesota, 2/20/88

FREE THROWS

2.

1.

3.

- 41 vs. Drake, 12/22/69 1.
 - 40 vs. Wisconsin, 1/21/95
- 3. 39 vs. Minnesota, 1/13/93
- 38 vs. South Alabama, 12/4/98 4.
 - 38 vs. Creighton, 12/21/68

FREE THROW ATT.

- 61 vs. Long Beach State, 12/4/93
- 2. 53 vs. Drake, 11/30/93
 - 52 vs. Wisconsin, 1/21/95
- 51 vs. UC-Santa Barbara, 12/2/89 4.
- 5. 50 vs. Missouri, 12/16/00

FREE THROW PCT. (MIN. 10 ATTEMPS)

100.0% (20-20) vs. W. Illinois, 11/19/04 100.0% (18-18) vs. Indiana, 1/14/79

100.0% (12-12) at Purdue, 2/7/49

- 95.6% (22-23) vs. DePaul, 3/15/95
- 5. 93.8% (15-16) at Penn State, 1/24/09

REBOUNDS

- 77 vs. Minn.-Duluth, 12/30/72 1.
- 76 at California, 12/28/60 2.
 - 76 vs. Ohio State, 2/14/55
- 4. 75 vs. Purdue, 1/6/51
- 74 vs. American-Puerto Rico, 12/20/92 5.
 - 74 vs. Cal-Poly, 11/30/68

ASSISTS

- 1. 34 vs. George Mason, 12/1/84
- 2. 32 vs. Nevada-Reno, 12/9/80
- 3. 31 vs. Morgan State, 11/25/94
- 30 vs. Central Conn. State, 1/2/93 4.
 - 30 vs. Centenary, 1/4/92

BLOCKED SHOTS

- 12 vs. St. Louis, 12/31/04
 - 12 vs. UNC Greensboro, 12/4/04
 - 12 vs. North Carolina, 11/24/04
- 11 vs. Fairfield, 12/2/05 4
- 11 at Minnesota, 2/23/05

 - 11 at Drake, 1/4/93

STEALS

- 23 vs. Northern Iowa, 12/7/94 1.
 - 23 vs. Northwestern, 2/22/86
- 3. 21 vs. Morgan State, 11/25/94
 - 21 vs. Drake, 11/30/93
- 19 vs. SIU-Edwardsville, 11/26/10 5.
 - 19 vs. Bucknell, 12/28/97
 - 19 vs. Ohio State, 1/10/96
 - 19 vs. Drake, 12/3/91
 - 19 vs. Morehead State, 11/28/84

TEAM LEADERS - SEASON

Wins

- 1. 30 in 1987
- 2. 25 in 2006
- 3. 24 in 1988 4.
 - 23 in 2001
 - 23 in 1996 23 in 1989
 - 23 in 1980

Winning Percentage

- 94.4% (17-1) in 1945
- 2. 86.7% (13-2) in 1923
- 3. 86.4% (19-3) in 1952
- 4. 85.7% (30-5) in 1987
- 83.3% (10-2) in 1902

Points

- 3,181 in 1988 1.
- 2. 3,055 in 1987
- 3. 2,957 in 1989
- 4. 2,757 in 1995
- 5. 2,593 in 2001

Scoring Average

- 98.7 in 1970
- 2. 93.6 in 1988
- 3. 89.6 in 1989 4. 87.3 in 1987

- **Field Goals** 1,141 in 1988
- 1,140 in 1987 2.
- 1,092 in 1989

Field Goal Attempts

2,112 in 1989

- 2,194 in 1987
- 2,160 in 1988

- Field Goal Pct.
- 52.8 in 1988 1.
- 2. 52.3 in 1970 52.0 in 1987

3-pt. Field Goals

- 274 in 1995
- 258 in 2009 2. 3. 239 in 2010

3-pt. Field Goal Attempts

- 753 in 2010
- 743 in 1995 709 in 2009

3-pt. Field Goal Pct.

- 41.9 in 1983
- 2. 41.5 in 1988
- 40.6 in 1991

Free Throws

- 753 in 2001
- 711 in 1988 2.
- 647 in 1989

Free Throw Attempts

- 1,068 in 2001
- 996 in 1988 2. 929 in 1987 3.

Free Throw Pct.

- 78.0% in 1970
- 77.1% in 1969
- 3. 74.7% in 1971

Rebounds

- 1,508 in 1987 1.
- 2. 1,370 in 1993
- 1,367 in 1989

Rebounding Average

- 51.5 in 1951
- 2. 49.4 in 1973 48.4 in 1972 3.

- **Assists** 600 in 1988
 - 600 in 1985
- 581 in 1987 3.

Blocked Shots

- 174 in 2005
- 2. 167 in 2006 3. 165 in 1993

Steals

2.

- 1. 365 in 1995
- 315 in 1998

329 in 1988

54

SEASON LEADERS

		2000 C			Level 11		THE PERSON NAMED IN COLUMN	Tellan Jan					Mark Market 1		1100
BOIN	TC			I 1000	Asia Faul	F0 <i>C</i>	10.5	I 1002	Mishael Dayne	201	(0	I 1000	Dan McCilman	520	100 206
POIN				1992	Acie Earl	586	19.5	1982	Michael Payne	201	6.9	1969	Ben McGilmer		109-206
Based	on total points			1993	Acie Earl	542	16.9	1983	Michael Payne	233	7.5	1970	John Johnson		289-508
.,				1994	James Winters Jess Settles	414 414	18.0 15.3	1984 1985	Greg Stokes	193 268	6.9 8.4	1971	Fred Brown Kevin Kunnert		268-535 180-349
Year	Player	No.	Avg	1995		553	16.8	1985	Greg Stokes	208	6.6	1972	Kevin Kunnert		198-363
1939	Ben Stephens	215	13.4	1	Chris Kingsbury				Gerry Wright			1			
1940	Vic Siegel	189	9.0	1996	Jess Settles	484	15.1	1987	Brad Lohaus	268	7.7	1974	Neil Fegebank		148-299
1941	Vic Siegel	194	9.7	1997	Andre Woolridge	645	20.2	1988	Kent Hill	222	6.5	1975	Fred Haberecht		
1942	Tom Chapman	245	12.3	1998	Ricky Davis	464	15.0	1989	Ed Horton	350	10.6	1976	Dan Frost		203-337
1943	Ben Trickey	229	13.5	1999	Dean Oliver	357	11.9	1990	Les Jepsen	281	10.0	1977	Bruce King		198-419
1944	Dick Ives	327	18.2	2000	Dean Oliver	408	13.6	1991	Acie Earl	213	6.7	1978	Clay Hargrave		117-225
1945	Dick Ives	217	12.1	2001	Reggie Evans	529	15.1	1992	Chris Street	247	8.2	1979	William Mayfield		148-300
1946	Dick Ives	187	10.4	2002	Luke Recker	600	17.1	1993	Acie Earl	286	8.9	1980	Steve Krafcisin		155-289
1947	Murray Wier	272	15.1	2003	Chauncey Leslie	490	15.8	1994	Jess Settles	203	7.5	1981	Steve Krafcisin		124-226
1948	Murray Wier	399	21.0	2004	Pierre Pierce	468	16.1	1995	Jim Bartels	204	6.2	1982	Steve Carfino		100-178
1949	Charlie Mason	146	7.8	2005	Greg Brunner	485	14.7	1996	Jess Settles	239	7.5	1983	Greg Stokes		219-403
1950	Frank Calsbeek	333	15.1	2006	Greg Brunner	481	14.1	1997	Ryan Bowen	264	9.1	1984	Greg Stokes		163-284
1951	Charles Darling	358	16.3	2007	Adam Haluska	637	20.5	1998	Ryan Bowen	271	8.7	1985	Greg Stokes		262-479
1952	Charles Darling	561	25.5	2008	Justin Johnson	378	11.8	1999	Jess Settles	133	4.8	1986	Gerry Wright		138-233
1953	Deacon Davis	327	14.9	2009	Jake Kelly	372	11.6	2000	Jacob Jaacks	220	7.3	1987	Roy Marble		199-357
1954	Bill Logan	315	14.3	2010	Matt Gatens	392	12.3	2001	Reggie Evans	416	11.9	1988	Kent Hill		91-150
1955	Bill Logan	413	15.9	2011	Matt Gatens	366	12.6	2002	Reggie Evans	378	11.1	1989	Ray Thompson		148-248
1956	Bill Logan	460	17.7	l				2003	Jared Reiner	231	8.3	1990	Les Jepsen	.623	155-249
1957	Dave Gunther	271	12.3	REBO	UNDS			2004	Greg Brunner	239	8.2	1991	Rodell Davis	.592	109-184
1958	Dave Gunther	435	19.8	Based	on total rebounds	;		2005	Greg Brunner	275	8.3	1992	Chris Street	.564	114-202
1959	Dave Gunther	482	21.9					2006	Greg Brunner	314	9.2	1993	Acie Earl	.505	203-402
1960	Don Nelson	380	15.8	Year	Player	No.	Avg	2007	Tyler Smith	153	4.9	1994	Jess Settles	.574	156-272
1961	Don Nelson	570	23.7	1951	Charles Darling	387	17.6	2008	Cyrus Tate	166	5.4	1995	Jim Bartels	.504	128-254
1962	Don Nelson	572	23.8	1952	not available			2009	Cyrus Tate	131	5.7	1996	Russ Millard	.609	151-248
1963	Dave Roach	289	12.0	1953	not available			2010	Aaron Fuller	185	6.2	1997	Ryan Bowen	.553	120-217
1964	Dave Roach	367	15.9	1954	not available			2011	Melsahn Basabe	210	6.8	1998	Ryan Bowen	.603	164-272
1965	Chris Pervall	507	21.1	1955	Bill Logan	285	11.0					1999	Joey Range	.525	85-162
1966	Chris Pervall	458	19.1	1956	Bill Logan	268	10.3	FIELD	O GOAL PERCEN	TAGE		2000	Jacob Jaacks	.468	123-263
1967	Sam Williams	544	22.6	1957	Dave Gunther	197	8.9	Minim	um of four att./gai	me		2001	Duez Henderson	.514	75-146
1968	Sam Williams	632	25.3	1958	Nolden Gentry	241	10.9					2002	Reggie Evans	.496	169-341
1969	John Johnson	473	19.7	1959	Dave Gunther	243	12.1	Year	Player	FG%	FG-FGA	2003	Jared Reiner	.541	92-170
1970	John Johnson	699	27.9	1960	Don Nelson	241	10.0	1947	Noble Jorgensen	.322	46-143	2004	Greg Brunner	.549	123-224
1971	Fred Brown	662	27.6	1961	Don Nelson	258	10.8	1948	Murray Wier	.354	152-429	2005	Greg Brunner	.512	175-342
1972	Rick Williams	469	19.5	1962	Don Nelson	285	11.9	1949	Franklin Calsbeek	.333	40-120	2006	Erek Hansen	.581	93-160
1973	Kevin Kunnert	460	19.2	1963	Dave Roach	162	6.8	1950	Franklin Calsbeek	.341	127-372	2007	Seth Gorney	.575	77-134
1974	Candy LaPrince	457	19.0	1964	Dave Roach	162	7.0	1951	Charles Darling	.372	139-376	2008	Cyrus Tate	.667	86-129
1975	Bruce King	298	11.5	1965	George Peeples	249	10.4	1952	Charles Darling	.417	204-489	2009	Jeff Peterson	.450	81-180
1976	Scott Thompson	567	19.5	1966	George Peeples	260	10.8	1953	Chuck Jarnagin	.319	68-219	2010	Jarryd Cole	.566	103-182
1977	Bruce King	524	21.0	1967	Gerry Jones	257	10.7	1954	Carl Cain	.427	106-248	2011	Melsahn Basabe	.572	131-229
1978	Ronnie Lester	536	19.9	1968	Sam Williams	273	10.9	1955	McKinley Davis		92-192				
1979	Ronnie Lester	524	18.7	1969	John Johnson	256	10.7	1956	Bill Logan		175-420	3-PT.	FIELD GOAL PE	RCEN	NTAGE
1980	Kenny Arnold	444	13.5	1970	John Johnson	253	10.1	1957	Jim McConnell		79-201	1	um of one 3-pt. FG		
1981	Vince Brookins	411	14.7	1971	Kevin Kunnert	227	9.4	1958	Dave Gunther		169-377			•	
1982	Michael Payne	308	11.4	1972	Kevin Kunnert	353	14.7	1959	Dave Gunther		169-393	Year	Player	FG%	FG-FGA
1983	Greg Stokes	548	17.7	1973	Kevin Kunnert	334	13.9	1960	Mike Heitman		104-227	1983	Steve Carfino	.454	30-66
1984	Greg Stokes	417	14.9	1974	Neil Fegebank	162	6.8	1961	Don Nelson		197-377	1987	B.J. Armstrong	.519	28-54
1985	Greg Stokes	638	19.9	1975	Bruce King	228	8.8	1962	Don Nelson		193-348	1988	B.J. Armstrong	.453	
	=		12.5	1976	Bruce King	292	10.1	1963	Dave Roach		117-257	1989	B.J. Armstrong	.397	
1986	Roy Marble	399 520	14.9	1977	Bruce King	332	13.3	1964	Dave Roach		145-397	1990	Troy Skinner	.267	16-60
1987	Roy Marble	520 502		1978	Clay Hargrave	267	9.9	1965	George Peeples		156-305	1991	Troy Skinner	.472	42-89
1988	B.J. Armstrong	592	17.4	1979	William Mayfield	236	8.4	1966	George Peeples		171-332	1992	Troy Skinner	.360	18-50
1989	Roy Marble	675	20.5	1980	Steve Krafcisin	211	6.4	1967			146-274	1992	•	.377	20-53
1990	Les Jepsen	417	14.9	1				1968	Tom Chapman			1	Wade Lookingbill		
1991	Acie Earl	520	16.3	1981	Steve Krafcisin	179	6.4	1900	Sam Williams	.401	219-475	1994	Jim Bartels	.5/4	49-131

SEASON LEADERS



1995	Jim Bartels	.413	59-143
1996	Jess Settles	.348	40-115
1997	Kent McCausland	.522	70-134
1998	J.R. Koch	.471	16-34
1999	Kent McCausland	.421	59-140
2000	Rob Griffin	.401	57-142
2001	Luke Recker	.431	47-109
2002	Ryan Hogan	.471	33-70
2003	Brody Boyd	.309	55-178
2004	Jeff Horner	.425	65-153
2005	Jeff Horner	.408	86-211
2006	Jeff Horner	.348	70-201
2007	Justin Johnson	.455	45-99
2008	Jake Kelly	.435	30-69
2009	Matt Gatens	.403	52-129
2010	Devan Bawinkel	.381	32-84
2011	Matt Gatens	.331	54-163

FREE THROW PERCENTAGE Minimum of two att./game

Year	Dlawer	FT%	FT-FTA
rear 1939	Player Ben Stephens	.707	75-106
1939	Dick Evans	.758	25-33
1940 1941	5100 21005	.750	25-55 60-80
	Vic Siegel	.726	69-95
1942	Tom Chapman	.766	69-95 46-60
1943	Tom Chapman	./00	40-60 41-68
1944 1945	Dick Ives	.632	41-68
	Clayton Wilkinson	.629	43-68 39-62
1946	Murray Wier	.667	59-62 62-93
1947	Murray Wier		62-93 27-36
1948	Leonard Metcalfe	.750	
1949	Al Weiss	.637	37-58
1950	Bob Vollers	.633	33-57
1951	Charles Darling	.667	80-120
1952	Charles Darling	.702	153-218
1953	Herb Thompson	.666	78-117
1954	Bill Logan	.659	83-126
1955	Bill Seaberg	.788	82-104
1956	Bill Seaberg	.780	110-141
1957	Dave Gunther	.685	87-127
1958	Dave Gunther	.688	97-141
1959	Dave Gunther	.737	112-152
1960	Mike Heitman	.837	41-49
1961	Don Nelson	.656	176-268
1962	Don Nelson	.704	186-264
1963	Jimmy Rodgers	.800	92-115
1964	Jimmy Rodgers	.829	87-105
1965	Jimmy Rodgers	.845	93-110
1966	Chris Pervall	.751	130-173
1967	Tom Chapman	.870	114-131
1968	Sam Williams	.732	194-265
1969	Glenn Vidnovic	.862	163-189
1970	Glenn Vidnovic	.875	133-152
1971	Fred Brown	.829	126-152
1972	Rick Williams	.863	113-131
1973	Rick Williams	.851	63-74

1975	Larry Moore	.794	50-63
1976	Cal Wulfsberg	.818	63-77
1977	Dick Peth	.819	86-105
1978	Ronnie Lester	.746	132-177
1979	Ronnie Lester	.845	136-161
1980	Ronnie Lester	.800	80-100
1981	Vince Brookins	.798	75-94
1982	Kenny Arnold	.784	91-116
1983	Bob Hansen	.760	98-129
1984	Steve Carfino	.757	56-74
1985	Jeff Moe	.778	49-63
1986	Bill Jones	.802	65-81
1987	B.J. Armstrong	.794	100-126
1988	B.J. Armstrong	.849	124-146
1989	B.J. Armstrong	.833	160-192
1990	Troy Skinner	.841	53-63
1991	Troy Skinner	.845	98-116
1992	Val Barnes	.862	81-94
1993	Wade Lookingbill	.828	72-87
1994	Chris Kingsbury	.821	46-56
1995	Chris Kingsbury	.803	98-122
1996	Russ Millard	.799	115-144
1997	Andre Woolridge	.749	155-207
1998	Dean Oliver	.762	96-126
1999	Jess Settles	.783	54-69
2000	Kyle Galloway	.841	69-82
2001	Luke Recker	.856	77-90
2002	Luke Recker	.885	108-122
2003	Chauncey Leslie	.781	107-137
2004	Jeff Horner	.860	98-114
2005	Adam Haluska	.808	105-130
2006	Adam Haluska	.848	112-132
2007	Adam Haluska	.870	167-192
2008	Jeff Peterson	.733	44-60

John Hairston

.702

40-57

BLOCKED SHOTS Based on total blocks

2010 Matt Gatens

2011 Matt Gatens

Matt Gatens

.904 75-83

.832 84-101

.874 76-87

2006

2007

2008

2009

Jeff Horner

Tyler Smith

Jake Kelly

2010 Eric May

2011 Matt Gatens

Tony Freeman

41

45

22

33

34

38

1.4

1.5

1.0

1.0

1.1

1.3

2009

Year	Player	No.	Avg
1980	Steve Krafcisin	23	0.6
1981	Steve Waite	16	0.6
1982	Greg Stokes	30	1.0
1983	Greg Stokes	79	2.5
1984	Greg Stokes	58	2.1
1985	Greg Stokes	62	1.9
1986	Gerry Wright	33	1.1
1987	Brad Lohaus	37	1.1
1988	Kent Hill	11	0.3
1989	Les Jepsen	28	0.9
1990	Acie Earl	50	2.3
1991	Acie Earl	106	3.3
1992	Acie Earl	121	4.0
1993	Acie Farl	88	2.8

1994	James Winters	26	1.1
1995	Ryan Bowen	34	1.0
1996	Russ Millard	25	0.8
1997	Guy Rucker	39	1.2
1998	Ryan Bowen	41	1.3
1999	J.R. Koch	32	1.1
2000	Jacob Jaacks	13	0.4
2001	Reggie Evans	21	0.6
2002	Glen Worley	31	0.9
2003	Jared Reiner	34	1.2
	Glen Worley	34	1.1
2004	Erek Hansen	40	1.8
2005	Erek Hansen	83	2.6
2006	Erek Hansen	89	2.6
2007	Kurt Looby	53	1.7
2008	Kurt Looby	43	1.5
2009	Cyrus Tate	13	0.6
2010	Eric May	26	0.8
2011	Melsahn Basabe	41	1.3

STEALS Based on total steals

basea	on total steals		
Year	Player	No.	Avg
1980	Kevin Boyle	58	1.7
1981	Kevin Boyle	38	1.4
1982	Steve Carfino	44	1.5
1983	Steve Carfino	54	1.7
1984	Steve Carfino	66	2.3
1985	Greg Stokes	48	1.5
1986	Andre Banks	66	2.1
1987	B.J. Armstrong	50	1.4
1988	Bill Jones	72	2.1
1989	B.J. Armstrong	59	1.8
1990	James Moses	43	1.5
1991	Kevin Smith	41	1.3
1992	James Moses	47	1.6
1993	Kenyon Murray	45	1.4
1994	Kenyon Murray	56	2.1
1995	Jim Bartels	70	2.1
1996	Mon'ter Glasper	50	1.6
1997	Ryan Bowen	55	1.9
1998	Ryan Bowen	79	2.5
1999	Dean Oliver	51	1.7
2000	Dean Oliver	62	2.1
2001	Dean Oliver	50	1.4
2002	Luke Recker	56	1.6
2003	Chauncey Leslie	45	1.5
2004	Brody Boyd	68	2.3
2005	Jeff Horner	47	1.4

ASSISTS Based on total assists

Year	Player	No.	Avg
1975	Larry Moore	70	2.7
1976	Cal Wulfsberg	191	9.0
1977	Cal Wulfsberg	110	4.1
1978	Ronnie Lester	163	6.1
1979	Ronnie Lester	147	5.3
1980	Kenny Arnold	142	4.3
1981	Kenny Arnold	110	3.9
1982	Kevin Boyle	101	3.5
1983	Steve Carfino	134	4.3
1984	Andre Banks	83	3.3
1985	Andre Banks	104	3.5
1986	Andre Banks	119	3.7
1987	B.J. Armstrong	148	4.2
1988	B.J. Armstrong	155	4.6
1989	B.J. Armstrong	173	5.4
1990	Troy Skinner	107	3.8
1991	Troy Skinner	109	3.4
1992	Kevin Smith	110	4.8
1993	Kevin Smith	110	3.9
1994	Mon'ter Glasper	140	5.2
1995	Andre Woolridge	190	5.8
1996	Andre Woolridge	193	6.0
1997	Andre Woolridge	192	6.0
1998	Dean Oliver	131	4.2
1999	Dean Oliver	136	4.5
2000	Dean Oliver	126	4.2
2001	Dean Oliver	168	4.8
2002	Pierre Pierce	114	3.2
2003	Jeff Horner	140	4.5
2004	Jeff Horner	123	4.2
2005	Jeff Horner	180	5.5
2006	Jeff Horner	169	5.6
2007	Tony Freeman	116	3.7
2008	Jeff Peterson	92	3.1
2009	Jeff Peterson	106	4.2
2010	Cully Payne	122	3.8
2011	Bryce Cartwright	182	5.9

Note: Players listed in boldface are current players.

TOURNAMENT RECORDS

IOWA'S NCAA TOURNAMENT RECORDS

INDIVIDUAL

Points 36, Bill Logan vs. Temple, 3/22/56 FG 15, Chad Calabria vs. Notre Dame, 3/14/70 FGA 31, John Johnson vs. Notre Dame, 3/14/70 3pt. FG 6, Dean Oliver vs. Kentucky, 3/17/01 6, B.J. Armstrong vs. Rutgers, 3/17/89 3pt. FGA 9, Adam Haluska vs. Northwestern St., 3/17/06 9, Dean Oliver vs. Kentucky, 3/17/01 9, Kent McCausland vs. Arkansas, 3/13/99 9, B.J. Armstrong vs. Rutgers, 3/17/89 FT 16, B.J. Armstrong, vs. Florida State, 3/18/88 FTA 20, B.J. Armstrong vs. Florida State, 3/18/88 Rebounds 18, Bill Schoof vs. Temple, 3/22/56 10, Andre Woolridge vs. Virginia, 3/13/97 **Assists** 10, B.J. Armstrong vs. Oklahoma, 3/20/87

8, Acie Earl vs. Duke, 3/21/92

5, Chris Street vs. East Tennessee St., 3/14/91

5, Steve Carfino vs. Utah State, 3/17/83

TEAM

Blocks

Steals

Blocks

Steals

Points 121 vs. Notre Dame, 3/14/70 Pts/Half 75 vs. Notre Dame, 3/14/70 FG 52 vs. Notre Dame, 3/14/70 FGA 100 vs. Morehead State, 3/16/56 FG% 63.5% vs. Rutgers (33 of 52), 3/17/89 3pt. FG 12 vs. Alabama-Birmingham, 3/11/99 3pt. FGA 23 vs. Alabama-Birmingham, 3/11/99 3pt. FG% 70% vs. East Tennessee St. (7 of 10), 3/14/91 FT 35 vs. Morehead State, 3/16/56 FTA 52 vs. Morehead State, 3/16/56 FT% 95.2% vs. N.C. State (20 of 21), 3/19/89 Rebounds 60 vs. Morehead State, 3/16/56 **Assists** 25 vs. Virginia Commonwealth, 3/6/80

10 vs. Duke, 3/21/92

13 vs. Santa Clara, 3/13/87

IOWA'S NATIONAL INVITATION TOURNAMENT RECORDS

(Includes preseason and postseason NIT)

INDIVIDUAL

Points 28, Andre Woolridge vs. Penn State, 3/23/95 FG 11, Ryan Bowen vs. Georgia, 3/11/98 FGA 21, Ricky Davis vs. Georgia, 3/11/98 3pt. FG 5, Chris Kingsbury vs. Ohio University, 3/21/95 3pt. FGA 13, Chris Kingsbury vs. Ohio University, 3/21/95 FT 13, Chauncey Leslie vs. Georgia Tech, 3/24/03 15, Chauncey Leslie vs. Georgia Tech, 3/24/03 FTA Rebounds 11, Ryan Bowen vs. Georgia, 3/11/98 Assists 10, Andre Woolridge vs. DePaul, 3/15/95 Blocks 4, Ryan Bowen vs. Penn State, 3/23/95 5, Jim Bartels vs. DePaul, 3/15/95 Steals

TEAM

Points 96 vs. DePaul, 3/15/95 Pts/Half 50 vs. DePaul, 3/15/95 FG 34 vs. DePaul, 3/15/95 FGA 74 vs. Georgia, 3/11/98 FG% 54.9% vs. Temple, (28 of 51), 11/15/90 3pt. FG 9 vs. Ohio University, 3/21/95 3pt. FGA 27 vs. Ohio University, 3/21/95 3pt. FG% 40.0% vs. Temple, (4 of 10), 11/15/90 FT 24 vs. Georgia Tech, 3/24/03 FTA 31 vs. Georgia Tech, 3/24/03 FT% 95.6% vs. DePaul, (22 of 23), 3/15/95 Rebounds 41 vs. Ohio University, 3/21/95 Assists 24 vs. DePaul, 3/15/95 Blocks 8 vs. Penn State, 3/23/95 Steals 17 vs. Georgia, 3/11/98

IOWA'S BIG TEN TOURNAMENT RECORDS

INDIVIDUAL

Points 30, Reggie Evans vs. Penn State, 3/10/01 30, Dean Oliver vs. Michigan State, 3/10/00 30, Kyle Galloway vs. Minnesota, 3/9/00 FG 11, Dean Oliver vs. Michigan State, 3/10/00 FGA 18, Pierre Pierce vs. Michigan, 3/12/04 3pt. FG 6, Jeff Horner vs. Minnesota, 3/10/06 3pt. FGA 11, Jeff Horner vs. Michigan State, 3/11/05 11, Brody Boyd vs. Ohio State, 3/13/03 FT 12, Reggie Evans vs. Penn State, 3/10/01 FTA 17, Cyrus Tate vs. Michigan, 3/13/08 17, Reggie Evans vs. Penn State, 3/10/01 Rebounds 18, Reggie Evans vs. Purdue, 3/7/02 18, Reggie Evans vs. Penn State, 3/10/01 Assists 10, Jeff Horner vs. Ohio State, 3/12/06 **Blocks** 5, Kurt Looby vs. Purdue, 3/9/07 Steals 5, Jeff Horner vs. Minnesota, 3/10/06 5, Luke Recker vs. Wisconsin, 3/8/02

TEAM

Points 94 vs. Penn State, 3/10/01 Pts/Half 53 vs. Ohio State, 3/9/01 FG 31 vs. Purdue, 3/7/02 FGA 62 vs. Michigan, 3/6/98 FG% .574 (31-54) vs. Purdue, 3/7/02 3pt. FG 9 vs. Purdue, 3/10/05 9 vs. Minnesota, 3/9/00 3pt. FGA 25 vs. Ohio State, 3/10/02 3pt. FG% .563 (9-16) vs. Minnesota, 3/9/00 FT 36 vs. Penn State, 3/10/01 FTA 48 vs. Penn State, 3/10/01 FT% .824 (14-17) vs. Michigan, 3/6/98 Rebounds 41 vs. Ohio State, 3/12/006 41 vs. Purdue, 3/7/02 Assists 21 vs. Purdue, 3/10/05 Blocks 9 vs. Purdue, 3/9/07 7 vs. Ohio State, 3/9/01 Steals 13 vs. Wisconsin, 3/8/02

CARVER-HAWKEYE ARENA RECORDS

CARVER-HAWKEYE ARENA RECORDS

(lowa best in parentheses if not the record)

INDIVIDUAL

45 by Brian Quinnett, Washington State, 12/5/86 **Points** (36 by Adam Haluska vs. Georgia State, 12/20/06) (36 by Rob Griffin vs. Penn State, 3/4/00) FG 16 by Brian Quinnett, Washington State, 12/5/86 (15 by Roy Marble vs. Michigan, 2/9/89) (15 by Greg Stokes vs. George Mason, 12/1/84) FGA 28 by Greg Stokes vs. Ohio State, 2/28/85 FG% 100.0 by Greg Stokes (11-11) vs. Georgia State, 12/12/84 3pt. FG 9 by Chris Kingsbury vs. Long Island, 12/17/94 9 by Rod Parker, Chicago State, 12/18/90 3pt. FGA 19 by Chris Kingsbury vs. Long Island, 12/17/94 100.0 by Jeff Horner (6-6) vs. Penn State, 1/31/04 3pt. FG% 100.0 by Val Barnes (5-5) vs. Centenary, 1/4/92 100.0 by Everette Stephens (5-5), Purdue, 2/22/87 FT 16 by Adam Haluska (16-18), Northwestern, 2/15/07 16 by Reggie Evans (16-22), Purdue, 2/21/01 22 by Reggie Evans vs. Purdue, 2/21/01 FTA FT% 100% by Luke Recker (12-12) vs. Kansas St., 12/22/01 100% by Val Barnes (12-12) vs. Ohio State, 2/18/92 100% by Roy Marble (12-12) vs. Northern Iowa, 12/6/88 100% by Luke Recker (11-11) vs. Minnesota, 2/9/02 100% (10-10) by Jermain Davis vs. TX-San Antonio, 11/17/08 100% by Tyler Smith (10-10) vs. Indiana, 2/3/07 100% by Troy Taylor (10-10), Ohio State, 1/27/83 23 by Greg Brunner vs. Minnesota, 1/18/06 Rebounds 17 by Chris Nikchevich, Loyola-Marymount, 12/5/86 Assists (15 by B.J. Armstrong vs. Minnesota, 2/18/89) Blocks 9 by Acie Earl vs. Wisconsin, 1/29/92 Steals 9 by Kenyon Murray vs. Ohio State, 2/18/95 9 by Acie Earl vs. Texas Southern, 12/28/92

TEAM	
Points	126 vs. Morgan State, 11/25/94
Pts/Half	80 vs. Michigan (includes 24 pts in 2 OT), 2/9/89 70 vs. Morgan State, 11/25/94
Two Teams	215, Michigan (108) vs. lowa (107) in 20T, 2/9/89
FG	212, Iowa (124) vs. UC-Irvine (88), 2/5/87
	45 vs. UC-Irvine, 12/5/87
FGA	91 by Michigan, 2/9/89
FC0/	(90 vs. Loyola-Marymount, 12/6/86)
FG%	.675 vs. Air Force (27-40), 12/28/04
3pt. FG	15 vs. Northwestern, 1/3/98
	15 vs. Long Island, 12/17/94
3pt. FGA	36 vs. Long Island, 12/17/94
3pt. FG%	77.7 by Wisconsin (7-9), 2/10/90
	(75.0 vs. Northwestern (15-20), 1/3/98)
FT	40 vs. Wisconsin, 1/2/95
FTA	61 vs. Long Beach State, 12/4/93
FT%	100% vs. Western Illinois (20-20), 11/19/04
Rebounds	66 vs. East Tennessee State, 12/1/95
Assists	34 vs. George Mason, 12/1/84
Blocks	12 vs. St. Louis, 12/31/04
	12 vs. UNC Greensboro, 12/4/04
	12 by Minnesota, 2/13/10
Steals	23 vs. Northern Iowa, 12/5/95
	23 vs. Northwestern, 2/22/86
	,

IOWA VS. ALL OPPONENTS IN CARVER-HAWKEYE ARENA						
OPPONENT	w	L	OPPONENT	W	L	
Abilene Christian	1	0	MD-Baltimore Co.	1	0	
Air Force	1	0	MD-Eastern Shore	4	0	
Alabama State	1	0	McNeese State	1	0	
Arizona Arizona State	0 1	1 0	Mercer Michigan	1 14	0 12	
Arkansas-Little Rock	1	0	Michigan State	14	12	
Arkansas State	Ö	1	Minnesota	17	10	
Army	1	0	Mississippi State	1	0	
Austin Peay	1	0	Miss. Valley State	1	0	
Baylor	1	0	Missouri	3	1	
Boston University Bowling Green	2 1	0 0	Missouri-St. Louis Monmouth (NJ)	1 1	0 0	
Brigham Young	1	0	Montana State	i	0	
Brown	i	0	Morehead State (KY)	2	0	
Bryant	1	0	Morgan State	1	0	
Bucknell	1	0	Navy	1	0	
Cal-Irvine	1	0	North Carolina	1	0	
Cal-Northridge	1	0	North Carolina Central	1 1	0	
Cal-Santa Barbara Centenary	1 3	0 0	North Carolina State UNC-Asheville	1	0	
Central Conn. State	1	0	UNC-Greensboro	i	0	
Central Florida	i	0	North Texas	1	Ö	
Charleston Southern	1	0	Northern Colorado	1	0	
Chicago State	2	0	Northern Iowa	11	1	
Citadel	1	0	Northern Illinois	1	0	
Colgate	3	0	Northwestern	23	3 0	
Colorado Coppin State	1 2	0 0	Oakland Ohio State	1 17	10	
Cornell (NY)	1	0	Ohio University	4	0	
Creighton	i	1	Oregon State	1	Ö	
Dartmouth	2	0	Penn State	13	3	
Delaware	1	0	Pepperdine	1	0	
Detroit Mercy	1	0	Prairie View A&M	1	0	
Drake Drexel	12 1	1 0	Purdue Rice	14 1	11 0	
Duke	0	1	Rider	i	0	
Duquesne	Ö	1	Robert Morris	1	0	
East Tenn. State	1	0	Saint Louis	1	0	
Eastern Illinois	4	0	SIU-Edwardsville	1	0	
Eastern Washington	1	0	South Alabama	1	0	
Fairfield	1	0	South Carolina	1	0	
Florida Atlantic	1	0	South Carolina State South Dakota State	1	0	
Florida Gulf Coast Furman	1	0	Southeast MO State	i	0	
George Mason	i	0	Southeastern Louisiana	1	0	
Georgia	1	1	Southern Methodist	1	0	
Georgia State	2	0	Southern Mississippi	1	0	
Georgia Tech	1	1	Southwest Texas State	1	0	
Gonzaga	1	0	Temple	1	0	
Grambling State Idaho State	1 2	0 0	TennChattanooga Tennessee State	1 2	0 0	
Illinois	17	10	Texas-Pan American	3	0	
Illinois Wesleyan	2	0	Texas-San Antonio	2	1	
Indiana	18	9	Texas Southern	5	0	
Iowa State	10	5	Texas Tech	1	0	
Jackson State	1	0	Tulsa	1	0	
Kansas	1	0	UCLA	1	0	
Kansas State Lafayette	1 1	0 0	Valparaiso Virginia Tech	2 1	0 0	
LaSalle	1	0	Weber State	i	0	
Lehigh	2	0	Wake Forest	0	1	
Liberty	1	Ö	Western Carolina	2	0	
Long Beach State	1	0	Western Illinois	4	0	
Long Island	2	0	Wisconsin	15	10	
Louisiana-Monroe	1	1	Wisconsin-Green Bay	1	0	
Louisiana State Louisiana Tech	0 3	1 0	Wisconsin-Milwaukee Totals (.758)	1 348	0 111	
Loyola-Marymount	3 1	0	10tais (.750)	J 4 0		
Loyola Mai yillodile	- 1					



NO. 1



ROY MARBLE –	2,116 (1986, 87	', 88, 89)

YEAR	GP	FG-FGA	FG%	FT-FTA	FT%	REB	AVG	PTS	AVG
1986	32	157-300	523	85-118	732	157	4.9	399	11.5
1987	35	199-357	557	118-173	682	178	5.1	520	14.9
1988	34	190-343	544	141-190	742	147	4.3	522	15.4
1989	33	241-459	525	172-226	761	186	5.6	675	20.5
TOTALS	134	*787-1,459	.539	516-707	.729	668	4.9	2,116	15.8

^{* –} includes 26 three-point FGs

NO. 2



ACIE EARL –	1,779 (1990, 9	1, 92, 93)

YEAR	GP	FG-FGA	FG%	FT-FTA	FT%	REB	AVG	PTS	AVG
1990	22	48-109	440	34-46	739	78	3.6	131	6.0
1991	32	179-356	503	161-242	665	136	6.7	520	16.3
1992	30	212-398	533	162-243	667	234	7.8	586	19.5
1993	32	203-402	505	136-194	701	286	8.9	542	16.9
TOTALS	116	*642-1,265	508	493-725	680	811	6.9	1,779	15.3

^{* -} includes two three-point FGs

NO. 3



YEAR	GP	FG-FGA	FG%	FT-FTA	FT%	REB	AVG	PTS	AVG
1982	29	61-128	477	43-77	558	123	4.2	165	5.7
1983	31	219-403	543	110-173	636	223	7.2	548	17.7
1984	28	163-284	574	91-134	679	193	6.9	417	14.9
1985	32	262-479	547	114-170	671	268	8.4	638	19.9
TOTALS	120	705-1,294	.545	358-554	.646	807	6.7	1,768	14.7

NO. 4



DΙ	ARMSTRONG -	. 1 705	11006	07	00 00	11
K.I.	. AKMSIKUNG -	. 1./05	LIYKh.	.X/.	XX. XY	"

YEAR	GP	FG-FGA	FG%	FT-FTA	FT%	REB	AVG	PTS	AVG
1986	29	32-66	485	19-21	905	16	0.6	83	2.9
1987	35	153-295	519	100-126	794	89	2.5	434	12.4
1988	34	203-421	482	124-146	849	74	2.2	592	17.4
1989	32	195-403	484	160-192	822	79	2.5	596	18.6
TOTALS	130	*583-1185	.492	403-485	.831	258	1.9	1705	13.1

^{*} – includes 136 three-point field goals

NO. 5



RONNIE LESTER – 1,675 (1977, 78, 79, 80)

YEAR	GP	FG-FGA	FG%	FT-FTA	FT%	REB	AVG	PTS	AVG
1977	27	140-312	437	83-119	697	66	2.4	363	13.4
1978	27	202-423	478	132-177	746	68	2.5	536	19.9
1979	28	194-401	484	136-161	845	63	2.3	524	18.7
1980	17	86-185	465	80-100	800	29	1.7	252	14.8
TOTALS	99	622-1321	471	431-557	774	226	2.3	1675	16.9

NO. 6



JESS SETTLES - 1,611 (1994, 95, 96, 97, 99)

YEAR	GP	FG-FGA	FG%	FT-FTA	FT%	REB	AVG	PTS	AVG
1994	27	156-272	574	86-109	789	203	7.5	414	15.3
1995	26	138-294	469	97-121	802	162	6.2	405	15.6
1996	32	179-375	477	86-116	741	239	7.5	484	15.1
1997	3	10-20	500	13-14	929	10	3.3	34	11.3
1999	28	98-225	436	54-69	783	133	4.8	274	9.8
TOTALS	116	*581-1186	.490	336-429	.783	747	6.4	1611	13.9

^{* –} includes 113 three-point FGs

NO. 7



ADAM HALUSKA - 1,578 (2005, 06, 07)

YEAR	GP	FG-FGA	FG%	FT-FTA	FT%	REB	AVG	PTS	AVG
2005	33	152-318	.478	105-130	.808	131	4.0	467	14.2
2006	34	149-357	.417	112-132	.848	159	4.7	474	13.9
2007	31	190-466	.408	167-192	.870	144	4.6	637	20.5
*CARFFR	98	491-1141	430	212-582	846	434	44	1578	16 1

^{* –} includes 212 three-point FGs



DEAN OLIVER - 1,561 (1998, 99, 00, 01)

YEAR	GP	FG-FGA	FG%	FT-FTA	FT%	REB	AVG	PTS	AVG
1998	31	79-211	374	96-126	762	78	2.5	274	8.8
1999	30	105-262	401	111-155	716	106	3.5	357	11.9
2000	30	125-339	369	118-154	766	87	2.9	408	13.6
2001	35	157-401	392	143-186	769	98	2.8	522	14.9
CAREER	126	<u>*466-1213</u>	384	468-621	751	369	2.9	1561	12.4

* – includes 161 three-point FGs

NO. 9



ANDRE WOOLF	RIDGE – 1,5	25 (1995, 96, 97))						
YEAR	GP	FG-FGA	FG%	FT-FTA	FT%	REB	AVG	PTS	AVG
1995	33	153-320	478	131-171	766	82	2.5	461	14.0
1996	32	150-320	469	97-132	735	103	3.2	419	13.1
1997	32	216-472	458	155-207	749	87	2.7	645	20.2
TOTALS	97	*519-1112	467	383-510	751	272	2.8	1525	15.7

* - includes 104 three-point FGs

NO. 10



DON NETZON -	- 1,522 (196	0, 61, 62)							
YEAR	GP	FG-FGA	FG%	FT-FTA	FT%	REB	AVG	PTS	AVG
1960	24	140-320	437	100-155	645	241	10.0	380	15.8
1961	24	197-377		176-268	656	258	10.8	570	23.7
1962	24	193-348		186-264	704	285	11.9	571	23.8
TOTALS	72	530-1045	507	462-687	.672	784	10.9	1522	21.2

NO. 11



GREG BRUNN	ER – 1,516 (2	(003, 04, 05, 06							
YEAR	GP	FG-FGA	FG%	FT-FTA	FT%	REB	AVG	PTS	AVG
2003	31	91-173	526	45-77	584	162	5.2	234	7.5
2004	29	123-224	549	64-115	557	239	8.2	316	10.9
2005	33	175-342	512	118-171	690	275	8.3	485	14.7
2006	34	164-361	454	141-203	695	314	9.2	481	14.1
TOTALS	127	553-1,100	503	368-566	.650	990	7.8	1,516	11.9

*- includes 42 three-point FGs

NO. 12



JEFF HORNER – 1,502 (2003, 04, 05, 06)											
YEAR	GP	FG-FGA	FG%	FT-FTA	FT%	REB	AVG	PTS	AVG		
2003	31	79-239		56-73	767	137	4.4	255	8.2		
2004	29	107-243	440	98-114	860	155	5.3	377	13.0		
2005	33	146-359	.407	85-108	787	148	4.5	463	14.0		
2006	30	126-331	381	85-114	746	123	4.1	407	13.6		
TOTALS	123	458-1,171	.391	324-409	.792	563	4.6	1,502	12.2		

*- includes 262 three-point FGs

NO. 13



ED HORTON -	1,372 (1986	, 87, 88, 89)							
YEAR	GP	FG-FGA	FG%	FT-FTA	FT%	REB	AVG	PTS	AVG
1986	29	44-104	423	22-48	458	116	4.0	110	3.8
1987	35	106-228	465	61-104	587	197	5.6	273	7.8
1988	34	160-301	532	65-117	556	213	6.3	385	11.3
1989	33	250-453	552	103-181	569	350	10.6	604	18.3
TOTALS	131	*560-1086	.516	251-450	.558	876	6.7	1372	10.5
* – includes on	e three-point FG								

NO. 14



BRUCE KING – 1,361 (1975, 76, 77)										
YEAR	GP	FG-FGA	FG%	FT-FTA	FT%	REB	AVG	PTS	AVG	
1975	26	134-299	448	30-41	732	228	8.8	298	11.5	
1976	29	241-477	505	57-71	803	292	10.0	539	18.6	
1977	25	198-419	473	128-170	753	332	13.3	524	21.0	
TOTALS	80	573-1195	.479	215-282	.762	852	10.7	1361	17.0	





JAMES MOSES	– 1,343 (19	89, 90, 91, 92)							
YEAR	GP	FG-FGA	FG%	FT-FTA	FT%	REB	AVG	PTS	AVG
1989	33	68-194	351	20-34	588	63	1.9	177	5.4
1990	28	120-337	356	102-143	713	80	2.9	365	13.0
1991	32	144-309	466	62-90	689	101	3.2	384	12.0
1992	30	148-365	406	90-109	826	105	3.5	417	13.9
TOTALS	123	*480-1205	.398	274-376	.729	349	2.8	1343	10.9

* – includes 109 three-point FGs

NO. 16



48 (1982, 8	0, 87, 88)							
GP	FG-FGA	FG%	FT-FTA	FT%	REB	AVG	PTS	AVG
30	91-205	444	49-63	778	43	1.4	231	7.7
32	84-158	532	23-29	793	11	0.3	191	6.0
35	135-289	467	59-77	766	75	2.1	389	11.1
34	135-275	491	96-122	787	72	2.1	437	12.9
131	*445-927	480	227-291	780	201	1.5	1248	9.5
	GP30323534	30 91-205 32 84-158 35 135-289 34 135-275 131 *445-927	GP FG-FGA FG% 30 91-205 .444 32 84-158 .532 35 135-289 .467 34 135-275 .491 131 *445-927 .480	GP FG-FGA FG% FT-FTA 30 91-205 .444 49-63 32 84-158 .532 23-29 35 135-289 .467 59-77 34 135-275 .491 96-122 131 *445-927 .480 227-291	GP FG-FGA FG% FT-FTA FT% 30 91-205 .444 49-63 .778 32 84-158 .532 23-29 .793 35 135-289 .467 59-77 .766 34 135-275 .491 96-122 .787 131 *445-927 .480 227-291 .780	GP FG-FGA FG% FT-FTA FT% REB 30 91-205 .444 49-63 .778 43 32 84-158 .532 23-29 .793 11 35 135-289 .467 59-77 .766 75 34 135-275 .491 96-122 .787 72 131 *445-927 .480 227-291 .780 201	GP FG-FGA FG% FT-FTA FT% REB AVG 30 91-205 .444 49-63 .778 43 1.4 32 84-158 .532 23-29 .793 11 0.3 35 135-289 .467 59-77 .766 75 2.1 34 135-275 .491 96-122 .787 72 2.1 131 *445-927 .480 227-291 .780 201 1.5	GP FG-FGA FG% FT-FTA FT% REB AVG PTS 30 91-205 .444 49-63 .778 43 1.4 231 32 84-158 .532 23-29 .793 11 0.3 191 35 135-289 .467 59-77 .766 75 2.1 389 34 135-275 .491 96-122 .787 72 2.1 437 131 *445-927 .480 227-291 .780 201 1.5 1248

*- includes 131 three-point FGs

NO. 17



KENYON MUR	RAY – 1,230	(1993, 94, 95, 9	6)						
YEAR	GP	FG-FGA	FG%	FT-FTA	FT%	REB	AVG	PTS	AVG
1993	32	77-182	423	55-95	579	130	4.1	215	6.7
1994	27	122-297	411	77-137	562	157	5.8	333	12.3
1995	33	141-307	459	71-120	592	139	4.2	379	11.5
1996	32	129-229	563	40-64	625	140	4.4	303	9.5
TOTALS	124	*469-1015	462	243-416	.584	566	4.6	1230	9.9

 * – includes 49 three-point FGs

NO. 18



KEVIN BOYLE	KEVIN BOYLE – 1,189 (1979, 80, 81, 82)												
YEAR	GP	FG-FGA	FG%	FT-FTA	FT%	REB	AVG	PTS	AVG				
1979	28	131-289	453	72-96	750	186	6.6	334	11.9				
1980	33	163-318	513	62-88	705	205	6.2	388	11.8				
1981	28	110-218	505	58-71	817	151	5.4	278	9.9				
1982	29	78-166	470	33-63	529	132	4.6	189	6.5				
TOTALS	118	482-991	.486	225-318	.708	674	5.7	1189	10.1				

NO. 19 (TIE)



DAVE GUNTH	ER – 1,188 (1 [.]	957, 58, 59)							
YEAR	GP	FG-FGA	FG%	FT-FTA	FT%	REB	AVG	PTS	AVG
1957	22	92-268	343	87-127	685	197	9.0	271	12.3
1958	22	169-377	448	97-141	688	225	10.2	435	19.8
1959	22	180-433	415	122-167	730	268	12.2	482	21.9
TOTAL	66	441-1078	409	306-435	.703	690	10.5	1188	18.0

NO. 19 (TIE)



BILL LOGAN – 1,188 (1954, 55, 56)										
YEAR	GP	FG-FGA	FG%	FT-FTA	FT%	REB	AVG	PTS	AVG	
1954	22	116-299	387	83-126	659			315	14.3	
1955	26	155-387	400	103-157	657	285	11.0	413	15.9	
1956	26	175-420	440	110-179	615	268	10.3	460	17.7	
TOTALS	74	446-1105	403	296-462	641	553	10.6	1188	16.1	





VAL BARNES –	1,181 (1991,	92, 93)

YEAR	GP	FG-FGA	FG%	FT-FTA	FT%	REB	AVG	PTS	AVG
1991	32	133-336	396	64-87	736	79	2.5	368	11.5
1992	30	116-267	435	81-94	862	100	3.3	344	11.5
1993	32	173-392	441	81-106	764	103	3.2	469	14.7
TOTALS	94	*422-995	424	226-287	787	282	3.0	1181	12.6

^{* –} includes 111 three-point FGs

NO. 22



AM WILLIAMS – 1,176 (1967, 68)												
YEAR	GP	FG-FGA	FG%	FT-FTA	FT%	REB	AVG	PTS	AVG			
1967	24	183-387	.473	178-232	767	225	9.4	544	22.6			
1968	25	219-475	461	194-265	732	273	10.9	632	25.3			
TOTALS	49	402-862	466	372-497	.794	498	10.2	1176	24.0			

NO. 23



OHN JOHNSON – 1,172 (1969, 70)													
YEAR	GP	FG-FGA	FG%	FT-FTA	FT%	REB	AVG	PTS	AVG				
1969	24	174-344	506	125-186	627	256	10.7	473	19.7				
1970	25	289-508	569	121-161	752	253	10.1	699	27.9				
TOTALS	49	463-852	543	246-347	.709	509	10.4	1172	23.9				

NO. 24



CHAD CALABI	HAD CALABRIA – 1,168 (1968, 69, 70)												
YEAR	GP	FG-FGA	FG%	FT-FTA	FT%	REB	AVG	PTS	AVG				
1968	25	138-324	425	72-108	667	115	4.6	348	13.9				
1969	24	125-283	442	91-117	778	99	4.1	341	14.2				
1970	25	181-330	548	117-146	801	139	5.6	479	19.1				
TOTALS	74	444-937	.474	280-371	.755	353	4.8	1169	15.8				

NO. 25 (TIE)



(EVIN KUNNERT – 1,145 (1971, 72, 73)													
YEAR	GP	FG-FGA	FG%	FT-FTA	FT%	REB	AVG	PTS	AVG				
1971	24	106-220	482	37-53	698	227	9.5	249	10.4				
1972	24	180-349	516	76-122	623	353	14.7	436	18.2				
1973	24	198-363	545	64-92	696	334	13.9	460	19.2				
TOTALS	72	484-932	519	177-267	.663	914	12.7	1145	15.9				

NO. 25 (TIE)



ROR HANZEN	– I,I45 (I98	U, & I , & Z , & 3)							
YEAR	GP	FG-FGA	FG%	FT-FTA	FT%	REB	AVG	PTS	AVG
1980	33	71-167	.425	43-73	589	67	2.0	185	5.6
1981	22	70-156		45-53	849	75	3.4	185	8.4
1982	25	117-237	494	64-93	699	102	4.1	299	12.0
1983	31	184-378	.453	98-129	760	166	5.4	476	15.4
TOTALS	111	*462-938	493	251-348	721	410	3.7	1145	10.3

^{* –} includes 10 three-point FGs





.HRIS KINGSB	IRIS KINGSBURY – 1,118 (1994, 95, 96)												
YEAR	GP	FG-FGA	FG%	FT-FTA	FT%	REB	AVG	PTS	AVG				
1994	27	65-195	333	46-56	821	71	2.6	220	8.2				
1995	33	169-423	.400	98-122	803	88	2.7	553	16.8				
1996	29	99-290	341	82-103	796	68	2.4	345	11.9				
TOTALS	89	*333-908	367	226-281	.804	227	2.5	1118	12.6				
* ' 226													

* – includes 226 three-point FGs

NO. 27 (TIE)



MICHAEL PAYNE – 1,118 (1982, 83, 84, 85)											
YEAR	GP	FG-FGA	FG%	FT-FTA	FT%	REB	AVG	PTS	AVG		
1982	27	126-270	467	56-81	691	201	7.4	308	11.4		
1983	31	118-288	410	94-127	744	233	7.5	330	10.6		
1984	28	99-210	471	62-90	689	188	6.7	260	9.3		
1985	31	92-203	.453	36-58	621	235	7.6	220	7.1		
TOTALS	117	435-971	.448	248-356	.697	857	7.3	1118	9.6		

NO. 29



KENNY ARNOL	.D – 1,112 (1	979, 80, 81, 82)						
YEAR	GP	FG-FGA	FG%	FT-FTA	FT%	REB	AVG	PTS	AVG
1979	19	22-57	386	6-16	375	21	1.1	50	2.6
1980	33	171-363	471	102-136	750	114	3.5	444	13.5
1981	28	131-303	.432	65-85	765	67	2.4	327	11.7
1982	29	100-237	.422	91-116	784	59	2.0	291	10.0
TOTALS	109	424-960		264-353	.748	261	2.4	1112	10.2

NO. 30



MATT GATENS — 1,103 (2009, 10, 11)												
YEAR	GP	FG-FGA	FG%	FT-FTA	FT%	REB	AVG	PTS	AVG			
2009	32	109-258	.422	75-83	904	121	3.8	345	10.8			
2010	32	125-338	370	84-101	832	138	4.3	392	12.3			
2011	29	118-299		76-87	874	71	2.4	366	12.6			
TOTALS	93	352-895	393	235-271	.867	330	3.5	1103	11.9			

NO. 31



CHARLES DAR	HARLES DARLING – 1,094 (1950, 51, 52)												
YEAR	GP	FG-FGA	FG%	FT-FTA	FT%	REB	AVG	PTS	AVG				
1950	19	67-212	316	41-65	623			175	9.2				
1951	22	139-376		80-120	667	387	17.6	358	16.3				
1952	22	204-489	417	153-218	702			561	25.5				
TOTALS	63	410-1077	.381	274-403	.680	387	17.6	1094	17.4				

NO. 32



FRED BROWN – 1,091 (1970, 71)													
YEAR	GP	FG-FGA	FG%	FT-FTA	FT%	REB	AVG	PTS	AVG				
1970	24	180-360	.500	69-86	802	91	3.8	429	17.9				
1971	24	268-535	.501	126-152	829	111	4.6	662	27.6				
TOTALS	48	448-895	501	195-238	819	202	4.2	1091	22.7				

NO. 33



RYAN BOWEN	- 1,090 (199	95, 96, 97, 98)							
YEAR	GP	FG-FGA	FG%	FT-FTA	FT%	REB	AVG	PTS	AVG
1995	33	58-110	527	35-59	593	148	4.5	151	4.6
1996	27	55-91	604	39-58	672	121	4.5	149	5.5
1997	29	120-217		93-135	689	264	9.1	343	11.8
1998	31	164-272	603	111-161	689	271	8.7	447	14.4
TOTALS	120	*397-690	575	278-413	.673	804	6.7	1090	9.1

*- includes 18 three-point FGs



PIERRE PIERCE - 1,072 (2002, 04, 05)

YEAR	GP	FG-FGA	FG%	FT-FTA	FT%	REB	AVG	PTS	AVG
2002	35	93-222	419	57-93	613	114	3.3	248	7.1
2004	29	174-364	478	108-188	574	164	5.7	468	16.1
2005	20	139-289	481	55-104	529	104	5.2	356	17.8
TOTALS	84	406-875	464	220-385	571	382	4.5	1,072	12.8

^{*-} includes 40 three-point FGs

NO. 35



YEAR	GP	FG-FGA	FG%	FT-FTA	FT%	REB	AVG	PTS	AVG
2001	35	89-198	449	78-108	722	133	3.8	264	7.5
2002	35	85-188	452	71-98	724	145	4.1	254	7.3
2003	31	115-258	446	93-129	721	161	5.2	339	10.9
2004	25	69-167	413	48-64	750	113	4.5	203	8.1
TOTALS	126	358-811	.441	290-399	.727	552	4.4	1060	8.4

NO. 36 (TIE)



REGGIE EVANS	– 1,054 (20	01, 02)							
YEAR	GP	FG-FGA	FG%	FT-FTA	FT%	REB	AVG	PTS	AVG
2001	35	155-326	583	218-346	630	416	11.9	529	15.1
2002	34	169-341		187-302	619	378	11.1	525	15.4
TOTALS	69	324-667	486	405-648	.625	794	11.5	1054	15.3

^{* –} includes one three-point FG

NO. 36 (TIE)



CARL CAIN – 1	,054 (1954, !	55, 56)							
YEAR	GP	FG-FGA	FG%	FT-FTA	FT%	REB	AVG	PTS	AVG
1954	22	106-248	427	71-119	597			283	12.9
1955	26	133-333	399	94-140	671	244	9.4	360	13.8
1956	26	165-403	.409	81-112	723	257	9.9	411	15.8
TOTALS	74	404-984	411	246-371	.663	501	9.6	1054	14.2

NO. 38



GERRY JONES	- 1,039 (196	5, 66, 67)							
YEAR	GP	FG-FGA	FG%	FT-FTA	FT%	REB	AVG	PTS	AVG
1965	24	140-323	433	57-90	633	234	9.8	337	14.0
1966	16	99-242	409	56-71	789	174	10.9	254	15.8
1967	24	169-367	461	110-154	714	257	10.7	448	18.6
TOTALS	64	408-932	.438	223-315	.708	665	10.4	1039	16.2

NO. 39



STEVE CARFIN	0 – 1,037 (1	981, 82, 83, 84))						
■ YEAR	GP	FG-FGA	FG%	FT-FTA	FT%	REB	AVG	PTS	AVG
1981	28	54-121	446	19-30	633	32	1.1	127	4.5
1982	29	100-178	562	45-65	692	52	1.8	245	8.4
1983	31	129-265	487	49-67	731	63	2.0	337	10.9
1984	28	136-293	464	56-74	757	67	2.4	328	11.7
TOTALS	116	*419-857	.489	169-236	.716	214	1.8	1037	8.9

^{*-} includes 30 three-point FGs






GEORGE PEEP	LES – 1,025 (1964, 65, 66)							
YEAR	GP	FG-FGA	FG%	FT-FTA	FT%	REB	AVG	PTS	AVG
1964	20	73-262	361	42-78	538	145	7.3	188	9.4
1965	24	156-305	511	97-157	618	249	10.3	409	17.0
1966	24	171-332	515	86-143	601	260	10.8	428	17.8
TOTALS	68	400-899	445	225-378	.595	654	9.6	1025	15.1

ALL-COLLEGE TOURNAMENT, OKL	AHOMA CITY, OF	K
1987-88	,	
Illinois State	L	88-89
Oral Roberts	W	126-94
ANTEATER CLASSIC, IRVINE, CA		
1986-87		
Portland	W	84-65
UC-Irvine	W	105-103
BIG TEN POSTSEASON TOURNAM	FNIT	
	ENI	
1997-98, Chicago, IL (5th seed)	1	((77
Michigan	L	00-//
1998-99, Chicago, IL (5th seed)		
Wisconsin	1	60-74
WISCOTISHT	L	00 / 1
1999-00, Chicago, IL (7th seed)		
Minnesota	W	81-78
MinnesotaMichigan State	L	65-75
2000-01, Chicago, IL (6th seed)		
Northwestern		
Ohio State		
Penn State	W	94-74
Indiana	W	63-61
2003 02 Indianantia IN (0th cood)		
2001-02, Indianapolis, IN (9th seed)	14/	97 72
PurdueWisconsin	VV	87-72
IndianaOhio State	vv	64-81
Ono State		0101
2002-03, Chicago, IL (9th seed)		
Ohio State	L	64-66
2003-04, Indianapolis, IN (4th seed)		
Michigan	L	70-79
2004-05, Chicago, IL (7th seed)		
Purdue		
Michigan State		71-69
Wisconsin	L	56-59
2005 Oc. In dispusable IN (2nd cood)		
2005-06, Indianapolis, IN (2nd seed)	14/	67.57
Minnesota Michigan State	VV	
Ohio State	VV	
UIIIO State	vv	0/-00
2006-07, Chicago, IL (4th seed)		
Purdue	L	55-74
2007-08, Indianapolis, IN (8th seed)		
Michigan	L	47-55
2008-09, Indianapolis, IN (8th seed)		
Michigan	L	45-73
2002 40 1 1'1!/04b cood)		
2009-10, Indianapolis (9th seed) Michigan	1	£3. £0
Michigan	L	
2010-11, Indianapolis (10th seed)		
Michigan State	1	61-66
Michigan State		01-00
CABRILLO CLASSIC, SAN DIEGO, C	۸.	
1978-79	.д	
Pennsylvania	W	87-84 (2 OT)
Stanford		83-68
Staniora	_ ''	03 00

CHAMINADE CLASSIC, CHAI	MINADE, HI	
1988-89	w	00.74
Eastern IllinoisSt. Louis	W W	89-71 83-80
UC-Riverside		
DAYTON CLASSIC, DAYTON,	ЛП	
1979-80	Un	
Mississippi State	W	81-62
Dayton	W	61-54
DIXIE CLASSIC, CHAPEL HIL	L, NC	
1956-57 North Carolina State	1	70-84
DePaul	L	72-73 (OT)
West Virginia	W	79-76
FAR WEST CLASSIC, PULLM	AN, WA	
1958-59	W	92.74
Wyoming Oregon State	vv	62-74 71-72
		7172
1962-63 Arizona	W	57 56
ArizonaOregonOregon State	vv W	57-30 67-48
Oregon State		57-64
1963-64	1	56 61
Colorado State Louisiana State		30-01 81-97
Washington State	L	74-66
-		
1974-75 Orogan State	1	60.07
Oregon State Wake Forest		71-97
Boston College	L	81-86
1985-86		
Tamna	W	54-45
Boston University	W	76-71
St. Joseph's	L	56-60
FIESTA CLASSIC, TEMPE, AZ	<u> </u>	
1980-81	•	
Cincinnati	W	69-64
Arizona State	L	88-96
GREAT ALASKA SHOOTOUT,	ANCHORAGE, AL	
1986-87	W	01.01
Alaska-Anchorage North Carolina State	VV	91-81 00.90 (OT)
Northeastern	W	103-80
		103 00
1995-96	14/	70.51
Ohio UniversityConnecticut	W	/8-5 l
Duke	vv L	81-88
		0.00
GUARDIANS (CBE) CLASSIC 2001-02, Iowa City, IA		
Maryland Eastern Shore Boston University	W	89-59
Boston University	W	90-61
2001-02, Kansas City, MO		
Memphis	W	75-71
Missouri	L	77-78
2005-06, Iowa City, IA		
Maryland-Eastern ShoreColgate	W	86-41
Colgate	W	73-51



W

W

104-58

79-59

1995-96 East Tennessee State

Colgate _

1996-97 Gramhling State	\ <i>\\</i>	02 72
Grambling State .aSalle	vv	95-73 65-60
	vv	05-00
1997-98		
Rice	W	81-52
Weber State	W	81-56
1998-99		
South Alabama	W	82-58
Detroit Mercy	W	61-60
1999-00		
	W	73-51
Texas Southern Ohio University	W	86-66
2000-01		
TennChattanooga	W	79-60
Tulsa	W	66-65
		
2001-02 Alahama Stato	W	72 61
Alabama StateSouthern Methodist	vv	/ 3-04 86_60
Journal Mediouist	vv	00-09
2002-03		
Montana State Southern Mississippi	W	65-44
Southern Mississippi	W	65-63
2003-04		
Eastern Washington	W	70-54
Northern Illinois	W	65-57
2004-05		
Centenary	W	88-53
UNC Greensboro	W	83-58
2005-06		
	W	75-59
Fairfield Valparaiso	W	72-59
2006-07		
Texas-Pan American	W	62-16
Coppin State	W	83-67
coppiii state	···	05 07
2007-08		(7.72.101
Louisiana-Monroe	L	6/-/2 (01
Eastern Illinois	W	57-45
HOLIDAY FESTIVAL, NEW Y	ORK, NY	
1959-60		
St. John's	W	91-84
NYU	W	80-75
Cincinnati	L	83-96
IKON COACHES VS. CANCE	R CLASSIC, NEW YORK C	ITY, NY
1999-00	-	
Connecticut	W	70-68
Stanford	L	58-/2
	LEXINGTON, KY	
KENTUCKY INVITATIONAL.	,	
-		
1962-63 Kentucky	L	69-94
KENTUCKY INVITATIONAL, 1962-63 Kentucky Oregon State	L	69-94 55-61
1962-63 Kentucky Dregon State	L	69-94 55-61
1962-63 Kentucky Dregon State KETTLE CLASSIC, HOUSTOI	L	69-94 55-61
1962-63 Kentucky	N, TX	55-61

LAS VEGAS INVITATIONAL, L	AS VEGAS, NV	
2008-09, Iowa City, IA	•	
Oakland University	W	66-57
SE Missouri State	W	75-41
2008-09, Las Vegas, NV		
	1	68-87
West Virginia Kansas State	W	65-63
LOBO CLASSIC, ALBUQUERQ	UE, NM	
1976-77	ı	92.06
New MexicoPittsburgh	V	103-80
LOS ANGELES CLASSIC, LOS A	ANGELES, CA	
1960-61	VA/	92 90 (4 OTc)
CaliforniaUSC	VV	83-80 (4 UIS)
UCLA		
1964-65	W	71.65
USC Utah	vv I	/1-03 88-97
Minnesota	L	76-74
1967-68		
Tennessee	W	64-59 (OT)
Wyoming	L	87-94 (2 OT)
St. Louis	W	80-// (01)
MAUI INVITATIONAL, MAUI,	HI	
1987-88		
Stanford	W	78-75
Kansas	W	100-81
Villanova	W	97-74
1996-97		
California	1	59-75
Louisiana State	 L	60-70
Chaminade	W	67-37
2004-05		
Louisville	W	76-71
Texas	''	
North Carolina	Ľ	92-106
NATIONAL INVITATION TOUR	NIA 14 PAIT	
NATIONAL INVITATION TOUR	KNAMENI	
PRESEASON		
1990-91	\A/	72 71
Temple (Iowa City, IA) Notre Dame (South Bend, IN)	vv L	68-77
POSTSEASON		
1994-95 DePaul (Moline, IL)	W	06-87
Ohio University (Iowa City, IA)		66-67
Penn State (Iowa City, IA)	L	64-67
1997-98		
Georgia (Iowa City, IA)	L	93-100
2001-02		
Louisiana State (Iowa City, IA)	L	61-63
2002 02		
2002-03 Valnaraiso (lowa City, IA)	W	67 KN
Valparaiso (Iowa City, IA) Iowa State (Ames, IA)	vv	02-00 5 4 -53
Georgia Tech (Iowa City, IA)	i	78-79
J		

2003-04 Saint Louis (St. Charles, MO)	_ L	69-70
NCAA TOURNAMENT 1954-55, Mideast Region, Evanston, IL		
Penn State	W	87_53
Marquette	_ vv _ W	86-81
Final Four, Kansas City, MO	_ vv	00-01
LaSalle	1	73-76
Colorado		54-75
1955-56, Mideast Region, Iowa City, IA		
Morehead State	_ W	97-83
Kentucky	_ W	89-77
Final Four, Evanston, IL		
Temple	_ W	83-76
San Francisco	_ L	71-83
1969-70, Mideast Region, Columbus, OH	ı	102 104
JacksonvilleNotre Dame	_ L	103-104
Notice Daille	_ vv	121-100
1978-79, Mideast Region, Bloomington, I Toledo		72-74
1979-80, East Region, Greensboro, NC (#5	Seed)	
VA Commonwealth	_ W	86-72
N.C. State	_ W	77-64
Philadelphia, PA		
Syracuse	_ W	88-77
Georgetown	_ W	81-80
F. 15 1 1. 1. 10		
Final Four, Indianapolis, IN		72.00
Louisville	_ L	_ /2-80
Purdue	_ L	_ 58-/5
1980-81, Midwest Region, Wichita, KS (#3 Wichita State	Seed)	56-60
Withita State		_ 30 00
1981-82, West Region, Pullman, WA (#6 S	eed)	
Northeast Louisiana	W	70-63
Idaho	L	67-69 (OT)
1982-83, Midwest Region, Louisville, KY (#7 Seed)	
Utah State	_ W	64-59
Missouri	_ W	77-63
Kansas City, MO		
Villanova	_ L	54-55
4004.05.W + D + C	"0.5 D	
1984-85, West Region, Salt Lake City, UT (F4 (2
Arkansas	_ L	_ 54-63
1985-86, Midwest Region, Minneapolis, N	MN (#11 Sood)	
North Carolina State		61-66
Not til Calolilla State	_	_ 0+-00
1986-87, West Region, Tucson, AZ (#2 See	d)	
Santa Clara	W	99-76
Santa Clara Texas-El Paso	W	84-82
Seattle, WA		. · · -
Oklahoma	W	93-91
Nevada-Las Vegas	L	81-84
<u> </u>		
1987-88, West Region, Los Angeles, CA (#		
Florida State Nevada-Las Vegas	_ W	102-98
	_W	104-86
Seattle, WA		
Arizona	_ L	79-99



1988-89, East Region, Provider	nce, RI (#4 Seed)	07 02
North Carolina State	WL	87-83 96-102 (2 0T
1990-91, Midwest Region, Min		
Fact Tannaccaa Stata	W/	76-73
Diike	WL	70-85
		, 0 03
1991-92, East Region, Greensb		00.03
lexas	WL	98-92
рике	L	02-75
1992-93, Southeast Region, Na		
Northeast Louisiana	WL	82-69
Wake Forest	L	78-84
1995-96, West Region, Tempe,	AZ (#6 Seed)	
George Washington	W	81-79
Arizona	WL	73-87
1006 07 W+ D C- + -	C:4 UT (#0 C 4)	
1996-97, West Region, Salt Lal Virginia	(e city, or (#8 Seea) W	73-60
Kentucky	WL	69-75
•		
1998-99, West Region, Denver,	, CO (#5 Seed)	77.64
Arkancac Arkancac	WW	//-64
	W	82-72
Phoenix, AZ	L	69.79
connecticut	L	00-70
2000-01, East Region, Long Isla		
Creighton	WL	69-56
Kentucky	L	79-92
2004-05, Austin Region, Indiar	appolic IN (#10 cood)	
	L	64-76
		0170
2005-06, Atlanta Region, Aubu	ırn Hills, MI (#3 seed)	
Northwestern State	L	63-64
PARADISE JAM, ST. THON	IAS, VIRGIN ISLANDS	
2006-07	,	
Toledo	W	78-65
Alabama	L	60-72
Villanova	L	60-89
2009-10		
	L	73-86
Alahama	W	55-47
Long Beach State	L	72-78
QUAKER CITY TOURNAME 1961-62	NT, PHILADELPHIA, PA	
	W	67-48
Pennsylvania	W	77-64
Villanova	L	56-69
QUEEN CITY TOURNAMEN	IT, BUFFALO, NY	
1957-58	W	72 (0
CUITEII (NT)	WW	/5-08 50 50
		30-32
RAINBOW CLASSIC, HON	OLULU, HI	
1969-70		
St. John's (NY)	L W	55-57
Hawaii	W	111-60
1975-76		
	W	98-75
/		
Arizona	W L	82-80

AA l l		(0.70/07)
Maryland Cornell (NY)	L	68-/0 (OT)
Lornell (NY)	W	59-56 (01)
Arkansas	W	/1-52
1994-95		
Duke	W	81-71
Hawaii		
Arkansas	L	92-101
2000-01		
Detroit	W	69-68
Tennessee		68-80
St. Louis	W	68-56
DEDEL DOUNDUD LACVE	AC NV	
REBEL ROUNDUP, LAS VEC	AS, NV	
1977-78 -		
Tennessee Nevada-Las Vegas	W	92-86
Nevada-Las Vegas	L	84-85
ROCHESTER CLASSIC, ROC	HESTER, NY	
1982-83	,	
James Madison	W	47-45
James MadisonSeton Hall	W	85-63
SAN JUAN CHRISTMAS SH	OOTOIIT CAN IIIAN DD	
SAN JUAN CRKISI MAS SR 1997-98	OUTOUT, SAN JUAN, PK	
Puerto Rico-Mayaguez	W	96-37
Southern Mississippi		87-58
St. Bonaventure		81-67
ot. Donaventure		01 07
SAN JUAN THANKSGIVING	SHOOTOUT, SAN JUAN.	. PR
1992-93	,	
	W	101-47
	v v	101 1/
Fastern Michigan	W	103-66
American University Eastern Michigan Southern Illinois	W	103-66 90-70
Eastern MichiganSouthern Illinois	WW	103-66 90-70
Eastern Michigan Southern Illinois	W	103-66 90-70
Southern IllinoisSOUTH PADRE ISLAND IN	W	103-66 90-70
Southern Illinois SOUTH PADRE ISLAND IN 2007-08, Iowa City, IA	/ITATIONAL	90-70
Southern IllinoisSOUTH PADRE ISLAND INV 2007-08, Iowa City, IA	/ITATIONAL	90-70
SOUTH PADRE ISLAND IN 2007-08, Iowa City, IA Florida Gulf Coast Maryland Eastern Shore	/ITATIONAL WWW	90-70
SOUTH PADRE ISLAND IN 2007-08, Iowa City, IA Florida Gulf Coast Maryland Eastern Shore 2007-08, South Padre Island, T)		90-70 62-49 65-48
Southern Illinois SOUTH PADRE ISLAND IN 2007-08, Iowa City, IA Florida Gulf Coast Maryland Eastern Shore 2007-08, South Padre Island, TX Bradley		90-70 62-49 65-48 56-67
SOUTH PADRE ISLAND IN 2007-08, Iowa City, IA Florida Gulf Coast Maryland Eastern Shore		90-70 62-49 65-48
Southern IllinoisSOUTH PADRE ISLAND INV 2007-08, Iowa City, IA Florida Gulf Coast Maryland Eastern Shore 2007-08, South Padre Island, TX Bradley Utah State		90-70 62-49 65-48 56-67
Southern Illinois SOUTH PADRE ISLAND IN 2007-08, Iowa City, IA Florida Gulf Coast Maryland Eastern Shore 2007-08, South Padre Island, T) Bradley		90-70 62-49 65-48 56-67
SOUTH PADRE ISLAND IN 2007-08, Iowa City, IA Florida Gulf Coast Maryland Eastern Shore 2007-08, South Padre Island, T) Bradley Utah State SUGAR BOWL TOURNAME 1968-69	WWWWW	90-70 62-49 65-48 56-67 62-75
Southern Illinois SOUTH PADRE ISLAND IN 2007-08, Iowa City, IA Florida Gulf Coast Maryland Eastern Shore 2007-08, South Padre Island, The Bradley Utah State SUGAR BOWL TOURNAME 1968-69 Houston	W	90-70 62-49 65-48 56-67 62-75
Southern Illinois SOUTH PADRE ISLAND IN 2007-08, Iowa City, IA Florida Gulf Coast	W	90-70 62-49 65-48 56-67 62-75
SOUTH PADRE ISLAND IN 2007-08, Iowa City, IA Florida Gulf Coast	W	90-70 62-49 65-48 56-67 62-75
SOUTH PADRE ISLAND IN 2007-08, Iowa City, IA Florida Gulf Coast	W	90-70 62-49 65-48 56-67 62-75 95-87 82-85
SOUTH PADRE ISLAND IN 2007-08, Iowa City, IA Florida Gulf Coast	W	90-70 62-49 65-48 56-67 62-75 95-87 82-85
SOUTH PADRE ISLAND IN 2007-08, Iowa City, IA Florida Gulf Coast	W	90-70 62-49 65-48 56-67 62-75 95-87 82-85
SOUTH PADRE ISLAND IN 2007-08, Iowa City, IA Florida Gulf Coast	W	90-70 62-49 65-48 56-67 62-75 95-87 82-85 77-75 68-86
SOUTH PADRE ISLAND IN 2007-08, Iowa City, IA Florida Gulf Coast	W	90-70 62-49 65-48 56-67 62-75 95-87 82-85 77-75 68-86
SOUTH PADRE ISLAND IN 2007-08, Iowa City, IA Florida Gulf Coast	W	90-70 62-49 65-48 56-67 62-75 95-87 82-85 77-75 68-86
SOUTH PADRE ISLAND IN 2007-08, Iowa City, IA Florida Gulf Coast	W	90-70 62-49 65-48 56-67 62-75 95-87 82-85 77-75 68-86
SOUTH PADRE ISLAND IN 2007-08, Iowa City, IA Florida Gulf Coast	W	90-70 62-49 65-48 56-67 62-75 95-87 82-85 77-75 68-86
SOUTH PADRE ISLAND IN 2007-08, Iowa City, IA Florida Gulf Coast	W	90-70 62-49 65-48 56-67 62-75 95-87 82-85 77-75 68-86
SOUTH PADRE ISLAND IN 2007-08, Iowa City, IA Florida Gulf Coast	W	90-70 62-49 65-48 56-67 62-75 95-87 82-85 77-75 68-86 7, FL 114-92 78-85
SOUTH PADRE ISLAND IN 2007-08, Iowa City, IA Florida Gulf Coast	W	90-70 62-49 65-48 56-67 62-75 95-87 82-85 77-75 68-86 7, FL 114-92 78-85



IOWA BASKETBALL YEARLY RECORD

			OVERALL GAMES				ВІ	G TEN GAME		
YEAR	СОАСН	W-L	НОМЕ	AWAY	IOWA AVG.	OPP. AVG.	W-L	RANK	IOWA AVG.	OPP. AVG.
1902 1903 1904 1905 1906 1907 1908	Ed Rule Fred Bailey Ed Rule John Chalmers Ed Rule John Griffith Ed Rule	10-2 4-3 6-2 6-8 11-5 5-5 10-6	3-0 3-1 2-1 3-1 6-1 3-1 6-3	7-2 1-2 4-1 3-7 5-4 2-4 4-3	32.3 22.6 23.4 24.9 36.5 32.9 33.3	21.1 11.9 25.0 27.9 21.0 26.5 26.9	did not co did not co did not co did not co did not co did not co did not co	ompete ompete ompete ompete ompete		
1909 1910 1911	John Griffith John Griffith Walter Stewart	8-7 11-3 9-4	4-1 6-1 4-1	4-6 5-2 5-3	27.1 24.4 22.8	18.2 13.8 18.6	1-5 2-2 2-2	8th T-5th T-5th	16.2 20.0 16.5	22.2 14.8 25.3
1912 1913 1914 1915 1916 1917 1918 1919 1920 1921	Walter Stewart Floyd Thomas Maury Kent Maury Kent Maury Kent Maury Kent Maury Kent Edwin Bannick James Ashmore James Ashmore	6-8 9-13 9-7 9-8 11-4 7-9 6-8 8-7 9-10 9-9	4-3 5-3 5-3 5-4 6-2 6-3 4-4 5-3 6-6 6-2	2-5 4-10 4-4 4-4 5-2 1-6 2-4 3-4 3-7	17.6 15.9 21.4 23.6 24.6 18.9 21.8 22.5 23.8 23.0	19.7 20.7 23.4 19.7 18.9 19.4 28.1 22.9 22.8 19.4	0-4 1-5 1-5 2-6 2-4 1-8 4-6 4-7 6-6 6-5	T-7th 8th 8th 7th 7th 9th 9th T-7th 6th T-6th	11.0 10.3 16.8 16.8 18.0 15.4 22.6 20.7 22.7 20.2	33.3 24.3 31.5 21.8 25.7 22.6 30.1 25.3 23.8 19.7
1922 1923 1924 1925 1926 1927 1928 1929 1930 1931	James Ashmore Sam Barry Rollie Williams Rollie Williams	11-7 13-2 7-10 6-10 12-5 9-8 6-11 9-8 4-13 5-12	6-3 8-1 5-5 4-5 9-0 6-4 4-6 7-2 3-7 3-6	5-4 5-1 2-5 2-5 3-5 3-4 2-5 2-6 1-6 2-6	25.6 27.9 23.4 24.6 22.5 28.3 29.9 29.1 29.1	20.5 18.5 26.2 24.0 21.1 26.4 33.8 28.2 30.1 27.3	5-6 11-1 4-8 5-7 8-4 7-5 3-9 5-7 did not co	5th T-1st 9th 7th T-1st T-4th T-7th 7th ompete 10th	23.9 27.8 24.3 24.6 20.8 28.3 29.8 27.6	23.0 18.8 28.3 22.9 21.4 26.8 36.9 29.8
1932 1933 1934 1935 1936 1937 1938 1939 1940 1941	Rollie Williams Rollie Williams Rollie Williams Rollie Williams Rollie Williams Rollie Williams Rollie Williams Rollie Williams	5-12 15-5 13-6 10-9 9-10 11-9 11-9 8-11 9-12	2-7 9-2 10-1 6-4 6-4 7-4 5-4 7-4 7-3 8-3	3-5 6-3 3-5 4-5 3-6 4-5 6-5 1-7 2-9 4-5	27.0 33.5 35.8 35.6 31.1 34.5 35.3 35.5 35.9 44.3	29.5 26.8 28.4 32.8 31.6 33.9 35.3 36.5 37.5	3-9 8-4 6-6 6-6 5-7 3-9 6-6 3-9 4-8	9th T-3rd T-5th 6th T-6th T-8th T-5th 10th 8th	28.2 30.3 33.1 34.3 29.4 31.3 34.8 34.8 37.3 43.3	30.2 29.9 31.9 33.2 32.1 36.9 34.3 38.3 40.7 44.8
1942 1943 1944 1945 1946 1947 1948 1949 1950	Rollie Williams Pops Harrison Bucky O'Connor	12-8 7-10 14-4 17-1 14-4 12-7 15-4 10-10 9-2 6-5	8-3 6-4 10-1 11-0 11-1 12-1 12-0 10-3 6-0 4-2	4-5 1-6 4-3 6-1 3-3 0-6 3-4 0-7 3-2 2-3	47.1 47.5 52.8 57.2 57.4 56.8 56.9 55.1 68.7 59.5	43.1 50.2 40.3 39.2 41.6 47.5 47.5 54.9 56.6 59.7	10-5 3-9 9-3 11-1 8-4 5-7 8-4 3-9 1-1 5-5	T-2nd 9th T-2nd 1st T-3rd T-6th 2nd 8th	48.1 44.6 50.3 49.3 50.5 54.3 53.6 50.8 56.0 58.4	43.2 52.5 42.8 40.4 45.8 52.3 51.0 62.8 60.0 61.1
1951 1952 1953 1954 1955 1956 1957 1958	Rollie Williams Bucky O'Connor	15-7 19-3 12-10 17-5 19-7 20-6 8-14 13-9	8-2 10-1 9-2 10-2 10-1 12-1 6-4 8-3	7-5 9-2 3-8 7-3 9-6 8-5 2-10 5-6	65.0 69.7 69.8 70.9 79.7 77.7 69.6 73.7	59.5 61.7 68.3 64.3 71.7 69.9 72.8 73.1	9-5 11-3 9-9 11-3 11-3 13-1 4-10 7-7	3rd 2nd 6th 2nd 1st 1st 8th 6th	65.4 72.4 69.8 73.1 81.6 80.9 70.8 74.3	58.5 64.4 70.6 65.9 74.8 69.9 73.9 75.3

IOWA BASKETBALL YEARLY RECORD

		(OVERALL GAMES		IOWA	ann.	В	IG TEN GAMES		000
YEAR	СОАСН	W-L	НОМЕ	AWAY	IOWA AVG.	OPP. AVG.	W-L	RANK	IOWA AVG.	OPP. AVG.
1959	Sharm Scheuerman	10-12	7-3	3-9	75.7	76.6	7-7	T-5th	81.3	80.3
1960	Sharm Scheuerman	14-10	8-3	6-7	73.0	71.0	6-8	T-6th	69.4	72.4
1961	Sharm Scheuerman	18-6	9-3	9-3	70.9	64.7	10-4	T-2nd	66.4	61.4
1962	Sharm Scheuerman	13-11 9-15	9-3 4-5	4-8	70.3	67.5 70.3	7-7	T-4th	70.8	71.5
1963 1964	Sharm Scheuerman Sharm Scheuerman	9-15 8-15	4-5 5-6	5-10 3-9	65.7 73.8	70.3 80.8	5-9 3-11	8th 9th	68.6 73.7	73.6 85.1
1965	Ralph Miller	14-10	8-3	6-7	83.8	78.1	8-6	5th	82.9	78.6
1966	Ralph Miller	17-7	12-0	5-7	82.5	74.6	8-6	T-3rd	80.8	79.8
1967	Ralph Miller	16-8	9-2	7-6	81.5	76.9	9-5	3rd	84.0	79.6
1968	Ralph Miller	16-9	10-2	6-7	75.2	71.9	10-4	T-1st	76.6	71.6
1969	Ralph Miller	12-12	10-2	2-10	84.4	79.9	5-9	T-8th	79.5	82.1
1970 1971	Ralph Miller Dick Schultz	20-5 9-15	11-1 6-6	9-4 3-9	98.7 81.1	87.0 82.8	14-0 4-10	1st T-7th	102.9 82.9	90.3 88.2
1971	Dick Schultz	11-13	9-3	2-10	80.0	80.7	5-9	1-7 (1) T-8th	80.3	79.7
1973	Dick Schultz	13-11	8-5	5-6	77.5	72.1	6-8	T-6th	77.7	77.0
1974	Dick Schultz	8-16	7-5	1-11	73.1	81.2	5-9	7th	74.1	81.7
1975	Lute Olson	10-16	7-5	3-11	73.0	80.6	7-11	7th	70.6	77.8
1976	Lute Olson	19-10	10-4	9-6	82.4	79.5	9-9	5th	80.7	81.8
1977	Lute Olson	20-7 12-15	12-2 8-5	8-5 4-10	80.4	75.3	12-6	4th	77.4	77.3
1978 1979	Lute Olson Lute Olson	20-8	11-3	9-5	74.3 77.4	73.4 66.5	5-13 13-5	8th T-1st	69.1 72.9	72.9 64.2
1979	Lute Olson	23-10	11-2	9-5 12-8	77.4	65.6	10-8	4th	67.9	66.6
1981	Lute Olson	21-7	12-2	9-5	74.8	64.4	13-5	2nd	70.2	64.8
1982	Lute Olson	21-8	12-1	9-7	65.4	58.2	12-6	T-2nd	62.4	56.7
1983	Lute Olson	22-9	11-3	11-6	69.7	62.5	11-7	T-2nd	67.1	62.6
1984	George Raveling	13-15	8-6	5-9	58.9	57.3	6-12	T-7th	54.9	56.8
1985 1986	George Raveling	21-11 20-12	16-3 11-2	5-8 9-10	70.2 73.6	58.8 65.7	10-8 10-8	5th 6th	66.9 72.7	61.8 65.9
1987	George Raveling Tom Davis	30-5	13-2	9-10 17-3	75.0 87.3	74.4	10-6 14-4	3rd	83.4	72.8
1988	Tom Davis	24-10	14-2	10-8	93.6	81.4	12-6	T-3rd	91.2	82.1
1989	Tom Davis	23-10	15-2	8-8	89.6	81.2	10-8	4th	86.6	84.4
1990	Tom Davis	12-16	11-5	1-11	75.4	80.1	4-14	T-8th	75.6	87.1
1991	Tom Davis	21-11	13-4	8-7	76.8	72.1	9-9	T-5th	73.2	72.9
1992 1993	Tom Davis Tom Davis	19-11 23-9	13-2 15-1	6-9 8-8	81.1 78.3	72.0 65.4	10-8 11-7	5th T-3rd	73.9 73.7	71.9 69.6
1994	Tom Davis	11-16	9-6	2-10	83.5	81.7	5-13	T-10th	80.6	84.5
1995	Tom Davis	21-12	13-5	8-7	83.6	74.6	9-9	T-7th	81.3	77.3
1996	Tom Davis	23-9	14-1	9-8	79.6	67.9	11-7	4th	74.1	67.6
1997	Tom Davis	22-10	14-2	8-8	72.3	63.7	12-6	T-2nd	69.7	62.2
1998	Tom Davis	20-11	11-5	9-6	80.2	67.5	9-7	T-5th	74.4	69.8
1999	Tom Davis	20-10	11-4	9-6	73.9	70.0	9-7	T-3rd	71.9	71.1
2000 2001	Steve Alford Steve Alford	14-16 23-12	9-4 12-4	5-12 11-8	68.8 74.1	71.6 70.5	6-10 7-9	T-7th T-6th	65.1 71.7	71.1 73.6
2001	Steve Alford	19-16	13-4	6-12	74.1	68.1	7-9 5-11	T-8th	67.4	70.9
2002	Steve Alford	17-14	11-7	6-7	69.1	66.5	7-9	T-8th	69.1	71.0
2004	Steve Alford	16-13	11-3	5-10	71.4	68.9	9-7	4th	71.0	69.6
2005	Steve Alford	21-12	13-3	8-9	72.9	67.3	7-9	7th	68.2	67.2
2006	Steve Alford	25-9	17-0	8-9	66.3	58.9	11-5	T-2nd	66.6	62.6
2007	Steve Alford	17-14	14-2	3-12	68.4	65.6	9-7	T-4th	67.0	66.9
2008 2009	Todd Lickliter Todd Lickliter	13-19 15-17	10-8 13-4	3-11 2-13	56.1 60.2	58.0 59.6	6-12 5-13	8th 10th	55.4 57.9	60.2 62.5
2009	Todd Lickliter	15-17 10-22	13-4 9-9	2-13 1-13	60.2	59.6 66.0	5-13 4-14	T-9th	57.9 57.9	62.5 66.9
2011	Fran McCaffery	11-20	8-8	2-9	67.2	68.1	4-14	10th	65.2	72.8
Totals		1,577-1,048	942-347	544-708			703-718			



IOWA BASKETBALL YEARLY STATISTICS

YEAR	PTSAVG.	FG-A	PCT	3-PT. FG	PCT	FT-A	PCT	REB-AVG	PF	AS	T0	BS	ST
2010-11	2084-67.2	766-1743	.439	146-465	.314	406-601	.676	1085-35.0	512	423	447	89	208
Opponents	2110-68.1	768-1749	.439	212-639	.332	362-489	.740	1045-33.7	551	466	445	106	215
2009-10	1937-60.5	675-1629	.414	239-753	.317	348-503	.692	1023-32.0	507	394	440	64	134
Opponents	2112-66.0	778-1696	.459	196-574	.341	360-505	.713	1019-31.8	524	439	349	109	214
2008-09	1927-60.2	650-1469	.442	258-709	.364	369-496	.744	928-29.0	537	375	401	68	152
Opponents	1908-59.6	682-1570	.434	199-563	.353	345-503	.686	943-29.5	540	384	355	84	171
2007-08	1794-56.1	616-1455	.423	222-640	.347	340-524	.649	1039-32.5	534	393	504	101	140
Opponents	1857-58.0	661-1635	.404	196-591	.332	339-496	.683	974-30.4	555	400	368	76	242
2006-07	2121-68.4	739-1684	.439	195-540	.361	448-602	.744	1027-33.1	562	451	417	102	211
Opponents	2035-65.6	737-1673	.441	204-573	.356	357-552	.647	1057-34.1	573	432	468	100	187
2005-06	2254-66.3	781-1811	.431	191-570	.335	501-706	.710	1285-37.8	517	502	506	167	225
Opponents	2003-58.9	732-1924	.380	210-661	.318	329-507	.649	1168-34.4	646	429	499	102	257
2004-05	2407-72.9	841-1831	.459	210-558	.376	515-745	.691	1198-36.3	618	501	476	174	247
Opponents	2221-67.3	791-1886	.419	209-599	.349	430-646	.666	1153-34.9	648	462	497	106	228
2003-04	2071-71.4	708-1538	.460	164-449	.365	491-731	.672	1099-37.9	541	440	472	132	208
Opponents	1998-68.9	699-1720	.406	203-606	.335	491-731	.672	993-34.2	632	447	396	97	212
2002-03	2141-69.1	746-1656	.450	146-503	.290	503-703	.716	1115-36.0	553	447	471	127	207
Opponents	2060-66.5	754-1785	.422	207-644	.321	345-506	.682	1016-32.8	632	451	421	117	229
2001-02	2541-72.6	872-1910	.457	208-552	.377	589-850	.693	1295-37.0	701	508	540	120	253
Opponents	2384-68.1	808-1913	.422	234-693	.338	534-751	.711	1105-31.6	733	468	512	114	252
2000-01	2593-74.1	815-1895	.430	210-573	.366	753-1068	.705	1351-38.6	783	474	520	83	191
Opponents	2469-70.5	832-1912	.435	223-658	.339	582-844	.690	1118-31.9	846	497	486	143	222
1999-00	2064-68.8	700-1711	.409	187-540	.346	477-706	.676	1043-34.8	678	388	424	55	206
Opponent	2149-71.6	728-1618	.450	164-492	.333	529-763	.693	1112-37.1	642	445	473	99	200
1998-99	2217-73.9	741-1602	.463	188-504	.373	547-780	.701	1047-34.9	544	455	532	80	268
Opponent	2099-70.0	749-1658	.452	218-579	.377	383-561	.683	934-31.1	650	465	529	77	258
1997-98	2486-80.2	878-1828	.480	218-543	.401	512-721	.710	1186-38.3	498	566	514	114	315
Opponent	2091-67.5	776-1805	.430	204-603	.338	335-512	.654	1010-32.6	645	453	555	105	258
1996-97	2314-72.3	813-1711	.475	184-464	.397	504-719	.701	1231-38.5	498	469	499	130	241
Opponent	2038-63.7	747-1787	.418	219-605	.362	325-506	.642	917-28.7	629	453	447	114	255
1995-96	2548-79.6	898-1871	.480	195-585	.333	557-777	.717	1296-40.5	571	567	525	84	284
Opponent	2172-67.9	794-1881	.422	214-661	.324	370-579	.639	1006-31.4	669	476	539	94	229
1994-95	2757-83.6	935-2034	.460	274-743	.369	613-865	.709	1213-36.8	587	555	492	95	365
Opponent	2460-74.6	936-1961	.477	203-595	.341	385-571	.674	1148-34.8	707	571	653	129	233
1993-94	2254-83.5	781-1754	.445	164-510	.322	528-807	.654	1118-41.4	477	477	495	76	303
Opponent	2207-81.7	839-1750	.479	203-524	.387	326-469	.695	992-36.7	640	538	521	115	247
1992-93	2507-78.3	886-1876	.472	103-323	.319	632-897	.705	1370-42.8	498	456	489	165	306
Opponent	2093-65.4	795-1930	.412	183-534	.343	320-491	.652	1015-31.7	690	460	513	99	264
1991-92	2433-81.1	858-1795	.478	105-350	.300	612-857	.714	1159-38.6	494	475	460	161	276
Opponent	2161-72.0	826-1908	.433	187-525	.356	322-491	.656	1079-36.0	677	461	537	102	224
1990-91	2457-76.8	867-1811	.479	134-330	.406	588-891	.660	1169-36.5	568	461	548	146	262
Opponent	2308-72.1	862-1890	.456	200-534	.375	384-576	.666	1083-33.8	720	536	583	95	249
1989-90	2112-75.4	746-1629	.458	89-312	.285	531-813	.653	1112-39.7	572	407	508	120	227
Opponent	2240-80.1	834-1738	.480	184-438	.420	392-589	.666	969-34.6	662	548	447	88	241
1988-89	2957-89.6	1092-2112	.517	126-357	.353	647-919	.704	1367-41.4	608	574	519	93	274
Opponent	2681-81.2	1041-2177	.478	201-502	.400	398-595	.669	1050-31.8	749	584	523	103	263
1987-88	3181-93.6	1141-2160	.528	188-453	.415	711-996	.714	1317-38.7	621	600	514	48	329
Opponent	2769-81.4	1114-2229	.500	189-478	.395	352-538	.654	1080-31.8	793	611	588	99	209
1986-87	3055-87.3	1140-2194	.520	147-382	.385	628-929	.676	1508-43.1	636	581	522	97	229
Opponent	2604-74.4	1005-2265	.444	192-501	.383	402-598	.672	1104-31.5	803	565	521	100	231
1985-86 Opponent	2355-73.6 2102-65.7	955-1874 825-1792	.510 .460			445-646 452-641	.689 .705	1121-35.0 1022-31.9	637 588	551 447	476 543	78 78	271 219

198 I

2012 IOWA BASKETBALI

IOWA BASKETBALL YEARLY STATISTICS

	- 1/2		100000	12-12		WATTERST CALL	Transfer Course			************			0
YEAR	PTSAVG.	FG-A	PCT	3-PT. FG	PCT	FT-A	PCT	REB-AVG	PF	AS	TO	BS	ST
1984-85 Opponent	2246-70.2 1881-58.8	895-1856 767-1826	.482 .420			455-678 346-508	.671 .681	1325-41.4 1080-33.8	563 647	600 396	443 470	123 61	289 223
1983-84 Opponent	1648-58.9 1605-57.3	658-1425 650-1410	.462 .465			332-505 305-445	.657 .685	959-34.3 881-31.5	475 507	389 370	407 412	104 61	202 210
1982-83 Opponent	2161-69.7 1939-62.5	840-1775 782-1721	.473 .454	44-105 35-92	.419 .380	437-649 340-492	.673 .691	1121-36.2 1117-36.0	524 605	497 409	354 453	152 86	210 163
1981-82 Opponent	1896-65.4 1688-58.2	743-1568 668-1525	.474 .438			410-607 352-499	.675 .705	1061-36.6 965-33.3	515 566	445 319	379 426	82 80	193 160
1980-81 Opponent	2095-74.8 1802-64.4	829-1760 733-1594	.471 .460			437-607 336-514	.720 .654	1153-41.2 987-35.3	526 588	457 383	397 456	45 101	200 178
1979-80 Opponent	2409-73.0 2164-65.6	942-1922 885-1885	.490 .469			525-744 394-559	.706 .705	1215-36.8 1149-34.8	579 689	519 482	436 540	75 131	203 180
1978-79 Opponent	2168-77.4 1863-66.5	834-1760 740-1672	.474 .443			500-682 383-570	.733 .672	1106-39.5 1121-40.0	589 630	422 356	N/A N/A	N/A N/A	N/A N/A
1977-78 Opponent	2007-74.3 1982-73.4	794-1718 789-1712	.462 .461			419-612 404-606	.685 .667	1146-42.4 1096-40.6	566 601	414 392	N/A N/A	N/A N/A	N/A N/A
1976-77 Opponent	2172-80.4 2034-75.3	818-1864 792-1841	.439 .430			536-732 450-608	.732 .740	1262-46.7 1187-44.0	596 647	418 344	N/A N/A	N/A N/A	N/A N/A
1975-76 Opponent	2391-82.4 2305-79.5	992-2017 940-1938	.492 .485			407-607 425-568	.670 .748	1240-42.8 1126-38.8	578 610	568 446	N/A N/A	N/A N/A	N/A N/A
1974-75 Opponent	1898-73.0 2096-80.6	787-1854 865-1869	.425 .463			324-519 366-522	.624 .701	1204-46.3 1218-46.9	523 538	339 381	N/A N/A	N/A N/A	N/A N/A
1973-74 Opponent	1754-73.1 1948-81.2	740-1653 788-1655	.448 .476			372-530 372-530	.631 .702	999-41.7 1099-45.8	531 476	N/A N/A	N/A N/A	N/A N/A	N/A N/A
1972-73 Opponent	1860-77.5 1730-72.1	773-1736 699-1575	.445 .417			314-476 332-474	.660 .700	1186-49.4 1057-44.0	466 462	N/A N/A	N/A N/A	N/A N/A	N/A N/A
1971-72 Opponent	1936-80.7 1920-80.0	766-1685 721-1658	.455 .435			404-576 478-684	.701 .699	1162-48.4 1072-44.7	503 442	N/A N/A	N/A N/A	N/A N/A	N/A N/A
1970-71 Opponent	1948-81.2 1987-82.8	760-1735 754-1595	.438 .473			428-573 479-696	.747 .688	1063-44.3 1115-46.5	502 432	N/A N/A	N/A N/A	N/A N/A	N/A N/A
1969-70 Opponent	2025-84.4 2176-87.0	726-1547 860-1811	.470 .474			549-704 456-633	.780 .720	1102-44.1 1056-42.4	482 522	N/A N/A	N/A N/A	N/A N/A	N/A N/A
1968-69 Opponent	2025-84.4 1918-79.9	726-1547 747-1624	.470 .460			573-743 424-620	.771 .684	1058-44.1 1006-41.2	467 529	N/A N/A	N/A N/A	N/A N/A	N/A N/A
1967-68 Opponent	1879-75.1 1797-71.5	691-1630 690-1636	.423 .421			497-689 417-626	.721 .666	906-36.2 956-38.2	492 519	N/A N/A	N/A N/A	N/A N/A	N/A N/A
1966-67 Opponent	1956-81.5 1846-76.9	726-1577 736-1611	.460 .457			504-683 374-555	.737 .674	901-37.5 876-36.5	451 513	N/A N/A	N/A N/A	N/A N/A	N/A N/A
1965-66 Opponent	1980-82.5 1790-74.6	762-1689 672-1478	.451 .455			456-644 446-644	.708 .692	1044-43.5 920-38.3	505 514	N/A N/A	N/A N/A	N/A N/A	N/A N/A
1964-65 Opponent	2010-83.7 1797-74.8	757-1675 685-1486	.452 .467			496-721 427-661	.688 .646	911-38.0 799-33.3	528 522	N/A N/A	N/A N/A	N/A N/A	N/A N/A
1963-64 Opponent	1698-73.7 1858-80.7	633-1677 704-1672	.377 .421			432-643 450-669	.672 .673	922-40.1 1025-44.6	521 528	N/A N/A	N/A N/A	N/A N/A	N/A N/A
1962-63 Opponent	1577-65.7 1688-70.3	591-1563 655-1514	.378 .432			395-599 378-580	.658 .651	832-34.7 1035-43.1	452 478	N/A N/A	N/A N/A	N/A N/A	N/A N/A
1961-62 Opponent	1687-70.3 1619-67.4	636-1553 591-1483	.409 .389			415-639 437-629	.649 .694	919-38.3 910-37.9	476 481	N/A N/A	N/A N/A	N/A N/A	N/A N/A
1960-61 Opponent	1701-70.9 1552-64.6	652-1523 593-1557	.428 .380			397-620 366-533	.640 .686	978-40.8 865-36.0	413 456	N/A N/A	N/A N/A	N/A N/A	N/A N/A
1959-60 Opponent	1753-73.0 1704-71.0	681-1644 554-1560	.414 .355			391-582 396-559	.671 .704	957-39.9 744-31.0	454 482	N/A N/A	N/A N/A	N/A N/A	N/A N/A



IOWA BASKETBALL YEARLY STATISTICS

YEAR	PTSAVG.	FG-A	PCT	3-PT. FG	PCT	FT-A	PCT	REB-AVG	PF	AS	TO	BS	ST
1958-59 Opponent	1521-76.1 1529-76.5	573-1510 598-1547	.379 .386			375-548 343-495	.684 .692	941-47.1 902-45.1	354 405	N/A N/A	N/A N/A	N/A N/A	N/A N/A
1957-58 Opponent	1622-73.7 1608-73.1	623-1619 629-1637	.385 .384			376-568 350-531	.662 .659	885-40.2 880-40.0	350 427	N/A N/A	N/A N/A	N/A N/A	N/A N/A
1956-57 Opponent	1532-69.6 1578-71.7	592-1622 587-1541	.365 .381			348-605 404-606	.575 .666	787-35.8 817-37.1	409 425	N/A N/A	N/A N/A	N/A N/A	N/A N/A
1955-56 Opponent	2020-77.7 1818-69.9	731-1903 679-1852	.384 .367			558-824 460-763	.684 .603	1196-54.4 1151-52.3	478 491	N/A N/A	N/A N/A	N/A N/A	N/A N/A
1954-55 Opponent	1776-80.7 1579-70.8	648-1662 537-1593	.389 .336			480-742 505-786	.646 .642	N/A N/A	460 454	N/A N/A	N/A N/A	N/A N/A	N/A N/A
1953-54 Opponent	1559-70.8 1415-64.3	538-1435 478-1411	.375 .338			483-768 459-723	.629 .635	N/A N/A	490 502	N/A N/A	N/A N/A	N/A N/A	N/A N/A
1952-53 Opponent	1535-69.8 1503-68.3	523-1602 548-1654	.325 .331			513-813 407-658	.631 .633	N/A N/A	433 530	N/A N/A	N/A N/A	N/A N/A	N/A N/A
1951-52 Opponent	1535-69.8 1358-61.7	566-1663 532-1672	.340 .318			403-609 294-503	.662 .584	N/A N/A	439 567	N/A N/A	N/A N/A	N/A N/A	N/A N/A
1950-51 Opponent	1430-65.0 1310-59.6	536-1728 503-1598	.310 .315			242-358 206-304	.597 .596	1134-51.6 782-35.6	459 525	N/A N/A	N/A N/A	N/A N/A	N/A N/A
1949-50 Opponent	1410-64.1 1290-58.6	534-1736 490-1619	.308 .303			231-342 195-310	.597 .614	N/A N/A	406 447	N/A N/A	N/A N/A	N/A N/A	N/A N/A
1948-49 Opponent	1102-55.1 1098-54.9	404-1638 403-1504	.246 .268			202-292 186-294	.612 .581	N/A N/A	430 422	N/A N/A	N/A N/A	N/A N/A	N/A N/A
1947-48 Opponent	1082-57.0 902-47.4	407-1470 330-1359	.277 .243			180-268 178-242	.671 .735	N/A N/A	378 400	N/A N/A	N/A N/A	N/A N/A	N/A N/A
1946-47 Opponent	1080-56.8 903-47.5	410- N/A N/A- N/A	N/A N/A			178-260 N/A	.684 N/A	N/A N/A	N/A N/A	N/A N/A	N/A N/A	N/A N/A	N/A N/A
1945-46 Opponent	1034-57.4 749-41.6	390- N/A 270- N/A	N/A N/A			200-254 171-209	.787 .818	N/A N/A	334 367	N/A N/A	N/A N/A	N/A N/A	N/A N/A
1944-45 Opponent	1030-57.2 706-39.2	408- N/A 274- N/A	N/A N/A			150-214 136-159	.700 .855	N/A N/A	251 309	N/A N/A	N/A N/A	N/A N/A	N/A N/A
1943-44 Opponent	951-52.8 695-38.6	392- N/A 285- N/A	N/A N/A			132-167 114-125	.790 .912	N/A N/A	219 224	N/A N/A	N/A N/A	N/A N/A	N/A N/A
1942-43 Opponent	807-47.4 802-47.1	305- N/A 330- N/A	N/A N/A			97-197 123-142	.492 .866	N/A N/A	231 230	N/A N/A	N/A N/A	N/A N/A	N/A N/A
1941-42 Opponent	942-47.1 862-43.1	367- N/A 342- N/A	N/A N/A			100-208 132-178	.480 .741	N/A N/A	261 254	N/A N/A	N/A N/A	N/A N/A	N/A N/A
1940-41 Opponent	886-44.3 786-39.3	344- N/A 296- N/A	N/A N/A			149-198 131-194	.752 .675	N/A N/A	285 285	N/A N/A	N/A N/A	N/A N/A	N/A N/A
1939-40 Opponent	753-35.9 789-37.8	294- N/A 302- N/A	N/A N/A			145-165 127-185	.879 .686	N/A N/A	278 292	N/A N/A	N/A N/A	N/A N/A	N/A N/A
1938-39 Opponent	674-35.5 694-36.5	247- N/A 272- N/A	N/A N/A			101-180 122-140	.561 .871	N/A N/A	232 236	N/A N/A	N/A N/A	N/A N/A	N/A N/A
1937-38 Opponent	743-35.4 732-34.9	286- N/A 275- N/A	N/A N/A			122-171 143-182	.713 .786	N/A N/A	280 243	N/A N/A	N/A N/A	N/A N/A	N/A N/A
1936-37 Opponent	689-34.5 677-33.9	254- N/A 252- N/A	N/A N/A			121-181 144-173	.669 .832	N/A N/A	252 227	N/A N/A	N/A N/A	N/A N/A	N/A N/A
1935-36 Opponent	590-31.0 600-31.5	218-N/A 222-N/A	N/A N/A			124-154 128-156	.805 .821	N/A N/A	240 225	N/A N/A	N/A N/A	N/A N/A	N/A N/A
1934-35 Opponent	638-33.6 623-32.8	242-N/A 251-N/A	N/A N/A			122-154 112-121	.792 .926	N/A N/A	202 234	N/A N/A	N/A N/A	N/A N/A	N/A N/A
1933-34 Opponent	681-35.8 539-28.3	262-N/A 200-N/A	N/A N/A			93-157 55-139	.592 .396	N/A N/A	205 199	N/A N/A	N/A N/A	N/A N/A	N/A N/A

Season Team totals not available prior to 1934 | Three-Point Field Goals were established in 1982-83, then discontinued until 1986-87 | N/A = Not Available

ALL-TIME COACHING RECORDS

RANKED ACCORDING	TO TOTAL TICTORIES	OVERALL		BIG TEN	
NAME	YEARS	W-L	PCT.	W-L	PCT.
Tom Davis	1987-99	269-140	.658	125-105	.543
Lute Olson	1975-83	168-90	.651	92-70	.568
Steve Alford	1999-07	152-106	.589	61-67	.477
Rollie Williams	1930-42, 51	139-131	.515	69-92	.429
Bucky O'Connor*	1950, 52-58	114-59	.659	71-41	.634
Pops Harrison*	1943-50	98-42	.700	48-38	.558
Ralph Miller	1965-70	95-51	.651	54-30	.643
Sharm Scheuerman	1959-64	72-69	.511	38-46	.452
Sam Barry	1923-29	62-54	.534	43-41	.512
George Raveling	1984-86	54-38	.587	26-28	.481
Maury Kent	1914-18	42-36	.538	10-29	.256
Dick Schultz	1971-74	41-55	427	20-36	.357
Todd Lickliter	2007-2010	38-58	.396	15-39	.278
Ed Rule	1902, 04, 06, 08	37-15	712	0-0	.000
James Ashmore	1920-22	29-26	527	17-17	.500
John Griffith	1907, 09-10	24-15	.615	3-7	.300
Walter Stewart	1911-12	15-12	.556	2-6	.250
Fran McCaffery	2010-	11-20	.355	4-14	.222
Floyd Thomas	1913	9-13	.409	1-5	.167
Edwin Bannick	1919	8-7	.533	4-7	.364
John Chalmers	1905	6-8	.429	0-0	.000
Fred Bailey	1903	4-3	.571	0-0	.000
TOTALS		1577-1048	.601	703-718	.495

















STEVE ALFORD

TOM DAVIS

POPS HARRISON

FRAN MCAFFERY

RALPH MILLER

BUCKY O'CONNOR

LUTE OLSON

ROLLIE WILLIAMS

RANKED ACCORDING TO OVERALL GAME WINNING PERCENTAGE

		OVERALL		BIG TEN	
NAME	YEARS	W-L	PCT.	W-L	PCT.
Ed Rule	1902, 04, 06, 08	37-15	.712	0-0	.000
Pops Harrison*	1943-50	98-42	.700	48-38	.558
Bucky O'Connor*	1950, 52-58	114-59	.659	71-41	.634
Tom Davis	1987-99	269-140	.658	125-105	.543
Lute Olson	1975-83	168-90	.651	92-70	.568
Ralph Miller	1965-70	95-51	.651	54-30	.643
John Griffith	1907, 09-10	24-15	.615	3-7	.300
Steve Alford	1999-07	152-106	.589	61-67	.477
George Raveling	1984-86	54-38	.587	26-28	.481
Fred Bailey	1903	4-3	.571	0-0	.000
Walter Stewart	1911-12	15-12	.556	2-6	.250
Maury Kent	1914-18	42-36	.538	10-29	.256
Sam Barry	1923-29	62-54	.534	43-41	.512
Edwin Bannick	1919	8-7	.533	4-7	.364
James Ashmore	1920-22	29-26	.527	17-17	.500
Rollie Williams	1930-42,51	139-131	515	69-92	.429
Sharm Scheuerman	1959-64	72-69	511	38-46	.452
John Chalmers	1905	6-8	.429	0-0	.000
Dick Schultz	1971-74	41-55	.427	20-36	.357
Floyd Thomas	1913	9-13	.409	1-5	.167
Todd Lickliter	2007-2010	38-58	.396	15-39	.278
Fran McCaffery	2010-	11-20	.355	4-14	.222
TOTALS		1577-1048	.601	703-718	.495

^{*}Both Pops Harrison and Bucky O'Connor coached 11 games in 1949-50.



The Hawkeye Visions Endowment Program: Hawkeye Visions, is an on-going campaign, which seeks to create endowed scholarships for all starting positions in UI athletics. The program currently includes 124 fully endowed scholarships, 57 partially endowed scholarships, 25 scholarships that are in development and approximately 35 documented future scholarship gifts. The following scholarships will be awarded for the 2011-12 academic year.

VISIONARY LEVEL SCHOLARSHIPS

Beth and Bob Allsop Point Guard Scholarship

Ray Carlson Lineman Scholarship

Fritz and Mary Lee Duda Hawkeye Spirit Scholarships

Mark Falb Quarterback Scholarship Bill and John Fenton Football Scholarship

George C. and Nora Foerstner Memorial Football Scholarships

Russ and Ann Gerdin Family Football Scholarships

Russ and Ann Gerdin Family Men's Basketball Scholarships Russ and Ann Gerdin Family Women's Basketball Scholarship

Russ and Ann Gerdin Family Wrestling Scholarship

Russ and Ann Gerdin Family Athletic Scholarship

Leonard A. and Marlene S. Hadley Center Football Scholarship Robert G. and Annalee Jacoby Hockridge Wrestling Scholarship

Jim and Rhonda Juhlin Men's Basketball Scholarship

Gus and Theo Mastrogany End Scholarship

Robert W. and Jean C. Ottilie Athletic Scholarship

John and Peg Slusher Softball Catcher Scholarship

Arthur E. Stanley Football Scholarships Dale L. Tieden Football Scholarships

Jim and Susan Woods Offensive Lineman Scholarship

LEADERSHIP LEVEL SCHOLARSHIPS

Dr. C.F. "Larry" and Lois Barrett Football Scholarship Micheal and Patricia Beal Women's Basketball Scholarship

John and Ruth Beckman Scholarships

P. Sue Beckwith, M.D., Women's Basketball Scholarship

P. Sue Beckwith, M.D., Rowing Scholarship

Warren and Harriet Berman Family Football Scholarship

Warren and Harriet Berman Family Men's Basketball Scholarship

Mike Boddicker Baseball Scholarship

Lester Bookey Memorial Scholarship

Patty and Tom Buroker Football Scholarship

Tom and Lori Cardella Football Scholarship

B. W. "Wayne" Carpenter Football Scholarship

Carver Scholarship/Slater Award

Gene and Jennie Clay Football Scholarship

John and Mary Ann Colloton Men's Basketball Scholarship

John and Mary Ann Colloton Football Scholarship

John and Mary Ann Colloton Women's Basketball Scholarship

John and Mary Ann Colloton Wrestling Scholarship

Catherine Nacke Cooper Men's Basketball Scholarship

Tom and Shari Davis Men's Basketball Manager Scholarship

Doran Family Gymnastics Scholarship

C. W. "Bump" Elliott Football Scholarship

Dr. Brent and Ellen Feller Men's Basketball Scholarship

John Ferentz Memorial Football Scholarship

Hayden Fry Captain's Scholarship

Eugene and Pat Gauron Women's Tennis Scholarship

Al Grady Memorial Football Scholarship

Donald W. and Marilyn Heineking Baseball Scholarship Donald W. and Marilyn Heineking Football Scholarship

Donald W. and Marilyn Heineking Men's Cross Country/Track Scholarship

Donald W. and Marilyn Heineking Men's Basketball Manager's Scholarship

Donald W. and Marilyn Heineking Softball Scholarship

Donald W. and Marilyn Heineking Volleyball Scholarship Donald W. and Marilyn Heineking Women's Basketball Scholarship

Donald W. and Marilyn Heineking Wrestling Scholarship

Theo and Glenda Hitchens Football Scholarship

Theo and Glenda Hitchens Men's Basketball Scholarship

James Hoak Men's Golf Scholarship

Iowa Style Wrestling Scholarship

Richard O. Jacobson Football Scholarship Johnson County I-Club Football Scholarship

Johnson County I-Club Wrestling Scholarship

Bud and Georgia Johnson Women's Basketball Scholarship

Nile Kinnick Leadership Scholarship Nile Kinnick Memorial Scholarships

Nile Kinnick Scholarship for Women

Ron and Carol Kirchhoff Men's Basketball Scholarship

W. A. Krause Football Scholarship

Gary Kurdelmeier Wrestling Scholarship Robert and Dorothy Lee Scholarship

Jack and Ailene Liechty Men's Golf Scholarship

Jack and Ailene Liechty Football Scholarship

Jack and Ailene Liechty Men's Basketball Scholarship

Jack and Ailene Liechty Women's Basketball Scholarship Linn County I-Club Football Scholarship

Brad and Anne Lohaus Men's Basketball Scholarship

Paul Mason Memorial Scholarship

Bob and Jo Lynne Meskimen Family Football Scholarship

Terry and Susan Mulligan Football Scholarship

Terry and Susan Mulligan Men's Swimming Scholarship Bucky O'Connor Men's Basketball Scholarship

Bucky O'Connor Men's Golf Scholarship Dennis and Donna Oldorf Athletic Scholarship

Robert and Ruth Olson Football Scholarship

Bob and Dorothy Otto Football Scholarship

Dave Paulson Baseball Scholarship

Whitey and Grace Piro Football Scholarship

William and Kav Pitlik Wrestling Scholarship

William and Kay Pitlik Football Scholarships

William and Kay Pitlik Softball Scholarship

William and Kay Pitlik Women's Basketball Scholarship

William and Kay Pitlik Field Hockey Scholarship

Polk County I-Club Football Scholarship Polk County I-Club Softball Scholarship

Bob Root Memorial Football Scholarship

Stella Wolff Sanford Women's Scholarship

John and Dorothy Sill Wrestling Scholarship

Roland and Esther Smith Men's Athletic Scholarships Roland and Esther Smith Women's Athletic Scholarships

Barbara G. and Professor Ralph I. Stephens Women's

Basketball Scholarship

Marshall Stewart Athletic Scholarship

Dennis and Janice Oliver Strang Football Scholarship

Chris Street Memorial Men's Basketball Scholarship

John Streif Men's Basketball Scholarship

Ben Trickey Memorial Scholarship

Raymond K. and Susan K. Vawter Football Scholarship

W. David Ward Football Scholarship Earl and Edna Yoder Football Scholarship

THE HAWKEYE VISIONS ENDOWMENT PROGRAM: INVESTING IN A WINNING FUTURE!

To make a scholarship gift or for more information about the Hawkeye Visions Endowment Program, please contact Sloane Tyler, Director of Development, (319) 467-3401 or (800) 648-6973. The UI Foundation is the preferred channel of support for private contributions to all areas of The University of Iowa.

REQUIRED GIFT LEVELS

Visionary Level Scholarship Level \$400,000 Leadership Level Scholarship Level \$200,000 Sustaining Level Scholarship Level \$50,000

IOWA CITY - CORALVILLE DIRECTORY

AIR TRANSPORTATION FROM EASTERN	IOWA AIRPORT
Allegiant Air	702-505-8888
American Eagle	800-433-7300
Delta	800-221-1212
United	800-241-6522

HOTELS/MOTELS	
Alexis Park Inn and Suites, 1165 S. Riverside Drive, Iowa City	337-8665
Amana Colonies Holiday Inn, I-80, Exit 225, Amana	688-1175
Americinn, 2597 Holiday Road, Coralville	625-2400
Baymont Inn & Suites, 200 6th Street, Coralville	337-9797
Best Western Cantebury Inn, 704 1st Ave., Coralville	351-0400
Big Ten Inn, 707 1st Ave., Coralville	351-6131
Candlewood Suites, 2491 Holiday Road, Coralville	625-2200
Clarion Highlander Hotel & Conference Center, 2525 N. Dodge St., Iowa City	354-2000
Comfort Inn and Suites, 2431 James Street, Coralville	338-3400
Comfort Inn, 209 9th St., Coralville	351-8144
Country Inn and Suites by Carlson, 2571 Heartland Place, Coralville	545-8464
Days Inn, Hwy. 6 West, Coralville	354-4400
Fairfield Inn, 214 9th Street, Coralville	337-8382
Hampton Inn, 1200 1st Ave., Coralville	351-6600

Heartland Inn, 87 2nd Street, Coralville	351-8132
Holiday Inn Amana Colonies, I-80 Exit 225, Williamsburg	668-1175
Holiday Inn Express, 970 25 th Ave., Coralville	625-5000
Holiday Inn, 1200 1st Ave., Coralville	351-5049
Hotel Vetro Studio Suites, 201 S. Linn St., Iowa City, IA	337-4961
Iowa House Hotel, Madison & Jefferson St., Iowa City	335-3513
Marriott Hotel and Conference Center, 300 East 9th Street, Coralville	688-4000
Motel 6, 810 1st Avenue, Coralville	354-0030
Riverside Golf Resort, 3184 Hwy. 22, Riverside, IA	648-1234
Sheraton Iowa City Hotel, 210 S. Dubuque St., Iowa City	337-4058
Sleep Inn and Suites, 485 Madison Ave., N., North Liberty	665-2700
Super 8 Motel, 611 1st Ave., Coralville	337-8388
Travel Lodge, 2216 N. Dodge St., Iowa City	351-1010

RESTAURANTS	
Agave Bar & Grill, 2781 Oakdale Blvd., Coralville	665-2524
Applebee's, 200 12th St., Coralville	
Airliner, 22 S. Clinton, Iowa City	351-9259
Atlas World Grill, 127 Iowa Ave., Iowa City	341-7700
Baldy's Wraps, 18 S. Clinton Street, Iowa City	338-1010
Bandana's Bar-B-Q, 807 1st Ave., Coralville	512-6444
Bennigan's, Coral Ridge Mall, Coralville	625-2366
Blackstone, 502 Westbury Drive, Suite 1, Iowa City	338-1770
Bluebird Dinner, 330 E. Market St., Iowa City	351-1470
Bo-James, 118 E. Washington St., Iowa City	337-4703
Bob's Your Uncle Pizza Café, 2208 N. Dodge St., Iowa City	331-7400
Bread Garden Bakery & Café, 224 S. Clinton, Iowa City	354-4246
Brothers Bar & Grill, 125 W. Dubuque, Iowa City	338-6373
Brown Bottle, 115 E. Washington St., Iowa City	351-6704
Bruegger's Bagel Bakery, 404 1st Avenue, Coralville	337-2243
Buffalo Wild Wings, 201 Clinton Street, Iowa City	887-9464
Buffalo Wild Wings, 2500 Corridor Way, Coralville	338-9464
Carl and Ernies Good Time Pub and Grub, 161 Hwy. 1 West, Iowa City	
Carlos O'Kelly's, 1411 S. Waterfront Drive, Iowa City	354-5800
Chili's, 2651 2nd St., Coralville	
Colony Inn Restaurant, 741 47th Ave., Amana	622-6270
Culvers Frozen Custard, 2591 Heartland Place, Coralville	545-8255
Donnelley's, 101 E. College Street, Iowa City	338-7355
Edgewater Grille, 300 E. 9th Street, Coralville	887-5018
Eggy's on 965, Hwy. 965, North Liberty	665-4800
El Dorado, 102 Second Street, Coralville	688-5237
El Ranchero, 21 Sturgis Drive, Iowa City	338-4324
Flannigan's Bar & Grill, 501 1st Ave., Coralville	351-1904
Givanni's Café, 109 E. College St., Iowa City	338-5967
Godfather's Pizza, Highway 1 West, Iowa City	354-3312
Graze, 115 E. College Street, Iowa City	887-5477
Gus' Food & Spirits, 2421 Coral Court, Coralville	545-4290
Hamburg Inn, 214 N. Linn St., Iowa City	337-5512
House of Lords Restaurant & Pub, 704 1st Ave., Coralville	351-0400
HuHot Mongolian Grill, 917 25th Ave., Coralville	358-9100
Hunan Restaurant, 118 2nd St., Coralville	338-8886
Hungry Hobo, 517 S. Riverside Drive, Iowa City	337-5270
IHOP, 2435 James Street, Coralville	248-1122
lowa River Power Company, 501 1st Ave., Coralville	351-1904
Jimmy Jack's Rib Shack, 1940 Lower Muscatine Road, Iowa City	354-7427
Joseph's Steakhouse, 212 S. Clinton St., lowa City	358-0776
Konomi, 843 Quarry Road, #140, Coralville	351-2290
La Cava Mexican Restaurant, 1810 Coral St., Coralville	
Linn Street Café, 121 N. Linn St., Iowa City	337-7370

Michy's Irich Pub 11.5 Dubuguo St. Jours City	220 6060
Micky's Irish Pub, 11 S. Dubuque St., Iowa City Midtown Family Restaurant, 1069 Hwy. 1, Iowa City	251 0222
Mill Restaurant, 120 E. Burlington Street, Iowa City	351-9323
Mondo's Tomato Pie, 516 E. 2nd St., Coralville	337-3000
Monicas, 302 2nd Street, Coralville	
Okoboji Grill, 1857 Lower Muscatine Rd., Iowa City	248-1155
Old Chicago, 78 Second Street, Coralville	
Olive Garden, 925 25th Ave., Coralville	
Otis'Tailgators, 450 1st Ave., Coralville	356-6914
Outback Steakhouse, 945 25th Ave., Coralville	354-2755
Ox Yoke Inn, 4420 220 Trail, Amana	1-800-233-3441
Pagliai's Pizza, 302 E. Bloomington St., Iowa City	351-5073
Panchero's Mexican Grill, 901 25th Ave., Coralville	
Panchero's Mexican Grill, 32 S. Clinton, Iowa City	338-6311
Pit Smokehouse, 130 N. Dubuque, Iowa City	
Quinton's Bar & Deli, 215 E. Washington, Iowa City	
Quinton's Bar & Deli, 2500 Corridor Way, Ste. 5, Coralville	
Red Avocado, 521 E. Washington St., Iowa City	351-6088
Red Lobster, 2671 2nd Street, Coralville	338-6400
Red's Ale House, 515 S. Dubuque St., North Liberty	626-2100
River City Beefstro, 1210 1st Ave., Coralville	351-1551
The Saloon, 112 E. College St., Iowa City	354-3837
Sam's Pizza, 441 S. Gilbert St., Iowa City	337-8200
Sanctuary Restaurant & Pub, 405 S. Gilbert St., Iowa City	351-5692
Short's Burger and Shine, 18 S. Clinton St., Iowa City	337-4678
Sidelines Bar & Grill, 320 E. Burlington St., Iowa City	354-7157
Sonic Drive-In, 604 2 nd Street, Coralville	354-4790
Sports Column, 12 S. Dubuque Street, Iowa City	356-6902
Steak and Shake, 2806 Commerce Drive, Coralville	545-5472
Stella, 1006 Melrose Ave., lowa City	887-5564
Summit Restaurant & Bar, 10 S. Clinton St., Iowa City	354-7482
Sushi Popo, 725 Mormon Trek Blvd., Iowa City	338-7676
Takanami, 219 Iowa Avenue, Iowa City	
Texas Road House, 2520 Corridor Way, Coralville	
The Three Samurai, 1801 2nd St., Coralville	337-3340
Venuto's World Bistro, 115 E. College Street, Iowa City	688-0002
Vesta, 849 Quarry Road, Coralville	338-3782
Vine Tavern, 330 E. Prentiss St., Iowa City	354-8767
Vine Tavern & Eatery, 39 2nd St., Coralville	338-7770
Vito's Italian American Restaurant, 118 E. College St., Iowa City	338-1393
Which Wich, 925 25 th Ave., Coralville	354-9424
Which Wich, 23 S. Dubuque Street, Iowa City Wig and Pen Pizza Pub, 1220 Hwy. 6 West, Coralville	337-9424
Wig and Pen Pizza Pub, 1220 Hwy. 6 West, Coralville	354-2767

MEDIA INFORMATION

lowa's Carver-Hawkeye Arena is located on the west campus in the University's athletic complex, approximately one-quarter mile northwest of Kinnick Stadium. It is a few minutes' drive from Interstate 80 and 380 and about 30 minutes from the Eastern lowa Airport in Cedar Rapids.

The press and radio section at the Arena is located on the west side of the floor. The television and camera platform is located overhead on the east side.

A hospitality room for the media is located through the main exit ramp off the playing floor. Soft drinks are available to the media, along with concession stand food vouchers.

Postgame conferences with the head coaches are held in the Press Room. Iowa player interviews are conducted in the press room following the coach's interviews.

COACH MCCAFFERY CONFERENCES/INTERVIEW REQUESTS

Coach Fran McCaffery holds media conferences in Carver-Hawkeye Arena and teleconferences throughout the season. Requested lowa players are available on days Coach McCaffery meets with the media. Coach McCaffery also participates in the Big Ten coaches tele-conferences on Monday's during the conference season. All lowa practice sessions are closed to the public and media.

All interview requests for members of the lowa coaching staff and Hawkeye studentathletes should be directed through athletic communications (319) 335-9411. Please refrain from contacting members of the basketball program directly.

CREDENTIALS

Requests for game credentials should be directed in writing or e-mail to Matt Weitzel, S300 Carver-Hawkeye Arena, Iowa City, Iowa 52242. Requests should be filed early enough to allow time for processing. Credentials that are not mailed can be claimed at the Will Call window at the Carver-Hawkeye Arena ticket office, located at the north entrance to the arena. Photo identification is required.

The athletic communications fax number is 319-335-9417 and Matt's e-mail address is matthew-weitzel@uiowa.edu.

PARKING

Requests for parking should be made when requesting credentials. Media parking is located in lots 40 and 33 near the East side of Carver-Hawkeye Arena.

SERVICES

Complete play-by-play, halftime statistics, final individual and team statistics and quotes from both head coaches are available following each home game. Statistics will be either faxed or e-mailed when requested. This information is filed in PDF format and sent within 30 minutes following home games. Box scores are also posted on the lowa website, hawkeyesports.com, following each lowa game throughout the season. Postgame player interviews can also be found at facebook.com/hawkeyehoops.

HIGH SPEED INTERNET ACCESS

High speed internet access is available in the media area in Carver-Hawkeye Arena, as the majority of seats in the media area are hard-wired for access at no charge. Wireless internet is also available. Check with a member of the athletic communications staff for a username and password card that is good for the entire 2011-12 season.

ACCOMMODATIONS

A directory of hotels, motels, restaurants and available transportation can be found on page 203.

MEDIA GUIDE SUPPLEMENT

A supplement to the 2011-12 Iowa Basketball Media Guide, containing additional series history and results, lowa records, year-by-year results, postseason box scores and a composite Big Ten Conference schedule, can be obtained through the UI Athletic Communications office.

The supplement is available on the internet at **hawkeyesports.com**, the official website of the University of Iowa athletic department. After opening the Iowa website, click on men's basketball on the left side of the page. Once at the basketball site, click on **History** and Record Book on the right side of the page.

IOWA ON THE INTERNET

Updated information on the lowa basketball team and athletics department is also available on the University of Iowa's athletic department home page on the Internet. That address is:

hawkeyesports.com

lowa athletic communications staff members may be addressed electronically at the following E-mail address:

phillip-haddy@uiowa.edu

steven-roe@uiowa.edu

matthew-weitzel@uiowa.edu

christopher-brewer@uiowa.edu

traci-a-wagner@uiowa.edu

aaron-blau@uiowa.edu

james-allan@uiowa.edu


THE HAWKEYE RADIO NETWORK

Fans of the University of Iowa following the Hawkeyes on radio can tune in on their favorite station throughout the state of Iowa and the Midwest.

The radio voice of the Hawkeyes is Gary Dolphin, a Cascade, Iowa, native who handles all play-by-play action of both lowa men's basketball and football. In addition, Dolphin also serves as the host of the weekly radio and television coach's shows during the seasons with men's basketball Coach Fran McCaffery and football Coach Kirk Ferentz. Dolphin, in 2001 and 2011, was named the lowa Sportscaster of the Year. He is in his 16th season of broadcasting lowa basketball and football on the Hawkeye Radio Network. Dolphin, overall, is in his 39th year of play-by-play broadcasting, which also includes six years of broadcasting basketball games for Northwestern University.

Dolphin is joined on all University of Iowa basketball broadcasts by former Hawkeye and NBA veteran Bobby Hansen. Hansen was a four-year letterman and a member of lowa's 1980 Final Four team. Hansen enjoyed a lengthy career in the NBA and earned an NBA championship while playing for the Chicago Bulls.

The Hawkeye Radio Network, a production of Learfield Communications, Inc. of Jefferson City, Mo., blankets the state of lowa and bordering states with more than 50 stations providing live coverage. The Hawkeyes can also be heard online (hawkeyesports.com) and on Sirius XM Satellite Radio.



The Hawkeve Radio Network broadcast team for Iowa basketball includes Bobby Hansen (left) and Gary Dolphin (right).

ATHLETIC COMMUNICATIONS

ROE was named Director of Athletic Communications in July. He joined the Hawkeye staff in 1990 and was named associate director in 1997. The lowa City native earned his bachelor's degree from Buena Vista University and his master's degree from Northeast Louisiana University. He is the author of "HAWKEYES FOR LIFE", published in 2007. Steve and his wife, Janet, have a daughter, Nike, and a son, James, one granddaughter, Teagan (7) and a grandson, Jack (1). Both Nike (law degree) and James (bachelor's degree) earned degrees from the University of Iowa.

HADDY served as lowa's sports information director from 1993-2010. He is in the second and final year of phased retirement, which will be complete in June, 2012. He became part of the Hawkeye Sports Information staff in 1971 and was named Director of Sports Information in July, 1993. A native of Cedar Rapids, he holds two degrees from lowa and has worked for two radio stations. Phil and his wife, Elaine, have a son, Jason, and a daughter, Jamie. They are grandparents of Nick (11) and William (8) Haddy and Evelyn (6) and Marty (4) Powers.

WAGNER is in her 13th year as a fulltime assistant after previously serving as a student assistant for four years and as an intern for two years. A native of lowa Falls, Wagner earned her degree in 1997 with a double major in journalism and communication studies. Traci and her husband, Jason, have a son, Nicholas, and a daughter, Sydney.

WEITZEL has served as an assistant director since 1998. Matthew graduated from the University of Iowa in 1997 with a Bachelor's of Arts degree in Journalism and Mass Communication, with an emphasis in Business. The native of Mundelein, III., was a student in the sports information office for three years.

BLAU is in his fifth year as an assistant director. Aaron graduated from the University of Iowa in 2007 with a double major in Journalism and Mass Communications and Sports Studies, along with a minor in American Studies. Blau, a native of Latimer, lowa, served as a student assistant in the UI sports information office for five years. His wife's name

BREWER is in his third year as a fulltime assistant director after previously serving as a student assistant for three years. In 2004, the lowa City native earned his English degree from the University of Iowa and served as a graduate assistant with the Detroit Lions media relations department. He and his wife, Brooke, have a daughter, Elyse, and a son, Del.

MILLER is in his fifth year as director of new media in the athletics department after spending nearly 20 years working in the newspaper and sports information professions. He is a 1984 graduate of Tipton (lowa) High School and a 1988 graduate of Wartburg College, majoring in communication arts (journalism/public relations). Miller and his wife Ann have four children: Ashley, Melissa, Brittney and Kyle.

ALLAN is in his second year as a fulltime assistant at lowa, joining the staff in November, 2010. It is Allan's second stint in the office, as he served as a student assistant from 2000-04. Allan returned to lowa City after serving as the sports information director at the University of Missouri-Kansas City from 2005-10, and as the athletics media relations intern at Texas Christian University during the 2004-05 season. The Hampton, Iowa, native earned his bachelor's degree in journalism from the University of Iowa in May, 2004. He and his wife, Mary Ann, have a son, Jonathan.

A member of the lowa athletic department staff since 1988, Theresa Walenta has been a member of the athletic communications staff for 15 years. She is a lifelong resident of lowa City.

The Athletic Communications Office is located in Suite 300 in Carver-Hawkeye Arena. The office phone number is 319/335-9411 and the FAX number is 335-9417.

CREDENTIAL LANGUAGE

Following is the information printed on the University of Iowa game day media credential. All rules and regulations listed are enforced by the University of Iowa Athletics Department and the Big Ten Conference.

PRESS CREDENTIAL LANGUAGE

This working credential is subject in all respects to the [Media Credential Criteria and Policies] set forth by the [Member Institution] as in effect from time to time. This working credential is issued for the sole purpose of providing facility access to an accredited agency's employee who has a legitimate working function (media or game service) in conjunction with this game or games. It is non-transferable and non-assignable and any duplication or alteration of this document is prohibited. Any unauthorized use of this credential subjects the bearer to ejection from the facility and prosecution for criminal trespass. Any secondary use of any picture, photograph, audio description, video, film/tape, drawing or other description of a game taken or made by the accredited organization or individual to whom this credential has been issued (including, but not limited to use in delayed editorial or non-editorial advertising, sales promotion or merchandising) is prohibited without prior specific written approval of the [Member Institution] or the Big Ten Conference. Nothing in these terms and conditions authorizes or allows bearer to violate any of the trademarks, copyright and other proprietary rights of the [Member Institution] or the Big Ten Conference. A maximum of two minutes (2:00) of game video footage (without audio) may be utilized during the one week period following the conclusion of the game solely within regularly scheduled bona fide news programming distributed via television, and may not be distributed via the internet, wireless or other forms of media.

ACCEPTANCE OF THIS CREDENTIAL CONSTITUTES AGREEMENT BY THE BEARER AND HIS OR HER ORGANIZATION TO ABIDE BY THE FOREGOING CONDITIONS.







PHIL HADDY



JAMES ALLAN



AARON BLAU



CHRIS BREWER



DARREN MILLER



TRACI WAGNER



MATTHEW WEITZEL



THERESA WALENTA

MEDIA OUTLETS

NEWSPAPERS

Associated Press

Telephone: 515-243-3281 or 1-800-453-2113 FAX: 515-243-1550 505 5th Ave., Suite 1000 Des Moines, IA 50309 Sports Editor: Luke Meredith E-Mail: Imeredith@ap.org lowa City Office: 319-337-5615

The Burlington Hawk Eye

800 S. Main Street Burlington, IA 52601-0010 Telephone: 319-758-8133 FAX: 319-754-6824 Sports Editor: John Bohnenkamp Basketball Writer: John Bohnenkamp e-mail: jbohnenkamp@thehawkeye.com

Cedar Rapids Gazette

Telephone: 319-398-8258 FAX: 319-398-5861 500 Third Ave. SE Cedar Rapids, IA 52401 Iowa Basketball Writer: Scott Dochterman e-mail: scott.dochterman@gazcomm.com Columnist: Mike Hlas e-mail: mike.hlas@gazcomm.com

Des Moines Register

Telephone: 515-284-8000 or 1-800-532-1455 FAX: 515-286-2504 715 Locust Street Des Moines, IA 50304 Iowa Basketball Writer: Rick Brown e-mail: ribrown@dmreg.com Columnist: Marc Hansen e-mail: mahansen@dmreg.com

Daily Iowan

Telephone: 319-335-5848 FAX: 319-335-6184 111 Communications Building University of Iowa Iowa City, IA 52242 Sports Editor: Seth Roberts e-mail: seth-roberts@uiowa.edu

lowa City Press Citizen

Telephone: 319-339-7368 FAX: 319-339-7342 1725 North Dodge Street Iowa City, Iowa 52245 Iowa Basketball Writer: Pat Harty e-mail: pharty@press-citizen.com

Moline Dispatch

Telephone: 800-272-6397 or 309-757-4974 FAX: 309-797-0317 1720 Fifth Ave. Moline, IL 61265 Iowa Basketball Writer: Jeff Wendland e-mail: jwendland@qconline.com

Quad City Times

Telephone: 1-800-437-4648 FAX: 319-383-2370 500 E. Third Street Davenport, IA 52801 Iowa Basketball Writer: Steve Batterson Columnist: Don Doxsie e-mail: sports@gctimes.com

Voice of The Hawkeyes

Telephone: 319-530-2272 FAX: 319-665-3699 P.O. Box 187 Iowa City, IA 52244-0187 Editor: Todd Brommelkamp e-mail: voiceofthehawkeyes@yahoo.com

Waterloo Courier

Telephone: 319-291-1469/1-800-798-1702 FAX: 319-291-2069 501 Commercial Street Waterloo, IA 50701 Sports Editor: Jim Nelson e-mail: jim.nelson@WCFCourier.com

TELEVISION

KCCI-TV (CBS)

Telephone: 515-247-8811 or 1-800-947-8841 FAX: 515-244-0202 888 Ninth Street Des Moines, IA 50309 Sports Director: Andy Garman e-mail: agarman@kcci.com

KCRG-TV (ABC)

Telephone: 319-398-8325 or 365-9999 FAX: 319-368-8505 501 Second Ave. SE Cedar Rapids, IA 52406 Sports Director: John Campbell e-mail: john.campbell@kcrg.com

KGAN-TV (CBS)

Telephone: 319-395-9081 or 1-800-222-5426 FAX: 319-395-0113 P.O. Box 3131 Cedar Rapids, IA 52406 Sports Director: Jared Aarons e-mail: jaarons@kgan.com

KWQC-TV (NBC)

Telephone: 319-383-7037 or 1-800-927-6397 FAX: 319-383-7131 805 Brady Street Davenport, IA 52808 Sports Director: Thom Cornelis e-mail: tcornelis@kwqc.com

KWWL-TV (NBC)

Telephone: 319-291-1200 FAX: 319-291-1233 500 E. 4th Street Waterloo, IA 50703 Sports Director: Rick Coleman e-mail: rcoleman@kwwl.com

WHBF-TV (CBS)

Telephone: 309-786-5441 FAX: 309-788-3642 231-18th Street Rock Island, IL 61201 Sports Director: Jay Kidwell e-mail: newsroom@whbf.com

WHO-TV (NBC)

Telephone: 515-242-3739 or 1-800-835-1313 FAX: 515-242-3796 1801 Grand Ave. Des Moines, IA 50308 Sports Director: Keith Murphy e-mail: sports@who-tv.com

WOI-TV (ABC)

Telephone: 515-457-1026 or 1-800-858-5555 FAX: 515-457-1025 3903 West Town Parkway West Des Moines, IA 50266 Sports Director: John Walters e-mail: jwalters@woitv.com

WQAD-TV (ABC)

Telephone: 309-736-3325 or 736-3300 FAX: 309-736-3306 300 Park 16th St. Moline, IL 61255 Sports Director: Matt Randazzo e-mail: matt.randazzo@wqad.com

RADIO

Hawkeye Radio Network Play-by-Play: Gary Dolphin

Telephone: 563-589-2213 U.S. Bank P.O. Box 148 Dubuque, IA 52004-0148 e-mail: gary.p.dolphin@usbank.com

Color: Bobby Hansen 1734 19th Street West Des Moines, IA 50265 Cell Phone: 515-720-9755 e-mail: Han5hwk@aol.com

KCJJ

Telephone: 319-354-1242 PO Box 2118 Iowa City, IA 52244 Sports: Richard Podhajsky e-mail: kcjjam@aol.com

KGYM

1110 26th Ave. SW Cedar Rapids, IA 52404 Sports Director: Scott Unash E-Mail: scott.unash@1600espn.com

Sports: Bob Brooks 1957 Blairs Ferry Road NE Cedar Rapids, IA 52402 Telephone: 319-393-1450

KXNO

Telephone: 1-866-333-5966 515-274-4969/289-2000 1801 Grand Ave. Des Moines, IA 50309

Radio Iowa

2700 Grand Ave., Suite 103 Des Moines, IA 50312 Sports Director: Todd Kimm E-Mail: radioiowa@learfield.com

WHO

Telephone: 1-866-469-4295 515-283-1429/284-8615 1801 Grand Ave. Des Moines, IA 50309 Sports: Jon Miller e-mail: jonmiller@whoradio.com

Telephone: 319-395-0530 or 800-933-7767 P0 Box 2147 600 Old Marion Rd. NE Cedar Rapids, IA 52406 Sports: Cory Sheets e-mail: corysheets@wmtradio.com

WEBSITES

HawkeyInsider.com Contact: Rob Howe

E-Mail: hawkeyeinsider@gmail.com

HawkeyeDrive.com Contact: Brenden Stiles E-Mail: hawkeyedrive@gmail.com

HawkeveNation.com

Contact: Jon Miller E-Mail: jdmiller71@gmail.com

HawkeyeReport.com Contact: Tom Kakert E-Mail: tkakert@aol.com

CAMPUS ROAR

YOUR SCHOOL. YOUR SQUAD. YOUR WORDS.

NIKEBASKETBALL.COM





NBA HAWKEYES



