

20-6 Overall, 9-6 Big Ten

3 FINAL FOURS | 8 BIG TEN CHAMPIONSHIPS | 2 BIG TEN TOURNAMENT TITLES | 25 NCAA TOURNAMENTS

INDIANA (13-13, 4-11) vs. #21/19 IOWA (20-6, 9-6)

Feb. 22, 2019 // Iowa City, Iowa // Carver-Hawkeye Arena (15,056) // 8:15 p.m. CT

INDIANA HOOSIERS

| Pos. | No. | Name | Ht. | Wt. | Yr. | Hometown | Statistical Summary | |
|----------------------------------------------------------------------------------------------------------------|-----|----------------|------|-----|-----|------------------|----------------------------|--|
| G | 1 | Aljami Durham | 6-4 | 181 | So. | Lilburn, Ga. | 8.3 ppg, 2.0 rpg, 1.6 apg | |
| G | 0 | Romeo Langford | 6-6 | 215 | Fr. | New Albany, Ind. | 17.1 ppg, 5.2 rpg, 2.3 apg | |
| G | 10 | Rob Phinisee | 6-1 | 182 | Fr. | Lafayette, Ind. | 6.3 ppg, 2.7 rpg, 2.6 apg | |
| F | 13 | Juwan Morgan | 6-8 | 232 | Sr. | Waynesville, Mo. | 15.1 ppg, 8.2 rpg, 2.1 apg | |
| F | 20 | De'Ron Davis | 6-10 | 255 | Jr. | Park Hill, Colo. | 4.9 ppg, 2.4 rpg, 0.9 apg | |
| Head Coach: Archie Miller (N.C. State, 2002); Second Season at Indiana (29-29); Eighth Season Overall (168-91) | | | | | | | | |

IOWA HAWKEYES

| Pos. | No. | Name | Ht. | Wt. | Yr. | Hometown | Statistical Summary |
|------|-------|--------------------------|-------------|---------|-----------|---------------------------|----------------------------|
| G | 3 | Jordan Bohannon | 6-1 | 185 | Jr. | Marion, Iowa | 11.5 ppg, 2.2 rpg, 3.5 apg |
| G | 4 | Isaiah Moss | 6-5 | 208 | RS-Jr. | Chicago, III. | 10.0 ppg, 2.8 rpg, 2.0 apg |
| G | 10 | Joe Wieskamp | 6-6 | 205 | Fr. | Muscatine, Iowa | 11.4 ppg, 4.7 rpg, 1.0 apg |
| F | 25 | Tyler Cook | 6-9 | 250 | Jr. | St. Louis, Mo. | 15.9 ppg, 8.0 rpg, 2.5 apg |
| F | 55 | Luka Garza | 6-11 | 245 | So. | Washington, D.C. | 13.1 ppg, 4.7 rpg, 0.9 apg |
| Head | Coach | · Fran McCaffery (Penn 1 | 1979) · Nir | nth Sea | son at la | wa (171-126): 23rd Season | Overall (422-303) |

GAME #27 STORYLINES

- Fans are encouraged to wear black clothing to Friday's game for the annual "Blackout."
- Both Iowa and Indiana lost their last games on tip-in baskets with under eight seconds remaining. The Hoosiers lost at home to Purdue (48-46) and the Hawkeyes lost at home to No. 24 Maryland (66-65).
- lowa posted back-to-back buzzer beaters for the first time since 2002. Both of Iowa's buzzer beaters over Northwestern (Bohannon) and Rutgers (Wieskamp) were 3-pointers. Both buzzer beaters in 2002 were made by Luke Recker.
- The Hawkeyes have won nine of their last 12 games, dating back to Jan. 6. Iowa has also won four of their last five road games (Northwestern, Penn State, Indiana, Rutgers).
- Last Saturday's heart-stopping win at Rutgers was Iowa's 20th of the season. Fran Mc-Caffery has guided the Hawkeyes to 20 wins or more in five of the last seven seasons.
- Iowa's last four games have been decided by a combined nine points (3-1).
- Iowa has four Quad 1 wins and six Quad 2 wins. All six Iowa losses are Quad 1 losses.
- The Hawkeyes have already more than doubled their conference win total from a year ago with six league contests remaining. Iowa won four games in 2018, and enter Friday's game with a 9-6 record in the Big Ten.
- Joe Wieskamp has made 43.6 percent of his 3-point attempts (44-of-101). The school record for 3-point percentage in a single season for a freshman is 43.5 percent (30-of-69) by Jake Kelly in 2007-08. Wieskamp ranks fourth in the Big Ten in 3-point percentage.
- Jordan Bohannon (1,115 points) has surpassed brother Matt (1,092 at UNI) and is closing in on Jason (1,170 at Wisconsin) for most points scored in a career by a Bohannon.
- Tyler Cook's 14 career double-doubles tie for 15th most in program history.
- Iowa has been nationally ranked the last 15 weeks (Nov. 19-present). Iowa is ranked No. 21 in this week's AP and 19th in the Coaches poll.
- Junior Jordan Bohannon shot 29 percent (14-of-48) from 3-point range over the first nine games, but is 45.4 percent (45-of-99) from long distance over the last 17 contests.
- Senior Nicholas Baer is the only player in program history to total 725 points, 500 rebounds, 100 blocked shots, 100 steals, and 100 3-pointers.
- Junior Tyler Cook is one of 13 Hawkeyes to total 1,200 points and 500 rebounds.

2019-19 SCHEDULE/RESULTS

| <u>Date</u> | Opponent (TV) | <u>Time</u> |
|-------------|------------------------|-------------|
| Nov. 8 | UMKC^ | W, 77-63 |
| Nov. 11 | Green Bay^ | W, 93-82 |
| Nov. 15 | vs. #13 Oregon# | W, 77-69 |
| Nov. 16 | vs. Connecticut# | W, 91-72 |
| Nov. 21 | Alabama State | W, 105-78 |
| Nov. 27 | Pitt% | W, 69-68 |
| Nov. 30 | #22/22 Wisconsin | L, 66-72 |
| Dec. 3 | at #9/8 Michigan State | L, 68-90 |
| Dec. 6 | Iowa State+ | W, 98-84 |
| Dec. 15 | vs. Northern Iowa* | W, 77-54 |
| Dec. 18 | Western Carolina | W, 78-60 |
| Dec. 22 | Savannah State | W, 110-64 |
| Dec. 29 | Bryant | W, 72-67 |
| Jan. 3 | at Purdue | L, 70-86 |
| Jan. 6 | #24/23 Nebraska | W, 93-84 |
| Jan. 9 | at Northwestern | W, 73-63 |
| Jan. 12 | #16/17 Ohio State | W, 72-62 |
| Jan. 16 | at Penn State | W, 89-82 |
| Jan. 20 | Illinois | W, 95-71 |
| Jan. 24 | #6/5 Michigan State | L, 67-82 |
| Jan. 27 | at Minnesota | L, 87-92 |
| Feb. 1 | #5/5 Michigan | W, 74-59 |
| Feb. 7 | at Indiana | W, 77-72 |
| Feb. 10 | Northwestern | W, 80-79 |
| Feb. 16 | at Rutgers | W, 71-69 |
| Feb. 19 | #24/25 Maryland | L, 65-66 |
| Feb. 22 | Indiana (FS1) | 8:15 p.m. |
| Feb. 26 | at Ohio State (BTN) | 6 p.m. |
| March 2 | Rutgers (BTN) | 4 p.m. |
| March 7 | at Wisconsin (ESPN/2) | 6 p.m. |
| March 10 | at Nebraska (BTN) | 1 p.m. |
| | | |

all times listed are central

^ -- 2K Empire Classic Preliminary Game

-- 2K Empire Classic - New York City

% -- ACC/Big Ten Challenge

+ -- Iowa Corn Cy-Hawk Series

* -- The Hy-Vee Classic - Des Moines, Iowa

PRONUNCIATION GUIDE

| Kirk Speraw | SPEAR-awe |
|--------------------------|------------------|
| Michael/Nicholas Baer | BEAR |
| Maishe Dailey | MAY-she |
| Luka Garza | LOU-kah |
| Ryan Kriener | KREEN-ir |
| Jack NungeNONE-gee (rhym | nes with bungee) |
| Cordell Pemsl | PEM-sul |
| Joe Wieskamp | WEEZ-camp |

MULTIMEDIA GAME INFORMATION

TELEVISION

• FS1

Dave Revsine (PxP) Andy Katz (analyst)

MOBILE APPS/ONLINE FOXSPORTSGO

- Hawkeye Radio Network
- Sirius 84; XM 84

Gary Dolphin (PxP) Bob Hansen (analyst)

LIVE STATISTICS

StatBroadcast

hawkeyesports.com









| INSIDE TH | ie numi | BERS |
|--------------------|---------|------|
| | IOWA | IND |
| Scoring Average | 80.5 | 70.2 |
| Scoring Defense | 72.7 | 66.6 |
| Scoring Margin | +7.8 | +3.6 |
| FG% | .468 | .461 |
| FG% Defense | .442 | .418 |
| FT% | .753 | .659 |
| 3-PT FG% | .377 | .313 |
| 3-PT FG% Defense | .319 | .325 |
| Rebound Margin | +2.3 | +1.4 |
| Assists Per Game | 16.0 | 13.2 |
| Turnovers Per Game | 12.2 | 13.2 |
| Steals Per Game | 6.6 | 6.2 |
| Blocks Per Game | 3.4 | 4.5 |
| MICGRITT | | mame |

| Blocks Per Game | e | 3.4 | | | 4.5 |
|------------------------------------------------------------------------------|-----------|-----------|--------------|----------------|-----------------------|
| MISCE | A A E / | ANO | us s | TAT | |
| | _ | _ | | | |
| Double-Figure Sco Player | 15-16 | 16-17 | 17-18 | | Career |
| Tyler Cook Jordan Bohannon | | 19 17 | 25 22 | 19 15 | 63 54 |
| Isaiah Moss | | 9 | 19 | 13 | 41 34 |
| Luka Garza Nicholas Baer | 5 | 10 | 20 5 8 | 14 5 | 25 |
| Cordell Pemsl Joe Wieskamp | 5 | 15 | 8 | 16 | 23 16 |
| Nicholas Baer Cordell Pemsl Joe Wieskamp Ryan Kriener Jack Nunge | | 2 | 2 7 | 6 | 10 |
| | | | 4 | 1 | 7 5 |
| Connor McCaffery Riley Till | | | | 3 1 | 3 1 |
| 20 Daint Cassina | ames | | | | |
| Player Tylor Cook | 15-16 | 16-17 | 17-18 | 18-19 4 | Career 15 |
| Player Tyler Cook Jordan Bohannon Luka Garza | | 5 | 8 | 2 | 15 |
| Luka Garza Isaiah Moss | | 1 | 4 3 | 6 3 | 10 7 |
| Joe Wieskamp | | | | 4 | 4 |
| Double-Figure Rel | oundir | ng Game | 25 17-18 | 18-19 | Career |
| Player Tyler Cook Nicholas Baer | | 3 | 7 | 6 | 16 |
| Luka Gaiza | | | 5 | 1 | U |
| Cordell Pemsl Isaiah Moss | | 2 | 5 1 | 2 | 3 2 |
| Isaiah Moss Joe Wieskamp Ryan Kriener | | | | 1 | 1 |
| | | | | 1 | 1 |
| Double-Doubles Player | 15-16 | 16-17 | 17-18 | 18-19 | Career |
| Tyler Cook | | 2 | 7 | 5 | 14 |
| Jordan Bohannon Luka Garza | | | 4 | 1 | 6 5 |
| Isaiah Moss | | 3 | 1 | 2 | 4 2 |
| Cordell Pemsl Joe Wieskamp | | 1 | | 1 | 1 |
| Ryan Kriener | | | | 1 | 1 |
| 4+ Three-Pointer (| Games. | 16-17 | 17-18 | 18-19 | Caroor |
| Jordan Bonannon | | ŏ | 14 | 5 | 27 |
| Isaiah Moss Nicholas Baer | 1 | 2 3 | 5 | 4 1 | 11 5 |
| Joe Wieskamp | | | | 4 | 4 |
| 5+ Assists Games. | 15-16 | 16-17 | 17-18 | 18-19 | Career |
| Player Jordan Bohannon | | 20 | 22 | 9 | 51 |
| Connor McCaffery Tyler Cook | | | 2 | 7 3 | 5 |
| Isaiah Moss Nicholas Baer | | 1 2 | 2 1 | 2 | 7 5 5 3 2 |
| Cordell Pemsl | | 2 1 | 1 | | 2 |
| Maishe Dailey Joe Wieskamp | | | 1 | 1 | 1 1 |
| Ryan Kriener | | | | 1 | 1 |
| 3+ Steals Games Player | 15-16 | 16-17 | 17-18 | 18-19 | Career |
| Nicholas Baer | | | | 2 | 10 |
| Jordan Bohannon Tyler Cook | | | 8 3 2 | 1 1 | 4 3 |
| Isaiah Moss Cordell Pemsl | | | 2 2 | 1 | 3 2 |
| Jack Nunge | | | 2 | | 2 1 |
| Luka Garza Joe Wieskamp | | | 1 | | 1 |
| Connor McCaffery | | | | 1 | 1 |
| 3+ Blocks Games Player | 15-16 | 16-17 | 17-18 | 18-19 | Career |
| Player Nicholas Baer | 1 | 6 | 1 4 | 3 | 11 5 |
| Luka Garza Ryan Kriener | | 2 | | 1 | 3 |
| Jack Nunge Cordell Pemsl | | 1 | 2 | | 2 1 |
| Tyler Cook | | | | 1 | ī |
| | | _ | | | |
| twitter.com/ | iowa | hoon | s a | fac | eboo |

| MARGIN OF VICTORY/DEFEAT | | | | | | | | | | | | |
|--------------------------|---|---|---|---|---|---|---|---|---|-----|-----|-----|
| Points | 1 | 2 | 3 | 4 | 5 | 6 | 7 | 8 | 9 | 10+ | 15+ | 20+ |
| Wins | 2 | 1 | 0 | 0 | 2 | 0 | 1 | 1 | 1 | 5 | 3 | 4 |
| Losses | 1 | 0 | 0 | 0 | 1 | 1 | 0 | 0 | 0 | 0 | 2 | 1 |

THE SETTING

No. 21/19 Iowa (20-6, 9-6) remains home on Friday, welcoming Indiana (13-13, 4-11) to Iowa City. Tipoff is set for 8:15 p.m. (CT) on Mediacom Court at Carver-Hawkeye Arena (15,056). Tickets are available for purchase by clicking the following link: bit.ly/2EmG321. lowa is seeking its first regular season sweep over Indiana since the 2010-11 season.

ON THE AIR

Radio: Iowa games are broadcast on the Hawkeye Radio Network. Gary Dolphin (play-byplay) and Bob Hansen (analysis) call the action. The network includes more than 40 stations that blanket the state of Iowa and include portions of Illinois, Nebraska, Minnesota, Missouri and Wisconsin. The Hawkeye Radio Network coverage includes a 60-minute pregame show. TV: Friday night's game will be televised nationally on FS1 (FOXSPORTSGO). Dave Revsine and Andy Katz will call the action.

HAWKEYES FALL TO MARYLAND IN CLOSING SECONDS

Maryland's Bruno Fernando tipped in the game-winning basket with 7.8 seconds remaining to lift the visiting Terrapins to a 66-65 win over No. 21 lowa in Iowa City in the only regular season meeting between the two teams.

- Tuesday was just Iowa's third setback in 12 games, dating back to Jan. 6.
- Tuesday was lowa's third straight game decided in the final seconds (Northwestern, Rutgers, and Maryland).
- Guards Jordan Bohannon (14) and Isaiah Moss (12) led the Hawkeyes in scoring. Moss registered his second career double-double, snagging a team-best 10 rebounds. Eight of Bohannon's 14 points were scored at the free throw line.
- Maryland entered the game boasting a +9.9 rebounding margin. lowa out-rebounded the Terrapins by six (40-34), including grabbing 18 offensive rebounds.
- After missing its first five 3-points attempts, the Terrapins made 12 of its final 23 threepoint attempts (.521). Iowa was 8-of-26 (.308) from long distance.
- Iowa fell to 5-2 in games decided by five points or less this season.
- Anthony Cowan led all scorers with 17 points, while Bruno Fernando and Eric Ayala each contributed 11 points. Fernando also pulled down a game-best 11 rebounds.
- Tuesday was the 600th men's basketball game inside Carver-Hawkeye Arena, dating back to 1983.

DOUBLE THE EXCITEMENT

Iowa is one of three schools from Power 5 conferences to have its men's and women's basketball teams with 20 wins or more. Joining Iowa is Kentucky from the SEC and Florida State from the ACC.

| | т. | Τ. | r | - 1 | | 41 | a | | - | | / L | ٧. | ш | ı | ٧. | , | ι. | 4 | • | 4, | ,,, | r_{-} | т. | T | 1. | | - 1 | 1 |
|---|----|----|---|-----|---|----|-----|--|---|-----|-----|--------|---|---|----|----|----|---|---|----|-----|---------|--------|---|----|---|-----|---|
| • | | - | • | : 4 | _ | , | - 1 | | | • / | 11 | | | • | 1 | 7. | 14 | • | • | | A | Э | | _ | ₩. | H | - | |

| No. | Name | Pos. | Ht. | Wt. | Yr. | Hometown (High School) |
|-----|------------------|------|------|-----|--------|-------------------------------------------|
| 0 | Michael Baer | F | 6-6 | 200 | So. | Bettendorf, Iowa (Bettendorf) |
| 1 | Maishe Dailey | G | 6-7 | 200 | Jr. | Beachwood, Ohio (Beachwood) |
| 2 | Jack Nunge | F | 6-11 | 235 | So. | Newburgh, Ind. (Castle) |
| 3 | Jordan Bohannon | G | 6-1 | 185 | Jr. | Marion, Iowa (Linn-Mar) |
| 4 | Isaiah Moss | G | 6-5 | 208 | RS-Jr. | Chicago, III. (Simeon) |
| 5 | CJ Fredrick | G | 6-3 | 190 | Fr. | Cincinnati, Kentucky (Covington Catholic) |
| 10 | Joe Wieskamp | G | 6-6 | 205 | Fr. | Muscatine, Iowa (Muscatine) |
| 13 | Austin Ash | G | 6-2 | 170 | RS-Fr. | Cedar Rapids, Iowa (Mount Vernon) |
| 15 | Ryan Kriener | F | 6-9 | 255 | Jr. | Spirit Lake, Iowa (Spirit Lake) |
| 20 | Riley Till | F | 6-7 | 205 | RS-So. | Dubuque, Iowa (Wahlert) |
| 24 | Nicolas Hobbs | G | 6-2 | 200 | So. | Chicago, III. (Fenwick) |
| 25 | Tyler Cook | F | 6-9 | 250 | Jr. | St. Louis, Mo. (Chaminade Prep) |
| 30 | Connor McCaffery | G | 6-5 | 205 | RS-Fr. | Iowa City, Iowa (West) |
| 35 | Cordell Pemsl | F | 6-8 | 230 | Jr. | Dubuque, Iowa (Wahlert) |
| 51 | Nicholas Baer | F | 6-7 | 218 | Sr.^ | Bettendorf, Iowa (Bettendorf) |
| 55 | Luka Garza | F | 6-11 | 245 | So. | Washington, D.C. (Maret) |

Head Coach: Fran McCaffery

Assistant Coaches: Kirk Speraw, Sherman Dillard, Andrew Francis



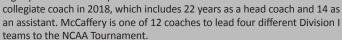


HEAD COACH FRAN McCAFFERY

Fran McCaffery, who is signed through the 2023 season, is in his ninth season as the head basketball coach at the University of Iowa and his 23rd year overall as a college head coach. McCaffery has reached the 20-win plateau eight of the last 12 seasons, including four of the last six years.

McCaffery spent five seasons (2005-10) as the head coach at Siena, six years at UNC-Greensboro (1999-2005) and three seasons at Lehigh (1985-88) before joining the Hawkeyes.

McCaffery has three decades of Division I coaching experience. He completed his 36th season as a



McCaffery, 59, holds a career mark of 421-303 (.581) and guided his teams to 11 postseason appearances (seven NCAA & four NIT). He is 170-126 (.574) at Iowa; the third winningest coach in program history. McCaffery led Iowa to NCAA Tournament wins in two of the last four years (2015 & 2016), the first time Hawkeye teams have won tournament games in consecutive seasons since 1996-97.

Since taking over the Iowa program in 2010, the Hawkeyes have earned six postseason tournament berths (3 NCAA, 3 NIT). McCaffery coached Iowa to 25 victories in 2013, equaling the second-most win total in program history. McCaffery has guided five different Hawkeyes to all-conference honors, including four straight first team honorees. The last time Iowa had four consecutive first-team all-league honorees was 1945-48.

McCaffery has posted upper division finishes in five of the last six seasons at Iowa and 17 of 22 seasons as a head coach. He has posted 20 wins or more eight of the last 12 seasons, including four of the last six years at lowa (2013, 2014, 2015, and 2016).

McCaffery and the Hawkeyes have made Carver-Hawkeye Arena one of the most feared arenas to play nationally. Fans have embraced McCaffery and his team's style of play with attendance increasing by more than 50 percent since 2010. The Hawkeyes boast a 82-23 (.781) home record the last six seasons, which includes a school-record 18 wins in 2014.

McCaffery's five years at Siena were the best in its 70-year history. He led the Saints on an incredible run that ended with three straight Metro Atlantic Athletic Conference championships and NCAA Tournament appearances.

McCaffery's Saints owned a 112-51 (.687) record in his five years with the program. He guided the Saints to four consecutive 20-win seasons. McCaffery's achievements earned the head coach Siena Hall of Fame recognition in 2017.

The 2009 MAAC Coach of the Year and 2010 District I Coach of the Year is the third winningest coach, by percentage, in league history (68-22, .756). He is the only coach to guide a MAAC program to two NCAA Tournament wins. McCaffery led his 2008 and 2009 teams to first round NCAA Tournament victories over Vanderbilt and Ohio State, respectively.

In his final two seasons at Siena, he coached the Saints to back-to-back 27-win campaigns and boasted a combined 39-3 (.929) record against MAAC opponents, which included MAAC Tournament contests.

McCaffery began his coaching career as an assistant at Penn (1982-83) and Lehigh (1983-85). After three seasons as head coach at Lehigh, he spent 11 seasons as an assistant at Notre Dame (1988-99).

McCaffery played basketball at Wake Forest his freshman year (1977-78) and then concluded his collegiate playing career at Penn his final three seasons (1979-82).

He earned his B.S. degree in Economics from The Wharton School (Penn) in 1982. McCaffery also earned a Master of Education from Lehigh in 1985.

COACHING HONORS

NABC District I Coach of the Year, 2009-10 MAAC Coach of the Year, 2008-09

HEAD COACHING EXPERIENCE

| Lehigh (1985-88): | 49-39 (.557); 8-6 (.571) League |
|--------------------------|-------------------------------------|
| UNC-Greensboro (1999-05) | 90-87 (.508); 49-47 (.510) League |
| Siena (2005-10) | 112-51 (.687); 68-22 (.756) League |
| Iowa (2010-present): | 170-126 (.574); 76-82 (.481) League |

THE McGAFFERY FILE

Born: May 23, 1959

Philadelphia, Pennsylvania Hometown:

High School: LaSalle, 1977

College: B.S. in Economics, The Wharton School (Penn), 1982

Master of Education, Lehigh, 1985

Family: Wife, Margaret

Sons, Connor, Patrick and Jonathan Francis

Daughter, Marit Katherine

Brother, Jack (sportswriter in Philadelphia area)

Coaching Honors

MAAC Coach of the Year, 2009

NABC District I Coach of the Year, 2009-10

Coaching History (36 years)

| 1982-83 | Assistant Coach, Penn |
|---------|-------------------------|
| 1983-85 | Assistant Coach, Lehigh |
| 1985-88 | Head Coach, Lehigh |

1988-99 Assistant Coach, Notre Dame 1999-05 Head Coach, UNC-Greensboro

2005-10 Head Coach, Siena

2010-present Head Coach, University of Iowa

Coaching Chart

Overall (23 seasons): 421-303 (.581) At Iowa (nine seasons): 170-126 (.574) At Siena (five seasons): 112-51 (.688) At UNCG (six seasons): 90-87 (.508) At Lehigh (three seasons): 49-40 (.551) NCAA Tournament (eight appearances*): 4-8

NIT (four appearances): 6-4

*McCaffery is the first coach to bring three different programs from one-bid leagues to the NCAA Tournament (conferences that sent just one team the year his program advanced).

McCaffery in Postseason Play

| 1988 | NCAA Tournament Lehigh |
|------|----------------------------|
| 1989 | NCAA Tournament Notre Dame |
| 1990 | NCAA Tournament Notre Dame |

1992 NIT - - Notre Dame 1997 NIT - - Notre Dame

2001 NCAA Tournament -- UNC-Greensboro

NIT - - UNC-Greensboro 2002 2008 NCAA Tournament -- Siena 2009 NCAA Tournament -- Siena 2010 NCAA Tournament -- Siena

NIT -- Iowa 2012 2013 NIT -- Iowa

2014 NCAA Tournament -- Iowa 2015 NCAA Tournament -- Iowa 2016 NCAA Tournament -- Iowa

2017 NIT -- Iowa

Playing Experience

Wake Forest, 1977-78 Penn, 1979-82







Big Ten Standings/Schedule

| Team | Big Ten | Pct. | Overall | Pct. |
|----------------|---------|------|---------|------|
| Michigan State | e 13-3 | .813 | 22-5 | .815 |
| Michigan | 12-3 | .800 | 23-3 | .885 |
| Purdue | 12-3 | .800 | 19-7 | .731 |
| Maryland | 11-5 | .688 | 20-7 | .741 |
| Wisconsin | 9-5 | .643 | 17-8 | .680 |
| IOWA | 9-6 | .600 | 20-6 | .769 |
| Minnesota | 7-8 | .467 | 17-9 | .654 |
| Ohio State | 7-8 | .467 | 17-9 | .654 |
| Illinois | 6-8 | .429 | 10-15 | .400 |
| Nebraska | 5-11 | .313 | 15-12 | .556 |
| Rutgers | 5-11 | .313 | 12-14 | .462 |
| Indiana | 4-11 | .267 | 13-13 | .500 |
| Northwestern | 3-12 | .200 | 12-14 | .462 |
| Penn State | 3-12 | .200 | 10-16 | .385 |

Thursday, Feb. 21

Michigan at Minnesota, 6 p.m.

Friday, Feb. 22

Indiana at IOWA, 8:15 p.m.

Saturday, Feb. 23

Penn State at Illinois, 11 a.m. Ohio State at Maryland, 1 p.m. Purdue at Nebraska, 3 p.m. Wisconsin at Northwestern, 7:30 p.m.

Sunday, Feb. 24

Michigan State at Michigan, 2:45 p.m. Minnesota at Rutgers, 5:30 p.m.

Tuesday, Feb. 26

IOWA at Ohio State, 6 p.m.

Wisconsin at Indiana, 8 p.m.

All times are central

| National Rankings | | | | | | | | |
|-------------------|----------------|------|---------------------|--|--|--|--|--|
| AP I | Poll | USA | Today Poll | | | | | |
| Feb. | . 18 | Feb. | . 18 | | | | | |
| 1. | Duke (58) | 1. | Duke (28) | | | | | |
| 2. | Gonzaga (6) | 2. | Gonzaga (4) | | | | | |
| 3. | Virginia | 3. | Virginia | | | | | |
| 4. | Kentucky | 4. | Kentucky | | | | | |
| 5. | Tennessee | 5. | Tennessee | | | | | |
| 6. | Nevada | 6. | Nevada | | | | | |
| 7. | Michigan | 7. | Michigan | | | | | |
| 8. | North Carolina | 8. | Houston | | | | | |
| 9. | Houston | 9. | North Carolina | | | | | |
| 10. | Michigan State | 10. | Marquette | | | | | |
| 11. | Marquette | 11. | Michigan State | | | | | |
| 12. | Kansas | 12. | Kansas | | | | | |
| 13. | LSU | 13. | Purdue | | | | | |
| 14. | Texas Tech | 14. | Texas Tech | | | | | |
| 15. | Purdue | 15. | LSU | | | | | |
| 16. | Florida State | 16. | Villanova | | | | | |
| 17. | Villanova | 17. | Florida State | | | | | |
| 18. | Louisville | 18. | Virginia Tech | | | | | |
| 19. | Iowa State | 19. | IOWA | | | | | |
| 20. | Virginia Tech | 20. | Iowa State | | | | | |
| 21. | IOWA | 21. | Kansas State | | | | | |
| 22. | Wisconsin | 22. | Louiville | | | | | |
| 23. | Kansas State | 23. | Wisconsin | | | | | |
| 24. | Maryland | 24. | Buffalo | | | | | |
| 25. | Buffalo | 25. | Maryland/Cincinnati | | | | | |

2018-19 IOWA CAPTAINS

Iowa captains are senior Nicholas Baer, and juniors Jordan Bohannon and Tyler Cook.

ALL-TIME SERIES RECORDS

Indiana holds a 103-77 advantage in the series that began with an 18-12 Hoosier victory in 1909. The Hawkeyes snapped a three-game losing streak to the Hoosiers with a 77-72 victory in Bloomington, Indiana, on Feb. 7, earlier this season.

Iowa leads 45-42 in games played at Iowa City, holding a 20-12 advantage in Carver-Hawkeye Arena. Iowa has won eight of the last 12 meetings in Iowa City. Indiana edged the Hawkeyes in last year's game played in Iowa City, 84-82, on Feb. 17, 2018.

SCOUTING INDIANA

- Indiana (56 NET Ranking) enters Friday's game at Iowa having lost 11 of its last 12, including four straight. The Hoosiers' lone victory since Jan. 6 was at nationally-ranked Michigan State (79-75 in overtime) on Feb. 2.
- The Hoosiers are 2-8 in true road games. After Friday's road game in Iowa City, Indiana concludes the regular season with three of four at home inside Assembly Hall.
- Indiana lost its last outing to in-state rival Purdue (48-46) in the closing seconds. With the score tied, Purdue's Matt Haarms tipped in the game-winning score with three seconds left. Freshman Romeo Langford (14 points) was the only Hoosier to score in double figures. Senior Juwan Morgan led all rebounders with 11 and netted nine points. Indiana out-rebounded Purdue by nine (47-38).
- Two Hoosiers average double figures in scoring: Romeo Langford (17.1) and Juwan Morgan (15.1). Morgan also leads the team in rebounding (8.2), blocks (1.5), and steals (1.1).
- Indiana ranks third in the league in blocked shots (4.5), fourth in field goal percentage (.461), and seventh in field goal percentage defense (.418). Individually, Romeo Langford leads all freshman and is sixth in the conference in scoring (17.1). Senior Juwan Morgan ranks fifth in the Big Ten in rebounding (8.2) and is seventh in field goal accuracy (.557).
- Archie Miller is in his second season as head coach at Indiana (29-29, .500) and eighth season overall as a collegiate head coach (168-91, .649).

LAST MEETING

Jordan Bohannon scored Iowa's final 11 points over the final 90 seconds to preserve a 77-72 road win at Indiana on Feb. 7, inside Assembly Hall.

- Jordan Bohannon and Tyler Cook sparked the Hawkeye offensive attack with 25 and 21 points, respectively. Cook netted 13 of his 21 points in the first 20 minutes.
- Jordan Bohannon tied a season best with 25 points. Bohannon also dished out a teambest six assists with no turnovers.
- Freshman Joe Wieskamp was Iowa's third player to score in double figures, netting 12 of his 13 points in the first half on 4-of-4 shooting from 3-point range.
- The Hawkeyes scored 46 points in the first 20 minutes, the second-highest first-half total Indiana has allowed all season.
- Redshirt freshman Connor McCaffery was credited with a personal-best three steals.
- Freshman Romeo Langford led the Hoosiers with 22 points and five rebounds. Senior Juwan Morgan contributed 17 points and four rebounds.

RELIVING BACK-TO-BACK BUZZER BEATERS

Iowa won consecutive games in thrilling fashion, upending Northwestern and Rutgers in mid-February on last-second 3-pointers. The last time the Hawkeyes won back-to-back games at the buzzer was 2002. Luke Recker sank game-winning baskets over Wisconsin (58-56) and Indiana (62-60) at the Big Ten Tournament in Indianapolis.

- Junior Jordan Bohannon scored the game-winning 3-pointer with 0.6 seconds remaining to lift the Hawkeyes to an 80-79 win over Northwestern on Feb. 10. Bohannon scored all 15 of his points in the second half, including 13 points in the final 3:20. Northwestern led lowa by 15 points (72-57) with 4:30 left in the game and 11 points (76-65) with 2:09 remaining. Iowa out-scored Northwestern 23-7 to rally for the victory.
- Freshman Joe Wieskamp made his first 3-pointer of the game on a banked 3-pointer with 0.2 seconds left to propel the visiting Hawkeyes to a 71-69 win at Rutgers on Feb. 16. Iowa led the Scarlet Knights by two points in the closing seconds before Geo Baker rattled home a 3-pointer with 3.3 seconds remaining to give Rutgers a one-point advantage before Wieskamp's heroics.





BOHANNON'S WEEK

Bohannon led Iowa to a pair of victories over Indiana (Feb. 7) and Northwestern (Feb. 10), averaging 20 points, 4.5 assists and one steal, while shooting 66.7 percent (8-12) from 3-point range and 54.5 percent (12-22) from the field.

The native of Marion, Iowa, tied a season best with 25 points and also dished out a team-best six assists with no turnovers in a 77-72 win at Indiana. Bohannon scored Iowa's final 11 points, including going 5-of-6 from the free throw line, over the final 90 seconds to preserve the win at Assembly Hall.

Bohannon netted all 15 of his points over the final 5:28 of Sunday's win over Northwestern to cap a 15-point Iowa comeback over the final 4:30, including sinking the game-winning 3-pointer with 0.6 seconds remaining. The last second win was lowa's first since Adam Woodbury's last second game-winner over Temple on March 18, 2016, in the first round of the NCAA Tournament. Bohannon made two treys in the final 25 seconds against the Wildcats.

McCAFFERY RECORDS WIN NO. 20

Fran McCaffery and the Iowa Hawkeyes reached the 20-win plateau for the fifth time in seven seasons with its win at Rutgers. McCaffery joins Lute Olson (6) and Tom Davis (10) as the only Iowa head coaches to win 20 or more games in at least five seasons. Both Olson and Davis had 20+ wins over a span of six of seven seasons.

MOSS FILLIN' IT UP

Redshirt junior Isaiah Moss has been on fire shooting the basketball the last nine games. Moss is 20-of-35 (.571) from 3-point range during that span. The Chicago native made all four 3-point attempts at Penn State -- all in the first half -- was 5-of-6 from long distance versus Illinois and 6-of-10 at Minnesota on Jan. 27.

Moss ranks first in the Big Ten in 3-point accuracy (.451). He posted his second career double-double in Iowa's last outing against No. 24 Maryland Tuesday night (12 points, 10 rebounds).

COOK, BOHANNON JOIN 1,000-POINT CLUB

Jordan Bohannon joined classmate Tyler Cook in the 1,000-point club on Jan. 12. Bohannon is 56 assists from becoming the sixth Hawkeye to amass 1,000 points and 500 assists. Bohannon also surpassed Matt Gatens for second in career triples made as a Hawkeye with his three treys in Iowa's road victory at Rutgers last Saturday.

Cook became the 13th Hawkeye to total 1,200 points and 500 rebounds with his scoring totals in Iowa's win over Northwestern on Feb. 10. Cook is one of 15 players in Iowa history to have 14 or more double-doubles.

COOK ELEVATING HIS GAME

Tyler Cook has led the Hawkeyes in rebounding in 10 of Iowa's last 18 games. Cook recorded career point No. 1,000, in Iowa's win over Northern Iowa on Dec. 15. He netted 15+ points and 5+ rebounds in ten straight contests played, dating back to the Michigan State road game on Dec. 3. He is the first Hawkeye to accomplish the feat since James Winters 25 years ago (1993-94).

Cook is one of two Big Ten student-athletes to average better than 15.9 points and eight rebounds per game (Wisconsin's Ethan Happ). Cook ranks in the top ten in the league in scoring (seventh), rebounding (sixth), and eighth in field goal percentage (.555). The St. Louis native registered his fifth double-double of the season in Iowa's comeback win over Northwestern on Feb. 10.

RYAN KRIENER TAKING THE NEXT STEP

Junior Ryan Kriener posted his first career double-double in Iowa's 15-point win over No. 5 Michigan on Feb. 1. Kriener was 6-of-9 shooting from the field, including making his only 3-point attempt, and was 2-of-4 from the foul line.

Kriener has registered single-season bests in nearly every statistical category as a junior. His scoring (5.3) and rebounding (3.0) averages have improved, along with his shooting percentages. His 3-point accuracy (.364) has nearly doubled from his freshman (.200) and sophomore (.200) seasons.

The native of Spirit Lake, Iowa, has tallied double figures six times this season.

IMPROVING HAWKEYES

Last season, lowa posted a 14-19 overall record, including a 4-14 mark in conference play. The Hawkeyes have already more than doubled its Big Ten win total from a year ago and have six more victories than last season with five regular season games remaining.

lowa's overall win total improvement and conference improvement from a year ago both rank among the best in the country among schools in Power 5 conferences.

Iowa's all-time winning coach, Tom Davis (1987-1999), had his lowest win total as a lowa's coach in his eighth season (11 wins) and rebounded in his ninth year with 21 victories. Fran McCaffery also had his lowest win total as Iowa's coach in his eighth year (14 wins) and has rebounded this season with 20 wins and counting.

| | LAST FOUR GAMES STATISTICS | | | | | | | | | | | | | | | | | | | | | |
|----|----------------------------|-------|-----|------|---------|------|---------|------|--------|------|-----|-------|-----|------|----|----|----|----|-----|-----|-----|------|
| | | | | | Total | | 3-Poi | nt | F-Thre | ow | ı | Rebou | nds | | | | | | | | | |
| ## | Player | gp-gs | min | avg | fg-fga | fg% | 3fg-fga | 3fg% | ft-fta | ft% | off | def | tot | avg | pf | dq | а | to | blk | stl | pts | avg |
| 03 | Jordan Bohannon | 4-4 | 132 | 33.0 | 19-44 | .432 | 13-26 | .500 | 21-25 | .840 | 0 | 5 | 5 | 1.3 | 8 | 0 | 18 | 6 | 0 | 4 | 72 | 18.0 |
| 25 | Tyler Cook | 4-4 | 148 | 37.0 | 21-41 | .512 | 0-0 | .000 | 16-22 | .727 | 7 | 23 | 30 | 7.5 | 10 | 0 | 10 | 7 | 2 | 5 | 58 | 14.5 |
| 10 | Joe Wieskamp | 4-4 | 109 | 27.3 | 15-29 | .517 | 8-17 | .471 | 7-8 | .875 | 3 | 9 | 12 | 3.0 | 7 | 0 | 3 | 4 | 1 | 3 | 45 | 11.3 |
| 04 | Isaiah Moss | 4-4 | 103 | 25.8 | 17-42 | .405 | 5-12 | .417 | 6-8 | .750 | 8 | 9 | 17 | 4.3 | 5 | 0 | 0 | 7 | 1 | 6 | 45 | 11.3 |
| 51 | Nicholas Baer | 4-0 | 83 | 20.8 | 8-20 | .400 | 6-17 | .353 | 1-3 | .333 | 5 | 12 | 17 | 4.3 | 8 | 0 | 4 | 4 | 3 | 1 | 23 | 5.8 |
| 55 | Luka Garza | 4-4 | 82 | 20.5 | 5-25 | .200 | 1-8 | .125 | 5-7 | .714 | 10 | 6 | 16 | 4.0 | 11 | 1 | 4 | 5 | 2 | 1 | 16 | 4.0 |
| 30 | Connor McCaffery | 4-0 | 66 | 16.5 | 4-8 | .500 | 1-4 | .250 | 5-7 | .714 | 1 | 4 | 5 | 1.3 | 3 | 0 | 9 | 7 | 0 | 4 | 14 | 3.5 |
| 15 | Ryan Kriener | 4-0 | 46 | 11.5 | 4-10 | .400 | 0-2 | .000 | 3-4 | .750 | 4 | 4 | 8 | 2.0 | 7 | 0 | 2 | 4 | 1 | 2 | 11 | 2.8 |
| 01 | Maishe Dailey | 4-0 | 31 | 7.8 | 4-8 | .500 | 1-3 | .333 | 0-0 | .000 | 1 | 3 | 4 | 1.0 | 1 | 0 | 1 | 5 | 0 | 0 | 9 | 2.3 |
| | Team | | | | | | | | | | 8 | 7 | 15 | | | | | | | | | |
| | Total | 4 | 800 | | 97-227 | .427 | 35-89 | .393 | 64-84 | .762 | 47 | 82 | 129 | 32.2 | 60 | 1 | 51 | 49 | 10 | 26 | 293 | 73.2 |
| | Opponents | 4 | 800 | | 103-219 | .470 | 34-92 | .370 | 46-66 | .697 | 42 | 96 | 138 | 34.5 | 78 | 0 | 60 | 56 | 10 | 29 | 286 | 71.5 |





IOWA IN BIG TEN STATISTICS

| | All G | ames | Conf | Only | NCAA | | |
|--------------------|-------|-------|------|-------|------|-------|--|
| Category | Stat | Rank | Stat | Rank | Stat | Rank | |
| Free Throw % | .753 | 1st | .758 | 3RD | .753 | 30th | |
| Scoring Offense | 80.5 | 1st | 76.5 | 1st | 80.5 | 35th | |
| Assists | 16.0 | 2nd | 15.1 | 2nd | 16.0 | 29th | |
| Field Goal % | .468 | 2nd | .450 | 2nd | .468 | 66th | |
| 3-Pt. FG Per Game | 8.4 | 3rd | 7.9 | 2nd | 8.4 | 108th | |
| 3-Pt. Field Goal % | .377 | 3rd | .381 | 2nd | .377 | 45th | |
| Steals | 6.6 | T-4th | 6.4 | T-4th | 6.6 | 137th | |
| 3-PT FG Defense | .319 | 8th | .332 | 9th | .319 | 69th | |
| Assist/TO Ratio | 1.3 | 5th | 1.3 | 4th | 1.3 | 44th | |
| Rebound Margin | +2.3 | 6th | +0.6 | 6th | +2.3 | 111th | |
| Turnover Margin | +1.2 | 7th | +0.3 | 7th | +1.2 | 117th | |
| Scoring Margin | +7.8 | 6th | +1.2 | 6th | +7.8 | 57th | |
| Blocked Shots | 3.4 | 12th | 3.0 | 12th | 3.4 | 158th | |
| FG% Defense | .442 | 12th | .459 | 12th | .442 | 208th | |
| Scoring Defense | 72.7 | 13th | 75.3 | 14th | 72.7 | 215th | |

| | | All G | ames | NC | AA |
|-----------------|------------------|-------|--------|------|-------|
| Category | Player | Stat | Rank | Stat | Rank |
| FG% | Tyler Cook | .555 | T-8th | .555 | 47th |
| | Luka Garza | .512 | 13th | | |
| Rebounding | Tyler Cook | 8.0 | T-6th | 8.0 | 95th |
| Scoring | Tyler Cook | 15.9 | T-7th | 15.9 | 223rd |
| | Luka Garza | 13.1 | 23rd | | |
| Assists | Jordan Bohannon | 3.5 | T-6th | 3.5 | 216th |
| | Connor McCaffery | 3.0 | T-14th | | |
| 3-point FG% | Isaiah Moss | .451 | T-1st | | |
| | Joe Wieskamp | .436 | 4th | | |
| | Jordan Bohannon | .401 | 13th | | |
| Steals | Nicholas Baer | 1.1 | T-15th | | |
| 3-pointers | Jordan Bohannon | 2.3 | T-6th | 2.3 | 166th |
| FT% | Jordan Bohannon | .859 | 2nd | .859 | 52nd |
| | Luka Garza | .838 | 4th | .838 | 84th |
| | Connor McCaffery | .790 | T-8th | .790 | 185th |
| Blocked Shots | Nicholas Baer | 1.1 | T-13th | 1.1 | 200th |
| Assist/TO Ratio | Connor McCaffery | 2.6 | T-2nd | 2.6 | 33rd |
| | Jordan Bohannon | 2.4 | 5th | 2.4 | 48th |

IOWA'S STATISTICAL COMPARISONS

| | All Games | Big Ten | Home Games | Away Games | Iowa Wins | lowa Losses |
|------------|--------------|------------|---------------|---------------|--------------|----------------|
| Record | 20-6 | 9-6 | 13-3 | 7-3 | 20-0 | 0-6 |
| Points | 80.5 | 76.5 | 82.1 | 78.0 | 83.6 | 70.5 |
| Opp. Pts | 72.7 | 75.3 | 71.3 | 74.9 | 70.1 | 81.3 |
| FG% | .468 | .450 | .475 | .458 | .488 | .406 |
| FG Def. | .442 | .459 | .434 | .456 | .424 | .509 |
| 3-PT% | .377 | .381 | .379 | .372 | .395 | .313 |
| 3-pt. Def. | .319 | .3332 | .333 | .294 | .305 | .376 |
| FT% | .753 | .758 | .751 | .755 | .755 | .744 |
| REB | 35.9 | 34.7 | 35.8 | 36.0 | 36.7 | 33.3 |
| AST | 16.0 | 15.1 | 16.4 | 15.4 | 16.6 | 14.2 |
| TO | 12.2 | 11.7 | 12.1 | 12.4 | 12.4 | 11.7 |
| STL | 6.6 | 6.4 | 6.8 | 6.3 | 6.9 | 5.7 |
| BLK | 3.4 | 3.0 | 4.2 | 2.2 | 3.7 | 2.5 |

MAKING THE FREEBIES

Iowa has made 61 more free throws than any other Big Ten team. The Hawkeyes have made 496 fouls shots, while Minnesota is second behind Iowa with 435 makes. The Hawkeyes rank first in the country in free throw makes (496) and 10th nationally in free throw attempts (659).

The Hawkeyes are the only team with three players ranked in the top 10 in the league free throw percentage. Jordan Bohannon ranks second (.859, 79-of-92), Luka Garza is fourth (.838, 67-of-80), and Connor McCaffery is ninth (.790, 64-of-81).

FAST START FOR WIESKAMP

Joe Wieskamp is off to a fast start for the Hawkeyes as a freshman. The shooting guard ranks third on the team in scoring (11.4) ppg), second in rebounding (4.7 rpg) and steals (26). Wieskamp is shooting 43.6 percent clip from 3-point range (44-of-101) and 50.5 percent overall from the field (98-of-194).

Wieskamp has been the Big Ten Freshman of the Week two of the last five weeks. The native of Muscatine, Iowa, sank his first 3-pointer of the game with 0.2 seconds remaining and Iowa trailing by one point to propel the Hawkeyes to a 71-69 heart-stopping win at Rutgers last Saturday.

Wieskamp matched a personal-best with 24 points in Iowa's win over Illinois. His efforts in Iowa's two victories five weeks ago earned Wieskamp, Big Ten Freshman of the Week accolades on Jan. 21. The rookie helped Iowa set a Carver-Hawkeye Arena team record for field goal percentage, making 68 percent of its attempts (34-of-50) versus the Fighting Illini. He also helped the Hawkeyes total 89 points at Penn State, its highest point total ever at State College, dating back to 1955.

Wieskamp earned Big Ten Freshman of the Week laurels for the second time after totaling 16 points, seven rebounds, five steals, and two assists in Iowa's 15-point win over No. 5 Michigan. The five steals are the most by a Hawkeye in a Big Ten game in two years. Wieskamp became the fourth freshman nationally to register 16+ points, 7+ rebounds and 5+ steals versus a ranked opponent in the last five seasons (LSU's Ben Simmons; NC State's Dennis Smith, Jr.; Pitt's Trey McGowens).

Two weeks ago, Wieskamp had a 13-point effort in Iowa's win at Indiana -- making all four of his 3-point attempts in the first half -- and scored a team-best 21 points in the comeback victory over Northwestern.

Wieskamp posted his first career double-double versus Pittsburgh on Nov. 27, totaling a team-best in points (18) and rebounds (11).

BOHANNON RECEIVED MUSIAL AWARD

Jordan Bohannon was one of the honorees at the 2018 Musial Awards, which celebrated the greatest moments of sportsmanship and those in sports who embody class and character.

Last February, Bohannon, an Iowa sophomore, was approaching the Hawkeyes' consecutive free throws made record. The record was held by the late Chris Street, an Iowa basketball legend who died in a car accident in 1993 at age 20. With a chance to break the record, Bohannon intentionally -- and selflessly -- missed a free throw to honor Street and keep the record in his name.

The awards ceremony took place in St. Louis on Nov. 17. Bohannon traveled with the Street family from New York to St. Louis after Iowa's two games in New York City.

Other honorees included recently-inducted Baseball Hall of Famer Jim Thome, Loyola men's basketball team chaplain Sister Jean Dolores Schmidt, Florida State softball head coach Lonni Alameda, Minnesota high school pitcher Ty Koehn, and Hall of Fame shortstop Ozzie Smith.

The event is named for Stan Musial, the late St. Louis Cardinals legend who was beloved for his approach on and off the field. The mission of the Musial Awards is to encourage selflessness, integrity and civility in sports and society -- and to inspire people across the country to be good sports.





IOWA SIGNS 2 PREP STANDOUTS

Joe Toussaint and Patrick McCaffery signed a National Letter of Intent to attend the University of Iowa on Nov. 14, 2018.

Joe Toussaint (pronounced TOO-saunt)

Guard, 6-foot, 165 pounds Bronx, New York (Cardinal Hayes High School)

- Averaged 22.5 points, 5.3 assists, 4.7 rebounds, and 1.7 assists helping lead Cardinal Hayes High School to a 21-8 record and a berth in the Catholic High School Athletic Association (CHSAA) semifinals
- Helped lead Cardinal Hayes HS to its first CHSAA city championship on the "AA" level since 1990 in 2017, earning MVP honors as a sophomore
- Enters his senior year with 1,059 points, 279 assists, 202 rebounds, 112 steals
- No. 5 ranked player in the state of New York, according to 247Sports
- Competed on varsity all four years
- Played with the PSA Cardinals on the Nike EYBL circuit, averaging 5.7 points and 4.2 assists per game helping lead the team to a berth at the 2018 Nike
- Averaged 5.4 points, 3.4 assists, and three rebounds in five games at the Nike Peach Jam
- Selected to participate in the Pangos All-American Camp and the NBPA Top 100 Camp along with Iowa recruit Patrick McCaffery

FRAN McCAFFERY ON JOE TOUSSAINT

"I love Joe's game. Joe can score, he's quick, defends, and loves moving the ball. His speed is at another level. He's special. Joe can really push the tempo and is incredibly unselfish, but he can also score. He'll impact the game in a variety of ways, not the least of which is his ability to pressure the ball. Joe has a great temperament; he's a terrific young man and has a great family. We are thrilled to have somebody of his ability, but more importantly his character join the program."

Patrick McCaffery

Forward, 6-foot-9, 190 pounds Iowa City, Iowa (West High School)

- Became Iowa City West High School's all-time leading scorer last week.
- First team all-state, first team all-conference, and first team all-sub state as a junior
- Second team all-state, first team all-conference, and first team all-sub state as a sophomore
- Helped lead West High School to the 2017 4A State Championship; state runner-up finishes in 2016 and 2018
- Ranked as the 58th-best recruit in the nation according to ESPN.com
- Two-time team captain (2018, 2019)
- Played on teams that won 20 or more games each of the last three years: 21 (2016), 23 (2017), and 21 (2018)
- Shooting the basketball better than 50 percent during his prep career
- Averaged 19.9 points and six rebounds per game as a junior, and 13.8 points and five rebounds as a sophomore
- Invited for USA Basketball U18 Trials
- Member of the USA Basketball 3-on-3 Youth Olympics team that competed in Brazil in October, 2018
- Three-year starter and four-year letterwinner
- Competed on D1 Minnesota's AAU team last year
- Will join older brother, Connor, on Iowa's 2019-20 roster

FRAN McCAFFERY ON PATRICK McCAFFERY

"I'm really excited to have Patrick join our team. I think he's a great fit. He has grown up being in the locker room, at practice and games, and traveling with the team. To finally be able to put the Hawkeye jersey on is exciting for our entire family. His game continues to mature. Patrick had a terrific summer. He has had some great opportunities with USA Basketball, his AAU program, and West High School. One of his strengths is his versatility. He's doing so much more off the dribble and his 3-point shot is getting better. I think his complete skill set is going to be beneficial to our team."

SHOOTING FOR PERFECTION

Iowa had a player make all his 3-point attempts in the first half (min. four attempts) four times this season.

Joe Wieskamp made all four of his 3-point attempts at Indiana (Feb. 7) and was 4-of-4 vs. Illinois (Jan. 20). Junior Isaiah Moss was 4-of-4 at Penn State (Jan. 16) and was 5-of-5 vs. Illinois (Jan. 20).

Iowa has played 2,799 games since beginning basketball in 1902. lowa's overall record is 1,646-1,152 (.588). Iowa's 1,646 wins are 41st most among Division I programs. That includes a 1,052-369 (.740) record in home games, a 588-781 (.429) record in contests away from Iowa City, a 775-784 (.497) mark in Big Ten games and a 457-143 (.762) record in Carver-Hawkeye Arena.

HAWKEYES RETURN EXPERIENCE

lowa returns 90.5 percent of minutes played a year ago, a percentage that is fourth most in the country: Washington (95.2 percent), Wisconsin (93.9 percent), and Syracuse (90.8 percent). Returning Iowa players scored 94.9 percent (2,496 of 2,630) of its offense a year ago and a combined 4,246 career points entering the 2018-19 season.

lowa is one of four schools nationally to have all five starters return with all five being its top five scorers in 2017-18 (Syracuse, Brown, Harvard).

FAMILY AFFAIR

In addition to brothers Nicholas and Michael Baer on the Iowa men's basketball team, the Baers have two cousins competing on other sports at the University of Iowa. Molly Kelly is a senior on the volleyball team, while Joe Kelly is a freshman on the Iowa wrestling team. Additionally, cousin Kristin Baer is a senior on the Notre Dame volleyball team.

McCAFFERY REACHES MILESTONES

Iowa's regular season opener against UMKC was Fran McCaffery's 700th career game as a head coach. The 2018-19 season is McCaffery's ninth as Iowa's head coach and 23rd overall as a collegiate head coach. McCaffery has 421 overall wins and 171 victories while on the Iowa sidelines. He recently surpassed Lute Olson for second on Iowa's coaching win chart with Iowa's win at Indiana on Feb. 7. Tom Davis is Iowa's all-time winningest coach with 269 wins.

RECENT GRADUATES PLAYING PROFESSIONAL BASKETBALL

A number of recent lowa basketball graduates are playing professionally: Devyn Marble (Italy), Anthony Clemmons (Kazakhstan), Gabriel Olaseni (Germany), Jarrod Uthoff (Russia), Melsahn Basabe (Israel), Peter Jok (NBA G League: Northern Arizona Suns), Adam Woodbury (NBA G League: Stockton Kings), and Aaron White (Lithuania).

COACHING EXPERIENCE

Fran McCaffery has the most experienced coaching staffs in the country. The Iowa men's basketball staff has 58 years of combined collegiate head coaching experience and more than 125 years of collegiate coaching under their belts. Listed below are the number of years of head coaching experience on the Iowa staff.

| Coach | Years |
|-----------------|----------|
| Fran McCaffery | 22 years |
| Kirk Speraw | 20 years |
| Sherman Dillard | 10 years |
| Andrew Francis | 2 years |
| Al Seibert | 5 years |





UI ATHLETIC COMMUNICATIONS

S300 Carver-Hawkeye Arena, Iowa City, IA 52242 <u>hawkeyesports.com</u> • <u>hawkeyebasketball.com</u>

MBB CONTACT: MATTHEW WEITZEL

office: 319-335-6590 • cell: 319-430-8176 email: matthew-weitzel@hawkeyesports.com Twitter: @BigWeitz

UI IN THE RANKINGS

| NCAA NET | 29 |
|----------|----|
| KenPom | 28 |
| Sagarin | 32 |
| BPI | 30 |

UI CAREER 3-POINT FGM

| 1. | 262 | Jeff Horner | 2003-06 |
|----|-----|-----------------|---------|
| 2. | 244 | Jordan Bohannon | 2016- |
| 3. | 239 | Matt Gatens | 2009-12 |
| 4. | 226 | Chris Kingsbury | 1994-96 |

UI CAREER SCORING

| 20. | 1,298 | Jarrod Uthoff | 2014-16 |
|-----|-------|-----------------|---------|
| 21. | 1,248 | Jeff Moe | 1985-88 |
| 22. | 1,230 | Kenyon Murray | 1993-96 |
| 23. | 1,218 | Tyler Cook | 2016- |
| 24. | 1,189 | Kevin Boyle | 1979-82 |
| 25. | 1,188 | Dave Gunther | 1957-59 |
| 26. | 1,188 | Bill Logan | 1954-56 |
| 27. | 1,181 | Val Barnes | 1991-93 |
| 28. | 1,176 | Sam Williams | 1967-68 |
| 29. | 1,172 | John Johnson | 1969-70 |
| 30. | 1,168 | Chad Calabria | 1968-70 |
| 31. | 1,145 | Kevin Kunnert | 1971-73 |
| | 1,145 | Bob Hansen | 1980-83 |
| 33. | 1,119 | Melsahn Basabe | 2011-14 |
| 34. | 1,118 | Chris Kingsbury | 1994-96 |
| | 1,118 | Michael Payne | 1982-85 |
| 36. | 1,115 | Jordan Bohannon | 2016- |
| 37. | 1,112 | Kenny Arnold | 1979-82 |
| 38. | 1,094 | Charles Darling | 1950-52 |
| 39. | 1,091 | Fred Brown | 1970-71 |
| 40. | 1,090 | Ryan Bowen | 1995-98 |

UI CAREER ASSISTS

| 1. | 612 | Jeff Horner | 2003-06 |
|----|-----|-----------------|---------|
| 2. | 575 | Andre Woolridge | 1995-97 |
| 3. | 561 | Dean Oliver | 1998-01 |
| 4. | 557 | Mike Gesell | 2012-16 |
| 5. | 517 | B.J. Armstrong | 1986-89 |
| 6. | 480 | Ronnie Lester | 1977-80 |
| 7. | 444 | Jordan Bohannon | 2016- |

UI CAREER BLOCKED SHOTS

| 1. | 365 | Acie Earl | 1990-93 |
|----|-----|-----------------|---------|
| 2. | 229 | Greg Stokes | 1982-85 |
| 3. | 212 | Erek Hansen | 2004-06 |
| 4. | 177 | Jarrod Uthoff | 2013-16 |
| 5. | 148 | Melsahn Basabe | 2011-14 |
| 6. | 141 | Gabriel Olaseni | 2011-15 |
| 7. | 124 | Ryan Bowen | 1995-98 |
| 8. | 120 | Michael Payne | 1982-85 |
| 9. | 113 | Nicholas Baer | 2015- |

UI CAREER BIG COACHING WINS

| 3. | 77 | Fran McCaffery | 2010- |
|----|-----|----------------|---------|
| 2. | 92 | Lute Olson | 1975-83 |
| 1. | 125 | Tom Davis | 1986-99 |

UI CAREER COACHING WINS

| 1. | 269 | Tom Davis | 1986-99 |
|----|-----|----------------|---------|
| 2. | 171 | Fran McCaffery | 2010- |
| 3. | 168 | Lute Olson | 1975-83 |

COOK ATTENDS NIKE BASKETBALL ACADEMY

Tyler Cook attended the prestigious Nike Basketball Academy last summer in California. The camp provided Cook the opportunity to train alongside some of the best NBA players and coaches. The prestigious skills development camp was limited to 25 of the nation's top collegiate players, which included a combine experience, drills, off-court workouts, film sessions, and competition.

Cook is the fourth Hawkeye in five years to be invited to this elite basketball camp, joining Aaron White (2014), Jarrod Uthoff (2015), and Peter Jok (2016).

CONNOR MCCAFFERY RETURNS HEALTHY

Guard Connor McCaffery received a medical redshirt following last season. McCaffery (6foot-5, 205 pounds) has four years of men's basketball eligibility remaining after averaging 13.3 minutes in only four games last December as a true freshman. The native of lowa City missed two games due to a sprained ankle, eight contests due to mononucleosis, and 19 games after undergoing a tonsillectomy in December.

McCaffery is the son of head coach Fran McCaffery. Iowa is one of 12 Division I teams in which the head coach has a son on the 2018-19 roster (Alabama, Cal State Bakersfield, Central Connecticut State, Central Florida, Detroit Mercy, Kentucky, Oregon State, Portland, Syracuse, Southern Illinois, Tennessee Martin).

McCaffery is believed to be one of three Division I men's basketball student-athletes who are dual-sport athletes in 2018-19. McCaffery (basketball and baseball), joins South Carolina junior Evan Hinson (football and basketball) and Buffalo sophomore Dominic Johnson (football and basketball).

Iowa is 23-6 in games in which Connor McCaffery has played, dating back to last season. McCaffery is second on the team in assists (75) and eighth in scoring (4.8 ppg).

LIST OF HISTORIC COMEBACKS IN PROGRAM HISTORY

Iowa rallied from a 15-point deficit with 4:15 remaining to win 80-79 over Northwestern on Feb. 10, 2019. Below is a list of some other historic comebacks by the Hawkeyes over the years:

vs. Gardner-Webb (Nov. 17, 2012): Trailed 38-15 (23 points) with 13 seconds left in first half; won 65-56 at Illinois (Jan. 14, 1987): Trailed 61-39 (22 points) with approximately 16 minutes left; won 91-88 (OT) at Illinois (Jan. 11, 2018): Trailed 49-29 (20 points) with 3:53 remaining in the first half; won 104-97 (OT) at Purdue (Jan. 2, 2016): Trailed 37-18 (19 points) with 2:21 remaining in the first half; won 70-63 at Kansas (Dec. 8, 1988): Trailed 59-41 (18 points) with 12:52 left in the second half; won 85-81 at Michigan State (Jan. 28, 1993): Trailed by 17 points with 5:32 left; won 96-90 (OT)

vs. George Washington (March 15, 1996): Trailed 73-56 (17 points) with 8:21 remaining, won 81-79 (NCAA Tournament game)

vs. Northwestern (Feb. 10, 2019): Trailed 72-57 (15 points) with 4:15 remaining, won 80-79

HAWKEYE FASTBREAKS

- Iowa's 74 points versus No. 5 Michigan are the most the Wolverines have allowed in Big Ten play this year and the second most this season (78 vs. South Carolina). The Hawkeyes also limited the Wolverines to a season-low 32.3 percent (21-of-65) shooting from the field on Feb. 1.
- lowa won all of its non-conference games for the first time since the 1986-87 season.
- Riley Till and Michael Baer earned Dean's List recognition for their academic achievements in the Fall of 2018.
- lowa started the year 16-3, matching its best start in the Fran McCaffery era (2015-16).
- Iowa posted back-to-back wins over Michigan and Indiana for the first time since 2007.
- Iowa established a Carver-Hawkeye Arena field goal percentage record, making 68 percent of its attempts (34-of-50) in a 95-71 convincing victory over Illinois on Jan. 20.
- In both Iowa home Big Ten losses (Wisconsin and Michigan State), the Hawkeyes had eight point leads in the second half, but were unable to extend their advantage to double digits before the visitors came back to win.
- Iowa's 89 points in a seven-point win at Penn State on Jan. 16, are the most scored by the Hawkeyes in State College, dating back to 1955. The previous high was 86 on Jan. 6, 2001.





- Iowa has scored 94 points or more in the last three games versus Illinois (104 at Illinois on Jan. 11, 2018; 96 in New York on Feb. 28, 2018; 95 in Iowa City on Jan. 20, 2019).
- Iowa is one of 20 schools nationally to have five or more redshirts on their roster. Iowa's five redshirts are tied for second most in the B1G with Michigan State (Wisconsin, 8).
- Two Hawkeyes were named to the 2K Empire Classic All-Tournament Team: Luka Garza (MVP) and Tyler Cook. Cook averaged 16.5 points and nine rebounds, while Garza averaged 16 points and 6.5 rebounds in the two victories. Iowa trailed for only two minutes in the two victories over No. 13 Oregon and Connecticut.
- Iowa won the 2K Empire Classic in New York City with wins over Oregon and Connecticut. The last time Iowa won an in-season tournament outside of the state of Iowa was the 1998 San Juan Christmas Shootout.
- Iowa is 85-20 when scoring 80 points or more, the last nine seasons. The Hawkeyes are 70-2 when holding opponents to fewer than 61 points, the last eight years.
- Iowa has won 59 of its last 63 nonconference home games, dating back to 2012.
- Iowa made a school record with 19 3-pointers made versus Savannah State on Dec. 22.
- Iowa posted 98 points in its 14-point win over Iowa State. The last time Iowa scored 90 points or more against Iowa State was Dec. 10, 1988, in Iowa City (Iowa won 91-71).
- Iowa improved to 6-1 all-time in The Hy-Vee Classic with its 77-54 win over UNI on Dec. 15 in Des Moines. In the seven-year history of four-team Hy-Vee Classic, Nicholas Baer is the only player to win four games in four years. Baer averaged 10 points, nine rebounds, 2.75 assists, 2.5 blocked shots, and two steals in four games played.
- Iowa's 105 points versus Alabama State, equaled the fourth highest point total in a single-game in the Fran McCaffery era.
- Iowa torched Alabama State for 68 first-half points, the most points scored by Iowa in a half in the Fran McCaffery era besting a 63-point outburst in the second half at Minnesota a year ago.
- Fran McCaffery has guided Iowa to upper division finishes in the Big Ten in five of the last six seasons. McCaffery has accumulated 17 first division finishes in 22 years as a head coach.

PEMSL HAS SEASON ENDING SURGERY

Junior Cordell Pemsl underwent season-ending surgery on Dec. 18. "Cordell's procedure removed hardware near his knee from a previous surgery when he was in high school," said McCaffery.

Pemsl saw action in only two games this season, playing 13 minutes against UMKC (Nov. 8) and 18 minutes versus Iowa State (Dec. 6).

"I tried to give playing this season another shot in the Iowa State game, but after a week of rest and recovery, the chronic irritation caused by the hardware has remained resulting in my inability to play in Saturday's game versus UNI. After further discussions with the medical staff, we determined that the best course of action is to correct the problem at this time."

The native of Dubuque, Iowa, has played in 68 career games, averaging 7.2 points and 4.7 rebounds per game.

NUNGE. FREDRICK TO REDSHIRT

Sophomore forward Jack Nunge and freshman guard CJ Fredrick plan to redshirt the 2018-19 season. Nunge, one of seven forwards on this season's roster, saw action in all 33 games a year ago, ranking second on the team in blocked shots (25), fourth in steals (21), and fifth in scoring (5.7). Fredrick was the 2018 Kentucky Gatorade Player of the Year his senior year at Covington Catholic High School.

IOWA VS. RANKED TEAMS

At Home:

On the Road:

Neutral Court:

The Hawkeyes are 4-4 against nationally-ranked teams, beating No. 13 Oregon in New York City, No. 24 Nebraska, No. 16 Ohio State, and No. 5 Michigan in Iowa City. Iowa lost to No. 22 Wisconsin in Iowa City, No. 10 Michigan State in East Lansing, No. 6 Michigan State in Iowa City, and No. 24 Maryland in Iowa City.

Iowa's 15-point win over No. 5 Michigan is its highest win over a ranked opponent since beating No. 4 Michigan State on Jan. 14, 2016. Additionally, it marked the first time an unranked lowa team (AP Poll) beat an AP Top 5 team by 15+ points since beating then-No. 5 Purdue, 88-69, on Feb. 18, 1998.

Below are Iowa's most recent results versus nationally-ranked opponents:

> 66-65 loss to 24th-ranked Maryland, 2/19/19 74-59 win over 5th-ranked Michigan, 2/1/19 82-67 loss to 6th-ranked Michigan State, 1/24/19 72-62 win over 16th-ranked Ohio State, 1/12/19 93-84 win over 24th-ranked Nebraska, 1/6/19 72-66 loss to 22nd-ranked Wisconsin, 11/30/18 96-93 loss to 4th-ranked Michigan State, 2/6/18 87-64 loss to 3rd-ranked Purdue, 1/20/18 84-76 loss to 25th-ranked Maryland, 1/19/17 83-78 win over 17th-ranked Purdue, 1/12/17 78-64 win over 25th-ranked Iowa State, 12/8/16 90-68 loss to 10th-ranked Michigan State, 12/3/18 74-59 loss to 21st-ranked Michigan, 2/14/18 82-64 loss to 14th-ranked Ohio State, 2/10/18 59-57 win over 21st-ranked Wisconsin, 3/2/17 83-69 win over 24th-ranked Maryland, 2/25/17 89-67 loss to 15th-ranked Purdue, 12/28/16 83-82 loss to 2nd-ranked lowa State, 12/10/15 76-59 win over 4th-ranked Michigan State, 1/14/16 77-69 win over 13th-ranked Oregon, 11/15/18 77-71 (OT) loss to 15th-ranked Michigan, 3/1/18 74-41 loss to 6th-ranked Virginia, 11/25/16

87-68 loss to 6th-ranked Villanova, 3/20/16

68-62 loss to 17th-ranked Notre Dame, 11/27/15

84-61 win over 20th-ranked Wichita State, 11/29/15

MEASURING THE HAWKEYES

Iowa has four players with wingspans over seven feet: Ryan Kriener (7-3), Jack Nunge (7-2), Luka Garza (7-1.5), and Tyler Cook (7-1). Guards Maishe Dailey (6-11) and Joe Wieskamp (6-11) have longest wingspans among backcourt players.

WEEKLY NEWS CONFERENCE SCHEDULE

Head coach Fran McCaffery will hold a weekly news conference and teleconferences to discuss his team preview upcoming games. Below are the upcoming dates:

Upcoming News Conference Schedule

Feb. 21 (Thurs., 2 pm) March 1 (Fri., 2 pm) March 5 (Tues., 2 pm)

Upcoming Teleconferences Feb. 25 (Mon., 10:30 am)

ON THE HORIZON

The Hawkeyes will finish out the regular season with three of four on the road. Iowa will play at Ohio State on Tuesday and host Rutgers next Saturday, before playing road contests at Wisconsin (March 7) and Nebraska (March 10). Tickets are available for Iowa's remaining home contests versus Indiana (Friday); and Rutgers (Saturday, March, 2) at hawkeyesports.com/tickets.





POINTS

SEASON: 16 vs. PITTSBURGH (11/27/18) CAREER: 20 VS. PENN STATE (3/5/17)

SEASON: 10 AT NORTHWESTERN (1/9/19) CAREER: 14 VS. DRAKE (12/16/17)

SEASON: 3, 4x, LAST VS. MICHIGAN STATE (1/24/19) CAREER: 6 VS. SAVANNAH STATE (11/13/16)

BLOCKS

SEASON: 5 VS. BRYANT (12/29/18) CAREER: 6, 2x, LAST AT NEBRASKA (1/5/17)

SEASON: 4 VS. NEBRASKA (1/6/19) CAREER: 5 VS. DRAKE (12/16/17)

SEASON: 34 vs. BRYANT (12/29/18) CAREER: 35 VS. INDIANA (2/21/17)

FIELD GOALS MADE

SEASON: 5 VS. IOWA STATE (12/6/18) CAREER: 8 vs. Tennessee Tech (12/22/15)

FIELD GOALS ATTEMPTED

SEASON: 10 VS. MICHIGAN STATE (1/24/19) CAREER: 13 VS. VILLANOVA (3/20/16)

3-POINT FIELD GOALS MADE

SEASON: 4 vs. IOWA STATE (12/6/18) CAREER: 4, 5x, LAST VS. IOWA STATE (12/6/18)

3-POINT FIELD GOALS ATTEMPTED

SEASON: 7, 2x, LAST VS. MICHIGAN STATE (1/24/19) CAREER: 7, 4x, LAST VS. MICHIGAN STATE (1/24/19)

FREE THROWS MADE

SEASON: 5, 2x, LAST VS. PITTSBURGH (11/11/18) CAREER: 6 VS. IOWA STATE (12/8/16)

FREE THROWS ATTEMPTED

SEASON: 8 VS. GREEN BAY (11/11/18) CAREER: 8 VS. GREEN BAY (11/11/18)

2018-19 GAME-BY-GAME STATS

| | | | | Total | | 3-Poin | iters | Free throws | | | Rebou | nds | | | | | | | | |
|-------------------|----------|----|-----|--------|------|---------|-------|-------------|-------|-----|-------|-----|-----|----|----|-----|-----|-----|-----|-----|
| Opponent | Date | gs | min | fg-fga | pct | 3fg-fga | pct | ft-fta | pct | off | def | tot | avg | pf | а | t/o | blk | stl | pts | avg |
| UMKC | 11/08/18 | | 15 | 1-2 | .500 | 0-1 | .000 | 1-4 | .250 | 0 | 6 | 6 | 6.0 | 1 | 0 | 1 | 1 | 2 | 3 | 3.0 |
| GREEN BAY | 11/11/18 | | 19 | 3-5 | .600 | 1-2 | .500 | 5-8 | .625 | 1 | 5 | 6 | 6.0 | 2 | 0 | 1 | 1 | 1 | 12 | 7.5 |
| vs Oregon | 11/15/18 | | 16 | 1-7 | .143 | 1-7 | .143 | 4-4 | 1.000 | 2 | 2 | 4 | 5.3 | 2 | 0 | 0 | 0 | 1 | 7 | 7.3 |
| vs Connecticut | 11/16/18 | | 20 | 1-4 | .250 | 0-0 | .000 | 0-0 | .000 | 3 | 5 | 8 | 6.0 | 0 | 1 | 4 | 1 | 1 | 2 | 6.0 |
| ALABAMA STATE | 11/21/18 | | 11 | 0-3 | .000 | 0-2 | .000 | 0-0 | .000 | 0 | 3 | 3 | 5.4 | 0 | 1 | 0 | 1 | 1 | 0 | 4.8 |
| PITTSBURGH | 11/27/18 | | 18 | 4-7 | .571 | 3-5 | .600 | 5-7 | .714 | 2 | 3 | 5 | 5.3 | 2 | 0 | 2 | 0 | 1 | 16 | 6.7 |
| WISCONSIN | 11/30/18 | | 23 | 2-4 | .500 | 2-4 | .500 | 2-4 | .500 | 3 | 3 | 6 | 5.4 | 1 | 1 | 2 | 3 | 1 | 8 | 6.9 |
| at Michigan State | 12/03/18 | | 11 | 2-4 | .500 | 0-1 | .000 | 0-0 | .000 | 0 | 1 | 1 | 4.9 | 4 | 0 | 0 | 0 | 0 | 4 | 6.5 |
| IOWA STATE | 12/06/18 | | 24 | 5-6 | .833 | 4-5 | .800 | 0-0 | .000 | 4 | 3 | 7 | 5.1 | 2 | 3 | 2 | 0 | 1 | 14 | 7.3 |
| vs Northern Iowa | 12/15/18 | | 20 | 2-5 | .400 | 1-4 | .250 | 0-0 | .000 | 1 | 3 | 4 | 5.0 | 2 | 1 | 0 | 1 | 1 | 5 | 7.1 |
| WESTERN CAROLINA | 12/18/18 | | 24 | 1-2 | .500 | 1-2 | .500 | 1-2 | .500 | 1 | 1 | 2 | 4.7 | 1 | 1 | 0 | 4 | 3 | 4 | 6.8 |
| SAVANNAH STATE | 12/22/18 | * | 17 | 1-2 | .500 | 0-0 | .000 | 2-2 | 1.000 | 0 | 5 | 5 | 4.8 | 1 | 3 | 0 | 1 | 1 | 4 | 6.6 |
| BRYANT | 12/29/18 | * | 34 | 4-9 | .444 | 2-4 | .500 | 2-4 | .500 | 0 | 4 | 4 | 4.7 | 1 | 2 | 0 | 5 | 2 | 12 | 7.0 |
| at Purdue | 01/03/19 | * | 26 | 2-4 | .500 | 1-3 | .333 | 1-2 | .500 | 0 | 3 | 3 | 4.6 | 2 | 2 | 0 | 2 | 1 | 6 | 6.9 |
| NEBRASKA | 01/06/19 | | 14 | 1-4 | .250 | 1-3 | .333 | 1-2 | .500 | 0 | 1 | 1 | 4.3 | 2 | 0 | 0 | 1 | 4 | 4 | 6.7 |
| at Northwestern | 01/09/19 | * | 27 | 3-6 | .500 | 2-4 | .500 | 1-1 | 1.000 | 1 | 9 | 10 | 4.7 | 2 | 2 | 0 | 0 | 2 | 9 | 6.9 |
| OHIO STATE | 01/12/19 | | 16 | 2-8 | .250 | 0-4 | .000 | 0-0 | .000 | 2 | 3 | 5 | 4.7 | 0 | 3 | 1 | 0 | 1 | 4 | 6.7 |
| at Penn State | 01/16/19 | * | 21 | 1-4 | .250 | 0-2 | .000 | 1-2 | .500 | 0 | 5 | 5 | 4.7 | 0 | 2 | 2 | 0 | 2 | 3 | 6.5 |
| ILLINOIS | 01/20/19 | | 14 | 2-3 | .667 | 2-3 | .667 | 0-0 | .000 | 0 | 3 | 3 | 4.6 | 1 | 1 | 1 | 1 | 0 | 6 | 6.5 |
| MICHIGAN STATE | 01/24/19 | | 20 | 4-10 | .400 | 2-7 | .286 | 0-0 | .000 | 3 | 0 | 3 | 4.6 | 1 | 3 | 0 | 0 | 1 | 10 | 6.7 |
| at Minnesota | 01/27/19 | | 16 | 3-4 | .750 | 1-1 | 1.000 | 2-2 | 1.000 | 3 | 2 | 5 | 4.6 | 3 | 2 | 1 | 1 | 1 | 9 | 6.8 |
| MICHIGAN | 02/01/19 | | 19 | 1-2 | .500 | 1-2 | .500 | 2-2 | 1.000 | 0 | 6 | 6 | 4.6 | 0 | 1 | 0 | 2 | 0 | 5 | 6.7 |
| at Indiana | 02/07/19 | | 25 | 2-7 | .286 | 1-6 | .167 | 0-0 | .000 | 3 | 3 | 6 | 4.7 | 3 | 1 | 1 | 1 | 1 | 5 | 6.6 |
| NORTHWESTERN | 02/10/19 | | 20 | 1-3 | .333 | 0-1 | .000 | 1-2 | .500 | 0 | 2 | 2 | 4.6 | 1 | 2 | 2 | 0 | 0 | 3 | 6.5 |
| at Rutgers | 02/16/19 | | 18 | 2-4 | .500 | 2-4 | .500 | 0-0 | .000 | 1 | 3 | 4 | 4.6 | 3 | 0 | 1 | 2 | 0 | 6 | 6.4 |
| MARYLAND | 02/19/19 | | 20 | 3-6 | .500 | 3-6 | .500 | 0-1 | .000 | 1 | 4 | 5 | 4.6 | 1 | 1 | 0 | 0 | 0 | 9 | 6.5 |
| Totals | | 5 | 508 | 54-125 | .432 | 31-83 | .373 | 31-49 | .633 | 31 | 88 | 119 | 4.6 | 38 | 33 | 21 | 28 | 29 | 170 | 6.5 |

- First Hawkeye to lead the team in steals in back-to-back seasons (1.3 spg in 2017 and 1.0 spg in 2018) since Jeff Horner in 2005 and 2006
- Only player in program history to surpass 700 points, 500 rebounds, 100 steals, 100 blocks, and 100 3-pointers
- Only player to win all four games in the seven-year history of the four-team Hy-Vee Classic
- Leads team in blocks (1.1) and steals (1.1), and third in rebounding (4.6) as a reserve
- Leading scorer off the bench (6.5)
- Scored 14 of his season-high 16 points in the second half to help lowa edge Pitt in the ACC/Big Ten Challenge
- Made a season-high four 3-pointers in win over Iowa State
- Directed the ball to Joe Wieskamp in the corner to assist Iowa's buzzer-beating win at Rutgers last Saturday
- Drained three triples vs. Maryland, the most made in a game since sinking four vs. lowa State on Dec. 6

| | Season | Career |
|-------------------------|--------|--------|
| Scored 10+ Points: | 5 | 26 |
| Scored 15+ Points: | 1 | 5 |
| Scored 20+ Points: | 0 | 1 |
| Had 5+ Assists: | 0 | 4 |
| Had 3+ Blocks: | 2 | 10 |
| Had 3+ Steals: | 1 | 9 |
| Made 3+ 3-Pointers: | 3 | 14 |
| Led Team in Scoring: | 0 | 2 |
| Led Team in Rebounding: | 2 | 21 |
| Led Team in Assists: | 0 | 1 |
| Led Team in Steals: | 8 | 32 |
| Led Team in Blocks: | 11 | 45 |
| Double-Double: | 0 | 4 |



| CAREER | STATS | | | | | | | | | | | | | | | |
|--------|--------|---------|------|---------|------|--------|------|-----|-----|-------|-----|----|-----|-----|-----|-----|
| YEAR | G/GS | FG-A | PCT | 3-PT | PCT | FT-A | PCT | RB | AVG | PF-FO | AS | то | ВК | ST | PTS | AVG |
| Fresh. | 33/0 | 61-123 | .496 | 26-66 | .394 | 10-15 | .667 | 85 | 2.6 | 49-0 | 17 | 17 | 19 | 23 | 158 | 4.8 |
| Soph. | 34/10 | 91-203 | .448 | 46-116 | .397 | 27-44 | .614 | 197 | 5.8 | 78-1 | 59 | 27 | 43 | 48 | 255 | 7.5 |
| Junior | 27/17 | 53-132 | .402 | 23-75 | .307 | 13-22 | .591 | 134 | 5.0 | 54-1 | 49 | 29 | 23 | 27 | 142 | 5.3 |
| Senior | 26/5 | 54-125 | .432 | 31-83 | .373 | 31-49 | .633 | 119 | 4.6 | 38-0 | 33 | 21 | 28 | 29 | 170 | 6.5 |
| TOTALS | 120/32 | 259-583 | .444 | 126-340 | .371 | 81-130 | .623 | 535 | 4.5 | 219-2 | 158 | 94 | 113 | 127 | 725 | 6.0 |







POINTS

SEASON: 25, 2x, LAST AT INDIANA (2/7/19) CAREER: 30 VS. UAB (11/22/17)

REBOUNDS

SEASON: 4, 4x, LAST VS. OHIO STATE (1/12/19) CAREER: 6, 2x, LAST VS. NORTHWESTERN (2/25/18)

SEASON: 8, 2x, LAST VS. OHIO STATE (1/12/19) CAREER: 13 VS. TCU (3/19/17)

BLOCKS

SEASON: ---

CAREER: 1, 2x, LAST AT MINNESOTA (2/8/17)

SEASON: 6 VS. PITTSBURGH (11/27/18) CAREER: 6 VS. PITTSBURGH (11/27/18)

SEASON: 38 VS. BRYANT (12/29/18) CAREER: 45 AT MINNESOTA (2/8/17)

FIELD GOALS MADE

SEASON: 7 AT INDIANA (2/7/19) CAREER: 9 vs. UAB (11/22/17)

FIELD GOALS ATTEMPTED

SEASON: 14 VS. SAVANNAH STATE (12/22/18) CAREER: 18 AT NOTRE DAME (11/29/16)

3-POINT FIELD GOALS MADE

SEASON: 6 VS. SAVANNAH STATE (12/22/18) CAREER: 8 AT MARYLAND (2/25/17)

3-POINT FIELD GOALS ATTEMPTED

SEASON: 14 VS. SAVANNAH STATE (12/22/18) CAREER: 15 AT NOTRE DAME (11/29/16)

FREE THROWS MADE

SEASON: 10 VS. NEBRASKA (1/6/19) CAREER: 10, 2x, LAST VS. NEBRASKA (1/6/19)

FREE THROWS ATTEMPTED

SEASON: 10, 2x, LAST VS. NEBRASKA (1/7/19) CAREER: 10, 4x, LAST VS. NEBRASKA (1/7/19)

2018-19 GAME-BY-GAME STATS

| | | | | Total | | 3-Point | ters | Free throws | | | Rebou | nds | | | | | | | | |
|-------------------|----------|----|-----|--------|------|---------|-------|-------------|-------|-----|-------|-----|-----|----|----|-----|-----|-----|-----|------|
| Opponent | Date | gs | min | fg-fga | pct | 3fg-fga | pct | ft-fta | pct | off | def | tot | avg | pf | а | t/o | blk | stl | pts | avg |
| UMKC | 11/08/18 | * | 25 | 2-6 | .333 | 1-5 | .200 | 7-8 | .875 | 0 | 4 | 4 | 4.0 | 3 | 3 | 4 | 0 | 0 | 12 | 12.0 |
| GREEN BAY | 11/11/18 | * | 36 | 4-8 | .500 | 3-6 | .500 | 2-3 | .667 | 0 | 4 | 4 | 4.0 | 1 | 3 | 0 | 0 | 1 | 13 | 12.5 |
| vs Oregon | 11/15/18 | * | 34 | 3-8 | .375 | 1-5 | .200 | 9-10 | .900 | 0 | 4 | 4 | 4.0 | 2 | 8 | 4 | 0 | 2 | 16 | 13.7 |
| vs Connecticut | 11/16/18 | * | 23 | 1-4 | .250 | 0-2 | .000 | 5-6 | .833 | 0 | 1 | 1 | 3.3 | 3 | 2 | 1 | 0 | 0 | 7 | 12.0 |
| ALABAMA STATE | 11/21/18 | * | 20 | 0-2 | .000 | 0-1 | .000 | 0-0 | .000 | 0 | 2 | 2 | 3.0 | 0 | 3 | 1 | 0 | 0 | 0 | 9.6 |
| PITTSBURGH | 11/27/18 | * | 37 | 4-12 | .333 | 3-9 | .333 | 1-2 | .500 | 0 | 2 | 2 | 2.8 | 3 | 2 | 3 | 0 | 6 | 12 | 10.0 |
| WISCONSIN | 11/30/18 | * | 33 | 3-12 | .250 | 3-8 | .375 | 2-2 | 1.000 | 0 | 3 | 3 | 2.9 | 1 | 0 | 0 | 0 | 0 | 11 | 10.1 |
| at Michigan State | 12/03/18 | * | 25 | 4-12 | .333 | 2-7 | .286 | 1-2 | .500 | 0 | 1 | 1 | 2.6 | 1 | 0 | 1 | 0 | 0 | 11 | 10.3 |
| IOWA STATE | 12/06/18 | * | 26 | 2-7 | .286 | 1-5 | .200 | 2-2 | 1.000 | 1 | 1 | 2 | 2.6 | 3 | 5 | 2 | 0 | 0 | 7 | 9.9 |
| vs Northern Iowa | 12/15/18 | * | 23 | 3-6 | .500 | 3-5 | .600 | 0-0 | .000 | 0 | 2 | 2 | 2.5 | 1 | 1 | 0 | 0 | 0 | 9 | 9.8 |
| WESTERN CAROLINA | 12/18/18 | * | 26 | 1-4 | .250 | 1-3 | .333 | 1-2 | .500 | 0 | 1 | 1 | 2.4 | 1 | 1 | 1 | 0 | 0 | 4 | 9.3 |
| SAVANNAH STATE | 12/22/18 | * | 26 | 6-14 | .429 | 6-14 | .429 | 0-0 | .000 | 0 | 3 | 3 | 2.4 | 1 | 4 | 0 | 0 | 0 | 18 | 10.0 |
| BRYANT | 12/29/18 | * | 38 | 5-12 | .417 | 5-12 | .417 | 2-2 | 1.000 | 0 | 2 | 2 | 2.4 | 2 | 2 | 0 | 0 | 1 | 17 | 10.5 |
| at Purdue | 01/03/19 | * | 33 | 2-5 | .400 | 1-3 | .333 | 3-4 | .750 | 1 | 2 | 3 | 2.4 | 0 | 5 | 3 | 0 | 1 | 8 | 10.4 |
| NEBRASKA | 01/06/19 | * | 35 | 5-11 | .455 | 5-8 | .625 | 10-10 | 1.000 | 0 | 3 | 3 | 2.5 | 2 | 5 | 2 | 0 | 0 | 25 | 11.3 |
| at Northwestern | 01/09/19 | * | 32 | 2-7 | .286 | 0-4 | .000 | 4-4 | 1.000 | 0 | 1 | 1 | 2.4 | 1 | 1 | 0 | 0 | 0 | 8 | 11.1 |
| OHIO STATE | 01/12/19 | * | 34 | 1-7 | .143 | 1-3 | .333 | 3-4 | .750 | 1 | 3 | 4 | 2.5 | 2 | 8 | 2 | 0 | 2 | 6 | 10.8 |
| at Penn State | 01/16/19 | * | 34 | 6-10 | .600 | 5-8 | .625 | 2-2 | 1.000 | 1 | 2 | 3 | 2.5 | 2 | 6 | 1 | 0 | 0 | 19 | 11.3 |
| ILLINOIS | 01/20/19 | * | 22 | 3-4 | .750 | 2-2 | 1.000 | 2-2 | 1.000 | 0 | 3 | 3 | 2.5 | 1 | 4 | 1 | 0 | 1 | 10 | 11.2 |
| MICHIGAN STATE | 01/24/19 | * | 34 | 1-7 | .143 | 1-7 | .143 | 0-0 | .000 | 1 | 1 | 2 | 2.5 | 1 | 3 | 1 | 0 | 0 | 3 | 10.8 |
| at Minnesota | 01/27/19 | * | 21 | 1-3 | .333 | 0-0 | .000 | 0-0 | .000 | 0 | 0 | 0 | 2.4 | 2 | 5 | 3 | 0 | 0 | 2 | 10.4 |
| MICHIGAN | 02/01/19 | * | 28 | 2-6 | .333 | 2-4 | .500 | 2-2 | 1.000 | 0 | 1 | 1 | 2.3 | 1 | 2 | 2 | 0 | 0 | 8 | 10.3 |
| at Indiana | 02/07/19 | * | 36 | 7-13 | .538 | 5-8 | .625 | 6-7 | .857 | 0 | 0 | 0 | 2.2 | 1 | 6 | 0 | 0 | 1 | 25 | 10.9 |
| NORTHWESTERN | 02/10/19 | * | 29 | 5-9 | .556 | 3-4 | .750 | 2-2 | 1.000 | 0 | 0 | 0 | 2.1 | 3 | 3 | 1 | 0 | 1 | 15 | 11.1 |
| at Rutgers | 02/16/19 | * | 36 | 5-11 | .455 | 3-7 | .429 | 5-7 | .714 | 0 | 2 | 2 | 2.1 | 3 | 5 | 3 | 0 | 2 | 18 | 11.4 |
| MARYLAND | 02/19/19 | * | 31 | 2-11 | .182 | 2-7 | .286 | 8-9 | .889 | 0 | 3 | 3 | 2.2 | 1 | 4 | 2 | 0 | 0 | 14 | 11.5 |
| Totals | | 26 | 777 | 80-211 | .379 | 59-147 | .401 | 79-92 | .859 | 5 | 51 | 56 | 2.2 | 42 | 91 | 38 | 0 | 18 | 298 | 11.5 |

- His six career double-doubles in points/assists are the most in program history
- Scored 14 or more points in four straight games
- Made at least two three-pointers in five straight games
- Leads team in assists (3.5) and third on the team in scoring (11.5)
- Tied for sixth in the Big Ten with a team-leading 59 3-pointers made, second in the conference in free throw accuracy (.859, 79-of-92), fourth in assist-to-turnover-ratio (2.4), and tied for sixth in assists (3.5)
- Moved into second place on Iowa's all-time three-pointers made (244) list, eclipsing Matt Gatens
- Scored lowa's last 11 points in the final 90 seconds in road win over Indiana to tie a season-high 25 points (5-8 3FG), while adding six assists with no turnovers
- Completed Iowa's comeback home win over Northwestern by nailing a game-winning 3-pointer with 0.6 left on the clock after scoring all of his 15 points in the final 5:28
- Scored a game-high 18 points (15 in the second half) in Iowa's fourth straight Big Ten win at Rutgers

| | Season | Career |
|-------------------------|--------|--------|
| Scored 10+ Points: | 15 | 54 |
| Scored 15+ Points: | 8 | 32 |
| Scored 20+ Points: | 2 | 15 |
| Had 5+ Assists: | 8 | 46 |
| Had 3+ Blocks: | 0 | 0 |
| Had 3+ Steals: | 1 | 4 |
| Made 3+ 3-Pointers: | 11 | 41 |
| Led Team in Scoring: | 4 | 19 |
| Led Team in Rebounding: | 0 | 0 |
| Led Team in Assists: | 12 | 62 |
| Led Team in Steals: | 5 | 60 |
| Led Team in Blocks: | 0 | 0 |
| Double-Double: | 0 | 6 |



| | | | | _ | | | | | | |
|---|---|----|-----|---|----|-----|----|--|--|--|
| - | ш | | , , | • | 51 | ··· | un | | | |
| 7 | | T١ | 7 7 | | | т. | | | | |

| YEAR | G/GS | FG-A | PCT | 3-PT | PCT | FT-A | PCT | RB | AVG | PF-FO | AS | то | ВК | ST | PTS | AVG |
|--------|-------|---------|------|---------|------|---------|------|-----|-----|-------|-----|-----|----|----|-------|------|
| Fresh. | 34/28 | 118-304 | .388 | 89-214 | .416 | 47-55 | .855 | 76 | 2.2 | 55-0 | 175 | 76 | 2 | 29 | 372 | 10.9 |
| Soph. | 33/33 | 137-324 | .423 | 96-223 | .430 | 75-83 | .904 | 74 | 2.2 | 59-0 | 178 | 68 | 0 | 22 | 445 | 13.5 |
| Junior | 26/26 | 80-211 | .379 | 59-147 | .401 | 79-92 | .859 | 56 | 2.2 | 42-0 | 91 | 38 | 0 | 18 | 298 | 11.5 |
| TOTALS | 93/87 | 335-839 | .399 | 244-584 | .418 | 201-230 | .874 | 206 | 2.2 | 156-0 | 444 | 182 | 2 | 69 | 1.115 | 12.0 |





SEASON: 26, 2x, LAST VS. IOWA STATE (12/6/18) CAREER: 29 vs. UAB (11/22/17)

REBOLINDS

SEASON: 15 VS. WISCONSIN (11/30/18) CAREER: 15 vs. WISCONSIN (11/30/18)

SEASON: 6 VS. BRYANT (12/29/18) CAREER: 6, 2x, LAST VS. BRYANT (12/29/18)

SEASON: 3 VS. UMKC (11/8/18) CAREER: 3 VS. UMKC (11/8/18)

SEASON: 3 VS. GREEN BAY (11/11/18) CAREER: 3, 3x, LAST VS. GREEN BAY (11/11/18)

SEASON: 40 VS. BRYANT (12/29/18) SEASON: 40 VS. BRYANT (12/29/18)

FIELD GOALS MADE

SEASON: 12 VS. IOWA STATE (12/6/18) CAREER: 12 VS. IOWA STATE (12/6/18)

FIELD GOALS ATTEMPTED

SEASON: 17, 2x, LAST AT INDIANA (2/7/19) CAREER: 22 VS. MICHIGAN STATE (2/6/18)

3-POINT FIELD GOALS MADE

SEASON: --

CAREER: 1, 3x, LAST AT INDIANA (12/4/17)

3-POINT FIELD GOALS ATTEMPTED

SEASON: 2 VS. ALABAMA STATE (11/21/18) CAREER: 3 VS. SETON HALL (11/17/16)

FREE THROWS MADE

SEASON: 9, 3x, LAST VS. NORTHWESTERN (2/10/19) CAREER: 13 vs. UAB (11/22/17)

FREE THROWS ATTEMPTED

SEASON: 13, 2x, LAST VS. NORTHWESTERN (2/10/19) CAREER: 16 VS. UAB (11/22/17)

2018-19 GAME-BY-GAME STATS

| | | | | Tota | ı | 3-Point | ers | Free throws | | | Rebou | nds | | | | | | | | |
|-------------------|----------|----|-----|---------|-------|---------|------|-------------|-------|-----|-------|-----|-----|----|----|-----|-----|-----|-----|------|
| Opponent | Date | gs | min | fg-fga | pct | 3fg-fga | pct | ft-fta | pct | off | def | tot | avg | pf | а | t/o | blk | stl | pts | avg |
| UMKC | 11/08/18 | * | 30 | 4-7 | .571 | 0-1 | .000 | 4-7 | .571 | 3 | 5 | 8 | 8.0 | 3 | 5 | 2 | 3 | 0 | 12 | 12.0 |
| GREEN BAY | 11/11/18 | * | 25 | 4-6 | .667 | 0-0 | .000 | 9-11 | .818 | 1 | 5 | 6 | 7.0 | 2 | 1 | 6 | 0 | 3 | 17 | 14.5 |
| vs Oregon | 11/15/18 | * | 29 | 3-8 | .375 | 0-0 | .000 | 3-4 | .750 | 2 | 8 | 10 | 8.0 | 3 | 0 | 4 | 0 | 1 | 9 | 12.7 |
| vs Connecticut | 11/16/18 | * | 38 | 10-14 | .714 | 0-0 | .000 | 6-10 | .600 | 3 | 5 | 8 | 8.0 | 1 | 2 | 2 | 0 | 1 | 26 | 16.0 |
| ALABAMA STATE | 11/21/18 | * | 22 | 6-11 | .545 | 0-2 | .000 | 4-4 | 1.000 | 0 | 2 | 2 | 6.8 | 0 | 3 | 3 | 0 | 0 | 16 | 16.0 |
| PITTSBURGH | 11/27/18 | * | 31 | 1-5 | .200 | 0-1 | .000 | 7-12 | .583 | 5 | 3 | 8 | 7.0 | 1 | 3 | 0 | 1 | 0 | 9 | 14.8 |
| WISCONSIN | 11/30/18 | * | 37 | 8-15 | .533 | 0-0 | .000 | 3-4 | .750 | 6 | 9 | 15 | 8.1 | 3 | 4 | 4 | 0 | 0 | 19 | 15.4 |
| at Michigan State | 12/03/18 | * | 37 | 6-13 | .462 | 0-0 | .000 | 3-5 | .600 | 1 | 7 | 8 | 8.1 | 4 | 3 | 2 | 0 | 2 | 15 | 15.4 |
| IOWA STATE | 12/06/18 | * | 36 | 12-16 | .750 | 0-0 | .000 | 2-4 | .500 | 7 | 4 | 11 | 8.4 | 0 | 2 | 4 | 0 | 0 | 26 | 16.6 |
| vs Northern Iowa | 12/15/18 | * | 28 | 6-7 | .857 | 0-0 | .000 | 5-6 | .833 | 2 | 11 | 13 | 8.9 | 2 | 5 | 3 | 0 | 0 | 17 | 16.6 |
| WESTERN CAROLINA | 12/18/18 | * | 33 | 6-12 | .500 | 0-0 | .000 | 6-8 | .750 | 2 | 3 | 5 | 8.5 | 2 | 2 | 4 | 1 | 2 | 18 | 16.7 |
| SAVANNAH STATE | 12/22/18 | * | 18 | 6-8 | .750 | 0-0 | .000 | 4-6 | .667 | 3 | 2 | 5 | 8.3 | 1 | 4 | 1 | 0 | 1 | 16 | 16.7 |
| BRYANT | 12/29/18 | * | 40 | 5-8 | .625 | 0-0 | .000 | 9-13 | .692 | 6 | 6 | 12 | 8.5 | 2 | 6 | 4 | 1 | 0 | 19 | 16.8 |
| at Purdue | 01/03/19 | * | 33 | 9-16 | .563 | 0-0 | .000 | 6-7 | .857 | 3 | 3 | 6 | 8.4 | 3 | 0 | 2 | 2 | 0 | 24 | 17.4 |
| NEBRASKA | 01/06/19 | * | 30 | 4-6 | .667 | 0-0 | .000 | 8-9 | .889 | 2 | 5 | 7 | 8.3 | 4 | 1 | 5 | 0 | 1 | 16 | 17.3 |
| OHIO STATE | 01/12/19 | * | 30 | 5-10 | .500 | 0-0 | .000 | 5-9 | .556 | 2 | 6 | 8 | 8.3 | 1 | 0 | 5 | 2 | 2 | 15 | 17.1 |
| ILLINOIS | 01/20/19 | * | 29 | 2-2 | 1.000 | 0-0 | .000 | 3-4 | .750 | 0 | 7 | 7 | 8.2 | 2 | 4 | 5 | 1 | 0 | 7 | 16.5 |
| MICHIGAN STATE | 01/24/19 | * | 35 | 8-17 | .471 | 0-0 | .000 | 1-1 | 1.000 | 2 | 4 | 6 | 8.1 | 2 | 2 | 1 | 0 | 1 | 17 | 16.6 |
| at Minnesota | 01/27/19 | * | 31 | 8-14 | .571 | 0-0 | .000 | 2-7 | .286 | 0 | 9 | 9 | 8.1 | 2 | 4 | 5 | 0 | 0 | 18 | 16.6 |
| MICHIGAN | 02/01/19 | * | 26 | 2-9 | .222 | 0-0 | .000 | 3-6 | .500 | 1 | 7 | 8 | 8.1 | 2 | 0 | 2 | 1 | 0 | 7 | 16.2 |
| at Indiana | 02/07/19 | * | 37 | 9-17 | .529 | 0-0 | .000 | 3-4 | .750 | 1 | 6 | 7 | 8.0 | 3 | 4 | 2 | 0 | 2 | 21 | 16.4 |
| NORTHWESTERN | 02/10/19 | * | 37 | 5-13 | .385 | 0-0 | .000 | 9-13 | .692 | 2 | 9 | 11 | 8.2 | 3 | 0 | 2 | 0 | 0 | 19 | 16.5 |
| at Rutgers | 02/16/19 | * | 37 | 4-7 | .571 | 0-0 | .000 | 4-5 | .800 | 2 | 5 | 7 | 8.1 | 1 | 4 | 2 | 1 | 1 | 12 | 16.3 |
| MARYLAND | 02/19/19 | * | 37 | 3-4 | .750 | 0-0 | .000 | 0-0 | .000 | 2 | 3 | 5 | 8.0 | 3 | 2 | 1 | 1 | 2 | 6 | 15.9 |
| Totals | | 24 | 766 | 136-245 | .555 | 0-4 | .000 | 109-159 | .686 | 58 | 134 | 192 | 8.0 | 50 | 61 | 71 | 14 | 19 | 381 | 15.9 |

- Recorded least 15 points and five rebounds over 10-game span from Nov. 30 (vs. Wisconsin) to Jan. 12 (vs. Ohio State), becoming the first Hawkeye to do so in 10 straight games since James Winters (1993-94)
- Named to the 2K Empire Classic All-Tournament Team, averaging 17.5 points and 9.0 rebounds in two wins Leads team in scoring (15.9), rebounding (8.0) and FG% (.555), all ranking in the top 10 in the conference
- Attempted a team-best 159 free throws (6.9 per game), the third most in the Big Ten
- Five double-doubles (Wisconsin, Iowa State, Northern Iowa, Bryant, Northwestern) are eighth most in the conference
- Drew 12 fouls in comeback home win over Northwestern, while knocking down 9-of-13 free throws to record his fifth double-double (19 points, 11 rebounds) of the season
- Cook's 1,218 career points rank 23rd most in program history, while his 14 career double-doubles ties for 15th

RODUCTION TRACKER

| | Season | Career |
|-------------------------|--------|--------|
| Scored 10+ Points: | 19 | 63 |
| Scored 15+ Points: | 17 | 41 |
| Scored 20+ Points: | 4 | 15 |
| Had 5+ Assists: | 3 | 5 |
| Had 3+ Blocks: | 1 | 1 |
| Had 3+ Steals: | 1 | 3 |
| Made 3+ 3-Pointers: | 0 | 0 |
| Led Team in Scoring: | 7 | 17 |
| Led Team in Rebounding: | 15 | 40 |
| Led Team in Assists: | 5 | 8 |
| Led Team in Steals: | 4 | 14 |
| Led Team in Blocks: | 4 | 22 |
| Double-Double: | 5 | 14 |



CAREER STATS

| YEAR | G/GS | FG-A | PCT | 3-PT | РСТ | FT-A | PCT | RB | AVG | PF-FO | AS | то | ВК | ST | PTS | AVG |
|--------|-------|---------|------|------|------|---------|------|-----|-----|-------|-----|-----|----|----|-------|------|
| Fresh. | 27/26 | 128-231 | .554 | 2-8 | .250 | 73-122 | .598 | 143 | 5.3 | 67-0 | 26 | 65 | 11 | 18 | 331 | 12.3 |
| Soph. | 33/33 | 192-339 | .566 | 1-7 | .143 | 121-183 | .661 | 224 | 6.8 | 87-2 | 58 | 82 | 20 | 21 | 506 | 15.3 |
| Junior | 24/24 | 136-245 | .555 | 0-4 | .000 | 109-159 | .686 | 192 | 8.0 | 50-0 | 61 | 71 | 14 | 19 | 381 | 15.9 |
| TOTALS | 84/83 | 456-815 | .560 | 3-19 | .158 | 303-464 | .653 | 559 | 6.7 | 204-2 | 145 | 218 | 45 | 58 | 1,218 | 14.5 |







MAISHE DAILEY

Junior • Guard • 6-7 • 200 Beachwood, Ohio • Beachwood HS



SEASON: 11 vs. UMKC (11/8/18) CAREER: 16 VS. COLORADO (12/22/17)

REBOUNDS

SEASON: 5 VS. SAVANNAH STATE (12/22/18) CAREER: 7 VS. DELAWARE STATE (12/22/16)

SEASON: 3, 2x, LAST VS. UNI (12/15/18) CAREER: 6 AT MINNESOTA (2/21/18)

BLOCKS

SEASON: ---

CAREER: 1, 3x, LAST VS. ILLINOIS (2/28/18)

SEASON: 1, 5x, LAST AT MINNESOTA (1/27/19) CAREER: 2, 2X, LAST VS. ALABAMA ST (11/12/17)

SEASON: 24 VS. SAVANNAH STATE (12/22/18) CAREER: 28 AT MINNESOTA (2/21/18)

FIELD GOALS MADE

SEASON: 3, 2x, LAST VS. UNI (12/15/18) CAREER: 5, 2x, LAST VS. MICH STATE (2/6/18)

FIELD GOALS ATTEMPTED

SEASON: 7 vs. UNI (12/15/18)

CAREER: 10, 2x, LAST VS. OHIO STATE (1/4/18)

3-POINT FIELD GOALS MADE

SEASON: 1, 9x, LAST VS. MARYLAND (2/19/19) CAREER: 3, 2x, LAST VS. MICH STATE (2/6/18)

3-POINT FIELD GOALS ATTEMPTED

SEASON: 5 VS. SAVANNAH STATE (12/22/18) CAREER: 7 VS. DELAWARE STATE (12/22/16)

FREE THROWS MADE

SEASON: 4 vs. UMKC (11/8/18) CAREER: 4, 3x, LAST VS. UMKC (11/8/18)

FREE THROWS ATTEMPTED

SEASON: 4, 2x, LAST VS. W. CAROLINA (12/18/18) CAREER: 6 VS. COLORADO (12/22/17)

2018-19 GAME-BY-GAME STATS

| | | | ı | Tota | ı l | 3-Point | ers | Free th | rows | | Rebou | nds | | | | | | | | |
|-------------------|----------|----|-----|--------|-------|---------|------|---------|-------|-----|-------|-----|-----|----|----|-----|-----|-----|-----|------|
| Opponent | Date | gs | min | fg-fga | pct | 3fg-fga | pct | ft-fta | pct | off | def | tot | avg | pf | а | t/o | blk | stl | pts | avg |
| UMKC | 11/08/18 | | 21 | 3-6 | .500 | 1-4 | .250 | 4-4 | 1.000 | 0 | 0 | 0 | 0.0 | 0 | 2 | 2 | 0 | 0 | 11 | 11.0 |
| GREEN BAY | 11/11/18 | | 14 | 0-2 | .000 | 0-1 | .000 | 2-2 | 1.000 | 0 | 2 | 2 | 1.0 | 1 | 3 | 2 | 0 | 0 | 2 | 6.5 |
| vs Oregon | 11/15/18 | | 14 | 1-2 | .500 | 1-2 | .500 | 0-1 | .000 | 0 | 3 | 3 | 1.7 | 2 | 1 | 0 | 0 | 1 | 3 | 5.3 |
| vs Connecticut | 11/16/18 | | 13 | 0-1 | .000 | 0-1 | .000 | 0-0 | .000 | 0 | 0 | 0 | 1.3 | 0 | 2 | 1 | 0 | 0 | 0 | 4.0 |
| ALABAMA STATE | 11/21/18 | | 20 | 2-5 | .400 | 1-4 | .250 | 3-3 | 1.000 | 0 | 3 | 3 | 1.6 | 0 | 1 | 0 | 0 | 0 | 8 | 4.8 |
| PITTSBURGH | 11/27/18 | | 18 | 1-5 | .200 | 1-4 | .250 | 1-1 | 1.000 | 0 | 1 | 1 | 1.5 | 0 | 0 | 1 | 0 | 0 | 4 | 4.7 |
| WISCONSIN | 11/30/18 | | 9 | 0-0 | .000 | 0-0 | .000 | 0-0 | .000 | 0 | 1 | 1 | 1.4 | 0 | 0 | 0 | 0 | 0 | 0 | 4.0 |
| at Michigan State | 12/03/18 | | 14 | 2-4 | .500 | 1-3 | .333 | 0-0 | .000 | 0 | 0 | 0 | 1.3 | 1 | 0 | 0 | 0 | 1 | 5 | 4.1 |
| IOWA STATE | 12/06/18 | | 4 | 0-0 | .000 | 0-0 | .000 | 0-0 | .000 | 0 | 2 | 2 | 1.3 | 2 | 1 | 0 | 0 | 0 | 0 | 3.7 |
| vs Northern Iowa | 12/15/18 | | 16 | 3-7 | .429 | 1-4 | .250 | 0-0 | .000 | 0 | 0 | 0 | 1.2 | 2 | 3 | 1 | 0 | 1 | 7 | 4.0 |
| WESTERN CAROLINA | 12/18/18 | | 16 | 1-3 | .333 | 0-2 | .000 | 2-4 | .500 | 0 | 0 | 0 | 1.1 | 0 | 1 | 1 | 0 | 0 | 4 | 4.0 |
| SAVANNAH STATE | 12/22/18 | | 24 | 1-6 | .167 | 1-5 | .200 | 1-2 | .500 | 0 | 5 | 5 | 1.4 | 0 | 2 | 0 | 0 | 0 | 4 | 4.0 |
| BRYANT | 12/29/18 | | 20 | 1-3 | .333 | 0-1 | .000 | 0-0 | .000 | 0 | 3 | 3 | 1.5 | 0 | 1 | 0 | 0 | 1 | 2 | 3.8 |
| at Purdue | 01/03/19 | | 12 | 0-2 | .000 | 0-1 | .000 | 0-0 | .000 | 0 | 1 | 1 | 1.5 | 2 | 1 | 1 | 0 | 0 | 0 | 3.6 |
| NEBRASKA | 01/06/19 | | 13 | 2-3 | .667 | 0-1 | .000 | 0-0 | .000 | 0 | 2 | 2 | 1.5 | 2 | 0 | 2 | 0 | 0 | 4 | 3.6 |
| at Northwestern | 01/09/19 | | 17 | 1-1 | 1.000 | 0-0 | .000 | 0-0 | .000 | 0 | 3 | 3 | 1.6 | 3 | 2 | 1 | 0 | 1 | 2 | 3.5 |
| OHIO STATE | 01/12/19 | | 8 | 0-1 | .000 | 0-0 | .000 | 0-0 | .000 | 0 | 2 | 2 | 1.6 | 1 | 1 | 1 | 0 | 1 | 0 | 3.3 |
| at Penn State | 01/16/19 | | 14 | 1-4 | .250 | 1-4 | .250 | 0-0 | .000 | 0 | 2 | 2 | 1.7 | 1 | 1 | 0 | 0 | 0 | 3 | 3.3 |
| ILLINOIS | 01/20/19 | | 12 | 2-2 | 1.000 | 0-0 | .000 | 0-0 | .000 | 0 | 0 | 0 | 1.6 | 0 | 0 | 0 | 0 | 0 | 4 | 3.3 |
| MICHIGAN STATE | 01/24/19 | | 8 | 1-3 | .333 | 0-1 | .000 | 0-0 | .000 | 0 | 0 | 0 | 1.5 | 1 | 0 | 0 | 0 | 0 | 2 | 3.3 |
| at Minnesota | 01/27/19 | | 11 | 0-1 | .000 | 0-0 | .000 | 0-0 | .000 | 1 | 0 | 1 | 1.5 | 3 | 1 | 0 | 0 | 1 | 0 | 3.1 |
| MICHIGAN | 02/01/19 | | 12 | 0-0 | .000 | 0-0 | .000 | 0-0 | .000 | 0 | 2 | 2 | 1.5 | 1 | 2 | 0 | 0 | 0 | 0 | 3.0 |
| at Indiana | 02/07/19 | | 13 | 2-3 | .667 | 0-1 | .000 | 0-0 | .000 | 0 | 3 | 3 | 1.6 | 0 | 0 | 1 | 0 | 0 | 4 | 3.0 |
| NORTHWESTERN | 02/10/19 | | 7 | 0-0 | .000 | 0-0 | .000 | 0-0 | .000 | 0 | 0 | 0 | 1.5 | 0 | 1 | 2 | 0 | 0 | 0 | 2.9 |
| at Rutgers | 02/16/19 | | 2 | 0-0 | .000 | 0-0 | .000 | 0-0 | .000 | 0 | 0 | 0 | 1.4 | 1 | 0 | 1 | 0 | 0 | 0 | 2.8 |
| MARYLAND | 02/19/19 | | 9 | 2-5 | .400 | 1-2 | .500 | 0-0 | .000 | 1 | 0 | 1 | 1.4 | 0 | 0 | 1 | 0 | 0 | 5 | 2.8 |
| Totals | | 0 | 341 | 26-69 | .377 | 9-41 | .220 | 13-17 | .765 | 2 | 35 | 37 | 1.4 | 23 | 26 | 18 | 0 | 7 | 74 | 2.8 |

- Netted a season-best 11 points and had two assists in season opening victory over UMKC
- Scored seven points, all in the second half in win over Northern Iowa
- Grabbed a season-high five rebounds in win over Savannah State

| | Season | Career |
|-------------------------|--------|--------|
| Scored 10+ Points: | 1 | 5 |
| Scored 15+ Points: | 0 | 1 |
| Scored 20+ Points: | 0 | 0 |
| Had 5+ Assists: | 0 | 1 |
| Had 3+ Blocks: | 0 | 0 |
| Had 3+ Steals: | 0 | 0 |
| Made 3+ 3-Pointers: | 0 | 2 |
| Led Team in Scoring: | 0 | 1 |
| Led Team in Rebounding: | 0 | 1 |
| Led Team in Assists: | 2 | 6 |
| Led Team in Steals: | 0 | 5 |
| Led Team in Blocks: | 0 | 2 |
| Double-Double: | 0 | 0 |



| 1 | R | 2 | Z | ī | ū | į | 7 | П | П |
|---|---|---|---|------|----|---|---|---|---|
| | | | | 10.0 | -1 | | | | _ |

| YEAR | G/GS | FG-A | PCT | 3-PT | PCT | FT-A | PCT | RB | AVG | PF-FO | AS | то | ВК | ST | PTS | AVG |
|--------|------|--------|------|--------|------|-------|------|-----|-----|-------|----|----|----|----|-----|-----|
| Fresh. | 12/0 | 10-22 | .455 | 4-12 | .333 | 3-6 | .500 | 19 | 1.6 | 6-0 | 5 | 5 | 1 | 4 | 27 | 2.3 |
| Soph. | 33/0 | 58-136 | .426 | 28-72 | .389 | 19-33 | .576 | 64 | 1.9 | 23-0 | 52 | 29 | 2 | 10 | 163 | 4.9 |
| Junior | 26/0 | 26-69 | .377 | 9-41 | .220 | 13-17 | .765 | 37 | 1.4 | 23-0 | 26 | 18 | 0 | 7 | 74 | 2.8 |
| TOTALS | 71/0 | 94-227 | .414 | 41-125 | .328 | 35-56 | .625 | 120 | 1.7 | 52-0 | 83 | 52 | 3 | 21 | 264 | 3.7 |







SEASON: 25 AT MINNESOTA (1/27/19) CAREER: 25, 2x, LAST AT MINNESOTA (1/27/19)

SEASON: 12 AT PENN STATE (1/16/19) CAREER: 16 VS. WISCONSIN (1/23/17)

SEASON: 3 AT MICHIGAN STATE (12/3/18) CAREER: 3, 5x, AT MICHIGAN STATE (12/3/18)

BLOCKS

SEASON: 3 vs. GREEN BAY (11/11/18) CAREER: 5 VS. NORTHERN ILLINOIS (12/29/17)

SEASON: 2, 3x, LAST VS. WESTERN CARO. (12/18/18) CAREER: 3 VS. DRAKE (12/16/17)

SEASON: 31 VS. CONNECTICUT (11/16/18) CAREER: 31, 2x, LAST VS. CONNECTICUT (11/16/18)

FIELD GOALS MADE

SEASON: 9, 2x, LAST AT MINNESOTA (1/27/19) CAREER: 10 AT MICHIGAN (2/14/18)

FIELD GOALS ATTEMPTED

SEASON: 15 VS. ILLINOIS (1/20/19) CAREER: 16 AT MICHIGAN (2/14/18)

3-POINT FIELD GOALS MADE

SEASON: 3 AT MINNESOTA (1/27/19) CAREER: 3, 2x, LAST AT MINNESOTA (1/27/19)

3-POINT FIELD GOALS ATTEMPTED

SEASON: 5, 2x, vs. UNI (12/15/18) CAREER: 5, 3x, LAST VS. UNI (12/15/18)

FREE THROWS MADE

SEASON: 10 AT NORTHWESTERN (1/9/19) CAREER: 10 AT NORTHWESTERN (1/9/19)

FREE THROWS ATTEMPTED

SEASON: 11 AT NORTHWESTERN (1/9/19) CAREER: 11, 2x, LAST AT NORTHWESTERN (1/9/19)

| 2018-19 GA | ME-E | Y. | -GA | ME S | TAY | rs | | | | | | | | | | | | | | |
|-------------------|----------|----|-----|---------|-------|---------|-------|---------|-------|-----|-------|-----|-----|----|----|-----|-----|-----|-----|------|
| | | | | Tota | . | 3-Poin | ters | Free th | rows | | Rebou | nds | | | | | | | | |
| Opponent | Date | gs | min | fg-fga | pct | 3fg-fga | pct | ft-fta | pct | off | def | tot | avg | pf | а | t/o | blk | stl | pts | avg |
| UMKC | 11/08/18 | * | 17 | 2-5 | .400 | 0-2 | .000 | 4-4 | 1.000 | 1 | 2 | 3 | 3.0 | 2 | 0 | 1 | 0 | 0 | 8 | 8.0 |
| GREEN BAY | 11/11/18 | * | 26 | 8-12 | .667 | 0-1 | .000 | 1-3 | .333 | 1 | 4 | 5 | 4.0 | 2 | 2 | 1 | 3 | 2 | 17 | 12.5 |
| vs Oregon | 11/15/18 | * | 25 | 3-5 | .600 | 2-2 | 1.000 | 4-4 | 1.000 | 2 | 5 | 7 | 5.0 | 3 | 0 | 1 | 0 | 0 | 12 | 12.3 |
| vs Connecticut | 11/16/18 | * | 31 | 7-14 | .500 | 2-5 | .400 | 6-6 | 1.000 | 3 | 3 | 6 | 5.3 | 1 | 0 | 2 | 1 | 0 | 22 | 14.8 |
| ALABAMA STATE | 11/21/18 | * | 21 | 8-8 | 1.000 | 1-1 | 1.000 | 5-6 | .833 | 2 | 2 | 4 | 5.0 | 2 | 1 | 1 | 2 | 2 | 22 | 16.2 |
| PITTSBURGH | 11/27/18 | * | 17 | 2-4 | .500 | 1-1 | 1.000 | 0-0 | .000 | 0 | 2 | 2 | 4.5 | 2 | 2 | 1 | 0 | 0 | 5 | 14.3 |
| WISCONSIN | 11/30/18 | * | 24 | 4-8 | .500 | 0-3 | .000 | 3-4 | .750 | 1 | 2 | 3 | 4.3 | 4 | 2 | 1 | 0 | 0 | 11 | 13.9 |
| at Michigan State | 12/03/18 | * | 22 | 1-10 | .100 | 1-3 | .333 | 4-4 | 1.000 | 6 | 3 | 9 | 4.9 | 3 | 3 | 2 | 1 | 0 | 7 | 13.0 |
| IOWA STATE | 12/06/18 | * | 16 | 2-6 | .333 | 0-1 | .000 | 0-0 | .000 | 1 | 3 | 4 | 4.8 | 2 | 0 | 2 | 0 | 0 | 4 | 12.0 |
| vs Northern Iowa | 12/15/18 | * | 26 | 7-14 | .500 | 2-5 | .400 | 1-2 | .500 | 2 | 2 | 4 | 4.7 | 2 | 1 | 2 | 0 | 0 | 17 | 12.5 |
| WESTERN CAROLINA | 12/18/18 | * | 22 | 5-9 | .556 | 1-3 | .333 | 4-5 | .800 | 2 | 4 | 6 | 4.8 | 3 | 0 | 0 | 0 | 2 | 15 | 12.7 |
| NEBRASKA | 01/06/19 | | 10 | 3-6 | .500 | 0-1 | .000 | 2-2 | 1.000 | 1 | 1 | 2 | 4.6 | 2 | 1 | 1 | 0 | 0 | 8 | 12.3 |
| at Northwestern | 01/09/19 | | 25 | 3-9 | .333 | 0-3 | .000 | 10-11 | .909 | 2 | 3 | 5 | 4.6 | 3 | 0 | 2 | 0 | 0 | 16 | 12.6 |
| OHIO STATE | 01/12/19 | * | 27 | 6-7 | .857 | 1-2 | .500 | 3-4 | .750 | 1 | 3 | 4 | 4.6 | 3 | 1 | 1 | 1 | 1 | 16 | 12.9 |
| at Penn State | 01/16/19 | * | 30 | 9-17 | .529 | 0-2 | .000 | 4-5 | .800 | 3 | 9 | 12 | 5.1 | 3 | 0 | 4 | 0 | 0 | 22 | 13.5 |
| ILLINOIS | 01/20/19 | * | 30 | 9-15 | .600 | 0-3 | .000 | 2-2 | 1.000 | 0 | 2 | 2 | 4.9 | 0 | 2 | 1 | 2 | 0 | 20 | 13.9 |
| MICHIGAN STATE | 01/24/19 | * | 26 | 8-14 | .571 | 1-2 | .500 | 3-3 | 1.000 | 0 | 3 | 3 | 4.8 | 2 | 0 | 1 | 0 | 1 | 20 | 14.2 |
| at Minnesota | 01/27/19 | * | 28 | 9-13 | .692 | 3-4 | .750 | 4-4 | 1.000 | 1 | 2 | 3 | 4.7 | 4 | 1 | 2 | 0 | 0 | 25 | 14.8 |
| MICHIGAN | 02/01/19 | * | 21 | 8-12 | .667 | 1-3 | .333 | 2-4 | .500 | 2 | 6 | 8 | 4.8 | 3 | 0 | 1 | 2 | 0 | 19 | 15.1 |
| at Indiana | 02/07/19 | * | 13 | 1-4 | .250 | 0-0 | .000 | 2-2 | 1.000 | 4 | 1 | 5 | 4.9 | 5 | 0 | 1 | 0 | 0 | 4 | 14.5 |
| NORTHWESTERN | 02/10/19 | * | 17 | 0-4 | .000 | 0-2 | .000 | 0-0 | .000 | 1 | 0 | 1 | 4.7 | 4 | 2 | 0 | 0 | 0 | 0 | 13.8 |
| at Rutgers | 02/16/19 | * | 31 | 3-10 | .300 | 1-4 | .250 | 0-0 | .000 | 2 | 5 | 7 | 4.8 | 1 | 1 | 3 | 1 | 0 | 7 | 13.5 |
| MARYLAND | 02/19/19 | * | 21 | 1-7 | .143 | 0-2 | .000 | 3-5 | .600 | 3 | 0 | 3 | 4.7 | 1 | 1 | 1 | 1 | 1 | 5 | 13.1 |
| Totals | | 21 | 526 | 109-213 | .512 | 17-55 | .309 | 67-80 | .838 | 41 | 67 | 108 | 4.7 | 57 | 20 | 32 | 14 | 9 | 302 | 13.1 |

- Named to the 2K Empire Classic MVP, averaging 17 points & 6.5 rebounds in two wins
- Reached 20 or more points in four straight games (at Penn State, Illinois, #6 Michigan State, at Minnesota), becoming the first Hawkeye to do so since Aaron White in 2015
- Ranks second on the team in scoring (13.1) and tied for second in rebounding (4.7)
- Fourth in the Big Ten in free throw percentage (.838, 67-of-80)
- Ranks 13th in the conference in field goal percentage (.512, 109-of-213)
- Made all 10 free throw attempts in the second half at Northwestern to help lead lowa to its first road win
- Posted first double-double of the season (22 points, 12 rebounds) in win at Penn State
- Scored a game-high 19 points (8-of-12 FG) in home win over #5 Michigan
- Matched a career-high 25 points (9-13 FG, 3-4 3FG, 4-4 FT) against Minnesota

| | Season | Career |
|-------------------------|--------|--------|
| Scored 10+ Points: | 14 | 34 |
| Scored 15+ Points: | 12 | 25 |
| Scored 20+ Points: | 6 | 10 |
| Had 5+ Assists: | 0 | 0 |
| Had 3+ Blocks: | 1 | 5 |
| Had 3+ Steals: | 0 | 1 |
| Made 3+ 3-Pointers: | 1 | 1 |
| Led Team in Scoring: | 7 | 13 |
| Led Team in Rebounding: | 4 | 16 |
| Led Team in Assists: | 1 | 3 |
| Led Team in Steals: | 1 | 4 |
| Led Team in Blocks: | 7 | 19 |
| Double-Double: | 1 | 5 |



| CAREER | STATS | | | | | | | | | | | | | | | |
|--------|-------|---------|------|--------|------|---------|------|-----|-----|-------|----|----|----|----|-----|------|
| YEAR | G/GS | FG-A | PCT | 3-PT | PCT | FT-A | PCT | RB | AVG | PF-FO | AS | то | ВК | ST | PTS | AVG |
| Fresh. | 33/26 | 146-262 | .557 | 16-46 | .348 | 92-135 | .681 | 211 | 6.4 | 80-2 | 35 | 35 | 32 | 11 | 400 | 12.1 |
| Soph. | 23/21 | 109-213 | .512 | 17-55 | .309 | 67-80 | .838 | 108 | 4.7 | 57-1 | 20 | 32 | 14 | 9 | 302 | 13.1 |
| TOTALS | 56/47 | 255-475 | .537 | 33-101 | .327 | 159-215 | .740 | 319 | 5.7 | 137-3 | 55 | 67 | 46 | 20 | 702 | 12.5 |





2018-19 GAME-BY-GAME STATS



POINTS

SEASON: 15, 2x, LAST VS. MICHIGAN (2/1/19) CAREER: 15, 3x, LAST VS. MICHIGAN (2/1/19)

REBOUNDS

SEASON: 10 VS. MICHIGAN (2/1/19) CAREER: 10 VS. MICHIGAN (2/1/19)

SEASON: 5 AT PENN STATE (1/16/19) CAREER: 5 AT PENN STATE (1/16/19)

SEASON: 3 VS. NEBRASKA (1/6/19) CAREER: 3, 3x, LAST VS. NEBRASKA (1/6/19)

SEASON: 2, 2x, LAST AT PENN STATE (1/16/19) CAREER: 2, 6x, LAST AT PENN STATE (1/16/19)

SEASON: 26 VS. NEBRASKA (1/6/19) CAREER: 26, 2x, LAST VS. NEBRASKA (1/6/19)

FIELD GOALS MADE

SEASON: 6, 2x, LAST VS. MICHIGAN (2/1/19) CAREER: 7 AT MINNESOTA (2/21/18)

FIELD GOALS ATTEMPTED

SEASON: 9 VS. MICHIGAN (2/1/19) CAREER: 11 AT MINNESOTA (2/21/18)

3-POINT FIELD GOALS MADE

SEASON: 2 AT PENN STATE (1/16/19) CAREER: 2 AT PENN STATE (1/16/19)

3-POINT FIELD GOALS ATTEMPTED

SEASON: 3, 3x, LAST AT PENN STATE (1/16/19) CAREER: 3, 3x, LAST AT PENN STATE (1/16/19)

FREE THROWS MADE

SEASON: 4 AT PURDUE (1/3/19) CAREER: 4 AT PURDUE (1/3/19)

FREE THROWS ATTEMPTED

SEASON: 4, 3x, LAST VS. MICHIGAN (2/1/19) CAREER: 4, 4x, LAST VS. MICHIGAN (2/1/19)

| | | | | | | | | | | | | | | | | | | | | _ |
|-------------------|----------|----|-----|--------|-------|---------|-------|---------|-------|-----|-------|-----|-----|----|----|-----|-----|-----|-----|-----|
| | | | | Tota | al | 3-Poin | ters | Free th | rows | | Rebou | nds | | | | | | | | |
| Opponent | Date | gs | min | fg-fga | pct | 3fg-fga | pct | ft-fta | pct | off | def | tot | avg | pf | а | t/o | blk | stl | pts | avg |
| UMKC | 11/08/18 | | 16 | 2-5 | .400 | 0-3 | .000 | 2-4 | .500 | 1 | 7 | 8 | 8.0 | 0 | 0 | 2 | 1 | 0 | 6 | 6.0 |
| GREEN BAY | 11/11/18 | | 8 | 3-5 | .600 | 1-2 | .500 | 1-2 | .500 | 0 | 1 | 1 | 4.5 | 1 | 0 | 0 | 0 | 0 | 8 | 7.0 |
| vs Oregon | 11/15/18 | | 17 | 4-8 | .500 | 1-3 | .333 | 2-2 | 1.000 | 0 | 3 | 3 | 4.0 | 0 | 0 | 0 | 1 | 1 | 11 | 8.3 |
| vs Connecticut | 11/16/18 | | 10 | 3-4 | .750 | 0-0 | .000 | 0-0 | .000 | 2 | 0 | 2 | 3.5 | 2 | 1 | 1 | 0 | 0 | 6 | 7.8 |
| ALABAMA STATE | 11/21/18 | | 16 | 3-4 | .750 | 1-1 | 1.000 | 1-1 | 1.000 | 1 | 2 | 3 | 3.4 | 2 | 1 | 0 | 2 | 1 | 8 | 7.8 |
| PITTSBURGH | 11/27/18 | | 9 | 0-0 | .000 | 0-0 | .000 | 0-0 | .000 | 0 | 1 | 1 | 3.0 | 2 | 0 | 1 | 0 | 2 | 0 | 6.5 |
| WISCONSIN | 11/30/18 | | 7 | 0-1 | .000 | 0-1 | .000 | 1-2 | .500 | 0 | 0 | 0 | 2.6 | 1 | 0 | 2 | 0 | 0 | 1 | 5.7 |
| at Michigan State | 12/03/18 | | 12 | 0-3 | .000 | 0-2 | .000 | 1-2 | .500 | 0 | 1 | 1 | 2.4 | 2 | 0 | 0 | 1 | 1 | 1 | 5.1 |
| IOWA STATE | 12/06/18 | | 4 | 0-1 | .000 | 0-0 | .000 | 0-0 | .000 | 0 | 1 | 1 | 2.2 | 1 | 0 | 0 | 0 | 0 | 0 | 4.6 |
| vs Northern Iowa | 12/15/18 | | 18 | 2-3 | .667 | 0-0 | .000 | 1-2 | .500 | 0 | 4 | 4 | 2.4 | 1 | 1 | 1 | 0 | 1 | 5 | 4.6 |
| WESTERN CAROLINA | 12/18/18 | | 12 | 2-3 | .667 | 0-1 | .000 | 1-1 | 1.000 | 0 | 4 | 4 | 2.5 | 2 | 1 | 1 | 1 | 1 | 5 | 4.6 |
| SAVANNAH STATE | 12/22/18 | | 18 | 1-2 | .500 | 0-0 | .000 | 0-1 | .000 | 1 | 8 | 9 | 3.1 | 3 | 4 | 1 | 0 | 1 | 2 | 4.4 |
| BRYANT | 12/29/18 | | 3 | 0-0 | .000 | 0-0 | .000 | 2-2 | 1.000 | 0 | 1 | 1 | 2.9 | 0 | 0 | 1 | 0 | 0 | 2 | 4.2 |
| at Purdue | 01/03/19 | | 17 | 3-3 | 1.000 | 0-0 | .000 | 4-4 | 1.000 | 0 | 3 | 3 | 2.9 | 2 | 2 | 4 | 0 | 1 | 10 | 4.6 |
| NEBRASKA | 01/06/19 | * | 26 | 5-8 | .625 | 1-1 | 1.000 | 3-3 | 1.000 | 1 | 2 | 3 | 2.9 | 4 | 1 | 0 | 3 | 0 | 14 | 5.3 |
| at Northwestern | 01/09/19 | * | 15 | 1-6 | .167 | 0-1 | .000 | 0-0 | .000 | 2 | 2 | 4 | 3.0 | 1 | 0 | 1 | 0 | 0 | 2 | 5.1 |
| OHIO STATE | 01/12/19 | | 13 | 5-7 | .714 | 1-1 | 1.000 | 0-0 | .000 | 1 | 1 | 2 | 2.9 | 1 | 0 | 2 | 1 | 0 | 11 | 5.4 |
| at Penn State | 01/16/19 | | 21 | 6-8 | .750 | 2-3 | .667 | 1-3 | .333 | 1 | 2 | 3 | 2.9 | 2 | 5 | 1 | 0 | 2 | 15 | 5.9 |
| ILLINOIS | 01/20/19 | | 10 | 0-1 | .000 | 0-0 | .000 | 0-0 | .000 | 1 | 0 | 1 | 2.8 | 3 | 1 | 3 | 0 | 0 | 0 | 5.6 |
| MICHIGAN STATE | 01/24/19 | | 11 | 0-0 | .000 | 0-0 | .000 | 0-0 | .000 | 1 | 3 | 4 | 2.9 | 3 | 0 | 0 | 0 | 0 | 0 | 5.4 |
| at Minnesota | 01/27/19 | | 17 | 3-6 | .500 | 0-0 | .000 | 0-0 | .000 | 3 | 0 | 3 | 2.9 | 1 | 3 | 1 | 0 | 0 | 6 | 5.4 |
| MICHIGAN | 02/01/19 | | 22 | 6-9 | .667 | 1-1 | 1.000 | 2-4 | .500 | 3 | 7 | 10 | 3.2 | 2 | 1 | 2 | 0 | 1 | 15 | 5.8 |
| at Indiana | 02/07/19 | | 13 | 1-4 | .250 | 0-2 | .000 | 0-0 | .000 | 0 | 1 | 1 | 3.1 | 3 | 2 | 1 | 1 | 1 | 2 | 5.7 |
| NORTHWESTERN | 02/10/19 | | 9 | 1-2 | .500 | 0-0 | .000 | 1-2 | .500 | 0 | 0 | 0 | 3.0 | 1 | 0 | 1 | 0 | 1 | 3 | 5.5 |
| at Rutgers | 02/16/19 | | 11 | 0-1 | .000 | 0-0 | .000 | 0-0 | .000 | 3 | 1 | 4 | 3.0 | 1 | 0 | 0 | 0 | 0 | 0 | 5.3 |
| MARYLAND | 02/19/19 | | 13 | 2-3 | .667 | 0-0 | .000 | 2-2 | 1.000 | 1 | 2 | 3 | 3.0 | 2 | 0 | 2 | 0 | 0 | 6 | 5.3 |
| Totals | | 2 | 348 | 53-97 | .546 | 8-22 | .364 | 25-37 | .676 | 22 | 57 | 79 | 3.0 | 43 | 23 | 28 | 11 | 14 | 139 | 5.3 |

Has posted single-season bests in nearly every statistical category 26 games into his junior season


- Led team in rebounding for the first time in his career in win over Savannah State, grabbing a then career-best nine boards to go along with a season-high four assists
- Scored 14 points and swatted a career-high three shots in first career start in win over Nebraska
- Posted first career double-double in home win over #5 Michigan, tying a career-high 15 points and grabbing a career-high and team-high 10 rebounds

PRODUCTION TRACKER

| | Season | Caree |
|-------------------------|--------|-------|
| Scored 10+ Points: | 6 | 10 |
| Scored 15+ Points: | 2 | 3 |
| Scored 20+ Points: | 0 | 0 |
| Had 5+ Assists: | 1 | 1 |
| Had 3+ Blocks: | 1 | 3 |
| Had 3+ Steals: | 0 | 0 |
| Made 3+ 3-Pointers: | 0 | 0 |
| Led Team in Scoring: | 1 | 2 |
| Led Team in Rebounding: | 2 | 2 |
| Led Team in Assists: | 0 | 0 |
| Led Team in Steals: | 8 | 8 |
| Led Team in Blocks: | 7 | 10 |
| Double-Double: | 1 | 1 |



| PF-FO AS TO BK ST PTS AVG |
|---------------------------|
| 39-0 11 18 9 6 86 3.1 |
| 48-1 26 20 7 13 96 3.6 |
| 43-0 23 28 11 14 139 5.3 |
| 130-1 60 66 27 33 321 4.0 |
| |



POINTS

SEASON: 19 VS. CONNECTICUT (11/16/18) CAREER: 19 VS. CONNECTICUT (11/16/18)

SEASON: 4 AT MICHIGAN STATE (12/3/18) CAREER: 4 AT MICHIGAN STATE (12/3/18)

SEASON: 8 VS. ILLINOIS (1/20/19) CAREER: 8 VS. ILLINOIS (1/29/19)

SEASON: 1, 2x, LAST VS. BRYANT (12/29/18) CAREER: 1, 2x, LAST VS. BRYANT (12/29/18)

SEASON: 3 AT INDIANA (2/7/19) CAREER: 3 AT INDIANA (2/7/19)

SEASON: 29 VS. CONNECTICUT (11/16/18) CAREER: 29 VS. CONNECTICUT (11/16/18)

FIELD GOALS MADE

SEASON: 5 vs. CONNECTICUT (11/16/18) CAREER: 5 VS. CONNECTICUT (11/16/18)

FIELD GOALS ATTEMPTED

SEASON: 8 vs. CONNECTICUT (11/16/18) CAREER: 8 VS. CONNECTICUT (11/16/18)

3-POINT FIELD GOALS MADE

SEASON: 1, 2x, LAST VS. NORTHWESTERN (2/10/19) CAREER: 1, 3x, LAST VS. NORTHWESTERN (2/10/19)

3-POINT FIELD GOALS ATTEMPTED

SEASON: 2, 2x, LAST AT PENN STATE (1/16/19) CAREER: 2, 2x, LAST AT PENN STATE (1/16/19)

FREE THROWS MADE

SEASON: 9 vs. CONNECTICUT (11/16/18) CAREER: 9 vs. CONNECTICUT (11/16/18)

FREE THROWS ATTEMPTED

SEASON: 11 VS. CONNECTICUT (11/16/18) CAREER: 11 VS. CONNECTICUT (11/16/18)

2018-19 GAME-BY-GAME STATS

| | | | | Tota | al | 3-Pointers | | Free th | rows | | Rebou | nds | | | | | | | | |
|-------------------|----------|----|-----|--------|-------|------------|-------|---------|-------|-----|-------|-----|-----|----|----|-----|-----|-----|-----|------|
| Opponent | Date | gs | min | fg-fga | pct | 3fg-fga | pct | ft-fta | pct | off | def | tot | avg | pf | а | t/o | blk | stl | pts | avg |
| UMKC | 11/08/18 | | 19 | 1-2 | .500 | 0-1 | .000 | 5-5 | 1.000 | 0 | 0 | 0 | 0.0 | 1 | 3 | 0 | 0 | 0 | 7 | 7.0 |
| GREEN BAY | 11/11/18 | | 25 | 2-4 | .500 | 0-1 | .000 | 7-8 | .875 | 0 | 1 | 1 | 0.5 | 3 | 3 | 1 | 0 | 2 | 11 | 9.0 |
| vs Oregon | 11/15/18 | | 15 | 1-3 | .333 | 1-1 | 1.000 | 4-4 | 1.000 | 0 | 1 | 1 | 0.7 | 4 | 1 | 1 | 0 | 0 | 7 | 8.3 |
| vs Connecticut | 11/16/18 | | 29 | 5-8 | .625 | 0-1 | .000 | 9-11 | .818 | 1 | 2 | 3 | 1.3 | 3 | 5 | 1 | 0 | 0 | 19 | 11.0 |
| ALABAMA STATE | 11/21/18 | | 22 | 3-4 | .750 | 0-0 | .000 | 3-4 | .750 | 0 | 1 | 1 | 1.2 | 2 | 7 | 2 | 0 | 1 | 9 | 10.6 |
| PITTSBURGH | 11/27/18 | | 20 | 0-3 | .000 | 0-1 | .000 | 1-2 | .500 | 0 | 2 | 2 | 1.3 | 3 | 4 | 0 | 0 | 0 | 1 | 9.0 |
| WISCONSIN | 11/30/18 | | 22 | 2-3 | .667 | 0-1 | .000 | 2-2 | 1.000 | 0 | 1 | 1 | 1.3 | 1 | 1 | 1 | 0 | 0 | 6 | 8.6 |
| at Michigan State | 12/03/18 | | 19 | 0-5 | .000 | 0-2 | .000 | 1-3 | .333 | 3 | 1 | 4 | 1.6 | 3 | 3 | 1 | 0 | 0 | 1 | 7.6 |
| IOWA STATE | 12/06/18 | | 21 | 2-5 | .400 | 0-0 | .000 | 8-8 | 1.000 | 1 | 2 | 3 | 1.8 | 3 | 5 | 2 | 1 | 0 | 12 | 8.1 |
| vs Northern Iowa | 12/15/18 | | 19 | 0-1 | .000 | 0-0 | .000 | 0-0 | .000 | 0 | 3 | 3 | 1.9 | 0 | 1 | 2 | 0 | 2 | 0 | 7.3 |
| WESTERN CAROLINA | 12/18/18 | | 23 | 1-1 | 1.000 | 0-0 | .000 | 7-10 | .700 | 0 | 3 | 3 | 2.0 | 0 | 5 | 2 | 0 | 1 | 9 | 7.5 |
| BRYANT | 12/29/18 | | 12 | 0-0 | .000 | 0-0 | .000 | 3-4 | .750 | 0 | 0 | 0 | 1.8 | 3 | 2 | 1 | 1 | 1 | 3 | 7.1 |
| at Purdue | 01/03/19 | | 18 | 0-3 | .000 | 0-1 | .000 | 0-0 | .000 | 1 | 2 | 3 | 1.9 | 0 | 3 | 1 | 0 | 0 | 0 | 6.5 |
| NEBRASKA | 01/06/19 | | 12 | 0-1 | .000 | 0-0 | .000 | 0-0 | .000 | 1 | 2 | 3 | 2.0 | 4 | 1 | 1 | 0 | 0 | 0 | 6.1 |
| at Northwestern | 01/09/19 | | 18 | 2-6 | .333 | 0-0 | .000 | 1-1 | 1.000 | 0 | 2 | 2 | 2.0 | 1 | 4 | 1 | 0 | 1 | 5 | 6.0 |
| OHIO STATE | 01/12/19 | | 14 | 0-1 | .000 | 0-0 | .000 | 1-2 | .500 | 1 | 0 | 1 | 1.9 | 1 | 0 | 1 | 0 | 1 | 1 | 5.7 |
| at Penn State | 01/16/19 | | 25 | 1-4 | .250 | 0-2 | .000 | 1-2 | .500 | 0 | 2 | 2 | 1.9 | 1 | 2 | 1 | 0 | 2 | 3 | 5.5 |
| ILLINOIS | 01/20/19 | | 21 | 1-2 | .500 | 0-0 | .000 | 1-2 | .500 | 0 | 1 | 1 | 1.9 | 2 | 8 | 2 | 0 | 0 | 3 | 5.4 |
| MICHIGAN STATE | 01/24/19 | | 21 | 1-5 | .200 | 0-0 | .000 | 2-2 | 1.000 | 2 | 0 | 2 | 1.9 | 2 | 5 | 0 | 0 | 1 | 4 | 5.3 |
| at Minnesota | 01/27/19 | | 19 | 0-1 | .000 | 0-1 | .000 | 1-2 | .500 | 0 | 1 | 1 | 1.9 | 3 | 3 | 0 | 0 | 1 | 1 | 5.1 |
| MICHIGAN | 02/01/19 | | 17 | 1-2 | .500 | 0-0 | .000 | 2-2 | 1.000 | 0 | 1 | 1 | 1.8 | 3 | 0 | 1 | 0 | 1 | 4 | 5.0 |
| at Indiana | 02/07/19 | | 15 | 1-1 | 1.000 | 0-0 | .000 | 1-2 | .500 | 0 | 1 | 1 | 1.8 | 0 | 0 | 1 | 0 | 3 | 3 | 5.0 |
| NORTHWESTERN | 02/10/19 | | 18 | 1-2 | .500 | 1-2 | .500 | 0-0 | .000 | 0 | 2 | 2 | 1.8 | 2 | 5 | 1 | 0 | 1 | 3 | 4.9 |
| at Rutgers | 02/16/19 | | 16 | 0-2 | .000 | 0-1 | .000 | 2-2 | 1.000 | 0 | 0 | 0 | 1.7 | 1 | 0 | 1 | 0 | 0 | 2 | 4.8 |
| MARYLAND | 02/19/19 | | 17 | 2-3 | .667 | 0-1 | .000 | 2-3 | .667 | 1 | 1 | 2 | 1.7 | 0 | 4 | 4 | 0 | 0 | 6 | 4.8 |
| Totals | | 0 | 477 | 27-72 | .375 | 2-16 | .125 | 64-81 | .790 | 11 | 32 | 43 | 1.7 | 46 | 75 | 29 | 2 | 18 | 120 | 4.8 |

- Iowa is 23-6 in games in which Connor McCaffery has played, dating back to last season
- Second on team in assists (3.0)
- Ranks ninth in the Big Ten in FT% (.790, 64-of-81)
- Tallied a season-best 19 points, bolstered by 9-of-11 at the FT line, in 2K Empire Classic title game vs. Connecticut
- Made 8-of-8 free throws down the stretch in win over instate rival Iowa State
- Recorded a career best and game-high eight assists in Iowa's fifth straight Big Ten win over Illinois
- Dished out a team-best five assists in home loss to #6 Michigan State
- Registered a career-high three steals in road win over Indiana
- Registered a team-high five assists in comeback home win over Northwestern, including the game-winning inbounds pass to Jordan Bohannon in the final second
- Threw the inbounds baseball pass that deflected off Nicholas Baer towards Joe Wieskamp for the buzzer-beating win over Rutgers on Saturday

| | Season | Caree |
|-------------------------|--------|--------|
| | Season | Career |
| Scored 10+ Points: | 3 | 3 |
| Scored 15+ Points: | 1 | 1 |
| Scored 20+ Points: | 0 | 0 |
| Had 5+ Assists: | 6 | 6 |
| Had 3+ Blocks: | 0 | 0 |
| Had 3+ Steals: | 0 | 0 |
| Made 3+ 3-Pointers: | 0 | 0 |
| Led Team in Scoring: | 0 | 0 |
| Led Team in Rebounding: | 0 | 0 |
| Led Team in Assists: | 11 | 11 |
| Led Team in Steals: | 3 | 3 |
| Led Team in Blocks: | 1 | 1 |
| Double-Double: | 0 | 0 |



| CAREER | CAREER STATS | | | | | | | | | | | | | | | |
|-----------|--------------|-------|------|------|------|-------|------|----|-----|-------|----|----|----|----|-----|-----|
| YEAR | G/GS | FG-A | PCT | 3-PT | PCT | FT-A | PCT | RB | AVG | PF-FO | AS | то | ВК | ST | PTS | AVG |
| Fresh. | 4/0 | 2-3 | .667 | 1-2 | .500 | 3-4 | .750 | 4 | 1.0 | 2-0 | 7 | 4 | 0 | 2 | 8 | 2.0 |
| RS-Fresh. | 25/0 | 27-72 | .375 | 2-16 | .125 | 64-81 | .790 | 43 | 1.7 | 46-0 | 75 | 29 | 2 | 18 | 120 | 4.8 |
| TOTALS | 29/0 | 29-75 | .387 | 3-18 | .167 | 67-85 | .788 | 47 | 1.6 | 48-0 | 82 | 33 | 2 | 20 | 128 | 4.4 |



ISAIAH MOSS

RS-Junior • Guard • 6-5 • 208 Chicago, Illinois • Simeon HS



POINTS

SEASON: 23 AT MINNESOTA (1/27/19) CAREER: 32 AT MINNESOTA (2/21/18)

REBOUNDS

SEASON: 10, 2x, LAST VS. MARYLAND (2/19/19) CAREER: 10, 2x, LAST VS. MARYLAND (2/19/19)

SEASON: 6, 2x, LAST VS. ILLINOIS (1/20/19) CAREER: 6, 2x, LAST VS. ILLINOIS (1/20/19)

SEASON: 2 VS. WESTERN CARO. (12/18/18) CAREER: 2, 4x, LAST VS. WESTERN CARO. (12/18/18)

SEASON: 3 AT RUTGERS (2/16/19) CRAEER: 5 VS. INDIANA (3/9/17)

SEASON: 34 AT NORTHWESTERN (1/9/19) CAREER: 37 AT NEBRASKA (1/5/17)

FIELD GOALS MADE

SEASON: 8, 2x, LAST AT MINNESOTA (1/27/19) CAREER: 12 AT MINNESOTA (2/21/18)

FIELD GOALS ATTEMPTED

SEASON: 14, 2x, LAST VS. MARYLAND (2/19/19) CAREER: 18 AT MINNESOTA (2/21/18)

3-POINT FIELD GOALS MADE

SEASON: 6 AT MINNESOTA (1/27/19) CAREER: 6 AT MINNESOTA (1/27/19)

3-POINT FIELD GOALS ATTEMPTED

SEASON: 10 AT MINNESOTA (1/27/19) CAREER: 10 AT MINNESOTA (1/27/19)

FREE THROWS MADE

SEASON: 5 VS. NEBRASKA (1/6/19) CAREER: 10 VS. LOUISIANA (11/20/17)

FREE THROWS ATTEMPTED

SEASON: 6 VS. NEBRASKA (1/6/19) CAREER: 10 vs. LOUISIANA (11/20/17)

2018-19 GAME-BY-GAME STATS

| | | | | Total | | 3-Poin | ters | Free th | rows | | Rebou | nds | | | | | | | | |
|-------------------|----------|----|-----|--------|------|---------|-------|---------|-------|-----|-------|-----|-----|----|----|-----|-----|-----|-----|------|
| Opponent | Date | gs | min | fg-fga | pct | 3fg-fga | pct | ft-fta | pct | off | def | tot | avg | pf | а | t/o | blk | stl | pts | avg |
| UMKC | 11/08/18 | * | 15 | 1-4 | .250 | 1-2 | .500 | 0-0 | .000 | 0 | 2 | 2 | 2.0 | 1 | 0 | 1 | 0 | 1 | 3 | 3.0 |
| GREEN BAY | 11/11/18 | * | 16 | 0-5 | .000 | 0-3 | .000 | 3-4 | .750 | 0 | 1 | 1 | 1.5 | 1 | 2 | 2 | 0 | 1 | 3 | 3.0 |
| vs Oregon | 11/15/18 | * | 17 | 2-5 | .400 | 2-5 | .400 | 2-2 | 1.000 | 0 | 3 | 3 | 2.0 | 2 | 2 | 1 | 0 | 0 | 8 | 4.7 |
| vs Connecticut | 11/16/18 | * | 17 | 2-6 | .333 | 2-3 | .667 | 2-2 | 1.000 | 0 | 1 | 1 | 1.8 | 3 | 0 | 2 | 0 | 1 | 8 | 5.5 |
| ALABAMA STATE | 11/21/18 | * | 20 | 6-9 | .667 | 3-4 | .750 | 0-0 | .000 | 0 | 2 | 2 | 1.8 | 0 | 0 | 0 | 0 | 2 | 15 | 7.4 |
| PITTSBURGH | 11/27/18 | * | 16 | 0-3 | .000 | 0-2 | .000 | 4-4 | 1.000 | 1 | 0 | 1 | 1.7 | 4 | 1 | 4 | 1 | 1 | 4 | 6.8 |
| WISCONSIN | 11/30/18 | * | 12 | 1-5 | .200 | 0-3 | .000 | 0-0 | .000 | 0 | 1 | 1 | 1.6 | 2 | 1 | 1 | 0 | 0 | 2 | 6.1 |
| at Michigan State | 12/03/18 | * | 33 | 4-8 | .500 | 2-3 | .667 | 3-3 | 1.000 | 1 | 0 | 1 | 1.5 | 1 | 3 | 2 | 0 | 1 | 13 | 7.0 |
| IOWA STATE | 12/06/18 | * | 31 | 8-12 | .667 | 4-5 | .800 | 0-0 | .000 | 0 | 7 | 7 | 2.1 | 3 | 2 | 1 | 0 | 2 | 20 | 8.4 |
| vs Northern Iowa | 12/15/18 | * | 21 | 1-4 | .250 | 0-3 | .000 | 2-2 | 1.000 | 0 | 4 | 4 | 2.3 | 1 | 4 | 0 | 0 | 1 | 4 | 8.0 |
| WESTERN CAROLINA | 12/18/18 | * | 24 | 3-8 | .375 | 1-4 | .250 | 2-2 | 1.000 | 0 | 0 | 0 | 2.1 | 3 | 4 | 1 | 2 | 0 | 9 | 8.1 |
| SAVANNAH STATE | 12/22/18 | * | 25 | 6-10 | .600 | 2-5 | .400 | 1-2 | .500 | 1 | 3 | 4 | 2.3 | 2 | 6 | 1 | 1 | 1 | 15 | 8.7 |
| BRYANT | 12/29/18 | * | 26 | 3-7 | .429 | 1-3 | .333 | 0-0 | .000 | 0 | 4 | 4 | 2.4 | 2 | 2 | 1 | 0 | 1 | 7 | 8.5 |
| at Purdue | 01/03/19 | * | 31 | 5-9 | .556 | 1-3 | .333 | 2-2 | 1.000 | 0 | 0 | 0 | 2.2 | 2 | 2 | 3 | 0 | 0 | 13 | 8.9 |
| NEBRASKA | 01/06/19 | * | 31 | 3-10 | .300 | 1-4 | .250 | 5-6 | .833 | 3 | 7 | 10 | 2.7 | 0 | 5 | 1 | 1 | 1 | 12 | 9.1 |
| at Northwestern | 01/09/19 | * | 34 | 5-12 | .417 | 0-0 | .000 | 2-4 | .500 | 2 | 2 | 4 | 2.8 | 2 | 4 | 1 | 0 | 1 | 12 | 9.3 |
| OHIO STATE | 01/12/19 | * | 26 | 3-7 | .429 | 1-4 | .250 | 2-2 | 1.000 | 0 | 1 | 1 | 2.7 | 4 | 0 | 0 | 0 | 1 | 9 | 9.2 |
| at Penn State | 01/16/19 | * | 21 | 4-6 | .667 | 4-4 | 1.000 | 0-0 | .000 | 0 | 0 | 0 | 2.6 | 0 | 2 | 1 | 0 | 1 | 12 | 9.4 |
| ILLINOIS | 01/20/19 | * | 23 | 7-12 | .583 | 5-6 | .833 | 2-2 | 1.000 | 0 | 3 | 3 | 2.6 | 1 | 6 | 0 | 1 | 0 | 21 | 10.0 |
| MICHIGAN STATE | 01/24/19 | * | 18 | 1-7 | .143 | 0-2 | .000 | 0-0 | .000 | 0 | 0 | 0 | 2.5 | 1 | 0 | 1 | 0 | 2 | 2 | 9.6 |
| at Minnesota | 01/27/19 | * | 33 | 8-14 | .571 | 6-10 | .600 | 1-2 | .500 | 1 | 5 | 6 | 2.6 | 3 | 3 | 1 | 0 | 2 | 23 | 10.2 |
| MICHIGAN | 02/01/19 | * | 23 | 0-7 | .000 | 0-1 | .000 | 0-0 | .000 | 0 | 2 | 2 | 2.6 | 0 | 2 | 0 | 0 | 0 | 0 | 9.8 |
| at Indiana | 02/07/19 | * | 14 | 0-4 | .000 | 0-2 | .000 | 0-0 | .000 | 1 | 1 | 2 | 2.6 | 2 | 0 | 2 | 0 | 0 | 0 | 9.3 |
| NORTHWESTERN | 02/10/19 | * | 31 | 6-12 | .500 | 2-3 | .667 | 2-2 | 1.000 | 1 | 2 | 3 | 2.6 | 0 | 0 | 1 | 0 | 2 | 16 | 9.6 |
| at Rutgers | 02/16/19 | * | 26 | 7-12 | .583 | 1-2 | .500 | 2-4 | .500 | 1 | 1 | 2 | 2.6 | 2 | 0 | 3 | 1 | 3 | 17 | 9.9 |
| MARYLAND | 02/19/19 | * | 32 | 4-14 | .286 | 2-5 | .400 | 2-2 | 1.000 | 5 | 5 | 10 | 2.8 | 1 | 0 | 1 | 0 | 1 | 12 | 10.0 |
| Totals | | 26 | 616 | 90-212 | .425 | 41-91 | .451 | 39-47 | .830 | 17 | 57 | 74 | 2.8 | 43 | 51 | 32 | 7 | 26 | 260 | 10.0 |

- Tied for the Big Ten lead in 3-point field goal percentage (.451, 41-of-91)
- Made 20 of his last 35 3-point attempts (.571) over the last nine games
- Sank four straight 3-point field goals in three games this season (Penn State, Illinois, Minnesota)
- Recorded first career double-double (12 points, 10 rebounds) and added five assists in win over Nebraska
- Scored 18 first-half points en route to 20 points with four 3-pointers made in win over lowa State
- Sank 5-of-6 3-point attempts, netting a then season-best 21 points, while tying a career-high six assists with zero turnovers versus Illinois
- Scored a season-best 23 points on a career-best six 3-point field goals made at Minnesota
- Posted second career double-double (12 points, 10 rebounds) against Maryland this past Tuesday night

| | Season | Career |
|-------------------------|--------|--------|
| Scored 10+ Points: | 13 | 41 |
| Scored 15+ Points: | 7 | 20 |
| Scored 20+ Points: | 3 | 7 |
| Had 5+ Assists: | 3 | 6 |
| Had 3+ Blocks: | 0 | 0 |
| Had 3+ Steals: | 1 | 3 |
| Made 3+ 3-Pointers: | 5 | 16 |
| Led Team in Scoring: | 0 | 5 |
| Led Team in Rebounding: | 2 | 2 |
| Led Team in Assists: | 4 | 7 |
| Led Team in Steals: | 6 | 17 |
| Led Team in Blocks: | 1 | 13 |
| Double-Double: | 2 | 2 |



| CAREER | CAREER STATS | | | | | | | | | | | | | | | |
|--------|--------------|---------|------|---------|------|---------|------|-----|-----|-------|-----|-----|----|----|-----|------|
| YEAR | G/GS | FG-A | PCT | 3-PT | PCT | FT-A | PCT | RB | AVG | PF-FO | AS | то | ВК | ST | PTS | AVG |
| Fresh. | 34/28 | 84-204 | .412 | 29-81 | .358 | 23-31 | .742 | 55 | 1.6 | 42-1 | 29 | 36 | 13 | 19 | 220 | 6.5 |
| Soph. | 33/33 | 129-307 | .420 | 49-127 | .386 | 58-66 | .879 | 74 | 2.2 | 46-0 | 62 | 41 | 7 | 22 | 365 | 11.1 |
| Junior | 26/26 | 90-212 | .425 | 41-91 | .451 | 39-47 | .830 | 74 | 2.8 | 43-0 | 51 | 32 | 7 | 26 | 260 | 10.0 |
| TOTALS | 93/87 | 303-723 | .419 | 119-299 | .398 | 120-144 | .833 | 203 | 2.2 | 131-1 | 142 | 109 | 27 | 67 | 845 | 9.1 |



2018-19 GAME-BY-GAME STATS

66

6-11

.545 0-3

Total 3-Pointers Free throws Rebounds Opponent Date fg-fga 3fg-fga ft-fta tot UMKC 11/08/18 0-0 .000 0-0 .000 0-0 .000 0 0 0 0.0 0 0 0 1 0 0 0 0 vs Oregon 11/15/18 6 0-0 .000 0-0 .000 0-0 .000 0 3 1.5 0 1 0 0 0.0 ALABAMA STATE 11/21/18 16 0-3 .000 .000 .500 1.7 0 0 0 at Michigan State 12/03/18 4 0-0 .000 0-0 .000 3-4 .750 0 2 0 0 vs Northern Iowa 12/15/18 0-0 .000 0-0 0 0 .000 0-0 .000 SAVANNAH STATE 12/22/18 20 4-5 .800 0-0 .000 .400 01/03/19 0-0 .000 .000 .000 at Purdue 0-0 1.3 NEBRASKA 01/06/19 0 0-0 .000 0-0 .000 0-0 .000 1 0 0 1.1 1.8 at Penn State 01/16/19 1.000 .000 0 1.0 0 1-1 0-0 .000 0-0 0 1.8 01/20/19 ILLINOIS 0-0 .000 0-0 .000 0-0 .000 0 0 0.9 0 0 0 0 0 0 1.6 MICHIGAN STATE 01/24/19 1.000 2-2 1.000 0 0.8 0 0 0 0 1-1 0-0 .000 0 0 1.8 01/27/19 at Minnesota 000 000 0-0 000 0.8

.000 8-13 .615

9 0.8 11 3 3 2

POINTS

SEASON: 10 VS. SAVANNAH STATE (12/22/18) CAREER: 10 VS. SAVANNAH STATE (12/22/18)

SEASON: 3, 2x, LAST VS. SAVANNAH ST. (12/22/18) CAREER: 3, 2x, LAST VS. SAVANNAH ST. (12/22/18)

SEASON: 2 VS. SAVANNAH STATE (12/22/18) CAREER: 2 VS. SAVANNAH STATE (12/22/18)

SEASON: 1, 2x, LAST VS. OREGON (11/15/18) CAREER: 1, 2x, LAST VS. OREGON (11/15/18)

SEASON: 2 VS. SAVANNAH STATE (12/22/18) CAREER: 2 VS. SAVANNAH STATE (12/22/18)

SEASON: 20 VS. SAVANNAH STATE (12/22/18) CAREER: 20 VS. SAVANNAH STATE (12/22/18)

FIELD GOALS MADE

SEASON: 4 vs. SAVANNAH STATE (12/22/18) CAREER: 4 vs. SAVANNAH STATE (12/22/18)

FIELD GOALS ATTEMPTED

SEASON: 5 VS. SAVANNAH STATE (12/22/18) CAREER: 5 VS. SAVANNAH STATE (12/22/18)

3-POINT FIELD GOALS MADE

SEASON: ---CAREER: ---

3-POINT FIELD GOALS ATTEMPTED

SEASON: 2 VS. ALABAMA STATE (11/21/18) CAREER: 2, 2x, LAST VS. ALABAMA STATE (11/21/18)

FREE THROWS MADE

SEASON: 3 AT MICHIGAN STATE (12/3/18) CAREER: 3 AT MICHIGAN STATE (12/3/18)

FREE THROWS ATTEMPTED

SEASON: 5 VS. SAVANNAH STATE (12/22/18) CAREER: 5 vs. SAVANNAH STATE (12/22/18)

Non-scholarship athlete

Totals

- Played six meaningful minutes, grabbing three offensive rebounds, blocking one shot and collecting an assist in win over #13 Oregon at 2K Empire Classic game in New York City
- Posted career highs in minutes (20), points (10), assists (2), steals (2), and field goals made and attempted (4of-5) in win over Savannah State
- Scored two meaningful points during Iowa's second half comeback at Penn State


| | Season | Career |
|-------------------------|--------|--------|
| Scored 10+ Points: | 0 | 0 |
| Scored 15+ Points: | 0 | 0 |
| Scored 20+ Points: | 0 | 0 |
| Had 5+ Assists: | 0 | 0 |
| Had 3+ Blocks: | 0 | 0 |
| Had 3+ Steals: | 0 | 0 |
| Made 3+ 3-Pointers: | 0 | 0 |
| Led Team in Scoring: | 0 | 0 |
| Led Team in Rebounding: | 0 | 0 |
| Led Team in Assists: | 0 | 0 |
| Led Team in Steals: | 1 | 1 |
| Led Team in Blocks: | 1 | 1 |
| Double-Double: | 0 | 0 |



| CAREE | CAREER STATS | | | | | | | | | | | | | | | |
|--------|--------------|------|------|------|------|------|------|----|-----|-------|----|----|----|----|-----|-----|
| YEAR | G/GS | FG-A | PCT | 3-PT | PCT | FT-A | PCT | RB | AVG | PF-FO | AS | то | ВК | ST | PTS | AVG |
| Fresh. | 8/0 | 1-5 | .200 | 0-4 | .000 | 0-0 | .000 | 1 | 0.1 | 2-0 | 0 | 1 | 0 | 2 | 2 | 0.3 |
| Soph. | 12/0 | 6-11 | .545 | 0-3 | .000 | 8-13 | .615 | 9 | 8.0 | 11-0 | 3 | 3 | 2 | 4 | 20 | 1.7 |
| TOTALS | 20/0 | 7-16 | .438 | 0-7 | .000 | 8-13 | .615 | 10 | 0.5 | 13-0 | 3 | 4 | 2 | 6 | 22 | 1.1 |







SEASON: 24, 2x, LAST VS. ILLINOIS (1/20/19)

REBOUNDS

SEASON: 11 VS. PITTSBURGH (11/27/18)

ASSISTS

SEASON: 3, 2x, LAST VS. ILLINOIS (1/20/19)

SEASON: 2, 2x, LAST VS. OHIO STATE (1/12/19)

SEASON: 5 VS. MICHIGAN (2/1/19)

MINUTES

SEASON: 34, 2x, LAST AT INDIANA (2/7/19)

FIELD GOALS MADE

SEASON: 8, 2x, LAST VS. ILLINOIS (1/20/19)

FIELD GOALS ATTEMPTED

SEASON: 13 vs. PITTSBURGH (11/27/18)

3-POINT FIELD GOALS MADE

SEASON: 6 VS. ILLINOIS (1/20/19)

3-POINT FIELD GOALS ATTEMPTED

SEASON: 8 VS. PITTSBURGH (11/27/18)

FREE THROWS MADE

SEASON: 6 VS. ALABAMA STATE (11/21/18)

FREE THROWS ATTEMPTED

SEASON: 7, 2x, LAST AT MICHIGAN STATE (12/3/18)

2018-19 GAME-BY-GAME STATS

| | | | | Tota | ı | 3-Poin | ters | Free th | rows | Rebounds | | nds | | | | | | | | |
|-------------------|----------|----|-----|--------|-------|---------|-------|---------|-------|----------|-----|-----|-----|----|----|-----|-----|-----|-----|------|
| Opponent | Date | gs | min | fg-fga | pct | 3fg-fga | pct | ft-fta | pct | off | def | tot | avg | pf | а | t/o | blk | stl | pts | avg |
| UMKC | 11/08/18 | * | 28 | 5-10 | .500 | 4-6 | .667 | 1-2 | .500 | 1 | 3 | 4 | 4.0 | 2 | 1 | 1 | 0 | 0 | 15 | 15.0 |
| GREEN BAY | 11/11/18 | * | 31 | 3-6 | .500 | 0-2 | .000 | 4-4 | 1.000 | 3 | 4 | 7 | 5.5 | 2 | 2 | 4 | 0 | 0 | 10 | 12.5 |
| vs Oregon | 11/15/18 | * | 27 | 1-6 | .167 | 1-4 | .250 | 1-2 | .500 | 0 | 3 | 3 | 4.7 | 2 | 0 | 3 | 1 | 0 | 4 | 9.7 |
| vs Connecticut | 11/16/18 | * | 19 | 0-2 | .000 | 0-1 | .000 | 1-2 | .500 | 1 | 4 | 5 | 4.8 | 2 | 1 | 3 | 0 | 2 | 1 | 7.5 |
| ALABAMA STATE | 11/21/18 | * | 20 | 6-7 | .857 | 2-3 | .667 | 6-7 | .857 | 1 | 4 | 5 | 4.8 | 2 | 3 | 0 | 0 | 1 | 20 | 10.0 |
| PITTSBURGH | 11/27/18 | * | 34 | 7-13 | .538 | 4-8 | .500 | 0-0 | .000 | 2 | 9 | 11 | 5.8 | 1 | 0 | 1 | 2 | 1 | 18 | 11.3 |
| WISCONSIN | 11/30/18 | * | 33 | 3-11 | .273 | 1-4 | .250 | 1-1 | 1.000 | 1 | 7 | 8 | 6.1 | 3 | 0 | 0 | 1 | 1 | 8 | 10.9 |
| at Michigan State | 12/03/18 | * | 23 | 2-5 | .400 | 0-1 | .000 | 4-7 | .571 | 2 | 2 | 4 | 5.9 | 2 | 1 | 2 | 1 | 2 | 8 | 10.5 |
| IOWA STATE | 12/06/18 | * | 22 | 2-5 | .400 | 0-2 | .000 | 3-5 | .600 | 1 | 0 | 1 | 5.3 | 2 | 2 | 2 | 0 | 0 | 7 | 10.1 |
| vs Northern Iowa | 12/15/18 | * | 18 | 4-5 | .800 | 2-3 | .667 | 0-1 | .000 | 1 | 0 | 1 | 4.9 | 3 | 0 | 2 | 0 | 0 | 10 | 10.1 |
| WESTERN CAROLINA | 12/18/18 | * | 18 | 3-6 | .500 | 1-3 | .333 | 3-3 | 1.000 | 1 | 1 | 2 | 4.6 | 1 | 0 | 0 | 0 | 1 | 10 | 10.1 |
| SAVANNAH STATE | 12/22/18 | * | 19 | 8-10 | .800 | 5-7 | .714 | 3-4 | .750 | 1 | 3 | 4 | 4.6 | 0 | 1 | 0 | 0 | 1 | 24 | 11.3 |
| BRYANT | 12/29/18 | * | 27 | 3-7 | .429 | 1-5 | .200 | 3-6 | .500 | 3 | 2 | 5 | 4.6 | 3 | 1 | 2 | 0 | 0 | 10 | 11.2 |
| at Purdue | 01/03/19 | * | 28 | 3-8 | .375 | 3-6 | .500 | 0-0 | .000 | 2 | 2 | 4 | 4.6 | 1 | 0 | 0 | 0 | 0 | 9 | 11.0 |
| NEBRASKA | 01/06/19 | * | 29 | 4-10 | .400 | 2-4 | .500 | 0-0 | .000 | 3 | 4 | 7 | 4.7 | 1 | 2 | 1 | 1 | 0 | 10 | 10.9 |
| at Northwestern | 01/09/19 | * | 32 | 7-11 | .636 | 2-5 | .400 | 3-5 | .600 | 2 | 5 | 7 | 4.9 | 2 | 1 | 1 | 0 | 1 | 19 | 11.4 |
| OHIO STATE | 01/12/19 | * | 32 | 3-7 | .429 | 0-2 | .000 | 4-4 | 1.000 | 1 | 6 | 7 | 5.0 | 2 | 2 | 1 | 2 | 2 | 10 | 11.4 |
| at Penn State | 01/16/19 | * | 31 | 3-10 | .300 | 0-3 | .000 | 4-4 | 1.000 | 2 | 5 | 7 | 5.1 | 2 | 0 | 1 | 1 | 2 | 10 | 11.3 |
| ILLINOIS | 01/20/19 | * | 33 | 8-8 | 1.000 | 6-6 | 1.000 | 2-2 | 1.000 | 0 | 5 | 5 | 5.1 | 1 | 3 | 1 | 0 | 1 | 24 | 11.9 |
| MICHIGAN STATE | 01/24/19 | * | 25 | 2-6 | .333 | 1-5 | .200 | 0-0 | .000 | 1 | 2 | 3 | 5.0 | 3 | 0 | 1 | 0 | 2 | 5 | 11.6 |
| at Minnesota | 01/27/19 | * | 20 | 0-2 | .000 | 0-1 | .000 | 3-4 | .750 | 0 | 3 | 3 | 4.9 | 2 | 1 | 0 | 0 | 1 | 3 | 11.2 |
| MICHIGAN | 02/01/19 | * | 32 | 6-10 | .600 | 1-3 | .333 | 3-4 | .750 | 1 | 6 | 7 | 5.0 | 2 | 2 | 1 | 0 | 5 | 16 | 11.4 |
| at Indiana | 02/07/19 | * | 34 | 4-7 | .571 | 4-6 | .667 | 1-2 | .500 | 0 | 2 | 2 | 4.9 | 1 | 1 | 0 | 0 | 0 | 13 | 11.5 |
| NORTHWESTERN | 02/10/19 | * | 32 | 7-10 | .700 | 3-5 | .600 | 4-4 | 1.000 | 1 | 3 | 4 | 4.8 | 1 | 0 | 1 | 0 | 1 | 21 | 11.9 |
| at Rutgers | 02/16/19 | * | 23 | 4-7 | .571 | 1-3 | .333 | 0-0 | .000 | 1 | 2 | 3 | 4.8 | 2 | 2 | 1 | 0 | 0 | 9 | 11.8 |
| MARYLAND | 02/19/19 | * | 20 | 0-5 | .000 | 0-3 | .000 | 2-2 | 1.000 | 1 | 2 | 3 | 4.7 | 3 | 0 | 2 | 1 | 2 | 2 | 11.4 |
| Totals | | 26 | 690 | 98-194 | .505 | 44-101 | .436 | 56-75 | .747 | 33 | 89 | 122 | 4.7 | 48 | 26 | 31 | 10 | 26 | 296 | 11.4 |

- Two-time Big Ten Freshman of the Week (Jan. 21 & Feb. 4)
- Reached double figures in 13 of 16 home games
- Fifth in the Big Ten in 3-point field goal percentage (.436, 44-of-101)
- Fourth on the team in scoring (11.4) and tied for second in rebounding (4.7)
- Recorded first career double-double (18 points, 11 rebounds) in win over Pittsburgh in ACC/Big Ten Challenge
- Tied a personal-best 24 points (8-8 FG, 6-6 3FG, 2-2 FT), tying Jeff Horner (2004, vs. Penn State) and Jim Bartles (1995, at Ohio State) for Iowa's program record for 3-point percentage in a single game versus Illinois
- Joined Michigan's Nik Stauskas (2012-13) and Ohio State's D'Angelo Russell (2014-15), who are currently in the NBA, as the only Big Ten freshmen to go 6-of-6 or better from 3-point range in a game over the last 10 seasons
- Became one of five freshmen in the last five seasons to record 16 or more points, seven or more rebounds, and five or more steals versus a ranked opponent in home win over #5 Michigan
- Banked in a buzzer-beating corner 3-pointer to win at Rutgers to make it back-to-back last second wins

| | Season | Career |
|-------------------------|--------|--------|
| Scored 10+ Points: | 16 | 16 |
| Scored 15+ Points: | 8 | 8 |
| Scored 20+ Points: | 4 | 4 |
| Had 5+ Assists: | 0 | 0 |
| Had 3+ Blocks: | 0 | 0 |
| Had 3+ Steals: | 0 | 0 |
| Made 3+ 3-Pointers: | 6 | 6 |
| Led Team in Scoring: | 5 | 5 |
| Led Team in Rebounding: | 3 | 3 |
| Led Team in Assists: | 1 | 1 |
| Led Team in Steals: | 9 | 9 |
| Led Team in Blocks: | 3 | 3 |
| Double-Double: | 1 | 1 |



| 14 | | | | 5 | | | |
|----|--|--|--|---|--|--|--|
| | | | | | | | |
| | | | | | | | |

| YEAR | G/GS | FG-A | PCT | 3-PT | PCT | FT-A | PCT | RB | AVG | PF-FO | AS | то | ВК | ST | PTS | AVG |
|--------|-------|--------|------|--------|------|-------|------|-----|-----|-------|----|----|----|----|-----|------|
| Fresh. | 26/26 | 98-194 | .505 | 44-101 | .436 | 56-75 | .747 | 122 | 4.7 | 48-0 | 26 | 31 | 10 | 26 | 296 | 11.4 |







GAME-BY-GAME RESULTS

| (| Overall: | 20-6 Big Ten: | 9-6 | Home: | 13-3 Away: | 4-3 | Neutral: | 3-0 |
|----|----------|-----------------------|-----------|---------|---------------------|-----|-------------------|-----|
| | Date | Opponent | Result | Attend. | Top Scorer | | Top Rebounder | |
| | Nov. 8 | UMKC | W, 77-63 | 9,317 | Joe Wieskamp, 15 | | Tyler Cook, 9 | |
| | Nov. 11 | Green Bay | W, 93-82 | 10,597 | Garza/Cook, 17 | | Joe Wieskamp, 7 | |
| ٨ | Nov. 15 | vs. #13 Oregon | W, 77-69 | 14,417 | Jordan Bohannon, 16 | | Tyler Cook, 10 | |
| ٨ | Nov. 16 | vs. Connecticut | W, 91-72 | 10,909 | Tyler Cook, 26 | | Cook, Baer, 8 | |
| | Nov. 21 | Alabama State | W, 105-78 | 12,939 | Luka Garza, 22 | | Joe Wieskamp, 5 | |
| \$ | Nov. 27 | Pittsburgh | W, 69-68 | 10,158 | Joe Wieskamp, 18 | | Joe Wieskamp,11 | |
| * | Nov. 30 | #22 Wisconsin | L, 66-72 | 15,056 | Tyler Cook, 19 | | Tyler Cook, 15 | |
| * | Dec. 3 | at #10 Michigan State | L, 68-90 | 14,797 | Tyler Cook, 15 | | Luka Garza, 15 | |
| + | Dec. 6 | Iowa State | W, 98-84 | 13,414 | Tyler Cook, 26 | | Tyler Cook, 11 | |
| # | Dec. 15 | vs. Northern Iowa | W, 77-54 | 12,236 | Garza/Cook, 17 | | Tyler Cook, 13 | |
| | Dec. 18 | Western Carolina | W, 78-60 | 9,642 | Tyler Cook, 18 | | Luka Garza, 6 | |
| | Dec. 22 | Savannah State | W, 110-64 | 13,444 | Joe Wieskamp, 24 | | Ryan Kriener, 9 | |
| | Dec. 29 | Bryant | W, 72-67 | 13,726 | Tyler Cook, 19 | | Tyler Cook, 12 | |
| * | Jan. 3 | at Purdue | L, 70-86 | 13,701 | Tyler Cook, 24 | | Tyler Cook, 6 | |
| * | Jan. 6 | Nebraska | W, 93-84 | 11,782 | Jordan Bohannon, 25 | | Isaiah Moss, 10 | |
| * | Jan. 9 | at Northwestern | W, 73-63 | 7,039 | Joe Wieskamp, 19 | | Nicholas Baer, 10 | |
| * | Jan. 12 | #16 Ohio State | W, 72-62 | 14,528 | Luka Garza, 16 | | Joe Wieskamp, 7 | |
| * | Jan. 16 | at Penn State | W, 89-82 | 7,733 | Luka Garza, 22 | | Luka Garza, 12 | |
| * | Jan. 20 | Illinois | W, 95-71 | 13,589 | Joe Wieskamp, 24 | | Tyler Cook, 7 | |
| * | Jan. 24 | #5 Michigan State | L, 67-82 | 14,416 | Luka Garza, 20 | | Tyler Cook, 6 | |
| * | Jan. 27 | at Minnesota | L, 87-92 | 11,582 | Luka Garza, 25 | | Tyler Cook, 9 | |
| * | Feb. 1 | #5 Michigan | W, 74-59 | 15,056 | Luka Garza, 19 | | Ryan Kriener, 10 | |
| * | Feb. 7 | at Indiana | W, 77-72 | 17,222 | Jordan Bohannon, 25 | | Tyler Cook, 7 | |
| * | Feb. 10 | Northwestern | W, 80-79 | 11,888 | Joe Wieskamp, 21 | | Tyler Cook, 11 | |
| * | Feb. 16 | at Rutgers | W, 71-69 | 8,000 | Jordan Bohannon, 18 | | Garza/Cook, 7 | |
| * | Feb. 19 | #24 Maryland | L, 65-66 | 11,986 | Jordan Johannon, 14 | | Isaiah Moss, 10 | |

^{^ - 2}K Empire Classic -- New York City

^{% -} Big Ten Tournament -- Chicago

| Attendance Summary | Games | Totals | Average |
|--------------------|-------|---------|---------|
| Home | 16 | 201,538 | 12,596 |
| Away | 7 | 80,074 | 11,439 |
| Neutral | 3 | 37,472 | 12,491 |
| Totals | 26 | 319,084 | 12,272 |



^{\$ -} ACC/Big Ten Challenge

^{+ -} Iowa Corn Cy-Hawk Series

^{# -} The Hy-Vee Classic -- Des Moines, Iowa

^{* -} Big Ten Conference Game



GAME-BY-GAME STATISTICS

| Team | Score | FG-A | PCT | 3-PT. FG | PCT | FT-FTA | PCT | REB | PF | AST | то | BLK | STL |
|----------------------|-------|-------|------|----------|------|--------|-------|-----|----|-----|----|-----|----------|
| at Iowa | 77 | 21-47 | .447 | 7-25 | .280 | 28-38 | .737 | 38 | 15 | 15 | 16 | 6 | 3 |
| UMKC | 63 | 23-64 | .359 | 9-27 | .333 | 8-12 | .667 | 36 | 27 | 10 | 12 | 0 | 11 |
| at Iowa | 93 | 27-53 | ,509 | 5-18 | .278 | 34-45 | .756 | 38 | 15 | 16 | 17 | 4 | 10 |
| Green Bay | 82 | 32-69 | .464 | 7-26 | .269 | 11-16 | .688 | 32 | 30 | 17 | 20 | 2 | 9 |
| lowa | 77 | 19-52 | .365 | 10-29 | .345 | 29-33 | .879 | 45 | 20 | 13 | 14 | 3 | 6 |
| vs. #13 Oregon | 69 | 23-64 | .359 | 6-19 | .316 | 17-24 | .708 | 35 | 24 | 14 | 9 | 6 | 8 |
| lowa | 91 | 29-57 | .509 | 4-13 | .308 | 29-37 | .784 | 43 | 15 | 14 | 18 | 2 | 5 |
| vs. Connecticut | 72 | 29-69 | .420 | 4-26 | .154 | 10-15 | .667 | 31 | 24 | 10 | 15 | 0 | 11 |
| at Iowa | 105 | 36-61 | .590 | 9-23 | .391 | 24-29 | .828 | 30 | 13 | 20 | 8 | 5 | 8 |
| Alabama State | 78 | 33-73 | .452 | 10-29 | .345 | 2-8 | .250 | 40 | 19 | 19 | 18 | 1 | 3 |
| at Iowa | 69 | 19-52 | .365 | 12-31 | .387 | 19-28 | .679 | 36 | 18 | 12 | 14 | 4 | 11 |
| Pitt | 68 | 26-55 | .473 | 8-19 | .421 | 8-13 | .615 | 37 | 23 | 13 | 17 | 2 | <u>5</u> |
| at Iowa | 66 | 23-59 | .390 | 6-24 | .250 | 14-19 | .737 | 38 | 16 | 9 | 11 | 4 | 2 |
| #22 Wisconsin | 72 | 27-56 | .482 | 8-24 | .333 | 10-14 | .714 | 32 | 24 | 13 | 9 | 1 | 5 |
| Iowa | 68 | 21-64 | .328 | 6-22 | .273 | 20-30 | .667 | 37 | 23 | 13 | 11 | 3 | 7 |
| at #10 Michigan Stat | e 90 | 31-60 | .517 | 3-12 | .250 | 25-32 | .781 | 44 | 25 | 28 | 8 | 6 | 7 |
| at Iowa | 98 | 35-61 | .574 | 9-18 | .500 | 19-23 | .826 | 44 | 21 | 21 | 18 | 2 | 3 |
| <u>Iowa State</u> | 84 | 30-64 | .469 | 6-23 | .261 | 18-29 | .621 | 24 | 21 | 14 | 11 | 2 | 11 |
| Iowa | 77 | 29-54 | .537 | 10-25 | .400 | 9-14 | .643 | 36 | 14 | 18 | 12 | 1 | 6 |
| vs. Northern Iowa | 54 | 20-55 | .364 | 6-29 | .207 | 8-15 | .533 | 28 | 16 | 12 | 12 | 0 | 3 |
| at Iowa | 78 | 23-49 | .469 | 5-18 | .278 | 27-37 | .730 | 26 | 13 | 15 | 10 | 8 | 10 |
| Western Carolina | 60 | 21-43 | .488 | 7-16 | .438 | 11-18 | .611 | 30 | 24 | 11 | 26 | 0 | 4 |
| at Iowa | 110 | 39-70 | .557 | 19-42 | .452 | 13-22 | .591 | 45 | 10 | 30 | 6 | 2 | 8 |
| Savannah State | 64 | 25-68 | .368 | 9-33 | .273 | 5-9 | .556 | 36 | 17 | 16 | 16 | 1 | 3 |
| at Iowa | 72 | 21-46 | .457 | 9-25 | .360 | 21-31 | .677 | 32 | 13 | 16 | 9 | 7 | 6 |
| Bryant | 67 | 25-58 | .431 | 10-26 | .385 | 7-12 | .583 | 32 | 23 | 10 | 13 | 0 | 3 |
| lowa | 70 | 24-50 | .480 | 6-17 | .353 | 16-19 | .842 | 25 | 15 | 15 | 14 | 4 | 3 |
| at Purdue | 86 | 33-62 | .532 | 9-24 | .375 | 11-12 | .917 | 28 | 18 | 22 | 7 | 3 | 4 |
| at Iowa | 93 | 27-59 | .458 | 10-22 | .455 | 29-32 | .906 | 40 | 22 | 16 | 13 | 6 | 6 |
| Nebraska | 84 | 30-65 | .462 | 4-23 | .174 | 20-26 | .769 | 31 | 25 | 17 | 8 | 3 | 8 |
| lowa | 73 | 24-58 | .414 | 4-17 | .235 | 21-26 | .808 | 40 | 15 | 14 | 7 | 0 | 6 |
| at Northwestern | 63 | 22-57 | .386 | 7-27 | .259 | 12-16 | .750 | 32 | 21 | 13 | 8 | 4 | 4 |
| at Iowa | 72 | 25-55 | .455 | 4-16 | .250 | 18-25 | .720 | 37 | 15 | 15 | 14 | 6 | 11 |
| #16 Ohio State | 62 | 22-59 | .373 | 10-25 | .400 | 8-11 | .727 | 37 | 23 | 14 | 21 | 1 | 9 |
| lowa | 89 | 32-64 | .500 | 12-28 | .429 | 13-18 | .722 | 37 | 11 | 18 | 11 | 1 | 9 |
| at Penn State | 82 | 30-64 | .469 | 12-35 | .343 | 10-13 | .769 | 35 | 20 | 23 | 12 | 5 | 6 |
| at Iowa | 95 | 34-50 | .680 | 15-21 | .714 | 12-16 | .750 | 29 | 11 | 29 | 15 | 5 | 3 |
| Illinois | 71 | 27-69 | .391 | 11-32 | .344 | 6-9 | .667 | 30 | 18 | 15 | 12 | 3 | 9 |
| at Iowa | 67 | 27-70 | .386 | 5-24 | .208 | 8-8 | 1.000 | 26 | 16 | 13 | 7 | 0 | 9 |
| #5 Michigan State | 82 | 27-51 | .529 | 8-19 | .421 | 20-21 | .952 | 42 | 13 | 16 | 19 | 2 | 3 |
| Iowa | 87 | 32-59 | .542 | 10-18 | .556 | 13-21 | .619 | 34 | 23 | 23 | 13 | 1 | 7 |
| at Minnesota | 92 | 32-56 | .571 | 7-18 | .389 | 21-31 | .677 | 26 | 17 | 25 | 9 | 3 | 7 |
| at Iowa | 74 | 26-57 | .456 | 6-14 | .429 | 16-24 | .667 | 48 | 14 | 10 | 10 | 5 | 7 |
| #5 Michigan | 59 | 21-65 | .323 | 8-33 | .242 | 9-12 | .750 | 36 | 20 | 11 | 8 | 3 | 5 |
| Iowa | 77 | 27-60 | .450 | 10-25 | .400 | 13-17 | .765 | 30 | 18 | 14 | 9 | 2 | 8 |
| at Indiana | 72 | 26-53 | .491 | 7-21 | .333 | 13-18 | .722 | 33 | 15 | 17 | 12 | 3 | 7 |
| at Iowa | 80 | 26-55 | .473 | 9-17 | .529 | 19-25 | .760 | 26 | 15 | 13 | 11 | 0 | 6 |
| Northwestern | 79 | 29-56 | .518 | 8-23 | .348 | 13-18 | .722 | 37 | 23 | 13 | 15 | 0 | <u>5</u> |
| Iowa | 71 | 25-54 | .463 | 8-21 | .381 | 13-18 | .722 | 33 | 15 | 12 | 15 | 5 | 6 |
| at Rutgers | 69 | 26-57 | .456 | 7-20 | .350 | 10-18 | .556 | 34 | 18 | 14 | 13 | 2 | 10 |
| at Iowa | 65 | 19-58 | .328 | 8-26 | .308 | 19-24 | .792 | 40 | 12 | 12 | 14 | 3 | 6 |
| #24 Maryland | 66 | 22-53 | .415 | 12-28 | .429 | 10-12 | .833 | 34 | 22 | 16 | 16 | 5 | 7 |







SEASON & CAREER BESTS/THE LAST TIME...

Season Bests

| Player | Points | 3-Pointers | Rebounds | Assists | Blocks | Steals |
|------------------|--------------------|-------------------|-------------------|-------------------|---------------------|-------------------|
| Austin Ash | 9, Savannah State | 3, Savannah State | 1, three times | 2, Savannah State | | 1, twice |
| Michael Baer | 3, twice | 1, Savannah State | 2, Savannah State | | | |
| Nicholas Baer | 16, Pitt | 4, Iowa State | 10, Northwestern | 3, four times | 5, Bryant | 4, Nebraska |
| Jordan Bohannon | 25, twice | 6, Savannah State | 4, four times | 8, twice | | 6, Pitt |
| Tyler Cook | 26, twice | | 15, Wisconsin | 6, Bryant | 3, UMKC | 3, Green Bay |
| Maishe Dailey | 11, UMKC | 1, eight times | 5, Savannah State | 3, twice | | 1, seven times |
| Luka Garza | 25, Minnesota | 3, Minnesota | 12, Penn State | 3, Michigan State | 3, Green Bay | 2, three times |
| Niko Hobbs | 5, Savannah State | 1, Savannah State | 1, Savannah State | 2, Savannah State | | |
| Ryan Kriener | 15, twice | 2, Penn State | 10, Michigan | 5, Penn State | 3, Nebraska | 2, twice |
| Connor McCaffery | 19, UConn | 1, Oregon | 4, Michigan State | 8, Illinois | 1, twice | 3, Indiana |
| Isaiah Moss | 23, Minnesota | 6, Minnesota | 10, twice | 6, twice | 2, Western Carolina | 2, five times |
| Cordell Pemsl | 8, Iowa State | | 6, Iowa State | 1, twice | 1, Iowa State | |
| Riley Till | 10, Savannah State | | 3, twice | 2, Savannah State | 1, twice | 2, Savannah State |
| Joe Wieskamp | 24, twice | 6, Illinois | 11, Pitt | 3, twice | 2, twice | 5, Michigan |

Career Bests

| Player | Points | 3-Pointers | Rebounds | Assists | Blocks | <u>Steals</u> |
|------------------|-----------------------|----------------------|------------------------|-----------------------|------------------|----------------------|
| Austin Ash | 9, Savannah St., '18 | 3, Savannah St., '18 | 3 1, three times | 2, Savannah St., '18 | | 1, twice |
| Michael Baer | 3, twice | 1, Savannah St., '18 | 3 2, Savannah St., '18 | | | |
| Nicholas Baer | 20, Penn State, '17 | 4, four times | 14, Drake, '17 | 6, Savannah St, '16 | 6, twice | 5, Drake, '17 |
| Jordan Bohannon | 30, UAB, '17 | 8, Maryland, '17 | 6, Colorado, '17 | 13, TCU, '17 | 1, Nebraska '17 | 6, Pitt, '18 |
| Tyler Cook | 29, UAB, '17 | 1, three times | 15, Wisconsin '18 | 6, twice | 3, twice | 3, three times |
| Maishe Dailey | 16, Colorado, '17 | 3, twice | 7, Delaware St, '16 | 6, Minnesota, '18 | 1, three times | 2, twice |
| Luka Garza | 25, twice | 3, twice | 16, Wisconsin, '18 | 3, five times | 5, NIU, '17 | 3, Drake, '17 |
| Niko Hobbs | 5, Savannah St., '18 | 1, Savannah St., '18 | 3 1, Savannah St., '18 | 2, Savannah St., '18 | | |
| Ryan Kriener | 15, three times | 2, Penn State, '19 | 10, Michigan, '19 | 5, Penn State, '19 | 3, twice | 2, six times |
| Connor McCaffery | 19, UConn, '18 | 1, twice | 4, Michigan St., '18 | 8, Illinois, '18 | 1, twice | 3, Indiana, '19 |
| Isaiah Moss | 32, Minnesota, '18 | 6, Minnesota, '19 | 10, twice, '19 | 6, twice | 2, four times | 5, Indiana, '17 |
| Jack Nunge | 18, Ohio State, '18 | 3, Grambling St, '17 | 8, Iowa State, '17 | 4, twice | 4, Southern, '17 | 4, Chicago St, '17 |
| Cordell Pemsl | 21, Stetson, '16 | | 14, Virginia Tech, '17 | 6, Virginia Tech, '17 | 3, Rutgers, '17 | 4, South Dakota, '17 |
| Riley Till | 10, Savannah St., '18 | 3 | 3, twice | 2, Savannah St., '18 | 1, three times | 2, Savannah St., '18 |
| Joe Wieskamp | 24, twice | 6, Illinois, '18 | 11, Pitt, '18 | 3, twice | 2, twice | 5, Michigan, '19 |

The Last Time a Player . . .

Had 30 or more points

Iowa -- 32, Isaiah Moss at Minnesota, 2/21/18 Opponent -- 31, Kipper Nichols, Illinois, 2/28/18

Made at least 90% of his FGA (10 att.)

Iowa -- .900 (9-10), Aaron White vs. Md.-Eastern Shore, 11/14/13 Opponent -- .900 (9-10), Mike Watkins, Penn State, 2/3/18

Made 100% of his FTA (10 att.)

Iowa -- 1.000 (10-10), Jordan Bohannon vs. Nebraska 1/6/19 Opponent -- 1.000 (12-12), Bonzie Colson, Notre Dame, 11/29/16

Had 15 or more rebounds

Iowa -- 15, Tyler Cook vs. Wisconsin, 11/30/18 Opponent --17, Jordan Murphy, Minnesota 1/30/18

Had 10 or more assists

Iowa -- 10, Jordan Bohannon vs. Minnesota, 1/30/18 Opponent -- 10, Nick Weiler-Babb, Iowa State, 12/7/17

Had 5 or more blocks

Iowa -- 5, Nicholas Baer vs. Bryant, 12/29/18 Opponent -- 5, Bol Bol, Oregon, 11/15/18

Had 5 or more steals

Iowa -- 5, Joe Wieskamp vs. Michigan, 2/1/19 Opponent -- 5, Geo Baker, Rutgers, 2/16/19

The Last Time a Team . . .

Scored 100 or more points

Iowa -- 110 vs. Savannah State, 12/22/18 Opponent -- 101 by Minnesota, 2/8/17

Scored 40 or fewer points

Iowa -- 40 at Wisconsin, 3/3/10 Opponent -- 39 by UNC Wilmington, 11/8/13

Won an overtime game

Iowa -- 104-97 (OT) at Illinois, 1/11/18 Opponent -- 77-71 (OT) by Michigan, 3/1/18

Made at least 60% of its FGA (20 att.)

lowa -- .680 (34-50) vs. Illinois, 1/20/19 Opponent -- .603 (35-58) by Indiana, 3/9/17

Made at least 50% of its 3-pt. FGA (8 att.)

Iowa -- .529 (9-17) vs. Northwestern, 2/10/19 Opponent -- .520 (13-25) by Northwestern, 2/25/18

Made at least 90% of its FTA (10 att.)

Iowa -- .906 (29-32) vs. Nebraska, 1/6/19 Opponents -- .952 (20-21) by Michigan State, 1/24/19







SEASON HIGHS & LOWS/SPECIALITY STATS

| CATEGORY | | | IOWA | | OPPONENTS | GAN | NE-BY-GAN | IE SP | ECIA | LTY S | TATS |
|------------------|------|------|----------------------------|------|------------------------|--------------|---------------------------|----------|----------|----------|----------|
| <u>Points</u> | High | 110 | Savannah State | 92 | Minnesota | <u> </u> | | Pts. Off | Pts. in | 2nd | Bench |
| | Low | 65 | Maryland | 54 | Northern Iowa | | | TO's | Paint | Chance | Points |
| FG Made | High | 39 | Savannah State | 33 | Alabama State/Purdue | <u>Date</u> | Opponent | | | | |
| | Low | 19 | Oregon/Pitt/Maryland | 20 | Northern Iowa | 11/8 | UMKC | 11 | 22 | 12 | 27 |
| FG Att. | High | 70 | Savannah St/Michigan St | 73 | Alabama State | 11/11 | Green Bay | 17 | 42 | 16 | 33 |
| | Low | 46 | Bryant | 43 | Western Carolina | | vs. #13 Oregon | 8 | 16 | 16 | 28 |
| FG% | High | .680 | Illinois | .571 | Minnesota | | vs. Connecticut | 13 | 44 | 20 | 27 |
| | Low | .328 | Michigan State/Maryland | .323 | Michigan | | Alabama State | 29 | 52 | 6 | 32 |
| 3FG Made | High | 19 | Savannah State | 12 | Penn State/Maryland | 11/27 | #22 Wisconsin | 9 7 | 14 26 | 9 15 | 21 15 |
| | Low | 4 | UConn/N'western/OSU | 3 | Michigan State | | at #10 Mich State | | 20 | 15 16 | 15 |
| 3FG Att. | High | 42 | Savannah State | 35 | Penn State | | Iowa State | 11 | 42 | 21 | 34 |
| | Low | 13 | UConn | 12 | Michigan State | | vs. Northern low | | 26 | 11 | 20 |
| 3FG% | High | .714 | Illinois | .438 | Western Carolina | | Western Carolina | | 34 | 10 | 22 |
| | Low | .208 | Michigan State | .154 | UConn | 12/22 | Savannah State | 23 | 34 | 13 | 33 |
| FTM | High | 34 | Green Bay | 25 | Michigan State | 12/29 | Bryant | 17 | 22 | 15 | 7 |
| | Low | 8 | Michigan State | 2 | Alabama State | 1/3 | at Purdue | 4 | 30 | 11 | 10 |
| <u>FTA</u> | High | 45 | Green Bay | 32 | Michigan State | 1/6 | Nebraska | 7 | 34 | 18 | 16 |
| | Low | 8 | Michigan State | 8 | Alabama State | 1/9 | at Northwestern | 9 | 30 | 15 | 23 |
| FT% (min. 10) | High | .906 | Nebraska | .952 | Michigan State | | #16 Ohio State | 18 | 36 | 10 | 16 |
| | Low | .591 | Savannah State | .533 | Northern Iowa | , - | at Penn State Illinois | 18 20 | 40 32 | 11 5 | 23 13 |
| Off. Reb. | High | 21 | Michigan State | 17 | Alabama State/Illinois | 1/20 1/24 | #5 Michigan State | | 32 40 | 5 14 | 20 |
| | Low | 3 | Illinois | 5 | Wisconsin | | at Minnesota | 10 | 38 | 16 | 16 |
| Def. Reb. | High | 41 | Michigan | 30 | Pitt/Michigan | | #5 Michigan | 7 | 40 | 11 | 24 |
| | Low | 16 | Michigan State | 11 | Iowa State | 2/7 | at Indiana | 19 | 32 | 2 | 14 |
| Total Reb. | High | 48 | Michigan | 44 | Michigan State | 2/10 | Northwestern | 18 | 30 | 5 | 9 |
| | Low | 25 | Purdue | 24 | Iowa State | 2/16 | at Rutgers | 20 | 34 | 12 | 8 |
| <u>Assists</u> | High | 30 | Savannah State | 28 | Michigan State | 2/19 | #24 Maryland | 10 | 20 | 16 | 26 |
| | Low | 9 | Wisconsin | 10 | UMKC/UConn/Bryant | AVG. | | 15.0 | 31.8 | 12.5 | 20.4 |
| <u>Steals</u> | High | 11 | Pitt/Ohio State | 11 | UMKC/UConn/Iowa State | | | | | | |
| | Low | 2 | Wisconsin | 3 | five teams | | | | | | |
| <u>Blocks</u> | High | 8 | Western Carolina | 6 | Oregon/Michigan State | | | | | | |
| | Low | 0 | Mich St, Northwestern (2x) | 0 | six teams | | | | | | |
| <u>Turnovers</u> | High | 18 | UConn/Iowa State | 26 | Western Carolina | | | | | | |
| | Low | 6 | Savannah State | 7 | Purdue | | | | | | |
| <u>Fouls</u> | High | 23 | Michigan St/Minnesota | 30 | Green Bay | | | | | | |
| | Low | 10 | Savannah State | 13 | Michigan State | | | | | | |

IOWA AND OPPONENT INDIVIDUAL HIGH PERFORMANCES

| CATEGORY | | IOWA | | OPPONENTS |
|----------------------------------------|---------------|------------------------------------------|---------------|--------------------------------------------------|
| <u>Points</u> | 26 | Tyler Cook vs. UConn/Iowa State | 26 | Nick Ward (Michigan State) |
| Field Goals Made | 12 (12-16) | Tyler Cook vs. Iowa State | 10 (10-10) | Jalen Adams (UConn) |
| Field Goals Attempted | 17 | 3 times, last by Cook at Indiana | 20 (9-20) | Adam Grant (Bryant) |
| Field Goal Percentage (min. 5 made) | 1.000 (8-8) | Garza vs. Ala. St/Wieskamp vs. Illinois | 1.000 (10-10) | Nick Ward (Michigan State) |
| 3-Point Field Goals Made | 6 | 3 players, last by Moss at Minnesota | 5 | 4 players, last by Anthony Cowan (Maryland) |
| 3-Point Field Goals Attempted | 14 (6-14) | Jordan Bohannon vs. Savannah State | 12 | Adam Grant (Bryant) |
| 3-Point Field Goals Pct. (min. 5 made) | 1.000 (6-6) | Joe Wieskamp vs. Illinois | .625 (5-8) | Ehab Amin (Oregon)/Vic Law (Northwestern) |
| Free Throws Made | 10 | Bohannon vs. Nebraska/Garza at N'western | 8 | 3 players, last by Jordan Murphy (Minnesota) |
| Free Throws Attempted | 13 (9-13) | Tyler Cook vs. Bryant/Northwestern | 11 | 3 players, last by Jordan Murphy (Minnesota) |
| Free Throw Pct. (min. 7 made) | 1.000 (10-10) | Jordan Bohannon vs. Nebraska | 1.000 (8-8) | Cassius Winston (Michigan State) |
| Offensive Rebounds | 7 | Tyler Cook vs. Iowa State | 10 | Fausto Pichardo (Alabama State) |
| Defensive Rebounds | 11 | Tyler Cook vs. UNI | 12 | Kenny Goins (Michigan State) |
| <u>Total Rebounds</u> | 15 | Tyler Cook vs. Wisconsin | 14 | Goins (Michigan State) / Dotson (Savannah State) |
| <u>Assists</u> | 8 | 3 times, last by McCaffery vs. Illinois | 12 | Cassius Winston (Michigan State) |
| <u>Steals</u> | 6 | Jordan Bohannon vs. Pitt | 5 | Geo Baker (Rutgers) |
| <u>Blocks</u> | 5 | Nicholas Baer vs. Bryant | 4 | 3 players, last by Mike Watkins (Penn State) |
| <u>Turnovers</u> | 6 | Tyler Cook vs. Green Bay | 6 | 4 players, last by Vic Law (Northwestern) |







2018-19 IOWA RECORD WHEN...

| When playing at home: When playing on the road: When playing on a neutral court: | 4-3 Wh | en leading at the l en trailing at the h en tied at the half | nalf: 5-4 | When wearing When wearing When wearing When wearing | Black: Gold: | 11-1 5-3 1-1 3-1 |
|-----------------------------------------------------------------------------------------------------------------------------------------------------------------------------------------------------------------------------------------------------------------------|----------------------------------------------------------------------|--------------------------------------------------------------------|----------------------------------------------------------------------------------------------------------------------|-------------------------------------------------------------------------------------------------------------------------------------------------------------------------------------------|-------------------------------------------------------------------|----------------------------------------------|
| When lowa scores 100 points or more: When lowa scores 90-99 points: When lowa scores 80-89 points: When lowa scores 70-79 points: When lowa scores under 70 points: | | 2-0 5-0 2-1 10-1 1-4 | Iowa field goal p lowa 3-point pe lowa 3-point pe lowa free throw | percentage at home: percentage on road: rcentage at home: rcentage on road: percentage at home: percentage on road: | 428-906 262-518 139-338 80-215 311-420 176-215 | .472 .572 .364 .372 .740 .819 |
| When opponent scores 100 points or n | nore: | 0-0 | | persontage on road. | 270 220 | .015 |
| When opponent scores 90-99 points: | | 0-2 | On Sunday: | 4-1 | | |
| When opponent scores 80-89 points: | | 4-2 | On Monday: | 0-1 | | |
| When opponent scores 70-79 points: | | 5-1 | On Tuesday: | 2-1 | | |
| When opponent scores 60-69 points: | | 9-1 | On Wednesday: | 3-0 | | |
| When opponent scores fewer than 60 | points: | 2-0 | On Thursday: On Friday: | 4-2 3-1 | | |
| When Iowa shoots at least 50% from the | ne field: | 8-2 | On Saturday: | 4-0 | | |
| When Iowa shoots less than 50% from | | 12-4 | , | | | |
| When opponent shoots at least 50% from | om the field: | 1-4 | On BTN: | 9-3 | | |
| When opponent shoots less than 50% | | 19-2 | On CBS: | 0-0 | | |
| When Iowa has higher FG% than oppor | nent: | 15-0 | On ESPN: | 1-0 | | |
| When opponent has higher FG%: | | 5-6 | On ESPN2: | 2-0 | | |
| When FG% is equal: | | 0-0 | On ESPNU: | 2-0 | | |
| | | | On BTN Plus: | 3-0 | | |
| | | | On FS1 | 3-3 | | |
| | | | On CBS SN: | 0-0 | | |
| When Iowa outrebounds opponent: | | 11-3 | On NBC SN: | 0-0 | | |
| When opponent has more rebounds: | | 7-3 | truTV: | 0-0 | | |
| When rebounds are equal: | | 2-0 | | | | |
| When Iowa shoots at least 80% from the When Iowa shoots less than 80% from When opponent shoots at least 80% from When opponent shoots less than 80% When Iowa shoots more free throws the When opponent shoots more free throws when free throws attempts are equal: | the line: om the line: from the line: nan opponent: ws: | 4-2 16-4 0-3 20-3 16-3 3-3 1-0 | Fewest Points, F Most Points Allo Fewest Points All Most Points, Se Fewest Points, S Most Points Allo | st Half: 68 vs. Alabama Sirst Half: 23 vs. Marylan owed, First Half: 55 by Nowed, First Half: 18 by Nowed, First Half: 18 by Nowed, Half: 56 vs. Illinois second Half: 29 vs. Pitt/ | nd Minnesota Iorthern Iowa S Bryant Michigan State | |
| When Iowa has higher FT% than oppor When opponent has higher FT%: | ient: | 17-2 3-4 | | llowed, Second Half: 22 Advantage: 31 vs. Alaba | | |
| When FT% is equal: | | 0-0 | • | Poeficit: 10 vs. Michiga | | |
| When Iowa shoots at least 50% from 3 When Iowa shoots less than 50% from When opponent shoots at least 50% from When opponent shoots less than 50% When Iowa has a higher 3-point FG% the When opponent has a higher 3-point FWhen 3-point FG% is equal: | 3-point range: om 3-point ran from 3-point ra han opponent: | | 3-1 17-5 0-0 20-6 14-2 6-4 0-0 | C | | |
| When Iowa has more assists than oppo | nent· | | 11-0 | | | |
| When opponent has more assists: | | | 8-6 | | | |
| When assists are equal: | | | 1-0 | | | |
| When Iowa has fewer turnovers than o When opponent has fewer turnovers: When turnovers are equal: When Iowa has more steals than oppo | | | 10-2 9-4 1-0 13-1 | | | |
| When opponent has more steals: | | | 7-3 | | | |
| When steals are equal: | | | 0-2 | | | |









IOWA SUPERLATIVES UNDER McCAFFERY

Most Points Scored

- 116 -- Savannah State (11/13/16)
- 111 -- SIU Edwardsville (11/26/10)
- 3. 110 -- Savannah State (12/22/18)
- 4. 109 -- Md. Eastern Shore (11/14/13)
 5. 105 -- Alabama State (11/21/18)
- 105 Central Arkansas (12/19/11)

Fewest Points Allowed

- 36 -- Howard (11/15/12)
- 39 -- UNC Wilmington (11/8/13) 39 -- Northern Iowa (12/7/10)
- 4. 40 -- Louisiana Monroe (11/16/10)
- 5. 41 -- Abilene Christian (11/17/13)

Field Goals Made

- 42 -- Savannah State (11/13/16)
- 42 -- Central Arkansas (12/19/11)
- 40 -- Coppin State (11/15/15)
- 39 -- Savannah State (12/22/18)
- 5. 38 -- Abilene Christian (11/17/13)

Field Goals Attempted

- 1. 87 -- Savannah State (11/13/16)
- 79 -- Oregon (3/18/12)
- 3. 77 -- Nebraska (1/5/17)
- 76 -- Central Arkansas (12/19/11)
- 76 -- South Dakota (12/4/12)

Field Goal Percentage (20 Made)

- 1. .680 -- Illinois (1/20/19)
- .643 -- Maryland (2/8/15)
- 3. .630 Indiana (1/29/12)
- .627 -- Michigan (2/5/15)
- 5. .623 -- Abilene Christian (11/17/13)
- .617 -- Arkansas-Pine Bluff (12/22/13)

3-Point Field Goals Made

- 1. 19 -- Savannah State (12/22/18)*
 2. 18 -- Savannah State (11/13/16)
- 3. 16 -- Maryland (2/25/17) 16 -- TCU (3/19/17)

- 5. 15 -- Illinois (1/20/19) 6. 14 -- Omaha (12/3/16) 5. 13 -- Southern (12/10/17)
- 13 -- Northern Illinois (11/17/11)

3-Point Field Goals Attempted

- 43 -- Savannah State (11/13/16) *
 42 -- Savannah State (12/22/18)
- 36 -- Iowa State (12/7/17)
- 35 -- Notre Dame (11/29/16)
- 5. 34 -- Omaha (12/3/16)

3-Point FG Percentage (10 Made)

- 1. .714 (15-21) Illinois (1/20/19)
- .619 (13-21) Northern Illinois (11/17/11)
- .615 (16-26) Maryland (2/25/17)
- .611 (11-18) Rutgers (1/31/17)
- .588 (10-17) Arkansas-Pine Bluff (12/22/13) .588 (10-17) Michigan (2/1/14)

Free Throws Made

- 1. 39 -- Indiana (2/21/17)
- 38 -- Omaha (11/10/13)
- 34 -- Green Bay (11/11/18) 34 -- Illinois (2/28/18)
- 33 -- Illinois (1/11/18)
- 6. 32 -- Md. Eastern Shore (11/14/13)

Free Throws Attempted

- 49 -- Omaha (11/10/13)
 47 -- Indiana (2/21/17)
- 3. 45 -- Green Bay (11/11/18)
- 43 -- UM Eastern Shore (11/14/13)
- 43 -- Michigan State (1/28/14) 6. 41 -- Illinois (2/28/18) 7. 40 -- Illinois (1/11/18)

- 40 -- Penn State (2/15/14)

Free Throw Percentage (10 Made)

- 1.000 (15-15) Virginia (3/27/13) 1.000 (13-13) Purdue (12/28/16)
- .929 (26-28) North Florida (12/22/14)
- .926 (25-27) Penn State (2/28/15) .923 (12-13) Iowa State (12/12/14)
- .917 (11-12) Michigan St (3/15/13)

- 57 -- Md. Eastern Shore (11/14/13)
 - 56 -- UNC Wilmington (11/8/13) 56 – Brown (12/3/11)
- 56 -- SC State (12/19/12) 54 -- Fairleigh Dickinson (12/9/13)
- 54 -- Coppin State (12/22/12)

Most Assists

- 34 -- Northern Illinois (12/29/17)
- 33 -- Savannah State (11/13/16) 32 -- Central Arkansas (12/19/11)

- 31 -- Central Alkansas (12/19/11) 31 -- Coppin State (11/15/15) 30 -- Savannah State (12/22/18) 29 -- Illinois (1/20/19) 26 -- Northern Illinois (11/17/11) 26 -- TCU (3/19/17)

- 9. 25 -- Southern Utah (12/19/17)

- 1. 19 SIU Edwardsville (11/26/10)
- 2. 16 -- UMBC (12/6/14)
- 3. 15 -- Rutgers (1/31/17) 4. 14 -- Maryland (1/19/17)
- 14 -- Marquette (11/19/15)
- 14 -- Penn (11/22/13)
- 14 Idaho St (12/4/10)
- 14 Chicago St (11/11/11) 13 -- Rutgers (2/19/15) 13 IPFW (11/26/11)
- 13 -- UT-Pan American (11/9/12)

- **Most Blocked Shots** 1. 14 -- Drake (12/19/15) *
- 13 -- Illinois (3/5/13)
- 12 -- UNC Wilmington (11/8/13)
- 12 -- Northern Illinois (11/26/14) 11 -- Michigan State (12/29/15)
- 10 -- Penn State (2/15/14)
- 10 -- UT-Pan American (11/9/12)

Fewest Turnovers

- Fewest Turnovers

 1. 3 -- Temple (3/18/16)
 3 -- Drake (12/19/15)

 3. 4 -- Michigan (1/17/16)
 4 -- Northwestern (2/15/15)

 5. 5 -- Stetson (12/5/16)
 5 -- Davidson (3/20/15)
 5 -- Abilene Christian (11/17/13)
 5 -- Drake (12/7/13)
 5 -- UTEP (11/29/13)
 5 -- Purdue (3/2/14)

 - 5 -- Purdue (3/2/14) 5 Boise St (12/22/11)
- * -- denotes school record

INDIVIDUAL

Most Points:

- 1. 42 -- Peter Jok vs. Memphis (11/26/16)
- 35 -- Peter Jok vs. Indiana (2/21/17)
- 34 -- Peter Jok vs. Nebraska (1/5/17) 33 -- Peter Jok vs. Omaha (12/3/16)
- 33 -- Matt Gatens vs. Wisconsin (2/23/12) 32 -- Isaiah Moss at Minnesota (2/21/18)
- 32 -- Jarrod Uthoff vs. Iowa State (12/10/15)
- 31 -- Devyn Marble vs. Oregon (3/18/12)

Field Goals Made

- eld Goals Made

 12 -- Isaiah Moss at Minnesota (2/21/18)

 12 -- Jarrod Uthoff vs. Iowa State (12/10/15)

 12 -- Matt Gatens vs Wisconsin (2/23/12)

 12 -- Peter Jok vs. Nebraska (1/5/17)

 11 -- Tyler Cook vs. Michigan State (2/6/18)

 11 -- Tyler Cook at Nebraska (1/27/18)

 11 -- Jarrod Uthoff vs. Michigan (3/5/16)

 11 -- Aaron White vs. Davidson (3/20/15)

 11 -- Aaron White vs. Iowa State (12/13/13)

 11 -- Peter Jok vs. Memphis (11/26/16)

 - 11 -- Peter Jok vs. Memphis (11/26/16) 11 -- Peter Jok vs. Seton Hall (11/17/16)
- Field Goals Attempted 24 -- Devyn Marble vs. Wisconsin (1/5/14)

- 24 -- Devyn Marble vs. Wisconsin (1/5/14)
 24 -- Peter Jok vs. Nebraska (1/5/17)
 23 -- Devyn Marble vs. Xavier (11/28/13)
 23 -- Devyn Marble vs. Villanova (11/30/13)
 22 -- Tyler Cook vs. Michigan State (2/6/18)

3-Point FG Made

- 8 -- Peter Jok vs. Memphis (11/26/16) 8 -- Jordan Bohannon vs. Maryland (2/25/17) 7 -- Jordan Bohannon vs. N'western (2/25/18)
- 7 -- Jordan Bohannon vs Notre Dame (11/29/16)

- 7 Jordan Bohannon vs Notle Barile (11/25) 7 Jordan Bohannon vs TCU (3/19/17) 7 Devyn Marble vs Oregon (3/18/12) 7 Matt Gatens vs Wisconsin (2/23/12) 7 Matt Gatens vs Indiana (2/19/12)

- 3-Point Field Goals Attempted

- 15 Jordan Bohannon at Notre Dame (12/3/16) 14 Jordan Bohannon vs. Savannah St. (12/22/18) 14 Jordan Bohannon vs. N'western (2/25/18) 12 Jordan Bohannon at Illinois (1/11/18) 12 -- Jordan Bohannon vs. Omaha (12/3/16)

- Free Throws Made
 1. 22 -- Peter Jok vs. Indiana (2/21/17) *
 2. 14 -- Roy Devyn Marble vs. UNI (12/15/12) 14 -- Aaron White vs. Texas (11/20/14)
 4. 13 -- Tyler Cook vs. UAB (11/22/17) 13 -- Aaron White vs. Wisconsin (1/19/13)

- Most Rebounds: ost Rebounds:

 18 -- Adam Woodbury vs. Wisconsin (2/24/16)
 17 -- Aaron White vs. Iowa State (12/13/13)
 16 -- Luka Garza vs. Wisconsin (1/23/18)
 16 -- Gabriel Olaseni at Purude (1/24/15)
 15 -- Luka Garza at Michigan State (12/3/18)
 15 -- Tyler Cook vs. Wisconsin (11/30/18)
 15 -- Jarrod Uthoff vs. Minnesota (2/14/16)
 15 -- Adam Woodbury vs. Indiana (2/11/16)
 15 -- Adam Woodbury vs. Penn State (2/3/16)
 15 -- Aaron White vs. Omaha (11/10/13)

- **Most Assists**
- ost Assists

 13 -- Jordan Bohannon vs. TCU (3/19/17)

 12 -- Mike Gesell vs. Minnesota (2/14/16)

 12 -- Mike Gesell vs. Coppin State (11/15/15)

 11 -- Jordan Bohannon vs. Wisconsin (1/23/18)

 11 -- Jordan Bohannon vs. South Dakota (3/15/17)

 11 -- Mike Gesell vs. Michigan (3/5/16)

 11 -- Devyn Marble vs. Wisconsin (2/22/14)

 11 -- Bryce Cartwright vs. Dayton (3/13/12)

 10 -- Jordan Bohannon vs. Minnesota (1/30/18)

 10 -- Jordan Boahnnon vs. Ohio State (1/4/18)

 - 10 -- Jordan Boahnnon vs. Millesta (1/4/18) 10 -- Jordan Boahnnon vs. Ohio State (1/4/18) 10 -- Mike Gesell vs. Nebraska (1/5/16) 10 -- Mike Gesell vs. Tenn. Tech (12/22/15)

- Most Steals
 1. 7 -- Eric May vs. SIUE (11/26/10)
 2. 6 -- Jordan Bohannon vs. Pitt (11/27/18)
 6 -- Roy Devyn Marble vs. Penn (11/22/13)
 6 -- Eric May at Wake Forest (11/30/10)
 4. 5 -- Nicholas Baer vs. Drake (12/16/17)
 5 -- Isaiah Moss vs. Indiana (3/9/17)
 5 -- Jarryd Cole at Mich St (3/2/11)
 5 -- Matt Gatens vs. Idaho St (12/4/10)
 5 -- Aarrn White vs. North Florida (12/22/14)

- -- Aaron White vs. North Florida (12/22/14) 5 -- Mike Gesell at Penn State (2/28/15)
- **Most Blocks**
- ost Blocks
 7 -- Melsahn Basabe vs. Iowa St (12/10/10)
 7 -- Gabriel Olaseni vs. Illinois (3/5/13)
 6 -- Nicholas Baer at Nebraska (1/5/17)
 6 -- Jarrod Uthoff vs. Minnesota (2/14/16)
 6 -- Jarrod Uthoff vs. Michigan State (12/29/15)
 6 -- Nicholas Baer vs. Drake (12/19/15)
- -- Melsahn Basabe vs. Ohio St (1/4/11)

Game 1 - Iowa 77, UMKC 63

Official Basketball Box Score -- Game Totals -- Final Statistics UMKC vs Iowa 11/08/18 7:00 p.m. at Carver-Hawkeye Arena - Iowa City, IA

UMKC 63 • 0-2

| | | Total | 3-Ptr | | Reb | ooun | ds | | | | | | | |
|----|--------------------|--------|--------|--------|-----|------|-----|----|----|----|----|-----|-----|-----|
| ## | Player | FG-FGA | FG-FGA | FT-FTA | Off | Def | Tot | PF | TP | Α | TO | Blk | Stl | Min |
| 04 | Danny Dixon f | 1-2 | 0-0 | 3-4 | 1 | 1 | 2 | 5 | 5 | 0 | 0 | 0 | 1 | 12 |
| 05 | Jordan Giles f | 2-6 | 1-3 | 0-0 | 0 | 3 | 3 | 3 | 5 | 1 | 1 | 0 | 1 | 26 |
| 30 | Aleer Leek f | 2-4 | 1-1 | 0-1 | 3 | 3 | 6 | 1 | 5 | 0 | 1 | 0 | 1 | 19 |
| 00 | Xavier Bishop g | 6-17 | 2-7 | 0-0 | 1 | 3 | 4 | 5 | 14 | 4 | 1 | 0 | 1 | 30 |
| 03 | Brandon McKissic g | 5-13 | 2-4 | 2-2 | 1 | 4 | 5 | 4 | 14 | 2 | 1 | 0 | 0 | 30 |
| 02 | Rob Whitfield | 3-13 | 2-8 | 0-0 | 0 | 2 | 2 | 3 | 8 | 1 | 2 | 0 | 3 | 31 |
| 12 | Kaleb Roy | 0-0 | 0-0 | 0-0 | 0 | 1 | 1 | 0 | 0 | 0 | 0 | 0 | 0 | 4 |
| 13 | Jamel Allen | 2-4 | 1-3 | 1-3 | 0 | 2 | 2 | 2 | 6 | 1 | 1 | 0 | 0 | 18 |
| 22 | Brandon Suggs | 0-0 | 0-0 | 0-0 | 1 | 1 | 2 | 2 | 0 | 0 | 2 | 0 | 3 | 18 |
| 25 | Steve Dulley | 1-3 | 0-1 | 2-2 | 1 | 0 | 1 | 1 | 4 | 0 | 0 | 0 | 1 | 4 |
| 33 | Marvin Nesbitt Jr. | 1-2 | 0-0 | 0-0 | 1 | 1 | 2 | 1 | 2 | 1 | 0 | 0 | 0 | 8 |
| | Team | | | | 3 | 3 | 6 | | | | 3 | | | |
| | Totals | 23-64 | 9-27 | 8-12 | 12 | 24 | 36 | 27 | 63 | 10 | 12 | 0 | 11 | 200 |

FG % 1st Half: 10-32 31.3% 2nd half: 13-32 40.6% Game: 23-64 35.9% 3FG % 1st Half: 3-14 21.4% 2nd half: 6-13 46.2% Game: 9-27 33.3% FT % 1st Half: 3-5 60.0% 2nd half: 5-7 71.4% Game: 8-12 66.7%

Deadball Rebounds

Deadball

Towa 77 • 1-0

| | | lotai | 3-Ptr | | . Kei | ooun | ıas į | | | | | | | |
|----|------------------|--------|--------|--------|-------|------|-------|----|----|----|----|-----|-----|-----|
| ## | Player | FG-FGA | FG-FGA | FT-FTA | Off | Def | Tot | PF | TP | Α | TO | Blk | Stl | Min |
| 55 | Luka Garza f | 2-5 | 0-2 | 4-4 | 1 | 2 | 3 | 2 | 8 | 0 | 1 | 0 | 0 | 17 |
| 25 | Tyler Cook | 4-7 | 0-1 | 4-7 | 3 | 5 | 8 | 3 | 12 | 5 | 2 | 3 | 0 | 30 |
| 03 | Jordan Bohannon | 2-6 | 1-5 | 7-8 | 0 | 4 | 4 | 3 | 12 | 3 | 4 | 0 | 0 | 25 |
| 04 | Isaiah Moss | 1-4 | 1-2 | 0-0 | 0 | 2 | 2 | 1 | 3 | 0 | 1 | 0 | 1 | 15 |
| 10 | Joe Wieskamp | 5-10 | 4-6 | 1-2 | 1 | 3 | 4 | 2 | 15 | 1 | 1 | 0 | 0 | 28 |
| 01 | Maishe Dailey | 3-6 | 1-4 | 4-4 | 0 | 0 | 0 | 0 | 11 | 2 | 2 | 0 | 0 | 21 |
| 15 | Ryan Kriener | 2-5 | 0-3 | 2-4 | 1 | 7 | 8 | 0 | 6 | 0 | 2 | 1 | 0 | 16 |
| 20 | Riley Till | 0-0 | 0-0 | 0-0 | 0 | 0 | 0 | 0 | 0 | 0 | 0 | 1 | 0 | 1 |
| 30 | Connor McCaffery | 1-2 | 0-1 | 5-5 | 0 | 0 | 0 | 1 | 7 | 3 | 0 | 0 | 0 | 19 |
| 35 | Cordell Pemsl | 0-0 | 0-0 | 0-0 | 1 | 1 | 2 | 2 | 0 | 1 | 2 | 0 | 0 | 13 |
| 51 | Nicholas Baer | 1-2 | 0-1 | 1-4 | 0 | 6 | 6 | 1 | 3 | 0 | 1 | 1 | 2 | 15 |
| | Team | | | | 0 | 1 | 1 | | | | | | | |
| | Totals | 21-47 | 7-25 | 28-38 | 7 | 31 | 38 | 15 | 77 | 15 | 16 | 6 | 3 | 200 |

D-1-----

FG % 1st Half: 8-25 32.0% 2nd half: 13-22 59.1% Game: 21-47 44.7% 3FG % 1st Half: 5-17 29.4% 2nd half: 2-8 25.0% Game: 7-25 28.0% FT % 1st Half: 13-16 81.3% 2nd half: 15-22 68.2% Game: 28-38 73.7%

Officials: Terry Oglesby, Rob Riley, John Floyd Technical fouls: UMKC-None. Iowa-None. Attendance: 9317

Attendance: 9317
2K Empire Classic - Iowa City Regional Round - Game 1

| Score by periods | 1st | 2nd | Total |
|------------------|-----|-----|-------|
| UMKC | 26 | 37 | 63 |
| Iowa | 34 | 43 | 77 |

Game 2 - Iowa 93, Green Bay

Official Basketball Box Score -- Game Totals -- Final Statistics Green Bay vs Iowa 11/11/18 2:00 pm at Carver-Hawkeye Arena - Iowa City, IA

_ . . _ _ .

Green Bay 82 • 1-2

| | | | Total | 3-Ptr | | Reb | ooun | ds | | | | | | | |
|----|-------------------|---|--------|--------|--------|-----|------|-----|----|----|----|----|-----|-----|-----|
| ## | Player | | FG-FGA | FG-FGA | FT-FTA | Off | Def | Tot | PF | TP | Α | TO | Blk | Stl | Min |
| 10 | ShanQuan Hemphill | f | 4-5 | 0-0 | 0-1 | 3 | 1 | 4 | 3 | 8 | 0 | 0 | 0 | 1 | 20 |
| 01 | Sandy Cohen III | g | 7-12 | 2-6 | 1-2 | 0 | 6 | 6 | 3 | 17 | 8 | 3 | 1 | 3 | 37 |
| 21 | Kameron Hankerson | g | 2-6 | 1-4 | 2-2 | 1 | 1 | 2 | 2 | 7 | 1 | 3 | 0 | 1 | 20 |
| 24 | Jevon Smith | g | 0-0 | 0-0 | 1-2 | 0 | 2 | 2 | 3 | 1 | 2 | 2 | 0 | 0 | 12 |
| 33 | Cody Schwartz | g | 1-6 | 1-4 | 0-0 | 1 | 2 | 3 | 4 | 3 | 1 | 3 | 0 | 1 | 22 |
| 00 | TJ Parham | | 0-3 | 0-2 | 0-0 | 1 | 0 | 1 | 0 | 0 | 0 | 0 | 0 | 1 | 6 |
| 02 | Pj Pipes | | 2-8 | 0-4 | 2-2 | 0 | 0 | 0 | 4 | 6 | 0 | 2 | 0 | 1 | 14 |
| 11 | JayQuan McCloud | | 3-10 | 2-5 | 0-0 | 1 | 1 | 2 | 2 | 8 | 3 | 2 | 1 | 0 | 25 |
| 12 | Josh McNair | | 2-3 | 0-0 | 1-1 | 0 | 3 | 3 | 1 | 5 | 1 | 1 | 0 | 0 | 11 |
| 13 | Trevian Bell | | 4-4 | 1-1 | 1-3 | 1 | 0 | 1 | 4 | 10 | 0 | 1 | 0 | 0 | 9 |
| 15 | Manny Patterson | | 7-12 | 0-0 | 3-3 | 3 | 2 | 5 | 3 | 17 | 1 | 1 | 0 | 0 | 21 |
| 30 | Hunter Crist | | 0-0 | 0-0 | 0-0 | 0 | 0 | 0 | 1 | 0 | 0 | 2 | 0 | 1 | 3 |
| | Team | | | | | 0 | 3 | 3 | | | | | | | |
| | Totals | | 32-69 | 7-26 | 11-16 | 11 | 21 | 32 | 30 | 82 | 17 | 20 | 2 | 9 | 200 |
| | | | | | | | | | | | | | | | |

FG % 1st Half: 18-40 45.0% 2nd half: 14-29 48.3% Game: 32-69 46.4% 3FG % 1st Half: 5-16 31.3% 2nd half: 2-10 20.0% Game: 7-26 26.9% FT% 1st Half: 5-9 55.6% 2nd half: 6-7 85.7% Game: 11-16 68.2%

Iowa 93 • 2-0

| | | Total | 3-PLF | | Rei | Journ | us | | | | | | | |
|----|-------------------|--------|--------|--------|-----|-------|-----|----|----|----|----|-----|-----|-----|
| ## | Player | FG-FGA | FG-FGA | FT-FTA | Off | Def | Tot | PF | TP | Α | TO | Blk | Stl | Min |
| 55 | Luka Garza f | 8-12 | 0-1 | 1-3 | 1 | 4 | 5 | 2 | 17 | 2 | 1 | 3 | 2 | 26 |
| 25 | Tyler Cook c | 4-6 | 0-0 | 9-11 | 1 | 5 | 6 | 2 | 17 | 1 | 6 | 0 | 3 | 25 |
| 03 | Jordan Bohannon g | 4-8 | 3-6 | 2-3 | 0 | 4 | 4 | 1 | 13 | 3 | 0 | 0 | 1 | 36 |
| 04 | Isaiah Moss g | 0-5 | 0-3 | 3-4 | 0 | 1 | 1 | 1 | 3 | 2 | 2 | 0 | 1 | 16 |
| 10 | Joe Wieskamp g | 3-6 | 0-2 | 4-4 | 3 | 4 | 7 | 2 | 10 | 2 | 4 | 0 | 0 | 31 |
| 01 | Maishe Dailey | 0-2 | 0-1 | 2-2 | 0 | 2 | 2 | 1 | 2 | 3 | 2 | 0 | 0 | 14 |
| 15 | Ryan Kriener | 3-5 | 1-2 | 1-2 | 0 | 1 | 1 | 1 | 8 | 0 | 0 | 0 | 0 | 8 |
| 30 | Connor McCaffery | 2-4 | 0-1 | 7-8 | 0 | 1 | 1 | 3 | 11 | 3 | 1 | 0 | 2 | 25 |
| 51 | Nicholas Baer | 3-5 | 1-2 | 5-8 | 1 | 5 | 6 | 2 | 12 | 0 | 1 | 1 | 1 | 19 |
| | Team | | | | 2 | 3 | 5 | | | | | | | |
| | Totals | 27-53 | 5-18 | 34-45 | 8 | 30 | 38 | 15 | 93 | 16 | 17 | 4 | 10 | 200 |
| | | | | | | | | | | | | | | |

FG % 1st Half: 14-28 50.0% 2nd half: 13-25 52.0% Game: 27-53 50.9% 3FG % 1st Half: 1-8 12.5% 2nd half: 4-10 40.0% Game: 5-18 27.8% FT % 1st Half: 18-24 75.0% 2nd half: 16-21 76.2% Game: 34-45 75.0%

Officials: Paul Szelc, Rob Kueneman, Kelly Pfeifer Technical fouls: Green Bay-None. Iowa-None. Attendance: 10597 2K Empire Classic - Iowa City Regional Round - Game 2

| Score by periods | 1st | 2nd | Total |
|------------------|-----|-----|-------|
| Green Bay | 46 | 36 | 82 |
| Iowa | 47 | 46 | 93 |

Game 3 - Iowa 77, #13 Oregon 69

Official Basketball Box Score -- Game Totals -- Final Statistics Iowa vs Oregon 11/15/18 9:35 p.m. at Madison Square Garden - New York, NY

Iowa 77 • 3-0

| | | | Total | 3-Ptr | | Reb | oun | ds | | | | | | | |
|----|------------------|---|--------|--------|--------|-----|-----|-----|----|----|----|----|-----|-----|-----|
| ## | Player | | FG-FGA | FG-FGA | FT-FTA | Off | Def | Tot | PF | TP | Α | TO | Blk | StI | Min |
| 03 | Bohannon, Jordan | f | 3-8 | 1-5 | 9-10 | 0 | 4 | 4 | 2 | 16 | 8 | 4 | 0 | 2 | 34 |
| 04 | Moss, Isaiah | f | 2-5 | 2-5 | 2-2 | 0 | 3 | 3 | 2 | 8 | 2 | 1 | 0 | 0 | 17 |
| 10 | Joe Wieskamp | f | 1-6 | 1-4 | 1-2 | 0 | 3 | 3 | 2 | 4 | 0 | 3 | 1 | 0 | 27 |
| 55 | Luka Garza | f | 3-5 | 2-2 | 4-4 | 2 | 5 | 7 | 3 | 12 | 0 | 1 | 0 | 0 | 25 |
| 25 | Tyler Cook | g | 3-8 | 0-0 | 3-4 | 2 | 8 | 10 | 3 | 9 | 0 | 4 | 0 | 1 | 29 |
| 01 | Dailey, Maishe | | 1-2 | 1-2 | 0-1 | 0 | 3 | 3 | 2 | 3 | 1 | 0 | 0 | 1 | 14 |
| 15 | Ryan Kriener | | 4-8 | 1-3 | 2-2 | 0 | 3 | 3 | 0 | 11 | 0 | 0 | 1 | 1 | 17 |
| 20 | Riley Till | | 0-0 | 0-0 | 0-0 | 3 | 0 | 3 | 0 | 0 | 1 | 0 | 1 | 0 | 6 |
| 30 | Connor McCaffery | | 1-3 | 1-1 | 4-4 | 0 | 1 | 1 | 4 | 7 | 1 | 1 | 0 | 0 | 15 |
| 51 | Nicholas Baer | | 1-7 | 1-7 | 4-4 | 2 | 2 | 4 | 2 | 7 | 0 | 0 | 0 | 1 | 16 |
| | Team | | | | | 3 | 1 | 4 | | | | | | | |
| | Totals | | 19-52 | 10-29 | 29-33 | 12 | 33 | 45 | 20 | 77 | 13 | 14 | 3 | 6 | 200 |

FG % 1st Half: 15-31 48.4% 2nd half: 4-21 19.0% Game: 19-52 36.5% 3FG % 1st Half: 8-17 47.1% 2nd half: 2-12 16.7% Game: 29-33 87.9% FT % 1st Half: 1-3 33.3% 2nd half: 28-30 93.3% Game: 29-33 87.9%

Oregon 69 • 2-1

| | | | Total | 3-Ptr | | Reb | oun | ds . | | | | | | | |
|----|-------------------|---|--------|--------|--------|-----|-----|------|----|----|----|----|-----|-----|-----|
| ## | Player | | FG-FGA | FG-FGA | FT-FTA | Off | Def | Tot | PF | TP | Α | TO | Blk | Stl | Min |
| 13 | WHITE,PAUL | f | 3-13 | 0-4 | 1-2 | 1 | 6 | 7 | 1 | 7 | 2 | 0 | 1 | 1 | 35 |
| 14 | WOOTEN,KENNY | f | 1-4 | 0-0 | 0-0 | 2 | 4 | 6 | 4 | 2 | 0 | 1 | 0 | 0 | 14 |
| 01 | BOL,BOL | С | 5-11 | 0-1 | 4-6 | 3 | 4 | 7 | 1 | 14 | 1 | 0 | 4 | 0 | 25 |
| 03 | PRITCHARD, PAYTON | g | 1-9 | 0-4 | 3-6 | 1 | 5 | 6 | 5 | 5 | 5 | 2 | 0 | 0 | 35 |
| 04 | AMIN,EHAB | g | 7-16 | 5-8 | 6-7 | 1 | 0 | 1 | 2 | 25 | 1 | 3 | 1 | 3 | 29 |
| 00 | RICHARDSON, WILL | | 0-1 | 0-0 | 0-0 | 0 | 1 | 1 | 2 | 0 | 1 | 2 | 0 | 2 | 18 |
| 10 | BAILEY JR, VICTOR | | 4-8 | 1-2 | 3-3 | 1 | 1 | 2 | 4 | 12 | 1 | 0 | 0 | 1 | 20 |
| 24 | KIGAB,ABU | | 2-2 | 0-0 | 0-0 | 2 | 0 | 2 | 3 | 4 | 4 | 0 | 0 | 1 | 18 |
| 33 | OKORO,FRANCIS | | 0-0 | 0-0 | 0-0 | 1 | 0 | 1 | 2 | 0 | 0 | 0 | 0 | 0 | 6 |
| | Team | | | | | 0 | 2 | 2 | | | | | | | |
| | Totals | | 23-64 | 6-19 | 17-24 | 12 | 23 | 35 | 24 | 69 | 15 | 8 | 6 | 8 | 200 |

FG % 1st Half: 8-33 24.2% 2nd half: 15-31 48.4% Game: 23-64 35.9% 3FG % 1st Half: 2-11 18.2% 2nd half: 4-8 50.0% Game: 6-19 31.6% FT% 1st Half: 10-13 76.9% 2nd half: 7-11 63.6% Game: 17-24 70.8%

Officials: Larry Scirotto, Bill Ek, Lewis Garrison Technical fouls: Iowa-None. Oregon-None. Attendance: 14417 2K Empire Classic

| Score by periods | 1st | 2nd | Total |
|------------------|-----|-----|-------|
| Iowa | 39 | 38 | 77 |
| Oregon | 28 | 41 | 69 |

Game 4 - Iowa 91, Connecticut 72

Official Basketball Box Score -- Game Totals -- Final Statistics Connecticut vs Iowa 11/16/18 7 p.m. at Madison Square Garden - New York, NY

Connecticut 72 • 3-1

| | | Total | 3-Ptr | | Rel | ooun | ıds | | | | | | | |
|----|--------------------|--------|--------|--------|-----|------|-----|----|----|----|----|-----|-----|-----|
| ## | Player | FG-FGA | FG-FGA | FT-FTA | Off | Def | Tot | PF | TP | Α | то | Blk | Stl | Min |
| 12 | POLLEY,TYLER | 2-7 | 0-1 | 0-0 | 2 | 1 | 3 | 4 | 4 | 0 | 1 | 0 | 1 | 20 |
| 25 | CARLTON, JOSH | 0-2 | 0-0 | 2-2 | 1 | 1 | 2 | 1 | 2 | 0 | 1 | 0 | 0 | 10 |
| 01 | VITAL, CHRISTIAN | 3-7 | 1-3 | 3-5 | 0 | 0 | 0 | 5 | 10 | 1 | 2 | 0 | 1 | 23 |
| 03 | GILBERT, ALTERIQUE | 5-14 | 1-9 | 1-2 | 0 | 5 | 5 | 2 | 12 | 4 | 4 | 0 | 2 | 33 |
| 04 | ADAMS, JALEN | 8-18 | 2-6 | 2-2 | 1 | 1 | 2 | 2 | 20 | 2 | 3 | 0 | 1 | 37 |
| 00 | COBB,ERIC | 7-8 | 0-0 | 2-3 | 6 | 1 | 7 | 4 | 16 | 0 | 1 | 0 | 2 | 23 |
| 02 | SMITH,TARIN | 2-9 | 0-6 | 0-1 | 0 | 2 | 2 | 1 | 4 | 1 | 2 | 0 | 4 | 29 |
| 05 | WHALEY, ISAIAH | 0-0 | 0-0 | 0-0 | 0 | 0 | 0 | 2 | 0 | 0 | 0 | 0 | 0 | 3 |
| 10 | ADAMS, BRENDAN | 1-2 | 0-1 | 0-0 | 1 | 1 | 2 | 0 | 2 | 2 | 0 | 0 | 0 | 10 |
| 14 | YAKWE,KASSOUM | 1-2 | 0-0 | 0-0 | 1 | 1 | 2 | 3 | 2 | 0 | 0 | 0 | 0 | 10 |
| 22 | WILLIAMS,KWINTIN | 0-0 | 0-0 | 0-0 | 0 | 0 | 0 | 0 | 0 | 0 | 0 | 0 | 0 | 1 |
| 45 | AIYEGBUSI,TEMI | 0-0 | 0-0 | 0-0 | 0 | 0 | 0 | 0 | 0 | 0 | 0 | 0 | 0 | 1 |
| | Team | | | | 4 | 2 | 6 | | | | 1 | | | |
| | Totals | 29-69 | 4-26 | 10-15 | 16 | 15 | 31 | 24 | 72 | 10 | 15 | 0 | 11 | 200 |

FG % 1st Half: 11-30 36.7% 2nd half: 18-39 46.2% Game: 29-69 42.0% 3FG % 1st Half: 0-8 0.0% 2nd half: 4-18 22.2% Game: 4-26 15.4% FT % 1st Half: 5-8 62.5% 2nd half: 5-7 71.4% Game: 10-15 66.7%

Iowa 91 • 4-0

| | | | Total | 3-Ptr | | Rel | ooun | ds . | | | | | | | |
|----|------------------|---|--------|--------|--------|-----|------|------|----|----|----|----|-----|-----|-----|
| ## | Player | | FG-FGA | FG-FGA | FT-FTA | Off | Def | Tot | PF | TP | Α | TO | Blk | Stl | Min |
| 03 | BOHANNON, JORDAN | f | 1-4 | 0-2 | 5-6 | 0 | 1 | 1 | 3 | 7 | 2 | 1 | 0 | 0 | 23 |
| 04 | MOSS,ISAIAH | f | 2-6 | 2-3 | 2-2 | 0 | 1 | 1 | 3 | 8 | 0 | 2 | 0 | 1 | 17 |
| 10 | Joe Wieskamp | f | 0-2 | 0-1 | 1-2 | 1 | 4 | 5 | 2 | 1 | 1 | 3 | 0 | 2 | 19 |
| 55 | Luka Garza | f | 7-14 | 2-5 | 6-6 | 3 | 3 | 6 | 1 | 22 | 0 | 2 | 1 | 0 | 31 |
| 25 | Tyler Cook | g | 10-14 | 0-0 | 6-10 | 3 | 5 | 8 | 1 | 26 | 2 | 2 | 0 | 1 | 38 |
| 01 | DAILEY, MAISHE | | 0-1 | 0-1 | 0-0 | 0 | 0 | 0 | 0 | 0 | 2 | 1 | 0 | 0 | 13 |
| 15 | Ryan Kriener | | 3-4 | 0-0 | 0-0 | 2 | 0 | 2 | 2 | 6 | 1 | 1 | 0 | 0 | 10 |
| 30 | Connor McCaffery | | 5-8 | 0-1 | 9-11 | 1 | 2 | 3 | 3 | 19 | 5 | 1 | 0 | 0 | 29 |
| 51 | Nicholas Baer | | 1-4 | 0-0 | 0-0 | 3 | 5 | 8 | 0 | 2 | 1 | 4 | 1 | 1 | 20 |
| | Team | | | | | 3 | 6 | 9 | | | | 1 | | | |
| | Totals | | 29-57 | 4-13 | 29-37 | 16 | 27 | 43 | 15 | 91 | 14 | 18 | 2 | 5 | 200 |

FG % 1st Half: 14-31 45.2% 2nd half: 15-26 57.7% Game: 29-57 50.9% 37G % 1st Half: 4-10 40.0% 2nd half: 0-3 0.0% Game: 4-13 30.8% FT % 1st Half: 11-17 64.7% 2nd half: 18-20 90.0% Game: 29-37 78.4%

Officials: Terry Oglesby, Bo Boroski, Brandon Cruz Technical fouls: Connecticut-TEAM. Iowa-TEAM. Attendance: 10909 2K EMPIRE CLASSIC-CHAMPIONSHIP CLASSIC

All Tournament Team- Jalen Carey Syracuse, Bol Bol Oregon, Eric Cobb UConn Tyler Cook Iowa, Luka Garza -MVP-Iowa

| Score by periods | 1st | 2nd | Total |
|------------------|-----|-----|-------|
| Connecticut | 27 | 45 | 72 |
| Iowa | 43 | 48 | 91 |

Last FG - UCONN 2nd-00:31, IOWA 2nd-00:04. Largest lead - UCONN by 2 1st-19:01, IOWA by 25 2nd-07:04. UCONN led for 01:57. IOWA led for 36:25. Game was tied for 01:38.





Deadball Rebounds



Game 5 - Iowa 105, Alabama State 78

Official Basketball Box Score -- Game Totals -- Final Statistics Alabama St. vs Iowa

11/21/18 7:37 p.m. at Carver-Hawkeye Arena - Iowa City, IA

Alahama St. 78 ● 2-3

| | | Total | 3-Ptr | | Reb | ooun | ds . | | | | | | | |
|----|-------------------|--------|--------|--------|-----|------|------|----|----|----|----|-----|-----|-----|
| ## | Player | FG-FGA | FG-FGA | FT-FTA | Off | Def | Tot | PF | TP | Α | TO | Blk | Stl | Min |
| 15 | Fausto Pichardo f | 5-9 | 0-0 | 2-5 | 10 | 3 | 13 | 5 | 12 | 0 | 3 | 0 | 1 | 17 |
| 24 | Branden Johnson o | 3-5 | 0-0 | 0-2 | 1 | 5 | 6 | 2 | 6 | 0 | 2 | 0 | 0 | 23 |
| 10 | Jacoby Ross q | 5-10 | 4-7 | 0-0 | 0 | 1 | 1 | 1 | 14 | 5 | 4 | 0 | 1 | 25 |
| 11 | Austin Rogers | 1-5 | 0-2 | 0-1 | 0 | 0 | 0 | 0 | 2 | 5 | 0 | 0 | 0 | 18 |
| 12 | Reginald Gee | 6-12 | 4-7 | 0-0 | 1 | 2 | 3 | 2 | 16 | 2 | 1 | 0 | 0 | 30 |
| 01 | Therrell Gosier | 0-0 | 0-0 | 0-0 | 0 | 0 | 0 | 1 | 0 | 0 | 0 | 0 | 0 | 5 |
| 02 | Kevin Holston | 1-1 | 0-0 | 0-0 | 0 | 0 | 0 | 0 | 2 | 0 | 2 | 0 | 0 | 2 |
| 03 | Gene Davis | 1-2 | 0-1 | 0-0 | 0 | 2 | 2 | 4 | 2 | 4 | 2 | 0 | 0 | 16 |
| 04 | Leon Daniels | 1-6 | 1-4 | 0-0 | 1 | 1 | 2 | 0 | 3 | 1 | 2 | 0 | 0 | 13 |
| 05 | Tobi Ewuosho | 2-8 | 0-3 | 0-0 | 2 | 3 | 5 | 0 | 4 | 1 | 1 | 1 | 1 | 22 |
| 13 | AJ Farrar | 2-4 | 1-3 | 0-0 | 1 | 2 | 3 | 0 | 5 | 0 | 0 | 0 | 0 | 7 |
| 14 | Ed Jones | 6-11 | 0-2 | 0-0 | 0 | 2 | 2 | 4 | 12 | 1 | 1 | 0 | 0 | 22 |
| | Team | | | | 1 | 2 | 3 | | | | | | | |
| | Totals | 33-73 | 10-29 | 2-8 | 17 | 23 | 40 | 19 | 78 | 19 | 18 | 1 | 3 | 200 |
| | | | | | | | | | | | | | | |

FG % 1st Half: 16-34 47.1% 2nd half: 17-39 43.6% Game: 33-73 45.2% 3FG % 1st Half: 41-3 30.8% 2nd half: 61-6 37.5% Game: 10-29 34.5% FT % 1st Half: 1-3 33.3% 2nd half: 1-5 20.0% Game: 2-8 25.0%

Deadball Rebounds

Iowa 105 • 5-0

| | | | lotal | 3-Ptr | | Ret | ooun | ds | | | | | | | |
|----|------------------|---|--------|--------|--------|-----|------|-----|----|-----|----|----|-----|-----|-----|
| ## | Player | | FG-FGA | FG-FGA | FT-FTA | Off | Def | Tot | PF | TP | Α | TO | Blk | Stl | Min |
| 55 | Luka Garza | f | 8-8 | 1-1 | 5-6 | 2 | 2 | 4 | 2 | 22 | 1 | 1 | 2 | 2 | 21 |
| 25 | Tyler Cook | С | 6-11 | 0-2 | 4-4 | 0 | 2 | 2 | 0 | 16 | 3 | 3 | 0 | 0 | 22 |
| 03 | Jordan Bohannon | g | 0-2 | 0-1 | 0-0 | 0 | 2 | 2 | 0 | 0 | 3 | 1 | 0 | 0 | 20 |
| 04 | Isaiah Moss | g | 6-9 | 3-4 | 0-0 | 0 | 2 | 2 | 0 | 15 | 0 | 0 | 0 | 2 | 20 |
| 10 | Joe Wieskamp | g | 6-7 | 2-3 | 6-7 | 1 | 4 | 5 | 2 | 20 | 3 | 0 | 0 | 1 | 20 |
| 00 | Michael Baer | | 1-2 | 0-0 | 1-2 | 0 | 1 | 1 | 1 | 3 | 0 | 0 | 0 | 0 | 3 |
| 01 | Maishe Dailey | | 2-5 | 1-4 | 3-3 | 0 | 3 | 3 | 0 | 8 | 1 | 0 | 0 | 0 | 20 |
| 13 | Austin Ash | | 1-3 | 1-3 | 0-0 | 0 | 1 | 1 | 1 | 3 | 0 | 0 | 0 | 0 | 7 |
| 15 | Ryan Kriener | | 3-4 | 1-1 | 1-1 | 1 | 2 | 3 | 2 | 8 | 1 | 0 | 2 | 1 | 16 |
| 20 | Riley Till | | 0-3 | 0-2 | 1-2 | 0 | 2 | 2 | 3 | 1 | 0 | 1 | 0 | 0 | 16 |
| 24 | Nicolas Hobbs | | 0-0 | 0-0 | 0-0 | 0 | 0 | 0 | 0 | 0 | 0 | 0 | 0 | 0 | 2 |
| 30 | Connor McCaffery | | 3-4 | 0-0 | 3-4 | 0 | 1 | 1 | 2 | 9 | 7 | 2 | 0 | 1 | 22 |
| 51 | Nicholas Baer | | 0-3 | 0-2 | 0-0 | 0 | 3 | 3 | 0 | 0 | 1 | 0 | 1 | 1 | 11 |
| | Team | | | | | 0 | 1 | 1 | | | | | | | |
| | Totals | | 36-61 | 9-23 | 24-29 | 4 | 26 | 30 | 13 | 105 | 20 | 8 | 5 | 8 | 200 |
| | | | | | | | | | | | | | | | |

FG % 1st Half: 23-35 65.7% 2nd half: 13-26 50.0% Game: 36-61 59.0% 3FG % 1st Half: 8-15 53.3% 2nd half: 1-8 12.5% Game: 9-23 39.1% FT % 1st Half: 14-15 93.3% 2nd half: 10-14 71.4% Game: 24-29 82.8%

Officials: Edwin Young, Brandon Cruz, Chris Beaver Technical fouls: Alabama St.-None. Iowa-None. Attendance: 12939

| Score by periods | 1st | 2nd | Total |
|------------------|-----|-----|-------|
| Alabama St. | 37 | 41 | 78 |
| Iowa | 68 | 37 | 105 |

Last FG - ASU 2nd-00:21, IOWA 2nd-01:49. Largest lead - ASU None, IOWA by 38 2nd-04:17. ASU led for 00:00. IOWA led for 39:46. Game was tied for 00:14.

Off 2nd Fast T/O Chance Break Bench 0 14 9 28 29 6 25 32

Score tied - 0 times. Lead changed - 0 times.

Game 7 - #22 Wisconsin 72, Iowa 66

Official Basketball Box Score -- Game Totals -- Final Statistics

11/30/18 7:11 p.m. at Carver-Hawkeye Arena - Iowa City, IA

Wisconsin 72 • 7-1, 1-0

| | | To | otal | 3-Ptr | | Re | boun | ıds | | | | | | | |
|----|-------------------|------|------|--------|--------|-----|------|-----|----|----|----|----|-----|-----|-----|
| ## | Player | FG- | FGA | FG-FGA | FT-FTA | Off | Def | Tot | PF | TP | Α | TO | Blk | Stl | Min |
| 22 | Ethan Happ | f 6- | -10 | 0-0 | 1-4 | 0 | 7 | 7 | 5 | 13 | 5 | 2 | 1 | 2 | 32 |
| 35 | Nate Reuvers | f 1 | -3 | 0-2 | 0-0 | 0 | 2 | 2 | 4 | 2 | 0 | 1 | 0 | 0 | 12 |
| 00 | D'Mitrik Trice | 6- | -14 | 4-8 | 4-4 | 0 | 7 | 7 | 3 | 20 | 1 | 3 | 0 | 1 | 36 |
| 21 | Khalil Iverson | 2 | -3 | 0-0 | 3-4 | 1 | 2 | 3 | 3 | 7 | 2 | 1 | 0 | 1 | 23 |
| 34 | Brad Davison | 3 | -8 | 1-4 | 2-2 | 1 | 3 | 4 | 3 | 9 | 1 | 1 | 0 | 0 | 27 |
| 01 | Brevin Pritzl | 5 | -9 | 2-6 | 0-0 | 1 | 3 | 4 | 1 | 12 | 0 | 0 | 0 | 1 | 29 |
| 02 | Aleem Ford | 2 | -4 | 0-1 | 0-0 | 1 | 0 | 1 | 4 | 4 | 1 | 0 | 0 | 0 | 11 |
| 12 | Trevor Anderson | 1 | -1 | 0-0 | 0-0 | 0 | 0 | 0 | 0 | 2 | 0 | 0 | 0 | 0 | 3 |
| 13 | Tai Strickland | 0 | -0 | 0-0 | 0-0 | 0 | 0 | 0 | 1 | 0 | 0 | 1 | 0 | 0 | 1 |
| 15 | Charles Thomas IV | 0 | -0 | 0-0 | 0-0 | 0 | 1 | 1 | 0 | 0 | 0 | 0 | 0 | 0 | 3 |
| 23 | Kobe King | 1 | -4 | 1-3 | 0-0 | 0 | 2 | 2 | 0 | 3 | 3 | 0 | 0 | 0 | 23 |
| | Team | | | | | 1 | 0 | 1 | | | | | | | |
| | Totals | 27 | -56 | 8-24 | 10-14 | -5 | 27 | 32 | 24 | 72 | 13 | 9 | 1 | - 5 | 200 |

FG % 1st Half: 11-25 44.0% 2nd half: 16-31 51.6% Game: 27-56 48.2% 3FG % 1st Half: 3-11 27.3% 2nd half: 5-13 38.5% Game: 8-24 33.3% FT % 1st Half: 2-5 40.0% 2nd half: 8-9 88.9% Game: 10-14 71.4%

Deadball Rebounds

Iowa 66 • 6-1, 0-1

| | • | | Total | 3-Ptr | | Rel | ooun | ds | | | | | | | |
|----|------------------|---|--------|--------|--------|-----|------|-----|----|----|---|----|-----|-----|-----|
| ## | Player | | FG-FGA | FG-FGA | FT-FTA | Off | Def | Tot | PF | TP | Α | TO | Blk | Stl | Min |
| 55 | Luka Garza | f | 4-8 | 0-3 | 3-4 | 1 | 2 | 3 | 4 | 11 | 2 | 1 | 0 | 0 | 24 |
| 25 | Tyler Cook | С | 8-15 | 0-0 | 3-4 | 6 | 9 | 15 | 3 | 19 | 4 | 4 | 0 | 0 | 37 |
| 03 | Jordan Bohannon | g | 3-12 | 3-8 | 2-2 | 0 | 3 | 3 | 1 | 11 | 0 | 0 | 0 | 0 | 33 |
| 04 | Isaiah Moss | g | 1-5 | 0-3 | 0-0 | 0 | 1 | 1 | 2 | 2 | 1 | 1 | 0 | 0 | 12 |
| 10 | Joe Wieskamp | g | 3-11 | 1-4 | 1-1 | 1 | 7 | 8 | 3 | 8 | 0 | 0 | 1 | 1 | 33 |
| 01 | Maishe Dailey | | 0-0 | 0-0 | 0-0 | 0 | 1 | 1 | 0 | 0 | 0 | 0 | 0 | 0 | 9 |
| 15 | Ryan Kriener | | 0-1 | 0-1 | 1-2 | 0 | 0 | 0 | 1 | 1 | 0 | 2 | 0 | 0 | 7 |
| 30 | Connor McCaffery | | 2-3 | 0-1 | 2-2 | 0 | 1 | 1 | 1 | 6 | 1 | 1 | 0 | 0 | 22 |
| 51 | Nicholas Baer | | 2-4 | 2-4 | 2-4 | 3 | 3 | 6 | 1 | 8 | 1 | 2 | 3 | 1 | 23 |
| | Team | | | | | 0 | 0 | 0 | | | | | | | |
| | Totals | | 23-59 | 6-24 | 14-19 | 11 | 27 | 38 | 16 | 66 | 9 | 11 | 4 | 2 | 200 |

FG % 1st Half: 11-30 36.7% 2nd half: 12-29 41.4% Game: 23-59 39.0% 3FG % 1st Half: 2-12 16.7% 2nd half: 4-12 33.3% Game: 6-24 25.0% FT % 1st Half: 3-4 75.0% 2nd half: 11-15 73.3% Game: 14-19 73.7%

Officials: Steve McJunkins,Bill Ek,Bo Boroski Technical fouls: Wisconsin-None. Iowa-None. Attendance: 15056

| Score by periods | 1st | 2nd | Total |
|------------------|-----|-----|-------|
| Wisconsin | 27 | 45 | 72 |
| Iowa | 27 | 39 | 66 |

Last FG - WISC 2nd-00:20, IOWA 2nd-00:16. Largest lead - WISC by 6 1st-06:32, IOWA by 8 2nd-12:56. WISC led for 19:31. IOWA led for 16:02. Game was tied for 04:27.

Off 2nd Fast T/O Chance Break Bench 13 4 8 21 7 15 18 15

Score tied - 7 times. Lead changed - 7 times.

Game 6 - Iowa 69, Pittsburgh 68

Official Basketball Box Score -- Game Totals -- Final Statistics 11/27/18 8:05 p.m. at Carver-Hawkeye Arena - Iowa City, IA

T-+-! 2 Dt--

Pittsburgh 68 • 6-1

| | | | rotai | 3-PLF | | . Re | oour | ius . | | | | | | | |
|----|--------------------|---|--------|--------|--------|------|------|-------|----|----|----|----|-----|-----|-----|
| ## | Player | | FG-FGA | FG-FGA | FT-FTA | Off | Def | Tot | PF | TP | Α | TO | Blk | Stl | Min |
| 15 | Kene Chukwuka | F | 4-5 | 1-2 | 0-0 | 2 | 1 | 3 | 4 | 9 | 0 | 0 | 1 | 0 | 23 |
| 01 | Xavier Johnson | , | 6-14 | 2-5 | 4-5 | 0 | 4 | 4 | 5 | 18 | 6 | 6 | 0 | 1 | 40 |
| 02 | Trey McGowens | , | 3-6 | 2-3 | 2-2 | 0 | 5 | 5 | 2 | 10 | 1 | 3 | 0 | 1 | 31 |
| 03 | Malik Ellison | , | 2-4 | 0-1 | 0-0 | 1 | 2 | 3 | 3 | 4 | 1 | 2 | 0 | 0 | 19 |
| 05 | Au'diese Toney | , | 2-3 | 0-0 | 0-0 | 0 | 3 | 3 | 3 | 4 | 0 | 2 | 0 | 0 | 11 |
| 04 | Jared Wilson-Frame | | 3-6 | 1-2 | 0-0 | 0 | 5 | 5 | 3 | 7 | 0 | 3 | 0 | 1 | 19 |
| 11 | Sidy N'Dir | | 3-11 | 2-5 | 1-4 | 2 | 3 | 5 | 1 | 9 | 3 | 0 | 0 | 1 | 32 |
| 13 | Khameron Davis | | 1-2 | 0-1 | 0-0 | 0 | 1 | 1 | 1 | 2 | 0 | 0 | 0 | 1 | 8 |
| 21 | Terrell Brown | | 2-4 | 0-0 | 1-2 | 1 | 5 | 6 | 1 | 5 | 2 | 1 | 1 | 0 | 17 |
| | Team | | | | | 1 | 1 | 2 | | | | | | | |
| | Totals | T | 26-55 | 8-19 | 8-13 | 7 | 30 | 37 | 23 | 68 | 13 | 17 | 2 | 5 | 200 |

FG % 1st Half: 19-31 61.3% 2nd half: 7-24 29.2% Game: 26-55 47.3% 3FG % 1st Half: 5-11 45.5% 2nd half: 3-8 37.5% Game: 8-19 42.1% FT % 1st Half: 3-3 10.00 2nd half: 5-10 50.0% Game: 8-13 61.5%

Deadball Rebounds

Iowa 69 • 6-0

| | | Total | 3-Ptr | | Rel | ooun | ıds | | | | | | | |
|----|-------------------|--------|--------|--------|-----|------|-----|----|----|----|----|-----|-----|-----|
| ## | Player | FG-FGA | FG-FGA | FT-FTA | Off | Def | Tot | PF | TP | Α | TO | Blk | Stl | Min |
| 55 | Luka Garza f | 2-4 | 1-1 | 0-0 | 0 | 2 | 2 | 2 | 5 | 2 | 1 | 0 | 0 | 17 |
| 25 | Tyler Cook c | 1-5 | 0-1 | 7-12 | 5 | 3 | 8 | 1 | 9 | 3 | 0 | 1 | 0 | 31 |
| 03 | Jordan Bohannon g | 4-12 | 3-9 | 1-2 | 0 | 2 | 2 | 3 | 12 | 2 | 3 | 0 | 6 | 37 |
| 04 | Isaiah Moss g | 0-3 | 0-2 | 4-4 | 1 | 0 | 1 | 4 | 4 | 1 | 4 | 1 | 1 | 16 |
| 10 | Joe Wieskamp g | 7-13 | 4-8 | 0-0 | 2 | 9 | 11 | 1 | 18 | 0 | 1 | 2 | 1 | 34 |
| 01 | Maishe Dailey | 1-5 | 1-4 | 1-1 | 0 | 1 | 1 | 0 | 4 | 0 | 1 | 0 | 0 | 18 |
| 15 | Ryan Kriener | 0-0 | 0-0 | 0-0 | 0 | 1 | 1 | 2 | 0 | 0 | 1 | 0 | 2 | 9 |
| 30 | Connor McCaffery | 0-3 | 0-1 | 1-2 | 0 | 2 | 2 | 3 | 1 | 4 | 0 | 0 | 0 | 20 |
| 51 | Nicholas Baer | 4-7 | 3-5 | 5-7 | 2 | 3 | 5 | 2 | 16 | 0 | 2 | 0 | 1 | 18 |
| | Team | | | | 0 | 3 | 3 | | | | 1 | | | |
| | Totals | 19-52 | 12-31 | 19-28 | 10 | 26 | 36 | 18 | 69 | 12 | 14 | 4 | 11 | 200 |
| | | | | | | | | | | | | | | |

FG % 1st Half: 11-26 42.3% 2nd half: 8-26 30.8% 3FG % 1st Half: 8-15 53.3% 2nd half: 4-16 25.0% FT % 1st Half: 10-13 76.9% 2nd half: 9-15 60.0%

Officials: Courtney Green,Rob Kueneman,Larry Scirotto Technical fouls: Pittsburgh-None. Iowa-None. Attendance: 10158
ACC/Big Ten Challenge

| Score by periods | 1 | st | 2nd | Total |
|------------------|---|----|-----|-------|
| Pittsburgh | 4 | 6 | 22 | 68 |
| Iowa | 4 | 0 | 29 | 69 |

Last FG - PITT 2nd-01:09, IOWA 2nd-04:47. Largest lead - PITT by 7 1st-00:56, IOWA by 4 1st-16:41. PITT led for 20:26. IOWA led for 14:23. Game was tied for 04:52.

Off 2nd Fast T/O Chance Break Bench 21 6 13 23 9 9 11 21

Score tied - 9 times. Lead changed - 14 times.

Game 8 - #9 Michigan State 90, Iowa 68

Official Baskethall Box Score -- Game Totals -- Final Statistics IOWA vs Michigan State 12/03/18 6:30 PM ET at East Lansing, Mich. // Breslin Center

IOWA 68 • 6-2, 0-2 Big Ten

| | | Total | 3-Ptr | | Rel | oour | ıds | | | | | | | |
|----|--------------------|--------|--------|--------|-----|------|-----|----|----|----|----|-----|-----|-----|
| ## | Player | FG-FGA | FG-FGA | FT-FTA | Off | Def | Tot | PF | TP | Α | TO | Blk | Stl | Min |
| 10 | Wieskamp, Joe f | 2-5 | 0-1 | 4-7 | 2 | 2 | 4 | 2 | 8 | 1 | 2 | 1 | 2 | 23 |
| 25 | Cook,Tyler f | 6-13 | 0-0 | 3-5 | 1 | 7 | 8 | 4 | 15 | 3 | 2 | 0 | 2 | 37 |
| 55 | Garza,Luka | 1-10 | 1-3 | 4-4 | 6 | 3 | 9 | 3 | 7 | 3 | 2 | 1 | 0 | 22 |
| 03 | Bohannon, Jordan g | 4-12 | 2-7 | 1-2 | 0 | 1 | 1 | 1 | 11 | 0 | 1 | 0 | 0 | 25 |
| 04 | Moss,Isaiah g | 4-8 | 2-3 | 3-3 | 1 | 0 | 1 | 1 | 13 | 3 | 2 | 0 | 1 | 33 |
| 01 | Dailey,Maishe | 2-4 | 1-3 | 0-0 | 0 | 0 | 0 | 1 | 5 | 0 | 0 | 0 | 1 | 14 |
| 15 | Kriener,Ryan | 0-3 | 0-2 | 1-2 | 0 | 1 | 1 | 2 | 1 | 0 | 0 | 1 | 1 | 12 |
| 20 | Till,Riley | 0-0 | 0-0 | 3-4 | 1 | 0 | 1 | 2 | 3 | 0 | 0 | 0 | 0 | 4 |
| 30 | McCaffery,Connor | 0-5 | 0-2 | 1-3 | 3 | 1 | 4 | 3 | 1 | 3 | 1 | 0 | 0 | 19 |
| 51 | Baer, Nicholas | 2-4 | 0-1 | 0-0 | 0 | 1 | 1 | 4 | 4 | 0 | 0 | 0 | 0 | 11 |
| | Team | | | | 7 | 0 | 7 | | | | 1 | | | |
| | Totals | 21-64 | 6-22 | 20-30 | 21 | 16 | 37 | 23 | 68 | 13 | 11 | 3 | 7 | 200 |

FG % 1st Half: 11-27 40.7% 2nd half: 10-37 27.0% Game: 21-64 32.8% 3FG % 1st Half: 2-6 33.3% 2nd half: 4-16 25.0% Game: 6-22 27.3% FT % 1st Half: 9-16 56.3% 2nd half: 11-14 78.6% Game: 20-30 66.7%

Michigan State 90 ● 7-2, 2-0 Big Ten

| | | | Total | 3-Ptr | | Rel | ooun | ıds . | | | | | | | |
|----|--------------------|---|--------|--------|--------|-----|------|-------|----|----|----|----|-----|-----|-----|
| ## | Player | | FG-FGA | FG-FGA | FT-FTA | Off | Def | Tot | PF | TP | Α | TO | Blk | Stl | Min |
| 00 | Kyle Ahrens | f | 0-3 | 0-2 | 0-0 | 2 | 1 | 3 | 4 | 0 | 1 | 0 | 0 | 3 | 19 |
| 25 | Kenny Goins | f | 6-11 | 0-2 | 7-8 | 2 | 12 | 14 | 3 | 19 | 7 | 1 | 0 | 2 | 30 |
| 44 | Nick Ward | f | 10-10 | 0-0 | 6-11 | 4 | 5 | 9 | 4 | 26 | 0 | 3 | 2 | 0 | 23 |
| 01 | | g | 5-13 | 2-4 | 2-2 | 0 | 1 | 1 | 2 | 14 | 5 | 1 | 0 | 1 | 31 |
| 05 | Cassius Winston | g | 2-9 | 1-3 | 3-4 | 0 | 0 | 0 | 1 | 8 | 12 | 1 | 0 | 1 | 30 |
| 03 | Foster Loyer | | 0-0 | 0-0 | 0-0 | 0 | 0 | 0 | 1 | 0 | 1 | 1 | 0 | 0 | 8 |
| 10 | Jack Hoiberg | | 0-1 | 0-0 | 0-0 | 0 | 0 | 0 | 0 | 0 | 0 | 0 | 0 | 0 | 2 |
| 11 | Aaron Henry | | 2-3 | 0-0 | 1-1 | 0 | 0 | 0 | 3 | 5 | 0 | 0 | 0 | 0 | 20 |
| 13 | Gabe Brown | | 0-0 | 0-0 | 2-2 | 0 | 0 | 0 | 0 | 2 | 0 | 0 | 0 | 0 | 8 |
| 15 | Thomas Kithier | | 0-1 | 0-0 | 0-0 | 3 | 0 | 3 | 1 | 0 | 0 | 1 | 0 | 0 | 3 |
| 23 | Xavier Tillman | | 5-6 | 0-0 | 4-4 | 1 | 7 | 8 | 4 | 14 | 1 | 0 | 4 | 0 | 18 |
| 30 | Marcus Bingham Jr. | | 0-1 | 0-1 | 0-0 | 0 | 0 | 0 | 0 | 0 | 1 | 0 | 0 | 0 | 4 |
| 40 | Braden Burke | | 1-2 | 0-0 | 0-0 | 1 | 0 | 1 | 1 | 2 | 0 | 0 | 0 | 0 | 2 |
| 41 | Conner George | | 0-0 | 0-0 | 0-0 | 0 | 0 | 0 | 1 | 0 | 0 | 0 | 0 | 0 | 2 |
| | Team | | | | | 3 | 2 | 5 | | | | | | | |
| | Totals | | 31-60 | 3-12 | 25-32 | 16 | 28 | 44 | 25 | 90 | 28 | 8 | 6 | 7 | 200 |

FG % 1st Half: 16-33 48.5% 2nd half: 15-27 55.6% Game: 31-60 51.7% 3FG % 1st Half: 2-7 28.6% 2nd half: 1-5 20.0% Game: 3-12 25.0% FT % 1st Half: 9-13 69.2% 2nd half: 16-19 84.2% Game: 25-32 78.1%

Officials: D.J. Carstensen, Paul Szelc, Rob Kueneman Technical fouls: IOWA-None. Michigan State-None. Attendance: 14797

| Score by periods | 1st | 2nd | Total |
|------------------|-----|-----|-------|
| IOWA | 33 | 35 | 68 |
| Michigan State | 43 | 47 | 90 |

Last FG - IOWA 2nd-00:09, MSU 2nd-00:50. Largest lead - IOWA by 6 1st-16:24, MSU by 33 2nd-08:35. IOWA led for 06:25. MSU led for 30:11. Game was tied for 02:38.







Game 9 - Iowa 98, Iowa State 84

Official Basketball Box Score -- Game Totals -- Final Statistics Iowa State vs Iowa 12/06/18 7:00 p.m. at Carver-Hawkeye Arena - Iowa City, IA

Iowa State 84 • 7-2

| | | Total | 3-Ptr | | Rel | ooun | ıds | | | | | | | |
|----|-----------------------|--------|--------|--------|-----|------|-----|----|----|----|----|-----|-----|-----|
| ## | Player | FG-FGA | FG-FGA | FT-FTA | Off | Def | Tot | PF | TP | Α | TO | Blk | Stl | Min |
| 12 | Michael Jacobson f | 4-8 | 1-2 | 3-5 | 2 | 0 | 2 | 4 | 12 | 1 | 1 | 0 | 1 | 24 |
| 01 | Nick Weiler-Babb | 2-5 | 1-3 | 3-7 | 1 | 1 | 2 | 2 | 8 | 3 | 1 | 0 | 0 | 40 |
| 03 | Marial Shayok g | 7-15 | 1-5 | 4-6 | 2 | 1 | 3 | 3 | 19 | 2 | 4 | 0 | 3 | 37 |
| 11 | Talen Horton-Tucker g | 9-19 | 0-4 | 3-4 | 2 | 4 | 6 | 4 | 21 | 2 | 3 | 0 | 2 | 28 |
| 22 | Tyrese Haliburton g | 3-6 | 2-5 | 2-3 | 0 | 1 | 1 | 1 | 10 | 5 | 1 | 0 | 3 | 36 |
| 02 | Cameron Lard | 1-3 | 0-0 | 1-2 | 2 | 1 | 3 | 5 | 3 | 1 | 0 | 1 | 0 | 11 |
| 04 | George Conditt | 0-0 | 0-0 | 2-2 | 1 | 1 | 2 | 1 | 2 | 0 | 0 | 1 | 1 | 7 |
| 23 | Zoran Talley Jr. | 2-4 | 0-1 | 0-0 | 0 | 1 | 1 | 0 | 4 | 0 | 0 | 0 | 1 | 11 |
| 24 | Terrence Lewis | 2-4 | 1-3 | 0-0 | 0 | 0 | 0 | 1 | 5 | 0 | 0 | 0 | 0 | 6 |
| | Team | | | | 3 | 1 | 4 | | | | 1 | | | |
| | Totals | 30-64 | 6-23 | 18-29 | 13 | 11 | 24 | 21 | 84 | 14 | 11 | 2 | 11 | 200 |
| | | | | | | | | | | | | | | |

FG % 1st Half: 14-33 42.4% 2nd half: 16-31 51.6% Game: 30-64 46.9% 3FG % 1st Half: 4-13 30.8% 2nd half: 2-10 20.0% Game: 6-23 26.1% FT % 1st Half: 6-9 66.7% 2nd half: 12-20 60.0% Game: 18-29 62.1%

Total 3-Ptr

Iowa 98 • 7-2

| ## | Player | FG-FGA | FG-FGA | FT-FTA | Off | Def | Tot | PF | TP | Α | TO | Blk | Stl | Min |
|----|-------------------|--------|--------|--------|-----|-----|-----|----|----|----|----|-----|-----|-----|
| 55 | Luka Garza f | 2-6 | 0-1 | 0-0 | 1 | 3 | 4 | 2 | 4 | 0 | 2 | 0 | 0 | 16 |
| 25 | Tyler Cook c | 12-16 | 0-0 | 2-4 | 7 | 4 | 11 | 0 | 26 | 2 | 4 | 0 | 0 | 36 |
| 03 | Jordan Bohannon g | 2-7 | 1-5 | 2-2 | 1 | 1 | 2 | 3 | 7 | 5 | 2 | 0 | 0 | 26 |
| 04 | Isaiah Moss g | 8-12 | 4-5 | 0-0 | 0 | 7 | 7 | 3 | 20 | 2 | 1 | 0 | 2 | 31 |
| 10 | Joe Wieskamp g | 2-5 | 0-2 | 3-5 | 1 | 0 | 1 | 2 | 7 | 2 | 2 | 0 | 0 | 22 |
| 01 | Maishe Dailey | 0-0 | 0-0 | 0-0 | 0 | 2 | 2 | 2 | 0 | 1 | 0 | 0 | 0 | 4 |
| 15 | Ryan Kriener | 0-1 | 0-0 | 0-0 | 0 | 1 | 1 | 1 | 0 | 0 | 0 | 0 | 0 | 4 |
| 30 | Connor McCaffery | 2-5 | 0-0 | 8-8 | 1 | 2 | 3 | 3 | 12 | 5 | 2 | 1 | 0 | 21 |
| 35 | Cordell Pemsl | 2-3 | 0-0 | 4-4 | 2 | 4 | 6 | 3 | 8 | 1 | 3 | 1 | 0 | 16 |
| 51 | Nicholas Baer | 5-6 | 4-5 | 0-0 | 4 | 3 | 7 | 2 | 14 | 3 | 2 | 0 | 1 | 24 |
| | Team | | | | 0 | 0 | 0 | | | | | | | |
| | Totals | 35-61 | 9-18 | 19-23 | 17 | 27 | 44 | 21 | 98 | 21 | 18 | 2 | 3 | 200 |

Rebounds

FG % 1st Half: 17-30 56.7% 2nd half: 18-31 58.1% Game: 35-61 57.4% 3FG % 1st Half: 6-10 60.0% 2nd half: 3-8 37.5% Game: 9-18 50.0% FT % 1st Half: 5-6 83.3% 2nd half: 14-17 82.4% Game: 19-23 82.6%

Officials: Mike Eades, Keith Kimble, Terry Wymer Technical fouls: Iowa State-Michael Jacobson. Iowa-Connor McCaffery; Cordell Pemsl.

Attendance: 13414 Iowa Corn Cy-Hawk Series

| Score by periods | 1st | 2na | lotai |
|------------------|-----|-----|-------|
| Iowa State | 38 | 46 | 84 |
| Iowa | 45 | 53 | 98 |
| | | | |

Last FG - ISU 2nd-00:07, IOWA 2nd-00:12. Largest lead - ISU by 4 1st-18:53, IOWA by 20 2nd-11:59. ISU led for 05:50. IOWA led for 32:35. Game was tied for 01:35.

2nd Fast Chance Break Bench 13 8 14 21 18 34

Game 10 - Iowa 77, Northern Iowa 54

Official Basketball Box Score -- Game Totals -- Final Statistics Iowa vs Northern Iowa 12/15/18 6:04 p.m. at Wells Fargo Arena - Des Moines, Iowa

Towa 77 • 8-2

| | | | Total | 3-Ptr | | Ret | ooun | ds | | | | | | | |
|----|------------------|---|--------|--------|--------|-----|------|-----|----|----|----|----|-----|-----|-----|
| ## | Player | | FG-FGA | FG-FGA | FT-FTA | Off | Def | Tot | PF | TP | Α | TO | Blk | Stl | Min |
| 03 | Jordan Bohannon | * | 3-6 | 3-5 | 0-0 | 0 | 2 | 2 | 1 | 9 | 1 | 0 | 0 | 0 | 23 |
| 04 | Isaiah Moss | * | 1-4 | 0-3 | 2-2 | 0 | 4 | 4 | 1 | 4 | 4 | 0 | 0 | 1 | 21 |
| 10 | Joe Wieskamp | * | 4-5 | 2-3 | 0-1 | 1 | 0 | 1 | 3 | 10 | 0 | 2 | 0 | 0 | 18 |
| 25 | Tyler Cook | * | 6-7 | 0-0 | 5-6 | 2 | 11 | 13 | 2 | 17 | 5 | 3 | 0 | 0 | 28 |
| 55 | Luka Garza | * | 7-14 | 2-5 | 1-2 | 2 | 2 | 4 | 2 | 17 | 1 | 2 | 0 | 0 | 26 |
| 00 | Michael Baer | | 0-0 | 0-0 | 0-0 | 0 | 0 | 0 | 0 | 0 | 0 | 0 | 0 | 0 | 2 |
| 01 | Maishe Dailey | | 3-7 | 1-4 | 0-0 | 0 | 0 | 0 | 2 | 7 | 3 | 1 | 0 | 1 | 16 |
| 13 | Austin Ash | | 1-1 | 1-1 | 0-1 | 0 | 1 | 1 | 0 | 3 | 0 | 0 | 0 | 0 | 2 |
| 15 | Ryan Kriener | | 2-3 | 0-0 | 1-2 | 0 | 4 | 4 | 1 | 5 | 1 | 1 | 0 | 1 | 18 |
| 20 | Riley Till | | 0-0 | 0-0 | 0-0 | 0 | 0 | 0 | 0 | 0 | 0 | 1 | 0 | 0 | 6 |
| 24 | Nicolas Hobbs | | 0-1 | 0-0 | 0-0 | 0 | 0 | 0 | 0 | 0 | 1 | 0 | 0 | 0 | 1 |
| 30 | Connor McCaffery | | 0-1 | 0-0 | 0-0 | 0 | 3 | 3 | 0 | 0 | 1 | 2 | 0 | 2 | 19 |
| 51 | Nicholas Baer | | 2-5 | 1-4 | 0-0 | 1 | 3 | 4 | 2 | 5 | 1 | 0 | 1 | 1 | 20 |
| | Team | | | | | 0 | 0 | 0 | | | | | | | |
| | Totals | | 29-54 | 10-25 | 9-14 | 6 | 30 | 36 | 14 | 77 | 18 | 12 | 1 | 6 | 200 |
| | | | | | | | | | | | | | | | |

FG % 1st Half: 14-26 53.8% 2nd half: 15-28 53.6% 3FG % 1st Half: 5-11 45.5% 2nd half: 5-14 35.7% FT % 1st Half: 6-9 66.7% 2nd half: 3-5 60.0% Game: 29-54 53.7% Game: 10-25 40.0% Game: 9-14 64.3%

Total 3-Ptr

Northern Iowa 54 • 4-6

| | | | 1 Ottai | | | INCL | Journ | us. | | | | | | | |
|----|-------------------|---|---------|--------|--------|------|-------|-----|----|----|----|----|-----|-----|-----|
| ## | Player | | FG-FGA | FG-FGA | FT-FTA | Off | Def | Tot | PF | TP | Α | TO | Blk | Stl | Min |
| 04 | Green, AJ | * | 1-8 | 0-4 | 0-2 | 0 | 3 | 3 | 0 | 2 | 2 | 1 | 0 | 0 | 31 |
| 11 | Berhow, Trae | * | 3-8 | 0-4 | 1-1 | 0 | 5 | 5 | 3 | 7 | 1 | 4 | 0 | 0 | 23 |
| 22 | Lohaus, Wyatt | * | 5-7 | 2-3 | 3-6 | 0 | 2 | 2 | 3 | 15 | 1 | 2 | 0 | 1 | 27 |
| 24 | Brown, Isaiah | * | 3-8 | 3-5 | 0-0 | 0 | 2 | 2 | 1 | 9 | 3 | 1 | 0 | 0 | 29 |
| 34 | McDonnell, Luke | * | 1-2 | 0-0 | 0-0 | 3 | 0 | 3 | 3 | 2 | 0 | 1 | 0 | 1 | 7 |
| 03 | Pickford, Tywhon | | 1-3 | 0-2 | 0-0 | 0 | 2 | 2 | 0 | 2 | 0 | 1 | 0 | 0 | 16 |
| 10 | Wentzien, Miles | | 2-3 | 0-1 | 1-2 | 1 | 1 | 2 | 2 | 5 | 2 | 0 | 0 | 1 | 12 |
| 12 | Conrey, Lincoln | | 0-0 | 0-0 | 0-0 | 0 | 0 | 0 | 0 | 0 | 0 | 0 | 0 | 0 | 1 |
| 15 | Dahl, Justin | | 0-1 | 0-0 | 0-0 | 1 | 1 | 2 | 1 | 0 | 0 | 0 | 0 | 0 | 6 |
| 20 | Goldman, Shandon | | 4-9 | 1-4 | 1-2 | 1 | 5 | 6 | 3 | 10 | 1 | 1 | 0 | 0 | 29 |
| 30 | Haldeman, Spencer | | 0-6 | 0-6 | 2-2 | 0 | 0 | 0 | 0 | 2 | 2 | 0 | 0 | 0 | 19 |
| | Team | | | | | 0 | 1 | 1 | | | | 1 | | | |
| | Totals | | 20-55 | 6-29 | 8-15 | 6 | 22 | 28 | 16 | 54 | 12 | 12 | 0 | 3 | 200 |

Rebounds

Officials: Tyler Kumpf, Steve Honacki, Brian McNutt Technical fouls: Iowa-None. Northern Iowa-None. Attendance: 12236

2018 Hy-Vee Classic AP Rankings: UI #22 Fouled Out: none

| Score by periods | 1st | 2nd | Total |
|------------------|-----|-----|-------|
| Iowa | 39 | 38 | 77 |
| Northern Iowa | 18 | 36 | 54 |

Game 11 - Iowa 78, Western Carolina 60

Official Basketball Box Score -- Game Totals -- Final Statistics Western Carolina vs Iowa

12/18/18 8:07 p.m. at Carver-Hawkeye Arena - Iowa City, IA

Western Carolina 60 • 3-10, 0-1

| | | Total | 3-Ptr | | Rel | ooun | ıds | | | | | | | |
|----|----------------|--------|--------|--------|-----|------|-----|----|----|----|----|-----|-----|-----|
| ## | Player | FG-FGA | FG-FGA | FT-FTA | Off | Def | Tot | PF | TP | Α | TO | Blk | Stl | Min |
| 04 | Carlos Dotson | 5-11 | 0-0 | 0-1 | 0 | 8 | 8 | 5 | 10 | 0 | 6 | 0 | 0 | 30 |
| 12 | Marc Gosselin | 5-7 | 2-4 | 5-6 | 5 | 1 | 6 | 3 | 17 | 0 | 3 | 0 | 1 | 29 |
| 33 | Onno Steger | 1-3 | 1-2 | 0-0 | 1 | 3 | 4 | 2 | 3 | 3 | 5 | 0 | 1 | 27 |
| 02 | Matt Halvorsen | 5-9 | 2-6 | 4-4 | 0 | 2 | 2 | 3 | 16 | 3 | 3 | 0 | 1 | 34 |
| 14 | Kameron Gibson | 5-8 | 2-2 | 0-2 | 0 | 2 | 2 | 3 | 12 | 2 | 1 | 0 | 0 | 29 |
| 03 | Jason McMillan | 0-1 | 0-1 | 0-0 | 0 | 1 | 1 | 2 | 0 | 1 | 2 | 0 | 1 | 14 |
| 05 | D.J. Myers | 0-1 | 0-0 | 0-0 | 0 | 4 | 4 | 2 | 0 | 0 | 1 | 0 | 0 | 13 |
| 15 | Josh Cottrell | 0-1 | 0-1 | 2-3 | 0 | 0 | 0 | 2 | 2 | 1 | 0 | 0 | 0 | 8 |
| 21 | Marcus Thomas | 0-1 | 0-0 | 0-0 | 0 | 0 | 0 | 1 | 0 | 1 | 1 | 0 | 0 | 7 |
| 44 | Adam Sledd | 0-1 | 0-0 | 0-2 | 0 | 0 | 0 | 1 | 0 | 0 | 1 | 0 | 0 | 9 |
| | Team | | | | 1 | 2 | 3 | | | | 3 | | | |
| | Totals | 21-43 | 7-16 | 11-18 | 7 | 23 | 30 | 24 | 60 | 11 | 26 | 0 | 4 | 200 |

FG % 1st Half: 11-17 64.7% 2nd half: 10-26 38.5% Game: 21-43 48.8% 3FG % 1st Half: 46 65.7% 2nd half: 3-10 30.0% Game: 7-16 43.8% FT % 1st Half: 3-7 42.9% 2nd half: 8-11 72.7% Game: 11-18 61.1%

Deadball Rebounds

Iowa 78 • 9-2, 0-2

| 10 | wa 70 + 3-2, 0-2 | | | | | | | | | | | | | | |
|----|------------------|---|--------|--------|--------|-----|------|-----|----|----|----|----|-----|-----|-----|
| | | | Total | 3-Ptr | | Rel | ooun | ds | | | | | | | |
| ## | Player | | FG-FGA | FG-FGA | FT-FTA | Off | Def | Tot | PF | TP | Α | TO | Blk | Stl | Min |
| 55 | Luka Garza | f | 5-9 | 1-3 | 4-5 | 2 | 4 | 6 | 3 | 15 | 0 | 0 | 0 | 2 | 22 |
| 25 | Tyler Cook | С | 6-12 | 0-0 | 6-8 | 2 | 3 | 5 | 2 | 18 | 2 | 4 | 1 | 2 | 33 |
| 03 | Jordan Bohannon | g | 1-4 | 1-3 | 1-2 | 0 | 1 | 1 | 1 | 4 | 1 | 1 | 0 | 0 | 26 |
| 04 | Isaiah Moss | g | 3-8 | 1-4 | 2-2 | 0 | 0 | 0 | 3 | 9 | 4 | 1 | 2 | 0 | 24 |
| 10 | Joe Wieskamp | g | 3-6 | 1-3 | 3-3 | 1 | 1 | 2 | 1 | 10 | 0 | 0 | 0 | 1 | 18 |
| 00 | Michael Baer | | 0-0 | 0-0 | 0-0 | 0 | 0 | 0 | 0 | 0 | 0 | 0 | 0 | 0 | 1 |
| 01 | Maishe Dailey | | 1-3 | 0-2 | 2-4 | 0 | 0 | 0 | 0 | 4 | 1 | 1 | 0 | 0 | 16 |
| 13 | Austin Ash | | 0-1 | 0-0 | 0-0 | 0 | 0 | 0 | 0 | 0 | 0 | 0 | 0 | 0 | 1 |
| 15 | Ryan Kriener | | 2-3 | 0-1 | 1-1 | 0 | 4 | 4 | 2 | 5 | 1 | 1 | 1 | 1 | 12 |
| 24 | Nicolas Hobbs | | 0-0 | 0-0 | 0-0 | 0 | 0 | 0 | 0 | 0 | 0 | 0 | 0 | 0 | 0+ |
| 30 | Connor McCaffery | | 1-1 | 0-0 | 7-10 | 0 | 3 | 3 | 0 | 9 | 5 | 2 | 0 | 1 | 23 |
| 51 | Nicholas Baer | | 1-2 | 1-2 | 1-2 | 1 | 1 | 2 | 1 | 4 | 1 | 0 | 4 | 3 | 24 |
| | Team | | | | | 2 | 1 | 3 | | | | | | | |
| | Totals | | 23-49 | 5-18 | 27-37 | 8 | 18 | 26 | 13 | 78 | 15 | 10 | 8 | 10 | 200 |

FG % 1st Half: 16-28 57.1% 2nd half: 7-21 33.3% Game: 23-49 46.9% 3FG % 1st Half: 4-8 50.0% 2nd half: 1-10 10.0% Game: 51-8 27.8% FT % 1st Half: 12-15 80.0% 2nd half: 15-22 68.2% Game: 27-37 73.0%

Deadball Rebounds

Officials: Brian Dorsey, Kelly Pfeifer, Larry Scirotto Technical fouls: Western Carolina-None. Iowa-None. Attendance: 9642

| Score by periods | 1st | 2nd | Total |
|------------------|-----|-----|-------|
| Western Carolina | 29 | 31 | 60 |
| Iowa | 48 | 30 | 78 |

Off 2nd Fast T/O Chance Break Bench 7 12 7 2 28 10 19 22

Game 12 - Iowa 110, Savannah State 64

Official Basketball Box Score -- Game Totals -- Final Statistics Savannah State vs Iowa 12/22/18 12:00 p.m. at Carver-Hawkeye Arena - Iowa City, IA

Savannah State 64 • 3-11

| | | | Total | 3-Ptr | | Rel | ooun | ds . | | | | | | | |
|----|----------------------|---|--------|--------|--------|-----|------|------|----|----|----|----|-----|-----|-----|
| ## | Player | | FG-FGA | FG-FGA | FT-FTA | Off | Def | Tot | PF | TP | Α | TO | Blk | Stl | Min |
| 00 | Tyrel Harper | f | 3-7 | 0-3 | 1-3 | 0 | 7 | 7 | 3 | 7 | 8 | 4 | 0 | 1 | 34 |
| 01 | Zaquavian "Qua" Smit | g | 1-10 | 1-6 | 0-0 | 1 | 0 | 1 | 0 | 3 | 1 | 1 | 0 | 1 | 30 |
| 03 | Zach Sellers | g | 7-17 | 4-8 | 0-0 | 0 | 2 | 2 | 2 | 18 | 4 | 2 | 0 | 1 | 35 |
| 10 | Adam Saeed | g | 2-3 | 0-0 | 1-2 | 0 | 0 | 0 | 3 | 5 | 0 | 1 | 0 | 0 | 17 |
| 11 | Jaquan Dotson | g | 5-14 | 2-9 | 1-1 | 5 | 9 | 14 | 3 | 13 | 2 | 4 | 1 | 0 | 38 |
| 02 | Collins Joseph | | 2-5 | 2-4 | 2-3 | 0 | 1 | 1 | 1 | 8 | 1 | 3 | 0 | 0 | 18 |
| 04 | John Grant Jr. | | 0-3 | 0-2 | 0-0 | 1 | 1 | 2 | 1 | 0 | 0 | 0 | 0 | 0 | 8 |
| 05 | Romani Hansen | | 5-9 | 0-1 | 0-0 | 3 | 5 | 8 | 4 | 10 | 0 | 1 | 0 | 0 | 20 |
| | Team | | | | | 0 | 1 | 1 | | | | | | | |
| | Totals | | 25-68 | 9-33 | 5-9 | 10 | 26 | 36 | 17 | 64 | 16 | 16 | 1 | 3 | 200 |

FG % 1st Half: 10-35 28.6% 2nd half: 15-33 45.5% 3FG % 1st Half: 5-18 27.8% 2nd half: 4-15 26.7% FT % 1st Half: 3-6 50.0% 2nd half: 2-3 66.7% Game: 25-68 36.8% Game: 9-33 27.3% Game: 5-9 55.6%

Total 3-Ptr

Iowa 110 • 10-2

| ## | Player | FG-FGA | FG-FGA | FT-FTA | Off | Def | Tot | PF | TP | Α | TO | Blk | Stl | Min |
|----|-----------------|--------|--------|--------|-----|-----|-----|----|-----|----|----|-----|-----|-----|
| 51 | Nicholas Baer | 1-2 | 0-0 | 2-2 | 0 | 5 | 5 | 1 | 4 | 3 | 0 | 1 | 1 | 17 |
| 25 | Tyler Cook | 6-8 | 0-0 | 4-6 | 3 | 2 | 5 | 1 | 16 | 4 | 1 | 0 | 1 | 18 |
| 03 | Jordan Bohannon | 6-14 | 6-14 | 0-0 | 0 | 3 | 3 | 1 | 18 | 4 | 0 | 0 | 0 | 26 |
| 04 | Isaiah Moss | 6-10 | 2-5 | 1-2 | 1 | 3 | 4 | 2 | 15 | 6 | 1 | 1 | 1 | 25 |
| 10 | Joe Wieskamp | 8-10 | 5-7 | 3-4 | 1 | 3 | 4 | 0 | 24 | 1 | 0 | 0 | 1 | 19 |
| 00 | Michael Baer | 1-1 | 1-1 | 0-0 | 1 | 1 | 2 | 0 | 3 | 0 | 1 | 0 | 0 | 7 |
| 01 | Maishe Dailey | 1-6 | 1-5 | 1-2 | 0 | 5 | 5 | 0 | 4 | 2 | 0 | 0 | 0 | 24 |
| 13 | Austin Ash | 3-9 | 3-8 | 0-0 | 0 | 1 | 1 | 0 | 9 | 2 | 0 | 0 | 1 | 19 |
| 15 | Ryan Kriener | 1-2 | 0-0 | 0-1 | 1 | 8 | 9 | 3 | 2 | 4 | 1 | 0 | 1 | 18 |
| 20 | Riley Till | 4-5 | 0-0 | 2-5 | 1 | 2 | 3 | 2 | 10 | 2 | 1 | 0 | 2 | 20 |
| 24 | Nicolas Hobbs | 2-3 | 1-2 | 0-0 | 0 | 1 | 1 | 0 | 5 | 2 | 1 | 0 | 0 | 7 |
| | Team | | | | 2 | 1 | 3 | | | | | | | |
| | Totals | 39-70 | 19-42 | 13-22 | 10 | 35 | 45 | 10 | 110 | 30 | 6 | 2 | 8 | 200 |

Rebounds

FG % 1st Half: 20-37 54.1% 2nd half: 19-33 57.6% Game: 39-70 55.7% 3FG % 1st Half: 9-21 42.9% 2nd half: 10-21 47.6% Game: 19-42 45.2% FT % 1st Half: 9-14 64.3% 2nd half: 4-8 50.0% Game: 13-22 59.1%

Officials: Luke Schumer,Brian McNutt,Lewis Garrisor Technical fouls: Savannah State-None. Iowa-None. Attendance: 13444

Score by periods
 1st
 2nd
 Total

 28
 36
 64

 58
 52
 110

Last FG - SSU 2nd-00:16, IOWA 2nd-00:29. Largest lead - SSU None, IOWA by 51 2nd-07:51. SSU led for 00:00. IOWA led for 39:42. Game was tied for 00:18.

Score tied - 0 times. Lead changed - 0 times.







Game 13 - Iowa 72, Bryant 67

Official Basketball Box Score -- Game Totals -- Final Statistics

12/29/18 7:05 p.m. at Carver-Hawkeye Arena - Iowa City, IA

Bryant 67 • 3-8

| | | | Total | 3-Ptr | | Rel | ooun | ds | | | | | | | |
|----|------------------|---|--------|--------|--------|-----|------|-----|----|----|----|----|-----|-----|-----|
| ## | Player | | FG-FGA | FG-FGA | FT-FTA | Off | Def | Tot | PF | TP | Α | TO | Blk | Stl | Min |
| 54 | Sabastian Townes | f | 2-7 | 0-1 | 1-2 | 4 | 1 | 5 | 5 | 5 | 2 | 0 | 0 | 0 | 24 |
| 03 | Byron Hawkins | g | 2-4 | 1-1 | 2-2 | 0 | 7 | 7 | 4 | 7 | 1 | 3 | 0 | 1 | 34 |
| 10 | Taylor McHugh | g | 1-4 | 0-2 | 0-1 | 1 | 3 | 4 | 0 | 2 | 1 | 1 | 0 | 1 | 24 |
| 11 | Adam Grant | g | 9-20 | 5-12 | 0-0 | 2 | 0 | 2 | 2 | 23 | 1 | 0 | 0 | 1 | 38 |
| 21 | Tanner Johnson | g | 5-10 | 4-9 | 2-3 | 1 | 4 | 5 | 4 | 16 | 1 | 0 | 0 | 0 | 36 |
| 02 | Brandon Carroll | | 0-0 | 0-0 | 0-0 | 1 | 0 | 1 | 2 | 0 | 0 | 1 | 0 | 0 | 4 |
| 22 | Joe Kasperzyk | | 6-12 | 0-1 | 1-2 | 1 | 3 | 4 | 2 | 13 | 2 | 5 | 0 | 0 | 25 |
| 25 | Patrick Harding | | 0-1 | 0-0 | 1-2 | 1 | 1 | 2 | 4 | 1 | 2 | 0 | 0 | 0 | 15 |
| | Team | | | | | 2 | 0 | 2 | | | | 3 | | | |
| | Totals | | 25-58 | 10-26 | 7-12 | 13 | 19 | 32 | 23 | 67 | 10 | 13 | 0 | 3 | 200 |

FG % 1st Half: 13-28 46.4% 2nd half: 12-30 40.0% Game: 25-58 43.1% 3FG % 1st Half: 6-14 42.9% 2nd half: 4-12 33.3% Game: 10-26 38.5% FT% 1st Half: 2-5 40.0% 2nd half: 5-7 71.4% Game: 7-12 58.5% Deadball Rebounds

| | | | Total | 3-Ptr | | Rel | ooun | ds | | | | | | | |
|----|------------------|---|--------|--------|--------|-----|------|-----|----|----|----|----|-----|-----|-----|
| ## | Player | | FG-FGA | FG-FGA | FT-FTA | Off | Def | Tot | PF | TP | Α | TO | Blk | Stl | Min |
| 51 | Nicholas Baer | f | 4-9 | 2-4 | 2-4 | 0 | 4 | 4 | 1 | 12 | 2 | 0 | 5 | 2 | 34 |
| 25 | Tyler Cook | С | 5-8 | 0-0 | 9-13 | 6 | 6 | 12 | 2 | 19 | 6 | 4 | 1 | 0 | 40 |
| 03 | Jordan Bohannon | g | 5-12 | 5-12 | 2-2 | 0 | 2 | 2 | 2 | 17 | 2 | 0 | 0 | 1 | 38 |
| 04 | Isaiah Moss | g | 3-7 | 1-3 | 0-0 | 0 | 4 | 4 | 2 | 7 | 2 | 1 | 0 | 1 | 26 |
| 10 | Joe Wieskamp | g | 3-7 | 1-5 | 3-6 | 3 | 2 | 5 | 3 | 10 | 1 | 2 | 0 | 0 | 27 |
| 01 | Maishe Dailey | | 1-3 | 0-1 | 0-0 | 0 | 3 | 3 | 0 | 2 | 1 | 0 | 0 | 1 | 20 |
| 15 | Ryan Kriener | | 0-0 | 0-0 | 2-2 | 0 | 1 | 1 | 0 | 2 | 0 | 1 | 0 | 0 | 3 |
| 30 | Connor McCaffery | | 0-0 | 0-0 | 3-4 | 0 | 0 | 0 | 3 | 3 | 2 | 1 | 1 | 1 | 12 |
| | Team | | | | | 0 | 1 | 1 | | | | | | | |
| | Totals | | 21-46 | 9-25 | 21-31 | 9 | 23 | 32 | 13 | 72 | 16 | 9 | 7 | 6 | 200 |

FG % 1st Half: 13-27 48.1% 2nd half: 8-19 42.1% Game: 21-46 45.7% 3FG % 1st Half: 5-14 35.7% 2nd half: 4-11 36.4% Game: 9-25 36.0% FT % 1st Half: 12-14 85.7% 2nd half: 9-17 52.9% Game: 21-31 67.7% Deadball Rebounds

Officials: Rob Sneddon,Bill McCarthy,Rob Kueneman Technical fouls: Bryant-None. Iowa-None. Attendance: 13726

| Score by periods | 1st | 2nd | Total |
|------------------|-----|-----|-------|
| Bryant | 34 | 33 | 67 |
| Iowa | 43 | 29 | 72 |

Last FG - BRY 2nd-03:08, IOWA 2nd-02:23. Largest lead - BRY by 3 1st-19:10, IOWA by 12 1st-03:28. BRY led for 00:49. IOWA led for 33:49. Game was tied for 05:22.

Game 14 - Purdue 86, Iowa 70

Official Basketball Box Score -- Game Totals -- Final Statistics 01/03/19 7:00 p.m. at Mackey Arena - West Lafayette, IN

Towa 70 • 11-3, 0-3

| | | | Total | 3-Ptr | | Rel | ooun | ds | | | | | | | |
|----|------------------|---|--------|--------|--------|-----|------|-----|----|----|----|----|-----|-----|-----|
| ## | Player | | FG-FGA | FG-FGA | FT-FTA | Off | Def | Tot | PF | TP | Α | TO | Blk | Stl | Min |
| 51 | Nicholas Baer | f | 2-4 | 1-3 | 1-2 | 0 | 3 | 3 | 2 | 6 | 2 | 0 | 2 | 1 | 26 |
| 25 | Tyler Cook | С | 9-16 | 0-0 | 6-7 | 3 | 3 | 6 | 3 | 24 | 0 | 2 | 2 | 0 | 33 |
| 03 | Jordan Bohannon | g | 2-5 | 1-3 | 3-4 | 1 | 2 | 3 | 0 | 8 | 5 | 3 | 0 | 1 | 33 |
| 04 | Isaiah Moss | g | 5-9 | 1-3 | 2-2 | 0 | 0 | 0 | 2 | 13 | 2 | 3 | 0 | 0 | 31 |
| 10 | Joe Wieskamp | g | 3-8 | 3-6 | 0-0 | 2 | 2 | 4 | 1 | 9 | 0 | 0 | 0 | 0 | 28 |
| 01 | Maishe Dailey | | 0-2 | 0-1 | 0-0 | 0 | 1 | 1 | 2 | 0 | 1 | 1 | 0 | 0 | 12 |
| 15 | Ryan Kriener | | 3-3 | 0-0 | 4-4 | 0 | 3 | 3 | 2 | 10 | 2 | 4 | 0 | 1 | 17 |
| 20 | Riley Till | | 0-0 | 0-0 | 0-0 | 0 | 0 | 0 | 3 | 0 | 0 | 0 | 0 | 0 | 2 |
| 30 | Connor McCaffery | | 0-3 | 0-1 | 0-0 | 1 | 2 | 3 | 0 | 0 | 3 | 1 | 0 | 0 | 18 |
| | Team | | | | | 0 | 2 | 2 | | | | | | | |
| | Totals | | 24-50 | 6-17 | 16-19 | 7 | 18 | 25 | 15 | 70 | 15 | 14 | 4 | 3 | 200 |

FG % 1st Half: 11-25 44.0% 2nd half: 13-25 52.0% 3FG % 1st Half: 6-10 60.0% 2nd half: 0-7 0.0% FT % 1st Half: 7-8 87.5% 2nd half: 9-11 81.8% Game: 24-50 48.0% Game: 6-17 35.3% Game: 16-19 84.2%

Total 3-Ptr

Purdue 86 • 9-5, 2-1

| ## | Player | FG-FGA | FG-FGA | FT-FTA | Off | Def | Tot | PF | TP | Α | TO | Blk | Stl | Min |
|----|------------------|--------|--------|--------|-----|-----|-----|----|----|----|----|-----|-----|-----|
| 12 | Evan Boudreaux f | 4-7 | 0-0 | 0-0 | 2 | 3 | 5 | 2 | 8 | 1 | 0 | 0 | 0 | 19 |
| 24 | Grady Eifert f | 1-2 | 1-1 | 0-0 | 2 | 2 | 4 | 3 | 3 | 4 | 0 | 0 | 0 | 25 |
| 03 | Carsen Edwards g | 8-17 | 3-9 | 2-2 | 0 | 5 | 5 | 1 | 21 | 2 | 1 | 0 | 1 | 29 |
| 14 | Ryan Cline g | 2-6 | 2-4 | 0-0 | 0 | 0 | 0 | 3 | 6 | 6 | 0 | 0 | 0 | 34 |
| 20 | Nojel Eastern g | 4-7 | 0-0 | 1-2 | 2 | 1 | 3 | 2 | 9 | 4 | 3 | 0 | 0 | 21 |
| 01 | Aaron Wheeler | 4-5 | 2-2 | 0-0 | 0 | 1 | 1 | 1 | 10 | 1 | 0 | 1 | 0 | 15 |
| 02 | Eric Hunter Jr. | 2-6 | 0-4 | 2-2 | 0 | 1 | 1 | 2 | 6 | 1 | 2 | 0 | 1 | 19 |
| 32 | Matt Haarms | 4-6 | 0-1 | 6-6 | 2 | 3 | 5 | 2 | 14 | 1 | 0 | 2 | 0 | 15 |
| 50 | Trevion Williams | 2-2 | 0-0 | 0-0 | 1 | 0 | 1 | 1 | 4 | 0 | 0 | 0 | 0 | 5 |
| 55 | Sasha Stefanovic | 2-4 | 1-3 | 0-0 | 0 | 1 | 1 | 1 | 5 | 2 | 1 | 0 | 2 | 18 |
| | Team | | | | 0 | 2 | 2 | | | | | | | |
| | Totals | 33-62 | 9-24 | 11-12 | 9 | 19 | 28 | 18 | 86 | 22 | 7 | 3 | 4 | 200 |

FG % 1st Half: 19-30 63.3% 2nd half: 14-32 43.8% Game: 33-62 53.2% 3FG % 1st Half: 5-10 50.0% 2nd half: 4-14 28.6% Game: 9-24 37.5% FT% 1st Half: 9-10 90.0% 2nd half: 2-2 10.0.0 Game i1-12 91.75%

Officials: Brian Dorsey, Bill Ek, D.J. Carstensen Technical fouls: Iowa-None. Purdue-None. Attendance: 13701

| Score by periods | 1st | 2nd | Total |
|------------------|-----|-----|-------|
| Iowa | 35 | 35 | 70 |
| Purdue | 52 | 34 | 86 |

Last FG - IOWA 2nd-01:39, PUR 2nd-02:29. Largest lead - IOWA by 1 1st-14:37, PUR by 26 2nd-07:36. IOWA led for 01:34. PUR led for 37:19. Game was tied for 01:07.

In Paint 30 42 Off 2nd Fast T/O Chance Break Bench 4 11 2 10 23 9 10 39

Game 15 - Iowa 93, Nebraska 84

Official Basketball Box Score -- Game Totals -- Final Statistics

01/06/19 4:31 p.m. at Carver-Hawkeye Arena - Iowa City, IA

Total 3-Dtr

Nebraska 84 • 11-4, 1-3

| | | | TOLAI | 3-PU | | . Rei | Journ | ius . | | | | | | | |
|----|----------------------|---|--------|--------|--------|-------|-------|-------|----|----|----|----|-----|-----|-----|
| ## | Player | | FG-FGA | FG-FGA | FT-FTA | Off | Def | Tot | PF | TP | Α | то | Blk | Stl | Min |
| 14 | Isaac Copeland | f | 8-16 | 1-4 | 7-8 | 4 | 2 | 6 | 4 | 24 | 2 | 0 | 1 | 2 | 30 |
| 15 | Isaiah Roby | f | 8-10 | 1-1 | 0-0 | 2 | 7 | 9 | 4 | 17 | 0 | 0 | 1 | 0 | 23 |
| 00 | James Palmer | g | 6-15 | 0-5 | 8-11 | 0 | 2 | 2 | 3 | 20 | 4 | 5 | 0 | 3 | 39 |
| 05 | Glynn Watson Jr. | g | 3-10 | 0-5 | 0-0 | 0 | 2 | 2 | 4 | 6 | 5 | 1 | 0 | 1 | 30 |
| 12 | Thomas Allen | g | 3-8 | 1-4 | 3-4 | 2 | 2 | 4 | 2 | 10 | 4 | 1 | 0 | 1 | 35 |
| 20 | Tanner Borchardt | | 0-0 | 0-0 | 0-0 | 0 | 0 | 0 | 4 | 0 | 0 | 0 | 1 | 0 | 14 |
| 25 | Nana Akenten | | 2-6 | 1-4 | 2-3 | 0 | 5 | 5 | 3 | 7 | 1 | 0 | 0 | 1 | 21 |
| 34 | Thorir Thorbjarnarso | | 0-0 | 0-0 | 0-0 | 0 | 0 | 0 | 0 | 0 | 0 | 0 | 0 | 0 | 0+ |
| 45 | Brady Heiman | | 0-0 | 0-0 | 0-0 | 0 | 0 | 0 | 1 | 0 | 1 | 0 | 0 | 0 | 8 |
| | Team | | | | | 1 | 2 | 3 | | | | 1 | | | |
| | Totals | | 30-65 | 4-23 | 20-26 | 9 | 22 | 31 | 25 | 84 | 17 | 8 | 3 | 8 | 200 |

Deadball Rebounds

Deadball Rebounds

Iowa 93 • 12-3, 1-3

| | | lotal | 3-Ptr | | Rei | ooun | ıds | | | | | | | |
|----|-------------------|--------|--------|--------|-----|------|-----|----|----|----|----|-----|-----|-----|
| ## | Player | FG-FGA | FG-FGA | FT-FTA | Off | Def | Tot | PF | TP | Α | TO | Blk | Stl | Min |
| 15 | Ryan Kriener f | 5-8 | 1-1 | 3-3 | 1 | 2 | 3 | 4 | 14 | 1 | 0 | 3 | 0 | 26 |
| 25 | Tyler Cook c | 4-6 | 0-0 | 8-9 | 2 | 5 | 7 | 4 | 16 | 1 | 5 | 0 | 1 | 30 |
| 03 | Jordan Bohannon g | 5-11 | 5-8 | 10-10 | 0 | 3 | 3 | 2 | 25 | 5 | 2 | 0 | 0 | 35 |
| 04 | Isaiah Moss g | 3-10 | 1-4 | 5-6 | 3 | 7 | 10 | 0 | 12 | 5 | 1 | 1 | 1 | 31 |
| 10 | Joe Wieskamp g | 4-10 | 2-4 | 0-0 | 3 | 4 | 7 | 1 | 10 | 2 | 1 | 1 | 0 | 29 |
| 01 | Maishe Dailey | 2-3 | 0-1 | 0-0 | 0 | 2 | 2 | 2 | 4 | 0 | 2 | 0 | 0 | 13 |
| 20 | Riley Till | 0-0 | 0-0 | 0-0 | 0 | 0 | 0 | 1 | 0 | 0 | 0 | 0 | 0 | 0+ |
| 30 | Connor McCaffery | 0-1 | 0-0 | 0-0 | 1 | 2 | 3 | 4 | 0 | 1 | 1 | 0 | 0 | 12 |
| 51 | Nicholas Baer | 1-4 | 1-3 | 1-2 | 0 | 1 | 1 | 2 | 4 | 0 | 0 | 1 | 4 | 14 |
| 55 | Luka Garza | 3-6 | 0-1 | 2-2 | 1 | 1 | 2 | 2 | 8 | 1 | 1 | 0 | 0 | 10 |
| | Team | | | | 1 | 1 | 2 | | | | | | | |
| | Totals | 27-59 | 10-22 | 29-32 | 12 | 28 | 40 | 22 | 93 | 16 | 13 | 6 | 6 | 200 |

FG % 1st Half: 15-32 46.9% 2nd half: 12-27 44.4% Game: 27-59 45.8% 3FG % 1st Half: 4-9 44.4% 2nd half: 6-13 46.2% Game: 10-22 45.5% FT % 1st Half: 10-11 90.9% 2nd half: 19-21 90.5% Game: 29-32 90.6%

Officials: Earl Walton,Bill Ek,Larry Scirotto Technical fouls: Nebraska-None. Iowa-None. Attendance: 11782

| Score by periods | 1st | 2nd | Total |
|------------------|-----|-----|-------|
| Nebraska | 40 | 44 | 84 |
| Iowa | 44 | 49 | 93 |

Last FG - NEB 2nd-00:07, IOWA 2nd-02:03. Largest lead - NEB by 4 1st-14:48, IOWA by 11 2nd-13:14. NEB led for 05:34. IOWA led for 33:11. Game was tied for 01:15.

| | In | Off | 2nd | Fast | |
|--------|-------|-----|--------|-------|-------|
| Points | Paint | T/O | Chance | Break | Bench |
| NEB | 46 | 19 | 9 | 16 | 7 |
| IOWA | 34 | 7 | 18 | 29 | 16 |
| | | | | | |

Score tied - 2 times. Lead changed - 10 times.

Game 16 - Iowa 73, Northwestern 63

Official Basketball Box Score -- Game Totals -- Final Statistics Iowa vs Northwestern 01/09/19 8:12 p.m. at Carver-Hawkeye Arena - Iowa City, IA

Iowa 73 • 13-3, 2-3

| | lotai | . 3-Ptr | | . Kei | oour | ıas į | | | | | | | |
|------------------|------------------------------------------------------------------------------------------------------------------------------------------------------|----------------------------------------------------------------------------------------------------------------------------------------------------------------------------------------------------------------------------------------------------------------------------------------------------------------------------------------------------------|-------------------------------------------------------------------------------------------------------------------------------------------------------------------------------------------------------------------------------------------------------------------------------------------------------------------------------------------------------------------------------------------------------------------------------------------------------------------------------------------------------------------------------|--------------------------------------------------------------------------------------------------------------------------------------------------------------------------------------------------------------------------------------------------------------------------------------------------------------------------------------------------------------------------------------------------------------------------------------------------------------------------------------------------------------------------------------------------------------------------------------------------------------------------------------------------------------------------------------------------------|-----------------------------------------------------------------------------------------------------------------------------------------------------------------------------------------------------------------------------------------------------------------------------------------------------------------------------------------------------------------------------------------------------------------------------------------------------------------------------------------------------------------------------------------------------------------------------------------------------------------------------------------------------------------------------------------------------------------------------------------------------------------------------|------------------------------------------------------------------------------------------------------------------------------------------------------------------------------------------------------------------------------------------------------------------------------------------------------------------------------------------------------------------------------------------------------------------------------------------------------------------------------------------------------------------------------------------------------------------------------------------------------------------------------------------------------------------------------------------------------------------------------------------------------------------------------------------------------------------------------------------------------------------|-----------------------------------------------------------------------------------------------------------------------------------------------------------------------------------------------------------------------------------------------------------------------------------------------------------------------------------------------------------------------------------------------------------------------------------------------------------------------------------------------------------------------------------------------------------------------------------------------------------------------------------------------------------------------------------------------------------------------------------------------------------------------------------------------------------------------------------------------------------------------------------------------------------------------------------------------------------------------------------------------------------------------------------------------------------------------------------------------------------------|-------------------------------------------------------------------------------------------------------------------------------------------------------------------------------------------------------------------------------------------------------------------------------------------------------------------------------------------------------------------------------------------------------------------------------------------------------------------------------------------------------------------------------------------------------------------------------------------------------------------------------------------------------------------------------------------------------------------------------------------------------------------------------------------------------------------------------------------------------------------------------------------------------------------------------------------------------------------------------------------------------------------------------------------------------------------------------------------------------------------|---------------------------------------------------------------------------------------------------------------------------------------------------------------------------------------------------------------------------------------------------------------------------------------------------------------------------------------------------------------------------------------------------------------------------------------------------------------------------------------------------------------------------------------------------------------------------------------------------------------------------------------------------------------------------------------------------------------------------------------------------------------------------------------------------------------------------------------------------------------------------------------------------------------------------------------------------------------------------------------------------------------------------------------------------------------------------------------------------------------------|--------------------------------------------------------------------------------------------------------------------------------------------------------------------------------------------------------------------------------------------------------------------------------------------------------------------------------------------------------------------------------------------------------------------------------------------------------------------------------------------------------------------------------------------------------------------------------------------------------------------------------------------------------------------------------------------------------------------------------------------------------------------------------------------------------------------------------------------------------------------------------------------------------------------------------------------------------------------------------------------------------------------------------------------------------------------------------------------------------------------------------------------------------------------------------------------------------------------------------------------------------------------------------------------------------------------------------------------------------------------------------------------------------------------------------------------------------------------------------------------------------------------------------------------------------------------------------------------------------------------------------------------------------------------------------------------------------------------------------------------------------------------------------------------------------------------------------------------------------------------------------------------------------------------------------------------------------------------------------------------------------------------------------------------------------------------------------------------------------------------------------------------------------------------------------------------------------------------------------------------------------------------------------------------------------------------------------------------------------------------------------------------------------------------------------------------------------------------------------------------------------------------------------------------------------------------------------------------------------------------------------------------------------------------------------------------------------------------------------------------------------------------------------------------------------------------------------------------------------------------------------------------------------------------------------------------------------------------------------------------------------------------------------------------------------------------------------------------------------------------------------------------------------------------------------------------------------------------------------------------------------------------------------------------------------------------------------------------------------------------------------------------------------------------------------------------------------------------------------------------------------------------------------------------------------------------------------------------------------------------------------------------------------------------------------------------------------------------------------------------------------------------------------------------------------------------------------------------------------------------------------------------------------------------------------------------------------------------------------------------------------------------------------------------------------------------------------------------------------------------------------------------------------------------------------------------------------------------------------------------------------------------------------------------------------------------------------------------------------------------------------------------------------------|-----------------------------------------------------------------------------------------------------------------------------------------------------------------------------------------------------------------------------------------------------------------------------------------------------------------------------------------------------------------------------------------------------------------------------------------------------------------------------------------------------------------------------------------------------------------------------------------------------------------------------------------------------------------------------------------------------------------------------------------------------------------------------------------------------------------------------------------------------------------------------------------------------------------------------------------------------------------------------------------------------------------------------------------------------------------------------------------------------------------------|------------------------------------------------------------------------------------------------------------------------------------------------------------------------------------------------------------------------------------------------------------------------------------------------------------------------------------------------------------------------------------------------------------------------------------------------------------------------------------------------------------------------------------------------------------------------------------------------------------------------------------------------------------------------------------------------------------------------------------------------------------------------------------------------------------------------------------------------------------------------------------------------------------------------------------------------------------------------------------------------------------------------------------------------------------------------------------------------------------------------------------------------------------------------------------------------------------------------------------------------------------------------------------------------------------------------------------------------------------------------------------------------------------------------------------------------------------------------------------------------------------------------------------------------------------------------------------------------------------------------------------------------------------------------------------------------------------------------------------------------------------------------------------------------------------------------------------------------------------------------------------------------------------------------------------------------------------------------------------------------------------------------------------------------------------------------------------------------------------------------------|---------------------------------------------------------------------------------------------------------------------------------------------------------------------------------------------------------------------------------------------------------------------------------------------------------------------------------------------------------------------------------------------------------------------------------------------------------------------------------------------------------------------------------------------------------------------------------------------------------------------------------------------------------------------------------------------------------------------------------------------------------------------------------------------------------------------------------------------------------------------------------------------------------------------------------------------------------------------|
| Player | FG-FGA | FG-FGA | FT-FTA | Off | Def | Tot | PF | TP | Α | TO | Blk | Stl | Min |
| Ryan Kriener f | 1-6 | 0-1 | 0-0 | 2 | 2 | 4 | 1 | 2 | 0 | 1 | 0 | 0 | 15 |
| Nicholas Baer f | 3-6 | 2-4 | 1-1 | 1 | 9 | 10 | 2 | 9 | 2 | 0 | 0 | 2 | 27 |
| Jordan Bohannon | 2-7 | 0-4 | 4-4 | 0 | 1 | 1 | 1 | 8 | 1 | 0 | 0 | 0 | 32 |
| Isaiah Moss | 5-12 | 0-0 | 2-4 | 2 | 2 | 4 | 2 | 12 | 4 | 1 | 0 | 1 | 34 |
| Joe Wieskamp | 7-11 | 2-5 | 3-5 | 2 | 5 | 7 | 2 | 19 | 1 | 1 | 0 | 1 | 32 |
| Maishe Dailey | 1-1 | 0-0 | 0-0 | 0 | 3 | 3 | 3 | 2 | 2 | 1 | 0 | 1 | 17 |
| Connor McCaffery | 2-6 | 0-0 | 1-1 | 0 | 2 | 2 | 1 | 5 | 4 | 1 | 0 | 1 | 18 |
| Luka Garza | 3-9 | 0-3 | 10-11 | 2 | 3 | 5 | 3 | 16 | 0 | 2 | 0 | 0 | 25 |
| Team | | | | 2 | 2 | 4 | | | | | | | |
| Totals | 24-58 | 4-17 | 21-26 | 11 | 29 | 40 | 15 | 73 | 14 | 7 | 0 | 6 | 200 |
| | Ryan Kriener f Nicholas Baer f Jordan Bohannon g Isaiah Moss g Joe Wieskamp g Maishe Dailey Connor McCaffery Luka Garza Team | Player FG-FGA Ryan Kriener f 1-6 Nicholas Baer f 3-6 Jordan Bohannon g 2-7 Isaiah Moss g 5-12 Joe Wieskamp g 7-11 Maishe Dailey 1-1 2-6 Luka Garza 3-9 3-9 | Player FG-FGA FG-FGA Ryan Kriener f 1-6 0-1 Nicholas Baer f 3-6 2-4 Jordan Bohannon g 2-7 0-4 Isaiah Moss g 5-12 0-0 Joe Wieskamp g 7-11 2-5 Maishe Dailey 1-1 0-0 Connor McCaffery 2-6 0-0 Luka Garza 3-9 0-3 Team 3-9 0-3 | Player FG-FGA FG-FGA FT-FTA Ryan Kriener f 1-6 0-1 0-0 Nicholas Baer f 3-6 2-4 1-1 Jordan Bohannon g 2-7 0-4 4-4 Isaiah Moss g 5-12 0-0 2-4 Joe Wieskamp g 7-11 2-5 3-5 Maishe Dailey 1-1 0-0 0-0 0-0 Connor McCaffery 2-6 0-0 1-1 1 Luka Garza 3-9 0-3 10-11 1 Team 3-9 0-3 10-11 1 | Player FG-FGA FG-FGA FT-FTA Off Ryan Kriener f 1-6 0-1 0-0 2 Nicholas Baer f 3-6 2-4 1-1 1 Jordan Bohannon g 2-7 0-4 4-4 0 Isaiah Moss g 5-12 0-0 2-4 2 Joe Wieskamp g 7-11 2-5 3-5 2 Maishe Dailey 1-1 0-0 0-0 0 Connor McCaffery 2-6 0-0 1-1 0 Luka Garza 3-9 0-3 10-11 2 Team 2-8 0-0 10-1 0 0 | Player FG-FGA FG-FGA FT-FTA Off Def Ryan Kriener f 1-6 0-1 0-0 2 2 Nicholas Baer f 3-6 2-4 1-1 1 9 Jordan Bohannon g 2-7 0-4 4-4 0 1 Isaiah Moss g 5-12 0-0 2-4 2 2 Joe Wieskamp g 7-11 2-5 3-5 2 5 Maishe Dailey 1-1 0-0 0-0 0 3 Connor McCaffery 2-6 0-0 1-1 0 2 Luka Garza 3-9 0-3 10-11 2 3 Team 3-9 0-3 10-11 2 3 | Player FG-FGA FG-FGA FT-FTA Off Def Tot Ryan Kriener f 1-6 0-1 0-0 2 2 4 Nicholas Baer f 3-6 2-4 1-1 1 9 10 1 1 1 9 1 1 1 1 1 1 1 1 1 1 1 1 1 1 1 1 1 2 2 4 4 4 0 1 1 1 1 2 2 4 4 4 4 2 2 4 4 4 4 2 2 4 4 4 2 2 4 4 4 4 2 2 4 4 4 4 2 2 4 4 4 4 4 4 2 2 4 4 4 4 4 4 4 4 1 1 | Player FG-FGA FG-FGA FT-FTA Off Def Tot PF Ryan Kriener f 1-6 0-1 0-0 2 2 4 1 Nicholas Baer f 3-6 2-4 1-1 1 9 10 2 Jordan Bohannon g 2-7 0-4 4-4 0 1 1 1 Isaiah Moss g 5-12 0-0 2-4 2 2 4 2 2 4 2 2 4 2 2 4 2 2 4 2 2 4 2 2 4 2 2 4 2 2 4 2 2 4 2 2 4 2 2 4 2 2 4 2 2 4 2 2 4 2 2 4 2 2 4 2 2 4 2 2 4 2 2 | Player FG-FGA FG-FGA FT-FTA Off Def Tot PF TP Ryan Kriener f 1-6 0-1 0-0 2 2 4 1 2 Nicholas Baer f 3-6 2-4 1-1 1 9 10 2 Jordan Bohannon g 2-7 0-4 4-4 0 1 1 1 8 Isaiah Moss g 5-12 0-0 2-4 2 2 4 2 1 1 8 Joe Wieskamp g 7-11 2-5 3-5 2 5 7 2 19 Maishe Dailey 1-1 0-0 0-0 0 3 3 3 3 2 2 1 5 1 5 1 5 1 5 1 5 1 5 1 5 2 2 1 5 1 5 2 2 1 5 | Player FG-FGA FG-FGA FT-FTA Off Def Tot PF TP A Ryan Kriener f 1-6 0-1 0-0 2 2 4 1 2 0 Nicholas Baer f 3-6 2-4 1-1 1 9 10 2 9 2 2 2 1 1 8 1 1 8 1 8 1 8 1 1 8 1 8 1 2 2 4 2 1 1 1 8 1 1 8 1 1 8 1 1 8 1 1 4 4 4 1 1 1 8 1 1 8 1 1 4 4 4 4 4 4 4 4 4 4 4 4 4 4 4 4 4 4 4 4 4 4 <t< td=""><td>Player FG-FGA FG-FGA FT-FTA Off Def Tot PF TP A TO Ryan Kriener f 1-6 0-1 0-0 2 2 4 1 2 0 1 2 2 4 1 2 0 2 2 4 1 1 9 2 0 2 0 1 1 1 8 1 0 Jordan Bohannon g 2-7 0-4 4-4 0 1 1 1 8 1 0 1 1 1 8 1 0 0 2 2 4 2 1 1 1 8 1 0 0 2 2 4 2 1 1 1 8 1 0 0 2 2 2 2 1 1 1 2 2 1 1 1 1 1 1 1 2 2</td><td>Player FG-FGA FG-FGA FT-FTA Off Def Tot PF TP A TO Blk Ryan Kriener f 1-6 0-1 0-0 2 2 4 1 2 0 1 0 Nicholas Baer f 3-6 2-4 1-1 1 9 10 2 9 2 0 0 Jordan Bohannon g 2-7 0-4 4-4 0 1 1 8 1 0 0 Isaiah Moss g 5-12 0-0 2-4 2 2 4 2 1 1 1 0 Joe Wieskamp g 7-11 2-5 3-5 2 5 7 2 19 1 1 0 Connor McCaffery 2-6 0-0 1-1 0 2 2 1 5 4 1 0 Luka Garza 3-9 0-3 10-11 2 2 1 5 4 1 0 0 <td< td=""><td>Player FG-FGA FG-FGA FT-FTA Off Def Tot PF TP A TO Blk Stl Stl Ryan Kriener f 1-6 0-1 0-0 2 2 4 1 2 0 1 0 0 1 0 0 Nicholas Baer f 3-6 2-4 1-1 1 9 10 2 9 2 0 0 2 0 2 2 0 0 2 2 Jordan Bohannon g 2-7 0-4 4-4 0 1 1 1 1 8 1 0 0 0 1 8 1 0 0 0 1 0 1 Isaiah Moss g 5-12 0-0 2-4 2 2 2 4 2 2 4 2 12 4 1 0 1 0 1 Joe Wieskamp g 7-11 2-5 3-5 2 5 7 2 19 1 1 1 0 1 1 0 1 Maishe Dailey 1-1 0-0 0-0 0 3 3 3 3 2 2 1 0 1 2 1 0 1 Connor McCaffery 2-6 0-0 1-1 0 2 2 1 5 5 4 1 0 1 2 2 4 5 5 7 0 0 Luka Garza 3-9 0-3 10-11 2 3 5 3 16 0 2 0 0 0 0 2 0 0 Team 2 2 2 4 0 0 0 0 0 0</td></td<></td></t<> | Player FG-FGA FG-FGA FT-FTA Off Def Tot PF TP A TO Ryan Kriener f 1-6 0-1 0-0 2 2 4 1 2 0 1 2 2 4 1 2 0 2 2 4 1 1 9 2 0 2 0 1 1 1 8 1 0 Jordan Bohannon g 2-7 0-4 4-4 0 1 1 1 8 1 0 1 1 1 8 1 0 0 2 2 4 2 1 1 1 8 1 0 0 2 2 4 2 1 1 1 8 1 0 0 2 2 2 2 1 1 1 2 2 1 1 1 1 1 1 1 2 2 | Player FG-FGA FG-FGA FT-FTA Off Def Tot PF TP A TO Blk Ryan Kriener f 1-6 0-1 0-0 2 2 4 1 2 0 1 0 Nicholas Baer f 3-6 2-4 1-1 1 9 10 2 9 2 0 0 Jordan Bohannon g 2-7 0-4 4-4 0 1 1 8 1 0 0 Isaiah Moss g 5-12 0-0 2-4 2 2 4 2 1 1 1 0 Joe Wieskamp g 7-11 2-5 3-5 2 5 7 2 19 1 1 0 Connor McCaffery 2-6 0-0 1-1 0 2 2 1 5 4 1 0 Luka Garza 3-9 0-3 10-11 2 2 1 5 4 1 0 0 <td< td=""><td>Player FG-FGA FG-FGA FT-FTA Off Def Tot PF TP A TO Blk Stl Stl Ryan Kriener f 1-6 0-1 0-0 2 2 4 1 2 0 1 0 0 1 0 0 Nicholas Baer f 3-6 2-4 1-1 1 9 10 2 9 2 0 0 2 0 2 2 0 0 2 2 Jordan Bohannon g 2-7 0-4 4-4 0 1 1 1 1 8 1 0 0 0 1 8 1 0 0 0 1 0 1 Isaiah Moss g 5-12 0-0 2-4 2 2 2 4 2 2 4 2 12 4 1 0 1 0 1 Joe Wieskamp g 7-11 2-5 3-5 2 5 7 2 19 1 1 1 0 1 1 0 1 Maishe Dailey 1-1 0-0 0-0 0 3 3 3 3 2 2 1 0 1 2 1 0 1 Connor McCaffery 2-6 0-0 1-1 0 2 2 1 5 5 4 1 0 1 2 2 4 5 5 7 0 0 Luka Garza 3-9 0-3 10-11 2 3 5 3 16 0 2 0 0 0 0 2 0 0 Team 2 2 2 4 0 0 0 0 0 0</td></td<> | Player FG-FGA FG-FGA FT-FTA Off Def Tot PF TP A TO Blk Stl Stl Ryan Kriener f 1-6 0-1 0-0 2 2 4 1 2 0 1 0 0 1 0 0 Nicholas Baer f 3-6 2-4 1-1 1 9 10 2 9 2 0 0 2 0 2 2 0 0 2 2 Jordan Bohannon g 2-7 0-4 4-4 0 1 1 1 1 8 1 0 0 0 1 8 1 0 0 0 1 0 1 Isaiah Moss g 5-12 0-0 2-4 2 2 2 4 2 2 4 2 12 4 1 0 1 0 1 Joe Wieskamp g 7-11 2-5 3-5 2 5 7 2 19 1 1 1 0 1 1 0 1 Maishe Dailey 1-1 0-0 0-0 0 3 3 3 3 2 2 1 0 1 2 1 0 1 Connor McCaffery 2-6 0-0 1-1 0 2 2 1 5 5 4 1 0 1 2 2 4 5 5 7 0 0 Luka Garza 3-9 0-3 10-11 2 3 5 3 16 0 2 0 0 0 0 2 0 0 Team 2 2 2 4 0 0 0 0 0 0 |

FG % 1st Half: 14-32 43.8% 2nd half: 10-26 38.5% Game: 24-58 41.4% 3F6 % 1st Half: 2-11 18.2% 2nd half: 2-6 33.3% Game: 4-17 23.5% FT% 1st Half: 4-7 57.1% 2nd half: 17-19 8.95% Game: 21-26 80.5%

Northwestern 63 • 10-6, 1-4

| | | Total | 3-Ptr | | Rel | bour | ıds | | | | | | | |
|----|----------------|--------|--------|--------|-----|------|-----|----|----|----|----|-----|-----|-----|
| ## | Player | FG-FGA | FG-FGA | FT-FTA | Off | Def | Tot | PF | TP | Α | TO | Blk | Stl | Min |
| 04 | Vic Law f | 4-13 | 0-5 | 5-6 | 0 | 10 | 10 | 4 | 13 | 2 | 1 | 0 | 3 | 33 |
| 10 | Miller Kopp f | 1-3 | 1-2 | 0-0 | 0 | 1 | 1 | 0 | 3 | 1 | 2 | 0 | 0 | 11 |
| 21 | A.J. Turner f | 4-12 | 2-6 | 0-2 | 2 | 3 | 5 | 1 | 10 | 6 | 1 | 0 | 0 | 39 |
| 05 | Dererk Pardon | 3-5 | 0-1 | 0-1 | 3 | 2 | 5 | 5 | 6 | 1 | 1 | 1 | 0 | 29 |
| 14 | Ryan Taylor g | 4-11 | 3-7 | 0-0 | 0 | 2 | 2 | 4 | 11 | 2 | 0 | 3 | 1 | 31 |
| 02 | Ryan Greer | 1-3 | 0-1 | 0-0 | 0 | 0 | 0 | 0 | 2 | 0 | 1 | 0 | 0 | 8 |
| 11 | Anthony Gaines | 3-3 | 0-0 | 7-7 | 2 | 4 | 6 | 2 | 13 | 1 | 1 | 0 | 0 | 29 |
| 22 | Pete Nance | 2-7 | 1-5 | 0-0 | 0 | 1 | 1 | 1 | 5 | 0 | 0 | 0 | 0 | 9 |
| 25 | Barret Benson | 0-0 | 0-0 | 0-0 | 0 | 0 | 0 | 4 | 0 | 0 | 1 | 0 | 0 | 11 |
| | Team | | | | 0 | 2 | 2 | | | | | | | |
| | Totals | 22-57 | 7-27 | 12-16 | 7 | 25 | 32 | 21 | 63 | 13 | 8 | 4 | 4 | 200 |

Deadball Rebounds 3

Officials: Lewis Garrison,Terry Oglesby,Terry Wymer Technical fouls: Iowa-None. Northwestern-None. Attendance: 7039

| Score by periods | 1st | 2nd | Total |
|------------------|-----|-----|-------|
| Iowa | 34 | 39 | 73 |
| Northwestern | 34 | 29 | 63 |

Last FG - IOWA 2nd-01:16, NW 2nd-02:41. Largest lead - IOWA by 10 2nd-00:35, NW by 7 2nd-16:18. IOWA led for 30:09. NW led for 05:26. Game was tied for 04:25.

Off 2nd Fast T/O Chance Break 9 15 20 6 4 10

Score tied - 3 times. Lead changed - 2 times.







Game 17 - Iowa 72, #16 Ohio State 62

Official Basketball Box Score -- Game Totals -- Final Statistics

01/12/19 1:42 p.m. at Carver-Hawkeye Arena - Iowa City, IA

Ohio State 62 • 12-4, 2-3

| | | | Total | 3-Ptr | | Rel | ooun | ds | | | | | | | |
|----|----------------------|---|--------|--------|--------|-----|------|-----|----|----|----|----|-----|-----|-----|
| ## | Player | | FG-FGA | FG-FGA | FT-FTA | Off | Def | Tot | PF | TP | Α | TO | Blk | Stl | Min |
| 24 | Andre Wesson | f | 4-7 | 2-3 | 3-4 | 3 | 0 | 3 | 4 | 13 | 4 | 1 | 1 | 1 | 19 |
| 25 | Kyle Young | f | 3-5 | 0-1 | 0-0 | 1 | 4 | 5 | 3 | 6 | 2 | 1 | 0 | 0 | 26 |
| 34 | Kaleb Wesson | f | 1-5 | 0-2 | 0-0 | 3 | 3 | 6 | 4 | 2 | 3 | 5 | 0 | 2 | 23 |
| 01 | Luther Muhammad | g | 2-9 | 1-5 | 2-2 | 0 | 1 | 1 | 0 | 7 | 2 | 1 | 0 | 1 | 28 |
| 32 | Keyshawn Woods | g | 1-5 | 0-1 | 0-0 | 0 | 5 | 5 | 0 | 2 | 0 | 3 | 0 | 0 | 18 |
| 02 | Musa Jallow | | 3-6 | 2-3 | 0-0 | 2 | 2 | 4 | 1 | 8 | 0 | 2 | 0 | 3 | 21 |
| 03 | C.J. Jackson | | 3-7 | 3-4 | 1-2 | 0 | 4 | 4 | 5 | 10 | 3 | 4 | 0 | 1 | 22 |
| 04 | Duane Washington Jr. | | 1-4 | 0-2 | 0-0 | 0 | 1 | 1 | 2 | 2 | 0 | 3 | 0 | 0 | 14 |
| 10 | Justin Ahrens | | 2-3 | 2-3 | 0-0 | 0 | 3 | 3 | 1 | 6 | 0 | 0 | 0 | 1 | 10 |
| 23 | Jaedon LeDee | | 2-8 | 0-1 | 2-3 | 2 | 2 | 4 | 3 | 6 | 0 | 0 | 0 | 0 | 19 |
| | Team | | | | | 1 | 0 | 1 | | | | 1 | | | |
| | Totals | | 22-59 | 10-25 | 8-11 | 12 | 25 | 37 | 23 | 62 | 14 | 21 | 1 | 9 | 200 |

FG % 1st Half: 10-27 37.0% 2nd half: 12-32 37.5% 3FG % 1st Half: 4-11 36.4% 2nd half: 6-14 42.9% FT % 1st Half: 2-3 66.7% 2nd half: 6-8 75.0% Game: 22-59 37.3% Game: 10-25 40.0% Game: 8-11 72.7%

Total 3-Ptr

Iowa 72 • 14-3, 3-3

| | | · Iotai | | | | Jour | ius . | | | | | | | |
|----|------------------|---------|--------|--------|-----|------|-------|----|----|----|----|-----|-----|-----|
| ## | Player | FG-FGA | FG-FGA | FT-FTA | Off | Def | Tot | PF | TP | Α | TO | Blk | Stl | Min |
| 55 | Luka Garza f | 6-7 | 1-2 | 3-4 | 1 | 3 | 4 | 3 | 16 | 1 | 1 | 1 | 1 | 27 |
| 25 | Tyler Cook | 5-10 | 0-0 | 5-9 | 2 | 6 | 8 | 1 | 15 | 0 | 5 | 2 | 2 | 30 |
| 03 | Jordan Bohannon | 1-7 | 1-3 | 3-4 | 1 | 3 | 4 | 2 | 6 | 8 | 2 | 0 | 2 | 34 |
| 04 | Isaiah Moss | 3-7 | 1-4 | 2-2 | 0 | 1 | 1 | 4 | 9 | 0 | 0 | 0 | 1 | 26 |
| 10 | Joe Wieskamp | 3-7 | 0-2 | 4-4 | 1 | 6 | 7 | 2 | 10 | 2 | 1 | 2 | 2 | 32 |
| 01 | Maishe Dailey | 0-1 | 0-0 | 0-0 | 0 | 2 | 2 | 1 | 0 | 1 | 1 | 0 | 1 | 8 |
| 15 | Ryan Kriener | 5-7 | 1-1 | 0-0 | 1 | 1 | 2 | 1 | 11 | 0 | 2 | 1 | 0 | 13 |
| 30 | Connor McCaffery | 0-1 | 0-0 | 1-2 | 1 | 0 | 1 | 1 | 1 | 0 | 1 | 0 | 1 | 14 |
| 51 | Nicholas Baer | 2-8 | 0-4 | 0-0 | 2 | 3 | 5 | 0 | 4 | 3 | 1 | 0 | 1 | 16 |
| | Team | | | | 0 | 3 | 3 | | | | | | | |
| | Totals | 25-55 | 4-16 | 18-25 | 9 | 28 | 37 | 15 | 72 | 15 | 14 | 6 | 11 | 200 |

Rebounds

FG % 1st Half: 10-28 35.7% 2nd half: 15-27 55.6% Game: 25-55 45.5% 3FG % 1st Half: 2-10 20.0% 2nd half: 2-6 33.3% Game: 4-16 25.0% FT% 1st Half: 2-5 40.0% 2nd half: 16-20 80.0% Game: 18-25 72.0%

Deadball Rebounds 3

Officials: Kelly Pfeifer,Rob Riley,Paul Szelc Technical fouls: Ohio State-None. Iowa-None. Attendance: 14528

| Score by periods | 1st | 2nd | Total |
|------------------|-----|-----|-------|
| Ohio State | 26 | 36 | 62 |
| Iowa | 24 | 48 | 72 |

Last FG - OSU 2nd-00:39, IOWA 2nd-00:52. Largest lead - OSU by 4 1st-10:13, IOWA by 16 2nd-05:14. OSU led for 13:04. IOWA led for 24:03. Game was tied for 02:53.

Score tied - 5 times. Lead changed - 13 times

Game 18 - Iowa 89, Penn State 82

Official Basketball Box Score -- Game Totals -- Final Statistics Towa vs Penn State 01/16/19 7:00 p.m. at Bryce Jordan Center, University Park, PA

T-4-1 2 D4--

Iowa 89 • 15-3, 4-3

| | | lotal | 3-Ptr | | Ret | ooun | ids | | | | | | | |
|----|-------------------|--------|--------|--------|-----|------|-----|----|----|----|----|-----|-----|-----|
| ## | Player | FG-FGA | FG-FGA | FT-FTA | Off | Def | Tot | PF | TP | Α | TO | Blk | Stl | Min |
| 51 | Nicholas Baer f | 1-4 | 0-2 | 1-2 | 0 | 5 | 5 | 0 | 3 | 2 | 2 | 0 | 2 | 21 |
| 55 | Luka Garza f | 9-17 | 0-2 | 4-5 | 3 | 9 | 12 | 3 | 22 | 0 | 4 | 0 | 0 | 30 |
| 03 | Jordan Bohannon g | 6-10 | 5-8 | 2-2 | 1 | 2 | 3 | 2 | 19 | 6 | 1 | 0 | 0 | 34 |
| 04 | Isaiah Moss g | 4-6 | 4-4 | 0-0 | 0 | 0 | 0 | 0 | 12 | 2 | 1 | 0 | 1 | 21 |
| 10 | Joe Wieskamp g | 3-10 | 0-3 | 4-4 | 2 | 5 | 7 | 2 | 10 | 0 | 1 | 1 | 2 | 31 |
| 01 | Maishe Dailey | 1-4 | 1-4 | 0-0 | 0 | 2 | 2 | 1 | 3 | 1 | 0 | 0 | 0 | 14 |
| 15 | Ryan Kriener | 6-8 | 2-3 | 1-3 | 1 | 2 | 3 | 2 | 15 | 5 | 1 | 0 | 2 | 21 |
| 20 | Riley Till | 1-1 | 0-0 | 0-0 | 0 | 0 | 0 | 0 | 2 | 0 | 0 | 0 | 0 | 3 |
| 30 | Connor McCaffery | 1-4 | 0-2 | 1-2 | 0 | 2 | 2 | 1 | 3 | 2 | 1 | 0 | 2 | 25 |
| | Team | | | | 1 | 2 | 3 | | | | | | | |
| | Totals | 32-64 | 12-28 | 13-18 | 8 | 29 | 37 | 11 | 89 | 18 | 11 | 1 | 9 | 200 |

D = b =

FG % 1st Half: 13-31 41.9% 2nd half: 19-33 57.6% Game: 32-64 50.0% 3FG % 1st Half: 9-19 47.4% 2nd half: 3-9 33.3% Game: 12-28 42.9% FT % 1st Half: 5-6 83.3% 2nd half: 8-12 66.7% Game: 13-18 72.2%

Deadball Rebounds

Penn State 82 • 7-11, 0-7

| | | | Total | 3-Ptr | | Reb | oun | ids | | | | | | | |
|-----|------------------|-----|--------|---------|--------|-------|------|-----|-----|----|----|----|-----|-----|--------------------------|
| ## | Player | | FG-FGA | FG-FGA | FT-FTA | Off | Def | Tot | PF | TP | Α | TO | Blk | Stl | Min |
| 11 | Stevens, Lamar | f | 4-18 | 0-5 | 0-0 | 1 | 7 | 8 | 2 | 8 | 4 | 1 | 1 | 0 | 37 |
| 24 | Watkins, Mike | f | 5-5 | 0-0 | 1-4 | 2 | 9 | 11 | 2 | 11 | 2 | 0 | 4 | 2 | 26 |
| 02 | Dread, Myles | g | 5-10 | 4-9 | 0-0 | 0 | 2 | 2 | 3 | 14 | 1 | 2 | 0 | 0 | 33 |
| 05 | Wheeler, Jamari | g | 1-4 | 1-3 | 2-2 | 0 | 4 | 4 | 3 | 5 | 7 | 1 | 0 | 0 | 21 |
| 23 | Reaves, Josh | g | 6-12 | 4-9 | 0-0 | 0 | 1 | 1 | 4 | 16 | 7 | 5 | 0 | 4 | 31 |
| 01 | Zemgulis, Deivis | | 1-1 | 1-1 | 0-0 | 0 | 0 | 0 | 0 | 3 | 0 | 1 | 0 | 0 | 3 |
| 10 | McCloskey, Kyle | | 1-2 | 1-2 | 0-0 | 0 | 0 | 0 | 0 | 3 | 0 | 0 | 0 | 0 | 8 |
| 13 | Bolton, Rasir | | 5-10 | 1-6 | 5-5 | 0 | 1 | 1 | 3 | 16 | 2 | 2 | 0 | 0 | 27 |
| 21 | Harrar, John | | 2-2 | 0-0 | 2-2 | 2 | 3 | 5 | 3 | 6 | 0 | 0 | 0 | 0 | 14 |
| | Team | | | | | 2 | 1 | 3 | | | | | | | |
| | Totals | | 30-64 | 12-35 | 10-13 | 7 | 28 | 35 | 20 | 82 | 23 | 12 | 5 | 6 | 200 |
| 3FG | | 2nc | | 16 31.3 | % Gan | ne: 3 | 2-35 | 34 | .9% | | | | | | Deadball ebounds 1 |

FG % 1st Half: 18-36 50.0% 2nd half: 12-28 42.9% 3FG % 1st Half: 7-19 36.8% 2nd half: 5-16 31.3% FT % 1st Half: 2-2 100.0 2nd half: 8-11 72.7%

Officials: Bo Boroski, Steve McJunkins, Chris Beaver Technical fouls: Iowa-Luka Garza. Penn State-None. Attendance: 7733

| Score by perious | ıst | 2na | Total |
|------------------|-----|-----|-------|
| Iowa | 40 | 49 | 89 |
| Penn State | 45 | 37 | 82 |
| | | | |

Last FG - IOWA 2nd-00:36, PSU 2nd-02:19. Largest lead - IOWA by 9 1st-07:34, PSU by 8 1st-18:49. IOWA led for 11:56. PSU led for 24:31. Game was tied for 03:33.

Score tied - 6 times. Lead changed - 11 times.

Game 19 - Iowa 95, Illinois 71

Official Baskethall Box Score -- Game Totals -- Final Statistics 01/20/19 12:00 pm at Carver-Hawkeye Arena - Iowa City, IA

Illinois 71 • 5-13, 1-6

| | | Total | 3-Ptr | | Reb | oour | ıds | | | | | | | |
|----|----------------------|--------|--------|--------|-----|------|-----|----|----|----|----|-----|-----|-----|
| ## | Player | FG-FGA | FG-FGA | FT-FTA | Off | Def | Tot | PF | TP | Α | TO | Blk | Stl | Min |
| 02 | Kipper Nichols | 0-1 | 0-0 | 0-2 | 1 | 0 | 1 | 3 | 0 | 1 | 0 | 0 | 0 | 11 |
| 15 | Giorgi Bezhanishvili | 5-9 | 0-0 | 1-1 | 6 | 1 | 7 | 5 | 11 | 0 | 6 | 0 | 0 | 24 |
| 01 | Trent Frazier | 4-18 | 3-11 | 1-2 | 0 | 2 | 2 | 1 | 12 | 2 | 1 | 0 | 1 | 34 |
| 11 | Ayo Dosunmu | 6-15 | 1-6 | 2-2 | 2 | 2 | 4 | 0 | 15 | 6 | 1 | 0 | 2 | 32 |
| 20 | Da'Monte Williams | 1-4 | 1-3 | 0-0 | 2 | 0 | 2 | 0 | 3 | 1 | 0 | 0 | 1 | 27 |
| 00 | Alan Griffin | 3-4 | 2-3 | 0-0 | 0 | 1 | 1 | 0 | 8 | 0 | 1 | 0 | 1 | 7 |
| 04 | Zach Griffith | 0-0 | 0-0 | 0-0 | 0 | 1 | 1 | 0 | 0 | 0 | 0 | 0 | 0 | 3 |
| 05 | Tevian Jones | 1-3 | 1-3 | 0-0 | 1 | 0 | 1 | 3 | 3 | 1 | 0 | 0 | 2 | 16 |
| 10 | Andres Feliz | 1-4 | 0-0 | 2-2 | 0 | 1 | 1 | 0 | 4 | 0 | 1 | 0 | 2 | 14 |
| 23 | Aaron Jordan | 4-9 | 3-6 | 0-0 | 2 | 2 | 4 | 5 | 11 | 3 | 1 | 0 | 0 | 19 |
| 32 | Tyler Underwood | 0-0 | 0-0 | 0-0 | 0 | 0 | 0 | 0 | 0 | 0 | 0 | 0 | 0 | 2 |
| 34 | Samba Kane | 2-2 | 0-0 | 0-0 | 0 | 0 | 0 | 0 | 4 | 1 | 0 | 3 | 0 | 8 |
| 35 | Samson Oladimeji | 0-0 | 0-0 | 0-0 | 1 | 0 | 1 | 1 | 0 | 0 | 0 | 0 | 0 | 3 |
| | Team | | | | 2 | 3 | 5 | | | | 1 | | | |
| | Totals | 27-69 | 11-32 | 6-9 | 17 | 13 | 30 | 18 | 71 | 15 | 12 | 3 | 9 | 200 |

FG % 1st Half: 8-28 28.6% 2nd half: 19-41 46.3% Game: 27-69 39.1% BFG % 1st Half: 5-18 27.8% 2nd half: 6-14 42.9% Game: 11-32 34.4% FT % 1st Half: 3-6 50.0% 2nd half: 3-3 100.0 Game: 6-9 66.7%

Total 3-Ptr

Deadball Rebounds 2,1

Iowa 95 • 16-3, 5-3

| ## | Player | | FG-FGA | FG-FGA | FT-FTA | Off | Def | Tot | PF | TP | Α | TO | Blk | Stl | Min |
|----|------------------|---|--------|--------|--------|-----|-----|-----|----|----|----|----|-----|-----|-----|
| 55 | Luka Garza | f | 9-15 | 0-3 | 2-2 | 0 | 2 | 2 | 0 | 20 | 2 | 1 | 2 | 0 | 30 |
| 25 | Tyler Cook | c | 2-2 | 0-0 | 3-4 | 0 | 7 | 7 | 2 | 7 | 4 | 5 | 1 | 0 | 29 |
| 03 | Jordan Bohannon | g | 3-4 | 2-2 | 2-2 | 0 | 3 | 3 | 1 | 10 | 4 | 1 | 0 | 1 | 22 |
| 04 | Isaiah Moss | g | 7-12 | 5-6 | 2-2 | 0 | 3 | 3 | 1 | 21 | 6 | 0 | 1 | 0 | 23 |
| 10 | Joe Wieskamp | g | 8-8 | 6-6 | 2-2 | 0 | 5 | 5 | 1 | 24 | 3 | 1 | 0 | 1 | 33 |
| 00 | Michael Baer | | 0-0 | 0-0 | 0-2 | 0 | 0 | 0 | 0 | 0 | 0 | 0 | 0 | 0 | 2 |
| 01 | Maishe Dailey | | 2-2 | 0-0 | 0-0 | 0 | 0 | 0 | 0 | 4 | 0 | 0 | 0 | 0 | 12 |
| 13 | Austin Ash | | 0-1 | 0-1 | 0-0 | 0 | 1 | 1 | 0 | 0 | 0 | 0 | 0 | 1 | 2 |
| 15 | Ryan Kriener | | 0-1 | 0-0 | 0-0 | 1 | 0 | 1 | 3 | 0 | 1 | 3 | 0 | 0 | 10 |
| 20 | Riley Till | | 0-0 | 0-0 | 0-0 | 0 | 0 | 0 | 0 | 0 | 0 | 0 | 0 | 0 | 2 |
| 30 | Connor McCaffery | | 1-2 | 0-0 | 1-2 | 0 | 1 | 1 | 2 | 3 | 8 | 2 | 0 | 0 | 21 |
| 51 | Nicholas Baer | | 2-3 | 2-3 | 0-0 | 0 | 3 | 3 | 1 | 6 | 1 | 1 | 1 | 0 | 14 |
| | Team | | | | | 2 | 1 | 3 | | | | 1 | | | |
| | Totals | | 34-50 | 15-21 | 12-16 | 3 | 26 | 29 | 11 | 95 | 29 | 15 | 5 | 3 | 200 |

Rebounds

FG % 1st Half: 13-19 68.4% 2nd half: 21-31 67.7% Game: 34-50 68.0% 3FG % 1st Half: 5-6 83.3% 2nd half: 10-15 66.7% Game: 15-21 71.4% FT % 1st Half: 8-10 80.0% 2nd half: 4-6 66.7% Game: 12-16 75.0%

Deadball Rebounds

Officials: Rob Kueneman,Lamont Simpson,Larry Scirotto Technical fouls: Illinois-None. Iowa-None. Attendance: 13589 2018-19 Men's Basketball. Round: 0. Illinois vs Iowa. Played at .

 Score by periods
 1st
 2nd
 Total

 Illinois
 24
 47
 71

 Iowa
 39
 56
 95

Last FG - ILL 2nd-00:19, IOWA 2nd-02:47. Largest lead - ILL None, IOWA by 27 2nd-02:47. ILL led for 00:00. IOWA led for 38:49. Game was tied for 01:11.

Off 2nd F T/O Chance Br 14 13 : 20 5 : Fast Break Bench 15 30 18 13 Points

Score tied - 1 time. Lead changed - 0 times.

Game 20 - #6 Michigan State 82, Iowa 67

Official Basketball Box Score -- Game Totals -- Final Statistics 01/24/19 6:00 pm at Carver-Hawkeye Arena - Iowa City, IA

Michigan State 82 • 18-2, 9-0

| | | lotai | 3-Ptr | | . Kei | oour | ıas į | | | | | | | |
|----|--------------------|--------|--------|--------|-------|------|-------|----|----|----|----|-----|-----|-----|
| ## | Player | FG-FGA | FG-FGA | FT-FTA | Off | Def | Tot | PF | TP | Α | TO | Blk | Stl | Min |
| 11 | Aaron Henry f | 2-3 | 0-0 | 2-3 | 1 | 3 | 4 | 2 | 6 | 2 | 3 | 0 | 2 | 24 |
| 25 | Kenny Goins f | 3-6 | 1-4 | 0-0 | 2 | 6 | 8 | 3 | 7 | 2 | 2 | 0 | 0 | 31 |
| 44 | Nick Ward f | 7-10 | 0-0 | 7-7 | 1 | 9 | 10 | 2 | 21 | 0 | 3 | 1 | 0 | 28 |
| 05 | Cassius Winston g | 6-14 | 3-5 | 8-8 | 0 | 1 | 1 | 1 | 23 | 7 | 3 | 1 | 0 | 35 |
| 20 | Matt McQuaid g | 3-12 | 3-9 | 0-0 | 1 | 2 | 3 | 0 | 9 | 3 | 1 | 0 | 1 | 34 |
| 00 | Kyle Ahrens | 2-2 | 1-1 | 0-0 | 1 | 2 | 3 | 0 | 5 | 0 | 1 | 0 | 0 | 13 |
| 03 | Foster Loyer | 0-0 | 0-0 | 0-0 | 0 | 2 | 2 | 1 | 0 | 2 | 1 | 0 | 0 | 4 |
| 10 | Jack Hoiberg | 0-0 | 0-0 | 0-0 | 0 | 0 | 0 | 0 | 0 | 0 | 1 | 0 | 0 | 1 |
| 13 | Gabe Brown | 0-0 | 0-0 | 0-0 | 0 | 1 | 1 | 0 | 0 | 0 | 0 | 0 | 0 | 4 |
| 14 | Brock Washington | 0-0 | 0-0 | 0-0 | 0 | 0 | 0 | 0 | 0 | 0 | 0 | 0 | 0 | 1 |
| 15 | Thomas Kithier | 2-2 | 0-0 | 2-2 | 3 | 2 | 5 | 0 | 6 | 0 | 0 | 0 | 0 | 9 |
| 23 | Xavier Tillman | 2-2 | 0-0 | 1-1 | 2 | 2 | 4 | 3 | 5 | 0 | 1 | 0 | 0 | 13 |
| 30 | Marcus Bingham Jr. | 0-0 | 0-0 | 0-0 | 0 | 0 | 0 | 1 | 0 | 0 | 0 | 0 | 0 | 2 |
| 41 | Conner George | 0-0 | 0-0 | 0-0 | 0 | 0 | 0 | 0 | 0 | 0 | 0 | 0 | 0 | 1 |
| | Team | | | | 0 | 1 | 1 | | | | 3 | | | |
| | Totals | 27-51 | 8-19 | 20-21 | 11 | 31 | 42 | 13 | 82 | 16 | 19 | 2 | 3 | 200 |

FG % 1st Half: 9-24 37.5% 2nd half: 18-27 66.7% 3FG % 1st Half: 2-9 22.2% 2nd half: 6-10 60.0% FT % 1st Half: 11-11 100.0 2nd half: 9-10 90.0% Game: 27-51 52.9% Deadball

Iowa 67 • 16-4, 5-4

| | | | Total | 3-Ptr | | Rel | oour | ıds | | | | | | | |
|----|------------------|---|--------|--------|--------|-----|------|-----|----|----|----|----|-----|-----|-----|
| ## | Player | | FG-FGA | FG-FGA | FT-FTA | Off | Def | Tot | PF | TP | Α | TO | Blk | Stl | Min |
| 55 | Luka Garza | f | 8-14 | 1-2 | 3-3 | 0 | 3 | 3 | 2 | 20 | 0 | 1 | 0 | 1 | 26 |
| 25 | Tyler Cook | С | 8-17 | 0-0 | 1-1 | 2 | 4 | 6 | 2 | 17 | 2 | 1 | 0 | 1 | 35 |
| 03 | Jordan Bohannon | g | 1-7 | 1-7 | 0-0 | 1 | 1 | 2 | 1 | 3 | 3 | 1 | 0 | 0 | 34 |
| 04 | Isaiah Moss | g | 1-7 | 0-2 | 0-0 | 0 | 0 | 0 | 1 | 2 | 0 | 1 | 0 | 2 | 18 |
| 10 | Joe Wieskamp | g | 2-6 | 1-5 | 0-0 | 1 | 2 | 3 | 3 | 5 | 0 | 1 | 0 | 2 | 25 |
| 01 | Maishe Dailey | | 1-3 | 0-1 | 0-0 | 0 | 0 | 0 | 1 | 2 | 0 | 0 | 0 | 0 | 8 |
| 15 | Ryan Kriener | | 0-0 | 0-0 | 0-0 | 1 | 3 | 4 | 3 | 0 | 0 | 0 | 0 | 0 | 11 |
| 20 | Riley Till | | 1-1 | 0-0 | 2-2 | 0 | 0 | 0 | 0 | 4 | 0 | 0 | 0 | 1 | 2 |
| 30 | Connor McCaffery | | 1-5 | 0-0 | 2-2 | 2 | 0 | 2 | 2 | 4 | 5 | 0 | 0 | 1 | 21 |
| 51 | Nicholas Baer | | 4-10 | 2-7 | 0-0 | 3 | 0 | 3 | 1 | 10 | 3 | 0 | 0 | 1 | 20 |
| | Team | | | | | 2 | 1 | 3 | | | | 2 | | | |
| | Totals | | 27-70 | 5-24 | 8-8 | 12 | 14 | 26 | 16 | 67 | 13 | 7 | 0 | 9 | 200 |

Officials: Bill Ek,Kelly Pfeifer,Paul Szelc Technical fouls: Michigan State-None. Iowa-None. Attendance: 14416 2018-19 Men's Basketball. Round: 0. Iowa vs Michigan St., Played at .

| Score by periods | 1st | 2nd | Total |
|------------------|-----|-----|-------|
| Michigan State | 31 | 51 | 82 |
| Iowa | 35 | 32 | 67 |
| | | | |

Last FG - MSU 2nd-00:46, IOWA 2nd-00:27. Largest lead - MSU by 19 2nd-02:23, IOWA by 8 2nd-19:09. MSU led for 25:01. IOWA led for 11:40. Game was tied for 03:13.

Score tied - 3 times. Lead changed - 5 times.



Game 21 - Minnesota 92, Iowa 87

Official Basketball Box Score -- Game Totals -- Final Statistics Minnesota

01/27/19 4:05 p.m. at Williams Arena - Minneapolis, MN

Iowa 87 • 16-5, 5-5

| | | | Total | 3-Ptr | | Rel | ooun | ds | | | | | | | |
|----|------------------|---|--------|--------|--------|-----|------|-----|----|----|----|----|-----|-----|-----|
| ## | Player | | FG-FGA | FG-FGA | FT-FTA | Off | Def | Tot | PF | TP | Α | TO | Blk | Stl | Min |
| 55 | Luka Garza | f | 9-13 | 3-4 | 4-4 | 1 | 2 | 3 | 4 | 25 | 1 | 2 | 0 | 0 | 28 |
| 25 | Tyler Cook | С | 8-14 | 0-0 | 2-7 | 0 | 9 | 9 | 2 | 18 | 4 | 5 | 0 | 0 | 31 |
| 03 | Jordan Bohannon | g | 1-3 | 0-0 | 0-0 | 0 | 0 | 0 | 2 | 2 | 5 | 3 | 0 | 0 | 21 |
| 04 | Isaiah Moss | g | 8-14 | 6-10 | 1-2 | 1 | 5 | 6 | 3 | 23 | 3 | 1 | 0 | 2 | 33 |
| 10 | Joe Wieskamp | g | 0-2 | 0-1 | 3-4 | 0 | 3 | 3 | 2 | 3 | 1 | 0 | 0 | 1 | 20 |
| 01 | Maishe Dailey | | 0-1 | 0-0 | 0-0 | 1 | 0 | 1 | 3 | 0 | 1 | 0 | 0 | 1 | 11 |
| 15 | Ryan Kriener | | 3-6 | 0-0 | 0-0 | 3 | 0 | 3 | 1 | 6 | 3 | 1 | 0 | 0 | 17 |
| 20 | Riley Till | | 0-1 | 0-1 | 0-0 | 0 | 0 | 0 | 0 | 0 | 0 | 0 | 0 | 1 | 4 |
| 30 | Connor McCaffery | | 0-1 | 0-1 | 1-2 | 0 | 1 | 1 | 3 | 1 | 3 | 0 | 0 | 1 | 19 |
| 51 | Nicholas Baer | | 3-4 | 1-1 | 2-2 | 3 | 2 | 5 | 3 | 9 | 2 | 1 | 1 | 1 | 16 |
| | Team | | | | | 1 | 2 | 3 | | | | | | | |
| | Totals | | 32-59 | 10-18 | 13-21 | 10 | 24 | 34 | 23 | 87 | 23 | 13 | 1 | 7 | 200 |

FG % 1st Half: 18-30 60.0% 2nd half: 14-29 48.3% Game: 32-59 54.2% 3FG % 1st Half: 6-9 66.7% 2nd half: 4-9 44.4% Game: 10-18 55.6% FT % 1st Half: 4-6 66.7% 2nd half: 9-15 60.0% Game: 13-21 61.7% 2nd half: 9-15 60.0% 2nd half: 9-15

Deadball Rebounds 5

Minnesota 92 • 15-5, 5-4

| | | Total | 3-Ptr | | . Kei | ooun | ıas į | | | | | | | |
|----|-------------------|--------|--------|--------|-------|------|-------|----|----|----|----|-----|-----|-----|
| ## | Player | FG-FGA | FG-FGA | FT-FTA | Off | Def | Tot | PF | TP | Α | TO | Blk | Stl | Min |
| 03 | Jordan Murphy f | 7-9 | 1-1 | 8-11 | 5 | 6 | 11 | 3 | 23 | 6 | 1 | 2 | 0 | 34 |
| 24 | Eric Curry f | 3-4 | 0-0 | 2-4 | 0 | 2 | 2 | 1 | 8 | 3 | 2 | 0 | 1 | 28 |
| 01 | Dupree McBrayer | 1-4 | 0-2 | 4-7 | 0 | 4 | 4 | 4 | 6 | 7 | 1 | 0 | 2 | 31 |
| 05 | Amir Coffey | 8-15 | 2-4 | 5-7 | 0 | 3 | 3 | 2 | 23 | 5 | 3 | 0 | 1 | 36 |
| 22 | Gabe Kalscheur | 7-16 | 3-10 | 2-2 | 0 | 1 | 1 | 1 | 19 | 3 | 0 | 1 | 2 | 36 |
| 11 | Isaiah Washington | 3-4 | 1-1 | 0-0 | 0 | 0 | 0 | 1 | 7 | 0 | 2 | 0 | 0 | 13 |
| 21 | Jarvis Omersa | 0-0 | 0-0 | 0-0 | 0 | 0 | 0 | 2 | 0 | 0 | 0 | 0 | 0 | 2 |
| 31 | Brock Stull | 0-0 | 0-0 | 0-0 | 0 | 0 | 0 | 0 | 0 | 1 | 0 | 0 | 0 | 4 |
| 35 | Matz Stockman | 3-4 | 0-0 | 0-0 | 1 | 1 | 2 | 3 | 6 | 0 | 0 | 0 | 1 | 16 |
| | Team | | | | 0 | 3 | 3 | | | | | | | |
| | Totals | 32-56 | 7-18 | 21-31 | 6 | 20 | 26 | 17 | 92 | 25 | 9 | 3 | 7 | 200 |

D = b =

FG % 1st Half: 21-32 65.6% 2nd half: 11-24 45.8% 3FG % 1st Half: 5-11 45.5% 2nd half: 2-7 28.6% FT % 1st Half: 8-8 100.0 2nd half: 13-23 56.5% Game: 32-56 57.1% Game: 7-18 38.9% Game: 21-31 67.7% Deadball Rebounds

Officials: Rob Kueneman,Steve McJunkins,Terry Wymer Technical fouls: Iowa-None. Minnesota-None. Attendance: 11582

| Score by periods | 1st | 2nd | Total |
|------------------|-----|-----|-------|
| Iowa | 46 | 41 | 87 |
| Minnesota | 55 | 37 | 92 |

Last FG - IOWA 2nd-00:01, MINN 2nd-00:35. Largest lead - IOWA by 1 1st-16:53, MINN by 16 2nd-05:50. IOWA led for 02:02. MINN led for 36:20. Game was tied for 01:38.

| | In | Off | 2nd | Fast | |
|--------|-------|-----|--------|-------|-------|
| Points | Paint | T/O | Chance | Break | Bench |
| IOWA | 38 | 10 | 16 | 13 | 16 |
| MINN | 40 | 16 | 9 | 18 | 13 |

Score tied - 2 times. Lead changed - 8 times.

Game 22 - Iowa 74, #5 Michigan 59

Official Basketball Box Score -- Game Totals -- Final Statistics 02/01/19 6:00 p.m. at Carver-Hawkeye Arena - Iowa City, IA

Michigan 59 • 20-2, 9-2

| MIG | cnigan 59 • 20-2, 9-2 | | | | | | | | | | | | | | |
|-----|-----------------------|---|--------|--------|--------|-----|------|-----|----|----|----|----|-----|-----|-----|
| | | | Total | 3-Ptr | | Rel | ooun | ds | | | | | | | |
| ## | Player | | FG-FGA | FG-FGA | FT-FTA | Off | Def | Tot | PF | TP | Α | TO | Blk | Stl | Min |
| 13 | Ignas Brazdeikis | f | 6-15 | 2-4 | 2-4 | 1 | 5 | 6 | 3 | 16 | 1 | 2 | 0 | 3 | 35 |
| 15 | Jon Teske | С | 4-7 | 0-1 | 0-1 | 4 | 4 | 8 | 5 | 8 | 1 | 0 | 1 | 0 | 13 |
| 01 | Charles Matthews | g | 2-12 | 2-7 | 0-0 | 0 | 7 | 7 | 2 | 6 | 1 | 0 | 0 | 0 | 36 |
| 02 | Jordan Poole | g | 5-12 | 3-9 | 3-3 | 0 | 2 | 2 | 3 | 16 | 1 | 3 | 0 | 1 | 27 |
| 03 | Zavier Simpson | g | 3-8 | 0-5 | 4-4 | 0 | 8 | 8 | 1 | 10 | 7 | 3 | 0 | 0 | 38 |
| 00 | David DeJulius | | 0-1 | 0-1 | 0-0 | 1 | 0 | 1 | 0 | 0 | 0 | 0 | 0 | 0 | 4 |
| 04 | Isaiah Livers | | 1-4 | 1-4 | 0-0 | 0 | 1 | 1 | 4 | 3 | 0 | 0 | 1 | 0 | 14 |
| 05 | Adrien Nunez | | 0-0 | 0-0 | 0-0 | 0 | 0 | 0 | 0 | 0 | 0 | 0 | 0 | 0 | 1 |
| 11 | Colin Castleton | | 0-1 | 0-1 | 0-0 | 0 | 2 | 2 | 0 | 0 | 0 | 0 | 1 | 0 | 3 |
| 23 | Brandon Johns Jr. | | 0-1 | 0-0 | 0-0 | 0 | 0 | 0 | 1 | 0 | 0 | 0 | 0 | 0 | 10 |
| 51 | Austin Davis | | 0-1 | 0-0 | 0-0 | 0 | 0 | 0 | 0 | 0 | 0 | 0 | 0 | 0 | 5 |
| 55 | Eli Brooks | | 0-3 | 0-1 | 0-0 | 0 | 0 | 0 | 1 | 0 | 0 | 0 | 0 | 1 | 14 |
| | Team | | | | | 0 | 1 | 1 | | | | | | | |
| | Totals | | 21-65 | 8-33 | 9-12 | 6 | 30 | 36 | 20 | 59 | 11 | 8 | 3 | 5 | 200 |
| | | | | | | | | | | | | | | | |

FG % 1st Half: 9-28 32.1% 2nd half: 12-37 32.4% 3FG % 1st Half: 4-13 30.8% 2nd half: 4-20 20.0% FT % 1st Half: 7-9 77.8% 2nd half: 2-3 66.7% Game: 21-65 32.3% Game: 8-33 24.2% Game: 9-12 75.0%

Total 3-Ptr

Deadball Rebounds 0

Iowa 74 • 17-5, 6-5

| | | Total | J-F U | | . IVE | Jour | ius . | | | | | | | |
|----|-------------------|--------|--------|--------|-------|------|-------|----|----|----|----|-----|-----|-----|
| ## | Player | FG-FGA | FG-FGA | FT-FTA | Off | Def | Tot | PF | TP | Α | TO | Blk | Stl | Min |
| 55 | Luka Garza f | 8-12 | 1-3 | 2-4 | 2 | 6 | 8 | 3 | 19 | 0 | 1 | 2 | 0 | 21 |
| 25 | Tyler Cook c | 2-9 | 0-0 | 3-6 | 1 | 7 | 8 | 2 | 7 | 0 | 2 | 1 | 0 | 26 |
| 03 | Jordan Bohannon g | 2-6 | 2-4 | 2-2 | 0 | 1 | 1 | 1 | 8 | 2 | 2 | 0 | 0 | 28 |
| 04 | Isaiah Moss g | 0-7 | 0-1 | 0-0 | 0 | 2 | 2 | 0 | 0 | 2 | 0 | 0 | 0 | 23 |
| 10 | Joe Wieskamp g | 6-10 | 1-3 | 3-4 | 1 | 6 | 7 | 2 | 16 | 2 | 1 | 0 | 5 | 32 |
| 01 | Maishe Dailey | 0-0 | 0-0 | 0-0 | 0 | 2 | 2 | 1 | 0 | 2 | 0 | 0 | 0 | 12 |
| 15 | Ryan Kriener | 6-9 | 1-1 | 2-4 | 3 | 7 | 10 | 2 | 15 | 1 | 2 | 0 | 1 | 22 |
| 30 | Connor McCaffery | 1-2 | 0-0 | 2-2 | 0 | 1 | 1 | 3 | 4 | 0 | 1 | 0 | 1 | 17 |
| 51 | Nicholas Baer | 1-2 | 1-2 | 2-2 | 0 | 6 | 6 | 0 | 5 | 1 | 0 | 2 | 0 | 19 |
| | Team | | | | 0 | 3 | 3 | | | | 1 | | | |
| | Totals | 26-57 | 6-14 | 16-24 | 7 | 41 | 48 | 14 | 74 | 10 | 10 | 5 | 7 | 200 |
| | | | | | | | | | | | | | | |

FG % 1st Half: 15-31 48.4% 2nd half: 11-26 42.3% Game: 26-57 45.6% 3FG % 1st Half: 4-7 57.1% 2nd half: 2-7 28.6% Game: 6-14 42.9% FT % 1st Half: 8-11 72.7% 2nd half: 8-13 61.5% Game: 16-24 66.7%

Deadball Rebounds

Officials: Lewis Garrison,D.J. Carstensen,Terry Wymer Technical fouls: Michigan-None. Iowa-None. Attendance: 15056

| Score by periods | 1st | 2nd | Total |
|------------------|-----|-----|-------|
| Michigan | 29 | 30 | 59 |
| Iowa | 42 | 32 | 74 |

Last FG - MICHIGAN 2nd-02:22, IOWA 2nd-02:34. Largest lead - MICHIGAN by 5 1st-10:48, IOWA by 16 2nd-05:18. MICHIGAN led for 03:39. IOWA led for 30:46. Game was tied for 05:35.

Score tied - 7 times. Lead changed - 6 times.

Game 23 - Iowa 77, Indiana 72

Official Basketball Box Score -- Game Totals -- Final Statistics 02/07/19 9:05 p.m. at Assembly Hall - Bloomington, IN

Iowa 77 • 18-5, 7-5

| | | | Total | 3-Ptr | | Ret | ooun | ıds | | | | | | | |
|----|------------------|---|--------|--------|--------|-----|------|-----|----|----|----|----|-----|-----|-----|
| ## | Player | | FG-FGA | FG-FGA | FT-FTA | Off | Def | Tot | PF | TP | Α | TO | Blk | Stl | Min |
| 55 | Luka Garza | f | 1-4 | 0-0 | 2-2 | 4 | 1 | 5 | 5 | 4 | 0 | 1 | 0 | 0 | 13 |
| 25 | Tyler Cook | С | 9-17 | 0-0 | 3-4 | 1 | 6 | 7 | 3 | 21 | 4 | 2 | 0 | 2 | 37 |
| 03 | Jordan Bohannon | g | 7-13 | 5-8 | 6-7 | 0 | 0 | 0 | 1 | 25 | 6 | 0 | 0 | 1 | 36 |
| 04 | Isaiah Moss | g | 0-4 | 0-2 | 0-0 | 1 | 1 | 2 | 2 | 0 | 0 | 2 | 0 | 0 | 14 |
| 10 | Joe Wieskamp | g | 4-7 | 4-6 | 1-2 | 0 | 2 | 2 | 1 | 13 | 1 | 0 | 0 | 0 | 34 |
| 01 | Maishe Dailey | | 2-3 | 0-1 | 0-0 | 0 | 3 | 3 | 0 | 4 | 0 | 1 | 0 | 0 | 13 |
| 15 | Ryan Kriener | | 1-4 | 0-2 | 0-0 | 0 | 1 | 1 | 3 | 2 | 2 | 1 | 1 | 1 | 13 |
| 30 | Connor McCaffery | | 1-1 | 0-0 | 1-2 | 0 | 1 | 1 | 0 | 3 | 0 | 1 | 0 | 3 | 15 |
| 51 | Nicholas Baer | | 2-7 | 1-6 | 0-0 | 3 | 3 | 6 | 3 | 5 | 1 | 1 | 1 | 1 | 25 |
| | Team | | | | | 1 | 2 | 3 | | | | | | | |
| | Totals | | 27-60 | 10-25 | 13-17 | 10 | 20 | 30 | 18 | 77 | 14 | ٩ | 2 | 8 | 200 |

FG % 1st Half: 17-35 48.6% 2nd half: 10-25 40.0% Game: 27-60 45.0% 3F6 % 1st Half: 5-16 43.83 % 2nd half: 3-9 33.3% Game: 10-25 40.0% FT % 1st Half: 5-6 83.3% 2nd half: 8-11 72.7% Game: 13-17 76.5%

Deadball Rebounds 2,3

Indiana 72 • 13-10, 4-8

| | | | Total | 3-Ptr | | Ret | ooun | ds | | | | | | | |
|----|-----------------|---|--------|--------|--------|-----|------|-----|----|----|----|----|-----|-----|-----|
| ## | Player | | FG-FGA | FG-FGA | FT-FTA | Off | Def | Tot | PF | TP | Α | TO | Blk | Stl | Min |
| 03 | Justin Smith | f | 3-6 | 0-0 | 0-0 | 0 | 2 | 2 | 1 | 6 | 2 | 2 | 0 | 1 | 28 |
| 13 | Juwan Morgan | f | 7-9 | 1-2 | 2-3 | 3 | 1 | 4 | 4 | 17 | 1 | 1 | 0 | 1 | 22 |
| 00 | Romeo Langford | g | 7-12 | 3-7 | 5-7 | 1 | 4 | 5 | 2 | 22 | 2 | 1 | 0 | 0 | 38 |
| 01 | Aljami Durham | g | 3-8 | 2-5 | 4-4 | 0 | 2 | 2 | 1 | 12 | 1 | 1 | 2 | 0 | 35 |
| 10 | Rob Phinisee | g | 4-9 | 0-2 | 0-0 | 0 | 5 | 5 | 3 | 8 | 4 | 1 | 0 | 2 | 28 |
| 04 | Jake Forrester | | 0-0 | 0-0 | 0-2 | 0 | 2 | 2 | 2 | 0 | 0 | 0 | 0 | 0 | 3 |
| 11 | Devonte Green | | 1-5 | 1-3 | 0-0 | 1 | 2 | 3 | 0 | 3 | 0 | 4 | 1 | 3 | 17 |
| 20 | De'Ron Davis | | 1-2 | 0-0 | 2-2 | 3 | 2 | 5 | 2 | 4 | 7 | 0 | 0 | 0 | 22 |
| 23 | Damezi Anderson | | 0-1 | 0-1 | 0-0 | 0 | 0 | 0 | 0 | 0 | 0 | 1 | 0 | 0 | 2 |
| 55 | Evan Fitzner | | 0-1 | 0-1 | 0-0 | 0 | 2 | 2 | 0 | 0 | 0 | 1 | 0 | 0 | 5 |
| | Team | | | | | 0 | 3 | 3 | | | | | | | |
| | Totals | | 26-53 | 7-21 | 13-18 | 8 | 25 | 33 | 15 | 72 | 17 | 12 | 3 | 7 | 200 |

FG % 1st Half: 13-26 50.0% 2nd half: 13-27 48.1% Game: 26-53 49.1% 3FG % 1st Half: 4-12 33.3% 2nd half: 3-9 33.3% Game: 7-21 33.3% FT % 1st Half: 6-7 85.7% 2nd half: 7-11 63.6% Game: 13-18 7.2.8

Deadball Rebounds

Officials: Rob Riley,Courtney Green,Bill Ek Technical fouls: Iowa-None. Indiana-None. Attendance: 17222

| Score by periods | 1st | 2nd | Total |
|------------------|-----|-----|-------|
| Iowa | 46 | 31 | 77 |
| Indiana | 36 | 36 | 72 |

Last FG - IOWA 2nd-00:43, IND 2nd-00:06. Largest lead - IOWA by 11 1st-06:27, IND by 4 1st-14:33. IOWA led for 36:55. IND led for 02:48. Game was tied for 00:17.

2nd Fast Chance Break Bench 2 8 14 14 14 7 In Paint 32 36

Score tied - 0 times. Lead changed - 6 times.

Game 24 - Iowa 80, Northwestern 79

Official Basketball Box Score -- Game Totals -- Final Statistics Northwestern vs Iowa 02/10/19 5:30 p.m. at Carver-Hawkeye Arena - Iowa City, IA

Northwestern 79 • 12-11, 3-9

| | | | Total | 3-Ptr | | Rel | oun | ds | | | | | | | |
|----|----------------|---|--------|--------|--------|-----|-----|-----|----|----|----|----|-----|-----|-----|
| ## | Player | | FG-FGA | FG-FGA | FT-FTA | Off | Def | Tot | PF | TP | Α | TO | Blk | Stl | Min |
| 04 | Vic Law | f | 9-14 | 5-8 | 1-2 | 4 | 6 | 10 | 2 | 24 | 3 | 6 | 0 | 1 | 36 |
| 05 | Dererk Pardon | С | 4-8 | 0-1 | 5-8 | 3 | 4 | 7 | 4 | 13 | 2 | 3 | 0 | 1 | 34 |
| 25 | Barret Benson | С | 1-4 | 0-1 | 0-0 | 0 | 5 | 5 | 4 | 2 | 0 | 0 | 0 | 0 | 12 |
| 11 | Anthony Gaines | g | 3-7 | 0-2 | 3-3 | 0 | 3 | 3 | 4 | 9 | 2 | 1 | 0 | 1 | 33 |
| 14 | Ryan Taylor | g | 6-11 | 2-7 | 2-2 | 2 | 1 | 3 | 3 | 16 | 3 | 1 | 0 | 1 | 33 |
| 02 | Ryan Greer | | 0-2 | 0-0 | 0-0 | 1 | 0 | 1 | 1 | 0 | 1 | 0 | 0 | 0 | 2 |
| 10 | Miller Kopp | | 0-0 | 0-0 | 0-0 | 0 | 2 | 2 | 0 | 0 | 1 | 1 | 0 | 0 | 3 |
| 21 | A.J. Turner | | 6-8 | 1-2 | 2-3 | 0 | 2 | 2 | 3 | 15 | 1 | 2 | 0 | 1 | 35 |
| 35 | Aaron Falzon | | 0-2 | 0-2 | 0-0 | 0 | 1 | 1 | 2 | 0 | 0 | 0 | 0 | 0 | 12 |
| | Team | | | | | 0 | 3 | 3 | | | | 1 | | | |
| | Totals | | 29-56 | 8-23 | 13-18 | 10 | 27 | 37 | 23 | 79 | 13 | 15 | 0 | - 5 | 200 |

FG % 1st Half: 15-30 50.0% 2nd half: 14-26 53.8% Game: 29-56 51.8% 3FG % 1st Half: 7-15 46.7% 2nd half: 1-8 12.5% Game: 8-23 34.8% FT % 1st Half: 4-6 66.7% 2nd half: 9-12 75.0% Game: 13-18 72.2%

Iowa 80 • 19-5, 8-5

| | | | Total | 3-Ptr | | Rel | our | ıds | | | | | | | |
|----|------------------|----|--------|--------|--------|-----|-----|-----|----|----|----|----|-----|-----|-----|
| ## | Player | | FG-FGA | FG-FGA | FT-FTA | Off | Def | Tot | PF | TP | Α | TO | Blk | Stl | Min |
| 55 | Luka Garza | f | 0-4 | 0-2 | 0-0 | 1 | 0 | 1 | 4 | 0 | 2 | 0 | 0 | 0 | 17 |
| 25 | Tyler Cook | 2 | 5-13 | 0-0 | 9-13 | 2 | 9 | 11 | 3 | 19 | 0 | 2 | 0 | 0 | 37 |
| 03 | Jordan Bohannon | او | 5-9 | 3-4 | 2-2 | 0 | 0 | 0 | 3 | 15 | 3 | 1 | 0 | 1 | 29 |
| 04 | Isaiah Moss | او | 6-12 | 2-3 | 2-2 | 1 | 2 | 3 | 0 | 16 | 0 | 1 | 0 | 2 | 31 |
| 10 | Joe Wieskamp | 9 | 7-10 | 3-5 | 4-4 | 1 | 3 | 4 | 1 | 21 | 0 | 1 | 0 | 1 | 32 |
| 01 | Maishe Dailey | | 0-0 | 0-0 | 0-0 | 0 | 0 | 0 | 0 | 0 | 1 | 2 | 0 | 0 | 7 |
| 15 | Ryan Kriener | | 1-2 | 0-0 | 1-2 | 0 | 0 | 0 | 1 | 3 | 0 | 1 | 0 | 1 | 9 |
| 30 | Connor McCaffery | | 1-2 | 1-2 | 0-0 | 0 | 2 | 2 | 2 | 3 | 5 | 1 | 0 | 1 | 18 |
| 51 | Nicholas Baer | | 1-3 | 0-1 | 1-2 | 0 | 2 | 2 | 1 | 3 | 2 | 2 | 0 | 0 | 20 |
| | Team | | | | | 2 | 1 | 3 | | | | | | | |
| | Totals | T | 26-55 | 9-17 | 19-25 | 7 | 19 | 26 | 15 | 80 | 13 | 11 | 0 | 6 | 200 |

FG % 1st Half: 12-27 44.4% 2nd half: 14-28 50.0% Game: 26-55 47.3% 3F6 % 1st Half: 4-10 40.0% 2nd half: 5-7 71.4% Game: 9-17 52.9% FT % 1st Half: 7-8 87.5% 2nd half: 12-17 70.6% Game: 19-12 76.9%

Officials: Brian Dorsey,D.J. Carstensen,Larry Scirotto Technical fouls: Northwestern-None. Iowa-None. Attendance: 11888

| Score by periods | 1st | 2nd | Total |
|------------------|-----|-----|-------|
| Northwestern | 41 | 38 | 79 |
| Iowa | 35 | 45 | 80 |

Last FG - NW 2nd-02:09, IOWA 2nd-00:01. Largest lead - NW by 15 2nd-04:30, IOWA by 3 1st-14:08. NW led for 34:56. IOWA led for 03:33. Game was tied for 01:31.

Points Paint NW 30 IOWA 30 Off 2nd Fast T/O Chance Break Bench 11 12 9 15 18 5 19 9

Score tied - 2 times. Lead changed - 9 times.

Deadball Rebounds





Game 25 - Iowa 71, Rutgers 69

Official Basketball Box Score -- Game Totals -- Final Statistics 02/16/19 6:00 p.m. at The RAC - Piscataway, NJ

Iowa 71 • 20-5, 9-5

| | | Total | 3-Ptr | | Rel | ooun | ıds | | | | | | | |
|----|-------------------|--------|--------|--------|-----|------|-----|----|----|----|----|-----|-----|-----|
| ## | Player | FG-FGA | FG-FGA | FT-FTA | Off | Def | Tot | PF | TP | Α | TO | Blk | Stl | Min |
| 55 | Luka Garza f | 3-10 | 1-4 | 0-0 | 2 | 5 | 7 | 1 | 7 | 1 | 3 | 1 | 0 | 31 |
| 25 | Tyler Cook o | 4-7 | 0-0 | 4-5 | 2 | 5 | 7 | 1 | 12 | 4 | 2 | 1 | 1 | 37 |
| 10 | Joe Wieskamp | 4-7 | 1-3 | 0-0 | 1 | 2 | 3 | 2 | 9 | 2 | 1 | 0 | 0 | 23 |
| 03 | Jordan Bohannon * | 5-11 | 3-7 | 5-7 | 0 | 2 | 2 | 3 | 18 | 5 | 3 | 0 | 2 | 36 |
| 04 | Isaiah Moss * | 7-12 | 1-2 | 2-4 | 1 | 1 | 2 | 2 | 17 | 0 | 3 | 1 | 3 | 26 |
| 01 | Maishe Dailey | 0-0 | 0-0 | 0-0 | 0 | 0 | 0 | 1 | 0 | 0 | 1 | 0 | 0 | 2 |
| 15 | Ryan Kriener | 0-1 | 0-0 | 0-0 | 3 | 1 | 4 | 1 | 0 | 0 | 0 | 0 | 0 | 11 |
| 30 | Connor McCaffery | 0-2 | 0-1 | 2-2 | 0 | 0 | 0 | 1 | 2 | 0 | 1 | 0 | 0 | 16 |
| 51 | Nicholas Baer | 2-4 | 2-4 | 0-0 | 1 | 3 | 4 | 3 | 6 | 0 | 1 | 2 | 0 | 18 |
| | Team | | | | 2 | 2 | 4 | | | | | | | i |
| | Totals | 25-54 | 8-21 | 13-18 | 12 | 21 | 33 | 15 | 71 | 12 | 15 | 5 | 6 | 200 |

FG % 1st Half: 13-30 43.3% 2nd half: 12-24 50.0% Game: 25-54 46.3% 3FG % 1st Half: 3-12 25.0% 2nd half: 5-9 55.6% Game: 8-21 38.1% FT % 1st Half: 3-5 60.0% 2nd half: 10-13 76.9% Game: 13-18 72.5%

Deadball Rebounds 2

Rutgers 69 • 12-13, 5-10

| | | Total | 3-Ptr | | Rel | ooun | ıds ˌ | | | | | | | |
|----|---------------------|--------|--------|--------|-----|------|-------|----|----|----|----|-----|-----|-----|
| ## | Player | FG-FGA | FG-FGA | FT-FTA | Off | Def | Tot | PF | TP | Α | TO | Blk | Stl | Min |
| 05 | Eugene Omoruyi f | 3-7 | 0-0 | 4-4 | 3 | 8 | 11 | 3 | 10 | 2 | 2 | 0 | 1 | 33 |
| 02 | Shaquille Doorson c | 3-4 | 0-0 | 0-2 | 2 | 1 | 3 | 1 | 6 | 1 | 1 | 1 | 0 | 24 |
| 00 | Geo Baker g | 5-13 | 2-8 | 1-2 | 0 | 6 | 6 | 3 | 13 | 6 | 2 | 0 | 5 | 35 |
| 23 | Montez Mathis g | 3-11 | 1-2 | 1-4 | 1 | 1 | 2 | 2 | 8 | 0 | 1 | 0 | 1 | 25 |
| 24 | Ron Harper Jr. g | 6-10 | 4-7 | 0-0 | 0 | 1 | 1 | 2 | 16 | 2 | 1 | 0 | 0 | 31 |
| 13 | Matt Bullock | 1-1 | 0-0 | 2-2 | 1 | 1 | 2 | 0 | 4 | 0 | 1 | 0 | 0 | 7 |
| 15 | Myles Johnson | 4-4 | 0-0 | 2-4 | 6 | 0 | 6 | 3 | 10 | 1 | 2 | 1 | 2 | 16 |
| 22 | Caleb McConnell | 1-5 | 0-2 | 0-0 | 0 | 0 | 0 | 4 | 2 | 1 | 1 | 0 | 1 | 17 |
| 32 | Peter Kiss | 0-2 | 0-1 | 0-0 | 0 | 0 | 0 | 0 | 0 | 1 | 0 | 0 | 0 | 8 |
| 35 | Issa Thiam | 0-0 | 0-0 | 0-0 | 0 | 0 | 0 | 0 | 0 | 0 | 0 | 0 | 0 | 4 |
| | Team | | | | 1 | 2 | 3 | | | | 2 | | | |
| | Totals | 26-57 | 7-20 | 10-18 | 14 | 20 | 34 | 18 | 69 | 14 | 13 | 2 | 10 | 200 |

FG % 1st Half: 13-31 41.9% 2nd half: 13-26 50.0% Game: 26-57 45.6% 3FG % 1st Half: 5-13 38.5% 2nd half: 2-7 28.6% Game: 7-20 35.0% FT % 1st Half: 2-4 50.0% 2nd half: 8-14 57.1% Game: 10-18 55.6%

Deadball Rebounds

Officials: Eric Curry,Rob Kueneman,D.J. Cartstensen Technical fouls: Iowa-None. Rutgers-None. Attendance: 8000

| Score by periods | 1st | 2nd | Total |
|------------------|-----|-----|-------|
| Iowa | 32 | 39 | 71 |
| Rutgers | 33 | 36 | 69 |

Last FG - IOWA 2nd-00:00, RUTGERS 2nd-00:03. Largest lead - IOWA by 5 2nd-09:51, RUTGERS by 6 1st-04:23. IOWA led for 10:43. RUTGERS led for 23:24. Game was tied for 05:53.

| | In | Off | 2nd | Fast | |
|--------|-------|-----|--------|-------|-------|
| Points | Paint | T/O | Chance | Break | Bench |
| IOWA | 34 | 20 | 12 | 11 | 8 |
| RUTGER | 32 | 16 | 11 | 17 | 16 |

Score tied - 8 times. Lead changed - 15 times.

Game 26 - #24 Maryland 66, Iowa 65

Official Basketball Box Score -- Game Totals -- Final Statistics 02/19/19 7:05 p.m. at Carver-Hawkeye Arena - Iowa City, IA

Maryland 66 • 20-7, 11-5

| | | Total | 3-Ptr | | Rel | ooun | ıds . | | | | | | | |
|----|------------------|--------|--------|--------|-----|------|-------|----|----|----|----|-----|-----|-----|
| ## | Player | FG-FGA | FG-FGA | FT-FTA | Off | Def | Tot | PF | TP | Α | TO | Blk | Stl | Min |
| 23 | Bruno Fernando | 2-5 | 0-0 | 7-8 | 5 | 6 | 11 | 3 | 11 | 2 | 3 | 2 | 1 | 30 |
| 25 | Jalen Smith | 2-4 | 0-1 | 0-0 | 1 | 3 | 4 | 3 | 4 | 0 | 3 | 2 | 0 | 14 |
| 01 | Anthony Cowan | 5-15 | 5-10 | 2-2 | 0 | 3 | 3 | 4 | 17 | 8 | 1 | 1 | 1 | 40 |
| 05 | Eric Ayala | 4-8 | 3-6 | 0-0 | 0 | 4 | 4 | 2 | 11 | 4 | 1 | 0 | 1 | 34 |
| 11 | Darryl Morsell | 4-8 | 0-2 | 1-2 | 1 | 2 | 3 | 2 | 9 | 1 | 4 | 0 | 1 | 33 |
| 00 | Joshua Tomaic | 0-0 | 0-0 | 0-0 | 1 | 1 | 2 | 3 | 0 | 0 | 0 | 0 | 0 | 6 |
| 02 | Aaron Wiggins | 3-10 | 3-7 | 0-0 | 0 | 2 | 2 | 2 | 9 | 1 | 0 | 0 | 1 | 29 |
| 10 | Serrel Smith Jr. | 1-2 | 1-2 | 0-0 | 0 | 1 | 1 | 2 | 3 | 0 | 0 | 0 | 0 | 6 |
| 14 | Ricky Lindo Jr. | 1-1 | 0-0 | 0-0 | 0 | 1 | 1 | 1 | 2 | 0 | 1 | 0 | 2 | 8 |
| | Team | | | | 2 | 1 | 3 | | | | 3 | | | |
| | Totals | 22-53 | 12-28 | 10-12 | 10 | 24 | 34 | 22 | 66 | 16 | 16 | 5 | 7 | 200 |

FG % 1st Half: 8-26 30.8% 2nd half: 14-27 51.9% Game: 22-53 41.5% 3FG % 1st Half: 6-17 35.3% 2nd half: 6-11 54.5% Game: 12-28 42.9% FT% 1st Half: 5-6 83.3% 2nd half: 5-6 83.3% Game: 10-12 83.3%

Deadball Rebounds 1,1

Iowa 65 • 20-6, 9-6

| | | | Total | 3-Ptr | | Rel | ooun | ds | | | | | | | |
|----|------------------|---|--------|--------|--------|-----|------|-----|----|----|----|----|-----|-----|-----|
| ## | Player | | FG-FGA | FG-FGA | FT-FTA | Off | Def | Tot | PF | TP | Α | TO | Blk | Stl | Min |
| 55 | Luka Garza | f | 1-7 | 0-2 | 3-5 | 3 | 0 | 3 | 1 | 5 | 1 | 1 | 1 | 1 | 21 |
| 25 | Tyler Cook | С | 3-4 | 0-0 | 0-0 | 2 | 3 | 5 | 3 | 6 | 2 | 1 | 1 | 2 | 37 |
| 03 | Jordan Bohannon | g | 2-11 | 2-7 | 8-9 | 0 | 3 | 3 | 1 | 14 | 4 | 2 | 0 | 0 | 31 |
| 04 | Isaiah Moss | g | 4-14 | 2-5 | 2-2 | 5 | 5 | 10 | 1 | 12 | 0 | 1 | 0 | 1 | 32 |
| 10 | Joe Wieskamp | g | 0-5 | 0-3 | 2-2 | 1 | 2 | 3 | 3 | 2 | 0 | 2 | 1 | 2 | 20 |
| 01 | Maishe Dailey | | 2-5 | 1-2 | 0-0 | 1 | 0 | 1 | 0 | 5 | 0 | 1 | 0 | 0 | 9 |
| 15 | Ryan Kriener | | 2-3 | 0-0 | 2-2 | 1 | 2 | 3 | 2 | 6 | 0 | 2 | 0 | 0 | 13 |
| 30 | Connor McCaffery | | 2-3 | 0-1 | 2-3 | 1 | 1 | 2 | 0 | 6 | 4 | 4 | 0 | 0 | 17 |
| 51 | Nicholas Baer | | 3-6 | 3-6 | 0-1 | 1 | 4 | 5 | 1 | 9 | 1 | 0 | 0 | 0 | 20 |
| | Team | | | | | 3 | 2 | 5 | | | | | | | |
| | Totals | | 19-58 | 8-26 | 19-24 | 18 | 22 | 40 | 12 | 65 | 12 | 14 | 3 | 6 | 200 |

Deadball Rebounds

Officials: Lewis Garrison,Terry Oglesby,Paul Szelc Technical fouls: Maryland-None. Iowa-None. Attendance: 11986

| Score by periods | 1st | 2nd | Total |
|------------------|-----|-----|-------|
| vland | 27 | 39 | 66 |
| | 27 | 33 | |
| Iowa | 23 | 42 | 65 |

Last FG - MARYLAND 2nd-00:07, IOWA 2nd-01:49. Largest lead - MARYLAND by 12 2nd-13:44, IOWA by 5 1st-11:26. MARYLAND led for 25:42. IOWA led for 12:37. Game was tied for 01:41.

Score tied - 5 times. Lead changed - 14 times.





IOWA HAWKEYE BASKETBALL Iowa Combined Team Statistics (as of Feb 19, 2019) Conference games only

| RECORD: | OVERALL | HOME | AWAY | NEUTRAL |
|----------------|---------|------|------|---------|
| ALL GAMES | 9-6 | 5-3 | 4-3 | 0-0 |
| CONFERENCE | 9-6 | 5-3 | 4-3 | 0-0 |
| NON-CONFERENCE | 0-0 | 0-0 | 0-0 | 0-0 |

| | | | | | Total | | 3-Poir | nt | F-Thro | W | | Rebou | ınds | | | | | | | | | |
|----|------------------|-------|------|------|---------|------|---------|------|---------|------|-----|-------|------|------|-----|----|-----|-----|-----|-----|------|------|
| ## | Player | gp-gs | min | avg | fg-fga | fg% | 3fg-fga | 3fg% | ft-fta | ft% | off | def | tot | avg | pf | dq | а | to | blk | stl | pts | avg |
| 25 | Tyler Cook | 13-13 | 436 | 33.5 | 73-143 | .510 | 0-0 | .000 | 50-74 | .676 | 24 | 80 | 104 | 8.0 | 33 | 0 | 28 | 38 | 8 | 11 | 196 | 15.1 |
| 55 | Luka Garza | 14-12 | 325 | 23.2 | 65-136 | .478 | 8-34 | .235 | 42-50 | .840 | 27 | 40 | 67 | 4.8 | 38 | 1 | 14 | 21 | 8 | 3 | 180 | 12.9 |
| 03 | Jordan Bohannon | 15-15 | 463 | 30.9 | 49-128 | .383 | 35-80 | .438 | 50-57 | .877 | 4 | 25 | 29 | 1.9 | 22 | 0 | 57 | 22 | 0 | 8 | 183 | 12.2 |
| 10 | Joe Wieskamp | 15-15 | 427 | 28.5 | 56-117 | .479 | 24-57 | .421 | 31-39 | .795 | 18 | 56 | 74 | 4.9 | 28 | 0 | 15 | 13 | 7 | 20 | 167 | 11.1 |
| 04 | Isaiah Moss | 15-15 | 388 | 25.9 | 58-139 | .417 | 25-52 | .481 | 23-29 | .793 | 15 | 30 | 45 | 3.0 | 21 | 0 | 28 | 18 | 3 | 15 | 164 | 10.9 |
| 51 | Nicholas Baer | 15-3 | 290 | 19.3 | 31-73 | .425 | 18-51 | .353 | 11-18 | .611 | 17 | 48 | 65 | 4.3 | 24 | 0 | 21 | 11 | 13 | 14 | 91 | 6.1 |
| 15 | Ryan Kriener | 15-2 | 217 | 14.5 | 33-62 | .532 | 5-12 | .417 | 15-22 | .682 | 17 | 25 | 42 | 2.8 | 29 | 0 | 15 | 20 | 6 | 7 | 86 | 5.7 |
| 30 | Connor McCaffery | 15-0 | 272 | 18.1 | 12-41 | .293 | 1-11 | .091 | 17-25 | .680 | 9 | 17 | 26 | 1.7 | 24 | 0 | 39 | 17 | 0 | 11 | 42 | 2.8 |
| 01 | Maishe Dailey | 15-0 | 161 | 10.7 | 13-29 | .448 | 3-13 | .231 | 0-0 | .000 | 2 | 16 | 18 | 1.2 | 16 | 0 | 9 | 10 | 0 | 4 | 29 | 1.9 |
| 20 | Riley Till | 7-0 | 17 | 2.4 | 2-3 | .667 | 0-1 | .000 | 5-6 | .833 | 1 | 0 | 1 | 0.1 | 6 | 0 | 0 | 0 | 0 | 2 | 9 | 1.3 |
| 00 | Michael Baer | 1-0 | 2 | 2.0 | 0-0 | .000 | 0-0 | .000 | 0-2 | .000 | 0 | 0 | 0 | 0.0 | 0 | 0 | 0 | 0 | 0 | 0 | 0 | 0.0 |
| 13 | Austin Ash | 1-0 | 2 | 2.0 | 0-1 | .000 | 0-1 | .000 | 0-0 | .000 | 0 | 1 | 1 | 1.0 | 0 | 0 | 0 | 0 | 0 | 1 | 0 | 0.0 |
| | Team | | | | | | | | | | 24 | 24 | 48 | | | | | 5 | | | | |
| | Total | 15 | 3000 | | 392-872 | .450 | 119-312 | .381 | 244-322 | .758 | 158 | 362 | 520 | 34.7 | 241 | 1 | 226 | 175 | 45 | 96 | 1147 | 76.5 |
| | Opponents | 15 | 3000 | | 405-883 | .459 | 121-364 | .332 | 198-263 | .753 | 147 | 364 | 511 | 34.1 | 302 | 6 | 257 | 177 | 44 | 96 | 1129 | 75.3 |

| TEAM STATISTICS | IOWA | OPP |
|------------------------|---------|---------|
| SCORING | 1147 | 1129 |
| Points per game | 76.5 | 75.3 |
| Scoring margin | +1.2 | - |
| FIELD GOALS-ATT | 392-872 | 405-883 |
| Field goal pct | .450 | .459 |
| 3 POINT FG-ATT | 119-312 | 121-364 |
| 3-point FG pct | .381 | .332 |
| 3-pt FG made per game | 7.9 | 8.1 |
| FREE THROWS-ATT | 244-322 | 198-263 |
| Free throw pct | .758 | .753 |
| F-Throws made per game | 16.3 | 13.2 |
| REBOUNDS | 520 | 511 |
| Rebounds per game | 34.7 | 34.1 |
| Rebounding margin | +0.6 | - |
| ASSISTS | 226 | 257 |
| Assists per game | 15.1 | 17.1 |
| TURNOVERS | 175 | 177 |
| Turnovers per game | 11.7 | 11.8 |
| Turnover margin | +0.1 | - |
| Assist/turnover ratio | 1.3 | 1.5 |
| STEALS | 96 | 96 |
| Steals per game | 6.4 | 6.4 |
| BLOCKS | 45 | 44 |
| Blocks per game | 3.0 | 2.9 |
| ATTENDANCE | 108301 | 80074 |
| Home games-Avg/Game | 8-13538 | 7-11439 |
| Neutral site-Avg/Game | - | 0-0 |
| | | |

| Score by Periods | 1st | 2nd | Totals |
|------------------|-----|-----|--------|
| lowa | 535 | 612 | 1147 |
| Opponents | 543 | 586 | 1129 |

| | Date | Opponent | | Score | Att. |
|---|----------|-------------------|---|-------|-------|
| * | 11/30/18 | WISCONSIN | L | 66-72 | 15056 |
| * | 12/03/18 | at Michigan State | L | 68-90 | 14797 |
| * | 01/03/19 | at Purdue | L | 70-86 | 13701 |
| * | 01/06/19 | NEBRASKA | W | 93-84 | 11782 |
| * | 01/09/19 | at Northwestern | W | 73-63 | 7039 |
| * | 01/12/19 | OHIO STATE | W | 72-62 | 14528 |
| * | 01/16/19 | at Penn State | W | 89-82 | 7733 |
| * | 01/20/19 | ILLINOIS | W | 95-71 | 13589 |
| * | 01/24/19 | MICHIGAN STATE | L | 67-82 | 14416 |
| * | 01/27/19 | at Minnesota | L | 87-92 | 11582 |
| * | 02/01/19 | MICHIGAN | W | 74-59 | 15056 |
| * | 02/07/19 | at Indiana | W | 77-72 | 17222 |
| * | 02/10/19 | NORTHWESTERN | W | 80-79 | 11888 |
| * | 02/16/19 | at Rutgers | W | 71-69 | 8000 |
| * | 02/19/19 | MARYLAND | L | 65-66 | 11986 |

^{^ = 2}K Empire Classic - New York, NY

^{* =} Conference game

^{% =} The Hy-Vee Classic - Des Moines, IA

IOWA HAWKEYE BASKETBALL Iowa Combined Team Statistics (as of Feb 19, 2019) All games

| RECORD: | OVERALL | HOME | AWAY | NEUTRAL |
|----------------|---------|------|------|---------|
| ALL GAMES | 20-6 | 13-3 | 4-3 | 3-0 |
| CONFERENCE | 9-6 | 5-3 | 4-3 | 0-0 |
| NON-CONFERENCE | 11-0 | 8-0 | 0-0 | 3-0 |

| | | | | | Total | | 3-Poir | nt | F-Thro | w | | Rebou | nds | | | | | | | | | |
|----|------------------|-------|------|------|----------|------|---------|-------|---------|-------|-----|-------|-----|------|-----|----|-----|-----|-----|-----|------|------|
| ## | Player | gp-gs | min | avg | fg-fga | fg% | 3fg-fga | 3fg% | ft-fta | ft% | off | def | tot | avg | pf | dq | а | to | blk | stl | pts | avg |
| 25 | Tyler Cook | 24-24 | 766 | 31.9 | 136-245 | .555 | 0-4 | .000 | 109-159 | .686 | 58 | 134 | 192 | 8.0 | 50 | 0 | 61 | 71 | 14 | 19 | 381 | 15.9 |
| 55 | Luka Garza | 23-21 | 526 | 22.9 | 109-213 | .512 | 17-55 | .309 | 67-80 | .838 | 41 | 67 | 108 | 4.7 | 57 | 1 | 20 | 32 | 14 | 9 | 302 | 13.1 |
| 03 | Jordan Bohannon | 26-26 | 777 | 29.9 | 80-211 | .379 | 59-147 | .401 | 79-92 | .859 | 5 | 51 | 56 | 2.2 | 42 | 0 | 91 | 38 | 0 | 18 | 298 | 11.5 |
| 10 | Joe Wieskamp | 26-26 | 690 | 26.5 | 98-194 | .505 | 44-101 | .436 | 56-75 | .747 | 33 | 89 | 122 | 4.7 | 48 | 0 | 26 | 31 | 10 | 26 | 296 | 11.4 |
| 04 | Isaiah Moss | 26-26 | 616 | 23.7 | 90-212 | .425 | 41-91 | .451 | 39-47 | .830 | 17 | 57 | 74 | 2.8 | 43 | 0 | 51 | 32 | 7 | 26 | 260 | 10.0 |
| 51 | Nicholas Baer | 26-5 | 508 | 19.5 | 54-125 | .432 | 31-83 | .373 | 31-49 | .633 | 31 | 88 | 119 | 4.6 | 38 | 0 | 33 | 21 | 28 | 29 | 170 | 6.5 |
| 15 | Ryan Kriener | 26-2 | 348 | 13.4 | 53-97 | .546 | 8-22 | .364 | 25-37 | .676 | 22 | 57 | 79 | 3.0 | 43 | 0 | 23 | 28 | 11 | 14 | 139 | 5.3 |
| 30 | Connor McCaffery | 25-0 | 477 | 19.1 | 27-72 | .375 | 2-16 | .125 | 64-81 | .790 | 11 | 32 | 43 | 1.7 | 46 | 0 | 75 | 29 | 2 | 18 | 120 | 4.8 |
| 35 | Cordell Pemsl | 2-0 | 29 | 14.5 | 2-3 | .667 | 0-0 | .000 | 4-4 | 1.000 | 3 | 5 | 8 | 4.0 | 5 | 0 | 2 | 5 | 1 | 0 | 8 | 4.0 |
| 13 | Austin Ash | 5-0 | 31 | 6.2 | 5-15 | .333 | 5-13 | .385 | 0-1 | .000 | 0 | 4 | 4 | 8.0 | 1 | 0 | 2 | 0 | 0 | 2 | 15 | 3.0 |
| 01 | Maishe Dailey | 26-0 | 341 | 13.1 | 26-69 | .377 | 9-41 | .220 | 13-17 | .765 | 2 | 35 | 37 | 1.4 | 23 | 0 | 26 | 18 | 0 | 7 | 74 | 2.8 |
| 20 | Riley Till | 12-0 | 66 | 5.5 | 6-11 | .545 | 0-3 | .000 | 8-13 | .615 | 5 | 4 | 9 | 8.0 | 11 | 0 | 3 | 3 | 2 | 4 | 20 | 1.7 |
| 24 | Nicolas Hobbs | 4-0 | 10 | 2.5 | 2-4 | .500 | 1-2 | .500 | 0-0 | .000 | 0 | 1 | 1 | 0.3 | 0 | 0 | 3 | 1 | 0 | 0 | 5 | 1.3 |
| 00 | Michael Baer | 5-0 | 15 | 3.0 | 2-3 | .667 | 1-1 | 1.000 | 1-4 | .250 | 1 | 2 | 3 | 0.6 | 1 | 0 | 0 | 1 | 0 | 0 | 6 | 1.2 |
| | Team | | | | | | | | | | 36 | 42 | 78 | | | | | 7 | | | | |
| | Total | 26 | 5200 | | 690-1474 | .468 | 218-579 | .377 | 496-659 | .753 | 265 | 668 | 933 | 35.9 | 408 | 1 | 416 | 317 | 89 | 172 | 2094 | 80.5 |
| | Opponents | 26 | 5200 | | 692-1565 | .442 | 203-637 | .319 | 303-434 | .698 | 271 | 601 | 872 | 33.5 | 550 | 15 | 404 | 345 | 58 | 167 | 1890 | 72.7 |

| TEAM STATISTICS | IOWA | OPP | | Date | Opponent | | Score | Att. |
|------------------------|----------|----------|---|----------|-------------------|---|--------|-------|
| SCORING | 2094 | 1890 | _ | 11/08/18 | UMKC | W | 77-63 | 9317 |
| Points per game | 80.5 | 72.7 | | 11/11/18 | GREEN BAY | W | 93-82 | 10597 |
| Scoring margin | +7.8 | - | ٨ | 11/15/18 | vs Oregon | W | 77-69 | 14417 |
| FIELD GOALS-ATT | 690-1474 | 692-1565 | ٨ | | vs Connecticut | W | 91-72 | 10909 |
| Field goal pct | .468 | .442 | | 11/21/18 | ALABAMA STATE | W | 105-78 | 12939 |
| 3 POINT FG-ATT | 218-579 | 203-637 | | 11/27/18 | PITTSBURGH | W | 69-68 | 10158 |
| 3-point FG pct | .377 | .319 | * | 11/30/18 | WISCONSIN | L | 66-72 | 15056 |
| 3-pt FG made per game | 8.4 | 7.8 | * | 12/03/18 | at Michigan State | L | 68-90 | 14797 |
| FREE THROWS-ATT | 496-659 | 303-434 | | 12/06/18 | IOWA STATE | W | 98-84 | 13414 |
| Free throw pct | .753 | .698 | % | 12/15/18 | vs Northern Iowa | W | 77-54 | 12236 |
| F-Throws made per game | 19.1 | 11.7 | | 12/18/18 | WESTERN CAROLINA | W | 78-60 | 9642 |
| REBOUNDS | 933 | 872 | | 12/22/18 | SAVANNAH STATE | W | 110-64 | 13444 |
| Rebounds per game | 35.9 | 33.5 | | 12/29/18 | BRYANT | W | 72-67 | 13726 |
| Rebounding margin | +2.3 | - | * | 01/03/19 | at Purdue | L | 70-86 | 13701 |
| ASSISTS | 416 | 404 | * | 01/06/19 | NEBRASKA | W | 93-84 | 11782 |
| Assists per game | 16.0 | 15.5 | * | 01/09/19 | at Northwestern | W | 73-63 | 7039 |
| TURNOVERS | 317 | 345 | * | 01/12/19 | OHIO STATE | W | 72-62 | 14528 |
| Turnovers per game | 12.2 | 13.3 | * | 01/16/19 | at Penn State | W | 89-82 | 7733 |
| Turnover margin | +1.1 | - | * | 01/20/19 | ILLINOIS | W | 95-71 | 13589 |
| Assist/turnover ratio | 1.3 | 1.2 | * | 01/24/19 | MICHIGAN STATE | L | 67-82 | 14416 |
| STEALS | 172 | 167 | * | 01/27/19 | at Minnesota | L | 87-92 | 11582 |
| Steals per game | 6.6 | 6.4 | * | 02/01/19 | MICHIGAN | W | 74-59 | 15056 |
| BLOCKS | 89 | 58 | * | 02/07/19 | at Indiana | W | 77-72 | 17222 |
| Blocks per game | 3.4 | 2.2 | * | 02/10/19 | NORTHWESTERN | W | 80-79 | 11888 |
| ATTENDANCE | 201538 | 117636 | * | 02/16/19 | at Rutgers | W | 71-69 | 8000 |
| Home games-Avg/Game | 16-12596 | 7-11439 | * | 02/19/19 | MARYLAND | L | 65-66 | 11986 |
| Neutral site-Avg/Game | - | 3-12521 | | | | | | |

| Score by Periods | 1st | 2nd | Totals |
|------------------|------|------|--------|
| lowa | 1039 | 1055 | 2094 |
| Opponents | 900 | 990 | 1890 |

^{^ = 2}K Empire Classic - New York, NY

^{* =} Conference game % = The Hy-Vee Classic - Des Moines, IA