

IOWA HAWKEYES

ESTABLISHED 1890 | 8 BIG TEN CHAMPIONSHIPS | 5 NCAA REGIONAL APPEARANCES | 1 COLLEGE WORLD SERIES APPEARANCE | 20 ALL-AMERICANS

ESTABLIS	HED 1890 8 BIG TEN CHA	MPIONSHII
	2019 SCHEDULE	
<u>Date</u>	Opponent	<u>Time</u>
Feb. 15	\$ vs. George Mason	L, 2-7
Feb. 16	\$ vs. Pittsburgh	W, 10-1
Feb. 17	\$ vs. Marshall	W, 10-0
Feb. 22	at Hawaii	L, 1-7
Feb. 23	at Hawaii	W, 10-8
Feb. 23	at Hawaii	W, 6-4
Feb. 24 March 1	at Hawaii at #19 Oklahoma State	L, 7-8 L, 4-5
March 1	at #19 Oklahoma State	W, 5-4
March 2	at #19 Oklahoma State	W, 3-2
March 6	Simpson College	Cancelled
March 9	! at Évansville	W, 18-7
March 10	! at Evansville	L, 0-6
March 10	! at Evansville	L, 1-3
March 12	Illinois-Chicago (BTN Plus)	Cancelled
March 15	CSUN (BTN Plus)	Cancelled
March 16	CSUN (BTN Plus)	L, 5-7
March 17	CSUN (BTN Plus)	W, 5-4
March 17	CSUN (BTN Plus)	W, 3-1
March 19 March 20	Simpson College	W, 7-2 W, 5-4
March 22	Chicago State (BTN Plus) *at Indiana (BTN Plus)	L, 2-3
March 23	*at Indiana (BTN Plus)	L, 2-3 L, 1-13
March 24	*at Indiana (BTN Plus)	L, 1-7
March 26	Bradley (BTN Plus)	W, 4-2
March 29	* #23 Illinois (BTN Plus)	W, 8-4
March 30	* #23 Illinois (BTN Plus)	W, 2-1
March 31	* #23 Illinois (BTN Plus)	W, 3-1
April 2	Clarke University (BTN Plus	
April 3	Illinois State (BTN Plus)	L, 6-11
April 5	*Rutgers (BTN Plus)	W, 6-1
April 6	*Rutgers (BTN Plus)	W, 9-5
April 6	*Rutgers (BTN)	L, 3-15
April 10	at Bradley	L, 1-3
April 12 April 13	*at Purdue (BTN Plus) *at Purdue (BTN Plus)	W, 10-4 L, 5-9
April 13	*at Purdue (BTN Plus)	W, 6-3
April 16	Northern Illinois (BTN Plus)	
April 19	* #30 Nebraska (BTN Plus)	W, 3-2
April 20	* #30 Nebraska (BTN)	W, 17-9
April 21	* #30 Nebraska (BTN Plus)	L, 2-3
April 23	Milwaukee (BTN Plus)	W, 5-4
April 26	*at Ohio State (BTN Plus)	W, 4-2
April 27	*at Ohio State (BTN Plus)	W, 11-4
April 28	*at Ohio State (BTN Plus)	L, 1-5
May 1	& Northwestern	Cancelled
May 1	Western Illinois (BTN Plus)	W, 8-7
May 3	#18 UC Irvine (BTN Plus)	W, 6-3
May 4	#18 UC Irvine (BTN Plus) #18 UC Irvine (BTN Plus)	W, 1-0
May 5 May 10	*Michigan State (BTN Plus)	L, 4-15 W, 7-5
May 10 May 11	*Michigan State (BTN Plus)	L, 4-9
May 12	*Michigan State (BTN Plus)	L, 5-7
May 14	at Western Illinois	Cancelled
May 16	*at Maryland (BTN Plus)	
May 17	*at Maryland (BTN Plus)	5:30 p.m.
May 18	*at Maryland (BTN Plus)	1 p.m.
May 22-26	# at Big Ten Tournament	

All times Central and subject to change | \$ Diamond 9 Sunshine State Classic Series (Kissimmee, Fla.) |! Played in Marion, III. | & Played in Rosemont, III. at Impact Field | * Big Ten Conference contest | # Big Ten Tournament (Omaha, Neb.) | Big Ten Network (BTN) | BTN Plus on BTN2Go (BTN Plus)

NCAA Regionals

May 31-June 4



IOWA HAWKEYES (30-19, 12-9)

HEAD COACH | RICK HELLER (6TH SEASON) | CAREER RECORD: 893-693-4

MARYLAND TERRAPINS (25-27, 9-12)

HEAD COACH | ROB VAUGHN (2ND SEASON) | CAREER RECORD: 49-57

LEADING OFF

- lowa's 7-5 victory over Michigan State on May 10 secured the program its sixth straight 30-win season under head coach Rick Heller. It is lowa's longest stretch of 30-win seasons since 1979-85.
- At sixth place in the Big Ten, the Hawkeyes need a win over Maryland or a loss from Northwestern, Rutgers, or Ohio State to clinch a spot in the Big Ten Tournament. Iowa has qualified for the Big Ten Tournament in each of the past five years.
- The Hawkeyes are 9-3 against top-30 opponents (at No. 19 Oklahoma State, vs. No. 23 Illinois, vs. No. 30 Nebraska, and vs. No. 18 UC Irvine).
- lowa dropped its first home series and first in the last seven weekends against Michigan State from May 10-12. lowa's other series losses have come on the road -- at Indiana and Evansville -- along with a split at Hawaii.
- lowa finished the home slate 19-7 at Duane Banks Field this season, running its home record to 91-27 since 2015.
- Junior Grant Judkins leads the Big Ten with a 2.18 ERA, having allowed two or fewer earned runs in 10 of his 13 starts. Judkins' eight quality starts are tied for the team lead with senior Cole McDonald.
- McDonald is undefeated (3-0, 2.84) in seven Big Ten starts, where he ranks in the top 14 in ERA, innings, and strikeouts during league action.
- Redshirt junior Grant Leonard (2-1, 1.82 ERA), who is on the NCBWA Stopper of the Year Midseason List, is a perfect 13-for-13 in save opportunities, which are the second-most in the Big Ten and tied for the fifth-most in the nation. Leonard is one save shy of breaking lowa's single-season saves record (Kevin Lee, 2010), while his 15 career saves are the fifth-most in Hawkeye history.
- Senior outfielder Chris Whelan is second in the Big Ten in on-base percentage (.455), tied for third in walks (33), and tied for fifth in hit-by-pitches (12).
- Austin Martin (.311), Izaya Fullard (.310), and Chris Whelan (.301) are all hitting over .300 to put three Hawkeyes in the top-20 of batting average in the Big Ten.
- lowa has 15 come-from-behind victories this season with four walk-off winners.
- lowa is 18-7 in games decided by two runs or less and 17-3 when scoring first.

PITCHING PROBABLES				
Game 1	Game 2	Game 3		
lowa: RHP Cole McDonald (5-3, 3.55 ERA) MD: RHP Hunter Parsons (9-3, 3.74 ERA)	lowa: LHP Cam Baumann (4-3, 4.87 ERA) MD: RHP Zach Thompson (2-6, 5.28 ERA)	lowa: RHP Grant Judkins (4-6, 2.18 ERA) MD: LHP Tyler Blohm (1-1, 3.27 ERA)		

MULTIMEDIA GAME INFORMATION

LIVE STREAMING/TV

BTN Plus (\$)

RADIO

Hawkeye Radio Network: Zach Mackey (PBP) (KMJM 1360 AM, KDEC 100.5 FM, WDBQ 107.5 FM, KKFD 95.9 FM, AM-800 KXIC, Hawkeye All-Access, Tuneln Radio) LIVE STATISTICS

hawkeyesports.com

Instagram: UIBaseball

Twitter: @UIBaseball





HEAD COACH RICK HELLER 6TH SEASON | IOWA'S 3RD BASE COACH

OVERALL RECORD

- 893-693-4 (31st season)
- At Iowa: 203-128-0 (6th season)
- Signed a seven-year contract extension in 2017, keeping him in lowa City through 2024
- · Coaches third base on game days

COACHING EXPERIENCE

- University of Iowa | 2014-present
- Indiana State | 2010-13
- Northern Iowa | 2000-09
- Upper Iowa | 1988-1999

EDUCATION

2006

No. Iowa

28-27

Upper Iowa, 1986

IOWA COACHING HIGHLIGHTS

- Two NCAA Regional appearances in three seasons (2015, 2017)
- Led Iowa to first NCAA Tournament victory since 1972
- 2017 Big Ten Tournament champions -- first in school history
- · Led USA Team to a silver medal at the 2017 World University Games -- USA's first medal in Universiade history
- Five straight 30-win seasons... 173 victories in five years
- Coached six All-Americans and 22 All-Big Ten selections in five seasons
- Coached 20 Major League Baseball Draft picks in five seasons

HELLER'S YEAR-BY-YEAR RECORD

Year	School	Record	Pct.	2007	No. Iowa	23-28	.450
1988	Upper IA	7-30	.189	2008	No. Iowa	30-24	.556
1989	Upper IA	10-23	.303	2009	No. Iowa	23-26	.469
1990	Upper IA	19-17	.527	2010	Ind. State	35-19	.648
1991	Upper IA	22-13	.629	2011	Ind. State	29-28	.509
1992	Upper IA	23-16	.590	2012	Ind. State	41-19	.683
1993	Upper IA	21-15-1	.581	2013	Ind. State	26-25	.510
1994	Upper IA	21-18-1	.538	2014	lowa	30-23	.566
1995	Upper IA	31-13	.705	2015	lowa	41-18	.695
1996	Upper IA	37-14	.725	2016	lowa	30-26	.536
1997	Upper IA	30-14	.682	2017	lowa	39-22	.639
1998	Upper IA	38-8	.826	2018	lowa	33-20	.623
1999	Upper IA	30-15-1	.663	2019	lowa	30-19	.612
2000	No. Iowa	23-33	.411	Totals	893-693-4		
2001	No. Iowa	35-28	.556				
2002	No. Iowa	30-25-1	.545				
2003	No. Iowa	27-28	.491				
2004	No. Iowa	25-31	.446				
2005	No. Iowa	26-28	.481				

ABOUT HEAD COACH RICK HELLER

Rick Heller has turned the University of Iowa baseball program into a perennial Big Ten Conference and NCAA contender in his first five seasons as the Hawkeyes' head coach.

Heller has injected new life into the lowa program, leading the Hawkeyes to the best four-year stretch in program history, winning 173 games, advancing to two NCAA Regionals, and claiming the first Big Ten Tournament title in program history. It was lowa's first conference title since winning the regular season crown in 1990.

Under Heller's watch, lowa has advanced to the postseason in five consecutive years for the first time in program history, he has coached six All-Americans and at least one first-team All-Big Ten selection each season, and Iowa has had 20 Major League Baseball Draft picks in five seasons -- the most in a five-year stretch all-time.

Heller has also given the Hawkeyes an international flavor, taking the team to the Dominican Republic in 2016 and Taipei, Taiwan, as the United States representative at the 2017 World University Games. Heller led USA to a silver medal, as the team became the first American squad to medal in Universiade history.

The Eldon, lowa, native became the 20th head coach in program history in 2013 -- his fourth stop as a collegiate head coach. He has enjoyed stints at lowa (2014-present), Indiana State (2009-13), Northern lowa (1999-2009), and Upper Iowa (1987-99), leading all four schools to NCAA postseason play. He is one of nine coaches all-time and one of five active coaches to lead three different Division I programs to NCAA Regional play.

Heller guided lowa to an at-large berth into NCAA Regional play in 2015 -- a first for the program since 1990 -- and the team posted the school's first NCAA Tournament win since 1972. It wasn't a fluke; in the two seasons since, lowa was runner-up at the 2016



MARTY SUTHERLAND

- Associate Head Coach
- Recruiting Coordinator
- 6th Season
- Alma Mater: Northern Iowa, 2002



ROBIN LUND

- Assistant Coach
- Hitting Coach
- 1st Season
- Alma Mater: Whitworth College, 1995
- · Coaches first base on game days·



TOM GORZELANNY

- Volunteeer Assistant Coach
- Pitching Coach
- 1st Season
- 12-Year MLB veteran



NIC UNGS

- Director, Baseball Operations
- 2nd Season
- Alma Mater: Northern Iowa, 2001

Big Ten Tournament before claiming the program's first tournament title in 2017 to lock up the school's second NCAA Regional appearance in three seasons.

Iowa made just three NCAA Tournament appearances in its history prior to Heller's arrival.

Heller led Indiana State to its first outright Missouri Valley Conference title in 2012, and Northern Iowa to the MVC title and into the NCAA Tournament in 2001, the first and only regional appearance for the Panthers as a Division I program.

On the recruiting trail, Heller has turned the Hawkeyes into a major player on the national recruiting scene by keeping the best in-state players at home. lowa had the top-rated class in the Big Ten -- and 18th-best nationally -- in 2015, and the 2016 class was ranked third in the league.

In 31 seasons as a head coach, Heller owns a career record of 893-693-4. He is one of two lowa head coaches to lead the program to the NCAA Tournament.



Twitter: @UIBaseball Facebook: iowabaseball

THIS WEEK

- The University of Iowa baseball team travels east for its final regular-season series at Maryland from May 16-18.
- Thursday's series opener and Friday's game two each will begin at 5:30 p.m. (CT). Saturday's series finale has a 1 p.m. first pitch.
- All three games will be played at Bob "Turtle" Smith Stadium.

FOLLOW ALONG

- All games will be streamed live on BTN Plus on BTN2Go. It is a paid subscription service.
- All lowa games will also be available via the Hawkeye Radio Network with Zach Mackey on the call: The games can be heard on Hawkeye All-Access/TuneIn Radio.

Thursday: KMJM 1360 AM in Cedar Rapids, KDEC-AM 1240 in Decorah.

Friday: KMJM 1360 AM in Cedar Rapids; KKFD 95.9 FM in Fairfield, WDBQ FM 107.5 in Dubuque. Saturday: AM 800 KXIC lowa City, KMJM 1360 AM in Cedar Rapids; KKFD 95.9 FM in Fairfield, WDBQ FM 107.5 in Dubuque.

• Live stats are available on hawkeyesports.com and fans can follow along on Twitter @UIBaseball.

QUICK HITTERS

- The Hawkeye offense has the third-best batting average (.267) in the Big Ten and third-best on-base percentage (.364).
- The Hawkeyes have recorded 22 games of 10+ hits. lowa's seasons highs in hits (19) and runs (18) came against Evansville on March 9.
- lowa's 54 stolen bases are the fourth-most in the Big Ten. The Hawkeyes only swiped 39 bags last season. Ben Norman leads lowa with 11 steals and Tanner Wetrich has eight, while seven other Hawkeyes have swiped at least three bags.
- lowa's 42 double plays turned rank second-most in the Big Ten and 45th nationally.
- Junior catcher Austin Martin's team-leading .311 batting average is 13th-best in the conference and tops amongst Big Ten catchers. Martin leads lowa in hits (56), multi-hit games (17), and multi-RBI games (8).
- Junior outfielder Ben Norman, who is the only Hawkeye to start all 49 games, leads lowa in home runs (6), RBIs (32), and stolen bases (11).

SCOUTING MARYLAND

- The Terrapins are 25-27 overall and 9-12 in Big Ten play, sitting in a three-way tie for eighth place in the league standings.
- Maryland, who is 8-15 at home this season, has dropped three of its last four series -- vs. Ohio State, vs. Michigan, and at Minnesota. The Terps won two of three games at Penn State from April 26-27.

- The Terps are ninth in the Big Ten with a .245 batting average, last with a 5.53 team ERA, and 10th in fielding percentage (.967).
- Randy Bednar is the only Maryland player hitting above .300, sitting with a .309 average with 67 hits, 10 home runs, 19 doubles, and 49 RBIs. Bednard ranks in the top is tied for the team lead in home runs with Maxwell Costes.
- The Terps' Friday starter -- RHP Hunter Parsons -- is leading the Big Ten with nine victories. He is 9-3 with a 3.74 ERA with 70 strikeouts over a league-most 89 innings. Maryland will start RHP Zach Thompson (2-6, 5.28 ERA) and LHP Tyler Blohm (1-1, 3.27 ERA) in games two and three.

SERIES RESULTS

- The Hawkeyes are 6-2 all-time versus Maryland.
- lowa's only two series against Maryland were in 2015 and '16 with lowa taking two-of-three games both times.
- The Hawkeyes' other two wins over the Terrapins have come in the Big Ten Tournament in 2016 in the semifinals and a first round game in 2017.

30 WINS X 6

With lowa's 7-5 win over Michigan State on May 10, lowa reached the 30-win plateau for the sixth straight season. It is the program's longest stretch since posting seven straight 30-win seasons from 1979-85.

2014: 30-23 2015: 41-18 (2nd-most wins all-time) 2016: 30-26 2017: 39-22 (5th-most wins all-time) 2018: 33-20 2019: 30-19

FULLARD'S HEATING UP

- Sophomore infielder Izaya Fullard is on a careerlong and team-best 18-game on-base streak. Fullard's seven-game hitting streak is also tied for the team lead with Chris Whelan.
- In his last 10 games, Fullard is hitting a teambest .395 (15-for-38) with five extra-base hits and a team-leading nine RBIs. He had his first career four-hit game in lowa's series-opening victory over Michigan State on May 10.
- The North Liberty, lowa, native leads the team in runs scored (32), is second on the team in batting average (.310), RBIs (30) and hits (54), and is tied for second in home runs (5) and extra-base hits (14).
- Fullard became the first Hawkeye this season to hit two home runs in the same game against No. 18 UC Irvine on May 3. He has hit safely in 37 games and reached safely in 46 contests this season.

Twitter: @UIBaseball

TEAM COMPARISON

Below is a look at how lowa stacks up against this week's opponent in overall statistics.

Overall Record Home/Away/Neutral Conference Record vs. Top 30 Last 10 games	10WA 30-19 19-7/9-11/2-1 12-9 9-3 7-3	MD 25-27 8-15/16-11/9-12 9-12 0-3 4-6
Batting Avg.	.267	.246
Runs	258	288
Hits	446	433
2B-3B-HR	85-10-26	106-8-54
RBIs	231	268
ERA	4.30	5.53
Innings	435.0	465.2
Hits	421	440
Runs-Earned	246-208	334-286
ВВ-К	209-397	267-432
Fielding Pct.	.968	.967
Errors	60	65
Double Plays	42	37

2019 B1G STANDINGS (As of 5/14)

Team	B1G	Pct.	Overall	Pct.
Michigan	15-5	.750	37-14	.725
Indiana	14-7	.667	33-19	.635
Illinois	13-8	.619	34-16	.680
Nebraska	13-8	.619	26-19	.578
Minnesota	13-8	.619	24-24	.500
IOWA	12-9	.571	30-19	.612
Northwestern	10-11	.476	23-25	.479
Rutgers	9-11	.450	20-28	.417
Ohio State	9-12	.429	28-24	.538
Maryland	9-12	.429	25-27	.481
Michigan State	7-13	.350	20-31	.392
Purdue	7-13	.350	19-32	.373
Penn State	4-18	.182	21-24	.467

May 16-18

Illinois at Michigan State Minnesota at Northwestern Rutgers at Indiana Ohio State at Purdue Iowa at Maryland Arizona at Penn State Michigan at Nebraska

May 22-26

Big Ten Tournament

May 31-June 4

NCAA Regionals





UNIVERSITY QUICK FACTS Iowa City, Iowa Enrollment: __ ____ 33,564 Founded: 1847 Hawkeyes Nickname: ____ Black and Gold Colors _ Conference: Big Ten NCAA, Division I National Affiliation _____ Bruce Harreld President: Director of Athletics: Gary A. Barta Baseball Secretary: ____ Kendra Wieditz Baseball Office____ 232 Carver-Hawkeye Arena ____ Iowa City, Iowa 52242

BASEBALL INFORMATION

Head Coach	Rick Heller/6th season
Alma Mater/Year	Upper lowa/1986
Associate Head Coach/RC	Marty Sutherland/6th season
Alma Mater/Year	Northern Iowa/2002
Assistant Coach/Year	Robin Lund/1st Season
Alma Mater/Year	Whitworth College/1995
Volunteer Assistant (Pitching)	Tom Gorzelanny
Director of Baseball Operation	s Nic Ungs/2nd Season
Alma Mater/Year	Northern Iowa/2001

2018 TEAM INFORMATION

2018 Record	33-20
Home	20-6
Away	9-10
Neutral	4-4
Big Ten Record/Finish	13-9/6th

2019 OUTLOOK

19/11
4 + DH/4
10/5
16

STADIUM INFORMATION

Home Facility	Duane Banks Field
Capacity	3,000
Opened	1974
Dimensions	329-373-395-373-329
Surface	AstroTurf

MEDIA INFORMATION

······································	<u> </u>
Associate SID/Baseball Contact_	James Allan
Email	james-allan@uiowa.edu
Cell Phone	(319) 530-5792
Secondary Contact	Shane Sturtz
Email	shane-sturtz@uiowa.edu
Cell Phone	(319) 541-0119
Athletic Communications Phone	(319) 335-9411
Athletic Communications Fax	(319) 335-9417
Press Box Phone	(319) 335-9520
Website	hawkeyesports.com
Twitter	
Facebook:	facebook.com/iowabaseball
Instagram:	UIBaseball

BIG TEN RACE

- If the Big Ten Tournament started today, Iowa would be a six-seed facing third-seeded Illinois.
- The Hawkeyes fell to sixth place at 12-9 after dropping its first conference series since the Big Ten opening weekend at Indiana.
- In front of Iowa sits Illinois, Nebraska, and Minnesota at 13-8 with Michigan (15-5) and Indiana (14-7) owning the top two spots.
- Rounding out the top eight is Northwestern (10-11) and Rutgers (9-11), with Ohio State (9-12) and Maryland (9-12) looming.

THE HAWKEYES ARE...

(319) 335-9389

- 18-7 in games decided by two runs or less.
- 17-3 when scoring first.
- 25-6 when allowing five or fewer runs.
- 17-2 when scoring 6+ runs and 7-0 when scoring 10+
- 19-3 when leading after six innings and 5-16 when trailing after six innings.

HELLER JOINS IOWA'S 200-CLUB

- In Iowa's 8-7 win over Western Illinois on May 1, head coach Rick Heller became the fourth Hawkeye to reach 200 wins at the University of Iowa.
- It took Heller just six seasons to amass 200 wins, winning at least 30 games in each of his first five seasons, including a career-best 41 wins in 2015.
- Heller is only seven wins from 900 career victories.

FRIDAY NIGHT STARTER COLE MCDONALD

- In 13 total starts this season, Friday night starter Cole McDonald's ERA sits at 3.55 with a team-leading 70 strikeouts.
- In six Big Ten starts, McDonald is 3-0 with a 2.84 ERA, striking out 44 in 44 1/3 innings. McDonald's ERA is 14th-best in league play, while his 37 strikeouts are tied for the ninth most.
- In four starts against ranked opponents, McDonald is 1-0 with a 2.88 ERA, while holding hitters to a .242

average.

- The senior from New Hampton, lowa, went 1-3 in five nonconference starts with a 5.47 ERA.
- McDonald had a streak of five straight quality starts and is tied for the team lead with eight total.

BACK AT THE TOP

- Senior Chris Whelan saw his name appear in five different spots in the Hawkeyes' batting order before returning to the top of the lineup April 2 against Clarke. Whelan was lowa's primary leadoff hitter in 2018.
- In 24 games since returning to the leadoff role, Whelan is hitting .363 (33-for-91) with a .474 on-base percentage, both of which lead the team. Whelan was hitting .210 (13-for-62) with a .430 OBP in 25 games not in the
- With two mult-hit games in the Michigan State series, is above .300 for the first time this season and has risen 101 points since March 26 when his average dipped to a season-low .200.
- The Hawkeyes are 15-9 since Whelan's return to the leadoff role and lowa has averaged 5.6 runs in those games, compared to 4.9 when he was not batting leadoff.
- Whelan leads the team in on-base percentage (.455), walks (33), hit-by-pitches (12), and doubles (12).

LEONARD LOCKS DOWN THE NINTH

- Redshirt junior Grant Leonard has relished in Iowa's closer role, going a perfect 13-for-13 in save opportunities, to earn a spot on the NCBWA Stopper of the Year Midseason List.
- The junior right-hander has a team-leading 13 saves, which are the second-most in the Big Ten and tied for the fifth-most in the nation. Only four closers in the nation have more saves than Leonard
- Leonard's 13 saves this season are tied for the single season school record with Kevin Lee (2010), while his 15 career saves are the fifth-most in school history.
- He recorded his second save of 2+ innings in lowa's 1-0 win over No. 18 UC Irvine.

2019 B1G OVERALL STATS (As of 5/14)

Batting Average

3.	IOWA	.267
2.	Illinois	.281
1.	Michigan	.290

ERA

8.	IOWA	4.30
3.	Indiana	3.55
2.	Illinois	3.55
1.	Michigan	3.16

Fielding Percentage

7.	IOWA	.968
3.	Michigan	.973
2.	Northwestern	.974
1.	Illinois	.982

2019 B1G-ONLY OVERALL STATS (As of 5/13)

Batting Average

4.	IOWA	.260
3.	Illinois	.267
2.	Northwestern	.268
١.	Michigan	.293

9	IOWA	4 58
3.	Penn State	3.38
2.	Michigan	3.33
1.	Rutgers	3.09
EKA		

Fielding Percentage

7.	IOWA	.971
3.	Minneosta	.976
2.	Indiana	.983
1.	Illinois	.986

Instagram: UIBaseball



Twitter: @UIBaseball



2019 WEEK	ENI	IN S	rat:	5															
					ATTING	i							PIT	CHING			F	IELDING	i i
SERIES	W-L	AVG	R	Н	2B	3B	HR	RBI	BB-SO	SB-A	ERA	IP	Н	R-ER	BB-SO	BAA	PO-A	E	FLD%
at Diamond 9	2-1	.283	22	30	10	1	3	19	25-20	4-4	2.77	26.0	10	8-8	20-41	.114	78-18	5	.950
at Hawaii	2-2	.245	24	35	5	0	2	22	24-40	13-16	6.31	35.2	37	27-25	28-24	.266	107-41	4	.974
at Oklahoma State	2-1	.245	12	25	3	1	1	11	11-26	0-1	2.70	26.2	16	11-8	18-31	.188	80-30	3	.973
at Evansville	1-2	.270	19	30	8	0	3	18	14-22	3-3	3.60	25.0	29	16-10	9-19	.290	75-30	5	.955
vs. Cal State-Northridg	e 2-1	.274	13	29	4	1	1	12	11-25	4-5	4.00	27.0	23	13-12	12-26	.230	81-40	4	.968
at Indiana	0-3	.219	4	21	1	0	1	3	5-34	0-2	7.66	24.2	30	23-21	13-31	.300	74-18	3	.968
vs. Illinois	3-0	.239	13	22	3	1	0	12	20-24	3-4	2.00	27.0	26	6-6	10-20	.255	81-35	3	.975
vs. Rutgers	2-1	.268	18	26	7	0	2	18	13-21	4-4	4.67	27.0	36	21-14	12-27	.316	81-34	5	.958
at Purdue	2-1	.263	21	25	5	0	2	17	19-17	2-5	4.85	26.0	28	16-14	13-14	.286	78-38	1	.991
vs. Nebraska	2-1	.296	22	32	5	1	3	21	8-17	1-1	3.33	27.0	22	14-10	9-25	.212	81-32	6	.950
at Ohio State	2-1	.267	16	28	7	0	2	16	16-27	5-5	3.46	26.0	24	11-10	9-18	.242	78-28	1	.991
vs. UC Irvine	2-1	.274	11	26	4	0	2	11	8-18	3-4	5.33	27.0	31	18-16	6-17	.282	81-41	3	.976
vs. Michigan State	1-2	.260	16	27	7	1	1	13	7-16	1-2	6.33	27.0	32	21-19	11-22	.294	81-35	4	.967
at Maryland																			
Midweek	7-2	.292	47	90	16	4	3	38	33-58	11-14	3.80	83.0	77	41-35	39-82	.254	249-87	123	.963

• Leonard's 14-inning scoreless streak was snapped against Western Illinois on May 1. Still, he owns a 1.82 ERA in 24 appearances, spanning 29.2 innings with 30 strikeouts and nine walks.

IOWA SINGLE-SEASON SAVES

1.	Kevin Lee (2010)	13
	Grant Leonard (2019)	13

IOWA CAREER SAVES

1. Kurt Belger (1993-97)	22
2. Tim Gudex (2004-06)	20
3. Reed Pawelk (2000-03)	18
4. Nick Hibbing (2012-15)	17
5. Grant Leonard (2017-pres.)	15

JUNIOR GRANT JUDKINS...

- leads the Big Ten with a 2.18 ERA.
- has posted eight quality starts (vs. Marshall, vs. CSUN, at Indiana, vs. Illinois, at Purdue, vs. No. 30 Nebraska, at Ohio State, vs. Michigan State) in 13 chances.
- has allowed three or more earned runs just three times in 13 starts.
- pitched five or more innings in 12 of 13 starts along with four starts of seven or more innings.
- ranks ninth in the Big Ten, allowing 7.12 hits per nine innings.
- owns a .218 batting average against, which is the best amongst lowa's starting pitchers and tied for ninth in the Big Ten.

SOPHOMORE CAM BAUMANN...

- has posted three of his four wins in Big Ten play, going 3-2 with a 5.45 ERA in seven league starts.
- earned his fourth win of the season over No. 18 UC Irvine, allowing zero runs in five innings.
- has two quality starts in wins over Illinois and Rutgers.
- has two games with seven or more strikeouts -- vs. Cal State Northridge (8) and Nebraska (7).

SHER NAMED BACK-TO-BACK B1G FRESHMAN OF THE WEEK

• Freshman infielder Brendan Sher became the first

Hawkeye ever to earn two consecutive Big Ten Freshman of the Week honors on April 29 and May 6.

- Overall, Sher is hitting .286 (20-for-70) with four doubles, a home run, and a .363 on-base percentage in 19 starts around the infield.
- Sher is one of three Hawkeyes to earn Big Ten weekly awards. Grant Judkins was named Big Ten Pitcher of the Week on February 18 and Zeb Adreon was named Big Ten Player of the Week on April 28.

BACK END OF THE BULLPEN

The Hawkeye bullpen has held opposing hitters to a .252 average over 191.2 innings with 179 strikeouts. The unit is 16-6 with a 5.17 ERA this season.

- Grant Leonard has converted all 13 of his saves, which leads the team and are the second-most in the Big Ten. Trace Hoffman has two saves, while Jason Foster and Trenton Wallace each have one.
- Hoffman (5-2, 5.88 ERA) has been one of lowa's go-to guys out of the bullpen, leading the team with 27 appearances, which are the third-most in the Big Ten and 34th-most nationally. Hoffman has 26 strikeouts in 33 2/3 innings to only six walks. Hoffman has allowed only nine inherited runners to score in 30 chances.
- Jason Foster (1-0, 6.00 ERA) and Kyle Shimp (2-1, 7.04 ERA) have 20 or more appearances out of the bullpen.

JENKS MAGIC

Senior outfielder Justin Jenkins was lowa's hero in its 5-4 walk-off in 12 innings over Milwaukee. The Terre Haute, Indiana, native hit lowa's first walk-off home run since Tyler Cropley's in 2018 over No. 7 Michigan to win the game. Jenkins' heroics started in the top of the 12th by preserving a 4-4 tie after making a catch in shallow center field and firing home to gun down a Milwaukee base runner at the plate to complete the inning-ending double play.

NOW THAT'S A 2-OUT RALLY

During lowa's 17-9 victory over No. 30 Nebraska on April 20, the Hawkeyes scored eight runs in the fifth inning and five more in the sixth -- all with two outs. lowa had 16 two-out RBIs in the game, hit .565 with two outs,

Twitter: @UIBaseball

2019 QUALITY STARTS LOG

Cole McDonald (8)

at No. 19 Oklahoma State -- 6 IP, 3 H, 1 ER, 4 K, 2 BB at Evansville -- 6 IP, 5 H, 1 ER, 5 K, 3 BB at Indiana -- 7 IP, 6 H, 2 ER, 11 K, 1 BB vs. Rutgers -- 6.1 IP, 7 H, 0 ER, 8 K, 3 BB at Purdue -- 6.0 IP, 4 H, 1 ER, 1 K, 3 BB vs. No. 30 Nebraska -- 6.0 IP, 6 H, 2 ER, 4 K, 2 BB at Ohio State -- 8.0 IP, 6 H, 2 ER, 8 K, 1 BB vs. No. 18 UC Irvine -- 7.0 IP, 5 H, 2 R (1 ER), 5 K, 2 BB

Grant Judkins (8)

vs. Marshall -- 6 IP, 0 H, 0 ER, 11 K, 0 BB vs. CSUN -- 8 IP, 3 H,1 ER, 5 K, 1 BB at Indiana -- 6 IP, 5 H, 4 R (2 ER), 4 K, 2 BB vs. Illinois -- 7 IP, 6 H, 1 ER, 5 K, 1 BB at Purdue -- 7.2 IP, 7 H, 3 ER, 3 K, 2 BB vs. No. 30 Nebraska -- 7.0 IP, 3 H, 3 R (1 ER), 4 K, 0 BB at Ohio State -- 6.0 IP, 6 H, 4 R (3 ER), 4 K, 2 BB vs. Michigan State -- 6.0 IP, 5 H, 1 ER, 7 K, 1 BB

Cam Baumann (2)

vs. Illinois -- 6 IP, 5 H, 1 ER, 4 K, 3 BB vs. Rutgers -- 6.1 IP,8 H, 3 ER, 5 K, 1 BB

IOWA IN-SEASON ACCOLADES

Grant Judkins

Big Ten Pitcher of the Week - Feb. 18 Collegiate Baseball National Player of Week - Feb. 18 NCBWA National Pitcher of the Week - Feb. 18

Zeb Adreon

Big Ten Player of the Week - April 29

Brendan Sher

Big Ten Freshman of the Week - April 29 Big Ten Freshman of the Week - May 6

Instagram: UIBaseball





and had a .529 average with runners in scoring position in the game.

• The eight-run inning was lowa's largest of the season and the 17 total runs were the most scored in a Big Ten game since beating Purdue, 17-5, on May 17, 2014.

MCCAFFERY'S DOUBLE DUTY

Redshirt freshman multi-sport athlete Connor McCaffery made his lowa debut against Cal-State Northridge on March 16 as a pinch hitter. McCaffery made his first career start in game three of the series, finishing 3-for-4 with two doubles.

- McCaffery was a reserve guard for the lowa men's basketball team that nearly completed a 25-point comeback win over second-seeded Tennessee on March 24, but fell in overtime in the Round of 32 of the NCAA Tournament. McCaffery finished the season averaging 4.4 points and 3.0 assists in 34 games.
- McCaffery is believed to be the first Hawkeye since the late 1980s to play both basketball and baseball at lowa since Randy Norton (79-82), Todd Berkenpas (82-85) Tom Norman (1979), and Kurt Stange (1983-86).
- Basketball-baseball combinations are rare. A select few who have done it recently are Notre Dame's Pat Connaughton and Washington State's Mark Hendrickson as pitchers. Other notables are Chris Young (Princeton), Kenny Lofton (Arizona), and Tony Gwynn (San Diego State).

MASTERS OF THE MIDWEEK

• lowa went 7-2 in midweek contests this season to move to 32-7 in midweek contests since the start of 2016.

DON'T COUNT 'EM OUT

The Hawkeyes have posted 15 come-from-behind victories this season, including four in walk-off fashion.

- Trailing 3-1 through three innings, lowa came back against Western Illinois, scoring four runs in the fourth inning and three in the sixth to win 8-7.
- lowa's first walk-off home run since 2018 came off the bat of senior Justin Jenkins in the bottom of the 12th against Milwaukee. It was Jenkins' second career home run that lifted lowa to a 5-4 win.
- Junior Zeb Adreon added his name to the list of walkoff heroes with a single in the bottom of the ninth to beat No. 30 Nebraska in game one of the series.
- Junior Grant Judkins had a pinch-hit, RBI double, giving the Hawkeyes a 5-4 walk-off win over Cal-State Northridge on March 17. Iowa trailed 4-3 heading into the pinth
- lowa posted its second walk-off win of the season against Chicago State. Trailing 4-3 entering the ninth, Austin Martin's RBI double tied the score at four and Ben Norman's fly ball to center field was misplayed, giving the Hawkeyes their 11th win.
- The Hawkeyes have overcome deficits to win 44 games since the start of the 2017 season and posted 11 walk-offs. Twenty-four of those victories have come with

lowa trailing or being tied entering or through seven innings. Sixteen have come in the final at-bat.

BANKS MAGIC

- The Hawkeyes are 91-27 at home since the start of the 2015 season.
- lowa won 20 games last season, the second-most in a single-season in school history, trailing only the 22 wins in 1977
- lowa has 16 walk-off victories at Duane Banks Field since the start of 2015.

ON THE MEND

- Sophomore Ben Probst will miss the remainder of the season with a partial tear to his UCL. He suffered the injury at Hawaii on Feb. 23.
- Junior Hunter Lee made just two appearances before going down because of injury. He had season-ending surgery in March.
- Sophomore Jack Dreyer is out for the remainder of the season with a shoulder injury. He left his start at Hawaii after three innings.
- Sophomore Tanner Padgett re-injured his hamstring on March 20. He initially suffered the injury in the series finale at Oklahoma State.
- Senior Mitchell Boe missed the UC Irvine series after suffering four facial breaks, which required surgery, on April 28 at Ohio State. He collided with Zeb Adreon on a shallow fly ball in right field.

COACHING STAFF CHANGES

lowa welcomed Robin Lund and Tom Gorzelanny to the Hawkeye coaching staff after Desi Druschel and Joe Migliaccio accepted positions within the New York Yankees organization. Lund, who served as the volunteer hitting coach for the Northern lowa softball program in 2018 and UNI's volunteer strength and conditioning coach under Heller in 2005-06, replaces Migliaccio as the team's hitting coach. Gorzelanny, who pitched for six MLB teams over a 12-year span, replaces Druschel as the team's volunteer pitching coach.

TEAM CAPTAINS

Three seniors -- Mitchell Boe, Cole McDonald, and Chris Whelan -- and redshirt junior Kyle Shimp were voted team captains in January. Shimp is a team captain for a second straight season.

ROSTER BREAKDOWN

- lowa's 35-man roster features six freshmen, eight sophomores, 14 juniors, and seven seniors. Fifteen newcomers (five freshman and 10 transfers) joined lowa's roster this season.
- The Hawkeyes come from seven different states: 22 from lowa, eight from Illinois, and one from Missouri, Indiana, Ohio, Kansas, and California.
- lowa has two sets of junior college teammates. Zeb Adreon, Austin Martin, and Trace Hoffman were teammates at Southeastern CC, while Izaya Fullard,

Hunter Lee, Adam Ketelsen, and Jake McLaughlin were teammates at Kirkwood CC. Junior Lorenzo Elion also played with Lee, Ketelsen, and McLaughlin at Kirkwood in 2017.

• The Hawkeyes also have two sets of teammates who played together in high school. Freshmen Brendan Sher and Duncan Davitt were teammates at Indianola, while Izaya Fullard and Connor McCaffery were teammates at Iowa City West.

#HELLERBALL

- UI head coach Rick Heller is one of nine coaches all-time to lead three different NCAA Division I teams to regional play.
- Heller recorded his 800th career win against Lehigh on March 12 at the Snowbird Classic in Florida. Heller won his 200th game at Iowa on May 1 in a victory over Western Illinois.
- The Hawkeyes have won 30 or more games in each of Heller's six seasons as the helm of the program. It's a first for the team since winning 30 or more in seven straight seasons from 1979-85.
- Heller has led the Hawkeyes to two NCAA Regional appearances; the program had three regional appearances in its history prior to his arrival.
- Heller is fourth in school history in career wins with 202 at lowa, including the second (41) and fifth-most (39) in school history.
- Heller led lowa to its first Big Ten Tournament title in 2017 -- the first conference title since 1990 -- and he guided the Hawkeyes to the Big Ten Tournament title game in consecutive seasons. Iowa has advanced to the league tournament in five straight years for the first time in program history.
- Heller has coached at least one first-team All-Big Ten selection each season, and has 20 Major League Baseball Draft picks in four seasons -- the most in a five-year stretch in school history.
- lowa had a school-record six All-Big Ten selections in 2015 and five in 2017. The Hawkeyes have had 22 All-Big Ten honorees in five seasons under Heller.
- lowa has posted winning streaks of nine games (in 2015) and eight games (in 2017) -- the longest streaks for the program since 2012.

FOLLOW THE HAWKEYES

lowa baseball fans can follow the Hawkeyes on Facebook @iowabaseball, Twitter @UIBaseball, and Instagram @UIBaseball in addition to coverage on hawkeyesports.com.


Instagram: UIBaseball

Twitter: @UIBaseball



1 LORENZO ELION

Jr. • IF • 6-2 • 190 Chicago, Ill. • Kirkwood CC • Simeon Academy



AB: 6, 2X, LAST VS. 0	COE COLLEGE, 4/11/18
------------------------------	----------------------

H: 5 vs. COE COLLEGE, 4/11/18

R: 4 vs. Coe College, 4/11/18

2B: 1, 4X, LAST VS. WESTERN ILLINOIS, 5/1/19

3B: 1, 2X, LAST AT **O**KLAHOMA STATE, 3/2/19

HR: 2 vs. Coe College, 4/11/18

RBIs: 6 vs. Coe College, 4/11/18

BB: 1, 7X, LAST AT OHIO STATE, 4/27/19

SB: 2 vs. Oakland, 2/17/18

2019 GAME-BY-GAME STATS

				#1 E	lion,	Lore	nzo -	29 g	ames	(All	game	es)									
Date Feb 15	Opponent vs George Mason	Pos *3b	AB 3	R 0	Н	RBI 0	2B 0	3B 0	HR 0	BB 0	SB 0	cs 0	HBP 0	SAC 0	SF 0	GDP 0	K 0	PO 4	A	E 2	Avg .000
Feb 17	vs Marshall	ph/3b	2	n	ñ	ñ	Ö	ñ	Ö	ñ	Ő	ñ	ñ	Ö	ñ	ñ	1	Ŭ	'n	0	.000
Feb 22	at Hawai'i	ph/3b	2	ŏ	1	Õ	ŏ	ň	ň	ň	ŏ	ŏ	Õ	Õ	ň	ñ	1	1	1	ň	.143
Feb 23	at Hawai'i-1	*3b	2	ĭ	Ó	Õ	ŏ	Ŏ	Ŏ	Ŏ	Ŏ	ŏ	Õ	ĭ	Ŏ	ĭ	- 1	Ó	1	Õ	.111
Feb 24	at Hawai'i	*3b	4	Ó	Ŏ	ĭ	Ŏ	Ŏ	Ŏ	Ŏ	Ŏ	Ŏ	Ŏ	Ó	Ŏ	Ó	1	ĭ	1	Ŏ	.077
Mar 01	at Oklahoma State-2	pr	Ó	1	Ō	Ó	Ō	Ō	Ō	Ō	Ō	Ō	Ō	Ō	Ō	Ō	Ó	Ó	Ó	Ō	.077
Mar 02	at Oklahoma State	ph/dh	2	1	1	0	0	1	0	0	0	0	0	0	0	0	0	0	0	0	.133
Mar 09	at Evansville	*3b	2	0	0	1	0	0	0	0	0	0	0	0	0	0	0	0	0	0	.118
Mar 16	CAL STATE NORTHRI	*3b	4	2	2	0	0	0	0	0	0	0	0	0	0	0	0	1	6	0	.190
Mar 17	CAL STATE NORTHRI	*3b	4	1	1	0	0	0	0	Ō	0	0	0	0	0	0	2	1	0	0	.200
Mar 19	SIMPSON COLLEGE	*3b	3	0	0	0	0	0	0	1	0	0	0	0	0	0	0	1	3	0	.179
Mar 20	CHICAGO STATE	*3b	4	0	2	0	0	Ŏ	0	Ŭ.	0	0	0	0	0	0	1	Q	3	0	.219
Mar 22	at Indiana	*3b	3	0	0	0	0	Ü	Ü	Ü	0	Ŭ.	0	0	0	Ü	2	1	Ü	Ü	.200
Mar 23 Mar 24	at Indiana	*3b *3b	4	Ü	0	U	0	Ü	Ü	Ü	Ü	Ü	Ü	Ü	Ü	Ü	2	Ü	Ü	0	.189
Mar 26	at Indiana BRADLEY	ph/3b	1	0	ı	0	0	0	0	0	0	0	0	0	0	0	0	0	1	1	.200
Mar 29	ILLINOIS	*3b	7	0	0	0	0	0	0	0	0	Ŭ	0	0	0	0	ő	0	1	0	.182
Mar 30	ILLINOIS	3b	ñ	ñ	ň	ñ	ŏ	ñ	ñ	ň	ŏ	ŏ	ñ	Ŏ	ň	ñ	Ŏ	ň	Ų	Õ	.182
Mar 31	ILLINOIS	*3b	4	ŏ	ŏ	ŏ	ŏ	ŏ	ŏ	ŏ	ŏ	ŏ	ŏ	ŏ	ŏ	Õ	2	ŏ	ŏ	ŏ	.167
Apr 02	CLARKE UNIVERSITY	*3b	3	Ŏ	Ĭ	Ŏ	Ŏ	Ŏ	Ŏ	Ĭ	Ŏ	Ŏ	Ŏ	Ŏ	Ŏ	Ŏ	ō	Ŏ	Ŏ	Ŏ	.176
Apr 03	ILLINOIS STATE	*3b	2	Õ	Ó	Õ	Õ	Õ	Õ	Ò	Ŏ	Õ	Õ	Õ	Ŏ	Ŏ	Õ	Ĭ	3	Õ	.170
Apr 23	MILWAUKEE	ph	1	0	0	0	0	0	0	0	0	0	0	0	0	0	0	0	0	0	.167
Apr 27	at Ohio State	pr/dh	0	1	0	1	0	0	0	1	0	0	0	0	0	0	0	0	0	0	.167
Apr 28	at Ohio State	ph/3b	1	0	0	0	0	0	0	0	0	0	0	0	0	0	0	0	0	0	.164
May 01 May 03	WESTERN ILLINOIS	*3b	4	1	1	3	1	0	0	0	0	0	0	0	0	0	0	2	2	0	.169
May 03	UC IRVINE	pr	Ũ	Ų	Ŭ.	Ŭ.	0	Ŏ	Ŭ.	Ŏ	Ŭ.	0	Ŭ.	Ŭ.	Ŭ.	Ŭ.	0	Ŭ.	Ŏ	Ŭ.	.169
May 04	UC IRVINE	pr	0	1	0	0	0	0	0	0	0	0	0	0	0	0	0	0	0	Ú	.169
May 05	UC IRVINE	ph *3b	1	1	0	0	0	Ü	0	0	0	0	0	0	0	0	0	0	Ū	Ú	.167
May 11	MICHIGAN STATE	17gs	6/	10	10	7	1	1	0	3	0	0	0	1	0	2	1/	1/	28	3	.156

On base pct. .194 • Slugging pct. .203

SEASON HIGHLIGHTS

- Has team's best infield arm... has started 17 games -- all at third base... hitting .156 (10-of-64) with 10 runs and seven RBIs... has two multi hit games (two 2-hit)... missed the Rutgers (4/5-6), Purdue (4/12-13), and Nebraska (4/19-21) series because of injury... went 1-for-4 with a double and three RBIs in win over Western Illinois (5/1)... had his first multi-hit game of the season, finishing 2-for-4 with two runs in game one against Cal State Northridge (3/16)... had a ninth-inning triple and scored the game-winning run in the series-clinching win at No. 19 Oklahoma State (3/2).
- Started 37 games last season where he hit .275 (39-of-142) with 13 runs and 27 RBIs... hit safely in 26 games and reached safely in 29 contests... became the second Hawkeye in the last decade to hit for the cycle, finishing 5-for-6 with two home runs, six RBIs, and four runs in the 16-1 win over Coe College (4/11)... the five hits tied a single-game school record... the two home runs were the first two of his career... the five hits tied for a Big Ten high last season.

CAREER	R STATS	5											
YEAR	AVG.	G-GS	AB	R	Н	2B	3B	HR	RBIS	ВВ	НВР	so	SB-A
2018	.275	45-37	142	13	39	3	1	2	27	4	3	30	5-7
2019	.156	29-17	64	10	10	1	1	0	7	3	0	14	0-0
TOTALS	.238	74-54	206	23	49	4	2	2	34	7	3	44	5-7






Twitter: @UIBaseball



2 BRENDAN SHER

Fr. • IF • 6-1 • 190 Indianola, Iowa • Indianola HS



AB: 5 vs.	MILWAUKEE,	4/23/19

H: 3, 3X, LAST VS. UC IRVINE, 5/5/19

R: 2, 3X, LAST VS. UC IRVINE, 5/5/19

2B: 1, 4X, LAST VS. MILWAUKEE, 4/23/19

3B: 1 vs. Western Illinois, 5/1/19

HR: 1 AT OHIO STATE, 4/26/19

RBIs: 1, 4X, LAST AT OHIO STATE, 4/27/19

BB: 2 vs. UC IRVINE, 5/3/19

SB: 1, 2X, LAST AT OHIO STATE, 4/27/19

	2	0	19	Ι	Н	A	N	1	E-	B	Y	d	G	P	ī	4	Ž,	5	1	ļ	V I	S
--	---	---	----	---	---	---	---	---	----	---	---	---	---	---	---	---	----	---	---	---	-----	---

				#2 S	her,	Bren	dan -	27 g	ames	(All	game	es)									
Date Feb 23	Opponent at Hawai'i-2	Pos *3b	AB 2	R 0	H ()	RBI ∩	2B ()	3B ()	HR 0	BB ()	SB ()	cs 0	HBP 0	SAC 0	SF ()	GDP ()	K 0	PO	A 2	E 0	Avg .000
Mar 09	at Evansville	ph/2b	3	Ŏ	ĭ	ĭ	ŏ	ŏ	ŏ	ŏ	ŏ	Õ	Ŏ	ŏ	Ŏ	Ŏ	ĭ	Õ	4	ŏ	.200
Mar 10	at Evansville-2	*3b	š	ĭ	- i	Ó	ĭ	Ŏ	Ŏ	ĭ	Ŏ	Ŏ	ŏ	ŏ	ŏ	Õ	Ó	1	3	Ŏ	.250
Mar 17	CAL STATE NORTHRI	*3b	3	Ó	1	Ŏ	Ó	Ŏ	Õ	Ó	Ŏ	Ŏ	Ŏ	Ŏ	Ŏ	Ŏ	Ŏ	ż	3	Ŏ	.273
Mar 19	SIMPSON COLLEGE	*ss	3	Ŏ	Ó	ĭ	Ŏ	Ŏ	Ŏ	ĭ	Ŏ	Ŏ	Ŏ	ŏ	ĭ	Ŏ	ĭ	1	3	Ŏ	.214
Mar 23	at Indiana	SS	Ö	Ō	Ō	Ó	Ō	Ō	Ō	Ó	Ō	Ō	Õ	Õ	Ó	Ō	Ó	Ó	Õ	Õ	.214
Mar 24	at Indiana	3b	3	Õ	Ĭ.	Ŏ	Õ	Õ	Õ	Õ	Õ	Õ	Õ	Õ	Õ	Õ	2	Õ	Ĭ	Õ	.235
Mar 26	BRADLEY	*ss	2	0	0	0	0	0	0	1	0	0	0	0	0	0	2	1	1	0	.211
Mar 29	ILLINOIS	SS	1	0	0	0	0	0	0	0	0	0	0	0	0	0	0	0	1	0	.200
Mar 30	ILLINOIS	*3b	3	0	0	0	0	0	0	0	0	0	0	0	0	0	1	0	1	1	.174
Apr 02	CLARKE UNIVERSITY	SS	2	0	1	0	0	0	0	0	0	0	0	0	0	0	1	2	2	0	.200
Apr 06	RUTGERS-2	ph/3b	0	0	0	0	0	0	0	1	0	0	0	0	0	0	0	0	0	0	.200
Apr 13	at Purdue-1	*3b	2	1	1	0	1	0	0	0	0	0	0	0	0	0	0	- 1	- 1	0	.222
Apr 13	at Purdue-2	ph *2b	1	0	0	0	0	0	0	Ō	0	0	0	0	0	0	Ō	0	Q	0	.214
Apr 16	NORTHERN ILLINOIS	*2b	3	1	1	0	1	0	0	1	0	0	0	0	0	0	1	1	1	0	.226
Apr 21	NEBRASKA	3b	0	0	0	0	Ó	0	0	0	Ó	0	0	0	0	0	0	Ó	0	0	.226
Apr 23	MILWAUKEE	*3b	5	2	3	Q	1	0	Q	Ŭ.	1	Ŭ.	Ŭ.	Ŭ.	Ŭ.	Ŭ.	Ŭ.	1	3	0	.278
Apr 26	at Ohio State	*3b	4	1	1	1	0	0	1	Ũ	Q	0	Ŭ.	0	0	0	2	0	2	0	.275
Apr 27	at Ohio State	*3b	4	0	2	1	Ŭ.	0	0	Ų	1	Ü	0	1	0	0	1	Ų	5	0	.295
Apr 28	at Ohio State	*ss/2b	2	0	0	Ü	Ü	Ų	0	1	Ü	0	Ü	0	Ü	0	Ü	1	3	0	.283
May 01	WESTERN ILLINOIS	*2b	4	2	3	Ü	0	1	Ü	U	0	0	Ü	0	0	0	0	1	4	0	.320
May 03	UC IRVINE	*2b *3b	2	Ü	1	0	Ü	0	Ü	2	0	Ü	Ü	0	0	0	1	1	1	1	.327
May 04	UC IRVINE UC IRVINE	*2b/3b	3	2	0	Ŭ	0	0	0	0	0	0	0	0	0	0	1	1	4	0	.309
May 05 May 10	MICHIGAN STATE	*3b	4	2	3	Ŭ	0	0	0	1	0	0	Ü	0	0	0	1	1	1	0	.323
May 11	MICHIGAN STATE	*SS	3	0	0	0	0	0	0	Ų	0	0	0	0	0	0	1	1	1	0	.303
May 12	MICHIGAN STATE	*3b	4	0	0	0	0	0	0	0	0	0	0	0	0	1	1	0	3	1	.286
Totals	WIICHIGAN STATE	19gs	70	10	20	4	4	1	1	9	2	0	0	1	1	1	17	17	50	4	.286

On base pct. .363 • Slugging pct. .414

SEASON HIGHLIGHTS

- Has started 19 games -- 11 at third base, four at shortstop, and four at second base... hitting .286 (20-for-70) with 10 runs and four RBIs... two-time Big Ten Freshman of the Week honoree... earned his second straight accolade after hitting .538 (7-of-13) with four runs in leading lowa to a 3-1 week... went 3-for-4 with two runs in series finale against No. 18 UC Irvine (5/5)... earned his first accolade April 29 after hitting .400 (7-of-15) in helping lowa to a 3-1 week... is lowa's first player to receive honor since Robert Neustrom in 2016... went 3-for-4 with two runs against Western Illinois (5/1)... hit his first career home run -- a solo shot -- in game one at Ohio State (4/26)... had his second career multi-hit game, finishing 2-for-4 with an RBI in a game two series-clinching win at Ohio State (4/27)... tallied his first career multi-hit game, finishing 3-for-5 with a double and two runs scored against Milwaukee (4/23)... singled and scored the game-tying run in the 11th... went 1-for-3 with a double and run scored at Evansville (3/10)... made his lowa debut, starting game two at Hawaii (2/23).
- Four-time all-conference and two-time first-team all-state selection while at Indianola high school... named lowa High School Baseball Coaches Association Player of the Year as a senior... ranked as a top-500 prospect nationally by Perfect Game... tabbed as an "Impact Freshman" in the Big Ten by D1Baseball.com.

CAREE	R STATS	5												
YEAR	AVG.	G-GS	AB	R	Н	2B	3B	HR	RBIS	ВВ	НВР	so	SB-A	
2019	.286	27-19	70	10	20	4	1	1	4	9	0	17	2-2	
TOTALS	296	27 10	70	10	20	4	1	1	4	٥	0	17	2.2	

Instagram: UIBaseball

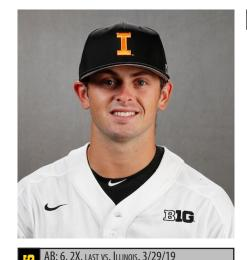


Twitter: @UIBaseball



4 MITCHELL BOE

Sr. • IF • 5-10 • 175 Naperville, Ill. • Joilet Catholic HS



-	7. 0, 27, EAST VS. IEEINOIS, 3/25/17
H (H	H: 3, 3X, last vs. Illinois, 3/29/19
ER-	R: 3, 3X, LAST VS. ILLINOIS, 3/29/19
ARE	2B: 2 vs. Penn State, 5/18/18
u	3B: 1, 4X, last vs. Nebraska, 4/20/19
	HR: 1, 2X, LAST VS. CS NORTHRIDGE, 3/17/19
	RBIs: 3, 6X, last vs. Nebraska, 4/20/19
	BB: 4, 2X, last at Hawaii, 2/22/19

				#4 I	Boe,	Mitch	ell - 4	2 ga	mes	(All g	ames	s)								
Date Feb 15 Feb 16 Feb 17 Feb 23 Feb 23 Feb 24 Mar 01 Mar 02 Mar 10 Mar 10 Mar 16 Mar 17 Mar 19 Mar 19 Mar 22 Mar 24 Mar 24 Mar 22 Apr 03 Apr 06 Apr 10 Apr 10 Apr 10 Apr 10 Apr 11 Apr 12 Apr 13 Apr 13 Apr 13 Apr 19 Apr 11	Opponent vs George Mason vs Pittsburgh vs Marshall at Hawaii at Hawaii at Hawaii-1 at Hawaii-2 at Hawaii-2 at Oklahoma State-1 at Oklahoma State-2 at Oklahoma State-2 at Oklahoma State at Evansville at Evansville at Evansville-1 at Evansville-1 at Evansville-1 at Evansville-2 CAL STATE NORTHRI CAL STATE ANORTHRI CAL STATE NORTHRI CAL STATE NORTHRI CAL STATE LICAL STATE UNICAL STATE AL INGINIONI BILLINOIS ILLINOIS ILLINOIS ILLINOIS ILLINOIS ILLINOIS ILLINOIS CLARKE UNIVERSITY ILLINOIS RUTGERS-1 RUTGERS-2 at Bradley at Purdue-1 at Purdue-1 at Purdue-2 NEBRASKA	Pos *2b	B434134644444355530443546325524323454	#4 R01110221001000000120001111111111111111	H111012020112011311101111310011111111000011211	RBI 0 1 1 2 0 0 0 0 0 0 0 0 0 0 0 0 0 0 0 0	2B 0 1 1 0 0 0 0 0 0 0 0 0 0 0 0 0 0 0 0	22 ga 3B 0 01 0 00 0 00 0 00 0 00 0 00 0 00 0 0	HC 000000000000000000000000000000000000	(All g BB0 32 44 22 1 0 0 0 0 0 0 0 0 0 0 0 0 0 0 0 0 0	SB 0 1 1 0 0 0 0 0 0 0 0 0 0 0 0 0 0 0 0	CS HI 0 0 0 0 0 0 0 0 0 0 0 0 0 0 0 0 0 0	0 0 0 0 0 0 0 0 0 0 0 0 0 0 0 0 0 0 0	000000000000000000000000000000000000000	GDP 0 0 0 0 0 0 0 0 0 0 0 0 0 0 0 0 0 0 0	K1000021233100000110011101100001120011011	PO 1 1 3 1 1 1 4 2 1 1 3 0 0 0 1 1 1 2 1 2 2 0 1 1 0 2 0 3 3 3 1 0 0 0 4 1 1 2 2 2 2 1 3 3 3 0 0	A1314245441223634012214447211341053211	E0000100000000000000000000000000000000	Avg 250 2866 273 250 267 250 2250 2250 2250 2261 2242 2243 2776 2259 2279 2777 275 2764 260 259 260 250 250 250 250 250 250 250 250 250 25
Apr 13 Apr 19 Apr 20	NEBRASKA NEBRASKA				1 1							1 0 0		0		0 1 1				
Apr 21 Apr 23 Apr 26 Apr 27 Apr 28 May 12 Totals	NEBRASKA MILWAUKEE at Ohio State at Ohio State at Ohio State MICHIGAN STATE	*2b *2b *2b *2b *2b *2b	2 3 5 3 4 153	0 0 1 0 2	1 0 2 1 1 2 41	0 0 0 1 0	0 0 0 0 0 1	0 0 0 0 0	0 0 0 0 0	0 1 1 1 0 28	0 1 1 0 0	0 0 0 0 0	0 0 0 0 0 0 0 0 0 0 0 0 4 4	0 0 0 0 0	0 0 0 0 0	0 0 2 0 0	0 0 2 1 3 58	0 3 0 2 2 106	1 0 0 0 0 0	.257 .254 .262 .260 .262 .268
		•																		

On base pct. .392 • Slugging pct. .359

2019 GAME-BY-GAME STATS

SEASON HIGHLIGHTS

SB: 2 AT WESTERN ILLINOIS, 5/15/18

- Missed the UC Irvine series after colliding with Zeb Adreon in shallow right field at Ohio State (4/28)... suffered four facial breaks, which required surgery... returned to lineup May 12 against Michigan State, finishing 2-for-4 with a double and two runs scored... has started 40 games -- all at second base... has hit safely in 31 games... has eight multi-hit games (six 2-hit, two 3-hit)... had a career-best 17-game on-base streak from March 24-April 21... defensively, fourth in the Big Ten in double plays (28) and tied for 11th in assists (106)... hitting .268 (41-of-153) with 27 runs and 18 RBIs... has 28 walks, to tie for 10th in Big Ten... is 7-for-9 in steal attempts... notched his seventh multi-hit game, going 2-for-3 with a steal in game one at Ohio State (4/26)... went 1-for-3 with a triple and three RBIs in game two win over No. 30 Nebraska (4/20)... had a pair of two-RBI games and two doubles in lowa's series win over Rutgers (4/5-6)... went 3-for-6 with three runs scored in series opener over No. 23 Illinois (3/29)... went 3-for-5 with two RBIs in game one against Cal State Northridge (3/16) and went 1-for-3 with a game-tying three-run home run in game two (3/17)... it was his second career home run... went 2-for-4 with a double in game one at No. 19 Oklahoma State (3/1) and had the game-tying RBI double in the eighth in the series finale (3/2)... tied a school record with four walks against Hawaii (2/22)... it is the second time Boe has had four walks in a single game... went 1-for-4 with two RBIs and at triple against Marshall (2/17).
- One one of four team captains in 2019... is lowa's best defender... started 50 games last season -- 49 at second base and one at shortstop... hit .266 with 23 RBIs, 23 runs and 10 doubles... hit safely in 30 games and reached safely in 38 contests... had 10 multi-hit games.

CAREE	R STATS	5											
YEAR	AVG.	G-GS	AB	R	Н	2B	3B	HR	RBIS	ВВ	НВР	so	SB-A
2016	.190	33-18	58	12	11	1	0	0	4	13	0	13	2-2
2017	.244	61-59	197	29	48	10	2	0	26	23	1	28	5-7
2018	.266	51-50	154	23	41	10	0	1	23	20	2	30	7-10
2019	.268	42-40	153	27	41	7	2	1	18	28	4	23	7-9
TOTALS	.251	187-167	562	91	141	28	4	2	71	84	7	94	21-28

Instagram: UIBaseball



Twitter: @UIBaseball



5 ZEB ADREON

Jr. • OF/1B • 6-2 • 210 Pleasantville, Iowa • Southeastern CC • Pleasantville HS



AB: 5, 2X, last vs. Michigan State, 5/10/19

H: 3, 2X, LAST VS. RUTGERS, 4/6/19

R: 2, 3X, LAST AT OHIO STATE, 4/26/19

2B: 3 AT EVANSVILLE, 3/9/19

3B: 1 vs. Clarke, 4/2/19

HR: 1, 2X, LAST VS. MICHIGAN STATE, 5/10/19

RBIs: 4, 3X, LAST VS. MICHIGAN STATE, 5/10/19

BB: 1, 10X, LAST VS. MICHIGAN STATE, 5/10/19

SB: --

2019 GAME-BY-GAME STATS

				#5	Adre	on, Z	eb - 4	0 ga	mes	(All g	ames)									
Date	Opponent	Pos	AB	R	Н	RBI	2B	3B	HR	ВВ	SB			SAC		GDP	K	РО	Α	Е	Avg .000
Feb 15	vs George Mason	ph/of	1	0	0	0	0	0	0	0	0	0	0	0	0	0	1	0	0	0	.000
Feb 16	vs Pittsburgh	pr	1	1	0	0	0	0	0	0	0	0	0	0	0	0	1	0	0	0	.000
Feb 17	vs Marshall	ph/1b	1	0	1	1	0	0	0	1	0	0	0	0	0	0	0	3	0	0	.333
Feb 22	at Hawai'i	ph/of	1	0	0	0	0	0	0	1	0	0	0	0	0	0	1	2	0	0	.250
Feb 23	at Hawai'i-1	*of	5		3	1	0	0	0	0	0	0	0	0	0	0	2	2	0	0	.444
Feb 23	at Hawai'i-2	*of	4	0	1	2	0	0	0	0	0	0	0	0	0	0	2	2	0	0	.385
Feb 24	at Hawai'i	*of/1b	4	0	1	0	0	0	0	1	0	0	0	0	0	0	1	6	0	0	.353
Mar 01	at Oklahoma State-1	*1b	4	1	2	0	0	0	0	0	0	0	0	0	0	0	1	9	0	0	.381
Mar 01	at Oklahoma State-2	*1b	4	0	0	0	0	0	0	0	0	0	0	0	0	0	3	8	1	0	.320
Mar 02	at Oklahoma State	*1b/of	3	1	1	0	0	0	0	1	0	0	0	0	0	0	1	3	0	0	.321
Mar 09	at Evansville	*1b	5	2	3	4	3	0	0	1	0	0	0	0	0	0	0	10	0	Q	.364
Mar 10	at Evansville-1	*1b	4	0	0	0	0	0	0	0	0	0	0	0	0	0	3	5	0	1	.324
Mar 10	at Evansville-2	ph	1	0	Ō	Ō	0	0	0	0	0	0	Ō	0	0	0	1	0	0	0	.316
Mar 16	CAL STATE NORTHRI	*of/1b	4	0	1	1	0	0	0	0	0	0	1	0	0	0	- 1	3	0	0	.310
Mar 22	at Indiana	*1b	2	0	0	0	0	0	0	0	0	0	0	0	0	0	1	3	0	0	.295
Mar 23	at Indiana	*1b	3	Ó	0	0	0	0	0	0	0	0	0	0	0	0	2	3	0	0	.277
Mar 26	BRADLEY	pr	0	1	0	0	0	0	0	0	0	0	0	0	0	0	0	0	0	0	.277
Mar 29	ILLINOIS	1b	0	0	0	0	0	0	0	0	0	0	0	0	0	0	0	2	0	0	.277
Mar 30	ILLINOIS	1b	0	0	0	0	0	0	0	0	0	0	0	0	0	0	0	.1	0	0	.277
Mar 31	ILLINOIS	*1b	3	1	1	0	1	Ō	0	1	0	0	0	0	0	0	1	10	0	0	.280
Apr 02	CLARKE UNIVERSITY	ph/of	1	0	1	0	0	1	0	0	0	0	0	0	0	0	0	3	0	0	.294
Apr 03	ILLINOIS STATE	1b	2	0	0	0	0	0	0	0	0	0	0	0	0	0	1	6	0	0	.283
Apr 05	RUTGERS	ph *1b	1	0	0	0	0	0	0	0	0	0	0	0	0	0	0	.0	0	0	.278
Apr 06	RUTGERS-1	*1b	3	1	3	4	2	0	0	1	0	0	0	0	0	0	0	13	0	0	.316
Apr 06	RUTGERS-2	*1b	2	0	Ü	0	0	0	0	0	0	0	0	0	0	0	2	/	0	1	.305
Apr 10	at Bradley	*dh	3	Q	0	0	0	0	Q	0	0	0	0	0	0	0	2	0	0	0	.290
Apr 12	at Purdué	pr/1b	1	1	Ų	0	0	0	0	0	0	Ų	Ų	0	0	0		3	0	0	.286
Apr 16	NORTHERN ILLINOIS	ph/of	4	1	1	0	0	0	0	0	0	1	1	0	0	0	0	Ü	0	0	.292
Apr 19	NEBRASKA	*dh	4	7	4	1	1	0	0	0	0	0	0	0	0	0	1	0	0	0	.304
Apr 20	NEBRASKA	ph/dh	4	1	1	0	0	0	0	1	0	0	0	0	0	0	1	0	0	0	.310
Apr 21	NEBRASKA	*dh	4	0	0	0	0	0	0	0	0	0	0	0	0	0	2	Ď	0	0	.293
Apr 23	MILWAUKEE	*1b	2	0	0	0	0	0	0	0	0	0	0	0	0	0	1	5	0	0	.286
Apr 26	at Ohio State	*dh	3	2	2	2	1	0	1	1	0	0	0	0	0	0	0	Ü	0	0	.300
Apr 27	at Ohio State	ph/dh	2	1	2	3	1	0	0	0	0	0	0	0	0	0	0	0	0	0	.317
Apr 28	at Ohio State	ph/of	2	0	1	0	1	0	0	0	0	0	0	0	0	0	1	0	0	0	.321
May 04	UC IRVINE	*1b	3	0	0	0	0	0	0	0	0	0	0	0	0	0	1	10	0	0	.310
May 05	UC IRVINE	*of/1b	4	0	2	U	0	0	0	0	0	0	1	0	0	0	0	10	1	0	.319
May 10	MICHIGAN STATE	*1b	5	1	1	4	0	0	1	0	0	0	0	0	0	0	1	11	0	0	.312
May 11	MICHIGAN STATE	*1b	4	0	T	0	0	0	0	Ų	0	0	0	0	0	0	2	9	0	0	.310
May 12	MICHIGAN STATE	*of	102	0	21			<u> </u>		10	0	- 0	0	0		0		110	0	0	.301
Totals		24gs	103	18	31	23	10	1	2	10	0	1	3	U	0	0	37	148	2	2	.301

On base pct. .379 • Slugging pct. .476

SEASON HIGHLIGHTS

• Has started 24 games -- 14 at first base, five in right field and at designated hitter, and once in left field... hitting .301 (31-of-103) with 23 RBIs, 18 runs, and 10 doubles... has eight multi-hit games (five 2-hit, three 3-hit)... has seven doubles in Big Ten play, which are tied for fifth in the league... went 1-for-5 with a first-inning grand slam -- lowa's first of the season --in a series-opening victory over Michigan State (5/10)... named Big Ten Player of the Week on April 29 -- lowa's first since Jake Adams in 2017 -- after hitting .714 (5-of-7) in three game series at Ohio State (4/26-28) with five RBIs and three runs... had back-to-back two-hit games, finishing 2-for-3 with a double and home run -- the first of his career -- in game one and 2-for-2 with a double and three RBIs in a game two, series-clinching win... had the game-winning RBI single in the bottom of the ninth inning in lowa's 3-2 series-opening victory over No. 30 Nebraska (4/19) and finished 2-for-4 with a double and run scored in the victory... went 3-for-3 with two doubles, four RBIs, and a run scored in series-clinching victory over Rutgers (4/6)... had a pinch-hit triple in the win over Clarke (4/2)... went 3-for-5 with three doubles, four RBIs and two runs scored in series opener at Evansville (3/9)... three doubles tie a single-game school record... went 3-for-5 with two runs and an RBI at Hawaii (2/23) for his first career multi-hit game... had his first career hit against Marshall on Feb. 17.

• Junior college transfer from Southeastern CC... two-time second-team all-region honoree... four-sport (baseball, basketball, football, track) athlete at Pleasantville High School.

CAREE	R STATS	5											
YEAR	AVG.	G-GS	AB	R	н	2B	3B	HR	RBIS	ВВ	НВР	so	SB-A
2019	.301	40-24	103	18	31	10	1	2	23	10	3	37	0-1
TOTALS	.301	40-24	103	18	31	10	1	2	23	10	3	37	0-1

Instagram: UIBaseball




Twitter: @UIBaseball



6 JUSTIN JENKINS

Jr. • OF • 5-10 • 190 Terre Haute, Ind. • Terre Haute South HS



HS.	AB: 5, 4X, last at Evansville, 3/9/19
<u> </u>	H: 2, 13X, LAST AT OHIO STATE, 4/27/19
FR	R: 2, 6X, LAST AT OHIO STATE, 4/27/19
ARE	2B: 2 at Nebraska, 4/13/18
-	3B: N/A
	HR: 1, 2X, last vs. Milwaukee, 4/23/19
	RBIs: 3 vs. Cornell College, 2/27/18
	BB: 3 vs. Coe College, 4/11/18
	SB: 1, 12X, LAST AT OHIO STATE, 4/27/19

			;	#6 Je	enkir	ıs, Ju	stin -	41 g	ames	(All	game	es)									
Date Feb 16 Feb 17 Feb 22	Opponent vs Pittsburgh vs Marshall at Hawai'i	Pos *of of *of	AB 3 1 2	R 0 1	H 0 0	RBI 0 0 0	2B 0 0	3B 0 0	HR 0 0	BB 1 2	SB 0 1	cs 0 0	1 0 0	SAC 0 0	SF 0 0	GDP 0 0	K 1 1	PO 1 0 0	A 0 0	0 0 0	.000 .000
Feb 23 Feb 23 Feb 24	at Hawai'i-1 at Hawai'i-2 at Hawai'i	*of *of *of	4 2 3	1 1 0	0 0	2 0 1	0	0	0	1 2 2	1 0	0	0	0	0	0	0 1 2	2 1 4	0	0	.200 .167 .133
Mar 01 Mar 01 Mar 02	at Oklahoma State-1 at Oklahoma State-2 at Oklahoma State	*of pr/of *of	3 0 2	0	0	0	0	0	0	0	0	0	0	0	0	0	0	1 0 2	0	0	.111 .111 .100
Mar 09 Mar 10 Mar 17	at Evansville at Evansville-2 CAL STATE NORTHRI	*of *of pr/of	5 1 0	0	0	0	0	0	0	1 0 0	0 0 1	0	0	0 1 0	0	0	1 1 0	3 0 0	0	0	.160 .154 .154
Mar 17 Mar 19 Mar 20	CAL STATE NORTHRI SIMPSON COLLEGE CHICAGO STATE	*of of *of	1 3	0 0 1	1 0 1	0	0	0	0	0	0	0	0	0	0	0	3 0 1	5 0 2	0	0	.167 .161 .176
Mar 22 Mar 23 Mar 24 Mar 26	at Indiana at Indiana at Indiana BRADLEY	*of *of *of *of	1 3	0	0 2	0 0 0	0 0 0	0	0	0 0 1	0	0 0 0	0	0	0	0 0 0	1 0 1 0	1 2 4	0	0	.194 .189 .225 .214
Mar 29 Mar 30 Mar 31	ILLINOIS ILLINOIS ILLINOIS	*of *of of	4	0	1 0	1 0	0	0	0	1 0	0	0	0	0	0	0	0 2	1 0	0	0	.217 .200 .200
Apr 02 Apr 05 Apr 06	CLARKE UNIVERSITY RUTGERS RUTGERS-1	of of of	0	0	0	0	0	0	0	0	0	0	0	0	0	0	0	1 0	0	0	.200 .200 .200
Apr 06 Apr 12 Apr 13	RUTGERS-2 at Purdue at Purdue-1	of *of of	1 4 0	0	0 2 0	0	0	0	0	0	0	0 1 0	0	0 1 0	0	0	1 0 0	0 1 0	0	0	.196 .218 .218
Apr 13 Apr 16 Apr 19	at Purdue-2 NORTHERN ILLINOIS NEBRASKA	of of pr/of	1 0 1	0 0 1	0	0	0	0	0	0	0	0	0	0	0	0	0	1 0 1	0	0	.214 .214 .211
Apr 20 Apr 23 Apr 26	NEBRASKA MILWAUKEE at Ohio State	of of of	1 2 0	1 1 0 2	0 1 0 2	0 1 0	0	0	0 1 0	0 0	0	0	0	0	0	0	1 0	1	0	0	.207 .217 .217
Apr 27 Apr 28 May 01 May 03	at Ohio State at Ohio State WESTERN ILLINOIS UC IRVINE	pr/of *of of of	2 3 0	1 0 0	1 0 0	0	0 0 0	0	0 0 0	0 0 0	1 0 0	0 0 0	0	0	0	0 0 0	0 1 0	0 3 2	0	0	.242 .246 .246 .242
May 04 May 05 May 10	UC IRVINE UC IRVINE UC IRVINE MICHIGAN STATE	*of of of	3	0	1 0	0	0	0	0	0	0	0	0	0	0	0	1 0	0	0	0	.246 .243 .243
Totals		20gs	70	10	17	6	Ö	Ö	Ĭ	13	6	Ĭ	1	3	Ö	Ö	21	46	1	Ö	.243

On base pct. .369 • Slugging pct. .286

2019 GAME-BY-GAME STATS

SEASON HIGHLIGHTS

- Has started 20 games in center field... has lowa's best outfield arm and is the Hawkeyes' best baserunner... primarily a late-inning defensive replacement... hitting .243 (17-of-70)... has five multi-hit games (five 2-hit)... went 2-for-2 with an RBI and two runs scored in game two win at Ohio State (4/27)... hit a no-doubt, walk-off, solo home run to right field -- his first career walk-off and second career home run -- in the 12-inning victory over Milwaukee (4/23)... also had an outfield assist to gun down the Panthers' go-ahead run at the plate in the top of the 12th to complete a 8-2 double play... had two hits, finishing 2-for-4 in the series opener at Purdue (4/12)... went 2-for-3 with a walk in the series finale at Indiana (3/24)... went 2-for-4 with two RBIs in lowa's 10-8 win at Hawaii (2/23).
- Started 45 games last season -- all in center field... hit .245 (35-of-143) with 20 RBIs and 23 runs... drew 25 walks... hit safely in 28 games and reached safely in 36 contests... had seven multi-hit games -- all two-hit contests.


YEAR AVG. G-GS AB R H 2B 3B HR RBIS BB HBP SO SB-A 2017 .148 41-6 27 7 4 2 0 0 3 5 3 10 2-2 2018 .245 50-45 143 23 35 7 0 1 20 25 7 45 4-7 2019 .243 41-20 70 10 17 0 0 1 6 13 1 21 6-7 TOTALS 232 133 73 240 40 66 13 1 21 6-7	CARI	ER STAT	5											
2018 .245 50-45 143 23 35 7 0 1 20 25 7 45 4-7 2019 .243 41-20 70 10 17 0 0 1 6 13 1 21 6-7	YEAR	AVG.	G-GS	AB	R	Н	2B	3B	HR	RBIS	ВВ	НВР	so	SB-A
2019 .243 41-20 70 10 17 0 0 1 6 13 1 21 6-7	2017	.148	41-6	27	7	4	2	0	0	3	5	3	10	2-2
	2018	.245	50-45	143	23	35	7	0	1	20	25	7	45	4-7
TOTALS 222 122.71 240 40 EC 0 0 2 20 42 11 76 12.16	2019	.243	41-20	70	10	17	0	0	1	6	13	1	21	6-7
101AL3 .233 132-71 240 40 30 3 0 2 23 43 11 /0 12-10	TOTAL	.233	132-71	240	40	56	9	0	2	29	43	11	76	12-16





Twitter: @UIBaseball





AB: 6 vs. MINNESOTA, 5/27/17

H: 2, 7X, LAST VS. MINNESOTA, 5/27/17

R: 2 vs. Northwestern, 5/28/17

2B: 1, 4X, LAST VS. CS NORTHRIDGE, 3/17/19

3B: N/A

HR: 1, 2X, LAST AT WESTERN ILLINOIS, 5/2/17

RBIs: 3 vs. Northern Illinois, 3/7/17

BB: 3 vs. Bucknell, 3/11/17

SB: 1, 2X, LAST VS. OAKLAND, 2/17/18

PITCHING

IP: 8.0 vs. CS Northridge, 3/17/19

H: 8 AT EVANSVILLE, 3/10/19

R: 6 vs. Rutgers, 4/6/19

ER: 5 vs. Northern Illinois, 3/7/17

SO: 11 vs. Marshall, 5/18/18

BB: 5 AT OKLAHOMA STATE, 3/2/19

2019 GAME-BY-GAME STATS

	#7 Judkins, Grant - 31 games (All games)																				
Date Feb 17	Opponent vs Marshall	Pos *p	AB 0	R 0	H 0	RBI 0	2B 0	3B 0	HR 0	BB 0	SB 0	0	НВР	SAC 0	SF 0	GDP 0	K 0	P0 1	A 1	E 0	Avg .000
Feb 23 Feb 23	at Hawai'i-1 at Hawai'i-2	ph ph	0	0	0	0	0	0	0	1	0	0	0	0	0	0	0	0	0	0	.000
Feb 24 Mar 01	at Hawai'i at Oklahoma State-2	*p ph	0	0	0	0	0	0	0	0	0	0	0	0	0	0	0	1	0	0	.000
Mar 02	at Oklahoma State	*p	Ŏ	0	Ō	Ō	0	Ō	0	Ó	Ō	0	Ō	Ŏ	Ō	Ō	0	Ō	1	Ō	.000
Mar 10 Mar 16	at Evansville-2 CAL STATE NORTHRI	*p *1b	3	0	0	0	0	0	0	0	0	0	0	0	0	0	1	0 11	1	0	.000
Mar 17 Mar 17	CAL STATE NORTHRI	ph *n	1	0	1	2	1	0	0	0	0	0	0	0	0	0	0	0	0	0	.200
Mar 19 Mar 20	SIMPSON COLLEGE CHICAGO STATE	*p *1b ph	2	1	Ŏ	0	Ŏ	0	Ŏ	1	0	Ŏ	Ŏ	0	0	Ŏ O	Ŏ	6	0	Ŏ	.143
Mar 22 Mar 23	at Indiana	ph/1b	2	Ŏ	1	0	Ŏ	Ö	Ŏ	0	0	Ŏ	Ŏ	0	0	Ŏ	1	3	Ŏ	Ŏ	.200
Mar 24	at Indiana at Indiana	*dh *p	0	0	0	0	0	Ō	0	0	0	0	0	0	0	0	Ó	0	3	0	.167 .167
Mar 26 Mar 29	BRADLEY ILLINOIS	ph ph	1	0	1	0	0	0	0	0	0	0	0	0	0	0	0	0	0	0	.167 .231
Mar 30 Mar 31	ILLINOIS ILLINOIS	ph *p	1	0	0	0	0	0	0	0	0	0	0	0	0	0	1	0	0	0	.214
Apr 02 Apr 03	CLARKE UNIVERSITY ILLINOIS STATE	ph *1b	1	0	1	0	0	0	0	0	0	0	0	0	0	0	0	0	0	0	.267
Apr 06	RUTGERS-2	*p.	0	Ö	0	0	Ŏ	0	Ŏ	Ŏ	0	Ŏ	0	0	0	0	Ó	1	1	0	.235
Apr 10 Apr 13	at Bradley at Purdue-1	ph _ph	1	0	Ō	Ō	0	Ō	0	0	Ō	0	Ō	0	Ō	1	0	Ō	0	0	.211
Apr 13 Apr 21	at Purdue-2 NEBRASKA	*p *p	0	0	0	0	0	0	0	0	0	0	0	0	0	0	0	0	3	1	.211 .211
Apr 28 May 01	at Ohio State WESTERN ILLINOIS	*p ph/dh	0	0	0	0	0	0	0	0	0	0	0	0	0	0	0	0	0	1	.211 .211
May 03 May 05	UC IRVINE UC IRVINE	ph/dh *p	1	0	0	1	0	0	0	1	0	0	0	0	0	0	1	0	0	0	.200
May 12 Totals	MICHIGAN STATE	*ˈp 17gs	20	<u>0</u> 1	4	6	1	0	0	5	0	0	0	0	1	1	6	30	18	2	.200 .200

On base pct. .346 • Slugging pct. .250

#7 Judkins, Grant - 13 appearances (All games)

Date	Opponent	GS	IP	н	R	ER	RR	80	2B	3B	HK	WP	BK	HRL	IRR	Score	W-L	Sv	ERA	NP
Feb 17	vs Marshall	*	6.0	0	0	0	3	11	0	0	0	0	0	1	0	10-0	1-0	0	0.00	83
Feb 24	at Hawai'i	*	5.0	3	1	1	3	3	1	0	0	0	0	0	0	7-8	1-0	0	0.82	89
Mar 02	at Oklahoma State	*	5.0	3	0	0	5	6	0	0	0	0	0	1	0	3-2	1-0	0	0.56	90
Mar 10	at Evansville-2	*	5.2	8	3	3	2	5	3	0	0	1	0	0	0	1-3	1-1	0	1.66	95
Mar 17	CAL STATE NORTHRI	*	8.0	3	1	1	1	5	1	0	0	0	0	0	0	3-1	2-1	0	1.52	102
Mar 24	at Indiana	*	6.0	5	4	2	2	4	1	0	2	1	0	0	0	1-7	2-2	0	1.77	103
Mar 31	ILLINOIS	*	7.0	6	1	1	1	5	1	1	0	0	0	0	0	3-1	3-2	0	1.69	100
Apr 06	RUTGERS-2	*	5.0	7	6	1	2	2	1	1	1	0	0	0	0	3-15	3-3	0	1.70	89
Apr 13	at Purdue-2	*	7.2	7	3	3	2	3	1	0	1	0	0	0	0	6-3	4-3	0	1.95	113
Apr 21	NEBRASKA	*	7.0	3	3	1	0	4	0	0	1	0	0	0	0	2-3	4-4	0	1.88	93
Apr 28	at Ohio State	*	6.0	6	4	3	2	4	1	- 1	0	1	0	0	0	1-5	4-5	0	2.11	94
May 05	UC IRVINE	*	4.0	6	3	2	2	3	1	0	1	1	0	0	0	4-15	4-6	0	2.24	88
May 12	MICHIGAN STATE	*	6.0	5	1	1	1	7	2	0	0	0	0	0	0	5-7	4-6	0	2.18	85
Totals		13	78.1	62	30	19	26	62	13	3	6	4	0	2	0	49-70	4-6	0	2.18	-

SEASON HIGHLIGHTS

• lowa's No. 3 starter... is 4-6 with a 2.18 ERA with 62 strikeouts in 13 starts...has also started three games at first base and one at designated hitter... has allowed three earned runs or less in all 13 starts... ranks in top 10 in the Big Ten in three categories -- first in ERA (2.18), seventh in innings (78.1) and ninth in batting average against (.218)... in Big Ten games is tied for fifth in innings (44.2), 10th in ERA (2.42), and 11th in batting average against (.234)... hitting .400 (4-of-10) as a pinch hitter with five RBIs and three walks... named the Collegiate Baseball National Player of the Week (2/18), NCBWA National Pitcher of the Week Big Ten Pitcher of the Week (2/19), and Big Ten Pitcher of the Week (2/18) for his efforts against Marshall (2/17)... notched a quality start, pitching a career-high six innings of no-hit ball, allowing no runs with a career-high 11 strikeouts... went five innings, allowing one run on three hits in a no-decision at Hawaii (2/24)...tossed five shutout innings, scattering three hits and fanning six in a no-decision at No. 19 Oklahoma State (3/2)... logged a career-high eight innings, allowing one run on three hits and fanning five in a victory over Cal State Northridge (3/17) in game three of the series... had a pinch-hit, game-winning two-run double in the bottom of the ninth inning in a 5-4 win over Cal State Northridge (3/17) in game two... had a pinch-hit, two-run single in game one win over No. Illinois (3/29)... earned his third win, allowing one run on six hits and fanning five over seven innings against No. 23 Illinois (3/31)... notched his fourth win, allowing three runs on seven hits over 7 2/3 innings at Purdue (4/13)... scattered three hits and allowed three runs (one earned) over seven innings against No. 30 Nebraska (4/21)... had his shortest outing of the season, allowing three runs (two earned) on six hits over four innings in a loss to No. 18 UC Irvine (5/5)... went six innings, allowing one run on five hits with seven strikeouts in a no-decision against Michigan State (5/12).

CAREER	STATS												
YEAR	AVG.	G-GS	AB	R	Н	2B	3B	HR	RBIS	ВВ	НВР	so	SB-A
2017	.270	37-31	111	11	30	1	0	2	16	19	4	27	1-3
2018	.167	18-9	30	3	5	2	0	0	3	11	2	8	1-1
2019	.200	18-4	20	1	4	1	0	0	6	5	0	6	0-0
TOTALS	.242	73-44	161	15	39	4	0	2	25	35	6	41	2-4
YEAR	ERA	W-L	APP	GS	CG	SHO	SV	IP	Н	R	ER	BB	SO
2017	7.59	1-0	10	5	0	0/0	0	21.1	28	20	18	10	23
2018	4.12	1-0	13	1	0	0/0	0	39.1	40	20	18	11	37
2019	2.18	4-6	13	13	0	0/1	0	78.1	62	30	19	26	62
TOTALS	3.56	6-6	36	19	0	0/1	0	139.0	130	70	55	47	122

Instagram: UIBaseball




Twitter: @UIBaseball



8 LUKE FARLEY

Sr. • OF • 6-0 • 200

Denver, Iowa • Waterloo Columbus HS



2019 GAME-BY-GAME STATS

On base pct. .389 • Slugging pct. .256

AB: 4, 3X, LAST AT PURDUE, 4/13/19

H: 2, 4X, LAST AT PURDUE, 4/12/19

R: 2, 3X, LAST VS. SAVANNAH STATE, 3/13/16

2B: 1, 7X, LAST AT OHIO STATE, 4/28/19

3B: 1 AT ILLINOIS, 3/31/18

HR: 1 vs. Michigan, 4/23/16

RBIs: 4 vs. Northwestern College, 3/8/16

BB: 2, 3X, LAST AT OHIO STATE, 4/28/19

SB: 1 vs. UNLV, 3/31/17

SEASON HIGHLIGHTS

- Plays primarily as a pinch-hitter... has started 12 games -- seven times as the designated hitter, twice in left field, and three times in right field... has scored four runs... finished 2-for-4 with an RBI in series opener at Purdue (4/12)... went 1-for-3 with a run and RBI against Simpson College (3/19).
- Appeared in 20 games last season, making two starts -- once in left field and once as the DH... hit .167 (5-for-30) with four runs and two RBIs

CAREE	AREER STATS														
YEAR	AVG.	G-GS	AB	R	н	2B	3B	HR	RBIS	ВВ	НВР	so	SB-A		
2016	.239	29-14	46	10	11	3	0	1	12	13	2	16	1-1		
2017	.235	22-7	34	3	8	1	0	0	1	7	1	18	1-2		
2018	.167	20-2	30	4	5	2	1	0	2	1	1	10	0-0		
2019	.233	22-12	43	4	10	1	0	0	3	8	3	14	0-0		
TOTALS	.222	93-35	153	21	34	7	1	1	18	29	7	58	2-3		

Instagram: UIBaseball




Twitter: @UIBaseball



9 BEN NORMAN

Jr. • OF • 6-2 • 200 Des Moines, Iowa • Roosevelt HS

2019 GAME-BY-GAME STATS



45	AB: 6, 3X, LAST VS. MILWAUKEE, 4/23/19
1 THE	H: 4 AT KANSAS STATE, 3/19/17
HER	R: 3, 4X, last vs. Nebraska, 4/20/19
AR	2B: 2, 2X, LAST VS. MICHIGAN STATE, 5/11/19
_	3B: 1, 4X, last vs. Indiana, 3/23/18
	HR: 1, 7X, last vs. Nebraska, 4/20/19
	RBIs: 4, 2X, LAST AT PURDUE, 4/12/19
	BB: 2, 8X, LAST AT OHIO STATE, 4/27/19
	SB: 2, 3X, LAST VS. CS NORTHRIDGE, 3/17/19

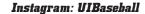
Date Opponent Pos AB R H RBI 2B 3B HR BB SB CS HBP SAC SF GDP K PO A E Feb 15 vs George Mason 7of 3 0 1 0 1 0 0 1 0 0 0	
Mar 16 CAL STATE NORTHRI	Avg .333 .571 .444 .333 .235 .196 .226 .226 .221 .220 .221 .226 .258 .273 .268 .275 .268 .275 .269 .275 .269 .259 .259 .259 .259 .259 .259 .259 .25
Apr 21 NEBRASKA *of 4 0	.252 .255 .248 .244
Apr 28 at Ohio State *of 2 0	.241 .236 .238 .240 .241 .236 .242 .242

On base pct. .329 • Slugging pct. .398

SEASON HIGHLIGHTS

- Only Hawkeye to start all 49 games 16 in right field, 25 in center field, and eight in left field... hitting .242 (45-of-186) with a team-leading six home runs, 32 RBIs, and 29 runs... has 10 multi-hit games (five 2-hit, five 3-hit)... tied for 11th in the Big Ten in steals (11)... in Big Ten games, is tied for 10th in runs (16)... had two doubles, finishing 2-for-4 in game two against Michigan State (5/11)... went 3-for-6 with a three-run home run and double and three runs scored in lowa's series-clinching win over No. 30 Nebraska (4/20)... finished 2-for-4 and tied a career-high with four RBIs in game one win at Purdue (4/12)... hit his fifth home run and drove in a pair in series finale (4/13)... went 3-for-4 with a double and run scored against Bradley (3/26)... hit his fourth home run at Indiana (3/23), finishing 1-for-4... went 2-for-4 with a double and RBI against Simpson College (3/19)... went 3-for-5 with two steals in game two against Cal State Northridge (3/17)... hit his third homer at Evansville (3/9), going 1-for-3 with two runs and two RBIs... went 3-for-5 with three runs and three RBIs at Hawaii (2/24)... hit a two-run home run and had a double and steal... had a career day against Pittsburgh (2/16), finishing 3-for-4 with a home run and a career-high 4 RBIs, while tying career bests of three runs scored and two stolen bases.
- One of the best athletes on the team... started 29 games in 2018... hit safely in 16 games and reached base safely in 26 contests... hit .189 with 12 RBIs and 12 runs scored... had three triples on the season, which were tied for fourth in the Big Ten... played in the Cape Cod League for the Harwich Mariners in summer of 2018.

CAREER	STATS												
YEAR	AVG.	G-GS	AB	R	Н	2B	3B	HR	RBIS	ВВ	НВР	so	SB-A
2017	.296	59-56	206	34	61	12	1	1	20	29	6	33	14-19
2018	.189	47-29	106	12	20	5	3	0	12	12	4	31	1-2
2019	.242	49-49	186	29	45	11	0	6	32	20	5	39	11-13
TOTALS	.253	155-134	498	75	126	28	4	7	64	61	15	103	26-34






Twitter: @UIBaseball



10 DEREK LIEURANCE

RS Jr. • RHP • 6-0 • 210 Cascade, Iowa • NIACC • Cascade HS



2019 GAME-BY-GAME STATS

#10 Lieurance, Derek - 2 appearances (All games)

Date	Opponent	GS	IP	н	R	ER	BB	SO	2B	3B	HR	WP	BK	HBP	IBB	Score	W-L	Sv	ERA	NP
Feb 15	vs George Mason		0.0	0	0	0	2	0	0	0	0	0	0	0	0	2-7	0-0	0	0.00	9
Apr 03	ILLINOIŠ STATE		0.0	2	3	2	0	0	1	0	0	0	0	0	0	6-11	0-0		99.00	6
Totals		0	0.0	2	3	2	2	0	1	0	0	0	0	0	0	8-18	0-0	0.9	99.00	_

IP: 2.0 vs. COE COLLEGE, 4/11/18

H: 2 vs. Illinois State, 4/3/19

R: 2, 3X, LAST VS. ILLINOIS STATE, 4/3/19

ER: 2, 2X, LAST VS. ILLINOIS STATE, 4/3/19

SO: 2, 2X, LAST VS. MISSOURI, 5/1/18

BB: 3 AT NEBRASKA, 4/13/18

SEASON HIGHLIGHTS

- Has appeared in two games.
- Went1-0 with a 4.26 ERA in seven appearances... had seven strikeouts in 6 1/3 innings

CAREEI	R STATS												
YEAR	ERA	W-L	APP	GS	CG	SHO	SV	IP	Н	R	ER	ВВ	so
2018	4.26	1-0	7	0	0	0/0	0	6.1	2	5	3	5	7
2019	99.00	0-0	2	0	0	0/0	0	0.0	2	3	2	2	0
TOTALS	7.11	1-0	9	0	0	0/0	0	6.1	4	8	5	7	7

Instagram: UIBaseball




Twitter: @UIBaseball



11 COLE MCDONALD

Sr. • RHP • 6-1 • 220 New Hampton, Iowa • New Hampton HS



2019 GAME-BY-GAME STATS

						,			• •		•	•	,							
Date Feb 15	Opponent vs George Mason	GŞ *	IP 4.0	н 5	R 4	ER 4	вв 2	so 4	2B 0	3B 1	HR 1	WP 1	BK 0	HBP ()	IBB ()	Score 2-7	W-L 0-1	Sv 0	ERA 9.00	NP 75
Feb 22	at Hawai'i	*	3.2	7	5	5	2	4	2	1	Ó	Ó	Ō	Ō	Ō	1-7	0-2	Ō	10.57	85
Mar 01	at Oklahoma State-1	*	6.0	3	3	1	2	4	2	0	0	0	0	2	0	4-5	0-2	0	6.59	96
Mar 09	at Evansville	*	6.0	5	1	1	3	5	2	0	0	1	0	0	0	18-7	1-2	0	5.03	84
Mar 16	CAL STATE NORTHRI	*	5.0	6	4	4	3	4	3	0	0	0	0	0	0	5-8	1-3	0	5.47	88
Mar 22	at Indiana	*	7.0	6	2	2	1	11	1	0	1	2	0	0	0	2-3	1-3	0	4.83	108
Mar 29	ILLINOIS	*	6.0	8	4	4	3	5	4	0	0	0	0	0	0	8-4	1-3	0	5.02	95
Apr 05	RUTGERS	*	6.1	7	0	0	3	8	0	0	0	1	0	0	0	6-1	2-3	0	4.30	117
Apr 12	at Purdue	*	6.0	4	1	1	3	1	1	1	0	1	0	0	0	10-4	3-3	0	3.96	95
Apr 19	NEBRASKA	*	6.0	6	2	2	2	4	0	0	0	0	0	- 1	0	3-2	3-3	0	3.86	108
Apr 26	at Ohio State	*	8.0	6	2	2	1	8	3	0	0	0	0	0	0	4-2	4-3	0	3.66	110
May 03	UC IRVINE	*	7.0	5	2	1	2	5	2	0	0	0	0	- 1	0	6-3	5-3	0	3.42	108
May 10	MICHIGAN STATE	*	5.0	7_	3_	3	1	_7_	2	0	0	1_	0	Q	0	7-5	5-3	0	3.55	89
Totals		13	76.0	75	33	30	28	70	22	- 3	2	7	0	4	0	76-58	5-3	0	3 55	-

#11 McDonald, Cole - 13 appearances (All games)

ហ	IP: 8.0 AT OHIO STATE, 4/26/19
HURK	H: 8 vs. Illinois, 3/29/19
HA	R: 5, 3X, last at Hawaii, 2/22/19
ARB	ER: 5, 3X, LAST AT HAWAII, 2/22/19
E	SO: 11 at Indiana, 3/22/19
	BB: 4, 2X, last at Illinois, 4/1/18

SEASON HIGHLIGHTS

- Friday night starter... has a low 90's fastball with a sharp breaking ball/slider and excellent command... one of four team captains... named to Big Ten Preseason Honors List... rated as the 13th-best draft prospect in the Big Ten Conference and the 335th-best prospect nationally by D1Baseball.com... is 5-3 with a 3.55 ERA in 13 starts... is 3-0 with a 2.84 ERA with 44 strikeouts in 44 1/3 innings in Big Ten play... has four games with seven or more strikeouts... is tied for sixth in the Big Ten with 23 strikeouts looking, tied for ninth in innings (76.0), and tied for 15th in strikeouts (70)... in leagues games, ranks in top-14 in four categories -- tied for third in strikeouts looking (16), seventh in innings (44.1), tied for ninth in strikeouts (44), and 14th in ERA (2.84)... logged five innings, allowing three runs on seven hits with seven strikeouts in a no-decision against Michigan State (5/10)... tallied his third consecutive win, allowing two runs (one earned) on five hits over seven innings against UC Irvine (5/3)... notched his second straight win and fourth overall, pitching a career-high eight innings at Ohio State (4/26)... allowed two runs on six hits and fanned eight while issuing one walk... tallied his third win, allowing one run on four hits over six innings at Purdue (4/12)... notched tallied his second win, scattering seven hits and striking out eight over 6 1/3 innings against Rutgers (4/5)... notched his third quality start at Indiana (3/22), allowing two runs on six hits over seven innings... had a career-high 11 strikeouts... notched his first win and a quality start at Evansville (3/9), allowing one run on five hits over six innings, fanning five... posted his first quality start, allowing three runs (one earned) on three hits over six innings in a no-decision at No. 19 Oklahoma State (3/1).
- Went 3-2 with a 3.23 ERA in 11 starts last season... had 52 strikeouts in 55 2/3 innings... allowed two earned runs or fewer in eight of his 11 starts... went 2-0 with a 3.00 ERA in Big Ten play... ERA ranked 13th and .196 batting average against was second-best in league games.

CAREE	R STATS	5		AREER STATS														
YEAR	ERA	W-L	APP	GS	CG	SHO	sv	IP	н	R	ER	ВВ	so					
2016	3.33	4-1	10	8	0	0/2	0	24.1	23	9	9	6	29					
2017	6.96	2-4	13	11	0	0/0	0	42.2	52	34	33	22	39					
2018	3.23	3-2	11	11	0	0/0	0	55.2	52	24	20	17	52					
2019	3.55	5-3	13	13	0	0/0	0	76.0	75	33	30	28	70					
TOTALS	4.17	14-10	47	43	0	0/2	0	198.2	202	100	92	73	190					

Instagram: UIBaseball




Twitter: @UIBaseball



12 DREW IRVINE

Fr. • RHP • 6-3 • 175 Waukee, Iowa • Waukee HS



#12 Irvine, Drew - 14 appearances (All games) #12 Irvine, Drew - 14 appearances (All games) #13 Irvine, Drew - 14 appearances (All games) #14 Irvine, Drew - 14 appearances (All games) #15 Irvine, Drew - 14 appearances (All games) #16 Irvine, Drew - 14 appearances (All games) #17 Irvine, Drew - 14 appearances (All games) #18 Irvine, Drew - 14 appearances (All games) #19 Irvine, Drew - 14 appearances (All games) #19 Irvine, Drew - 14 appearances (All games) #18 Irvine, Drew - 14 appearances (All games) #18 Irvine, Drew - 14 appearances (All games) #19 Irvine, Drew - 14 appearances (All games) #19 Irvine, Drew - 14 appearances (All games) #18 Irvine, Drew - 14 app

IP: 2.0, 2X, LAST AT INDIANA, 3/23/19 H: 4 AT INDIANA, 3/23/19 R: 3, 2X, LAST VS. NEBRASKA, 4/20/19 ER: 3 AT INDIANA, 3/23/19 SO: 1, 4X, LAST VS. MICHIGAN STATE, 5/11/19 BB: 2, 3X, VS. MICHIGAN STATE, 5/11/19

SEASON HIGHLIGHTS

- Is 1-0 with a 7.04 ERA in 14 appearances, spanning 15 1/3 innings... earned his first career win, pitching two scoreless innings at Hawaii (2/23)... made his Hawkeye debut against George Mason (2/15).
- Two-time all-state, all-district, and all-conference selection at Waukee High School... went 8-2 with a 1.27 ERA as a senior and 9-2 with a 1.13 ERA as a junior... ranked as a top-500 prospect nationally by Perfect Game.

CAREER	STATS	5											
YEAR	ERA	W-L	APP	GS	CG	SHO	sv	IP	н	R	ER	ВВ	so
2019	7.04	1-0	14	0	0	0/0	0	15.1	18	14	12	8	4
TOTALS	7.04	1-0	14	0	0	0/0	0	15.1	18	14	12	8	4

Instagram: UIBaseball




Twitter: @UIBaseball



13 MATT BERST

So. • C • 6-0 • 200 Cedar Rapids, Iowa • Cedar Rapids Kennedy HS



2019 GAME-BY-GAME STATS

				#13	Ве	rst, M	att -	9 gar	nes (All ga	ames)			#13 Berst, Matt - 9 games (All games)														
Date Feb 16	Opponent vs Pittsburgh	Pos ph	AB 1	R 0	H 0	RBI 0	2B	3B	HR 0	BB ()	SB 0	cs 0	HBP ()	SAC	SF ()	GDP ()	K 0	PO 0	A 0	E	Avg .000								
Feb 17	vs Marshall	ph/dh	3	Ō	1	Ō	1	Ō	Ō	Ō	Ō	Ō	Ō	Ō	Ō	Ö	1	Ō	Ō	Ō	.250								
Feb 23	at Hawai'i-1	pr/dh	1	1	0	0	0	0	0	0	1	0	0	0	0	0	1	0	0	0	.200								
Feb 23	at Hawai'i-2	pr	0	1	0	0	0	0	0	0	1	0	0	0	0	0	0	0	0	0	.200								
Mar 01	at Oklahoma State-2	pr	0	0	0	0	0	0	0	0	0	1	0	0	0	0	0	0	0	0	.200								
Mar 09	at Evansville	ph	1	0	0	0	0	0	0	0	0	0	0	0	0	0	0	0	0	0	.167								
Mar 10	at Evansville-2	*c	3	0	0	0	0	0	0	0	0	0	0	0	0	0	1	7	1	0	.111								
Mar 17	CAL STATE NORTHRI	С	0	1	0	0	0	0	0	1	0	0	0	0	0	0	0	1	0	0	.111								
Mar 23	at Indiana	ph	1	0	0	0	0	0	0	0	0	0	0	0	0	0	0	0	0	0	.100								
Totals		1gs	10	3	1	0	1	0	0	1	2	1	0	0	0	0	3	8	1	0	.100								

On base pct. .182 • Slugging pct. .200

AB: 3, 2X, LAST AT EVANSVILLE, 3/10/19

H: 2 vs. Coe College, 4/11/18

R: 1, 5X, LAST VS. CS NORTHRIDGE, 3/17/19

2B: 1 vs. Marshall, 2/17/19

3B: --

HR: --

RBIs: --

BB: 1 vs. CS Northridge, 3/17/19

SB: 1, 2X, LAST AT HAWAII, 2/23/19

SEASON HIGHLIGHTS

• Reserve catcher who is battling a shoulder injury... has started one game and appeared in nine contests, primarily as a pinch runner... hitting .100 (1-for-10) with a double.... has two steals... drew a two-out walk in the ninth inning and scored the game-tying run in the come-from-behind win over Cal State Northridge (3/17).

CAREE	R STAT	5												
YEAR	AVG.	G-GS	AB	R	Н	2B	3B	HR	RBIs	ВВ	НВР	so	SB-A	
2018	.222	10-3	9	2	2	0	0	0	0	0	0	5	0-0	
2019	.100	9-1	10	3	1	1	0	0	0	1	0	3	2-3	
TOTALS	.158	19-4	19	5	3	1	0	0	0	1	0	8	2-3	











14 BRAYDEN FRAZIER

Fr. • IF/C • 6-0 • 195 Cedar Rapids, Iowa • Cedar Rapids Jefferson HS

2019 GAME-BY-GAME STATS





SEASON HIGHLIGHTS

• Transitioned to being a catcher in the fall... two-time second-team all-state, two-time all-district, and two-time all-conference honoree at Cedar Rapids Jefferson High School...rated as the 440th-best prospect nationally by Perfect Game... ranked as the No. 6 Player in the state of lowa by Prep Baseball Report.

CAREE	R STATS	j											
YEAR	AVG.	G-GS	AB	R	н	2B	3B	HR	RBIS	ВВ	НВР	so	SB-A
2019													
TOTALS													

Instagram: UIBaseball



Twitter: @UIBaseball



16 TANNER WETRICH

Sr. • IF/OF • 6-0 • 185 Moberly, Mo. • Mineral Area CC • Moberly HS



AB: 6 vs. Milwaukee, 4/23/19

H: 3, 2X, LAST AT EVANSVILLE, 3/9/19

R: 4 AT EVANSVILLE, 3/9/19

2B: 2, 2X, LAST VAT PURDUE, 4/13/19

3B: 1, 3X, LAST VS. NORTHERN ILLINOIS, 4/16/19

HR: 1, 6X, LAST VS. NORTHERN ILLINOIS, 4/16/19

RBIs: 4, 2X, LAST AT HAWAII, 2/23/19

BB: 3 vs. Marshall, 2/17/19

SB: 2, 2X, LAST VS. ILLINOIS, 3/30/19

			#	16 W	/etric	ch, Ta	nner	- 46	game	s (Al	l gam	ies)								
Date Feb 15	Opponent Manage	Pos	AB 4	R 0	H 0	RBI 0	2B 0	3B ()	HR 0	BB ()	SB ()	CS HI	BP SAC	SF ()	GDP ()	K 0	P0 2	A 0	E 1	Avg .000
Feb 15 Feb 16	vs George Mason	*ss *ss	4	0	1	1	0	0	0	0	0	0	1 0	0	0	0	0	3	0	.125
Feb 17	vs Pittsburgh vs Marshall	*SS	3	3	2	1	1	ő	1	3	Õ	Õ	0 0	ŏ	ŏ	ő	ő	2	ő	.273
Feb 22	at Hawai'i	*SS		Ő	2	Ó	Ó	0	Ó	1	1	Ö	0 0	Ö	Ö	1	1	2	0	.357
Feb 23	at Hawai'i-1	*SS	3 5	ĭ	2	ĭ	ŏ	ŏ	ŏ	Ó	- 1	ŏ	ŏ ŏ	ŏ	ŏ	ż	ż	1	ŏ	.368
Feb 23	at Hawai'i-2	*ss	5	1	ī	4	Ŏ	Ŏ	Ĭ	Ō	Ó	Ŏ	Ŏ Ŏ	Ŏ	Ō	2	1	6	Ĭ	.333
Feb 24	at Hawai'i	*ss	3	2	0	0	0	0	0	2	1	1	0 0	0	0	0	2	1	0	.296
Mar 01	at Oklahoma State-1	*ss	5	0	2	0	0	0	0	0	0	0	0 0	0	0	1	1	1	0	.312
Mar 01	at Oklahoma State-2	*ss	4	0	1	0	Q	0	0	0	0	0	0 1	0	0	2	2	3	0	.306
Mar 02 Mar 09	at Oklahoma State at Evansville	*ss *ss	4	0	0	0	0	0	0	0	0	0	0 0	0	0	1	5	0	2	.275
Mar 10	at Evansville-1	*SS	4	0	1	0	0	0	Ö	0	0	0	0 0	0	0	2	0	3	0	.312
Mar 10	at Evansville-2	*SS	Ž	ŏ	Ó	Õ	Õ	ő	ő	1	Õ	0	0 0	ő	ŏ	2	2	1	ő	.288
Mar 16	CAL STATE NORTHRI	*SS	4	ŏ	ŏ	Ŏ	Ŏ	ŏ	ŏ	1	ŏ	ŏ	ŏŏ	ŏ	ŏ	2	Õ	3	ŏ	.268
Mar 17	CAL STATE NORTHRI	*ss	4	ŏ	ĭ	Ŏ	Ŏ	ĭ	Ŏ	Ó	Ŏ	ŏ	1 0	ŏ	Ŏ	1	Ŏ	3	ž	.267
Mar 17	CAL STATE NORTHRI	*ss	2	1	0	0	0	0	0	2	0	0	0 0	0	0	1	2	2	0	.258
Mar 20	CHICAGO STATE	*ss	3	0	1	0	0	0	0	0	0	0	0 2	0	0	2	0	4	0	.262
Mar 22	at Indiana	*ss	4	0	0	0	0	0	0	0	0	0	0 0	0	0	1	3	3	0	.246
Mar 23	at Indiana	*ss	3	0	0	0	0	0	0	0	0	0	0 0	0	0	2	2	2	0	.236
Mar 24 Mar 26	at Indiana BRADLEY	*ss pr/ss	4	0	0	0	0	0	0	0	0	0	0 0	0	1	0	0	1	0	.224
Mar 29	ILLINOIS	*SS	3	Ó	0	Ö	0	0	Ő	0	Ö	0	0 0	Ö	0	1	3	5	0	.215
Mar 30	ILLINOIS	*SS	1	ŏ	1	2	ŏ	ŏ	ŏ	2	2	ŏ	1 0	ŏ	ŏ	Ó	3	3	ŏ	.225
Mar 31	ILLINOIS	*ss	4	Ŏ	Ó	ō	Ŏ	Ŏ	Ŏ	ō	ō	Ŏ	Ó Ŏ	Ŏ	Ŏ	2	Ĭ	4	Ĭ	.214
Apr 02	CLARKE UNIVERSITY	*ss	1	0	0	0	0	0	0	0	0	0	0 0	0	0	0	0	0	0	.212
Apr 05	RUTGERS	*ss	2	0	0	0	0	0	0	1	0	0	0 0	0	0	0	2	2	0	.207
Apr 06	RUTGERS-1	*ss	3	3	1	1	0	0	1	0	1	0	1 0	0	0	1	1	4	0	.211
Apr 06	RUTGERS-2	*SS	4	1	2	0	0	0	0	0	0	0	0 0	0	0	1	2	4	0	.223
Apr 10 Apr 12	at Bradley at Purdue	*ss *ss	2	0	1	1	1	0	0	2	0	1	0 0	0	0	1	4	2	0	.232
Apr 13	at Purdue-1	*SS	4	1	2	3	Ó	0	1	0	Õ	Ó	0 0	0	ŏ	1	Ô	3	Õ	.243
Apr 13	at Purdue-2	*SS	3	1	2	Ŏ	2	Õ	Ó	Ŏ	Ŏ	ŏ	1 0	Ő	Ŏ	Ó	Ŏ	4	Ŏ	.255
Apr 16	NORTHERN ILLINOIS	*ss	4	2	2	2	ō	ĭ	ĭ	Ŏ	Ŏ	ŏ	Ó Ŏ	Ŏ	Ŏ	Ŏ	ĭ	1	ĭ	.264
Apr 19	NEBRASKA	*ss	4	0	1	0	0	0	0	0	0	0	0 0	0	0	2	3	4	0	.263
Apr 20	NEBRASKA	*ss	3	2	2	1	0	0	0	2	0	0	0 0	0	0	0	2	1	0	.274
Apr 21	NEBRASKA	*ss	4	0	1	0	0	0	0	0	0	0	0 0	0	0	0	0	2	0	.273
Apr 23	MILWAUKEE at Ohio State	*SS	6	2	0	0	0	0	0	0	0	0	0 0	0	0	1	4	6	1	.268
Apr 26 Apr 27	at Ohio State	*ss *ss	4	1	0	0	0	0	0	0	0	0	0 1	0	0	3	3	2	0	.252
Apr 28	at Ohio State	SS	0		Ö	0	0	0	Ö	1	Ö	0	0 0	Ö	Ö	0	0	0	Ö	.252
May 01	WESTERN ILLINOIS	*SS	4	0	2	ŏ	ŏ	ŏ	ŏ	Ó	ŏ	ŏ	ŏŏ	ŏ	ŏ	1	1	1	ŏ	.259
May 03	UC IRVINE	*SS	4	0	Ō	ŏ	Ŏ	Ŏ	Ō	Ō	Ŏ	Ŏ	0 0	Ō	Ō	2	1	7	Ō	.252
May 04	ÚČ IRVINE	*ss	3	0	1	1	Ŏ	0	0	0	0	1	0 0	0	0	0	3	5	Ō	.253
May 05	UC IRVINE	*ss	4	0	1	1	0	0	0	0	0	0	0 0	0	0	1	0	6	Q	.253
May 10	MICHIGAN STATE	*ss	4	1	1	0	0	0	0	0	0	0	0 0	0	0	0	2	4	1	.253
May 12 Totals	MICHIGAN STATE	*SS	<u>3</u> 157	30	40	<u>0</u> 19	0	0	0	20	8	0	6 5	0	0	0	63	119	12	.255 .255
TOIAIS		44gs	137	50	40	19	1	2	5	20	0	J	0 5	U	- 1	40	US	119	12	.200

SEASON HIGHLIGHTS

• lowa's starting shortstop after bouncing around as a junior... started 44 games at shortstop... hitting .255 (40-for-157) with 30 runs and 19 RBls... has hit safely in 28 games... has 11 multi-hit games (10 2-hit, one 3-hit)... is 8-of-11 in stolen base attempts... is fifth in Big Ten in assists (119) and tied for sixth in double plays (26)... had a career-long hitting streak from April 6-23 and a career-long 12-game on-base streak from April 5-23... hit .400 (16-of-40) with 12 runs, nine extra base hits (5 2B, 1 3B, 3 HR), and eight RBls during the hitting streak... went 2-for-4 with two runs scored in win over Western Illinois (5/1)... finished 2-for-3 with an RBl, two runs, and two walks in game two win over Nebraska (4/20)... went 2-for-4 with a home run, triple, two RBls, and two runs in a midweek win over Northern Illinois (4/16)... hit .556 (5-of-9) in three-game series at Purdue (4/12-13)... went 2-for-4 with a home run and three RBls in game two and 2-for-3 with two doubles in series finale... hit his third home run -- a solo shot -- in game two against Rutgers (4/6) before going 2-for-4 with a run scored in the series finale (4/6)... went 1-for-1 with a two-run single and two steals in a game two win over No. 23 Illinois (3/30)... went 3-for-4 with a career-high four runs and two steals in game one at Evansville (3/9)... hit a grand slam for his second home run of the season in lowa's 6-4 win at Hawaii (2/23)... went 2-for-3 with a double and home run in lowa's 10-0 win over Marshall... also walked a career-high three times.

2019 GAME-BY-GAME STATS

• Started 20 games last season -- 15 in left field, two at second base and at designated hitter, and one at shortstop... hit .224 (17-of-76) with 14 runs and 11 RBls... hit safely in 10 games with six multi-hit contests.

CAREE	R STAT	5												
YEAR	AVG.	G-GS	AB	R	Н	2B	3B	HR	RBIs	BB	HBP	SO	SB-A	
2018	.224	35-20	76	14	17	4	1	1	11	10	2	25	3-5	
2019	.255	46-44	157	30	40	7	2	5	19	20	6	45	8-11	
TOTALS	.245	81-64	233	44	57	11	3	6	30	30	8	70	11-16	










17 CLAYTON NETTLETON

Fr. • RHP • 6-2 • 220
Davenport, Iowa • Davenport HS



#17 Nettleton, Clayton - 8 appearances (All games) Date Opponent GS IP H R ER BB SO 2B 3B HR WP BK HBP IBB Score W-L SV ERA NP Feb 22 at Hawai'i 1.0 0 0 0 1 1 0 0 0 0 1-7 0-0 0 0.00 17 0-0 0.00 17 0-0

IP: 3.0 vs. Simpson College, 3/19/19 H: 3 vs. Western Illinois, 5/1/19 R: 1, 4X, last vs. Western Illinois, 5/1/19 ER: 1, 4X, last vs. Western Illinois, 5/1/19 S0: 2, 3X, last vs. Western Illinois, 5/1/19 BB: 3 vs. Rutgers, 4/6/19

SEASON HIGHLIGHTS

- Is 0-0 with a 2.84 ERA in eight appearances, including two starts... has 12 strikeouts in 12 2/3 innings... pitched two innings, allowing one hit and fanning two against Milwaukee (4/23)... made his first career start against Simpson College (3/19), allowing one run without allowing a hit over three innings... tossed two scoreless innings, fanning two at Evansville (3/9)... made his lowa debut Feb. 22 at Hawaii.
- Tabbed as an "Impact Freshman" by D1Baseball.com... rated as No. 245-best prospect nationally by Perfect Game... first-team all-state, all-district, and all-conference as a senior after going 5-2 with a 1.80 ERA with 103 strikeouts.

CAREE	R STATS	5											
YEAR	ERA	W-L	APP	GS	CG	SHO	sv	IP	н	R	ER	ВВ	so
2019	2.84	0-0	8	2	0	0/0	0	12.2	7	4	4	9	12
TOTALS	2.84	0-0	8	2	0	0/0	0	12.2	7	4	4	9	12

Instagram: UIBaseball




Twitter: @UIBaseball



18 SHANE RITTER

Sr. • RHP • 6-4 • 200 Plainfield, Ill. • Plainfield South HS



2019 GAME-BY-GAME STATS

			#	‡18 F	Ritter	, Sha	ne -	13 ар	pearai	nces	(All g	ames)							
Date Feb 16	Opponent vs Pittsburgh	GS	IP 1.1	H 0	R 0	ER 0	BB 2	so 2	2B 0	3B 0	HR 0	WP 0	BK 0	HBP 1	IBB 0	Score 10-1	W-L 0-0	Sv 0	ERA 0.00	NP 27
Feb 24	at Hawai'i		0.2	0	0	0	0	0	0	0	0	0	0	0	0	7-8	0-0	0	0.00	6
Mar 02	at Oklahoma State		0.0	0	0	0	1	0	0	0	0	0	0	1	0	3-2	0-0	0	0.00	6
Mar 19	SIMPSON COLLEGE		0.0	0	0	0	2	0	0	0	0	0	0	0	0	7-2	0-0	0	0.00	11
Apr 02	CLARKE UNIVERSITY		1.0	0	0	0	0	1	0	0	0	0	0	0	0	3-2	0-0	0	0.00	9
Apr 03	ILLINOIS STATE		0.2	0	0	0	2	0	0	0	0	0	0	0	0	6-11	0-0	0	0.00	16
Apr 06	RUTGERS-2		0.1	0	0	0	0	1	0	0	0	0	0	0	0	3-15	0-0	0	0.00	5
Apr 13	at Purdue-1		1.0	1	0	0	0	0	0	0	0	0	0	0	0	5-9	0-0	0	0.00	12
Apr 16	NORTHERN ILLINOIS		1.0	0	0	0	0	1	0	0	0	0	0	0	0	8-6	0-0	0	0.00	9
Apr 20	NEBRASKA		0.1	0	1	1	2	1	0	0	0	0	0	0	0	17-9	0-0	0	1.42	14
Apr 23	MILWAUKEE		0.2	0	0	0	0	0	0	0	0	0	0	0	0	5-4	1-0	0	1.29	2
May 05	UC IRVINE		0.0	1	2	2	0	0	0	0	1	0	0	1	0	4-15	1-0	0	3.86	6
May 11	MICHIGAN STATE		1.0	1	0	0	1	0	0	0	0	1	0	0	0	4-9	1-0	0	3.38	18
Totals		0	8.0	3	3	3	10	6	0	0	1	1	0	3	0	82-93	1-0	0	3.38	-

IP: 4.0 vs. Air Force, 4/12/16 H: 6 vs. Air Force, 4/12/16 R: 4 vs. Air Force, 4/12/16 ER: 4, 2X, last vs. Michigan, 4/23/16 SO: 6 vs. Air Force, 4/12/16 BB: 3, 3X, last vs. Missouri, 5/1/18

SEASON HIGHLIGHTS

- A right-handed reliever... is 1-0 with a 3.38 ERA in 13 appearances, spanning eight innings... recorded his first win, pitching 2/3 of an inning in a midweek victory over Milwaukee (4/23).
- Went 0-0 with a 8.31 ERA in 17 appearances last season

CAREE	R STAT	5											
YEAR	ERA	W-L	APP	GS	CG	SHO	sv	IP	Н	R	ER	ВВ	so
2016	3.00	2-1	13	2	0	0/2	0	27.0	26	10	9	14	19
2017	5.33	2-2	22	1	0	0/0	5	27.0	30	16	16	22	24
2018	8.31	0-0	17	0	0	0/1	0	13.0	13	12	12	17	9
2019	3.38	1-0	13	0	0	0/0	0	8.0	3	3	3	10	6
TOTALS	4.80	5-3	65	3	0	0/3	5	75.0	72	41	40	63	58

Instagram: UIBaseball




Twitter: @UIBaseball



19 BEN PROBST

So. • RHP • 6-1 • 200 Urbandale, Iowa • Dowling Catholic HS



2019 GAME-BY-GAME STATS

#19 Probst, Ben - 2 appearances (All games)

Opponent GS IP H R ER BB SO 2B 3B HR WP BK HBP IBB Score W-L SV ERA NP vs Pittsburgh 1.2 1 1 1 2 2 0 0 1 0 0 0 0 10-1 0-0 0 5.40 37 at Hawari-2 1.1 0 1 1 0 0 0 0 0 0 0 1 0 6-4 0-0 0 6.00 23 0 0 0 0 0 0 0 0 0 10 10 6-5 0-0 0 6.00 23

100	(0.
£	IP: 2.1 vs. Missouri, 5/1/18
HIG	H: 4, 3X, last at Northwestern, 5/13/18
Ä	R: 4 vs. Missouri, 5/1/18
ARE	ER: 4 vs. Missouri, 5/1/18
-	SO: 4 vs. Milwaukee, 4/25/18
	BB: 2, 4X, last vs. Pittsburgh, 2/16/19

SEASON HIGHLIGHTS

• Will miss the remainder of the season because of injury... had season-ending surgery on March 12... went 0-0 with a 6.00 ERA in two appearances... left his final outing at Hawaii (2/23) because of injury... has a power fastball, topping out at 96... went 1-0 with a 4.35 ERA in 16 appearances last season... had 21 strikeouts in 20 2/3 innings.

CAREE	R STAT	5											
YEAR	ERA	W-L	APP	GS	CG	SHO	sv	IP	Н	R	ER	ВВ	so
2018	4.35	1-0	16	0	0	0/1	0	20.2	25	13	10	9	21
2019	6.00	0-0	2	0	0	0/0	0	3.0	1	2	2	2	2
TOTALS	4.56	1-0	18	0	0	0/1	0	23.2	26	15	12	11	23









20 IZAYA FULLARD

So. • IF/OF • 5-10 • 235 North Liberty, Iowa • Kirkwood CC • Iowa City West HS



AB: 6 vs. Nebraska, 4/20/19

H: 4 vs. Michigan State, 5/10/19

R: 3, 3X, LAST VS. UC IRVINE, 5/3/19

2B: 2 AT OHIO STATE, 4/27/19

3B: --

HR: 2 vs. UC IRVINE, 5/3/19

RBIs: 5 AT EVANSVILLE, 3/9/19

BB: 1, 21X, LAST VS. UC IRVINE, 5/5/19

SB: 2 vs. CHICAGO STATE, 3/20/19

				π 2 0	ı una	1 u, 12	aya -	40 g	annes	(711	gaine	3)								
Date Peb 15 Feb 16 Feb 16 Feb 16 Feb 22 Feb 23 Feb 24 Mar 01 Mar 09 Mar 10 Mar 10 Mar 17 Mar 19 Mar 20 Mar 20 Mar 20 Apr 03 Apr 03 Apr 06 Apr 10 Apr 13 Apr 13 Apr 13 Apr 13 Apr 14 Apr 21 Apr 22 Apr 23 Apr 19 Apr 24 Apr 27 Apr 28 May 03 May 04 May 04	Opponent vs George Mason vs Pittsburgh vs Marshall at Hawai'i at Hawai'i at Hawai'i-1 at Oklahoma State-2 at Oklahoma State-3 at Oklahoma State-2 at Oklahoma State-3 at Oklahoma State-1 at Oklahoma State-1 at Evansville-1 at Evansville-1 at Evansville-1 cAL STATE NORTHRI ULINOIS ILLINOIS ILLINOIS ILLINOIS ILLINOIS ILLINOIS RUTGERS-1 at Purdue-1 at Purdue-1 at Purdue-1 at Purdue-1 at Purdue-1 at Purdue-1 at Purdue-2 northeren ILLINOIS NEBRASKA NEBRASKA NEBRASKA NEBRASKA NEBRASKA NILWAUKE at Ohio State at Ohio State ut Ohio State ut Ohio State UC IRVINE	Pos *1b *1b *1b *1b *3b *3b/1b *4h *4h *1b	B4543543443443454541435444414453243346353533433	R01111111300000013000000111000101102001200300	H21102011110221021131111110211010112211030131	RBI 0 0 0 0 0 0 0 0 0 0 0 0 0 0 0 0 0 0 0	2B 0 0 0 0 0 0 0 0 0 0 0 0 0 0 0 0 0 0 0	3B000000000000000000000000000000000000	HR 0 0 0 0 0 0 0 0 0 0 0 0 0 0 0 0 0 0 0	BB 0 1 0 0 0 0 0 1 1 1 1 1 0 0 0 0 0 0 1	\$B000000000000000000000000000000000000	CS HB 0 0 0 0 0 0 0 0 0 0 0 0 0 0 0 0 0 0 0	$\begin{smallmatrix} 0 & 0 & 0 & 0 & 0 \\ 0 & 0 & 0 & 0 & 0 \\ 0 & 0 &$	\$F 00 00 00 00 00 00 00 00 00 00 00 00 00	GDP 0 0 0 0 1 0 0 0 0 0 0 0 0 0 0 0 0 0 0	K00111110200001010000012000000120111000010031001	P036298773003007709852088004699998993611187177	A10101111300000100000000003000002031000011000005	E 0 0 0 0 0 1 1 0 0 0 0 0 0 0 0 0 0 0 0	Avg 5500 3333 2850 2850 2550 2550 2550 2550 2550 267 267 267 266 277 267 266 299 298 299 298 291 283 287 277 278 288 299 290 287 277 278 277 278 277 278 277 278 277 278 277 278 277 278 277 278 277 277
May 03	UC IRVINE	*1b	3 3 3 5 4 5	3	3 1 1 4 1 1 54		0	Ŏ	2	1 0 1 0 0 0 0	1	0 0 0 0	Ŏ Ŏ	0	0			0	Ó	.299

#20 Fullard, Izaya - 46 games (All games)

On base pct. .385 • Slugging pct. .437

2019 GAME-BY-GAME STATS

SEASON HIGHLIGHTS

- Has started 44 games -- 31 at first base, four at second base, three at third base, and six at designated hitter... hitting .310 (54-of-174) with five home runs, 32 runs, and 29 RBIs... tied for 14th in Big Ten in batting average... tied for 11th in batting average (.316) and hits (24) in Big Ten games... has hit safely in 37 games and reached safely in 44 contests... scored a run in 10 straight games from Feb. 16-March 9... has 12 multi-hit contests (eight 2-hit, three 3-hit, one 4-hit)... collected four hits, finishing 4-for-5 in series opener against Michigan State (5/10)... went 3-for-3 with three runs, three RBIs, and two home runs -- a solo and two-run shot -- in the series opening win over No. 18 UC Irvine (5/3)... finished 3-for-5 with two doubles, two runs and two RBIs in game two win at 0hio State (4/27)... hit .385 (5-of-13) in series win against No. 30 Nebraska... went 2-for-4 in game on and 2-for-6 with a two-run home run -- his third of the season -- and three RBIs in game two (4/20)... went 2-for-3 with a three-run home run in the series opening win over Rutgers (4/5)... went 3-for-4 with three runs, an RBI and two steals against Chicago State (3/20)... scored the game-tying run in the ninth after walking and stealing two bases... went 2-for-4 with a home run, double, five RBIs, and three runs scored in game one at Evansville (3/9)... went 2-for-5 with two RBIs at Hawaii (2/23).
- lowa's top overall hitter... plays first base, second base, third base, and will DH... hit .470 at Kirkwood CC with an NJCAA-leading 102 hits, seven home runs, and 14 doubles to earn first-team NJCAA Division II All-America honors... led Kirkwood to a conference tournament, regional title, and to the NJCAA College World Series -- the first appearance since 1999
- Two-time first-team all-state selection at lowa City West High School... played high school baseball and basketball with teammate Connor McCaffery... father played basketball at lowa from 1983-85.

CAREE	R STATS	5											
YEAR	AVG.	G-GS	AB	R	Н	2B	3B	HR	RBIS	ВВ	НВР	so	SB-A
2019	.310	46-44	174	32	54	7	0	5	29	21	2	23	5-5
TOTALS	.310	46-44	174	32	54	7	0	5	29	21	2	23	5-5

Instagram: UIBaseball




Twitter: @UIBaseball



22 TANNER PADGETT

RS So. • 1B/OF • 6-6 • 240
Wichita, Kan. • Johnson County CC • Valley Center HS



18	6
1	AB: 5, 3X, last at Oklahoma State, 3/1/19
Ė	H: 4 at Hawaii, 2/24/19
	R: 1, 2X, LAST AT HAWAII, 2/24/19
AR	2B: 1, 5X, LAST VS. MICHIGAN STATE, 5/10/19
	3B:
	HR:
	RBIs: 2 at Hawaii, 2/24/19
	BB: 1, 2X, LAST AT HAWAII, 2/23/19

			#2	22 P	adge	tt, Ta	nner	- 23	game	s (Al	l gan	nes)									
Date	Opponent	Pos	AB	R	H	RBI	2B	3B	HR	ВВ	SB		нвр :	SAC		GDP	Ķ	PO	A	E	Avg
Feb 15	vs George Mason	*dh	4	0	1		1	0	0	0	0	0	Ũ	0	0	0	1	0	Ũ	0	.250
Feb 16	vs Pittsburgh	*dh	4	1	3	1	Ũ	0	0	Ũ	0	Ü	Ü	Ŭ.	0	Ü	Ų	Ü	Ŭ	Ũ	.500
Feb 17	vs Marshall	*dh	3	Ũ	1	Ŭ	Ũ	Ü	0	Ü	Ŏ	Ü	Ŭ	0	Ũ	Ü	1	Ü	Ũ	0	.455
Feb 22	at Hawai'i	*dh	5 3	0	Ų	Ų	Ų	0	0	Ų	0	0	Ü	0	0	Ü	2	Ü	Ũ	0	.312
Feb 23	at Hawai'i-1	*dh		Ũ	- 1	1	1	Ü	Ü	_1_	Ŏ	Ü	Ŭ	0		Ü	0	Ü	Ũ	Ũ	.316
Feb 23	at Hawai'i-2	*dh	3	Ų	- 1	Ü	Ų	Ü	0	1	Ũ	Ü	Ü	0	0	Ü	0	Ü	Ũ	0	.318
Feb 24	at Hawai'i	*dh	5	1	4	2	1	0	0	Ŭ.	0	Ũ	Ŏ	0	0	Ŏ	1	Ũ	Ŭ.	0	.407
Mar 01	at Oklahoma State-1	*dh	5	0	2	1	0	0	0	0	0	0	0	0	0	0	1	0	Ü	0	.406
Mar 01	at Oklahoma State-2	*dh	4	0	2	0	0	0	0	0	0	0	0	0	0	0	1	0	0	0	.417
Mar 02	at Oklahoma State	*dh	2	Ü	0	Ü	Ũ	0	0	Ũ	0	Ü	Ü	0	0	Ü	Ų	Ü	Ũ	0	.395
Mar 16	CAL STATE NORTHRI	ph	1	Ũ	Ũ	Ŭ	Ũ	Ü	0	Ü	Ŏ	Ü	Ų	Ü	Ũ	Ü	1	Ü	Ũ	Ũ	.385
Mar 17	CAL STATE NORTHRI	ph	Ų	Ü	Ũ	Ü	Ũ	Ü	0	Ũ	0	Ü	1	0	0	Ü	Ų	Ü	Ũ	0	.385
Apr 19	NEBRASKA	ph	1	Ũ	Ũ	Ŭ	Ũ	Ü	0	Ü	0	Ü	Ŭ	0	0	Ü	1	Ü	Ũ	0	.375
Apr 20	NEBRASKA	*dh	2	Ü	0	0	Ũ	0	0	Ũ	0	0	Ü	0	0	Ü	0	0	Ũ	0	.357
Apr 21	NEBRASKA	ph *dh	1	Ũ	Ũ	Ŭ	Ũ	Ü	0	Ü	0	Ü	Ŭ	0		Ü	0	Ü	Ũ	0	.349
Apr 23	MILWAUKEE	^dn	3	Ü	Ũ	Ü	Ũ	Ü	0	Ũ	Ũ	Ü	Ü	0	0	Ü	0	Ü	Ũ	Ũ	.326
Apr 27	at Ohio State	*dh	2	Ũ	Ũ	0	Ũ	Ü	0	Ü	0	0	Ŭ	Ü	Ũ	Ü	1	Ü	Ũ	Ũ	.312
Apr 28	at Ohio State	ph *dh	1	0	0	Ü	Ų	0	0	Ü	0	Ü	Ü	0	0	Ü	0	Ü	Ü	0	.306
May 04	UC IRVINE	"an		Ŭ	1	Ü	1	Ú	0	Ŭ	Ų	Ü	Ü	0	Ų	Ü	1	Ü	Ú	Ü	.314
May 05	UC IRVINE	*dh	2	Ŭ.	0	0	Ų	0	0	Ü	0	0	Ų	0	0	Ü	2	Ü	Ü	0	.302
May 10	MICHIGAN STATE	*dh		Ú	2	Ų	1	Ü	0	Ü	Ü	Ü	1	0	Ü	Ü	0	Ü	0	0	.327
May 11	MICHIGAN STATE	*dh	4	Ü	0	1	0	Ü	Ü	Ü	0	0	0	0	0	0	Q	0	0	0	.305
May 12	MICHIGAN STATE	*dh	4	<u>0</u>	- 0	<u>0</u>	<u> 0</u>		<u>0</u>	<u>0</u>	<u>0</u>	.286									
Totals		18as	63	2	18	- /	5	0	0	2	0	U	2	0	0	0	15	0	U	0	.286

On base pct. .328 • Slugging pct. .365

2019 GAME-BY-GAME STATS

SEASON HIGHLIGHTS

SB: --

- One of lowa's top power hitters... nickname is "Sarg"... has started 18 games as lowa's designated hitter... hitting .286 (18-of-53) with seven RBIs and two runs scored... has five multi-hit games (three 2-hit, one 3-hit, one 4-hit)... returned to action and started against Nebraska (4/20)... missed series against Evansville (3/9-10), Indiana (3/22-24), Illinois (3/29-31), Rutgers (4/5-6), and Purdue (4/12-13) and was limited to pinch-hitting duties against Cal State Northridge (3/16-17) with a hamstring injury... went 2-for-4 with a double in series opener against Michigan State (5/10)... had a double, which led to the game-winning run in a 1-0 series-clinching victory over No. 18 UC Irvine (5/5)... had back-to-back two-hit games at No. 19 Oklahoma State (3/1)... had his first career multi-hit game, going 3-for-4 against Pittsburgh (2/16)... went 4-for-5 with two RBIs and a run scored at Hawaii (2/24).
- Junior college transfer from Johnson County CC... missed a majority of 2018 season with a wrist injury... first-team All-East Jayhawk Conference selection and second-team All-Region VI honoree as a designated hitter as a freshman... hit .382 with 16 home runs, 14 doubles, and 61 RBIs in 2017... his 86 hits were the most ever by a Johnson County CC freeshman and second-most in a single season in school history.

CAREE	R STATS	5											
YEAR	AVG.	G-GS	AB	R	Н	2B	3B	HR	RBIS	ВВ	НВР	SO	SB-A
2019	.286	23-18	63	2	18	5	0	0	7	2	2	15	0-0
TOTALS	.286	23-18	63	2	18	5	0	0	7	2	2	15	0-0

Instagram: UIBaseball



Twitter: @UIBaseball



24 HUNTER LEE

Jr. • RHP • 6-1 • 225
Des Moines, Iowa • Kirkwood CC • Lincoln HS



2019 GAME-BY-GAME STATS

#24 Lee, Hunter - 2 appearances (All games)

 Date
 Opponent
 GS
 IP
 H
 R
 ER
 BB
 SO
 2B
 3B
 HR
 WP
 BK
 HBP
 IBB
 Score
 W-L
 SV
 ERA
 NP

 Feb
 22
 at Hawai'i
 1.2
 2
 0
 0
 1
 0
 0
 0
 0
 0
 0
 7-8
 0-1
 0
 3.86
 15

 Totals
 0
 2.1
 4
 1
 1
 1
 0
 0
 0
 0
 0
 8-15
 0-1
 0
 3.86
 -1

IP: 1.2 AT HAWAII, 2/22/19

H: 2, 2X, LAST AT HAWAII, 2/24/19

R: 1 at Hawaii, 2/24/19

ER: 1 at Hawaii, 2/24/19

SO: 1 AT HAWAII, 2/22/19

BB: 1 AT HAWAII, 2/24/19

SEASON HIGHLIGHTS

- Will miss the remainder of the season after undergoing surgery... went 0-1 with a 3.86 ERA in two appearances... made his lowa debut at Hawaii (2/22).
- Junior college transfer from Kirkwood CC... went 9-2 with a 3.93 ERA over 12 appearance to help lead the team to the NJCAA World Series... had 79 strikeouts in 55 innings.

CAREE	R STATS	5											
YEAR	ERA	W-L	APP	GS	CG	SHO	sv	IP	Н	R	ER	ВВ	so
2019	3.86	0-1	2	0	0	0/1	0	2.1	4	1	1	1	1
TOTALS	3.86	0-1	2	0	0	0/1	0	2.1	4	1	1	1	1

Instagram: UIBaseball








26 ADAM KETELSEN

Jr. • LHP • 6-3 • 195 Mt. Vernon, Iowa • Kirkwood CC • Mount Vernon HS



IP: 2.2 vs. Simpson College, 3/19/19 H: 1, 10X, last vs. Michigan State, 5/10/19 R: 1, 6X, last vs. Michigan State, 5/10/19 ER: 1, 4X, last vs. Illinois State, 4/3/19 S0: 5 at Indiana, 3/23/19 BB: 2, 3X, last vs. Clarke, 4/3/19

SEASON HIGHLIGHTS

- One of lowa's only left-handed relievers in the bullpen... is 1-0 with a 2.70 ERA in 12 appearances, spanning 13 1/3 innings... notched his first win, allowing one unearned run in one inning against Michigan State (5/10)... pitched two innings at Indiana (3/23), allowing one hit and striking out a career-high five batters... logged 2 2/3 innings against Simpson College (3/19), allowing one run on one hit and fanning two... made his lowa debut against Hawaii (2/22)... junior college transfer from Kirkwood CC... all-regional selection as a sophomore, going 8-2 with a 2.92... started career at Winona State, but transferred after fall semester.
- Three-time all-state, four-time all-district, and three-time all-conference selection at Mount Vernon High School... posted 25 victories as a high schooler, tying the school record for career wins

CAREER	STATS	5											
YEAR	ERA	W-L	APP	GS	CG	SHO	SV	IP	Н	R	ER	ВВ	so
2019	2.70	1-0	12	0	0	0/0	0	13.1	10	6	4	8	15
TOTALS	2.70	1-0	12	0	0	0/0	0	13.1	10	6	4	8	15

Instagram: UIBaseball



Twitter: @UIBaseball



27 JASON FOSTER

RS Sr. • RHP • 6-2 • 190 Grove City, Ohio • Wright State • Bishop Ready HS



201	a Rawe-Ri-f	AM	13.5	IVA	15															
			#	27 F	oste	r, Jas	on -	21 app	oearaı	nces	(All g	james)							
Date	Opponent	GS	IP	н	R	ER	ВВ	so	2B	3B	HR	WP	вк	НВР	IBB	Score	W-L	Sv	ERA	NP
Feb 17	vs Marshall		1.0	0	0	0	0	1	0	0	0	0	0	0	0	10-0	0-0	0	0.00	11
Feb 23	at Hawai'i-1		2.0	2	1	1	0	1	1	0	1	0	0	0	0	10-8	0-0	1	3.00	24
Feb 23	at Hawai'i-2		0.0	0	0	0	1	0	0	0	0	0	0	1	0	6-4	0-0	1	3.00	_5
Feb 24	at Hawai'i		0.2	0	0	0	1	1	0	Ō	0	0	0	1	0	7-8	0-0	1	2.45	20
Mar 01	at Oklahoma State-1		2.0	0	0	0	2	5	0	0	0	0	0	0	0	4-5	0-0	1	1.59	42
Mar 02	at Oklahoma State		0.2	0	0	0	1	1	Ó	0	Ó	0	0	0	0	3-2	0-0	1	1.42	15
Mar 16	CAL STATE NORTHRI		1.0	2	3	3	1	2	1	0	1	Ü	0	0	Ü	5-8	0-0	1	4.91	21
Mar 20	CHICAGO STATE		1.0	2	1	1	1	0	Q	Ŭ.	Ŭ.	1	0	0	1	5-4	0-0	1	5.40	10
Mar 23	at Indiana		0.2	2	4	4	1	-]	1	Ŏ	Ũ	Ü	Ü	1	0	1-13	0-0	_1_	9.00	20
Apr 02	CLARKE UNIVERSITY		1.1	0	0	Ü	0	1	Ü	Ü	Ü	Ü	Ü	0	0	3-2	1-0	1	7.84	21
Apr 03	ILLINOIS STATE		2.1	2	0	0	Ų	1	Ü	Ü	Ü	Ü	Ü	Ü	0	6-11	1-0	1	6.39	28
Apr 06	RUTGERS-1		0.0	4	2	2	1	Ų	Ų	Ŭ	Ų	0	Ŭ	0	0	9-5 1-3	1-0 1-0	7	7.82	14 25
Apr 10	at Bradley NORTHERN ILLINOIS		1.0	1	Ų	Ų	1	ı	Ü	Ü	Ü	Ü	Ü		Ü	8-6	1-0	- 1	7.24 7.36	12
Apr 16	NEBRASKA		1.0 1.0	2	1	1	Ü	0	Ų	Ü	Ü	Ŭ	Ų	0	0	0-0 17-9	1-0	1		18
Apr 20			1.0	2	ı	1	Ü	Ü	1	Ü	Ü	Ü	Ü	0	Ü	5-4	1-0	- 1	7.47 6.88	13
Apr 23 Apr 27	MILWAUKEE at Ohio State		0.2	Ü	1	1	Ü	Ŭ	Ŭ	Ŭ	Ü	Ŭ	0	0	1	5-4 11-4	1-0	1	7.13	13
Apr Z1	WESTERN ILLINOIS		1.1	0	0	ı	2	Ü	Ü	0	0	Ü	0	0	0	8-7	1-0	1	6.63	18
May 01	UC IRVINE		2.0	0	0	0	Ü	4	Ŭ	Ü	0	Ŭ	0	0	0	1-0	1-0	1	6.00	20
May 01 May 04 May 05	UC IRVINE		0.2	0	1	1	0	1	0	0	0	Ü	0	0	0	4-15	1-0	1	6.23	13
May 11	MICHIGAN STATE		2.1	1	1	1	1	1	0	0	0	1	0	1	0	4-15	1-0	1	6.00	47
Totals	WIGHIGAN STATE	0	24.0	20	16	16	13	19	5	0	2	2	0	4	2,	128-127	1-0	1	6.00	4/
TOTALS		U	24.0	20	10	10	10	19	0	U			U	4		120-121	1-0	- 1	0.00	-

IP: 2.1, 2X, LAST VS. MICHIGAN STATE, 5/11/19 H: 2, 8X, LAST VS. UC IRVINE, 5/5/19 R: 4 AT INDIANA, 3/23/19 ER: 4 AT INDIANA, 3/23/19 SO: 5 AT OKLAHOMA STATE, 3/1/19 BB: 2, 2X, LAST AT OHIO STATE, 4/27/19

SEASON HIGHLIGHTS

- Is 1-0 with a 6.00 ERA in 21 apperances, spanning 24 innings... has 19 strikeouts to 13 walks... went 2 1/3 innings allowing one run on one hit against Michigan State (5/11)... pitched two perfect innings to combine for a 1-0 shutout series-clinching win over No. 18 UC Irvine (5/4)... tossed 1 1/3 perfect innings against Western Illinois, striking out a pair... pitched a career-best 2 1/3 innings against Illinois State (4/3)... earned his first win as a Hawkeye, tossing 1 1/3 perfect innings against Clarke (4/2)... logged two shutout innings at No. 19 Oklahoma State, fanning five... made three appearances at Hawaii... tallied his first save at Hawaii (2/23), allowing one run on two hits over two innings.
- Graduate transfer from Wright State... made 39 appearances, posting a 3.40 ERA over 76 2/3 innings in 2017... helped team to three Horizon League titles, three NCAA Regionals, and two NCAA Regional Championships... spent last summer training at Driveline Baseball in Seattle.

CAREE	R STATS	5											
YEAR	ERA	W-L	APP	GS	CG	SHO	SV	IP	Н	R	ER	ВВ	so
2019	6.00	1-0	21	0	0	0/2	1	24.0	20	16	16	13	19
TOTALS	6.00	1-0	21	0	0	0/2	1	24.0	20	16	16	13	19

Instagram: UIBaseball



Twitter: @UIBaseball



28 CHRIS WHELAN

RS Sr. • IF/OF • 6-1 • 195 Naperville, Ill. • Parkland College • Benet



Ţ.	AB: 6, 3X, LAST AT OHIO STATE, 4/2//19
_	H: 4, 2X, LAST VS. NEBRASKA, 4/20/19

R: 4, 2X, LAST VS. NEBRASKA, 4/20/19

2B: 3 vs. Marshall, 2/17/19

3B: N/A

HR: 2 vs. Rutgers, 4/22/17

RBIs: 3, 2X, LAST VS. ILLINOIS STATE, 4/3/19

BB: 3, 2X, LAST AT NORTHWESTERN, 5/13/18

SB: 1, 11X, LAST VS. MICHIGAN STATE, 5/12/19

2019 GAME-BY-GAME STATS

		7	#28 V	Nhel	an, Cl	nris -	45 g	ames	(All	game	es)									
Date Feb 15 vs George Mason Feb 16 vs Pittsburgh Feb 17 vs Marshall Feb 22 at Hawai'i at Oklahoma State-1 at Oklahoma State-2 dar 02 at Oklahoma State-2 dar 10 at Evansville Mar 10 at Evansville Mar 10 at Evansville-1 Mar 10 at Evansville-2 Mar 16 CAL STATE NORTHRI Mar 20 CHICAGO STATE Mar 22 at Indiana dar 12 at Indiana dar 24 at Indiana dar 25 BRADLEY Mar 29 ILLINOIS Mar 30 ILLINOIS Mar 31 LILINOIS STATE	Pos *of *of/of of of *of *of *of *of *of *of *of *of	AB 33 4 3 4 3 2 4 2 2 4 3 3 3 3 1 2 4	R1 1 2 0 0 0 1 0 0 0 0 0 0 0 0 0 0 0 0 0	Whele H 1 0 3 1 0 0 0 1 0 0 1 1 0 0 1 1 0 1 2 1 1 0 1 2 1 1 1 0 1 2 1 1 1 1	RBI 0 0 0 2 0 0 0 0 0 0 0 0 0 0 0 0 0 0 0	2B 0 0 0 3 3 0 0 0 0 1 1 0 0 0 0 0 0 0 0 0	45 gi	#R 0 0 0 0 0 0 0 0 0 0 0 0 0 0 0 0 0 0 0	BB 1 1 1 1 1 1 1 1 1 1 1 1 1 1 1 1 1 1	\$B 0 0 0 0 0 0 0 0 0 0 0 0 0 0 0 0 0 0 0		HBP 0 1 1 1 0 0 0 0 0 0 0 0 0 0 0 0 0 0 0	SAC 0 0 0 0 0 0 0 0 0 0 0 0 0 0 0 0 0 0 0	\$F 0 0 0 0 0 0 0 0 0 0 0 0 0 0 0 0 0 0 0	GDP 1 1 0 0 0 0 0 0 0 0 0 0 0 0 0 0 0 0 0	K 1 1 0 0 0 1 1 1 1 1 0 0 0 1 1 2 1 1 2 0 2 0	PO 2 0 1 1 1 0 3 3 1 2 0 0 4 5 0 0 0 0 0 0 0 0 0 0 0 0 0 0 0 0	A 1000000000000000000000000000000000000	E0000000000000000000000000000000000000	Avg .333 .167 .400 .385 .357 .381 .333 .286 .257 .227 .217 .200 .207 .212 .200 .201 .212 .210 .213
Apr 06 RUTGERS-1 Apr 06 RUTGERS-2 Apr 10 at Bradley Apr 12 at Bradley Apr 12 at Purdue Apr 13 at Purdue-1 Apr 13 at Purdue-1 Apr 14 NORTHERN ILLINOIS Apr 19 NEBRASKA Apr 20 NEBRASKA Apr 21 MLWAUKEE Apr 26 at Ohio State Apr 27 at Ohio State Apr 28 at Ohio State Apr 29 at Ohio State Apr 20 WESTERN ILLINOIS May 03 UC IRVINE May 04 UC RIVINE May 05 UC RIVINE May 05 UC RIVINE May 10 MICHIGAN STATE May 11 MICHIGAN STATE May 12 MICHIGAN STATE	*of	4 3 4 4 2 3 4 4 5 2 4 3 6 5 5 5 4 4 4 4 4 4 4 4 4 4 4 4 4 4 4 4	1 0 0 1 1 1 1 1 1 1 4 0 0 0 0 1 1 0 1 0	1 0 0 0 1 2 2 4 0 2 1 2 0 0 3 1 1 1 2 1 2 4 6	0 0 0 0 0 0 1 1 1 2 0 0 0 0 0 0 0 0 0 0	0 0 0 0 0 0 1 0 1 0 1 1 0 0 1 1 0 0 1 1 0 0 1 1 1 0 0 1 1		000000000000000000000000000000000000000	1 1 0 2 2 2 1 1 0 0 0 0 1 1 2 0 0 0 0 1 0 0 0 1 0 0 0 0	0 0 0 1 0 0 0 0 0 0 0 0 0 0 0 0 0 0 0 0	0 0 0 0 0 0 0 0 0 0 0 0 0 0 0 0 0 0 0	0 0 0 0 1 1 0 1 1 0 0 0 0 0 0 0 0 0 0 0	000000000000000000000000000000000000000	000000000000000000000000000000000000000	0 0 0 1 1 1 0 0 0 0 0 0 0 0 0 0 0 0 0 0	0 2 1 0 0 0 0 0 0 0 0 1 1 1 1 0 0 0 1 1 1 1 0 0 1 1 1 1 0 0 1 1 1 1 0 0 1 1 1 1 0	035530200210335122212224 65	0 1 1 0 0 0 0 0 0 0 0 0 0 0 0 0 0 0 0	000000000000000000000000000000000000000	.253 .244 .256 .244 .239 .242 .253 .263 .288 .283 .291 .292 .294 .282 .295 .293 .297 .297 .301

On base pct. .455 • Slugging pct. .399

SEASON HIGHLIGHTS

- Has started 43 games -- 38 in left field and five times at designated hitter... hitting .301 (46-for-153) with 31 runs, 18 RBIs, and 12 doubles... is second in the Big Ten in on-base percentage (.455), tied for third in walks (33), and tied for fifth in hit by pitches (12)... in league games, tied for third in OBP (.446), tied for sixth in hit by pitches (5), tied for seventh in walks (15), and tied for 10th in runs (16)... has 13 multi-hit games (10 2-hit, two 3-hit, one 4-hit)... had a career-long 21-game on-base streak from March 24-April 27... returned to the leadoff spot April 2, where he is hitting .363 (33-of-91) with 22 runs, 12 RBIs,11 multi-hit games, and a .474 on-base percentage... hit .417 (5-of-12) with two multi-hit games in series against Michigan STate (5/10-12)... tallied his second three-hit game of the season, finishing 3-for-5 with a double, two runs, and RBI in win over Western Illinois (5/1)... went 2-for-6 with a double and two RBIs in game two win at Ohio State (4/27)... hit a team-best .545 (6-of-11) with five runs in series win over No. 30 Nebraska (4/19-21)... tied a career-high in hits and runs, finishing 4-for-5 with four runs and a double in game two win (4/20)... finished 2-for-3 with two runs scored in series opener against Rutgers (4/5)... went 2-for-4 with a three-run home run and a double and three runs scored against Illinois State (4/3)... went 1-for-3 with two runs and a double in series opener against No. 23 Illinois (3/29)... went 2-for 4 in game one (3/1) at No. 19 Oklahoma State and had a two-run double in game two (3/1)... went 3-for-4 with three doubles, two runs, and two RBIs in the win over Marshall (2/17)... the three doubles tied a school record, becoming the 10th Hawkeye to accomplish the feat.
- One of four team captains... named to the Big Ten Preseason Honors List... will move down from his leadoff spot into the middle of the order... third-team All-Big Ten selection at designated hitter last season... started 38 games -- 27 as the DH, five in left field, and six at first base... hit .308 (48-of-156) with 36 runs... hit safely in 31-of-38 games with 13 multi-hit games (nine 2-hit, two 3-hit, one 4-hit)... scored at least one run in 23 contests... Big Ten Tournament Most Outstanding Player and All-Tournament Team selection in 2017.

CAREER	STATS												
YEAR	AVG.	G-GS	AB	R	Н	2B	3B	HR	RBIS	ВВ	НВР	so	SB-A
2017	.309	57-57	207	37	64	11	0	7	25	32	15	40	6-9
2018	.308	38-38	156	36	48	4	0	4	10	17	8	19	2-3
2019	.301	45-43	153	31	46	12	0	1	18	33	12	27	3-6
TOTALS	.306	140-138	516	104	158	27	0	12	53	82	35	86	11-18

Instagram: UIBaseball



Twitter: @UIBaseball



30 CONNOR MCCAFFERY

RS Fr. • OF/1B • 6-6 • 205 North Liberty, Iowa • Iowa City West HS



Ŧ	AB: 4, 8X, last vs. Nebraska, 4/21/19
1 T	H: 3, 2X, LAST VS. UC IRVINE, 5/5/19
NER.	R: 1, 5X, LAST VS. MICHIGAN STATE, 5/11/19
ARI	2B: 2 vs. CS Northridge, 3/17/19
_	3B:
	HR: 1 vs. Nebraska, 4/21/19
	RBIs: 1, 5X, last vs. UC Irvine, 5/5/19
	BB: 1, 8X, last at Ohio State, 4/26/19

			#30	Мс	Caffe	ery, C	onno	r - 28	3 gan	nes (A	All ga	mes)								
Date Mar 16	Opponent CAL STATE NORTHRI	Pos	AB	R 0	H 0	RBI ()	2B	3B ()	HR ()	BB ()	SB ()	CS HBI	SAC	SF ()	GDP ()	K	PO 0	A	E	Avg .000
Mar 17	CAL STATE NORTHRI	ph ph		0	0	0	n	Ö	Ö	1	1	0 0	0	Ö	0	0	0	0	0	.000
Mar 17	CAL STATE NORTHRI	*of	ă	ň	3	Õ	2	ň	ñ	Ó	Ó	ŏ	ňň	ň	ň	1	ž	ñ	ŏ	.600
Mar 19	SIMPSON COLLEGE	*of	3	Ŏ	ĭ	Ŏ	Ō	Ŏ	Ŏ	ĭ	Ŏ	ŏ ò) ŏ	ŏ	Ŏ	1	2	Ŏ	Ŏ	.500
Mar 26	BRADLEY	*of	3	Õ	Ó	Õ	Ŏ	Õ	Õ	1	Ĭ	Ŏ (Ö	Õ	Õ	2	1	Õ	Õ	.364
Mar 29	ILLINOIS	*of	3	0	1	0	0	0	0	1	0	0 (0 0	0	0	1	0	0	1	.357
Mar 30	ILLINOIS	*of	4	1	1	0	0	0	0	0	0	0 (0 (0	0	3	2	0	0	.333
Mar 31	ILLINOIS	*of	3	0	1	0	0	0	0	1	0	1 (0	0	0	- 1	3	Ó	0	.333
Apr 02	CLARKE UNIVERSITY	*1b/of	4	Ŭ.	1	0	Ŏ	0	0	Ŭ.	0	0 (0	0	Ŏ	1	/	1	Q	.320
Apr 03 Apr 05	ILLINOIS STATE	*of	4	0	0	0	0	0	0	Ü	0	0 (0	0	0	2	2	Ü	1	.276
Apr 05	RUTGERS RUTGERS-1	*of *of	4	1	0	0	1	0	0	0	0	0 (0 0	0	1	1	0	0	0	.242
Apr 06 Apr 06	RUTGERS-2	*of/1b	4	0	6	1	7	0	0	0	0	0 () (0	0	0	2	0	1	.244
Apr 10	at Bradley	*of	3	ñ	ñ	'n	ñ	ñ	Ö	ñ	ñ	0 0	0 0	0	n	2	2	ñ	Ó	.227
Apr 13	at Purdue-1	*dh	3	ŏ	ĭ	ŏ	ŏ	ŏ	ŏ	ĭ	ŏ	ŏ	i ŏ	ŏ	ŏ	ō	Ō	ŏ	ŏ	.234
Apr 13	at Purdue-2	*of	ž	Ŏ	Ó	Ŏ	Ŏ	Ŏ	Ŏ	Ó	Ŏ	Ŏ	Ŏ	Ŏ	Ŏ	2	Ŏ	Ŏ	Ŏ	.224
Apr 19	NEBRASKA	*of	3	0	1	0	0	0	0	0	0	0 (0 0	0	0	2	2	0	0	.231
Δnr 20	NEBRASKA	ph	1	1	1	1	0	0	0	0	0	0 (0 0	0	0	0	0	0	0	.245
Apr 21	NEBRASKA_	*of	4	1	2	1	0	0	1	0	0	0 (0 0	0	0	0	0	0	0	.263
Apr 21 Apr 23 Apr 26 Apr 28 May 01 May 03 May 04	MILWAUKEE	*of	3	0	0	0	Ŭ.	0	0	1	0	0 (0	0	0	- 1	2	0	0	.250
Apr 26	at Ohio State	*of	3	0	0	0	0	0	0	7	0	0 () ()	0	0	1	1	0	0	.238
Apr 20 May 01	at Ohio State WESTERN ILLINOIS	of *of	0	Ü	Ŋ	Ŭ	Ŋ	Ŭ	0	Ŭ	1	N I	1 0	0	Ŭ	Ŭ	2	Ŭ	0	.238
May 03	UC IRVINE	*of	3	ñ	ñ	1	ñ	Ö	0	ñ	'n	0 0) Ö	ő	ñ	ñ	3	ñ	0	.217
May 04	UC IRVINE	ph	ĭ	ŏ	ŏ	ó	ŏ	ŏ	ŏ	ŏ	ŏ	ŏ	ŏŏ	ŏ	ŏ	1	ŏ	ŏ	ŏ	.214
May 05	UC IRVINE	of	3	Ŏ	3	Ĭ	Ŏ	Ŏ	Ŏ	Ŏ	Ŏ	Ŏ Ó) Ŏ	Ŏ	Ŏ	Ó	Ŏ	Ŏ	Ŏ	.247
May 10	MICHIGAN STATE	*of	3	Ó	Ō	Ó	Ō	Ō	Õ	Ō	Ō	0 (Ö	Ō	Õ	1	Ō	Ō	Ó	.237
May 11	MICHIGAN STATE	of	1	1_	1	0	0	0	0	0	0	0 (0 0	0	0	0	0	0	0	.247
Totals		21gs	77	5	19	5	3	0	1	8	3	1 '	1 0	0	1	24	36	1	3	.247

On base pct. .326 • Slugging pct. .325

2019 GAME-BY-GAME STATS

SEASON HIGHLIGHTS

SB: 1, 3X, LAST VS. WESTERN ILLINOIS, 5/1/19

- Has started 21 games -- 17 in right field, twice in left field, and once at first base and designated hitter... hitting .247 (19-for-77) with three doubles, one home run, and eight walks... tallied his second three-hit game, going 3-for-3 with an RBI in game three against No. 18 UC Irvine (5/5)... went 2-for-4 with a solo home run -- the first of his career -- in series finale against Nebraska (4/21)... finished 2-for-4 with a double in game two against Rutgers (4/6)... went 3-for-4 with two doubles in his first career start against Cal State Northridge (3/17) on Selection Sunday... made his lowa debut as a pinch-hitter against Cal State Northridge (3/16).
- Two-sport athlete at the University of Iowa -- baseball, men's basketball... officially joined the Iowa baseball program on March 26 following the Iowa men's basketball team's second round NCAA Tournament run... played in 34 games for a 23-12 team, averaging 4.4 points and 1.4 rebounds and had 102 assists... son of Iowa head men's basketball coach Fran McCaffery... played high school baseball and basketball with teammate Izaya Fullard.
- Draft eligible as a redshirt freshman... rated as the seventh-best draft prospect in the Big Ten and the 231st-best prospect nationally by D1Baseball.com.

CAREE	R STATS	5											
YEAR	AVG.	G-GS	AB	R	Н	2B	3B	HR	RBIS	ВВ	НВР	so	SB-A
2019	.247	28-21	77	5	19	3	0	1	5	8	1	24	3-4
TOTALS	.247	28-21	77	5	19	3	0	1	5	8	1	24	3-4

Instagram: UIBaseball




Twitter: @UIBaseball



31 MATTHEW SOSA

RS Sr. • IF • 6-2 • 210 Whittier, Calif. • East Los Angeles CC • Whittier HS



HS	AB: 5 vs. Nebraska, 4/20/19
三三三	H: 2, 3X, last vs. Rutgers, 4/6/19
HH	R: 3 vs. Simpson College, 3/19/19
AR	2B: 1, 2X, last vs. Nebraska, 4/20/19
-	3B: 1 vs. Simpson College, 3/19/19
	HR: 1 at Evansville, 3/9/19
	RBIs: 3, 2X, last at Evansville, 3/9/19
	BB: 1, 4X, last vs. UC Irvine, 5/3/19

			#	‡31 S	osa,	Matt	hew -	- 34 ç	game	s (All	gam	es)									
Date	Opponent	Pos	AB	R	H	RBI	2B	3B	HR	BB	SB			AC		GDP	Ķ	PO	A	E	Avg .333
Feb 16	vs Pittsburgh	*3b *3b	3	0	1	3	0	0	0	0	0	0	0	0	1	0	1	0	0	0	.333
Feb 17 Feb 22	vs Marshall at Hawai'i	*3b	3	0	0	0	0	0	0	0	0	0	0	0	0	0	1	0	0	0	.286
Feb 22	at Hawai'i-1	pr/3b	1	0	0	0	0	0	0	0	0	0	0	0	0	0	0	1	1	0	.250
Feb 23	at Hawai'i-2	pr/3b	1	0	0	0	0	0	0	0	0	0	0	0	0	0	1	Ų	1	0	.222
Feb 24	at Hawai'i	3b	- 1	0	0	0	0	Ö	Ö	Ö	0	Ö	0	0	0	0	1	1	2	Ö	.200
Mar 01	at Oklahoma State-2	3b	Ó	ő	ő	Õ	0	ő	Ő	ő	ő	ő	0	0	0	ő	Ó	Ó	0	ő	.200
Mar 02	at Oklahoma State	3b	Ö	Ŏ	Ö	Ö	Ö	ő	Ö	ő	Ö	Ö	0	Ö	Ö	Ö	Ö	Ö	0	Ö	.200
Mar 09	at Evansville	pr/3b	4	2	2	3	ñ	ŏ	1	ŏ	1	Õ	ñ	Õ	ő	ő	Õ	Õ	1	Õ	.286
Mar 10	at Evansville-1	*3b	2	ō	Õ	Õ	ñ	ŏ	Ó	Õ	Ó	Õ	1	1	ŏ	ŏ	1	Õ	1	2	.250
Mar 17	CAL STATE NORTHRI	pr	ō	ŏ	ŏ	ŏ	ŏ	ŏ	ŏ	ŏ	ŏ	ŏ	ó	Ó	ŏ	ŏ	Ò	ŏ	Ó	ō	.250
Mar 19	SIMPSON COLLEGE	*2b	š	3	2	ĭ	1	1	Ŏ	ĭ	Ŏ	Ŏ	Ŏ	Ŏ	Ŏ	Ŏ	1	1	Ŏ	Ŏ	.316
Mar 20	CHICAGO STATE	ph	ĭ	Ŏ	ō	Ó	Ó	Ó	Ŏ	Ó	Ŏ	Ŏ	Ŏ	Ŏ	Ŏ	Ŏ	Ó	Ó	Ŏ	Ŏ	.300
Mar 23	at Indiana	3b	1	Ō	Ō	Ō	Ō	Ō	Ō	Ō	Ō	Ō	Ö	Ō	Ō	Ō	1	Ō	Ō	Ō	.286
Mar 26	BRADLEY	*3b	2	0	0	0	0	0	0	0	0	0	0	0	0	0	1	0	2	1	.261
Mar 29	ILLINOIS	pr/3b	0	0	0	0	0	0	0	0	0	0	0	0	0	0	0	0	0	0	.261
Apr 02	CLARKE UNIVERSITY	pr/ss	0	1	0	0	0	0	0	0	0	0	0	0	0	0	0	0	0	0	.261
Apr 03	ILLINOIS STATE	*ss/3b	3	1	1	0	0	0	0	0	0	0	1	0	0	0	1	1	3	0	.269
Apr 05	RUTGERS	*3b	3	1	0	0	0	0	0	0	1	0	0	0	0	0	1	1	3	1	.241
Apr 06	RUTGERS-1	*3b	4	0	1	1	0	0	0	0	0	0	0	0	0	0	0	0	2	0	.242
Apr 06	RUTGERS-2	*3b	3	0	2	1	0	0	0	0	1	0	0	0	0	0	1	_1_	3	0	.278
Apr 10	at Bradley	*3b	3	Ó	Ó	Q	0	0	0	0	0	0	0	0	0	0	Ó	1	1	1	.256
Apr 12	at Purdué	*3b	4	1	1	1	Ü	0	0	Ŭ.	0	Ŏ	0	1	0	0	1	2	Q	0	.256
Apr 13	at Purdue-1	3b	- 1	0	-]	Ų	0	0	0	0	0	0	0	0	0	0	0	0	4	0	.273
Apr 13	at Purdue-2	*3b	4	0	1	1	U	0	0	0	0	0	0	0	0	0	0	1	Ō	0	.271
Apr 16	NORTHERN ILLINOIS	*3b	4	0	0	0	0	0	0	0	0	0	0	0	0	0	2	0	5	0	.250
Apr 19	NEBRASKA	*3b *3b	5	0	0	0	0	0	0	0	0	0	0	1	0	0	0	1	1	1	.241
Apr 20	NEBRASKA NEBRASKA	*3b	2	ľ	1	2	ı	0	0	0	0	0	0	0	0	0	1	1	6	0	.237
Apr 21 Apr 23	MILWAUKEE		1	0	0	0	0	0	0	0	0	0	0	0	0	0	0	1	0	0	.233
Apr 28	at Ohio State	pr *3b/2b	3	0	1	0	0	0	0	1	0	0	0	0	0	0	0	1	3	0	.238
May 03	UC IRVINE	*3b	3	1	0	0	0	0	0	1	1	0	0	0	0	0	0	Ó	3	0	.227
May 05	UC IRVINE	*3b	1	Ó	0	0	0	0	Õ	'n	Ų	0	Ŏ	ň	0	0	1	2	1	1	.224
May 10	MICHIGAN STATE	pr	Ó	1	ñ	Ô	ñ	ñ	ñ	ñ	ñ	ñ	Õ	ñ	Õ	Ô	Ó	Ó	Ó	Ó	.224
Totals	IIIOTIIO/III OTATE	20gs	67	12	15	14	2	1	1	4	4	ŏ	3	4	1	ŏ	18	15	46	9	.224

On base pct. .293 • Slugging pct. .328

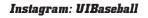
2019 GAME-BY-GAME STATS

SEASON HIGHLIGHTS

SB: 1, 4X, LAST VS. UC IRVINE, 5/3/19

- Has started 20 games 18 at third base and once at second base and shortstop... hitting .224 (15-of-67) with 14 RBIs and 12 runs... went 1-for-5 with a double and two RBIs in game two win (4/20)... tallied his second two-hit game, finishing 2-for-3 with an RBI in game three against Rutgers (4/6)... finished 2-for-3 with three runs and an RBI against Simpson College (3/19), hitting a double and triple... went 2-for-4 with a home run an inside-the-parker three RBIs and two runs in series opener at Evansville (3/9)... drove in three runs, finishing 1-for-3, in his Hawkeye debut against Pittsburgh (2/16).
- Junior college transfer from East Los Angeles CC... two-time first-team All-South Coast Conference selection... hit .353 with 40 runs and 17 steals as a sophomore.

CAREER	R STATS	i											
YEAR	AVG.	G-GS	AB	R	н	2B	3B	HR	RBIS	ВВ	НВР	SO	SB-A
2019	.224	34-20	67	12	15	2	1	1	14	4	3	18	4-4
TOTALS	.224	34-20	67	12	15	2	1	1	14	4	3	18	4-4










32 BRETT MCCLEARY

So. • C • 6-2 • 215 Iowa City, Iowa • City HS



9	П	1	9	Г	1	M	15	ы	7	٧	а	Н	1	N	Я	1	5	11	ì	V	1	5.

			#.	32 IV	ICCIE	eary, I	Brett	- 20 (game	s (All	gam	ies)									
Date Feb 16	Opponent vs Pittsburgh	Pos C	AB 0	R 0	Н 0	RBI 0	2B 0	3B 0	HR 0	BB 0	SB 0	cs 0	НВР 0	SAC 0	SF 0	GDP 0	K 0	P0 3	A 0	E	Avg .000
Feb 17	vs Marshall	С	2	0	0	0	0	0	0	0	0	0	0	0	0	Q	2	5	0	0	.000
Feb 22	at Hawai'i	C	1	Ũ	Ų	Ü	Ũ	Ŏ	Ũ	Ũ	Ũ	Ü	Ũ	Ũ	Ũ	1	Ü	3	Ŏ	0	.000
Feb 24	at Hawai'i	*c	3	Ü	1	Ü	Ü	Ü	Ü	Ü	Ü	Ü	Ü	Ü	Ü	Ü	Ũ	3	Ü	Ü	.167
Mar 02	at Oklahoma State	ph	1	0	0	0	0	0	0	0	0	0	0	0	0	Ü	0	0	0	0	.143
Mar 09	at Evansville	С	2	0	0	0	0	0	0	0	0	0	0	0	0	1	0	3	0	0	.111
Mar 10	at Evansville-1	С	0	0	0	0	0	0	0	0	0	0	0	0	0	0	0	1	0	0	.111
Mar 10	at Evansville-2	С	Ų	0	0	0	0	0	0	0	0	0	0	0	0	0	Ų	Ų	0	0	.111
Mar 17	CAL STATE NORTHRI	C	1	0	0	Ü	0	0	0	Ü	0	0	0	0	0	0	1	1	0	0	.100
Mar 19	SIMPSON COLLEGE	*c	2	1	1	1	0	0	0	1	0	0	0	0	0	0	0	6	0	0	.167
Mar 23	at Indiana	C	1	Ŭ.	1	Ŏ	Ŭ.	Ŏ	Ŭ.	Q	Ŭ.	0	Ŭ.	Ŭ.	0	Ü	0	5	Ŏ	0	.231
Apr 02	CLARKE UNIVERSITY	*c	3	Ü	1	Ü	Ü	Ŭ	Ũ	1	Ũ	Ü	Ũ	Ü	Ŭ	Ŭ	Ų	9	Ü	Ũ	.250
Apr 03	ILLINOIS STATE	ph	1	Ũ	Ŭ	Ü	Ũ	Ŏ	Ũ	Ũ	Ũ	Ü	Ũ	Ũ	Ũ	Ŭ	1	Ü	Ŏ	0	.235
Apr 06	RUTGERS-2	С	1	Ü	Ų	Ü	Ü	Ŭ	Ũ	Ũ	Ũ	Ü	Ũ	Ü	Ŭ	Ŭ	Ų	2	Ü	Ų	.222
Apr 10	at Bradley	C	3	0	1	Ü	Ũ	Ŏ	Ũ	Ũ	Ũ	Ü	Ũ	Ũ	Ũ	Ŭ	1	6	Ŏ	1	.238
Apr 16	NORTHERN ILLINOIS	*c	4	2	- 2	Ü	Ü	Ŭ	Ũ	Ũ	Ũ	Ü	Ũ	Ü	Ŭ	Ŭ	Ü	13	Ü	1	.280
Apr 20	NEBRASKA	C.	1	Ũ	1	Ü	Ũ	Ŏ	Ũ	Ũ	Ũ	Ü	Ũ	Ũ	Ũ	Ŭ	Ü	2	Ŏ	Ŏ	.308
Apr 23	MILWAUKEE	ph	1	Ü	Ŭ.	Ü	Ü	Ŭ	Ũ	Ũ	Ũ	Ü	Ũ	Ü	Ŭ	Ŭ	Ü	Ü	Ü	0	.296
May 05	UC IRVINE	C.	1	Ũ	Ŭ	Ü	Ũ	Ŏ	Ũ	Ũ	Ũ	Ü	Ũ	Ũ	Ũ	Ŭ	Ų	Ü	Ŏ	Ŏ	.286
<u>May 11</u>	MICHIGAN STATE	ph	1	<u> </u>	0	0	0	0	<u> 0</u>	<u> </u>	0	0	0	0	0	0		- 0	<u>U</u>	<u>U</u>	.276
Totals		4gs	29	3	8	1	0	0	0	2	U	U	0	0	0	2	6	62	0	2	.276

On base pct. .323 • Slugging pct. .276

AB: 4, 3X, LAST VS. NORTHERN ILLINOIS, 4/16/19

H: 2, 2X, LAST VS. NORTHERN ILLINOIS, 4/16/19

R: 2, 2X, LAST VS. NORTHERN ILLINOIS, 4/16/19

2B: --

3B: --

HR: --

RBIs: 2 vs. Cornell College, 2/27/18

BB: 2, 2x, LAST VS. SAINT LOUIS, 3/20/18

SB: --

SEASON HIGHLIGHTS

- Reserve catcher... has started four games and appeared in 19 contests... hitting .276 (8-of-29) with three runs and one RBI.... went 2-for-4 with two runs in midweek win over Northern Illinois (4/16).
- Started nine games last season -- three at designated hitter and six behind the plate... hit .172 (5-of-29) with three runs and five RBIs.

CAREER	STATS	•											
YEAR	AVG.	G-GS	AB	R	Н	2B	3B	HR	RBIS	ВВ	НВР	so	SB-A
2018	.172	16-9	29	3	5	0	0	0	5	8	1	8	0-1
2019	.276	20-4	29	3	8	0	0	0	1	2	0	6	0-0
TOTALS	.224	36-13	58	6	13	0	0	0	6	10	1	14	0-1

Instagram: UIBaseball




Twitter: @UIBaseball



33 JACK DREYER

So. • LHP • 6-2 • 200 Johnston, Iowa • Johnston HS



2019 GAME-BY-GAME STATS

Opponent vs Pittsburgh at Hawai'i-1 #33 Dreyer, Jack - 2 appearances (All games)

IP H R ER BB SO 2B 3B HR WP BK HBP IBB Score W-L SV ERA NP 5.1 2 0 0 4 10 0 0 0 0 0 0 10-1 1-0 0 0.00 92 2.0 4 2 2 1 1 1 0 0 1 0 0 0 10-8 1-0 0 2.45 42

5	IP: 6.0 vs. Penn State, 5/19/18
量	H: 4, 4X, last at Hawaii, 2/23/19
ER.	R: 4 vs. Missouri State, 3/14/18
ARB	ER: 3, 2X, last vs. Missouri State, 3/14/18
"	SO: 10 vs. Pittsburgh, 2/16/19
	BB: 4 vs. Pittsburgh, 2/16/19

SEASON HIGHLIGHTS

- Will miss the remainder of the season with a shoulder injury... was lowa's Saturday starter to start the season... named to the Big Ten Preseason Honors List... rated as the 17th-best draft prospect in 2020 by D1Baseball.com... pitched in the Cape Cod League in the summer of 2018... went 1-0 with a 2.45 ERA in two starts... struck out a career-high 10 batters in 5 1/3 shutout innings against Pitt en route to his first win of season.
- Went 5-2 with a 3.69 ERA in 14 appearances (four starts) last season, spanning 31 2/3 innings... had 42 strikeouts to 15 walks... went 3-1 with a 2.95 ERA as a starter last season, striking out 24 batters in 18 1/3 innings.


CAREEL	R STAT	5											
YEAR	ERA	W-L	APP	GS	CG	SHO	SV	IP	Н	R	ER	ВВ	so
2018	3.69	5-2	14	4	0	0/1	0	31.2	26	18	13	15	42
2019	2.45	1-0	2	2	0	0/0	0	7.1	6	2	2	5	11
TOTALS	3.46	6-2	16	6	0	0/1	0	39.0	32	20	15	20	53

Instagram: UIBaseball



Twitter: @UIBaseball





¥2	AB: 6, 2X, LAST AT OHIO STATE, 4/28/19
UK	H: 4 vs. Illinois State, 4/3/19
NEW.	R: 3 AT EVANSVILLE, 3/9/19
ARE	2B: 1, 10X, LAST VS. MICHIGAN STATE, 5/12/19
-	3B: 1, 2X, LAST VS. MICHIGAN STATE, 5/11/19
	HR: 1, 2X, last at Oklahoma State, 3/1/19
	RBIs: 2, 8X, last vs. Nebraska, 4/20/19
	BB: 2 at Indiana, 3/24/19
	SB: 1, 3X, last vs. Clarke, 4/2/19

Date Special Component Pos AB R H RBI ZB 3B HR BB SB CS HBP SAC SF GDP K PO A E Avg Feb 16 vs George Mason **c 3 1 2 1 0 0 1 0 0 0 0 0 0					#34	Marti	n, Au	stin -	49 g	ames	s (All	game	es)								
Feb 16 vs Pittsbürgh																				E	Avg
Feb 17 vs Marshall				3		4												10			.007
Feb 22 at Hawaii *c 3 0											1						0				
Feb 23 at											1						1				
Feb 23 at Hawaii*2 *c 4 1 2 0 0 0 1 0 0 0 0 2 2 0 364 Feb 24 at Hawaii* c 2 0				5	1	3	1	1					1			0	Ų				
Feb 24 at Hawai'					1																364
Mar 01 at Oklahoma State-1 *c 3 0 0 0 0 0 0 0 0 0					'n																
Mar 01				3													ń	10			
Mar 02					2		ž														
Mar 10 at Evansville				3			1			Ò											
Mar 10 at Evansville-1				ž	3	ž	Ò	ĭ			ĭ										
Mar 10 at Evansville 2 *Idh 4 0 2 0 0 0 0 0 0 0 0				4		ō		Ó			Ó										
Mar 16 CAL STATE NORTHRI				4		ž															.341
Mar 17 CAL STATE NORTHRI				5		2	Ō	Ō	Ō	Ō	Ó	Ō	Ŏ			Ō	Ō		1	Ō	.347
Mar 17	Mar 17	CAL STATE NORTHRI	*c	2	0	0	0	0	0	0	0	0	0	0 0	0	1	1	10	0	0	.333
Mar 20	Mar 17	CAL STATE NORTHRI	*c	4		1	1	0	0		0	0	0	0 0	0	0	0	5	1	0	.327
Mar 22 at Indiana		SIMPSON COLLEGE		4	0	0	1	0			1										
Mar 23					1	2	2	1			1										.317
Mar 24							1														
Mar 26 BRADLEY				3	Ó	Ó										0	2	5			.319
Mar 29				2	1	1					2								0		.324
Mar 30 ILLINOIS *c 3 0				4	1	2		Ų		0	Ų								1		.333
Mar 31				3	2		2	1			1										
Apr 02 CLARKÉ UNIVERSITY *dh 3 1 1 0 0 0 0 1 0 1 0 <td></td> <td></td> <td></td> <td>3</td> <td>Ų</td> <td>0</td> <td></td> <td></td> <td></td> <td></td> <td>1</td> <td></td>				3	Ų	0					1										
Apr 03 ILLINOIS STATE *c 5 0 4 2 1 0			*db	3	1	1					1	1									
Apr 05 RUTGERS *c 4 1 2 1 1 0 0 0 0 0 0 1 12 1 0 336 Apr 06 RUTGERS-1 *c 5 0 1 0 <td< td=""><td>Apr 02</td><td>ILLINOIS STATE</td><td></td><td>5</td><td>Ų</td><td>1</td><td>2</td><td>1</td><td></td><td>0</td><td></td><td>Ų</td><td></td><td></td><td>Ŭ</td><td>0</td><td>0</td><td>5</td><td></td><td></td><td>370</td></td<>	Apr 02	ILLINOIS STATE		5	Ų	1	2	1		0		Ų			Ŭ	0	0	5			370
Apr 06 RUTGERS-1 *c 5 0 1 0	Apr 05				1		1	1										12			
Apr 06 RÜTĞERS-2 *c 3 0	Apr 06		*C		'n	1	'n	'n		ñ								6			366
Apr 10 at Bradley *c 1 0	Apr 06			3		Ó	ñ										1		2		
Apri 12 at Purdué *c 3 2 0	Apr 10			ĭ	ŏ					ŏ	Ó						Ò	3	ō		352
Apr 13 at Purdue-1 *c 4 0	Apr 12			3	2												ĭ				
Apr 13 at Purdue-2 *c 4 1 1 2 0	Apr 13			4													1				.330
Apr 16 NORTHERN ILLINOIS *dh 5 0 3 2 0 <td>Apr 13</td> <td></td> <td>*C</td> <td>4</td> <td></td> <td>1</td> <td>2</td> <td>Ō</td> <td>Ō</td> <td></td> <td>Ó</td> <td></td> <td>Ŏ</td> <td></td> <td></td> <td></td> <td>1</td> <td>4</td> <td>2</td> <td>Ō</td> <td>.328</td>	Apr 13		*C	4		1	2	Ō	Ō		Ó		Ŏ				1	4	2	Ō	.328
Apr 20 NEBRASKA *c 5 1 1 2 1 0 0 0 0 0 0 1 7 0 0 331 Apr 21 NEBRASKA *c 3 0	Apr 16		*dh	5	0	3	2	0	0		0	0	0	0 0	0		0				.339
Apr 21 NEBRASKA *c 3 0	Apr 19	NEBRASKA				1	1	0									0	9			.336
Apr 23 MILWAUKEE *c 6 0 2 1 0 0 0 0 0 0 0 3 12 1 0 .324 Apr 26 at Ohio State *c 4 0	Apr 20					1	2	1									1	7	0		
Apr 26 at Ohio State *c 4 0	Apr 21					0	0											6	1		.323
Apr 27 at Ohio State *c 6 1 3 1 0 0 0 0 0 0 0 0 0 1 5 0 0 .322	Apr 23						1										3	12			
	Apr 26	at Ohio State			Ó	0	Ō			0							1	8			.315
	Apr 27	at Ohio State	*c		1	3	1										1				
	Apr 28	at Ohio State	*c		0	1	0	0	0	0	0	0	0				1	6	0		.318
May 01 WESTERN ILLINOIS *c 4 0 1 0 0 0 0 1 0 1 0 0 0 0 1 9 2 0 .316					Ų	1	Ų	Ų			1		1				1				
May 03 UC IRVINE *c 4 1 1 1 1 0 0 0 0 0 0 0 0 1 6 0 0 .315 May 04 UC IRVINE *c 3 0 0 0 0 0 0 0 0 1 0 0 0 7 0 0 .309			"C	4	- I	0	1	1		U							1	0			.315
			*C	3		0												/			
May 05 UC IRVINE *c 4 0 1 0	May 10	MICHIGAN STATE	*0	4	1	1	1			0	Ů.	Ŭ			0	0	1	2	1	0	306
May 10 MICHIGAN STATE				4	1	2	1	1									0		0		
May 12 MICHIGAN STATE *c 3 1 1 1 0 0 0 1 0 0 0 1 0 0 8 1 0 311				3	1	1	1	Ó			1								1		311
Totals 48gs 180 28 56 30 10 2 2 19 3 2 4 1 3 3 26 332 36 3 .311				180	28	56	30		2	2	19	3	2	4 1	3	3			36	3	.311

On base pct. .383 • Slugging pct. .422

2019 GAME-BY-GAME STATS

SEASON HIGHLIGHTS

• lowa's starting catcher... has started 48 games -- 44 behind the plate and four times as the DH... hitting .311 (56-of-180) with 10 doubles, two triples, and two home runs... has hit safely in 33 games... has a team-leading 17 multi-hit games (11 2-hit, five 3-hit, one 4-hit)... ranks 13th in the Big Ten in batting average (.311)... second in Big Ten games with two triples and tied for 12th with 15 RBIs... had two hits, finishing 2-for-4 with a double and triple in game two against Michigan State (5/11)... finished 3-for-6 with an RBI and run scored in game two win at 0hio State (4/27)... went 2-for-6 with a game-tying RBI single in the 11th in the walk-off win over Milwaukee (4/23)... went 3-for-5 with two RBIs in midweek win over Northern Illinois (4/16)... went 3-for-3 with a double, two runs and two RBIs in series opener against No. 23 Illinois (3/29)... had a two-run triple in the series finale (3/30)... had a career-high four hits, finishing 4-for-5 with a double and two RBIs against Chicago State (3/20)... had the game-tying RBI double in the ninth and scored the game-winning run in the 5-4 walk-off victory... had a pair of two-hit games at Evansville (3/9-10), going 2-for-2 with three runs in opener and 2-for-4 in finale... finished 3-for-5 with two RBIs, and two runs scored in the game two win at No. 19 Oklahoma State... hit his second home run of the season... had the go-ahead sacrifice fly in the ninth to give lowa a 3-2 win in the series finale (3/2) in Stillwater... went 3-for-5 with a double and RBI at Hawaii (2/23)... went 2-for-3 with his first career home run in the season opener against George Mason (2/15).

• Junior college transfer from Southeastern CC... hit .309 with 32 RBIs, 46 runs, and three home runs as a sophomore... helped guide Southeast Polk High School to back-to-back state titles in 2014 and 2015... member of Southeast Polk's Wall of Fame.

CAREE	R STATS	5											
YEAR	AVG.	G-GS	AB	R	н	2B	3B	HR	RBIS	ВВ	НВР	SO	SB-A
2019	.311	49-48	180	28	56	10	2	2	30	19	4	26	3-5
TOTALS	.311	49-48	180	28	56	10	2	2	30	19	4	26	3-5

Instagram: UIBaseball



Twitter: @UIBaseball



35 CAM BAUMANN

So. • LHP • 6-2 • 197
Fairfield, Iowa • Fairfield HS



2019 GAME-BY-GAME STATS

			#	35 B	auma	ann, (Cam -	- 13 a _l	ppeara	ances	(All	game	s)							
Date Feb 17	Opponent vs Marshall	GS	IP 1.0	H	R	ER 0	BB 0	SO 1	2B ∩	3B	HR 0	WP 0	BK 0	HBP ()	IBB 0	Score 10-0	W-L 0-0	Sv 0	ERA 0.00	NP 7
Feb 23	at Hawai'i-2	*	4.0	š	2	2	7	3	Ŏ	ŏ	ŏ	2	ŏ	Ŏ	Ŏ	6-4	0-0	Ŏ	3.60	80
Mar 01	at Oklahoma State-2	*	5.0	4	4	4	3	3	3	0	0	0	0	1	0	5-4	0-0	0	5.40	91
Mar 10	at Evansville-1	*	5.0	6	4	2	1	4	2	0	0	0	0	- 1	0	0-6	0-1	0	4.80	85
Mar 17	CAL STATE NORTHRI	*	4.1	6	3	3	1	8	2	- 1	0	0	1	0	0	5-4	0-1	0	5.12	101
Mar 23	at Indiana	*	2.1	4	4	4	4	3	1	0	0	0	0	0	0	1-13	0-2	0	6.23	70
Mar 30	ILLINOIS	*	6.0	5	1	1	3	4	0	0	0	0	1	1	0	2-1	1-2	0	5.20	92
Apr 06	RUTGERS-1	*	6.1	8	3	3	1	5	2	0	1	0	0	- 1	0	9-5	2-2	0	5.03	104
Apr 13	at Purdue-1	*	5.0	8	4	4	1	1	0	1	1	0	0	0	0	5-9	2-2	0	5.31	89
Apr 20	NEBRASKA	*	5.0	6	3	2	1	7	2	0	2	0	0	- 1	0	17-9	3-2	0	5.11	86
Apr 27	at Ohio State	*	5.0	6	2	2	3	2	0	0	1	0	0	0	0	11-4	3-2	0	4.96	85
May 04	UC IRVINE	*	5.0	7	0	0	1	3	0	0	0	0	1	2	0	1-0	4-2	0	4.50	74
May 11	MICHIGAN STATE	*	3.1	5	4	4	2	3	1	0	0	1	1	1	0	4-9	4-3	0	4.87	61
Totals		12	57.1	68	34	31	28	47	13	2	5	3	4	8	0	76-68	4-3	0	4.87	-

IP: 6.1 vs. Rutgers, 4/6/19 H: 8, 2X, last at Purdue, 4/13/19 R: 4, 5X, last vs. Michigan State, 5/11/19 ER: 4, 4X, last vs. Michigan State, 5/11/19 SO: 8 vs. CS Northridge, 3/17/19 BB: 7 at Hawaii, 2/23/19

SEASON HIGHLIGHTS

- lowa's No. 2 starter... is 4-3 with a 4.87 ERA in 13 appearances (12 starts)... his four wins -- three in Big Ten play... made first career start, allowing two runs on three hits over four innings at Hawaii (2/23)... pitched five innings, allowing four runs on four hits at No. 19 Oklahoma State (3/1)... logged five innings allowing four runs (two earned) on six hits at Evansville (3/10)... fanned a career-high eight batters over 4 1/3 innings vs. Cal State Northridge (3/17), allowing three runs on six hits in a no-decision... earned his first win, tossing six innings of five-hit ball against No. 23 Illinois... allowed one run and fanned four... tallied his second win, logging 6 1/3 innings, allowing three runs on eight hits and striking out five against Rutgers (4/6)... recorded his third win, allowing three runs (two earned) on six hits over five innings and fanning seven against No. 30 Nebraska (4/20)... notched his fourth win, scattering seven hits and not allowing a run over five innings against No. 18 UC Irvine (5/4).
- Pitched for the LaCrosse Loggers last summer... went 1-1 with a 7.20 ERA in 18 appearances, spanning 15 innings, as a freshman.

CAREE	R STAT	5											
YEAR	ERA	W-L	APP	GS	CG	SHO	sv	IP	н	R	ER	ВВ	so
2018	7.20	1-1	18	0	0	0/1	0	15.0	24	12	12	13	22
2019	4.87	4-3	13	12	0	0/2	0	57.1	68	34	31	28	47
TOTALS	5.35	5-4	31	12	0	0/3	0	72.1	92	46	43	41	69

Instagram: UIBaseball




Twitter: @UIBaseball



36 JAKE MCLAUGHLIN

Jr. • RHP • 6-5 • 230
Frankfort, Ill. • Kirkwood CC • Lincoln Way North HS



2019 GAME-BY-GAME STATS

#36 McLaughlin, Jake - 2 appearances (All games)

Date	Opponent	GS	IP	Н	R	ER	BB	SO	2B	3B	HR	WP	BK	HBP	IBB	Score	W-L	Sv	ERA	NP
Mar 09	at Evansville		1.0	6	6	2	0	0	1	0	0	0	0	1	0	18-7	0-0	0	18.00	27
Apr 03	ILLINOIS STATE		1.0	3	2	0	0	0	0	1	0	0	0	0	0	6-11	0-0	0	9.00	17
Totals		0	2.0	9	8	2	0	0	1	1	0	0	0	1	0	24-18	0-0	0	9.00	

IP: 1.0, 2X, LAST VS. ILLINOIS STATE, 4/3/19 H: 6 AT EVANSVILLE, 3/9/19 R: 6 AT EVANSVILLE, 3/9/19 ER: 2 AT EVANSVILLE, 3/9/19 SO: - BB: --

SEASON HIGHLIGHTS

- Has appeared in two games... made his lowa debut at Evansville (3/9).
- $\hbox{-} \ Junior college transfer from \ Kirkwood \ CC... \ helped \ team \ to \ a \ NJCAA \ World \ Series \ Appearance.$


CAREER	STATS												
YEAR	ERA	W-L	APP	GS	CG	SHO	sv	IP	н	R	ER	ВВ	so
2019	9.00	0-0	2	0	0	0/0	0	2.0	9	8	2	0	0
TOTALS	9.00	0-0	2	0	0	0/0	0	2.0	9	8	2	0	0











AB: 4, 3X, LAST AT INDIANA, 3/23/19

H: 2 AT INDIANA, 3/23/19

R: 1, 3X, LAST AT PURDUE, 4/13/19

2B: 1, 3X, LAST AT INDIANA, 3/23/19

3B: --

HR: --

RBIs: 2, 2X, LAST VS. CS NORTHRIDGE, 3/16/19

BB: 2, 2X, LAST AT PURDUE, 4/13/19

SB: --

PITCHING

IP: 4.1 vs. Bradley, 3/26/19

H: 6 vs. MILWAUKEE, 4/25/18

R: 4 at Hawaii, 2/24/19

ER: 4 AT HAWAII, 2/24/19

SO: 6, 2X, LAST VS. BRADLEY, 3/26/19

BB: 3 vs. OLD DOMINION, 2/18/18

2	0	1	9	r	A	R	1	E	B	7	d	G	1	Г	И		5	П	'n	١	Г	S
---	---	---	---	---	---	---	---	---	---	---	---	---	---	---	---	--	---	---	----	---	---	---

			#3	8 W	allac	e, Tre	enton	- 30	gam	es (A	II gan	nes)									
Date Feb 15	Opponent vs George Mason	Pos *of	AB 3	R 0	H 0	RBI ()	2B ()	3B ()	HR ()	BB ()	SB 0	cs 0	HBP 0	SAC 0	SF	GDP ()	K 0	PO	A 0	E 0	Avg .000
Feb 16	vs Pittsburgh	of	1	Ö	Ö	ñ	Ö	Ô	ñ	Ö	Ö	0	Ô	Ö	ñ	Ö	Ö	0	Ö	Ö	.000
Feb 17	vs Marshall	*of	ż	ŏ	ŏ	ŏ	ŏ	ŏ	ŏ	ĭ	ŏ	ŏ	ŏ	ŏ	ŏ	ŏ	ĭ	ĭ	ŏ	ŏ	.000
Feb 22	at Hawai'i	of	ī	Ŏ	Ŏ	Ŏ	Ŏ	Ŏ	Ŏ	Ó	Ŏ	Ŏ	Ŏ	Ŏ	Ŏ	Ŏ	Ó	Ó	Ŏ	Ŏ	.000
Mar 01	at Oklahoma State-1	ph/of	1	Õ	Ť	2	Õ	Õ	Õ	Õ	Õ	Õ	Õ	Õ	Õ	Õ	Õ	Õ	Ĭ.	Õ	.125
Mar 01	at Oklahoma State-2	*of	3	1	1	1	0	0	0	1	0	0	0	0	0	0	1	2	0	0	.182
Mar 02	at Oklahoma State	р	0	0	0	0	0	0	0	0	0	0	0	0	0	0	0	0	1	0	.182
Mar 09	at Evansville	of	2	1	1	0	1	0	0	0	0	0	0	0	0	0	Ō	Ō	Q	0	.231
Mar 10	at Evansville-1	*of	3	0	0	0	0	0	0	0	0	0	0	0	0	0	1	1	1	0	.188
Mar 10	at Evansville-2	ph/of	Q	Ŭ.	0	0	Q	Ŏ	Ũ	2	0	0	0	0	Ŏ	0	0	Ŭ.	0	Ŏ	.188
Mar 16	CAL STATE NORTHRI	ph/of	1	Ü	1	2	1	Ü	Ü	0	Ü	Ü	Ü	Ü	Ü	Ü	Ų	Ų	0	0	.235
Mar 17	CAL STATE NORTHRI	*of	4	Ü	1	Ü	0	Ü	Ü	0	Ü	Ü	0	Ü	Ü	Ü	1	1	0	0	.238
Mar 17 Mar 19	CAL STATE NORTHRI SIMPSON COLLEGE	*dh ph	4	0	1	1	0	0	0	0	0	0	0	0	0	0	0	0	0	0	.200 .231
Mar 20	CHICAGO STATE	*p/dh	2	0	0	0	0	0	0	0	0	0	0	0	0	0	0	0	0	0	.214
Mar 22	at Indiana	ph/of	1	0	0	n	0	0	0	Ö	0	0	Ö	0	n	n	1	n	0	0	.207
Mar 23	at Indiana	*of/of	4	ň	2	ñ	ñ	ñ	ň	ő	ñ	ň	ň	ň	ň	ň	Ó	3	ñ	ñ	.242
Mar 24	at Indiana	*of	3	Ŏ	1	ĭ	ĭ	Ŏ	Õ	ŏ	ŏ	Ŏ	ĭ	ŏ	Õ	ĭ	ŏ	2	ŏ	ŏ	.250
Mar 29	ILLINOIS	ph/of	ĭ	Ŏ	1	1	Ó	Ŏ	Ŏ	ĭ	Ŏ	Ŏ	Ó	Ŏ	Ŏ	Ó	Ŏ	ō	Ŏ	Ŏ	.270
Mar 31	ILLINOIS	*of	3	Ō	Ó	Ó	Ō	Ō	Ō	1	Ō	Ō	Ō	Ō	Ō	Ō	Ō	1	Ō	Ō	.250
Apr 02	CLARKE UNIVERSITY	*of	3	0	0	1	0	0	0	0	0	0	0	0	0	0	0	1	0	0	.233
Apr 03	ILLINOIS STATE	*р	0	0	0	0	0	0	0	0	0	0	0	0	0	0	0	0	1	1	.233
Apr 06	RUTGERS-2	ph/of	- 1	Q	1	0	0	0	0	0	0	0	0	0	0	0	Ò	0	0	0	.250
Apr 13	at Purdue-1	*of	1	1	0	Ŏ	Ŭ.	Ŏ	Ŭ.	2	0	0	0	0	Ŏ	0	1	3	0	0	.244
Apr 13	at Purdue-2	of	1	0	0	Ü	0	0	Ü	0	Ü	Ü	0	0	Ü	0	0	1	0	0	.239
Apr 21	NEBRASKA	ph	1	0	0	Ü	0	Ü	Ü	0	0	Ü	Ü	Ü	Ü	Ü	0	Ų	0	0	.234
Apr 28 May 01	at Ohio State WESTERN ILLINOIS	ot n	Ü	0	0	0	0	0	0	0	0	0	0	0	0	0	0	1	1	0	.234
May 03	UC IRVINE	p *dh	2	0	0	0	0	0	0	0	0	0	0	0	0	1	0	0	0	0	.224
May 05	UC IRVINE	n	0	0	n	n	0	0	0	0	n	0	0	0	n	'n	0	n	1	n	.224
Totals	OO II WIIIL	14as	49	3	11	9	3	ő	ŏ	8	ŏ	0	1	0	ő	2	7	17	6	1	.224

On base pct. .345 • Slugging pct. .286

#38 Wallace, Trenton - 13 appearances (All games)

Feb 24	at Hawai'i	-	1.1	3	4	4	2	1	1	Õ	1	1	0	1	0	7-8	0-0	Ö	27.00	34
Mar 02	at Oklahoma State		0.1	0	2	1	2	0	0	0	0	1	0	0	0	3-2	0-0	0	27.00	16
Mar 20	CHICAGO STATE	*	4.0	4	3	3	1	6	0	1	0	0	0	0	0	5-4	0-0	0	12.71	74
Mar 26	BRADLEY		4.1	2	0	0	1	6	1	0	0	0	0	0	0	4-2	1-0	0	7.20	59
Mar 30	ILLINOIS		3.0	1	0	0	1	4	0	0	0	0	1	0	0	2-1	1-0	1	5.54	49
Apr 03	ILLINOIS STATE	*	2.2	5	3	3	2	4	2	0	0	1	0	0	0	6-11	1-1	1	6.32	49
Apr 10	at Bradley	*	1.0	0	0	0	1	1	0	0	0	0	0	0	0	1-3	1-1	1	5.94	17
Apr 12	at Purdué		2.0	4	2	1	2	4	0	0	0	0	0	0	0	10-4	1-1	1	5.79	60
Apr 20	NEBRASKA_		1.0	0	1	1	2	0	0	0	0	0	0	0	0	17-9	1-1	1	5.95	22
Apr 23	MILWAUKEE		1.2	1	0	0	0	2	1	0	0	0	0	0	0	5-4	1-1	1	5.48	30
May 01	WESTERN ILLINOIS		0.2	3	2	2	1	0	0	1	0	1	0	0	0	8-7	1-1	1	6.14	23
May 05	UC IRVINE		1.0	1	1	1	0	Ō	0	0	1	0	0	0	0	4-15	1-1	1	6.26	_9
May 11	MICHIGAN STATE		1.1	3_	2_	2	0	1_	1_	0	0	0	0	0	0	4-9	1-1	1_	6.66	20
Totals		3	24.1	27	20	18	15	29	6	2	2	4	1	1	0	76-79	1-1	1	6.66	-

SEASON HIGHLIGHTS

- Two-way player... left-handed pitcher and an outfielder... has started 13 games nine in right field, twice in left field, and twice at designated hitter... hitting .224 (11-of-49) with nine RBIs... is 1-1 with a 6.68 ERA with one save in 13 appearances with 29 strikeouts in 24 1/3 innings... hitting .714 (5-of-7) with six RBIs as a pinch-hitter... earned his first career save, tossing three innings of one-hit ball and fanning four against No. 23 Illinois (3/30)... logged his first win of the season, tossing 4 1/3 innings of two-hit ball against Bradley (3/26)... had six strikeouts and retired 10 straight from fourth to eighth innings... went 2-for-4 for his first career multi-hit game at Indiana (3/23)... made his first start of the season, tossing four innings and striking out six against Chicago State (3/20)... had a pinch-hit RBI single against Simpson College (3/19)... had a pinch-hit two-run double in game one against Cal State Northridge (3/16)... had a pinch-hit, two-run single in the eighth inning in game one at No. 19 Oklahoma State (3/1)... drew a walk with the bases loaded in the eighth inning for the game-winning RBI in a 5-4 game two win at Oklahoma State (3/1).
- Went 1-0 with a 3.75 ERA in 13 appearances (eight starts) last season... had 27 strikeouts against nine walks over 24.0 innings... missed the final month of the season because of injury.

CAREER	R STATS	5											
YEAR	AVG.	G-GS	AB	R	Н	2B	3B	HR	RBIS	ВВ	НВР	so	SB-A
2018	.200	8-0	5	0	1	0	0	0	0	1	0	2	0-0
2019	.224	26-13	49	3	11	3	0	0	9	8	1	7	0-0
TOTALS	.222	33-13	54	3	12	3	0	0	9	9	1	9	0-0
YEAR	ERA	W-L	APP	GS	CG	SHO	sv	IP	н	R	ER	ВВ	so
2018	3.75	1-0	13	8	0	0/1	0	24.0	25	11	10	9	27
2019	6.66	1-1	13	3	0	0/0	1	24.1	27	20	18	15	29
TOTALS	5.21	2-1	26	11	0	0/1	1	48.1	52	31	28	24	56
					_					_			

Instagram: UIBaseball



Twitter: @UIBaseball



42 TRACE HOFFMAN

Jr. • RHP • 6-1 • 195
Cascade, Iowa • Southeastern CC • Cascade HS



IP: 3.2 at Hawaii, 2/23/19 H: 3, 2X, last vs. Michigan State, 5/12/19 R: 5 vs. Michigan State, 5/12/19 ER: 5 vs. Michigan State, 5/12/19 SO: 4 vs. Rutgers, 4/5/19 BB: 1, 5X, last vs. Michigan State, 5/12/19

			#4	12 H	offma	an, T	race	- 27 a _l	opear	ances	s (All	game	s)							
Date	Opponent	GS	IP 1.0	H	R 1	ER 1	BB 1	so 2	2B	3B ()	HR 0	WP 0	BK ()	НВР	IBB ()	Score 2-7	W-L 0-0	Sv 0	ERA 9.00	NP 13
Feb 15 Feb 16	vs George Mason		0.2	1		1	1	4	1					0	0	10-1	0-0	0	5.40	5
Feb 23	vs Pittsburgh at Hawai'i-1		3.2	1	0	0	0	1	0	0	0	0	0	V	0	10-1	1-0	ő	1.69	23
Feb 23	at Hawai'i-2		0.1	1	1	1	0	n I	0	0	0		0	0	0	6-4	1-0	0	3.18	23
Feb 24	at Hawai'i		0.1		Ó	Ų	ň	1	ő	0	ň	0	0	Õ	ő	7-8	1-0	ő	3.00	6
Mar 01	at Oklahoma State-1		0.1	3	2	2	0	Ó	2	0	ň	Ö	0	Ö	Ö	4-5	1-1	0	5.40	10
Mar 02	at Oklahoma State		1.0	0	0	6	ň	2	0	ň	0	0	0	0	ő	3-2	2-1	ő	4.70	14
Mar 10	at Evansville-2		1.1	ñ	ŏ	ŏ	ň	1	Ŏ	Ŏ	ñ	Ŏ	ñ	1	ŏ	1-3	2-1	ŏ	4.00	13
Mar 16	CAL STATE NORTHRI		0.1	ĭ	ŏ	ň	ň	ó	ŏ	ň	ň	ŏ	ň	Ó	ŏ	5-8	2-1	ŏ	3.86	7
Mar 19	SIMPSON COLLEGE		1.1	Ò	Ŏ	ŏ	Ŏ	ž	ŏ	Ŏ	Õ	ŏ	Ŏ	ŏ	ŏ	7-2	3-1	ŏ	3.38	16
Mar 24	at Indiana		1.0	ž	š	š	ĭ	2	ŏ	ŏ	ŏ	Ŏ	Ŏ	ŏ	Ŏ	1-7	3-1	ŏ	5.40	25
Mar 26	BRADLEY		1.1	1	Ĭ	Ŏ	Ó	2	Ŏ	Ŏ	Ŏ	0	Ŏ	1	Ŏ	4-2	3-1	Ŏ	4.85	28
Mar 29	ILLINOIS		1.0	1	Ó	Õ	Õ	1	Õ	Õ	Õ	Õ	Õ	Ó	Õ	8-4	3-1	Õ	4.50	18
Mar 31	ILLINOIS		1.0	1	Ō	Ō	1	Ó	Ŏ	Ō	Ō	Ö	Ō	Ō	Ō	3-1	3-1	Ö	4.20	13
Apr 05	RUTGERS		2.2	2	1	1	0	4	0	0	0	0	0	0	0	6-1	3-1	1	4.08	53
Apr 10	at Bradley		1.1	1	1	1	1	0	1	0	0	0	0	0	1	1-3	3-1	1	4.26	17
Apr 13	at Purdué-1		0.2	3	2	2	1	0	0	0	0	0	0	0	1	5-9	3-1	1	5.03	20
Apr 16	NORTHERN ILLINOIS		1.0	2	0	0	0	1	0	0	0	0	0	0	0	8-6	4-1	1	4.79	13
Apr 19	NEBRASKA		1.2	0	0	0	0	2	0	0	0	0	0	1	0	3-2	5-1	1	4.43	19
Apr 21	NEBRASKA_		1.0	- 1	0	0	0	1	0	0	0	0	0	0	0	2-3	5-1	1	4.24	. 9
Apr 23	MILWAUKEE		1.0	1	0	0	0	0	0	0	0	0	0	1	0	5-4	5-1	1	4.07	15
Apr 27	at Ohio State		2.0	1	1	1	0	1	0	0	1	0	0	0	0	11-4	5-1	1	4.10	19
May 01	WESTERN ILLINOIS		2.0	0	0	0	0	1	0	0	0	1	0	0	0	8-7	5-1	1	3.81	17
May 03	UC IRVINE		2.0	2	1	1	0	1	0	1	0	Q	0	0	0	6-3	5-1	2	3.86	28
May 05	UC IRVINE		1.0	2	3	3	0	0	2	0	0	1	0	2	0	4-15	5-1	2	4.60	14
May 10	MICHIGAN STATE		1.2	1	1	1	0	0	0	0	0	0	0	- 1	0	7-5	5-1	2	4.64	26
<u>Mav 12</u>	MICHIGAN STATE	_	0.2	3	5_	5_	1_	0	_1_	<u> 0</u>	<u> 0</u>	0	<u>0</u>	1_	0	5-7	5-2	2	5.88	28
Totals		0	33.2	31	23	22	6	26	/	1	1	2	()	8	2	142-131	5-2	2	5.88	-

SEASON HIGHLIGHTS

• A right-handed reliever... is 5-2 with a 5.88 ERA in a team-high 27 appearances, spanning 33 2/3 innings...his 27 appearances are tied for third in the Big Ten... tallied his second save, getting the final six outs in the series-opening win over No. 18 UC Irvine (5/3)... notched his fifth win, tossing 1 2/3 innings and fanning a pair in game one win over No. 30 Nebraska (4/19)... recorded his fourth win, allowing two hits in one scoreless inning against Northern Illinois (4/16)... logged 2 2/3 innings and struck out four against Rutgers (4/5) to record his first career save... made two appearances, tossing two shutout innings in the sweep of No. 23 Illinois (3/29-31)... recorded his third win, tossing 1 1/3 innings of perfect relief against Simpson College (3/19)... notched his second win, pitching a perfect eighth with two strikeouts in the road win at No. 19 Oklahoma State (3/2)... earned his first career win, tossing 3 2/3 innings of one hit ball in relief at Hawaii (2/23).

2019 GAME-BY-GAME STATS

• Junior college transfer from Southeastern CC, where he led the nation with 13 saves as a sophomore, going 3-3 with a 2.60 ERA over 34 2/3 innings... from Cascade, lowa, the same hometown as associate head coach Marty Sutherland and junior Derek Lieurance.

CAREE	R STAT	5											
YEAR	ERA	W-L	APP	GS	CG	SHO	SV	IP	Н	R	ER	ВВ	so
2019	5-2	5.88	27	0	0	0/0	2	33.2	31	23	22	6	26
TOTALS	5-2	5.88	27	0	0	0/0	2	33.2	31	23	22	6	26

Instagram: UIBaseball



Twitter: @UIBaseball



43 GRANT LEONARD

Jr. • RHP • 5-11 • 180 Mokena, Ill • Lincoln Way HS

2019 GAME-BY-GAME STATS



100	
¥S	IP: 6.0 AT WESTERN ILLINOIS, 5/15/18
111	H: 4, 2X, last at Hawaii, 2/22/19
H	R: 4 vs. Missouri, 5/1/18
ARE	ER: 4 vs. Missouri, 5/1/18
-	SO: 6 AT WESTERN ILLINOIS, 5/15/18
	BB: 2 vs. George Mason, 2/15/19

	O GAMMA DI	- 1 - 1 - 1	11.		ш															
			#4	43 Le	onai	rd, Gı	rant -	24 ap	peara	inces	(All	games	s)							
									•		•	•	•			_		_		
Date	Opponent Manage	GS	IP 1.0	H	R	ER	BB	SO	2B	3B	HR	WP	BK		IBB	Score	W-L	Sv	ERA	NP 10
Feb 15	vs George Mason		1.0	0	0	0	2	0	0	0	0	0	0	0	.1	2-7	0-0	0	0.00	10
Feb 22	at Hawai'i		1.0 1.1	4	2	2	0	1	2	0	Ü	0	Ü	0	Ü	1-7	0-0	0	9.00	23
Feb 23 Mar 01	at Hawai'i-2		1.1	1	0	U	0	1	0		U	Ü	Ü		0	6-4 5-4	0-0 0-0	1	5.40 4.15	14 16
Mar 02	at Oklahoma State-2 at Oklahoma State		1.0	1	0	0	0	2	0	0	0	0	0	0	0	3-4	0-0	2	3.38	17
Mar 17	CAL STATE NORTHRI		2.0	0		0	1	1	0		0	0	0	0	1	5-2 5-4	1-0	3	2.45	22
Mar 17	CAL STATE NORTHRI		1.0	1	0	Ŏ	0	0	1	0	Ŏ	ŏ	0	ő	Ó	3-4	1-0	4	2.45	13
Mar 22	at Indiana		0.2	1	1	1	1	1	Ó	ñ	ñ	Õ	Ö	Ö	Õ	2-3	1-1	4	3.00	22
Mar 24	at Indiana		1.0	2	Ó	Ó	1	3	ŏ	Õ	Õ	ŏ	Õ	ŏ	ŏ	1-7	1-1	4	2.70	22
Mar 26	BRADLEY		1.0	2	ŏ	ŏ	1	ĭ	Ŏ	Ŏ	ŏ	ŏ	ŏ	Ŏ	ő	4-2	1-1	5	2.45	27
Mar 29	ILLINOIS		1.1	ī	ŏ	Ŏ	1	1	ĭ	Ŏ	Ŏ	ŏ	ŏ	ŏ	1	8-4	2-1	5	2.19	21
Mar 31	ILLINOIS		1.0	2	Ŏ	Ō	0	Ó	Ó	Ŏ	Ō	Ŏ	Ő	Ŏ	Ó	3-1	2-1	6	2.03	23
Apr 06	RUTGERS-1		2.2	2	0	0	0	2	0	0	0	Ó	0	0	Õ	9-5	2-1	7	1.69	34
Apr 10	at Bradley		0.1	1	0	0	0	1	0	0	0	0	0	0	0	1-3	2-1	7	1.65	9
Apr 13	at Purdué-2		1.1	0	0	0	0	3	0	0	0	1	0	0	0	6-3	2-1	8	1.53	19
Apr 16	NORTHERN ILLINOIS		1.0	1	0	0	0	2	0	0	0	0	0	0	0	8-6	2-1 2-1	9	1.45	21
Apr 21	NEBRASKA		1.0	0		0	Ō	2			0	0	0		0	2-3	2-1	9	1.37	13
Apr 23	MILWAUKEE		1.1	1	0	0	1	3	0	0	0	1	0	0	0	5-4	2-1	9	1.29	23
Apr 26	at Ohio State		1.0	1	Ü	Ü	Ŏ	Ü	1	Ü	Ü	Ú	0	Ŏ	Ŏ.	4-2	2-1	10	1.23	10
Apr 28	at Ohio State		1.0	0	0	0	0	0	0	0	0	0	0	0	0	1-5	2-1	10	1.17	6
May 01	WESTERN ILLINOIS		1.0	3		2	Ų	7	0	Ü	Ü	Ü	Ú	1	Ú	8-7	2-1	11	1.88	18
May 04	UC IRVINE		2.0	0	0	Ü	Ü	3	0	Ü	Ü	Ü	0	0	Ú	1-0	2-1	12	1.73	25
May 10	MICHIGAN STATE		1.1	2	U	U	0	0	0	U	U	Ü	Ü	0	Ú	7-5	2-1	13	1.65	17
May 12 Totals	MICHIGAN STATE	0	29.2	<u>3</u> 29	6	6	9	30	6	+	<u> </u>	2	0	1	3	5-7 100-96	2-1 2-1	13 13	1.82 1.82	37
TOTALS		U	29.2	29	0	o	9	οU	n	- 1	U		U			100-90	Z-	1.0	1.02	-

SEASON HIGHLIGHTS

• lowa's closer... named to the NCBWA Midseason Closer of the Year List... is 2-1 with a 1.82 ERA with 13 saves in 13 chances... 13 saves are tied for the most in a single season in school history... has 15 career saves, fifth-most all-time... has made 24 appearances, logging 29 1/3 innings... save total is second in the Big Ten, while his 24 appearances are tied for ninth... is tied for second in saves in Big Ten games (5) and tied for fifth in appearances (11)... didn't surrender a run during a 12 appearance stretch, spanning 14 innings from March 24 to April 28... upper 80s fastball with excellent slider... got final four outs to notch 13th save and tie school record against Michigan State (5/10)... recorded his 12th save, getting the final six outs and fanning three batters in a series-clinching win over No. 18 UC Irvine (5/4)... notched his 11th save of the season against Western Illinois (5/1)... tallied his 10th save at 0hio State (4/26)... ninth save came in midweek win over Northern Illinois (4/16)... recorded his eighth save to clinch series win at Purdue (4/13) with three strikeouts in 1 1/3 innings...notched his seventh save, going 2 2/3 innings, scattering two hits and fanning two in game two against Rutgers (4/6)... earned a win and a save in series sweep of No. 23 Illinois (3/29-31)... tossed 1 1/3 innings, allowing one run in opener for his second win and got final three outs in series finale to earn his sixth save... notched his fifth save against Bradley (3/26), freezing the final batter with the bases loaded... earned his first win in game two against Cal State Northridge, logging two shutout innings (3/17)... also got the final three outs in game two of the doubleheader to tally his four save... notched saves in back-to-back games at No. 19 Oklahoma State (3/1, 3/2)... pitched 1 1/3 innings -- fanning one -- to notch his first save at Hawaii (2/23).

• Went 2-1 with a 4.64 ERA with two saves in 21 appearances last season... had 23 strikeouts in 21 1/3 innings of relief.

CAREE	R STAT	5											
YEAR	ERA	W-L	APP	GS	CG	SHO	sv	IP	Н	R	ER	ВВ	so
2017	4.50	0-0	2	0	0	0/0	0	2.0	3	1	1	1	0
2018	4.64	2-1	21	0	0	0/0	2	21.1	29	13	11	5	23
2019	1.82	2-1	24	0	0	0/1	13	29.2	29	6	6	9	30
TOTALS	3.06	4-2	47	0	0	0/1	15	53.0	61	20	18	15	53

Instagram: UIBaseball




Twitter: @UIBaseball



44 DUNCAN DAVITT

Fr. • RHP • 6-3 • 200 Indianola, Iowa • Indianola HS



2019 GAME-BY-GAME STATS

#44 Davitt, Duncan - 15 appearances (All games)

Date	Opponent	GS	IP	Н	R	ER	BB	SO	2B	3B	HR	WP	BK	HBP	IBB	Score	W-L	Sv	ERA	NP
Feb 17	vs Marshall		1.0	1	0	0	0	3	0	0	0	0	0	0	0	10-0	0-0	0	0.00	14
Feb 23	at Hawai'i-1		0.1	2	5	3	2	0	1	0	0	2	0	1	0	10-8	0-0	0	20.25	27
Mar 01	at Oklahoma State-2		3.0	- 1	0	0	2	5	0	0	0	0	0	0	0	5-4	1-0	0	6.23	59
Mar 10	at Evansville-1		3.0	3	2	2	3	1	2	0	0	1	1	1	0	0-6	1-0	0	6.14	53
Mar 17	CAL STATE NORTHRI		2.2	2	- 1	0	2	3	0	0	0	0	0	- 1	0	5-4	1-0	0	4.50	57
Mar 20	CHICAGO STATE		3.0	1	0	0	0	2	1	0	0	0	0	0	0	5-4	1-0	0	3.46	40
Mar 26	BRADLEY	*	2.1	3	- 1	1	3	2	0	0	0	0	0	1	0	4-2	1-0	0	3.52	51
Apr 02	CLARKE UNIVERSITY	*	5.0	1	0	0	2	6	0	0	0	0	0	0	0	3-2	1-0	0	2.66	70
Apr 06	RUTGERS-2		2.0	3	3	1	1	3	1	0	0	2	0	0	0	3-15	1-0	0	2.82	42
Apr 10	at Bradley		1.1	2	1	1	2	2	1	0	0	0	0	0	0	1-3	1-0	0	3.04	32
Apr 13	at Purdué-1		1.1	- 1	3	3	3	2	0	1	0	0	0	0	0	5-9	1-1	0	3.96	37
Apr 16	NORTHERN ILLINOIS	*	3.1	7	5	4	0	4	3	0	1	1	0	0	0	8-6	1-1	0	4.76	67
Apr 23	MILWAUKEE	*	2.0	5	3	3	1	3	0	1	0	0	0	0	0	5-4	1-1	0	5.34	49
May 01	WESTERN ILLINOIS		2.0	0	0	0	0	4	0	0	0	0	0	0	0	8-7	2-1	0	5.01	26
May 05	UC IRVINE		0.0	3	4	4	1_	0	1	0	0	1	0	0	0	4-15	2-1	0	6.12	20
Totals		4	32.1	35	28	22	22	40	10	2	1	7	1	4	0	76-89	2-1	0	6.12	-

IP: 5.0 vs. CLARKE, 4/2/19

H: 7 vs. Northern Illinois, 4/16/19

R: 5, 2X, LAST VS. NORTHERN ILLINOIS, 4/16/19

ER: 4, 2X, LAST VS. UC IRVINE, 5/5/19

SO: 6 vs. CLARKE, 4/2/19

BB: 3, 2X, LAST VS. BRADLEY, 3/26/19

SEASON HIGHLIGHTS

- Is 2-1 with a 6.12 ERA in 15 appearances (four starts), spanning 32 1/3 innings... has 40 strikeouts, but has issued 22 walks... notched his second win, tossing two perfect innings and striking out four against Western Illinois (5/1)... went a career-long five innings against Clarke (4/2), allowing one hit and fanning six... made his first career start against Bradley (3/26), allowing one run on three hits over 2 1/3 innings... tossed three shutout innings, allowing one hit and fanning two against Chicago State (3/20)... notched his first career win at No. 19 Oklahoma State (3/1), allowing one hit and fanning five over three shutout innings... struck out the side in Hawkeye debut against Marshall (2/17), combining for the one-hit shutout.
- Tabbed as an "Impact Freshman" in the Big Ten by D1Baseball.com... named to the All-State Super team by the lowa High School Coaches Baseball Association as a senior... went 11-1 with a 0.37 ERA, allowing 26 hits with a school-record 133 strikeouts and only 14 walks over 75 innings... ranked as a top-500 prospect nationally by Perfect Game and the No. 11 player in lowa by Prep Baseball Report.

CAREE	R STAT	5											
YEAR	ERA	W-L	APP	GS	CG	SHO	SV	IP	Н	R	ER	ВВ	so
2019	6.12	2-1	15	4	0	0/1	0	32.1	35	28	22	22	40
TOTALS	6.12	2-1	15	4	0	0/1	0	32.1	35	28	22	22	40

Instagram: UIBaseball




Twitter: @UIBaseball



45 KYLE SHIMP

RS Jr. • LHP • 6-7 • 235 Yorkville, Ill • Yorkville HS



IP: 3.0 vs. Minnesota, 5/27/17 H: 3, 3X, last at Illinois, 3/31/18 R: 4 at Illinois, 5/19/17 ER: 3, 5X, last vs. Rutgers, 4/6/19 SO: 4 vs. Loras College, 3/21/18 BB: 3, 3X, last vs. Western Illinois, 5/1/19

SEASON HIGHLIGHTS

- One of four team captains... two-year team captain... is 1-1 with a 7.04 ERA in 19 appearances... has 23 strikeouts in 15 1/3 innings... made two scoreless appearances against Nebraska, allowing one hit and fanning four over 2 1/3 innings... earned his first win against Chicago State (3/20), tossing a hitless ninth... got out of a bases loaded, nobody out jam against Simpson College (3/19).
- Battled injury as a redshirt sophomore, missing the final two months of the season... went 0-0 with a 10.24 ERA in nine appearances with one save last season... was a freshman All-American in 2017, going 5-1 with a 3.18 ERA with 26 strikeouts in 28 1/3 innings.

CAREE	R STATS												
YEAR	ERA	W-L	APP	GS	CG	SHO	SV	IP	Н	R	ER	ВВ	so
2017	3.18	5-1	18	0	0	0/0	0	28.1	18	15	10	23	26
2018	10.24	0-0	9	0	0	0/0	1	9.2	11	11	11	10	10
2019	7.04	2-1	20	0	0	0/0	0	15.1	14	13	12	17	23
TOTALS	5.57	7-2	47	0	0	0/0	1	53.1	43	39	33	50	59

Instagram: UIBaseball



Twitter: @UIBaseball



STARTING LINEUPS BY GAME

Date	Opp.	C	1B	2B	3B	SS	LF	CF	RF	DH
2/15	vs. GMU	Martin	Fullard	Boe	Elion	Wetrich	Whelan	Norman	Wallace	Padgett
2/16	vs. Pitt	Martin	Fullard	Boe	Sosa	Wetrich	Whelan	Jenkins	Norman	Padgett
2/17	vs. Marshall	Martin	Fullard	Boe	Sosa	Wetrich	Whelan	Norman	Wallace	Padgett
2/22	at Hawaii	Martin	Fullard	Boe	Sosa	Wetrich	Whelan	Jenkins	Norman	Padgett
2/23	at Hawaii	Martin	Fullard	Boe	Elion	Wetrich	Norman	Jenkins	Adreon	Padgett
2/23	at Hawaii	Martin	Fullard	Boe	Sher	Wetrich	Norman	Jenkins	Adreon	Padgett
2/24	at Hawaii	McCleary	Fullard	Boe	Elion	Wetrich	Adreon	Jenkins	Norman	Padgett
3/1	at OSU	Martin	Adreon	Boe	Fullard	Wetrich	Whelan	Jenkins	Norman	Padgett
3/1	at OSU	Martin	Adreon	Boe	Fullard	Wetrich	Whelan	Norman	Wallace	Padgett
3/2	at OSU	Martin	Adreon	Boe	Fulard	Wetrich	Whelan	Jenkins	Norman	Padgett
3/9	at UE	Martin	Adreon	Boe	Elion	Wetrich	Whelan	Jenkins	Norman	Fullard
3/9	at UE	Martin	Adreon	Boe	Sosa	Wetrich	Whelan	Norman	Wallace	Fullard
3/10	at UE	Berst	Fullard	Boe	Sher	Wetrich	Whelan	Jenkins	Norman	Martin
3/16	CSUN	Martin	Judkins	Boe	Elion	Wetrich	Whelan	Norman	Whelan	Fullard
3/17	CSUN	Martin	Fullard	Boe	Elion	Wetrich	Whelan	Norman	Wallace	Farley
3/17	CSUN	Martin	Fullard	Boe	Sher	Wetrich	McCaffery		Norman	Wallace
3/19	Simpson	McCleary	Judkins	Sosa	Elion	Sher	Farley	Norman	McCaffery	
3/20	Chicago St.	,	Fullard	Boe	Elion	Wetrich	Whelan	Jenkins	Norman	Wallace
3/22	at Indiana		Adreon	Boe	Elion	Wetrich	Whelan	Jenkins	Norman	Fullard
3/23	at Indiana		Adreon	Boe	Elion	Wetrich	Wallace	Jenkins	Norman	Judkins
3/24	at Indiana		Fullard	Boe	Elion	Wetrich	Wallace	Jenkins	Norman	Whelan
3/26	Bradley	Martin	Fullard	Boe	Sosa	Sher	Norman	Jenkins	McCaffery	
3/29	Illinois	Martin	Fullard	Boe	Elion	Wetrich	Norman	Jenkins	McCaffery	
3/30	Illinois	Martin	Fullard	Boe	Sher	Wetrich	McCaffery		Norman	Whelan
3/31	Illinois	Martin	Adreon	Boe	Elion	Wetrich	Wallace	Norman	McCaffery	
4/2	Clarke	McCleary	McCaffery		Elion	Wetrich	Whelan	Norman	Wallace	Martin
4/3	Illinois St.	,	Judkins	Boe	Elion	Sosa	Whelan	Norman	McCaffery	
4/5	Rutgers	Martin	Fullard	Boe	Sosa	Wetrich	Whelan	Norman	McCaffery	,
4/6	Rutgers	Martin	Adreon	Boe	Sosa	Wetrich	Whelan	Norman	McCaffery	,
4/6	Rutgers	Martin	Adreon	Boe	Sosa	Wetrich	Whelan	Norman	McCaffery	
4/10	at Bradley		Fullard	Boe	Sosa	Wetrich	Whelan	Norman	McCaffery	
4/12	at Purdue		Fullard	Boe	Sosa	Wetrich	Whelan	Jenkins	Norman	Farley
4/13	at Purdue		Fullard	Boe	Sher	Wetrich	Whelan	Norman	Wallace	McCaffery
4/13	at Purdue		Fullard	Boe	Sosa	Wetrich	Whelan	Norman	McCaffery	,
4/16	N. Illinois		Fullard	Sher	Sosa	Wetrich	Whelan	Norman	Farley	Martin
4/19	Nebraska	,	Fullard	Boe	Sosa	Wetrich	Whelan	Norman	McCaffery	
4/20	Nebraska		Fullard	Boe	Sosa	Wetrich	Whelan	Norman	Farley	Padgett
4/21	Nebraska		Fullard	Boe	Sosa	Wetrich	Whelan	Norman	McCaffery	,
4/23	Milwaukee		Adreon	Fullard	Sher	Wetrich	Whelan	Norman	McCaffery	
4/26	at Ohio St.		Fullard	Boe	Sher	Wetrich	Whelan	Norman	McCaffery	
4/27	at Ohio St.		Fullard	Boe	Sher	Wetrich	Whelan		Farley	
4/28	at Oho St.		Fullard	Boe	Sosa	Sher	Whelan	Norman Jenkins	Norman	Padgett Farley
5/1	W. Illinois		Fullard	Sher	Elion	Wetrich	Whelan	Norman	McCaffery	,
5/1 5/3		Martin	Fullard		Sosa		Whelan		,	,
	UC Irvine UC Irvine	Martin	Adreon	Sher Fullard	Sher	Wetrich	Whelan	Norman Jenkins	McCaffery Norman	
5/4 5/5	UC Irvine	Martin	Fullard	Sher	Sosa	Wetrich Wetrich	Whelan		Adreon	Padgett
5/10			Adreon	Fullard	Sher	Wetrich	Whelan	Norman Norman		Padgett Padgett
	Michigan St.								McCaffery	
5/11	Michigan St.		Adreon	Fullard	Elion	Sher	Whelan	Norman	Farley	Padgett
5/12	Michigan St.	IVIdI LIII	Fulllard	Boe	Sher	Wetrich	Whelan	Norman	Adreon	Padgett

PINCH-HITTING BREAKDOWN

Player	Avg.	AB-H-RBI	2B-3B-HR	BB-HBP-SO
Zeb Adreon	.500	8-4-0	1-1-0	1-0-3
Matt Berst	.000	4-0-0	0-0-0	0-0-1
Lorenzo Elion	.000	7-0-0	0-0-0	0-0-2
Luke Farley	.200	5-1-0	0-0-0	4-0-2
Grant Judkins	.400	10-4-5	1-0-0	3-0-2
Connor McCaffery	.333	3-1-1	0-0-0	1-0-2
Brett McCleary	.000	4-0-0	0-0-0	0-0-2
Tanner Padgett	.000	4-0-0	0-0-0	0-1-2
Brendan Sher	.000	2-0-0	0-0-0	1-0-0
Matthew Sosa	.000	1-0-0	0-0-0	0-0-0
Trenton Wallace	.714	7-5-6	1-0-0	1-0-1
Chris Whelan	.000	1-0-0	0-0-0	0-0-0

STARTING LINEUPS - BATTING ORDER

- 1. Boe (24), Whelan (24), Sher (1)
- 2. Fullard (23), Boe (14), Whelan (5), Norman (5), Wetrich (2)
- 3. Martin (30), Wetrich (12), Whelan (4), Fullard (2), Norman (1)
- 4. Fullard (14), Padgett (11), Martin (9), McCaffery (6), Adreon (3), Wallace (2), Farley (2), Wetrich
- 5. Norman (33), Martin (4), Adreon (4), Fullard (2), Wallace (2), Padgett (1), Wetrich (1), Elion (1), Whelan (1)
- 6. Wetrich (10), Whelan (6), Adreon (5), McCaffery (6), Farley (5), Sher (5), Norman (3), Padgett (2), Fullard (2), Wallace (2), Martin (1), Judkins (1)
- 7. Wetrich (9), McCaffery (7), Adreon (6), Norman (5), Sher (4), Whelan (3), Elion (3), Wallace (3), Sosa (2), Padgett (2), Martin (1), Fullard (1), Judkins (1), Berst (1)
 8. Elion (9), Wetrich (7), Sosa (6), Adreon (4), Martin (3), Sher (3), McCleary (3), Farley (3), McCaf-
- fery (2), Jenkins (2), Padgett (2), Norman (2), Boe (2), Wallace (1)
- 9. Jenkins (18), Sosa (12), Sher (6), Elion (4), Wallace (2), Wetrich (2), Adreon (2), Farley (1), Judkins (1), McCleary (1)

CAREER MULTI-HIT GAMES

Player	2016	2017	2018	2019	Total
Zeb Adron				8	8
Matt Berst			1		1
Mitchell Boe	2	12	10	8	32
Lorenzo Elion			7	2	9
Luke Farley	2		1	1	4
Izaya Fullard				12	12
Justin Jenkins			8	5	13
Grant Judkins		7			7
Austin Martin				17	17
Connor McCaffery				4	4
Brett McCleary			1	1	2
Ben Norman		18	3	10	21
Tanner Padgett				5	5
Brendan Sher				4	4
Matthew Sosa				3	3
Trenton Wallace				1	1
Tanner Wetrich			6	11	17
Chris Whelan		22	13	13	48

CAREER MULTI-RBI GAMES

Player	2016	2017	2018	2019	Total
Zeb Adron				6	6
Mitchell Boe		6	5	6	17
Lorenzo Elion			7	1	8
Luke Farley	3				3
Izaya Fullard				7	7
Justin Jenkins		1	5	1	7
Grant Judkins		4	1	2	7
Austin Martin				8	8
Brett McCleary			1		1
Ben Norman		7	3	6	16
Tanner Padgett				1	1
Matthew Sosa				3	3
Tanner Wetrich			3	4	7
Trenton Wallace				2	2
Chuis Whalan		_	2	4	12

HITTING/ON-BASE STREAKS

Player Zeb Adreon	Hitting 	Career 4	On-Base	Career 6
Matt Berst		1		1
Mitchell Boe	4	8	4	17
Lorenzo Elion		4		6
Luke Farley		3		7
Izaya Fullard	7	9	18	18
Justin Jenkins		5		8
Grant Judkins		6	1	15
Austin Martin	4	5	9	10
Connor McCaffery	1	4	1	8
Brett McCleary		3		4
Ben Norman	2	8	7	15
Tanner Padgett		5		5
Brendan Sher		4		7
Matthew Sosa		3		3
Trenton Wallace		3		4
Tanner Wetrich	4	11	4	12
Chris Whelan	7	7	7	21

Instagram: UIBaseball



Twitter: @UIBaseball



STARTING PITCHERS

Pitcher	Date	Opp.	Dec.	IP	Н	R	ER	ВВ	SO	NP	Score	Final
McDonald	2/15	vs. G. Mason	L	4.0	5	4	4	2	4	75	0-3	2-7
Dreyer	2/16	vs. Pittsburgh	W	5.1	2	0	0	4	10	92	7-0	10-1
Judkins	2/17	vs. Marshall	W	6.0	0	0	0	3	11	83	6-0	10-0
McDonald	2/22	at Hawaii	L	3.2	7	5	5	2	4	85	0-5	1-7
Dreyer	2/23	at Hawaii-1	ND	2.0	4	2	2	1	1	42	0-2	10-8
Baumann	2/23	at Hawaii-2	ND	4.0	3	2	2	7	3	80	4-2	6-4
Judkins	2/24	at Hawaii	ND	5.0	3	1	1	3	3	89	6-1	7-8
McDonald	3/1	at Okla. St1	ND	6.0	3	3	1	2	4	96	2-3	4-5
Baumann	3/1	at Okla. St2	ND	5.0	4	4	4	3	3	91	4-4	5-4
Judkins	3/2	at Okla. St.	ND	5.0	3	0	0	5	6	90	1-0	3-2
McDonald	3/9	at Evansville	W	6.0	5	1	1	3	5	84	17-1	18-7
Baumann	3/9	at Evansville	L	5.0	6	4	2	1	4	85	0-4	0-6
Judkins	3/10	at Evansville	L	5.2	8	3	3	2	5	95	1-3	1-3
McDonald	3/16	CSUN	L	5.0	6	4	4	3	4	88	3-4	5-8
Baumann	3/17	CSUN	ND	4.1	6	3	3	1	8	101	0-2	5-4
Judkins	3/17	CSUN	W	8.0	3	1	1	1	5	102	3-0	3-1
Nettleton	3/19	Simpson	ND	3.0	0	1	1	2	1	55	4-1	7-2
Wallace	3/20	Chicago St.	ND	4.0	4	3	3	1	6	74	2-3	5-4
McDonald	3/22	at Indiana	ND	7.0	6	2	2	1	11	108	0-2	2-3
Baumann	3/23	at Indiana	L	2.1	4	4	4	4	3	70	0-4	1-13
Judkins	3/24	at Indiana	Ĺ	6.0	5	4	2	2	4	103	1-4	1-7
Davitt	3/26	Bradley	ND	2.1	3	1	1	3	2	51	0-0	4-2
McDonald	3/29	Illinois	ND	6.0	8	4	4	3	5	95	3-4	8-4
Baumann	3/30	Illinois	W	6.0	5	1	1	3	4	92	2-1	2-1
Judkins	3/31	Illinois	W	7.0	6	1	1	1	5	100	3-1	3-1
Davitt	4/2	Clarke	ND	5.0	1	0	0	2	6	70	2-0	3-2
Wallace	4/3	Illinois State	L	2.2	5	3	3	2	4	49	1-3	6-11
McDonald	4/5	Rutgers	W	6.1	7	0	0	3	8	117	4-0	6-1
Baumann	4/6	Rutgers	W	6.1	8	3	3	1	5	104	6-0	9-5
Judkins	4/6	Rutgers	Ĺ	5.0	7	6	1	2	2	89	1-6	3-15
Wallace	4/10	at Bradley	ND	1.0	0	0	0	1	1	17	0-0	1-3
McDonald	4/12	at Purdue	W	6.0	4	1	1	3	1	95	7-1	10-4
Baumann	4/13	at Purdue	ND	5.0	8	4	4	1	1	89	4-4	5-9
Judkins	4/13	at Purdue	W	7.2	7	3	3	2	3	113	6-2	6-3
Davitt	4/16	N. Illinois	ND	3.1	7	5	4	0	4	67	2-5	8-6
McDonald	4/19	Nebraska	ND	6.0	6	2	2	2	4	108	2-2	3-2
Baumann	4/20	Nebraska	W	5.0	6	3	2	1	7	86	11-3	17-9
Judkins	4/21	Nebraska	Ľ	7.0	3	3	1	0	4	93	1-3	2-3
Davitt	4/23	Milwaukee	ND	2.0	5	3	3	1	3	49	2-3	5-4
McDonald	4/26	at Ohio State	W	8.0	6	2	2	1	8	110	2-1	4-2
Baumann	4/27	at Ohio State	ND	5.0	6	2	2	3	2	85	2-2	11-4
Judkins	4/28	at Ohio State	L	6.0	6	4	3	2	4	94	0-4	1-5
Nettleton	5/1	W. Illinois	ND	2.0	3	1	1	2	2	43	1-1	8-7
McDonald	5/3	UC Irvine	W	7.0	5	2	1	2	5	108	4-2	6-3
Baumann	5/4	UC Irvine	W	5.0	7	0	0	1	3	74	1-0	1-0
Judkins	5/5	UC Irvine	L	4.0	6	3	2	2	3	88	1-3	4-15
McDonald	5/10	Michigan St.	ND	5.0	7	3	3	1	7	89	4-3	7-5
Baumann	5/10	Michigan St.	L	3.1	5	4	4	2	3	61	0-4	4-9
Judkins	5/12	Michigan St.	ND	6.0	5	1	1	1	7	85	4-1	5-7
Judniii	3/ 12	midnigan Jt.	NU	0.0	,	'			,	03	7 1	<i>J</i> 1

STARTING PITCHER RECORDS

Pitcher	2019	Career
Cam Baumann	4-3	4-3
Duncan Davitt	0-0	0-0
Jack Dreyer	1-0	4-1
Grant Judkins	4-6	5-6
Cole McDonald	5-3	14-9
Clayton Nettleton	0-0	0-0
Shane Ritter		0-1
Trenton Wallace	0-1	1-1

STARTING PITCHER STATS

Pitcher	Starts	IP	W-L	R-ER	BB-K	ERA	B/AVG.
Cam Baumann	12	56.1	4-3	34-31	28-46	4.95	.297
Duncan Davitt	4	12.2	0-0	9-8	6-15	5.68	.327
Jack Dreyer	2	7.1	1-0	2-2	5-11	2.45	.207
Grant Judkins	13	78.1	4-6	30-19	26-62	2.18	.218
Cole McDonald	13	76.0	5-3	33-30	28-70	3.55	.258
Clayton Nettleton	2	5.0	0-0	2-2	4-3	3.60	.214
Trenton Wallace	3	7.2	0-1	6-6	4-11	7.04	.290
TOTALS	49	243.1	14-13	116-98	101-218	3.62	.258

RUN SUPPORT

		Starts	Total Runs	Avg.
Cam Bauman	n	12	75	6.3
	High: 17 vs. Nebraska, 4/20/ Low: 1, 2X, last vs. UC Irvine,			
Duncan Davi	tt	4	20	5.0
	High: 8 vs. Northern Illinois, Low: 3 vs. Clarke University,			
Jack Dreyer		2	20	10.0
	High: 10, 2X, last at Hawaii, 2 Low: 10, 2X, last at Hawaii, 2			
Grant Judkin	s	13	49	3.8
	High: 10 vs. Marshall, 2/16/1 Low: 1, 3X, last at Ohio State			
Cole McDona	ld	13	76	5.8
	High: 10 at Purdue, 4/12/19 Low: 1, 2X, last at Evansville,	3/9/19		
Clayton Nett	eton	2	15	7.5
	High: 8 vs. Western Illinois, 5 Low: 7 vs. Simpson, 3/19/19	7/1/19		
Trenton Wall	ace	3	12	4.0

High: 6 vs. Illinois State, 4/3/19 **Low:** 1 vs. Bradley, 4/10/19



123

BULLPEN STATISTICS

Pitcher	W-L-S	App.	ERA	IP	Н	R	ER	BB	K	B/Avg.
Cam Baumann	0-0-0	1	0.00	1.0	0	0	0	0	1	.000
Duncan Davitt	2-1-0	11	6.41	19.2	19	19	14	16	25	.247
Jason Foster	1-0-1	21	6.00	24.0	20	16	16	13	19	.225
Trace Hoffman	5-2-2	27	5.88	33.2	31	23	22	6	26	.248
Drew Irvine	1-0-0	14	7.04	15.1	18	14	12	8	4	.321
Adam Ketelsen	1-0-0	12	2.70	13.1	10	6	4	8	15	.208
Hunter Lee	0-1-0	2	3.86	2.1	4	1	1	1	1	.400
Grant Leonard	2-1-13	24	1.82	29.2	29	6	6	9	30	.250
Derek Lieurance	0-0-0	2	99.00	0.0	2	3	2	2	0	1.000
Clayton Nettleton	0-0-0	6	2.35	7.2	4	2	2	5	9	.160
Ben Probst	0-0-0	2	6.00	3.0	1	2	2	2	2	.091
Shane Ritter	1-0-0	13	3.38	8.0	3	3	3	10	6	.130
Kyle Shimp	2-1-0	20	7.04	15.1	14	13	12	17	23	.237
Trenton Wallace	1-0-1	10	6.48	16.2	18	14	12	11	18	.281
TOTALS	16-6-17		5.17	191.2	182	130	110	108	179	.252

BULLPEN STATISTICS

Opponent	Date	W-L-S	Pitchers	Inn.	Н	R-ER	BB-SO
v. George Maso	n 2/15	0-0-0	Leonard, Shimp, Hoffman, Lieurance, Irvine	5.0	1	3-3	6-6
v. Pittsburgh	2/16	0-0-0	Hoffman, Probst, Ritter	3.2	1	1-1	4-4
v. Marshall	2/17	0-0-0	Baumann, Davitt, Foster	3.0	1	0-0	0-5
at Hawaii	2/22	0-0-0	Leonard, Ketelsen, Lee, Nettleton	4.1	7	0-0	1-4
at Hawaii	2/23	1-0-1	Davitt, Hoffman, Shimp, Foster	7.0	5	6-4	3-4
at Hawaii	2/23	1-0-1	Irvine, Probst, Hoffman, Shimp, Foster, Leonard	5.0	2	2-2	1-1
at Hawaii	2/24	0-1-0	Wallace, Ketelsen, Foster, Ritter, Shimp, Hoffman, Lee	4.2	6	7-7	8-3
at Oklahoma State	3/1	0-1-0	Foster, Hoffman	2.2	3	2-2	2-5
at Oklahoma State	3/1	1-0-1	Davitt, Leonard	4.0	2	0-0	2-6
at Oklahoma State	3/2	1-0-1	Shimp, Wallace, Foster, Ritter, Hoffman, Leonard	4.0	1	2-1	4-7
at Evansville	3/9	0-0-0	Nettleton, McLaughlin	3.0	6	6-2	0-2
at Evansville	3/9	0-0-0	Davitt	3.0	3	2-2	3-1
at Evansville	3/10	0-0-0	Shimp, Hoffman	2.1	1	0-0	0-2
CSUN	3/16	0-0-0	Shimp, Foster, Irvine, Hoffman	4.0	5	4-4	4-5
CSUN	3/17	1-0-0	Davitt, Leonard	4.2	2	1-0	3-4
CSUN	3/17	0-0-1	Leonard	1.0	1	0-0	0-0
Simpson	3/19	1-0-0	Ketelsen, Hoffman, Ritter, Shimp, Irvine	6.0	1	1-1	5-5
Chicago State	3/20	1-0-0	Davitt, Foster, Shimp	5.0	3	1-1	2-3
at Indiana	3/22	0-1-0	Irvine, Leonard	1.2	2	1-1	1-1
at Indiana	3/23	0-0-0	Shimp, Foster, Irvine, Ketelsen	5.2	9	9-9	3-7
at Indiana	3/24	0-0-0	Hoffman, Leonard	2.0	4	3-3	2-5
Bradley	3/26	1-0-1	Hoffman, Wallace, Leonard	6.2	5	1-0	2-9
Illinois	3/29	1-0-0	Hoffman, Irvine, Leonard	3.0	3	0-0	1-2
Illinois	3/30	0-0-1	Wallace	3.0	1	0-0	1-4
Illinois	3/31	0-0-1	Hoffman, Leonard	2.0	3	0-0	1-0
Clarke	4/2	1-0-0	Ritter, Nettleton, Ketelsen, Foster	4.0	3	2-2	2-3
Illinois State	4/3	0-0-0	Irvine, Ketelsen, Ritter, Foster, Lieurance, McLaughlin	6.1	11	8-5	3-1
Rutgers	4/5	0-0-1	Hoffman	2.2	2	1-1	0-4
Rutgers	4/6	0-0-1	Foster, Leonard	2.2	4	2-2	1-2
Rutgers	4/6	0-0-0	Davitt, Shimp, Irvine, Nettleton, Ritter	4.0	8	9-7	5-6
at Bradley	4/10	0-1-0	Nettleton, Ketelsen, Foster, Shimp, Davitt, Hoffman, Leonard		7	3-3	5-8
at Purdue	4/12	0-0-0	Wallace, Irvine	3.0	4	3-1	3-4
at Purdue	4/12	0-1-0	Davitt, Hoffman, Ritter	3.0	5	5-5	4-2
at Purdue	4/13	0-0-1	Leonard	1.1	0	0-0	0-3
Northern Illinois	4/16	1-0-1	Ketelsen, Ritter, Shimp, Foster, Hoffman, Leonard	5.2	6	1-1	0-8
Nebraska	4/19	1-0-0	Shimp, Hoffman	3.0	0	0-0	1-5
Nebraska	4/20	0-0-0	Wallace, Foster, Ritter, Irvine, Shimp	4.0	6	6-5	5-2
Nebraska	4/21	0-0-0	Hoffman, Leonard	2.0	1	0-0	0-3
Milwaukee	4/23	1-0-0	Wallace, Foster, Nettleton, Shimp, Leonard, Hoffman, Ketelsen, Irvine, Ritter	10.0	7	1-0	2-8
at Ohio State	4/26	0-0-1	Leonard	1.0	1	0-0	0-0
at Ohio State	4/27	1-0-0	Foster, Shimp, Hoffman, Ketelsen	4.0	3	2-2	3-3
at Ohio State	4/28	0-0-0	Shimp, Leonard	2.0	2	1-1	0-1
W. Illinois	5/1	1-0-1	Wallace, Foster, Davitt, Shimp, Hoffman, Leonard	7.0	6	6-6	0-1 4-8
		0-0-1	Hoffman	2.0	2		0-1
UC Irvine UC Irvine	5/3 5/4	0-0-1		4.0	0	1-1 0-0	0-1 0-4
UC Irvine UC Irvine			Foster, Leonard Davitt, Ritter, Hoffman, Foster, Ketelsen, Irvine, Wallace		11	12-12	0-4 1-1
	5/5	0-0-0		5.0			
Michigan State	5/10	1-0-1	Ketelsen, Hoffman, Leonard	4.0	4	2-1	0-1
Michigan State	5/11	0-0-0	Foster, Wallace, Shimp, Ritter, Irvine	5.2	5	5-5	5-3
Michigan State	5/12	0-1-0	Hoffman, Leonard	3.0	6	6-6	2-1

SAVE OPPORTUNITIES

Pitcher	2019	Career
Jason Foster	1/1	1/1
Trace Hoffman	2/4	2/4
Grant Leonard	13/13	14/15
Shane Ritter		5/5
Kyle Shimp	0/1	1/2
Trenton Wallace	1/1	1/1

INHERITED RUNNERS

Pitcher	2019	Career
Cam Baumann	0/0	13/2
Duncan Davitt	1/1	1/1
Jack Dreyer		2/2
Jason Foster	18/3	18/3
Trace Hoffman	30/9	30/9
Drew Irvine	11/4	11/4
Grant Judkins		13/5
Adam Ketelsen	8/4	8/4
Hunter Lee	1/0	1/0
Grant Leonard	24/12	57/30
Derek Lieurance	0/0	8/3
Cole McDonald		0/0
Jake McLaughlin	1/1	1/1
Clayton Nettleton	0/0	0/0
Ben Probst	0/0	7/1
Shane Ritter	13/4	36/18
Kyle Shimp	8/2	21/4
Trenton Wallace	4/0	12/1







2019 IOWA BASEBALL OVERALL STATISTICS

Record: 30-19 Home: 19-7 Away: 9-11 Neutral: 2-1 B1G: 12-9

Player	avg	qp-qs	ab	r	h	2b	3b	hr	rbi	tb	slg%	bb	hp	so	qdp	ob%	sf	sh	sb-att	ро	а	e	fld%
34 Martin, Austin	.311	49-48	180	28	56	10	2	2	30	76	.422	19	4	26	3	.383		1	3-5	332	36	3	
20 Fullard, Izaya	.310	46-44	174	32	54	7	0	5	29	76	.437	21	2	23	4	.385	3	2	5-5	284	35	5	.985
28 Whelan, Chris	.301	45-43	153	31	46	12	0	1	18	61	.399	33	12	27	5	.455	2	1	3-6	65	4	3	.958
4 Boe, Mitchell	.268	42-40	153	27	41	7	2	1	18	55	.359	28	4	23	2	.392	1	4	7-9	58	106	4	.976
16 Wetrich, Tanner	.255	46-44	157	30	40	7	2	5	19	66	.420	20	6	45	1	.361	0	5	8-11	63	119	12	.938
9 Norman, Ben	.242	49-49	186	29	45	11	0	6	32	74	.398	20	5	39	2	.329	2	1	11-13	97	2	2	.980
5 Adreon, Zeb	.301	40-24	103	18	31	10	1	2	23	49	.476	10	3	37	0	.379	0	0	0-1	148	2	2	.987
2 Sher, Brendan	.286	27-19	70	10	20	4	1	1	4	29	.414	9	0	17	1	.363	1	1	2-2	17	50	4	.944
22 Padgett, Tanner	.286	23-18	63	2	18	5	0	0	7	23	.365	2	2	15	0	.328	0	0	0-0	0	0	0	.000
32 McCleary, Brett	.276	20-4	29	3	8	0	0	0	1	8	.276	2	0	6	2	.323	0	0	0-0	62	0	2	.969
30 McCaffery, Connor	.247	28-21	77	5	19	3	0	1	5	25	.325	8	1	24	1	.326	0	0	3-4	36	1	3	.925
6 Jenkins, Justin	.243	41-20	70	10	17	0	0	1	6	20	.286	13	1	21	0	.369	0	3	6-7	46	1	0	1.000
8 Farley, Luke	.233	22-12	43	4	10	1	0	0	3	11	.256	8	3	14	0	.389	0	0	0-0	5	0	0	1.000
38 Wallace, Trenton	.224	26-13	49	3	11	3	0	0	9	14	.286	8	1	7	2	.345	0	0	0-0	17	6	1	.958
31 Sosa, Matthew	.224	34-20	67	12	15	2	1	1	14	22	.328	4	3	18	0	.293	1	4	4-4	15	46	9	.871
7 Judkins, Grant	.200	18-4	20	1	4	1	0	0	6	5	.250	5	0	6	1	.346	1	0	0-0	30	18	2	.960
1 Elion, Lorenzo	.156	29-17	64	10	10	1	1	0	7	13	.203	3	0	14	2	.194	0	1	0-0	14	28	3	.933
13 Berst, Matt	.100	9-1	10	3	1	1	0	0	0	2	.200	1	0	3	0	.182	0	0	2-3	8	1	0	1.000
Totals	.267	49	1668	258	446	85	10	26	231	629	.377	214	47	365	26	.364	14	23	54-70	1305	507	60	.968
Opponents	.255	49	1651	246	421	95	19	25	223	629	.381	209	45	397	29	.351	16	34	38-49	1284	467	62	.966

LOB - Team (424), Opp (405). DPs turned - Team (42), Opp (33). CI - Team (1), Martin 1. IBB - Team (4), B. Norman 2, Whelan 1, Martin 1, Opp (7). Picked off - Boe 4, Sosa 2, Elion 1, B. Norman 1.

(All games Sorted by Earned run avg)

Player	era	w-l	app gs	сg	sho	sv	ip	h	r	er	bb	so	2b	3b	hr l	b/avg	wp	hp	bk s	sfa s	sha
7 Judkins, Grant	2.18	4-6	13 13	0	0/1	0	78.1	62	30	19	26	62	13	3	6	.218	4	2	0	2	5
11 McDonald, Cole	3.55	5-3	13 13	0	0/0	0	76.0	75	33	30	28	70	22	3	2	.258	7	4	0	1	3
35 Baumann, Cam	4.87	4-3	13 12	0	0/2	0	57.1	68	34	31	28	47	13	2	5	.293	3	8	4	1	8
43 Leonard, Grant	1.82	2-1	24 0	0	0/1	13	29.2	29	6	6	9	30	6	1	0	.250	2	1	0	2	1
33 Dreyer, Jack	2.45	1-0	2 2	0	0/0	0	7.1	6	2	2	5	11	1	0	0	.207	1	0	0	0	0
26 Ketelsen, Adam	2.70	1-0	12 0	0	0/0	0	13.1	10	6	4	8	15	4	0	1	.208	1	2	0	1	2
17 Nettleton, Clayton	2.84	0-0	8 2	0	0/0	0	12.2	7	4	4	9	12	1	1	0	.179	5	3	1	1	1
18 Ritter, Shane	3.38	1-0	13 0	0	0/0	0	8.0	3	3	3	10	6	0	0	1	.130	1	3	0	1	0
24 Lee, Hunter	3.86	0-1	2 0	0	0/0	0	2.1	4	1	1	1	1	0	0	0	.400	1	0	0	0	0
42 Hoffman, Trace	5.88	5-2	27 0	0	0/0	2	33.2	31	23	22	6	26	7	1	1	.248	2	8	0	2	1
27 Foster, Jason	6.00	1-0	21 0	0	0/2	1	24.0	20	16	16	13	19	5	0	2	.225	2	4	0	2	2
19 Probst, Ben	6.00	0-0	2 0	0	0/0	0	3.0	1	2	2	2	2	0	0	1	.091	0	1	0	0	0
44 Davitt, Duncan	6.12	2-1	15 4	0	0/1	0	32.1	35	28	22	22	40	10	2	1	.278	7	4	1	0	3
38 Wallace, Trenton	6.66	1-1	13 3	0	0/0	1	24.1	27	20	18	15	29	6	2	2	.284	4	1	1	0	3
12 Irvine, Drew	7.04	1-0	14 0	0	0/0	0	15.1	18	14	12	8	4	1	1	2	.321	3	2	0	3	3
45 Shimp, Kyle	7.04	2-1	20 0	0	0/0	0	15.1	14	13	12	17	23	4	2	1	.237	6	1	0	0	1
36 McLaughlin, Jake	9.00	0-0	2 0	0	0/0	0	2.0	9	8	2	0	0	1	1	0	.600	0	1	0	0	0
10 Lieurance, Derek	99.00	0-0	2 0	0	0/0	0	0.0	2	3	2	2	0	1	0	0	1.000	0	0	0	0	1
Totals	4.30	30-19	49 49	0	2/2	17	435.0	421	246	208	209	397	95	19	25	.255	49	45	7	16	34
Opponents	4.63	19-30	49 49	1	1/1	10	428.0	446	258	220	214	365	85	10	26	.267	35	47	4	14	23

PB - Team (12), Martin 8, McCleary 3, Berst 1, Opp (9). Pickoffs - Team (5), Judkins 4, Nettleton 1, Opp (7). SBA/ATT - Martin (31-40), McDonald (8-12), Baumann (9-9), Judkins (6-8), Davitt (4-6), McCleary (6-6), Leonard (3-3), Hoffman (1-2), Nettleton (1-2), Berst (1-2), Irvine (1-1), Dreyer (1-1), Ketelsen (0-1), Wallace (1-1), Shimp (1-1), McLaughlin (1-1), Foster (1-1).

25

133

2019 IOWA BASEBALL OVERALL STATISTICS - BIG TEN ONLY

Record: 12-9 Home: 8-4 Away: 4-5 B1G: 12-9

Player	avg	gp-gs	ab	r	h	2b	3b	hr	rbi	tb	slg%	bb	hp	so	gdp	ob%	sf	sh	sb-att	ро	а	е	fld%
20 Fullard, Izaya	.316	19-19	76	11	24	3	0	2	12	33	.434	8	1	13	2	.384	1	0	1-1	134	12	0	1.000
28 Whelan, Chris	.296	21-20	71	16	21	4	0	0	7	25	.352	15	5	11	3	.446	1	1	2-5	31	2	0	1.000
4 Boe, Mitchell	.286	19-19	70	15	20	3	1	0	8	25	.357	11	3	11	0	.400	1	2	2-3	25	50	2	.974
34 Martin, Austin	.269	21-21	78	13	21	4	2	0	15	29	.372	11	2	13	1	.366	2	0	0-0	146	22	1	.994
16 Wetrich, Tanner	.238	20-19	63	11	15	3	0	2	8	24	.381	9	3	18	1	.360	0	2	3-4	32	54	3	.966
9 Norman, Ben	.195	21-21	77	16	15	5	0	3	14	29	.377	8	3	19	1	.289	2	0	3-3	47	1	2	.960
32 McCleary, Brett	.500	4-0	4	0	2	0	0	0	0	2	.500	0	0	1	0	.500	0	0	0-0	9	0	0	1.000
6 Jenkins, Justin	.333	18-7	27	5	9	0	0	0	2	9	.333	3	0	7	0	.400	0	2	2-3	18	0	0	1.000
5 Adreon, Zeb	.318	18-11	44	9	14	7	0	2	14	27	.614	5	0	14	0	.388	0	0	0-0	64	0	1	.985
38 Wallace, Trenton	.313	10-4	16	1	5	1	0	0	2	6	.375	4	1	2	1	.476	0	0	0-0	11	0	0	1.000
7 Judkins, Grant	.286	5-1	7	0	2	0	0	0	2	2	.286	0	0	3	1	.286	0	0	0-0	6	11	2	.895
30 McCaffery, Connor	.262	15-12	42	5	11	1	0	1	3	15	.357	4	0	12	1	.326	0	0	0-1	13	0	2	.867
8 Farley, Luke	.261	11-7	23	1	6	1	0	0	2	7	.304	5	1	6	0	.414	0	0	0-0	1	0	0	1.000
31 Sosa, Matthew	.258	13-9	31	4	8	1	0	0	6	9	.290	1	0	6	0	.281	0	3	2-2	8	23	3	.912
2 Sher, Brendan	.161	14-8	31	2	5	1	0	1	2	9	.290	3	0	9	1	.235	0	1	1-1	4	22	2	.929
22 Padgett, Tanner	.118	8-5	17	0	2	1	0	0	1	3	.176	0	1	4	0	.167	0	0	0-0	0	0	0	.000
1 Elion, Lorenzo	.053	9-6	19	1	1	0	0	0	2	1	.053	1	0	7	1	.100	0	0	0-0	2	6	1	.889
13 Berst, Matt	.000	1-0	1	0	0	0	0	0	0	0	.000	0	0	0	0	.000	0	0	0-0	0	0	0	.000
Totals	.260	21	697	110	181	35	3	11	100	255	.366	88	20	156	13	.356	7	11	16-23	554	220	23	.971
Opponents	.273	21	726	112	198	35	9	15	102	296	.408	77	11	157	13	.349	5	11	15-19	545	188	31	.959

LOB - Team (168), Opp (164). DPs turned - Team (18), Opp (16). IBB - Team (3), Whelan 1, Martin 1, B. Norman 1, Opp (3). Picked off - Sosa 1, Boe 1, Elion 1.

(B1G games only Sorted by Earned run avg)

Player	era	w-l	app gs	cg	sho	sv	ip	h	r	er	bb	so	2b	3b	hr l	b/avg	wp	hp	bk s	sfa :	sha_
7 Judkins, Grant	2.42	2-4	7 7	0	0/0	0	44.2	39	22	12	10	29	7	3	5	.234	2	0	0	2	2
11 McDonald, Cole	2.84	3-0	7 7	0	0/0	0	44.1	44	14	14	14	44	11	1	1	.256	5	1	0	0	0
35 Baumann, Cam	5.45	3-2	7 7	0	0/0	0	33.0	42	21	20	15	25	6	1	5	.311	1	4	2	0	5
26.16.1	0.00		2 0	_	0 (0	ام	4.0	_	_	•	•	ار.	_	•	_	400	_	_	_	_	_
26 Ketelsen, Adam	0.00	1-0	3 0	0	0/0	0	4.0	3	1	0	0	/	2	0	0	.188	0	U	0	0	U
43 Leonard, Grant	1.23	1-1	11 0	0	0/0	5	14.2	14	2	2	4	13	3	1	0	.237	1	0	0	0	0
18 Ritter, Shane	3.38	0-0	4 0	0	0/0	0	2.2	2	1	1	3	2	0	0	0	.222	1	0	0	0	0
38 Wallace, Trenton	4.91	0-0	4 0	0	0/0	1	7.1	8	5	4	5	9	1	0	0	.267	0	0	1	0	0
42 Hoffman, Trace	8.78	1-1	10 0	0	0/0	1	13.1	15	13	13	4	11	1	0	1	.288	0	3	0	0	1
12 Irvine, Drew	10.29	0-0	7 0	0	0/0	0	7.0	11	10	8	4	2	0	1	2	.393	2	1	0	3	1
45 Shimp, Kyle	10.80	1-0	7 0	0	0/0	0	5.0	8	7	6	6	7	1	1	1	.364	2	0	0	0	0
44 Davitt, Duncan	10.80	0-1	2 0	0	0/0	0	3.1	4	6	4	4	5	1	1	0	.308	2	0	0	0	1
17 Nettleton, Clayton	13.50	0-0	1 0	0	0/0	0	0.2	1	1	1	3	1	0	0	0	.333	0	0	0	0	0
27 Foster, Jason	17.36	0-0	5 0	0	0/0	0	4.2	7	9	9	5	2	2	0	0	.350	1	2	0	0	1
Totals	4.58	12-9	21 21	0	0/0	7	184.2	198	112	94	77	157	35	9	15	.273	17	11	3	5	11
Opponents	4.41	9-12	21 21	0	0/0	5	181.2	181	110	89	88	156	35	3	11	.260	18	20	2	7	11

PB - Team (3), Martin 3, Opp (3). Pickoffs - Team (1), Judkins 1, Opp (3). SBA/ATT - Martin (15-19), McDonald (4-7), Baumann (4-4), Hoffman (1-2), Leonard (2-2), Judkins (2-2), Shimp (1-1), Irvine (1-1).

Twitter: @UIBaseball Instagram: UIBaseball

Score by innings IOWA Opponents	1 2 3 19 25 37 20 23 32		7 8 9 EX Total 32 37 19 2 258 44 23 30 2 246	
Confe Non-Confe Home of Away of Neutr Day of Night of vs Left of vs Right of 1-Run of 2-Run of Extra ii	overall 30-19 erence 12-9 erence 18-10 games 19-19 games 19-19 games 11-4 games 11-4 games 10-4 games 8-3 games 8-3 games 8-9 games 8-9 games 8-9 games 8-9 games 8-9 games 1-1 games 10-4 games 7-0 games 11-7 games 10-7 games 10-7 games 10-7 games 11-7 g	9 0 7 1 1 1 5 4 8 1 4 3 9 1 1 Oppo	After 6 leading 19-3 trailing 5-16 tied 6-0 After 7 leading 20-1 trailing 2-18 tied 8-0 After 8 leading 25-2 trailing 2-17 tied 3-0 Hit 0 home runs 15-13 1 home run 11-6 2+ home runs 4-0 ponent 0 home runs 22-9 1 home run 6-7 2+ HRs 2-3 Made 0 errors 9-4 1 error 15-7 2+ errors 6-8 Opp. made 0 errors 12-7	
Scored in 1st Opp. scored Score Opp. score Record when team score	9 runs 5-9 - runs 0-4 inning 10-2 in 1st 7-6 es first 17-3 es first 13-16	9 4 2 5 0 3	1 error 9-4 2+ errors 9-8 Out-hit opponent 20-4 Out-hit by opponent 6-14 Hits are tied 4-1	
Record when opponent	-3 5-1 2- t scores: 2 3 4 -0 2-4 8-	5 6	5 7 8 9 10+	
Record when leading a Inn. 1 2 W-L 7-2 13-0 17 Record when trailing a Inn. 1 2	after: 3 4 5 7-3 18-2 19	5 6 7 -2 19-3 20-: 5 6 7	DEFICITS OVERCOME (15-6) Trailed 2-0 through 1, 7-3 through 3 at Hawaii (2/23) W, 10 Trailed 2-0 through 2 at Hawaii (2/23) W, 6-1 Trailed 1-0 through 1 at Hawaii (2/24) W, 6-1 Trailed 2-0 through 2, 3-2 through 7 at Oklahoma State (3/1) U, 4-5 Trailed 1-0 through 1, 4-2 through 3 at Oklahoma State (3/1) W, 5-1 Trailed 2-1 through 7 at Oklahoma State (3/2) W, 3-1	-4 8 5 -4 -2
Record when tied afte Inn. 1 2 W-L 18-11 11-10 5 Current losing streak: 2 Longest winning streak: Longest losing streak: 3 Home attendance: 223	r: 3 4 5 -4 5-2 6- 5 54 (24 dates a	5 6 7 2 6-0 8-0 avg = 931)	Trailed 2-0 through 1, 4-3 through 5 vs. CSUN (3/16)	8 -4 -4 3 -2 -5 9 -3 -6 -2 7-9
Away attendance: 2290 Total attendance: 45267	03 (20 dates a 7 (44 dates av	avg = 1145) /g = 1028)	Trailed 2-1 through 4 at Ohio State (4/27)	1-4





2019 IOWA BASEBALL HITTING STATS

Date	Opponent	ab	r	h	rbi	2b	3b	hr	tb	bb	ibb	sb	cs	hbp	sac	sf	gdp	k	ро	а	е	lob	avg
Feb 15	vs George Mason	32	2	8	2	2	0	1	13	2	0	0	0	0	0	0	1	5	24	5	3	5	.250
Feb 16	vs Pittsburgh	36	10	11	10	3	0	1	17	9	0	3	0	3	0	1	1	4	27	6	1	12	.279
Feb 17	vs Marshall	38	10	11	7	5	1	1	21	14	0	1	0	1	0	0	0	11	27	7	1	16	.283
Feb 22	at Hawai'i	30	1	4	0	0	0	0	4	8	0	3	0	3	0	0	2	10	24	7	1	13	.250
Feb 23	at Hawai'i	39	10	14	9	3	0	0	17	5	0	4	1	0	1	0	1	9	27	7	1	8	.274
Feb 23	at Hawai'i	34	6	7	6	0	0	1	10	5	0	2	1	0	0	0	0	11	27	17	1	6	.263
Feb 24	at Hawai'i	40	7	10	7	2	0	1	15	6	0	4	1	0	0	0	0	10	29	10	1	9	.261
Mar 01	at Oklahoma State	38	4	12	4	1	0	0	13	3	0	0	0	0	0	0	1	8	26	13	1	10	.268
Mar 01	at Oklahoma State	34	5	9	5	1	0	1	13	5	0	0	1	0	2	0	0	14	27	13	0	9	.268
Mar 02	at Oklahoma State	30	3	4	2	1	1	0	7	3	0	0	0	0	1	1	0	4	27	4	2	5	.256
Mar 09	at Evansville	47	18	19	17	7	0	3	35	7	0	3	0	1	1	0	1	6	27	12	1	11	.274
Mar 10	at Evansville	31	0	3	0	0	0	0	3	1	0	0	0	2	1	0	0	10	24	7	4	8	.261
Mar 10	at Evansville	33	1	8	1	1	0	0	9	6	0	0	0	1	2	0	0	6	24	11	0	14	.260
Mar 16	CAL STATE NORTHRID	38	5	10	5	1	0	0	11	5	0	0	0	1	0	0	1	8	27	20	0	12	.260
Mar 17	CAL STATE NORTHRID	36	5	10	5	1	1	1	16	4	0	4	0	2	0	0	1	11	27	8	3	11	.261
Mar 17	CAL STATE NORTHRID	32	3	9	2	2	0	0	11	2	0	0	1	1	0	0	0	6	27	12	1	8	.262
Mar 19	SIMPSON COLLEGE	29	7	9	7	3	1	0	14	8	0	1	0	1	0	1	1	3	27	10	0	8	.265
Mar 20	CHICAGO STATE	35	5	12	4	1	0	0	13	4	0	3	0	0	2	0	1	6	27	10	0	11	.269
*Mar 22	at Indiana	30	2	7	1	0	0	0	7	1	0	0	1	1	0	1	1	11	26	8	0	4	.267
*Mar 23	at Indiana	32	1	5	1	0	0	1	8	0	0	0	0	0	0	0	0	14	24	4	0	4	.262
*Mar 24	at Indiana	34	1	9	1	1	0	0	10	4	0	0	1	1	0	0	2	9	24	6	3	11	.262
Mar 26	BRADLEY	31	4	7	0	3	0	0	10	4	0	1	1	1	0	0	0	9	27	11	1	8	.261
*Mar 29	ILLINOIS	37	8	13	8	2	0	0	15	8	2	0	0	1	0	0	0	4	27	15	1	14	.265
*Mar 30	ILLINOIS	28	2	5	2	0	0	0	5	4	0	3	0	3	1	0	0	11	27	11	1	10	.262
*Mar 31	ILLINOIS	27	3	4	2	1	1	0	7	8	0	0	1	1	0	0	0	9	27	9	1	9	.259
Apr 02	CLARKE UNIVERSITY	31	3	10	3	0	1	0	12	4	0	2	0	2	0	1	0	4	27	6	0	11	.261
Apr 03	ILLINOIS STATE	37	6	10	6	2	0	1	15	2	0	0	0	2	0	0	0	8	27	12	4	8	.261
*Apr 05	RUTGERS	29	6	7	6	2	0	1	12	4	0	2	0	1	0	0	2	6	27	10	1	4	.261
*Apr 06	RUTGERS	34	9	12	9	5	0	1	20	3	0	1	0	1	0	1	0	3	27	12	0	6	.264
*Apr 06	RUTGERS	34	3	7	3	0	0	0	7	6	0	1	0	0	0	1	0	12	27	12	4	11	.262
Apr 10	at Bradley	30	1	4	0	1	0	0	5	2	0	0	0	0	1	0	1	9	24	6	2	5	.258
*Apr 12	at Purdue	31	10	9	8	2	0	0	11	9	1	0	2	1	3	2	1	4	27	11	0	9	.259
*Apr 13	at Purdue	29	5	6	3	1	0	1	10	8	0	2	0	2	1	0	3	7	24	15	1	8	.258
*Apr 13	at Purdue	35	6	10	6	2	0	1	15	2	0	0	1	1	0	0	0	6	27	12	0	5	.259
Apr 16	NORTHERN ILLINOIS	35	8	14	7	1	1	1	20	2	0	0	1	2	0	1	0	5	27	9	3	8	.263
*Apr 19	NEBRASKA	35	3	10	3	2	0	0	12	0	0	1	0	0	1	0	0	7	27	10	2	7	.263
*Apr 20	NEBRASKA	42	17	17	16	3	1	2	28	5	0	0	0	2	1	0	0	7	27	10	2	9	.268
*Apr 21	NEBRASKA	31	2	5	2	0	0	1	8	3	0	0	0	1	1	0	1	3	27	12	2	7	.266
Apr 23	MILWAUKEE	47	5	13	5	3	0	1	19	4	0	3	0	0	0	0	0	9	36	15	2	12	.266
*Apr 26	at Ohio State	31	4	6	4	1	0	2	13	4	0	1	0	0	0	1	0	10	27	9	0	5	.264
*Apr 27	at Ohio State	42	11	16	11	4	0	0	20	5	0	4	0	1	2	0	0	9	27	11	0	12	.268
*Apr 28	at Ohio State	32	1	6	1	2	0	0	8	7	0	0	0	0	0	0	0	8	24	8	1	11	.266
May 01	WESTERN ILLINOIS	33		11	6	2	1	0	15	3		1	1	2	0	1	0	5	27	8	1	7	.268
May 03	UC IRVINE	30	8	7	6	2	0	2	15	6	0	3	0	0	0	0	1	6	27	11	1	6	.267
-																				13			
May 04	UC IRVINE	28	1	6	1	1	0	0	7	0	0	0	1	1	1	0	0	8	27		1	5	.266
May 05	UC IRVINE	37	4	13	4	1	0	0	14	2	0	0	0	1	0	1	0	4	27	17	1	10	.268
*May 10	MICHIGAN STATE	34	7	11	6	2	0	1	16	3	0	0	0	3	1	0	0	5	27	12	1	10	.269
*May 11	MICHIGAN STATE	36	4	8	4	4	1	0	14	0	0	0	0	0	0	0	2	7	27	12	1	5	.268
*May 12	MICHIGAN STATE	34	5	8	3	1	0	0	9	4	0	1	1	0	0	1	1	205	27	11	2	7	.267
Totals		1668	258	446	231	85	10	26	629	214	4	54	16	47	23	14	26	365	1305	507	60	424	.267

Instagram: UIBaseball





2019 IOWA BASEBALL PITCHING SUMMARY

Date	Opponent	ip	h	r	er	bb	so	2b	3b	hr	wp	bk	hbp	dp	ibb	score	w-l	sv	era
Feb 15	vs George Mason	8.0	6	7	7	9	10	1	1	1	2	0	0	1	1	2-7	0-1	0	7.88
Feb 16	vs Pittsburgh	9.0	3	1	1	8	15	0	0	1	0	0	1	0	0	10-1	1-1	0	4.24
Feb 17	vs Marshall	9.0	1	0	0	3	16	0	0	0	0	0	1	0	0	10-0	2-1	0	2.77
Feb 22	at Hawai'i	8.0	14	7	7	3	9	5	1	0	2	0	0	1	0	1-7	2-2	0	3.97
Feb 23	at Hawai'i	9.0	9	8	6	4	5	3	0	1	3	0	1	0	0	10-8	3-2	1	4.40
Feb 23	at Hawai'i	9.0	5	4	4	10	4	0	1	0	2	0	2	2	0	6-4	4-2	2	4.33
Feb 24	at Hawai'i	9.2	9	8	8	11	6	2	0	1	4	0	2	3	0	7-8	4-3	2	4.82
Mar 01	at Oklahoma State	8.2	6	5	3	4	9	4	0	0	0	0	2	0	0	4-5	4-4	2	4.61
Mar 01	at Oklahoma State	9.0	6	4	4	5	9	3	0	0	0	0	1	1	0	5-4	5-4	3	4.54
Mar 02	at Oklahoma State	9.0	4	2	1	9	13	0	0	0	1	0	2	0	0	3-2	6-4	4	4.18
Mar 09	at Evansville	9.0	11	7	3	3	7	3	0	0	1	0	1	2	0	18-7	7-4	4	4.07
Mar 10	at Evansville	8.0	9	6	4	4	5	4	0	0	1	1	2	1	0	0-6	7-5	4	4.10
Mar 10	at Evansville	8.0	9	3	3	2	7	4	0	0	1	0	2	1	0	1-3	7-6	4	4.05
Mar 16	CAL STATE NORTHRID	9.0	11	8	8	7	9	4	0	1	1	0	0	0	0	5-8	7-7	4	4.34
Mar 17	CAL STATE NORTHRID	9.0	8	4	3	4	12	2	1	0	0	1	1	0	1	5-4	8-7	4	4.25
Mar 17	CAL STATE NORTHRID	9.0	4	1	1	1	5	2	0	0	0	0	0	0	0	3-1	9-7	5	4.04
Mar 19	SIMPSON COLLEGE	9.0	1	2	2	7	6	0	0	0	1	0	3	1	0	7-2	10-7	5	3.92
Mar 20	CHICAGO STATE	9.0	7	4	4	3	9	1	1	0	1	0	0	0	1	5-4	11-7	5	3.92
*Mar 22	at Indiana	8.2	8	3	3	2	12	1	0	1	2	0	0	1	0	2-3	11-8	5	3.88
*Mar 23	at Indiana	8.0	13	13	13	7	10	3	1	1	0	0	2	1	0	1-13	11-9	5	4.37
*Mar 24	at Indiana	8.0	9	7	5	4	9	1	0	2	1	0	0	0	0	1-7	11-10	5	4.43
Mar 26	BRADLEY	9.0	8	2	1	5	11	1	0	0	0	0	2	1	0	4-2	12-10	6	4.27
*Mar 29	ILLINOIS	9.0	11	4	4	4	7	5	0	0	0	0	0	2	1	8-4	13-10	6	4.25
*Mar 30	ILLINOIS	9.0	6	1	1	4	8	0	0	0	0	2	1	2	0	2-1	14-10	7	4.11
*Mar 31	ILLINOIS	9.0	9	1	1	2	5	1	1	0	0	0	0	0	0	3-1	15-10	8	3.99
Apr 02	CLARKE UNIVERSITY	9.0	4	2	2	4	9	1	1	1	0	0	0	1	0	3-1	16-10	8	3.91
•	ILLINOIS STATE	9.0	16	11	8	5	5	4	1	0	1	0	1	1	0	6-11	16-10	8	4.06
Apr 03 *Apr 05	RUTGERS	9.0		1	1	3	12	0			1		0	1	0	6-11	17-11		3.95
			9 12	5		2			0	0		0		-		9-5	18-11	9	3.99
*Apr 06	RUTGERS	9.0			5		7	2	0	1	0		1	1	0			10	
*Apr 06	RUTGERS	9.0	15	15	8	7	8	3	1	2	4	0	0	1	0	3-15	18-12	10	4.12
Apr 10	at Bradley	8.0	7	3	3	6	9	3	0	0	0	0	0	1	1	1-3	18-13	10	4.10
*Apr 12	at Purdue	9.0	8	4	2	6	5	1	1	0	1	0	0	0	0	10-4	19-13	10	4.04
*Apr 13	at Purdue	8.0	13	9	9	5	3	0	2	1	0	0	0	2	1	5-9	19-14	10	4.20
*Apr 13	at Purdue	9.0	7	3	3	2	6	1	0	1	1	0	0	2	0	6-3	20-14	11	4.17
Apr 16	NORTHERN ILLINOIS	9.0	13	6	5	0	12	4	0	1	1	0	0	1	0	8-6	21-14	12	4.19
*Apr 19	NEBRASKA	9.0	6	2	2	3	9	0	0	0	0	0	2	0	0	3-2	22-14		4.13
*Apr 20	NEBRASKA	9.0	12	9	7	6	9	3	0	3	1	0	1	0	0	17-9	23-14	12	4.21
*Apr 21	NEBRASKA	9.0	4	3	1	0	7	0	0	1	0	0	0	1	0	2-3	23-15	12	4.12
Apr 23	MILWAUKEE	12.0	12	4	3	3	11	2	1	0	2	0	2	2	0	5-4	24-15	12	4.06
*Apr 26	at Ohio State	9.0	7	2	2	1	8	4	0	0	0	0	0	0	0	4-2	25-15	13	4.01
*Apr 27	at Ohio State	9.0	9	4	4	6	5	0	0	2	0	0	0	0	1	11-4	26-15	13	4.01
*Apr 28	at Ohio State	8.0	8	5	4	2	5	1	2	0	1	0	0	1	0	1-5	26-16	13	4.02
May 01	WESTERN ILLINOIS	9.0	9	7	7	6	10	0	1	0	5	1	1	1	0	8-7	27-16	14	4.09
May 03	UC IRVINE	9.0	7	3	2	2	6	2	1	0	0	0	1	1	0	6-3	28-16	15	4.04
May 04	UC IRVINE	9.0	7	0	0	1	7	0	0	0	0	1	2	1	0	1-0	29-16	16	3.95
May 05	UC IRVINE	9.0	17	15	14	3	4	5	0	3	3	0	4	1	0	4-15	29-17	16	4.17
*May 10	MICHIGAN STATE	9.0	11	5	4	1	8	4	0	0	1	0	1	2	0	7-5	30-17	17	4.17
*May 11	MICHIGAN STATE	9.0	10	9	8	7	6	2	0	0	4	1	2	0	0	4-9	30-18	17	4.25
*May 12	MICHIGAN STATE	9.0	11	7	7	3	8	3	1	0	0	0	1	1	0	5-7	30-19	17	4.30
Totals		435.0	421	246	208	209	397	95	19	25	49	7	45	42	7	258-246	30-19	17	4.30





2019 IOWA BASEBALL MISCELLANEOUS STATS

Multiple Hit Games	2	3	4	5+	Total	Multiple RBI Games	2	3	4	5+	Total
34 Martin, Austin	11	5	1	-	17	34 Martin, Austin	8	-	-	-	8
28 Whelan, Chris	10	2	1	-	13	20 Fullard, Izaya	3	3	-	1	7
20 Fullard, Izaya	8	3	1	-	12	9 Norman, Ben	2	2	2	-	6
16 Wetrich, Tanner	10	1	-	-	11	5 Adreon, Zeb	2	1	3	-	6
9 Norman, Ben	5	5	-	-	10	4 Boe, Mitchell	4	2	-	-	6
4 Boe, Mitchell	6	2	-	-	8	16 Wetrich, Tanner	2	1	1	-	4
5 Adreon, Zeb	5	3	-	-	8	28 Whelan, Chris	3	1	-	-	4
6 Jenkins, Justin	5	-	-	-	5	31 Sosa, Matthew	1	2	-	-	3
22 Padgett, Tanner	3	1	1	-	5	7 Judkins, Grant	2	-	-	-	2
2 Sher, Brendan	1	3	-	-	4	38 Wallace, Trenton	2	-	-	-	2
30 McCaffery, Connor	2	2	-	-	4	1 Elion, Lorenzo	-	1	-	-	1
31 Sosa, Matthew	3	-	-	-	3	6 Jenkins, Justin	1	-	-	-	1
1 Elion, Lorenzo	2	-	-	-	2	22 Padgett, Tanner	1	-	-	-	1
38 Wallace, Trenton	1	-	-	-	1	TEAM	31	13	6	1	51
8 Farley, Luke	1	-	-	-	1						
32 McCleary, Brett	1	-	-	-	1						
TEAM	74	27	4	0	105						

Hitting Streaks	Longest	Current	Reached Base Streaks	Longest	Current
16 Wetrich, Tanner	11	4	28 Whelan, Chris	21	7
20 Fullard, Izaya	9	7	20 Fullard, Izaya	18	18
9 Norman, Ben	8	2	4 Boe, Mitchell	17	4
28 Whelan, Chris	7	7	9 Norman, Ben	15	7
4 Boe, Mitchell	6	4	16 Wetrich, Tanner	12	4
34 Martin, Austin	5	4	34 Martin, Austin	10	9
22 Padgett, Tanner	5	-	30 McCaffery, Connor	8	1
2 Sher, Brendan	4	-	2 Sher, Brendan	7	-
5 Adreon, Zeb	4	-	8 Farley, Luke	7	-
30 McCaffery, Connor	4	1	5 Adreon, Zeb	6	4
38 Wallace, Trenton	3	-	22 Padgett, Tanner	5	-
31 Sosa, Matthew	3	-	1 Elion, Lorenzo	4	-
6 Jenkins, Justin	3	-	38 Wallace, Trenton	4	-
8 Farley, Luke	3	-	6 Jenkins, Justin	4	-
32 McCleary, Brett	3	-	32 McCleary, Brett	3	-
1 Elion, Lorenzo	2	-	31 Sosa, Matthew	3	-
13 Berst, Matt	1	-	7 Judkins, Grant	2	1
7 Judkins, Grant	1	-	13 Berst, Matt	1	-





Instagram: UIBaseball

Twitter: @UIBaseball

THE LAST TIME...

Hitting Categories:	
A Hawkeye hit a walk-off home run	Justin Jenkins Anril 23 2019 vs Milwaukee (W 5-4 12 innings)
A Hawkeye hit a lead-off home run	
A Hawkeye hit a grand slam	
A Hawkeye hit an inside-the-park home run	
A Hawkeye hit for the cycle	
A Hawkeye had 8 or more at-bats	^Eric Toole (3-for-8), Jake Manger (3-for-8), Joel Booker (2-for-8) vs. Sacramento State, 4/28/15
A Hawkeye hit four home runs in a game	
A Hawkeye hit three home runs in a game	
A Hawkeye hit two home runs in a game	
A Hawkeye had five hits in a game	
A Hawkeye had three doubles in a game	
A Hawkeye hit two triples in a game	
A Hawkeye had six RBIs in a game	
A Hawkeye stole home	
A Hawkeye walked four times in a game	
A Hawkeye had three sacrifice hits in a game	
A Hawkeye scored five runs in a game	
A Hawkeye was hit by three pitches in a game	
A Hawkeye hit a home run in five consecutive games	
A Hawkeye hit triples in consecutive games	
The Hawkeyes hit back-to-back triples in a game	T.J. Cataldo & Matt Mossey, April 20, 2008 vs. Northwestern (L, 9-6)
The Hawkeyes hit five or more home runs in a game	
The Hawkeyes hit two grand slams in the same game	
The Hawkeyes hit back-to-back-to-back home runs in same game	
The Hawkeyes left 15 or more people on base	
The Hawkeyes hit into five double plays	May 23, 2007 vs. Illinois (L, 12-3 in Big Ten Tournament)
District Constant	
Pitching Categories:	D: II D L. 1070 V C4-4-
A Hawkeye pitcher threw a no-hitter (7 innings)	
A Hawkeye pitcher threw a no-hitter (9 innings)	
A Hawkeye pitcher threw a one-hitter (9 innings)	
A Hawkeye pitcher threw a two-hitter (7 innings)	
lowa was one hit	
lowa was no-hit	
A Hawkeye pitcher threw a complete game (7 innings)	
A Hawkeye pitcher threw a complete game (9 innings)	C.J. Eldred, March 25, 2016 vs. Maryland (W, 8-1), April 1, 2016, at Minnesota (L, 1-4)
A Hawkeye pitcher threw a complete game shutout (9 innings)	
The Hawkeyes were shut out	
A Hawkeye pitcher recorded nine or more wins in a season	
A Hawkeye closer recorded 10 or more saves in a season	
A Hawkeye pitcher recorded 10 or more strikeouts	11, Cole McDonald at Indiana, March 23, 2019 (L, 3-2)
Fighting Cotons in the Cotons	
Fielding Categories:	April 20 2012 us Minnosota / LOE) committed frue
The Hawkeyes committed five errors or more in a game	
A Hawkeye had 15 or more putouts	
A Hawkeye had eight or more assists in a game	
The Hawkeyes turned five double plays in a game	
	200 5110 5444
Scoring and Misc. Categories:	
The Hawkeyes recorded 20 or more hits	20 at Ohio State, 5/7/16 (W, 12-0)
The Hawkeyes scored 20 or more runs	
lowa swept a four-game Big Ten series	at Northwestern, April 27-29, 2007 (W, 16-6, 15-10, 13-8, 14-10)
lowa swept a three-game Big Ten series	vs. No. 23 Illinois, March 29-31, 2018 (W, 8-4, 2-1, 3-1)
lowa swept consecutive three-game Big Ten series	vs. No. 19 Indiana (March 27-29, 2015); at Purdue (April 3-5, 2015)
lowa was swept in a Big Ten three-game series	
lowa defeated a ranked team	
lowa swept a series over a ranked opponent	
lowa won a road series over a ranked opponent	
lowa defeated a top-10 team	
The Hawkeyes played 14 or more innings	
lowa played a game over four and a half hours	
Longest game in school history	5:40 vs. sacramento state, 4/28/15 (W, 4-3, 18 innings)

^{*} Bolded items are from the 2019 season ^Tied school record





2019 IOWA BASEBALL ROSTER

NUMERIC	AL ROSTER						
No.	Name	Pos.	Ht.	Wt	Yr.	B/T	Hometown/High School (Last School)
1	Lorenzo Elion	IF	6-2	190	Jr.	R/R	Chicago, III./Simeon Academy (Kirkwood CC)
2	Brendan Sher	IF	6-1	190	Fr.	R/R	Indianola, lowa/Indianola
4	Mitchell Boe	IF	5-10	175	Sr.	L/R	Naperville, Ill./Joilet Catholic
5	Zeb Adreon	0F/1B	6-2	210	Jr.	L/L	Pleasantville, Iowa/Pleasantville (Southeastern CC)
6	Justin Jenkins	0F	5-10	190	Jr.	L/L	Terre Haute, Ind./Terre Haute South
7	Grant Judkins	IF/RHP	6-3	200	Jr.	L/R	Pella, Iowa/Pella
8	Luke Farley	0F	6-0	200	Sr.	R/R	Denver, Iowa/Waterloo Columbus
9	Ben Norman	0F	6-2	200	Jr.	L/R	Des Moines, Iowa/Roosevelt
10	Derek Lieurance	RHP	6-0	210	RS Jr.	R/R	Cascade, Iowa/NIACC
11	Cole McDonald	RHP	6-1	220	Sr.	L/R	New Hampton, Iowa/New Hampton
12	Drew Irvine	RHP	6-3	175	Fr.	S/R	Waukee, lowa/Waukee
13	Matt Berst	C	6-0	200	So.	R/R	Cedar Rapids, Iowa/Cedar Rapids Kennedy
14	Brayden Frazier	IF/C	6-0	195	Fr.	R/R	Cedar Rapids, Iowa/Cedar Rapids Jefferson
16	Tanner Wetrich	IF/OF	6-0	185	Sr.	R/R	Moberly, Mo./Moberly (Mineral Area CC)
17	Clayton Nettleton	RHP	6-2	220	Fr.	L/R	Davenport, Iowa/Davenport West
18	Shane Ritter	RHP	6-4	200	Sr.	R/R	Plainfield, III./Plainfield South
19	Ben Probst	RHP	6-1	200	So.	R/R	Urbandale, lowa/Dowling Catholic
20	Izaya Fullard	IF	5-10	235	So.	R/R	North Liberty, Iowa/Iowa City West (Kirkwood CC)
22	Tanner Padgett	1B/0F	6-6	240	RS So.	R/R	Wichita, Kan./Valley Center (Johnson City CC)
24	Hunter Lee	RHP	6-1	225	Jr.	R/R	Des Moines, Iowa/Lincoln (Kirkwood CC)
26	Adam Ketelsen	LHP	6-3	195	Jr.	L/L	Mount Vernon, Iowa/Mount Vernon (Kirkwood CC)
27	Jason Foster	RHP	6-2	190	RS Sr.	R/R	Grove City, Ohio/Bishop Ready (Wright State)
28	Chris Whelan	IF/OF	6-1	195	RS Sr.	R/R	Naperville, III./Benet (Parkland College)
30	Connor McCaffery	0F/1B	6-6	205	RS Fr.	L/L	North Liberty, Iowa/Iowa City West
31	Matthew Sosa	IF	6-2	210	Jr.	R/R	Whittier, Calif./Whittier (East Los Angeles CC)
32	Brett McCleary	C	6-2	215	So.	R/R	Iowa City, Iowa/City High
33	Jack Dreyer	LHP	6-2	200	So.	R/L	Johnston, Iowa/Johnston
34	Austin Martin	C	6-1	205	Jr.	R/R	Altoona, Iowa/Southeast Polk (Southeastern CC)
35	Cam Baumann	LHP	6-2	197	So.	L/L	Fairfield, Iowa/Fairfield
36	Jake McLaughlin	RHP	6-5	230	Jr.	R/R	Frankfort, III./Lincoln Way North (Kirkwood CC)
38	Trenton Wallace	LHP/OF	6-1	200	So.	L/L	Rock Island, III./Davenport Assumption
42	Trace Hoffman	RHP	6-1	195	Jr.	R/R	Cascade, Iowa/Cascade (Southeastern CC)
43	Grant Leonard	RHP	5-11	180	Jr.	R/R	Mokena, III./Lincoln Way
44	Duncan Davitt	RHP	6-3	200	Fr.	R/R	Indianola, lowa/Indianola
45	Kyle Shimp	LHP	6-7	235	RS Jr.	R/L	Yorkville, Ill./Yorkville

ALPHABETICAL ROSTER	
5	ADREON, Zeb
35	BAUMANN, Cam
13	BERST, Matt
4	BOE, Mitchell
44	DUNCAN , Davitt
33	DREYER, Jack
1	ELION, Lorenzo
8	FARLEY, Luke
27	FOSTER, Jason
14	FRAZIER, Brayden
20	FULLARD, Izaya
42	HOFFMAN, Trace
12	IRVINE, Drew
6	JENKINS, Justin
7	JUDKINS, Grant
26	KETELSEN, Adam
24	LEE, Hunter
43	LEONARD, Grant
10	LIEURANCE, Derek
34	MARTIN, Austin
30	MCCAFFERY, Connor
32	MCCLEARY, Brett
11	MCDONALD, Cole
36	MCLAUGHLIN, Jake
17	NETTLETON, Clayton
9	NORMAN, Ben
22	PADGETT, Tanner
19	PROBST, Ben
18	RITTER, Shane
2	SHER, Brendan
45	SHIMP, Kyle
31	SOSA, Matthew
38	WALLACE, Trenton
16	WETRICH, Tanner
28	WHELAN, Chris

COACHING STAFF

Head Coach: #21 Rick Heller (Upper Iowa, '86, 6th year at Iowa)

Associate Head Coach/Recruiting Coordinator: #15 Marty Sutherland (Northern Iowa, '02, 6th Year at Iowa)

Assistant Coach (Hitting): #23 Robin Lund (Whitworth College, 1995, 1st year at lowa)
Volunteer Assistant Coach (Pitching): #37 Tom Gorzelanny (1st year at lowa)
Graduate Assistant: #38 Shane Schmidt (Truman State, '16, 2nd year at lowa)
Director of Baseball Operations: Nic Ungs (Northern lowa, '01, 2nd year at lowa)

Athletic Trainer: Connor Leichtle

SUPPORT STAFF

Strength & Conditioning Coach: Zach Walrod

Equipment Manager: Kevin Foor **Academic Advisor:** Troy Wulf

Baseball Communication Contact: James Allan

Baseball Communication Secondary Contact: Shane Sturtz

Baseball Hawk Vision: Matt Nelson **Baseball Marketing:** Michael Murtagh

Nutritionist: Nicole White **Baseball Secretary:** Kendra Wieditz

Student Managers: Sam Bornstein, Ethan Ekstrom, T.J. Feldman, Walker Gentz, Ryan Gorman, Madeline Hoswell, Matthew Murray, Noah Peyton, Cooper Rettinger,

Adam Schuck, Haley Schulte, Jake Stone, Tyler Vanarkel

SQUAD ANALYSIS

Position Starters Returning/Lost: 4+DH/4 Letterwinners Returning/Lost: 19/11 Total Players/Newcomers: 35/15 Total Pitchers Returning/Lost: 10/5

Class Breakdown: 35 (6 - Freshmen, 8 - Sophomores, 14 -

Juniors, 7 - Seniors)

Newcomer Breakdown: 15 (5 Freshman, 10 Transfers) **States:** lowa - 22, Illinois - 8, Missouri - 1, Indiana - 1, Ohio - 1,

Kansas - 1, California - 1

How they hit: Right - 23, Left - 11, Switch - 1 How they throw: Right - 29, Left - 6 How they pitch: Right - 13 Left - 5

PRONUNCIATION GUIDE

Zeb Adreon: Adrian
Cam Baumann: Bauw-man
Lorenzo Elion: E-Lon
Izaya Fullard: Isaiah FULL-lard
Tom Gorzelanny: Gore-zeh-LAHN-ee
Derek Lieurance: La -rahn-ce
Brendan Sher: Sure
Tanner Wetrich: We-trich
Chris Whelan: Way-lin



Twitter: @UIBaseball

