

11-2 Overall, 0-2 Big Ten

3 FINAL FOURS | 8 BIG TEN CHAMPIONSHIPS | 2 BIG TEN TOURNAMENT TITLES | 25 NCAA TOURNAMENTS

#25/21 IOWA (11-2, 0-2) vs. PURDUE (8-5, 1-1)

Jan. 3, 2019 // West Lafayette, Ind. // Mackey Arena (14,804) // 6:01 p.m. CT

IOWA HAWKEYES

Pos.	No.	Name	Ht.	Wt.	Yr.	Hometown	Statistical Summary	
G	3	Jordan Bohannon	6-1	185	Jr.	Marion, Iowa	10.5 ppg, 2.4 rpg, 2.6 apg	
G	4	Isaiah Moss	6-5	208	RS-Jr.	Chicago, III.	8.5 ppg, 2.4 rpg, 2.1 apg	
G	10	Joe Wieskamp	6-6	205	Fr.	Muscatine, Iowa	11.2 ppg, 4.6 rpg, 0.9 apg	
F	51	Nicholas Baer	6-7	218	RS-Sr.	Bettendorf, Iowa	7.0 ppg, 4.7 rpg, 1.4 bpg	
F	25	Tyler Cook	6-9	250	Jr.	St. Louis, Mo.	16.8 ppg, 8.5 rpg, 3.1 apg	
Head Coach: Fran McCaffery (Penn, 1979); Ninth Season at Iowa (162-122); 23rd Season Overall (413-299)								

PURDUE BOILERMAKERS

Pos.	No.	Name	Ht.	Wt.	Yr.	Hometown	Statistical Summary		
G	3	Carsen Edwards	6-1	200	So.	Atascocita, Texas	25.8 ppg, 3.2 rpg, 3.5 apg		
G	14	Ryan Cline	6-6	195	Jr.	Carmel, Ind.	13.1 ppg, 3.1 rpg, 3.5 apg		
G	20	Nojel Eastern	6-6	220	Fr.	Evanston, III.	5.5 ppg, 4.2 rpg, 1.5 spg		
F	24	Grady Eifert	6-6	221	Jr.	Fort Wayne, Ind.	4.5 ppg, 5.2 rpg, 1.1 apg		
F	12	Evan Boudreaux	6-8	225	Jr.	Lake Forest, III.	7.7 ppg, 4.5 rpg, 0.7 apg		
Head	Head Coach: Matt Painter (Purdue, 1994); 14th Season at Purdue (303-154); 15th Season Overall (328-159)								

GAME #14 STORYLINES

- Iowa will be wearing #TylerStrong shirts during pregame warm-ups to honor Purdue student Tyler Trent, who lost his battle with cancer earlier this week.
- The Hawkeyes have been nationally ranked in both major polls each of the last six weeks (Nov. 19-present), ranked as high as No. 14 in the Associated Press Poll on Nov. 26.
- Tyler Cook has scored 15 or more points in each of the last seven outings. Cook joins Peter Jok (2017) and Aaron White (2015) as the only Hawkeyes in the Fran McCaffery era to total 15+ points and 5+ rebounds in seven straight games.
- lowa won all 11 of its non-conference games. The last time an lowa team won all of its non-conference games was the 1986-87 season.
- Tyler Cook surpassed Carl Cain, Reggie Evans, Gerry Jones, and Steve Carfino in Iowa's last game on Dec. 29, to move into 42nd place on Iowa's all-time scoring chart.
- Nicholas Baer is 23 rebounds from becoming the fifth player in program history to total 500 points, 500 rebounds, 100 blocked shots, and 100 steals.
- lowa has led by as many as 20 points in four of lowa's last five games (lowa State, Northern Iowa, Western Carolina, and Savannah State).
- Iowa has had a player post a double-double five of the last eight games. Joe Wieskamp (Pitt) and Tyler Cook (Wisconsin, Iowa State, Northern Iowa, and Bryant).
- Jordan Bohannon has sank a combined 11 3-pointers over the last two games. Bohannon drained a season-best six versus Savannah State and five last weekend against Bryant.
- The Hawkeyes rank first in the country in free throw makes per game (22.0) and attempts (29.7). Iowa has made 19 or more free throws in ten of 13 contests.
- lowa is 14-2 in games in which Connor McCaffery has played, dating back to last season. McCaffery is fifth in the Big Ten in assist-to-turnover ratio (2.9), 12th in free throw percentage (.820, 50-of-61), and 14th in and assists (3.3).
- Tyler Cook has led the Hawkeyes in scoring in six of the last seven games: Wisconsin (19 points), Michigan State (15 points), Iowa State (26 points), Northern Iowa (17 points), Western Carolina (18 points), and Bryant (19 points).
- Thursday's game will be lowa's first game outside the state of lowa since playing at Michigan State in East Lansing, Michigan, on Dec. 3.

2019-19 SCHEDULE/RESULTS

П			
	<u>Date</u>	Opponent (TV)	<u>Time</u>
	Nov. 8	UMKC^	W, 77-63
	Nov. 11	Green Bay^	W, 93-82
	Nov. 15	vs. #13 Oregon#	W, 77-69
	Nov. 16	vs. Connecticut#	W, 91-72
	Nov. 21	Alabama State	W, 105-78
	Nov. 27	Pitt%	W, 69-68
	Nov. 30	#22 Wisconsin	L, 66-72
	Dec. 3	at #10 Michigan State	L, 68-90
	Dec. 6	Iowa State+	W, 98-84
	Dec. 15	vs. Northern Iowa*	W, 77-54
	Dec. 18	Western Carolina	W, 78-60
	Dec. 22	Savannah State	W, 110-64
	Dec. 29	Bryant	W, 72-67
	Jan. 3	at Purdue (BTN)	6:01 p.m.
	Jan. 6	Nebraska (BTN)	4:30 p.m.
	Jan. 9	at Northwestern (BTN)	8 p.m.
	Jan. 12	Ohio State (BTN)	1:30 p.m.
	Jan. 16	at Penn State (BTN)	6 p.m.
	Jan. 20	Illinois (BTN)	Noon
	Jan. 24	Michigan State (FS1)	6 p.m.
	Jan. 27	at Minnesota (FS1)	4 p.m.
	Feb. 1	Michigan (FS1)	6 p.m.
	Feb. 7	at Indiana (ESPN/2)	8 p.m.
	Feb. 10	Northwestern (BTN)	5:30 p.m.
	Feb. 16	at Rutgers (FS1)	5 p.m.
	Feb. 19	Maryland (BTN)	7 p.m.
	Feb. 22	Indiana (FS1)	8 p.m.
	Feb. 26	at Ohio State (BTN)	6 p.m.
	March 2	Rutgers (BTN)	4 p.m.
	March 7	at Wisconsin (ESPN/2)	6 p.m.
	March 10	at Nebraska (BTN)	1 p.m.
ı			

all times listed are central

^ -- 2K Empire Classic Preliminary Game

-- 2K Empire Classic - New York City

% -- ACC/Big Ten Challenge

+ -- Iowa Corn Cy-Hawk Series

* -- The Hy-Vee Classic - Des Moines, Iowa

PRONUNCIATION GUIDE

Kirk Speraw	SPEAR-awe
Michael/Nicholas Baer	BAY-IR
Maishe Dailey	MAY-she
Luka Garza	LOU-kah
Ryan Kriener	KREEN-ir
Jack NungeNONE-gee (rhym	nes with bungee)
Cordell Pemsl	PEM-sul
Joe Wieskamp	WEEZ-camp

MULTIMEDIA GAME INFORMATION

TELEVISION

• BTN

Dave Revsine (PxP) Stephen Bardo (analyst)

MOBILE APPS/ONLINE BTN2GO

- Hawkeye Radio Network
- Sirius 81; XM 81

Gary Dolphin (PxP) Bob Hansen (analyst)

LIVE STATISTICS

StatBroadcast

hawkeyesports.com







INSIDE THE NUMBERS							
	IOWA	PUR					
Scoring Average	83.2	78.4					
Scoring Defense	71.0	68.7					
Scoring Margin	+12.2	+9.7					
FG%	.472	.456					
FG% Defense	.432	.428					
FT%	.741	.740					
3-PT FG%	.355	.372					
3-PT FG% Defense	.301	.369					
Rebound Margin	+3.9	+6.5					
Assists Per Game	16.3	14.5					
Turnovers Per Game	12.6	11.5					
Steals Per Game	6.5	5.9					
Blocks Per Game	3.9	3.8					
MICCELLE	a Molle e	·rare					

Turnovers Per G	12.6	5	11.5			
Steals Per Game	6.5		5.9			
Blocks Per Game	9	3.9		3.8		
MISCE	110	A 140	ue e	17/1 LT	<u>-</u>	
MIDGE	777	ANU	ני פע	IAL	-	
Double-Figure Sco	ring Ga	mes				
	15-16	16-17	17-18	18-19	Career	
Tyler Cook Jordan Bohannon		19 17	25 22	11 8	55 47	
Isaiah Moss		9	19	4	32	
Luka Garza			20	7	27	
Nicholas Baer Cordell Pemsl	5	10 15	5	4	24	
Joe Wieskamp		15	8	8	23 8	
Jack Nunge '			7		7	
Maishe Dailey			4	1	5	
Ryan Kriener Connor McCaffery		2	2	1	5 3	
Riley Till				1	1	
20-Point Scoring G	amos					
Player	15-16	16-17	17-18	18-19	Career	
Jordan Bohannon		5	8		13	
Tyler Cook		2	9 4	2	13 6	
Isaiah Moss		1	3	1	5	
Joe Wieskamp				2	2	
Double-Figure Rel	ooundir	ng Game	2S			
Player	15-16	16-17	17-18	18-19	Career	
Tyler Cook		3	7	5	15	
Nicholas Baer Luka Garza		6	3 5		9 5	
Cordell Pemsl		2	1		3	
Joe Wieskamp				1	1	
Double-Doubles						
Player	15-16			18-19	Career	
Tyler Cook Jordan Bohannon		2	7 3	4	13 6	
Nicholas Baer		3	1		4	
Luka Garza			4		4	
Cordell Pemsl Joe Wieskamp		1		1	1	
JOC WICSKAIIIP				_	_	
4+ Three-Pointer			47.40	10.10	C	
Player Jordan Bohannon		8	17-18 14	18-19 2	Career 24	
Isaiah Moss		2	5	1	8	
Nicholas Baer	1	3		1 2	5 2	
Joe Wieskamp				2	2	
5+ Assists Games.						
Player Jordan Bohannon	15-16	16-17 20	17-18 22	18-19 3	Career 45	
Tyler Cook			2	3	5	
Tyler Cook Connor McCaffery Nicholas Baer				4	4	
Nicholas Baer Isaiah Moss		2 1	1 2		3 3	
Cordell Pemsl		1	1		2	
Maishe Dailey			1		1	
Joe Wieskamp				1	1	
3+ Steals Games						
Player	15-16	16-17	17-18	18-19	Career	
Nicholas Baer Jordan Bohannon			8 3	1 1	9 4	
Tyler Cook			2	1	3	
Cordell Pemsl			2		2	
Jack Nunge Isaiah Moss			2		2	
Luka Garza			1		1	
3+ Blocks Games						
Player	15-16	16-17	17-18	18-19	Career	
Nicholas Baer	1	6	1	3	11	
Luka Garza Ryan Kriener		2	4	1	5 2	
Jack Nunge			2		2	
Cordell Pemsl		1			1	
Tyler Cook				1	1	
twitter.com/	iowa	hoop	s 👨	⊾ fac	eboo	

MARGIN OF VICTORY/DEFEAT												
Points	1	2	3	4	5	6	7	8	9	10+	15+	20+
Wins	1	0	0	0	1	0	0	1	0	3	2	3
Losses	0	0	0	0	0	1	0	0	0	0	0	1

THE SETTING

No. 25/21 Iowa (11-2, 0-2) returns to Big Ten action when it travels to Purdue (8-5, 1-1) on Thursday. Tipoff is set for 6:01 p.m. (CT) at Mackey Arena (14,804) in West Lafayette, Indiana. Thursday will be the only regular season meeting between Iowa and Purdue.

ON THE AIR

Radio: Iowa games are broadcast on the Hawkeye Radio Network. Gary Dolphin handles the play-by-play, along with color commentator Bob Hansen. The network includes more than 40 stations that blanket the state of Iowa and include portions of Illinois, Nebraska, Minnesota, Missouri and Wisconsin. The Hawkeye Radio Network coverage includes a 60-minute pregame show.

TV: Thursday's contest will be televised nationally on BTN (BTN2GO). Dave Revsine and Stephen Bardo will call the action.

HAWKEYES WIN NON-CONFERENCE FINALE

Iowa made 14 more free throws than Bryant University in a 72-67 win in Iowa's nonconference finale on Dec. 29, in Iowa City.

- lowa won all 11 of its non-conference games this season. The last time an lowa team won all of its non-conference games was the 1986-87 season.
- Junior Tyler Cook scored 19 points, scoring 15 points or more for the seventh straight contest. Cook registered his fourth double-double in seven games (19 points, 12 rebounds). Cook also led the squad in assists (6) for the fifth time this season. The six assists tied a personal best.
- In his second start of the season, senior Nicholas Baer reached double figures for the fourth time this season, finishing the game with 12 points. Baer was credited with a game and season-best five blocks, marking the second time in three games that Baer rejected four or more shots.
- Jordan Bohannon made a team-best five 3-pointers. The junior guard has made a combined 11 triples the last two games for the Hawkeyes.
- Freshman Joe Wieskamp netted double figures for the eighth time this season and fourth straight game (10 points).
- Iowa won its second game of the season by five points or less (Pitt).
- Starting center Luka Garza missed his second straight game (sprained ankle).
- Bryant's Adam Grant led all scorers, netting 20 of his 23 points in the first half.

2018-19 IOWA HAWKEYES ROSTER

No.	Name	Pos.	Ht.	Wt.	Yr.	Hometown (High School)
0	Michael Baer	F	6-6	200	So.	Bettendorf, Iowa (Bettendorf)
1	Maishe Dailey	G	6-7	200	Jr.	Beachwood, Ohio (Beachwood)
2	Jack Nunge	F	6-11	235	So.	Newburgh, Ind. (Castle)
3	Jordan Bohannon	G	6-1	185	Jr.	Marion, Iowa (Linn-Mar)
4	Isaiah Moss	G	6-5	208	RS-Jr.	Chicago, III. (Simeon)
5	CJ Fredrick	G	6-3	190	Fr.	Cincinnati, Ohio (Covington Catholic)
10	Joe Wieskamp	G	6-6	205	Fr.	Muscatine, Iowa (Muscatine)
13	Austin Ash	G	6-2	170	RS-Fr.	Cedar Rapids, Iowa (Mount Vernon)
15	Ryan Kriener	F	6-9	255	Jr.	Spirit Lake, Iowa (Spirit Lake)
20	Riley Till	F	6-7	205	RS-So.	Dubuque, Iowa (Wahlert)
24	Nicolas Hobbs	G	6-2	200	So.	Chicago, III. (Fenwick)
25	Tyler Cook	F	6-9	250	Jr.	St. Louis, Mo. (Chaminade Prep)
30	Connor McCaffery	G	6-5	205	RS-Fr.	Iowa City, Iowa (West)
35	Cordell Pemsl	F	6-8	230	Jr.	Dubuque, Iowa (Wahlert)
51	Nicholas Baer	F	6-7	218	Sr.^	Bettendorf, Iowa (Bettendorf)
55	Luka Garza	F	6-11	245	So.	Washington, D.C. (Maret)

Head Coach: Fran McCaffery

Assistant Coaches: Kirk Speraw, Sherman Dillard, Andrew Francis



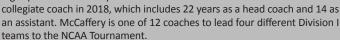


HEAD COACH FRAN McCAFFERY

Fran McCaffery, who is signed through the 2023 season, is in his ninth season as the head basketball coach at the University of Iowa and his 23rd year overall as a college head coach. McCaffery has reached the 20-win plateau eight of the last 12 seasons, including four of the last six years.

McCaffery spent five seasons (2005-10) as the head coach at Siena, six years at UNC-Greensboro (1999-2005) and three seasons at Lehigh (1985-88) before joining the Hawkeyes.

McCaffery has three decades of Division I coaching experience. He completed his 36th season as a



McCaffery, 59, holds a career mark of 413-299 (.580) and guided his teams to 11 postseason appearances (seven NCAA & four NIT). He is 162-122 (.570) at lowa; the third winningest coach in program history. McCaffery led Iowa to NCAA Tournament wins in two of the last four years (2015 & 2016), the first time Hawkeye teams have won tournament games in consecutive seasons since 1996-97.

Since taking over the Iowa program in 2010, the Hawkeyes have earned six postseason tournament berths (3 NCAA, 3 NIT). McCaffery coached Iowa to 25 victories in 2013, equaling the second-most win total in program history. McCaffery has guided five different Hawkeyes to all-conference honors, including four straight first team honorees. The last time Iowa had four consecutive first-team all-league honorees was 1945-48.

McCaffery has posted upper division finishes in five of the last six seasons at Iowa and 17 of 22 seasons as a head coach. He has posted 20 wins or more eight of the last 12 seasons, including four of the last six years at lowa (2013, 2014, 2015, and 2016).

McCaffery and the Hawkeyes have made Carver-Hawkeye Arena one of the most feared arenas to play nationally. Fans have embraced McCaffery and his team's style of play with attendance increasing by more than 50 percent since 2010. The Hawkeyes boast a 82-23 (.781) home record the last six seasons, which includes a school-record 18 wins in 2014.

McCaffery's five years at Siena were the best in its 70-year history. He led the Saints on an incredible run that ended with three straight Metro Atlantic Athletic Conference championships and NCAA Tournament appearances.

McCaffery's Saints owned a 112-51 (.687) record in his five years with the program. He guided the Saints to four consecutive 20-win seasons. McCaffery's achievements earned the head coach Siena Hall of Fame recognition in 2017.

The 2009 MAAC Coach of the Year and 2010 District I Coach of the Year is the third winningest coach, by percentage, in league history (68-22, .756). He is the only coach to guide a MAAC program to two NCAA Tournament wins. McCaffery led his 2008 and 2009 teams to first round NCAA Tournament victories over Vanderbilt and Ohio State, respectively.

In his final two seasons at Siena, he coached the Saints to back-to-back 27-win campaigns and boasted a combined 39-3 (.929) record against MAAC opponents, which included MAAC Tournament contests.

McCaffery began his coaching career as an assistant at Penn (1982-83) and Lehigh (1983-85). After three seasons as head coach at Lehigh, he spent 11 seasons as an assistant at Notre Dame (1988-99).

McCaffery played basketball at Wake Forest his freshman year (1977-78) and then concluded his collegiate playing career at Penn his final three seasons (1979-82).

He earned his B.S. degree in Economics from The Wharton School (Penn) in 1982. McCaffery also earned a Master of Education from Lehigh in 1985.

COACHING HONORS

NABC District I Coach of the Year, 2009-10 MAAC Coach of the Year, 2008-09

HEAD COACHING EXPERIENCE

Lehigh (1985-88):	49-39 (.557); 8-6 (.571) League
UNC-Greensboro (1999-05)	90-87 (.508); 49-47 (.510) League
Siena (2005-10)	112-51 (.687); 68-22 (.756) League
Iowa (2010-present):	162-122 (.570); 68-78 (.466) League

THE McGAFFERY FILE

Born: May 23, 1959

Philadelphia, Pennsylvania Hometown:

High School: LaSalle, 1977

College: B.S. in Economics, The Wharton School (Penn), 1982

Master of Education, Lehigh, 1985

Family: Wife, Margaret

Sons, Connor, Patrick and Jonathan Francis

Daughter, Marit Katherine

Brother, Jack (sportswriter in Philadelphia area)

Coaching Honors

MAAC Coach of the Year, 2009

NABC District I Coach of the Year, 2009-10

Coaching History (36 years)

1982-83	Assistant Coach, Penn
1983-85	Assistant Coach, Lehigh
1985-88	Head Coach, Lehigh

1988-99 Assistant Coach, Notre Dame 1999-05 Head Coach, UNC-Greensboro

2005-10 Head Coach, Siena

2010-present Head Coach, University of Iowa

Coaching Chart

Overall (23 seasons): 413-299 (.580) At Iowa (nine seasons): 162-122 (.570) At Siena (five seasons): 112-51 (.688) At UNCG (six seasons): 90-87 (.508) At Lehigh (three seasons): 49-40 (.551) NCAA Tournament (eight appearances*): 4-8

NIT (four appearances): 6-4

*McCaffery is the first coach to bring three different programs from one-bid leagues to the NCAA Tournament (conferences that sent just one team the year his program advanced).

McCaffery in Postseason Play

1988	NCAA Tournament Lehigh
1989	NCAA Tournament Notre Dame
1990	NCAA Tournament Notre Dame

1992 NIT - - Notre Dame 1997 NIT - - Notre Dame

2001 NCAA Tournament -- UNC-Greensboro

NIT - - UNC-Greensboro 2002 NCAA Tournament -- Siena 2008 2009 NCAA Tournament -- Siena 2010 NCAA Tournament -- Siena

NIT -- Iowa 2012 2013 NIT -- Iowa

2014 NCAA Tournament -- Iowa 2015 NCAA Tournament -- Iowa 2016 NCAA Tournament -- Iowa

2017 NIT -- Iowa

Playing Experience

Wake Forest, 1977-78 Penn, 1979-82







Big Ten Standings/Schedule

Team	Big Ten	Pct.	Overall	Pct.
Michigan	2-0	1.000	13-0	1.000
Ohio State	1-0	1.000	12-1	.923
Indiana	2-0	1.000	11-2	.846
Michigan State	2-0	1.000	11-2	.846
Wisconsin	2-0	1.000	10-3	.769
Minnesota	1-1	.500	11-2	.846
Nebraska	1-1	.500	11-2	.846
Maryland	1-1	.500	10-3	.769
Purdue	1-1	.500	8-5	.615
IOWA	0-2	.000	11-2	.846
Northwestern	0-2	.000	9-4	.692
Rutgers	0-2	.000	7-5	.583
Penn State	0-2	.000	7-6	.538
Illinois	0-2	.000	4-9	.308

Wednesday, Jan. 2

Nebraska at Maryland, 5:30 p.m.

Northwestern at Michigan State, 7:30 p.m.

Thursday, Jan. 3

Illinois at Indiana, 6 p.m.

Michigan at Penn State, 6 p.m.

IOWA at Purdue, 6 p.m.

Minnesota at Wisconsin, 8 p.m.

Saturday, Jan. 5

Michigan State at Ohio State, 11 a.m. Maryland at Rutgers, 1 p.m.

Sunday, Jan. 6

Illinois at Northwestern, Noon Indiana at Michigan, 3:30 p.m. Nebraska at Iowa, 4:30 p.m. Wisconsin at Penn State, 6:30 p.m.

All times are central

	National	Υc	mk	ıngs
AP I	Poll		USA	Today Poll
Dec	. 31		Dec.	31
1.	Duke		1.	Duke
2.	Michigan		2	Virginia
3.	Tennessee		3.	Tennessee
4.	Virginia		4.	Michigan
5.	Kansas		5.	Nevada
6.	Nevada		6.	Kansas
7.	Gonzaga		7.	Michigan State
8.	Michigan State		8.	Gonzaga
9.	Florida State		9.	Florida State
10.	Virginia Tech		10.	Virginia Tech
11.	Texas Tech		11.	Texas Tech
12.	Auburn		12.	Ohio State
13.	Kentucky		13.	Auburn
14.	Ohio State		14.	Kentucky
15.	North Carolina		15.	North Carolina
16.	Marquette		16.	Mississippi St.
17.	Mississippi St.		17.	Houston
18.	N.C. State		18.	Marquette
19.	Houston		19.	N.C. State
20.	Buffalo		20.	IOWA
21.	Indiana			Buffalo
22.	Wisconsin		22.	Indiana
23.	Oklahoma		23.	Wisconsin
24.	Nebraska			Nebraska
25.	IOWA		25.	Oklahoma

2018-19 IOWA CAPTAINS

Iowa captains are senior Nicholas Baer, and juniors Jordan Bohannon and Tyler Cook.

ALL-TIME SERIES RECORDS

Purdue holds an 89-76 advantage in the series. Iowa has won five of the last eight meetings. The third-ranked Boilermakers won the only meeting last year, 87-64, in Iowa City.

The Boilermakers hold a 59-22 advantage in games played in West Lafayette. Purdue has won eight of the last nine games over the Hawkeyes inside Mackey Arena. Iowa snapped a seven-game losing skid at Mackey Arena in 2016 (70-63) before No. 15 Purdue won the last meeting in West Lafayette, 89-67, on Dec. 28, 2016.

Four of the last five games played at Mackey Arena (2012, 2013, 2015, and 2016) have been decided by seven points or less, including one overtime contest (2013).

SCOUTING PURDUE

- Thursday concludes a three-game home stand for Purdue. The Boilermakers are 6-0 in home games this season, boasting a +19.8 average margin of victory inside Mackey Arena. Three of Purdue's six home wins have come by nine points or less, including its first Big Ten win of the season coming by two points over Maryland (62-60) on Dec. 6. After Thursday's game versus the Hawkeyes, Purdue will have back-to-back road games at Michigan State and Wisconsin.
- Purdue won its last outing, 73-62, versus Belmont on Dec. 29. Carsen Edwards (24) and Matt Haarms (12) led the Boilermakers offensively. Purdue made 15 more free throws (18-3) than Belmont.
- Two Boilermakers average double figures: Carsen Edwards (25.8) and Ryan Cline (13.1). Edwards and Cline are also Purdue's two main 3-point threats. Carsen Edwards is 60of-126 (.397) from 3-point territory, while Ryan Cline is 40-of-105 (.381). Edwards and Cline combine to average 6.9 treys made per contest.
- Purdue ranks eighth in the country in 3-pointers made per game (10.8); 37th in fewest turnovers per contest (11.5); and 41st in rebounding margin (+6.5).
- Purdue leads the Big Ten in 3-pointers made per game (10.8), ranks second in free throw percentage (.740), fourth in rebounding margin (+6.5), and fifth in scoring offense (78.4). Guard Carsen Edwards is the conference scoring leader and ranks second nationally, averaging 25.8 points per game. Edwards also leads the Big Ten in free throw percentage (.886, 62-of-70) and 3-pointers made (3.8), and is tied for eighth in steals (1.4) and tied for ninth in assists (3.5). Center Matt Haarms ranks fifth in the league in blocked shots (1.5) and seventh in field goal percentage (.600). Guard Ryan Cline is second in the Big Ten in 3-pointers made (3.1).
- Matt Painter is in his 14th season as head coach at Purdue (303-154, .663). Painter has guided the Boilermakers to ten NCAA Tournaments.

LAST MEETING

Purdue sank a Big Ten single-game record 20 3-pointers in an 87-64 win over lowa on Jan. 20, 2018, in Iowa City. The game was the only regular season meeting between the

- The win was the first by the Boilermakers over the Hawkeyes in Iowa City since Dec. 28, 2011 (five games).
- Freshman Luka Garza paced the Hawkeyes, netting 19 points, bolstered by 8-of-10 shooting from the field.
- Isaiah Moss equaled a career best dishing out five assists with zero turnovers.
- Purdue shot 55.9 percent (33-of-59) from the field, including 60.6 percent (20-of-33) from 3-point territory. Carsen Edwards led all scorers with 22 points, while also dishing out eight assists.

FIVE-GAME WIN STREAK HIGHLIGHTS

- Iowa has led by 20 points or more in four of the five victories (Dec. 6-present).
- The Hawkeyes are averaging 10.4 3-point field goals made during the win streak.
- Five Hawkeyes average double figures during the win streak (Tyler Cook, 19.2; Joe Wieskamp, 12.2; Luka Garza, 12.0; Isaiah Moss, 11.0; Jordan Bohannon 11.0).
- Iowa boasts a 21.2 margin of victory during the win streak.
- lowa is shooting the basketball at a 52.5 percent clip from the field (147-of-280).
- Four of the five wins have come on home court in Iowa City.





IOWA IN THE BIG TEN STATISTICS

Iowa ranks first in the Big Ten in free throw percentage (.741), free throw makes (286) and attempted (386); second in scoring offense (83.2) and assists (16.3); fifth in 3-point percentage defense (.301), steals (6.5) and 3-pointers made (8.5). Individually, Luka Garza ranks sixth in the league in free throw percentage (.842, 32-of-38), Tyler Cook is tied for sixth in rebounding (8.5) and eighth in scoring (16.8), Connor McCaffery ranks fifth in assist-to-turnover ratio (2.9) and 14th in assists (3.3), while Nicholas Baer is ninth in blocks (1.4) and 12th in steals (1.2).

COOK ELEVATING HIS GAME

Tyler Cook has posted double-doubles in four of the last seven games, leading the Hawkeyes in scoring six of the last seven games and leading the squad in rebounding in four of the seven. Cook recorded career point No. 1,000, in Iowa's win over Northern Iowa on Dec. 15. He has netted 15+ points and 5+ rebounds in each of Iowa's last seven contests.

Cook is one of three Big Ten student-athletes to average better than 16.5 points and 8.5 rebounds per game, joining Wisconsin's Ethan Happ and Lamar Stevens of Penn State. Cook ranks in the top ten in the league in both scoring and rebounding.

MILESTONES APPROACHING FOR BOHANNON. COOK

Jordan Bohannon is closing in on joining classmate Tyler Cook in the 1,000-point club. Bohannon is 46 points and 113 assists from becoming the sixth Hawkeye to amass 1,000 points and 500 assists. Cook is 22 rebounds from becoming the 26th Hawkeye to total 1,000 points and 500 rebounds.

BAER APPROACHING ELITE COMPANY

Redshirt senior Nicholas Baer is 23 rebounds from becoming the fifth Hawkeye in program history to amass 500 points, 500 rebounds, 100 blocked shots, and 100 steals. The four other players who have accomplished that feat include Greg Stokes, Acie Earl, Michael Payne, and Ryan Bowen.

BOHANNON RECEIVED MUSIAL AWARD

Jordan Bohannon was one of the honorees at the 2018 Musial Awards, which celebrated the greatest moments of sportsmanship and those in sports who embody class and character.

Last February, Bohannon, an Iowa sophomore, was approaching the Hawkeyes' consecutive free throws made record. The record was held by the late Chris Street, an Iowa basketball legend who died in a car accident in 1993 at age 20. With a chance to break the record, Bohannon intentionally -- and selflessly -- missed a free throw to honor Street and keep the record in his name.

The awards ceremony took place in St. Louis on Nov. 17. Bohannon traveled with the Street family from New York to St. Louis after Iowa's two games in New York City.

Other honorees included recently-inducted Baseball Hall of Famer Jim Thome, Loyola men's basketball team chaplain Sister Jean Dolores Schmidt, Florida State softball head coach Lonni Alameda, Minnesota high school pitcher Ty Koehn, and Hall of Fame shortstop Ozzie Smith.

The event is named for Stan Musial, the late St. Louis Cardinals legend who was beloved for his approach on and off the field. The mission of the Musial Awards is to encourage selflessness, integrity and civility in sports and society -- and to inspire people across the country to be good sports.

HAWKEYES RETURN EXPERIENCE

lowa returns 90.5 percent of minutes played a year ago, a percentage that is fourth most in the country: Washington (95.2 percent), Wisconsin (93.9 percent), and Syracuse (90.8 percent). Returning Iowa players scored 94.9 percent (2,496 of 2,630) of its offense a year ago and a combined 4,246 career points entering the 2018-19 season.

lowa is one of four schools nationally to have all five starters return with all five being its top five scorers in 2017-18 (Syracuse, Brown, Harvard).

MEASURING THE HAWKEYES

Iowa has four players with wingspans over seven feet: Ryan Kriener (7-3), Jack Nunge (7-2), Luka Garza (7-1.5), and Tyler Cook (7-1). Guards Maishe Dailey (6-11) and Joe Wieskamp (6-11) have longest wingspans among backcourt players.

	FIVE-GAME WIN STREAK STATISTICS																					
		Total 3-Point F-Throw Rebounds																				
##	Player	gp-gs	min	avg	fg-fga	fg%	3fg-fga	3fg%	ft-fta	ft%	off	def	tot	avg	pf	dq	а	to	blk	stl	pts	avg
25	Tyler Cook	5-5	155	31.0	35-51	.686	0-0	.000	26-37	.703	20	26	46	9.2	7	0	19	16	2	3	96	19.2
10	Joe Wieskamp	5-5	104	20.8	20-33	.606	9-20	.450	12-19	.632	7	6	13	2.6	9	0	4	6	0	2	61	12.2
55	Luka Garza	3-3	64	21.3	14-29	.483	3-9	.333	5-7	.714	5	9	14	4.7	7	0	1	4	0	2	36	12.0
04	Isaiah Moss	5-5	127	25.4	21-41	.512	8-20	.400	5-6	.833	1	18	19	3.8	11	0	18	4	3	5	55	11.0
03	Jordan Bohannon	5-5	139	27.8	17-43	.395	16-39	.410	5-6	.833	1	9	10	2.0	8	0	13	3	0	1	55	11.0
35	Cordell Pemsl	1-0	16	16.0	2-3	.667	0-0	.000	4-4	1.000	2	4	6	6.0	3	0	1	3	1	0	8	8.0
51	Nicholas Baer	5-2	119	23.8	13-24	.542	8-15	.533	5-8	.625	6	16	22	4.4	7	0	10	2	11	8	39	7.8
30	Connor McCaffery	4-0	75	18.8	3-7	.429	0-0	.000	18-22	.818	1	8	9	2.3	6	0	13	7	2	4	24	6.0
20	Riley Till	2-0	26	13.0	4-5	.800	0-0	.000	2-5	.400	1	2	3	1.5	2	0	2	2	0	2	10	5.0
13	Austin Ash	3-0	22	7.3	4-11	.364	4-9	.444	0-1	.000	0	2	2	0.7	0	0	2	0	0	1	12	4.0
01	Maishe Dailey	5-0	80	16.0	6-19	.316	2-12	.167	3-6	.500	0	10	10	2.0	4	0	8	2	0	2	17	3.4
15	Ryan Kriener	5-0	55	11.0	5-9	.556	0-1	.000	4-6	.667	1	18	19	3.8	7	0	6	4	1	3	14	2.8
24	Nicolas Hobbs	3-0	8	2.7	2-4	.500	1-2	.500	0-0	.000	0	1	1	0.3	0	0	3	1	0	0	5	1.7
00	Michael Baer	3-0	10	3.3	1-1	1.000	1-1	1.000	0-0	.000	1	1	2	0.7	0	0	0	1	0	0	3	1.0
	Team										4	3	7									
	Total	5	1000		147-280	.525	52-128	.406	89-127	.701	50	133	183	36.6	71	0	100	55	20	33	435	87.0
	Opponents	5	1000		121-288	.420	38-127	.299	49-83	.590	49	101	150	30.0	101	3	63	78	3	24	329	65.8





<u>IOWA'S STATISTICAL COMPARISONS</u>

	All Games	Big Ten	Home Games	Away Games	Iowa Wins	Iowa Losses
Record	11-2	0-2	8-1	3-1	11-0	0-2
Points	83.2	67.0	85.3	78.2	86.1	67.0
Opp. Pts	71.0	81.0	70.9	71.2	69.2	81.0
FG%	.472	.358	.490	.432	.495	.358
FG Def.	.432	.500	.440	.415	.421	.500
3-PT%	.355	.261	.362	.337	.371	.261
3-pt. Def.	.301	.306	.332	.221	.300	.306
FT%	.741	.694	.732	.763	.748	.694
REB	37.5	37.5	36.3	40.2	37.5	37.5
AST	16.3	11.0	17.1	14.5	17.3	11.0
TO	12.6	11.0	12.1	13.8	12.9	11.0
STL	6.5	4.5	6.8	6.0	6.9	4.5
BLK	3.9	3.5	4.7	2.3	4.0	3.5

McCAFFERY REACHES MILESTONES

Iowa's regular season opener against UMKC was Fran McCaffery's 700th career game as a head coach. The 2018-19 season is McCaffery's ninth as Iowa's head coach and 23rd overall as a collegiate head coach. McCaffery has 413 overall wins and 162 victories while on the Iowa sidelines. He is third on Iowa's coaching win chart and seven victories from surpassing Lute Olson for second. Tom Davis is lowa's all-time winningest coach with 269 wins.

FAST START FOR WIESKAMP

Joe Wieskamp is off to a fast start for the Hawkeyes as a freshman. The shooting guard ranks third on the team in scoring (11.2 ppg) and fourth in rebounding (4.6 rpg). Wieskamp is shooting at a 43 percent clip from 3-point range (21-of-49) and 50.5 percent overall from the field (47-of-93).

Wieskamp posted his first career double-double versus Pitt on Nov. 27, totaling a team-best in points (18) and rebounds (11).

BREAKING DOWN IOWA'S BIG TEN SCHEDULE

Of the 10 Big Ten homes games played in Iowa City, eight will be played on weekends: three on Friday nights (Wisconsin, Michigan, Indiana), two on Saturday afternoons (Ohio State, Rutgers), three on Sunday afternoons (Nebraska, Illinois, Northwestern).

Other than playing two straight Big Ten road games one month apart (Michigan State on Dec. 3 and Purdue on Jan. 3), Iowa has only one other back-to-back road game sequence (Wisconsin on March 7 and Nebraska on March 10).

This season will mark the seventh time in nine years that the Hawkeyes will open league play at home and just the second time in nine years that Iowa will play its regular season finale on the road under head coach Fran McCaffery.

FAMILY AFFAIR

In addition to brothers Nicholas and Michael Baer on the Iowa men's basketball team, the Baers have two cousins competing on other sports at the University of Iowa. Molly Kelly is a senior on the volleyball team, while Joe Kelly is a freshman on the Iowa wrestling team. Additionally, cousin Kristin Baer is a senior on the Notre Dame volleyball team.

PEMSL HAS SEASON ENDING SURGERY

Junior forward Cordell Pemsl underwent season-ending surgery on Dec. 18.

"Cordell's procedure removed hardware near his knee from a previous surgery when he was in high school," said McCaffery.

Pemsl (6-foot-8, 230 pounds) has seen action in only two games this season, playing 13 minutes against UMKC (Nov. 8) and 18 minutes versus Iowa State (Dec. 6).

"I tried to give playing this season another shot in the Iowa State game, but after a week of rest and recovery, the chronic irritation caused by the hardware has remained resulting in my inability to play in Saturday's game versus UNI. After further discussions with the medical staff, we determined that the best course of action is to correct the problem at this time."

The native of Dubuque, Iowa, has played in 68 career games, averaging 7.2 points and 4.7 rebounds per game.

NUNGE. FREDRICK TO REDSHIRT

Sophomore forward Jack Nunge and freshman guard CJ Fredrick plan to redshirt the 2018-19 season. Nunge, one of seven forwards on this season's roster, saw action in all 33 games a year ago, ranking second on the team in blocked shots (25), fourth in steals (21), and fifth in scoring (5.7). Fredrick was the 2018 Kentucky Gatorade Player of the Year his senior year at Covington Catholic High School.

IOWA WELCOMES 4 HAWKEYES TO 2018-19 ROSTER

lowa added two scholarship and two non-scholarship studentathletes to its 2018-19 roster. Guards CJ Fredrick (Kentucky) and Joe Wieskamp (Iowa) were their respective state's Gatorade Player of the Year in 2018. Guard Nicholas Hobbs and forward Michael Baer join the Hawkeye roster as walk-on. Baer is the younger brother of senior Nicholas Baer.

COOK ATTENDS NIKE BASKETBALL ACADEMY

Tyler Cook attended the prestigious Nike Basketball Academy this past summer in California. The camp provided Cook the opportunity to train alongside some of the best NBA players and coaches. The prestigious skills development camp was limited to 25 of the nation's top collegiate players, which included a combine experience, drills, off-court workouts, film sessions, and competition.

Cook is the fourth Hawkeye in five years to be invited to this elite basketball camp, joining Aaron White (2014), Jarrod Uthoff (2015), and Peter Jok (2016).

IOWA VS. RANKED TEAMS

Iowa is 1-2 this season against nationally-ranked teams, beating No. 13 Oregon in New York City, and losing to No. 22 Wisconsin on in Iowa City and No. 10 Michigan State in East Lansing.

IOWA HISTORY

Iowa has played 2,786 games since beginning basketball in 1902. lowa's overall record is 1,637-1,149 (.587). lowa's 1,637 wins are 41st most among Division I programs. That includes a 1,047-367 (.740) record in home games, a 584-779 (.428) record in contests away from Iowa City, a 766-780 (.495) mark in Big Ten games and a 452-141 (.762) record in Carver-Hawkeye Arena.



IOWA SIGNS 2 PREP STANDOUTS

Joe Toussaint and Patrick McCaffery signed a National Letter of Intent to attend the University of Iowa on Nov. 14, 2018.

Joe Toussaint (pronounced TOO-saunt)

Guard, 6-foot, 165 pounds Bronx, New York (Cardinal Hayes High School)

- Averaged 22.5 points, 5.3 assists, 4.7 rebounds, and 1.7 assists helping lead Cardinal Hayes High School to a 21-8 record and a berth in the Catholic High School Athletic Association (CHSAA) semifinals
- Helped lead Cardinal Hayes HS to its first CHSAA city championship on the "AA" level since 1990 in 2017, earning MVP honors as a sophomore
- Enters his senior year with 1,059 points, 279 assists, 202 rebounds, 112 steals
- No. 5 ranked player in the state of New York, according to 247Sports
- Competed on varsity all four years
- Played with the PSA Cardinals on the Nike EYBL circuit, averaging 5.7 points and 4.2 assists per game helping lead the team to a berth at the 2018 Nike
- Averaged 5.4 points, 3.4 assists, and three rebounds in five games at the Nike Peach Jam
- Selected to participate in the Pangos All-American Camp and the NBPA Top 100 Camp along with Iowa recruit Patrick McCaffery

FRAN McCAFFERY ON JOE TOUSSAINT

"I love Joe's game. Joe can score, he's quick, defends, and loves moving the ball. His speed is at another level. He's special. Joe can really push the tempo and is incredibly unselfish, but he can also score. He'll impact the game in a variety of ways, not the least of which is his ability to pressure the ball. Joe has a great temperament; he's a terrific young man and has a great family. We are thrilled to have somebody of his ability, but more importantly his character join the program."

Patrick McCaffery

Forward, 6-foot-9, 190 pounds Iowa City, Iowa (West High School)

- First team all-state, first team all-conference, and first team all-sub state as a junior
- Second team all-state, first team all-conference, and first team all-sub state as a sophomore
- Helped lead West High School to the 2017 4A State Championship; state runner-up finishes in 2016 and 2018
- Ranked as the 49th-best recruit in the nation according to ESPN.com
- Two-time team captain (2018, 2019)
- Played on teams that won 20 or more games each of the last three years: 21 (2016), 23 (2017), and 21 (2018)
- Shooting the basketball better than 50 percent during his prep career at West High School
- Averaged 19.9 points and six rebounds per game as a junior, and 13.8 points and five rebounds as a sophomore
- Invited for USA Basketball U18 Trials
- Member of the USA Basketball 3-on-3 Youth Olympics team that competed in Brazil in October, 2018
- Three-year starter and four-year letterwinner
- Competed on D1 Minnesota's AAU team last year
- Will join older brother, Connor, on Iowa's 2019-20 roster

FRAN McCAFFERY ON PATRICK McCAFFERY

"I'm really excited to have Patrick join our team. I think he's a great fit. He has grown up being in the locker room, at practice and games, and traveling with the team. To finally be able to put the Hawkeye jersey on is exciting for our entire family. His game continues to mature. Patrick had a terrific summer. He has had some great opportunities with USA Basketball, his AAU program, and West High School. One of his strengths is his versatility. He's doing so much more off the dribble and his 3-point shot is getting better. I think his complete skill set is going to be beneficial to our team."

CONNOR MCCAFFERY RETURNS HEALTHY

Guard Connor McCaffery received a medical redshirt following last season. McCaffery (6-foot-5, 205 pounds) has four years of men's basketball eligibility remaining after averaging 13.3 minutes in only four games last December as a true freshman. The native of Iowa City missed two games due to a sprained ankle, eight contests due to mononucleosis, and 19 games after undergoing a tonsillectomy in December.

McCaffery is the son of head coach Fran McCaffery. Iowa is one of nine Division I teams in which the head coach has a son on the 2018-19 roster (Cal State Bakersfield, Central Connecticut State, Central Florida, Detroit Mercy, Kentucky, Portland, Syracuse, Tennessee Martin).

McCaffery is believed to be one of three Division I men's basketball student-athletes who are dual-sport athletes in 2018-19. Mc-Caffery (basketball and baseball), joins South Carolina junior Evan Hinson (football and basketball) and Buffalo sophomore Dominic Johnson (football and basketball).

Iowa is 14-2 in games in which Connor McCaffery has played, dating back to last season. McCaffery is first on the team in assists (40) and is sixth in scoring (7.1 ppg). The redshirt freshman is shooting 82 percent (50-of-61) from the free throw line, and ranks fifth in the league in assist-to-turnover ratio (2.9), 12th in free throw percentage (.820, 50-of-61), and 14th in and assists (3.3).

FANS FLOCK TO CARVER-HAWKEYE ARENA

Iowa ranked 28th in the country in average home attendance (12,026) in 2017-18. The Hawkeyes have ranked in the top 30 nationally in attendance each of the past six seasons, including ranking in the top 25 five of the last six years.

Iowa's Big Ten opener versus No. 22 Wisconsin was its first sellout of the 2018-19 season.

RECENT GRADUATES PLAYING PROFESSIONAL BASKETBALL

A number of recent Iowa basketball graduates are playing professionally: Devyn Marble (Italy), Anthony Clemmons (Kazakhstan), Gabriel Olaseni (Germany), Jarrod Uthoff (Russia), Melsahn Basabe (Israel), Peter Jok (NBA G League: Northern Arizona Suns), Adam Woodbury (NBA G League: Stockton Kings), and Aaron White (Lithuania).

COACHING EXPERIENCE

Fran McCaffery has the most experienced coaching staffs in the country. The Iowa men's basketball staff has 58 years of combined collegiate head coaching experience and more than 125 years of collegiate coaching under their belts. Listed below are the number of years of head coaching experience on the Iowa staff.

Coach	Years
Fran McCaffery	22 years
Kirk Speraw	20 years
Sherman Dillard	10 years
Andrew Francis	2 years
Al Seibert	5 years



UI ATHLETIC COMMUNICATIONS

S300 Carver-Hawkeye Arena, Iowa City, IA 52242 <u>hawkeyesports.com</u> • <u>hawkeyebasketball.com</u>

MBB CONTACT: MATTHEW WEITZEL

office: 319-335-6590 • cell: 319-430-8176 email: matthew-weitzel@hawkeyesports.com Twitter: @BigWeitz

UI IN THE RANKINGS

NCAA NET	35
KenPom	41
Sagarin	45
BPI	37

UI CAREER 3-POINT FGM

262	Jeff Horner	2003-06
239	Matt Gatens	2009-12
226	Chris Kingsbury	1994-96
216	Peter Jok	2013-17
214	Kent McCausland	1996-99
214	Jordan Bohannon	2016-
212	Adam Haluska	2005-07
	239 226 216 214 214	239 Matt Gatens 226 Chris Kingsbury 216 Peter Jok 214 Kent McCausland 214 Jordan Bohannon

UI CAREER SCORING

33.	1,118	Chris Kingsbury	1994-96
55.	,	0 ,	
	1,118	Michael Payne	1982-85
35.	1,112	Kenny Arnold	1979-82
36.	1,094	Charles Darling	1950-52
37.	1,091	Fred Brown	1970-71
38.	1,090	Ryan Bowen	1995-98
39.	1,072	Pierre Pierce	2002, '04-05
	1,072	Mike Gesell	2013-16
41.	1,060	Glen Worley	2001-04
42.	1,056	Tyler Cook	2016-
43.	1,054	Carl Cain	1954-56
	1,054	Reggie Evans	2001-02
45.	1,038	Gerry Jones	1965-67
46.	1,037	Steve Carfino	1981-84

UI CAREER BLOCKED SHOTS

1.	365	Acie Earl	1990-93
2.	229	Greg Stokes	1982-85
3.	212	Erek Hansen	2004-06
4.	177	Jarrod Uthoff	2013-16
5.	148	Melsahn Basabe	2011-14
6.	141	Gabriel Olaseni	2011-15
7.	124	Ryan Bowen	1995-98
8.	120	Michael Payne	1982-85
9.	104	Greg Brunner	2003-06
10.	103	Nicholas Baer	2015-

UI CAREER B1G COACHING WINS

2, 51
2 30
2-58
5-83
6-99
7

UI CAREER COACHING WINS

1.	269	Tom Davis	1986-99
2.	168	Lute Olson	1975-83
3.	162	Fran McCaffery	2010-

HAWKEYE FASTBREAKS

- Junior Tyler Cook is one of 21 players in Iowa history to have 10 or more double-doubles.
- lowa is one of 20 schools nationally to have five or more redshirts on their roster. Iowa's five redshirts are tied for second most in the B1G with Michigan State (Wisconsin, 8).
- Two Hawkeyes were named to the 2K Empire Classic All-Tournament Team: Luka Garza (MVP) and Tyler Cook. Cook averaged 16.5 points and nine rebounds, while Garza averaged 16 points and 6.5 rebounds in the two victories. Iowa trailed for only two minutes in the two victories over No. 13 Oregon and Connecticut.
- lowa is 81-19 when scoring 80 points or more, the last eight seasons. The Hawkeyes are 69-2 when holding opponents to fewer than 61 points, the last eight years.
- lowa has won 59 of its last 63 non-conference home games, dating back to 2012.
- lowa made a school record with 19 3-pointers made versus Savannah State on Dec. 22, besting the previous mark of 18 previously set in 2016 against Savannah State.
- lowa posted 98 points in its 14-point win over lowa State on Dec. 6. The last time lowa scored 90 points or more against Iowa State was Dec. 10, 1988, in Iowa City (Iowa won 91-71).
- lowa improved to 6-1 all-time in The Hy-Vee Classic with its 77-54 win over Northern lowa on Dec. 15 in Des Moines. In the seven-year history of four-team Hy-Vee Classic, Nicholas Baer is the only player to win four games in four years. Baer averaged 10 points, nine rebounds, 2.75 assists, 2.5 blocked shots, and two steals in four games played.
- Iowa's 105 points versus Alabama State, equaled the fourth highest point total by the Hawkeyes in a single-game in the Fran McCaffery era.
- Iowa torched Alabama State for 68 first-half points, the most points scored by Iowa in a half in the Fran McCaffery era besting a 63-point outburst in the second half at Minnesota a year ago.
- Fran McCaffery and his coaching staff are the first in program history to win 18 games or more in six straight seasons (2013-18).
- Fran McCaffery has guided Iowa to upper division finishes in the Big Ten in five of the last six seasons. McCaffery has accumulated 17 first division finishes in 22 years as a head coach.

IOWA, CINCINNATI TO PLAY IN CHICAGO IN 2019

Iowa has signed a contract to play the University of Cincinnati as part of the Chicago Legends next season.

The Hawkeyes and Bearcats will play on a neutral court at the United Center in Chicago on Dec. 21, 2019, as part of a four-team men's college basketball doubleheader. Dayton will face Colorado in the other contest.

lowa and Cincinnati have played eight previous times, with the last contest coming in the 2005 NCAA Tournament in Indianapolis.

Each of the 2019 teams has advanced to the NCAA Tournament at least twice in the past four seasons. Tickets will go on sale to the general public in 2019.

WEEKLY NEWS CONFERENCE SCHEDULE

Head coach Fran McCaffery will hold a weekly news conference and teleconferences to discuss his team preview upcoming games. Below are the upcoming dates:

Upcoming News Conference Schedule

Jan. 4 (Fri., 2 pm) Jan. 11 (Fri., 2 pm)


Upcoming Teleconferences

Jan. 8 (Tues., 10:30 am) Jan. 2 (Wed., 11:30 am)

ON THE HORIZON

Iowa will return home for its next conference game versus Nebraska on Sunday. Tipoff is set for 4:30 p.m. (CT) on Mediacom Court at Carver-Hawkeye Arena. Tickets are available for purchase at hawkeyesports.com/tickets.





2018-19 GAME-BY-GAME STATS

				Tota	.	3-Point	ters	Free th	rows		Rebou	nds								
Opponent	Date	gs	min	fg-fga	pct	3fg-fga	pct	ft-fta	pct	off	def	tot	avg	pf	а	t/o	blk	stl	pts	avg
UMKC	11/08/18		15	1-2	.500	0-1	.000	1-4	.250	0	6	6	6.0	1	0	1	1	2	3	3.0
GREEN BAY	11/11/18		19	3-5	.600	1-2	.500	5-8	.625	1	5	6	6.0	2	0	1	1	1	12	7.5
vs Oregon	11/15/18		16	1-7	.143	1-7	.143	4-4	1.000	2	2	4	5.3	2	0	0	0	1	7	7.3
vs Connecticut	11/16/18		20	1-4	.250	0-0	.000	0-0	.000	3	5	8	6.0	0	1	4	1	1	2	6.0
ALABAMA STATE	11/21/18		11	0-3	.000	0-2	.000	0-0	.000	0	3	3	5.4	0	1	0	1	1	0	4.8
PITTSBURGH	11/27/18		18	4-7	.571	3-5	.600	5-7	.714	2	3	5	5.3	2	0	2	0	1	16	6.7
WISCONSIN	11/30/18		23	2-4	.500	2-4	.500	2-4	.500	3	3	6	5.4	1	1	2	3	1	8	6.9
at Michigan State	12/03/18		11	2-4	.500	0-1	.000	0-0	.000	0	1	1	4.9	4	0	0	0	0	4	6.5
IOWA STATE	12/06/18		24	5-6	.833	4-5	.800	0-0	.000	4	3	7	5.1	2	3	2	0	1	14	7.3
vs Northern Iowa	12/15/18		20	2-5	.400	1-4	.250	0-0	.000	1	3	4	5.0	2	1	0	1	1	5	7.1
WESTERN CAROLINA	12/18/18		24	1-2	.500	1-2	.500	1-2	.500	1	1	2	4.7	1	1	0	4	3	4	6.8
SAVANNAH STATE	12/22/18	*	17	1-2	.500	0-0	.000	2-2	1.000	0	5	5	4.8	1	3	0	1	1	4	6.6
BRYANT	12/29/18	*	34	4-9	.444	2-4	.500	2-4	.500	0	4	4	4.7	1	2	0	5	2	12	7.0
Totals		2	252	27-60	.450	15-37	.405	22-35	.629	17	44	61	4.7	19	13	12	18	16	91	7.0

POINTS

SEASON: 16 vs. PITTSBURGH (11/27/18) CAREER: 20 VS. PENN STATE (3/5/17)

SEASON: 8 vs. CONNECTICUT (11/16/18) CAREER: 14 VS. DRAKE (12/16/17)

SEASON: 3, 2x, LAST VS. SAVANNAH ST. (12/22/18) CAREER: 6 VS. SAVANNAH STATE (11/13/16)

BLOCKS

SEASON: 5 VS. BRYANT (12/29/18) CAREER: 6, 2x, LAST AT NEBRASKA (1/5/17)

SEASON: 3 VS. WESTERN CARO. (12/18/18) CAREER: 5 VS. DRAKE (12/16/17)

SEASON: 34 vs. BRYANT (12/29/18) CAREER: 35 VS. INDIANA (2/21/17)

FIELD GOALS MADE

SEASON: 5 VS. IOWA STATE (12/6/18) CAREER: 8 vs. Tennessee Tech (12/22/15)

FIELD GOALS ATTEMPTED

SEASON: 7, 2x, LAST VS. PITTSBURGH (11/27/18) CAREER: 13 VS. VILLANOVA (3/20/16)

3-POINT FIELD GOALS MADE

SEASON: 4 VS. IOWA STATE (12/6/18) CAREER: 4, 5x, LAST VS. IOWA STATE (12/6/18)

3-POINT FIELD GOALS ATTEMPTED

SEASON: 7 VS. CONNECTICUT (11/16/18) CAREER: 7, 3x, LAST VS. CONNECTICUT (11/16/18)

FREE THROWS MADE

SEASON: 5, 2x, LAST VS. PITTSBURGH (11/11/18) CAREER: 6 VS. IOWA STATE (12/8/16)

FREE THROWS ATTEMPTED

SEASON: 8 VS. GREEN BAY (11/11/18) CAREER: 8 VS. GREEN BAY (11/11/18)

- First Hawkeye to lead the team in steals in back-to-back seasons (1.3 spg in 2017 and 1.0 spg in 2018) since Jeff Horner in 2005 and 2006
- Only player to win all four games in the seven-year history of the four-team Hy-Vee Classic
- 23 rebounds from surpassing 500, points, 500 rebounds, 100 steals, and 100 career blocks
- Leads team in blocks (1.4) and steals (1.2), and third in rebounding (4.7) as a reserve
- Netted a career-high eight free throws in victory over Green Bay
- Scored 14 of his season-high 16 points in the second half to help lowa edge Pitt in the ACC/Big Ten Challenge
- Made a season-high four 3-pointers in win over Iowa State
- Shooting 52 percent (13-of-25) from three-point range over last eight games and ranks second on the team in 3-point field goal percentage (.405)
- Swatted five shots in win over Bryant to surpass 100 career blocks

	Season	Career
Scored 10+ Points:	4	25
Scored 15+ Points:	1	5
Scored 20+ Points:	0	1
Had 5+ Assists:	0	4
Had 3+ Blocks:	2	10
Had 3+ Steals:	1	9
Made 3+ 3-Pointers:	2	13
Led Team in Scoring:	0	2
Led Team in Rebounding:	1	20
Led Team in Assists:	0	1
Led Team in Steals:	4	28
Led Team in Blocks:	6	40
Double-Double:	0	4



CAREER	STATS															
YEAR	G/GS	FG-A	PCT	3-PT	PCT	FT-A	PCT	RB	AVG	PF-FO	AS	то	ВК	ST	PTS	AVG
Fresh.	33/0	61-123	.496	26-66	.394	10-15	.667	85	2.6	49-0	17	17	19	23	158	4.8
Soph.	34/10	91-203	.448	46-116	.397	27-44	.614	197	5.8	78-1	59	27	43	48	255	7.5
Junior	27/17	53-132	.402	23-75	.307	13-22	.591	134	5.0	54-1	49	29	23	27	142	5.3
Senior	13/2	27-60	.450	15-37	.405	22-35	.629	61	4.7	19-0	13	12	18	16	91	7.0
TOTALS	107/29	232-518	.448	110-294	.374	72-116	.621	477	4.5	200-2	138	85	103	114	646	6.0



BRYANT

Totals



2018-19 GAME-BY-GAME STATS 3-Pointers Total Free throws Rebounds Opponent Date min fa-faa 3fg-fga ft-fta def tot ava 11/08/18 **UMKC** 25 12 12.0 2-6 .333 1-5 .200 7-8 .875 4 4.0 3 3 4 0 0 11/11/18 * GREEN BAY 13 12 5 36 4-8 500 3-6 500 2-3 667 4 40 1 3 0 0 vs Oregon 11/15/18 34 3-8 .375 1-5 .200 9-10 .900 4.0 8 4 0 2 16 13.7 vs Connecticut 11/16/18 23 1-4 .250 0-2 000 5-6 .833 1 3.3 3 2 1 0 0 7 12.0 ALABAMA STATE 11/21/18 20 0-2 .000 0-1 .000 .000 3.0 9.6 PITTSBURGH 11/27/18 37 4-12 .333 3-9 333 1-2 500 28 2 12 10.0 WISCONSIN 11/30/18 33 3-12 .250 3-8 .375 1.000 2.9 0 0 0 0 11 10.1 at Michigan State 12/03/18 25 4-12 .333 2-7 .286 1-2 .500 2.6 0 0 0 12/06/18 IOWA STATE 26 .286 vs Northern Iowa 12/15/18 23 3-6 .500 3-5 .600 0-0 .000 WESTERN CAROLINA 12/18/18 1-3 .333 SAVANNAH STATE 12/22/18 26 6-14 .429 6-14 .429 0-0 .000 3 3 2.4 1 4 0 0 0 18 10.0

.417

.354 32-39 1.000

.821

1 30 31 2.4 22 34 17 0 10 137 10.5

.417 5-12

.355 29-82

POINTS

SEASON: 18 VS. SAVANNAH STATE (12/22/18) CAREER: 30 VS. UAB (11/22/17)

REBOUNDS

SEASON: 4, 3x, LAST VS. OREGON (11/15/18) CAREER: 6, 2x, LAST VS. NORTHWESTERN (2/25/18)

SEASON: 8 VS. CONNECTICUT (11/16/18) CAREER: 13 VS. TCU (3/19/17)

BLOCKS

SEASON: --

CAREER: 1, 2x, LAST AT MINNESOTA (2/8/17)

SEASON: 6 VS. PITTSBURGH (11/27/18) CAREER: 6 VS. PITTSBURGH (11/27/18)

SEASON: 38 VS. BRYANT (12/29/18) CAREER: 45 AT MINNESOTA (2/8/17)

FIELD GOALS MADE

SEASON: 6 VS. SAVANNAH STATE (12/22/18) CAREER: 9 VS. UAB (11/22/17)

FIELD GOALS ATTEMPTED

SEASON: 14 VS. SAVANNAH STATE (12/22/18) CAREER: 18 AT NOTRE DAME (11/29/16)

3-POINT FIELD GOALS MADE

SEASON: 6 VS. SAVANNAH STATE (12/22/18) CAREER: 8 AT MARYLAND (2/25/17)

3-POINT FIELD GOALS ATTEMPTED

SEASON: 14 VS. SAVANNAH STATE (12/22/18) CAREER: 15 AT NOTRE DAME (11/29/16)

FREE THROWS MADE

SEASON: 9 VS. OREGON (11/15/18) CAREER: 10 AT ILLINOIS (1/11/18)

FREE THROWS ATTEMPTED

SEASON: 10 VS. OREGON (11/15/18) CAREER: 10, 3x, LAST VS. OREGON (11/15/18)

- Received the Musial Award for sportsmanship on Nov. 17 recognizing his FT miss honoring the late Chris Street
- 46 points from reaching 1,000 career points

12/29/18

38

13 372

5-12

38-107

- His six career double-doubles in points/assists are the most in program history
- Only player nationally to post 150+ assists & 80+ 3-pointers as a freshman and sophomore over the last 25 years
- Ranks fourth on the team in scoring (10.5) and second in assists (2.6)
- Sunk his 200th career 3-pointer in win over UNI, becoming the seventh Hawkeye to do so in program history
- Dished out a game-high eight assists and led team in scoring in win over No. 13 Oregon at 2K Empire Classic
- Recorded a career-high six steals in win over Pittsburgh in ACC/Big Ten Challenge
- Made at least one 3-pointer in all but two games this season
- Drained a season-best six 3-pointers for a season-high 18 points in win over Savannash State
- Made at least five 3-pointers in back-to-back games
- Leads team in 3-point field goals made (29) and attempted (62)

	Season	Caree
Scored 10+ Points:	8	48
Scored 15+ Points:	3	27
Scored 20+ Points:	0	13
Had 5+ Assists:	2	40
Had 3+ Blocks:	0	0
Had 3+ Steals:	1	4
Made 3+ 3-Pointers:	6	36
Led Team in Scoring:	1	16
Led Team in Rebounding:	0	0
Led Team in Assists:	3	53
Led Team in Steals:	2	57
Led Team in Blocks:	0	0
Double-Double:	0	6



CAREER	STATS															
YEAR	G/GS	FG-A	PCT	3-PT	PCT	FT-A	PCT	RB	AVG	PF-FO	AS	то	вк	ST	PTS	AVG
Fresh.	34/28	118-304	.388	89-214	.416	47-55	.855	76	2.2	55-0	175	76	2	29	372	10.9
Soph.	33/33	137-324	.423	96-223	.430	75-83	.904	74	2.2	59-0	178	68	0	22	445	13.5
Junior	13/13	38-107	.355	29-82	.354	32-39	.821	31	2.4	22-0	34	17	0	10	137	10.5
TOTALS	80/74	293-735	.399	214-519	.412	154-519	.870	181	2.3	136-0	387	161	2	61	954	11.9





2018-19 GAME-BY-GAME STATS

				Total		3-Point	ers	Free th	rows		Rebou	nds								
Opponent	Date	gs	min	fg-fga	pct	3fg-fga	pct	ft-fta	pct	off	def	tot	avg	pf	а	t/o	blk	stl	pts	avg
UMKC	11/08/18	*	30	4-7	.571	0-1	.000	4-7	.571	3	5	8	8.0	3	5	2	3	0	12	12.0
GREEN BAY	11/11/18	*	25	4-6	.667	0-0	.000	9-11	.818	1	5	6	7.0	2	1	6	0	3	17	14.5
vs Oregon	11/15/18	*	29	3-8	.375	0-0	.000	3-4	.750	2	8	10	8.0	3	0	4	0	1	9	12.7
vs Connecticut	11/16/18	*	38	10-14	.714	0-0	.000	6-10	.600	3	5	8	8.0	1	2	2	0	1	26	16.0
ALABAMA STATE	11/21/18	*	22	6-11	.545	0-2	.000	4-4	1.000	0	2	2	6.8	0	3	3	0	0	16	16.0
PITTSBURGH	11/27/18	*	31	1-5	.200	0-1	.000	7-12	.583	5	3	8	7.0	1	3	0	1	0	9	14.8
WISCONSIN	11/30/18	*	37	8-15	.533	0-0	.000	3-4	.750	6	9	15	8.1	3	4	4	0	0	19	15.4
at Michigan State	12/03/18	*	37	6-13	.462	0-0	.000	3-5	.600	1	7	8	8.1	4	3	2	0	2	15	15.4
IOWA STATE	12/06/18	*	36	12-16	.750	0-0	.000	2-4	.500	7	4	11	8.4	0	2	4	0	0	26	16.6
vs Northern Iowa	12/15/18	*	28	6-7	.857	0-0	.000	5-6	.833	2	11	13	8.9	2	5	3	0	0	17	16.6
WESTERN CAROLINA	12/18/18	*	33	6-12	.500	0-0	.000	6-8	.750	2	3	5	8.5	2	2	4	1	2	18	16.7
SAVANNAH STATE	12/22/18	*	18	6-8	.750	0-0	.000	4-6	.667	3	2	5	8.3	1	4	1	0	1	16	16.7
BRYANT	12/29/18	*	40	5-8	.625	0-0	.000	9-13	.692	6	6	12	8.5	2	6	4	1	0	19	16.8
Totals		13	404	77-130	.592	0-4	.000	65-94	.691	41	70	111	8.5	24	40	39	6	10	219	16.8

POINTS

SEASON: 26, 2x, LAST VS. IOWA STATE (12/6/18) CAREER: 29 vs. UAB (11/22/17)

REBOLINDS

SEASON: 15 VS. WISCONSIN (11/30/18) CAREER: 15 VS. WISCONSIN (11/30/18)

SEASON: 6 VS. BRYANT (12/29/18) CAREER: 6, 2x, LAST VS. BRYANT (12/29/18)

SEASON: 3 VS. UMKC (11/8/18) CAREER: 3 VS. UMKC (11/8/18)

SEASON: 3 VS. GREEN BAY (11/11/18) CAREER: 3, 3x, LAST VS. GREEN BAY (11/11/18)

SEASON: 40 VS. BRYANT (12/29/18) SEASON: 40 VS. BRYANT (12/29/18)

FIELD GOALS MADE

SEASON: 12 VS. IOWA STATE (12/6/18) CAREER: 12 VS. IOWA STATE (12/6/18)

FIELD GOALS ATTEMPTED

SEASON: 16 VS. IOWA STATE (12/6/18) CAREER: 22 VS. MICHIGAN STATE (2/6/18)

3-POINT FIELD GOALS MADE

SEASON: --

CAREER: 1, 3x, LAST AT INDIANA (12/4/17)

3-POINT FIELD GOALS ATTEMPTED

SEASON: 2 VS. ALABAMA STATE (11/21/18) CAREER: 3 vs. SETON HALL (11/17/16)

FREE THROWS MADE

SEASON: 9, 2x, LAST VS. BRYANT (12/29/18) CAREER: 13 vs. UAB (11/22/17)

FREE THROWS ATTEMPTED

SEASON: 13 VS. BRYANT (12/29/18) CAREER: 16 VS. UAB (11/22/17)

- Recorded at least 15 points and five rebounds in seven straight games, while shooting 62 percent (49-of-79) in that seven-game span
- Named to the 2K Empire Classic All-Tournament Team, averaging 17.5 points and 9.0 rebounds in two wins
- Leads team in scoring (16.8) and rebounding (8.5), which both rank top 10 in the conference
- Shooting a team-best 59.2 (77-of-130) percent from the floor, which ranks ninth best in the Big Ten
- Attempted a team-best 94 free throws (7.2 per game), the seventh most in the conference
- Scored a game and season-high 26 points in win over Connecticut in 2K Empire Classic Championship Game
- Rejected a career-best three shots and dished out a season-high five assists in season opening win over UMKC
- Scored 19 points and grabbed a career-high 15 rebounds against #22 Wisconsin to record his first double-double of the season and 10th of his career
- Posted his second double-double of the season in win over Iowa State (26 points, 11 rebounds)

	Season	Career
Scored 10+ Points:	11	55
Scored 15+ Points:	10	34
Scored 20+ Points:	2	13
Had 5+ Assists:	3	5
Had 3+ Blocks:	1	1
Had 3+ Steals:	1	3
Made 3+ 3-Pointers:	0	0
Led Team in Scoring:	6	16
Led Team in Rebounding:	7	32
Led Team in Assists:	5	8
Led Team in Steals:	2	12
Led Team in Blocks:	1	19
Double-Double:	4	13



•	-	Ŀ	į	ī	ij	5	į	-	ž	
ы.	н	N.		ы	м	_	,	н	,,	3

YEAR	G/GS	FG-A	PCT	3-PT	РСТ	FT-A	PCT	RB	AVG	PF-FO	AS	то	ВК	ST	PTS	AVG
Fresh.	27/26	128-231	.554	2-8	.250	73-122	.598	143	5.3	67-0	26	65	11	18	331	12.3
Soph.	33/33	192-339	.566	1-7	.143	121-183	.661	224	6.8	87-2	58	82	20	21	506	15.3
Junior	13/13	77-130	.592	0-4	.000	65-94	.691	111	8.5	24-0	40	39	6	10	219	16.8
TOTALS	73/72	397-700	.567	3-19	.158	259-399	.649	478	6.5	178-2	124	186	37	49	1,056	14.5





MAISHE DAILEY

Junior • Guard • 6-7 • 200 Beachwood, Ohio • Beachwood HS



2018-19 GAME-BY-GAME STATS

				Tota	. 1	3-Point	toro	Free th			Rebou	ndo	- 1							
Opponent	Date	gs	min	fg-fga	pct	3fg-fga	pct	ft-fta	pct		def	tot	avg	pf	а	t/o	blk	stl	pts	avg
UMKC	11/08/18		21	3-6	.500	1-4	.250	4-4	1.000	0	0	0	0.0	0	2	2	0	0	11	11.0
GREEN BAY	11/11/18		14	0-2	.000	0-1	.000	2-2	1.000	0	2	2	1.0	1	3	2	0	0	2	6.5
vs Oregon	11/15/18		14	1-2	.500	1-2	.500	0-1	.000	0	3	3	1.7	2	1	0	0	1	3	5.3
vs Connecticut	11/16/18		13	0-1	.000	0-1	.000	0-0	.000	0	0	0	1.3	0	2	1	0	0	0	4.0
ALABAMA STATE	11/21/18		20	2-5	.400	1-4	.250	3-3	1.000	0	3	3	1.6	0	1	0	0	0	8	4.8
PITTSBURGH	11/27/18		18	1-5	.200	1-4	.250	1-1	1.000	0	1	1	1.5	0	0	1	0	0	4	4.7
WISCONSIN	11/30/18		9	0-0	.000	0-0	.000	0-0	.000	0	1	1	1.4	0	0	0	0	0	0	4.0
at Michigan State	12/03/18		14	2-4	.500	1-3	.333	0-0	.000	0	0	0	1.3	1	0	0	0	1	5	4.1
IOWA STATE	12/06/18		4	0-0	.000	0-0	.000	0-0	.000	0	2	2	1.3	2	1	0	0	0	0	3.7
vs Northern Iowa	12/15/18		16	3-7	.429	1-4	.250	0-0	.000	0	0	0	1.2	2	3	1	0	1	7	4.0
WESTERN CAROLINA	12/18/18		16	1-3	.333	0-2	.000	2-4	.500	0	0	0	1.1	0	1	1	0	0	4	4.0
SAVANNAH STATE	12/22/18		24	1-6	.167	1-5	.200	1-2	.500	0	5	5	1.4	0	2	0	0	0	4	4.0
BRYANT	12/29/18		20	1-3	.333	0-1	.000	0-0	.000	0	3	3	1.5	0	1	0	0	1	2	3.8
Totals		0	203	15-44	.341	7-31	.226	13-17	.765	0	20	20	1.5	8	17	8	0	4	50	3.8

POINTS

SEASON: 11 vs. UMKC (11/8/18) CAREER: 16 VS. COLORADO (12/22/17)

REBOLINDS

SEASON: 5 VS. SAVANNAH STATE (12/22/18) CAREER: 7 VS. DELAWARE STATE (12/22/16)

SEASON: 3, 2x, LAST VS. UNI (12/15/18) CAREER: 6 AT MINNESOTA (2/21/18)

BLOCKS

SEASON: ---

CAREER: 1, 3x, LAST VS. ILLINOIS (2/28/18)

SEASON: 1, 3x, LAST VS. BRYANT (12/29/18) CAREER: 2, 2x, LAST VS. ALABAMA ST (11/12/17)

SEASON: 24 VS. SAVANNAH STATE (12/22/18) CAREER: 28 AT MINNESOTA (2/21/18)

FIELD GOALS MADE

SEASON: 3, 2x, LAST VS. UNI (12/15/18) CAREER: 5, 2x, LAST VS. MICH STATE (2/6/18)

FIELD GOALS ATTEMPTED

SEASON: 7 vs. UNI (12/15/18)

CAREER: 10, 2x, LAST VS. OHIO STATE (1/4/18)

3-POINT FIELD GOALS MADE

SEASON: 1, 7x, LAST VS. SAVANNAH ST. (12/22/18) CAREER: 3, 2x, LAST VS. MICH STATE (2/6/18)

3-POINT FIELD GOALS ATTEMPTED

SEASON: 5 VS. SAVANNAH STATE (12/22/18) CAREER: 7 VS. DELAWARE STATE (12/22/16)

FREE THROWS MADE

SEASON: 4 vs. UMKC (11/8/18) CAREER: 4, 3x, LAST VS. UMKC (11/8/18)

FREE THROWS ATTEMPTED

SEASON: 4, 2x, LAST VS. WESTERN CARO. (12/18/18) CAREER: 6 VS. COLORADO (12/22/17)

- Netted a season-best 11 points and had two assists in season opening victory over UMKC
- Scored seven points, all in the second half in win over Northern Iowa
- Grabbed a season-high five rebounds in win over Savannah State

PRODUCTION TRACKER

	Season	Career
Scored 10+ Points:	1	5
Scored 15+ Points:	0	1
Scored 20+ Points:	0	0
Had 5+ Assists:	0	1
Had 3+ Blocks:	0	0
Had 3+ Steals:	0	0
Made 3+ 3-Pointers:	0	2
Led Team in Scoring:	0	1
Led Team in Rebounding:	0	1
Led Team in Assists:	1	5
Led Team in Steals:	0	5
Led Team in Blocks:	0	2
Double-Double:	0	0



CAREER STATS

YEAR	G/GS	FG-A	РСТ	3-PT	РСТ	FT-A	PCT	RB	AVG	PF-FO	AS	то	ВК	ST	PTS	AVG
Fresh.	12/0	10-22	.455	4-12	.333	3-6	.500	19	1.6	6-0	5	5	1	4	27	2.3
Soph.	33/0	58-136	.426	28-72	.389	19-33	.576	64	1.9	23-0	52	29	2	10	163	4.9
Junior	13/0	15-44	.341	7-31	.226	13-17	.765	20	1.5	8-0	17	8	0	4	50	3.8
TOTALS	58/0	83-202	.411	39-115	.339	35-56	.625	103	1.8	37-0	74	42	3	18	240	4.1



2018-19 GAME-BY-GAME STATS

				Tota	al	3-Poin	ters	Free th	rows		Rebou	nds								
Opponent	Date	gs	min	fg-fga	pct	3fg-fga	pct	ft-fta	pct	off	def	tot	avg	pf	а	t/o	blk	stl	pts	avg
UMKC	11/08/18	*	17	2-5	.400	0-2	.000	4-4	1.000	1	2	3	3.0	2	0	1	0	0	8	8.0
GREEN BAY	11/11/18	*	26	8-12	.667	0-1	.000	1-3	.333	1	4	5	4.0	2	2	1	3	2	17	12.5
vs Oregon	11/15/18	*	25	3-5	.600	2-2	1.000	4-4	1.000	2	5	7	5.0	3	0	1	0	0	12	12.3
vs Connecticut	11/16/18	*	31	7-14	.500	2-5	.400	6-6	1.000	3	3	6	5.3	1	0	2	1	0	22	14.8
ALABAMA STATE	11/21/18	*	21	8-8	1.000	1-1	1.000	5-6	.833	2	2	4	5.0	2	1	1	2	2	22	16.2
PITTSBURGH	11/27/18	*	17	2-4	.500	1-1	1.000	0-0	.000	0	2	2	4.5	2	2	1	0	0	5	14.3
WISCONSIN	11/30/18	*	24	4-8	.500	0-3	.000	3-4	.750	1	2	3	4.3	4	2	1	0	0	11	13.9
at Michigan State	12/03/18	*	22	1-10	.100	1-3	.333	4-4	1.000	6	3	9	4.9	3	3	2	1	0	7	13.0
IOWA STATE	12/06/18	*	16	2-6	.333	0-1	.000	0-0	.000	1	3	4	4.8	2	0	2	0	0	4	12.0
vs Northern Iowa	12/15/18	*	26	7-14	.500	2-5	.400	1-2	.500	2	2	4	4.7	2	1	2	0	0	17	12.5
WESTERN CARO.	12/18/18	*	22	5-9	.556	1-3	.333	4-5	.800	2	4	6	4.8	3	0	0	0	2	15	12.7
Totals		11	247	49-95	.516	10-27	.370	32-38	.842	21	32	53	4.8	26	11	14	7	6	140	12.7

SEASON: 22, 2x, LAST VS. ALABAMA STATE (11/21/18) CAREER: 25 vs. NORTHERN ILLINOIS (12/29/17)

SEASON: 9 AT MICHIGAN STATE (12/3/18) CAREER: 16 VS. WISCONSIN (1/23/17)

SEASON: 3 AT MICHIGAN STATE (12/3/18) CAREER: 3, 5x, AT MICHIGAN STATE (12/3/18)

SEASON: 3 vs. GREEN BAY (11/11/18) CAREER: 5 VS. NORTHERN ILLINOIS (12/29/17)

SEASON: 2, 3x, LAST VS. WESTERN CARO. (12/18/18) CAREER: 3 VS. DRAKE (12/16/17)

SEASON: 31 VS. CONNECTICUT (11/16/18) CAREER: 31, 2x, LAST VS. CONNECTICUT (11/16/18)

FIELD GOALS MADE

SEASON: 8, 2x, LAST VS. ALABAMA STATE (11/21/18) CAREER: 10 AT MICHIGAN (2/14/18)

FIELD GOALS ATTEMPTED

SEASON: 14, 2x, LAST VS. UNI (12/15/18) CAREER: 16 AT MICHIGAN (2/14/18)

3-POINT FIELD GOALS MADE

SEASON: 2, 4x, LAST VS. UNI (12/15/18) CAREER: 3 VS. NORTHERN ILLINOIS (12/29/17)

3-POINT FIELD GOALS ATTEMPTED

SEASON: 5, 2x, vs. UNI (12/15/18) CAREER: 5, 3x, LAST VS. UNI (12/15/18)

FREE THROWS MADE

SEASON: 6 vs. CONNECTICUT (11/16/18) CAREER: 9 AT ILLINOIS (1/11/18)

FREE THROWS ATTEMPTED

SEASON: 6 vs. CONNECTICUT (11/16/18) CAREER: 11 VS. ALABAMA STATE (11/12/17)


- Did not play in Iowa's last two games due to a sprained ankle sustained in practice of Dec. 21
- Named to the 2K Empire Classic MVP, averaging 17 points & 6.5 rebounds in two wins
- Ranks second on the team in scoring (12.7), second in blocks (0.6), and second in rebounding (4.8)
- Ranks sixth in the Big Ten in free throw percentage (.842, 32-of-38)
- Netted 22 points in back-to-back games against Connecticut and Alabama State
- Scored a season-high 22 points -- 18 in the first half -- in win over UConn in 2K Empire Classic Championship
- Made two 3-pointers in both 2K Empire Classic games in New York City (#13 Oregon and Connecticut)
- Tied a season-best 22 points in 21 minutes (8-8 FG, 1-1 3-pt FG, 5-6 FT) in win over Alabama State Grabbed a season-high nine rebounds and tied a career-high three assists at #10 Michigan State

	Season	Career
Scored 10+ Points:	7	27
Scored 15+ Points:	5	18
Scored 20+ Points:	2	6
Had 5+ Assists:	0	0
Had 3+ Blocks:	1	5
Had 3+ Steals:	0	1
Made 3+ 3-Pointers:	0	0
Led Team in Scoring:	2	8
Led Team in Rebounding:	2	14
Led Team in Assists:	1	3
Led Team in Steals:	1	4
Led Team in Blocks:	4	16
Double-Double:	0	4



CAREER	R STATS															
YEAR	G/GS	FG-A	PCT	3-PT	PCT	FT-A	PCT	RB	AVG	PF-FO	AS	то	ВК	ST	PTS	AVG
Fresh.	33/26	146-262	.557	16-46	.348	92-135	.681	211	6.4	80-2	35	35	32	11	400	12.1
Soph.	11/11	49-95	.516	10-27	.370	32-38	.842	53	4.8	26-0	11	14	7	6	140	12.7
TOTALS	44/37	195-357	.546	26-73	.356	124-173	.717	264	6.0	106-2	46	49	39	17	540	12.3





2018-19 GA	M.EE	25	UA.	ME 5	14:4	5														
				Total	 	3-Point	ers	Free th	rows		Rebou	nds	_							
Opponent	Date	gs	min	fg-fga	pct	3fg-fga	pct	ft-fta	pct	off	def	tot	avg	pf	а	t/o	blk	stl	pts	avg
UMKC	11/08/18		16	2-5	.400	0-3	.000	2-4	.500	1	7	8	8.0	0	0	2	1	0	6	6.0
GREEN BAY	11/11/18		8	3-5	.600	1-2	.500	1-2	.500	0	1	1	4.5	1	0	0	0	0	8	7.0
vs Oregon	11/15/18		17	4-8	.500	1-3	.333	2-2	1.000	0	3	3	4.0	0	0	0	1	1	11	8.3
vs Connecticut	11/16/18		10	3-4	.750	0-0	.000	0-0	.000	2	0	2	3.5	2	1	1	0	0	6	7.8
ALABAMA STATE	11/21/18		16	3-4	.750	1-1	1.000	1-1	1.000	1	2	3	3.4	2	1	0	2	1	8	7.8
PITTSBURGH	11/27/18		9	0-0	.000	0-0	.000	0-0	.000	0	1	1	3.0	2	0	1	0	2	0	6.5
WISCONSIN	11/30/18		7	0-1	.000	0-1	.000	1-2	.500	0	0	0	2.6	1	0	2	0	0	1	5.7
at Michigan State	12/03/18		12	0-3	.000	0-2	.000	1-2	.500	0	1	1	2.4	2	0	0	1	1	1	5.1
IOWA STATE	12/06/18		4	0-1	.000	0-0	.000	0-0	.000	0	1	1	2.2	1	0	0	0	0	0	4.6
vs Northern Iowa	12/15/18		18	2-3	.667	0-0	.000	1-2	.500	0	4	4	2.4	1	1	1	0	1	5	4.6
WESTERN CAROLINA	12/18/18		12	2-3	.667	0-1	.000	1-1	1.000	0	4	4	2.5	2	1	1	1	1	5	4.6
SAVANNAH STATE	12/22/18		18	1-2	.500	0-0	.000	0-1	.000	1	8	9	3.1	3	4	1	0	1	2	4.4
BRYANT	12/29/18		3	0-0	.000	0-0	.000	2-2	1.000	0	1	1	2.9	0	0	_1	0	0	2	4.2
Totals		0	150	20-39	.513	3-13	.231	12-19	.632	5	33	38	2.9	17	8	10	6	8	55	4.2

POINTS

SEASON: 11 vs. OREGON (11/15/18) CAREER: 15 AT MINNESOTA (2/21/18)

REBOUNDS

SEASON: 9 VS. SAVANNAH STATE (12/22/18) CAREER: 9 VS. SAVANNAH STATE (12/22/18)

SEASON: 4 VS. SAVANNAH STATE (12/22/18) CAREER: 4, 2x, LAST VS. SAVANNAH ST. (12/22/18)

SEASON: 2 VS. ALABAMA STATE (11/21/18) CAREER: 3, 2x, LAST VS. INDIANA (2/21/17)

SEASON: 2 VS. PITTSBURGH (11/27/18) CAREER: 2, 5x, LAST VS. PITTSBURGH (11/27/18)

SEASON: 18, 2x, LAST VS. SAVANNAH ST. (12/22/18) CAREER: 26 VS. LOUISIANA (11/20/17)

FIELD GOALS MADE

SEASON: 4 VS. OREGON (11/15/18) CAREER: 7 AT MINNESOTA (2/21/18)

FIELD GOALS ATTEMPTED

SEASON: 8 VS. OREGON (11/15/18) CAREER: 11 AT MINNESOTA (2/21/18)

3-POINT FIELD GOALS MADE

SEASON: 1, 3x, LAST VS. ALABAMA STATE (11/21/18) CAREER: 1, 6x, vs. Alabama State (11/21/18)

3-POINT FIELD GOALS ATTEMPTED

SEASON: 3, 2x, LAST VS. OREGON (11/15/18) CAREER: 3, 2x, LAST VS. OREGON (11/15/18)

FREE THROWS MADE

SEASON: 2, 3x, LAST VS. BRYANT (12/29/18 CAREER: 2, 6x, LAST VS. OREGON (11/15/18)

FREE THROWS ATTEMPTED

SEASON: 4 VS. UMKC (11/8/18) CAREER: 4, 2x, LAST VS. UMKC (11/8/18)

- Registered a season-high 11 points in Iowa's win over #13 Oregon in New York City
- Grabbed a career-high eight rebounds in season opening victory over UMKC
- Led team in rebounding for the first time in his career in win over Savannah State, grabbing a career-best nine boards to go along with a season-high four assists

	Season	Career
Scored 10+ Points:	3	5
Scored 15+ Points:	1	1
Scored 20+ Points:	0	0
Had 5+ Assists:	0	0
Had 3+ Blocks:	0	2
Had 3+ Steals:	0	0
Made 3+ 3-Pointers:	0	0
Led Team in Scoring:	1	2
Led Team in Rebounding:	1	1
Led Team in Assists:	0	0
Led Team in Steals:	6	6
Led Team in Blocks:	6	9
Double-Double:	0	0



CAREE	R STATS															
YEAR	G/GS	FG-A	PCT	3-PT	PCT	FT-A	PCT	RB	AVG	PF-FO	AS	то	ВК	ST	PTS	AVG
Fresh.	28/0	38-69	.551	1-5	.200	9-15	.600	61	2.2	39-0	11	18	9	6	86	3.1
Soph.	27/0	43-78	.551	2-10	.200	8-21	.381	52	1.9	48-1	26	20	7	13	96	3.6
Junior	13/0	20-39	.513	3-13	.231	12-19	.632	38	2.9	17-0	8	10	6	8	55	4.2
TOTALS	68/0	101-186	.543	6-28	.214	29-55	.527	151	2.2	104-1	45	48	22	27	237	3.5





2018-19 GAME-BY-GAME STATS

				Tota	al	3-Poin	ters	Free th	rows		Rebou	nds								
Opponent	Date	gs	min	fg-fga	pct	3fg-fga	pct	ft-fta	pct	off	def	tot	avg	pf	а	t/o	blk	stl	pts	avg
UMKC	11/08/18		19	1-2	.500	0-1	.000	5-5	1.000	0	0	0	0.0	1	3	0	0	0	7	7.0
GREEN BAY	11/11/18		25	2-4	.500	0-1	.000	7-8	.875	0	1	1	0.5	3	3	1	0	2	11	9.0
vs Oregon	11/15/18		15	1-3	.333	1-1	1.000	4-4	1.000	0	1	1	0.7	4	1	1	0	0	7	8.3
vs Connecticut	11/16/18		29	5-8	.625	0-1	.000	9-11	.818	1	2	3	1.3	3	5	1	0	0	19	11.0
ALABAMA STATE	11/21/18		22	3-4	.750	0-0	.000	3-4	.750	0	1	1	1.2	2	7	2	0	1	9	10.6
PITTSBURGH	11/27/18		20	0-3	.000	0-1	.000	1-2	.500	0	2	2	1.3	3	4	0	0	0	1	9.0
WISCONSIN	11/30/18		22	2-3	.667	0-1	.000	2-2	1.000	0	1	1	1.3	1	1	1	0	0	6	8.6
at Michigan State	12/03/18		19	0-5	.000	0-2	.000	1-3	.333	3	1	4	1.6	3	3	1	0	0	1	7.6
IOWA STATE	12/06/18		21	2-5	.400	0-0	.000	8-8	1.000	1	2	3	1.8	3	5	2	1	0	12	8.1
vs Northern Iowa	12/15/18		19	0-1	.000	0-0	.000	0-0	.000	0	3	3	1.9	0	1	2	0	2	0	7.3
WESTERN CAROLINA	12/18/18		23	1-1	1.000	0-0	.000	7-10	.700	0	3	3	2.0	0	5	2	0	1	9	7.5
BRYANT	12/29/18		12	0-0	.000	0-0	.000	3-4	.750	0	0	0	1.8	3	2	1	1	1	3	7.1
Totals		0	246	17-39	.436	1-8	.125	50-61	.820	5	17	22	1.8	26	40	14	2	7	85	7.1

SEASON: 19 VS. CONNECTICUT (11/16/18) CAREER: 19 VS. CONNECTICUT (11/16/18)

SEASON: 4 AT MICHIGAN STATE (12/3/18) CAREER: 4 AT MICHIGAN STATE (12/3/18)

SEASON: 7 VS. ALABAMA STATE (11/21/18) CAREER: 7 VS. ALABAMA STATE (11/21/18)

SEASON: 1, 2x, LAST VS. BRYANT (12/29/18) CAREER: 1, 2x, LAST VS. BRYANT (12/29/18)

SEASON: 2, 2x, LAST VS. UNI (12/15/18) CAREER: 2, 2x, LAST VS. UNI (12/15/18)

SEASON: 29 VS. CONNECTICUT (11/16/18) CAREER: 29 VS. CONNECTICUT (11/16/18)

FIELD GOALS MADE

SEASON: 5 vs. CONNECTICUT (11/16/18) CAREER: 5 VS. CONNECTICUT (11/16/18)

FIELD GOALS ATTEMPTED

SEASON: 8 vs. CONNECTICUT (11/16/18) CAREER: 8 VS. CONNECTICUT (11/16/18)

3-POINT FIELD GOALS MADE

SEASON: 1 VS. OREGON (11/15/18) CAREER: 1, 2x, LAST VS. OREGON (11/15/18)

3-POINT FIELD GOALS ATTEMPTED

SEASON: 2 AT MICHIGAN STATE (12/3/18) CAREER: 2 AT MICHIGAN STATE (12/3/18)

FREE THROWS MADE

SEASON: 9 vs. CONNECTICUT (11/16/18) CAREER: 9 vs. CONNECTICUT (11/16/18)

FREE THROWS ATTEMPTED

SEASON: 11 vs. CONNECTICUT (11/16/18) CAREER: 11 VS. CONNECTICUT (11/16/18)

- Iowa is 14-2 in games in which Connor McCaffery has played, dating back to last season
- lowa's leading scorer off the bench (7.1) and tied for team lead in assists (3.1)
- Ranks fifth in the Big Ten in assist-to-turnover-ratio (2.9)
- Made and attempted the second most free throws of any player on the team (50-of-61)
- Tallied a season-best 19 points, bolstered by 9-of-11 at the FT line, in 2K Empire Classic title game vs. Connecticut
- Recorded a personal-high seven assists in victory over Alabama State
- Grabbed a personal-best four rebounds at #10 Michigan State
- Made 8-of-8 free throws down the stretch in win over instate rival Iowa State

	Season	Caree
Scored 10+ Points:	3	3
Scored 15+ Points:	1	1
Scored 20+ Points:	0	0
Had 5+ Assists:	3	3
Had 3+ Blocks:	0	0
Had 3+ Steals:	0	0
Made 3+ 3-Pointers:	0	0
Led Team in Scoring:	0	0
Led Team in Rebounding:	0	0
Led Team in Assists:	6	6
Led Team in Steals:	1	1
Led Team in Blocks:	1	1
Double-Double:	0	0



CAREER	STATS															
YEAR	G/GS	FG-A	PCT	3-PT	PCT	FT-A	PCT	RB	AVG	PF-FO	AS	то	ВК	ST	PTS	AVG
Fresh.	4/0	2-3	.667	1-2	.500	3-4	.750	4	1.0	2-0	7	4	0	2	8	2.0
RS-Fresh.	12/0	17-39	.436	1-8	.125	50-61	.820	22	1.8	26-0	40	14	2	7	85	7.1
TOTALS	16/0	19-42	.452	2-10	.200	53-65	.815	26	1.6	28-0	47	18	2	9	93	5.8







ISAIAH MOSS

RS-Junior • Guard • 6-5 • 208 Chicago, Illinois • Simeon HS



2018-19 GAME-BY-GAME STATS

				Total		3-Point	ters	Free th	rows		Rebou	nds	- 1							
Opponent	Date	gs	min	fg-fga	pct	3fg-fga	pct	ft-fta	pct	off	def	tot	avg	pf	а	t/o	blk	stl	pts	avg
UMKC	11/08/18	*	15	1-4	.250	1-2	.500	0-0	.000	0	2	2	2.0	1	0	1	0	1	3	3.0
GREEN BAY	11/11/18	*	16	0-5	.000	0-3	.000	3-4	.750	0	1	1	1.5	1	2	2	0	1	3	3.0
vs Oregon	11/15/18	*	17	2-5	.400	2-5	.400	2-2	1.000	0	3	3	2.0	2	2	1	0	0	8	4.7
vs Connecticut	11/16/18	*	17	2-6	.333	2-3	.667	2-2	1.000	0	1	1	1.8	3	0	2	0	1	8	5.5
ALABAMA STATE	11/21/18	*	20	6-9	.667	3-4	.750	0-0	.000	0	2	2	1.8	0	0	0	0	2	15	7.4
PITTSBURGH	11/27/18	*	16	0-3	.000	0-2	.000	4-4	1.000	1	0	1	1.7	4	1	4	1	1	4	6.8
WISCONSIN	11/30/18	*	12	1-5	.200	0-3	.000	0-0	.000	0	1	1	1.6	2	1	1	0	0	2	6.1
at Michigan State	12/03/18	*	33	4-8	.500	2-3	.667	3-3	1.000	1	0	1	1.5	1	3	2	0	1	13	7.0
IOWA STATE	12/06/18	*	31	8-12	.667	4-5	.800	0-0	.000	0	7	7	2.1	3	2	1	0	2	20	8.4
vs Northern Iowa	12/15/18	*	21	1-4	.250	0-3	.000	2-2	1.000	0	4	4	2.3	1	4	0	0	1	4	8.0
WESTERN CAROLINA	12/18/18	*	24	3-8	.375	1-4	.250	2-2	1.000	0	0	0	2.1	3	4	1	2	0	9	8.1
SAVANNAH STATE	12/22/18	*	25	6-10	.600	2-5	.400	1-2	.500	1	3	4	2.3	2	6	1	1	1	15	8.7
BRYANT	12/29/18	*	26	3-7	.429	1-3	.333	0-0	.000	0	4	4	2.4	2	2	1	0	1	7	8.5
Totals		13	273	37-86	.430	18-45	.400	19-21	.905	3	28	31	2.4	25	27	17	4	12	111	8.5

POINTS

SEASON: 20 vs. IOWA STATE (12/6/18) CAREER: 32 AT MINNESOTA (2/21/18)

REBOUNDS

SEASON: 7 vs. IOWA STATE (12/6/18) CAREER: 7 vs. IOWA STATE (12/6/18)

SEASON: 6 VS. SAVANNAH STATE (12/22/18) CAREER: 6 VS. SAVANNAH STATE (12/22/18)

SEASON: 2 VS. WESTERN CARO. (12/18/18) CAREER: 2, 4x, LAST VS. WESTERN CARO. (12/18/18)

SEASON: 2, 2x, LAST VS. IOWA STATE (12/6/18) CRAEER: 5 VS. INDIANA (3/9/17)

SEASON: 33 AT MICHIGAN STATE (12/3/18) CAREER: 37 AT NEBRASKA (1/5/17)

FIELD GOALS MADE

SEASON: 8 VS. IOWA STATE (12/6/18) CAREER: 12 AT MINNESOTA (2/21/18)

FIELD GOALS ATTEMPTED

SEASON: 12 VS. IOWA STATE (12/6/18) CAREER: 18 AT MINNESOTA (2/21/18)

3-POINT FIELD GOALS MADE

SEASON: 4 vs. IOWA STATE (12/618) CAREER: 5 vs. STETSON (12/5/16)

3-POINT FIELD GOALS ATTEMPTED

SEASON: 5, 3x, LAST VS. SAVANNAH ST. (12/22/18) CAREER: 9, 3x, LAST VS. SOUTHERN (12/10/17)

FREE THROWS MADE

SEASON: 4 VS. PITTSBURGH (11/27/18) CAREER: 10 VS. LOUISIANA (11/20/17)

FREE THROWS ATTEMPTED

SEASON: 4, 2x, LAST VS. PITTSBURGH (11/11/18) CAREER: 10 VS. LOUISIANA (11/20/17)

- Missed only two free throws this season (19-of-21)
- Scored eight points in each of Iowa's two victories at 2K Empire Classic in New York City
- Scored a season-high 15 points on 6-of-9 shooting, including 3-of-4 from 3-point range, in win over Alabama State
- Scored 18 first-half points en route to a season-high 20 points with four 3-pointers made in win over Iowa State
- Grabbed a career-high seven rebounds in win over Iowa State
- Third on team with .400 (18-of-45) 3-point field goal percentage
- Dished out a career-high six assists in win over Savannah State, marking the third straight game with four or more assists

	Season	Career
Scored 10+ Points:	4	32
Scored 15+ Points:	3	16
Scored 20+ Points:	1	5
Had 5+ Assists:	1	4
Had 3+ Blocks:	0	0
Had 3+ Steals:	0	2
Made 3+ 3-Pointers:	2	13
Led Team in Scoring:	0	5
Led Team in Rebounding:	0	0
Led Team in Assists:	2	5
Led Team in Steals:	2	13
Led Team in Blocks:	1	13
Double-Double:	0	0



CAREER	STATS															
YEAR	G/GS	FG-A	PCT	3-PT	PCT	FT-A	PCT	RB	AVG	PF-FO	AS	то	ВК	ST	PTS	AVG
Fresh.	34/28	84-204	.412	29-81	.358	23-31	.742	55	1.6	42-1	29	36	13	19	220	6.5
Soph.	33/33	129-307	.420	49-127	.386	58-66	.879	74	2.2	46-0	62	41	7	22	365	11.1
Junior	13/13	37-86	.430	18-45	.400	19-21	.905	31	2.4	25-0	27	17	4	12	111	8.5
TOTALS	80/74	250-597	.419	96-253	.379	100-118	.847	160	2.0	113-1	118	94	24	53	696	8.7









2018-19 GAME-BY-GAME STATS

			Tota	1	3-Point	ters	Free th	rows		Rebou	nds								
Opponent	Date g	s min	fg-fga	pct	3fg-fga	pct	ft-fta	pct	off	def	tot	avg	pf	а	t/o	blk	stl	pts	avg
UMKC	11/08/18	1	0-0	.000	0-0	.000	0-0	.000	0	0	0	0.0	0	0	0	1	0	0	0.0
vs Oregon	11/15/18	6	0-0	.000	0-0	.000	0-0	.000	3	0	3	1.5	0	1	0	1	0	0	0.0
ALABAMA STATE	11/21/18	16	0-3	.000	0-2	.000	1-2	.500	0	2	2	1.7	3	0	1	0	0	1	0.3
at Michigan State	12/03/18	4	0-0	.000	0-0	.000	3-4	.750	1	0	1	1.5	2	0	0	0	0	3	1.0
vs Northern Iowa	12/15/18	6	0-0	.000	0-0	.000	0-0	.000	0	0	0	1.2	0	0	1	0	0	0	8.0
SAVANNAH STATE	12/22/18	20	4-5	.800	0-0	.000	2-5	.400	1	2	3	1.5	2	2	1	0	2	10	2.3
Totals	(53	4-8	.500	0-2	.000	6-11	.545	5	4	9	1.5	7	3	3	2	2	14	2.3

POINTS

SEASON: 10 VS. SAVANNAH STATE (12/22/18) CAREER: 10 VS. SAVANNAH STATE (12/22/18)

SEASON: 3, 2x, LAST VS. SAVANNAH ST. (12/22/18) CAREER: 3, 2x, LAST VS. SAVANNAH ST. (12/22/18)

SEASON: 2 VS. SAVANNAH STATE (12/22/18) CAREER: 2 VS. SAVANNAH STATE (12/22/18)

SEASON: 1, 2x, LAST VS. OREGON (11/15/18) CAREER: 1, 2x, LAST VS. OREGON (11/15/18)

SEASON: 2 VS. SAVANNAH STATE (12/22/18) CAREER: 2 VS. SAVANNAH STATE (12/22/18)

SEASON: 20 VS. SAVANNAH STATE (12/22/18) CAREER: 20 VS. SAVANNAH STATE (12/22/18)

FIELD GOALS MADE

SEASON: 4 VS. SAVANNAH STATE (12/22/18) CAREER: 4 vs. SAVANNAH STATE (12/22/18)

FIELD GOALS ATTEMPTED

SEASON: 5 VS. SAVANNAH STATE (12/22/18) CAREER: 5 VS. SAVANNAH STATE (12/22/18)

3-POINT FIELD GOALS MADE

SEASON: ---CAREER: ---

3-POINT FIELD GOALS ATTEMPTED

SEASON: 2 VS. ALABAMA STATE (11/21/18) CAREER: 2, 2x, LAST VS. ALABAMA STATE (11/21/18)

FREE THROWS MADE

SEASON: 3 AT MICHIGAN STATE (12/3/18) CAREER: 3 AT MICHIGAN STATE (12/3/18)

FREE THROWS ATTEMPTED

SEASON: 5 VS. SAVANNAH STATE (12/22/18) CAREER: 5 VS. SAVANNAH STATE (12/22/18)

- Non-scholarship athlete
- Played six meaningful minutes, grabbing three offensive rebounds, blocking one shot and collecting an assist in win over #13 Oregon at 2K Empire Classic game in New York City
- Posted career highs in minutes (20), points (10), assists (2), steals (2), and field goals made and attempted (4of-5) in win over Savannah State

	Season	Caree
Scored 10+ Points:	0	0
Scored 15+ Points:	0	0
Scored 20+ Points:	0	0
Had 5+ Assists:	0	0
Had 3+ Blocks:	0	0
Had 3+ Steals:	0	0
Made 3+ 3-Pointers:	0	0
Led Team in Scoring:	0	0
Led Team in Rebounding:	0	0
Led Team in Assists:	0	0
Led Team in Steals:	1	1
Led Team in Blocks:	1	1
Double-Double:	0	0



CAREE	CAREER STATS															
YEAR	G/GS	FG-A	PCT	3-PT	PCT	FT-A	PCT	RB	AVG	PF-FO	AS	то	ВК	ST	PTS	AVG
Fresh.	8/0	1-5	.200	0-4	.000	0-0	.000	1	0.1	2-0	0	1	0	2	2	0.3
Soph.	6/0	4-8	.500	0-2	.000	6-11	.545	9	1.5	7-0	3	3	2	2	14	2.3
TOTALS	14/0	5-13	.385	0-6	.000	6-11	.545	10	0.7	9-0	3	4	2	4	16	1.1



2018-19 GAME-BY-GAME STATS

				Tota	ı	3-Point	ers	Free th	rows		Rebou	nds								
Opponent	Date	gs	min	fg-fga	pct	3fg-fga	pct	ft-fta	pct	off	def	tot	avg	pf	а	t/o	blk	stl	pts	avg
UMKC	11/08/18	*	28	5-10	.500	4-6	.667	1-2	.500	1	3	4	4.0	2	1	1	0	0	15	15.0
GREEN BAY	11/11/18	*	31	3-6	.500	0-2	.000	4-4	1.000	3	4	7	5.5	2	2	4	0	0	10	12.5
vs Oregon	11/15/18	*	27	1-6	.167	1-4	.250	1-2	.500	0	3	3	4.7	2	0	3	1	0	4	9.7
vs Connecticut	11/16/18	*	19	0-2	.000	0-1	.000	1-2	.500	1	4	5	4.8	2	1	3	0	2	1	7.5
ALABAMA STATE	11/21/18	*	20	6-7	.857	2-3	.667	6-7	.857	1	4	5	4.8	2	3	0	0	1	20	10.0
PITTSBURGH	11/27/18	*	34	7-13	.538	4-8	.500	0-0	.000	2	9	11	5.8	1	0	1	2	1	18	11.3
WISCONSIN	11/30/18	*	33	3-11	.273	1-4	.250	1-1	1.000	1	7	8	6.1	3	0	0	1	1	8	10.9
at Michigan State	12/03/18	*	23	2-5	.400	0-1	.000	4-7	.571	2	2	4	5.9	2	1	2	1	2	8	10.5
IOWA STATE	12/06/18	*	22	2-5	.400	0-2	.000	3-5	.600	1	0	1	5.3	2	2	2	0	0	7	10.1
vs Northern Iowa	12/15/18	*	18	4-5	.800	2-3	.667	0-1	.000	1	0	1	4.9	3	0	2	0	0	10	10.1
WESTERN CAROLINA	12/18/18	*	18	3-6	.500	1-3	.333	3-3	1.000	1	1	2	4.6	1	0	0	0	1	10	10.1
SAVANNAH STATE	12/22/18	*	19	8-10	.800	5-7	.714	3-4	.750	1	3	4	4.6	0	1	0	0	1	24	11.3
BRYANT	12/29/18	*	27	3-7	.429	1-5	.200	3-6	.500	3	2	5	4.6	3	1	2	0	0	10	11.2
Totals		13	319	47-93	.505	21-49	.429	30-44	.682	18	42	60	4.6	25	12	20	5	9	145	11.2

SEASON: 24 VS. SAVANNAH STATE (12/22/18)

REBOUNDS

SEASON: 11 VS. PITTSBURGH (11/27/18)

ASSISTS

SEASON: 3 VS. ALABAMA STATE (11/21/18)

SEASON: 2 VS. PITTSBURGH (11/27/18)

SEASON: 2, 2x, LAST AT MICHIGAN STATE (12/3/18)

SEASON: 34 VS. PITTSBURGH (11/27/18)

FIELD GOALS MADE

SEASON: 8 VS. SAVANNAH STATE (12/22/18)

FIELD GOALS ATTEMPTED

SEASON: 13 vs. PITTSBURGH (11/27/18)

3-POINT FIELD GOALS MADE

SEASON: 5 VS. SAVANNAH STATE (12/22/18)

3-POINT FIELD GOALS ATTEMPTED

SEASON: 8 VS. PITTSBURGH (11/27/18)

FREE THROWS MADE

SEASON: 6 VS. ALABAMA STATE (11/21/18)

FREE THROWS ATTEMPTED

SEASON: 7, 2x, LAST AT MICHIGAN STATE (12/3/18)

- Reached double figures in eight of nine home games
- Scored a team-best 15 points, bolstered by 4-of-6 shooting from 3-point range, in season opening win over UMKC
- Recorded first career double-double (18 points, 11 rebounds) on 7-of-13 shooting (4-8 3-pt FG) in win over Pittsburgh in ACC/Big Ten Challenge
- Sustained a sprained ankle in the second half at #10 Michigan State after totaling eight points, four rebounds, two steals, one block, and an assist
- Scored a personal-best 24 points (8-10 FG, 5-7 3-pt FG, 3-4 FT) in 19 minutes in win over Savannah State
- Leads team in 3-point field goal percentage (.429, 21-of-49)
- Fourth on the team in rebounding (4.6)

PRODUCTION TRACKER

	Season	Career
Scored 10+ Points:	8	8
Scored 15+ Points:	4	4
Scored 20+ Points:	2	2
Had 5+ Assists:	0	0
Had 3+ Blocks:	0	0
Had 3+ Steals:	0	0
Made 3+ 3-Pointers:	3	3
Led Team in Scoring:	3	3
Led Team in Rebounding:	3	3
Led Team in Assists:	0	0
Led Team in Steals:	3	3
Led Team in Blocks:	2	2
Double-Double:	0	0



CAREER STATS

YEAR	G/GS	FG-A	PCT	3-PT	PCT	FT-A	PCT	RB	AVG	PF-FO	AS	то	ВК	ST	PTS	AVG
Fresh.	13/13	47-93	.505	21-49	.429	30-44	.682	60	4.6	25-0	12	20	5	9	145	11.2



GAME-BY-GAME RESULTS

Overall:	11-2 Big Ten:	0-2	Home:	8-1 Away:	0-1	Neutral:	3-0
Date	Opponent	Result	Attend.	Top Scorer		Top Rebounder	
Nov. 8	UMKC	W, 77-63	9,317	Joe Wieskamp, 15		Tyler Cook, 9	
Nov. 11	Green Bay	W, 93-82	10,597	Garza/Cook, 17		Joe Wieskamp, 7	
Nov. 15	vs. #13 Oregon	W, 77-69	14,417	Jordan Bohannon, 16		Tyler Cook, 10	
Nov. 16	vs. Connecticut	W, 91-72	10,909	Tyler Cook, 26		Cook, Baer, 8	
Nov. 21	Alabama State	W, 105-78	12,939	Luka Garza, 22		Joe Wieskamp, 5	
Nov. 27	Pittsburgh	W, 69-68	10,158	Joe Wieskamp, 18		Joe Wieskamp,11	
Nov. 30	#22 Wisconsin	L, 66-72	15,056	Tyler Cook, 19		Tyler Cook, 15	
Dec. 3	at #10 Michigan State	L, 68-90	14,797	Tyler Cook, 15		Luka Garza, 15	
Dec. 6	Iowa State	W, 98-84	13,414	Tyler Cook, 26		Tyler Cook, 11	
Dec. 15	vs. Northern Iowa	W, 77-54	12,236	Garza/Cook, 17		Tyler Cook, 13	
Dec. 18	Western Carolina	W, 78-60	9,642	Tyler Cook, 18		Luka Garza, 6	
Dec. 22	Savannah State	W, 110-64	13,444	Joe Wieskamp, 24		Ryan Kriener, 9	
Dec. 29	Bryant	W, 72-67	13,726	Tyler Cook, 19		Tyler Cook, 12	
	Date Nov. 8 Nov. 11 Nov. 15 Nov. 16 Nov. 21 Nov. 27 Nov. 30 Dec. 3 Dec. 6 Dec. 15 Dec. 18 Dec. 22	Date Opponent Nov. 8 UMKC Nov. 11 Green Bay Nov. 15 vs. #13 Oregon Nov. 16 vs. Connecticut Nov. 21 Alabama State Nov. 27 Pittsburgh Nov. 30 #22 Wisconsin Dec. 3 at #10 Michigan State Dec. 6 lowa State Dec. 15 vs. Northern lowa Dec. 18 Western Carolina Dec. 22 Savannah State	Date Opponent Result Nov. 8 UMKC W, 77-63 Nov. 11 Green Bay W, 93-82 Nov. 15 vs. #13 Oregon W, 77-69 Nov. 16 vs. Connecticut W, 91-72 Nov. 21 Alabama State W, 105-78 Nov. 27 Pittsburgh W, 69-68 Nov. 30 #22 Wisconsin L, 66-72 Dec. 3 at #10 Michigan State L, 68-90 Dec. 6 lowa State W, 98-84 Dec. 15 vs. Northern Iowa W, 77-54 Dec. 18 Western Carolina W, 78-60 Dec. 22 Savannah State W, 110-64	Date Opponent Result Attend. Nov. 8 UMKC W, 77-63 9,317 Nov. 11 Green Bay W, 93-82 10,597 Nov. 15 vs. #13 Oregon W, 77-69 14,417 Nov. 16 vs. Connecticut W, 91-72 10,909 Nov. 21 Alabama State W, 105-78 12,939 Nov. 27 Pittsburgh W, 69-68 10,158 Nov. 30 #22 Wisconsin L, 66-72 15,056 Dec. 3 at #10 Michigan State L, 68-90 14,797 Dec. 6 lowa State W, 98-84 13,414 Dec. 15 vs. Northern Iowa W, 77-54 12,236 Dec. 18 Western Carolina W, 78-60 9,642 Dec. 22 Savannah State W, 110-64 13,444	Date Opponent Result Attend. Top Scorer Nov. 8 UMKC W, 77-63 9,317 Joe Wieskamp, 15 Nov. 11 Green Bay W, 93-82 10,597 Garza/Cook, 17 Nov. 15 vs. #13 Oregon W, 77-69 14,417 Jordan Bohannon, 16 Nov. 16 vs. Connecticut W, 91-72 10,909 Tyler Cook, 26 Nov. 21 Alabama State W, 105-78 12,939 Luka Garza, 22 Nov. 27 Pittsburgh W, 69-68 10,158 Joe Wieskamp, 18 Nov. 30 #22 Wisconsin L, 66-72 15,056 Tyler Cook, 19 Dec. 3 at #10 Michigan State L, 68-90 14,797 Tyler Cook, 15 Dec. 6 lowa State W, 98-84 13,414 Tyler Cook, 26 Dec. 15 vs. Northern Iowa W, 77-54 12,236 Garza/Cook, 17 Dec. 18 Western Carolina W, 78-60 9,642 Tyler Cook, 18 Dec. 22 Savannah State W, 110-64 13,444 Joe Wieskamp, 24	Date Opponent Result Attend. Top Scorer Nov. 8 UMKC W, 77-63 9,317 Joe Wieskamp, 15 Nov. 11 Green Bay W, 93-82 10,597 Garza/Cook, 17 Nov. 15 vs. #13 Oregon W, 77-69 14,417 Jordan Bohannon, 16 Nov. 16 vs. Connecticut W, 91-72 10,909 Tyler Cook, 26 Nov. 21 Alabama State W, 105-78 12,939 Luka Garza, 22 Nov. 27 Pittsburgh W, 69-68 10,158 Joe Wieskamp, 18 Nov. 30 #22 Wisconsin L, 66-72 15,056 Tyler Cook, 19 Dec. 3 at #10 Michigan State L, 68-90 14,797 Tyler Cook, 15 Dec. 6 lowa State W, 98-84 13,414 Tyler Cook, 26 Dec. 15 vs. Northern Iowa W, 77-54 12,236 Garza/Cook, 17 Dec. 18 Western Carolina W, 78-60 9,642 Tyler Cook, 18 Dec. 22 Savannah State W, 110-64 13,444 Joe Wieskamp, 24	Date Opponent Result Attend. Top Scorer Top Rebounder Nov. 8 UMKC W, 77-63 9,317 Joe Wieskamp, 15 Tyler Cook, 9 Nov. 11 Green Bay W, 93-82 10,597 Garza/Cook, 17 Joe Wieskamp, 7 Nov. 15 vs. #13 Oregon W, 77-69 14,417 Jordan Bohannon, 16 Tyler Cook, 10 Nov. 16 vs. Connecticut W, 91-72 10,909 Tyler Cook, 26 Cook, Baer, 8 Nov. 21 Alabama State W, 105-78 12,939 Luka Garza, 22 Joe Wieskamp, 5 Nov. 27 Pittsburgh W, 69-68 10,158 Joe Wieskamp, 18 Joe Wieskamp, 11 Nov. 30 #22 Wisconsin L, 66-72 15,056 Tyler Cook, 19 Tyler Cook, 15 Dec. 3 at #10 Michigan State L, 68-90 14,797 Tyler Cook, 15 Luka Garza, 15 Dec. 6 Iowa State W, 98-84 13,414 Tyler Cook, 26 Tyler Cook, 11 Dec. 15 vs. Northern Iowa W, 77-54 12,236 Garza/Cook, 17 Tyler

^{^ - 2}K Empire Classic -- New York City

^{% -} Big Ten Tournament -- Chicago

Attendance Summary	Games	Totals	Average
Home	9	108,293	12,033
Away	1	14, 797	14,797
Neutral	3	37,472	12,491
Totals	13	160,562	12,351





^{\$ -} ACC/Big Ten Challenge

^{+ -} Iowa Corn Cy-Hawk Series

^{# -} The Hy-Vee Classic -- Des Moines, Iowa

^{* -} Big Ten Conference Game



GAME-BY-GAME STATISTICS

Team	Score	FG-A	PCT	3-PT. FG	PCT	FT-FTA	PCT	REB	PF	AST	то	BLK	STL
at Iowa	77	21-47	.447	7-25	.280	28-38	.737	38	15	15	16	6	3
UMKC	63	23-64	.359	9-27	.333	8-12	.667	36	27	10	12	0	11
at Iowa	93	27-53	,509	5-18	.278	34-45	.756	38	15	16	17	4	10
Green Bay	82	32-69	.464	7-26	.269	11-16	.688	32	30	17	20	2	9
Iowa	77	19-52	.365	10-29	.345	29-33	.879	45	20	13	14	3	6
vs. #13 Oregon	69	23-64	.359	6-19	.316	17-24	.708	35	24	14	9	6	8
Iowa	91	29-57	.509	4-13	.308	29-37	.784	43	15	14	18	2	5
vs. Connecticut	72	29-69	.420	4-26	.154	10-15	.667	31	24	10	15	0	11
at Iowa	105	36-61	.590	9-23	.391	24-29	.828	30	13	20	8	5	8
Alabama State	78	33-73	.452	10-29	.345	2-8	.250	40	19	19	18	1	3
at Iowa	69	19-52	.365	12-31	.387	19-28	.679	36	18	12	14	4	11
Pitt	68	26-55	.473	8-19	.421	8-13	.615	37	23	13	17	2	<u>5</u>
at Iowa	66	23-59	.390	6-24	.250	14-19	.737	38	16	9	11	4	2
#22 Wisconsin	72	27-56	.482	8-24	.333	10-14	.714	32	24	13	9	1	5
Iowa	68	21-64	.328	6-22	.273	20-30	.667	37	23	13	11	3	7
at #10 Michigan Sta	te 90	31-60	.517	3-12	.250	25-32	.781	44	25	28	8	6	7
at Iowa	98	35-61	.574	9-18	.500	19-23	.826	44	21	21	18	2	3
<u>Iowa State</u>	84	30-64	.469	6-23	.261	18-29	.621	24	21	14	11	2	11
Iowa	77	29-54	.537	10-25	.400	9-14	.643	36	14	18	12	1	6
vs. Northern Iowa	54	20-55	.364	6-29	.207	8-15	.533	28	16	12	12	0	3
at Iowa	78	23-49	.469	5-18	.278	27-37	.730	26	13	15	10	8	10
Western Carolina	60	21-43	.488	7-16	.438	11-18	.611	30	24	11	26	0	4
at Iowa	110	39-70	.557	19-42	.452	13-22	.591	45	10	30	6	2	8
Savannah State	64	25-68	.368	9-33	.273	5-9	.556	36	17	16	16	1	3
at Iowa	72	21-46	.457	9-25	.360	21-31	.677	32	13	16	9	7	6
Bryant	67	25-58	.431	10-26	.385	7-12	.583	32	23	10	13	0	3







SEASON & CAREER BESTS/THE LAST TIME...

Season Bests

Player	Points	3-Pointers	Rebounds	Assists	Blocks	Steals
Austin Ash	9, Savannah State	3, Savannah State	1, three times	2, Savannah State		1, Savannah State
Michael Baer	3, twice	1, Savannah State	2, Savannah State			
Nicholas Baer	16, Pitt	4, Iowa State	8, UConn	3, twice	5, Bryant	3, Western Carolina
Jordan Bohannon	18, Savannah State	6, Savannah State	4, three times	8, Oregon		6, Pitt
Tyler Cook	26, twice		15, Wisconsin	6, Bryant	3, UMKC	3, Green Bay
Maishe Dailey	11, UMKC	1, six times	5, Savannah State	3, twice		1, four times
Luka Garza	22, twice	2, three times	9, Michigan State	3, Michigan State	3, Green Bay	2, three times
Niko Hobbs	5, Savannah State	1, Savannah State	1, Savannah State	2, Savannah State		
Ryan Kriener	11, Oregon	1, three times	9, Savannah State	4, Savannah State	2, Alabama State	2, Pitt
Connor McCaffery	19, UConn	1, Oregon	4, Michigan State	7, Alabama State	1, twice	2, Green Bay
Isaiah Moss	20, Iowa State	4, Iowa State	7, Iowa State	6, Savannah State	2, Western Carolina	2, twice
Cordell Pemsl	8, Iowa State		6, Iowa State	1, twice	1, Iowa State	
Riley Till	10, Savannah State		3, twice	2, Savannah State	1, twice	2, Savannah State
Joe Wieskamp	24, Savannah State	5, Savannah State	11, Pitt	3, Alabama State	2, Pitt	2, twice

Career Bests

Player	Points	3-Pointers	Rebounds	Assists	Blocks	<u>Steals</u>
Austin Ash	9, Savannah St., '18	3, Savannah St., '18	3 1, three times	2, Savannah St., '18		1, Savannah St., '18
Michael Baer	3, twice	1, Savannah St., '18	3 2, Savannah St., '18			
Nicholas Baer	20, Penn State, '17	4, four times	14, Drake, '17	6, Savannah St, '16	6, twice	5, Drake, '17
Jordan Bohannon	30, UAB, '17	8, Maryland, '17	6, Colorado, '17	13, TCU, '17	1, Nebraska '17	6, Pitt, '18
Tyler Cook	29, UAB, '17	1, three times	15, Wisconsin '18	6, twice	3, twice	3, three times
Maishe Dailey	16, Colorado, '17	3, twice	7, Delaware St, '16	6, Minnesota, '18	1, three times	2, twice
Luka Garza	25, NIU, '17	3, NIU, '17	16, Wisconsin, '18	3, five times	5, NIU, '17	3, Drake, '17
Niko Hobbs	5, Savannah St., '18	1, Savannah St., '18	3 1, Savannah St., '18	2, Savannah St., '18		
Ryan Kriener	15, Minnesota, 18'	1, six times	9, Savannah St., '18	4, twice	3, twice	2, five times
Connor McCaffery	19, UConn, '18	1, twice	4, Michigan St., '18	7, Alabama St., '18	1, twice	2, Green Bay, '18
Isaiah Moss	32, Minnesota, '18	5, Stetson, '16	7, Iowa State, '18	6, Savannah St., '18	2, four times	5, Indiana, '17
Jack Nunge	18, Ohio State, '18	3, Grambling St, '17	8, Iowa State, '17	4, twice	4, Southern, '17	4, Chicago St, '17
Cordell Pemsl	21, Stetson, '16		14, Virginia Tech, '17	6, Virginia Tech, '17	3, Rutgers, '17	4, South Dakota, '17
Riley Till	10, Savannah St., '18	3	3, twice	2, Savannah St., '18	1, three times	2, Savannah St., '18
Joe Wieskamp	24, Savannah St., '18	3 5, Savannah St., '18	3 11, Pitt, '18	3, Alabama St., '18	2, Pitt, '18	2, twice

The Last Time a Player . . .

Had 30 or more points

Iowa -- 32, Isaiah Moss at Minnesota, 2/21/18 Opponent -- 31, Kipper Nichols, Illinois, 2/28/18

Made at least 90% of his FGA (10 att.)

Iowa -- .900 (9-10), Aaron White vs. Md.-Eastern Shore, 11/14/13 Opponent -- .900 (9-10), Mike Watkins, Penn State, 2/3/18

Made 100% of his FTA (10 att.)

Iowa -- 1.000 (10-10), Jordan Bohannon at Illinois 1/11/18 Opponent -- 1.000 (12-12), Bonzie Colson, Notre Dame, 11/29/16

Had 15 or more rebounds

Iowa -- 15, Tyler Cook vs. Wisconsin, 11/30/18 Opponent --17, Jordan Murphy, Minnesota 1/30/18

Had 10 or more assists

Iowa -- 10, Jordan Bohannon vs. Minnesota, 1/30/18 Opponent -- 10, Nick Weiler-Babb, Iowa State, 12/7/17

Had 5 or more blocks

Iowa -- 5, Nicholas Baer vs. Bryant, 12/29/18 Opponent -- 5, Bol Bol, Oregon, 11/15/18

Had 5 or more steals

Iowa -- 6, Jordan Bohannon vs. Pitt, 11/27/18 Opponent -- 5, Jordan Murphy, Minnesota, 2/21/18

The Last Time a Team . . .

Scored 100 or more points

Iowa -- 110 vs. Savannah St., 12/22/18 Opponent -- 101 by Minnesota, 2/8/17

Scored 40 or fewer points

Iowa -- 40 at Wisconsin, 3/3/10 Opponent -- 39 by UNC Wilmington, 11/8/13

Won an overtime game

Iowa -- 104-97 (OT) at Illinois, 1/11/18 Opponent -- 77-71 (OT) by Michigan, 3/1/18

Made at least 60% of its FGA (20 att.)

Iowa -- .600 (30-50) vs. UAB, 11/22/17 Opponent -- .603 (35-58) by Indiana, 3/9/17

Made at least 50% of its 3-pt. FGA (8 att.)

Iowa -- .500 (9-18) vs. Iowa State, 12/6/18 Opponent -- .520 (13-25) by Northwestern, 2/25/18

Made at least 90% of its FTA (10 att.)

Iowa -- 1.000 (13-13) at Purdue, 12/28/16 Opponents -- .939 (15-16) by Illinois, 2/25/15







SEASON HIGHS & LOWS/SPECIALITY STATS

CATEGORY			IOWA		OPPONENTS
Points	High	110	Savannah State	90	Michigan State
	Low	66	Wisconsin	54	Northern Iowa
FG Made	High	39	Savannah State	33	Alabama State
	Low	19	Oregon/Pitt	20	Northern Iowa
FG Att.	High	70	Savannah State	73	Alabama State
	Low	46	Bryant	43	Western Carolina
FG%	High	.590	Alabama State	.517	Michigan State
	Low	.328	Michigan State	.359	UMKC/Oregon
3FG Made	High	19	Savannah State	10	Alabama State/Bryant
	Low	4	UConn	3	Michigan State
3FG Att.	High	42	Savannah State	33	Savannah State
	Low	13	UConn	12	Michigan State
3FG%	High	.500	Iowa State	.438	Western Carolina
	Low	.250	Green Bay	.154	UConn
<u>FTM</u>	High	34	Green Bay	25	Michigan State
	Low	9	Northern Iowa	2	Alabama State
<u>FTA</u>	High	45	Green Bay	32	Michigan State
	Low	14	Northern Iowa	8	Alabama State
FT% (min. 10)	High	.879	Oregon	.781	Michigan State
	Low	.591	Savannah State	.250	Alabama State
Off. Reb.	High	21	Michigan State	17	Alabama State
	Low	4	Alabama State	5	Wisconsin
Def. Reb.	High	35	Savannah State	30	Pitt
	Low	16	Michigan State	11	Iowa State
Total Reb.	High	45	Oregon/Savannah State	44	Michigan State
	Low	26	Western Carolina	24	Iowa State
<u>Assists</u>	High	30	Savannah State	28	Michigan State
	Low	9	Wisconsin	10	UMKC/UConn/Bryant
<u>Steals</u>	High	11	Pitt	11	UMKC/UConn/Iowa State
	Low	2	Wisconsin	3	four teams
<u>Blocks</u>	High	8	Western Carolina	6	Oregon/Michigan State
	Low	1	Northern Iowa	0	five teams
<u>Turnovers</u>	High	18	UConn/Iowa State	26	Western Carolina
	Low	6	Savannah State	8	Oregon/Michigan State
<u>Fouls</u>	High	23	Michigan State	30	Green Bay
	Low	10	Savannah State	16	Northern Iowa

Date Opponent 11/8 UMKC 11 22 12 27 11/11 Green Bay 17 42 16 33 11/15 vs. #13 Oregon 8 16 16 28 11/16 vs. Connecticut 13 44 20 27 11/21 Alabama State 29 52 6 32 11/27 Pitt 9 14 9 21 11/30 #22 Wisconsin 7 26 15 15 12/3 at #10 Mich State 11 20 16 14 12/6 lowa State 11 42 21 34 12/15 vs. Northern lowa 13 26 11 20 12/18 Western Carolina 28 34 10 22 12/22 Savannah State 23 34 13 33 12/29 Bryant 17 22 15 7			Pts. Off	Pts. in	2nd	Bench
11/8 UMKC 11 22 12 27 11/11 Green Bay 17 42 16 33 11/15 vs. #13 Oregon 8 16 16 28 11/16 vs. Connecticut 13 44 20 27 11/21 Alabama State 29 52 6 32 11/27 Pitt 9 14 9 21 11/30 #22 Wisconsin 7 26 15 15 12/3 at #10 Mich State 11 20 16 14 12/6 lowa State 11 42 21 34 12/15 vs. Northern lowa 13 26 11 20 12/18 Western Carolina 28 34 10 22 12/22 Savannah State 23 34 13 33 12/29 Bryant 17 22 15 7						Points
11/11 Green Bay 17 42 16 33 11/15 vs. #13 Oregon 8 16 16 28 11/16 vs. Connecticut 13 44 20 27 11/21 Alabama State 29 52 6 32 11/27 Pitt 9 14 9 21 11/30 #22 Wisconsin 7 26 15 15 12/3 at #10 Mich State 11 20 16 14 12/6 lowa State 11 42 21 34 12/15 vs. Northern Iowa 13 26 11 20 12/18 Western Carolina 28 34 10 22 12/22 Savannah State 23 34 13 33 12/29 Bryant 17 22 15 7	Date	Opponent				
11/15 vs. #13 Oregon 8 16 16 28 11/16 vs. Connecticut 13 44 20 27 11/21 Alabama State 29 52 6 32 11/27 Pitt 9 14 9 21 11/30 #22 Wisconsin 7 26 15 15 12/3 at #10 Mich State 11 20 16 14 12/6 lowa State 11 42 21 34 12/15 vs. Northern Iowa 13 26 11 20 12/18 Western Carolina 28 34 10 22 12/22 Savannah State 23 34 13 33 12/9 Bryant 17 22 15 7	11/8	UMKC	11	22	12	27
11/16 vs. Connecticut 13 44 20 27 11/21 Alabama State 29 52 6 32 11/27 Pitt 9 14 9 21 11/30 #22 Wisconsin 7 26 15 15 12/3 at #10 Mich State 11 20 16 14 12/6 lowa State 11 42 21 34 12/15 vs. Northern Iowa 13 26 11 20 12/18 Western Carolina 28 34 10 22 12/22 Savannah State 23 34 13 33 12/29 Bryant 17 22 15 7	11/11	Green Bay	17	42	16	33
11/21 Alabama State 29 52 6 32 11/27 Pitt 9 14 9 21 11/30 #22 Wisconsin 7 26 15 15 12/3 at #10 Mich State 11 20 16 14 12/6 lowa State 11 42 21 34 12/15 vs. Northern Iowa 13 26 11 20 12/18 Western Carolina 28 34 10 22 12/22 Savannah State 23 34 13 33 12/29 Bryant 17 22 15 7	11/15	vs. #13 Oregon	8	16	16	28
11/27 Pitt 9 14 9 21 11/30 #22 Wisconsin 7 26 15 15 12/3 at #10 Mich State 11 20 16 14 12/6 lowa State 11 42 21 34 12/15 vs. Northern Iowa 13 26 11 20 12/18 Western Carolina 28 34 10 22 12/22 Savannah State 23 34 13 33 12/29 Bryant 17 22 15 7	11/16	vs. Connecticut	13	44	20	27
11/30 #22 Wisconsin 7 26 15 15 12/3 at #10 Mich State 11 20 16 14 12/6 lowa State 11 42 21 34 12/15 vs. Northern Iowa 13 26 11 20 12/18 Western Carolina 28 34 10 22 12/22 Savannah State 23 34 13 33 12/29 Bryant 17 22 15 7	11/21	Alabama State	29	52	6	32
12/3 at #10 Mich State 11 20 16 14 12/6 lowa State 11 42 21 34 12/15 vs. Northern lowa 13 26 11 20 12/18 Western Carolina 28 34 10 22 12/22 Savannah State 23 34 13 33 12/29 Bryant 17 22 15 7	11/27	Pitt	9	14	9	21
12/6 lowa State 11 42 21 34 12/15 vs. Northern Iowa 13 26 11 20 12/18 Western Carolina 28 34 10 22 12/22 Savannah State 23 34 13 33 12/29 Bryant 17 22 15 7	11/30	#22 Wisconsin	7	26	15	15
12/15 vs. Northern Iowa 13 26 11 20 12/18 Western Carolina 28 34 10 22 12/22 Savannah State 23 34 13 33 12/29 Bryant 17 22 15 7	12/3	at #10 Mich State	11	20	16	14
12/18 Western Carolina 28 34 10 22 12/22 Savannah State 23 34 13 33 12/29 Bryant 17 22 15 7	12/6	Iowa State	11	42	21	34
12/22 Savannah State 23 34 13 33 12/29 Bryant 17 22 15 7	12/15	vs. Northern Iowa	13	26	11	20
12/29 Bryant 17 22 15 7	12/18	Western Carolina	28	34	10	22
	12/22	Savannah State	23	34	13	33
AVG. 15.2 30.3 13.8 24.1	12/29	Devont	17	22	15	7
		Bryant		<u></u>		<u></u>
	AVG.	DIVAIIL				
	AVG.	Diydiit				
	AVG.	DIYdIIL				
	AVG.	<u>Diyant</u>				
	AVG.	DIYAIIL				
	AVG.	DIYAIIL				
	AVG.	DIYGIIL				
	AVG.	DIYGIIL				
	AVG.	DIYGIIL				
	AVG.	DIYGIIL				
	AVG.	DIYGIIL				

IOWA AND OPPONENT INDIVIDUAL HIGH PERFORMANCES

CATEGORY		IOWA		OPPONENTS
<u>Points</u>	26	Tyler Cook vs. UConn/Iowa State	26	Nick Ward (Michigan State)
Field Goals Made	12 (12-16)	Tyler Cook vs. Iowa State	10 (10-10)	Jalen Adams (UConn)
Field Goals Attempted	16 (12-16)	Tyler Cook vs. Iowa State	20 (9-20)	Adam Grant (Bryant)
Field Goal Percentage (min. 5 made)	1.000 (8-8)	Luka Garza vs. Alabama State	1.000 (10-10)	Nick Ward (Michigan State)
3-Point Field Goals Made	6	Jordan Bohannon vs. Savannah State	5	Ehab Amin (Oregon)/Adam Grant (Bryant)
3-Point Field Goals Attempted	14 (6-14)	Jordan Bohannon vs. Savannah State	12	Adam Grant (Bryant)
3-Point Field Goals Pct. (min. 5 made)	.429 (6-14)	Jordan Bohannon vs. Savannah State	.625 (5-8)	Ehab Amin (Oregon)
Free Throws Made	9	four times	7 (7-8)	Kenny Goins (Michigan State)
Free Throws Attempted	13 (9-13)	Tyler Cook vs. Bryant	11 (6-11)	Nick Ward (Michigan State)
Free Throw Pct. (min. 7 made)	1.000 (8-8)	Connor McCaffery vs. Iowa State	.875 (7-8)	Kenny Goins (Michigan State)
Offensive Rebounds	7	Tyler Cook vs. Iowa State	10	Fausto Pichardo (Alabama State)
<u>Defensive Rebounds</u>	11	Tyler Cook vs. UNI	12	Kenny Goins (Michigan State)
Total Rebounds	15	Tyler Cook vs. Wisconsin	14	Goins (Michigan State) / Dotson (Savannah State)
<u>Assists</u>	7	Two players	12	Cassius Winston (Michigan State)
<u>Steals</u>	6	Jordan Bohannon vs. Pitt	4	Tarin Smith (UConn)
Blocks	5	Nicholas Baer vs. Bryant	4	Bol (Oregon)/Tillman (Michigan State)
Turnovers	6	Tyler Cook vs. Green Bay	6	Johnson (Pitt)/Dotson (Western Carolina)





2018-19 IOWA RECORD WHEN...

When playing at home: When playing on the road: When playing on a neutral court:	0-1 When	leading at the h trailing at the ha tied at the half:	alf: 1-1	When wearing When wearing When wearing When wearing	Black: Gold:	7-0 1-1 1-1 2-0
When lowa scores 100 points or more When lowa scores 90-99 points: When lowa scores 80-89 points: When lowa scores 70-79 points: When lowa scores under 70 points:	::	2-0 3-0 0-0 5-0 1-2	Iowa field goal pe Iowa 3-point perc Iowa 3-point perc Iowa free throw p		244-498 98-227 82-224 30-89 199-272 87-114	.490 .432 .366 .337 .732
When opponent scores 100 points or When opponent scores 90-99 points: When opponent scores 80-89 points: When opponent scores 70-79 points: When opponent scores 60-69 points:		0-0 0-1 2-0 2-1 6-0	On Sunday: On Monday: On Tuesday: On Wednesday:	1-0 0-1 2-0 1-0		
When opponent scores fewer than 60 When lowa shoots at least 50% from the When lowa shoots less than 50% from When opponent shoots at least 50% from the shoots a	the field: n the field: rom the field:	1-0 6-0 5-2 0-1	On Thursday: On Friday: On Saturday: On BTN:	3-0 1-1 3-0 3-1		
When opponent shoots less than 50% When lowa has higher FG% than oppowent has higher FG%: When FG% is equal:		11-1 9-0 2-2 0-0	On CBS: On ESPN: On ESPN2: On ESPNU: On BTN Plus: On FS1 On CBS SN:	0-0 0-0 2-0 2-0 3-0 1-1 0-0		
When lowa outrebounds opponent: When opponent has more rebounds: When rebounds are equal:		7-1 3-1 1-0	On NBC SN: truTV:	0-0 0-0		
When lowa shoots at least 80% from the When lowa shoots less than 80% from When opponent shoots at least 80% for When opponent shoots less than 80% When lowa shoots more free throws the When opponent shoots more free throws attempts are equal When lowa has higher FT% than opponent has higher FT%: When FT% is equal:	n the line: rom the line: from the line: than opponent: ows:	2-0 9-2 0-0 11-2 9-1 2-1 0-0 11-1 0-1	Fewest Points, Fir Most Points Allow Fewest Points, Seco Fewest Points, Seco Most Points Allow Fewest Points Allow Fewest Points Allow Largest Halftime A	Half: 68 vs. Alabama S st Half: 27 vs. Wiscon yed, First Half: 46 by O wed, First Half: 18 by N and Half: 53 vs. Iowa S cond Half: 29 vs. Pitt/ yed, Second Half: 47 b bwed, Second Half: 42 dvantage: 31 vs. Alaba Deficit: 10 vs. Michiga	sin Green Bay/Pitt Jorthern Iowa State 'Bryant oy Michigan S 2 by Pitt ama State	ı
When Iowa shoots at least 50% from 3 When Iowa shoots less than 50% from When opponent shoots at least 50% f When opponent shoots less than 50% When Iowa has a higher 3-point FG% When opponent has a higher 3-point When 3-point FG% is equal:	n 3-point range: rom 3-point range from 3-point rang than opponent:	:	1-0 10-2 0-0 11-2 7-1 4-1 0-0			
When lowa has more assists than opp When opponent has more assists: When assists are equal:	onent:		8-0 3-2 0-0			
When Iowa has fewer turnovers than When opponent has fewer turnovers: When turnovers are equal: When Iowa has more steals than oppowent has more steals: When steals are equal:			6-0 4-2 1-0 7-0 4-1 0-1			









UNDER McCAFFERY... IOWA RECORD WHEN...

When playing at home: When playing on the road: When playing on a neutral court:	29-57 W	hen leading at th hen trailing at th hen tied at the h	e half:	139-33 19-85 3-3	When wearing When wearing When wearing When wearing	Black: Gold:	105-38 37-74 18-9 2-0
When lowa scores 100 points or m When lowa scores 90-99 points: When lowa scores 80-89 points: When lowa scores 70-79 points: When lowa scores under 70 points		9-0 29-5 46-13 52-32 26-72	lowa Iowa Iowa Iowa	field goal per 3-point perce 3-point perce free throw pe	centage at home: centage on road: entage at home: entage on road: ercentage at home:	4017-8678 3362-7826 1010-2794 828-2450 2627-3677	361 361 338 7.714
When opponent scores 100 points When opponent scores 90-99 poin When opponent scores 80-89 poin When opponent scores 70-79 poin When opponent scores 60-69 poin	ts: ts: ts:	0-4 3-19 7-31 40-43 54-23	On Si On M On Ti On W	unday: londay: uesday: /ednesday:	29-20 10-5 25-18 17-20	1877-2628	3 .714
When opponent scores fewer than When Iowa shoots at least 50% fro When Iowa shoots less than 50% f When opponent shoots at least 50 When opponent shoots less than 5	om the field: rom the field: % from the field:	58-2 54-13 108-109 3-50 l: 17-72	On F		23-26 18-11 38-21 65-61 1-2		
When Iowa has higher FG% than o When opponent has higher FG%: When FG% is equal:	pponent:	18-21 19-98 2-2	On El On El On El On Fl On N	SPN: SPN2: SPNU: S1 Jediacom:	10-16 15-16 16-9 3-2 12-0		
When lowa outrebounds opponent When opponent has more reboun When rebounds are equal:		121-50 37-66 4-6		BS SN: IBC SN: /:	1-3 2-1 1-0		
When lowa shoots at least 80% from When lowa shoots less than 80% from When opponent shoots at least 80 When opponent shoots less than 80 When lowa shoots more free throw When opponent shoots more free When free throws attempts are equivalently when loward has higher FT% than of When opponent has higher FT%: When FT% is equal:	rom the line: % from the line: 80% from the line: ws than opponent throws: ual:		Fewe Most Fewe Most Fewe Large	est Points, First Points Allowers St Points, Second Points, Second Points, Second Points Allowers Points Allow	Half: 68 vs. Alabama 9 t Half: 14 vs. Indiana ed, First Half: 55 vs. wed, First Half: 12 vs. nd Half: 63 at Minner ond Half: 15 vs. Nor- ed, Second Half: 61 a wed, Second Half: 10 dvantage: 37 vs. Ark eficit: 31 vs. Purdue,	n, '13 Michigan Sta UNC Wilmin sota, '18 thern Iowa, ' at Oregon, '1 5 vs. UNI, '10 ansas-Pine B	figton, '13 '14 12)
When Iowa shoots at least 50% from When Iowa shoots less than 50% for When opponent shoots at least 50%. When opponent shoots less than 50% for When Iowa has a higher 3-point FG When opponent has a higher 3-powhen 3-point FG% is equal:	rom 3-point range 1% from 3-point ra 50% from 3-point 5% than opponen	nge: range:	22-8 139-115 3-22 160-100 115-39 42-85 0-1				
When lowa has more assists than When opponent has more assists: When assists are equal:	opponent:		122-32 35-79 5-10				
When lowa has fewer turnovers the When opponent has fewer turnovers When turnovers are equal: When lowa has more steals than of When opponent has more steals: When steals are equal:	ers:		105-40 47-71 11-11 98-40 48-70 16-11				









IOWA SUPERLATIVES UNDER McCAFFERY

Most Points Scored

- 1. 116 -- Savannah State (11/13/16)
- 111 -- SIU Edwardsville (11/26/10)
- 3. 110 -- Savannah State (12/22/18)
- 4. 109 -- Md. Eastern Shore (11/14/13)
- 5. 105 -- Alabama State (11/21/18)
 - 105 Central Arkansas (12/19/11)

Fewest Points Allowed

- 1. 36 -- Howard (11/15/12)
- 39 -- UNC Wilmington (11/8/13)
- 39 -- Northern Iowa (12/7/10)
- 4. 40 Louisiana Monroe (11/16/10)
- 5. 41 -- Abilene Christian (11/17/13)

Field Goals Made

- 1. 42 -- Savannah State (11/13/16)
- 42 -- Central Arkansas (12/19/11)
- 3. 40 -- Coppin State (11/15/15)
- 4. 39 -- Savannah State (12/22/18)
- 5. 38 -- Abilene Christian (11/17/13)

Field Goals Attempted

- 1. 87 -- Savannah State (11/13/16)
- 77 -- Nebraska (1/5/17)
 - 79 -- Oregon (3/18/12)
- 76 -- Central Arkansas (12/19/11)
- 76 -- South Dakota (12/4/12)

Field Goal Percentage (20 Made)

- .643 -- Maryland (2/8/15)
- .630 Indiana (1/29/12)
- 3. .627 -- Michigan (2/5/15)
- 4. .623 -- Abilene Christian (11/17/13)
- 5. .617 -- Arkansas-Pine Bluff (12/22/13)

3-Point Field Goals Made

- 1. 19 -- Savannah State (12/22/18)*
- 2. 18 -- Savannah State (11/13/16)
- 16 -- Maryland (2/25/17) 16 -- TCU (3/19/17)
- 14 -- Omaha (12/3/16)
- 13 -- Southern (12/10/17)
 - 13 -- Northern Illinois (11/17/11)

3-Point Field Goals Attempted

- 1. 43 -- Savannah State (11/13/16) *
- 2. 42 -- Savannah State (12/22/18)
- 36 -- Iowa State (12/7/17)
- 4. 35 -- Notre Dame (11/29/16)
- 5. 34 -- Omaha (12/3/16)

3-Point FG Percentage (10 Made)

- 1. .619 (13-21) Northern Illinois (11/17/11)
- .615 (16-26) Maryland (2/25/17)
- 3. .611 (11-18) Rutgers (1/31/17)
- 4. .588 (10-17) Arkansas-Pine Bluff (12/22/13) .588 (10-17) Michigan (2/1/14)

Free Throws Made

- 1. 39 -- Indiana (2/21/17)
- 38 -- Omaha (11/10/13)
- **34 -- Green Bay (11/11/18)** 34 -- Illinois (2/28/18)
- 5. 33 -- Illinois (1/11/18)
- 32 -- Md. Eastern Shore (11/14/13)

Free Throws Attempted

- 1. 49 -- Omaha (11/10/13)
- 2. 47 -- Indiana (2/21/17)
- 3. 45 -- Green Bay (11/11/18)
- 4. 43 -- UM Eastern Shore (11/14/13)
 - 43 -- Michigan State (1/28/14) 41 -- Illinois (2/28/18) 40 -- Illinois (1/11/18)

- 40 -- Penn State (2/15/14)

Free Throw Percentage (10 Made)

- 1.000 (15-15) Virginia (3/27/13) 1.000 (13-13) Purdue (12/28/16)
- .929 (26-28) North Florida (12/22/14)
- .926 (25-27) Penn State (2/28/15) .923 (12-13) Iowa State (12/12/14) .917 (11-12) Michigan St (3/15/13)

Most Rebounds

- 57 -- Md. Eastern Shore (11/14/13)
- 56 -- UNC Wilmington (11/8/13)
- 56 -- UNC Willington (11/6/13) 56 -- Brown (12/3/11) 56 -- SC State (12/19/12) 54 -- Fairleigh Dickinson (12/9/13) 54 -- Coppin State (12/22/12)

Most Assists

- ost Assists
 34 -- Northern Illinois (12/29/17)
 33 -- Savannah State (11/13/16)
 32 -- Central Arkansas (12/19/11)
 31 -- Coppin State (11/15/15)
 30 -- Savannah State (12/22/18)
 26 -- Northern Illinois (11/17/11)

- 26 -- TCU (3/19/17)
- 8. 25 -- Southern Utah (12/19/17)

Most Steals

- 1. 19 SIU Edwardsville (11/26/10) 2. 16 UMBC (12/6/14)
- 3. 15 -- Rutgers (1/31/17
- 4. 14 -- Maryland (1/19/17) 14 -- Marquette (11/19/15)
 - 14 -- Penn (11/22/13)
 - 14 Idaho St (12/4/10)
- 14 Chicago St (11/11/11) 13 -- Rutgers (2/19/15) 13 IPFW (11/26/11)
- - 13 -- UT-Pan American (11/9/12)

Most Blocked Shots

- 1. 14 -- Drake (12/19/15) * 2. 13 -- Illinois (3/5/13)

- 12 -- UNC Wilmington (11/8/13) 12 -- Northern Illinois (11/26/14)
- 5. 11 -- Michigan State (12/29/15) 6. 10 -- Penn State (2/15/14)
- 10 -- UT-Pan American (11/9/12)

- Fewest Turnovers

 1. 3 -- Temple (3/18/16)
 3 -- Drake (12/19/15)

 3. 4 -- Michigan (1/17/16)
 4 -- Northwestern (2/15/15)

 5. 5 -- Stetson (12/5/16)
 5 -- Davidson (3/20/15)
- - 5 -- Davidson (3/20/15) 5 -- Abilene Christian (11/17/13) 5 -- Drake (12/7/13) 5 -- UTEP (11/29/13)

* -- denotes school record

5 -- Purdue (3/2/14) 5 - Boise St (12/22/11)

INDIVIDUAL

- 1. 42 -- Peter Jok vs. Memphis (11/26/16)
- 2. 35 -- Peter Jok vs. Indiana (2/21/17)
- 3. 34 -- Peter Jok vs. Nebraska (1/5/17) 33 -- Peter Jok vs. Omaha (12/3/16)
- 33 -- Matt Gatens vs. Wisconsin (2/23/12)
- 32 -- Isaiah Moss at Minnesota (2/21/18) 32 -- Jarrod Uthoff vs. Iowa State (12/10/15)
- 8. 31 -- Devyn Marble vs. Oregon (3/18/12)

Field Goals Made

- eld Goals Made

 12 -- Isaiah Moss at Minnesota (2/21/18)

 12 -- Jarrod Uthoff vs. Iowa State (12/10/15)

 12 -- Matt Gatens vs Wisconsin (2/23/12)

 12 -- Peter Jok vs. Nebraska (1/5/17)

 11 -- Tyler Cook vs. Michigan State (2/6/18)

 11 -- Tyler Cook at Nebraska (1/27/18)

 11 -- Jarrod Uthoff vs. Michigan (3/5/16)

 11 -- Aaron White vs. Davidson (3/20/15)

 11 -- Aaron White vs. Iowa State (12/13/13)

 11 -- Peter Jok vs. Memphis (11/26/16)

 - 11 -- Peter Jok vs. Memphis (11/26/16) 11 -- Peter Jok vs. Seton Hall (11/17/16)
- Field Goals Attempted
- 24 -- Devyn Marble vs. Wisconsin (1/5/14)

- 24 -- Devyn Marble vs. Wisconsin (1/5/14)
 24 -- Peter Jok vs. Nebraska (1/5/17)
 23 -- Devyn Marble vs. Xavier (11/28/13)
 23 -- Devyn Marble vs. Villanova (11/30/13)
 22 -- Tyler Cook vs. Michigan State (2/6/18)

3-Point FG Made

- 8 -- Peter Jok vs. Memphis (11/26/16) 8 -- Jordan Bohannon vs. Maryland (2/25/17) 7 -- Jordan Bohannon vs. N'western (2/25/18)
- 7 -- Jordan Bohannon vs Notre Dame (11/29/16)
- 7 Jordan Bohannon vs Notle Barile (11/25) 7 Jordan Bohannon vs TCU (3/19/17) 7 Devyn Marble vs Oregon (3/18/12) 7 Matt Gatens vs Wisconsin (2/23/12) 7 Matt Gatens vs Indiana (2/19/12)

- 3-Point Field Goals Attempted
- 15 Jordan Bohannon at Notre Dame (12/3/16)
 14 Jordan Bohannon vs. Savannah St. (12/22/18)
 14 Jordan Bohannon vs. N'western (2/25/18)
 12 Jordan Bohannon at Illinois (1/11/18)
- 12 -- Jordan Bohannon vs. Omaha (12/3/16)

- Free Throws Made
 1. 22 -- Peter Jok vs. Indiana (2/21/17) *
 2. 14 -- Roy Devyn Marble vs. UNI (12/15/12) 14 -- Aaron White vs. Texas (11/20/14)
 4. 13 -- Tyler Cook vs. UAB (11/22/17) 13 -- Aaron White vs. Wisconsin (1/19/13)
- Most Rebounds:

- ost Rebounds:

 18 -- Adam Woodbury vs. Wisconsin (2/24/16)
 17 -- Aaron White vs. Iowa State (12/13/13)
 16 -- Luka Garza vs. Wisconsin (1/23/18)
 16 -- Gabriel Olaseni at Purude (1/24/15)
 15 -- Tyler Cook vs. Wisconsin (11/30/18)
 15 -- Jarrod Uthoff vs. Minnesota (2/14/16)
- 15 -- Adam Woodbury vs. Indiana (2/11/16) 15 -- Adam Woodbury vs. Penn State (2/3/16) 15 -- Aaron White vs. Omaha (11/10/13)

- Most Assists

 1. 13 -- Jordan Bohannon vs. TCU (3/19/17)

 2. 12 -- Mike Gesell vs. Minnesota (2/14/16)
 12 -- Mike Gesell vs. Coppin State (11/15/15)

 4. 11 -- Jordan Bohannon vs. Wisconsin (1/23/18)
 11 -- Jordan Bohannon vs. South Dakota (3/15/17)
 11 -- Mike Gesell vs. Michigan (3/5/16)
 11 -- Devyn Marble vs. Wisconsin (2/22/14)
 11 -- Bryce Cartwright vs. Dayton (3/13/12)

 9. 10 -- Jordan Bohannon vs. Minnesota (1/30/18)
 10 -- Jordan Bohannon vs. Ohio State (1/4/18)
 10 -- Jordan Bohannon vs. Indiana (3/9/17)

 - 10 -- Jordan Bohannon vs. Indiana (3/9/17)
- 10 -- Mike Gesell vs. Nebraska (1/5/16) 10 -- Mike Gesell vs. Tenn. Tech (12/22/15)

- **Most Steals**
- ost Steals
 7 -- Eric May vs. SIUE (11/26/10)
 6 -- Jordan Bohannon vs. Pitt (11/27/18)
 6 -- Roy Devyn Marble vs. Penn (11/22/13)
 6 -- Eric May at Wake Forest (11/30/10)
 5 -- Nicholas Baer vs. Drake (12/16/17)
 5 -- Isaiah Moss vs. Indiana (3/9/17)
 5 -- Jarryd Cole at Mich St (3/2/11)
 5 -- Matt Gatens vs. Idaho St (12/4/10)
 5 -- Aaron White vs. North Florida (12/22/14)
 5 -- Mike Gerell at Ponn State (2/28/15)

- 5 -- Mike Gesell at Penn State (2/28/15)
- **Most Blocks**
- ost Blocks
 7 -- Melsahn Basabe vs. Iowa St (12/10/10)
 7 -- Gabriel Olaseni vs. Illinois (3/5/13)
 6 -- Nicholas Baer at Nebraska (1/5/17)
 6 -- Jarrod Uthoff vs. Minnesota (2/14/16)
 6 -- Jarrod Uthoff vs. Michigan State (12/29/15)
 6 -- Nicholas Baer vs. Drake (12/19/15)
 6 -- Melsahn Basabe vs. Ohio St (1/4/11)







Game 1 - Iowa 77, UMKC 63

Official Basketball Box Score -- Game Totals -- Final Statistics UMKC vs Iowa 11/08/18 7:00 p.m. at Carver-Hawkeye Arena - Iowa City, IA

UMKC 63 • 0-2

		Total	3-Ptr		Rel	ooun	ds							
##	Player	FG-FGA	FG-FGA	FT-FTA	Off	Def	Tot	PF	TP	Α	TO	Blk	Stl	Min
04	Danny Dixon	1-2	0-0	3-4	1	1	2	5	5	0	0	0	1	12
05	Jordan Giles	2-6	1-3	0-0	0	3	3	3	5	1	1	0	1	26
30	Aleer Leek	2-4	1-1	0-1	3	3	6	1	5	0	1	0	1	19
00	Xavier Bishop	6-17	2-7	0-0	1	3	4	5	14	4	1	0	1	30
03	Brandon McKissic	5-13	2-4	2-2	1	4	5	4	14	2	1	0	0	30
02	Rob Whitfield	3-13	2-8	0-0	0	2	2	3	8	1	2	0	3	31
12	Kaleb Roy	0-0	0-0	0-0	0	1	1	0	0	0	0	0	0	4
13	Jamel Allen	2-4	1-3	1-3	0	2	2	2	6	1	1	0	0	18
22	Brandon Suggs	0-0	0-0	0-0	1	1	2	2	0	0	2	0	3	18
25	Steve Dulley	1-3	0-1	2-2	1	0	1	1	4	0	0	0	1	4
33	Marvin Nesbitt Jr.	1-2	0-0	0-0	1	1	2	1	2	1	0	0	0	8
	Team				3	3	6				3			
	Totals	23-64	9-27	8-12	12	24	36	27	63	10	12	0	11	200

FG % 1st Half: 10-32 31.3% 2nd half: 13-32 40.6% Game: 23-64 35.9% 3FG % 1st Half: 3-14 21.4% 2nd half: 6-13 46.2% Game: 9-27 33.3% FT % 1st Half: 3-5 60.0% 2nd half: 5-7 71.4% Game: 8-12 66.7%

Towa 77 • 1-0

		, iotai	. 514			Journ	us .							
##	Player	FG-FGA	FG-FGA	FT-FTA	Off	Def	Tot	PF	TP	Α	TO	Blk	Stl	Min
55	Luka Garza f	2-5	0-2	4-4	1	2	3	2	8	0	1	0	0	17
25	Tyler Cook c	4-7	0-1	4-7	3	5	8	3	12	5	2	3	0	30
03	Jordan Bohannon g	2-6	1-5	7-8	0	4	4	3	12	3	4	0	0	25
04	Isaiah Moss g	1-4	1-2	0-0	0	2	2	1	3	0	1	0	1	15
10	Joe Wieskamp g	5-10	4-6	1-2	1	3	4	2	15	1	1	0	0	28
01	Maishe Dailey	3-6	1-4	4-4	0	0	0	0	11	2	2	0	0	21
15	Ryan Kriener	2-5	0-3	2-4	1	7	8	0	6	0	2	1	0	16
20	Riley Till	0-0	0-0	0-0	0	0	0	0	0	0	0	1	0	1
30	Connor McCaffery	1-2	0-1	5-5	0	0	0	1	7	3	0	0	0	19
35	Cordell Pemsl	0-0	0-0	0-0	1	1	2	2	0	1	2	0	0	13
51	Nicholas Baer	1-2	0-1	1-4	0	6	6	1	3	0	1	1	2	15
	Team				0	1	1							
	Totals	21-47	7-25	28-38	7	31	38	15	77	15	16	6	3	200

FG % 1st Half: 8-25 32.0% 2nd half: 13-22 59.1% Game: 21-47 44.7% 3FG % 1st Half: 5-17 29.4% 2nd half: 2-8 25.0% Game: 7-25 28.0% FT % 1st Half: 13-16 8.13% 2nd half: 15-22 68.2% Game: 28-38 73.7% Deadball Rebounds

Officials: Terry Oglesby, Rob Riley, John Floyd Technical fouls: UMKC-None. Iowa-None. Attendance: 9317

Attendance: 9317
2K Empire Classic - Iowa City Regional Round - Game 1

Score by periods	1st	2nd	Total
UMKC	26	37	63
Iowa	34	43	77

Game 2 - Iowa 93, Green Bay

Official Basketball Box Score -- Game Totals -- Final Statistics Green Bay vs Iowa 11/11/18 2:00 pm at Carver-Hawkeye Arena - Iowa City, IA

-..

Green Bay 82 • 1-2

			Total	3-Ptr		Reb	ooun	ds							
##	Player		FG-FGA	FG-FGA	FT-FTA	Off	Def	Tot	PF	TP	Α	TO	Blk	Stl	Min
10	ShanQuan Hemphill	f	4-5	0-0	0-1	3	1	4	3	8	0	0	0	1	20
01	Sandy Cohen III	g	7-12	2-6	1-2	0	6	6	3	17	8	3	1	3	37
21	Kameron Hankerson	g	2-6	1-4	2-2	1	1	2	2	7	1	3	0	1	20
24	Jevon Smith	g	0-0	0-0	1-2	0	2	2	3	1	2	2	0	0	12
33	Cody Schwartz	g	1-6	1-4	0-0	1	2	3	4	3	1	3	0	1	22
00	TJ Parham		0-3	0-2	0-0	1	0	1	0	0	0	0	0	1	6
02	Pj Pipes		2-8	0-4	2-2	0	0	0	4	6	0	2	0	1	14
11	JayQuan McCloud		3-10	2-5	0-0	1	1	2	2	8	3	2	1	0	25
12	Josh McNair		2-3	0-0	1-1	0	3	3	1	5	1	1	0	0	11
13	Trevian Bell		4-4	1-1	1-3	1	0	1	4	10	0	1	0	0	9
15	Manny Patterson		7-12	0-0	3-3	3	2	5	3	17	1	1	0	0	21
30	Hunter Crist		0-0	0-0	0-0	0	0	0	1	0	0	2	0	1	3
	Team					0	3	3							
	Totals		32-69	7-26	11-16	11	21	32	30	82	17	20	2	9	200

FG % 1st Half: 18-40 45.0% 2nd half: 14-29 48.3% Game: 32-69 46.4% 3FG % 1st Half: 5-16 31.3% 2nd half: 2-10 20.0% Game: 7-26 26.9% FT% 1st Half: 5-9 55.6% 2nd half: 6-7 85.7% Game: 11-16 68.2%

Iowa 93 • 2-0

Deadball Rebounds

		Total	3-PLF		Rei	Journ	us							
##	Player	FG-FGA	FG-FGA	FT-FTA	Off	Def	Tot	PF	TP	Α	TO	Blk	Stl	Min
55	Luka Garza f	8-12	0-1	1-3	1	4	5	2	17	2	1	3	2	26
25	Tyler Cook c	4-6	0-0	9-11	1	5	6	2	17	1	6	0	3	25
03	Jordan Bohannon g	4-8	3-6	2-3	0	4	4	1	13	3	0	0	1	36
04	Isaiah Moss g	0-5	0-3	3-4	0	1	1	1	3	2	2	0	1	16
10	Joe Wieskamp g	3-6	0-2	4-4	3	4	7	2	10	2	4	0	0	31
01	Maishe Dailey	0-2	0-1	2-2	0	2	2	1	2	3	2	0	0	14
15	Ryan Kriener	3-5	1-2	1-2	0	1	1	1	8	0	0	0	0	8
30	Connor McCaffery	2-4	0-1	7-8	0	1	1	3	11	3	1	0	2	25
51	Nicholas Baer	3-5	1-2	5-8	1	5	6	2	12	0	1	1	1	19
	Team				2	3	5							
	Totals	27-53	5-18	34-45	8	30	38	15	93	16	17	4	10	200

FG % 1st Half: 14-28 50.0% 2nd half: 13-25 52.0% Game: 27-53 50.9% 3FG % 1st Half: 1-8 12.5% 2nd half: 4-10 40.0% Game: 5-18 27.8% FT % 1st Half: 18-24 75.0% 2nd half: 16-21 76.2% Game: 34-45 75.0%

Officials: Paul Szelc, Rob Kueneman, Kelly Pfeifer Technical fouls: Green Bay-None. Iowa-None. Attendance: 10597 2K Empire Classic - Iowa City Regional Round - Game 2

Score by periods	1st	2nd	Total
Green Bay	46	36	82
Iowa	47	46	93

Game 3 - Iowa 77, #13 Oregon 69

Official Basketball Box Score -- Game Totals -- Final Statistics Iowa vs Oregon 11/15/18 9:35 p.m. at Madison Square Garden - New York, NY

Iowa 77 • 3-0

			Total	3-Ptr	1 1.00000			ds							
##	Player		FG-FGA	FG-FGA	FT-FTA	Off	Def	Tot	PF	TP	Α	TO	Blk	StI	Min
03	Bohannon, Jordan	f	3-8	1-5	9-10	0	4	4	2	16	8	4	0	2	34
04	Moss, Isaiah	f	2-5	2-5	2-2	0	3	3	2	8	2	1	0	0	17
10	Joe Wieskamp	f	1-6	1-4	1-2	0	3	3	2	4	0	3	1	0	27
55	Luka Garza	f	3-5	2-2	4-4	2	5	7	3	12	0	1	0	0	25
25	Tyler Cook	g	3-8	0-0	3-4	2	8	10	3	9	0	4	0	1	29
01	Dailey, Maishe		1-2	1-2	0-1	0	3	3	2	3	1	0	0	1	14
15	Ryan Kriener		4-8	1-3	2-2	0	3	3	0	11	0	0	1	1	17
20	Riley Till		0-0	0-0	0-0	3	0	3	0	0	1	0	1	0	6
30	Connor McCaffery		1-3	1-1	4-4	0	1	1	4	7	1	1	0	0	15
51	Nicholas Baer		1-7	1-7	4-4	2	2	4	2	7	0	0	0	1	16
	Team					3	1	4							
	Totals		19-52	10-29	29-33	12	33	45	20	77	13	14	3	6	200

FG % 1st Half: 15-31 48.4% 2nd half: 4-21 19.0% Game: 19-52 36.5% 3FG % 1st Half: 8-17 47.1% 2nd half: 2-12 16.7% Game: 10-29 34.5% FT % 1st Half: 1-3 33.3% 2nd half: 28-30 93.3% Game: 29-33 87.9%

Oregon 69 • 2-1

		Total	3-Ptr		Reb	oun	ıds							
##	Player	FG-FGA	FG-FGA	FT-FTA	Off	Def	Tot	PF	TP	Α	TO	Blk	Stl	Min
13	WHITE,PAUL f	3-13	0-4	1-2	1	6	7	1	7	2	0	1	1	35
14	WOOTEN, KENNY f	1-4	0-0	0-0	2	4	6	4	2	0	1	0	0	14
01	BOL,BOL o	5-11	0-1	4-6	3	4	7	1	14	1	0	4	0	25
03	PRITCHARD, PAYTON g	1-9	0-4	3-6	1	5	6	5	5	5	2	0	0	35
04	AMIN,EHAB	7-16	5-8	6-7	1	0	1	2	25	1	3	1	3	29
00	RICHARDSON, WILL	0-1	0-0	0-0	0	1	1	2	0	1	2	0	2	18
10	BAILEY JR, VICTOR	4-8	1-2	3-3	1	1	2	4	12	1	0	0	1	20
24	KIGAB,ABU	2-2	0-0	0-0	2	0	2	3	4	4	0	0	1	18
33	OKORO,FRANCIS	0-0	0-0	0-0	1	0	1	2	0	0	0	0	0	6
	Team				0	2	2							
	Totals	23-64	6-19	17-24	12	23	35	24	69	15	8	6	8	200

FG % 1st Half: 8-33 24.2% 2nd half: 15-31 48.4% Game: 23-64 35.9% 3FG % 1st Half: 2-11 18.2% 2nd half: 4-8 50.0% Game: 6-19 31.6% FT % 1st Half: 10-13 76.9% 2nd half: 7-11 63.6% Game: 17-24 70.8%

Officials: Larry Scirotto, Bill Ek, Lewis Garrison Technical fouls: Iowa-None. Oregon-None. Attendance: 14417 2K Empire Classic

Score by periods
 1st
 2nd
 Total

 39
 38
 77

 28
 41
 69
 Iowa Oregon

Game 4 - Iowa 91, Connecticut 72

Official Basketball Box Score -- Game Totals -- Final Statistics Connecticut vs Iowa 11/16/18 7 p.m. at Madison Square Garden - New York, NY

Connecticut 72 • 3-1

			lotal	3-Ptr											
##	Player		FG-FGA	FG-FGA	FT-FTA	Off	Def	Tot	PF	TP	Α	то	Blk	Stl	Min
12	POLLEY,TYLER	f	2-7	0-1	0-0	2	1	3	4	4	0	1	0	1	20
25	CARLTON, JOSH	f	0-2	0-0	2-2	1	1	2	1	2	0	1	0	0	10
01	VITAL, CHRISTIAN	g	3-7	1-3	3-5	0	0	0	5	10	1	2	0	1	23
03	GILBERT, ALTERIQUE	g	5-14	1-9	1-2	0	5	5	2	12	4	4	0	2	33
04	ADAMS, JALEN	g	8-18	2-6	2-2	1	1	2	2	20	2	3	0	1	37
00	COBB,ERIC		7-8	0-0	2-3	6	1	7	4	16	0	1	0	2	23
02	SMITH,TARIN		2-9	0-6	0-1	0	2	2	1	4	1	2	0	4	29
05	WHALEY,ISAIAH		0-0	0-0	0-0	0	0	0	2	0	0	0	0	0	3
10	ADAMS, BRENDAN		1-2	0-1	0-0	1	1	2	0	2	2	0	0	0	10
14	YAKWE,KASSOUM		1-2	0-0	0-0	1	1	2	3	2	0	0	0	0	10
22	WILLIAMS,KWINTIN		0-0	0-0	0-0	0	0	0	0	0	0	0	0	0	1
45	AIYEGBUSI,TEMI		0-0	0-0	0-0	0	0	0	0	0	0	0	0	0	1
	Team					4	2	6				1			
	Totals		29-69	4-26	10-15	16	15	31	24	72	10	15	0	11	200

Iowa 91 • 4-0

			Total	3-Ptr		Reb	oun	ds							
##	Player		FG-FGA	FG-FGA	FT-FTA	Off	Def	Tot	PF	TP	Α	TO	Blk	Stl	Min
03	BOHANNON, JORDAN	f	1-4	0-2	5-6	0	1	1	3	7	2	1	0	0	23
04	MOSS,ISAIAH	f	2-6	2-3	2-2	0	1	1	3	8	0	2	0	1	17
10	Joe Wieskamp	f	0-2	0-1	1-2	1	4	5	2	1	1	3	0	2	19
55	Luka Garza	f	7-14	2-5	6-6	3	3	6	1	22	0	2	1	0	31
25	Tyler Cook	g	10-14	0-0	6-10	3	5	8	1	26	2	2	0	1	38
01	DAILEY, MAISHE		0-1	0-1	0-0	0	0	0	0	0	2	1	0	0	13
15	Ryan Kriener		3-4	0-0	0-0	2	0	2	2	6	1	1	0	0	10
30	Connor McCaffery		5-8	0-1	9-11	1	2	3	3	19	5	1	0	0	29
51	Nicholas Baer		1-4	0-0	0-0	3	5	8	0	2	1	4	1	1	20
	Team					3	6	9				1			
	Totals		29-57	4-13	29-37	16	27	43	15	91	14	18	2	- 5	200

FG % 1st Half: 14-31 45.2% 2nd half: 15-26 57.7% Game: 29-57 50.9% 3FG % 1st Half: 4-10 40.0% 2nd half: 0-3 0.0% Game: 4-13 30.8% FT % 1st Half: 11-17 64.7% 2nd half: 18-20 90.0% Game: 29-37 78.4%

Officials: Terry Oglesby, Bo Boroski, Brandon Cruz Technical fouls: Connecticut-TEAM. Iowa-TEAM. Attendance: 10909 2K EMPIRE CLASSIC-CHAMPIONSHIP CLASSIC


All Tournament Team- Jalen Carey Syracuse, Bol Bol Oregon, Eric Cobb UConn Tyler Cook Iowa, Luka Garza -MVP-Iowa

Score by periods 1st 2nd Total
 Connecticut
 27
 45
 72

 Iowa
 43
 48
 91

Last FG - UCONN 2nd-00:31, IOWA 2nd-00:04. Largest lead - UCONN by 2 1st-19:01, IOWA by 25 2nd-07:04. UCONN led for 01:57. IOWA led for 36:25. Game was tied for 01:38.









Deadball Rebounds

Game 5 - Iowa 105, Alabama State 78

Official Basketball Box Score -- Game Totals -- Final Statistics Alabama St. vs Iowa

11/21/18 7:37 p.m. at Carver-Hawkeye Arena - Iowa City, IA

Alahama St. 78 ● 2-3

		Total	3-Ptr		Ret	ooun	ıds							
##	Player	FG-FGA	FG-FGA	FT-FTA	Off	Def	Tot	PF	TP	Α	TO	Blk	Stl	Min
15	Fausto Pichardo	5-9	0-0	2-5	10	3	13	5	12	0	3	0	1	17
24	Branden Johnson	3-5	0-0	0-2	1	5	6	2	6	0	2	0	0	23
10	Jacoby Ross	5-10	4-7	0-0	0	1	1	1	14	5	4	0	1	25
11	Austin Rogers	1-5	0-2	0-1	0	0	0	0	2	5	0	0	0	18
12	Reginald Gee	6-12	4-7	0-0	1	2	3	2	16	2	1	0	0	30
01	Therrell Gosier	0-0	0-0	0-0	0	0	0	1	0	0	0	0	0	5
02	Kevin Holston	1-1	0-0	0-0	0	0	0	0	2	0	2	0	0	2
03	Gene Davis	1-2	0-1	0-0	0	2	2	4	2	4	2	0	0	16
04	Leon Daniels	1-6	1-4	0-0	1	1	2	0	3	1	2	0	0	13
05	Tobi Ewuosho	2-8	0-3	0-0	2	3	5	0	4	1	1	1	1	22
13	AJ Farrar	2-4	1-3	0-0	1	2	3	0	5	0	0	0	0	7
14	Ed Jones	6-11	0-2	0-0	0	2	2	4	12	1	1	0	0	22
	Team				1	2	3							
	Totals	33-73	10-29	2-8	17	23	40	19	78	19	18	1	3	200

FG % 1st Half: 16-34 47.1% 2nd half: 17-39 43.6% Game: 33-73 45.2% 3FG % 1st Half: 4-13 30.8% 2nd half: 6-16 37.5% Game: 10-29 34.5% FT% 1st Half: 1-3 33.3% 2nd half: 1-5 20.0% Game: 2-8 25.0%

Total 3-Ptr

Deadball Rebounds

Iowa 105 • 5-0

		iotai	J-F (I		I/CI	Journ	us							
##	Player	FG-FGA	FG-FGA	FT-FTA	Off	Def	Tot	PF	TP	Α	TO	Blk	Stl	Min
55	Luka Garza f	8-8	1-1	5-6	2	2	4	2	22	1	1	2	2	21
25	Tyler Cook c	6-11	0-2	4-4	0	2	2	0	16	3	3	0	0	22
03	Jordan Bohannon g	0-2	0-1	0-0	0	2	2	0	0	3	1	0	0	20
04	Isaiah Moss g	6-9	3-4	0-0	0	2	2	0	15	0	0	0	2	20
10	Joe Wieskamp g	6-7	2-3	6-7	1	4	5	2	20	3	0	0	1	20
00	Michael Baer	1-2	0-0	1-2	0	1	1	1	3	0	0	0	0	3
01	Maishe Dailey	2-5	1-4	3-3	0	3	3	0	8	1	0	0	0	20
13	Austin Ash	1-3	1-3	0-0	0	1	1	1	3	0	0	0	0	7
15	Ryan Kriener	3-4	1-1	1-1	1	2	3	2	8	1	0	2	1	16
20	Riley Till	0-3	0-2	1-2	0	2	2	3	1	0	1	0	0	16
24	Nicolas Hobbs	0-0	0-0	0-0	0	0	0	0	0	0	0	0	0	2
30	Connor McCaffery	3-4	0-0	3-4	0	1	1	2	9	7	2	0	1	22
51	Nicholas Baer	0-3	0-2	0-0	0	3	3	0	0	1	0	1	1	11
	Team				0	1	1							
	Totals	36-61	9-23	24-29	4	26	30	13	105	20	8	- 5	8	200

Rehounds

FG % 1st Half: 23-35 65.7% 2nd half: 13-26 50.0% Game: 36-61 59.0% 3FG % 1st Half: 8-15 53.3% 2nd half: 1-8 12.5% Game: 9-23 39.1% FT % 1st Half: 14-15 93.3% 2nd half: 10-14 71.4% Game: 24-29 82.8%

Officials: Edwin Young, Brandon Cruz, Chris Beaver Technical fouls: Alabama St.-None. Iowa-None. Attendance: 12939

Score by periods	1st	2nd	Total
Alabama St.	37	41	78
Iowa	68	37	105

Last FG - ASU 2nd-00:21, IOWA 2nd-01:49. Largest lead - ASU None, IOWA by 38 2nd-04:17. ASU led for 00:00. IOWA led for 39:46. Game was tied for 00:14.

	In	Off	2nd	Fast	
Points	Paint	T/O	Chance	Break	Bench
ASU	42	0	14	9	28
IOWA	52	29	6	25	32

Score tied - 0 times. Lead changed - 0 times.

Game 7 - Wisconsin 72, Iowa 66

Official Basketball Box Score -- Game Totals -- Final Statistics 11/30/18 7:11 p.m. at Carver-Hawkeye Arena - Iowa City, IA

Wisconsin 72 • 7-1, 1-0

			Total	3-Ptr		Re	boun	ıds							
##	Player		FG-FGA	FG-FGA	FT-FTA	Off	Def	Tot	PF	TP	Α	TO	Blk	Stl	Min
22	Ethan Happ	f	6-10	0-0	1-4	0	7	7	5	13	5	2	1	2	32
35	Nate Reuvers	f	1-3	0-2	0-0	0	2	2	4	2	0	1	0	0	12
00	D'Mitrik Trice	g	6-14	4-8	4-4	0	7	7	3	20	1	3	0	1	36
21	Khalil Iverson	g	2-3	0-0	3-4	1	2	3	3	7	2	1	0	1	23
34	Brad Davison	g	3-8	1-4	2-2	1	3	4	3	9	1	1	0	0	27
01	Brevin Pritzl		5-9	2-6	0-0	1	3	4	1	12	0	0	0	1	29
02	Aleem Ford		2-4	0-1	0-0	1	0	1	4	4	1	0	0	0	11
12	Trevor Anderson		1-1	0-0	0-0	0	0	0	0	2	0	0	0	0	3
13	Tai Strickland		0-0	0-0	0-0	0	0	0	1	0	0	1	0	0	1
15	Charles Thomas IV		0-0	0-0	0-0	0	1	1	0	0	0	0	0	0	3
23	Kobe King		1-4	1-3	0-0	0	2	2	0	3	3	0	0	0	23
	Team					1	0	1							
	Totals		27-56	8-24	10-14	-5	27	32	24	72	13	9	1	- 5	200

FG % 1st Half: 11-25 44.0% 2nd half: 16-31 51.6% Game: 27-56 48.2% 3FG % 1st Half: 3-11 27.3% 2nd half: 5-13 38.5% Game: 8-24 33.3% FT % 1st Half: 2-5 40.0% 2nd half: 8-9 88.9% Game: 10-14 71.4%

Deadball Rebounds

Iowa 66 • 6-1, 0-1

			Total	3-Ptr		Rel	ooun	ds .							
##	Player		FG-FGA	FG-FGA	FT-FTA	Off	Def	Tot	PF	TP	Α	TO	Blk	Stl	Min
55	Luka Garza	f	4-8	0-3	3-4	1	2	3	4	11	2	1	0	0	24
25	Tyler Cook	С	8-15	0-0	3-4	6	9	15	3	19	4	4	0	0	37
03	Jordan Bohannon	g	3-12	3-8	2-2	0	3	3	1	11	0	0	0	0	33
04	Isaiah Moss	g	1-5	0-3	0-0	0	1	1	2	2	1	1	0	0	12
10	Joe Wieskamp	g	3-11	1-4	1-1	1	7	8	3	8	0	0	1	1	33
01	Maishe Dailey		0-0	0-0	0-0	0	1	1	0	0	0	0	0	0	9
15	Ryan Kriener		0-1	0-1	1-2	0	0	0	1	1	0	2	0	0	7
30	Connor McCaffery		2-3	0-1	2-2	0	1	1	1	6	1	1	0	0	22
51	Nicholas Baer		2-4	2-4	2-4	3	3	6	1	8	1	2	3	1	23
	Team					0	0	0							
	Totals		23-59	6-24	14-19	11	27	38	16	66	9	11	4	2	200

FG % 1st Half: 11-30 36.7% 2nd half: 12-29 41.4% Game: 23-59 39.0% 3FG % 1st Half: 2-12 16.7% 2nd half: 4-12 33.3% Game: 6-24 25.0% FT % 1st Half: 3-4 75.0% 2nd half: 11-15 73.3% Game: 14-19 73.7%

Officials: Steve McJunkins,Bill Ek,Bo Boroski Technical fouls: Wisconsin-None. Iowa-None. Attendance: 15056

Score by periods	1st	2nd	Total
Wisconsin	27	45	72
Iowa	27	39	66

Last FG - WISC 2nd-00:20, IOWA 2nd-00:16. Largest lead - WISC by 6 1st-06:32, IOWA by 8 2nd-12:56. WISC led for 19:31. IOWA led for 16:02. Game was tied for 04:27.

Off 2nd Fast T/O Chance Break Bench 13 4 8 21 7 15 18 15

Game 6 - Iowa 69, Pittsburgh 68

Official Basketball Box Score -- Game Totals -- Final Statistics 11/27/18 8:05 p.m. at Carver-Hawkeye Arena - Iowa City, IA

T-4-1 2 Dt-

Pittsburgh 68 • 6-1

			rotai	3-PLF		Rei	ooun	ius							
##	Player		FG-FGA	FG-FGA	FT-FTA	Off	Def	Tot	PF	TP	Α	TO	Blk	Stl	Min
15	Kene Chukwuka	f	4-5	1-2	0-0	2	1	3	4	9	0	0	1	0	23
01	Xavier Johnson	9	6-14	2-5	4-5	0	4	4	5	18	6	6	0	1	40
02	Trey McGowens	ا و	3-6	2-3	2-2	0	5	5	2	10	1	3	0	1	31
03	Malik Ellison	9	2-4	0-1	0-0	1	2	3	3	4	1	2	0	0	19
05	Au'diese Toney	9	2-3	0-0	0-0	0	3	3	3	4	0	2	0	0	11
04	Jared Wilson-Frame		3-6	1-2	0-0	0	5	5	3	7	0	3	0	1	19
11	Sidy N'Dir		3-11	2-5	1-4	2	3	5	1	9	3	0	0	1	32
13	Khameron Davis		1-2	0-1	0-0	0	1	1	1	2	0	0	0	1	8
21	Terrell Brown		2-4	0-0	1-2	1	5	6	1	5	2	1	1	0	17
	Team					1	1	2							
	Totals	\neg	26-55	8-19	8-13	7	30	37	23	68	13	17	2	5	200

FG % 1st Half: 19-31 61.3% 2nd half: 7-24 29.2% 3FG % 1st Half: 5-11 45.5% 2nd half: 3-8 37.5% FT % 1st Half: 3-3 100.0 2nd half: 5-10 50.0% Game: 26-55 47.3% Game: 8-19 42.1% Game: 8-13 61.5%

Deadball Rebounds

Iowa 69 • 6-0

		Total	3-Ptr		Rel	ooun	ıds							
##	Player	FG-FGA	FG-FGA	FT-FTA	Off	Def	Tot	PF	TP	Α	TO	Blk	Stl	Min
55	Luka Garza f	2-4	1-1	0-0	0	2	2	2	5	2	1	0	0	17
25	Tyler Cook c	1-5	0-1	7-12	5	3	8	1	9	3	0	1	0	31
03	Jordan Bohannon g	4-12	3-9	1-2	0	2	2	3	12	2	3	0	6	37
04	Isaiah Moss g	0-3	0-2	4-4	1	0	1	4	4	1	4	1	1	16
10	Joe Wieskamp g	7-13	4-8	0-0	2	9	11	1	18	0	1	2	1	34
01	Maishe Dailey	1-5	1-4	1-1	0	1	1	0	4	0	1	0	0	18
15	Ryan Kriener	0-0	0-0	0-0	0	1	1	2	0	0	1	0	2	9
30	Connor McCaffery	0-3	0-1	1-2	0	2	2	3	1	4	0	0	0	20
51	Nicholas Baer	4-7	3-5	5-7	2	3	5	2	16	0	2	0	1	18
	Team				0	3	3				1			
	Totals	19-52	12-31	19-28	10	26	36	18	69	12	14	4	11	200

FG % 1st Half: 11-26 42.3% 2nd half: 8-26 30.8% 3FG % 1st Half: 8-15 53.3% 2nd half: 4-16 25.0% FT % 1st Half: 10-13 76.9% 2nd half: 9-15 60.0%

Deadball Rebounds

Officials: Courtney Green,Rob Kueneman,Larry Scirotto Technical fouls: Pittsburgh-None. Iowa-None. Attendance: 10158
ACC/Big Ten Challenge

Score by periods	1st	2nd	Total
Pittsburgh	46	22	68
Iowa	40	29	69

Last FG - PITT 2nd-01:09, IOWA 2nd-04:47. Largest lead - PITT by 7 1st-00:56, IOWA by 4 1st-16:41. PITT led for 20:26. IOWA led for 14:23. Game was tied for 04:52.

Off 2nd Fast T/O Chance Break Bench 21 6 13 23 9 9 11 21

Score tied - 9 times. Lead changed - 14 times.

Game 8 - Michigan State 90, Iowa 68

Official Basketball Box Score -- Game Totals -- Final Statistics Iowa State vs Iowa 12/06/18 7:00 p.m. at Carver-Hawkeye Arena - Iowa City, IA

Iowa State 84 • 7-2

			Total	3-Ptr		Rel	ooun	ds .							
##	Player		FG-FGA	FG-FGA	FT-FTA	Off	Def	Tot	PF	TP	Α	TO	Blk	Stl	Min
12	Michael Jacobson	f	4-8	1-2	3-5	2	0	2	4	12	1	1	0	1	24
01	Nick Weiler-Babb	g	2-5	1-3	3-7	1	1	2	2	8	3	1	0	0	40
03	Marial Shayok	g	7-15	1-5	4-6	2	1	3	3	19	2	4	0	3	37
11	Talen Horton-Tucker	g	9-19	0-4	3-4	2	4	6	4	21	2	3	0	2	28
22	Tyrese Haliburton	g	3-6	2-5	2-3	0	1	1	1	10	5	1	0	3	36
02	Cameron Lard		1-3	0-0	1-2	2	1	3	5	3	1	0	1	0	11
04	George Conditt		0-0	0-0	2-2	1	1	2	1	2	0	0	1	1	7
23	Zoran Talley Jr.		2-4	0-1	0-0	0	1	1	0	4	0	0	0	1	11
24	Terrence Lewis		2-4	1-3	0-0	0	0	0	1	5	0	0	0	0	6
	Team					3	1	4				1			
	Totals		30-64	6-23	18-29	13	11	24	21	84	14	11	2	11	200

FG % 1st Half: 14-33 42.4% 2nd half: 16-31 51.6% Game: 30-64 46.9% 3FG % 1st Half: 4-13 30.8% 2nd half: 2-10 20.0% Game: 6-23 26.1% FT% 1st Half: 6-9 66.7% 2nd half: 12-20 60.0% Game: 18-29 62.1%

Iowa 98 • 7-2

		Total	3-Ptr		Reb	oun	ds							
##	Player	FG-FGA	FG-FGA	FT-FTA	Off	Def	Tot	PF	TP	Α	TO	Blk	Stl	Min
55	Luka Garza f	2-6	0-1	0-0	1	3	4	2	4	0	2	0	0	16
25	Tyler Cook c	12-16	0-0	2-4	7	4	11	0	26	2	4	0	0	36
03	Jordan Bohannon g	2-7	1-5	2-2	1	1	2	3	7	5	2	0	0	26
04	Isaiah Moss g	8-12	4-5	0-0	0	7	7	3	20	2	1	0	2	31
10	Joe Wieskamp g	2-5	0-2	3-5	1	0	1	2	7	2	2	0	0	22
01	Maishe Dailey	0-0	0-0	0-0	0	2	2	2	0	1	0	0	0	4
15	Ryan Kriener	0-1	0-0	0-0	0	1	1	1	0	0	0	0	0	4
30	Connor McCaffery	2-5	0-0	8-8	1	2	3	3	12	5	2	1	0	21
35	Cordell Pemsl	2-3	0-0	4-4	2	4	6	3	8	1	3	1	0	16
51	Nicholas Baer	5-6	4-5	0-0	4	3	7	2	14	3	2	0	1	24
	Team				0	0	0							
	Totals	35-61	9-18	19-23	17	27	44	21	98	21	18	2	3	200

FG % 1st Half: 17-30 56.7% 2nd half: 18-31 58.1% Game: 35-61 57.4% 3FG % 1st Half: 6-10 60.0% 2nd half: 3-8 37.5% Game: 9-18 50.0% FT % 1st Half: 5-6 83.3% 2nd half: 14-17 82.4% Game: 19-23 82.6%

Deadball Rebounds

Officials: Mike Eades,Keith Kimble,Terry Wymer Technical fouls: Iowa State-Michael Jacobson. Iowa-Connor McCaffery; Cordell Pemsl. Attendance: 13414 Iowa Corn Cy-Hawk Series

 1st
 2nd
 Total

 38
 46
 84

 45
 53
 98
 Score by periods Iowa State

Last FG - ISU 2nd-00:07, IOWA 2nd-00:12. Largest lead - ISU by 4 1st-18:53, IOWA by 20 2nd-11:59. ISU led for 05:50. IOWA led for 32:35. Game was tied for 01:35.

Score tied - 2 times. Lead changed - 3 times.









Game 9 - Iowa 98, Iowa State 84

Official Basketball Box Score -- Game Totals -- Final Statistics Iowa State vs Iowa 12/06/18 7:00 p.m. at Carver-Hawkeye Arena - Iowa City, IA

Iowa State 84 • 7-2

		Total	3-Ptr		Rel	ooun	ıds							
##	Player	FG-FGA	FG-FGA	FT-FTA	Off	Def	Tot	PF	TP	Α	TO	Blk	Stl	Min
12	Michael Jacobson f	4-8	1-2	3-5	2	0	2	4	12	1	1	0	1	24
01	Nick Weiler-Babb	2-5	1-3	3-7	1	1	2	2	8	3	1	0	0	40
03	Marial Shayok g	7-15	1-5	4-6	2	1	3	3	19	2	4	0	3	37
11	Talen Horton-Tucker g	9-19	0-4	3-4	2	4	6	4	21	2	3	0	2	28
22	Tyrese Haliburton g	3-6	2-5	2-3	0	1	1	1	10	5	1	0	3	36
02	Cameron Lard	1-3	0-0	1-2	2	1	3	5	3	1	0	1	0	11
04	George Conditt	0-0	0-0	2-2	1	1	2	1	2	0	0	1	1	7
23	Zoran Talley Jr.	2-4	0-1	0-0	0	1	1	0	4	0	0	0	1	11
24	Terrence Lewis	2-4	1-3	0-0	0	0	0	1	5	0	0	0	0	6
	Team				3	1	4				1			
	Totals	30-64	6-23	18-29	13	11	24	21	84	14	11	2	11	200

FG % 1st Half: 14-33 42.4% 2nd half: 16-31 51.6% 3FG % 1st Half: 4-13 30.8% 2nd half: 2-10 20.0% FT % 1st Half: 6-9 66.7% 2nd half: 12-20 60.0% Game: 30-64 46.9% Game: 6-23 26.1% Game: 18-29 62.1%

Total 3-Ptr

Iowa 98 • 7-2

##	Player	FG-FGA	FG-FGA	FT-FTA	Off	Def	Tot	PF	TP	Α	TO	Blk	Stl	Min
55	Luka Garza f	2-6	0-1	0-0	1	3	4	2	4	0	2	0	0	16
25	Tyler Cook c	12-16	0-0	2-4	7	4	11	0	26	2	4	0	0	36
03	Jordan Bohannon g	2-7	1-5	2-2	1	1	2	3	7	5	2	0	0	26
04	Isaiah Moss g	8-12	4-5	0-0	0	7	7	3	20	2	1	0	2	31
10	Joe Wieskamp g	2-5	0-2	3-5	1	0	1	2	7	2	2	0	0	22
01	Maishe Dailey	0-0	0-0	0-0	0	2	2	2	0	1	0	0	0	4
15	Ryan Kriener	0-1	0-0	0-0	0	1	1	1	0	0	0	0	0	4
30	Connor McCaffery	2-5	0-0	8-8	1	2	3	3	12	5	2	1	0	21
35	Cordell Pemsl	2-3	0-0	4-4	2	4	6	3	8	1	3	1	0	16
51	Nicholas Baer	5-6	4-5	0-0	4	3	7	2	14	3	2	0	1	24
	Team				0	0	0							
	Totals	35-61	9-18	19-23	17	27	44	21	98	21	18	2	3	200

Rebounds

FG % 1st Half: 17-30 56.7% 2nd half: 18-31 58.1% Game: 35-61 57.4% 3FG % 1st Half: 6-10 60.0% 2nd half: 3-8 37.5% Game: 9-18 50.0% FT % 1st Half: 5-6 83.3% 2nd half: 14-17 82.4% Game: 19-23 82.6%

Officials: Mike Eades, Keith Kimble, Terry Wymer Technical fouls: Iowa State-Michael Jacobson. Iowa-Connor McCaffery; Cordell Pemsl.

Attendance: 13414 Iowa Corn Cy-Hawk Series

Score by periods	1st	2na	lotai
Iowa State	38	46	84
Iowa	45	53	98

Last FG - ISU 2nd-00:07, IOWA 2nd-00:12. Largest lead - ISU by 4 1st-18:53, IOWA by 20 2nd-11:59. ISU led for 05:50. IOWA led for 32:35. Game was tied for 01:35.

2nd Fast Chance Break Bench 13 8 14 21 18 34

Score tied - 2 times. Lead changed - 3 times.

Game 10 - Iowa 77, Northern Iowa 54

Official Basketball Box Score -- Game Totals -- Final Statistics Iowa vs Northern Iowa 12/15/18 6:04 p.m. at Wells Fargo Arena - Des Moines, Iowa

Towa 77 • 8-2

				lotal	3-Ptr		Rei	ooun	ds							
_1	##	Player		FG-FGA	FG-FGA	FT-FTA	Off	Def	Tot	PF	TP	Α	TO	Blk	Stl	Min
-	03	Jordan Bohannon	*	3-6	3-5	0-0	0	2	2	1	9	1	0	0	0	23
	04	Isaiah Moss	*	1-4	0-3	2-2	0	4	4	1	4	4	0	0	1	21
	10	Joe Wieskamp	*	4-5	2-3	0-1	1	0	1	3	10	0	2	0	0	18
- :	25	Tyler Cook	*	6-7	0-0	5-6	2	11	13	2	17	5	3	0	0	28
	55	Luka Garza	*	7-14	2-5	1-2	2	2	4	2	17	1	2	0	0	26
	00	Michael Baer		0-0	0-0	0-0	0	0	0	0	0	0	0	0	0	2
	01	Maishe Dailey		3-7	1-4	0-0	0	0	0	2	7	3	1	0	1	16
	13	Austin Ash		1-1	1-1	0-1	0	1	1	0	3	0	0	0	0	2
	15	Ryan Kriener		2-3	0-0	1-2	0	4	4	1	5	1	1	0	1	18
	20	Riley Till		0-0	0-0	0-0	0	0	0	0	0	0	1	0	0	6
	24	Nicolas Hobbs		0-1	0-0	0-0	0	0	0	0	0	1	0	0	0	1
:	30	Connor McCaffery		0-1	0-0	0-0	0	3	3	0	0	1	2	0	2	19
	51	Nicholas Baer		2-5	1-4	0-0	1	3	4	2	5	1	0	1	1	20
		Team					0	0	0							
		Totals		29-54	10-25	9-14	6	30	36	14	77	18	12	1	6	200

FG % 1st Half: 14-26 53.8% 2nd half: 15-28 53.6% 3FG % 1st Half: 5-11 45.5% 2nd half: 5-14 35.7% FT % 1st Half: 6-9 66.7% 2nd half: 3-5 60.0% Game: 29-54 53.7% Game: 10-25 40.0% Game: 9-14 64.3%

Total 3-Ptr

Northern Iowa 54 • 4-6

			Total	J-FU		. IVE	Journ	us .							
##	Player		FG-FGA	FG-FGA	FT-FTA	Off	Def	Tot	PF	TP	Α	TO	Blk	Stl	Min
04	Green, AJ	*	1-8	0-4	0-2	0	3	3	0	2	2	1	0	0	31
11	Berhow, Trae	*	3-8	0-4	1-1	0	5	5	3	7	1	4	0	0	23
22	Lohaus, Wyatt	*	5-7	2-3	3-6	0	2	2	3	15	1	2	0	1	27
24	Brown, Isaiah	*	3-8	3-5	0-0	0	2	2	1	9	3	1	0	0	29
34	McDonnell, Luke	*	1-2	0-0	0-0	3	0	3	3	2	0	1	0	1	7
03	Pickford, Tywhon		1-3	0-2	0-0	0	2	2	0	2	0	1	0	0	16
10	Wentzien, Miles		2-3	0-1	1-2	1	1	2	2	5	2	0	0	1	12
12	Conrey, Lincoln		0-0	0-0	0-0	0	0	0	0	0	0	0	0	0	1
15	Dahl, Justin		0-1	0-0	0-0	1	1	2	1	0	0	0	0	0	6
20	Goldman, Shandon		4-9	1-4	1-2	1	5	6	3	10	1	1	0	0	29
30	Haldeman, Spencer		0-6	0-6	2-2	0	0	0	0	2	2	0	0	0	19
	Team					0	1	1				1			
	Totals		20-55	6-29	8-15	6	22	28	16	54	12	12	0	3	200

Rehounds

FG % 1st Half: 6-28 21.4% 2nd half: 14-27 51.9% Game: 20-55 36.4% 3FG % 1st Half: 2-15 13.3% 2nd half: 4-14 28.6% Game: 6-29 20.7% FT% 1st Half: 4-6 66.7% 2nd half: 4-9 44.4% Game: 8-15 53.3%

Officials: Tyler Kumpf, Steve Honacki, Brian McNutt Technical fouls: Iowa-None. Northern Iowa-None. Attendance: 12236

2018 Hy-Vee Classic AP Rankings: UI #22 Fouled Out: none

Score by periods	1st	2nd	Total
Iowa	39	38	77
Northern Iowa	18	36	54

Game 11 - Iowa 78, Western Carolina 60

Official Basketball Box Score -- Game Totals -- Final Statistics Western Carolina vs Iowa

12/18/18 8:07 p.m. at Carver-Hawkeye Arena - Iowa City, IA

Western Carolina 60 • 3-10, 0-1

			Total	3-Ptr		Rel	ooun	ds							
##	Player		FG-FGA	FG-FGA	FT-FTA	Off	Def	Tot	PF	TP	Α	TO	Blk	Stl	Min
04	Carlos Dotson	f	5-11	0-0	0-1	0	8	8	5	10	0	6	0	0	30
12	Marc Gosselin	f	5-7	2-4	5-6	5	1	6	3	17	0	3	0	1	29
33	Onno Steger	f	1-3	1-2	0-0	1	3	4	2	3	3	5	0	1	27
02	Matt Halvorsen	g	5-9	2-6	4-4	0	2	2	3	16	3	3	0	1	34
14	Kameron Gibson	g	5-8	2-2	0-2	0	2	2	3	12	2	1	0	0	29
03	Jason McMillan		0-1	0-1	0-0	0	1	1	2	0	1	2	0	1	14
05	D.J. Myers		0-1	0-0	0-0	0	4	4	2	0	0	1	0	0	13
15	Josh Cottrell		0-1	0-1	2-3	0	0	0	2	2	1	0	0	0	8
21	Marcus Thomas		0-1	0-0	0-0	0	0	0	1	0	1	1	0	0	7
44	Adam Sledd		0-1	0-0	0-2	0	0	0	1	0	0	1	0	0	9
	Team					1	2	3				3			
	Totals		21-43	7-16	11-18	7	23	30	24	60	11	26	0	4	200

FG % 1st Half: 11-17 64.7% 2nd half: 10-26 38.5% Game: 21-43 48.8% 3FG % 1st Half: 4-6 65.7% 2nd half: 3-10 30.0% Game: 7-16 43.8% FT % 1st Half: 3-7 42.9% 2nd half: 8-11 72.7% Game: 11-18 61.7%

Total 3-Ptr

Deadball Rebounds

Iowa 78 • 9-2, 0-2

			local	. 3-PU		. Kei	Jour	ius							
##	Player		FG-FGA	FG-FGA	FT-FTA	Off	Def	Tot	PF	TP	Α	TO	Blk	Stl	Min
55	Luka Garza	f	5-9	1-3	4-5	2	4	6	3	15	0	0	0	2	22
25	Tyler Cook	С	6-12	0-0	6-8	2	3	5	2	18	2	4	1	2	33
03	Jordan Bohannon	g	1-4	1-3	1-2	0	1	1	1	4	1	1	0	0	26
04	Isaiah Moss	g	3-8	1-4	2-2	0	0	0	3	9	4	1	2	0	24
10	Joe Wieskamp	g	3-6	1-3	3-3	1	1	2	1	10	0	0	0	1	18
00	Michael Baer		0-0	0-0	0-0	0	0	0	0	0	0	0	0	0	1
01	Maishe Dailey		1-3	0-2	2-4	0	0	0	0	4	1	1	0	0	16
13	Austin Ash		0-1	0-0	0-0	0	0	0	0	0	0	0	0	0	1
15	Ryan Kriener		2-3	0-1	1-1	0	4	4	2	5	1	1	1	1	12
24	Nicolas Hobbs		0-0	0-0	0-0	0	0	0	0	0	0	0	0	0	0+
30	Connor McCaffery		1-1	0-0	7-10	0	3	3	0	9	5	2	0	1	23
51	Nicholas Baer		1-2	1-2	1-2	1	1	2	1	4	1	0	4	3	24
	Team					2	1	3							
	Totals		23-49	5-18	27-37	8	18	26	13	78	15	10	8	10	200

FG % 1st Half: 16-28 57.1% 2nd half: 7-21 33.3% Game: 23-49 46.9% 3FG % 1st Half: 4-8 50.0% 2nd half: 1-10 10.0% Game: 51-8 27.8% FT % 1st Half: 12-15 80.0% 2nd half: 15-22 68.2% Game: 27-37 73.0%

Deadball Rebounds

Officials: Brian Dorsey, Kelly Pfeifer, Larry Scirotto Technical fouls: Western Carolina-None. Iowa-None. Attendance: 9642

Score by periods	1st	2nd	Total
Western Carolina	29	31	60
Iowa	48	30	78

Off 2nd Fast T/O Chance Break Bench 7 12 7 2 28 10 19 22

Game 12 - Iowa 110, Savannah State 64

Official Basketball Box Score -- Game Totals -- Final Statistics Savannah State vs Iowa 12/22/18 12:00 p.m. at Carver-Hawkeye Arena - Iowa City, IA

Savannah State 64 • 3-11

			Total	3-Ptr		Rel	ooun	ds .							
##	Player		FG-FGA	FG-FGA	FT-FTA	Off	Def	Tot	PF	TP	Α	TO	Blk	Stl	Min
00	Tyrel Harper	f	3-7	0-3	1-3	0	7	7	3	7	8	4	0	1	34
01	Zaquavian "Qua" Smit	g	1-10	1-6	0-0	1	0	1	0	3	1	1	0	1	30
03	Zach Sellers	g	7-17	4-8	0-0	0	2	2	2	18	4	2	0	1	35
10	Adam Saeed	g	2-3	0-0	1-2	0	0	0	3	5	0	1	0	0	17
11	Jaquan Dotson	g	5-14	2-9	1-1	5	9	14	3	13	2	4	1	0	38
02	Collins Joseph		2-5	2-4	2-3	0	1	1	1	8	1	3	0	0	18
04	John Grant Jr.		0-3	0-2	0-0	1	1	2	1	0	0	0	0	0	8
05	Romani Hansen		5-9	0-1	0-0	3	5	8	4	10	0	1	0	0	20
	Team					0	1	1							
	Totals		25-68	9-33	5-9	10	26	36	17	64	16	16	1	3	200

FG % 1st Half: 10-35 28.6% 2nd half: 15-33 45.5% 3FG % 1st Half: 5-18 27.8% 2nd half: 4-15 26.7% FT % 1st Half: 3-6 50.0% 2nd half: 2-3 66.7% Game: 25-68 36.8% Game: 9-33 27.3% Game: 5-9 55.6%

Total 3-Ptr

Deadball Rebounds

Iowa 110 • 10-2

##	Player	FG-FGA	FG-FGA	FT-FTA	Off	Def	Tot	PF	TP	Α	TO	Blk	Stl	Min
51	Nicholas Baer f	1-2	0-0	2-2	0	5	5	1	4	3	0	1	1	17
25	Tyler Cook	6-8	0-0	4-6	3	2	5	1	16	4	1	0	1	18
03	Jordan Bohannon	6-14	6-14	0-0	0	3	3	1	18	4	0	0	0	26
04	Isaiah Moss	6-10	2-5	1-2	1	3	4	2	15	6	1	1	1	25
10	Joe Wieskamp	8-10	5-7	3-4	1	3	4	0	24	1	0	0	1	19
00	Michael Baer	1-1	1-1	0-0	1	1	2	0	3	0	1	0	0	7
01	Maishe Dailey	1-6	1-5	1-2	0	5	5	0	4	2	0	0	0	24
13	Austin Ash	3-9	3-8	0-0	0	1	1	0	9	2	0	0	1	19
15	Ryan Kriener	1-2	0-0	0-1	1	8	9	3	2	4	1	0	1	18
20	Riley Till	4-5	0-0	2-5	1	2	3	2	10	2	1	0	2	20
24	Nicolas Hobbs	2-3	1-2	0-0	0	1	1	0	5	2	1	0	0	7
	Team				2	1	3							
	Totals	39-70	19-42	13-22	10	35	45	10	110	30	6	2	8	200

Rebounds

FG % 1st Half: 20-37 54.1% 2nd half: 19-33 57.6% Game: 39-70 55.7% 3FG % 1st Half: 9-21 42.9% 2nd half: 10-21 47.6% Game: 19-42 45.2% FT % 1st Half: 9-14 64.3% 2nd half: 4-8 50.0% Game: 13-22 59.1%

Officials: Luke Schumer,Brian McNutt,Lewis Garrisor Technical fouls: Savannah State-None. Iowa-None. Attendance: 13444

Score by periods
 1st
 2nd
 Total

 28
 36
 64

 58
 52
 110

Last FG - SSU 2nd-00:16, IOWA 2nd-00:29. Largest lead - SSU None, IOWA by 51 2nd-07:51. SSU led for 00:00. IOWA led for 39:42. Game was tied for 00:18.

Score tied - 0 times. Lead changed - 0 times.







Game 13 - Iowa 72, Bryant 67

Official Basketball Box Score -- Game Totals -- Final Statistics Bryant vs Iowa 12/29/18 7:05 p.m. at Carver-Hawkeye Arena - Iowa City, IA

Bryant 67 • 3-8

			Total	3-Ptr		Rel	ooun	ds							
##	Player		FG-FGA	FG-FGA	FT-FTA	Off	Def	Tot	PF	TP	Α	TO	Blk	Stl	Min
54	Sabastian Townes	f	2-7	0-1	1-2	4	1	5	5	5	2	0	0	0	24
03	Byron Hawkins	g	2-4	1-1	2-2	0	7	7	4	7	1	3	0	1	34
10	Taylor McHugh	g	1-4	0-2	0-1	1	3	4	0	2	1	1	0	1	24
11	Adam Grant	g	9-20	5-12	0-0	2	0	2	2	23	1	0	0	1	38
21	Tanner Johnson	g	5-10	4-9	2-3	1	4	5	4	16	1	0	0	0	36
02	Brandon Carroll		0-0	0-0	0-0	1	0	1	2	0	0	1	0	0	4
22	Joe Kasperzyk		6-12	0-1	1-2	1	3	4	2	13	2	5	0	0	25
25	Patrick Harding		0-1	0-0	1-2	1	1	2	4	1	2	0	0	0	15
	Team					2	0	2				3			
	Totals		25-58	10-26	7-12	13	19	32	23	67	10	13	0	3	200

FG % 1st Half: 13-28 46.4% 2nd half: 12-30 40.0% Game: 25-58 43.1% 3FG % 1st Half: 6-14 42.9% 2nd half: 4-12 33.3% Game: 10-26 38.5% FT % 1st Half: 2-5 40.0% 2nd half: 5-7 71.4% Game: 7-12 58.3% Deadball Rebounds 2

		Total	3-PLF		. Re	Dour	ius							
##	Player	FG-FGA	FG-FGA	FT-FTA	Off	Def	Tot	PF	TP	Α	TO	Blk	Stl	Min
51	Nicholas Baer	4-9	2-4	2-4	0	4	4	1	12	2	0	5	2	34
25	Tyler Cook	5-8	0-0	9-13	6	6	12	2	19	6	4	1	0	40
03	Jordan Bohannon	5-12	5-12	2-2	0	2	2	2	17	2	0	0	1	38
04	Isaiah Moss	3-7	1-3	0-0	0	4	4	2	7	2	1	0	1	26
10	Joe Wieskamp	3-7	1-5	3-6	3	2	5	3	10	1	2	0	0	27
01	Maishe Dailey	1-3	0-1	0-0	0	3	3	0	2	1	0	0	1	20
15	Ryan Kriener	0-0	0-0	2-2	0	1	1	0	2	0	1	0	0	3
30	Connor McCaffery	0-0	0-0	3-4	0	0	0	3	3	2	1	1	1	12
	Team				0	1	1							
	Totals	21-46	9-25	21-31	9	23	32	13	72	16	9	7	6	200

FG % 1st Half: 13-27 48.1% 2nd half: 8-19 42.1% Game: 21-46 45.7% 3FG % 1st Half: 5-14 85.7% 2nd half: 4-11 36.4% Game: 9-25 36.0% FT % 1st Half: 12-14 85.7% 2nd half: 9-17 52.9% Game: 21-31 67.7% Deadball Rebounds 7

Officials: Rob Sneddon,Bill McCarthy,Rob Kueneman Technical fouls: Bryant-None. Iowa-None. Attendance: 13726

 Score by periods
 1st
 2nd
 Total

 Bryant
 34
 33
 67

 Iowa
 43
 29
 72

Last FG - BRY 2nd-03:08, IOWA 2nd-02:23. Largest lead - BRY by 3 1st-19:10, IOWA by 12 1st-03:28. BRY led for 00:49. IOWA led for 33:49. Game was tied for 05:22.





2018-19 IOWA HAWKEYES RADIO/TV ROSTER



#0 MICHAEL BAER F, 6-6, 200, So.



#1 MAISHE DAILEY G, 6-7, 200, Jr.



JACK NUNGE F, 6-11, 235, So.



#3 JORDAN BOHANNON G, 6-1, 185, Jr.



#4 ISAIAH MOSS G, 6-5, 208, RS-Jr.



#5 CJ FREDRICK G, 6-3, 190, Fr.



#10 JOE WIESKAMP G, 6-6, 205, Fr.



#13 AUSTIN ASH G, 6-2, 170, RS-Fr.



#15 RYAN KRIENER F, 6-9, 255, Jr.



#20 RILEY TILL F, 6-7, 205, RS-So.



#24 NICOLAS HOBBS G, 6-2, 200, So.



#25 TYLER COOK F, 6-9, 250, Jr.



#30 CONNOR MCCAFFERY G, 6-5, 205, RS-Fr.



#35 CORDELL PEMSL F, 6-8, 230, Jr.



#51 NICHOLAS BAER F, 6-7, 218, RS-Sr.



#55 LUKA GARZA F, 6-11, 245, So.



FRAN MCCAFFERY Head Coach



KIRK SPERAW Assistant Coach



SHERMAN DILLARD
Assistant Coach



ANDREW FRANCIS
Assistant Coach

IOWA HAWKEYE BASKETBALL Iowa Combined Team Statistics (as of Jan 02, 2019) Conference games only

RECORD:	OVERALL	HOME	AWAY	NEUTRAL
ALL GAMES	0-2	0-1	0-1	0-0
CONFERENCE	0-2	0-1	0-1	0-0
NON-CONFERENCE	0-0	0-0	0-0	0-0

					Total	l	3-Poi	nt	F-Thre	ow	ı	Rebou	nds									
##	Player	gp-gs	min	avg	fg-fga	fg%	3fg-fga	3fg%	ft-fta	ft%	off	def	tot	avg	pf	dq	а	to	blk	stl	pts	avg
25	Tyler Cook	2-2	74	37.0	14-28	.500	0-0	.000	6-9	.667	7	16	23	11.5	7	0	7	6	0	2	34	17.0
03	Jordan Bohannon	2-2	58	29.0	7-24	.292	5-15	.333	3-4	.750	0	4	4	2.0	2	0	0	1	0	0	22	11.0
55	Luka Garza	2-2	46	23.0	5-18	.278	1-6	.167	7-8	.875	7	5	12	6.0	7	0	5	3	1	0	18	9.0
10	Joe Wieskamp	2-2	56	28.0	5-16	.313	1-5	.200	5-8	.625	3	9	12	6.0	5	0	1	2	2	3	16	8.0
04	Isaiah Moss	2-2	45	22.5	5-13	.385	2-6	.333	3-3	1.000	1	1	2	1.0	3	0	4	3	0	1	15	7.5
51	Nicholas Baer	2-0	34	17.0	4-8	.500	2-5	.400	2-4	.500	3	4	7	3.5	5	0	1	2	3	1	12	6.0
30	Connor McCaffery	2-0	41	20.5	2-8	.250	0-3	.000	3-5	.600	3	2	5	2.5	4	0	4	2	0	0	7	3.5
20	Riley Till	1-0	4	4.0	0-0	.000	0-0	.000	3-4	.750	1	0	1	1.0	2	0	0	0	0	0	3	3.0
01	Maishe Dailey	2-0	23	11.5	2-4	.500	1-3	.333	0-0	.000	0	1	1	0.5	1	0	0	0	0	1	5	2.5
15	Ryan Kriener	2-0	19	9.5	0-4	.000	0-3	.000	2-4	.500	0	1	1	0.5	3	0	0	2	1	1	2	1.0
	Team										7	0	7					1				
	Total	2	400		44-123	.358	12-46	.261	34-49	.694	32	43	75	37.5	39	0	22	22	7	9	134	67.0
	Opponents	2	400		58-116	.500	11-36	.306	35-46	.761	21	55	76	38.0	49	1	41	17	7	12	162	81.0

TEAM STATISTICS	IOWA	OPP
SCORING	134	162
Points per game	67.0	81.0
Scoring margin	-14.0	-
FIELD GOALS-ATT	44-123	58-116
Field goal pct	.358	.500
3 POINT FG-ATT	12-46	11-36
3-point FG pct	.261	.306
3-pt FG made per game	6.0	5.5
FREE THROWS-ATT	34-49	35-46
Free throw pct	.694	.761
F-Throws made per game	17.0	17.5
REBOUNDS	75	76
Rebounds per game	37.5	38.0
Rebounding margin	-0.5	-
ASSISTS	22	41
Assists per game	11.0	20.5
TURNOVERS	22	17
Turnovers per game	11.0	8.5
Turnover margin	-2.5	-
Assist/turnover ratio	1.0	2.4
STEALS	9	12
Steals per game	4.5	6.0
BLOCKS	7	7
Blocks per game	3.5	3.5
ATTENDANCE	15056	14797
Home games-Avg/Game	1-15056	1-14797
Neutral site-Avg/Game	-	0-0

Score by Periods	1st	2nd	Totals
lowa	60	74	134
Opponents	70	92	162

	Date	Opponent		Score	Att.
*	11/30/18	WISCONSIN	L	66-72	15056
*	12/03/18	at Michigan State	L	68-90	14797

^{^ = 2}K Empire Classic - New York, NY

^{* =} Conference game

IOWA HAWKEYE BASKETBALL I owa Combined Team Statistics (as of Dec 29, 2018) All games

RECORD:	OVERALL	HOME	AWAY	NEUTRAL
ALL GAMES	11-2	8-1	0-1	3-0
CONFERENCE	0-2	0-1	0-1	0-0
NON-CONFERENCE	11-0	8-0	0-0	3-0

					Total		3-Poir	nt	F-Thro	W		Rebou	ınds									
##	Player	gp-gs	min	avg	fg-fga	fg%	3fg-fga	3fg%	ft-fta	ft%	off	def	tot	avg	pf	dq	a	to	blk	stl	pts	avg
25	Tyler Cook	13-13	404	31.1	77-130	.592	0-4	.000	65-94	.691	41	70	111	8.5	24	0	40	39	6	10	219	16.8
55	Luka Garza	11-11	247	22.5	49-95	.516	10-27	.370	32-38	.842	21	32	53	4.8	26	0	11	14	7	6	140	12.7
10	Joe Wieskamp	13-13	319	24.5	47-93	.505	21-49	.429	30-44	.682	18	42	60	4.6	25	0	12	20	5	9	145	11.2
03	Jordan Bohannon	13-13	372	28.6	38-107	.355	29-82	.354	32-39	.821	1	30	31	2.4	22	0	34	17	0	10	137	10.5
04	Isaiah Moss	13-13	273	21.0	37-86	.430	18-45	.400	19-21	.905	3	28	31	2.4	25	0	27	17	4	12	111	8.5
30	Connor McCaffery	12-0	246	20.5	17-39	.436	1-8	.125	50-61	.820	5	17	22	1.8	26	0	40	14	2	7	85	7.1
51	Nicholas Baer	13-2	252	19.4	27-60	.450	15-37	.405	22-35	.629	17	44	61	4.7	19	0	13	12	18	16	91	7.0
15	Ryan Kriener	13-0	150	11.5	20-39	.513	3-13	.231	12-19	.632	5	33	38	2.9	17	0	8	10	6	8	55	4.2
35	Cordell Pemsl	2-0	29	14.5	2-3	.667	0-0	.000	4-4	1.000	3	5	8	4.0	5	0	2	5	1	0	8	4.0
01	Maishe Dailey	13-0	203	15.6	15-44	.341	7-31	.226	13-17	.765	0	20	20	1.5	8	0	17	8	0	4	50	3.8
13	Austin Ash	4-0	29	7.3	5-14	.357	5-12	.417	0-1	.000	0	3	3	0.8	1	0	2	0	0	1	15	3.8
20	Riley Till	6-0	53	8.8	4-8	.500	0-2	.000	6-11	.545	5	4	9	1.5	7	0	3	3	2	2	14	2.3
00	Michael Baer	4-0	13	3.3	2-3	.667	1-1	1.000	1-2	.500	1	2	3	8.0	1	0	0	1	0	0	6	1.5
24	Nicolas Hobbs	4-0	10	2.5	2-4	.500	1-2	.500	0-0	.000	0	1	1	0.3	0	0	3	1	0	0	5	1.3
	Team										19	18	37					3				
	Total	13	2600		342-725	.472	111-313	.355	286-386	.741	139	349	488	37.5	206	0	212	164	51	85	1081	83.2
	Opponents	13	2600		345-798	.432	93-309	.301	140-217	.645	145	292	437	33.6	297	10	188	185	21	83	923	71.0

TEAM STATISTICS	IOWA	OPP
SCORING	1081	923
Points per game	83.2	71.0
Scoring margin	+12.2	-
FIELD ĞOALŠ-ATT	342-725	345-798
Field goal pct	.472	.432
3 POIŇT FĠ-ATT	111-313	93-309
3-point FG pct	.355	.301
3-pt FG made per game	8.5	7.2
FREE THROWS-ATT	286-386	140-217
Free throw pct	.741	.645
F-Throws made per game	22.0	10.8
REBOUNDS	488	437
Rebounds per game	37.5	33.6
Rebounding margin	+3.9	-
ASSISTS	212	188
Assists per game	16.3	14.5
TURNOVERŠ	164	185
Turnovers per game	12.6	14.2
Turnover margin	+1.6	-
Assist/turnover ratio	1.3	1.0
STEALS	85	83
Steals per game	6.5	6.4
BLOCKS	51	21
Blocks per game	3.9	1.6
ATTENDANCE	108293	52359
Home games-Avg/Game	9-12033	1-14797
Neutral site-Avg/Game	-	3-12521

Score by Periods	1st	2nd	Totals
lowa	564	517	1081
Opponents	427	496	923

	Date	Opponent		Score	Att.
	11/08/18	UMKC	W	77-63	9317
	11/11/18	GREEN BAY	W	93-82	10597
^	11/15/18	vs Oregon	W	77-69	14417
^	11/16/18	vs Connecticut	W	91-72	10909
	11/21/18	ALABAMA STATE	W	105-78	12939
	11/27/18	PITTSBURGH	W	69-68	10158
*	11/30/18	WISCONSIN	L	66-72	15056
*	12/03/18	at Michigan State	L	68-90	14797
	12/06/18	IOWA STATE	W	98-84	13414
	12/15/18	vs Northern Iowa	W	77-54	12236
	12/18/18	WESTERN CAROLINA	W	78-60	9642
	12/22/18	SAVANNAH STATE	W	110-64	13444
	12/29/18	BRYANT	W	72-67	13726

^{^ = 2}K Empire Classic - New York, NY * = Conference game