

3 FINAL FOURS | 8 BIG TEN CHAMPIONSHIPS | 2 BIG TEN TOURNAMENT TITLES | 25 NCAA TOURNAMENTS

IOWA STATE (7-1, 0-0) vs. #18/19 IOWA (6-2, 0-2)

Dec. 6, 2018 // Iowa City, Iowa // Carver-Hawkeye Arena (15,056) // 7:01 p.m. CT

IOWA STATE CYCLONES

Pos.	No.	Name	Ht.	Wt.	Yr.	Hometown	Statistical Summary		
G	1	Nick Weiler-Babb	6-5	205	RS-Sr.	Arlington, Texas	9.6 ppg, 5.5 rpg, 4.5 apg		
G	22	Tyrese Haliburton	6-5	172	Fr.	Oshkosh, Wis.	7.4 ppg, 4.9 rpg, 3.0 apg		
G	11	Talen Horton-Tucker	6-4	233	Fr.	Chicago, III.	14.5 ppg, 6.0 rpg, 2.3 apg		
G	3	Marial Shayok	6-6	198	RS-Sr.	Ottawa, Ontario	19.4 ppg, 6.0 rpg, 2.1 apg		
F	12	Michael Jacobson	6-9	230	RS-Jr.	Waukee, Iowa	16.8 ppg, 8.0 rpg, 1.0 apg		
Head Coach: Steve Prohm (Alabama, 1997); Fourth Season at Iowa State (67-42); Eighth Season Overall (171-71)									

IOWA HAWKEYES

Pos.	No.	Name	Ht.	Wt.	Yr.	Hometown	Statistical Summary			
G	3	Jordan Bohannon	6-1	185	Jr.	Marion, Iowa	10.3 ppg, 2.6 rpg, 2.6 apg			
G	4	Isaiah Moss	6-5	208	RS-Jr.	Chicago, III.	7.0 ppg, 1.5 rpg, 1.1 apg			
G	10	Joe Wieskamp	6-6	205	Fr.	Muscatine, Iowa	10.5 ppg, 5.9 rpg, 1.0 apg			
F	25	Tyler Cook	6-9	250	Jr.	St. Louis, Mo.	15.4 ppg, 8.1 rpg, 2.6 apg			
С	55	Luka Garza	6-11	245	So.	Washington, D.C.	13.0 ppg, 4.9 rpg, 1.25 apg			
Head	Head Coach: Fran McCaffery (Penn, 1979); Ninth Season at Iowa (157-122); 23rd Season Overall (408-299)									

IOWA CORN CY-HAWK SERIES STORYLINES

- The home team has won 13 of the last 15 in the series, dating back to 2004.
- Thursday concludes a stretch of playing six of seven games against major conference opponents (Nov. 15-Dec. 6).
- Iowa leads the 12-event Iowa Corn Cy-Hawk Series, 7-6, after six events.
- lowa has won 55 of its last 59 non-conference home games, dating back to 2012.
- Half of the Big Ten is ranked in this week's AP Top 25: Michigan (5), Michigan State (10), Wisconsin (12), Iowa (18), Ohio State (19), Maryland (23), and Nebraska (24).
- Luka Garza surpassed 500 points and 250 rebounds with his game totals against tenthranked Michigan State Monday in East Lansing, Michigan.
- Four of Iowa's remaining five games in December will be played inside Carver-Hawkeye Arena with the fifth contest being played in Des Moines on a neutral court versus UNI.
- Jordan Bohannon made two 3-pointers Monday at Michigan State. The junior now has 198 career 3-pointers, two shy of becoming the seventh Hawkeye with 200 triples.
- Iowa has had a player post a double-double two of the last three games. Joe Wieskamp totaled 18 points and 11 rebounds versus Pitt, while Tyler Cook registered 19 points and 15 boards against Wisconsin. Cook is one of 21 players in Iowa history to have 10 or more double-doubles.
- lowa's 105 points versus Alabama State on Nov. 21, equaled the fourth most point total by the Hawkeyes in a single-game in the Fran McCaffery era.
- The Hawkeyes rank second in the country in free throw makes per game (24.6) and first in attempts (32.4). Iowa has made 19 or more free throws in seven of eight contests.
- Iowa is 10-2 in games in which Connor McCaffery has played, dating back to last season.
- Four lowa starters average double figures in scoring: Tyler Cook (15.4), Luka Garza (13.0), Joe Wieskamp (10.5), and Jordan Bohannon (10.3).
- Nicholas Baer is 45 rebounds and eight blocks from becoming the fifth player in program history to total 500 points, 500 rebounds, 100 blocked shots, and 100 steals.
- Tyler Cook surpassed 900 career points in Iowa's win over Connecticut on Nov. 16. The Hawkeye junior has 960 points, 40 shy of the 1,000-point plateau.
- Luka Garza (MVP) and Tyler Cook were named to the 2K Empire Classic All-Tournament Team.

2019-19 SCHEDULE/RESULTS

<u>Date</u>	Opponent (TV)	<u>Time</u>
Nov. 8	UMKC^	W, 77-63
Nov. 11	Green Bay^	W, 93-82
Nov. 15	vs. #13 Oregon#	W, 77-69
Nov. 16	vs. Connecticut#	W, 91-72
Nov. 21	Alabama State	W, 105-78
Nov. 27	Pitt%	W, 69-68
Nov. 30	#22 Wisconsin	L, 66-72
Dec. 3	at #10 Michigan State	L, 68-90
Dec. 6	Iowa State+ (FS1)	7:01 p.m.
Dec. 15	vs. Northern Iowa* (BTN) 6 p.m.
Dec. 18	Western Carolina (BTN)	8 p.m.
Dec. 22	Savannah State (BTN Plu	s) Noon
Dec. 29	Bryant (ESPNU)	7 p.m.
Jan. 3	at Purdue (BTN)	6 p.m.
Jan. 6	Nebraska (BTN)	2:15/4:30 p.m.
Jan. 9	at Northwestern (BTN)	8 p.m.
Jan. 12	Ohio State (BTN)	1:30 p.m.
Jan. 16	at Penn State (BTN)	6 p.m.
Jan. 20	Illinois (BTN)	Noon
Jan. 24	Michigan State (FS1)	6 p.m.
Jan. 27	at Minnesota (FS1)	4 p.m.
Feb. 1	Michigan (FS1)	6 p.m.
Feb. 7	at Indiana (ESPN/2)	8 p.m.
Feb. 10	Northwestern (BTN)	5:30 p.m.
Feb. 16	at Rutgers (FS1)	5 p.m.
Feb. 19	Maryland (BTN)	7 p.m.
Feb. 22	Indiana (FS1)	8 p.m.
Feb. 26	at Ohio State (BTN)	6 p.m.
March 2	Rutgers (BTN)	4 p.m.
March 7	at Wisconsin (ESPN/2)	6 p.m.
March 10	at Nebraska (BTN)	1 p.m.

all times listed are central

^ -- 2K Empire Classic Preliminary Game

-- 2K Empire Classic - New York City

% -- ACC/Big Ten Challenge

+ -- Iowa Corn Cy-Hawk Series

* -- The Hy-Vee Classic - Des Moines, Iowa

PRONUNCIATION GUIDE

Kirk Speraw	SPEAR-awe
Michael/Nicholas Baer	BAY-IR
Maishe Dailey	MAY-she
Luka Garza	LOU-kah
Ryan Kriener	KREEN-ir
Jack NungeNONE-gee (rhyme	s with bungee)
Cordell Pemsl	PEM-sul
Joe Wieskamp	WEEZ-camp

MULTIMEDIA GAME INFORMATION

TELEVISION

• FS1

Brandon Gaudin (PxP) Andy Katz (analyst)

MOBILE APPS/ONLINE FOXSPORTSGO

- Hawkeye Radio Network
- Sirius 135; XM 196

Gary Dolphin (PxP) Bob Hansen (analyst)

LIVE STATISTICS

StatBroadcast

hawkeyesports.com







INSIDE TH	ie num	BERS
	IOWA	ISU
Scoring Average	80.8	80.0
Scoring Defense	74.2	61.9
Scoring Margin	+6.5	+18.1
FG%	.438	.468
FG% Defense	.439	.374
FT%	.761	.744
3-PT FG%	.319	.332
3-PT FG% Defense	.302	.306
Rebound Margin	+2.3	+7.4
Assists Per Game	14.0	14.6
Turnovers Per Game	13.6	11.6
Steals Per Game	6.5	8.5
Blocks Per Game	3.9	4.6
MICCELLE	a stored	em a me

Turnovers Per G		13.6			1.6			
Steals Per Game	9	6.5		8.5				
Blocks Per Gam	e	3.9		4	4.6			
	77							
MISCE	997	<u>ANU</u>	US 5	TAT	5			
	_	_						
Double-Figure Sco								
Player Tyler Cook	15-16	16-17	17-18	18-19				
Jordan Bohannon		19 17	25 22	6 6	50 45			
Isaiah Moss		9	19	2	30			
Luka Garza			20	5	25			
Cordell Pemsl		15	8		23			
Nicholas Baer	5	10	5	2	22			
Jack Nunge			7	1	7 5			
Maishe Dailey Ryan Kriener		2	2	1	5			
Joe Wieskamp				4	4			
Connor McCaffery	/			2	2			
	_							
20-Point Scoring (ames	16 17	17.10	19.10	Career			
Player Jordan Bohannon	15-16	5	8	18-19	13			
Tyler Cook		2	9	1	12			
Luka Garza Isaiah Moss			4	2	6			
Isaiah Moss		1	3		4			
Joe Wieskamp				1	1			
Double-Figure Re	houndi	ng Game	.s					
Player Tyler Cook	15-16	16-17	17-18	18-19	Career			
Tyler Cook		3	7	2	12			
Nicholas Baer		6	3		9			
Luka Garza			5 1		5			
Cordell Pemsl Joe Wieskamp		2	1	1	3 1			
Jue wieskamp				1	1			
Double-Doubles								
Player	15-16	16-17		18-19				
Tyler Cook		2	7	1	10			
Jordan Bohannon Nicholas Baer		3	3 1		6 4			
Luka Garza		3	4		4			
Cordell Pemsl		1			1			
Joe Wieskamp				1	1			
4+ Three-Pointer	Games.		47.40	10.10	C			
Player Jordan Bohannon	15-16	16-1/	17-18 14	18-19	Career 22			
Isaiah Moss		8	5		7			
Nicholas Baer	1	3			4			
Joe Wieskamp				2	2			
5+ Assists Games Player		16 17	17-18	10 10	Carcan			
Jordan Bohannon		16-17 20	22	18-19 1	Career 43			
Nicholas Baer		20			3			
Isaiah Moss		1	1 2 2		3			
Isaiah Moss Tyler Cook			_	1	3			
Cordell Pemsl	,	1	1		2			
Connor McCaffery Maishe Dailey			1	2	2 1			
Traisile Dalley			1		•			
3+ Steals Games								
Player	15-16	16-17	17-18	18-19	Career			
Nicholas Baer			8		8			
Jordan Bohannon Tyler Cook			3	1 1	4			
Cordell Pemsl			2	1	2			
Jack Nunge			2		2			
					2			
Isaiah Moss			2					
			2 1		1			
Isaiah Moss Luka Garza								
Isaiah Moss Luka Garza 3+ Blocks Games.	 	16-17	1	18-10	1			
Isaiah Moss Luka Garza		16-17		18-19	1 Career			
Isaiah Moss Luka Garza 3+ Blocks Games. Player			1 17-18		Career 9 5			
Isaiah Moss Luka Garza 3+ Blocks Games. Player Nicholas Baer Luka Garza Ryan Kriener	 15-16	6	1 17-18 1 4	1	1 Career 9 5 2			
Isaiah Moss Luka Garza 3+ Blocks Games. Player Nicholas Baer Luka Garza Ryan Kriener Jack Nunge	 15-16	6 2 	1 17-18 1	1	1 Career 9 5 2 2			
Isaiah Moss Luka Garza 3+ Blocks Games. Player Nicholas Baer Luka Garza Ryan Kriener Jack Nunge Cordell Pemsl	 15-16	6 2	1 17-18 1 4	1 1 	1 Career 9 5 2 2			
Isaiah Moss Luka Garza 3+ Blocks Games. Player Nicholas Baer Luka Garza Ryan Kriener Jack Nunge	 15-16	6 2 	1 17-18 1 4	1	1 Career 9 5 2 2			
Isaiah Moss Luka Garza 3+ Blocks Games. Player Nicholas Baer Luka Garza Ryan Kriener Jack Nunge Cordell Pemsl	 15-16	6 2 	1 17-18 1 4	1 1 	1 Career 9 5 2 2			

	201	7-18	MAI	RGIN	OF .	VIC'	TOR	Y/Di	444	AT		
Points	1	2	3	4	5	6	7	8	9	10+	15+	20+
Wins	1	0	0	0	0	0	0	1	0	2	1	1
Losses	0	0	0	0	0	1	0	0	0	0	0	1

THE SETTING

No. 18/19 Iowa (6-2, 0-2) will host in-state rival Iowa State (7-1, 0-0) on Thursday in an Iowa Corn Cy-Hawk Series contest. Tipoff is set for 7:01 p.m. (CT) on Mediacom Court at Carver-Hawkeye Arena (15,056). Limited tickets are available for the game at the UI Athletic Ticket Office, calling 1-800-IAHAWKS, or online at hawkeyesports.com/tickets.

ON THE AIR

Radio: Iowa games are broadcast on the Hawkeye Radio Network. Gary Dolphin handles the play-by-play, along with color commentator Bob Hansen. The network includes more than 40 stations that blanket the state of lowa and include portions of Illinois, Nebraska, Minnesota, Missouri and Wisconsin. The Hawkeye Radio Network coverage includes a 60-minute pregame show.

TV: Thursday's contest will be televised nationally on FS1 (FOXSPORTSGO). Brandon Gaudin and Andy Katz will call the action.

HAWKEYES NATIONALLY RANKED

The Hawkeyes are one of seven Big Ten ranked in this week's AP Top 25: Michigan (5), Michigan State (10), Wisconsin (12), Iowa (18), Ohio State (19), Maryland (23), and Nebraska (24). This marks lowa's highest national ranking in the AP Poll this early in the season since being ranked No. 7 on Nov. 26, 2001.

Iowa is ranked No. 19 in this week's Coaches Poll and No. 47 in the NCAA NET Rankings.

MICHIGAN STATE TOPS HAWKEYES IN EAST LANSING

Michigan State shot 52 percent from the field in a 90-68 win over Iowa Monday evening at the Breslin Center in East Lansing, Michigan. Monday was Iowa's first true road contest of the season.

- Three Hawkeyes scored in double figures: Tyler Cook (15), Isaiah Moss (13), and Jordan Bohannon (11).
- Starting guard Joe Wieskamp left the game in the second half with a sprained ankle after totaling eight points, four rebounds, two steals, one block, and an assist.
- Sophomore center Luka Garza grabbed a team-best nine rebounds to go along with seven points and three assists.
- Iowa held Michigan State to 3-of-12 (.250) shooting from 3-point range.
- All ten Hawkeyes who played in the game scored at least one point.
- Four Spartans scored in double digits: Nick Ward (26), Kenny Goins (19), Xavier Tillman (14), and Joshua Langford (14).
- Michigan State assisted on 28-of-31 field goals, including a game-best 12 by point guard Cassius Winston.
- Both teams attempted at least 30 free throws. The Hawkeyes were 20-of-30 (.667), while the Spartans were 25-of-32 (.781) from the charity stripe.

	20	Iŀ	:5	1:	П	0	4	7	4	1;		4	И	7	C	E	Y	H	5	R		5	T	H	R
--	----	----	----	----	---	---	---	---	---	----	--	---	---	---	---	---	---	---	---	---	--	---	---	---	---

No.	Name	Pos.	Ht.	Wt.	Yr.	Hometown (High School)
0	Michael Baer	F	6-6	200	So.	Bettendorf, Iowa (Bettendorf)
1	Maishe Dailey	G	6-7	200	Jr.	Beachwood, Ohio (Beachwood)
2	Jack Nunge	F	6-11	235	So.	Newburgh, Ind. (Castle)
3	Jordan Bohannon	G	6-1	185	Jr.	Marion, Iowa (Linn-Mar)
4	Isaiah Moss	G	6-5	208	RS-Jr.	Chicago, III. (Simeon)
5	CJ Fredrick	G	6-3	190	Fr.	Cincinnati, Ohio (Covington Catholic)
10	Joe Wieskamp	G	6-6	205	Fr.	Muscatine, Iowa (Muscatine)
13	Austin Ash	G	6-2	170	RS-Fr.	Cedar Rapids, Iowa (Mount Vernon)
15	Ryan Kriener	F	6-9	255	Jr.	Spirit Lake, Iowa (Spirit Lake)
20	Riley Till	F	6-7	205	RS-So.	Dubuque, Iowa (Wahlert)
24	Nicolas Hobbs	G	6-2	200	So.	Chicago, III. (Fenwick)
25	Tyler Cook	F	6-9	250	Jr.	St. Louis, Mo. (Chaminade Prep)
30	Connor McCaffery	G	6-5	205	RS-Fr.	Iowa City, Iowa (West)
35	Cordell Pemsl	F	6-8	230	Jr.	Dubuque, Iowa (Wahlert)
51	Nicholas Baer	F	6-7	218	Sr.^	Bettendorf, Iowa (Bettendorf)
55	Luka Garza	F	6-11	245	So.	Washington, D.C. (Maret)

Head Coach: Fran McCaffery

Assistant Coaches: Kirk Speraw, Sherman Dillard, Andrew Francis



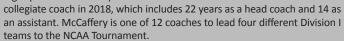


HEAD COACH FRAN McCAFFERY

Fran McCaffery, who is signed through the 2023 season, is in his ninth season as the head basketball coach at the University of Iowa and his 23rd year overall as a college head coach. McCaffery has reached the 20-win plateau eight of the last 12 seasons, including four of the last six years.

McCaffery spent five seasons (2005-10) as the head coach at Siena, six years at UNC-Greensboro (1999-2005) and three seasons at Lehigh (1985-88) before joining the Hawkeyes.

McCaffery has three decades of Division I coaching experience. He completed his 36th season as a



McCaffery, 59, holds a career mark of 408-299 (.577) and guided his teams to 11 postseason appearances (seven NCAA & four NIT). He is 157-122 (.563) at Iowa; the third winningest coach in program history. McCaffery led Iowa to NCAA Tournament wins in two of the last four years (2015 & 2016), the first time Hawkeye teams have won tournament games in consecutive seasons since 1996-97.

Since taking over the Iowa program in 2010, the Hawkeyes have earned six postseason tournament berths (3 NCAA, 3 NIT). McCaffery coached Iowa to 25 victories in 2013, equaling the second-most win total in program history. McCaffery has guided five different Hawkeyes to all-conference honors, including four straight first team honorees. The last time Iowa had four consecutive first-team all-league honorees was 1945-48.

McCaffery has posted upper division finishes in five of the last six seasons at Iowa and 17 of 22 seasons as a head coach. He has posted 20 wins or more eight of the last 12 seasons, including four of the last six years at lowa (2013, 2014, 2015, and 2016).

McCaffery and the Hawkeyes have made Carver-Hawkeye Arena one of the most feared arenas to play nationally. Fans have embraced McCaffery and his team's style of play with attendance increasing by more than 50 percent since 2010. The Hawkeyes boast a 82-23 (.781) home record the last six seasons, which includes a school-record 18 wins in 2014.

McCaffery's five years at Siena were the best in its 70-year history. He led the Saints on an incredible run that ended with three straight Metro Atlantic Athletic Conference championships and NCAA Tournament appearances.

McCaffery's Saints owned a 112-51 (.687) record in his five years with the program. He guided the Saints to four consecutive 20-win seasons. McCaffery's achievements earned the head coach Siena Hall of Fame recognition in 2017.

The 2009 MAAC Coach of the Year and 2010 District I Coach of the Year is the third winningest coach, by percentage, in league history (68-22, .756). He is the only coach to guide a MAAC program to two NCAA Tournament wins. McCaffery led his 2008 and 2009 teams to first round NCAA Tournament victories over Vanderbilt and Ohio State, respectively.

In his final two seasons at Siena, he coached the Saints to back-to-back 27-win campaigns and boasted a combined 39-3 (.929) record against MAAC opponents, which included MAAC Tournament contests.

McCaffery began his coaching career as an assistant at Penn (1982-83) and Lehigh (1983-85). After three seasons as head coach at Lehigh, he spent 11 seasons as an assistant at Notre Dame (1988-99).

McCaffery played basketball at Wake Forest his freshman year (1977-78) and then concluded his collegiate playing career at Penn his final three seasons (1979-82).

He earned his B.S. degree in Economics from The Wharton School (Penn) in 1982. McCaffery also earned a Master of Education from Lehigh in 1985.

COACHING HONORS

NABC District I Coach of the Year, 2009-10 MAAC Coach of the Year, 2008-09

HEAD COACHING EXPERIENCE

Lehigh (1985-88):	.49-39 (.557); 8-6 (.571) League
UNC-Greensboro (1999-05)	.90-87 (.508); 49-47 (.510) League
Siena (2005-10)	.112-51 (.687); 68-22 (.756) League
Iowa (2010-present):	.157-122 (.563); 68-78 (.466) League

THE McCAFFERY FILE

Born: May 23, 1959

Philadelphia, Pennsylvania Hometown:

High School: LaSalle, 1977

College: B.S. in Economics, The Wharton School (Penn), 1982

Master of Education, Lehigh, 1985

Family: Wife, Margaret

Sons, Connor, Patrick and Jonathan Francis

Daughter, Marit Katherine

Brother, Jack (sportswriter in Philadelphia area)

Coaching Honors

MAAC Coach of the Year, 2009

NABC District I Coach of the Year, 2009-10

Coaching History (36 years)

1982-83	Assistant Coach, Penn
1983-85	Assistant Coach, Lehigh
1985-88	Head Coach, Lehigh

1988-99 Assistant Coach, Notre Dame 1999-05 Head Coach, UNC-Greensboro

2005-10 Head Coach, Siena

2010-present Head Coach, University of Iowa

Coaching Chart

Overall (23 seasons): 408-299 (.577) At Iowa (nine seasons): 157-122 (.563) At Siena (five seasons): 112-51 (.688) At UNCG (six seasons): 90-87 (.508) At Lehigh (three seasons): 49-40 (.551) NCAA Tournament (eight appearances*): 4-8

NIT (four appearances): 6-4

*McCaffery is the first coach to bring three different programs from one-bid leagues to the NCAA Tournament (conferences that sent just one team the year his program advanced).

McCaffery in Postseason Play

1988	NCAA Tournament Lehigh
1989	NCAA Tournament Notre Dame
1990	NCAA Tournament Notre Dame

1992 NIT - - Notre Dame 1997 NIT - - Notre Dame

2001 NCAA Tournament -- UNC-Greensboro

NIT - - UNC-Greensboro 2002 2008 NCAA Tournament -- Siena 2009 NCAA Tournament -- Siena 2010 NCAA Tournament -- Siena

NIT -- Iowa 2012 2013 NIT -- Iowa

2014 NCAA Tournament -- Iowa 2015 NCAA Tournament -- Iowa 2016 NCAA Tournament -- Iowa

2017 NIT -- Iowa

Playing Experience

Wake Forest, 1977-78 Penn, 1979-82







Big Ten Standings/Schedule

Team	Big Ten	Pct.	Overall	Pct.
Michigan	2-0	1.000	9-0	1.000
Wisconsin	2-0	1.000	8-1	.889
Michigan State	2-0	1.000	7-2	.778
Indiana	2-0	1.000	7-2	.778
Maryland	1-0	1.000	7-1	.875
Nebraska	1-0	1.000	7-1	.875
Ohio State	1-0	1.000	7-1	.875
Minnesota	0-1	.000	6-2	.750
Purdue	0-1	.000	5-3	.625
Illinois	0-1	.000	2-6	.250
IOWA	0-2	.000	6-2	.750
Northwestern	0-2	.000	6-3	.667
Rutgers	0-2	.000	5-3	.625
Penn State	0-2	.000	4-4	.500

Wednesday, Dec. 5

Ohio State vs. Illinois, 6 p.m. (United Center) Nebraska at Minnesota, 8 p.m.

Thursday, Dec. 6 Maryland at Purdue, 6 p.m. Iowa State at IOWA, 7 p.m.

Saturday, Dec. 8

South Carolina at Michigan, 11 a.m. Michigan State at Florida, 11 a.m. UNLV at Illinois, 1 p.m. Colgate at Penn State, 1 p.m. Louisville at Indiana, 1:30 p.m. Loyola-Chicago vs. Maryland, 3 p.m. Arkansas State at Minnesota, 3 p.m. Wisconsin at Marquette, 4 p.m. Creighton at Nebraska, 5 p.m. Rutgers at Fordham, TBD

All times are central

Manonai Kankings											
AP Poll	USA Today Poll										
Dec. 3	Nov. 26										
1. Gonzaga	1. Gonzaga										
2. Kansas	2. Kansas										
3. Duke	3. Duke										
4. Virginia	4. Virginia										
5. Michigan	5. Michigan										
6. Nevada	6. Nevada										
7. Tennessee	7. Tennessee										
8. Auburn	8. Kentucky										
9. Kentucky	9. Auburn										
10. Michigan State	10. Michigan State										
11. Florida State	11. Florida State										
12. Wisconsin	12. North Carolina										
13. Texas Tech	13. Texas Tech										
14. North Carolina	14. Virginia Tech										
15. Virginia Tech	15. Kansas State										
16. Kansas State	16. Wisconsin										
17. Buffalo	17. Ohio State										
18. IOWA	18. Buffalo										
19. Ohio State	19. IOWA										
20. Arizona State	20. Arizona State										
21. Villanova	21. Villanova										
22. Mississippi St.	22. Mississippi St.										
23. Maryland	23. Maryland										
24. Nebraska	24. Purdue										
25. Furman	25. Nebraska										

2018-19 IOWA CAPTAINS

Iowa captains are senior Nicholas Baer, and juniors Jordan Bohannon and Tyler Cook.

SCOUTING IOWA STATE

- Thursday will be Iowa State's first true road game. The Cyclones are 5-0 in home contests and 2-1 on neutral floors. Iowa State's Ione setback came against Arizona (71-66) in the guarterfinals of the Maui Invitational.
- Three active starters average double figures in scoring for the Cyclones: Marial Shayok (19.4), Michael Jacobson (16.8), and Talen Horton-Tucker (14.5).
- Three Cyclones have made 11 or more 3-pointers: Talen Horton-Tucker (14), Marial Shayok (13), and Tyrese Haliburton (11).. As a team, Iowa State makes 33 percent (65of-196) of its 3-point attempts.
- Iowa State won its last contest, 81-59, over North Dakota State in Ames. The Cyclones outscored the Bison, 42-22, in the paint and shot 50 percent from the field compared to 36.5 percent for North Dakota State. Marial Shayok led all scorers with 20 points.
- Cameron Lard and Zoran Talley returned from suspension in Iowa State's last game versus North Dakota State on Monday. Lard played 10 minutes, while Talley saw 16 minutes of action.
- Michael Jacobson is a redshirt junior from Waukee, Iowa, who transferred to Iowa State after playing two seasons at Nebraska. Jacobson averaged six points and 7.7 rebounds in three games played against the Hawkeyes as a Cornhusker. Marial Shayok is another starting transfer, who transferred to the Cyclones after playing three seasons with Virginia. Shayok played against the Hawkeyes when Virginia played Iowa at the Emerald Coast Classic on Nov. 25, 2016. Shayok totaled six points, three rebounds, and three steals in 19 minutes off the bench.
- Steve Prohm is in his fourth season as head coach of Iowa State. Prohm has won 67 games as the Cyclones' head coach and 171 overall in his eight seasons as a college head coach.

ALL-TIME SERIES RECORDS

Iowa holds a 44-27 advantage in the series. Iowa State has won the four of the last five meetings. Iowa snapped a three-game losing streak to the Cyclones with a 78-64 win in lowa City in 2016. The home team has won 13 of the last 15 in the series, dating back to 2004, with the Cyclones winning in Iowa City in 2010 and 2015.

Iowa holds a 28-7 advantage in games played at Iowa City. The two teams have split the last four meetings in Carver-Hawkeye Arena (2010-2016).

LAST MEETING

Iowa State outscored the visiting Hawkeyes, 15-1, at the free throw line and converted 18 Hawkeye turnovers into 28 points in an 84-78 victory over Iowa on Dec. 7, 2018, in Ames.

- lowa made 11 3-pointers in the contest, including sinking its last four attempts of the first half. The Hawkeyes attempted 36 triples, the second most in a single-game in the Fran McCaffery era.
- Iowa owned the glass, pulling down 22 more rebounds than the Cyclones (53-31).
- All 11 players who played in the game recorded at least two points for Iowa.
- lowa's leading scorer, Tyler Cook, was held to a season-low two points. However, the power forward dished out a then-career-best five assists and grabbed eight rebounds.
- Three Cyclone starters scored in double figures: Lindell Wiggington (24), Nick Weiler-Babb (15), and Donovan Jackson (12).

IOWA IN THE BIG TEN STATISTICS

Iowa ranks first in the Big Ten in free throw percentage (.761), free throw makes (197) and attempted (259); second in scoring offense (80.8); and fifth in steals (6.5). Individually, Luka Garza ranks fourth in the league in free throw percentage (.871, 27-of-31), while Tyler Cook is ninth in rebounding (8.1) and 14th in scoring (15.4).

MILESTONES APPROACHING FOR BOHANNON. COOK

Jordan Bohannon and Tyler Cook are closing in on becoming the 47th and 48th Hawkeyes to score 1,000 points. Bohannon is 101 points and 126 assists from becoming the sixth Hawkeye to amass 1,000 points and 500 assists. Cook is 40 points and 68 rebounds from becoming the 26th Hawkeye to total 1,000 points and 500 rebounds.





BOHANNON RECEIVED MUSIAL AWARD

Jordan Bohannon was one of the honorees at the 2018 Musial Awards, which celebrated the greatest moments of sportsmanship and those in sports who embody class and character.

Last February, Bohannon, an Iowa sophomore, was approaching the Hawkeyes' consecutive free throws made record. The record was held by the late Chris Street, an Iowa basketball legend who died in a car accident in 1993 at age 20. With a chance to break the record, Bohannon intentionally -- and selflessly -- missed a free throw to honor Street and keep the record in his name.

The awards ceremony took place in St. Louis on Nov. 17. Bohannon traveled with the Street family from New York to St. Louis after Iowa's two games in New York City.

Other honorees included recently-inducted Baseball Hall of Famer Jim Thome, Loyola men's basketball team chaplain Sister Jean Dolores Schmidt, Florida State softball head coach Lonni Alameda, Minnesota high school pitcher Ty Koehn, and Hall of Fame shortstop Ozzie Smith.

The event is named for Stan Musial, the late St. Louis Cardinals legend who was beloved for his approach on and off the field. The mission of the Musial Awards is to encourage selflessness, integrity and civility in sports and society -- and to inspire people across the country to be good sports.

HAWKEYES RETURN EXPERIENCE

lowa returns 90.5 percent of minutes played a year ago, a percentage that is fourth most in the country: Washington (95.2 percent), Wisconsin (93.9 percent), and Syracuse (90.8 percent). Returning lowa players scored 94.9 percent (2,496 of 2,630) of its offense a year ago and a combined 4,246 career points entering the 2018-19 season.

lowa is one of four schools nationally to have all five starters return with all five being its top five scorers in 2017-18 (Syracuse, Brown, Harvard).

McCAFFERY REACHES MILESTONES

Iowa's regular season opener against UMKC was Fran McCaffery's 700th career game as a head coach. The 2018-19 season is McCaffery's ninth as Iowa's head coach and 23rd overall as a collegiate head coach. McCaffery has 408 overall wins and 157 victories while on the Iowa sidelines. He is third on Iowa's coaching win chart and 12 victories from surpassing Lute Olson for second. Tom Davis is Iowa's all-time winningest coach with 269 wins.

IOWA WELCOMES 4 HAWKEYES TO 2018-19 ROSTER

lowa added two scholarship and two non-scholarship studentathletes to its 2018-19 roster. Guards CJ Fredrick (Kentucky) and Joe Wieskamp (Iowa) were their respective state's Gatorade Player of the Year in 2018. Guard Nicholas Hobbs and forward Michael Baer join the Hawkeye roster as walk-on. Baer is the younger brother of senior Nicholas Baer.

FAST START FOR WIESKAMP

Joe Wieskamp is off to a fast start for the Hawkeyes as a freshman. The shooting guard ranks third on the team in scoring (10.5 ppg) and second in rebounding (5.9 rpg). Wieskamp is shooting at a 41 percent clip from 3-point range (12-of-29) and 45 percent overall from the field (27-of-60).

Wieskamp posted his first career double-double versus Pitt on Nov. 27, totaling a team-best in points (18) and rebounds (11).

BAER APPROACHING ELITE COMPANY

Redshirt senior Nicholas Baer is 45 rebounds and eight blocked shots from becoming the fifth Hawkeye in program history to amass 500 points, 500 rebounds, 100 blocked shots, and 100 steals. The four other players who have accomplished that feat include Greg Stokes, Acie Earl, Michael Payne, and Ryan Bowen.

FAMILY AFFAIR

In addition to brothers Nicholas and Michael Baer on the Iowa men's basketball team, the Baers have two cousins competing on other sports at the University of Iowa. Molly Kelly is a senior on the volleyball team, while Joe Kelly is a freshman on the Iowa wrestling team. Additionally, cousin Kristin Baer is a senior on the Notre Dame volleyball team.

BREAKING DOWN IOWA'S BIG TEN SCHEDULE

Of the 10 Big Ten homes games played in Iowa City, eight will be played on weekends: three on Friday nights (Wisconsin, Michigan, Indiana), two on Saturday afternoons (Ohio State, Rutgers), three on Sunday afternoons (Nebraska, Illinois, Northwestern).

Other than playing two straight Big Ten road games one month apart (Michigan State on Dec. 3 and Purdue on Jan. 3), Iowa has only one other back-to-back road game sequence (Wisconsin on March 7 and Nebraska on March 10).

This season will mark the seventh time in nine years that the Hawkeyes will open league play at home and just the second time in nine years that Iowa will play its regular season finale on the road under head coach Fran McCaffery.

MEASURING THE HAWKEYES

Iowa has four players with wingspans over seven feet: Ryan Kriener (7-3), Jack Nunge (7-2), Luka Garza (7-1.5), and Tyler Cook (7-1). Guards Maishe Dailey (6-11) and Joe Wieskamp (6-11) have longest wingspans among backcourt players.

NUNGE. FREDRICK TO REDSHIRT

Sophomore forward Jack Nunge and freshman guard CJ Fredrick plan to redshirt the 2018-19 season. Nunge, one of seven forwards on this season's roster, saw action in all 33 games a year ago, ranking second on the team in blocked shots (25), fourth in steals (21), and fifth in scoring (5.7). Fredrick was the 2018 Kentucky Gatorade Player of the Year his senior year at Covington Catholic High School.

COOK ATTENDS NIKE BASKETBALL ACADEMY

Tyler Cook attended the prestigious Nike Basketball Academy this past summer in California. The camp provided Cook the opportunity to train alongside some of the best NBA players and coaches. The prestigious skills development camp was limited to 25 of the nation's top collegiate players, which included a combine experience, drills, off-court workouts, film sessions, and competition.

Cook is the fourth Hawkeye in five years to be invited to this elite basketball camp, joining Aaron White (2014), Jarrod Uthoff (2015), and Peter Jok (2016).







PEMSL TO MISS SEASON DUE TO INJURY

Junior forward Cordell Pemsl is scheduled to have season-ending surgery next month after final exams.

"Cordell's procedure is to remove hardware near his knee from a previous surgery when he was in high school," said McCaffery. "It was hoped this procedure could wait until the end of the season, but is now determined the hardware removal is necessary before he will be able to return to the court.

"Cordell really worked hard preparing for his junior season and this is an unfortunate setback. We will submit a medical hardship waiver request to the Big Ten Conference after the season."

Pemsl (6-foot-8, 230 pounds) has played in only one game this season, 13 minutes in the season opener against UMKC on Nov. 8. The native of Dubuque, Iowa, has played in 67 career games, averaging 7.2 points and 4.7 rebounds per game.

CONNOR MCCAFFERY RETURNS HEALTHY

Guard Connor McCaffery received a medical redshirt following last season. McCaffery (6-foot-5, 205 pounds) has four years of men's basketball eligibility remaining after averaging 13.3 minutes in only four games last December as a true freshman. The native of Iowa City missed two games due to a sprained ankle, eight contests due to mononucleosis, and 19 games after undergoing a tonsillectomy in December.

McCaffery is the son of head coach Fran McCaffery. Iowa is one of nine Division I teams in which the head coach has a son on the 2018-19 roster (Cal State Bakersfield, Central Connecticut State, Central Florida, Detroit Mercy, Kentucky, Portland, Syracuse, Tennessee Martin).

Iowa is 10-2 in games in which Connor McCaffery has played, dating back to last season. McCaffery is first on the team in assists (27) and is fifth in scoring (7.6 ppg). The redshirt freshman is shooting 82 percent (32-of-39) from the free throw line.

DIRECTING THE HAWKEYE OFFENSE

Jordan Bohannon, an honorable mention all-Big Ten honoree, had a solid sophomore campaign, dishing out a team-best 178 assists, and averaging 13.5 points. He averaged 2.9 3-pointers made per game, which ranked second in the league and 41st in the country. His 3-point percentage (.430) also ranked 22nd nationally.

The native of Marion, Iowa, has six 10+ assists games in his career (Indiana, South Dakota, TCU, Ohio State, and Wisconsin), which ties Cal Wulfsberg for the most by a Hawkeye in program history. His six career double-doubles -- all in points and assists -- are the most in program history.

Bohannon is one of three players from a major conference with 300+ assists and 150+ made 3-pointers through their sophomore season in the last two decades joining Duke's Jay Williams (2000-01) and Chris Thomas of Notre Dame (2002-03). Additionally, he is the only player nationally over the past 25 years to register 150+ assists and 80+ 3-pointers as a freshman and sophomore.

FANS FLOCK TO CARVER-HAWKEYE ARENA

Iowa ranked 28th in the country in average home attendance (12,026) in 2017-18. The Hawkeyes have ranked in the top 30 nationally in attendance each of the past six seasons, including ranking in the top 25 five of the last six years.

Iowa's Big Ten opener versus No. 22 Wisconsin was its first sellout of the 2018-19 season.

<u>IOWA'S STATISTICAL COMPARISONS</u>

	All Games	Big Ten	Home Games	Away Games	Iowa Wins	lowa Losses
Record	6-2	0-2	4-1	2-1	6-0	0-2
Points	80.8	67.0	82.0	78.7	85.3	67.0
Opp. Pts	74.2	81.0	72.6	77.0	72.0	81.0
FG%	.438	.358	.463	.399	.469	.358
FG Def.	.439	.500	.445	.430	.421	.500
3-PT%	.319	.261	.322	.313	.338	.261
3-pt. Def.	.3302	.306	.336	.228	.301	.306
FT%	.761	.694	.748	.780	.776	.694
REB	38.1	37.5	36.0	41.7	38.3	37.5
AST	14.0	11.0	14.4	13.3	15.0	11.0
TO	13.6	11.0	13.2	14.3	14.5	11.0
STL	6.5	4.5	6.8	6.0	7.2	4.5
BLK	3.9	3.5	4.6	2.7	4.0	3.5

RECENT GRADUATES PLAYING PROFESSIONAL BASKETBALL

A number of recent Iowa basketball graduates are playing professionally: Devyn Marble (Italy), Anthony Clemmons (Kazakhstan), Gabriel Olaseni (Germany), Jarrod Uthoff (Russia), Melsahn Basabe (Israel), Peter Jok (NBA G League: Northern Arizona Suns), Adam Woodbury (NBA G League: Stockton Kings), and Aaron White (Lithuania).

IOWA VS. RANKED TEAMS

Iowa is 1-2 this season against nationally-ranked teams, beating No. 13 Oregon in New York City, and losing to No. 22 Wisconsin on in Iowa City and No. 10 Michigan State in East Lansing.

IOWA, CINCINNATI TO PLAY IN CHICAGO IN 2019

Iowa has signed a contract to play the University of Cincinnati as part of the Chicago Legends next season.

The Hawkeyes and Bearcats will play on a neutral court at the United Center in Chicago on Dec. 21, 2019, as part of a four-team men's college basketball doubleheader. Dayton will face Colorado in the other contest.

"We are excited to return to the United Center and play in front of our tremendous alumni base in Chicago," said Iowa head coach Fran McCaffery. "We look forward to playing Cincinnati, who is one of the premiere teams in the country.

"If you look at our schedule in 2019-20, we will play 20 Big Ten games, two Challenge contests (ACC/Gavitt), Iowa State, Cincinnati, and an MTE (multi-team event). It will be a challenge, but that's what you sign up for when you come to play at The University of Iowa."

Iowa and Cincinnati have played eight previous times, with the last contest coming in the 2005 NCAA Tournament in Indianapolis.

Each of the 2019 teams has advanced to the NCAA Tournament at least twice in the past four seasons. Tickets will go on sale to the general public in 2019.





IOWA SIGNS 2 PREP STANDOUTS

Joe Toussaint and Patrick McCaffery signed a National Letter of Intent to attend the University of Iowa on Nov. 14, 2018.

Joe Toussaint (pronounced TOO-saunt)

Guard, 6-foot, 165 pounds

- Bronx, New York (Cardinal Hayes High School)
- Averaged 22.5 points, 5.3 assists, 4.7 rebounds, and 1.7 assists helping lead Cardinal Hayes High School to a 21-8 record and a berth in the Catholic High School Athletic Association (CHSAA) semifinals
- Helped lead Cardinal Hayes HS to its first CHSAA city championship on the "AA" level since 1990 in 2017, earning MVP honors as a sophomore
- Enters his senior year with 1,059 points, 279 assists, 202 rebounds, 112 steals
- No. 5 ranked player in the state of New York, according to 247Sports
- Competed on varsity all four years
- Played with the PSA Cardinals on the Nike EYBL circuit, averaging 5.7 points and 4.2 assists per game helping lead the team to a berth at the 2018 Nike
- Averaged 5.4 points, 3.4 assists, and three rebounds in five games at the Nike Peach Jam
- Selected to participate in the Pangos All-American Camp and the NBPA Top 100 Camp along with Iowa recruit Patrick McCaffery

FRAN McCAFFERY ON JOE TOUSSAINT

"I love Joe's game. Joe can score, he's quick, defends, and loves moving the ball. His speed is at another level. He's special. Joe can really push the tempo and is incredibly unselfish, but he can also score. He'll impact the game in a variety of ways, not the least of which is his ability to pressure the ball. Joe has a great temperament; he's a terrific young man and has a great family. We are thrilled to have somebody of his ability, but more importantly his character join the program."

Patrick McCaffery

Forward, 6-foot-9, 190 pounds Iowa City, Iowa (West High School)

- First team all-state, first team all-conference, and first team all-sub state as a junior
- Second team all-state, first team all-conference, and first team all-sub state as a sophomore
- Helped lead West High School to the 2017 4A State Championship; state runner-up finishes in 2016 and 2018
- Ranked as the 49th-best recruit in the nation according to ESPN.com
- Two-time team captain (2018, 2019)
- Played on teams that won 20 or more games each of the last three years: 21 (2016), 23 (2017), and 21 (2018)
- Shooting the basketball better than 50 percent during his prep career at West High School
- Averaged 19.9 points and six rebounds per game as a junior, and 13.8 points and five rebounds as a sophomore
- Invited for USA Basketball U18 Trials
- Member of the USA Basketball 3-on-3 Youth Olympics team that competed in Brazil in October, 2018
- Three-year starter and four-year letterwinner
- Competed on D1 Minnesota's AAU team last year
- Will join older brother, Connor, on Iowa's 2019-20 roster

FRAN McCAFFERY ON PATRICK McCAFFERY

"I'm really excited to have Patrick join our team. I think he's a great fit. He has grown up being in the locker room, at practice and games, and traveling with the team. To finally be able to put the Hawkeye jersey on is exciting for our entire family. His game continues to mature. Patrick had a terrific summer. He has had some great opportunities with USA Basketball, his AAU program, and West High School. One of his strengths is his versatility. He's doing so much more off the dribble and his 3-point shot is getting better. I think his complete skill set is going to be beneficial to our team."

HAWKEYE FASTBREAKS

- Iowa is one of 20 schools nationally to have five or more redshirts on their roster. Iowa's five redshirts are tied for second most in the B1G with Michigan State (Wisconsin, 8).
- lowa started 6-0 for the first time since the 2013-14 season.
- Two Hawkeyes were named to the 2K Empire Classic All-Tournament Team: Luka Garza (MVP) and Tyler Cook. Cook averaged 16.5 points and nine rebounds, while Garza averaged 16 points and 6.5 rebounds in the two victories. Iowa trailed for only two minutes in the two victories over No. 13 Oregon and Connecticut.
- lowa is 79-19 when scoring 80 points or more, the last eight seasons. The Hawkeyes are 67-2 when holding opponents to fewer than 61 points, the last eight years.
- Iowa torched Alabama State for 68 first-half points, the most points scored by Iowa in a half in the Fran McCaffery era besting a 63-point outburst in the second half at Minnesota a year ago.
- Fran McCaffery and his coaching staff are the first in program history to win 18 games or more in six straight seasons (2013-18).
- Fran McCaffery has guided Iowa to upper division finishes in the Big Ten in five of the last six seasons. McCaffery has accumulated 17 first division finishes in 22 years as a head coach.

COACHING EXPERIENCE

Fran McCaffery has the most experienced coaching staffs in the country. The Iowa men's basketball staff has 58 years of combined collegiate head coaching experience and more than 125 years of collegiate coaching under their belts. Listed below are the number of years of head coaching experience on the Iowa staff.

Coach	Years
Fran McCaffery	22 years
Kirk Speraw	20 years
Sherman Dillard	10 years
Andrew Francis	2 years
Al Seibert	5 years

IOWA HISTORY

lowa has played 2,781 games since beginning basketball in 1902. lowa's overall record is 1,632-1,149 (.587). Iowa's 1,632 wins are 41st most among Division I programs. That includes a 1,043-367 (.740) record in home games, a 583-779 (.428) record in contests away from Iowa City, a 766-780 (.495) mark in Big Ten games and a 448-141 (.761) record in Carver-Hawkeye Arena.

ON THE TUBE

All but one of Iowa's remaining regular season games will be televised nationally on BTN, FS1, or an ESPN network. Iowa's game versus Savannah State on Dec. 22, will be available on BTN2GO.

WEEKLY NEWS CONFERENCE SCHEDULE

Head coach Fran McCaffery will hold a weekly news conference and teleconferences to discuss his team preview upcoming games. Below are the upcoming dates:

Upcoming News Conference Schedule

Dec. 5 (Wed., 2 pm) TBD (Finals Week) Dec. 21 (Fri., 2 pm) Dec. 28 (Fri., 2 pm)

Upcoming Teleconferences

TBD (Holidays) Jan. 2 (Wed., 11 am) Jan. 8 (Tues., 10:30 am)

ON THE HORIZON

lowa will have a eight-day break to concentrate on final exams before returning to the court on Saturday, Dec. 15, to face Northern Iowa in Des Moines at The Hy-Vee Classic. Tipoff is set for 6 p.m. at Wells Fargo Arena. Tickets are available at hyveetix.com.









				Tota	.	3-Poin	ters	Free th	rows		Rebou	nds								
Opponent	Date	gs	min	fg-fga	pct	3fg-fga	pct	ft-fta	pct	off	def	tot	avg	pf	а	t/o	blk	stl	pts	avg
UMKC	11/08/18		15	1-2	.500	0-1	.000	1-4	.250	0	6	6	6.0	1	0	1	1	2	3	3.0
GREEN BAY	11/11/18		19	3-5	.600	1-2	.500	5-8	.625	1	5	6	6.0	2	0	1	1	1	12	7.5
vs Oregon	11/15/18		16	1-7	.143	1-7	.143	4-4	1.000	2	2	4	5.3	2	0	0	0	1	7	7.3
vs Connecticut	11/16/18		20	1-4	.250	0-0	.000	0-0	.000	3	5	8	6.0	0	1	4	1	1	2	6.0
ALABAMA STATE	11/21/18		11	0-3	.000	0-2	.000	0-0	.000	0	3	3	5.4	0	1	0	1	1	0	4.8
PITTSBURGH	11/27/18		18	4-7	.571	3-5	.600	5-7	.714	2	3	5	5.3	2	0	2	0	1	16	6.7
WISCONSIN	11/30/18		23	2-4	.500	2-4	.500	2-4	.500	3	3	6	5.4	1	1	2	3	1	8	6.9
at Michigan State	12/03/18		11	2-4	.500	0-1	.000	0-0	.000	0	1	1	4.9	4	0	0	0	0	4	6.5
Totals		0	133	14-36	.389	7-22	.318	17-27	.630	11	28	39	4.9	12	3	10	7	8	52	6.5

POINTS

SEASON: 16 vs. PITTSBURGH (11/27/18) CAREER: 20 VS. PENN STATE (3/5/17)

SEASON: 8 vs. CONNECTICUT (11/16/18) CAREER: 14 VS. DRAKE (12/16/17)

SEASON: 1, 3x, LAST VS. WISCONSIN (11/30/18) CAREER: 6 VS. SAVANNAH STATE (11/13/16)

BLOCKS

SEASON: 3 VS. WISCONSIN (11/30/18) CAREER: 6, 2x, LAST AT NEBRASKA (1/5/17)

SEASON: 2 vs. UMKC (11/8/18) CAREER: 5 VS. DRAKE (12/16/17)

SEASON: 23 VS. WISCONSIN (11/30/18) CAREER: 35 VS. INDIANA (2/21/17)

FIELD GOALS MADE

SEASON: 4 vs. PITTSBURGH (11/27/18) CAREER: 8 vs. Tennessee Tech (12/22/15)

FIELD GOALS ATTEMPTED

SEASON: 7, 2x, LAST VS. PITTSBURGH (11/27/18) CAREER: 13 VS. VILLANOVA (3/20/16)

3-POINT FIELD GOALS MADE

SEASON: 3 vs. PITTSBURGH (11/27/18) CAREER: 4, 4x, LAST VS. TCU (3/19/17)

3-POINT FIELD GOALS ATTEMPTED

SEASON: 7 VS. CONNECTICUT (11/16/18) CAREER: 7, 3x, LAST VS. CONNECTICUT (11/16/18)

FREE THROWS MADE

SEASON: 5, 2x, LAST VS. PITTSBURGH (11/11/18) CAREER: 6 VS. IOWA STATE (12/8/16)

FREE THROWS ATTEMPTED

SEASON: 8 VS. GREEN BAY (11/11/18) CAREER: 8 VS. GREEN BAY (11/11/18)

- First Hawkeye to lead the team in steals in back-to-back seasons (1.3 spg in 2017 and 1.0 spg in 2018) since Jeff Horner in 2005 and 2006
- 45 rebounds and eight blocks from surpassing 500, points, 500 rebounds, 100 steals, and 100 career blocks
- Tied for team lead in blocks (0.87), second on team in steals (1.0), and tied for third in rebounding (4.9) as a reserve
- Pulled down five or more rebounds in five of eight games
- Netted a career-high eight free throws in victory over Green Bay
- Scored 14 of his season-high 16 points in the second half to help lowa edge Pitt in the ACC/Big Ten Challenge
- Blocked a season-high three shots against #22 Wisconsin

	Season	Career
Scored 10+ Points:	2	23
Scored 15+ Points:	1	5
Scored 20+ Points:	0	1
Had 5+ Assists:	0	4
Had 3+ Blocks:	0	8
Had 3+ Steals:	0	8
Made 3+ 3-Pointers:	1	12
Led Team in Scoring:	0	2
Led Team in Rebounding:	1	20
Led Team in Assists:	0	1
Led Team in Steals:	2	26
Led Team in Blocks:	2	36
Double-Double:	0	4



CAREER	STATS															
YEAR	G/GS	FG-A	PCT	3-PT	PCT	FT-A	PCT	RB	AVG	PF-FO	AS	то	ВК	ST	PTS	AVG
Fresh.	33/0	61-123	.496	26-66	.394	10-15	.667	85	2.6	49-0	17	17	19	23	158	4.8
Soph.	34/10	91-203	.448	46-116	.397	27-44	.614	197	5.8	78-1	59	27	43	48	255	7.5
Junior	27/17	53-132	.402	23-75	.307	13-22	.591	134	5.0	54-1	49	29	23	27	142	5.3
Senior	8/0	14-36	.389	7-22	.318	17-27	.630	39	4.9	12-0	3	10	7	8	52	6.5
TOTALS	102/27	219-494	.443	102-279	.366	67-108	.620	455	4.5	193-2	128	83	92	106	607	6.0





				Tota	.	3-Point	ters	Free th	rows		Rebou	nds								
Opponent	Date	gs	min	fg-fga	pct	3fg-fga	pct	ft-fta	pct	off	def	tot	avg	pf	а	t/o	blk	stl	pts	avg
UMKC	11/08/18	*	25	2-6	.333	1-5	.200	7-8	.875	0	4	4	4.0	3	3	4	0	0	12	12.0
GREEN BAY	11/11/18	*	36	4-8	.500	3-6	.500	2-3	.667	0	4	4	4.0	1	3	0	0	1	13	12.5
vs Oregon	11/15/18	*	34	3-8	.375	1-5	.200	9-10	.900	0	4	4	4.0	2	8	4	0	2	16	13.7
vs Connecticut	11/16/18	*	23	1-4	.250	0-2	.000	5-6	.833	0	1	1	3.3	3	2	-1	0	0	7	12.0
ALABAMA STATE	11/21/18	*	20	0-2	.000	0-1	.000	0-0	.000	0	2	2	3.0	0	3	1	0	0	0	9.6
PITTSBURGH	11/27/18	*	37	4-12	.333	3-9	.333	1-2	.500	0	2	2	2.8	3	2	3	0	6	12	10.0
WISCONSIN	11/30/18	*	33	3-12	.250	3-8	.375	2-2	1.000	0	3	3	2.9	1	0	0	0	0	11	10.1
at Michigan State	12/03/18	*	25	4-12	.333	2-7	.286	1-2	.500	0	1	1	2.6	1	0	-1	0	0	11	10.3
Totals		8	233	21-64	.328	13-43	.302	27-33	.818	0	21	21	2.6	14	21	14	0	9	82	10.3

POINTS

SEASON: 16 VS. OREGON (11/15/18) CAREER: 30 vs. UAB (11/22/17)

REBOUNDS

SEASON: 4, 3x, LAST VS. OREGON (11/15/18) CAREER: 6, 2x, LAST VS. NORTHWESTERN (2/25/18)

SEASON: 8 VS. CONNECTICUT (11/16/18) CAREER: 13 VS. TCU (3/19/17)

BLOCKS

SEASON: ---

CAREER: 1, 2x, LAST AT MINNESOTA (2/8/17)

SEASON: 6 vs. PITTSBURGH (11/27/18) CAREER: 6 vs. PITTSBURGH (11/27/18)

SEASON: 37 vs. PITTSBURGH (11/27/18) CAREER: 45 AT MINNESOTA (2/8/17)

FIELD GOALS MADE

SEASON: 4, 3x, LAST AT MICHIGAN STATE (12/3/18) CAREER: 9 VS. UAB (11/22/17)

FIELD GOALS ATTEMPTED

SEASON: 12, 3x, LAST AT MICHIGAN STATE (12/3/18) CAREER: 18 AT NOTRE DAME (11/29/16)

3-POINT FIELD GOALS MADE

SEASON: 3, 4x, LAST VS. WISCONSIN (11/30/18) CAREER: 8 AT MARYLAND (2/25/17)

3-POINT FIELD GOALS ATTEMPTED

SEASON: 9 VS. PITTSBURGH (11/27/18) CAREER: 15 AT NOTRE DAME (11/29/16)

FREE THROWS MADE

SEASON: 9 VS. OREGON (11/15/18) CAREER: 10 AT ILLINOIS (1/11/18)

FREE THROWS ATTEMPTED

SEASON: 10 VS. OREGON (11/15/18) CAREER: 10, 3x, LAST VS. OREGON (11/15/18)

- Received the Musial Award for sportsmanship on Nov. 17 recognizing his FT miss honoring the late Chris Street
- His six career double-doubles in points/assists are the most in program history
- Only player nationally to post 150+ assists & 80+ 3-pointers as a freshman and sophomore over the last 25 years
- Ranked fourth on the team in scoring (10.3) and tied for second in assists (2.6)
- Netted double figures in six of eight games
- Dished out a game-high eight assists and led team in scoring in win over No. 13 Oregon at 2K Empire Classic
- Recorded a career-high six steals in win over Pittsburgh in ACC/Big Ten Challenge

	Season	Career
Scored 10+ Points:	6	46
Scored 15+ Points:	1	25
Scored 20+ Points:	0	13
Had 5+ Assists:	1	39
Had 3+ Blocks:	0	0
Had 3+ Steals:	1	4
Made 3+ 3-Pointers:	3	33
Led Team in Scoring:	1	16
Led Team in Rebounding:	0	0
Led Team in Assists:	2	52
Led Team in Steals:	2	57
Led Team in Blocks:	0	0
Double-Double:	0	6



CAREER	STATS															
YEAR	G/GS	FG-A	PCT	3-PT	PCT	FT-A	PCT	RB	AVG	PF-FO	AS	то	ВК	ST	PTS	AVG
Fresh.	34/28	118-304	.388	89-214	.416	47-55	.855	76	2.2	55-0	175	76	2	29	372	10.9
Soph.	33/33	137-324	.423	96-223	.430	75-83	.904	74	2.2	59-0	178	68	0	22	445	13.5
Junior	8/8	21-64	.328	13-43	.302	27-33	.818	21	2.6	14-0	21	14	0	9	82	10.3
TOTALS	75/69	276-692	399	198-480	413	149-171	871	171	23	128-0	374	158	2	60	299	12 0



				Tota	.	3-Point	ters	Free th	rows		Rebou	nds								
Opponent	Date	gs	min	fg-fga	pct	3fg-fga	pct	ft-fta	pct	off	def	tot	avg	pf	а	t/o	blk	stl	pts	avg
UMKC	11/08/18	*	30	4-7	.571	0-1	.000	4-7	.571	3	5	8	8.0	3	5	2	3	0	12	12.0
GREEN BAY	11/11/18	*	25	4-6	.667	0-0	.000	9-11	.818	1	5	6	7.0	2	1	6	0	3	17	14.5
vs Oregon	11/15/18	*	29	3-8	.375	0-0	.000	3-4	.750	2	8	10	8.0	3	0	4	0	1	9	12.7
vs Connecticut	11/16/18	*	38	10-14	.714	0-0	.000	6-10	.600	3	5	8	8.0	1	2	2	0	1	26	16.0
ALABAMA STATE	11/21/18	*	22	6-11	.545	0-2	.000	4-4	1.000	0	2	2	6.8	0	3	3	0	0	16	16.0
PITTSBURGH	11/27/18	*	31	1-5	.200	0-1	.000	7-12	.583	5	3	8	7.0	1	3	0	1	0	9	14.8
WISCONSIN	11/30/18	*	37	8-15	.533	0-0	.000	3-4	.750	6	9	15	8.1	3	4	4	0	0	19	15.4
at Michigan State	12/03/18	*	37	6-13	.462	0-0	.000	3-5	.600	1	7	8	8.1	4	3	2	0	2	15	15.4
Totals		8	249	42-79	.532	0-4	.000	39-57	.684	21	44	65	8.1	17	21	23	4	7	123	15.4

SEASON: 26 VS. CONNECTICUT (11/16/18) CAREER: 29 VS. UAB (11/22/17)

REBOLINDS

SEASON: 15 VS. WISCONSIN (11/30/18) CAREER: 15 VS. WISCONSIN (11/30/18)

SEASON: 5 VS. UMKC (11/8/18) CAREER: 6 vs. NORTHWESTERN (2/25/18)

SEASON: 3 VS. UMKC (11/8/18) CAREER: 3 vs. UMKC (11/8/18)

SEASON: 3 VS. GREEN BAY (11/11/18) CAREER: 3, 3x, LAST VS. GREEN BAY (11/11/18)

SEASON: 38 VS. CONNECTICUT (11/16/18) SEASON: 39, 2x, LAST VS. MICHIGAN (3/1/18)

FIELD GOALS MADE

SEASON: 10 VS. CONNECTICUT (11/16/18) CAREER: 11, 2x, LAST VS. MICH STATE (2/6/18)

FIELD GOALS ATTEMPTED

SEASON: 15 vs. WISCONSIN (11/30/18) CAREER: 22 VS. MICHIGAN STATE (2/6/18)

3-POINT FIELD GOALS MADE

SEASON: ---

CAREER: 1, 3x, LAST AT INDIANA (12/4/17)

3-POINT FIELD GOALS ATTEMPTED

SEASON: 2 VS. ALABAMA STATE (11/21/18) CAREER: 3 vs. SETON HALL (11/17/16)

FREE THROWS MADE

SEASON: 9 VS. GREEN BAY (11/11/18) CAREER: 13 VS. UAB (11/22/17)

FREE THROWS ATTEMPTED

SEASON: 12 VS. PITTSBURGH (11/27/18) CAREER: 16 VS. UAB (11/22/17)

- Named to the 2K Empire Classic All-Tournament Team, averaging 17.5 points and 9.0 rebounds in two wins
- Leads team in rebounding (8.1) and scoring (15.4)
- Attempted a team-best 57 free throws (7.1 per game), which is fourth most in the Big Ten and 28th most in the
- Scored a game and season-high 26 points in win over Connecticut in 2K Empire Classic Championship Game
- Rejected a career-best three shots and dished out a season-high five assists in season opening win over UMKC
- Scored 19 points and grabbed a career-high 15 rebounds against #22 Wisconsin to record his first double-double of the season and 10th of his career

	Season	Career
Scored 10+ Points:	6	50
Scored 15+ Points:	5	29
Scored 20+ Points:	1	12
Had 5+ Assists:	1	3
Had 3+ Blocks:	1	1
Had 3+ Steals:	1	3
Made 3+ 3-Pointers:	0	0
Led Team in Scoring:	3	13
Led Team in Rebounding:	4	29
Led Team in Assists:	3	6
Led Team in Steals:	2	12
Led Team in Blocks:	1	19
Double-Double:	1	10




CAREER	STATS															
YEAR	G/GS	FG-A	PCT	3-PT	PCT	FT-A	PCT	RB	AVG	PF-FO	AS	то	ВК	ST	PTS	AVG
Fresh.	27/26	128-231	.554	2-8	.250	73-122	.598	143	5.3	67-0	26	65	11	18	331	12.3
Soph.	33/33	192-339	.566	1-7	.143	121-183	.661	224	6.8	87-2	58	82	20	21	506	15.3
Junior	8/8	42-79	.532	0-4	.000	39-57	.684	65	8.1	17-0	21	23	4	7	123	15.4
TOTALS	68/67	362-649	.558	3-19	.158	233-362	.644	432	6.4	171-2	105	170	35	46	960	14.1



MAISHE DAILEY

Junior • Guard • 6-7 • 200 Beachwood, Ohio • Beachwood HS



2018-19 GAME-BY-GAME STATS

				Tota	.	3-Point	ers	Free th	rows		Rebou	nds								
Opponent	Date	gs	min	fg-fga	pct	3fg-fga	pct	ft-fta	pct	off	def	tot	avg	pf	а	t/o	blk	stl	pts	avg
UMKC	11/08/18		21	3-6	.500	1-4	.250	4-4	1.000	0	0	0	0.0	0	2	2	0	0	11	11.0
GREEN BAY	11/11/18		14	0-2	.000	0-1	.000	2-2	1.000	0	2	2	1.0	1	3	2	0	0	2	6.5
vs Oregon	11/15/18		14	1-2	.500	1-2	.500	0-1	.000	0	3	3	1.7	2	1	0	0	1	3	5.3
vs Connecticut	11/16/18		13	0-1	.000	0-1	.000	0-0	.000	0	0	0	1.3	0	2	1	0	0	0	4.0
ALABAMA STATE	11/21/18		20	2-5	.400	1-4	.250	3-3	1.000	0	3	3	1.6	0	1	0	0	0	8	4.8
PITTSBURGH	11/27/18		18	1-5	.200	1-4	.250	1-1	1.000	0	1	1	1.5	0	0	1	0	0	4	4.7
WISCONSIN	11/30/18		9	0-0	.000	0-0	.000	0-0	.000	0	1	1	1.4	0	0	0	0	0	0	4.0
at Michigan State	12/03/18		14	2-4	.500	1-3	.333	0-0	.000	0	0	0	1.3	1	0	0	0	1	5	4.1
Totals		0	123	9-25	.360	5-19	.263	10-11	.909	0	10	10	1.3	4	9	6	0	2	33	4.1

SEASON: 11 vs. UMKC (11/8/18) CAREER: 16 VS. COLORADO (12/22/17)

REBOUNDS

SEASON: 3, 2x, LAST VS. ALABAMA STATE (11/21/18) CAREER: 7 VS. DELAWARE STATE (12/22/16)

SEASON: 3 VS. GREEN BAY (11/11/18) CAREER: 6 AT MINNESOTA (2/21/18)

SEASON: ---

CAREER: 1, 3x, LAST VS. ILLINOIS (2/28/18)

SEASON: 1 VS. OREGON (11/15/18)

CAREER: 2, 2x, LAST VS. ALABAMA ST (11/12/17)

SEASON: 21 VS. UMKC (11/8/18) CAREER: 28 AT MINNESOTA (2/21/18)

FIELD GOALS MADE

SEASON: 3 VS. UMKC (11/8/18) CAREER: 5, 2x, LAST VS. MICH STATE (2/6/18)

FIELD GOALS ATTEMPTED

SEASON: 6 VS. UMKC (11/8/18) CAREER: 10, 2x, LAST VS. OHIO STATE (1/4/18)

3-POINT FIELD GOALS MADE

SEASON: 1, 5x, LAST AT MICHIGAN STATE (12/3/18) CAREER: 3, 2x, LAST VS. MICH STATE (2/6/18)

3-POINT FIELD GOALS ATTEMPTED

SEASON: 4, 3x, LAST VS. PITTSBURGH (11/27/18) CAREER: 7 VS. DELAWARE STATE (12/22/16)

FREE THROWS MADE

SEASON: 4 vs. UMKC (11/8/18) CAREER: 4, 3x, LAST VS. UMKC (11/8/18)

FREE THROWS ATTEMPTED

SEASON: 4 vs. UMKC (11/8/18) CAREER: 6 VS. COLORADO (12/22/17)

- Scored in three of Iowa's four games and played double digit minutes in all five contests
- Netted a season-best 11 points and had two assists in season opening victory over UMKC

PRODUCTION TRACKER

	Season	Career
Scored 10+ Points:	1	5
Scored 15+ Points:	0	1
Scored 20+ Points:	0	0
Had 5+ Assists:	0	1
Had 3+ Blocks:	0	0
Had 3+ Steals:	0	0
Made 3+ 3-Pointers:	0	2
Led Team in Scoring:	0	1
Led Team in Rebounding:	0	1
Led Team in Assists:	1	5
Led Team in Steals:	0	5
Led Team in Blocks:	0	2
Double-Double:	0	0



CAREER STATS

YEAR	G/GS	FG-A	РСТ	3-PT	РСТ	FT-A	PCT	RB	AVG	PF-FO	AS	то	ВК	ST	PTS	AVG
Fresh.	12/0	10-22	.455	4-12	.333	3-6	.500	19	1.6	6-0	5	5	1	4	27	2.3
Soph.	33/0	58-136	.426	28-72	.389	19-33	.576	64	1.9	23-0	52	29	2	10	163	4.9
Junior	8/0	9-25	.360	5-19	.263	10-11	.909	10	1.3	4-0	9	6	0	2	33	4.1
TOTALS	53/0	77-183	.421	37-103	.359	32-50	.640	93	1.8	34-0	66	40	3	16	223	4.2









				Tota	al	3-Poin	ters	Free th	rows		Rebou	nds								
Opponent	Date	gs	min	fg-fga	pct	3fg-fga	pct	ft-fta	pct	off	def	tot	avg	pf	а	t/o	blk	stl	pts	avg
UMKC	11/08/18	*	17	2-5	.400	0-2	.000	4-4	1.000	1	2	3	3.0	2	0	1	0	0	8	8.0
GREEN BAY	11/11/18	*	26	8-12	.667	0-1	.000	1-3	.333	1	4	5	4.0	2	2	1	3	2	17	12.5
vs Oregon	11/15/18	*	25	3-5	.600	2-2	1.000	4-4	1.000	2	5	7	5.0	3	0	1	0	0	12	12.3
vs Connecticut	11/16/18	*	31	7-14	.500	2-5	.400	6-6	1.000	3	3	6	5.3	1	0	2	1	0	22	14.8
ALABAMA STATE	11/21/18	*	21	8-8	1.000	1-1	1.000	5-6	.833	2	2	4	5.0	2	1	1	2	2	22	16.2
PITTSBURGH	11/27/18	*	17	2-4	.500	1-1	1.000	0-0	.000	0	2	2	4.5	2	2	1	0	0	5	14.3
WISCONSIN	11/30/18	*	24	4-8	.500	0-3	.000	3-4	.750	1	2	3	4.3	4	2	1	0	0	11	13.9
at Michigan State	12/03/18	*	22	1-10	.100	1-3	.333	4-4	1.000	6	3	9	4.9	3	3	2	1	0	7	13.0
Totals		8	183	35-66	.530	7-18	.389	27-31	.871	16	23	39	4.9	19	10	10	7	4	104	13.0

SEASON: 22, 2x, LAST VS. ALABAMA STATE (11/21/18) CAREER: 25 vs. NORTHERN ILLINOIS (12/29/17)

SEASON: 9 AT MICHIGAN STATE (12/3/18) CAREER: 16 VS. WISCONSIN (1/23/17)

SEASON: 3 AT MICHIGAN STATE (12/3/18) CAREER: 3, 5x, AT MICHIGAN STATE (12/3/18)

SEASON: 3 vs. GREEN BAY (11/11/18) CAREER: 5 VS. NORTHERN ILLINOIS (12/29/17)

SEASON: 2, 2x, LAST VS. ALABAMA STATE (11/21/18) CAREER: 3 VS. DRAKE (12/16/17)

SEASON: 31 VS. CONNECTICUT (11/16/18) CAREER: 31, 2x, LAST VS. CONNECTICUT (11/16/18)

FIELD GOALS MADE

SEASON: 8, 2x, LAST VS. ALABAMA STATE (11/21/18) CAREER: 10 AT MICHIGAN (2/14/18)

FIELD GOALS ATTEMPTED

SEASON: 14 vs. CONNECTICUT (11/16/18) CAREER: 16 AT MICHIGAN (2/14/18)

3-POINT FIELD GOALS MADE

SEASON: 2, 3x, LAST VS. CONNECTICUT (11/16/18) CAREER: 3 vs. Northern Illinois (12/29/17)

3-POINT FIELD GOALS ATTEMPTED

SEASON: 5 VS. CONNECTICUT (11/16/18) CAREER: 5, 2x, LAST VS. CONNECTICUT (11/16/18)

FREE THROWS MADE

SEASON: 6 vs. CONNECTICUT (11/16/18) CAREER: 9 AT ILLINOIS (1/11/18)

FREE THROWS ATTEMPTED

SEASON: 6 vs. CONNECTICUT (11/16/18) CAREER: 11 VS. ALABAMA STATE (11/12/17)

- Named to the 2K Empire Classic MVP, averaging 17 points & 6.5 rebounds in two wins
- Ranks second on the team in scoring (13.0), tied for first in blocks (0.87), and tied for third in rebounding (4.3)
- Leads team with .871 (27-of-31) free throw percentage, ranking third in the Big Ten
- Netted 22 points in back-to-back games against Connecticut and Alabama State
- Scored a season-high 22 points -- 18 in the first half -- in win over UConn in 2K Empire Classic Championship
- Made two 3-pointers in both 2K Empire Classic games in New York City (#13 Oregon and Connecticut)
- Tied a season-best 22 points in 21 minutes (8-8 FG, 1-1 3-pt FG, 5-6 FT) in win over Alabama State Grabbed a season-high nine rebounds and tied a career-high three assists at #10 Michigan State

	Season	Career
Scored 10+ Points:	5	25
Scored 15+ Points:	3	16
Scored 20+ Points:	2	6
Had 5+ Assists:	0	0
Had 3+ Blocks:	1	5
Had 3+ Steals:	0	1
Made 3+ 3-Pointers:	0	0
Led Team in Scoring:	1	7
Led Team in Rebounding:	1	13
Led Team in Assists:	1	3
Led Team in Steals:	1	4
Led Team in Blocks:	4	16
Double-Double:	0	4



CAREER	R STATS															
YEAR	G/GS	FG-A	PCT	3-PT	PCT	FT-A	PCT	RB	AVG	PF-FO	AS	то	ВК	ST	PTS	AVG
Fresh.	33/26	146-262	.557	16-46	.348	92-135	.681	211	6.4	80-2	35	35	32	11	400	12.1
Soph.	8/8	35-66	.520	7-18	.389	27-31	.871	39	4.9	19-0	10	10	7	4	104	13.0
TOTALS	41/34	181-328	.552	23-64	.359	119-166	.717	250	6.1	99-2	45	45	39	15	504	12.3





2018-19 GAME-BY-GAME STATS Total 3-Pointers Free throws Rebounds Opponent Date fg-fga 3fg-fga ft-fta def tot UMKC 11/08/18 16 2-5 .400 0-3 .000 2-4 .500 8 8.0 0 0 2 1 0 **GREEN BAY** 11/11/18 8 3-5 .600 1-2 .500 1-2 .500 1 4.5 1 0 0 0 0 8 7.0 vs Oregon 11/15/18 17 4-8 .500 1-3 .333 1.000 4.0 0 0 0 1 11 8.3 vs Connecticut 11/16/18 10 3-4 .750 0-0 .000 0-0 .000 0 2 3.5 2 1 1 0 0 ALABAMA STATE 11/21/18 16 .750 1.000 PITTSBURGH 11/27/18 9 0-0 .000 0-0 .000 .000 1 3.0 WISCONSIN 11/30/18 0-1 .000 0-1 .000 .500 0 0 2.6 0 2 0 0 1 5.7 1-2 at Michigan State 12/03/18 .000 .000 0-3 0-2 .500 2.4 0 95 3-12 .250 8-13 15 19 2.4 10 2 6 5 5 41 5.1 Totals 15-30 .500 .615

POINTS

SEASON: 11 vs. OREGON (11/15/18) CAREER: 15 AT MINNESOTA (2/21/18)

REBOUNDS

SEASON: 8 vs. UMKC (11/8/18) CAREER: 8 VS. UMKC (11/8/18)

SEASON: 1, 2x, LAST VS. ALABAMA STATE (11/21/18) CAREER: 4 VS. ALABAMA STATE (11/12/17)

SEASON: 2 VS. ALABAMA STATE (11/21/18) CAREER: 3, 2x, LAST VS. INDIANA (2/21/17)

SEASON: 2 VS. PITTSBURGH (11/27/18) CAREER: 2, 5x, LAST VS. PITTSBURGH (11/27/18)

SEASON: 17 VS. OREGON (11/15/18) CAREER: 26 VS. LOUISIANA (11/20/17)

FIELD GOALS MADE

SEASON: 4 VS. OREGON (11/15/18) CAREER: 7 AT MINNESOTA (2/21/18)

FIELD GOALS ATTEMPTED

SEASON: 8 VS. OREGON (11/15/18) CAREER: 11 AT MINNESOTA (2/21/18)

3-POINT FIELD GOALS MADE

SEASON: 1, 3x, LAST VS. ALABAMA STATE (11/21/18) CAREER: 1, 6x, vs. Alabama State (11/21/18)

3-POINT FIELD GOALS ATTEMPTED

SEASON: 3, 2x, LAST VS. OREGON (11/15/18) CAREER: 3, 2x, LAST VS. OREGON (11/15/18)

FREE THROWS MADE

SEASON: 2, 2x, LAST VS. OREGON (11/15/18 CAREER: 2, 6x, LAST VS. OREGON (11/15/18)

FREE THROWS ATTEMPTED

SEASON: 4 VS. UMKC (11/8/18) CAREER: 4, 2x, LAST VS. UMKC (11/8/18)


- Led team in blocks in six of eight games this season
- Made at least one 3-pointer in three of Iowa's seven wins
- Registered a season-high 11 points in Iowa's win over #13 Oregon in New York City
- Grabbed a career-high eight rebounds in season opening victory over UMKC

	Season	Career
Scored 10+ Points:	3	5
Scored 15+ Points:	1	1
Scored 20+ Points:	0	0
Had 5+ Assists:	0	0
Had 3+ Blocks:	0	2
Had 3+ Steals:	0	0
Made 3+ 3-Pointers:	0	0
Led Team in Scoring:	1	2
Led Team in Rebounding:	0	0
Led Team in Assists:	0	0
Led Team in Steals:	6	6
Led Team in Blocks:	6	9
Double-Double:	0	0



CAREE	R STAT	•														
YEAR	G/GS	FG-A	PCT	3-PT	PCT	FT-A	PCT	RB	AVG	PF-FO	AS	то	ВК	ST	PTS	AVG
Fresh.	28/0	38-69	.551	1-5	.200	9-15	.600	61	2.2	39-0	11	18	9	6	86	3.1
Soph.	27/0	43-78	.551	2-10	.200	8-21	.381	52	1.9	48-1	26	20	7	13	96	3.6
Junior	8/0	15-30	.500	3-12	.250	8-13	.615	19	2.4	10-0	2	6	5	5	41	5.1
TOTALS	63/0	96-177	.542	6-27	.222	25-49	.510	132	2.1	97-1	39	44	21	24	223	3.5





				Tota	.	3-Poin	ters	Free th	rows		Rebou	nds								
Opponent	Date	gs	min	fg-fga	pct	3fg-fga	pct	ft-fta	pct	off	def	tot	avg	pf	а	t/o	blk	stl	pts	avg
UMKC	11/08/18		19	1-2	.500	0-1	.000	5-5	1.000	0	0	0	0.0	1	3	0	0	0	7	7.0
GREEN BAY	11/11/18		25	2-4	.500	0-1	.000	7-8	.875	0	1	1	0.5	3	3	1	0	2	11	9.0
vs Oregon	11/15/18		15	1-3	.333	1-1	1.000	4-4	1.000	0	1	1	0.7	4	1	1	0	0	7	8.3
vs Connecticut	11/16/18		29	5-8	.625	0-1	.000	9-11	.818	1	2	3	1.3	3	5	1	0	0	19	11.0
ALABAMA STATE	11/21/18		22	3-4	.750	0-0	.000	3-4	.750	0	1	1	1.2	2	7	2	0	1	9	10.6
PITTSBURGH	11/27/18		20	0-3	.000	0-1	.000	1-2	.500	0	2	2	1.3	3	4	0	0	0	1	9.0
WISCONSIN	11/30/18		22	2-3	.667	0-1	.000	2-2	1.000	0	1	1	1.3	1	1	1	0	0	6	8.6
at Michigan State	12/03/18		19	0-5	.000	0-2	.000	1-3	.333	3	1	4	1.6	3	3	1	0	0	1	7.6
Totals		0	171	14-32	.438	1-8	.125	32-39	.821	4	9	13	1.6	20	27	7	0	3	61	7.6

SEASON: 19 VS. CONNECTICUT (11/16/18) CAREER: 19 VS. CONNECTICUT (11/16/18)

SEASON: 4 AT MICHIGAN STATE (12/3/18) CAREER: 4 AT MICHIGAN STATE (12/3/18)

SEASON: 7 VS. ALABAMA STATE (11/21/18) CAREER: 7 VS. ALABAMA STATE (11/21/18)

BLOCKS

SEASON: ---CAREER: --

SEASON: 2 VS. GREEN BAY (11/11/18) CAREER: 2 VS. GREEN BAY (11/11/18)

SEASON: 29 VS. CONNECTICUT (11/16/18) CAREER: 29 VS. CONNECTICUT (11/16/18)

FIELD GOALS MADE

SEASON: 5 vs. CONNECTICUT (11/16/18) CAREER: 5 VS. CONNECTICUT (11/16/18)

FIELD GOALS ATTEMPTED

SEASON: 8 vs. CONNECTICUT (11/16/18) CAREER: 8 VS. CONNECTICUT (11/16/18)

3-POINT FIELD GOALS MADE

SEASON: 1 VS. OREGON (11/15/18) CAREER: 1, 2x, LAST VS. OREGON (11/15/18)

3-POINT FIELD GOALS ATTEMPTED

SEASON: 2 AT MICHIGAN STATE (12/3/18) CAREER: 2 AT MICHIGAN STATE (12/3/18)

FREE THROWS MADE

SEASON: 9 vs. CONNECTICUT (11/16/18) CAREER: 9 vs. CONNECTICUT (11/16/18)

FREE THROWS ATTEMPTED

SEASON: 11 vs. CONNECTICUT (11/16/18) CAREER: 11 VS. CONNECTICUT (11/16/18)

- Iowa is 10-2 in games in which Connor McCaffery has played, dating back to last season
- Iowa's leading scorer off the bench (7.6) and leads team in assists (3.4)
- Ranks second in the Big Ten and 26th in the country in assist-to-turnover ratio (3.4)
- Made and attempted the second most free throws of any player on the team (32-of-39)
- Tallied a season-best 19 points, bolstered by 9-of-11 at the FT line, in 2K Empire Classic title game vs. Connecticut
- Recorded a personal-high seven assists in victory over Alabama State
- Grabbed a personal-best four rebounds at #10 Michigan State

	Season	Caree
Scored 10+ Points:	2	2
Scored 15+ Points:	1	1
Scored 20+ Points:	0	0
Had 5+ Assists:	1	1
Had 3+ Blocks:	0	0
Had 3+ Steals:	0	0
Made 3+ 3-Pointers:	0	0
Led Team in Scoring:	0	0
Led Team in Rebounding:	0	0
Led Team in Assists:	4	4
Led Team in Steals:	0	0
Led Team in Blocks:	0	0
Double-Double:	0	0



CAREER	STATS															
YEAR	G/GS	FG-A	PCT	3-PT	PCT	FT-A	PCT	RB	AVG	PF-FO	AS	то	ВК	ST	PTS	AVG
Fresh.	4/0	2-3	.667	1-2	.500	3-4	.750	4	1.0	2-0	7	4	0	2	8	2.0
RS-Fresh.	8/0	14-32	.438	1-8	.125	32-39	.821	13	1.6	20-0	27	7	0	3	61	7.6
TOTALS	12/0	16-35	.457	2-10	.200	35-43	.814	17	1.4	22-0	34	11	0	5	69	5.8





ISAIAH MOSS

RS-Junior • Guard • 6-5 • 208 Chicago, Illinois • Simeon HS



2018-19 GAME-BY-GAME STATS

				Tota	1	3-Point	ters	Free th	rows		Rebou	nds								
Opponent	Date	gs	min	fg-fga	pct	3fg-fga	pct	ft-fta	pct	off	def	tot	avg	pf	а	t/o	blk	stl	pts	avg
UMKC	11/08/18	*	15	1-4	.250	1-2	.500	0-0	.000	0	2	2	2.0	1	0	1	0	1	3	3.0
GREEN BAY	11/11/18	*	16	0-5	.000	0-3	.000	3-4	.750	0	1	1	1.5	1	2	2	0	1	3	3.0
vs Oregon	11/15/18	*	17	2-5	.400	2-5	.400	2-2	1.000	0	3	3	2.0	2	2	1	0	0	8	4.7
vs Connecticut	11/16/18	*	17	2-6	.333	2-3	.667	2-2	1.000	0	1	1	1.8	3	0	2	0	1	8	5.5
ALABAMA STATE	11/21/18	*	20	6-9	.667	3-4	.750	0-0	.000	0	2	2	1.8	0	0	0	0	2	15	7.4
PITTSBURGH	11/27/18	*	16	0-3	.000	0-2	.000	4-4	1.000	1	0	1	1.7	4	1	4	1	1	4	6.8
WISCONSIN	11/30/18	*	12	1-5	.200	0-3	.000	0-0	.000	0	1	1	1.6	2	1	1	0	0	2	6.1
at Michigan State	12/03/18	*	33	4-8	.500	2-3	.667	3-3	1.000	1	0	1	1.5	1	3	2	0	1	13	7.0
Totals		8	146	16-45	.356	10-25	.400	14-15	.933	2	10	12	1.5	14	9	13	1	7	56	7.0

POINTS

SEASON: 15 VS. ALABAMA STATE (11/21/18) CAREER: 32 AT MINNESOTA (2/21/18)

REBOUNDS

SEASON: 3 VS. CONNECTICUT (11/15/18) CAREER: 6 vs. STETSON (12/5/16)

SEASON: 3 AT MICHIGAN STATE (12/3/18) CAREER: 5, 3X, LAST VS. PURDUE (1/20/18)

SEASON: 1 VS. PITTSBURGH (11/27/18) CAREER: 2, 3x, LAST VS. S. DAKOTA (3/15/17)

SEASON: 2 VS. ALABAMA STATE (11/21/18) CRAEER: 5 VS. INDIANA (3/9/17)

SEASON: 33 AT MICHIGAN STATE (12/3/18) CAREER: 37 AT NEBRASKA (1/5/17)

FIELD GOALS MADE

SEASON: 6 VS. ALABAMA STATE (11/21/18) CAREER: 12 AT MINNESOTA (2/21/18)

FIELD GOALS ATTEMPTED

SEASON: 9 VS. ALABAMA STATE (11/21/18) CAREER: 18 AT MINNESOTA (2/21/18)

3-POINT FIELD GOALS MADE

SEASON: 3 VS. ALABAMA STATE (11/21/18) CAREER: 5 VS. STETSON (12/5/16)

3-POINT FIELD GOALS ATTEMPTED

SEASON: 5 VS. OREGON (11/15/18) CAREER: 9, 3x, LAST VS. SOUTHERN (12/10/17)

FREE THROWS MADE

SEASON: 4 VS. PITTSBURGH (11/27/18) CAREER: 10 VS. LOUISIANA (11/20/17)

FREE THROWS ATTEMPTED

SEASON: 4, 2x, LAST VS. PITTSBURGH (11/11/18) CAREER: 10 VS. LOUISIANA (11/20/17)

- Scored eight points in each of Iowa's two victories at 2K Empire Classic in New York City
- Scored a season-high 15 points on 6-of-9 shooting, including 3-of-4 from 3-point range, in win over Alabama State

	Season	Career
Scored 10+ Points:	2	30
Scored 15+ Points:	1	14
Scored 20+ Points:	0	4
Had 5+ Assists:	0	3
Had 3+ Blocks:	0	0
Had 3+ Steals:	0	2
Made 3+ 3-Pointers:	1	12
Led Team in Scoring:	0	5
Led Team in Rebounding:	0	0
Led Team in Assists:	1	4

PRODUCTION TRACKER

Led Team in Steals:

Led Team in Blocks:

Double-Double:



CAREER	R STATS															
YEAR	G/GS	FG-A	PCT	3-PT	PCT	FT-A	PCT	RB	AVG	PF-FO	AS	то	ВК	ST	PTS	AVG
Fresh.	34/28	84-204	.412	29-81	.358	23-31	.742	55	1.6	42-1	29	36	13	19	220	6.5
Soph.	33/33	129-307	.420	49-127	.386	58-66	.879	74	2.2	46-0	62	41	7	22	365	11.1
Junior	8/8	16-45	.356	10-25	.400	14-15	.933	12	1.5	14-0	9	13	1	7	56	7.0
TOTALS	75/69	229-556	.412	88-233	.378	95-112	.848	141	1.9	102-1	100	90	21	48	641	8.5



1

0

12

12







				Total		3-Pointers		Free th	rows		Rebou	nds								
Opponent	Date	gs	min	fg-fga	pct	3fg-fga	pct	ft-fta	pct	off	def	tot	avg	pf	а	t/o	blk	stl	pts	avg
UMKC	11/08/18		1	0-0	.000	0-0	.000	0-0	.000	0	0	0	0.0	0	0	0	1	0	0	0.0
vs Oregon	11/15/18		6	0-0	.000	0-0	.000	0-0	.000	3	0	3	1.5	0	1	0	1	0	0	0.0
ALABAMA STATE	11/21/18		16	0-3	.000	0-2	.000	1-2	.500	0	2	2	1.7	3	0	1	0	0	1	0.3
at Michigan State	12/03/18		4	0-0	.000	0-0	.000	3-4	.750	1	0	1	1.5	2	0	0	0	0	3	1.0
Totals		0	27	0-3	.000	0-2	.000	4-6	.667	4	2	6	1.5	5	1	1	2	0	4	1.0

POINTS

SEASON: 3 AT MICHIGAN STATE (12/3/18) CAREER: 3 AT MICHIGAN STATE (12/3/18)

SEASON: 3 VS. OREGON (11/15/18) CAREER: 3 VS. OREGON (11/15/18)

SEASON: 1 vs. OREGON (11/15/18) CAREER: 1 VS. OREGON (11/15/18)

SEASON: 1, 2x, LAST VS. OREGON (11/15/18) CAREER: 1, 2x, LAST VS. OREGON (11/15/18)

STEALS

SEASON: --

CAREER: 1, 2x, LAST VS. N. ILLINOIS (12/29/17)

SEASON: 16 VS. ALABAMA STATE (11/21/18) CAREER: 16 VS. ALABAMA STATE (11/21/18)

FIELD GOALS MADE

SEASON: ---

CAREER: 1 VS. SOUTHERN UTAH (12/19/17)

FIELD GOALS ATTEMPTED

SEASON: 3 VS. ALABAMA STATE (11/21/18) CAREER: 3 VS. ALABAMA STATE (11/21/18)

3-POINT FIELD GOALS MADE

SEASON: ---CAREER: ---

3-POINT FIELD GOALS ATTEMPTED

SEASON: 2 VS. ALABAMA STATE (11/21/18) CAREER: 2, 2x, LAST VS. ALABAMA STATE (11/21/18)

FREE THROWS MADE

SEASON: 3 AT MICHIGAN STATE (12/3/18) CAREER: 3 AT MICHIGAN STATE (12/3/18)

FREE THROWS ATTEMPTED

SEASON: 4 AT MICHIGAN STATE (12/3/18) CAREER: 4 AT MICHIGAN STATE (12/3/18)


- Non-scholarship athlete
- Played six meaningful minutes, grabbing three offensive rebounds, blocking one shot and collecting an assist in win over #13 Oregon at 2K Empire Classic game in New York City
- Saw a career-high 16 minutes of action in win over Alabama State
- Netted a personal-best three points at #10 Michigan State on Monday

	Season	Caree
Scored 10+ Points:	0	0
Scored 15+ Points:	0	0
Scored 20+ Points:	0	0
Had 5+ Assists:	0	0
Had 3+ Blocks:	0	0
Had 3+ Steals:	0	0
Made 3+ 3-Pointers:	0	0
Led Team in Scoring:	0	0
Led Team in Rebounding:	0	0
Led Team in Assists:	0	0
Led Team in Steals:	0	0
Led Team in Blocks:	1	1
Double-Double:	0	0



CAREE	R STATS	•														
YEAR	G/GS	FG-A	PCT	3-PT	PCT	FT-A	PCT	RB	AVG	PF-FO	AS	то	ВК	ST	PTS	AVG
Fresh.	8/0	1-5	.200	0-4	.000	0-0	.000	1	0.1	2-0	0	1	0	2	2	0.3
Soph.	4/0	0-3	.000	0-2	.000	4-6	.667	6	1.5	5-0	1	1	2	0	4	1.0
TOTALS	12/0	1-8	.125	0-6	.000	4-6	.667	7	0.6	7-0	1	2	2	2	6	0.5





				Tota		3-Point	ers	Free th	rows		Rebou	nds								
Opponent	Date	gs	min	fg-fga	pct	3fg-fga	pct	ft-fta	pct	off	def	tot	avg	pf	а	t/o	blk	stl	pts	avg
UMKC	11/08/18	*	28	5-10	.500	4-6	.667	1-2	.500	1	3	4	4.0	2	1	1	0	0	15	15.0
GREEN BAY	11/11/18	*	31	3-6	.500	0-2	.000	4-4	1.000	3	4	7	5.5	2	2	4	0	0	10	12.5
vs Oregon	11/15/18	*	27	1-6	.167	1-4	.250	1-2	.500	0	3	3	4.7	2	0	3	1	0	4	9.7
vs Connecticut	11/16/18	*	19	0-2	.000	0-1	.000	1-2	.500	1	4	5	4.8	2	1	3	0	2	1	7.5
ALABAMA STATE	11/21/18	*	20	6-7	.857	2-3	.667	6-7	.857	1	4	5	4.8	2	3	0	0	1	20	10.0
PITTSBURGH	11/27/18	*	34	7-13	.538	4-8	.500	0-0	.000	2	9	11	5.8	1	0	1	2	1	18	11.3
WISCONSIN	11/30/18	*	33	3-11	.273	1-4	.250	1-1	1.000	1	7	8	6.1	3	0	0	1	1	8	10.9
at Michigan State	12/03/18	*	23	2-5	.400	0-1	.000	4-7	.571	2	2	4	5.9	2	1	2	1	2	8	10.5
Totals		8	215	27-60	.450	12-29	.414	18-25	.720	11	36	47	5.9	16	8	14	5	7	84	10.5

SEASON: 20 VS. ALABAMA STATE (11/21/18)

REBOUNDS

SEASON: 11 VS. PITTSBURGH (11/27/18)

ASSISTS

SEASON: 3 VS. ALABAMA STATE (11/21/18)

SEASON: 2 VS. PITTSBURGH (11/27/18)

SEASON: 2, 2x, LAST AT MICHIGAN STATE (12/3/18)

SEASON: 34 vs. PITTSBURGH (11/27/18)

FIELD GOALS MADE

SEASON: 7 vs. PITTSBURGH (11/27/18)

FIELD GOALS ATTEMPTED

SEASON: 13 vs. PITTSBURGH (11/27/18)

3-POINT FIELD GOALS MADE

SEASON: 4, 2x, LAST VS. PITTSBURGH (11/27/18)

3-POINT FIELD GOALS ATTEMPTED

SEASON: 8 VS. PITTSBURGH (11/27/18)

FREE THROWS MADE

SEASON: 6 VS. ALABAMA STATE (11/21/18)

FREE THROWS ATTEMPTED

SEASON: 7, 2x, LAST AT MICHIGAN STATE (12/3/18)

- Scored at least eight points in Iowa's five home games
- Scored a team-best 15 points, bolstered by 4-of-6 shooting from 3-point range, in season opening win over UMKC
- Posted season highs in points (20), assists (3), and FT made (6) in win over Alabama State
- Recorded first career double-double (18 points, 11 rebounds) on 7-of-13 shooting (4-8 3-pt FG) in win over Pittsburgh in ACC/Big Ten Challenge
- Leads team in 3-point field goal percentage (.414), second in 3-pointers made and attempted (12-of-29), and second in rebounding (5.9)
- Recorded four or more rebounds in five straight games
- Sustained a sprained ankle in the second half at #10 Michigan State on Mondayafter totaling eight points, four rebounds, two steals, one block, and an assist

PRODUCTION TRACKER

	Season	Career
Scored 10+ Points:	4	4
Scored 15+ Points:	3	3
Scored 20+ Points:	1	1
Had 5+ Assists:	0	0
Had 3+ Blocks:	0	0
Had 3+ Steals:	0	0
Made 3+ 3-Pointers:	2	2
Led Team in Scoring:	2	2
Led Team in Rebounding:	3	3
Led Team in Assists:	0	0
Led Team in Steals:	3	3
Led Team in Blocks:	2	2
Double-Double:	0	0



CAREER STATS

YEAR	G/GS	FG-A	PCT	3-PT	PCT	FT-A	PCT	RB	AVG	PF-FO	AS	то	ВК	ST	PTS	AVG
Fresh.	8/8	27-60	.450	12-29	.414	18-25	.720	47	5.9	16-0	8	14	5	7	84	10.5











GAME-BY-GAME RESULTS

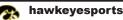
	Overall:	6-2 Big Ten:	0-2	Home:	4-1 Away:	0-1	Neutral:	2-0
	Date	Opponent	Result	Attend.	Top Scorer		Top Rebounder	
	Nov. 8	UMKC	W, 77-63	9,317	Joe Wieskamp, 15		Tyler Cook, 9	
	Nov. 11	Green Bay	W, 93-82	10,597	Garza/Cook, 17		Joe Wieskamp, 7	
٨	Nov. 15	vs. #13 Oregon	W, 77-69	14,417	Jordan Bohannon, 16		Tyler Cook, 10	
٨	Nov. 16	vs. Connecticut	W, 91-72	10,909	Tyler Cook, 26		Cook, Baer, 8	
	Nov. 21	Alabama State	W, 105-78	12,939	Luka Garza, 22		Joe Wieskamp, 5	
\$	Nov. 27	Pittsburgh	W, 69-68	10,158	Joe Wieskamp, 18		Joe Wieskamp,11	
*	Nov. 30	#22 Wisconsin	L, 66-72	15,056	Tyler Cook, 19		Tyler Cook, 15	
*	Dec. 3	at #10 Michigan State	L, 68-90	14,797	Tyler Cook, 15		Luka Garza, 15	

^{^ - 2}K Empire Classic -- New York City

^{% -} Big Ten Tournament -- Chicago

Attendance Summary	Games	Totals	Average
Home	5	58,067	11,614
Away	1	14, 797	14,797
Neutral	2	25,326	12,663
Totals	8	98,190	12,274





^{\$ -} ACC/Big Ten Challenge

^{+ -} Iowa Corn Cy-Hawk Series

^{# -} The Hy-Vee Classic -- Des Moines, Iowa

^{* -} Big Ten Conference Game



GAME-BY-GAME STATISTICS

Team	Score	FG-A	PCT	3-PT. FG	PCT	FT-FTA	PCT	REB	PF	AST	то	BLK	STL
at Iowa	77	21-47	.447	7-25	.280	28-38	.737	38	15	15	16	6	3
UMKC	63	23-64	.359	9-27	.333	8-12	.667	36	27	10	12	0	11
at Iowa	93	27-53	,509	5-18	.278	34-45	.756	38	15	16	17	4	10
Green Bay	82	32-69	.464	7-26	.269	11-16	.688	32	30	17	20	2	9
lowa	77	19-52	.365	10-29	.345	29-33	.879	45	20	13	14	3	6
vs. #13 Oregon	69	23-64	.359	6-19	.316	17-24	.708	35	24	14	9	6	8
lowa	91	29-57	.509	4-13	.308	29-37	.784	43	15	14	18	2	5
vs. Connecticut	72	29-69	.420	4-26	.154	10-15	.667	31	24	10	15	0	11
at Iowa	105	36-61	.590	9-23	.391	24-29	.828	30	13	20	8	5	8
Alabama State	78	33-73	.452	10-29	.345	2-8	.250	40	19	19	18	1	3
at Iowa	69	19-52	.365	12-31	.387	19-28	.679	36	18	12	14	4	11
Pitt	68	26-55	.473	8-19	.421	8-13	.615	37	23	13	17	2	5
at Iowa	66	23-59	.390	6-24	.250	14-19	.737	38	16	9	11	4	2
#22 Wisconsin	72	27-56	.482	8-24	.333	10-14	.714	32	24	13	9	1	<u>5</u>
Iowa	68	21-64	.328	6-22	.273	20-30	.667	37	23	13	11	3	7
at #10 Michigan Stat	۵0	21-60	517	2_12	250	25-22	791	11	25	20	Q	6	7







SEASON & CAREER BESTS/THE LAST TIME...

Season Bests

Player	Points	3-Pointers	Rebounds	Assists	Blocks	<u>Steals</u>
Austin Ash	3, Alabama State	1, Alabama State	1, Alabama State			
Michael Baer	3, Alabama State		1, Alabama State			
Nicholas Baer	16, Pitt	3, Pitt	8, UConn	1, three times	3, Wisconsin	2, UMKC
Jordan Bohannon	16, Oregon	3, three times	4, three times	8, Oregon		6, Pitt
Tyler Cook	26, UConn		15, Wisconsin	5, UMKC	3, UMKC	3, Green Bay
Maishe Dailey	11, UMKC	1, five times	4, Oregon	3, Green Bay		1, twice
Luka Garza	22, twice	2, twice	9, Michigan State	3, Michigan State	3, Green Bay	2, twice
Niko Hobbs						
Ryan Kriener	11, Oregon	1, three times	8, UMKC	1, twice	2, Alabama State	2, Pitt
Connor McCaffery	19, UConn	1, Oregon	4, Michigan State	7, Alabama State		2, Green Bay
Isaiah Moss	15, Alabama State	3, Alabama State	3, Oregon	2, twice	1, Pitt	2, Alabama State
Cordell Pemsl			2, UMKC	1, UMKC		
Riley Till	3, Michigan State		3, Oregon	1, Oregon	1, twice	
Joe Wieskamp	20, Alabama State	4, twice	11, Pitt	3, Alabama State	2, Pitt	2, twice

Career Bests

Player	Points	3-Pointers	Rebounds	Assists	Blocks	<u>Steals</u>
Austin Ash	3, Alabama St., '18	1, Alabama St., '18	1, Alabama St., '18			
Michael Baer	3, Alabama St., '18		1, Alabama St., '18			
Nicholas Baer	20, Penn State, '17	4, three times	14, Drake, '17	6, Savannah St, '16	6, twice	5, Drake, '17
Jordan Bohannon	30, UAB, '17	8, Maryland, '17	6, Colorado, '17	13, TCU, '17	1, Nebraska '17	6, Pitt, '18
Tyler Cook	29, UAB, '17	1, three times	15, Wisconsin '18	6, Northwestern, '18	3 3, UMKC, '18	3, three times
Maishe Dailey	16, Colorado, '17	3, twice	7, Delaware St, '16	6, Minnesota, '18	1, three times	2, twice
Luka Garza	25, NIU, '17	3, NIU, '17	16, Wisconsin, '18	3, five times	5, NIU, '17	3, Drake, '17
Niko Hobbs						
Ryan Kriener	15, Minnesota, 18'	1, six times	8, UMKC, '18	4, Alabama St., '17	3, twice	2, five times
Connor McCaffery	19, UConn, '18	1, twice	4, Michigan St., '18	7, Alabama St., '18		2, Green Bay, '18
Isaiah Moss	32, Minnesota, '18	5, Stetson, '16	6, Stetson, '16	5, twice	2, three times	5, Indiana, '17
Jack Nunge	18, Ohio State, '18	3, Grambling St, '17	8, Iowa State, '17	4, twice	4, Southern, '17	4, Chicago St, '17
Cordell Pemsl	21, Stetson, '16		14, Virginia Tech, '17	6, Virginia Tech, '17	3, Rutgers, '17	4, South Dakota, '17
Riley Till	3, Michigan St., '18		3, Oregon, '18	1, Oregon, '18	1, three times	1, twice
Joe Wieskamp	20, Alabama St., '18	4, twice	11, Pitt, '18	3, Alabama St., '18	2, Pitt, '18	2, twice

The Last Time a Player . . .

Had 30 or more points

Iowa -- 32, Isaiah Moss at Minnesota, 2/21/18 Opponent -- 31, Kipper Nichols, Illinois, 2/28/18

Made at least 90% of his FGA (10 att.)

Iowa -- .900 (9-10), Aaron White vs. Md.-Eastern Shore, 11/14/13 Opponent -- .900 (9-10), Mike Watkins, Penn State, 2/3/18

Made 100% of his FTA (10 att.)

Iowa -- 1.000 (10-10), Jordan Bohannon at Illinois 1/11/18 Opponent -- 1.000 (12-12), Bonzie Colson, Notre Dame, 11/29/16

Had 15 or more rebounds

Iowa -- 15, Tyler Cook vs. Wisconsin, 11/30/18 Opponent --17, Jordan Murphy, Minnesota 1/30/18

Had 10 or more assists

Iowa -- 10, Jordan Bohannon vs. Minnesota, 1/30/18 Opponent -- 10, Nick Weiler-Babb, Iowa State, 12/7/17

Had 5 or more blocks

Iowa -- 5, Luka Garza vs. Northern Illinois, 12/29/17 Opponent -- 5, Bol Bol, Oregon, 11/15/18

Had 5 or more steals

Iowa -- 6, Jordan Bohannon vs. Pitt, 11/27/18 Opponent -- 5, Jordan Murphy, Minnesota, 2/21/18

The Last Time a Team . . .

Scored 100 or more points

Iowa -- 105 vs. Alabama St., 11/21/18 Opponent -- 101 by Minnesota, 2/8/17

Scored 40 or fewer points

Iowa -- 40 at Wisconsin, 3/3/10 Opponent -- 39 by UNC Wilmington, 11/8/13

Won an overtime game

Iowa -- 104-97 (OT) at Illinois, 1/11/18 Opponent -- 77-71 (OT) by Michigan, 3/1/18

Made at least 60% of its FGA (20 att.)

Iowa -- .600 (30-50) vs. UAB, 11/22/17 Opponent -- .603 (35-58) by Indiana, 3/9/17

Made at least 50% of its 3-pt. FGA (8 att.)

Iowa -- .571 (8-14) vs. Illinois, 2/28/18 Opponent -- .520 (13-25) by Northwestern, 2/25/18

Made at least 90% of its FTA (10 att.)

Iowa -- 1.000 (13-13) at Purdue, 12/28/16 Opponents -- .939 (15-16) by Illinois, 2/25/15







SEASON HIGHS & LOWS/SPECIALITY STATS

CATEGORY			IOWA		OPPONENTS
<u>Points</u>	High	105	Alabama State	90	Michigan State
	Low	66	Wisconsin	63	UMKC
FG Made	High	36	Alabama State	33	Alabama State
	Low	19	Oregon/Pitt	23	UMKC/Oregon
FG Att.	High	64	Michigan State	73	Alabama State
	Low	47	UMKC	55	Pitt
FG%	High	.590	Alabama State	.517	Michigan State
	Low	.328	Michigan State	.359	UMKC/Oregon
3FG Made	High	12	Pitt	10	Alabama State
	Low	4	UConn	3	Michigan State
3FG Att.	High	31	Pitt	29	Alabama State
	Low	13	UConn	12	Michigan State
3FG%	High	.391	Alabama State	.421	Alabama State
	Low	.250	Green Bay	.154	UConn
FTM	High	34	Green Bay	25	Michigan State
	Low	14	Wisconsin	2	Alabama State
<u>FTA</u>	High	45	Green Bay	32	Michigan State
	Low	24	Wisconsin	8	Alabama State
FT% (min. 10)	High	.879	Oregon	.781	Michigan State
	Low	.667	Michigan State	.250	Alabama State
Off. Reb.	High	21	Michigan State	17	Alabama State
	Low	4	Alabama State	5	Wisconsin
Def. Reb.	High	33	Oregon	30	Pitt
	Low	16	Michigan State	15	UConn
Total Reb.	High	45	Oregon	44	Michigan State
	Low	30	Alabama State	31	UConn
<u>Assists</u>	High	20	Alabama State	28	Michigan State
	Low	9	Wisconsin	10	UMKC/UConn
<u>Steals</u>	High	11	Pitt	11	UMKC/UConn
	Low	2	Wisconsin	3	Alabama State
<u>Blocks</u>	High	6	UMKC	6	Oregon/Michigan State
	Low	2	UConn	0	UMKC/UConn
<u>Turnovers</u>	High	18	UConn	20	Green Bay
	Low	8	Alabama State	8	Oregon/Michigan State
<u>Fouls</u>	High	23	Michigan State	30	Green Bay
	Low	13	Alabama State	19	Alabama State

<u>GAI</u>	<u>ME-BY-GAN</u>	<u> 1E SP</u>	<u>ECIA</u>	LTY S	TATS
		Pts. Off	Pts. in	2nd	Bench
		TO's	Paint	Chance	Points
<u>Date</u>	<u>Opponent</u>				
11/8	UMKC	11	22	12	27
11/11	Green Bay	17	42	16	33
11/15	vs. #13 Oregon	8	16	16	28
11/16	Connecticut	13	44	20	27
11/21	Alabama State	29	52	6	32
11/27	Pitt	9	14	9	21
11/30	#22 Wisconsin	7	26	15	15
12/3	at #10 Mich State	11	20	16	14
AVG.		13.1	29.5	13.8	24.6

IOWA AND OPPONENT INDIVIDUAL HIGH PERFORMANCES

CATEGORY		IOWA		OPPONENTS
<u>Points</u>	26	Tyler Cook vs. UConn	26	Nick Ward (Michigan State)
Field Goals Made	10 (10-14)	Tyler Cook vs. UConn	10 (10-10)	Jalen Adams (UConn)
Field Goals Attempted	15 (8-15)	Tyler Cook vs. Wisconsin	18 (8-18)	Jalen Adams (UConn)
Field Goal Percentage (min. 5 made)	1.000 (8-8)	Luka Garza vs. Alabama State	1.000 (10-10)	Nick Ward (Michigan State)
3-Point Field Goals Made	4	Joe Wieskamp vs. UMKC/Pitt	5 (5-8)	Ehab Amin (Oregon)
3-Point Field Goals Attempted	9 (3-9)	Jordan Bohannon vs. Pitt	9 (1-9)	Alterique Gilbert (UConn)
3-Point Field Goals Pct. (min. 5 made)			.625 (5-8)	Ehab Amin (Oregon)
Free Throws Made	9	Three players	7 (7-8)	Kenny Goins (Michigan State)
Free Throws Attempted	12 (7-12)	Tyler Cook vs. Pitt	11 (6-11)	Nick Ward (Michigan State)
Free Throw Pct. (min. 7 made)	.900 (9-10)	Jordan Bohannon vs. Oregon	.875 (7-8)	Kenny Goins (Michigan State)
Offensive Rebounds	6	Cook vs. Wisconsin/Garza at Michigan St.	10	Fausto Pichardo (Alabama State)
Defensive Rebounds	9	Wieskamp vs. Pitt/Cook vs. Wisconsin	12	Kenny Goins (Michigan State)
Total Rebounds	15	Tyler Cook vs. Wisconsin	14	Kenny Goins (Michigan State)
<u>Assists</u>	7	Two players	12	Cassius Winston (Michigan State)
<u>Steals</u>	6	Jordan Bohannon vs. Pitt	4	Tarin Smith (UConn)
<u>Blocks</u>	3	Three players	4	Bol (Oregon)/Tillman (Michigan State)
<u>Turnovers</u>	6	Tyler Cook vs. Green Bay	6	Xavier Johnson (Pitt)







2018-19 IOWA RECORD WHEN...

When playing at home: When playing on the road: When playing on a neutral court:	0-1 When t	leading at the heading at the heading at the half	alf: 1-1	When wearing When wearing When wearing When wearing	Black: Gold:	5-0 0-1 0-1 1-0
When lowa scores 100 points or more When lowa scores 90-99 points: When lowa scores 80-89 points: When lowa scores 70-79 points: When lowa scores under 70 points:	::	1-0 2-0 0-0 2-0 1-2	lowa field goal per lowa 3-point per lowa 3-point per lowa free throw p		126-272 69-173 40-121 20-64 119-159 78-100	.463 .399 .330 .313 .748
When opponent scores 100 points or When opponent scores 90-99 points: When opponent scores 80-89 points: When opponent scores 70-79 points: When opponent scores 60-69 points: When opponent scores fewer than 60		0-0 0-1 1-0 2-1 3-0 0-0	On Sunday: On Monday: On Tuesday: On Wednesday: On Thursday:	1-0 0-1 1-0 1-0 2-0		
When Iowa shoots at least 50% from the When Iowa shoots less than 50% from When opponent shoots at least 50% for When opponent shoots less than 50% When Iowa has higher FG% than opponent shoots less than 50% than opponent shoots	the field: n the field: rom the field: of from the field:	3-0 3-2 0-1 6-1 5-0	On Friday: On Saturday: On BTN: On CBS: On ESPN:	1-1 0-0 1-1 0-0 0-0		
When opponent has higher FG%: When FG% is equal:	,	1-2 0-0	On ESPN2: On ESPNU: On BTN Plus: On FS1 On CBS SN:	2-0 1-0 2-0 0-1 0-0		
When lowa outrebounds opponent: When opponent has more rebounds: When rebounds are equal:		4-1 2-1 0-0	On NBC SN: truTV:	0-0 0-0		
When lowa shoots at least 80% from the When lowa shoots less than 80% from When opponent shoots at least 80% for When opponent shoots less than 80% When lowa shoots more free throws the When opponent shoots more free throws attempts are equal When lowa has higher FT% than opponent has higher FT%: When FT% is equal:	n the line: rom the line: from the line: than opponent: ows: :	2-0 4-2 0-0 6-2 6-1 0-1 0-0 6-1 0-1	Fewest Points, Fir Most Points Allov Fewest Points, Second Most Points, Second Fewest Points Allov Fewest Points Allov Fewest Points Allov Largest Halftime A	Half: 68 vs. Alabama S rst Half: 27 vs. Wiscon ved, First Half: 46 by C wed, First Half: 26 by L and Half: 48 vs. Conne cond Half: 29 vs. Pitt ved, Second Half: 47 b owed, Second Half: 22 Advantage: 31 vs. Alaba Deficit: 10 vs. Michiga	sin Green Bay/Pitt JMKC ecticut by Michigan S 2 by Pitt ama State	
When Iowa shoots at least 50% from 3 When Iowa shoots less than 50% from When opponent shoots at least 50% f When opponent shoots less than 50% When Iowa has a higher 3-point FG% When opponent has a higher 3-point When 3-point FG% is equal:	n 3-point range: rom 3-point range: from 3-point range than opponent:		0-0 6-2 0-0 6-2 4-1 2-1 0-0			
When lowa has more assists than opp When opponent has more assists: When assists are equal:	onent:		3-0 3-2 0-0			
When Iowa has fewer turnovers than When opponent has fewer turnovers: When turnovers are equal: When Iowa has more steals than oppowent has more steals: When steals are equal:			3-0 3-2 0-0 3-0 3-1 0-1			









UNDER McCAFFERY... IOWA RECORD WHEN...

When playing at home: When playing on the road: When playing on a neutral court:	29-57 Wh	en leading at th en trailing at th en tied at the h	e half: 19	-33 -85 3-3	When wearing When wearing When wearing When wearing	Black: Gold:	103-38 36-74 17-9 1-0
When Iowa scores 100 points or m When Iowa scores 90-99 points: When Iowa scores 80-89 points: When Iowa scores 70-79 points: When Iowa scores under 70 points		8-0 28-5 46-13 49-32 26-72	Iowa field Iowa 3-poi Iowa 3-poi Iowa free	goal percent int percentage int percentage throw perce	tage at home: tage on road: ge at home: ge on road: ntage at home:	3938-8452 3333-7772 968-2691 818-2425 2547-3564	.429 .362 .337 .715
When opponent scores 100 points When opponent scores 90-99 poin When opponent scores 80-89 poin	ts:	0-4 3-19 6-31	On Sunday On Monda	/ :	ntage on road: 29-20 10-5	1868-2614	.715
When opponent scores 70-79 poin When opponent scores 60-69 poin When opponent scores fewer than	ts: ts:	40-43 51-23 57-2	On Tuesda On Wedne On Thursd	iy: esday: ay:	24-18 17-20 22-26		
When Iowa shoots at least 50% fro When Iowa shoots less than 50% f When opponent shoots at least 50	om the field: % from the field:	51-13 106-109 3-50	On Friday: On Saturda On BTN:		18-11 35-21 62-61		
When opponent shoots less than 5 When Iowa has higher FG% than o When opponent has higher FG%: When FG% is equal:		154-72 14-21 18-98 2-2	On CBS: On ESPN: On ESPN2: On ESPNU On FS1 On Media	:	1-2 10-16 15-16 15-9 2-2 12-0		
When lowa outrebounds opponen When opponent has more rebound When rebounds are equal:		118-50 36-66 3-6	On CBS SN ON NBC SI truTV:	l:	1-3 2-1 1-0		
When Iowa shoots at least 80% from When Iowa shoots less than 80% from When opponent shoots at least 80 When opponent shoots less than 80 When Iowa shoots more free throw When opponent shoots more free When free throws attempts are equivalent with the work of the when Iowa has higher FT% than of When opponent has higher FT%: When FT% is equal:	om the line: % from the line: 0% from the line: vs than opponent: throws: ual:	39-23 118-97 29-24 129-97 131-52 20-66 6-4 104-54 50-65 3-3	Fewest Po Most Poin Fewest Poi Most Poin Fewest Po Most Poin Fewest Po Largest Ha	ints, First Ha ts Allowed, F ints Allowed, ts, Second H ints, Second ts Allowed, S ints Allowed Ilftime Advar	68 vs. Alabama silf: 14 vs. Indiana First Half: 55 vs. First Half: 12 vs. alf: 63 at Minne Half: 15 vs. Nor Second Half: 61 also J. Second Half: 1 ntage: 37 vs. Ark it: 31 vs. Purdue	a, '13 Michigan Sta UNC Wilmin sota, '18 thern Iowa, ' at Oregon, '1 6 vs. UNI, '10 ansas-Pine Bl	gton, '13 14 2
When Iowa shoots at least 50% from When Iowa shoots less than 50% from When opponent shoots at least 500 When opponent shoots less than 500 When Iowa has a higher 3-point FOO When opponent has a higher 3-point FOO When 3-point FOO is equal:	om 3-point range: % from 3-point ran 0% from 3-point ra i% than opponent:	ge: ange:	21-8 135-115 3-22 155-100 112-39 40-85 0-1				
When lowa has more assists than of When opponent has more assists: When assists are equal:	ppponent:		117-32 35-79 5-10				
When lowa has fewer turnovers the When opponent has fewer turnover When turnovers are equal: When lowa has more steals than oo When opponent has more steals: When steals are equal:	ers:		102-40 46-71 10-11 94-40 47-70 16-11				









IOWA SUPERLATIVES UNDER McCAFFERY

Most Points Scored

- 1. 116 -- Savannah State (11/13/16)
- 111 -- SIU Edwardsville (11/26/10)
- 3. 109 -- Md. Eastern Shore (11/14/13)
- 4. 105 -- Alabama State (11/21/18)
 - 105 Central Arkansas (12/19/11)

Fewest Points Allowed

- 36 -- Howard (11/15/12)
- 39 -- UNC Wilmington (11/8/13)
- 39 -- Northern Iowa (12/7/10)
- 4. 40 Louisiana Monroe (11/16/10)
- 5. 41 -- Abilene Christian (11/17/13)

Field Goals Made

- 1. 42 -- Savannah State (11/13/16)
- 42 -- Central Arkansas (12/19/11)
- 3. 40 -- Coppin State (11/15/15) 38 -- Abilene Christian (11/17/13)
- 37 -- Drake (12/16/17)
 - 37 SIU Edwardsville (11/26/10)
 - 37 Oregon (3/18/12)

Field Goals Attempted

- 1. 87 -- Savannah State (11/13/16)
- 77 -- Nebraska (1/5/17)
- 79 -- Oregon (3/18/12) 76 -- Central Arkansas (12/19/11)
- 76 -- South Dakota (12/4/12)

Field Goal Percentage (20 Made)

- .643 -- Maryland (2/8/15)
- 2. .630 Indiana (1/29/12)
- .627 -- Michigan (2/5/15)
- .623 -- Abilene Christian (11/17/13)
- 5. .617 -- Arkansas-Pine Bluff (12/22/13)

3-Point Field Goals Made

- 1. 18 -- Savannah State (11/13/16) *
- 16 -- Maryland (2/25/17) 16 -- TCU (3/19/17)
- 14 -- Omaha (12/3/16) 13 -- Southern (12/10/17)
 - 13 -- Northern Illinois (11/17/11)

3-Point Field Goals Attempted

- 1. 43 -- Savannah State (11/13/16) *
- 2. 36 -- Iowa State (12/7/17)
- 35 -- Notre Dame (11/29/16)
- 4. 34 -- Omaha (12/3/16)
- 5. 32 -- Southern (12/10/17)

3-Point FG Percentage (10 Made)

- 1. .619 (13-21) Northern Illinois (11/17/11)
- .615 (16-26) Maryland (2/25/17)
- 3. .611 (11-18) Rutgers (1/31/17)
- 4. .588 (10-17) Arkansas-Pine Bluff (12/22/13) .588 (10-17) Michigan (2/1/14)

Free Throws Made

- 1. 39 -- Indiana (2/21/17)
- 38 -- Omaha (11/10/13)
- **34 -- Green Bay (11/11/18)** 34 -- Illinois (2/28/18)
- 5. 33 -- Illinois (1/11/18)
- 32 -- Md. Eastern Shore (11/14/13)

Free Throws Attempted

- 1. 49 -- Omaha (11/10/13)
- 2. 47 -- Indiana (2/21/17)
- 3. 45 -- Green Bay (11/11/18)
- 43 -- UM Eastern Shore (11/14/13) 43 -- Michigan State (1/28/14) 41 -- Illinois (2/28/18) 40 -- Illinois (1/11/18)

- 40 -- Penn State (2/15/14)

Free Throw Percentage (10 Made)

- 1. 1.000 (15-15) Virginia (3/27/13) 2. 1.000 (13-13) Purdue (12/28/16)
- 3. .929 (26-28) North Florida (12/22/14)
- .926 (25-27) Penn State (2/28/15)
- 5. .923 (12-13) Iowa State (12/12/14)
- 6. .917 (11-12) Michigan St (3/15/13)

Most Rebounds

- 1. 57 -- Md. Eastern Shore (11/14/13)
- 2. 56 -- UNC Wilmington (11/8/13)
 - 56 Brown (12/3/11)
 - 56 -- SC State (12/19/12)
- 54 -- Fairleigh Dickinson (12/9/13)
 - 54 -- Coppin State (12/22/12)

Most Assists

- 1. 34 -- Northern Illinois (12/29/17)
- 33 -- Savannah State (11/13/16)
- 3. 32 -- Central Arkansas (12/19/11)
- 4. 31 -- Coppin State (11/15/15)
- 26 -- Northern Illinois (11/17/11)
- 26 -- TCU (3/19/17)
- 25 -- Southern Utah (12/19/17)
 - 25 -- Alabama State (11/12/17)
 - 25 -- Abilene Christian (11/17/13)

- 1. 19 SIU Edwardsville (11/26/10)
- 2. 16 -- UMBC (12/6/14)
- 3. 15 -- Rutgers (1/31/17)
- 4. 14 -- Maryland (1/19/17)
 - 14 -- Marquette (11/19/15)
 - 14 -- Penn (11/22/13)
 - 14 Idaho St (12/4/10)
 - 14 Chicago St (11/11/11)
 - 13 -- Rutgers (2/19/15)
 - 13 IPFW (11/26/11)
 - 13 -- UT-Pan American (11/9/12)

Most Blocked Shots

- 1. 14 -- Drake (12/19/15) *
- 2. 13 -- Illinois (3/5/13)
- 3. 12 -- UNC Wilmington (11/8/13)
- 12 -- Northern Illinois (11/26/14) 5. 11 -- Michigan State (12/29/15)
- 6. 10 -- Penn State (2/15/14)
- 10 -- UT-Pan American (11/9/12)

Fewest Turnovers

- 1. 3 -- Temple (3/18/16)
- 3 -- Drake (12/19/15)
- 3. 4 -- Michigan (1/17/16) 4 -- Northwestern (2/15/15)
- 5 -- Stetson (12/5/16)
 - 5 -- Davidson (3/20/15)
 - 5 -- Abilene Christian (11/17/13)
 - 5 -- Drake (12/7/13)
 - 5 -- UTEP (11/29/13)
 - 5 -- Purdue (3/2/14)
 - 5 Boise St (12/22/11)
- * -- denotes school record

INDIVIDUAL

Most Points:

- 1. 42 -- Peter Jok vs. Memphis (11/26/16)
- 35 -- Peter Jok vs. Indiana (2/21/17)
- 34 -- Peter Jok vs. Nebraska (1/5/17)
- 33 -- Peter Jok vs. Omaha (12/3/16)
- 33 -- Matt Gatens vs. Wisconsin (2/23/12) 32 -- Isaiah Moss at Minnesota (2/21/18)

32 -- Jarrod Uthoff vs. Iowa State (12/10/15)

31 -- Devyn Marble vs. Oregon (3/18/12)

Field Goals Made

- 12 -- Isaiah Moss at Minnesota (2/21/18) 12 -- Jarrod Uthoff vs. Iowa State (12/10/15) 12 -- Matt Gatens vs Wisconsin (2/23/12) 12 -- Peter Jok vs. Nebraska (1/5/17) 11 -- Tyler Cook vs. Michigan State (2/6/18) 11 -- Tyler Cook at Nebraska (1/27/18) 11 -- Jarrod Uthoff vs. Michigan (3/5/16)

 - 11 -- Aaron White vs. Davidson (3/20/15
 - 11 -- Aaron White vs. Iowa State (12/13/13) 11 -- Peter Jok vs. Memphis (11/26/16) 11 -- Peter Jok vs. Seton Hall (11/17/16)

Field Goals Attempted

- 24 -- Devyn Marble vs. Wisconsin (1/5/14)
 24 -- Peter Jok vs. Nebraska (1/5/17)
 23 -- Devyn Marble vs. Xavier (11/28/13)
 23 -- Devyn Marble vs. Villanova (11/30/13)
 22 -- Tyler Cook vs. Michigan State (2/6/18)

- 3-Point FG Made
 1. 8 -- Peter Jok vs. Memphis (11/26/16)
 8 -- Jordan Bohannon vs. Maryland (2/25/17)
- 7 -- Jordan Bohannon vs. N'western (2/25/18)
 - 7 -- Jordan Bohannon vs Notre Dame (11/29/16)
- 7 Jordan Bohannon vs TCU (3/19/17)
- 7 Devyn Marble vs Oregon (3/18/12) 7 Matt Gatens vs Wisconsin (2/23/12) 7 Matt Gatens vs Indiana (2/19/12)

- 3-Point Field Goals Attempted
- 15 -- Jordan Bohannon at Notre Dame (12/3/16) 14 -- Jordan Bohannon vs. N'western (2/25/18)
- 12 -- Jordan Bohannon at Illinois (1/11/18) 12 -- Jordan Bohannon vs. Omaha (12/3/16)

- Free Throws Made
- 22 -- Peter Jok vs. Indiana (2/21/17) *
 14 -- Roy Devyn Marble vs. UNI (12/15/12)
 14 -- Aaron White vs. Texas (11/20/14)
 13 -- Tyler Cook vs. UAB (11/22/17)

13 -- Aaron White vs. Wisconsin (1/19/13)

- Most Rebounds:

 1. 18 -- Adam Woodbury vs. Wisconsin (2/24/16)

- 17 -- Aaron White vs. Iowa State (12/13/13) 16 -- Luka Garza vs. Wisconsin (1/23/18) 16 -- Gabriel Olaseni at Purude (1/24/15)
 - 15 -- Tyler Cook vs. Wisconsin (11/30/18)
 - 15 -- Jarrod Uthoff vs. Minnesota (2/14/16) 15 -- Adam Woodbury vs. Indiana (2/11/16) 15 -- Adam Woodbury vs. Penn State (2/3/16) 15 -- Aaron White vs. Omaha (11/10/13)
- **Most Assists**
- 13 -- Jordan Bohannon vs. TCU (3/19/17) 12 -- Mike Gesell vs. Minnesota (2/14/16)
- - 12 -- Mike Gesell vs. Coppin State (2/14/16) 12 -- Mike Gesell vs. Coppin State (11/15/15) 11 -- Jordan Bohannon vs. Wisconsin (1/23/18) 11 -- Jordan Bohannon vs. South Dakota (3/15/17) 11 -- Mike Gesell vs. Michigan (3/5/16) 11 -- Devyn Marble vs. Wisconsin (2/22/14) 11 -- Bryce Cartwright vs. Dayton (3/13/12) 10 -- Jordan Bohannon vs. Minnesota (1/30/18)

- 10 -- Jordan Boahnnon vs. Ohio State (1/4/18) 10 -- Jordan Bohannon vs. Indiana (3/9/17)
- 10 -- Mike Gesell vs. Nebraska (1/5/16) 10 -- Mike Gesell vs. Tenn. Tech (12/22/15)

- Most Steals
- Most Steals

 1. 7 -- Eric May vs. SIUE (11/26/10)

 2. 6 -- Jordan Bohannon vs. Pitt (11/27/18)

 6 -- Roy Devyn Marble vs. Penn (11/22/13)

 6 -- Eric May at Wake Forest (11/30/10)

 4. 5 -- Nicholas Baer vs. Drake (12/16/17)

 5 -- Isaiah Moss vs. Indiana (3/9/17)

 5 -- Isarped Cole at Mich \$1 (3/2/11)

- 5 -- Jarryd Cole at Mich St (3/2/11) 5 -- Matt Gatens vs. Idaho St (12/4/10) 5 -- Aaron White vs. North Florida (12/22/14)

5 -- Mike Gesell at Penn State (2/28/15)

- **Most Blocks**
- 7 -- Melsahn Basabe vs. Iowa St (12/10/10)
 7 -- Gabriel Olaseni vs. Illinois (3/5/13)
 6 -- Nicholas Baer at Nebraska (1/5/17)
 6 -- Jarrod Uthoff vs. Minnesota (2/14/16)
 6 -- Jarrod Uthoff vs. Michigan State (12/29/15)
 6 -- Nicholas Baer vs. Drake (12/19/15)
 6 -- Nicholas Baer vs. Drake (12/19/15)

 - -- Melsahn Basabe vs. Ohio St (1/4/11)







Game 1 - Iowa 77, UMKC 63

Official Basketball Box Score -- Game Totals -- Final Statistics UMKC vs Iowa 11/08/18 7:00 p.m. at Carver-Hawkeye Arena - Iowa City, IA

UMKC 63 • 0-2

		Total	3-Ptr		Rel	ooun	ds							
##	Player	FG-FGA	FG-FGA	FT-FTA	Off	Def	Tot	PF	TP	Α	TO	Blk	Stl	Min
04	Danny Dixon	1-2	0-0	3-4	1	1	2	5	5	0	0	0	1	12
05	Jordan Giles	2-6	1-3	0-0	0	3	3	3	5	1	1	0	1	26
30	Aleer Leek	2-4	1-1	0-1	3	3	6	1	5	0	1	0	1	19
00	Xavier Bishop	6-17	2-7	0-0	1	3	4	5	14	4	1	0	1	30
03	Brandon McKissic	5-13	2-4	2-2	1	4	5	4	14	2	1	0	0	30
02	Rob Whitfield	3-13	2-8	0-0	0	2	2	3	8	1	2	0	3	31
12	Kaleb Roy	0-0	0-0	0-0	0	1	1	0	0	0	0	0	0	4
13	Jamel Allen	2-4	1-3	1-3	0	2	2	2	6	1	1	0	0	18
22	Brandon Suggs	0-0	0-0	0-0	1	1	2	2	0	0	2	0	3	18
25	Steve Dulley	1-3	0-1	2-2	1	0	1	1	4	0	0	0	1	4
33	Marvin Nesbitt Jr.	1-2	0-0	0-0	1	1	2	1	2	1	0	0	0	8
	Team				3	3	6				3			
	Totals	23-64	9-27	8-12	12	24	36	27	63	10	12	0	11	200

FG % 1st Half: 10-32 31.3% 2nd half: 13-32 40.6% Game: 23-64 35.9% 3FG % 1st Half: 3-14 21.4% 2nd half: 6-13 46.2% Game: 9-27 33.3% FT % 1st Half: 3-5 60.0% 2nd half: 5-7 71.4% Game: 8-12 66.7%

Towa 77 • 1-0

		, iotai	. 514			Journ	us .							
##	Player	FG-FGA	FG-FGA	FT-FTA	Off	Def	Tot	PF	TP	Α	TO	Blk	Stl	Min
55	Luka Garza f	2-5	0-2	4-4	1	2	3	2	8	0	1	0	0	17
25	Tyler Cook c	4-7	0-1	4-7	3	5	8	3	12	5	2	3	0	30
03	Jordan Bohannon g	2-6	1-5	7-8	0	4	4	3	12	3	4	0	0	25
04	Isaiah Moss g	1-4	1-2	0-0	0	2	2	1	3	0	1	0	1	15
10	Joe Wieskamp g	5-10	4-6	1-2	1	3	4	2	15	1	1	0	0	28
01	Maishe Dailey	3-6	1-4	4-4	0	0	0	0	11	2	2	0	0	21
15	Ryan Kriener	2-5	0-3	2-4	1	7	8	0	6	0	2	1	0	16
20	Riley Till	0-0	0-0	0-0	0	0	0	0	0	0	0	1	0	1
30	Connor McCaffery	1-2	0-1	5-5	0	0	0	1	7	3	0	0	0	19
35	Cordell Pemsl	0-0	0-0	0-0	1	1	2	2	0	1	2	0	0	13
51	Nicholas Baer	1-2	0-1	1-4	0	6	6	1	3	0	1	1	2	15
	Team				0	1	1							
	Totals	21-47	7-25	28-38	7	31	38	15	77	15	16	6	3	200

FG % 1st Half: 8-25 32.0% 2nd half: 13-22 59.1% Game: 21-47 44.7% 3FG % 1st Half: 5-17 29.4% 2nd half: 2-8 25.0% Game: 7-25 28.0% FT % 1st Half: 13-16 8.13% 2nd half: 15-22 68.2% Game: 28-38 73.7% Deadball Rebounds

Officials: Terry Oglesby, Rob Riley, John Floyd Technical fouls: UMKC-None. Iowa-None. Attendance: 9317

Attendance: 9317
2K Empire Classic - Iowa City Regional Round - Game 1

Score by periods	1st	2nd	Total
UMKC	26	37	63
Iowa	34	43	77

Game 2 - Iowa 93, Green Bay

Official Basketball Box Score -- Game Totals -- Final Statistics Green Bay vs Iowa 11/11/18 2:00 pm at Carver-Hawkeye Arena - Iowa City, IA

-..

Green Bay 82 ● 1-2

			Total	3-Ptr		Reb	ooun	ds							
##	Player		FG-FGA	FG-FGA	FT-FTA	Off	Def	Tot	PF	TP	Α	TO	Blk	Stl	Min
10	ShanQuan Hemphill	f	4-5	0-0	0-1	3	1	4	3	8	0	0	0	1	20
01	Sandy Cohen III	g	7-12	2-6	1-2	0	6	6	3	17	8	3	1	3	37
21	Kameron Hankerson	g	2-6	1-4	2-2	1	1	2	2	7	1	3	0	1	20
24	Jevon Smith	g	0-0	0-0	1-2	0	2	2	3	1	2	2	0	0	12
33	Cody Schwartz	g	1-6	1-4	0-0	1	2	3	4	3	1	3	0	1	22
00	TJ Parham		0-3	0-2	0-0	1	0	1	0	0	0	0	0	1	6
02	Pj Pipes		2-8	0-4	2-2	0	0	0	4	6	0	2	0	1	14
11	JayQuan McCloud		3-10	2-5	0-0	1	1	2	2	8	3	2	1	0	25
12	Josh McNair		2-3	0-0	1-1	0	3	3	1	5	1	1	0	0	11
13	Trevian Bell		4-4	1-1	1-3	1	0	1	4	10	0	1	0	0	9
15	Manny Patterson		7-12	0-0	3-3	3	2	5	3	17	1	1	0	0	21
30	Hunter Crist		0-0	0-0	0-0	0	0	0	1	0	0	2	0	1	3
	Team					0	3	3							
	Totals		32-69	7-26	11-16	11	21	32	30	82	17	20	2	9	200

FG % 1st Half: 18-40 45.0% 2nd half: 14-29 48.3% Game: 32-69 46.4% 3FG % 1st Half: 5-16 31.3% 2nd half: 2-10 20.0% Game: 7-26 26.9% FT % 1st Half: 5-9 55.6% 2nd half: 6-7 85.7% Game: 11-16 68.2%

Iowa 93 • 2-0

Deadball Rebounds

		Total	3-PLF		Rei	Journ	us							
##	Player	FG-FGA	FG-FGA	FT-FTA	Off	Def	Tot	PF	TP	Α	TO	Blk	Stl	Min
55	Luka Garza f	8-12	0-1	1-3	1	4	5	2	17	2	1	3	2	26
25	Tyler Cook c	4-6	0-0	9-11	1	5	6	2	17	1	6	0	3	25
03	Jordan Bohannon g	4-8	3-6	2-3	0	4	4	1	13	3	0	0	1	36
04	Isaiah Moss g	0-5	0-3	3-4	0	1	1	1	3	2	2	0	1	16
10	Joe Wieskamp g	3-6	0-2	4-4	3	4	7	2	10	2	4	0	0	31
01	Maishe Dailey	0-2	0-1	2-2	0	2	2	1	2	3	2	0	0	14
15	Ryan Kriener	3-5	1-2	1-2	0	1	1	1	8	0	0	0	0	8
30	Connor McCaffery	2-4	0-1	7-8	0	1	1	3	11	3	1	0	2	25
51	Nicholas Baer	3-5	1-2	5-8	1	5	6	2	12	0	1	1	1	19
	Team				2	3	5							
	Totals	27-53	5-18	34-45	8	30	38	15	93	16	17	4	10	200

FG % 1st Half: 14-28 50.0% 2nd half: 13-25 52.0% Game: 27-53 50.9% 3FG % 1st Half: 1-8 12.5% 2nd half: 4-10 40.0% Game: 5-18 27.8% FT % 1st Half: 18-24 75.0% 2nd half: 16-21 76.2% Game: 34-45 75.0%

Officials: Paul Szelc, Rob Kueneman, Kelly Pfeifer Technical fouls: Green Bay-None. Iowa-None. Attendance: 10597 2K Empire Classic - Iowa City Regional Round - Game 2

Score by periods	1st	2nd	Total
Green Bay	46	36	82
Iowa	47	46	93

Game 3 - Iowa 77, #13 Oregon 69

Official Basketball Box Score -- Game Totals -- Final Statistics Iowa vs Oregon 11/15/18 9:35 p.m. at Madison Square Garden - New York, NY

Iowa 77 • 3-0

			Total	3-Ptr		Reb	oun	ds							
##	Player		FG-FGA	FG-FGA	FT-FTA	Off	Def	Tot	PF	TP	Α	TO	Blk	StI	Min
03	Bohannon, Jordan	f	3-8	1-5	9-10	0	4	4	2	16	8	4	0	2	34
04	Moss, Isaiah	f	2-5	2-5	2-2	0	3	3	2	8	2	1	0	0	17
10	Joe Wieskamp	f	1-6	1-4	1-2	0	3	3	2	4	0	3	1	0	27
55	Luka Garza	f	3-5	2-2	4-4	2	5	7	3	12	0	1	0	0	25
25	Tyler Cook	g	3-8	0-0	3-4	2	8	10	3	9	0	4	0	1	29
01	Dailey, Maishe		1-2	1-2	0-1	0	3	3	2	3	1	0	0	1	14
15	Ryan Kriener		4-8	1-3	2-2	0	3	3	0	11	0	0	1	1	17
20	Riley Till		0-0	0-0	0-0	3	0	3	0	0	1	0	1	0	6
30	Connor McCaffery		1-3	1-1	4-4	0	1	1	4	7	1	1	0	0	15
51	Nicholas Baer		1-7	1-7	4-4	2	2	4	2	7	0	0	0	1	16
	Team					3	1	4							
	Totals		19-52	10-29	29-33	12	33	45	20	77	13	14	3	6	200

FG % 1st Half: 15-31 48.4% 2nd half: 4-21 19.0% Game: 19-52 36.5% 3FG % 1st Half: 8-17 47.1% 2nd half: 2-12 16.7% Game: 19-52 34.5% FT % 1st Half: 1-3 33.3% 2nd half: 28-30 93.3% Game: 29-33 87.9%

Oregon 69 • 2-1

		Total	3-Ptr		Reb	oun	ıds							
##	Player	FG-FGA	FG-FGA	FT-FTA	Off	Def	Tot	PF	TP	Α	TO	Blk	Stl	Min
13	WHITE,PAUL f	3-13	0-4	1-2	1	6	7	1	7	2	0	1	1	35
14	WOOTEN, KENNY f	1-4	0-0	0-0	2	4	6	4	2	0	1	0	0	14
01	BOL,BOL o	5-11	0-1	4-6	3	4	7	1	14	1	0	4	0	25
03	PRITCHARD, PAYTON g	1-9	0-4	3-6	1	5	6	5	5	5	2	0	0	35
04	AMIN,EHAB	7-16	5-8	6-7	1	0	1	2	25	1	3	1	3	29
00	RICHARDSON, WILL	0-1	0-0	0-0	0	1	1	2	0	1	2	0	2	18
10	BAILEY JR, VICTOR	4-8	1-2	3-3	1	1	2	4	12	1	0	0	1	20
24	KIGAB,ABU	2-2	0-0	0-0	2	0	2	3	4	4	0	0	1	18
33	OKORO,FRANCIS	0-0	0-0	0-0	1	0	1	2	0	0	0	0	0	6
	Team				0	2	2							
	Totals	23-64	6-19	17-24	12	23	35	24	69	15	8	6	8	200

FG % 1st Half: 8-33 24.2% 2nd half: 15-31 48.4% Game: 23-64 35.9% 3FG % 1st Half: 2-11 18.2% 2nd half: 4-8 50.0% Game: 6-19 31.6% FT % 1st Half: 10-13 76.9% 2nd half: 7-11 63.6% Game: 17-24 70.8%

Officials: Larry Scirotto, Bill Ek, Lewis Garrison Technical fouls: Iowa-None. Oregon-None. Attendance: 14417 2K Empire Classic

Score by periods
 1st
 2nd
 Total

 39
 38
 77

 28
 41
 69
 Iowa Oregon

Game 4 - Iowa 91, Connecticut 72

Official Basketball Box Score -- Game Totals -- Final Statistics Connecticut vs Iowa 11/16/18 7 p.m. at Madison Square Garden - New York, NY

Connecticut 72 • 3-1

			lotal	3-Ptr		Rei	oour	ds .							
##	Player		FG-FGA	FG-FGA	FT-FTA	Off	Def	Tot	PF	TP	Α	то	Blk	Stl	Min
12	POLLEY,TYLER	f	2-7	0-1	0-0	2	1	3	4	4	0	1	0	1	20
25	CARLTON, JOSH	f	0-2	0-0	2-2	1	1	2	1	2	0	1	0	0	10
01	VITAL, CHRISTIAN	g	3-7	1-3	3-5	0	0	0	5	10	1	2	0	1	23
03	GILBERT, ALTERIQUE	g	5-14	1-9	1-2	0	5	5	2	12	4	4	0	2	33
04	ADAMS, JALEN	g	8-18	2-6	2-2	1	1	2	2	20	2	3	0	1	37
00	COBB,ERIC		7-8	0-0	2-3	6	1	7	4	16	0	1	0	2	23
02	SMITH,TARIN		2-9	0-6	0-1	0	2	2	1	4	1	2	0	4	29
05	WHALEY,ISAIAH		0-0	0-0	0-0	0	0	0	2	0	0	0	0	0	3
10	ADAMS, BRENDAN		1-2	0-1	0-0	1	1	2	0	2	2	0	0	0	10
14	YAKWE,KASSOUM		1-2	0-0	0-0	1	1	2	3	2	0	0	0	0	10
22	WILLIAMS,KWINTIN		0-0	0-0	0-0	0	0	0	0	0	0	0	0	0	1
45	AIYEGBUSI,TEMI		0-0	0-0	0-0	0	0	0	0	0	0	0	0	0	1
	Team					4	2	6				1			
	Totals		29-69	4-26	10-15	16	15	31	24	72	10	15	0	11	200

Iowa 91 • 4-0

			Total	3-Ptr		Reb	oun	ds							
##	Player		FG-FGA	FG-FGA	FT-FTA	Off	Def	Tot	PF	TP	Α	TO	Blk	Stl	Min
03	BOHANNON, JORDAN	f	1-4	0-2	5-6	0	1	1	3	7	2	1	0	0	23
04	MOSS,ISAIAH	f	2-6	2-3	2-2	0	1	1	3	8	0	2	0	1	17
10	Joe Wieskamp	f	0-2	0-1	1-2	1	4	5	2	1	1	3	0	2	19
55	Luka Garza	f	7-14	2-5	6-6	3	3	6	1	22	0	2	1	0	31
25	Tyler Cook	g	10-14	0-0	6-10	3	5	8	1	26	2	2	0	1	38
01	DAILEY, MAISHE		0-1	0-1	0-0	0	0	0	0	0	2	1	0	0	13
15	Ryan Kriener		3-4	0-0	0-0	2	0	2	2	6	1	1	0	0	10
30	Connor McCaffery		5-8	0-1	9-11	1	2	3	3	19	5	1	0	0	29
51	Nicholas Baer		1-4	0-0	0-0	3	5	8	0	2	1	4	1	1	20
	Team					3	6	9				1			
	Totals		29-57	4-13	29-37	16	27	43	15	91	14	18	2	- 5	200

FG % 1st Half: 14-31 45.2% 2nd half: 15-26 57.7% Game: 29-57 50.9% 3FG % 1st Half: 4-10 40.0% 2nd half: 0-3 0.0% Game: 4-13 30.8% FT % 1st Half: 11-17 64.7% 2nd half: 18-20 90.0% Game: 29-37 78.4%

Officials: Terry Oglesby, Bo Boroski, Brandon Cruz Technical fouls: Connecticut-TEAM. Iowa-TEAM. Attendance: 10909 2K EMPIRE CLASSIC-CHAMPIONSHIP CLASSIC

All Tournament Team- Jalen Carey Syracuse, Bol Bol Oregon, Eric Cobb UConn Tyler Cook Iowa, Luka Garza -MVP-Iowa

Score by periods	1st	2nd	Total
Connecticut	27	45	72
Iowa	43	48	91

Last FG - UCONN 2nd-00:31, IOWA 2nd-00:04. Largest lead - UCONN by 2 1st-19:01, IOWA by 25 2nd-07:04. UCONN led for 01:57. IOWA led for 36:25. Game was tied for 01:38.





Deadball Rebounds



Game 5 - Iowa 105, Alabama State 78

Official Basketball Box Score -- Game Totals -- Final Statistics Alabama St. vs Iowa

11/21/18 7:37 p.m. at Carver-Hawkeye Arena - Iowa City, IA

Alahama St. 78 ● 2-3

		Total	3-Ptr		Reb	ooun	ds .							
##	Player	FG-FGA	FG-FGA	FT-FTA	Off	Def	Tot	PF	TP	Α	TO	Blk	Stl	Min
15	Fausto Pichardo f	5-9	0-0	2-5	10	3	13	5	12	0	3	0	1	17
24	Branden Johnson	3-5	0-0	0-2	1	5	6	2	6	0	2	0	0	23
10	Jacoby Ross	5-10	4-7	0-0	0	1	1	1	14	5	4	0	1	25
11	Austin Rogers	1-5	0-2	0-1	0	0	0	0	2	5	0	0	0	18
12	Reginald Gee	6-12	4-7	0-0	1	2	3	2	16	2	1	0	0	30
01	Therrell Gosier	0-0	0-0	0-0	0	0	0	1	0	0	0	0	0	5
02	Kevin Holston	1-1	0-0	0-0	0	0	0	0	2	0	2	0	0	2
03	Gene Davis	1-2	0-1	0-0	0	2	2	4	2	4	2	0	0	16
04	Leon Daniels	1-6	1-4	0-0	1	1	2	0	3	1	2	0	0	13
05	Tobi Ewuosho	2-8	0-3	0-0	2	3	5	0	4	1	1	1	1	22
13	AJ Farrar	2-4	1-3	0-0	1	2	3	0	5	0	0	0	0	7
14	Ed Jones	6-11	0-2	0-0	0	2	2	4	12	1	1	0	0	22
	Team				1	2	3							
	Totals	33-73	10-29	2-8	17	23	40	19	78	19	18	1	3	200

FG % 1st Half: 16-34 47.1% 2nd half: 17-39 43.6% Game: 33-73 45.2% 3FG % 1st Half: 41-3 30.8% 2nd half: 61-6 37.5% Game: 10-29 34.5% FT % 1st Half: 1-3 33.3% 2nd half: 1-5 20.0% Game: 2-8 25.0%

Iowa 105 • 5-0

		lotal	3-Ptr		Ret	ooun	ıds							
##	Player	FG-FGA	FG-FGA	FT-FTA	Off	Def	Tot	PF	TP	Α	TO	Blk	Stl	Min
55	Luka Garza f	8-8	1-1	5-6	2	2	4	2	22	1	1	2	2	21
25	Tyler Cook c	6-11	0-2	4-4	0	2	2	0	16	3	3	0	0	22
03	Jordan Bohannon g	0-2	0-1	0-0	0	2	2	0	0	3	1	0	0	20
04	Isaiah Moss g	6-9	3-4	0-0	0	2	2	0	15	0	0	0	2	20
10	Joe Wieskamp g	6-7	2-3	6-7	1	4	5	2	20	3	0	0	1	20
00	Michael Baer	1-2	0-0	1-2	0	1	1	1	3	0	0	0	0	3
01	Maishe Dailey	2-5	1-4	3-3	0	3	3	0	8	1	0	0	0	20
13	Austin Ash	1-3	1-3	0-0	0	1	1	1	3	0	0	0	0	7
15	Ryan Kriener	3-4	1-1	1-1	1	2	3	2	8	1	0	2	1	16
20	Riley Till	0-3	0-2	1-2	0	2	2	3	1	0	1	0	0	16
24	Nicolas Hobbs	0-0	0-0	0-0	0	0	0	0	0	0	0	0	0	2
30	Connor McCaffery	3-4	0-0	3-4	0	1	1	2	9	7	2	0	1	22
51	Nicholas Baer	0-3	0-2	0-0	0	3	3	0	0	1	0	1	1	11
	Team				0	1	1							
	Totals	36-61	9-23	24-29	4	26	30	13	105	20	8	5	8	200

FG % 1st Half: 23-35 65.7% 2nd half: 13-26 50.0% Game: 36-61 59.0% 3FG % 1st Half: 8-15 53.3% 2nd half: 1-8 12.5% Game: 9-23 39.1% FT % 1st Half: 14-15 93.3% 2nd half: 10-14 71.4% Game: 24-29 82.8%

Officials: Edwin Young, Brandon Cruz, Chris Beaver Technical fouls: Alabama St.-None. Iowa-None. Attendance: 12939

Score by periods	1st	2nd	Total
Alabama St.	37	41	78
Iowa	68	37	105

Last FG - ASU 2nd-00:21, IOWA 2nd-01:49. Largest lead - ASU None, IOWA by 38 2nd-04:17. ASU led for 00:00. IOWA led for 39:46. Game was tied for 00:14.

Off 2nd Fast T/O Chance Break Bench 0 14 9 28 29 6 25 32

Score tied - 0 times. Lead changed - 0 times.

Deadball Rebounds 1

Game 7 - Wisconsin 72, Iowa 66

Official Basketball Box Score -- Game Totals -- Final Statistics 11/30/18 7:11 p.m. at Carver-Hawkeye Arena - Iowa City, IA

Wisconsin 72 • 7-1, 1-0

			Total	3-Ptr		Ret	ooun	ıds							
##	Player		FG-FGA	FG-FGA	FT-FTA	Off	Def	Tot	PF	TP	Α	TO	Blk	Stl	Min
22	Ethan Happ	f	6-10	0-0	1-4	0	7	7	5	13	5	2	1	2	32
35	Nate Reuvers	f	1-3	0-2	0-0	0	2	2	4	2	0	1	0	0	12
00	D'Mitrik Trice	g	6-14	4-8	4-4	0	7	7	3	20	1	3	0	1	36
21	Khalil Iverson	g	2-3	0-0	3-4	1	2	3	3	7	2	1	0	1	23
34	Brad Davison	g	3-8	1-4	2-2	1	3	4	3	9	1	1	0	0	27
01	Brevin Pritzl		5-9	2-6	0-0	1	3	4	1	12	0	0	0	1	29
02	Aleem Ford		2-4	0-1	0-0	1	0	1	4	4	1	0	0	0	11
12	Trevor Anderson		1-1	0-0	0-0	0	0	0	0	2	0	0	0	0	3
13	Tai Strickland		0-0	0-0	0-0	0	0	0	1	0	0	1	0	0	1
15	Charles Thomas IV		0-0	0-0	0-0	0	1	1	0	0	0	0	0	0	3
23	Kobe King		1-4	1-3	0-0	0	2	2	0	3	3	0	0	0	23
	Team					1	0	1							
	Totals	7	27-56	8-24	10-14	5	27	32	24	72	13	9	1	5	200

FG % 1st Half: 11-25 44.0% 2nd half: 15-31 51.6% Game: 27-56 48.2% 37G % 1st Half: 3-11 27.3% 2nd half: 5-13 38.5% Game: 8-24 33.3% FT % 1st Half: 2-5 40.0% 2nd half: 8-9 88.9% Game: 10-14 71.4%

Iowa 66 • 6-1, 0-1

	•		Total	3-Ptr		Rel	ooun	ds							
##	Player		FG-FGA	FG-FGA	FT-FTA	Off	Def	Tot	PF	TP	Α	то	Blk	Stl	Min
55	Luka Garza	f	4-8	0-3	3-4	1	2	3	4	11	2	1	0	0	24
25	Tyler Cook	С	8-15	0-0	3-4	6	9	15	3	19	4	4	0	0	37
03	Jordan Bohannon	g	3-12	3-8	2-2	0	3	3	1	11	0	0	0	0	33
04	Isaiah Moss	g	1-5	0-3	0-0	0	1	1	2	2	1	1	0	0	12
10	Joe Wieskamp	g	3-11	1-4	1-1	1	7	8	3	8	0	0	1	1	33
01	Maishe Dailey		0-0	0-0	0-0	0	1	1	0	0	0	0	0	0	9
15	Ryan Kriener		0-1	0-1	1-2	0	0	0	1	1	0	2	0	0	7
30	Connor McCaffery		2-3	0-1	2-2	0	1	1	1	6	1	1	0	0	22
51	Nicholas Baer		2-4	2-4	2-4	3	3	6	1	8	1	2	3	1	23
	Team					0	0	0							
	Totals		23-59	6-24	14-19	11	27	38	16	66	9	11	4	2	200

FG % 1st Half: 11-30 36.7% 2nd half: 12-29 41.4% Game: 23-59 39.0% 3FG % 1st Half: 2-12 16.7% 2nd half: 4-12 33.3% Game: 6-24 25.0% FT % 1st Half: 3-4 75.0% 2nd half: 11-15 73.3% Game: 14-19 73.7%

Officials: Steve McJunkins,Bill Ek,Bo Boroski Technical fouls: Wisconsin-None. Iowa-None. Attendance: 15056

Score by periods	1st	2nd	Total
Wisconsin	27	45	72
Iowa	27	39	66

Last FG - WISC 2nd-00:20, IOWA 2nd-00:16. Largest lead - WISC by 6 1st-06:32, IOWA by 8 2nd-12:56. WISC led for 19:31. IOWA led for 16:02. Game was tied for 04:27.

Off 2nd Fast T/O Chance Break Bench 13 4 8 21 7 15 18 15

Score tied - 7 times. Lead changed - 7 times.

Game 6 - Iowa 69, Pittsburgh 68

Official Basketball Box Score -- Game Totals -- Final Statistics 11/27/18 8:05 p.m. at Carver-Hawkeye Arena - Iowa City, IA

T-4-1 2 Dt-

Pittsburgh 68 • 6-1

			rotai	3-PLF		. Re	oour	ius .							
##	Player		FG-FGA	FG-FGA	FT-FTA	Off	Def	Tot	PF	TP	Α	TO	Blk	Stl	Min
15	Kene Chukwuka	F	4-5	1-2	0-0	2	1	3	4	9	0	0	1	0	23
01	Xavier Johnson	,	6-14	2-5	4-5	0	4	4	5	18	6	6	0	1	40
02	Trey McGowens	,	3-6	2-3	2-2	0	5	5	2	10	1	3	0	1	31
03	Malik Ellison	,	2-4	0-1	0-0	1	2	3	3	4	1	2	0	0	19
05	Au'diese Toney	,	2-3	0-0	0-0	0	3	3	3	4	0	2	0	0	11
04	Jared Wilson-Frame		3-6	1-2	0-0	0	5	5	3	7	0	3	0	1	19
11	Sidy N'Dir		3-11	2-5	1-4	2	3	5	1	9	3	0	0	1	32
13	Khameron Davis		1-2	0-1	0-0	0	1	1	1	2	0	0	0	1	8
21	Terrell Brown		2-4	0-0	1-2	1	5	6	1	5	2	1	1	0	17
	Team					1	1	2							
	Totals	T	26-55	8-19	8-13	7	30	37	23	68	13	17	2	5	200

FG % 1st Half: 19-31 61.3% 2nd half: 7-24 29.2% Game: 26-55 47.3% 3FG % 1st Half: 5-11 45.5% 2nd half: 3-8 37.5% Game: 8-19 42.1% FT % 1st Half: 3-3 10.00 2nd half: 5-10 50.0% Game: 8-13 61.5%

Iowa 69 • 6-0

Deadball Rebounds

		Total	3-Ptr		Rel	ooun	ıds į							
##	Player	FG-FGA	FG-FGA	FT-FTA	Off	Def	Tot	PF	TP	Α	TO	Blk	Stl	Min
55	Luka Garza f	2-4	1-1	0-0	0	2	2	2	5	2	1	0	0	17
25	Tyler Cook	1-5	0-1	7-12	5	3	8	1	9	3	0	1	0	31
03	Jordan Bohannon g	4-12	3-9	1-2	0	2	2	3	12	2	3	0	6	37
04	Isaiah Moss g	0-3	0-2	4-4	1	0	1	4	4	1	4	1	1	16
10	Joe Wieskamp	7-13	4-8	0-0	2	9	11	1	18	0	1	2	1	34
01	Maishe Dailey	1-5	1-4	1-1	0	1	1	0	4	0	1	0	0	18
15	Ryan Kriener	0-0	0-0	0-0	0	1	1	2	0	0	1	0	2	9
30	Connor McCaffery	0-3	0-1	1-2	0	2	2	3	1	4	0	0	0	20
51	Nicholas Baer	4-7	3-5	5-7	2	3	5	2	16	0	2	0	1	18
	Team				0	3	3				1			
	Totals	19-52	12-31	19-28	10	26	36	18	69	12	14	4	11	200

FG % 1st Half: 11-26 42.3% 2nd half: 8-26 30.8% 3FG % 1st Half: 8-15 53.3% 2nd half: 4-16 25.0% FT % 1st Half: 10-13 76.9% 2nd half: 9-15 60.0%

Officials: Courtney Green,Rob Kueneman,Larry Scirotto Technical fouls: Pittsburgh-None. Iowa-None. Attendance: 10158
ACC/Big Ten Challenge

Score by periods	1st	2nd	Total
Pittsburgh	46	22	68
Iowa	40	29	69

Last FG - PITT 2nd-01:09, IOWA 2nd-04:47. Largest lead - PITT by 7 1st-00:56, IOWA by 4 1st-16:41. PITT led for 20:26. IOWA led for 14:23. Game was tied for 04:52.

Off 2nd Fast T/O Chance Break Bench 21 6 13 23 9 9 11 21

Deadball Rebounds

Score tied - 9 times. Lead changed - 14 times.

Game 8 - Michigan State 90, Iowa 68

Official Basketball Box Score -- Game Totals -- Final Statistics IOWA vs Michigan State 12/03/18 6:30 PM ET at East Lansing, Mich. // Breslin Center

IOWA 68 • 6-2, 0-2 Big Ten

		Total	3-Ptr		Rel	ooun	ıds							
##	Player	FG-FGA	FG-FGA	FT-FTA	Off	Def	Tot	PF	TP	Α	TO	Blk	Stl	Min
10	Wieskamp, Joe f	2-5	0-1	4-7	2	2	4	2	8	1	2	1	2	23
25	Cook,Tyler f	6-13	0-0	3-5	1	7	8	4	15	3	2	0	2	37
55	Garza,Luka	1-10	1-3	4-4	6	3	9	3	7	3	2	1	0	22
03	Bohannon, Jordan g	4-12	2-7	1-2	0	1	1	1	11	0	1	0	0	25
04	Moss,Isaiah g	4-8	2-3	3-3	1	0	1	1	13	3	2	0	1	33
01	Dailey,Maishe	2-4	1-3	0-0	0	0	0	1	5	0	0	0	1	14
15	Kriener,Ryan	0-3	0-2	1-2	0	1	1	2	1	0	0	1	1	12
20	Till,Riley	0-0	0-0	3-4	1	0	1	2	3	0	0	0	0	4
30	McCaffery,Connor	0-5	0-2	1-3	3	1	4	3	1	3	1	0	0	19
51	Baer, Nicholas	2-4	0-1	0-0	0	1	1	4	4	0	0	0	0	11
	Team				7	0	7				1			
	Totals	21-64	6-22	20-30	21	16	37	23	68	13	11	3	7	200

FG % 1st Half: 11-27 40.7% 2nd half: 10-37 27.0% Game: 21-64 32.8% 3FG % 1st Half: 2-6 33.3% 2nd half: 4-16 25.0% Game: 6-22 27.3% FT % 1st Half: 9-16 56.3% 2nd half: 11-14 78.6% Game: 20-30 66.7%

Michigan State 90 ● 7-2, 2-0 Big Ten

			Total	3-Ptr	3-Ptr Rebounds										
##	Player		FG-FGA	FG-FGA	FT-FTA	Off	Def	Tot	PF	TP	Α	TO	Blk	Stl	Min
00	Kyle Ahrens	f	0-3	0-2	0-0	2	1	3	4	0	1	0	0	3	19
25	Kenny Goins	f	6-11	0-2	7-8	2	12	14	3	19	7	1	0	2	30
44	Nick Ward	f	10-10	0-0	6-11	4	5	9	4	26	0	3	2	0	23
01	Joshua Langford	g	5-13	2-4	2-2	0	1	1	2	14	5	1	0	1	31
05	Cassius Winston	g	2-9	1-3	3-4	0	0	0	1	8	12	1	0	1	30
03	Foster Loyer		0-0	0-0	0-0	0	0	0	1	0	1	1	0	0	8
10	Jack Hoiberg		0-1	0-0	0-0	0	0	0	0	0	0	0	0	0	2
11	Aaron Henry		2-3	0-0	1-1	0	0	0	3	5	0	0	0	0	20
13	Gabe Brown		0-0	0-0	2-2	0	0	0	0	2	0	0	0	0	8
15	Thomas Kithier		0-1	0-0	0-0	3	0	3	1	0	0	1	0	0	3
23	Xavier Tillman		5-6	0-0	4-4	1	7	8	4	14	1	0	4	0	18
30	Marcus Bingham Jr.		0-1	0-1	0-0	0	0	0	0	0	1	0	0	0	4
40	Braden Burke		1-2	0-0	0-0	1	0	1	1	2	0	0	0	0	2
41	Conner George		0-0	0-0	0-0	0	0	0	1	0	0	0	0	0	2
	Team					3	2	5							
	Totals		31-60	3-12	25-32	16	28	44	25	90	28	8	6	7	200

FG % 1st Half: 16-33 48.5% 2nd half: 15-27 55.6% Game: 31-60 51.7% 3FG % 1st Half: 2-7 28.6% 2nd half: 1-5 20.0% Game: 3-12 25.0% FT % 1st Half: 9-13 69.2% 2nd half: 16-19 84.2% Game: 25-32 78.1%

Officials: D.J. Carstensen, Paul Szelc, Rob Kueneman Technical fouls: IOWA-None. Michigan State-None. Attendance: 14797

Score by periods	1st	2nd	Total
IOWA	33	35	68
Michigan State	43	47	90

Last FG - IOWA 2nd-00:09, MSU 2nd-00:50. Largest lead - IOWA by 6 1st-16:24, MSU by 33 2nd-08:35. IOWA led for 06:25. MSU led for 30:11. Game was tied for 02:38.







2018-19 IOWA HAWKEYES RADIO/TV ROSTER



#0 MICHAEL BAER F, 6-6, 200, So.



#1 MAISHE DAILEY G, 6-7, 200, Jr.



JACK NUNGE F, 6-11, 235, So.



#3 JORDAN BOHANNON G, 6-1, 185, Jr.



#4 ISAIAH MOSS G, 6-5, 208, RS-Jr.



#5 CJ FREDRICK G, 6-3, 190, Fr.



#10 JOE WIESKAMP G, 6-6, 205, Fr.



#13 AUSTIN ASH G, 6-2, 170, RS-Fr.



#15 RYAN KRIENER F, 6-9, 255, Jr.



#20 RILEY TILL F, 6-7, 205, RS-So.



#24 NICOLAS HOBBS G, 6-2, 200, So.



#25 TYLER COOK F, 6-9, 250, Jr.



#30 CONNOR MCCAFFERY G, 6-5, 205, RS-Fr.



#35 CORDELL PEMSL F, 6-8, 230, Jr.



#51 NICHOLAS BAER F, 6-7, 218, RS-Sr.



#55 LUKA GARZA F, 6-11, 245, So.



FRAN MCCAFFERY Head Coach



KIRK SPERAW Assistant Coach



SHERMAN DILLARD
Assistant Coach



ANDREW FRANCIS
Assistant Coach

IOWA HAWKEYE BASKETBALL Iowa Combined Team Statistics (as of Dec 03, 2018) All games

RECORD:	OVERALL	HOME	AWAY	NEUTRAL
ALL GAMES	6-2	4-1	0-1	2-0
CONFERENCE	0-2	0-1	0-1	0-0
NON-CONFERENCE	6-0	4-0	0-0	2-0

					Total		3-Poii	nt	F-Thro	W		Rebou	nds									
##	Player	gp-gs	min	avg	fg-fga	fg%	3fg-fga	3fg%	ft-fta	ft%	off	def	tot	avg	pf	dq	а	to	blk	stl	pts	avg
25	Tyler Cook	8-8	249	31.1	42-79	.532	0-4	.000	39-57	.684	21	44	65	8.1	17	0	21	23	4	7	123	15.4
55	Luka Garza	8-8	183	22.9	35-66	.530	7-18	.389	27-31	.871	16	23	39	4.9	19	0	10	10	7	4	104	13.0
10	Joe Wieskamp	8-8	215	26.9	27-60	.450	12-29	.414	18-25	.720	11	36	47	5.9	16	0	8	14	5	7	84	10.5
03	Jordan Bohannon	8-8	233	29.1	21-64	.328	13-43	.302	27-33	.818	0	21	21	2.6	14	0	21	14	0	9	82	10.3
30	Connor McCaffery	8-0	171	21.4	14-32	.438	1-8	.125	32-39	.821	4	9	13	1.6	20	0	27	7	0	3	61	7.6
04	Isaiah Moss	8-8	146	18.3	16-45	.356	10-25	.400	14-15	.933	2	10	12	1.5	14	0	9	13	1	7	56	7.0
51	Nicholas Baer	8-0	133	16.6	14-36	.389	7-22	.318	17-27	.630	11	28	39	4.9	12	0	3	10	7	8	52	6.5
15	Ryan Kriener	8-0	95	11.9	15-30	.500	3-12	.250	8-13	.615	4	15	19	2.4	10	0	2	6	5	5	41	5.1
01	Maishe Dailey	8-0	123	15.4	9-25	.360	5-19	.263	10-11	.909	0	10	10	1.3	4	0	9	6	0	2	33	4.1
00	Michael Baer	1-0	3	3.0	1-2	.500	0-0	.000	1-2	.500	0	1	1	1.0	1	0	0	0	0	0	3	3.0
13	Austin Ash	1-0	7	7.0	1-3	.333	1-3	.333	0-0	.000	0	1	1	1.0	1	0	0	0	0	0	3	3.0
20	Riley Till	4-0	27	6.8	0-3	.000	0-2	.000	4-6	.667	4	2	6	1.5	5	0	1	1	2	0	4	1.0
24	Nicolas Hobbs	1-0	2	2.0	0-0	.000	0-0	.000	0-0	.000	0	0	0	0.0	0	0	0	0	0	0	0	0.0
35	Cordell Pemsl	1-0	13	13.0	0-0	.000	0-0	.000	0-0	.000	1	1	2	2.0	2	0	1	2	0	0	0	0.0
	Team										15	15	30					3				
	Total	8	1600		195-445	.438	59-185	.319	197-259	.761	89	216	305	38.1	135	0	112	109	31	52	646	80.8
	Opponents	8	1600		224-510	.439	55-182	.302	91-134	.679	96	191	287	35.9	196	7	125	107	18	59	594	74.2

TEAM STATISTICS	IOWA	OPP
SCORING	646	594
Points per game	80.8	74.2
Scoring margin	+6.5	-
FIELD GOALS-ATT	195-445	224-510
Field goal pct	.438	.439
3 POINT FG-ATT	59-185	55-182
3-point FG pct	.319	.302
3-pt FG made per game	7.4	6.9
FREE THROWS-ATT	197-259	91-134
Free throw pct	.761	.679
F-Throws made per game	24.6	11.4
REBOUNDS	305	287
Rebounds per game	38.1	35.9
Rebounding margin	+2.3	-
ASSISTS	112	125
Assists per game	14.0	15.6
TURNOVERS	109	107
Turnovers per game	13.6	13.4
Turnover margin	-0.2	-
Assist/turnover ratio	1.0	1.2
STEALS	52	59
Steals per game	6.5	7.4
BLOCKS	31	18
Blocks per game	3.9	2.3
ATTENDANCE	58067	40123
Home games-Avg/Game	5-11613	1-14797
Neutral site-Avg/Game	-	2-12663

Score by Periods	1st	2nd	Totals
lowa	331	315	646
Opponents	280	314	594

	Date	Opponent		Score	Att.
	11/08/18	UMKC	W	77-63	9317
	11/11/18	GREEN BAY	W	93-82	10597
٨	11/15/18	vs Oregon	W	77-69	14417
٨	11/16/18	vs Connecticut	W	91-72	10909
	11/21/18	ALABAMA STATE	W	105-78	12939
	11/27/18	PITTSBURGH	W	69-68	10158
*	11/30/18	WISCONSIN	L	66-72	15056
*	12/03/18	at Michigan State	L	68-90	14797

^{^ = 2}K Empire Classic - New York, NY * = Conference game