

IOWA HAWKEYES

2-0 Overall, 0-0 Big Ten

3 FINAL FOURS | 8 BIG TEN CHAMPIONSHIPS | 2 BIG TEN TOURNAMENT TITLES | 25 NCAA TOURNAMENTS

GRAMBLING STATE (0-1) vs. IOWA (2-0)

Nov. 17, 2017 // Iowa City, Iowa // Carver-Hawkeye Arena (15,400) // 7:01 p.m. CT

Pos.	No.	Name	Ht.	Wt.	Yr.	Hometown	Statistical Summary
G	1	Ivy Smith Jr.	6-0	165	So.	Tacoma, Wash.	8.0 ppg, 2.0 rpg, 6.0 apg
G	4	Anthony Gaston	6-4	190	So.	Richmond, Va.	11.0 ppg, 3.0 rpg, 2.0 spg
G	5	Shirmane Thomas	6-3	195	Sr.	Homer, La.	14.0 ppg, 7.0 rpg, 0.0 apg
F	32	DeVante Jackson	6-9	200	So.	Milwaukee, Wis.	1.0 ppg, 1.0 rpg, 0.0 apg
F	11	Axel Mpoyo	6-7	215	Jr.	Meridan, Idaho	6.0 ppg, 2.0 rpg, 2.0 bpg
Head Coach: Donte Jackson (Central State, 2002); First Season at GSU (0-1); Seventh Season Overall (126-74)							

Pos.	No.	Name	Ht.	Wt.	Yr.	Hometown	Statistical Summary
G	3	Jordan Bohannon	6-0	190	So.	Marion, Iowa	8.5 ppg, 1.0 rpg, 6.0 apg
G	4	Isaiah Moss	6-5	205	RS-JR.	Chicago, Illinois	13.0 ppg, 1.5 rpg, 1.0 apg
F	0	Ahmad Wagner	6-7	235	Jr.	Yellow Springs, Ohio	3.5 ppg, 6.5 rpg, 2.5 apg
F	5	Tyler Cook	6-9	255	So.	St. Louis, Missouri	11.0 ppg, 6.0 rpg, 2.5 apg
С	55	Luka Garza	6-11	235	Fr.	Washington, D.C.	13.5 ppg, 9.0 rpg, 1.0 apg
Head Coach: Fran McCaffery (Penn. 1979): Fiahth Season at Jowa (139-101): 21st Season Overall (390-278)							

GAME #3 STORYLINES

- Iowa won its first two games by an average of 33.5 points over Chicago State (95-62) and Alabama State (92-68). Six players netted double figures in Iowa's win over the Cougars on Friday, while four players had double digits versus the Hornets on Sunday.
- Iowa is 1-0 all-time against Grambling State, beating the Tigers 93-72 in Iowa City on Dec. 6, 1996. Thursday will be Iowa's second straight contest against a Southwestern Athletic Conference (SWAC) school. The Hawkeyes are 12-0 all-time against current members of the SWAC.
- Luka Garza was named Big Ten Freshman of the Week after averaging team bests in scoring (13.5), rebounding (9.0), and blocked shots (2.5).
- Tyler Cook had his consecutive field goals made streak of 22 straight snap on his first attempt in Iowa's last outing against Alabama State. The power forward's streak spanned four games, dating back to the second half versus Indiana at the Big Ten Tournament on March 9, 2017.
- Fran McCaffery has 390 wins in 22 seasons as a head coach; he is ten victories from reaching the 400-win milestone.
- Point guard Jordan Bohannon dished out 12 assists to only one turnover, while averaging 8.5 points, in Iowa's two wins last weekend against Chicago State and Alabama State.
- Iowa ranked first in Big Ten steals (7.4) and scoring offense (80.5), and second in assists (17.7) a year ago.
- lowa is averaging 11.5 3-pointers through two games, making 12 versus Chicago State and 11 against Alabama State.
- Nicholas Baer was the only Division I men's basketball player in 2016-17 and the only Big Ten player the last 25 years to amass 250+ points, 40+ blocked shots, 45+ steals, and 45+ 3-pointers in a single-season.
- Jordan Bohannon and Ohio State's D'Angelo Russell (2015) are the only freshmen nationally over the last 25 years to register 175+ assists and 85+ 3-pointers.
- Freshmen Cordell Pemsl, Jordan Bohannon, Tyler Cook, and Isaiah Moss accounted for 44.7 percent of lowa's offense. Three of lowa's top four scorers were true freshmen; Tyler Cook was second (12.3), followed by Jordan Bohannon (10.9), and Cordell Pemsl (8.9).
- lowa returns 76.7 percent of its scoring and 86.2 percent of its rebounding this season.

2017-18 SCHEDULE/RESULTS

<u>Date</u>	Opponent (TV)	<u>Time</u>
Nov. 10	Chicago State	W, 95-62
Nov. 12	Alabama State ^	W, 92-58
Nov. 16	Grambling State (BTN Plus)	7:01 p.m.
Nov. 20	vs. Louisiana #	11 a.m.
Nov. 21	vs. Wyoming/SDSU #	TBD
Nov. 22	vs. TBD #	TBD
Nov. 28	at Virginia Tech % (ESPN2)	8 p.m.
Dec. 2	Penn State (BTN)	4 p.m.
Dec. 4	at Indiana (BTN)	7 p.m.
Dec. 7	at Iowa State + (ESPN2)	7 p.m.
Dec. 10	Southern (BTN)	4 p.m.
Dec. 16	vs. Drake * (BTN)	1 p.m.
Dec. 19	Southern Utah (BTN)	8 p.m.
Dec. 22	vs. Colorado ! (BTN)	8 p.m.
Dec. 29	Northern Illinois (BTN Plus)	7 p.m.
Jan. 2	Michigan (ESPN/2)	6 p.m.
Jan. 4	Ohio State (ESPNU)	4 p.m.
Jan. 7	at Maryland (FS1)	7 p.m.
Jan. 11	at Illinois (FS1)	7 p.m.
Jan. 17	at Rutgers (BTN)	6 p.m.
Jan. 20	Purdue (ESPN/2)	11 a.m.
Jan. 23	Wisconsin (ESPN/2)	6 p.m.
Jan. 27	at Nebraska (BTN)	7 p.m.
Jan. 30	Minnesota (BTN)	8 p.m.
Feb. 3	at Penn State (BTN)	5/7 p.m.
Feb. 6	Michigan State (ESPN/2)	8 p.m.
Feb. 10	at Ohio State (BTN)	5/7 p.m.
Feb. 14	at Michigan (BTN)	5:30 p.m.
Feb. 17	Indiana (ESPN/2)	1 p.m.
Feb. 21	at Minnesota (BTN)	8 p.m.
Feb. 25	Northwestern (BTN)	6:30 p.m.

all times listed are central

- ^ -- Cayman Islands Classic Preliminary Game
- # -- Cayman Islands Classic Cayman Islands
- % -- Big Ten/ACC Challenge
- + -- Iowa Corn Cy-Hawk Series
- * -- The Hy-Vee Classic Des Moines, Iowa
- ! -- Played in Sioux Falls, South Dakota
- \$ -- Big Ten Tournament New York City

PRONUNCIATION GUIDE

Kirk Speraw	SPEAR-awe
Nicholas Baer	BAY-IR
Maishe Dailey	MAY-she
Luka Garza	LOU-kah
Ryan Kriener	KREEN-ir
Jack NungeNONE-gee (rhymes v	with bungee)
Cordell Pemsl	PEM-sul
Dom Uhl	YULE

MULTIMEDIA GAME INFORMATION

TELEVISION

NONE

MOBILE APPS/ONLINE BTN Plus on BTN2GO

> Zach Mackey (PxP) Mac McCausland (analyst)

RADIO

Hawkeye Radio Network

Gary Dolphin (PxP) Bob Hansen (analyst) LIVE STATISTICS

StatBroadcast

hawkeyesports.com







IA	(SIDE TI	KE NUM	BER5
		IOWA	GSU
Scoring	Average	93.5	65.0
Scoring	Defense	60.0	94.0
Scoring	Margin	+33.5	-29.0
FG%		.525	.379
FG% Def	fense	.376	.453
FT%		.559	.633
3-PT FG	%	.451	.154
3-PT FG	% Defense	.250	.441
Rebound	d Margin	+10.0	-14.0
Assists P	er Game	24.0	7.0
Turnove	rs Per Game	13.0	12.0
Steals Pe	er Game	8.5	5.0
Blocks P	er Game	6.5	3.0

Blocks Per Gam		6.5			3.0
MISCE	444	ANO	US S	7/4/1	5
Double-Figure Sco	oring Ga	mes			
Plaver	14-15	15-16	16-17	17-18	Career
Player Tyler Cook Jordan Bohannon		12-10	19	2	21
Jordan Bohannon				1	18
Cordell Pemsl Nicholas Baer		5	10	1	16 15
Isaiah Moss			9	2	11
Isaiah Moss Dom Uhl Brady Ellingson Ahmad Wagner Ryan Kriener	1	7 1 1	1		9
Brady Ellingson		1	6		7
Ryan Kriener		1	2		5 2
Luka Garza			15 10 9 1 6 4 2		2
Maishe Dailey				2 2	2
Jack Nunge				1	1
20-Point Scoring	Games				
Player	14-15	15-16	16-17	17-18	Career
Jordan Bohannon			5		5
Brady Ellingson Tyler Cook		1	1 2		2 2
Tyler Cook Isaiah Moss			1		1
		_			
Double-Figure Re	boundii	ng Game	2S	17 10	Caroor
Player Nicholas Baer	14-15	12-10	6	17-18	6
Nicholas Baer Tyler Cook Dom Uhl			3		3
Dom Uhl		1	1		2
Tyler Cook Dom Uhl Cordell Pemsl Luka Garzz				2 1	2 1
Luka Gaizz				1	1
Double-Doubles					
Player	14-15	15-16	16-17	17-18	Career
Nicholas Baer Jordan Bohannon			3		3
Tyler Cook			2		2
DOIN ON		1			1
Cordell Pemsl Luka Garza			1	1	1 1
Luka Garza				1	1
4+ Three-Pointer	Games.				
Player Jordan Bohannon	14-15	15-16	16-17	17-18	Career 9
Nicholas Baer		1	3	1	4
Isaian ivioss		1	2	1	3
Brady Ellingson			2		2
5+ Assists Games					
Player	 14-15	15-16	16-17	17-18	Career
Tordan Bohannon			20	2	22
Nicholas Baer			2		2
Nicholas Baer Brady Ellingson Isaiah Moss			1		1
Ahmad Wagner			1 1 1		1
Ahmad Wagner Cordell Pemsl Dom Uhl			1		1
			1		1
3+ Steals Games					
3+ Steals Games Player Nicholas Baer Jordan Bohannon	14-15	15-16	16-17	17-18	Career
Nicholas Baer				7	7
Jordan Bohannon Cordell Pemsl				2 2	2
Jack Nunge				2	2
Dom Uhl			1		1
Ahmad Wagner			1		1
Tyler Cook Isaiah Moss				1 1	1 1
				•	•
3+ Blocks Games.		48.46	40	4=	
Player Nicholas Baer	14-15	15-16	16-17 6	17-18	Career 7
Dom Uhl		1	1		2
Ryan Kriener			2		2
Luka Garza				1	1
Ahmad Wagner Cordell Pemsl			1 1		1 1
Corden Perrisi			1		1

	<i>201</i> :	7-18	MAI	(HIN	OF .	VIC	TOR	Y/D	444	AT		
Points	1	2	3	4	5	6	7	8	9	10+	15+	20+
Wins	0	0	0	0	0	0	0	0	0	0	0	2
Losses	0	0	0	0	0	0	0	0	0	0	0	0

THE SETTING

Iowa (2-0) returns to action on Thursday hosting Grambling State (0-1). Tipoff is set for 7:01 p.m. (CT) on Mediacom Court at Carver-Hawkeye Arena. Tickets are available for \$15 for adults, and \$5 for youth and UI students.

THURSDAY PROMOTIONS

Thursday is UI Faculty & Staff Appreciation Night. Also fans can take advantage of 4 tickets, 4 hot dogs & 4 drinks for \$55 (must be purchased in advance).

ON THE AIR

Radio: lowa games are broadcast on the Hawkeye Radio Network. Gary Dolphin will handle the play-by-play, along with color commentator Bob Hansen. The network includes more than 40 stations that blanket the state of Iowa and include portions of Illinois, Nebraska, Minnesota, Missouri and Wisconsin. The Hawkeye Radio Network coverage includes a 60-minute pregame show.

Stream: Thursday's game will be streamed on mobile devices and computers via BTN Plus on BTN2GO. Zach Mackey and Mac McCausland will call the action. There is a monthly or annual subscription fee to watch both games.

SCOUTING GRAMBLING STATE

- Grambling State (GSU) will play seven straight road games to start the 2017-18 season.
- The Tigers dropped their season opener, 94-65, at VCU on Nov. 10. Diontae Jones led GSU off the bench, scoring a game-high 16 points and grabbing a team-best eight rebounds. Shirmane Thomas contributed 14 points, while Anthony Gaston scored nine of his 11 points at the free throw line. VCU outscored the Tigers 45-6 via the 3-point shot, with the Rams sinking 15 triples compared to just two for the Tigers.
- GSU return only one starter from last year's squad, including its top three scorers and rebounders. The Tigers' top returning scorer is junior Nigel Ribeiro, who averaged 8.5 points and 3.6 rebounds in 2016-17.
- Last year, GSU posted a 16-17 overall record and tied for fourth place in the SWAC with a 10-8 league mark.
- Donte' Jackson is in his first season as head coach for GSU. Prior to GSU, Jackson spent three seasons as the head basketball coach at Stillman College.
- Nine of GSU's 18 players are upperclassmen (2 seniors, 7 juniors, 2 sophomore, 4 freshmen). The 18 players on GSU's roster hail from 15 different states.

2017-1	8 IOW	A HAW	K12Y125	RUSTER

No.	Name	Pos.	Ht.	Wt.	Yr.	Hometown (High School)
0	Ahmad Wagner	F	6-7	235	Jr.	Yellow Springs, Ohio (Wayne)
1	Maishe Dailey	G	6-7	195	So.	Beachwood, Ohio (Beachwood)
2	Jack Nunge	F	6-11	225	Fr.	Newburgh, Ind. (Castle)
3	Jordan Bohannon	G	6-0	180	So.	Marion, Iowa (Linn-Mar)
4	Isaiah Moss	G	6-5	205	So.^	Chicago, III. (Simeon)
5	Tyler Cook	F	6-9	255	So.	St. Louis, Mo. (Chaminade Prep)
11	Charlie Rose	G	6-4	190	Sr.	Elmhurst, Ill. (York Community)
13	Austin Ash	G	6-2	160	Fr.	Cedar Rapids, Iowa (Mount Vernon)
15	Ryan Kriener	F	6-9	250	So.	Spirit Lake, Iowa (Spirit Lake)
20	Riley Till	F	6-7	200	Fr.^	Dubuque, Iowa (Wahlert)
24	Brady Ellingson	G	6-4	196	Jr.^	Menomonee Falls, Wis. (Hamilton)
25	Dom Uhl	F	6-9	220	Sr.	Frankfurt, Germany (Point Pleasant Beach, NJ)
30	Connor McCaffery	G	6-5	200	Fr.	Iowa City, Iowa (West)
35	Cordell Pemsl	F	6-8	240	So.	Dubuque, Iowa (Wahlert)
51	Nicholas Baer	F	6-7	210	Jr.^	Bettendorf, Iowa (Bettendorf)
55	Luka Garza	F	6-11	235	Fr.	Washington, D.C. (Maret)

Head Coach: Fran McCaffery

Assistant Coaches: Kirk Speraw, Sherman Dillard, Andrew Francis



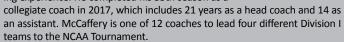


HEAD COACH FRAN McCAFFERY

Fran McCaffery, who is signed through the 2020 season, is in his eighth season as the head basketball coach at the University of Iowa and his 22nd year overall as a college head coach. McCaffery has reached the 20-win plateau eight of the last 11 seasons, including four of the last five years.

McCaffery spent five seasons (2005-10) as the head coach at Siena, six years at UNC-Greensboro (1999-2005) and three seasons at Lehigh (1985-88) before joining the Hawkeyes.

McCaffery has three decades of Division I coaching experience. He completed his 35th season as a



McCaffery, 57, holds a career mark of 390-278 (.584) and guided his teams to 11 postseason appearances (seven NCAA and four NIT). He is 139-101 (.579) at Iowa. McCaffery led Iowa to NCAA Tournament victories in two of the last three years (2015 and 2016), the first time Hawkeye teams have won tournament games in consecutive seasons since 1996-97.

Since taking over the Iowa program in 2010, the Hawkeyes have earned six postseason tournament berths (3 NCAA, 3 NIT). McCaffery coached Iowa to 25 victories in 2013, equaling the second-most win total in program history. McCaffery has guided five different Hawkeyes to all-conference honors, including four straight first team honorees. The last time Iowa had four consecutive first-team all-league honorees was 1945-48.

McCaffery has posted upper division finishes in each of the past five seasons at Iowa and 17 of 21 seasons as a head coach. He has posted 20 wins or more eight of the last 11 seasons, including four of the last five years at lowa (2013, 2014, 2015, and 2016).

McCaffery and the Hawkeyes have made Carver-Hawkeye Arena one of the most feared arenas to play nationally. Fans have embraced McCaffery and his team's style of play with attendance increasing by more than 50 percent since 2010. The Hawkeyes boast a 73-17 (.811) home record the last five seasons, which includes a school-record 18 wins in 2014.

McCaffery's five years at Siena were the best in its 70-year history. He led the Saints on an incredible run that ended with three straight Metro Atlantic Athletic Conference championships and NCAA Tournament appearances. In so doing, Siena became the only program in the country to win its regular season and postseason title 2008-10.

McCaffery's Saints owned a 112-51 (.687) record in his five years with the program. He guided the Saints to four consecutive 20-win seasons.

The 2009 MAAC Coach of the Year and 2010 District I Coach of the Year is the third winningest coach, by percentage, in league history (68-22, .756). He is the only coach to guide a MAAC program to two NCAA Tournament wins. McCaffery led his 2008 and 2009 teams to first round NCAA Tournament victories over Vanderbilt and Ohio State, respectively.

In his final two seasons at Siena, he coached the Saints to back-to-back 27-win campaigns and boasted a combined 39-3 (.929) record against MAAC opponents, which included MAAC Tournament contests.

McCaffery began his coaching career as an assistant at Penn (1982-83) and Lehigh (1983-85). After three seasons as head coach at Lehigh, he spent 11 seasons as an assistant at Notre Dame (1988-99).

McCaffery played basketball at Wake Forest his freshman year (1977-78) and then concluded his collegiate playing career at Penn his final three seasons (1979-82).

He earned his B.S. degree in Economics from The Wharton School (Penn) in 1982. McCaffery also earned a Master of Education from Lehigh in 1985.

COACHING HONORS

NABC District I Coach of the Year, 2009-10 MAAC Coach of the Year, 2008-09

HEAD COACHING EXPERIENCE

Lehigh (1985-88):	49-39 (.557); 8-6 (.571) League
UNC-Greensboro (1999-05)	90-87 (.508); 49-47 (.510) League
Siena (2005-10)	112-51 (.687); 68-22 (.756) League
Iowa (2010-present):	139-101 (.579); 64-62 (.508) League



May 23, 1959 Born: Philadelphia, Pa. Hometown: **High School:** LaSalle, 1977

College: B.S. in Economics, The Wharton School (Penn), 1982

Master of Education, Lehigh, 1985

Family: Wife, Margaret

Sons, Connor, Patrick and Jonathan Francis

Daughter, Marit Katherine

Brother, Jack (sportswriter in Philadelphia area)

Coaching Honors

MAAC Coach of the Year, 2009

NABC District I Coach of the Year, 2009-10

Coaching History (30 years)

1982-83	Assistant Coach, Penn
1983-85	Assistant Coach, Lehigh
1985-88	Head Coach, Lehigh

1988-99 Assistant Coach, Notre Dame 1999-05 Head Coach, UNC-Greensboro

2005-10 Head Coach, Siena

2010-present Head Coach, University of Iowa

Coaching Chart

Overall (21 seasons): 390-278 (.584) At Iowa (eight seasons): 139-101 (.579) At Siena (five seasons): 112-51 (.688) At UNCG (six seasons): 90-87 (.508) At Lehigh (three seasons): 49-40 (.551) NCAA Tournament (eight appearances*): 4-8

NIT (four appearances): 6-4

*McCaffery is the first coach to bring three different programs from one-bid leagues to the NCAA Tournament (conferences that sent just one team the year his program advanced).

McCaffery in Postseason Play

1988	NCAA Tournament Lehigh
1989	NCAA Tournament Notre Dame
1990	NCAA Tournament Notre Dame

1992 NIT - - Notre Dame NIT - - Notre Dame 1997

2001 NCAA Tournament -- UNC-Greensboro

NIT - - UNC-Greensboro 2002 2008 NCAA Tournament -- Siena 2009 NCAA Tournament -- Siena 2010 NCAA Tournament -- Siena

2012 NIT -- Iowa 2013 NIT -- Iowa

2014 NCAA Tournament -- Iowa 2015 NCAA Tournament -- Iowa NCAA Tournament -- Iowa 2016

2017 NIT -- Iowa

Playing Experience

Wake Forest, 1977-78 Penn, 1979-82







Big Ten Standings/Schedule

Team	Big Ten	Pct.	Overall Pct.
Illinois	0-0	.000	2-0 1.000
IOWA	0-0	.000	2-0 1.000
Maryland	0-0	.000	2-0 1.000
Michigan	0-0	.000	2-0 1.000
Minnesota	0-0	.000	2-0 1.000
Nebraska	0-0	.000	2-0 1.000
Northwestern	0-0	.000	2-0 1.000
Ohio State	0-0	.000	2-0 1.000
Penn State	0-0	.000	2-0 1.000
Purdue	0-0	.000	2-0 1.000
Rutgers	0-0	.000	2-0 1.000
Wisconsin	0-0	.000	2-0 1.000
Michigan State	e 0-0	.000	1-0 1.000
Indiana	0-0	.000	1-1 .500

Wednesday, Nov. 15

Indiana at Seton Hall, 5:30 p.m. Montana at Penn State, 6 p.m. Niagra at Minnesota, 7 p.m. Butler at Maryland, 7:30 p.m. Creighton at Northwestern, 8 p.m.

Thursday, Nov. 16

Nebraska at St. John's, 5:30 p.m. Southern Mississippi at Michigan, 6 p.m. Texas Southern at Ohio State, 6 p.m. Grambling State at Iowa, 7 p.m. Xavier at Wisconsin, 7:30 p.m.

Friday, Nov. 17

Columbia at Penn State, 6 p.m. DePaul at Illinois, 7:30 p.m.

All times are central

Rankings

	Manona
AP	Poll
Pres	season
1.	Duke
2.	Michigan State
3.	Arizona
4.	Kansas
5.	Kentucky
6.	Villanova
7.	Wichita State
8.	Florida
9.	North Carolina
10.	USC
11.	West Virginia
12.	Cincinnati
13.	Miami
14.	Notre Dame
15.	Minnesota
16.	Louisville
17.	Xavier
18.	Gonzaga
19.	Northwestern
20.	Purdue
21.	UCLA
22.	Saint Mary's

23. Seton Hall 24. Baylor

25. Texas A&M

USA Today Poll

Preseason

Duke

2. Michigan State

3. Kansas

4. Kentucky

5. Arizona

6. Villanova

Florida

Wichita State

North Carolina

10. West Virginia

11. USC 12. Miami

13. Cincinnati

14. Notre Dame

Minnesota

16. Louisville

17. Xavier

18. UCLA

19. Gonzaga 20. Northwestern

21. Purdue

22. Saint Mary's

23. Seton Hall

24. Baylor

25. Alabama

2017-18 IOWA GAPTAINS

Iowa captains are senior Dom Uhl and junior Nicholas Baer.

HAWKEYES OVERWHELM ALABAMA STATE IN LAST OUTING

- lowa used scoring runs of 18-0 in the first half and 14-0 in the second half to cruise past Alabama State, 92-58, Sunday afternoon in Iowa City.
- Iowa's bench outscored the Hornets reserves, 49-4.
- lowa dominated the glass, grabbing 15 more rebounds and scoring 27 points on second chance opportunities.
- The Hawkeyes assisted on 25 of their 32 field goals and only turned the ball over nine
- Five Hawkeyes scored in double figures: Cordell Pemsl (15), Isaiah Moss (12), Maishe Dailey (11), Luka Garza (11), and Tyler Cook (10).

GARZA SHINES IN DEBUT

Freshman center Luka Garza leads the team in both scoring (13.5 ppg) and rebounding (9.0 rpg) after two games. Garza became just the second Hawkeye in the last 20 years to register 16 points and five rebounds in their debut (Aaron White in 2011).

Garza followed up that performance with a double-double in only 19 minutes of action against Alabama State. The native of Washington, D.C. had 11 points and a game-best 13 rebounds. Garza is the fifth Hawkeye to post a double-double in either his first or second game over the last 20 years, joining Dean Oliver, Reggie Evans, Devon Archie, and Aaron White.

BOHANNON NAMED CANDIDATE FOR BOB COUSY AWARD

Iowa sophomore Jordan Bohannon has been named to the 20-player watch list for the 2018 Bob Cousy Point Guard of the Year Award. The annual honor recognizes the top point guards in Division I men's college basketball. A national committee comprised of top college basketball personnel determined the watch list of 20 candidates.

Bohannon joins Minnesota's Nate Mason and Bryant McIntosh of Northwestern as the only Big Ten student-athletes on the national list.

The native of Marion, Iowa, had a great start to the 2017-18 campaign, dishing out 12 assists to only one turnover, and averaging 8.5 points in two games last weekend.

Bohannon, one of five players named to the All-Big Ten Freshman Team, led the Hawkeyes in assists (175) and 3-pointers made (89), and was third in scoring (10.9 ppg). He was one of only two freshmen in the country over the last 25 seasons to register 175+ assists and 85+ 3-pointers. His 89 triples shattered lowa's single-season freshman record, besting Matt Gatens' previous mark of 52 set in 2009. Bohannon's 175 assists are the most by an Iowa freshman and rank eighth-best by any Hawkeye player in a single season. He finished the season by posting a school-record three straight double-doubles in points and assists (Indiana, South Dakota, and TCU). Bohannon helped lead lowa to a win at nationally-ranked Maryland, draining eight 3-pointers (8-of-10) -- the most by a Hawkeye rookie and one shy of Chris Kingsbury's school record.

BAER TO MISS 3-4 WEEKS DUE TO INJURY

Head coach Fran McCaffery announced on Nov. 6, that junior forward Nicholas Baer is expected to miss 3-4 weeks after suffering a broken bone in his left pinky finger in a weekend practice. The injury will not require surgery.

Baer, a team co-captain, is the reigning Big Ten Sixth Man of the Year after averaging team bests in rebounding (5.8), steals (1.4), and blocked shots (1.3). The native of Bettendorf, Iowa, also averaged 7.5 points per game in 2016-17. Baer became one of only four Hawkeyes in school history to lead the team in both blocks (48) and steals (43) in the same season as a sophomore.

CONNOR McCAFFERY TO PLAY FRESHMAN SEASON

Freshman guard Connor McCaffery announced on Tuesday his decision to play his freshman season on the basketball court. McCaffery will join the baseball team upon conclusion of the basketball season. A decision as to whether or not McCaffery will redshirt baseball this spring will be determined at that time.

McCaffery missed Iowa's first two games with a sprained ankle. It is hopeful that he will return Thursday against Grambling State.





BACKCOURT RESERVES STEP UP

Sophomore Maishe Dailey and Brady Ellingson had solid efforts in Iowa's first two games last weekend.

Dailey posted career scoring outputs in each of the two games, 10 versus Chicago State and 11 against Alabama State.

Ellingson had nine points, four assists, and one rebound in each of the two contests. In addition to the eight total assists, Ellingson only had one turnover.

BACK IN ACTION

Sophomore forward Cordell Pemsl had successful sports hernia surgery in May. Pemsl did not participate in the Prime Time League nor lowa's exhibition games overseas.

Pemsl averaged 10 points and five rebounds last weekend. The native of Dubuque, Iowa, netted a game-high 15 points in Iowa's win over Alabama State on Sunday.

Pemsl started 14 of 34 games a year ago, averaging 8.9 points and five rebounds per contest. The forward shot a single-season school record 61.7 percent (116-of-188) from the field his during freshman campaign.

SIX STRAIGHT POSTSEASON TOURNAMENTS

Iowa competed in the NIT last season, marking the sixth straight season the Hawkeyes played in a postseason tournament (3 NCAA,

The Hawkeyes bounced South Dakota (87-75) in the first round before falling to eventual NIT champion, TCU, in overtime in the second round.

Point guard Jordan Bohannon posted a double-double in both games: 19 points and 11 assists versus South Dakota and 25 points and 13 assists against TCU. The 13 helpers are the most by a Hawkeye in a postseason game. Bohannon finished the season with double-doubles in three straight games; posted 24 points and 10 assists versus Indiana at the Big Ten Tournament.

Tyler Cook scored the game-tying basket with five seconds left to send the game versus TCU into overtime. Cook made all seven field goals, extending his consecutive field goal streak to 18, dating back to the second half of the Indiana game (March 9). Cook finished with 16 points.

LOTS RETURNING

Iowa is one of 16 teams in the country returning 70%+ of points, rebounds, and assists.

Team | % points | % rebounds | % assists

Bradley | 96.8 | 95.8 | 98.4 Colgate | 93 | 93.5 | 90.1 Cornell | n/a | n/a | n/a Hawai'i | 71 | 75 | 77 Idaho | 84.8 | 74.6 | 81.5 Iowa | 73.7 | 82 | 77 Lipscomb | 81 | 79 | 85 Minnesota | 87.1 | 91.8 | 90.9 Navy | 82 | 73 | 87 Northern Kentucky | 77 | 84 | 84 Oakland | 82 | 82 | 82 Saint Joseph's | 89 | 82 | 88 Seton Hall | 90.5 | 89.8 | 72 SFA | 75 | 84.1 | 70.7 USC | 97.9 | 96.6 | 99.3 Wichita State | 91.2 | 91.2 | 83.5

HAWKEYES GO UNDEFEATED IN EUROPE

Iowa finished its European Tour with a perfect record in August notching wins in Germany, Switzerland, and Italy.

Four Hawkeyes averaged in double figures in the four games. Freshman Luka Garza averaged a double-double (22.5 points, 10.3 rebounds), sophomore Isaiah Moss averaged 12.5 points, Cook averaged 12.3 points, while Ryan Kriener averaged 11.3 points. As a team, the Hawkeyes shot 48.6 percent from the field, out-rebounded their opponents by 18, and had a +5.8 turnover margin.

Iowa played its first game in Germany, the home of Hawkeye senior Dom Uhl. The native of Frankfurt, Germany, had seven points, seven rebounds, three assists, two steals, and a block in his homecoming.

Garza led the team in scoring in all four games.

4 HAWKEYES EARN ALL-BIG TEN RECOGNITION

Peter Jok was named first-team All-Big Ten by both conference head coaches and media. Nicholas Baer was voted the Big Ten Sixth Man of the Year by the head coaches, while Jordan Bohannon and Tyler Cook were both voted to the Big Ten All-Freshman Team by the coaches. Baer was also named Iowa's men's basketball Sportsmanship Award recipient. Iowa was the only Big Ten team with two players named to the All-Big Ten Freshman Team and it was the first time in program history that the Hawkeyes had two players on the Big Ten All-Freshman Team (honor began in 2003).

Jok was the fourth Hawkeye to earn All-Big Ten first team accolades the last four seasons, joining Devyn Marble (2014), Aaron White (2015), and Jarrod Uthoff (2016). It marked the second time in program history that Iowa has had at least one player on the firstteam all-league team four consecutive seasons: Herb Wilkinson (1945-47), Clayton Wilkinson (1946), and Murray Wier (1948).

FINISHING STRONG

lowa won four straight games to end the 2016-17 regular season. The Hawkeyes ranked among the best in the league over the last half (nine games) of conference play: Purdue (8-1), Minnesota (8-1), Iowa (6-3), Michigan (6-3).

Furthermore, Iowa posted a 3-2 record against the top three teams in the Big Ten standings (Purdue, Wisconsin, and Maryland). The Hawkeyes beat each of those three teams once, including recording road victories at No. 24 Maryland (83-69) and No. 21 Wisconsin (59-57).

DOUBLE TROUBLE

Prior to the 2016-17 season, two lowa freshmen scored 20+ points in the same game only twice in program history: Dick Ives (43) and David Danner (32) versus Chicago on Feb. 5, 1944, and Ronnie Lester (20) and Larry Olsthoorn (20) versus Michigan on Jan. 17, 1977.

Iowa accomplished the feat twice last season. First by rookie duos Cordell Pemsl (21) and Isaiah Moss (21) versus Stetson. Jordan Bohannon (24) and Tyler Cook (21) became the fourth Hawkeye duo to accomplish the feat -- first to do so in a road game -- in school history at Maryland (Feb. 25).





BENCH SQUAD

Iowa's bench played a pivotal part of its success in 2016-17. In 34 games, Hawkeye reserves average 24.5 points per game. During Iowa's four-game win streak to end the regular season, the bench averaged 31.3 points per contest.

In two games last weekend, lowa's bench total 39 points versus Chicago State and 49 against Alabama State.

TRIPLE PLAY

Jordan Bohannon finished his rookie season with a flurry, posting a school-record three straight double-doubles in points and assists.

Bohannon tallied 24 points and 10 assists against Indiana at the Big Ten Tournament on March 9. The native of Marion, Iowa, then registered 19 points and 11 assists against South Dakota on March 15 in the first round of the NIT. Bohannon bested that performance again on March 19, posting personal bests in scoring (25) and assists (13). The 13 helpers are the most by a Hawkeye in a postseason game.

HAWKEYE FASTBREAKS

- Iowa scored 90 points or more nine times in 2016-17. The Hawkeyes netted 90-plus points in both games last weekend.
- Iowa is one of only three teams to have posted a Big Ten record of .500 or better each of the last five seasons (Michigan State and Wisconsin).
- Iowa has won 47 of its last 51 nonconference home games, dating back to 2012.
- Iowa is 67-13 when scoring 80 points or more, the last eight seasons. The Hawkeyes are 66-2 when holding opponents to fewer than 61 points, the last eight years.
- Fran McCaffery and his coaching staff are the first in program history to win 18 games or more in six straight seasons. McCaffery's 137 victories rank second behind Tom Davis (152) for most in the first seven seasons as Iowa's head coach.
- Fran McCaffery has guided Iowa to upper division finishes in the Big Ten in each of the last five seasons. McCaffery has accumulated 17 first division finishes in 21 years as a head coach.

RECENT GRADUATES PLAYING PROFESSIONAL BASKETBALL

A number of recent Iowa basketball graduates are playing professionally: Melsahn Basabe (Poland), Anthony Clemmons (Kazakhstan), Gabriel Olaseni (Spain), Jarrod Uthoff (NBA G League: Fort Wayne Mad Ants), Peter Jok (NBA G League: Northern Arizona Suns), Adam Woodbury (NBA G League: Fort Wayne Mad Ants), and Aaron White (Lithuania).

RECENT BIG TEN SUCCESS

Below is a list of conference wins the last three years and four years. The Hawkeyes rank high in both breakdowns.

Last	t 3 Years (2015-17)	
1.	Wisconsin	40
2.	Purdue	38
	Maryland	38
4.	Michigan State	35
5.	IOWA	34
6.	Indiana	31
7.	Ohio State	29
8.	Michigan	28
9.	Northwestern	
10.	Illinois	22
11.	Minnesota	19
12.	Nebraska	17
	Penn State	17
14.	Rutgers	6

Lac	t 4 Years (2014-17)	
1. 2. 3.	Wisconsin Michigan State IOWA	47 43
6. 7. 8. 9. 10. 11.	Michigan Purdue Ohio State Indiana Northwestern Illinois Nebraska Minnesota Penn State	. 43 . 39 . 38 . 30 . 29 . 28

IOWA HISTORY

Iowa has played 2,742 games since beginning basketball in 1902. lowa's overall record is 1,614-1,128 (.588). lowa's 1,614 wins are 39th most among Division I programs. That includes a 1,032-360 (.741) record in home games, a 578-765 (.430) record in contests away from Iowa City, a 762-765 (.499) mark in Big Ten games and a 437-134 (.765) record in Carver-Hawkeye Arena.

PEMSL MADE THE MOST OF HIGH PERCENTAGE SHOTS

Freshman Cordell Pemsl had a great start to his collegiate career. The native of Dubuque, Iowa, started 14 games, while coming off the bench 20 times. In 34 total games, Pemsl scored in double digits 15 times and averaged 8.9 points and five rebounds per game, while shooting a Big Ten-best and 29th-best nationally 61.7 percent (116-of-188) from the field. He scored in double figures in eight of the 14 starts.

Pemsl's 61.7 shooting percentage is a school single-season record, besting Russ Millard's 60.9 percent (151-of-248) set in 1996. It also shatters the school record for field goal percentage by a freshman, surpassing Ray Thompson (.597, 148-of-248) set in 1989.

A CLOSER LOOK AT IOWA'S FRESHMEN PRODUCTION IN 2016-17

- Iowa's six freshmen accounted for 48.8 percent of Iowa's offense, besting Iowa's 1943-44 freshmen class who averaged 40.7 points.
- Iowa freshmen scored in double figures a program-best 62 times, besting the 1997-98 squad (42).
- For the first time in program history, Iowa had four freshmen score at least 20 points in a single game: Tyler Cook (24 vs. Seton Hall; 21 at Maryland); Jordan Bohannon (24 at Maryland; 23 at Notre Dame; 24 vs. Indiana; 25 vs. TCU); Isaiah Moss (21 vs. Stetson); Cordell Pemsl (21 vs. Stetson).
- For the first time in school history, lowa had five freshmen reach double digits in scoring in a game throughout the season: Tyler Cook, Jordan Bohannon, Cordell Pemsl, Ryan Kriener, and Isaiah Moss.
- Iowa freshmen accumulated 96 combined starts, which is the most in program history.
- Iowa rookies combined to average 15.4 rebounds per game, second behind the 2000-01 squad (16.3 rpg).

NOT YOUR AVERAGE BAER

Sophomore Nicholas Baer was voted the 2017 Big Ten Sixth Man of the Year by league head coaches. He was the only Division I men's basketball player in 2016-17 to amass 250+ points, 40+ blocked shots, 45+ steals, and 45+ 3-pointers, and he was the only Big Ten player to accomplish the feat over last 25 years.

Baer ranked first on the squad in blocks (1.26), steals (1.4), and rebounding (5.8), and was third in assists (1.7).

Baer's 43 rejections ranked second best in a single-season by an Iowa sophomore behind Greg Stokes' 79 set in 1983.

Baer tied for fifth in the Big Ten in steals (1.4) and tied for 10th in rejections (1.3). The native of Bettendorf, Iowa, led the team in steals a team-best 13 times, being credited with three steals or more in a game a team-best seven times.

Baer posted three double-doubles in 2016-17: versus Northern Iowa (11 points, 11 boards), versus Penn State (20 points, 10 rebounds), and versus TCU (15 points, 10 rebounds). The 20 points against the Nittany Lions in the regular season finale were a career best.



IOWA SIGNS 2 PREP STANDOUTS

Joe Wieskamp and C.J. Fredrick signed a National Letter of Intent to attend the University of Iowa on Nov. 8, 2017.

C.J. Fredrick

Guard, 6-foot-4, 185 pounds Cincinnati, Ohio (Covington Catholic High School)

- Averaged 19.7 ppg, 3.2 rpg, and 1.5 spg in 19 games as a junior
- Helped led Covington HS to district championship & regional runners-up honors... team ranked sixth in the state both his junior & senior seasons
- Team captain as a junior and senior
- Made 134-of-246 field goal attempts (.545), including 38-of-94 (.404) from 3-point range as a junior
- Averaged 10.7 ppg, 2.7 rpg, and 1.6 apg as a sophomore
- 2017 Most Outstanding Player 35th District Boys Basketball Tournament
- Helped his team place third at the 2016 King of the Bluegrass Tournament, while earning all-tournament team accolades
- Played on the Indian Elite AAU squad and head coach Mike Fox
- 2016 and 2017 All-Conference Division 1 All-Star Team
- 2016 & 2017 Northern Kentucky Coaches Association All-Star Team
- 2017 Adidas AAU No. 1 Class of 2018 Top 3-Point Percentage Shooter (.506)

FRAN McCAFFERY ON C.J. FREDRICK

"C.J. is a good shooter and scorer, but also is a good ball handler and creates shots for other people. He's equally adept at making plays for himself and his teammates that help you win. C.J. is fiercely competitive and can play multiple positions. He felt comfortable here during the recruiting process, watched us on TV, and really studied our program. I coached his uncle and have known his father for a long time."

Joe Wieskamp (pronounced WEEZ-kamp) Guard, 6-foot-7, 195 pounds Muscatine, Iowa (Muscatine High School)

- School record holder in career points (1,573), points in a single-game (50), 3-pointers in a single-season (62), scoring average (30.4 ppg), and career rebounds
- Averaged a school-record 30.4 points per game as a junior
- Made a school-record 62 3-pointers last season as a junior
- Team captain his senior year
- Two-time first team all-state honoree
- 2017 Iowa Gatorade Player of the Year
- Currently ranked 40th and 68th by Rivals and ESPN, respectively, in the Class of 2018
- Averaged 18.6 points as a freshman, 21.6 points as a sophomore, and 30.4 points as a junior
- 2017 All-Iowa Boys Basketball Elite Team (Des Moines Register)
- MAC Player of the Year as a junior
- Three-time first-team All-MAC Player
- Also played on the Iowa Barnstormers AAU program
- Member of the Adidas US-Select Team
- NBPA Top 100 All-Tournament Team
- Excels in the classroom, boasting a 4.0 GPA
- National Honor Society member

FRAN McCAFFERY ON JOE WIESKAMP

"Not only is Joe is an incredibly versatile player, but he is a person with terrific character, basketball intellect, and commitment to the team. He has one of the best 3-point shooting strokes I have ever seen. We could not be more thrilled because he epitomizes everything you look for. He understands how to win and does what it takes to win."

IOWA HEADSHOTS AVAILABLE ONLINE

Up-to-date head shots of all lowa players and coaches are available on the internet at pics.hawkeyesports.com.

COACHING EXPERIENCE

Fran McCaffery has the most experienced coaching staffs in the country. The Iowa men's basketball staff has 58 years of combined collegiate head coaching experience and more than 125 years of collegiate coaching under their belts. Listed below are the number of years of head coaching experience on the Iowa staff.

Coach	Years
Fran McCaffery	21 years
Kirk Speraw	20 years
Sherman Dillard	10 years
Andrew Francis	2 years
Al Seibert	5 years

WEEKLY NEWS CONFERENCE SCHEDULE

Head coach Fran McCaffery will hold a weekly news conference and teleconferences to discuss his team preview upcoming games. Below are the upcoming dates:

News Conference Schedule (2 p.m. CT)

Nov. 15 (Wed.); Dec. 1 (Fri.); Jan. 16 (Tues.); Jan. 29 (Mon.)

Teleconferences (10:30 a.m. CT)

Nov. 27 (Mon.); Dec. 6 (Wed.); Dec. 18 (Mon.); Dec. 21 (Thurs.)

ON THE HORIZON

Iowa will travel to the Cayman Islands for the first time in program history, competing in the inaugural eight-team Cayman Islands Classic. The Hawkeyes will play three games in three days beginning on Monday, Nov. 21, against Louisiana (11 a.m. CT).







POINTS

SEASON: - - -

CAREER: 20 vs. PENN STATE (3/5/17)

REBOUNDS

SEASON: - - -

CAREER: 12 AT NOTRE DAME (11/29/16)

SEASON: - - -

CAREER: 6 VS. SAVANNAH STATE (11/13/16)

BLOCKS

SEASON: - - -

CAREER: 6, 2x, LAST AT NEBRASKA (1/5/17)

STEALS

SEASON: - - -

CAREER: 4 AT RUTGERS (1/31/17)

MINUTES

SEASON: - - -

CAREER: 35 VS. INDIANA (2/21/17)

FIELD GOALS MADE

SEASON: - -

CAREER: 8 vs. TENNESSEE TECH (12/22/15)

FIELD GOALS ATTEMPTED

SEASON: - - -

CAREER: 13 VS. VILLANOVA (3/20/16)

3-POINT FIELD GOALS MADE

CAREER: 4, 4x, LAST VS. TCU (3/19/17)

3-POINT FIELD GOALS ATTEMPTED

SEASON: - - -

CAREER: 7, 2x, LAST VS. ILLINOIS (2/18/17)

FREE THROWS MADE

SEASON: - - -

CAREER: 6 VS. IOWA STATE (12/8/16)

FREE THROWS ATTEMPTED

CAREER: 7 VS. IOWA STATE (12/8/16)

- Missed lowa's first two games due to a broken pinky finger in non-shooting hand (left); expected to return in late November/early-December
- Awarded the 2017 Big Ten Sixth Man of the Year as a sophomore
- Two-time Academic All-Big Ten honoree
- Only Division I player in 2016-17 and only Big Ten player over the last 25 seasons to amass 250 points, 45 steals, 45 3-pointers, and 40+ blocked shots in a season

	Season	Caree
Scored 10+ Points:	0	15
Scored 15+ Points:	0	4
Scored 20+ Points:	0	1
Had 5+ Assists:	0	2
Had 3+ Blocks:	0	7
Had 3+ Steals:	0	7
Made 3+ 3-Pointers:	0	10
Led Team in Scoring:	0	2
Led Team in Rebounding:	0	13
Led Team in Assists:	0	1
Led Team in Steals:	0	13
Led Team in Blocks:	0	21
Double-Double:	0	3



CAREEI	R STATS															
YEAR	G/GS	FG-A	PCT	3-PT	PCT	FT-A	PCT	RB	AVG	PF-FO	AS	то	ВК	ST	PTS	AVG
Fresh.	33/0	61-123	.496	26-66	.394	10-15	.667	85	2.6	49-0	17	17	19	23	158	4.8
Soph.	34/10	91-203	.448	46-116	.397	27-44	.614	197	5.8	78-1	59	27	43	48	255	7.5
Junior	0/0	0-0	.000	0-0	.000	0-0	.000	0	0.0	0-0	0	0	0	0	0	0.0
TOTALS	67/10	152-326	.466	72-182	.396	37-59	.627	282	4.2	127-1	76	44	62	71	413	6.2



				Total		3-Point	ers	Free th	rows		Rebou	nds								
Opponent	Date	gs	min	fg-fga	pct	3fg-fga	pct	ft-fta	pct	off	def	tot	avg	pf	а	t/o	blk	stl	pts	avg
CHICAGO STATE	11/10/17	*	21	4-10	.400	4-7	.571	0-0	.000	0	1	1	1.0	1	6	0	0	1	12	12.0
ALABAMA STATE	11/12/17	*	18	1-4	.250	1-4	.250	2-2	1.000	0	1	1	1.0	1	6	1	0	0	5	8.5
Totals		2	39	5-14	.357	5-11	.455	2-2	1.000	0	2	2	1.0	2	12	1	0	1	17	8.5

POINTS

SEASON: 12 VS. CHICAGO STATE (11/10/17) CAREER: 25 VS. TCU (3/19/17)

REBOLINDS

SEASON: 1, 2x, LAST VS. ALABAMA ST (11/12/17) CAREER: 5, 3x, LAST VS. NEBRASKA (2/5/17)

SEASON: 6, 2x, LAST VS. ALABAMA ST (11/12/17) CAREER: 13 VS. TCU (3/19/17)

BLOCKS

SEASON: - - -

CAREER: 1, 2x, LAST AT MINNESOTA (2/8/17)

SEASON: 2 VS. CHICAGO STATE (11/10/17) CAREER: 4, 2x, LAST VS. INDIANA (2/21/17)

SEASON: 21 VS. CHICAGO STATE (11/10/17) CAREER: 45 AT MINNESOTA (2/8/17)

FIELD GOALS MADE

SEASON: 4 vs. CHICAGO STATE (11/10/17) CAREER: 8, 2x, LAST VS. TCU (3/19/17)

FIELD GOALS ATTEMPTED

SEASON: 10 VS. CHICAGO STATE (11/10/17) CAREER: 18 AT NOTRE DAME (11/29/16)

3-POINT FIELD GOALS MADE

SEASON: 4 vs. CHICAGO STATE (11/10/17) CAREER: 8 AT MARYLAND (2/25/17)

3-POINT FIELD GOALS ATTEMPTED

SEASON: 7 VS. CHICAGO STATE (11/10/17) CAREER: 15 AT NOTRE DAME (11/29/16)

FREE THROWS MADE

SEASON: 2 VS. ALABAMA STATE (11/12/17) CAREER: 6, 2x, LAST VS. INDIANA (2/21/17)

FREE THROWS ATTEMPTED

SEASON: 2 VS. ALABAMA STATE (11/12/17) CAREER: 8 vs. NORTH DAKOTA (12/20/16)

- Posted 12 assists to only one turnover in Iowa's first two games of the season
- Voted to the five-member All-Big Ten Freshman Team last season
- One of only two freshmen nationally the last 25 years to register 175+ assists and 85+ 3-pointers
- First Hawkeye ever to post three consecutive double-doubles in points and assists
- Iowa's freshman single-season 3-pt field goals record holder (89), shattering Matt Gatens' 52 set in 2009
- His 175 assists are most by a Hawkeye freshman in a single-season, besting Jeff Horner's 140 in 2003

Season	Career
1	18
0	10
0	5
2	21
0	0
0	2
1	14
0	7
0	0
2	25
0	7
0	0
0	3
	1 0 0 2 0 0 0 1 0 0 2



CAREE	R STATS															
YEAR	G/GS	FG-A	PCT	3-PT	PCT	FT-A	PCT	RB	AVG	PF-FO	AS	то	ВК	ST	PTS	AVG
Fresh.	34/28	118-304	.388	89-214	.416	47-55	.855	76	2.2	55-0	175	76	2	29	372	10.9
Soph.	2/2	5-14	.357	5-11	.455	2-2	1.000	2	1.0	2-0	12	1	0	1	17	8.5
TOTALS	36/30	123-318	.387	94-225	.418	49-57	.860	78	2.2	57-0	187	77	2	30	389	10.8







TYLER COOK



2017-18 GAME-BY-GAME STATS

				Tota	Total 3		3-Pointers		Free throws		Rebounds									
Opponent	Date	gs	min	fg-fga	pct	3fg-fga	pct	ft-fta	pct	off	def	tot	avg	pf	а	t/o	blk	stl	pts	avg
CHICAGO STATE	11/10/17	*	21	4-4	1.000	0-0	.000	4-7	.571	2	4	6	6.0	1	3	0	0	1	12	12.0
ALABAMA STATE	11/12/17	*	16	4-8	.500	0-1	.000	2-4	.500	2	4	6	6.0	2	2	0	0	1	10	11.0
Totals		2	37	8-12	.667	0-1	.000	6-11	.545	4	8	12	6.0	3	5	0	0	2	22	11.0

POINTS

SEASON: 12 VS. CHICAGO STATE (11/10/17) CAREER: 24 VS. SETON HALL (11/17/16)

REBOUNDS

SEASON: 6, 2x, LAST VS. ALABAMA ST (11/12/17) CAREER: 10, 3x, LAST VS. PENN STATE (3/5/17)

ASSISTS

SEASON: 3 VS. CHICAGO STATE (11/10/17) CAREER: 3, 2x, LAST VX. CHICAGO ST (11/10/17)

BLOCKS

SEASON: --

CAREER: 2 VS. MEMPHIS (11/26/16)

STEALS

SEASON: 1, 2x, LAST VS. ALABAMA ST (11/12/17)

CAREER: 3 AT RUTGERS (1/31/17)

MINUTES

SEASON: 21 VS. CHICAGO STATE (11/10/17) CAREER: 34 AT MARYLAND (2/25/17)

FIELD GOALS MADE

SEASON: 4, 2x, LAST VS. ALABAMA ST (11/12/17) CAREER: 9 vs. SETON HALL (11/17/16)

FIELD GOALS ATTEMPTED

SEASON: 8 VS. ALABAMA STATE (11/12/17) CAREER: 15 VS. SETON HALL (11/17/16)

3-POINT FIELD GOALS MADE

SEASON: - - -

CAREER: 1 VS. SETON HALL (11/17/16)

3-POINT FIELD GOALS ATTEMPTED

SEASON: 1 VS. ALABAMA STATE (11/12/17) CAREER: 3 vs. SETON HALL (11/17/16)

FREE THROWS MADE

SEASON: 4 vs. CHICAGO STATE (11/10/17) CAREER: 8, 2x, LAST VS. INDIANA (2/21/17)

FREE THROWS ATTEMPTED

SEASON: 7 vs. CHICAGO STATE (11/10/17) CAREER: 12 VS. SETON HALL (11/17/16)

- Scored in double figures and grabbed six rebounds in each of lowa's first two games
- Voted to the five-member All-Big Ten Freshman Team last season
- Had his 22 consecutive field goals made streak snapped on his first attempt against Alabama State (Nov. 12); streak spanned four games, dating back to the second half of the Indiana game at the Big Ten Tournament on March 9
- His 55.4 field goal percentage for the season ranks fifth best by an Iowa freshman in school history

	Season	Career
Scored 10+ Points:	2	21
Scored 15+ Points:	0	7
Scored 20+ Points:	0	2
Had 5+ Assists:	0	0
Had 3+ Blocks:	0	0
Had 3+ Steals:	0	1
Made 3+ 3-Pointers:	0	0
Led Team in Scoring:	0	2
Led Team in Rebounding:	1	11
Led Team in Assists:	0	1
Led Team in Steals:	0	3
Led Team in Blocks:	0	7
Double-Double:	0	2



CAREER	STATS															
YEAR	G/GS	FG-A	PCT	3-PT	PCT	FT-A	PCT	RB	AVG	PF-FO	AS	то	ВК	ST	PTS	AVG
Fresh.	27/26	128-231	.554	2-8	.250	73-122	.598	143	5.3	67-0	26	65	11	18	331	12.3
Soph.	2/2	8-12	.667	0-1	.000	6-11	.545	12	6.0	3-0	5	0	0	2	22	11.0
TOTALS	29/28	136-243	.560	2-9	.222	79-133	.594	155	5.3	70-0	31	65	11	20	353	12.2







MAISHE DAILEY

Sophomore • Guard • 6-7 • 195 Beachwood, Ohio • Beachwood HS



2017-18 GAME-BY-GAME STATS

				Total		3-Point	ers	Free th	rows		Rebou	nds								
Opponent	Date g	gs	min	fg-fga	pct	3fg-fga	pct	ft-fta	pct	off	def	tot	avg	pf	а	t/o	blk	stl	pts	avg
CHICAGO STATE	11/10/17		18	3-5	.600	1-2	.500	3-3	1.000	1	1	2	2.0	1	1	3	0	0	10	10.0
ALABAMA STATE	11/12/17		20	4-10	.400	2-6	.333	1-2	.500	0	2	2	2.0	0	3	0	0	2	11	10.5
Totals		0	38	7-15	.467	3-8	.375	4-5	.800	1	3	4	2.0	1	4	3	0	2	21	10.5

SEASON: 12 VS. ALABAMA STATE (11/12/17) CAREER: 10 VS. CHICAGO STATE (11/10/17)

REBOUNDS

SEASON: 2, 2x, LAST VS. ALABAMA ST (11/12/17) CAREER: 7 VS. DELAWARE STATE (12/22/16)

SEASON: 3 VS. ALABAMA STATE (11/12/17) CAREER: 8 VS. ALABAMA STATE (11/12/17)

BLOCKS

SEASON: -

CAREER: 1 VS. SAVANNAH STATE (11/13/16)

STEALS

SEASON: 2 VS. ALABAMA STATE (11/12/17) CAREER: 2, 2x, LAST VS. ALABAMA ST (11/12/17)

MINUTES

SEASON: 18 VS. CHICAGO STATE (11/10/17) CAREER: 21 VS. DELAWARE STATE (12/22/16)

FIELD GOALS MADE

SEASON: 4 VS. ALABAMA STATE (11/12/17) CAREER: 4 VS. ALABAMA STATE (11/12/17)

FIELD GOALS ATTEMPTED

SEASON: 10 VS. ALABAMA STATE (11/12/17) CAREER: 10 VS. ALABAMA STATE (11/12/17)

3-POINT FIELD GOALS MADE

SEASON: 2 VS. ALABAMA STATE (11/12/17) CAREER: 2, 3x, LAST VS. ALABAMA ST (11/12/17)

3-POINT FIELD GOALS ATTEMPTED

SEASON: 6 VS. ALABAMA STATE (11/12/17) CAREER: 7 VS. DELAWARE STATE (12/22/16)

FREE THROWS MADE

SEASON: 3 VS. CHICAGO STATE (11/10/17) **CAREER: 2 AT RUTGERS (1/31/17)**

FREE THROWS ATTEMPTED

SEASON: 3 vs. CHICAGO STATE (11/10/17) CAREER: 3 VS. CHICAGO STATE (11/10/17) Netted double figures in each of lowa's first two games, including scoring a career-high 11 points against Alabama State (Nov. 12)

	Season	Career
Scored 10+ Points:	2	2
Scored 15+ Points:	0	0
Scored 20+ Points:	0	0
Had 5+ Assists:	0	0
Had 3+ Blocks:	0	0
Had 3+ Steals:	0	0
Made 3+ 3-Pointers:	0	0
Led Team in Scoring:	0	0
Led Team in Rebounding:	1	1
Led Team in Assists:	0	0
Led Team in Steals:	1	1
Led Team in Blocks:	0	0
Double-Double:	0	0



CAREE	R STATS															
YEAR	G/GS	FG-A	PCT	3-PT	PCT	FT-A	PCT	RB	AVG	PF-FO	AS	то	вк	ST	PTS	AVG
Fresh.	12/0	10-22	.455	4-12	.333	3-6	.500	19	1.6	6-0	5	5	1	4	27	2.3
Soph.	2/0	7-15	.467	3-8	.375	4-5	.800	4	2.0	1-0	4	3	0	2	21	10.5
TOTALS	14/0	17-37	.459	7-20	.350	7-11	.636	23	1.6	7-0	9	8	1	6	48	3.4



				Total		3-Point	ers	Free th	rows		Rebou	nds								
Opponent	Date	gs	min	fg-fga	pct	3fg-fga	pct	ft-fta	pct	off	def	tot	avg	pf	а	t/o	blk	stl	pts	avg
CHICAGO STATE	11/10/17		28	3-5	.600	3-5	.600	0-0	.000	0	1	1	1.0	0	4	1	0	0	9	9.0
ALABAMA STATE	11/12/17		20	3-6	.500	3-5	.600	0-0	.000	0	1	1	1.0	0	4	0	0	0	9	9.0
Totals		0	48	6-11	.545	6-10	.600	0-0	.000	0	2	2	1.0	0	8	1	0	0	18	9.0

POINTS

SEASON: 9, 2x, LAST VS. ALABAMA ST (11/12/17) CAREER: 23 VS. SAVANNAH STATE (11/13/16)

SEASON: 1, 2x, LAST VS. ALABAMA ST (11/12/17) CAREER: 4, 2x, LAST AT MINNESOTA (2/8/17)

SEASON: 4, 2x, LAST VS. ALABAMA ST (11/12/17) CAREER: 5, 2x, LAST VS. NEBRASKA (2/5/17)

BLOCKS

SEASON: ---CARFER: ---

STEALS

SEASON: - - -

CAREER: 2 AT MINNESOTA (2/8/17)

SEASON: 28 VS. CHICAGO STATE (11/10/17) CAREER: 9 vs. CHICAGO STATE (11/10/17)

FIELD GOALS MADE

SEASON: 3, 2x, LAST VS. ALABAMA ST (11/12/17) CAREER: 7, 2x, LAST VS. SAVANNAH ST (11/13/16)

FIELD GOALS ATTEMPTED

SEASON: 6 VS. ALABAMA STATE (11/12/17) CAREER: 9 VS. OHIO STATE (1/28/17)

3-POINT FIELD GOALS MADE

SEASON: 3, 2x, LAST VS. ALABAMA ST (11/12/17) CAREER: 5 VS. OHIO STATE (1/28/17)

3-POINT FIELD GOALS ATTEMPTED

SEASON: 5, 2x, LAST VS. ALABAMA ST (11/12/17) CAREER: 7 VS. OHIO STATE (1/28/17)

FREE THROWS MADE

SEASON: -

CAREER: 5, 2x, LAST VS. SAVANNAH ST (11/13/16)

FREE THROWS ATTEMPTED

SEASON: - -

CAREER: 6 VS. COPPIN STATE (11/15/15)

- Posted nine points, four assists, and one rebound in each of the first two games last weekend
- Totaled eight assists and only one turnover in wins over Chicago State and Alabama State

	Season	Career
Scored 10+ Points:	0	7
Scored 15+ Points:	0	3
Scored 20+ Points:	0	2
Had 5+ Assists:	0	2
Had 3+ Blocks:	0	0
Had 3+ Steals:	0	0
Made 3+ 3-Pointers:	0	5
Led Team in Scoring:	0	3
Led Team in Rebounding:	0	0
Led Team in Assists:	0	2
Led Team in Steals:	0	3
Led Team in Blocks:	0	0
Double-Double:	0	0



CAREER	STATS															
YEAR	G/GS	FG-A	PCT	3-PT	PCT	FT-A	PCT	RB	AVG	PF-FO	AS	то	ВК	ST	PTS	AVG
Fresh.	7/0	4-8	.500	4-6	.667	1-2	.500	0	0.0	1-0	4	1	0	1	13	1.9
RS-Fresh.	27/0	28-61	.459	12-44	.273	7-10	.700	18	0.7	21-0	12	11	0	5	75	2.9
Soph.	34/0	49-111	.441	32-68	.471	18-18	1.000	39	1.1	28-0	37	14	0	11	148	4.4
Junior	2/0	6-11	.545	6-10	.600	0-0	.000	2	1.0	0-0	8	1	0	0	18	9.0
TOTALS	70/0	87-191	.455	54-128	.422	26-30	.867	59	8.0	50-0	61	27	0	17	254	3.6





				Tota	al	3-Point	ers	Free the	rows		Rebou	nds								
Opponent	Date	gs	min	fg-fga	pct	3fg-fga	pct	ft-fta	pct	off	def	tot	avg	pf	а	t/o	blk	stl	pts	avg
CHICAGO STATE	11/10/17	*	18	6-6	1.000	0-0	.000	4-8	.500	1	4	5	5.0	1	1	1	3	0	16	16.0
ALABAMA STATE	11/12/17	*	19	2-8	.250	0-1	.000	7-11	.636	5	8	13	9.0	1	1	1	2	0	11	13.5
Totals		2	37	8-14	.571	0-1	.000	11-19	.579	6	12	18	9.0	2	2	2	5	0	27	13.5

SEASON: 16 vs. CHICAGO STATE (11/10/17)

REBOUNDS

SEASON: 13 VS. ALABAMA STATE (11/12/17)

ASSISTS

SEASON: 1, 2x, LAST VS. ALABAMA ST (11/12/17)

SEASON: 3 VS. CHICAGO STATE (11/10/17)

STEALS

SEASON: ---

MINUTES

SEASON: 19 VS. ALABAMA STATE (11/12/17)

FIELD GOALS MADE

SEASON: 6 vs. CHICAGO STATE (11/10/17)

FIELD GOALS ATTEMPTED

SEASON: 8 VS. ALABAMA STATE (11/12/17)

3-POINT FIELD GOALS MADE

SEASON: - - -

3-POINT FIELD GOALS ATTEMPTED

SEASON: 1 VS. ALABAMA STATE (11/12/17)

FREE THROWS MADE

SEASON: 7 VS. ALABAMA STATE (11/12/17)

FREE THROWS ATTEMPTED

SEASON: 11 VS. ALABAMA STATE (11/12/17)

- Tabbed Big Ten Freshman of the Week after leading the team in scoring (13.5), rebounding (9.0), and blocked shots (2.5) in wins over Chicago State and Alabama State
- Fifth Hawkeye to post a double-double in either his first or second game over the last 20 years (Dean Oliver, Reggie Evans, Devon Archie, Aaron White)

	Season	Career
Scored 10+ Points:	2	2
Scored 15+ Points:	1	1
Scored 20+ Points:	0	0
Had 5+ Assists:	0	0
Had 3+ Blocks:	1	1
Had 3+ Steals:	0	0
Made 3+ 3-Pointers:	0	0
Led Team in Scoring:	1	1
Led Team in Rebounding:	1	1
Led Team in Assists:	0	0
Led Team in Steals:	0	0
Led Team in Blocks:	2	2
Double-Double:	1	1



CAREE	R STATS															
YEAR	G/GS	FG-A	PCT	3-PT	PCT	FT-A	PCT	RB	AVG	PF-FO	AS	то	ВК	ST	PTS	AVG
Fresh.	2/2	8-14	.571	0-1	.000	11-19	.579	18	9.0	2-0	2	2	5	0	27	13.5









				Tota	al	3-Point	ers	Free th	rows		Rebou	nds								
Opponent	Date	gs	min	fg-fga	pct	3fg-fga	pct	ft-fta	pct	off	def	tot	avg	pf	а	t/o	blk	stl	pts	avg
CHICAGO STATE	11/10/17		14	2-3	.667	0-0	.000	0-1	.000	0	1	1	1.0	3	2	3	2	0	4	4.0
ALABAMA STATE	11/12/17		17	2-2	1.000	0-0	.000	0-0	.000	1	3	4	2.5	4	4	0	0	1	4	4.0
Totals		0	31	4-5	.800	0-0	.000	0-1	.000	1	4	5	2.5	7	6	3	2	1	8	4.0

POINTS

SEASON: 4, 2x, LAST VS. ALABAMA ST (11/12/17) CAREER: 14, 2x, LAST VS. OHIO STATE (1/28/17)

REBOUNDS

SEASON: 4 VS. ALABAMA STATE (11/12/17) CAREER: 7 VS. OHIO STATE (1/28/17)

SEASON: 4 VS. ALABAMA STATE (11/12/17) CAREER: 4 VS. ALABAMA STATE (11/12/17)

SEASON: 2 VS. CHICAGO STATE (11/10/17) CAREER: 3, 2x, LAST VS. INDIANA (2/21/17)

SEASON: 1 VS. ALABAMA STATE (11/12/17) CAREER: 1, 7x, LAST VS. ALABAMA ST (11/12/17)

SEASON: 17 VS. ALABAMA STATE (11/12/17) CAREER: 22 AT NORTHWESTERN (1/15/17)

FIELD GOALS MADE

SEASON: 2, 2x, LAST VS. ALABAMA ST (11/12/17) CAREER: 6, 2x, LAST VS. OHIO STATE (1/28/17)

FIELD GOALS ATTEMPTED

SEASON: 3 VS. CHICAGO STATE (11/10/17) CAREER: 7, 2x, LAST VS. OHIO STATE (1/28/17)

3-POINT FIELD GOALS MADE

CAREER: 1 AT NORTHWESTERN (1/15/17)

3-POINT FIELD GOALS ATTEMPTED

CAREER: 2 AT NORTHWESTERN (1/15/17)

FREE THROWS MADE

SEASON: - -

CAREER: 2, 3x, LAST VS. OHIO STATE (1/28/17)

FREE THROWS ATTEMPTED

SEASON: 1 VS. CHICAGO STATE (11/10/17) CAREER: 3, 2x, LAST VS. DEL. STATE (12/22/16) Dished out a career-best four assists in win over Alabama State (Nov. 12)

Played on the same AAU squad as classmates Cordell Pemsl and Jordan Bohannon


Missed only one field goal attempt this season (4-of-5, .800)

Season	Caree
0	2
0	0
0	0
0	0
0	2
0	0
0	0
0	1
0	0
0	0
0	0
0	3
0	0
	0 0 0 0 0 0 0 0



CAREE	R STATS															
YEAR	G/GS	FG-A	PCT	3-PT	PCT	FT-A	PCT	RB	AVG	PF-FO	AS	то	ВК	ST	PTS	AVG
Fresh.	28/0	38-69	.551	1-5	.200	9-15	.600	61	2.2	39-0	11	18	9	6	86	3.1
Soph.	2/0	4-5	.800	0-0	.000	0-1	.000	5	2.5	7-0	6	3	2	1	8	4.0
TOTALS	30/0	42-74	.568	1-5	.200	9-16	.563	66	2.2	46-0	17	21	11	7	94	3.1





POINTS

SEASON: ---

REBOUNDS

SEASON: ---

ASSISTS

SEASON: ---

BLOCKS

SEASON: ---

STEALS

SEASON: ---

MINUTES

SEASON: ---

FIELD GOALS MADE

SEASON: - - -

FIELD GOALS ATTEMPTED

SEASON: ---

3-POINT FIELD GOALS MADE

3-POINT FIELD GOALS ATTEMPTED

SEASON: - - -

FREE THROWS MADE

SEASON: ---

FREE THROWS ATTEMPTED

SEASON: - - -

- Missed first two games due to a sprained ankle; hopeful to return for Thursday's game vs. Grambling State
- Two-sport athlete, also plans on playing baseball in the spring

	Season	Caree
Scored 10+ Points:	0	0
Scored 15+ Points:	0	0
Scored 20+ Points:	0	0
Had 5+ Assists:	0	0
Had 3+ Blocks:	0	0
Had 3+ Steals:	0	0
Made 3+ 3-Pointers:	0	0
Led Team in Scoring:	0	0
Led Team in Rebounding:	0	0
Led Team in Assists:	0	0
Led Team in Steals:	0	0
Led Team in Blocks:	0	0
Double-Double:	0	0



CARE	ER STATS	5														
YEAR	G/GS	FG-A	PCT	3-PT	PCT	FT-A	PCT	RB	AVG	PF-FO	AS	то	ВК	ST	PTS	AVG
Frach	0/0	0-0	000	0-0	000	0-0	000	Λ	0.0	0-0	Ω	Λ	Ω	Λ	Λ	0.0



ISAIAH MOSS

RS-Sophomore • Guard • 6-5 • 205 Chicago, Illinois • Simeon HS



2017-18 GAME-BY-GAME STATS

				Total		3-Point	ters	Free throws R		Rebounds										
Opponent	Date	gs	min	fg-fga	pct	3fg-fga	pct	ft-fta	pct	off	def	tot	avg	pf	а	t/o	blk	stl	pts	avg
CHICAGO STATE	11/10/17	*	13	5-7	.714	4-6	.667	0-0	.000	0	1	1	1.0	2	1	1	0	1	14	14.0
ALABAMA STATE	11/12/17	*	18	4-7	.571	2-5	.400	2-2	1.000	0	2	2	1.5	3	1	2	1	0	12	13.0
Totals		2	31	9-14	.643	6-11	.545	2-2	1.000	0	3	3	1.5	5	2	3	1	1	26	13.0

POINTS

SEASON: 14 VS. CHICAGO STATE (11/10/17) CAREER: 21 vs. STETSON (12/5/16)

REBOUNDS

SEASON: 2 VS. ALABAMA STATE (11/12/17) CAREER: 6 vs. STETSON (12/5/16)

SEASON: 1, 2x, LAST VS. ALABAMA ST (11/12/17) **CAREER: 5 AT NOTRE DAME (11/29/16)**

SEASON: 1 VS. ALABAMA STATE (11/12/17) CAREER: 2, 3x, LAST VS. S. DAKOTA (3/15/17)

SEASON: 1 vs. CHICAGO STATE (11/10/17) CRAEER: 5 VS. INDIANA (3/9/17)

SEASON: 18 VS. ALABAMA STATE (11/12/17) **CAREER: 37 AT NEBRASKA (1/5/17)**

FIELD GOALS MADE

SEASON: 5 vs. CHICAGO STATE (11/10/17) SEASON: 8 VS. STETSON (12/5/16)

FIELD GOALS ATTEMPTED

SEASON: 7, 2x, LAST VS. ALABAMA ST (11/12/17) CAREER: 15 AT NEBRASKA (1/5/17)

3-POINT FIELD GOALS MADE

SEASON: 4 vs. CHICAGO STATE (11/10/17) CAREER: 5 VS. STETSON (12/5/16)

3-POINT FIELD GOALS ATTEMPTED

SEASON: 6 VS. CHICAGO STATE (11/10/17) CAREER: 9, 2x, LAST VS. S. DAKOTA (3/15/17)

FREE THROWS MADE


SEASON: 2 VS. ALABAMA STATE (11/12/17) CAREER: 4 vs. DELAWARE STATE (12/22/16)

FREE THROWS ATTEMPTED

SEASON: 2 VS. ALABAMA STATE (11/12/17) CAREER: 5 VS. DELAWARE STATE (12/22/16)

- Scored in double figures in each of Iowa's first two games
- Shooting at a 64 percent clip from the field (9-of-14), including 54.5 percent from 3-point range (6-of-11)

	Season	Career
Scored 10+ Points:	2	11
Scored 15+ Points:	0	4
Scored 20+ Points:	0	1
Had 5+ Assists:	0	1
Had 3+ Blocks:	0	0
Had 3+ Steals:	0	1
Made 3+ 3-Pointers:	1	5
Led Team in Scoring:	0	0
Led Team in Rebounding:	0	0
Led Team in Assists:	0	0
Led Team in Steals:	0	3
Led Team in Blocks:	0	7
Double-Double:	0	0



CAREER	R STATS															
YEAR	G/GS	FG-A	PCT	3-PT	PCT	FT-A	PCT	RB	AVG	PF-FO	AS	то	ВК	ST	PTS	AVG
Fresh.	34/28	84-204	.412	29-81	.358	23-31	.742	55	1.6	42-1	29	36	13	19	220	6.5
Soph.	2/2	9-14	.643	6-11	.545	2-2	1.000	3	1.5	5-0	2	3	1	1	26	13.0
TOTALS	36/30	93-218	.427	35-92	.380	25-33	.758	58	1.6	47-1	31	39	14	20	246	6.8



14 JACK NUNGE

Freshman • Forward • 6-11 • 225 Newburgh, Indiana • New Castle HS



2017-18 GAME-BY-GAME STATS

				Total		3-Point	ers	Free throws Rebounds												
Opponent	Date 9	gs i	min	fg-fga	pct	3fg-fga	pct	ft-fta	pct	off	def	tot	avg	pf	а	t/o	blk	stl	pts	avg
CHICAGO STATE	11/10/17		19	2-4	.500	0-1	.000	6-7	.857	1	3	4	4.0	1	0	2	1	4	10	10.0
ALABAMA STATE	11/12/17		20	2-6	.333	2-4	.500	0-0	.000	2	3	5	4.5	1	1	1	2	3	6	8.0
Totals	-	0	39	4-10	.400	2-5	.400	6-7	.857	3	6	9	4.5	2	1	3	3	7	16	8.0

POINTS

SEASON: 10 vs. CHICAGO STATE (11/10/17)

REBOUNDS

SEASON: 5 VS. ALABAMA STATE (11/12/17)

SEASON: 1 VS. ALABAMA STATE (11/12/17)

BLOCKS

SEASON: 2 VS. ALABAMA STATE (11/12/17)

SEASON: 4 VS. CHICAGO STATE (11/10/17)

MINUTES

SEASON: 20 VS. ALABAMA STATE (11/12/17)

FIELD GOALS MADE

SEASON: 2, 2x, LAST VS. ALABAMA ST (11/12/17)

FIELD GOALS ATTEMPTED

SEASON: 6 VS. ALABAMA STATE (11/12/17)

3-POINT FIELD GOALS MADE

SEASON: 2 VS. ALABAMA STATE (11/12/17)

3-POINT FIELD GOALS ATTEMPTED

SEASON: 4 VS. ALABAMA STATE (11/12/17)

FREE THROWS MADE

SEASON: 6 vs. CHICAGO STATE (11/10/17)

FREE THROWS ATTEMPTED

SEASON: 7 VS. CHICAGO STATE (11/10/17)

Netted double figures in collegiate debut versus Chicago State (Nov. 10)

PRODUCTION TRACKER

	Season	Caree
Scored 10+ Points:	1	1
Scored 15+ Points:	0	0
Scored 20+ Points:	0	0
Had 5+ Assists:	0	0
Had 3+ Blocks:	0	0
Had 3+ Steals:	2	2
Made 3+ 3-Pointers:	0	0
Led Team in Scoring:	0	0
Led Team in Rebounding:	0	0
Led Team in Assists:	0	0
Led Team in Steals:	2	2
Led Team in Blocks:	1	1
Double-Double:	0	0




CAREER STATS

YEAR	G/GS	FG-A	PCT	3-PT	PCT	FT-A	PCT	RB	AVG	PF-FO	AS	то	вк	ST	PTS	AVG
Fresh.	2/0	4-10	.400	2-5	.400	6-7	.857	9	4.5	2-0	1	3	3	7	16	8.0







			Total		3-Point	ers	Free th	throws Rebounds		nds									
Opponent	Date gs	s min	fg-fga	pct	3fg-fga	pct	ft-fta	pct	off	def	tot	avg	pf	а	t/o	blk	stl	pts	avg
CHICAGO STATE	11/10/17	13	2-5	.400	0-0	.000	1-3	.333	1	4	5	5.0	4	1	2	0	0	5	5.0
ALABAMA STATE	11/12/17	24	6-9	.667	0-0	.000	3-8	.375	4	1	5	5.0	1	1	2	1	1	15	10.0
Totals	0	37	8-14	.571	0-0	.000	4-11	.364	5	5	10	5.0	5	2	4	1	1	20	10.0

SEASON: 15 VS. ALABAMA STATE (11/12/17) CAREER: 21 vs. STETSON (12/5/16)

SEASON: 5, 2x, LAST VS. ALABAMA ST (11/12/17) CAREER: 11, 2x, LAST VS. INDIANA (3/9/17)

SEASON: 1, 2x, LAST VS. ALABAMA ST (11/12/17) CAREER: 5 VS. OHIO STATE (1/28/17)

SEASON: 1 VS. ALABAMA STATE (11/12/17)

CAREER: 3 VS. RUTGERS (1/8/17)

SEASON: 1 VS. ALABAMA STATE (11/12/17) CAREER: 4 VS. SOUTH DAKOTA (3/15/17)

SEASON: 24 VS. ALABAMA STATE (11/12/17) CAREER: 34 AT NEBRASKA (1/5/17)

FIELD GOALS MADE

SEASON: 6 VS. ALABAMA STATE (11/12/17) CAREER: 9 vs. STETSON (12/5/16)

FIELD GOALS ATTEMPTED

SEASON: 9 VS. ALABAMA STATE (11/12/17) CAREER: 12 VS. INDIANA (3/9/17)

3-POINT FIELD GOALS MADE

SEASON: - - -CAREER: ---

3-POINT FIELD GOALS ATTEMPTED

SEASON: - - -

CAREER: 1 VS. SETON HALL (11/17/16)

FREE THROWS MADE

SEASON: 3 VS. ALABAMA STATE (11/12/17) CAREER: 6, 2x, LAST AT MICH. St. (2/11/17)

FREE THROWS ATTEMPTED

SEASON: 8 VS. ALABAMA STATE (11/12/17) CAREER: 8, 2x, LAST VS. ALABAMA ST (11/12/17)

- Tallied a game-best 15 points, bolstered by 6-of-9 shooting from the field, in Iowa's win over Alabame State
- Made a school single-season record 61.7 percent of his field goal attempts as a freshman, besting Russ Millard's 60.9 percent set in 1996

	Season	Career
Scored 10+ Points:	1	16
Scored 15+ Points:	1	6
Scored 20+ Points:	0	1
	•	_
Had 5+ Assists:	0	1
Had 3+ Blocks:	0	1
Had 3+ Steals:	0	0
Made 3+ 3-Pointers:	0	0
Led Team in Scoring:	1	3
Led Team in Rebounding:	0	6
Led Team in Assists:	0	0
Led Team in Steals:	0	5
Led Team in Blocks:	0	9
Double-Double:	0	1



CAREE	R STATS															
YEAR	G/GS	FG-A	PCT	3-PT	PCT	FT-A	PCT	RB	AVG	PF-FO	AS	то	ВК	ST	PTS	AVG
Fresh.	34/14	116-188	.617	0-1	.000	69-120	.575	169	5.0	84-0	37	53	24	25	301	8.9
Soph.	2/0	8-14	.571	0-0	.000	4-11	.364	10	5.0	5-0	2	4	1	1	20	10.0
TOTALS	36/14	124-202	.614	0-1	.000	73-131	.557	179	5.0	89-0	39	57	25	26	321	8.9



11 CHARLIE ROSE

Senior • Guard • 6-4 • 190 Elmhurst, Illinois • York Community

RIG

2017-18 GAME-BY-GAME STATS

				Total		3-Point	ers	Free th	rows		Rebou	nds								
Opponent	Date	gs	min	fg-fga	pct	3fg-fga	pct	ft-fta	pct	off	def	tot	avg	pf	а	t/o	blk	stl	pts	avg
CHICAGO STATE	11/10/17		3	0-0	.000	0-0	.000	0-0	.000	0	0	0	0.0	1	0	0	0	0	0	0.0
ALABAMA STATE	11/12/17		4	1-2	.500	0-1	.000	0-0	.000	1	0	1	0.5	0	0	1	0	0	2	1.0
Totals		0	7	1-2	.500	0-1	.000	0-0	.000	1	0	1	0.5	1	0	1	0	0	2	1.0

POINTS

SEASON: ---

CAREER: 3 vs. North Dakota St (11/17/14)

SEASON: 1 VS. ALABAMA STATE (11/12/17) CAREER: 1, 2x, LAST VS. ALABAMA ST (11/12/17)

ASSISTS

SEASON: - - -

CAREER: 1, 2x, LAST VS. DEL. STATE (12/22/16)

SEASON: - - -CAREER: - - -

STEALS

SEASON: - - -CAREER: - - -

MINUTES

SEASON: 3 VS. CHICAGO STATE (11/10/17) CAREER: 3, 4x, LAST VS. CHICAGO ST (11/10/17)

FIELD GOALS MADE

SEASON: - - -

CAREER: 1, 2x, LAST VS. SAVANNAH ST (11/13/16)

FIELD GOALS ATTEMPTED

SEASON: 2 VS. ALABAMA STATE (11/12/17) CAREER: 2, 2x, LAST VS. ALABAMA ST (11/12/17)

3-POINT FIELD GOALS MADE

SEASON: - - -

CAREER: 1 vs. NORTH DAKOTA ST (11/17/14)

3-POINT FIELD GOALS ATTEMPTED

SEASON: 8 VS. ALABAMA STATE (11/12/17) CAREER: 1, 2x, LAST VS. ALABAMA ST (11/12/17)

FREE THROWS MADE

SEASON: - - -CAREER: - - -

FREE THROWS ATTEMPTED

SEASON: - - -CAREER: - - -

- Non-scholarship athlete
- Played in two games this season, scoring his first bucket in Iowa's win over Alabama State

	Season	Caree
Scored 10+ Points:	0	0
Scored 15+ Points:	0	0
Scored 20+ Points:	0	0
Had 5+ Assists:	0	0
Had 3+ Blocks:	0	0
Had 3+ Steals:	0	0
Made 3+ 3-Pointers:	0	0
Led Team in Scoring:	0	0
Led Team in Rebounding:	0	0
Led Team in Assists:	0	0
Led Team in Steals:	0	0
Led Team in Blocks:	0	0
Double-Double:	0	0



				_					_
и						ы.	ı u	П	ь,
п	11	м	4	Т١	ч	3		н	ъ.

YEAR	G/GS	FG-A	PCT	3-PT	PCT	FT-A	PCT	RB	AVG	PF-FO	AS	то	вк	ST	PTS	AVG
Fresh.	8/0	1-1	1.000	1-1	1.000	0-0	.000	0	0.0	0-0	1	1	0	0	3	0.4
Junior	7/0	1-3	.333	0-1	.000	0-0	.000	1	0.2	3-0	1	1	0	0	2	0.3
Senior	2/0	1-2	.500	0-1	.000	0-0	.000	1	0.5	1-0	0	1	0	0	2	1.0
TOTALS	17/0	3-6	.500	1-3	.333	0-0	.000	2	0.1	4-0	2	3	0	0	7	0.4



				Total		3-Point	ers	Free th	rows		Rebou	nds								
Opponent	Date	gs	min	fg-fga	pct	3fg-fga	pct	ft-fta	pct	off	def	tot	avg	pf	а	t/o	blk	stl	pts	avg
CHICAGO STATE	11/10/17		5	0-0	.000	0-0	.000	0-0	.000	0	1	1	1.0	0	0	1	0	1	0	0.0
ALABAMA STATE	11/12/17		4	0-1	.000	0-1	.000	0-0	.000	0	0	0	0.5	0	0	0	0	0	0	0.0
Totals	•	0	9	0-1	.000	0-1	.000	0-0	.000	0	1	1	0.5	0	0	1	0	1	0	0.0

POINTS

SEASON: ---

REBOUNDS

SEASON: 1 VS. ALABAMA STATE (11/12/17)

ASSISTS

SEASON: - - -

BLOCKS

SEASON: - - -

SEASON: 1 VS. CHICAGO STATE (11/10/17)

SEASON: 5 VS. CHICAGO STATE (11/10/17)

FIELD GOALS MADE

SEASON: - - -

FIELD GOALS ATTEMPTED

SEASON: 1 VS. ALABAMA STATE (11/12/17)

3-POINT FIELD GOALS MADE

SEASON: ---

3-POINT FIELD GOALS ATTEMPTED

SEASON: 1 VS. ALABAMA STATE (11/12/17)

FREE THROWS MADE

SEASON: - - -

FREE THROWS ATTEMPTED

SEASON: - - -

- Non-scholarship athlete
- Redshirted last season as a true freshman
- Played limited minutes in two games this season

	Season	Career
Scored 10+ Points:	0	0
Scored 15+ Points:	0	0
Scored 20+ Points:	0	0
Had 5+ Assists:	0	0
Had 3+ Blocks:	0	0
Had 3+ Steals:	0	0
Made 3+ 3-Pointers:	0	0
Led Team in Scoring:	0	0
Led Team in Rebounding:	0	0
Led Team in Assists:	0	0
Led Team in Steals:	0	0
Led Team in Blocks:	0	0
Double-Double:	0	0



CAREE	R STATS	5														
YEAR	G/GS	FG-A	PCT	3-PT	PCT	FT-A	PCT	RB	AVG	PF-FO	AS	то	вк	ST	PTS	AVG
Fresh.	2/0	0-1	.000	0-1	.000	0-0	.000	1	0.5	0-0	0	1	0	1	0	0.0







25 DOM UHL

Senior • Forward • 6-9 • 220 Frankfurt, Germany • Point Pleasant Beach HS (NJ)

2017-18 GAME-BY-GAME STATS

			Tota	al	3-Point	ters	Free th	rows		Rebou	nds								
Opponent	Date g	s min	fg-fga	pct	3fg-fga	pct	ft-fta	pct	off	def	tot	avg	pf	а	t/o	blk	stl	pts	avg
CHICAGO STATE	11/10/17	8	0-1	.000	0-1	.000	1-2	.500	0	3	3	3.0	2	0	2	1	0	1	1.0
ALABAMA STATE	11/12/17	8	1-2	.500	0-0	.000	0-2	.000	2	2	4	3.5	0	1	0	0	0	2	1.5
Totals	C) 16	1-3	.333	0-1	.000	1-4	.250	2	5	7	3.5	2	1	2	1	0	3	1.5

SEASON: 2 VS. ALABAMA STATE (11/12/17) CAREER: 18 VS. COPPIN STATE (11/15/15)

SEASON: 4 VS. ALABAMA STATE (11/12/17) CAREER: 10, 2x, LAST VS. SETON HALL (11/17/16)

SEASON: 1 VS. ALABAMA STATE (11/12/17) CAREER: 6 VS. OHIO STATE (1/28/17)

BLOCKS

SEASON:1 VS. CHICAGO STATE (11/10/17) CAREER: 5 VS. RUTGERS (1/8/17)

STEALS

SEASON: - - -

CAREER: 3 AT MARQUETTE (11/19/15)

SEASON: 8, 2x, LAST VS. ALABAMA ST (11/12/17)

CAREER: 28 VS. DRAKE (12/19/15)

FIELD GOALS MADE

SEASON: 1 VS. ALABAMA STATE (11/12/17) CAREER: 7 VS. COPPIN STATE (11/15/15)

FIELD GOALS ATTEMPTED

SEASON: 2 VS. ALABAMA STATE (11/12/17) CAREER: 10, 2x, LAST VS. UMKC (12/5/15)

3-POINT FIELD GOALS MADE

SEASON: - - -

CAREER: 3 VS. COPPIN STATE (11/15/15)

3-POINT FIELD GOALS ATTEMPTED

SEASON: 2 VS. ALABAMA STATE (11/12/17) CAREER: 5, 2x, LAST VS. COPPIN ST (11/15/15)

FREE THROWS MADE

SEASON: 1 VS. CHICAGO STATE (11/10/17) CAREER: 6, 2x, LAST VS. KENN. ST. (11/11/16)

FREE THROWS ATTEMPTED

SEASON: 2, 2x, LAST VS. ALABAMA ST (11/12/17) CAREER: 10, 2x, LAST VS. KENN. St. (11/11/16) • Played eight minutes and scored in each of lowa's first two wins of the season

PRODUCTION TRACKER

	Season	Career
Scored 10+ Points:	0	9
Scored 15+ Points:	0	2
Scored 20+ Points:	0	0
Had 5+ Assists:	0	1
Had 3+ Blocks:	0	2
Had 3+ Steals:	0	1
Made 3+ 3-Pointers:	0	1
Led Team in Scoring:	0	1
Led Team in Rebounding:	0	5
Led Team in Assists:	0	0
Led Team in Steals:	0	5
Led Team in Blocks:	0	8
Double-Double:	0	1



CAREER STATS

YEAR	G/GS	FG-A	PCT	3-PT	PCT	FT-A	PCT	RB	AVG	PF-FO	AS	TO	ВК	ST	PTS	AVG
Fresh.	33/0	26-72	.361	5-27	.185	11-21	.524	61	1.8	25-0	14	23	7	8	68	2.1
Soph.	33/1	69-166	.416	27-60	.450	34-58	.586	119	3.6	40-0	27	25	12	16	199	6.0
Junior	32/7	34-97	.351	10-42	.238	35-52	.673	102	3.2	31-0	38	31	9	5	113	3.5
Senior	2/0	1-3	.333	0-1	.000	1-4	.250	7	3.5	2-0	1	2	1	0	3	1.5
TOTALS	100/8	130-338	.385	42-130	.323	81-135	.600	289	2.9	98-0	80	81	29	29	383	3.8



AHMAD WAGNER

Junior • Forward • 6-7 • 235 Yellow Springs, Ohio • Wayne HS

2017-18 GAME-BY-GAME STATS

				Total		3-Poin	ters	Free th	rows		Rebou	nds								
Opponent	Date	gs	min	fg-fga	pct	3fg-fga	pct	ft-fta	pct	off	def	tot	avg	pf	а	t/o	blk	stl	pts	avg
CHICAGO STATE	11/10/17	*	19	0-2	.000	0-0	.000	2-4	.500	2	4	6	6.0	2	4	1	0	0	2	2.0
ALABAMA STATE	11/12/17	*	12	2-3	.667	1-1	1.000	0-2	.000	4	3	7	6.5	1	1	1	0	1	5	3.5
Totals		2	31	2-5	.400	1-1	1.000	2-6	.333	6	7	13	6.5	3	5	2	0	1	7	3.5

SEASON: 5 VS. ALABAMA STATE (11/12/17) CAREER: 12, 4x, LAST AT ILLINOIS (1/25/17)

SEASON: 7 VS. ALABAMA STATE (11/12/17) CAREER: 9, 2x, LAST VS. SAVANNAH ST (11/13/16)

SEASON: 4 VS. CHICAGO STATE (11/10/17) CAREER: 5 AT NORTHWESTERN (1/15/17)

BLOCKS

SEASON: - - -

CAREER: 4 VS. KENNESAW STATE (11/11/16)

STEALS

SEASON: 1 VS. ALABAMA STATE (11/12/17) CAREER: 3 vs. NORTHWESTERN (1/31/16)

SEASON: 19 VS. CHICAGO STATE (11/10/17) CAREER: 26 VS. NORTHERN IOWA (12/17/16)

FIELD GOALS MADE

SEASON: 2 VS. ALABAMA STATE (11/12/17) CAREER: 5, 2x, LAST VS. DEL. STATE (12/22/16)

FIELD GOALS ATTEMPTED

SEASON: 3 VS. ALABAMA STATE (11/12/17) CAREER: 8, 2x, LAST VS. NEBRASKA (2/5/17)

3-POINT FIELD GOALS MADE

SEASON: 1 VS. ALABAMA STATE (11/12/17) CAREER: 1 VS. ALABAMA STATE (11/12/17)

3-POINT FIELD GOALS ATTEMPTED

SEASON: 1 VS. ALABAMA STATE (11/12/17) CAREER: 1, 4x, LAST VS. ALABAMA ST (11/12/17)

FREE THROWS MADE

SEASON: 2 VS. CHICAGO STATE (11/10/17) CAREER: 6 VS. MARYLAND (1/19/17)

FREE THROWS ATTEMPTED

SEASON: 4 vs. CHICAGO STATE (11/10/17) CAREER: 8 VS. MARYLAND (1/19/17)

- Started the first two games at forward, averaging 6.5 rebounds and 3.5 points
- Made his first career 3-pointer in the first half of Iowa's win over Alabama State

	Season	Career
Scored 10+ Points:	0	5
Scored 15+ Points:	0	0
Scored 20+ Points:	0	0
Had 5+ Assists:	0	1
Had 3+ Blocks:	0	1
Had 3+ Steals:	0	1
Made 3+ 3-Pointers:	0	0
Led Team in Scoring:	0	0
Led Team in Rebounding:	1	2
Led Team in Assists:	0	2
Led Team in Steals:	0	6
Led Team in Blocks:	0	5
Double-Double:	0	0



LAREE	K STATS															
YEAR	G/GS	FG-A	PCT	3-PT	PCT	FT-A	PCT	RB	AVG	PF-FO	AS	то	ВК	ST	PTS	AVG
Fresh.	32/0	32-47	.681	0-1	.000	19-37	.514	84	2.6	49-2	6	11	13	9	83	2.6
Soph.	34/18	63-123	.512	0-2	.000	38-82	.463	116	3.4	71-0	46	30	14	27	164	4.8
Junior	2/2	2-5	.400	1-1	1.000	2-6	.333	13	6.5	3-0	5	2	0	1	7	3.5
TOTALS	68/20	97-175	.554	1-4	.250	59-125	.472	213	3.1	123-2	57	43	27	37	254	3.7





GAME-BY-GAME RESULTS

Overall: 2-0 Big Ten: 0-0 Home: 2-0 0-0 Neutral: 0-0 Away:

Top Rebounder Date Opponent Result Attend. **Top Scorer** Nov. 10 Chicago State W, 95-62 12,100 Luka Garza, 16 6, Wagner/Cook Nov. 12 Alabama State W, 92-58 11,637 Cordell Pemsl, 15 13, Luka Garza

- ^ Cayman Islands Classic -- George Town, Cayman Islands
- \$ Big Ten/ACC Challenge
- + Iowa Corn Cy-Hawk Series
- # The Hy-Vee Classic -- Des Moines, Iowa
- * Big Ten Conference Game
- % Big Ten Tournament -- New York City

Attendance Summary	Games	Totals	Average
Home	2	23,737	11,868
Away	0	0	0
Neutral	0	0	0
Totals	2	23,737	11,868







GAME-BY-GAME STATISTICS

Team	Score	FG-A	PCT	3-PT. FG	PCT	FT-A	PCT	REB	PF	AS	то	BS	ST
at Iowa	95	31-52	.596	12-22	.545	21-35	.600	38	19	23	17	7	8
Chicago State	62	23-61	.377	6-26	.231	10-18	.556	33	33	10	20	2	9
at Iowa	92	32-68	.471	11-29	.379	17-33	.515	53	14	25	9	6	9
Alabama State	58	24-64	.375	4-14	.286	6-11	.545	38	22	10	17	6	<u>5</u>







SEASON & CAREER BESTS/THE LAST TIME...

Season Bests

Player	Points	3-Pointers	Rebounds	Assists	Blocks	<u>Steals</u>
Nicholas Baer						
Jordan Bohannon	12, Chicago State	4, Chicago State	1, Chicago State	6, twice		1, Chicago State
Tyler Cook	12, Chicago State		6, twice	3, Chicago State		1, twice
Maishe Dailey	11, Alabama State	2, Alabama State	2, twice	3, Alabama State		2, Alabama State
Brady Ellingson	9, twice	3, twice	1, twice	4, twice		
Luka Garza	16, Chicago State		13, Alabama State	1, twice	3, Chicago State	
Ryan Kriener	4, twice		4, Alabama State	4, Alabama State	2, Chicago State	1, Alabama State
Connor McCaffery						
Isaiah Moss	14, Chicago State	4, Chicago State	2, Alabama State	1, twice	1, Alabama State	1, Chicago State
Jack Nunge	10, Chicago State	2, Alabama State	5, Alabama State	1, Alabama State	2, Alabama State	4, Chicago State
Cordell Pemsl	15, Alabama State		5, twice	1, twice	1, twice	1, Alabama State
Charlie Rose	2, Alabama State		1, Alabama State			
Riley Till			1, Chicago State			1, Chicago State
Dom Uhl	2, Alabama State		4, Alabama State	1, Alabama State	1, Chicago State	
Ahmad Wagner	5, Alabama State	1, Alabama State	7, Alabama State	4, Chicago State		1, Alabama State

Career Bests

Player	Points	3-Pointers	Rebounds	Assists	Blocks	<u>Steals</u>
Nicholas Baer	20, Penn State, '17	4, three times	12, Notre Dame '16	6, Savannah St, '16	6, twice	4, Rutgers, '17
Jordan Bohannon	25, TCU, '17	8, Maryland, '17	5, three times	13, TCU, '17	1, Nebraska '17	4, twice
Tyler Cook	24, Seton Hall, '16	1, twice	10, three times	3, twice	2, Memphis, '16	3, Rutgers, '17
Maishe Dailey	11, Alabama St, '17	2, three times	7, Delaware St, '16	3, Alabama St, '17	1, Savannah St, '16	2, twice
Brady Ellingson	23, Savannah St, '16	5, Ohio State, '17	4, Ohio State, '17	5, twice		2, Minnesota, '17
Luka Garza	16, Chicago St, '17		13, Alabama St, '17	1, twice	3, Chicago St, '17	
Ryan Kriener	14, twice	1, N'western, '17	7, Ohio State	4, Alabama St, '17	3, twice	1, seven times
Connor McCaffery						
Isaiah Moss	21, Stetson, '16	5, Stetson, '16	6, Stetson, '16	5, Notre Dame	2, three times	5, Indiana, '17
Jack Nunge	10, Chicago St, '17	2, Alabama St, '17	5, Alabama St, '17	1, Alabama St, '17	2, Alabama St, '17	4, Chicago St, '17
Cordell Pemsl	21, Stetson, '16		11, twice	5, Ohio State, '17	3, Rutgers, '17	4, South Dakota, '17
Charlie Rose	3, NDSU, '14	1, NDSU, '14	1, twice	1, twice		
Riley Till			1, Chicago St, '17			1, Chicago State
Dom Uhl	18, Coppin St, '15	3, Coppin St, '15	10, twice	6, Ohio State, '17	5, Rutgers, '17	3, Marquette, '15
Ahmad Wagner	12, four times	1, Alabama St, '17	9, twice	5, Northwestern, '17	' 4, KSU, '16	3, Northwestern, '16

The Last Time a Player . . .

Had 30 or more points

Iowa -- 35, Peter Jok vs. Indiana, 2/21/17 Opponent -- 34, Glynn Watson Jr., Nebraska, 1/5/17

Made at least 90% of his FGA (10 att.)

Iowa -- .900 (9-10), Aaron White vs. Md.-Eastern Shore, 11/14/13 Opponent -- .900 (9-10), E.J. Singler, Oregon, 3/18/12

Made 100% of his FTA (10 att.)

Iowa -- 1.000 (10-10), Peter Jok vs. North Dakota, 12/20/16 Opponent -- 1.000 (12-12), Bonzie Colson, Notre Dame, 11/29/16

Had 15 or more rebounds

Iowa -- 18, Adam Woodbury vs. Wisconsin, 2/24/16 Opponent -- 17, Bonzie Colson, Notre Dame 11/29/16

Had 10 or more assists

Iowa -- 13, Jordan Bohannon vs. TCU, 3/19/17 Opponent -- 11, Alex Robinson, TCU, 3/19/17

Had 5 or more blocks

Iowa -- 5, Dom Uhl vs. Rutgers, 1/8/17 Opponent -- 5, Alex Olah, Northwestern, 2/15/15

Had 5 or more steals

Iowa -- 5, Isaiah Moss vs. Indiana, 3/9/17 Opponent -- 6, Robert Johnson, Indiana, 2/21/17

The Last Time a Team . . .

Scored 100 or more points

lowa -- 116 vs. Savannah State, 11/13/16 Opponent -- 101 by Minneosta, 2/8/17

Scored 40 or fewer points

Iowa -- 40 at Wisconsin, 3/3/10 Opponent -- 39 by UNC Wilmington, 11/8/13

Won an overtime game

lowa -- 96-90 (OT) vs. Indiana, 2/21/17 Opponent -- 95-92 (OT) by TCU, 3/19/17

Made at least 60% of its FGA (20 att.)

lowa -- .643 (27-42) vs. Maryland, 2/8/15 Opponent -- .603 (35-58) by Indiana, 3/9/17

Made at least 50% of its 3-pt. FGA (8 att.)

lowa -- .545 (12-22) vs. Chicago State, 11/10/17 Opponent -- .600 (12-20) by Indiana, 3/9/17

Made at least 90% of its FTA (10 att.)

lowa -- 1.000 (13-13) at Purdue, 12/28/16 Opponents -- .939 (15-16) by Illinois, 2/25/15









SEASON HIGHS & LOWS/SPECIALITY STATS

CATEGORY			IOWA		OPPONENTS	GAME-BY-
<u>Points</u>	High	95	Chicago State	62	Chicago State	GAINE DI
	Low	92	Alabama State	58	Alabama State	
FG Made	High	32	Alabama State	24	Alabama State	Date Opponent
	Low	31	Chicago State	23	Chicago State	11/10 Chicago State
FG Att.	High	68	Alabama State	64	Alabama State	11/12 Alabama State
	Low	52	Chicago State	61	Chicago State	AVG.
FG%	High	.596	Chicago State	.377	Chicago State	
	Low	.471	Alabama State	.375	Alabama State	
3FG Made	High	12	Chicago State	6	Chicago State	
	Low	11	Alabama State	4	Alabama State	
3FG Att.	High	29	Alabama State	26	Chicago State	
	Low	22	Chicago State	14	Alabama State	
3FG%	High	.545	Chicago State	.286	Alabama State	
	Low	.379	Alabama State	.231	Chicago State	
<u>FTM</u>	High	21	Chicago State	10	Chicago State	
	Low	17	Alabama State	6	Alabama State	
<u>FTA</u>	High	35	Chicago State	18	Chicago State	
	Low	33	Alabama State	11	Alabama State	
FT% (min. 10)	High	.600	Chicago State	.556	Chicago State	
	Low	.515	Alabama State	.545	Alabama State	
Off. Reb.	High	22	Alabama State	15	Chicago State/Alabama State	
	Low	10	Chicago State	15	Chicago State/Alabama State	
Def. Reb.	High	31	Alabama State	18	Chicago State	
	Low	28	Chicago State	15	Alabama State	
Total Reb.	High	53	Alabama State	33	Chicago State	
	Low	38	Chicago State	23	Alabama State	
<u>Assists</u>	High	25	Alabama State	10	Chicago State/Alabama State	
	Low	23	Chicago State	10	Chicago State/Alabama State	
<u>Steals</u>	High	9	Alabama State	9	Chicago State	
	Low	8	Chicago State	5	Alabama State	
<u>Blocks</u>	High	7	Chicago State	6	Alabama State	
	Low	6	Alabama State	2	Chicago State	
<u>Turnovers</u>	High	17	Chicago State	20	Chicago State	
	Low	9	Alabama State	17	Alabama State	
<u>Fouls</u>	High	19	Chicago State	33	Chicago State	
	Low	14	Alabama State	22	Alabama State	

	GAME-BY-GAME SPECIALTY STATS									
		Pts. Off	Pts. in	2nd	Bench					
		TO's	Paint	Chance	Points					
<u>Date</u>	Opponent	IA-Opp.	IA-Opp.	IA-Opp.	IA-Opp.					
11/10	Chicago State	15	30	17	39					
11/12	Alabama State	33	38	27	49					
AVG.		24.0	34.0	22.0	44.0					
			·							

IOWA AND OPPONENT INDIVIDUAL HIGH PERFORMANCES

CATEGORY		IOWA		OPPONENTS
<u>Points</u>	16	Luka Garza vs. Chicago State	15	Two players
Field Goals Made	6	2x, last by Pemsl vs. Alabama State	6	Two players
Field Goals Attempted	10	2x, last by Dailey vs. Alabama State	16 (6-16)	Fred Sims Jr. (Chicago State)
Field Goal Percentage (min. 5 made)	1.000 (6-6)	Tyler Cook vs. Chicago State	.454 (5-11)	Fred Sims Jr. (Chicago State)
3-Point Field Goals Made	4	Moss/Bohannon vs. Chicago State	2	Three players
3-Point Field Goals Attempted	7 (4-7)	Jordan Bohannon vs. Chicago State	8 (2-8)	Fred Sims Jr. (Chicago State)
3-Point Field Goals Pct. (min. 4 made)	.667 (4-6)	Jordan Bohannon vs. Chicago State		
Free Throws Made	7 (7-11)	Luka Garza vs. Alabama State	3	Reginald Gee (Alabama State)
Free Throws Attempted	11 (7-11)	Luka Garza vs. Alabama State	4 (1-4)	Branden Johnson (Alabama State)
Free Throw Pct. (min. 7 made)	.636 (7-11)	Luka Garza vs. Alabama State		
Offensive Rebounds	5	Luka Garza vs. Alabama State	4	Tobi Ewuosho (Alabama State)
<u>Defensive Rebounds</u>	8	Luka Garza vs. Alabama State	6	Tobi Ewuosho (Alabama State)
Total Rebounds	13	Luka Garza vs. Alabama State	10	Tobi Ewuosho (Alabama State)
<u>Assists</u>	6	Bohannon vs. Chicago State/Alabama St	tate 6	Rob Shaw (Chicago State)
<u>Steals</u>	4	Jack Nunge vs. Chicago State	4	Rob Shaw (Chicago State)
Blocks	3	Luka Garza vs. Chicago State	4	Branden Johnson (Alabama State)
Turnovers	3	Dailey/Kriener vs. Chicago State	4	Two players





UNDER McCAFFERY... IOWA RECORD WHEN...

When playing at home: 9	17-30 Whe	en leading at the	a half:	119-30	When wearing	\M/hito:	90-34
		en trailing at the		16-69	When wearing		33-60
		en tied at the ha		3-1	When wearing		15-6
1 7 5					· ·		
When Iowa scores 100 points or more	:	6-0			centage at home:	3409-7359	.463
When Iowa scores 90-99 points:		19-4			centage on road:	2784-6565	.424
When Iowa scores 80-89 points:		43-9			ntage at home:	827-2295	.360
When Iowa scores 70-79 points:		46-26			ntage on road:	677-2015	.336
When Iowa scores under 70 points:		25-62			ercentage at home:	2221-3119	.712
			Iowa	free throw pe	ercentage on road:	1549-2169	.714
When opponent scores 100 points or	more:	0-4					
When opponent scores 90-99 points:		2-14		ınday:	26-19		
When opponent scores 80-89 points:		2-22		londay:	10-2		
When opponent scores 70-79 points:		34-36		ıesday:	20-14		
When opponent scores 60-69 points:		44-23		ednesday:	14-17		
When opponent scores fewer than 60	points:	57-2		nursday:	18-23 15-10		
When Iowa shoots at least 50% from t	ha fiald:	39-8	On Fr	iuay: iturday:	34-15		
When lowa shoots less than 50% from		100-93	UII 3a	ituruay.	34-13		
When opponent shoots at least 50% for		3-41	On B	ΓNI·	54-51		
When opponent shoots less than 50%		136-60	On Cl		1-2		
When Iowa has higher FG% than oppo		122-17	On ES		10-13		
When opponent has higher FG%:	mene.	16-81	On ES		12-13		
When FG% is equal:		2-2		SPNU:	14-8		
When I C/o is equali			On FS		1-0		
				lediacom:	12-0		
When Iowa outrebounds opponent:		105-38		BS SN:	1-3		
When opponent has more rebounds:		32-59	ON N	BC SN:	2-1		
When rebounds are equal:		2-4	truTV		1-0		
When Iowa shoots at least 80% from t	:he line:	35-20	Most	Points, First H	alf: 59 vs. Savannah	State, '16	
When Iowa shoots less than 80% from	the line:	104-81			t Half: 14 vs. Indiana		
When opponent shoots at least 80% f	rom the line:	27-20			ed, First Half: 55 vs. I		e, '12
When opponent shoots less than 80%	from the line:	113-80			ved, First Half: 12 vs.		
When Iowa shoots more free throws t	han opponent:	113-44	Most	Points, Secon	d Half: 58 vs. SIU-Ed	lwardsville, '1	0
When opponent shoots more free three	ows:	20-53	Fewe	st Points, Seco	ond Half: 15 vs. Nort	thern Iowa, '1	L4
When free throws attempts are equal		6-4			ed, Second Half: 61 a		2
When Iowa has higher FT% than oppo	nent:	91-45			wed, Second Half: 16		
When opponent has higher FT%:		45-53			dvantage: 37 vs. Ark		uff, '13
When FT% is equal:		3-3	Large	st Halftime Do	eficit: 25 vs. Villanov	/a, '16	
When Iowa shoots at least 50% from 3			19-7				
When Iowa shoots less than 50% from			119-95				
When opponent shoots at least 50% f			2-17				
When opponent shoots less than 50%		•	138-84				
When lowa has a higher 3-point FG%			101-33 33-70				
When 3 point FC% is agual:	FG%:		33-70 0-1				
When 3-point FG% is equal:			0-1				
When apparent has more assists than opp	onent:		105-24				
When assists are equal:			29-66 5-10				
When assists are equal:			2-10				
When lowa has fewer turnovers than			95-38				
When turnovers are equal:			37-52				
When lower has more steels than once	anont:		8-10 85 27				
When Iowa has more steals than oppo When opponent has more steals:	ment:		85-37 40-54				
When steals are equal:			40-54 14-9				
which steals are equal.			± -1 -3				







IOWA SUPERLATIVES UNDER McCAFFERY

TEAM

Most Points Scored

- 116 -- Savannah State (11/13/16) 111 -- SIU Edwardsville (11/26/10) 109 -- Md. Eastern Shore (11/14/13) 105 -- Central Arkansas (12/19/11) 103 -- Coppin State (11/15/15) 103 -- Abilene Christian (11/17/13)

Fewest Points Allowed

- 36 -- Howard (11/15/12)
- 39 -- UNC Wilmington (11/8/13)
- 39 -- Northern Iowa (12/7/10) 4. 40 Louisiana Monroe (11/16/10)
- 5. 41 -- Abilene Christian (11/17/13)

Field Goals Made

- 42 -- Savannah State (11/13/16)
 - 42 -- Central Arkansas (12/19/11) 40 -- Coppin State (11/15/15)
- 38 -- Abilene Christian (11/17/13)
- 37 SIU Edwardsville (11/26/10) 37 Oregon (3/18/12)

Field Goals Attempted

- 87 -- Savannah State (11/13/16) 77 -- Nebraska (1/5/17)
- 79 -- Oregon (3/18/12) 76 -- Central Arkansas (12/19/11)
- 76 -- South Dakota (12/4/12)

- Field Goal Percentage (20 Made)

 1. .643 -- Maryland (2/8/15)

 2. .630 -- Indiana (1/29/12)

 3. .627 -- Michigan (2/5/15)

 4. .623 -- Abilene Christian (11/17/13)
- .617 -- Arkansas-Pine Bluff (12/22/13)

3-Point Field Goals Made

- 18 -- Savannah State (11/13/16) *
 16 -- Maryland (2/25/17)
 16 -- TCU (3/19/17)

- 4. 14 -- Omaha (12/3/16) 13 -- Northern Illinois (11/17/11)

3-Point Field Goals Attempted

- 43 -- Savannah State (11/13/16) *
- 35 -- Notre Dame (11/29/16)
- 34 -- Omaha (12/3/16) 30 -- Tennessee Tech (12/22/15) 30 -- Longwood (11/29/14)
- 30 -- TCU (3/19/17)
- 29 -- Alabama State (11/12/17)
 - 29 -- Nebraska (1/5/17)
 - 29 -- UT Rio Grande Valley (11/20/16)
 - 29 -- Rutgers (1/21/16)

- 3-Point FG Percentage (10 Made)
 1. .619 (13-21) Northern Illinois (11/17/11)
 2. .615 (16-26) Maryland (2/25/17)
 3. .611 (11-18) Rutgers (1/31/17)
 4. .588 (10-17) Arkansas-Pine Bluff (12/22/13) .588 (10-17) Michigan (2/1/14)

Free Throws Made

- 39 -- Indiana (2/21/17) 38 -- Omaha (11/10/13) 32 -- Md. Eastern Shore (11/14/13) 31 -- Penn State (2/15/14)
- 31 -- Wichita State (11/21/12) 31 -- Penn State (1/31/13) 31 -- Nebraska (1/5/15)

Free Throws Attempted

- 49 -- Omaha (11/10/13) 47 -- Indiana (2/21/17)
- 43 -- UM Eastern Shore (11/14/13)
- 43 -- Michigan State (1/28/14) 40 -- Penn (11/22/13)
- - 40 -- Penn State (2/15/14)

Free Throw Percentage (10 Made)

- 1. 1.000 (15-15) Virginia (3/27/13)

- 2. 1.000 (13-13) Purdue (12/28/16) 3. .929 (26-28) North Florida (12/22/14) 4. .926 (25-27) Penn State (2/28/15)
- 5. .923 (12-13) Iowa State (12/12/14)
- 6. .917 (11-12) Michigan St (3/15/13)

Most Rebounds

- 1. 57 -- Md. Eastern Shore (11/14/13)
- 2. 56 -- UNC Wilmington (11/8/13)
 - 56 Brown (12/3/11)
 - 56 -- SC State (12/19/12)
- 54 -- Fairleigh Dickinson (12/9/13)
 - 54 -- Coppin State (12/22/12)

Most Assists

- 1. 33 -- Savannah State (11/13/16)
- 32 -- Central Arkansas (12/19/11)
- 31 -- Coppin State (11/15/15)
- 4. 26 -- Northern Illinois (11/17/11)
 - 26 -- TCU (3/19/17)
- 25 -- Alabama State (11/12/17)
- 25 -- Abilene Christian (11/17/13)

Most Steals

- 1. 19 SIU Edwardsville (11/26/10)
- 2. 16 -- UMBC (12/6/14)
- 3. 15 -- Rutgers (1/31/17)
- 4. 14 -- Maryland (1/19/17) 14 -- Marquette (11/19/15)

 - 14 -- Penn (11/22/13) 14 - Idaho St (12/4/10)
 - 14 Chicago St (11/11/11)
- 9. 13 -- Rutgers (2/19/15)
- 13 IPFW (11/26/11)
 - 13 -- UT-Pan American (11/9/12)

Most Blocked Shots

- 1. 14 -- Drake (12/19/15) ³
 2. 13 -- Illinois (3/5/13)
- 3. 12 -- UNC Wilmington (11/8/13)
- 12 -- Northern Illinois (11/26/14) 5. 11 -- Michigan State (12/29/15)
- 6. 10 -- Penn State (2/15/14)
 - 10 -- UT-Pan American (11/9/12)

Fewest Turnovers

- 1. 3 -- Temple (3/18/16) 3 -- Drake (12/19/15)
- 3. 4 -- Michigan (1/17/16)
 - 4 -- Northwestern (2/15/15)
- 5 -- Stetson (12/5/16)
 - 5 -- Davidson (3/20/15)
 - 5 -- Abilene Christian (11/17/13)
 - 5 -- Drake (12/7/13)
 - 5 -- UTEP (11/29/13)
 - 5 -- Purdue (3/2/14) 5 -- Boise St (12/22/11)
- 12. 6 -- Notre Dame (11/29/16)
 - 6 -- UMKC (12/5/15)
 - 6 -- Michigan (2/5/15)
 - 6 -- Northwestern (3/7/15)
 - 6 -- Penn State (2/15/14)
 - 6 -- Tennessee (3/19/14) 6 - Illinois (3/8/12)
- * -- denotes school record

INDIVIDUAL

Most Points:

- 1. 42 -- Peter Jok vs. Memphis (11/26/16)
- 35 -- Peter Jok vs. Indiana (2/21/17)
- 3. 34 -- Peter Jok vs. Nebraska (1/5/17) 33 -- Peter Jok vs. Omaha (12/3/16)
- 33 -- Matt Gatens vs. Wisconsin (2/23/12) 32 -- Jarrod Uthoff vs. Iowa State (12/10/15)
- 7. 31 -- Devyn Marble vs. Oregon (3/18/12)

- Field Goals Made

 1. 12 -- Jarrod Uthoff vs. Iowa State (12/10/15)
 12 -- Matt Gatens vs Wisconsin (2/23/12)
 12 -- Peter Jok vs. Nebraska (1/5/17)
 4. 11 -- Jarrod Uthoff vs. Michigan (3/5/16)
 11 -- Aaron White vs. Davidson (3/20/15)
 11 -- Aaron White vs. Iowa State (12/13/13)
 11 -- Peter Jok vs. Memphis (11/26/16)
 11 -- Peter Jok vs. Seton Hall (11/17/16)
 11 -- Peter Jok vs. Kennesaw St. (11/11/16)
 11 -- Peter Jok vs. Purdue (1/12/17)

Field Goals Attempted

- 24 -- Devyn Marble vs. Wisconsin (1/5/14) 24 -- Peter Jok vs. Nebraska (1/5/17) 23 -- Devyn Marble vs. Xavier (11/28/13) 23 -- Devyn Marble vs. Villanova (11/30/13) 21 -- Jarrod Uthoff vs. Temple (3/18/16) 21 -- Matt Gatens vs. Minnesota (1/16/11) 21 -- Peter Jok vs. Seton Hall (11/17/16) 21 -- Peter Jok vs. Omaha (12/3/16)

3-Point FG Made

- Point FG Made

 8 -- Peter Jok vs. Memphis (11/26/16)

 8 -- Jordan Bohannon vs. Maryland (2/25/17)

 7 -- Jordan Bohannon vs Notre Dame (11/29/16)

 7 -- Jordan Bohannon vs TCU (3/19/17)

 7 -- Devyn Marble vs Oregon (3/18/12)

 7 -- Matt Gatens vs Wisconsin (2/23/12)

 7 -- Matt Gatens vs Indiana (2/19/12)

- 3-Point Field Goals Attempted
 1. 15 -- Jordan Bohannon at Notre Dame (12/3/16)
 2. 12 -- Jordan Bohannon vs. Omaha (12/3/16)
 3. 11 -- Jordan Bohannon vs. Indiana (3/9/17)
 11 -- Peter Jok at Notre Dame (11/29/16)
 11 -- Peter Jok vs. Memphis (11/26/16)
 11 -- Peter Jok vs. Nebraska (1/5/17)
 11 -- Peter Jok vs. Penn State (2/17/16)
 11 -- Jarrod Uthoff vs. N'western (2/15/15)
 11 -- Josh Oglesby at Wisconsin (2/6/13)

- Free Throws Made
- Pee Throws Made
 22 -- Peter Jok vs. Indiana (2/21/17) *
 14 -- Roy Devyn Marble vs. UNI (12/15/12)
 14 -- Aaron White vs. Texas (11/20/14)
 13 -- Aaron White vs. Wisconsin (1/19/13)
 12 -- Peter Jok vs. Omaha (12/3/16)
 12 -- Peter Jok vs. Memphis (11/26/16)
 12 -- Devyn Marble vs. Indiana (12/31/12)
 12 -- Aaron White vs. Nebraska (1/5/15)
 12 -- Garriel Olaseni vs. Nebraska (1/5/15)

12 -- Gabriel Olaseni vs. Nebraska (1/5/15)

- Most Rebounds:

- ost Rebounds:

 18 Adam Woodbury vs. Wisconsin (2/24/16)
 17 Aaron White vs. Iowa State (12/13/13)
 16 -- Gabriel Olaseni at Purude (1/24/15)
 15 -- Jarrod Uthoff vs. Minnesota (2/14/16)
 15 -- Adam Woodbury vs. Indiana (2/11/16)
 15 -- Adam Woodbury vs. Penn State (2/3/16)
 15 -- Aaron White vs. Omaha (11/10/13)
 15 -- Jarryd Cole vs. UNI (12/7/10)

- **Most Assists**
- ost Assists

 13 -- Jordan Bohannon vs. TCU (3/19/17)

 12 -- Mike Gesell vs. Minnesota (2/14/16)

 12 -- Mike Gesell vs. Coppin State (11/15/15)

 11 -- Jordan Bohannon vs. South Dakota (3/15/17)

 11 -- Mike Gesell vs. Michigan (3/5/16)

 11 -- Devyn Marble vs. Wisconsin (2/22/14)

 11 -- Bryce Cartwright vs. Dayton (3/13/12)

 10 -- Jordan Bohannon vs. Indiana (3/9/17)

 10 -- Mike Gesell vs. Nebraska (1/5/16)

 10 -- Mike Gesell vs. Tenn. Tech (12/22/15)

 10 -- Bryce Cartwright at Oregon (3/18/12)

 10 -- Bryce Cartwright vs. Mich St (2/2/11)

- Most Steals
 1. 7 -- Eric May vs SIUE (11/26/10)
 2. 6 -- Roy Devyn Marble vs. Penn (11/22/13)
 6 -- Eric May at Wake Forest (11/30/10)
 4. 5 -- Isaiah Moss vs. Indiana (3/9/17)
 5 -- Jarryd Cole at Mich St (3/2/11)
 5 -- Matt Gatens vs. Idaho St (12/4/10)
 5 -- Aaron White vs. North Florida (12/22/14)
 5 -- Mike Gesell at Penn State (2/28/15)

- ost Blocks
 7 -- Melsahn Basabe vs. Iowa St (12/10/10)
 7 -- Gabriel Olaseni vs. Illinois (3/5/13)
 6 -- Nicholas Baer at Nebraska (1/5/17)
 6 -- Jarrod Uthoff vs. Minnesota (2/14/16)
 6 -- Jarrod Uthoff vs. Michigan State (12/29/15)
 6 -- Nicholas Baer vs. Drake (12/19/15)
 6 -- Melsahn Basabe vs. Ohio St (1/4/11)

Game 1 - Iowa 95, Chicago State 62

Official Basketball Box Score -- Game Totals -- Final Statistics Chicago State vs Iowa 11/10/17 8:05 p.m. at Carver-Hawkeye Arena - Iowa City, IA

Chicago State 62 • 0-1

		Total	3-Ptr	Rebounds										
##	Player	FG-FGA	FG-FGA	FT-FTA	Off	Def	Tot	PF	TP	Α	TO	Blk	Stl	Min
10	Harris, Anthony	3-4	1-2	0-1	1	2	3	4	7	1	3	0	1	24
23	Szpir, Patrick	2-6	0-1	2-2	3	3	6	4	6	1	4	0	0	19
00	Burns, Glen	0-1	0-1	2-2	1	0	1	4	2	2	2	0	1	19
14	Sims, Jr., Fred	6-16	2-8	1-2	0	2	2	2	15	0	0	0	0	29
35	Shaw, Rob	5-11	0-3	0-0	0	1	1	2	10	6	3	0	4	30
02	Pruitt, Jelani	1-4	0-0	2-2	2	1	3	2	4	0	1	0	0	11
03	Simmons, Deionte	1-2	0-0	2-3	1	1	2	4	4	0	0	0	0	5
11	Townsen, Jr., Nathan	1-1	1-1	0-2	0	0	0	1	3	0	0	0	0	3
15	Henton, Simeon	0-1	0-0	1-2	0	0	0	0	1	0	0	0	1	6
21	Bowles, Cameron	1-4	0-1	0-2	2	1	3	3	2	0	2	1	1	12
30	Bell, Travon	0-5	0-4	0-0	0	3	3	1	0	0	0	0	0	11
32	Byrd, Montana	0-1	0-1	0-0	0	0	0	1	0	0	1	0	0	5
33	Joyce, John	2-4	2-4	0-0	1	0	1	2	6	0	1	0	1	14
42	Stephens-Holmes, Jale	1-1	0-0	0-0	1	2	3	3	2	0	2	1	0	12
	Team				3	2	5				1			
	Totals	23-61	6-26	10-18	15	18	33	33	62	10	20	2	9	200

FG % 1st Half: 11-37 29.7% 2nd half: 12-24 50.0% 3FG % 1st Half: 0-14 0.0% 2nd half: 6-12 50.0% FT % 1st Half: 5-7 71.4% 2nd half: 5-11 45.5% Game: 23-61 37.7% Game: 6-26 23.1% Game: 10-18 55.6%

Iowa 95 • 1-0

		Total	3-Ptr		Rel	ooun	ds							
##	Player	FG-FGA	FG-FGA	FT-FTA	Off	Def	Tot	PF	TP	Α	TO	Blk	Stl	Min
00	Wagner, Ahmad f	0-2	0-0	2-4	2	4	6	2	2	4	1	0	0	19
05	Cook, Tyler f	4-4	0-0	4-7	2	4	6	1	12	3	0	0	1	21
55	Garza, Luka c	6-6	0-0	4-8	1	4	5	1	16	1	1	3	0	18
03	Bohannon, Jordan g	4-10	4-7	0-0	0	1	1	1	12	6	0	0	1	21
04	Moss, Isaiah g	5-7	4-6	0-0	0	1	1	2	14	1	1	0	1	13
01	Dailey, Maishe	3-5	1-2	3-3	1	1	2	1	10	1	3	0	0	18
02	Nunge, Jack	2-4	0-1	6-7	1	3	4	1	10	0	2	1	4	19
11	Rose, Charlie	0-0	0-0	0-0	0	0	0	1	0	0	0	0	0	3
15	Kriener, Ryan	2-3	0-0	0-1	0	1	1	3	4	2	3	2	0	14
20	Till, Riley	0-0	0-0	0-0	0	1	1	0	0	0	1	0	1	5
24	Ellingson, Brady	3-5	3-5	0-0	0	1	1	0	9	4	1	0	0	28
25	Uhl, Dom	0-1	0-1	1-2	0	3	3	2	1	0	2	1	0	8
35	Pemsl, Cordell	2-5	0-0	1-3	1	4	5	4	5	1	2	0	0	13
	Team				2	0	2							
	Totals	31-52	12-22	21-35	10	28	38	19	95	23	17	7	8	200

FG % 1st Half: 19-31 61.3% 2nd half: 12-21 57.1% Game: 31-52 59.6% 3FG % 1st Half: 7-14 50.0% 2nd half: 5-8 62.5% Game: 12-22 54.5% FT % 1st Half: 7-14 50.0% 2nd half: 14-21 66.7% Game: 21-35 60.5%

Deadball Rebounds 7

Officials: Glenn Mayborg, Lewis Garrison, Brooks Wells Technical fouls: Chicago State-None. Iowa-None. Attendance: 12100

Score by periods	1st	2nd	Total
Chicago State	27	35	62
Iowa	52	43	95

Last FG - CSU 2nd-00:14, IOWA 2nd-00:24. Largest lead - CSU by 2 1st-19:39, IOWA by 40 2nd-09:36. CSU led for 00:45. IOWA led for 38:54. Game was tied for 00:21.

	In	Off	2nd	Fast	
Points	Paint	T/O	Chance	Break	Bench
CSU	30	14	8	14	22
IOWA	30	15	17	5	39

Score tied - 0 times. Lead changed - 1 time.

Game 2 - Iowa 92, Alabama State 58

Official Basketball Box Score -- Game Totals -- Final Statistics Alabama State vs Iowa 11/12/17 3:00 p.m. at Carver-Hawkeye Arena - Iowa City, IA

Alabama State 58 • 0-2

			Total	3-Ptr	Rebounds										
-	##	Player	FG-FGA	FG-FGA	FT-FTA	Off	Def	Tot	PF	TP	Α	TO	Blk	Stl	Min
	14	Jones, Ed f	2-8	0-1	1-1	1	1	2	5	5	0	0	1	0	23
	24	Johnsen, Branden f	6-8	0-0	1-4	0	7	7	3	13	0	1	4	2	34
	03	Davis, Gene g	3-6	2-2	0-1	1	1	2	1	8	2	4	0	0	21
	05	Ewuosho, Tobi g	6-14	0-0	1-2	4	6	10	4	13	4	1	0	2	32
	12	Gee, Reginald g	5-12	2-4	3-3	3	5	8	0	15	0	1	0	0	26
	02	Johnson, Micah	1-1	0-0	0-0	0	1	1	1	2	2	3	0	0	7
	10	Ross, Jacoby	0-3	0-3	0-0	0	0	0	0	0	1	1	0	0	12
	11	Rogers, Austin	0-2	0-1	0-0	0	0	0	2	0	0	1	0	0	12
	13	Deneus, Fredens	0-0	0-0	0-0	0	0	0	0	0	0	0	0	0	2
	15	Pichardo, Fausto	0-1	0-0	0-0	0	0	0	4	0	0	1	0	0	5
	21	Wright, Marice	1-4	0-1	0-0	4	2	6	1	2	1	0	1	1	15
	30	LeFlore, Terrance	0-4	0-2	0-0	1	0	1	1	0	0	2	0	0	7
	52	Rogers, Steve	0-1	0-0	0-0	0	0	0	0	0	0	1	0	0	4
		Team				1	0	1				1			
		Totals	24-64	4-14	6-11	15	23	38	22	58	10	17	6	5	200

FG % 1st Half: 10-34 29.4% 2nd half: 14-30 46.7% 3FG % 1st Half: 1-8 12.5% 2nd half: 3-6 50.0% FT % 1st Half: 1-4 25.0% 2nd half: 5-7 71.4% Game: 24-64 37.5% Game: 4-14 28.6% Game: 6-11 54.5%

Iowa 92 • 2-0

		Total	3=PU		Ker	Jouri	us .							
##	Player	FG-FGA	FG-FGA	FT-FTA	Off	Def	Tot	PF	TP	Α	TO	Blk	Stl	Min
00	Wagner, Ahmad f	2-3	1-1	0-2	4	3	7	1	5	1	1	0	1	12
05	Cook, Tyler f	4-8	0-1	2-4	2	4	6	2	10	2	0	0	1	16
55	Garza, Luka f	2-8	0-1	7-11	5	8	13	1	11	1	1	2	0	19
03	Bohannon, Jordan g	1-4	1-4	2-2	0	1	1	1	5	6	1	0	0	18
04	Moss, Isaiah g	4-7	2-5	2-2	0	2	2	3	12	1	2	1	0	18
01	Dailey, Maishe	4-10	2-6	1-2	0	2	2	0	11	3	0	0	2	20
02	Nunge, Jack	2-6	2-4	0-0	2	3	5	1	6	1	1	2	3	20
11	Rose, Charlie	1-2	0-1	0-0	1	0	1	0	2	0	1	0	0	4
15	Kriener, Ryan	2-2	0-0	0-0	1	3	4	4	4	4	0	0	1	17
20	Till, Riley	0-1	0-1	0-0	0	0	0	0	0	0	0	0	0	4
24	Ellingson, Brady	3-6	3-5	0-0	0	1	1	0	9	4	0	0	0	20
25	Uhl, Dom	1-2	0-0	0-2	2	2	4	0	2	1	0	0	0	8
35	Pemsl, Cordell	6-9	0-0	3-8	4	1	5	1	15	1	2	1	1	24
	Team				1	1	2							
	Totals	32-68	11-29	17-33	22	31	53	14	92	25	9	6	9	200
									1				- 1	

FG % 1st Half: 14-31 45.2% 2nd half: 18-37 48.6% 3FG % 1st Half: 5-11 45.5% 2nd half: 6-18 33.3% FT % 1st Half: 14-23 60.9% 2nd half: 3-10 30.0% Deadball Rebounds 6

Officials: Bill Ek, Rob Riley, Brian McNutt Technical fouls: Alabama State-None. Iowa-None. Attendance: 11637 Cayman Islands Classic Preliminary Game Fouled Out - Alabama State: Jones (1:09)

Score by periods	1st	2nd	Total
Alabama State	22	36	58
Iowa	47	45	92

Last FG - ALST 2nd-00:42, IOWA 2nd-00:18. Largest lead - ALST by 2 1st-19:02, IOWA by 42 2nd-11:12. ALST led for 00:48. IOWA led for 37:37. Game was tied for 01:35.

Score tied - 1 time. Lead changed - 3 times.





IOWA HAWKEYE BASKETBALL Iowa Combined Team Statistics (as of Nov 12, 2017) All games

RECORD:	OVERALL	HOME	AWAY	NEUTRAL
ALL GAMES	2-0	2-0	0-0	0-0
CONFERENCE	0-0	0-0	0-0	0-0
NON-CONFERENCE	2-0	2-0	0-0	0-0

					Total	I	3-Poi	nt	F-Thro	ow	ı	Rebou	nds									
##	Player	gp-gs	min	avg	fg-fga	fg%	3fg-fga	3fg%	ft-fta	ft%	off	def	tot	avg	pf	dq	а	to	blk	stl	pts	avg
55	Garza, Luka	2-2	37	18.5	8-14	.571	0-1	.000	11-19	.579	6	12	18	9.0	2	0	2	2	5	0	27	13.5
04	Moss, Isaiah	2-2	31	15.5	9-14	.643	6-11	.545	2-2	1.000	0	3	3	1.5	5	0	2	3	1	1	26	13.0
05	Cook, Tyler	2-2	37	18.5	8-12	.667	0-1	.000	6-11	.545	4	8	12	6.0	3	0	5	0	0	2	22	11.0
01	Dailey, Maishe	2-0	38	19.0	7-15	.467	3-8	.375	4-5	.800	1	3	4	2.0	1	0	4	3	0	2	21	10.5
35	Pemsl, Cordell	2-0	37	18.5	8-14	.571	0-0	.000	4-11	.364	5	5	10	5.0	5	0	2	4	1	1	20	10.0
24	Ellingson, Brady	2-0	48	24.0	6-11	.545	6-10	.600	0-0	.000	0	2	2	1.0	0	0	8	1	0	0	18	9.0
03	Bohannon, Jordan	2-2	39	19.5	5-14	.357	5-11	.455	2-2	1.000	0	2	2	1.0	2	0	12	1	0	1	17	8.5
02	Nunge, Jack	2-0	39	19.5	4-10	.400	2-5	.400	6-7	.857	3	6	9	4.5	2	0	1	3	3	7	16	8.0
15	Kriener, Ryan	2-0	31	15.5	4-5	.800	0-0	.000	0-1	.000	1	4	5	2.5	7	0	6	3	2	1	8	4.0
00	Wagner, Ahmad	2-2	31	15.5	2-5	.400	1-1	1.000	2-6	.333	6	7	13	6.5	3	0	5	2	0	1	7	3.5
25	Uhl, Dom	2-0	16	8.0	1-3	.333	0-1	.000	1-4	.250	2	5	7	3.5	2	0	1	2	1	0	3	1.5
11	Rose, Charlie	2-0	7	3.5	1-2	.500	0-1	.000	0-0	.000	1	0	1	0.5	1	0	0	1	0	0	2	1.0
20	Till, Riley	2-0	9	4.5	0-1	.000	0-1	.000	0-0	.000	0	1	1	0.5	0	0	0	1	0	1	0	0.0
	Team										3	1	4									
	Total	2	400		63-120	.525	23-51	.451	38-68	.559	32	59	91	45.5	33	0	48	26	13	17	187	93.5
	Opponents	2	400		47-125	.376	10-40	.250	16-29	.552	30	41	71	35.5	55	1	20	37	8	14	120	60.0

TEAM STATISTICS	IOWA	OPP
SCORING	187	120
Points per game	93.5	60.0
Scoring margin	+33.5	-
FIELD GOALS-ATT	63-120	47-125
Field goal pct	.525	.376
3 POINT FG-ATT	23-51	10-40
3-point FG pct	.451	.250
3-pt FG made per game	11.5	5.0
FREE THROWS-ATT	38-68	16-29
Free throw pct	.559	.552
F-Throws made per game	19.0	8.0
REBOUNDS	91	71
Rebounds per game	45.5	35.5
Rebounding margin	+10.0	-
ASSISTS	48	20
Assists per game	24.0	10.0
TURNOVERS	26	37
Turnovers per game	13.0	18.5
Turnover margin	+5.5	-
Assist/turnover ratio	1.8	0.5
STEALS	17	14
Steals per game	8.5	7.0
BLOCKS	13	8
Blocks per game	6.5	4.0
ATTENDANCE	23737	0
Home games-Avg/Game	2-11868	0-0
Neutral site-Avg/Game	-	0-0

Score by Periods	1st	2nd	Totals
lowa	99	88	187
Opponents	49	71	120

Date	Opponent		Score	Att.
11/10/17	CHICAGO STATE	W	95-62	12100
11/12/17	ALABAMA STATE	W	92-58	11637

^{* -} Conference game