

3 FINAL FOURS | 8 BIG TEN CHAMPIONSHIPS | 2 BIG TEN TOURNAMENT TITLES | 25 NCAA TOURNAMENTS

Dec. 3, 2018 // East Lansing, Michigan // Breslin Center (14,797) // 5:31 p.m. CT

MICH	IIGAN S	STATE SPARTANS							
Pos.	No.	Name	Ht.	Wt.	Yr.	Hometown	Statistical Summary		
G	5	Cassius Winston	6-0	185	Jr.	Detroit, Mich.	17.9 ppg, 2.5 rpg, 7.1 apg		
G	1	Joshua Langford	6-5	210	Jr.	Huntsville, Ala.	17.5 ppg, 4.0 rpg, 1.6 apg		
G	0	Kyle Ahrens	6-5	215	RS-Jr.	Versailles, Ohio	6.5 ppg, 2.5 rpg, 0.8 apg		
F	25	Kenny Goins	6-6	230	RS-Sr.	Troy, Mich.	5.5 ppg, 10.0 rpg, 1.9 apg		
F	44	Nick Ward	6-8	250	Jr.	Gahanna, Ohio	14.6 ppg, 5.6 rpg, 1.2 apg		
Head	Head Coach: Tom Izzo (Northern Michigan, 1977); 24th Season at Michigan St (580-227); 24th Season Overall (580-227)								

IOWA HAWKEYES

Pos.	No.	Name	Ht.	Wt.	Yr.	Hometown	Statistical Summary
G	3	Jordan Bohannon	6-1	185	Jr.	Marion, Iowa	10.1 ppg, 2.9 rpg, 3.0 apg
G	4	Isaiah Moss	6-5	208	RS-Jr.	Chicago, III.	6.1 ppg, 1.6 rpg, 0.9 spg
G	10	Joe Wieskamp	6-6	205	Fr.	Muscatine, Iowa	10.9 ppg, 6.1 rpg, 1.0 apg
F	25	Tyler Cook	6-9	250	Jr.	St. Louis, Mo.	15.4 ppg, 8.1 rpg, 2.6 apg
С	55	Luka Garza	6-11	245	So.	Washington, D.C.	13.9 ppg, 4.3 rpg, 1.0 apg
Head	Coach	: Fran McCaffery (Penn, 19	79); Nir	nth Sea	son at Io	wa (157-121); 23rd Season	Overall (408-298)

<u>BIG TEN ROAD OPENER STORYLINES</u>

- Monday's game features the Big Ten's top two offensive scoring teams: Michigan State averages 86.9 points per game, while and lowa averages 82.6 points.
- lowa has had a player post a double-double in each of the last two games. Joe Wieskamp totaled 18 points and 11 rebounds versus Pitt, while Tyler Cook registered 19 points and 15 boards against Wisconsin. Cook is one of 21 players in Iowa history to have 10 or more double-doubles.
- lowa is in the middle of a stretch of playing six of seven games against major conference opponents (Nov. 15-Dec. 6).
- Iowa is one of seven Big Ten ranked in this week's AP Top 25: Michigan (7), Michigan State (9), Iowa (14) Ohio State (16), Purdue (19), Wisconsin (22), and Maryland (24).
- Iowa is one of 20 schools nationally to have five or more redshirts on their roster. Iowa's five redshirts are tied for second most in the B1G with Michigan State (Wisconsin, 8).
- Monday will be Iowa's only true road game during the month of December.
- Iowa's 105 points versus Alabama State on Nov. 21, equaled the fourth most point total by the Hawkeyes in a single-game in the Fran McCaffery era.
- Jordan Bohannon made three 3-pointers Friday versus Wisconsin. The junior now has 196 career 3-pointers, four shy of becoming the seventh Hawkeye with 200 triples.
- Luka Garza is shooting at a 60 percent clip from the field, fourth best in the Big Ten.
- The Hawkeyes rank second in the country in free throw makes per game (25.3) and second attempts (32.7). Iowa has made 19 or more free throws in six of seven contests.
- Iowa is 10-1 in games in which Connor McCaffery has played, dating back to last season.
- Four lowa starters average double figures in scoring: Tyler Cook (15.4), Luka Garza (13.9), Joe Wieskamp (10.9), and Jordan Bohannon (10.1).
- Nicholas Baer is 46 rebounds and eight blocks from becoming the fifth player in program history to total 500 points, 500 rebounds, 100 blocked shots, and 100 steals.
- Tyler Cook surpassed 900 career points in Iowa's win over Connecticut on Nov. 16. The Hawkeye junior has 945 points, 55 shy of the 1,000-point plateau.
- Luka Garza (MVP) and Tyler Cook were named to the 2K Empire Classic All-Tournament Team.
- Monday is the first of six Iowa games this season on FS1.

2019-19 SCHEDULE/RESULTS

<u>Date</u>	Opponent (TV)	<u>Time</u>
Nov. 8	UMKC^	W, 77-63
Nov. 11	Green Bay^	W, 93-82
Nov. 15	vs. #13 Oregon#	W, 77-69
Nov. 16	vs. Connecticut#	W, 91-72
Nov. 21	Alabama State	W, 105-78
Nov. 27	Pitt%	W, 69-68
Nov. 30	#22 Wisconsin	L, 66-72
Dec. 3	at Michigan State (FS1)	5:31 p.m.
Dec. 6	Iowa State+ (FS1)	7 p.m.
Dec. 15	vs. Northern Iowa* (BTN) 6 p.m.
Dec. 18	Western Carolina (BTN)	8 p.m.
Dec. 22	Savannah State (BTN Plu	s) Noon
Dec. 29	Bryant (ESPNU)	7 p.m.
Jan. 3	at Purdue (BTN)	6 p.m.
Jan. 6	Nebraska (BTN)	2:15/4:30 p.m.
Jan. 9	at Northwestern (BTN)	8 p.m.
Jan. 12	Ohio State (BTN)	1:30 p.m.
Jan. 16	at Penn State (BTN)	6 p.m.
Jan. 20	Illinois (BTN)	Noon
Jan. 24	Michigan State (FS1)	6 p.m.
Jan. 27	at Minnesota (FS1)	4 p.m.
Feb. 1	Michigan (FS1)	6 p.m.
Feb. 7	at Indiana (ESPN/2)	8 p.m.
Feb. 10	Northwestern (BTN)	5:30 p.m.
Feb. 16	at Rutgers (FS1)	5 p.m.
Feb. 19	Maryland (BTN)	7 p.m.
Feb. 22	Indiana (FS1)	8 p.m.
Feb. 26	at Ohio State (BTN)	6 p.m.
March 2	Rutgers (BTN)	4 p.m.
March 7	at Wisconsin (ESPN/2)	6 p.m.
March 10	at Nebraska (BTN)	1 p.m.

all times listed are central

^ -- 2K Empire Classic Preliminary Game

-- 2K Empire Classic - New York City

% -- ACC/Big Ten Challenge

+ -- Iowa Corn Cy-Hawk Series

* -- The Hy-Vee Classic - Des Moines, Iowa

PRONUNCIATION GUIDE

Kirk Speraw	. SPEAR-awe
Michael/Nicholas Baer	BAY-IR
Maishe Dailey	MAY-she
Luka Garza	LOU-kah
Ryan Kriener	KREEN-ir
Jack NungeNONE-gee (rhymes v	vith bungee)
Cordell Pemsl	PEM-sul
Joe Wieskamp	WEEZ-camp

MULTIMEDIA GAME INFORMATION

TELEVISION

• FS1

Tim Brando (PxP) Jim Jackson (analyst)

MOBILE APPS/ONLINE FOXSPORTSGO

- Hawkeye Radio Network
- Sirius 137; XM 195

Jim Albracht (PxP) Bob Hansen (analyst)

LIVE STATISTICS

StatBroadcast

hawkeyesports.com







INSIDE TH	ie num	BERS
	IOWA	MSU
Scoring Average	82.6	86.9
Scoring Defense	72.0	68.8
Scoring Margin	+10.6	+18.1
FG%	.457	.487
FG% Defense	.429	.373
FT%	.773	.698
3-PT FG%	.325	.415
3-PT FG% Defense	.306	.316
Rebound Margin	+3.6	+12.5
Assists Per Game	14.1	19.0
Turnovers Per Game	14.0	13.6
Steals Per Game	6.4	5.6
Blocks Per Game	4.0	4.9
MICCELLE	a More	em a me

Turnovers Per G Steals Per Game		14.0 6.4		13.6 5.6					
Blocks Per Game		4.0			4.9				
MISCE	444	ANO	US S	TAT	5				
Double-Figure Sco Player	ring Ga 15-16		17-18	18-19	Career				
Tyler Cook Jordan Bohannon		19 17	25 22	5 5	49 44				
Isaiah Moss		9	19	1 5	29				
Luka Garza Cordell Pemsl		15	20 8		25 23				
Nicholas Baer Jack Nunge	5	10	5 7	2	22 7				
Maishe Dailey			4	1	5				
Ryan Kriener Joe Wieskamp		2	2	1 4	5 4				
Connor McCaffery				2	2				
20-Point Scoring G Player		16-17	17-18	18-19	Career				
Jordan Bohannon Tyler Cook		5	8		13				
		2	9 4	1 2	12 6				
Isaiah Moss Joe Wieskamp		1	3	1	4 1				
				1	1				
			17-18		Career				
Tyler Cook Nicholas Baer		3 6	7 3	2	12 9				
Luka Garza			5		5				
Cordell Pemsl Joe Wieskamp		2	1	1	3 1				
Double-Doubles									
Player	15-16	16-17 2	17-18 7	18-19	Career 10				
Tyler Cook Jordan Bohannon		3	3	1	6				
Nicholas Baer Luka Garza		3	1 4		4 4				
Cordell Pemsl		1		1	1				
Joe Wieskamp				1	1				
	15-16		17-18	18-19	Career				
Jordan Bohannon Isaiah Moss		8 2	14 5		22 7				
Nicholas Baer	1	3			4				
Joe Wieskamp				2	2				
5+ Assists Games. Player	 15-16	16-17	17-18	18-19	Career				
Jordan Bohannon		20	22 1	1	43 3				
Nicholas Baer Isaiah Moss		1	2		3				
Tyler Cook Cordell Pemsl		1	2 1	1	3 2				
Connor McCaffery				2	2				
Maishe Dailey			1		1				
3+ Steals Games Player	15-16	16-17	17-18	18-19	Career				
Nicholas Baer Jordan Bohannon			8	1	8 4				
Tyler Cook			2	1	3				
Cordell Pemsl Jack Nunge			2 2		2				
Isaiah Moss Luka Garza			2 1		2 1				
3+ Blocks Games									
Player	15-16	16-17	17-18	18-19	Career				
Nicholas Baer Luka Garza	1	6	1 4	1 1	9 5				
Ryan Kriener Jack Nunge		2	2		2				
Cordell Pemsl		1			1				
Tyler Cook				1	1				

	201	7-18	MAI	RGIN	OF .	VIC'	TOR	Y/D	###	AT		
Points	1	2	3	4	5	6	7	8	9	10+	15+	20+
Wins	1	0	0	0	0	0	0	1	0	2	1	1
Losses	0	0	0	0	0	1	0	0	0	0	0	0

THE SETTING

No. 14/15 Iowa (6-1, 0-1) will travel to play No. 9/8 Michigan State (6-2, 1-0) on Monday in East Lansing, Michigan. Tipoff is set for 5:31 p.m. (CT) at the Breslin Center (14,797). Monday's contest will be the first of two regular season contests between the two teams.

ON THE AIR

Radio: Iowa games are broadcast on the Hawkeye Radio Network. Jim Albracht will handle the play-by-play, along with color commentator Bob Hansen. The network includes more than 40 stations that blanket the state of Iowa and include portions of Illinois, Nebraska, Minnesota, Missouri and Wisconsin. The Hawkeye Radio Network coverage includes a 60-minute pregame show.

TV: Monday's Big Ten road game will be televised nationally on FS1 (FOXSPORTSGO). Tim Brando and Jim Jackson will call the action.

HAWKEYES NATIONALLY RANKED

The Hawkeyes are one of seven Big Ten ranked in this week's AP Top 25: Michigan (7), Michigan State (9), Iowa (14) Ohio State (16), Purdue (19), Wisconsin (22), and Maryland (24). Iowa moved up six spots from last week's AP Poll. This marks Iowa's highest national ranking in the AP Poll this early in the season since being ranked No. 7 on Nov. 26, 2001. Iowa is ranked No. 15 in this week's Coaches Poll and the initial NCAA NET Rankings.

IOWA EDGED BY BADGERS IN CONFERENCE OPENER

Wisconsin outscored lowa 12-5 over the final 1:35 in a back-and-forth contest in a 72-66 victory for the Badgers in Iowa City in the Big Ten opener for both teams.

- Both teams attempted 24 3-pointers with Wisconsin (8) making two more triples than the Hawkeyes (6).
- Three starters netted double figures to lead the Hawkeyes: Tyler Cook (19), Luka Garza (11), and Jordan Bohannon (11).
- Tyler Cook totaled 19 points and a career-best 15 rebounds to post his first doubledouble of the season and 10th in his career. The Hawkeye junior also dished out a team-best four assists.
- Cook's 15 rebounds are the most in a game by a Hawkeye since Luka Garza grabbed 16 versus Wisconsin last season.
- Wisconsin was 10-of-14 from the free throw line. Three Badgers were a combined 9-of 10, while Ethan Happ was 1-of-4 from the foul line.
- Iowa posted season highs in 3-pointers made (12) and steals (11).
- Three Badgers scored in double digits: D'Mitrik Trice (20), Ethan Happ (13), and Brevin Pritzl (12). Happ had his seven-game double-double streak snapped (seven rebounds).
- Wisconsin's win snapped a two-game win streak by the Hawkeyes over the Badgers.
- Wisconsin and Iowa won't play again until March 7, in Madison, Wisconsin.

	т.	Τ.	r	- 1		41	a		-		/ L	 ٧.	ш	ı	٧.	,	ι.	4	•	4,	,,,	r_{-}	 т.	T	1.		- 1	1
•		-	•	: 4	_	,	- 1			• /	11			•	1	7.	14	•	•		A	Я	 	_	₩.	H	-	

No. 0 1 2 3 4 5 10 13 15 20 24 25 30 35	Mame Michael Baer Maishe Dailey Jack Nunge Jordan Bohannon Isaiah Moss CJ Fredrick Joe Wieskamp Austin Ash Ryan Kriener Riley Till Nicolas Hobbs Tyler Cook Connor McCaffery	Pos. F G G G G G F G F G F G F G F G F G F G F G F G F G F G F G F G F G F G F G F G F G G G G G G G G G G G G	Ht. 6-6 6-7 6-11 6-5 6-3 6-6 6-2 6-9 6-7 6-5 6-8	Wt. 200 200 235 185 208 190 205 170 255 200 250 200 250 230	Yr. So. Jr. So. Jr. RS-Jr. Fr. Fr. RS-Fr. Jr. RS-So. So. Jr. RS-Fr.	Hometown (High School) Bettendorf, Iowa (Bettendorf) Beachwood, Ohio (Beachwood) Newburgh, Ind. (Castle) Marion, Iowa (Linn-Mar) Chicago, Ill. (Simeon) Cincinnati, Ohio (Covington Catholic) Muscatine, Iowa (Muscatine) Cedar Rapids, Iowa (Mount Vernon) Spirit Lake, Iowa (Spirit Lake) Dubuque, Iowa (Wahlert) Chicago, Ill. (Fenwick) St. Louis, Mo. (Chaminade Prep) Iowa City, Iowa (West)
	,					, , , , , , , , , , , , , , , , , , , ,
35 51 55	Cordell Pemsl Nicholas Baer Luka Garza	F F F	6-8 6-7 6-11	230 218 245	Jr. Sr.^ So.	Dubuque, Iowa (Wahlert) Bettendorf, Iowa (Bettendorf) Washington, D.C. (Maret)

Head Coach: Fran McCaffery

Assistant Coaches: Kirk Speraw, Sherman Dillard, Andrew Francis



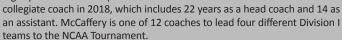


HEAD COACH FRAN McCAFFERY

Fran McCaffery, who is signed through the 2023 season, is in his ninth season as the head basketball coach at the University of Iowa and his 23rd year overall as a college head coach. McCaffery has reached the 20-win plateau eight of the last 12 seasons, including four of the last six years.

McCaffery spent five seasons (2005-10) as the head coach at Siena, six years at UNC-Greensboro (1999-2005) and three seasons at Lehigh (1985-88) before joining the Hawkeyes.

McCaffery has three decades of Division I coaching experience. He completed his 36th season as a



McCaffery, 59, holds a career mark of 408-298 (.578) and guided his teams to 11 postseason appearances (seven NCAA & four NIT). He is 157-121 (.565) at lowa; the third winningest coach in program history. McCaffery led Iowa to NCAA Tournament wins in two of the last four years (2015 & 2016), the first time Hawkeye teams have won tournament games in consecutive seasons since 1996-97.

Since taking over the Iowa program in 2010, the Hawkeyes have earned six postseason tournament berths (3 NCAA, 3 NIT). McCaffery coached Iowa to 25 victories in 2013, equaling the second-most win total in program history. McCaffery has guided five different Hawkeyes to all-conference honors, including four straight first team honorees. The last time Iowa had four consecutive first-team all-league honorees was 1945-48.

McCaffery has posted upper division finishes in five of the last six seasons at Iowa and 17 of 22 seasons as a head coach. He has posted 20 wins or more eight of the last 12 seasons, including four of the last six years at lowa (2013, 2014, 2015, and 2016).

McCaffery and the Hawkeyes have made Carver-Hawkeye Arena one of the most feared arenas to play nationally. Fans have embraced McCaffery and his team's style of play with attendance increasing by more than 50 percent since 2010. The Hawkeyes boast a 82-23 (.781) home record the last six seasons, which includes a school-record 18 wins in 2014.

McCaffery's five years at Siena were the best in its 70-year history. He led the Saints on an incredible run that ended with three straight Metro Atlantic Athletic Conference championships and NCAA Tournament appearances.

McCaffery's Saints owned a 112-51 (.687) record in his five years with the program. He guided the Saints to four consecutive 20-win seasons. McCaffery's achievements earned the head coach Siena Hall of Fame recognition in 2017.

The 2009 MAAC Coach of the Year and 2010 District I Coach of the Year is the third winningest coach, by percentage, in league history (68-22, .756). He is the only coach to guide a MAAC program to two NCAA Tournament wins. McCaffery led his 2008 and 2009 teams to first round NCAA Tournament victories over Vanderbilt and Ohio State, respectively.

In his final two seasons at Siena, he coached the Saints to back-to-back 27-win campaigns and boasted a combined 39-3 (.929) record against MAAC opponents, which included MAAC Tournament contests.

McCaffery began his coaching career as an assistant at Penn (1982-83) and Lehigh (1983-85). After three seasons as head coach at Lehigh, he spent 11 seasons as an assistant at Notre Dame (1988-99).

McCaffery played basketball at Wake Forest his freshman year (1977-78) and then concluded his collegiate playing career at Penn his final three seasons (1979-82).

He earned his B.S. degree in Economics from The Wharton School (Penn) in 1982. McCaffery also earned a Master of Education from Lehigh in 1985.

COACHING HONORS

NABC District I Coach of the Year, 2009-10 MAAC Coach of the Year, 2008-09

HEAD COACHING EXPERIENCE

Lehigh (1985-88):	49-39 (.557); 8-6 (.571) League
UNC-Greensboro (1999-05)	90-87 (.508); 49-47 (.510) League
Siena (2005-10)	112-51 (.687); 68-22 (.756) League
Iowa (2010-present):	157-121 (.565); 68-77 (.469) League

THE McCAFFERY FILE

Born: May 23, 1959

Philadelphia, Pennsylvania Hometown:

High School: LaSalle, 1977

College: B.S. in Economics, The Wharton School (Penn), 1982

Master of Education, Lehigh, 1985

Family: Wife, Margaret

Sons, Connor, Patrick and Jonathan Francis

Daughter, Marit Katherine

Brother, Jack (sportswriter in Philadelphia area)

Coaching Honors

MAAC Coach of the Year, 2009

NABC District I Coach of the Year, 2009-10

Coaching History (36 years)

1982-83	Assistant Coach, Penn
1983-85	Assistant Coach, Lehigh
1985-88	Head Coach, Lehigh

1988-99 Assistant Coach, Notre Dame 1999-05 Head Coach, UNC-Greensboro

2005-10 Head Coach, Siena

2010-present Head Coach, University of Iowa

Coaching Chart

Overall (23 seasons): 408-298 (.578) At Iowa (nine seasons): 157-121 (.565) At Siena (five seasons): 112-51 (.688) At UNCG (six seasons): 90-87 (.508) At Lehigh (three seasons): 49-40 (.551) NCAA Tournament (eight appearances*): 4-8

NIT (four appearances): 6-4

*McCaffery is the first coach to bring three different programs from one-bid leagues to the NCAA Tournament (conferences that sent just one team the year his program advanced).

McCaffery in Postseason Play

1988	NCAA Tournament Lehigh
1989	NCAA Tournament Notre Dame
1990	NCAA Tournament Notre Dame

1992 NIT - - Notre Dame 1997 NIT - - Notre Dame

2001 NCAA Tournament -- UNC-Greensboro

NIT - - UNC-Greensboro 2002 2008 NCAA Tournament -- Siena 2009 NCAA Tournament -- Siena 2010 NCAA Tournament -- Siena

NIT -- Iowa 2012 2013 NIT -- Iowa

2014 NCAA Tournament -- Iowa 2015 NCAA Tournament -- Iowa 2016 NCAA Tournament -- Iowa

2017 NIT -- Iowa

Playing Experience

Wake Forest, 1977-78 Penn, 1979-82







Big Ten Standings/Schedule

Team	Big Ten	Pct.	Overall	Pct.
Michigan	1-0	1.000	8-0	1.000
Maryland	1-0	1.000	7-1	.875
Wisconsin	1-0	1.000	7-1	.875
Indiana	1-0	1.000	6-2	.750
Michigan State	e 1-0	1.000	6-2	.750
Minnesota	0-0	.000	6-1	.857
Nebraska	0-0	.000	6-1	.857
Ohio State	0-0	.000	6-1	.857
Illinois	0-0	.000	2-5	.286
IOWA	0-1	.000	6-1	.857
Northwestern	0-1	.000	6-2	.750
Rutgers	0-1	.000	5-2	.714
Purdue	0-1	.000	5-3	.625
Penn State	0-1	.000	4-3	.571

Sunday, Dec. 2

Illinois at Nebraska, 4 p.m. Minnesota at Ohio State, 6 p.m.

Monday, Dec. 3

IOWA at Michigan State, 5:30 p.m.

Rutgers at Wisconsin, 7 p.m.

Tuesday, Dec. 4

Indiana at Penn State, 6 p.m. Michigan at Northwestern, 8 p.m.

Wednesday, Dec. 5

Ohio State vs. Illinois, 6 p.m. (United Center) Nebraska at Minnesota, 8 p.m.

Thursday, Dec. 6

Maryland at Purdue, 6 p.m.

Iowa State at IOWA, 7 p.m.

All times are central

National !	Kankings
National Nov. 26 1. Gonzaga 2. Kansas 3. Duke 4. Virginia 5. Nevada 6. Tennessee 7. Michigan 8. Auburn 9. Michigan State 10. Kentucky 11. North Carolina 12. Kansas State 13. Virginia Tech 14. IOWA 15. Florida State 16. Ohio State 17. Texas 18. Oregon 19. Purdue	USA Today Poll Nov. 26 1. Gonzaga 2. Kansas 3. Duke 4. Virginia 5. Michigan 6. Nevada 7. Tennessee 8. Michigan State 9. Kentucky 10. Auburn Kansas State 12. Virginia Tech 13. North Carolina 14. Florida State 15. IOWA 16. Ohio State 17. Texas 18. Purdue 19. Texas Tech
11. North Carolina	Kansas State
,	
	U U
~	
14. IOWA	14. Florida State
15. Florida State	15. IOWA
16. Ohio State	16. Ohio State
17. Texas	17. Texas
18. Oregon	18. Purdue
19. Purdue	19. Texas Tech
20. Texas Tech	20. Buffalo
21. Buffalo	21. Oregon
22. Wisconsin	22. Wisconsin
23. Villanova	23. Villanova
24. Maryland	24. Clemson
25. Mississippi St.	25. Mississippi St.
	••

2018-19 IOWA CAPTAINS

Iowa captains are senior Nicholas Baer, and juniors Jordan Bohannon and Tyler Cook.

SCOUTING MICHIGAN STATE

- Monday will be Michigan State's first home game since a 101-33 win over Tennessee Tech on Nov. 18. The Spartans are 3-0 at home this season having won all three games by 21 points or more (Florida Gulf Coast, Louisiana-Monroe, and Tennessee Tech).
- Michigan State's two defeats have come by a combined nine points. The Spartans lost by five to Kansas in the season opener in Indianapolis and four at Louisville in overtime.
- The Spartans won its conference opener Friday evening at Rutgers, 78-67. Cassius Winston (22) and Nick Ward (20) combined for 42 of the Spartans' 78 points. The opportunistic Spartans scored 14 points off of the seven turnovers forced. Michigan State shot 46.6 percent compared to 36.9 percent for the Scarlet Knights.
- Senior Matt McQuaid, who averages 7.3 points and 2.3 rebounds, has missed Michigan State's last two games (Louisville, Rutgers) due to injury.
- Three Spartan starters average double figures: Cassius Winston (17.9), Joshua Langford (17.5), and Nick Ward (14.6).
- The Spartans rank first in the Big Ten in scoring offense (86.9), assists (19.0), and defensive rebounds (31.5); second in rebounding margin (+12.5); third in field goal percentage (.487) and 3-pointers made (9.8); fourth in field goal percentage defense (.373), assist-to-turnover ratio (1.4), blocked shots (4.9). Individually, Cassius Winston leads the league in assists (7.1), ranks fourth in scoring (17.9), and fifth in assist-toturnover ratio (2.9). Kenny Goins ranks third in rebounding (10.0).
- Tom Izzo is in his 24th season as head coach at Michigan State (580-227, .719).

ALL-TIME SERIES RECORDS

Michigan State holds a 73-55 advantage over Iowa in the series. The Spartans have won 11 of the last 13 meetings, dating back to 2011. Iowa snapped a nine-game losing skid in 2015, sweeping the season series. Michigan State edged the Hawkeyes in Iowa City, 96-93, in last season's only meeting.

The Spartans hold a 44-18 advantage in games played in East Lansing. Iowa snapped an 18-game losing streak at East Lansing, Michigan, with an impressive 76-59 win on Jan. 14, 2016, inside the Breslin Center last season. Iowa is 3-21 at the Breslin Center, which opened in 1989-90.

LAST MEETING

No. 4 Michigan State scored 48 points in each half and rallied late to upend Iowa, 96-93, on Feb. 6, 2018, in Iowa City in the only regular season meeting between the two teams.

- It was the highest scoring Iowa-Michigan State game since 1988 (103-87 Iowa win in East Lansing).
- Five Hawkeyes netted double figures: Tyler Cook (26), Jordan Bohannon (17), Maishe Dailey (13), Isaiah Moss (11), and Cordell Pemsl (11).
- Michigan State doubled lowa's production at the free throw line, making 24 foul shots compared to 12 for the Hawkeyes. The Spartans made 82.8 percent of their 29 attempts, while Iowa made 63 percent of its 19 attempts.
- lowa was credited with 26 assists on 36 field goals and turned the ball over only eight times. Iowa finished the game with only eight turnovers, six in the first half and the other two coming in the final 35 seconds by Michigan State.
- Both teams shot better than 50 percent from the field; Michigan State made 56 percent of its attempts, while Iowa made 52 percent.
- Four starters scored double figures for the Spartans: Miles Bridges (25), Nick Ward (17), Joshua Langford (15), and Jaren Jackson Jr. (11).

IOWA IN THE BIG TEN STATISTICS

Iowa ranks first in the Big Ten in free throw percentage (.773), free throw makes (177) and attempted (229); second in scoring offense (82.6); and fifth in steals (6.4). Individually, Luka Garza ranks fourth in the league in field goal percentage (.607) and fifth in free throw percentage (.852), while Tyler Cook is ninth in rebounding (8.1) and 15th in scoring (15.4).



MILESTONES APPROACHING FOR BOHANNON, COOK

Jordan Bohannon and Tyler Cook are closing in on becoming the 47th and 48th Hawkeyes to score 1,000 points. Bohannon is 112 points and 126 assists from becoming the sixth Hawkeye to amass 1,000 points and 500 assists. Cook is 55 points and 76 rebounds from becoming the 26th Hawkeye to total 1,000 points and 500 rebounds.

BOHANNON RECEIVED MUSIAL AWARD

Jordan Bohannon was one of the honorees at the 2018 Musial Awards, which celebrated the greatest moments of sportsmanship and those in sports who embody class and character.

Last February, Bohannon, an Iowa sophomore, was approaching the Hawkeyes' consecutive free throws made record. The record was held by the late Chris Street, an Iowa basketball legend who died in a car accident in 1993 at age 20. With a chance to break the record, Bohannon intentionally -- and selflessly -- missed a free throw to honor Street and keep the record in his name.

The awards ceremony took place in St. Louis on Nov. 17. Bohannon traveled with the Street family from New York to St. Louis after Iowa's two games in New York City.

Other honorees included recently-inducted Baseball Hall of Famer Jim Thome, Loyola men's basketball team chaplain Sister Jean Dolores Schmidt, Florida State softball head coach Lonni Alameda, Minnesota high school pitcher Ty Koehn, and Hall of Fame shortstop Ozzie Smith.

The event is named for Stan Musial, the late St. Louis Cardinals legend who was beloved for his approach on and off the field. The mission of the Musial Awards is to encourage selflessness, integrity and civility in sports and society -- and to inspire people across the country to be good sports.

HAWKEYES RETURN EXPERIENCE

lowa returns 90.5 percent of minutes played a year ago, a percentage that is fourth most in the country: Washington (95.2 percent), Wisconsin (93.9 percent), and Syracuse (90.8 percent). Returning lowa players scored 94.9 percent (2,496 of 2,630) of its offense a year ago and a combined 4,246 career points entering the 2018-

lowa is one of four schools nationally to have all five starters return with all five being its top five scorers in 2017-18 (Syracuse, Brown, Harvard).

McCAFFERY REACHES MILESTONES

Iowa's regular season opener against UMKC was Fran McCaffery's 700th career game as a head coach. The 2018-19 season is McCaffery's ninth as Iowa's head coach and 23rd overall as a collegiate head coach. McCaffery has 408 overall wins and 157 victories while on the Iowa sidelines. He is third on Iowa's coaching win chart and 12 victories from surpassing Lute Olson for second. Tom Davis is Iowa's all-time winningest coach with 269 wins.

IOWA WELCOMES 4 HAWKEYES TO 2018-19 ROSTER

lowa added two scholarship and two non-scholarship studentathletes to its 2018-19 roster. Guards CJ Fredrick (Kentucky) and Joe Wieskamp (Iowa) were their respective state's Gatorade Player of the Year in 2018. Guard Nicholas Hobbs and forward Michael Baer join the Hawkeye roster as walk-on. Baer is the younger brother of senior Nicholas Baer.

FAMILY AFFAIR

In addition to brothers Nicholas and Michael Baer on the Iowa men's basketball team, the Baers have two cousins competing on other sports at the University of Iowa. Molly Kelly is a senior on the volleyball team, while Joe Kelly is a freshman on the Iowa wrestling team. Additionally, cousin Kristin Baer is a senior on the Notre Dame volleyball team.

FAST START FOR WIESKAMP

Joe Wieskamp is off to a fast start for the Hawkeyes as a freshman. The shooting guard ranks third on the team in scoring (10.9 ppg) and second in rebounding (6.1 rpg). Wieskamp is shooting at a 43 percent clip from 3-point range (12-of-28) and 45.5 percent overall from the field (25-of-55). The native of Muscatine, Iowa, has led the team in rebounding two of the last three games.

Wieskamp posted his first career double-double versus Pitt on Nov. 27, totaling a team-best in points (18) and rebounds (11).

BAER APPROACHING ELITE COMPANY

Redshirt senior Nicholas Baer is 46 rebounds and eight blocked shots from becoming the fifth Hawkeye in program history to amass 500 points, 500 rebounds, 100 blocked shots, and 100 steals. The four other players who have accomplished that feat include Greg Stokes, Acie Earl, Michael Payne, and Ryan Bowen.

BREAKING DOWN IOWA'S BIG TEN SCHEDULE

Of the 10 Big Ten homes games played in Iowa City, eight will be played on weekends: three on Friday nights (Wisconsin, Michigan, Indiana), two on Saturday afternoons (Ohio State, Rutgers), three on Sunday afternoons (Nebraska, Illinois, Northwestern).

Other than playing two straight Big Ten road games one month apart (Michigan State on Dec. 3 and Purdue on Jan. 3), Iowa has only one other back-to-back road game sequence (Wisconsin on March 7 and Nebraska on March 10).

This season will mark the seventh time in nine years that the Hawkeyes will open league play at home and just the second time in nine years that Iowa will play its regular season finale on the road under head coach Fran McCaffery.

MEASURING THE HAWKEYES

Iowa has four players with wingspans over seven feet: Ryan Kriener (7-3), Jack Nunge (7-2), Luka Garza (7-1.5), and Tyler Cook (7-1). Guards Maishe Dailey (6-11) and Joe Wieskamp (6-11) have longest wingspans among backcourt players.

NUNGE, FREDRICK TO REDSHIRT

Sophomore forward Jack Nunge and freshman guard CJ Fredrick plan to redshirt the 2018-19 season. Nunge, one of seven forwards on this season's roster, saw action in all 33 games a year ago, ranking second on the team in blocked shots (25), fourth in steals (21), and fifth in scoring (5.7). Fredrick was the 2018 Kentucky Gatorade Player of the Year his senior year at Covington Catholic High School.

COOK ATTENDS NIKE BASKETBALL ACADEMY

Tyler Cook attended the prestigious Nike Basketball Academy this past summer in California. The camp provided Cook the opportunity to train alongside some of the best NBA players and coaches. The prestigious skills development camp was limited to 25 of the nation's top collegiate players, which included a combine experience, drills, off-court workouts, film sessions, and competition.

Cook is the fourth Hawkeye in five years to be invited to this elite basketball camp, joining Aaron White (2014), Jarrod Uthoff (2015), and Peter Jok (2016).







PEMSL TO MISS SEASON DUE TO INJURY

Junior forward Cordell Pemsl is scheduled to have season-ending surgery next month after final exams.

"Cordell's procedure is to remove hardware near his knee from a previous surgery when he was in high school," said McCaffery. "It was hoped this procedure could wait until the end of the season, but is now determined the hardware removal is necessary before he will be able to return to the court.

"Cordell really worked hard preparing for his junior season and this is an unfortunate setback. We will submit a medical hardship waiver request to the Big Ten Conference after the season."

Pemsl (6-foot-8, 230 pounds) has played in only one game this season, 13 minutes in the season opener against UMKC on Nov. 8. The native of Dubuque, Iowa, has played in 67 career games, averaging 7.2 points and 4.7 rebounds per game.

CONNOR MCCAFFERY RETURNS HEALTHY

Guard Connor McCaffery received a medical redshirt following last season. McCaffery (6-foot-5, 205 pounds) has four years of men's basketball eligibility remaining after averaging 13.3 minutes in only four games last December as a true freshman. The native of Iowa City missed two games due to a sprained ankle, eight contests due to mononucleosis, and 19 games after undergoing a tonsillectomy in December.

McCaffery is the son of head coach Fran McCaffery. Iowa is one of nine Division I teams in which the head coach has a son on the 2018-19 roster (Cal State Bakersfield, Central Connecticut State, Central Florida, Detroit Mercy, Kentucky, Portland, Syracuse, Tennessee Martin).

Iowa is 10-1 in games in which Connor McCaffery has played, dating back to last season. McCaffery is first on the team in assists (24) and is fifth in scoring (8.6 ppg). The redshirt freshman is shooting 86 percent (31-of-36) from the free throw line.

DIRECTING THE HAWKEYE OFFENSE

Jordan Bohannon, an honorable mention all-Big Ten honoree, had a solid sophomore campaign, dishing out a team-best 178 assists, and averaging 13.5 points. He averaged 2.9 3-pointers made per game, which ranked second in the league and 41st in the country. His 3-point percentage (.430) also ranked 22nd nationally.

The native of Marion, Iowa, has six 10+ assists games in his career (Indiana, South Dakota, TCU, Ohio State, and Wisconsin), which ties Cal Wulfsberg for the most by a Hawkeye in program history. His six career double-doubles -- all in points and assists -- are the most in program history.

Bohannon is one of three players from a major conference with 300+ assists and 150+ made 3-pointers through their sophomore season in the last two decades joining Duke's Jay Williams (2000-01) and Chris Thomas of Notre Dame (2002-03). Additionally, he is the only player nationally over the past 25 years to register 150+ assists and 80+ 3-pointers as a freshman and sophomore.

FANS FLOCK TO CARVER-HAWKEYE ARENA

Iowa ranked 28th in the country in average home attendance (12,026) in 2017-18. The Hawkeyes have ranked in the top 30 nationally in attendance each of the past six seasons, including ranking in the top 25 five of the last six years.

Iowa's Big Ten opener versus No. 22 Wisconsin was its first sellout of the 2018-19 season.

RECENT GRADUATES PLAYING PROFESSIONAL BASKETBALL

A number of recent Iowa basketball graduates are playing professionally: Devyn Marble (Italy), Anthony Clemmons (Kazakhstan), Gabriel Olaseni (Germany), Jarrod Uthoff (Russia), Melsahn Basabe (Israel), Peter Jok (NBA G League: Northern Arizona Suns), Adam Woodbury (NBA G League: Stockton Kings), and Aaron White (Lithuania).

IOWA VS. RANKED TEAMS

Iowa is 1-1 this season against nationally-ranked teams, beating No. 13 Oregon (77-69) on Nov. 15 in New York and losing to No. 22 Wisconsin (72-66) on Nov. 30 in Iowa City.

Below are Iowa's most recent results versus nationally-ranked opponents:

At Home: 72-66 loss to 22nd-ranked Wisconsin, 11/30/18 96-93 loss to 4th-ranked Michigan State, 2/6/18 87-64 loss to 3rd-ranked Purdue, 1/20/18 84-76 loss to 25th-ranked Maryland, 1/19/17 83-78 win over 17th-ranked Purdue, 1/12/17 78-64 win over 25th-ranked Iowa State, 12/8/16 83-71 win over 22nd-ranked Purdue, 1/24/16 83-70 win over 1st-ranked Michigan State, 12/29/15 74-59 loss to 21st-ranked Michigan, 2/14/18 On the Road: 82-64 loss to 14th-ranked Ohio State, 2/10/18 59-57 win over 21st-ranked Wisconsin, 3/2/17 83-69 win over 24th-ranked Maryland, 2/25/17 89-67 loss to 15th-ranked Purdue, 12/28/16 83-82 loss to 2nd-ranked Iowa State, 12/10/15 76-59 win over 4th-ranked Michigan State, 1/14/16 **Neutral Court:** 77-69 win over 13th-ranked Oregon, 11/15/18 77-71 (OT) loss to 15th-ranked Michigan, 3/1/18

74-41 loss to 6th-ranked Virginia, 11/25/16 87-68 loss to 6th-ranked Villanova, 3/20/16 68-62 loss to 17th-ranked Notre Dame, 11/27/15 84-61 win over 20th-ranked Wichita State, 11/29/15

GARZA SHINES IN FRESHMAN CAMPAIGN

Luka Garza led the team in blocked shots (1.0), and was second in rebounding (6.4), double-doubles (4), free throws made (92) and attempts (135), and was third in field goal accuracy (.557) and scoring (12.1) as a freshman. Garza ranked second among freshmen in Big Ten games in rebounding (5.7), third in scoring (12.4), and fourth in field goal percentage (.539) last season.

The native of Washington, D.C., is one of two Hawkeyes to total 400 points and 200 rebounds as a freshman (Jess Settles).

Garza netted double figures in 15 of Iowa's last 23 games as a freshman.

COOKIN' WITH TYLER

Tyler Cook, an honorable mention all-Big Ten selection, ranked first on the team in scoring (15.3), rebounding (6.8), and free throws made (121) and attempted (183).

He had the best game of his career versus UAB (29 points on 8-of-11 shooting from the field and 13-of-16 from the free throw line). Cook's 28-point performance against Indiana on Feb. 17, was the most points scored by the forward against a Big Ten team in his two vears as a Hawkeye.

Cook registered 60 dunks this season (1.8 per game), including a season-best six in Iowa's win over Drake on Dec. 16.

Cook ranked sixth in the league in field goal accuracy (.566) and 11th in rebounding (6.8). The native of St. Louis had a team-best seven double-doubles to his credit this season (Penn State, Illinois, Rutgers, Nebraska, Minnesota, Indiana, and Northwestern). Cook registered six double-doubles in the last 15 contests.





IOWA SIGNS 2 PREP STANDOUTS

Joe Toussaint and Patrick McCaffery signed a National Letter of Intent to attend the University of Iowa on Nov. 14, 2018.

Joe Toussaint (pronounced TOO-saunt)

Guard, 6-foot, 165 pounds Bronx, New York (Cardinal Hayes High School)

- Averaged 22.5 points, 5.3 assists, 4.7 rebounds, and 1.7 assists helping lead Cardinal Hayes High School to a 21-8 record and a berth in the Catholic High School Athletic Association (CHSAA) semifinals
- Helped lead Cardinal Hayes HS to its first CHSAA city championship on the "AA" level since 1990 in 2017, earning MVP honors as a sophomore
- Enters his senior year with 1,059 points, 279 assists, 202 rebounds, 112 steals
- No. 5 ranked player in the state of New York, according to 247Sports
- Competed on varsity all four years
- Played with the PSA Cardinals on the Nike EYBL circuit, averaging 5.7 points and 4.2 assists per game helping lead the team to a berth at the 2018 Nike
- Averaged 5.4 points, 3.4 assists, and three rebounds in five games at the Nike Peach Jam
- Selected to participate in the Pangos All-American Camp and the NBPA Top 100 Camp along with Iowa recruit Patrick McCaffery

FRAN McCAFFERY ON JOE TOUSSAINT

"I love Joe's game. Joe can score, he's quick, defends, and loves moving the ball. His speed is at another level. He's special. Joe can really push the tempo and is incredibly unselfish, but he can also score. He'll impact the game in a variety of ways, not the least of which is his ability to pressure the ball. Joe has a great temperament; he's a terrific young man and has a great family. We are thrilled to have somebody of his ability, but more importantly his character join the program."

Patrick McCaffery

Forward, 6-foot-9, 190 pounds Iowa City, Iowa (West High School)

- First team all-state, first team all-conference, and first team all-sub state as a junior
- Second team all-state, first team all-conference, and first team all-sub state as a sophomore
- Helped lead West High School to the 2017 4A State Championship; state runner-up finishes in 2016 and 2018
- Ranked as the 49th-best recruit in the nation according to ESPN.com
- Two-time team captain (2018, 2019)
- Played on teams that won 20 or more games each of the last three years: 21 (2016), 23 (2017), and 21 (2018)
- Shooting the basketball better than 50 percent during his prep career at West High School
- Averaged 19.9 points and six rebounds per game as a junior, and 13.8 points and five rebounds as a sophomore
- Invited for USA Basketball U18 Trials
- Member of the USA Basketball 3-on-3 Youth Olympics team that competed in Brazil in October, 2018
- Three-year starter and four-year letterwinner
- Competed on D1 Minnesota's AAU team last year
- Will join older brother, Connor, on Iowa's 2019-20 roster

FRAN McCAFFERY ON PATRICK McCAFFERY

"I'm really excited to have Patrick join our team. I think he's a great fit. He has grown up being in the locker room, at practice and games, and traveling with the team. To finally be able to put the Hawkeye jersey on is exciting for our entire family. His game continues to mature. Patrick had a terrific summer. He has had some great opportunities with USA Basketball, his AAU program, and West High School. One of his strengths is his versatility. He's doing so much more off the dribble and his 3-point shot is getting better. I think his complete skill set is going to be beneficial to our team."

HAWKEYE FASTBREAKS

- Iowa has won 55 of its last 59 non-conference home games, dating back to 2012.
- Iowa started 6-0 for the first time since the 2013-14 season.
- Two Hawkeyes were named to the 2K Empire Classic All-Tournament Team: Luka Garza (MVP) and Tyler Cook. Cook averaged 16.5 points and nine rebounds, while Garza averaged 16 points and 6.5 rebounds in the two victories. Iowa trailed for only two minutes in the two victories over No. 13 Oregon and Connecticut.
- Iowa is 79-19 when scoring 80 points or more, the last eight seasons. The Hawkeyes are 67-2 when holding opponents to fewer than 61 points, the last eight years.
- Iowa torched Alabama State for 68 first-half points on Nov. 21, the most points scored by Iowa in a half in the Fran McCaffery era besting a 63-point outburst in the second half at Minnesota a year ago.
- Fran McCaffery and his coaching staff are the first in program history to win 18 games or more in six straight seasons (2013-18).
- Fran McCaffery has guided Iowa to upper division finishes in the Big Ten in five of the last six seasons. McCaffery has accumulated 17 first division finishes in 22 years as a head coach.

COACHING EXPERIENCE

Fran McCaffery has the most experienced coaching staffs in the country. The Iowa men's basketball staff has 58 years of combined collegiate head coaching experience and more than 125 years of collegiate coaching under their belts. Listed below are the number of years of head coaching experience on the Iowa staff.

Coach	Years
Fran McCaffery	22 years
Kirk Speraw	20 years
Sherman Dillard	10 years
Andrew Francis	2 years
Al Seibert	5 years

IOWA HISTORY

Iowa has played 2,780 games since beginning basketball in 1902. lowa's overall record is 1,632-1,148 (.587). Iowa's 1,632 wins are 41st most among Division I programs. That includes a 1,043-367 (.740) record in home games, a 583-778 (.428) record in contests away from Iowa City, a 766-779 (.496) mark in Big Ten games and a 448-141 (.761) record in Carver-Hawkeye Arena.

ON THE TUBE

All but one of Iowa's remaining regular season games will be televised nationally on BTN, FS1, or an ESPN network. Iowa's game versus Savannah State on Dec. 22, will be available on BTN2GO.

WEEKLY NEWS CONFERENCE SCHEDULE

Head coach Fran McCaffery will hold a weekly news conference and teleconferences to discuss his team preview upcoming games. Below are the upcoming dates:

Upcoming News Conference Schedule

Dec. 5 (Wed., 2 pm) TBD (Finals Week) Dec. 21 (Fri., 2 pm) Dec. 28 (Fri., 2 pm)

Upcoming Teleconferences

TBD (Holidays) Jan. 2 (Wed., 11 am) Jan. 8 (Tues., 10:30 am)


ON THE HORIZON

Iowa returns home for a rivalry game versus Iowa State in the Iowa Corn Cy-Hawk Series on Thursday at 7 p.m. (CT) in Iowa City. Tickets are available for purchase at hawkeyesports.com/tickets.









				Tota	.	3-Point	ters	Free th	rows		Rebou	nds								
Opponent	Date	gs	min	fg-fga	pct	3fg-fga	pct	ft-fta	pct	off	def	tot	avg	pf	а	t/o	blk	stl	pts	avg
UMKC	11/08/18		15	1-2	.500	0-1	.000	1-4	.250	0	6	6	6.0	1	0	1	1	2	3	3.0
GREEN BAY	11/11/18		19	3-5	.600	1-2	.500	5-8	.625	1	5	6	6.0	2	0	1	1	1	12	7.5
vs Oregon	11/15/18		16	1-7	.143	1-7	.143	4-4	1.000	2	2	4	5.3	2	0	0	0	1	7	7.3
vs Connecticut	11/16/18		20	1-4	.250	0-0	.000	0-0	.000	3	5	8	6.0	0	1	4	1	1	2	6.0
ALABAMA STATE	11/21/18		11	0-3	.000	0-2	.000	0-0	.000	0	3	3	5.4	0	1	0	1	1	0	4.8
PITTSBURGH	11/27/18		18	4-7	.571	3-5	.600	5-7	.714	2	3	5	5.3	2	0	2	0	1	16	6.7
WISCONSIN	11/30/18		23	2-4	.500	2-4	.500	2-4	.500	3	3	6	5.4	1	1	2	3	1	8	6.9
Totals	•	0	122	12-32	.375	7-21	.333	17-27	.630	11	27	38	5.4	8	3	10	7	8	48	6.9

POINTS

SEASON: 16 vs. PITTSBURGH (11/27/18) CAREER: 20 VS. PENN STATE (3/5/17)

SEASON: 8 vs. CONNECTICUT (11/16/18) CAREER: 14 VS. DRAKE (12/16/17)

SEASON: 1, 3x, LAST VS. WISCONSIN (11/30/18) CAREER: 6 VS. SAVANNAH STATE (11/13/16)

BLOCKS

SEASON: 3 VS. WISCONSIN (11/30/18) CAREER: 6, 2x, LAST AT NEBRASKA (1/5/17)

SEASON: 2 vs. UMKC (11/8/18) CAREER: 5 VS. DRAKE (12/16/17)

SEASON: 23 VS. WISCONSIN (11/30/18) CAREER: 35 VS. INDIANA (2/21/17)

FIELD GOALS MADE

SEASON: 4 vs. PITTSBURGH (11/27/18) CAREER: 8 vs. Tennessee Tech (12/22/15)

FIELD GOALS ATTEMPTED

SEASON: 7, 2x, LAST VS. PITTSBURGH (11/27/18) CAREER: 13 VS. VILLANOVA (3/20/16)

3-POINT FIELD GOALS MADE

SEASON: 3 vs. PITTSBURGH (11/27/18) CAREER: 4, 4x, LAST VS. TCU (3/19/17)

3-POINT FIELD GOALS ATTEMPTED

SEASON: 7 VS. CONNECTICUT (11/16/18) CAREER: 7, 3x, LAST VS. CONNECTICUT (11/16/18)

FREE THROWS MADE

SEASON: 5, 2x, LAST VS. PITTSBURGH (11/11/18) CAREER: 6 VS. IOWA STATE (12/8/16)

FREE THROWS ATTEMPTED

SEASON: 8 VS. GREEN BAY (11/11/18) CAREER: 8 VS. GREEN BAY (11/11/18)

- First Hawkeye to lead the team in steals in back-to-back seasons (1.3 spg in 2017 and 1.0 spg in 2018) since Jeff Horner in 2005 and 2006
- Played in his 100th career game against Pittsburgh
- 46 rebounds and eight blocks from surpassing 500, points, 500 rebounds, 100 steals, and 100 career blocks
- Leads team in blocks (1.0), second on team in steals (1.14), and ranks third in rebounding (5.4) as a reserve
- Pulled down five or more rebounds in five of Iowa's seven games
- Netted a career-high eight free throws in victory over Green Bay
- Scored 14 of his season-high 16 points in the second half to help lowa edge Pitt in the ACC/Big Ten Challenge
- Blocked a season-high three shots against Wisconsin

	Season	Career
Scored 10+ Points:	2	23
Scored 15+ Points:	1	5
Scored 20+ Points:	0	1
Had 5+ Assists:	0	4
Had 3+ Blocks:	0	8
Had 3+ Steals:	0	8
Made 3+ 3-Pointers:	1	12
Led Team in Scoring:	0	2
Led Team in Rebounding:	1	20
Led Team in Assists:	0	1
Led Team in Steals:	2	26
Led Team in Blocks:	2	36
Double-Double:	0	4



CAREE	R STATS															
YEAR	G/GS	FG-A	PCT	3-PT	PCT	FT-A	PCT	RB	AVG	PF-FO	AS	то	ВК	ST	PTS	AVG
Fresh.	33/0	61-123	.496	26-66	.394	10-15	.667	85	2.6	49-0	17	17	19	23	158	4.8
Soph.	34/10	91-203	.448	46-116	.397	27-44	.614	197	5.8	78-1	59	27	43	48	255	7.5
Junior	27/17	53-132	.402	23-75	.307	13-22	.591	134	5.0	54-1	49	29	23	27	142	5.3
Senior	7/0	12-32	.375	7-21	.333	17-27	.630	38	5.4	8-0	3	10	7	8	48	6.9
TOTALS	101/27	217-490	.443	102-278	.367	67-108	.620	454	4.5	189-2	128	83	92	106	603	6.0







				Total		3-Point	ers	Free th	rows		Rebou	nds								
Opponent	Date	gs	min	fg-fga	pct	3fg-fga	pct	ft-fta	pct	off	def	tot	avg	pf	а	t/o	blk	stl	pts	avg
UMKC	11/08/18	*	25	2-6	.333	1-5	.200	7-8	.875	0	4	4	4.0	3	3	4	0	0	12	12.0
GREEN BAY	11/11/18	*	36	4-8	.500	3-6	.500	2-3	.667	0	4	4	4.0	1	3	0	0	1	13	12.5
vs Oregon	11/15/18	*	34	3-8	.375	1-5	.200	9-10	.900	0	4	4	4.0	2	8	4	0	2	16	13.7
vs Connecticut	11/16/18	*	23	1-4	.250	0-2	.000	5-6	.833	0	1	1	3.3	3	2	1	0	0	7	12.0
ALABAMA STATE	11/21/18	*	20	0-2	.000	0-1	.000	0-0	.000	0	2	2	3.0	0	3	1	0	0	0	9.6
PITTSBURGH	11/27/18	*	37	4-12	.333	3-9	.333	1-2	.500	0	2	2	2.8	3	2	3	0	6	12	10.0
WISCONSIN	11/30/18	*	33	3-12	.250	3-8	.375	2-2	1.000	0	3	3	2.9	1	0	0	0	0	11	10.1
Totals		7	208	17-52	.327	11-36	.306	26-31	.839	0	20	20	2.9	13	21	13	0	9	71	10.1

POINTS

SEASON: 16 VS. OREGON (11/15/18) CAREER: 30 vs. UAB (11/22/17)

REBOUNDS

SEASON: 4, 3x, LAST VS. OREGON (11/15/18) CAREER: 6, 2x, LAST VS. NORTHWESTERN (2/25/18)

SEASON: 8 VS. CONNECTICUT (11/16/18) CAREER: 13 VS. TCU (3/19/17)

BLOCKS

SEASON: ---

CAREER: 1, 2x, LAST AT MINNESOTA (2/8/17)

SEASON: 6 vs. PITTSBURGH (11/27/18) CAREER: 6 vs. PITTSBURGH (11/27/18)

SEASON: 37 vs. PITTSBURGH (11/27/18) CAREER: 45 AT MINNESOTA (2/8/17)

FIELD GOALS MADE

SEASON: 4, 2x, LAST VS. PITTSBURGH (11/27/18) CAREER: 9 vs. UAB (11/22/17)

FIELD GOALS ATTEMPTED

SEASON: 12, 2x, LAST VS. WISCONSIN (11/30/18) CAREER: 18 AT NOTRE DAME (11/29/16)

3-POINT FIELD GOALS MADE

SEASON: 3, 4x, LAST VS. WISCONSIN (11/30/18) CAREER: 8 AT MARYLAND (2/25/17)

3-POINT FIELD GOALS ATTEMPTED

SEASON: 9 VS. PITTSBURGH (11/27/18) CAREER: 15 AT NOTRE DAME (11/29/16)

FREE THROWS MADE

SEASON: 9 VS. OREGON (11/15/18) CAREER: 10 AT ILLINOIS (1/11/18)

FREE THROWS ATTEMPTED

SEASON: 10 VS. OREGON (11/15/18) CAREER: 10, 3x, LAST VS. OREGON (11/15/18)

- Received the Musial Award for sportsmanship on Nov. 17 recognizing his FT miss honoring the late Chris Street
- His six career double-doubles in points/assists are the most in program history
- Only player nationally to post 150+ assists & 80+ 3-pointers as a freshman and sophomore over the last 25 years
- Ranked fourth on the team in scoring (10.1) and second in assists (3.0)
- Netted double figures in five of seven games this season
- Dished out a game-high eight assists and led team in scoring in win over No. 13 Oregon at 2K Empire Classic
- Recorded a career-high six steals in win over Pittsburgh in ACC/Big Ten Challenge

	Season	Career
Scored 10+ Points:	5	45
Scored 15+ Points:	1	25
Scored 20+ Points:	0	13
Had 5+ Assists:	1	39
Had 3+ Blocks:	0	0
Had 3+ Steals:	1	4
Made 3+ 3-Pointers:	3	33
Led Team in Scoring:	1	16
Led Team in Rebounding:	0	0
Led Team in Assists:	2	52
Led Team in Steals:	2	57
Led Team in Blocks:	0	0
Double-Double:	0	6



CAREER	STATS															
YEAR	G/GS	FG-A	PCT	3-PT	PCT	FT-A	PCT	RB	AVG	PF-FO	AS	то	ВК	ST	PTS	AVG
Fresh.	34/28	118-304	.388	89-214	.416	47-55	.855	76	2.2	55-0	175	76	2	29	372	10.9
Soph.	33/33	137-324	.423	96-223	.430	75-83	.904	74	2.2	59-0	178	68	0	22	445	13.5
Junior	7/7	17-52	.327	11-36	.306	26-31	.839	20	2.9	13-0	21	13	0	9	71	10.1
TOTALS	74/68	272-680	.400	196-473	.414	148-169	.876	170	2.3	127-0	374	157	2	60	888	12.0





				Tota		3-Point	ers	Free th	rows		Rebou	nds								
Opponent	Date	gs	min	fg-fga	pct	3fg-fga	pct	ft-fta	pct	off	def	tot	avg	pf	а	t/o	blk	stl	pts	avg
UMKC	11/08/18	*	30	4-7	.571	0-1	.000	4-7	.571	3	5	8	8.0	3	5	2	3	0	12	12.0
GREEN BAY	11/11/18	*	25	4-6	.667	0-0	.000	9-11	.818	1	5	6	7.0	2	1	6	0	3	17	14.5
vs Oregon	11/15/18	*	29	3-8	.375	0-0	.000	3-4	.750	2	8	10	8.0	3	0	4	0	1	9	12.7
vs Connecticut	11/16/18	*	38	10-14	.714	0-0	.000	6-10	.600	3	5	8	8.0	1	2	2	0	1	26	16.0
ALABAMA STATE	11/21/18	*	22	6-11	.545	0-2	.000	4-4	1.000	0	2	2	6.8	0	3	3	0	0	16	16.0
PITTSBURGH	11/27/18	*	31	1-5	.200	0-1	.000	7-12	.583	5	3	8	7.0	1	3	0	1	0	9	14.8
WISCONSIN	11/30/18	*	37	8-15	.533	0-0	.000	3-4	.750	6	9	15	8.1	3	4	4	0	0	19	15.4
Totals		7	212	36-66	.545	0-4	.000	36-52	.692	20	37	57	8.1	13	18	21	4	5	108	15.4

SEASON: 26 VS. CONNECTICUT (11/16/18) CAREER: 29 vs. UAB (11/22/17)

REBOLINDS

SEASON: 15 VS. WISCONSIN (11/30/18) CAREER: 15 VS. WISCONSIN (11/30/18)

SEASON: 5 VS. UMKC (11/8/18) CAREER: 6 vs. NORTHWESTERN (2/25/18)

SEASON: 3 VS. UMKC (11/8/18) CAREER: 3 VS. UMKC (11/8/18)

SEASON: 3 VS. GREEN BAY (11/11/18) CAREER: 3, 3x, LAST VS. GREEN BAY (11/11/18)

SEASON: 38 VS. CONNECTICUT (11/16/18) SEASON: 39, 2x, LAST VS. MICHIGAN (3/1/18)

FIELD GOALS MADE

SEASON: 10 VS. CONNECTICUT (11/16/18) CAREER: 11, 2x, LAST VS. MICH STATE (2/6/18)

FIELD GOALS ATTEMPTED

SEASON: 15 vs. WISCONSIN (11/30/18) CAREER: 22 VS. MICHIGAN STATE (2/6/18)

3-POINT FIELD GOALS MADE

SEASON: ---

CAREER: 1, 3x, LAST AT INDIANA (12/4/17)

3-POINT FIELD GOALS ATTEMPTED

SEASON: 2 VS. ALABAMA STATE (11/21/18) CAREER: 3 VS. SETON HALL (11/17/16)

FREE THROWS MADE

SEASON: 9 VS. GREEN BAY (11/11/18) CAREER: 13 VS. UAB (11/22/17)

FREE THROWS ATTEMPTED

SEASON: 12 VS. PITTSBURGH (11/27/18) CAREER: 16 VS. UAB (11/22/17)

- Named to the 2K Empire Classic All-Tournament Team, averaging 17.5 points and 9.0 rebounds in two wins
- Leads team in rebounding (8.1) and scoring (15.4)
- Attempted a team-best 52 free throws (7.4 per game)
- Scored a game and season-high 26 points in win over Connecticut in 2K Empire Classic Championship Game
- Rejected a career-best three shots and dished out a season-high five assists in season opening win over UMKC
- Scored 19 points and grabbed a career-high 15 rebounds against Wisconsin to record his first double-double of the season and 10th of his career
- Fouled a combined 23 times the last two games: Pitt (12) and Wisconsin (11)

	Season	Career
Scored 10+ Points:	5	49
Scored 15+ Points:	4	28
Scored 20+ Points:	1	12
Had 5+ Assists:	1	3
Had 3+ Blocks:	1	1
Had 3+ Steals:	1	3
Made 3+ 3-Pointers:	0	0
Led Team in Scoring:	3	13
Led Team in Rebounding:	4	29
Led Team in Assists:	2	5
Led Team in Steals:	1	11
Led Team in Blocks:	1	19
Double-Double:	1	10



CAREE	R STATS															
YEAR	G/GS	FG-A	PCT	3-PT	PCT	FT-A	PCT	RB	AVG	PF-FO	AS	то	ВК	ST	PTS	AVG
Fresh.	27/26	128-231	.554	2-8	.250	73-122	.598	143	5.3	67-0	26	65	11	18	331	12.3
Soph.	33/33	192-339	.566	1-7	.143	121-183	.661	224	6.8	87-2	58	82	20	21	506	15.3
Junior	7/7	36-66	.545	0-4	.000	36-52	.692	57	8.1	13-0	18	21	4	5	108	15.4
TOTALS	67/66	356-636	.560	3-19	.158	230-357	.644	424	6.3	167-2	102	168	35	44	945	14.1



MAISHE DAILEY

Junior • Guard • 6-7 • 200 Beachwood, Ohio • Beachwood HS



9
Įī
Ī
1
Б
Θ
G
A
R
1
Е
:
ł
r -
G
A
П
4
Е
ŀ
11
1
v
-

				Tota	.	3-Point	ers	Free th	rows		Rebou	nds								
Opponent	Date	gs	min	fg-fga	pct	3fg-fga	pct	ft-fta	pct	off	def	tot	avg	pf	а	t/o	blk	stl	pts	avg
UMKC	11/08/18		21	3-6	.500	1-4	.250	4-4	1.000	0	0	0	0.0	0	2	2	0	0	11	11.0
GREEN BAY	11/11/18		14	0-2	.000	0-1	.000	2-2	1.000	0	2	2	1.0	1	3	2	0	0	2	6.5
vs Oregon	11/15/18		14	1-2	.500	1-2	.500	0-1	.000	0	3	3	1.7	2	1	0	0	1	3	5.3
vs Connecticut	11/16/18		13	0-1	.000	0-1	.000	0-0	.000	0	0	0	1.3	0	2	1	0	0	0	4.0
ALABAMA STATE	11/21/18		20	2-5	.400	1-4	.250	3-3	1.000	0	3	3	1.6	0	1	0	0	0	8	4.8
PITTSBURGH	11/27/18		18	1-5	.200	1-4	.250	1-1	1.000	0	1	1	1.5	0	0	1	0	0	4	4.7
WISCONSIN	11/30/18		9	0-0	.000	0-0	.000	0-0	.000	0	1	1	1.4	0	0	0	0	0	0	4.0
Totals		0	109	7-21	.333	4-16	.250	10-11	.909	0	10	10	1.4	3	9	6	0	1	28	4.0

SEASON: 11 VS. UMKC (11/8/18) CAREER: 16 VS. COLORADO (12/22/17)

REBOUNDS

SEASON: 3, 2x, LAST VS. ALABAMA STATE (11/21/18) CAREER: 7 VS. DELAWARE STATE (12/22/16)

SEASON: 3 VS. GREEN BAY (11/11/18) CAREER: 6 AT MINNESOTA (2/21/18)

SEASON: ---

CAREER: 1, 3x, LAST VS. ILLINOIS (2/28/18)

SEASON: 1 VS. OREGON (11/15/18)

CAREER: 2, 2x, LAST VS. ALABAMA ST (11/12/17)

SEASON: 21 VS. UMKC (11/8/18) CAREER: 28 AT MINNESOTA (2/21/18)

FIELD GOALS MADE

SEASON: 3 VS. UMKC (11/8/18) CAREER: 5, 2x, LAST VS. MICH STATE (2/6/18)

FIELD GOALS ATTEMPTED

SEASON: 6 VS. UMKC (11/8/18) CAREER: 10, 2x, LAST VS. OHIO STATE (1/4/18)

3-POINT FIELD GOALS MADE

SEASON: 1, 4x, LAST VS. PITTSBURGH (11/27/18) CAREER: 3, 2x, LAST VS. MICH STATE (2/6/18)

3-POINT FIELD GOALS ATTEMPTED

SEASON: 4, 3x, LAST VS. PITTSBURGH (11/27/18) CAREER: 7 VS. DELAWARE STATE (12/22/16)

FREE THROWS MADE

SEASON: 4 vs. UMKC (11/8/18) CAREER: 4, 3x, LAST VS. UMKC (11/8/18)

FREE THROWS ATTEMPTED

SEASON: 4 VS. UMKC (11/8/18) CAREER: 6 VS. COLORADO (12/22/17)

- Scored in three of Iowa's four games and played double digit minutes in all five contests
- Netted a season-best 11 points and had two assists in season opening victory over UMKC

	Season	Career
Scored 10+ Points:	1	5
Scored 15+ Points:	0	1
Scored 20+ Points:	0	0
Had 5+ Assists:	0	1
Had 3+ Blocks:	0	0
Had 3+ Steals:	0	0
Made 3+ 3-Pointers:	0	2
Led Team in Scoring:	0	1
Led Team in Rebounding:	0	1
Led Team in Assists:	1	5
Led Team in Steals:	0	5
Led Team in Blocks:	0	2
Double-Double:	0	0



YEAR	G/GS	FG-A	PCT	3-PT	PCT	FT-A	РСТ	RB	AVG	PF-FO	AS	то	ВК	ST	PTS	AVG
Fresh.	12/0	10-22	.455	4-12	.333	3-6	.500	19	1.6	6-0	5	5	1	4	27	2.3
Soph.	33/0	58-136	.426	28-72	.389	19-33	.576	64	1.9	23-0	52	29	2	10	163	4.9
Junior	7/0	7-21	.333	4-16	.250	10-11	.909	10	1.4	3-0	9	6	0	1	28	4.0
TOTALS	52/0	75-179	.419	36-100	.360	32-50	.640	93	1.8	32-0	66	40	3	15	218	4.2







				Tota	al	3-Poin	ters	Free th	rows		Rebou	nds								
Opponent	Date	gs	min	fg-fga	pct	3fg-fga	pct	ft-fta	pct	off	def	tot	avg	pf	а	t/o	blk	stl	pts	avg
UMKC	11/08/18	*	17	2-5	.400	0-2	.000	4-4	1.000	1	2	3	3.0	2	0	1	0	0	8	8.0
GREEN BAY	11/11/18	*	26	8-12	.667	0-1	.000	1-3	.333	1	4	5	4.0	2	2	1	3	2	17	12.5
vs Oregon	11/15/18	*	25	3-5	.600	2-2	1.000	4-4	1.000	2	5	7	5.0	3	0	1	0	0	12	12.3
vs Connecticut	11/16/18	*	31	7-14	.500	2-5	.400	6-6	1.000	3	3	6	5.3	1	0	2	1	0	22	14.8
ALABAMA STATE	11/21/18	*	21	8-8	1.000	1-1	1.000	5-6	.833	2	2	4	5.0	2	1	1	2	2	22	16.2
PITTSBURGH	11/27/18	*	17	2-4	.500	1-1	1.000	0-0	.000	0	2	2	4.5	2	2	1	0	0	5	14.3
WISCONSIN	11/30/18	*	24	4-8	.500	0-3	.000	3-4	.750	1	2	3	4.3	4	2	1	0	0	11	13.9
Totals		7	161	34-56	.607	6-15	.400	23-27	.852	10	20	30	4.3	16	7	8	6	4	97	13.9

SEASON: 22, 2x, LAST VS, ALABAMA STATE (11/21/18) CAREER: 25 vs. NORTHERN ILLINOIS (12/29/17)

SEASON: 7 VS. OREGON (11/15/18) CAREER: 16 VS. WISCONSIN (1/23/17)

SEASON: 2, 3x, LAST VS. WISCONSIN (11/30/18) CAREER: 3, 4x, LAST VS. INDIANA (2/17/18)

BLOCKS

SEASON: 3 vs. GREEN BAY (11/11/18) CAREER: 5 VS. NORTHERN ILLINOIS (12/29/17)

SEASON: 2, 2x, LAST VS. ALABAMA STATE (11/21/18) CAREER: 3 VS. DRAKE (12/16/17)

SEASON: 31 VS. CONNECTICUT (11/16/18) CAREER: 31, 2x, LAST VS. CONNECTICUT (11/16/18)

FIELD GOALS MADE

SEASON: 8, 2x, LAST VS. ALABAMA STATE (11/21/18) CAREER: 10 AT MICHIGAN (2/14/18)

FIELD GOALS ATTEMPTED

SEASON: 14 vs. CONNECTICUT (11/16/18) CAREER: 16 AT MICHIGAN (2/14/18)

3-POINT FIELD GOALS MADE

SEASON: 2, 3x, LAST VS. CONNECTICUT (11/16/18) CAREER: 3 vs. Northern Illinois (12/29/17)

3-POINT FIELD GOALS ATTEMPTED

SEASON: 5 VS. CONNECTICUT (11/16/18) CAREER: 5, 2x, LAST VS. CONNECTICUT (11/16/18)

FREE THROWS MADE

SEASON: 6 vs. CONNECTICUT (11/16/18) CAREER: 9 AT ILLINOIS (1/11/18)

FREE THROWS ATTEMPTED

SEASON: 6 vs. CONNECTICUT (11/16/18) CAREER: 11 VS. ALABAMA STATE (11/12/17)


- Named to the 2K Empire Classic MVP, averaging 17 points & 6.5 rebounds in two wins
- Ranks second on the team in scoring (13.9), second in blocks (0.86), and fourth in rebounding (4.3)
- Ranks fourth in the conference in field goal percentage (.607, 34-of-56)
- Netted 22 points in back-to-back games against Connecticut and Alabama State
- Scored a season-high 22 points -- 18 in the first half -- in win over UConn in 2K Empire Classic Championship
- Made two 3-pointers in both 2K Empire Classic games in New York City (#13 Oregon and Connecticut) Tied a season-best 22 points in 21 minutes (8-8 FG, 1-1 3-pt FG, 5-6 FT) in win over Alabama State

	Season	Career
Scored 10+ Points:	5	25
Scored 15+ Points:	3	16
Scored 20+ Points:	2	6
Had 5+ Assists:	0	0
Had 3+ Blocks:	1	5
Had 3+ Steals:	0	1
Made 3+ 3-Pointers:	0	0
Led Team in Scoring:	1	7
Led Team in Rebounding:	0	12
Led Team in Assists:	0	2
Led Team in Steals:	1	4
Led Team in Blocks:	3	15
Double-Double:	0	4



CAREE	R STATS															
YEAR	G/GS	FG-A	PCT	3-PT	PCT	FT-A	PCT	RB	AVG	PF-FO	AS	то	ВК	ST	PTS	AVG
Fresh.	33/26	146-262	.557	16-46	.348	92-135	.681	211	6.4	80-2	35	35	32	11	400	12.1
Soph.	7/7	34-56	.607	6-15	.400	23-27	.852	30	4.3	16-0	7	8	6	4	97	13.9
TOTALS	40/33	180-318	.566	22-61	.361	115-162	.710	241	6.0	96-2	42	43	38	15	497	12.4





2018-19 GAME-BY-GAME STATS Total 3-Pointers Free throws Rebounds Opponent Date fg-fga 3fg-fga ft-fta def tot UMKC 11/08/18 16 2-5 .400 0-3 .000 2-4 .500 8 8.0 0 0 2 1 0 **GREEN BAY** 11/11/18 8 3-5 .600 1-2 .500 1-2 .500 1 4.5 1 0 0 0 0 8 7.0 vs Oregon 11/15/18 17 4-8 .500 1-3 .333 1.000 3 4.0 0 0 0 1 11 8.3 vs Connecticut 11/16/18 10 3-4 .750 0-0 .000 0-0 .000 0 2 3.5 2 1 1 0 0 ALABAMA STATE 11/21/18 16 .750 1.000 PITTSBURGH 11/27/18 9 0-0 .000 0-0 .000 0 1 1 3.0 2 0 1 0 2 0 6.5 WISCONSIN 11/30/18 0-1 .000 0-1 .000 1-2 .500 0 0 2.6 0 0 0 3-10 7-11

POINTS

SEASON: 11 vs. OREGON (11/15/18) CAREER: 15 AT MINNESOTA (2/21/18)

REBOUNDS

SEASON: 8 vs. UMKC (11/8/18) CAREER: 8 VS. UMKC (11/8/18)

SEASON: 1, 2x, LAST VS. ALABAMA STATE (11/21/18) CAREER: 4 VS. ALABAMA STATE (11/12/17)

SEASON: 2 VS. ALABAMA STATE (11/21/18) CAREER: 3, 2x, LAST VS. INDIANA (2/21/17)

SEASON: 2 VS. PITTSBURGH (11/27/18) CAREER: 2, 5x, LAST VS. PITTSBURGH (11/27/18)

SEASON: 17 VS. OREGON (11/15/18) CAREER: 26 VS. LOUISIANA (11/20/17)

FIELD GOALS MADE

SEASON: 4 VS. OREGON (11/15/18) CAREER: 7 AT MINNESOTA (2/21/18)

FIELD GOALS ATTEMPTED

SEASON: 8 VS. OREGON (11/15/18) CAREER: 11 AT MINNESOTA (2/21/18)

3-POINT FIELD GOALS MADE

SEASON: 1, 3x, LAST VS. ALABAMA STATE (11/21/18) CAREER: 1, 6x, vs. Alabama State (11/21/18)

3-POINT FIELD GOALS ATTEMPTED

SEASON: 3, 2x, LAST VS. OREGON (11/15/18) CAREER: 3, 2x, LAST VS. OREGON (11/15/18)

FREE THROWS MADE

SEASON: 2, 2x, LAST VS. OREGON (11/15/18 CAREER: 2, 6x, LAST VS. OREGON (11/15/18)

FREE THROWS ATTEMPTED

SEASON: 4 VS. UMKC (11/8/18) CAREER: 4, 2x, LAST VS. UMKC (11/8/18)


- Made at least one 3-pointer in three of Iowa's seven wins
- Registered a season-high 11 points in Iowa's win over #13 Oregon in New York City
- Grabbed a career-high eight rebounds in season opening victory over UMKC

	Season	Caree
Scored 10+ Points:	3	5
Scored 15+ Points:	1	1
Scored 20+ Points:	0	0
Had 5+ Assists:	0	0
Had 3+ Blocks:	0	2
Had 3+ Steals:	0	0
Made 3+ 3-Pointers:	0	0
Led Team in Scoring:	1	2
Led Team in Rebounding:	0	0
Led Team in Assists:	0	0
Led Team in Steals:	6	6
Led Team in Blocks:	5	8
Double-Double:	0	0



STATE															
G/GS	FG-A	PCT	3-PT	PCT	FT-A	PCT	RB	AVG	PF-FO	AS	то	ВК	ST	PTS	AVG
28/0	38-69	.551	1-5	.200	9-15	.600	61	2.2	39-0	11	18	9	6	86	3.1
27/0	43-78	.551	2-10	.200	8-21	.381	52	1.9	48-1	26	20	7	13	96	3.6
7/0	15-27	.556	3-10	.300	7-11	.636	18	2.6	8-0	2	6	4	4	40	5.7
62/0	96-174	.552	6-25	.240	24-46	.511	131	2.1	95-1	39	44	20	23	222	3.6
	G/GS 28/0 27/0 7/0	28/0 38-69 27/0 43-78 7/0 15-27	G/GS FG-A PCT 28/0 38-69 .551 27/0 43-78 .551 7/0 15-27 .556	G/GS FG-A PCT 3-PT 28/0 38-69 .551 1-5 27/0 43-78 .551 2-10 7/0 15-27 .556 3-10	G/GS FG-A PCT 3-PT PCT 28/0 38-69 .551 1-5 .200 27/0 43-78 .551 2-10 .200 7/0 15-27 .556 3-10 .300	G/GS FG-A PCT 3-PT PCT FT-A 28/0 38-69 .551 1-5 .200 9-15 27/0 43-78 .551 2-10 .200 8-21 7/0 15-27 .556 3-10 .300 7-11	G/GS FG-A PCT 3-PT PCT FT-A PCT 28/0 38-69 .551 1-5 .200 9-15 .600 27/0 43-78 .551 2-10 .200 8-21 .381 7/0 15-27 .556 3-10 .300 7-11 .636	G/GS FG-A PCT 3-PT PCT FT-A PCT RB 28/0 38-69 .551 1-5 .200 9-15 .600 61 27/0 43-78 .551 2-10 .200 8-21 .381 52 7/0 15-27 .556 3-10 .300 7-11 .636 18	G/GS FG-A PCT 3-PT PCT FT-A PCT RB AVG 28/0 38-69 .551 1-5 .200 9-15 .600 61 2.2 27/0 43-78 .551 2-10 .200 8-21 .381 52 1.9 7/0 15-27 .556 3-10 .300 7-11 .636 18 2.6	G/GS FG-A PCT 3-PT PCT FT-A PCT RB AVG PF-FO 28/0 38-69 .551 1-5 .200 9-15 .600 61 2.2 39-0 27/0 43-78 .551 2-10 .200 8-21 .381 52 1.9 48-1 7/0 15-27 .556 3-10 .300 7-11 .636 18 2.6 8-0	G/GS FG-A PCT 3-PT PCT FT-A PCT RB AVG PF-FO AS 28/0 38-69 .551 1-5 .200 9-15 .600 61 2.2 39-0 11 27/0 43-78 .551 2-10 .200 8-21 .381 52 1.9 48-1 26 7/0 15-27 .556 3-10 .300 7-11 .636 18 2.6 8-0 2	G/GS FG-A PCT 3-PT PCT FT-A PCT RB AVG PF-FO AS TO 28/0 38-69 .551 1-5 .200 9-15 .600 61 2.2 39-0 11 18 27/0 43-78 .551 2-10 .200 8-21 .381 52 1.9 48-1 26 20 7/0 15-27 .556 3-10 .300 7-11 .636 18 2.6 8-0 2 6	G/GS FG-A PCT 3-PT PCT FT-A PCT RB AVG PF-FO AS TO BK 28/0 38-69 .551 1-5 .200 9-15 .600 61 2.2 39-0 11 18 9 27/0 43-78 .551 2-10 .200 8-21 .381 52 1.9 48-1 26 20 7 7/0 15-27 .556 3-10 .300 7-11 .636 18 2.6 8-0 2 6 4	G/GS FG-A PCT 3-PT PCT FT-A PCT RB AVG PF-FO AS TO BK ST 28/0 38-69 .551 1-5 .200 9-15 .600 61 2.2 39-0 11 18 9 6 27/0 43-78 .551 2-10 .200 8-21 .381 52 1.9 48-1 26 20 7 13 7/0 15-27 .556 3-10 .300 7-11 .636 18 2.6 8-0 2 6 4 4	G/GS FG-A PCT 3-PT PCT FT-A PCT RB AVG PF-FO AS TO BK ST PTS 28/0 38-69 .551 1-5 .200 9-15 .600 61 2.2 39-0 11 18 9 6 86 27/0 43-78 .551 2-10 .200 8-21 .381 52 1.9 48-1 26 20 7 13 96 7/0 15-27 .556 3-10 .300 7-11 .636 18 2.6 8-0 2 6 4 4 40





				Tota	ıl	3-Poin	ters	Free th	rows		Rebou	nds								
Opponent	Date	gs	min	fg-fga	pct	3fg-fga	pct	ft-fta	pct	off	def	tot	avg	pf	а	t/o	blk	stl	pts	avg
UMKC	11/08/18		19	1-2	.500	0-1	.000	5-5	1.000	0	0	0	0.0	1	3	0	0	0	7	7.0
GREEN BAY	11/11/18		25	2-4	.500	0-1	.000	7-8	.875	0	1	1	0.5	3	3	1	0	2	11	9.0
vs Oregon	11/15/18		15	1-3	.333	1-1	1.000	4-4	1.000	0	1	1	0.7	4	1	1	0	0	7	8.3
vs Connecticut	11/16/18		29	5-8	.625	0-1	.000	9-11	.818	1	2	3	1.3	3	5	1	0	0	19	11.0
ALABAMA STATE	11/21/18		22	3-4	.750	0-0	.000	3-4	.750	0	1	1	1.2	2	7	2	0	1	9	10.6
PITTSBURGH	11/27/18		20	0-3	.000	0-1	.000	1-2	.500	0	2	2	1.3	3	4	0	0	0	1	9.0
WISCONSIN	11/30/18		22	2-3	.667	0-1	.000	2-2	1.000	0	1	1	1.3	1	1	1	0	0	6	8.6
Totals		0	152	14-27	.519	1-6	.167	31-36	.861	1	8	9	1.3	17	24	6	0	3	60	8.6

SEASON: 19 VS. CONNECTICUT (11/16/18) CAREER: 19 VS. CONNECTICUT (11/16/18)

SEASON: 3 VS. CONNECTICUT (11/16/18) CAREER: 3, 2x, LAST VS. CONNECTICUT (11/16/18)

SEASON: 7 VS. ALABAMA STATE (11/21/18) CAREER: 7 VS. ALABAMA STATE (11/21/18)

BLOCKS

SEASON: ---CAREER: --

SEASON: 2 VS. GREEN BAY (11/11/18) CAREER: 2 VS. GREEN BAY (11/11/18)

SEASON: 29 VS. CONNECTICUT (11/16/18) CAREER: 29 VS. CONNECTICUT (11/16/18)

FIELD GOALS MADE

SEASON: 5 vs. CONNECTICUT (11/16/18) CAREER: 5 VS. CONNECTICUT (11/16/18)

FIELD GOALS ATTEMPTED

SEASON: 8 vs. CONNECTICUT (11/16/18) CAREER: 8 VS. CONNECTICUT (11/16/18)

3-POINT FIELD GOALS MADE

SEASON: 1 VS. OREGON (11/15/18) CAREER: 1, 2x, LAST VS. OREGON (11/15/18)

3-POINT FIELD GOALS ATTEMPTED

SEASON: 1, 6x, LAST VS. WISCONSIN (11/30/18) CAREER: 1, 7x, LAST VS. WISCONSIN (11/30/18)

FREE THROWS MADE

SEASON: 9 vs. CONNECTICUT (11/16/18) CAREER: 9 vs. CONNECTICUT (11/16/18)

FREE THROWS ATTEMPTED

SEASON: 11 vs. CONNECTICUT (11/16/18) CAREER: 11 VS. CONNECTICUT (11/16/18)

- Iowa is 10-1 in games in which Connor McCaffery has played, dating back to last season
- Iowa's leading scorer off the bench (8.6) and leads team in assists (3.4)
- Ranks second in the Big Ten and 19th in the country in assist-to-turnover ratio (4.0)
- Made and attempted the second most free throws of any player on the team (31-of-36)
- Ranks fourth in the Big Ten in free throw shooting percentage (.861)
- Tallied a season-best 19 points, bolstered by 9-of-11 at the FT line, in 2K Empire Classic title game vs. Connecticut
- Recorded a personal-high seven assists in victory over Alabama State

	Season	Caree
Scored 10+ Points:	2	2
Scored 15+ Points:	1	1
Scored 20+ Points:	0	0
Had 5+ Assists:	1	1
Had 3+ Blocks:	0	0
Had 3+ Steals:	0	0
Made 3+ 3-Pointers:	0	0
Led Team in Scoring:	0	0
Led Team in Rebounding:	0	0
Led Team in Assists:	3	3
Led Team in Steals:	0	0
Led Team in Blocks:	0	0
Double-Double:	0	0



CAREER	STATS															
YEAR	G/GS	FG-A	PCT	3-PT	PCT	FT-A	PCT	RB	AVG	PF-FO	AS	то	ВК	ST	PTS	AVG
Fresh.	4/0	2-3	.667	1-2	.500	3-4	.750	4	1.0	2-0	7	4	0	2	8	2.0
RS-Fresh.	7/0	14-27	.519	1-6	.167	31-36	.861	9	1.3	17-0	24	6	0	3	60	8.6
TOTALS	11/0	16-30	.533	2-8	.250	34-40	.850	13	1.2	19-0	31	10	0	5	68	6.2





ISAIAH MOSS

RS-Junior • Guard • 6-5 • 208 Chicago, Illinois • Simeon HS



2018-19 GAME-BY-GAME STATS

				Tota	1	3-Point	ters	Free th	rows		Rebou	nds								
Opponent	Date	gs	min	fg-fga	pct	3fg-fga	pct	ft-fta	pct	off	def	tot	avg	pf	а	t/o	blk	stl	pts	avg
UMKC	11/08/18	*	15	1-4	.250	1-2	.500	0-0	.000	0	2	2	2.0	1	0	1	0	1	3	3.0
GREEN BAY	11/11/18	*	16	0-5	.000	0-3	.000	3-4	.750	0	1	1	1.5	1	2	2	0	1	3	3.0
vs Oregon	11/15/18	*	17	2-5	.400	2-5	.400	2-2	1.000	0	3	3	2.0	2	2	1	0	0	8	4.7
vs Connecticut	11/16/18	*	17	2-6	.333	2-3	.667	2-2	1.000	0	1	1	1.8	3	0	2	0	1	8	5.5
ALABAMA STATE	11/21/18	*	20	6-9	.667	3-4	.750	0-0	.000	0	2	2	1.8	0	0	0	0	2	15	7.4
PITTSBURGH	11/27/18	*	16	0-3	.000	0-2	.000	4-4	1.000	1	0	1	1.7	4	1	4	1	1	4	6.8
WISCONSIN	11/30/18	*	12	1-5	.200	0-3	.000	0-0	.000	0	1	1	1.6	2	1	1	0	0	2	6.1
Totals		7	113	12-37	.324	8-22	.364	11-12	.917	1	10	11	1.6	13	6	11	1	6	43	6.1

POINTS

SEASON: 15 VS. ALABAMA STATE (11/21/18) CAREER: 32 AT MINNESOTA (2/21/18)

REBOUNDS

SEASON: 3 VS. CONNECTICUT (11/15/18) CAREER: 6 VS. STETSON (12/5/16)

SEASON: 2, 2x, LAST VS. OREGON (11/15/18) CAREER: 5, 3x, LAST VS. PURDUE (1/20/18)

SEASON: 1 VS. PITTSBURGH (11/27/18) CAREER: 2, 3x, LAST VS. S. DAKOTA (3/15/17)

SEASON: 2 VS. ALABAMA STATE (11/21/18) CRAEER: 5 VS. INDIANA (3/9/17)

SEASON: 20 VS. ALABAMA STATE (11/21/18) CAREER: 37 AT NEBRASKA (1/5/17)

FIELD GOALS MADE

SEASON: 6 VS. ALABAMA STATE (11/21/18) CAREER: 12 AT MINNESOTA (2/21/18)

FIELD GOALS ATTEMPTED

SEASON: 9 VS. ALABAMA STATE (11/21/18) CAREER: 18 AT MINNESOTA (2/21/18)

3-POINT FIELD GOALS MADE

SEASON: 3 VS. ALABAMA STATE (11/21/18) CAREER: 5 VS. STETSON (12/5/16)

3-POINT FIELD GOALS ATTEMPTED

SEASON: 5 VS. OREGON (11/15/18) CAREER: 9, 3x, LAST VS. SOUTHERN (12/10/17)

FREE THROWS MADE

SEASON: 4 VS. PITTSBURGH (11/27/18) CAREER: 10 VS. LOUISIANA (11/20/17)

FREE THROWS ATTEMPTED

SEASON: 4, 2x, LAST VS. PITTSBURGH (11/11/18) CAREER: 10 VS. LOUISIANA (11/20/17)

- Scored eight points in each of Iowa's two victories at 2K Empire Classic in New York City
- Scored a season-high 15 points on 6-of-9 shooting, including 3-of-4 from 3-point range, in win over Alabama State

Season Career Scored 10+ Points: 1 29 14 Scored 15+ Points: 1

Scored 20+ Points:	0	4
Had 5+ Assists:	0	3
Had 3+ Blocks:	0	0
Had 3+ Steals:	0	2
Made 3+ 3-Pointers:	1	12
Led Team in Scoring:	0	5
Led Team in Rebounding:	0	0
Led Team in Assists:	0	3
Led Team in Steals:	1	12
Led Team in Blocks:	0	12
Double-Double:	0	0



CAREER	R STATS															
YEAR	G/GS	FG-A	PCT	3-PT	PCT	FT-A	PCT	RB	AVG	PF-FO	AS	то	ВК	ST	PTS	AVG
Fresh.	34/28	84-204	.412	29-81	.358	23-31	.742	55	1.6	42-1	29	36	13	19	220	6.5
Soph.	33/33	129-307	.420	49-127	.386	58-66	.879	74	2.2	46-0	62	41	7	22	365	11.1
Junior	7/7	12-37	.324	8-22	.364	11-12	.917	11	1.6	13-0	6	11	1	6	43	6.1
TOTALS	74/68	225-548	.411	86-230	.374	92-109	.844	140	1.9	101-1	97	88	21	27	628	8.5



				Total		3-Point	ters	Free th	rows		Rebou	nds								
Opponent	Date	gs	min	fg-fga	pct	3fg-fga	pct	ft-fta	pct	off	def	tot	avg	pf	а	t/o	blk	stl	pts	avg
UMKC	11/08/18		1	0-0	.000	0-0	.000	0-0	.000	0	0	0	0.0	0	0	0	1	0	0	0.0
vs Oregon	11/15/18		6	0-0	.000	0-0	.000	0-0	.000	3	0	3	1.5	0	1	0	1	0	0	0.0
ALABAMA ST.	11/21/18		16	0-3	.000	0-2	.000	1-2	.500	0	2	2	1.7	3	0	1	0	0	1	0.3
Totals		0	23	0-3	.000	0-2	.000	1-2	.500	3	2	5	1.7	3	1	1	2	0	1	0.3

POINTS

SEASON: 1 VS. ALABAMA STATE (11/21/18) CAREER: 2 vs. Southern Utah (12/19/17)

SEASON: 3 VS. OREGON (11/15/18) CAREER: 3 VS. OREGON (11/15/18)

SEASON: 1 vs. OREGON (11/15/18) CAREER: 1 VS. OREGON (11/15/18)

SEASON: 1, 2x, LAST VS. OREGON (11/15/18) CAREER: 1, 2x, LAST VS. OREGON (11/15/18)

STEALS

SEASON: --

CAREER: 1, 2x, LAST VS. N. ILLINOIS (12/29/17)

SEASON: 16 VS. ALABAMA STATE (11/21/18) CAREER: 16 VS. ALABAMA STATE (11/21/18)

FIELD GOALS MADE

SEASON: ---

CAREER: 1 VS. SOUTHERN UTAH (12/19/17)

FIELD GOALS ATTEMPTED

SEASON: 3 VS. ALABAMA STATE (11/21/18) CAREER: 3 VS. ALABAMA STATE (11/21/18)

3-POINT FIELD GOALS MADE

SEASON: ---CAREER: ---

3-POINT FIELD GOALS ATTEMPTED

SEASON: 2 VS. ALABAMA STATE (11/21/18) CAREER: 2, 2x, LAST VS. ALABAMA STATE (11/21/18)

FREE THROWS MADE

SEASON: 1 VS. ALABAMA STATE (11/21/18) CAREER: 1 VS. ALABAMA STATE (11/21/18)

FREE THROWS ATTEMPTED

SEASON: 2 VS. ALABAMA STATE (11/21/18) CAREER: 2 VS. ALABAMA STATE (11/21/18)

- Non-scholarship athlete
- Played six meaningful minutes, grabbing three offensive rebounds, blocking one shot and collecting an assist in win over #13 Oregon at 2K Empire Classic game in New York City
- Saw a career-high 16 minutes of action in win over Alabama State

	Season	Caree
Scored 10+ Points:	0	0
Scored 15+ Points:	0	0
Scored 20+ Points:	0	0
Had 5+ Assists:	0	0
Had 3+ Blocks:	0	0
Had 3+ Steals:	0	0
Made 3+ 3-Pointers:	0	0
Led Team in Scoring:	0	0
Led Team in Rebounding:	0	0
Led Team in Assists:	0	0
Led Team in Steals:	0	0
Led Team in Blocks:	1	1
Double-Double:	0	0



CAREEI	R STATS	5														
YEAR	G/GS	FG-A	PCT	3-PT	PCT	FT-A	PCT	RB	AVG	PF-FO	AS	то	ВК	ST	PTS	AVG
Fresh.	8/0	1-5	.200	0-4	.000	0-0	.000	1	0.1	2-0	0	1	0	2	2	0.3
Soph.	3/0	0-3	.000	0-2	.000	1-2	.500	5	1.7	3-0	1	1	2	0	1	0.3
TOTALS	11/0	1-8	.125	0-6	.000	1-2	.500	6	0.5	5-0	1	2	2	2	3	0.3







				Tota		3-Point	ers	Free th	rows		Rebou	nds								
Opponent	Date	gs	min	fg-fga	pct	3fg-fga	pct	ft-fta	pct	off	def	tot	avg	pf	а	t/o	blk	stl	pts	avg
UMKC	11/08/18	*	28	5-10	.500	4-6	.667	1-2	.500	1	3	4	4.0	2	1	1	0	0	15	15.0
GREEN BAY	11/11/18	*	31	3-6	.500	0-2	.000	4-4	1.000	3	4	7	5.5	2	2	4	0	0	10	12.5
vs Oregon	11/15/18	*	27	1-6	.167	1-4	.250	1-2	.500	0	3	3	4.7	2	0	3	1	0	4	9.7
vs Connecticut	11/16/18	*	19	0-2	.000	0-1	.000	1-2	.500	1	4	5	4.8	2	1	3	0	2	1	7.5
ALABAMA STATE	11/21/18	*	20	6-7	.857	2-3	.667	6-7	.857	1	4	5	4.8	2	3	0	0	1	20	10.0
PITTSBURGH	11/27/18	*	34	7-13	.538	4-8	.500	0-0	.000	2	9	11	5.8	1	0	1	2	1	18	11.3
WISCONSIN	11/30/18	*	33	3-11	.273	1-4	.250	1-1	1.000	1	7	8	6.1	3	0	0	1	1	8	10.9
Totals		7	192	25-55	.455	12-28	.429	14-18	.778	9	34	43	6.1	14	7	12	4	5	76	10.9

SEASON: 20 VS. ALABAMA STATE (11/21/18)

REBOUNDS

SEASON: 11 VS. PITTSBURGH (11/27/18)

ASSISTS

SEASON: 3 VS. ALABAMA STATE (11/21/18)

SEASON: 2 VS. PITTSBURGH (11/27/18)

SEASON: 2 vs. CONNECTICUT (11/16/18)

SEASON: 34 vs. PITTSBURGH (11/27/18)

FIELD GOALS MADE

SEASON: 7 VS. PITTSBURGH (11/27/18)

FIELD GOALS ATTEMPTED

SEASON: 13 vs. PITTSBURGH (11/27/18)

3-POINT FIELD GOALS MADE

SEASON: 4, 2x, LAST VS. PITTSBURGH (11/27/18)

3-POINT FIELD GOALS ATTEMPTED

SEASON: 8 VS. PITTSBURGH (11/27/18)

FREE THROWS MADE

SEASON: 6 VS. ALABAMA STATE (11/21/18)

FREE THROWS ATTEMPTED

SEASON: 7 VS. ALABAMA STATE (11/21/18)

- Scored at least eight points in Iowa's five home games
- Scored a team-best 15 points, bolstered by 4-of-6 shooting from 3-point range, in season opening win over UMKC
- Posted season highs in points (20), assists (3), and FT made (6) in win over Alabama State
- Recorded first career double-double (18 points, 11 rebounds) on 7-of-13 shooting (4-8 3-pt FG) in win over Pittsburgh in ACC/Big Ten Challenge
- Leads team in 3-point field goals made (12), second in 3-point field goal percentage (.429), and second in rebounding (6.1)
- Recorded five or more rebounds in four straight games

	Season	Career
Scored 10+ Points:	4	4
Scored 15+ Points:	3	3
Scored 20+ Points:	1	1
Had 5+ Assists:	0	0
Had 3+ Blocks:	0	0
Had 3+ Steals:	0	0
Made 3+ 3-Pointers:	2	2
Led Team in Scoring:	2	2
Led Team in Rebounding:	3	3
Led Team in Assists:	0	0
Led Team in Steals:	2	2
Led Team in Blocks:	2	2
Double-Double:	0	0



LA		 Э I	 13

YEAR	G/GS	FG-A	PCT	3-PT	PCT	FT-A	PCT	RB	AVG	PF-FO	AS	то	вк	ST	PTS	AVG
Fresh.	7/7	25-55	.455	12-28	.429	14-18	.778	43	6.1	14-0	7	12	4	5	76	10.9







GAME-BY-GAME RESULTS

	Overall:	6-1	Big Ten:	0-1	Home:	4-1	Away:	0-0	Neutral:	2-0
	Date	Opponent		Result	Attend.	Top Scorer			Top Rebounder	
	Nov. 8	UMKC		W, 77-63	9,317	Joe Wieska	mp, 15		Tyler Cook, 9	
	Nov. 11	Green Bay		W, 93-82	10,597	Garza/Cool	k, 17		Joe Wieskamp, 7	
٨	Nov. 15	vs. #13 Oregon		W, 77-69	14,417	Jordan Boh	annon, 16		Tyler Cook, 10	
٨	Nov. 16	vs. Connecticut	t	W, 91-72	10,909	Tyler Cook,	26		Cook, Baer, 8	
	Nov. 21	Alabama State		W, 105-78	12,939	Luka Garza	, 22		Joe Wieskamp, 5	
\$	Nov. 27	Pittsburgh		W, 69-68	10,158	Joe Wieska	mp, 18		Joe Wieskamp,11	
*	Nov. 30	#22 Wisconsin		L, 66-72	15,056	Tyler Cook,	19		Tyler Cook, 15	

^{^ - 2}K Empire Classic -- New York City

^{% -} Big Ten Tournament -- Chicago

Attendance Summary	Games	Totals	Average
Home	5	58,067	11,614
Away	0	0	0
Neutral	2	25,326	12,663
Totals	7	83,393	11,914



^{\$ -} ACC/Big Ten Challenge

^{+ -} Iowa Corn Cy-Hawk Series

^{# -} The Hy-Vee Classic -- Des Moines, Iowa

^{* -} Big Ten Conference Game



GAME-BY-GAME STATISTICS

Team	Score	FG-A	PCT	3-PT. FG	PCT	FT-FTA	PCT	REB	PF	AST	то	BLK	STL
		_	_	_	_		_			_			_
at Iowa	77	21-47	.447	7-25	.280	28-38	.737	38	15	15	16	6	3
UMKC	63	23-64	.359	9-27	.333	8-12	.667	36	27	10	12	0	11
at Iowa	93	27-53	,509	5-18	.278	34-45	.756	38	15	16	17	4	10
Green Bay	82	32-69	.464	7-26	.269	11-16	.688	32	30	17	20	2	9
Iowa	77	19-52	.365	10-29	.345	29-33	.879	45	20	13	14	3	6
vs. #13 Oregon	69	23-64	.359	6-19	.316	17-24	.708	35	24	14	9	6	8
Iowa	91	29-57	.509	4-13	.308	29-37	.784	43	15	14	18	2	5
vs. Connecticut	72	29-69	.420	4-26	.154	10-15	.667	31	24	10	15	0	11
at Iowa	105	36-61	.590	9-23	.391	24-29	.828	30	13	20	8	5	8
Alabama State	78	33-73	.452	10-29	.345	2-8	.250	40	19	19	18	1	3
at Iowa	69	19-52	.365	12-31	.387	19-28	.679	36	18	12	14	4	11
Pitt	68	26-55	.473	8-19	.421	8-13	.615	37	23	13	17	2	5
at Iowa	66	23-59	.390	6-24	.250	14-19	.737	38	16	9	11	4	2
#22 Wisconsin	72	27-56	482	8-24	333	10-14	714	32	24	13	9	1	5







SEASON & CAREER BESTS/THE LAST TIME...

Season Bests

Player	Points	3-Pointers	Rebounds	Assists	Blocks	<u>Steals</u>
Austin Ash	3, Alabama State	1, Alabama State	1, Alabama State			
Michael Baer	3, Alabama State		1, Alabama State			
Nicholas Baer	16, Pitt	3, Pitt	8, UConn	1, three times	3, Wisconsin	2, UMKC
Jordan Bohannon	16, Oregon	3, three times	4, three times	8, Oregon		6, Pitt
Tyler Cook	26, UConn		15, Wisconsin	5, UMKC	3, UMKC	3, Green Bay
Maishe Dailey	11, UMKC	1, four times	4, Oregon	3, Green Bay		1, Oregon
Luka Garza	22, twice	2, twice	7, Oregon	2, three times	3, Green Bay	2, twice
Niko Hobbs						
Ryan Kriener	11, Oregon	1, three times	8, UMKC	1, twice	2, Alabama State	2, Pitt
Connor McCaffery	19, UConn	1, Oregon	3, UConn	7, Alabama State		2, Green Bay
Isaiah Moss	15, Alabama State	3, Alabama State	3, Oregon	2, twice	1, Pitt	2, Alabama State
Cordell Pemsl			2, UMKC	1, UMKC		
Riley Till	1, Alabama State		3, Oregon	1, Oregon	1, twice	
Joe Wieskamp	20, Alabama State	4, twice	11, Pitt	3, Alabama State	2, Pitt	2, UConn

Career Bests

Player	Points	3-Pointers	Rebounds	Assists	Blocks	<u>Steals</u>
Austin Ash	3, Alabama St., '18	1, Alabama St., '18	1, Alabama St., '18			
Michael Baer	3, Alabama St., '18		1, Alabama St., '18			
Nicholas Baer	20, Penn State, '17	4, three times	14, Drake, '17	6, Savannah St, '16	6, twice	5, Drake, '17
Jordan Bohannon	30, UAB, '17	8, Maryland, '17	6, Colorado, '17	13, TCU, '17	1, Nebraska '17	6, Pitt, '18
Tyler Cook	29, UAB, '17	1, three times	15, Wisconsin '18	6, Northwestern, '18	3 3, UMKC, '18	3, three times
Maishe Dailey	16, Colorado, '17	3, twice	7, Delaware St, '16	6, Minnesota, '18	1, three times	2, twice
Luka Garza	25, NIU, '17	3, NIU, '17	16, Wisconsin, '18	3, four times	5, NIU, '17	3, Drake, '17
Niko Hobbs						
Ryan Kriener	15, Minnesota, 18'	1, six times	8, UMKC, '18	4, Alabama St., '17	3, twice	2, five times
Connor McCaffery	19, UConn, '18	1, twice	3, twice	7, Alabama St., '18		2, Green Bay, '18
Isaiah Moss	32, Minnesota, '18	5, Stetson, '16	6, Stetson, '16	5, twice	2, three times	5, Indiana, '17
Jack Nunge	18, Ohio State, '18	3, Grambling St, '17	8, Iowa State, '17	4, twice	4, Southern, '17	4, Chicago St, '17
Cordell Pemsl	21, Stetson, '16		14, Virginia Tech, '17	6, Virginia Tech, '17	3, Rutgers, '17	4, South Dakota, '17
Riley Till	1, Alabama St., '18		3, Oregon, '18	1, Oregon, '18	1, three times	1, twice
Joe Wieskamp	20, Alabama St., '18	4, twice	11, Pitt, '18	3, Alabama St., '18	2, Pitt, '18	2, UConn, '18

The Last Time a Player . . .

Had 30 or more points

Iowa -- 32, Isaiah Moss at Minnesota, 2/21/18 Opponent -- 31, Kipper Nichols, Illinois, 2/28/18

Made at least 90% of his FGA (10 att.)

Iowa -- .900 (9-10), Aaron White vs. Md.-Eastern Shore, 11/14/13 Opponent -- .900 (9-10), Mike Watkins, Penn State, 2/3/18

Made 100% of his FTA (10 att.)

Iowa -- 1.000 (10-10), Jordan Bohannon at Illinois 1/11/18 Opponent -- 1.000 (12-12), Bonzie Colson, Notre Dame, 11/29/16

Had 15 or more rebounds

Iowa -- 15, Tyler Cook vs. Wisconsin, 11/30/18 Opponent --17, Jordan Murphy, Minnesota 1/30/18

Had 10 or more assists

Iowa -- 10, Jordan Bohannon vs. Minnesota, 1/30/18 Opponent -- 10, Nick Weiler-Babb, Iowa State, 12/7/17

Had 5 or more blocks

Iowa -- 5, Luka Garza vs. Northern Illinois, 12/29/17 Opponent -- 5, Bol Bol, Oregon, 11/15/18

Had 5 or more steals

Iowa -- 6, Jordan Bohannon vs. Pitt, 11/27/18 Opponent -- 5, Jordan Murphy, Minnesota, 2/21/18

The Last Time a Team . . .

Scored 100 or more points

Iowa -- 105 vs. Alabama St., 11/21/18 Opponent -- 101 by Minnesota, 2/8/17

Scored 40 or fewer points

Iowa -- 40 at Wisconsin, 3/3/10 Opponent -- 39 by UNC Wilmington, 11/8/13

Won an overtime game

Iowa -- 104-97 (OT) at Illinois, 1/11/18 Opponent -- 77-71 (OT) by Michigan, 3/1/18

Made at least 60% of its FGA (20 att.)

Iowa -- .600 (30-50) vs. UAB, 11/22/17 Opponent -- .603 (35-58) by Indiana, 3/9/17

Made at least 50% of its 3-pt. FGA (8 att.)

Iowa -- .571 (8-14) vs. Illinois, 2/28/18 Opponent -- .520 (13-25) by Northwestern, 2/25/18

Made at least 90% of its FTA (10 att.)

Iowa -- 1.000 (13-13) at Purdue, 12/28/16 Opponents -- .939 (15-16) by Illinois, 2/25/15







SEASON HIGHS & LOWS/SPECIALITY STATS

CATEGORY			IOWA		OPPONENTS
<u>Points</u>	High	105	Alabama State	82	Green Bay
	Low	66	Wisconsin	63	UMKC
FG Made	High	36	Alabama State	33	Alabama State
	Low	19	Oregon/Pitt	23	UMKC/Oregon
FG Att.	High	61	Alabama State	73	Alabama State
	Low	47	UMKC	55	Pitt
FG%	High	.590	Alabama State	.482	Wisconsin
	Low	.365	Oregon/Pitt	.359	UMKC/Oregon
3FG Made	High	12	Pitt	10	Alabama State
	Low	4	UConn	4	UConn
3FG Att.	High	31	Pitt	29	Alabama State
	Low	13	UConn	19	Oregon/Pitt
3FG%	High	.391	Alabama State	.421	Alabama State
	Low	.250	Green Bay	.154	UConn
<u>FTM</u>	High	34	Green Bay	17	Oregon
	Low	14	Wisconsin	2	Alabama State
<u>FTA</u>	High	45	Green Bay	24	Oregon
	Low	24	Wisconsin	8	Alabama State
FT% (min. 10)	High	.879	Oregon	.714	Wisconsin
	Low	.679	Pitt	.250	Alabama State
Off. Reb.	High	16	UConn	17	Alabama State
	Low	4	Alabama State	5	Wisconsin
<u>Def. Reb.</u>	High	33	Oregon	30	Pitt
	Low	26	Alabama State/Pitt	15	UConn
Total Reb.	High	45	Oregon	40	Alabama State
	Low	30	Alabama State	31	UConn
<u>Assists</u>	High	20	Alabama State	19	Alabama State
	Low	9	Wisconsin	10	UMKC/UConn
<u>Steals</u>	High	11	Pitt	11	UMKC/UConn
	Low	2	Wisconsin	3	Alabama State
<u>Blocks</u>	High	6	UMKC	6	Oregon
	Low	2	UConn	0	UMKC/UConn
<u>Turnovers</u>	High	18	UConn	20	Green Bay
	Low	8	Alabama State	8	Oregon
<u>Fouls</u>	High	20	Oregon	30	Green Bay
	Low	13	Alabama State	19	Alabama State

GAI	NE-BY-GA	ME SP	ECIA	LTY S	TATS
		Pts. Off	Pts. in	2nd	Bench
		TO's	Paint	Chance	Points
<u>Date</u>	<u>Opponent</u>				
11/8	UMKC	11	22	12	27
11/11	Green Bay	17	42	16	33
11/15	vs. #13 Oregon	8	16	16	28
11/16	Connecticut	13	44	20	27
11/21	Alabama State	29	52	6	32
11/27	Pitt	9	14	9	21
11/30	#22 Wisconsin	7	26	15	<u>15</u>
AVG.		13.4	30.9	13.4	26.1

IOWA AND OPPONENT INDIVIDUAL HIGH PERFORMANCES

CATEGORY		IOWA		OPPONENTS
<u>Points</u>	26	Tyler Cook vs. UConn	25	Ehab Amin (Oregon)
Field Goals Made	10 (10-14)	Tyler Cook vs. UConn	8 (8-18)	Jalen Adams (UConn)
Field Goals Attempted	15 (8-15)	Tyler Cook vs. Wisconsin	18 (8-18)	Jalen Adams (UConn)
Field Goal Percentage (min. 5 made)	1.000 (8-8)	Luka Garza vs. Alabama State	.875 (7-8)	Eric Cobb (UConn)
3-Point Field Goals Made	4	Joe Wieskamp vs. UMKC/Pitt	5 (5-8)	Ehab Amin (Oregon)
3-Point Field Goals Attempted	9 (3-9)	Jordan Bohannon vs. Pitt	9 (1-9)	Alterique Gilbert (UConn)
3-Point Field Goals Pct. (min. 5 made)			.625 (5-8)	Ehab Amin (Oregon)
Free Throws Made	9	Three players	6 (6-7)	Ehab Amin (Oregon)
Free Throws Attempted	12 (7-12)	Tyler Cook vs. Pitt	7 (6-7)	Ehab Amin (Oregon)
Free Throw Pct. (min. 7 made)	.900 (9-10)	Jordan Bohannon vs. Oregon		
Offensive Rebounds	6	Tyler Cook vs. Wisconsin	10	Fausto Pichardo (Alabama State)
<u>Defensive Rebounds</u>	9	Wieskamp vs. Pitt/Cook vs. Wisconsin	7	Happ/Trice (Wisconsin)
Total Rebounds	15	Tyler Cook vs. Wisconsin	13	Fausto Pichardo (Alabama State)
<u>Assists</u>	7	Two players	8	Sandy Cohen III (Green Bay)
<u>Steals</u>	6	Jordan Bohannon vs. Pitt	4	Tarin Smith (UConn)
<u>Blocks</u>	3	Three players	4	Bol Bol (Oregon)
<u>Turnovers</u>	6	Tyler Cook vs. Green Bay	6	Xavier Johnson (Pitt)





2018-19 IOWA RECORD WHEN...

When playing at home: When playing on the road: When playing on a neutral court:	0-0 When	leading at the h trailing at the h tied at the half	alf: 1-0	When wearing When wearing When wearing When wearing	Black: Gold:	5-0 0-0 0-1 1-0
When lowa scores 100 points or more When lowa scores 90-99 points: When lowa scores 80-89 points: When lowa scores 70-79 points: When lowa scores under 70 points:	:	1-0 2-0 0-0 2-0 1-1	lowa field goal per lowa 3-point per lowa 3-point per lowa free throw p		126-272 48-109 40-121 14-42 119-159 58-70	.463 .440 .330 .333 .748 .829
When opponent scores 100 points or When opponent scores 90-99 points: When opponent scores 80-89 points: When opponent scores 70-79 points: When opponent scores 60-69 points: When opponent scores fewer than 60		0-0 0-0 1-0 2-1 3-0 0-0	On Sunday: On Monday: On Tuesday: On Wednesday: On Thursday:	1-0 0-0 1-0 1-0 2-0	3070	.0_0
When lowa shoots at least 50% from the When lowa shoots less than 50% from When opponent shoots at least 50% for When opponent shoots less than 50% for when opponent shoots at least 50% from the shoots at least 50% fr	the field: In the field: In the field: If from the field:	3-0 3-1 0-0 6-1	On Friday: On Saturday: On BTN: On CBS:	1-1 0-0 1-1 0-0		
When lowa has higher FG% than opportunity When opponent has higher FG%: When FG% is equal:	onent:	5-0 1-1 0-0	On ESPN: On ESPN2: On ESPNU: On BTN Plus: On FS1 On CBS SN:	0-0 2-0 1-0 2-0 0-0		
When lowa outrebounds opponent: When opponent has more rebounds: When rebounds are equal:		4-1 2-0 0-0	On NBC SN: truTV:	0-0 0-0		
When lowa shoots at least 80% from the When lowa shoots less than 80% from When opponent shoots at least 80% for When opponent shoots less than 80% When lowa shoots more free throws the When opponent shoots more free throws attempts are equal When lowa has higher FT% than opponent has higher FT%: When FT% is equal:	n the line: rom the line: from the line: chan opponent: ows:	2-0 4-1 0-0 6-1 6-1 0-0 0-0 6-1 0-0 0-0	Fewest Points, Fir Most Points Allov Fewest Points Allov Most Points, Seco Fewest Points, Se Most Points Allov Fewest Points Allov	Half: 68 vs. Alabama S rst Half: 27 vs. Wiscon ved, First Half: 46 by C wed, First Half: 26 by C and Half: 48 vs. Conne cond Half: 29 vs. Pitt ved, Second Half: 45 l owed, Second Half: 23 Advantage: 31 vs. Alaba Deficit: 6 vs. Pitt	isin Green Bay/Pitt JMKC ecticut by two teams 2 by Pitt	
When Iowa shoots at least 50% from 3 When Iowa shoots less than 50% from When opponent shoots at least 50% f When opponent shoots less than 50% When Iowa has a higher 3-point FG% When opponent has a higher 3-point When 3-point FG% is equal:	n 3-point range: rom 3-point range from 3-point rang than opponent:		0-0 6-1 0-0 6-1 4-0 2-1 0-0			
When lowa has more assists than opp When opponent has more assists: When assists are equal:	onent:		3-0 3-1 0-0			
When Iowa has fewer turnovers than When opponent has fewer turnovers: When turnovers are equal: When Iowa has more steals than oppowent has more steals: When steals are equal:			3-0 3-1 0-0 3-0 3-1 0-0			







UNDER McCAFFERY... IOWA RECORD WHEN...

When playing at home: 108-3: When playing on the road: 29-56 When playing on a neutral court: 20-26	When trailing at th	ie half: 19-84	When wearing When wearing When wearing When wearing	Black: 36-73 Gold: 17-9
When Iowa scores 100 points or more: When Iowa scores 90-99 points: When Iowa scores 80-89 points: When Iowa scores 70-79 points: When Iowa scores under 70 points:	8-0 28-5 46-13 49-32 26-71		centage on road: entage at home:	3938-8452 .466 3312-7708 .429 968-2691 .362 812-2403 .338 2547-3564 .715 1848-2584 .715
When opponent scores 100 points or mor When opponent scores 90-99 points: When opponent scores 80-89 points: When opponent scores 70-79 points: When opponent scores 60-69 points: When opponent scores fewer than 60 points	3-18 6-31 40-43 51-23	On Sunday: On Monday: On Tuesday: On Wednesday: On Thursday: On Friday:	29-20 10-4 24-18 17-20 22-26 18-11	
When lowa shoots at least 50% from the f When lowa shoots less than 50% from the When opponent shoots at least 50% from When opponent shoots less than 50% from When lowa has higher FG% than opponent When opponent has higher FG%: When FG% is equal:	field: 106-108 the field: 3-49 n the field: 154-72	On Saturday: On BTN: On CBS: On ESPN: On ESPN2: On ESPNU:	35-21 62-61 1-2 10-16 15-16 15-9	
When lowa outrebounds opponent: When opponent has more rebounds: When rebounds are equal: When lowa shoots at least 80% from the l			2-1 12-0 1-3 2-1 1-0 Half: 68 vs. Alabama S	
When lowa shoots less than 80% from the When opponent shoots at least 80% from When opponent shoots less than 80% from When lowa shoots more free throws than When opponent shoots more free throws: When free throws attempts are equal: When lowa has higher FT% than opponent When opponent has higher FT%: When FT% is equal:	the line: 29-24 m the line: 129-96 opponent: 131-52 20-65 6-4	Most Points Allow Fewest Points Allow Most Points, Secon Fewest Points, Secon Most Points Allow Fewest Points Allo Largest Halftime A	at Half: 14 vs. Indiana ed, First Half: 55 vs. wed, First Half: 12 vs. and Half: 63 at Minne and Half: 15 vs. Nor ed, Second Half: 61 awed, Second Half: 10 dvantage: 37 vs. Ark eficit: 31 vs. Purdue	Michigan State, '12 UNC Wilmington, '13 sota, '18 thern Iowa, '14 at Oregon, '12 6 vs. UNI, '10 ansas-Pine Bluff, '13
When lowa shoots at least 50% from 3-po When lowa shoots less than 50% from 3-p When opponent shoots at least 50% from When opponent shoots less than 50% from When lowa has a higher 3-point FG% than When opponent has a higher 3-point FG% When 3-point FG% is equal:	int range: oint range: 3-point range: n 3-point range: opponent:	21-8 135-114 3-22 155-99 112-38 40-85 0-1		, 10
When Iowa has more assists than oppone When opponent has more assists: When assists are equal:	nt:	117-32 35-78 5-10		
When lowa has fewer turnovers than opportune opponent has fewer turnovers: When turnovers are equal: When lowa has more steals than opponent when opponent has more steals: When steals are equal:		102-40 46-70 10-11 94-40 47-70 16-10		









IOWA SUPERLATIVES UNDER McCAFFERY

Most Points Scored

- 1. 116 -- Savannah State (11/13/16)
- 111 -- SIU Edwardsville (11/26/10)
- 3. 109 -- Md. Eastern Shore (11/14/13)
- 4. 105 -- Alabama State (11/21/18)
- 105 Central Arkansas (12/19/11)

Fewest Points Allowed

- 36 -- Howard (11/15/12)
- 39 -- UNC Wilmington (11/8/13)
- 39 -- Northern Iowa (12/7/10)
- 4. 40 Louisiana Monroe (11/16/10)
- 5. 41 -- Abilene Christian (11/17/13)

Field Goals Made

- 1. 42 -- Savannah State (11/13/16)
- 42 -- Central Arkansas (12/19/11)
- 3. 40 -- Coppin State (11/15/15)
- 38 -- Abilene Christian (11/17/13)
- 37 -- Drake (12/16/17)
 - 37 SIU Edwardsville (11/26/10)
- 37 Oregon (3/18/12)

Field Goals Attempted

- 1. 87 -- Savannah State (11/13/16)
- 77 -- Nebraska (1/5/17)
- 79 -- Oregon (3/18/12) 76 -- Central Arkansas (12/19/11)
- 76 -- South Dakota (12/4/12)

Field Goal Percentage (20 Made)

- .643 -- Maryland (2/8/15)
- 2. .630 Indiana (1/29/12)
- .627 -- Michigan (2/5/15)
- .623 -- Abilene Christian (11/17/13)
- 5. .617 -- Arkansas-Pine Bluff (12/22/13)

3-Point Field Goals Made

- 1. 18 -- Savannah State (11/13/16) *
- 16 -- Maryland (2/25/17) 16 -- TCU (3/19/17)
- 14 -- Omaha (12/3/16)
- 13 -- Southern (12/10/17)
 - 13 -- Northern Illinois (11/17/11)

3-Point Field Goals Attempted

- 1. 43 -- Savannah State (11/13/16) *
- 2. 36 -- Iowa State (12/7/17)
- 35 -- Notre Dame (11/29/16)
- 4. 34 -- Omaha (12/3/16)
- 5. 32 -- Southern (12/10/17)

3-Point FG Percentage (10 Made)

- 1. .619 (13-21) Northern Illinois (11/17/11)
- .615 (16-26) Maryland (2/25/17)
- 3. .611 (11-18) Rutgers (1/31/17)
- 4. .588 (10-17) Arkansas-Pine Bluff (12/22/13) .588 (10-17) Michigan (2/1/14)

Free Throws Made

- 1. 39 -- Indiana (2/21/17)
- 38 -- Omaha (11/10/13)
- **34 -- Green Bay (11/11/18)** 34 -- Illinois (2/28/18)
- 5. 33 -- Illinois (1/11/18)
- 32 -- Md. Eastern Shore (11/14/13)

Free Throws Attempted

- 1. 49 -- Omaha (11/10/13)
- 2. 47 -- Indiana (2/21/17)
- 3. 45 -- Green Bay (11/11/18)
- 43 -- UM Eastern Shore (11/14/13) 43 -- Michigan State (1/28/14) 41 -- Illinois (2/28/18) 40 -- Illinois (1/11/18)

- 40 -- Penn State (2/15/14)

Free Throw Percentage (10 Made)

- 1. 1.000 (15-15) Virginia (3/27/13)
- 2. 1.000 (13-13) Purdue (12/28/16)
- 3. .929 (26-28) North Florida (12/22/14)
- .926 (25-27) Penn State (2/28/15) 5. .923 (12-13) Iowa State (12/12/14)
- 6. .917 (11-12) Michigan St (3/15/13)

Most Rebounds

- 1. 57 -- Md. Eastern Shore (11/14/13)
- 2. 56 -- UNC Wilmington (11/8/13)
 - 56 Brown (12/3/11)
 - 56 -- SC State (12/19/12)
- 54 -- Fairleigh Dickinson (12/9/13)
 - 54 -- Coppin State (12/22/12)

Most Assists

- 1. 34 -- Northern Illinois (12/29/17)
- 33 -- Savannah State (11/13/16)
- 3. 32 -- Central Arkansas (12/19/11)
- 4. 31 -- Coppin State (11/15/15)
- 26 -- Northern Illinois (11/17/11)
- 26 -- TCU (3/19/17)
- 25 -- Southern Utah (12/19/17)
 - 25 -- Alabama State (11/12/17)
 - 25 -- Abilene Christian (11/17/13)

- 1. 19 SIU Edwardsville (11/26/10)
- 2. 16 -- UMBC (12/6/14)
- 3. 15 -- Rutgers (1/31/17)
- 4. 14 -- Maryland (1/19/17)
 - 14 -- Marquette (11/19/15)
 - 14 -- Penn (11/22/13)
 - 14 Idaho St (12/4/10)
 - 14 Chicago St (11/11/11)
 - 13 -- Rutgers (2/19/15)
 - 13 IPFW (11/26/11)
 - 13 -- UT-Pan American (11/9/12)

Most Blocked Shots

- 1. 14 -- Drake (12/19/15) *
- 2. 13 -- Illinois (3/5/13)
- 3. 12 -- UNC Wilmington (11/8/13)
- 12 -- Northern Illinois (11/26/14)
- 5. 11 -- Michigan State (12/29/15)
- 6. 10 -- Penn State (2/15/14) 10 -- UT-Pan American (11/9/12)

Fewest Turnovers

- 1. 3 -- Temple (3/18/16)
- 3 -- Drake (12/19/15)
- 3. 4 -- Michigan (1/17/16)
- 4 -- Northwestern (2/15/15)
- 5 -- Stetson (12/5/16)
 - 5 -- Davidson (3/20/15)
 - 5 -- Abilene Christian (11/17/13)
 - 5 -- Drake (12/7/13)
 - 5 -- UTEP (11/29/13)
 - 5 -- Purdue (3/2/14)
- 5 Boise St (12/22/11)
- * -- denotes school record

INDIVIDUAL

Most Points:

- 1. 42 -- Peter Jok vs. Memphis (11/26/16)
- 35 -- Peter Jok vs. Indiana (2/21/17)
- 34 -- Peter Jok vs. Nebraska (1/5/17)
- 33 -- Peter Jok vs. Omaha (12/3/16)
- 33 -- Matt Gatens vs. Wisconsin (2/23/12) 32 -- Isaiah Moss at Minnesota (2/21/18)
- 32 -- Jarrod Uthoff vs. Iowa State (12/10/15) 31 -- Devyn Marble vs. Oregon (3/18/12)

Field Goals Made

- 12 -- Isaiah Moss at Minnesota (2/21/18) 12 -- Jarrod Uthoff vs. Iowa State (12/10/15) 12 -- Matt Gatens vs Wisconsin (2/23/12) 12 -- Peter Jok vs. Nebraska (1/5/17) 11 -- Tyler Cook vs. Michigan State (2/6/18) 11 -- Tyler Cook at Nebraska (1/27/18) 11 -- Jarrod Uthoff vs. Michigan (3/5/16)

- 11 -- Aaron White vs. Davidson (3/20/15
- 11 -- Aaron White vs. Iowa State (12/13/13) 11 -- Peter Jok vs. Memphis (11/26/16) 11 -- Peter Jok vs. Seton Hall (11/17/16)

Field Goals Attempted

- 24 -- Devyn Marble vs. Wisconsin (1/5/14)
 24 -- Peter Jok vs. Nebraska (1/5/17)
 23 -- Devyn Marble vs. Xavier (11/28/13)
 23 -- Devyn Marble vs. Villanova (11/30/13)
 22 -- Tyler Cook vs. Michigan State (2/6/18)

- 3-Point FG Made
 1. 8 -- Peter Jok vs. Memphis (11/26/16)
 8 -- Jordan Bohannon vs. Maryland (2/25/17)
- 7 -- Jordan Bohannon vs. N'western (2/25/18)
- 7 -- Jordan Bohannon vs Notre Dame (11/29/16)
- 7 Jordan Bohannon vs TCU (3/19/17)
- 7 Devyn Marble vs Oregon (3/18/12) 7 Matt Gatens vs Wisconsin (2/23/12) 7 Matt Gatens vs Indiana (2/19/12)

- 3-Point Field Goals Attempted
- 15 -- Jordan Bohannon at Notre Dame (12/3/16) 14 -- Jordan Bohannon vs. N'western (2/25/18)
- 12 -- Jordan Bohannon at Illinois (1/11/18)

12 -- Jordan Bohannon vs. Omaha (12/3/16)

- Free Throws Made
- 22 -- Peter Jok vs. Indiana (2/21/17) *
 14 -- Roy Devyn Marble vs. UNI (12/15/12)
 14 -- Aaron White vs. Texas (11/20/14)
 13 -- Tyler Cook vs. UAB (11/22/17)
- 13 -- Aaron White vs. Wisconsin (1/19/13)

- Most Rebounds:

 1. 18 -- Adam Woodbury vs. Wisconsin (2/24/16)

- 17 -- Aaron White vs. Iowa State (12/13/13) 16 -- Luka Garza vs. Wisconsin (1/23/18) 16 -- Gabriel Olaseni at Purude (1/24/15)
- 15 -- Tyler Cook vs. Wisconsin (11/30/18)
- 15 -- Jarrod Uthoff vs. Minnesota (2/14/16) 15 -- Adam Woodbury vs. Indiana (2/11/16) 15 -- Adam Woodbury vs. Penn State (2/3/16) 15 -- Aaron White vs. Omaha (11/10/13)

- **Most Assists**
- 13 -- Jordan Bohannon vs. TCU (3/19/17) 12 -- Mike Gesell vs. Minnesota (2/14/16)
- 12 -- Mike Gesell vs. Coppin State (2/14/16) 12 -- Mike Gesell vs. Coppin State (11/15/15) 11 -- Jordan Bohannon vs. Wisconsin (1/23/18) 11 -- Jordan Bohannon vs. South Dakota (3/15/17) 11 -- Mike Gesell vs. Michigan (3/5/16) 11 -- Devyn Marble vs. Wisconsin (2/22/14) 11 -- Bryce Cartwright vs. Dayton (3/13/12) 10 -- Jordan Bohannon vs. Minnesota (1/30/18)

- 10 -- Jordan Boahnnon vs. Ohio State (1/4/18)
- 10 -- Jordan Bohannon vs. Indiana (3/9/17) 10 -- Mike Gesell vs. Nebraska (1/5/16) 10 -- Mike Gesell vs. Tenn. Tech (12/22/15)

- Most Steals
- Most Steals

 1. 7 -- Eric May vs. SIUE (11/26/10)

 2. 6 -- Jordan Bohannon vs. Pitt (11/27/18)

 6 -- Roy Devyn Marble vs. Penn (11/22/13)

 6 -- Eric May at Wake Forest (11/30/10)

 4. 5 -- Nicholas Baer vs. Drake (12/16/17)

 5 -- Isaiah Moss vs. Indiana (3/9/17)

 5 -- Isarped Cole at Mich \$1 (3/2/11)

 - 5 -- Jarryd Cole at Mich St (3/2/11) 5 -- Matt Gatens vs. Idaho St (12/4/10) 5 -- Aaron White vs. North Florida (12/22/14)

5 -- Mike Gesell at Penn State (2/28/15)

- **Most Blocks**
- 7 -- Melsahn Basabe vs. Iowa St (12/10/10)
 7 -- Gabriel Olaseni vs. Illinois (3/5/13)
 6 -- Nicholas Baer at Nebraska (1/5/17)
 6 -- Jarrod Uthoff vs. Minnesota (2/14/16)
 6 -- Jarrod Uthoff vs. Michigan State (12/29/15)
 6 -- Nicholas Baer vs. Drake (12/19/15)
 6 -- Nicholas Baer vs. Drake (12/19/15)

 - -- Melsahn Basabe vs. Ohio St (1/4/11)









Game 1 - Iowa 77, UMKC 63

Official Basketball Box Score -- Game Totals -- Final Statistics UMKC vs Iowa 11/08/18 7:00 p.m. at Carver-Hawkeye Arena - Iowa City, IA

UMKC 63 • 0-2

		Total	3-Ptr		Reb	ooun	ds							
##	Player	FG-FGA	FG-FGA	FT-FTA	Off	Def	Tot	PF	TP	Α	TO	Blk	Stl	Min
04	Danny Dixon f	1-2	0-0	3-4	1	1	2	5	5	0	0	0	1	12
05	Jordan Giles f	2-6	1-3	0-0	0	3	3	3	5	1	1	0	1	26
30	Aleer Leek f	2-4	1-1	0-1	3	3	6	1	5	0	1	0	1	19
00	Xavier Bishop g	6-17	2-7	0-0	1	3	4	5	14	4	1	0	1	30
03	Brandon McKissic g	5-13	2-4	2-2	1	4	5	4	14	2	1	0	0	30
02	Rob Whitfield	3-13	2-8	0-0	0	2	2	3	8	1	2	0	3	31
12	Kaleb Roy	0-0	0-0	0-0	0	1	1	0	0	0	0	0	0	4
13	Jamel Allen	2-4	1-3	1-3	0	2	2	2	6	1	1	0	0	18
22	Brandon Suggs	0-0	0-0	0-0	1	1	2	2	0	0	2	0	3	18
25	Steve Dulley	1-3	0-1	2-2	1	0	1	1	4	0	0	0	1	4
33	Marvin Nesbitt Jr.	1-2	0-0	0-0	1	1	2	1	2	1	0	0	0	8
	Team				3	3	6				3			
	Totals	23-64	9-27	8-12	12	24	36	27	63	10	12	0	11	200

FG % 1st Half: 10-32 31.3% 2nd half: 13-32 40.6% Game: 23-64 35.9% 3FG % 1st Half: 3-14 21.4% 2nd half: 6-13 46.2% Game: 9-27 33.3% FT % 1st Half: 3-5 60.0% 2nd half: 5-7 71.4% Game: 8-12 66.7%

Deadball Rebounds

Deadball Rebounds

Towa 77 • 1-0

		lotai	3-Ptr		. Kei	ooun	ıas į							
##	Player	FG-FGA	FG-FGA	FT-FTA	Off	Def	Tot	PF	TP	Α	TO	Blk	Stl	Min
55	Luka Garza f	2-5	0-2	4-4	1	2	3	2	8	0	1	0	0	17
25	Tyler Cook	4-7	0-1	4-7	3	5	8	3	12	5	2	3	0	30
03	Jordan Bohannon	2-6	1-5	7-8	0	4	4	3	12	3	4	0	0	25
04	Isaiah Moss	1-4	1-2	0-0	0	2	2	1	3	0	1	0	1	15
10	Joe Wieskamp	5-10	4-6	1-2	1	3	4	2	15	1	1	0	0	28
01	Maishe Dailey	3-6	1-4	4-4	0	0	0	0	11	2	2	0	0	21
15	Ryan Kriener	2-5	0-3	2-4	1	7	8	0	6	0	2	1	0	16
20	Riley Till	0-0	0-0	0-0	0	0	0	0	0	0	0	1	0	1
30	Connor McCaffery	1-2	0-1	5-5	0	0	0	1	7	3	0	0	0	19
35	Cordell Pemsl	0-0	0-0	0-0	1	1	2	2	0	1	2	0	0	13
51	Nicholas Baer	1-2	0-1	1-4	0	6	6	1	3	0	1	1	2	15
	Team				0	1	1							
	Totals	21-47	7-25	28-38	7	31	38	15	77	15	16	6	3	200

D-1-----

FG % 1st Half: 8-25 32.0% 2nd half: 13-22 59.1% Game: 21-47 44.7% 3FG % 1st Half: 5-17 29.4% 2nd half: 2-8 25.0% Game: 7-25 28.0% FT % 1st Half: 13-16 81.3% 2nd half: 15-22 68.2% Game: 28-38 73.7%

Officials: Terry Oglesby, Rob Riley, John Floyd Technical fouls: UMKC-None. Iowa-None. Attendance: 9317

Attendance: 9317
2K Empire Classic - Iowa City Regional Round - Game 1

Score by periods	1st	2nd	Total
UMKC	26	37	63
Iowa	34	43	77

Game 2 - Iowa 93, Green Bay

Official Basketball Box Score -- Game Totals -- Final Statistics Green Bay vs Iowa 11/11/18 2:00 pm at Carver-Hawkeye Arena - Iowa City, IA

_ . . _ _ .

Green Bay 82 • 1-2

			Total	3-Ptr		Reb	ooun	ds							
##	Player		FG-FGA	FG-FGA	FT-FTA	Off	Def	Tot	PF	TP	Α	TO	Blk	Stl	Min
10	ShanQuan Hemphill	f	4-5	0-0	0-1	3	1	4	3	8	0	0	0	1	20
01	Sandy Cohen III	g	7-12	2-6	1-2	0	6	6	3	17	8	3	1	3	37
21	Kameron Hankerson	g	2-6	1-4	2-2	1	1	2	2	7	1	3	0	1	20
24	Jevon Smith	g	0-0	0-0	1-2	0	2	2	3	1	2	2	0	0	12
33	Cody Schwartz	g	1-6	1-4	0-0	1	2	3	4	3	1	3	0	1	22
00	TJ Parham		0-3	0-2	0-0	1	0	1	0	0	0	0	0	1	6
02	Pj Pipes		2-8	0-4	2-2	0	0	0	4	6	0	2	0	1	14
11	JayQuan McCloud		3-10	2-5	0-0	1	1	2	2	8	3	2	1	0	25
12	Josh McNair		2-3	0-0	1-1	0	3	3	1	5	1	1	0	0	11
13	Trevian Bell		4-4	1-1	1-3	1	0	1	4	10	0	1	0	0	9
15	Manny Patterson		7-12	0-0	3-3	3	2	5	3	17	1	1	0	0	21
30	Hunter Crist		0-0	0-0	0-0	0	0	0	1	0	0	2	0	1	3
	Team					0	3	3							
	Totals		32-69	7-26	11-16	11	21	32	30	82	17	20	2	9	200

FG % 1st Half: 18-40 45.0% 2nd half: 14-29 48.3% Game: 32-69 46.4% 3FG % 1st Half: 5-16 31.3% 2nd half: 2-10 20.0% Game: 7-26 26.9% FT % 1st Half: 5-9 55.6% 2nd half: 6-7 85.7% Game: 11-16 68.2%

Iowa 93 • 2-0

		Total	3-PLF		Rei	Journ	us							
##	Player	FG-FGA	FG-FGA	FT-FTA	Off	Def	Tot	PF	TP	Α	TO	Blk	Stl	Min
55	Luka Garza f	8-12	0-1	1-3	1	4	5	2	17	2	1	3	2	26
25	Tyler Cook c	4-6	0-0	9-11	1	5	6	2	17	1	6	0	3	25
03	Jordan Bohannon g	4-8	3-6	2-3	0	4	4	1	13	3	0	0	1	36
04	Isaiah Moss g	0-5	0-3	3-4	0	1	1	1	3	2	2	0	1	16
10	Joe Wieskamp g	3-6	0-2	4-4	3	4	7	2	10	2	4	0	0	31
01	Maishe Dailey	0-2	0-1	2-2	0	2	2	1	2	3	2	0	0	14
15	Ryan Kriener	3-5	1-2	1-2	0	1	1	1	8	0	0	0	0	8
30	Connor McCaffery	2-4	0-1	7-8	0	1	1	3	11	3	1	0	2	25
51	Nicholas Baer	3-5	1-2	5-8	1	5	6	2	12	0	1	1	1	19
	Team				2	3	5							
	Totals	27-53	5-18	34-45	8	30	38	15	93	16	17	4	10	200

FG % 1st Half: 14-28 50.0% 2nd half: 13-25 52.0% Game: 27-53 50.9% 3FG % 1st Half: 1-8 12.5% 2nd half: 4-10 40.0% Game: 5-18 27.8% FT % 1st Half: 18-24 75.0% 2nd half: 16-21 76.2% Game: 34-45 75.0%

Officials: Paul Szelc, Rob Kueneman, Kelly Pfeifer Technical fouls: Green Bay-None. Iowa-None. Attendance: 10597 2K Empire Classic - Iowa City Regional Round - Game 2

Score by periods	1st	2nd	Total
Green Bay	46	36	82
Iowa	47	46	93

Game 3 - Iowa 77, #13 Oregon 69

Official Basketball Box Score -- Game Totals -- Final Statistics Iowa vs Oregon 11/15/18 9:35 p.m. at Madison Square Garden - New York, NY

Iowa 77 • 3-0

			Total	3-Ptr		Reb	oun	ds							
##	Player		FG-FGA	FG-FGA	FT-FTA	Off	Def	Tot	PF	TP	Α	TO	Blk	StI	Min
03	Bohannon, Jordan	f	3-8	1-5	9-10	0	4	4	2	16	8	4	0	2	34
04	Moss, Isaiah	f	2-5	2-5	2-2	0	3	3	2	8	2	1	0	0	17
10	Joe Wieskamp	f	1-6	1-4	1-2	0	3	3	2	4	0	3	1	0	27
55	Luka Garza	f	3-5	2-2	4-4	2	5	7	3	12	0	1	0	0	25
25	Tyler Cook	g	3-8	0-0	3-4	2	8	10	3	9	0	4	0	1	29
01	Dailey, Maishe		1-2	1-2	0-1	0	3	3	2	3	1	0	0	1	14
15	Ryan Kriener		4-8	1-3	2-2	0	3	3	0	11	0	0	1	1	17
20	Riley Till		0-0	0-0	0-0	3	0	3	0	0	1	0	1	0	6
30	Connor McCaffery		1-3	1-1	4-4	0	1	1	4	7	1	1	0	0	15
51	Nicholas Baer		1-7	1-7	4-4	2	2	4	2	7	0	0	0	1	16
	Team					3	1	4							
	Totals		19-52	10-29	29-33	12	33	45	20	77	13	14	3	6	200

FG % 1st Half: 15-31 48.4% 2nd half: 4-21 19.0% Game: 19-52 36.5% 3FG % 1st Half: 8-17 47.1% 2nd half: 2-12 16.7% Game: 29-33 87.9% FT % 1st Half: 1-3 33.3% 2nd half: 28-30 93.3% Game: 29-33 87.9%

Oregon 69 • 2-1

			Total	3-Ptr		Reb	oun	ds .							
##	Player		FG-FGA	FG-FGA	FT-FTA	Off	Def	Tot	PF	TP	Α	TO	Blk	Stl	Min
13	WHITE,PAUL	f	3-13	0-4	1-2	1	6	7	1	7	2	0	1	1	35
14	WOOTEN, KENNY	f	1-4	0-0	0-0	2	4	6	4	2	0	1	0	0	14
01	BOL,BOL	С	5-11	0-1	4-6	3	4	7	1	14	1	0	4	0	25
03	PRITCHARD, PAYTON	g	1-9	0-4	3-6	1	5	6	5	5	5	2	0	0	35
04	AMIN,EHAB	g	7-16	5-8	6-7	1	0	1	2	25	1	3	1	3	29
00	RICHARDSON, WILL		0-1	0-0	0-0	0	1	1	2	0	1	2	0	2	18
10	BAILEY JR, VICTOR		4-8	1-2	3-3	1	1	2	4	12	1	0	0	1	20
24	KIGAB,ABU		2-2	0-0	0-0	2	0	2	3	4	4	0	0	1	18
33	OKORO,FRANCIS		0-0	0-0	0-0	1	0	1	2	0	0	0	0	0	6
	Team					0	2	2							
	Totals		23-64	6-19	17-24	12	23	35	24	69	15	8	6	8	200

FG % 1st Half: 8-33 24.2% 2nd half: 15-31 48.4% Game: 23-64 35.9% 3FG % 1st Half: 2-11 18.2% 2nd half: 4-8 50.0% Game: 6-19 31.6% FT% 1st Half: 10-13 76.9% 2nd half: 7-11 63.6% Game: 17-24 70.8%

Officials: Larry Scirotto, Bill Ek, Lewis Garrison Technical fouls: Iowa-None. Oregon-None. Attendance: 14417 2K Empire Classic

Score by periods
 1st
 2nd
 Total

 39
 38
 77

 28
 41
 69
 Iowa

Oregon

Official Basketball Box Score Game Totals Final Statistics

Connecticut vs Iowa 11/16/18 7 p.m. at Madison Square Garden - New York, NY

Connecticut 72 • 3-1

			Total	3-Ptr		Rei	oour	ıds							
##	Player		FG-FGA	FG-FGA	FT-FTA	Off	Def	Tot	PF	TP	Α	то	Blk	Stl	Min
12	POLLEY,TYLER	f	2-7	0-1	0-0	2	1	3	4	4	0	1	0	1	20
25	CARLTON, JOSH	f	0-2	0-0	2-2	1	1	2	1	2	0	1	0	0	10
01	VITAL,CHRISTIAN	g	3-7	1-3	3-5	0	0	0	5	10	1	2	0	1	23
03	GILBERT, ALTERIQUE	g	5-14	1-9	1-2	0	5	5	2	12	4	4	0	2	33
04	ADAMS, JALEN	g	8-18	2-6	2-2	1	1	2	2	20	2	3	0	1	37
00	COBB,ERIC		7-8	0-0	2-3	6	1	7	4	16	0	1	0	2	23
02	SMITH,TARIN		2-9	0-6	0-1	0	2	2	1	4	1	2	0	4	29
05	WHALEY,ISAIAH		0-0	0-0	0-0	0	0	0	2	0	0	0	0	0	3
10	ADAMS, BRENDAN		1-2	0-1	0-0	1	1	2	0	2	2	0	0	0	10
14	YAKWE,KASSOUM		1-2	0-0	0-0	1	1	2	3	2	0	0	0	0	10
22	WILLIAMS,KWINTIN		0-0	0-0	0-0	0	0	0	0	0	0	0	0	0	1
45	AIYEGBUSI,TEMI		0-0	0-0	0-0	0	0	0	0	0	0	0	0	0	1
	Team					4	2	6				1			
	Totals	Ī	29-69	4-26	10-15	16	15	31	24	72	10	15	0	11	200

Game 4 - Iowa 91, Connecticut

FG % 1st Half: 11-30 36.7% 2nd half: 18-39 46.2% Game: 29-69 42.0% 3FG % 1st Half: 0-8 0.0% 2nd half: 4-18 22.2% Game: 4-26 15.4% FT % 1st Half: 5-8 62.5% 2nd half: 5-7 71.4% Game: 10-15 66.7%

Iowa 91 • 4-0

			Total	3-Ptr		Reb	oun	ds							
##	Player		FG-FGA	FG-FGA	FT-FTA	Off	Def	Tot	PF	TP	Α	TO	Blk	Stl	Min
03	BOHANNON, JORDAN	f	1-4	0-2	5-6	0	1	1	3	7	2	1	0	0	23
04	MOSS,ISAIAH	f	2-6	2-3	2-2	0	1	1	3	8	0	2	0	1	17
10	Joe Wieskamp	f	0-2	0-1	1-2	1	4	5	2	1	1	3	0	2	19
55	Luka Garza	f	7-14	2-5	6-6	3	3	6	1	22	0	2	1	0	31
25	Tyler Cook	g	10-14	0-0	6-10	3	5	8	1	26	2	2	0	1	38
01	DAILEY, MAISHE		0-1	0-1	0-0	0	0	0	0	0	2	1	0	0	13
15	Ryan Kriener		3-4	0-0	0-0	2	0	2	2	6	1	1	0	0	10
30	Connor McCaffery		5-8	0-1	9-11	1	2	3	3	19	5	1	0	0	29
51	Nicholas Baer		1-4	0-0	0-0	3	5	8	0	2	1	4	1	1	20
	Team					3	6	9				1			
	Totals		29-57	4-13	29-37	16	27	43	15	91	14	18	2	- 5	200

FG % 1st Half: 14-31 45.2% 2nd half: 15-26 57.7% Game: 29-57 50.9% 3FG % 1st Half: 4-10 40.0% 2nd half: 0-3 0.0% Game: 4-13 30.8% FT % 1st Half: 11-17 64.7% 2nd half: 18-20 90.0% Game: 29-37 78.4%

Officials: Terry Oglesby, Bo Boroski, Brandon Cruz Technical fouls: Connecticut-TEAM. Iowa-TEAM. Attendance: 10909 2K EMPIRE CLASSIC-CHAMPIONSHIP CLASSIC

All Tournament Team- Jalen Carey Syracuse, Bol Bol Oregon, Eric Cobb UConn Tyler Cook Iowa, Luka Garza -MVP-Iowa

Score by periods	1st	2nd	Total
Connecticut	27	45	72
Iowa	43	48	91

Last FG - UCONN 2nd-00:31, IOWA 2nd-00:04. Largest lead - UCONN by 2 1st-19:01, IOWA by 25 2nd-07:04. UCONN led for 01:57. IOWA led for 36:25. Game was tied for 01:38.





Deadball Rebounds





Game 5 - Iowa 105, Alabama State 78

Official Basketball Box Score -- Game Totals -- Final Statistics Alabama St. vs Iowa

11/21/18 7:37 p.m. at Carver-Hawkeye Arena - Iowa City, IA

Alahama St. 78 ● 2-3

			Total	3-Ptr		Reb	oun	ds							
##	Player		FG-FGA	FG-FGA	FT-FTA	Off	Def	Tot	PF	TP	Α	TO	Blk	Stl	Min
15	Fausto Pichardo	f	5-9	0-0	2-5	10	3	13	5	12	0	3	0	1	17
24	Branden Johnson	С	3-5	0-0	0-2	1	5	6	2	6	0	2	0	0	23
10	Jacoby Ross	g	5-10	4-7	0-0	0	1	1	1	14	5	4	0	1	25
11	Austin Rogers	g	1-5	0-2	0-1	0	0	0	0	2	5	0	0	0	18
12	Reginald Gee	g	6-12	4-7	0-0	1	2	3	2	16	2	1	0	0	30
01	Therrell Gosier		0-0	0-0	0-0	0	0	0	1	0	0	0	0	0	5
02	Kevin Holston		1-1	0-0	0-0	0	0	0	0	2	0	2	0	0	2
03	Gene Davis		1-2	0-1	0-0	0	2	2	4	2	4	2	0	0	16
04	Leon Daniels		1-6	1-4	0-0	1	1	2	0	3	1	2	0	0	13
05	Tobi Ewuosho		2-8	0-3	0-0	2	3	5	0	4	1	1	1	1	22
13	AJ Farrar		2-4	1-3	0-0	1	2	3	0	5	0	0	0	0	7
14	Ed Jones		6-11	0-2	0-0	0	2	2	4	12	1	1	0	0	22
	Team					1	2	3							
	Totals		33-73	10-29	2-8	17	23	40	19	78	19	18	1	3	200

FG % 1st Half: 16-34 47.1% 2nd half: 17-39 43.6% Game: 33-73 45.2% 3FG % 1st Half: 4-13 30.8% 2nd half: 6-16 37.5% Game: 10-29 34.5% FT% 1st Half: 1-3 33.3% 2nd half: 1-5 20.0% Game: 28 25.0%

Deadball Rebounds

Iowa 105 • 5-0

		Total	3-Ptr		Reb	ooun	ds							
##	Player	FG-FGA	FG-FGA	FT-FTA	Off	Def	Tot	PF	TP	Α	TO	Blk	Stl	Min
55	Luka Garza f	8-8	1-1	5-6	2	2	4	2	22	1	1	2	2	21
25	Tyler Cook c	6-11	0-2	4-4	0	2	2	0	16	3	3	0	0	22
03	Jordan Bohannon q	0-2	0-1	0-0	0	2	2	0	0	3	1	0	0	20
04	Isaiah Moss g	6-9	3-4	0-0	0	2	2	0	15	0	0	0	2	20
10	Joe Wieskamp g	6-7	2-3	6-7	1	4	5	2	20	3	0	0	1	20
00	Michael Baer	1-2	0-0	1-2	0	1	1	1	3	0	0	0	0	3
01	Maishe Dailey	2-5	1-4	3-3	0	3	3	0	8	1	0	0	0	20
13	Austin Ash	1-3	1-3	0-0	0	1	1	1	3	0	0	0	0	7
15	Ryan Kriener	3-4	1-1	1-1	1	2	3	2	8	1	0	2	1	16
20	Riley Till	0-3	0-2	1-2	0	2	2	3	1	0	1	0	0	16
24	Nicolas Hobbs	0-0	0-0	0-0	0	0	0	0	0	0	0	0	0	2
30	Connor McCaffery	3-4	0-0	3-4	0	1	1	2	9	7	2	0	1	22
51	Nicholas Baer	0-3	0-2	0-0	0	3	3	0	0	1	0	1	1	11
	Team				0	1	1							
	Totals	36-61	9-23	24-29	4	26	30	13	105	20	8	- 5	8	200

FG % 1st Half: 23-35 65.7% 2nd half: 13-26 50.0% Game: 36-61 59.0% 3FG % 1st Half: 8-15 53.3% 2nd half: 18-18 12.5% Game: 9-23 93.1% FT % 1st Half: 18-15 93.3% 2nd half: 10-14 71.4% Game: 24-29 82.8%

Officials: Edwin Young,Brandon Cruz,Chris Beaver Technical fouls: Alabama St.-None. Iowa-None. Attendance: 12939

Score by periods	1st	2nd	Total
Alabama St.	37	41	78
Iowa	68	37	105

Last FG - ASU 2nd-00:21, IOWA 2nd-01:49. Largest lead - ASU None, IOWA by 38 2nd-04:17. ASU led for 00:00. IOWA led for 39:46. Game was tied for 00:14.

Score tied - 0 times. Lead changed - 0 times.

Game 7 - Wisconsin 72, Iowa 66

Rehounds

Official Basketball Box Score -- Game Totals -- Final Statistics Wisconsin vs Iowa

11/30/18 7:11 p.m. at Carver-Hawkeye Arena - Iowa City, IA

Total 3-Ptr

Wisconsin 72 • 7-1, 1-0

		TOLAI	. J=PU		. Re	Doui	ius							
##	Player	FG-FGA	FG-FGA	FT-FTA	Off	Def	Tot	PF	TP	Α	TO	Blk	Stl	Min
22	Ethan Happ f	6-10	0-0	1-4	0	7	7	5	13	5	2	1	2	32
35	Nate Reuvers f	1-3	0-2	0-0	0	2	2	4	2	0	1	0	0	12
00	D'Mitrik Trice	6-14	4-8	4-4	0	7	7	3	20	1	3	0	1	36
21	Khalil Iverson	2-3	0-0	3-4	1	2	3	3	7	2	1	0	1	23
34	Brad Davison	3-8	1-4	2-2	1	3	4	3	9	1	1	0	0	27
01	Brevin Pritzl	5-9	2-6	0-0	1	3	4	1	12	0	0	0	1	29
02	Aleem Ford	2-4	0-1	0-0	1	0	1	4	4	1	0	0	0	11
12	Trevor Anderson	1-1	0-0	0-0	0	0	0	0	2	0	0	0	0	3
13	Tai Strickland	0-0	0-0	0-0	0	0	0	1	0	0	1	0	0	1
15	Charles Thomas IV	0-0	0-0	0-0	0	1	1	0	0	0	0	0	0	3
23	Kobe King	1-4	1-3	0-0	0	2	2	0	3	3	0	0	0	23
	Team				1	0	1							
	Totals	27-56	8-24	10-14	5	27	32	24	72	13	9	1	5	200

FG % 1st Half: 11-25 44.0% 2nd half: 16-31 51.6% Game: 27-56 48.2% 3FG % 1st Half: 3-11 27.3% 2nd half: 5-13 38.5% Game: 8-24 33.3% FT % 1st Half: 2-5 40.0% 2nd half: 8-9 88.9% Game: 10-14 71.4%

Iowa 66 ● 6-1, 0-1

			Total	3-PLF		Rei	our	ius .							
##	Player		FG-FGA	FG-FGA	FT-FTA	Off	Def	Tot	PF	TP	Α	TO	Blk	Stl	Min
55	Luka Garza	f	4-8	0-3	3-4	1	2	3	4	11	2	1	0	0	24
25	Tyler Cook	С	8-15	0-0	3-4	6	9	15	3	19	4	4	0	0	37
03	Jordan Bohannon	9	3-12	3-8	2-2	0	3	3	1	11	0	0	0	0	33
04	Isaiah Moss	9	1-5	0-3	0-0	0	1	1	2	2	1	1	0	0	12
10	Joe Wieskamp	9	3-11	1-4	1-1	1	7	8	3	8	0	0	1	1	33
01	Maishe Dailey		0-0	0-0	0-0	0	1	1	0	0	0	0	0	0	9
15	Ryan Kriener		0-1	0-1	1-2	0	0	0	1	1	0	2	0	0	7
30	Connor McCaffery		2-3	0-1	2-2	0	1	1	1	6	1	1	0	0	22
51	Nicholas Baer		2-4	2-4	2-4	3	3	6	1	8	1	2	3	1	23
	Team					0	0	0							
	Totals		23-59	6-24	14-19	11	27	38	16	66	9	11	4	2	200

FG % 1st Half: 11-30 36.7% 2nd half: 12-29 41.4% Game: 23-59 39.0% 3FG % 1st Half: 2-12 16.7% 2nd half: 4-12 33.3% Game: 6-24 25.0% FT % 1st Half: 3-4 75.0% 2nd half: 11-15 73.3% Game: 14-19 73.7%

Officials: Steve McJunkins,Bill Ek,Bo Boroski Technical fouls: Wisconsin-None. Iowa-None. Attendance: 15056

Score by periods	1st	2nd	Total
Wisconsin	27	45	72
Iowa	27	39	66

Last FG - WISC 2nd-00:20, IOWA 2nd-00:16. Largest lead - WISC by 6 1st-06:32, IOWA by 8 2nd-12:56. WISC led for 19:31. IOWA led for 16:02. Game was tied for 04:27.

Off 2nd Fast T/O Chance Break Bench 13 4 8 21 7 15 18 15

Score tied - 7 times. Lead changed - 7 times.

Game 6 - Iowa 69, Pittsburgh 68

Official Basketball Box Score -- Game Totals -- Final Statistics 11/27/18 8:05 p.m. at Carver-Hawkeye Arena - Iowa City, IA

Pittsburgh 68 • 6-1

	Total	. 3-Ptr		Ret	ooun	ıds .							
Player	FG-FGA	FG-FGA	FT-FTA	Off	Def	Tot	PF	TP	Α	TO	Blk	Stl	Min
Kene Chukwuka f	4-5	1-2	0-0	2	1	3	4	9	0	0	1	0	23
Xavier Johnson g	6-14	2-5	4-5	0	4	4	5	18	6	6	0	1	40
Trey McGowens g	3-6	2-3	2-2	0	5	5	2	10	1	3	0	1	31
Malik Ellison g	2-4	0-1	0-0	1	2	3	3	4	1	2	0	0	19
Au'diese Toney	2-3	0-0	0-0	0	3	3	3	4	0	2	0	0	11
Jared Wilson-Frame	3-6	1-2	0-0	0	5	5	3	7	0	3	0	1	19
Sidy N'Dir	3-11	2-5	1-4	2	3	5	1	9	3	0	0	1	32
Khameron Davis	1-2	0-1	0-0	0	1	1	1	2	0	0	0	1	8
Terrell Brown	2-4	0-0	1-2	1	5	6	1	5	2	1	1	0	17
Team				1	1	2							
Totals	26-55	8-19	8-13	7	30	37	23	68	13	17	2	5	200
	Kene Chukwuka f Xavier Johnson g Trey McGowens g Malik Ellison g Au'diese Toney g Jared Wilson-Frame Sidy N'Dir Khameron Davis Terrell Brown	Player FG-FGA Kene Chukwuka f 4-5 Xavier Johnson g 6-14 Trey McGowens g 3-6 Malik Ellison g 2-3 Au'diese Toney g 2-3 Jared Wilson-Frame 3-6 3idy N'Dir Sidy N'Dir 3-11 Khameron Davis 1-2 Terrell Brown 2-4 2-4	Player FG-FGA FG-FGA Kene Chukwuka f 4-5 1-2 Xavier Johnson g 6-14 2-5 Trey McGowens g 3-6 2-3 Malik Ellison g 2-3 0-1 Au'diese Toney g 2-3 0-0 Jared Wilson-Frame 3-6 1-2 Sidy N'Dir 3-11 2-5 Khameron Davis 1-2 0-1 Terrell Brown 2-4 0-0	Player FG-FGA FG-FGA FT-FTA	Player FG-FGA FG-FGA FT-FTA Off Kene Chukwuka f 4-5 1-2 0-0 2 4-5 2 5 5 5 5 5 5 5 5	Player FG-FGA FG-FGA FT-FTA Off Def	Player FG-FGA FG-FGA FT-FTA Off Def Tot	Player FG-FGA FG-FGA FT-FTA Off Def Tot PF	Player FG-FGA FG-FGA FT-FTA Off Def Tot PF TP	Player FG-FGA FG-FGA FT-FTA Off Def Tot PF TP A Kene Chukwuka f 4-5 1-2 0-0 2 1 3 4 9 0 Xavier Johnson g 6-14 2-5 4-5 0 4 5 18 6 Trey McGowens g 3-36 2-3 2-2 0 5 5 2 10 1 Malik Ellison g 2-3 0-0 0-0 0 3 3 3 4 1 Jared Wilson-Frame 3-6 1-2 0-0 0 5 5 3 7 0 Sidy N'Dir 3-11 2-5 1-4 2 3 5 1 9 Khameron Davis 1-2 0-1 0-0 0 1 1 1 2 0 Terrell Brown 2-4 0-0 1-2 1 5 6 1 5	Player FG-FGA FG-FGA FT-FTA Off Def Tot PF TP A TO Kene Chukwuka f 4-5 1-2 0-0 2 1 3 4 9 0 0 Xavier Johnson g 6-14 2-5 4-5 0 4 5 18 6 6 Trey McGowens g 3-36 2-3 2-2 0 5 5 2 10 1 2 3 3 4 1 2 Au'diese Toney g 2-3 0-0 0-0 0 3 3 3 4 0 2 Jared Wilson-Frame 3-6 1-2 0-0 0 5 5 3 7 0 3 3 4 0 2 Sidy N'Dir 3-11 25 1-4 2 3 5 1 9 3 0 0 1 1 1 2 0 0	Player FG-FGA FG-FGA FT-FTA Off Def Tot PF TP A TO Blk Kene Chukwuka f 4-5 1-2 0-0 2 1 3 4 9 0 0 1 Xavier Johnson g 6-14 2-5 4-5 0 4 5 18 6 6 0 0 1 2 10 1 2 10 1 2 10 1 2 10 1 2 3 3 4 1 2 0 Malik Ellison g 2-4 0-1 0-0 0 1 2 3 3 4 1 2 0 Au'diese Toney g 2-3 0-0 0-0 0 3 3 3 4 0 2 0 0 3 3 3 4 0 2 0 0 0 5 5 3 7 0 3 <td> Player FG-FGA FG-FGA FT-FTA Off Def Tot PF TP A TO Blk Stl </td>	Player FG-FGA FG-FGA FT-FTA Off Def Tot PF TP A TO Blk Stl

FG % 1st Half: 19-31 61.3% 2nd half: 7-24 29.2% Game: 26-55 47.3% 3FG % 1st Half: 5-11 45.5% 2nd half: 3-8 37.5% Game: 8-19 42.1% FT% 1st Half: 3-3 10.00 2nd half: 5-10 50.0% Game: 8-13 61.5%

Deadball Rebounds 1

Iowa 69 • 6-0

		Total	3-Ptr	Rebounds										
##	Player	FG-FGA	FG-FGA	FT-FTA	Off	Def	Tot	PF	TP	Α	TO	Blk	StI	Min
55	Luka Garza f	2-4	1-1	0-0	0	2	2	2	5	2	1	0	0	17
25	Tyler Cook c	1-5	0-1	7-12	5	3	8	1	9	3	0	1	0	31
03	Jordan Bohannon g	4-12	3-9	1-2	0	2	2	3	12	2	3	0	6	37
04	Isaiah Moss g	0-3	0-2	4-4	1	0	1	4	4	1	4	1	1	16
10	Joe Wieskamp g	7-13	4-8	0-0	2	9	11	1	18	0	1	2	1	34
01	Maishe Dailey	1-5	1-4	1-1	0	1	1	0	4	0	1	0	0	18
15	Ryan Kriener	0-0	0-0	0-0	0	1	1	2	0	0	1	0	2	9
30	Connor McCaffery	0-3	0-1	1-2	0	2	2	3	1	4	0	0	0	20
51	Nicholas Baer	4-7	3-5	5-7	2	3	5	2	16	0	2	0	1	18
	Team				0	3	3				1			
	Totals	19-52	12-31	19-28	10	26	36	18	69	12	14	4	11	200

FG % 1st Half: 11-26 42.3% 2nd half: 8-26 30.8% Game: 19-52 36.5% 3FG % 1st Half: 8-15 53.3% 2nd half: 4-16 25.0% Game: 12-31 38.7% FT% 1st Half: 10-13 76.9% 2nd half: 9-15 60.0% Game: 19-28 67.9%

Officials: Courtney Green,Rob Kueneman,Larry Scirotto Technical fouls: Pittsburgh-None. Iowa-None. Attendance: 10158
ACC/Big Ten Challenge

Score by periods	1st	2nd	Total
Pittsburgh	46	22	68
Iowa	40	29	69

Last FG - PITT 2nd-01:09, IOWA 2nd-04:47. Largest lead - PITT by 7 1st-00:56, IOWA by 4 1st-16:41. PITT led for 20:26. IOWA led for 14:23. Game was tied for 04:52.

Off 2nd Fast T/O Chance Break Bench 21 6 13 23 9 9 11 21

Score tied - 9 times. Lead changed - 14 times.





2018-19 IOWA HAWKEYES RADIO/TV ROSTER



#0 MICHAEL BAER F, 6-6, 200, So.



#1 MAISHE DAILEY G, 6-7, 200, Jr.



JACK NUNGE F, 6-11, 235, So.



#3 JORDAN BOHANNON G, 6-1, 185, Jr.



#4 ISAIAH MOSS G, 6-5, 208, RS-Jr.



#5 CJ FREDRICK G, 6-3, 190, Fr.



#10 JOE WIESKAMP G, 6-6, 205, Fr.



#13 AUSTIN ASH G, 6-2, 170, RS-Fr.



#15 RYAN KRIENER F, 6-9, 255, Jr.



#20 RILEY TILL F, 6-7, 205, RS-So.



#24 NICOLAS HOBBS G, 6-2, 200, So.



#25 TYLER COOK F, 6-9, 250, Jr.



#30 CONNOR MCCAFFERY G, 6-5, 205, RS-Fr.



#35 CORDELL PEMSL F, 6-8, 230, Jr.



#51 NICHOLAS BAER F, 6-7, 218, RS-Sr.



#55 LUKA GARZA F, 6-11, 245, So.



FRAN MCCAFFERY Head Coach



KIRK SPERAW Assistant Coach



SHERMAN DILLARD
Assistant Coach



ANDREW FRANCIS
Assistant Coach

IOWA HAWKEYE BASKETBALL Iowa Combined Team Statistics (as of Nov 30, 2018) All games

RECORD:	OVERALL	HOME	AWAY	NEUTRAL
ALL GAMES	6-1	4-1	0-0	2-0
CONFERENCE	0-1	0-1	0-0	0-0
NON-CONFERENCE	6-0	4-0	0-0	2-0

					Total		3-Poi	nt	F-Thro	W	ı	Rebou	nds									
##	Player	gp-gs	min	avg	fg-fga	fg%	3fg-fga	3fg%	ft-fta	ft%	off	def	tot	avg	pf	dq	а	to	blk	stl	pts	avg
25	Tyler Cook	7-7	212	30.3	36-66	.545	0-4	.000	36-52	.692	20	37	57	8.1	13	0	18	21	4	5	108	15.4
55	Luka Garza	7-7	161	23.0	34-56	.607	6-15	.400	23-27	.852	10	20	30	4.3	16	0	7	8	6	4	97	13.9
10	Joe Wieskamp	7-7	192	27.4	25-55	.455	12-28	.429	14-18	.778	9	34	43	6.1	14	0	7	12	4	5	76	10.9
03	Jordan Bohannon	7-7	208	29.7	17-52	.327	11-36	.306	26-31	.839	0	20	20	2.9	13	0	21	13	0	9	71	10.1
30	Connor McCaffery	7-0	152	21.7	14-27	.519	1-6	.167	31-36	.861	1	8	9	1.3	17	0	24	6	0	3	60	8.6
51	Nicholas Baer	7-0	122	17.4	12-32	.375	7-21	.333	17-27	.630	11	27	38	5.4	8	0	3	10	7	8	48	6.9
04	Isaiah Moss	7-7	113	16.1	12-37	.324	8-22	.364	11-12	.917	1	10	11	1.6	13	0	6	11	1	6	43	6.1
15	Ryan Kriener	7-0	83	11.9	15-27	.556	3-10	.300	7-11	.636	4	14	18	2.6	8	0	2	6	4	4	40	5.7
01	Maishe Dailey	7-0	109	15.6	7-21	.333	4-16	.250	10-11	.909	0	10	10	1.4	3	0	9	6	0	1	28	4.0
00	Michael Baer	1-0	3	3.0	1-2	.500	0-0	.000	1-2	.500	0	1	1	1.0	1	0	0	0	0	0	3	3.0
13	Austin Ash	1-0	7	7.0	1-3	.333	1-3	.333	0-0	.000	0	1	1	1.0	1	0	0	0	0	0	3	3.0
20	Riley Till	3-0	23	7.7	0-3	.000	0-2	.000	1-2	.500	3	2	5	1.7	3	0	1	1	2	0	1	0.3
24	Nicolas Hobbs	1-0	2	2.0	0-0	.000	0-0	.000	0-0	.000	0	0	0	0.0	0	0	0	0	0	0	0	0.0
35	Cordell Pemsl	1-0	13	13.0	0-0	.000	0-0	.000	0-0	.000	1	1	2	2.0	2	0	1	2	0	0	0	0.0
_	Team										8	15	23					2				
	Total	7	1400		174-381	.457	53-163	.325	177-229	.773	68	200	268	38.3	112	0	99	98	28	45	578	82.6
	Opponents	7	1400		193-450	.429	52-170	.306	66-102	.647	80	163	243	34.7	171	7	97	99	12	52	504	72.0

TEAM STATISTICS	IOWA	OPP
SCORING	578	504
Points per game	82.6	72.0
Scoring margin	+10.6	-
FIELD GOALS-ATT	174-381	193-450
Field goal pct	.457	.429
3 POINT FG-ATT	53-163	52-170
3-point FG pct	.325	.306
3-pt FG made per game	7.6	7.4
FREE THROWS-ATT	177-229	66-102
Free throw pct	.773	.647
F-Throws made per game	25.3	9.4
REBOUNDS	268	243
Rebounds per game	38.3	34.7
Rebounding margin	+3.6	-
ASSISTS	99	97
Assists per game	14.1	13.9
TURNOVERS	98	99
Turnovers per game	14.0	14.1
Turnover margin	+0.1	-
Assist/turnover ratio	1.0	1.0
STEALS	45	52
Steals per game	6.4	7.4
BLOCKS	28	12
Blocks per game	4.0	1.7
ATTENDANCE	58067	25326
Home games-Avg/Game	5-11613	0-0
Neutral site-Avg/Game	-	2-12663

Score by Periods	1st	2nd	Totals
lowa	298	280	578
Opponents	237	267	504

_	Date	Opponent		Score	Att.
	11/08/18	UMKC	W	77-63	9317
	11/11/18	GREEN BAY	W	93-82	10597
٨	11/15/18	vs Oregon	W	77-69	14417
٨	11/16/18	vs Connecticut	W	91-72	10909
	11/21/18	ALABAMA STATE	W	105-78	12939
	11/27/18	PITTSBURGH	W	69-68	10158
*	11/30/18	WISCONSIN	L	66-72	15056

^{^ = 2}K Empire Classic - New York, NY * = Conference game