

## IOWA HAWKEYES

## 14-19 Overall, 4-14 Big Ten

3 FINAL FOURS | 8 BIG TEN CHAMPIONSHIPS | 2 BIG TEN TOURNAMENT TITLES | 25 NCAA TOURNAMENTS

#### FINAL IOWA HAWKEYE NOTES 2017-18

- Jordan Bohannon (media) and Tyler Cook (media and coaches) were named honorable mention all-Big Ten.
- The Hawkeyes registered their third largest comeback in school history, and second largest on the road, when they rallied from a 20-point deficit at Illinois on Jan. 11.
- Jordan Bohannon shares Iowa's consecutive free throws made record with Chris Street (1993) at 34 straight. Bohannon had an opportunity to break the record in the regular season finale versus Northwestern but chose to miss, saying after the game, "it's not my record to have."
- Tyler Cook recorded seven double-doubles as a sophomore, a total that tied for ninth best in the Big Ten and ranked 123rd nationally. The seven double-doubles are the most in a season by a Hawkeye since Adam Woodbury recorded seven his senior season in 2016.
- Nine of Iowa's 14 victories came at home inside Carver-Hawkeye Arena, with four coming on neutral courts, and one on the road (Illinois).
- Jordan Bohannon is the only player in the country over the past 25 seasons to record 150+ assists and 80+ 3-pointers as a freshman (175 assists and 89 3-pointers) and sophomore (178 assists and 96 3-pointers).
- lowa was 13-1 in 2017-18 when leading with five minutes remaining in the second half. The lone setback came to No. 4 Michigan State on Feb. 6 in Iowa City.
- Isaiah Moss scored 19 points in the final 1:36 at Minnesota on Feb. 21.
- lowa's top four scorers were underclassmen, with all four averaging double figures.
- lowa scored 50 points or more in the second half in five of its last 11 games, including pouring in 63 second-half points at Minnesota on Feb. 21.
- Thirteen of lowa's 14 wins came when scoring 80 points or more. lowa scored 93 points or more in three Big Ten regular season games (Illinois, Minnesota, and MSU) for the first time since 1994-95.
- Jordan Bohannon is one of only six Hawkeyes in program history to amass better than 400 points and 150 assists in a single-season.
- Luka Garza, a two-time Big Ten Freshman of the Week honoree, registered four, the most by a Hawkeye freshman since Aaron White's four in 2011-12.
- Tyler Cook had 60 dunks in 2017-18, including a season-best six in a win over Drake.
- Jordan Bohannon led the Big Ten in free throw shooting percentage (.904, 75-of-83).
- lowa played only two games in 2017-18 with a full roster (Drake and Southern Utah).
- Jordan Bohannon has six 10+ assists games in his career, matching Cal Wulfsberg for the most by a Hawkeye in program history. Bohannon's six career double-doubles -- all in points and assists -- are the most in program history.
- Nicholas Baer became the first Hawkeye to lead the team in steals in back-to-back seasons (1.3 spg in 2017 and 1.0 spg in 2018) since Jeff Horner in 2005 and 2006.
- Luka Garza's 400 points, 55.7 field goal percentage, and 32 blocked shots rank fourth, fifth, and sixth, respectively, for an Iowa freshman in program history.
- Tyler Cook's 56.6 field goal percentage, 506 points, and 224 rebounds rank, second, sixth, and eighth, respectively, for an Iowa sophomore in program history. Jordan Bohannon's 178 assists are second most by a Hawkeye sophomore.
- Only four Big Ten teams qualified for the NCAA Tournament (Michigan, Michigan State, Purdue, and Ohio State). Nebraska and Penn State were invited to compete in the NIT.
- It was announced after the season that redshirt junior Brady Ellingson and junior Ahmad Wagner were granted a release from their men's basketball scholarship. Ellingson will be a graduate transfer, while Wagner plans to explore football opportunities.
- Tyler Cook and Isaiah Moss announced after the season that they are testing the NBA Draft process. Cook and Moss have not hired an agent, leaving the door open for a possible return to lowa for the 2018-19 season. Both have until May 30 to remain in or remove their names from the draft.

#### *2017-18 SCHEDULE/RESULTS*

<u>Date</u>	Opponent (TV)	<u>Time</u>
Nov. 10	Chicago State	W, 95-62
Nov. 12	Alabama State ^	W, 92-58
Nov. 16	Grambling State	W, 85-74
Nov. 20	vs. Louisiana #	L, 71-80
Nov. 21	vs. South Dakota State #	L, 72-80
Nov. 22	vs. UAB #	W, 95-85
Nov. 28	at Virginia Tech %	L, 55-79
Dec. 2	Penn State	L, 73-77
Dec. 4	at Indiana	L, 64-77
Dec. 7	at Iowa State +	L, 78-84
Dec. 10	Southern	W, 91-60
Dec. 16	vs. Drake *	W, 94-60
Dec. 19	Southern Utah	W, 92-64
Dec. 22	vs. Colorado!	W, 80-73
Dec. 29	Northern Illinois	W, 98-75
Jan. 2	Michigan	L, 68-75
Jan. 4	Ohio State	L, 81-92
Jan. 7	at Maryland	L, 73-91
Jan. 11	at Illinois	W, 104-97 (OT)
Jan. 17	at Rutgers	L, 64-80
Jan. 20	#3/3 Purdue	L, 64-87
Jan. 23	Wisconsin	W, 85-67
Jan. 27	at Nebraska	L, 84-98
Jan. 30	Minnesota	W, 94-80
Feb. 3	at Penn State	L, 58-82
Feb. 6	#4/4 Michigan State	L, 93-96
Feb. 10	at #14/16 Ohio State	L, 64-82
Feb. 14	at #22/21 Michigan	L, 59-74
Feb. 17	Indiana	L, 82-84
Feb. 21	at Minnesota	L, 82-86
Feb. 25	Northwestern	W, 77-70
Feb. 28	vs. Illinois \$	W, 96-87
March 1	vs. Michigan \$	L, 71-77 (OT)

all times listed are central

- ^ -- Cayman Islands Classic Preliminary Game
- # -- Cayman Islands Classic Cayman Islands
- % -- Big Ten/ACC Challenge
- + -- Iowa Corn Cv-Hawk Series
- \* -- The Hy-Vee Classic Des Moines, Iowa
- ! -- Played in Sioux Falls, South Dakota
- \$ -- Big Ten Tournament New York City

#### PRONUNCIATION GUIDE

Kirk Speraw	SPEAR-awe
Nicholas Baer	BAY-IR
Maishe Dailey	MAY-she
Luka Garza	LOU-kah
Ryan Kriener	KREEN-ir
Jack NungeNONE-gee (rhyme	es with bungee)
Cordell Pemsl	PEM-sul
Dom Uhl	YULE







INSIDE THE NUMBERS							
	IOWA	OPP					
Scoring Average	79.7	78.7					
Scoring Defense	78.7	79.7					
Scoring Margin	+1.0	-1.0					
FG%	.479	.462					
FG% Defense	.462	.479					
FT%	.695	.703					
3-PT FG%	.375	.376					
3-PT FG% Defense	.376	.375					
Rebound Margin	+5.0	-5.0					
Assists Per Game	18.2	16.3					
Turnovers Per Game	13.4	11.1					
Steals Per Game	5.2	7.0					
Blocks Per Game	4.1	2.9					

#### MISCELLEANOUS STATS

MISCELLEANUUS SIAIS								
Double-Figure Sco	oring Ga	mes						
<b>Player</b> Tyler Cook	14-15	15-16	16-17	17-18				
Jordan Bohannon			19 17	25 22	44 39			
Isaiah Moss			17 9	19	28			
Cordell Pemsl			15	8	23			
Nicholas Baer		5	10	5	20			
Nicholas Baer Luka Garza Dom Uhl	1	7	1	20	20 9			
Brady Ellingson	1	1	6	1	8			
Brady Ellingson Jack Nunge				7	7			
Ahmad Wagner Maishe Dailey		1	4	1	6			
Ryan Kriener			2	4	4 4			
,			_	_	-			
20-Point Scoring (	Games							
Player Jordan Bohannon	14-15	15-16	16-17	<b>17-18</b>	Career 13			
Tyler Cook			5	9	11			
Isaiah Moss			1	3	4			
Luka Garza				4	4			
Brady Ellingson		1	1		2			
Double-Figure Re	boundir	ng Game	es					
Player	14-15	15-16	16-17	17-18	Career			
Tyler Cook		15-16	3	7	10			
Nicholas Baer Luka Garza			6	3 5	9 5			
Cordell Pemsl			2	1	3			
Dom Uhl		1	1		3			
Daubla Daublas								
Double-Doubles	14-15	15-16	16-17	17-18	Career			
<b>Player</b> Tyler Cook			2	7	9			
Jordan Bohannon			3	3	6			
Nicholas Baer			3	1	4 4			
Luka Garza Dom Uhl		1		4	1			
Cordell Pemsl			1		1			
4+ Three-Pointer			16 17	17.10	C			
Player Jordan Bohannon	14-15	12-10	<b>16-17</b> 8	<b>17-18</b> 14	Career 22			
Jordan Bohannon Isaiah Moss			2	5	7			
Nicholas Baer		1	3		4			
Brady Ellingson			2		2			
5+ Assists Games								
Player	14-15	15-16	16-17	17-18	Career			
Jordan Bohannon			20	22	42			
Brady Ellingson Nicholas Baer			2	1 1	3			
Icaiah Macc			2	2	3			
Cordell Pemsl Tyler Cook			1	1	2			
Tyler Cook				2	2			
Ahmad Wagner Dom Uhl			1 1		1			
Maishe Dailey				1	1			
3+ Steals Games	14.15	15-16	16-17	17.10	Caraar			
Player Nicholas Baer	14-15	15-16	16-17	<b>17-18</b>	Career 8			
Jordan Bohannon				3	3			
Jordan Bohannon Cordell Pemsl				2	2			
Jack Nunge				2	2			
Tyler Cook Isaiah Moss				2	2			
Dom Uhl			1		1			
Ahmad Wagner			1		1			
Luka Garza				1	1			
3+ Blocks Games.								
Player	 14-15	15-16	16-17	17-18	Career			
Nicholas Baer		1	6	1	8			
Luka Garza				4	4			
Dom Uhl Ryan Kriener		1	1		2			
				2	2			
Jack Nunge								
Jack Nunge Ahmad Wagner			1		1			
Jack Nunge Ahmad Wagner Cordell Pemsl			1					
Jack Nunge Ahmad Wagner Cordell Pemsl					1			

2017-18 MARGIN OF VICTORY/DEFEAT												
Points	1	2	3	4	5	6	7	8	9	10+	15+	20+
Wins	0	0	0	0	0	1	2	0	1	3	1	6
Losses	0	1	1	2	0	2	1	1	1	4	3	3

#### HAWKEYES SPLIT TWO GAMES AT BIG TEN TOURNAMENT

Iowa bounced Illinois (96-87) in the opening round of the Big Ten Tournament before losing in overtime to eventual champion Michigan (77-71) in the second round. Michigan ultimately went on to become national runners-up in the NCAA Tournament.

- Iowa's 96 points scored against Illinois are the most scored in a Big Ten Tournament game by the Hawkeyes, while its 61 second-half point production are the most points scored in a half by the Hawkeyes at the Big Ten Tournament.
- Two Hawkeyes netted 20 points or more in their victory over the Illini: Jordan Bohannon (25) and Luka Garza (20).
- The Hawkeyes outrebounded Illinois by 20 (40-20) and outscored the Illini, 20-9, in second chance opportunities.
- lowa shot the basketball at a 56 percent clip from the field and even better, 57 percent, from 3-point range against the Illini.
- The Hawkeyes held the sharp-shooting Wolverines to 3-of-19 from 3-point range. Michigan missed its first 12 3-point attempts over the first 30 minutes.
- Four Hawkeyes scored in double figures against the Wolverines, led by reserve forward Ryan Kriener's 14 points. Tyler Cook and Luka Garza each tallied 13 points, while Jordan Bohannon contributed 11. Bohannon was 3-of-11 from 3-point territory, including sinking a game-tying triple with 16 seconds remaining to ultimately send the game into
- Michigan was 18-of-32 from the foul line, including making seven of its 14 attempts in overtime, while Iowa was 10-of-18 from the charity stripe for the game.

#### **MAKING THE GRADE**

Five Hawkeyes were named to the Fall Semester Dean's List: Nicholas Baer, Brady Ellingson, Connor McCaffery, Jack Nunge, and Charlie Rose. To be eligible for the Dean's List, students must receive a 3.5 or higher grade-point average (GPA) on at least 12 graded semester hours. It was the first time that each student-athlete earned Dean's List distinction.

#### **BIG SECOND HALVES FOR THE HAWKEYES**

lowa scored 50 or more second-half points eight times in 2017-18, including five of its last 11 games (50 at Nebraska, 57 versus Minnesota, 51 versus No. 4 Michigan State, 63 at Minnesota, and 61 versus Illinois). The 63 second-half points at the Golden Gophers on Feb. 21 are the most by the Hawkeyes in a half of a Big Ten game since scoring 63 at Michigan on March 4, 1989.

The last time Iowa scored 63 or more points in the second half of a Big Ten game, The Cosby Show was the No. 1 rated television show, Major League and Field of Dreams were released in the movie theaters, gas was \$0.97/gallon, and minimum wage was \$3.80.

Other Iowa games in 2017-18 netting 50 points or more include Louisiana (54), Southern (50), and Drake (50).

*2017-18 IOWA HAWKEYES ROSTER* 

No.	Name	Pos.	Ht.	Wt.	Yr.	Hometown (High School)
0	Ahmad Wagner	F	6-7	235	Jr.	Yellow Springs, Ohio (Wayne)
1	Maishe Dailey	G	6-7	195	So.	Beachwood, Ohio (Beachwood)
2	Jack Nunge	F	6-11	225	Fr.	Newburgh, Ind. (Castle)
3	Jordan Bohannon	G	6-0	180	So.	Marion, Iowa (Linn-Mar)
4	Isaiah Moss	G	6-5	205	So.^	Chicago, Ill. (Simeon)
5	Tyler Cook	F	6-9	255	So.	St. Louis, Mo. (Chaminade Prep)
11	Charlie Rose	G	6-4	190	Sr.	Elmhurst, Ill. (York Community)
13	Austin Ash	G	6-2	160	Fr.	Cedar Rapids, Iowa (Mount Vernon)
15	Ryan Kriener	F	6-9	250	So.	Spirit Lake, Iowa (Spirit Lake)
20	Riley Till	F	6-7	200	Fr.^	Dubugue, Iowa (Wahlert)

_			0,			zazagac) iona (mainer)
1	Brady Ellingson	G	6-4	196	Jr.^	Menomonee Falls, Wis. (Hamilton)
5	Dom Uhl	F	6-9	220	Sr.	Frankfurt, Germany (Point Pleasant Beach, NJ)
)	Connor McCaffery	G	6-5	200	Fr.	Iowa City, Iowa (West)
	Cardall Damel	_	6.9	240	So	Dubuguo Jowa (Mahlort)

30 35 Dubuque, Iowa (Wahlert) Bettendorf, Iowa (Bettendorf) 51 Nicholas Baer 6-7 210 Ir.^ 55 Luka Garza 6-11 235 Fr. Washington, D.C. (Maret)

Head Coach: Fran McCaffery

Assistant Coaches: Kirk Speraw, Sherman Dillard, Andrew Francis





24 25

#### HEAD COACH FRAN McCAFFERY

Fran McCaffery, who is signed through the 2023 season, completed his eighth season as the head basketball coach at the University of Iowa and his 22nd year overall as a college head coach. McCaffery has reached the 20-win plateau eight of the last 12 seasons, including four of the last six years.

McCaffery spent five seasons (2005-10) as the head coach at Siena, six years at UNC-Greensboro (1999-2005) and three seasons at Lehigh (1985-88) before joining the Hawkeyes.

McCaffery has three decades of Division I coaching experience. He completed his 36th season as a

collegiate coach in 2018, which includes 22 years as a head coach and 14 as an assistant. McCaffery is one of 12 coaches to lead four different Division I teams to the NCAA Tournament.

McCaffery, 57, holds a career mark of 402-297 (.575) and guided his teams to 11 postseason appearances (seven NCAA and four NIT). He is 151-120 (.557) at Iowa. McCaffery led Iowa to NCAA Tournament victories in two of the last four years (2015 and 2016), the first time Hawkeye teams have won tournament games in consecutive seasons since 1996-97.

Since taking over the Iowa program in 2010, the Hawkeyes have earned six postseason tournament berths (3 NCAA, 3 NIT). McCaffery coached Iowa to 25 victories in 2013, equaling the second-most win total in program history. McCaffery has guided five different Hawkeyes to all-conference honors, including four straight first team honorees. The last time Iowa had four consecutive first-team all-league honorees was 1945-48.

McCaffery has posted upper division finishes in five of the last six seasons at Iowa and 17 of 22 seasons as a head coach. He has posted 20 wins or more eight of the last 12 seasons, including four of the last six years at Iowa (2013, 2014, 2015, and 2016).

McCaffery and the Hawkeyes have made Carver-Hawkeye Arena one of the most feared arenas to play nationally. Fans have embraced McCaffery and his team's style of play with attendance increasing by more than 50 percent since 2010. The Hawkeyes boast a 82-23 (.781) home record the last six seasons, which includes a school-record 18 wins in 2014.

McCaffery's five years at Siena were the best in its 70-year history. He led the Saints on an incredible run that ended with three straight Metro Atlantic Athletic Conference championships and NCAA Tournament appearances. In so doing, Siena became the only program in the country to win its regular season and postseason title 2008-10.

McCaffery's Saints owned a 112-51 (.687) record in his five years with the program. He guided the Saints to four consecutive 20-win seasons.

The 2009 MAAC Coach of the Year and 2010 District I Coach of the Year is the third winningest coach, by percentage, in league history (68-22, .756). He is the only coach to guide a MAAC program to two NCAA Tournament wins. McCaffery led his 2008 and 2009 teams to first round NCAA Tournament victories over Vanderbilt and Ohio State, respectively.

In his final two seasons at Siena, he coached the Saints to back-to-back 27-win campaigns and boasted a combined 39-3 (.929) record against MAAC opponents, which included MAAC Tournament contests.

McCaffery began his coaching career as an assistant at Penn (1982-83) and Lehigh (1983-85). After three seasons as head coach at Lehigh, he spent 11 seasons as an assistant at Notre Dame (1988-99).

McCaffery played basketball at Wake Forest his freshman year (1977-78) and then concluded his collegiate playing career at Penn his final three seasons (1979-82).

He earned his B.S. degree in Economics from The Wharton School (Penn) in 1982. McCaffery also earned a Master of Education from Lehigh in 1985.

#### **COACHING HONORS**

NABC District I Coach of the Year, 2009-10 MAAC Coach of the Year, 2008-09

#### **HEAD COACHING EXPERIENCE**

Lehigh (1985-88):	49-39 (.557); 8-6 (.571) League
UNC-Greensboro (1999-05)	90-87 (.508); 49-47 (.510) League
Siena (2005-10)	112-51 (.687); 68-22 (.756) League
Iowa (2010-present):	151-120 (.557); 68-76 (.472) League



Born: May 23, 1959 Philadelphia, Pa. Hometown: **High School:** LaSalle, 1977

College: B.S. in Economics, The Wharton School (Penn), 1982

Master of Education, Lehigh, 1985

Family: Wife, Margaret

Sons, Connor, Patrick and Jonathan Francis

Daughter, Marit Katherine

Brother, Jack (sportswriter in Philadelphia area)

#### **Coaching Honors**

MAAC Coach of the Year, 2009

NABC District I Coach of the Year, 2009-10

### Coaching History (36 years)

1982-83	Assistant Coach, Penn
1983-85	Assistant Coach, Lehigh
1985-88	Head Coach, Lehigh

1988-99 Assistant Coach, Notre Dame 1999-05 Head Coach, UNC-Greensboro

2005-10 Head Coach, Siena

2010-present Head Coach, University of Iowa

#### **Coaching Chart**

Overall (21 seasons): 402-297 (.575) At Iowa (eight seasons): 151-120 (.557) At Siena (five seasons): 112-51 (.688) At UNCG (six seasons): 90-87 (.508) At Lehigh (three seasons): 49-40 (.551) NCAA Tournament (eight appearances\*): 4-8

NIT (four appearances): 6-4

\*McCaffery is the first coach to bring three different programs from one-bid leagues to the NCAA Tournament (conferences that sent just one team the year his program advanced).

#### McCaffery in Postseason Play

1988	NCAA Tournament Lehigh
1989	NCAA Tournament Notre Dame
1990	NCAA Tournament Notre Dame

1992 NIT - - Notre Dame 1997 NIT - - Notre Dame

2001 NCAA Tournament -- UNC-Greensboro

NIT - - UNC-Greensboro 2002 2008 NCAA Tournament -- Siena 2009 NCAA Tournament -- Siena 2010 NCAA Tournament -- Siena

2012 NIT -- Iowa 2013 NIT -- Iowa

2014 NCAA Tournament -- Iowa 2015 NCAA Tournament -- Iowa 2016 NCAA Tournament -- Iowa

2017 NIT -- Iowa

#### **Playing Experience**

Wake Forest, 1977-78 Penn, 1979-82







### Big Ten Standings/Schedule

Team	Big Ten	Pct.	Overall	Pct.
Michigan State	e 16-2	.889	30-5	.857
Ohio State	15-3	.833	25-9	.735
Purdue	15-3	.833	30-7	.811
Nebraska	13-5	.722	22-11	.667
Michigan	13-5	.722	33-8	.805
Indiana	9-9	.500	16-15	.516
Penn State	9-9	.500	26-13	.667
Maryland	8-10	.444	19-13	.594
Wisconsin	7-11	.389	15-18	.455
Northwestern	6-12	.333	15-17	.469
Minnesota	4-14	.167	15-17	.469
IOWA	4-14	.167	14-19	.424
Illinois	4-14	.167	14-18	.438
Rutgers	3-15	.167	15-19	.441

#### *2017-18 IOWA GAPTAINS*

Iowa captains are senior Dom Uhl and junior Nicholas Baer.

### **DIRECTING THE HAWKEYE OFFENSE**

Jordan Bohannon, an honorable mention all-Big Ten honoree, had a solid sophomore campaign, dishing out a team-best 178 assists, and averaging 13.5 points. He averaged 2.9 3-pointers made per game, which ranked second in the league and 41st in the country. His 3-point percentage (.430) also ranked 22nd nationally. He made five 3-pointers or more in a game nine times, with seven of the nine times coming in games played away from home.

The native of Marion, Iowa, has six 10+ assists games in his career (Indiana, South Dakota, TCU, Ohio State, and Wisconsin), which ties Cal Wulfsberg for the most by a Hawkeye in program history. His six career double-doubles -- all in points and assists -are the most in program history.

Bohannon is one of three players from a major conference with 300+ assists and 150+ made 3-pointers through their sophomore season in the last two decades joining Duke's Jay Williams (2000-01) and Chris Thomas of Notre Dame (2002-03). Additionally, he is the only player nationally over the past 25 years to register 150+ assists and 80+ 3-pointers as a freshman and sophomore.

#### BOHANNON TIES CHRIS STREET'S CONSECUTIVE FT MADE RECORD

Jordan Bohannon made 34 consecutive free throws from Jan. 4-Feb. 25 to tie Chris Street's school record for consecutive makes in 1993. Bohannon had an opportunity to break the 25-year old record in the final minutes against Northwestern on Feb. 25.

The Hawkeye sophomore chose to miss on purpose to preserve Street's name in the record books. After the game Bohannon said, "it was not my record to have; life is bigger

The legendary Chris Street owned the consecutive free throws made school record, making 34 straight over a span of six games (Jan. 2-16, 1993). Street's streak ended when he was killed in an auto accident on Jan. 19, 1993.

Bohannon's overall season percentage (.904) ranked first in the Big Ten. Bohannon was 37-of-39 from the charity stripe in 18 Big Ten contests, missing at Indiana (Dec. 4) and versus Northwestern (Feb. 25). Since the purposely missed free throw on Feb. 25, Bohannon finished the season making his final 12 attempts.

#### GARZA SHINES IN FRESHMAN CAMPAIGN

Freshman Luka Garza led the team in blocked shots (1.0), and was second in rebounding (6.4), double-doubles (4), free throws made (92) and attempts (135), and was third in field goal accuracy (.557) and scoring (12.1). His 6.4 rebounding average and 55.7 shooting percentage ranked first and third, respectively, among Big Ten freshmen.

Garza made 76 of his last 96 free throws (.792), including a stretch of making 14 straight free throws, after starting the season 16-of-39 (.410) from the charity stripe. He posted a team-high 19 and 17 points against No. 3 Purdue and Wisconsin, respectively. He also snagged 16 boards to register his fourth double-double in the victory over Wisconsin; the 16 rebounds are the most by a Hawkeye in a single game since Adam Woodbury had 18 against the Badgers on Feb. 24, 2016.

Garza netted double figures in 15 of lowa's last 23 games. He poured in a game-best 22 points (10-of-16 FG, 2-2 FT) at No. 22/21 Michigan. Garza netted 17 of his 19 points in the second half and overtime and snagged 11 rebounds for his third double-double in Iowa's come-from-behind-victory at Illinois on Jan. 11. He was a perfect 9-of-9 from the foul line against the Fighting Illini.

Garza had a stellar effort against Northern Illinois, going 8-of-8 from the field, including making all three 3-pointers, and going 6-of-8 from the charity stripe, scoring a personal-best 25 points. He also denied a season-best five shots. His performance earned the forward Big Ten Freshman of the Week laurels.

Against Chicago State on Nov. 10, Garza became the second Hawkeye in the last 20 years to register 16 points and five rebounds in their debut (Aaron White in 2011).

Garza followed up that performance against Chicago State (16 points, 5 rebounds) with a double-double against Alabama State. The native of Washington, D.C., had 11 points and a game-best 13 rebounds. Garza is the fifth Hawkeye to post a double-double in either his first or second game over the last 20 years, joining Dean Oliver, Reggie Evans, Devon Archie, and Aaron White. Garza's efforts garnered the forward Big Ten Freshman of the Week accolades.



#### 15 DOUBLE-DOUBLES

Iowa players posted 15 double-doubles in 2017-18, led by sophomore Tyler Cook's seven. Luka Garza had four, followed by Jordan Bohannon (3), and Nicholas Baer (1).

Cook's seven double-doubles are the seventh most among Big Ten athletes and the most by a Hawkeye in a single season since Adam Woodbury had seven as a senior in 2015-16. Garza's four double-doubles are the most by a Hawkeye freshman since Aaron White had four in 2011-12.

#### **COOKIN' WITH TYLER**

Tyler Cook, an honorable mention all-Big Ten selection, ranked first on the team in scoring (15.3), rebounding (6.8), and free throws made (121) and attempted (183).

He had the best game of his career versus UAB (29 points on 8-of-11 shooting from the field and 13-of-16 from the free throw line). Cook's 28-point performance against Indiana on Feb. 17, was the most points scored by the forward against a Big Ten team in his two years as a Hawkeye.

Cook registered 60 dunks this season (1.8 per game), including a season-best six in Iowa's win over Drake on Dec. 16.

Cook ranked sixth in the league in field goal accuracy (.566) and 11th in rebounding (6.8). The native of St. Louis had a team-best seven double-doubles to his credit this season (Penn State, Illinois, Rutgers, Nebraska, Minnesota, Indiana, and Northwestern). Cook registered six double-doubles in the last 15 contests.

#### **IOWA'S 2017-18 STATISTICAL COMPARISONS**

	All Games	Big Ten	Home Games	Away Games	lowa Wins	lowa Losses
Record	14-19	4-14	9-6	5-13	14-0	0-19
Points	79.7	76.1	84.7	75.6	91.0	71.4
Opp. Pts	78.7	83.1	74.7	82.0	72.6	83.2
FG%	.479	.470	.503	.459	.523	.448
FG Def.	.462	.495	.448	.475	.422	.495
3-PT%	.375	.374	.402	.350	.397	.356
3-pt. Def.	.376	.429	.394	.362	.337	.407
FT%	.695	.707	.692	.699	.727	.651
REB	38.1	35.2	38.5	37.8	40.8	36.2
AST	18.2	16.9	21.3	15.7	20.9	16.3
TO	13.4	13.2	11.5	14.9	12.4	14.1
STL	5.2	4.8	6.1	4.4	6.7	4.1
BLK	4.1	3.6	5.1	3.2	4.9	3.4

#### **MISSING IN ACTION**

Iowa played two games in 2017-18 with a full active roster of 16 (Drake and Southern Utah).

- Connor McCaffery: 29 games (combination of ankle, mono, tonsils)
- Nicholas Baer: first six games (finger)
- Ahmad Wagner: three games (shoulder, ankle, and illness)
- Ryan Kriener: six games (concussions)
- Cordell Pemsl: one game (leg laceration)
- Brady Ellingson: four games (concussion)

#### **HAWKEYE FASTBREAKS**

- Fran McCaffery (151) is one victory from tying Steve Alford (152) for third most wins as head coach of the Iowa Hawkeyes. Mc-Caffery's next game will be his 700th career game as a collegiate head coach.
- Iowa is 77-19 when scoring 80 points or more, the last eight seasons. The Hawkeyes are 67-2 when holding opponents to fewer than 61 points, the last eight years.

- Iowa trailed Illinois, 49-29, with 3:53 left in the first half and ultimately prevailed in overtime. The 20-point comeback is its third largest in school history and second largest on the road. Iowa had a 22-point comeback, also at Illinois, in 1987. The largest comeback in program history is 23 points against Gardner-Webb in 2012 in Iowa City.
- lowa scored 63 second-half points after scoring only 19 points in the first stanza at Minnesota on Feb. 21. The 44-point differential per half is the second largest in the country this season (46 by Maine vs. Albany). Furthermore, the Hawkeyes netted 22 points in the final 96 seconds of the second half. Isaiah Moss scored 19 of lowa's 22 points during that span.
- Iowa and Michigan State combined for 189 points in the Spartans' 96-93 win in Iowa City on Feb. 6. It was the highest scoring game played between the two teams since 1988 (103-87 Iowa win in East Lansing).
- lowa had six players score in double figures in two games: Chicago State (Nov. 11) and Minnesota (Jan. 30).
- Isaiah Moss netted 32 points at Minnesota on Feb. 21, which ties for the sixth highest point total in a single game during the Fran McCaffery era.
- lowa's 104 points are the most it has ever scored against Illinois in the 109-year series history. lowa's 104 points are the most it has scored in a Big Ten game since 1995 against Northwestern (W, 116-77). lowa topped 100 points in a Big Ten road game for the first time since beating Michigan State, 103-87, on March 3, 1998.
- Iowa's 18-point victory is over Wisconsin on Jan. 23 (85-67), is its largest margin of victory since beating the Badgers by 25 points (78-53) on Jan. 11, 1997.
- lowa was credited with 34 assists on 36 field goals in its nonconference finale against Northern Illinois. The 34 assists tie the school single-game record previously set on Dec. 1, 1984 against George Mason and are the most by a Big Ten team this season.
- Iowa was one of three teams (Michigan State and Wisconsin) to post a Big Ten record of .500 or better between 2013-17.
- Iowa is 6-2 in regular season finales under Fran McCaffery.
- lowa has won 51 of its last 55 nonconference home games, dating back to 2012.
- Fran McCaffery and his coaching staff are the first in program history to win 18 games or more in six straight seasons (2013-18).
- Fran McCaffery has guided Iowa to upper division finishes in the Big Ten in five of the last six seasons. McCaffery has accumulated 17 first division finishes in 22 years as a head coach.

#### **COACHING EXPERIENCE**

Fran McCaffery has the most experienced coaching staffs in the country. The lowa men's basketball staff has 58 years of combined collegiate head coaching experience and more than 125 years of collegiate coaching under their belts. Listed below are the number of years of head coaching experience on the lowa staff.

Coach	Years
Fran McCaffery	22 years
Kirk Speraw	20 years
Sherman Dillard	10 years
Andrew Francis	2 years
Al Seibert	5 years

### IOWA IN BIG TEN STATISTICS

	All G	ames	Conf	Only	NCAA				
Category	Stat	Rank	Stat	Rank	Stat	Rank			
Assists	18.2	2nd	16.9	2nd	18.2	4th			
Rebound Margin	+5.0	2nd	+2.4	3rd	+5.0	41st			
Scoring Offense	79.7	3rd	76.1	3rd	79.7	48th			
Assist/TO Ratio	1.4	4th	1.3	5th	1.4	27th			
Field Goal %	.479	4th	.470	4th	.479	31st			
3-Pt. Field Goal %	.375	4th	.374	3rd	.375	59th			
3-Pt. FG Per Game	7.6	5th	7.1	5th	7.6	171st			
Blocked Shots	4.1	9th	3.6	9th	4.1	70th			
Free Throw %	.695	11th	.707	9th	.695	252nd			
Steals	5.2	11th	4.8	11th	5.2	286th			
Scoring Margin	+1.0	11th	-7.0	12th	+1.0	180th			
Turnover Margin	-2.3	12th	-2.9	13th	-2.3	317th			
FG% Defense	.462	13th	.495	13th	.462	287th			
3-PT FG Defense	.376	.376 14th		14th	.376	313th			
Scoring Defense	78.7	14th	l 83.1	14th	l <sub>78.7</sub>	317th			

		All G	ames	NCA	λA
Category	Player	Stat	Rank	Stat	Rank
FG%	Tyler Cook	.566	6th	.566	35th
	Luka Garza	.557	T-8th		
Rebounding	Tyler Cook	6.8	11th		216th
	Luka Garza	6.4	13th		
Scoring	Tyler Cook	15.3	T-12th		
	Jordan Bohannon	13.5	T-21st		
	Luka Garza	12.1	T-30th		
Free Throw%	Jordan Bohannon	.904	1st		
Assists	Jordan Bohannon	5.4	2nd	5.4	49th
3-point FG%	Jordan Bohannon	.430	8th	.430	22nd
3-pointers	Jordan Bohannon	2.9	2nd	2.9	41st
Double-Doubles	Tyler Cook	7	T-9th	7	124th
Blocked Shots	Luka Garza	1.0	T-12th	0.9	
Assist/TO Ratio	Jordan Bohannon	2.6	5th	2.6	32nd

#### HAWKEYES GO UNDEFEATED IN EUROPE

Iowa finished its European Tour with a perfect record in August notching wins in Germany, Switzerland, and Italy.

Four Hawkeyes averaged in double figures in the four games. Freshman Luka Garza averaged a double-double (22.5 points, 10.3 rebounds), sophomore Isaiah Moss averaged 12.5 points, Cook averaged 12.3 points, while Ryan Kriener averaged 11.3 points. As a team, the Hawkeyes shot 48.6 percent from the field, out-rebounded their opponents by 18, and had a +5.8 turnover margin.

lowa played its first game in Germany, the home of Hawkeye senior Dom Uhl. The native of Frankfurt, Germany, had seven points, seven rebounds, three assists, two steals, and a block in his homecoming.

Garza led the team in scoring in all four games.

#### **IOWA HISTORY**

Iowa has played 2,773 games since beginning basketball in 1902. lowa's overall record is 1,626-1,147 (.586). Iowa's 1,626 wins are 38th most among Division I programs. That includes a 1,039-366 (.739) record in home games, a 583-778 (.428) record in contests away from Iowa City, a 766-778 (.496) mark in Big Ten games and a 444-140 (.760) record in Carver-Hawkeye Arena.

#### FRAN McCAFFERY INDUCTED INTO SIENA HALL OF FAME

The Siena Athletics Hall of Fame Class of 2017 includes former men's basketball head coach Fran McCaffery.

McCaffery led Siena to the most decorated five-year run in program history, which culminated with the Saints being the only Division I program to win both their regular season and tournament championships for three consecutive years from 2008-10. The Philadelphia native amassed a 112-51 (.687) overall record from 2005-10, including a 68-22 (.756) mark in the MAAC. McCaffery guided Siena to four straight 20-win seasons and MAAC Tournament Championship Game appearances. Named the 2009-10 NABC District I Coach of the Year and 2008-09 MAAC Coach of the Year, he led Siena to school record-tying 27-win seasons in each of his last two years at the helm, which included a program record 15-game winning streak in his final campaign. McCaffery both recruited and coached four fellow Siena Athletics Hall of Famers, and three of the top-five scorers in program history.

#### RECENT GRADUATES PLAYING PROFESSIONAL BASKETBALL

A number of recent Iowa basketball graduates are playing professionally: Melsahn Basabe (Poland), Anthony Clemmons (Kazakhstan), Gabriel Olaseni (Spain), Jarrod Uthoff (NBA G League: Fort Wayne Mad Ants), Peter Jok (NBA G League: Northern Arizona Suns), Josh Oglesby (NAPB: Rochester RazorSharks); Adam Woodbury (NBA G League: Westchester Knicks), and Aaron White (Lithuania).

#### **IOWA VS. RANKED TEAMS**

Iowa was 0-5 against nationally-ranked opponents in 2017-18. Below are Iowa's most recent results versus nationally-ranked opponents:

At Home:	96-93 loss to 4th-ranked Michigan State, 2/6/18 87-64 loss to 3rd-ranked Purdue, 1/20/18
	84-76 loss to 25th-ranked Maryland, 1/19/17
	83-78 win over 17th-ranked Purdue, 1/12/17
	78-64 win over 25th-ranked Iowa State, 12/8/16
	83-71 win over 22nd-ranked Purdue, 1/24/16
	83-70 win over 1st-ranked Michigan State, 12/29/15
On the Road:	74-59 loss to 21st-ranked Michigan, 2/14/18
	82-64 loss to 14th-ranked Ohio State, 2/10/18
	59-57 win over 21st-ranked Wisconsin, 3/2/17
	83-69 win over 24th-ranked Maryland, 2/25/17
	89-67 loss to 15th-ranked Purdue, 12/28/16
	83-82 loss to 2nd-ranked lowa State, 12/10/15
	76-59 win over 4th-ranked Michigan State, 1/14/16
Neutral Court:	77-71 (OT) loss to 15th-ranked Michigan, 3/1/18
	74-41 loss to 6th-ranked Virginia, 11/25/16
	87-68 loss to 6th-ranked Villanova, 3/20/16
	68-62 loss to 17th-ranked Notre Dame, 11/27/15
	84-61 win over 20th-ranked Wichita State, 11/29/15

#### RETURN TRIP TO MSG IN NOVEMBER


Iowa will return to the World's Most Famous Arena, Madison Square Garden, Nov. 15-16, when it competes in the 2K Classic benefiting the Wounded Warrior Project. Joining the Hawkeyes in New York will be Syracuse, Oregon and Connecticut.

Tickets for the 2K Classic Championship Rounds go on sale Feb. 28, and may be purchased by calling Ticketmaster at 866-448-7849 or online at ticketmaster.com.









SEASON: 11, 2x, LAST AT RUTGERS (1/17/18) CAREER: 20 VS. PENN STATE (3/5/17)

SEASON: 14 VS. DRAKE (12/16/17) CAREER: 14 VS. DRAKE (12/16/17)

SEASON: 5, 2x, LAST AT NEBRASKA (1/27/18) CAREER: 6 VS. SAVANNAH STATE (11/13/16)

**SEASON: 3 AT INDIANA (12/4/17)** CAREER: 6, 2x, LAST AT NEBRASKA (1/5/17)

SEASON: 5 VS. DRAKE (12/16/17) CAREER: 5 VS. DRAKE (12/16/17)

#### MINUTES

SEASON: 29 AT ILLINOIS (1/11/18) CAREER: 35 VS. INDIANA (2/21/17)

#### FIELD GOALS MADE

SEASON: 5 VS. DRAKE (12/16/17) CAREER: 8 vs. TENNESSEE TECH (12/22/15)

#### FIELD GOALS ATTEMPTED

SEASON: 12 VS. DRAKE (12/16/17) CAREER: 13 VS. VILLANOVA (3/20/16)

#### 3-POINT FIFLD GOALS MADE

SEASON: 3 AT RUTGERS (1/17/18) CAREER: 4, 4x, LAST VS. TCU (3/19/17)

#### **3-POINT FIELD GOALS ATTEMPTED**

SEASON: 6 VS. WISCONSIN (1/23/18) CAREER: 7, 2x, LAST VS. ILLINOIS (2/18/17)

#### FREE THROWS MADE

SEASON: 4, 2x, LAST VS. ILLINOIS (2/28/18) CAREER: 6 VS. IOWA STATE (12/8/16)

#### FREE THROWS ATTEMPTED

SEASON: 6 AT ILLINOIS (1/11/18) CAREER: 7 VS. IOWA STATE (12/8/16)

### 2017-18 GAME-BY-GAME STATS

				Tota	ıl	3-Poin	iters	Free throws			Rebou	nds								
Opponent	Date	gs	min	fg-fga	pct	3fg-fga	pct	ft-fta	pct	off	def	tot	avg	pf	а	t/o	blk	stl	pts	avg
at Virginia Tech	11/28/17		22	2-9	.222	1-5	.200	0-0	.000	1	3	4	4.0	2	0	2	0	1	5	5.0
PENN STATE	12/02/17	*	26	2-7	.286	0-3	.000	0-0	.000	3	2	5	4.5	1	0	2	2	0	4	4.5
at Indiana	12/04/17		14	1-3	.333	1-3	.333	0-0	.000	0	3	3	4.0	4	1	3	3	1	3	4.0
at Iowa State	12/07/17		21	3-7	.429	2-5	.400	0-0	.000	5	2	7	4.8	4	2	2	0	0	8	5.0
SOUTHERN	12/10/17	*	12	1-3	.333	1-2	.500	1-3	.333	1	2	3	4.4	2	2	1	0	1	4	4.8
vs Drake	12/16/17	*	23	5-12	.417	1-4	.250	0-1	.000	5	9	14	6.0	1	5	2	1	5	11	5.8
SOUTHERN UTAH	12/19/17	*	21	2-4	.500	0-2	.000	1-1	1.000	3	7	10	6.6	1	2	2	1	2	5	5.7
vs Colorado	12/22/17	*	19	1-5	.200	0-2	.000	0-0	.000	0	3	3	6.1	2	1	1	1	2	2	5.3
NORTHERN ILLINOIS	12/29/17	*	12	2-3	.667	1-2	.500	0-0	.000	1	1	2	5.7	1	0	0	0	1	5	5.2
MICHIGAN	01/02/18	*	26	1-1	1.000	1-1	1.000	0-2	.000	3	4	7	5.8	2	2	2	1	2	3	5.0
OHIO STATE	01/04/18	*	24	4-7	.571	2-4	.500	0-0	.000	1	1	2	5.5	5	1	1	1	1	10	5.5
at Maryland	01/07/18	*	28	3-6	.500	1-2	.500	0-0	.000	4	7	11	5.9	2	4	0	2	0	7	5.6
at Illinois	01/11/18	*	29	2-7	.286	2-5	.400	4-6	.667	2	2	4	5.8	2	2	0	0	1	10	5.9
at Rutgers	01/17/18	*	26	4-6	.667	3-5	.600	0-0	.000	1	0	1	5.4	2	0	2	1	0	11	6.3
PURDUE	01/20/18	*	26	3-6	.500	0-2	.000	0-0	.000	5	2	7	5.5	0	2	0	1	0	6	6.3
WISCONSIN	01/23/18	*	23	2-8	.250	1-6	.167	0-0	.000	1	2	3	5.4	4	2	0	1	1	5	6.2
at Nebraska	01/27/18	*	25	2-6	.333	1-4	.250	0-0	.000	2	2	4	5.3	3	5	2	1	2	5	6.1
MINNESOTA	01/30/18	*	27	3-6	.500	1-4	.250	3-5	.600	1	3	4	5.2	2	2	0	1	0	10	6.3
at Penn State	02/03/18	*	21	1-4	.250	0-3	.000	0-0	.000	3	3	6	5.3	1	0	0	1	1	2	6.1
MICHIGAN STATE	02/06/18	*	21	1-4	.250	0-2	.000	0-0	.000	0	3	3	5.2	4	4	0	1	2	2	5.9
at Ohio State	02/10/18		16	1-1	1.000	1-1	1.000	0-0	.000	1	2	3	5.0	2	2	2	1	1	3	5.8
at Michigan	02/14/18		14	1-1	1.000	0-0	.000	0-0	.000	0	3	3	5.0	0	2	1	0	0	2	5.6
INDIANA	02/17/18		17	1-3	.333	1-2	.500	0-0	.000	1	3	4	4.9	2	2	1	0	0	3	5.5
at Minnesota	02/21/18		23	1-1	1.000	0-0	.000	0-0	.000	2	3	5	4.9	2	2	1	2	1	2	5.3
NORTHWESTERN	02/25/18		21	1-4	.250	0-2	.000	0-0	.000	2	4	6	5.0	0	1	0	0	1	2	5.2
vs Illinois	2/28/18		23	1-3	.333	1-2	.500	4-4	1.000	0	3	3	4.9	1	2	1	1	1	7	5.3
vs Michigan	3/1/18		18	2-5	.400	1-2	.500	0-0	.000	3	4	7	5.0	2	1	1	0	0	5	5.3
Totals		17	578	53-132	.402	23-75	.307	13-22	.591	51	83	134	5.0	54	49	29	23	27	142	5.3

- Missed Iowa's first six games due to a broken pinky finger on non-shooting hand (left)
- First Hawkeye to lead the team in steals in back-to-back seasons (1.3 spg in 2017 and 1.0 spg in 2018) since Jeff Horner in 2005 and 2006.
- Led team in assists (5) and steals (2) in road game at Nebraska; the five assists equaled a season high
- Made a season-high three 3-pointers and tied a season high with 11 points at Rutgers
- Made at least one 3-pointer in 18 of 27 games played
- Grabbed a game-high 11 rebounds, along with seven points, four assists, and no turnovers at Maryland
- Stuffed the stat sheet in win over Drake with a career-high 14 rebounds and five steals, while also being credited with five assists and 11 points
- Started first game of the year posting season bests in rebounds (5) and blocks (2) versus Penn State

	Season	Career
Scored 10+ Points:	6	21
Scored 15+ Points:	0	4
Scored 20+ Points:	0	1
Had 5+ Assists:	2	4
Had 3+ Blocks:	1	8
Had 3+ Steals:	1	8
Made 3+ 3-Pointers:	1	11
Led Team in Scoring:	0	2
Led Team in Rebounding:	6	19
Led Team in Assists:	0	1
Led Team in Steals:	11	24
Led Team in Blocks:	13	34
Double-Double:	1	4



CAREER	R STATS															
YEAR	G/GS	FG-A	PCT	3-PT	PCT	FT-A	PCT	RB	AVG	PF-FO	AS	то	ВК	ST	PTS	AVG
Fresh.	33/0	61-123	.496	26-66	.394	10-15	.667	85	2.6	49-0	17	17	19	23	158	4.8
Soph.	34/10	91-203	.448	46-116	.397	27-44	.614	197	5.8	78-1	59	27	43	48	255	7.5
Junior	27/17	53-132	.402	23-75	.307	13-22	.591	134	5.0	54-1	49	29	23	27	142	5.3
TOTALS	94/27	205-458	.448	95-257	.370	50-81	.617	416	4.4	181-2	125	73	85	98	555	5.9



SEASON: 30 vs. UAB (11/22/17) CAREER: 30 VS. UAB (11/22/17)

#### REBOLINDS

SEASON: 6, 2x, LAST VS. NORTHWESTERN (2/25/18) CAREER: 6, 2x, LAST VS. NORTHWESTERN (2/25/18)

SEASON: 11 vs. WISCONSIN (1/23/18) CAREER: 13 vs. TCU (3/19/17)

#### **BLOCKS**

SEASON: - - -

CAREER: 1, 2x, LAST AT MINNESOTA (2/8/17)

SEASON: 3 VS. MINNESOTA (1/30/18) CAREER: 4, 2x, LAST VS. INDIANA (2/21/17)

SEASON: 41 AT ILLINOIS (1/11/18) CAREER: 45 AT MINNESOTA (2/8/17)

#### FIELD GOALS MADE

SEASON: 9 vs. UAB (11/22/17) CAREER: 9 VS. UAB (11/22/17)

#### FIELD GOALS ATTEMPTED

SEASON: 16, 2x, LAST AT ILLINOIS (1/11/18) CAREER: 18 AT NOTRE DAME (11/29/16)

#### 3-POINT FIFLD GOALS MADE

SEASON: 7 vs. NORTHWESTERN (2/25/18) CAREER: 8 AT MARYLAND (2/25/17)

#### **3-POINT FIELD GOALS ATTEMPTED**

SEASON: 14 vs. Northwestern (2/25/18) CAREER: 15 AT NOTRE DAME (11/29/16)

#### FREE THROWS MADE

SEASON: 10 AT ILLINOIS (1/11/18) **CAREER: 10 AT ILLINOIS (1/11/18)** 

#### FREE THROWS ATTEMPTED

SEASON: 10, 2x, LAST AT ILLINOIS (1/11/18) CAREER: 10, 2x, LAST AT ILLINOIS (1/11/18)

### 2017-18 GAME-BY-GAME STATS

				Total		3-Point	ers	Free throws			Rebou	nds								
Opponent	Date	gs	min	fg-fga	pct	3fg-fga	pct	ft-fta	pct	off	def	tot	avg	pf	а	t/o	blk	stl	pts	avg
CHICAGO STATE	11/10/17	*	21	4-10	.400	4-7	.571	0-0	.000	0	1	1	1.0	1	6	0	0	1	12	12.0
ALABAMA STATE	11/12/17	*	18	1-4	.250	1-4	.250	2-2	1.000	0	1	1	1.0	1	6	1	0	0	5	8.5
GRAMBLING STATE	11/16/17	*	28	1-7	.143	1-4	.250	9-10	.900	1	1	2	1.3	2	7	1	0	2	12	9.7
vs Louisiana	11/20/17	*	36	7-16	.438	4-9	.444	3-4	.750	0	1	1	1.3	2	1	4	0	0	21	12.5
vs South Dakota State	11/21/17	*	32	2-5	.400	2-5	.400	1-2	.500	1	1	2	1.4	3	7	1	0	0	7	11.4
vs UAB	11/22/17	*	35	9-12	.750	6-8	.750	6-6	1.000	0	1	1	1.3	1	4	2	0	1	30	14.5
at Virginia Tech	11/28/17	*	36	4-12	.333	4-8	.500	0-0	.000	0	2	2	1.4	1	3	2	0	0	12	14.1
PENN STATE	12/02/17	*	34	3-6	.500	2-4	.500	0-0	.000	0	2	2	1.5	2	4	3	0	1	8	13.4
at Indiana	12/04/17	*	29	2-8	.250	2-6	.333	1-2	.500	0	4	4	1.8	1	4	5	0	0	7	12.7
at Iowa State	12/07/17	*	31	7-13	.538	5-10	.500	0-0	.000	0	1	1	1.7	3	2	4	0	0	19	13.3
SOUTHERN	12/10/17	*	25	1-6	.167	0-3	.000	2-2	1.000	0	3	3	1.8	1	5	0	0	1	4	12.5
vs Drake	12/16/17	*	29	6-8	.750	3-4	.750	0-1	.000	0	2	2	1.8	0	7	1	0	0	15	12.7
SOUTHERN UTAH	12/19/17	*	29	1-7	.143	1-4	.250	0-0	.000	1	4	5	2.1	2	7	2	0	0	3	11.9
vs Colorado	12/22/17	*	27	4-7	.571	1-4	.250	5-7	.714	0	6	6	2.4	2	2	3	0	1	14	12.1
NORTHERN ILLINOIS	12/29/17	*	21	2-7	.286	1-5	.200	0-0	.000	0	2	2	2.3	0	7	0	0	0	5	11.6
MICHIGAN	01/02/18	*	33	4-11	.364	4-7	.571	0-0	.000	0	4	4	2.4	3	3	2	0	0	12	11.6
OHIO STATE	01/04/18	*	30	6-13	.462	1-5	.200	2-2	1.000	0	1	1	2.4	4	10	1	0	0	15	11.8
at Maryland	01/07/18	*	36	5-13	.385	5-10	.500	2-2	1.000	0	2	2	2.3	3	5	6	0	0	17	12.1
at Illinois	01/11/18	*	41	7-16	.438	5-12	.417	10-10	1.000	0	1	1	2.3	1	5	4	0	1	29	13.0
at Rutgers	01/17/18	*	37	6-13	.462	5-9	.556	6-6	1.000	0	1	1	2.2	3	2	4	0	1	23	13.5
PURDUE	01/20/18	*	33	3-9	.333	1-5	.200	2-2	1.000	0	2	2	2.2	1	4	0	0	2	9	13.3
WISCONSIN	01/23/18	*	38	5-12	.417	1-6	.167	2-2	1.000	0	3	3	2.2	1	11	2	0	1	13	13.3
at Nebraska	01/27/18	*	40	8-15	.533	6-11	.545	2-2	1.000	0	0	0	2.1	2	7	0	0	1	24	13.7
MINNESOTA	01/30/18	*	38	6-11	.545	4-8	.500	4-4	1.000	0	0	0	2.0	1	10	2	0	3	20	14.0
at Penn State	02/03/18	*	24	1-3	.333	1-3	.333	0-0	.000	0	0	0	2.0	1	3	3	0	1	3	13.6
MICHIGAN STATE	02/06/18	*	32	6-12	.500	5-8	.625	0-0	.000	0	5	5	2.1	4	6	0	0	0	17	13.7
at Ohio State	02/10/18	*	36	4-11	.364	3-8	.375	0-0	.000	0	1	1	2.0	1	5	2	0	0	11	13.6
at Michigan	02/14/18	*	34	3-5	.600	1-3	.333	0-0	.000	0	4	4	2.1	1	5	0	0	0	7	13.4
INDIANA	02/17/18	*	36	3-12	.250	2-10	.200	2-2	1.000	0	3	3	2.1	2	7	2	0	1	10	13.2
at Minnesota	02/21/18	*	21	0-2	.000	0-1	.000	0-0	.000	0	3	3	2.2	2	6	2	0	1	0	12.8
NORTHWESTERN	02/25/18	*	40	7-14	.500	7-14	.500	4-5	.800	0	6	6	2.3	1	5	1	0	2	25	13.2
vs Illinois	2/28/18	*	30	6-10	.600	5-7	.714	8-8	1.000	0	1	1	2.3	3	6	5	0	1	25	13.6
vs Michigan	3/1/18	*	40	3-14	.214	3-11	.273	2-2	1.000	1	1	2	2.2	3	6	3	0	0	11	13.5
Totals		33	1050	137-324	.423	96-223	.430	75-83	.904	4	70	74	2.2	59	178	68	0	22	445	13.5

- Honorable mention All-Big Ten selection by the media
- In B1G stats, ranked first in free throw accuracy (.904), and second in 3-pointers made (2.9) and assists (5.4)
- His six double-doubles in points/assists are the most in program history
- Made 34 straight free throw attempts (Jan. 4-Feb. 25) to share lowa's consecutive record with Chris Street (1993)
- Only player nationally to post 150+ assists & 80+ 3-pointers as a freshman and sophomore over the last 25 years
- His 96 3-pointers are second most in program history by a sophomore
- Dished out six or more assists 16 times, including four of the last five contests
- Made all 10 FT attempts and drained five triples, scoring a game-high 29 points, in an overtime win at Illinois
- One of three players from a major conference over the last 20 years with 300+ assists and 150+ 3-pointers through their sophomore season (Duke's Jay Williams in 2000-01 and Chris Thomas of Notre Dame in 2002-03)
- One of six players nationally, and only player from a major conference, to make five or more 3-pointers in five straight true road games (Iowa State, Maryland, Illinois, Rutgers, Nebraska) over the last 20 years
- Credited with seven or more assists 10 times this season, including a season-best 11 versus Wisconsin
- Scored a career-best 30 points, bolstered by 6-of-8 shooting from 3-point range, in win over UAB

	Season	Career
Scored 10+ Points:	23	40
Scored 15+ Points:	14	24
Scored 20+ Points:	8	13
Had 5+ Assists:	19	38
Had 3+ Blocks:	0	0
Had 3+ Steals:	1	3
Made 3+ 3-Pointers:	17	30
Led Team in Scoring:	8	15
Led Team in Rebounding:	0	0
Led Team in Assists:	27	50
Led Team in Steals:	9	55
Led Team in Blocks:	0	0
Double-Double:	3	6



CAREER	STATS															
YEAR	G/GS	FG-A	PCT	3-PT	PCT	FT-A	PCT	RB	AVG	PF-FO	AS	то	ВК	ST	PTS	AVG
Fresh.	34/28	118-304	.388	89-214	.416	47-55	.855	76	2.2	55-0	175	76	2	29	372	10.9
Soph.	33/33	137-324	.423	96-223	.430	75-83	.904	74	2.2	59-0	178	68	0	22	445	13.5
TOTALS	67/61	255-628	.406	185-437	.423	122-138	.884	150	2.2	114-0	353	144	2	51	817	12.2







SEASON: 29 VS. UAB (11/22/17) CAREER: 29 VS. UAB (11/22/17)

#### RFBOUNDS

SEASON: 13 AT ILLINOIS (1/11/18) CAREER: 13 AT ILLINOIS (1/11/18)

#### ASSISTS

SEASON: 6 vs. Northwestern (2/25/18) CAREER: 6 vs. Northwestern (2/25/18)

#### BLOCKS

SEASON: 2, 5x, LAST AT NEBRASKA (1/27/18) CAREER: 2, 5x, LAST AT NEBRASKA (1/27/18)

#### **STEALS**

SEASON: 3 AT ILLINOIS (1/11/18) CAREER: 3, 2x, LAST AT ILLINOIS (1/11/18)

#### **MINUTES**

SEASON: 39, 2x, LAST VS. MICHIGAN (3/1/18) SEASON: 39, 2x, LAST VS. MICHIGAN (3/1/18)

#### FIELD GOALS MADE

SEASON: 11, 2x, LAST VS. MICH STATE (2/6/18) CAREER: 11, 2x, LAST VS. MICH STATE (2/6/18)

#### FIELD GOALS ATTEMPTED

SEASON: 22 VS. MICHIGAN STATE (2/6/18) CAREER: 22 VS. MICHIGAN STATE (2/6/18)

#### 3-POINT FIELD GOALS MADE

SEASON: 1 AT INDIANA (12/4/17) CAREER: 1, 3x, LAST AT INDIANA (12/4/17)

#### 3-POINT FIELD GOALS ATTEMPTED

SEASON: 2 AT IOWA STATE (12/7/17) CAREER: 3 VS. SETON HALL (11/17/16)

#### **FRFF THROWS MADE**

SEASON: 13 VS. UAB (11/22/17) CAREER: 13 VS. UAB (11/22/17)

#### FREE THROWS ATTEMPTED


SEASON: 16 VS. UAB (11/22/17) CAREER: 16 VS. UAB (11/22/17)

### 2017-18 GAME-BY-GAME STATS

				Tota	ı	3-Pointers Free thro		rows	ws Rebounds											
Opponent	Date	gs	min	fg-fga	pct	3fg-fga	pct	ft-fta	pct	off	def	tot	avg	pf	а	t/o	blk	stl	pts	avg
CHICAGO STATE	11/10/17	*	21	4-4	1.000	0-0	.000	4-7	.571	2	4	6	6.0	1	3	0	0	1	12	12.0
ALABAMA STATE	11/12/17	*	16	4-8	.500	0-1	.000	2-4	.500	2	4	6	6.0	2	2	0	0	1	10	11.0
GRAMBLING STATE	11/16/17	*	29	4-6	.667	0-0	.000	7-8	.875	4	3	7	6.3	4	1	3	1	1	15	12.3
vs Louisiana	11/20/17	*	22	2-5	.400	0-0	.000	2-2	1.000	2	4	6	6.3	2	0	0	0	0	6	10.8
vs South Dakota State	11/21/17	*	28	4-10	.400	0-0	.000	3-4	.750	1	5	6	6.2	5	1	1	2	0	11	10.8
vs UAB	11/22/17	*	35	8-11	.727	0-0	.000	13-16	.813	1	5	6	6.2	4	1	3	0	0	29	13.8
at Virginia Tech	11/28/17	*	29	6-10	.600	0-0	.000	4-6	.667	1	8	9	6.6	3	1	2	2	0	16	14.1
PENN STATE	12/02/17	*	34	7-13	.538	0-0	.000	9-13	.692	7	5	12	7.3	1	4	5	0	1	23	15.3
at Indiana	12/04/17	*	14	4-8	.500	1-1	1.000	0-0	.000	4	1	5	7.0	3	0	3	0	1	9	14.6
at Iowa State	12/07/17	*	25	1-5	.200	0-2	.000	0-2	.000	4	4	8	7.1	2	5	3	0	0	2	13.3
SOUTHERN	12/10/17	*	17	3-5	.600	0-0	.000	2-2	1.000	0	4	4	6.8	4	0	1	2	0	8	12.8
vs Drake	12/16/17	*	26	10-13	.769	0-1	.000	3-3	1.000	1	3	4	6.6	3	3	6	0	1	23	13.7
SOUTHERN UTAH	12/19/17	*	22	7-12	.583	0-0	.000	2-4	.500	1	6	7	6.6	2	1	0	1	0	16	13.8
vs Colorado	12/22/17	*	31	4-7	.571	0-0	.000	4-8	.500	3	3	6	6.6	2	0	4	2	0	12	13.7
NORTHERN ILLINOIS	12/29/17	*	17	6-7	.857	0-0	.000	5-7	.714	2	1	3	6.3	0	3	3	0	0	17	13.9
MICHIGAN	01/02/18	*	34	10-15	.667	0-0	.000	8-11	.727	0	8	8	6.4	1	1	4	1	1	28	14.8
OHIO STATE	01/04/18	*	27	7-15	.467	0-0	.000	7-8	.875	6	3	9	6.6	3	0	1	1	0	21	15.2
at Maryland	01/07/18	*	27	3-7	.429	0-0	.000	1-4	.250	0	1	1	6.3	5	1	3	0	1	7	14.7
at Illinois	01/11/18	*	39	9-14	.643	0-1	.000	3-5	.600	1	12	13	6.6	2	3	1	1	3	21	15.1
at Rutgers	01/17/18	*	29	5-15	.333	0-0	.000	0-0	.000	3	7	10	6.8	3	1	5	0	1	10	14.8
PURDUE	01/20/18	*	26	3-8	.375	0-0	.000	3-4	.750	0	2	2	6.6	0	1	4	1	1	9	14.5
WISCONSIN	01/23/18	*	24	8-13	.615	0-0	.000	1-2	.500	3	2	5	6.5	2	1	2	0	1	17	14.6
at Nebraska	01/27/18	*	35	11-18	.611	0-0	.000	2-5	.400	5	5	10	6.7	3	0	1	2	1	24	15.0
MINNESOTA	01/30/18	*	29	7-9	.778	0-0	.000	3-4	.750	1	9	10	6.8	4	3	1	0	1	17	15.1
at Penn State	02/03/18	*	31	8-12	.667	0-0	.000	3-6	.500	2	4	6	6.8	3	1	2	0	0	19	15.3
MICHIGAN STATE	02/06/18	*	37	11-22	.500	0-0	.000	4-8	.500	1	2	3	6.6	3	4	0	1	1	26	15.7
at Ohio State	02/10/18	*	26	4-9	.444	0-0	.000	0-0	.000	0	4	4	6.5	2	1	4	0	0	8	15.4
at Michigan	02/14/18	*	32	4-9	.444	0-1	.000	2-4	.500	2	6	8	6.6	3	1	0	1	0	10	15.2
INDIANA	02/17/18	*	35	9-15	.600	0-0	.000	10-12	.833	5	5	10	6.7	3	4	5	1	2	28	15.7
at Minnesota	02/21/18	*	22	2-8	.250	0-0	.000	2-5	.400	2	6	8	6.7	4	2	4	0	1	6	15.3
NORTHWESTERN	02/25/18	*	32	5-7	.714	0-0	.000	4-5	.800	4	7	11	6.9	3	6	3	0	1	14	15.3
vs Illinois	2/28/18	*	33	6-8	.750	0-0	.000	7-10	.700	2	3	5	6.8	2	2	6	0	0	19	15.4
vs Michigan	3/1/18	*	39	6-11	.545	0-0	.000	1-4	.250	0	6	6	6.8	3	1	2	1	0	13	15.3
Totals		33	923	192-339	.566	1-7	.143	121-183	.661	72	152	224	6.8	87	58	82	20	21	506	15.3

- Honorable mention All-Big Ten selection by both the media and coaches
- Posted double-doubles in six of the last 15 games (Illinois, Rutgers, Nebraska, Minnesota, Indiana, Northwestern)
- In B1G stats, ranked sixth in field goal percentage (.566), and 11th in rebounding (6.8), and 12th in scoring (15.3)
- Recorded 60 dunks this season (1.8 per game), including a season-best six in win over Drake on Dec. 16
- Credited with his team-leading seventh double-double (14 points & 11 rebounds) in win over Northwestern
- Led team posting his sixth double versus Indiana (28 points & 10 rebounds)
- Registered game highs in scoring (28) and rebounds (8) in the first meeting against Michigan on Jan. 2
- Led all scorers with 26 points to go along with four assists and zero turnovers versus #4 Michigan State
- Tallied second straight double-double and third of the season at Rutgers (10 points & 10 rebounds)
- Posted second double-double of the season in OT win at Illinois with 21 points and a career-high 13 rebounds
- Posted first double-double of the season, totaling game bests in scoring (23) and rebounding (12) vs. Penn State
- Poured in a career-best 29 points (8-of-11 FG, 13-of-16 FT) in win over UAB
- His 13 free throws made versus UAB are the fourth most in the Fran McCaffery era (2010-present)
- Made 22 consecutive field goals spanning the end of his freshman year and the start of his sophomore season

	Season	Career
Scored 10+ Points:	25	44
Scored 15+ Points:	17	24
Scored 20+ Points:	9	11
Had 5+ Assists:	1	1
Had 3+ Blocks:	0	0
Had 3+ Steals:	1	2
Made 3+ 3-Pointers:	0	0
Led Team in Scoring:	8	10
Led Team in Rebounding:	15	25
Led Team in Assists:	2	3
Led Team in Steals:	7	10
Led Team in Blocks:	11	18
Double-Double:	7	9



CAREER	R STATS															
YEAR	G/GS	FG-A	PCT	3-PT	PCT	FT-A	PCT	RB	AVG	PF-FO	AS	то	ВК	ST	PTS	AVG
Fresh.	27/26	128-231	.554	2-8	.250	73-122	.598	143	5.3	67-0	26	65	11	18	331	12.3
Soph.	33/33	192-339	.566	1-7	.143	121-183	.661	224	6.8	87-2	58	82	20	21	506	15.3
TOTALS	60/59	320-570	.561	3-15	.200	194-305	.636	367	6.1	154-2	84	147	31	39	837	14.0





## **MAISHE DAILEY**

### Sophomore • Guard • 6-7 • 195 Beachwood, Ohio • Beachwood HS



#### **POINTS**

SEASON: 16 VS. COLORADO (12/22/17) CAREER: 16 VS. COLORADO (12/22/17)

#### RFBOUNDS

SEASON: 6 AT IOWA STATE (12/7/17) CAREER: 7 VS. DELAWARE STATE (12/22/16)

SEASON: 6 AT MINNESOTA (2/21/18) CAREER: 6 AT MINNESOTA (2/21/18)

#### BLOCKS

SEASON: 1, 2x, LAST VS. ILLINOIS (2/28/18) CAREER: 1, 3x, LAST VS. ILLINOIS (2/28/18)

#### **STEALS**

SEASON: 2 VS. ALABAMA STATE (11/12/17) CAREER: 2, 2x, LAST VS. ALABAMA ST (11/12/17)

#### **MINUTES**

SEASON: 28 AT MINNESOTA (2/21/18) CAREER: 28 AT MINNESOTA (2/21/18)

#### FIELD GOALS MADE

SEASON: 5, 2x, LAST VS. MICH STATE (2/6/18) CAREER: 5, 2x, LAST VS. MICH STATE (2/6/18)

#### FIELD GOALS ATTEMPTED

SEASON: 10, 2x, LAST VS. OHIO STATE (1/4/18) CAREER: 10, 2x, LAST VS. OHIO STATE (1/4/18)

#### **3-POINT FIELD GOALS MADE**

SEASON: 3, 2x, LAST VS. MICH STATE (2/6/18) CAREER: 3, 2x, LAST VS. MICH STATE (2/6/18)

#### 3-POINT FIELD GOALS ATTEMPTED

SEASON: 6, 2x, LAST VS. SOUTHERN (12/10/17) CAREER: 7 vs. DELAWARE STATE (12/22/16)

#### FREE THROWS MADE

SEASON: 4, 2x, LAST VS. COLORADO (12/22/17) CAREER: 4, 2x, LAST VS. COLORADO (12/22/17)

#### FREE THROWS ATTEMPTED

SEASON: 6 VS. COLORADO (12/22/17) CAREER: 6 VS. COLORADO (12/22/17)

### 2017-18 GAME-BY-GAME STATS

				Tota	ıl	3-Poin	ters	Free th	rows		Rebou	nds								
Opponent	Date	gs	min	fg-fga	pct	3fg-fga	pct	ft-fta	pct	off	def	tot	avg	pf	а	t/o	blk	stl	pts	avg
CHICAGO STATE	11/10/17		18	3-5	.600	1-2	.500	3-3	1.000	1	1	2	2.0	1	1	3	0	0	10	10.0
ALABAMA STATE	11/12/17		20	4-10	.400	2-6	.333	1-2	.500	0	2	2	2.0	0	3	0	0	2	11	10.5
GRAMBLING STATE	11/16/17		7	1-2	.500	1-2	.500	0-0	.000	0	0	0	1.3	0	1	0	0	0	3	8.0
vs Louisiana	11/20/17		17	1-2	.500	0-1	.000	2-2	1.000	0	1	1	1.3	0	2	0	0	0	4	7.0
vs South Dakota State	11/21/17		5	0-2	.000	0-2	.000	0-0	.000	0	0	0	1.0	0	0	0	0	0	0	5.6
vs UAB	11/22/17		20	1-2	.500	1-1	1.000	4-4	1.000	0	2	2	1.2	1	1	0	0	0	7	5.8
at Virginia Tech	11/28/17		12	2-5	.400	0-2	.000	0-0	.000	0	0	0	1.0	1	0	2	0	0	4	5.6
PENN STATE	12/02/17		4	0-0	.000	0-0	.000	0-0	.000	0	0	0	0.9	0	0	0	0	0	0	4.9
at Indiana	12/04/17		21	1-7	.143	1-4	.250	0-0	.000	0	5	5	1.3	0	4	0	0	0	3	4.7
at Iowa State	12/07/17		18	2-4	.500	2-3	.667	0-0	.000	0	6	6	1.8	1	0	1	0	0	6	4.8
SOUTHERN	12/10/17		21	3-9	.333	3-6	.500	0-0	.000	2	2	4	2.0	0	2	0	0	0	9	5.2
vs Drake	12/16/17		13	0-1	.000	0-1	.000	0-0	.000	0	1	1	1.9	0	1	1	0	0	0	4.8
SOUTHERN UTAH	12/19/17		18	3-6	.500	2-4	.500	0-0	.000	0	3	3	2.0	0	2	1	0	1	8	5.0
vs Colorado	12/22/17		27	5-7	.714	2-3	.667	4-6	.667	1	4	5	2.2	0	1	0	0	0	16	5.8
NORTHERN ILLINOIS	12/29/17		12	3-3	1.000	1-1	1.000	1-2	.500	0	0	0	2.1	0	4	0	0	0	8	5.9
MICHIGAN	01/02/18		16	2-4	.500	1-2	.500	0-0	.000	0	1	1	2.0	1	2	3	0	0	5	5.9
OHIO STATE	01/04/18		23	4-10	.400	1-2	.500	0-0	.000	0	3	3	2.1	0	1	0	0	0	9	6.1
at Maryland	01/07/18		22	2-6	.333	1-2	.500	0-1	.000	1	3	4	2.2	0	3	0	0	0	5	6.0
at Illinois	01/11/18		17	0-1	.000	0-1	.000	2-4	.500	0	3	3	2.2	0	3	2	1	0	2	5.8
at Rutgers	01/17/18		13	1-2	.500	0-0	.000	0-2	.000	0	1	1	2.2	0	3	1	0	1	2	5.6
PURDUE	01/20/18		19	1-4	.250	1-2	.500	0-3	.000	0	4	4	2.2	0	1	0	0	0	3	5.5
WISCONSIN	01/23/18		12	1-2	.500	0-1	.000	0-0	.000	0	3	3	2.3	0	1	1	0	0	2	5.3
at Nebraska	01/27/18		10	1-1	1.000	0-0	.000	0-0	.000	0	0	0	2.2	0	0	1	0	0	2	5.2
MINNESOTA	01/30/18		15	2-5	.400	1-3	.333	0-0	.000	0	1	1	2.1	1	0	0	0	1	5	5.2
at Penn State	02/03/18		26	2-4	.500	0-1	.000	0-0	.000	0	1	1	2.1	4	0	3	0	1	4	5.1
MICHIGAN STATE	02/06/18		17	5-7	.714	3-5	.600	0-0	.000	0	0	0	2.0	2	1	2	0	1	13	5.4
at Ohio State	02/10/18		13	0-5	.000	0-3	.000	1-2	.500	1	0	1	2.0	1	1	1	0	1	1	5.3
at Michigan	02/14/18		21	1-3	.333	0-0	.000	0-0	.000	0	5	5	2.1	1	1	1	0	0	2	5.1
INDIANA	02/17/18		13	2-2	1.000	2-2	1.000	1-2	.500	0	1	1	2.0	1	0	3	0	0	7	5.2
at Minnesota	02/21/18		28	2-6	.333	0-4	.000	0-0	.000	0	2	2	2.0	4	6	2	0	0	4	5.2
NORTHWESTERN	02/25/18		16	0-3	.000	0-3	.000	0-0	.000	0	0	0	2.0	0	1	0	0	1	0	5.0
vs Illinois	2/28/18		16	2-4	.500	1-1	1.000	0-0	.000	0	0	0	1.9	4	3	1	1	1	5	5.0
vs Michigan	3/1/18		14	1-2	.500	1-2	.500	0-0	.000	0	3	3	1.9	0	3	0	0	0	3	4.9
Totals		0	544	58-136	.426	28-72	.389	19-33	.576	6	58	64	1.9	23	52	29	2	10	163	4.9

- Registered career bests in assists (6) and minutes played (28) at Minnesota
- Posted career bests in scoring (16) and free throws made (4) and attempted (6) in win over Colorado
- Played double-digit minutes in 30 of 33 games, including 20 minutes or more in 10 games
- Sank at least one 3-pointer in 19 contests, including a career-best three in win over Southern University
- Tallied seven points, bolstered by making both 3-point attempts, at home versus Indiana
- Tied a career high with three 3-pointers made, scoring 13 total points versus #4 Michigan State
- Contributed nine points and three rebounds versus Ohio State
- Pulled down a season-best six rebounds to go along with six points at Iowa State
- Dished out a season-best four assists with zero turnovers at Indiana
- Scored seven points, including crucial 3-pointer from the baseline late in the game, in win over UAB
- Recorded 11 points in win over Alabama State

	Season	Career
Scored 10+ Points:	4	4
Scored 15+ Points:	1	1
Scored 20+ Points:	0	0
Had 5+ Assists:	1	1
Had 3+ Blocks:	0	0
Had 3+ Steals:	0	0
Made 3+ 3-Pointers:	2	2
Led Team in Scoring:	1	1
Led Team in Rebounding:	1	1
Led Team in Assists:	4	4
Led Team in Steals:	5	5
Led Team in Blocks:	2	2
Double-Double:	0	0



CAREE	R STATS															
YEAR	G/GS	FG-A	PCT	3-PT	PCT	FT-A	PCT	RB	AVG	PF-FO	AS	то	вк	ST	PTS	AVG
Fresh.	12/0	10-22	.455	4-12	.333	3-6	.500	19	1.6	6-0	5	5	1	4	27	2.3
Soph.	33/0	58-136	.426	28-72	.389	19-33	.576	64	1.9	23-0	52	29	2	10	163	4.9
TOTALS	45/0	68-158	.430	32-84	.381	22-39	.564	83	1.8	29-0	57	34	3	14	190	4.2









SEASON: 16 AT INDIANA (12/4/17) CAREER: 23 VS. SAVANNAH STATE (11/13/16)

SEASON: 4 AT IOWA STATE (12/7/17) CAREER: 4, 3x, LAST AT IOWA STATE (12/7/17)

SEASON: 5 AT IOWA STATE (12/7/17) CAREER: 5, 3x, LAST AT IOWA STATE (12/7/17)

#### **BLOCKS**

SEASON: 1, 2x, LAST AT INDIANA (12/4/17) CAREER: 1, 2x, LAST AT INDIANA (12/4/17)

SEASON: 2 AT IOWA STATE (12/7/17) CAREER: 2, 2x, LAST AT IOWA STATE (12/7/17)

SEASON: 30 AT IOWA STATE (12/7/17) CAREER: 30 AT IOWA STATE (12/7/17)

#### FIFLD GOALS MADE

SEASON: 6 AT INDIANA (12/4/17) CAREER: 7, 2x, LAST VS. SAVANNAH ST (11/13/16)

#### FIELD GOALS ATTEMPTED

**SEASON: 11 AT IOWA STATE (12/7/17)** CAREER: 11 AT IOWA STATE (12/7/17)

#### 3-POINT FIELD GOALS MADE

SEASON: 3, 3x, LAST AT INDIANA (12/4/17) CAREER: 5 VS. OHIO STATE (1/28/17)

#### 3-POINT FIELD GOALS ATTEMPTED

SEASON: 6 AT IOWA STATE (12/7/17) CAREER: 7 VS. OHIO STATE (1/28/17)

#### FREE THROWS MADE

SEASON: 1, 2x, LAST VS. SOUTHERN UTAH (12/19/17) CAREER: 5, 2x, LAST VS. SAVANNAH ST (11/13/16)

#### FREE THROWS ATTEMPTED

SEASON: 2 AT INDIANA (12/4/17) CAREER: 6 VS. COPPIN STATE (11/15/15)

## 2017-18 GAME-BY-GAME STATS

				Tota	ıl	3-Poin	ters	Free th	rows		Rebou	nds	-							
Opponent	Date	gs	min	fg-fga	pct	3fg-fga	pct	ft-fta	pct	off	def	tot	avg	pf	а	t/o	blk	stl	pts	avg
CHICAGO STATE	11/10/17		28	3-5	.600	3-5	.600	0-0	.000	0	1	1	1.0	0	4	1	0	0	9	9.0
ALABAMA STATE	11/12/17		20	3-6	.500	3-5	.600	0-0	.000	0	1	1	1.0	0	4	0	0	0	9	9.0
GRAMBLING STATE	11/16/17		15	1-3	.333	0-2	.000	0-0	.000	0	2	2	1.3	0	3	1	0	0	2	6.7
vs Louisiana	11/20/17		10	0-3	.000	0-2	.000	0-0	.000	0	1	1	1.3	0	0	0	0	1	0	5.0
vs South Dakota State	11/21/17		9	0-1	.000	0-1	.000	0-0	.000	0	1	1	1.2	0	0	2	0	0	0	4.0
vs UAB	11/22/17		6	0-1	.000	0-1	.000	0-0	.000	0	0	0	1.0	0	0	1	0	1	0	3.3
at Virginia Tech	11/28/17		7	0-2	.000	0-2	.000	0-0	.000	0	0	0	0.9	2	0	0	1	1	0	2.9
PENN STATE	12/02/17		6	0-0	.000	0-0	.000	0-0	.000	0	0	0	8.0	1	3	0	0	0	0	2.5
at Indiana	12/04/17		24	6-9	.667	3-4	.750	1-2	.500	0	1	1	8.0	1	4	0	1	1	16	4.0
at Iowa State	12/07/17	*	30	3-11	.273	1-6	.167	0-1	.000	0	4	4	1.1	1	5	2	0	2	7	4.3
SOUTHERN	12/10/17		15	3-5	.600	2-4	.500	0-0	.000	0	1	1	1.1	0	1	0	0	0	8	4.6
vs Drake	12/16/17		12	1-3	.333	0-0	.000	0-0	.000	0	0	0	1.0	0	0	0	0	0	2	4.4
SOUTHERN UTAH	12/19/17		3	1-1	1.000	0-0	.000	1-1	1.000	0	0	0	0.9	0	0	0	0	0	3	4.3
vs Colorado	12/22/17		1	0-0	.000	0-0	.000	0-0	.000	0	0	0	0.9	0	0	1	0	0	0	4.0
NORTHERN ILLINOIS	12/29/17		17	2-4	.500	2-4	.500	0-0	.000	0	2	2	0.9	0	2	1	0	1	6	4.1
MICHIGAN	01/02/18		10	0-2	.000	0-1	.000	0-0	.000	0	1	1	0.9	0	1	0	0	0	0	3.9
OHIO STATE	01/04/18		6	0-2	.000	0-0	.000	0-0	.000	0	0	0	0.9	0	0	0	0	0	0	3.6
at Illinois	01/11/18		12	1-3	.333	0-0	.000	0-0	.000	0	0	0	8.0	0	0	3	0	0	2	3.6
at Rutgers	01/17/18		6	0-2	.000	0-0	.000	0-0	.000	0	1	1	8.0	0	0	1	0	0	0	3.4
PURDUE	01/20/18		14	4-5	.800	1-1	1.000	0-0	.000	0	0	0	8.0	0	0	0	0	0	9	3.7
MICHIGAN STATE	02/06/18		4	0-0	.000	0-0	.000	0-0	.000	0	0	0	0.8	0	0	0	0	0	0	3.5
at Ohio State	02/10/18		7	0-0	.000	0-0	.000	0-0	.000	0	1	1	0.8	2	0	0	0	0	0	3.3
at Michigan	02/14/18		7	0-0	.000	0-0	.000	0-0	.000	0	0	0	0.7	1	0	1	0	0	0	3.2
INDIANA	02/17/18		6	0-0	.000	0-0	.000	0-0	.000	0	0	0	0.7	0	1	1	0	0	0	3.0
vs Illinois	2/28/18		8	0-0	.000	0-0	.000	0-0	.000	0	0	0	0.7	0	0	0	0	0	0	2.9
vs Michigan	3/1/18		2	0-0	.000	0-0	.000	0-1	.000	0	0	0	0.7	0	0	0	0	0	0	2.8
Totals		1	285	28-68	.412	15-38	.395	2-5	.400	0	17	17	0.7	8	28	15	2	7	73	2.8

- Missed four games (Wisconsin, Nebraska, Minnesota, Penn State) due to a concussion
- Thirty eight of his 68 field goal attempts have come from 3-point territory
- Tallied nine points versus #3 Purdue -- the most since netting 16 at Indiana on Dec. 4
- Shifted from shooting guard to point guard the first 10 games due to Connor McCaffery missing time
- Played only three minutes and one minute versus Southern Utah and Colorado, respectively, due to injury (ankle)
- Started first game in his 78 career game played at Iowa State on Dec. 7
- Registered season bests in rebounds (4), assists (5), and blocks (1) at Iowa State
- Tallied a game and season-best 16 points, while being credited with four assists at Indiana

### PRODUCTION TRACKER

	Season	Career
Scored 10+ Points:	1	8
Scored 15+ Points:	1	4
Scored 20+ Points:	0	2
Had 5+ Assists:	0	2
Had 3+ Blocks:	0	0
Had 3+ Steals:	0	0
Made 3+ 3-Pointers:	0	5
Led Team in Scoring:	0	3
Led Team in Rebounding:	0	0
Led Team in Assists:	2	4
Led Team in Steals:	2	5
Led Team in Blocks:	0	0
Double-Double:	0	0



CAREER	STATE															
YEAR	G/GS	FG-A	PCT	3-PT	PCT	FT-A	PCT	RB	AVG	PF-FO	AS	то	ВК	ST	PTS	AVG
Fresh.	7/0	4-8	.500	4-6	.667	1-2	.500	0	0.0	1-0	4	1	0	1	13	1.9
RS-Fresh.	27/0	28-61	.459	12-44	.273	7-10	.700	18	0.7	21-0	12	11	0	5	75	2.9
Soph.	34/0	49-111	.441	32-68	.471	18-18	1.000	39	1.1	28-0	37	14	0	11	148	4.4
Junior	26/1	28-68	.412	15-38	.395	2-5	.400	17	0.7	8-0	28	15	2	7	73	2.8
TOTALS	94/1	109-248	.440	63-156	.404	28-35	.800	74	0.8	58-0	81	41	2	24	309	3.3







2017-18 GAME-BY-GAME STATS



SEASON: 25 vs. NORTHERN ILLINOIS (12/29/17)

REBOUNDS

SEASON: 16 vs. WISCONSIN (1/23/17)

**ASSISTS** 

SEASON: 3, 4x, LAST VS. INDIANA (2/17/18)

SEASON: 5 vs. NORTHERN ILLINOIS (12/29/17)

**STEALS** 

SEASON: 3 VS. DRAKE (12/16/17)

**MINUTES** 

SEASON: 31 VS. ILLINOIS (2/28/18)

FIELD GOALS MADE

SEASON: 10 AT MICHIGAN (2/14/18)

FIELD GOALS ATTEMPTED

SEASON: 16 AT MICHIGAN (2/14/18)

**3-POINT FIELD GOALS MADE** 

SEASON: 3 vs. NORTHERN ILLINOIS (12/29/17)

**3-POINT FIELD GOALS ATTEMPTED** 

SEASON: 5 VS. MICHIGAN (3/1/18)

FREE THROWS MADE

SEASON: 9 AT ILLINOIS (1/11/18)

FREE THROWS ATTEMPTED

SEASON: 11 VS. ALABAMA STATE (11/12/17)

													- 1							
				Tota		3-Poin	- 1	Free the			Rebou									
Opponent	Date	gs	min	fg-fga	pct	3fg-fga	pct	ft-fta	pct	off	def	tot	avg	pf	a		blk	stl	pts	avg
CHICAGO STATE	11/10/17		18	6-6	1.000	0-0	.000	4-8	.500	1	4	5	5.0	1	1	1	3	0	16	16.0
ALABAMA STATE	11/12/17		19	2-8	.250	0-1	.000	7-11	.636	5	8	13	9.0	1	1	1	2	0	11	13.5
GRAMBLING STATE	11/16/17		28	6-9	.667	0-1	.000	1-4	.250	2	7	9	9.0	3	2	2	3	2	13	13.3
vs Louisiana	11/20/17		12	0-2	.000	0-1	.000	0-0	.000	1	4	5	8.0	2	2	2	0	1	0	10.0
vs South Dakota State	11/21/17		28	2-7	.286	0-2	.000	0-3	.000	2	8	10	8.4	1	1	0	1	0	4	8.8
vs UAB	11/22/17		29	6-8	.750	0-0	.000	2-3	.667	2	5	7	8.2	4	1	1	3	0	14	9.7
at Virginia Tech	11/28/17		14	2-6	.333	0-0	.000	0-2	.000	2	2	4	7.6	2	0	0	1	0	4	8.9
PENN STATE	12/02/17		14	2-4	.500	0-1	.000	2-4	.500	0	3	3	7.0	0	0	0	0	1	6	8.5
at Indiana	12/04/17	*	15	3-4	.750	0-0	.000	0-2	.000	1	2	3	6.6	2	1	1	0	0	6	8.2
at Iowa State	12/07/17		7	1-1	1.000	0-0	.000	0-2	.000	1	3	4	6.3	2	1	2	0	0	2	7.6
SOUTHERN	12/10/17		19	7-10	.700	1-1	1.000	8-10	.800	6	7	13	6.9	3	2	1	1	0	23	9.0
vs Drake	12/16/17		17	4-8	.500	1-2	.500	4-6	.667	3	4	7	6.9	3	1	0	0	3	13	9.3
SOUTHERN UTAH	12/19/17		19	5-9	.556	0-1	.000	7-8	.875	3	2	5	6.8	1	1	2	2	0	17	9.9
vs Colorado	12/22/17		11	1-4	.250	0-1	.000	0-0	.000	2	2	4	6.6	3	2	1	0	0	2	9.4
NORTHERN ILLINOIS	12/29/17		16	8-8	1.000	3-3	1.000	6-8	.750	0	7	7	6.6	2	1	1	5	0	25	10.4
MICHIGAN	01/02/18		21	3-8	.375	0-0	.000	0-0	.000	3	2	5	6.5	1	0	1	1	1	6	10.1
OHIO STATE	01/04/18	*	26	4-7	.571	1-3	.333	6-8	.750	2	4	6	6.5	2	0	0	1	0	15	10.4
at Maryland	01/07/18	*	16	3-3	1.000	0-0	.000	0-0	.000	0	1	1	6.2	3	0	2	1	0	6	10.2
at Illinois	01/11/18	*	30	5-8	.625	0-1	.000	9-9	1.000	7	4	11	6.4	3	1	1	1	0	19	10.6
at Rutgers	01/17/18	*	23	3-9	.333	0-2	.000	2-2	1.000	5	3	8	6.5	3	3	2	0	0	8	10.5
PURDUE	01/20/18	*	20	8-10	.800	2-3	.667	1-2	.500	3	0	3	6.3	1	2	2	1	1	19	10.9
WISCONSIN	01/23/18	*	28	6-9	.667	1-1	1.000	4-6	.667	4	12	16	6.8	3	0	1	1	1	17	11.2
at Nebraska	01/27/18	*	18	2-5	.400	1-3	.333	3-4	.750	1	3	4	6.7	5	0	1	0	0	8	11.0
MINNESOTA	01/30/18	*	27	4-9	.444	0-1	.000	2-3	.667	3	4	7	6.7	4	3	0	1	0	10	11.0
at Penn State	02/03/18	*	24	3-13	.231	0-2	.000	7-9	.778	2	4	6	6.6	2	0	2	0	1	13	11.1
MICHIGAN STATE	02/06/18	*	22	4-8	.500	0-1	.000	1-1	1.000	2	1	3	6.5	2	3	0	0	0	9	11.0
at Ohio State	02/10/18	*	24	4-9	.444	0-1	.000	0-0	.000	2	2	4	6.4	3	1	1	2	0	8	10.9
at Michigan	02/14/18	*	30	10-16	.625	0-2	.000	2-2	1.000	1	5	6	6.4	4	0	4	1	0	22	11.3
INDIANA	02/17/18	*	29	6-8	.750	1-1	1.000	4-4	1.000	2	1	3	6.3	1	3	1	0	0	17	11.5
at Minnesota	02/21/18	*	26	7-14	.500	1-2	.500	1-3	.333	3	6	9	6.4	2	0	0	0	0	16	11.6
NORTHWESTERN	02/25/18	*	26	6-10	.600	1-2	.500	5-6	.833	4	1	5	6.3	2	1	1	1	0	18	11.8
vs Illinois	2/28/18	*	31	8-10	.800	1-2	.500	3-3	1.000	2	6	8	6.4	4	0	0	0	0	20	12.1
vs Michigan	3/1/18	*	28	5-12	.417	2-5	.400	1-2	.500	2	5	7	6.4	5	1	1	0	0	13	12.1
Totals		26	715	146-262	.557	16-46	.348	92-135	.681	79	132	211	6.4	80	35	35	32	11	400	12.1
							.0.0	02 .00		. •									. 50	

- Two-time Big Ten Freshman of the Week (Nov. 13 and Jan. 2)
- Ranked second among Big Ten freshmen in rebounding (5.7), third in scoring (12.4), and fourth in field goal percentage (.539) in conference games only
- In B1G stats, ranked eighth in field goal accuracy (.557), 12th in blocked shots (0.9), and 13th in rebounding (6.4)
- Was 16-of-39 (.410) from the foul line the first 10 games; made 76 of last 96 (.792) the last 23 games combined
- Made at least one 3-pointer in each of the last five games
- Led all scorers at #22/21 Michigan on Feb. 14, netting 22 points (10-16 FG, 2-2 FT)
- Netted a team-best 19 points, bolstered by 8-of-10 shooting from the field, against #3 Purdue
- Posted fourth double-double in win over Wisconsin (17 points, 16 rebounds); the 16 rebounds are the most by a Hawkeye in a single game since Adam Woodbury snagged 18 versus Wisconsin on Feb. 24, 2016
- Scored 17 of his 19 points in the second half and overtime, while also snagging 11 rebounds for his team-best third double-double in a come-from-behind overtime victory at Illinois
- Registered personal bests in scoring (25), blocked shots (5), and 3-pointers (3) in win over Northern Illinois

	Season	Career
Scored 10+ Points:	20	20
Scored 15+ Points:	13	13
Scored 20+ Points:	4	4
Had 5+ Assists:	0	0
Had 3+ Blocks:	4	4
Had 3+ Steals:	1	1
Made 3+ 3-Pointers:	0	0
Led Team in Scoring:	6	6
Led Team in Rebounding:	12	12
Led Team in Assists:	2	2
Led Team in Steals:	3	3
Led Team in Blocks:	12	12
Double-Double:	4	4



CAREE	R STATS															
YEAR	G/GS	FG-A	PCT	3-PT	PCT	FT-A	PCT	RB	AVG	PF-FO	AS	то	ВК	ST	PTS	AVG
Fresh	33/26	146-262	557	16-46	348	92-135	681	211	6.4	80-2	35	35	32	11	400	12 1






Total

nct 3fg-fga

2017-18 GAME-BY-GAME STATS



#### **POINTS**

SEASON: 15 AT MINNESOTA (2/21/18) CAREER: 15 AT MINNESOTA (2/21/18)

#### RFBOUNDS

SEASON: 4, 6x, LAST VS. MICHIGAN (3/1/18) CAREER: 7 VS. OHIO STATE (1/28/17)

SEASON: 4 VS. ALABAMA STATE (11/12/17)

SEASON: 2 vs. CHICAGO STATE (11/10/17)

CAREER: 2, 4x, LAST VS. INDIANA (2/17/18)

#### FIELD GOALS MADE

CAREER: 7 AT MINNESOTA (2/21/18)

SEASON: 11 AT MINNESOTA (2/21/18)

#### 3-POINT FIELD GOALS MADE

#### 3-POINT FIELD GOALS ATTEMPTED

CAREER: 2, 2x, LAST VS. NORTHWESTERN (2/25/18)

#### FREE THROWS MADE

CAREER: 2, 4x, LAST VS. MICHIGAN (3/1/18)

#### FREE THROWS ATTEMPTED

SEASON: 4 VS. MICHIGAN (3/1/18) CAREER: 4 vs. MICHIGAN (3/1/18)

Орронен	Dute	90	i ig-igu	pot	oig−igu	pot	It-Itu	Pot	011	uci	ıoı	uvg	Pi	u	uo	MIK	311	pto	urg
CHICAGO STATE	11/10/17	14	2-3	.667	0-0	.000	0-1	.000	0	1	1	1.0	3	2	3	2	0	4	4.0
ALABAMA STATE	11/12/17	17	2-2	1.000	0-0	.000	0-0	.000	1	3	4	2.5	4	4	0	0	1	4	4.0
GRAMBLING STATE	11/16/17	11	2-2	1.000	0-0	.000	0-0	.000	1	0	1	2.0	1	1	1	0	0	4	4.0
vs Louisiana	11/20/17	26	1-5	.200	0-0	.000	1-3	.333	1	3	4	2.5	5	2	0	1	2	3	3.8
vs South Dakota State	11/21/17	10	2-2	1.000	1-1	1.000	0-0	.000	0	1	1	2.2	1	0	3	0	0	5	4.0
vs UAB	11/22/17	11	1-1	1.000	0-0	.000	0-0	.000	0	1	1	2.0	4	0	2	0	0	2	3.7
at Virginia Tech	11/28/17	5	0-1	.000	0-0	.000	0-0	.000	0	0	0	1.7	3	0	0	0	2	0	3.1
PENN STATE	12/02/17	7	2-3	.667	1-1	1.000	0-0	.000	3	1	4	2.0	2	2	0	1	1	5	3.4
at Iowa State	12/07/17	6	1-4	.250	0-1	.000	0-0	.000	2	1	3	2.1	1	0	0	0	0	2	3.2
SOUTHERN	12/10/17	12	3-6	.500	0-1	.000	0-0	.000	0	3	3	2.2	0	2	1	1	2	6	3.5
vs Drake	12/16/17	15	2-6	.333	0-1	.000	0-0	.000	0	2	2	2.2	2	2	0	0	0	4	3.5
SOUTHERN UTAH	12/19/17	10	2-3	.667	0-0	.000	1-2	.500	1	3	4	2.3	0	3	1	0	1	5	3.7

nct ft-fta

3-Pointers

Free throws

def

tot avo

1.9 3

1.8

19

3

0

0

33 52 1.9 48 26 20 7 13 96 3.6

1

0

3.2

1 3.2

0

vs Colorado 12/22/17 1 000 0-0 000 NORTHERN ILLINOIS 12/29/17 17 2-5 .400 0-1 .000 1-2 .500 3 2.4 0 0 0 5 3.6 MICHIGAN 01/02/18 0-1 .000 0-0 .000 .000 0 2.2 Λ Λ OHIO STATE 01/04/18 8 0-0 .000 0-0 .000 0-0 000 22 0 3.2 at Maryland 01/07/18 1-2 .500 0-0 .000 0 0 01/11/18 at Illinois 12 2-2 1.000 0-0 .000 2.2 01/17/18 at Rutgers .333 0-0 .000 MICHIGAN STATE 02/06/18 0-0 .000 0-0 .000 2.1 at Ohio State 02/10/18 10 1.000 0-0 .000 2.0 0 02/14/18 0-0 1.9 at Michigan 6 1-1 1.000 .000 02/17/18 INDIANA 0-0 .000 1.8 0-0 .000 .000 0-0 0 0 2.8

> .000 1-2

.000

.000 1-2

000

.200 8-21

0-2

.000

.500

500

.381 19

- CAREER: 4 VS. ALABAMA STATE (11/12/17)

CAREER: 3, 2x, LAST VS. INDIANA (2/21/17)

- SEASON: 2, 4x, LAST VS. INDIANA (2/17/18)
- SEASON: 26 VS. LOUISIANA (11/20/17) CAREER: 26 VS. LOUISIANA (11/20/17)

SEASON: 7 AT MINNESOTA (2/21/18)

#### **FIELD GOALS ATTEMPTED**

CAREER: 11 AT MINNESOTA (2/21/18)

SEASON: 1, 2x, LAST VS. PENN STATE (12/2/17) CAREER: 1, 3x, LAST VS. PENN STATE (12/2/17)

SEASON: 2, 2x, LAST VS. NORTHWESTERN (2/25/18)

SEASON: 2 VS. MICHIGAN (3/1/18)

Tallied double figures in two games (Minnesota, Michigan)

10

6

20

280

- Led squad with 14 points off the bench versus Big Ten Tournament champion Michigan in New York
- Scored a career-high 15 points, all in the second half, on 7-of-11 shooting from the field at Minnesota on Feb. 21
- Missed six games due to a concussion (Indiana, Purdue, Wisconsin, Nebraska, Minnesota, Penn State)
- Scored four points or more in 11 games

02/21/18

02/25/18

2/28/18

3/1/18

at Minnesota

vs Illinois

Totals

vs Michigan

NORTHWESTERN

- Tallied five crucial points in the second half and equaled a season high with four boards in overtime win at Illinois
- Netted five points and had three rebounds in victory over Northern Illinois

7-11

1-5

0-1

6-7

43-78

.636 0-2

.200

.000 0-0

857 0-0

.551 2-10

0-2

- Scored six points and led team in steals with two in win over Southern University
- Tallied five points, four rebounds, one block, and one steal before leaving game in the second half due to injury versus Penn State
- Dished out a career-best four assists in win over Alabama State
- Led team in steals (2) at Virginia Tech
- Netted five points, sinking second career 3-pointer, versus South Dakota State
- Led team in steals (2), assists (2), and blocked shots) versus Louisiana

	Season	Career
Scored 10+ Points:	2	4
Scored 15+ Points:	1	1
Scored 20+ Points:	0	0
Had 5+ Assists:	0	0
Had 3+ Blocks:	0	2
Had 3+ Steals:	0	0
Made 3+ 3-Pointers:	0	0
Led Team in Scoring:	1	2
Led Team in Rebounding:	0	0
Led Team in Assists:	0	0
Led Team in Steals:	6	6
Led Team in Blocks:	3	6
Double-Double:	0	0



CAREE	R STATS															
YEAR	G/GS	FG-A	PCT	3-PT	PCT	FT-A	PCT	RB	AVG	PF-FO	AS	то	ВК	ST	PTS	AVG
Fresh.	28/0	38-69	.551	1-5	.200	9-15	.600	61	2.2	39-0	11	18	9	6	86	3.1
Soph.	27/0	43-78	.551	2-10	.200	8-21	.381	52	1.9	48-1	26	20	7	13	96	3.6
TOTALS	55/0	81-147	.551	3-15	.200	17-36	.472	113	2.1	87-1	37	38	16	19	182	3.3









### 2017-18 GAME-BY-GAME STATS

				Tota	ıl	3-Poin	ters	Free th	rows		Rebou	nds								
Opponent	Date	gs	min	fg-fga	pct	3fg-fga	pct	ft-fta	pct	off	def	tot	avg	pf	а	t/o	blk	stl	pts	avg
SOUTHERN	12/10/17		17	1-1	1.000	1-1	1.000	2-3	.667	0	3	3	3.0	0	4	1	0	1	5	5.0
vs Drake	12/16/17		9	0-0	.000	0-0	.000	0-0	.000	0	0	0	1.5	0	0	0	0	0	0	2.5
SOUTHERN UTAH	12/19/17		15	0-1	.000	0-1	.000	0-0	.000	0	1	1	1.3	1	2	0	0	0	0	1.7
vs Colorado	12/22/17		12	1-1	1.000	0-0	.000	1-1	1.000	0	0	0	1.0	1	1	3	0	1	3	2.0
Totals		0	53	2-3	.667	1-2	.500	3-4	.750	0	4	4	1.0	2	7	4	0	2	8	2.0

SEASON: 5 vs. SOUTHERN (12/10/17)

#### REBOUNDS

SEASON: 3 vs. SOUTHERN (12/10/17)

SEASON: 4 VS. SOUTHERN (12/10/17)

#### **BLOCKS**

SEASON: - - -

SEASON: 1 vs. SOUTHERN (12/10/17)

SEASON: 17 VS. SOUTHERN (12/10/17)

#### FIELD GOALS MADE

SEASON: 1 vs. SOUTHERN (12/10/17)

#### FIELD GOALS ATTEMPTED

SEASON: 1, 3x, LAST VS. COLORADO (12/22/17)

#### **3-POINT FIELD GOALS MADE**

SEASON: 1 vs. SOUTHERN (12/10/17)

#### **3-POINT FIELD GOALS ATTEMPTED**

SEASON: 1, 2x, LAST VS. SOUTHERN UTAH (12/19/17)

#### FREE THROWS MADE

SEASON: 2 VS. SOUTHERN (12/10/17)

#### FREE THROWS ATTEMPTED

SEASON: 3 VS. SOUTHERN (12/10/17)

- Underwent tonsillectomy on Dec. 26; out indefinetly
- Missed first two games due to a sprained ankle
- Missed following eight outings due to illness (mono)
- Played in first collegiate game on Dec. 10 in win over Southern University, collecting five points, four assists, three rebounds, and one steal

	Season	Career
Scored 10+ Points:	0	0
Scored 15+ Points:	0	0
Scored 20+ Points:	0	0
Had 5+ Assists:	0	0
Had 3+ Blocks:	0	0
Had 3+ Steals:	0	0
Made 3+ 3-Pointers:	0	0
Led Team in Scoring:	0	0
Led Team in Rebounding:	0	0
Led Team in Assists:	0	0
Led Team in Steals:	0	0
Led Team in Blocks:	0	0
Double-Double:	0	0



CAREE	R STATS	5														
YEAR	G/GS	FG-A	PCT	3-PT	PCT	FT-A	PCT	RB	AVG	PF-FO	AS	то	ВК	ST	PTS	AVG
Fresh.	4/0	2-3	.667	1-2	.500	3-4	.750	4	1.0	2-0	7	4	0	2	8	2.0





## ISAIAH MOSS

#### RS-Sophomore • Guard • 6-5 • 205 Chicago, Illinois • Simeon HS



#### **POINTS**

SEASON: 32 AT MINNESOTA (2/21/18) CAREER: 32 AT MINNESOTA (2/21/18)

#### REBOUNDS

SEASON: 5 vs. ILLINOIS (2/28/18) CAREER: 6 vs. STETSON (12/5/16)

SEASON: 5, 2x, LAST VS. PURDUE (1/20/18) CAREER: 5, 3x, LAST VS. PURDUE (1/20/18)

SEASON: 1, 7x, LAST VS. ILLINOIS (2/28/18) CAREER: 2, 3x, LAST VS. S. DAKOTA (3/15/17)

SEASON: 3 VS. WISCONSIN (1/23/18) CRAEER: 5 VS. INDIANA (3/9/17)

SEASON: 34 vs. MICHIGAN (3/1/18) CAREER: 37 AT NEBRASKA (1/5/17)

#### FIELD GOALS MADE

SEASON: 12 AT MINNESOTA (2/21/18) CAREER: 12 AT MINNESOTA (2/21/18)

#### FIELD GOALS ATTEMPTED

SEASON: 18 AT MINNESOTA (2/21/18) CAREER: 18 AT MINNESOTA (2/21/18)

#### 3-POINT FIELD GOALS MADE

SEASON: 4, 5x LAST AT AT MINNESOTA (2/21/18) CAREER: 5 vs. STETSON (12/5/16)

#### **3-POINT FIELD GOALS ATTEMPTED**

SEASON: 9 vs. SOUTHERN (12/10/17) CAREER: 9, 3x, LAST VS. SOUTHERN (12/10/17)

#### FREE THROWS MADE

SEASON: 10 VS. LOUISIANA (11/20/17) CAREER: 10 vs. LOUISIANA (11/20/17)

### FREE THROWS ATTEMPTED

SEASON: 10 VS. LOUISIANA (11/20/17) CAREER: 10 VS. LOUISIANA (11/20/17)

#### 2017-18 GAME-BY-GAME STATS

				Total	- 1	3-Point	ers	Free th	rows		Rebou	nds								
Opponent	Date	gs	min	fg-fga	pct	3fg-fga	pct	ft-fta	pct	off	def	tot	avg	pf	а	t/o	blk	stl	pts	avg
CHICAGO STATE	11/10/17	*	13	5-7	.714	4-6	.667	0-0	.000	0	1	1	1.0	2	1	1	0	1	14	14.0
ALABAMA STATE	11/12/17	*	18	4-7	.571	2-5	.400	2-2	1.000	0	2	2	1.5	3	1	2	1	0	12	13.0
GRAMBLING STATE	11/16/17	*	30	4-9	.444	3-6	.500	4-4	1.000	0	2	2	1.7	3	1	0	0	2	15	13.7
vs Louisiana	11/20/17	*	20	6-17	.353	2-5	.400	10-10	1.000	2	1	3	2.0	4	1	1	0	0	24	16.3
vs South Dakota State	11/21/17	*	32	8-16	.500	2-7	.286	0-0	.000	0	2	2	2.0	1	3	4	0	2	18	16.6
vs UAB	11/22/17	*	32	5-11	.455	1-2	.500	1-2	.500	0	2	2	2.0	2	4	1	0	1	12	15.8
at Virginia Tech	11/28/17	*	22	1-6	.167	0-2	.000	0-0	.000	0	2	2	2.0	2	1	4	0	0	2	13.9
PENN STATE	12/02/17	*	31	6-13	.462	1-3	.333	0-0	.000	0	3	3	2.1	2	2	4	0	1	13	13.8
at Indiana	12/04/17	*	17	1-5	.200	0-1	.000	0-0	.000	0	4	4	2.3	0	1	2	0	0	2	12.4
at Iowa State	12/07/17	*	17	2-8	.250	0-4	.000	0-0	.000	0	2	2	2.3	0	1	1	1	0	4	11.6
SOUTHERN	12/10/17	*	21	4-10	.400	4-9	.444	0-0	.000	1	1	2	2.3	0	2	0	0	1	12	11.6
vs Drake	12/16/17	*	22	4-8	.500	1-4	.250	0-0	.000	0	0	0	2.1	1	2	0	0	1	9	11.4
SOUTHERN UTAH	12/19/17	*	24	6-14	.429	3-8	.375	1-1	1.000	1	2	3	2.2	2	1	1	0	2	16	11.8
vs Colorado	12/22/17	*	32	5-12	.417	0-4	.000	6-8	.750	0	4	4	2.3	4	2	3	0	0	16	12.1
NORTHERN ILLINOIS	12/29/17	*	25	4-7	.571	3-4	.750	0-0	.000	0	1	1	2.2	0	5	1	0	1	11	12.0
MICHIGAN	01/02/18	*	23	2-4	.500	0-2	.000	2-2	1.000	0	0	0	2.1	2	1	1	1	0	6	11.6
OHIO STATE	01/04/18	*	21	3-10	.300	1-2	.500	0-2	.000	2	2	4	2.2	2	3	2	1	0	7	11.4
at Maryland	01/07/18	*	32	10-16	.625	4-6	.667	1-1	1.000	0	1	1	2.1	0	2	1	0	1	25	12.1
at Illinois	01/11/18	*	33	4-11	.364	0-4	.000	4-4	1.000	0	2	2	2.1	1	0	1	0	1	12	12.1
at Rutgers	01/17/18	*	22	1-6	.167	0-3	.000	0-0	.000	0	0	0	2.0	0	1	0	1	0	2	11.6
PURDUE	01/20/18	*	15	1-7	.143	1-3	.333	0-0	.000	1	2	3	2.0	0	5	0	0	0	3	11.2
WISCONSIN	01/23/18	*	30	5-12	.417	3-4	.750	2-2	1.000	0	3	3	2.1	0	4	1	0	3	15	11.4
at Nebraska	01/27/18	*	18	1-6	.167	0-1	.000	0-0	.000	1	1	2	2.1	1	4	1	0	1	2	11.0
MINNESOTA	01/30/18	*	24	5-10	.500	4-6	.667	2-2	1.000	0	3	3	2.1	2	1	2	0	1	16	11.2
at Penn State	02/03/18	*	21	1-6	.167	0-1	.000	2-2	1.000	0	1	1	2.1	0	1	0	0	0	4	10.9
MICHIGAN STATE	02/06/18	*	27	3-8	.375	1-3	.333	4-5	.800	2	2	4	2.2	3	4	1	0	0	11	10.9
at Ohio State	02/10/18	*	20	2-7	.286	1-3	.333	2-2	1.000	1	2	3	2.2	1	0	0	1	0	7	10.7
at Michigan	02/14/18	*	26	4-8	.500	1-2	.500	3-3	1.000	1	2	3	2.2	2	2	2	0	2	12	10.8
INDIANA	02/17/18	*	18	2-4	.500	1-3	.333	0-0	.000	0	1	1	2.2	0	0	2	0	0	5	10.6
at Minnesota	02/21/18	*	31	12-18	.667	4-7	.571	4-5	.800	0	2	2	2.2	2	0	0	0	0	32	11.3
NORTHWESTERN	02/25/18	*	26	4-8	.500	2-3	.667	2-2	1.000	2	0	2	2.2	1	1	0	0	0	12	11.3
vs Illinois	2/28/18	*	21	1-7	.143	0-2	.000	4-4	1.000	3	2	5	2.3	3	2	2	1	0	6	11.2
vs Michigan	3/1/18	*	34	3-9	.333	0-2	.000	2-3	.667	0	2	2	2.2	0	3	0	0	1	8	11.1
Totals		33	798	129-307	.420	49-127	.386	58-66	.879	17	57	74	2.2	46	62	41	7	22	365	11.1

- Poured in a career-high 32 points, 19 in the final 1:36, equaling a season-high four 3-pointers at Minnesota
- Ranked fourth on the team, averaging 11.1 points per game
- Scored in double figures 19 times, fourth most on the squad
- Netted eight of his 11 points in the second half versus #4 Michigan State
- Tallied 16 points, 13 in the second half, bolstered by 4-of-6 shooting from 3-point range in win over Minnesota
- Credited with a season-high three steals, all in the first half, while also scoring 15 points in win over Wisconsin
- Dished out a team-best five assists with zero turnovers against #3 Purdue
- Netted a career-best 25 points, bolstered by 4-of-6 shooting from 3-point territory, at Maryland
- Tied career high with five assists and netted 11 points, bolstered by 3-of-4 shooting from 3-point range, in win over NIU
- Voted to the Cayman Islands Classic All-Tournament Team, averaging 18 points in three games played
- Poured in a career-best 24 points, bolstered by a perfect 10-of-10 at the FT line, versus Louisiana
- Registered team bests in scoring (18) and steals (2) versus South Dakota State

	Season	Career
Scored 10+ Points:	19	28
Scored 15+ Points:	9	13
Scored 20+ Points:	3	4
Had 5+ Assists:	2	3
Had 3+ Blocks:	0	0
Had 3+ Steals:	1	2
Made 3+ 3-Pointers:	7	11
Led Team in Scoring:	5	5
Led Team in Rebounding:	0	0
Led Team in Assists:	3	3
Led Team in Steals:	8	11
Led Team in Blocks:	5	12
Double-Double:	0	0



CAREE	R STATS															
YEAR	G/GS	FG-A	PCT	3-PT	PCT	FT-A	PCT	RB	AVG	PF-FO	AS	то	ВК	ST	PTS	AVG
Fresh.	34/28	84-204	.412	29-81	.358	23-31	.742	55	1.6	42-1	29	36	13	19	220	6.5
Soph.	33/33	129-307	.420	49-127	.386	58-66	.879	74	2.2	46-0	62	41	7	22	365	11.1
TOTALS	67/61	213-511	.417	78-208	.375	81-97	.835	129	1.9	88-1	91	77	20	41	585	8.7





### Freshman • Forward • 6-11 • 225 Newburgh, Indiana • New Castle HS



**POINTS** 

SEASON: 18 AT OHIO STATE (2/10/18)

RFBOUNDS

SEASON: 8 AT IOWA STATE (12/7/17)

SEASON: 4, 2x, LAST VS. SOUTHERN UTAH (12/19/17)

**BLOCKS** 

SEASON: 4 VS. SOUTHERN (12/10/17)

SEASON: 4 VS. CHICAGO STATE (11/10/17)

SEASON: 28 VS. LOUISIANA (11/20/17)

FIELD GOALS MADE

SEASON: 7 AT IOWA STATE (12/7/17)

FIELD GOALS ATTEMPTED

SEASON: 14 AT IOWA STATE (12/7/17)

3-POINT FIELD GOALS MADE

SEASON: 3 VS. GRAMBLING STATE (11/16/17)

**3-POINT FIELD GOALS ATTEMPTED** 

SEASON: 5, 2x, LAST AT IOWA STATE (12/7/17)

FREE THROWS MADE

SEASON: 6, 2x, LAST VS. SOUTHERN (12/10/17)

FREE THROWS ATTEMPTED

SEASON: 7 vs. CHICAGO STATE (11/10/17)

				Tota	al	3-Poin	ters	Free th	rows		Reboui	nds								
Opponent	Date	gs	min	fg-fga	pct	3fg-fga	pct	ft-fta	pct	off	def	tot	avg	pf	а	t/o	blk	stl	pts	av
CHICAGO STATE	11/10/17		19	2-4	.500	0-1	.000	6-7	.857	1	3	4	4.0	1	0	2	1	4	10	10.0
ALABAMA STATE	11/12/17		20	2-6	.333	2-4	.500	0-0	.000	2	3	5	4.5	1	1	1	2	3	6	8.0
GRAMBLING STATE	11/16/17		27	6-8	.750	3-5	.600	2-4	.500	1	6	7	5.3	0	2	0	1	0	17	11.0
vs Louisiana	11/20/17		28	3-6	.500	0-1	.000	3-5	.600	2	0	2	4.5	1	0	4	0	1	9	10.5
vs South Dakota State	11/21/17		25	5-5	1.000	2-2	1.000	2-4	.500	1	1	2	4.0	2	1	2	0	1	14	11.2
vs UAB	11/22/17	*	14	0-3	.000	0-1	.000	0-0	.000	1	2	3	3.8	2	3	0	0	0	0	9.3
at Virginia Tech	11/28/17		20	2-4	.500	0-1	.000	0-0	.000	2	4	6	4.1	1	0	1	0	1	4	8.6
PENN STATE	12/02/17		15	1-1	1.000	0-0	.000	0-0	.000	0	1	1	3.8	2	0	2	3	0	2	7.8
at Indiana	12/04/17	*	26	4-8	.500	2-4	.500	2-2	1.000	1	5	6	4.0	3	1	0	1	1	12	8.2
at Iowa State	12/07/17	*	23	7-14	.500	1-5	.200	1-3	.333	4	4	8	4.4	4	4	0	1	0	16	9.0
SOUTHERN	12/10/17	*	20	2-5	.400	1-2	.500	6-6	1.000	0	2	2	4.2	1	2	1	4	0	11	9.2
vs Drake	12/16/17	*	10	2-3	.667	0-0	.000	1-1	1.000	0	0	0	3.8	2	0	2	1	0	5	8.8
SOUTHERN UTAH	12/19/17	*	21	4-5	.800	0-1	.000	1-2	.500	0	4	4	3.8	0	4	1	1	0	9	8.8
vs Colorado	12/22/17	*	10	1-2	.500	0-1	.000	1-1	1.000	0	1	1	3.6	0	1	0	0	0	3	8.4
NORTHERN ILLINOIS	12/29/17	*	21	3-8	.375	1-4	.250	0-0	.000	1	1	2	3.5	0	1	1	2	2	7	8.3
MICHIGAN	01/02/18	*	8	1-3	.333	0-2	.000	0-0	.000	0	0	0	3.3	1	2	0	0	0	2	7.9
OHIO STATE	01/04/18		8	1-3	.333	1-1	1.000	0-0	.000	1	1	2	3.2	1	0	2	0	0	3	7.6
at Maryland	01/07/18		3	0-0	.000	0-0	.000	0-0	.000	0	1	1	3.1	0	0	0	0	0	0	7.2
at Illinois	01/11/18		3	0-0	.000	0-0	.000	0-0	.000	0	0	0	2.9	2	0	1	0	1	0	6.8
at Rutgers	01/17/18		10	1-2	.500	0-0	.000	0-0	.000	1	1	2	2.9	3	0	1	0	0	2	6.6
PURDUE	01/20/18		12	0-3	.000	0-2	.000	0-0	.000	1	1	2	2.9	1	2	1	1	2	0	6.3
WISCONSIN	01/23/18		2	1-1	1.000	0-0	.000	0-0	.000	0	0	0	2.7	1	0	0	0	0	2	6.1
at Nebraska	01/27/18		22	1-5	.200	1-2	.500	2-2	1.000	1	3	4	2.8	1	1	1	1	1	5	6.0
MINNESOTA	01/30/18		14	2-5	.400	2-3	.667	0-0	.000	3	0	3	2.8	1	1	0	2	0	6	6.0
at Penn State	02/03/18		22	2-7	.286	0-0	.000	0-0	.000	2	0	2	2.8	1	0	0	0	0	4	6.0
MICHIGAN STATE	02/06/18		15	1-3	.333	0-1	.000	0-0	.000	1	1	2	2.7	0	2	2	0	1	2	5.8
at Ohio State	02/10/18		21	6-12	.500	1-4	.250	5-5	1.000	3	2	5	2.8	0	1	0	0	0	18	6.3
at Michigan	02/14/18	*	12	0-4	.000	0-2	.000	0-0	.000	1	0	1	2.8	1	1	2	1	0	0	6.0
INDIANA	02/17/18	*	21	2-3	.667	2-3	.667	2-2	1.000	0	5	5	2.8	1	1	2	2	1	8	6.1
at Minnesota	02/21/18		17	3-6	.500	0-2	.000	0-0	.000	2	2	4	2.9	1	3	1	1	2	6	6.1
NORTHWESTERN	02/25/18		9	0-5	.000	0-2	.000	0-1	.000	2	1	3	2.9	1	0	0	0	0	0	5.9
vs Illinois	2/28/18	*	10	1-2	.500	0-0	.000	3-4	.750	1	0	1	2.8	0	0	1	0	0	5	5.9
vs Michigan	3/1/18	*	9	0-3	.000	0-1	.000	0-0	.000	0	1	1	2.8	2	0	1	0	0	0	5.7
Totals	0, 1, 10	14	517	66-149	.443	19-57	.333	37-49	.755	35	56	91	2.8	38	34	32	25	21	188	5.7

- Started five of last six contests at small forward
- Ranked second on the team in blocked shots (25) and fourth in steals (21)
- Led team in scoring, netting a season-best 18 points, while also grabbing a team-best five rebounds at #14 Ohio State
- Led team in blocks (2), while also making two 3-pointers and grabbing three rebounds in win over Minnesota
- Scored in double figures for the sixth time, and third straight game, with 11 points and denied a game and personal-best four shots in win over Southern University
- Grabbed a game-high eight rebounds to go along with 16 points at Iowa State
- Netted 12 points and snagged a team-best six rebounds at Indiana
- Rejected a game-best three shots and made only field goal attempt versus Penn State
- Netted double figures in three of Iowa's first six games (Chicago State, Grambling State, South Dakota State)
- Scored 14 points, bolstered by 5-of-5 shooting from the field and 2-of-2 from 3-point range, versus SDSU
- Posted season bests in scoring (17), rebounding (7), and 3-pointers made (3) in win over Grambling State


	Season	Career
Scored 10+ Points:	7	7
Scored 15+ Points:	3	3
Scored 20+ Points:	0	0
Had 5+ Assists:	0	0
Had 3+ Blocks:	0	0
Had 3+ Steals:	2	2
Made 3+ 3-Pointers:	1	1
Led Team in Scoring:	2	2
Led Team in Rebounding:	3	3
Led Team in Assists:	0	0
Led Team in Steals:	6	6
Led Team in Blocks:	9	9
Double-Double:	0	0



CAREE	R STATS	•														
YEAR	G/GS	FG-A	PCT	3-PT	PCT	FT-A	PCT	RB	AVG	PF-FO	AS	то	вк	ST	PTS	AVG
Fresh.	33/14	66-149	.443	19-57	.333	37-49	.755	91	2.8	38-0	34	32	25	21	188	5.7







SEASON: 15 VS. ALABAMA STATE (11/12/17) CAREER: 21 vs. STETSON (12/5/16)

SEASON: 14 AT VIRGINIA TECH (11/28/17) CAREER: 14 AT VIRGINIA TECH (11/28/17)

SEASON: 6 AT VIRGINIA TECH (11/28/17) CAREER: 6 AT VIRGINIA TECH (11/28/17)

SEASON: 2 VS. COLORADO (12/22/17) CAREER: 3 VS. RUTGERS (1/8/17)

SEASON: 1, 7x, LAST VS. ILLINOIS (2/28/18) CAREER: 4 VS. SOUTH DAKOTA (3/15/17)

SEASON: 29 VS. WISCONSIN (1/23/18) CAREER: 34 AT NEBRASKA (1/5/17)

#### FIELD GOALS MADE

SEASON: 6 VS. ALABAMA STATE (11/12/17) CAREER: 9 vs. STETSON (12/5/16)

#### FIELD GOALS ATTEMPTED

SEASON: 9 VS. ALABAMA STATE (11/12/17) CAREER: 12 VS. INDIANA (3/9/17)

#### 3-POINT FIELD GOALS MADE

SEASON: - - -CAREER: ---

#### **3-POINT FIELD GOALS ATTEMPTED**

SEASON: - - -

CAREER: 1 VS. SETON HALL (11/17/16)

#### FREE THROWS MADE

SEASON: 7 VS. WISCONSIN (1/23/18) CAREER: 7 VS. WISCONSIN (1/23/18)

#### FREE THROWS ATTEMPTED

SEASON: 8, 2x, LAST VS. WISCONSIN (1/23/18) CAREER: 8, 3x, LAST VS. WISCONSIN (1/23/18)

### 2017-18 GAME-BY-GAME STATS

			Tot	al	3-Point	ters	Free th	rows		Rebou	nds								
Opponent	Date g	gs mi	n fg-fga	pct	3fg-fga	pct	ft-fta	pct	off	def	tot	avg	pf	а	t/o	blk	stl	pts	avg
CHICAGO STATE	11/10/17	13	2-5	.400	0-0	.000	1-3	.333	1	4	5	5.0	4	1	2	0	0	5	5.0
ALABAMA STATE	11/12/17	24	6-9	.667	0-0	.000	3-8	.375	4	1	5	5.0	1	1	2	1	1	15	10.0
GRAMBLING STATE	11/16/17	13	0-0	.000	0-0	.000	3-4	.750	1	1	2	4.0	1	1	3	0	0	3	7.7
vs Louisiana	11/20/17	18	2-3	.667	0-0	.000	0-0	.000	1	7	8	5.0	2	1	2	1	0	4	6.8
vs South Dakota State	11/21/17	12	0-1	.000	0-0	.000	2-2	1.000	0	3	3	4.6	1	2	1	0	0	2	5.8
vs UAB	11/22/17	16	0-1	.000	0-0	.000	1-4	.250	0	5	5	4.7	0	4	0	1	0	1	5.0
at Virginia Tech	11/28/17	21	2-8	.250	0-0	.000	2-2	1.000	7	7	14	6.0	1	6	0	1	0	6	5.1
PENN STATE	12/02/17	19	4-6	.667	0-0	.000	2-4	.500	0	5	5	5.9	2	1	2	0	0	10	5.8
at Indiana	12/04/17	18	1-4	.250	0-0	.000	0-1	.000	0	2	2	5.4	2	1	2	1	1	2	5.3
at Iowa State	12/07/17	17	5-6	.833	0-0	.000	0-0	.000	4	4	8	5.7	1	3	1	0	0	10	5.8
vs Drake	12/16/17	12	2-3	.667	0-0	.000	2-3	.667	3	5	8	5.9	1	1	1	0	0	6	5.8
SOUTHERN UTAH	12/19/17	9	3-3	1.000	0-0	.000	2-2	1.000	0	4	4	5.8	1	0	1	0	1	8	6.0
vs Colorado	12/22/17	25	3-7	.429	0-0	.000	4-5	.800	4	4	8	5.9	1	2	1	2	0	10	6.3
NORTHERN ILLINOIS	12/29/17	23	4-8	.500	0-0	.000	1-2	.500	0	4	4	5.8	2	4	1	1	1	9	6.5
MICHIGAN	01/02/18	17	2-3	.667	0-0	.000	2-2	1.000	0	4	4	5.7	2	2	0	0	0	6	6.5
OHIO STATE	01/04/18	18	0-1	.000	0-0	.000	1-2	.500	0	5	5	5.6	1	1	2	0	0	1	6.1
at Maryland	01/07/18	21	0-2	.000	0-0	.000	2-2	1.000	0	2	2	5.4	1	2	3	0	0	2	5.9
at Illinois	01/11/18	7	2-2	1.000	0-0	.000	0-0	.000	2	1	3	5.3	4	0	2	0	0	4	5.8
at Rutgers	01/17/18	17	2-3	.667	0-0	.000	0-0	.000	2	4	6	5.3	1	1	0	0	0	4	5.7
PURDUE	01/20/18	18	1-3	.333	0-0	.000	0-0	.000	2	4	6	5.4	2	0	1	0	0	2	5.5
WISCONSIN	01/23/18	29	2-2	1.000	0-0	.000	7-8	.875	1	6	7	5.4	4	1	3	1	0	11	5.8
at Nebraska	01/27/18	18	5-6	.833	0-0	.000	0-1	.000	0	2	2	5.3	2	2	1	0	0	10	6.0
MINNESOTA	01/30/18	2	4-4	1.000	0-0	.000	2-3	.667	0	6	6	5.3	2	2	1	0	0	10	6.1
at Penn State	02/03/18	19	3-6	.500	0-0	.000	3-5	.600	1	2	3	5.2	2	0	3	0	0	9	6.3
MICHIGAN STATE	02/06/18	19	4-4	1.000	0-0	.000	3-4	.750	2	5	7	5.3	3	2	0	1	1	11	6.4
at Ohio State	02/10/18	12	2-2	1.000	0-0	.000	0-0	.000	1	0	1	5.1	1	1	1	0	0	4	6.3
at Michigan	02/14/18	18	1-5	.200	0-0	.000	0-0	.000	0	3	3	5.0	2	2	2	0	1	2	6.2
INDIANA	02/17/18	7	1-1	1.000	0-0	.000	0-0	.000	0	1	1	4.9	0	1	0	0	0	2	6.0
at Minnesota	02/21/18	13	0-3	.000	0-0	.000	1-2	.500	0	0	0	4.7	1	1	1	0	0	1	5.9
NORTHWESTERN	02/25/18	10	1-2	.500	0-0	.000	2-2	1.000	0	0	0	4.6	2	0	2	0	0	4	5.8
vs Illinois	2/28/18	15	1-1	1.000	0-0	.000	3-3	1.000	0	3	3	4.5	1	0	1	0	1	5	5.8
vs Michigan	3/1/18	6	0-1	.000	0-0	.000	2-2	1.000	1	3	4	4.5	2	1	3	0	0	2	5.7
Totals		0 52	5 65-115	.565	0-0	.000	51-76	.671	37	107	144	4.5	53	47	45	10	7	181	5.7

- Led team in rebounding (7), while also scoring nine of his 11 points in the second half versus #4 Michigan State
- Attempted at least one free throw in 24 of 32 games played
- Ranked fourth on the squad in rebounding, pulling down 4.5 per contest
- Snagged eight rebounds and scored six points in 26-point win over Drake
- Posted team highs in rebounding (8), assists (2), and blocks (2) while also scoring 10 points in win over Colorado
- Missed Southern University game due to deep laceration of right leg sustained at Iowa State
- Registered 10 points, three assists, and a team-best eight rebounds before leaving game due to injury at ISU
- Posted game and career highs in rebounding (14) and assists (6) at Virginia Tech
- Tallied a game-best 15 points, bolstered by 6-of-9 shooting from the field, in Iowa's win over Alabama State
- Shared team high assists honors with a season-best four in Iowa's win over UAB
- Made a school single-season record 61.7 percent of his field goal attempts as a freshman, besting Russ Millard's 60.9 percent set in 1996

	Season	Career
Scored 10+ Points:	7	22
Scored 15+ Points:	1	6
Scored 20+ Points:	0	1
Had 5+ Assists:	1	2
Had 3+ Blocks:	0	1
Had 3+ Steals:	0	0
Made 3+ 3-Pointers:	0	0
Led Team in Scoring:	1	3
Led Team in Rebounding:	5	11
Led Team in Assists:	3	3
Led Team in Steals:	2	7
Led Team in Blocks:	4	13
Double-Double:	0	1




CAREER	R STATS															
YEAR	G/GS	FG-A	PCT	3-PT	PCT	FT-A	PCT	RB	AVG	PF-FO	AS	то	ВК	ST	PTS	AVG
Fresh.	34/14	116-188	.617	0-1	.000	69-120	.575	169	5.0	84-0	37	53	24	25	301	8.9
Soph.	32/0	65-115	.565	0-0	.000	51-76	.671	144	4.5	53-0	47	45	10	7	181	5.7
TOTALS	66/14	181-303	.597	0-1	.000	120-196	.612	313	4.7	137-0	84	98	34	32	482	7.3



## 11 CHARLIE ROSE

### **Senior • Guard • 6-4 • 190** Elmhurst, Illinois • York Community



#### 2017-18 GAME-BY-GAME STATS

				Tota	al	3-Point	ters	Free th	rows		Rebou	nds								
Opponent	Date	gs	min	fg-fga	pct	3fg-fga	pct	ft-fta	pct	off	def	tot	avg	pf	а	t/o	blk	stl	pts	avg
CHICAGO STATE	11/10/17		3	0-0	.000	0-0	.000	0-0	.000	0	0	0	0.0	1	0	0	0	0	0	0.0
ALABAMA STATE	11/12/17		4	1-2	.500	0-1	.000	0-0	.000	1	0	1	0.5	0	0	1	0	0	2	1.0
SOUTHERN	12/10/17		2	0-1	.000	0-1	.000	0-0	.000	0	1	1	0.7	0	0	0	0	0	0	0.7
vs Drake	12/16/17		1	1-1	1.000	0-0	.000	0-0	.000	0	0	0	0.5	0	0	0	0	0	2	1.0
SOUTHERN UTAH	12/19/17		2	0-1	.000	0-1	.000	0-0	.000	0	1	1	0.6	0	1	1	0	0	0	0.8
NORTHERN ILLINOIS	12/29/17		2	0-0	.000	0-0	.000	0-0	.000	0	0	0	0.5	0	1	0	0	0	0	0.7
PURDUE	01/20/18		0	1-1	1.000	0-0	.000	0-0	.000	0	0	0	0.4	0	0	0	0	0	2	0.9
NORTHWESTERN	02/25/18		0	0-0	.000	0-0	.000	0-0	.000	0	0	0	0.4	0	0	0	0	0	0	0.8
Totals		0	14	3-6	.500	0-3	.000	0-0	.000	1	2	3	0.4	1	2	2	0	0	6	0.8

#### **POINTS**

SEASON: 2, 2x, LAST VS. PURDUE (1/20/18) CAREER: 3 vs. North Dakota St (11/17/14)

SEASON: 1, 3x, LAST VS. SOUTHERN UTAH (12/19/17) CAREER: 1, 4x, LAST VS. SOUTHERN UTAH (12/19/17)

SEASON: 1, 2x, LAST VS. N. ILLINOIS (12/29/17) CAREER: 1, 3x, LAST VS. SOUTHERN UTAH (12/19/17)

SEASON: - - -CAREER: - - -

#### **STEALS**

SEASON: - - -CAREER: - - -

#### MINUTES

SEASON: 3 vs. CHICAGO STATE (11/10/17) CAREER: 3, 4x, LAST VS. CHICAGO ST (11/10/17)

#### FIELD GOALS MADE

SEASON: 1, 2x, LAST VS. PURDUE (1/20/18) CAREER: 1, 4x, LAST VS. PURDUE (1/20/18)

#### FIELD GOALS ATTEMPTED

SEASON: 2 VS. ALABAMA STATE (11/12/17) CAREER: 2, 2x, LAST VS. ALABAMA ST (11/12/17)

#### 3-POINT FIELD GOALS MADE

SEASON: ---

CAREER: 1 vs. NORTH DAKOTA ST (11/17/14)

#### **3-POINT FIELD GOALS ATTEMPTED**

SEASON: 1, 3x, LAST VS. SOUTHERN UTAH (12/19/17) CAREER: 1, 4x, LAST VS. SOUTHERN UTAH (12/19/17)

#### FREE THROWS MADE

SEASON: - - -CAREER: - - -

#### FREE THROWS ATTEMPTED

SEASON: - - -CAREER: - - -

- Non-scholarship athlete
- Scored a basket in the final seconds against #3 Purdue
- Had an assist in victory over Northern Illinois
- Played in eight games, scoring his first bucket in win over Alabama State
- Scored a bucket in the remaining seconds in Iowa's 26-point win over Drake

	Season	Career
Scored 10+ Points:	0	0
Scored 15+ Points:	0	0
Scored 20+ Points:	0	0
Had 5+ Assists:	0	0
Had 3+ Blocks:	0	0
Had 3+ Steals:	0	0
Made 3+ 3-Pointers:	0	0
Led Team in Scoring:	0	0
Led Team in Rebounding:	0	0
Led Team in Assists:	0	0
Led Team in Steals:	0	0
Led Team in Blocks:	0	0
Double-Double:	0	0



CAREER	STATE															
YEAR	G/GS	FG-A	PCT	3-PT	PCT	FT-A	PCT	RB	AVG	PF-FO	AS	то	ВК	ST	PTS	AVG
Fresh.	8/0	1-1	1.000	1-1	1.000	0-0	.000	0	0.0	0-0	1	1	0	0	3	0.4
Junior	7/0	1-3	.333	0-1	.000	0-0	.000	1	0.2	3-0	1	1	0	0	2	0.3
Senior	8/0	3-6	.500	0-3	.000	0-0	.000	3	0.4	1-0	2	2	0	0	6	0.8
TOTALS	23/0	5-10	.500	1-5	.200	0-0	.000	4	0.2	4-0	4	4	0	0	11	0.5





## 2017-18 GAME-BY-GAME STATS

				Tota	al	3-Point	ers	Free th	rows		Rebou	nds								
Opponent	Date	gs	min	fg-fga	pct	3fg-fga	pct	ft-fta	pct	off	def	tot	avg	pf	а	t/o	blk	stl	pts	avg
CHICAGO STATE	11/10/17		5	0-0	.000	0-0	.000	0-0	.000	0	1	1	1.0	0	0	1	0	1	0	0.0
ALABAMA STATE	11/12/17		4	0-1	.000	0-1	.000	0-0	.000	0	0	0	0.5	0	0	0	0	0	0	0.0
vs South Dakota State	11/21/17		0	0-0	.000	0-0	.000	0-0	.000	0	0	0	0.3	0	0	0	0	0	0	0.0
SOUTHERN	12/10/17		4	0-2	.000	0-2	.000	0-0	.000	0	0	0	0.3	1	0	0	0	0	0	0.0
vs Drake	12/16/17		2	0-0	.000	0-0	.000	0-0	.000	0	0	0	0.2	0	0	0	0	0	0	0.0
SOUTHERN UTAH	12/19/17		3	1-1	1.000	0-0	.000	0-0	.000	0	0	0	0.2	1	0	0	0	0	2	0.3
NORTHERN ILLINOIS	12/29/17		2	0-1	.000	0-1	.000	0-0	.000	0	0	0	0.1	0	0	0	0	1	0	0.3
PURDUE	01/20/18		2	0-0	.000	0-0	.000	0-0	.000	0	0	0	0.1	0	0	0	0	0	0	0.3
Totals		0	22	1-5	.200	0-4	.000	0-0	.000	0	1	1	0.1	2	0	1	0	2	2	0.3

SEASON: 2 vs. Southern Utah (12/19/17)

#### **REBOUNDS**

SEASON: 1 VS. ALABAMA STATE (11/12/17)

#### **ASSISTS**

SEASON: - - -

#### **BLOCKS**

SEASON: - - -

SEASON: 1, 2x, LAST VS. N. ILLINOIS (12/29/17)

SEASON: 5 VS. CHICAGO STATE (11/10/17)

#### FIELD GOALS MADE

SEASON: 1 VS. SOUTHERN UTAH (12/19/17)

#### FIELD GOALS ATTEMPTED

SEASON: 2 vs. SOUTHERN (12/10/17)

#### **3-POINT FIELD GOALS MADE**

SEASON: ---

#### **3-POINT FIELD GOALS ATTEMPTED**

SEASON: 2 VS. SOUTHERN (12/10/17)

#### FREE THROWS MADE

SEASON: - - -

#### FREE THROWS ATTEMPTED

SEASON: - - -

- Non-scholarship athlete
- Played limited minutes in eight games

133	в	П	П	П	F	r	į	T	П	n	١,	ч	D	1	r	1	£	П

	Season	Caree
Scored 10+ Points:	0	0
Scored 15+ Points:	0	0
Scored 20+ Points:	0	0
Had 5+ Assists:	0	0
Had 3+ Blocks:	0	0
Had 3+ Steals:	0	0
Made 3+ 3-Pointers:	0	0
Led Team in Scoring:	0	0
Led Team in Rebounding:	0	0
Led Team in Assists:	0	0
Led Team in Steals:	0	0
Led Team in Blocks:	0	0
Double-Double:	0	0



CAREE	R STATS															
YEAR	G/GS	FG-A	PCT	3-PT	PCT	FT-A	PCT	RB	AVG	PF-FO	AS	то	ВК	ST	PTS	AVG
Fresh.	8/0	1-5	.200	0-4	.000	0-0	.000	1	0.1	2-0	0	1	0	2	2	0.3





## 25 DOM UHL

### Senior • Forward • 6-9 • 220 Frankfurt, Germany • Point Pleasant Beach HS (NJ)

Total

017-18 GAME-BY-GAME STATS



SEASON: 2, 2x, LAST VS. PURDUE (1/20/18) CAREER: 18 VS. COPPIN STATE (11/15/15)

SEASON: 4 VS. ALABAMA STATE (11/12/17) CAREER: 10, 2x, LAST VS. SETON HALL (11/17/16)

SEASON: 2 AT PENN STATE (2/3/18) CAREER: 6 VS. OHIO STATE (1/28/17)

#### BLOCKS

SEASON: 2 vs. NORTHWESTERN (2/25/18)

CAREER: 5 VS. RUTGERS (1/8/17)

#### STEALS

SEASON: - - -

CAREER: 3 AT MARQUETTE (11/19/15)

SEASON: 8, 5x, LAST VS. NORTHWESTERN (2/25/18)

CAREER: 28 VS. DRAKE (12/19/15)

#### FIELD GOALS MADE

SEASON: 1, 2x, LAST VS. PURDUE (1/20/18) CAREER: 7 VS. COPPIN STATE (11/15/15)

#### **FIELD GOALS ATTEMPTED**

SEASON: 2 2x, LAST VS. PURDUE (1/20/18) CAREER: 10, 2x, LAST VS. UMKC (12/5/15)

#### **3-POINT FIELD GOALS MADE**

SEASON: - -

CAREER: 3 VS. COPPIN STATE (11/15/15)

#### **3-POINT FIELD GOALS ATTEMPTED**

SEASON: 2 VS. ALABAMA STATE (11/12/17) CAREER: 5, 2x, LAST VS. COPPIN ST (11/15/15)

#### **FREE THROWS MADE**

SEASON: 1 VS. CHICAGO STATE (11/10/17) CAREER: 6, 2x, LAST VS. KENN. St. (11/11/16)

#### FREE THROWS ATTEMPTED

SEASON: 2, 2x, LAST VS. ALABAMA ST (11/12/17) CAREER: 10, 2x, LAST VS. KENN. St. (11/11/16)

#### Opponent Date fa-faa 3fg-fga ft-fta pct def tot ava a t/o blk CHICAGO STATE 11/10/17 0 1 8 0-1 .000 0-1 .000 1-2 .500 0 3 3 3.0 2 2 0 ALABAMA STATE 11/12/17 0 1 0 0 0 1-2 500 0-0 000 0-2 000 2 4 35 vs South Dakota State 11/21/17 0-0 .000 0-0 .000 0-0 .000 0 0 0 2.3 0 0 0 0 11/22/17 0-0 .000 0-0 000 0-0 .000 Λ 0 0 1.8 0 0 12/04/17 0-1 .000 0-0 .000 .000 0 0 12/10/17 0-0 .000 0-0 000 0-0 .000 1.3 0 0 0 0

3-Pointers

Free throws

Rebounds

1.0

2 15

0 0 1.0 vs UAB 0 0 0.8 at Indiana 0.6 SOUTHERN 0 0 0.5 vs Drake 12/16/17 0-0 .000 0-0 .000 .000 0 0 0 0 0 0 0 0.4 SOUTHERN UTAH 12/19/17 0-0 .000 0-0 .000 0-0 .000 0 0 0 NORTHERN ILLINOIS 12/29/17 0 .000 .000 0 0 at Rutgers 01/17/18 0-0 .000 0-0 .000 0-0 .000 0 0 0.9 1 0 0 0 0 0 0.3 PURDUE 01/20/18 0-0 .000 .000 1.0 1-2 .500 0-0 0 0.5 at Nebraska 01/27/18 0-1 .000 .000 0-0 0 1.0 0 0.4 0-0 .000 1 0 0 0 MINNESOTA 01/30/18 0-1 .000 0-0 .000 .000 0 0 0 0.9 0 0 0 0 0 0 0-0 0.4 at Penn State 02/03/18 8 0-0 .000 0-0 .000 0-0 .000 2 3 1.1 0 2 0 0 0 0 0.4 at Ohio State 02/10/18 0-0 .000 0-0 .000 0-0 .000 1.1 0 0 0 0 0 0.3 NORTHWESTERN 02/25/18 .000 0-1 .000 0-0 .000 1.1 0 0 Totals 73 2-9 .222 0-2 .000 1-4 18 1.1 6 6 8 4 0

- First start of the season on Senior Night victory over Northwestern; responded by leading team with two blocked
- Saw limited minutes in 16 games

### PRODUCTION TRACKER

	Season	Career
Scored 10+ Points:	0	9
Scored 15+ Points:	0	2
Scored 20+ Points:	0	0
Had 5+ Assists:	0	1
Had 3+ Blocks:	0	2
Had 3+ Steals:	0	1
Made 3+ 3-Pointers:	0	1
Led Team in Scoring:	0	1
Led Team in Rebounding:	0	5
Led Team in Assists:	0	0
Led Team in Steals:	0	5
Led Team in Blocks:	1	9
Double-Double:	0	1



#### CAREER STATS

YEAR	G/GS	FG-A	PCT	3-PT	PCT	FT-A	PCT	RB	AVG	PF-FO	AS	то	вк	ST	PTS	AVG
Fresh.	33/0	26-72	.361	5-27	.185	11-21	.524	61	1.8	25-0	14	23	7	8	68	2.1
Soph.	33/1	69-166	.416	27-60	.450	34-58	.586	119	3.6	40-0	27	25	12	16	199	6.0
Junior	32/7	34-97	.351	10-42	.238	35-52	.673	102	3.2	31-0	38	31	9	5	113	3.5
Senior	16/1	2-9	.222	0-2	.000	1-4	.250	18	1.1	6-0	6	8	4	0	5	0.3
TOTALS	114/9	131-344	.381	42-131	.321	81-135	.600	300	2.6	102-0	85	87	32	29	385	3.4





## AHMAD WAGNER

### Junior • Forward • 6-7 • 235 Yellow Springs, Ohio • Wayne HS



SEASON: 11 vs. SDSU (11/21/17) CAREER: 12, 4x, LAST AT ILLINOIS (1/25/17)

SEASON: 7 VS. ALABAMA STATE (11/12/17) CAREER: 9, 2x, LAST VS. SAVANNAH ST (11/13/16)

SEASON: 4, 2x, LAST VS. N. ILLINOIS (12/29/17) CAREER: 5 AT NORTHWESTERN (1/15/17)

#### BLOCKS

SEASON: 1, 2x, LAST AT IOWA STATE, 12/7/17 CAREER: 4 vs. KENNESAW STATE (11/11/16)

#### STFALS

SEASON: 1, 7x, LAST VS. MICHIGAN (3/1/18) CAREER: 3 vs. NORTHWESTERN (1/31/16)

SEASON: 20 AT INDIANA (12/4/17) CAREER: 26 vs. NORTHERN IOWA (12/17/16)

#### FIELD GOALS MADE

SEASON: 5 vs. SDSU (11/21/17) CAREER: 5, 3x, LAST VS. SDSU (11/21/17)

#### FIFLD GOALS ATTEMPTED

SEASON: 8 AT INDIANA (12/4/17) CAREER: 8, 3x, LAST AT INDIANA (12/4/17)

#### **3-POINT FIELD GOALS MADE**

SEASON: 1, 2x, LAST VS. SDSU (11/21/17) CAREER: 1, 2x, LAST VS. SDSU (11/21/17)

#### **3-POINT FIELD GOALS ATTEMPTED**

SEASON: 1, 6x, LAST AT MARYLAND (1/7/18) CAREER: 1, 9x, LAST AT MARYLAND (1/7/18)

#### FREE THROWS MADE

SEASON: 2 VS. CHICAGO STATE (11/10/17) CAREER: 6 VS. MARYLAND (1/19/17)

#### FREE THROWS ATTEMPTED

SEASON: 4 VS. CHICAGO STATE (11/10/17) CAREER: 8 VS. MARYLAND (1/19/17)

### 2017-18 GAME-BY-GAME STATS

				Tota	al	3-Poin	iters	Free th	rows		Rebou	nds								
Opponent	Date	gs	min	fg-fga	pct	3fg-fga	pct	ft-fta	pct	off	def	tot	avg	pf	а	t/o	blk	stl	pts	avg
CHICAGO STATE	11/10/17	*	19	0-2	.000	0-0	.000	2-4	.500	2	4	6	6.0	2	4	1	0	0	2	2.0
ALABAMA STATE	11/12/17	*	12	2-3	.667	1-1	1.000	0-2	.000	4	3	7	6.5	1	1	1	0	1	5	3.5
GRAMBLING STATE	11/16/17	*	12	0-0	.000	0-0	.000	1-2	.500	0	1	1	4.7	0	1	2	1	1	1	2.7
vs Louisiana	11/20/17	*	11	0-1	.000	0-0	.000	0-0	.000	0	1	1	3.8	1	1	2	0	1	0	2.0
vs South Dakota State	11/21/17	*	17	5-6	.833	1-1	1.000	0-0	.000	2	1	3	3.6	3	1	1	0	1	11	3.8
at Virginia Tech	11/28/17	*	12	1-3	.333	0-0	.000	0-0	.000	1	1	2	3.3	1	0	1	0	0	2	3.5
PENN STATE	12/02/17		10	1-2	.500	0-0	.000	0-0	.000	0	1	1	3.0	2	0	0	0	0	2	3.3
at Indiana	12/04/17		20	2-8	.250	0-1	.000	0-0	.000	4	0	4	3.1	4	0	1	0	1	4	3.4
at Iowa State	12/07/17		5	1-1	1.000	0-0	.000	0-0	.000	0	1	1	2.9	0	0	1	1	0	2	3.2
SOUTHERN	12/10/17		11	0-0	.000	0-0	.000	1-2	.500	0	3	3	2.9	3	0	1	0	0	1	3.0
vs Drake	12/16/17		7	0-1	.000	0-1	.000	0-0	.000	1	0	1	2.7	1	1	0	0	0	0	2.7
SOUTHERN UTAH	12/19/17		1	0-0	.000	0-0	.000	0-0	.000	0	0	0	2.5	0	0	0	0	0	0	2.5
NORTHERN ILLINOIS	12/29/17		11	0-1	.000	0-1	.000	0-0	.000	1	2	3	2.5	2	4	0	0	0	0	2.3
MICHIGAN	01/02/18		8	0-0	.000	0-0	.000	0-0	.000	0	0	0	2.4	1	1	0	0	0	0	2.1
OHIO STATE	01/04/18		9	0-0	.000	0-0	.000	0-1	.000	2	1	3	2.4	2	1	0	0	0	0	2.0
at Maryland	01/07/18		10	1-2	.500	0-1	.000	0-0	.000	1	1	2	2.4	1	0	1	0	0	2	2.0
at Illinois	01/11/18		2	0-0	.000	0-0	.000	0-0	.000	0	0	0	2.2	1	0	1	0	0	0	1.9
at Rutgers	01/17/18		3	0-0	.000	0-0	.000	0-0	.000	0	0	0	2.1	0	0	0	0	0	0	1.8
PURDUE	01/20/18		7	0-1	.000	0-0	.000	0-1	.000	0	0	0	2.0	1	0	1	0	0	0	1.7
WISCONSIN	01/23/18		14	1-1	1.000	0-0	.000	1-2	.500	1	0	1	2.0	2	0	0	0	0	3	1.8
at Nebraska	01/27/18		7	2-3	.667	0-0	.000	0-0	.000	0	1	1	1.9	3	0	0	0	0	4	1.9
MINNESOTA	01/30/18		3	0-0	.000	0-0	.000	0-0	.000	0	0	0	1.8	0	0	1	0	0	0	1.8
at Penn State	02/03/18		4	0-0	.000	0-0	.000	0-0	.000	0	0	0	1.7	0	0	0	0	0	0	1.7
MICHIGAN STATE	02/06/18		4	1-1	1.000	0-0	.000	0-1	.000	0	0	0	1.7	0	0	0	0	0	2	1.7
at Ohio State	02/10/18	*	13	1-2	.500	0-0	.000	0-0	.000	0	1	1	1.6	3	0	0	0	0	2	1.7
INDIANA	02/17/18		12	1-1	1.000	0-0	.000	0-0	.000	2	1	3	1.7	2	1	0	0	0	2	1.7
at Minnesota	02/21/18		5	0-0	.000	0-0	.000	0-0	.000	1	0	1	1.7	2	0	0	0	0	0	1.7
NORTHWESTERN	02/25/18		2	0-0	.000	0-0	.000	0-0	.000	1	1	2	1.7	0	0	0	0	1	0	1.6
vs Illinois	2/28/18		7	1-2	.500	0-0	.000	1-3	.333	2	1	3	1.7	0	2	0	0	0	3	1.7
vs Michigan	3/1/18		15	1-1	1.000	0-0	.000	0-0	.000	0	1	1	1.7	3	0	3	0	1	2	1.7
Totals		7	273	21-42	.500	2-6	.333	6-18	.333	25	26	51	1.7	41	18	18	2	7	50	1.7

- Tied a career high with four assists in win over Northern Illinois
- Started seven games, including lowa's contest in his home state at #14 Ohio State on Feb. 10
- Missed three games: UAB (shoulder), Colorado (ankle), Michigan (illness)
- Made his first career 3-pointer in the first half of win over Alabama State
- Netted a season-best 11 points, including making second career triple, versus SDSU at Cayman Islands Classic

	Season	Career
Scored 10+ Points:	1	6
Scored 15+ Points:	0	0
Scored 20+ Points:	0	0
Had 5+ Assists:	0	1
Had 3+ Blocks:	0	1
Had 3+ Steals:	0	1
Made 3+ 3-Pointers:	0	0
Led Team in Scoring:	0	0
Led Team in Rebounding:	1	2
Led Team in Assists:	0	2
Led Team in Steals:	2	8
Led Team in Blocks:	1	6
Double-Double:	0	0



CAREER	STATS															
YEAR	G/GS	FG-A	PCT	3-PT	PCT	FT-A	PCT	RB	AVG	PF-FO	AS	то	ВК	ST	PTS	AVG
Fresh.	32/0	32-47	.681	0-1	.000	19-37	.514	84	2.6	49-2	6	11	13	9	83	2.6
Soph.	34/18	63-123	.512	0-2	.000	38-82	.463	116	3.4	71-0	46	30	14	27	164	4.8
Junior	30/7	21-42	.500	2-6	.333	6-18	.333	51	1.7	41-0	18	18	2	7	50	1.7
TOTALS	96/25	116-212	.547	2-9	.222	63-137	.460	251	2.6	161-2	70	59	29	43	297	3.1





## **GAME-BY-GAME RESULTS**

Overall:	14-19	Big Ten:	4-14	Home:	9-6	Away:	1-10	Neutral:	4-3
Date	Opponent		Result	Attend.	Top Scorer			Top Rebounder	
Nov. 10	Chicago State		W, 95-62	12,100	Luka Garza,	16		Wagner/Cook, 6	
Nov. 12	Alabama State	9	W, 92-58	11,637	Cordell Pem	ısl, 15		Luka Garza, 13	
Nov. 16	Grambling Sta	te	W, 85-74	10,540	Jack Nunge,	. 17		Luka Garza, 9	
^ Nov. 20	vs. Louisiana		L, 71-80	1,200	Isaiah Moss	, 24		Cordell Pemsl, 8	
^ Nov. 21	vs. South Dake	ota State	L, 72-80	1,275	Isaiah Moss	, 18		Luka Garza, 10	
^ Nov. 22	vs. UAB		W, 95-85	1,020	Jordan Boha	annon, 30		Luka Garza, 7	
\$ Nov. 28	at Virginia Tec	h	L, 55-79	7,101	Tyler Cook,	16		Cordell Pemsl, 14	
* Dec. 2	Penn State		L, 73-77	12,805	Tyler Cook,	23		Tyler Cook, 12	
* Dec. 4	at Indiana		L, 64-77	17,222	Brady Elling	son, 16		Jack Nunge, 6	
+ Dec. 7	at Iowa State		L, 78-84	14,384	Jordan Boha	annon, 19		Nunge/Cook/Pemsl, 8	
Dec. 10	Southern		W, 91-60	11,397	Luka Garza,	23		Luka Garza, 13	
# Dec. 16	vs. Drake		W, 90-64	13,828	Tyler Cook,	23		Nicholas Baer, 14	
Dec. 19	Southern Utah	า	W, 92-64	10,220	Luka Garza,	17		Nicholas Baer, 10	
@ Dec. 22	vs. Colorado		W, 80-73	3,250	Moss/Daile	y, 16		Cordell Pemsl, 8	
Dec. 29	Northern Illing	ois	W, 98-75	14,665	Luka Garza,	25		Luka Garza, 7	
* Jan. 2	Michigan		L, 68-75	11,363	Tyler Cook,	28		Tyler Cook, 8	
* Jan. 4	Ohio State		L, 81-92	10,933	Tyler Cook,	21		Tyler Cook, 9	
* Jan. 7	at Maryland		L, 73-91	13,352	Isaiah Moss	, 25		Nicholas Baer, 11	
* Jan. 11	at Illinois		W, 104-97 (OT)	11,326	Jordan Boha	annon, 29		Tyler Cook, 13	
* Jan. 17	at Rutgers		L, 64-80	4,002	Jordan Boha	annon, 23		Tyler Cook, 10	
* Jan. 20	#3/3 Purdue		L, 64-87	14,822	Luka Garza,			Nicholas Baer, 7	
* Jan. 23	Wisconsin		W, 85-67	11,563	Cook/Garza	, 17		Luka Garza, 16	
* Jan. 27	at Nebraska		L, 84-98	15,268	Bohannon/0	Cook, 24		Tyler Cook, 10	
* Jan. 30	Minnesota		W, 94-80	10,371	Jordan Boha	annon, 20		Tyler Cook, 10	
* Feb. 3	at Penn State		L, 58-82	10,394	Tyler Cook,	19		Cook/Baer/Garza, 6	
* Feb. 6	#4/4 Michigan	n State	L, 93-96	11,350	Tyler Cook,	26		Cordell Pemsl, 7	
* Feb. 10	at #14/16 Ohi	o State	L, 64-82	18,809	Jack Nunge,	. 18		Jack Nunge, 5	
* Feb. 14	at #22/21 Mic	higan	L, 59-74	10,731	Luka Garza,	22		Tyler Cook, 8	
* Feb. 17	Indiana		L, 82-84	15,229	Tyler Cook,	28		Tyler Cook, 10	
* Feb. 21	at Minnesota		L, 82-86	11,732	Isaiah Moss	, 32		Luka Garza, 9	
* Feb. 25	Northwestern		W, 77-70	11,396	Jordan Boha	annon, 25		Tyler Cook, 11	
% Feb. 28	vs. Illinois		W, 96-87	14,681	Jordan Boha	annon, 25		Luka Garza, 8	
% March 1	vs. 15/13 Mich	nigan	L, 71-77 (OT)	13,815	Ryan Kriene	r, 14		Baer/Garza, 7	

<sup>^ -</sup> Cayman Islands Classic -- George Town, Cayman Islands

<sup>% -</sup> Big Ten Tournament -- New York City

Attendance Summary	Games	Totals	Average
Home	15	180,391	12,026
Away	11	134,321	12,211
Neutral	7	49,069	7,009
Totals	33	363,781	11,023





<sup>\$ -</sup> Big Ten/ACC Challenge

<sup>+ -</sup> Iowa Corn Cy-Hawk Series

<sup># -</sup> The Hy-Vee Classic -- Des Moines, Iowa

<sup>@ -</sup>Played in Sioux Falls, South Dakota

<sup>\* -</sup> Big Ten Conference Game



## GAME-BY-GAME STATISTICS

Team	Score	FG-A	PCT	3-PT. FG	PCT	FT-A	PCT	REB	PF	AS	TO	BS	ST
at Iowa <u>Chicago State</u>	95 62	31-52 23-61	.596 .377	12-22 6-26	.545 .231	21-35 10-18	.600 .556	38 33	19 33	23 10	17 20	7 2	8 9
at Iowa	92	32-68	.471	11-29	.379	17-33	.515	53	<u></u>	25	9	6	9
Alabama State	58	24-64	.375	4-14	.286	6-11	.545	38	22	10	17	6	<u>5</u>
at Iowa	85	25-46	.543	8-20	.400	27-36	.750	36	14	20	13	6	8
Grambling State	74	29-68	.426	10-24	.417	6-6	1.000	27	25	19	11	2	7
lowa	71	22-60	.367	6-19	.316	21-26	.808	39	19	10	15	2	6
vs. Louisiana	80	30-61	.492	5-21	.238	15-22	.682	39	23	25	13	5	9
lowa vs. South Dakota State	72 80	28-55 27-61	.509 .443	8-21 10-20	.381 .500	8-15 16-19	.533 .842	35 32	17 15	16 10	15 11	3 1	4 9
lowa	95	30-50	.600	8-13	.615	27-35	.771	29	18	18	11	4	3
vs. UAB	85	31-69	.449	7-25	.280	16-18	.889	35	22	15	9	1	<u>7</u>
lowa	55	22-66	.333	5-20	.250	6-10	.600	44	20	11	14	5	5
at Virginia Tech	79	25-58	.431	7-23	.304	22-28	.786	40	13	15	10	4	6
at Iowa	73	28-55	.509	4-12	.333	13-21	.619	39	15	16	18	6	5
Penn State	77	28-64	.438	12-23	.522	9-11	.818	30	22	19	14	7	8
lowa	64	25-65	.385	10-24	.417	4-9	.444	42	20	17	18	6	6
<u>at Indiana</u> Iowa	<u>77</u> 78	27-66 33-74	.409 .446	8-21 11-36	.381 .306	15-23 1-8	.652 .125	<u>47</u> 53	<u>16</u> 19	14 23	10 18	<u>6</u> 3	<u>11</u>
at Iowa State	76 84	30-65	.446	9-27	.333	15-20	.750	33 31	13	25 16	8	5 1	9
at Iowa	91	28-63	.444	13-32	.406	22-28	.786	46	15	22	<u></u>	8	<u>5</u>
Southern	60	21-70	.300	3-21	.143	15-20	.750	45	22	4	11	2	4
lowa	90	37-67	.552	6-18	.333	10-15	.667	41	14	23	14	2	10
vs. Drake	64	24-55	.436	9-26	.346	7-9	.778	24	17	14	19	2	6
at Iowa	92	35-67	.522	6-22	.273	16-21	.762	48	11	25	12	6	7
Southern Utah	64	24-61	.393	8-26	.308	8-14	.571	29	22	17	12	0	6
lowa	80	26-53	.491	3-15	.200	25-36	.694	43	15	13	19	5	4
vs. Colorado	73 98	29-68	.426	6-23	.261	9-17	.529	31	25	10 34	11	<u>2</u> 8	12
at Iowa Northern Illinois	98 75	36-62 30-69	.581 .435	12-26 8-22	.462 .364	14-21 7-10	.667 .700	35 35	8 17	34 13	8 12	8	7 8
at lowa	68	25-52	.433	6-15	.400	12-17	.706	31	14	16	13	4	<u>8</u>
<u>Michigan</u>	75	28-57	.491	11-25	.440	8-10	.800	30	15	18	10	0	8
at Iowa	81	29-68	.426	7-17	.412	16-23	.696	40	20	17	11	5	1
Ohio State	92	35-66	.530	7-20	.350	15-23	.652	38	22	16	9	5	6
lowa	73	28-57	.491	11-21	.524	6-10	.600	28	10	17	17	3	2
at Maryland	91	34-60	.567	4-17	.235	19-25	.760	31	14	19	9	1	2
lowa	104	32-64	.500	7-24	.292	33-40	.825	45	17	14	17	4	8
at Illinois (OT)	97 64	36-74	.486	14-30	.467	11-14	.786	26	31 17	22	14 17	3	5
Iowa at Rutgers	80	24-61 29-54	.393 .537	8-19 7-16	.421 .438	8-10 15-20	.800 .750	35 31	16	12 18	17	2 1	3 9
at lowa	64	26-59	.441	6-18	.333	6-12	.500	32	<u></u>	18	11	4	6
#3/3 Purdue	87	33-59	.559	20-33	.606	1-4	.250	30	17	23	11	5	4
at Iowa	85	31-60	.517	6-18	.333	17-22	.773	41	17	20	11	3	7
Wisconsin	67	26-65	.400	4-18	.222	11-14	.786	32	20	15	10	1	7
lowa	84	33-66	.500	9-21	.429	9-14	.643	28	22	20	9	3	6
at Nebraska	98	30-52	.577	11-19	.579	27-36	.750	37	14	18	11	4	<u>5</u>
at Iowa	94	33-60	.550	12-25	.480	16-21	.762	35	17	22	8	4	6
Minnesota	80	30-67	.448	7-25	.280	13-20	.650	38	17	17	8	5	6
Iowa at Penn State	58 82	21-55 35-64	.382 .547	1-10 5-15	.100 .333	15-22 7-10	.682 .700	30 37	14 19	7 13	13 11	1 6	4
at lowa	93	36-69	.522	9-20	.450	12-19	.632	30	22	26	8	3	<u>5</u>
#4/4 Michigan State	96	32-57	.561	8-17	.471	24-29	.828	34	19	20	10	4	3
lowa	64	25-29	.424	6-20	.300	8-10	.800	29	18	12	12	4	2
at #14/16 Ohio State	82	29-55	.527	9-22	.409	15-21	.714	33	17	18	10	3	8
lowa	59	25-52	.481	2-10	.200	7-9	.778	33	15	15	16	3	3
at #22/21 Michigan	74	28-67	.418	12-33	.364	6-12	.500	33	13	19	6	2	13
at Iowa	82	27-49	.551	9-21	.429	19-22	.864	33	15	20	17	3	6
<u>Indiana</u>	84	32-57	.561	14-24	.583	6-9	.667	19	19	23	10	2	
lowa	82	34-69	.493	5-18	.278	9-17	.529	42	22	20	12	3	5
at Minnesota	86 77	27-61 25-59	.443	9-25	.360	23-35	.657	36 41	16 13	16	<u>9</u> 9	3	10
at Iowa Northwestern	77 70	25-59 27-58	.424 .466	10-29 13-25	.345 .520	17-23 3-7	.739 .429	41 29	13	16 17	9 11	3 4	6
lowa	96	27-38	.563	8-14	.571	34-41	.829	40	19	17	18	3	<u>2</u> 5
vs. Illinois	87	32-66	.485	14-30	.467	9-12	.750	20	30	23	8	4	8
lowa	71	27-65	.415	7-23	.304	10-18	.556	44	24	17	14	1	2
vs. #15/13 Michigan	77	28-62	.452	3-19	.158	18-32	.563	42	22	11	9	2	8









## SEASON & CAREER BESTS/THE LAST TIME...

### Season Bests

Player	Points	3-Pointers	Rebounds	Assists	Blocks	<u>Steals</u>
Nicholas Baer	11, Drake	2, Iowa State	14, Drake	5, Drake	3, Indiana	5, Drake
Jordan Bohannon	30, UAB	7, Northwestern	6, twice	11, Wisconsin		3, Minnesota
Tyler Cook	29, UAB	1, Indiana	13, Illinois	6, Northwestern	2, five times	3, Illinois
Maishe Dailey	16, Colorado	3, twice	6, Iowa State	6, Minnesota	1, twice	2, Alabama State
Brady Ellingson	16, Indiana	3, three times	4, Iowa State	5, Iowa State	1, twice	2, Iowa State
Luka Garza	25, NIU	3, NIU	16, Wisconsin	3, four times	5, NIU	3, Drake
Ryan Kriener	15, Minnesota	1, twice	4, six times	4, Alabama State	2, Chicago State	2, four times
Connor McCaffery	5, Southern	1, Southern	3, Southern	4, Southern		1, twice
Isaiah Moss	32, Minnesota	4, four times	5, Illinois	5, twice	1, six times	3, Wisconsin
Jack Nunge	18, Ohio State	3, Grambling St	8, Iowa State	4, twice	4, Southern	4, Chicago State
Cordell Pemsl	15, Alabama State		14, Virginia Tech	6, Virginia Tech	2, Colorado	1, seven times
Charlie Rose	2, three times		1, three times	1, twice		
Riley Till	2, Southern Utah		1, Chicago State			1, twice
Dom Uhl	2, Alabama State		4, Alabama State	1, twice	2, Northwestern	
Ahmad Wagner	11, SDSU	1, twice	7, Alabama State	4, twice	1, twice	1, six times

### Career Bests

Player	Points	3-Pointers	Rebounds	Assists	Blocks	Steals
Nicholas Baer	20, Penn State, '17	4, three times	14, Drake, '17	6, Savannah St, '16	6, twice	5, Drake, '17
Jordan Bohannon	30, UAB, '17	8, Maryland, '17	6, Colorado, '17	13, TCU, '17	1, Nebraska '17	4, twice
Tyler Cook	29, UAB, '17	1, three times	13, Illinois '18	6, Northwestern, '18	3 2, five times	3, twice
Maishe Dailey	16, Colorado, '17	3, twice	7, Delaware St, '16	6, Minnesota, '18	1, three times	2, twice
Brady Ellingson	23, Savannah St, '16	5, Ohio State, '17	4, twice	5, three times	1, twice	2, twice
Luka Garza	25, NIU, '17	3, NIU, '17	16, Wisconsin, '18	3, four times	5, NIU, '17	3, Drake, '17
Ryan Kriener	15, Minnesota, 18'	1, three times	7, Ohio State	4, Alabama St, '17	3, twice	2, four times
Connor McCaffery	5, Southern, '17	1, Southern, '17	3, Southern, '17	4, Southern, '17		1, twice
Isaiah Moss	32, Minnesota, '18	5, Stetson, '16	6, Stetson, '16	5, twice	2, three times	5, Indiana, '17
Jack Nunge	18, Ohio State, '18	3, Grambling St, '17	8, Iowa State, '17	4, twice	4, Southern, '17	4, Chicago St, '17
Cordell Pemsl	21, Stetson, '16		14, Virginia Tech, '17	6, Virginia Tech, '17	3, Rutgers, '17	4, South Dakota, '17
Charlie Rose	3, NDSU, '14	1, NDSU, '14	1, four times	1, four times		
Riley Till			1, Chicago St, '17			1, twice
Dom Uhl	18, Coppin St, '15	3, Coppin St, '15	10, twice	6, Ohio State, '17	5, Rutgers, '17	3, Marquette, '15
Ahmad Wagner	12, four times	1, twice	9, twice	5, Northwestern, '17	4, KSU, '16	3, Northwestern, '16

#### The Last Time a Player . . .

#### Had 30 or more points

Iowa -- 32, Isaiah Moss at Minnesota, 2/21/18 Opponent -- 31, Kipper Nichols, Illinois, 2/28/18

#### Made at least 90% of his FGA (10 att.)

Iowa -- .900 (9-10), Aaron White vs. Md.-Eastern Shore, 11/14/13 Opponent -- .900 (9-10), Mike Watkins, Penn State, 2/3/18

#### Made 100% of his FTA (10 att.)

Iowa -- 1.000 (10-10), Jordan Bohannon at Illinois 1/11/18 Opponent -- 1.000 (12-12), Bonzie Colson, Notre Dame, 11/29/16

#### Had 15 or more rebounds

Iowa -- 16, Luka Garza vs. Wisconsin, 1/23/18 Opponent --17, Jordan Murphy, Minnesota 1/30/18

#### Had 10 or more assists

Iowa -- 10, Jordan Bohannon vs. Minnesota, 1/30/18 Opponent -- 10, Nick Weiler-Babb, Iowa State, 12/7/17

#### Had 5 or more blocks

Iowa -- 5, Luka Garza vs. Northern Illinois, 12/29/17 Opponent -- 5, Alex Olah, Northwestern, 2/15/15

#### Had 5 or more steals

Iowa -- 5, Nicholas Baer vs. Drake, 12/16/17 Opponent -- 5, Jordan Murphy, Minnesota, 2/21/18

### The Last Time a Team . . .

#### Scored 100 or more points

Iowa -- 104 at Illinois, 1/11/18 Opponent -- 101 by Minnesota, 2/8/17

#### Scored 40 or fewer points

Iowa -- 40 at Wisconsin, 3/3/10 Opponent -- 39 by UNC Wilmington, 11/8/13

#### Won an overtime game

Iowa -- 104-97 (OT) at Illinois, 1/11/18 Opponent -- 77-71 (OT) by Michigan, 3/1/18

#### Made at least 60% of its FGA (20 att.)

Iowa -- .600 (30-50) vs. UAB, 11/22/17 Opponent -- .603 (35-58) by Indiana, 3/9/17

#### Made at least 50% of its 3-pt. FGA (8 att.)

Iowa -- .571 (8-14) vs. Illinois, 2/28/18 Opponent -- .520 (13-25) by Northwestern, 2/25/18

### Made at least 90% of its FTA (10 att.)

Iowa -- 1.000 (13-13) at Purdue, 12/28/16 Opponents -- .939 (15-16) by Illinois, 2/25/15







## SEASON HIGHS & LOWS/SPECIALITY STATS

CATEGORY			IOWA		OPPONENTS	GAI	ME-BY-GAM	F SP	FCIA	TY S	TATS
<u>Points</u>	High	104	Illinois	98	Nebraska	<u>UAI</u>		Pts. Off	Pts. in	2nd	Bench
	Low	55	Virginia Tech	58	Alabama State			TO's	Paint	Chance	Points
FG Made	High	37	Drake	36	Illinois	<u>Date</u>	<u>Opponent</u>				
	Low	21	at Penn State	21	Southern	11/10	Chicago State	15	30	17	39
FG Att.	High	74	Iowa State	70	Southern	11/12	Alabama State	33	38	27	49
	Low	46	Grambling State	52	Nebraska	11/16	Grambling State	12	30	13	29
FG%	High	.600	UAB	.577	Nebraska	11/20	vs. Louisiana	14	26	13	20
	Low	.333	Virginia Tech	.300	Southern		vs. South Dakota St		28	6	21
3FG Made	High	13	Southern	20	Purdue		vs. UAB	13	36		10
	Low	1	at Penn State	3	Southern/Michigan		at Virginia Tech Penn State	3 14	30	13 13	19 19
3FG Att.	High	36	Iowa State	33	Purdue/at Michigan	12/2 12/4	at Indiana	14	42 26	13	28
	Low	10	Penn State	14	Alabama State	12/4	at Iowa State	9	38	16	30
3FG%	High	.615	UAB	.606	Purdue	12/10	Southern	14	24	17	52
	Low	.100	at Penn State	.143	Southern	12/16	vs. Drake	25	52	19	27
<u>FTM</u>	High	34	Illinois	27	Nebraska	12/19	Southern Utah	15	52	13	43
	Low	1	Iowa State	1	Purdue	12/22	vs. Colorado	15	34	15	33
<u>FTA</u>	High	41	Illinois	36	Nebraska	12/29	Northern Illinois	21	42	2	53
	Low	8	Iowa State	4	Purdue	1/2	Michigan	9	30	2	17
FT% (min. 10)	High	.864	Indiana	.889	UAB	1/4	Ohio State	8	26	24	13
	Low	.515	Alabama State	.500	Michigan	1/7	at Maryland	15	22	15	11
Off. Reb.	High	22	Alabama State	16	Indiana/Southern	1/11 1/17	at Illinois at Rutgers	15 6	38 22	18 13	13 10
	Low	4	UAB	3	Southern Utah	1/1/	#3/3 Purdue	10	24	13 9	18
Def. Reb.	High	38	Southern Utah	31	Virginia Tech/Indiana/Michigan	1/23	Wisconsin	14	44	12	18
	Low	17	Nebraska	12	Illinois	1/27	at Nebraska	18	42	8	21
Total Reb.	High	53	Alabama State/Iowa State	47	Indiana	1/30	Minnesota	10	38	11	21
	Low	28	Maryland/Nebraska	19	Indiana	2/3	at Penn State	15	30	13	17
<u>Assists</u>	High	34	Northern Illinois	25	Louisiana	2/6	#4/4 Mich. State	10	42	11	28
	Low	7	at Penn State	4	Southern	2/10	at #14/16 Ohio St	12	32	15	28
<u>Steals</u>	High	10	Drake	13	Michigan	2/14	at #22/21 Michigan		32	4	8
	Low	1	Ohio State	2	Maryland/Northwestern	2/17	Indiana	14	30	14	14
<u>Blocks</u>	High	8	Southern/Northern Illinois	7	Penn State	2/21	at Minnesota	6	34	17	22
	Low	1	Penn State/Michigan	0	Southern Utah/Michigan	2/25 2/28	Northwestern vs. Illinois	14 10	24 32	20 20	8 21
<u>Turnovers</u>	High	19	Colorado	20	Chicago State	3/1	vs. #15/13 Michigar		34	10	26
	Low	7	Southern	6	Michigan	AVG.		13.0	32.7	13.2	23.8
<u>Fouls</u>	High	22	Nebraska/Michigan State/ at Minneson		Chicago State						
	Low	7	Purdue	13	VirginiaTech/IowaState/atMichigan						

### **IOWA AND OPPONENT INDIVIDUAL HIGH PERFORMANCES**

CATEGORY		IOWA		OPPONENTS
<u>Points</u>	32	Isaiah Moss at Minnesota	33	Nate Mason (Minnesota)
Field Goals Made	12	Isaiah Moss at Minnesota	11	Nate Mason (Minnesota)
Field Goals Attempted	22 (11-22)	Tyler Cook vs. Michigan State	20 (10-20)	Trent Frazier (Illinois)
Field Goal Percentage (min. 5 made)	1.000 (8-8)	Luka Garza vs. Northern Illinois	1.000 (6-6)	Bryce Washington (Louisiana)
3-Point Field Goals Made	6 (6-11)	2x, last by Jordan Bohannon at Nebraska	9	2x, last by Scottie Lindsey (Northwestern)
3-Point Field Goals Attempted	12	Bohannon at Illinois	12 (9-12)	Robert Johnson (Indiana)
3-Point Field Goals Pct. (min. 5 made)	.750 (6-8)	Jordan Bohannon vs. UAB	.818 (9-11)	Scottie Lindsey (Northwestern)
Free Throws Made	13 (13-16)	Tyler Cook vs. UAB	11 (11-14)	James Palmer Jr. (Nebraska)
Free Throws Attempted	16 (13-16)	Tyler Cook vs. UAB	14 (11-14)	James Palmer Jr. (Nebraska)
Free Throw Pct. (min. 7 made)	1.000 (10-10)	Moss vs. Louisiana/Bohannon at Illinois	.888 (8-9)	Nate Mason (Minnesota)
Offensive Rebounds	7	3x, last by Luka Garza at Illinois	7	Jordan Murphy (Minnesota)
<u>Defensive Rebounds</u>	12	Cook at Illinois/Garza vs. Wisconsin	12	Keita Bates-Diop (Ohio State)
Total Rebounds	16	Luka Garza vs. Wisconsin	17	Jordan Murphy (Minnesota)
<u>Assists</u>	11	Jordan Bohannon vs. Wisconsin	11	Marcus Stroman (Louisiana)
<u>Steals</u>	5	Nicholas Baer vs. Drake	5	2x, last Jordan Murphy (Minnesota)
<u>Blocks</u>	5	Luka Garza vs. Northern Illinois	4	4x, last by Lamar Stevens (Penn State)
<u>Turnovers</u>	6	Tyler Cook vs. Drake	7	Graham Woodward (Drake)





## 2017-18 IOWA RECORD WHEN...

When playing at home:	9-6	When leading at the		13-3	When wearing		10-4
When playing on the road:	1-10	When trailing at the		1-15	When wearing		3-13
When playing on a neutral court:	4-3	When tied at the hal	t:	0-1	When wearing	Gold:	1-2
When Iowa scores 100 points or mor	e:	1-0	Iowa fi	eld goal per	centage at home:	447-889	.503
When Iowa scores 90-99 points:		9-1			centage on road:	499-1086	.459
When Iowa scores 80-89 points:		3-4			ntage at home:	131-326	.402
When Iowa scores 70-79 points:		1-6			ntage on road:	121-346	.350
When Iowa scores under 70 points:		0-8			ercentage at home:	245-354	.692
					ercentage on road:	241-345	.699
When opponent scores 100 points or	more:	0-0		•	O		
When opponent scores 90-99 points:		1-4	On Sur	nday:	3-1		
When opponent scores 80-89 points:		3-9	On Mo	nday:	0-2		
When opponent scores 70-79 points:		4-6	On Tue	esday:	3-4		
When opponent scores 60-69 points:		5-0	On We	dnesday:	2-3		
When opponent scores fewer than 60	0 points:	1-0	On Thu	ırsday:	2-3		
	-		On Frid	day:	3-0		
When Iowa shoots at least 50% from	the field:	10-5	On Sat	urday:	1-6		
When Iowa shoots less than 50% from	m the field:	4-14					
When opponent shoots at least 50%	from the fie	eld: 0-9	On BTN	۷:	7-9		
When opponent shoots less than 50%	% from the f	ield: 14-10	On CBS	S:	0-0		
When Iowa has higher FG% than opp	onent:	13-4	On ESP	N:	0-3		
When opponent has higher FG%:		1-15	On ESP	N2:	1-3		
When FG% is equal:		0-0	On ESP	NU:	0-1		
			On BTN	N Plus:	4-0		
			On FS1		1-1		
			On CBS	S SN:	0-0		
When Iowa outrebounds opponent:		11-11	On NB	C SN:	0-0		
When opponent has more rebounds:		2-6	truTV:		0-0		
When rebounds are equal:		1-2					
When Iowa shoots at least 80% from	the line:	2-4	Most D	oints Eirst H	lalf: 56 vs. Northern	Illinoic	
When Iowa shoots less than 80% from		12-15			t Half: 17 vs. Louisia		
When opponent shoots at least 80%					ed, First Half: 54 by I		
When opponent shoots less than 80%					ed, First Half: 34 by i		,
When Iowa shoots more free throws					nd Half: 63 at Minne		=
When opponent shoots more free th		0-12			ond Half: 17 at Virgi		
When free throws attempts are equa		0-12			ed, Second Half: 56 l		
When Iowa has higher FT% than opp		9-7			wed, Second Half: 2		,
When opponent has higher FT%:	onent.	6-13			lvantage: 25 vs. Chica		
When FT% is equal:		0-13	_		eficit: 31 vs. Purdue	•	ia St
When Iowa shoots at least 50% from			3-1				
When Iowa shoots less than 50% from		S	11-18				
When opponent shoots at least 50%			1-5				
When opponent shoots less than 50%			13-14				
When Iowa has a higher 3-point FG%		nent:	9-4				
When opponent has a higher 3-point	FG%:		5-15				
When 3-point FG% is equal:			0-0				
When Iowa has more assists than op	nonent.		11-8				
When opponent has more assists:	ponent.		3-11				
When assists are equal:			0-0				
When love has forcer to a second the	onne mant		6.3				
When lowa has fewer turnovers than When opponent has fewer turnovers			6-2 6-16				
When turnovers are equal:	•		2-1				
When Iowa has more steals than opp	onent.		2-1 6-3				
When opponent has more steals:	onent.		6-15				
When steals are equal:			2-1				
when seeds are equal.			~-1				







## UNDER McCAFFERY... IOWA RECORD WHEN...

When lows scores 100 points or more:         2-0         lows field goal percentage on most.         3793-8128.         467           When low as scores 80-99 points:         46-13         100         3793-8128.         467           When low as scores 80-99 points:         46-13         100         3-point percentage on most.         798-2361.         429           When low as scores under 70 points:         25-70         164         100         3-point percentage on most.         798-2361.         338           When opponent scores 90-99 points:         3-18         0n Sunday:         28-20         3-18         179-2514.         712           When opponent scores 70-79 points:         3-18         0n Sunday:         28-20         799-2361.         318         79-2514.         712           When opponent scores 70-79 points:         38-42         0n Sunday:         28-20         79-2514.         712           When opponent scores 70-79 points:         38-42         0n Sunday:         28-20         79-2514.         712           When opponent scores 70-79 points:         38-42         0n Gendenday:         21-20         0n Tursday:         23-25         0n Tursday:         23-21         0n Tursday:         23-21         0n Tursday:         23-21         0n Tursday:         23-21         0n	When playing at home: When playing on the road: When playing on a neutral court:	29-56 W	hen leading at the hen trailing at the hen tied at the ha	e half:	129-33 18-84 3-2	When wearing When wearing When wearing	Black:	98-38 36-73 17-8
When low as cores 90-99 points:         26-5         lowa field goal percentage at home:         328-7851, 429           When low as cores 80-89 points:         47-32         lowa 3-point percentage at home:         798-2361, 388           When low as scores under 70 points:         47-32         lowa 3-point percentage at home:         798-2361, 388           When opponent scores 100 points or more:         0-4         When opponent scores 90-99 points:         3-18           When opponent scores 50-99 points:         3-18         On Sunday:         28-20           When opponent scores 50-99 points:         38-42         On Monday:         10-4           When opponent scores 50-96 points:         38-42         On Tuesday:         23-18           When opponent scores 60-69 points:         48-23         On Wednesday:         15-20           When opponent scores 60-69 points:         48-23         On Wednesday:         15-20           When opponent scores 60-69 points:         48-13         On Saturday:         20-26           When opponent scores 60-69 points:         48-13         On Saturday:         35-21           When lowa shoots at least 50% from the field:         48-13         On Saturday:         35-21           When lowa shoots at least 60% from the field:         3-49         On ESPN:         10-16	when playing on a heatral court.	10-20 VV	nen dea at the na	aii.	3-2	writeri wearing	dola.	17-0
When lowa scores 30-89 points:         46-13         lowa 3-point percentage on road:         935-2570         364           When lowa scores under 70 points:         25-70         lowa free throw percentage on road:         2428-3405         .713           When opponent scores 100 points:         0-4         lowa free throw percentage on road:         2428-3405         .713           When opponent scores 50-89 points:         3-18         On Sunday:         10-4         .782-2514         .712           When opponent scores 80-89 points:         3-31         On Monday:         10-4         .782-2514         .712           When opponent scores 60-69 points:         38-42         On Tursday:         20-26         .782-2514		ore:	-				3793-8128	.467
When lowa scores 70-79 points:         47-32 bit Mem lowa scores under 70 points:         47-32 bit Mem see throw percentage on road:         798-2361 338 242-3428-3405 713 1790-2514 712           When opponent scores 100 points or more:         0-4 When opponent scores 90-99 points:         3-18 On Sunday:         28-20 Very 2428-3405 713 1790-2514 712           When opponent scores 90-99 points:         3-8 Very 2428-3405 713 1790-2514 712         3-18 Very 2428-3405 713 1790-2514 712           When opponent scores 90-99 points:         38-42 On Tuesday:         23-23 18 23-18 23-18           When opponent scores 90-99 points:         38-42 On Tuesday:         23-26 23-18 23-18           When opponent scores 90-99 points:         38-42 On Tuesday:         20-26 On Finday:         17-10 172 172 172 172 172 172 172 172 172 172	When Iowa scores 90-99 points:		26-5				3283-7651	.429
When lows scores under 70 points:         25-70         lowa free throw percentage at home:         2428-3405         7.12           When opponent scores 100 points or more:         0-4         1.72         1.72           When opponent scores 80-99 points:         3-18         On Sunday:         2.8-218         1.790-2514         7.12           When opponent scores 80-89 points:         3-88         On Monday:         1.0-4 <td>When Iowa scores 80-89 points:</td> <td></td> <td>46-13</td> <td>lowa:</td> <td>3-point perce</td> <td>ntage at home:</td> <td>935-2570</td> <td>.364</td>	When Iowa scores 80-89 points:		46-13	lowa:	3-point perce	ntage at home:	935-2570	.364
New Fig. 10			47-32				798-2361	.338
When opponent scores 100 points or more:         0-4           When opponent scores 80-89 points:         3-18         On Sunday:         28-20           When opponent scores 70-79 points:         38-42         On Tuesday:         23-18           When opponent scores 60-69 points:         48-23         On Wendresday:         16-20           When opponent scores fewer than 60 points:         57-2         On Thursday:         20-26           When lows shoots at least 50% from the field:         48-13         On Firday:         17-10           When lows shoots less than 50% from the field:         3-49         On Firday:         35-21           When opponent shoots at least 50% from the field:         3-49         On BTN:         61-60           When opponent shoots less than 50% from the field:         3-49         On BTN:         61-60           When opponent shoots less than 50% from the field:         3-49         On ESPNI:         10-16           When opponent shoots at least 80% from the field:         13-21         On ESPNI:         13-16           When FG%:         17-96         On ESPNI:         13-16           When FG%:         114-49         On ESPNI:         13-16           When Iows aboots at least 80% from the line:         37-23         Non Secondary Frest Half: 59 vs. Savannah State, 16 <td>When Iowa scores under 70 points:</td> <td>:</td> <td>25-70</td> <td>lowa 1</td> <td>free throw pe</td> <td>ercentage at home:</td> <td>2428-3405</td> <td>.713</td>	When Iowa scores under 70 points:	:	25-70	lowa 1	free throw pe	ercentage at home:	2428-3405	.713
When opponent scores 90-99 points:         3-18 branch of the properties of the proposal state of th				lowa 1	free throw pe	ercentage on road:	1790-2514	.712
When opponent scores 80-89 points:         5-31         On Monday:         10-4           When opponent scores 60-69 points:         48-23         On Tuesday:         23-18           When opponent scores 60-69 points:         48-23         On Wednesday:         16-20           When opponent scores fewer than 60 points:         57-2         On Thrusday:         20-26           When lows shoots at least 50% from the field:         48-13         On Saturday:         35-21           When lows shoots at least 50% from the field:         3-49         On ESPN2:         35-21           When opponent shoots less than 50% from the field:         3-49         On ESPN2:         10-16           When opponent shoots less than 50% from the filed:         3-49         On ESPN2:         10-16           When opponent shoots less than 50% from the filed:         3-8-21         On ESPN2:         10-16           When opponent has higher FG%:         17-96         On ESPN2:         13-16           When FG%: se equal:         2-2         On ESPN2:         13-16           When lows aboots at least 80% from the line:         33-65         ON NBC SN:         2-1           When lows aboots at least 80% from the line:         114-49         ON NBC SN:         2-1           When lows shoots at least 80% from the line:         129-95			_	•		20.20		
When opponent scores 70-79 points:         38-42         On Tuesday:         23-18           When opponent scores 6c-69 points:         48-23         On Wednesday:         16-20           When opponent scores fewer than 60 points:         57-2         On Thursday:         20-26           When lows shoots at least 50% from the field:         103-107         17-10           When opponent shoots at least 50% from the field:         103-107         103-107           When opponent shoots at least 50% from the field:         148-71         On BTN:         61-60           When opponent shoots at least 80% from the field:         148-71         On ESPN2:         10-16           When lowa has higher FG% than opponent:         17-96         On ESPN2:         13-16           When FG% is equal:         17-96         On ESPN2:         13-16           When lowa has hoots are rebounds:         34-65         ON NBC SN:         2-1           When lowa shoots at least 80% from the line:         114-49         On ESPN2:         13-1           When lowa shoots at least 80% from the line:         114-95         On Mediacom:         12-0           When lowa shoots at least 80% from the line:         114-95         Has a stab stab stab stab stab stab stab								
When opponent scores 60-69 points:         48-23 brillion opponent scores fewer than 60 points:         48-23 brillion on Thursday:         20-26 con Firiday:         117-10 con Thursday:         20-26 con Firiday:         117-10 con Thursday:         20-26 con Firiday:         117-10 con Thursday:         12-20-26 con Firiday:         117-10 con Saturday:         35-21           When lows shoots at least 50% from the field:         3-49 con Saturday:         35-21         0n Saturday:         35-21           When opponent shoots less than 50% from the field:         3-49 con Saturday:         35-21         0n ESPN2:         1-2           When opponent shoots less than 50% from the field:         3-49 con ESPN2:         10-16         10-16           When opponent has higher FG%:         17-96 con ESPN2:         10-16         10-16           When FG% is equal:         114-99 con ESPN2:         13-16         11-2           When low outrebounds opponent:         114-49 con ESPN2:         11-3 con ESPN2:         1-3 con ESPN2:         1-1 con Mediacom:         12-1 con Mediacom:         12-1 con Mediacom:         12-1 con ESPN2:         1-1 con Mediacom:         12-1 con ESPN2:         1-1					•			
When opponent scores fewer than 60 points:         57-2         On Thursday:         20-26 On Friday:         17-10           When lowa shoots at least 50% from the field:         48-13         On Saturday:         35-21           When opponent shoots at least 50% from the field:         3-49         On BTN:         61-60           When opponent shoots at least 50% from the field:         148-71         On ESPN:         10-16           When lowa has higher F6%:         17-96         On ESPN:         13-16           When pGWs equal:         2-2         On ESPN:         13-16           When F6% is equal:         2-2         On ESPN:         13-16           When lowa bas higher F6%:         3-465         On ESPNI:         13-16           When lowa outrebounds opponent:         114-49         On CBS NI:         1.3           When lowa shoots at least 80% from the line:         3-65         ON NBC SN:         2.1           When lowa shoots at least 80% from the line:         114-95         Most Points, First Half: 14 vs. Indiana, '13           When lowa shoots at least 80% from the line:         129-24         Most Points, Allowed, First Half: 15 vs. Wichingan State, '12           When lowa shoots be st than 80% from the line:         129-24         Most Points, Allowed, First Half: 15 vs. Wichingan State, '12           When lowa shoot					,			
When lowa shoots at least 50% from the field:         48-13         7-10           When lowa shoots at least 50% from the field:         103-107         35-21           When opponent shoots at least 50% from the field:         103-107         0n BTN:         61-60           When opponent shoots less than 50% from the field:         148-71         0n ESPN:         10-16           When opponent has higher FG% than opponent:         133-21         0n ESPN2:         13-16           When opponent has higher FG%:         17-96         0n ESPN2:         13-16           When FG% is equal:         2-2         0n ESPN2:         13-16           When low a outrebounds opponent:         114-49         0n ESPN2:         13-16           When low a outrebounds opponent:         114-49         0n ESPN2:         13-2           When low a outrebounds opponent:         114-49         0n ESS N1:         1-3           When low a shoots at least 80% from the line:         32-65         truTV:         1-0           When low a shoots at least 80% from the line:         31-22         Most Points, First Half: 59 vs. Savannah State, '16         Fewest Points, First Half: 59 vs. Savannah State, '16           When low a shoots at least 50% from the line:         122-95         Properties First Half: 54 vs. Indiana, '13         Most Points, First Half: 54 vs. Indiana, '13         <								
When lowa shoots at least 50% from the field:         48-13 (D3-107)         On Saturday:         35-21           When opponent shoots at least 50% from the field:         3-49 (D3-104)         On BTN:         61-60           When opponent shoots at least 50% from the field:         148-71 (D1-65)         1-2           When lowa has higher FG%:         17-96 (D1-65)         0n ESPN:         10-16           When FG% is equal:         2-2         2-2 (D1-65)         13-16           When Iowa outrebounds opponent:         114-49 (D1-65)         0n ESPN2:         13-16           When lowa outrebounds opponent:         114-49 (D1-65)         0n ESPN2:         13-16           When lowa outrebounds opponent:         114-49 (D1-65)         0n ESS SN:         1-3 (D1-65)           When lowa outrebounds are equal:         3-65 (DN-85)         2-1 (D1-65)           When opponent shoots at least 80% from the line:         114-45 (D1-65)         0N NBC SN:         2-1 (D1-65)           When lowa shoots at least 80% from the line:         114-95 (D1-65)         14-95 (D1-65)         14-95 (D1-65)           When opponent shoots less than 80% from the line:         123-95 (D1-65)         14-95 (D1-65)         1	When opponent scores fewer than	60 points:	57-2					
When lowa shoots less than 50% from the field: When opponent shoots at least 50% from the field: When opponent shoots at least 50% from the field: When lowa has higher FG% than opponent: 133-21 On ESPN: 10-16 On ESPN2: 13-16 On ESPN2: 14-9 On ESPN2: 14-9 On ESPN2: 13-16 On FSPN2: 14-9 On ESPN2: 14-9 On ESPN2: 14-9 On ESS N1: 14-9 On Mediacom: 12-0 On Mediacom: 12-0 When lowa outrebounds opponent: When opponent has more rebounds: When opponent has more rebounds: When lowa shoots at least 80% from the line: When lowa shoots at least 80% from the line: When lowa shoots at least 80% from the line: When opponent shoots at least 80% from the line: When lowa shoots at least 80% from the line: When lowa shoots at least 80% from the line: When lowa shoots at least 80% from the line: When lowa shoots at least 80% from the line: When lowa shoots less than 80% from the line: When opponent shoots the st han 80% from the line: When lowa shoots at least 80% from the line: When lowa shoots at least 80% from the line: When lowa shoots at least 80% from the line: When lowa shoots at least 80% from the line: When lowa shoots at least 80% from the line: When lowa shoots at least 80% from the line: When lowa shoots are equal:  When lowa shoots at least 80% from the line:  When lowa shoots at least 80% from the line:  When lowa shoots at least 80% from the line:  When lowa shoots at least 80% from the line:  When lowa shoots less than 80% from the line:  When lowa shoots less than 80% from the line:  When lowa shoots less than 80% from the line:  When lowa shoots less than 80% from 3-point range: When lowa shoots less than 80% from 3-point range: When lowa shoots less than 80% from 3-point range: When lowa shoots less than 50% from 3-point range: When lowa has a higher 3-point FG%:  When opponent shoots less than 50% from 3-point range: When lowa has a higher 3-point FG%:  When opponent shoots less than 50% from 3-point range: When lowa has fewer turnovers than opponent						_		
When opponent shoots at least 50% from the field:         3-49         On BTN:         61-60           When opponent shoots less than 50% from the field:         148-71         On CBS:         1.2           When lowa has higher FG% than opponent:         133-21         On ESPN:         10-16           When proponent has higher FG%:         17-96         On ESPN2:         13-16           When FG% is equal:         2-2-2         On ESPNU:         14-9           On FS1         2-1         On Mediacom:         12-0           When low a outrebounds opponent:         34-65         ON NBC SN:         2-1           When opponent shoots are equal:         3-65         ON NBC SN:         2-1           When low a shoots at least 80% from the line:         37-23         Most Points, First Half: 59 vs. Savannah State, '16           When low a shoots at least 80% from the line:         14-95         Fewest Points, First Half: 59 vs. Savannah State, '16           When opponent shoots at least 80% from the line:         120-924         Most Points, First Half: 14 vs. Indiana, '13           When opponent shoots be set shan 80% from the line:         123-95         Fewest Points, First Half: 12 vs. UNC Wilmington, '12           When opponent shoots less than 50% from the line:         123-95         Host Points, First Half: 50 vs. UNI, Villed, '12           When low a shoots				On Sa	turday:	35-21		
When opponent shoots less than 50% from the field:         148-71         On CBS:         1-2           When lowa has higher FG% than opponent:         133-21         On ESPN2:         13-16           When opponent has higher FG%:         17-96         On ESPNU:         14-9           When FG% is equal:         2-2         On ESPNU:         14-9           When lowa outrebounds opponent:         114-49         On CBS SN:         2-1           When lowa outrebounds opponent:         114-49         On CBS SN:         1-3           When lowa outrebounds opponent:         114-49         On CBS SN:         1-3           When lowa outrebounds opponent:         114-49         On CBS SN:         1-3           When lowa outrebounds are rebounds:         34-65         ON NBC SN:         2-1           When opponent has more rebounds:         3-6         truTV:         1-0           When lowa shoots at least 80% from the line:         114-95         Fewest Points, First Half: 59 vs. Savannah State, '16           When lowa shoots less than 80% from the line:         129-52         Host Points, First Half: 14 vs. Indiana, '13           When lowa shoots a least 80% from the line:         129-52         Fewest Points, Allowed, First Half: 12 vs. Vol. Wilmington, '13           When opponent shoots take attempts are equal:         6-4         <								
When lowa has higher FG% than opponent:       133-21       On ESPN2:       13-16         When opponent has higher FG%:       17-96       On ESPN2:       13-16         When FG% is equal:       2-2       On ESPNU:       14-9         When lowa outrebounds opponent:       114-49       On CSPSN:       1-3         When low a shoot as re equal:       3-6       ON NBC SN:       2-1         When low a shoots at least 80% from the line:       114-95       Most Points, First Half: 59 vs. Savannah State, '16         When low a shoots at least 80% from the line:       114-95       Fewest Points, First Half: 59 vs. Savannah State, '16         When low a shoots at least 80% from the line:       114-95       Provest Points, First Half: 59 vs. Savannah State, '16         When opponent shoots at least 80% from the line:       114-95       Provest Points, First Half: 59 vs. Savannah State, '16         When opponent shoots at least 80% from the line:       114-95       Prewest Points, First Half: 59 vs. Savannah State, '12         When opponent shoots are free throws than opponent:       125-51       Most Points, First Half: 51 vs. Indiana, '13         When opponent shoots more free throws:       20-65       Fewest Points, Second Half: 63 at Minnesota, '18         When opponent has higher FT% than opponent:       98-53       Fewest Points Allowed, Second Half: 16 vs. UNI, '10         When oppone								
When opponent has higher FG%: When FG% is equal: When low outrebounds opponent: 114-49 On ESPNU: On FS1 On Mediacom: 12-0 On Mediacom: 12-0 On Mediacom: 12-0 On Mediacom: 12-0 On NBC SN: 2-1 When opponent has more rebounds: When low outrebounds are equal: When rebounds are equal: When low shoots at least 80% from the line: When low shoots at least 80% from the line: 114-95 When low shoots at least 80% from the line: 114-95 Fewest Points, First Half: 14 vs. Indiana, '13 When opponent shoots less than 80% from the line: 123-95 When opponent shoots less than 80% from the line: 29-24 When opponent shoots less than 80% from the line: 29-24 When opponent shoots less than 80% from the line: 29-24 When opponent shoots less than 80% from the line: 29-24 When price of ree throws than opponent: 29-51 When low shoots more free throws: 20-65 When Iow a has higher FT% than opponent: 98-53 Fewest Points, First Half: 12 vs. UNC Wilmington, '13 Wore prints Allowed, First Half: 15 vs. Northern lowa, '14 When stream opponent shoots less than 50% from 3-point range: When low a has higher FT%: 50-64 When Iow a shoots at least 50% from 3-point range: When low a shoots at least 50% from 3-point range: When low a shoots at least 50% from 3-point range: When low a has a higher 3-point FG% than opponent: When opponent shoots at least 50% from 3-point range: When low a has a higher 3-point FG% than opponent: When opponent has a higher 3-point FG%: When opponent has a higher 3-point FG%: When sasists are equal:  When low has sewer turnovers than opponent: When opponent has fewer turnovers:  When opponent has fewer turnovers:  When low has fewer turnovers:  When low has more steals than opponent: When opponent has fewer turnovers:  43-69 When low has more steals than opponent: When opponent has fewer turnovers:  43-69 When low has more steals than opponent: When opponent has fewer t								
When FG% is equal:  When lowa outrebounds opponent: When lowa outrebounds opponent: 114-49 On CBS SN: 1-3 When opponent has more rebounds: 34-65 ON NBC SN: 1-3 When rebounds are equal: When lowa shoots at least 80% from the line: When lowa shoots less than 80% from the line: 114-95 When lowa shoots less than 80% from the line: When opponent shoots at least 80% from the line: 114-95 When opponent shoots less than 80% from the line: 114-95 When opponent shoots less than 80% from the line: 114-95 When opponent shoots less than 80% from the line: 114-95 When opponent shoots less than 80% from the line: 114-95 When opponent shoots less than 80% from the line: 114-95 When opponent shoots less than 80% from the line: 114-95 When opponent shoots less than 80% from the line: 114-95 When opponent shoots less than 80% from the line: 114-95 When opponent shoots less than 80% from the line: 114-95 When opponent shoots more free throws: 1125-51 When opponent shoots more free throws: 1125-51 When opponent shoots at least 50% from 3-point range: 1125-51 When opponent shoots at least 50% from 3-point range: 1125-11 When lowa shoots at least 50% from 3-point range: 1125-11 When lowa shoots at least 50% from 3-point range: 1129-113 When opponent shoots less than 50% from 3-point range: 1129-113 When opponent shoots less than 50% from 3-point range: 1129-113 When opponent shoots less than 50% from 3-point range: 1129-113 When opponent shoots less than 50% from 3-point range: 1129-113 When opponent shoots less than 50% from 3-point range: 1129-113 When opponent shoots less than 50% from 3-point range: 1129-113 When opponent shoots less than 50% from 3-point range: 1129-113 When opponent shoots less than 50% from 3-point range: 1129-113 When opponent shoots less than 50% from 3-point range: 1129-113 When opponent shoots less than 50% from 3-point range: 1129-113 When opponent shoots less than 50% from 3-point range: 1129-113 When opponent shoots less than 50% from 3-point range: 1129-113 When opponent shoots less than 50% from 3-poi		oponent:	133-21	On ES	PN:	10-16		
When lowa outrebounds opponent: 114-49 On CBS SN: 1-3 When opponent has more rebounds: 34-65 ON NBC SN: 2-1 When rebounds are equal: 3-6 truTV: 1-0  When lowa shoots at least 80% from the line: 37-23 When lowa shoots at least 80% from the line: 114-95 Fewest Points, First Half: 59 vs. Savannah State, '16 When lowa shoots less than 80% from the line: 29-24 Most Points, First Half: 59 vs. Michigan State, '12 When opponent shoots at least 80% from the line: 123-95 Fewest Points, First Half: 55 vs. Michigan State, '12 When opponent shoots as least 80% from the line: 123-95 Fewest Points, First Half: 55 vs. Michigan State, '12 When opponent shoots are free throws than opponent: 125-51 Most Points, Second Half: 61 st. Univ. Univ. Wilmington, '13 When lowa shoots more free throws: 20-65 Fewest Points, Second Half: 15 vs. Northern lowa, '14 When free throws attempts are equal: 6-4 Most Points, Second Half: 15 vs. Northern lowa, '14 When lowa has higher FT% than opponent: 98-53 Fewest Points, Allowed, Second Half: 16 at Oregon, '12 When opponent has higher FT% than opponent: 98-53 Fewest Points, Allowed, Second Half: 16 vs. Uni, '10 When lowa shoots at least 50% from 3-point range: 21-8 When lowa shoots at least 50% from 3-point range: 3-22 When opponent shoots at least 50% from 3-point range: 129-113 When lowa has a higher 3-point FG%: 3-22 When opponent has a higher 3-point FG%: 3-22 When opponent has a higher 3-point FG%: 3-22 When lowa has more assists than opponent: 14-32 When lowa has more assists than opponent: 14-32 When lowa has fewer turnovers than opponent: 14-32 When lowa has fewer turnovers: 43-69 When lowa has more steals than opponent: 44-69	When opponent has higher FG%:		17-96	On ES	PN2:	13-16		
When lowa outrebounds opponent: When opponent has more rebounds: When lowa shoots at least 80% from the line: When lowa shoots at least 80% from the line: When lowa shoots less than 80% from the line: When opponent shoots less than 80% from the line: When opponent shoots less than 80% from the line: When opponent shoots less than 80% from the line: When opponent shoots less than 80% from the line: When opponent shoots less than 80% from the line: When opponent shoots more free throws than opponent: When opponent shoots more free throws than opponent: When opponent shoots more free throws: When lowa shoots more free throws: When opponent shoots more free throws:  When lowa shigher FT% than opponent:  When lowa shoots at least 50% from 3-point range: When lowa shoots at least 50% from 3-point range: When lowa shoots at least 50% from 3-point range: When opponent shoots less than 50% from 3-point range: When opponent shoots less than 50% from 3-point range: When opponent shoots less than 50% from 3-point range: When opponent shoots less than 50% from 3-point range: When opponent shoots less than 50% from 3-point range: When opponent shoots less than 50% from 3-point range: When opponent shoots less than 50% from 3-point range:  When opponent shoots less than 50% from 3-point range:  When opponent shoots less than 50% from 3-point range:  When opponent shoots less than 50% from 3-point range:  When opponent shoots less than 50% from 3-point range:  When opponent shoots less than 50% from 3-point range:  When opponent shoots less than 50% from 3-point range:  When opponent shoots less than 50% from 3-point range:  When opponent shoots less than 50% from 3-point range:  When opponent shoots	When FG% is equal:		2-2	On ES	PNU:	14-9		
When lowa outrebounds opponent: When opponent has more rebounds: When rebounds are equal:  When lowa shoots at least 80% from the line: When lowa shoots at least 80% from the line: 114-95 When opponent shoots at least 80% from the line: When opponent shoots at least 80% from the line: When opponent shoots at least 80% from the line: When opponent shoots at least 80% from the line: When opponent shoots at least 80% from the line: When opponent shoots more free throws than opponent: When opponent shoots more free throws: When lowa shoots more free throws: When opponent shoots more free throws: When lowa has higher FT% than opponent: When opponent has higher FT%: When opponent has higher FT%: When opponent has higher FT%:  When lowa shoots at least 50% from 3-point range: When lowa shoots at least 50% from 3-point range: When opponent shoots at least 50% from 3-point range: When opponent shoots at least 50% from 3-point range: When lowa shoots less than 50% from 3-point range: When lowa shoots less than 50% from 3-point range: When opponent shoots at least 50% from 3-point range: When lowa has a higher 3-point FG% than opponent: When lowa has a higher 3-point FG% than opponent: When lowa has a figher 3-point FG% than opponent: When lowa has more assists than opponent: When lowa has fewer turnovers than opponent: When lowa has fewer turnovers than opponent: When lowa has fewer turnovers than opponent: When lowa has more assists than opponent: When lowa has more steals than opponent: When lowa has m				On FS	1	2-1		
When opponent has more rebounds: When rebounds are equal: When lowa shoots at least 80% from the line: When lowa shoots at least 80% from the line: 114-95 When opponent shoots at least 80% from the line: 114-95 When opponent shoots at least 80% from the line: When opponent shoots at least 80% from the line: When opponent shoots at least 80% from the line: When opponent shoots at least 80% from the line: When opponent shoots at least 80% from the line: When opponent shoots are least 80% from the line: When opponent shoots more free throws than opponent: When lowa shoots more free throws than opponent: When lowa shoots more free throws: When lowa has higher FT% than opponent: When lowa has higher FT% than opponent: When lowa has higher FT% than opponent: When lowa shoots at least 50% from 3-point range: When lowa shoots at least 50% from 3-point range: When opponent shoots at least 50% from 3-point range: When opponent shoots at least 50% from 3-point range: When opponent shoots at least 50% from 3-point range: When opponent shoots at least 50% from 3-point range: When opponent shoots at least 50% from 3-point range: When opponent shoots at least 50% from 3-point range: When opponent shoots at least 50% from 3-point range: When opponent shoots at least 50% from 3-point range: When opponent shoots at least 50% from 3-point range: When opponent has a higher 3-point FG%: When opponent has a higher 3-point FG%: When opponent has an inger 3-point FG%: When lowa has more assists than opponent: When opponent has more assists than opponent: When opponent has more assists than opponent: When lowa has fewer turnovers than opponent: When opponent has more assists than opponent: When opponent has fewer turnovers:  When lowa has fewer turnovers than opponent: When opponent has fewer turnovers:  When lowa has fewer turnovers than opponent: When opponent has fewer turnovers:  When lowa has fewer turnovers than opponent: When opponent has fewer turnovers:  When lowa has fewer turnovers than opponent: When opponent has fewer turn				On M	ediacom:	12-0		
When rebounds are equal:  When lowa shoots at least 80% from the line: When lowa shoots less than 80% from the line: 114-95 When opponent shoots at least 80% from the line: 29-24 When opponent shoots less than 80% from the line: 29-25 When opponent shoots less than 80% from the line: 29-26 When opponent shoots less than 80% from the line: 29-27 When opponent shoots less than 80% from the line: 29-28 When lowa shoots less than 80% from the line: 29-29 When opponent shoots more free throws than opponent: 20-65 When opponent shoots more free throws: 20-65 When lowa has higher FT% than opponent: 20-64 When free throws attempts are equal: 20-65 When lowa has higher FT% than opponent: 20-64 When opponent has higher FT% than opponent: 20-65 When lowa shoots at least 50% from 3-point range: 21-8 When lowa shoots at least 50% from 3-point range: 21-8 When lowa shoots at least 50% from 3-point range: 21-8 When opponent shoots at least 50% from 3-point range: 21-8 When opponent shoots at least 50% from 3-point range: 21-8 When opponent shoots at least 50% from 3-point range: 21-8 When opponent shoots at least 50% from 3-point range: 21-8 When opponent shoots at least 50% from 3-point range: 21-8 When opponent shoots at least 50% from 3-point range: 21-8 When opponent shoots at least 50% from 3-point range: 21-8 When opponent has a higher 3-point FG%: 38-84 When 3-point FG% is equal: 3-27 When lowa has more assists than opponent: 32-77 When assists are equal: 32-77 When lowa has fewer turnovers than opponent: 33-69 When turnovers are equal: 37-60 When lowa has more steals than opponent: 39-40 When lowa has m			114-49	On CE	BS SN:	1-3		
When lowa shoots at least 80% from the line:  When lowa shoots at least 80% from the line:  When opponent shoots at least 80% from the line:  When opponent shoots at least 80% from the line:  When opponent shoots less than 80% from the line:  When opponent shoots less than 80% from the line:  When opponent shoots less than 80% from the line:  When opponent shoots less than 80% from the line:  When lowa shoots more free throws than opponent:  When lowa shoots more free throws than opponent:  When opponent shoots more free throws:  20-65 When free throws attempts are equal:  When lowa sha higher FT% than opponent:  98-53 When lowa has higher FT% than opponent:  98-53 When lowa shoots at least 50% from 3-point range:  When lowa shoots at least 50% from 3-point range:  When lowa shoots at least 50% from 3-point range:  When lowa shoots less than 50% from 3-point range:  When opponent shoots less than 50% from 3-point range:  When lowa has a higher 3-point FG% than opponent:  When opponent has a higher 3-point FG%:  When opponent has more assists than opponent:  When lowa has more assists than opponent:  When lowa has more assists than opponent:  When lowa has fewer turnovers than opponent:  When lowa has fewer turnovers than opponent:  When lowa has fewer turnovers than opponent:  When lowa has more assists than opponent:  When lowa has fewer turnovers than opponent:  When lowa has more assists than opponent:  When lowa has fewer turnovers than opponent:  When lowa has more assists than opponent:  When lowa has more assists than opponent:  When lowa has fewer turnovers than opponent:  When lowa has more assists than opponent:  When lowa has more assists than opponent:  When lowa has fewer turnovers than opponent:  When lowa has more assists than opponent:  When opponent has fewer turnovers:  43-69 When turnovers are equal:  When lowa has more assist than opponent:  99-40 When lowa has mor	When opponent has more rebound	ls:	34-65	ON N	BC SN:	2-1		
When lowa shoots less than 80% from the line:  When opponent shoots at least 80% from the line:  When opponent shoots less than 80% from the line:  123-95 When opponent shoots less than 80% from the line:  123-95 When lowa shoots more free throws than opponent:  When opponent shoots more free throws:  When opponent shoots more free throws:  When opponent shoots more free throws:  When lowa has higher FT% than opponent:  When lowa has higher FT% than opponent:  When lowa shoots at least 50% from 3-point range:  When lowa shoots at least 50% from 3-point range:  When lowa shoots less than 50% from 3-point range:  When opponent shoots less than 50% from 3-point range:  When lowa shoots less than 50% from 3-point range:  When opponent shoots less than 50% from 3-point range:  When opponent shoots less than 50% from 3-point range:  When opponent shoots less than 50% from 3-point range:  When opponent shoots less than 50% from 3-point range:  When opponent shoots less than 50% from 3-point range:  When opponent shoots less than 50% from 3-point range:  When opponent shoots less than 50% from 3-point range:  When opponent shoots less than 50% from 3-point range:  When lowa has a higher 3-point FG%:  When lowa has more assists than opponent:  When lowa has more assists than opponent:  When lowa has fewer turnovers than opponent:  When lowa has more assists than opponent:  When lowa has more assists than opponent:  When lowa has fewer turnovers than opponent:  When lowa has more assists than opponent:  When lowa has fewer turnovers than opponent:  When lowa has more assists than opponent:  When lowa has more assists than opponent:  When opponent has fewer turnovers:  When opponent has more steals than opponent:  When opponent has more steals than op	When rebounds are equal:		3-6	truTV	:	1-0		
When lowa shoots less than 80% from the line:  When opponent shoots at least 80% from the line:  When opponent shoots less than 80% from the line:  123-95 When opponent shoots less than 80% from the line:  123-95 When lowa shoots more free throws than opponent:  When opponent shoots more free throws:  When opponent shoots more free throws:  When opponent shoots more free throws:  When lowa has higher FT% than opponent:  When lowa has higher FT% than opponent:  When lowa shoots at least 50% from 3-point range:  When lowa shoots at least 50% from 3-point range:  When lowa shoots less than 50% from 3-point range:  When opponent shoots less than 50% from 3-point range:  When lowa shoots less than 50% from 3-point range:  When opponent shoots less than 50% from 3-point range:  When opponent shoots less than 50% from 3-point range:  When opponent shoots less than 50% from 3-point range:  When opponent shoots less than 50% from 3-point range:  When opponent shoots less than 50% from 3-point range:  When opponent shoots less than 50% from 3-point range:  When opponent shoots less than 50% from 3-point range:  When opponent shoots less than 50% from 3-point range:  When lowa has a higher 3-point FG%:  When lowa has more assists than opponent:  When lowa has more assists than opponent:  When lowa has fewer turnovers than opponent:  When lowa has more assists than opponent:  When lowa has more assists than opponent:  When lowa has fewer turnovers than opponent:  When lowa has more assists than opponent:  When lowa has fewer turnovers than opponent:  When lowa has more assists than opponent:  When lowa has more assists than opponent:  When opponent has fewer turnovers:  When opponent has more steals than opponent:  When opponent has more steals than op	When Iowa shoots at least 80% from	m the line:	37-23	Most	Points. First H	lalf: 59 vs. Savannah	State. '16	
When opponent shoots at least 80% from the line: 29-24 When opponent shoots less than 80% from the line: 123-95 When low shoots more free throws than opponent: 125-51 When low shoots more free throws: 20-65 When low has higher FT% than opponent: 98-53 When low has higher FT% than opponent: 98-53 When low shoots at least 50% from 3-point range: 21-8 When low shoots at least 50% from 3-point range: 3-22 When opponent shoots at least 50% from 3-point range: 21-8 When opponent shoots at least 50% from 3-point range: 3-22 When opponent shoots at least 50% from 3-point range: 3-22 When opponent shoots at least 50% from 3-point range: 3-22 When opponent shoots at least 50% from 3-point range: 3-22 When opponent shoots less than 50% from 3-point range: 3-22 When opponent shoots less than 50% from 3-point range: 3-22 When opponent shoots less than 50% from 3-point range: 3-22 When opponent shoots less than 50% from 3-point range: 3-22 When opponent shoots less than 50% from 3-point range: 149-98 When low has a higher 3-point FG%: 38-84 When 3-point FG% is equal: 0-1  When low has more assists than opponent: 114-32 When opponent has more assists than opponent: 3-277 When assists are equal: 5-10  When low has fewer turnovers than opponent: 99-40 When low has more steals than opponent: 91-40 When low has more steals than opponent: 91-40 When low has more steals: 44-69								
When opponent shoots less than 80% from the line: 123-95 When lowa shoots more free throws than opponent: 125-51 When opponent shoots more free throws: 20-65 When opponent shoots more free throws: 20-65 When lowa shas higher FT% than opponent: 98-53 When lowa has higher FT% than opponent: 98-53 When opponent has higher FT%: 50-64 When proponent has higher FT%: 50-64 When lowa shoots at least 50% from 3-point range: When lowa shoots less than 50% from 3-point range: When lowa shoots less than 50% from 3-point range: When opponent shoots at least 50% from 3-point range: When opponent shoots at least 50% from 3-point range: When lowa has a higher 3-point FG%: 3-22 When opponent has a higher 3-point FG%: 38-84 When 3-point FG% is equal: 0-1  When lowa has more assists than opponent: 114-32 When opponent has more assists: 32-77 When assists are equal: 99-40 When lowa has more steals than opponent: When opponent has fewer turnovers: 43-69 When lowa has more steals than opponent: When lowa has more steals than opponent: 10-11 When lowa has more steals than opponent: 99-40 When lowa has more steals than opponent: 10-11								e. '12
When lowa shoots more free throws than opponent: 125-51 When opponent shoots more free throws: 20-65 When opponent shoots more free throws: 20-65 When free throws attempts are equal: 6-4 When lowa has higher FT% than opponent: 98-53 When opponent has higher FT%: 50-64 When lowa shoots at least 50% from 3-point range: 3-3 When lowa shoots at least 50% from 3-point range: 21-8 When lowa shoots at least 50% from 3-point range: 3-22 When opponent shoots at least 50% from 3-point range: 3-22 When opponent shoots at least 50% from 3-point range: 149-98 When lowa has a higher 3-point FG% than opponent: 108-38 When opponent has a higher 3-point FG%: 38-84 When 3-point FG% is equal: 0-1  When lowa has more assists than opponent: 114-32 When opponent has more assists than opponent: 114-32 When opponent has more assists than opponent: 114-32 When opponent has more assists than opponent: 114-32 When lowa has fewer turnovers than opponent: 99-40 When lowa has more steals than opponent: 99-40 When lowa has more steals than opponent: 91-40 When lowa has more steals: 44-69								
When opponent shoots more free throws: When free throws attempts are equal: When lowa has higher FT% than opponent: When opponent has higher FT%: When opponent has higher FT%: When lowa shoots at least 50% from 3-point range: When lowa shoots at least 50% from 3-point range: When lowa shoots at least 50% from 3-point range: When lowa shoots at least 50% from 3-point range: When lowa shoots less than 50% from 3-point range: When opponent shoots less than 50% from 3-point range: When opponent shoots less than 50% from 3-point range: When opponent shoots less than 50% from 3-point range: When opponent shoots less than 50% from 3-point range: When opponent has a higher 3-point FG% than opponent: When 3-point FG% is equal:  When lowa has more assists than opponent: When lowa has more assists than opponent: When opponent has more assists:  When opponent has more assists than opponent:  When lowa has fewer turnovers than opponent:  When lowa has more steals than opponent:  When opponent has fewer turnovers:  When opponent has fewer turnovers:  When opponent has more steals than opponent:  When lowa has more steals than opponent:  When opponent has more steals t	• •							,,
When free throws attempts are equal: When lowa has higher FT% than opponent: 98-53 Fewest Points Allowed, Second Half: 61 at Oregon, '12 When opponent has higher FT%: 50-64 Largest Halftime Advantage: 37 vs. Arkansas-Pine Bluff, '13 When FT% is equal: When lowa shoots at least 50% from 3-point range: When lowa shoots at least 50% from 3-point range: When opponent shoots at least 50% from 3-point range: When opponent shoots less than 50% from 3-point range: When opponent shoots less than 50% from 3-point range: When lowa has a higher 3-point FG% than opponent: When lowa has a higher 3-point FG%: When 3-point FG% is equal:  When lowa has more assists than opponent: When lowa has more assists than opponent:  When lowa has fewer turnovers than opponent:  When lowa has more steals than opponent:  99-40 When unopponent has more steals than opponent:								4
When lowa has higher FT% than opponent: When opponent has higher FT%: When opponent has higher FT%: When Iowa shoots at least 50% from 3-point range: When lowa shoots at least 50% from 3-point range: When opponent shoots at least 50% from 3-point range: When opponent shoots at least 50% from 3-point range: When opponent shoots at least 50% from 3-point range: When opponent shoots less than 50% from 3-point range: When opponent shoots less than 50% from 3-point range: When lowa has a higher 3-point FG% than opponent: When lowa has a higher 3-point FG%: When 3-point FG% is equal:  When lowa has more assists than opponent: When lowa has more assists than opponent: When lowa has fewer turnovers than opponent: When lowa has fewer turnovers than opponent: When lowa has fewer turnovers:  When opponent has fewer turnovers:  When opponent has fower turnovers:  When opponent has fower turnovers:  When lowa has more steals than opponent:  When lowa has more steals than opponent:  When lowa has more steals than opponent:  When opponent has more steals than opponent:	• •							
When opponent has higher FT%: When FT% is equal:  When lowa shoots at least 50% from 3-point range: When lowa shoots less than 50% from 3-point range: When opponent shoots at least 50% from 3-point range: When opponent shoots at least 50% from 3-point range: When opponent shoots at least 50% from 3-point range: When opponent shoots less than 50% from 3-point range: When opponent shoots less than 50% from 3-point range: When lowa has a higher 3-point FG% than opponent: When lowa has a higher 3-point FG%: When 3-point FG% is equal:  When 3-point FG% is equal:  When lowa has more assists than opponent: When lowa has more assists than opponent: When lowa has fewer turnovers than opponent:  When lowa has fewer turnovers than opponent:  When lowa has fewer turnovers:  When opponent has fewer turnovers:  When opponent has more steals than opponent:  When lowa has more steals than opponent:  99-40 When opponent has more steals than opponent:								-
When FT% is equal:  When lowa shoots at least 50% from 3-point range: When lowa shoots less than 50% from 3-point range: When opponent shoots at least 50% from 3-point range: When opponent shoots less than 50% from 3-point range: When opponent shoots less than 50% from 3-point range: When lowa has a higher 3-point FG% than opponent: When lowa has a higher 3-point FG%: When 3-point FG% is equal:  When 3-point FG% is equal:  When lowa has more assists than opponent: When lowa has more assists than opponent: When assists are equal:  When lowa has fewer turnovers than opponent:  When lowa has fewer turnovers than opponent:  When lowa has fewer turnovers:  When opponent has fewer turnovers:  When lowa has more steals than opponent:  When opponent has more steals than opponent:		ponenti						ıff '13
When lowa shoots less than 50% from 3-point range:  When opponent shoots at least 50% from 3-point range:  When opponent shoots less than 50% from 3-point range:  When lowa has a higher 3-point FG% than opponent:  When opponent has a higher 3-point FG%:  When 3-point FG% is equal:  When lowa has more assists than opponent:  When lowa has more assists than opponent:  When opponent has more assists:  When assists are equal:  When lowa has fewer turnovers than opponent:  When lowa has fewer turnovers:  When opponent has fewer turnovers:  When lowa has more steals than opponent:  99-40								,,, <u>1</u> 5
When lowa shoots less than 50% from 3-point range:  When opponent shoots at least 50% from 3-point range:  When opponent shoots less than 50% from 3-point range:  When lowa has a higher 3-point FG% than opponent:  When opponent has a higher 3-point FG%:  When 3-point FG% is equal:  When lowa has more assists than opponent:  When lowa has more assists than opponent:  When opponent has more assists:  When assists are equal:  When lowa has fewer turnovers than opponent:  When lowa has fewer turnovers:  When opponent has fewer turnovers:  When lowa has more steals than opponent:  99-40	W/b 1	2		24.0				
When opponent shoots at least 50% from 3-point range:  When opponent shoots less than 50% from 3-point range:  When lowa has a higher 3-point FG% than opponent:  When opponent has a higher 3-point FG%:  When 3-point FG% is equal:  When 10wa has more assists than opponent:  When lowa has more assists than opponent:  When opponent has more assists:  When assists are equal:  When lowa has fewer turnovers than opponent:  When opponent has fewer turnovers:  When opponent has fewer turnovers:  When opponent has fewer turnovers:  When lowa has more steals than opponent:  When lowa has more steals than opponent:  99-40  When lowa has more steals than opponent:  99-40  When opponent has fewer turnovers:  43-69  When lowa has more steals than opponent:  91-40  When opponent has more steals:			. 1					
When opponent shoots less than 50% from 3-point range:  When lowa has a higher 3-point FG% than opponent:  When opponent has a higher 3-point FG%:  When 3-point FG% is equal:  When lowa has more assists than opponent:  When opponent has more assists:  When opponent has more assists:  When assists are equal:  When lowa has fewer turnovers than opponent:  When opponent has fewer turnovers:  When opponent has fewer turnovers:  When lowa has more steals than opponent:  When lowa has more steals than opponent:  99-40  When lowa has more steals than opponent:  99-40  When opponent has fewer turnovers:  43-69  When lowa has more steals than opponent:  91-40  When opponent has more steals:								
When Iowa has a higher 3-point FG% than opponent:  When opponent has a higher 3-point FG%:  When 3-point FG% is equal:  O-1  When Iowa has more assists than opponent:  When opponent has more assists:  When assists are equal:  When lowa has fewer turnovers than opponent:  When opponent has fewer turnovers:  When opponent has fewer turnovers:  When opponent has fewer turnovers:  When lowa has more steals than opponent:  When lowa has more steals than opponent:  When lowa has more steals than opponent:  When opponent has more steals:  44-69								
When opponent has a higher 3-point FG%: When 3-point FG% is equal:  When lowa has more assists than opponent: When opponent has more assists: When assists are equal:  When lowa has fewer turnovers than opponent:  When opponent has fewer turnovers:  When opponent has fewer turnovers:  When opponent has fewer turnovers:  When lowa has more steals than opponent:  When lowa has more steals than opponent:  When opponent has more steals:  44-69								
When 3-point FG% is equal:  When lowa has more assists than opponent:  When opponent has more assists:  When assists are equal:  When lowa has fewer turnovers than opponent:  When opponent has fewer turnovers:  When opponent has fewer turnovers:  When turnovers are equal:  When lowa has more steals than opponent:  When lowa has more steals:  43-69  When opponent has more steals:  44-69			::					
When lowa has more assists than opponent:  When opponent has more assists:  When assists are equal:  When lowa has fewer turnovers than opponent:  When opponent has fewer turnovers:  When opponent has fewer turnovers:  When turnovers are equal:  When lowa has more steals than opponent:  When opponent has more steals:  44-69		nt FG%:						
When opponent has more assists:  When assists are equal:  When lowa has fewer turnovers than opponent:  When opponent has fewer turnovers:  When opponent has fewer turnovers:  When turnovers are equal:  When lowa has more steals than opponent:  When opponent has more steals:  44-69	when 3-point FG% is equal:			0-1				
When assists are equal:  When lowa has fewer turnovers than opponent:  When opponent has fewer turnovers:  When turnovers are equal:  When lowa has more steals than opponent:  When opponent has more steals:  43-69  When opponent has more steals:  44-69		pponent:						
When lowa has fewer turnovers than opponent:  When opponent has fewer turnovers:  When turnovers are equal:  When lowa has more steals than opponent:  When opponent has more steals:  43-69  When opponent has more steals:  44-69	• •			_				
When opponent has fewer turnovers:  When turnovers are equal:  When lowa has more steals than opponent:  When opponent has more steals:  43-69  91-40  44-69	When assists are equal:			5-10				
When turnovers are equal:  When lowa has more steals than opponent:  When opponent has more steals:  10-11  91-40  44-69	When lowa has fewer turnovers that	an opponent:		99-40				
When lowa has more steals than opponent: 91-40 When opponent has more steals: 44-69	When opponent has fewer turnove	ers:		43-69				
When opponent has more steals: 44-69				10-11				
		pponent:		_				
When steals are equal: 16-10								
	When steals are equal:			16-10				







## IOWA SUPERLATIVES UNDER McCAFFERY

#### **Most Points Scored**

- 1. 116 -- Savannah State (11/13/16)
- 111 -- SIU Edwardsville (11/26/10)
- 3. 109 -- Md. Eastern Shore (11/14/13)
- 4. 105 Central Arkansas (12/19/11)
- 5. 104 -- Illinois (1/11/18)

#### **Fewest Points Allowed**

- 36 -- Howard (11/15/12)
- 39 -- UNC Wilmington (11/8/13)
- 39 -- Northern Iowa (12/7/10)
- 4. 40 Louisiana Monroe (11/16/10)
- 5. 41 -- Abilene Christian (11/17/13)

#### Field Goals Made

- 1. 42 -- Savannah State (11/13/16)
- 42 -- Central Arkansas (12/19/11) 40 -- Coppin State (11/15/15)
- 38 -- Abilene Christian (11/17/13)
- 5. 37 -- Drake (12/16/17)
  - 37 SIU Edwardsville (11/26/10)
  - 37 Oregon (3/18/12)

#### **Field Goals Attempted**

- 1. 87 -- Savannah State (11/13/16)
- 77 -- Nebraska (1/5/17)
- 79 -- Oregon (3/18/12) 76 -- Central Arkansas (12/19/11)
- 76 -- South Dakota (12/4/12)

### Field Goal Percentage (20 Made)

- 1. .643 -- Maryland (2/8/15)
- 2. .630 Indiana (1/29/12)
- 3. .627 -- Michigan (2/5/15)
- .623 -- Abilene Christian (11/17/13)
- 5. .617 -- Arkansas-Pine Bluff (12/22/13)

#### 3-Point Field Goals Made

- 1. 18 -- Savannah State (11/13/16) \*
- 2. 16 -- Maryland (2/25/17) 16 -- TCU (3/19/17)
- 14 -- Omaha (12/3/16)
- 13 -- Southern (12/10/17)
  - 13 -- Northern Illinois (11/17/11)

### 3-Point Field Goals Attempted

- 1. 43 -- Savannah State (11/13/16) \*
- 2. 36 -- Iowa State (12/7/17)
- 35 -- Notre Dame (11/29/16)
- 4. 34 -- Omaha (12/3/16)
- 5. 32 -- Southern (12/10/17)

#### 3-Point FG Percentage (10 Made)

- 1. .619 (13-21) Northern Illinois (11/17/11)
- 2. .615 (16-26) Maryland (2/25/17)
- 3. .611 (11-18) Rutgers (1/31/17)
- 4. .588 (10-17) Arkansas-Pine Bluff (12/22/13) .588 (10-17) Michigan (2/1/14)

#### **Free Throws Made**

- 39 -- Indiana (2/21/17)
   38 -- Omaha (11/10/13)
- 34 -- Illinois (2/28/18)
- 4. 33 -- Illinois (1/11/18)
- 5. 32 -- Md. Eastern Shore (11/14/13)

### **Free Throws Attempted**

- 49 -- Omaha (11/10/13)
   47 -- Indiana (2/21/17)
- 3. 43 -- UM Eastern Shore (11/14/13) 43 -- Michigan State (1/28/14) 5. 41 -- Illinois (2/28/18)

- 40 -- Penn State (2/15/14)
- 40 -- Illinois (1/11/18)

#### Free Throw Percentage (10 Made)

- 1. 1.000 (15-15) Virginia (3/27/13) 2. 1.000 (13-13) Purdue (12/28/16)
- .929 (26-28) North Florida (12/22/14)
- .926 (25-27) Penn State (2/28/15)
- 5. .923 (12-13) Iowa State (12/12/14)
- 6. .917 (11-12) Michigan St (3/15/13)

#### Most Rebounds

- 1. 57 -- Md. Eastern Shore (11/14/13)
- 2. 56 -- UNC Wilmington (11/8/13)
  - 56 Brown (12/3/11)
  - 56 -- SC State (12/19/12)
- 54 -- Fairleigh Dickinson (12/9/13)
  - 54 -- Coppin State (12/22/12)

#### **Most Assists**

- 1. 34 -- Northern Illinois (12/29/17)
- 33 -- Savannah State (11/13/16)
- 3. 32 -- Central Arkansas (12/19/11)
- 4. 31 -- Coppin State (11/15/15)
- 26 -- Northern Illinois (11/17/11)
- 26 -- TCU (3/19/17)
- 25 -- Southern Utah (12/19/17)
  - 25 -- Alabama State (11/12/17)
  - 25 -- Abilene Christian (11/17/13)

- 1. 19 SIU Edwardsville (11/26/10)
- 2. 16 -- UMBC (12/6/14)
- 3. 15 -- Rutgers (1/31/17)
- 4. 14 -- Maryland (1/19/17)
  - 14 -- Marquette (11/19/15)
  - 14 -- Penn (11/22/13)
  - 14 Idaho St (12/4/10)
  - 14 Chicago St (11/11/11)
  - 13 -- Rutgers (2/19/15)
  - 13 IPFW (11/26/11)
  - 13 -- UT-Pan American (11/9/12)

#### Most Blocked Shots

- 1. 14 -- Drake (12/19/15) \*
- 2. 13 -- Illinois (3/5/13)
- 3. 12 -- UNC Wilmington (11/8/13)
- 12 -- Northern Illinois (11/26/14)
- 5. 11 -- Michigan State (12/29/15) 6. 10 -- Penn State (2/15/14)
  - 10 -- UT-Pan American (11/9/12)

### **Fewest Turnovers**

- 1. 3 -- Temple (3/18/16)
- 3 -- Drake (12/19/15)
- 3. 4 -- Michigan (1/17/16)
- 4 -- Northwestern (2/15/15)
- 5. 5 -- Stetson (12/5/16)
  - 5 -- Davidson (3/20/15)
  - 5 -- Abilene Christian (11/17/13)
  - 5 -- Drake (12/7/13)
  - 5 -- UTEP (11/29/13)
  - 5 -- Purdue (3/2/14) 5 - Boise St (12/22/11)
- \* -- denotes school record

#### INDIVIDUAL

#### **Most Points:**

- 1. 42 -- Peter Jok vs. Memphis (11/26/16)
- 35 -- Peter Jok vs. Indiana (2/21/17)
- 34 -- Peter Jok vs. Nebraska (1/5/17) 33 -- Peter Jok vs. Omaha (12/3/16)
- 33 -- Matt Gatens vs. Wisconsin (2/23/12) 32 -- Isaiah Moss at Minnesota (2/21/18)
- 32 -- Jarrod Uthoff vs. Iowa State (12/10/15) 31 -- Devyn Marble vs. Oregon (3/18/12)

- Field Goals Made

  1. 12 -- Isaiah Moss at Minnesota (2/21/18)
  12 -- Jarrod Uthoff vs. Iowa State (12/10/15)
  12 -- Matt Gatens vs Wisconsin (2/23/12)

  - 12 -- Peter Jok vs. Nebraska (1/5/17)
  - 11 -- Tyler Cook vs. Michigan State (2/6/18)
    11 -- Tyler Cook at Nebraska (1/27/18)
    11 -- Jarrod Uthoff vs. Michigan (3/5/16)
    11 -- Aaron White vs. Davidson (3/20/15)

  - 11 -- Aaron White vs. Iowa State (12/13/13)

  - 11 -- Peter Jok vs. Memphis (11/26/16) 11 -- Peter Jok vs. Seton Hall (11/17/16)
- **Field Goals Attempted** 24 -- Devyn Marble vs. Wisconsin (1/5/14)
- 24 -- Peter Jok vs. Nebraska (1/5/17)
   23 -- Devyn Marble vs. Xavier (11/28/13)
   23 -- Devyn Marble vs. Villanova (11/30/13)
   22 -- Tyler Cook vs. Michigan State (2/6/18)

- 3-Point FG Made
  8 -- Peter Jok vs. Memphis (11/26/16)
  8 -- Jordan Bohannon vs. Maryland (2/25/17)
  7 -- Jordan Bohannon vs. N western (2/25/18)

- 7 -- Jordan Bohannon vs. N Western (2/25/17)
  7 -- Jordan Bohannon vs Notre Dame (11/29/16)
  7 -- Jordan Bohannon vs TCU (3/19/17)
  7 -- Devyn Marble vs Oregon (3/18/12)
  7 -- Matt Gatens vs Wisconsin (2/23/12)
  7 -- Matt Gatens vs Indiana (2/19/12)

- **3-Point Field Goals Attempted**1. 15 -- Jordan Bohannon at Notre Dame (12/3/16)

- 14 -- Jordan Bohannon vs. N'western (2/25/18) 12 -- Jordan Bohannon at Illinois (1/11/18) 12 -- Jordan Bohannon vs. Omaha (12/3/16)

- Free Throws Made
- ee Throws Made
  22 -- Peter Jok vs. Indiana (2/21/17) \*
  14 -- Roy Devyn Marble vs. UNI (12/15/12)
  14 -- Aaron White vs. Texas (11/20/14)
  13 -- Tyler Cook vs. UAB (11/22/17)
  13 -- Aaron White vs. Wisconsin (1/19/13)
  12 -- Peter Jok vs. Omaha (12/3/16)
  12 -- Peter Jok vs. Memphis (11/26/16)
  12 -- Devyn Marble vs. Indiana (12/31/12)
  12 -- Gabriel Olaseni vs. Nebraska (1/5/15)

## 12 -- Gabriel Olaseni vs. Nebraska (1/5/15)

- Most Rebounds:

- ost Rebounds:

  18 Adam Woodbury vs. Wisconsin (2/24/16)
  17 Aaron White vs. Iowa State (12/13/13)

  16 Luka Garza vs. Wisconsin (1/23/18)
  16 Gabriel Olaseni at Purude (1/24/15)
  15 Jarrod Uthoff vs. Minnesota (2/14/16)
  15 Adam Woodbury vs. Indiana (2/11/16)
  15 Adam Woodbury vs. Penn State (2/3/16)
  15 Aaron White vs. Omaha (11/10/13)

- **Most Assists**
- ost Assists

  13 -- Jordan Bohannon vs. TCU (3/19/17)

  12 -- Mike Gesell vs. Minnesota (2/14/16)

  12 -- Mike Gesell vs. Coppin State (11/15/15)

  11 -- Jordan Bohannon vs. Wisconsin (1/23/18)

  11 -- Jordan Bohannon vs. South Dakota (3/15/17)

  11 -- Mike Gesell vs. Michigan (3/5/16)

- 11 -- Mike Gesell vs. Michigan (3/5/16) 11 -- Devyn Marble vs. Wisconsin (2/22/14) 11 -- Bryce Cartwright vs. Dayton (3/13/12) 10 -- Jordan Bohannon vs. Minnesota (1/30/18) 10 -- Jordan Bohannon vs. Ohio State (1/4/18) 10 -- Jordan Bohannon vs. Indiana (3/9/17) 10 -- Mike Gesell vs. Nebraska (1/5/16) 10 -- Mike Gesell vs. Tenn. Tech (12/22/15)

- **Most Steals** 


  - ost steals
    7 -- Eric May vs SIUE (11/26/10)
    6 -- Roy Devyn Marble vs. Penn (11/22/13)
    6 -- Eric May at Wake Forest (11/30/10)
    5 -- Nicholas Baer vs. Drake (12/16/17)
    5 -- Isaiah Moss vs. Indiana (3/9/17)
    5 -- Jarryd Cole at Mich St (3/2/11)
    5 -- Matt Gatons vs. Idabo St (12/4/10)
  - 5 -- Matt Gatens vs. Idaho St (12/4/10) 5 -- Aaron White vs. North Florida (12/22/14) 5 -- Mike Gesell at Penn State (2/28/15)

- **Most Blocks**
- ost Blocks
  7 -- Melsahn Basabe vs. Iowa St (12/10/10)
  7 -- Gabriel Olaseni vs. Illinois (3/5/13)
  6 -- Nicholas Baer at Nebraska (1/5/17)
  6 -- Jarrod Uthoff vs. Minnesota (2/14/16)
  6 -- Jarrod Uthoff vs. Michigan State (12/29/15)
  6 -- Nicholas Baer vs. Drake (12/19/15)
  6 -- Melsahn Basabe vs. Ohio St (1/4/11)
- twitter.com/iowahoops 👧 facebook.com/hawkeyehoops 👰 hawkeyebasketball.com 👰 hawkeyesports.com











### Game 1 - Iowa 95, Chicago State 62

Official Basketball Box Score -- Game Totals -- Final Statistics Chicago State vs Iowa 11/10/17 8:05 p.m. at Carver-Hawkeye Arena - Iowa City, IA

#### Chicago State 62 • 0-1

		Total	3-Ptr		Reb	ooun	ıds							
##	Player	FG-FGA	FG-FGA	FT-FTA	Off	Def	Tot	PF	TP	Α	TO	Blk	Stl	Min
10	Harris, Anthony	3-4	1-2	0-1	1	2	3	4	7	1	3	0	1	24
23	Szpir, Patrick	2-6	0-1	2-2	3	3	6	4	6	1	4	0	0	19
00	Burns, Glen	0-1	0-1	2-2	1	0	1	4	2	2	2	0	1	19
14	Sims, Jr., Fred	6-16	2-8	1-2	0	2	2	2	15	0	0	0	0	29
35	Shaw, Rob	5-11	0-3	0-0	0	1	1	2	10	6	3	0	4	30
02	Pruitt, Jelani	1-4	0-0	2-2	2	1	3	2	4	0	1	0	0	11
03	Simmons, Deionte	1-2	0-0	2-3	1	1	2	4	4	0	0	0	0	5
11	Townsen, Jr., Nathan	1-1	1-1	0-2	0	0	0	1	3	0	0	0	0	3
15	Henton, Simeon	0-1	0-0	1-2	0	0	0	0	1	0	0	0	1	6
21	Bowles, Cameron	1-4	0-1	0-2	2	1	3	3	2	0	2	1	1	12
30	Bell, Travon	0-5	0-4	0-0	0	3	3	1	0	0	0	0	0	11
32	Byrd, Montana	0-1	0-1	0-0	0	0	0	1	0	0	1	0	0	5
33	Joyce, John	2-4	2-4	0-0	1	0	1	2	6	0	1	0	1	14
42	Stephens-Holmes, Jale	1-1	0-0	0-0	1	2	3	3	2	0	2	1	0	12
	Team				3	2	5				1			
	Totals	23-61	6-26	10-18	15	18	33	33	62	10	20	2	9	200

FG % 1st Half: 11-37 29.7% 2nd half: 12-24 50.0% Game: 23-61 37.7% 3FG % 1st Half: 0-14 0.0% 2nd half: 6-12 50.0% Game: 6-26 23.5% FT % 1st Half: 5-7 17.4% 2nd half: 5-11 45.5% Game: 10-18 55.6%

#### Iowa 95 • 1-0

		lotal	3-Ptr		Ret	ooun	ds .							
##	Player	FG-FGA	FG-FGA	FT-FTA	Off	Def	Tot	PF	TP	Α	TO	Blk	Stl	Min
00	Wagner, Ahmad f	0-2	0-0	2-4	2	4	6	2	2	4	1	0	0	19
05	Cook, Tyler f	4-4	0-0	4-7	2	4	6	1	12	3	0	0	1	21
55	Garza, Luka c	6-6	0-0	4-8	1	4	5	1	16	1	1	3	0	18
03	Bohannon, Jordan g	4-10	4-7	0-0	0	1	1	1	12	6	0	0	1	21
04	Moss, Isaiah g	5-7	4-6	0-0	0	1	1	2	14	1	1	0	1	13
01	Dailey, Maishe	3-5	1-2	3-3	1	1	2	1	10	1	3	0	0	18
02	Nunge, Jack	2-4	0-1	6-7	1	3	4	1	10	0	2	1	4	19
11	Rose, Charlie	0-0	0-0	0-0	0	0	0	1	0	0	0	0	0	3
15	Kriener, Ryan	2-3	0-0	0-1	0	1	1	3	4	2	3	2	0	14
20	Till, Riley	0-0	0-0	0-0	0	1	1	0	0	0	1	0	1	5
24	Ellingson, Brady	3-5	3-5	0-0	0	1	1	0	9	4	1	0	0	28
25	Uhl, Dom	0-1	0-1	1-2	0	3	3	2	1	0	2	1	0	8
35	Pemsl, Cordell	2-5	0-0	1-3	1	4	5	4	5	1	2	0	0	13
	Team				2	0	2							
	Totals	31-52	12-22	21-35	10	28	38	10	95	23	17	7	D	200

FG % 1st Half: 19-31 61.3% 2nd half: 12-21 57.1% Game: 31-52 59.5% 3FG % 1st Half: 7-14 50.0% 2nd half: 5-8 62.5% Game: 12-22 54.5% FT % 1st Half: 7-14 50.0% 2nd half: 14-21 66.7% Game: 21-35 60.0%

Officials: Glenn Mayborg, Lewis Garrison, Brooks Wells Technical fouls: Chicago State-None. Iowa-None. Attendance: 12100

Score by periods	1st	2nd	Total
Chicago State	27	35	62
Iowa	52	43	95

Last FG - CSU 2nd-00:14, IOWA 2nd-00:24. Largest lead - CSU by 2 1st-19:39, IOWA by 40 2nd-09:36. CSU led for 00:45. IOWA led for 38:54. Game was tied for 00:21.

	In	Off	2nd	Fast		
Points	Paint	T/O	Chance	Break	Bench	
CSU	30	14	8	14	22	
IOWA	30	15	17	5	39	

### Game 2 - Iowa 92, Alabama State 58

Official Basketball Box Score -- Game Totals -- Final Statistics 11/12/17 3:00 p.m. at Carver-Hawkeye Arena - Iowa City, IA

#### Alabama State 58 ● 0-2

			Total	3-Ptr		Rel	ooun	ds							
##	Player		FG-FGA	FG-FGA	FT-FTA	Off	Def	Tot	PF	TP	Α	TO	Blk	Stl	Min
14	Jones, Ed	f	2-8	0-1	1-1	1	1	2	5	5	0	0	1	0	23
24	Johnsen, Branden	f	6-8	0-0	1-4	0	7	7	3	13	0	1	4	2	34
03	Davis, Gene	g	3-6	2-2	0-1	1	1	2	1	8	2	4	0	0	21
05	Ewuosho, Tobi	g	6-14	0-0	1-2	4	6	10	4	13	4	1	0	2	32
12	Gee, Reginald	g	5-12	2-4	3-3	3	5	8	0	15	0	1	0	0	26
02	Johnson, Micah		1-1	0-0	0-0	0	1	1	1	2	2	3	0	0	7
10	Ross, Jacoby		0-3	0-3	0-0	0	0	0	0	0	1	1	0	0	12
11	Rogers, Austin		0-2	0-1	0-0	0	0	0	2	0	0	1	0	0	12
13	Deneus, Fredens		0-0	0-0	0-0	0	0	0	0	0	0	0	0	0	2
15	Pichardo, Fausto		0-1	0-0	0-0	0	0	0	4	0	0	1	0	0	5
21	Wright, Marice		1-4	0-1	0-0	4	2	6	1	2	1	0	1	1	15
30	LeFlore, Terrance		0-4	0-2	0-0	1	0	1	1	0	0	2	0	0	7
52	Rogers, Steve		0-1	0-0	0-0	0	0	0	0	0	0	1	0	0	4
	Team					1	0	1				1			
	Totals		24-64	4-14	6-11	15	23	38	22	58	10	17	6	- 5	200

FG % 1st Half: 10-34 29.4% 2nd half: 14-30 46.7% Game: 24-64 37.5% 3FG % 1st Half: 1-8 12.5% 2nd half: 3-6 50.0% Game: 4-14 28.6% FT % 1st Half: 1-4 25.0% 2nd half: 5-7 71.4% Game: 6-11 54.5%

#### Iowa 92 • 2-0

		lotai	3-Ptr		Ret	oun	as .							
##	Player	FG-FGA	FG-FGA	FT-FTA	Off	Def	Tot	PF	TP	Α	то	Blk	Stl	Min
00	Wagner, Ahmad f	2-3	1-1	0-2	4	3	7	1	5	1	1	0	1	12
05	Cook, Tyler f	4-8	0-1	2-4	2	4	6	2	10	2	0	0	1	16
55	Garza, Luka f	2-8	0-1	7-11	5	8	13	1	11	1	1	2	0	19
03	Bohannon, Jordan g	1-4	1-4	2-2	0	1	1	1	5	6	1	0	0	18
04	Moss, Isaiah g	4-7	2-5	2-2	0	2	2	3	12	1	2	1	0	18
01	Dailey, Maishe	4-10	2-6	1-2	0	2	2	0	11	3	0	0	2	20
02	Nunge, Jack	2-6	2-4	0-0	2	3	5	1	6	1	1	2	3	20
11	Rose, Charlie	1-2	0-1	0-0	1	0	1	0	2	0	1	0	0	4
15	Kriener, Ryan	2-2	0-0	0-0	1	3	4	4	4	4	0	0	1	17
20	Till, Riley	0-1	0-1	0-0	0	0	0	0	0	0	0	0	0	4
24	Ellingson, Brady	3-6	3-5	0-0	0	1	1	0	9	4	0	0	0	20
25	Uhl, Dom	1-2	0-0	0-2	2	2	4	0	2	1	0	0	0	8
35	Pemsl, Cordell	6-9	0-0	3-8	4	1	5	1	15	1	2	1	1	24
	Team				1	1	2							
	Totals	32-68	11-29	17-33	22	31	53	14	92	25	9	6	9	200

FG % 1st Half: 14-31 45.2% 2nd half: 18-37 48.6% 3FG % 1st Half: 5-11 45.5% 2nd half: 6-18 33.3% FT % 1st Half: 14-23 60.9% 2nd half: 3-10 30.0%

Officials: Bill Ek, Rob Riley, Brian McNutt Technical fouls: Alabama State-None. Iowa-None. Attendance: 11637 Cayman Islands Classic Preliminary Game Fouled Out - Alabama State: Jones (1:09)

Score by periods	1st	2nd	Total
Alabama State	22	36	58
Iowa	47	45	92

Last FG - ALST 2nd-00:42, IOWA 2nd-00:18. Largest lead - ALST by 2 1st-19:02, IOWA by 42 2nd-11:12. ALST led for 00:48. IOWA led for 37:37. Game was tied for 01:35.

Score tied - 1 time. Lead changed - 3 times.

### Game 3 - Iowa 85, Grambling State 74

Official Basketball Box Score -- Game Totals -- Final Statistics **Grambling State vs Iowa** 11/16/17 7:00 p.m. at Carver-Hawkeye Arena - Iowa City, IA

#### Grambling State 74 ● 0-2

		Total	3-Ptr		Rel	ooun	ds							
##	Player	FG-FGA	FG-FGA	FT-FTA	Off	Def	Tot	PF	TP	Α	TO	Blk	Stl	Min
11	Mpoyo, Axel f	8-18	1-1	4-4	5	1	6	1	21	2	1	1	2	35
32	Jackson, DeVante f	0-2	0-1	0-0	0	1	1	3	0	1	0	0	0	15
01	Smith, Jr., Ivy g	3-7	1-1	0-0	1	1	2	4	7	8	1	0	0	30
04	Gaston, Anthony g	6-14	4-10	0-0	2	1	3	4	16	4	1	0	1	37
05	Thomas, Shirmane g	2-6	1-3	0-0	1	4	5	3	5	2	3	0	1	25
02	Ribeiro, Nigel	5-9	2-3	0-0	0	0	0	2	12	2	0	0	1	16
03	Wright, Kareem	0-1	0-1	0-0	0	0	0	0	0	0	0	0	0	2
10	Wilks, Drake	0-2	0-2	0-0	0	0	0	1	0	0	1	0	0	6
12	Jackson, Bobby	0-2	0-0	0-0	2	4	6	3	0	0	1	1	1	14
23	Wol, Diing Diing	0-0	0-0	0-0	0	0	0	0	0	0	1	0	1	4
24	Jones, Diontae	5-7	1-2	2-2	0	2	2	4	13	0	2	0	0	16
	Team				2	0	2							
	Totals	29-68	10-24	6-6	13	14	27	25	74	19	11	2	7	200

FG % 1st Half: 14-32 43.8% 2nd half: 15-36 41.7% Game: 29-68 42.6% 3FG % 1st Half: 5-10 50.0% 2nd half: 5-14 35.7% Game: 10-24 41.7% FT % 1st Half: 2-2 10.00 2nd half: 4-4 10.0.0 Game 6-6 10.00

#### Iowa 85 • 3-0

		rotai	3-Ptr		Rei	oouri	ius							
##	Player	FG-FGA	FG-FGA	FT-FTA	Off	Def	Tot	PF	TP	Α	TO	Blk	Stl	Min
00	Wagner, Ahmad f	0-0	0-0	1-2	0	1	1	0	1	1	2	1	1	12
05	Cook, Tyler f	4-6	0-0	7-8	4	3	7	4	15	1	3	1	1	29
55	Garza, Luka c	6-9	0-1	1-4	2	7	9	3	13	2	2	3	2	28
03	Bohannon, Jordan g	1-7	1-4	9-10	1	1	2	2	12	7	1	0	2	28
04	Moss, Isaiah g	4-9	3-6	4-4	0	2	2	3	15	1	0	0	2	30
01	Dailey, Maishe	1-2	1-2	0-0	0	0	0	0	3	1	0	0	0	7
02	Nunge, Jack	6-8	3-5	2-4	1	6	7	0	17	2	0	1	0	27
15	Kriener, Ryan	2-2	0-0	0-0	1	0	1	1	4	1	1	0	0	11
24	Ellingson, Brady	1-3	0-2	0-0	0	2	2	0	2	3	1	0	0	15
35	Pemsl, Cordell	0-0	0-0	3-4	1	1	2	1	3	1	3	0	0	13
	Team				0	3	3							
	Totals	25-46	8-20	27-36	10	26	36	1/1	25	20	13	- 6	Ω	200

FG % 1st Half: 12-22 54.5% 2nd half: 13-24 54.2% Game: 25-46 54.3% 3FG % 1st Half: 6-14 42.9% 2nd half: 2-6 33.3% Game: 8-20 40.0% FT % 1st Half: 13-18 72.2% 2nd half: 14-18 77.8% Game: 27-36 75.0% Officials: Keith Kimble, Edwin Young, John Floyd

 
 1st
 2nd
 Total

 35
 39
 74

 43
 42
 85
 Score by periods

Technical fouls: Grambling State-None. Iowa-None. Attendance: 10540

Last FG - GRAMMBB 2nd-00:31, IOWA 2nd-02:49. Largest lead - GRAMMBB by 3 2nd-10:58, IOWA by 13 2nd-02:49. GRAMMBB led for 01:14. IOWA led for 32:41. Game was tied for 06:05.

	In	Off	2nd	Fast	
Points	Paint	T/O	Chance	Break	Bench
GRAMMB	30	21	12	6	25
IOWA	30	12	13	2	29

Score tied - 7 times. Lead changed - 4 times.

#### Game 4 - Louisiana 80, Iowa 71

Official Basketball Box Score -- Game Totals -- Final Statistics Louisiana vs Iowa

11/20/17 Noon at Cayman Islands Classic

#### Louisiana 80 • 3-1

		lotai	3-Ptr		. Kei	ooun	ıas .							
##	Player	FG-FGA	FG-FGA	FT-FTA	Off	Def	Tot	PF	TP	Α	TO	Blk	Stl	Min
01	Marquetti, Malik f	2-8	1-4	1-2	1	3	4	4	6	1	2	0	0	28
23	Gant, JaKeenan f	7-11	0-1	2-3	0	4	4	4	16	2	2	4	0	18
32	Washington, Bryce f	6-6	0-0	3-4	0	10	10	4	15	1	1	0	2	32
04	Bartley, Frank g	7-13	2-6	1-4	1	3	4	4	17	4	1	1	2	30
35	Stroman, Marcus g	0-8	0-4	2-3	1	2	3	2	2	11	4	0	4	33
00	Russell, Cedric	2-6	1-4	0-0	0	0	0	2	5	3	0	0	0	22
03	Miller, Justin	4-6	0-0	6-6	3	4	7	2	14	2	3	0	1	25
15	Hardy, P.J.	1-2	1-2	0-0	0	2	2	0	3	1	0	0	0	7
33	Stalcup, Larenz	1-1	0-0	0-0	1	0	1	1	2	0	0	0	0	5
	Team				3	1	4							
	Totals	30-61	5-21	15-22	10	29	39	23	80	25	13	5	9	200

FG % 1st Half: 16-31 51.6% 2nd half: 14-30 46.7% Game: 30-61 49.2% 3FG % 1st Half: 3-8 37.5% 2nd half: 2-13 15.4% Game: 5-21 23.8% FT % 1st Half: 2-3 66.7% 2nd half: 13-19 68.4% Game: 15-22 68.7%

#### Iowa 71 • 3-1

		Total	3-Ptr		Rel	ooun	ıds							
##	Player	FG-FGA	FG-FGA	FT-FTA	Off	Def	Tot	PF	TP	Α	TO	Blk	StI	Min
00	Wagner, Ahmad f	0-1	0-0	0-0	0	1	1	1	0	1	2	0	1	11
05	Cook, Tyler f	2-5	0-0	2-2	2	4	6	2	6	0	0	0	0	22
55	Garza, Luka f	0-2	0-1	0-0	1	4	5	2	0	2	2	0	1	12
03	Bohannon, Jordan g	7-16	4-9	3-4	0	1	1	2	21	1	4	0	0	36
04	Moss, Isaiah g	6-17	2-5	10-10	2	1	3	4	24	1	1	0	0	20
01	Dailey, Maishe	1-2	0-1	2-2	0	1	1	0	4	2	0	0	0	17
02	Nunge, Jack	3-6	0-1	3-5	2	0	2	1	9	0	4	0	1	28
15	Kriener, Ryan	1-5	0-0	1-3	1	3	4	5	3	2	0	1	2	26
24	Ellingson, Brady	0-3	0-2	0-0	0	1	1	0	0	0	0	0	1	10
35	Pemsl, Cordell	2-3	0-0	0-0	1	7	8	2	4	1	2	1	0	18
	Team				4	3	7							
	Totals	22-60	6-19	21-26	13	26	39	19	71	10	15	2	6	200

FG % 1st Half: 7-27 25.9% 2nd half: 15-33 45.5% 3FG % 1st Half: 1-9 11.1% 2nd half: 5-10 50.0% FT % 1st Half: 2-4 50.0% 2nd half: 19-22 86.4% Game: 22-60 36.7% Game: 6-19 31.6% Game: 21-26 80.8%

Deadball Rebounds

Officials: Doug Shows, Steve Olsen, Rob Kuenenan Technical fouls: Louisiana-None. Iowa-None. Attendance: 1200 2017 Cayman Islands Classic Game #1

 
 1st
 2nd
 Total

 37
 43
 80

 17
 54
 71
 Score by periods Louisiana Iowa

Last FG - LA 2nd-00:33, IOWA 2nd-00:19. Largest lead - LA by 24 2nd-18:06, IOWA by 2 1st-18:51. LA led for 31:15. IOWA led for 04:46. Game was tied for 03:59.

Off 2nd Fast T/O Chance Break 16 13 16 14 16 7

Score tied - 5 times. Lead changed - 1 time









### Official Basketball Box Score -- Game Totals -- Final Statistics

### Iowa vs South Dakota State 11/21/17 Noon at Cayman Island Classic

#### Iowa 72 • 3-2

			Total	3-Ptr		Rel	our	ıds							
##	Player		FG-FGA	FG-FGA	FT-FTA	Off	Def	Tot	PF	TP	Α	TO	Blk	Stl	Min
00	Wagner, Ahmad	f	5-6	1-1	0-0	2	1	3	3	11	1	1	0	1	17
05	Cook, Tyler	f	4-10	0-0	3-4	1	5	6	5	11	1	1	2	0	28
55	Garza, Luka	f	2-7	0-2	0-3	2	8	10	1	4	1	0	1	0	28
03	Bohannon, Jordan	g	2-5	2-5	1-2	1	1	2	3	7	7	1	0	0	32
04	Moss, Isaiah	g	8-16	2-7	0-0	0	2	2	1	18	3	4	0	2	32
01	Dailey, Maishe		0-2	0-2	0-0	0	0	0	0	0	0	0	0	0	5
02	Nunge, Jack		5-5	2-2	2-4	1	1	2	2	14	1	2	0	1	25
15	Kriener, Ryan		2-2	1-1	0-0	0	1	1	1	5	0	3	0	0	10
20	Till, Riley		0-0	0-0	0-0	0	0	0	0	0	0	0	0	0	0+
24	Ellingson, Brady		0-1	0-1	0-0	0	1	1	0	0	0	2	0	0	9
25	Uhl, Dom		0-0	0-0	0-0	0	0	0	0	0	0	0	0	0	2
35	Pemsl, Cordell		0-1	0-0	2-2	0	3	3	1	2	2	1	0	0	12
	Team					2	3	5							
	Totals	1	28-55	8-21	8-15	9	26	35	17	72	16	15	3	4	200

#### South Dakota State 80 • 4-2

			Total	3-Ptr		Reb	oun	ds							
##	Player		FG-FGA	FG-FGA	FT-FTA	Off I	Def	Tot	PF	TP	Α	TO	Blk	Stl	Min
23	Reed Tellinghuisen	f	4-12	2-4	5-5	0	3	3	3	15	2	0	0	0	36
24	Mike Daum	f	4-11	1-3	1-2	1	2	3	2	10	4	4	0	1	31
45	Ian Theisen	f	2-2	1-1	0-0	2	7	9	4	5	0	0	0	2	20
02	Tevin King	g	7-13	1-3	1-2	2	5	7	0	16	3	0	0	5	33
03	Chris Howell	g	0-4	0-0	0-0	0	0	0	0	0	1	1	0	0	11
00	Brandon Key		1-2	0-0	0-0	0	2	2	1	2	0	2	0	1	7
01	Skyler Flatten		0-1	0-0	0-0	0	0	0	0	0	0	0	0	0	6
05	David Jenkins Jr.		7-12	3-7	6-7	1	2	3	2	23	0	1	0	0	28
25	Lane Severyn		2-4	2-2	3-3	2	1	3	3	9	0	1	1	0	28
	Team					2	0	2				2			
	Totals		27-61	10-20	16-19	10	22	32	15	80	10	11	1	9	200
Totals   27-61   10-20   16-19   10 22 32   15 80   10 11 1 9   200   FG % 1st Half: 12-30 40.0% 2nd half: 15-31 48.4% Game: 27-61 44.3% Deadball R6 % 1st Half: 4-8 44.4% 2nd half: 6-11 54.5% Game: 10-20 50.0% Rebounds FT% 1st Half: 8-8 10.00 2nd half: 8-11 72.7% Game: 16-19 84.2% 1															

Officials: Ron Groover, Steve Olsen, Rob Kuenenar Technical fouls: Iowa-None. South Dakota State-None. Attendance: 1275

Score by periods	1st	2nd	Total
Iowa	33	39	72
South Dakota State	36	44	80

Last FG - IOWA 2nd-00:13, SDSU 2nd-02:08. Largest lead - IOWA by 6 1st-18:16, SDSU by 9 2nd-00:42. IOWA led for 09:22. SDSU led for 26:25. Game was tied for 04:13.

### Game 6 - Iowa 95, UAB 85

### Official Basketball Box Score -- Game Totals -- Final Statistics Iowa vs UAB 11/22/17 Noon at Cayman Island Classic

#### Towa 95 • 4-2

			Total	3-Ptr		Re	boun	ıds							
#	##	Player	FG-FGA	FG-FGA	FT-FTA	Off	Def	Tot	PF	TP	Α	TO	Blk	Stl	Min
0	)2	Nunge, Jack f	0-3	0-1	0-0	1	2	3	2	0	3	0	0	0	14
C	)5	Cook, Tyler f	8-11	0-0	13-16	1	5	6	4	29	1	3	0	0	35
5	55	Garza, Luka f	6-8	0-0	2-3	2	5	7	4	14	1	1	3	0	29
0	3	Bohannon, Jordan g	9-12	6-8	6-6	0	1	1	1	30	4	2	0	1	35
(	)4	Moss, Isaiah g	5-11	1-2	1-2	0	2	2	2	12	4	1	0	1	32
(	1	Dailey, Maishe	1-2	1-1	4-4	0	2	2	1	7	1	0	0	0	20
1	.5	Kriener, Ryan	1-1	0-0	0-0	0	1	1	4	2	0	2	0	0	11
2	24	Ellingson, Brady	0-1	0-1	0-0	0	0	0	0	0	0	1	0	1	6
2	25	Uhl, Dom	0-0	0-0	0-0	0	0	0	0	0	0	1	0	0	2
3	5	Pemsl, Cordell	0-1	0-0	1-4	0	5	5	0	1	4	0	1	0	16
		Team				0	2	2							
		Totals	30-50	8-13	27-35	4	25	29	18	95	18	11	4	3	200

\_ . .

Rehounds

FG % 1st Half: 15-27 55.6% 2nd half: 15-23 65.2% Game: 30-50 60.0% 3FG % 1st Half: 4-7 57.1% 2nd half: 4-6 66.7% Game: 8-13 61.5% FT % 1st Half: 15-18 83.3% 2nd half: 12-17 70.6% Game: 27-35 77.1%

Total 3-Ptr

#### UAB 85 • 3-3

##	Player		FG-FGA	FG-FGA	FT-FTA	Off	Def	Tot	PF	TP	Α	TO	Blk	Stl	Min
03	COKLEY, Chris	f	9-15	0-0	7-8	3	5	8	2	25	0	0	0	1	31
34	LEE, William	f	3-12	0-3	0-0	3	2	5	5	6	0	2	1	2	28
01	BRYANT, Zack	g	4-10	0-3	1-2	2	1	3	3	9	5	3	0	1	31
02	NORTON, Nick	g	3-7	2-6	2-2	0	1	1	2	10	5	3	0	1	21
13	DARLING, Nate	g	5-11	1-5	2-2	0	3	3	3	13	3	0	0	1	31
05	LAVENDER, Deion		0-0	0-0	0-0	0	0	0	2	0	0	0	0	0	4
11	GUEYE, Makhtar		0-0	0-0	0-0	0	0	0	2	0	0	0	0	0	5
21	PERRY, Jalen		3-9	3-6	4-4	0	5	5	0	13	2	1	0	1	31
23	SULLIVAN, Lewis		4-5	1-2	0-0	3	1	4	3	9	0	0	0	0	15
33	SMALLWOOD, Thomas		0-0	0-0	0-0	0	1	1	0	0	0	0	0	0	3
	Team					3	2	5							
	Totals		31-69	7-25	16-18	14	21	35	22	85	15	9	1	7	200

FG % 1st Half: 16-33 48.5% 2nd half: 15-36 41.7% Game: 31-69 44.9% 3FG % 1st Half: 3-11 27.3% 2nd half: 4-14 28.6% Game: 7-25 28.0% FT % 1st Half: 2-3 66.7% 2nd half: 14-15 93.3% Game: 16-18 88.9%

Officials: Pat Adams, Eric Curry, Mark Riggs Technical fouls: Iowa-None. UAB-TEAM. Attendance: 1020

 
 1st
 2nd
 Total

 49
 46
 95

 37
 48
 85
 Score by periods Iowa

Last FG - IOWA 2nd-00:42, UAB 2nd-02:42. Largest lead - IOWA by 15 2nd-16:59, UAB by 9 1st-06:35. IOWA led for 33:04. UAB led for 05:22. Game was tied for 01:34.

Off 2nd Fast T/O Chance Break Bench 13 5 14 10 11 20 0 22 In Paint

Deadball Rebounds

Deadball Rebounds 1

Score tied - 4 times. Lead changed - 2 times.

## Game 7 - Virginia Tech 79, Iowa 55

#### Official Basketball Box Score -- Game Totals -- Final Statistics Iowa vs Virginia Tech 11/28/17 9:00 PM at Cassell Coliseum, Blacksburg, Va.

#### Iowa 55 • 4-3

		Total	3-Ptr		Reb	oun	ıds							
##	Player	FG-FGA	FG-FGA	FT-FTA	Off	Def	Tot	PF	TP	Α	TO	Blk	Stl	Min
00	Wagner, Ahmad *	1-3	0-0	0-0	1	1	2	1	2	0	1	0	0	12
03	Bohannon, Jordan *	4-12	4-8	0-0	0	2	2	1	12	3	2	0	0	36
04	Moss, Isaiah *	1-6	0-2	0-0	0	2	2	2	2	1	4	0	0	22
05	Cook, Tyler *	6-10	0-0	4-6	1	8	9	3	16	1	2	2	0	29
55	Garza, Luka *	2-6	0-0	0-2	2	2	4	2	4	0	0	1	0	14
01	Dailey, Maishe	2-5	0-2	0-0	0	0	0	1	4	0	2	0	0	12
02	Nunge, Jack	2-4	0-1	0-0	2	4	6	1	4	0	1	0	1	20
15	Kriener, Ryan	0-1	0-0	0-0	0	0	0	3	0	0	0	0	2	5
24	Ellingson, Brady	0-2	0-2	0-0	0	0	0	2	0	0	0	1	1	7
35	Pemsl, Cordell	2-8	0-0	2-2	7	7	14	1	6	6	0	1	0	21
51	Baer, Nicholas	2-9	1-5	0-0	1	3	4	2	5	0	2	0	1	22
	Team				1	0	1	1						
	Totals	22-66	5-20	6-10	15	29	44	20	55	11	14	5	5	200

FG % 1st Half: 15-29 51.7% 2nd half: 7-37 18.9% Game: 22-66 33.3% 3FG % 1st Half: 4-8 50.0% 2nd half: 1-12 8.3% Game: 5-20 25.0% FT% 1st Half: 4-4 10.00 2nd half: 2-6 33.3% Game 6-10 60.0%

#### Virginia Tech 79 • 6-1

		Total	3-Ptr		Rel	oour	ıds ˌ							
##	Player	FG-FGA	FG-FGA	FT-FTA	Off	Def	Tot	PF	TP	Α	TO	Blk	Stl	Min
04	N. Alexander-Walker *	1-4	1-2	2-2	0	4	4	2	5	1	2	2	0	22
05	Justin Robinson *	2-8	0-1	0-0	2	5	7	2	4	6	3	0	2	30
10	Justin Bibbs *	4-13	2-7	4-4	0	3	3	1	14	2	1	0	0	28
13	Ahmed Hill *	6-13	3-9	3-5	1	6	7	2	18	2	0	0	1	30
24	Kerry Blackshear Jr. *	2-3	0-1	3-4	3	7	10	3	7	0	1	1	0	17
01	Tyrie Jackson	0-0	0-0	0-0	0	2	2	0	0	1	0	0	0	5
03	Wabissa Bede	0-0	0-0	0-0	0	1	1	0	0	0	0	0	0	2
11	Devin Wilson	1-1	0-0	1-2	0	0	0	1	3	1	1	0	1	18
14	P.J. Horne	6-7	0-0	4-6	2	0	2	2	16	0	0	0	0	21
15	Chris Clarke	3-8	1-3	5-5	1	2	3	0	12	2	1	1	2	25
21	Nick Fullard	0-0	0-0	0-0	0	0	0	0	0	0	0	0	0	1
22	Justin Ammerman	0-1	0-0	0-0	0	0	0	0	0	0	0	0	0	1
	Team				0	1	1				1			
	Totals	25-58	7-23	22-28	9	31	40	13	79	15	10	4	6	200

FG % 1st Half: 11-27 40.7% 2nd half: 14-31 45.2% Game: 25-58 43.1% 3FG % 1st Half: 5-12 41.7% 2nd half: 2-11 18.2% Game: 7-23 30.4% FT % 1st Half: 11-15 73.3% 2nd half: 11-13 84.6% Game: 22-28 78.6%

Deadball Rebounds 0,1

Officials: Roger Ayers, Lee Cassell, Pat Driscoll Technical fouls: Iowa-TEAM. Virginia Tech-None. Attendance: 7101 Big Ten/ACC Challenge

Score by periods	1st	2nd	Total
Iowa	38	17	55
Virginia Tech	38	41	79

Last FG - IOWA 2nd-02:35, VT 2nd-02:08. Largest lead - IOWA by 5 1st-15:52, VT by 27 2nd-04:35. IOWA led for 11:34. VT led for 24:40. Game was tied for 03:46.

#### Game 8 - Penn State 77, Iowa 73

#### Official Basketball Box Score -- Game Totals -- Final Statistics Penn State vs Iowa

Total 2 Dtr

#### 12/02/17 4 p.m. at Carver-Hawkeye Arena - Iowa City, IA

#### Penn State 77 • 7-2, 1-0

		Total	3-PLF		. Kei	Journ	ius .							
##	Player	FG-FGA	FG-FGA	FT-FTA	Off	Def	Tot	PF	TP	Α	TO	Blk	Stl	Min
11	Stevens, Lamar f	7-15	2-4	6-6	2	3	5	3	22	0	1	2	2	28
24	Watkins, Mike f	9-13	0-0	1-3	3	4	7	4	19	0	3	3	1	36
10	Carr, Tony g	5-15	4-6	2-2	2	4	6	2	16	9	2	0	1	39
23	Reaves, Josh g	3-9	2-5	0-0	1	2	3	4	8	3	0	1	2	31
33	Garner, Shep g	4-7	4-6	0-0	0	2	2	4	12	2	4	0	1	27
03	Pierce, Satchel	0-1	0-0	0-0	1	1	2	3	0	0	1	0	0	5
04	Bostick, Nazeer	0-1	0-0	0-0	0	1	1	0	0	1	1	0	1	8
05	Wheeler, Jamari	0-3	0-2	0-0	0	1	1	0	0	4	1	0	0	20
21	Harrar, John	0-0	0-0	0-0	0	0	0	2	0	0	0	0	0	3
44	Moore, Julian	0-0	0-0	0-0	0	1	1	0	0	0	0	1	0	3
	Team				2	0	2				1			
	Totals	28-64	12-23	9-11	11	19	30	22	77	19	14	7	8	200

FG % 1st Half: 15-31 48.4% 2nd half: 13-33 39.4% Game: 28-64 43.8% 3FG % 1st Half: 7-12 58.3% 2nd half: 5-11 45.5% Game: 12-23 52.2% FT % 1st Half: 2-2 100.0 2nd half: 7-9 77.8% Game: 9-11 81.8%

#### Iowa 73 • 4-4, 0-1

100	Na /3 • 4-4, U-1														
			Total	3-Ptr		Rel	oun	ds							
##	Player		FG-FGA	FG-FGA	FT-FTA	Off	Def	Tot	PF	TP	Α	TO	Blk	Stl	Min
05	Cook, Tyler	f	7-13	0-0	9-13	7	5	12	1	23	4	5	0	1	34
51	Baer, Nicholas	f	2-7	0-3	0-0	3	2	5	1	4	0	2	2	0	26
55	Garza, Luka	с	2-4	0-1	2-4	0	3	3	0	6	0	0	0	1	14
03	Bohannon, Jordan	g	3-6	2-4	0-0	0	2	2	2	8	4	3	0	1	34
04	Moss, Isaiah	g	6-13	1-3	0-0	0	3	3	2	13	2	4	0	1	31
00	Wagner, Ahmad		1-2	0-0	0-0	0	1	1	2	2	0	0	0	0	10
01	Dailey, Maishe		0-0	0-0	0-0	0	0	0	0	0	0	0	0	0	4
02	Nunge, Jack		1-1	0-0	0-0	0	1	1	2	2	0	2	3	0	15
15	Kriener, Ryan		2-3	1-1	0-0	3	1	4	2	5	2	0	1	1	7
24	Ellingson, Brady		0-0	0-0	0-0	0	0	0	1	0	3	0	0	0	6
35	Pemsl, Cordell		4-6	0-0	2-4	0	5	5	2	10	1	2	0	0	19
	Team					1	2	3							
	Totals		28-55	4-12	13-21	14	25	39	15	73	16	18	6	5	200

FG % 1st Half: 13-29 44.8% 2nd half: 15-26 57.7% Game: 28-55 50.9% 3FG % 1st Half: 1-5 20.0% 2nd half: 3-7 42.9% Game: 4-12 33.3% FT % 1st Half: 7-11 63.6% 2nd half: 6-10 60.0% Game: 13-21 61.3%

Officials: D.J. Carstensen, Larry Scirotto, Bill Ek Technical fouls: Penn State-None. Iowa-None. Attendance: 12805

Score by periods	1st	2nd	Total
Penn State	39	38	77
Iowa	34	39	73

Last FG - PSU 2nd-00:20, IOWA 2nd-00:04. Largest lead - PSU by 10 1st-17:14, IOWA None. PSU led for 39:17. IOWA led for 00:00. Game was tied for 00:43.

Score tied - 1 time. Lead changed - 0 times.



### Game 9 - Indiana 77, Iowa 64

#### Official Basketball Box Score -- Game Totals -- Final Statistics Iowa vs Indiana 12/04/17 8:00 p.m. at Simon Skjodt Assembly Hall

#### Iowa 64 • 4-5, 0-2

	•		Total	3-Ptr		Reb	oun	ds							
##	Player		FG-FGA	FG-FGA	FT-FTA	Off	Def	Tot	PF	TP	Α	TO	Blk	Stl	Min
02	Nunge, Jack	f	4-8	2-4	2-2	1	5	6	3	12	1	0	1	1	26
05	Cook, Tyler	f	4-8	1-1	0-0	4	1	5	3	9	0	3	0	1	14
55	Garza, Luka	f	3-4	0-0	0-2	1	2	3	2	6	1	1	0	0	15
03	Bohannon, Jordan	g	2-8	2-6	1-2	0	4	4	1	7	4	5	0	0	29
04	Moss, Isaiah	g	1-5	0-1	0-0	0	4	4	0	2	1	2	0	0	17
00	Wagner, Ahmad		2-8	0-1	0-0	4	0	4	4	4	0	1	0	1	20
01	Dailey, Maishe		1-7	1-4	0-0	0	5	5	0	3	4	0	0	0	21
24	Ellingson, Brady		6-9	3-4	1-2	0	1	1	1	16	4	0	1	1	24
25	Uhl, Dom		0-1	0-0	0-0	0	0	0	0	0	0	1	0	0	2
35	Pemsl, Cordell		1-4	0-0	0-1	0	2	2	2	2	1	2	1	1	18
51	Baer, Nicholas		1-3	1-3	0-0	0	3	3	4	3	1	3	3	1	14
	Team					4	1	5							
	Totals		25-65	10-24	4-9	14	28	42	20	64	17	18	6	6	200
FG % 1st Half: 9-31 29.0% 2nd half: 16-34 47.1% Game: 25-65 38.5% Deadball 3FG % 1st Half: 6-14 42.9% 2nd half: 4-10 40.0% Game: 10-24 41.7% Rebounds FT % 1st Half: 2-5 40.0% 2nd half: 2-4 50.0% Game: 4-9 44.4% 0													ebounds		

#### Indiana 77 • 5-4. 1-1

			Total	3-Ptr		Reb	ooun	ds							
##	Player		FG-FGA	FG-FGA	FT-FTA	Off	Def	Tot	PF	TP	Α	TO	Blk	Stl	Min
13	Morgan, Juwan	f	6-9	0-1	3-4	4	6	10	3	15	0	1	1	2	29
20	Davis, De'Ron	f	5-11	0-0	3-9	4	2	6	0	13	1	2	4	2	18
01	Aljami Durham	g	3-7	1-3	0-0	1	1	2	3	7	0	1	0	1	22
02	Newkirk, Josh	g	2-5	1-1	1-2	2	5	7	0	6	1	1	0	2	28
04	Johnson, Robert	g	2-9	1-6	4-4	0	7	7	1	9	3	2	0	1	32
03	Smith, Justin		0-4	0-0	0-0	1	1	2	0	0	1	1	1	0	7
10	Jager, Johnny		0-0	0-0	0-0	0	0	0	0	0	0	0	0	0	1
11	Green, Devonte		4-8	2-4	2-2	1	1	2	2	12	4	2	0	1	25
15	McRoberts, Zach		1-2	0-0	0-0	1	1	2	2	2	1	0	0	1	12
21	McSwain Jr., Freddie		0-1	0-0	0-0	0	2	2	2	0	1	0	0	0	4
22	Moore, Clifton		0-1	0-0	0-0	0	0	0	1	0	0	0	0	0	2
30	Hartman, Collin		4-9	3-6	2-2	0	5	5	2	13	2	0	0	1	20
35	Priller, Tim		0-0	0-0	0-0	0	0	0	0	0	0	0	0	0	0+
	Team					2	0	2							
	Totals		27-66	8-21	15-23	16	31	47	16	77	14	10	6	11	200

FG % 1st Half: 14-33 42.4% 2nd half: 13-33 39.4% Game: 27-66 40.9% 3FG % 1st Half: 5-13 88.5% 2nd half: 3-8 37.5% Game: 8-21 88.1% FT % 1st Half: 8-11 72.7% 2nd half: 7-12 58.3% Game: 15-23 65.2%

Officials: Bo Boroski, Gene Steratore, Keith Kimble

Technical fouls: Iowa-None. Indiana-None. Attendance: 17222

Score by periods	1st	2nd	Total
Iowa	26	38	64
Indiana	41	36	77

Last FG - IOWA 2nd-00:19, IND 2nd-03:06. Largest lead - IOWA by 3 1st-19:41, IND by 22 2nd-03:06. IOWA led for 04:06. IND led for 34:52. Game was tied for 01:02.

Score tied - 3 times. Lead changed - 9 times.

### Game 10 - Iowa State 84, Iowa 78

#### Official Basketball Box Score -- Game Totals -- Final Statistics Iowa vs Iowa State 12/07/17 7:01 p.m. at Hilton Coliseum - Ames, Iowa

#### Iowa 78 • 4-6

		Total	3-Ptr		Reb	ooun	ds							
##	Player	FG-FGA	FG-FGA	FT-FTA	Off	Def	Tot	PF	TP	Α	TO	Blk	StI	Min
02	Nunge, Jack *	7-14	1-5	1-3	4	4	8	4	16	4	0	1	0	23
03	Bohannon, Jordan *	7-13	5-10	0-0	0	1	1	3	19	2	4	0	0	31
04	Moss, Isaiah *	2-8	0-4	0-0	0	2	2	0	4	1	1	1	0	17
05	Cook, Tyler *	1-5	0-2	0-2	4	4	8	2	2	5	3	0	0	25
24	Ellingson, Brady *	3-11	1-6	0-1	0	4	4	1	7	5	2	0	2	30
00	Wagner, Ahmad	1-1	0-0	0-0	0	1	1	0	2	0	1	1	0	5
01	Dailey, Maishe	2-4	2-3	0-0	0	6	6	1	6	0	1	0	0	18
15	Kriener, Ryan	1-4	0-1	0-0	2	1	3	1	2	0	0	0	0	6
35	Pemsl, Cordell	5-6	0-0	0-0	4	4	8	1	10	3	1	0	0	17
51	Baer, Nicholas	3-7	2-5	0-0	5	2	7	4	8	2	2	0	0	21
55	Garza, Luka	1-1	0-0	0-2	1	3	4	2	2	1	2	0	0	7
	Team				0	1	1				1			
	Totals	33-74	11-36	1-8	20	33	53	19	78	23	18	3	2	200

FG % 1st Half: 17-40 42.5% 2nd half: 16-34 47.1% 3FG % 1st Half: 7-18 38.9% 2nd half: 4-18 22.2% FT % 1st Half: 0-5 0.0% 2nd half: 1-3 33.3% Game: 33-74 44.6% Game: 11-36 30.6% Game: 1-8 12.5% Deadball Rebounds 3

#### Iowa State 84 ● 6-2

		lotai	3-Ptr		Ker	ooun	as .							
##	Player	FG-FGA	FG-FGA	FT-FTA	Off	Def	Tot	PF	TP	Α	TO	Blk	Stl	Min
01	Weiler-Babb, Nick *	5-10	1-3	4-5	0	6	6	1	15	10	3	0	4	37
04	Jackson, Donovan *	4-13	2-8	2-2	0	1	1	3	12	0	2	0	1	34
05	Wigginton, Lindell *	9-18	4-8	2-3	0	2	2	2	24	2	0	0	0	37
33	Young, Solomon *	4-8	0-0	0-1	2	5	7	2	8	0	0	0	1	28
55	Beverly, Jeff *	3-4	0-1	0-0	1	2	3	1	6	1	1	1	0	13
02	Lard, Cameron	3-5	0-0	0-1	3	0	3	3	6	0	1	0	0	12
13	Long, Jakolby	0-0	0-0	0-0	0	0	0	0	0	0	0	0	0	3
24	Lewis, Terrence	2-5	2-5	2-2	0	1	1	0	8	0	0	0	1	9
30	Brase, Hans	0-2	0-2	5-6	0	7	7	1	5	3	1	0	2	27
	Team				0	1	1							
	Totals	30-65	9-27	15-20	6	25	31	13	84	16	8	1	9	200

D = L = . . . . . . . .

FG % 1st Half: 15-34 44.1% 2nd half: 15-31 48.4% 3FG % 1st Half: 3-13 23.1% 2nd half: 6-14 42.9% FT % 1st Half: 3-5 60.0% 2nd half: 12-15 80.0%

Deadball Rebounds

Officials: Tom Eades, Mike Eades, Keith Kimble Technical fouls: Iowa-None. Iowa State-None. Attendance: 14384 Iowa Corn Cy-Hawk Series

Score by periods	1st	2nd	Total
Iowa	41	37	78
Iowa State	36	48	84

Last FG - IOWA 2nd-00:06, ISU 2nd-00:01 Largest lead - IOWA by 5 1st-00:36, ISU by 10 2nd-04:20. IOWA led for 15:20. ISU led for 21:21. Game was tied for 03:14. Off 2nd Fast T/O Chance Break 9 16 2 28 6 2

Lead changed - 17 times.

### Game 11 - Iowa 91, Southern 60

### Official Basketball Box Score -- Game Totals -- Final Statistics Southern vs Iowa 12/10/17 4 p.m. at Carver-Hawkeye Arena - Iowa City, IA

#### Southern 60 • 2-8, 0-0

			Total	3-Ptr		Rel	ooun	ds							
##	Player		FG-FGA	FG-FGA	FT-FTA	Off	Def	Tot	PF	TP	Α	TO	Blk	Stl	Min
02	Emanuel Sheperd	f	0-4	0-0	2-2	3	3	6	2	2	1	1	1	0	22
12	Jared Sam	f	3-10	0-0	5-6	2	8	10	2	11	1	1	0	1	36
03	Eddie Reese	g	3-9	1-5	1-2	1	4	5	0	8	1	3	0	1	26
04	Chris Thomas	g	4-10	1-3	1-2	2	1	3	3	10	0	1	0	1	26
10	Jamar Sandifer	g	1-6	0-2	0-0	1	4	5	4	2	0	0	0	0	15
00	Richard Lee		1-5	0-3	0-0	0	2	2	2	2	0	0	0	0	8
01	LaQuentin Collins		0-3	0-1	2-2	0	1	1	0	2	0	1	0	0	14
14	Aaron Ray		4-7	1-2	3-4	0	0	0	4	12	0	0	0	1	21
22	Shaquille Benson		3-7	0-0	1-2	5	1	6	1	7	0	0	1	0	15
30	DeRias Johnson		2-8	0-5	0-0	1	1	2	1	4	1	1	0	0	10
44	Mubashar Ali		0-1	0-0	0-0	0	1	1	3	0	0	1	0	0	7
	Team					1	3	4				2			
	Totals		21-70	3-21	15-20	16	29	45	22	60	4	11	2	4	200

FG % 1st Half: 10-33 30.3% 2nd half: 11-37 29.7% 3FG % 1st Half: 1-8 12.5% 2nd half: 2-13 15.4% FT % 1st Half: 10-14 71.4% 2nd half: 5-6 83.3%

Deadball Rebounds

#### Iowa 91 • 5-6, 0-2

			Total	3-Ptr		Rel	ooun	ds							
##	Player		FG-FGA	FG-FGA	FT-FTA	Off	Def	Tot	PF	TP	Α	TO	Blk	Stl	Min
02	Nunge, Jack	f	2-5	1-2	6-6	0	2	2	1	11	2	1	4	0	20
05	Cook, Tyler	f	3-5	0-0	2-2	0	4	4	4	8	0	1	2	0	17
51	Baer, Nicholas	f	1-3	1-2	1-3	1	2	3	2	4	2	1	0	1	12
03	Bohannon, Jordan	g	1-6	0-3	2-2	0	3	3	1	4	5	0	0	1	25
04	Moss, Isaiah	g	4-10	4-9	0-0	1	1	2	0	12	2	0	0	1	21
00	Wagner, Ahmad		0-0	0-0	1-2	0	3	3	3	1	0	1	0	0	11
01	Dailey, Maishe		3-9	3-6	0-0	2	2	4	0	9	2	0	0	0	21
11	Rose, Charlie		0-1	0-1	0-0	0	1	1	0	0	0	0	0	0	2
15	Kriener, Ryan		3-6	0-1	0-0	0	3	3	0	6	2	1	1	2	12
20	Till, Riley		0-2	0-2	0-0	0	0	0	1	0	0	0	0	0	4
24	Ellingson, Brady		3-5	2-4	0-0	0	1	1	0	8	1	0	0	0	15
25	Uhl, Dom		0-0	0-0	0-0	0	1	1	0	0	0	0	0	0	4
30	McCaffery, Connor		1-1	1-1	2-3	0	3	3	0	5	4	1	0	1	17
55	Garza, Luka		7-10	1-1	8-10	6	7	13	3	23	2	1	1	0	19
	Team					0	3	3							
	Totals	П	28-63	13-32	22-28	10	36	46	15	91	22	7	8	6	200

FG % 1st Half: 12-29 41.4% 2nd half: 16-34 47.1% 3FG % 1st Half: 7-15 46.7% 2nd half: 6-17 35.3% FT % 1st Half: 10-13 76.9% 2nd half: 12-15 80.0% Deadball Rebounds

Officials: Mike Eades, Kelly Pfeifer, John Gaffney Technical fouls: Southern-None. Iowa-Cook, Tyler. Attendance: 11397

Score by periods	1st	2nd	Total
Southern	31	29	60
Iowa	41	50	91

Last FG - SOUTHERN 2nd-00:46, IOWA 2nd-02:51. Largest lead - SOUTHERN by 6 1st-08:28, IOWA by 35 2nd-01:46. SOUTHERN led for 05:38. IOWA led for 31:41. Game was tied for 02:41.

T/O Chance Break 11 13 6 14 17 12

Score tied - 4 times. Lead changed - 3 times.

### Game 12 - Iowa 90, Drake 64

### Official Basketball Box Score -- Game Totals -- Final Statistics 12/16/17 1:04 p.m. at Wells Fargo Arena (Des Moines, Iowa)

#### Iowa 90 • 6-6

			Total	3-Ptr		Ret	oun	ds .							
##	Player		FG-FGA	FG-FGA	FT-FTA	Off	Def	Tot	PF	TP	Α	TO	Blk	Stl	Min
02	Nunge, Jack	f	2-3	0-0	1-1	0	0	0	2	5	0	2	1	0	10
05	Cook, Tyler	f	10-13	0-1	3-3	1	3	4	3	23	3	6	0	1	26
51	Baer, Nicholas	f	5-12	1-4	0-1	5	9	14	1	11	5	2	1	5	23
03	Bohannon, Jordan	g	6-8	3-4	0-1	0	2	2	0	15	7	1	0	0	29
04	Moss, Isaiah	g	4-8	1-4	0-0	0	0	0	1	9	2	0	0	1	22
00	Wagner, Ahmad		0-1	0-1	0-0	1	0	1	1	0	1	0	0	0	7
01	Dailey, Maishe		0-1	0-1	0-0	0	1	1	0	0	1	1	0	0	13
11	Rose, Charlie		1-1	0-0	0-0	0	0	0	0	2	0	0	0	0	1
15	Kriener, Ryan		2-6	0-1	0-0	0	2	2	2	4	2	0	0	0	15
20	Till, Riley		0-0	0-0	0-0	0	0	0	0	0	0	0	0	0	2
24	Ellingson, Brady		1-3	0-0	0-0	0	0	0	0	2	0	0	0	0	12
25	Uhl, Dom		0-0	0-0	0-0	0	0	0	0	0	0	1	0	0	2
30	McCaffery, Connor		0-0	0-0	0-0	0	0	0	0	0	0	0	0	0	9
35	Pemsl, Cordell		2-3	0-0	2-3	3	5	8	1	6	1	1	0	0	12
55	Garza, Luka		4-8	1-2	4-6	3	4	7	3	13	1	0	0	3	17
	Team					1	1	2							
	Totals		37-67	6-18	10-15	14	27	41	14	90	23	14	2	10	200

FG % 1st Half: 18-36 50.0% 2nd half: 19-31 61.3% 3FG % 1st Half: 2-8 25.0% 2nd half: 4-10 40.0% FT % 1st Half: 2-2 100.0 2nd half: 8-13 61.5% Game: 37-67 55.2% Game: 6-18 33.3% Game: 10-15 66.7%

#### Drake 64 • 5-6

			Total	3-Ptr		Reb	oun	ds							
##	Player		FG-FGA	FG-FGA	FT-FTA	Off	Def	Tot	PF	TP	Α	TO	Blk	StI	Min
35	McGlynn, Nick	f	7-8	0-1	0-0	1	0	1	4	14	0	1	0	1	15
00	Rivers, C.J.	ا و	1-2	0-0	0-0	1	3	4	1	2	2	0	0	0	25
03	Woodward, Graham	ا و	2-3	2-3	0-0	0	3	3	1	6	2	7	0	1	15
04	McMurray, De'Antae	ا و	3-9	3-6	2-2	1	4	5	1	11	4	4	0	0	30
12	Timmer, Reed	ا و	5-14	2-7	1-3	0	1	1	0	13	3	1	0	0	34
02	Gibbs, Jalen		1-3	0-2	0-0	0	2	2	2	2	0	1	0	1	13
14	Thomas, Noah		2-7	1-4	0-0	0	2	2	0	5	3	3	0	2	22
22	Schlatter, Casey		0-2	0-0	0-0	0	0	0	4	0	0	1	0	0	15
23	Arogundade, Ore		3-7	1-3	0-0	0	2	2	1	7	0	1	1	1	21
32	Kuenstling, Kory		0-0	0-0	4-4	1	1	2	3	4	0	0	1	0	10
	Team					1	1	2							
	Totals	П	24-55	9-26	7-9	- 5	19	24	17	64	14	19	2	6	200

FG % 1st Half: 12-27 44.4% 2nd half: 12-28 42.9% Game: 24-55 43.6% 3FG % 1st Half: 6-12 50.0% 2nd half: 3-14 21.4% Game: 9-26 34.6% FT % 1st Half: 3-4 75.0% 2nd half: 4-5 80.0% Game: 7-9 77.86

Deadball

Officials: Bo Boroski, Owen Shortt, Buddy Mayborg Technical fouls: Iowa-None. Drake-None. Attendance: 13828

Score by periods

 
 1st
 2nd
 Total

 40
 50
 90

 33
 31
 64
 Drake

T/O Chance Break 25 19 6 12 7 3

Score tied - 5 times. Lead changed - 9 times



Last FG - IOWA 2nd-00:29, DU 2nd-00:16. Largest lead - IOWA by 28 2nd-01:54, DU by 4 1st-07:15. IOWA led for 31:24. DU led for 05:55. Game was tied for 02:41.



### Game 13 - Iowa 92, Southern Utah 64

Official Basketball Box Score -- Game Totals -- Final Statistics

12/19/17 8:05 p.m. at Carver-Hawkeye Arena - Iowa City, IA

#### Southern Utah 64 • 6-5, 0-0

		Total	3-Ptr		Reb	ooun	ds							
##	Player	FG-FGA	FG-FGA	FT-FTA	Off	Def	Tot	PF	TP	Α	TO	Blk	Stl	Min
10	Calloway, Jacob	3-6	2-4	0-2	1	1	2	2	8	2	3	0	2	18
34	Musoko, Christian	2-2	0-0	0-0	0	1	1	4	4	0	1	0	0	15
04	Marin, Dre	3-8	0-3	0-0	0	6	6	1	6	3	3	0	1	34
12	Cohee, Jadon	5-14	1-4	1-2	1	5	6	0	12	5	2	0	0	34
14	McGee, James	2-7	2-7	0-0	0	1	1	3	6	4	1	0	0	31
02	Better, Brandon	3-11	2-6	4-4	0	0	0	4	12	1	0	0	0	17
05	Lyons, Jordan	0-0	0-0	0-0	0	0	0	0	0	1	0	0	0	9
15	Aytes, Jamal	4-9	0-0	0-0	0	3	3	3	8	0	1	0	0	15
22	Madunic, Ivan	1-2	1-2	2-4	0	5	5	4	5	1	1	0	3	16
33	Johnson, Matthew	0-0	0-0	0-0	0	0	0	1	0	0	0	0	0	2
44	Swallow, Joel	1-2	0-0	1-2	1	1	2	0	3	0	0	0	0	9
	Team				0	3	3							
	Totals	24-61	8-26	8-14	3	26	29	22	64	17	12	0	6	200

Deadball Rebounds

#### Iowa 92 • 7-6, 0-2

		lotal	3-Ptr		Rei	ooun	ds							
##	Player	FG-FGA	FG-FGA	FT-FTA	Off	Def	Tot	PF	TP	Α	TO	Blk	Stl	Min
02	Nunge, Jack	4-5	0-1	1-2	0	4	4	0	9	4	1	1	0	21
05	Cook, Tyler	7-12	0-0	2-4	1	6	7	2	16	1	0	1	0	22
51	Baer, Nicholas	2-4	0-2	1-1	3	7	10	1	5	2	2	1	2	21
03	Bohannon, Jordan	1-7	1-4	0-0	1	4	5	2	3	7	2	0	0	29
04	Moss, Isaiah	6-14	3-8	1-1	1	2	3	2	16	1	1	0	2	24
00	Wagner, Ahmad	0-0	0-0	0-0	0	0	0	0	0	0	0	0	0	1
01	Dailey, Maishe	3-6	2-4	0-0	0	3	3	0	8	2	1	0	1	18
11	Rose, Charlie	0-1	0-1	0-0	0	1	1	0	0	1	1	0	0	2
15	Kriener, Ryan	2-3	0-0	1-2	1	3	4	0	5	3	1	0	1	10
20	Till, Riley	1-1	0-0	0-0	0	0	0	1	2	0	0	0	0	3
24	Ellingson, Brady	1-1	0-0	1-1	0	0	0	0	3	0	0	0	0	3
25	Uhl, Dom	0-0	0-0	0-0	0	1	1	0	0	1	0	1	0	3
30	McCaffery, Connor	0-1	0-1	0-0	0	1	1	1	0	2	0	0	0	15
35	Pemsl, Cordell	3-3	0-0	2-2	0	4	4	1	8	0	1	0	1	9
55	Garza, Luka	5-9	0-1	7-8	3	2	5	1	17	1	2	2	0	19
	Team				0	0	0							
	Totals	35-67	6-22	16-21	10	38	48	11	92	25	12	6	7	200

FG % 1st Half: 17-32 53.1% 2nd half: 18-35 51.4% Game: 35-67 52.2% 3FG % 1st Half: 4-10 40.0% 2nd half: 21-2 16.7% Game: 6-22 27.3% FT % 1st Half: 13-16 81.3% 2nd half: 3-5 60.0% Game: 16-21 76.2%

Deadball Rebounds 1

Officials: Gene Steratore, Steve McJunkins, Bill Ek Technical fouls: Southern Utah-None. Iowa-None. Attendance: 10220

Score by periods	1st	2nd	Total
Southern Utah	31	33	64
Iowa	51	41	92

Last FG - SUU 2nd-01:47, IOWA 2nd-01:12 Largest lead - SUU by 1 1st-18:04, IOWA by 30 2nd-03:34, SUU led for 00:15. IOWA led for 38:34. Game was tied for 01:11.

	In	Off	2nd	Fast	
Points	Paint	T/O	Chance	Break	Bench
SUU	24	15	3	4	28
IOWA	52	15	13	15	43

### Game 14 - Iowa 80, Colorado 73

Official Basketball Box Score -- Game Totals -- Final Statistics Colorado vs Iowa 12/22/17 8:10 p.m. at Sioux Falls, SD (Sanford Pentagon)

#### Colorado 73 • 8-4

		Total	3-Ptr		Rel	ooun	ds							
##	Player	FG-FGA	FG-FGA	FT-FTA	Off	Def	Tot	PF	TP	Α	TO	Blk	Stl	Min
00	Schwartz, D'Shawn *	1-4	0-2	0-0	1	3	4	2	2	0	1	0	0	20
01	Bey, Tyler *	2-7	0-0	1-4	4	3	7	2	5	1	2	1	1	25
05	Brown, Deleon *	2-5	1-3	0-0	0	1	1	4	5	1	4	0	2	20
24	King, George *	5-11	0-4	0-0	1	3	4	4	10	0	0	0	3	20
25	Wright, McKinley *	6-11	3-5	6-8	1	1	2	0	21	6	0	0	3	35
11	Nikolic, Lazar	0-0	0-0	0-0	0	1	1	1	0	0	0	0	0	7
13	Wright, Namon	5-15	1-5	1-3	1	4	5	3	12	0	0	0	1	23
15	Collier, Dominique	1-4	0-3	0-0	0	1	1	1	2	2	0	0	1	18
23	Siewert, Lucas	1-1	1-1	0-0	0	1	1	5	3	0	1	0	0	11
35	Walton, Dallas	6-10	0-0	1-2	1	1	2	3	13	0	0	1	1	21
	Team				3	0	3				3			
	Totals	29-68	6-23	9-17	12	19	31	25	73	10	11	2	12	200

FG % 1st Half: 12-29 41.4% 2nd half: 17-39 43.6% Game: 29-68 42.6% FG % 1st Half: 1-8 12.5% 2nd half: 5-15 33.3% Game: 6-23 26.1% FT % 1st Half: 6-10 60.0% 2nd half: 3-7 42.9% Game: 9-17 52.9%

#### Iowa 80 • 8-6

TOA	va 60 • 6-0														
			Total	3-Ptr		Rel	ooun	ds							
##	Player		FG-FGA	FG-FGA	FT-FTA	Off	Def	Tot	PF	TP	Α	TO	Blk	Stl	Min
02	Nunge, Jack	*	1-2	0-1	1-1	0	1	1	0	3	1	0	0	0	10
03	Bohannon, Jordan	*	4-7	1-4	5-7	0	6	6	2	14	2	3	0	1	27
04	Moss, Isaiah	*	5-12	0-4	6-8	0	4	4	4	16	2	3	0	0	32
05	Cook, Tyler	*	4-7	0-0	4-8	3	3	6	2	12	0	4	2	0	31
51	Baer, Nicholas	*	1-5	0-2	0-0	0	3	3	2	2	1	1	1	2	19
01	Dailey, Maishe		5-7	2-3	4-6	1	4	5	0	16	1	0	0	0	27
15	Kriener, Ryan		1-1	0-0	0-0	1	1	2	0	2	1	2	0	0	5
24	Ellingson, Brady		0-0	0-0	0-0	0	0	0	0	0	0	1	0	0	1
30	McCaffery, Connor		1-1	0-0	1-1	0	0	0	1	3	1	3	0	1	12
35	Pemsl, Cordell		3-7	0-0	4-5	4	4	8	1	10	2	1	2	0	25
55	Garza, Luka		1-4	0-1	0-0	2	2	4	3	2	2	1	0	0	11
	Team					1	3	4							
	Totals	Ī	26-53	3-15	25-36	12	31	43	15	80	13	19	5	4	200

FG % 1st Half: 11-27 40.7% 2nd half: 15-26 57.7% Game: 26-53 49.1% 3FG % 1st Half: 2-8 25.0% 2nd half: 1-7 14.3% Game: 3-15 20.0% FT% 1st Half: 8-10 80.0% 2nd half: 17-26 65.4% Game: 25-36 69.4%

Officials: Terry Wymer, DJ Carstensen, Donnie Eppley Technical fouls: Colorado-TEAM. Iowa-None. Attendance: 3250

Score by periods	1st	2nd	Total
Colorado	31	42	73
Iowa	32	48	80

Last FG - COLO 2nd-00:17, IOWA 2nd-01:14. Largest lead - COLO by 5 2nd-15:36, IOWA by 10 1st-12:35. COLO led for 06:55. IOWA led for 30:02. Game was tied for 03:03.

Off 2nd Fast T/O Chance Break 23 7 16 15 15 2

Score tied - 5 times. Lead changed - 4 times.

### Game 15 - Iowa 98, Northern Illinois 75

Official Basketball Box Score -- Game Totals -- Final Statistics Northern Illinois vs Iowa 12/29/17 7:05 p.m. at Carver-Hawkeye Arena - Iowa City, IA

#### Northern Illinois 75 ● 7-6, 0-0

			lotal	3-Ptr		Ret	ooun	ds .							
##	Player		FG-FGA	FG-FGA	FT-FTA	Off	Def	Tot	PF	TP	Α	TO	Blk	StI	Min
04	James, Lacey	f	0-1	0-0	1-2	2	2	4	4	1	0	1	0	0	12
42	Bradley, Levi	f	1-8	0-2	0-0	3	0	3	2	2	0	1	0	2	23
00	Thorpe, Dante	g	5-10	1-2	0-0	1	3	4	0	11	1	2	0	0	22
02	Daow, Gairges	g	5-8	2-4	0-0	1	5	6	1	12	2	3	0	2	23
10	German, Eugene	g	8-15	2-5	2-2	0	3	3	0	20	3	3	0	1	23
05	Thomas, Justin		6-11	2-4	2-2	0	2	2	1	16	2	0	0	1	29
11	McCarty, Noah		0-1	0-0	0-0	1	0	1	4	0	0	0	0	0	11
12	Demogerontas, A.		0-3	0-1	1-2	0	2	2	1	1	3	2	0	1	17
22	Henry-Hayes, Rod		1-3	1-3	0-0	0	1	1	0	3	0	0	1	0	14
32	Zelis, Andrew		1-3	0-0	0-0	1	0	1	0	2	1	0	0	0	4
33	Hamilton, Owen		3-6	0-1	1-2	2	4	6	4	7	1	0	0	1	21
55	Danowski, Brandon		0-0	0-0	0-0	0	0	0	0	0	0	0	0	0	1
	Team					2	0	2							
	Totals		30-69	8-22	7-10	13	22	35	17	75	13	12	1	8	200

FG % 1st Half: 13-33 39.4% 2nd half: 17-36 47.2% 3FG % 1st Half: 3-11 27.3% 2nd half: 5-11 45.5% FT % 1st Half: 3-4 75.0% 2nd half: 4-6 66.7% Game: 30-69 43.5% Game: 8-22 36.4% Game: 7-10 70.0%

Total 3-Ptr

#### Iowa 98 • 9-6, 0-2

##	Player	FG-FGA	FG-FGA	FT-FTA	Off	Def	Tot	PF	TP	Α	TO	Blk	Stl	Min
02	Nunge, Jack f	3-8	1-4	0-0	1	1	2	0	7	1	1	2	2	21
51	Baer, Nicholas f	2-3	1-2	0-0	1	1	2	1	5	0	0	0	1	12
05	Cook, Tyler c	6-7	0-0	5-7	2	1	3	0	17	3	3	0	0	17
03	Bohannon, Jordan g	2-7	1-5	0-0	0	2	2	0	5	7	0	0	0	21
04	Moss, Isaiah g	4-7	3-4	0-0	0	1	1	0	11	5	1	0	1	25
00	Wagner, Ahmad	0-1	0-1	0-0	1	2	3	2	0	4	0	0	0	11
01	Dailey, Maishe	3-3	1-1	1-2	0	0	0	0	8	4	0	0	0	12
11	Rose, Charlie	0-0	0-0	0-0	0	0	0	0	0	1	0	0	0	2
15	Kriener, Ryan	2-5	0-1	1-2	2	1	3	1	5	2	0	0	0	17
20	Till, Riley	0-1	0-1	0-0	0	0	0	0	0	0	0	0	1	2
24	Ellingson, Brady	2-4	2-4	0-0	0	2	2	0	6	2	1	0	1	17
25	Uhl, Dom	0-0	0-0	0-0	0	0	0	0	0	0	0	0	0	4
35	Pemsl, Cordell	4-8	0-0	1-2	0	4	4	2	9	4	1	1	1	23
55	Garza, Luka	8-8	3-3	6-8	0	7	7	2	25	1	1	5	0	16
	Team				0	6	6							
	Totals	36-62	12-26	14-21	7	28	35	8	98	34	8	8	7	200

Rebounds

FG % 1st Half: 20-30 66.7% 2nd half: 16-32 50.0% Game: 36-62 58.1% 37G % 1st Half: 7-13 53.8% 2nd half: 5-13 38.5% Game: 12-26 46.2% FT % 1st Half: 9-11 81.8% 2nd half: 5-10 50.0% Game: 14-21 66.7%

Officials: Paul Szelc, Lamont Simpson, Chris Beaver Technical fouls: Northern Illinois-None. Iowa-None. Attendance: 14665 Score by periods 1st 2nd Total

32 43 **75** 56 42 **98** Last FG - NIU 2nd-00:03, IOWA 2nd-00:27. Largest lead - NIU None, IOWA by 32 2nd-11:35. NIU led for 00:00. IOWA led for 39:43. Game was tied for 00:17.

### Game 16 - Michigan 75, Iowa 68

Official Basketball Box Score -- Game Totals -- Final Statistics 01/02/18 6 p.m. at Carver-Hawkeye Arena - Iowa City, IA

#### Michigan 75 • 13-3, 2-1

• • • • •															
			Total	3-Ptr		Rel	ooun	ds							
##	Player		FG-FGA	FG-FGA	FT-FTA	Off	Def	Tot	PF	TP	Α	TO	Blk	Stl	Min
13	Wagner, Moritz	f	2-6	0-1	0-0	2	2	4	2	4	0	2	0	0	16
22	Robinson, Duncan	f	1-5	1-3	2-2	0	0	0	3	5	2	1	0	0	13
01	Matthews, Charles	g	5-11	1-4	3-4	0	7	7	3	14	0	2	0	1	36
12	Abdur-Rahkman, M-A	g	5-13	3-8	2-2	1	6	7	1	15	6	0	0	2	37
55	Brooks, Eli	g	0-0	0-0	0-0	0	0	0	0	0	0	1	0	0	8
02	Poole, Jordan		1-2	1-2	0-0	0	0	0	1	3	0	0	0	1	5
03	Simpson, Zavier		6-9	2-4	1-2	0	3	3	1	15	7	0	0	2	32
04	Livers, Isaiah		5-6	3-3	0-0	1	1	2	1	13	3	1	0	2	27
15	Teske, Jon		3-5	0-0	0-0	2	5	7	3	6	0	0	0	0	24
23	Watson, Ibi		0-0	0-0	0-0	0	0	0	0	0	0	0	0	0	2
	Team					0	0	0				3			
	Totals		28-57	11-25	8-10	6	24	30	15	75	18	10	0	8	200

FG % 1st Half: 18-29 62.1% 2nd half: 10-28 35.7% Game: 28-57 49.1% 3FG % 1st Half: 8-15 53.3% 2nd half: 3-10 30.0% Game: 11-25 44.0% FT% 1st Half: 4-5 80.0% 2nd half: 4-5 80.0% Game: 8-10 80.0%

#### Towa 68 • 9-7, 0-3

		Total	3-Ptr		Rel	bour	ıds							
##	Player	FG-FGA	FG-FGA	FT-FTA	Off	Def	Tot	PF	TP	Α	TO	Blk	Stl	Min
02	Nunge, Jack f	1-3	0-2	0-0	0	0	0	1	2	2	0	0	0	8
05	Cook, Tyler f	10-15	0-0	8-11	0	8	8	1	28	1	4	1	1	34
51	Baer, Nicholas f	1-1	1-1	0-2	3	4	7	2	3	2	2	1	2	26
03	Bohannon, Jordan g	4-11	4-7	0-0	0	4	4	3	12	3	2	0	0	33
04	Moss, Isaiah g	2-4	0-2	2-2	0	0	0	2	6	1	1	1	0	23
00	Wagner, Ahmad	0-0	0-0	0-0	0	0	0	1	0	1	0	0	0	8
01	Dailey, Maishe	2-4	1-2	0-0	0	1	1	1	5	2	3	0	0	16
15	Kriener, Ryan	0-1	0-0	0-0	0	0	0	0	0	1	0	0	0	4
24	Ellingson, Brady	0-2	0-1	0-0	0	1	1	0	0	1	0	0	0	10
35	Pemsl, Cordell	2-3	0-0	2-2	0	4	4	2	6	2	0	0	0	17
55	Garza, Luka	3-8	0-0	0-0	3	2	5	1	6	0	1	1	1	21
	Team				1	0	1							
	Totals	25-52	6-15	12-17	7	24	31	14	68	16	13	4	4	200

FG % 1st Half: 12-27 44.4% 2nd half: 13-25 52.0% Game: 25-52 48.1% 3FG % 1st Half: 3-10 30.0% 2nd half: 3-5 60.0% Game: 15-5 40.0% FT % 1st Half: 9-11 81.8% 2nd half: 3-6 50.0% Game: 12-17 70.6%

Officials: Gene Steratore, Keith Kimble, Steve McJunkins Technical fouls: Michigan-None. Iowa-None. Attendance: 11363

Score by periods	1st	2nd	Total
Michigan	48	27	75
Iowa	36	32	68

Last FG - MICH 2nd-00:15, IOWA 2nd-00:01. Largest lead - MICH by 18 1st-02:34, IOWA by 3 1st-16:34. MICH led for 33:17. IOWA led for 04:12. Game was tied for 02:31.

Off 2nd Fast T/O Chance Break Bench 18 7 10 37 9 2 2 17 28 30

Score tied - 2 times Lead changed - 3 times.





### Game 17 - Ohio State 92, Iowa 81

Official Basketball Box Score -- Game Totals -- Final Statistics Ohio State vs Iowa 01/04/18 6 p.m. at Carver-Hawkeye Arena - Iowa City, IA

#### Ohio State 92 • 12-4, 3-0

		Total	3-Ptr		Re	boun	ıds							
##	Player	FG-FGA	FG-FGA	FT-FTA	Off	Def	Tot	PF	TP	Α	TO	Blk	Stl	Min
01	Tate, Jae'Sean f	6-12	1-2	5-7	0	7	7	1	18	0	4	1	1	34
33	Bates-Diop, Keita f	10-17	2-6	5-6	1	12	13	2	27	1	0	2	1	34
34	Wesson, Kaleb f	4-6	0-0	2-2	2	1	3	5	10	1	0	0	0	19
03	Jackson, C.J.	5-10	1-3	1-2	2	0	2	3	12	4	3	0	1	22
15	Williams, Kam g	5-8	3-6	0-1	0	3	3	1	13	0	1	1	1	26
00	Potter, Micah	3-7	0-1	0-0	3	2	5	4	6	0	0	0	0	15
02	Jallow, Musa	1-2	0-1	0-0	0	0	0	0	2	3	0	0	1	8
13	Dakich, Andrew	1-2	0-0	0-1	1	1	2	2	2	6	0	0	1	26
24	Wesson, Andre	0-1	0-1	1-2	0	0	0	3	1	1	1	1	0	12
25	Young, Kyle	0-1	0-0	1-2	1	1	2	1	1	0	0	0	0	4
	Team				0	1	1							
	Totals	35-66	7-20	15-23	10	28	38	22	92	16	9	5	6	200

FG % 1st Half: 18-33 54.5% 2nd half: 17-33 51.5% Game: 35-66 53.0% 3F6 % 1st Half: 5-13 38.5% 2nd half: 2-7 28.6% Game: 7-20 35.0% FT % 1st Half: 5-6 83.3% 2nd half: 10-17 58.8% Game: 15-23 65.2%

Total 3-Dtr

Deadball Rebounds

#### Iowa 81 • 9-8, 0-4

		Total	3-PLF		Rei	oun	ius ,							
##	Player	FG-FGA	FG-FGA	FT-FTA	Off	Def	Tot	PF	TP	Α	TO	Blk	Stl	Min
05	Cook, Tyler f	7-15	0-0	7-8	6	3	9	3	21	0	1	1	0	27
51	Baer, Nicholas f	4-7	2-4	0-0	1	1	2	5	10	1	1	1	1	24
55	Garza, Luka f	4-7	1-3	6-8	2	4	6	2	15	0	0	1	0	26
03	Bohannon, Jordan g	6-13	1-5	2-2	0	1	1	4	15	10	1	0	0	30
04	Moss, Isaiah	3-10	1-2	0-2	2	2	4	2	7	3	2	1	0	21
00	Wagner, Ahmad	0-0	0-0	0-1	2	1	3	2	0	1	0	0	0	9
01	Dailey, Maishe	4-10	1-2	0-0	0	3	3	0	9	1	0	0	0	23
02	Nunge, Jack	1-3	1-1	0-0	1	1	2	1	3	0	2	0	0	8
15	Kriener, Ryan	0-0	0-0	0-0	1	1	2	0	0	0	1	1	0	8
24	Ellingson, Brady	0-2	0-0	0-0	0	0	0	0	0	0	0	0	0	6
35	Pemsl, Cordell	0-1	0-0	1-2	0	5	5	1	1	1	2	0	0	18
	Team				0	3	3				1			
	Totals	29-68	7-17	16-23	15	25	40	20	81	17	11	5	1	200

FG % 1st Half: 12-29 41.4% 2nd half: 17-39 43.6% Game: 29-68 42.6% 3FG % 1st Half: 3-7 42.9% 2nd half: 4-10 40.0% Game: 7-17 41.2% FT % 1st Half: 5-11 45.5% 2nd half: 11-12 91.7% Game: 16-23 69.6%

Deadball Rebounds

Officials: Terry Wymer, Larry Scirotto, Brooks Wells Technical fouls: Ohio State-None. Iowa-None. Attendance: 10933 Fouled Out - Ohio State: Wesson (00:43); Iowa: Baer (00:09)

Score by periods	1st	2nd	Total
Ohio State	46	46	92
Iowa	32	49	81
IUWd	32	47	L

Last FG - OSU 2nd-00:51, IOWA 2nd-00:20. Largest lead - OSU by 17 1st-01:20, IOWA by 3 1st-17:58. OSU led for 35:08. IOWA led for 01:50. Game was tied for 03:02.

2nd Fast Chance Break 14 8 24 2

Score tied - 4 times. Lead changed - 1 time.

## Game 18 - Maryland 91, Iowa 73

Official Basketball Box Score -- Game Totals -- Final Statistics s Maryland 01/07/18 8:00 pm at College Park, Md.

#### Iowa 73 • 9-9 (0-5)

		Total	3-Ptr		Rel	ooun	ıds							
##	Player	FG-FGA	FG-FGA	FT-FTA	Off	Def	Tot	PF	TP	Α	TO	Blk	Stl	Min
05	Cook, Tyler f	3-7	0-0	1-4	0	1	1	5	7	1	3	0	1	27
51	Baer, Nicholas f	3-6	1-2	0-0	4	7	11	2	7	4	0	2	0	28
55	Garza, Luka f	3-3	0-0	0-0	0	1	1	3	6	0	2	1	0	16
03	Bohannon, Jordan g	5-13	5-10	2-2	0	2	2	3	17	5	6	0	0	36
04	Moss, Isaiah g	10-16	4-6	1-1	0	1	1	0	25	2	1	0	1	32
00	Wagner, Ahmad	1-2	0-1	0-0	1	1	2	1	2	0	1	0	0	10
01	Dailey, Maishe	2-6	1-2	0-1	1	3	4	0	5	3	0	0	0	22
02	Nunge, Jack	0-0	0-0	0-0	0	1	1	0	0	0	0	0	0	3
15	Kriener, Ryan	1-2	0-0	0-0	0	0	0	3	2	0	1	0	0	5
35	Pemsl, Cordell	0-2	0-0	2-2	0	2	2	1	2	2	3	0	0	21
	Team				3	0	3	2						
	Totals	28-57	11-21	6-10	9	19	28	20	73	17	17	3	2	200

FG % 1st Half: 16-29 55.2% 2nd half: 12-28 42.9% Game: 28-57 49.1% 3FG % 1st Half: 7-10 70.0% 2nd half: 4-11 36.4% Game: 11-21 52.4% FT % 1st Half: 5-7 71.4% 2nd half: 1-3 33.3% Game: 6-10 60.0%

#### Maryland 91 • 14-4 (3-2)

			TOLAT	3=PU		Rei	Journ	us							
##	Player		FG-FGA	FG-FGA	FT-FTA	Off	Def	Tot	PF	TP	Α	TO	Blk	Stl	Min
04	Kevin Huerter	f	4-9	2-5	2-2	1	5	6	2	12	6	1	0	0	34
15	Michal Cekovsky	f	5-5	0-0	3-5	1	1	2	3	13	1	5	0	0	23
23	Bruno Fernando	С	8-11	0-0	5-7	2	5	7	2	21	2	2	1	0	34
01	Anthony Cowan	g	4-11	0-4	7-9	0	1	1	2	15	7	0	0	1	37
10	Darryl Morsell	g	6-12	0-1	2-2	2	6	8	3	14	3	1	0	1	31
05	Dion Wiley		4-5	2-3	0-0	0	2	2	0	10	0	0	0	0	15
11	Jared Nickens		0-4	0-4	0-0	0	0	0	2	0	0	0	0	0	14
33	Joshua Tomaic		3-3	0-0	0-0	3	1	4	0	6	0	0	0	0	11
	Team					0	1	1							
	Totals		34-60	4-17	19-25	9	22	31	14	91	19	9	1	2	199
FG	6 % 1st Half: 16-28 57.1%	2nc	half: 18	-32 56.3	8% Gan	ne: 3	34-60	56	.7%					г	Deadhall

FG % 1st Half: 16-28 57.1% 2nd half: 18-32 56.3% Game: 34-60 56.7% 3FG % 1st Half: 3-8 37.5% 2nd half: 1-9 11.1% Game: 4-17 23.5% FT % 1st Half: 13-19 68.4% 2nd half: 6-6 100.0 Game: 19-25 76.0%

Officials: Bo Boroski, Rob Riley, Donnie Eppley
Technical fouls: Iowa-Cook, Tyler; TEAM 2. Maryland-Bruno Fernando.
Attendance: 13352
(2) Technical fouls on Iowa Coach @ :44.9 of the 1st. Coach was ejected.
Technical fou Techincal foul on Maryland #23 at 6:15 of the 2nd.

Score by periods	1st	2nd	Total
Iowa	44	29	73
Maryland	48	43	91

Last FG - IOWA 2nd-03:05, UMD 2nd-00:59. Largest lead - IOWA by 10 1st-14:50, UMD by 18 2nd-00:59. IOWA led for 11:16. UMD led for 25:02. Game was tied for 03:19.

Off 2nd Fast T/O Chance Break 15 15 9 21 12 9

Score tied - 4 times. Lead changed - 8 times.

### Game 19 - Iowa 104, Illinois 97 (OT)

Pohoundo

Official Basketball Box Score -- Game Totals -- Final Statistics Iowa vs Illinois

Total 3-Dtr

01/11/18 7 p.m. at State Farm Center; Champaign, Ill.

#### Iowa 104 • 10-9, 1-5

			TOLAI	. J-Pu		. Rei	Doui	ius							
#	#	Player	FG-FGA	FG-FGA	FT-FTA	Off	Def	Tot	PF	TP	Α	TO	Blk	Stl	Min
C	)5	Cook, Tyler f	9-14	0-1	3-5	1	12	13	2	21	3	1	1	3	39
5	51	Baer, Nicholas f	2-7	2-5	4-6	2	2	4	2	10	2	0	0	1	29
5	55	Garza, Luka c	5-8	0-1	9-9	7	4	11	3	19	1	1	1	0	30
C	)3	Bohannon, Jordan g	7-16	5-12	10-10	0	1	1	1	29	5	4	0	1	41
0	)4	Moss, Isaiah g	4-11	0-4	4-4	0	2	2	1	12	0	1	0	1	33
C	00	Wagner, Ahmad	0-0	0-0	0-0	0	0	0	1	0	0	1	0	0	2
C	)1	Dailey, Maishe	0-1	0-1	2-4	0	3	3	0	2	3	2	1	0	17
C	)2	Nunge, Jack	0-0	0-0	0-0	0	0	0	2	0	0	1	0	1	3
1	15	Kriener, Ryan	2-2	0-0	1-2	2	2	4	1	5	0	0	1	1	12
2	24	Ellingson, Brady	1-3	0-0	0-0	0	0	0	0	2	0	3	0	0	12
3	35	Pemsl, Cordell	2-2	0-0	0-0	2	1	3	4	4	0	2	0	0	7
		Team				3	1	4				1			
_		Totals	32-64	7-24	33-40	17	28	45	17	104	14	17	4	8	225

FG % 1st Half: 13-29 44.8% 2nd half: 16-30 53.3% OT: 3-5 60.0% 3FG % 1st Half: 1-8 12.5% 2nd half: 5-15 33.3% OT: 1-1 100.0 FT % 1st Half: 14-14 100.0 2nd half: 12-15 80.0% OT: 7-11 63.6%

#### Illinois 97 • 10-8, 0-5

		lotal	3-Ptr		Ret	oun	ids _							
##	Player	FG-FGA	FG-FGA	FT-FTA	Off	Def	Tot	PF	TP	Α	TO	Blk	Stl	Min
12	Black, Leron f	8-12	0-0	2-3	2	1	3	5	18	0	0	0	0	18
43	Finke, Michael f	2-7	0-3	0-0	2	2	4	3	4	2	0	0	1	21
01	Frazier, Trent g	10-20	7-11	0-1	0	2	2	2	27	3	3	0	1	40-
20	Williams, Da'Monte g	1-3	1-2	1-1	0	2	2	5	4	3	3	0	0	27
24	Alstork, Mark g	1-3	1-2	0-0	0	1	1	5	3	3	3	1	0	21
02	Nichols, Kipper	3-7	1-2	6-6	2	3	5	5	13	2	2	1	1	22
11	Eboigbodin, Greg	4-7	0-0	0-1	3	1	4	2	8	2	0	0	0	25
13	Smith, Mark	1-5	0-2	0-0	1	1	2	2	2	3	1	0	1	17
23	Jordan, Aaron	6-10	4-8	2-2	2	0	2	2	18	4	1	1	1	34
	Team				0	1	1				1			
	Totals	36-74	14-30	11-14	12	14	26	31	97	22	14	3	- 5	225

FG % 1st Half: 20-37 54.1% 2nd half: 13-26 50.0% OT: 3-11 27.3% Game: 36-74 48.6% Deadball 3FG % 1st Half: 9-15 60.0% 2nd half: 48-8 50.0% OT: 1-7 14.3% Game: 14-30 46.7% Rebounds FT % 1st Half: 5-6 83.3% 2nd half: 6-8 75.0% OT: 0-0 0.0% Game: 11-14 78.6% 1,2

Officials: Paul Szelc, Lamont Simpson, Bill Ek Technical fouls: Iowa-None. Illinois-None. Attendance: 11326

Score by periods	1st	2nd	ОТ	Total
Iowa	41	49	14	104
Illinois	54	36	7	97

Last FG - IOWA OT-01:45, ILL OT-00:14. Largest lead - IOWA by 10 OT-01:12, ILL by 20 1st-03:53. IOWA led for 08:42. ILL led for 34:21. Game was tied for 01:57.

Score tied - 5 times. Lead changed - 2 times.

### Game 20 - Rutgers 80, Iowa 64

Doboundo

Official Basketball Box Score -- Game Totals -- Final Statistics **Iowa vs Rutgers** 1/17/18 7 p.m. at The RAC

Total 3-Dtr

#### Iowa 64 • 10-10, 1-6

		lotai	3-Ptr		Ker	ooun	ıas .							
##	Player	FG-FGA	FG-FGA	FT-FTA	Off	Def	Tot	PF	TP	Α	TO	Blk	Stl	Min
05	Cook, Tyler f	5-15	0-0	0-0	3	7	10	3	10	1	5	0	1	29
51	Baer, Nicholas f	4-6	3-5	0-0	1	0	1	2	11	0	2	1	0	26
55	Garza, Luka f	3-9	0-2	2-2	5	3	8	3	8	3	2	0	0	23
03	Bohannon, Jordan g	6-13	5-9	6-6	0	1	1	3	23	2	4	0	1	37
04	Moss, Isaiah g	1-6	0-3	0-0	0	0	0	0	2	1	0	1	0	22
00	Wagner, Ahmad	0-0	0-0	0-0	0	0	0	0	0	0	0	0	0	3
01	Dailey, Maishe	1-2	0-0	0-2	0	1	1	0	2	3	1	0	1	13
02	Nunge, Jack	1-2	0-0	0-0	1	1	2	3	2	0	1	0	0	10
15	Kriener, Ryan	1-3	0-0	0-0	1	1	2	1	2	1	1	0	0	11
24	Ellingson, Brady	0-2	0-0	0-0	0	1	1	0	0	0	1	0	0	6
25	Uhl, Dom	0-0	0-0	0-0	0	0	0	1	0	0	0	0	0	3
35	Pemsl, Cordell	2-3	0-0	0-0	2	4	6	1	4	1	0	0	0	17
	Team				2	1	3							
	Totals	24-61	8-19	8-10	15	20	35	17	64	12	17	2	3	200

FG % 1st Half: 10-28 35.7% 2nd half: 14-33 42.4% 3FG % 1st Half: 4-11 36.4% 2nd half: 4-8 50.0% FT % 1st Half: 0-0 0.0% 2nd half: 8-10 80.0%

Deadball Rebounds

#### Rutgers 80 • 12-8, 2-5

		Tota	al 3-Ptr		Rel	bour	nds							
##	Player	FG-F	GA FG-FGA	FT-FTA	Off	Def	Tot	PF	TP	Α	TO	Blk	Stl	Min
21	Doucoure, Mamadou	0-2	0-0	0-0	0	4	4	2	0	0	1	0	0	10
33	Freeman, Deshawn	6-1	1 0-1	2-2	2	6	8	0	14	2	1	0	1	26
00	Baker, Geo	6-1	0 3-5	2-2	1	4	5	3	17	5	3	0	4	35
03	Sanders, Corey	6-1	3 0-3	6-7	0	2	2	0	18	8	2	0	2	39
35	Thiam, Issa	5-9	4-6	2-3	0	2	2	2	16	1	1	0	0	35
01	Sa, Candido	2-3	0-0	2-4	2	1	3	4	6	0	2	1	1	19
02	Doorson, Shaquille	0-0	0-0	1-2	1	1	2	2	1	0	1	0	0	6
10	Dadika, Jake	0-0	0-0	0-0	0	0	0	1	0	0	0	0	0	3
11	Omoruyi, Eugene	3-4	0-0	0-0	3	2	5	2	6	1	0	0	1	17
13	Bullock, Matt	1-2	0-1	0-0	0	0	0	0	2	1	0	0	0	8
44	Mensah, Souf	0-0	0-0	0-0	0	0	0	0	0	0	0	0	0	2
	Team				0	0	0							
	Totals	29-5	7-16	15-20	9	22	31	16	80	18	11	1	9	200

FG % 1st Half: 16-32 50.0% 2nd half: 13-22 59.1% Game: 29-54 53.7% FG % 1st Half: 6-10 60.0% 2nd half: 1-6 16.7% Game: 7-16 43.8% FT % 1st Half: 0-2 0.0% 2nd half: 15-18 83.3% Game: 15-20 75.0%

Deadball Rebounds 1,1

Officials: Terry Oglesby, Tom Eades, Lewis Garrison Technical fouls: Iowa-None. Rutgers-None. Attendance: 4002

Score by periods	1st	2nd	Total
Iowa	24	40	64
Rutgers	38	42	80

Last FG - IOWA 2nd-00:07, RUTGERS 2nd-00:21. Largest lead - IOWA by 2 1st-12:04, RUTGERS by 23 2nd-14:31. IOWA led for 01:29. RUTGERS led for 36:21. Game was tied for 02:10.



### Game 21 - #3 Purdue 87, Iowa 64

Official Basketball Box Score -- Game Totals -- Final Statistics 01/20/18 11:01 a.m. at Carver-Hawkeye Arena - Iowa City, IA

#### Purdue 87 • 19-2, 8-0

		Total	3-Ptr		Rel	ooun	ıds							
##	Player	FG-FGA	FG-FGA	FT-FTA	Off	Def	Tot	PF	TP	Α	TO	Blk	Stl	Min
12	Edwards, Vincent	8-11	3-5	0-0	0	3	3	0	19	2	2	2	0	28
44	Haas, Isaac	1-1	0-0	1-4	2	1	3	3	3	0	1	1	0	18
03	Edwards, Carsen	8-15	6-9	0-0	1	2	3	3	22	8	0	0	2	28
11	Thompson, P.J.	5-7	4-6	0-0	1	1	2	2	14	1	0	0	0	22
31	Mathias, Dakota	4-8	4-6	0-0	0	5	5	0	12	5	1	0	2	30
14	Cline, Ryan	3-6	3-6	0-0	0	0	0	0	9	2	0	0	0	18
15	Luce, Tommy	0-1	0-0	0-0	0	0	0	0	0	0	1	0	0	1
20	Eastern, Nojel	1-3	0-0	0-0	1	1	2	3	2	2	0	0	0	18
23	Taylor, Jacquil	0-1	0-0	0-0	0	0	0	2	0	0	1	0	0	8
24	Eifert, Grady	0-2	0-0	0-0	1	2	3	1	0	0	1	0	0	12
32	Haarms, Matt	3-4	0-1	0-0	1	3	4	3	6	3	2	2	0	17
	Team				1	4	5				2			
	Totals	33-59	20-33	1-4	8	22	30	17	87	23	11	5	4	200

FG % 1st Half: 20-29 69.0% 2nd half: 13-30 43.3% Game: 33-59 55.9% 3FG % 1st Half: 11-16 68.8% 2nd half: 91-7 52.9% Game: 20-33 60.6% 7F % 1st Half: 0-0 0.0% 2nd half: 1-4 25.0% Game: 1-4 25.0%

#### Iowa 64 • 10-11, 1-7

		lotal	3-Ptr		Rei	ooun	ıds							
##	Player	FG-FGA	FG-FGA	FT-FTA	Off	Def	Tot	PF	TP	Α	TO	Blk	Stl	Min
05	Cook, Tyler f	3-8	0-0	3-4	0	2	2	0	9	1	4	1	1	26
51	Baer, Nicholas f	3-6	0-2	0-0	5	2	7	0	6	2	0	1	0	26
55	Garza, Luka f	8-10	2-3	1-2	3	0	3	1	19	2	2	1	1	20
03	Bohannon, Jordan g	3-9	1-5	2-2	0	2	2	1	9	4	0	0	2	33
04	Moss, Isaiah g	1-7	1-3	0-0	1	2	3	0	3	5	0	0	0	15
00	Wagner, Ahmad	0-1	0-0	0-1	0	0	0	1	0	0	1	0	0	7
01	Dailey, Maishe	1-4	1-2	0-3	0	4	4	0	3	1	0	0	0	19
02	Nunge, Jack	0-3	0-2	0-0	1	1	2	1	0	2	1	1	2	12
11	Rose, Charlie	1-1	0-0	0-0	0	0	0	0	2	0	0	0	0	0+
20	Till, Riley	0-0	0-0	0-0	0	0	0	0	0	0	0	0	0	2
24	Ellingson, Brady	4-5	1-1	0-0	0	0	0	0	9	0	0	0	0	14
25	Uhl, Dom	1-2	0-0	0-0	0	2	2	1	2	1	1	0	0	8
35	Pemsl, Cordell	1-3	0-0	0-0	2	4	6	2	2	0	1	0	0	18
	Team				1	0	1				1			
	Totals	26-59	6-18	6-12	13	19	32	7	64	18	11	4	6	200

FG % 1st Half: 8-32 25.0% 2nd half: 18-27 66.7% 3FG % 1st Half: 2-12 16.7% 2nd half: 4-6 66.7% FT % 1st Half: 2-2 100.0 2nd half: 4-10 40.0%

Officials: Terry Wymer, Larry Scirotto, Bill Ek Technical fouls: Purdue-None. Iowa-None. Attendance: 14822

Score by periods	1st	2nd	Total
Purdue	51	36	87
Iowa	20	44	64

Last FG - PURDUE 2nd-01:50, IOWA 2nd-00:05. Largest lead - PURDUE by 37 2nd-16:22, IOWA by 3 1st-17:50. PURDUE led for 36:10. IOWA led for 00:35. Game was tied for 03:15.

Score tied - 2 times. Lead changed - 1 time.

## Game 23 - Nebraska 98, Iowa 84

Official Basketball Box Score -- Game Totals -- Final Statistics vs Nebraska 01/27/18 7:12 p.m. at Pinnacle Bank Arena (Lincoln, Neb.)

#### Iowa 84 • 11-12, 2-8

		Total	3-Ptr		Rel	oour	ıds							
##	Player	FG-FGA	FG-FGA	FT-FTA	Off	Def	Tot	PF	TP	Α	TO	Blk	Stl	Min
05	Cook, Tyler f	11-18	0-0	2-5	5	5	10	3	24	0	1	2	1	35
51	Baer, Nicholas f	2-6	1-4	0-0	2	2	4	3	5	5	2	1	2	25
55	Garza, Luka f	2-5	1-3	3-4	1	3	4	5	8	0	1	0	0	18
03	Bohannon, Jordan	8-15	6-11	2-2	0	0	0	2	24	7	0	0	1	40
04	Moss, Isaiah	1-6	0-1	0-0	1	1	2	1	2	4	1	0	1	18
00	Wagner, Ahmad	2-3	0-0	0-0	0	1	1	3	4	0	0	0	0	7
01	Dailey, Maishe	1-1	0-0	0-0	0	0	0	0	2	0	1	0	0	10
02	Nunge, Jack	1-5	1-2	2-2	1	3	4	1	5	1	1	1	1	22
25	Uhl, Dom	0-1	0-0	0-0	1	0	1	2	0	1	0	0	0	7
35	Pemsl, Cordell	5-6	0-0	0-1	0	2	2	2	10	2	1	0	0	18
	Team				0	0	0				1			
	Totals	33-66	9-21	9-14	11	17	28	22	84	20	9	4	6	200

FG % 1st Half: 14-32 43.8% 2nd half: 19-34 55.9% Game: 33-66 50.0% 3FG % 1st Half: 4-9 44.4% 2nd half: 5-12 41.7% Game: 9-12 42.9% FT % 1st Half: 2-5 40.0% 2nd half: 7-9 77.8% Game: 9-14 63.9%

#### Nebraska 98 • 16-8, 7-4

			Total	3-Ptr		Rel	bour	ıds							
##	Player		FG-FGA	FG-FGA	FT-FTA	Off	Def	Tot	PF	TP	Α	TO	Blk	Stl	Min
14	Copeland, Isaac	f	8-11	4-5	3-6	4	7	11	1	23	2	0	1	1	31
15	Roby, Isaiah	f	5-10	1-1	6-8	3	5	8	3	17	2	1	3	2	30
05	Watson Jr., Glynn	g	0-3	0-0	4-4	0	3	3	1	4	4	2	0	1	33
13	Gill, Anton	g	1-3	1-3	0-0	0	1	1	1	3	1	3	0	0	21
24	Palmer Jr., James	g	7-12	3-6	11-14	0	2	2	1	28	5	3	0	1	34
11	Taylor, Evan		4-5	1-1	0-0	0	3	3	3	9	3	1	0	0	23
12	Allen, Thomas		1-3	1-3	0-0	0	0	0	0	3	0	0	0	0	9
32	Tshimanga, Jordy		4-5	0-0	3-4	4	4	8	4	11	1	1	0	0	19
	Team					0	1	1							
	Totals		30-52	11-19	27-36	11	26	37	14	98	18	11	4	5	200

FG % 1st Half: 15-27 55.6% 2nd half: 15-25 60.0% Game: 30-52 57.7% 3FG % 1st Half: 5-11 45.5% 2nd half: 6-8 75.0% Game: 11-19 57.9% FT % 1st Half: 13-16 81.3% 2nd half: 14-20 70.0% Game: 27-36 75.0%

Officials: D.J. Carstensen, Pat Driscoll, Donnie Eppley Technical fouls: Iowa-None. Nebraska-None. Attendance: 15952 ACTUAL ATTENDANCE: 15268

Score by periods	1st	2nd	Total
Iowa	34	50	84
Nebraska	48	50	98

Last FG - IOWA 2nd-00:12, NEB 2nd-01:03. Largest lead - IOWA by 5 1st-16:54, NEB by 17 2nd-01:03. IOWA led for 02:19, NEB led for 35:45. Game was tied for 01:56.

Off 2nd Fast T/O Chance Break 18 8 6 12 10 6

### Game 22 - Iowa 85, Wisconsin 67

Official Basketball Box Score -- Game Totals -- Final Statistics Wisconsin vs Iowa 01/23/18 6:01 p.m. at Carver-Hawkeye Arena - Iowa City, IA

#### Wisconsin 67 • 10-11, 3-5

			Total	3-Ptr		Rel	boun	ıds							
#	#	Player	FG-FGA	FG-FGA	FT-FTA	Off	Def	Tot	PF	TP	Α	TO	Blk	Stl	Min
2	1	Iverson, Khalil f	7-16	0-3	3-5	1	6	7	0	17	4	2	1	1	31
2	2	Happ, Ethan f	8-14	0-0	5-5	2	8	10	5	21	5	4	0	3	30
3	5	Reuvers, Nate f	1-7	0-0	3-4	3	1	4	2	5	2	0	0	0	25
0	1	Pritzl, Brevin g	2-8	1-6	0-0	0	1	1	5	5	2	1	0	1	25
3	4	Davison, Brad g	2-10	2-6	0-0	1	1	2	3	6	2	3	0	2	31
0	2	Ford, Aleem	1-2	1-1	0-0	0	1	1	1	3	0	0	0	0	20
0	5	Moesch, Aaron	0-0	0-0	0-0	0	0	0	0	0	0	0	0	0	4
1	5	Thomas, Charles	5-5	0-0	0-0	2	3	5	3	10	0	0	0	0	17
2	0	Schlundt, T.J.	0-1	0-1	0-0	0	0	0	1	0	0	0	0	0	10
2	5	Illikainen, Alex	0-2	0-1	0-0	0	0	0	0	0	0	0	0	0	7
		Team				1	1	2							
		Totals	26-65	4-18	11-14	10	22	32	20	67	15	10	1	7	200

FG % 1st Half: 12-31 38.7% 2nd half: 14-34 41.2% Game: 26-65 40.0% 3FG % 1st Half: 2-7 28.6% 2nd half: 2-11 18.2% Game: 4-18 22.2% FT % 1st Half: 2-5 40.0% 2nd half: 9-9 10.00 Game: 11-14 78.6%

D = L = ... = d =

T-1-1 2 Dt-

#### Towa 85 • 11-11, 2-7

Deadball Rebounds

Deadball Rebounds

Deadball Rebounds

		lotai	3-Ptr		. Kei	ooun	ias .							
##	Player	FG-FGA	FG-FGA	FT-FTA	Off	Def	Tot	PF	TP	Α	TO	Blk	Stl	Min
05	Cook, Tyler f	8-13	0-0	1-2	3	2	5	2	17	1	2	0	1	24
51	Baer, Nicholas f	2-8	1-6	0-0	1	2	3	4	5	2	0	1	1	23
55	Garza, Luka f	6-9	1-1	4-6	4	12	16	3	17	0	1	1	1	28
03	Bohannon, Jordan g	5-12	1-6	2-2	0	3	3	1	13	11	2	0	1	38
04	Moss, Isaiah g	5-12	3-4	2-2	0	3	3	0	15	4	1	0	3	30
00	Wagner, Ahmad	1-1	0-0	1-2	1	0	1	2	3	0	0	0	0	14
01	Dailey, Maishe	1-2	0-1	0-0	0	3	3	0	2	1	1	0	0	12
02	Nunge, Jack	1-1	0-0	0-0	0	0	0	1	2	0	0	0	0	2
35	Pemsl, Cordell	2-2	0-0	7-8	1	6	7	4	11	1	3	1	0	29
	Team				0	0	0				1			
	Totals	31-60	6-18	17-22	10	31	41	17	85	20	11	3	7	200

FG % 1st Half: 15-32 46.9% 2nd half: 16-28 57.1% Game: 31-60 51.7% 3FG % 1st Half: 3-10 30.0% 2nd half: 3-8 37.5% Game: 6-18 33.3% FT % 1st Half: 4-6 66.7% 2nd half: 13-16 81.3% Game: 17-22 73.3% Deadball Rebounds 2

Officials: Bo Boroski, Kelly Pfeifer, Rob Riley Technical fouls: Wisconsin-None. Iowa-None. Attendance: 11563 Fouled Out - Wisconsin: Pritzl (02:29), Happ (01:24)

Score by periods	1st	2nd	Total
Wisconsin	28	39	67
Iowa	37	48	85

Last FG - WIS 2nd-00:27, IOWA 2nd-04:11. Largest lead - WIS None, IOWA by 22 2nd-04:42. WIS led for 00:00. IOWA led for 38:44. Game was tied for 01:16.

Off 2nd Fast T/O Chance Break 14 6 2 14 12 10 Points WIS IOWA

Score tied - 0 times. Lead changed - 0 times.

### Game 24 - Iowa 94, Minnesota 80

Official Basketball Box Score -- Game Totals -- Final Statistics 01/30/18 8:12 p.m. at Carver-Hawkeye Arena - Iowa City, IA

#### Minnesota 80 • 14-10, 3-8

		Total	3-Ptr		Re	bour	ıds į							
##	Player	FG-FG/	FG-FGA	FT-FTA	Off	Def	Tot	PF	TP	Α	TO	Blk	Stl	Min
03	Murphy, Jordan	9-14	0-0	3-6	7	10	17	3	21	1	2	0	2	32
42	Hurt, Michael	3-3	1-1	0-1	2	0	2	0	7	2	1	1	0	29
21	Konate, Bakary	1-2	0-0	1-2	1	3	4	4	3	0	1	1	0	18
01	McBrayer, Dupree	2-8	1-5	3-4	0	2	2	2	8	1	0	0	1	23
02	Mason, Nate	2-13	0-6	3-4	1	1	2	1	7	3	2	0	2	35
04	Harris, Jamir	1-4	1-4	0-0	0	1	1	1	3	0	0	0	0	11
11	Washington, Isaiah	6-15	0-5	3-3	1	0	1	2	15	7	1	0	1	25
20	Fitzgerald, Davonte	6-8	4-4	0-0	0	6	6	4	16	3	1	3	0	27
	Team				2	1	3							
	Totals	30-67	7-25	13-20	14	24	38	17	80	17	8	5	6	200

FG % 1st Half: 14-33 42.4% 2nd half: 16-34 47.1% Game: 30-67 44.8% 3FG % 1st Half: 2-10 20.0% 2nd half: 5-15 33.3% Game: 7-25 28.0% FT % 1st Half: 3-6 50.0% 2nd half: 10-14 71.4% Game: 13-20 65.0%

#### Iowa 94 • 12-12, 3-8

		Total	3-Ptr		Rel	oun	ids							
##	Player	FG-FGA	FG-FGA	FT-FTA	Off	Def	Tot	PF	TP	Α	TO	Blk	Stl	Min
05	Cook, Tyler f	7-9	0-0	3-4	1	9	10	4	17	3	1	0	1	29
51	Baer, Nicholas f	3-6	1-4	3-5	1	3	4	2	10	2	0	1	0	27
55	Garza, Luka c	4-9	0-1	2-3	3	4	7	4	10	3	0	1	0	27
03	Bohannon, Jordan g	6-11	4-8	4-4	0	0	0	1	20	10	2	0	3	38
04	Moss, Isaiah g	5-10	4-6	2-2	0	3	3	2	16	1	2	0	1	24
00	Wagner, Ahmad	0-0	0-0	0-0	0	0	0	0	0	0	1	0	0	3
01	Dailey, Maishe	2-5	1-3	0-0	0	1	1	1	5	0	0	0	1	15
02	Nunge, Jack	2-5	2-3	0-0	3	0	3	1	6	1	0	2	0	14
25	Uhl, Dom	0-1	0-0	0-0	0	0	0	0	0	0	0	0	0	2
35	Pemsl, Cordell	4-4	0-0	2-3	0	6	6	2	10	2	1	0	0	21
	Team				0	1	1				1			
	Totals	33-60	12-25	16-21	8	27	35	17	94	22	8	4	6	200

FG % 1st Half: 13-27 48.1% 2nd half: 20-33 60.6% Game: 33-60 55.0% 3FG % 1st Half: 5-11 45.5% 2nd half: 7-14 50.0% Game: 12-25 48.0% FT % 1st Half: 6-8 75.0% 2nd half: 10-13 76.9% Game: 16-21 76.8%

Officials: Lamont Simpson, Mike Eades, Tom Eades Technical fouls: Minnesota-None. Iowa-None. Attendance: 10371

Score by periods	1st	2nd	Total
Minnesota	33	47	80
Iowa	37	57	94

Last FG - MINN 2nd-01:01, IOWA 2nd-00:12. Largest lead - MINN by 3 1st-08:36, IOWA by 14 2nd-00:12. MINN led for 02:25. IOWA led for 35:29. Game was tied for 02:06.

Off 2nd Fast T/O Chance Break 11 12 7 10 11 8

Score tied - 5 times. Lead changed - 6 times.







### Game 25 - Penn State 82, Iowa 58

#### Official Basketball Box Score -- Game Totals -- Final Statistics Iowa vs Penn State 02/03/18 6 p.m. at University Park, Pa. (Bryce Jordan Ctr)

#### Iowa 58 • 12-13, 3-9

	-		Total	3-Ptr		Rel	ooun	ds							
##	Player		FG-FGA	FG-FGA	FT-FTA	Off	Def	Tot	PF	TP	Α	TO	Blk	Stl	Min
05	Cook, Tyler	f	8-12	0-0	3-6	2	4	6	3	19	1	2	0	0	31
51	Baer, Nicholas	f	1-4	0-3	0-0	3	3	6	1	2	0	0	1	1	21
55	Garza, Luka	f	3-13	0-2	7-9	2	4	6	2	13	0	2	0	1	24
03	Bohannon, Jordan	g	1-3	1-3	0-0	0	0	0	1	3	3	3	0	1	24
04	Moss, Isaiah	g	1-6	0-1	2-2	0	1	1	0	4	1	0	0	0	21
00	Wagner, Ahmad		0-0	0-0	0-0	0	0	0	0	0	0	0	0	0	4
01	Dailey, Maishe		2-4	0-1	0-0	0	1	1	4	4	0	3	0	1	26
02	Nunge, Jack		2-7	0-0	0-0	2	0	2	1	4	0	0	0	0	22
25	Uhl, Dom		0-0	0-0	0-0	1	2	3	0	0	2	0	0	0	8
35	Pemsl, Cordell		3-6	0-0	3-5	1	2	3	2	9	0	3	0	0	19
	Team					1	1	2							
	Totals	Ī	21-55	1-10	15-22	12	18	30	14	58	7	13	1	4	200

FG % 1st Half: 12-30 40.0% 2nd half: 9-25 36.0% Game: 21-55 38.2% 3FG % 1st Half: 1-3 33.3% 2nd half: 0-7 0.0% Game: 1-10 10.0% FT % 1st Half: 3-5 60.0% 2nd half: 12-17 70.6% Game: 15-22 68.2%

Deadball Rebounds 3,1

#### Penn State 82 • 16-9, 6-6

		lotal	3-Ptr		Rei	ooun	ids _							
##	Player	FG-FGA	FG-FGA	FT-FTA	Off	Def	Tot	PF	TP	Α	TO	Blk	StI	Min
11	Stevens, Lamar f	8-18	0-3	1-2	2	4	6	3	17	2	3	4	1	36
24	Watkins, Mike f	9-10	0-0	1-2	2	8	10	3	19	0	1	1	2	30
10	Carr, Tony g	6-13	2-4	2-2	1	5	6	2	16	3	3	0	0	35
23	Reaves, Josh g	4-5	0-0	3-4	1	1	2	3	11	5	1	0	1	20
33	Garner, Shep g	3-8	3-7	0-0	0	2	2	2	9	0	1	0	0	30
01	Zemgulis, Deivis	0-0	0-0	0-0	0	0	0	0	0	0	0	0	0	1
04	Bostick, Nazeer	2-5	0-1	0-0	1	3	4	2	4	1	0	0	1	23
05	Wheeler, Jamari	1-3	0-0	0-0	1	2	3	2	2	1	0	0	0	12
21	Harrar, John	1-1	0-0	0-0	0	0	0	0	2	0	0	0	0	2
44	Moore, Julian	1-1	0-0	0-0	1	0	1	2	2	1	0	1	0	11
	Team				2	1	3				2			
	Totals	35-64	5-15	7-10	11	26	37	19	82	13	11	6	5	200

D = b = . . . . . . . .

FG % 1st Half: 20-34 58.8% 2nd half: 15-30 50.0% 3FG % 1st Half: 4-8 50.0% 2nd half: 1-7 14.3% FT % 1st Half: 3-4 75.0% 2nd half: 4-6 66.7%

Officials: D.J. Carstensen, Paul Szelc, Kelly Pfeifer Technical fouls: Iowa-None. Penn State-None. Attendance: 10394

Score by periods	1st	2nd	Total
Iowa	28	30	58
Penn State	47	35	82

Last FG - IOWA 2nd-01:55, PSU 2nd-00:40. Largest lead - IOWA by 3 1st-19:23, PSU by 25 2nd-04:20. IOWA led for 01:50. PSU led for 36:16. Game was tied for 01:54.

	In	Off	2nd	Fast	
Points	Paint	T/O	Chance	Break	Bench
IOWA	30	15	13	2	17
PSU	50	15	18	11	10

### Game 26 - #4 Michigan State 96, Iowa 93

Official Basketball Box Score -- Game Totals -- Final Statistics Michigan State vs Iowa 02/06/18 8:05 p.m. at Carver-Hawkeye Arena - Iowa City, IA

## Michigan State 96 ● 23-3, 11-2

		Total	3-Ptr		Rel	ooun	ıds							
##	Player	FG-FGA	FG-FGA	FT-FTA	Off	Def	Tot	PF	TP	Α	TO	Blk	StI	Min
02	Jackson Jr., Jaren f	4-5	1-1	2-2	1	4	5	3	11	2	1	2	0	19
44	Ward,Nick f	7-9	0-0	3-4	2	2	4	4	17	0	0	0	1	12
01	Langford, Joshua g	5-9	1-2	4-4	0	1	1	1	15	2	4	0	0	30
05	Winston, Cassius g	2-7	1-3	4-4	0	3	3	1	9	8	2	1	0	23
22	Bridges, Miles g	8-14	2-5	7-9	0	4	4	2	25	4	1	0	1	32
11	Nairn Jr., Lourawls	1-1	0-0	0-0	0	0	0	1	2	2	1	0	0	17
20	McQuaid,Matt	2-5	2-5	2-2	0	0	0	1	8	0	0	0	0	22
23	Tillman,Xavier	0-2	0-0	0-0	1	1	2	1	0	0	1	1	0	7
25	Goins,Kenny	3-4	1-1	0-0	1	8	9	3	7	2	0	0	1	25
34	Schilling,Gavin	0-1	0-0	2-4	1	2	3	2	2	0	0	0	0	13
	Team				1	2	3							
	Totals	32-57	8-17	24-29	7	27	34	19	96	20	10	4	3	200

FG % 1st Half: 16-27 59.3% 2nd half: 16-30 53.3% Game: 32-57 56.1% 3FG % 1st Half: 4-8 50.0% 2nd half: 4-9 44.4% Game: 8-17 47.1% FT % 1st Half: 12-13 92.3% 2nd half: 12-16 75.0% Game: 24-29 82.3%

#### Towa 93 • 12-14, 3-10

			Total	3-Ptr		Rel	ooun	ds							
##	Player		FG-FGA	FG-FGA	FT-FTA	Off	Def	Tot	PF	TP	Α	TO	Blk	StI	Min
05	Cook, Tyler	f	11-22	0-0	4-8	1	2	3	3	26	4	0	1	1	37
51	Baer, Nicholas	f	1-4	0-2	0-0	0	3	3	4	2	4	0	1	2	21
55	Garza, Luka	f	4-8	0-1	1-1	2	1	3	2	9	3	0	0	0	22
03	Bohannon, Jordan	g	6-12	5-8	0-0	0	5	5	4	17	6	0	0	0	32
04	Moss, Isaiah	g	3-8	1-3	4-5	2	2	4	3	11	4	1	0	0	27
00	Wagner, Ahmad		1-1	0-0	0-1	0	0	0	0	2	0	0	0	0	4
01	Dailey, Maishe		5-7	3-5	0-0	0	0	0	2	13	1	2	0	1	17
02	Nunge, Jack		1-3	0-1	0-0	1	1	2	0	2	2	2	0	1	15
15	Kriener, Ryan		0-0	0-0	0-0	0	0	0	1	0	0	1	0	0	2
24	Ellingson, Brady		0-0	0-0	0-0	0	0	0	0	0	0	0	0	0	4
35	Pemsl, Cordell		4-4	0-0	3-4	2	5	7	3	11	2	0	1	1	19
	Team					2	1	3				2			
	Totals		36-69	9-20	12-19	10	20	30	22	93	26	8	3	6	200

FG % 1st Half: 18-33 54.5% 2nd half: 18-36 50.0% Game: 36-69 52.2% 3FG % 1st Half: 4-9 44.4% 2nd half: 5-11 45.5% Game: 9-20 45.0% FT % 1st Half: 2-3 66.7% 2nd half: 10-16 62.5% Game: 12-19 63.2%

Deadball Rebounds

Officials: Terry Wymer, Bo Boroski, Larry Scirotto Technical fouls: Michigan State-None. Iowa-None. Attendance: 11350

Score by periods	1st	2nd	Total
Michigan State	48	48	96
Iowa	42	51	93

Last FG - MSU 2nd-02:13, IOWA 2nd-00:16. Largest lead - MSU by 9 1st-13:29, IOWA by 8 2nd-08:08. MSU led for 26:49. IOWA led for 12:28. Game was tied for 00:41.

Score tied - 3 times. Lead changed - 8 times.

### Game 27 - #14 Ohio State 82, Iowa 64

#### Official Basketball Box Score -- Game Totals -- Final Statistics Iowa vs Ohio State 02/10/18 6:00 p.m. at Columbus, Ohio (Value City Arena)

#### Iowa 64 • 12-15, 3-11 B1G

		Total	3-Ptr		Rel	boun	ds							
##	Player	FG-FGA	FG-FGA	FT-FTA	Off	Def	Tot	PF	TP	Α	TO	Blk	Stl	Min
00	Wagner, Ahmad	1-2	0-0	0-0	0	1	1	3	2	0	0	0	0	13
05	Cook, Tyler	4-9	0-0	0-0	0	4	4	2	8	1	4	0	0	26
55	Garza, Luka	4-9	0-1	0-0	2	2	4	3	8	1	1	2	0	24
03	Bohannon, Jordan	4-11	3-8	0-0	0	1	1	1	11	5	2	0	0	36
04	Moss, Isaiah	2-7	1-3	2-2	1	2	3	1	7	0	0	1	0	20
01	Dailey, Maishe	0-5	0-3	1-2	1	0	1	1	1	1	1	0	1	13
02	Nunge, Jack	6-12	1-4	5-5	3	2	5	0	18	1	0	0	0	21
15	Kriener, Ryan	1-1	0-0	0-1	0	1	1	2	2	0	0	0	0	10
24	Ellingson, Brady	0-0	0-0	0-0	0	1	1	2	0	0	0	0	0	7
25	Uhl, Dom	0-0	0-0	0-0	0	1	1	0	0	0	1	0	0	2
35	Pemsl, Cordell	2-2	0-0	0-0	1	0	1	1	4	1	1	0	0	12
51	Baer, Nicholas	1-1	1-1	0-0	1	2	3	2	3	2	2	1	1	16
	Team				1	2	3							
	Totals	25-59	6-20	8-10	10	19	29	18	64	12	12	4	2	200

FG % 1st Half: 14-28 50.0% 2nd half: 11-31 35.5% Game: 25-59 42.4% 3FG % 1st Half: 2-9 22.2% 2nd half: 4-11 36.4% Game: 6-20 30.0% FT % 1st Half: 2-3 65.7% 2nd half: 6-7 85.7% Game: 8-10 80.0%

Deadball Rebounds 1

#### Ohio State 82 • 22-5, 13-1 B1G

			Total	3-Ptr		Rel	oun	ıds							
##	Player		FG-FGA	FG-FGA	FT-FTA	Off	Def	Tot	PF	TP	Α	TO	Blk	Stl	Min
01	Tate, Jae'Sean	f	5-8	1-2	0-2	1	3	4	1	11	4	0	0	1	26
24	Wesson, Andre	f	1-6	1-4	0-0	0	0	0	2	3	3	2	0	1	30
33	Bates-Diop, Keita	f	4-9	3-7	3-4	0	8	8	2	14	4	0	0	1	26
34	Wesson, Kaleb	f	5-8	0-0	8-11	5	2	7	3	18	0	1	2	1	24
03	Jackson, C.J.	9	5-7	3-4	1-1	0	2	2	2	14	5	1	0	1	26
00	Potter, Micah		4-7	0-1	2-2	1	4	5	2	10	0	0	1	0	14
02	Jallow, Musa		2-3	0-1	0-0	1	2	3	1	4	0	0	0	1	19
13	Dakich, Andrew		2-4	1-2	1-1	0	2	2	1	6	1	2	0	2	21
14	Lane, Joey		0-2	0-1	0-0	0	0	0	1	0	0	1	0	0	3
25	Young, Kyle		1-1	0-0	0-0	0	1	1	1	2	1	1	0	0	7
43	Lehmann, Matt		0-0	0-0	0-0	0	1	1	1	0	0	1	0	0	2
45	Fulton, Connor		0-0	0-0	0-0	0	0	0	0	0	0	0	0	0	2
	Team					0	0	0				1			
	Totals	7	29-55	9-22	15-21	8	25	33	17	82	18	10	3	8	200

FG % 1st Half: 14-25 56.0% 2nd half: 15-30 50.0% Game: 29-55 52.7% 3FG % 1st Half: 6-10 60.0% 2nd half: 3-12 25.0% Game: 9-22 40.9% FT % 1st Half: 8-12 66.7% 2nd half: 7-9 77.8% Game: 15-21 71.4%

Deadball Rebounds 5

Officials: Gene Steratore, Lamont Simpson, Rob Riley Technical fouls: Iowa-None. Ohio State-None. Attendance: 18809

Score by periods	1st	2nd	Total
Iowa	32	32	64
Ohio State	42	40	82

Last FG - IOWA 2nd-00:09, OSU 2nd-02:11. Largest lead - IOWA by 3 1st-09:59, OSU by 29 2nd-06:36. IOWA led for 03:17. OSU led for 35:47. Game was tied for 00:56.

Score tied - 1 time. Lead changed - 5 times.

### Game 28 - #22/21 Michigan 74, Iowa 59

#### Official Basketball Box Score -- Game Totals -- Final Statistics Iowa vs Michigan 02/14/18 6:30 PM at Crisler Center, Ann Arbor, MI

#### Iowa 59 • 12-16 (3-12)

		Total	3-Ptr		Rel	ooun	ıds į							
##	Player	FG-FGA	FG-FGA	FT-FTA	Off	Def	Tot	PF	TP	Α	TO	Blk	Stl	Min
02	Nunge, Jack f	0-4	0-2	0-0	1	0	1	1	0	1	2	1	0	12
05	Cook, Tyler f	4-9	0-1	2-4	2	6	8	3	10	1	0	1	0	32
55	Garza, Luka f	10-16	0-2	2-2	1	5	6	4	22	0	4	1	0	30
03	Bohannon, Jordan g	3-5	1-3	0-0	0	4	4	1	7	5	0	0	0	34
04	Moss, Isaiah g	4-8	1-2	3-3	1	2	3	2	12	2	2	0	2	26
01	Dailey, Maishe	1-3	0-0	0-0	0	5	5	1	2	1	1	0	0	21
15	Kriener, Ryan	1-1	0-0	0-0	0	0	0	0	2	1	2	0	0	6
24	Ellingson, Brady	0-0	0-0	0-0	0	0	0	1	0	0	1	0	0	7
35	Pemsl, Cordell	1-5	0-0	0-0	0	3	3	2	2	2	2	0	1	18
51	Baer, Nicholas	1-1	0-0	0-0	0	3	3	0	2	2	1	0	0	14
	Team				0	0	0				1			
	Totals	25-52	2-10	7-9	- 5	28	33	15	59	15	16	3	3	200

FG % 1st Half: 11-26 42.3% 2nd half: 14-26 53.8% Game: 25-52 48.1% 3F6 % 1st Half: 2-7 28.6% 2nd half: 0-3 0.0% Game: 2-10 20.0% FT% 1st Half: 0-1 0.0% 2nd half: 7-8 87.5% Game: 7-9 77.8%

### Michigan 74 • 21-7 (10-5)

			Total	3-Ptr		Rel	ooun	ds .							
##	Player		FG-FGA	FG-FGA	FT-FTA	Off	Def	Tot	PF	TP	Α	TO	Blk	Stl	Min
04	Livers, Isaiah	f	1-3	1-2	0-0	0	2	2	0	3	1	0	1	0	21
13	Wagner, Moritz	f	6-14	2-6	0-1	3	2	5	4	14	0	0	0	4	24
01	Matthews, Charles	g	4-16	0-3	2-4	4	4	8	1	10	1	0	1	1	31
03	Simpson, Zavier	g	0-1	0-1	0-0	0	3	3	0	0	4	3	0	0	25
12	Abdur-Rahkman, M-A	g	7-13	2-7	2-4	0	3	3	1	18	7	0	0	2	37
02	Poole, Jordan		0-4	0-4	2-2	0	0	0	0	2	0	1	0	0	8
05	Simmons, Jaaron		2-3	1-2	0-0	0	2	2	0	5	4	1	0	1	12
15	Teske, Jon		2-4	0-0	0-1	3	5	8	3	4	1	0	0	3	16
22	Robinson, Duncan		6-9	6-8	0-0	0	0	0	4	18	1	0	0	2	26
	Team					1	1	2				1			
	Totals		28-67	12-33	6-12	11	22	33	13	74	19	6	2	13	200

FG % 1st Half: 14-38 36.8% 2nd half: 14-29 48.3% Game: 28-67 41.8% 3FG % 1st Half: 7-20 35.0% 2nd half: 5-13 38.5% Game: 12-33 36.4% FT% 1st Half: 2-3 65.7% 2nd half: 4-9 4.4% Game: 6-12 50.0%

Deadball Rebounds 5,1

Officials: D.J. Carstensen, Kelly Pfeifer, Tom Eades Technical fouls: Iowa-None. Michigan-None. Attendance: 10173 Game Duration 1:48

Score by periods	1st	2nd	Total
Iowa	24	35	59
Michigan	37	37	74

Last FG - IOWA 2nd-00:03, MICH 2nd-00:57. Largest lead - IOWA by 7 1st-17:39, MICH by 18 2nd-05:33. IOWA led for 04:15. MICH led for 33:26. Game was tied for 02:17.

Off 2nd Fast T/O Chance Break Bench 10 4 8 8 20 13 9 29

Score tied - 1 time. Lead changed - 3 times.





Official Basketball Box Score -- Game Totals -- Final Statistics

02/21/18 8:00 PM at Minneapolis, Minn. (Williams Arena)

### Official Basketball Box Score -- Game Totals -- Final Statistics Indiana vs Iowa 02/17/18 1:05 p.m. at Carver-Hawkeye Arena - Iowa City, IA

#### Indiana 84 • 16-12, 9-7

			Total	3-Ptr		Rel	ooun	ds							
##	Player		FG-FGA	FG-FGA	FT-FTA	Off	Def	Tot	PF	TP	Α	TO	Blk	Stl	Min
13	Morgan, Juwan	f	5-9	1-2	1-1	1	1	2	4	12	1	3	0	0	27
21	McSwain Jr., Freddie	f	2-5	0-0	0-0	1	1	2	3	4	2	1	0	1	16
04	Johnson, Robert	g	10-14	9-12	0-1	0	3	3	0	29	4	1	0	1	38
11	Green, Devonte	g	7-10	4-5	0-0	1	3	4	1	18	6	1	0	1	31
15	McRoberts, Zach	g	1-3	0-2	0-0	0	2	2	2	2	1	0	0	0	24
01	Aljami Durham		0-1	0-1	0-0	0	0	0	1	0	2	0	0	1	12
02	Newkirk, Josh		2-5	0-1	0-0	0	2	2	1	4	1	3	1	0	15
03	Smith, Justin		5-7	0-0	5-7	1	2	3	5	15	1	1	0	1	20
30	Hartman, Collin		0-3	0-1	0-0	0	1	1	2	0	5	0	1	2	17
	Team					0	0	0							
	Totals		32-57	14-24	6-9	4	15	19	19	84	23	10	2	7	200

FG % 1st Half: 17-32 53.1% 2nd half: 15-25 60.0% 3FG % 1st Half: 6-12 50.0% 2nd half: 8-12 66.7% FT % 1st Half: 2-2 100.0 2nd half: 4-7 57.1% Iowa 82 • 12-17, 3-13

	/,														
			Total	3-Ptr		Rel	ooun	ds							
##	Player		FG-FGA	FG-FGA	FT-FTA	Off	Def	Tot	PF	TP	Α	TO	Blk	Stl	Min
02	Nunge, Jack	f	2-3	2-3	2-2	0	5	5	1	8	1	2	2	1	21
05	Cook, Tyler	f	9-15	0-0	10-12	5	5	10	3	28	4	5	1	2	35
55	Garza, Luka	f	6-8	1-1	4-4	2	1	3	1	17	3	1	0	0	29
03	Bohannon, Jordan	g	3-12	2-10	2-2	0	3	3	2	10	7	2	0	1	36
04	Moss, Isaiah	g	2-4	1-3	0-0	0	1	1	0	5	0	2	0	0	18
00	Wagner, Ahmad		1-1	0-0	0-0	2	1	3	2	2	1	0	0	0	12
01	Dailey, Maishe		2-2	2-2	1-2	0	1	1	1	7	0	3	0	0	13
15	Kriener, Ryan		0-0	0-0	0-0	0	0	0	3	0	0	0	0	2	6
24	Ellingson, Brady		0-0	0-0	0-0	0	0	0	0	0	1	1	0	0	6
35	Pemsl, Cordell		1-1	0-0	0-0	0	1	1	0	2	1	0	0	0	7
51	Baer, Nicholas		1-3	1-2	0-0	1	3	4	2	3	2	1	0	0	17
	Team					0	2	2							
	Totals		27-49	9-21	19-22	10	23	33	15	82	20	17	3	6	200

FG % 1st Half: 17-24 70.8% 2nd half: 10-25 40.0% Game: 27-49 55.1% 3FG % 1st Half: 5-9 55.6% 2nd half: 4-12 33.3% Game: 9-21 42.9% FT % 1st Half: 6-8 75.0% 2nd half: 13-14 92.9% Game: 19-22 86.4%

Officials: Larry Scirotto, Paul Szelc, Bill Ek

Technical fouls: Indiana-None. Iowa-None. Attendance: 15229
Fouled Out - Indiana: Smith (01:50)

Score by periods	1st	2nd	Total
Indiana	42	42	84
Iowa	45	37	82

Last FG - IND 2nd-00:49, IOWA 2nd-02:14. Largest lead - IND by 13 2nd-11:06, IOWA by 13 1st-13:41. IND led for 14:44. IOWA led for 21:20. Game was tied for 03:56.

Game: 32-57 56.1% Game: 14-24 58.3% Game: 6-9 66.7%

Deadball Rebounds

Deadball Rebounds 0

Score tied - 7 times. Lead changed - 3 times.

Total 3-Ptr Rehounds FG-FGA FG-FGA FT-FTA Off Def Tot PF ## Player TP A TO Blk Stl Min Def Tot

2 4

3 3

2 2

6 8

6 9

0 1

2 2

2 3

0 0

3 5

2 5 1 0 0 Nunge, Jack 3-6 0-2 03 Bohannon, Jordan \* 0-0 0-1 21 Moss, Isaiah Cook, Tyler 12-18 4-5 32 6 0 0 1 0 0 0 0 0 31 2-8 7-14 2-5 4 2 4 2 1 2 1-3 0-0 0-0 0 0 Garza, Luka 1-2 0-0 16 26 5 0 2 Wagner, Ahmad Dailey, Maishe 0-0 2-6 7-11 0-2 0-0 0-0 1-2 1-2 0-0 14 13 23 1 0 2 15 0 15 Kriener, Ryan 0 Pemsl, Cordell Baer, Nicholas 0-3 1-1 Team Totals 5 42 22 34-69 5-18 9-17 82 20 12 5 200

FG % 1st Half: 9-28 32.1% 2nd half: 25-41 61.0% Game: 34-69 49.3% 3F6 % 1st Half: 1-6 16.7% 2nd half: 4-12 33.3% Game: 5-18 27.8% FT% 1st Half: 0-2 0.0% 2nd half: 9-15 60.0% Game 9-17 52.28

Deadball

#### Minnesota 86 • 15-15, 4-13

Iowa vs Minnesota

Iowa 82 • 12-18, 3-14

		Total	3-PLF		Rei	ouri	us .							
##	Player	FG-FGA	FG-FGA	FT-FTA	Off	Def	Tot	PF	TP	Α	TO	Blk	Stl	Min
03	Murphy, Jordan f	4-11	0-1	2-6	3	7	10	4	10	2	1	2	5	40
42	Hurt, Michael f	1-4	1-2	2-2	0	6	6	1	5	2	1	0	0	33
21	Konate, Bakary	1-1	0-0	0-0	5	5	10	5	2	1	0	1	0	20
01	McBrayer, Dupree	3-11	2-6	8-13	0	1	1	2	16	2	1	0	1	27
02	Mason, Nate	11-19	3-9	8-9	0	2	2	2	33	6	2	0	3	40
04	Harris, Jamir	1-2	1-2	0-0	0	0	0	0	3	0	0	0	0	7
11	Washington, Isaiah	3-7	1-3	0-0	0	1	1	1	7	2	1	0	0	13
20	Fitzgerald, Davonte	3-6	1-2	3-5	1	2	3	1	10	1	2	0	1	20
	Team				3	0	3				1			
	Totals	27-61	9-25	23-35	12	24	36	16	86	16	9	3	10	200

FG % 1st Half: 12-34 35.3% 2nd half: 15-27 55.6% Game: 27-61 44.3% 3F6 % 1st Half: 4-16 25.0% 2nd half: 5-9 55.6% Game: 9-25 36.0% FT% 1st Half: 3-5 60.0% 2nd half: 20-30 66.7% Game: 23-35 65.7%

Officials: D.J. Carstensen, Bo Boroski, Steve McJunkins Technical fouls: Iowa-None. Minnesota-None Attendance: 11732

Score by periods	1st	2nd	Total
Iowa	19	63	82
Minnesota	31	55	86

Last FG - IOWA 2nd-00:03, MINN 2nd-01:41. Largest lead - IOWA None, MINN by 20 1st-11:07. IOWA led for 00:00. MINN led for 38:48. Game was tied for 01:07.

### Game 31 - Iowa 77, Northwestern 70

#### Official Basketball Box Score -- Game Totals -- Final Statistics Northwestern vs Iowa 02/25/18 6:37 p.m. at Carver-Hawkeye Arena - Iowa City, IA

#### Northwestern 70 • 15-16, 6-12

		Total	3-Ptr		Rel	ooun	ds							
##	Player	FG-FGA	FG-FGA	FT-FTA	Off	Def	Tot	PF	TP	Α	TO	Blk	Stl	Min
44	Gavin Skelly f	0-0	0-0	0-2	0	0	0	2	0	0	0	0	0	8
05	Dererk Pardon	3-8	0-0	0-1	4	5	9	3	6	4	1	1	0	34
11	Anthony Gaines	4-11	1-4	0-0	0	2	2	1	9	6	3	0	0	40
20	Scottie Lindsey	10-14	9-11	3-4	1	3	4	2	32	0	0	0	0	40-
30	Bryant McIntosh	1-1	0-0	0-0	0	0	0	0	2	1	3	0	0	7
12	Isiah Brown	3-14	1-6	0-0	0	0	0	4	7	3	2	0	0	33
25	Barret Benson	4-4	0-0	0-0	3	7	10	4	8	2	1	3	1	25
33	Tino Malnati	0-0	0-0	0-0	0	0	0	0	0	0	0	0	0	0+
35	Aaron Falzon	2-6	2-4	0-0	0	1	1	2	6	1	0	0	1	13
	Team				1	2	3				1			
	Totals	27-58	13-25	3-7	9	20	29	18	70	17	11	4	2	200

Deadball Rebounds 2

#### Iowa 77 • 13-18, 4-14

		Total	3-Ptr		Rel	oour	ds							
##	Player	FG-FGA	FG-FGA	FT-FTA	Off	Def	Tot	PF	TP	Α	TO	Blk	Stl	Min
05	Cook, Tyler	5-7	0-0	4-5	4	7	11	3	14	6	3	0	1	32
25	Uhl, Dom	0-1	0-1	0-0	0	2	2	0	0	0	1	2	0	8
55	Garza, Luka	6-10	1-2	5-6	4	1	5	2	18	1	1	1	0	26
03	Bohannon, Jordan	7-14	7-14	4-5	0	6	6	1	25	5	1	0	2	40
04	Moss, Isaiah	4-8	2-3	2-2	2	0	2	1	12	1	0	0	0	26
00	Wagner, Ahmad	0-0	0-0	0-0	1	1	2	0	0	0	0	0	1	2
01	Dailey, Maishe	0-3	0-3	0-0	0	0	0	0	0	1	0	0	1	16
02	Nunge, Jack	0-5	0-2	0-1	2	1	3	1	0	0	0	0	0	9
11	Rose, Charlie	0-0	0-0	0-0	0	0	0	0	0	0	0	0	0	0+
15	Kriener, Ryan	1-5	0-2	0-2	1	2	3	3	2	1	0	0	0	10
35	Pemsl, Cordell	1-2	0-0	2-2	0	0	0	2	4	0	2	0	0	10
51	Baer, Nicholas	1-4	0-2	0-0	2	4	6	0	2	1	0	0	1	21
	Team				1	0	1				1			
	Totals	25-59	10-29	17-23	17	24	41	13	77	16	9	3	6	200

FG % 1st Half: 13-27 48.1% 2nd half: 12-32 37.5% Game: 25-59 42.4% 376 % 1st Half: 9-19 47.4% 2nd half: 1-10 10.0% Game: 10-29 34.5% FT % 1st Half: 10-11 90.9% 2nd half: 7-12 58.3% Game: 17-23 73.9% Deadball Rebounds 3

Officials: Gene Steratore, Keith Kimble, Brooks Wells Technical fouls: Northwestern-None. Iowa-None. Attendance: 11396

Score by periods	1st	2nd	Total
Northwestern	28	42	70
Iowa	45	32	77

Last FG - NU 2nd-00:05, IOWA 2nd-01:30. Largest lead - NU by 2 1st-19:45, IOWA by 22 1st-04:44. NU led for 00:28. IOWA led for 37:48. Game was tied for 01:44.

Points NU IOWA	In Paint 26 24	Off T/O 10 14	2nd Chance 8 20	Fast Break 2 9	Bench 21 8
----------------------	-------------------------	------------------------	--------------------------	-------------------------	------------------

Score tied - 3 times. Lead changed - 3 times.

### Game 32 - Iowa 96, Illinois 87 (BTT)

#### Official Basketball Box Score -- Game Totals -- Final Statistics Illinois vs Iowa 02/28/18 2:30 p.m. at Madison Square Garden, New York NY

#### Illinois 87

		lotai	. 3-Ptr		. Kei	oour	ıas .							
##	Player	FG-FGA	FG-FGA	FT-FTA	Off	Def	Tot	PF	TP	Α	TO	Blk	Stl	Min
02	Nichols, Kipper f	10-18	5-9	6-6	1	1	2	4	31	2	4	0	0	33
12	Black, Leron f	2-7	0-1	0-1	1	2	3	4	4	0	1	0	1	17
01	Frazier, Trent g	5-12	3-7	0-0	1	1	2	5	13	6	2	0	3	33
03	LUCAS,TE'JON g	5-9	1-2	1-3	1	1	2	4	12	8	0	0	1	34
24	Alstork, Mark g	0-1	0-0	0-0	0	0	0	1	0	2	0	0	2	9
04	Vesel, Matic	0-0	0-0	0-0	0	0	0	0	0	0	0	0	0	0+
11	Eboigbodin, Greg	1-2	0-0	0-0	1	0	1	3	2	0	0	1	1	9
13	Smith, Mark	2-7	2-6	0-0	0	1	1	3	6	1	0	0	0	17
20	Williams, Da'Monte	0-0	0-0	0-0	0	0	0	2	0	1	0	2	0	9
23	Jordan, Aaron	2-3	2-3	0-0	1	1	2	0	6	1	1	1	0	18
43	Finke, Michael	5-7	1-2	2-2	0	4	4	3	13	2	0	0	0	21
	Team				2	1	3	1						
	Totals	32-66	14-30	9-12	8	12	20	30	87	23	8	4	8	200

FG % 1st Half: 10-27 37.0% 2nd half: 22-39 56.4% Game: 32-66 48.5% 3FG % 1st Half: 6-12 50.0% 2nd half: 8-18 44.4% Game: 14-30 46.7% FT % 1st Half: 5-5 10.00 2nd half: 4-7 57.1% Game: 9-12 75.0%

Deadball Rebounds

#### Iowa 96

##	Player		FG-FGA	FG-FGA	FT-FTA	Off	Def	Tot	PF	TP	Α	TO	Blk	Stl	Min
02	Nunge, Jack	f	1-2	0-0	3-4	1	0	1	0	5	0	1	0	0	10
05	Cook, Tyler	f	6-8	0-0	7-10	2	3	5	2	19	2	6	0	0	33
55	Garza, Luka	С	8-10	1-2	3-3	2	6	8	4	20	0	0	0	0	31
03	Bohannon, Jordan	g	6-10	5-7	8-8	0	1	1	3	25	6	5	0	1	30
04	Moss, Isaiah	g	1-7	0-2	4-4	3	2	5	3	6	2	2	1	0	21
00	Wagner, Ahmad		1-2	0-0	1-3	2	1	3	0	3	2	0	0	0	7
01	Dailey, Maishe		2-4	1-1	0-0	0	0	0	4	5	3	1	1	1	16
15	Kriener, Ryan		0-1	0-0	1-2	0	0	0	1	1	0	0	0	1	6
24	Ellingson, Brady		0-0	0-0	0-0	0	0	0	0	0	0	0	0	0	8
35	Pemsl, Cordell		1-1	0-0	3-3	0	3	3	1	5	0	1	0	1	15
51	Baer, Nicholas		1-3	1-2	4-4	0	3	3	1	7	2	1	1	1	23
	Team					2	9	11				1			
	Totals		27-48	8-14	34-41	12	28	40	19	96	17	18	3	5	200

FG % 1st Half: 12-20 60.0% 2nd half: 15-28 53.6% Game: 27-48 56.3% 3FG % 1st Half: 4-5 80.0% 2nd half: 4-9 44.4% Game: 8-14 57.1% FT % 1st Half: 7-10 70.0% 2nd half: 27-31 87.1% Game: 34-41 82.9%

Officials: Terry Wymer, Bo Boroski, Lewis Garrison Technical fouls: Illinois-TEAM. Iowa-None. Attendance: 14681 2018 BIG TEN MEN'S BASKETBALL TOURNAMENT

Score by periods	1st	2nd	Total
Illinois	31	56	87
Iowa	35	61	96

Last FG - ILL 2nd-00:29, IOWA 2nd-00:34. Largest lead - ILL by 1 1st-17:52, IOWA by 13 2nd-14:22. ILL led for 00:26. IOWA led for 38:59. Game was tied for 00:08.

Off 2nd Fast T/O Chance Break 22 9 6 10 20 9 ILL IOWA

Score tied - 1 time. Lead changed - 4 times.



### **Game 33 - Michigan 77, Iowa 71 -- OT (BTT)**

Official Basketball Box Score -- Game Totals -- Final Statistics Jowa vs Michigan 03/01/18 2:50 p.m. at Madison Square Garden, New York, NY

#### Iowa 71

		Total	3-Ptr		Rel	ooun	ıds į							
##	Player	FG-FGA	FG-FGA	FT-FTA	Off	Def	Tot	PF	TP	Α	TO	Blk	Stl	Min
02	Nunge, Jack f	0-3	0-1	0-0	0	1	1	2	0	0	1	0	0	9
05	Cook, Tyler f	6-11	0-0	1-4	0	6	6	3	13	1	2	1	0	39
55	Garza, Luka f	5-12	2-5	1-2	2	5	7	5	13	1	1	0	0	28
03	Bohannon, Jordan g	3-14	3-11	2-2	1	1	2	3	11	6	3	0	0	40
04	Moss, Isaiah g	3-9	0-2	2-3	0	2	2	0	8	3	0	0	1	34
00	Wagner, Ahmad	1-1	0-0	0-0	0	1	1	3	2	0	3	0	1	15
01	Dailey, Maishe	1-2	1-2	0-0	0	3	3	0	3	3	0	0	0	14
15	Kriener, Ryan	6-7	0-0	2-4	1	3	4	4	14	1	0	0	0	20
24	Ellingson, Brady	0-0	0-0	0-1	0	0	0	0	0	0	0	0	0	2
35	Pemsl, Cordell	0-1	0-0	2-2	1	3	4	2	2	1	3	0	0	6
51	Baer, Nicholas	2-5	1-2	0-0	3	4	7	2	5	1	1	0	0	18
	Team				4	3	7							
	Totals	27-65	7-23	10-18	12	32	44	24	71	17	14	1	2	225

FG % 1st Half: 16-29 55.2% 2nd half: 10-27 37.0% OT: 1-9 11.1% Game: 27-65 41.5% Deadball 3FG % 1st Half: 5-9 55.6% 2nd half: 2-10 20.0% OT: 0-4 0.0% Game: 7-23 30.4% Rebounds FT % 1st Half: 3-4 75.0% 2nd half: 5-10 50.0% OT: 2-4 50.0% Game: 10-18 55.6% 3

#### Michigan 77

1-111	ciligali 77														
			Total	3-Ptr		Rel	ooun	ıds							
##	Player		FG-FGA	FG-FGA	FT-FTA	Off	Def	Tot	PF	TP	Α	TO	Blk	Stl	Min
04	Livers, Isaiah	f	3-5	0-2	3-3	0	2	2	2	9	0	1	0	1	20
13	Wagner, Moritz	f	4-8	0-2	3-5	0	3	3	5	11	1	1	0	0	16
01	Matthews, Charles	g	5-10	0-0	6-10	2	6	8	1	16	2	0	0	0	41
03	Simpson, Zavier	g	5-13	0-4	2-5	0	5	5	2	12	3	2	0	1	39
12	Abdur-Rahkman, M-A	g	4-7	0-1	1-3	3	2	5	5	9	3	0	0	2	22
02	Poole, Jordan		3-7	0-4	0-0	0	4	4	1	6	1	3	0	1	27
05	Simmons, Jaaron		0-0	0-0	0-0	0	0	0	1	0	1	0	0	0	5
15	Teske, Jon		1-5	0-0	1-4	4	5	9	2	3	0	0	2	1	28
22	Robinson, Duncan		3-7	3-6	2-2	1	4	5	3	11	0	0	0	2	27
	Team					1	0	1				2			
	Totals		28-62	3-19	18-32	11	31	42	22	77	11	9	2	8	225

FG % 1st Half: 13-26 50.0% 2nd half: 14-32 43.8% OT: 1-4 25.0% Game: 28-62 45.2% Deadball 3FG % 1st Half: 0-7 0.0% 2nd half: 2-10 20.0% OT: 1-2 50.0% Game: 3-19 15.8% Rebounds FT % 1st Half: 9-13 69.2% 2nd half: 2-5 40.0% OT: 7-14 50.0% Game: 18-32 56.3% 6


Officials: D.J Cartensen, Courtney Green, Larry Scirotto Technical fouls: Iowa-None. Michigan-None. Attendance: 13815 2018 BIG TEN MEN'S BASKETBALL TOURNAMENT

Score by periods	1st	2nd	ОТ	Total
Iowa	40	27	4	71
Michigan	35	32	10	77

Last FG - IOWA OT-04:34, MICH OT-02:17. Largest lead - IOWA by 5 1st-16:23, MICH by 8 2nd-07:46. IOWA led for 10:16. MICH led for 30:56. Game was tied for 03:48.

	In	Off	2nd	Fast	
Points	Paint	T/O	Chance	Break	Bench
IOWA	34	7	10	3	26
MICH	48	12	9	8	20

Score tied - 7 times. Lead changed - 9 times.







# IOWA HAWKEYE BASKETBALL Iowa Season/Career Statistics (as of Mar 02, 2018) All games

SEASON STATISTICS

### CAREER STATISTICS

SUMMARY	gp-gs m	nin/g <b>f</b> g	ı% 3fg%	ft%	r/g	a/g st	tl blk	pts/g	gp-gs	min/g	fg%	3fg%	ft%	r/g	a/g	stl b	lk	pts/g
Cook, Tyler		28.0 .5	66 .143	.661	6.8	1.8 2	1 20	15.3	60-59	26.4	.561	.200	.636	6.1	1.4	39 3	31	14.0
Bohannon, Jordan			23 .430	.904	2.2	5.4 2		13.5	67-61	30.7	.406		.884	2.2		51	2	12.2
Garza, Luka	33-26 2	21.7 .5	57 .348	.681	6.4	1.1 1°	1 32	12.1	33-26	21.7	.557	.348	.681	6.4	1.1	11 3	32	12.1
Moss, Isaiah	33-33 2	24.2 .4	20 .386	.879	2.2	1.9 2	2 7	11.1	67-61	20.6	.417	.375	.835	1.9	1.4	41 2	20	8.7
Nunge, Jack	33-14 1	15.7 .4	43 .333	.755	2.8	1.0 2	1 25	5.7	33-14	15.7	.443	.333	.755	2.8	1.0	21 2	25	5.7
Pemsl, Cordell	32-0 1	16.4 .5	65 .000	.671	4.5	1.5	7 10	5.7	66-14	17.9	.597	.000	.612	4.7	1.3	32 3	34	7.3
Baer, Nicholas	27-17 2	21.4 .4	02 .307	.591	5.0	1.8 2	7 23	5.3	94-27	19.8	.448	.370	.617	4.4	1.3	98 8	35	5.9
Dailey, Maishe	33-0 1	16.5 .4	26 .389	.576	1.9	1.6 10	0 2	4.9	45-0	14.1	.430	.381	.564	1.8	1.3	14	3	4.2
Kriener, Ryan	27-0 1	10.4 .5	51 .200	.381	1.9	1.0 13	3 7	3.6	55-0	9.4	.551	.200	.472	2.1	0.7	19 1	6	3.3
Ellingson, Brady	26-1 1	11.0 .4	12 .395	.400	0.7	1.1	7 2	2.8	94-1	11.1	.440	.404	.800	0.8	0.9	24	2	3.3
McCaffery, Connor	4-0 1	13.3 .6	67 .500	.750	1.0	1.8	2 0	2.0	4-0	13.3	.667	.500	.750	1.0	1.8	2	0	2.0
Wagner, Ahmad	30-7	9.1 .5	00 .333	.333	1.7	0.6	7 2	1.7	96-25	11.9	.547	.222	.460	2.6	0.7	43 2	29	3.1
Rose, Charlie	8-0	1.8 .5	.000	.000	0.4	0.3	0 0	0.8	23-0	1.7	.500	.200	.000	0.2	0.2	0	0	0.5
Uhl, Dom	16-1	4.6 .2	22 .000	.250	1.1	0.4	0 4	0.3	114-9	12.6	.381	.321	.600	2.6	0.7	29 3	32	3.4
Till, Riley	8-0	2.8 .2	.000	.000	0.1	0.0	2 0	0.3	8-0	2.8	.200	.000	.000	0.1	0.0	2	0	0.3
SCORING	fg-fga	fg%	3fg-fga	3fg%	ft-fta	ft%	pts	pts/g	fg-fga	1	fg% 3	fg-fga	3fg%	ft-fta	ft <sup>o</sup>	6 р	ts	pts/g
Cook, Tyler	192-339	.566	1-7	.143	121-183	.661	506	15.3	320-570	). C		3-15	.200	194-305	.63	6 83		14.0
Bohannon, Jordan	137-324	.423	96-223	.430	75-83	.904	445	13.5	255-628	3 .4	406 18	35-437	.423	122-138	.88	4 8′	17	12.2
Garza, Luka	146-262	.557	16-46	.348	92-135	.681	400	12.1	146-262	2 .	557	16-46	.348	92-135	.68	1 40	00	12.1
Moss, Isaiah	129-307	.420	49-127	.386	58-66	.879	365	11.1	213-51	4. 1	417 7	8-208	.375	81-97	.83	5 58	35	8.7
Nunge, Jack	66-149	.443	19-57	.333	37-49	.755	188	5.7	66-149	۷. ا	443	19-57	.333	37-49	.75	5 18	38	5.7
Pemsl, Cordell	65-115	.565	0-0	.000	51-76	.671	181	5.7	181-303	3 .5	597	0-1	.000	120-196	.61	2 48	32	7.3
Baer, Nicholas	53-132	.402	23-75	.307	13-22	.591	142	5.3	205-458	3 .4	448 9	5-257	.370	50-81	.61	7 55	5	5.9
Dailey, Maishe	58-136	.426	28-72	.389	19-33	.576	163	4.9	68-158	.4	430 3	32-84	.381	22-39	.56	4 19	90	4.2
Kriener, Ryan	43-78	.551	2-10	.200	8-21	.381	96	3.6	81-147	' .	551	3-15	.200	17-36	.47	2 18	32	3.3
Ellingson, Brady	28-68	.412	15-38	.395	2-5	.400	73	2.8	109-248	3 .4	440 6	3-156	.404	28-35	.80	0 30	)9	3.3
McCaffery, Connor	2-3	.667	1-2	.500	3-4	.750	8	2.0	2-3	.6	667	1-2	.500	3-4	.75	0	8	2.0
Wagner, Ahmad	21-42	.500	2-6	.333	6-18	.333	50	1.7	116-212	2 .	547	2-9	.222	63-137	.46	0 29	97	3.1
Rose, Charlie	3-6	.500	0-3	.000	0-0	.000	6	8.0	5-10		500	1-5	.200	0-0	.00		1	0.5
Uhl, Dom	2-9	.222	0-2	.000	1-4	.250	5	0.3	131-344			2-131	.321	81-135	.60	0 38	35	3.4
Till, Riley	1-5	.200	0-4	.000	0-0	.000	2	0.3	1-5	.2	200	0-4	.000	0-0	.00	0	2	0.3
TOTALS	o-reb	d-reb	t-reb	pf	fo	ast	to	a/to	o-re	b (	d-reb	t-reb	pi	fo	ast	to	)	a/to
Cook, Tyler	72	152	224	87	2	58	82	0.7	12	5	242	367	154	. 2	84	147	,	0.6
Bohannon, Jordan	4	70	74	59	0	178	68	2.6	1:	3	137	150	114	. 0	353	144		2.5
Garza, Luka	79	132	211	80	2	35	35	1.0	7:	9	132	211	80	2	35	35	;	1.0
Moss, Isaiah	17	57	74	46	0	62	41	1.5	2	6	103	129	88	1	91	77	,	1.2
Nunge, Jack	35	56	91	38	0	34	32	1.1	3	5	56	91	38	0	34	32		1.1
Pemsl, Cordell	37	107	144	53	0	47	45	1.0	9	8	215	313	137	0	84	98	}	0.9
Baer, Nicholas	51	83	134	54	1	49	29	1.7	15	8	258	416	181	2	125	73	}	1.7
Dailey, Maishe	6	58	64	23	0	52	29	1.8	!	9	74	83		0	57	34		1.7
Kriener, Ryan	19	33	52	48	1	26	20	1.3	3	5	78	113			37	38		1.0
Ellingson, Brady	0	17	17	8	0	28	15	1.9	!	9	65	74			81	41		2.0
McCaffery, Connor	0	4	4	2	0	7	4	1.8		0	4	4			7			1.8
Wagner, Ahmad	25	26	51	41	0	18	18	1.0	12	0	131	251	161	2	70	59		1.2
Rose, Charlie	1	2	3	1	0	2	2	1.0		1	3	4	4	. 0	4			1.0
Uhl, Dom	4	14	18	6	0	6	8	0.8	9.	4	206	300	102	. 0	85	87	'	1.0
Till, Riley	0	1	1	2	0	0	1	0.0		0	1	1	2	0	0	1		0.0

## **IOWA HAWKEYE BASKETBALL** Iowa Combined Team Statistics (as of Mar 02, 2018) Conference games only

RECORD:	OVERALL	HOME	AWAY	NEUTRAL
ALL GAMES	4-14	3-6	1-8	0-0
CONFERENCE	4-14	3-6	1-8	0-0
NON-CONFERENCE	0-0	0-0	0-0	0-0

					Total		3-Poir	nt	F-Thro	W	I	Rebou	ınds									
##	Player	gp-gs	min	avg	fg-fga	fg%	3fg-fga	3fg%	ft-fta	ft%	off	def	tot	avg	pf	dq	а	to	blk	stl	pts	avg
05	Cook, Tyler	18-18	533	29.6	117-217	.539	1-3	.333	62-96	.646	46	89	135	7.5	48	1	34	48	9	17	297	16.5
03	Bohannon, Jordan	18-18	612	34.0	79-186	.425	55-130	.423	37-39	.949	0	42	42	2.3	34	0	102	39	0	15	250	13.9
55	Garza, Luka	18-17	419	23.3	83-154	.539	8-26	.308	49-65	.754	45	58	103	5.7	43	1	18	20	11	5	223	12.4
04	Moss, Isaiah	18-18	435	24.2	67-159	.421	24-57	.421	28-32	.875	10	31	41	2.3	19	0	32	20	4	10	186	10.3
35	Pemsl, Cordell	18-0	301	16.7	35-59	.593	0-0	.000	25-36	.694	11	52	63	3.5	34	0	20	26	3	3	95	5.3
51	Baer, Nicholas	18-12	407	22.6	34-81	.420	15-49	.306	7-13	.538	32	49	81	4.5	38	1	34	17	19	14	90	5.0
02	Nunge, Jack	18-5	240	13.3	26-71	.366	9-28	.321	11-12	.917	19	24	43	2.4	21	0	15	15	12	9	72	4.0
01	Dailey, Maishe	18-0	306	17.0	27-72	.375	11-35	.314	4-14	.286	2	33	35	1.9	15	0	28	20	1	6	69	3.8
15	Kriener, Ryan	12-0	95	7.9	16-29	.552	1-5	.200	2-7	.286	9	10	19	1.6	18	0	6	7	3	4	35	2.9
24	Ellingson, Brady	11-0	102	9.3	11-23	.478	4-6	.667	1-2	.500	0	4	4	0.4	5	0	9	6	1	1	27	2.5
00	Wagner, Ahmad	17-1	133	7.8	10-21	.476	0-2	.000	1-5	.200	12	7	19	1.1	24	0	3	5	0	2	21	1.2
11	Rose, Charlie	2-0	0	0.0	1-1	1.000	0-0	.000	0-0	.000	0	0	0	0.0	0	0	0	0	0	0	2	1.0
25	Uhl, Dom	8-1	40	5.0	1-6	.167	0-1	.000	0-0	.000	2	7	9	1.1	4	0	4	4	2	0	2	0.3
20	Till, Riley	1-0	2	2.0	0-0	.000	0-0	.000	0-0	.000	0	0	0	0.0	0	0	0	0	0	0	0	0.0
	Team										23	17	40		2			10				
	Total	18	3625		507-1079	.470	128-342	.374	227-321	.707	211	423	634	35.2	305	3	305	237	65	86	1369	76.1
	Opponents	18	3624		546-1103	.495	175-408	.429	228-323	.706	178	413	591	32.8	325	9	325	184	62	119	1495	83.1

TEAM STATISTICS	IOWA	OPP
SCORING	1369	1495
Points per game	76.1	83.1
Scoring margin	-7.0	-
FIELD GOALS-ATT	507-1079	546-1103
Field goal pct	.470	.495
3 POINT FG-ATT	128-342	175-408
3-point FG pct	.374	.429
3-pt FG made per game	7.1	9.7
FREE THROWS-ATT	227-321	228-323
Free throw pct	.707	.706
F-Throws made per game	12.6	12.7
REBOUNDS	634	591
Rebounds per game	35.2	32.8
Rebounding margin	+2.4	-
ASSISTS	305	325
Assists per game	16.9	18.1
TURNOVERS	237	184
Turnovers per game	13.2	10.2
Turnover margin	-2.9	-
Assist/turnover ratio	1.3	1.8
STEALS	86	119
Steals per game	4.8	6.6
BLOCKS	65	62
Blocks per game	3.6	3.4
ATTENDANCE	109832	112962
Home games-Avg/Game	9-12204	9-12551
Neutral site-Avg/Game	-	0-0

Score by Periods	1st	2nd	OT	Totals
lowa	600	755	14	1369
Opponents	749	739	7	1495

	Date	Opponent		Score	Att.
*	12/02/17	PENN STATE	L	73-77	12805
*	12/04/17	at Indiana	L	64-77	17222
*	01/02/18	MICHIGAN	L	68-75	11363
*	01/04/18	OHIO STATE	L	81-92	10933
*	01/07/18	at Maryland	L	73-91	13352
*	01/11/18	at Illinois	Wot	104-97	11326
*	01/17/18	at Rutgers	L	64-80	4002
*	01/20/18	PURDUE	L	64-87	14822
*	01/23/18	WISCONSIN	W	85-67	11563
*	01/27/18	at Nebraska	L	84-98	15952
*	01/30/18	MINNESOTA	W	94-80	10371
*	02/03/18	at Penn State	L	58-82	10394
*	02/06/18	MICHIGAN STATE	L	93-96	11350
*	02/10/18	at Ohio State	L	64-82	18809
*	02/14/18	at Michigan	L	59-74	10173
*	02/17/18	INDIANA	L	82-84	15229
*	02/21/18	at Minnesota	L	82-86	11732
*	02/25/18	NORTHWESTERN	W	77-70	11396

# = Cayman Islands Classic, George Town, Cayman Islands
% = The Hy-Vee Classic, Des Moines, Iowa
+ = Played in Sioux Falls, South Dakota
^ = Big Ten Tournament, New York City
\* = Conference game

### **IOWA HAWKEYE BASKETBALL** Iowa Combined Team Statistics (as of Mar 02, 2018) All games

Overall record: 14-19 Conf: 4-14 Home: 9-6 Away: 1-10 Neutral: 4-3

					Total		3-Poii	nt	F-Thro	W		Rebou	ınds									
##	Player	gp-gs	min	avg	fg-fga	fg%	3fg-fga	3fg%	ft-fta	ft%	off	def	tot	avg	pf	dq	а	to	blk	stl	pts	avg
05	Cook, Tyler	33-33	923	28.0	192-339	.566	1-7	.143	121-183	.661	72	152	224	6.8	87	2	58	82	20	21	506	15.3
03	Bohannon, Jordan	33-33	1050	31.8	137-324	.423	96-223	.430	75-83	.904	4	70	74	2.2	59	0	178	68	0	22	445	13.5
55	Garza, Luka	33-26	715	21.7	146-262	.557	16-46	.348	92-135	.681	79	132	211	6.4	80	2	35	35	32	11	400	12.1
04	Moss, Isaiah	33-33	798	24.2	129-307	.420	49-127	.386	58-66	.879	17	57	74	2.2	46	0	62	41	7	22	365	11.1
02	Nunge, Jack	33-14	517	15.7	66-149	.443	19-57	.333	37-49	.755	35	56	91	2.8	38	0	34	32	25	21	188	5.7
35	Pemsl, Cordell	32-0	525	16.4	65-115	.565	0-0	.000	51-76	.671	37	107	144	4.5	53	0	47	45	10	7	181	5.7
51	Baer, Nicholas	27-17	578	21.4	53-132	.402	23-75	.307	13-22	.591	51	83	134	5.0	54	1	49	29	23	27	142	5.3
01	Dailey, Maishe	33-0	544	16.5	58-136	.426	28-72	.389	19-33	.576	6	58	64	1.9	23	0	52	29	2	10	163	4.9
15	Kriener, Ryan	27-0	280	10.4	43-78	.551	2-10	.200	8-21	.381	19	33	52	1.9	48	1	26	20	7	13	96	3.6
24	Ellingson, Brady	26-1	285	11.0	28-68	.412	15-38	.395	2-5	.400	0	17	17	0.7	8	0	28	15	2	7	73	2.8
30	McCaffery, Connor	4-0	53	13.3	2-3	.667	1-2	.500	3-4	.750	0	4	4	1.0	2	0	7	4	0	2	8	2.0
00	Wagner, Ahmad	30-7	273	9.1	21-42	.500	2-6	.333	6-18	.333	25	26	51	1.7	41	0	18	18	2	7	50	1.7
11	Rose, Charlie	8-0	14	1.8	3-6	.500	0-3	.000	0-0	.000	1	2	3	0.4	1	0	2	2	0	0	6	0.8
25	Uhl, Dom	16-1	73	4.6	2-9	.222	0-2	.000	1-4	.250	4	14	18	1.1	6	0	6	8	4	0	5	0.3
20	Till, Riley	8-0	22	2.8	1-5	.200	0-4	.000	0-0	.000	0	1	1	0.1	2	0	0	1	0	2	2	0.3
	Team										41	55	96		3			12				
	Total	33	6650		946-1975	.479	252-672	.375	486-699	.695	391	867	1258	38.1	551	6	602	441	134	172	2630	79.7
	Opponents	33	6649		953-2061	.462	284-755	.376	407-579	.703	338	754	1092	33.1	646	15	537	365	97	232	2597	78.7
TE	AM STATISTICS		IO	Λ/Λ	0	D			Data	Λ.	nnone	nt							S-01	-Δ		Λtt

TEAM STATISTICS	IOWA	OPP		Date	Opponent		Score	Att.
SCORING	2630	2597		11/10/17	CHICAGO STATE	W	95-62	12100
Points per game	79.7	78.7		11/12/17	ALABAMA STATE	W	92-58	11637
Scoring margin	+1.0	-		11/16/17	GRAMBLING STATE	W	85-74	10540
FIELD GOALS-ATT	946-1975	953-2061	#	11/20/17	vs Louisiana	L	71-80	1200
Field goal pct	.479	.462	#	11/21/17	vs South Dakota State	L	72-80	1275
3 POINT FG-ATT	252-672	284-755		11/22/17	vs UAB	W	95-85	1020
3-point FG pct	.375	.376		11/28/17	at Virginia Tech	L	55-79	7101
3-pt FG made per game	7.6	8.6	*	12/02/17	PENN STATE	L	73-77	12805
FREE THROWS-ATT	486-699	407-579	*	12/04/17	at Indiana	L	64-77	17222
Free throw pct	.695	.703		12/07/17	at Iowa State	L	78-84	14384
F-Throws made per game	14.7	12.3		12/10/17	SOUTHERN	W	91-60	11397
REBOUNDS	1258	1092	%	12/16/17	vs Drake	W	90-64	13828
Rebounds per game	38.1	33.1		12/19/17	SOUTHERN UTAH	W	92-64	10220
Rebounding margin	+5.0	-	+	12/22/17	vs Colorado	W	80-73	3250
ASSISTS	602	537		12/29/17	NORTHERN ILLINOIS	W	98-75	14665
Assists per game	18.2	16.3	*	01/02/18	MICHIGAN	L	68-75	11363
TURNOVERS	441	365	*	01/04/18	OHIO STATE	L	81-92	10933
Turnovers per game	13.4	11.1	*	01/07/18	at Maryland	L	73-91	13352
Turnover margin	-2.3		*	01/11/18	at Illinois	Wot	104-97	11326
Assist/turnover ratio	1.4	1.5	*	01/17/18	at Rutgers	L	64-80	4002
STEALS	172	232	*	01/20/18	PURDUE	L	64-87	14822
Steals per game	5.2	7.0	*	01/23/18	WISCONSIN	W	85-67	11563
BLOCKS	134	97	*	01/27/18	at Nebraska	L	84-98	15952
Blocks per game	4.1	2.9	*	01/30/18	MINNESOTA	W	94-80	10371
ATTENDANCE	180391	183516	*	02/03/18	at Penn State	L	58-82	10394
Home games-Avg/Game	15-12026	11-12222	*	02/06/18	MICHIGAN STATE	L	93-96	11350
Neutral site-Avg/Game	-	7-7010	*	02/10/18	at Ohio State	L	64-82	18809
			*	02/14/18	at Michigan	L	59-74	10173
		<u>otals</u>	*	02/17/18	INDIANA	L	82-84	15229
		2630	*	02/21/18	at Minnesota	L	82-86	11732
Opponents 124	1 1339 17 2	2597	*	02/25/18	NORTHWESTERN	W	77-70	11396
			٨	02/28/18	vs Illinois	W	96-87	14681
			٨	03/01/18	vs Michigan	Lot	71-77	13815

<sup># =</sup> Cayman Islands Classic, George Town, Cayman Islands

<sup>% =</sup> The Hy-Vee Classic, Des Moines, Iowa + = Played in Sioux Falls, South Dakota ^ = Big Ten Tournament, New York City \* = Conference game