

21-8 Overall, 10-8 Big Ten

3 FINAL FOURS | 8 BIG TEN CHAMPIONSHIPS | 2 BIG TEN TOURNAMENT TITLES | 25 NCAA TOURNAMENTS

IOWA (21-8, 10-8) vs. #21 WISCONSIN (20-9, 12-6)

March 7, 2019 // Madison, Wisconsin // Kohl Center (17,287) // 6:01 p.m. CT

IOWA HAWKEYES

Pos.	No.	Name	Ht.	Wt.	Yr.	Hometown	Statistical Summary
G	3	Jordan Bohannon	6-1	185	Jr.	Marion, Iowa	11.7 ppg, 2.2 rpg, 3.4 apg
G	4	Isaiah Moss	6-5	208	RS-Jr.	Chicago, III.	9.3 ppg, 2.7 rpg, 1.8 apg
G	10	Joe Wieskamp	6-6	205	Fr.	Muscatine, Iowa	11.1 ppg, 4.7 rpg, 1.1 apg
F	25	Tyler Cook	6-9	250	Jr.	St. Louis, Mo.	15.8 ppg, 8.1 rpg, 2.4 apg
F	55	Luka Garza	6-11	245	So.	Washington, D.C.	12.8 ppg, 4.6 rpg, 1.0 apg
Hoad	Coach	· Fran McCaffory / Donn	1070). Nii	nth Caa	can at la	wa (172 120) 22rd Saggar	Overall (422, 205)

WISCONSIN BADGERS

Pos.	No.	Name	Ht.	Wt.	Yr.	Hometown	Statistical Summary
G	0	D'Mitrik Trice	6-0	187	RS-So.	Huber Heights, Ohio	12.3 ppg, 2.8 rpg, 2.55 apg
G	34	Brad Davison	6-3	206	So.	Maple Grove, Minn.	11.0 ppg, 3.3 rpg, 2.0 apg
F	21	Khalil Iverson	6-5	217	Sr.	Delaware, Ohio	5.7 ppg, 4.0 rpg, 0.9 apg
F	22	Ethan Happ	6-10	237	RS-Sr.	Milan, III.	17.8 ppg, 10.1 rpg, 4.6 apg
F	35	Nate Reuvers	6-11	240	So.	Lakeville, Minn.	8.2 ppg, 3.9 rpg, 2.0 bpg
Head	Coach:	Grea Gard (UW-Platteville	. 1995).	: Fourth	Season	at Wisconsin (77-45): Four	th Season Overall (77-45)

GAME #30 STORYLINES

- Iowa's final two games (Wisconsin, Nebraska) will involve "Senior Night" ceremonies.
- Iowa enters Thursday's game having lost its last two contests. The Hawkeyes have lost consecutive games three times this season, but have not lost three straight games.
- Iowa's Tyler Cook (15.8 ppg & 8.1 rpg) and Wisconsin's Ethan Happ (17.8 ppg & 10.1 rpg) are the only Big Ten players to average better than 15 points and eight rebounds per game.
- The Hawkeyes have won four of their last six road contests (Northwestern, Penn State, Indiana, Rutgers), dating back to Jan. 9.
- Thursday will be the final game of Iowa head coach Fran McCaffery's two-game suspension. Kirk Speraw will make the head coaching decisions Thursday at Wisconsin.
- Jordan Bohannon leads the nation in scoring (75 points) over the final two minutes of regulation and final two minutes of overtime.
- Iowa has won 21 games, matching the highest regular season win total in 13 seasons (2015 and 2016).
- Iowa's last four victories have been decided by a combined 14 points.
- Jordan Bohannon (1,155 points) has surpassed brother Matt (1,092 at UNI) and is closing in on Jason (1,170 at Wisconsin) for most points scored in a career by a Bohannon.
- Senior Nicholas Baer is the only player in program history to total 725 points, 500 rebounds, 100 blocked shots, 100 steals, and 100 3-pointers.
- lowa posted back-to-back buzzer beaters for the first time since 2002. Both of lowa's buzzer beaters over Northwestern (Bohannon) and Rutgers (Wieskamp) were 3-pointers. Both buzzer beaters in 2002 were made by Luke Recker.
- lowa's heart-stopping win at Rutgers on Feb. 16, was lowa's 20th of the season. Fran McCaffery has guided the Hawkeyes to 20 wins or more in five of the last seven seasons.
- lowa has four Quad 1 wins and seven Quad 2 wins. Seven of lowa's eight setbacks have been Quad 1 losses.
- The Hawkeyes have already more than doubled their conference win total from a year ago with two league contests remaining. Iowa won four games in 2018, and enter Thursday's game with a 10-8 record in the Big Ten.
- Tyler Cook's 15 career double-doubles tie for 15th most in program history.

2019-19 SCHEDULE/RESULTS

Date	Opponent (TV)	Time
Nov. 8	UMKC^	W, 77-63
Nov. 11	Green Bay^	W, 93-82
Nov. 15	vs. #13 Oregon#	W, 77-69
Nov. 16	vs. Connecticut#	W, 91-72
Nov. 21	Alabama State	W, 105-78
Nov. 27	Pitt%	W, 69-68
Nov. 30	#22/22 Wisconsin	L, 66-72
Dec. 3	at #9/8 Michigan State	L, 68-90
Dec. 6	Iowa State+	W, 98-84
Dec. 15	vs. Northern Iowa*	W, 77-54
Dec. 18	Western Carolina	W, 78-60
Dec. 22	Savannah State	W, 110-64
Dec. 29	Bryant	W, 72-67
Jan. 3	at Purdue	L, 70-86
Jan. 6	#24/23 Nebraska	W, 93-84
Jan. 9	at Northwestern	W, 73-63
Jan. 12	#16/17 Ohio State	W, 72-62
Jan. 16	at Penn State	W, 89-82
Jan. 20	Illinois	W, 95-71
Jan. 24	#6/5 Michigan State	L, 67-82
Jan. 27	at Minnesota	L, 87-92
Feb. 1	#5/5 Michigan	W, 74-59
Feb. 7	at Indiana	W, 77-72
Feb. 10	Northwestern	W, 80-79
Feb. 16	at Rutgers	W, 71-69
Feb. 19	#24/25 Maryland	L, 65-66
Feb. 22	Indiana	W, 76-70
Feb. 26	at Ohio State	L, 70-90
March 2	0	L, 72-86
March 7	at #21/21 Wisconsin (ESPN)	6:01 p.m.
March 10	at Nebraska (BTN)	1 p.m.

all times listed are central

^ -- 2K Empire Classic Preliminary Game

-- 2K Empire Classic - New York City

% -- ACC/Big Ten Challenge

+ -- Iowa Corn Cy-Hawk Series

* -- The Hy-Vee Classic - Des Moines, Iowa

PRONUNCIATION GUIDE

Kirk Speraw	SPEAR-awe
Michael/Nicholas Baer	BEAR
Maishe Dailey	MAY-she
Luka Garza	LOU-kah
Ryan Kriener	KREEN-ir
Jack NungeNONE-gee (rhyme	es with bungee)
Cordell Pemsl	PEM-sul
Joe Wieskamp	WEEZ-camp

MULTIMEDIA GAME INFORMATION

TELEVISION

ESPN

Jason Benetti (PxP) Robbie Hummel (analyst)

MOBILE APPS/ONLINE FOXSPORTSGO

- Hawkeye Radio Network
- Sirius 81; XM 81

Jim Albracht (PxP) Bob Hansen (analyst)

LIVE STATISTICS

StatBroadcast

hawkeyesports.com







INSIDE TH	ie numi	BERS
	IOWA	WISC
Scoring Average	79.7	69.7
Scoring Defense	73.7	61.6
Scoring Margin	+6.1	+8.1
FG%	.463	.459
FG% Defense	.445	.396
FT%	.748	.647
3-PT FG%	.367	.382
3-PT FG% Defense	.323	.310
Rebound Margin	+2.0	-1.0
Assists Per Game	15.7	12.8
Turnovers Per Game	12.1	9.2
Steals Per Game	6.3	5.2
Blocks Per Game	3.3	4.2
MICCELLE	a Molle e	mane

Blocks Per Game	9	3.3		4	4.2
MISCE	,L,E,	ANO	US S	TAT	5
Double-Figure Sco Player Tyler Cook Jordan Bohannon			17-18		
Jordan Bohannon		19 17	25 22	22 17	66 56
Player Tyler Cook Jordan Bohannon Isaiah Moss Luka Garza Nicholas Baer Cordell Pemsl Joe Wieskamp Ryan Kriener Jack Nunge Maishe Dailey Connor McCaffery		9	22 19	13	41
Luka Garza		10	20	16 6	36 26
Cordell Pemsl		15	5 8		23
Joe Wieskamp				17 6	17
Ryan Kriener		2	7	6	10 7
Maishe Dailey			2 7 4	1	5
Connor McCaffery Riley Till				3 1	3 1
20-Point Scoring C Player Tyler Cook Jordan Bohannon Luka Garza Isaiah Moss Joe Wieskamp	ames				
Player Tyler Cook	15-16	16-17 2	17-18 9	18-19 [⊥]	Career
Jordan Bohannon		5	8	2	15
Luka Garza			4	6	10
Joe Wieskamp				4	4
Double-Figure Rel Player Tyler Cook Nicholas Baer Luka Garza Cordell Pemsl Isaiah Moss	oundir	ng Game	es	10.10	C
Tyler Cook	12-10	3	7	7	17
Nicholas Baer		6	3	2	11
Cordell Pemsl		2	5 1	1	3
Cordell Pemsl Isaiah Moss				2	2
Joe Wieskamp Ryan Kriener				1	1 1
Double-Doubles Player Tyler Cook Jordan Bohannon Luka Garza Nicholas Baer Isaiah Moss Cordell Pemsl Joe Wieskamp Ryan Kriener	15-16	16-17	17-18	18-19	Career
Tyler Cook		2	7	6	15
Jordan Bohannon		3	3	1	6
Nicholas Baer		3	1		4
Isaiah Moss				2	2
Nicholas Baer Isaiah Moss Cordell Pemsl Joe Wieskamp Ryan Kriener				1	1
Ryan Kriener				1	1
4+ Three-Pointer (Games.		17-18	18_19	Career
Jordan Bohannon		8	17-18	6	28
Isaiah Moss		2	5	4	11
4+ Three-Pointer (Player Jordan Bohannon Isaiah Moss Nicholas Baer Joe Wieskamp				5	6 5
5+ Assists Games.					
Player Jordan Bohannon Connor McCaffery	15-16	16-17	17-18	18-19 9	Career 51
Connor McCaffery				8	8
Tyler Cook				3	5 5 3 2
Nicholas Baer		1	1	2	5 3
Cordell Pemsl		2 1	2 1 1 1		2
Maishe Dailey			1	1	1 1
Tyler Cook Isaiah Moss Nicholas Baer Cordell Pemsl Maishe Dailey Joe Wieskamp Ryan Kriener				1	1
3+ Steals Games		16.47	17.40	10.40	Cover
Player Nicholas Baer	15-16	16-17	17-18	18-19 2	Career 10
Jordan Bohannon				1	
Tyler Cook Isaiah Moss			2	1 1	3
Cordell Pemsi			3 2 2 2		4 3 3 2
Jack Nunge			2 1		2 1
Luka Garza Joe Wieskamp					1
Connor McCaffery				1	1
3+ Blocks Games.	 15-16	16-17	17-18	18-19	Career
Player Nicholas Baer	1	6	1	4	12
Luka Garza			4	1	5
Ryan Kriener Jack Nunge		2	2	1	2
Cordell Pemsl		1			1
Tyler Cook				1	1
twitter.com/	iowa	hoon	s 🕖	fac	eboo

MARGIN OF VICTORY/DEFEAT												
Points	1	2	3	4	5	6	7	8	9	10+	15+	20+
Wins	2	1	0	0	2	1	1	1	1	5	3	4
Losses	1	0	0	0	1	1	0	0	0	1	2	2

THE SETTING

Iowa (21-8, 10-8) will travel to Madison, Wisconsin to challenge No. 21 Wisconsin (20-9, 12-6). Tipoff is set for 6:01 p.m. (CT) inside the Kohl Center (17,287). Thursday's game is sold out and is the Badgers' home finale. Thursday will be Iowa's ninth game of the season against a nationally-ranked opponent.

Wisconsin and Iowa last met in the conference opener on Nov. 30, 2018, in Iowa City.

ON THE AIR

Radio: Iowa games are broadcast on the Hawkeye Radio Network. Jim Albracht (play-byplay) and Bob Hansen (analysis) will call the action. The network includes more than 40 stations that blanket the state of lowa and include portions of Illinois, Nebraska, Minnesota, Missouri and Wisconsin. The Hawkeye Radio Network coverage includes a 60-minute pregame show.

TV: Thursday's road game will be televised nationally on ESPN (WATCHESPN). Jason Benetti and Robbie Hummel will call the action.

RUTGERS BEATS HAWKEYES

Freshman Ron Harper Jr. scored a career-high 27 points to lift the Scarlet Knights to an 86-72 win over Iowa in its home finale inside Carver-Hawkeye Arena.

- Senior Nicholas Baer led Iowa in scoring for the first time this season in his final home game as a Hawkeye. Baer netted a season-high 17 points, bolstered by equaling a personal high with four 3-pointers made. Baer also grabbed six rebounds.
- Freshman Joe Wieskamp led the team in blocks (2), assists (3), and rebounding (9) to go along with five points.
- Rutgers made 48 percent of its 3-point attempts, with Ron Harper Jr. and Issa Thiam making four triples each.
- The Hawkeyes attempted 10 more free throws than Rutgers (36-26).
- Iowa held Rutgers' top two leading scorers, Geo Baker and Eugene Omoruyi to a combined 11 points. In addition to Harper's 27 points, Issa Thiam chipped in 13 points, Caleb McConnell tallied 11 points, while Montez Mathis had 10 points.
- Saturday's game was played in front of a sell out crowd, lowa's fourth sellout of the season (Wisconsin, Michigan, Indiana, Rutgers).

DOUBLE THE EXCITEMENT

Iowa is one of five schools from Power 5 conferences to have its men's and women's basketball teams with 21 wins or more. Joining Iowa are Kentucky and Mississippi State from the SEC, Florida State from the ACC, and Maryland from the Big Ten.

2	<i>!</i> U18-15	LUV	VA H	AWI	<i>(EYES RUSTER</i>
	Pos.	Ht.	Wt.	Yr.	Hometown (High Scho
	_		200	_	D 1 C i /D

No.	Name	Pos.	Ht.	Wt.	Yr.	Hometown (High School)
0	Michael Baer	F	6-6	200	So.	Bettendorf, Iowa (Bettendorf)
1	Maishe Dailey	G	6-7	200	Jr.	Beachwood, Ohio (Beachwood)
2	Jack Nunge	F	6-11	235	So.	Newburgh, Ind. (Castle)
3	Jordan Bohannon	G	6-1	185	Jr.	Marion, Iowa (Linn-Mar)
4	Isaiah Moss	G	6-5	208	RS-Jr.	Chicago, III. (Simeon)
5	CJ Fredrick	G	6-3	190	Fr.	Cincinnati, Kentucky (Covington Catholic)
10	Joe Wieskamp	G	6-6	205	Fr.	Muscatine, Iowa (Muscatine)
13	Austin Ash	G	6-2	170	RS-Fr.	Cedar Rapids, Iowa (Mount Vernon)
15	Ryan Kriener	F	6-9	255	Jr.	Spirit Lake, Iowa (Spirit Lake)
20	Riley Till	F	6-7	205	RS-So.	Dubuque, Iowa (Wahlert)
24	Nicolas Hobbs	G	6-2	200	So.	Chicago, III. (Fenwick)
25	Tyler Cook	F	6-9	250	Jr.	St. Louis, Mo. (Chaminade Prep)
30	Connor McCaffery	G	6-5	205	RS-Fr.	Iowa City, Iowa (West)
35	Cordell Pemsl	F	6-8	230	Jr.	Dubuque, Iowa (Wahlert)
51	Nicholas Baer	F	6-7	218	Sr.^	Bettendorf, Iowa (Bettendorf)
55	Luka Garza	F	6-11	245	So.	Washington, D.C. (Maret)

Head Coach: Fran McCaffery

Assistant Coaches: Kirk Speraw, Sherman Dillard, Andrew Francis





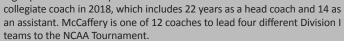


HEAD COACH FRAN McCAFFERY

Fran McCaffery, who is signed through the 2023 season, is in his ninth season as the head basketball coach at the University of Iowa and his 23rd year overall as a college head coach. McCaffery has reached the 20-win plateau eight of the last 12 seasons, including four of the last six years.

McCaffery spent five seasons (2005-10) as the head coach at Siena, six years at UNC-Greensboro (1999-2005) and three seasons at Lehigh (1985-88) before joining the Hawkeyes.

McCaffery has three decades of Division I coaching experience. He completed his 36th season as a



McCaffery, 59, holds a career mark of 422-305 (.580) and guided his teams to 11 postseason appearances (seven NCAA & four NIT). He is 171-128 (.572) at Iowa; the third winningest coach in program history. McCaffery led Iowa to NCAA Tournament wins in two of the last four years (2015 & 2016), the first time Hawkeye teams have won tournament games in consecutive seasons since 1996-97.

Since taking over the Iowa program in 2010, the Hawkeyes have earned six postseason tournament berths (3 NCAA, 3 NIT). McCaffery coached Iowa to 25 victories in 2013, equaling the second-most win total in program history. McCaffery has guided five different Hawkeyes to all-conference honors, including four straight first team honorees. The last time Iowa had four consecutive first-team all-league honorees was 1945-48.

McCaffery has posted upper division finishes in five of the last six seasons at Iowa and 17 of 22 seasons as a head coach. He has posted 20 wins or more eight of the last 12 seasons, including four of the last six years at lowa (2013, 2014, 2015, and 2016).

McCaffery and the Hawkeyes have made Carver-Hawkeye Arena one of the most feared arenas to play nationally. Fans have embraced McCaffery and his team's style of play with attendance increasing by more than 50 percent since 2010. The Hawkeyes boast a 82-23 (.781) home record the last six seasons, which includes a school-record 18 wins in 2014.

McCaffery's five years at Siena were the best in its 70-year history. He led the Saints on an incredible run that ended with three straight Metro Atlantic Athletic Conference championships and NCAA Tournament appearances.

McCaffery's Saints owned a 112-51 (.687) record in his five years with the program. He guided the Saints to four consecutive 20-win seasons. McCaffery's achievements earned the head coach Siena Hall of Fame recognition in 2017.

The 2009 MAAC Coach of the Year and 2010 District I Coach of the Year is the third winningest coach, by percentage, in league history (68-22, .756). He is the only coach to guide a MAAC program to two NCAA Tournament wins. McCaffery led his 2008 and 2009 teams to first round NCAA Tournament victories over Vanderbilt and Ohio State, respectively.

In his final two seasons at Siena, he coached the Saints to back-to-back 27-win campaigns and boasted a combined 39-3 (.929) record against MAAC opponents, which included MAAC Tournament contests.

McCaffery began his coaching career as an assistant at Penn (1982-83) and Lehigh (1983-85). After three seasons as head coach at Lehigh, he spent 11 seasons as an assistant at Notre Dame (1988-99).

McCaffery played basketball at Wake Forest his freshman year (1977-78) and then concluded his collegiate playing career at Penn his final three seasons (1979-82).

He earned his B.S. degree in Economics from The Wharton School (Penn) in 1982. McCaffery also earned a Master of Education from Lehigh in 1985.

COACHING HONORS

NABC District I Coach of the Year, 2009-10 MAAC Coach of the Year, 2008-09

HEAD COACHING EXPERIENCE

Lehigh (1985-88):	49-39 (.557); 8-6 (.571) League
UNC-Greensboro (1999-05)	90-87 (.508); 49-47 (.510) League
Siena (2005-10)	112-51 (.687); 68-22 (.756) League
Iowa (2010-present):	171-128 (.572); 77-84 (.478) League



Born: May 23, 1959

Philadelphia, Pennsylvania Hometown:

High School: LaSalle, 1977

College: B.S. in Economics, The Wharton School (Penn), 1982

Master of Education, Lehigh, 1985

Family: Wife, Margaret

Sons, Connor, Patrick and Jonathan Francis

Daughter, Marit Katherine

Brother, Jack (sportswriter in Philadelphia area)

Coaching Honors

MAAC Coach of the Year, 2009

NABC District I Coach of the Year, 2009-10

Coaching History (36 years)

1982-83	Assistant Coach, Penn
1983-85	Assistant Coach, Lehigh
1985-88	Head Coach, Lehigh

1988-99 Assistant Coach, Notre Dame 1999-05 Head Coach, UNC-Greensboro

2005-10 Head Coach, Siena

2010-present Head Coach, University of Iowa

Coaching Chart

Overall (23 seasons): 422-305 (.580) At Iowa (nine seasons): 171-128 (.572) At Siena (five seasons): 112-51 (.688) At UNCG (six seasons): 90-87 (.508) At Lehigh (three seasons): 49-40 (.551) NCAA Tournament (eight appearances*): 4-8

NIT (four appearances): 6-4

*McCaffery is the first coach to bring three different programs from one-bid leagues to the NCAA Tournament (conferences that sent just one team the year his program advanced).

McCaffery in Postseason Play

1988	NCAA Tournament Lehigh
1989	NCAA Tournament Notre Dame
1990	NCAA Tournament Notre Dame

1992 NIT - - Notre Dame 1997 NIT - - Notre Dame

2001 NCAA Tournament -- UNC-Greensboro

NIT - - UNC-Greensboro 2002 2008 NCAA Tournament -- Siena 2009 NCAA Tournament -- Siena 2010 NCAA Tournament -- Siena

NIT -- Iowa 2012 2013 NIT -- Iowa

2014 NCAA Tournament -- Iowa 2015 NCAA Tournament -- Iowa 2016 NCAA Tournament -- Iowa

2017 NIT -- Iowa

Playing Experience

Wake Forest, 1977-78 Penn, 1979-82







Big Ten Standings/Schedule

Team	Big Ten	Pct.	Overall	Pct.
Purdue	15-3	.833	22-7	.759
Michigan	15-4	.789	26-4	.867
Michigan State	e 14-4	.778	23-6	.793
Wisconsin	12-6	.667	20-9	.690
Maryland	12-7	.632	21-9	.700
IOWA	10-8	.556	21-8	.724
Ohio State	8-10	.444	18-11	.621
Minnesota	8-10	.444	18-11	.621
Rutgers	7-11	.389	14-14	.500
Illinois	7-11	.389	11-18	.379
Indiana	6-12	.333	15-14	.517
Nebraska	5-13	.278	15-14	.517
Penn State	5-13	.278	12-17	.414
Northwestern	3-15	.167	12-17	.414

Tuesday, March 5

Nebraska at Michigan State, 6 p.m. Purdue at Minnesota, 7 p.m.

Wednesday, March 6

Penn State at Rutgers, 6 p.m. Ohio State at Northwestern, 8 p.m.

Thursday, March 7 IOWA at Wisconsin, 6 p.m.

Indiana at Illinois, 7 p.m.

Friday, March 8

Minnesota at Maryland, 5:30 p.m.

Saturday, March 9

Purdue at Northwestern, 1:30 p.m. Michigan at Michigan State, 7 p.m.

All times are central

National 1	Rankings
AP Poll	USA Today Poll
March 4	March 4
1. Gonzaga (42)	1. Gonzaga (27)
2. Virginia (21)	2. Virginia (5)
North Carolina	3. North Carolina
4. Duke (1)	4. Duke
5. Tennessee	5. Tennessee
6. Kentucky	6. Kentucky
7. Michigan	7. Michigan
8. Texas Tech	8. Texas Tech
9. Michigan State	9. Purdue
10. LSU	10. LSU
11. Purdue	11. Michigan State
12. Houston	12. Houston
13. Kansas	13. Florida State
14. Florida State	14. Kansas
15. Virginia Tech	15. Marquette
16. Marquette	16. Virginia Tech
17. Nevada	17. Kansas State
18. Kansas State	18. Nevada
19. Buffalo	19. Cincinnati
20. Cincinnati	20. Buffalo
21. Wisconsin	21. Wisconsin
22. Wofford	22. Wofford
23. Villanova	23. Villanova
24. Maryland	24. Maryland
25. Central Florida	25. Iowa State

2018-19 IOWA CAPTAINS

Iowa captains are senior Nicholas Baer, and juniors Jordan Bohannon and Tyler Cook.

ALL-TIME SERIES RECORDS

Thursday will be the 166th meeting between Iowa and Wisconsin. The Badgers own a narrow 84-81 advantage in the all-time series. The Badgers won this season's first meeting, 72-66, on Nov. 30, 2018, in both teams' conference opener in Iowa City, Iowa.

Nine of the last 13 meetings, dating back to 2011, have been decided by seven points or less, with six of the last 11 having been decided by five points or fewer.

Wisconsin holds a 52-29 advantage in games played in Madison. Thursday will be Iowa's first visit to Madison since a 59-57 come-from-behind win at the Kohl Center on March 2, 2017. The Badgers have won 12 of the last 14 games contested in Madison. lowa is 4-12 at the Kohl Center, winning there in 2011 (72-65), 2000 (61-55), 1998 (79-76), and 2017 (59-57).

SCOUTING WISCONSIN

- Wisconsin (17 NET Ranking) has won three of its last four games, with the lone setback coming in overtime by two points at Indiana on Feb. 26.
- Wisconsin's last eight games have all been decided by single digits, winning five of those contests. The Badgers' last four outings have been decided by six points or less.
- Wisconsin is 20-9 overall, boasting an 11-3 home record inside the Kohl Center. The Badgers have reached the 20-win plateau 15 of the last 17 seasons.
- Ethan Happ (17.8), D'Mitrik Trice (12.3), and Brad Davison (11.0) account for 59 percent of Wisconsin's offense. Happ has registered 19 double-doubles this season, tying for fifth nationally. The redshirt senior is just the fifth player in NCAA history to record at least 2,000 points, 1,000 rebounds, and 400 assists, joining Oscar Robertson, Larry Bird, Danny Ferry, and Stacey Augmon.
- Wisconsin edged Penn State, 61-57, Saturday afternoon at the Kohl Center. The Badgers out-scored the Nittany Lions, 12-0 in points off turnovers, forcing 11 Penn State miscues. Brevin Pritzl led the Badgers with 17 points, while Ethan Happ contributed 14 points, six rebounds, five assists, and four steals.
- Wisconsin ranks first in the Big Ten in 3-point percentage (.382); second in scoring defense (61.6) and field goal percentage defense (.396); third in field goal percentage.
- Wisconsin assistant coach Dean Oliver was a three-time third-team All-Big Ten performer (1999-01) as a Hawkeye. Oliver's 561 assists are third most in Iowa program history.
- Greg Gard is in his fourth season as collegiate head coach (77-45, .615).

LAST MEETING

Wisconsin outscored Iowa 12-5 over the final 1:35 in a back-and-forth contest in a 72-66 victory for the Badgers on Nov. 30, 2018, in Iowa City in the Big Ten opener for both teams.

- Both teams attempted 24 triples with Wisconsin (8) making two more triples than the Hawkeyes (6).
- Three starters netted double figures to lead the Hawkeyes: Tyler Cook (19), Luka Garza (11), and Jordan Bohannon (11).
- Tyler Cook totaled 19 points and a career-best 15 rebounds to post his first doubledouble of the season. The Hawkeye junior also dished out a team-best four assists.
- Cook's 15 rebounds are the most in a game by a Hawkeye since Luka Garza grabbed 16 versus Wisconsin last season.
- Wisconsin was 10-of-14 from the free throw line. Three Badgers were a combined 9-of 10, while Ethan Happ was 1-of-4 from the charity stripe.
- Three Badgers scored in double digits: D'Mitrik Trice (20), Ethan Happ (13), and Brevin
- Wisconsin's win snapped a two-game win streak by the Hawkeyes over the Badgers.

COOK. BOHANNON JOIN 1.000-POINT CLUB

Jordan Bohannon joined classmate Tyler Cook in the 1,000-point club on Jan. 12. Bohannon is 49 assists from becoming the sixth Hawkeye to amass 1,000 points and 500 assists. Bohannon also surpassed Matt Gatens for second in career triples made as a Hawkeye with his three treys in Iowa's road victory at Rutgers.

Cook became the 13th Hawkeye to total 1,200 points and 500 rebounds with his scoring totals in Iowa's win at Northwestern on Jan. 9. Cook is one of 15 players in Iowa history to have 15 or more double-doubles.



MR. CLUTCH

Jordan Bohannon has scored when it matters most down the stretch. The junior guard is averaging 4.0 points in the first half and 7.65 points in the second half this season.

There have been four games (Green Bay, Wisconsin, Northwestern, and Indiana) where he has been held scoreless in the first half but finished in double figures. In 17-of-29 games, Bohannon has scored more points in the second half than the first. He has scored 10 or more points in the second half 10 times this season.

Iowa is 7-3 when Bohannon scores double-digit points in the second half.

Bohannon ranks first in the nation in most points in the final two minutes of regulation and final two minutes of overtime this season with 75 points. In the final two minutes of games, Bohannon is shooting 57.7 percent (15-of-26) from the field, 55.6 percent (10-of-18) from 3-point range, and 87.5 percent from the foul line (35-of-40).

Bohannon is 11 three-pointers from surpassing Jeff Horner (2003-06) to become lowa's all-time leader in 3-pointers made.

McCAFFERY RECORDS WIN NO. 20

Fran McCaffery and the Iowa Hawkeyes reached the 20-win plateau for the fifth time in seven seasons with its win at Rutgers. McCaffery joins Lute Olson (6) and Tom Davis (10) as the only Iowa head coaches to win 20 or more games in at least five seasons. Both Olson and Davis had 20+ wins over a span of six of seven seasons.

COOK ELEVATING HIS GAME

Tyler Cook has led the Hawkeyes in rebounding in 11 of Iowa's last 21 games. Cook recorded career point No. 1,000, in Iowa's win over Northern Iowa on Dec. 15. He netted 15+ points and 5+ rebounds in ten straight contests played, dating back to the Michigan State road game on Dec. 3. He is the first Hawkeye to accomplish the feat since James Winters 25 years ago (1993-94).

Cook is one of 13 Hawkeyes in program history to total 1,200 points and 500 rebounds.

Cook is one of two Big Ten student-athletes to average better than 15 points and eight rebounds per game (Wisconsin's Ethan Happ). Cook ranks in the top ten in the league in scoring (seventh), rebounding (sixth), and field goal percentage (seventh). The St. Louis native registered his team-leading sixth double-double of the season at Ohio State on Feb. 26.

RYAN KRIENER TAKING THE NEXT STEP

Junior Ryan Kriener posted his first career double-double in Iowa's 15-point win over No. 5 Michigan on Feb. 1.

The native of Spirit Lake, Iowa, has registered single-season bests in nearly every statistical category as a junior. His scoring (5.5) and rebounding (3.1) averages have improved, along with his shooting percentages. His 3-point accuracy (.348) has nearly doubled from his freshman (.200) and sophomore (.200) seasons.

Kriener has tallied double figures six times this season.

RELIVING BACK-TO-BACK BUZZER BEATERS

Iowa won consecutive games in thrilling fashion, upending Northwestern and Rutgers in mid-February on last-second 3-pointers. The last time the Hawkeyes won back-to-back games at the buzzer was 2002. Luke Recker sank game-winning baskets over Wisconsin (58-56) and Indiana (62-60) at the Big Ten Tournament in Indianapolis.

- Junior Jordan Bohannon scored the game-winning 3-pointer with 0.6 seconds remaining to lift the Hawkeyes to an 80-79 win over Northwestern on Feb. 10. Bohannon scored all 15 of his points in the second half, including 13 points in the final 3:20. Northwestern led Iowa by 15 points (72-57) with 4:30 left in the game and 11 points (76-65) with 2:09 remaining. Iowa out-scored Northwestern 23-7 to rally for the victory.
- Freshman Joe Wieskamp made his first 3-pointer of the game on a banked 3-pointer with 0.2 seconds left to propel the visiting Hawkeyes to a 71-69 win at Rutgers on Feb. 16. Iowa led the Scarlet Knights by two points in the closing seconds before Geo Baker rattled home a 3-pointer with 3.3 seconds remaining to give Rutgers a one-point advantage before Wieskamp's heroics.

IMPROVING HAWKEYES

Last season, Iowa was 14-19 overall, including a 4-14 mark in conference play. The Hawkeyes have already more than doubled its Big Ten win total from a year ago and have seven more victories than last season with two regular season games remaining.

lowa's overall win total improvement and conference improvement from a year ago both rank among the best in the country among schools in Power 5 conferences.

Iowa's all-time winning coach, Tom Davis (1987-1999), had his lowest win total as a lowa's coach in his eighth season (11 wins) and rebounded in his ninth year with 21 victories. Fran McCaffery also had his lowest win total as Iowa's coach in his eighth year (14 wins) and has rebounded this season with 21 wins and counting.

	LAST FIVE GAMES STATISTICS																					
					Total		3-Poi	nt	F-Thre	ow	-	Rebou	nds									
##	Player	gp-gs	min	avg	fg-fga	fg%	3fg-fga	3fg%	ft-fta	ft%	off	def	tot	avg	pf	dq	а	to	blk	stl	pts	avg
03	Jordan Bohannon	5-5	170	34.0	18-53	.340	13-37	.351	23-26	.885	4	10	14	2.8	10	0	16	12	0	4	72	14.4
25	Tyler Cook	5-5	171	34.2	26-46	.565	0-2	.000	12-21	.571	10	28	38	7.6	12	0	9	13	3	5	64	12.8
55	Luka Garza	5-5	123	24.6	17-41	.415	2-11	.182	8-13	.615	11	10	21	4.2	8	0	7	7	2	2	44	8.8
51	Nicholas Baer	5-0	100	20.0	13-31	.419	11-28	.393	5-7	.714	6	21	27	5.4	15	1	5	3	5	0	42	8.4
10	Joe Wieskamp	5-5	122	24.4	12-31	.387	6-18	.333	8-10	.800	4	17	21	4.2	12	0	7	6	3	2	38	7.6
04	Isaiah Moss	5-5	123	24.6	12-41	.293	4-13	.308	10-14	.714	7	9	16	3.2	8	0	2	7	1	7	38	7.6
15	Ryan Kriener	5-0	68	13.6	9-16	.563	0-1	.000	9-10	.900	7	10	17	3.4	6	0	1	2	0	0	27	5.4
30	Connor McCaffery	5-0	92	18.4	4-11	.364	0-3	.000	8-13	.615	1	4	5	1.0	10	0	14	9	1	2	16	3.2
01	Maishe Dailey	5-0	52	10.4	5-14	.357	1-6	.167	2-3	.667	4	5	9	1.8	3	0	3	3	0	1	13	2.6
20	Riley Till	1-0	1	1.0	0-0	.000	0-0	.000	0-0	.000	0	0	0	0.0	0	0	0	0	0	0	0	0.0
00	Michael Baer	2-0	2	1.0	0-0	.000	0-0	.000	0-0	.000	0	0	0	0.0	0	0	0	0	0	0	0	0.0
13	Austin Ash	1-0	1	1.0	0-1	.000	0-1	.000	0-0	.000	0	0	0	0.0	0	0	0	0	0	0	0	0.0
	Team										10	6	16					2				
	Total	5	1025		116-285	.407	37-120	.308	85-117	.726	64	120	184	36.8	84	1	64	64	15	23	354	70.8
	Opponents	5	1025		132-290	.455	48-130	.369	69-102	.676	57	124	181	36.2	100	1	80	63	19	41	381	76.2





IOWA IN BIG TEN STATISTICS

	All G	All Games		Only	NCAA		
Category	Stat	Rank	Stat	Rank	Stat	Rank	
Free Throw %	.748	1st	.748	4th	.748	36th	
Scoring Offense	79.7	1st	75.8	1st	79.7	38th	
Assists	15.7	2nd	14.8	2nd	15.7	34th	
Field Goal %	.463	2nd	.444	2nd	.463	78th	
3-Pt. FG Per Game	8.2	T-2nd	7.8	3rd	8.2	119th	
3-Pt. Field Goal %	.367	4th	.364	3rd	.367	75th	
Assist/TO Ratio	1.3	6th	1.3	5th	1.3	47th	
Steals	6.3	7th	5.9	8th	6.3	173rd	
3-PT FG Defense	.323	7th	.336	10th	.323	72nd	
Rebound Margin	+2.0	7th	+0.4	7th	+2.0	120th	
Scoring Margin	+6.1	7th	-0.6	6th	+6.8	74th	
Turnover Margin	+1.0	8th	+0.2	8th	+1.0	124th	
Blocked Shots	3.3	12th	2.9	12th	3.3	171st	
FG% Defense	.435	12th	.460	13th	.435	219th	
Scoring Defense	73.7	13th	76.4	14th	73.7	238th	

		All G	ames	NCA	AA
Category	Player	Stat	Rank	Stat	Rank
FG%	Tyler Cook	.554	7th	.554	46th
	Luka Garza	.515	T-15th		
Rebounding	Tyler Cook	8.1	6th	8.1	94th
Scoring	Tyler Cook	15.8	7th	15.8	223rd
	Luka Garza	12.8	T-23rd		
	Jordan Bohannon	11.7	T-30th		
Assists	Jordan Bohannon	3.4	T-6th	3.4	235th
	Connor McCaffery	3.0	T-13th		
3-point FG%	Joe Wieskamp	.434	3rd		
	Isaiah Moss	.433	4th		
	Jordan Bohannon	.398	T-13th		
3-pointers	Jordan Bohannon	2.3	T-5th	2.3	154th
FT%	Jordan Bohannon	.873	2nd	.873	25th
	Luka Garza	.818	6th	.818	117th
Blocked Shots	Nicholas Baer	1.1	T-13th	1.1	201st
Assist/TO Ratio	Connor McCaffery	2.6	3rd	2.6	37th
	Jordan Bohannon	2.2	5th	2.2	71st

BOHANNON'S WEEK

Bohannon led Iowa to a pair of victories over Indiana (Feb. 7) and Northwestern (Feb. 10), averaging 20 points, 4.5 assists and one steal, while shooting 66.7 percent (8-12) from 3-point range and 54.5 percent (12-22) from the field.

The native of Marion, Iowa, tied a season best with 25 points and also dished out a team-best six assists with no turnovers in a 77-72 win at Indiana. Bohannon scored Iowa's final 11 points, including going 5-of-6 from the free throw line, over the final 90 seconds to preserve the win at Assembly Hall.

Bohannon netted all 15 of his points over the final 5:28 of Sunday's win over Northwestern to cap a 15-point Iowa comeback over the final 4:30, including sinking the game-winning 3-pointer with 0.6 seconds remaining. The last second win was Iowa's first since Adam Woodbury's last second game-winner over Temple on March 18, 2016, in the first round of the NCAA Tournament. Bohannon made two treys in the final 25 seconds against the Wildcats.

SHOOTING FOR PERFECTION

Iowa had a player make all his 3-point attempts in the first half (min. four attempts) four times this season.

Joe Wieskamp made all four of his 3-point attempts at Indiana (Feb. 7) and was 4-of-4 vs. Illinois (Jan. 20). Junior Isaiah Moss was 4-of-4 at Penn State (Jan. 16) and was 5-of-5 vs. Illinois (Jan. 20).

<u>IOWA'S STATISTICAL COMPARISONS</u>

	All Games	Big Ten	Home Games	Away Games	Iowa Wins	lowa Losses
Record	21-8	10-8	14-4	7-4	21-0	0-8
Points	79.7	75.8	81.2	77.3	83.2	70.6
Opp. Pts	73.7	76.4	72.1	76.3	70.1	83.0
FG%	.463	.444	.465	.459	.485	.408
FG Def.	.445	.460	.437	.458	.423	.505
3-PT%	.367	.364	.366	.368	.389	.307
3-pt. Def.	.323	.336	.333	.304	.301	.389
FT%	.748	.748	.741	.761	.751	.737
REB	36.0	35.1	36.6	35.1	37.1	33.1
AST	15.7	14.8	16.2	14.9	16.6	13.4
TO	12.1	11.7	12.1	12.2	12.3	11.6
STL	6.3	5.9	6.4	6.1	6.8	5.1
BLK	3.3	2.9	4.1	2.1	3.7	2.3

MAKING THE FREEBIES

Iowa has made 80 more free throws than any other Big Ten team. The Hawkeyes have made 549 fouls shots, while Minnesota is second behind Iowa with 469 makes. Iowa has made more free throws than five Big Ten teams have attempted. The Hawkeyes rank first in the country in free throw makes (549) and ninth nationally in free throw attempts (734).

Individually, Jordan Bohannon ranks second in the conference (.873, 89-of-102), Luka Garza is sixth (.818, 72-of-88).

CONSISTENT PLAY OUT OF FRESHMAN WIESKAMP

Joe Wieskamp has been a consistent contributor for the Hawkeyes as a freshman. The shooting guard ranks fourth on the team in scoring (11.1 ppg); second in rebounding (4.7 rpg); third in steals (26). Wieskamp is shooting 43.4 percent clip from 3-point range (49-of-113) and 49.8 percent overall from the field (106-of-213). His 43.4 percentage from 3-point range ranks third in the Big Ten.

Wieskamp has twice earned Big Ten Freshman of the Week honors. The native of Muscatine, Iowa, sank his first 3-pointer of the game with 0.2 seconds left and lowa trailing by one point to propel the Hawkeyes to a 71-69 thrilling win at Rutgers on Feb. 16.

Wieskamp matched a personal-best with 24 points in Iowa's win over Illinois. His efforts in Iowa's victories over Illinois and at Penn State in mid-January earned Wieskamp, Big Ten Freshman of the Week accolades on Jan. 21. The rookie helped lowa set a Carver-Hawkeye Arena team record for field goal percentage, making 68 percent of its attempts (34-of-50) versus the Fighting Illini. He also helped the Hawkeyes total 89 points at Penn State, its highest point total ever at State College, dating back to 1955.

Wieskamp earned Big Ten Freshman of the Week laurels for the second time after totaling 16 points, seven rebounds, five steals, and two assists in Iowa's 15-point win over No. 5 Michigan. The five steals are the most by a Hawkeye in a Big Ten game in two years. Wieskamp became the fourth freshman nationally to register 16+ points, 7+ rebounds and 5+ steals versus a ranked opponent in the last five seasons (LSU's Ben Simmons; NC State's Dennis Smith, Jr.; Pitt's Trey McGowens).

Wieskamp had a 13-point effort in Iowa's win at Indiana -- making all four of his 3-point attempts in the first half -- and scored a team-best 21 points in the comeback victory over Northwestern.

Wieskamp posted his first career double-double versus Pittsburgh on Nov. 27, totaling a team-best in points (18) and rebounds (11).





IOWA SIGNS 2 PREP STANDOUTS

Joe Toussaint and Patrick McCaffery signed a National Letter of Intent to attend the University of Iowa on Nov. 14, 2018.

Joe Toussaint (pronounced TOO-saunt)

Guard, 6-foot, 165 pounds Bronx, New York (Cardinal Hayes High School)

- Averaged 22.5 points, 5.3 assists, 4.7 rebounds, and 1.7 assists helping lead Cardinal Hayes High School to a 21-8 record and a berth in the Catholic High School Athletic Association (CHSAA) semifinals
- Helped lead Cardinal Hayes HS to its first CHSAA city championship on the "AA" level since 1990 in 2017, earning MVP honors as a sophomore
- Enters his senior year with 1,059 points, 279 assists, 202 rebounds, 112 steals
- No. 5 ranked player in the state of New York, according to 247Sports
- Competed on varsity all four years
- Played with the PSA Cardinals on the Nike EYBL circuit, averaging 5.7 points and 4.2 assists per game helping lead the team to a berth at the 2018 Nike
- Averaged 5.4 points, 3.4 assists, and three rebounds in five games at the Nike Peach Jam
- Selected to participate in the Pangos All-American Camp and the NBPA Top 100 Camp along with Iowa recruit Patrick McCaffery

FRAN McCAFFERY ON JOE TOUSSAINT

"I love Joe's game. Joe can score, he's quick, defends, and loves moving the ball. His speed is at another level. He's special. Joe can really push the tempo and is incredibly unselfish, but he can also score. He'll impact the game in a variety of ways, not the least of which is his ability to pressure the ball. Joe has a great temperament; he's a terrific young man and has a great family. We are thrilled to have somebody of his ability, but more importantly his character join the program."

Patrick McCaffery

Forward, 6-foot-9, 190 pounds Iowa City, Iowa (West High School)

- Became Iowa City West High School's all-time leading scorer last week.
- First team all-state, first team all-conference, and first team all-sub state as a junior
- Second team all-state, first team all-conference, and first team all-sub state as a sophomore
- Helped lead West High School to the 2017 4A State Championship; state runner-up finishes in 2016 and 2018
- Ranked as the 58th-best recruit in the nation according to ESPN.com
- Two-time team captain (2018, 2019)
- Played on teams that won 20 or more games each of the last three years: 21 (2016), 23 (2017), and 21 (2018)
- Shooting the basketball better than 50 percent during his prep career
- Averaged 19.9 points and six rebounds per game as a junior, and 13.8 points and five rebounds as a sophomore
- Invited for USA Basketball U18 Trials
- Member of the USA Basketball 3-on-3 Youth Olympics team that competed in Brazil in October, 2018
- Three-year starter and four-year letterwinner
- Competed on D1 Minnesota's AAU team last year
- Will join older brother, Connor, on Iowa's 2019-20 roster

FRAN McCAFFERY ON PATRICK McCAFFERY

"I'm really excited to have Patrick join our team. I think he's a great fit. He has grown up being in the locker room, at practice and games, and traveling with the team. To finally be able to put the Hawkeye jersey on is exciting for our entire family. His game continues to mature. Patrick had a terrific summer. He has had some great opportunities with USA Basketball, his AAU program, and West High School. One of his strengths is his versatility. He's doing so much more off the dribble and his 3-point shot is getting better. I think his complete skill set is going to be beneficial to our team."

HAWKEYES RETURN EXPERIENCE

Iowa returns 90.5 percent of minutes played a year ago, a percentage that is fourth most in the country: Washington (95.2 percent), Wisconsin (93.9 percent), and Syracuse (90.8 percent). Returning Iowa players scored 94.9 percent (2,496 of 2,630) of its offense a year ago and a combined 4,246 career points entering the 2018-19 season.

lowa is one of four schools nationally to have all five starters return with all five being its top five scorers in 2017-18 (Syracuse, Brown, Harvard).

FAMILY AFFAIR

In addition to brothers Nicholas and Michael Baer on the Iowa men's basketball team, the Baers have two cousins competing on other sports at the University of Iowa. Molly Kelly is a senior on the volleyball team, while Joe Kelly is a freshman on the Iowa wrestling team. Additionally, cousin Kristin Baer is a senior on the Notre Dame volleyball team.

McCAFFERY REACHES MILESTONES

Iowa's regular season opener against UMKC was Fran McCaffery's 700th career game as a head coach. The 2018-19 season is McCaffery's ninth as Iowa's head coach and 23rd overall as a collegiate head coach. McCaffery has 422 overall wins and 172 victories while on the Iowa sidelines. He surpassed Lute Olson for second on Iowa's coaching win chart with Iowa's win at Indiana on Feb. 7. Tom Davis is Iowa's all-time winningest coach with 269 wins.

RECENT GRADUATES PLAYING PROFESSIONAL BASKETBALL

A number of recent Iowa basketball graduates are playing professionally: Devyn Marble (Italy), Anthony Clemmons (Kazakhstan), Gabriel Olaseni (Germany), Jarrod Uthoff (Russia), Melsahn Basabe (Israel), Peter Jok (NBA G League: Northern Arizona Suns), Adam Woodbury (NBA G League: Stockton Kings), and Aaron White (Lithuania).

COACHING EXPERIENCE

Fran McCaffery has the most experienced coaching staffs in the country. The Iowa men's basketball staff has 58 years of combined collegiate head coaching experience and more than 125 years of collegiate coaching under their belts. Listed below are the number of years of head coaching experience on the Iowa staff.

Coach	Years
Fran McCaffery	22 years
Kirk Speraw	20 years
Sherman Dillard	10 years
Andrew Francis	2 years
Al Seihert	5 years

COOK ATTENDS NIKE BASKETBALL ACADEMY

Tyler Cook attended the prestigious Nike Basketball Academy last summer in California. The camp provided Cook the opportunity to train alongside some of the best NBA players and coaches. The prestigious skills development camp was limited to 25 of the nation's top collegiate players, which included a combine experience, drills, off-court workouts, film sessions, and competition.

Cook is the fourth Hawkeye in five years to be invited to this elite basketball camp, joining Aaron White (2014), Jarrod Uthoff (2015), and Peter Jok (2016).





UI ATHLETIC COMMUNICATIONS

S300 Carver-Hawkeye Arena, Iowa City, IA 52242 <u>hawkeyesports.com</u> • <u>hawkeyebasketball.com</u>

MBB CONTACT: MATTHEW WEITZEL

office: 319-335-6590 • cell: 319-430-8176 email: matthew-weitzel@hawkeyesports.com Twitter: @BigWeitz

UI IN THE RANKINGS

NCAA NET	41
KenPom	39
Sagarin	40
BPI	38

UI CAREER 3-POINT FGM

1.	262	Jeff Horner	2003-06
2.	252	Jordan Bohannon	2016-
3.	239	Matt Gatens	2009-12
4.	226	Chris Kingsbury	1994-96

UI CAREER SCORING

19. 20.	1,343 1,298	James Moses Jarrod Uthoff	1989-92 2014-16
21.	1.264	Tyler Cook	2014 10
22.	1,248	Jeff Moe	1985-88
23.	1,230	Kenyon Murray	1993-96
24.	1,189	Kevin Boyle	1979-82
25.	1,188	Dave Gunther	1957-59
26.	1,188	Bill Logan	1954-56
27.	1,181	Val Barnes	1991-93
28.	1,176	Sam Williams	1967-68
29.	1,172	John Johnson	1969-70
30.	1,168	Chad Calabria	1968-70
31.	1,155	Jordan Bohannon	2016-
32.	1,145	Kevin Kunnert	1971-73
	1,145	Bob Hansen	1980-83
34.	1,119	Melsahn Basabe	2011-14
35.	1,118	Chris Kingsbury	1994-96
	1,118	Michael Payne	1982-85
37.	1,112	Kenny Arnold	1979-82
38.	1,094	Charles Darling	1950-52
39.	1,091	Fred Brown	1970-71

UI CAREER ASSISTS

1.	612	Jeff Horner	2003-06
2.	575	Andre Woolridge	1995-97
3.	561	Dean Oliver	1998-01
4.	557	Mike Gesell	2012-16
5.	517	B.J. Armstrong	1986-89
6.	480	Ronnie Lester	1977-80
7.	451	Jordan Bohannon	2016-

UI CAREER BLOCKED SHOTS

1.	365	Acie Earl	1990-93
2.	229	Greg Stokes	1982-85
3.	212	Erek Hansen	2004-06
4.	177	Jarrod Uthoff	2013-16
5.	148	Melsahn Basabe	2011-14
6.	141	Gabriel Olaseni	2011-15
7.	124	Ryan Bowen	1995-98
8.	120	Michael Payne	1982-85
9.	116	Nicholas Baer	2015-

UI CAREER BIG COACHING WINS

3.	78	Fran McCaffery	2010-
2.	92	Lute Olson	1975-83
1.	125	Tom Davis	1986-99

UI CAREER COACHING WINS

1.	269	Tom Davis	1986-99
2.	172	Fran McCaffery	2010-
3.	168	Lute Olson	1975-83

CONNOR MCCAFFERY RETURNS HEALTHY

Guard Connor McCaffery received a medical redshirt following last season. McCaffery (6foot-5, 205 pounds) has four years of men's basketball eligibility remaining after averaging 13.3 minutes in only four games last December as a true freshman. The native of lowa City missed two games due to a sprained ankle, eight contests due to mononucleosis, and 19 games after undergoing a tonsillectomy in December.

McCaffery is the son of head coach Fran McCaffery. Iowa is one of 12 Division I teams in which the head coach has a son on the 2018-19 roster (Alabama, Cal State Bakersfield, Central Connecticut State, Central Florida, Detroit Mercy, Kentucky, Oregon State, Portland, Syracuse, Southern Illinois, Tennessee Martin).

McCaffery is believed to be one of three Division I men's basketball student-athletes who are dual-sport athletes in 2018-19. McCaffery (basketball and baseball), joins South Carolina junior Evan Hinson (football and basketball) and Buffalo sophomore Dominic Johnson (football and basketball).

LIST OF HISTORIC COMEBACKS IN PROGRAM HISTORY

Iowa rallied from a 15-point deficit with 4:15 remaining to win 80-79 over Northwestern on Feb. 10, 2019. Below is a list of some other historic comebacks by the Hawkeyes over the years:

vs. Gardner-Webb (Nov. 17, 2012): Trailed 38-15 (23 points) with 13 seconds left in first half; won 65-56 at Illinois (Jan. 14, 1987): Trailed 61-39 (22 points) with approximately 16 minutes left; won 91-88 (OT) at Illinois (Jan. 11, 2018): Trailed 49-29 (20 points) with 3:53 remaining in the first half; won 104-97 (OT) at Purdue (Jan. 2, 2016): Trailed 37-18 (19 points) with 2:21 remaining in the first half; won 70-63

at Kansas (Dec. 8, 1988): Trailed 59-41 (18 points) with 12:52 left in the second half; won 85-81

at Michigan State (Jan. 28, 1993): Trailed by 17 points with 5:32 left; won 96-90 (OT)

vs. George Washington (March 15, 1996): Trailed 73-56 (17 points) with 8:21 remaining, won 81-79 (NCAA Tournament game)

vs. Northwestern (Feb. 10, 2019): Trailed 72-57 (15 points) with 4:15 remaining, won 80-79

HAWKEYE FASTBREAKS

- lowa was nationally ranked for 16 straight weeks in either the Associated Press or Coaches Poll (Nov. 19-Feb. 25).
- Iowa's 74 points versus No. 5 Michigan are the most the Wolverines have allowed in Big Ten play this year and the second most this season (78 vs. South Carolina). The Hawkeyes also limited the Wolverines to a season-low 32.3 percent (21-of-65) shooting from the field on Feb. 1.
- lowa won all of its non-conference games for the first time since the 1986-87 season.
- lowa recorded its first regular season sweep over Indiana since the 2010-11 season.
- Riley Till and Michael Baer earned Dean's List recognition for their academic achievements in the Fall of 2018.
- Iowa started the year 16-3, matching its best start in the Fran McCaffery era (2015-16).
- Iowa posted back-to-back wins over Michigan and Indiana for the first time since 2007.
- Iowa established a Carver-Hawkeye Arena field goal percentage record, making 68 percent of its attempts (34-of-50) in a 95-71 convincing victory over Illinois on Jan. 20.
- In both Iowa home Big Ten losses (Wisconsin and Michigan State), the Hawkeyes had eight point leads in the second half, but were unable to extend their advantage to double digits before the visitors came back to win.
- Iowa's 89 points in a seven-point win at Penn State on Jan. 16, are the most scored by the Hawkeyes in State College, dating back to 1955. The previous high was 86 on Jan. 6, 2001.
- Iowa has scored 94 points or more in the last three games versus Illinois (104 at Illinois on Jan. 11, 2018; 96 in New York on Feb. 28, 2018; 95 in Iowa City on Jan. 20, 2019).
- Iowa is one of 20 schools nationally to have five or more redshirts on their roster. Iowa's five redshirts are tied for second most in the B1G with Michigan State (Wisconsin, 8).
- Two Hawkeyes were named to the 2K Empire Classic All-Tournament Team: Luka Garza (MVP) and Tyler Cook. Cook averaged 16.5 points and nine rebounds, while Garza averaged 16 points and 6.5 rebounds in the two victories. Iowa trailed for only two minutes in the two victories over No. 13 Oregon and Connecticut.







- Iowa won the 2K Empire Classic in New York City with wins over Oregon and Connecticut. The last time Iowa won an in-season tournament outside of the state of Iowa was the 1998 San Juan Christmas Shootout.
- Iowa is 85-20 when scoring 80 points or more, the last nine seasons. The Hawkeyes are 70-2 when holding opponents to fewer than 61 points, the last eight years.
- Iowa has won 59 of its last 63 nonconference home games, dating back to 2012.
- Iowa made a school record with 19 3-pointers made versus Savannah State on Dec. 22.
- lowa posted 98 points in its 14-point win over lowa State. The last time Iowa scored 90 points or more against Iowa State was Dec. 10, 1988, in Iowa City (Iowa won 91-71).
- lowa improved to 6-1 all-time in The Hy-Vee Classic with its 77-54 win over UNI on Dec. 15 in Des Moines. In the seven-year history of four-team Hy-Vee Classic, Nicholas Baer is the only player to win four games in four years. Baer averaged 10 points, nine rebounds, 2.75 assists, 2.5 blocked shots, and two steals in four games played.
- Iowa's 105 points versus Alabama State, equaled the fourth highest point total in a single-game in the Fran McCaffery era.
- Iowa torched Alabama State for 68 first-half points, the most points scored by Iowa in a half in the Fran McCaffery era besting a 63-point outburst in the second half at Minnesota a year ago.
- Fran McCaffery has guided Iowa to upper division finishes in the Big Ten in five of the last six seasons. McCaffery has accumulated 17 first division finishes in 22 years as a head coach.

IOWA HISTORY

Iowa has played 2,802 games since beginning basketball in 1902. lowa's overall record is 1,647-1,154 (.588). lowa's 1,647 wins are 41st most among Division I programs. That includes a 1,053-370 (.740) record in home games, a 588-782 (.429) record in contests away from Iowa City, a 776-786 (.497) mark in Big Ten games and a 458-144 (.761) record in Carver-Hawkeye Arena.

PEMSL HAS SEASON ENDING SURGERY

Junior Cordell Pemsl underwent season-ending surgery on Dec. 18. "Cordell's procedure removed hardware near his knee from a previous surgery when he was in high school," said McCaffery.

Pemsl saw action in only two games this season, playing 13 minutes against UMKC (Nov. 8) and 18 minutes versus Iowa State (Dec. 6).

"I tried to give playing this season another shot in the Iowa State game, but after a week of rest and recovery, the chronic irritation caused by the hardware has remained resulting in my inability to play in Saturday's game versus UNI. After further discussions with the medical staff, we determined that the best course of action is to correct the problem at this time."

The native of Dubuque, Iowa, has played in 68 career games, averaging 7.2 points and 4.7 rebounds per game.

NUNGE. FREDRICK TO REDSHIRT

Sophomore forward Jack Nunge and freshman guard CJ Fredrick plan to redshirt the 2018-19 season. Nunge, one of seven forwards on this season's roster, saw action in all 33 games a year ago, ranking second on the team in blocked shots (25), fourth in steals (21), and fifth in scoring (5.7). Fredrick was the 2018 Kentucky Gatorade Player of the Year his senior year at Covington Catholic High School.

IOWA VS. RANKED TEAMS

Thursday will be Iowa's ninth game against a ranked opponent this season. The Hawkeyes are 4-4 against nationally-ranked teams, beating No. 13 Oregon in New York City, No. 24 Nebraska, No. 16 Ohio State, and No. 5 Michigan in Iowa City. Iowa lost to No. 22 Wisconsin in Iowa City, No. 10 Michigan State in East Lansing, No. 6 Michigan State in Iowa City, and No. 24 Maryland in Iowa City.

Iowa's 15-point win over No. 5 Michigan is its highest win over a ranked opponent since beating No. 4 Michigan State on Jan. 14, 2016. Additionally, it marked the first time an unranked lowa team (AP Poll) beat an AP Top 5 team by 15+ points since beating then-No. 5 Purdue, 88-69, on Feb. 18, 1998.

Below are Iowa's most recent results versus nationally-ranked opponents:

At Home:	66-65 loss to 24th-ranked Maryland, 2/19/19 74-59 win over 5th-ranked Michigan, 2/1/19 82-67 loss to 6th-ranked Michigan State, 1/24/19 72-62 win over 16th-ranked Ohio State, 1/12/19 93-84 win over 24th-ranked Nebraska, 1/6/19 72-66 loss to 22nd-ranked Wisconsin, 11/30/18 96-93 loss to 4th-ranked Michigan State, 2/6/18 87-64 loss to 3rd-ranked Purdue, 1/20/18 84-76 loss to 25th-ranked Maryland, 1/19/17 83-78 win over 17th-ranked Purdue, 1/12/17 78-64 win over 25th-ranked lowa State, 12/8/16
On the Road:	90-68 loss to 10th-ranked Michigan State, 12/3/18 74-59 loss to 21st-ranked Michigan, 2/14/18 82-64 loss to 14th-ranked Ohio State, 2/10/18 59-57 win over 21st-ranked Wisconsin, 3/2/17 83-69 win over 24th-ranked Maryland, 2/25/17 89-67 loss to 15th-ranked Purdue, 12/28/16 83-82 loss to 2nd-ranked lowa State, 12/10/15 76-59 win over 4th-ranked Michigan State, 1/14/16
Neutral Court:	77-69 win over 13th-ranked Oregon, 11/15/18 77-71 (OT) loss to 15th-ranked Michigan, 3/1/18 74-41 loss to 6th-ranked Virginia, 11/25/16 87-68 loss to 6th-ranked Villanova, 3/20/16 68-62 loss to 17th-ranked Notre Dame, 11/27/15 84-61 win over 20th-ranked Wichita State, 11/29/15

MEASURING THE HAWKEYES

Iowa has four players with wingspans over seven feet: Ryan Kriener (7-3), Jack Nunge (7-2), Luka Garza (7-1.5), and Tyler Cook (7-1). Guards Maishe Dailey (6-11) and Joe Wieskamp (6-11) have longest wingspans among backcourt players.

WEEKLY NEWS CONFERENCE SCHEDULE


Head coach Fran McCaffery will hold a weekly news conference and teleconferences to discuss his team preview upcoming games. Below are the upcoming dates:

Upcoming News Conference Schedule March 5 (Tues., 2 pm)

ON THE HORIZON

The Hawkeyes will finish out the regular season at Nebraska at Pinnacle Bank Arena on Sunday at 1 p.m. (CT).





POINTS

SEASON: 17 VS. RUTGERS (3/2/19) CAREER: 20 VS. PENN STATE (3/5/17)

SEASON: 10, 2x, LAST VS. INDIANA (2/22/19) CAREER: 14 VS. DRAKE (12/16/17)

SEASON: 3, 4x, LAST VS. MICHIGAN STATE (1/24/19) CAREER: 6 VS. SAVANNAH STATE (11/13/16)

BLOCKS

SEASON: 5 VS. BRYANT (12/29/18) CAREER: 6, 2x, LAST AT NEBRASKA (1/5/17)

SEASON: 4 VS. NEBRASKA (1/6/19) CAREER: 5 VS. DRAKE (12/16/17)

SEASON: 34 vs. BRYANT (12/29/18) CAREER: 35 VS. INDIANA (2/21/17)

FIELD GOALS MADE

SEASON: 5, 2x, LAST VS. RUTGERS (3/2/19) CAREER: 8 vs. Tennessee Tech (12/22/15)

FIELD GOALS ATTEMPTED

SEASON: 14 VS. RUTGERS (3/2/19) CAREER: 14 vs. RUTGERS (3/2/19)

3-POINT FIELD GOALS MADE

SEASON: 4, 2x, LAST VS. RUTGERS (3/2/19) CAREER: 4, 6x, LAST VS. RUTGERS (3/2/19)

3-POINT FIELD GOALS ATTEMPTED

SEASON: 12 VS. RUTGERS (3/2/19) CAREER: 12 VS. RUTGERS (3/2/19)

FRFF THROWS MADE

SEASON: 5, 2x, LAST VS. PITTSBURGH (11/11/18) CAREER: 6 VS. IOWA STATE (12/8/16)

FREE THROWS ATTEMPTED

SEASON: 8 VS. GREEN BAY (11/11/18) CAREER: 8 VS. GREEN BAY (11/11/18)

2018-19 GAME-BY-GAME STATS

				Tota	ı	3-Poin	ters	Free throws			Rebou	ınds								
Opponent	Date	gs	min	fg-fga	pct	3fg-fga	pct	ft-fta	pct	off	def	tot	avg	pf	а	t/o	blk	stl	pts	avg
UMKC	11/08/18		15	1-2	.500	0-1	.000	1-4	.250	0	6	6	6.0	1	0	1	1	2	3	3.0
GREEN BAY	11/11/18		19	3-5	.600	1-2	.500	5-8	.625	1	5	6	6.0	2	0	1	1	1	12	7.5
vs Oregon	11/15/18		16	1-7	.143	1-7	.143	4-4	1.000	2	2	4	5.3	2	0	0	0	1	7	7.3
vs Connecticut	11/16/18		20	1-4	.250	0-0	.000	0-0	.000	3	5	8	6.0	0	1	4	1	1	2	6.0
ALABAMA STATE	11/21/18		11	0-3	.000	0-2	.000	0-0	.000	0	3	3	5.4	0	1	0	1	1	0	4.8
PITTSBURGH	11/27/18		18	4-7	.571	3-5	.600	5-7	.714	2	3	5	5.3	2	0	2	0	1	16	6.7
WISCONSIN	11/30/18		23	2-4	.500	2-4	.500	2-4	.500	3	3	6	5.4	1	1	2	3	1	8	6.9
at Michigan State	12/03/18		11	2-4	.500	0-1	.000	0-0	.000	0	1	1	4.9	4	0	0	0	0	4	6.5
IOWA STATE	12/06/18		24	5-6	.833	4-5	.800	0-0	.000	4	3	7	5.1	2	3	2	0	1	14	7.3
vs Northern Iowa	12/15/18		20	2-5	.400	1-4	.250	0-0	.000	1	3	4	5.0	2	1	0	1	1	5	7.1
WESTERN CAROLINA	12/18/18		24	1-2	.500	1-2	.500	1-2	.500	1	1	2	4.7	1	1	0	4	3	4	6.8
SAVANNAH STATE	12/22/18	*	17	1-2	.500	0-0	.000	2-2	1.000	0	5	5	4.8	1	3	0	1	1	4	6.6
BRYANT	12/29/18	*	34	4-9	.444	2-4	.500	2-4	.500	0	4	4	4.7	1	2	0	5	2	12	7.0
at Purdue	01/03/19	*	26	2-4	.500	1-3	.333	1-2	.500	0	3	3	4.6	2	2	0	2	1	6	6.9
NEBRASKA	01/06/19		14	1-4	.250	1-3	.333	1-2	.500	0	1	1	4.3	2	0	0	1	4	4	6.7
at Northwestern	01/09/19	*	27	3-6	.500	2-4	.500	1-1	1.000	1	9	10	4.7	2	2	0	0	2	9	6.9
OHIO STATE	01/12/19		16	2-8	.250	0-4	.000	0-0	.000	2	3	5	4.7	0	3	1	0	1	4	6.7
at Penn State	01/16/19	*	21	1-4	.250	0-2	.000	1-2	.500	0	5	5	4.7	0	2	2	0	2	3	6.5
ILLINOIS	01/20/19		14	2-3	.667	2-3	.667	0-0	.000	0	3	3	4.6	1	1	1	1	0	6	6.5
MICHIGAN STATE	01/24/19		20	4-10	.400	2-7	.286	0-0	.000	3	0	3	4.6	1	3	0	0	1	10	6.7
at Minnesota	01/27/19		16	3-4	.750	1-1	1.000	2-2	1.000	3	2	5	4.6	3	2	1	1	1	9	6.8
MICHIGAN	02/01/19		19	1-2	.500	1-2	.500	2-2	1.000	0	6	6	4.6	0	1	0	2	0	5	6.7
at Indiana	02/07/19		25	2-7	.286	1-6	.167	0-0	.000	3	3	6	4.7	3	1	1	1	1	5	6.6
NORTHWESTERN	02/10/19		20	1-3	.333	0-1	.000	1-2	.500	0	2	2	4.6	1	2	2	0	0	3	6.5
at Rutgers	02/16/19		18	2-4	.500	2-4	.500	0-0	.000	1	3	4	4.6	3	0	1	2	0	6	6.4
MARYLAND	02/19/19		20	3-6	.500	3-6	.500	0-1	.000	1	4	5	4.6	1	1	0	0	0	9	6.5
INDIANA	02/22/19		25	1-5	.200	1-5	.200	2-2	1.000	1	9	10	4.8	3	2	1	3	0	5	6.5
at Ohio State	02/26/19		16	2-2	1.000	1-1	1.000	0-0	.000	0	2	2	4.7	3	1	1	0	0	5	6.4
RUTGERS	03/02/19		21	5-14	.357	4-12	.333	3-4	.750	3	3	6	4.7	5	1	0	0	0	17	6.8
Totals		5	570	62-146	.425	37-101	.366	36-55	.655	35	102	137	4.7	49	37	23	31	29	197	6.8

- First Hawkeye to lead the team in steals in back-to-back seasons (1.3 spg in 2017 and 1.0 spg in 2018) since Jeff Horner in 2005 and 2006
- Only player in program history to surpass 700 points, 500 rebounds, 100 steals, 100 blocks, and 100 3-pointers
- Only player to win all four games in the seven-year history of the four-team Hy-Vee Classic
- Leads team in blocks (1.1), tied for the lead in steals (1.0), and tied for second in rebounding (4.7) as a reserve
- Leading scorer off the bench (6.8)
- Directed the ball to Joe Wieskamp in the corner to assist Iowa's buzzer-beating win at Rutgers
- Grabbed a game-high 10 rebounds in home win over Indiana, tying a season best
- Led Iowa in scoring for the first time this year netting a season-high 17 points with four 3-pointers made on Senior Day versus Rutgers at home

	Season	Career
Scored 10+ Points:	6	27
Scored 15+ Points:	2	6
Scored 20+ Points:	0	1
Had 5+ Assists:	0	4
Had 3+ Blocks:	2	10
Had 3+ Steals:	1	9
Made 3+ 3-Pointers:	4	15
Led Team in Scoring:	1	3
Led Team in Rebounding:	3	22
Led Team in Assists:	0	1
Led Team in Steals:	8	32
Led Team in Blocks:	12	46
Double-Double:	0	4



CAREER	STATS															
YEAR	G/GS	FG-A	PCT	3-PT	PCT	FT-A	PCT	RB	AVG	PF-FO	AS	то	ВК	ST	PTS	AVG
Fresh.	33/0	61-123	.496	26-66	.394	10-15	.667	85	2.6	49-0	17	17	19	23	158	4.8
Soph.	34/10	91-203	.448	46-116	.397	27-44	.614	197	5.8	78-1	59	27	43	48	255	7.5
Junior	27/17	53-132	.402	23-75	.307	13-22	.591	134	5.0	54-1	49	29	23	27	142	5.3
Senior	29/5	62-146	.425	37-101	.366	36-55	.655	137	4.7	49-1	37	23	31	29	197	6.8
TOTALS	123/32	267-604	.442	132-358	.369	86-136	.632	553	4.5	230-3	162	96	116	127	752	6.1







POINTS

SEASON: 25, 2x, LAST AT INDIANA (2/7/19) CAREER: 30 VS. UAB (11/22/17)

REBOUNDS

SEASON: 4, 5x, LAST VS. RUTGERS (3/2/19) CAREER: 6, 2x, LAST VS. NORTHWESTERN (2/25/18)

SEASON: 8, 2x, LAST VS. OHIO STATE (1/12/19) CAREER: 13 VS. TCU (3/19/17)

BLOCKS

SEASON: --

CAREER: 1, 2x, LAST AT MINNESOTA (2/8/17)

SEASON: 6 VS. PITTSBURGH (11/27/18) CAREER: 6 VS. PITTSBURGH (11/27/18)

SEASON: 38 VS. BRYANT (12/29/18) CAREER: 45 AT MINNESOTA (2/8/17)

FIELD GOALS MADE

SEASON: 7 AT INDIANA (2/7/19) CAREER: 9 vs. UAB (11/22/17)

FIELD GOALS ATTEMPTED

SEASON: 14 VS. SAVANNAH STATE (12/22/18) CAREER: 18 AT NOTRE DAME (11/29/16)

3-POINT FIELD GOALS MADE

SEASON: 6 VS. SAVANNAH STATE (12/22/18) CAREER: 8 AT MARYLAND (2/25/17)

3-POINT FIELD GOALS ATTEMPTED

SEASON: 14 VS. SAVANNAH STATE (12/22/18) CAREER: 15 AT NOTRE DAME (11/29/16)

FREE THROWS MADE

SEASON: 10 VS. NEBRASKA (1/6/19) CAREER: 10, 2x, LAST VS. NEBRASKA (1/6/19)

FREE THROWS ATTEMPTED

SEASON: 10, 2x, LAST VS. NEBRASKA (1/7/19) CAREER: 10, 4x, LAST VS. NEBRASKA (1/7/19)

2	Ш	8	-1	9	Н	N	۷I	E-	В	Y -	ľ	A	M	1:	Ł	ш	A	V	5	

				Total		3-Poin	ters	Free th	rows		Rebou	nds								
Opponent	Date	gs	min	fg-fga	pct	3fg-fga	pct	ft-fta	pct	off	def	tot	avg	pf	а	t/o	blk	stl	pts	avg
UMKC	11/08/18	*	25	2-6	.333	1-5	.200	7-8	.875	0	4	4	4.0	3	3	4	0	0	12	12.0
GREEN BAY	11/11/18	*	36	4-8	.500	3-6	.500	2-3	.667	0	4	4	4.0	1	3	0	0	1	13	12.5
vs Oregon	11/15/18	*	34	3-8	.375	1-5	.200	9-10	.900	0	4	4	4.0	2	8	4	0	2	16	13.7
vs Connecticut	11/16/18	*	23	1-4	.250	0-2	.000	5-6	.833	0	1	1	3.3	3	2	1	0	0	7	12.0
ALABAMA STATE	11/21/18	*	20	0-2	.000	0-1	.000	0-0	.000	0	2	2	3.0	0	3	1	0	0	0	9.6
PITTSBURGH	11/27/18	*	37	4-12	.333	3-9	.333	1-2	.500	0	2	2	2.8	3	2	3	0	6	12	10.0
WISCONSIN	11/30/18	*	33	3-12	.250	3-8	.375	2-2	1.000	0	3	3	2.9	1	0	0	0	0	11	10.1
at Michigan State	12/03/18	*	25	4-12	.333	2-7	.286	1-2	.500	0	1	1	2.6	1	0	1	0	0	11	10.3
IOWA STATE	12/06/18	*	26	2-7	.286	1-5	.200	2-2	1.000	1	1	2	2.6	3	5	2	0	0	7	9.9
vs Northern Iowa	12/15/18	*	23	3-6	.500	3-5	.600	0-0	.000	0	2	2	2.5	1	1	0	0	0	9	9.8
WESTERN CAROLINA	12/18/18	*	26	1-4	.250	1-3	.333	1-2	.500	0	1	1	2.4	1	1	1	0	0	4	9.3
SAVANNAH STATE	12/22/18	*	26	6-14	.429	6-14	.429	0-0	.000	0	3	3	2.4	1	4	0	0	0	18	10.0
BRYANT	12/29/18	*	38	5-12	.417	5-12	.417	2-2	1.000	0	2	2	2.4	2	2	0	0	1	17	10.5
at Purdue	01/03/19	*	33	2-5	.400	1-3	.333	3-4	.750	1	2	3	2.4	0	5	3	0	1	8	10.4
NEBRASKA	01/06/19	*	35	5-11	.455	5-8	.625	10-10	1.000	0	3	3	2.5	2	5	2	0	0	25	11.3
at Northwestern	01/09/19	*	32	2-7	.286	0-4	.000	4-4	1.000	0	1	1	2.4	1	1	0	0	0	8	11.1
OHIO STATE	01/12/19	*	34	1-7	.143	1-3	.333	3-4	.750	1	3	4	2.5	2	8	2	0	2	6	10.8
at Penn State	01/16/19	*	34	6-10	.600	5-8	.625	2-2	1.000	1	2	3	2.5	2	6	1	0	0	19	11.3
ILLINOIS	01/20/19	*	22	3-4	.750	2-2	1.000	2-2	1.000	0	3	3	2.5	1	4	1	0	1	10	11.2
MICHIGAN STATE	01/24/19	*	34	1-7	.143	1-7	.143	0-0	.000	1	1	2	2.5	1	3	1	0	0	3	10.8
at Minnesota	01/27/19	*	21	1-3	.333	0-0	.000	0-0	.000	0	0	0	2.4	2	5	3	0	0	2	10.4
MICHIGAN	02/01/19	*	28	2-6	.333	2-4	.500	2-2	1.000	0	1	1	2.3	1	2	2	0	0	8	10.3
at Indiana	02/07/19	*	36	7-13	.538	5-8	.625	6-7	.857	0	0	0	2.2	1	6	0	0	1	25	10.9
NORTHWESTERN	02/10/19	*	29	5-9	.556	3-4	.750	2-2	1.000	0	0	0	2.1	3	3	1	0	1	15	11.1
at Rutgers	02/16/19	*	36	5-11	.455	3-7	.429	5-7	.714	0	2	2	2.1	3	5	3	0	2	18	11.4
MARYLAND	02/19/19	*	31	2-11	.182	2-7	.286	8-9	.889	0	3	3	2.2	1	4	2	0	0	14	11.5
INDIANA	02/22/19	*	34	5-11	.455	5-9	.556	2-2	1.000	1	2	3	2.2	2	3	2	0	0	17	11.7
at Ohio State	02/26/19	*	32	2-8	.250	0-5	.000	4-4	1.000	0	2	2	2.2	1	2	2	0	0	8	11.5
RUTGERS	03/02/19	*	37	4-12	.333	3-9	.333	4-4	1.000	3	1	4	2.2	3	2	3	0	2	15	11.7
Totals		29	880	91-242	.376	67-170	.394	89-102	.873	9	56	65	2.2	48	98	45	0	20	338	11.7

- His six career double-doubles in points/assists are the most in program history
- First in the nation in most points scored in the final 2 minutes or regulation and final 2 minutes of OT (75 points)
- 11 three-pointers from surpassing Jeff Horner (2003-06) to become lowa's all-time leader in 3-pointers made
- Leads team in assists (3.4) and third on the team in scoring (11.7)
- Tied for fifth in the Big Ten with a team-leading 67 3-pointers made, second in the conference in free throw accuracy (.873, 89-of-102), fifth in assist-to-turnover-ratio (2.2), and tied for sixth in assists (3.4)
- Moved into second place on Iowa's all-time three-pointers made (252) list, eclipsing Matt Gatens
- Scored lowa's last 11 points in the final 90 seconds in road win over Indiana to tie a season-high 25 points (5-8 3FG), while adding six assists with no turnovers
- Completed Iowa's comeback home win over Northwestern by nailing a game-winning 3-pointer with 0.6 left on the clock after scoring all of his 15 points in the final 5:28
- Scored a game-high 18 points (15 in the second half) in Iowa's win at Rutgers
- Scored 17 points, all in the second half with three triples in overtime, to lead lowa's overtime comeback home victory over Indiana

	Season	Career
Scored 10+ Points:	17	56
Scored 15+ Points:	10	34
Scored 20+ Points:	2	15
Had 5+ Assists:	8	46
Had 3+ Blocks:	0	0
Had 3+ Steals:	1	4
Made 3+ 3-Pointers:	13	43
Led Team in Scoring:	4	19
Led Team in Rebounding:	0	0
Led Team in Assists:	12	62
Led Team in Steals:	6	61
Led Team in Blocks:	0	0
Double-Double:	0	6



	4	1	R	7	2	R		5	L	۷	1	Į	ł	•
--	---	---	---	---	---	---	--	---	---	---	---	---	---	---

YEAR	G/GS	FG-A	PCT	3-PT	PCT	FT-A	PCT	RB	AVG	PF-FO	AS	то	ВК	ST	PTS	AVG
Fresh.	34/28	118-304	.388	89-214	.416	47-55	.855	76	2.2	55-0	175	76	2	29	372	10.9
Soph.	33/33	137-324	.423	96-223	.430	75-83	.904	74	2.2	59-0	178	68	0	22	445	13.5
Junior	29/29	91-242	.376	67-170	.394	89-102	.873	65	2.2	48-0	98	45	0	20	338	11.7
TOTALS	96/90	346-870	.398	252-607	.415	211-240	.879	215	2.2	162-0	451	189	2	71	1,155	12.0



2018-19 GAME-BY-GAME STATS

01/27/19

02/01/19

02/07/19

02/10/19

02/16/19

02/19/19

02/22/19

02/26/19

03/02/19

31

26

37

37

37

37

34

32

31

27 863

8-14

2-9

9-17

5-13

4-7

3-4

7-12

6-14

155-280

.571 0-0

.222 0-0

.529 0-0

.385 0-0

571 0-0

.750 0-0

.583 0-0

.429 0-2

.667

.554 0-6

at Minnesota

MICHIGAN

NORTHWESTERN

at Indiana

at Rutgers

INDIANA

MARYLAND

at Ohio State

RUTGERS



SEASON: 26, 2x, LAST VS. IOWA STATE (12/6/18) CAREER: 29 vs. UAB (11/22/17)

REBOLINDS

SEASON: 15 VS. WISCONSIN (11/30/18) CAREER: 15 vs. WISCONSIN (11/30/18)

SEASON: 6 VS. BRYANT (12/29/18) CAREER: 6, 2x, LAST VS. BRYANT (12/29/18)

SEASON: 3 vs. UMKC (11/8/18) CAREER: 3 VS. UMKC (11/8/18)

SEASON: 3 VS. GREEN BAY (11/11/18) CAREER: 3, 3x, LAST VS. GREEN BAY (11/11/18)

SEASON: 40 VS. BRYANT (12/29/18) SEASON: 40 VS. BRYANT (12/29/18)

FIELD GOALS MADE

SEASON: 12 VS. IOWA STATE (12/6/18) CAREER: 12 VS. IOWA STATE (12/6/18)

FIELD GOALS ATTEMPTED

SEASON: 17, 2x, LAST AT INDIANA (2/7/19) CAREER: 22 VS. MICHIGAN STATE (2/6/18)

3-POINT FIELD GOALS MADE

SEASON: --

CAREER: 1, 3x, LAST AT INDIANA (12/4/17)

3-POINT FIELD GOALS ATTEMPTED

SEASON: 2, 2x LAST AT OHIO STATE (2/26/19) CAREER: 3 VS. SETON HALL (11/17/16)

FREE THROWS MADE

SEASON: 9, 3x, LAST VS. NORTHWESTERN (2/10/19) CAREER: 13 VS. UAB (11/22/17)

FREE THROWS ATTEMPTED

SEASON: 13, 2x, LAST VS. NORTHWESTERN (2/10/19) CAREER: 16 VS. UAB (11/22/17)

Opponent	Date	gs	min	fg-fga	pct	3fg-fga	pct	ft-fta	pct	off	def	tot	avg	pf	а	t/o	blk	stl	pts	avg
UMKC	11/08/18	*	30	4-7	.571	0-1	.000	4-7	.571	3	5	8	8.0	3	5	2	3	0	12	12.0
GREEN BAY	11/11/18	*	25	4-6	.667	0-0	.000	9-11	.818	1	5	6	7.0	2	1	6	0	3	17	14.5
vs Oregon	11/15/18	*	29	3-8	.375	0-0	.000	3-4	.750	2	8	10	8.0	3	0	4	0	1	9	12.7
vs Connecticut	11/16/18	*	38	10-14	.714	0-0	.000	6-10	.600	3	5	8	8.0	1	2	2	0	1	26	16.0
ALABAMA STATE	11/21/18	*	22	6-11	.545	0-2	.000	4-4	1.000	0	2	2	6.8	0	3	3	0	0	16	16.0
PITTSBURGH	11/27/18	*	31	1-5	.200	0-1	.000	7-12	.583	5	3	8	7.0	1	3	0	1	0	9	14.8
WISCONSIN	11/30/18	*	37	8-15	.533	0-0	.000	3-4	.750	6	9	15	8.1	3	4	4	0	0	19	15.4
at Michigan State	12/03/18	*	37	6-13	.462	0-0	.000	3-5	.600	1	7	8	8.1	4	3	2	0	2	15	15.4
IOWA STATE	12/06/18	*	36	12-16	.750	0-0	.000	2-4	.500	7	4	11	8.4	0	2	4	0	0	26	16.6
vs Northern Iowa	12/15/18	*	28	6-7	.857	0-0	.000	5-6	.833	2	11	13	8.9	2	5	3	0	0	17	16.6
WESTERN CAROLINA	12/18/18	*	33	6-12	.500	0-0	.000	6-8	.750	2	3	5	8.5	2	2	4	1	2	18	16.7
SAVANNAH STATE	12/22/18	*	18	6-8	.750	0-0	.000	4-6	.667	3	2	5	8.3	1	4	1	0	1	16	16.7
BRYANT	12/29/18	*	40	5-8	.625	0-0	.000	9-13	.692	6	6	12	8.5	2	6	4	1	0	19	16.8
at Purdue	01/03/19	*	33	9-16	.563	0-0	.000	6-7	.857	3	3	6	8.4	3	0	2	2	0	24	17.4
NEBRASKA	01/06/19	*	30	4-6	.667	0-0	.000	8-9	.889	2	5	7	8.3	4	1	5	0	1	16	17.3
OHIO STATE	01/12/19	*	30	5-10	.500	0-0	.000	5-9	.556	2	6	8	8.3	1	0	5	2	2	15	17.1
ILLINOIS	01/20/19	*	29	2-2	1.000	0-0	.000	3-4	.750	0	7	7	8.2	2	4	5	1	0	7	16.5
MICHIGAN STATE	01/24/19	*	35	8-17	.471	0-0	.000	1-1	1.000	2	4	6	8.1	2	2	1	0	1	17	16.6

.000

.000 3-6

.000 3-4

.000 9-13

000 4-5

.000 0-0

.000 4-9

.000 0-0

.000

2-7

.000 117-175 .669

.286

.500

.750

.692

800

.000

444

.000

.571

8.1

8.0 3 4

8 1

5 80

10 8.1

8 8.1

6

9 11 8.2

5

3

5 8 8.0 3 2 3 1 0

9

4

4 2 1

3 0

3 2

1 0

64 154 218 8.1 58 64 81 15 21 427 15.8

5

2

2 0 0

0

0 2

0

7 16.2

21 16.4

19 16.5

12 16 3

6 15.9

18 16.0

1 0

3-Pointers Free throws

- Recorded least 15 points and five rebounds over 10-game span from Nov. 30 (vs. Wisconsin) to Jan. 12 (vs. Ohio State), becoming the first Hawkeye to do so in 10 straight games since James Winters (1993-94)
- Named to the 2K Empire Classic All-Tournament Team, averaging 17.5 points and 9.0 rebounds in two wins
- Recorded 12+ points and 8+ rebounds in three straight games
- Leads team in scoring (15.8), rebounding (8.1) and FG% (.554), all ranking top 10 in the conference
- Attempted a team-best 175 free throws (6.4 per game), the fifth most in the Big Ten
- Six double-doubles (Wisconsin, Iowa State, Northern Iowa, Bryant, Northwestern, and Ohio State) are eighth most in the conference
- Drew 12 fouls in comeback home win over Northwestern, while knocking down 9-of-13 free throws to record his fifth double-double (19 points, 11 rebounds) of the season
- Cook's 1,264 career points are tied for the 21st most in program history, while his 15 career double-doubles ties for 15th

	Season	Career
Scored 10+ Points:	22	66
Scored 15+ Points:	19	43
Scored 20+ Points:	4	15
Had 5+ Assists:	3	5
Had 3+ Blocks:	1	1
Had 3+ Steals:	1	3
Made 3+ 3-Pointers:	0	0
Led Team in Scoring:	8	18
Led Team in Rebounding:	16	41
Led Team in Assists:	5	8
Led Team in Steals:	5	15
Led Team in Blocks:	4	22
Double-Double:	6	15




CAREER	STATS															
YEAR	G/GS	FG-A	PCT	3-PT	PCT	FT-A	PCT	RB	AVG	PF-FO	AS	то	ВК	ST	PTS	AVG
Fresh.	27/26	128-231	.554	2-8	.250	73-122	.598	143	5.3	67-0	26	65	11	18	331	12.3
Soph.	33/33	192-339	.566	1-7	.143	121-183	.661	224	6.8	87-2	58	82	20	21	506	15.3
Junior	27/27	155-280	.554	0-6	.000	117-175	.669	218	8.1	58-0	64	81	15	21	427	15.8
TOTALS	87/86	475-850	.559	3-21	.143	311-480	.648	585	6.7	212-2	148	228	46	60	1,264	14.5





MAISHE DAILEY

Junior • Guard • 6-7 • 200 Beachwood, Ohio • Beachwood HS



POINTS

SEASON: 11 vs. UMKC (11/8/18) CAREER: 16 VS. COLORADO (12/22/17)

REBOLINDS

SEASON: 5 VS. SAVANNAH STATE (12/22/18) CAREER: 7 VS. DELAWARE STATE (12/22/16)

SEASON: 3, 2x, LAST VS. UNI (12/15/18) CAREER: 6 AT MINNESOTA (2/21/18)

BLOCKS

SEASON: ---

CAREER: 1, 3x, LAST VS. ILLINOIS (2/28/18)

SEASON: 1, 6x, LAST VS. RUTGERS (3/2/19) CAREER: 2, 2x, LAST VS. ALABAMA ST (11/12/17)

SEASON: 24 VS. SAVANNAH STATE (12/22/18) CAREER: 28 AT MINNESOTA (2/21/18)

FIELD GOALS MADE

SEASON: 3, 3x, LAST AT OHIO STATE (2/26/19) CAREER: 5, 2x, LAST VS. MICH STATE (2/6/18)

FIELD GOALS ATTEMPTED

SEASON: 7 vs. UNI (12/15/18)

CAREER: 10, 2x, LAST VS. OHIO STATE (1/4/18)

3-POINT FIELD GOALS MADE

SEASON: 1, 9x, LAST VS. MARYLAND (2/19/19) CAREER: 3, 2x, LAST VS. MICH STATE (2/6/18)

3-POINT FIELD GOALS ATTEMPTED

SEASON: 5 VS. SAVANNAH STATE (12/22/18) CAREER: 7 VS. DELAWARE STATE (12/22/16)

FREE THROWS MADE

SEASON: 4 vs. UMKC (11/8/18) CAREER: 4, 3x, LAST VS. UMKC (11/8/18)

FREE THROWS ATTEMPTED

SEASON: 4, 2x, LAST VS. W. CAROLINA (12/18/18) CAREER: 6 VS. COLORADO (12/22/17)

2018-19 GAME-BY-GAME STATS

Opponent Date gs min fg-fga pct 3fg-fga pct ff-fta pct off def tot avg pf a to UMKC 11/08/18 21 3-6 .500 1-4 .250 4-4 1.000 0 0 0 0 0 0 0 2 2 2 2 2 3 2 2 2 2 1.00 0 0 0 0 0 0 0 0 0 2 2 1.00 1 3 2 2 2 1.00 0 <th>2 0 0 11 2 0 0 2 0 0 1 3 1 0 0 0 0 0 0 8</th> <th>11.0 6.5 5.3 4.0 4.8</th>	2 0 0 11 2 0 0 2 0 0 1 3 1 0 0 0 0 0 0 8	11.0 6.5 5.3 4.0 4.8
GREEN BAY 11/11/18 14 0-2 .000 0-1 .000 2-2 1.000 0 2 2 1.0 1 3 2 vs Oregon 11/15/18 14 1-2 .500 1-2 .500 0-1 .000 0 3 3 3 1.7 2 1 0 vs Connecticut 11/16/18 13 0-1 .000 0-1 .000 0-0 .000 0 0 0 1.3 0 2 1 ALABAMA STATE 11/21/18 20 2-5 .400 1-4 .250 3-3 1.000 0 3 3 1.6 0 1 0	2 0 0 2 0 0 1 3 1 0 0 0 0 0 0 8	6.5 5.3 4.0
vs Oregon 11/15/18 14 1-2 .500 1-2 .500 0-1 .000 0 3 3 1.7 2 1 0 vs Connecticut 11/16/18 13 0-1 .000 0-1 .000 0-0 .000 0 0 1.3 0 2 1 ALABAMA STATE 11/21/18 20 2-5 .400 1-4 .250 3-3 1.000 0 3 3 1.6 0 1 0	0 0 1 3 1 0 0 0 0 0 0 8	5.3 4.0
vs Connecticut 11/16/18 13 0-1 .000 0-1 .000 0-0 .000 0 0 0 1.3 0 2 1 ALABAMA STATE 11/21/18 20 2-5 .400 1-4 .250 3-3 1.000 0 3 3 1.6 0 1 0	1 0 0 0 0 0 0 8	4.0
ALABAMA STATE 11/21/18 20 2-5 .400 1-4 .250 3-3 1.000 0 3 3 1.6 0 1 0	0 0 0 8	
		4.8
PITTSBURGH 11/27/18 18 1-5 200 1-4 250 1-1 1,000 0 1 1 1.5 0 0 1	1 0 0 4	
	1 0 0 4	4.7
WISCONSIN 11/30/18 9 0-0 .000 0-0 .000 0-0 .000 0 1 1 1.4 0 0 0	0 0 0 0	4.0
at Michigan State 12/03/18 14 2-4 .500 1-3 .333 0-0 .000 0 0 0 1.3 1 0 0	0 0 1 5	4.1
IOWA STATE 12/06/18 4 0-0 .000 0-0 .000 0-0 .000 0 2 2 1.3 2 1 0	0 0 0 0	3.7
vs Northern Iowa 12/15/18 16 3-7 .429 1-4 .250 0-0 .000 0 0 0 1.2 2 3 1	1 0 1 7	4.0
WESTERN CAROLINA 12/18/18 16 1-3 .333 0-2 .000 2-4 .500 0 0 0 1.1 0 1 1	1 0 0 4	4.0
SAVANNAH STATE 12/22/18 24 1-6 .167 1-5 .200 1-2 .500 0 5 5 1.4 0 2 0	$0 \ 0 \ 0 \ 4$	4.0
BRYANT 12/29/18 20 1-3 .333 0-1 .000 0-0 .000 0 3 3 1.5 0 1 0	$0 \ 0 \ 1 \ 2$	3.8
at Purdue 01/03/19 12 0-2 .000 0-1 .000 0-0 .000 0 1 1 1.5 2 1 1	1 0 0 0	3.6
NEBRASKA 01/06/19 13 2-3 .667 0-1 .000 0-0 .000 0 2 2 1.5 2 0 2	$2 \ 0 \ 0 \ 4$	3.6
at Northwestern 01/09/19 17 1-1 1.000 0-0 .000 0-0 .000 0 3 3 1.6 3 2 1	1 0 1 2	3.5
OHIO STATE 01/12/19 8 0-1 .000 0-0 .000 0-0 .000 0 2 2 1.6 1 1 1	1 0 1 0	3.3
at Penn State 01/16/19 14 1-4 .250 1-4 .250 0-0 .000 0 2 2 1.7 1 1 0	0 0 0 3	3.3
ILLINOIS 01/20/19 12 2-2 1.000 0-0 .000 0-0 .000 0 0 0 1.6 0 0 0	$0 \ 0 \ 0 \ 4$	3.3
MICHIGAN STATE 01/24/19 8 1-3 .333 0-1 .000 0-0 .000 0 0 0 1.5 1 0 0	$0 \ 0 \ 0 \ 2$	3.3
at Minnesota 01/27/19 11 0-1 .000 0-0 .000 0-0 .000 1 0 1 1.5 3 1 0	$0 \ 0 \ 1 \ 0$	3.1
MICHIGAN 02/01/19 12 0-0 .000 0-0 .000 0-0 .000 0 2 2 1.5 1 2 0	0 0 0 0	3.0
at Indiana 02/07/19 13 2-3 .667 0-1 .000 0-0 .000 0 3 3 1.6 0 0 1	1 0 0 4	3.0
NORTHWESTERN 02/10/19 7 0-0 .000 0-0 .000 0-0 .000 0 0 0 1.5 0 1 2	$2 \ 0 \ 0 \ 0$	2.9
at Rutgers 02/16/19 2 0-0 .000 0-0 .000 0-0 .000 0 0 1.4 1 0 1	1 0 0 0	2.8
MARYLAND 02/19/19 9 2-5 .400 1-2 .500 0-0 .000 1 0 1 1.4 0 0 1	1 0 0 5	2.8
INDIANA 02/22/19 15 0-2 .000 0-2 .000 0-0 .000 0 4 4 1.5 1 2 0	0 0 0 0	2.7
at Ohio State 02/26/19 15 3-4 .750 0-0 .000 2-3 .667 0 0 0 1.5 1 0 0	0 0 0 8	2.9
RUTGERS 03/02/19 11 0-3 .000 0-2 .000 0-0 .000 3 1 4 1.6 0 1 1	1 0 1 0	2.8
Totals 0 382 29-78 .372 9-45 .200 15-20 .750 5 40 45 1.6 25 29 19	19 0 8 82	2.8

- Netted a season-best 11 points and had two assists in season opening victory over UMKC
- Scored seven points, all in the second half in win over Northern Iowa
- Grabbed a season-high five rebounds in win over Savannah State
- Scored eight points in his home state at Ohio State, his highest scoring output since Nov. 21

PRODUCTION TRACKER

	Season	Career
Scored 10+ Points:	1	5
Scored 15+ Points:	0	1
Scored 20+ Points:	0	0
Had 5+ Assists:	0	1
Had 3+ Blocks:	0	0
Had 3+ Steals:	0	0
Made 3+ 3-Pointers:	0	2
Led Team in Scoring:	0	1
Led Team in Rebounding:	0	1
Led Team in Assists:	2	6
Led Team in Steals:	0	5
Led Team in Blocks:	0	2
Double-Double:	0	0



CAREER STATS

YEAR	G/GS	FG-A	PCT	3-PT	PCT	FT-A	PCT	RB	AVG	PF-FO	AS	то	BK	ST	PTS	AVG
Fresh.	12/0	10-22	.455	4-12	.333	3-6	.500	19	1.6	6-0	5	5	1	4	27	2.3
Soph.	33/0	58-136	.426	28-72	.389	19-33	.576	64	1.9	23-0	52	29	2	10	163	4.9
Junior	29/0	29-78	.372	9-45	.200	15-20	.750	45	1.6	25-0	29	19	0	8	82	2.8
TOTALS	74/0	97-236	.411	41-129	.318	37-59	.627	128	1.7	54-0	86	53	3	22	272	3.7







2018-19 GAME-RY-GAME STATS



POINTS

SEASON: 25 AT MINNESOTA (1/27/19) CAREER: 25, 2x, LAST AT MINNESOTA (1/27/19)

SEASON: 12 AT PENN STATE (1/16/19) CAREER: 16 VS. WISCONSIN (1/23/17)

SEASON: 3 AT MICHIGAN STATE (12/3/18) CAREER: 3, 5x, AT MICHIGAN STATE (12/3/18)

BLOCKS

SEASON: 3 vs. GREEN BAY (11/11/18) CAREER: 5 VS. NORTHERN ILLINOIS (12/29/17)

SEASON: 2, 3x, LAST VS. WESTERN CARO. (12/18/18) CAREER: 3 VS. DRAKE (12/16/17)

SEASON: 31 VS. CONNECTICUT (11/16/18) CAREER: 31, 2x, LAST VS. CONNECTICUT (11/16/18)

FIELD GOALS MADE

SEASON: 9, 2x, LAST AT MINNESOTA (1/27/19) CAREER: 10 AT MICHIGAN (2/14/18)

FIELD GOALS ATTEMPTED

SEASON: 15 VS. ILLINOIS (1/20/19) CAREER: 16 AT MICHIGAN (2/14/18)

3-POINT FIELD GOALS MADE

SEASON: 3 AT MINNESOTA (1/27/19) CAREER: 3, 2x, LAST AT MINNESOTA (1/27/19)

3-POINT FIELD GOALS ATTEMPTED

SEASON: 5, 2x, vs. UNI (12/15/18) CAREER: 5, 3x, LAST VS. UNI (12/15/18)

FREE THROWS MADE

SEASON: 10 AT NORTHWESTERN (1/9/19) CAREER: 10 AT NORTHWESTERN (1/9/19)

FREE THROWS ATTEMPTED

SEASON: 11 AT NORTHWESTERN (1/9/19) CAREER: 11, 2x, LAST AT NORTHWESTERN (1/9/19)

0				Tota	1	3-Pointers		Free throws			Rebou	nds								
Opponent	Date	gs	min	fg-fga	pct	3fg-fga	pct	ft-fta	pct	off	def	tot	avg	pf	а	t/o	blk	stl	pts	avg
UMKC	11/08/18	*	17	2-5	.400	0-2	.000	4-4	1.000	1	2	3	3.0	2	0	1	0	0	8	8.0
GREEN BAY	11/11/18	*	26	8-12	.667	0-1	.000	1-3	.333	1	4	5	4.0	2	2	1	3	2	17	12.5
vs Oregon	11/15/18	*	25	3-5	.600	2-2	1.000	4-4	1.000	2	5	7	5.0	3	0	1	0	0	12	12.3
vs Connecticut	11/16/18	*	31	7-14	.500	2-5	.400	6-6	1.000	3	3	6	5.3	1	0	2	1	0	22	14.8
ALABAMA STATE	11/21/18	*	21	8-8	1.000	1-1	1.000	5-6	.833	2	2	4	5.0	2	1	1	2	2	22	16.2
PITTSBURGH	11/27/18	*	17	2-4	.500	1-1	1.000	0-0	.000	0	2	2	4.5	2	2	1	0	0	5	14.3
WISCONSIN	11/30/18	*	24	4-8	.500	0-3	.000	3-4	.750	1	2	3	4.3	4	2	1	0	0	11	13.9
at Michigan State	12/03/18	*	22	1-10	.100	1-3	.333	4-4	1.000	6	3	9	4.9	3	3	2	1	0	7	13.0
IOWA STATE	12/06/18	*	16	2-6	.333	0-1	.000	0-0	.000	1	3	4	4.8	2	0	2	0	0	4	12.0
vs Northern Iowa	12/15/18	*	26	7-14	.500	2-5	.400	1-2	.500	2	2	4	4.7	2	1	2	0	0	17	12.5
WESTERN CAROLINA	12/18/18	*	22	5-9	.556	1-3	.333	4-5	.800	2	4	6	4.8	3	0	0	0	2	15	12.7
NEBRASKA	01/06/19		10	3-6	.500	0-1	.000	2-2	1.000	1	1	2	4.6	2	1	1	0	0	8	12.3
at Northwestern	01/09/19		25	3-9	.333	0-3	.000	10-11	.909	2	3	5	4.6	3	0	2	0	0	16	12.6
OHIO STATE	01/12/19	*	27	6-7	.857	1-2	.500	3-4	.750	1	3	4	4.6	3	1	1	1	1	16	12.9
at Penn State	01/16/19	*	30	9-17	.529	0-2	.000	4-5	.800	3	9	12	5.1	3	0	4	0	0	22	13.5
ILLINOIS	01/20/19	*	30	9-15	.600	0-3	.000	2-2	1.000	0	2	2	4.9	0	2	1	2	0	20	13.9
MICHIGAN STATE	01/24/19	*	26	8-14	.571	1-2	.500	3-3	1.000	0	3	3	4.8	2	0	1	0	1	20	14.2
at Minnesota	01/27/19	*	28	9-13	.692	3-4	.750	4-4	1.000	1	2	3	4.7	4	1	2	0	0	25	14.8
MICHIGAN	02/01/19	*	21	8-12	.667	1-3	.333	2-4	.500	2	6	8	4.8	3	0	1	2	0	19	15.1
at Indiana	02/07/19	*	13	1-4	.250	0-0	.000	2-2	1.000	4	1	5	4.9	5	0	1	0	0	4	14.5
NORTHWESTERN	02/10/19	*	17	0-4	.000	0-2	.000	0-0	.000	1	0	1	4.7	4	2	0	0	0	0	13.8
at Rutgers	02/16/19	*	31	3-10	.300	1-4	.250	0-0	.000	2	5	7	4.8	1	1	3	1	0	7	13.5
MARYLAND	02/19/19	*	21	1-7	.143	0-2	.000	3-5	.600	3	0	3	4.7	1	1	1	1	1	5	13.1
INDIANA	02/22/19	*	28	7-13	.538	0-2	.000	2-2	1.000	4	5	9	4.9	3	2	3	0	1	16	13.3
at Ohio State	02/26/19	*	19	3-6	.500	0-1	.000	0-0	.000	0	0	0	4.7	2	2	0	0	0	6	13.0
RUTGERS	03/02/19	*	24	3-5	.600	1-2	.500	3-6	.500	2	0	2	4.6	1	1	0	0	0	10	12.8
Totals		24	597	122-237	.515	18-60	.300	72-88	.818	47	72	119	4.6	63	25	35	14	10	334	12.8

- Named to the 2K Empire Classic MVP, averaging 17 points & 6.5 rebounds in two wins
- Reached 20 or more points in four straight games (at Penn State, Illinois, #6 Michigan State, at Minnesota), becoming the first Hawkeye to do so since Aaron White in 2015
- Ranks second on the team in scoring (12.8) and ranks third in rebounding (4.6)
- Sixth in the Big Ten in free throw percentage (.818, 72-of-88)
- Tied for 13th in the conference in field goal percentage (.515, 122-of-237)
- Made all 10 free throw attempts in the second half at Northwestern to help lead lowa to its first road win
- Posted first double-double of the season (22 points, 12 rebounds) in win at Penn State
- Scored a game-high 19 points (8-of-12 FG) in home win over #5 Michigan
- Matched a career-high 25 points (9-13 FG, 3-4 3FG, 4-4 FT) against Minnesota

	Season	Career
Scored 10+ Points:	16	36
Scored 15+ Points:	12	25
Scored 20+ Points:	6	10
Had 5+ Assists:	0	0
Had 3+ Blocks:	1	5
Had 3+ Steals:	0	1
Made 3+ 3-Pointers:	1	1
Led Team in Scoring:	7	13
Led Team in Rebounding:	4	16
Led Team in Assists:	1	3
Led Team in Steals:	1	4
Led Team in Blocks:	7	19
Double-Double:	1	5



CAREEI	R STATS															
YEAR	G/GS	FG-A	PCT	3-PT	PCT	FT-A	PCT	RB	AVG	PF-FO	AS	то	ВК	ST	PTS	AVG
Fresh.	33/26	146-262	.557	16-46	.348	92-135	.681	211	6.4	80-2	35	35	32	11	400	12.1
Soph.	26/24	122-237	.515	18-60	.300	72-88	.818	119	4.6	63-1	25	35	14	10	334	12.8
TOTALS	59/50	268-499	.537	34-106	.321	164-223	.735	330	5.6	143-3	60	70	46	21	734	12.4



2018-19 GAME-BY-GAME STATS

02/01/19

02/07/19

02/10/19

02/16/19

02/19/19

02/22/19

02/26/19

03/02/19

6-9

1-4

1-2

0 - 1

2-3

3-5

4-7

0-0

60-109

13

9

11

13

18

18

392

.667 1-1

.250

.500 0-0

.000

.667 0-0

600 0-1

.571 0-0


.000 0-0

.550 8-23

0-2

0-0





POINTS

SEASON: 15, 2x, LAST VS. MICHIGAN (2/1/19) CAREER: 15, 3x, LAST VS. MICHIGAN (2/1/19)

REBOUNDS

SEASON: 10 VS. MICHIGAN (2/1/19) CAREER: 10 VS. MICHIGAN (2/1/19)

SEASON: 5 AT PENN STATE (1/16/19) CAREER: 5 AT PENN STATE (1/16/19)

SEASON: 3 VS. NEBRASKA (1/6/19) CAREER: 3, 3x, LAST VS. NEBRASKA (1/6/19)

SEASON: 2, 2x, LAST AT PENN STATE (1/16/19) CAREER: 2, 6x, LAST AT PENN STATE (1/16/19)

SEASON: 26 VS. NEBRASKA (1/6/19) CAREER: 26, 2x, LAST VS. NEBRASKA (1/6/19)

FIELD GOALS MADE

SEASON: 6, 2x, LAST VS. MICHIGAN (2/1/19) CAREER: 7 AT MINNESOTA (2/21/18)

FIELD GOALS ATTEMPTED

SEASON: 9 VS. MICHIGAN (2/1/19) CAREER: 11 AT MINNESOTA (2/21/18)

3-POINT FIELD GOALS MADE

SEASON: 2 AT PENN STATE (1/16/19) CAREER: 2 AT PENN STATE (1/16/19)

3-POINT FIELD GOALS ATTEMPTED

SEASON: 3, 3x, LAST AT PENN STATE (1/16/19) CAREER: 3, 3x, LAST AT PENN STATE (1/16/19)

FREE THROWS MADE

SEASON: 4, 2x, LAST VS. RUTGERS (3/2/19) CAREER: 4, 2x, LAST VS. RUTGERS (3/2/19)

FREE THROWS ATTEMPTED

SEASON: 4, 4x, LAST VS. RUTGERS (3/2/19) CAREER: 4, 5x, LAST VS. RUTGERS (3/2/19)

				Tota	.			Free throws		Rebounds										
Opponent	Date	gs	min	fg-fga	pct	3fg-fga	pct	ft-fta	pct	off	def	tot	avg	pf	а	t/o	blk	stl	pts	avg
UMKC	11/08/18		16	2-5	.400	0-3	.000	2-4	.500	1	7	8	8.0	0	0	2	1	0	6	6.0
GREEN BAY	11/11/18		8	3-5	.600	1-2	.500	1-2	.500	0	1	1	4.5	1	0	0	0	0	8	7.0
vs Oregon	11/15/18		17	4-8	.500	1-3	.333	2-2	1.000	0	3	3	4.0	0	0	0	1	1	11	8.3
vs Connecticut	11/16/18		10	3-4	.750	0-0	.000	0-0	.000	2	0	2	3.5	2	1	1	0	0	6	7.8
ALABAMA STATE	11/21/18		16	3-4	.750	1-1	1.000	1-1	1.000	1	2	3	3.4	2	1	0	2	1	8	7.8
PITTSBURGH	11/27/18		9	0-0	.000	0-0	.000	0-0	.000	0	1	1	3.0	2	0	1	0	2	0	6.5
WISCONSIN	11/30/18		7	0-1	.000	0-1	.000	1-2	.500	0	0	0	2.6	1	0	2	0	0	1	5.7
at Michigan State	12/03/18		12	0-3	.000	0-2	.000	1-2	.500	0	1	1	2.4	2	0	0	1	1	1	5.1
IOWA STATE	12/06/18		4	0-1	.000	0-0	.000	0-0	.000	0	1	1	2.2	1	0	0	0	0	0	4.6
vs Northern Iowa	12/15/18		18	2-3	.667	0-0	.000	1-2	.500	0	4	4	2.4	1	1	1	0	1	5	4.6
WESTERN CAROLINA	12/18/18		12	2-3	.667	0-1	.000	1-1	1.000	0	4	4	2.5	2	1	1	1	1	5	4.6
SAVANNAH STATE	12/22/18		18	1-2	.500	0-0	.000	0-1	.000	1	8	9	3.1	3	4	1	0	1	2	4.4
BRYANT	12/29/18		3	0-0	.000	0-0	.000	2-2	1.000	0	1	1	2.9	0	0	1	0	0	2	4.2
at Purdue	01/03/19		17	3-3	1.000	0-0	.000	4-4	1.000	0	3	3	2.9	2	2	4	0	1	10	4.6
NEBRASKA	01/06/19	*	26	5-8	.625	1-1	1.000	3-3	1.000	1	2	3	2.9	4	1	0	3	0	14	5.3
at Northwestern	01/09/19	*	15	1-6	.167	0-1	.000	0-0	.000	2	2	4	3.0	1	0	1	0	0	2	5.1
OHIO STATE	01/12/19		13	5-7	.714	1-1	1.000	0-0	.000	1	1	2	2.9	1	0	2	1	0	11	5.4
at Penn State	01/16/19		21	6-8	.750	2-3	.667	1-3	.333	1	2	3	2.9	2	5	1	0	2	15	5.9
ILLINOIS	01/20/19		10	0-1	.000	0-0	.000	0-0	.000	1	0	1	2.8	3	1	3	0	0	0	5.6
MICHIGAN STATE	01/24/19		11	0-0	.000	0-0	.000	0-0	.000	1	3	4	2.9	3	0	0	0	0	0	5.4
at Minnesota	01/27/19		17	3-6	.500	0-0	.000	0-0	.000	3	0	3	2.9	1	3	1	0	0	6	5.4

1.000

.000 0-0

.000

.000

.000 2-2 1.000

000 2-2 1 000

000 1-2

.000 4-4 1.000

.348 32-45

1-2

0-0

.000

.500

.000

.500

.711 25 64 3.1

3.0

3.0

3.0 2 0 0 0 0

> 0 0 0

89 3.1 46 24 28 11 14 160 5.5

3 3.0 2 0 2 0

2 3 5 3.1 1 0 0 0 0 9 5.6

5.7

5.5

5.3

54

6 5.3

- Has posted single-season bests in nearly every statistical category 29 games into his junior season
- Led team in rebounding for the first time in his career in win over Savannah State, grabbing a then career-best nine boards to go along with a season-high four assists
- Scored 14 points and swatted a career-high three shots in first career start in win over Nebraska
- Posted first career double-double in home win over #5 Michigan, tying a career-high 15 points and grabbing a career-high and team-high 10 rebounds

PRODUCTION TRACKER

MICHIGAN

NORTHWESTERN

at Indiana

at Rutgers

INDIANA

MARYLAND

at Ohio State

RUTGERS


Totals

	Season	Career
Scored 10+ Points:	6	10
Scored 15+ Points:	2	3
Scored 20+ Points:	0	0
Had 5+ Assists:	1	1
Had 3+ Blocks:	1	3
Had 3+ Steals:	0	0
Made 3+ 3-Pointers:	0	0
Led Team in Scoring:	1	2
Led Team in Rebounding:	2	2
Led Team in Assists:	0	0
Led Team in Steals:	8	8
Led Team in Blocks:	7	10
Double-Double:	1	1



ER STATS															
G/GS	FG-A	PCT	3-PT	PCT	FT-A	PCT	RB	AVG	PF-FO	AS	то	ВК	ST	PTS	AVG
28/0	38-69	.551	1-5	.200	9-15	.600	61	2.2	39-0	11	18	9	6	86	3.1
27/0	43-78	.551	2-10	.200	8-21	.381	52	1.9	48-1	26	20	7	13	96	3.6
29/2	60-109	.550	8-23	.348	32-45	.711	89	3.1	46-0	24	28	11	14	160	5.5
84/2	141-256	.551	11-38	.289	49-81	.605	202	2.4	133-1	61	66	27	33	342	4.1
	G/GS 28/0 27/0 29/2	28/0 38-69 27/0 43-78 29/2 60-109	G/GS FG-A PCT 28/0 38-69 .551 27/0 43-78 .551 29/2 60-109 .550	G/GS FG-A PCT 3-PT 28/0 38-69 .551 1-5 27/0 43-78 .551 2-10 29/2 60-109 .550 8-23	G/GS FG-A PCT 3-PT PCT 28/0 38-69 .551 1-5 .200 27/0 43-78 .551 2-10 .200 29/2 60-109 .550 8-23 .348	G/GS FG-A PCT 3-PT PCT FT-A 28/0 38-69 .551 1-5 .200 9-15 27/0 43-78 .551 2-10 .200 8-21 29/2 60-109 .550 8-23 .348 32-45	G/GS FG-A PCT 3-PT PCT FT-A PCT 28/0 38-69 .551 1-5 .200 9-15 .600 27/0 43-78 .551 2-10 .200 8-21 .381 29/2 60-109 .550 8-23 .348 32-45 .711	G/GS FG-A PCT 3-PT PCT FT-A PCT RB 28/0 38-69 .551 1-5 .200 9-15 .600 61 27/0 43-78 .551 2-10 .200 8-21 .381 52 29/2 60-109 .550 8-23 .348 32-45 .711 89	G/GS FG-A PCT 3-PT PCT FT-A PCT RB AVG 28/0 38-69 .551 1-5 .200 9-15 .600 61 2.2 27/0 43-78 .551 2-10 .200 8-21 .381 52 1.9 29/2 60-109 .550 8-23 .348 32-45 .711 89 3.1	G/GS FG-A PCT 3-PT PCT FT-A PCT RB AVG PF-FO 28/0 38-69 .551 1-5 .200 9-15 .600 61 2.2 39-0 27/0 43-78 .551 2-10 .200 8-21 .381 52 1.9 48-1 29/2 60-109 .550 8-23 .348 32-45 .711 89 3.1 46-0	G/GS FG-A PCT 3-PT PCT FT-A PCT RB AVG PF-FO AS 28/0 38-69 .551 1-5 .200 9-15 .600 61 2.2 39-0 11 27/0 43-78 .551 2-10 .200 8-21 .381 52 1.9 48-1 26 29/2 60-109 .550 8-23 .348 32-45 .711 89 3.1 46-0 24	G/GS FG-A PCT 3-PT PCT FT-A PCT RB AVG PF-FO AS TO 28/0 38-69 .551 1-5 .200 9-15 .600 61 2.2 39-0 11 18 27/0 43-78 .551 2-10 .200 8-21 .381 52 1.9 48-1 26 20 29/2 60-109 .550 8-23 .348 32-45 .711 89 3.1 46-0 24 28	G/GS FG-A PCT 3-PT PCT FT-A PCT RB AVG PF-FO AS TO BK 28/0 38-69 .551 1-5 .200 9-15 .600 61 2.2 39-0 11 18 9 27/0 43-78 .551 2-10 .200 8-21 .381 52 1.9 48-1 26 20 7 29/2 60-109 .550 8-23 .348 32-45 .711 89 3.1 46-0 24 28 11	G/GS FG-A PCT 3-PT PCT FT-A PCT RB AVG PF-FO AS TO BK ST 28/0 38-69 .551 1-5 .200 9-15 .600 61 2.2 39-0 11 18 9 6 27/0 43-78 .551 2-10 .200 8-21 .381 52 1.9 48-1 26 20 7 13 29/2 60-109 .550 8-23 .348 32-45 .711 89 3.1 46-0 24 28 11 14	G/GS FG-A PCT 3-PT PCT FT-A PCT RB AVG PF-FO AS TO BK ST PTS 28/0 38-69 .551 1-5 .200 9-15 .600 61 2.2 39-0 11 18 9 6 86 27/0 43-78 .551 2-10 .200 8-21 .381 52 1.9 48-1 26 20 7 13 96 29/2 60-109 .550 8-23 .348 32-45 .711 89 3.1 46-0 24 28 11 14 160





SEASON: 19 VS. CONNECTICUT (11/16/18) CAREER: 19 VS. CONNECTICUT (11/16/18)

SEASON: 4 AT MICHIGAN STATE (12/3/18) CAREER: 4 AT MICHIGAN STATE (12/3/18)

SEASON: 8 VS. ILLINOIS (1/20/19) CAREER: 8 VS. ILLINOIS (1/29/19)

SEASON: 1, 3x, LAST AT OHIO STATE (2/26/19) CAREER: 1, 3x, LAST AT OHIO STATE (2/26/19)

SEASON: 3 AT INDIANA (2/7/19) CAREER: 3 AT INDIANA (2/7/19)

SEASON: 29 VS. CONNECTICUT (11/16/18) CAREER: 29 VS. CONNECTICUT (11/16/18)

FIELD GOALS MADE

SEASON: 5 vs. CONNECTICUT (11/16/18) CAREER: 5 VS. CONNECTICUT (11/16/18)

FIELD GOALS ATTEMPTED

SEASON: 8 VS. CONNECTICUT (11/16/18) CAREER: 8 VS. CONNECTICUT (11/16/18)

3-POINT FIELD GOALS MADE

SEASON: 1, 2x, LAST VS. NORTHWESTERN (2/10/19) CAREER: 1, 3x, LAST VS. NORTHWESTERN (2/10/19)

3-POINT FIELD GOALS ATTEMPTED

SEASON: 2, 2x, LAST AT PENN STATE (1/16/19) CAREER: 2, 2x, LAST AT PENN STATE (1/16/19)

FREE THROWS MADE

SEASON: 9 vs. CONNECTICUT (11/16/18) CAREER: 9 VS. CONNECTICUT (11/16/18)

FREE THROWS ATTEMPTED

SEASON: 11 VS. CONNECTICUT (11/16/18) CAREER: 11 VS. CONNECTICUT (11/16/18)

2018-19 GAME-BY-GAME STATS

				Tota	al	3-Pointers		Free throws			Rebou	nds								
Opponent	Date	gs	min	fg-fga	pct	3fg-fga	pct	ft-fta	pct	off	def	tot	avg	pf	а	t/o	blk	stl	pts	avg
UMKC	11/08/18		19	1-2	.500	0-1	.000	5-5	1.000	0	0	0	0.0	1	3	0	0	0	7	7.0
GREEN BAY	11/11/18		25	2-4	.500	0-1	.000	7-8	.875	0	1	1	0.5	3	3	1	0	2	11	9.0
vs Oregon	11/15/18		15	1-3	.333	1-1	1.000	4-4	1.000	0	1	1	0.7	4	1	1	0	0	7	8.3
vs Connecticut	11/16/18		29	5-8	.625	0-1	.000	9-11	.818	1	2	3	1.3	3	5	1	0	0	19	11.0
ALABAMA STATE	11/21/18		22	3-4	.750	0-0	.000	3-4	.750	0	1	1	1.2	2	7	2	0	1	9	10.6
PITTSBURGH	11/27/18		20	0-3	.000	0-1	.000	1-2	.500	0	2	2	1.3	3	4	0	0	0	1	9.0
WISCONSIN	11/30/18		22	2-3	.667	0-1	.000	2-2	1.000	0	1	1	1.3	1	1	1	0	0	6	8.6
at Michigan State	12/03/18		19	0-5	.000	0-2	.000	1-3	.333	3	1	4	1.6	3	3	1	0	0	1	7.6
IOWA STATE	12/06/18		21	2-5	.400	0-0	.000	8-8	1.000	1	2	3	1.8	3	5	2	1	0	12	8.1
vs Northern Iowa	12/15/18		19	0-1	.000	0-0	.000	0-0	.000	0	3	3	1.9	0	1	2	0	2	0	7.3
WESTERN CAROLINA	12/18/18		23	1-1	1.000	0-0	.000	7-10	.700	0	3	3	2.0	0	5	2	0	1	9	7.5
BRYANT	12/29/18		12	0-0	.000	0-0	.000	3-4	.750	0	0	0	1.8	3	2	1	1	1	3	7.1
at Purdue	01/03/19		18	0-3	.000	0-1	.000	0-0	.000	1	2	3	1.9	0	3	1	0	0	0	6.5
NEBRASKA	01/06/19		12	0-1	.000	0-0	.000	0-0	.000	1	2	3	2.0	4	1	1	0	0	0	6.1
at Northwestern	01/09/19		18	2-6	.333	0-0	.000	1-1	1.000	0	2	2	2.0	1	4	1	0	1	5	6.0
OHIO STATE	01/12/19		14	0-1	.000	0-0	.000	1-2	.500	1	0	1	1.9	1	0	1	0	1	1	5.7
at Penn State	01/16/19		25	1-4	.250	0-2	.000	1-2	.500	0	2	2	1.9	1	2	1	0	2	3	5.5
ILLINOIS	01/20/19		21	1-2	.500	0-0	.000	1-2	.500	0	1	1	1.9	2	8	2	0	0	3	5.4
MICHIGAN STATE	01/24/19		21	1-5	.200	0-0	.000	2-2	1.000	2	0	2	1.9	2	5	0	0	1	4	5.3
at Minnesota	01/27/19		19	0-1	.000	0-1	.000	1-2	.500	0	1	1	1.9	3	3	0	0	1	1	5.1
MICHIGAN	02/01/19		17	1-2	.500	0-0	.000	2-2	1.000	0	1	1	1.8	3	0	1	0	1	4	5.0
at Indiana	02/07/19		15	1-1	1.000	0-0	.000	1-2	.500	0	1	1	1.8	0	0	1	0	3	3	5.0
NORTHWESTERN	02/10/19		18	1-2	.500	1-2	.500	0-0	.000	0	2	2	1.8	2	5	1	0	1	3	4.9
at Rutgers	02/16/19		16	0-2	.000	0-1	.000	2-2	1.000	0	0	0	1.7	1	0	1	0	0	2	4.8
MARYLAND	02/19/19		17	2-3	.667	0-1	.000	2-3	.667	1	1	2	1.7	0	4	4	0	0	6	4.8
INDIANA	02/22/19		24	0-0	.000	0-0	.000	1-2	.500	0	1	1	1.7	2	5	1	0	1	1	4.7
at Ohio State	02/26/19		18	1-3	.333	0-1	.000	0-0	.000	0	1	1	1.7	4	3	1	1	1	2	4.6
RUTGERS	03/02/19		17	1-3	.333	0-0	.000	3-6	.500	0	1	1	1.6	3	2	2	0	0	5	4.6
Totals		0	536	29-78	.372	2-17	.118	68-89	.764	11	35	46	1.6	55	85	33	3	20	128	4.6

- Iowa is 24-8 in games in which Connor McCaffery has played, dating back to last season
- Second on team in assists (3.0)
- Ranks third in the Big Ten in assist-to-turnover ratio (2.6)
- Has been the assist man on lowa's three clutchest moments of the year (vs. Northwestern, at Rutgers, vs. Indiana)
- Tallied a season-best 19 points, bolstered by 9-of-11 at the FT line, in 2K Empire Classic title game vs. Connecticut
- Made 8-of-8 free throws down the stretch in win over instate rival Iowa State
- Recorded a career best and game-high eight assists in Iowa's fifth straight Big Ten win over Illinois
- Dished out a team-best five assists in home loss to #6 Michigan State
- Registered a career-high three steals in road win over Indiana
- Registered a team-high five assists in comeback home win over Northwestern, including the game-winning inbounds pass to Jordan Bohannon in the final second

	Season	Caree
Scored 10+ Points:	3	3
Scored 15+ Points:	1	1
Scored 20+ Points:	0	0
Had 5+ Assists:	7	7
Had 3+ Blocks:	0	0
Had 3+ Steals:	0	0
Made 3+ 3-Pointers:	0	0
Led Team in Scoring:	0	0
Led Team in Rebounding:	0	0
Led Team in Assists:	13	13
Led Team in Steals:	3	3
Led Team in Blocks:	2	2
Double-Double:	0	0



CAREER	CAREER STATS															
YEAR	G/GS	FG-A	PCT	3-PT	PCT	FT-A	PCT	RB	AVG	PF-FO	AS	то	ВК	ST	PTS	AVG
Fresh.	4/0	2-3	.667	1-2	.500	3-4	.750	4	1.0	2-0	7	4	0	2	8	2.0
RS-Fresh.	28/0	29-78	.372	2-17	.118	68-89	.764	46	1.6	55-0	85	33	3	20	128	4.6
TOTALS	32/0	31-81	.383	3-19	.158	71-93	.763	50	1.6	57-0	92	37	3	22	136	4.3



ISAIAH MOSS

RS-Junior • Guard • 6-5 • 208 Chicago, Illinois • Simeon HS



POINTS

SEASON: 23 AT MINNESOTA (1/27/19) CAREER: 32 AT MINNESOTA (2/21/18)

REBOUNDS

SEASON: 10, 2x, LAST VS. MARYLAND (2/19/19) CAREER: 10, 2x, LAST VS. MARYLAND (2/19/19)

SEASON: 6, 2x, LAST VS. ILLINOIS (1/20/19) CAREER: 6, 2x, LAST VS. ILLINOIS (1/20/19)

SEASON: 2 VS. WESTERN CARO. (12/18/18) CAREER: 2, 4x, LAST VS. WESTERN CARO. (12/18/18)

SEASON: 3 AT RUTGERS (2/16/19) CRAEER: 5 VS. INDIANA (3/9/17)

SEASON: 34 AT NORTHWESTERN (1/9/19) CAREER: 37 AT NEBRASKA (1/5/17)

FIELD GOALS MADE

SEASON: 8, 2x, LAST AT MINNESOTA (1/27/19) CAREER: 12 AT MINNESOTA (2/21/18)

FIELD GOALS ATTEMPTED

SEASON: 14, 2x, LAST VS. MARYLAND (2/19/19) CAREER: 18 AT MINNESOTA (2/21/18)

3-POINT FIELD GOALS MADE

SEASON: 6 AT MINNESOTA (1/27/19) CAREER: 6 AT MINNESOTA (1/27/19)

3-POINT FIELD GOALS ATTEMPTED

SEASON: 10 AT MINNESOTA (1/27/19) CAREER: 10 AT MINNESOTA (1/27/19)

FREE THROWS MADE

SEASON: 5 VS. NEBRASKA (1/6/19) CAREER: 10 VS. LOUISIANA (11/20/17)

FREE THROWS ATTEMPTED

SEASON: 6 VS. NEBRASKA (1/6/19) CAREER: 10 vs. LOUISIANA (11/20/17)

2018-19 GAME-BY-GAME STATS

				Total		3-Poin	ters	Free th	rows		Rebou	nds								
Opponent	Date	gs	min	fg-fga	pct	3fg-fga	pct	ft-fta	pct	off	def	tot	avg	pf	а	t/o	blk	stl	pts	avg
UMKC	11/08/18	*	15	1-4	.250	1-2	.500	0-0	.000	0	2	2	2.0	1	0	1	0	1	3	3.0
GREEN BAY	11/11/18	*	16	0-5	.000	0-3	.000	3-4	.750	0	1	1	1.5	1	2	2	0	1	3	3.0
vs Oregon	11/15/18	*	17	2-5	.400	2-5	.400	2-2	1.000	0	3	3	2.0	2	2	1	0	0	8	4.7
vs Connecticut	11/16/18	*	17	2-6	.333	2-3	.667	2-2	1.000	0	1	1	1.8	3	0	2	0	1	8	5.5
ALABAMA STATE	11/21/18	*	20	6-9	.667	3-4	.750	0-0	.000	0	2	2	1.8	0	0	0	0	2	15	7.4
PITTSBURGH	11/27/18	*	16	0-3	.000	0-2	.000	4-4	1.000	1	0	1	1.7	4	1	4	1	1	4	6.8
WISCONSIN	11/30/18	*	12	1-5	.200	0-3	.000	0-0	.000	0	1	1	1.6	2	1	1	0	0	2	6.1
at Michigan State	12/03/18	*	33	4-8	.500	2-3	.667	3-3	1.000	1	0	1	1.5	1	3	2	0	1	13	7.0
IOWA STATE	12/06/18	*	31	8-12	.667	4-5	.800	0-0	.000	0	7	7	2.1	3	2	1	0	2	20	8.4
vs Northern Iowa	12/15/18	*	21	1-4	.250	0-3	.000	2-2	1.000	0	4	4	2.3	1	4	0	0	1	4	8.0
WESTERN CAROLINA	12/18/18	*	24	3-8	.375	1-4	.250	2-2	1.000	0	0	0	2.1	3	4	1	2	0	9	8.1
SAVANNAH STATE	12/22/18	*	25	6-10	.600	2-5	.400	1-2	.500	1	3	4	2.3	2	6	1	1	1	15	8.7
BRYANT	12/29/18	*	26	3-7	.429	1-3	.333	0-0	.000	0	4	4	2.4	2	2	1	0	1	7	8.5
at Purdue	01/03/19	*	31	5-9	.556	1-3	.333	2-2	1.000	0	0	0	2.2	2	2	3	0	0	13	8.9
NEBRASKA	01/06/19	*	31	3-10	.300	1-4	.250	5-6	.833	3	7	10	2.7	0	5	1	1	1	12	9.1
at Northwestern	01/09/19	*	34	5-12	.417	0-0	.000	2-4	.500	2	2	4	2.8	2	4	1	0	1	12	9.3
OHIO STATE	01/12/19	*	26	3-7	.429	1-4	.250	2-2	1.000	0	1	1	2.7	4	0	0	0	1	9	9.2
at Penn State	01/16/19	*	21	4-6	.667	4-4	1.000	0-0	.000	0	0	0	2.6	0	2	1	0	1	12	9.4
ILLINOIS	01/20/19	*	23	7-12	.583	5-6	.833	2-2	1.000	0	3	3	2.6	1	6	0	1	0	21	10.0
MICHIGAN STATE	01/24/19	*	18	1-7	.143	0-2	.000	0-0	.000	0	0	0	2.5	1	0	1	0	2	2	9.6
at Minnesota	01/27/19	*	33	8-14	.571	6-10	.600	1-2	.500	1	5	6	2.6	3	3	1	0	2	23	10.2
MICHIGAN	02/01/19	*	23	0-7	.000	0-1	.000	0-0	.000	0	2	2	2.6	0	2	0	0	0	0	9.8
at Indiana	02/07/19	*	14	0-4	.000	0-2	.000	0-0	.000	1	1	2	2.6	2	0	2	0	0	0	9.3
NORTHWESTERN	02/10/19	*	31	6-12	.500	2-3	.667	2-2	1.000	1	2	3	2.6	0	0	1	0	2	16	9.6
at Rutgers	02/16/19	*	26	7-12	.583	1-2	.500	2-4	.500	1	1	2	2.6	2	0	3	1	3	17	9.9
MARYLAND	02/19/19	*	32	4-14	.286	2-5	.400	2-2	1.000	5	5	10	2.8	1	0	1	0	1	12	10.0
INDIANA	02/22/19	*	26	1-8	.125	1-3	.333	3-5	.600	0	2	2	2.8	2	0	0	0	2	6	9.9
at Ohio State	02/26/19	*	22	0-4	.000	0-2	.000	3-3	1.000	1	1	2	2.8	2	1	0	0	1	3	9.6
RUTGERS	03/02/19	*	17	0-3	.000	0-1	.000	0-0	.000	0	0	0	2.7	1	1	3	0	0	0	9.3
Totals		29	681	91-227	.401	42-97	.433	45-55	.818	18	60	78	2.7	48	53	35	7	29	269	9.3

- Fourth in the Big Ten in 3-point field goal percentage (.433, 42-of-97)
- Sank four straight 3-point field goals in three games this season (Penn State, Illinois, Minnesota)
- Recorded first career double-double (12 points, 10 rebounds) and added five assists in win over Nebraska
- Scored 18 first-half points en route to 20 points with four 3-pointers made in win over Iowa State
- Sank 5-of-6 3-point attempts, netting a then season-best 21 points, while tying a career-high six assists with zero turnovers versus Illinois
- Scored a season-best 23 points on a career-best six 3-point field goals made at Minnesota
- Posted second career double-double (12 points, 10 rebounds) against Maryland

	Season	Career
Scored 10+ Points:	13	41
Scored 15+ Points:	7	20
Scored 20+ Points:	3	7
Had 5+ Assists:	3	6
Had 3+ Blocks:	0	0
Had 3+ Steals:	1	3
Made 3+ 3-Pointers:	5	16
Led Team in Scoring:	0	5
Led Team in Rebounding:	2	2
Led Team in Assists:	4	7
Led Team in Steals:	7	18
Led Team in Blocks:	1	13
Double-Double:	2	2



CAREER	R STATS															
YEAR	G/GS	FG-A	PCT	3-PT	PCT	FT-A	PCT	RB	AVG	PF-FO	AS	то	ВК	ST	PTS	AVG
Fresh.	34/28	84-204	.412	29-81	.358	23-31	.742	55	1.6	42-1	29	36	13	19	220	6.5
Soph.	33/33	129-307	.420	49-127	.386	58-66	.879	74	2.2	46-0	62	41	7	22	365	11.1
Junior	29/29	91-227	.401	42-97	.433	45-55	.818	78	2.7	48-0	53	35	7	29	269	9.3
TOTALS	96/90	304-738	.412	120-305	.393	126-152	.829	207	2.2	136-1	144	112	27	70	854	8.9





2018-19 GAME-BY-GAME STATS

				Tota	al	3-Point	ers	Free th	rows		Rebou	nds								
Opponent	Date	gs	min	fg-fga	pct	3fg-fga	pct	ft-fta	pct	off	def	tot	avg	pf	а	t/o	blk	stl	pts	avg
UMKC	11/08/18		1	0-0	.000	0-0	.000	0-0	.000	0	0	0	0.0	0	0	0	1	0	0	0.0
vs Oregon	11/15/18		6	0-0	.000	0-0	.000	0-0	.000	3	0	3	1.5	0	1	0	1	0	0	0.0
ALABAMA STATE	11/21/18		16	0-3	.000	0-2	.000	1-2	.500	0	2	2	1.7	3	0	1	0	0	1	0.3
at Michigan State	12/03/18		4	0-0	.000	0-0	.000	3-4	.750	1	0	1	1.5	2	0	0	0	0	3	1.0
vs Northern Iowa	12/15/18		6	0-0	.000	0-0	.000	0-0	.000	0	0	0	1.2	0	0	1	0	0	0	0.8
SAVANNAH STATE	12/22/18		20	4-5	.800	0-0	.000	2-5	.400	1	2	3	1.5	2	2	1	0	2	10	2.3
at Purdue	01/03/19		2	0-0	.000	0-0	.000	0-0	.000	0	0	0	1.3	3	0	0	0	0	0	2.0
NEBRASKA	01/06/19		0	0-0	.000	0-0	.000	0-0	.000	0	0	0	1.1	1	0	0	0	0	0	1.8
at Penn State	01/16/19		3	1-1	1.000	0-0	.000	0-0	.000	0	0	0	1.0	0	0	0	0	0	2	1.8
ILLINOIS	01/20/19		2	0-0	.000	0-0	.000	0-0	.000	0	0	0	0.9	0	0	0	0	0	0	1.6
MICHIGAN STATE	01/24/19		2	1-1	1.000	0-0	.000	2-2	1.000	0	0	0	0.8	0	0	0	0	1	4	1.8
at Minnesota	01/27/19		4	0-1	.000	0-1	.000	0-0	.000	0	0	0	0.8	0	0	0	0	1	0	1.7
at Ohio State	02/26/19		1	0-0	.000	0-0	.000	0-0	.000	0	0	0	0.7	0	0	0	0	0	0	1.5
Totals		0	67	6-11	.545	0-3	.000	8-13	.615	5	4	9	0.7	11	3	3	2	4	20	1.5

POINTS

SEASON: 10 VS. SAVANNAH STATE (12/22/18) CAREER: 10 VS. SAVANNAH STATE (12/22/18)

SEASON: 3, 2x, LAST VS. SAVANNAH ST. (12/22/18) CAREER: 3, 2x, LAST VS. SAVANNAH ST. (12/22/18)

SEASON: 2 VS. SAVANNAH STATE (12/22/18) CAREER: 2 VS. SAVANNAH STATE (12/22/18)

SEASON: 1, 2x, LAST VS. OREGON (11/15/18) CAREER: 1, 2x, LAST VS. OREGON (11/15/18)

SEASON: 2 VS. SAVANNAH STATE (12/22/18) CAREER: 2 VS. SAVANNAH STATE (12/22/18)

SEASON: 20 VS. SAVANNAH STATE (12/22/18) CAREER: 20 VS. SAVANNAH STATE (12/22/18)

FIELD GOALS MADE

SEASON: 4 VS. SAVANNAH STATE (12/22/18) CAREER: 4 vs. SAVANNAH STATE (12/22/18)

FIELD GOALS ATTEMPTED

SEASON: 5 VS. SAVANNAH STATE (12/22/18) CAREER: 5 VS. SAVANNAH STATE (12/22/18)

3-POINT FIELD GOALS MADE

SEASON: ---CAREER: ---

3-POINT FIELD GOALS ATTEMPTED

SEASON: 2 VS. ALABAMA STATE (11/21/18) CAREER: 2, 2x, LAST VS. ALABAMA STATE (11/21/18)

FREE THROWS MADE

SEASON: 3 AT MICHIGAN STATE (12/3/18) CAREER: 3 AT MICHIGAN STATE (12/3/18)

FREE THROWS ATTEMPTED

SEASON: 5 VS. SAVANNAH STATE (12/22/18) CAREER: 5 VS. SAVANNAH STATE (12/22/18)

- Non-scholarship athlete
- Played six meaningful minutes, grabbing three offensive rebounds, blocking one shot and collecting an assist in win over #13 Oregon at 2K Empire Classic game in New York City
- Posted career highs in minutes (20), points (10), assists (2), steals (2), and field goals made and attempted (4of-5) in win over Savannah State
- Scored two meaningful points during Iowa's second half comeback at Penn State

	Season	Career
Scored 10+ Points:	0	0
Scored 15+ Points:	0	0
Scored 20+ Points:	0	0
Had 5+ Assists:	0	0
Had 3+ Blocks:	0	0
Had 3+ Steals:	0	0
Made 3+ 3-Pointers:	0	0
Led Team in Scoring:	0	0
Led Team in Rebounding:	0	0
Led Team in Assists:	0	0
Led Team in Steals:	1	1
Led Team in Blocks:	1	1
Double-Double:	0	0



CAREE	CAREER STATS															
YEAR	G/GS	FG-A	PCT	3-PT	PCT	FT-A	PCT	RB	AVG	PF-FO	AS	то	ВК	ST	PTS	AVG
Fresh.	8/0	1-5	.200	0-4	.000	0-0	.000	1	0.1	2-0	0	1	0	2	2	0.3
Soph.	13/0	6-11	.545	0-3	.000	8-13	.615	9	0.7	11-0	3	3	2	4	20	1.5
TOTALS	20/0	7-16	.438	0-7	.000	8-13	.615	10	0.5	13-0	3	4	2	6	22	1.0







Opponent

at Northwestern

OHIO STATE

at Penn State

at Minnesota

MICHIGAN

at Indiana

at Rutgers

INDIANA

MARYLAND

at Ohio State

MICHIGAN STATE

NORTHWESTERN

ILLINOIS

Total

fa-faa

min

32

32

31

33

25

20

32

34

32

23

20

21

25

7-11

3-7

3-10

8-8 1.000 6-6

2-6

0-2

6-10

7-10

4-7

0-5

2-6

5-6

.636 2-5

429 0-2

300 0-3

.333 1-5

.000

.600 1-3

.700 3-5

.571

.000 0-3

.333 0-3

.833 5-6

1-3





SEASON: 24, 2x, LAST VS. ILLINOIS (1/20/19)

REBOUNDS

SEASON: 11 vs. PITTSBURGH (11/27/18)

ASSISTS

SEASON: 3, 3x, LAST VS. RUTGERS (3/2/19)

SEASON: 2, 3x, LAST VS. RUTGERS (3/2/19)

SEASON: 5 VS. MICHIGAN (2/1/19)

MINUTES

SEASON: 34, 2x, LAST AT INDIANA (2/7/19)

FIELD GOALS MADE

SEASON: 8, 2x, LAST VS. ILLINOIS (1/20/19)

FIELD GOALS ATTEMPTED

SEASON: 13 vs. PITTSBURGH (11/27/18)

3-POINT FIELD GOALS MADE

SEASON: 6 VS. ILLINOIS (1/20/19)

3-POINT FIFID GOALS ATTEMPTED

SEASON: 8 vs. PITTSBURGH (11/27/18)

FREE THROWS MADE

SEASON: 6 VS. ALABAMA STATE (11/21/18)

FREE THROWS ATTEMPTED

SEASON: 7, 2x, LAST AT MICHIGAN STATE (12/3/18)

UMKC	11/08/18	*	28	5-10	.500	4-6	.667	1-2	.500	1	3	4	4.0	2	1	1	0	0	15 15.0	0
GREEN BAY	11/11/18	*	31	3-6	.500	0-2	.000	4-4	1.000	3	4	7	5.5	2	2	4	0	0	10 12.	5
vs Oregon	11/15/18	*	27	1-6	.167	1-4	.250	1-2	.500	0	3	3	4.7	2	0	3	1	0	4 9.	7
vs Connecticut	11/16/18	*	19	0-2	.000	0-1	.000	1-2	.500	1	4	5	4.8	2	1	3	0	2	1 7.	5
ALABAMA STATE	11/21/18	*	20	6-7	.857	2-3	.667	6-7	.857	1	4	5	4.8	2	3	0	0	1	20 10.0	0
PITTSBURGH	11/27/18	*	34	7-13	.538	4-8	.500	0-0	.000	2	9	11	5.8	1	0	1	2	1	18 11.3	3
WISCONSIN	11/30/18	*	33	3-11	.273	1-4	.250	1-1	1.000	1	7	8	6.1	3	0	0	1	1	8 10.9	9
at Michigan State	12/03/18	*	23	2-5	.400	0-1	.000	4-7	.571	2	2	4	5.9	2	1	2	1	2	8 10.	5
IOWA STATE	12/06/18	*	22	2-5	.400	0-2	.000	3-5	.600	1	0	1	5.3	2	2	2	0	0	7 10.	1
vs Northern Iowa	12/15/18	*	18	4-5	.800	2-3	.667	0-1	.000	1	0	1	4.9	3	0	2	0	0	10 10.	1
WESTERN CAROLINA	12/18/18	*	18	3-6	.500	1-3	.333	3-3	1.000	1	1	2	4.6	1	0	0	0	1	10 10.	1
SAVANNAH STATE	12/22/18	*	19	8-10	.800	5-7	.714	3-4	.750	1	3	4	4.6	0	1	0	0	1	24 11.3	3
BRYANT	12/29/18	*	27	3-7	.429	1-5	.200	3-6	.500	3	2	5	4.6	3	1	2	0	0	10 11.	2
at Purdue	01/03/19	*	28	3-8	.375	3-6	.500	0-0	.000	2	2	4	4.6	1	0	0	0	0	9 11.0	0
NEBRASKA	01/06/19	*	29	4-10	.400	2-4	.500	0-0	.000	3	4	7	4.7	1	2	1	1	0	10 10.9	9

.400 3-5

000 4-4 1 000

000 4-4 1.000

1.000 2-2 1.000

.200 0-0

.000 3-4

.667

.600

.333

.000 2-2 1.000

.000 1-1

.833 2-2 1.000

0-0

.600

.000

.750

.750

.500

1.000

1.000

.000

5.0

4.8

4.6 0

4.7

3 4.7

2

0

0 0 0

3 4.6 3 1 2 0 0 17 11.4

0

10 11 4

10 11.3

24 11 9

5 11.6

3 11.2

11.8

2 11.4

5 11.1

3-Pointers

3fg-fga

Free throws

ft-fta

RUTGERS 03/02/19 33 1-7 143 0-3 .000 3-5 .600 Totals 29 769 106-213 498 49-113 434 62-83 747 35 102 137 4.7 55 31 34 12 26 323 11.1

- Two-time Big Ten Freshman of the Week (Jan. 21 & Feb. 4)
- Reached double figures in 13 of 18 home games

01/09/19

01/12/19

01/16/19

01/20/19

01/24/19

01/27/19

02/01/19

02/07/19

02/10/19

02/16/19

02/19/19

02/22/19

02/26/19

- Third in the Big Ten in 3-point field goal percentage (.434, 49-of-113)
- Fourth on the team in scoring (11.1) and tied for second in rebounding (4.7)
- Recorded first career double-double (18 points, 11 rebounds) in win over Pittsburgh in ACC/Big Ten Challenge
- Tied a personal-best 24 points (8-8 FG, 6-6 3FG, 2-2 FT), tying Jeff Horner (2004, vs. Penn State) and Jim Bartles (1995, at Ohio State) for Iowa's program record for 3-point percentage in a single game versus Illinois
- Joined Michigan's Nik Stauskas (2012-13) and Ohio State's D'Angelo Russell (2014-15), who are currently in the NBA, as the only Big Ten freshmen to go 6-of-6 or better from 3-point range in a game over the last 10 seasons
- Became one of five freshmen in the last five seasons to record 16 or more points, seven or more rebounds, and five or more steals versus a ranked opponent in home win over #5 Michigan
- Banked in a buzzer-beating corner 3-pointer to win at Rutgers
- Made five or more 3-pointers three times (vs. Savannah State, vs. Illinois, at Ohio State)

	Season	Career
Scored 10+ Points:	17	17
Scored 15+ Points:	9	9
Scored 20+ Points:	4	4
Had 5+ Assists:	0	0
Had 3+ Blocks:	0	0
Had 3+ Steals:	0	0
Made 3+ 3-Pointers:	7	7
Led Team in Scoring:	6	6
Led Team in Rebounding:	4	4
Led Team in Assists:	2	2
Led Team in Steals:	9	9
Led Team in Blocks:	4	4
Double-Double:	1	1



CAREE	R STATS															
YEAR	G/GS	FG-A	PCT	3-PT	PCT	FT-A	PCT	RB	AVG	PF-FO	AS	то	ВК	ST	PTS	AVG
Fresh.	29/29	106-213	.498	49-113	.434	62-83	.747	137	4.7	55-0	31	34	12	26	323	11.1







GAME-BY-GAME RESULTS

(Overall:	21-8 Big Ter	: 10-8	Home:	14-4 Away:	4-4	Neutral:	3-0
	Date	Opponent	Result	Attend.	Top Scorer		Top Rebounder	
	Nov. 8	UMKC	W, 77-63	9,317	Joe Wieskamp, 15		Tyler Cook, 9	
	Nov. 11	Green Bay	W, 93-82	10,597	Garza/Cook, 17		Joe Wieskamp, 7	
٨	Nov. 15	vs. #13 Oregon	W, 77-69	14,417	Jordan Bohannon, 16		Tyler Cook, 10	
٨	Nov. 16	vs. Connecticut	W, 91-72	10,909	Tyler Cook, 26		Cook, Baer, 8	
	Nov. 21	Alabama State	W, 105-78	12,939	Luka Garza, 22		Joe Wieskamp, 5	
\$	Nov. 27	Pittsburgh	W, 69-68	10,158	Joe Wieskamp, 18		Joe Wieskamp,11	
*	Nov. 30	#22 Wisconsin	L, 66-72	15,056	Tyler Cook, 19		Tyler Cook, 15	
*	Dec. 3	at #10 Michigan State	L, 68-90	14,797	Tyler Cook, 15		Luka Garza, 15	
+	Dec. 6	Iowa State	W, 98-84	13,414	Tyler Cook, 26		Tyler Cook, 11	
#	Dec. 15	vs. Northern Iowa	W, 77-54	12,236	Garza/Cook, 17		Tyler Cook, 13	
	Dec. 18	Western Carolina	W, 78-60	9,642	Tyler Cook, 18		Luka Garza, 6	
	Dec. 22	Savannah State	W, 110-64	13,444	Joe Wieskamp, 24		Ryan Kriener, 9	
	Dec. 29	Bryant	W, 72-67	13,726	Tyler Cook, 19		Tyler Cook, 12	
*	Jan. 3	at Purdue	L, 70-86	13,701	Tyler Cook, 24		Tyler Cook, 6	
*	Jan. 6	Nebraska	W, 93-84	11,782	Jordan Bohannon, 25		Isaiah Moss, 10	
*	Jan. 9	at Northwestern	W, 73-63	7,039	Joe Wieskamp, 19		Nicholas Baer, 10	
*	Jan. 12	#16 Ohio State	W, 72-62	14,528	Luka Garza, 16		Joe Wieskamp, 7	
*	Jan. 16	at Penn State	W, 89-82	7,733	Luka Garza, 22		Luka Garza, 12	
*	Jan. 20	Illinois	W, 95-71	13,589	Joe Wieskamp, 24		Tyler Cook, 7	
*	Jan. 24	#5 Michigan State	L, 67-82	14,416	Luka Garza, 20		Tyler Cook, 6	
*	Jan. 27	at Minnesota	L, 87-92	11,582	Luka Garza, 25		Tyler Cook, 9	
*	Feb. 1	#5 Michigan	W, 74-59	15,056	Luka Garza, 19		Ryan Kriener, 10	
*	Feb. 7	at Indiana	W, 77-72	17,222	Jordan Bohannon, 25		Tyler Cook, 7	
*	Feb. 10	Northwestern	W, 80-79	11,888	Joe Wieskamp, 21		Tyler Cook, 11	
*	Feb. 16	at Rutgers	W, 71-69	8,000	Jordan Bohannon, 18		Garza/Cook, 7	
*	Feb. 19	#24 Maryland	L, 65-66	11,986	Jordan Johannon, 14		Isaiah Moss, 10	
*	Feb. 22	at Indiana	W, 76-70 (OT)	15,056	Tyler Cook, 18		Nicholas Baer, 10	
*	Feb. 26	at Ohio State	L, 70-90	14,118	Joe Wieskamp, 17		Tyler Cook, 10	
*	March 2	Rutgers	L, 72-86	15,056	Nicholas Baer, 17		Joe Wieskamp, 9	

^{^ - 2}K Empire Classic -- New York City

^{% -} Big Ten Tournament -- Chicago

Attendance Summary	Games	Totals	Average
Home	18	231,650	12,869
Away	8	94,192	11,774
Neutral	3	37,472	12,491
Totals	29	363.314	12.528



^{\$ -} ACC/Big Ten Challenge

^{+ -} Iowa Corn Cy-Hawk Series

^{# -} The Hy-Vee Classic -- Des Moines, Iowa

^{* -} Big Ten Conference Game



GAME-BY-GAME STATISTICS

Team	Score	FG-A	PCT	3-PT. FG	PCT	FT-FTA	PCT	REB	PF	AST	ТО	BLK	STL
at Iowa	77	21-47	.447	7-25	.280	28-38	.737	38	15	15	16	6	3
UMKC	63	23-64	.359	9-27	.333	8-12	.667	36	27	10	12	0	11
at Iowa	93	27-53	,509	5-18	.278	34-45	.756	38	15	16	17	4	10
Green Bay	82	32-69	.464	7-26	.269	11-16	.688	32	30	17	20	2	9
lowa	77	19-52	.365	10-29	.345	29-33	.879	45	20	13	14	3	6
vs. #13 Oregon	69	23-64	.359	6-19	.316	17-24	.708	35	24	14	9	6	8
lowa	91	29-57	.509	4-13	.308	29-37	.784	43	15	14	18	2	5
vs. Connecticut	72	29-69	.420	4-26	.154	10-15	.667	31	24	10	15	0	11
at Iowa	105	36-61	.590	9-23	.391	24-29	.828	30	13	20	8	5	8
Alabama State	<u>78</u>	33-73	.452	10-29	.345	2-8	.250	40	19	<u>19</u>	18	1_	3
at Iowa	69	19-52	.365	12-31	.387	19-28	.679	36	18	12	14	4	11
<u>Pitt</u>	68	26-55	.473	8-19	.421	8-13	.615	37	23	13	17	2	5
at Iowa	66	23-59	.390	6-24	.250	14-19	.737	38	16	9	11	4	2
#22 Wisconsin	72	27-56	.482	8-24	.333	10-14	.714	32	24	13	9	1_	5
lowa	68	21-64	.328	6-22	.273	20-30	.667	37	23	13	11	3	7
at #10 Michigan State		31-60	.517	3-12	.250	25-32	.781	44	25	28	8	6	7
at Iowa	98	35-61	.574	9-18	.500	19-23	.826	44	21	21	18	2	3
<u>Iowa State</u>	84	30-64	.469	6-23	.261	18-29	.621	24	21	14	11	2	11
lowa	77	29-54	.537	10-25	.400	9-14	.643	36	14	18	12	1	6
vs. Northern Iowa	54	20-55	.364	6-29	.207	8-15	.533	28	16	12	12	0	3
at Iowa	78	23-49	.469	5-18	.278	27-37	.730	26	13	15	10	8	10
Western Carolina	60	21-43	.488	7-16	.438	11-18	.611	30	24	11	26	0	4
at Iowa	110	39-70	.557	19-42	.452	13-22	.591	45	10	30	6	2	8
Savannah State	64	25-68	.368	9-33	.273	5-9	.556	36	17	16	16	1	<u>3</u>
at Iowa	72	21-46	.457	9-25	.360	21-31	.677	32	13	16	9	7	6
Bryant	67	25-58	.431	10-26	.385	7-12	.583	32	23	10	13	0	3
lowa	70	24-50	.480	6-17	.353	16-19	.842	25	15	15	14	4	3
at Purdue	86	33-62	.532	9-24	.375	11-12	.917	28	18	22	7	3	4
at Iowa	93	27-59	.458	10-22	.455	29-32	.906	40	22	16	13	6	6
Nebraska	84	30-65	.462	4-23	.174	20-26	.769	31	25	17	8	3	8
lowa	73	24-58	.414	4-17	.235	21-26	.808	40	15	14	7	0	6
at Northwestern	63	22-57	.386	7-27	.259	12-16	.750	32	21	13	8	4	4
at Iowa	72	25-55	.455	4-16	.250	18-25	.720	37	15	15	14	6	11
#16 Ohio State	62	22-59	.373	10-25	.400	8-11	.727	37	23	14	21	1	9
Iowa	89	32-64	.500	12-28	.429	13-18	.722	37	11	18	11	1	9
at Penn State	82	30-64	.469	12-35	.343	10-13	.769	35	20	23	12	5	6
at Iowa	95	34-50	.680	15-21	.714	12-16	.750	29	11	29	15	5	3
Illinois	71	27-69	.391	11-32	.344	6-9	.667	30	18	15	12	3	9
at Iowa	67	27-70	.386	5-24	.208	8-8	1.000	26	16	13	7	0	9
#5 Michigan State	82	27-51	.529	8-19	.421	20-21	.952	42	13	16	19	2	3
lowa	87	32-59	.542	10-18	.556	13-21	.619	34	23	23	13	1	7
at Minnesota	92	32-56	.571	7-18	.389	21-31	.677	26	17	25	9	3	7
at Iowa	74	26-57	.456	6-14	.429	16-24	.667	48	14	10	10	5	7
#5 Michigan	59	21-65	.323	8-33	.242	9-12	.750	36	20	11	8	3	<u>5</u>
Iowa	77	27-60	.450	10-25	.400	13-17	.765	30	18	14	9	2	8
at Indiana	72	26-53	.491	7-21	.333	13-18	.722	33	15	17	12	3	7
at Iowa	80	26-55	.473	9-17	.529	19-25	.760	26	15	13	11	0	6
Northwestern	79	29-56	.518	8-23	.348	13-18	.722	37	23	13	15	0	<u>5</u>
Iowa	71	25-54	.463	8-21	.381	13-18	.722	33	15	12	15	5	6
at Rutgers	69	26-57	.456	7-20	.350	10-18	.556	34	18	14	13	2	10
at Iowa	65	19-58	.328	8-26	.308	19-24	.792	40	12	12	14	3	6
#24 Maryland	66	22-53	.415	12-28	.429	10-12	.833	34	22	16	16	5	7
at Iowa (OT)	76	26-62	.419	7-25	.280	17-25	.680	46	18	18	12	4	4
<u>Indiana</u>	70	26-63	.413	6-27	.222	12-22	.545	38	21	10	11	8	9
Iowa	70	26-55	.473	6-19	.316	12-14	.857	26	18	10	10	1	4
at Ohio State	90	28-58	.483	12-32	.375	22-24	.917	36	12	19	11	3	7
at Iowa	72	20-56	.357	8-29	.276	24-36	.667	39	21	12	13	2	3
Rutgers	86	30-59	.508	11-29	.276	24-36	.577	39	27	21	12	1	8







SEASON & CAREER BESTS/THE LAST TIME...

Season Bests

Player	Points	3-Pointers	Rebounds	Assists	Blocks	<u>Steals</u>
Austin Ash	9, Savannah State	3, Savannah State	1, three times	2, Savannah State		1, twice
Michael Baer	3, twice	1, Savannah State	2, Savannah State			
Nicholas Baer	17, Rutgers	4, twice	10, twice	3, four times	5, Bryant	4, Nebraska
Jordan Bohannon	25, twice	6, Savannah State	4, five times	8, twice		6, Pitt
Tyler Cook	26, twice		15, Wisconsin	6, Bryant	3, UMKC	3, Green Bay
Maishe Dailey	11, UMKC	1, eight times	5, Savannah State	3, twice		1, eight times
Luka Garza	25, Minnesota	3, Minnesota	12, Penn State	3, Michigan State	3, Green Bay	2, three times
Niko Hobbs	5, Savannah State	1, Savannah State	1, Savannah State	2, Savannah State		
Ryan Kriener	15, twice	2, Penn State	10, Michigan	5, Penn State	3, Nebraska	2, twice
Connor McCaffery	19, UConn	1, Oregon	4, Michigan State	8, Illinois	1, twice	3, Indiana
Isaiah Moss	23, Minnesota	6, Minnesota	10, twice	6, twice	2, Western Carolina	2, six times
Cordell Pemsl	8, Iowa State		6, Iowa State	1, twice	1, Iowa State	
Riley Till	10, Savannah State		3, twice	2, Savannah State	1, twice	2, Savannah State
Joe Wieskamp	24, twice	6, Illinois	11, Pitt	3, twice	2, twice	5, Michigan

Career Bests

Player	Points	3-Pointers	Rebounds	Assists	Blocks	<u>Steals</u>
Austin Ash	9, Savannah St., '18	3, Savannah St., '18	3 1, three times	2, Savannah St., '18		1, twice
Michael Baer	3, twice	1, Savannah St., '18	3 2, Savannah St., '18			
Nicholas Baer	20, Penn State, '17	4, five times	14, Drake, '17	6, Savannah St, '16	6, twice	5, Drake, '17
Jordan Bohannon	30, UAB, '17	8, Maryland, '17	6, Colorado, '17	13, TCU, '17	1, Nebraska '17	6, Pitt, '18
Tyler Cook	29, UAB, '17	1, three times	15, Wisconsin '18	6, twice	3, twice	3, three times
Maishe Dailey	16, Colorado, '17	3, twice	7, Delaware St, '16	6, Minnesota, '18	1, three times	2, twice
Luka Garza	25, twice	3, twice	16, Wisconsin, '18	3, five times	5, NIU, '17	3, Drake, '17
Niko Hobbs	5, Savannah St., '18	1, Savannah St., '18	3 1, Savannah St., '18	2, Savannah St., '18		
Ryan Kriener	15, three times	2, Penn State, '19	10, Michigan, '19	5, Penn State, '19	3, twice	2, six times
Connor McCaffery	19, UConn, '18	1, twice	4, Michigan St., '18	8, Illinois, '18	1, twice	3, Indiana, '19
Isaiah Moss	32, Minnesota, '18	6, Minnesota, '19	10, twice, '19	6, twice	2, four times	5, Indiana, '17
Jack Nunge	18, Ohio State, '18	3, Grambling St, '17	8, Iowa State, '17	4, twice	4, Southern, '17	4, Chicago St, '17
Cordell Pemsl	21, Stetson, '16		14, Virginia Tech, '17	6, Virginia Tech, '17	3, Rutgers, '17	4, South Dakota, '17
Riley Till	10, Savannah St., '18	3	3, twice	2, Savannah St., '18	1, three times	2, Savannah St., '18
Joe Wieskamp	24, twice	6, Illinois, '18	11, Pitt, '18	3, twice	2, twice	5, Michigan, '19

The Last Time a Player . . .

Had 30 or more points

Iowa -- 32, Isaiah Moss at Minnesota, 2/21/18 Opponent -- 31, Kipper Nichols, Illinois, 2/28/18

Made at least 90% of his FGA (10 att.)

Iowa -- .900 (9-10), Aaron White vs. Md.-Eastern Shore, 11/14/13 Opponent -- .900 (9-10), Mike Watkins, Penn State, 2/3/18

Made 100% of his FTA (10 att.)

Iowa -- 1.000 (10-10), Jordan Bohannon vs. Nebraska 1/6/19 Opponent -- 1.000 (12-12), Bonzie Colson, Notre Dame, 11/29/16

Had 15 or more rebounds

Iowa -- 15, Tyler Cook vs. Wisconsin, 11/30/18 Opponent --17, Jordan Murphy, Minnesota 1/30/18

Had 10 or more assists

Iowa -- 10, Jordan Bohannon vs. Minnesota, 1/30/18 Opponent -- 10, Nick Weiler-Babb, Iowa State, 12/7/17

Had 5 or more blocks

Iowa -- 5, Nicholas Baer vs. Bryant, 12/29/18 Opponent -- 6, Juwan Morgan, Indiana, 2/22/19

Had 5 or more steals

Iowa -- 5, Joe Wieskamp vs. Michigan, 2/1/19 Opponent -- 5, Geo Baker, Rutgers, 2/16/19

The Last Time a Team . . .

Scored 100 or more points

Iowa -- 110 vs. Savannah State, 12/22/18 Opponent -- 101 by Minnesota, 2/8/17

Scored 40 or fewer points

Iowa -- 40 at Wisconsin, 3/3/10

Opponent -- 39 by UNC Wilmington, 11/8/13

Won an overtime game

Iowa -- 76-70 (OT) at Indiana, 2/22/19 Opponent -- 77-71 (OT) by Michigan, 3/1/18

Made at least 60% of its FGA (20 att.)

Iowa -- .680 (34-50) vs. Illinois, 1/20/19 Opponent -- .603 (35-58) by Indiana, 3/9/17

Made at least 50% of its 3-pt. FGA (8 att.)

Iowa -- .529 (9-17) vs. Northwestern, 2/10/19 Opponent -- .520 (13-25) by Northwestern, 2/25/18

Made at least 90% of its FTA (10 att.)

Iowa -- .906 (29-32) vs. Nebraska, 1/6/19 Opponents -- .917 (22-24) by Ohio State, 2/26/19







SEASON HIGHS & LOWS/SPECIALITY STATS

CATEGORY			IOWA		OPPONENTS	GAI	ME-BY-GAM	F SP	FCIA	TV S	TATS
<u>Points</u>	High	110	Savannah State	92	Minnesota	<u>GAI</u>		Pts. Off		2nd	Bench
	Low	65	Maryland	54	Northern Iowa			TO's	Paint	Chance	Points
FG Made	High	39	Savannah State	33	Alabama State/Purdue	<u>Date</u>	Opponent				
	Low	19	Oregon/Pitt/Maryland	20	Northern Iowa	11/8	UMKC	11	22	12	27
FG Att.	High	70	Savannah St/Michigan St	73	Alabama State	11/11	Green Bay	17	42	16	33
	Low	46	Bryant	43	Western Carolina	11/15	vs. #13 Oregon	8	16	16	28
FG%	High	.680	Illinois	.571	Minnesota		vs. Connecticut	13	44	20	27
	Low	.328	Michigan State/Maryland	.323	Michigan		Alabama State	29	52	6	32
3FG Made	High	19	Savannah State	12	Penn State/Maryland/Ohio State	11/27		9	14	9	21
	Low	4	UConn/N'western/OSU	3	Michigan State	11/30	#22 Wisconsin at #10 Mich State	7 11	26 20	15 16	15 14
3FG Att.	High	42	Savannah State	35	Penn State	12/5	lowa State	11	42	21	34
	Low	13	UConn	12	Michigan State		vs. Northern Iowa		26	11	20
<u>3FG%</u>	High	.714	Illinois	.478	Rutgers		Western Carolina	28	34	10	22
	Low	.208	Michigan State	.154	UConn	12/22	Savannah State	23	34	13	33
<u>FTM</u>	High	34	Green Bay	25	Michigan State	12/29	Bryant	17	22	15	7
	Low	8	Michigan State	2	Alabama State	1/3	at Purdue	4	30	11	10
<u>FTA</u>	High	45	Green Bay	32	Michigan State	1/6	Nebraska	7	34	18	16
	Low	8	Michigan State	8	Alabama State	1/9	at Northwestern	9	30	15	23
FT% (min. 10)	High	.906	Nebraska	.952	Michigan State	1/12	#16 Ohio State	18	36	10	16
	Low	.591	Savannah State	.533	Northern Iowa	1/16 1/20	at Penn State Illinois	18 20	40 32	11 5	23 13
Off. Reb.	High	21	Michigan State	17	Alabama State/Illinois	1/20	#5 Michigan State		32 40	5 14	13 20
	Low	3	Illinois	5	Wisconsin	1/24	at Minnesota	10	38	16	16
Def. Reb.	High	41	Michigan	30	Pitt/Michigan	2/1	#5 Michigan	7	40	11	24
	Low	16	Michigan State	11	Iowa State	2/7	at Indiana	19	32	2	14
Total Reb.	High	48	Michigan	44	Michigan State	2/10	Northwestern	18	30	5	9
	Low	25	Purdue	24	Iowa State	2/16	at Rutgers	20	34	12	8
<u>Assists</u>	High	30	Savannah State	28	Michigan State	2/19	#24 Maryland	10	20	16	26
	Low	9	Wisconsin	10	UMKC/UConn/Bryant/Indiana	2/22	Indiana	6	38	20	14
<u>Steals</u>	High	11	Pitt/Ohio State	11	UMKC/UConn/Iowa State	2/26	at Ohio State	10	38	7	24
	Low	2	Wisconsin	3	five teams	3/2	Rutgers	6	18	14	<u>26</u>
<u>Blocks</u>	High	8	Western Carolina	8	Indiana	AVG.		14.2	31.8	12.7	20.5
	Low	0	Mich St, Northwestern (2x)	0	six teams						
<u>Turnovers</u>	High	18	UConn/Iowa State	26	Western Carolina						
	Low	6	Savannah State	7	Purdue						
<u>Fouls</u>	High	23	Michigan St/Minnesota	30	Green Bay						
	Low	10	Savannah State	12	Ohio State						

IOWA AND OPPONENT INDIVIDUAL HIGH PERFORMANCES

CATEGORY		IOWA		OPPONENTS
<u>Points</u>	26	Tyler Cook vs. UConn/Iowa State	29	Justin Ahrens (Ohio State)
Field Goals Made	12 (12-16)	Tyler Cook vs. Iowa State	10 (10-10)	Jalen Adams (UConn)
Field Goals Attempted	17	3 times, last by Cook at Indiana	20 (9-20)	Adam Grant (Bryant)
Field Goal Percentage (min. 5 made)	1.000 (8-8)	Garza vs. Ala. St/Wieskamp vs. Illinois	1.000	twice, last Justin Ahrens (Ohio State)
3-Point Field Goals Made	6	3 players, last by Moss at Minnesota	6	Justin Ahrens (Ohio State)
3-Point Field Goals Attempted	14 (6-14)	Jordan Bohannon vs. Savannah State	12	Adam Grant (Bryant)
3-Point Field Goals Pct. (min. 5 made)	1.000 (6-6)	Joe Wieskamp vs. Illinois	.625 (5-8)	Ehab Amin (Oregon)/Vic Law (Northwestern)
Free Throws Made	10	Bohannon vs. Nebraska/Garza at N'western	8	3 players, last by Jordan Murphy (Minnesota)
Free Throws Attempted	13 (9-13)	Tyler Cook vs. Bryant/Northwestern	11	3 players, last by Jordan Murphy (Minnesota)
Free Throw Pct. (min. 7 made)	1.000 (10-10)	Jordan Bohannon vs. Nebraska	1.000 (8-8)	Cassius Winston (Michigan State)
Offensive Rebounds	7	Tyler Cook vs. Iowa State	10	Fausto Pichardo (Alabama State)
<u>Defensive Rebounds</u>	11	Tyler Cook vs. UNI	12	Kenny Goins (Michigan State)
<u>Total Rebounds</u>	15	Tyler Cook vs. Wisconsin	14	Goins (Michigan State)/ Dotson (Savannah State)
<u>Assists</u>	8	3 times, last by McCaffery vs. Illinois	12	Cassius Winston (Michigan State)
<u>Steals</u>	6	Jordan Bohannon vs. Pitt	5	Geo Baker (Rutgers)
<u>Blocks</u>	5	Nicholas Baer vs. Bryant	6	Juwan Morgan (Indiana)
<u>Turnovers</u>	6	Tyler Cook vs. Green Bay	6	4 players, last by Vic Law (Northwestern)





2018-19 IOWA RECORD WHEN...

When playing at home: 14- When playing on the road: 4- When playing on a neutral court: 3-	4 When tr	ading at the hailing at the half:	alf: 5-6	Who Who	en wearing \ en wearing I en wearing (en wearing (Black: Gold:	11-3 6-3 1-1 3-1
When Iowa scores 100 points or more: When Iowa scores 90-99 points: When Iowa scores 80-89 points: When Iowa scores 70-79 points: When Iowa scores under 70 points:		2-0 5-0 2-1 11-3 1-4	lowa field goal lowa field goal lowa 3-point p lowa 3-point p lowa free thro lowa free thro	I percentage percentage at percentage or we percentage or	on road: home: n road: e at home:	472-1024 288-573 154-392 86-234 352-481 188-229	.461 .503 .393 .368 .732 .821
When opponent scores 100 points or more	re·	0-0	iowa nee tino	w percentage	e on road.	100-223	.021
When opponent scores 90-99 points:		0-3	On Sunday:		4-1		
When opponent scores 80-89 points:		4-3	On Monday:		0-1		
When opponent scores 70-79 points:		6-1	On Tuesday:		2-2		
When opponent scores 60-69 points:		9-1	On Wednesday	y:	3-0		
When opponent scores fewer than 60 poi	ints:	2-0	On Thursday:		4-2		
			On Friday:		4-1		
When Iowa shoots at least 50% from the		8-2	On Saturday:		4-1		
When Iowa shoots less than 50% from the		13-6	O - DTN		0.5		
When opponent shoots at least 50% from		1-5	On BTN:		9-5		
When opponent shoots less than 50% fro		20-3	On CBS:		0-0		
When consent has higher FG% than opponer	nt:	16-0	On ESPN:		1-0		
When opponent has higher FG%: When FG% is equal:		5-8 0-0	On ESPN2: On ESPNU:		2-0 2-0		
When FG% is equal.		0-0	On BTN Plus:		2-0 3-0		
			On FS1		4-3		
			On CBS SN:		0-0		
When Iowa outrebounds opponent:		12-3	On NBC SN:		0-0		
When opponent has more rebounds:		7-4	truTV:		0-0		
When rebounds are equal:		2-1					
When lowa shoots at least 80% from the When lowa shoots less than 80% from the When opponent shoots at least 80% from When opponent shoots less than 80% from When lowa shoots more free throws than When opponent shoots more free throws When free throws attempts are equal: When lowa has higher FT% than opponent When opponent has higher FT%: When FT% is equal:	e line: In the line: In the line: In opponent: In opponent:	4-3 17-5 0-4 21-4 17-4 3-4 1-0 18-3 3-5 0-0	Most Points, Fi Fewest Points Al Fewest Points A Most Points, S Fewest Points, Most Points All Fewest Points Largest Halftim Largest Halftim	First Half: 23 llowed, First I Allowed, First I econd Half: 5 Second Half owed, Second Allowed, Second Allowed, Second	3 vs. Marylar Half: 55 by N Half: 18 by N 66 vs. Illinois : 29 vs. Pitt/ d Half: 54 by ond Half: 22 : 31 vs. Alaba	nd Minnesota orthern Iowa Bryant Ohio State I by Pitt Ima State	
When Iowa shoots at least 50% from 3-pc	aint rango:		3-1				
When Iowa shoots less than 50% from 3-jo			18-7				
When opponent shoots at least 50% from			0-0				
When opponent shoots less than 50% fro			21-8				
When Iowa has a higher 3-point FG% than			15-2				
When opponent has a higher 3-point FG%			6-6				
When 3-point FG% is equal:			0-0				
When Iowa has more assists than oppone	ant.		12-0				
When opponent has more assists:			8-8				
When assists are equal:			1-0				
When Iowa has fewer turnovers than opp	onent:		10-3				
When opponent has fewer turnovers:			10-5				
When turnovers are equal:			1-0				
When Iowa has more steals than oppone	nt:		13-1				
When opponent has more steals:			8-5				
When steals are equal:			0-2				









UNDER McCAFFERY... IOWA RECORD WHEN...

When playing on the road: 33-60 Wh	en leading at the en trailing at the en tied at the hal	half: 24-90	When wearing When wearing When wearing When wearing	Black: Gold:	109-41 42-76 18-9 3-1
When lowa scores 100 points or more: When lowa scores 90-99 points: When lowa scores 80-89 points: When lowa scores 70-79 points: When lowa scores under 70 points:	9-0 31-5 48-14 58-35 26-74	lowa field goal pero lowa field goal pero lowa 3-point perce lowa 3-point perce lowa free throw pe	centage on road: ntage at home: ntage on road: rcentage at home:	4247-9200 3552-8226 1082-2990 884-2595 2789-3892	
When opponent scores 100 points or more: When opponent scores 90-99 points: When opponent scores 80-89 points: When opponent scores 70-79 points:	0-4 3-21 9-34 44-43	On Sunday: On Monday: On Tuesday:	32-21 10-5 25-20	1978-2661	.743
When opponent scores 60-69 points: When opponent scores fewer than 60 points: When lowa shoots at least 50% from the field:	57-24 59-2 57-14	On Wednesday: On Thursday: On Friday: On Saturday:	19-20 24-28 21-11 39-22		
When lowa shoots at least 50% from the field: When lowa shoots less than 50% from the field: When opponent shoots at least 50% from the field: When opponent shoots less than 50% from the field: When lowa has higher FG% than opponent: When opponent has higher FG%: When FG% is equal:	115-114 4-54 26-74 25-21 22-104 2-2	On BTN: On CBS: On ESPN: On ESPN2: On ESPNU: On FS1	71-65 1-2 11-16 15-16 16-9 6-4		
When Iowa outrebounds opponent: When opponent has more rebounds: When rebounds are equal:	126-52 41-69 5-7	On Mediacom: On CBS SN: ON NBC SN: truTV:	12-0 1-3 2-1 1-0		
When lowa shoots at least 80% from the line: When lowa shoots less than 80% from the line: When opponent shoots at least 80% from the line: When opponent shoots less than 80% from the line: When lowa shoots more free throws than opponent: When opponent shoots more free throws: When free throws attempts are equal: When lowa has higher FT% than opponent: When opponent has higher FT%: When FT% is equal:	42-26 130-100 29-28 144-99 142-56 23-68 7-4 116-56 53-69 3-3	Fewest Points, First Most Points Allowed Fewest Points, Secon Most Points, Secon Fewest Points, Allowed Fewest Points Allowed Largest Halftime Ad	alf: 68 vs. Alabama S Half: 14 vs. Indiana H, First Half: 55, twice Jed, First Half: 12 vs. d Half: 63 at Minnes and Half: 15 vs. Nor ed, Second Half: 61 a ved, Second Half: 10 dvantage: 37 vs. Ark eficit: 31 vs. Purdue	a, '13 , last at Minne UNC Wilmin sota, '18 thern Iowa, '1 at Oregon, '1 6 vs. UNI, '10 ansas-Pine Bl	gton, '13 14 2
When Iowa shoots at least 50% from 3-point range: When Iowa shoots less than 50% from 3-point range: When opponent shoots at least 50% from 3-point ran When opponent shoots less than 50% from 3-point rawhen Iowa has a higher 3-point FG% than opponent: When opponent has a higher 3-point FG%: When 3-point FG% is equal:	ge: inge: 17	24-9 17-120 3-22 70-106 .23-40 44-90 0-1			
When lowa has more assists than opponent: When opponent has more assists: When assists are equal:	1	.26-32 40-85 6-10			
When lowa has fewer turnovers than opponent: When opponent has fewer turnovers: When turnovers are equal: When lowa has more steals than opponent: When opponent has more steals: When steals are equal:		10-43 52-74 11-11 .04-41 52-74 16-12			









IOWA SUPERLATIVES UNDER McCAFFERY

Most Points Scored

- 116 -- Savannah State (11/13/16)
- 111 -- SIU Edwardsville (11/26/10)
- 3. 110 -- Savannah State (12/22/18)
- 4. 109 -- Md. Eastern Shore (11/14/13)
 5. 105 -- Alabama State (11/21/18)
- 105 Central Arkansas (12/19/11)

Fewest Points Allowed

- 36 -- Howard (11/15/12)
- 39 -- UNC Wilmington (11/8/13) 39 -- Northern Iowa (12/7/10)
- 4. 40 -- Louisiana Monroe (11/16/10)
- 5. 41 -- Abilene Christian (11/17/13)

Field Goals Made

- 42 -- Savannah State (11/13/16)
- 42 -- Central Arkansas (12/19/11)
- 40 -- Coppin State (11/15/15)
- 39 -- Savannah State (12/22/18) 5. 38 -- Abilene Christian (11/17/13)
- **Field Goals Attempted**
- 1. 87 -- Savannah State (11/13/16)
- 79 -- Oregon (3/18/12)
- 3. 77 -- Nebraska (1/5/17)
- 76 -- Central Arkansas (12/19/11)
- 76 -- South Dakota (12/4/12)

Field Goal Percentage (20 Made)

- 1. .680 -- Illinois (1/20/19)
- .643 -- Maryland (2/8/15)
- 3. .630 Indiana (1/29/12)
- .627 -- Michigan (2/5/15)
- 5. .623 -- Abilene Christian (11/17/13)
- .617 -- Arkansas-Pine Bluff (12/22/13)

3-Point Field Goals Made

- 1. 19 -- Savannah State (12/22/18)*
 2. 18 -- Savannah State (11/13/16)
- 3. 16 -- Maryland (2/25/17) 16 -- TCU (3/19/17)

- 5. **15** -- Illinois (1/20/19) 6. 14 -- Omaha (12/3/16) 5. 13 -- Southern (12/10/17)
 - 13 -- Northern Illinois (11/17/11)

3-Point Field Goals Attempted

- 43 -- Savannah State (11/13/16) *
 42 -- Savannah State (12/22/18)
- 36 -- Iowa State (12/7/17)
- 35 -- Notre Dame (11/29/16)
- 5. 34 -- Omaha (12/3/16)

3-Point FG Percentage (10 Made)

- 1. .714 (15-21) Illinois (1/20/19)
- .619 (13-21) Northern Illinois (11/17/11)
- .615 (16-26) Maryland (2/25/17)
- .611 (11-18) Rutgers (1/31/17)
- .588 (10-17) Arkansas-Pine Bluff (12/22/13) .588 (10-17) Michigan (2/1/14)

Free Throws Made

- 1. 39 -- Indiana (2/21/17)
- 38 -- Omaha (11/10/13)
- 34 -- Green Bay (11/11/18) 34 -- Illinois (2/28/18)
- 33 -- Illinois (1/11/18)
- 6. 32 -- Md. Eastern Shore (11/14/13)

Free Throws Attempted

- 49 -- Omaha (11/10/13)
 47 -- Indiana (2/21/17)
- 3. 45 -- Green Bay (11/11/18)
- 43 -- UM Eastern Shore (11/14/13)
- 43 -- Michigan State (1/28/14) 6. 41 -- Illinois (2/28/18) 7. 40 -- Illinois (1/11/18)

- 40 -- Penn State (2/15/14)

Free Throw Percentage (10 Made)

- 1.000 (15-15) Virginia (3/27/13) 1.000 (13-13) Purdue (12/28/16)
- .929 (26-28) North Florida (12/22/14)
- .926 (25-27) Penn State (2/28/15) .923 (12-13) Iowa State (12/12/14)
- .917 (11-12) Michigan St (3/15/13)

Most Rebounds

- 57 -- Md. Eastern Shore (11/14/13) 56 -- UNC Wilmington (11/8/13)
 - 56 Brown (12/3/11)
- 56 -- SC State (12/19/12) 54 -- Fairleigh Dickinson (12/9/13)
- 54 -- Coppin State (12/22/12)

Most Assists

- 34 -- Northern Illinois (12/29/17)
- 33 -- Savannah State (11/13/16) 32 -- Central Arkansas (12/19/11)

- 31 -- Central Alkansas (12/19/11) 31 -- Coppin State (11/15/15) 30 -- Savannah State (12/22/18) 29 -- Illinois (1/20/19) 26 -- Northern Illinois (11/17/11) 26 -- TCU (3/19/17)
- 9. 25 -- Southern Utah (12/19/17)

- 1. 19 SIU Edwardsville (11/26/10)
- 2. 16 -- UMBC (12/6/14)
- 3. 15 -- Rutgers (1/31/17) 4. 14 -- Maryland (1/19/17)
 - 14 -- Marquette (11/19/15)
 - 14 -- Penn (11/22/13)
 - 14 Idaho St (12/4/10)
 - 14 Chicago St (11/11/11) 13 -- Rutgers (2/19/15) 13 IPFW (11/26/11)

 - 13 -- UT-Pan American (11/9/12)

Most Blocked Shots

- 1. 14 -- Drake (12/19/15) *
- 13 -- Illinois (3/5/13)
- 12 -- UNC Wilmington (11/8/13)
- 12 -- Northern Illinois (11/26/14)
- 11 -- Michigan State (12/29/15)
- 10 -- Penn State (2/15/14) 10 -- UT-Pan American (11/9/12)

Fewest Turnovers

- Fewest Turnovers

 1. 3 -- Temple (3/18/16)
 3 -- Drake (12/19/15)

 3. 4 -- Michigan (1/17/16)
 4 -- Northwestern (2/15/15)

 5. 5 -- Stetson (12/5/16)
 5 -- Davidson (3/20/15)
 5 -- Abilene Christian (11/17/13)
 5 -- Drake (12/7/13)
 5 -- UTEP (11/29/13)
 5 -- Purdue (3/2/14)

 - 5 -- Purdue (3/2/14) 5 Boise St (12/22/11)
- * -- denotes school record

INDIVIDUAL

Most Points:

- 1. 42 -- Peter Jok vs. Memphis (11/26/16)
- 35 -- Peter Jok vs. Indiana (2/21/17)
- 34 -- Peter Jok vs. Nebraska (1/5/17) 33 -- Peter Jok vs. Omaha (12/3/16)
- 33 -- Matt Gatens vs. Wisconsin (2/23/12) 32 -- Isaiah Moss at Minnesota (2/21/18)
- 32 -- Jarrod Uthoff vs. Iowa State (12/10/15) 31 -- Devyn Marble vs. Oregon (3/18/12)

- **Field Goals Made**
- eld Goals Made

 12 -- Isaiah Moss at Minnesota (2/21/18)

 12 -- Jarrod Uthoff vs. Iowa State (12/10/15)

 12 -- Matt Gatens vs Wisconsin (2/23/12)

 12 -- Peter Jok vs. Nebraska (1/5/17)

 11 -- Tyler Cook vs. Michigan State (2/6/18)

 11 -- Tyler Cook at Nebraska (1/27/18)

 11 -- Jarrod Uthoff vs. Michigan (3/5/16)

 11 -- Aaron White vs. Davidson (3/20/15)

 11 -- Aaron White vs. Iowa State (12/13/13)

 11 -- Peter Jok vs. Memphis (11/26/16)

- 11 -- Peter Jok vs. Memphis (11/26/16) 11 -- Peter Jok vs. Seton Hall (11/17/16)
- Field Goals Attempted 24 -- Devyn Marble vs. Wisconsin (1/5/14)

- 24 -- Devyn Marble vs. Wisconsin (1/5/14)
 24 -- Peter Jok vs. Nebraska (1/5/17)
 23 -- Devyn Marble vs. Xavier (11/28/13)
 23 -- Devyn Marble vs. Villanova (11/30/13)
 22 -- Tyler Cook vs. Michigan State (2/6/18)

3-Point FG Made

- 8 -- Peter Jok vs. Memphis (11/26/16) 8 -- Jordan Bohannon vs. Maryland (2/25/17) 7 -- Jordan Bohannon vs. N'western (2/25/18)
- 7 -- Jordan Bohannon vs Notre Dame (11/29/16)
- 7 Jordan Bohannon vs Notle Barile (11/25) 7 Jordan Bohannon vs TCU (3/19/17) 7 Devyn Marble vs Oregon (3/18/12) 7 Matt Gatens vs Wisconsin (2/23/12) 7 Matt Gatens vs Indiana (2/19/12)

- 3-Point Field Goals Attempted
- 15 Jordan Bohannon at Notre Dame (12/3/16) 14 Jordan Bohannon vs. Savannah St. (12/22/18) 14 Jordan Bohannon vs. N'western (2/25/18) 12 Jordan Bohannon at Illinois (1/11/18)
- 12 -- Jordan Bohannon vs. Omaha (12/3/16)

- Free Throws Made
 1. 22 -- Peter Jok vs. Indiana (2/21/17) *
 2. 14 -- Roy Devyn Marble vs. UNI (12/15/12) 14 -- Aaron White vs. Texas (11/20/14)
 4. 13 -- Tyler Cook vs. UAB (11/22/17) 13 -- Aaron White vs. Wisconsin (1/19/13)

- Most Rebounds: ost Rebounds:

 18 -- Adam Woodbury vs. Wisconsin (2/24/16)
 17 -- Aaron White vs. Iowa State (12/13/13)
 16 -- Luka Garza vs. Wisconsin (1/23/18)
 16 -- Gabriel Olaseni at Purude (1/24/15)
 15 -- Luka Garza at Michigan State (12/3/18)
 15 -- Tyler Cook vs. Wisconsin (11/30/18)
 15 -- Jarrod Uthoff vs. Minnesota (2/14/16)
 15 -- Adam Woodbury vs. Indiana (2/11/16)
 15 -- Adam Woodbury vs. Penn State (2/3/16)
 15 -- Aaron White vs. Omaha (11/10/13)

- **Most Assists**
- ost Assists

 13 -- Jordan Bohannon vs. TCU (3/19/17)

 12 -- Mike Gesell vs. Minnesota (2/14/16)

 12 -- Mike Gesell vs. Coppin State (11/15/15)

 11 -- Jordan Bohannon vs. Wisconsin (1/23/18)

 11 -- Jordan Bohannon vs. South Dakota (3/15/17)

 11 -- Mike Gesell vs. Michigan (3/5/16)

 11 -- Devyn Marble vs. Wisconsin (2/22/14)

 11 -- Bryce Cartwright vs. Dayton (3/13/12)

 10 -- Jordan Bohannon vs. Minnesota (1/30/18)

 10 -- Jordan Boahnnon vs. Ohio State (1/4/18)

- 10 -- Jordan Boahnnon vs. Millesta (1/4/18) 10 -- Jordan Boahnnon vs. Ohio State (1/4/18) 10 -- Mike Gesell vs. Nebraska (1/5/16) 10 -- Mike Gesell vs. Tenn. Tech (12/22/15)

- Most Steals
 1. 7 -- Eric May vs. SIUE (11/26/10)
 2. 6 -- Jordan Bohannon vs. Pitt (11/27/18)
 6 -- Roy Devyn Marble vs. Penn (11/22/13)
 6 -- Eric May at Wake Forest (11/30/10)
 4. 5 -- Nicholas Baer vs. Drake (12/16/17)
 5 -- Isaiah Moss vs. Indiana (3/9/17)
 5 -- Jarryd Cole at Mich St (3/2/11)
 5 -- Matt Gatens vs. Idaho St (12/4/10)
 5 -- Aarrn White vs. North Florida (12/22/14)

- -- Aaron White vs. North Florida (12/22/14) 5 -- Mike Gesell at Penn State (2/28/15)
- **Most Blocks** ost Blocks
 7 -- Melsahn Basabe vs. Iowa St (12/10/10)
 7 -- Gabriel Olaseni vs. Illinois (3/5/13)
 6 -- Nicholas Baer at Nebraska (1/5/17)
 6 -- Jarrod Uthoff vs. Minnesota (2/14/16)
 6 -- Jarrod Uthoff vs. Michigan State (12/29/15)
 6 -- Nicholas Baer vs. Drake (12/19/15)

- -- Melsahn Basabe vs. Ohio St (1/4/11)











Game 1 - Iowa 77, UMKC 63

Official Basketball Box Score -- Game Totals -- Final Statistics UMKC vs Iowa 11/08/18 7:00 p.m. at Carver-Hawkeye Arena - Iowa City, IA

UMKC 63 • 0-2

		Total	3-Ptr	Rebounds										
##	Player	FG-FGA	FG-FGA	FT-FTA	Off	Def	Tot	PF	TP	Α	TO	Blk	Stl	Min
04	Danny Dixon f	1-2	0-0	3-4	1	1	2	5	5	0	0	0	1	12
05	Jordan Giles f	2-6	1-3	0-0	0	3	3	3	5	1	1	0	1	26
30	Aleer Leek f	2-4	1-1	0-1	3	3	6	1	5	0	1	0	1	19
00	Xavier Bishop g	6-17	2-7	0-0	1	3	4	5	14	4	1	0	1	30
03	Brandon McKissic g	5-13	2-4	2-2	1	4	5	4	14	2	1	0	0	30
02	Rob Whitfield	3-13	2-8	0-0	0	2	2	3	8	1	2	0	3	31
12	Kaleb Roy	0-0	0-0	0-0	0	1	1	0	0	0	0	0	0	4
13	Jamel Allen	2-4	1-3	1-3	0	2	2	2	6	1	1	0	0	18
22	Brandon Suggs	0-0	0-0	0-0	1	1	2	2	0	0	2	0	3	18
25	Steve Dulley	1-3	0-1	2-2	1	0	1	1	4	0	0	0	1	4
33	Marvin Nesbitt Jr.	1-2	0-0	0-0	1	1	2	1	2	1	0	0	0	8
	Team				3	3	6				3			
	Totals	23-64	9-27	8-12	12	24	36	27	63	10	12	0	11	200

FG % 1st Half: 10-32 31.3% 2nd half: 13-32 40.6% Game: 23-64 35.9% 3FG % 1st Half: 3-14 21.4% 2nd half: 6-13 46.2% Game: 9-27 33.3% FT % 1st Half: 3-5 60.0% 2nd half: 5-7 71.4% Game: 8-12 66.7%

Deadball

Towa 77 • 1-0

		lotai	3-Ptr		. Kei	ooun	ıas į							
##	Player	FG-FGA	FG-FGA	FT-FTA	Off	Def	Tot	PF	TP	Α	TO	Blk	Stl	Min
55	Luka Garza f	2-5	0-2	4-4	1	2	3	2	8	0	1	0	0	17
25	Tyler Cook	4-7	0-1	4-7	3	5	8	3	12	5	2	3	0	30
03	Jordan Bohannon	2-6	1-5	7-8	0	4	4	3	12	3	4	0	0	25
04	Isaiah Moss	1-4	1-2	0-0	0	2	2	1	3	0	1	0	1	15
10	Joe Wieskamp	5-10	4-6	1-2	1	3	4	2	15	1	1	0	0	28
01	Maishe Dailey	3-6	1-4	4-4	0	0	0	0	11	2	2	0	0	21
15	Ryan Kriener	2-5	0-3	2-4	1	7	8	0	6	0	2	1	0	16
20	Riley Till	0-0	0-0	0-0	0	0	0	0	0	0	0	1	0	1
30	Connor McCaffery	1-2	0-1	5-5	0	0	0	1	7	3	0	0	0	19
35	Cordell Pemsl	0-0	0-0	0-0	1	1	2	2	0	1	2	0	0	13
51	Nicholas Baer	1-2	0-1	1-4	0	6	6	1	3	0	1	1	2	15
	Team				0	1	1							
	Totals	21-47	7-25	28-38	7	31	38	15	77	15	16	6	3	200

D-1-----

FG % 1st Half: 8-25 32.0% 2nd half: 13-22 59.1% Game: 21-47 44.7% 3FG % 1st Half: 5-17 29.4% 2nd half: 2-8 25.0% Game: 7-25 28.0% FT % 1st Half: 13-16 81.3% 2nd half: 15-22 68.2% Game: 28-38 73.7%

Officials: Terry Oglesby, Rob Riley, John Floyd Technical fouls: UMKC-None. Iowa-None. Attendance: 9317

Attendance: 9317
2K Empire Classic - Iowa City Regional Round - Game 1

Score by periods	1st	2nd	Total
UMKC	26	37	63
Iowa	34	43	77

Game 2 - Iowa 93, Green Bay

Official Basketball Box Score -- Game Totals -- Final Statistics Green Bay vs Iowa 11/11/18 2:00 pm at Carver-Hawkeye Arena - Iowa City, IA

_ . . _ _ .

Green Bay 82 • 1-2

			Total	3-Ptr		Reb	ooun	ds							
##	Player		FG-FGA	FG-FGA	FT-FTA	Off	Def	Tot	PF	TP	Α	TO	Blk	Stl	Min
10	ShanQuan Hemphill	f	4-5	0-0	0-1	3	1	4	3	8	0	0	0	1	20
01	Sandy Cohen III	g	7-12	2-6	1-2	0	6	6	3	17	8	3	1	3	37
21	Kameron Hankerson	g	2-6	1-4	2-2	1	1	2	2	7	1	3	0	1	20
24	Jevon Smith	g	0-0	0-0	1-2	0	2	2	3	1	2	2	0	0	12
33	Cody Schwartz	g	1-6	1-4	0-0	1	2	3	4	3	1	3	0	1	22
00	TJ Parham		0-3	0-2	0-0	1	0	1	0	0	0	0	0	1	6
02	Pj Pipes		2-8	0-4	2-2	0	0	0	4	6	0	2	0	1	14
11	JayQuan McCloud		3-10	2-5	0-0	1	1	2	2	8	3	2	1	0	25
12	Josh McNair		2-3	0-0	1-1	0	3	3	1	5	1	1	0	0	11
13	Trevian Bell		4-4	1-1	1-3	1	0	1	4	10	0	1	0	0	9
15	Manny Patterson		7-12	0-0	3-3	3	2	5	3	17	1	1	0	0	21
30	Hunter Crist		0-0	0-0	0-0	0	0	0	1	0	0	2	0	1	3
	Team					0	3	3							
	Totals		32-69	7-26	11-16	11	21	32	30	82	17	20	2	9	200

FG % 1st Half: 18-40 45.0% 2nd half: 14-29 48.3% Game: 32-69 46.4% 3FG % 1st Half: 5-16 31.3% 2nd half: 2-10 20.0% Game: 7-26 26.9% FT % 1st Half: 5-9 55.6% 2nd half: 6-7 85.7% Game: 11-16 68.2%

Iowa 93 • 2-0

		Total	3-PLF		Rei	Journ	us							
##	Player	FG-FGA	FG-FGA	FT-FTA	Off	Def	Tot	PF	TP	Α	TO	Blk	Stl	Min
55	Luka Garza f	8-12	0-1	1-3	1	4	5	2	17	2	1	3	2	26
25	Tyler Cook c	4-6	0-0	9-11	1	5	6	2	17	1	6	0	3	25
03	Jordan Bohannon g	4-8	3-6	2-3	0	4	4	1	13	3	0	0	1	36
04	Isaiah Moss g	0-5	0-3	3-4	0	1	1	1	3	2	2	0	1	16
10	Joe Wieskamp g	3-6	0-2	4-4	3	4	7	2	10	2	4	0	0	31
01	Maishe Dailey	0-2	0-1	2-2	0	2	2	1	2	3	2	0	0	14
15	Ryan Kriener	3-5	1-2	1-2	0	1	1	1	8	0	0	0	0	8
30	Connor McCaffery	2-4	0-1	7-8	0	1	1	3	11	3	1	0	2	25
51	Nicholas Baer	3-5	1-2	5-8	1	5	6	2	12	0	1	1	1	19
	Team				2	3	5							
	Totals	27-53	5-18	34-45	8	30	38	15	93	16	17	4	10	200

FG % 1st Half: 14-28 50.0% 2nd half: 13-25 52.0% Game: 27-53 50.9% 3FG % 1st Half: 1-8 12.5% 2nd half: 4-10 40.0% Game: 5-18 27.8% FT % 1st Half: 18-24 75.0% 2nd half: 16-21 76.2% Game: 34-45 75.0%

Officials: Paul Szelc, Rob Kueneman, Kelly Pfeifer Technical fouls: Green Bay-None. Iowa-None. Attendance: 10597 2K Empire Classic - Iowa City Regional Round - Game 2

1st 2nd Total Score by periods Green Bay 46 36 **82** 47 46 **93**

Game 3 - Iowa 77, #13 Oregon 69

Official Basketball Box Score -- Game Totals -- Final Statistics Iowa vs Oregon 11/15/18 9:35 p.m. at Madison Square Garden - New York, NY

Iowa 77 • 3-0

			Total	3-Ptr		Reb	oun	ds							
##	Player		FG-FGA	FG-FGA	FT-FTA	Off	Def	Tot	PF	TP	Α	TO	Blk	StI	Min
03	Bohannon, Jordan	f	3-8	1-5	9-10	0	4	4	2	16	8	4	0	2	34
04	Moss, Isaiah	f	2-5	2-5	2-2	0	3	3	2	8	2	1	0	0	17
10	Joe Wieskamp	f	1-6	1-4	1-2	0	3	3	2	4	0	3	1	0	27
55	Luka Garza	f	3-5	2-2	4-4	2	5	7	3	12	0	1	0	0	25
25	Tyler Cook	g	3-8	0-0	3-4	2	8	10	3	9	0	4	0	1	29
01	Dailey, Maishe		1-2	1-2	0-1	0	3	3	2	3	1	0	0	1	14
15	Ryan Kriener		4-8	1-3	2-2	0	3	3	0	11	0	0	1	1	17
20	Riley Till		0-0	0-0	0-0	3	0	3	0	0	1	0	1	0	6
30	Connor McCaffery		1-3	1-1	4-4	0	1	1	4	7	1	1	0	0	15
51	Nicholas Baer		1-7	1-7	4-4	2	2	4	2	7	0	0	0	1	16
	Team					3	1	4							
	Totals		19-52	10-29	29-33	12	33	45	20	77	13	14	3	6	200

FG % 1st Half: 15-31 48.4% 2nd half: 4-21 19.0% Game: 19-52 36.5% 3FG % 1st Half: 8-17 47.1% 2nd half: 2-12 16.7% Game: 19-52 34.5% FT % 1st Half: 1-3 33.3% 2nd half: 28-30 93.3% Game: 29-33 87.9%

Oregon 69 • 2-1

			Total	3-Ptr		Reb	oun	ds .							
##	Player		FG-FGA	FG-FGA	FT-FTA	Off	Def	Tot	PF	TP	Α	TO	Blk	Stl	Min
13	WHITE,PAUL	f	3-13	0-4	1-2	1	6	7	1	7	2	0	1	1	35
14	WOOTEN,KENNY	f	1-4	0-0	0-0	2	4	6	4	2	0	1	0	0	14
01	BOL,BOL	С	5-11	0-1	4-6	3	4	7	1	14	1	0	4	0	25
03	PRITCHARD, PAYTON	g	1-9	0-4	3-6	1	5	6	5	5	5	2	0	0	35
04	AMIN,EHAB	g	7-16	5-8	6-7	1	0	1	2	25	1	3	1	3	29
00	RICHARDSON, WILL		0-1	0-0	0-0	0	1	1	2	0	1	2	0	2	18
10	BAILEY JR, VICTOR		4-8	1-2	3-3	1	1	2	4	12	1	0	0	1	20
24	KIGAB,ABU		2-2	0-0	0-0	2	0	2	3	4	4	0	0	1	18
33	OKORO,FRANCIS		0-0	0-0	0-0	1	0	1	2	0	0	0	0	0	6
	Team					0	2	2							
	Totals		23-64	6-19	17-24	12	23	35	24	69	15	8	6	8	200

FG % 1st Half: 8-33 24.2% 2nd half: 15-31 48.4% Game: 23-64 35.9% 3FG % 1st Half: 2-11 18.2% 2nd half: 4-8 50.0% Game: 6-19 31.6% FT % 1st Half: 10-13 76.9% 2nd half: 7-11 63.6% Game: 17-24 70.8%

Officials: Larry Scirotto, Bill Ek, Lewis Garrison Technical fouls: Iowa-None. Oregon-None. Attendance: 14417 2K Empire Classic

Score by periods
 1st
 2nd
 Total

 39
 38
 77

 28
 41
 69
 Iowa Oregon

Game 4 - Iowa 91, Connecticut 72

Official Basketball Box Score -- Game Totals -- Final Statistics Connecticut vs Iowa 11/16/18 7 p.m. at Madison Square Garden - New York, NY

Connecticut 72 • 3-1

			rotai	3-Ptr		Kei	ooun	ıas į							
##	Player		FG-FGA	FG-FGA	FT-FTA	Off	Def	Tot	PF	TP	Α	то	Blk	Stl	Min
12	POLLEY,TYLER	f	2-7	0-1	0-0	2	1	3	4	4	0	1	0	1	20
25	CARLTON, JOSH	f	0-2	0-0	2-2	1	1	2	1	2	0	1	0	0	10
01	VITAL, CHRISTIAN	9	3-7	1-3	3-5	0	0	0	5	10	1	2	0	1	23
03		9	5-14	1-9	1-2	0	5	5	2	12	4	4	0	2	33
04	ADAMS, JALEN	9	8-18	2-6	2-2	1	1	2	2	20	2	3	0	1	37
00	COBB,ERIC		7-8	0-0	2-3	6	1	7	4	16	0	1	0	2	23
02	SMITH,TARIN		2-9	0-6	0-1	0	2	2	1	4	1	2	0	4	29
05	WHALEY, ISAIAH		0-0	0-0	0-0	0	0	0	2	0	0	0	0	0	3
10	ADAMS, BRENDAN		1-2	0-1	0-0	1	1	2	0	2	2	0	0	0	10
14	YAKWE,KASSOUM		1-2	0-0	0-0	1	1	2	3	2	0	0	0	0	10
22	WILLIAMS,KWINTIN		0-0	0-0	0-0	0	0	0	0	0	0	0	0	0	1
45	AIYEGBUSI,TEMI		0-0	0-0	0-0	0	0	0	0	0	0	0	0	0	1
	Team					4	2	6				1			
	Totals	1	29-69	4-26	10-15	16	15	31	24	72	10	15	0	11	200

Iowa 91 • 4-0

Deadball Rebounds

			Total	3-Ptr		Reb	oun	ds							
##	Player		FG-FGA	FG-FGA	FT-FTA	Off	Def	Tot	PF	TP	Α	TO	Blk	Stl	Min
03	BOHANNON, JORDAN	f	1-4	0-2	5-6	0	1	1	3	7	2	1	0	0	23
04	MOSS,ISAIAH	f	2-6	2-3	2-2	0	1	1	3	8	0	2	0	1	17
10	Joe Wieskamp	f	0-2	0-1	1-2	1	4	5	2	1	1	3	0	2	19
55	Luka Garza	f	7-14	2-5	6-6	3	3	6	1	22	0	2	1	0	31
25	Tyler Cook	g	10-14	0-0	6-10	3	5	8	1	26	2	2	0	1	38
01	DAILEY, MAISHE		0-1	0-1	0-0	0	0	0	0	0	2	1	0	0	13
15	Ryan Kriener		3-4	0-0	0-0	2	0	2	2	6	1	1	0	0	10
30	Connor McCaffery		5-8	0-1	9-11	1	2	3	3	19	5	1	0	0	29
51	Nicholas Baer		1-4	0-0	0-0	3	5	8	0	2	1	4	1	1	20
	Team					3	6	9				1			
	Totals		29-57	4-13	29-37	16	27	43	15	91	14	18	2	- 5	200

FG % 1st Half: 14-31 45.2% 2nd half: 15-26 57.7% Game: 29-57 50.9% 3FG % 1st Half: 4-10 40.0% 2nd half: 0-3 0.0% Game: 4-13 30.8% FT % 1st Half: 11-17 64.7% 2nd half: 18-20 90.0% Game: 29-37 78.4%

Officials: Terry Oglesby, Bo Boroski, Brandon Cruz Technical fouls: Connecticut-TEAM. Iowa-TEAM. Attendance: 10909 2K EMPIRE CLASSIC-CHAMPIONSHIP CLASSIC

All Tournament Team- Jalen Carey Syracuse, Bol Bol Oregon, Eric Cobb UConn Tyler Cook Iowa, Luka Garza -MVP-Iowa

Score by periods 1st 2nd Total

 Connecticut
 27
 45
 72

 Iowa
 43
 48
 91







Game 5 - Iowa 105, Alabama State 78

Official Basketball Box Score -- Game Totals -- Final Statistics Alabama St. vs Iowa

11/21/18 7:37 p.m. at Carver-Hawkeye Arena - Iowa City, IA

Alahama St. 78 ● 2-3

		Total	3-Ptr		Reb	ooun	ds .							
##	Player	FG-FGA	FG-FGA	FT-FTA	Off	Def	Tot	PF	TP	Α	TO	Blk	Stl	Min
15	Fausto Pichardo f	5-9	0-0	2-5	10	3	13	5	12	0	3	0	1	17
24	Branden Johnson o	3-5	0-0	0-2	1	5	6	2	6	0	2	0	0	23
10	Jacoby Ross q	5-10	4-7	0-0	0	1	1	1	14	5	4	0	1	25
11	Austin Rogers	1-5	0-2	0-1	0	0	0	0	2	5	0	0	0	18
12	Reginald Gee	6-12	4-7	0-0	1	2	3	2	16	2	1	0	0	30
01	Therrell Gosier	0-0	0-0	0-0	0	0	0	1	0	0	0	0	0	5
02	Kevin Holston	1-1	0-0	0-0	0	0	0	0	2	0	2	0	0	2
03	Gene Davis	1-2	0-1	0-0	0	2	2	4	2	4	2	0	0	16
04	Leon Daniels	1-6	1-4	0-0	1	1	2	0	3	1	2	0	0	13
05	Tobi Ewuosho	2-8	0-3	0-0	2	3	5	0	4	1	1	1	1	22
13	AJ Farrar	2-4	1-3	0-0	1	2	3	0	5	0	0	0	0	7
14	Ed Jones	6-11	0-2	0-0	0	2	2	4	12	1	1	0	0	22
	Team				1	2	3							
	Totals	33-73	10-29	2-8	17	23	40	19	78	19	18	1	3	200

FG % 1st Half: 16-34 47.1% 2nd half: 17-39 43.6% Game: 33-73 45.2% 3FG % 1st Half: 4-13 30.8% 2nd half: 6-16 37.5% Game: 10-29 34.5% FT% 1st Half: 1-3 33.3% 2nd half: 1-5 20.0% Game: 28 25.0%

Deadball Rebounds

Iowa 105 • 5-0

			lotal	3-Ptr		Ret	ooun	ds							
##	Player		FG-FGA	FG-FGA	FT-FTA	Off	Def	Tot	PF	TP	Α	TO	Blk	Stl	Min
55	Luka Garza	f	8-8	1-1	5-6	2	2	4	2	22	1	1	2	2	21
25	Tyler Cook	С	6-11	0-2	4-4	0	2	2	0	16	3	3	0	0	22
03	Jordan Bohannon	g	0-2	0-1	0-0	0	2	2	0	0	3	1	0	0	20
04	Isaiah Moss	g	6-9	3-4	0-0	0	2	2	0	15	0	0	0	2	20
10	Joe Wieskamp	g	6-7	2-3	6-7	1	4	5	2	20	3	0	0	1	20
00	Michael Baer		1-2	0-0	1-2	0	1	1	1	3	0	0	0	0	3
01	Maishe Dailey		2-5	1-4	3-3	0	3	3	0	8	1	0	0	0	20
13	Austin Ash		1-3	1-3	0-0	0	1	1	1	3	0	0	0	0	7
15	Ryan Kriener		3-4	1-1	1-1	1	2	3	2	8	1	0	2	1	16
20	Riley Till		0-3	0-2	1-2	0	2	2	3	1	0	1	0	0	16
24	Nicolas Hobbs		0-0	0-0	0-0	0	0	0	0	0	0	0	0	0	2
30	Connor McCaffery		3-4	0-0	3-4	0	1	1	2	9	7	2	0	1	22
51	Nicholas Baer		0-3	0-2	0-0	0	3	3	0	0	1	0	1	1	11
	Team					0	1	1							
	Totals		36-61	9-23	24-29	4	26	30	13	105	20	8	5	8	200

FG % 1st Half: 23-35 65.7% 2nd half: 13-26 50.0% Game: 36-61 59.0% 3FG % 1st Half: 8-15 53.3% 2nd half: 1-8 12.5% Game: 9-23 39.1% FT % 1st Half: 14-15 93.3% 2nd half: 10-14 71.4% Game: 24-29 82.8%

Officials: Edwin Young, Brandon Cruz, Chris Beaver Technical fouls: Alabama St.-None. Iowa-None. Attendance: 12939

Score by periods	1st	2nd	Total
Alabama St.	37	41	78
Iowa	68	37	105

Last FG - ASU 2nd-00:21, IOWA 2nd-01:49. Largest lead - ASU None, IOWA by 38 2nd-04:17. ASU led for 00:00. IOWA led for 39:46. Game was tied for 00:14.

Off 2nd Fast T/O Chance Break Bench 0 14 9 28 29 6 25 32

Score tied - 0 times. Lead changed - 0 times.

Game 7 - #22 Wisconsin 72, Iowa 66

Official Basketball Box Score -- Game Totals -- Final Statistics

11/30/18 7:11 p.m. at Carver-Hawkeye Arena - Iowa City, IA

Wisconsin 72 • 7-1, 1-0

		To	otal	3-Ptr		Re	boun	ıds							
##	Player	FG-	FGA	FG-FGA	FT-FTA	Off	Def	Tot	PF	TP	Α	TO	Blk	Stl	Min
22	Ethan Happ	f 6-	-10	0-0	1-4	0	7	7	5	13	5	2	1	2	32
35	Nate Reuvers	f 1	-3	0-2	0-0	0	2	2	4	2	0	1	0	0	12
00	D'Mitrik Trice	6-	-14	4-8	4-4	0	7	7	3	20	1	3	0	1	36
21	Khalil Iverson	2	-3	0-0	3-4	1	2	3	3	7	2	1	0	1	23
34	Brad Davison	3	-8	1-4	2-2	1	3	4	3	9	1	1	0	0	27
01	Brevin Pritzl	5	-9	2-6	0-0	1	3	4	1	12	0	0	0	1	29
02	Aleem Ford	2	-4	0-1	0-0	1	0	1	4	4	1	0	0	0	11
12	Trevor Anderson	1	-1	0-0	0-0	0	0	0	0	2	0	0	0	0	3
13	Tai Strickland	0	-0	0-0	0-0	0	0	0	1	0	0	1	0	0	1
15	Charles Thomas IV	0	-0	0-0	0-0	0	1	1	0	0	0	0	0	0	3
23	Kobe King	1	-4	1-3	0-0	0	2	2	0	3	3	0	0	0	23
	Team					1	0	1							
	Totals	27	-56	8-24	10-14	-5	27	32	24	72	13	9	1	- 5	200

FG % 1st Half: 11-25 44.0% 2nd half: 16-31 51.6% Game: 27-56 48.2% 3FG % 1st Half: 3-11 27.3% 2nd half: 5-13 38.5% Game: 8-24 33.3% FT % 1st Half: 2-5 40.0% 2nd half: 8-9 88.9% Game: 10-14 71.4%

Deadball Rebounds

Iowa 66 • 6-1, 0-1

	•		Total	3-Ptr		Rel	ooun	ds							
##	Player		FG-FGA	FG-FGA	FT-FTA	Off	Def	Tot	PF	TP	Α	TO	Blk	Stl	Min
55	Luka Garza	f	4-8	0-3	3-4	1	2	3	4	11	2	1	0	0	24
25	Tyler Cook	С	8-15	0-0	3-4	6	9	15	3	19	4	4	0	0	37
03	Jordan Bohannon	g	3-12	3-8	2-2	0	3	3	1	11	0	0	0	0	33
04	Isaiah Moss	g	1-5	0-3	0-0	0	1	1	2	2	1	1	0	0	12
10	Joe Wieskamp	g	3-11	1-4	1-1	1	7	8	3	8	0	0	1	1	33
01	Maishe Dailey		0-0	0-0	0-0	0	1	1	0	0	0	0	0	0	9
15	Ryan Kriener		0-1	0-1	1-2	0	0	0	1	1	0	2	0	0	7
30	Connor McCaffery		2-3	0-1	2-2	0	1	1	1	6	1	1	0	0	22
51	Nicholas Baer		2-4	2-4	2-4	3	3	6	1	8	1	2	3	1	23
	Team					0	0	0							
	Totals		23-59	6-24	14-19	11	27	38	16	66	9	11	4	2	200

FG % 1st Half: 11-30 36.7% 2nd half: 12-29 41.4% Game: 23-59 39.0% 3FG % 1st Half: 2-12 16.7% 2nd half: 4-12 33.3% Game: 6-24 25.0% FT % 1st Half: 3-4 75.0% 2nd half: 11-15 73.3% Game: 14-19 73.7%

Officials: Steve McJunkins,Bill Ek,Bo Boroski Technical fouls: Wisconsin-None. Iowa-None. Attendance: 15056

Score by periods	1st	2nd	Total
Wisconsin	27	45	72
Iowa	27	39	66

Last FG - WISC 2nd-00:20, IOWA 2nd-00:16. Largest lead - WISC by 6 1st-06:32, IOWA by 8 2nd-12:56. WISC led for 19:31. IOWA led for 16:02. Game was tied for 04:27.

2nd Fast Chance Break Bench 4 8 21 15 18 15

Game 6 - Iowa 69, Pittsburgh 68

Official Basketball Box Score -- Game Totals -- Final Statistics 11/27/18 8:05 p.m. at Carver-Hawkeye Arena - Iowa City, IA

T-4-1 2 Dt-

Pittsburgh 68 • 6-1

			rotai	3-PLF		. Re	oour	ius .							
##	Player		FG-FGA	FG-FGA	FT-FTA	Off	Def	Tot	PF	TP	Α	TO	Blk	Stl	Min
15	Kene Chukwuka	F	4-5	1-2	0-0	2	1	3	4	9	0	0	1	0	23
01	Xavier Johnson	,	6-14	2-5	4-5	0	4	4	5	18	6	6	0	1	40
02	Trey McGowens	,	3-6	2-3	2-2	0	5	5	2	10	1	3	0	1	31
03	Malik Ellison	,	2-4	0-1	0-0	1	2	3	3	4	1	2	0	0	19
05	Au'diese Toney	,	2-3	0-0	0-0	0	3	3	3	4	0	2	0	0	11
04	Jared Wilson-Frame		3-6	1-2	0-0	0	5	5	3	7	0	3	0	1	19
11	Sidy N'Dir		3-11	2-5	1-4	2	3	5	1	9	3	0	0	1	32
13	Khameron Davis		1-2	0-1	0-0	0	1	1	1	2	0	0	0	1	8
21	Terrell Brown		2-4	0-0	1-2	1	5	6	1	5	2	1	1	0	17
	Team					1	1	2							
	Totals	T	26-55	8-19	8-13	7	30	37	23	68	13	17	2	5	200

FG % 1st Half: 19-31 61.3% 2nd half: 7-24 29.2% 3FG % 1st Half: 5-11 45.5% 2nd half: 3-8 37.5% FT % 1st Half: 3-3 100.0 2nd half: 5-10 50.0% Game: 26-55 47.3% Game: 8-19 42.1% Game: 8-13 61.5%

Deadball Rebounds

Iowa 69 • 6-0

		Total	3-Ptr		Rel	ooun	ıds							
##	Player	FG-FGA	FG-FGA	FT-FTA	Off	Def	Tot	PF	TP	Α	TO	Blk	Stl	Min
55	Luka Garza f	2-4	1-1	0-0	0	2	2	2	5	2	1	0	0	17
25	Tyler Cook c	1-5	0-1	7-12	5	3	8	1	9	3	0	1	0	31
03	Jordan Bohannon g	4-12	3-9	1-2	0	2	2	3	12	2	3	0	6	37
04	Isaiah Moss g	0-3	0-2	4-4	1	0	1	4	4	1	4	1	1	16
10	Joe Wieskamp g	7-13	4-8	0-0	2	9	11	1	18	0	1	2	1	34
01	Maishe Dailey	1-5	1-4	1-1	0	1	1	0	4	0	1	0	0	18
15	Ryan Kriener	0-0	0-0	0-0	0	1	1	2	0	0	1	0	2	9
30	Connor McCaffery	0-3	0-1	1-2	0	2	2	3	1	4	0	0	0	20
51	Nicholas Baer	4-7	3-5	5-7	2	3	5	2	16	0	2	0	1	18
	Team				0	3	3				1			
	Totals	19-52	12-31	19-28	10	26	36	18	69	12	14	4	11	200

FG % 1st Half: 11-26 42.3% 2nd half: 8-26 30.8% 3FG % 1st Half: 8-15 53.3% 2nd half: 4-16 25.0% FT % 1st Half: 10-13 76.9% 2nd half: 9-15 60.0%

Deadball Rebounds

Officials: Courtney Green,Rob Kueneman,Larry Scirotto Technical fouls: Pittsburgh-None. Iowa-None. Attendance: 10158
ACC/Big Ten Challenge

Score by periods	1st	2nd	Total
Pittsburgh	46	22	68
Iowa	40	29	69

Last FG - PITT 2nd-01:09, IOWA 2nd-04:47. Largest lead - PITT by 7 1st-00:56, IOWA by 4 1st-16:41. PITT led for 20:26. IOWA led for 14:23. Game was tied for 04:52.

Off 2nd Fast T/O Chance Break Bench 21 6 13 23 9 9 11 21

Score tied - 9 times. Lead changed - 14 times.

Game 8 - #9 Michigan State 90, Iowa 68

Official Basketball Box Score -- Game Totals -- Final Statistics IOWA vs Michigan State 12/03/18 6:30 PM ET at East Lansing, Mich. // Breslin Center

Total 3-Ptr

IOWA 68 • 6-2, 0-2 Big Ten

##	Player	FG-FGA	FG-FGA	FT-FTA	Off	Def	Tot	PF	TP	Α	TO	Blk	Stl	Min
10	Wieskamp, Joe	2-5	0-1	4-7	2	2	4	2	8	1	2	1	2	23
25	Cook,Tyler	6-13	0-0	3-5	1	7	8	4	15	3	2	0	2	37
55	Garza,Luka	1-10	1-3	4-4	6	3	9	3	7	3	2	1	0	22
03	Bohannon, Jordan	4-12	2-7	1-2	0	1	1	1	11	0	1	0	0	25
04	Moss,Isaiah	4-8	2-3	3-3	1	0	1	1	13	3	2	0	1	33
01	Dailey,Maishe	2-4	1-3	0-0	0	0	0	1	5	0	0	0	1	14
15	Kriener,Ryan	0-3	0-2	1-2	0	1	1	2	1	0	0	1	1	12
20	Till,Riley	0-0	0-0	3-4	1	0	1	2	3	0	0	0	0	4
30	McCaffery,Connor	0-5	0-2	1-3	3	1	4	3	1	3	1	0	0	19
51	Baer, Nicholas	2-4	0-1	0-0	0	1	1	4	4	0	0	0	0	11
	Team				7	0	7				1			
	Totals	21-64	6-22	20-30	21	16	37	23	68	13	11	3	7	200

Rebounds

Rebounds

FG % 1st Half: 11-27 40.7% 2nd half: 10-37 27.0% Game: 21-64 32.8% 3FG % 1st Half: 2-6 33.3% 2nd half: 4-16 25.0% Game: 6-22 27.3% FT % 1st Half: 9-16 56.3% 2nd half: 11-14 78.6% Game: 20-30 66.1%

Michigan State 90 • 7-2, 2-0 Big Ten

##	Player		FG-FGA	FG-FGA	FT-FTA	Off	Def	Tot	PF	TP	Α	TO	Blk	Stl	Min
00	Kyle Ahrens	f	0-3	0-2	0-0	2	1	3	4	0	1	0	0	3	19
25	Kenny Goins	f	6-11	0-2	7-8	2	12	14	3	19	7	1	0	2	30
44	Nick Ward	f	10-10	0-0	6-11	4	5	9	4	26	0	3	2	0	23
01	Joshua Langford	g	5-13	2-4	2-2	0	1	1	2	14	5	1	0	1	31
05	Cassius Winston	g	2-9	1-3	3-4	0	0	0	1	8	12	1	0	1	30
03	Foster Loyer		0-0	0-0	0-0	0	0	0	1	0	1	1	0	0	8
10	Jack Hoiberg		0-1	0-0	0-0	0	0	0	0	0	0	0	0	0	2
11	Aaron Henry		2-3	0-0	1-1	0	0	0	3	5	0	0	0	0	20
13	Gabe Brown		0-0	0-0	2-2	0	0	0	0	2	0	0	0	0	8
15	Thomas Kithier		0-1	0-0	0-0	3	0	3	1	0	0	1	0	0	3
23	Xavier Tillman		5-6	0-0	4-4	1	7	8	4	14	1	0	4	0	18
30	Marcus Bingham Jr.		0-1	0-1	0-0	0	0	0	0	0	1	0	0	0	4
40	Braden Burke		1-2	0-0	0-0	1	0	1	1	2	0	0	0	0	2
41	Conner George		0-0	0-0	0-0	0	0	0	1	0	0	0	0	0	2
	Team					3	2	5							
	Totals		31-60	3-12	25-32	16	28	44	25	ЭĎ	28	8	6	7	200

3-Ptr

FG % 1st Half: 16-33 48.5% 2nd half: 15-27 55.6% Game: 31-60 51.7% 3FG % 1st Half: 2-7 28.6% 2nd half: 1-5 20.0% Game: 3-12 25.0% FT % 1st Half: 9-13 69.2% 2nd half: 16-19 84.2% Game: 25-32 78.1%

Deadball Rebounds 3

Officials: D.J. Carstensen, Paul Szelc, Rob Kuenema Technical fouls: IOWA-None. Michigan State-None. Attendance: 14797

Score by periods	1st	2nd	Total
IOWA	33	35	68
Michigan State	43	47	90

Last FG - IOWA 2nd-00:09, MSU 2nd-00:50. Largest lead - IOWA by 6 1st-16:24, MSU by 33 2nd-08:35. IOWA led for 06:25. MSU led for 30:11. Game was tied for 02:38.







Game 9 - Iowa 98, Iowa State 84

Official Basketball Box Score -- Game Totals -- Final Statistics Iowa State vs Iowa 12/06/18 7:00 p.m. at Carver-Hawkeye Arena - Iowa City, IA

Iowa State 84 • 7-2

		Total	3-Ptr		Rel	ooun	ıds							
##	Player	FG-FGA	FG-FGA	FT-FTA	Off	Def	Tot	PF	TP	Α	TO	Blk	Stl	Min
12	Michael Jacobson f	4-8	1-2	3-5	2	0	2	4	12	1	1	0	1	24
01	Nick Weiler-Babb	2-5	1-3	3-7	1	1	2	2	8	3	1	0	0	40
03	Marial Shayok g	7-15	1-5	4-6	2	1	3	3	19	2	4	0	3	37
11	Talen Horton-Tucker g	9-19	0-4	3-4	2	4	6	4	21	2	3	0	2	28
22	Tyrese Haliburton g	3-6	2-5	2-3	0	1	1	1	10	5	1	0	3	36
02	Cameron Lard	1-3	0-0	1-2	2	1	3	5	3	1	0	1	0	11
04	George Conditt	0-0	0-0	2-2	1	1	2	1	2	0	0	1	1	7
23	Zoran Talley Jr.	2-4	0-1	0-0	0	1	1	0	4	0	0	0	1	11
24	Terrence Lewis	2-4	1-3	0-0	0	0	0	1	5	0	0	0	0	6
	Team				3	1	4				1			
	Totals	30-64	6-23	18-29	13	11	24	21	84	14	11	2	11	200

FG % 1st Half: 14-33 42.4% 2nd half: 16-31 51.6% Game: 30-64 46.9% 3FG % 1st Half: 4-13 30.8% 2nd half: 2-10 20.0% Game: 6-23 26.1% FT % 1st Half: 6-9 66.7% 2nd half: 12-20 60.0% Game: 18-29 62.1%

Total 3-Ptr

Iowa 98 • 7-2

##	Player	FG-FGA	FG-FGA	FT-FTA	Off	Def	Tot	PF	TP	Α	TO	Blk	Stl	Min
55	Luka Garza f	2-6	0-1	0-0	1	3	4	2	4	0	2	0	0	16
25	Tyler Cook c	12-16	0-0	2-4	7	4	11	0	26	2	4	0	0	36
03	Jordan Bohannon g	2-7	1-5	2-2	1	1	2	3	7	5	2	0	0	26
04	Isaiah Moss g	8-12	4-5	0-0	0	7	7	3	20	2	1	0	2	31
10	Joe Wieskamp g	2-5	0-2	3-5	1	0	1	2	7	2	2	0	0	22
01	Maishe Dailey	0-0	0-0	0-0	0	2	2	2	0	1	0	0	0	4
15	Ryan Kriener	0-1	0-0	0-0	0	1	1	1	0	0	0	0	0	4
30	Connor McCaffery	2-5	0-0	8-8	1	2	3	3	12	5	2	1	0	21
35	Cordell Pemsl	2-3	0-0	4-4	2	4	6	3	8	1	3	1	0	16
51	Nicholas Baer	5-6	4-5	0-0	4	3	7	2	14	3	2	0	1	24
	Team				0	0	0							
	Totals	35-61	9-18	19-23	17	27	44	21	98	21	18	2	3	200

Rebounds

FG % 1st Half: 17-30 56.7% 2nd half: 18-31 58.1% Game: 35-61 57.4% 3FG % 1st Half: 6-10 60.0% 2nd half: 3-8 37.5% Game: 9-18 50.0% FT % 1st Half: 5-6 83.3% 2nd half: 14-17 82.4% Game: 19-23 82.6%

Officials: Mike Eades, Keith Kimble, Terry Wymer Technical fouls: Iowa State-Michael Jacobson. Iowa-Connor McCaffery; Cordell Pemsl.

Attendance: 13414 Iowa Corn Cy-Hawk Series

Score by periods	1st	2na	lotai
Iowa State	38	46	84
Iowa	45	53	98

Last FG - ISU 2nd-00:07, IOWA 2nd-00:12. Largest lead - ISU by 4 1st-18:53, IOWA by 20 2nd-11:59. ISU led for 05:50. IOWA led for 32:35. Game was tied for 01:35.

2nd Fast Chance Break Bench 13 8 14 21 18 34

Game 10 - Iowa 77, Northern Iowa 54

Official Basketball Box Score -- Game Totals -- Final Statistics Iowa vs Northern Iowa 12/15/18 6:04 p.m. at Wells Fargo Arena - Des Moines, Iowa

Towa 77 • 8-2

				lotal	3-Ptr		Rei	ooun	ds							
_1	##	Player		FG-FGA	FG-FGA	FT-FTA	Off	Def	Tot	PF	TP	Α	TO	Blk	Stl	Min
-	03	Jordan Bohannon	*	3-6	3-5	0-0	0	2	2	1	9	1	0	0	0	23
	04	Isaiah Moss	*	1-4	0-3	2-2	0	4	4	1	4	4	0	0	1	21
	10	Joe Wieskamp	*	4-5	2-3	0-1	1	0	1	3	10	0	2	0	0	18
- :	25	Tyler Cook	*	6-7	0-0	5-6	2	11	13	2	17	5	3	0	0	28
	55	Luka Garza	*	7-14	2-5	1-2	2	2	4	2	17	1	2	0	0	26
	00	Michael Baer		0-0	0-0	0-0	0	0	0	0	0	0	0	0	0	2
	01	Maishe Dailey		3-7	1-4	0-0	0	0	0	2	7	3	1	0	1	16
	13	Austin Ash		1-1	1-1	0-1	0	1	1	0	3	0	0	0	0	2
	15	Ryan Kriener		2-3	0-0	1-2	0	4	4	1	5	1	1	0	1	18
	20	Riley Till		0-0	0-0	0-0	0	0	0	0	0	0	1	0	0	6
	24	Nicolas Hobbs		0-1	0-0	0-0	0	0	0	0	0	1	0	0	0	1
:	30	Connor McCaffery		0-1	0-0	0-0	0	3	3	0	0	1	2	0	2	19
	51	Nicholas Baer		2-5	1-4	0-0	1	3	4	2	5	1	0	1	1	20
		Team					0	0	0							
		Totals		29-54	10-25	9-14	6	30	36	14	77	18	12	1	6	200

FG % 1st Half: 14-26 53.8% 2nd half: 15-28 53.6% 3FG % 1st Half: 5-11 45.5% 2nd half: 5-14 35.7% FT % 1st Half: 6-9 66.7% 2nd half: 3-5 60.0% Game: 29-54 53.7% Game: 10-25 40.0% Game: 9-14 64.3%

Total 3-Ptr

Northern Iowa 54 • 4-6

			Total	J-FU		. IVE	Journ	us .							
##	Player		FG-FGA	FG-FGA	FT-FTA	Off	Def	Tot	PF	TP	Α	TO	Blk	Stl	Min
04	Green, AJ	*	1-8	0-4	0-2	0	3	3	0	2	2	1	0	0	31
11	Berhow, Trae	*	3-8	0-4	1-1	0	5	5	3	7	1	4	0	0	23
22	Lohaus, Wyatt	*	5-7	2-3	3-6	0	2	2	3	15	1	2	0	1	27
24	Brown, Isaiah	*	3-8	3-5	0-0	0	2	2	1	9	3	1	0	0	29
34	McDonnell, Luke	*	1-2	0-0	0-0	3	0	3	3	2	0	1	0	1	7
03	Pickford, Tywhon		1-3	0-2	0-0	0	2	2	0	2	0	1	0	0	16
10	Wentzien, Miles		2-3	0-1	1-2	1	1	2	2	5	2	0	0	1	12
12	Conrey, Lincoln		0-0	0-0	0-0	0	0	0	0	0	0	0	0	0	1
15	Dahl, Justin		0-1	0-0	0-0	1	1	2	1	0	0	0	0	0	6
20	Goldman, Shandon		4-9	1-4	1-2	1	5	6	3	10	1	1	0	0	29
30	Haldeman, Spencer		0-6	0-6	2-2	0	0	0	0	2	2	0	0	0	19
	Team					0	1	1				1			
	Totals		20-55	6-29	8-15	6	22	28	16	54	12	12	0	3	200

Rehounds

FG % 1st Half: 6-28 21.4% 2nd half: 14-27 51.9% Game: 20-55 36.4% 3FG % 1st Half: 2-15 13.3% 2nd half: 4-14 28.6% Game: 62-59 20.7% FT% 1st Half: 4-6 66.7% 2nd half: 4-9 44.4% Game: 8-15 53.3%

Officials: Tyler Kumpf, Steve Honacki, Brian McNutt Technical fouls: Iowa-None. Northern Iowa-None. Attendance: 12236

2018 Hy-Vee Classic AP Rankings: UI #22 Fouled Out: none

Score by periods	1st	2nd	Total
Iowa	39	38	77
Northern Iowa	18	36	54

Game 11 - Iowa 78, Western Carolina 60

Official Basketball Box Score -- Game Totals -- Final Statistics Western Carolina vs Iowa

12/18/18 8:07 p.m. at Carver-Hawkeye Arena - Iowa City, IA

Western Carolina 60 • 3-10, 0-1

		Total	3-Ptr		Rel	ooun	ıds							
##	Player	FG-FGA	FG-FGA	FT-FTA	Off	Def	Tot	PF	TP	Α	TO	Blk	Stl	Min
04	Carlos Dotson f	5-11	0-0	0-1	0	8	8	5	10	0	6	0	0	30
12	Marc Gosselin f	5-7	2-4	5-6	5	1	6	3	17	0	3	0	1	29
33	Onno Steger f	1-3	1-2	0-0	1	3	4	2	3	3	5	0	1	27
02	Matt Halvorsen g	5-9	2-6	4-4	0	2	2	3	16	3	3	0	1	34
14	Kameron Gibson g	5-8	2-2	0-2	0	2	2	3	12	2	1	0	0	29
03	Jason McMillan	0-1	0-1	0-0	0	1	1	2	0	1	2	0	1	14
05	D.J. Myers	0-1	0-0	0-0	0	4	4	2	0	0	1	0	0	13
15	Josh Cottrell	0-1	0-1	2-3	0	0	0	2	2	1	0	0	0	8
21	Marcus Thomas	0-1	0-0	0-0	0	0	0	1	0	1	1	0	0	7
44	Adam Sledd	0-1	0-0	0-2	0	0	0	1	0	0	1	0	0	9
	Team				1	2	3				3			
	Totals	21-43	7-16	11-18	7	23	30	24	60	11	26	0	4	200

FG % 1st Half: 11-17 64.7% 2nd half: 10-26 38.5% Game: 21-43 48.8% 3FG % 1st Half: 46 65.7% 2nd half: 3-10 30.0% Game: 7-16 43.8% FT % 1st Half: 3-7 42.9% 2nd half: 8-11 72.7% Game: 11-18 61.1%

Total 3-Ptr

Deadball Rebounds

Iowa 78 • 9-2, 0-2

			iotai	. 3-PU		. Kei	Jouri	ius							
##	Player		FG-FGA	FG-FGA	FT-FTA	Off	Def	Tot	PF	TP	Α	TO	Blk	Stl	Min
55	Luka Garza	f	5-9	1-3	4-5	2	4	6	3	15	0	0	0	2	22
25	Tyler Cook	c	6-12	0-0	6-8	2	3	5	2	18	2	4	1	2	33
03	Jordan Bohannon	g	1-4	1-3	1-2	0	1	1	1	4	1	1	0	0	26
04	Isaiah Moss	g	3-8	1-4	2-2	0	0	0	3	9	4	1	2	0	24
10	Joe Wieskamp	g	3-6	1-3	3-3	1	1	2	1	10	0	0	0	1	18
00	Michael Baer		0-0	0-0	0-0	0	0	0	0	0	0	0	0	0	1
01	Maishe Dailey		1-3	0-2	2-4	0	0	0	0	4	1	1	0	0	16
13	Austin Ash		0-1	0-0	0-0	0	0	0	0	0	0	0	0	0	1
15	Ryan Kriener		2-3	0-1	1-1	0	4	4	2	5	1	1	1	1	12
24	Nicolas Hobbs		0-0	0-0	0-0	0	0	0	0	0	0	0	0	0	0+
30	Connor McCaffery		1-1	0-0	7-10	0	3	3	0	9	5	2	0	1	23
51	Nicholas Baer		1-2	1-2	1-2	1	1	2	1	4	1	0	4	3	24
	Team					2	1	3							
	Totals		23-49	5-18	27-37	8	18	26	13	78	15	10	8	10	200

FG % 1st Half: 16-28 57.1% 2nd half: 7-21 33.3% Game: 23-49 46.9% 3FG % 1st Half: 4-8 50.0% 2nd half: 1-10 10.0% Game: 51-8 27.8% FT % 1st Half: 12-15 80.0% 2nd half: 15-22 68.2% Game: 27-37 73.0%

Deadball Rebounds

Officials: Brian Dorsey, Kelly Pfeifer, Larry Scirotto Technical fouls: Western Carolina-None. Iowa-None. Attendance: 9642

Score by periods	1st	2nd	Total
Western Carolina	29	31	60
Iowa	48	30	78

Off 2nd Fast T/O Chance Break Bench 7 12 7 2 28 10 19 22

Game 12 - Iowa 110, Savannah State 64

Official Basketball Box Score -- Game Totals -- Final Statistics Savannah State vs Iowa 12/22/18 12:00 p.m. at Carver-Hawkeye Arena - Iowa City, IA

Savannah State 64 • 3-11

			Total	3-Ptr		Rel	ooun	ds .							
##	Player		FG-FGA	FG-FGA	FT-FTA	Off	Def	Tot	PF	TP	Α	TO	Blk	Stl	Min
00	Tyrel Harper	f	3-7	0-3	1-3	0	7	7	3	7	8	4	0	1	34
01	Zaquavian "Qua" Smit	g	1-10	1-6	0-0	1	0	1	0	3	1	1	0	1	30
03	Zach Sellers	g	7-17	4-8	0-0	0	2	2	2	18	4	2	0	1	35
10	Adam Saeed	g	2-3	0-0	1-2	0	0	0	3	5	0	1	0	0	17
11	Jaquan Dotson	g	5-14	2-9	1-1	5	9	14	3	13	2	4	1	0	38
02	Collins Joseph		2-5	2-4	2-3	0	1	1	1	8	1	3	0	0	18
04	John Grant Jr.		0-3	0-2	0-0	1	1	2	1	0	0	0	0	0	8
05	Romani Hansen		5-9	0-1	0-0	3	5	8	4	10	0	1	0	0	20
	Team					0	1	1							
	Totals		25-68	9-33	5-9	10	26	36	17	64	16	16	1	3	200

FG % 1st Half: 10-35 28.6% 2nd half: 15-33 45.5% 3FG % 1st Half: 5-18 27.8% 2nd half: 4-15 26.7% FT % 1st Half: 3-6 50.0% 2nd half: 2-3 66.7% Game: 25-68 36.8% Game: 9-33 27.3% Game: 5-9 55.6%

Total 3-Ptr

Iowa 110 • 10-2

##	Player	FG-FGA	FG-FGA	FT-FTA	Off	Def	Tot	PF	TP	Α	TO	Blk	Stl	Min
51	Nicholas Baer f	1-2	0-0	2-2	0	5	5	1	4	3	0	1	1	17
25	Tyler Cook	6-8	0-0	4-6	3	2	5	1	16	4	1	0	1	18
03	Jordan Bohannon	6-14	6-14	0-0	0	3	3	1	18	4	0	0	0	26
04	Isaiah Moss	6-10	2-5	1-2	1	3	4	2	15	6	1	1	1	25
10	Joe Wieskamp	8-10	5-7	3-4	1	3	4	0	24	1	0	0	1	19
00	Michael Baer	1-1	1-1	0-0	1	1	2	0	3	0	1	0	0	7
01	Maishe Dailey	1-6	1-5	1-2	0	5	5	0	4	2	0	0	0	24
13	Austin Ash	3-9	3-8	0-0	0	1	1	0	9	2	0	0	1	19
15	Ryan Kriener	1-2	0-0	0-1	1	8	9	3	2	4	1	0	1	18
20	Riley Till	4-5	0-0	2-5	1	2	3	2	10	2	1	0	2	20
24	Nicolas Hobbs	2-3	1-2	0-0	0	1	1	0	5	2	1	0	0	7
	Team				2	1	3							
	Totals	39-70	19-42	13-22	10	35	45	10	110	30	6	2	8	200

Rebounds

FG % 1st Half: 20-37 54.1% 2nd half: 19-33 57.6% Game: 39-70 55.7% 3FG % 1st Half: 9-21 42.9% 2nd half: 10-21 47.6% Game: 19-42 45.2% FT % 1st Half: 9-14 64.3% 2nd half: 4-8 50.0% Game: 13-22 59.1%

Officials: Luke Schumer,Brian McNutt,Lewis Garrisor Technical fouls: Savannah State-None. Iowa-None. Attendance: 13444

Score by periods
 1st
 2nd
 Total

 28
 36
 64

 58
 52
 110

Last FG - SSU 2nd-00:16, IOWA 2nd-00:29. Largest lead - SSU None, IOWA by 51 2nd-07:51. SSU led for 00:00. IOWA led for 39:42. Game was tied for 00:18.

Score tied - 0 times. Lead changed - 0 times.





Game 13 - Iowa 72, Bryant 67

Official Basketball Box Score -- Game Totals -- Final Statistics

12/29/18 7:05 p.m. at Carver-Hawkeye Arena - Iowa City, IA

Bryant 67 • 3-8

			Total	3-Ptr		Rel	ooun	ds							
##	Player		FG-FGA	FG-FGA	FT-FTA	Off	Def	Tot	PF	TP	Α	TO	Blk	Stl	Min
54	Sabastian Townes	f	2-7	0-1	1-2	4	1	5	5	5	2	0	0	0	24
03	Byron Hawkins	g	2-4	1-1	2-2	0	7	7	4	7	1	3	0	1	34
10	Taylor McHugh	g	1-4	0-2	0-1	1	3	4	0	2	1	1	0	1	24
11	Adam Grant	g	9-20	5-12	0-0	2	0	2	2	23	1	0	0	1	38
21	Tanner Johnson	g	5-10	4-9	2-3	1	4	5	4	16	1	0	0	0	36
02	Brandon Carroll		0-0	0-0	0-0	1	0	1	2	0	0	1	0	0	4
22	Joe Kasperzyk		6-12	0-1	1-2	1	3	4	2	13	2	5	0	0	25
25	Patrick Harding		0-1	0-0	1-2	1	1	2	4	1	2	0	0	0	15
	Team					2	0	2				3			
	Totals		25-58	10-26	7-12	13	19	32	23	67	10	13	0	3	200

FG % 1st Half: 13-28 46.4% 2nd half: 12-30 40.0% Game: 25-58 43.1% 3FG % 1st Half: 6-14 42.9% 2nd half: 4-12 33.3% Game: 10-26 38.5% FT% 1st Half: 2-5 40.0% 2nd half: 5-7 71.4% Game: 7-12 58.5% Deadball Rebounds

			Total	3-Ptr		Rel	ooun	ds							
##	Player		FG-FGA	FG-FGA	FT-FTA	Off	Def	Tot	PF	TP	Α	TO	Blk	Stl	Min
51	Nicholas Baer	f	4-9	2-4	2-4	0	4	4	1	12	2	0	5	2	34
25	Tyler Cook	С	5-8	0-0	9-13	6	6	12	2	19	6	4	1	0	40
03	Jordan Bohannon	g	5-12	5-12	2-2	0	2	2	2	17	2	0	0	1	38
04	Isaiah Moss	g	3-7	1-3	0-0	0	4	4	2	7	2	1	0	1	26
10	Joe Wieskamp	g	3-7	1-5	3-6	3	2	5	3	10	1	2	0	0	27
01	Maishe Dailey		1-3	0-1	0-0	0	3	3	0	2	1	0	0	1	20
15	Ryan Kriener		0-0	0-0	2-2	0	1	1	0	2	0	1	0	0	3
30	Connor McCaffery		0-0	0-0	3-4	0	0	0	3	3	2	1	1	1	12
	Team					0	1	1							
	Totals		21-46	9-25	21-31	9	23	32	13	72	16	9	7	6	200

FG % 1st Half: 13-27 48.1% 2nd half: 8-19 42.1% Game: 21-46 45.7% 3FG % 1st Half: 5-14 35.7% 2nd half: 4-11 36.4% Game: 9-25 36.0% FT % 1st Half: 12-14 85.7% 2nd half: 9-17 52.9% Game: 21-31 67.7% Deadball Rebounds

Officials: Rob Sneddon,Bill McCarthy,Rob Kueneman Technical fouls: Bryant-None. Iowa-None. Attendance: 13726

Score by periods	1st	2nd	Total
Bryant	34	33	67
Iowa	43	29	72

Last FG - BRY 2nd-03:08, IOWA 2nd-02:23. Largest lead - BRY by 3 1st-19:10, IOWA by 12 1st-03:28. BRY led for 00:49. IOWA led for 33:49. Game was tied for 05:22.

Game 14 - Purdue 86, Iowa 70

Official Basketball Box Score -- Game Totals -- Final Statistics 01/03/19 7:00 p.m. at Mackey Arena - West Lafayette, IN

Towa 70 • 11-3, 0-3

			Total	3-Ptr		Rel	ooun	ds							
##	Player		FG-FGA	FG-FGA	FT-FTA	Off	Def	Tot	PF	TP	Α	TO	Blk	Stl	Min
51	Nicholas Baer	f	2-4	1-3	1-2	0	3	3	2	6	2	0	2	1	26
25	Tyler Cook	С	9-16	0-0	6-7	3	3	6	3	24	0	2	2	0	33
03	Jordan Bohannon	g	2-5	1-3	3-4	1	2	3	0	8	5	3	0	1	33
04	Isaiah Moss	g	5-9	1-3	2-2	0	0	0	2	13	2	3	0	0	31
10	Joe Wieskamp	g	3-8	3-6	0-0	2	2	4	1	9	0	0	0	0	28
01	Maishe Dailey		0-2	0-1	0-0	0	1	1	2	0	1	1	0	0	12
15	Ryan Kriener		3-3	0-0	4-4	0	3	3	2	10	2	4	0	1	17
20	Riley Till		0-0	0-0	0-0	0	0	0	3	0	0	0	0	0	2
30	Connor McCaffery		0-3	0-1	0-0	1	2	3	0	0	3	1	0	0	18
	Team					0	2	2							
	Totals		24-50	6-17	16-19	7	18	25	15	70	15	14	4	3	200

FG % 1st Half: 11-25 44.0% 2nd half: 13-25 52.0% 3FG % 1st Half: 6-10 60.0% 2nd half: 0-7 0.0% FT % 1st Half: 7-8 87.5% 2nd half: 9-11 81.8% Game: 24-50 48.0% Game: 6-17 35.3% Game: 16-19 84.2%

Total 3-Ptr

Purdue 86 • 9-5, 2-1

##	Player	FG-FGA	FG-FGA	FT-FTA	Off	Def	Tot	PF	TP	Α	TO	Blk	Stl	Min
12	Evan Boudreaux f	4-7	0-0	0-0	2	3	5	2	8	1	0	0	0	19
24	Grady Eifert f	1-2	1-1	0-0	2	2	4	3	3	4	0	0	0	25
03	Carsen Edwards	8-17	3-9	2-2	0	5	5	1	21	2	1	0	1	29
14	Ryan Cline	2-6	2-4	0-0	0	0	0	3	6	6	0	0	0	34
20	Nojel Eastern	4-7	0-0	1-2	2	1	3	2	9	4	3	0	0	21
01	Aaron Wheeler	4-5	2-2	0-0	0	1	1	1	10	1	0	1	0	15
02	Eric Hunter Jr.	2-6	0-4	2-2	0	1	1	2	6	1	2	0	1	19
32	Matt Haarms	4-6	0-1	6-6	2	3	5	2	14	1	0	2	0	15
50	Trevion Williams	2-2	0-0	0-0	1	0	1	1	4	0	0	0	0	5
55	Sasha Stefanovic	2-4	1-3	0-0	0	1	1	1	5	2	1	0	2	18
	Team				0	2	2							
	Totals	33-62	9-24	11-12	9	19	28	18	86	22	7	3	4	200

FG % 1st Half: 19-30 63.3% 2nd half: 14-32 43.8% Game: 33-62 53.2% 3FG % 1st Half: 5-10 50.0% 2nd half: 4-14 28.6% Game: 9-24 37.5% FT% 1st Half: 9-10 90.0% 2nd half: 2-2 10.0.0 Game i1-12 91.75%

Officials: Brian Dorsey, Bill Ek, D.J. Carstensen Technical fouls: Iowa-None. Purdue-None. Attendance: 13701

Score by periods	1st	2nd	Total
Iowa	35	35	70
Purdue	52	34	86

Last FG - IOWA 2nd-01:39, PUR 2nd-02:29. Largest lead - IOWA by 1 1st-14:37, PUR by 26 2nd-07:36. IOWA led for 01:34. PUR led for 37:19. Game was tied for 01:07.

In Paint 30 42 Off 2nd Fast T/O Chance Break Bench 4 11 2 10 23 9 10 39

Game 15 - Iowa 93, Nebraska 84

Official Basketball Box Score -- Game Totals -- Final Statistics 01/06/19 4:31 p.m. at Carver-Hawkeye Arena - Iowa City, IA

Nebraska 84 • 11-4, 1-3

			Total	3-Ptr		Rel	ooun	ds							
##	Player		FG-FGA	FG-FGA	FT-FTA	Off	Def	Tot	PF	TP	Α	TO	Blk	Stl	Min
14	Isaac Copeland	f	8-16	1-4	7-8	4	2	6	4	24	2	0	1	2	30
15	Isaiah Roby	f	8-10	1-1	0-0	2	7	9	4	17	0	0	1	0	23
00	James Palmer	g	6-15	0-5	8-11	0	2	2	3	20	4	5	0	3	39
05	Glynn Watson Jr.	g	3-10	0-5	0-0	0	2	2	4	6	5	1	0	1	30
12	Thomas Allen	g	3-8	1-4	3-4	2	2	4	2	10	4	1	0	1	35
20	Tanner Borchardt		0-0	0-0	0-0	0	0	0	4	0	0	0	1	0	14
25	Nana Akenten		2-6	1-4	2-3	0	5	5	3	7	1	0	0	1	21
34	Thorir Thorbjarnarso		0-0	0-0	0-0	0	0	0	0	0	0	0	0	0	0+
45	Brady Heiman		0-0	0-0	0-0	0	0	0	1	0	1	0	0	0	8
	Team					1	2	3				1			
	Totals		30-65	4-23	20-26	9	22	31	25	84	17	8	3	8	200

FG % 1st Half: 15-31 48.4% 2nd half: 15-34 44.1% Game: 30-65 46.2% 3FG % 1st Half: 3-13 23.1% 2nd half: 1-10 10.0% Game: 4-23 17.4% FT% 1st Half: 7-9 77.8% 2nd half: 13-17 75.5% Game: 20-26 76.2%

Deadball Rebounds

Iowa 93 • 12-3, 1-3

		Total	3-Ptr		Ret	ooun	ıds							
##	Player	FG-FGA	FG-FGA	FT-FTA	Off	Def	Tot	PF	TP	Α	TO	Blk	Stl	Min
15	Ryan Kriener f	5-8	1-1	3-3	1	2	3	4	14	1	0	3	0	26
25	Tyler Cook c	4-6	0-0	8-9	2	5	7	4	16	1	5	0	1	30
03	Jordan Bohannon g	5-11	5-8	10-10	0	3	3	2	25	5	2	0	0	35
04	Isaiah Moss g	3-10	1-4	5-6	3	7	10	0	12	5	1	1	1	31
10	Joe Wieskamp g	4-10	2-4	0-0	3	4	7	1	10	2	1	1	0	29
01	Maishe Dailey	2-3	0-1	0-0	0	2	2	2	4	0	2	0	0	13
20	Riley Till	0-0	0-0	0-0	0	0	0	1	0	0	0	0	0	0+
30	Connor McCaffery	0-1	0-0	0-0	1	2	3	4	0	1	1	0	0	12
51	Nicholas Baer	1-4	1-3	1-2	0	1	1	2	4	0	0	1	4	14
55	Luka Garza	3-6	0-1	2-2	1	1	2	2	8	1	1	0	0	10
	Team				1	1	2							
	Totals	27-59	10-22	29-32	12	28	40	22	93	16	13	6	6	200

FG % 1st Half: 15-32 46.9% 2nd half: 12-27 44.4% Game: 27-59 45.8% 3FG % 1st Half: 4-9 44.4% 2nd half: 6-13 46.2% Game: 10-22 45.5% FT % 1st Half: 10-11 90.9% 2nd half: 19-21 90.5% Game: 29-32 90.6%

Deadball Rebounds

Officials: Earl Walton,Bill Ek,Larry Scirotto Technical fouls: Nebraska-None. Iowa-None. Attendance: 11782

Score by periods	1st	2nd	Total
Nebraska	40	44	84
Iowa	44	49	93

Last FG - NEB 2nd-00:07, IOWA 2nd-02:03. Largest lead - NEB by 4 1st-14:48, IOWA by 11 2nd-13:14. NEB led for 05:34. IOWA led for 33:11. Game was tied for 01:15.

Off 2nd Fast T/O Chance Break Bench 19 9 16 7 7 18 29 16

Score tied - 2 times. Lead changed - 10 times.

Game 16 - Iowa 73, Northwestern 63

Official Basketball Box Score -- Game Totals -- Final Statistics Iowa vs Northwestern 01/09/19 8:12 p.m. at Carver-Hawkeye Arena - Iowa City, IA

Iowa 73 • 13-3, 2-3

	. !	ıotaı	3-Ptr		. Kei	ooun	ıas į							
Player	FC	G-FGA	FG-FGA	FT-FTA	Off	Def	Tot	PF	TP	Α	TO	Blk	Stl	Min
Ryan Kriener		1-6	0-1	0-0	2	2	4	1	2	0	1	0	0	15
Nicholas Baer	:	3-6	2-4	1-1	1	9	10	2	9	2	0	0	2	27
Jordan Bohannon	,	2-7	0-4	4-4	0	1	1	1	8	1	0	0	0	32
Isaiah Moss	, 5	5-12	0-0	2-4	2	2	4	2	12	4	1	0	1	34
Joe Wieskamp	7	7-11	2-5	3-5	2	5	7	2	19	1	1	0	1	32
Maishe Dailey		1-1	0-0	0-0	0	3	3	3	2	2	1	0	1	17
Connor McCaffery		2-6	0-0	1-1	0	2	2	1	5	4	1	0	1	18
Luka Garza		3-9	0-3	10-11	2	3	5	3	16	0	2	0	0	25
Team					2	2	4							
Totals	2	4-58	4-17	21-26	11	29	40	15	73	14	7	0	6	200
	Ryan Kriener Nicholas Baer Jordan Bohannon Isaiah Moss Joe Wieskamp Maishe Dailey Connor McCaffery Luka Garza Team	Player FC Ryan Kriener f Nicholas Baer f Jordan Bohannon g Isaiah Moss g Joe Wieskamp g Maishe Dailey Connor McCaffery Luka Garza Team	Ryan Kriener f 1-6 Nicholas Baer f 3-6 Jordan Bohannon g 2-7 Isaiah Moss g 5-12 Joe Wieskamp g 7-11 Maishe Dailey 1-1 1-1 Connor McCaffery 2-6 1-6 Luka Garza 3-9 3-9	Player FG-FGA FG-FGA Ryan Kriener f 1-6 0-1 Nicholas Baer f 3-6 2-4 Jordan Bohannon g 2-7 0-4 Isaiah Moss g 5-12 0-0 Joe Wieskamp g 7-11 2-5 Maishe Dailey 1-1 0-0 Connor McCaffery 2-6 0-0 Luka Garza 3-9 0-3 Team 3-9 0-3	Player FG-FGA FG-FGA FT-FTA Ryan Kriener f 1-6 0-1 0-0 Nicholas Baer f 3-6 2-4 1-1 Jordan Bohannon g 2-7 0-4 4-4 Isaiah Moss g 5-12 0-0 2-4 Joe Wieskamp g 7-11 2-5 3-5 Maishe Dailey 1-1 0-0 0-0 0-0 Connor McCaffery 2-6 0-0 1-1 1 Luka Garza 3-9 0-3 10-11 1 Team 3-9 0-3 10-11 1	Player FG-FGA FG-FGA FT-FTA Off Ryan Kriener f 1-6 0-1 0-0 2 Nicholas Baer f 3-6 2-4 1-1 1 Jordan Bohannon g 2-7 0-4 4-4 0 Isaiah Moss g 5-12 0-0 2-4 2 Joe Wieskamp g 7-11 2-5 3-5 2 Maishe Dailey 1-1 0-0 0-0 0 Connor McCaffery 2-6 0-0 1-1 0 Luka Garza 3-9 0-3 10-11 2 Team 2-8 0-0 0 0	Player FG-FGA FG-FGA FT-FTA Off Def Ryan Kriener f 1-6 0-1 0-0 2 2 Nicholas Baer f 3-6 2-4 1-1 1 9 Jordan Bohannon g 2-7 0-4 4-4 0 1 Isaiah Moss g 5-12 0-0 2-4 2 2 Joe Wieskamp g 7-11 2-5 3-5 2 5 Maishe Dailey 1-1 0-0 0-0 0 3 Connor McCaffery 2-6 0-0 1-1 0 2 Luka Garza 3-9 0-3 10-11 2 3 Team 3-9 0-3 10-11 2 3	Player FG-FGA FG-FGA FT-FTA Off Def Tot Ryan Kriener f 1-6 0-1 0-0 2 2 4 Nicholas Baer f 3-6 2-4 1-1 1 9 10 1 1 1 9 1 1 1 1 1 1 1 1 1 1 1 1 1 1 1 1 1 2 2 4 4 4 0 1 1 1 1 2 2 4 4 4 4 2 2 4 4 4 4 2 2 4 4 4 2 2 4 4 4 4 2 2 4 4 4 4 2 2 4 4 4 4 4 2 2 4 4 4 4 4 4 4 4 4 4 4	Player FG-FGA FG-FGA FT-FTA Off Def Tot PF Ryan Kriener f 1-6 0-1 0-0 2 2 4 Nicholas Baer f 3-6 2-4 1-1 1 9 10 2 Jordan Bohannon g 2-7 0-4 4-4 0 1 1 1 1 1 1 1 1 1 1 1 1 1 1 2 2 4 2 2 4 2 2 4 2 2 4 2 2 4 2 2 4 2 2 4 2 2 4 2 2 4 2 2 4 2 2 4 2 2 4 2 2 4 2 2 4 2 2 4 2 2 4 2 2 4 2 2 4 2 2 <t< td=""><td>Player FG-FGA FG-FGA FT-FTA Off Def Tot PF TP Ryan Kriener f 1-6 0-1 0-0 2 2 4 1 2 Nicholas Baer f 3-6 2-4 1-1 1 9 10 2 Jordan Bohannon g 2-7 0-4 4-4 0 1 1 1 8 Isaiah Moss g 5-12 0-0 2-4 2 2 4 2 1 1 8 Joe Wieskamp g 7-11 2-5 3-5 2 5 7 2 19 Maishe Dailey 1-1 0-0 0-0 0 3 3 3 3 2 2 1 5 1 5 1 5 1 5 1 5 1 5 1 5 2 2 1 5 1 5 2 2 1 5</td><td>Player FG-FGA FG-FGA FT-FTA Off Def Tot PF TP A Ryan Kriener f 1-6 0-1 0-0 2 2 4 1 2 0 Nicholas Baer f 3-6 2-4 1-1 1 9 10 2 9 2 2 2 1 1 8 1 1 8 1 8 1 8 1 1 8 1 8 1 2 2 4 2 1 1 1 8 1 1 8 1 1 8 1 1 8 1 1 4 4 4 1 1 1 8 1 1 8 1 1 4 4 4 1 1 4 4 4 4 4 4 4 4 4 4 4 4 4 4 4 4 4 <t< td=""><td>Player FG-FGA FG-FGA FT-FTA Off Def Tot PF TP A TO Ryan Kriener f 1-6 0-1 0-0 2 2 4 1 2 0 1 2 2 4 1 2 0 2 2 4 1 1 9 2 0 2 0 1 1 1 8 1 0 Jordan Bohannon g 2-7 0-4 4-4 0 1 1 1 8 1 0 1 1 1 8 1 0 0 2 2 4 2 1 1 1 8 1 0 0 2 2 4 2 1 1 1 8 1 0 0 2 2 2 2 1 1 1 2 2 1 1 1 2 2 1 1 1 1</td><td>Player FG-FGA FG-FGA FT-FTA Off Def Tot PF TP A TO Blk Ryan Kriener f 1-6 0-1 0-0 2 2 4 1 2 0 1 0 Nicholas Baer f 3-6 2-4 1-1 1 9 10 2 9 2 0 0 Jordan Bohannon g 2-7 0-4 4-4 0 1 1 8 1 0 0 Isaiah Moss g 5-12 0-0 2-4 2 2 4 2 1 1 1 0 Joe Wieskamp g 7-11 2-5 3-5 2 5 7 2 19 1 1 0 Connor McCaffery 2-6 0-0 1-1 0 2 2 1 5 4 1 0 Luka Garza 3-9 0-3 10-11 2 2 1 5 4 1 0 0 <td< td=""><td>Player FG-FGA FG-FGA FT-FTA Off Def Tot PF TP A TO Blk Stl Stl Ryan Kriener f 1-6 0-1 0-0 2 2 4 1 2 0 1 0 0 1 0 0 Nicholas Baer f 3-6 2-4 1-1 1 9 10 2 9 2 0 0 2 0 2 2 0 0 2 2 Jordan Bohannon g 2-7 0-4 4-4 0 1 1 1 1 8 1 0 0 0 1 8 1 0 0 0 1 0 1 Isaiah Moss g 5-12 0-0 2-4 2 2 2 4 2 2 4 2 12 4 1 0 1 0 1 Joe Wieskamp g 7-11 2-5 3-5 2 5 7 2 19 1 1 1 0 1 1 0 1 Maishe Dailey 1-1 0-0 0-0 0 3 3 3 3 2 2 1 0 1 2 1 0 1 Connor McCaffery 2-6 0-0 1-1 0 2 2 1 5 5 4 1 0 1 2 2 4 5 5 7 0 0 Luka Garza 3-9 0-3 10-11 2 3 5 3 16 0 2 0 0 0 0 2 0 0 Team 2 2 2 4 0 0 0 0 0 0</td></td<></td></t<></td></t<>	Player FG-FGA FG-FGA FT-FTA Off Def Tot PF TP Ryan Kriener f 1-6 0-1 0-0 2 2 4 1 2 Nicholas Baer f 3-6 2-4 1-1 1 9 10 2 Jordan Bohannon g 2-7 0-4 4-4 0 1 1 1 8 Isaiah Moss g 5-12 0-0 2-4 2 2 4 2 1 1 8 Joe Wieskamp g 7-11 2-5 3-5 2 5 7 2 19 Maishe Dailey 1-1 0-0 0-0 0 3 3 3 3 2 2 1 5 1 5 1 5 1 5 1 5 1 5 1 5 2 2 1 5 1 5 2 2 1 5	Player FG-FGA FG-FGA FT-FTA Off Def Tot PF TP A Ryan Kriener f 1-6 0-1 0-0 2 2 4 1 2 0 Nicholas Baer f 3-6 2-4 1-1 1 9 10 2 9 2 2 2 1 1 8 1 1 8 1 8 1 8 1 1 8 1 8 1 2 2 4 2 1 1 1 8 1 1 8 1 1 8 1 1 8 1 1 4 4 4 1 1 1 8 1 1 8 1 1 4 4 4 1 1 4 4 4 4 4 4 4 4 4 4 4 4 4 4 4 4 4 <t< td=""><td>Player FG-FGA FG-FGA FT-FTA Off Def Tot PF TP A TO Ryan Kriener f 1-6 0-1 0-0 2 2 4 1 2 0 1 2 2 4 1 2 0 2 2 4 1 1 9 2 0 2 0 1 1 1 8 1 0 Jordan Bohannon g 2-7 0-4 4-4 0 1 1 1 8 1 0 1 1 1 8 1 0 0 2 2 4 2 1 1 1 8 1 0 0 2 2 4 2 1 1 1 8 1 0 0 2 2 2 2 1 1 1 2 2 1 1 1 2 2 1 1 1 1</td><td>Player FG-FGA FG-FGA FT-FTA Off Def Tot PF TP A TO Blk Ryan Kriener f 1-6 0-1 0-0 2 2 4 1 2 0 1 0 Nicholas Baer f 3-6 2-4 1-1 1 9 10 2 9 2 0 0 Jordan Bohannon g 2-7 0-4 4-4 0 1 1 8 1 0 0 Isaiah Moss g 5-12 0-0 2-4 2 2 4 2 1 1 1 0 Joe Wieskamp g 7-11 2-5 3-5 2 5 7 2 19 1 1 0 Connor McCaffery 2-6 0-0 1-1 0 2 2 1 5 4 1 0 Luka Garza 3-9 0-3 10-11 2 2 1 5 4 1 0 0 <td< td=""><td>Player FG-FGA FG-FGA FT-FTA Off Def Tot PF TP A TO Blk Stl Stl Ryan Kriener f 1-6 0-1 0-0 2 2 4 1 2 0 1 0 0 1 0 0 Nicholas Baer f 3-6 2-4 1-1 1 9 10 2 9 2 0 0 2 0 2 2 0 0 2 2 Jordan Bohannon g 2-7 0-4 4-4 0 1 1 1 1 8 1 0 0 0 1 8 1 0 0 0 1 0 1 Isaiah Moss g 5-12 0-0 2-4 2 2 2 4 2 2 4 2 12 4 1 0 1 0 1 Joe Wieskamp g 7-11 2-5 3-5 2 5 7 2 19 1 1 1 0 1 1 0 1 Maishe Dailey 1-1 0-0 0-0 0 3 3 3 3 2 2 1 0 1 2 1 0 1 Connor McCaffery 2-6 0-0 1-1 0 2 2 1 5 5 4 1 0 1 2 2 4 5 5 7 0 0 Luka Garza 3-9 0-3 10-11 2 3 5 3 16 0 2 0 0 0 0 2 0 0 Team 2 2 2 4 0 0 0 0 0 0</td></td<></td></t<>	Player FG-FGA FG-FGA FT-FTA Off Def Tot PF TP A TO Ryan Kriener f 1-6 0-1 0-0 2 2 4 1 2 0 1 2 2 4 1 2 0 2 2 4 1 1 9 2 0 2 0 1 1 1 8 1 0 Jordan Bohannon g 2-7 0-4 4-4 0 1 1 1 8 1 0 1 1 1 8 1 0 0 2 2 4 2 1 1 1 8 1 0 0 2 2 4 2 1 1 1 8 1 0 0 2 2 2 2 1 1 1 2 2 1 1 1 2 2 1 1 1 1	Player FG-FGA FG-FGA FT-FTA Off Def Tot PF TP A TO Blk Ryan Kriener f 1-6 0-1 0-0 2 2 4 1 2 0 1 0 Nicholas Baer f 3-6 2-4 1-1 1 9 10 2 9 2 0 0 Jordan Bohannon g 2-7 0-4 4-4 0 1 1 8 1 0 0 Isaiah Moss g 5-12 0-0 2-4 2 2 4 2 1 1 1 0 Joe Wieskamp g 7-11 2-5 3-5 2 5 7 2 19 1 1 0 Connor McCaffery 2-6 0-0 1-1 0 2 2 1 5 4 1 0 Luka Garza 3-9 0-3 10-11 2 2 1 5 4 1 0 0 <td< td=""><td>Player FG-FGA FG-FGA FT-FTA Off Def Tot PF TP A TO Blk Stl Stl Ryan Kriener f 1-6 0-1 0-0 2 2 4 1 2 0 1 0 0 1 0 0 Nicholas Baer f 3-6 2-4 1-1 1 9 10 2 9 2 0 0 2 0 2 2 0 0 2 2 Jordan Bohannon g 2-7 0-4 4-4 0 1 1 1 1 8 1 0 0 0 1 8 1 0 0 0 1 0 1 Isaiah Moss g 5-12 0-0 2-4 2 2 2 4 2 2 4 2 12 4 1 0 1 0 1 Joe Wieskamp g 7-11 2-5 3-5 2 5 7 2 19 1 1 1 0 1 1 0 1 Maishe Dailey 1-1 0-0 0-0 0 3 3 3 3 2 2 1 0 1 2 1 0 1 Connor McCaffery 2-6 0-0 1-1 0 2 2 1 5 5 4 1 0 1 2 2 4 5 5 7 0 0 Luka Garza 3-9 0-3 10-11 2 3 5 3 16 0 2 0 0 0 0 2 0 0 Team 2 2 2 4 0 0 0 0 0 0</td></td<>	Player FG-FGA FG-FGA FT-FTA Off Def Tot PF TP A TO Blk Stl Stl Ryan Kriener f 1-6 0-1 0-0 2 2 4 1 2 0 1 0 0 1 0 0 Nicholas Baer f 3-6 2-4 1-1 1 9 10 2 9 2 0 0 2 0 2 2 0 0 2 2 Jordan Bohannon g 2-7 0-4 4-4 0 1 1 1 1 8 1 0 0 0 1 8 1 0 0 0 1 0 1 Isaiah Moss g 5-12 0-0 2-4 2 2 2 4 2 2 4 2 12 4 1 0 1 0 1 Joe Wieskamp g 7-11 2-5 3-5 2 5 7 2 19 1 1 1 0 1 1 0 1 Maishe Dailey 1-1 0-0 0-0 0 3 3 3 3 2 2 1 0 1 2 1 0 1 Connor McCaffery 2-6 0-0 1-1 0 2 2 1 5 5 4 1 0 1 2 2 4 5 5 7 0 0 Luka Garza 3-9 0-3 10-11 2 3 5 3 16 0 2 0 0 0 0 2 0 0 Team 2 2 2 4 0 0 0 0 0 0

FG % 1st Half: 14-32 43.8% 2nd half: 10-26 38.5% Game: 24-58 41.4% 3F6 % 1st Half: 2-11 18.2% 2nd half: 2-6 33.3% Game: 4-17 23.5% FT% 1st Half: 4-7 57.1% 2nd half: 17-19 8.95% Game: 21-26 80.5%

Northwestern 63 • 10-6, 1-4

		Total	3-Ptr		Rel	bour	ıds							
##	Player	FG-FGA	FG-FGA	FT-FTA	Off	Def	Tot	PF	TP	Α	TO	Blk	Stl	Min
04	Vic Law f	4-13	0-5	5-6	0	10	10	4	13	2	1	0	3	33
10	Miller Kopp f	1-3	1-2	0-0	0	1	1	0	3	1	2	0	0	11
21	A.J. Turner f	4-12	2-6	0-2	2	3	5	1	10	6	1	0	0	39
05	Dererk Pardon	3-5	0-1	0-1	3	2	5	5	6	1	1	1	0	29
14	Ryan Taylor g	4-11	3-7	0-0	0	2	2	4	11	2	0	3	1	31
02	Ryan Greer	1-3	0-1	0-0	0	0	0	0	2	0	1	0	0	8
11	Anthony Gaines	3-3	0-0	7-7	2	4	6	2	13	1	1	0	0	29
22	Pete Nance	2-7	1-5	0-0	0	1	1	1	5	0	0	0	0	9
25	Barret Benson	0-0	0-0	0-0	0	0	0	4	0	0	1	0	0	11
	Team				0	2	2							
	Totals	22-57	7-27	12-16	7	25	32	21	63	13	8	4	4	200

Deadball Rebounds 3

Officials: Lewis Garrison,Terry Oglesby,Terry Wymer Technical fouls: Iowa-None. Northwestern-None. Attendance: 7039

Score by periods	1st	2nd	Total
Iowa	34	39	73
Northwestern	34	29	63

Last FG - IOWA 2nd-01:16, NW 2nd-02:41. Largest lead - IOWA by 10 2nd-00:35, NW by 7 2nd-16:18. IOWA led for 30:09. NW led for 05:26. Game was tied for 04:25.

Off 2nd Fast T/O Chance Break 9 15 20 6 4 10

Score tied - 3 times. Lead changed - 2 times.





Game 17 - Iowa 72, #16 Ohio State 62

Official Basketball Box Score -- Game Totals -- Final Statistics

01/12/19 1:42 p.m. at Carver-Hawkeye Arena - Iowa City, IA

Ohio State 62 • 12-4, 2-3

			Total	3-Ptr		Rel	ooun	ds							
##	Player		FG-FGA	FG-FGA	FT-FTA	Off	Def	Tot	PF	TP	Α	TO	Blk	Stl	Min
24	Andre Wesson	f	4-7	2-3	3-4	3	0	3	4	13	4	1	1	1	19
25	Kyle Young	f	3-5	0-1	0-0	1	4	5	3	6	2	1	0	0	26
34	Kaleb Wesson	f	1-5	0-2	0-0	3	3	6	4	2	3	5	0	2	23
01	Luther Muhammad	g	2-9	1-5	2-2	0	1	1	0	7	2	1	0	1	28
32	Keyshawn Woods	g	1-5	0-1	0-0	0	5	5	0	2	0	3	0	0	18
02	Musa Jallow		3-6	2-3	0-0	2	2	4	1	8	0	2	0	3	21
03	C.J. Jackson		3-7	3-4	1-2	0	4	4	5	10	3	4	0	1	22
04	Duane Washington Jr.		1-4	0-2	0-0	0	1	1	2	2	0	3	0	0	14
10	Justin Ahrens		2-3	2-3	0-0	0	3	3	1	6	0	0	0	1	10
23	Jaedon LeDee		2-8	0-1	2-3	2	2	4	3	6	0	0	0	0	19
	Team					1	0	1				1			
	Totals		22-59	10-25	8-11	12	25	37	23	62	14	21	1	9	200

FG % 1st Half: 10-27 37.0% 2nd half: 12-32 37.5% 3FG % 1st Half: 4-11 36.4% 2nd half: 6-14 42.9% FT % 1st Half: 2-3 66.7% 2nd half: 6-8 75.0% Game: 22-59 37.3% Game: 10-25 40.0% Game: 8-11 72.7%

Total 3-Ptr

Iowa 72 • 14-3, 3-3

		· Iotai			INCEDUTIO									
##	Player	FG-FGA	FG-FGA	FT-FTA	Off	Def	Tot	PF	TP	Α	TO	Blk	Stl	Min
55	Luka Garza f	6-7	1-2	3-4	1	3	4	3	16	1	1	1	1	27
25	Tyler Cook	5-10	0-0	5-9	2	6	8	1	15	0	5	2	2	30
03	Jordan Bohannon	1-7	1-3	3-4	1	3	4	2	6	8	2	0	2	34
04	Isaiah Moss	3-7	1-4	2-2	0	1	1	4	9	0	0	0	1	26
10	Joe Wieskamp	3-7	0-2	4-4	1	6	7	2	10	2	1	2	2	32
01	Maishe Dailey	0-1	0-0	0-0	0	2	2	1	0	1	1	0	1	8
15	Ryan Kriener	5-7	1-1	0-0	1	1	2	1	11	0	2	1	0	13
30	Connor McCaffery	0-1	0-0	1-2	1	0	1	1	1	0	1	0	1	14
51	Nicholas Baer	2-8	0-4	0-0	2	3	5	0	4	3	1	0	1	16
	Team				0	3	3							
	Totals	25-55	4-16	18-25	9	28	37	15	72	15	14	6	11	200

Rebounds

FG % 1st Half: 10-28 35.7% 2nd half: 15-27 55.6% Game: 25-55 45.5% 3FG % 1st Half: 2-10 20.0% 2nd half: 2-6 33.3% Game: 4-16 25.0% FT% 1st Half: 2-5 40.0% 2nd half: 16-20 80.0% Game: 18-25 72.0%

Deadball Rebounds 3

Officials: Kelly Pfeifer,Rob Riley,Paul Szelc Technical fouls: Ohio State-None. Iowa-None. Attendance: 14528

Score by periods	1st	2nd	Total
Ohio State	26	36	62
Iowa	24	48	72

Last FG - OSU 2nd-00:39, IOWA 2nd-00:52. Largest lead - OSU by 4 1st-10:13, IOWA by 16 2nd-05:14. OSU led for 13:04. IOWA led for 24:03. Game was tied for 02:53.

Score tied - 5 times. Lead changed - 13 times

Game 18 - Iowa 89, Penn State 82

Official Basketball Box Score -- Game Totals -- Final Statistics Towa vs Penn State 01/16/19 7:00 p.m. at Bryce Jordan Center, University Park, PA

Iowa 89 • 15-3, 4-3

		Total	3-Ptr		Rel	ooun	ids							
##	Player	FG-FGA	FG-FGA	FT-FTA	Off	Def	Tot	PF	TP	Α	TO	Blk	Stl	Min
51	Nicholas Baer f	1-4	0-2	1-2	0	5	5	0	3	2	2	0	2	21
55	Luka Garza f	9-17	0-2	4-5	3	9	12	3	22	0	4	0	0	30
03	Jordan Bohannon g	6-10	5-8	2-2	1	2	3	2	19	6	1	0	0	34
04	Isaiah Moss g	4-6	4-4	0-0	0	0	0	0	12	2	1	0	1	21
10	Joe Wieskamp g	3-10	0-3	4-4	2	5	7	2	10	0	1	1	2	31
01	Maishe Dailey	1-4	1-4	0-0	0	2	2	1	3	1	0	0	0	14
15	Ryan Kriener	6-8	2-3	1-3	1	2	3	2	15	5	1	0	2	21
20	Riley Till	1-1	0-0	0-0	0	0	0	0	2	0	0	0	0	3
30	Connor McCaffery	1-4	0-2	1-2	0	2	2	1	3	2	1	0	2	25
	Team				1	2	3							
	Totals	32-64	12-28	13-18	8	29	37	11	89	18	11	1	9	200
	Totals	32-64	12-28	13-18	8	29	37	11	89	18	11		1	1 9

FG % 1st Half: 13-31 41.9% 2nd half: 19-33 57.6% Game: 32-64 50.0% 3FG % 1st Half: 9-19 47.4% 2nd half: 3-9 33.3% Game: 12-28 42.9% FT % 1st Half: 5-6 83.3% 2nd half: 8-12 66.7% Game: 13-18 72.2%

Deadball Rebounds

Penn State 82 • 7-11, 0-7

			Total	3-Ptr		Rel	ooun	ıds							
#	#	Player	FG-FGA	FG-FGA	FT-FTA	Off	Def	Tot	PF	TP	Α	TO	Blk	Stl	Min
1	1	Stevens, Lamar f	4-18	0-5	0-0	1	7	8	2	8	4	1	1	0	37
2	4	Watkins, Mike f	5-5	0-0	1-4	2	9	11	2	11	2	0	4	2	26
0	12	Dread, Myles g	5-10	4-9	0-0	0	2	2	3	14	1	2	0	0	33
C	15	Wheeler, Jamari g	1-4	1-3	2-2	0	4	4	3	5	7	1	0	0	21
2	3	Reaves, Josh g	6-12	4-9	0-0	0	1	1	4	16	7	5	0	4	31
0	1	Zemgulis, Deivis	1-1	1-1	0-0	0	0	0	0	3	0	1	0	0	3
1	0	McCloskey, Kyle	1-2	1-2	0-0	0	0	0	0	3	0	0	0	0	8
1	3	Bolton, Rasir	5-10	1-6	5-5	0	1	1	3	16	2	2	0	0	27
2	1	Harrar, John	2-2	0-0	2-2	2	3	5	3	6	0	0	0	0	14
		Team				2	1	3							
		Totals	30-64	12-35	10-13	7	28	35	20	82	23	12	5	6	200

FG % 1st Half: 18-36 50.0% 2nd half: 12-28 42.9% 3FG % 1st Half: 7-19 36.8% 2nd half: 5-16 31.3% FT % 1st Half: 2-2 100.0 2nd half: 8-11 72.7%

Deadball Rebounds

Officials: Bo Boroski, Steve McJunkins, Chris Beaver Technical fouls: Iowa-Luka Garza. Penn State-None Attendance: 7733

Score by	/ perioas	1st	2nd	lotai
Iowa		40	49	89
Penn Sta	te	45	37	82

Last FG - IOWA 2nd-00:36, PSU 2nd-02:19. Largest lead - IOWA by 9 1st-07:34, PSU by 8 1st-18:49. IOWA led for 11:56. PSU led for 24:31. Game was tied for 03:33.

Score tied - 6 times. Lead changed - 11 times.

Game 19 - Iowa 95, Illinois 71

Official Baskethall Box Score -- Game Totals -- Final Statistics 01/20/19 12:00 pm at Carver-Hawkeye Arena - Iowa City, IA

Illinois 71 • 5-13, 1-6

		Total	3-Ptr		Reb	oour	ıds							
##	Player	FG-FGA	FG-FGA	FT-FTA	Off	Def	Tot	PF	TP	Α	TO	Blk	Stl	Min
02	Kipper Nichols	0-1	0-0	0-2	1	0	1	3	0	1	0	0	0	11
15	Giorgi Bezhanishvili	5-9	0-0	1-1	6	1	7	5	11	0	6	0	0	24
01	Trent Frazier	4-18	3-11	1-2	0	2	2	1	12	2	1	0	1	34
11	Ayo Dosunmu	6-15	1-6	2-2	2	2	4	0	15	6	1	0	2	32
20	Da'Monte Williams	1-4	1-3	0-0	2	0	2	0	3	1	0	0	1	27
00	Alan Griffin	3-4	2-3	0-0	0	1	1	0	8	0	1	0	1	7
04	Zach Griffith	0-0	0-0	0-0	0	1	1	0	0	0	0	0	0	3
05	Tevian Jones	1-3	1-3	0-0	1	0	1	3	3	1	0	0	2	16
10	Andres Feliz	1-4	0-0	2-2	0	1	1	0	4	0	1	0	2	14
23	Aaron Jordan	4-9	3-6	0-0	2	2	4	5	11	3	1	0	0	19
32	Tyler Underwood	0-0	0-0	0-0	0	0	0	0	0	0	0	0	0	2
34	Samba Kane	2-2	0-0	0-0	0	0	0	0	4	1	0	3	0	8
35	Samson Oladimeji	0-0	0-0	0-0	1	0	1	1	0	0	0	0	0	3
	Team				2	3	5				1			
	Totals	27-69	11-32	6-9	17	13	30	18	71	15	12	3	9	200

FG % 1st Half: 8-28 28.6% 2nd half: 19-41 46.3% Game: 27-69 39.1% BFG % 1st Half: 5-18 27.8% 2nd half: 6-14 42.9% Game: 11-32 34.4% FT % 1st Half: 3-6 50.0% 2nd half: 3-3 100.0 Game: 6-9 66.7%

Total 3-Ptr

Iowa 95 • 16-3, 5-3

##	Player		FG-FGA	FG-FGA	FT-FTA	Off	Def	Tot	PF	TP	Α	то	Blk	Stl	Min
55	Luka Garza	f	9-15	0-3	2-2	0	2	2	0	20	2	1	2	0	30
25	Tyler Cook	С	2-2	0-0	3-4	0	7	7	2	7	4	5	1	0	29
03	Jordan Bohannon	g	3-4	2-2	2-2	0	3	3	1	10	4	1	0	1	22
04	Isaiah Moss	g	7-12	5-6	2-2	0	3	3	1	21	6	0	1	0	23
10	Joe Wieskamp	g	8-8	6-6	2-2	0	5	5	1	24	3	1	0	1	33
00	Michael Baer		0-0	0-0	0-2	0	0	0	0	0	0	0	0	0	2
01	Maishe Dailey		2-2	0-0	0-0	0	0	0	0	4	0	0	0	0	12
13	Austin Ash		0-1	0-1	0-0	0	1	1	0	0	0	0	0	1	2
15	Ryan Kriener		0-1	0-0	0-0	1	0	1	3	0	1	3	0	0	10
20	Riley Till		0-0	0-0	0-0	0	0	0	0	0	0	0	0	0	2
30	Connor McCaffery		1-2	0-0	1-2	0	1	1	2	3	8	2	0	0	21
51	Nicholas Baer		2-3	2-3	0-0	0	3	3	1	6	1	1	1	0	14
	Team					2	1	3				1			
	Totals		34-50	15-21	12-16	3	26	29	11	95	29	15	5	3	200

Rebounds

FG % 1st Half: 13-19 68.4% 2nd half: 21-31 67.7% Game: 34-50 68.0% 3FG % 1st Half: 5-6 83.3% 2nd half: 10-15 66.7% Game: 15-21 71.4% FT % 1st Half: 8-10 80.0% 2nd half: 4-6 66.7% Game: 12-16 75.0%

Officials: Rob Kueneman,Lamont Simpson,Larry Scirotto Technical fouls: Illinois-None. Iowa-None. Attendance: 13589 2018-19 Men's Basketball. Round: 0. Illinois vs Iowa. Played at .

 Score by periods
 1st
 2nd
 Total

 Illinois
 24
 47
 71

 Iowa
 39
 56
 95

Last FG - ILL 2nd-00:19, IOWA 2nd-02:47. Largest lead - ILL None, IOWA by 27 2nd-02:47. ILL led for 00:00. IOWA led for 38:49. Game was tied for 01:11.

Off 2nd F T/O Chance Br 14 13 : 20 5 : Points

Score tied - 1 time. Lead changed - 0 times.

Game 20 - #6 Michigan State 82, Iowa 67

Official Basketball Box Score -- Game Totals -- Final Statistics 01/24/19 6:00 pm at Carver-Hawkeye Arena - Iowa City, IA

Michigan State 82 • 18-2, 9-0

		Total	3-PLF		. Kei	Jour	ius							
##	Player	FG-FGA	FG-FGA	FT-FTA	Off	Def	Tot	PF	TP	Α	TO	Blk	Stl	Min
11	Aaron Henry f	2-3	0-0	2-3	1	3	4	2	6	2	3	0	2	24
25	Kenny Goins f	3-6	1-4	0-0	2	6	8	3	7	2	2	0	0	31
44	Nick Ward f	7-10	0-0	7-7	1	9	10	2	21	0	3	1	0	28
05	Cassius Winston g	6-14	3-5	8-8	0	1	1	1	23	7	3	1	0	35
20	Matt McQuaid g	3-12	3-9	0-0	1	2	3	0	9	3	1	0	1	34
00	Kyle Ahrens	2-2	1-1	0-0	1	2	3	0	5	0	1	0	0	13
03	Foster Loyer	0-0	0-0	0-0	0	2	2	1	0	2	1	0	0	4
10	Jack Hoiberg	0-0	0-0	0-0	0	0	0	0	0	0	1	0	0	1
13	Gabe Brown	0-0	0-0	0-0	0	1	1	0	0	0	0	0	0	4
14	Brock Washington	0-0	0-0	0-0	0	0	0	0	0	0	0	0	0	1
15	Thomas Kithier	2-2	0-0	2-2	3	2	5	0	6	0	0	0	0	9
23	Xavier Tillman	2-2	0-0	1-1	2	2	4	3	5	0	1	0	0	13
30	Marcus Bingham Jr.	0-0	0-0	0-0	0	0	0	1	0	0	0	0	0	2
41	Conner George	0-0	0-0	0-0	0	0	0	0	0	0	0	0	0	1
	Team				0	1	1				3			
	Totals	27-51	8-19	20-21	11	31	42	13	82	16	19	2	3	200

FG % 1st Half: 9-24 37.5% 2nd half: 18-27 66.7% Game: 27-51 52.9% 3FG % 1st Half: 2-9 22.2% 2nd half: 6-10 60.0% Game: 8-19 42.1% FT % 1st Half: 11-11 10.00 2nd half: 9-10 90.0% Game: 20-21 95.2%

Deadball Rebounds 0

Iowa 67 • 16-4, 5-4

			Total	3-Ptr		Rel	oour	ıds							
##	Player		FG-FGA	FG-FGA	FT-FTA	Off	Def	Tot	PF	TP	Α	TO	Blk	Stl	Min
55	Luka Garza	f	8-14	1-2	3-3	0	3	3	2	20	0	1	0	1	26
25	Tyler Cook	С	8-17	0-0	1-1	2	4	6	2	17	2	1	0	1	35
03	Jordan Bohannon	g	1-7	1-7	0-0	1	1	2	1	3	3	1	0	0	34
04	Isaiah Moss	g	1-7	0-2	0-0	0	0	0	1	2	0	1	0	2	18
10	Joe Wieskamp	g	2-6	1-5	0-0	1	2	3	3	5	0	1	0	2	25
01	Maishe Dailey		1-3	0-1	0-0	0	0	0	1	2	0	0	0	0	8
15	Ryan Kriener		0-0	0-0	0-0	1	3	4	3	0	0	0	0	0	11
20	Riley Till		1-1	0-0	2-2	0	0	0	0	4	0	0	0	1	2
30	Connor McCaffery		1-5	0-0	2-2	2	0	2	2	4	5	0	0	1	21
51	Nicholas Baer		4-10	2-7	0-0	3	0	3	1	10	3	0	0	1	20
	Team					2	1	3				2			
	Totals		27-70	5-24	8-8	12	14	26	16	67	13	7	0	9	200

Officials: Bill Ek,Kelly Pfeifer,Paul Szelc Technical fouls: Michigan State-None. Iowa-None. Attendance: 14416 2018-19 Men's Basketball. Round: 0. Iowa vs Michigan St., Played at .

1st 2nd Total Score by periods 31 51 **82** 35 32 **67** Michigan State

Score tied - 3 times. Lead changed - 5 times.

Last FG - MSU 2nd-00:46, IOWA 2nd-00:27. Largest lead - MSU by 19 2nd-02:23, IOWA by 8 2nd-19:09. MSU led for 25:01. IOWA led for 11:40. Game was tied for 03:13.

Game 21 - Minnesota 92, Iowa 87

Official Basketball Box Score -- Game Totals -- Final Statistics Minnesota

01/27/19 4:05 p.m. at Williams Arena - Minneapolis, MN

Iowa 87 • 16-5, 5-5

			Total	3-Ptr		Rel	ooun	ds							
##	Player		FG-FGA	FG-FGA	FT-FTA	Off	Def	Tot	PF	TP	Α	TO	Blk	Stl	Min
55	Luka Garza	f	9-13	3-4	4-4	1	2	3	4	25	1	2	0	0	28
25	Tyler Cook	С	8-14	0-0	2-7	0	9	9	2	18	4	5	0	0	31
03	Jordan Bohannon	g	1-3	0-0	0-0	0	0	0	2	2	5	3	0	0	21
04	Isaiah Moss	g	8-14	6-10	1-2	1	5	6	3	23	3	1	0	2	33
10	Joe Wieskamp	g	0-2	0-1	3-4	0	3	3	2	3	1	0	0	1	20
01	Maishe Dailey		0-1	0-0	0-0	1	0	1	3	0	1	0	0	1	11
15	Ryan Kriener		3-6	0-0	0-0	3	0	3	1	6	3	1	0	0	17
20	Riley Till		0-1	0-1	0-0	0	0	0	0	0	0	0	0	1	4
30	Connor McCaffery		0-1	0-1	1-2	0	1	1	3	1	3	0	0	1	19
51	Nicholas Baer		3-4	1-1	2-2	3	2	5	3	9	2	1	1	1	16
	Team					1	2	3							
	Totals		32-59	10-18	13-21	10	24	34	23	87	23	13	1	7	200

FG % 1st Half: 18-30 60.0% 2nd half: 14-29 48.3% Game: 32-59 54.2% 3FG % 1st Half: 6-9 66.7% 2nd half: 4-9 44.4% Game: 10-18 55.6% FT % 1st Half: 4-6 66.7% 2nd half: 9-15 60.0% Game: 13-21 61.7%

Deadball Rebounds 5

Minnesota 92 • 15-5, 5-4

		Total	3-Ptr		Rel	oour	ıds							
##	Player	FG-FG	A FG-FGA	FT-FTA	Off	Def	Tot	PF	TP	Α	TO	Blk	Stl	Min
03	Jordan Murphy	7-9	1-1	8-11	5	6	11	3	23	6	1	2	0	34
24	Eric Curry	3-4	0-0	2-4	0	2	2	1	8	3	2	0	1	28
01	Dupree McBrayer	1-4	0-2	4-7	0	4	4	4	6	7	1	0	2	31
05	Amir Coffey	8-15	2-4	5-7	0	3	3	2	23	5	3	0	1	36
22	Gabe Kalscheur	7-16	3-10	2-2	0	1	1	1	19	3	0	1	2	36
11	Isaiah Washington	3-4	1-1	0-0	0	0	0	1	7	0	2	0	0	13
21	Jarvis Omersa	0-0	0-0	0-0	0	0	0	2	0	0	0	0	0	2
31	Brock Stull	0-0	0-0	0-0	0	0	0	0	0	1	0	0	0	4
35	Matz Stockman	3-4	0-0	0-0	1	1	2	3	6	0	0	0	1	16
	Team				0	3	3							
	Totals	32-56	7-18	21-31	6	20	26	17	92	25	9	3	7	200
	lotals	32-56	o /-18	21-31	6	20	26	1/	92	25	9	3	/	200

FG % 1st Half: 21-32 65.6% 2nd half: 11-24 45.8% Game: 32-56 57.1% 3FG % 1st Half: 5-11 45.5% 2nd half: 2-7 28.6% Game: 7-18 38.9% FT % 1st Half: 8-8 10.0.0 2nd half: 13-23 56.5% Game: 21-31 67.7%

Deadball Rebounds

Officials: Rob Kueneman,Steve McJunkins,Terry Wymer Technical fouls: Iowa-None. Minnesota-None. Attendance: 11582

Score by periods	1st	2nd	Total
Iowa	46	41	87
Minnesota	55	37	92

Last FG - IOWA 2nd-00:01, MINN 2nd-00:35. Largest lead - IOWA by 1 1st-16:53, MINN by 16 2nd-05:50. IOWA led for 02:02. MINN led for 36:20. Game was tied for 01:38.

	In	Off	2nd	Fast	
Points	Paint	T/O	Chance	Break	Bench
IOWA	38	10	16	13	16
MINN	40	16	9	18	13

Score tied - 2 times. Lead changed - 8 times.

Game 22 - Iowa 74, #5 Michigan 59

Official Basketball Box Score -- Game Totals -- Final Statistics 02/01/19 6:00 p.m. at Carver-Hawkeye Arena - Iowa City, IA

Michigan 59 • 20-2, 9-2

MIG	cnigan 59 • 20-2, 9-2														
			Total	3-Ptr		Rel	ooun	ds .							
##	Player		FG-FGA	FG-FGA	FT-FTA	Off	Def	Tot	PF	TP	Α	TO	Blk	Stl	Min
13	Ignas Brazdeikis	f	6-15	2-4	2-4	1	5	6	3	16	1	2	0	3	35
15	Jon Teske	С	4-7	0-1	0-1	4	4	8	5	8	1	0	1	0	13
01	Charles Matthews	g	2-12	2-7	0-0	0	7	7	2	6	1	0	0	0	36
02	Jordan Poole	g	5-12	3-9	3-3	0	2	2	3	16	1	3	0	1	27
03	Zavier Simpson	g	3-8	0-5	4-4	0	8	8	1	10	7	3	0	0	38
00	David DeJulius		0-1	0-1	0-0	1	0	1	0	0	0	0	0	0	4
04	Isaiah Livers		1-4	1-4	0-0	0	1	1	4	3	0	0	1	0	14
05	Adrien Nunez		0-0	0-0	0-0	0	0	0	0	0	0	0	0	0	1
11	Colin Castleton		0-1	0-1	0-0	0	2	2	0	0	0	0	1	0	3
23	Brandon Johns Jr.		0-1	0-0	0-0	0	0	0	1	0	0	0	0	0	10
51	Austin Davis		0-1	0-0	0-0	0	0	0	0	0	0	0	0	0	5
55	Eli Brooks		0-3	0-1	0-0	0	0	0	1	0	0	0	0	1	14
	Team					0	1	1							
	Totals		21-65	8-33	9-12	6	30	36	20	59	11	8	3	5	200

FG % 1st Half: 9-28 32.1% 2nd half: 12-37 32.4% 3FG % 1st Half: 4-13 30.8% 2nd half: 4-20 20.0% FT % 1st Half: 7-9 77.8% 2nd half: 2-3 66.7% Game: 21-65 32.3% Game: 8-33 24.2% Game: 9-12 75.0%

Total 3-Dtr

Deadball Rebounds 0

Iowa 74 • 17-5, 6-5

		Total	3-Ptr	1 1 1 1 1 1 1 1 1 1 1 1 1 1 1 1 1 1 1 1										
##	Player	FG-FGA	FG-FGA	FT-FTA	Off	Def	Tot	PF	TP	Α	TO	Blk	Stl	Min
55	Luka Garza f	8-12	1-3	2-4	2	6	8	3	19	0	1	2	0	21
25	Tyler Cook c	2-9	0-0	3-6	1	7	8	2	7	0	2	1	0	26
03	Jordan Bohannon g	2-6	2-4	2-2	0	1	1	1	8	2	2	0	0	28
04	Isaiah Moss g	0-7	0-1	0-0	0	2	2	0	0	2	0	0	0	23
10	Joe Wieskamp g	6-10	1-3	3-4	1	6	7	2	16	2	1	0	5	32
01	Maishe Dailey	0-0	0-0	0-0	0	2	2	1	0	2	0	0	0	12
15	Ryan Kriener	6-9	1-1	2-4	3	7	10	2	15	1	2	0	1	22
30	Connor McCaffery	1-2	0-0	2-2	0	1	1	3	4	0	1	0	1	17
51	Nicholas Baer	1-2	1-2	2-2	0	6	6	0	5	1	0	2	0	19
	Team				0	3	3				1			
	Totals	26-57	6-14	16-24	7	41	48	14	74	10	10	5	7	200

FG % 1st Half: 15-31 48.4% 2nd half: 11-26 42.3% Game: 26-57 45.6% 3FG % 1st Half: 4-7 57.1% 2nd half: 2-7 28.6% Game: 6-14 42.9% FT % 1st Half: 8-11 72.7% 2nd half: 8-13 61.5% Game: 16-24 66.7%

Deadball Rebounds

Officials: Lewis Garrison,D.J. Carstensen,Terry Wymer Technical fouls: Michigan-None. Iowa-None. Attendance: 15056

Score by periods	1st	2nd	Total
Michigan	29	30	59
Iowa	42	32	74

Last FG - MICHIGAN 2nd-02:22, IOWA 2nd-02:34. Largest lead - MICHIGAN by 5 1st-10:48, IOWA by 16 2nd-05:18. MICHIGAN led for 03:39. IOWA led for 30:46. Game was tied for 05:35.

Score tied - 7 times. Lead changed - 6 times.

Game 23 - Iowa 77, Indiana 72

Official Basketball Box Score -- Game Totals -- Final Statistics 02/07/19 9:05 p.m. at Assembly Hall - Bloomington, IN

Iowa 77 • 18-5, 7-5

			Total	3-Ptr		Ret	ooun	ds .							
##	Player		FG-FGA	FG-FGA	FT-FTA	Off	Def	Tot	PF	TP	Α	TO	Blk	Stl	Min
55	Luka Garza	f	1-4	0-0	2-2	4	1	5	5	4	0	1	0	0	13
25	Tyler Cook	С	9-17	0-0	3-4	1	6	7	3	21	4	2	0	2	37
03	Jordan Bohannon	g	7-13	5-8	6-7	0	0	0	1	25	6	0	0	1	36
04	Isaiah Moss	g	0-4	0-2	0-0	1	1	2	2	0	0	2	0	0	14
10	Joe Wieskamp	g	4-7	4-6	1-2	0	2	2	1	13	1	0	0	0	34
01	Maishe Dailey		2-3	0-1	0-0	0	3	3	0	4	0	1	0	0	13
15	Ryan Kriener		1-4	0-2	0-0	0	1	1	3	2	2	1	1	1	13
30	Connor McCaffery		1-1	0-0	1-2	0	1	1	0	3	0	1	0	3	15
51	Nicholas Baer		2-7	1-6	0-0	3	3	6	3	5	1	1	1	1	25
	Team					1	2	3							
	Totals		27-60	10-25	13-17	10	20	30	18	77	14	q	2	8	200

FG % 1st Half: 17-35 48.6% 2nd half: 10-25 40.0% Game: 27-60 45.0% 3FG % 1st Half: 7-16 43.8% 2nd half: 3-9 33.3% Game: 10-25 40.0% Game: 10-25 40.0% Game: 13-17 76.5%

Deadball Rebounds 2,3

Indiana 72 • 13-10, 4-8

			Total	3-Ptr		Ret	ooun	ds							
##	Player		FG-FGA	FG-FGA	FT-FTA	Off	Def	Tot	PF	TP	Α	TO	Blk	Stl	Min
03	Justin Smith	f	3-6	0-0	0-0	0	2	2	1	6	2	2	0	1	28
13	Juwan Morgan	f	7-9	1-2	2-3	3	1	4	4	17	1	1	0	1	22
00	Romeo Langford	g	7-12	3-7	5-7	1	4	5	2	22	2	1	0	0	38
01	Aljami Durham	g	3-8	2-5	4-4	0	2	2	1	12	1	1	2	0	35
10	Rob Phinisee	g	4-9	0-2	0-0	0	5	5	3	8	4	1	0	2	28
04	Jake Forrester		0-0	0-0	0-2	0	2	2	2	0	0	0	0	0	3
11	Devonte Green		1-5	1-3	0-0	1	2	3	0	3	0	4	1	3	17
20	De'Ron Davis		1-2	0-0	2-2	3	2	5	2	4	7	0	0	0	22
23	Damezi Anderson		0-1	0-1	0-0	0	0	0	0	0	0	1	0	0	2
55	Evan Fitzner		0-1	0-1	0-0	0	2	2	0	0	0	1	0	0	5
	Team					0	3	3							
	Totals		26-53	7-21	13-18	8	25	33	15	72	17	12	3	7	200

FG % 1st Half: 13-26 50.0% 2nd half: 13-27 48.1% Game: 26-53 49.1% 3FG % 1st Half: 4-12 33.3% 2nd half: 3-9 33.3% Game: 7-21 33.3% FT % 1st Half: 6-7 85.7% 2nd half: 7-11 63.6% Game: 13-18 7.2.8

Deadball Rebounds

Officials: Rob Riley,Courtney Green,Bill Ek Technical fouls: Iowa-None. Indiana-None. Attendance: 17222

Score by periods	1st	2nd	Total
Iowa	46	31	77
Indiana	36	36	72

Last FG - IOWA 2nd-00:43, IND 2nd-00:06. Largest lead - IOWA by 11 1st-06:27, IND by 4 1st-14:33. IOWA led for 36:55. IND led for 02:48. Game was tied for 00:17.

Off 2nd Fast T/O Chance Break Bench 19 2 8 14 9 14 14 7 In Paint 32 36

Score tied - 0 times. Lead changed - 6 times.

Game 24 - Iowa 80, Northwestern 79

Official Basketball Box Score -- Game Totals -- Final Statistics Northwestern vs Iowa 02/10/19 5:30 p.m. at Carver-Hawkeye Arena - Iowa City, IA

Northwestern 79 • 12-11, 3-9

		Total	3-Ptr											
##	Player	FG-FGA	FG-FGA	FT-FTA	Off	Def	Tot	PF	TP	Α	TO	Blk	Stl	Min
04	Vic Law	9-14	5-8	1-2	4	6	10	2	24	3	6	0	1	36
05	Dererk Pardon	4-8	0-1	5-8	3	4	7	4	13	2	3	0	1	34
25	Barret Benson	1-4	0-1	0-0	0	5	5	4	2	0	0	0	0	12
11	Anthony Gaines	3-7	0-2	3-3	0	3	3	4	9	2	1	0	1	33
14	Ryan Taylor	6-11	2-7	2-2	2	1	3	3	16	3	1	0	1	33
02	Ryan Greer	0-2	0-0	0-0	1	0	1	1	0	1	0	0	0	2
10	Miller Kopp	0-0	0-0	0-0	0	2	2	0	0	1	1	0	0	3
21	A.J. Turner	6-8	1-2	2-3	0	2	2	3	15	1	2	0	1	35
35	Aaron Falzon	0-2	0-2	0-0	0	1	1	2	0	0	0	0	0	12
	Team				0	3	3				1			
	Totals	29-56	8-23	13-18	10	27	37	23	79	13	15	0	5	200

FG % 1st Half: 15-30 50.0% 2nd half: 14-26 53.8% Game: 29-56 51.8% 3FG % 1st Half: 7-15 46.7% 2nd half: 1-8 12.5% Game: 8-23 34.8% FT % 1st Half: 4-6 66.7% 2nd half: 9-12 75.0% Game: 13-18 72.2%

Iowa 80 • 19-5, 8-5

		Lotal	3-Ptr											
##	Player	FG-FGA	FG-FGA	FT-FTA	Off	Def	Tot	PF	TP	Α	TO	Blk	Stl	Min
55	Luka Garza f	0-4	0-2	0-0	1	0	1	4	0	2	0	0	0	17
25	Tyler Cook c	5-13	0-0	9-13	2	9	11	3	19	0	2	0	0	37
03	Jordan Bohannon g	5-9	3-4	2-2	0	0	0	3	15	3	1	0	1	29
04	Isaiah Moss g	6-12	2-3	2-2	1	2	3	0	16	0	1	0	2	31
10	Joe Wieskamp g	7-10	3-5	4-4	1	3	4	1	21	0	1	0	1	32
01	Maishe Dailey	0-0	0-0	0-0	0	0	0	0	0	1	2	0	0	7
15	Ryan Kriener	1-2	0-0	1-2	0	0	0	1	3	0	1	0	1	9
30	Connor McCaffery	1-2	1-2	0-0	0	2	2	2	3	5	1	0	1	18
51	Nicholas Baer	1-3	0-1	1-2	0	2	2	1	3	2	2	0	0	20
	Team				2	1	3							
	Totals	26-55	9-17	19-25	7	19	26	15	80	13	11	0	6	200

FG % 1st Half: 12-27 44.4% 2nd half: 14-28 50.0% Game: 26-55 47.3% 3F6 % 1st Half: 4-10 40.0% 2nd half: 5-7 71.4% Game: 9-17 52.9% FT % 1st Half: 7-8 87.5% 2nd half: 12-17 70.6% Game: 19-12 76.9%

Officials: Brian Dorsey,D.J. Carstensen,Larry Scirotto Technical fouls: Northwestern-None. Iowa-None. Technical fouls: Nor Attendance: 11888

1st 2nd Total Score by periods
 Northwestern
 41
 38
 79

 Iowa
 35
 45
 80

Last FG - NW 2nd-02:09, IOWA 2nd-00:01. Largest lead - NW by 15 2nd-04:30, IOWA by 3 1st-14:08. NW led for 34:56. IOWA led for 03:33. Game was tied for 01:31.

Points Paint NW 30 IOWA 30 Off 2nd Fast T/O Chance Break Bench 11 12 9 15 18 5 19 9

Score tied - 2 times. Lead changed - 9 times.









Game 25 - Iowa 71, Rutgers 69

Official Basketball Box Score -- Game Totals -- Final Statistics 02/16/19 6:00 p.m. at The RAC - Piscataway, NJ

Iowa 71 • 20-5, 9-5

		Total	3-Ptr											
##	Player	FG-FGA	FG-FGA	FT-FTA	Off	Def	Tot	PF	TP	Α	TO	Blk	Stl	Min
55	Luka Garza f	3-10	1-4	0-0	2	5	7	1	7	1	3	1	0	31
25	Tyler Cook	4-7	0-0	4-5	2	5	7	1	12	4	2	1	1	37
10	Joe Wieskamp	4-7	1-3	0-0	1	2	3	2	9	2	1	0	0	23
03	Jordan Bohannon *	5-11	3-7	5-7	0	2	2	3	18	5	3	0	2	36
04	Isaiah Moss *	7-12	1-2	2-4	1	1	2	2	17	0	3	1	3	26
01	Maishe Dailey	0-0	0-0	0-0	0	0	0	1	0	0	1	0	0	2
15	Ryan Kriener	0-1	0-0	0-0	3	1	4	1	0	0	0	0	0	11
30	Connor McCaffery	0-2	0-1	2-2	0	0	0	1	2	0	1	0	0	16
51	Nicholas Baer	2-4	2-4	0-0	1	3	4	3	6	0	1	2	0	18
	Team				2	2	4							
	Totals	25-54	8-21	13-18	12	21	33	15	71	12	15	5	6	200

Rutgers 69 • 12-13, 5-10

FG % 1st Half: 13-30 43.3% 2nd half: 12-24 50.0% 3FG % 1st Half: 3-12 25.0% 2nd half: 5-9 55.6% FT % 1st Half: 3-5 60.0% 2nd half: 10-13 76.9%

		Total	3-Ptr											
##	Player	FG-FGA	FG-FGA	FT-FTA	Off	Def	Tot	PF	TP	Α	TO	Blk	Stl	Min
05	Eugene Omoruyi f	3-7	0-0	4-4	3	8	11	3	10	2	2	0	1	33
02	Shaquille Doorson	3-4	0-0	0-2	2	1	3	1	6	1	1	1	0	24
00	Geo Baker g	5-13	2-8	1-2	0	6	6	3	13	6	2	0	5	35
23	Montez Mathis	3-11	1-2	1-4	1	1	2	2	8	0	1	0	1	25
24	Ron Harper Jr.	6-10	4-7	0-0	0	1	1	2	16	2	1	0	0	31
13	Matt Bullock	1-1	0-0	2-2	1	1	2	0	4	0	1	0	0	7
15	Myles Johnson	4-4	0-0	2-4	6	0	6	3	10	1	2	1	2	16
22	Caleb McConnell	1-5	0-2	0-0	0	0	0	4	2	1	1	0	1	17
32	Peter Kiss	0-2	0-1	0-0	0	0	0	0	0	1	0	0	0	8
35	Issa Thiam	0-0	0-0	0-0	0	0	0	0	0	0	0	0	0	4
	Team				1	2	3				2			
	Totals	26-57	7-20	10-18	14	20	34	18	69	14	13	2	10	200

Officials: Eric Curry,Rob Kueneman,D.J. Cartstensen Technical fouls: Iowa-None. Rutgers-None. Attendance: 8000

 1st
 2nd
 Total

 32
 39
 71

 33
 36
 69
 Score by periods Iowa Rutgers

Last FG - IOWA 2nd-00:00, RUTGERS 2nd-00:03. Largest lead - IOWA by 5 2nd-09:51, RUTGERS by 6 1st-04:23. IOWA led for 10:43. RUTGERS led for 23:24. Game was tied fo

Score tied - 8 times. Lead changed - 15 times.

Game 26 - #24 Maryland 66, Iowa 65

Official Basketball Box Score -- Game Totals -- Final Statistics 02/19/19 7:05 p.m. at Carver-Hawkeye Arena - Iowa City, IA

Maryland 66 • 20-7, 11-5

		Total	3-Ptr											
##	Player	FG-FGA	FG-FGA	FT-FTA	Off	Def	Tot	PF	TP	Α	TO	Blk	Stl	Min
23	Bruno Fernando f	2-5	0-0	7-8	5	6	11	3	11	2	3	2	1	30
25	Jalen Smith	2-4	0-1	0-0	1	3	4	3	4	0	3	2	0	14
01	Anthony Cowan	5-15	5-10	2-2	0	3	3	4	17	8	1	1	1	40
05	Eric Ayala	4-8	3-6	0-0	0	4	4	2	11	4	1	0	1	34
11	Darryl Morsell	4-8	0-2	1-2	1	2	3	2	9	1	4	0	1	33
00	Joshua Tomaic	0-0	0-0	0-0	1	1	2	3	0	0	0	0	0	6
02	Aaron Wiggins	3-10	3-7	0-0	0	2	2	2	9	1	0	0	1	29
10	Serrel Smith Jr.	1-2	1-2	0-0	0	1	1	2	3	0	0	0	0	6
14	Ricky Lindo Jr.	1-1	0-0	0-0	0	1	1	1	2	0	1	0	2	8
	Team				2	1	3				3			
	Totals	22-53	12-28	10-12	10	24	34	22	66	16	16	5	7	200

FG % 1st Half: 8-26 30.8% 2nd half: 14-27 51.9% 3FG % 1st Half: 6-17 35.3% 2nd half: 6-11 54.5% FT % 1st Half: 5-6 83.3% 2nd half: 5-6 83.3% Game: 22-53 41.5% Game: 12-28 42.9% Game: 10-12 83.3% Deadball Rebounds 1,1

Iowa 65 • 20-6, 9-6

Deadball Rebounds

Rebounds

		Total 3-Ptr Rei			our	ius .								
##	Player	FG-FGA	FG-FGA	FT-FTA	Off	Def	Tot	PF	TP	Α	TO	Blk	Stl	Min
55	Luka Garza f	1-7	0-2	3-5	3	0	3	1	5	1	1	1	1	21
25	Tyler Cook c	3-4	0-0	0-0	2	3	5	3	6	2	1	1	2	37
03	Jordan Bohannon g	2-11	2-7	8-9	0	3	3	1	14	4	2	0	0	31
04	Isaiah Moss g	4-14	2-5	2-2	5	5	10	1	12	0	1	0	1	32
10	Joe Wieskamp g	0-5	0-3	2-2	1	2	3	3	2	0	2	1	2	20
01	Maishe Dailey	2-5	1-2	0-0	1	0	1	0	5	0	1	0	0	9
15	Ryan Kriener	2-3	0-0	2-2	1	2	3	2	6	0	2	0	0	13
30	Connor McCaffery	2-3	0-1	2-3	1	1	2	0	6	4	4	0	0	17
51	Nicholas Baer	3-6	3-6	0-1	1	4	5	1	9	1	0	0	0	20
	Team				3	2	5							
	Totals	19-58	8-26	19-24	18	22	40	12	65	12	14	3	6	200

Deadball Rebounds

Officials: Lewis Garrison,Terry Oglesby,Paul Szelc Technical fouls: Maryland-None. Iowa-None. Attendance: 11986

Score by periods	1st	2nd	Iotai
Maryland	27	39	66
Iowa	23	42	65

Last FG - MARYLAND 2nd-00:07, IOWA 2nd-01:49. Largest lead - MARYLAND by 12 2nd-13:44, IOWA by 5 1st-11:26. MARYLAND led for 25:42. IOWA led for 12:37. Game was tied for 01:41.

In Paint 16 20 Off 2nd Fast T/O Chance Break 20 12 5 10 16 7

Score tied - 5 times. Lead changed - 14 times.

Game 27 - Iowa 76, Indiana 70 (OT)

Official Basketball Box Score -- Game Totals -- Final Statistics 02/22/19 8:15 p.m. at Carver-Hawkeye Arena - Iowa City, IA

FG % 1st Half: 13-31 41.9% 2nd half: 13-26 50.0% Game: 26-57 45.6% 3FG % 1st Half: 5-13 38.5% 2nd half: 2-7 28.6% Game: 7-20 35.0% FT % 1st Half: 2-4 50.0% 2nd half: 8-14 57.1% Game: 10-18 55.6%

Indiana 70 • 13-14, 4-12

		_ To	otal	3-Ptr		Rel	ooun	ıds							
##	Player	FG	-FGA	FG-FGA	FT-FTA	Off	Def	Tot	PF	TP	Α	TO	Blk	Stl	Min
13	Juwan Morgan	6	-11	1-4	2-3	2	3	5	3	15	0	1	6	3	29
20	De'Ron Davis	4	1-6	0-0	2-4	1	2	3	3	10	1	1	1	0	24
00	Romeo Langford	4	-12	2-6	4-5	2	5	7	4	14	2	4	1	0	44
01	Aljami Durham	,)-3	0-3	0-2	0	2	2	3	0	2	0	0	0	25
10	Rob Phinisee	4	-12	2-5	3-4	0	7	7	2	13	2	1	0	4	32
03	Justin Smith	1	l-1	0-0	0-0	1	1	2	0	2	1	2	0	0	6
04	Jake Forrester	0)-2	0-0	0-0	0	1	1	0	0	0	0	0	1	4
11	Devonte Green	2	2-8	0-5	1-4	1	2	3	2	5	2	2	0	1	31
15	Zach McRoberts	0	0-0	0-0	0-0	0	0	0	2	0	0	0	0	0	5
25	Race Thompson	0)-0	0-0	0-0	3	1	4	1	0	0	0	0	0	11
55	Evan Fitzner	5	5-8	1-4	0-0	2	0	2	1	11	0	0	0	0	14
	Team					1	1	2							
	Totals	26	5-63	6-27	12-22	13	25	38	21	70	10	11	8	9	225

FG % 1st Half: 11-27 40.7% 2nd half: 13-30 43.3% OT: 2-6 33.3% Game: 26-63 41.3% Deadball 3FG % 1st Half: 2-13 15.4% 2nd half: 4-12 33.3% OT: 0-2 0.0% Game: 6-27 22.2% Rebounds FT % 1st Half: 4-9 44.4% 2nd half: 5-9 55.6% OT: 3-4 75.0% Game: 12-22 5.5% 3

Iowa 76 • 21-6, 10-6

		Total	3-PLF		. Re	Dour	ius ,							
##	Player	FG-FGA	FG-FGA	FT-FTA	Off	Def	Tot	PF	TP	Α	TO	Blk	Stl	Min
55	Luka Garza	7-13	0-2	2-2	4	5	9	3	16	2	3	0	1	28
25	Tyler Cook	7-12	0-0	4-9	3	5	8	3	18	2	3	1	0	34
03	Jordan Bohannon	5-11	5-9	2-2	1	2	3	2	17	3	2	0	0	34
04	Isaiah Moss	1-8	1-3	3-5	0	2	2	2	6	0	0	0	2	26
10	Joe Wieskamp	2-6	0-3	1-1	2	1	3	0	5	1	0	0	0	21
01	Maishe Dailey	0-2	0-2	0-0	0	4	4	1	0	2	0	0	0	15
15	Ryan Kriener	3-5	0-1	2-2	1	2	3	2	8	1	0	0	0	18
30	Connor McCaffery	0-0	0-0	1-2	0	1	1	2	1	5	1	0	1	24
51	Nicholas Baer	1-5	1-5	2-2	1	9	10	3	5	2	1	3	0	25
	Team				3	0	3				2			
	Totals	26-62	7-25	17-25	15	31	46	18	76	18	12	4	4	225

FG % 1st Half: 10-25 40.0% 2nd half: 12-30 40.0% OT: 4-7 57.1% Game: 26-62 41.9% Deadball FG % 1st Half: 0-8 0.0% 2nd half: 4-12 33.3% OT: 3-5 60.0% Game: 7-25 28.0% Rebounds FT % 1st Half: 8-11 72.7% 2nd half: 7-10 70.0% OT: 2-4 50.0% Game: 17-25 68.0% 4

Officials: Courtney Green,Lamont Simpson,Larry Scirotto Technical fouls: Indiana-None. Iowa-None. Attendance: 15056

Score by periods	1st	2nd	ОТ	Total
Indiana	28	35	7	70
Iowa	28	35	13	76

Last FG - INDIANA OT-00:45, IOWA OT-00:20. Largest lead - INDIANA by 8 1st-18:05, IOWA by 6 OT-00:03. INDIANA led for 28:48. IOWA led for 08:05. Game was tied for 08:07.

	In	Off	2nd	Fast	
Points	Paint	T/O	Chance	Break	Bench
INDIANA	38	13	16	13	18
IOWA	38	6	20	12	14

Score tied - 8 times. Lead changed - 7 times.

Game 28 - Ohio State 90, Iowa 70

Official Basketball Box Score -- Game Totals -- Final Statistics Towa vs Ohio State 02/26/19 7:00 p.m. at Value City Arena - Columbus, OH

Iowa 70 • 21-7, 10-7

			Total	3-Ptr											
##	Player		FG-FGA	FG-FGA	FT-FTA	Off	Def	Tot	PF	TP	Α	TO	Blk	Stl	Min
55	Luka Garza	f	3-6	0-1	0-0	0	0	0	2	6	2	0	0	0	19
25	Tyler Cook	С	6-14	0-2	0-0	1	9	10	1	12	0	4	0	2	32
03	Jordan Bohannon	g	2-8	0-5	4-4	0	2	2	1	8	2	2	0	0	32
04	Isaiah Moss	g	0-4	0-2	3-3	1	1	2	2	3	1	0	0	1	22
10	Joe Wieskamp	g	5-6	5-6	2-2	0	3	3	3	17	1	2	0	0	25
00	Michael Baer		0-0	0-0	0-0	0	0	0	0	0	0	0	0	0	1
01	Maishe Dailey		3-4	0-0	2-3	0	0	0	1	8	0	0	0	0	15
13	Austin Ash		0-1	0-1	0-0	0	0	0	0	0	0	0	0	0	1
15	Ryan Kriener		4-7	0-0	1-2	2	3	5	1	9	0	0	0	0	18
20	Riley Till		0-0	0-0	0-0	0	0	0	0	0	0	0	0	0	1
30	Connor McCaffery		1-3	0-1	0-0	0	1	1	4	2	3	1	1	1	18
51	Nicholas Baer		2-2	1-1	0-0	0	2	2	3	5	1	1	0	0	16
	Team					0	1	1							
	Totals		26-55	6-19	12-14	4	22	26	18	70	10	10	1	4	200

FG % 1st Half: 14-30 46.7% 2nd half: 12-25 48.0% 3FG % 1st Half: 3-11 27.3% 2nd half: 3-8 37.5% FT % 1st Half: 2-3 66.7% 2nd half: 10-11 90.9% Game: 26-55 47.3% Game: 6-19 31.6% Game: 12-14 85.7%

Ohio State 90 • 18-10, 8-9

			TOLAI	3=PU		Kei	Journ	ius .							
##	Player		FG-FGA	FG-FGA	FT-FTA	Off	Def	Tot	PF	TP	Α	TO	Blk	StI	Min
10	Justin Ahrens	f	7-11	6-10	9-9	0	3	3	2	29	2	2	0	1	30
24	Andre Wesson	f	4-9	2-6	1-1	4	1	5	1	11	3	0	2	0	40
34	Kaleb Wesson	f	6-11	0-1	6-7	4	7	11	2	18	4	3	1	3	26
01	Luther Muhammad	g	0-2	0-2	0-0	0	1	1	2	0	0	1	0	0	8
32	Keyshawn Woods	g	4-8	0-3	5-5	0	1	1	1	13	2	1	0	0	29
02	Musa Jallow		0-0	0-0	0-0	0	0	0	0	0	1	0	0	0	3
03	C.J. Jackson		2-8	2-6	0-0	0	5	5	3	6	6	1	0	2	34
04	Duane Washington Jr.		4-8	2-4	0-0	0	3	3	0	10	1	1	0	1	13
14	Joey Lane		0-0	0-0	0-0	0	0	0	0	0	0	0	0	0	1
25	Kyle Young		1-1	0-0	1-2	0	3	3	1	3	0	1	0	0	14
40	Danny Hummer		0-0	0-0	0-0	0	0	0	0	0	0	0	0	0	1
42	Harrison Hookfin		0-0	0-0	0-0	0	1	1	0	0	0	0	0	0	1
	Team					1	2	3				1			
	Totals		28-58	12-32	22-24	9	27	36	12	90	19	11	3	7	200

FG % 1st Half: 13-32 40.6% 2nd half: 15-26 57.7% Game: 28-58 48.3% FG % 1st Half: 4-17 23.5% 2nd half: 8-15 53.3% Game: 12-32 37.5% FT % 1st Half: 6-7 85.7% 2nd half: 16-17 94.1% Game: 22-24 91.7%

Officials: Steve McJunkins,Brian Dorsey,Paul Szelc Technical fouls: Iowa-Connor McCaffery; TEAM. Ohio State-TEAM. Attendance: 14118

Score by periods	1st	2na	lotai
Iowa	33	37	70
Ohio State	36	54	90

Last FG - IOWA 2nd-03:14, OSU 2nd-01:01. Largest lead - IOWA by 7 1st-17:45, OSU by 21 2nd-01:01. IOWA led for 06:30. OSU led for 27:44. Game was tied for 05:46.





Game 29 - Rutgers 86, Iowa 72

Official Basketball Box Score -- Game Totals -- Final Statistics 03/02/19 4:05 p.m. at Carver-Hawkeye Arena - Iowa City, IA

Rutgers 86 • 14-14, 7-11

		Total 3-Ptr R				ooun	ds							
##	Player	FG-FGA	FG-FGA	FT-FTA	Off	Def	Tot	PF	TP	Α	TO	Blk	Stl	Min
05	Eugene Omoruyi	1-4	0-0	0-0	1	1	2	4	2	5	1	0	2	22
02	Shaquille Doorson	2-4	0-0	3-5	2	2	4	3	7	0	0	0	0	20
00	Geo Baker	3-9	2-4	1-2	0	6	6	2	9	9	3	0	2	36
23	Montez Mathis	5-8	0-3	0-4	1	2	3	2	10	3	0	0	1	27
24	Ron Harper Jr.	9-13	4-7	5-5	0	5	5	3	27	1	2	1	0	30
13	Matt Bullock	2-2	0-0	1-2	0	1	1	5	5	0	0	0	0	11
15	Myles Johnson	0-2	0-0	0-2	2	4	6	4	0	2	1	0	1	18
22	Caleb McConnell	3-6	1-2	4-4	1	4	5	3	11	1	2	0	2	19
32	Peter Kiss	1-2	0-1	0-0	1	0	1	0	2	0	0	0	0	7
35	Issa Thiam	4-9	4-6	1-2	1	0	1	1	13	0	1	0	0	10
	Team				2	3	5				2			
	Totals	30-59	11-23	15-26	11	28	39	27	86	21	12	1	8	200

FG % 1st Half: 14-32 43.8% 2nd half: 16-27 59.3% Game: 30-59 50.8% 3FG % 1st Half: 7-15 46.7% 2nd half: 4-8 50.0% Game: 11-23 47.8% FT% 1st Half: 4-5 80.0% 2nd half: 11-21 52.4% Game: 15-26 57.4%

Deadball Rebounds 5

Iowa 72 • 21-8, 10-8

			Total	3-Ptr	r Reb			Rebounds .							
##	Player		FG-FGA	FG-FGA	FT-FTA	Off	Def	Tot	PF	TP	Α	TO	Blk	Stl	Min
55	Luka Garza	f	3-5	1-2	3-6	2	0	2	1	10	1	0	0	0	24
25	Tyler Cook	С	6-9	0-0	4-7	2	6	8	4	16	1	3	0	0	31
03	Jordan Bohannon	g	4-12	3-9	4-4	3	1	4	3	15	2	3	0	2	37
04	Isaiah Moss	g	0-3	0-1	0-0	0	0	0	1	0	1	3	0	0	17
10	Joe Wieskamp	g	1-7	0-3	3-5	0	9	9	4	5	3	1	2	0	33
00	Michael Baer		0-0	0-0	0-0	0	0	0	0	0	0	0	0	0	1
01	Maishe Dailey		0-3	0-2	0-0	3	1	4	0	0	1	1	0	1	11
15	Ryan Kriener		0-0	0-0	4-4	0	2	2	0	4	0	0	0	0	8
30	Connor McCaffery		1-3	0-0	3-6	0	1	1	3	5	2	2	0	0	17
51	Nicholas Baer		5-14	4-12	3-4	3	3	6	5	17	1	0	0	0	21
	Team					2	1	3							
	Totals		20-56	8-29	24-36	15	24	39	21	72	12	13	2	3	200

FG % 1st Half: 9-24 37.5% 2nd half: 11-32 34.4% Game: 20-56 35.7% 3FG % 1st Half: 3-10 30.0% 2nd half: 5-19 26.3% Game: 8-29 27.6% FT % 1st Half: 9-15 60.0% 2nd half: 15-21 71.4% Game: 24-36 66.7%

Officials: Earl Walton,Rob Kueneman,Lamont Simpson Technical fouls: Rutgers-None. Iowa-None. Attendance: 15056

Score by periods	1st	2nd	Total
Rutgers	39	47	86
Iowa	30	42	72

Last FG - RU 2nd-02:36, IOWA 2nd-00:43. Largest lead - RU by 21 2nd-06:32, IOWA by 4 1st-16:24. RU led for 34:38. IOWA led for 02:51. Game was tied for 02:28.

| In Off 2nd Fast | Points | Paint | T/O | Chance Break | Bench | RU | 36 | 13 | 4 | 19 | 31 | 10WA | 18 | 6 | 14 | 8 | 26 |

Score tied - 0 times. Lead changed - 4 times.





IOWA HAWKEYE BASKETBALL Iowa Combined Team Statistics (as of Mar 02, 2019) Conference games only

RECORD:	OVERALL	HOME	AWAY	NEUTRAL
ALL GAMES	10-8	6-4	4-4	0-0
CONFERENCE	10-8	6-4	4-4	0-0
NON-CONFERENCE	0-0	0-0	0-0	0-0

				Total 3-Point F-Throw Rebounds																		
##	Player	gp-gs	min	avg	fg-fga	fg%	3fg-fga	3fg%	ft-fta	ft%	off	def	tot	avg	pf	dq	а	to	blk	stl	pts	avg
25	Tyler Cook	16-16	533	33.3	92-178	.517	0-2	.000	58-90	.644	30	100	130	8.1	41	0	31	48	9	13	242	15.1
55	Luka Garza	17-15	396	23.3	78-160	.488	9-39	.231	47-58	.810	33	45	78	4.6	44	1	19	24	8	4	212	12.5
03	Jordan Bohannon	18-18	566	31.4	60-159	.377	43-103	.417	60-67	.896	8	30	38	2.1	28	0	64	29	0	10	223	12.4
10	Joe Wieskamp	18-18	506	28.1	64-136	.471	29-69	.420	37-47	.787	20	69	89	4.9	35	0	20	16	9	20	194	10.8
04	Isaiah Moss	18-18	453	25.2	59-154	.383	26-58	.448	29-37	.784	16	33	49	2.7	26	0	30	21	3	18	173	9.6
51	Nicholas Baer	18-3	352	19.6	39-94	.415	24-69	.348	16-24	.667	21	62	83	4.6	35	1	25	13	16	14	118	6.6
15	Ryan Kriener	18-2	261	14.5	40-74	.541	5-13	.385	22-30	.733	20	32	52	2.9	32	0	16	20	6	7	107	5.9
30	Connor McCaffery	18-0	331	18.4	14-47	.298	1-12	.083	21-33	.636	9	20	29	1.6	33	0	49	21	1	13	50	2.8
01	Maishe Dailey	18-0	202	11.2	16-38	.421	3-17	.176	2-3	.667	5	21	26	1.4	18	0	12	11	0	5	37	2.1
20	Riley Till	8-0	18	2.3	2-3	.667	0-1	.000	5-6	.833	1	0	1	0.1	6	0	0	0	0	2	9	1.1
00	Michael Baer	3-0	4	1.3	0-0	.000	0-0	.000	0-2	.000	0	0	0	0.0	0	0	0	0	0	0	0	0.0
13	Austin Ash	2-0	3	1.5	0-2	.000	0-2	.000	0-0	.000	0	1	1	0.5	0	0	0	0	0	1	0	0.0
	Team										29	26	55					7				
	Total	18	3625		464-1045	.444	140-385	.364	297-397	.748	192	439	631	35.1	298	2	266	210	52	107	1365	75.8
	Opponents	18	3625		489-1063	.460	150-446	.336	247-335	.737	180	444	624	34.7	362	7	307	211	56	120	1375	76.4

TEAM STATISTICS	IOWA	OPP
SCORING	1365	1375
Points per game	75.8	76.4
Scoring margin	-0.6	-
FIELD GOALS-ATT	464-1045	489-1063
Field goal pct	.444	.460
3 POINT FG-ATT	140-385	150-446
3-point FG pct	.364	.336
3-pt FG made per game	7.8	8.3
FREE THROWS-ATT	297-397	247-335
Free throw pct	.748	.737
F-Throws made per game	16.5	13.7
REBOUNDS	631	624
Rebounds per game	35.1	34.7
Rebounding margin	+0.4	-
ASSISTS	266	307
Assists per game	14.8	17.1
TURNOVERS	210	211
Turnovers per game	11.7	11.7
Turnover margin	+0.1	-
Assist/turnover ratio	1.3	1.5
STEALS	107	120
Steals per game	5.9	6.7
BLOCKS	52	56
Blocks per game	2.9	3.1
ATTENDANČE	138413	94192
Home games-Avg/Game	10-13841	8-11774
Neutral site-Avg/Game	-	0-0

Score by Periods	1st	2nd	OT	Totals
lowa	626	726	13	1365
Opponents	646	722	7	1375

	Date	Opponent		Score	Att.
*	11/30/18	WISCONSIN	L	66-72	15056
*	12/03/18	at Michigan State	L	68-90	14797
*	01/03/19	at Purdue	L	70-86	13701
*	01/06/19	NEBRASKA	W	93-84	11782
*	01/09/19	at Northwestern	W	73-63	7039
*	01/12/19	OHIO STATE	W	72-62	14528
*	01/16/19	at Penn State	W	89-82	7733
*	01/20/19	ILLINOIS	W	95-71	13589
*	01/24/19	MICHIGAN STATE	L	67-82	14416
*	01/27/19	at Minnesota	L	87-92	11582
*	02/01/19	MICHIGAN	W	74-59	15056
*	02/07/19	at Indiana	W	77-72	17222
*	02/10/19	NORTHWESTERN	W	80-79	11888
*	02/16/19	at Rutgers	W	71-69	8000
*	02/19/19	MARYLAND	L	65-66	11986
*	02/22/19	INDIANA	Wot	76-70	15056
*	02/26/19	at Ohio State	L	70-90	14118
*	03/02/19	RUTGERS	L	72-86	15056

^{^ = 2}K Empire Classic - New York, NY * = Conference game % = The Hy-Vee Classic - Des Moines, IA

IOWA HAWKEYE BASKETBALL Iowa Combined Team Statistics (as of Mar 02, 2019) All games

RECORD:	OVERALL	HOME	AWAY	NEUTRAL
ALL GAMES	21-8	14-4	4-4	3-0
CONFERENCE	10-8	6-4	4-4	0-0
NON-CONFERENCE	11-0	8-0	0-0	3-0

					Total	Total		nt	F-Throw		Rebounds											
##	Player	gp-gs	min	avg	fg-fga	fg%	3fg-fga	3fg%	ft-fta	ft%	off	def	tot	avg	pf	dq	а	to	blk	stl	pts	avg
25	Tyler Cook	27-27	863	32.0	155-280	.554	0-6	.000	117-175	.669	64	154	218	8.1	58	0	64	81	15	21	427	15.8
55	Luka Garza	26-24	597	23.0	122-237	.515	18-60	.300	72-88	.818	47	72	119	4.6	63	1	25	35	14	10	334	12.8
03	Jordan Bohannon	29-29	880	30.3	91-242	.376	67-170	.394	89-102	.873	9	56	65	2.2	48	0	98	45	0	20	338	11.7
10	Joe Wieskamp	29-29	769	26.5	106-213	.498	49-113	.434	62-83	.747	35	102	137	4.7	55	0	31	34	12	26	323	11.1
04	Isaiah Moss	29-29	681	23.5	91-227	.401	42-97	.433	45-55	.818	18	60	78	2.7	48	0	53	35	7	29	269	9.3
51	Nicholas Baer	29-5	570	19.7	62-146	.425	37-101	.366	36-55	.655	35	102	137	4.7	49	1	37	23	31	29	197	6.8
15	Ryan Kriener	29-2	392	13.5	60-109	.550	8-23	.348	32-45	.711	25	64	89	3.1	46	0	24	28	11	14	160	5.5
30	Connor McCaffery	28-0	536	19.1	29-78	.372	2-17	.118	68-89	.764	11	35	46	1.6	55	0	85	33	3	20	128	4.6
35	Cordell Pemsl	2-0	29	14.5	2-3	.667	0-0	.000	4-4	1.000	3	5	8	4.0	5	0	2	5	1	0	8	4.0
01	Maishe Dailey	29-0	382	13.2	29-78	.372	9-45	.200	15-20	.750	5	40	45	1.6	25	0	29	19	0	8	82	2.8
13	Austin Ash	6-0	32	5.3	5-16	.313	5-14	.357	0-1	.000	0	4	4	0.7	1	0	2	0	0	2	15	2.5
20	Riley Till	13-0	67	5.2	6-11	.545	0-3	.000	8-13	.615	5	4	9	0.7	11	0	3	3	2	4	20	1.5
24	Nicolas Hobbs	4-0	10	2.5	2-4	.500	1-2	.500	0-0	.000	0	1	1	0.3	0	0	3	1	0	0	5	1.3
00	Michael Baer	7-0	17	2.4	2-3	.667	1-1	1.000	1-4	.250	1	2	3	0.4	1	0	0	1	0	0	6	0.9
	Team										41	44	85					9				
	Total	29	5825		762-1647	.463	239-652	.367	549-734	.748	299	745	1044	36.0	465	2	456	352	96	183	2312	79.7
	Opponents	29	5825		776-1745	.445	232-719	.323	352-506	.696	304	681	985	34.0	610	16	454	379	70	191	2136	73.7

TEAM STATISTICS	IOWA	OPP
SCORING	2312	2136
Points per game	79.7	73.7
Scoring margin	+6.1	-
FIELD GOALS-ATT	762-1647	776-1745
Field goal pct	.463	.445
3 POINT FG-ATT	239-652	232-719
3-point FG pct	.367	.323
3-pt FG made per game	8.2	8.0
FREE THROWS-ATT	549-734	352-506
Free throw pct	.748	.696
F-Throws made per game	18.9	12.1
REBOUNDS	1044	985
Rebounds per game	36.0	34.0
Rebounding margin	+2.0	-
ASSISTS	456	454
Assists per game	15.7	15.7
TURNOVERS	352	379
Turnovers per game	12.1	13.1
Turnover margin	+0.9	-
Assist/turnover ratio	1.3	1.2
STEALS	183	191
Steals per game	6.3	6.6
BLOCKS	96	70
Blocks per game	3.3	2.4
ATTENDANCE	231650	131754
Home games-Avg/Game	18-12869	8-11774
Neutral site-Avg/Game	-	3-12521

Score by Periods	1st	2nd	ОТ	Totals
lowa	1130	1169	13	2312
Opponents	1003	1126	7	2136

		-			
_	Date	Opponent		Score	Att.
	11/08/18	UMKC	W	77-63	9317
	11/11/18	GREEN BAY	W	93-82	10597
٨	11/15/18	vs Oregon	W	77-69	14417
٨	11/16/18	vs Connecticut	W	91-72	10909
	11/21/18	ALABAMA STATE	W	105-78	12939
	11/27/18	PITTSBURGH	W	69-68	10158
*	11/30/18	WISCONSIN	L	66-72	15056
*	12/03/18	at Michigan State	L	68-90	14797
	12/06/18	IOWA STATE	W	98-84	13414
%	12/15/18	vs Northern Iowa	W	77-54	12236
	12/18/18	WESTERN CAROLINA	W	78-60	9642
	12/22/18	SAVANNAH STATE	W	110-64	13444
	12/29/18	BRYANT	W	72-67	13726
*	01/03/19	at Purdue	L	70-86	13701
*	01/06/19	NEBRASKA	W	93-84	11782
*	01/09/19	at Northwestern	W	73-63	7039
*	01/12/19	OHIO STATE	W	72-62	14528
*	01/16/19	at Penn State	W	89-82	7733
*	01/20/19	ILLINOIS	W	95-71	13589
*	01/24/19	MICHIGAN STATE	L	67-82	14416
*	01/27/19	at Minnesota	L	87-92	11582
*	02/01/19	MICHIGAN	W	74-59	15056
*	02/07/19	at Indiana	W	77-72	17222
*	02/10/19	NORTHWESTERN	W	80-79	11888
*	02/16/19	at Rutgers	W	71-69	8000
*	02/19/19	MARYLAND	L	65-66	11986
*	02/22/19	INDIANA	Wot	76-70	15056
*	02/26/19	at Ohio State	L	70-90	14118
*	03/02/19	RUTGERS	L	72-86	15056

^{^ = 2}K Empire Classic - New York, NY * = Conference game % = The Hy-Vee Classic - Des Moines, IA