

9/1	Northern Illin	ois	W, 33-7
9/8	Iowa State		W, 13-3
9/15	Northern low	a	W, 38-14
9/22	#18 Wisconsi	n* 7:3	5 p.m./FOX
10/6	at Minnesota	k	TBA
10/13	at Indiana*	L1 a.m./ABC/	ESPN/ESPN2
10/20	Maryland *		11 a.m.
10/27	at Penn State	k	TBA
11/3	at Purdue*		TBA
11/10	Northwestern	*	TBA
11/17	at Illinois*		TBA
11/23	Nebraska*	1	L1 a.m./FOX
* Big	Ten Conference	Game	

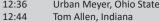
WISCONSIN RESULTS/SCHEDULE 2-1, 0-0 Big Ten

8/31	Western Kentucky	W, 34-3
9/8	New Mexico	W, 45-14
9/15	BYU	L, 21-24
9/22	at lowa*	7:35 p.m./FOX
10/6	Nebraska*	ТВА
10/13	at Michigan*	TBA
10/20	Illinois*	11 a.m.
10/27	at Northwestern*	ТВА
11/3	Rutgers*	TBA
11/10	at Penn State*	TBA
11/17	at Purdue*	ТВА
11/24	Minnesota*	ТВА
* Big	Ten Conference Game	

2018 BIG TEN COACHES TELECONFERENCE

The Big Ten coaches teleconferences are held each Tuesday beginning Aug. 28, with the final weekly call scheduled for Nov. 20. Media wishing to participate in the teleconference can contact the Big Ten Office at 866-392-7674 to obtain the call-in information. All times listed below are central time:

11:00	Chris Ash, Rutgers
11:08	Jim Harbaugh, Michigan
11:16	Paul Chryst, Wisconsin
11:24	Scott Frost, Nebraska
11:32	Mark Dantonio, Michigan
11:40	Kirk Ferentz, Iowa
11:48	P.J. Fleck, Minnesota
11:56	Pat Fitzgerald, Northweste
12:04	Lovie Smith, Illinois
12:12	DJ Durkin, Maryland
12:20	Jeff Brohm, Purdue
12:28	James Franklin, Penn State
12.36	Urhan Meyer Ohio State





IOWA HAWKEYES Record: 3-0, 0-0 AP Ranking: RV Coaches Ranking: RV Head Coach: Kirk Ferentz Alma Mater: Connecticut Overall Record: 158-118 (23 yrs) Record at Iowa: 146-97 (20 yrs)



Record: 2-1, 0-0 AP Ranking: 18 Coaches Ranking: 16 Head Coach: Paul Chryst Alma Mater: Wisconsin Overall Record: 55-27 (7 yrs) Record at Wisconsin: 36-8 (4 yrs)

WISCONSIN BADGERS

THE SETTING Date: Saturday, Sept. 22 Location: Iowa City, Iowa Stadium: Kinnick Stadium (69,250) Surface: Field Turf

Kickoff: 7:35 p.m. (CT) Series: Wisconsin leads, 43-46-2 TV: FOX (FOXSPORTSGO)

- Gus Johnson, play-by-play Joel Klatt, analyst Jenny Taft, sideline
- Radio: Hawkeye Radio Network & KRUI Radio Gary Dolphin, play-by-play Ed Podolak, color analyst Rob Brooks, sideline reporter

Live Audio: <u>hawkeyesports.com</u> (Hawkeye All-Access) Live Stats: <u>hawkeyesports.com</u> Twitter: @ThelowaHawkeyes / @IowaFBLive

Satellite Radio: Sirius Channel 83; XM Channel 83 Tickets: SOLD OUT



The Hawkeyes have 12 sacks in the first three weeks of the season, second most in the Big Ten (Penn State, 13) and tied for third in the country. DE A.J. Epenesa leads the team with four sacks. He is tied for the Big Ten lead and tied for fourth in the NCAA.

TE Noah Fant has 14 career touchdown receptions, more than any other tight end in program history and tying Clinton Solomon for ninth all-time in program history. Thirteen of Fant's touchdown receptions have come from QB Nate Stanley over the Hawkeyes' last 16 games.

lowa leads the B1G and ranks second in the country in total defense (209.0 ypg). Iowa is second in the B1G and NCAA in rushing defense and (42.0). The Hawkeyes allow just 1.5 ypc, second in the Big Ten, and have allowed a total of 25 rushing yards over the last two games.

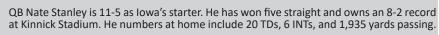


QB Nate Stanley has three TD passes this season, raising his career total total to 29. He is one shy of tying Brad Banks for 10th all-time in program history. Stanley threw for a season-high 309 yards (second career 300-yard game) in Week 3's win against Northern Iowa.

The H Hawk

The Hawkeyes lead the B1G and rank second in the country in scoring defense (8.0). The Hawkeyes have allowed 24 points through three games, their lowest total to start the season since surrendering eight points through the first three games in 2008.

In the first three games of the season, five different Hawkeye linebackers have made their first career starts. Iowa has started a different linebacker trio in every week. The five linebackers entered the season with a combined 40 career tackles, 832 fewer career tackles than Iowa's three starting linebackers in 2017 (Josey Jewell 437; Bo Bower, 234; Ben Niemann, 201).



The Hawkeyes do not have a junior or senior at the running back position group. Sophomores Ivory Kelly-Martin, Mekhi Sargent, and Toren Young are the elder statesmen of the group. The trio has combined for 435 yards and six rushing touchdowns.



lowa is playing its second of four trophy games Saturday. The Hawkeyes are 11-2 in their last 13 trophy games. Iowa defeated Iowa State, 13-3, to win the Cy-Hawk trophy for the fourth straight year Week 2.



The Hawkeyes are chasing their fifth 4-0 start under head coach Kirk Ferentz (2003, 2006, 2009, 2015). Iowa has won five of its last six Big Ten openers. Its 2017 loss to Penn State snapped a streak of five straight conference opening wins.



State

rn



4 NATE STANLEY | JR | 6-4 | 242

Menomonie, Wisconsin (Menomonie) • 16 career starts/23 career games played

- 11-5 as a starter, won five straight
- 8-2 record at home (20 TDs, 6 INTs, 1,935 yards)
- Manning and Maxwell Awards Preseason Watch Lists
- 28 career TDs, 11th all-time (1 behind B. Banks for 10th)



RB

LT

C

RG

28 TOREN YOUNG | SO | 5-11 | 221 *Madison, Wisconsin (Monona Grove)*

- 3 career starts/10 career games played
- S career starts/10 career games played
 Iowa's leading rusher (42 carries, 234 yards)
- Career-high 84 yards rushing Week 1 vs. NIU
- 2018 Leadership Group
- Leads Iowa with 236 all-purpose yards

10 MEKHI SARGENT | SO | 5-10 | 210

- *Key West, Florida (Key West)* • 0 career starts/3 career games played
- O career starts/5 career games played
 Career bests 15 rushes, 72 yards, 2 TDs in Week 3
- Joined program after 1 season at Iowa Western CC
- First team JUCO All-America in 2017
- Team-high three rushing TDs

77 ALARIC JACKSON | SO | 6-7 | 320 Detroit, Michigan (Renaissance) • 14 career starts/14 career games played

- 14 career starts/14 career games played
 14 career starts, all at LT
- 14 career starts, all at L1
 2017 FWAA Freshman All-American
- 2017 F WAA Freshman All-American • 2017 BTN.com All-Freshman Team
- 2017 BTN.com All-Freshman
 2017 Academic All-Big Ten



59 ROSS REYNOLDS | SR | 6-4 | 295 *Waukee, Iowa (Waukee)* • 4 career starts/21 career games played • Started Walke 1.2 at LC

- Started Weeks 1-3 at LG
- Appeared in all 13 games last year at LG
- Attended the same high school as DE Anthony NelsonBusiness major



69 KEEGAN RENDER | SR | 6-4 | 307

- Indianola, Iowa (Indianola)
- 23 career starts/42 career games played
- Started Weeks 1-3 at C (4 career starts at C)
- Rimington Trophy Preseason Watch List
- Preseason Third team All-Big Ten by Athlon Sports Played in every game since 2015 opener

76 DALTON FERGUSON | SR | 6-4 | 308

Solon, Iowa (Solon)

- 2 career starts/26 career games played
- First career start Week at (LT), started Week 3 at RG
- Missed first nine games of '17 with injury
- Saw action in 12 games in '16, primarily on special teams
- Redshirted in 2014 after joining program as a walk-on



- 74 TRISTAN WIRFS | SO | 6-5 | 315 Mount Vernon, Iowa (Mount Vernon) • 10 career starts/12 career games played
- 10 career starts/12 career games playe
 9 career starts at RT
- Started Weeks 6-12 at RT, started bowl game at LT in '17
- 1st true freshman in Ferentz era to start at o-tackle
- 1 of 4 true freshmen in Ferentz era to start at 0-deckle













K

OB

84 NICK EASLEY | SR | 5-11 | 205

- Newton, Iowa (Newton/Iowa Western CC)
- 12 career starts/16 career games played
- Career highs in rec. (10) and rec. yards (103) in Week 3
- First Hawkeye with 10 receptions in a game since '11 (K. Davis)
- Led team in receptions 9 times in 2017
- NJCAA All-American in 2016

12 BRANDON SMITH | SO | 6-3 | 219

- Lake Cormorant, Mississippi (Lake Cormorant)
- 3 career starts/13 career games played
- Started Weeks 1-3, 3 rec., 54 yards
- 30-yard reception Week 2 was a career long
- 3 receptions in 2017 (15 yards)
- 1 of 10 true freshmen to see action in 2017

6 IHMIR SMITH-MARSETTE | SO | 6-1 | 175

- Newark, New Jersey (Weequahic)
- 4 career starts/14 career games played
- Four receptions (73 yards) in two games, DNP Week 3
- Averaging 18.2 yards on 4 receptions, seventh in Big Ten
- 45-yard reception in Week 2 was a career long
- BTN.com honorable mention All-Freshman team in '17

87 NOAH FANT | JR | 6-4 |241

- Omaha, Nebraska (Omaha South)
- 9 career starts/27 career games played
- 9 TDs over last 10 games at Kinnick Stadium
- 14 career TD receptions, most ever by Iowa TE (9th all-time)
 - Preseason first-team All-American (6 publications)
 - Walter Camp and Mackey Award Preseason Watch Lists

38 T.J. HOCKENSON | SO | 6-5 | 250

- Chariton, Iowa (Chariton)
- 15 career starts/16 career games played
- 12 receptions ties for team-high (Fant)
- Career-high six receptions Week 2
- Mackey Award Preseason Watch List
- Career-high yards (71), rec. (5), and TDs (2) vs. Ohio State

36 BRADY ROSS | JR | 6-0 | 245

Humboldt, Iowa (Humboldt)

- 1 career start/29 career games played
- 5 touches in 2018, all first downs (3 rushes, 2 receptions)

• 20 career games played | Joined team in 2014 as a walk-on

• 7-for-8 career in 4th quarter (lone miss was blocked by PSU)

• 1st career appearance Week 1 (2-2, 35 yards, 1-yd rush TD)

• Played fourth quarter Week 3 (2-3, 29 yards, 1 INT)

• Preseason third-team All-Big Ten by Athlon Sports

• Moved from LB to FB prior to 2016

Mason City, Iowa (Mason City)

• 104 career points, 35th all-time

Belton, Texas (Belton)

• Pre-medicine major

- Played in every game since 2016 season opener
- Joined team in 2015 as a walk-on
 91 MIGUEL RECINOS | SR | 6-1 | 193

• 56-for-56 in career extra point attempts

2 PEYTON MANSELL | R-FR | 6-2 | 210

• 0 career starts/2 career games played

• 2017 Team Leader Award, offense

@HawkeyeFootball Game Notes



98 ANTHONY NELSON | JR | 6-7 | 271

- Waukee, Iowa (Waukee)
- 17 career starts/29 career games played • Preseason second-team All-Big Ten
- · Hendricks, Nagurski, Bednarik, Lott Preseason Watch Lists • 2017 first-team Academic All-American
- Father Jeff Nelson played DL at Iowa (1990-92)

90 SAM BRINCKS | SR | 6-5 | 275

- *Carroll, Iowa (Kuemper)*
- 3 career starts/41 career games played

96 MATT NELSON | SR | 6-8 | 295

• 8 tackles, 1 sack (9 yards) in 2018

• 23 career starts/42 career games played

• 2015 and 2017 Academic All-Big Ten 40 PARKER HESSE | SR | 6-3 | 261

• 37 career starts/42 career games played

• 2 sacks Week 1 (13 yards), tied a career-high Preseason Allstate AFCA Good Works Team

• Preseason fourth-team All-Big Ten by Athlon Sports

- Started Weeks 1-3 at DT (first career starts)
- 2017 Academic All-Big Ten

Cedar Rapids, Iowa (Xavier)

• Started last 10 games at DT

• Tallest player on the team

Waukon, Iowa (Waukon)

• 26 consecutive starts

- Career-high 19 tackles in 2017 (26 career tackles)
- Redshirted after joining team as a walk-on in 2014

DT

DT

DE





94 A.J. EPENESA | SO | 6-5 | 277

Glen Carbon, Illinois (Edwardsville)

- 0 career starts/16 career games played
- Big Ten co-Defensive Player of the Week (Sept. 10)
- 4 sacks, tied for first in Big Ten, fourth in NCAA
 - 2 forced fumbles, tied for first in NCAA
 - Father Epenesa Epenesa played DL at Iowa (1997)



49 NICK NIEMANN | SO | 6-4 | 232

Sycamore, Illinois (Sycamore)

• 3 career starts/16 career games played • Started Weeks 1-3 at LB (first career starts)

48 JACK HOCKADAY | SR | 6-1 | 235

• 2 career starts/31 career games played

• Tied for team-high 19 tackles (Welch)

- Career high seven tackles Week 2

Forsyth, Illinois (Maroa-Forsyth)

• First career starts Week 2-3

• Brother of former Hawkeye LB Ben Niemann (Chiefs) • Father Jay is an assistant coach at Rutgers



LB

- Enterprise Leadership major 34 KRISTIAN WELCH | JR | 6-3 | 238 Iola, Wisconsin (Iola-Scandinavia)
 - 2 career starts/26 career games played
 - Started Weeks 1 (11) and 3 (8), led team in tackles both weeks

• Career-high eight tackles Week 2 vs. Iowa State

- First career sack Week 1 (15 yards)
- Tied for team-high 19 tackles (Hockaday)
- 1 of 10 true freshmen to see action in 2016





27 AMANI HOOKER | JR | 6-0 | 210

8 MATT HANKINS | SO | 6-1 | 185

• 5 career starts/15 career games played

• Career-high eight tackles Week 2 vs. Iowa State

Lewisville, Texas (Marcus)

• Started last five games at LC

- Minneapolis, Minnesota (Park Center)
- 9 career starts/26 career games played
- 14 tackles ranks fourth on the team
- 3rd career INT in Week 1 vs. NIU
- 2 INT in '17, one returned 30 yards for TD vs. Ohio State

· Fifth true freshman to start in secondary under Ferentz, join-

• Career-high 13 tackles in first career start vs. PSU

30 JAKE GERVASE | SR | 6-1 | 212

- Davenport, Iowa (Assumption)
- 13 career starts/34 career games played
- Started Weeks 1-3 at free safety, nine consecutive starts
- Started 10-of-13 games of '17 at free safety
- Joined team as a walk-on and redshirted in 2014
- 2016 Academic All-Big Ten

11 MICHAEL OJEMUDIA | JR | 6-1 | 199

Farmington Hills, Michigan (Harrison)

- 6 career starts/16 career games played
- Started Weeks 1-3 at RC
- First career INT in Week 3 (29 yards)

• 1 career start/3 career games played

- Two career pass breakups
- Mechanical engineering major





LS

P

• Played WR and DB as an all-state honoree in Kansas

• Redshirted in 2017

57 CHAUNCEY GOLSTON | SO | 6-5 | 265 Detroit, Michigan (East English Village Prep)

• Career-high 5 tackles in first career start Week 2 • Moved from DB to LB prior to 2018 spring practice

- 0 career starts/15 career games played
- 2 fumble recoveries in 2018
- Career-high three tackles Week 1 vs. NIU
- Split time at DE and DT in Spring 2018
- Attended same high school as teammate Cedrick Lattimore

50 JACKSON SUBBERT | JR | 6-3 | 240

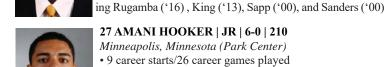
Williamsburg, Iowa (Williamsburg)

- 3 career games played
- Handled all long-snapping duties in 2018
- Redshirted in 2015, joined program as a walk-on
- 2017 Academic All-Big Ten
- Business major

7 COLTEN RASTETTER | JR | 6-1 | 213

Guttenberg, Iowa (Clayton Ridge)


- 20 career games played
- 45.4 yards per punt, second in Big Ten
- 4 punts 50+ (55, 57, 69, 51) -- 5 all of last season
- 2-for-2 career passing (FG fakes, 15 yds and 18 yds)
- Joined program as a walk-on and redshirted in 2015







RC





GENERAL INFORMATION

Location: Iowa City, Iowa Founded: 1847 Enrollment: 33,564 President: Bruce Harreld Director of Athletics: Gary Barta Conference: Big Ten (West Division) Nickname: Hawkeyes Mascot: Herky Colors: Black and Gold (PMS 116) First Year of Football: 1889 All-Time Record: 644-553-39 All-Time Bowl Record: 15-15-1 National Champions: 1921, '56, '58, '60

STADIUM INFORMATION

Stadium: Kinnick Stadium Opened: 1929 Capacity: 69,250 Playing Surface: Field Turf All-Time Record: 287-184-15

TEAM INFORMATION

Basic Offense: Multiple Basic Defense: 4-3 Lettermen Returning in 2018: 43 (21 offense, 19 defense, 3 specialist) Letterman Lost: 25 (13 offense, 11 defense, 1 specialist) Starters Returning/Lost: 15/10

UI ATHLETIC COMMUNICATIONS

Office: (319) 335-9411

Director (Contact): Steve Roe

E-Mail: steven-roe@uiowa.edu Associate (Secondary Contact): Matt Weitzel E-Mail: matthew-weitzel@uiowa.edu

Associate: Chris Brewer

E-Mail: ... christopher-brewer@uiowa.edu Associate: James Allan

E-Mail: james-allan@uiowa.edu Administrative Assistant: Rhonda Wetjen E-Mail:rhonda-wetjen@uiowa.edu

Mailing Address:

S300 Carver-Hawkeye Arena Iowa City, IA 52242-1020

FOLLOW THE #HAWKEYES

Hawkeye fans join the twitter conversation during each game by following **@IowaFBLive** and **@TheIowaHawkeyes**. Also, fans are encouraged to include **#Hawkeyes** in your tweets. Get insider information about the Iowa football team at **@HawkeyeFootball**.

TROPHY GAMES

lowa is playing its second of four trophy games this season on Saturday. The Hawkeyes defeated lowa State, 13-3, to win the Cy-Hawk trophy for the fourth straight year. Iowa is 11-2 in its last 13 trophy games.

The Hawkeyes defend the Floyd of Rosedale trophy at Minnesota on Oct. 6, and the Heroes Trophy on Nov. 23 against Nebraska at Kinnick Stadium. Iowa will try to regain possession of the Heartland Trophy against Wisconsin on Saturday.

IN THE RANKINGS

Iowa is playing its first of two opponents ranked in the AP poll. Wisconsin is ranked No. 18. The Hawkeyes travel to No. 11 Penn State Oct. 27.

These are Iowa's most recent wins versus nationally-ranked opponents:

Home:	55-24 over #3 Ohio State, 11/4/17
	40-10 over #15 Nebraska, 11/25/16
	14-13 over #2 Michigan, 11/12/16
Road:	40-10 over #20 Northwestern, 10/17/15
	10-6 over #18 Wisconsin, 10/3/15
	38-28 over #24 Michigan, 10/16/10
Neutral:	27-24 over #12 Missouri, Insight Bowl, 12/28/10
	24-14 over #9 Georgia Tech, Orange Bowl, 1/5/10
	30-25 over #11 LSU, Capital One Bowl, 1/1/05
Neutral:	38-28 over #24 Michigan, 10/16/10 27-24 over #12 Missouri, Insight Bowl, 12/28/10 24-14 over #9 Georgia Tech, Orange Bowl, 1/5/10

HAWKEYE HISTORY

lowa has played 1,236 games since beginning football in 1889. Iowa's overall record is 644-553-39 (.537). That includes a 403-219-16 (.643) record in home games, a 241-334-23 (.421) record in games away from Iowa City, a 324-374-25 (.465) mark in Big Ten games and a 287-184-15 (.607) record in Kinnick Stadium.

6 THROUGH THE AIR

QB Nate Stanley has three touchdown passes this season, raising his career total to 29. He is one shy of tying Brad Banks for 10th all-time in program history. Two of Stanley's touchdown passes this season have gone to Noah Fant. He and Fant have connected for touchdowns 13 times over the last 16 games.

Stanley threw 26 touchdowns last year, one shy of tying the single-season record held by Chuck Long (27, 1985). Of those 26 touchdown passes, Fant caught a team-high 11 touchdown passes, followed by Nick Easley (4). In total, 20 of Stanley's 26 touchdown targets return in 2018. TE T.J. Hockenson caught three touchdowns from Stanley in 2017, and WR Ihmir Smith-Marsette pulled in two touchdown receptions.

Stanley threw for a season-high 309 yards (second career 300-yard game) in Week 3's win against Northern Iowa. He became the 13th player in program history to pass for at least 3,000 yards. His 3,082 career passing yards rank 13th all-time.

DOWN, DOWN, DOWN IN FRONT

The Hawkeyes have 12 sacks in the first three weeks of the season, second most in the Big Ten (Penn State, 13) and tied for third in the country. DE A.J. Epenesa leads the team with four sacks. He is tied for the Big Ten lead and tied for fourth in the NCAA. Epenesa is one of eight Hawkeyes with sacks. DE Parker Hesse has two, and DT Cedrick Lattimore, DT Brady Reiff, DE Anthony Nelson, DT Matt Nelson, LB Nick Niemann, and LB Kristian Welch each have one.

EPENESA NAMED B1G CO-DEFENSIVE PLAYER OF THE WEEK

DE A.J. Epenesa was named Big Ten Conference Co-Defensive Player of the Week following Iowa's 13-3 win over Iowa State in the Iowa Corn Cy-Hawk Series on Sept. 8. Epenesa was also named the league's defensive Player of the Week by College Sports Madness.

The Big Ten honor was the first of Epenesa's career. The native of Glen Carbon, Illinois (Edwardsville HS), recorded a career-best two sacks against Iowa State, causing a fourth quarter fumble that was recovered by teammate Chauncey Golston. Epenesa had five tackles in the game, and added a pass break-up.



@HawkeyeFootball Game Notes

HEAD COACH KIRK FERENTZ

Kirk Ferentz (pronounced FAIR-rintz, rhymes with parents) is in his 20th season as head coach at Iowa. He is the dean of NCAA Division I football coaches and is Iowa's all-time winningest coach, surpassing Hayden Fry earlier this year. His contract runs through the 2025 season.

- Named Big Ten Coach of the Year for the fourth time in his career (2002, 2004, 2009, 2015). Only Michigan's Bo Schembechler (6) has more conference coach of the year awards.
- Guided Iowa to Big Ten titles in 2002 and 2004, and the Big Ten West Division title in 2015.
- Named Woody Hayes, Eddie Robinson, and Bobby Dodd Coach of the Year in 2015. Was a finalist for the Maxwell Football Club, Paul "Bear" Bryant Coach of the Year award.
- Ferentz is fifth all-time with 146 overall wins as a member of the Big Ten Conference. He has 86 Big Ten wins, which ranks sixth all-time.
- Named the 2002 Associated Press and Walter Camp National Coach of the Year and AFCA Regional Coach of the Year.
- Iowa has made two BCS bowl appearances, including a 24-14 win in the 2010 FedEx Orange Bowl, and one CFP Bowl (2016).
- Iowa has played in 10 January bowl games with four January bowl victories (2004 Outback Bowl, 2005 Capital One Bowl, 2009 Outback Bowl and 2010 FedEx Orange Bowl).
- Iowa has posted a 137-76 (.643) overall mark and a 82-54 (.603) Big Ten record since 2001. Ferentz has placed in the top one-half of the conference 12 times, including Big Ten titles in 2002 and 2004, a second-place finish in 2009, and a West Division title in 2015.
- At Iowa, Ferentz holds an overall record of 146-97 (.600) and an 86-68 (.558) mark in Big Ten games. He is Iowa's all-time winningest football coach with 146 wins. In 22 seasons as a college head coach, he holds a career mark of 158-118 (.572).
- The only Division I head coach to coach three sons at the same college. Brian, an assistant coach since 2012 and Iowa's offensive coordinator, was a Hawkeye letterman from 2003-05. James was a three-year starter on the Hawkeye offensive line before graduating in May, 2013. Steven was a senior offensive lineman in 2016.

FERENTZ COACHING RECORD AT IOWA (20 YEARS)

YEAR	OVERALL	(PCT)	BIG TEN	(PCT)	BOWL
2018	3-0	1.000	0-0	.000	
2017	8-5	.615	4-5	.444	Pinstripe
2016	8-5	.615	6-3	.667	Outback
2015	12-2	.857	8-0	1.000	Rose
2014	7-6	.538	4-4	.500	TaxSlayer
2013	8-5	.615	5-3	.625	Outback
2012	4-8	.333	2-6	.250	
2011	7-6	.538	4-4	.500	Insight
2010	8-5	.615	4-4	.500	Insight
2009	11-2	.846	6-2	.750	Orange
2008	9-4	.692	5-3	.625	Outback
2007	6-6	.500	4-4	.500	
2006	6-7	.462	2-6	.250	Alamo
2005	7-5	.583	5-3	.625	Outback
2004	10-2	.833	7-1	.875	Capital One
2003	10-3	.769	5-3	.625	Outback
2002	11-2	.846	8-0	1.000	Orange
2001	7-5	.583	4-4	.500	Alamo
2000	3-9	.250	3-5	.375	
1999	1-10	.091	0-8	.000	
Overall	146-97	.600	86-68	.558	



FERENTZ BECOMES IOWA'S ALL-TIME WINNINGEST COACH, MOVES UP BIG TEN CHARTS

Head coach Kirk Ferentz (146-97) became Iowa's all-time winningest coach on Sept. 1, 2018. The Hawkeyes defeated Northern Illinois, 33-7. It was Ferentz's 144th win as Iowa's head coach, one more than his predecessor, Hayden Fry (143-89-6). Fry coach Iowa for 20 years (1979-98). Ferentz is in his 20th season.

Ferentz's 146 wins in all games coached as a member of the Big Ten Conference rank fifth in league history. Iowa has at least eight wins in three straight seasons and owns a 31-12 mark since 2015.

Ferentz has 86 Big Ten wins as Iowa's head coach. The 86 conference wins rank sixth among the conference's all-time winningest coaches in Big Ten games.

Both Ferentz (146, 86) and Fry (143, 96) rank in the top six in overall wins and Big Ten wins. Only Iowa and Michigan have two coaches ranked in the top 10 of both win categories (Bo Schembechler 194, 143; and Lloyd Carr 122, 81).

lowa is the only school in the country to have just two head football coaches since 1979.

FERENTZ TOPS IN LONGEVITY

Kirk Ferentz is in his 20th season as Iowa's head football coach. He is the longest tenured active head coach in college football. Ferentz was named Iowa head coach on Dec. 2, 1998. Gary Patterson of TCU is No. 2 in coaching tenure. Patterson's first year with the Horned Frogs was 2001. Among Big Ten coaches, only Pat Fitzgerald (2006) and Mark Dantonio (2007) have been at their current schools for 10 seasons or more. Iowa is the only school to have just two head football coaches since 1979.

Defensive coordinator Phil Parker and strength and conditioning coach Chris Doyle are also in their 20th seasons on Iowa's staff. Defensive line coach Reese Morgan joined the staff in 1999 and is in his 19th season. Quarterbacks coach Ken O'Keefe was on Ferentz's original coaching staff before he left for the NFL following the 2011 season. He returned to Iowa in 2017 to coach Iowa's quarterbacks.

Ferentz is the only Division I coach to coach three sons. Brian Ferentz, a former Hawkeye letterman and captain (2003-05), is in his seventh season on Iowa's coaching staff. James Ferentz was a three-year starter on the Hawkeye offensive line and a team captain before graduating in 2013. Steven was an offensive lineman and letterwinner in 2015 and 2016.

ANF GAME DAY SATURDAY

Saturday will serve as the eighth annual ANF Game Day as the Iowa Farm Bureau celebrates America Needs Farmers. ANF was launched during the Hawkeyes' 1985 Rose Bowl season by head coach Hayden Fry, when the Farm Crisis of the 1980's was hitting the Heartland exceptionally hard. A gold ANF decal on the Hawkeye helmets is the effort's signature. This year marks the 33rd anniversary of ANF, a longstanding tribute to America's farmers and program connecting Iowa's farm families to consumers to learn more about the production of food, fuel, and fiber.



NATIONAL RANKINGS

AP Poll Sept. 16				vay Coaches Poll	
<i>Зерг.</i>	Alabama		Sept 1	Alabama	
±.			- .	7 11010 011110	
	Georgia		2.	Clemson	
	Clemson		3.	0	
	Ohio State		4.		
	Oklahoma		5.	Oklahoma	
6.	LSU		6.	LSU	
7.	Stanford		7.	Stanford	
8.	Notre Dame		8.	Notre Dame	
9.	Auburn		9.	Penn State	
10.	Washingto		10.	Virginia tech	
11.	Penn State		11.	Auburn	
12.	West Virginia		12.	Washington	
13.	Virginia Tech		13.	West Virginia	
14.	Mississippi State		14.	Mississippi State	
15.	Oklahoma State		15.	Oklahoma State	
16.	UCF		16.	Wisconsin	
17.	TCU		17.	TCU	
18.	Wisconsin		18.	UCF	
19.	Michigan		19.	Oregon	
20.	Oregon		20.	Miami (Fl.)	
21.	Miami (Fl.)		21.	Michigan	
22.	Texas A&M		22.		
23.	Boston College		23.	Michigan State	
24.	Michigan State		24.	Boise State	
25.	BYU		25.	Boston College	

HAWKEYES IN THE POLLS

Date	AP	СР	S16	CFP
Pre.	RV	RV	NR	NR
9/4	RV	RV	NR	NR
9/9	RV	RV	NR	NR
9/16	RV	RV	NR	NR

AP=Associated Press; CP=Coaches; S16=Super 16; CFP=College Football Poll

BIG TEN PERFECTION

University of Iowa head coach Kirk Ferentz has twice navigated the Big Ten regular season schedule with an undefeated record. The Hawkeyes were 8-0 in 2002 and shared the Big Ten championship with Ohio State. The Hawkeyes were 8-0 in 2015, winning the Big Ten West Division title.

Since 1954, when the conference schedule expanded to seven games, only six Big Ten coaches, including Ferentz, have multiple undefeated Big Ten seasons.

<u>Coach (School)</u>	Record	Year
Duffy Daugherty (MSU)	7-0	1965
Duffy Daugherty (MSU)	7-0	1966
Kirk Ferentz (Iowa)	8-0	2002
Kirk Ferentz (Iowa)	8-0	2015
Woody Hayes (OSU)	7-0	1954
Woody Hayes (OSU)	7-0	1957
Woody Hayes (OSU)	7-0	1968
Woody Hayes (OSU)	7-0	1970
Woody Hayes (OSU)	8-0	1975
Urban Meyer (OSU)	8-0	2012
Urban Meyer (OSU)	8-0	2013
Urban Meyer (OSU)	8-0	2014
Bo Schembechler (Michigan)	8-0	1971
Bo Schembechler (Michigan)	8-0	1980
Bo Schembechler (Michigan)	8-0	1989
Jim Tressel (OSU)	8-0	2002
Jim Tressel (OSU)	8-0	2006

NO POINTS FOR YOU

The Hawkeyes lead the Big Ten and rank second in the country in scoring defense (8.0). The Hawkeyes have allowed 24 points through three games, their lowest total to start the season since surrendering eight points through the first three games in 2008. Iowa's point differential (60) is also the highest since 2008 (97).

NO YARDS FOR YOU

Iowa has allowed a total of 25 rushing yards over the last two games, and leads the Big Ten and ranks second in the country in total defense (209.0 yards per game). The Hawkeyes limited Iowa State to just 19 yards rushing in Week 2, and held Northern Iowa to six rushing yards in Week 3. That total ranks second all-time in the Ferentz era (20 years).

Iowa is second in the Big Ten and NCAA in rushing defense (42.0). Iowa's pass defense (167.0) ranks fourth in the Big Ten. The Hawkeyes allow just 1.5 yards per carry, second in the Big Ten (Michigan State, 1.3) and third in the country.

Iowa has allowed just 40 first downs, fewer than any other Big Ten team and tied for sixth fewest in the country.

YOUR ATTENTION PLEASE

TE Noah Fant has 14 career touchdown receptions, more than any other tight end in program history and tying Clinton Solomon for ninth all-time in program history.

Thirteen of Fant's touchdown receptions have come from QB Nate Stanley over the Hawkeyes' last 16 games. His first career touchdown reception came from QB C.J. Beathard (5 yards, at Purdue on Oct. 15, 2016).

His 14 career touchdowns have come from near and far, listed in chronological order: 5, 2, 27, 23, 7, 45, 25, 3, 6, 4, 69, 8, 1, 5.

Fant was one of 10 conference players named to the Big Ten Preseason Honors List. He had 30 receptions last season, including a team-high 11 touchdowns, tied for most in the country among FBS tight ends and the most by a Hawkeye since Marvin McNutt caught 12 touchdown passes in 2012. Fant led Iowa and all FBS tight ends with 16.5 yards per catch in 2017.



2018 STATISTICAL COMPARISON

	IOWA	WISCONSIN
Scoring Average	28.0	33.3
Scoring Defense	8.0	13.7
Rushing Yards	173.7	285.0
Passing Yards	215.7	199.3
Total Offense	389.3	484.3
Rushing Defense	42.0	130.7
Passing Defense	167.0	145.0
Defense	209.0	275.7
Punt Return Average	5.1	5.5
KO Return Average	27.0	20.1
Turnover Margin	+2	+1

PRONUNCIATION GUIDE

Head Coach Kirk Ferentz	FAIR-ints
Asst. Coach Brian Ferentz	
Asst. Coach Tim Polasek	PAWL-uh-seck
Ben Campos	
Djimon Colbert	JYE-mun
Dallas Craddieth	
Trey Creamer	
A.J. Epenesa	EPP-uh-NESS-uh
Henry Geil	GILE
Ryan Gersonde	gir-SAUN-day
Jake Gervase	
Kyle Groeneweg	GROWN-uh-weg
Parker Hesse	
Alaric Jackson	AH-lair-ick
Dalles Jacobus	DALLAS juh-COE-bus
Connor Kapisak	KAP-uh-sak
Jack Koerner	KERN-ir
Tommy Kujawa	KOO-yah-vuh
Henry Marchese	mar-CASE
Kaevon Merriweather	KAY-vohn
John Milani	muh-LON-ee
Nick Niemann	KNEE-mun
Daviyon Nixon	DAVE-ee-un
Michael Ojemudia	oh-jay-MOO-dee-uh
Turner Pallissard	
Spencer Petras	PEE-tris
Monte Pottebaum	POT-uh-bomb
Nico Ragaini	
Colten Rastatter	
Miguel Recinos	muh-GEL ray-SEE-nos
Brady Reiff	
Kyler Schott	SHOT
Austin Schulto	
Ihmir Smith-Marsette	AH-meer Smith MAR-set
Austin Spiewak	
Ben Subbert	
Jackson Subbert	
Nate Vejvoda	
Nate Wieting	WHEAT-ing

FOSTER INHERITS FRESH LEGS

Running backs coach Derrick Foster is in his first season on Iowa's staff in charge of a position group that graduated 75 percent of its rushing yards in 2017, and entered 2018 with one combined career start (Toren Young).

RB Ivory Kelly-Martin made his first career-start and had a team and career-high 16 carries for 62 yards and one touchdown in Week 1. He missed Weeks 2-3 with an injury.

Young got the start in Weeks 2 and 3 rushed for a team-high both games. He is Iowa's top rusher with 43 carries for 234 yards.

RB Mehki Sargent rushed 12 times Week 1, and 11 times Week 2, and set career highs in rushing attempts (15), rushing yards (72), rushing touchdowns (2), and receiving yards (48) in Week 3.

The committee has combined for six rushing touchdowns, three by Sargent, two by Young and one by Kelly-Martin.

The Hawkeye do not have a junior or senior among the position group. Sophomores Kelly-Martin, Sargent, and Young are the elder statesmen of the group. Henry Geil is a true freshman (15 carries, 37 yards).

lowa graduated running backs Akrum Wadley (1,109 yards) and James Butler (396 yards) in 2017. The duo combined for 1,505 rushing yards in 2017.

NEW FACES IN THE CROWD

In the first three games of the season, five different Hawkeye linebackers have made their first career starts. The Hawkeyes have started a different set of linebackers each week.

Week 1 starting linebackers Amani Jones, Kristian Welch, and Nick Niemann started for the first time in their careers in Iowa's 33-7 win over Northern Illinois.

Niemann started Week 2 alongside Jack Hockaday and Djimon Colbert in Iowa's 13-3 win over Iowa State.

Welch returned to the lineup in Week 3, starting alongside Niemann and Hockaday. Niemann is the only linebacker to start each game. Welch has led the team in tackles in both of his starts (11, 8). Welch and Hockaday share the team lead in total tackles (18).

The 2018 season is the first in Kirk Ferentz's 20 years that the Hawkeyes opened the season without a linebacker with a single career start.

The five linebackers entered the season with a combined 40 career tackles, 832 fewer career tackles than Iowa's three starting linebackers in 2017 (Josey Jewell 437; Bo Bower, 234; Ben Niemann, 201).

The last time Ferentz had this little starting experience at the linebacker position was in 2014. That year, Quinton Alston, Bo Bower, and Reggie Spearman were Iowa's starting linebackers in the season opener. Only Alston had a previous career start (2012 at Michigan).

In Ferentz's first season in 1999, the opening day starting linebackers -- LeVar Woods, Aaron Kampman, and Derrick Davison -- had two career starts combined. Both starts belonged to Kampman, who started the final two games in 1998.

TIGERHAWK ADDED TO WATER TOWER

For the second time in as many years, a Tigerhawk has found a home at Kinnick Stadium. In June 2018, a Tigerhawk logo and block IOWA lettering were added to the water tower that sits outside the northeast corner of Kinnick Stadium.

The Tigerhawk faces southwest, overlooking Kinnick Stadium, and stretches 24 feet wide and measures 15 feet, 5.75 inches in height. The block IOWA lettering is on the northwest side of the water tower and measures 24 feet by 9 1/8 feet. The height of the water tower tank is 70 feet.

The images were added one year after a Tigerhawk logo was placed at midfield at Kinnick Stadium.



HAWKEYE FOOTBALL BY THE NUMBERS

HAWK	EYE FO	OTBALL BY	THE NUMBERS
146	Ferent	z's career win	total as Iowa's head
	coach,	becoming lov	va's all-time
	winnin	gest football o	coach
100	Ferent	z became th	e 12th coach to
	win 10	00 games at a	a Big Ten school
	(at MS	SU, 19-16 20	T, 10/13/12)
66	NFL D	raft picks und	der Kirk Ferentz
62	Calvin	Jones' retire	d number, one
	of two	in school hi	story
44	Hawke	eyes who hav	ve played
	in the	Super Bowl	
31	Bowl g	games (15-15	5-1)
29	All-Am	nerica honor	s under Ferentz
27	Player	s have comb	ined to earn
	Acade	mic All-Ame	rica honors
25	Conse	nsus All-Ame	ericans
	(10 un	der Kirk Fere	entz)
24		an Trophy w	· · ·
	Nile Ki	innick's retire	ed number
23	Times	finished a se	eason ranked
15	Bowl	wins, CFB Ha	ll of Famers
16	First o	r second rou	nd NFL
	draft p	oicks under K	irk Ferentz
12	Schoo	l record 12 w	vins in 2015
11	Big Te	n Champions	ships
9	Forme	er players rec	ognized on Kinnick
		m Wall of Ho	
8		s under Fere	
		von national	
7		wins under K	
5			the year ranked
			past 13 seasons
4			een named B1G
		of the Year	
3			1 games or more
unde		Kirk Ferentz	(2002, 2009, 2015)
	ON	I THE AVER	RAGE
DOWN		PLAYS	AVG.
First Do	wn	93	5.0
Second Down		71	6.7
Third Down Fourth Down		48	4.6
Fourth			
	ION	/A BY QUA	RTERS
QUARTI	ER	IOWA	OPPONENTS
First		7	3
Second Third		20 34	0
minu		54	0

POINTS OFF TURNOVERS T/O Gained Pts Scored

23

0

lowa	5	14
Opponents	3	7

THE SERIES

Saturday will be the 92nd meeting between Iowa and Wisconsin. The visiting team has won six of the last seven meetings. The teams had met 16 consecutive years from 1995-2010 before the series was disrupted by conference realignment in 2011. Through 91 games, Wisconsin leads 46-43-2. Iowa is 24-19-1 all-time in games played in Iowa City. Wisconsin has won the last four meetings at Iowa. The Hawkeyes last win over the Badgers at Kinnick Stadium was in 2008 (W, 38-16). Here are the series results:

40/20/4004		0.44	10/11/100		47.00
10/29/1894	L	0-44	10/11/69 *10/10/70	L W	17-23
11/03/06	L	4-18			24-14
*11/02/07	L	5-6	*10/30/71	W	20-16
11/23/11	L	0-12	11/04/72	L	14-16
*11/04/12	L	10-28	11/10/73	L	7-35
11/27/17	L	0-20	*11/09/74	L	15-28
11/15/24	W	21-7	*11/08/75	W	45-28
11/13/26	L	10-20	11/06/76	L	21-38
*11/07/25	L	0-6	11/12/77	W	24-8
11/12/27	W	16-0	*11/18/78	W	38-24
*11/17/28	L	0-13	10/27/79	W	24-13
10/26/29	W	14-0	*11/01/80	W	22-13
10/08/32	L	0-34	11/14/81	W	17-7
*10/21/33	W	26-7	*11/13/82	W	28-14
10/16/37	L	6-13	11/05/83	W	34-14
*10/08/38	L	13-31	*11/03/84	Т	10-10
10/28/39	W	19-13	10/12/85	W	23-13
*10/12/40	W	30-12	*10/11/86	W	17-6
10/18/41	L	0-23	10/10/87	W	31-10
*10/07/42	W	6-0	*10/08/88	W	31-6
*10/02/43	L	5-7	10/14/89	W	31-24
11/11/44	L	7-26	*10/13/90	W	30-10
*11/03/45	L	7-27	10/12/91	W	10-6
11/09/46	W	21-7	*10/10/92	W	23-22
11/08/47	L	14-46	11/18/95	W	33-20
*10/30/48	W	19-13	*11/16/96	W	31-0
11/12/49	L	13-35	11/08/97	L	10-13
*10/14/50	L	0-14	*10/24/98	L	31-0
11/17/51	L	7-34	11/13/99	L	3-41
*10/18/52	L	13-42	*10/28/00	L	7-13
10/31/53	L	6-10	11/03/01	L	28-34
*10/30/54	W	13-7	*11/2/02	W	20-3
10/01/55	L	14-37	11/22/03	W	27-21
*10/13/56	W	13-7	*11/20/04	W	30-7
*10/19/57	W	21-7	11/12/05	W	20-10
10/18/58	W	20-9	*11/11/06	L	21-24
10/17/59	L	16-25	9/22/07	L	13-17
*10/15/60	W	28-21	*10/18/08	W	38-16
*10/12/61	W	47-15	10/17/09	W	20-10
10/20/62	L	14-42	*10/23/10	L	30-31
*10/19/63	L	7-10	*11/2/13	L	9-28
10/17/64	L	21-31	*11/22/14	L	24-26
10/02/65	L	13-16	10/3/15	W	10-6
*10/01/66	L	0-7	*10/22/16	L	9-17
10/21/67	Т	21-21	11/11/17	L	14-38
*10/19/68	W	41-0			
*					

*- - at Iowa City



Fourth

OT

21

0

CAREER RECEIVING TOUCHDOWNS

	Name	TDs	Years
1.	Marvin McNutt, WR	28	2008-11
2.	Danan Hughes, WR	21	1989-92
	Tim Dwight, WR	21	1994-97
4.	Derrell Johnson-Koulianos, WR	17	2007-10
5.	Ed Hinkel, WR	16	2002-05
	Robert Smith, WR	16	1983-86
7.	Kahlil Hill, WR	15	1998-01
	Maurice Brown, WR	15	2000-03
9.	Clinton Solomon, WR	14	2002-05
	Noah Fant, TE	14	2016-pr.
10.	Quinn Early, WR	13	1984-87
	Mike Flagg, TE	13	1984-87
12.	Kevonte Martin-Manley, WR	12	2011-14

IOWA IN OVERTIME

lowa holds a 7-5 record in overtime games. Iowa won its first overtime contest, defeating Penn State 26-23 on Nov. 4, 2000, in State College, Pa. The Hawkeyes are 3-4 in single overtime, 3-0 in double overtime and 1-1 in triple overtime. Iowa is 2-2 in overtime in Kinnick Stadium and 5-3 in overtime road games. Following are Iowa's overtime games:

Date	Result	OT's	Opponent
11/4/00	W, 26-23	Double	at Penn State
9/28/02	W, 42-35	Single	at Penn State
10/22/05	L, 23-20	Single	vs. Michigan
9/09/06	W, 20-13	Triple	at Syracuse
10/27/07	W, 34-27	Double	vs. Michigan St.
11/14/09	L, 27-24	Single	at Ohio State
9/10/11	L, 44-41	Triple	at Iowa State
10/13/12	W, 19-16	Double	at Michigan St.
10/26/13	W, 17-10	Single	vs. Northwestern
11/28/14	L, 37-34	Single	vs. Nebraska
9/9/17	W, 44-41	Single	at Iowa State
10/21/17	L, 17-10	Single	at Northwestern

LAST MEETING – November 11, 2017 (Madison, Wisconsin)

No. 6 Wisconsin posted a 38-14 victory over No. 25 lowa to remain unbeaten and retain possession of the Heartland Trophy on a cold afternoon at Camp Randall Stadium.

The Badgers outgained the Hawkeyes 382 to 66 yards in total offense en route to clinching the Big Ten West Division. Iowa's offense was only able to move the chains five times and rushed for a season-low 25 yards. The game featured seven turnovers; four by Wisconsin and three by Iowa.

For the second consecutive week, Iowa scored the game's first points on a pick-six, this one by DB Josh Jackson. The junior intercepted Wisconsin QB Alex Hornibrook and returned the theft 43 yards on the fourth play from scrimmage.

Wisconsin answered with 17 straight points on a Rafael Gaglianone 23-yard field goal and back-to-back WR Kendric Pryor touchdowns (25-yard rush, 12-yard reception). Jackson collected his second pick-six on Wisconsin's first possession of the second half. Jackson returned his second interception of the game 52 yards to cut the Iowa deficit to 17-14 with 11:18 remaining in the third quarter. The Badgers closed out the game by adding three touchdowns.

Iowa's defense collected four takeaways (three interceptions, one fumble) with Jackson being involved in three of the four. In addition to the two interceptions, Jackson forced his first career fumble. Jackson became the first Big Ten player to return two interceptions for touchdowns in a Big Ten Conference game. FS Jake Gervase was responsible for the third interception.

LB Josey Jewell had a game-high 12 tackles. QB Nate Stanley completed 8-of-24 passes for 41 yards, while RB James Butler had a team-best 30 rushing yards on eight attempts.

FILLING HOLES IN TAKEAWAYS

lowa had one interception in its 33-7 win against Northern Illinois Week 1 (Amani Hooker) and one by Michael Ojemudia in its 38-14 win against Northern Iowa in Week 3. The Hawkeyes led the nation with 21 interceptions in 2017. The Hawkeyes return nine of the 21 thefts, led by safeties Jake Gervase (3) and Hooker (2). Returners DE Parker Hesse, S Geno Stone, LB Kristian Welch, and DL Brady Reiff also recorded interceptions last season. Iowa lost the nation's leader in interceptions, Josh Jackson (8), and Big Ten Defensive Player of the Year, Josey Jewell (2), to the NFL. Both players were consensus All-Americans.

Iowa has at least one interception return for a touchdown in each of the last 10 seasons, and 15 of the last 17 seasons.

IOWA LEADERSHIP GROUP

The University of Iowa football program has 12 players among its 2018 Leadership Group. The group includes six seniors, five juniors, and one sophomore. The Leadership Group votes on the weekly game day captains, is involved in team decision-making throughout the season, and provides feedback to the head coach. Players were selected by team vote.

The group consists of seniors WR Nick Easley, DB Jake Gervase, DE Parker Hesse, LB Aaron Mends, DL Matt Nelson, and OL Keegan Renders, juniors DB Amani Hooker, LB Amani Jones, DL Anthony Nelson, FB Brady Ross, and QB Nate Stanley, and sophomore RB Toren Young.

CAREER 100-YARD PERFORMANCES 2018 HAWKEYES						
NICK EASLEY (1)						
DATE	OPP	REC.	YDS.	TDs	LONG	
9/15/18	vs. Northern Iowa	10	103	1	23	
NOAH FANT (1)						
DATE	OPP	REC.	YDS.	TDs	LONG	
11/24/17	at Nebraska	3	116	2	68	



hawkeyesports.com

youtube.com/gohawkstv

2018 IOWA STATISTICS

INDIVIDUAL	CATEGORY	STATS	BIG TEN	NCAA
A.J. Epensa	Forced Fumbles	0.67	1	3
Chauncey Golston	Fumbles Recovered	2	1	3
A.J. Epensa	Sacks/game	1.3	1	4
Amani Hooker Michaol Oiomudia	Total Interceptions	1	4 4	42
Michael Ojemudia Miguel Recinos	Total Interceptions Field Goals Per Game	1 1.3	4 5	42 32
Mekhi Sargent	Rushing TDs	3	5	40
Nathan Stanley	Completions Per Game	5 16.7	6	40 58
Noah Fant	Receiving TDs	2	6	59
Nathan Stanley	Total Offense	_ 197.7	6	82
Nathan Stanley	Yards per Pass Attempt	7.4	6	62
Nathan Stanley	Completion Percentage	63.3	7	52
Nathan Stanley	Passing Efficiency	132.7	7	72
Amani Hooker	Interceptions Per Game	0.3	8	66
Michael Ojemudia	Interceptions Per Game	0.3	8	66 65
Nathan Stanley	Passing Yards	583	8	65
Nathan Stanley Mekhi Sargent	Passing Yards Per Game Total Touchdowns	194.3 3	8 8	71 68
Nathan Stanley	Passing Yards/Completion		° 9	81
Miguel Recinos	Field Goal Percentage	57.1	9 10	75
Toren Young	Rushing Yards	234	11	60
A.J. Epensa	Tackles For Loss	1.3	11	56
Toren Young	Rush Yards Per Carry	5.4	12	55
Toren Young	Rushing Yards Per Game	78	12	60
Miguel Recinos	Total Points Scored	22	13	106
Noah Fant	Receiving Yards	140	14	171
Miguel Recinos	Scoring	7.3	14	121
Noah Fant	Receptions Per Game	4	16	136
T.J. Hockenson	Receptions Per Game	4	16	136
Miguel Recinos	Points Responsible For	22	18	193
Noah Fant Jack Hockaday	Receiving Yards Per Game Total Tackles	6.3	18 23	186 194
Jack Hockaudy	IUIdI IdUKIES	0.5	25	194
TEAM	STAT	BIG	TEN	NCAA
4th Down Conversion Pct	Defense 0	:	1	1
Fumbles Lost	0		1	1
Fumbles Recovered	3		1	17
Scoring Defense	8.0		1	2
Total Defense	209.0		1	2
First Downs Defense	40 42.0		2 2	14
Rushing Defense Tackles for Loss Allowed	42.0		2	3 13
Kickoff Returns	4.0		2 3	13
Team Sacks	4.0		3	5
Turnover Margin	0.67		3	29
Turnovers Lost	3		3	34
Passing Yards Allowed	167.0		4	23
Sacks Allowed	1.33		4	40
Time of Possession	34:18		4	14
Turnovers Gained	5		4	45
3rd Down Conversion Pct			5	38
Team Passing Efficiency D			5 6	36
4th Down Conversion Pct Passing Offense	: 0.667 215.7		6	37 79
Red Zone Defense	0.8		6	79 47
Red Zone Offense	0.857		6	70
3rd Down Conversion Pct			7	47
Completion Percentage	0.643		7	42
Fewest Penalty Yards Per			7	98
Passing Yards per Comple		:	8	84
Scoring Offense	28		8	82
Fewest Penalty Yards	209		9	101
Passes Intercepted	2		9	66
Team Passing Efficiency	133.63		9	79
Fewest Penalties Per Gan			.0	103
First Downs Offense	50	1	.0	78
	59			
Passes Had Intercepted	3	1	.0	77 71
Passes Had Intercepted Punt Return Defense	3 7.5	1 1	.0 .1	71
Passes Had Intercepted Punt Return Defense Rushing Offense	3 7.5 173.7	1 1 1	.0 .1 .1	71 72
Passes Had Intercepted Punt Return Defense	3 7.5	1 1 1 1	.0 .1	71
Passes Had Intercepted Punt Return Defense Rushing Offense Total Offense	3 7.5 173.7 389.3	1 1 1 1 1	.0 .1 .1 .1	71 72 87

BACK ON CAMPUS

Four former players are on the University of Iowa football staff in 2018. Brian Ferentz, a three-year letterman from 2003-05, is in his seventh year on staff, his second as offensive coordinator.

LeVar Woods, a three-year letterman from 1998-2000, enters his 11th year on the Iowa staff. Woods was named Special Teams Coordinator in 2017. He coached tight ends from 2015-17 and linebackers from 2012-14. He rejoined the program as an administrative assistant in 2008.

Kelvin Bell joined the lowa program as a defensive lineman in 2000, but had his career cut short due to injury. He returned to the program as a graduate assistant and served as director of on-campus recruiting from 2012-13, before being named recruiting coordinator and defensive assistant coach in February, 2016.

Broderick Binns, a four-year letterman from 2008-11, was named director of player development in April, 2016. Binns previously served as a graduate assistant in 2014 and 2015, working with Hawkeye special teams.

HAWKEYE LEGACIES

Iowa has six players on its roster whose father played for the Hawkeyes: TE Drew Cook (Marv in 1985-88), DL A.J. Epenesa (Epenesa in 1997), WR Henry Marchese (John in 1985), DE Anthony Nelson and DE Nathan Nelson (Jeff in 1990-92), and QB Ryan Schmidt (Rick 1984-85).

Iowa has four sets of the brothers on the team: DL Jack Kallenberger and OL Mark Kallenberger, DL Anthony Nelson and DL Nathan Nelson, OL Landan Paulsen and OL Levi Paulsen, and TE Ben Subbert and LS Jackson Subbert.

Iowa has two players whose brothers played at Iowa: LB Nick Niemann (Ben in 2014-17) and DL Brady Reiff (Riley in 2008-11). Both older brothers are currently playing in the NFL.

LS Austin Spiewak is the grandson of Gary Grouwinkel, who played for Iowa in the 1957 and 1959 Rose Bowl Games.

OL Trey Winters is the son of James Winters, a former All-Big Ten basketball player who led the Hawkeyes in scoring in 1994.

LB Dillon Doyle is the son of head strength and conditioning coach Chris Doyle.

SEEING DOUBLE

Junior offensive linemen Landan and Levi Paulsen are the sixth set of twins to play football at the University of Iowa. The offensive linemen from Woodbury High School in Northwest Iowa join the company of Leo and Lloyd Jensvold (1929-30), Harold and Herbert Shoener (1946-47), Kent and Kevin Ellis (1977-80), Aaron and Evan Kooiker (1992), and Shane and Shaun Prater (2008).

The last brothers to start in the same game for the Hawkeyes were James and LeShun Daniels. James was Iowa's starting center in the 2016 season opener against Miami (Ohio), and LeShun was Iowa's starting running back.

The last twins to start for the Hawkeyes were SS Kent Ellis and CB Kevin Ellis in 1980.

CAREER PASSING TOUCHDOWNS

	Name	Career	Years	Single-Season
1.	Chuck Long	74	1981-85	27-1985
2.	Drew Tate	61	2003-06	22-2005
3.	Ricky Stanzi	56	2007-10	25-2010
4.	Matt Sherman	43	1994-97	14-1995
5.	Matt Rodgers	41	1988-91	15-1990
6.	C.J. Beathard	40	2013-16	17-2015,16
7.	Chuck Hartlieb	37	1986-88	19-1987
8.	J. Vandenberg	35	2009-12	25-2011
9.	Jake Rudock	34	2012-14	18-2013
10.	Brad Banks	30	2001-02	26-2002
11.	Nate Stanley	29	2016-18	26-2017

BIG TEN BOWL GAMES SINCE 2001

The Hawkeyes have been bowl eligible 16 times in the last 17 seasons. Iowa has posted a 7-8 bowl record under head coach Kirk Ferentz, most recently defeating Boston College, 27-20, at the 2017 Pinstripe Bowl. Since the 2001 season, only Ohio State and Wisconsin have won more bowl games (including the FBS championship game), than Iowa. The following is the record for Big Ten teams in bowl games since 2001:

Team	Record	Pct.	Team	Record	Pct.
Ohio State	9-7	.563	Maryland	5-5	.500
Wisconsin	8-8	.500	Minnesota	5-7	.417
IOWA	7-8	.467	Purdue	4-5	.445
Penn State	7-7	.500	Michigan	4-10	.286
Rutgers	6-3	.667	Northwestern	3-7	.300
Michigan State	6-6	.500	Illinois	2-3	.400
Nebraska	6-8	.429	Indiana	0-3	.000

ALL ABOARD TO KINNICK STADIUM!

The Hawkeye Express, the passenger train that transports fans from Coralville to Kinnick Stadium, is in its 15th season in 2018.

Adults can ride the train for \$15, round trip, while children (12-and-under) ride for free. Tickets can be purchased in advance at the UI Ticket Office or on game day (cash only on game day) at the Hawkeye Express depot located near the boarding ramp. The trip to Kinnick Stadium is approximately 10 minutes. Media credentials are accepted, as well.

Free parking is located in lots near the Comfort Suites and Coral Ridge Mall. Fans can begin boarding the train three hours prior to kickoff. Return trips begin at the start of the fourth period and run 90 minutes after the game.

The Hawkeye Express is owned by the Iowa Northern Railway Company and operates on the Iowa Interstate Railroad.

CAREER PASSING YARDS

	Name	Yards	Years
1.	Chuck Long	10,461	1981-85
2.	Drew Tate	8,292	2003-06
3.	Ricky Stanzi	7,377	2007-10
4.	Chuck Hartlieb	6,934	1986-88
5.	Matt Rodgers	6,725	1988-91
6.	Matt Sherman	6,399	1994-97
7.	James Vandenberg	5,786	2009-12
8.	C.J. Beathard	5,562	2013-16
9.	Jake Rudock	4,819	2012-14
10.	Kyle McCann	4,349	1998-01
11.	Gary Snook	3,738	1963-65
12.	Brad Banks	3,155	2001-02
13.	Nate Stanley	3,082	2016-pr.
14.	Larry Lawrence	2,987	1968-69
15.	Jake Christensen	2,950	2006-08
16.	Paul Burmeister	2,943	1990-93
17.	Scott Mullen	2,625	1997-00
18.	Randy Duncan	2,615	1956-58

CAREER TOTAL OFFENSE

	Name	Rush	Pass	Yards
1.	Chuck Long	(-207)	10,461	10,254
2.	Drew Tate	135	8,292	8,427
3.	Ricky Stanzi	(-4)	7,377	7,373
4.	Matt Rodgers	130	6,725	6,855
5.	Chuck Hartlieb	(-364)	6,934	6,570
6.	C.J. Beathard	429	5,562	5,991
7.	Matt Sherman	(-451)	6,399	5,948
8.	James Vandenberg	67	5,786	5,853
9.	Jake Rudock	394	4,819	5,213
<u>10.</u>	Kyle McCann	(-134)	4,349	4,215
20.	Nate Stanley	(-105)	3,082	2,977
21.	Butch Caldwell	1,061	1,651	2,712
22.	Scott Mullen	84	2,625	2,709
23.	Paul Burmeister	(-265)	2,943	2,678
24.	Tony Stewart	2,562	8	2,570
25.	Owen Gill	2,556	0	2,556

TRUE FRESHMEN STARTERS SINCE 1999

Since 1999, Kirk Ferentz's first year as lowa head coach, 22 true freshmen have started for the Hawkeyes.

2017 Matt Hankins, FS (2 games) 2017 Ihmir Smith-Marsette, WR (3 games) 2017 Tristan Wirfs, OL (7 RT, 1 LT)	2010 Marcus Coker, RB (2 Games) 2010 James Morris, LB (4 Games)
	2009 Brandon Wegher, RB (2 Games)
2016 Manny Rugamba, CB (3 Games)	
	2007 Bryan Bulaga, LG (5 games)
2015 Jerminic Smith, WR (2 Games)	
2015 James Daniels, LG (2 Games)	2006 Dominique Douglas, WR (11 Games)
,	2006 A.J. Edds, LB (1 Game)
2013 Matt VandeBerg, WR (2 Games)	
2013 Desmond King, CB (12 Games)	2003 Mike Jones, LG (7 Games)
.	2003 Champ Davis, FB (1 Game)
2012 Greg Garmon, RB (1 Game)	
	2000 Benny Sapp, CB (8 Games)
2011 Jordan Canzeri, RB (1 Game)	2000 Bob Sanders, SS (4 Games)
, , , , ,	2000 Jonathan Babineaux, FB (3 Games)

1999 Fred Barr, LB (6 Games)



OVERALL WINS

(all games played as member of B1G)

	Coach, Team	Wins	Seasons	Years
1.	Woody Hayes, OSU	205	28	1951-78
2.	Amos Alonzo Stagg, CHI	199	37	1896-32
3.	Bo Schembechler, MICH	194	21	1969-89
4.	Joe Paterno, PSU	162	19	1993-11
5.	Kirk Ferentz, IOWA	146	20	1999-pr.
6.	Hayden Fry, IOWA	143	20	1979-98
7.	Henry Williams, MINN	136	22	1900-21
8.	Robert Zuppke, ILL	131	29	1913-41
9.	Lloyd Carr, MICH	122	13	1995-07
10.	Barry Alvarez, WIS	119	18	1990-05

BIG TEN CONFERENCE WINS

	Coach, Team	Wins	Seasons	Years
1.	Woody Hayes, OSU	153	28	1951-78
2.	Bo Schembechler, MICH	143	21	1969-89
3.	Amos Alonzo Stagg, CHI	115	37	1896-32
4.	Hayden Fry, IOWA	96	20	1979-98
5.	Joe Paterno, PSU	95	19	1993-11
6.	Kirk Ferentz, IOWA	86	19	1999-pr.
7.	Lloyd Carr, MICH	81	13	1995-07
8.	Robert Zuppke, ILL	76	29	1913-41
9.	Duffy Daugherty, MSU	72	19	1954-72
10.	John Cooper	70	13	1988-00

HAWKEYES UNDER FERENTZ

Overall	146-97
vs. ranked teams	26-41
vs. unranked teams	.119-56
vs. Big Ten teams	86-69
vs. Big Ten teams (home)	48-26
vs. Big Ten teams (away)	38-42
vs. Big Ten teams (neutral)	0-1
When rushing for 150 yards or more	94-17
When rushing for 200 yards or more	59-6
When passing for 250 yards or more	43-20
When passing for 300 yards or more	12-8
When Iowa player rushes for 100 yards	86-25
When opponent has 100-yard rusher	21-43
When opponent has 300-yard passer	16-12
When scoring 30 points or more	81-8
When scoring 20 points or more	110-39
When opponent scores 25 points or more	17-59
When holding opponent to 10 pts or less	57-1
When Iowa scores first	109-31
When Iowa leads at halftime	117-25
When Iowa trails at halftime	22-69
When game is tied at halftime	8-3
When Iowa leads after 3 quarters	123-16
When Iowa trails after 3 quarters	
When game is tied after 3 quarters	7-5
Games decided by 11 points or more	85-34
Games decided by 10 points or less	51-53
Games decided by 7 points or less	39-48
Games decided by 3 points or less	18-31
When Iowa has a positive turnover margin	85-22
When opponent has a positive turnover margin	ı23-54
When the turnover margin is equal	34-20
When returning a punt/kickoff for a score .	9-6
Overtime games	7-5
When temperature is 50 degrees or above.	102-72
When temperature is below 50 degrees	41-23
When temperature is over 90 degrees	4-4
When raining:	11-8

IOWA PROGRAM NOTES

- The Hawkeyes have earned bowl eligibility in 16 of the last 17 seasons.
- Iowa is the only school to have two head football coaches since 1979. Hayden Fry took over prior to the 1979 season and coached through the 1998 season, posting a record of 143-89-6. Current coach Kirk Ferentz replaced Fry and is in his 20th season. Ferentz also served as Iowa's offensive line coach from 1981-89 under Fry.
- Iowa is one of 19 teams to have played in at least 15 bowl games since 2001.
- Iowa has appeared in 15 bowl games since 2001. Among Big Ten schools, only Ohio State and Wisconsin have appeared in more (16).
- Iowa played in the Big Ten title game for the first time in program history on Dec. 5, 2015. Iowa earned Big Ten Conference championships in 2002 and 2004 and placed second in 2009. Iowa (8-0, 2002; 8-0, 2015) is one of three Big Ten teams to post a perfect mark in conference play since 1998 (BCS era), joining Michigan State (1) and Ohio State (5).
- Iowa has ranked in the top 10 in the final Associated Press and CNN/USA Today coaches polls five times since 2002, including a ranking of seventh in both polls at the conclusion of the 2009 season. Iowa ranked eighth in 2002, 2003 and 2004. The Hawkeyes finished 2015 ranked ninth in the AP poll and 10th in the USA Today Coaches Poll. In the Big Ten, only Ohio State has more top 10 finishes since 2002.
- Since 1936 when the first AP poll was released, Iowa has appeared in the poll 313 times, the fifth highest total in the Big Ten (Ohio State, Michigan, Wisconsin, and MSU). Iowa has been the top-ranked team in the country 11 times.
- lowa set a school record with 12 wins in 2015. The Hawkeyes won 11 games in 2002 (11-2), and 2009 (11-2). In 2009, lowa started 9-0 and won 10 regular season games for just the fourth time in school history.
- Iowa won 10 or more games in three consecutive years (2002-04) for the first time in school history.
- Kirk Ferentz has been named Big Ten Coach of the Year four times (2002, 2004, 2009, 2015) and was named National Coach of the Year in 2002 and 2015. Only Michigan's Bo Schembechler (6) has more conference coach of the year honors. Iowa's Hayden Fry and Penn State's Joe Paterno both won the award three times.
- Iowa has had nine individual national award winners under head coach Kirk Ferentz. They include Brad Banks (2002 Davey O'Brien, Top Quarterback; 2002 Associated Press National Player of the Year); Dallas Clark (2002 Mackey, Top Tight End); Nate Kaeding (2002 Groza, Top Kicker); Robert Gallery (2003 Outland, Top Lineman); Shonn Greene (2008 Doak Walker, Top Running Back); Brandon Scherff (2014 Outland, Top Lineman), Desmond King (2015 Jim Thorpe), Josey Jewell (2017 Lott IMPACT).
- Iowa's offensive line earned the Joe Moore Award in 2016, an honor bestowed upon the top offensive line unit in the country.
- Iowa's football record in the 2000 decade was 80-45 (.640), a record that ranks as the best decade in Iowa football history, based on total wins. Iowa posted a record of 77-40-4 (.652) during the 1980's and the Hawkeyes were 62-53-2 (.538) in the 1990's. Iowa is 64-42 (.604) since 2010.



CAPTAINS BY WEEK

CONSECUTIVE GAMES, NOT SHUTOUT

	, -	
School	Games	Last Shutout
Nebraska	269	Sept. 21, 1996
	(26-0 at Arizona State)
IOWA	209	Oct. 14, 2000
	(31-0 at Illinois)	
Indiana	198	Oct. 14, 2000
	(58-0 at Michigan)	
Penn State	197	Oct. 6, 2001
	(20-0 vs. Michigan)	
Purdue	55	Nov. 2, 2013
	(56-0 vs. Ohio State)	
Michigan	51	Sept. 6, 2014
	(31-0 at Notre Dame))
Wisconsin	43	Dec. 6, 2014
	(59-0 vs. Ohio State)	
Maryland	34	Oct. 3, 2015
	(28-0 vs. Michigan)	
Northwest	ern 35	Oct. 10, 2015
	(38-0 at Michigan)	
Michigan S	tate 26	Dec. 31, 2015
(38-0	vs. Alabama, CFP Serr	nifinal)
Illinois	15	Nov. 19, 2016
	(28-0 vs. Iowa)	
Ohio State	15	Dec. 31, 2016
(31-0	vs. Clemson, CFP Sem	nifinal)
Rutgers	9	Sept. 30, 2017
	(56-0 vs. Ohio State)	
Minnesota	3	Nov. 25, 2017
	(31-0 vs. Wisconsin)	

IOWA FOOTBALL AND THE NFL

- The Hawkeyes have had 170 former players in the NFL since 1999, Kirk Ferentz's first year as head coach (66 draft picks/104 free agents).
- At least one Iowa Hawkeye has been selected in every NFL Draft since 1978. Iowa's streak of 41 consecutive years with at least one selection ties as the seventh longest among all programs.
- DB Micah Hyde (Buffalo), DL Mike Daniels (Green Bay), and OL Brandon Scherff (Washington) were named to the 2018 NFL Pro Bowl.
- Over the past 16 years, 143-of-165 (89 percent) of Iowa's senior starters have been drafted in the NFL or signed NFL free agent contracts.
- Over the past 11 years, Iowa has had 40 NFL Draft picks, tied for third most in the Big Ten -- Ohio State (63), Wisconsin (41), and Michigan (40). Since 2010, Iowa has had 33 players drafted in the NFL, tied for second most in the Big Ten – Ohio State (53), Penn State (33), and Wisconsin (33).
- Iowa has had four first round picks in the last nine NFL drafts -- OL Bryan Bulaga, 2010; DE Adrian Clayborn, 2011; OL Riley Reiff, 2012; OL Brandon Scherff, 2015.
- Iowa had six players drafted in the 2012 NFL Draft, which tied for the most in the Big Ten and tied for fourth in the country.
- Former Hawkeye Marshal Yanda (Baltimore OL) is a six-time Pro-Bowler (2011-16) and was named NFL All-Pro in 2012, 2013, 2014, 2015, and 2016.
- In NFL 2011 regular season statistics, former Hawkeye linebackers Chad Greenway (Minnesota) and Pat Angerer (Indianapolis) finished third and fourth, respectively, in tackles. Greenway was named to the Pro Bowl in 2012 and 2013.
- Three former Hawkeyes were involved in the 2012 Super Bowl. DB Tyler Sash played for the Super Bowl champion New York Giants, while LB Jeff Tarpinian was on the injured reserve roster of the New England Patriots. Former Iowa center Brian Ferentz, now is his sixth year on staff and first as Iowa's offensive coordinator, was New England's tight ends coach.
- Former Iowa DB Sean Considine and OL Marshal Yanda won Super Bowl rings with the 2012 Baltimore Ravens in the 2013 Super Bowl.
- Former Iowa LB James Morris (injured reserve) earned a Super Bowl ring with the New England Patriots in 2015. Former TE Tony Moeaki played for the Seattle Seahawks in the same game.
- Former center James Ferentz was a member of the 2016 Super Bowl champion Denver Broncos.
- Former DT Jonathan Babineaux played for the Atlanta Falcons in Super Bowl LI. Former DE Adrian Clayborn and former DB Charles Godfrey were on the Atlanta injured reserve roster.
- Former OL Cole Croston was on the New England Patriots roster in Super Bowl LII. Former C James Ferentz and WR Riley McCarron were on the Patriots practice squad.
- Entering the 2018 season, every lowa senior starting tight end (12) under Kirk Ferentz has been drafted in the NFL or made an NFL team. The NFL has employed 14 lowa tight ends since 1999 (9 drafted/5 free agents).
- All 11 members of Iowa's starting defensive unit in 2008 were either drafted or signed to NFL free agent contracts following the draft.



2018 HONORS

A.J. Epenesa

Big Ten Co-Defensive Player of the Week vs. Iowa State Big Ten Defensive Player of the Week vs. Iowa State by College Sports Madness

Polynesian College Player of the Year Award Watch List Preseason fourth-team All-Big Ten by Athlon Sports

Noah Fant

Walter Camp Player of the Year Preseason Watch List Mackey Award Preseason Watch List Big Ten Conference Preseason Watch List Preseason first-team All-America by Associated Press Preseason first-team All-America by Sporting News Preseason first-team All-America by Sporting News Preseason first-team All-America by Athlon Sports Preseason first-team All-Big Ten by NFLDraftScout.com

Parker Hesse

Named to preseason Allstate AFCA Good Works Team Preseason fourth-team All-Big Ten by Athlon Sports

T.J. Hockenson Mackey Award Preseason Watch List

Anthony Nelson

Ted Hendricks Award Preseason Watch List Nagurski Trophy Preseason Watch List Bednarik Trophy Preseason Watch List Lott IMPACT Trophy preseason Watch List Preseason second-team All-Big Ten by Athlon Sports

Miguel Recinos

Preseason third-team All-Big Ten by Athlon Sports

Keegan Render

Rimington Trophy Preseason Watch List Preseason third-team All-Big Ten by Athlon Sports

Nate Stanley

Manning Award Preseason Watch List Maxwell Award Preseason Watch List

FIND THE NFL-ER

The Hawkeyes have had NFL talent on their offensive line in each of Kirk Ferentz's 19 completed seasons. Seventeen Iowa offensive linemen have been selected in the NFL Draft, including four in the first round. Former Hawkeye linemen under Ferentz have combined for nine Pro Bowl appearances. Below is a list of players, by year, that played on the Hawkeyes' offensive line prior to joining the NFL.

Year	Player I	NFL Service	Year	Player	NFL Service
1999	Bruce Nelson	2003-05	2008	Bryan Bulaga	2010-pr.
1999	Eric Steinbach	2003-11	2008	Kyle Calloway	2010
2000	Sam Aiello	2004	2008	Seth Olsen	2009-12
2000	Robert Gallery	2004-11	2008	Julian Vander	velde2011-16
2000	Bruce Nelson	2003-05	2009	Bryan Bulaga	2010-pr.
2000	David Porter	2003-04	2009	Kyle Calloway	2010
2000	Eric Steinbach	2003-11	2009	Adam Gettis	2012-pr.
2001	Robert Gallery	2004-11	2009	Riley Reiff	2012-pr.
2001	Bruce Nelson	2003-05	2009	Julian Vander	velde2011-16
2001	David Porter	2003-04	2010	James Ferent	z 2014-pr.
2001	Eric Steinbach	2003-11	2010	Adam Gettis	2012-pr.
2002	Robert Gallery	2004-11	2010	Riley Reiff	2012-pr.
2002	Bruce Nelson	2003-05	2010	Julian Vander	velde2011-16
2002	David Porter	2003-04	2010	Markus Zusev	vics 2012-13
2002	Eric Steinbach	2003-11	2011	James Ferent	z 2014-pr.
2003	Sam Aiello	2004	2011	Adam Gettis	2012-pr.
2003	Brian Ferentz	2007	2011	Riley Reiff	2012-pr.
2003	Roberty Galler	y 2004-11	2011	Brandon Sche	erff 2015-pr.
2003	Mike Jones	2007-08	2011	Matt Tobin	2013-pr.
2003	Pete McMahor	า 2005-06	2011	Markus Zusev	vics 2012-13
2003	Eric Rothwell	2004	2012	Connor Boffe	li 2014-15
2004	Mike Elgin	2007-08	2012	James Ferent	z 2014-pr.
2004	Brian Ferentz	2007	2012	Austin Blythe	2016-pr.
2004	Mike Jones	2007-08	2012	Andrew Donn	· · · ·
2004	Pete McMahor	า 2005-06	2012	Brandon Sche	erff 2015-pr.
2005	Mike Elgin	2007-08	-	Matt Tobin	2013-pr.
2005	Brian Ferentz	2007	2013	Austin Blythe	2016-pr.
	Mike Jones	2007-08		Connor Boffe	
2005	Seth Olsen	2009-12		Brandon Sche	
	Marshal Yanda	2007-pr.	2014	Austin Blythe	2016-pr.
2006	Mike Elgin	2007-08		Andrew Donn	
	Mike Jones	2007-08	1	Brandon Sche	
2006	Seth Olsen	2009-12	2015	Austin Blythe	2016-pr.
2006	Marshal Yanda		2015	Cole Croston	2017-pr.
2007	Bryan Bulaga	2010-pr.	2015	James Daniels	s 2018-pr.
2007	Kyle Calloway	2010		Cole Croston	2017-pr.
2007	Seth Olsen	2009-12	2016	James Daniels	
	Julian Vanderv			James Daniels	
2008	Rob Bruggema	n 2009-11	2017	Ike Boettger	2018-pr.



INSTANT REPLAY

Listed below are all the plays that have been reviewed in an Iowa game in 2018.

Game (Rvs) Reviewed Play (Confirmed/Reversed)

- NIU (2)
 NIU first-down reception (confirmed) Non-NIU safety (reversed)

 ISU (4)
 Iowa fumble (reversed) ISU short of line to gain (confirmed) Iowa short of line to gain (overruled) ISU lost fumble (confirmed)
- UNI (1) Iowa incomplete pass (confirmed)

HAWKEYES AT NIGHT

Saturday's 7:35 p.m. (CT) kickoff is the latest in the history of Kinnick Stadium, and the Hawkeyes' second night game at home this season. Iowa defeated Northern Iowa, 38-14, on Sept. 15. Iowa has hosted 17 night games in Kinnick Stadium's history, holding an 12-5 record in those contests. Below is a list of night games in Kinnick Stadium:

Date	Opponent	Result	Start Time
Sept. 5, 1992	#1 Miami, FL	L, 24-7	7 p.m.
Sept. 18, 1999	N. Illinois	W, 24-0	5 p.m.
Sept. 14, 2002	Iowa State	L, 36-31	5 p.m.
Sept. 20, 2003	#16 Arizona St.	W, 21-2	5 p.m.
Sept. 30, 2006	#1 Ohio State	L, 38-17	7 p.m.
Sept. 8, 2007	Syracuse	W, 35-0	7 p.m.
Oct. 10, 2009	Michigan	W, 30-28	7 p.m.
Oct. 2, 2010	#20 Penn State	W, 24-3	7 p.m.
Oct. 15, 2011	Northwestern	W, 41-31	6 p.m.
Oct. 20, 2012	Penn State	L, 38-14	7 p.m.
Sept. 19, 2015	Pittsburgh	W, 27-24	7 p.m.
Nov. 14, 2015	Minnesota	W, 40-35	7 p.m.
Sept. 10, 2016	Iowa State	W, 42-3	6:30 p.m.
Nov. 12, 2016	#2 Michigan	W, 14-13	7 p.m.
Sept. 23, 2017	#4 Penn State	L, 21-19	6:42 p.m.
Oct. 28, 2017	Minnesota	W, 17-10	5:35 p.m.
Sept. 15, 2018	Northern Iowa	W, 38-14	6:40 p.m.

REINVENTING THE STADIUM WAVE

The University of Iowa football program received the prestigious 2017 Disney Sports Spirit Award after launching a heart-warming tradition at its home games last season that touched the lives of scores of young patients at the University's Stead Family Children's Hospital.

In a tradition that started at the 2017 season opener, fans inside Kinnick Stadium and patients and families inside the UI Stead Family Children's Hospital exchange waves at the end of the first quarter of each home game.

The UI Stead Family Children's Hospital opened in 2017. It is connected to the south end of the University of Iowa Hospitals and Clinics and overlooks Kinnick Stadium from the southeast grandstands. During Iowa football home games, patients and their families can watch the game from the top floor (Level 12), one of the highest vantage points in Iowa City.

HAWK TALK WITH KIRK FERENTZ

Head Coach Kirk Ferentz is featured on "Hawk Talk with Kirk Ferentz" each week during the regular season. The radio call-in show is hosted by Gary Dolphin, the play-by-play voice of the Iowa Hawkeyes. The show airs live each Wednesday at 6:30 p.m. from Carlos O'Kelly's in Iowa City. The first show is Aug. 29. There is no show during the Hawkeyes' by week (Wednesday, Sept. 26).





			Overall	Conference		
Date	Opponent	Score	Record	Record	Time	Attend
Sept. 1	Northern Illinois	W, 33-7	1-0	0-0	3:11	67,510
Sept. 8	\$ Iowa State	W, 13-3	2-0	0-0	3:12	69,250
Sept. 15	Northern Iowa	W, 38-14	3-0	0-0	3:06	69,250
Sept. 22	*Wisconsin					
Oct. 6	*at Minnesota					
Oct. 13	*at Indiana					
Oct. 20	*Maryland					
Oct. 27	*at Penn State					
Nov. 3	*at Purdue					
Nov. 10	*Northwestern					
Nov. 17	*at Illinois					
Nov. 23	*Nebraska					

* -- Big Ten Conference game

\$ Iowa Corn Cy-Hawk Series

ALL PURPOSE YARDS

All Purpose	g	rush	rcv	pr	kr	ir	total	avg/g
Young,Toren	3	234	2	0	0	0	236	78.7
Sargent,Mekhi	3	137	54	0	0	0	191	63.7
Fant,Noah	3	0	140	0	0	0	140	46.7
Easley,Nick	3	9	118	0	0	0	127	42.3
Hockenson, T.J.	3	0	113	0	0	0	113	37.7
Smith-Marsette	2	5	73	0	27	0	105	52.5
Kelly-Martin,I.	1	62	0	0	0	0	62	62.0
Groeneweg,Kyle	3	11	5	41	0	0	57	19.0
Smith,Brandon	3	0	54	0	0	0	54	18.0
Geil,Henry	2	37	0	0	0	0	37	18.5
Wieting,Nate	3	0	30	0	0	0	30	10.0
Ojemudia,M.	3	0	0	0	0	29	29	9.7
Ross,Brady	3	12	14	0	0	0	26	8.7
Tracy,Tyrone	1	0	22	0	0	0	22	22.0
Cooper,Max	3	0	15	0	0	0	15	5.0
Stanley,Nate	3	10	0	0	0	0	10	3.3
Ragaini,Nico	2	0	7	0	0	0	7	3.5
Mansell, Peyton	2	7	0	0	0	0	7	3.5
Hooker,Amani	3	0	0	0	0	-3	-3	-1.0
Team	1	-3	0	0	0	0	-3	-3.0
Total	3	521	647	41	27	26	1262	420.7
Opponents	3	126	501	15	73	22	737	245.7



IOWA HAWKEYE FOOTBALL IOWA Overall Team Statistics (as of Sep 15, 2018) All games



Points Per Game 28.0 8.0 Points Off Turnovers 14 7 FIRST DOWNS 59 40 Rushing 26 14 Passing 28 22 Penalty 5 4 RUSHING YARDAGE 521 126 Yards gained rushing 44 113 Rushing Attempts 134 82 Average Per Rush 3.9 1.5 Average Per Game 173.7 42.0 TDs Rushing 7 0 PASSING VARDAGE 647 501 Comp-Att-Int 54-84-3 55-95-2 Average Per Game 215.7 167.0 TDs Russing 3 3 OTAL OFENSE 1168 627 Total Plays 218 177 Average Per Game 215.7 167.0 TDR Average Per Game 389.3 209.0 KICK RETURNS: #-Yards 8-41 2-15 INT RETURNS: #-Yards 2-26 3-22 </th <th>Team Statistics</th> <th>IOWA</th> <th>OPP</th>	Team Statistics	IOWA	OPP
Points Per Game 28.0 8.0 Points Off Turnovers 14 7 FIRST DOWNS 59 40 Rushing 26 14 Passing 28 22 Penalty 5 4 RUSHING YARDAGE 521 126 Yards gained rushing 44 113 Rushing Attempts 134 82 Average Per Rush 3.9 1.5 Average Per Game 173.7 42.0 TDs Rushing 7 0 PASSING VARDAGE 647 501 Comp-Att-Int 54-84-3 55-95-2 Average Per Game 215.7 167.0 TDs Russing 3 3 OTAL OFENSE 1168 627 Total Plays 218 177 Average Per Game 215.7 167.0 TDR Average Per Game 389.3 209.0 KICK RETURNS: #-Yards 8-41 2-15 INT RETURNS: #-Yards 2-26 3-22 </td <td>SCORING</td> <td>84</td> <td>24</td>	SCORING	84	24
Points Off Turnovers 14 7 FIRST DOWNS 59 40 Rushing 26 14 Passing 28 22 Penalty 5 4 RUSHING YARDAGE 521 126 Yards gained rushing 565 239 Yards lost rushing 44 113 Rushing Attempts 134 82 Average Per Game 173.7 42.0 DDs Rushing 7 0 Or Ds Rushing 7 0 OPASSING VARDAGE 647 501 Comp-Att-Int 54-84-3 55-95-2 Average Per Game 215.7 167.0 TDs Rushing 7 0 0 Total Pays 218 177 Average Per Game 389.3 209.0 KICK RETURNS: #-Yards 1-27 4-73 PUNT RETURNS: #-Yards 2-26 3-22 Ruser Per Game 69.7 55.0 PUNT RETURNS: #-Yards 2-26			
FIRST DOWNS 59 40 Rushing 26 14 Passing 28 22 Penalty 5 4 RUSHING YARDAGE 521 126 Yards gained rushing 565 239 Yards lost rushing 44 113 Rushing Attempts 134 82 Average Per Game 173.7 42.0 TDs Rushing 7 00 PASSING YARDAGE 647 501 Comp-Att-Int 54-84-3 55-95-2 Average Per Game 215.7 107.0 Comp-Att-Int 54-84-3 55-95-2 Average Per Catch 12.0 9.1 Average Per Came 218 17.7 Average Per Same 3.9 3 VICK RETURNS: #-Yards 1-27			7
Rushing 26 14 Passing 28 22 Penalty 5 4 RUSHING YARDAGE 521 126 Yards gined rushing 565 239 Yards lost rushing 44 113 Rushing Attempts 134 82 Average Per Game 173.7 42.0 TDs Rushing 7 0 PASSING YARDAGE 647 501 Comp-Att-Int 54-84-3 55-95-2 Average Per Game 121.7 7 Average Per Game 121.0 9.1 Average Per Game 215.7 167.0 TDs Russing 3 3 3 Total OFFENSE 1168 627 Total Plays 218 177 Average Per Game 389.3 209.0 KICK RETURNS: #-Yards 1-27 4-33 PUNT RETURNS: #-Yards 1-27 4-32 PUNT RETURN AVERAGE 2.0 53.0 PUNT RETURN AVERAGE			
Passing 28 22 Penalty 5 4 RUSHING YARDAGE 521 126 Yards gained rushing 565 239 Yards lost rushing 44 113 Rushing Attempts 134 82 Average Per Game 173.7 42.0 TDs Rushing 7 0 PASSING YARDAGE 647 501 Comp-Att-Int 54-84-3 55-95-2 Average Per Game 215.7 167.0 DS Passing 3 3 TOTAL OFFENSE 1168 627 Total Plays 2.4 3.5 Average Per Game 218.7 167.0 KICK RETURNS: #-Yards 1-27 4-73 Average Per Game 389.3 209.0 KICK RETURNS: #-Yards 8-41 2-15 INT RETURNS: #-Yards 2-26 3-22 INT RETURNS: #-Yards 2-26 3-22 VICK RETURN AVERAGE 5.1 7.5 OUNT RETURN AVERAGE			
Penaltý 5 4 RUSHING YARDAGE 521 126 Yards gained rushing 565 239 Yards lost rushing 44 113 Rushing Attempts 134 82 Average Per Rush 3.9 1.5 Average Per Game 173.7 42.0 DDS Rushing 7 0 PASSING YARDAGE 647 501 Comp-Att-Int 54-84-3 55-95-2 Average Per Catch 12.0 9.1 Average Per Catch 12.0 9.1 Average Per Game 215.7 167.0 TDs Passing 3 3 Total Plays 2.18 177 Average Per Game 389.3 209.0 KICK RETURNS: #-Yards 1-27 4-73 PUNT RETURNS: #-Yards 2-26 3-22 KICK RETURNS: #-Yards 2-20 5-3 INT RETURN AVERAGE 5.1 7.5 INT RETURN AVERAGE 5.1 7.5 INT RETURN AVERAGE	5		
RUSHING YARDAGE 521 126 Yards gained rushing 565 239 Yards lost rushing 44 113 Rushing Attempts 134 82 Average Per Rush 3.9 1.5 Average Per Rush 3.9 1.5 Average Per Game 173.7 42.0 TDS Rushing 7 0 PASSING YARDAGE 647 501 Comp-Att-Int 54-84-3 55-95-2 Average Per Catch 12.0 9.1 Average Per Catch 12.0 9.1 Average Per Catch 12.0 9.1 Average Per Came 215.7 167.0 Total Plays 148 627 Total Plays 218 177 Average Per Game 389.3 209.0 KICK RETURNS: #-Yards 8-41 2-15 INT RETURNS: #-Yards 8-41 2-15 INT RETURNS: #-Yards 8-41 2-15 INT RETURN AVERAGE 5.1 7.5 INT			
Yards gained rushing 565 239 Yards lost rushing 44 113 Rushing Attempts 134 82 Average Per Rush 3.9 1.5 Average Per Game 173.7 42.0 TDs Rushing 7 00 PASSING YARDAGE 6447 5011 Comp-Att-Int 54-84-3 55-95-2 Average Per Cach 12.0 9.1 Average Per Cach 12.0 9.1 Average Per Cach 215.7 167.0 TDs Passing 3 3 3 Total Plays 218 117 Average Per Play 5.4 3.5 Average Per Play 5.4 3.5 3 209.0 KICK RETURNS: #-Yards 1-27 4-73 4-73 PUNT RETURNS: #-Yards 8-41 2-15 1NT RETURNS: #-Yards 8-41 2-15 INT RETURN AVERAGE 5.1 7.5 1 7.5 1 7.5 IVM RETURN AVERAGE 5.1 7.5 1 7.5 1 7.5 IVM RETURN AVERAGE			•
Yards löst rushing 44 113 Rushing Attempts 134 82 Average Per Rush 3.9 1.5 Average Per Game 173.7 42.0 TDs Rushing 7 00 PASSING YARDAGE 647 501 Comp-AttI-Int 54-84-3 55-95-2 Average Per Catch 12.0 9.1 Average Per Game 215.7 167.0 Total Plays 3 3 Total Plays 218 177 Average Per Game 389.3 209.0 KICK RETURNS: #-Yards 1-27 4-73 PUNT RETURNS: #-Yards 8-41 2-15 INT RETURNS: #-Yards 2-26 3-22 KICK RETURN AVERAGE 5.1 7.5 INT RETURN AVERAGE 5.1 7.5 PUNT RETURN AVERAGE 5.0 7.5 PUNT RETURN AVERAGE 2.0 5-3 OC-9 5.3 7.5 7.5 Average Per Game 69.7 55.0 PUNT RETURN AVERAGE 12-479 19-785 OK LICK OFFS-			
Rushing Attempts 134 82 Average Per Rush 3.9 1.5 Average Per Game 173.7 42.0 TDs Rushing 7 0 PASSING YARDAGE 647 501 Comp-Att-Int 54-84-3 55-95-2 Average Per Cach 12.0 9.1 Average Per Game 215.7 167.0 TDs Passing 3 3 Total Plays 218 177 Average Per Game 389.3 209.0 KICK RETURNS: #-Yards 1-27 4-73 PUNT RETURNS: #-Yards 2-26 3-22 KICK RETURNS: #-Yards 2-26 3-22 RURN RETURNS: #-Yards 2-26 3-22 RUNT RETURNS: #-Yards 2-26 3-22 RUNT RETURN AVERAGE 5.1 7.5 PUNT RETURN AVERAGE 3.0 7.3 PUNT RETURN AVERAGE 3.0 7.3 PUNT RETURN AVERAGE 3.1 7.3 PUNT RETURN AVERAGE 3.7 39.0 <tr< td=""><td></td><td></td><td></td></tr<>			
Average Per Rush 3.9 1.5 Average Per Game 173.7 42.0 TDs Rushing 7 00 PASSING YARDAGE 647 501 Comp-Att-Int 54-84-3 55-95-2 Average Per Catch 12.0 9.1 Average Per Game 215.7 167.0 Total Plays 3 3 TOTAL OFFENSE 1168 627 Total Plays 5.4 3.5 Average Per Game 389.3 209.0 KICK RETURNS: #-Yards 1-27 4-73 PUNT RETURNS: #-Yards 8-41 2-15 INT RETURNS: #-Yards 2-26 3-22 KICK RETURN AVERAGE 5.1 7.5 PUNT RETURN AVERAGE 5.1 7.5 INT RETURN AVERAGE 13.0 7.3 FUMBLES-LOST 2-0 5-3 PUNT RETURN AVERAGE 13.0 7.3 PUNT RETURN AVERAGE 3.7 39.0 KICKOFFS-Yards 24-209 17-168 <td< td=""><td></td><td></td><td></td></td<>			
Average Per Game 173.7 42.0 TDs Rushing 7 0 PASSING YARDAGE 647 501 Comp-Att-Int 54-84-3 55-95-2 Average Per Pass 7.7 5.3 Average Per Catch 12.0 9.1 Average Per Game 215.7 167.0 TD TAL OFFENSE 1168 627 Total Plays 2.18 177 Average Per Game 389.3 209.0 KICK RETURNS: #-Yards 1-27 4-73 PUNT RETURNS: #-Yards 2-26 3-22 INT RETURNS: #-Yards 2-26 3-22 PUNT RETURN AVERAGE 5.1 7.5 INT RETURN AVERAGE 5.1 7.5 PUNT RETURN AVERAGE 5.1 7.5 Average Per Game 69.7 55.0 PUNT RETURN AVERAGE 3.7 39.0 KICKOFFS-Yards 12-479 19-782 Average Per Game 69.7 55.0 QUNTS-Yards 12-479 19-782 <t< td=""><td></td><td></td><td></td></t<>			
TDS Rüshing 7 00 PASSING YARDAGE 647 501 Comp-Att-Int 54.84.3 55-95-2 Average Per Pass 7.7 5.3 Average Per Catch 12.0 9.1 Total OFFENSE 1168 627 Total Plays 218 177 Average Per Game 389.3 209.0 KICK RETURNS: #-Yards 1-27 4-73 PUNT RETURNS: #-Yards 8-41 2-15 INT RETURNS: #-Yards 2-26 3-22 KICK RETURN AVERAGE 2.1 7.5 INT RETURN AVERAGE 13.0 7.3 PUMT RETURN AVERAGE 13.0 7.3 PUMT RETURN AVERAGE 2.0 5.3 PUMSE-Yards 12-479 19-82 Average Per Game 69.7 60.7 Average Per Sume 38.7 39.0			
PASSING YARDAGE 647 501 Comp-Att-Int 54-84-3 55-95-2 Average Per Catch 12.0 9.1 Average Per Game 215.7 167.0 Tos Passing 3 33 TOTAL OFFENSE 1168 627 Total Plays 218 177 Average Per Game 389.3 209.0 KICK RETURNS: #-Yards 1-27 4-73 PUNT RETURNS: #-Yards 8-41 2-15 INT RETURNS: #-Yards 2-26 3-22 KICK RETURN XVERAGE 27.0 18.2 PUNT RETURN AVERAGE 5.1 7.5 PUNT RETURN AVERAGE 13.0 7.3 FUMBLES-LOST 2-0 5-3 PUNTS-Yards 12-479 19-782 Average Per Punt 39.9 41.2 Net put average 38.7 39.0 KICKOFFS-Yards 17-1083 8-483 Average Per Kick 63.7 60.4 Net kick average 41.8 382.42 3			
Comp-Att-Int 54-84-3 55-95-2 Average Per Pass 7.7 5.3 Average Per Game 215.7 167.0 Average Per Game 215.7 167.0 TDS Passing 3 3 TOTAL OFFENSE 1168 627 Total Plays 218 177 Average Per Came 389.3 209.0 KICK RETURNS: #-Yards 1-27 4-73 PUNT RETURNS: #-Yards 8-41 2-15 INT RETURNS: #-Yards 2-26 3-22 KICK RETURN AVERAGE 2.1 7.5 INT RETURN AVERAGE 13.0 7.3 PUNT RETURN AVERAGE 13.0 7.3 FUMBLES-LOST 2-0 5-3 PUNT RETURN AVERAGE 69.7 55.0 Average Per Game 69.7 55.0 Average Per Game 38.7 39.0 Average Per Satts 12-479 19-782 Average Per Punt 39.9 41.2 Net punt average 38.7 39.0			0
Average Per Pass 7.7 5.3 Average Per Catch 12.0 9.1 Average Per Catch 215.7 167.0 TDs Passing 3 3 TOTAL OFFENSE 1168 627 Total Plays 218 177 Average Per Play 5.4 3.5 Average Per Game 389.3 209.0 KICK RETURNS: #-Yards 8-41 2-15 INT RETURNS: #-Yards 8-41 2-15 INT RETURNS: #-Yards 2-26 3-22 KICK RETURN AVERAGE 27.0 18.2 PUNT RETURN AVERAGE 13.0 7.3 FUMBLES-LOST 2-0 5-3 PENALTIES-Yards 24-209 17-165 Average Per Game 69.7 55.0 PUNTS-Yards 12-479 19-782 Average Per Kick 63.7 60.4 Average Per Kick 63.7 60.4 Average Per Kick 63.7 60.4 Average Per Kick 63.7 60.3			
Average Per Catch 12.0 9.1 Average Per Game 215.7 167.0 TDs Passing 3 3 TOTAL OFFENSE 1168 627 Total Plays 218 177 Average Per Play 5.4 3.5 Average Per Game 389.3 209.0 KICK RETURNS: #-Yards 1-27 4.73 PUNT RETURNS: #-Yards 8-41 2-15 INT RETURNS: #-Yards 2-26 3-22 KICK RETURN AVERAGE 27.0 18.2 PUNT RETURN AVERAGE 13.0 7.3 PUNT RETURN AVERAGE 13.0 7.3 PUNT RETURN AVERAGE 2-0 5-3 PENALTIES-Yards 24-209 17-165 Average Per Game 69.7 55.0 PUNTS-Yards 12-479 19-782 Average Per Kick 63.7 60.4 Net punt average 38.7 39.0 KICKOFFS-Yards 17-1083 8-483 Average Per Kick 63.7 60.4	Comp-Att-Int	54-84-3	55-95-2
Average Per Game 215.7 167.0 TDS Passing 3 3 TOTAL OFFENSE 1168 627 Total Plays 218 177 Average Per Play 5.4 3.5 Average Per Game 389.3 209.0 KICK RETURNS: #-Yards 1-27 4-73 PUNT RETURNS: #-Yards 8-41 2-15 INT RETURNS: #-Yards 2-26 3-22 KICK RETURN AVERAGE 27.0 18.2 PUNT RETURN AVERAGE 13.0 7.3 FUMBLES-LOST 2-0 5-3 FENALTIES-Yards 24-209 17-165 Average Per Game 69.7 55.0 PUNTS-Yards 12-479 19-782 Average Per Punt 39.9 41.2 Net kick average 41.8 38.2 Average Per Kick 63.7 60.4 Net kick average 41.8 314.0 3rd-Down Pct 67% 0% SACKS BY-Yards 12-87 4-28 <t< td=""><td>Average Per Pass</td><td></td><td>5.3</td></t<>	Average Per Pass		5.3
TDs Passing 3 3 3 TOTAL OFFENSE 1168 627 Total Plays 218 177 Average Per Play 5.4 3.5 Average Per Game 389.3 209.0 KICK RETURNS: #-Yards 1-27 4-73 PUNT RETURNS: #-Yards 8-41 2-15 INT RETURNS: #-Yards 2-26 3-22 KICK RETURN AVERAGE 27.0 18.2 PUNT RETURN AVERAGE 27.0 18.2 PUNT RETURN AVERAGE 2-0 5-3 FUMBLES-LOST 2-0 5-3 FUNALTIES-Yards 24-209 17-165 Average Per Game 69.7 55.0 PUNTS-Yards 12-479 19-782 Average Per Punt 39.9 41.2 Net punt average 38.7 39.0 KICKOFFS-Yards 17-1083 8-483 Average Per Kick 63.7 60.4 Net kick average 41.8 38.2 INE Kicks 0 0%	0		
TOTAL OFFENSE 1168 627 Total Plays 218 177 Average Per Play 5.4 3.5 Average Per Game 389.3 209.0 KICK RETURNS: #-Yards 1-27 4-73 PUNT RETURNS: #-Yards 2-26 3-22 INT RETURNS: #-Yards 2-26 3-22 KICK RETURN AVERAGE 27.0 18.2 PUNT RETURN AVERAGE 5.1 7.5 INT RETURN AVERAGE 3.0 7.3 FUMBLES-LOST 2-0 5-3 PUNT S-Yards 24-209 17-165 Average Per Game 69.7 55.0 PUNTS-Yards 12-479 19-782 Average Per Punt 39.9 41.2 Net punt average 38.7 39.0 KICKOFFS-Yards 17-1083 8-483 Average Per Kick 63.7 60.4 Net kick average 41.8 38.2 TIME OF POSSESSION/Game 34:18 25:42 3RD-DOWN Conversions 21/48 31/40	Average Per Game	215.7	167.0
Total Plays 218 177 Average Per Play 5.4 3.5 Average Per Game 389.3 209.0 KICK RETURNS: #-Yards 1-27 4-73 PUNT RETURNS: #-Yards 8-41 2-15 INT RETURNS: #-Yards 2-26 3-22 KICK RETURN AVERAGE 27.0 18.2 PUNT RETURN AVERAGE 5.1 7.5 INT RETURN AVERAGE 13.0 7.3 FUMBLES-LOST 2-0 5-3 PENALTIES-Yards 24-209 17-165 Average Per Game 69.7 55.0 PUNTS-Yards 12-479 19-782 Average Per Punt 39.9 41.2 Net punt average 38.7 39.0 KICKOFFS-Yards 17-1083 8-483 Average Per Kick 63.7 60.4 Net kick average 41.8 38.2 IIME OF POSSESION/Game 34:18 25:42 3RD-DOWN Conversions 21/48 13/40 3rd-Down Pct 67% 0%	TDs Passing	3	3
Average Per Play 5.4 3.5 Average Per Game 389.3 209.0 KICK RETURNS: #-Yards 1-27 4-73 PUNT RETURNS: #-Yards 8-41 2-15 INT RETURNS: #-Yards 2-26 3-22 KICK RETURN AVERAGE 27.0 18.2 PUNT RETURN AVERAGE 5.1 7.5 INT RETURN AVERAGE 13.0 7.3 FUMBLES-LOST 2-0 5-3 PENALTIES-Yards 24-209 17-165 Average Per Game 69.7 55.0 PUNTS-Yards 12-479 19-782 Average Per Punt 39.9 41.2 Net punt average 38.7 39.0 KICKOFFS-Yards 17-1083 8-483 Average Per Funt 39.9 41.2 Net kick average 41.8 38.2 TIME OF POSSESSION/Game 34:18 25:42 3RD-DOWN Conversions 21/48 13/40 3rd-Down Pct 67% 0% Ath-Down Pct 67% 0% SACKS BY-Yards 12-87 4-28	TOTAL OFFENSE	1168	627
Average Per Game 389.3 209.0 KICK RETURNS: #-Yards 1-27 4-73 PUNT RETURNS: #-Yards 8-41 2-15 INT RETURNS: #-Yards 2-26 3-22 KICK RETURN AVERAGE 27.0 18.2 PUNT RETURN AVERAGE 5.1 7.5 INT RETURN AVERAGE 13.0 7.3 PUNT RETURN AVERAGE 2-0 5-3 PENALTIES-Yards 24-209 17-165 Average Per Game 69.7 55.0 PUNTS-Yards 24-209 17-165 Average Per Game 38.7 39.0 KICKOFFS-Yards 17-1083 8-483 Average Per Kick 63.7 60.4 Net kick average 41.8 38.2 TIME OF POSSESSION/Game 34:18 25:42 3RD-DOWN Conversions 21/48 13/40 3rd-Down Pct 67% 0% SACKS BY-Yards 12-87 4-28 MISC YARDS 0 0 0 TOUCHDOWNS SCORED 10	Total Plays	218	177
Average Per Game 389.3 209.0 KICK RETURNS: #-Yards 1-27 4-73 PUNT RETURNS: #-Yards 8-41 2-15 INT RETURNS: #-Yards 2-26 3-22 KICK RETURN AVERAGE 27.0 18.2 PUNT RETURN AVERAGE 5.1 7.5 INT RETURN AVERAGE 13.0 7.3 PUNT RETURN AVERAGE 2-0 5-3 PENALTIES-Yards 24-209 17-165 Average Per Game 69.7 55.0 PUNTS-Yards 24-209 17-165 Average Per Game 38.7 39.0 KICKOFFS-Yards 17-1083 8-483 Average Per Kick 63.7 60.4 Net kick average 41.8 38.2 TIME OF POSSESSION/Game 34:18 25:42 3RD-DOWN Conversions 21/48 13/40 3rd-Down Pct 67% 0% SACKS BY-Yards 12-87 4-28 MISC YARDS 0 0 0 TOUCHDOWNS SCORED 10	Average Per Play	5.4	3.5
KICK RĚTURNS: #-Yards 1-27 4-73 PUNT RETURNS: #-Yards 8-41 2-15 INT RETURNS: #-Yards 2-26 3-22 KICK RETURN AVERAGE 27.0 18.2 PUNT RETURN AVERAGE 5.1 7.5 INT RETURN AVERAGE 13.0 7.3 FUMBLES-LOST 2-0 5-3 PENALTIES-Yards 24-209 17-165 Average Per Game 69.7 55.0 PUNTS-Yards 12-479 19-782 Average Per Game 63.7 60.4 Net punt average 38.7 39.0 KICKOFFS-Yards 17-1083 8-483 Average Per Kick 63.7 60.4 Net kick average 41.8 38.2 TIME OF POSSESSION/Game 34.18 25.42 3RD-DOWN Conversions 21/48 13/40 3rd-Down Pct 67% 0% 4TH-DOWN Conversions 4/6 0/33 4th-DOWN SCORED 10 3 FIELD GOALS-ATTEMPTS 4-7 1-4 ON-SIDE KICKS 0-0 0-0		389.3	209.0
PUNT RETURNS: #-Yards 8-41 2-15 INT RETURNS: #-Yards 2-26 3-22 KICK RETURN AVERAGE 27.0 18.2 PUNT RETURN AVERAGE 5.1 7.5 INT RETURN AVERAGE 13.0 7.3 FUMBLES-LOST 2-0 5-3 PENALTIES-Yards 24-209 17-165 Average Per Game 69.7 55.0 PUNTS-Yards 12-479 19-782 Average Per Punt 39.9 41.2 Net punt average 38.7 39.0 KICKOFFS-Yards 17-1083 8-483 Average Per Kick 63.7 60.4 Net kick average 41.8 38.2 TIME OF POSSESSION/Game 34:18 25:42 3RD-DOWN Conversions 21/48 13/40 3rd-Down Pct 44% 32% 4TH-DOWN Conversions 4/6 0/33 HINSC YARDS 0 0 0 TOUCHDOWNS SCORED 10 33 11-4 ON-SIDE KICKS 0			4-73
INT RETURNS: #-Yards 2-26 3-22 KICK RETURN AVERAGE 27.0 18.2 PUNT RETURN AVERAGE 5.1 7.5 INT RETURN AVERAGE 13.0 7.3 FUMBLES-LOST 2-0 5-3 PENALTIES-Yards 24-209 17-165 Average Per Game 69.7 55.0 PUNTS-Yards 12-479 19-782 Average Per Punt 39.9 41.2 Average Per Punt 38.7 39.0 KICKOFFS-Yards 17-1083 8-483 Average Per Kick 63.7 60.4 Net kick average 41.8 38.2 TIME OF POSSESSION/Game 34:18 25:42 3RD-DOWN Conversions 21/48 13/0 3rd-Down Pct 44% 32% 4TH-DOWN Conversions 4/6 0/3 4th-Down Pct 67% 0% SACKS BY-Yards 12-87 4-28 MISC YARDS 0 0 0 TOUCHDOWNS SCORED 10 3			
KICK RETURN AVERAGE 27.0 18.2 PUNT RETURN AVERAGE 5.1 7.5 INT RETURN AVERAGE 13.0 7.3 FUMBLES-LOST 2-0 5-3 PENALTIES-Yards 24-209 17-165 Average Per Game 69.7 55.0 PUNTS-Yards 12-479 19-782 Average Per Game 39.9 41.2 Net punt average 38.7 39.0 KICKOFFS-Yards 17-1083 8-483 Average Per Kick 63.7 60.4 Net kick average 41.8 38.2 TIME OF POSSESSION/Game 34:18 25:42 3RD-DOWN Conversions 21/48 13/40 3rd-Down Pct 44% 32% 4TH-DOWN Conversions 41/6 0/3 4th-Down Pct 67% 0% SACKS BY-Yards 12-87 4-28 MISC YARDS 0 0 0 TOUCHDOWNS SCORED 10 3 3 FIELD GOALS-ATTEMPTS 4-7			
PUNT RETURN AVERAGE 5.1 7.5 INT RETURN AVERAGE 13.0 7.3 FUMBLES-LOST 2-0 5-3 PENALTIES-Yards 24-209 17-165 Average Per Game 69.7 55.0 PUNTS-Yards 12-479 19-782 Average Per Game 38.7 39.0 PUNTS-Yards 17-1083 8-483 Average Per Kick 63.7 60.4 Net punt average 34.18 38.2 TIME OF POSSESSION/Game 34.18 38.2 TIME OF POSSESSION/Game 21/48 13/40 3rd-Down Pct 44% 32% 4TH-DOWN Conversions 21/48 13/40 3rd-Down Pct 67% 0% 4Th-Down Pct 67% 0% SACKS BY-Yards 12-87 4-28 MISC YARDS 0 0 0 TOUCHDOWNS SCORED 10 3 3 FIELD GOALS-ATTEMPTS 4-7 1-4 ON-SIDE KICKS 0-0 0			
INT RETURN AVERAGE 13.0 7.3 FUMBLES-LOST 2-0 5-3 PENALTIES-Yards 24-209 17-165 Average Per Game 69.7 55.0 PUNTS-Yards 12-479 19-782 Average Per Punt 39.9 41.2 Net punt average 38.7 39.0 KICKOFFS-Yards 17-1083 8-483 Average Per Kick 63.7 60.4 Net punt average 41.8 38.2 TIME OF POSSESSION/Game 34:18 25:42 3RD-DOWN Conversions 21/48 13/40 3rd-Down Pct 44% 32% 4TH-DOWN Conversions 41/6 0/33 4th-Down Pct 67% 0% SACKS BY-Yards 12-87 4-28 MISC YARDS 0 0 0 TOUCHDOWNS SCORED 10 3 3 FIELD GOALS-ATTEMPTS 4-7 1-4 ON-SIDE KICKS 0-0 0-0 0 ORED-ZONE SCORES (12-14)			
FUMBLES-LOST 2-0 5-3 PENALTIES-Yards 24-209 17-165 Average Per Game 69.7 55.0 PUNTS-Yards 12-479 19-782 Average Per Punt 39.9 41.2 Net punt average 38.7 39.0 KICKOFFS-Yards 17-1083 8-483 Average Per Kick 63.7 60.4 Net kick average 41.8 38.2 TIME OF POSSESSION/Game 34:18 25:42 3RD-DOWN Conversions 21/48 13/40 3rd-Down Pct 44% 32% 4TH-DOWN Conversions 4/6 0/3 4th-Down Pct 67% 0% SACKS BY-Yards 12-87 4-28 MISC YARDS 0 0 0 TIELD GOALS-ATTEMPTS 4-7 1-4 ON-SIDE KICKS 0-0 0-0 0 RED-ZONE SCORES (12-14) 86% (4-5) 80% RED-ZONE TOUCHDOWNS (10-14) 71% (3-5) 60% RED-ZONE TOUCHDOWNS (10-10) 100% <td></td> <td></td> <td></td>			
PENALTIES-Yards 24-209 17-165 Average Per Game 69.7 55.0 PUNTS-Yards 12-479 19-782 Average Per Punt 39.9 41.2 Net punt average 38.7 39.0 KICKOFFS-Yards 17-1083 8-483 Average Per Kick 63.7 60.4 Net kick average 41.8 38.2 TIME OF POSSESSION/Game 34:18 25:42 3RD-DOWN Conversions 21/48 13/40 3rd-Down Pct 44% 32% 4TH-DOWN Conversions 4/6 0/3 4th-Down Pct 67% 0% SACKS BY-Yards 12-87 4-28 MISC YARDS 0 0 0 TIELD GOALS-ATTEMPTS 4-7 1-4 ON-SIDE KICKS 0-0 0-0 0 RED-ZONE SCORES (12-14) 86% (4-5) 80% RED-ZONE TOUCHDOWNS (10-14) 71% (3-5) 60% RED-ZONE TOUCHDOWNS (10-10) 100% (3-3) 100% ATTENDANCE 206010			
Average Per Game 69.7 55.0 PUNTS-Yards 12-479 19-782 Average Per Punt 39.9 41.2 Net punt average 38.7 39.0 KICKOFFS-Yards 17-1083 8-483 Average Per Kick 63.7 60.4 Net kick average 41.8 38.2 TIME OF POSSESSION/Game 34:18 25:42 3RD-DOWN Conversions 21/48 13/40 3rd-Down Pct 44% 32% 4TH-DOWN Conversions 4/6 0/3 4Th-Down Pct 67% 0% SACKS BY-Yards 12-87 4-28 MISC YARDS 0 0 0 TILD GOALS-ATTEMPTS 4-7 1-4 ON-SIDE KICKS 0-0 0-0 0 RED-ZONE SCORES (12-14) 86% (4-5) 80% RED-ZONE TOUCHDOWNS (10-14) 71% (3-5) 60% RED-ZONE TOUCHDOWNS (10-10) 100% (3-3) 100% ATTENDANCE 206010 0 <td></td> <td></td> <td></td>			
PUNTS-Yards 12-479 19-782 Average Per Punt 39.9 41.2 Net punt average 38.7 39.0 KICKOFFS-Yards 17-1083 8-483 Average Per Kick 63.7 60.4 Net kick average 41.8 38.2 TIME OF POSSESSION/Game 34:18 25:42 3RD-DOWN Conversions 21/48 13/40 3rd-Down Pct 44% 32% 4TH-DOWN Conversions 4/6 0/3 4th-Down Pct 67% 0% SACKS BY-Yards 12-87 4-28 MISC YARDS 0 0 0 TOUCHDOWNS SCORED 10 33 33 FIELD GOALS-ATTEMPTS 4-7 1-4 ON-SIDE KICKS 0-0 0-0 0 RED-ZONE SCORES (12-14) 86% (4-5) 80% RED-ZONE TOUCHDOWNS (10-10) 100% (3-3) 100% ATTENDANCE 206010 0			
Average Per Punt 39.9 41.2 Net punt average 38.7 39.0 KICKOFFS-Yards 17-1083 8-483 Average Per Kick 63.7 60.4 Net kick average 41.8 38.2 TIME OF POSSESSION/Game 34:18 25:42 3RD-DOWN Conversions 21/48 13/40 3rd-Down Pct 44% 32% 4TH-DOWN Conversions 4/6 0/3 4th-Down Pct 67% 0% SACKS BY-Yards 12-87 4-28 MISC YARDS 0 0 0 TOUCHDOWNS SCORED 10 3 3 FIELD GOALS-ATTEMPTS 4-7 1-4 ON-SIDE KICKS 0-0 0-0 0 RED-ZONE SCORES (12-14) 86% (4-5) 80% 8 RED-ZONE TOUCHDOWNS (10-14) 71% (3-5) 60% 9 PAT-ATTEMPTS (10-10) 100% (3-3) 100% 4			
Net punt average 38.7 39.0 KICKOFFS-Yards 17-1083 8-483 Average Per Kick 63.7 60.4 Net kick average 41.8 38.2 TIME OF POSSESSION/Game 34:18 25:42 3RD-DOWN Conversions 21/48 13/40 3rd-Down Pct 44% 32% 4TH-DOWN Conversions 4/6 0/3 4th-Down Pct 67% 0% SACKS BY-Yards 12-87 4-28 MISC YARDS 0 0 0 TOUCHDOWNS SCORED 10 3 3 FIELD GOALS-ATTEMPTS 4-7 1-4 ON-SIDE KICKS 0-0 0-0 0 RED-ZONE SCORES (12-14) 86% (4-5) 80% 8 RED-ZONE TOUCHDOWNS (10-14) 71% (3-5) 60% 9 PAT-ATTEMPTS (10-10) 100% (3-3) 100% 4			
KICKOFFS-Yards 17-1083 8-483 Average Per Kick 63.7 60.4 Net kick average 41.8 38.2 TIME OF POSSESSION/Game 34:18 25:42 3RD-DOWN Conversions 21/48 13/40 3rd-Down Pct 44% 32% 4TH-DOWN Conversions 4/6 0/3 4th-Down Pct 67% 0% SACKS BY-Yards 12-87 4-28 MISC YARDS 0 0 TOUCHDOWNS SCORED 10 3 FIELD GOALS-ATTEMPTS 4-7 1-4 ON-SIDE KICKS 0-0 0-0 RED-ZONE SCORES (12-14) 86% (4-5) 80% RED-ZONE TOUCHDOWNS (10-14) 71% (3-5) 60% PAT-ATTEMPTS (10-10) 100% (3-3) 100% ATTENDANCE 206010 0	-		
Average Per Kick 63.7 60.4 Net kick average 41.8 38.2 TIME OF POSSESSION/Game 34:18 25:42 3RD-DOWN Conversions 21/48 13/40 3rd-Down Pct 44% 32% 4TH-DOWN Conversions 4/6 0/3 4th-Down Pct 67% 0% SACKS BY-Yards 12-87 4-28 MISC YARDS 0 0 0 TOUCHDOWNS SCORED 10 3 3 FIELD GOALS-ATTEMPTS 4-7 1-4 ON-SIDE KICKS 0-0 0-0 0 RED-ZONE SCORES (12-14) 86% (4-5) 80% 8 RED-ZONE TOUCHDOWNS (10-14) 71% (3-5) 60% 9 PAT-ATTEMPTS (10-10) 100% (3-3) 100% 4 ATTENDANCE 206010 0 0			
Net kick average 41.8 38.2 TIME OF POSSESSION/Game 34:18 25:42 3RD-DOWN Conversions 21/48 13/40 3rd-Down Pct 44% 32% 4TH-DOWN Conversions 4/6 0/3 4th-Down Pct 67% 0% SACKS BY-Yards 12-87 4-28 MISC YARDS 0 0 TOUCHDOWNS SCORED 10 3 FIELD GOALS-ATTEMPTS 4-7 1-4 ON-SIDE KICKS 0-0 0-0 RED-ZONE SCORES (12-14) 86% (4-5) 80% RED-ZONE TOUCHDOWNS (10-14) 71% (3-5) 60% PAT-ATTEMPTS (10-10) 100% (3-3) 100% ATTENDANCE 206010 0			
TIME OF POSSESSION/Game 34:18 25:42 3RD-DOWN Conversions 21/48 13/40 3rd-Down Pct 44% 32% 4TH-DOWN Conversions 4/6 0/3 4th-Down Pct 67% 0% SACKS BY-Yards 12-87 4-28 MISC YARDS 0 0 0 TOUCHDOWNS SCORED 10 3 5 FIELD GOALS-ATTEMPTS 4-7 1-4 ON-SIDE KICKS 0-0 0-0 RED-ZONE SCORES (12-14) 86% (4-5) 80% RED-ZONE TOUCHDOWNS (10-14) 71% (3-5) 60% PAT-ATTEMPTS (10-10) 100% (3-3) 100% ATTENDANCE 206010 0			
3RD-DOWN Conversions 21/48 13/40 3rd-Down Pct 44% 32% 4TH-DOWN Conversions 4/6 0/3 4th-Down Pct 67% 0% SACKS BY-Yards 12-87 4-28 MISC YARDS 0 0 0 TOUCHDOWNS SCORED 10 33 5 FIELD GOALS-ATTEMPTS 4-7 1-4 ON-SIDE KICKS 0-0 0-0 RED-ZONE SCORES (12-14) 86% (4-5) 80% RED-ZONE TOUCHDOWNS (10-14) 71% (3-5) 60% PAT-ATTEMPTS (10-10) 100% (3-3) 100% ATTENDANCE 206010 0			
3rd-Down Pct 44% 32% 4TH-DOWN Conversions 4/6 0/3 4th-Down Pct 67% 0% SACKS BY-Yards 12-87 4-28 MISC YARDS 0 0 0 TOUCHDOWNS SCORED 10 33 5 FIELD GOALS-ATTEMPTS 4-7 1-4 ON-SIDE KICKS 0-0 0-0 RED-ZONE SCORES (12-14) 86% (4-5) 80% RED-ZONE TOUCHDOWNS (10-14) 71% (3-5) 60% PAT-ATTEMPTS (10-10) 100% (3-3) 100% ATTENDANCE 206010 0			
4TH-DOWN Conversions 4/6 0/3 4th-Down Pct 67% 0% SACKS BY-Yards 12-87 4-28 MISC YARDS 0 0 TOUCHDOWNS SCORED 10 3 FIELD GOALS-ATTEMPTS 4-7 1-4 ON-SIDE KICKS 0-0 0-0 RED-ZONE SCORES (12-14) 86% (4-5) 80% RED-ZONE TOUCHDOWNS (10-14) 71% (3-5) 60% PAT-ATTEMPTS (10-10) 100% (3-3) 100% ATTENDANCE 206010 0			
4th-Down Pct 67% 0% SACKS BY-Yards 12-87 4-28 MISC YARDS 0 0 TOUCHDOWNS SCORED 10 3 FIELD GOALS-ATTEMPTS 4-7 1-4 ON-SIDE KICKS 0-0 0-0 RED-ZONE SCORES (12-14) 86% (4-5) 80% RED-ZONE TOUCHDOWNS (10-14) 71% (3-5) 60% PAT-ATTEMPTS (10-10) 100% (3-3) 100% ATTENDANCE 206010 0			
SACKS BY-Yards 12-87 4-28 MISC YARDS 0 0 TOUCHDOWNS SCORED 10 3 FIELD GOALS-ATTEMPTS 4-7 1-4 ON-SIDE KICKS 0-0 0-0 RED-ZONE SCORES (12-14) 86% (4-5) 80% RED-ZONE TOUCHDOWNS (10-14) 71% (3-5) 60% PAT-ATTEMPTS (10-10) 100% (3-3) 100% ATTENDANCE 206010 0			
MISC YARDS 0 0 TOUCHDOWNS SCORED 10 3 FIELD GOALS-ATTEMPTS 4-7 1-4 ON-SIDE KICKS 0-0 0-0 RED-ZONE SCORES (12-14) 86% (4-5) 80% RED-ZONE TOUCHDOWNS (10-14) 71% (3-5) 60% PAT-ATTEMPTS (10-10) 100% (3-3) 100% ATTENDANCE 206010 0			
TOUCHDOWNS SCORED 10 3 FIELD GOALS-ATTEMPTS 4-7 1-4 ON-SIDE KICKS 0-0 0-0 RED-ZONE SCORES (12-14) 86% (4-5) 80% RED-ZONE TOUCHDOWNS (10-14) 71% (3-5) 60% PAT-ATTEMPTS (10-10) 100% (3-3) 100% ATTENDANCE 206010 0		12-87	4-28
FIELD GOALS-ATTEMPTS 4-7 1-4 ON-SIDE KICKS 0-0 0-0 RED-ZONE SCORES (12-14) 86% (4-5) 80% RED-ZONE TOUCHDOWNS (10-14) 71% (3-5) 60% PAT-ATTEMPTS (10-10) 100% (3-3) 100% ATTENDANCE 206010 0			0
ON-SIDE KICKS 0-0 0-0 RED-ZONE SCORES (12-14) 86% (4-5) 80% RED-ZONE TOUCHDOWNS (10-14) 71% (3-5) 60% PAT-ATTEMPTS (10-10) 100% (3-3) 100% ATTENDANCE 206010 0	TOUCHDOWNS SCORED	10	3
RED-ZONE SCORES(12-14) 86%(4-5) 80%RED-ZONE TOUCHDOWNS(10-14) 71%(3-5) 60%PAT-ATTEMPTS(10-10) 100%(3-3) 100%ATTENDANCE2060100	FIELD GOALS-ATTEMPTS	4-7	1-4
RED-ZONE TOUCHDOWNS (10-14) 71% (3-5) 60% PAT-ATTEMPTS (10-10) 100% (3-3) 100% ATTENDANCE 206010 0	ON-SIDE KICKS	0-0	0-0
RED-ZONE TOUCHDOWNS (10-14) 71% (3-5) 60% PAT-ATTEMPTS (10-10) 100% (3-3) 100% ATTENDANCE 206010 0	RED-ZONE SCORES	(12-14) 86%	(4-5) 80%
PAT-ATTEMPTS(10-10) 100%(3-3) 100%ATTENDANCE2060100	RED-ZONE TOUCHDOWNS		(3-5) 60%
ATTENDANCE 206010 0			(3-3) 100%
			0
Games/Avg Per Game 3/686/0 ()/()	Games/Avg Per Game	3/68670	0/0
			0/0
Score by Quarters 1st 2nd 3rd 4th OT Total	Score by Quarters_ 1st 2nd 3rd 4th OT	Total	

Score by Quarters	1st	2nd	3rd	4th	ОТ	Total
IOWA	7	20	34	23	0	84
Opponents	3	0	0	21	0	24



IOWA HAWKEYE FOOTBALL IOWA Overall Individual Statistics (as of Sep 15, 2018) All games



Rushing	gp	att	gain	loss	net	avg	td	lg	avg	/g
Young, Toren	3	43	236	2	234	5.4		40	78	
Sargent, Mekhi	3	38	145	8	137	3.6	3	11	45	.7
Kelly-Martin,I.	1	16	62	0	62	3.9	1	10	62	.0
Geil,Henry	2	15	40	3	37	2.5	0	7	18	.5
Ross,Brady	3	4	12	0	12	3.0		4	4	.0
Groeneweg,Kyle	3	1	11	0	11	11.0	0	11	3	.7
Stanley,Nate	3	11	31	21	10	0.9	0	11	3	.3
Easley,Nick	3	1	9	0	9	9.0		9		.0
Mansell, Peyton	2	3	14	7	7	2.3		13		.5
Smith-Marsette	2	1	5	0	5	5.0		5		.5
Team	1	1	0	3	-3	-3.0		0	-3	
Total	3	134	565	44	521	3.9		40	173	
Opponents	3	82	239	113	126	1.5	0	19	42	.0
Passing	gp			np-att-in		ct	yds	td	lg	avg/g
Stanley,Nate	3	132.75)-79-2	63		583	3	48	194.3
Mansell, Peyton	2	147.52		4-5-1	80		64	0	30	32.0
Total	3	133.63		4-84-3	64		647	3		215.7
Opponents	3	108.40	5	5-95-2	57	.9	501	3	40	167.0
Deschden						1		1		
Receiving	<u>др</u> 3	no. 12	yds 140	<u>avg</u> 11.7	<u>td</u> 2	lg 43	<u> </u>			
Fant,Noah Hockenson,T.J.	3 3	12	140	9.4	2	43 24				
Easley,Nick	3	12	118	9.4 10.7	1	24				
Smith-Marsette	2	4	73	18.2	0	23 45				
Smith,Brandon	2	3	73 54	18.0	0	30				
Cooper,Max	3	3	15	5.0	0	50		.0 .0		
Sargent, Mekhi	3	2	54	27.0	0	, 48				
Ross,Brady	3	2	14	7.0	0	10		.0 .7		
Wieting,Nate	3	1	30	30.0	0	30				
Tracy, Tyrone	1	1	22	22.0	0	22				
Ragaini,Nico	2	1	7	7.0	0	7		.5		
Groeneweg,Kyle	3	1	, 5	5.0	0	, 5		.7		
Young,Toren	3	1	2	2.0	0	2		. <i>1</i> .7		
Total	3	54	647	12.0	3	48				
Opponents	3	55	501	9.1	3	40				
opponents	5	55	501	7.1	J	70	107	.0		

Punt Returns	no.	yds	avg	td	lg
Groeneweg,Kyle	8	41	5.1	0	12
Total	8	41	5.1	0	12
Opponents	2	15	7.5	0	5
Interceptions	no.	yds	avg	td	lg
Hooker, Amani	1	-3	-3.0	0	0
Ojemudia,M.	1	29	29.0	0	29
Total	2	26	13.0	0	29
Opponents	3	22	7.3	0	11
Kick Returns	no.	yds	avg	td	lg
Kick Returns Smith-Marsette	<u>no.</u> 1		avg 27.0	td 0	Ig 27
	-	27			
Smith-Marsette	1	27 27	27.0	0	27
Smith-Marsette Total	1	27 27	27.0 27.0	0 0	27 27
Smith-Marsette Total	1	27 27	27.0 27.0	0 0	27 27 24
Smith-Marsette Total Opponents	1 1 4	27 27 73	27.0 27.0 18.2	0 0 0	27 27
Smith-Marsette Total Opponents Fumble Returns	1 1 4 no.	27 27 73 yds	27.0 27.0 18.2 avg	0 0 0 td	27 27 24 Ig



IOWA HAWKEYE FOOTBALL IOWA Overall Individual Statistics (as of Sep 15, 2018) All games



				PAT				
Scoring	td	fg	kick	rush	rcv pass	dxp	saf	pts
Recinos,Miguel	-	4-7	10-10	-		-	-	22
Sargent, Mekhi	3	-	-	-		-	-	18
Fant,Noah	2	-	-	-		-	-	12
Young,Toren	2	-	-	-		-	-	12
Easley,Nick	1	-	-	-		-	-	6
Kelly-Martin, I.	1	-	-	-		-	-	6
Mansell, Peyton	1	-	-	-		-	-	6
Team	-	-	-	-		-	1	2
Total	10	4-7	10-10	-		-	1	84
Opponents	3	1-4	3-3	-		-	-	24

Total Offense	g	plays	rush	pass	total	avg/g
Stanley,Nate	3	90	10	583	593	197.7
Young, Toren	3	43	234	0	234	78.0
Sargent, Mekhi	3	38	137	0	137	45.7
Mansell, Peyton	2	8	7	64	71	35.5
Kelly-Martin,I.	1	16	62	0	62	62.0
Geil,Henry	2	15	37	0	37	18.5
Ross, Brady	3	4	12	0	12	4.0
Groeneweg,Kyle	3	1	11	0	11	3.7
Easley,Nick	3	1	9	0	9	3.0
Smith-Marsette	2	1	5	0	5	2.5
Team	1	1	-3	0	-3	-3.0
Total	3	218	521	647	1168	389.3
Opponents	3	177	126	501	627	209.0

Field Goals	fg	pct. 01-19	20-29	30-39	40-49	50-99	lg blk
Recinos, Miguel	4-7	57.1 0-0	0-0	2-4	2-2	0-1	48 1
FG Sequence	IOWA			Орро	nents		
Northern Illinois	(33)			33,49			
Iowa State	38,(31)	,(48),50		(23)			
Northern Iowa	30,(42)	. ,		45			

Numbers in (parentheses) indicate field goal was made.

Punting	no.	yds	avg	lg	tb	fc	i20	50+	blk
Rastetter,C.	10	454	45.4	69	0	2	4	4	1
Team	1	0	0.0	0	0	0	0	0	0
Stanley,Nate	1	25	25.0	25	0	0	1	0	0
Total	12	479	39.9	69	0	2	5	4	1
Opponents	19	782	41.2	58	0	3	5	5	0
Kickoffs	no.	yds	avg	tb	ob	retn	ı r	net	ydln
Recinos, Miguel	17	1083	63.7	12	1				
Total	17	1083	63.7	12	1	18.2	41	.8	23
Opponents	8	483	60.4	6	1	27.0	38	8.2	26



IOWA HAWKEYE FOOTBALL IOWA Overall Defensive Statistics (as of Sep 15, 2018) All games



			Та	ckles		Sacks	Pass	defens	e	Fumble	s	blkd	
# Defensive Leaders	gp	ua	а	tot	tfl/yds	no-yds	int-yds	brup	qbh	rcv-yds	ff	kick	saf
48 Hockaday, Jack	3	4	15	19	1.0-1			1					
34 Welch, Kristian	2	11	8	19	1.0-15	1.0-15				1-0	1		
8 Hankins, Matt	3	9	7	16				1					
27 Hooker, Amani	3	5	9	14	1.0-1		13	1					
30 Gervase, Jake	3	5	7	12				1			1		
11 Ojemudia,M.	3	6	6	12			1-29	1					
49 Niemann, Nick	3	7	5	12	2.0-15	1.0-9							
94 Epenesa, A.J.	3	5	7	12	4.0-24	4.0-24		1	3		2		
40 Hesse,Parker	3	2	8	10	2.0-13	2.0-13		1	1				
96 Nelson,Matt	3	3	5	8	1.0-9	1.0-9		1					
32 Colbert, Djimon	3	3	5	8									
52 Jones, Amani	3	5	2	7									
98 Nelson, Anthony	3	2	4	6	1.0-8	1.0-8			1				
57 Golston,C	3	2	4	6					1	2-7			
95 Lattimore,C.	2	3	2	5	1.0-5	1.0-5							
1C Milani, John	3	2	2	4									
90 Brincks,Sam	3	1	2	3					1				
91 Reiff, Brady	2	1	1	2	1.0-4	1.0-4							
53 Jansen,Garret	3		2	2									
4A Turner, Josh	3	2		2									
9 Stone,Geno	3	1	1	2									
2 Mansell, Peyton	2	1		1									
19 Cooper,Max	3	1		1									
33 Moss,Riley	3	1		1									
26 Merriweather, K.	2	1		1									
TM Team	1												1
Total	3	83	102	185	15-95	12-87	2-26	8	7	3-7	4		1
Opponents	3	139	88	227	12-41	4-28	3-22	7	5		2	2	



IOWA HAWKEYE FOOTBALL IOWA Red-Zone Results (as of Sep 15, 2018) All games



IOWA Inside Opponent Red-Zone

				Times	Times	Total		Rush	Pass	FGs	Failed to score inside RZ					
Date	Opponent		Score	In RZ	Scored	Pts	TDs	TDs	TDs	Made	FGA	Down	Int	Fumb	Half	Game
Sep 01, 2018	NORTHERN ILLINOIS	W	33-7	5	5	31	4	3	1	1	0	0	0	0	0	0
Sep 08, 2018	IOWA STATE	W	13-3	3	2	10	1	1	0	1	1	0	0	0	0	0
Sep 15, 2018	NORTHERN IOWA	W	38-14	6	5	35	5	3	2	0	1	0	0	0	0	0
	Totals			14	12	76	10	7	3	2	2	0	0	0	0	0

12 of 14 (85.7%)

Opponents Inside IOWA Red-Zone

				Times	Times	Total		Rush	Pass	FGs	Failed to score inside RZ					
Date	Opponent		Score	In RZ	Scored	Pts	TDs	TDs	TDs	Made	FGA	Down	Int	Fumb	Half	Game
Sep 01, 2018	NORTHERN ILLINOIS	W	33-7	2	1	7	1	0	1	0	1	0	0	0	0	0
Sep 08, 2018	IOWA STATE	W	13-3	1	1	3	0	0	0	1	0	0	0	0	0	0
Sep 15, 2018	NORTHERN IOWA	W	38-14	2	2	14	2	0	2	0	0	0	0	0	0	0
	Totals			5	4	24	3	0	3	1	1	0	0	0	0	0
	Totals			5	4	24	3	0	3	1	1	0	0	0	0	0

4 of 5 (80.0%)

EXALONA FOOTBALL												
31 Bowl Gam	es 11	Big Ten Cha	mpionships	27 Cor	nsensus All-Ame	ricans 14	CFB Hall of I	Fame Indu	uctees			
		First	Rushing	Pass.	Passing	Total	Punts-	Fum	Pen.			
Game	Score	Downs	Att-Net	Yards	ComAttInt	Offense	Avg.	Lost	Yds.			
Northern Illinois	7	15	36-101	110	15-26-1	211	6-47.2	2-1	7-65			
at Iowa	33	18	48-209	143	13-25-1	352	5-43.0	1-0	8-66			
Iowa State	3	11	25-19	169	19-31-0	188	8-36.6	1-1	7-65			
at Iowa	13	14	36-105	166	16-28-0	271	6-38.8	0-0	6-55			
Northern Iowa	14	14	21-6	222	21-38-1	228	5-41.2	2-1	3-35			
at Iowa	38	27	50-207	338	25-31-2	545	2-35.0	1-0	10-88			



31 Bowl Games

11 Big Ten Championships 27 Consensus All-Americans

WA FOOTB

14 CFB Hall of Fame Inductees

Individual

Points **Rushing Attempts** Yards Rushing Pass Attempts Pass Completions Yards Passing Receptions Yards Receiving Yards Total Offense All-Purpose Yards Yards Punt Returns Yards Kickoff Returns Field Goals Made Extra Points Interceptions Tackles Sacks TFL's

Team Offense (Iowa highs)

Points **Rushing Attempts** Net Yards Rushing Pass Attempts Pass Completions Yards Passing Yards Total Offense **Total Plays First Downs**

Team Defense (Opponents lows)

Points **Rushing Attempts** Net Yards Rushing Pass Attempts Pass Completions Yards Passing Yards Total Offense **Total Plays First Downs**

Longest Plays

F

Run	40	Toren Young vs. Northe
Reception	48	Mekhi Sargent vs. Nort
Field Goal	48	Miguel Recinos vs. Iow
Interception Return	29	Michael Ojemudia vs.
Fumble Return	7	Chauncey Golston vs. I
Punt Return	12	Kyle Groeneweg vs. No
Kickoff Return	27	Ihmir Smith-Marsette
Scoring drive	92 (10 plays, 4:39)	vs. Northern Iowa, 9/1
Non-scoring drive	48 (11 plays, 5:27)	vs. Northern Illinois, 9,

8, Miguel Recinos vs. Northern Iowa, 9/15/18 21, Toren Young vs. Iowa State, 9/8/18 84 (8 att.), Toren Young vs. Northern Illinois, 9/1/18 28 (23 comp.), 2X, last Nate Stanley vs. Northern Iowa, 9/15/18 23 (28 att.), Nate Stanley vs. Northern Iowa, 9/15/18 309 (23-of-28), Nate Stanley vs. Northern Iowa, 9/15/18 10, Nick Easley vs. Northern Iowa, 9/15/18 103, Nick Easley vs. Northern Iowa, 9/15/18 309, Nate Stanley vs. Northern Iowa, 9/15/18 120, Mekhi Sargent vs. Northern Iowa, 9/15/18 42, Kyle Groeneweg vs. Northern Illinois, 9/1/18 27, Ihmir Smith-Marsette vs. Northern Illinois, 9/1/18 2, Miguel Recinos vs. Iowa State, 9/8/18 5, Miguel Recinos vs. Northern Iowa, 9/15/18 1, 2X, last Michael Ojemudia vs. Northern Iowa, 9/15/18 11, Kristian Welch vs. Northern Illinois, 9/1/18 2.0, 2X, last A.J. Epenesa vs. Iowa State, 9/8/18 2, 2X, last A.J. Epenesa vs. Iowa State, 9/8/18

38 vs. Northern Iowa, 9/15/18 50 vs. Northern Iowa, 9/15/18 209 (48 att.) vs. Northern Illinois, 9/1/18 31 (25 comp.) vs. Northern Iowa, 9/15/18 25 (31 att.) vs. Northern Iowa, 9/15/18 338 vs. Northern Iowa, 9/15/18 545 vs. Northern Iowa, 9/15/18 81 vs. Northern Iowa, 9/15/18 27 vs. Northern Iowa, 9/15/18

3 vs. Iowa State, 9/8/18 21 vs. Northern Iowa, 9/15/18 6 (21 att.) vs. Northern Iowa, 9/15/18 26 (15 comp.) vs. Northern Illinois, 9/1/18 15 (26 att.) vs. Northern Illinois, 9/1/18 110 vs. Northern Illinois, 9/1/18 188 vs. Iowa State, 9/8/18 56 vs. Iowa State, 9/8/18 11 vs. Iowa State, 9/8/18

> hern Illinois, 9/1/18 rthern Iowa, 9/15/18 wa State, 9/8/18 Northern Iowa, 9/15/18 Iowa State, 9/8/18 orthern Illinois, 9/1/18 vs. Northern Illinois, 9/1/18 15/18 9/1/18





A kickoff was returned for a TD . . . by Iowa - - Jordan Cotton (92 yards), vs. Penn State, 10/21/12 by an opponent - - Will Likely (100 yards), Maryland, 10/31/15

A punt was returned for a TD... by lowa - - Riley McCarron (returned 55 yards on PR), at Illinois, 11/19/16 by lowa - - Paki O'Meara (returned 42 yards after block), vs. Eastern Illinois, 9/4/10 by an opponent - - Christian McCaffrey (63 yards), Stanford, 1/1/16 by an opponent - - Tremaine McCollum (returned six yards after block), Florida, 1/2/06

Two punts were returned for a TD... by Iowa - - Kevonte Martin-Manley (83 and 63 yards), vs. Western Michigan, 9/21/13

A punt was blocked . . . by lowa - - Aaron Mends vs. Maryland, 10/31/15 by an opponent - - Jauan Wesley vs. Northern Illinois, 9/1/18

A punt was blocked and returned for a TD... by lowa -- Ben Niemann vs. Northwestern, 11/1/14 by an opponent -- Ryan Lewis (block), Pat Amara, Jr., return (TD) vs. Pittsburgh, 9/19/15

A field goal was blocked... by Iowa - - Anthony Nelson vs. Penn State, 9/23/17 by an opponent - - Rickey Neal vs. Northern Iowa, 9/15/18

An interception was returned for a TD... by Iowa - - Brandon Snyder (89 yards) vs. Illinois, 10/7/17 by an opponent - - Chauncey Gardner, Jr., (58 yards), vs. Florida, 1/2/17

Two interceptions were returned for a TD . . . by Iowa (individual) - - Josh Jackson (43 yards, 52 yards) at Wisconsin, 11/11/17 by Iowa (team) -- Josey Jewell (34 yards), Bo Bower (88 yards) vs. North Texas, 9/26/15

A fumble was returned for a TD... by Iowa - - Christian Kirksey (52 yards), vs. Northern Illinois, 8/31/13 by an opponent - - Blake Dueitt (35 yards), vs. Ball State, 9/6/14

A blocked PAT attempt was returned for a score ... by lowa - - D.J. Johnson (99 yards), at Penn State, 9/28/02 by an opponent - - Jason Simmons (85 yards), at Ohio State, 11/2/91

A safety was scored . by Iowa - - Amani Hooker TFL on Jordan Nettles rush vs. Northern Illinois, 9/1/18 by an opponent - - Shareef Miller TFL on Akrum Wadley rush vs. Penn State, 9/23/17

A player rushed for over 200 yards . . . by Iowa - - Akrum Wadley (26-204), at Northwestern, 10/17/15 by an opponent - - Saquon Barkley (28-211), Penn State, 9/23/17

lowa had two 100 yard receivers... Keenan Davis (10-129), Marvin McNutt (8-112) vs. Pittsburgh, 9/17/11

A player passed for over 300 yards . . . by Iowa - - Nate Stanley (309), Northern Iowa, 9/15/18 by an opponent - - Jacob Park (347), Iowa State, 9/9/17

A player scored four TDs . . . by Iowa - - Akrum Wadley (4 rush), at Northwestern, 10/17/15 by an opponent - - Darnell Autry (3 rush, 1 rec.), Northwestern, 11/9/96

A team rushed for over 400 yards . . . by lowa - - vs. Tulsa (408 yards), 9/13/97 by an opponent - - Indiana (433 yards), 9/30/00

A team passed for over 400 yards ... by lowa - - vs. Indiana (426 yards), 10/23/99 by an opponent - - Purdue (458 yards), 10/15/16

A team gained over 600 yards of total offense . . . by lowa - - vs. Minnesota (613 yards), 11/19/05 by an opponent - - Wisconsin (604 yards), 11/13/99

A team scored over 50 points . . . by lowa - - at Nebraska (56 points), 11/24/17 by an opponent - - at Minnesota (51 points), 11/8/14

A team was held under 75 yards rushing . . . by Iowa - - vs. Northern Iowa (21-6), 9/15/18 by an opponent - - at Wisconsin (26-25 yards), 11/11/17

A team was held under 100 yards passing . . . by lowa - - at Nebraska (97 yards), 11/27/15 by an opponent - - vs. Boston College (99 yards), 12/27/17

A team was held at/under 200 yards of total offense . . . by lowa - - vs. lowa State (188 yards), 9/8/18 by an opponent - - vs. Boston College (200 yards), 12/27/17

lowa scored 3 or more non-offensive touchdowns ... by lowa - - vs. Western Michigan (2 punts, 2 interceptions), 9/21/13

Iowa recovered an onside kick . . by Iowa - - first quarter vs. Illinois, 10/7/17

LARGEST MARGINS

Iowa Victories

Opponent, Year	Score	Mar.
Iowa Teachers, 1914	. 95-0	95
Coe, 1908		92
Iowa Wesleyan, 1890	91-0	91
Cornell, 1904	88-0	88
Cornell, 1913		76
Des Moines, 1905		72
Northwestern, 1913		72
Grinnell, 1904		69
Iowa Teachers, 1900	68-0	68
Northern Iowa, 1997	66-0	66
Northwestern, 1981		64
Cornell, 1920		63
Indiana, 1997		62
UTEP, 1986		62
Grinnell, 1900	63-2	61
Washington (Mo.), 1902	61-0	61
Knox, 1922		61
Cornell, 1894	60-0	60
Indiana, 1913		60
North Dakota St., 1947	59-0	59
Illinois, 1985		59
Cornell, 1891	64-6	58
Illinois, 1899		58
Drake, 1985		58
Upper Iowa, 1900	57-0	57
Western Michigan, 2013	59-3	56
Ball State, 2005	56-0	56
Coe, 1893		56
Purdue, 1922		56
Utah State, 1957	70-14	56
Minnesota, 2008	55-0	55
Ripon, 1928		55
Iowa State, 1985	57-3	54
Northern Illinois, 1986	57-3	54
Cincinnati, 1990	63-10	53
Kansas State, 1959		53
Northwestern, 2002		52
Kent State, 2001	51-0	51
Minnesota, 1983		51
Northern Illinois, 1991		51
,		

Iowa Defeats

Opponent, year	Score	Mar.
Michigan, 1902	0-107	107
Illinois, 1902	0-80	80
Minnesota, 1903	0-75	75
Minnesota, 1916	0-67	67
Ohio State, 1950	21-83	62
Denver A.C., 1893	0-58	58
Nebraska, 1980	0-57	57
Michigan, 1971	7-63	56
Michigan, 1970	0-55	55
USC, 1976	0-55	55
Kansas, 1895	0-54	54
Minnesota, 1936	0-52	52
Notre Dame, 1967	6-56	50
Illinois, 1973	0-50	50



OFFENSE

Northwestern

Opponent Northern Illinois Iowa State UNI Wisconsin at Minnesota at Indiana Maryland at Penn State at Purdue Northwestern at Illinois Nebraska	WR Smith Smith Smith	TE/WR Smith-Marsette Fant Easley	LT Ferguson Jackson Jackson	LG Reynolds Reynolds	C Render Render Render	RG Banwart Banwart Ferguson	RT Levi Paulsen Wirfs Wirfs	QB Stanley Stanley Stanley	RB Kelly-Martin Young Young	FB/TE Ross Wieting Fant	TE Hockenson Hockenson
Consec. Starts Career Starts	3 3	1 12	2 14	3 4	16 23	1 2	2 10	16 16	2 3	2 9	14 15
DEFENSE											
Opponent Northern Illinois Iowa State UNI Wisconsin at Minnesota at Indiana Maryland at Penn State at Purdue	RE A. Nelso A. Nelso A. Nelso	n Brincks	DT M. Nelson M. Nelson M. Nelson	LE Hesse Hesse Hesse	OLB Niemann Niemann	MLB Jones Hockaday Hockaday	WLB Welch Colbert Welch	CB Hankins Hankins Hankins	CB Ojemudia Ojemudia Ojemudia	Hooker	FS Gervase Gervase Gervase

at Illinois Nebraska											
Consec. Starts	16	3	10	27	3	2	1	5	3	4	10
Career Starts	17	3	23	37	3	2	2	5	6	9	13

Offense Ca	reer Starts	Offensive Line	Cole Banwart (2)	Linebacker	Djimon Colbert (1)
Quarterback	Nate Stanley (16)		Dalton Ferguson (2) Alaric Jackson (14)		Jack Hockaday (2) Amani Jones (1)
Wide Receiver	Nick Easley (12) Brandon Smith (3) Ibmir Smith Marratta (4)		Levi Paulsen (3) Keegan Render (23) Ross Reynolds (4)		Nick Niemann (3) Kristian Welch (2)
	Ihmir Smith-Marsette (4)		Tristian Wirfs (10)	Defensive Back	Jake Gervase (13) Matt Hankins (5)
Running Back	Ivory Kelly-Martin (1) Toren Young (3)	Defense Ca	reer Starts		Amani Hooker (9) Michael Ojemudia (6)
Fullback	Brady Ross (1)	Defensive End	Parker Hesse (37) Anthony Nelson (17)		
Tight End	Noah Fant (9) T.J. Hockenson (15) Nate Wieting (6)	Defensive Line	Sam Brincks (3) Cedrick Lattimore (6) Matt Nelson (23)		





Opponent	Plays	Yards	т.о.р.	Result	Qtr.	Play
No. Illinois (5)	7	40	3:19	FG	2	Recinos 33-yd. FG
(-)	7	58	4:13	TD	3	Fant, 1 yd. reception from Stanley
	5	46	2:21	TD	3	Kelly-Martin, 2-yd. run
	6	26	2:45	TD	4	Young, 6-yd. run
	3	35	1:07	TD	4	Mansell, 1-yd. run
<u>lowa Avg. Drive</u>	5.6	41.0	<u>3:01</u>			
Iowa State (3)	6	15	2:16	FG	2	Recinos, 31-yd. FG
	6	40	2:32	FG	3	Recinos, 48-yd. FG
	13	83	6:30	TD	4	Sargent, 2-yd. run
<u>lowa Avg. Drive</u>	8.3	46.0	<u>3:59</u>			
_						
UNI (6)	10	92	4:39	TD	1	Fant, 5-yd. reception from Stanley
	12	68	5:41	TD	2	Sargent, 2-yd. run
	14	67	6:26	TD	2	Sargent, 10-yd. run
	10	52	4:20	FG	3	Recinos, 42-yd. FG
	4	41	1:43	TD	3	Easley, 14-yd. reception from Stanley
	3	72	1:21	TD	3	Young, 15-yd run.
<u>Iowa Avg. Drive</u>	8.8	65.3	4:22			

LONGEST DRIVES

Season Avg. (14) 7.1 52.5

Plays: 14 vs. Northern Iowa (67 yards, 6:26) Yards: 92 vs. Northern Iowa (10 plays, 4:39) Time of Possession: 6:30 vs. Iowa State (13 plays, 83 yards)

3:34

l	DRIVE	ANAL	rsis	
Distance	lov	va	Оррс	onent
Length	TD	FG	TD	FG
(minus)				
0-9	0	0	0	0
10-19	0	1	0	0
20-29	1	0	0	1
30-39	1	0	0	0
40-49	2	2	0	0
50-59	1	1	0	0
60-69	2	0	1	0
70-79	1	0	2	0
80-89	1	0	0	0
90-99	1	0	0	0

GAME OPENING DRIVES

		lowa		0	opone	ent
Game	Pts	Plys	Yds	Pts	Plys	Yds
NIU	0	3	4	0	4	7
lowa St.	0	3	6	3	13	66
UNI	0	6	16	0	3	5
Wisconsin						
at Minn.						
at Indiana						
Maryland						
at Penn St.						
at Purdue						
N'western						
at Illinois						
Nebraska						

SECOND HALF OPENING DRIVES

	lowa	1	O	opone	ent
Pts	Plys	Yds	Pts	Plys	Yds
0	3	6	0	3	9
0	3	6	0	4	17
3	10	52	0	3	2
	0 0	Pts Plys 0 3 0 3	Pts Plys Yds 0 3 6 0 3 6	Pts Plys Yds Pts 0 3 6 0 0 3 6 0	Pts Plys Yds Pts Plys 0 3 6 0 3 0 3 6 0 4

												3rd D	own and													
Iowa													Оррон	NENTS												
YARDS	NIU	ISU	UNI	UW		UI I	MD	PSU	PUR	NW	ILL	NEB TOTAL	YARDS	NIU	ISU	UNI	UW	MINN	IU	MD	PSU	PUR	NW	ILL	NEB	TOTAL
1-3	6-7	2-2	2-4	0-0	0-0	0-0	0-0	0-0	0-0	0-0	0-0	0-0 10-13	1-4	2-6	1-2	3-3	0-0	0-0	0-0	0-0	0-0	0-0	0-0	0-0	0-0	6-11
4-6	1-4	2-5	3-7	0-0	0-0	0-0	0-0	0-0	0-0	0-0	0-0	0-0 6-16	4-6	1-2	2-6	1-2	0-0	0-0	0-0	0-0	0-0	0-0	0-0	0-0	0-0	4-10
7-9	1-3	2-8	2-2	0-0	0-0	0-0	0-0	0-0	0-0	0-0	0-0	0-0 5-13	7-9	0-1	1-3	1-4	0-0	0-0	0-0	0-0	0-0	0-0	0-0	0-0	0-0	2-8
10-14	0-0	0-1	0-0	0-0	0-0	0-0	0-0	0-0	0-0	0-0	0-0	0-0 0-1	10-14	0-2	0-1	1-3	0-0	0-0	0-0	0-0	0-0	0-0	0-0	0-0	0-0	1-6
15+	0-2	0-1	0-2	0-0	0-0	0-0	0-0	0-0	0-0	0-0	0-0	0-0 0-5	15+	0-1	0-2	0-2	0-0	0-0	0-0	0-0	0-0	0-0	0-0	0-0	0-0	0-5
TOTAL	8-16	5 6-17	7-15	0-0	0-0	0-0	0-0	0-0	0-0	0-0	0-0	0-0 21-48	TOTAL	3-12	4-14	6-14	0-0	0-0	0-0	0-0	0-0	0-0	0-0	0-0	0-0	13-40





<u>Yards</u>	Туре	Player(s)	Opponent		BY LENGTH		BY PLAY	TVDE	
48	Pass	Nate Stanley to Mekhi Sargent	UNI						
45	Pass	Nate Stanley to Ihmir Smith-Marset	te Iowa State	Yards	No.	TD	Туре	No.	TD
43	Pass	Nate Stanley to Noah Fant	UNI	20-29	8	0	Rushing	2	0
40		1	N. Illinois	30-39	2	0	Passing	10	0
	Run	Toren Young		40-49	4	0	Punt Returns	0	0
30	Pass	Nate Stanley to Brandon Smith	Iowa State	50-59	0	0	Kick Returns	1	0
30	Pass	Peyton Mansell to Nate Wieting	N. Illinois	60-69	0	0		1	0
29	Pass	Nate Stanley to Noah Fant	UNI	70-79	0	0	Int. Returns	1	-
29	Int. Return	Michael Ojemudia	UNI	80-89	0	0	Fumble Returns	0	0
-		5	-	90+	0	0	Other	0	0
27	Kick Return	Ihmir Smith-Marsette	N. Illinois	TOTAL	14	0	TOTAL	14	0
24	Pass	Nate Stanley to T.J. Hockenson	N. Illinois						
24	Run	Toren Young	N. Illinois		10	NGEST P	LAYS OF 2017		
23	Pass	Nate Stanley to Nick Easley	UNI						
22	Pass	Peyton Mansell to Tyrone Tracy	UNI	RUSHING					
21	Pass	Nate Stanley to T.J. Hockenson	N. Illinois	40, Toren	Young vs. No	orthern Illi	nois, 9/1/18		
21	1 0 3 3	Nate Stanley to 1.J. Hockenson	14. 11111015		TOUGUDOU				

BOLD plays note touchdowns

RUSHING TOUCHDOWN

15, Toren Young vs. UNI, 9/16/18

RECEIVING 48, Mekhi Sargent vs. UNI, 9/16/18

RECEIVING TOUCHDOWN 14, Nick Easley vs. UNI, 9/16/18

PUNT RETURN 12, Kyle Groeneweg vs. Nothern Illinois, 9/1/18

KICK RETURN 27, Ihmir Smith-Marsette vs. Northern Illinois, 9/1/18

INTERCEPTION RETURN 29, Michael Ojemudia vs. UNI, 9/16/18

FUMBLE RETURN 7, Chauncey Golston vs. Iowa State, 9/8/18

PUNT 69, Colten Rastetter vs. Northern Illinois, 9/1/18

FIELD GOAL

48, Miguel Recinos vs. Iowa State, 9/8/18

GAME-BY-GAME LONGEST PLAYS

IOWA

- Yds Opponent
- 40 Northern Illinois Iowa State
- 45 48 UNI

- Player(s) Toren Young (run) Ihmir Smith-Marsette (reception) Mekhi Sargent (reception)
- **OPPONENT**
 - Yds Opponent
 - 23 Northern Illinois 31 Iowa State 40 UNI

Player(s) D.J. Brown (kick return) Deshaunte Jones (reception) Jalen Rima (reception)





	Rushir	ng		Passing				Special Tea	ams	
Opponent	20-29	30-39	40+	20-29	30-39	40-49	50+	FG BLK	ΧΡΤ ΒΙΚ	PUNT BLK
Northern Illinois	1	0	1	2	1	0	0	0	0	0
lowa State	0	0	0	0	1	1	0	0	0	0
Northern Iowa	0	0	0	3	0	2	0	0	0	0
Wisconsin	0	0	0	0	0	0	0	0	0	0
at Minnesota	0	0	0	0	0	0	0	0	0	0
at Indiana	0	0	0	0	0	0	0	0	0	0
Maryland	0	0	0	0	0	0	0	0	0	0
at Penn State	0	0	0	0	0	0	0	0	0	0
at Purdue	0	0	0	0	0	0	0	0	0	0
Northwestern	0	0	0	0	0	0	0	0	0	0
at Illinois	0	0	0	0	0	0	0	0	0	0
Nebraska	0	0	0	0	0	0	0	0	0	0
TOTALS	1	0	1	5	2	3	0	0	0	0

OPPONENT BIG PLAYS

	Rushi	ng		Passing				Special Te	ams	
Opponent	20-29	30-39	40+	20-29	30-39	40-49	50+	FG BLK	XPT BLK	PUNT BLK
Northern Illinois	0	0	0	1	0	0	0	0	0	1
Iowa State	0	0	0	1	1	0	0	0	0	0
Northern Iowa	0	0	0	2	0	1	0	0	0	0
Wisconsin	0	0	0	0	0	0	0	1	0	0
at Minnesota	0	0	0	0	0	0	0	0	0	0
at Indiana	0	0	0	0	0	0	0	0	0	0
Maryland	0	0	0	0	0	0	0	0	0	0
at Penn State	0	0	0	0	0	0	0	0	0	0
at Purdue	0	0	0	0	0	0	0	0	0	0
Northwestern	0	0	0	0	0	0	0	0	0	0
at Illinois	0	0	0	0	0	0	0	0	0	0
Nebraska	0	0	0	0	0	0	0	0	0	0
TOTALS	0	0	0	4	1	1	0	1	0	1

TURNOVERS FORCED

	lowa					Ор	ponent		
OPPONENT	FUM	INT	Тот	PTS OFF	MARGIN	FUM	ΙΝΤ	Τοτ	PTS OFF
Northern Illinois	1	1	2	7	+1	0	1	1	0
Iowa State	1	0	1	0	+1	0	0	0	0
Northern Iowa	1	1	2	7	0	0	2	2	7
Wisconsin	0	0	0	0	0	0	0	0	0
at Minnesota	0	0	0	0	0	0	0	0	0
at Indiana	0	0	0	0	0	0	0	0	0
Maryland	0	0	0	0	0	0	0	0	0
at Penn State	0	0	0	0	0	0	0	0	0
at Purdue	0	0	0	0	0	0	0	0	0
Northwestern	0	0	0	0	0	0	0	0	0
at Illinois	0	0	0	0	0	0	0	0	0
Nebraska	0	0	0	0	0	0	0	0	0
Totals	3	2	5	14	+2	0	3	3	7





31 Bowl Games

11 Big Ten Championships

27 Consensus All-Americans

14 CFB Hall of Fame Inductees

		IOWA	DRIVE CH	ARTS				OPPONE	ENT DRIVE	CHART	S
North	ERN ILLIN	OIS				NORTH	IERN ILLIN	OIS			
QTR.	START	TIME	PLAYS-YDS	ТОР	RESULT	QTR.	START	Тіме	PLAYS-YDS	TOP	RESULT
1st	IA 29	15:00	3-4	0:58	Punt	1st	IA 23	14:02	4-7	1:04	Missed FG
	IA 20	12:58	3-3	1:28	Punt		NIU 22	11:30	4-14	2:09	Punt
	IA 23	9:21	10-38	4:43	Interception		NIU 7	4:38	10-48	3:59	Downs
	IA 45	0:39	7-40	3:19	FIELD GOAL		NIU 25	12:20	6-16	3:04	Punt
2nd	IA 13	9:16	11-48	5:27	Downs		NIU 39	3:49	6-38	2:23	Interception
	IA 4	1:26	3-7	1:03	Punt		IA 45	0:23	4-13	0:21	Missed FG
3rd	IA 17	13:51	3-6	1:25	Punt		NIU 35	15:00	3-9	1:09	Punt
	IA 42	11:33	7-58	4:13	TOUCHDOWN		NIU 20	12:26	3-7	0:53	Punt
	NIU 46	5:02	5-46	2:21	TOUCHDOWN		NIU 28	7:20	3-(-19)	2:18	Punt
	NIU 26	0:47	6-26	2:45	TOUCHDOWN		NIU 25	2:41	5-1	1:54	Fumble
4th	IA 24	12:15	6-6	3:42	Punt		NIU 25	13:02	3-4	0:47	Punt
	NIU 35	7:59	3-35	1:07	TOUCHDOWN		NIU 1	8:33	2-(-1)	0:34	Safety
	IA 25	2:12	6-23	2:12	Half		NIU 25	6:52	11-75	4:40	TOUCHDOWN
Iowa S	TATE					Iowa	STATE				
QTR.	START	TIME	PLAYS-YDS	TOP	RESULT	QTR.	START	TIME	PLAYS-YDS	TOP	RESULT
1st	IA 25	15:00	3-6	1:29	Punt	1st	ISU 28	13:31	13-66	6:49	FIELD GOAL
	IA 25	6:42	6-9	3:20	Punt		ISU 15	3:22	3-(-8)	1:14	Punt
	ISU 21	2:08	4-1	1:05	Missed FG		ISU 20	1:03	4-14	1:56	Punt
2nd	IA 29	14:07	8-38	4:21	Punt	2nd	ISU 8	9:46	3-7	2:12	Punt
	ISU 28	7:34	6-15	2:16	FIELD GOAL		ISU 25	5:18	6-11	3:53	Punt
a 1	IA 6	1:25	3-9	1:25	Half	3rd	ISU 25	15:00	3-6	1:33	Punt
3rd	IA 34	13:27	4-17	2:41	Punt		ISU 9	10:46	3-5	1:40	Punt
	IA 30	9:06	6-40	2:32	FIELD GOAL		ISU 25	6:34	9-32	4:36	Downs
4.1	IA 43	1:58	9-25	3:02	Missed FG	4th	ISU 32	13:56	7-15	2:39	Punt
4th	IA 17	11:17	13-83	6:30	TOUCHDOWN		ISU 26	4:47	3-0	1:14	Punt
	IA 46 ISU 40	3:33 1:53	3-2 3-13	1:01 1:53	Punt Half		ISU 20	2:32	3-20	0:39	Fumble
	150 40	1:53	3-13	1:53	Hall						
	ERN IOWA				_	-	IERN IOW				_
QTR.	START	TIME	PLAYS-YDS	TOP	RESULT	QTR.	START	TIME	PLAYS-YDS	TOP	RESULT
1st	IA 25	15:00	6-16	2:42	Punt	1st	UNI 22	12:18	3-5	1:32	Punt
	IA 8	10:46	10-92	4:39	TOUCHDOWN		UNI 16	6:07	4-11	1:17	Punt
a 1	IA 32	4:50	12-68	5:41	TOUCHDOWN	2nd	UNI 25	14:09	9-4	5:34	Punt
2nd	IA 33	8:35	14-67	6:26	TOUCHDOWN		UNI 31	2:09	3-0	0:32	Punt
	IA 36	1:37	7-25	1:08	Interception		UNI 28	0:29	1-0	0:17	Interception
a 1	UNI 35	0:12	2-23	0:12	Missed FG	3rd	UNI 25	15:00	3-2	0:50	Punt
3rd	IA 24	14:10	10-52	4:20	FIELD GOAL		UNI 25	9:50	3-16	1:04	Fumble
	UNI 41	8:46	4-41	1:43	TOUCHDOWN		UNI 25	7:03	10-47	3:43	Missed FG
4+1-	IA 28	3:20	3-72	1:21	TOUCHDOWN	4+1-	UNI 25	1:59	14-75	5:47	TOUCHDOWN
4th	IA 25	11:12	7-45	3:33	Interception	4th	UNI 35	7:39	6-65	2:14	TOUCHDOWN
	IA 25	5:25	4-(-2)	2:32	Punt		IA 49	2:53	4-8	0:36	Downs
	IA 43	2:17	4-6	2:17	Downs						





31 Bowl Games

11 Big Ten Championships

27 Consensus All-Americans

14 CFB Hall of Fame Inductees

PASSING

Peyton Mansell (RS Fr.)

Att: 3 vs. UNI (9/15/18) Comp: 2, 2X, last vs. UNI (9/15/18) Yards: 35 vs. Northern Illinois (9/1/18) Long: 30 vs. Northern Illinois (9/1/18)

Nate Stanley (Jr.)

Att: 41 at Iowa State (9/9/17) Comp: 27 at Iowa State (9/9/17) Yards: 333 at Iowa State (9/9/17) TDs: 5, 2X, last vs. Ohio State (11/4/17) Long: 70 vs. Penn State (9/23/17)

Colten Rastetter (RS So.)

Att: 1, 2X, last vs. Ohio State (11/4/17 Comp: 1, 2X, last vs. Ohio State (11/4/17) Yards: 18 vs. Ohio State (11/4/17)

RUSHING

Nick Easley (Sr.) Att: 1, 3X, last vs. UNI (9/15/18) Yards: 9 vs. UNI (9/15/18) Long: 9 vs. UNI (9/15/18)

Noah Fant (Jr.) Att: 1, 2X, last vs. Illinois (10/7/17) Yards: 3 vs. Illinois (10/7/17) Lont: 3 vs. Illinois (10/7/17)

Henry Geil (Fr.) Att: 10 vs. UNI (9/15/18) Yards: 24 vs. UNI (9/15/18) Long: 7 vs. UNI (9/15/18)

Kyle Groeneweg (Sr.) Att: 1 vs. UNI (9/15/18) Yards: 11 vs. UNI (9/15/18) Long: 11 vs. UNI (9/15/18)

Amani Hooker (Jr.) Att: 1 vs. Illinois (10/7/17) Yards: 18 vs. Illinois (10/7/17) Long: 18 vs. Illinois (10/7/17)

Ivory Kelly-Martin (So.) Att: 16 vs. Northern Illinois (9/1/18) Yards: 90 at Nebraska (11/24/17) Long: 57 at Nebraska (11/24/17) TD: 2 vs. North Texas (9/16/17)

Peyton Mansell (RS Fr.) Att: 2 vs. UNI (9/15/18) Yards: 6 vs. UNI (9/15/18) TD: 1 vs. Northern Illinois (9/1/18) Long: 13 vs. UNI (9/15/18)

Colton Rastetter (RS So.) Att: 1 vs. Ohio State (11/4/17 Yards: 7 vs. Ohio State (11/4/17) Long: 7 vs. Ohio State (11/4/17)

Brady Ross (Jr.) Att: 2 vs. Iowa State (9/8/18) Yards: 5 vs. Iowa State (9/8/18) Long: 4, 2X, last vs. Iowa State (9/8/18)

Mekhi Sargent (So.)

Att: 15 vs. UNI (9/15/18) Yards: 72 vs. UNI (9/15/18) Long: 11, 2X, last vs. UNI (9/15/18) TD: 2 vs. UNI (9/15/18)

Ihmir Smith-Marsette (So.)

Att: 2 at Northwestern (10/21/17) Yards: 17 vs. Minnesota (10/28/17) Long: 17 vs. Minnesota (10/28/17)

Nate Stanley (Jr.)

Att: 8 vs. Purdue (11/18/17) Yards: 15 vs. Minnesota (10/28/17) Long: 11 vs. UNI (9/15/18)

Toren Young (RS So.)

Att: 21 vs. Iowa State (9/8/18) Yards: 84 vs. Northern Illinois (9/1/18) Long: 40 vs. Northern Illinois (9/1/18) TD: 1, 4X, last vs. UNI (9/15/18)

RECEIVING

Max Cooper (So.) Catches: 1, 3X, last vs. UNI (9/15/18) Yards: 7 vs. UNI (9/15/18) Long: 7 vs. UNI (9/15/18)

Nick Easley (Sr.) Catches: 10 vs. UNI (9/15/18) Yards: 103 vs. UNI (9/15/18) TD: 1, 5X, last vs. UNI (9/15/18) Long: 45 vs. Wyoming (9/2/17)

A.J. Epenesa (So.) Catches: 1 at Michigan State (9/30/17) Yards: 15 at Michigan State (9/30/17) Long: 15 at Michigan State (9/30/17)

Noah Fant (Jr.)

Catches: 5 vs. UNI (9/15/18) Yards: 116 at Nebraska (11/24/17) Long: 68 at Nebraska (11/24/17) TD: 2, 3X, last at Nebraska (11/24/17)

T.J. Hockenson (RS So.)

Catches: 6 vs. Iowa State (9/8/18) Yards: 71 vs. Ohio State (11/4/17) Long: 24, 4X, last vs. Northern Illinois (9/1/18) TD: 2 vs. Ohio State (11/4/17)

Austin Kelly (Sr.) Catches: 1 at Purdue (10/15/16) Yards: 5 at Purdue (10/15/16) Long: 5 at Purdue (10/15/16)

Ivory Kelly-Martin (So.)

Catches: 2 vs. Penn State (9/23/17) Yards: 12 vs. Penn State (9/23/17) TD: 1 vs. Illinois (10/7/17) Long: 10 at Michigan State (9/30/17)

Nico Ragaini (Fr.) Catches: 1 vs. UNI (9/15/18) Yards: 7 vs. UNI (9/15/18) Long: 7 vs. UNI (9/15/18)

Brady Ross (Jr.) Catches: 1, 4X, last vs. UNI (9/15/18) Yards: 10 vs. UNI (9/15/18) Long: 10 vs. UNI (9/15/18)

Mekhi Sargent (So.)

Catches: 1, 2X, last vs. UNI (9/15/18) Yards: 48 vs. UNI (9/15/18) Long: 48 vs. UNI (9/15/18)

Brandon Smith (So.)

Catches: 2 vs. UNI (9/15/18) Yards: 30 vs. Iowa State (9/8/18) Long: 30 vs. Iowa State (9/8/18)

Ihmir Smith-Marsette (So.)

Catches: 4 at Iowa State (9/9/17) Yards: 45 vs. Iowa State (9/8/18) TD: 2 at Iowa State (9/9/17) Long: 45 vs. Iowa State (9/8/18)

Tyrone Tracy (Fr.) Catches: 1 vs. UNI (9/15/18) Yards: 22 vs. UNI (9/15/18) Long: 22 vs. UNI (9/15/18)

Nate Wieting (Jr.)

Catches: 1, 2X, last vs. No. Illinois (9/1/18) Yards: 30 vs. Northern Illinois (9/1/18) Long: 30 vs. Northern Illinois (9/1/18)

Toren Young (RS So.)

Catches: 1, 2X, last vs. UNI (9/15/18) Yards: 23 at Northwestern (10/21/17) Long: 23 at Northwestern (10/21/17)

DEFENSE

Sam Brincks (Sr.)

Tackles: 4 at Wisconsin (11/11/17) Solo: 1, 4X, last vs. Iowa State (9/8/18) Asst: 3, 2X, last at Wisconsin (11/11/17) TFL: 1 vs. Penn State (9/23/17) PB: 1, 2X, last at Northwestern (10/21/17) FR: 1 vs. Miami (Ohio) (9/3/16) QH: 1, 3X, last vs. UNI (9/15/18)

Djimon Colbert (RS Fr.)

Tackles: 5 vs. Iowa State (9/8/18) Solo: 3 vs. Iowa State (9/8/18) Asst: 2, 2X, last vs. UNI (9/15/18)

Max Cooper (So.) Tackles: 1 vs. UNI (9/15/18) Solo: 1 vs. UNI (9/15/18)

Wes Dvorak (RS So.)

Tackles: 1, 2X, last at Nebraska (11/24/17) Solo: 1 vs. Ohio State (11/4/17) Asst: 1 at Nebraska (11/24/17)

A.J. Epenesa (So.)

Tackles: 5 vs. Iowa State (9/8/18) Solo: 3 vs. Iowa State (9/8/18) Asst: 3 vs. Northern Illinois (9/1/18) Sacks: 2 vs. Iowa State (9/8/18) TFL: 2 vs. Iowa State (9/8/18) FF: 1, 3X, last vs. Iowa State (9/8/18) QH: 3 vs. Penn State (9/23/17) PB: 1, 2X, last vs. Iowa State (9/8/18)





Jake Gervase (Sr.)

Tackles: 8, 2X, last vs. Boston College (12/27/17) Solo: 5, 2X, last vs. Minnesota (10/28/17) Asst: 5 at Wisconsin (11/11/17) INT: 1, 4X, last vs. Boston College (12/27/17) TFL: 1, 2X, last vs. Boston College (12/27/17) PB: 2 vs. Illinois (10/7/17) FF: 1 vs. UNI (9/15/18)

Chauncey Golston (RS So.)

Tackles: 3 vs. Northern Illinois (9/1/18) Solo: 1, 3X, last vs. UNI (9/15/18) Asst: 3 vs. Northern Illinois (9/1/18) FR: 1, 2X, last vs. Iowa State (9/8/18) QH: 1 vs. Northern Illinois (9/1/18)

Matt Hankins (So.)

Tackles: 8 vs. Iowa State (9/8/18) Solo: 5 vs. Iowa State (9/8/18) Asst: 4 vs. Boston College (12/27/17) PB: 1, 3X, last vs. Northern Illinois (9/1/18)

Parker Hesse (Sr.)

Tackles: 7 at Iowa State (9/9/17) Solo: 5 at Iowa State (9/9/17) Assists: 5 vs. UNI (9/15/18) Sacks: 2, 2X, last vs. Northern Illinois (9/1/18) TFL: 2.5 at Rutgers (9/24/16) INT: 1, 2X, last at Iowa State (9/9/17) QH: 1, 7X, last vs. Iowa State (9/8/18) FR: 1, 3X, last vs. Boston College (12/27/17) FF: 1, 4X, last vs. Penn State (9/23/17) PB: 1, 9X, last vs. Iowa State (9/8/18)

Jack Hockaday (Sr.)

Tackles: 8 vs. Iowa State (9/8/18) Solo: 3, 2X, last vs. Iowa State (9/8/18) Asst: 6 vs. UNI (9/15/18) TFL: 1 vs. Northern Illinois (9/1/18) FF: 1, 2X, last vs. Michigan (11/12/16) PB: 1, 2X, last vs. Iowa State (9/8/18) QH: 1 vs. Illinois (10/7/17)

Amani Hooker (Jr.)

Tackles: 13 vs. Penn State (9/23/17) Solo: 11 vs. Penn State (9/23/17) Asst: 4, 2X, last vs. Iowa State (9/8/18) TFL: 1 vs. Northern Illinois (9/1/18) Int: 1, 3X, last vs. Northern Illinois (9/1/18) PB: 1, 3X, last vs. UNI (9/15/18)

Garret Jansen (Jr.)

Tackles: 3 vs. Iowa State (9/10/16) Solo: 2, 2X, last at Northwestern (10/21/17) Asst: 2 vs. Northern Illinois (9/1/18) PB: 1 vs. Ohio State (11/4/17 QH: 1 vs. Ohio State (11/4/17)

Amani Jones (Jr.)

Tackles: 6 vs. Northern Illinois (9/1/18) Solo: 4 vs. Northern Illinois (9/1/18) Asst: 2 vs. Northern Illinois (9/1/18) PB: 1 at Purdue (10/15/16)

Ivory Kelly-Martin (So.)

Tackles: 1, 4X, last at Wisconsin (11/11/17) Solo: 1, 2X, last at Wisconsin (11/11/17) Asst: 1, 2X, last vs. Minnesota (10/28/17)

Cedrick Lattimore (Jr.)

Tackles: 4 vs. UNI (9/15/18) Solo: 3, 2X, last vs. UNI (9/15/18) Asst: 3 vs. Boston College (12/27/17) Sack: 1, 3X, last vs. UNI (9/15/18) TFL: 1, 3X, last vs. UNI (9/15/18) FF: 1 at Illinois (11/19/16) QH: 1, 2X, last at Northwestern (10/21/17)

Peyton Mansell (RS Fr.)

Tackles: 1 vs. UNI (9/15/18) Solo: 1 vs. UNI (9/15/18)

Aaron Mends (Sr.)

Tackles: 2, 4X, last vs. Ohio State (11/4/17) Solo: 1, 5X, last vs. Ohio State (11/4/17) Assts. 2 vs. Illinois St. (9/5/15) QH: 1 at Nebraska (11/27/15) Sack: 1, 2X, last vs. Florida (1/2/17) TFL: 1 vs. Florida (1/2/17) Punt Block: 1 vs. Maryland (10/31/15)

Kaevon Merriweather (RS Fr.)

Tackles: 1 vs. Northern Illinois (9/1/18) Solo: 1 vs. Northern Illinois (9/1/18)

John Milani (Jr.)

Tackles: 2 vs. UNI (9/15/18) Solo: 1, 2X, last vs. UNI (9/15/18) Asst: 1, 3X, last vs. UNI (9/15/18)

Riley Moss (Fr.)

Tackles: 1 vs. UNI (9/15/18) Solo: 1 vs. UNI (9/15/18)

Anthony Nelson (Jr.)

Tackles: 6, 4X, last vs. Boston College (12/27/17) Solo: 4, 3X, last at Northwestern (10/21/17) Assts: 4, 3X, last vs. Boston College (12/27/17) Sacks: 2.5, 2X, last vs. Penn State (9/23/17) TFL: 2.5, 2X, last vs. Penn State (9/23/17) FF: 2 vs. Miami (Ohio) (9/3/16) PB: 2, 2X, last at Nebraska (11/24/17) QH: 3 at Northwestern (10/21/17 Block FG: 1 vs. Penn State (9/23/17)

Matt Nelson (Sr.)

Tackles: 6 at Rutgers (9/24/16) Solo: 4 at Rutgers (9/24/16) Asst: 5, 2X, last vs. Boston College (12/27/17) Sack: 2 at Rutgers (9/24/16) TFL: 3 at Rutgers (9/24/16) FR: 1, 3X, last vs. Northwestern (10/1/16) QH: 1, 2X, last vs. Boston College (12/27/17) PB: 1, 4X, last vs. Northern Illinois (9/1/18)

Nick Niemann (So.) Tackles: 7 vs. Iowa State (9/8/18) Solo: 4 vs. Northern Illinois (9/1/18) Asst: 4 vs. Iowa State (9/8/18) Sack: 1 vs. Iowa State (9/8/18) TFL: 1, 2X, last vs. Iowa State (9/8/18)

Michael Ojemudia (Jr.) Tackles: 8 at Michigan State (9/30/17) Solo: 6 vs. Illinois (10/7/17) Asst: 4 at Michigan State (9/30/17) INT: 1 vs. UNI (9/15/18) PB: 1, 3X, last vs. Iowa State (9/8/18)

Miguel Recinos (Sr.)

Tackles: 1 vs. Boston College (12/27/17) Asst: 1 vs. Boston College (12/27/17)

Brady Reiff (Jr.)

Tackles: 4 at Wisconsin (11/11/17) Solo: 1, 5X, last vs. UNI (9/15/18) Asst: 3 at Wisconsin (11/11/17) Sack: 1, 2X, last vs. UNI (9/15/18) TFL: 1, 2X, last vs. UNI (9/15/18) INT: 1 vs. Wyoming (9/2/17) QH: 1 at Iowa State (9/9/17) PB: 1, 3X, last vs. Purdue (11/18/17) FF: 1 vs. Ohio State (11/4/17)

Brady Ross (Jr.)

Tackles: 2 vs. Boston College (12/27/17) Solo: 1, 6X, last vs. Boston College (12/27/17) Asst: 1 vs. Boston College (12/27/17) FR: 1 vs. Michigan (11/12/16)

Geno Stone (So.)

Tackles: 8 at Nebraska (11/24/17) Solo: 2 at Nebraska (11/24/17) Asst: 6 at Nebraska (11/24/17) INT: 1 vs. Illinois (10/7/17)

Josh Turner (RS Fr.)

Tackles: 2 vs. Northern Illinois (9/1/18) Solo: 2 vs. Northern Illinois (9/1/18)

Kristian Welch (Jr.)

Tackles: 11 vs. Northern Illinois (9/1/18) Solo: 7 vs. Northern Illinois (9/1/18) Asst: 4, 2X, last vs. UNI (9/15/18) Sacks: 1 vs. Northern Illinois (9/1/18) TFL: 1 vs. Northern Illinois (9/1/18) FF: 1 vs. Northern Illinois (9/1/18) INT: 1 at Nebraska (11/24/17) FR: 1 vs. UNI (9/15/18)

Devonte Young (Jr.)

Tackles: 1, 3X, last vs. North Texas (9/16/17) Solo: 1, 2X, last vs. North Texas (9/16/17) Asst: 1 at Iowa State (9/9/17)





31 Bowl Games

11 Big Ten Championships

27 Consensus All-Americans

14 CFB Hall of Fame Inductees

PUNT RETURNS

Max Cooper (So.)

Returns: 1 at Nebraska (11/24/17) Yards: 12 at Nebraska (11/24/17) Long: 12 at Nebraska (11/24/17)

Kyle Groeneweg (Sr.)

Returns: 5 vs. Northern Illinois (9/1/18) Yards: 42 vs. Northern Illinois (9/1/18) Long: 12 vs. Northern Illinois (9/1/18)

KICKOFF RETURNS

Amani Jones (Jr.)

Returns: 1 at Michigan State (9/30/17) Yards: 15 at Michigan State (9/30/17) Long: 15 at Michigan State (9/30/17)

Austin Kelly (Sr.)

Returns: 1 at Michigan State (9/30/17) Yards: 7 at Michigan State (9/30/17) Long: 7 at Michigan State (9/30/17)

Ivory Kelly-Martin (So.)

Returns: 3, 3X, last at Wisconsin (11/11/17) Yards: 67 vs. Penn State (9/23/17) Long: 35 at Michigan State (9/30/17)

Brady Ross (Jr.)

Returns: 1, 2X, last at Purdue (10/15/16) Yards: 13 vs. North Dakota St. (9/17/16) Long: 13 vs. North Dakota St. (9/17/16)

Ihmir Smith-Marsette (So.)

Returns: 2 at Nebraska (11/24/17) Yards: 75 at Nebraska (11/24/17) Long: 74 at Nebraska (11/24/17)

SPECIALISTS

Keith Duncan (Jr.)

FG: 2, 3X, last vs. Michigan (11/12/16) FGA: 3 vs. Wisconsin (10/22/16) PAT: 7 at Purdue (10/15/16) Long: 41 vs. Wisconsin (10/22/16)

Ryan Gersonde (So.)

Punts: 5, 2X, last vs. Minnesota (10/28/17) Yards: 263 at Northwestern (10/21/17) Avg.: 52.6 at Northwestern (10/21/17) Long: 61 at Northwestern (10/21/17)

Colten Rastetter (Jr.)

Punts: 9 at Wisconsin (11/11/17) Yards: 362 at Wisconsin (11/11/17) Avg.: 55.0 at Northwestern (10/21/17) Long: 69 vs. Northern Illinois (9/1/18)

Nate Stanley (Jr.)

Punts: 1, 4X, last vs. Iowa State (9/8/18) Yards: 47 vs. Ohio State (11/4/17) Avg. 47.0 vs. Ohio State (11/4/17) Long: 47 vs. Ohio State (11/4/17)

Miguel Recinos (Sr.)

FG: 2, 3X, last vs. Iowa State (9/8/18) FGA: 4 vs. Iowa State (9/8/18) PAT: 8 at Nebraska (11/24/17) Long: 48, 2X, last vs. Iowa State (9/8/18)





IVIO:	ST POINTS	№
1.	62 vs. North Texas9-25-15	1
	62 vs. Northwestern	2
3.	59 vs. Western Michigan	Ι.
_	59 vs. Northwestern11-10-01	4
5.	57 vs. Akron	5
6.	56 at Nebraska	6
	56 vs. Ball State	7
	50 vs. Buildio	9
EE\A/	EST POINTS ALLOWED	
1.	0 at Illinois	1
1.	0 vs. Ball State	l fi
	0 vs. Minnesota	
	0 at Minnesota	2
	0 vs. Florida International	3
	0 vs. Syracuse	4
	0 vs. Ball State	5
	0 vs. Kent State9-1-01	6
	0 vs. Northern Illinois9-18-99	
MOS	ST FIRST DOWNS	№
1.	30 vs. Kent State9-1-01	1
2.	29 at Iowa State9-9-17	2
	29 vs. Indiana	3
_	29 vs. Indiana	
5.	28 vs. North Texas	5
	28 at Purdue11-9-13	6
	28 vs. Louisiana-Monroe	
	28 vs. Ball State	8
	28 at Indiana10-11-08 28 vs. Minnesota11-19-05	1
		1 1
	28 vs. Buffalo9-6-03	
FEW		
FEW 1.	EST FIRST DOWNS ALLOWED	N 1
		I
1.	EST FIRST DOWNS ALLOWED 5 vs. Syracuse9-8-07	1
1.	EST FIRST DOWNS ALLOWED 5 vs. Syracuse	1
1.	EST FIRST DOWNS ALLOWED 5 vs. Syracuse 9-8-07 6 vs. Eastern Illinois 9-4-10 6 at Minnesota 11-22-08	1
1. 2. 5.	EST FIRST DOWNS ALLOWED 5 vs. Syracuse 9-8-07 6 vs. Eastern Illinois 9-4-10 6 at Minnesota 11-22-08 6 vs. Penn State 10-23-04 8 vs. Ball State 9-26-10 8 vs. Arizona	1 2 3
1. 2.	Syracuse 9-8-07 6 vs. Syracuse 9-4-10 6 at Minnesota 11-22-08 6 vs. Penn State 10-23-04 8 vs. Ball State 9-26-10 8 vs. Arizona 9-19-09 9 at Purdue 9-27-14	1 2 3 5 7
1. 2. 5.	EST FIRST DOWNS ALLOWED 5 vs. Syracuse 9-8-07 6 vs. Eastern Illinois 9-4-10 6 at Minnesota 11-22-08 6 vs. Penn State 10-23-04 8 vs. Ball State 9-26-10 8 vs. Arizona 9-19-09 9 at Purdue 9-27-14 9 vs. Western Michigan 9-21-13	1. 2. 3. 5. 7. 8.
1. 2. 5.	EST FIRST DOWNS ALLOWED 5 vs. Syracuse .9-8-07 6 vs. Eastern Illinois .9-4-10 6 at Minnesota .11-22-08 6 vs. Penn State .10-23-04 8 vs. Ball State .9-26-10 8 vs. Arizona .9-19-09 9 at Purdue .9-27-14 9 vs. Western Michigan .9-21-13 9 vs. Georgia Tech .15-10	1 2 3 5 7
1. 2. 5.	EST FIRST DOWNS ALLOWED 5 vs. Syracuse 9-8-07 6 vs. Eastern Illinois 9-4-10 6 at Minnesota 11-22-08 6 vs. Penn State 10-23-04 8 vs. Ball State 9-26-10 8 vs. Arizona 9-19-09 9 at Purdue 9-27-14 9 vs. Western Michigan 9-21-13	1. 2. 3 5 7. 8 9
1. 2. 5. 7.	EST FIRST DOWNS ALLOWED 5 vs. Syracuse 9-8-07 6 vs. Eastern Illinois 9-4-10 6 at Minnesota 11-22-08 6 vs. Penn State 10-23-04 8 vs. Ball State 9-26-10 8 vs. Arizona 9-19-09 9 at Purdue 9-27-14 9 vs. Western Michigan 9-21-13 9 vs. Penn State 10-25-03	1 2 3 5 7 8 9
1. 2. 5. 7.	EST FIRST DOWNS ALLOWED 5 vs. Syracuse 9-8-07 6 vs. Eastern Illinois 9-4-10 6 at Minnesota 11-22-08 6 vs. Penn State 10-23-04 8 vs. Ball State 9-26-10 8 vs. Ball State 9-26-10 9 vs. Arizona 9-19-09 9 at Purdue 9-27-14 9 vs. Western Michigan 9-21-13 9 vs. Georgia Tech 1-5-10 9 vs. Penn State 10-25-03 ST RUSHING ATTEMPTS	1 2 3 5 7 8 9 F 1
1. 2. 5. 7.	EST FIRST DOWNS ALLOWED 5 vs. Syracuse 9-8-07 6 vs. Eastern Illinois 9-4-10 6 at Minnesota 11-22-08 6 vs. Penn State 10-23-04 8 vs. Ball State 9-26-10 8 vs. Ball State 9-26-10 8 vs. Arizona 9-19-09 9 at Purdue 9-27-14 9 vs. Western Michigan 9-21-13 9 vs. Georgia Tech 1-5-10 9 vs. Penn State 10-25-03 ST RUSHING ATTEMPTS 60 at Iowa State	1 2 3 5 7 8 9 F 1 2
1. 2. 5. 7. MOS 1.	EST FIRST DOWNS ALLOWED 5 vs. Syracuse 9-8-07 6 vs. Eastern Illinois 9-4-10 6 at Minnesota 11-22-08 6 vs. Penn State 10-23-04 8 vs. Ball State 9-26-10 8 vs. Arizona 9-19-09 9 at Purdue 9-27-14 9 vs. Western Michigan 9-21-13 9 vs. Georgia Tech 1-5-10 9 vs. Penn State 10-25-03 ST RUSHING ATTEMPTS 60 at Iowa State 9-14-13 60 vs. Kent State 9-4-04	1 2 3 5 7 8 9 F 1
1. 2. 5. 7.	EST FIRST DOWNS ALLOWED 5 vs. Syracuse 9-8-07 6 vs. Eastern Illinois 9-4-10 6 at Minnesota 11-22-08 6 vs. Penn State 10-23-04 8 vs. Ball State 9-26-10 8 vs. Arizona 9-19-09 9 at Purdue 9-27-14 9 vs. Western Michigan 9-21-13 9 vs. Georgia Tech 10-25-03 ST RUSHING ATTEMPTS 60 at Iowa State 9-14-13 60 vs. Kent State 9-4-04 59 vs. North Texas 9-4-04	1 2 3 5 7 8 9 F I 1 2 3
1. 2. 5. 7. MOS 1. 3.	EST FIRST DOWNS ALLOWED 5 vs. Syracuse 9-8-07 6 vs. Eastern Illinois 9-4-10 6 at Minnesota 11-22-08 6 vs. Penn State 10-23-04 8 vs. Ball State 9-26-10 8 vs. Arizona 9-19-09 9 at Purdue 9-27-14 9 vs. Western Michigan 9-21-13 9 vs. Georgia Tech 10-25-03 ST RUSHING ATTEMPTS 60 at Iowa State 9-14-13 60 vs. Kent State 9-4-04 59 vs. North Texas 9-16-17 59 vs. Northwestern 11-10-01	1 2 3 5 7 8 9 F 1 2
1. 2. 5. 7. MOS 1.	EST FIRST DOWNS ALLOWED 5 vs. Syracuse 9-8-07 6 vs. Eastern Illinois 9-4-10 6 at Minnesota 11-22-08 6 vs. Penn State 10-23-04 8 vs. Ball State 9-26-10 8 vs. Arizona 9-19-09 9 at Purdue 9-27-14 9 vs. Western Michigan 9-21-13 9 vs. Georgia Tech 10-25-03 ST RUSHING ATTEMPTS 60 at Iowa State 9-14-13 60 vs. Kent State 9-4-04 59 vs. North Texas 9-16-17 59 vs. Northwestern 11-10-01 58 vs. Western Michigan 9-21-13	1 2 3 5 7 8 9 F I 1 2 3
1. 2. 5. 7. MOS 1. 3.	EST FIRST DOWNS ALLOWED 5 vs. Syracuse .9-8-07 6 vs. Eastern Illinois .9-4-10 6 at Minnesota .11-22-08 6 vs. Penn State .0-23-04 8 vs. Ball State .9-26-10 8 vs. Arizona .9-19-09 9 at Purdue .9-27-14 9 vs. Western Michigan .9-21-13 9 vs. Georgia Tech .10-25-03 ST RUSHING ATTEMPTS 60 at Iowa State .9-4-04 59 vs. North Texas .9-16-17 59 vs. North Texas .9-16-17 59 vs. Western Michigan .9-21-13 58 vs. Missouri State .9-7-13	1 2 3 5 7 8 9 F I 1 2 3
1. 2. 5. 7. MOS 1. 3. 5.	EST FIRST DOWNS ALLOWED 5 vs. Syracuse 9-8-07 6 vs. Eastern Illinois 9-4-10 6 at Minnesota 11-22-08 6 vs. Penn State 10-23-04 8 vs. Ball State 9-26-10 8 vs. Arizona 9-19-09 9 at Purdue 9-27-14 9 vs. Western Michigan 9-21-13 9 vs. Georgia Tech 10-25-03 ST RUSHING ATTEMPTS 60 at Iowa State 9-14-13 60 vs. Kent State 9-4-04 59 vs. North Texas 9-16-17 59 vs. Northwestern 11-10-01 58 vs. Western Michigan 9-21-13	1 2 3 5 7 8 9 F I 1 2 3
1. 2. 5. 7. MOS 1. 3. 5. 7.	EST FIRST DOWNS ALLOWED 5 vs. Syracuse .9-8-07 6 vs. Eastern Illinois .9-4-10 6 at Minnesota .11-22-08 6 vs. Penn State .0-23-04 8 vs. Ball State .9-26-10 8 vs. Arizona .9-19-09 9 at Purdue .9-27-14 9 vs. Western Michigan .9-21-13 9 vs. Georgia Tech .10-25-03 ST RUSHING ATTEMPTS 60 at Iowa State .9-14-13 60 vs. Kent State .9-4-04 59 vs. North Texas .9-16-17 59 vs. Northwestern .11-10-01 58 vs. Missouri State .9-21-13 58 vs. Missouri State .9-7-13 56 vs. Minnesota .11-16-02	1 2 3 5 7 8 9 F 1 2 3 5
1. 2. 5. 7. MOS 1. 3. 5. 7. 8.	EST FIRST DOWNS ALLOWED 5 vs. Syracuse .9-8-07 6 vs. Eastern Illinois .9-4-10 6 at Minnesota .11-22-08 6 vs. Penn State .0-23-04 8 vs. Ball State .9-26-10 8 vs. Arizona .9-19-09 9 at Purdue .9-27-14 9 vs. Western Michigan .9-21-13 9 vs. Georgia Tech .1-5-10 9 vs. Penn State .10-25-03 ST RUSHING ATTEMPTS 60 at Iowa State .9-14-13 60 vs. Kent State .9-46-47 59 vs. North Texas .9-16-17 59 vs. North Texas .9-16-17 58 vs. Western Michigan .9-21-13 58 vs. Missouri State .9-7-13 56 vs. Minnesota .11-16-02 55 at Illinois .11-15-14	1 2 3 5 7 8 9 9 F 1 2 3 5 9
1. 2. 5. 7. MOS 1. 3. 5. 7. 8.	EST FIRST DOWNS ALLOWED 5 vs. Syracuse 9-8-07 6 vs. Eastern Illinois 9-4-10 6 at Minnesota 11-22-08 6 vs. Penn State 10-23-04 8 vs. Ball State 9-26-10 8 vs. Aail State 9-26-10 9 vs. Arizona 9-19-09 9 at Purdue 9-27-14 9 vs. Western Michigan 9-21-13 9 vs. Georgia Tech 1-5-10 9 vs. Penn State 10-25-03 ST RUSHING ATTEMPTS 60 at Iowa State 9-14-13 60 vs. Kent State 9-4-04 59 vs. North Texas 9-16-17 59 vs. Northwestern 11-10-01 58 vs. Missouri State 9-7-13 56 vs. Minnesota 11-16-02 55 at Illinois 11-15-14 53 at Purdue 10-15-16	1 2 3 5 7 8 9 9 F 1 2 3 5 9
1. 2. 5. 7. MOS 1. 3. 5. 7. 8. 9. 11.	EST FIRST DOWNS ALLOWED 5 vs. Syracuse 9-8-07 6 vs. Eastern Illinois 9-4-10 6 at Minnesota 11-22-08 6 vs. Penn State 10-23-04 8 vs. Ball State 9-26-10 8 vs. Arizona 9-19-09 9 at Purdue 9-27-14 9 vs. Western Michigan 9-21-13 9 vs. Georgia Tech 10-25-03 ST RUSHING ATTEMPTS 60 at Iowa State 9-14-13 60 vs. Kent State 9-4-04 59 vs. North Texas 9-16-17 59 vs. North Texas 9-16-17 59 vs. Western Michigan 9-21-13 58 vs. Wissouri State 9-7-13 56 vs. Minnesota 11-16-02 55 at Illinois 11-15-14 53 at Purdue 10-15-16 53 vs. Minnesota 11-9-13	1 2 3 5 7 8 9 9 F 1 2 3 5 9
1. 2. 5. 7. MOS 1. 3. 5. 7. 8. 9. 11.	EST FIRST DOWNS ALLOWED 5 vs. Syracuse 9-8-07 6 vs. Eastern Illinois 9-4-10 6 at Minnesota 11-22-08 6 vs. Penn State 10-23-04 8 vs. Ball State 9-26-10 8 vs. Arizona 9-19-09 9 at Purdue 9-27-14 9 vs. Western Michigan 9-21-13 9 vs. Georgia Tech 10-25-03 ST RUSHING ATTEMPTS 60 at Iowa State 9-14-13 60 vs. Kent State 9-4-04 59 vs. North Texas 9-16-17 59 vs. North Texas 9-16-17 59 vs. Northwestern 11-10-01 58 vs. Western Michigan 9-21-13 58 vs. Western Michigan 9-21-13 59 vs. Northwestern 11-16-02 53 vs. Missouri State 9-7-13 56 vs. Minnesota 11-15-14 53 at Purdue 10-15-16 53 vs. Minnesota 11-17-01 52 vs. Minnesota 11-9-13	1 2 3 5 7 8 9 F I 1 2 3 5 5 9 1
1. 2. 5. 7. MOS 1. 3. 5. 7. 8. 9. 11.	EST FIRST DOWNS ALLOWED 5 vs. Syracuse .9-8-07 6 vs. Eastern Illinois .9-4-10 6 at Minnesota .11-22-08 6 vs. Penn State .0-23-04 8 vs. Ball State .9-26-10 8 vs. Arizona .9-19-09 9 at Purdue .9-27-14 9 vs. Western Michigan .9-21-13 9 vs. Georgia Tech .1-5-10 9 vs. Penn State .10-25-03 ST RUSHING ATTEMPTS 60 at Iowa State .9-4-04 59 vs. North Texas .9-16-17 59 vs. North Texas .9-16-17 59 vs. Northwestern .11-10-01 58 vs. Missouri State .9-7-13 56 vs. Minnesota .11-16-02 55 at Illinois .11-15-14 53 at Purdue .0-15-16 53 vs. Minnesota .11-17-01 52 at Purdue .11-9-13	1 2 3 5 7 8 9 F 1 2 3 5 5 9 1 1 F
1. 2. 5. 7. 1. 3. 5. 7. 8. 9. 111. FEW 1.	EST FIRST DOWNS ALLOWED 5 vs. Syracuse .9-8-07 6 vs. Eastern Illinois .9-4-10 6 at Minnesota .11-22-08 6 vs. Penn State .0-23-04 8 vs. Ball State .9-26-10 8 vs. Arizona .9-19-09 9 at Purdue .9-27-14 9 vs. Western Michigan .9-21-13 9 vs. Georgia Tech .10-25-03 ST RUSHING ATTEMPTS 60 at Iowa State .9-14-13 60 vs. Kent State .9-4-04 59 vs. North Texas .9-16-17 59 vs. Northwestern .11-10-01 58 vs. Western Michigan .9-21-13 58 vs. Western Michigan .9-21-13 58 vs. Missouri State .9-7-13 56 vs. Minnesota .11-16-02 55 at Illinois .11-15-14 53 at Purdue .00-15-16 53 vs. Minnesota .11-17-01 52 at Purdue .11-9-13 PEST RUSHING ATT., OPPONENT .11-9-13 T/ by North Texas .9-16-17 17 by Miami (Ohio) .9-7-02	1 2 3 5 7 8 9 9 F I 1 2 3 5 9 1 1 F I 1 2 3 F I 1 2 3 5
1. 2. 5. 7. MOS 1. 3. 5. 7. 8. 9. 111. FEW 1. 3.	EST FIRST DOWNS ALLOWED 5 vs. Syracuse 9-8-07 6 vs. Eastern Illinois 9-4-10 6 at Minnesota 11-22-08 6 vs. Penn State 10-23-04 8 vs. Ball State 9-26-10 8 vs. Ball State 9-26-10 8 vs. Ball State 9-26-10 9 vs. Arizona 9-19-09 9 at Purdue 9-27-14 9 vs. Western Michigan 9-21-13 9 vs. Georgia Tech 1-5-10 9 vs. Penn State 10-25-03 ST RUSHING ATTEMPTS 60 at Iowa State 60 vs. Kent State 9-4-04 59 vs. North Texas 9-16-17 59 vs. Northwestern 11-10-01 58 vs. Missouri State 9-7-13 56 vs. Minnesota 11-6-02 55 at Illinois 11-15-14 53 at Purdue 10-15-16 53 vs. Minesota 11-17-01 52 at Purdue 10-15-16 53 vs. Minnesota 11-17-01 52 at Purdue 11-9-13 VEST RUSHING ATT., OPPONENT 17 by North Texas 17 by North Texas 9-16-17	1 2 3 5 7 8 9 F 1 1 2 3 5 9 1 1 F 1 1
1. 2. 5. 7. 1. 3. 5. 7. 8. 9. 111. FEW 1.	EST FIRST DOWNS ALLOWED 5 vs. Syracuse .9-8-07 6 vs. Eastern Illinois .9-4-10 6 at Minnesota .11-22-08 6 vs. Penn State .0-23-04 8 vs. Ball State .9-26-10 8 vs. Arizona .9-19-09 9 at Purdue .9-27-14 9 vs. Western Michigan .9-21-13 9 vs. Georgia Tech .10-25-03 ST RUSHING ATTEMPTS 60 at Iowa State .9-14-13 60 vs. Kent State .9-4-04 59 vs. North Texas .9-16-17 59 vs. Northwestern .11-10-01 58 vs. Western Michigan .9-21-13 58 vs. Western Michigan .9-21-13 58 vs. Missouri State .9-7-13 56 vs. Minnesota .11-16-02 55 at Illinois .11-15-14 53 at Purdue .00-15-16 53 vs. Minnesota .11-17-01 52 at Purdue .11-9-13 PEST RUSHING ATT., OPPONENT .11-9-13 T/ by North Texas .9-16-17 17 by Miami (Ohio) .9-7-02	1 2 3 5 7 8 9 9 F I 1 2 3 5 9 1 1 F I 1 2 3 F I 1 2 3 5

MOST RUSHING YARDS			
1.	376 vs. Akron	8-31-02	
2.	365 at Purdue	10-15-16	
	365 vs. Minnesota	11-16-02	
4.	318 at Purdue	11-9-13	
5.	313 at Nebraska	11-24-17	
6.	304 at Illinois	11-15-14	
7.	301 vs. Illinois		
8.	300 vs. Utah State	9-21-02	
9.	298 vs. Missouri State	9-7-13	
10.	294 at Northwestern	10-17-15	

FEWEST RUSHING YARDS ALLOWED

1.	-13 vs. Kent State	9-4-04
2.	6 vs. Northern Iowa	9-15-18
3.	7 at Minnesota	11-22-08
4.	10 vs. Montana	9-2-06
5.	14 vs. Miami (Ohio)	9-7-02
6.	19 vs. Iowa State	9-8-18
	19 vs. Wisconsin	10-12-05

MOST PASSES ATTEMPTED

1	61 vs. Indiana	
2.	56 at Maryland	
3.	55 vs. Ball State	
	55 vs. Florida	1-1-06
5.	51 vs. Minnesota	
6.	48 vs. Pittsburgh	9-17-11
7.	47 vs. Michigan State	
8.	46 vs. Michigan State	
	46 vs. Purdue	
10.	45 vs. Oklahoma	
	45 vs. Ohio State	

MOST PASSES COMPLETED

1.	36 vs. Indiana	9-30-99
2.	35 vs. Ball State	
3.	32 at Maryland	
	32 vs. Florida	1-1-06
5.	31 vs. Northern Iowa	
	31 vs. Pittsburgh	9-17-11
7.	30 vs. Indiana	9-30-00
8.	29 vs. Ohio State	
9.	28 vs. Minnesota	11-20-99

FEWEST PASSES ATT., OPPONENT

1.	9 by Georgia Tech	1-5-10
2.	10 by Northwestern	10-27-12
3.	13 by Nebraska	9-23-00
	13 by Iowa State	9-11-99
5.	14 by Wisconsin	11-22-14
	14 by Minnesota	11-8-14
	14 by Northwestern	10-26-13
	14 by Nebraska	11-23-12
9.	15 by Nebraska	9-4-99
10.	16 by Northern Illinois	9-1-12
	16 by Wisconsin	11-13-99

FEWEST PASSES COMP., OPPONENT

1.	2 by Georgia Tech	1-5-10
2.	6 by Northern Illinois	9-1-12
	6 by Iowa State	9-11-99
4.	7 by LSU	1-1-14
	7 by Indiana	
	7 by Northwestern	10-27-12
	7 by Syracuse	9-8-07
	7 by Buffalo	9-6-03
9.	8 by Nebraska	11-23-12
	8 by Ball State	9-26-10

11.	9 by Minnesota	10-28-17
	9 by Northwestern	11-1-14
	9 by Maine	8-30-08
	9 by Penn State	11-13-04
	9 by Minnesota	10-23-04

MOST PASSING YARDS

10-23-99
.9-17-11
.9-30-00
11-19-05
11-18-06
.10-8-05

FEWEST PASSING YARDS ALLOWED

1.	12 vs. Georgia Tech	1-5-10
2.	54 vs. Northern Illinois	9-1-12
3.	56 vs. Ball State	9-26-10
4.	58 vs. Buffalo	9-6-03
5.	63 vs. Nebraska	11-23-12
6.	72 at Purdue	9-27-14
7.	73 vs. Minnesota	11-20-04
8.	74 vs. Maryland	10-31-15
9.	75 vs. Northwestern	11-1-14
10.	79 vs. Syracuse	9-8-07

MOST TOTAL OFFENSE

8.	545 vs. Northern Iowa	9-15-18
7.	546 at Minnesota	11-18-06
6.	552 vs. Indiana	10-23-99
5.	562 vs. Ball State	9-26-10
4.	587 at Illinois	11-14-14
3.	593 vs. Akron	8-31-02
2.	602 vs. Northwestern	11-10-01
1.	613 vs. Minnesota	11-19-05

FEWEST TOTAL YARDS ALLOWED

1.	103 vs. Syracuse	
2.	110 vs. Kent State	9-4-04
3.	112 vs. Ball State	9-26-10
4.	134 at Minnesota	11-22-08
5.	144 vs. Montana	9-2-06
	144 vs. Ball State	9-3-05

PUNTING AVERAGE (MIN. OF 4)

1.	53.0 at Northwestern	10-21-17
2.	51.5 vs. Western Michigan	9-9-00
3.	5110 1017 1120110111111111111111111111111	9-19-09
4.	50.2 vs. Penn State	11-4-00
5.	50.0 vs. Wisconsin	11-13-99
6.	49.2 vs. LSU	1-1-05
7.	49.0 vs. Miami (Ohio)	9-7-02

MOST TIME OF POSSESION

1.	41:53 vs. Kent State	9-4-04
2	40:45 vs. North Texas	9-16-17
3.	38:42 vs. Northern Illinois	9-1-12
4.	38:27 vs. Michigan	10-26-02
5.	38:18 vs. Missouri State	9-7-13
6.	38:07 at Indiana	10-11-08
7.	38:03 at Iowa State	9-14-13
8.	37:56 vs. Arizona	9-19-09
9.	37:37 at Minnesota	11-22-08
10.	37:36 vs. Nebraska	11-28-14

Bold denotes 2018



20 by Michigan.....10-26-02

20 by Utah State9-21-02 20 by Texas Tech......11-29-01



30 Bowl Games 11 Big Ten Championships

25 Consensus All-Americans

14 CFB Hall of Fame Inductees

Iowa 33, Northern Illinois 7

Sept. 1, 2018, Kinnick Stadium -- Iowa City, Iowa

Northern Illinois	0	0	0	7	7
lowa	0	3	14	16	33

GAME RECAP

lowa scored the game's first 33 points en route to a 33-7 season opening victory over Northern Illinois inside Kinnick Stadium. The win was a historic one for Kirk Ferentz as the head coach, as he surpassed Hayden Fry as the program's all-time winningest coach with 144 career wins.

The Hawkeyes, leading 3-0 at halftime, broke the game open in the second half, scoring touchdowns on four of their six drives while also registering a defensive safety in the fourth quarter.

Three of Iowa's four touchdowns came on the ground, while QB Nate Stanley connected with TE Noah Fant for a 1-yard score for the game's first touchdown midway through the third quarter. Running backs Ivory Kelly-Martin (two yards) and Toren Young (six yards), and QB Peyton Mansell (one yard) accounted for Iowa's rushing touchdowns.

Young (84 yards), Kelly-Martin (62 yards), and Mekhi Sargent (40 yards) combined for 186 rushing yards. Stanley and Mansell combined to complete 13-of-25 passes for 143 yards, with eight of the 13 targets (104 yards) going to tight ends. T.J. Hockenson caught a team-best four balls for 64 yards, Fant had three receptions for 10 yards, while Nate Wieting had one catch for 30 yards.

lowa's defense amassed eight tackles for loss, including five sacks, and two takeaways (one interception and one fumble recovery). Defensive end Parker Hesse equaled a career best with two sacks. All three lowa linebackers started their first game, with each registering career bests in tackles: Kristian Welch (11), Amani Jones (6), and Nick Niemann (4). The Hawkeyes limited the Huskies to 65 second-half yards, with 64 of the yards gained coming on NIU's final drive of the game.

On special teams, punter Colten Rastetter averaged 53.8 yards on four punts, including a personal-best 69-yard punt, and Miguel Recinos made all four PAT's and his only field goal attempt (33 yards).

lowa started an all-lowa native offensive and defensive line (nine players), marking the first time under Ferentz that four lowa natives started on the defensive line and the first time since 2016 (week 3) that five lowa natives started on the offensive line.

SCORING SUMMARY

Second Quarter

IA -- Miguel Recinos, 33-yard field goal

Third Quarter

- IA -- Noah Fant, 1-yard pass from Nate Stanley (Recinos)
- IA -- Ivory Kelly-Martin, 2-yard run (Recinos)

Fourth Quarter

- IA -- Toren Young, 6-yard run (Recinos)
- IA -- Team safety
- IA -- Peyton Mansell, 1-yard run (Recinos)

NIU -- Jauan Wesley, 10-yard pass from Marcus Childers (Gantz kick)

Attendance: 68,075

NIU	TEAM STATS	IOWA
15	First Downs	18
36-101	Rushes-Yards	48-209
110	Passing Yards	143
15-26-1	Com-Att-Int	13-25-1
62-211	Total Offense	73-352
6-47.2	Punts-Avg.	5-43.0
2-1	Fumbles-Lost	1-0
7-65	Penalties-Yards	8-66
25:15	Possession Time	34:45

INDIVIDUAL LEADERS

RUSHING:

IOWA: Young 8-84; Kelly-Martin 16-62 NIU: Nettles 13-74; Harbison 6-41

PASSING:

IOWA: Stanley 11-23-108, 1 TD, 1 INT NIU: Childers 14-25-105, 1 TD, 1 INT

RECEIVING:

IOWA: Hockenson 4-64; Smith-Marsette 3-28 NIU: Brown 5-38; Wesley 4-43

TACKLES:

IOWA: Welch 11; Jones 6; Hooker 5; Hockaday 5; Gervase 5 NIU: Pugh 9; Williams 8; Jones-Davis 7; Foster 6; Leroy 6





30 Bowl Games 11 Big Ten Championships

25 Consensus All-Americans

14 CFB Hall of Fame Inductees

Iowa 13, Iowa State 3

Sept. 8, 2018, Kinnick Stadium, Iowa City, Iowa

Iowa State	3	0	0	0	 3
Iowa	0	3	3	7	 13

GAME RECAP

lowa retained possession of the Cy-Hawk Trophy as a result of a 13-3 win over lowa State at a sold out Kinnick Stadium. The victory was the Hawkeyes' fourth straight in the series, their longest streak over their instate rivals since winning 15 in a row from 1983-87.

After allowing a field goal on Iowa State's opening drive, Iowa's defense yielded only 122 total yards and no points on the Cyclones' remaining 10 possessions.

lowa placekicker Miguel Recinos connected on field goals of 31 and 48 yards in the second and third quarters, respectively, to give the Hawkeyes a narrow 6-3 margin going into the fourth quarter. The 48-yard kick matched a career long for Recinos.

In the Hawkeyes' first possession of the fourth quarter, Iowa QB Nate Stanley threw a strike to WR Brandon Smith for 30 yards to the Iowa State 2-yard line, which lead to a Mekhi Sargent 2-yard touchdown on the next play. It was the game's only touchdown. The scoring drive covered 83 yards in 13 plays, with Iowa converting three third downs on the touchdown drive.

lowa allowed only 19 rushing yards on 25 attempts, which ties for the fifth fewest single-game total allowed in the Kirk Ferentz era. Iowa State's 188 total yards are its fewest in 52 games, since totaling 174 yards versus Baylor in 2013. Iowa's defense totaled four sacks, forced and recovered a fumble, and forced five three-and-outs.

Five Hawkeyes recorded career bests in tackles: DB Matt Hankins (8), LB Jack Hockaday (8), LB Nick Niemann (7), LB Djimon Colbert (5), and DE A.J. Epenesa (5). Two of Epenesa's tackles were sacks. He also forced a fumble and had one pass breakup. Epenesa's efforts earned the sophomore Big Ten co-Defensive Player of the Week accolades.

Stanley finished the contest completing 16-of-28 passes for 166 yards. RB Toren Young amassed a game-high 68 yards on a career-high 21 carries. TE T.J. Hockenson caught a game and career-best six passes for 33 yards.

Iowa State has managed just six points in its last two trips to Kinnick Stadium (one field goal in 2016 and one field goal in 2018).

SCORING SUMMARY

First Quarter

ISU -- Connor Assalley, 23-yard field goal

Second Quarter

IA -- Miguel Recinos, 31-yard field goal

Third Quarter

IA -- Miguel Recinos, 48-yard field goal

IA -- Mekhi Sargent, 2-yard run (Recinos kick)

Attendance: 69,250

ISU	TEAM STATS	IOWA
11	First Downs	14
5-19	Rushes-Yards	36-105
69	Passing Yards	166
27-41-0	Com-Att-Int	16-28-0
56-188	Total Offense	64-271
8-36.6	Punts-Avg.	5-38.8
1-1	Fumbles-Lost	0-0
7-65	Penalties-Yards	6-55
28:25	Possession Time	31:35

INDIVIDUAL LEADERS

RUSHING:

ISU: Montgomery 17-44; Croney 3-3 IOWA: Young 21-68; Sargent 11-25

PASSING:

ISU: Kempt 15-21-126, 0 TD, 0 INT; Noland 4-10-43, 0 TD, 0 INT IOWA: Stanley 16-28-166, 0 TD, 0 INT

RECEIVING:

ISU: Butler 3-35; Milton 3-31; Allen 3-18; Eaton 3-18 IOWA: Hockenon 6-33; Fant 4-31; Smith-Marsette 1-45

TACKLES:

ISU: Rose 11; Harvey 9; Spears 7; Payne 7 IOWA: Hankins 8; Hockaday 8; Hooker 7; Niemann 7





30 Bowl Games 11 Big Ten Championships

25 Consensus All-Americans

14 CFB Hall of Fame Inductees

Iowa 38, Northern Iowa 14

Sept. 15, 2018, Kinnick Stadium, Iowa City, Iowa

Northern Iowa	0	0	0	14	14
lowa	7	14	17	0	38

GAME RECAP

lowa scored the game's first 38 points and cruised to a 38-14 victory over Northern Iowa in Kinnick Stadium. The Hawkeyes improved to 3-0 for the eighth time under Kirk Ferentz, including the third time in four years.

Iowa's offense totaled 545 yards while its defense held the Panthers to 228, including six yards rushing.

TE Noah Fant's 5-yard touchdown catch in the first quarter was the 14th of his career. He has more touchdown receptions than any other Hawkeye tight end in program history.

RB Mekhi Sargent scored two second-quarter touchdowns, scoring on two and 10-yard runs to give lowa a 21-0 advantage at halftime.

The Hawkeyes posted 17 points in the third period on their first three possessions. Miguel Recinos converted a 42-yard field goal to become the 40th Hawkeye to score 100 or more points in a career. WR Nick Easley caught a 14-yard pass from QB Nate Stanley and RB Toren Young crossed the goal line on a 15-yard run.

Sargent and Young combined for 154 yards and two touchdowns on the ground. Easley led the Hawkeye receiving corps, hauling in 10 catches for 103 yards. Fant had five receptions for 99 yards. Easley's 10 receptions are the most by a Hawkeye since WR Kennan Davis had 10 catches for 129 yards and a touchdown against Pitt in 2011. Stanley finished the contest completing 23-of-28 passes for 309 yards and two touchdowns, marking the second time in his career that the junior signal caller has topped 300 yards passing.

The six rushing yards allowed are the second fewest by a Hawkeye defense in the Ferentz era. Iowa's defense collected three sacks, two takeaways (one interception, one fumble). The Hawkeyes held the Panthers to 20 yards on 20 plays in the first half and did not allow Northern Iowa into Iowa territory until 5:53 of the third quarter. LB Kristian Welch led the Iowa defense with eight tackles and a fumble recovery. Michael Ojemudia recorded his first career interception.

Northern Iowa scored two passing touchdowns in the fourth quarter. Its first score with 11:12 remaining was the first touchdown allowed by Iowa's defense in 111:00 of game time, dating back to the season opener against Northern Illinois.

The win was Iowa's 17th straight over Northern Iowa.

SCORING SUMMARY

First Quarter

IA -- Noah Fant, 5-yard pass from Nate Stanley (Recinos kick)

Second Quarter

IA -- Mekhi Sargent, 2-yard run (Recinos kick)

IA -- Mekhi Sargent, 10-yard run (Recinos kick)

Third Quarter

IA -- Miguel Recinos, 42-yard field goal

IA -- Nick Easley, 14-yard pass from Nate Stanley (Recinos kick)

IA -- Toren Young, 15-yard run (Recinos kick)

Fourth Quarter

UNI -- Briley Moore, 4-yard pass from Eli Dunne (Errthum kick) UNI -- Elias Nissen, 5-yard pass from Eli Dunne (Errthum kick)

Attendance: 69,250

UNI	TEAM STATS	IOWA
14	First Downs	27
21-6	Rushes-Yards	50-207
222	Passing Yards	338
21-38-1	Com-Att-Int	25-31-2
59-228	Total Offense	81-545
5-41.2	Punts-Avg.	2-35.0
2-1	Fumbles-Lost	1-0
3-35	Penalties-Yards	10-88
23:26	Possession Time	36:34

INDIVIDUAL LEADERS

RUSHING:

UNI: Allen 13-27; Weymiller 2-5 IOWA: Young 14-82; Sargent 15-72

PASSING:

UNI: Dunne 18-28-200, 2 TD, 0 INT; Howell 3-10-22, 0 TD, 1 INT IOWA: Stanley 23-28-309, 2 TD, 1 INT; Mansell 2-3-29, 0 TD, 1 INT

RECEIVING:

UNI: Moore 5-32; James 4-34; Allen 4-34 IOWA: Easley 10-103; Fant 5-99; Smith 2-24

TACKLES:

UNI: Kolarevic 15; Allen 10; Korby 10; Ferch 10 IOWA: Welch 8; Hankins 6; Hockaday 6





IOWA FOOTBALL

2018 Numerical Roster

No).	Name Pos.
1	*	Keith DuncanPK
1	*	Wes DvorakDB
2		Peyton MansellQB
2		Ryan Gersonde [^] P
3		Trey CreamerDB
3		Tyrone Tracy, JrWR
4	*	Nate Stanley ^ QB
4		Josh TurnerDB
6	*	Ihmir Smith-Marsette ^WR
7	*	Colten Rastetter P
7		Spencer Petras QB
8	*	
9	*	Geno Stone ^DB
10		Mekhi SargentRB
11	**	Michael OjemudiaDB
11		Connor Kapisak QB
12		Brandon Smith ^WR
12		D.J. JohnsonDB
13		Henry MarcheseWR
13		Joe Evans LB
14		Kyle GroenewegWR
15		Dallas CraddiethDB
16		Terry RobertsDB
17		Ryan Schmidt QB
18		Drew CookTE
18		John MilaniDB
19		Max Cooper ^ WR
19		Mike Timm LB
20		Julius BrentsDB
21	*	Ivory Kelly-Martin ^RB
22		Samson EvansWR
23	*	Dominique DafneyWR
25		Jayden McDonald LB
26		Kaevon MerriweatherDB
27	**	Amani Hooker ^DB
28	*	Toren YoungRB
28		Jack KoernerDB
30	**	Jake GervaseDB
30		Henry GeilRB
31	***	Aaron MendsLB

No.	NamePos.
32	Djimon Colbert LB
33	Riley MossDB
34 **	Kristian Welch ^LB
35	Barrington Wade LB
36 **	Brady RossFB
36	Mitch Riggs LB
38 *	T.J. HockensonTE
38	Monte PottebaumLB
39 **	Nate WietingTE
39	John Carlson LB
40 ***	Parker HesseDE
40	Turner PallissardFB
41	Drew ThomasWR
41	Colton DinsdaleLB
42 *	
43	Dillon Doyle LB
44	Seth BensonLB
45	Ben Campos LB
45	Joe Ludwig FB
46 **	Austin Kelly FB
46	Tommy KujawaTE
46	Logan Klemp LB
47	Nick Anderson LB
48 **	Jack Hockaday ^ LB
48	Bryce Schulte TE
49 *	Nick Niemann LB
50	Jackson Subbert LS
52 **	Amani Jones ^LB
53 **	Garret JansenDL
54	Matt FaganOL
54	Daviyon NixonDT
55	Luke EmpenOL
56	Brian SadlerOL
57	Chauncey GolstonDL
58 50 **	Jake NewborgOL
09	Ross Reynolds OL
59 60	Nathan NelsonDE
60 61 *	Jake MorrisonDE
64	Cole BanwartOL
04	Kyler SchottOL

N.	News
No.	Name Pos.
65 66 **	Tyler LinderbaumDL
66 ** 66	Levi PaulsenOL
67	Dalles JacobusDL
68	Levi DuwaOL Landan PaulsenOL
00 69 ***	
09 70	Keegan Render OL Kyle Sorensen OL
70	-
72	Mark KallenbergerOL Coy KirkpatrickOL
73	Cody InceOL
74 *	Tristan Wirfs ^OL
74	Austin SchulteDL
75	Jeff JenkinsOL
76 ***	Dalton FergusonOL
77 *	Alaric JacksonOL
78	Trey WintersOL
79	Jack PlumbOL
80 **	Devonte Young ^WR
81	Ben Subbert TE
82	Calvin LockettWR
83	Blair BrooksWR
84 *	Nick EasleyWR
84	Austin SpiewakLS
85 *	Nate VejvodaTE
86	Noah FeldmanTE
87 **	Noah Fant ^TE
89	Nico RagainiWR
90 ***	Sam BrincksDE
91 **	Miguel RecinosK
91 *	Brady Reiff DL
92	John Waggoner DL
93	Brandon SimonDE
94 *	A.J. Epenesa ^DE
94	Caleb ShudakPK
95 **	Cedrick Lattimore ^ DL
96 ***	Matt NelsonDE
97	Jack Kallenberger DL
98 **	Anthony NelsonDE
99	Noah Shannon DL

* - - indicates letters won^ - - Redshirt year still available

ense No. 12 14 87 42 77 71		Name				
No. 12 14 		Name				
14 87 42 77			Ht.	Wt.	Yr.	Hometown (Previous School)
		Brandon Smith ^	6-3	219	So.	Lake Cormorant, Miss. (Lake Cormorant)
42 77	باد باد	Kyle Groeneweg	5-10	186	Sr.	Inwood, Iowa (Univ. of Sioux Falls)
	**	Noah Fant ^	6-5	241	Jr.	Omaha, Neb. (Omaha South)
	*	Shaun Beyer Alaric Jackson	6-5 6-7	240 320	So. So.	Shellsburg, Iowa (Cedar Rapids Kennedy) Detroit, Mich. (Renaissance)
		Mark Kallenberger	6-6	282	30. #Fr.	Bettendorf, Iowa (Bettendorf)
	**	Ross Reynolds	6-4	295	Sr.	Waukee, Iowa (Waukee)
68		Landan Paulsen	6-5	305	Jr.	Moville, Iowa (Woodbury Central)
69	***	Keegan Render	6-4	307	Sr.	Indianola, Iowa (Indianola)
67		Levi Duwa	6-3	270	#Fr.	Kalona, Iowa (Mid-Prairie)
	***	Dalton Ferguson	6-4	308	Sr.	Solon, Iowa (Solon)
66 74	**	Levi Paulsen	6-5	305	Jr.	Moville, Iowa (Woodbury Central)
	***	Tristan Wirfs ^ Dalton Ferguson	6-5 6-4	320 308	So. Sr.	Mount Vernon, Iowa (Mount Vernon) Solon, Iowa (Solon)
	*	T.J. Hockenson	6-4 6-5	250	Sr. So.	Chariton, Iowa (Chariton)
	**	Nate Wieting	6-4	250	Jr.	Rockford, III. (Lutheran)
	*	Nick Easley	5-11	205	Sr.	Newton, Iowa (Iowa Western CC)
6	*	Ihmir Smith-Marsette ^	6-1	175	So.	Newark, N.J. (Weequahic)
4	*	Nate Stanley ^	6-4	242	Jr.	Menomonie, Wis. (Menomonie)
2	*	Peyton Mansell	6-2	210	#Fr.	Belton, Texas (Belton)
	4	Toren Young Mekhi Sargent	5-11 5-10	221 210	So. So.	Madison, Wis. (Monona Grove) Key West, Fla. (Key West/Iowa Western)
	**	Brady Ross	6-0	245	50. Jr.	Humboldt, Iowa (Humboldt)
46	**	Austin Kelly	5-11	245	Sr.	Hickory Hills, Ill. (Stagg)
	**	Miguel Recinos	6-1	193	Sr.	Mason City, Iowa (Mason City)
94		Caleb Shudak	5-8	179	So.	Council Bluffs, Iowa (Lewis Central)
ense						
No.		Name	Ht.	Wt.	Yr.	Hometown (Previous School)
	**	Anthony Nelson	6-7	271	Jr.	Urbandale, Iowa (Waukee)
57		Chauncey Golston	6-5	265	So.	Detroit, Mich. (East English Village)
	***	Sam Brincks	6-5	275	Sr.	Carroll, Iowa (Kuemper)
95 96	** ***	Cedrick Lattimore ^	6-3	295	Jr.	Redford, Mich. (East English Village)
	*	Matt Nelson Brady Reiff	6-8 6-3	295 272	Sr. Jr.	Cedar Rapids, Iowa (Xavier) Parkston, S.D. (Parkston)
	***	Parker Hesse	6-3	261	Sr.	Waukon, Iowa (Waukon)
94	*	A.J. Epenesa ^	6-5	277	So.	Glen Carbon, Ill. (Edwardsville)
	*	Nick Niemann	6-4	232	So.	Sycamore, Ill. (Sycamore)
35		Barrington Wade	6-1	233	So.	Skokie, III. (Niles North)
	**	Jack Hockaday ^	6-1	235	Sr.	Forsyth, III. (Maroa-Forsyth)
52	**	Amani Jones ^	6-0	238	Jr.	Chicago, Ill. (Phillips)
	**	Kristian Welch ^	6-3	238	Jr.	Iola, Wis. (Iola-Scandinavia)
32 8	*	Djimon Colbert Matt Hankins ^	6-1 6-1	234 185	#Fr. So.	Shawnee Mission, Kan. (Bishop Miege) Lewisville, Texas (Marcus)
		Julius Brents ^	6-1 6-2	185	50. Fr.	Indianapolis, Ind. (Warren Central)
	**	Amani Hooker ^	6-0	210	FI. Jr.	Minneapolis, Minn. (Park Center)
18		John Milani	6-0	201	Jr.	lowa City, Iowa (West)
	**	Jake Gervase	6-1	212	Sr.	Davenport, Iowa (Assumption)
9	*	Geno Stone ^	5-11	209	So.	New Castle, Pa. (Senior)
11	**	Michael Ojemudia	6-1	199	Jr.	Farmington Hills, Mich. (Harrison)
4	ماد	Josh Turner	5-11	188	#Fr.	Delray Beach, Fla. (American Heritage)
7 2	*	Colten Rastetter Ryan Gersonde ^	6-1 6-4	213 198	Jr. So.	Guttenberg, Iowa (Clayton Ridge) Milwaukee, Wisc. (Marquette)
Returns:	14 6	Kyle Groeneweg Ihmir Smith-Marsette			f Returns:	14 Kyle Groeneweg 6 Ihmir Smith-Marsette
Snaps:	50	Jackson Subbert		Holde		7 Colten Rastetter



Game #4 vs. Wisconsin

 @HawkeyeFootball Game Notes