

20-11 Overall, 11-9 Big Ten

3 FINAL FOURS | 8 BIG TEN CHAMPIONSHIPS | 2 BIG TEN TOURNAMENT TITLES | 26 NCAA TOURNAMENTS

#25 IOWA (20-11, 11-9) at MINNESOTA/NORTHWESTERN

March 12, 2020 // Indianapolis // Bankers Life Fieldhouse // 1:30 p.m. CT

IOWA	OWA HAWKEYES											
Pos.	No.	Name	Ht.	Wt.	Yr.	Hometown	Statistical Summary					
G	1	Joe Toussaint	6-0	185	Fr.	Bronx, N.Y.	6.5 ppg, 2.0 rpg, 2.9 apg					
G	30	Connor McCaffery	6-5	205	RS-So.	Iowa City, Iowa	6.2 ppg, 4.0 rpg, 4.0 apg					
G	5	CJ Fredrick	6-3	195	RS-Fr.	Cincinnati, Ohio	10.2 ppg, 1.9 rpg, 2.7 apg					
F	10	Joe Wieskamp	6-6	210	So.	Muscatine, Iowa	14.0 ppg, 6.1 rpg, 1.6 apg					
С	55	Luka Garza	6-11	260	Jr.	Washington, D.C.	23.9 ppg, 9.8 rpg, 1.8 bpg					
С	15	Ryan Kriener	6-10	255	Sr.	Spirit Lake, Iowa	7.7 ppg, 4.1 rpg, 0.8 apg					
G	4	Bakari Evelyn	6-2	180	RS-Sr.	Detroit, Mich.	3.7 ppg, 1.5 rpg, 2.0 apg					
F	35	Cordell Pemsl	6-9	248	RS-Jr.	Dubuque, Iowa	2.8 ppg, 3.2 rpg, 1.2 apg					
F	20	Riley Till	6-7	200	RS-Jr.	Dubuque, Iowa	0.6 ppg, 0.7 rpg, 0.2 apg					
Head	Coach	: Fran McCaffery (Penn, :	1979); 10	th Seas	on at lov	va (194-143); 23rd Seaso	n Overall (445-320)					

BIG TEN TOURNAMENT STORYLINES

- lowa has seven victories over ranked opponents, the most by an lowa team since 2006 (8) and are the most by any team in the country this season, entering this week.
- Luka Garza earned a handful of major postseason awards this week: Big Ten Player of the Year, National Player of the Year (Sporting News; Bleacher Report; Seth Davis/The Athletic), and USBWA District VI Player of the Year.
- Iowa has six victories away from Iowa City (four true road wins), fifth most in the Big Ten behind Michigan State (10), Michigan (8), Maryland (8), and Penn State (7).
- The Hawkeyes own nine Quad 1 wins and four Quad 2 victories. The 13 combined wins tie Penn State and Wisconsin for third most among Big Ten teams (Maryland and Michigan State each have 14).
- Fran McCaffery has guided lowa to 20 wins or more in six of the last eight seasons. He has led Iowa to Big Ten upper division finishes seven of the last eight years. Only Michigan State (8) has more first division finishes than Iowa (7) and Wisconsin (7) since the 2013 season.
- Luka Garza scored 20+ points in 16 straight Big Ten games, breaking the school's 49year old record. The 16-game streak is the most in the Big Ten since Ohio State's Dennis Hopson accomplished the feat in 1987. Garza has scored 20+ points in 19-of-20 Big Ten games this season. His 740 points are the most in a single-season by any lowa player.
- Luka Garza is the only player in the country to amass 700+ points, 300+ rebounds, 50+ blocks and 35+3-pointers this season. The last three D-I players to do that in a season: Frank Kaminsky (2014-15); Michael Beasley (2007-08); Kevin Durant (2006-07).
- Iowa is the first Big Ten school to have student-athletes earn Player of the Year honors in men's basketball (Luka Garza), women's basketball (Kathleen Doyle), and wrestling (Spencer Lee), dating back to 1986.
- Joe Wieskamp has made his last 22 free throw attempts, dating back to Feb. 13, while Joe Toussaint has sank 17 straight from the charity stripe, dating back to Jan. 27.
- Luka Garza is one of only two players nationally to average better than 23 points and nine rebounds per game. He ranks first in the Big Ten in scoring (23.9 ppg), third in double-doubles (15), and fourth in rebounding (9.8 rpg).
- Luka Garza (23.9) and Joe Wieskamp (14.0) combine to average 37.9 points per game, which is the fifth best Division I scoring duo in the country.
- The Hawkeyes have won 10 or more Big Ten games five of the last six seasons.
- Connor McCaffery is the only player in the country with 120+ assists and less than 30 turnovers. He also leads the country in assist-to-turnover ratio (4.59).
- lowa leads the Big Ten in scoring offense (77.7); the Hawkeyes led the conference in scoring three of the last seven seasons, including the last two years.

2019-20 SCHEDULE/RESULTS

<u>Date</u>	Opponent (TV)	<u>Time</u>
Nov. 8	SIU Edwardsville	W, 87-60
Nov. 11	DePaul ^	L, 78-93
Nov. 15	Oral Roberts	W, 87-74
Nov. 21	North Florida \$	W, 83-68
Nov. 24	Cal Poly \$	W, 85-59
Nov. 28	vs. #12/12 Texas Tech #	W, 72-61
Nov. 29	vs. San Diego State #	L, 73-83
Dec. 3	at Syracuse %	W, 68-54
Dec. 6	at #4/5 Michigan	L, 91-103
Dec. 9	Minnesota	W, 72-52
Dec. 12	at Iowa State +	W, 84-68
Dec. 21	vs. Cincinnati *	W, 77-70
Dec. 29	Kennesaw State	W, 93-51
Jan. 4	vs. #21/21 Penn State ~	L, 86-89
Jan. 7	at Nebraska	L, 70-76
Jan. 10	#12/14 Maryland	W, 67-49
Jan. 14	at Northwestern	W, 75-62
Jan. 17	#19/20 Michigan	W, 90-83
Jan. 22	#24/25 Rutgers	W, 85-80
Jan. 27	Wisconsin	W, 68-62
Jan. 30	at #15/15 Maryland	L, 72-82
Feb. 2	#19/19 Illinois	W, 72-65
Feb. 5	at Purdue	L, 68-104
Feb. 8	Nebraska	W, 96-72
Feb. 13	at Indiana	L, 77-89
Feb. 16	at Minnesota	W, 58-55
Feb. 20	#25/24 Ohio State	W, 85-76
Feb. 25	at #24/24 Michigan State	L, 70-78
Feb. 29	#16/14 Penn State	W, 77-68
March 3	Purdue	L, 68-77
March 8	at #23/22 Illinois	L, 76-78
March 12	vs. Minnesota/Nebraska	1:30 p.m.

all times listed are central

- ^ -- Gavitt Games Iowa City
- \$ -- Las Vegas Invitational Preliminary Game
- # -- Las Vegas Invitational Las Vegas
- % -- Big Ten/ACC Challenge
- + -- Iowa Corn Cy-Hawk Series
- * -- Chicago Legends Chicago (United Center)

PRONUNCIATION GUIDE

Michael Baer	BEAR
Bakari Evelynbuh-CAR-ee EV	E-uh-lyn
Luka Garza	LOU-kuh
Ryan Kriener	KREE-ner
Jack Nunge NONE-jee (rhymes with	bungee)
Cordell Pemsl	PEM-sull
Joe Toussainttwo	o-SAHNT
Joe WieskampWE	EZ-camp

MULTIMEDIA GAME INFORMATION

TELEVISION

BTN

MOBILE APPS/ONLINE

FOX SPORTS APP

Brian Anderson (PxP) Shon Morris (analyst) Andy Katz (sideline)

- Hawkeye Radio Network
- XM 83 / Sirius 83

Gary Dolphin (PxP) Bob Hansen (analyst)

LIVE STATISTICS

• Sidearm

hawkeyesports.com











INSIDE THE NUMBERS								
	IOWA	OPP						
Scoring Average	77.7	72.3						
Scoring Defense	72.3	77.7						
Scoring Margin	+5.5	-5.5						
FG%	.451	.430						
FG% Defense	.430	.451						
FT%	.750	.726						
3-PT FG%	.347	.321						
3-PT FG% Defense	.321	.347						
Rebound Margin	+2.2	-2.2						
Assists Per Game	17.4	15.4						
Turnovers Per Game	12.1	12.4						
Steals Per Game	6.2	6.2						
Blocks Per Game	3.9	3.7						
MICCELLE	a Molle	erare						

Assists Per Gam	е	17.4	1	1	.5.4
Turnovers Per G	ame	12.3	1	1	.2.4
Steals Per Game	:	6.2		(6.2
Blocks Per Game	2	3.9			3.7
MISCEL	444	ANO	US S	TAT	5
		_	_	_	_
Double-Figure Sco					
Player Luka Garza	16-17	17-18		19-20	
Jordan Bohannon	17	20 22	20 20	30 4	70 63
Ine Wieskamn			21	24	45
Bakari Evelyn Cordell Pemsl				2	38
Cordell Pemsl	15	8		1	24
Ryan Kriener	15 2	2	7	8	22
CJ Fredrick Jack Nunge		7		13 2	13 9
Connor McCaffery			3	6	9
Joe Toussaint				8	8
Riley Till			1		1
20-Point Scoring G	iames	17 10	10 10	10.20	Caraar
Player Luka Garza	10-11	17-19	7 19-13	25	Career 37
Jordan Bohannon	5	8	3	1	17
Joe Wieskamp			4	5	9
CJ Fredrick				3	3
CJ Fredrick Ryan Kriener				1	1
Double-Figure Rel	oundi	ng Game	·S		
Player Luka Garza	16-17	17-18	18-19	19-20	Career
Luka Garza		5	1	15	21
Joe Wieskamp			1	3	4
Cordell Pemsi	2	1	1		3 1
Ryan Kriener Jack Nunge				1	1
Connor McCaffery				1	1
·					
Double-Doubles					
Player Luka Garza	16-17	17-18	18-19	19-20	Career
Jordan Bohannon	2		1	15	20 6
loe Wieskamn		3	1	3	4
Joe Wieskamp Cordell Pemsl	1				1
Jack Nunge				1	1
Ryan Kriener			1		1
4+ Three-Pointer	Sames				
	16-17		18-19	19-20	Career
Jordan Bohannon	8	14		2	31
Joe Wieskamp			6	3	9
CJ Fredrick Luka Garza				1	1
Luka Garza				1	1
5+ Assists Games.					
Player	16-17	17-18			Career
Jordan Bohannon		22	11	1	54
Connor McCaffery			9	8	17
CJ Fredrick Bakari Evelyn		1		7 3	7 4
Joe Toussaint				4	4
Joe Wieskamp			1	2	3
Cordell Pemsl	1	1			2
Ryan Kriener			1		1
3+ Steals Games					
Player	16-17	17-18	18-19	19-20	Career
Connor McCaffery			1	5	6
Jordan Bohannon		3	1		4
Joe Wieskamp				4	4
Cordell Pemsl Jack Nunge		2			2
Luka Garza		1		1	2
Joe Toussaint				1	1
2. 8					
3+ Blocks Games Player	16-17	17-18	18-19	19-20	Career
Luka Garza	10-11	4	18-19	8	13
Ryan Kriener	2		1	2	5
Jack Nunge		2			2
Cordell Pemsl	1				1

MARGIN OF VICTORY/DEFEAT												
Points	1	2	3	4	5	6	7	8	9	10+	15+	20+
Wins	0	0	1	0	1	1	3	0	2	4	2	5
Losses	0	1	1	0	0	1	0	2	0	4	1	1

THE SETTING

No. 5 seed Iowa (20-11, 11-9) will play either No. 12 seed Minnesota (14-16, 8-12) or 13thseeded Northwestern (8-22, 3-17) in the Big Ten Tournament on Thursday at Bankers Life Fieldhouse in Indianapolis. Tipoff is set for approximately 1:30 p.m. (CT).

Tickets are available at the Bankers Life Fieldhouse box office or at ticketmaster.com.

ON THE AIR

Radio: Iowa games are broadcast on the Hawkeye Radio Network. Gary Dolphin handles the play-by-play, along with color commentator Bob Hansen. The network includes more than 40 stations that blanket the state of Iowa and include portions of Illinois, Nebraska, Minnesota, Missouri and Wisconsin.

TV: Thursday's contest will be televised nationally on BTN. Kevin Kugler, Shon Morris, and Andy Katz will call the action.

ILLINOIS EDGES HAWKEYES IN REGULAR SEASON FINALE

No. 23 Illinois held on for a 78-76 victory over No. 18 Sunday night in the regular season finale at the State Farm Center in Champaign, Illinois.

- Sunday's loss snapped a five-game win streak by the Hawkeyes over Illinois.
- National Player of the Year candidate Luka Garza poured in a game-best 28 points to lead the Hawkeyes. Garza scored 20+ points the last 16 games of the regular season to tie Fred Brown's school record set in 1971 for most consecutive overall games with 20+ points. Garza's 16-game streak of 20+ points against Big Ten competition is the longest by any player since Ohio State's Dennis Hopson (16) in 1987. Garza topped 25 points the last three contests and 13 times this season.
- lowa was a perfect 15-of-15 (1.000) from the free throw line. The last time the Hawkeyes went a perfect 15-of-15 from the charity stripe was March 27, 2013 at Virginia in the NIT Quarterfinals.
- Luka Garza (26.2 ppg) is Iowa's first scoring leader in Big Ten games only since Adam Haluska (21.3 ppg) in 2007. Garza is the first player to average at least 26 points in Big Ten play since Purdue's Glenn Robinson in 1994 (31.1 ppg).
- · Connor McCaffery tied a career high with eight assists to go along with 10 points. The last time McCaffery had eight assists was versus Illinois on March 14, 2019.
- Freshman Joe Toussaint had 14 points, his highest point total since 14 against Rutgers on Jan. 22.
- Sunday was the fourth time in five games, and 12th time this season, that lowa played a game against a ranked opponent.
- Four Illinois starters scored in double figures: Ayo Dosunmu (17), Andres Feliz (14), Kofi Cockburn (12), and Kipper Nichols (10).

<i>2019-20 IOWA HAWKEYES ROSTER</i>

No.	Name	Pos.	Ht.	Wt.	Yr.	Hometown (Last School)
0	Michael Baer	F	6-7	205	Jr.	Bettendorf, Iowa (Bettendorf)
1	Joe Toussaint	G	6-0	185	Fr.	Bronx, New York (Cardinal Hayes)
2	Jack Nunge	F	6-11	245	RS-So.	Newburgh, Ind. (Castle)
3	Jordan Bohannon	G	6-1	185	Sr.	Marion, Iowa (Linn-Mar)
4	Bakari Evelyn	G	6-2	180	RS-Sr.	Detroit, Mich. (Nebraska/Valparaiso)
5	CJ Fredrick	G	6-3	195	RS-Fr.	Cincinnati, Ohio (Covington Catholic)
10	Joe Wieskamp	G	6-6	210	So.	Muscatine, Iowa (Muscatine)
13	Austin Ash	G	6-3	175	RS-So.	Cedar Rapids, Iowa (Mount Vernon)
15	Ryan Kriener	F	6-10	255	Sr.	Spirit Lake, Iowa (Spirit Lake)
20	Riley Till	F	6-7	200	RS-Jr.	Dubuque, Iowa (Wahlert)
22	Patrick McCaffery	F	6-9	190	Fr.	Iowa City, Iowa (West)
24	Nicolas Hobbs	G	6-2	200	Jr.	Chicago, III. (Fenwick)
30	Connor McCaffery	G	6-5	205	RS-So.	Iowa City, Iowa (West)
35	Cordell Pemsl	F	6-9	248	RS-Jr.	Dubuque, Iowa (Wahlert)
51	Aidan Vanderloo	G	6-2	190	Fr.	Sioux City, Iowa (Sioux City East)
55	Luka Garza	C	6-11	260	Jr.	Washington, D.C. (Maret)

Head Coach: Fran McCaffery

Assistant Coaches: Kirk Speraw, Sherman Dillard, Billy Taylor



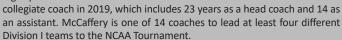


<u>HEAD COACH FRAN McCAFFERY</u>

Fran McCaffery, who is signed through the 2023 season, is in his 10th season as the head basketball coach at the University of Iowa and his 24th year overall as a college head coach. McCaffery has reached the 20-win plateau nine of the last 13 seasons, including four of the last six years.

McCaffery spent five seasons (2005-10) as the head coach at Siena, six years at UNC-Greensboro (1999-2005) and three seasons at Lehigh (1985-88) before joining the Hawkeyes.

McCaffery has three decades of Division I coaching experience. He concluded his 37th season as a



McCaffery, 59, holds a career mark of 445-320 (.582) and guided his teams to 12 postseason appearances (nine NCAA & four NIT). He is 194-143 (.576) at lowa; the second winningest coach in program history. Mc-Caffery led Iowa to NCAA Tournament wins in three of the last five years (2015, 2016, and 2019).

Since taking over the Iowa program in 2010, the Hawkeyes have earned seven postseason tournament berths (4 NCAA, 3 NIT). McCaffery coached lowa to 25 victories in 2013, equaling the second-most win total in program history. McCaffery has guided eight different Hawkeyes to all-conference honors, including five first team honorees over the last seven years, including four straight from 2014-17.

McCaffery has posted upper division finishes in seven of the last eight seasons at Iowa and 19 of 24 seasons as a head coach. He has posted 20 wins or more 10 of the last 14 seasons, including six of the last eight years at Iowa (2013, 2014, 2015, 2016, 2019, and 2020). Iowa's 163 victories between 2013-19 are the most over an eight-year span at lowa since 1987-94.

McCaffery and the Hawkeyes have made Carver-Hawkeye Arena one of the most feared arenas to play nationally. Fans have embraced McCaffery and his team's style of play with attendance increasing by more than 50 percent since 2010. The Hawkeyes boast a 110-29 (.791) home record the last eight seasons, which includes a school-record 18 wins in 2014.

McCaffery's five years at Siena were the best in its 70-year history. He led the Saints on an incredible run that ended with three straight Metro Atlantic Athletic Conference championships and NCAA Tournament appearances.

McCaffery's Saints owned a 112-51 (.687) record in his five years with the program. He guided the Saints to four consecutive 20-win seasons. McCaffery's achievements earned the head coach Siena Hall of Fame recognition in 2017.

The 2009 MAAC Coach of the Year and 2010 District I Coach of the Year is the third winningest coach, by percentage, in league history (68-22, .756). He is the only coach to guide a MAAC program to two NCAA Tournament wins. McCaffery led his 2008 and 2009 teams to first round NCAA Tournament victories over Vanderbilt and Ohio State, respectively.

In his final two seasons at Siena, he coached the Saints to back-to-back 27-win campaigns and boasted a combined 39-3 (.929) record against MAAC opponents, which included MAAC Tournament contests.

McCaffery began his coaching career as an assistant at Penn (1982-83) and Lehigh (1983-85). After three seasons as head coach at Lehigh, he spent 11 seasons as an assistant at Notre Dame (1988-99).

McCaffery played basketball at Wake Forest his freshman year (1977-78) and then concluded his collegiate playing career at Penn his final three seasons (1979-82).

He earned his B.S. degree in Economics from The Wharton School (Penn) in 1982. McCaffery also earned a Master of Education from Lehigh in 1985.

COACHING HONORS

NABC District I Coach of the Year, 2009-10 MAAC Coach of the Year, 2008-09

HEAD COACHING EXPERIENCE

Lehigh (1985-88):	49-39 (.557); 8-6 (.571) League
UNC-Greensboro (1999-05)	90-87 (.508); 49-47 (.510) League
Siena (2005-10)	112-51 (.687); 68-22 (.756) League
Iowa (2010-present):	194-143 (.576); 89-95 (.484) League

THE McCAFFERY FILE

Born: May 23, 1959

Philadelphia, Pennsylvania Hometown:

High School: LaSalle, 1977

B.S. in Economics, The Wharton School (Penn), 1982 College:

Master of Education, Lehigh, 1985

Family: Wife, Margaret

Sons, Connor, Patrick and Jonathan Francis

Daughter, Marit Katherine

Brother, Jack (sportswriter in Philadelphia area)

Coaching Honors

MAAC Coach of the Year, 2009

NABC District I Coach of the Year, 2009-10

Coaching History (36 years)

1982-83	Assistant Coach, Penn
1983-85	Assistant Coach, Lehigh
1985-88	Head Coach, Lehigh

1988-99 Assistant Coach, Notre Dame Head Coach, UNC-Greensboro 1999-05

2005-10 Head Coach, Siena

2010-present Head Coach, University of Iowa

Coaching Chart

Overall (23 seasons): 445-320 (.582) At Iowa (nine seasons): 194-143 (.576) At Siena (five seasons): 112-51 (.688) At UNCG (six seasons): 90-87 (.508) At Lehigh (three seasons): 49-40 (.551) NCAA Tournament (nine appearances*): 5-8

NIT (four appearances): 6-4

*McCaffery is the first coach to bring three different programs from one-bid leagues to the NCAA Tournament (conferences that sent just one team the year his program advanced).

McCaffery in Postseason Play

1988	NCAA Tournament Lehigh
1989	NCAA Tournament Notre Dame
1990	NCAA Tournament Notre Dame

1992 NIT - - Notre Dame NIT - - Notre Dame 1997

2001 NCAA Tournament -- UNC-Greensboro

2002 NIT - - UNC-Greensboro 2008 NCAA Tournament -- Siena 2009 NCAA Tournament -- Siena 2010 NCAA Tournament -- Siena

2012 NIT -- Iowa 2013 NIT -- Iowa

2014 NCAA Tournament -- Iowa 2015 NCAA Tournament -- Iowa 2016 NCAA Tournament -- Iowa

2017 NIT -- Iowa

2019 NCAA Tournament -- Iowa

Playing Experience

Wake Forest, 1977-78 Penn, 1979-82







Big Ten Standings/Schedule

Team	Big Ten	Pct.	Overall	Pct.
Wisconsin	14-6	.700	21-10	.677
Michigan State	e 14-6	.700	22-9	.710
Maryland	14-6	.700	24-7	.774
Illinois	13-7	.650	21-10	.677
IOWA	11-9	.550	20-11	.645
Penn State	11-9	.550	21-10	.677
Ohio State	11-9	.550	21-10	.677
Rutgers	11-9	.550	20-11	.645
Michigan	10-10	.500	19-12	.613
Purdue	9-11	.450	16-15	.516
Indiana	9-11	.450	19-12	.613
Minnesota	8-12	.400	14-16	.467
Northwestern	3-17	.150	8-22	.267
Nebraska	2-18	.100	7-24	.226

Wednesday, March 11

- (12) Minnesota vs. (13) Northwestern, 5 p.m.
- (11) Indiana vs. (14) Nebraska, 7:30 p.m.

Thursday, March 12

- (8) Rutgers vs. (9) Michigan, 11 a.m.
- (5) IOWA vs. Minnesota/Northwestern, 1:30 p.m.
- (7) Ohio State vs. (10) Purdue, 5:30 p.m.
- (6) Penn State vs. Indiana/Nebraska, 8 p.m.

Friday, March 13

- (1) Wisconsin vs. Rutgers/Michigan, 11 a.m.
- (4) Illinois vs. Iowa/TBD, 1:30 p.m.
- (2) Michigan State vs. Ohio State/Purdue, 5:30 p.m.
- (3) Maryland vs. Penn State/TBD, 8 p.m.

Saturday, March 14

Semifinals #1, Noon Semifinals #2, 2:30 p.m.

Saturday, March 14

Championship, 2:30 p.m.

All times are central

National Rankings						
AP Poll	USA Today Poll					
March 9	March 9					
1. Kansas	1. Kansas					
2. Gonzaga	2. Gonzaga					
3. Dayton	3. Dayton					
4. Florida State	4. Florida State					
5. Baylor	5. Baylor					
6. San Diego State	6. San Diego State					
7. Creighton	7. Kentucky					
8. Kentucky	8. Villanova					
9. Michigan State	9. Creighton					
10. Duke	10. Duke					
11. Villanova	11. Maryland					
12. Maryland	12. Michigan State					
13. Oregon	13. Oregon					
14. BYU	14. Louisville					
15. Louisville	15. Seton Hall					
16. Seton Hall	16. BYU					
17. Virginia	17. Auburn					
18. Wisconsin	18. Virginia					
19. Ohio State	19. Wisconsin					
20. Auburn	20. Ohio State					
21. Illinois	21. Butler					
22. West Virginia	22. Illinois					
Houston	23. West Virginia					
24. Butler	24. Houston					
25. IOWA	25. IOWA					

2019-20 IOWA CAPTAINS

Iowa captains are Jordan Bohannon, Luka Garza, Ryan Kriener, and Connor McCaffery.

ALL-TIME SERIES RECORDS VERSUS MINNESOTA

Minnesota holds a 106-97 advantage in the series. The 203 meetings are the most lowa has played against any opponent. The Hawkeyes swept both regular season meetings this season: 72-52 on Dec. 9 in Iowa City and 58-55 on Feb. 16 in Minneapolis.

Iowa and Minnesota have played twice before in Big Ten Tournaments with Iowa winning both meetings (2006 in Indianapolis and 2000 in Chicago).

The two teams have split the last 10 contests, dating back to 2014.

ALL-TIME SERIES RECORDS VERSUS NORTHWESTERN

Iowa holds a commanding 119-60 advantage over Northwestern in the series. The Hawkeyes have won 11 of the last 14 meetings, six of the last seven, and four straight. Iowa won this season's only regular season meeting, 75-62, on Jan. 14, in Evanston.

Iowa and Northwestern have played three times before in Big Ten Tournaments. The Hawkeyes won 72-55 in Chicago in 2001 and 73-59 in Chicago in 2013. The Wildcats won 67-62 in Indianapolis in 2014.

SCOUTING MINNESOTA

- Minnesota (43 NET Ranking) posted a 13-16 regular season record.
- Minnesota has had seven losses by five points or less, including five league games and four of its final six contests.
- A Minnesota-Iowa contest would showcase the top two scorers in the conference in Luka Garza (23.9 ppg) and Daniel Oturu (20.0 ppg). Oturu leads the Big Ten in rebounding (11.4 rpg), while Iowa's Garza ranks fourth (9.8 rpg).
- Daniel Oturu was named to the All-Big Ten Second Team and was voted to the coaches five-player All-Defensive Team.
- Minnesota ranks third in the Big Ten in 3-point field goal percentage defense (.308) and sixth in overall field goal accuracy (.408). The Gophers rank third in the league in assists (15.1), blocked shots (4.7), and 3-pointers per contest (8.2).
- Iowa's Connor McCaffery (4.6) and Minnesota's Marcus Carr (2.5) rank first and second, respectively, in the conference in assist-to-turnover ratio. Minnesota's Gabe Kalscheur leads the Big Ten in 3-point field goals per game (2.5), while Iowa's CJ Fredrick leads in 3-point accuracy (.461).
- Gabe Kalscheur (26 points) connected on 8-of-11 from long distance in Minnesota's regular season finale versus Nebraska on Sunday afternoon in Minneapolis.
- Oturu ranks sixth nationally in double-doubles (18) and eighth in rebounds (11.4), while Marcus Carr is eighth in assists per game (6.7) and ninth in total assists (202).
- Richard Pitino is in his seventh season as head coach at Minnesota (126-108, .538). Pitino has led the Gophers to NCAA Tournaments two of the last three seasons.

SCOUTING NORTHWESTERN

- Northwestern (158 NET Ranking) enters the Big Ten Tournament 8-22 overall. The Wildcats had lost 12 consecutive contests between Jan. 14 and Feb. 27, before winning two of its final three regular season games.
- Northwestern ranks fifth in the Big Ten in assist/turnover ratio (1.3).
- Northwestern's Pat Spencer is fourth in the league in free throw percentage (.815), while Iowa's Joe Wieskamp is the league-leader (.856).
- Miller Kopp leads the Wildcats in scoring (13.2 ppg), including 21 points in the 80-69 win over Penn State to close the regular season.
- · Northwestern ranks ninth in the nation in fewest turnovers (317) and 10th in fewest turnovers per game (10.6).
- Freshman Boo Buie, who averages 10.5 points per game, did not play in the only regular season meeting between Iowa and Northwestern on Jan. 14 in Evanston, Illinois due
- Chris Collins is in his seventh season as a head coach, all at Northwestern (109-118, .480). Collins led the Wildcats to their first-ever NCAA Tournament in 2017.



LAST MEETING VERSUS MINNESOTA

lowa closed the game on an 11-0 run over the final 5:24 to post a 58-55 win at Williams Arena in Minneapolis. It is the first season sweep by the Hawkeyes over the Golden Gophers in eight seasons and first win at Williams Arena since Jan. 15, 2015.

- Luka Garza scored a game-best 24 points. Connor McCaffery dished out a game-best seven assists with zero turnovers, to go along with six points and four rebounds.
- · lowa registered its sixth victory away from home despite scoring a season-low 58 points.
- Seven of the last eight meetings between the Hawkeyes and Gophers at Williams Arena have been decided by six points or less.
- For the second time this year, Luka Garza scored Iowa's first 10 points of the game (at Northwestern on Jan. 14).
- Starting guard CJ Fredrick did not play due to injury (ankle). Ryan Kriener started his fourth game of the season, totaling 10 points, seven rebounds, and rejecting a personal-best four shots.
- Daniel Oturu led the Golden Gophers with 15 points, three blocked shots, and six rebounds. Gabe Kalscheur contributed 12 points in defeat.

LAST MEETING VERSUS NORTHWESTERN

Four Hawkeyes scored in double figures in a 75-62 victory over Northwestern at Welsh-Ryan Arena in Evanston.

- Iowa won its fourth straight game over Northwestern.
- Luka Garza led all scorers with 27 points. He scored lowa's first 10 points of the game and netted 14 straight points of the second half.
- Iowa recorded assists on 24 of its 26 field goals. Bakari Evelyn tied a career high with seven assists, while CJ Fredrick tied a personal best with five assists to go along with 11 points and two steals.
- Connor McCaffery led the Hawkeyes in rebounding for the first time in his career, controlling seven rebounds to go along with eight points.
- Two Wildcats scored in double figures: Miller Kopp (15 points) and Pete Nance (11). Nance also grabbed a game-best 10 re-

IOWA IN THE BIG TEN TOURNAMENT

Iowa has posted a 17-20 record in Big Ten Tournament games. The Hawkeyes earned tournament titles in 2001 and 2006 and lost in the title game in 2002. Only Michigan State (32), Illinois (28), Ohio State (26), Wisconsin (25), and Michigan (24) have more wins and a higher winning percentage than the Hawkeyes. Michigan State has won six tournament titles, Ohio State has won four, Wisconsin has won three, while Iowa, Illinois, Michigan have two tournament titles (Ohio State was forced to vacate its 2002 title).

Iowa has played 10 different teams in the event, having met each team except Nebraska, Rutgers, and Maryland at least once (Rutgers and Maryland played in their first Big Ten Tournament in 2015). Iowa (2001 as a No. 6 seed) and Michigan (2017 as a No. 8 seed) are the only teams to claim the tournament title by winning four games in four days.

Iowa has been eliminated by the tournament champion five times, including Michigan in the 1998 quarterfinals and 2018 first round, Michigan State in the 2000 quarterfinals and 2012 quarterfinals, and Ohio State in the 2002 title game.

Iowa was the 12 seed in the 2018 tournament in New York. The Hawkeyes opened the tournament with a 96-87 win over Illinois, before dropping a 77-71 overtime decision to Michigan, the eventual tournament champion. This year marks the first time since 2016 that the Bankers Life Fieldhouse will host the tournament.

The following is Iowa's record vs. each team:

Illinois3-1	Northwestern2-1
Indiana2-1	Ohio State2-2
Maryland0-0	Michigan0-7
Michigan State2-4	Nebraska0-0
Minnesota2-0	Penn State1-1
Purdue2-1	Rutgers0-0

IOWA BY SEEDING

Iowa is 0-5 as the No. 5 seed in the tournament. Iowa's most recent game as the fifth seed was 2016 in Indianapolis; Iowa was edged by Illinois (68-66).

The following is Iowa's record in the event, by seeding:

#2	3-0	#8	1-2
#4	0-2	#9	3-3
#5	0-5	#10	0-2
#6	6-3	#12	1-1
#7	2.2		

LAST FIVE GAMES STATISTICS

No	Player				Tota	ıl	3-Poi	nt	F-Th	row		Rebo	ounds	5								
NO.	Player	GP-GS	MIN	AVG	FG-FGA	FG%	3FG-FGA	3FG%	FT-FTA	FT%	OFF	DEF	TOT	AVG	PF	DQ	Α	то	BLK	STL	PTS	AVG
55	GARZA, Luka	5-5	188:19	37.7	49-102	.480	6-24	.250	19-31	.613	20	32	52	10.4	15	0	11	10	10	4	123	24.6
15	KRIENER, Ryan	5-2	95:41	19.1	17-33	.515	5-13	.385	10-12	.833	3	17	20	4.0	17	2	0	7	6	2	49	9.8
10	WIESKAMP, Joe	5-5	170:54	34.2	13-46	.283	3-20	.150	18-18	1.000	7	20	27	5.4	9	0	5	9	1	2	47	9.4
4	EVELYN, Bakari	5-0	122:12	24.4	13-28	.464	7-19	.368	10-10	1.000	3	6	9	1.8	6	0	12	7	1	1	43	8.6
30	MCCAFFERY, Connor	5-5	158:35	31.7	11-25	.440	9-20	.450	5-7	.714	1	12	13	2.6	12	0	26	4	0	8	36	7.2
5	FREDRICK, CJ	3-3	98:28	32.8	7-19	.368	5-12	.417	2-2	1.000	1	4	5	1.7	7	0	11	1	1	0	21	7.0
1	TOUSSAINT, Joe	5-5	92:10	18.4	11-25	.440	5-9	.556	7-7	1.000	3	7	10	2.0	13	0	20	11	1	3	34	6.8
35	PEMSL, Cordell	5-0	69:52	14.0	8-11	.727	0-0	.000	4-8	.500	5	20	25	5.0	5	0	4	7	2	2	20	4.0
20	TILL, Riley	3-0	03:38	1.2	1-1	1.000	0-0	.000	1-2	.500	1	0	1	0.3	3	0	0	0	0	0	3	1.0
13	ASH, Austin	1-0	00:12	0.2	0-1	.000	0-1	.000	0-0	.000	0	0	0	0.0	0	0	0	0	0	0	0	0.0
Tea	am										7	10	17					3				
Tot	tal	5	1000		130-291	.447	40-118	.339	76-97	.784	51	128	179	35.8	87	2	89	59	22	22	376	75.2
Op	ponents	5	1000		134-314	.427	41-132	.311	68-90	.756	68	120	188	37.6	93	2	91	55	18	31	377	75.4





UI ATHLETIC COMMUNICATIONS

S300 Carver-Hawkeye Arena, Iowa City, IA 52242 <u>hawkeyesports.com</u> • <u>hawkeyebasketball.com</u>

MBB CONTACT: MATTHEW WEITZEL

office: 319-335-6590 • cell: 319-430-8176 email: matthew-weitzel@hawkeyesports.com

UI IN THE RANKINGS

NCAA NET	34
KenPom	23
Sagarin	30
BPI	27

UI CAREER 3-POINT FGM

1.	284	Jordan Bohannon	2016-
2.	262	Jeff Horner	2003-06
3.	239	Matt Gatens	2009-12
4.	226	Chris Kingsbury	1994-96

UI CAREER SCORING

8.	1,635	Matt Gatens	2009-12
9.	1,611	Jess Settles	1994-97, 99
10.	1,578	Adam Haluska	2005-07
11.	1,561	Dean Oliver	1998-01
12.	1,559	Luka Garza	2017-
13.	1,525	Andre Woolridge	1995-97
14.	1,522	Don Nelson	1960-62
15.	1,516	Greg Brunner	2003-06
16.	1,508	Peter Jok	2014-17
17.	1,502	Jeff Horner	2003-06
18.	1,372	Ed Horton	1986-89
19.	1,361	Bruce King	1975-77
20.	1,343	James Moses	1989-92
21.	1,315	Tyler Cook	2016-
22.	1,310	Jordan Bohannon	2016-

UI SINGLE-SEASON SCORING

1.	740	Luka Garza	2020
2.	699	John Johnson	1970
3.	675	Roy Marble	1989
4.	662	Fred Brown	1971
5.	645	Andre Woolridge	1997

UI SEASON SCORING (JUNIOR)

1.	740	Luka Garza	2020
2.	592	B.J. Armstrong	1988
3.	586	Acie Earl	1992
4.	554	Devyn Marble	2013
5.	544	Sam Williams	1967

UI CAREER ASSISTS

1.	612	Jeff Horner	2003-06
2.	575	Andre Woolridge	1995-97
3.	561	Dean Oliver	1998-01
4.	557	Mike Gesell	2012-16
5.	517	B.J. Armstrong	1986-89
6.	504	Jordan Bohannon	2016-
7.	480	Ronnie Lester	1977-80

UI CAREER BIG COACHING WINS

2.	92	Lute Olson	1975-83
2.	89	Fran McCaffery	2010-

UI CAREER COACHING WINS

1.	269	Tom Davis	1986-99
2.	194	Fran McCaffery	2010-

COOL HAND LUKA

Luka Garza is looking to become the sixth Hawkeye to average 22+ points per game and first in 49 years since Fred Brown averaged 27.6 points per game in 1971. He is seeking to become the fourth Big Ten player since 1993 to average at least 23 points per game (Glenn Robinson, Shawn Respert, and Carsen Edwards).

Garza finished the 20-game conference schedule averaging 26.2 points per game to become Iowa's first scoring leader in Big Ten games only since Adam Haluska (21.3 ppg) in 2007. Garza is the first player to average at least 26 points in Big Ten play since Purdue's Glenn Robinson in 1994 (31.1 ppg) and highest Big Ten scoring average by a true center since Minnesota's Tom Kondla (28.3 ppg) in 1967.

Garza tallied 38 points at Indiana (Feb. 13). The 38 points were two points shy of matching the Assembly Hall single-game record by an opponent. Garza has the two highest single-game point totals in the Big Ten this year: 44 at Michigan & 38 at Indiana.

Garza is the first Hawkeye in program history to score 700 points in a season.

ALL-AMERICA CANDIDATE LUKA GARZA

Luka Garza earned some major postseason awards this week: Big Ten Player of the Year, National Player of the Year (Sporting News; Bleacher Report; Seth Davis/The Athletic), and USBWA District VI Player of the Year. He is on five late season watch lists: Wooden Award, Naismith Trophy, Oscar Robertson Trophy, Lute Olson Award, and the Kareem Abdul-Jabbar Center of the Year Award.

Garza is one of only two players in the nation (only player from a Power 5 Conference) averaging 23 points and nine rebounds per game. He ranks first nationally with 12 20-point/10-rebound games this season, fifth in scoring (23.9), 19th in double-doubles (15), third in points per 40 minutes played (29.9), and 34th rebounding (9.9). His 15 doubledoubles are the most by a Hawkeye in a single season since Reggie Evans' 18 during the

The native Washington, D.C., has totaled a school single-season record 740 points, breaking John Johnson's 50-year old record of 699 established in 1970. Garza has netted 20+ points in 16 straight Big Ten games, breaking the school's 49-yard old record established by Fred Brown in 1971. Furthermore, he is the first Big Ten player since Ohio State's Dennis Hopson (16 straight in 1987) to accomplish the feat. Garza has scored 20+ points in 11 straight games against AP Top-25 competition -- the longest streak by any player in the country in the last 15 seasons -- averaging 26.7 points and 11.1 rebounds in 12 contests against ranked opponents this season.

Garza has scored 25 points or more 13 times this year (fifth nationally). He has controlled 10 rebounds or more in 14 games. He has grabbed 12 or more rebounds 10 times. He snagged a career-best 18 boards twice this year (at Nebraska and versus Wisconsin).

Garza is the only Big Ten player to have seven or more 25-point/10-rebound performances over the past 17 seasons. His 25 games of 20+ points or more are third most in the country and most by a Hawkeye in a single-season in program history.

Garza was twice named Big Ten Player of the Week, Dec. 9 and Jan. 20. He averaged 33.5 points and 8.5 rebounds in road games at Syracuse and No. 4 Michigan in early December and averaged 30 points and five rebounds in wins over Northwestern and Michigan.

He is one of six Hawkeyes in school history with 1,550 points and 650 rebounds and one of only five Big Ten student-athletes since the 2010-11 season to register multiple 30-point/10-rebounds games in the same season.

Garza, who is 12th on Iowa's career scoring chart with 1,559 points, will likely become just the fourth Hawkeye over the last four decades to average better than 20 points per

Garza amassed 77 points in two games against Michigan, the most points by any Big Ten player versus a single opponent in regular season conference play over the last 20

TOUSSAINT SHINING AS POINT GUARD IN FRESHMAN SEASON

Freshman Joe Toussaint has started Iowa's last 20 games after coming off the bench in Iowa's first 11 contests. He is first on the squad in steals per game (1.15), second in assists (2.9) and is fifth among active players in scoring (6.5).

Toussaint has made his last 17 free throw attempts, dating back to Jan. 27, and is six of his last 10 from 3-point range (.600) over the last six games.

The New York native was named Big Ten Freshman of the Week (Jan. 6) for his efforts versus No. 21 Penn State (Jan. 4). He scored a personal-best 18 points to go along with team bests in assists (4) and steals (2). Toussaint netted 16 of his 18 points in the second half and tied a personal best sinking two 3-pointers.





KRIENER FINISHING HIS COLLEGIATE CAREER STRONG

Ryan Kriener has been playing at a high level in his final season as a Hawkeye. Kriener ranks fifth on the team in scoring (7.7) and fourth in rebounding (4.1). He leads the team in field goal accuracy (.544). Kriener is second on the team in scoring (9.8) and fourth in rebounding (4.0) over the last five games.

Kriener has posted double digits in three of Iowa's last six outings: versus No. 25 Ohio State (12 points and four rebounds); at Minnesota (10 points, seven rebounds, and rejected a game and personal-best four shots) and at No. 24 Michigan State (18 points and seven rebounds). The Hawkeyes are 4-2 this season in games that Kriener starts.

He made 16 straight field goals over a span of three home games (Kennesaw State; Maryland; Michigan). He has had four games this year where he did not miss a field goal attempt (5-of-5 vs. DePaul; 3-of-3 vs. Cal Poly; 9-of-9 vs. Kennesaw State; 2-of-2 vs. Maryland).

Kriener had a career night against Kennesaw State (Dec. 29). The senior was a perfect 9-of-9 from the field, including sinking his only 3-point attempt, and making his only free throw attempt for a career-best 20 points. Kriener scored eight straight points in the first half, while also rejecting a personal-best three shots versus Penn State (Jan. 4).

CONNOR McCAFFERY VALUING THE BASKETBALL

Sophomore Connor McCaffery is one of the nation's best in taking care of the basketball. He is the only player in the country with 120+ assists and less than 30 turnovers. He is the national leader in assistto-turnover ratio (4.6) and is only player in the country averaging at least six points, four rebounds, four assists, and fewer than one turnover per game.

McCaffery has registered 33 assists and only four turnovers over the last six games (197 minutes). In the last 10 games, he has had three seven-assist/0-turnover efforts, boasting a 6.85 assistto-turnover ratio (48 assists; seven turnovers in a combined 322 minutes).

McCaffery, who has had to play multiple positions this season due to lack of depth (1-4), has more steals (35) than turnovers (27).

McCaffery, a finance major, was named to the CoSIDA Academic All-District First Team, last week, posting a 3.5 GPA.

CJ FREDRICK MAKING IMMEDIATE IMPACT

Freshman CJ Fredrick has made an impact on this team. He is third on the team in scoring (10.2), and first in the Big Ten in 3-point accuracy (.461, 47-of-102) and 14th in field goal percentage (.483, 87-of-180). His 10.2 points per game ranks third highest among Big Ten freshmen.

Fredrick has missed six full games this season and two second halves dating back to early December due to sustaining different injuries (quad, ankle, stress reaction in foot).

Fredrick was named Big Ten Freshman of the Week on Jan. 20, after averaging 16 points, four assists, and three rebounds in wins over Northwestern and Michigan.

Fredrick was named to the Las Vegas Invitational All-Tournament Team after averaging 13 points, 3.5 assists, and 3.0 rebounds. He equaled a personal-best 21 points in Iowa's win over Cincinnati.

Fredrick has led Iowa in scoring four times (DePaul, Cal Poly, San Diego State, and Cincinnati).

GARZA NAMED NATIONAL, B1G PLAYER OF THE WEEK - DEC. 10

Luka Garza made history by becoming the first Hawkeye in program history to be named Oscar Robertson National Player of the Week (Dec. 10) for his efforts in road games at Syracuse and Michigan. The national honor is voted upon by the USBWA. Garza was also named Big Ten Player of the Week.

Garza averaged 33.5 points and 8.5 rebounds in the two road games. He reached 1,000 career points in the process of amassing a career-high 44 points in Ann Arbor -- the most points scored in a game by an lowa big man, third most in program history, most by an opposing player in Crisler Center history, and the most points scored by a Hawkeye since guard John Johnson poured in a school-record 49 points against Northwestern in 1970.

Garza's 44 points are believed to be the most in a game by a Big Ten player since Purdue's Glenn Robinson scored 44 against Kansas on March 24, 1994. Garza made 17 field goals versus Michigan, tying Bruce King (vs. Michigan on Jan. 31, 1976) for third most in a game in Iowa history. His 32 attempts tie three others (Fred Brown, Murray Wier and Charles Darling) for fourth most in a game in Iowa history.

Garza led Iowa to a Big Ten/ACC Challenge victory at Syracuse (68-54). The native of Washington, D.C., posted game bests in scoring (23) and rebounding (9).

GARZA VS. BIG TI	EN BI	G MEN												
at Michigan (12/6)	PTS	FGM-FGA	REB	BLK	Rutgers (1/22)	PTS	FGM-FGA	REB	BLK	Minnesota (2/13)	PTS	FGM-FGA	REB	BLK
Luka Garza	44	17-32	8	0	Luka Garza	28	11-17	13	4	Luka Garza	24	11-21	8	1
Jon Teske	16	7-9	5	4	Myles Johnson	10	4-5	4	0	Daniel Oturu	15	6-13	6	3
Minnesota (12/9)	PTS	FGM-FGA	REB	BLK	Wisconsin (1/27)	PTS	FGM-FGA	REB	BLK	Ohio State (2/20)	PTS	FGM-FGA	REB	BLK
Luka Garza	21	8-17	10	1	Luka Garza	21	6-17	18	3	Luka Garza	24	9-15	6	4
Daniel Oturu	22	10-12	12	5	Nate Reuvers	13	6-15	3	2	Kaleb Wesson	10	4-10	7	3
vs. Penn State (1/4)	PTS	FGM-FGA	REB	BLK	at Maryland (1/30)	PTS	FGM-FGA	REB	BLK	Mich. State (2/25)	PTS	FGM-FGA	REB	BLK
Luka Garza	34	13-19	12	2	Luka Garza	21	9-19	4	2	Luka Garza	20	8-21	9	0
Mike Watkins	4	2-5	4	3	Jalen Smith	18	5-9	14	5	Xavier Tillman	6	2-4	6	2
at Nebraska (2/8)	PTS	FGM-FGA	REB	BLK	Illinois (2/2)	PTS	FGM-FGA	REB	BLK	Penn State (2/29)	PTS	FGM-FGA	REB	BLK
Luka Garza	16	7-15	18	1	Luka Garza	25	9-16	10	1	Luka Garza	25	11-28	17	4
Yvan Ouedrago	5	2-4	7	0	Kofi Cockburn	6	2-6	6	0	John Harrar	4	1-2	8	0
Maryland (1/10)	PTS	FGM-FGA	REB	BLK	at Purdue (2/5)	PTS	FGM-FGA	REB	BLK	Purdue (3/3)	PTS	FGM-FGA	REB	BLK
Luka Garza	21	8-21	13	2	Luka Garza	26	10-17	1	1	Luka Garza	26	9-17	12	4
Jalen Smith	13	5-7	5	2	Trevion Williams	9	4-6	2	0	Trevion Williams	9	4-13	8	0
at N'western (1/14)	PTS	FGM-FGA	REB	BLK	Nebraska (2/8)	PTS	FGM-FGA	REB	BLK	Illinois (3/8)	PTS	FGM-FGA	REB	BLK
Luka Garza	27	10-14	3	2	Luka Garza	22	9-13	8	1	Luka Garza	28	12-21	8	2
Ryan Young	8	3-5	4	0	Yvan Ouedrago	2	1-5	4	0	Kofi Cockburn	12	5-8	8	1
Michigan (1/17)	PTS	FGM-FGA	REB	BLK	at Indiana (2/13)	PTS	FGM-FGA	REB	BLK					
Luka Garza	33	10-18	7	1	Luka Garza	38	14-22	8	4					
Jon Teske	14	5-8	2	2	Joey Brunk	3	1-3	1	0					

IOWA IN BIG TEN STATISTICS

	All G	ames	Conf	Only	NO	CAA
Category	Stat	Rank	Stat	Rank	Stat	Rank
Scoring Offense	77.7	1st	76.2	1st	77.7	30th
Assist/TO Ratio	1.4	1st	1.4	2nd	1.4	7th
Assists	17.4	2nd	16.8	1st	17.4	6th
Field Goal %	.451	3rd	.445	2nd	.451	107th
3-Pt. Field Goal %	.347	4th	.339	4th	.347	102nd
Free Throw %	.744	5th	.771	3rd	.744	54th
Steals	6.2	5th	5.3	6th	6.2	196th
3-Pt. FG Per Game	7.9	7th	7.6	6th	7.9	112th
Turnover Margin	+0.3	9th	-0.7	10th	+0.3	176th
3-PT FG Defense	.321	5th	.328	7th	.321	116th
Blocked Shots	3.9	8th	3.9	6th	3.9	86th
Scoring Margin	+5.5	9th	+1.2	8th	+5.5	86th
Rebound Margin	+2.2	9th	+0.9	8th	+2.2	117th
FG% Defense	.430	13th	.440	13th	.430	184th
Scoring Defense	72.3	13th	75.0	13th	72.3	257th

		All G	ames	NCA	AΑ
Category	Player	Stat	Rank	Stat	Rank
Double-Doubles	Luka Garza	15	3rd	18	19th
Scoring	Luka Garza	23.9	1st	23.9	5th
	Joe Wieskamp	14.0	9th		
	CJ Fredrick	10.5	32nd		
Rebounding	Luka Garza	9.8	4th	9.8	34th
	Joe Wieskamp	6.1	14th		
Steals	Joe Toussaint	1.2	7th		
	Connor McCaffery	1.1	10th		
Assists	Connor McCaffery	4.0	7th	4.0	136th
	Joe Toussaint	2.9	16th		
Blocked Shots	Luka Garza	1.8	7th	1.7	61st
FG%	Luka Garza	.542	6th	.542	50th
3-pointers	CJ Fredrick	1.9	10th		
	Joe Wieskamp	1.7	13th		
3-point FG%	CJ Fredrick	.461	1st		
FT%	Joe Wieskamp	.856	1st	.856	46th
Assist/TO Ratio	Connor McCaffery	4.6	1st	4.6	1st
Minutes Played	Joe Wieskamp	32.5	8th		

HAWKEYES EARN POSTSEASON HONORS

In addition to Luka Garza being named Big Ten Men's Basketball Player of the Year, Garza was also a unanimous first-team allconference selection by both the media and coaches. Sophomore Joe Wieskamp was a third-team all-conference honoree, while CJ Fredrick was selected to the five-player All-Freshman Team. Redshirt sophomore Connor McCaffery is the recipient of Iowa's Big Ten Men's Basketball Sportsmanship Award.

Head Coach Fran McCaffery has coached a first-team All-Big Ten honoree five of the last seven seasons, the most over a sevenyear span since 1956-62. Garza joins Devyn Marble (2014), Aaron White (2015), Jarrod Uthoff (2016), and Peter Jok (2017) as first team selections.

Fredrick is the ninth Hawkeye to be voted to the five-player All-Freshman Team since the honor was first introduced in 2003. Fredrick is the seventh rookie to be recognized on the All-Freshman Team under Fran McCaffery and the fourth in four years (Jordan Bohannon and Tyler Cook in 2017; Joe Wieskamp in 2019).

Garza was also voted the United States Basketball Writers Association (USBWA) District VI Player of the Year on Tuesday, as well as the all-district team. Joining Garza on the 10-player all-district squad is teammate Joe Wieskamp.

Garza and Wieskamp's honor marks the sixth time in seven seasons that a Hawkeye has garnered all-district recognition (Devyn Marble in 2014; Aaron White in 2015; Jarrod Uthoff and Peter Jok in 2016; Jok in 2017; Cook in 2019; Luka Garza and Joe Wieskamp in 2020).

IOWA'S STATISTICAL COMPARISONS

	All Games	Big Ten	Home Games	Away Games	lowa Wins	lowa Losses
Record	20-11	11-9	14-2	6-9	20-0	0-11
Points	77.7	76.2	80.8	74.5	79.1	75.4
Opp. Pts	72.3	75.0	68.1	76.8	64.5	86.5
FG%	.451	.445	.465	.436	.462	.431
FG Def.	.430	.440	.414	.448	.392	.502
3-PT%	.347	.339	.364	.331	.379	.291
3-pt. Def.	.321	.328	.301	.342	.276	.399
FT%	.750	.771	.741	.762	.737	.774
REB	37.5	36.9	38.5	36.4	39.5	33.9
AST	17.4	16.8	18.9	15.7	18.9	14.5
TO	12.1	11.9	11.5	12.8	11.5	13.3
STL	6.2	5.3	6.7	5.6	6.5	5.6
BLK	3.9	3.9	4.6	3.1	4.4	3.0

LUKA GARZA MAKES HISTORY

- Luka Garza became the 49th Hawkeye to score No. 1,000 points, reaching the 1,000-point milestone after netting a career-high 44 points against the Wolverines on Dec. 6. Garza's 44 points are the most by an lowa big man, third most in a single-game in program history, and are the most scored by a Hawkeye in a single-game since guard John Johnson poured in a school-record 49 points against Northwestern on Feb. 24, 1970.
- Garza's 44 points are the most scored by a visiting player in Crisler Center history, besting Ohio State's Dennis Hopson's 39 points on Jan. 8, 1987. The 44-point outburst is the second highest scoring output by any player in Crisler Center history (48 by Rudy Tomjanovich vs. Indiana on Jan. 7, 1969).
- Garza's 44 points are believed to be the most in a game by a Big Ten player since Purdue's Glenn Robinson scored 44 against Kansas on March 24, 1994.
- Garza made 17 field goals, tying Bruce King (vs. Michigan on Jan. 31, 1976) for third most in a game in Iowa history. Garza's 32 attempts tie three others (Fred Brown, Murray Wier and Charles Darling) for fourth most in Iowa history.
- Garza's 27 first-half points are the most by a Hawkeye in a half since Jarrod Uthoff had 30 at Iowa State (Dec. 10, 2015).
- Garza scored all 44 of his points against the Wolverines at the free throw line and inside the 3-point arc. Garza is the first Big Ten player to score 40 points or more without making a 3-pointer since Jared Sullinger had 40 points without a triple against IUPUI in 2010.

IOWA VS. RANKED TEAMS

Sunday will be Iowa's 12th contest against a ranked opponent this season and fourth time in five games to close the regular season.

The Hawkeyes are 7-5 against ranked opponents, posting wins over No. 12 Texas Tech, No. 12 Maryland, No. 19 Michigan, No. 24 Rutgers, No. 19 Illinois, No. 25 Ohio State, and No. 16 Penn State. lowa's seven wins over ranked opponents are the most in a singleseason since 2006 (8) and the most by any team nationally this year.

Below are Iowa's most recent victories over nationally-ranked opponents:

At Home: 77-68 over 16th-ranked Penn State, 2/29/20

85-76 over 25th-ranked Ohio State, 2/20/20 72-65 over 19th-ranked Illinois, 2/2/20

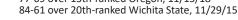
85-80 over 24th-ranked Rutgers, 1/22/20 On the Road:

59-57 over 21st-ranked Wisconsin, 3/2/17 83-69 over 24th-ranked Maryland, 2/25/17

76-59 over 4th-ranked Michigan State, 1/14/16

72-61 over 12th-ranked Texas Tech, 11/28/19 79-72 over 22nd-ranked Cincinnati, 3/22/19

77-69 over 13th-ranked Oregon, 11/15/18







Neutral Court:



FRAN McCAFFERY SIGNS FIRST GRAD TRANSFER

Fran McCaffery, who is in his 10th season as Iowa's head coach, signed his first graduate transfer last July. Bakari Evelyn, a native of Detroit, played the previous two seasons at Valparaiso (2017-18) and his freshman year at Nebraska (2016).

Last year at Valparaiso, he tied for first on the team in 3-pointers (48), ranked second in assists (68) and fifth in scoring (8.4 ppg).

As a sophomore, Evelyn was a Missouri Valley Conference All-Newcomer Team selection and was named co-MVP of the Savannah Invitational. He was the only Crusader to start all 32 games, ranking second on the team in scoring (12.6 ppg) and first in assists (93).

Evelyn saw limited action in 18 games as a freshman at Nebraska.

McCAFFERY RECORDS WIN NO. 20

Fran McCaffery and the Iowa Hawkeyes have reached the 20-win plateau for the sixth time in eight seasons. McCaffery joins Lute Olson (6) and Tom Davis (10) as the only Iowa head coaches to win 20 or more games in at least five seasons.

McCaffery has taken Iowa to the NCAA Tournament four times. Among Iowa's head basketball coaches, McCaffery ranks third in tournament appearances behind Davis (9) and Olson (5). Davis is Iowa's all-time winningest coach, while McCaffery is second.

McCAFFERY'S JOIN LIST OF BROTHERS ON SAME TEAM

Redshirt sophomore Connor McCaffery and freshman Patrick Mc-Caffery are one of 16 brothers nationally who are playing on the same Division I team this season. The McCaffery's at Iowa join brothers playing at Oklahoma State, Ohio, Northwestern State, Vermont, Pepperdine, Eastern Washington, Mount St. Mary's, Navy, Maryland, Coppin State, Boston College, Robert Morris, Ohio State, SIUE, and The Citadel.

Iowa is one of 13 father/coach and son/player duos in Division I in 2019-20 (Cal Poly, Central Connecticut State, Davidson, Detroit Mercy, Illinois, Oregon State, Portland, Syracuse, Texas Southern, UT Martin, Utah, and Wright State. Of the 13 schools, the McCaffery's are the only program with a father/coach and two sons on the roster.

McCAFFERY'S JOIN LIST OF BROTHERS ON SAME TEAM

Redshirt sophomore Connor McCaffery and freshman Patrick McCaffery are one of 16 brothers nationally who are playing on the same Division I team this season. The McCaffery's join brothers playing at Oklahoma State, Ohio, Northwestern State, Vermont, Pepperdine, Eastern Washington, Mount St. Mary's, Navy, Maryland, Coppin State, Boston College, Robert Morris, Ohio State, SIUE, and The Citadel.

Iowa is one of 13 father/coach and son/player duos in Division I in 2019-20 (Cal Poly, Central Connecticut State, Davidson, Detroit Mercy, Illinois, Oregon State, Portland, Syracuse, Texas Southern, UT Martin, Utah, and Wright State. Of the 13 schools, the McCaffery's are the only program with a father/coach and two sons on the roster.

HAWKEYE FASTBREAKS

- Iowa posted a 4-2 record in Big Ten one-plays this season. The Hawkeyes beat Ohio State, Northwestern, Rutgers, and Wisconsin. Iowa lost at Indiana and at No. 24 Michigan State.
- lowa posted a 14-2 record at home in 2019-20, winning 13 straight contests between Nov. 15 and Feb. 29. The 13-game home winning streak was the second longest in a single-season in Carver-Hawkeye Arena history (17 in 2006). Iowa was the last team to win a loose a Big Ten home game in 2019-20.
- lowa is 13-0 this season when holding opponents to 69 points or fewer. The Hawkeyes are 14-4 when outrebounding their opponents this season.

- Iowa was 3-3 against the top four teams (Michigan State, Wisconsin, Maryland, and Illinois in the Big Ten this season. The three wins tie Rutgers (3-3) and Maryland (3-2) for second most behind Michigan State (4-2).
- Iowa and Maryland are the only Big Ten schools to have both men's and women's basketball teams ranked in the AP Poll this week.
- Iowa has been nationally ranked in the AP Poll each of the last eight weeks and in the Coaches Poll nine straight weeks.
- Iowa won five straight Big Ten games during the month of January, marking the fourth time in the last six seasons that the Hawkeyes have won at least five consecutive Big Ten games (2019-20; 2018-19; 2015-16; 2014-15).
- The Hawkeyes registered 189 wins over the last decade, the third highest winning decade in program history. Iowa won 207 games in the 1980's and 194 in the 1990's.
- Iowa recorded an 84-68 win over Iowa State in Ames on Dec. 12. The win snapped Iowa State's eight-game win streak over the Hawkeyes in Hilton Coliseum. The Hawkeye victory is Iowa's first over the Cyclones in Ames since March 21, 2003.
- Luka Garza and CJ Fredrick were named to the 2019 Las Vegas Invitational All-Tournament Team.
- lowa was one of eight schools nationally that had both a male (Luka Garza) and a female (Kathleen Doyle) on the Naismith Trophy Midseason team.
- Iowa finished runners-up at the Las Vegas Invitational, beating No. 12 Texas Tech in the semifinals and falling to undefeated San Diego State in the championship game.
- Iowa's 85 points are the most Rutgers has allowed this season (Jan. 22). The Hawkeyes were also the first Rutgers opponent to shoot better than 50 percent from the field this season.
- Iowa visited The Palestra in Philadelphia on Jan. 4, for a Big Ten game against Penn State. It marked the Hawkeyes' first visit to the historic building since 1961. Fran McCaffery played in The Palestra for three years while a guard at Penn (1980-82).
- Iowa held Maryland to 49 points on Jan. 10 in Iowa City, its fewest point total against the Hawkeyes in the 10-game series and the fewest the Terrapins have scored in a league game since joining the Big Ten in 2014-15.
- Jordan Bohannon dished out a season-high 10 assists (zero turnovers) against Minnesota (Dec. 9), marking the seventh time in his career that the senior was credited with 10 assists or more.
- Luka Garza netted a career-high 30 points, bolstered by sinking 12 field goals against Oral Roberts (Nov. 15). The 12 field goals made ties four former Hawkeyes for most in a single-game in the Fran McCaffery era (Peter Jok, Jarrod Uthoff, Matt Gatens, and Isaiah Moss). Garza is the seventh Hawkeye to score 30 or more points in a single game in the McCaffery era. Garza is the first Hawkeye to total 29 or more points in back-to-back games (Oral Roberts, North Florida) since Matt Gatens in 2011-12.
- Iowa's 96 points against Nebraska on Feb. 8 (96-72) in Iowa City is a season high and most points scored against Nebraska in the 34-game series history. The 24-point win is Iowa's third largest margin of victory over Nebraska in the series.
- Iowa registered its first season sweep over Minnesota in eight seasons and posted its first win at Williams Arena in five years.
- Iowa held the Minnesota to 52 points on Dec. 9, the fewest in the series since 2007 (49). The Hawkeyes held Maryland to 49 points on Jan. 10, its lowest point total in a league game since joining the Big Ten in 2014-15.



- Luka Garza netted a career-high 30 points, making 12 field goals, including two 3-pointers, and four free throws. The 12 field goals made ties four former Hawkeyes for most in a single-game in the Fran McCaffery era (Peter Jok, Jarrod Uthoff, Matt Gatens, and Isaiah Moss). Garza is the seventh Hawkeye to score 30 or more points in a single game in the McCaffery era.
- Iowa has qualified for four NCAA tournaments over the last six years (2014, 2015, 2016, 2019) and seven postseason tournaments over the last eight seasons (4 NCAA; 3 NIT).
- Iowa posted five victories over nationally-ranked opponents in 2018-19, equaling Iowa's highest total in the Fran McCaffery era and the most since 2006 (8).
- Iowa has won 64 of its last 69 nonconference home games, dating back to 2012.
- Iowa is 96-23 when scoring 80 points or more, the last 10 seasons. The Hawkeyes are 78-2 when holding opponents to fewer than 61 points, the last 10 years.
- Fran McCaffery has guided Iowa to upper division finishes in the Big Ten in six of the last seven seasons. McCaffery has accumulated 18 first division finishes in 23 years as a head coach.

BOHANNON UNDERGOES SEASON-ENDING SURGERY

Senior Jordan Bohannon underwent season-ending hip surgery (left) on Dec. 19, at the University of Iowa Hospitals & Clinics. Recovery from this procedure is typically 6-9 months.

The Hawkeye guard had the same procedure successfully performed on his right hip this past May and played in 10 games this season (8.8 ppg and 3.3 apg). During the course of the last couple months, pain developed in his left hip that ultimately resulted in the decision for additional surgery.

A third-team All-Big Ten performer last year, Bohannon was credited with a team-best 118 assists, becoming just the seventh Hawkeye to register three 100-assist seasons. He is one of 10 Division I basketball players since 1992, to total at least 79 3-pointers and 118 assists in each of his first three seasons. As a junior, Bohannon ranked third on the team in scoring (11.6 ppg) and led the Big Ten in free throw accuracy during league play. Bohannon is Iowa's all-time leader in 3-point field goals made (284).

Bohannon became the seventh Hawkeye to register three 100-assist seasons (Dean Oliver, Jeff Horner, B.J. Armstrong, Andre Woolridge, Mike Gesell, Devyn Marble).

NUNGE SUFFERS TORN ACL

Sophomore Jack Nunge suffered a season-ending torn anterior cruciate ligament (ACL) of his right knee on Nov. 24, against Cal Poly. The injury occurred late in the first half as Nunge was driving to the basket.

Nunge (6-foot-11, 245 pounds) started lowa's first five games, averaging six points, 4.6 rebounds, and 1.8 assists. The native of Newburgh, Indiana, redshirted last season.

LUTE OLSON ENSHRINED IN HALL OF FAME

Former Iowa head men's basketball coach Lute Olson was enshrined in the College Basketball Hall of Fame in Kansas City last November. Olson coached Iowa for nine seasons (1974-83), taking the Hawkeyes to five straight NCAA Tournaments, including the 1980 Final Four. He left as the Hawkeyes' winningest coach -- his 165 wins now rank third most in school history. Olson was instrumental in the vision and construction of Carver-Hawkeye Arena. Olson went on to coach at the University of Arizona for 25 years.

COACHING EXPERIENCE

Fran McCaffery has the most experienced coaching staffs in the country. The Iowa men's basketball staff has 72 years of combined collegiate head coaching experience and more than 125 years of collegiate coaching under their belts.

Iowa is one of two programs nationwide who have four current/ former Division I head coaches on their active coaching staffs (Pitt).

Listed below are the number of years of head coaching experience on the Iowa staff.

Coach	Years
Fran McCaffery	23 years
Kirk Speraw	20 years
Sherman Dillard	10 years
Billy Taylor	14 years
Al Seibert	5 years

RECENT GRADUATES PLAYING PROFESSIONAL BASKETBALL

A number of recent Iowa basketball graduates are playing professionally: Jarrod Uthoff (NBA: Memphis Grizzlies), Nicholas Baer (NBA G League; Raptors 905), Devyn Marble (Italy), Tyler Cook (NBA G League; Canton Charge), Adam Woodbury (NBA G League: Grand Rapids Drive), Anthony Clemmons (Monaco), Gabriel Olaseni (Turkey), Melsahn Basabe (Slovakia), Peter Jok (France), and Aaron White (Spain).

IOWA HISTORY

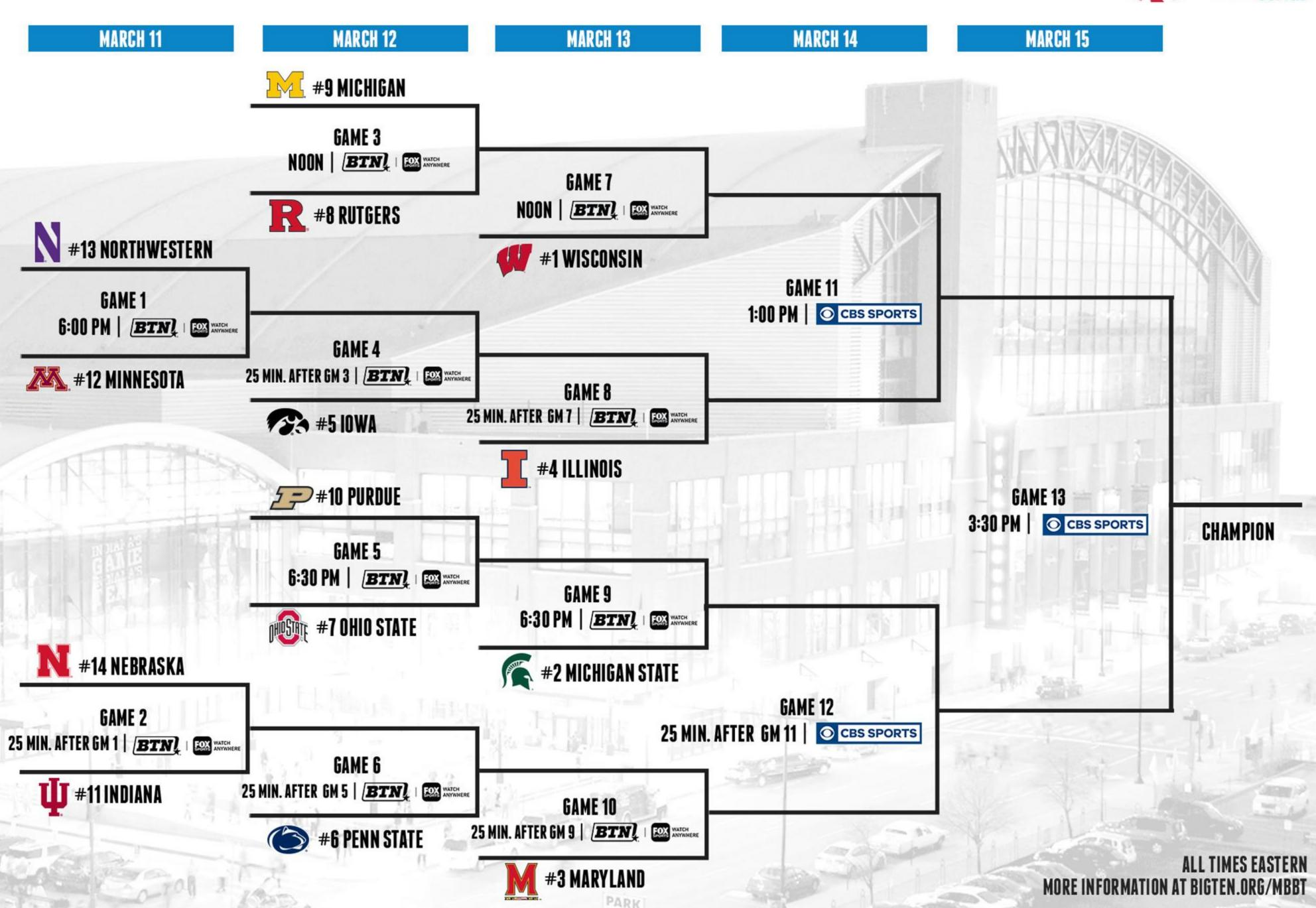
Iowa has played 2,838 games since beginning basketball in 1902. lowa's overall record is 1,668-1,168 (.588). lowa's 1,668 wins are 38th most among Division I programs. That includes a 1,066-372 (.741) record in home games, a 596-795 (.428) record in contests away from Iowa City, a 786-797 (.496) mark in Big Ten games and a 471-146 (.763) record in Carver-Hawkeye Arena.



2020 BIG TEN MEN'S BASKETBALL TOURNAMENT

BANKERS LIFE FIELDHOUSE





	. !!			Tota	al	3-Pointers		Free throws			Rebo	unds	5							
Opponent	Date	GS	MIN	FG-FGA	PCT	3FG-3FGA	PCT	FT-FTA	PCT	OFF	DEF	тот	AVG	PF	Α	T/O	BLK	STL	PTS	AVG
SIUE	11/08/2019		02:13	0-0	.000	0-0	.000	0-0	.000	0	0	0	0.0	0	0	1	0	0	0	0.0
North Florida	11/21/2019		01:20	0-0	.000	0-0	.000	0-0	.000	0	0	0	0.0	0	0	0	0	0	0	0.0
Cal Poly	11/24/2019		02:38	0-2	.000	0-1	.000	0-0	.000	0	0	0	0.0	1	0	0	0	1	0	0.0
Wisconsin	01/27/2020		00:00	0-0	.000	0-0	.000	0-0	.000	0	0	0	0.0	0	0	0	0	0	0	0.0
at Maryland	01/30/2020		00:12	0-1	.000	0-1	.000	0-0	.000	0	0	0	0.0	0	0	0	0	0	0	0.0
at Purdue	02/05/2020		04:13	1-2	.500	1-2	.500	0-0	.000	0	1	1	0.2	1	1	1	0	0	3	0.5
Nebraska	02/08/2020		09:02	2-5	.400	2-5	.400	2-2	1.000	0	2	2	0.4	1	0	0	0	0	8	1.6
at Indiana	02/13/2020		05:10	0-1	.000	0-1	.000	1-2	.500	0	2	2	0.6	0	1	0	0	2	1	1.5
at Michigan St.	02/25/2020		00:12	0-1	.000	0-1	.000	0-0	.000	0	0	0	0.6	0	0	0	0	0	0	1.3
Totals		0	24:60	3-12	.250	3-11	.273	3-4	.750	0	5	5	0.6	3	2	2	0	3	12	1.3

SEASON: 8 VS. NEBRASKA (2/8/20) CAREER: 9 vs. SAVANNAH STATE (12/22/18)

SEASON: 2, 2x, LAST AT INDIANA (2/3/20) CAREER: 2, 2x, LAST AT INDIANA (2/3/20)

SEASON: 1, 2x, LAST AT INDIANA (2/3/20) CAREER: 2 VS. SAVANNAH STATE (12/22/18)

BLOCKS

SEASON: - - -CAREER: - - -

STFALS

SEASON: 2 AT INDIANA (2/3/20) CAREER: 2 AT INDIANA (2/3/20)

MINUTES

SEASON: 9 vs. NEBRASKA (2/8/20) CAREER: 19 VS. SAVANNAH STATE (12/22/18)

FIELD GOALS MADE

SEASON: 2 VS. NEBRASKA (2/8/20) CAREER: 3 vs. SAVANNAH STATE (12/22/18)

FIELD GOALS ATTEMPTED

SEASON: 5 VS. NEBRASKA (2/8/20) CAREER: 9 VS. SAVANNAH STATE (12/22/18)

3-POINT FIELD GOALS MADE

SEASON: 2 VS. NEBRASKA (2/8/20) CAREER: 3 vs. SAVANNAH STATE (12/22/18)

3-POINT FIELD GOALS ATTEMPTED

SEASON: 5 VS. NEBRASKA (2/8/20) CAREER: 8 vs. SAVANNAH STATE (12/22/18)

FREE THROWS MADE

SEASON: 2 VS. NEBRASKA (2/8/20) CAREER: 2 VS. NEBRASKA (2/8/20)

FREE THROWS ATTEMPTED

SEASON: 2, 2x, LAST AT INDIANA (2/13/20) CAREER: 2, 2x, LAST AT INDIANA (2/13/20)

- Posted career highs in steals (2) and rebounds (2) to go along with one point and an assist at Indiana
- Set season highs in minutes (9), points (8), 3-pt FGM (2), and 3-pt FGA (5) in home win over Nebraska
- Non-scholarship athlete
- Academic All-Big Ten honoree (2019)

	Season	Caree
Scored 10+ Points:	0	0
Scored 15+ Points:	0	0
Scored 20+ Points:	0	0
Had 5+ Assists:	0	0
Had 3+ Blocks:	0	0
Had 3+ Steals:	0	0
Made 3+ 3-Pointers:	0	1
Led Team in Scoring:	0	0
Led Team in Rebounding:	0	0
Led Team in Assists:	0	0
Led Team in Steals:	1	2
Led Team in Blocks:	0	0
Double-Double:	0	0



CAREER	STATE															
YEAR	G/GS	FG-A	PCT	3-PT	PCT	FT-A	PCT	REB	AVG	PF-FO	AST	то	BLK	STL	PTS	AVG
Fresh.	9/0	5-18	.278	5-16	.313	0-1	.000	5	0.6	1-0	4	0	0	3	15	1.7
Soph.	9/0	3-12	.250	3-11	.273	3-4	.750	5	0.6	3-0	2	2	0	3	12	1.3
TOTALS	18/0	8-30	.267	8-27	.296	3-5	.600	10	0.6	4-0	6	2	0	6	27	1.5





Junior • Forward • 6-7 • 205 Bettendorf, Iowa • Bettendorf HS

2019-20 GAME-BY-GAME STATS

				Tot	tal 3-Pointers			Free th	Rebounds											
Opponent	Date	GS	MIN	FG-FGA	PCT	3FG-3FGA	PCT	FT-FTA	PCT	OFF	DEF	TOT	AVG	PF	Α	T/O	BLK	STL	PTS	AVG
Cal Poly	11/24/2019		02:38	0-0	.000	0-0	.000	0-0	.000	0	1	1	1.0	0	0	0	0	0	0	0.0
Kennesaw St.	12/29/2019		05:28	1-1	1.000	0-0	.000	0-2	.000	1	2	3	2.0	1	0	0	0	0	2	1.0
at Purdue	02/05/2020		02:12	0-0	.000	0-0	.000	0-0	.000	0	0	0	1.3	0	0	0	0	0	0	0.7
Nebraska	02/08/2020		03:39	0-1	.000	0-0	.000	0-0	.000	1	0	1	1.3	1	0	0	0	0	0	0.5
Totals		0	13:57	1-2	.500	0-0	.000	0-2	.000	2	3	5	1.3	2	0	0	0	0	2	0.5

POINTS

SEASON: 2 VS. KENNESAW STATE (12/29/19) CAREER: 3, 2x, LAST VS. SAVANNAH ST. (12/22/18)

SEASON: 3 VS. KENNESAW STATE (12/29/19) SEASON: 3 VS. KENNESAW STATE (12/29/19)

ASSISTS

SEASON: - - -CAREER: - - -

BLOCKS

SEASON: - - -CAREER: - - -

STEALS

SEASON: - - -CAREER: - - -

MINUTES

SEASON: 5 VS. KENNESAW STATE (12/29/19) CAREER: 7 VS. SAVANNAH STATE (12/22/18)

FIELD GOALS MADE

SEASON: 1 VS. KENNESAW STATE (12/29/19) CAREER: 1, 3x, LAST VS. KENNESAW STATE (12/29/19)

FIELD GOALS ATTEMPTED

SEASON: 1, 2x, LAST VS. NEBRASKA (2/8/20) CAREER: 2 VS. ALABAMA STATE (11/21/18)

3-POINT FIELD GOALS MADE

SEASON: - - -

CAREER: 1 VS. SAVANNAH STATE (12/22/18)

3-POINT FIELD GOALS ATTEMPTED

SEASON: - - -

CAREER: 1 vs. SAVANNAH STATE (12/22/18)

FREE THROWS MADE

CAREER: 1 VS. ALABAMA STATE (11/21/18)

FREE THROWS ATTEMPTED

SEASON: 2 VS. KENNESAW STATE (12/29/19) CAREER: 2, 3x, LAST VS. KENNESAW STATE (12/29/19)

- Non-scholarship athlete
- Academic All-Big Ten honoree (2019)

PRODUCTION TRACKER

	Season	Caree
Scored 10+ Points:	0	0
Scored 15+ Points:	0	0
Scored 20+ Points:	0	0
Had 5+ Assists:	0	0
Had 3+ Blocks:	0	0
Had 3+ Steals:	0	0
Made 3+ 3-Pointers:	0	0
Led Team in Scoring:	0	0
Led Team in Rebounding:	0	0
Led Team in Assists:	0	0
Led Team in Steals:	0	0
Led Team in Blocks:	0	0
Double-Double:	0	0



CAREER STATS

YEAR	G/GS	FG-A	PCT	3-PT	PCT	FT-A	PCT	REB	AVG	PF-FO	AST	то	BLK	STL	PTS	AVG
Soph.	9/0	2-4	.500	1-1	1.000	1-4	.250	4	0.4	1-0	0	1	0	0	6	0.7
Junior	4/0	1-2	.500	0-0	.000	0-2	.000	5	1.3	2-0	0	0	0	0	2	0.5
TOTALS	13/0	3-6	.500	1-1	1.000	1-6	.167	9	0.7	3-0	0	1	0	0	8	0.6







2019-20 GAME-BY-GAME STATS

	Onnonont Date GS MI			Total		3-Pointers		Free throws		I	Rebo	ınds	5							
Opponent	Date	GS	MIN	FG-FGA	PCT	3FG-3FGA	PCT	FT-FTA	PCT	OFF	DEF 1	гот	AVG	PF	Α	T/O	BLK	STL	PTS	AVG
SIUE	11/08/2019		19:14	2-5	.400	1-4	.250	4-4	1.000	0	2	2	2.0	0	4	0	0	0	9	9.0
DePaul	11/11/2019		16:06	1-6	.167	1-3	.333	0-0	.000	0	0	0	1.0	1	0	2	0	1	3	6.0
Oral Roberts	11/15/2019		22:18	4-8	.500	3-7	.429	0-0	.000	0	1	1	1.0	3	2	0	0	1	11	7.7
North Florida	11/21/2019		18:18	2-8	.250	1-6	.167	0-0	.000	0	1	1	1.0	0	2	0	0	1	5	7.0
vs Texas Tech	11/28/2019	*	33:25	4-11	.364	4-9	.444	8-8	1.000	0	1	1	1.0	1	6	1	0	0	20	9.6
vs San Diego St.	11/29/2019	*	23:01	1-4	.250	1-3	.333	0-0	.000	0	0	0	0.8	2	2	3	0	2	3	8.5
at Syracuse	12/03/2019	*	36:41	6-15	.400	5-14	.357	0-0	.000	1	0	1	0.9	3	1	1	0	1	17	9.7
at Michigan	12/06/2019	*	29:36	3-11	.273	2-6	.333	0-0	.000	0	0	0	0.8	3	3	1	0	0	8	9.5
Minnesota	12/09/2019	*	24:48	0-4	.000	0-2	.000	0-0	.000	0	5	5	1.2	2	10	0	0	0	0	8.4
at Iowa St.	12/12/2019	*	26:39	2-12	.167	2-7	.286	6-6	1.000	0	5	5	1.6	2	3	3	0	2	12	8.8
Totals		6	250:06	25-84	.298	20-61	.328	18-18	1.000	1	15	16	1.6	17	33	11	0	8	88	8.8

POINTS

SEASON: 20 VS. TEXAS TECH (11/28/19) CAREER: 30 VS. UAB (11/22/17)

SEASON: 5, 2x, LAST AT IOWA STATE (12/12/19) CAREER: 6, 3x, LAST VS. TENNESSEE (3/24/19)

SEASON: 10 VS. MINNESOTA (12/9/19) CAREER: 13 vs. TCU (3/19/17)

BLOCKS

SEASON: -

CAREER: 1, 2x, LAST AT MINNESOTA (2/8/17)

SEASON: 2, 2x, LAST AT IOWA STATE (12/12/19) CAREER: 6 VS. PITTSBURGH (11/27/18)

SEASON: 37 AT SYRACUSE (12/4/19) CAREER: 45 AT MINNESOTA (2/8/17)

FIELD GOALS MADE

SEASON: 6 AT SYRACUSE (12/4/19) CAREER: 9 VS. UAB (11/22/17)

FIELD GOALS ATTEMPTED

SEASON: 15 AT SYRACUSE (12/4/19) CAREER: 18 AT NOTRE DAME (11/29/16)

3-POINT FIELD GOALS MADE

SEASON: 5 AT SYRACUSE (12/4/19) CAREER: 8 AT MARYLAND (2/25/17)

3-POINT FIELD GOALS ATTEMPTED

SEASON: 14 AT SYRACUSE (12/4/19) CAREER: 15 AT NOTRE DAME (11/29/16)

FREE THROWS MADE

SEASON: 8 VS. TEXAS TECH (11/28/19) CAREER: 10, 2x, LAST VS. NEBRASKA (1/6/19)

FREE THROWS ATTEMPTED

SEASON: 8 VS. TEXAS TECH (11/28/19) CAREER: 10, 4x, LAST VS. NEBRASKA (1/7/19)

- Elected to undergo season-ending hip surgery (left) on Dec. 19
- Dished out 10 assists (zero turnovers) in win over Minnesota to become the sixth Hawkeye in program history to score 1,000+ points and 500+ assists
- Recorded his seventh career game with 10 or more assists in win over Minnesota
- His 504 assists are the sixth most in program history and 14 away from passing B.J. Armstrong for fifth all-time

Scored season high & team-best 20 points (4-9 3FG, 8-8 FT) in his first start of the year in win over #12 Texas Tech

- Six points away from passing former teammate Tyler Cook for 20th all-time on Iowa's career scoring list
- A perfect 18-of-18 from the free throw line this year, and has made 24 straight FTs dating back to last season
- Drained five of his last eight 3-pointers in win at Syracuse after starting 0-for-6 to set season high in threes
- Became Iowa's all-time leader in 3-pointers made last season, passing Jeff Horner's (2003-06) mark of 262

	Season	Career
Scored 10+ Points:	4	63
Scored 15+ Points:	2	38
Scored 20+ Points:	1	17
Had 5+ Assists:	2	50
Had 3+ Blocks:	0	0
Had 3+ Steals:	0	4
Made 3+ 3-Pointers:	3	48
Led Team in Scoring:	1	21
Led Team in Rebounding:	0	0
Led Team in Assists:	3	69
Led Team in Steals:	3	66
Led Team in Blocks:	0	0
Double-Double:	0	6



ì			į		

YEAR	G/GS	FG-A	PCT	3-PT	PCT	FT-A	PCT	REB	AVG	PF-FO	AST	то	BLK	STL	PTS	AVG
Fresh.	34/28	118-304	.388	89-214	.416	47-55	.855	76	2.2	55-0	175	76	2	29	372	10.9
Soph.	33/33	137-324	.423	96-223	.430	75-83	.904	74	2.2	59-0	178	68	0	22	445	13.5
Junior	35/35	112-294	.381	79-206	.383	102-117	.880	84	2.4	61-0	118	58	0	23	405	11.6
Senior	10/6	25-84	.298	20-61	.328	18-18	1.000	16	1.6	17-0	33	11	0	8	88	8.8
TOTALS	112/102	392-1006	.390	284-704	.403	242-273	.886	250	2.2	192-0	504	213	2	82	1,310	11.7





BAKARI EVELYN

RS-Senior • Guard • 6-2 • 180 Detroit, Mich. • Southfield Christian/Nebraska/Valparaiso



SEASON: 15, 2x, LAST VS. OHIO ST (2/20/20) CAREER: 30 vs. UNCW (11/25/17)

SEASON: 7 VS. CINCINNATI (12/21/19) CAREER: 9 AT SOUTHERN ILLINOIS (2/3/18)

ASSISTS

SEASON: 7 AT NORTHWESTERN (1/14/20) CAREER: 7, 3x, LAST AT NORTHWESTERN (1/14/20)

SEASON: 1 AT NEBRASKA (1/7/19) CAREER: 1, 6x, LAST AT SOUTHERN ILLINOIS (1/12/19)

SEASON: 2, 2x, LAST VS. SAN DIEGO STATE (11/29/19) CAREER: 4, 3x, LAST AT UNLV 11/28/18

SEASON: 30 VS. MARYLAND (1/10/20) CAREER: 39, 3x, LAST AT EVANSVILLE (2/2/19)

FIELD GOALS MADE

SEASON: 5 VS. OHIO STATE (2/20/20) CAREER: 10 AT GEORGE WASHINGTON (12/8/18)

FIELD GOALS ATTEMPTED

SEASON: 8 VS. OHIO STATE (2/20/20) CAREER: 18 AT ILLINOIS STATE (1/27/18)

3-POINT FIELD GOALS MADE

SEASON: 3, 2x, LAST VS. OHIO ST (2/20/20) CAREER: 6 AT GEORGE WASHINGTON (12/8/18)

3-POINT FIELD GOALS ATTEMPTED

SEASON: 6 VS. MARYLAND (1/10/20) CAREER: 10 AT UC RIVERSIDE (12/20/17)

FREE THROWS MADE

SEASON: 4, 2x, LAST VS. PENN ST (2/29/20) CAREER: 11 vs UNCW (11/25/17)

FREE THROWS ATTEMPTED

SEASON: 4, 3x, LAST VS. PENN ST (2/29/20) CAREER: 11 VS UNCW (11/25/17)

2019-20 GAME-BY-GAME STATS

				Tot	al	3-Point	ers	Free tl	nrows		Rebo	unds	5							
Opponent	Date	GS	MIN	FG-FGA	PCT	3FG-3FGA	PCT	FT-FTA	PCT	OFF	DEF	тот	AVG	PF	Α	T/O	BLK	STL	PTS	AVC
SIUE	11/08/2019		15:32	1-2	.500	1-2	.500	2-2	1.000	0	0	0	0.0	1	1	1	0	0	5	5.0
DePaul	11/11/2019		15:35	0-2	.000	0-2	.000	0-0	.000	0	1	1	0.5	1	3	0	0	2	0	2.5
Oral Roberts	11/15/2019		10:24	0-1	.000	0-1	.000	0-0	.000	0	1	1	0.7	1	0	1	0	0	0	1.7
North Florida	11/21/2019		12:44	0-4	.000	0-2	.000	0-0	.000	0	0	0	0.5	1	1	1	0	0	0	1.3
Cal Poly	11/24/2019		14:29	2-2	1.000	0-0	.000	0-1	.000	0	0	0	0.4	0	0	3	0	0	4	1.8
vs Texas Tech	11/28/2019		08:05	0-1	.000	0-1	.000	0-0	.000	0	0	0	0.3	2	1	0	0	0	0	1.5
vs San Diego St.	11/29/2019		17:00	1-1	1.000	1-1	1.000	0-0	.000	1	1	2	0.6	3	0	1	0	2	3	1.7
at Syracuse	12/03/2019		18:03	1-3	.333	1-3	.333	0-0	.000	0	1	1	0.6	1	1	2	0	1	3	1.9
at Michigan	12/06/2019		08:42	0-0	.000	0-0	.000	0-0	.000	0	0	0	0.6	1	0	0	0	0	0	1.7
Minnesota	12/09/2019		09:48	0-0	.000	0-0	.000	0-0	.000	0	1	1	0.6	0	0	1	0	0	0	1.5
at Iowa St.	12/12/2019		07:03	0-1	.000	0-1	.000	1-2	.500	1	0	1	0.6	0	0	1	0	1	1	1.5
vs Cincinnati	12/21/2019		28:47	4-7	.571	3-4	.750	4-4	1.000	2	5	7	1.2	1	4	5	0	0	15	2.6
Kennesaw St.	12/29/2019		19:19	1-2	.500	1-2	.500	0-0	.000	0	1	1	1.2	2	3	2	0	1	3	2.6
vs Penn St.	01/04/2020		22:32	0-1	.000	0-0	.000	0-0	.000	1	1	2	1.2	3	2	2	0	0	0	2.4
at Nebraska	01/07/2020		14:39	0-3	.000	0-3	.000	0-0	.000	0	0	0	1.1	3	2	0	1	0	0	2.3
Maryland	01/10/2020		30:02	1-7	.143	1-6	.167	0-0	.000	2	3	5	1.4	4	2	3	0	0	3	2.3
at Northwestern	01/14/2020		27:31	3-7	.429	2-4	.500	0-0	.000	0	5	5	1.6	2	7	0	0	0	8	2.6
Michigan	01/17/2020		19:34	0-2	.000	0-1	.000	0-0	.000	0	1	1	1.6	2	5	1	0	0	0	2.5
Rutgers	01/22/2020		12:05	0-1	.000	0-1	.000	0-0	.000	0	2	2	1.6	3	3	2	0	0	0	2.4
Wisconsin	01/27/2020		10:50	0-2	.000	0-1	.000	0-0	.000	0	0	0	1.5	1	1	0	0	0	0	2.3
at Maryland	01/30/2020		11:55	0-2	.000	0-1	.000	2-2	1.000	0	0	0	1.4	0	1	0	0	1	2	2.2
Illinois	02/02/2020		15:55	0-1	.000	0-1	.000	0-0	.000	0	1	1	1.4	3	2	0	0	0	0	2.1
at Purdue	02/05/2020		22:33	1-4	.250	1-4	.250	1-2	.500	1	1	2	1.4	1	5	2	0	0	4	2.2
Nebraska	02/08/2020		16:31	1-7	.143	1-4	.250	2-2	1.000	1	1	2	1.5	4	2	1	0	0	5	2.3
at Indiana	02/13/2020		27:28	3-5	.600	0-1	.000	3-4	.750	0	2	2	1.5	2	1	4	0	1	9	2.6
at Minnesota	02/16/2020		29:14	2-4	.500	1-2	.500	2-2	1.000	1	1	2	1.5	3	2	3	0	1	7	2.8
Ohio St.	02/20/2020		29:19	5-8	.625	3-5	.600	2-2	1.000	0	0	0	1.4	1	3	1	1	0	15	3.2
at Michigan St.	02/25/2020		26:55	3-7	.429	1-5	.200	2-2	1.000	1	2	3	1.5	3	1	3	0	0	9	3.4
Penn St.	02/29/2020		20:07	1-4	.250	1-2	.500	4-4	1.000	0	1	1	1.5	1	4	2	0	1	7	3.6
Purdue	03/03/2020		24:30	1-5	.200	0-4	.000	2-2	1.000	0	1	1	1.5	0	4	1	0	0	4	3.6
at Illinois	03/08/2020		21:20	3-4	.750	2-3	.667	0-0	.000	2	2	4	1.5	1	0	0	0	0	8	3.7
Totals		0	568:31	34-100	.340	20-67	.299	27-31	.871	13	35	48	1.5	51	61	43	2	11	115	3.7

- Averaging 8.4 points over the last seven games
- Scored eight points, bolstered by 2-of-3 shooting from 3-point range, in regular season finale at #23 Illinois
- Made 13 straight free throws since Indiana game (Feb. 13)
- Made all seven points, including making all four free throw attempts, in the final 7:42 of the second half to help Iowa pull away from Penn State (Feb. 29)
- Set a season high in FGM (5) and tied a season high in points (15) and 3FGM (3) in win over #25 Ohio State
- Sank two clutch free throws in the final minutes in win at Minnesota (Feb. 16)
- Dished out five assists at Purdue (Feb. 5) -- his fourth game with at least four assists
- Tied career high with seven assists in win over Northwestern (Jan. 14), while adding eight points and five rebounds
- Scored season-high 15 points on three 3-point field goals in win over Cincinnati
- First graduate transfer under Fran McCaffery; previously played at Nebraska (2017) & Valparaiso (2018, 2019)

	Season	Caree
Scored 10+ Points:	2	38
Scored 15+ Points:	2	14
Scored 20+ Points:	0	5
Had 5+ Assists:	2	7
Had 3+ Blocks:	0	0
Had 3+ Steals:	0	7
Made 3+ 3-Pointers:	2	19
Led Team in Scoring:	0	13
Led Team in Rebounding:	0	4
Led Team in Assists:	5	26
Led Team in Steals:	2	21
Led Team in Blocks:	2	7
Double-Double:	0	0



1	•	и	í	ī		ź	-	п	П

YEAR	G/GS	FG-A	PCT	3-PT	PCT	FT-A	PCT	REB	AVG	PF-FO	AST	то	BLK	STL	PTS	AVG
FR (Neb)	18/0	7-23	.304	2-15	.133	8-8	1.000	9	0.5	14-0	4	8	0	0	24	1.3
SO (Valpo)	32/32	140-312	.449	57-149	.383	65-85	.765	98	3.1	71-0	93	88	3	44	402	12.6
JR (Valpo)	32/14	91-271	.336	48-157	.306	40-52	.769	76	2.4	61-0	68	64	3	18	270	8.4
SR (Iowa)	31/0	34-100	.340	20-67	.299	27-31	.871	48	1.5	51-0	61	43	2	11	115	3.7
TOTALS	113/46	272-706	.385	127-388	.327	140-176	.795	231	2.0	197-0	226	203	8	73	811	7.2







POINTS

SEASON: 21, 3x, LAST VS. MICHIGAN (1/17/20)

SEASON: 5 VS. ORAL ROBERTS (11/15/19)

ASSISTS

SEASON: 5, 6x, LAST VS. PURDUE (3/3/20)

BLOCKS

SEASON: 1, 5x, LAST VS. PENN ST (2/29/20)

SEASON: 2, 4x, LAST AT NORTHWESTERN (1/14/20)

SEASON: 38 VS. MICHIGAN (1/17/20)

FIELD GOALS MADE

SEASON: 7 VS. CAL POLY (11/24/19)

FIELD GOALS ATTEMPTED

SEASON: 12 AT MARYLAND (1/30/20)

3-POINT FIELD GOALS MADE

SEASON: 5 VS. CAL POLY (11/24/19)

3-POINT FIELD GOALS ATTEMPTED

SEASON: 8 AT MARYLAND (1/30/20)

FREE THROWS MADE

SEASON: 6, 2x, LAST VS. MICHIGAN (1/17/20)

FREE THROWS ATTEMPTED

SEASON: 8 VS. CINCINNATI (12/21/19)

2019-20 GAME-BY-GAME STATS

				Tota	al	3-Point	ers	Free tl	hrows		Rebo	und	s							
Opponent	Date	GS	MIN	FG-FGA	PCT	3FG-3FGA	PCT	FT-FTA	PCT	OFF	DEF	тот	AVG	PF	Α	T/O	BLK	STL	PTS	AVG
SIUE	11/08/2019	*	19:02	2-3	.667	0-1	.000	0-0	.000	0	1	1	1.0	1	4	1	0	1	4	4.0
DePaul	11/11/2019	*	25:07	5-7	.714	2-3	.667	4-6	.667	0	0	0	0.5	3	1	2	0	2	16	10.0
Oral Roberts	11/15/2019	*	23:51	2-7	.286	1-4	.250	1-1	1.000	3	2	5	2.0	2	3	1	1	0	6	8.7
North Florida	11/21/2019	*	18:55	2-6	.333	1-2	.500	0-0	.000	0	0	0	1.5	1	3	1	0	0	5	7.8
Cal Poly	11/24/2019	*	25:46	7-8	.875	5-5	1.000	2-3	.667	1	0	1	1.4	0	5	0	0	1	21	10.4
vs Texas Tech	11/28/2019	*	28:38	3-5	.600	2-3	.667	2-2	1.000	0	3	3	1.7	2	2	3	0	1	10	10.3
vs San Diego St.	11/29/2019	*	31:30	6-10	.600	2-5	.400	2-3	.667	2	1	3	1.9	1	5	1	0	1	16	11.1
at Michigan	12/06/2019	*	29:37	3-6	.500	0-2	.000	0-0	.000	0	0	0	1.6	2	5	2	0	0	6	10.5
Minnesota	12/09/2019	*	28:26	4-7	.571	2-4	.500	0-1	.000	0	1	1	1.6	2	2	0	0	0	10	10.4
at Iowa St.	12/12/2019	*	32:15	4-8	.500	3-6	.500	0-0	.000	0	0	0	1.4	2	0	0	0	2	11	10.5
vs Cincinnati	12/21/2019	*	37:16	6-11	.545	3-6	.500	6-8	.750	2	1	3	1.5	3	1	3	1	1	21	11.5
Kennesaw St.	12/29/2019	*	25:18	3-5	.600	2-3	.667	0-0	.000	0	4	4	1.8	2	5	1	1	2	8	11.2
vs Penn St.	01/04/2020	*	13:47	0-4	.000	0-2	.000	0-0	.000	1	0	1	1.7	1	2	0	0	0	0	10.3
at Northwestern	01/14/2020	*	30:55	4-10	.400	3-7	.429	0-0	.000	0	2	2	1.7	1	5	2	0	2	11	10.4
Michigan	01/17/2020	*	38:04	6-9	.667	3-4	.750	6-6	1.000	0	4	4	1.9	1	3	4	1	0	21	11.1
Rutgers	01/22/2020	*	35:30	3-8	.375	2-7	.286	0-0	.000	1	1	2	1.9	2	3	1	0	0	8	10.9
Wisconsin	01/27/2020	*	36:51	5-11	.455	2-5	.400	5-6	.833	3	1	4	2.0	2	2	2	0	1	17	11.2
at Maryland	01/30/2020	*	35:12	4-12	.333	3-8	.375	1-1	1.000	0	2	2	2.0	3	1	1	0	1	12	11.3
Illinois	02/02/2020	*	35:53	6-8	.750	2-4	.500	4-5	.800	1	2	3	2.1	1	1	0	0	0	18	11.6
at Purdue	02/05/2020	*	24:48	3-6	.500	2-2	1.000	0-0	.000	0	1	1	2.0	1	2	4	0	1	8	11.5
Nebraska	02/08/2020	*	29:05	2-9	.222	2-6	.333	0-0	.000	1	2	3	2.0	2	3	1	0	1	6	11.2
at Indiana	02/13/2020	*	11:11	0-1	.000	0-1	.000	0-0	.000	0	0	0	2.0	1	0	1	0	0	0	10.7
Penn St.	02/29/2020	*	32:29	4-8	.500	2-4	.500	0-0	.000	0	2	2	2.0	3	3	0	1	0	10	10.7
Purdue	03/03/2020	*	34:53	2-7	.286	2-5	.400	2-2	1.000	1	0	1	1.9	1	5	0	0	0	8	10.5
at Illinois	03/08/2020	*	31:06	1-4	.250	1-3	.333	0-0	.000	0	2	2	1.9	3	3	1	0	0	3	10.2
Totals		25	715:25	87-180	.483	47-102	.461	35-44	.795	16	32	48	1.9	43	69	32	5	17	256	10.2

- Voted to the five-player All-Big Ten Freshman Team by the league head coaches
- Missed six full games and two second halves due to different injuries
- 11 assists and one turnover over the last three games (Penn State; Purdue; Illinois)
- Made three or more 3-pointers in six games; Iowa is 5-1 in such games
- Named B1G Freshman of the Week (Jan. 20) after matching season-high 21 points in win over #19 Michigan, aided by three 3-pointers and season-high six free throws made
- Iowa's third-leading scorer (10.2) and ranks sixth among Big Ten freshmen
- Shooting a Big Ten-best 46.1 percent (47-of-102) from 3-point range
- Tied for 11th in the conference in 3-pointers made per game (1.9)
- His 2.7 assists per game average are tied for the third most among Big Ten rookies
- Tallied five assists in five games (Cal Poly, San Diego State, Michigan, Kennesaw State, Northwestern)
- Named to the Las Vegas Invitational All-Tournament Team after averaging 13 points per game on 60 percent shooting (9-of-15) and 3.5 assists per game over Thanksgiving
- Redshirted last season

PRODUCTION TRACKER

	Season	Caree
Scored 10+ Points:	13	13
Scored 15+ Points:	7	7
Scored 20+ Points:	3	3
Had 5+ Assists:	6	6
Had 3+ Blocks:	0	0
Had 3+ Steals:	0	0
Made 3+ 3-Pointers:	6	6
Led Team in Scoring:	2	2
Led Team in Rebounding:	0	0
Led Team in Assists:	4	4
Led Team in Steals:	5	5
Led Team in Blocks:	1	1
Double-Double:	0	0



CAREER STATS

YEAR	G/GS	FG-A	PCT	3-PT	PCT	FT-A	PCT	REB	AVG	PF-FO	AST	то	BLK	STL	PTS	AVG
Fresh.	25/25	87-180	.483	47-102	.461	35-44	.795	48	1.9	43-0	69	32	5	17	256	10.2







SEASON: 44 AT MICHIGAN (12/6/19) CAREER: 44 AT MICHIGAN (12/6/19)

SEASON: 18, 2x, LAST VS. WISCONSIN (1/27/20) CAREER: 18, 2x, LAST VS. WISCONSIN (1/27/20)

SEASON: 4 VS. OHIO STATE (2/20/20) CAREER: 4 VS. OHIO STATE (2/20/20)

BLOCKS

SEASON: 5 VS. CINCINNATI (12/21/19) CAREER: 5, 2x, LAST VS. CINCINNATI (12/21/19)

STFALS

SEASON: 4 VS. PURDUE (3/3/20) CAREER: 4 vs. PURDUE (3/3/20)

SEASON: 40 AT ILLINOIS (3/8/20) CAREER: 40 AT ILLINOIS (3/8/20)

FIELD GOALS MADE

SEASON: 17 AT MICHIGAN (12/6/19) CAREER: 17 AT MICHIGAN (12/6/19)

FIFLD GOALS ATTEMPTED

SEASON: 32 AT MICHIGAN (12/6/19) CAREER: 32 AT MICHIGAN (12/6/19)

3-POINT FIELD GOALS MADE

SEASON: 4 VS. ILLINOIS (2/2/20) CAREER: 4 VS. ILLINOIS (2/2/20)

3-POINT FIELD GOALS ATTEMPTED

SEASON: 9 vs. ILLINOIS (2/2/20) CAREER: 9 VS. ILLINOIS (2/2/20)

FREE THROWS MADE

SEASON: 11 vs. MICHIGAN (1/17/20) CAREER: 11 VS. MICHIGAN (1/17/20)

FREE THROWS ATTEMPTED

SEASON: 14 VS. PENN STATE (1/4/20) CAREER: 14 VS. PENN STATE (1/4/20)

2019-20 GAME-BY-GAME STATS

				Tota	ı	3-Point	ers	Free th	rows		Rebo	unds								
Opponent	Date	GS	MIN	FG-FGA	PCT	3FG-3FGA	PCT	FT-FTA	PCT	OFF	DEF	тот	AVG	PF	Α	T/O	BLK	STL	PTS	AVG
SIUE	11/08/2019	*	26:07	7-13	.538	0-1	.000	6-10	.600	3	9	12	12.0	0	0	2	2	0	20	20.0
DePaul	11/11/2019	*	25:08	5-12	.417	2-3	.667	2-2	1.000	4	4	8	10.0	0	1	3	1	0	14	17.0
Oral Roberts	11/15/2019	*	29:46	12-19	.632	2-4	.500	4-8	.500	6	4	10	10.0	1	1	2	1	2	30	21.3
North Florida	11/21/2019	*	27:56	12-18	.667	2-2	1.000	3-6	.500	5	7	12	10.5	2	0	0	3	0	29	23.3
Cal Poly	11/24/2019	*	26:53	8-13	.615	1-2	.500	1-2	.500	1	8	9	10.2	0	1	1	3	0	18	22.2
vs Texas Tech	11/28/2019	*	32:51	7-13	.538	0-2	.000	3-6	.500	1	11	12	10.5	3	1	3	2	1	17	21.3
vs San Diego St.	11/29/2019	*	24:38	3-8	.375	1-3	.333	2-2	1.000	3	5	8	10.1	4	1	2	0	1	9	19.6
at Syracuse	12/03/2019	*	35:56	9-15	.600	1-1	1.000	4-5	.800	4	5	9	10.0	1	2	2	0	1	23	20.0
at Michigan	12/06/2019	*	36:25	17-32	.531	0-3	.000	10-13	.769	6	2	8	9.8	4	0	0	0	0	44	22.7
Minnesota	12/09/2019	*	29:53	8-17	.471	1-2	.500	4-5	.800	4	6	10	9.8	3	2	3	1	1	21	22.5
at Iowa St.	12/12/2019	*	34:16	9-16	.563	1-3	.333	2-3	.667	6	5	11	9.9	2	3	0	1	0	21	22.4
vs Cincinnati	12/21/2019	*	34:26	5-12	.417	1-4	.250	1-4	.250	3	10	13	10.2	4	2	3	5	1	12	21.5
Kennesaw St.	12/29/2019	*	22:58	9-11	.818	0-1	.000	5-8	.625	2	6	8	10.0	1	2	0	1	2	23	21.6
vs Penn St.	01/04/2020	*	34:56	13-19	.684	1-3	.333	7-14	.500	6	6	12	10.1	3	0	1	2	1	34	22.5
at Nebraska	01/07/2020	*	36:01	7-15	.467	0-4	.000	2-3	.667	6	12	18	10.7	2	2	0	1	1	16	22.1
Maryland	01/10/2020	*	35:13	8-21	.381	1-4	.250	4-6	.667	5	8	13	10.8	3	1	1	2	1	21	22.0
at Northwestern	01/14/2020	*	23:56	10-14	.714	2-3	.667	5-6	.833	0	3	3	10.4	3	0	2	2	0	27	22.3
Michigan	01/17/2020	*	32:39	10-18	.556	2-3	.667	11-13	.846	1	6	7	10.2	2	0	2	1	1	33	22.9
Rutgers	01/22/2020	*	34:32	11-17	.647	2-4	.500	4-7	.571	5	8	13	10.3	3	0	0	4	2	28	23.2
Wisconsin	01/27/2020	*	36:54	6-17	.353	0-2	.000	9-13	.692	6	12	18	10.7	3	0	4	3	0	21	23.1
at Maryland	01/30/2020	*	24:46	9-19	.474	2-5	.400	1-2	.500	1	3	4	10.4	4	2	2	2	0	21	23.0
Illinois	02/02/2020	*	33:12	9-16	.563	4-9	.444	3-5	.600	4	6	10	10.4	2	1	4	1	1	25	23.0
at Purdue	02/05/2020	*	30:41	10-17	.588	1-4	.250	5-7	.714	1	0	1		3	0	2	1	2	26	23.2
Nebraska	02/08/2020	*	26:39	9-13	.692	2-4	.500	2-3	.667	2	6	8	9.9	2	2	2	1	2	22	23.1
at Indiana	02/13/2020	*	39:40	14-22	.636	3-6	.500	7-8	.875	2	6	8	9.8	3	0	3	4	0	38	23.7
at Minnesota	02/16/2020	*	27:39	11-21	.524	1-3	.333	1-3	.333	4	4	8	9.7	5	1	3	1	2	24	23.7
Ohio St.	02/20/2020	*	35:01	9-15	.600	2-7	.286	4-9	.444	2	4	6	9.6	2	4	2	0	0	24	23.7
at Michigan St.	02/25/2020	*	39:36	8-21	.381	0-5	.000	4-7	.571	5	4	9	9.6	4	3	2	0	0	20	23.6
Penn St.	02/29/2020	*	35:16	11-28	.393	1-4	.250	2-4	.500	7	10	17	9.8	2	1	1	4	0	25	23.7
Purdue	03/03/2020	*	38:29	9-17	.529	2-5	.400	6-8	.750	5	7	12	9.9	3	1	4	4	4	26	23.7
at Illinois	03/08/2020	*	39:57	12-21	.571	1-3	.333	3-3	1.000	1	7	8	9.8	4	2	1	2	0	28	23.9
Totals		31	992:21	287-530	.542	39-109	.358	127-195	.651	111	194	305	9.8	78	36	57	55	26	740	23.9

Accolades

- Fourth Hawkeye in program history and first since 1968 to be named Player of the Year in the Big Ten
- First player in Iowa history to be named National Player of the Year (Sporting News/Bleacher Report)
- Voted USBWA District VI Player of the Year and to its 10-player all-district team
- Wooden Award National Ballot; Naismith Trophy Semifinalist; Oscar Robertson Trophy Semifinalist; Lute Olson Award Midseason Top 30; Kareem Abdul-Jabbar Award Center of the Year Finalist
- Two-time Jay Bilas National Player of the Week; Jan. 21 following 33-point game at home against Michigan and Dec. 9 following dominant performances on the road at Syracuse and Michigan
- First ever Hawkeye to earn Oscar Robertson National Player of the Week (Dec. 10) after averaging 33.5 points and 8.5 rebounds in road games at Syracuse and Michigan
- Two-time Big Ten Player of the Week (Dec. 9; Jan. 20)
- Andy Katz/March Madness Player of the Week (Dec. 16) following a pair of double-doubles in wins over Minnesota and Iowa State
- Named to Las Vegas Invitational All-Tournament Team

Statistical Season Highlights

- First player since Ohio State's Dennis Hopson in 1987 to score 20+ points in 16 straight Big Ten games; Garza's active 16-game streak against Big Ten competition is an Iowa school record
- Only player nationally this year with 50+ blocks, 35+ 3-pointers, 35% 3-point shooting and 55% 2-point shooting
- Only Power 5 conference player and one of two players nationally averaging 23+ points and 9+ rebounds
- Broke Iowa's 49-year old record of scoring 20 or more points in 16 straight Big Ten games and overall record of 25 games in a single-season of netting 20+ points
- One of two centers in the nation shooting 35 percent or better from 3-point range (min. 100 attempts); made multiple 3-pointers in 10 of last 15 games
- Posted two highest single-game scoring efforts in the Big Ten this season (44 at Michigan; 38 at Indiana)
- Scored 20+ points in 19-of-20 Big Ten games this season (at Nebraska, 16)
- His 15 double-doubles this year are third most in the Big Ten and tied for the 19th most in the nation
- Increased his scoring average by 10.8 points and rebounding average by 5.3 boards from previous year
- Second in the NCAA with 12 games of 20+ points & 10+ rebounds; seven games of 25+ points & 10+ rebounds are the most of any player in a major conference and only B1G player to accomplish the feat over the last 17 seasons
- Leads the country with a 35.18 Player Efficiency Rating (PER); (average is 15.00)
- Ranks third nationally in points per 40 minutes (29.9)
- Leads Big Ten in scoring & is fifth in the country (23.9); his 25 games of 20+ points are tied for the second most in the nation and most in Iowa single-season history; his five 30-point games are tied for 10th most
- Ranks sixth in the Big Ten in field goal accuracy (.542) and 50th nationally
- Leads the Big Ten in FGM (287) and FGA (530); ranks second in the nation in FGM and 11th in FGA
- Ranks fourth in the Big Ten and 34th in the nation in overall rebounding (9.8); ranks second in the Big Ten in offensive rebounding (3.6) and 19th nationally; recorded 15 games of 10+ rebounds
- Averaged 26.2 points and 9.7 rebounds in Big Ten play, ranking first in scoring and fourth in rebounding
- Leads Iowa in blocks (1.8), which ranks seventh best in the Big Ten

CARLE	R STATS															
YEAR	G/GS	FG-A	PCT	3-PT	PCT	FT-FTA	PCT	REB	AVG	PF-FO	AST	то	BLK	STL	PTS	AVG
Fresh.	33/26	146-262	.557	16-46	.348	92-135	.681	211	6.4	80-2	35	35	32	11	400	12.1
Soph.	32/30	156-294	.531	21-72	.292	86-107	.804	144	4.5	74-1	28	42	17	10	419	13.1
Junior	31/31	287-530	.542	39-109	.358	127-195	.651	305	9.8	78-1	36	57	55	26	740	23.9
TOTALS	96/87	589-1086	.542	76-227	.335	305-437	.698	660	6.9	232-3	99	134	104	47	1,559	16.2







MORE GARZA STATS AND FACTS

3IG TEN'S LEADING SCORER | PLAYER OF THE YEAR & FIRST TEAM ALL-AMERICA

Historical Milestones

- Fourth Hawkeye in program history and first since Sam Williams in 1968 to win Big Ten MVP honors
- Became lowa's single-season scoring record holder after 26-point game vs. Purdue (Feb 13); he passed John Johnson in 1970 to become the only Hawkeye to score over 700 points in a single season
- Only player in the country to amass 700+ points, 300+ rebounds, 50+ blocks and 35+ 3-pointers this season; the last three D-I players to do that in a season: Frank Kaminsky (2014-15); Michael Beasley (2007-08); Kevin Durant (2006-07)
- Ranks 12th on Iowa's all-time career scoring list (1,559), passing Peter Jok, Greg Brunner, Don Nelson, and Andrew Woolridge in Iowa's last game versus Purdue (March 3)
- His 740 points are the most points by a junior in Iowa single-season history, shattering B.J. Armstrong's previous benchmark of 592 points scored in 34 games during the 1988 season
- Seventh Hawkeye to score 600 points in one season after scoring 24 points at Minnesota (Feb. 16); surpassed the 500-point mark in the Illinois' (Feb. 2) game
- One of only six Hawkeyes in school history with 1,550 points and 650 rebounds
- Became 27th Hawkeye to join the 1,000-point/500-rebound club with 18-rebound effort against Nebraska
- His 15 double-doubles are the most by a Hawkeye in a single season since Reggie Evans' 18 (2001-02 season)
- Became the 49th Hawkeye to score 1,000 points with his career-high 44-point output at #4 Michigan
- His 44 points were the most in a single-game by an lowa big man, third most in a single-game in program history, most scored by a Hawkeye in a single-game since guard John Johnson (49) in 1970, and most scored by a visiting player in Crisler Center history
- Garza's 44-point effort at Michigan ties for the fifth highest point total in a single-game in the NCAA this season

Game-By-Game Highlights

- Scored 28 points in regular season finale at #23 Illinois on March 8, to bring his 20-point game streak against Big Ten competition to a school-record 16 games
- His 38-point outburst at Indiana was the fifth time this season he netted 30+ points; he also blocked a gamehigh four shots and snagged a team-best eight rebounds against the Hoosiers
- Garza's 38-point performance at Indiana is the third highest point total by a Hawkeye over the last 44 years
- Recorded career-high 18 rebounds for second time this season in win over Wisconsin (Jan. 27) -- the 18 rebounds are tied for the most in the McCaffery era
- Recorded third straight game with at least 27 points in win over #24 Rutgers, while adding 13 rebounds; he's grabbed 12 boards or more in 10 contests this season
- Topped 30 points for the fourth time this season with 33-point performance over #19 Michigan, sinking a career-high 11 free throws
- Scored 27 points (10-14 FG) in only 24 minutes in win over Northwestern (Jan. 14)
- Etched name in Hawkeye record book with 44-point performance at #4 Michigan, making 17-of-32 field goals
- Made 12 of his last 13 shots in his 29-point performance against North Florida, becoming the first Hawkeye since Matt Gatens in 2011-12 to record 29+ points in back-to-back games

Miscellaneous Stats

- Averaging 26.7 points, 11.1 rebounds, and 1.7 blocks in 12 games against AP Top-25 teams this season
- Recorded 11 straight 20-point games against AP Top-25 teams -- the longest streak by any player in the country over the last 15 seasons
- On track to become fourth Big Ten player since 1993 to average 23 points or better (Shawn Respert, Carson Edwards, Glenn Robinson)
- His scoring average of 26.2 points per game in 20 Big Ten games is the highest by any player since Glenn Robinson in 1994 (31.1 ppg) and highest by a true center since Minnesota's Tom Kondla (28.3 ppg) in 1967
- No player has averaged more than 26 points per game in Big Ten play since Purdue's Glenn Robinson in 1994 (31.1 ppg); Garza finished the 20-game schedule averaging 26.2 points per contest
- His seven games with 25+ points & 10+ rebounds are the most in the Big Ten over the last 17 seasons
- Only two players over the last 15 seasons have averaged 25.0+ points and 10.0+ rebounds against ranked opponents -- Kevin Durant (Texas, '06-'07) and Michael Beasley (Kansas State, '07-'08)
- One of five Big Ten player since 2010-11 with multiple 30-point/10-rebound games in the same season
- Only player with multiple 30-point games against a single opponent this season
- Garza's 77 points against Michigan are the most by any Big Ten player versus a single opponent in regular season conference play over the last 20 seasons

	Season	Career
Scored 10+ Points:	30	70
Scored 15+ Points:	28	55
Scored 20+ Points:	25	37
Had 5+ Assists:	0	0
Had 3+ Blocks:	7	12
Had 3+ Steals:	1	2
Made 3+ 3-Pointers:	2	3
Led Team in Scoring:	22	37
Led Team in Rebounding:	25	42
Led Team in Assists:	1	4
Led Team in Steals:	6	10
Led Team in Blocks:	17	37
Double-Double:	15	20

NATIONAL RANKINGS		
<u>STAT</u>	<u>VALUE</u>	RANK
Player Efficiency Rating (PER)	35.18	1st
20-Point/10-Rebound Games	12	2nd
Field Goals Made	287	2nd
20-Point Games	25	2nd
Points Per 40 Minutes	29.9	3rd
Points Per Game	23.9	5th
30-Point Games	5	10th
Offensive Rbs Per Game	3.6	19th
Double-Doubles	15	19th
Free Throw Attempts	195	27th
Rebounds Per Game	9.8	34th
Field Goal Percentage	.542	51st







Michigan State Head Coach Tom Izzo (2/24/20)

"Luka Garza has one of the highest basketball IQ's for a big guy that I have ever seen."

Casey Jacobsen (2/20/20)

'The Big Ten is completely loaded with big guys and Luka Garza has separated himself among this group. He is clearly better inside and out, and is tougher than nails. I saw him get his face cracked open twice in one game and come back both times & still deliver."

Dave Revsine (2/16/20)

"Luka Garza is phenomenal. As good as he looks on TV, it's that much more impressive in person. He made himself into a great player through hard work and dedication."

Gary Parrish (2/14/20)

"He is an overwhelming force, around the rim and out to the 3-point line. I feel comfortable right now saying Luka is going to be a first-team All-American and is a deserving candidate for National Player of the Year."

Minnesota Head Coach Richard Pitino (2/16/20)

'Luka Garza is terrific, one of the best players in the country."

Indiana Head Coach Archie Miller (2/13/20)

have the utmost respect for Luka Garza. He has to be the national Player of the Year."

Nebraska Head Coach Fred Hoiberg (2/8/20)
"Luka Garza is as good a player as there is in the country right now. He obviously has a skillset; you can't stop him in the paint when he gets an angle. He carves out space as well as anybody I have seen at this level. He is able to step out and knock down the three, but the thing I like most is his intensity, effort, and relentlessness and it is a good lesson for our young players to go out there and play with that type of effort every possession.

Lefty Driesell, Maryland legend and father of Garza's high school coach, via BTN The Journey (2/5/20)

"Right now he's the best post-up big man in America. He has all kinds of moves: hook shots, up-and-unders, goes underneath the basket, turnaround jumper. If he pulled up and made four or five threes a game, he'd be all-world."

Illinois Head Coach Brad Underwood (2/2/20)

"(Iowa) has a **National Player of the Year candidate in Luka Garza**, who proved tonight why he is every bit of that."

Mike DeCourcy (1/28/20)

"Luka Garza would be your midseason Big Ten Player of the Year. (He's) proving to be a nightmare for opposing defenders because he can shoot away from the basket. He is shooting over 38 percent from 3-point range; there are a lot of shooting guards that would love to (shoot that percentage). (Luka) has great strength and toughness. You can knock him down and he comes back fighting harder - he's been the best player in the league this year."

Sean Farnham (1/28/20)

"Luka Garza has dominated the game at both ends of the floor. He's been playing the best basketball of anybody in the best conference."

Wisconsin Head Coach Greg Gard (1/27/20)

His growth and development is similar to what I saw with Frank Kaminsky. Watching last year's film and then seeing him this year up close, he's made a tremendous jump, and he's done a terrific job with his body. He plays with a tremendous motor.

Jon Rothstein (1/27/20)

"America is officially running out of adjectives for Luka Garza. First-Team All-American."

Rutgers Head Coach Steve Pikiell (1/22/20)

"(Luka) can post guys up and play angles. He's relentless. He's a problem for a lot of people. This league is filled with a lot of good guys and he's at the top of the list."

Stephen Bardo (1/22/20)

"If (Luka Garza) isn't first-team All-America, I don't know who is. He does everything, but sell popcorn and posters.

Michigan Head Coach Juwan Howard (1/17/20)

(Luka) has proven that he is one of the best college basketball players in the country."

Jeff Goodman (1/17/20)

"(Luka Garza) has had one heck of a season. He is squarely in the mix for National Player of the Year."

Seth Greenberg (1/18/20)

"Luka Garza plays harder than any player in college basketball. That dude is as efficient and productive as any player in America. He has to be in the conversation (for the best player in the country).

Stephen Bardo (1/4/20)

"if you look up the word, 'work' in the dictionary, you see a picture of Luka Garza. He can't go on vacation without working on his game. He can beat you inside and outside. Luka is one of the premiere players in the country. He keeps coming at you. Luka is a joy to watch."

Robbie Hummel (12/29/19)

"Luka Garza is the MVP of the Big Ten through the first semester of play. He's one of the most improved players in all of college basketball. Luka has every move in the post. He has great handle for his size.

Seth Greenberg (12/12/19)

"Luka Garza is a terrific player. He has great foot work, he can step out and shoot the three, and is a very good passer. He has a complete offensive game. He is a relentless worker. Luka is a tough match-up because of his energy, passion, work ethic, and how versatile he is around the basket.

"I believe Luka Garza is a first-team All-American right now. He can do everything. He's as tough a player you are ever going to find. If there is a guy playing better than him in the country, I need to see him. He can shoot it, and plays harder than anybody on the court. He's fun to watch. He's everything you want in a college basketball player.

Robbie Hummel (12/9/19)

"He wears you down. He's so good at getting position. He draws contact and draws fouls as good as anyone in the country. He puts pressure on your defense. He's such a nimble athlete. You love his balance. He gets to where he wants to go and takes contact. He is so impressive. He is playing like an All-American.

Jon Rothstein (12/3/19)

"Luka Garza is playing as well as any big man in college basketball. Has taken a massive step forward. Performing like an All-American for lowa."







24 NICOLAS HOBBS

Junior • Guard • 6-2 • 200 Chicago, Illinois • Fenwick HS

2019-20 GAME-BY-GAME STATS

					al	3-Pointers		Free throws		-			5						
Opponent	Date	GS	MIN	FG-FGA	PCT	3FG-3FGA	PCT	FT-FTA	PCT	OFF	DEF	тот	AVG	PF	A T	O BLI	(STI	. PTS	AVG
SIUE	11/08/2019		01:03	0-0	.000	0-0	.000	0-0	.000	0	0	0	0.0	0	0	0 (0	0	0.0
Cal Poly	11/24/2019		02:38	0-0	.000	0-0	.000	0-0	.000	0	0	0	0.0	1	0	1 (0	0	0.0
Kennesaw St.	12/29/2019		04:04	0-2	.000	0-1	.000	0-0	.000	0	0	0	0.0	0	0	0 (0	0	0.0
at Purdue	02/05/2020		01:39	0-0	.000	0-0	.000	0-0	.000	0	0	0	0.0	0	0	0 (0	0	0.0
Nebraska	02/08/2020		03:39	1-4	.250	0-0	.000	0-0	.000	0	1	1	0.2	0	0	1 (0	2	0.4
Totals		0	13:03	1-6	.167	0-1	.000	0-0	.000	0	1	1	0.2	1	0	2 (0	2	0.4

SEASON: 2 VS. NEBRASKA (2/8/20) CAREER: 5 VS. SAVANNAH STATE (12/22/18)

REBOUNDS

SEASON: 1 VS. NEBRASKA (2/8/20) CAREER: 1, 3X, LAST VS. NEBRASKA (2/8/20)

ASSISTS SEASON: - - -

CAREER: 2 VS. SAVANNAH STATE (12/22/18)

BLOCKS

SEASON: - - -CAREER: - - -

STEALS

SEASON: - - -CAREER: - - -

MINUTES

SEASON: 4, 2x, LAST VS. NEBRASKA (2/8/20) CAREER: 7 VS. SAVANNAH STATE (12/22/18)

FIELD GOALS MADE

SEASON: 1 VS. NEBRASKA (2/8/20) CAREER: 2 VS. SAVANNAH STATE (12/22/18)

FIELD GOALS ATTEMPTED

SEASON: 4 vs. Nebraska (2/8/20) CAREER: 4 VS. NEBRASKA (2/8/20)

3-POINT FIELD GOALS MADE

SEASON: - - -

CAREER: 1, 2x, LAST VS. MICHIGAN (3/15/19)

3-POINT FIELD GOALS ATTEMPTED

SEASON: 1 VS. KENNESAW STATE (12/29/19) CAREER: 2 VS. SAVANNAH STATE (12/22/18)

FREE THROWS MADE

SEASON: - - -CAREER: - - -

FREE THROWS ATTEMPTED

SEASON: - - -CAREER: - - - Non-scholarship athlete

PRODUCTION TRACKER

	Season	Caree
Scored 10+ Points:	0	0
Scored 15+ Points:	0	0
Scored 20+ Points:	0	0
Had 5+ Assists:	0	0
Had 3+ Blocks:	0	0
Had 3+ Steals:	0	0
Made 3+ 3-Pointers:	0	0
Led Team in Scoring:	0	0
Led Team in Rebounding:	0	0
Led Team in Assists:	0	0
Led Team in Steals:	0	0
Led Team in Blocks:	0	0
Double-Double:	0	0



CAREER STATS

YEAR	G/GS	FG-A	PCT	3-PT	PCT	FT-A	PCT	REB	AVG	PF-FO	AST	TO	BLK	STL	PTS	AVG
Soph.	6/0	3-5	.600	2-3	.667	0-0	.000	2	0.3	0-0	3	1	0	0	8	1.3
Junior	5/0	1-6	.167	0-1	.000	0-0	.000	1	0.2	1-0	0	2	0	0	2	0.4
TOTALS	11/0	4-1	.364	2-4	.500	0-0	.000	3	0.3	1-0	3	3	0	0	10	0.9





SEASON: 20 vs. KENNESAW STATE (12/29/19) CAREER: 20 VS. KENNESAW STATE (12/29/19)

SEASON: 7, 4x, LAST AT MICH. STATE (2/25/20) CAREER: 10 VS. MICHIGAN (2/1/19)

ASSISTS

SEASON: 3 vs. MICHIGAN (1/17/20) CAREER: 5 AT PENN STATE (1/16/19)

SEASON: 4 AT MINNESOTA (2/16/20) CAREER: 4 AT MINNESOTA (2/16/20)

SEASON: 2 VS. CAL POLY (11/24/19) CAREER: 2, 7x, LAST VS. CAL POLY (11/24/19)

SEASON: 34 AT MINNESOTA (2/16/20) CAREER: 34 AT MINNESOTA (2/16/20)

FIFLD GOALS MADE

SEASON: 9 VS. KENNESAW STATE (12/29/19) CAREER: 9 vs. KENNESAW STATE (12/29/19)

FIELD GOALS ATTEMPTED

SEASON: 14 AT MINNESOTA (2/16/20) CAREER: 14 AT MINNESOTA (2/16/20)

3-POINT FIELD GOALS MADE

SEASON: 2, 4x, LAST VS. PURDUE (3/3/20) CAREER: 2, 5x, LAST VS. PURDUE (3/3/20)

3-POINT FIELD GOALS ATTEMPTED

SEASON: 5 vs. PURDUE (3/3/20) CAREER: 5 VS. PURDUE (3/3/20)

FREE THROWS MADE

SEASON: 5, 2x, LAST VS. OHIO ST (2/20/20) CAREER: 5, 2x, LAST VS. OHIO ST (2/20/20)

FREE THROWS ATTEMPTED

SEASON: 6 VS. OHIO STATE (2/20/20) CAREER: 6 vs. Ohio State (2/20/20)

2019-20 GAME-BY-GAME STATS

				Total	al	3-Point	ers	Free tl	hrows		Rebo	ounds	5							
Opponent	Date	GS	MIN	FG-FGA	PCT	3FG-3FGA	PCT	FT-FTA	PCT	OFF	DEF	TOT	AVG	PF	Α	T/O	BLK	STL	PTS	AVG
SIUE	11/08/2019		14:33	2-4	.500	0-0	.000	5-5	1.000	0	5	5	5.0	1	0	2	0	1	9	9.0
DePaul	11/11/2019		17:19	5-5	1.000	0-0	.000	3-5	.600	3	5	8	6.5	1	0	4	0	0	13	11.0
Oral Roberts	11/15/2019		12:55	1-2	.500	0-0	.000	0-1	.000	1	2	3	5.3	0	1	1	0	0	2	8.0
North Florida	11/21/2019		13:19	2-3	.667	0-0	.000	3-4	.750	3	0	3	4.8	1	0	0	1	1	7	7.8
Cal Poly	11/24/2019		14:59	3-3	1.000	0-0	.000	1-2	.500	1	3	4	4.6	2	1	0	1	2	7	7.6
vs Texas Tech	11/28/2019		06:42	0-3	.000	0-1	.000	0-1	.000	1	0	1	4.0	0	0	0	0	0	0	6.3
vs San Diego St.	11/29/2019		16:15	3-6	.500	1-2	.500	2-2	1.000	3	2	5	4.1	2	1	1	0	0	9	6.7
at Syracuse	12/03/2019	*	13:46	1-3	.333	0-0	.000	0-0	.000	1	4	5	4.3	3	2	2	0	1	2	6.1
at Michigan	12/06/2019		14:15	3-4	.750	0-0	.000	0-0	.000	2	1	3	4.1	2	0	0	0	0	6	6.1
Minnesota	12/09/2019		16:31	3-7	.429	0-2	.000	0-0	.000	3	2	5	4.2	2	0	1	0	1	6	6.1
at Iowa St.	12/12/2019		17:29	3-6	.500	1-1	1.000	1-1	1.000	3	3	6	4.4	2	1	2	0	0	8	6.3
vs Cincinnati	12/21/2019		17:34	2-4	.500	1-2	.500	2-2	1.000	0	2	2	4.2	1	1	3	0	0	7	6.3
Kennesaw St.	12/29/2019		16:53	9-9	1.000	1-1	1.000	1-1	1.000	1	4	5	4.2	1	2	0	2	0	20	7.4
vs Penn St.	01/04/2020		25:07	3-6	.500	2-4	.500	0-0	.000	1	1	2	4.1	1	2	2	3	0	8	7.4
at Nebraska	01/07/2020	*	28:27	3-7	.429	0-3	.000	0-0	.000	3	4	7	4.3	2	2	1	0	1	6	7.3
Maryland	01/10/2020	*	22:05	2-2	1.000	0-0	.000	3-3	1.000	2	4	6	4.4	2	1	3	1	0	7	7.3
at Northwestern	01/14/2020		20:20	4-5	.800	1-1	1.000	1-2	.500	1	4	5	4.4	1	1	1	1	0	10	7.5
Michigan	01/17/2020		22:24	6-8	.750	1-3	.333	1-1	1.000	1	1	2	4.3	2	3	1	0	0	14	7.8
Rutgers	01/22/2020		18:17	4-7	.571	2-4	.500	1-2	.500	1	1	2	4.2	1	2	3	0	0	11	8.0
Wisconsin	01/27/2020		20:07	1-5	.200	0-2	.000	2-2	1.000	0	1	1	4.0	4	0	1	2	0	4	7.8
at Maryland	01/30/2020		13:18	2-5	.400	0-1	.000	1-1	1.000	2	1	3	4.0	2	1	1	0	0	5	7.7
Illinois	02/02/2020		19:53	0-3	.000	0-1	.000	0-0	.000	1	2	3	3.9	2	1	1	2	1	0	7.3
at Purdue	02/05/2020		18:44	4-8	.500	0-2	.000	1-2	.500	3	1	4	3.9	1	1	0	0	0	9	7.4
Nebraska	02/08/2020		14:41	2-3	.667	0-0	.000	0-0	.000	2	5	7	4.0	2	1	1	0	0	4	7.3
at Indiana	02/13/2020		18:26	3-4	.750	0-0	.000	0-0	.000	0	3	3	4.0	4	0	1	1	0	6	7.2
at Minnesota	02/16/2020	*	34:13	4-14	.286	0-3	.000	2-3	.667	1	6	7	4.1	1	2	1	4	0	10	7.3
Ohio St.	02/20/2020	*	25:59	3-4	.750	1-2	.500	5-6	.833	0	4	4	4.1	5	0	1	1	0	12	7.5
at Michigan St.	02/25/2020	*	18:10	7-12	.583	2-4	.500	2-2	1.000	2	5	7	4.2	5	0	1	1	1	18	7.9
Penn St.	02/29/2020		17:28	3-6	.500	0-1	.000	2-2	1.000	1	4	5	4.2	1	0	1	1	0	8	7.9
Purdue	03/03/2020		22:35	3-9	.333	2-5	.400	1-2	.500	0	2	2	4.2	3	0	2	3	1	9	7.9
at Illinois	03/08/2020		11:29	1-2	.500	0-1	.000	0-0	.000	0	2	2	4.1	3	0	2	0	0	2	7.7
Totals		6	564:13	92-169	.544	15-46	.326	40-52	.769	43	84	127	4.1	60	26	40	24	10	239	7.7

- Helped lowa win 76 games during his career and will play in his third postseason tournament later this month
- Iowa is 4-2 this season in games in which Kriener was in the starting lineup (Syracuse; Nebraska; Maryland; Minnesota; Ohio State; Michigan State)
- Second on the team in scoring (9.8) and fourth in rebounding (4.0) over the last five games
- Iowa's leading scorer off the bench (7.7)
- Scored 18 points in 18 minutes on the road at #24 Michigan State
- Did not miss a field goal attempt in three games this year (DePaul, Cal Poly, Kennesaw State)
- Made 16 straight field goals over a span of three home games (Kennesaw State; Maryland; Michigan)
- Scored 11 of his 14 points in four minutes of the first half in win over #19 Michigan
- Posted career-high 20 points (9-9 FG, 1-1 3FG, 1-1 FT) in 17 minutes in win over Kennesaw State
- His 9-for-9 performance from the field against Kennesaw State was two made field goals away from tying Greg Stokes from most makes without a miss, who went 11-for-11 in 1984 vs. Georgia State

	Season	Caree
Scored 10+ Points:	7	18
Scored 15+ Points:	2	5
Scored 20+ Points:	1	1
Had 5+ Assists:	0	1
Had 3+ Blocks:	3	6
Had 3+ Steals:	0	0
Made 3+ 3-Pointers:	0	0
Led Team in Scoring:	0	3
Led Team in Rebounding:	2	4
Led Team in Assists:	0	0
Led Team in Steals:	1	9
Led Team in Blocks:	6	17
Double-Double:	0	1



				-

YEAR	G/GS	FG-A	PCT	3-PT	PCT	FT-A	PCT	REB	AVG	PF-FO	AST	то	BLK	STL	PTS	AVG
Fresh.	28/0	38-69	.551	1-5	.200	9-15	.600	61	2.2	39-0	11	18	9	6	86	3.1
Soph.	27/0	43-78	.551	2-10	.200	8-21	.381	52	1.9	48-1	26	20	7	13	96	3.6
Junior	35/2	76-141	.539	9-27	.333	37-54	.685	104	3.0	61-0	25	35	12	15	198	5.7
Senior	31/6	92-169	.544	15-46	.326	40-52	.769	127	4.1	60-2	26	40	24	10	239	7.7
TOTALS	121/8	249-457	.545	27-88	.307	94-142	.662	344	2.8	208-3	88	113	52	44	619	5.1







POINTS

SEASON: 15 vs. SAN DIEGO STATE (11/29/19) CAREER: 19 VS. CONNECTICUT (11/16/18)

SEASON: 13 VS. MICHIGAN (1/17/20) CAREER: 13 VS. MICHIGAN (1/17/20)

SEASON: 8 AT ILLINOIS (3/8/20) CAREER: 8, 3x, LAST AT ILLINOIS (3/8/20)

SEASON: 1, 3x, LAST VS. KENNESAW STATE (12/29/19) CAREER: 1, 6x, LAST VS. KENNESAW STATE (12/29/19)

SEASON: 3, 5x, LAST AT MICH. STATE (2/25/20) CAREER: 3, 6x, LAST AT MICH. STATE (2/25/20)

MINUTES

SEASON: 39 AT MINNESOTA (2/16/20) CAREER: 39 AT MINNESOTA (2/16/20)

FIELD GOALS MADE

SEASON: 5 VS. SAN DIEGO STATE (11/29/19) CAREER: 5, 2x, LAST VS. SAN DIEGO STATE (11/29/19)

FIELD GOALS ATTEMPTED

SEASON: 8, 3x, LAST AT MICH. STATE (2/25/20) CAREER: 8, 5x, LAST AT MICH. STATE (2/25/20)

3-POINT FIELD GOALS MADE

SEASON: 3, 2x, LAST VS. ILLINOIS (2/2/20) CAREER: 3, 2x, LAST VS. ILLINOIS (2/2/20)

3-POINT FIELD GOALS ATTEMPTED

SEASON: 8 vs. PURDUE (3/3/20) CAREER: 8 VS. PURDUE (3/3/20)

FRFF THROWS MADE

SEASON: 6 VS. DEPAUL (11/11/19) CAREER: 9 VS. CONNECTICUT (11/16/18)

FREE THROWS ATTEMPTED

SEASON: 6 VS. DEPAUL (11/11/19) CAREER: 11 VS. CONNECTICUT (11/16/18)

2019-20 GAME-BY-GAME STATS

				Total	al	3-Point	ers	Free th	nrows		Rebo	unds								
Opponent	Date	GS	MIN	FG-FGA	PCT	3FG-3FGA	PCT	FT-FTA	PCT	OFF	DEF	тот	AVG	PF	Α	T/O	BLK	STL	PTS	AVG
SIUE	11/08/2019	*	23:25	2-4	.500	1-2	.500	2-2	1.000	0	1	1	1.0	1	3	1	0	1	7	7.0
DePaul	11/11/2019	*	23:40	1-3	.333	1-2	.500	6-6	1.000	0	0	0	0.5	3	3	2	0	0	9	8.0
Oral Roberts	11/15/2019	*	27:38	3-6	.500	0-2	.000	4-5	.800	0	3	3	1.3	3	7	1	0	2	10	8.7
North Florida	11/21/2019	*	22:38	0-2	.000	0-2	.000	0-0	.000	0	3	3	1.8	2	7	1	1	0	0	6.5
Cal Poly	11/24/2019	*	29:30	2-4	.500	0-1	.000	2-2	1.000	1	1	2	1.8	0	7	2	0	3	6	6.4
vs Texas Tech	11/28/2019	*	24:42	2-6	.333	1-4	.250	0-0	.000	1	4	5	2.3	5	4	0	0	1	5	6.2
vs San Diego St.	11/29/2019	*	27:56	5-7	.714	2-3	.667	3-4	.750	0	5	5	2.7	4	3	0	0	0	15	7.4
at Syracuse	12/03/2019	*	35:57	2-6	.333	1-4	.250	0-0	.000	0	5	5	3.0	2	4	0	0	1	5	7.1
at Michigan	12/06/2019	*	29:46	4-8	.500	0-2	.000	4-5	.800	4	3	7	3.4	4	3	0	0	0	12	7.7
Minnesota	12/09/2019	*	30:41	2-7	.286	2-4	.500	2-2	1.000	0	4	4	3.5	2	0	2	0	2	8	7.7
at Iowa St.	12/12/2019	*	30:54	3-6	.500	1-3	.333	5-5	1.000	1	6	7	3.8	1	2	1	0	1	12	8.1
vs Cincinnati	12/21/2019	*	28:03	0-4	.000	0-1	.000	3-6	.500	1	8	9	4.3	3	3	2	1	1	3	7.7
Kennesaw St.	12/29/2019	*	29:26	2-8	.250	1-4	.250	0-2	.000	0	3	3	4.2	2	2	0	1	2	5	7.5
vs Penn St.	01/04/2020	*	29:01	1-6	.167	1-3	.333	0-0	.000	0	4	4	4.1	3	4	0	0	0	3	7.1
at Nebraska	01/07/2020	*	37:17	3-8	.375	3-7	.429	0-2	.000	0	2	2	4.0	4	4	0	0	3	9	7.3
Maryland	01/10/2020	*	31:12	1-7	.143	1-3	.333	0-0	.000	0	3	3	3.9	2	2	1	0	1	3	7.0
at Northwestern	01/14/2020	*	30:49	3-5	.600	2-3	.667	0-0	.000	2	5	7	4.1	3	3	1	0	0	8	7.1
Michigan	01/17/2020	*	34:24	0-2	.000	0-0	.000	0-0	.000	4	9	13	4.6	2	5	2	0	1	0	6.7
Rutgers	01/22/2020	*	24:05	0-4	.000	0-3	.000	4-4	1.000	0	4	4	4.6	3	3	2	0	0	4	6.5
Wisconsin	01/27/2020	*	30:32	0-4	.000	0-4	.000	3-4	.750	1	5	6	4.7	2	2	1	0	0	3	6.4
at Maryland	01/30/2020	*	28:21	1-3	.333	1-2	.500	0-0	.000	2	4	6	4.7	5	5	1	0	0	3	6.2
Illinois	02/02/2020	*	37:46	3-5	.600	3-5	.600	0-0	.000	0	3	3	4.6	2	7	0	0	3	9	6.3
at Purdue	02/05/2020	*	26:40	0-5	.000	0-4	.000	0-0	.000	0	3	3	4.6	2	2	1	0	0	0	6.0
Nebraska	02/08/2020	*	26:53	3-6	.500	2-4	.500	0-0	.000	0	0	0	4.4	3	4	0	0	3	8	6.1
at Indiana	02/13/2020	*	34:36	0-4	.000	0-2	.000	4-4	1.000	2	0	2	4.3	4	2	2	0	1	4	6.0
at Minnesota	02/16/2020	*	38:57	1-5	.200	1-3	.333	3-4	.750	1	3	4	4.3	1	7	0	0	1	6	6.0
Ohio St.	02/20/2020	*	35:25	1-3	.333	1-3	.333	0-0	.000	0	1	1	4.1	1	4	1	0	2	3	5.9
at Michigan St.	02/25/2020	*	38:19	4-8	.500	2-5	.400	1-2	.500	0	2	2	4.1	1	7	0	0	3	11	6.1
Penn St.	02/29/2020	*	28:09	2-2	1.000	2-2	1.000	0-1	.000	0	2	2	4.0	3	4	0	0	1	6	6.1
Purdue	03/03/2020	*	27:44	2-8	.250	2-8	.250	0-0	.000	0	3	3	4.0	4	3	2	0	2	6	6.1
at Illinois	03/08/2020	*	28:58	2-4	.500	2-2	1.000	4-4	1.000	1	4	5	4.0	3	8	1	0	0	10	6.2
Totals		31	933:24	55-160	.344	33-97	.340	50-64	.781	21	103	124	4.0	80	124	27	3	35	193	6.2

- Two-sport athlete, playing basketball and baseball
- Tallied 33 assists and only four turnovers in last six games, spanning 197 minutes
- Recorded three seven-assists/zero-turnover performances in last 10 games, boasting a 6.85 assist-to-turnover ratio (48 assists, seven turnovers) in that span (322 minutes)
- Equaled a career high with eight assists to go along with 10 points and five rebounds at #23 Illinois (March 8)
- Made multiple 3-pointers in last four contests, including making both attempts in last outing at #23 Illinois
- Leads the NCAA in assist-to-turnover ratio (4.6; 124 assists, 27 turnovers)
- Only player in the country with more than 120 assists and less than 30 turnovers
- Only player nationally averaging at least six points, four rebounds, four assists, and less than one turnover per game
- Recorded seven assists on the road at #24 Michigan State, while adding career-high three steals and 11 points
- Leads team and tied for seventh in the conference in assists (4.0) and tied for 10th in steals per game (1.1)
- Established a new single-season high with 124 assists entering postseason competition
- Posted 12 games with zero turnovers and 11 games of five or more rebounds
- First Team Academic All-District (finance major; 3.5 GPA)
- Tied career-high three 3-pointers made in home win over #19 Illinois
- Posted Iowa's two highest plus/minus' of the season: +40 vs. Kennesaw State, +32 vs. Minnesota
- Grabbed career-high 13 rebounds in win over #19 Michigan -- the second most by a Hawkeye this season
- Scored a season-high 15 points (5-7 FG, 2-3 3-FG) against San Diego State

	Season	Career
Scored 10+ Points:	6	9
Scored 15+ Points:	1	2
Scored 20+ Points:	0	0
Had 5+ Assists:	9	17
Had 3+ Blocks:	0	0
Had 3+ Steals:	4	4
Made 3+ 3-Pointers:	2	2
Led Team in Scoring:	0	0
Led Team in Rebounding:	2	2
Led Team in Assists:	15	30
Led Team in Steals:	9	14
Led Team in Blocks:	0	2
Double-Double:	0	0



CAREER	CAREER STATS															
YEAR	G/GS	FG-A	PCT	3-PT	PCT	FT-A	PCT	REB	AVG	PF-FO	AST	то	BLK	STL	PTS	AVG
Fresh.	4/0	2-3	.667	1-2	.500	3-4	.750	4	1.0	2-0	7	4	0	2	8	2.0
RS-Fresh.	34/0	35-97	.361	6-29	.207	73-97	.753	49	1.4	61-0	102	43	3	23	149	4.4
Soph.	31/31	55-160	.344	33-97	.340	50-64	.781	124	4.0	80-2	124	27	3	35	193	6.2
TOTALS	69/31	92-260	.354	40-128	.313	126-165	.764	177	2.6	143-2	233	74	6	60	350	5.1
	,												-			





22 PATRICK McCAFFERY

Freshman • Forward • 6-9 • 190 Iowa City, Iowa • Iowa City West



2019-20 GAME-BY-GAME STATS

			Tota	al	3-Pointe	ers	Free throws Rebounds										
Opponent	Date	GS MIN	FG-FGA	PCT	3FG-3FGA	PCT	FT-FTA	PCT	OFF	DEF	тот	AVG	PF A	T/0	BLK	STL	PTS AVG
SIUE	11/08/2019	16	2-7	.286	0-3	.000	0-0	.000	2	2	4	4.0	0 0	0	0	0	4 4.0
DePaul	11/11/2019	10	1-3	.333	0-1	.000	0-0	.000	0	1	1	2.5	2 1	. 0	0	1	2 3.0
Totals		0 27	3-10	.300	0-4	.000	0-0	.000	2	3	5	2.5	2 1	. 0	0	1	6 3.0

POINTS

SEASON: 4 vs. SIUE (11/8/19)

REBOUNDS

SEASON: 4 VS. SIUE (11/8/19)

ASSISTS

SEASON: 1 VS. DEPAUL (11/11/19)

BLOCKS

SEASON: - - -

STEALS

SEASON: 1 vs. DEPAUL (11/11/19)

MINUTES

SEASON: 16 VS. SIUE (11/8/19)

FIELD GOALS MADE

SEASON: 2 vs. SIUE (11/8/19)

FIELD GOALS ATTEMPTED

SEASON: 7 VS. SIUE (11/8/19)

3-POINT FIELD GOALS MADE

SEASON: - - -

3-POINT FIELD GOALS ATTEMPTED

SEASON: 3 VS. SIUE (11/8/19)

FREE THROWS MADE

SEASON: - - -

FREE THROWS ATTEMPTED

SEASON: - - -

- Has not played since DePaul game on Nov. 11
- Granted retired uniform number #22 by All-American Bill Seaberg (1954-56) in honor of his friend Austin "Flash" Schroeder, who passed away in 2015.
- Recipient of the Mary Ann Raymond Donnelly Fighting Spirit Award at Coaches vs. Cancer event in New York this past October

Season	Caree
0	0
0	0
0	0
0	0
0	0
0	0
0	0
0	0
0	0
0	0
0	0
0	0
0	0
	0 0 0 0 0 0 0



YEAR	G/GS	FG-A	PCT	3-PT	PCT	FT-A	PCT	REB	AVG	PF-FO	AST	TO	BLK	STL	PTS	AVG
Fresh.	2/0	3-10	.300	0-4	.000	0-0	.000	5	2.5	2-0	1	0	0	1	6	3.0





2 JACK NUNGE

RS-Sophomore • Forward • 6-11 • 245 Newburgh, Indiana • New Castle HS



2019-20 GAME-BY-GAME STATS

				Tota	al	3-Pointe	ers	Free ti	nrows		Rebo	und	5							
Opponent	Date	GS	MIN	FG-FGA	PCT	3FG-3FGA	PCT	FT-FTA	PCT	OFF	DEF	тот	AVG	PF	Α	T/O	BLK	STL	PTS	AVG
SIUE	11/08/2019	*	15	0-3	.000	0-2	.000	2-2	1.000	1	0	1	1.0	2	2	2	0	0	2	2.0
DePaul	11/11/2019	*	10	0-2	.000	0-0	.000	0-0	.000	0	0	0	0.5	1	0	1	0	0	0	1.0
Oral Roberts	11/15/2019	*	27	6-13	.462	2-5	.400	0-0	.000	3	7	10	3.7	2	2	1	0	0	14	5.3
North Florida	11/21/2019	*	24	5-11	.455	1-5	.200	0-0	.000	1	6	7	4.5	2	3	1	0	1	11	6.8
Cal Poly	11/24/2019	*	12	1-4	.250	0-2	.000	1-2	.500	2	3	5	4.6	0	2	1	0	0	3	6.0
Totals		5	88	12-33	.364	3-14	.214	3-4	.750	7	16	23	4.6	7	9	6	0	1	30	6.0

SEASON: 14 VS. ORAL ROBERTS (11/15/19) CAREER: 18 AT OHIO STATE (2/10/18)

SEASON: 10 VS. ORAL ROBERTS (11/15/19) CAREER: 10 VS. ORAL ROBERTS (11/15/19)

SEASON: 3 VS. NORTH FLORIDA (11/21/19) CAREER: 4, 2x, LAST VS. SOUTHERN UTAH (12/19/17)

BLOCKS

SEASON: - - -

CAREER: 4 VS. SOUTHERN (12/10/17)

STEALS

SEASON: 1 vs. North Florida (11/21/19) CAREER: 4 VS. CHICAGO STATE (11/10/17)

SEASON: 27 VS. ORAL ROBERTS (11/15/19) CAREER: 28 VS. LOUISIANA (11/20/17)

FIELD GOALS MADE

SEASON: 6 vs. ORAL ROBERTS (11/15/19) CAREER: 7 AT IOWA STATE (12/7/17)

FIELD GOALS ATTEMPTED

SEASON: 13 VS. ORAL ROBERTS (11/15/19) CAREER: 14 AT IOWA STATE (12/7/17)

3-POINT FIELD GOALS MADE

SEASON: 2 VS. ORAL ROBERTS (11/15/19) CAREER: 3 vs. GRAMBLING STATE (11/16/17)

3-POINT FIELD GOALS ATTEMPTED

SEASON: 5, 2x, LAST VS. NORTH FLORIDA (11/21/19) CAREER: 5, 4x, LAST VS. NORTH FLORIDA (11/21/19)

FREE THROWS MADE

SEASON: 2 vs. SIUE (11/8/19)

CAREER: 6, 2x, LAST VS. SOUTHERN (12/10/17)

FREE THROWS ATTEMPTED

SEASON: 2, 2x, LAST VS. CAL POLY (11/24/19) CAREER: 7 vs. CHICAGO STATE (11/10/17)

- Suffered season-ending torn ACL of his right knee against Cal Poly
- Recorded first career double-double (14 points, 10 rebounds) in win over Oral Roberts
- Redshirted last season
- Academic All-Big Ten honoree (2019)

	Season	Caree
Scored 10+ Points:	2	9
Scored 15+ Points:	0	3
Scored 20+ Points:	0	0
Had 5+ Assists:	0	0
Had 3+ Blocks:	0	0
Had 3+ Steals:	0	2
Made 3+ 3-Pointers:	0	1
Led Team in Scoring:	0	2
Led Team in Rebounding:	1	4
Led Team in Assists:	0	0
Led Team in Steals:	1	7
Led Team in Blocks:	0	9
Double-Double:	1	1



CAREER	STATE															
YEAR	G/GS	FG-A	PCT	3-PT	PCT	FT-A	PCT	REB	AVG	PF-FO	AST	то	BLK	STL	PTS	AVG
Fresh.	33/14	66-149	.443	19-57	.333	37-49	.755	91	2.8	38-0	34	32	25	21	188	5.7
Soph.	5/5	12-33	.364	3-14	.214	3-4	.750	23	4.6	7-0	9	6	0	1	30	6.0
TOTALS	38/19	78-182	.429	22-71	.310	40-53	.755	114	3.0	45-0	43	38	25	22	218	5.7







POINTS

SEASON: 10 VS. CAL POLY (11/24/19) CAREER: 21 vs. STETSON (12/5/16)

SEASON: 8, 3x, LAST VS. MICH. STATE (2/25/20) CAREER: 14 AT VIRGINIA TECH (11/28/17)

SEASON: 4, 3x, LAST VS. ILLINOIS (1/2/20) CAREER: 6 AT VIRGINIA TECH (11/28/17)

BLOCKS

SEASON: 1, 8x, LAST VS. PENN STATE (2/29/20)

CAREER: 3 vs. RUTGERS (1/8/17)

SEASON: 2 VS. OHIO STATE (2/20/20) CAREER: 4 VS. SOUTH DAKOTA (3/15/17)

SEASON: 25 VS. MARYLAND (1/10/20) CAREER: 34 AT NEBRASKA (1/5/17)

FIFLD GOALS MADE

SEASON: 4, 2x, LAST VS. OHIO ST (2/20/20) CAREER: 9 vs. STETSON (12/5/16)

FIELD GOALS ATTEMPTED

SEASON: 6 vs. KENNESAW STATE (12/29/19) CAREER: 12 VS. INDIANA (3/9/17)

3-POINT FIELD GOALS MADE

SEASON: 1 VS. MARYLAND (1/10/20) CAREER: 1 VS. MARYLAND (1/10/20)

3-POINT FIELD GOALS ATTEMPTED

SEASON: 1, 3x, LAST AT NORTHWESTERN (1/14/20) CAREER: 1, 4x, LAST AT NORTHWESTERN (1/14/20)

FREE THROWS MADE

SEASON: 6 AT PURDUE (2/5/20) CAREER: 7 VS. WISCONSIN (1/23/18)

FREE THROWS ATTEMPTED

SEASON: 6 AT PURDUE (2/5/20) CAREER: 8, 3x, LAST VS. WISCONSIN (1/23/18)

2019-20 GAME-BY-GAME STATS

				Tot	al	3-Point	ers	Free tl	nrows		Rebo	unds	5							
Opponent	Date	GS	MIN	FG-FGA	PCT	3FG-3FGA	PCT	FT-FTA	PCT	OFF	DEF	тот	AVG	PF	Α	T/O	BLK	STL	PTS	AVC
DePaul	11/11/2019		13:04	0-1	.000	0-0	.000	2-4	.500	0	2	2	2.0	1	0	0	1	0	2	2.0
Oral Roberts	11/15/2019		10:14	0-3	.000	0-0	.000	1-3	.333	0	1	1	1.5	1	1	0	0	0	1	1.5
North Florida	11/21/2019		14:30	0-3	.000	0-0	.000	2-4	.500	3	4	7	3.3	0	0	1	0	0	2	1.7
Cal Poly	11/24/2019		15:52	3-5	.600	0-0	.000	4-5	.800	0	3	3	3.3	3	2	0	0	0	10	3.8
vs Texas Tech	11/28/2019		14:32	0-1	.000	0-0	.000	2-2	1.000	1	3	4	3.4	3	2	0	1	1	2	3.4
vs San Diego St.	11/29/2019		11:11	0-0	.000	0-0	.000	0-0	.000	0	2	2	3.2	3	0	1	0	0	0	2.8
at Michigan	12/06/2019		09:44	0-1	.000	0-0	.000	2-2	1.000	0	4	4	3.3	1	0	1	0	0	2	2.7
Minnesota	12/09/2019		08:12	0-0	.000	0-0	.000	1-2	.500	0	1	1	3.0	0	2	0	0	0	1	2.5
at Iowa St.	12/12/2019		04:23	0-3	.000	0-0	.000	0-0	.000	1	0	1	2.8	1	0	1	0	0	0	2.2
vs Cincinnati	12/21/2019		14:02	1-1	1.000	0-0	.000	1-2	.500	0	4	4	2.9	0	1	2	0	0	3	2.3
Kennesaw St.	12/29/2019		19:12	4-6	.667	0-0	.000	0-0	.000	1	0	1	2.7	1	3	0	1	1	8	2.8
vs Penn St.	01/04/2020		11:03	0-0	.000	0-0	.000	0-0	.000	1	5	6	3.0	0	1	3	0	1	0	2.6
at Nebraska	01/07/2020		09:11	2-3	.667	0-1	.000	0-0	.000	1	2	3	3.0	0	1	2	1	0	4	2.7
Maryland	01/10/2020		22:42	1-3	.333	1-1	1.000	0-0	.000	0	2	2	2.9	0	4	2	0	1	3	2.7
at Northwestern	01/14/2020		15:27	0-1	.000	0-1	.000	0-0	.000	0	2	2	2.9	3	4	1	1	1	0	2.5
Michigan	01/17/2020		05:19	0-0	.000	0-0	.000	0-0	.000	0	0	0	2.7	2	2	0	0	0	0	2.4
Rutgers	01/22/2020		11:00	1-1	1.000	0-0	.000	0-0	.000	1	1	2	2.6	0	0	2	0	0	2	2.4
Wisconsin	01/27/2020		04:42	0-1	.000	0-0	.000	0-0	.000	0	1	1	2.6	1	0	0	1	0	0	2.2
at Maryland	01/30/2020		15:20	2-3	.667	0-0	.000	0-0	.000	5	3	8	2.8	2	0	0	0	0	4	2.3
Illinois	02/02/2020		12:04	0-1	.000	0-0	.000	0-0	.000	1	1	2	2.8	1	4	2	0	0	0	2.2
at Purdue	02/05/2020		14:13	0-1	.000	0-1	.000	6-6	1.000	0	1	1	2.7	0	1	0	0	0	6	2.4
Nebraska	02/08/2020		11:35	1-1	1.000	0-0	.000	1-2	.500	1	3	4	2.8	0	1	1	0	1	3	2.4
at Minnesota	02/16/2020		17:08	3-3	1.000	0-0	.000	0-2	.000	1	2	3	2.8	2	1	0	1	0	6	2.6
Ohio St.	02/20/2020		18:45	4-4	1.000	0-0	.000	1-3	.333	1	7	8	3.0	3	3	1	0	2	9	2.8
at Michigan St.	02/25/2020		20:04	1-3	.333	0-0	.000	1-3	.333	2	6	8	3.2	0	0	2	1	0	3	2.8
Penn St.	02/29/2020		14:42	3-3	1.000	0-0	.000	0-0	.000	2	4	6	3.3	1	1	2	1	0	6	3.0
Purdue	03/03/2020		04:03	0-1	.000	0-0	.000	0-0	.000	0	0	0	3.2	0	0	0	0	0	0	2.9
at Illinois	03/08/2020		12:18	0-0	.000	0-0	.000	2-2	1.000	0	3	3	3.2	1	0	2	0	0	2	2.8
Totals		0	354:32	26-53	.491	1-4	.250	26-42	.619	22	67	89	3.2	30	34	26	9	8	79	2.8

- Missed second half of Purdue game (March 3) with leg injury
- Averaging five rebounds over the last five games, including recording back-to-back eight-rebound games versus #25 Ohio State and at #24 Michigan State to tie a season high
- Made all three field goal attempts and grabbed six rebounds in home win over #16 Penn State (Feb. 29)
- Made all six free throw attempts -- a season high -- at Purdue
- Recorded season-high four assists for third time this season in home victory over #19 Illinois
- Played season-high 25 minutes in win over #12 Maryland (Jan. 10), recording season-high four assists
- Made first career 3-pointer in home win over #12 Maryland
- Did not play in Iowa's road game at Syracuse on Dec. 3 (back)
- Scored a season-best 10 points (3-5 FG, 4-5 FT) in 16 minutes against Cal Poly
- Granted medical hardship last season after only playing in two games due to injury

PRODUCTION TRACKER

	Season	Career
Scored 10+ Points:	1	23
Scored 15+ Points:	0	6
Scored 20+ Points:	0	1
Had 5+ Assists:	0	2
Had 3+ Blocks:	0	1
Had 3+ Steals:	0	0
Made 3+ 3-Pointers:	0	0
Led Team in Scoring:	0	3
Led Team in Rebounding:	2	13
Led Team in Assists:	0	3
Led Team in Steals:	1	8
Led Team in Blocks:	3	17
Double-Double:	0	1



CAREER STATS

YEAR	G/GS	FG-A	PCT	3-PT	PCT	FT-A	PCT	REB	AVG	PF-FO	AST	то	BLK	STL	PTS	AVG
Fresh.	34/14	116-188	.617	0-1	.000	69-120	.575	169	5.0	84-0	37	53	24	25	301	8.9
Soph.	32/0	65-115	.565	0-0	.000	51-76	.671	144	4.5	53-0	47	45	10	7	181	5.7
Junior	2/0	2-3	.667	0-0	.000	4-4	1.000	8	4.0	5-0	2	5	1	0	8	4.0
RS-Junior	28/0	26-53	.491	1-4	.250	26-42	.619	89	3.2	30-0	34	26	9	8	79	2.9
TOTALS	96/14	209-359	.582	1-5	.200	150-242	.620	410	4.3	172-0	120	129	44	40	569	5.9









POINTS

SEASON: 2, 3x, LAST AT ILLINOIS (3/8/20) CAREER: 10 VS. SAVANNAH STATE (12/22/18)

SEASON: 3 AT SYRACUSE (12/4/19) CAREER: 3, 3x, LAST VS. SYRACUSE (12/4/19)

SEASON: 1, 4x, LAST VS. NEBRASKA (2/8/20) CAREER: 2, 2x, LAST AT WISCONSIN (3/7/19)

SEASON: 2 VS. KENNESAW STATE (12/29/19) CAREER: 2 VS. KENNESAW STATE (12/29/19)

SEASON: 2 vs. SIUE (11/8/19) CAREER: 2, 2x, LAST VS. SIUE (11/8/19)

MINUTES

SEASON: 13 VS. KENNESAW STATE (12/29/19) CAREER: 20 VS. SAVANNAH STATE (12/22/18)

FIELD GOALS MADE

SEASON: 1, 4x, LAST AT ILLINOIS (3/8/20) CAREER: 4 VS. SAVANNAH STATE (12/22/18)

FIELD GOALS ATTEMPTED

SEASON: 3 VS. NEBRASKA (2/8/20) CAREER: 5 VS. SAVANNAH STATE (12/22/18)

3-POINT FIELD GOALS MADE

SEASON: - - -CAREER: - - -

3-POINT FIELD GOALS ATTEMPTED

SEASON: - - -

CAREER: 2, 2x, LAST VS. ALABAMA STATE (11/21/18)

FREE THROWS MADE

SEASON: 2 VS. SIUE (11/8/19) CAREER: 3 AT MICHIGAN STATE (12/3/18)

FREE THROWS ATTEMPTED

SEASON: 4 VS. CAL POLY (11/24/19) CAREER: 5 VS. SAVANNAH STATE (12/22/18)

2019-20 GAME-BY-GAME STATS

				Tot	al	3-Point	ers	Free tl	irows											
Opponent	Date	GS	MIN	FG-FGA	PCT	3FG-3FGA	PCT	FT-FTA	PCT	OFF	DEF	тот	AVG	PF	Α	T/O	BLK	STL	PTS	AVG
SIUE	11/08/2019		04:55	0-0	.000	0-0	.000	2-2	1.000	0	1	1	1.0	1	0	0	1	2	2	2.0
DePaul	11/11/2019		03:44	1-1	1.000	0-0	.000	0-0	.000	0	0	0	0.5	0	0	1	0	0	2	2.0
North Florida	11/21/2019		01:20	0-0	.000	0-0	.000	0-0	.000	0	0	0	0.3	0	0	0	0	0	0	1.3
Cal Poly	11/24/2019		07:43	0-0	.000	0-0	.000	1-4	.250	0	2	2	0.8	1	0	0	1	0	1	1.3
at Syracuse	12/03/2019		10:03	0-0	.000	0-0	.000	0-1	.000	2	1	3	1.2	2	1	0	0	0	0	1.0
Minnesota	12/09/2019		01:40	0-0	.000	0-0	.000	0-0	.000	0	0	0	1.0	0	0	0	0	0	0	0.8
Kennesaw St.	12/29/2019		13:29	0-4	.000	0-0	.000	0-2	.000	1	1	2	1.1	0	1	0	2	0	0	0.7
at Nebraska	01/07/2020		04:18	0-0	.000	0-0	.000	0-0	.000	0	0	0	1.0	3	0	1	0	0	0	0.6
Maryland	01/10/2020		03:31	0-1	.000	0-0	.000	0-0	.000	0	0	0	0.9	1	1	0	0	0	0	0.6
Wisconsin	01/27/2020		00:00	0-0	.000	0-0	.000	0-0	.000	0	0	0	0.8	0	0	0	0	0	0	0.5
at Maryland	01/30/2020		06:16	0-0	.000	0-0	.000	0-0	.000	1	1	2	0.9	0	0	0	1	0	0	0.5
Illinois	02/02/2020		00:49	0-0	.000	0-0	.000	0-0	.000	0	0	0	0.8	0	0	0	0	0	0	0.4
at Purdue	02/05/2020		09:06	1-1	1.000	0-0	.000	0-0	.000	0	0	0	0.8	0	0	1	0	1	2	0.5
Nebraska	02/08/2020		06:37	1-3	.333	0-0	.000	0-0	.000	0	1	1	0.8	0	1	0	0	0	2	0.6
at Indiana	02/13/2020		09:33	0-1	.000	0-0	.000	0-0	.000	1	1	2	0.9	4	0	0	0	0	0	0.6
at Minnesota	02/16/2020		04:39	0-0	.000	0-0	.000	0-0	.000	0	0	0	0.8	0	0	1	0	0	0	0.6
at Michigan St.	02/25/2020		00:19	0-0	.000	0-0	.000	0-0	.000	0	0	0	0.8	2	0	0	0	0	0	0.5
Purdue	03/03/2020		02:21	0-0	.000	0-0	.000	1-2	.500	1	0	1	0.8	1	0	0	0	0	1	0.6
at Illinois	03/08/2020		00:58	1-1	1.000	0-0	.000	0-0	.000	0	0	0	0.7	0	0	0	0	0	2	0.6
Totals		0	91:20	4-12	.333	0-0	.000	4-11	.364	6	8	14	0.7	15	4	4	5	3	12	0.6

- Seen game action in 10 of lowa's last 11 contests
- Played six minutes at #15 Maryland on the road, tallying two rebounds and one block
- Played 10 minutes in win over Syracuse, tying career high in rebounds (3) with one assist
- Granted athletic scholarship last summer after being a walk-on the previous three seasons
- Sister, Claire, played basketball at Iowa (2013-16); brother-in-law, George Kittle, is an All-Pro tight end for the San Francisco 49ers

	Season	Caree
Scored 10+ Points:	0	0
Scored 15+ Points:	0	0
Scored 20+ Points:	0	0
Had 5+ Assists:	0	0
Had 3+ Blocks:	0	0
Had 3+ Steals:	0	0
Made 3+ 3-Pointers:	0	0
Led Team in Scoring:	0	0
Led Team in Rebounding:	0	0
Led Team in Assists:	0	1
Led Team in Steals:	1	2
Led Team in Blocks:	1	2
Double-Double:	0	0



CAREE	R STATS	5														
YEAR	G/GS	FG-A	PCT	3-PT	PCT	FT-A	PCT	REB	AVG	PF-FO	AST	то	BLK	STL	PTS	AVG
Fresh.	8/0	1-5	.200	0-4	.000	0-0	.000	1	0.1	2-0	0	1	0	2	2	0.3
Soph.	16/0	6-12	.500	0-3	.000	10-15	.667	9	0.6	12-0	5	3	2	5	22	1.4
Junior	19/0	4-12	.333	0-0	.000	4-11	.364	14	0.7	15-0	4	4	5	3	12	0.6
TOTALS	43/0	11-29	.379	0-7	.000	14-26	.538	24	0.6	29-0	9	8	7	10	36	0.8



JOE TOUSSAINT

Freshman • Guard • 6-0 • 185 Bronx, New York • Cardinal Hayes HS



SEASON: 18 VS. PENN STATE (1/4/20)

REBOUNDS

SEASON: 8 VS. CAL POLY (11/24/19)

ASSISTS

SEASON: 8 VS. PENN STATE (2/29/20)

BLOCKS

SEASON: 1, 2x, LAST AT PURUDE (2/5/20)

SEASON: 5 VS. KENNESAW STATE (12/29/19)

SEASON: 34 AT NEBRAKSA (1/7/20)

FIELD GOALS MADE

SEASON: 7 AT NEBRAKSA (1/7/20)

FIELD GOALS ATTEMPTED

SEASON: 18 AT NEBRAKSA (1/7/20)

3-POINT FIELD GOALS MADE

SEASON: 2, 4x, LAST AT ILLINOIS (3/8/20)

3-POINT FIELD GOALS ATTEMPTED

SEASON: 5 AT NEBRAKSA (1/7/20)

FREE THROWS MADE

SEASON: 9 vs. SAN DIEGO STATE (11/29/19)

FREE THROWS ATTEMPTED

SEASON: 9 vs. SAN DIEGO STATE (11/29/19)

2019-20 GAME-BY-GAME STATS

				Tota	al	3-Point	ers	Free tl	nrows	F	Rebo	unds	5							
Opponent	Date	GS	MIN	FG-FGA	PCT	3FG-3FGA	PCT	FT-FTA	PCT	OFF	DEF	тот	AVG	PF	Α	T/O	BLK	STL	PTS	AVG
SIUE	11/08/2019		14:49	3-5	.600	2-3	.667	1-2	.500	0	0	0	0.0	0	1	1	0	2	9	9.0
DePaul	11/11/2019		13:08	4-7	.571	0-1	.000	5-7	.714	0	1	1	0.5	2	2	1	0	2	13	11.0
Oral Roberts	11/15/2019		06:13	1-2	.500	0-0	.000	0-0	.000	0	0	0	0.3	2	1	0	0	0	2	8.0
North Florida	11/21/2019		18:49	3-5	.600	0-0	.000	4-4	1.000	2	1	3	1.0	1	4	1	0	0	10	8.5
Cal Poly	11/24/2019		17:23	1-9	.111	0-2	.000	3-5	.600	3	5	8	2.4	0	2	2	0	1	5	7.8
vs Texas Tech	11/28/2019		15:39	1-4	.250	0-0	.000	0-0	.000	0	2	2	2.3	2	2	1	0	1	2	6.8
vs San Diego St.	11/29/2019		22:22	2-11	.182	0-2	.000	9-9	1.000	1	0	1	2.1	1	4	4	0	2	13	7.7
at Syracuse	12/03/2019		13:09	2-7	.286	0-4	.000	1-2	.500	0	2	2	2.1	3	2	1	0	2	5	7.4
at Michigan	12/06/2019		11:44	3-6	.500	0-0	.000	0-1	.000	0	1	1	2.0	2	1	2	0	1	6	7.2
Minnesota	12/09/2019		15:27	1-4	.250	0-0	.000	1-2	.500	2	1	3	2.1	1	2	1	0	2	3	6.8
at Iowa St.	12/12/2019		14:38	2-3	.667	0-1	.000	2-2	1.000	0	1	1	2.0	1	4	2	0	0	6	6.7
vs Cincinnati	12/21/2019	*	03:33	0-0	.000	0-0	.000	0-0	.000	0	0	0	1.8	3	0	3	0	0	0	6.2
Kennesaw St.	12/29/2019	*	21:54	2-5	.400	0-0	.000	2-2	1.000	0	1	1	1.8	2	7	2	0	5	6	6.2
vs Penn St.	01/04/2020	*	28:32	6-14	.429	2-4	.500	4-4	1.000	0	1	1	1.7	3	4	3	0	2	18	7.0
at Nebraska	01/07/2020	*	34:34	7-18	.389	0-5	.000	0-0	.000	3	3	6	2.0	4	4	4	0	0	14	7.5
Maryland	01/10/2020	*	16:05	1-4	.250	0-0	.000	2-2	1.000	1	0	1	1.9	2	5	5	1	3	4	7.3
at Northwestern	01/14/2020	*	15:50	0-5	.000	0-0	.000	0-0	.000	0	0	0	1.8	0	1	0	0	0	0	6.8
Michigan	01/17/2020	*	13:07	1-3	.333	0-0	.000	0-0	.000	1	1	2	1.8	0	1	3	0	0	2	6.6
Rutgers	01/22/2020	*	30:08	5-8	.625	1-1	1.000	3-6	.500	2	5	7	2.1	3	4	2	0	1	14	6.9
Wisconsin	01/27/2020	*	25:19	4-8	.500	0-1	.000	3-3	1.000	0	2	2	2.1	2	4	1	0	1	11	7.2
at Maryland	01/30/2020	*	26:46	2-10	.200	0-1	.000	4-4	1.000	0	2	2	2.1	5	4	1	0	2	8	7.2
Illinois	02/02/2020	*	11:49	1-5	.200	0-0	.000	0-0	.000	0	2	2	2.1	2	2	3	0	1	2	7.0
at Purdue	02/05/2020	*	18:48	0-2	.000	0-1	.000	2-2	1.000	1	1	2	2.1	2	1	1	0	1	2	6.7
Nebraska	02/08/2020	*	23:29	3-5	.600	0-1	.000	0-0	.000	0	1	1	2.0	2	3	1	0	2	6	6.7
at Indiana	02/13/2020	*	16:12	1-3	.333	0-0	.000	1-1	1.000	1	0	1	2.0	2	5	5	0	1	3	6.6
at Minnesota	02/16/2020	*	11:49	1-2	.500	1-1	1.000	0-0	.000	0	2	2	2.0	2	0	1	0	1	3	6.4
Ohio St.	02/20/2020	*	18:49	3-6	.500	2-2	1.000	1-1	1.000	1	2	3	2.0	3	3	3	0	1	9	6.5
at Michigan St.	02/25/2020	*	22:29	2-5	.400	1-2	.500	0-0	.000	2	1	3	2.1	4	3	2	1	0	5	6.5
Penn St.	02/29/2020	*	16:22	1-5	.200	0-0	.000	0-0	.000	0	0	0	2.0	1	8	1	0	2	2	6.3
Purdue	03/03/2020	*	14:54	1-2	.500	0-1	.000	2-2	1.000	0	3	3	2.0	4	4	3	0	0	4	6.2
at Illinois	03/08/2020	*	19:36	4-7	.571	2-4	.500	4-4	1.000	0	1	1	2.0	1	2	2	0	0	14	6.5
Totals		20	553:26	68-180	.378	11-37	.297	54-65	.831	20	42	62	2.0	62	90	62	2	36	201	6.5

- Made 17 straight free throws, dataing back to Jan. 27
- Netted 14 points in last outing at #23 Illinois, his highest point total since scoring 14 against Rutgers on Jan. 22
- Dished out a personal-best eight assists in home win over #16 Penn State (Feb. 29)
- Leads Iowa in steals (36) and tied for seventh in the Big Ten in steals per game (1.2)
- His 2.9 assists per game are tied for the 16th most in the conference and the second most by Big Ten freshmen
- Named Big Ten Freshman of the Week (Jan. 6) after recording personal-best 18 points against #21 Penn State behind a 16-point outburst in the second half
- Posted personal bests in assists (7) and steals (5) in second career start against Kennesaw State; marked the 11th time a player in the Fran McCaffery era has recorded at least five steals
- Started first career game in win over Cincinnati
- Snagged a personal-best eight rebounds in win over Cal Poly

PRODUCTION TRACKER

	Season	Career
Scored 10+ Points:	7	7
Scored 15+ Points:	1	1
Scored 20+ Points:	0	0
Had 5+ Assists:	4	4
Had 3+ Blocks:	1	1
Had 3+ Steals:	2	2
Made 3+ 3-Pointers:	0	0
Led Team in Scoring:	0	0
Led Team in Rebounding:	0	0
Led Team in Assists:	9	9
Led Team in Steals:	8	8
Led Team in Blocks:	1	1
Double-Double:	0	0



CAREER STATS

YEAR	G/GS	FG-A	PCT	3-PT	PCT	FT-A	PCT	REB	AVG	PF-FO	AST	то	BLK	STL	PTS	AVG
Fresh.	31/20	68-180	.378	11-37	.297	54-65	.831	62	2.0	62-1	90	62	2	36	201	6.5







SEASON: 30 VS. NEBRASKA (2/8/20) CAREER: 30 VS. NEBRASKA (2/8/20)

REBOUNDS

SEASON: 11 VS. MARYLAND (1/10/20) CAREER: 11, 2x, LAST VS. MARYLAND (1/10/20)

SEASON: 4, 3x, LAST VS. RUTGERS (1/22/20) CAREER: 4, 3x, LAST VS. RUTGERS (1/22/20)

BLOCKS

SEASON: 2, 2x, LAST VS. MINNESOTA (12/9/19) CAREER: 2, 6x, LAST VS. MINNESOTA (12/9/19)

STFALS

SEASON: 4 VS. MARYLAND (1/10/20) CAREER: 5 VS. MICHIGAN (2/1/19)

SEASON: 39 VS. MARYLAND (1/10/20) CAREER: 40 AT NEBRASKA (3/10/19)

FIELD GOALS MADE

SEASON: 10, 2x, LAST VS. NEBRASKA (2/8/20) CAREER: 10, 2x, LAST VS. NEBRASKA (2/8/20)

FIFLD GOALS ATTEMPTED

SEASON: 23 AT NEBRASKA (1/7/20) CAREER: 23 AT NEBRASKA (1/7/20)

3-POINT FIELD GOALS MADE

SEASON: 5, 3x, LAST VS. MARYLAND (1/10/20) CAREER: 6 vs. ILLINOIS (1/20/19)

3-POINT FIELD GOALS ATTEMPTED

SEASON: 10, 2x, LAST AT NEBRASKA (1/7/20) CAREER: 10, 2x, LAST AT NEBRASKA (1/7/20)

FREE THROWS MADE

SEASON: 9 VS. MICHIGAN (1/17/20) CAREER: 9 vs. MICHIGAN (1/17/20)

FREE THROWS ATTEMPTED

SEASON: 10 VS. MICHIGAN (1/17/20) CAREER: 10 VS. MICHIGAN (1/17/20)

2019-20 GAME-BY-GAME STATS

				Tota	I	3-Point	ers	Free th	rows		Rebo	unds								
Opponent	Date	GS	MIN	FG-FGA	PCT	3FG-3FGA	PCT	FT-FTA	PCT	OFF	DEF	TOT	AVG	PF	Α	T/O	BLK	STL	PTS	AVG
SIUE	11/08/2019	*	27:47	5-10	.500	3-7	.429	3-3	1.000	1	3	4	4.0	1	2	1	1	2	16	16.0
DePaul	11/11/2019	*	26:40	1-7	.143	0-3	.000	2-2	1.000	0	5	5	4.5	1	1	3	0	2	4	10.0
Oral Roberts	11/15/2019	*	29:36	3-7	.429	0-1	.000	5-8	.625	2	4	6	5.0	2	3	1	1	0	11	10.3
North Florida	11/21/2019	*	25:56	6-12	.500	1-3	.333	1-2	.500	5	3	8	5.8	0	2	0	2	0	14	11.3
Cal Poly	11/24/2019	*	27:36	3-7	.429	1-3	.333	3-3	1.000	2	2	4	5.4	1	1	1	1	0	10	11.0
vs Texas Tech	11/28/2019	*	35:26	6-12	.500	4-7	.571	0-0	.000	0	6	6	5.5	3	2	6	0	3	16	11.8
vs San Diego St.	11/29/2019	*	26:07	2-10	.200	1-4	.250	0-0	.000	1	0	1	4.9	0	0	0	0	0	5	10.9
at Syracuse	12/03/2019	*	36:26	5-12	.417	3-8	.375	0-0	.000	3	6	9	5.4	0	4	2	1	3	13	11.1
at Michigan	12/06/2019	*	30:11	2-6	.333	1-2	.500	2-3	.667	2	3	5	5.3	3	1	1	0	0	7	10.7
Minnesota	12/09/2019	*	34:34	8-15	.533	5-7	.714	2-2	1.000	1	5	6	5.4	1	2	0	2	0	23	11.9
at Iowa St.	12/12/2019	*	32:23	5-10	.500	2-6	.333	1-1	1.000	2	6	8	5.6	0	0	1	0	2	13	12.0
vs Cincinnati	12/21/2019	*	36:19	5-11	.455	3-7	.429	3-4	.750	1	5	6	5.7	2	4	3	0	0	16	12.3
Kennesaw St.	12/29/2019	*	21:59	8-12	.667	1-4	.250	1-1	1.000	2	1	3	5.5	2	2	1	0	1	18	12.8
vs Penn St.	01/04/2020	*	35:02	8-15	.533	5-10	.500	2-2	1.000	2	8	10	5.8	2	1	4	0	0	23	13.5
at Nebraska	01/07/2020	*	35:33	10-23	.435	1-10	.100	0-0	.000	3	4	7	5.9	2	2	3	0	1	21	14.0
Maryland	01/10/2020	*	39:10	9-16	.563	5-9	.556	3-3	1.000	3	8	11	6.2	1	0	2	1	4	26	14.8
at Northwestern	01/14/2020	*	35:12	2-8	.250	0-3	.000	7-7	1.000	2	4	6	6.2	3	3	0	1	2	11	14.5
Michigan	01/17/2020	*	34:29	4-11	.364	3-5	.600	9-10	.900	1	4	5	6.1	2	3	1	0	0	20	14.8
Rutgers	01/22/2020	*	34:23	5-9	.556	2-5	.400	6-6	1.000	0	4	4	6.0	1	4	1	1	0	18	15.0
Wisconsin	01/27/2020	*	34:45	4-12	.333	1-5	.200	3-4	.750	1	9	10	6.2	0	1	0	1	0	12	14.9
at Maryland	01/30/2020	*	37:53	5-14	.357	2-5	.400	5-7	.714	1	5	6	6.2	1	1	2	1	3	17	15.0
Illinois	02/02/2020	*	32:39	6-11	.545	1-3	.333	5-7	.714	1	5	6	6.2	2	1	3	0	1	18	15.1
at Purdue	02/05/2020	*	26:23	3-8	.375	1-5	.200	1-2	.500	1	3	4	6.1	3	0	2	0	2	8	14.8
Nebraska	02/08/2020	*	28:10	10-15	.667	2-4	.500	8-8	1.000	1	6	7	6.1	0	3	0	1	2	30	15.4
at Indiana	02/13/2020	*	37:43	5-11	.455	1-3	.333	5-8	.625	0	6	6	6.1	1	0	2	0	2	16	15.4
at Minnesota	02/16/2020	*	36:21	1-7	.143	0-1	.000	0-0	.000	0	8	8	6.2	2	1	1	0	0	2	14.9
Ohio St.	02/20/2020	*	36:42	4-12	.333	1-6	.167	4-4	1.000	1	3	4	6.1	1	1	0	0	1	13	14.9
at Michigan St.	02/25/2020	*	33:57	1-8	.125	0-5	.000	2-2	1.000	3	2	5	6.1	2	0	2	0	1	4	14.5
Penn St.	02/29/2020	*	35:27	3-10	.300	1-4	.250	6-6	1.000	1	5	6	6.1	0	1	2	0	0	13	14.4
Purdue	03/03/2020	*	30:31	3-7	.429	0-2	.000	4-4	1.000	1	6	7	6.1	4	0	3	1	0	10	14.3
at Illinois	03/08/2020	*	34:17	2-9	.222	1-3	.333	2-2	1.000	1	4	5	6.1	2	3	2	0	0	7	14.0
Totals		31	1009:36	144-337	.427	52-150	.347	95-111	.856	45	143	188	6.1	45	49	50	15	32	435	14.0

- Third Team All-Big Ten honoree
- Voted to the 10-player USBWA All-District Team
- Was one of 10 finalists for the 2020 Jerry West Shooting Guard of the Year Award
- Was one of 10 players voted to the media's Preseason All-Big Ten Team (2020)
- Ranks first in Big Ten free throw accuracy (.856; 95-of-111)
- Made 22 straight free throws, dating back to second half of road game at Indiana (Feb. 13)
- Recorded 10 points and seven boards against Purdue (March 3) in Iowa's home finale
- Made all six free throw attempts in a 13-point/6-rebound performance in home win over #16 Penn State
- Netted 20 of his career-high 30 points in the second half in home victory over Nebraska
- Registered three double-doubles in January (#21 Penn State, #12 Maryland, Wisconsin)
- Reached double digits in 13 straight games from Dec. 9 to Feb. 2
- lowa's second-leading scorer (14.0) and rebounder (6.1), ranking ninth in scoring and tied for 14th in rebounding and tied for 14th in rebounding scorer (14.0) and rebounder (6.1), ranking ninth in scoring and tied for 14th in rebounding scorer (14.0) and rebounder (6.1), ranking ninth in scoring and tied for 14th in rebounding scorer (14.0) and rebounder (6.1), ranking ninth in scoring and tied for 14th in rebounder (6.1), ranking ninth in scoring and tied for 14th in rebounding scorer (14.0) and rebounder (6.1), ranking ninth in scoring and tied for 14th in rebounding scorer (14.0) and rebounder (6.1), ranking ninth in scoring and tied for 14th in rebounding scorer (14.0) and rebounder (6.1), ranking ninth in scoring and tied for 14th in rebounding scorer (14.0) and rebounder (6.1), ranking ninth in scoring and tied for 14th in rebounding scorer (14.0) and rebounder (14.0) a
- Tied for 13th in 3-pointers made per game (1.7) in the Big Ten
- Drained 100th career 3-pointer with 1:27 remaining in win over No. 24 Rutgers
- Scored 18 of his career-high 26 points in the first half in win over #12 Maryland, while tying career-high 11

	Season	Career
Scored 10+ Points:	24	45
Scored 15+ Points:	13	23
Scored 20+ Points:	6	10
Had 5+ Assists:	0	0
Had 3+ Blocks:	0	0
Had 3+ Steals:	4	4
Made 3+ 3-Pointers:	8	18
Led Team in Scoring:	4	10
Led Team in Rebounding:	3	9
Led Team in Assists:	3	6
Led Team in Steals:	10	21
Led Team in Blocks:	3	8
Double-Double:	3	4



Ľ	LAKEEK	DIAID															
Υ	/EAR	G/GS	FG-A	PCT	3-PT	PCT	FT-A	PCT	REB	AVG	PF-FO	AS	то	BLK	STL	PTS	AVG
F	resh.	35/35	125-256	.488	59-139	.424	79-103	.767	172	4.9	65-0	39	38	16	31	388	11.1
S	Soph.	31/31	144-337	.427	52-150	.347	95-111	.856	188	6.1	45-0	49	50	15	32	435	14.0
Т	OTALS	66/66	269-593	.454	111-289	.384	174-214	.813	360	5.5	110-0	88	88	31	63	823	12.5







GAME-BY-GAME RESULTS

Overall:	20-11 Big Ten:	11-9	Home:	14-2 Away:	4-7	Neutral:	2-2
Date	Opponent	Result	Attend.	Top Scorer		Top Rebounder	
Nov. 8	SIUE	W, 87-60	10,300	Luka Garza, 20		Luka Garza, 12	
^ Nov. 11	DePaul	L, 78-93	9,961	CJ Fredrick, 16		Kriener/Garza, 8	
Nov. 15	Oral Roberts	W, 87-74	11,021	Luka Garza, 30		Garza, Nunge, 10	
Nov. 21	North Florida	W, 83-68	9,389	Luka Garza, 29		Luka Garza, 12	
Nov. 24	Cal Poly	W, 85-59	10,730	CJ Fredrick, 21		Luka Garza, 9	
# Nov. 28	#12 Texas Tech	W, 72-61	4,855	Jordan Bohannon, 20		Luka Garza, 12	
# Nov. 29	San Diego State	L, 73-83	4,855	CJ Fredrick, 16		Luka Garza, 8	
\$ Dec. 3	at Syracuse	W, 68-54	20,844	Luka Garza, 23		Garza/Wieskamp, 9	
* Dec. 6	at #4/5 Michigan	L, 91-103	12,707	Luka Garza, 44		Luka Garza, 8	
* Dec. 9	Minnesota	W, 72-52	10,442	Joe Wieskamp, 23		Luka Garza, 10	
+ Dec. 12	at Iowa State	W, 84-68	14,384	Luka Garza, 21		Luka Garza, 11	
~ Dec. 21	vs. Cincinnati	W, 77-70	6,814	CJ Fredrick, 21		Luka Garza, 13	
Dec. 29	Kennesaw State	W, 93-51	15,056	Luka Garza, 23		Luka Garza, 8	
!* Jan. 4	vs. #21 Penn State	L, 86-89	7,881	Luka Garza, 34		Luka Garza, 12	
* Jan. 7	at Nebraska	L, 70-76	14,722	Joe Wieskamp, 21		Luka Garza, 18	
* Jan. 10	#12/14 Maryland	W, 67-49	11,721	Joe Wieskamp, 26		Luka Garza, 13	
* Jan. 14	at Northwestern	W, 75-62	6,023	Luka Garza, 27		Connor McCaffery, 7	
* Jan. 17	#19/20 Michigan	W, 90-83	14,136	Luka Garza, 33		Connor McCaffery, 13	
* Jan. 22	#24/25 Rutgers	W, 85-80	10,006	Luka Garza, 28		Luka Garza, 13	
* Jan. 27	Wisconsin	W, 68-62	12,566	Luka Garza, 21		Luka Garza, 18	
* Jan. 30	at #15/15 Maryland	L, 72-82	16,369	Luka Garza, 21		Cordell Pemsl, 8	
* Feb. 2	#19/19 Illinois	W, 72-65	15,056	Luka Garza, 25		Luka Garza, 10	
* Feb. 5	at Purdue	L, 68-104	14,804	Luka Garza, 26		Wieskamp/Kriener, 4	
* Feb. 8	Nebraska	W, 96-72	15,056	Joe Wieskamp, 30		Luka Garza, 8	
* Feb. 13	at Indiana	L, 77-89	17,222	Luka Garza, 38		Luka Garza, 8	
* Feb. 16	at Minnesota	W, 58-55	14,625	Luka Garza, 24		Garza/Wieskamp, 8	
* Feb. 20	#25/24 Ohio State	W, 85, 76	14,001	Luka Garza, 24		Cordell Pemsl, 8	
* Feb. 22	at #24/24 Michigan Stat	e L, 70-78	14,797	Luka Garza, 20		Luka Garza, 9	
* Feb. 29	#16/14 Penn State	W, 77-68	15,056	Luka Garza, 25		Luka Garza, 17	
* March 3		L, 68-77	13,216	Luka Garza, 26		Luka Garza, 12	
* March 8	at #23/22 Illinois	L, 76-78	15,544	Luka Garza, 28		Luka Garza, 8	

^{^ -} Gavitt Games

^{% -} Big Ten Tournament -- Indianapolis

Attendance Summary	Games	Totals	Average
Home	16	197,713	12,357
Away	11	162,041	14,731
Neutral	4	24,405	6,101
Totals	31	384,159	12,392



^{\$ -} Big Ten/ACC Challenge

^{+ -} Iowa Corn Cy-Hawk Series

^{# -} Las Vegas Invitational -- Las Vegas

^{* -} Big Ten Conference Game

^{~ -} Chicago Legends -- Chicago

^{! -} The Palestra -- Philadelphia



GAME-BY-GAME STATISTICS

	core	FG-A	PCT	3-PT. FG	PCT	FT-FTA	PCT	REB	PF	AST	TO	BLK	STL
at Iowa SIUE	87 60	26-56 26-62	.464 .419	8-25 4-18	.320 .222	27-32 4-4	.844 1.000	38 31	8 25	17 11	12 18	4 3	9 6
at Iowa		24-56	.429	6-18	.333	24-32	.750	28	16	12	19	<u></u>	10
DePaul	93	35-57	.614	11-20	.550	12-20	.600	34	25	20	21	8	12
at Iowa	87	32-68	.471	8-24	.333	15-26	.577	44	17	21	8	3	5
Oral Roberts	74	28-65	.431	8-23	.348	10-12	.833	34	21	12	12	1	3
at Iowa	83	32-72	.444	6-22	.273	13-20	.650	48	10	22	6	7	3
North Florida	68	24-61	.393	12-29	.414	8-10	.800	35	18	15	11	5	<u>4</u> 8
at Iowa Cal Poly	85 59	30-57 24-65	.526 .369	7-16 3-22	.438 .136	18-29 8-9	.621 .889	43 32	9 21	21 11	11 14	6 2	
lowa	<u>59</u> 71	23-56	.411	<u>3-22</u> 11-27	.407	15-19	.789	36	21	20	14	3	<u>7</u> 8
vs. #12/12 Texas Tech	61	20-61	.328	4-24	.167	17-22	.773	40	22	12	11	2	8
lowa	73	23-57	.404	9-23	.391	18-20	.900	29	20	16	14	0	8
vs. San Diego State	83	27-52	.519	11-24	.458	18-19	.947	29	20	12	15	4	6
lowa	68	26-61	.426	11-34	.324	5-8	.625	37	15	17	12	1	10
at Syracuse	54	19-52	.365	6-21	.286	10-15	.667	36	13	13	16	2	6
Iowa	91	35-74	.473	3-15	.200	18-24	.750	30	22	13	7	0	1
at #4/5 Michigan	103	32-58	.552	10-24	.417	29-34	.853	38	19	21	9	6	4
at lowa	72	26-61	.426	10-21	.476	10-14	.714	38	13	20	8	3	6
Minnesota	52	21-57	.368	6-25	.240	4-8	.500	38	14	14	15	9	2
lowa at Iowa State	84 68	28-65 29-69	.431 .420	10-28 6-26	.357 .231	18-20 4-7	.900 .571	42 37	11 17	13 15	11 11	1 5	8 5
lowa state	77	23-50	.460	11-24	.458	20-30	.667	48	17	16	24	<u>5</u> 7	<u>3</u>
vs. Cincinnati	70	25-72	.347	6-24	.250	14-18	.778	31	25	14	7	3	13
at Iowa	93	39-65	.600	6-16	.375	9-18	.500	32	14	27	7	8	14
Kennesaw State	51	19-54	.352	5-18	.278	8-10	.800	34	15	7	24	1	2
lowa	86	31-65	.477	11-26	.423	13-20	.650	43	16	16	15	5	4
vs. #21 Penn State	89	33-72	.458	8-28	.286	15-22	.682	39	16	13	8	5	11
Iowa	70	32-77	.416	4-33	.121	2-5	.400	48	21	17	11	3	6
at Nebraska	76	26-53	.491	10-26	.385	14-26	.538	34	14	16	11_	1_	7
at lowa	67	23-61	.377	9-23	.391	12-14	.857	44	16	16	18	5	10
#12/14 Maryland	49	17-52	.327	4-22	.182	11-20	.550	32	14	11	<u>17</u> 7	5	8
lowa	75 62	26-55 21-58	.473 .362	10-22 5-17	.455 .294	13-15 15-21	.867 .714	32 36	16 18	24 13	9	5 2	5
at Northwestern at Iowa	90	27-53	.502	9-16	.563	27-30	.900	38	13	22	<u>9</u> 	2	<u>4</u> 2
#19/20 Michigan	83	34-68	.500	11-34	.324	4-5	.800	25	23	24	8	5	8
at Iowa	85	29-55	.527	9-25	.360	18-25	.720	38	17	19	15	5	3
#24/25 Rutgers	80	29-63	.460	7-21	.333	15-21	.714	30	21	17	9	0	5
at Iowa	68	20-60	.333	3-20	.150	25-32	.781	46	15	10	9	7	2
Wisconsin	62	24-64	.375	8-28	.286	6-11	.545	40	28	12	9	4	2
lowa	72	25-69	.362	8-24	.333	14-17	.824	38	22	15	8	4	7
at #15/15 Maryland	82	<u>26-57</u>	.456	7-25	.280	23-26	.885	42	18	14	10	8	1
at lowa	72	25-50	.500	10-23	.435	12-17	.706	31	15	19	13	3	7
#19/19 Illinois Iowa	65 68	24-58 23-54	.414 .426	8-22 6-25	.364 .240	9-11 16-21	.818 .762	33 24	<u>19</u> 14	12 13	13 14	0 1	<u>6</u> 7
at Purdue	104	41-65	.631	19-34	.559	3-8	.702	32	17	29	9	2	10
at lowa	96	35-72	.486	11-28	.393	15-17	.882	42	17	20	8	2	11
Nebraska	72	28-66	.424	5-25	.200	11-14	.786	36	17	15	12	2	7
lowa	77	26-52	.500	4-14	.286	21-27	.778	28	22	9	19	5	7
at Indiana	89	28-61	.459	11-21	.524	22-32	.688	39	20	16	17	5	11
Iowa	58	23-56	.411	4-13	.308	8-14	.571	39	16	14	12	6	5
at Minnesota	55	21-59	.356	7-25	.280	6-12	.500	39	17	17	13	7_	3
at Iowa	85	29-52	.558	10-25	.400	17-25	.680	29	16	18	10	2	6
#25/24 Ohio State	76	26-62	.419	9-30	.300	15-18	.833	38	22	18	14	3	<u>5</u> 5
lowa	70	26-65	.400	6-27	.222	12-18	.667	40	21	14	13	3	
at #24 Michigan State	78 77	27-54 28-66	.500 .424	7-20 7-17	.350 .412	17-23	.739 .824	32 45	<u>18</u> 12	19 22	11 10	<u>4</u> 7	<u>6</u> 4
at Iowa #16/14 Penn State	68	26-70	.424	7-17 10-31	.323	14-17 6-10	.824 .600	45 41	15	13	10	, 5	
at lowa	68	21-56	.375	8-30	.267	18-22	.818	33	21	<u>13</u> 17	15	<u>8</u>	<u>6</u> 7
Purdue	77	25-67	.373	8-27	.296	19-22	.864	47	19	21	15	4	8
lowa	76	26-52	.500	9-19	.474	15-15	1.000	32	18	18	11	2	0
at #23/22 Illinois	78	30-61	.492	7-24	.292	11-17	.647	30	19	20	5	2	6







SEASON & CAREER BESTS/THE LAST TIME...

Season Bests

Player	Points	3-Pointers	Rebounds	Assists	Blocks	Steals
Austin Ash	8, Nebraska	2, Nebraska	2, twice	1, twice		2, Indiana
Michael Baer	2, Kennesaw State		3, Kennesaw State			
Jordan Bohannon	20, Texas Tech	5, Syracuse	5, twice	10, Minnesota		2, twice
Bakari Evelyn	15, twice	3, twice	7, Cincinnati	7, Northwestern	1, twice	2, twice
CJ Fredrick	21, three times	5, Cal Poly	5, Oral Roberts	5, six times	1, five times	2, four times
Luka Garza	44, Michigan	4, Illinois	18, twice	4, Ohio State	5, Cincinnati	4, Purdue
Nicolas Hobbs	2, Nebraska		1, Nebraska			
Ryan Kriener	20, Kennesaw State	2, twice	8, DePaul	3, Michigan	4, Minnesota	2, Cal Poly
Connor McCaffery	15, San Diego State	3, twice	13, Michigan	8, Illinois	1, three times	3, five times
Patrick McCaffery	4, SIUE		4, SIUE	1, DePaul		1, DePaul
Jack Nunge	14, Oral Roberts	2, Oral Roberts	10, Oral Roberts	3, North Florida		1, North Florida
Cordell Pemsl	10, Cal Poly	1, Maryland	8, three times	4, three times	1, six times	2, Ohio State
Riley Till	2, five times		3, Syracuse	1, four times	2, Kennesaw State	2, SIUE
Joe Toussaint	18, Penn State	2, three times	8, Cal Poly	8, Penn State		5, Kennesaw State
Joe Wieskamp	30, Nebraska	5, three times	11, Maryland	4, three times	2, twice	4, Maryland

Career Bests

Player	Points	3-Pointers	Rebounds	Assists	Blocks	<u>Steals</u>
Austin Ash	9, Savannah St., '18	3, Savannah St., '18	3 2, twice	2, Savannah St., '18		2, Indiana
Michael Baer	3, twice	1, Savannah St., '18	3, Kennesaw St, '19			
Jordan Bohannon	30, UAB, '17	8, Maryland, '17	6, twice	13, TCU, '17	1, Nebraska '17	6, Pitt, '18
Bakari Evelyn	30, UNCW, '17	6, G. Wash, '18	9, SIU, '18	7, twice	1, eight times	4, three times
CJ Fredrick	21, three times	5, Cal Poly, '19	5, Oral Roberts, '19	5, six times	1, five times	2, four times
Luka Garza	44, Michigan, '19	4, Illinois, '20	18, twice	4, Ohio State	5, twice	4, Purdue, '20
Nicolas Hobbs	5, Savannah St., '18	1, Savannah St., '18	3 1, twice	2, Savannah St., '18		
Ryan Kriener	20, Kennesaw St, '19	2, twice	10, Michigan, '19	5, Penn State, '19	4, Minnesota	2, seven times
Connor McCaffery	19, UConn, '18	3, twice	13, Michigan, '20	8, three times	1, four times	3, five times
Patrick McCaffery	4, SIUE, '19		4, SIUE, '19			
Jack Nunge	18, Ohio State, '18	3, Grambling St, '17	20, Oral Roberts, '19	4, twice	4, Southern, '17	4, Chicago St, '17
Cordell Pemsl	21, Stetson, '16	1, Maryland, '20	14, Virginia Tech, '17	6, Virginia Tech, '17	3, Rutgers, '17	4, South Dakota, '17
Riley Till	10, Savannah St., '18		3, twice	2, twice	2, Kennesaw State	2, twice
Joe Toussaint	18, Penn State, '20	2, three times	8, Cal Poly, '19	8, Penn State, '20		5, Kennesaw St, '19
Joe Wieskamp	30, Nebraska, '20	6, Illinois, '18	11, twice	4, three times	2, three times	5, Michigan, '19

The Last Time a Player . . .

Had 30 or more points

Iowa -- 38, Luka Garza at Indiana, 2/13/20 Opponent -- 31, Anthony Cowan, Maryland, 1/30/20

Made at least 90% of his FGA (10 att.)

Iowa -- .900 (9-10), Aaron White vs. Md.-Eastern Shore, 11/14/13 Opponent -- .900 (9-10), Mike Watkins, Penn State, 2/3/18

Made 100% of his FTA (10 att.)

Iowa -- 1.000 (10-10), Jordan Bohannon vs. Nebraska 1/6/19 Opponent -- 1.000 (12-12), Bonzie Colson, Notre Dame, 11/29/16

Had 15 or more rebounds

Iowa -- 18, Luka Garza vs. Penn State, 2/29/20 Opponent --17, Jordan Murphy, Minnesota 1/30/18

Had 10 or more assists

Iowa -- 10, Jordan Bohannon vs. Minnesota, 12/9/19 Opponent -- 10, Cam Mack, Nebraska, 1/7/20

Had 5 or more blocks

Iowa -- 5, Luka Garza vs. Cincinnati, 12/21/19 Opponent -- 5, Jalen Smith, Maryland, 1/30/20

Had 5 or more steals

Iowa -- 5, Joe Toussaint vs. Kennesaw State, 12/29/19 Opponent -- 5, Chris McNeal, Cincinnati, 12/21/19

The Last Time a Team . . .

Scored 100 or more points

Iowa -- 110 vs. Savannah State, 12/22/18 Opponent -- 104 by Purdue, 2/5/20

Scored 40 or fewer points

Iowa -- 40 at Wisconsin, 3/3/10 Opponent -- 39 by UNC Wilmington, 11/8/13

Won an overtime game

Iowa -- 76-70 (OT) at Indiana, 2/22/19 Opponent -- 83-77 (OT) by Tennessee, 3/24/19

Made at least 60% of its FGA (20 att.)

Iowa -- .600 (39-65) vs. Kennesaw State, 12/29/19 Opponent -- .631 (41-65) by Purdue, 2/5/20

Made at least 50% of its 3-pt. FGA (8 att.)

Iowa -- .563 (9-16) vs. Michigan, 1/17/20 Opponent -- .524 (11-21) by Indiana, 2/13/20

Made at least 90% of its FTA (10 att.)

Iowa -- 1.000 (15-15) at Illinois, 3/8/20 Opponent -- .947 (18-19) by San Diego State, 11/29/19





SEASON HIGHS & LOWS/SPECIALITY STATS

CATEGORY			IOWA		OPPONENTS	GAN	ME-BY-GAMI	E SP	ECIA	LTY S	TATS.
<u>Points</u>	High	96	Nebraska	104	Purdue	97.11			Pts. in	2nd	Bench
	Low	58	Minnesota	49	Maryland			TO's	Paint	Chance	Points
FG Made	High	39	Kennesaw State	41	Purdue	<u>Date</u>	Opponent				
	Low	20	Wisconsin	17	Maryland	11/8	SIUE	11	36	13	38
FG Att.	High	77	Nebraska	72	Cincinnati/Penn State	11/11	DePaul	21	32	10	35
	Low	50	Cincinnati/Illinois	52	3x, last vs. Maryland		Oral Roberts	18	42	13	16
FG%	High	.600	Kennesaw State	.631	Purdue		North Florida	16	40	24	24
	Low	.333	Wisconsin	.327	Maryland		Cal Poly	17	34	13	27
3-FG Made	High	11	5x, last vs. Nebraska	19	Purdue		vs. #12 Texas Tech vs. San Diego State		18 22	8 10	4 25
	Low	3	Michigan/Wisconsin	3	Cal Poly		at Syracuse	14	24	15	8
3-FG Att.	High	34	Syracuse	34	Michigan/Purdue		at #4/5 Michigan	10	56	27	14
	Low	13	Minnesota	17	Northwestern		Minnesota	16	32	10	10
3-FG%	High	.563	Michigan	.559	Purdue	12/12	at Iowa State	8	34	18	15
	Low	.121	Nebraska	.136	Cal Poly	12/21	vs. Cincinnati	10	20	13	25
FTM	High	27	SIUE/Michigan	29	Michigan		Kennesaw State	34	64	8	33
	Low	2	Nebraska	3	Purdue	1/4	vs. #21 Penn State	7	34	19	8
FTA	High	32	SIUE/DePaul/Wisconsin	34	Michigan		at Nebraska	16	52	17	4
	Low	5	Nebraska	4	SIUE	, .	#12/14 Maryland at Northwestern	13 3	26 26	13 4	6 18
FT% (min. 10)	High	1.000	Illinois	.947	San Diego State		#19/20 Michigan	о 6	30	2	14
	Low	.500	Kennesaw State	.500	Minnesota		#24/25 Rutgers	12	36	11	13
Off. Reb.	High	20	North Florida	21	Purdue	1/27	Wisconsin	9	28	16	4
	Low	5	3x, last vs. Ohio State	5	DePaul	1/30	at #15/15 Maryland	9	24	14	11
Def. Reb.	High	38	Cincinnati	32	Maryland		#19/19 Illinois	13	30	9	0
	Low	15	Michigan/Purdue	18	Illinois		at Purdue	14	26	9	24
Total Reb.	High	48	3x, last at Nebraska	47	Purdue		Nebraska	19	40	14	24
	Low	24	Purdue	25	Michigan		at Indiana at Minnesota	18 11	38 32	8 8	16 13
<u>Assists</u>	High	27	Kennesaw State	29	Purdue		#25/24 Ohio State		34	° 7	15 24
	Low	9	Indiana	7	Kennesaw State		at #24 Michigan St		34	20	12
<u>Steals</u>	High	14	Kennesaw State	13	Cincinnati		#16/14 Penn State		38	12	21
	Low	0	Illinois	1	Maryland	3/3	Purdue	10	20	9	14
<u>Blocks</u>	High	8	Kennesaw State/Purdue	9	Minnesota	3/8	at #23/22 Illinois	7	32	10	14
	Low	0	San Diego State/Michigan	0	Rutgers/Illinois	AVG.		13.5	33.3	12.3	15.9
Turnovers	High	24	Cincinnati	24	Kennesaw State						
	Low	6	North Florida	5	Illinois						
<u>Fouls</u>	High	22	Michigan/Maryland/Indiana	28	Wisconsin						
	Low	8	SIUE	13	Syracuse						

IOWA AND OPPONENT INDIVIDUAL HIGH PERFORMANCES

CATEGORY		IOWA		OPPONENTS
<u>Points</u>	44	Luka Garza at Michigan	31	Anthony Cowan (Maryland)
Field Goals Made	17 (17-32)	Luka Garza at Michigan	10	Oturu (Minnesota) / Harper (Rutgers)
Field Goals Attempted	32 (17-32)	Luka Garza at Michigan	18 (8-18)	Lamar Stevens (Penn State)
Field Goal Percentage (min. 5 made)	1.000 (9-9)	Ryan Kriener vs. Kennesaw State	.900 (9-10)	Tuukka Jaakkola (Cal Poly)
3-Point Field Goals Made	5	5x, last by Wieskamp vs. Maryland	7 (7-11)	Devonte Green (Indiana)
3-Point Field Goals Attempted	14 (5-14)	Jordan Bohannon at Syracuse	12 (5-12)	Seth Lundy (Penn State)
3-Point Field Goals Pct. (min. 5 made)	1.000 (5-5)	CJ Fredrick vs. Cal Poly	.667 (6-9)	Ivan Gandia-Rosa (North Florida)
Free Throws Made	10 (10-13)	Luka Garza at Michigan	10 (10-11)	Anthony Cowan (Maryland)
Free Throws Attempted	14 (7-14)	Luka Garza vs. Penn State	11 (10-11)	Anthony Cowan (Maryland)
Free Throw Pct. (min. 7 made)	1.000 (9-9)	Joe Toussaint vs. San Diego State	1.000 (9-9)	Malachi Flynn (San Diego State)
Offensive Rebounds	7	Luka Garza vs. Penn State	7	Jackson-Davis (Indiana) / Boudreaux (Purdue)
<u>Defensive Rebounds</u>	12	2x, last by Luka Garza vs. Wisconsin	11	3x, last by Jalen Smith (Maryland)
Total Rebounds	18	2x, last by Luka Garza vs. Wisconsin	14	Smith (Maryland) / Boudreaux (Purdue)
<u>Assists</u>	10	Jordan Bohannon vs. Minnesota	9	Cassius Winson (Michigan State)
<u>Steals</u>	5	Joue Toussaint vs. Kennesaw State	5	Chris McNeal (Cincinnati)
<u>Blocks</u>	5	Luka Garza vs. Cincinnati	5	3x, last by Jalen Smith (Maryland)
<u>Turnovers</u>	6	Joe Wieskamp vs. Texas Tech	8	Two players





2019-20 IOWA RECORD WHEN...

When playing at home: When playing on the road: When playing on a neutral court:	4-7 V	Vhen leading at the I Vhen trailing at the h Vhen tied at the half	alf: 3-8	When wearing When wearing When wearing When wearing	Black: Gold:	12-1 6-8 2-1 0-1
When lowa scores 100 points or mor When lowa scores 90-99 points: When lowa scores 80-89 points: When lowa scores 70-79 points: When lowa scores under 70 points:	e:	0-0 3-1 7-1 6-7 4-2	Iowa field goal per Iowa 3-point per Iowa 3-point per Iowa free throw p		446-960 396-908 127-349 117-354 274-370 208-273	.465 .436 .364 .331 .741
When opponent scores 100 points or When opponent scores 90-99 points: When opponent scores 80-89 points: When opponent scores 70-79 points:		0-2 0-1 2-4 4-4	On Sunday: On Monday: On Tuesday:	4-1 2-1 2-3		
When opponent scores 60-69 points: When opponent scores fewer than 6	0 points:	8-0 6-0	On Wednesday: On Thursday: On Friday:	1-1 4-2 4-2		
When Iowa shoots at least 50% from When Iowa shoots less than 50% from When opponent shoots at least 50% When opponent shoots less than 50% When Iowa has higher FG% than opp When opponent has higher FG%: When FG% is equal:	m the field: from the field % from the fiel		On Saturday: On BTN: On CBS: On ESPN: On ESPN2: On ESPNU: On BTN Plus: On FS1 On CBS SN:	3-1 10-7 0-0 1-0 2-1 1-0 0-0 5-3 0-0		
When lowa outrebounds opponent: When opponent has more rebounds: When rebounds are equal:	:	14-4 4-6 2-1	On NBC SN: truTV:	0-0 0-0		
When lowa shoots at least 80% from When lowa shoots less than 80% from When opponent shoots at least 80% When opponent shoots less than 80% When lowa shoots more free throws When opponent shoots more free th When free throws attempts are equal when lowa has higher FT% than opp When opponent has higher FT%: When FT% is equal:	m the line: from the line: % from the line than opponer rows: il:		Fewest Points, Fir Most Points Allow Fewest Points, Second Most Points, Second Fewest Points Allow Fewest Points Allow Largest Halftime A	Half: 55 vs. Oral Roberst Half: 25 vs. Purduewed, First Half: 61 at Pwed, First Half: 24 at lond Half: 55 vs. Nebraecond Half: 29 vs. Marwed, Second Half: 53 aowed, Second Half: 22 Advantage: 19 vs. Kenn Deficit: 25 at Purdue	Purdue owa State/Ma ska yland at Michigan I vs. Kennesa	·
When Iowa shoots at least 50% from When Iowa shoots less than 50% from When opponent shoots at least 50% When opponent shoots less than 50% When Iowa has a higher 3-point FG% When opponent has a higher 3-point When 3-point FG% is equal:	m 3-point rang from 3-point r % from 3-point than oppone	ge: range: t range:	1-0 19-11 0-3 20-8 17-3 3-8 0-0			
When lowa has more assists than op When opponent has more assists: When assists are equal:	ponent:		15-4 4-7 1-0			
When Iowa has fewer turnovers than When opponent has fewer turnovers When turnovers are equal: When Iowa has more steals than opp When opponent has more steals: When steals are equal:	:		11-4 5-5 4-2 12-2 6-9 2-0			









UNDER McCAFFERY... IOWA RECORD WHEN...

When playing at home: 132-42 When playing on the road: 37-69 When playing on a neutral court: 25-30	When leading at t When trailing at t When tied at the	he half: 28-101	When wearing When wearing Bla	ck: 49-88 ld: 20-10
When Iowa scores 100 points or more: When Iowa scores 90-99 points:	9-0 34-7	Iowa field goal pe	rcentage on road: 4	99-10179 .462 047-9360 .432
When Iowa scores 80-89 points:	56-15	Iowa 3-point perd		200-3314 .362
When Iowa scores 70-79 points:	65-43	Iowa 3-point perc	entage on road: 1	042-3057 .340
When Iowa scores under 70 points:	30-78		0	045-4237 .719 260-3043 .743
When opponent scores 100 points or more:	0-6	•	_	
When opponent scores 90-99 points:	3-23	On Sunday:	36-24	
When opponent scores 80-89 points:	11-39	On Monday:	12-6	
When opponent scores 70-79 points:	49-48	On Tuesday:	27-23	
When opponent scores 60-69 points:	66-25	On Wednesday:	19-21	
When opponent scores fewer than 60 points:	65-2	•	28-31	
when opponent scores lewer than 60 points.	03-2	On Thursday:		
	CF 4.C	On Friday:	26-13	
When lowa shoots at least 50% from the field:	65-16	On Saturday:	42-24	
When Iowa shoots less than 50% from the field				
When opponent shoots at least 50% from the		On BTN:	81-74	
When opponent shoots less than 50% from the	e field: 46-83	On CBS:	2-3	
When Iowa has higher FG% than opponent:	45-25	On ESPN:	12-17	
When opponent has higher FG%:	24-115	On ESPN2:	17-17	
When FG% is equal:	2-2	On ESPNU:	17-9	
		On FS1	11-7	
		On Mediacom:	12-0	
When Iowa outrebounds opponent:	141-56	On CBS SN:	1-3	
When opponent has more rebounds:	46-78	ON NBC SN:	2-1	
When rebounds are equal:	7-9	truTV:	1-0	
When rebounds are equal.	7-3	uurv.	1-0	
When Iowa shoots at least 80% from the line: When Iowa shoots less than 80% from the line			Half: 68 vs. Alabama Sta st Half: 14 vs. Indiana, '1	
When opponent shoots at least 80% from the	line: 38-33	Most Points Allowe	ed, First Half: 61 at Purdue	e, ' 20
When opponent shoots less than 80% from the	e line: 158-109	Fewest Points Allo	wed, First Half: 12 vs. Ul	NC Wilmington, '13
When Iowa shoots more free throws than opp	onent: 160-62	Most Points, Seco	and Half: 63 at Minnesot	a, '18
When opponent shoots more free throws:	26-76	Fewest Points, Se	cond Half: 15 vs. Northe	rn Iowa, '14
When free throws attempts are equal:	7-5		ved, Second Half: 61 at 0	
When Iowa has higher FT% than opponent:	128-62		owed, Second Half: 16 vs	
When opponent has higher FT%:	63-78		Advantage: 37 vs. Arkans	
When FT% is equal:	3-3		Deficit: 31 vs. Purdue, '1	
When Iowa shoots at least 50% from 3-point ra	ange:	27-10		
When Iowa shoots less than 50% from 3-point		166-134		
When opponent shoots at least 50% from 3-point				
		3-26		
When opponent shoots less than 50% from 3-		192-117		
When Iowa has a higher 3-point FG% than opp	onent:	142-44		
When opponent has a higher 3-point FG%:		47-101		
When 3-point FG% is equal:		0-1		
When Iowa has more assists than opponent:		143-36		
When opponent has more assists:		44-95		
When assists are equal:		7-11		
When Iowa has fewer turnovers than opponen	t:	122-49		
When opponent has fewer turnovers:	· - -	58-81		
When turnovers are equal:		15-13		
When Iowa has more steals than opponent:		117-44		
When opponent has more steals:		59-85		
When steals are equal:		18-13		









IOWA SUPERLATIVES UNDER McCAFFERY

TEAM

Most Points Scored

- 116 -- Savannah State (11/13/16)
- 2. 111 -- SIU Edwardsville (11/26/10)
- 110 -- Savannah State (12/22/18)
- 4. 109 -- Md. Eastern Shore (11/14/13)
 5. 105 -- Alabama State (11/21/18)
- 105 Central Arkansas (12/19/11)

Fewest Points Allowed

- 1. 36 -- Howard (11/15/12)
- 39 -- UNC Wilmington (11/8/13) 39 -- Northern Iowa (12/7/10)
- 40 -- Louisiana Monroe (11/16/10)
- 41 -- Abilene Christian (11/17/13)

Field Goals Made

- 42 -- Savannah State (11/13/16)
- 42 -- Central Arkansas (12/19/11) 3. 40 -- Coppin State (11/15/15)
- 39 -- Savannah State (12/22/18) 39 -- Kennesaw State (12/29/19)
- **Field Goals Attempted**
- 1. 87 -- Savannah State (11/13/16)
- 79 -- Oregon (3/18/12) **77 -- Nebraska (1/7/20)** 77 -- Nebraska (1/5/17)
- 76 -- Central Arkansas (12/19/11)
 - 76 -- South Dakota (12/4/12)

Field Goal Percentage (20 Made) 1. .680 -- Illinois (1/20/19) 2. .643 -- Maryland (2/8/15) 3. .630 -- Indiana (1/29/12)

- .627 -- Michigan (2/5/15)
- 5. .623 -- Abilene Christian (11/17/13)
- .617 -- Arkansas-Pine Bluff (12/22/13)

3-Point Field Goals Made

- 19 -- Savannah State (12/22/18)*
 18 -- Savannah State (11/13/16)
 16 -- Maryland (2/25/17)

- 16 -- TCU (3/19/17)
- 15 -- Illinois (1/20/19) 6. 14 -- Omaha (12/3/16)
- 13 -- Southern (12/10/17)
 - 13 -- Northern Illinois (11/17/11)

3-Point Field Goals Attempted

- 1. 43 -- Savannah State (11/13/16) *
- 42 -- Savannah State (12/22/18)
- 3. 36 -- lowa State (12/7/17) 4. 35 -- Notre Dame (11/29/16) 5. 34 -- Syracuse (12/3/19)
- - 34 -- Omaha (12/3/16)

3-Point FG Percentage (10 Made)

- .714 (15-21) Illinois (1/20/19)
- 2. .619 (13-21) Northern Illinois (11/17/11)

- .615 (16-26) Maryland (2/25/17) .611 (11-18) Rutgers (1/31/17) .588 (10-17) Arkansas-Pine Bluff (12/22/13) .588 (10-17) Michigan (2/1/14)

Free Throws Made

- 1. 39 -- Indiana (2/21/17) 2. 38 -- Omaha (11/10/13)
- 34 -- Green Bay (11/11/18)
- 34 -- Illinois (2/28/18) 33 -- Illinois (1/11/18)
- 6. 32 -- Md. Eastern Shore (11/14/13)

Free Throws Attempted

- 1. 49 -- Omaha (11/10/13) 2. 47 -- Indiana (2/21/17)
- 45 -- Green Bay (11/11/18)
- 43 -- UM Eastern Shore (11/14/13)
- 43 -- Michigan State (1/28/14)
- 41 -- Illinois (2/28/18)

Free Throw Percentage (10 Made)

- 1. 1.000 (15-15) Illinois (3/8/20)
- 1.000 (15-15) Virginia (3/27/13) 1.000 (13-13) Purdue (12/28/16) .929 (26-28) North Florida (12/22/14)
- .926 (25-27) Penn State (2/28/15)
- .923 (12-13) Iowa State (12/12/14)
- .917 (11-12) Michigan St (3/15/13)

Most Rebounds

- 57 -- Md. Eastern Shore (11/14/13)
 56 -- UNC Wilmington (11/8/13)
- 56 Brown (12/3/11) 56 -- SC State (12/19/12) 54 -- Fairleigh Dickinson (12/9/13)
 - 54 -- Coppin State (12/22/12)

Most Assists

- 34 -- Northern Illinois (12/29/17)
 33 -- Savannah State (11/13/16)
- 3. 32 -- Central Arkansas (12/19/11)
- 31 -- Coppin State (11/15/15)
- 30 -- Savannah State (12/22/18)
- 6. 29 -- Illinois (1/20/19)
 7. 27 -- Kennesaw State (12/29/19)
- 26 -- Northern Illinois (11/17/11)
- 26 -- TCU (3/19/17)

Most Steals

- 1. 19 SIU Edwardsville (11/26/10)
- 2. 16 -- UMBC (12/6/14)
- 15 -- Rutgers (1/31/17)
- 4. 14 -- Kennesaw State (12/29/19)
 - 14 -- Maryland (1/19/17) 14 -- Marquette (11/19/15)

 - 14 -- Penn (11/22/13)
 - 14 Idaho St (12/4/10)
- 14 Chicago St (11/11/11)
- 13 Rutgers (2/19/15) 13 IPFW (11/26/11)
- 13 -- UT-Pan American (11/9/12)

Most Blocked Shots

- 1. 14 -- Drake (12/19/15) * 2. 13 -- Illinois (3/5/13) 3. 12 -- UNC Wilmington (11/8/13)
 - 12 -- Northern Illinois (11/26/14)
- 11 -- Michigan State (12/29/15)
- 6. 10 -- Penn State (2/15/14)
 - 10 -- UT-Pan American (11/9/12)

- **Fewest Turnovers**
- 1. 3 -- Temple (3/18/16) 3 -- Drake (12/19/15) 3. 4 -- Michigan (1/17/16)
- 4 -- Northwestern (2/15/15)
- 5 -- Stetson (12/5/16)
- 5 -- Davidson (3/20/15)
- 5 -- Abilene Christian (11/17/13) 5 -- Drake (12/7/13)
- 5 -- UTEP (11/29/13)
- 5 -- Purdue (3/2/14) 5 – Boise St (12/22/11)
- * -- denotes school record

INDIVIDUAL

- 1. 44 -- Luka Garza at Michigan (12/6/19)
- 42 -- Peter Jok vs. Memphis (11/26/16)
 38 -- Luka Garza at Indiana (2/13/20)
- 35 -- Peter Jok vs. Indiana (2/21/17) 34 -- Luka Garza vs. Penn State (1/4/20)
- 34 -- Peter Jok vs. Nebraska (1/5/17)
- 33 -- Luka Garza vs. Michigan (1/17/20) 33 -- Peter Jok vs. Omaha (12/3/16)
- 33 -- Matt Gatens vs. Wisconsin (2/23/12)

- eld Goals Made
 17 -- Luka Garza at Michigan (12/6/19)
 14 -- Luka Garza at Indiana (2/13/20)
 13 -- Luka Garza vs. Penn State (1/4/20)
 12 -- Luka Garza vs. North Florida (11/21/19)
 12 -- Luka Garza vs. North Florida (11/21/19)
 12 -- Luka Garza vs. Oral Roberts (11/15/19)
 12 -- Isaiah Moss at Minnesota (2/21/18)
 12 -- Jarrod Uthoff vs. Iowa State (12/10/15)
 12 -- Matt Gatens vs Wisconsin (2/23/12)
 12 -- Peter Jok vs. Nebraska (1/5/17)

- Field Goals Attempted

 1. 32 -- Luka Garza at Michigan (12/6/19)

 2. 28 -- Luka Garza vs. Penn State (2/29/20)

 3. 24 -- Devyn Marble vs. Wisconsin (1/5/14)
 24 -- Peter Jok vs. Nebraska (1/5/17)

 5. 23 -- Joe Wieskamp at Nebraska (1/7/20)
 23 -- Devyn Marble vs. Xavier (11/28/13)
 23 -- Devyn Marble vs. Villanova (11/30/13)

- 3-Point FG Made
- 3-Point FG Made

 1. 8 -- Peter Jok vs. Memphis (11/26/16)
 8 -- Jordan Bohannon vs. Maryland (2/25/17)
 3. 7 -- Jordan Bohannon vs. N'western (2/25/18)
 7 -- Jordan Bohannon vs Notre Dame (11/29/16)
 7 -- Jordan Bohannon vs TCU (3/19/17)
 7 -- Devyn Marble vs Oregon (3/18/12)
 7 -- Matt Gatens vs Wisconsin (2/23/12)
 7 -- Matt Gatens vs Wisconsin (2/23/12)

- 7 Matt Gatens vs Indiana (2/19/12)

- 3-Point Field Goals Attempted 15 -- Jordan Bohannon at Notre Dame (12/3/16)
- 14 -- Jordan Bohannon at Syracuse (12/3/19) 14 -- Jordan Bohannon vs. Savannah St. (12/22/18) 14 -- Jordan Bohannon vs. N'western (2/25/18) 12 -- Jordan Bohannon at Illinois (1/11/18) 12 -- Jordan Bohannon vs. Omaha (12/3/16)

- Free Throws Made

- 22 -- Peter Jok vs. Indiana (2/21/17) *
 14 -- Roy Devyn Marble vs. UNI (12/15/12)
 14 -- Aaron White vs. Texas (11/20/14)
 13 -- Tyler Cook vs. UAB (11/22/17)

13 -- Aaron White vs. Wisconsin (1/19/13)

- Most Rebounds:
- Most Rebounds:

 1. 18 -- Luka Garza vs. Wisconsin (1/27/20)
 18 -- Luka Garza at Nebraska (1/7/20)
 18 -- Adam Woodbury vs. Wisconsin (2/24/16)
 3. 17 -- Aaron White vs. Iowa State (12/13/13)
 4. 16 -- Luka Garza vs. Wisconsin (1/23/18)
 16 -- Gabriel Olaseni at Purude (1/24/15)

- **Most Assists**
- 13 -- Jordan Bohannon vs. TCU (3/19/17)
- 13 -- Jordan Bonannon vs. ICU (3/19/17)
 12 -- Mike Gesell vs. Minnesota (2/14/16)
 12 -- Mike Gesell vs. Coppin State (11/15/15)
 11 -- Jordan Bohannon vs. Wisconsin (1/23/18)
 11 -- Jordan Bohannon vs. South Dakota (3/15/17)
 11 -- Mike Gesell vs. Michigan (3/5/16)
 11 -- Devyn Marble vs. Wisconsin (2/22/14)

- 11 -- Devyn IviarDie vs. Wisconsin (2/22/14) 11 -- Bryce Cartwright vs. Dayton (3/13/12) 10 -- Jordan Bohannon vs. Minnesota (12/9/19) 10 -- Jordan Bohannon vs. Minnesota (1/30/18) 10 -- Jordan Bohannon vs. Ohio State (1/4/18) 10 -- Jordan Bohannon vs. Indiana (3/9/17) 10 -- Mike Gesell vs. Nebraska (1/5/16) 10 -- Mike Gesell vs. Tenn. Tech (12/22/15)

- Most Steals
- 7 -- Eric May vs. SIUE (11/26/10) 6 -- Jordan Bohannon vs. Pitt (11/27/18)
- 6 -- Jordan Bonannon Vs. Pitt (11/2//18) 6 -- Roy Devyn Marble vs. Penn (11/22/13) 6 -- Eric May at Wake Forest (11/30/10) 5 -- Joe Toussaint vs. Kennesaw St (12/29/19) 5 -- Nicholas Baer vs. Drake (12/16/17) 5 -- Isaiah Moss vs. Indiana (3/9/17) 5 -- Jarryd Cole at Mich St (3/2/11)

- 5 -- Matt Gatens vs. Idaho St (12/4/10) 5 -- Aaron White vs. North Florida (12/22/14) 5 -- Mike Gesell at Penn State (2/28/15)

- 7 -- Melsahn Basabe vs. Iowa St (12/10/10) 7 -- Gabriel Olaseni vs. Illinois (3/5/13) 6 -- Nicholas Baer at Nebraska (1/5/17) 6 -- Jarrod Uthoff vs. Minnesota (2/14/16) 6 -- Jarrod Uthoff vs. Michigan State (12/29/15)
 - 6 -- Nicholas Baer vs. Drake (12/19/15)
 - 6 -- Melsahn Basabe vs. Ohio St (1/4/11)

Game 1 - Iowa 87, SIUE 60

SIUE	- 60		Re	cord: 1-	1													
				FG	3P	FT	Re	bou	ınds	Fo	uls	ΤD	۸0	то	ст	Blo	cks	+/-
NO.	Name		Min	M-A	M-A	M-A	OR	DR	TOT	PF	FD	11	Α3	10	31	BS	BA	T/-
30	Anselm Uzuegbunem	F	23:11	3-4	0-0	0-0	1	6	7	1	1	6	0	0	0	0	0	-14
32	Brandon Jackson	F	13:07	1-1	1-1	2-2	0	1	1	4	2	5	0	1	1	0	0	-10
11	Tyresse Williford	G	23:06	1-3	0-1	2-2	0	0	0	1	2	4	2	3	1	0	0	-11
14	Zeke Moore	G	22:26	4-8	0-2	0-0	1	2	3	2	0	8	2	3	0	0	2	-17
24	Cam Williams	G	21:48	5-11	0-2	0-0	1	4	5	3	0	10	3	4	1	0	0	-14
00	Treavon Martin		04:13	0-2	0-0	0-0	0	1	1	4	0	0	1	0	0	1	0	-2
1	Kenyon Duling		18:48	4-8	2-5	0-0	0	1	1	1	1	10	0	1	0	1	1	-21
52	ziah James		16:54	1-7	1-5	0-0	0	0	0	1	0	3	0	2	1	0	1	-16
5	Mike Adewunmi		16:29	3-7	0-1	0-0	0	2	2	3	1	6	0	0	1	1	0	-6
55	Lamar Wright		17:59	2-5	0-0	0-0	3	3	6	2	0	4	0	0	0	0	0	-15
42	Shamar Wright		19:46	2-6	0-1	0-0	0	2	2	3	1	4	3	2	1	0	0	-13
22	Justin Benton		02:13	0-0	0-0	0-0	0	0	0	0	0	0	0	0	0	0	0	4
Tean	n						2	1	3			0		2				
Tota	ls			26-62	4-18	4-4	8	23	31	25	8	60	11	18	6	3	4	-27

Shooti	ng By P	eriod
1st FG%	11-30	36.7%
3PT%	2-10	20.0%
FT%	2-2	100%
2 nd FG%	15-32	46.9%
3PT%	2-8	25.0%
FT%	2-2	100%
GM FG%	26-62	41.9%
3PT%	4-18	22.2%
FT%	4-4	100.0%

													Т	echr	nical	Fou	s: N	ONE	
owa -	- 87		Re	cord: 1	-0														
				FG	3P	FT	Re	bou	nds	Fc	uls	TP	40	то	ет	Blo	cks	+/-	Shooting
NO.	Name		Min	M-A	M-A	M-A	OR	DR	TOT	PF	FD	11	~	1.0	31	BS	BA	+/-	1st FG%
2	Jack Nunge	F	15:03	0-3	0-2	2-2	1	0	1	2	2	2	2	2	0	0	1	12	3PT%
55	Luka Garza	С	26:07	7-13	0-1	6-10	3	9	12	0	9	20	0	2	0	2	1	18	FT%
5	CJ Fredrick	G	19:02	2-3	0-1	0-0	0	1	1	1	0	4	4	1	1	0	0	17	2 nd FG%
10	Joe Wieskamp	G	27:47	5-10	3-7	3-3	1	3	4	1	3	16	2	1	2	1	1	16	3PT%
30	Connor McCaffery	G	23:25	2-4	1-2	2-2	0	1	1	1	3	7	3	1	1	0	0	15	FT%
3	Jordan Bohannon		19:14	2-5	1-4	4-4	0	2	2	0	2	9	4	0	0	0	0	15	GM FG%
15	Ryan Kriener		14:33	2-4	0-0	5-5	0	5	5	1	3	9	0	2	1	0	0	15	3PT%
4	Bakari Evelyn		15:32	1-2	1-2	2-2	0	0	0	1	1	5	1	1	0	0	0	13	FT%
22	Patrick McCaffery		16:17	2-7	0-3	0-0	2	2	4	0	0	4	0	0	0	0	0	10	Dead Ba
1	Joe Toussiant		14:49	3-5	2-3	1-2	0	0	0	0	1	9	1	1	2	0	0	10	
20	Riley Til		04:55	0-0	0-0	2-2	0	1	1	1	1	2	0	0	2	1	0	-1	
13	Austin Ash		02:13	0-0	0-0	0-0	0	0	0	0	0	0	0	1	0	0	0	-4	
24	Nicolas Hobbs		01:03	0-0	0-0	0-0	0	0	0	0	0	0	0	0	0	0	0	-1	
Гean	1						4	3	7			0		0					
Γota	s			26-56	8-25	27-32	11	27	38	8	25	87	17	12	9	4	3	27	
										_			Т	echr	nical	Fou	s: N	ONE	

Shooti	ng By Pe	riod
1st FG%	11-25	44.0%
3PT%	4-12	33,3%
FT%	12-14	85.7%
2 nd FG%	15-31	48.4%
3PT%	4-13	30.8%
FT%	15-18	83,3%
GM FG%	26-56	46.4%
3PT%	8-25	32,0%
FT%	27-32	84,4%
Dead	Ball Rebo	unds: 1.

Chart	ng By P	
1st FG%	11-30	36.7%
3PT%	2-10	20.0%
FT%	2-2	100%
2 nd FG%	15-32	46.9%
3PT%	2-8	25.0%
FT%	2-2	100%
GM FG%	26-62	41.9%
3PT%	4-18	22.2%
ET%	1-1	100.0%

			FG	3P	FT	Re	bou	ınds	Fo	uls	TP	40	то	ет	Blo	cks	+/-
VO.	Name	Min	M-A	M-A	M-A	OR	DR	TOT	PF	FD	IP	~>	10	31	BS	BA	T/-
1	Romeo Weems F	35:30	4-7	1-2	0-0	1	5	6	3	0	9	5	2	1	3	0	14
2	Jaylen Butz F	20:17	3-4	0-0	2-4	0	3	3	5	2	8	1	2	1	1	1	16
4	Paul Reed F	35:02	10-14	3-4	2-2	1	11	12	2	1	25	1	3	4	2	0	16
5	Jalen Coleman-Lands G	33:55	5-11	4-8	3-5	1	1	2	2	5	17	5	1	2	0	0	18
11	Charlie Moore G	16:44	3-6	1-3	1-2	0	1	1	4	1	8	3	3	0	0	0	2
3	Devin Gage	29:00	6-6	1-1	0-1	0	2	2	2	3	13	4	4	3	1	0	6
13	Darious Hall	17:43	1-3	0-0	4-6	2	1	3	3	3	6	1	3	0	0	1	-7
0	Markese Jacobs	10:06	2-4	1-2	0-0	0	0	0	2	0	5	0	1	1	1	0	8
14	Nick Ongenda	01:43	1-2	0-0	0-0	0	1	1	2	0	2	0	0	0	0	0	2
ear	n					0	4	4			0		2				
ota	ls		35-57	11-20	12-20	5	29	34	25	15	93	20	21	12	8	2	15
											_	_	_	_	_		

Game 2 - DePaul 93, Iowa 78

11		ng By Pe	riod
11	1st FG%	22-35	62.9%
11	3PT%	8-14	57.1%
Ш	FT%	1-3	33,3%
Ш	2 nd FG%	13-22	59,1%
Ш	3PT%	3-6	50.0%
ш	FT%	11-17	64.7%
ш	GM FG%	35-57	61.4%
ш	3PT%	11-20	55.0%
П	FT%	12-20	60.0%
Ι.	Dead	Ball Rebo	unds: 5, 0

owa	owa -78 Record: 1-1																												
				FG	3P	FT	Re	bοι	ınds	Fo	uls	ΤP	۸6	то	ет	Blo	cks	+/-											
NO.	Name		Min	M-A	M-A	M-A	OR	DR	TOT	PF	FD	11-	~3	10	31	BS	BA	Τ/-											
2	Jack Nunge	F	10:02	0-2	9	9	0	0	0	1	0	0	0	1	0	0	1	-9											
55	Luka Garza	С	25:08	5-12	2-3	2-2	4	4	8	0	2	14	1	3	0	1	1	-8											
5	CJ Fredrick	G	25:07	5-7	2-3	4-6	0	0	0	3	4	16	1	2	2	0	0	-13											
10	Joe Wieskamp	G	26:40	1-7	0-3	2-2	0	5	5	1	2	4	1	3	2	0	2	-14											
30	Connor McCaffery	G	23:40	1-3	1-2	6-6	0	0	0	3	3	9	3	2	0	0	0	-16											
15	Ryan Kriener		17:19	5-5	0-0	3-5	3	5	8	1	6	13	0	4	0	0	0	-9											
3	Jordan Bohannon		16:06	1-6	1-3	0-0	0	0	0	1	0	3	0	2	1	0	0	-10											
1	Joe Toussaint		13:08	4-7	0-1	5-7	0	1	1	2	4	13	2	1	2	0	0	-1											
4	Bakari Evelyn		15:35	0-2	0-2	0-0	0	1	1	1	1	0	3	0	2	0	1	-2											
35	Corde Pems		13:04	0-1	0-0	2-4	0	2	2	1	2	2	0	0	0	1	1	2											
22	Patrick McCaffery		10:27	1-3	0-1	0-0	0	1	1	2	1	2	1	0	1	0	2	-3											
20	Riley Til		03:44	1-1	0-0	0-0	0	0	0	0	0	2	0	1	0	0	0	8											
Tean	n						1	1	2			0		0															
Tota	20	28	16	25	78	12	19	10	2	8	-15																		
										Т	ect	nnica	al Fo	uls:	Tous	ssain	Technical Fouls: Toussaint 2 nd 9:10												

Shooti	ng By Pe	riod
1st FG%	10-29	34.5%
3PT%	2-8	25.0%
FT%	8-10	80%
2 nd FG%	14-27	51.9%
3PT%	4-10	40.0%
FT%	16-22	72.7%
GM FG%	24-56	42,9%
3PT%	6-18	33.3%
FT%	24-32	75.0%

	DEPAUL	IOWA	Point
Biggest lead	25 (1 st 0:57)	0 (1 st 20:00)	Turn
Best Scoring Run	13 (1 st 17:02)	7 (2 nd 2:00)	
Lead Changes	, ,		Seco
Times Tied	0		Fast
Time with Lead	30-30	00-00	Reno

Points from	DEPAUL	IOWA	Period by Period Scor						
Turnovers	25	21			1st	2nd	TOT		
Paint	42	32							
Second Chance	8	10		DEPAUL	53	40	93		
Fast Breaks	19	18		IOWA	30	48	78		
Rench	26	25		IOWA	30	48	78		

Points from SIUE IOWA Turnovers 15 11 Paint 30 36 Second Chance 4 13 Fast Breaks 10 20 Bench 27 38 Time with Lead 00:33

SIUE IOWA

3 (1st 18:57) 31 (2nd 2:24) Best Scoring Run 5 (1st 18:57) 7 (1st 17:00)

Lead Changes Times Tied

Game 3 - Iowa 87, Oral Roberts 74

Period by Period Scoring
1st 2nd TOT

IOWA 38 49 87

26 34 60

SIUE

)rai	Roberts - 74			FG	0.00	-	-									ъ.	-	
NO	Name		Min	FG M-A	3P M-A	FT M-A	OR	bou	TOT	Fo	uis FD	ΤP	AS	то	ST	BIO	cks BA	+/
00	Kevin Ohanor	F	27:47	3-11	1-4	1-2	5	4	9	1	2	8	0	2	0	0	0	-2
23	Emmanuel Nzekwesi		21:42	6-12	1-1	1-1	1	7	8	2	1	14	0	0	0	1	1	3
2	Deondre Burns	G		2.8	0-1	4-4	0	5	5	3	5	8	4	4	0	0	2	-1
3	Max Abmas		25:58	9-16	4-10	3-3	0	0	0	1	2	25	0	1	1	0	0	-1
12	R.J. Fugua	G		3-6	0-0	0-0	0	1	1	4	1	6	5	1	2	0	0	
1	Elijah Lufile		17:12	1-2	0-0	0-0	1	2	3	5	1	2	0	2	0	0	0	_
10	Sam Kearns		28:25	2-6	1-5	0-0	0	1	1	1	1	5	2	2	0	0	0	-1
21	Tv Lazenby		03:49	2-3	1-1	0-0	0	2	2	3	2	5	1	0	0	0	0	2
13	Aidan Saunders		02:20	0-0	0-0	0-0	0	1	1	1	0	0	0	0	0	0	0	١.
22	Francis Lácis		10:13	0-1	0-1	1-2	0	1	1	0	2	1	0	0	0	0	0	
							-	1	3	-	_	0		0		-		_
Tear	m						12											
Tear	als					10-12	9	25	34	21	17	74	12 T	12	3 nica	1 Fou	3 Ils: N	_
Tota			Re	ecord: 2	⊭1		9	25	34			74	Т	12 echr	nica		ıls: N	Ю
Tota	als		Re			10-12 FT M-A	9	25 bou	34	21 Fo		۰	Т	12	nica		_	Ю
Tota	- 87 Name	F		cord: 2	-1 3P	FT	9 Re	25 bou	34 inds	Fo	uls	74	Т	12 echr	nica	Blo	ıls: N	+
Tota owa NO.	- 87		Min	FG M-A	1 3P M-A	FT M-A	9 Re OR	25 bou	34 inds TOT	Fo PF	uls FD	74 TP	AS	12 echr	ST	Blo	uls: N ocks BA	-1 IOI
NO.	- 87 Name Jack Nunge		Min 27:05 29:46	FG M-A 6-13	1 3P M-A 2-5	FT M-A 0-0	9 Re OR	25 bou DR 7	34 inds TOT 10	Fo PF	uls FD	74 TP	AS 2	12 echr	ST 0	Blo BS	ocks BA	+
NO.	- 87 Name Jack Nunge Luka Garza	C	Min 27:05 29:46	FG M-A 6-13 12-19	1 3P M-A 2-5 2-4	FT M-A 0-0 4-8	9 Re OR 3 6	25 bou pr 7 4	34 inds TOT 10 10	Fo PF 2	uls FD 0 4	74 TP 14 30	AS 2 1	TO	ST 0 2	Blo BS 0 1	ocks BA 0	1 1 1
NO.	- 87 Name Jack Nunge Luka Garza CJ Fredrick	C	Min 27:05 29:46 23:51 29:35	FG M-A 6-13 12-19 2-7	1 3P M-A 2-5 2-4 1-4	FT M-A 0-0 4-8 1-1	9 Re OR 3 6 3	25 DR 7 4	34 nds TOT 10 10 5	Fo PF 2 1 2	uls FD 0 4 4	74 TP 14 30 6	AS 2 1 3	TO 1 2 1	ST 0 2 0	Bic BS 0 1	ocks BA 0 0	1 1 1 1 1
NO. 2 55 10	- 87 Name Jack Nunge Luka Garza CJ Fredrick Joe Wieskamp	C G	Min 27:05 29:46 23:51 29:35	FG M-A 6-13 12-19 2-7 3-7	1 3P M-A 2-5 2-4 1-4 0-1	FT M-A 0-0 4-8 1-1 5-8	9 OR 3 6 3 2	25 DR 7 4 2 4	34 nds TOT 10 10 5 6	Fo PF 2 1 2 2	uls FD 0 4 4 5	74 TP 14 30 6 11	2 1 3 3	12 echr TO 1 2 1 1	ST 0 2 0 0	Blo BS 0 1 1	ocks BA 0 0 0	+ 1 1 1 1
NO. 2 55 10 30	- 87 Name Jack Nunge Luka Garza CJ Fredrick Joe Wieskamp Connor McCaffery	C G	Min 27:05 29:46 23:51 29:35 27:38	ecord: 2 FG M-A 6-13 12-19 2-7 3-7 3-6	3P M-A 2-5 2-4 1-4 0-1 0-2	FT M-A 0-0 4-8 1-1 5-8 4-5	9 Re OR 3 6 3 2 0	25 DR 7 4 2 4 3	34 nds TOT 10 10 5 6 3	Fo PF 2 1 2 2 3	0 4 4 5 3	74 TP 14 30 6 11 10	AS 2 1 3 3 7	12 echr 1 2 1 1 1	ST 0 2 0 0 2 2	Blo BS 0 1 1 1 0	DCKS BA 0 0 0 0 0	+
NO. 2 55 5 10 30 3	- 87 Name Jack Nunge Luka Garza CJ Fredrick Joe Wieskamp Connor McCaffery Jordan Bohannon	C G	Min 27:05 29:46 23:51 29:35 27:38 22:18	FG M-A 6-13 12-19 2-7 3-7 3-6 4-8	3P M-A 2-5 2-4 1-4 0-1 0-2 3-7	FT M-A 0-0 4-8 1-1 5-8 4-5 0-0	9 Re OR 3 6 3 2 0 0	25 DR 7 4 2 4 3	34 TOT 10 10 5 6 3 1	Fo PF 2 1 2 2 3 3	0 4 4 5 3	74 TP 14 30 6 11 10 11	AS 2 1 3 3 7 2	12 echr 1 2 1 1 1 0	ST 0 2 0 0 2 1	Blo BS 0 1 1 1 0 0	DCKS BA 0 0 0 0 0	1 1 1 1 1
NO. 2 55 10 30 3 15	Jack Nunge Luka Garza CJ Fredrick Joe Wieskamp Connor McCaffery Jordan Bohannon Ryan Kriener	C G	Min 27:05 29:46 23:51 29:35 27:38 22:18 12:55	FG M-A 6-13 12-19 2-7 3-7 3-6 4-8 1-2	2-5 2-4 1-4 0-1 0-2 3-7 0-0	FT M-A 0-0 4-8 1-1 5-8 4-5 0-0 0-1	9 Re OR 3 6 3 2 0 0 1	25 DR 7 4 2 4 3 1	34 TOT 10 10 5 6 3 1 3	Fo PF 2 1 2 2 3 3	0 4 4 5 3 0 2	74 TP 14 30 6 11 10 11 2	2 1 3 7 2 1	12 echr 1 2 1 1 1 0 1	ST 0 2 0 0 2 1 0	Blo BS 0 1 1 1 0 0	0 0 0 0 0 0	+ 1 1 1 1
NO. 2 55 5 10 30 3 15	- 87 Name Jack Nunge Luka Garza CJ Fredrick Joe Wieskamp Jordan Bohannon Ryan Kriener Joe Toussaint	C G	Min 27:05 29:46 23:51 29:35 27:38 22:18 12:55 06:13	FG M-A 6-13 12-19 2-7 3-7 3-6 4-8 1-2 1-2	2-5 2-4 1-4 0-1 0-2 3-7 0-0 0-0	FT M-A 0-0 4-8 1-1 5-8 4-5 0-0 0-1 0-0	9 OR 3 6 3 2 0 0 1	25 DR 7 4 2 4 3 1 2 0	34 TOT 10 10 5 6 3 1 3	Fo PF 2 1 2 2 3 3 0 2	0 4 4 5 3 0 2	74 TP 14 30 6 11 10 11 2	AS 2 1 3 3 7 2 1 1	TO 1 2 1 1 1 0 1 0 0 1 0 0	ST 0 2 0 0 2 1 0 0	Bic BS 0 1 1 1 1 0 0 0 0 0 0	0 0 0 0 0 0 0	1 1 1 1 -

	Shootii	ng By Pe	riod
/-	1st FG%	14-30	46.7%
4	3PT%	6-14	42.9%
3	FT%	6-7	85,7%
3	2 nd FG%	14-35	40.0%
1	3PT%	2-9	22.2%
	FT%	4-5	80%
9		28-65	43.1%
4	3PT%	8-23	34.8%
ï	FT%	10-12	83.3%
1	Dead	Ball Rebo	unds: 2, 0

Shooting By Pi st FG% 19-33 3PT% 6-12 FT% 11-19 and FG% 13-35 3PT% 2-12 FT% 4-7 SM FG% 32-68 3PT% 8-24 FT% 15-26 Dead Ball Rebo

Shooti	ng By Pe	riod
1st FG%	14-30	46.7%
3PT%	6-14	42.9%
FT%	6-7	85,7%
2 nd FG%	14-35	40.0%
3PT%	2-9	22.2%
FT%	4-5	80%
GM FG%	28-65	43.1%
3PT%	8-23	34.8%
FT%	10-12	83.3%
Dead	Ball Rebo	unds: 2, 0

Game 4 - Iowa 83, North Florida 68

				FG	3P FT		Rebounds		Fο	Fouls					Blo	cks		
NO.	Name		Min	M-A	M-A	M-A		DR	тот	PF	FD	TP	AS	то	ST	BS	BA	+/-
2	Wajid Aminu	F	27:55	6-16	0-1	1-2	3	4	7	2	2	13	0	1	0	5	1	-9
5	Dorian James	F	26:02	2-5	0-0	0-0	2	2	4	2	0	4	0	0	1	0	1	-9
23	Carter Hendricksen	F	34:22	5-9	3-7	4-4	0	9	9	3	3	17	3	1	0	0	0	-10
3	J.T. Escobar	G	27:42	4-10	2-6	2-2	0	1	1	1	1	12	1	1	0	0	2	-14
10	van Gandia-Rosa	G	34:36	6-11	6-9	0-0	0	3	3	1	1	18	7	2	2	0	0	-12
12	Ryan Burkhardt		17:57	0-4	0-4	0-0	1	0	1	3	1	0	1	0	0	0	1	-4
21	Josh Endicott		11:22	0-3	0-0	1-2	0	1	1	2	1	1	0	2	0	0	1	-8
0	Emmanuel Adedoyin		13:43	1-2	1-1	0-0	1	1	2	3	0	3	2	3	1	0	1	-6
4	Ezekiel Balogun		06:21	0-1	0-1	0-0	1	3	4	1	1	0	1	0	0	0	0	-3
Tean	n				-		1	2	3			0		1				
Tota	is			24-61	12-29	8-10	9	26	35	18	10	68	15	11	4	5	7	-15
													Т	echi	nica	Fou	ls: N	ION

	ng By Pe	
1st FG%	12-29	41.4%
3PT%	6-12	50.0%
FT%	5-5	100%
2 nd FG%	12-32	37.5%
3PT%	6-17	35.3%
FT%	3-5	60%
GM FG%	24-61	39.3%
3PT%	12-29	41.4%
FT%	8-10	80.0%
Dead	Ball Rebo	unds: 2, 0

owa	- 83		Re	cord: 3	-1													
				FG	3P	FT	Re	bou	nds	Fo	uls	тв	۸6	то	ет	Blo	cks	+/-
NO.	Name		Min	M-A	M-A	M-A	OR	DR	TOT	PF	FD	1.	~	10	31	BS	BA	-/-
2	Jack Nunge	F:	24:15	5-11	1-5	0-0	1	6	7	2	0	11	3	1	1	0	0	8
55	Luka Garza	C :	27:55	12-18	2-2	3-6	5	7	12	2	5	29	0	0	0	3	2	10
5	CJ Fredrick	G	18:54	2-6	1-2	0-0	0	0	0	1	0	5	3	1	0	0	1	12
10	Joe Wieskamp	G:	25:56	6-12	1-3	1-2	5	3	8	0	1	14	2	0	0	2	1	18
30	Connor McCaffery	G:	22:37	0-2	0-2	0-0	0	3	3	2	1	0	7	1	0	1	0	3
15	Ryan Kriener		13:20	2-3	0-0	3-4	3	0	3	1	3	7	0	0	1	1	0	5
3	Jordan Bohannon		18:19	2-8	1-6	0-0	0	1	1	0	2	5	2	0	1	0	0	12
1	Joe Toussaint		18:50	3-5	0-0	4-4	2	1	3	1	3	10	4	1	0	0	0	6
35	Corde Pems		14:30	0-3	0-0	2-4	3	4	7	0	3	2	0	1	0	0	1	7
4	Bakari Evelyn		12:44	0-4	0-2	0-0	0	0	0	1	0	0	1	1	0	0	0	0
13	Austin Ash	- 1	01:20	0-0	0-0	0-0	0	0	0	0	0	0	0	0	0	0	0	-3
20	Riley Till	-	01:20	0-0	0-0	0-0	0	0	0	0	0	0	0	0	0	0	0	-3
Tear	n						1	3	4			0		0				
Tota	ls			32-72	6-22	13-20	20	28	48	10	18	83	22	6	3	7	5	15

Shootii	ng By Pe	eriod
1st FG%	15-38	39.5%
3PT%	2-10	20.0%
FT%	7-11	63.6%
2 nd FG%	17-34	50.0%
3PT%	4-12	33.3%
FT%	6-9	66.7%
GM FG%	32-72	44.4%
3PT%	6-22	27,3%
FT%	13-20	65.0%
Dead	Ball Rebo	unds: 1, I

Totals	32-68			8-24	15-26	17	27	44	17	21	87	21	8	5	3 1	13
												T	echn	ical l	Fouls: N	ONE
	ORU	IOW	ľΑ	Poi	nts from	n	0	RH	low	Δ	Dori	iod I	hı De	riad	Scorin	_
Biggest lead	3 (1 st 19:33)	21 (2 nd ·	15:43)		novers	••		10	18	1	rei	iou i	1st	2nd		
Best Scoring Run	7 (2 nd 1:34)	9 (1 st 1:	2:40)	Pair				36	42	Ť.	_					+
Lead Changes		1		Sec	ond Cl	nanc	e	9	13	1	OF	₹U	40	34	74	
Times Tied		1		Fas	t Break	(S		14	13	T	IOI	A/A	55	32	87	7
Time with Lead	00:17	39:0	10	Ber	nch			13	16	7	101	VVA	55	32	0/	

ORU	IOWA		Period I	у Ре	riod S	coring
10	18			1st	2nd	TOT
36	42					
9	13		ORU	40	34	74
14	13		IOMA	cc	20	87
13	16		IOWA	5	32	0/
	10 36 9 14	10 18 36 42 9 13 14 13	10 18 36 42 9 13 14 13	10 18 36 42 9 13 14 13 IOWA	10 18 1st 36 42 9 13 10W4 55	10 18 1st 2nd 36 42 9 13 ORU 40 34 14 13 IOWA 55 32

	UNF	IOWA
Biggest lead	6 (1 st 16:04)	24 (2 nd 7:00)
Best Scoring Run	7 (1 st 16:04)	10 (2 nd 14:19)
Lead Changes		10
Times Tied		7
Time with Load	07.50	20.22

				ecili	icai r	Juis: IN
Points from	UNF	IOWA	Period	by Pe	riod S	coring
Turnovers	7	16		1st	2nd	TOT
Paint	22	40				
Second Chance	8	24	UNF	35	33	68
Fast Breaks	5	14	LOVAVA	20		-00
Bench	4	24	IOWA	39	44	83

Game 5 - Iowa 85, Cal Poly 59

Cal Po	oly - 59		Rec	ord: 1-5															
				FG	3P	FT	Re	bou	nds	Fo	uls	тп	40	то	ст	Blo	cks	+/-	П
NO.	Name		Min	M-A	M-A	M-A	OR	DR	TOT	PF	FD	11-	AS	10	31	BS	BA	+/-	15
14	Tuukka Jaakkola	F	34:04	9-10	0-0	0-0	1	1	2	1	0	18	0	1	0	1	1	-21	Н
33	Kyle Colvin	F	18:41	0-6	0-3	0-0	2	1	3	4	0	0	1	0	1	0	2	-9	Н
2	Malek Harwell	G	26:39	3-8	2-5	2-2	2	3	5	2	3	10	0	3	0	1	2	-16	2
24	Junior Ballard	G	25:54	5-18	1-7	0-0	1	3	4	2	0	11	1	1	2	0	0	-12	Н
25	Jamal Smith	G	16:27	0-4	0-2	0-0	0	1	1	3	0	0	0	0	1	0	0	-10	Н
15	Alimamy Koroma		17:09	2-7	0-0	3-3	2	5	7	4	2	7	1	0	0	0	0	-9	G
00	Keith Smith		22:11	2-5	0-1	0-0	0	3	3	0	0	4	5	3	2	0	1	-21	Н
3	Colby Rogers		18:25	2-4	0-2	0-0	0	2	2	2	0	4	1	3	0	0	0	-20	Н
5	Mark Crowe		07:45	1-2	0-1	0-0	0	0	0	2	1	2	0	1	1	0	0	-5	-
1	Job Alexander		08:49	0-0	0-0	1-2	0	1	1	1	1	1	0	1	0	0	0	-10	
22	Colin McCarthy		02:38	0-1	0-1	2-2	0	1	1	0	2	2	1	0	0	0	0	3	
10	Jared Rice		01:18	0-0	0-0	0-0	0	0	0	0	0	0	1	0	0	0	0	0	
Tean	1						2	1	3			0		1					l
Tota	ls			24-65	3-22	8-9	10	22	32	21	9	59	11	14	7	2	6	-26	

Shooti	ng By Pe	riod
1 st FG%	11-34	32.4%
3PT%	0-10	0.0%
FT%	3-3	100%
2 nd FG%	13-31	41.9%
3PT%	3-12	25.0%
FT%	5-6	83.3%
GM FG%	24-65	36.9%
3PT%	3-22	13.6%
FT%	8-9	88.9%

Te	chnic	al Fo	uls::N	ION

Period by Period Scoring 1st 2nd TOT

CALPOL 25 34 59

IOWA 35 50

lowa -	- 85		Re	cord: 4-	1													
				FG	3P	FT	Re	bou	nds	Fo	uls	ΤP	۸.	то	от	Blo	cks	+/-
NO.	Name		Min	M-A	M-A	M-A	OR	DR	TOT	PF	FD	11-	AS	10	31	BS	BA	+/-
2	Jack Nunge	H	11:55	1-4	0-2	1-2	2	3	5	0	2	3	2	1	0	0	0	10
55	Luka Garza	С	26:53	8-13	1-2	1-2	1	8	9	0	2	18	1	1	0	3	0	20
5	CJ Fredrick	G	25:46	7-8	5-5	2-3	1	0	1	0	3	21	5	0	1	0	0	16
10	Joe Wieskamp	G	27:36	3-7	1-3	3-3	3	2	5	1	2	10	1	1	0	1	1	21
30	Connor McCaffery	G	29:30	2-4	0-1	2-2	1	1	2	0	1	6	7	2	3	0	0	24
1	Joe Toussaint		17:23	1-9	0-2	3-5	3	5	8	0	3	5	2	2	1	0	1	18
4	Bakari Evelyn		14:29	2-2	0-0	0-1	0	0	0	0	1	4	0	3	0	0	0	5
15	Ryan Kriener		14:59	3-3	0-0	1-2	1	3	4	2	1	7	1	0	2	1	0	6
35	Cordell PemsI		15:52	3-5	0-0	4-5	0	3	3	3	4	10	2	0	0	0	0	19
20	Riley Till		07:43	0-0	0-0	1-4	0	2	2	1	2	1	0	0	0	1	0	0
0	Michael Baer		02:38	0-0	0-0	0-0	0	1	1	0	0	0	0	0	0	0	0	-3
13	Austin Ash		02:38	0-2	0-1	0-0	0	0	0	1	0	0	0	0	1	0	0	-3
24	Nicolas Hobbs		02:38	0-0	0-0	0-0	0	0	0	1	0	0	0	1	0	0	0	-3
Tean	n						0	3	3			0		0				
Tota	ls			30-57	7-16	18-29	12	31	43	9	21	85	21	11	8	6	2	26

CALPOL IOWA

0 (1st 20:00) 29 (2nd 3:41) Best Scoring Run 6(1st 12:48) 9(2nd 11:36)

Biggest lead

Lead Changes

Shooti	ng By Pe	eriod
1st FG%	14-31	45.2%
3PT%	3-9	33.3%
FT%	4-6	66.7%
2 nd FG%	16-26	61.5%
3PT%	4-7	57.1%
FT%	14-23	60.9%
GM FG%	30-57	52.6%
3PT%	7-16	43.8%
FT%	18-29	62.1%

Game 6 - Iowa 72, #12/12 Texas Tech 61

owa	- 72		Re	cord: 5	-1													
				FG	3P	FT	Re	bou	nds	Fo	uls	TD	AS	то	ст	Blo	cks	+/-
NO.	Name		Min	M-A	M-A	M-A	OR	DR	TOT	PF	FD	11-	АЗ	10	31	BS	BA	+/-
55	Luka Garza	С	32:51	7-13	0-2	3-6	1	11	12	3	7	17	1	3	1	2	0	12
3	Jordan Bohannon	G	33:25	4-11	4-9	8-8	0	1	1	1	6	20	6	1	0	0	0	12
5	CJ Fredrick	G	28:38	3-5	2-3	2-2	0	3	3	2	2	10	2	3	1	0	0	19
10	Joe Wieskamp	G	35:26	6-12	4-7	0-0	0	6	6	3	0	16	2	6	3	0	0	18
30	Connor McCaffery	G	24:42	2-6	1-4	0-0	1	4	5	5	2	5	4	0	1	0	0	8
35	Cordell Pemsl		14:32	0-1	0-0	2-2	1	3	4	3	2	2	2	0	1	1	1	5
1	Joe Toussaint		15:39	1-4	0-0	0-0	0	2	2	2	2	2	2	1	1	0	0	-3
4	Bakari Evelyn		08:05	0-1	0-1	0-0	0	0	0	2	0	0	1	0	0	0	0	-10
15	Ryan Kriener		06:42	0-3	0-1	0-1	1	0	1	0	1	0	0	0	0	0	1	-6
Tear	m						1	1	2			0		0				
Tota	nls			23-56	11-27	15-19	5	31	36	21	22	72	20	14	8	3	2	11

/-	Shooti	ng By Pe	eriod
	1st FG%	14-33	42.4%
2	3PT%	7-15	46.7%
2	FT%	1-2	50%
9	2 nd FG%	9-23	39.1%
8	3PT%	4-12	33.3%
3	FT%	14-17	82.4%
5	GM FG%	23-56	41.1%
3	3PT%	11-27	40.7%
10	FT%	15-19	78.9%
6	Dead	Ball Rebo	unds: 2, 2

|--|

Texas	Tech - 61		Re	cord: 5-	1													
				FG	3P	FT	Re	bou	nds	Fo	uls	ΤP	AS	то	ет	Blo	cks	+/-
NO.	Name		Min	M-A	M-A	M-A	OR	DR	TOT	PF	FD	11-	АЗ	10	31	BS	BA	+/-
22	TJ Holyfield	F	32:03	4-13	0-2	2-2	3	2	5	4	2	10	0	0	1	1	1	-6
00	Kyler Edwards	G	32:00	3-10	1-6	3-4	0	4	4	0	2	10	3	2	1	0	0	2
1	Terrence Shannon, Jr.	G	20:11	1-6	0-2	7-8	1	8	9	4	8	9	1	2	2	0	1	-12
3	Jahmi'us Ramsey	G	24:44	3-11	1-5	0-1	0	4	4	1	2	7	0	3	0	0	1	-4
25	Davide Moretti	G	35:42	2-8	2-7	2-2	0	1	1	2	3	8	1	1	1	0	0	-6
15	Kevin McCullar		14:42	1-2	0-1	2-2	1	3	4	5	1	4	2	0	1	1	0	-8
24	Avery Benson		03:18	0-0	0-0	0-0	0	0	0	1	1	0	0	0	0	0	0	-8
44	Chris Clarke		31:09	5-9	0-1	1-2	4	6	10	3	1	11	5	3	2	0	0	-10
54	Russel Tchewa		03:35	1-2	0-0	0-0	0	0	0	1	0	2	0	0	0	0	0	-3
2	Clarence Nadolny		01:23	0-0	0-0	0-1	0	0	0	1	1	0	0	0	0	0	0	0
12	Andrei Savrasov		01:13	0-0	0-0	0-0	0	0	0	0	0	0	0	0	0	0	0	0
Tear	n						1	2	3			0		0				
Tota	ls			20-61	4-24	17-22	10	30	40	22	21	61	12	11	8	2	3	-11
													Te	echn	ical	Foul	s::N	ONE

	Shooti	ng By Pe	eriod
1 st	FG%	11-29	37.9%
	3PT%	1-12	8.3%
	FT%	3-6	50%
2 nd	FG%	9-32	28.1%
	3PT%	3-12	25.0%
	FT%	14-16	87.5%
GM	FG%	20-61	32.8%
	3PT%	4-24	16.7%
	FT%	17-22	77.3%
	Dead	Ball Rebo	unds: 3, 0

	IWA	TTU	Points from	DAZA	TTU				
Biggest lead	4F (4St 0.00)	2 (1 st 19:50)				Period	l by P	eriod S	Scoring
	- (/	(,	TUTTIOVETS	8	8		1st	2nd	TOT
Best Scoring Run	7(1 st 4:19)	9(2 nd 18:33)	Paint	18	28				70
Lead Changes		3	Second Chance	8	12	IWA	36	36	72
Times Tied		0	Fast Breaks	13	8	****	26	35	61
Time with Lead	36:41	03:09	Bench	4	17	TTU	26	35	61

Game 8 - Iowa 68, Syracuse 54

Game 7 - San Diego State 83, Iowa 73

 Points from
 CALPOL IOWA

 Turnovers
 12
 17

 Paint
 34
 34

 Second Chance
 8
 13

 Fast Breaks
 11
 10

 Bench
 20
 27

				FG	3P	FT	D	hou	nds	Ea	ulo					Dia	cks		г
NO.	Name		Min	M-A	M-A	M-A			TOT	-	FD	TP	AS	то	ST	BS	BA	+/-	Ц
5	Yanni Wetzell	F	29:42	6-9	1-1	1-2	0	3	3	3	2	14	0	1	1	0	0	15	П
31	Nathan Mensah	F	16:51	0-0	0-0	2-2	0	2	2	3	3	2	0	1	2	3	0	4	П
10	KJ Feagin	G	29:22	3-9	2-4	2-2	1	3	4	3	3	10	5	4	0	0	0	19	1
20	Jordan Schakel	G	33:54	5-6	4-5	0-0	2	4	6	0	0	14	0	0	0	0	0	9	Н
22	Malachi Flynn	G	29:12	8-16	3-10	9-9	1	4	5	4	6	28	4	1	3	0	0	11	П
35	Joel Mensah		04:51	0-0	0-0	0-0	0	0	0	0	0	0	0	0	0	0	0	5	Н
4	Trey Pulliam		13:16	1-4	0-0	0-0	1	1	2	2	0	2	2	2	0	0	0	-9	П
11	Matt Mitchell		24:09	4-6	1-2	2-2	0	3	3	3	4	11	0	2	0	1	0	12	П
3	Aguek Arop		10:05	0-0	0-0	0-0	0	0	0	0	0	0	1	2	0	0	0	-15	
2	Adam Seiko		08:38	0-2	0-2	2-2	0	1	1	2	1	2	1	1	0	0	0	-1	
Tea	m						3	0	3			0		1					
Tota	nls			27-52	11-24	18-19	8	21	29	20	19	83	13	15	6	4	0	10	

/-	Shootii	ng By Pe	riod
	1 st FG%	12-23	52.2%
5	3PT%	6-12	50.0%
ŀ	FT%	2-2	100%
Э	2 nd FG%	15-29	51.7%
1	3PT%	5-12	41.7%
1	FT%	16-17	94.1%
,	GM FG%	27-52	51.9%
9	3PT%	11-24	45.8%
2	FT%	18-19	94.7%
5	Dead	Ball Rebo	unds: 2, 0
ı			

46.4% 42.9% 90% 34.5% 33.3% 90% 40.4% 39.1% 90.0%

	52.2%	NO.	Name		Min	
	50.0%	15	Ryan Kriener	F	13:46	
	100%	55	Luka Garza	С	35:56	
,	51.7%	3	Jordan Bohannon	G	36:41	•
	41.7%	10	Joe Wieskamp	G	36:26	
,	94.1%	30	Connor McCaffery	G	35:57	
	51.9%	1	Joe Toussaint		13:09	
	45.8%	20	Riley Till		10:03	
•	94.7%	4	Bakari Evelyn		18:02	
bo	unds: 2, 0	Tean	n			
		Total	ls			2

o	cks	.,	Shoo	ting By Pe	eriod
;	BA	+/-	1st FG%	11-32	34.4%
	0	-1	3PT%	6 5-18	27.8%
	2	17	FT%	3-5	60%
	0	9	2 nd FG%	15-29	51.7%
	0	17	3PT9	6 6-16	37.5%
	0	12	FT%	2-3	66.7%
	0	7	GM FG%	26-61	42.6%
	0	-2	3PT9	6 11-34	32.4%
	0	11	FT%	5-8	62.5%
			Dea	d Ball Rebo	unds: 1, 0
	2	1.4			

owa	- 68		Re		_	_	_			_	_	_	_	_	_			
				FG	3P	FT	Re	bou	nds	Fo	uls	TP	AS	то	ST	Blo	cks	+/-
NO.	Name		Min	M-A	M-A	M-A	OR	DR	TOT	PF	FD				٥.	BS	BA	Τ/-
15	Ryan Kriener	F	13:46	1-3	0-0	0-0	1	4	5	3	0	2	2	2	1	0	0	-1
55	Luka Garza	С	35:56	9-15	1-1	4-5	4	5	9	1	8	23	2	2	1	0	2	17
3	Jordan Bohannon	G	36:41	6-15	5-1-	4 0-0	1	0	1	3	0	17	1	1	1	0	0	9
10	Joe Wieskamp	G	36:26	5-12	3-8	0-0	3	6	9	0	0	13	4	2	3	1	0	17
30	Connor McCaffery	G	35:57	2-6	1-4	0-0	0	5	5	2	1	5	4	0	1	0	0	12
1	Joe Toussaint		13:09	2-7	0-4	1-2	0	2	2	3	3	5	2	1	2	0	0	7
20	Riley Till		10:03	0-0	0-0	0-1	2	1	3	2	1	0	1	0	0	0	0	-2
4	Bakari Evelyn		18:02	1-3	1-3	0-0	0	1	1	1	0	3	1	2	1	0	0	11
Tear	n						1	1	2			0		2				
Tota	use - 54		Re	26-61 cord: 4-		5-8	12	25	37	15	13	68	17 Te	12 echn	10 ical	Fou	2 ls::N	
			Re			4 5-8 FT			37 unds		13 uls		Te	echn	ical			
Syrac			Re	cord: 4-	4		Re	ebou				68 TP		echn			ls::N	
Syrac	use - 54	F		cord: 4-	4 3P	FT	Re	ebou	ınds	Fo	uls		Te	echn	ical	Blo	ls::N	NC +/+
Syrac NO.	use - 54 Name	F	Min	FG M-A	4 3P M-A	FT M-A	Re	ebou DR	ınds тот	Fo	uls FD	TP	AS	TO	ical	Blo	ls::N	NC
NO.	Name Marek Dolezaj		Min 28:47	FG M-A 4-6	4 3P M-A	FT M-A 3-4	Re on	DR 3	inds TOT 4	Fo PF	uls FD 5	TP	AS 2	TO 3	ical ST	Blo BS	cks BA	+/-
NO. 21	use - 54 Name Marek Dolezaj Elijah Hughes	F	Min 28:47 40:00	FG M-A 4-6 3-13	3P M-A 1-1 3-5	FT M-A 3-4 1-2	Re OR	DR 3	Inds TOT 4 7	Fo PF 3 0	uls FD 5	TP 12 10	AS 2 2	TO 3 4	ST 1	Blo BS 0 2	ls::N	+/- -13
NO. 21 33 34	Name Marek Dolezaj Elijah Hughes Bourama Sidibe	F	Min 28:47 40:00 26:24	FG M-A 4-6 3-13 3-4	4 3P M-A 1-1 3-5 0-0	FT M-A 3-4 1-2 2-5	Re OR 1 1 4	DR 3 6 4	1nds 101 4 7 8	Fo PF 3 0 3	uls FD 5 1	TP 12 10 8	AS 2 2 0	TO 3 4 2	ST 1 1 0	Blo BS 0 2	ls::N	+/- -10 -14 -18
NO. 21 33 34 11	Name Marek Dolezaj Elijah Hughes Bourama Sidibe Joseph Girard III	F F G	Min 28:47 40:00 26:24 30:02	FG M-A 4-6 3-13 3-4 2-8	3P M-A 1-1 3-5 0-0 0-4	FT M-A 3-4 1-2 2-5 2-2	Re OR 1 1 4 0	DR 3 6 4 3	1nds TOT 4 7 8 3	Fo PF 3 0 3 0	uls FD 5 1 3	TP 12 10 8 6	2 2 0 4	TO 3 4 2 1	ST 1 1 0 2	BIO BS 0 2 0	Is::N	+/+ -10 -14 -18 -14
NO. 21 33 34 11 35	Name Marek Dolezaj Elijah Hughes Bourama Sidibe Joseph Girard III Buddy Boeheim	F F G	Min 28:47 40:00 26:24 30:02 29:08	FG M-A 4-6 3-13 3-4 2-8 2-10	3P M-A 1-1 3-5 0-0 0-4 1-5	FT M-A 3-4 1-2 2-5 2-2 2-2	1 1 1 4 0	3 6 4 3	101 4 7 8 3 1	Fo PF 3 0 3 0 2	uls 5 1 3 2	TP 12 10 8 6 7	2 2 0 4 3	TO 3 4 2 1 2	ST 1 1 0 2 0	Blo BS 0 2 0 0	0 1 0 0 0	+/+ -10 -14 -18 -14
NO. 21 33 34 11 35 1	Name Marek Dolezaj Elijah Hughes Bourama Sidibe Joseph Girard III Buddy Boeheim Quincy Guerrier	F F G	Min 28:47 40:00 26:24 30:02 29:08 22:05	FG M-A 4-6 3-13 3-4 2-8 2-10 2-5	3P M-A 1-1 3-5 0-0 0-4 1-5 0-2	FT M-A 3-4 1-2 2-5 2-2 2-2 0-0	Re OR 1 1 4 0 1 1 1	3 6 4 3 0 6	7 8 3 1	Fo PF 3 0 3 0 2 4	uls 5 1 3 2 1	TP 12 10 8 6 7 4	AS 2 2 0 4 3 0	TO 3 4 2 1 2 1	ST 1 1 0 2 0 1	Blo BS 0 2 0 0 0	0 1 0 0 0 0 0	+/
NO. 21 33 34 11 35 1	Name Marek Dolezaj Elijah Hughes Bourama Sidibe Joseph Girard III Buddy Boeheim Quincy Guerrier Brycen Goodine	F F G	Min 28:47 40:00 26:24 30:02 29:08 22:05 14:22	FG M-A 4-6 3-13 3-4 2-8 2-10 2-5 0-2	3P M-A 1-1 3-5 0-0 0-4 1-5 0-2 0-2	FT M-A 3-4 1-2 2-5 2-2 2-2 0-0 0-0	Re OR 1 1 4 0 1 1 1 0	3 6 4 3 0 6	1nds TOT 4 7 8 3 1 7 0	Fo PF 3 0 3 0 2 4 1	uls 5 1 3 2 2 1 0	TP 12 10 8 6 7 4 0	2 2 0 4 3 0 1	TO 3 4 2 1 2 1 2	ST 1 1 0 2 0 1 0	Blo BS 0 2 0 0 0 0	0 1 0 0 0 0 0 0	-13 -14 -18 -14 -18 -14 -12 -2
NO. 21 33 34 11 35 1 0	Name Marek Dolezaj Elijah Hughes Bourama Sidibe Joseph Girard III Buddy Boeheim Quincy Guerrier Brycen Goodine Howard Washington Jesse Edwards	F F G	Min 28:47 40:00 26:24 30:02 29:08 22:05 14:22 06:28	FG M-A 4-6 3-13 3-4 2-8 2-10 2-5 0-2 2-3	3P M-A 1-1 3-5 0-0 0-4 1-5 0-2 0-2 1-2	FT M-A 3-4 1-2 2-5 2-2 2-2 0-0 0-0	Re OR 1 1 4 0 1 1 1 0 0 0	3 6 4 3 0 6 0	1nds TOT 4 7 8 3 1 7 0	FO PF 3 0 3 0 2 4 1 0	uls 5 1 3 2 2 1 0 1	TP 12 10 8 6 7 4 0 5	AS 2 2 0 4 3 0 1 1	TO 3 4 2 1 2 1 2 1	ST 1 1 0 2 0 1 0 1	Bio BS 0 2 0 0 0 0 0	0 1 0 0 0 0 0 0 0 0 0 0 0 0 0 0 0 0 0 0	+/- -10 -14 -18 -1- -18 -2 2

,	Shooti	ng By Pe	riod
-	1 st FG%	10-27	37.0%
3	3PT%	4-12	33.3%
4	FT%	5-8	62.5%
8	2 nd FG%	9-25	36.0%
4	3PT%	2-9	22.2%
8	FT%	5-7	71.4%
2	GM FG%	19-52	36.5%
2	3PT%	6-21	28.6%
2	FT%	10-15	66.7%
5	Dead	Ball Rebo	unds: 2, 0

							Tech	nical	Fouls::	NONE
	IOWA	SYR	Points from	IOWA	SYR	Period I	ov Pe	riod S	corina	
Biggest lead	19 (2 nd 4:14)	4 (1st 18:17)	Turnovers	14	10		1st			
Best Scoring Run	12(2 nd 8:57)	5(1st 13:43)	Paint	24	26	` -				
Lead Changes		9	Second Chance	15	8	IOWA	30	38	68	
Times Tied	6	6	Fast Breaks	5	12	SYR	29	25	54	
Time with Lead	28:11	08:00	Bench	8	11	SYR	29	25	54	

											-	Tech	nica	l Fo	uls:i	eag	in 2 ⁿ	d0:35	i	
lowa	- 73		Re	cord: 5-	2															
				FG	3P	FT	Re	bou	ınds	Fo	uls	Ŧ	•	то	СТ.	Blo	cks		Shoot	ing By Per
NO.	. Name		Min	M-A	M-A	M-A	OR	DR	TOT	PF	FD	IP	AS	10	31	BS	BA	+/-	1st FG%	13-28
55	Luka Garza	С	24:38	3-8	1-3	2-2	3	5	8	4	2	9	1	2	1	0	0	-13	3PT%	6-14
3	Jordan Bohannon	G	23:01	1-4	1-3	0-0	0	0	0	2	1	3	2	3	2	0	0	-19	FT%	9-10
5	CJ Fredrick	G	31:30	6-10	2-5	2-3	2	1	3	1	2	16	5	1	1	0	0	-8	2 nd FG%	10-29
10	Joe Wieskamp	G	26:07	2-10	1-4	0-0	1	0	1	0	0	5	0	0	0	0	1	-21	3PT%	3-9
30	Connor McCaffery	G	27:56	5-7	2-3	3-4	0	5	5	4	4	15	3	0	0	0	0	-24	FT%	9-10
-1	Joe Toussaint		22:22	2-11	0-2	9-9	1	0	-1	1	6	13	4	4	2	0	3	6	GM FG%	23-57
35	Cordell Pemsl		11:11	0-0	0-0	0-0	0	2	2	3	1	0	0	1	0	0	0	9	3PT%	9-23
4	Bakari Evelyn		17:00	1-1	1-1	0-0	1	1	2	3	0	3	0	1	2	0	0	11	FT%	18-20
15	Ryan Kriener		16:15	3-6	1-2	2-2	3	2	5	2	3	9	1	1	0	0	0	9	Dead	Ball Rebou
Tea	m						2	0	2			0		1						
Tota	ile			23-57	9.23	18-20	13	16	29	20	19	73	16	14	8	Λ	4	-10		

						Technic	al Fou	ıls:Mc	Caffery
	SDS	IWA	Points from	SDS	IWA	Period	hy D	ariad S	coring
Biggest lead	10 (2 nd 0:41) 16 (1 st 3:0		Turnovers	15	17	renou	1st	2nd	TOT
Best Scoring Run	8(1st 16:59)	9(1st 6:09)	Paint	20	22				
Lead Changes		5	Second Chance	10	10	SDS	32	51	83
Times Tied	4		Fast Breaks	10	8	IWA	41	32	73
Time with Lead	18:36	18:16	Bench	15	25	IVVA	41	32	/3

Game 9 - #4/5 Michigan 103, Iowa 91

lowa	- 91	Re	cord: 6-	3 (0-1)																
			FG	3P	FT	Re	bou	nds	Fo	uls	тп	۸.	то	ет	Blo	cks	+/-	Shooti	ng By Pe	riod
NO.	Name	Min	M-A	M-A	M-A	OR	DR	TOT	PF	FD	11-	AS	10	31	BS	BA	+/-	1 st FG%	15-34	44.1%
55	Luka Garza C	36:25	17-32	0-3	10-13	6	2	8	4	11	44	0	0	0	0	3	-11	3PT%	1-4	25.0%
3	Jordan Bohannon G	29:36	3-11	2-6	0-0	0	0	0	3	1	8	3	1	0	0	1	-11	FT%	7-8	87.5%
5	CJ Fredrick G	29:37	3-6	0-2	0-0	0	0	0	2	1	6	5	2	0	0	0	-11	2 nd FG%	20-40	50.0%
10	Joe Wieskamp G	30:11	2-6	1-2	2-3	2	3	5	3	1	7	1	1	0	0	1	-12	3PT%	2-11	18.2%
30	Connor McCaffery G	29:46	4-8	0-2	4-5	4	3	7	4	3	12	3	0	0	0	0	-8	FT%	11-16	68.8%
15	Ryan Kriener	14:15	3-4	0-0	0-0	2	1	3	2	0	6	0	0	0	0	0	-2	GM FG%	35-74	47.3%
1	Joe Toussaint	11:44	3-6	0-0	0-1	0	1	1	2	1	6	1	2	1	0	1	0	3PT%	3-15	20.0%
4	Bakari Evelyn	08:42	0-0	0-0	0-0	0	0	0	1	0	0	0	0	0	0	0	-1	FT%	18-24	75.0%
35	Cordell Pemsl	09:44	0-1	0-0	2-2	0	4	4	1	1	2	0	1	0	0	0	-4	Dead	Ball Rebo	unds: 4, 0
Tear	n					1	1	2			0		0							
Tota	ls		35-74	3-15	18-24	15	15	30	22	19	91	13	7	1	0	6	-12			
					•				•			To	echn	ical	Fou	ls::N	ONE			

Michi	gan - 103		Re	cord: 8-	-1 (1-0)													
				FG	3P	FT	Re	bou	ınds	Fo	uls	TP	•	то		Blo	cks	+/
NO.	Name		Min	M-A	M-A	M-A	OR	DR	TOT	PF	FD	IP	AS	10	31	BS	ВА	+/
2	Isaiah Livers	F	31:55	3-7	2-4	6-6	1	5	6	5	3	14	3	0	0	1	0	13
15	Jon Teske	С	23:11	7-9	0-1	2-2	2	3	5	4	1	16	3	3	1	4	0	7
3	Zavier Simpson	G	28:28	4-5	2-3	6-8	0	6	6	3	6	16	7	4	2	0	0	15
21	Franz Wagner	G	27:49	4-10	1-5	9-10	1	1	2	1	5	18	0	1	1	0	0	7
55	Eli Brooks	G	34:47	4-8	3-6	2-4	0	5	5	1	2	13	4	1	0	1	0	8
11	Colin Castleton		06:55	1-1	0-0	2-2	0	1	1	2	1	4	0	0	0	0	0	2
0	David DeJulius		18:05	1-6	0-2	0-0	0	0	0	0	2	2	3	0	0	0	0	0
51	Austin Davis		09:54	4-6	0-0	0-0	2	1	3	3	0	8	0	0	0	0	0	3
23	Brandon Johns Jr.		18:56	4-6	2-3	2-2	5	3	8	0	2	12	1	0	0	0	0	5
Tear	n	•	•	•	•	1	1	2			0		0					
Tota				32-58	10-24	29-34	12	26	38	19	22	103	21	9	4	6	0	12
													Te	chni	cal l	Foul	s::N	ON

lowa Mich

2 (1st 18:20) 16 (2nd 1:06) Best Scoring Run 6(1st 11:33) 7(1st 12:39)

Time with Lead 01:24 35:28

Biggest lead

Lead Changes Times Tied

œ	10-24 29-34 17	2 20	30 18	,	22 10	IJ	21	9 4	+ 0	U	L
1							Tec	chnica	l Fouls	::N0	5
ł	Points from	lowa	Mich		Perio	d	by Pe	eriod S	Scoring	1	
l	Turnovers	10	6				1st	2nd	TOT	1	
	Paint	56	38							1	
1	Second Chance	27	13	1	lowa	1	38	53	91		
1	Fast Breaks	4	10	1	Mich		50	53	103		
1	Bench	14	26	1	MICE	1	50	53	103		

Shooting By Period
et FG% 17-31 54.8%
3PT% 6-13 46.2%
FT% 10-10 100%
end FG% 15-27 55.6%
3PT% 4-11 36.4%
FT% 19-24 79.2%
3M FG% 32-58 55.2%
3PT% 10-24 41.7%
FT% 29-34 85.3%
Dead Ball Rebounds: 4.0

34.4% 15.4% 0% 48.6% 30.8% 80% 42.0% 23.1% 57.1%

Ti Ti

Game 10 - Iowa 72, Minnesota 52

				FG	3P	FT	Re	bou	nds	Fo	uls	TP	:	то		Blo	cks	
NO.	Name		Min	M-A	M-A	M-A	OR	DR	TOT	PF	FD	IP	AS	10	SI	BS	ВА	+/-
30	Alihan Demir	F	28:27	5-9	2-3	1-1	5	0	5	4	1	13	2	3	1	2	0	-13
25	Daniel Oturu	С	30:47	10-12	1-1	1-3	1	11	12	3	6	22	1	8	1	5	0	-17
0	Payton Willis	G	29:45	2-9	2-7	2-2	0	4	4	1	1	8	2	0	0	0	0	-20
5	Marcus Carr	G	38:44	1-10	0-4	0-0	0	5	5	1	4	2	7	1	0	0	1	-18
22	Gabe Kalscheur	G	32:09	0-10	0-8	0-0	0	1	1	4	0	0	0	1	0	0	0	-14
35	Isaiah Ihnen		01:29	0-0	0-0	0-0	1	0	1	0	0	0	0	0	0	0	0	-2
21	Jarvis Omersa		13:47	1-2	0-0	0-0	0	1	1	0	0	2	0	1	0	2	1	-1
42	Michael Hurt		15:39	1-2	1-1	0-2	1	1	2	0	1	3	1	0	0	0	0	-7
1	Tre' Williams		07:57	1-2	0-1	0-0	0	0	0	1	0	2	0	0	0	0	1	-6
3	Bryan Greenlee		01:16	0-1	0-0	0-0	0	0	0	0	0	0	1	0	0	0	0	-2
Tean	n						3	4	7			0		1				
Tota	ls			21-57	6-25	4-8	11	27	38	14	13	52	14	15	2	9	3	-20

1	Shooti	ng By Pe	eriod
П	1 st FG%	11-29	37.9%
3	3PT%	4-15	26.7%
1	FT%	3-6	50%
)	2 nd FG%	10-28	35.7%
ш	3PT%	2-10	20.0%
ı	FT%	1-2	50%
l	GM FG%	21-57	36.8%
ı	3PT%	6-25	24.0%
L	FT%	4-8	50.0%
l	Dead	Ball Rebo	unds: 2, 0
L			
1			

owa	- 12		ne	cord: 7-			_			_								
				FG	3P	FT	Re	bou	nds	Fo	uls	тв	AS	то	ст	Blo	cks	+/
NO.	Name		Min	M-A	M-A	M-A	OR	DR	TOT	PF	FD	11-	АЗ	10	31	BS	BA	+
55	Luka Garza	С	29:53	8-17	1-2	4-5	4	6	10	3	4	21	2	3	1	1	3	1
3	Jordan Bohannon	G	24:48	0-4	0-2	0-0	0	5	5	2	0	0	10	0	0	0	0	2
5	CJ Fredrick	G	28:26	4-7	2-4	0-1	0	1	1	2	1	10	2	0	0	0	0	1
10	Joe Wieskamp	G	34:34	8-15	5-7	2-2	1	5	6	1	3	23	2	0	0	2	2	1
30	Connor McCaffery	G	30:41	2-7	2-4	2-2	0	4	4	2	1	8	0	2	2	0	1	3
1	Joe Toussaint		15:27	1-4	0-0	1-2	2	1	3	1	3	3	2	1	2	0	1	-
15	Ryan Kriener		16:31	3-7	0-2	0-0	3	2	5	2	0	6	0	1	1	0	2	-
4	Bakari Evelyn		09:48	0-0	0-0	0-0	0	1	1	0	1	0	0	1	0	0	0	
35	Cordell Pemsl		08:12	0-0	0-0	1-2	0	1	1	0	1	1	2	0	0	0	0	1
20	Riley Till		01:40	0-0	0-0	0-0	0	0	0	0	0	0	0	0	0	0	0	1
Tear	n						1	1	2			0		0				_
Tota	ls			26-61	10-21	10-14	11	27	38	13	14	72	20	8	6	3	9	2

Shootii	ng By Pe	riod
1st FG%	14-33	42.4%
3PT%	6-12	50.0%
FT%	3-3	100%
2 nd FG%	12-28	42.9%
3PT%	4-9	44.4%
FT%	7-11	63.6%
GM FG%	26-61	42.6%
3PT%	10-21	47.6%
FT%	10-14	71.4%

							reciii	iicai r	ouis
	MINN	IOWA	Points from	BAIRINI	IOWA				
Biggest lead	2 (1 st 19:38)	22 (2 nd 0:24)	Turnovers	12	16	Period b		riod S 2nd	TOT
Best Scoring Run	7(2 nd 10:44)	10(2 nd 0:24)	Paint	30	32				
Lead Changes		5	Second Chance	6	10	MINN	29	23	52
Times Tied	-	0	Fast Breaks	4	18	IOWA	27	35	72
Time with Lead	01:55	37:43	Bench	7	10	IOWA	3/	3	12

Game 11 - Iowa 84, Iowa State 68

owa	- 84		Re	cord: 8-	3																	
				FG	3P	FT	Re	bou	ınds	Fo	ouls	TD	AS	Τ0	СТ	Blo	cks	+/-	Sh	ootii	ng By Pe	eriod
NO.	Name		Min	M-A	M-A	M-A	OR	DR	TOT	PF	FD	IP	AS	10	31	BS	BA	+/-	1 st FC	3%	15-39	38.59
55	Luka Garza	С	34:16	9-16	1-3	2-3	6	5	11	2	6	21	3	0	0	1	2	17	3F	т%	4-16	25.0%
3	Jordan Bohannon	G	26:39	2-12	2-7	6-6	0	5	5	2	4	12	3	3	2	0	0	6	FT	%	5-6	83.39
5	CJ Fredrick	G	32:15	4-8	3-6	0-0	0	0	0	2	0	11	0	0	2	0	0	19	2 nd FC	3%	13-26	50.09
10	Joe Wieskamp	G	32:23	5-10	2-6	1-1	2	6	8	0	1	13	0	1	2	0	-1	15	3F	т%	6-12	50.09
30	Connor McCaffery	G	30:54	3-6	1-3	5-5	1	6	7	1	2	12	2	1	1	0	1	4	FT	%	13-14	92.99
1	Joe Toussaint		14:38	2-3	0-1	2-2	0	1	1	1	2	6	4	2	0	0	0	10	GM FC	3%	28-65	43.19
15	Ryan Kriener		17:29	3-6	1-1	1-1	3	3	6	2	1	8	1	2	0	0	0	8	3F	т%	10-28	35.79
35	Cordell Pemsl		04:23	0-3	0-0	0-0	1	0	-1	1	0	0	0	1	0	0	-1	2	FT	%	18-20	90.09
4	Bakari Evelyn		07:03	0-1	0-1	1-2	1	0	1	0	1	1	0	1	1	0	0	-1		Dead I	Ball Rebo	ounds: 2,
Tear	n			•	•	•	1	1	2			0		0		•						
Tota	ıls			28-65	10-28	18-20	15	27	42	11	17	84	13	11	8	1	5	16				
													Te	chni	cal	Foul	s::N	ONE				

ŧU.	. Name	WIII	M-A	M-A	M-A	OH	DH	101	PF	FD					85	BA		1" FG%	15-39	38.5%
55	Luka Garza C	34:16	9-16	1-3	2-3	6	5	11	2	6	21	3	0	0	1	2	17	3PT%	4-16	25.0%
3	Jordan Bohannon G	26:39	2-12	2-7	6-6	0	5	5	2	4	12	3	3	2	0	0	6	FT%	5-6	83.3%
5	CJ Fredrick G	32:15	4-8	3-6	0-0	0	0	0	2	0	11	0	0	2	0	0	19	2 nd FG%	13-26	50.0%
10	Joe Wieskamp G	32:23	5-10	2-6	1-1	2	6	8	0	1	13	0	1	2	0	1	15	3PT%	6-12	50.0%
30	Connor McCaffery G	30:54	3-6	1-3	5-5	1	6	7	1	2	12	2	1	1	0	1	4	FT%	13-14	92.9%
1	Joe Toussaint	14:38	2-3	0-1	2-2	0	1	1	1	2	6	4	2	0	0	0	10	GM FG%	28-65	43.1%
15	Ryan Kriener	17:29	3-6	1-1	1-1	3	3	6	2	1	8	1	2	0	0	0	8	3PT%	10-28	35.7%
35	Cordell Pemsl	04:23	0-3	0-0	0-0	1	0	1	1	0	0	0	1	0	0	1	2	FT%	18-20	90.0%
4	Bakari Evelyn	07:03	0-1	0-1	1-2	1	0	1	0	1	1	0	1	1	0	0	-1	Dead	Ball Rebo	unds: 2,
ear	m					1	1	2			0		0							
ota	als		28-65	10-28	18-20	15	27	42	11	17	84	13	11	8	1	5	16			
						•			•			Te	chni	cal	Foul	s::N	ONE			
wa	State - 68	Re	cord: 6-	4																
			FG	3P	FT R	ebo	und	s F	oul	s	_ [.			_	Bloc	ks		Shootii	na Bv Pe	riod

																		0		
lowa	State - 68		Red	cord: 6-4	1															
				FG	3P	FT	Re	ebou	nds	Fo	uls	ΤP	40	то	СТ	Blo	cks		Shootii	ng By Per
NO.	Name		Min	M-A	M-A	M-A	OR	DR	TOT	PF	FD	IP	AS	10	31	BS	BA	+/-	1 st FG%	11-32
12	Michael Jacobso	on F	28:15	4-11	1-4	0-0	2	3	5	2	1	9	1	3	1	1	1	-5	3PT%	2-13
33	Solomon Young	F	20:35	4-6	0-0	2-3	2	0	2	4	3	10	0	2	1	0	0	-10	FT%	0-2
11	Prentiss Nixon	G	27:59	3-11	2-6	0-0	1	6	7	0	2	8	4	0	1	1	0	-18	2 nd FG%	18-37
22	Tyrese Haliburto	n G	40:00	10-17	2-7	0-0	3	2	5	1	0	22	5	2	1	0	0	-16	3PT%	4-13
45	Rasir Bolton	G	31:38	2-10	0-3	2-2	1	1	2	2	1	6	4	2	0	1	0	-18	FT%	4-5
3	Tre Jackson		03:54	0-2	0-1	0-0	0	1	1	1	1	0	0	1	0	0	0	-8	GM FG%	29-69
4	George Conditt		19:25	3-5	0-0	0-2	5	3	8	4	3	6	0	0	0	1	0	-6	3PT%	6-26
0	Zion Griffin		07:04	0-1	0-1	0-0	0	1	1	2	0	0	0	0	0	0	0	-1	FT%	4-7
2	Caleb Grill		10:55	0-2	0-2	0-0	0	1	1	1	0	0	0	1	1	0	0	-4	Dead	Ball Rebou
24	Terrence Lewis		10:15	3-4	1-2	0-0	0	1	1	0	0	7	1	0	0	1	0	6		
Tear	n					•	1	3	4			0		0					i	
Tota	ils			29-69	6-26	4-7	15	22	37	17	11	68	15	11	5	5	1	-16	i	
						•	•						1	echr	nical	Fou	ls::N	ONE		
	_	10111	101	. 1																

						Tec	hnical	Fouls:
IOW	ISU	Points from	юw	1911				
25 (2 nd 8·25)	0 (181 20:00			17	Period			
,		Turriovers	-	17		1st	2nd	TOT
11(2 nd 11:06)	9(2 ^{na} 6:21	Paint	34	42		-00		84
0		Second Chance	18	15	IOW	39	45	84
1		Fast Breaks	4	10	ICII	04		68
39:03	00:00	Bench	15	13	150	24	44	00
	25 (2 nd 8:25) 11(2 nd 11:06) 0	25 (2 nd 8:25) 0 (1 st 20:00) 11(2 nd 11:06) 9(2 nd 6:21) 0	25 (2 nd 8:25) 0 (1 st 20:00) Turnovers 11(2 nd 11:06) 9(2 nd 6:21) Paint 0 Paint 1 Second Chance 1 Fast Breaks	25 (2 nd 8:25) 0 (1 st 20:00) Turnovers 8 11(2 nd 11:06) 9(2 nd 6:21) Paint 34 Second Chance 18 1 Fast Breaks 4	25 (2 nd 8.25) 0 (1 st 20:00) Turnovers 8 17 11(2 nd 11:06) 9(2 nd 6:21) Paint 34 42 0 1 Second Chance 18 15 1 Fast Breaks 4 10	25 (2 nd 8.25) 0 (1 st 20.00) Points from IOW ISU Period Turnovers 8 17 Urnovers 8 17 Paint 34 42 Second Chance 18 15 ISU Period Turnovers 17 Paint 34 42 IOW ISU Period Turnovers 18 ITS ISU Peri	IOW ISU	25 (2 nd 8.25) 0 (1 st 20.00) Points from IOW ISU Period by Period 2 Period by Period 2 Period by Period 2 Period by Period 2 Period 5 Period by Period 2 Period 5 Period

Game 12 - Iowa 77, Cincinnati 70

				FG	3P	FT	Re	bou	nds	Fo	uls	TP	40	то	7.	Blo	cks	+/-
NO.	Name		Min	M-A	M-A	M-A	OR	DR	TOT	PF	FD	IP	AS	10	31	BS	BA	+/
13	Tre Scott	F	30:20	3-11	0-1	0-0	2	5	7	0	2	6	3	1	2	0	1	-6
33	Chris Vogt	С	28:13	3-6	0-0	5-6	4	4	8	3	4	11	1	0	1	1	1	-1
2	Keith Williams	G	25:44	2-13	0-3	4-6	1	2	3	5	4	8	1	3	1	1	2	-1
3	Mika Adams-Woods	G	22:38	3-5	2-3	2-2	0	5	5	4	3	10	1	0	2	0	0	-3
34	Jarron Cumberland	G	35:31	6-16	3-8	3-4	0	1	1	2	2	18	3	2	1	0	2	-8
0	Chris McNeal		20:52	4-11	1-7	0-0	1	0	1	2	2	9	4	0	5	0	0	3
21	Jaevin Cumberland		15:49	2-5	0-2	0-0	0	1	1	4	0	4	1	0	0	0	0	-3
35	Jaume Sorolla		10:55	1-2	0-0	0-0	1	3	4	2	0	2	0	0	1	0	1	5
23	Zach Harvey		02:07	0-0	0-0	0-0	0	0	0	2	0	0	0	0	0	0	0	-4
20	Mamoudou Diarra		07:51	1-3	0-0	0-0	1	0	1	1	0	2	0	1	0	1	0	7
Tear	n						0	0	0			0		0				_
Tota	ls			25-72	6-24	14-18	10	21	31	25	17	70	14	7	13	3	7	-3

+/-		Shooti	ng By Pe	eriod
	1 st	FG%	12-37	32.4%
ģ		зрт%	3-8	37.5%
-10		FT%	4-6	66.7%
-13	2 nd	FG%	13-35	37.1%
-3		3PT%	3-16	18.8%
-8		FT%	10-12	83.3%
3	GM	FG%	25-72	34.7%
-3		3PT%	6-24	25.0%
5		FT%	14-18	77.8%
-4 7	_			unds: 2, 2
-4		Dead	Ball Rebo	unds: 2, 2
-4 7 -7		Dead	Ball Rebo	eriod
-4 7 -7 -0:37		Dead	Ball Rebo	eriod
-4 7 -7 0:37 +/-		Dead Shootii FG% 3PT%	ng By Pe 13-29 7-16	eriod 44.8% 43.8%
-4 7 -7 0:37 +/- 14 -7	1 st	Shootii FG% 3PT% FT%	ng By Pe 13-29 7-16 6-10	eriod 44.8% 43.8% 60%
-4 7 -7 0:37 +/- 14 -7 9	1 st	Shootii FG% 3PT% FT%	ng By Pe 13-29 7-16	eriod 44.8% 43.8% 60%
-4 7 -7 0:37 +/- 14 -7 9 2	1 st	Shootii FG% 3PT% FT%	ng By Pe 13-29 7-16 6-10	eriod 44.8% 43.8% 60%
-4 7 -7 -7 -7 14 -7 9 2 18	1 st	Shootii FG% 3PT% FT% 3PT% FT%	ng By Pe 13-29 7-16 6-10 10-21 4-8 14-20	eriod 44.8% 43.8% 60% 47.6% 50.0% 70%
-4 7 -7 0:37 +/- 14 -7 9 2 18 12	1 st	Shootii FG% 3PT% FG% 3PT% FT% FG%	ng By Pe 13-29 7-16 6-10 10-21 4-8 14-20 23-50	eriod 44.8% 43.8% 60% 47.6% 50.0% 70% 46.0%
-4 7 -7 -7 -7 14 -7 9 2 18	1 st	Shootii FG% 3PT% FG% 3PT% FT% FG%	ng By Pe 13-29 7-16 6-10 10-21 4-8 14-20	eriod 44.8% 43.8% 60% 47.6% 50.0% 70%

										- 10	ecn	nıca	FOL	IIS:C	umr	eria	na 1°	0:37
Iowa	- 77		Re	cord: 9-	3													
				FG	3P	FT	Re	bou	nds	Fo	uls	ΤP	AS	τ0	СТ	Blo	cks	+/-
NO.	Name		Min	M-A	M-A	M-A	OR	DR	тот	PF	FD	IP	AS	10	31	BS	BA	+/-
55	Luka Garza	С	34:26	5-12	1-4	1-4	3	10	13	4	6	12	2	3	1	5	1	14
1	Joe Toussaint	: G	03:33	0-0	0-0	0-0	0	0	0	3	0	0	0	3	0	0	0	-7
5	CJ Fredrick	G	37:16	6-11	3-6	6-8	2	1	3	3	6	21	1	3	1	1	0	9
10	Joe Wieskam	p G	36:19	5-11	3-7	3-4	1	5	6	2	4	16	4	3	0	0	1	2
30	Connor McCa	iffery G	28:03	0-4	0-1	3-6	1	8	9	3	3	3	3	2	1	1	0	18
4	Bakari Evelyn		28:47	4-7	3-4	4-4	2	5	7	1	4	15	4	5	0	0	1	12
15	Ryan Kriener		17:34	2-4	1-2	2-2	0	2	2	1	1	7	1	3	0	0	0	-10
35	Cordell Pemsi		14:02	1-1	0-0	1-2	0	4	4	0	1	3	1	2	0	0	0	-3
Tear	n						1	3	4	П		0		0				
Tota	als			23-50	11-24	20-30	10	38	48	17	25	77	16	24	3	7	3	7
				•		•	•						Te	echn	ical	Fou	s::N	ONE
		CIN	IC	w	1			-			.							
Rigg	est lead	5 (1 st 17:34)	4E (00)	16:51)		nts fron	n	_	_	IOW	41	Peri	od b	y Pe	riod	Sco	ring	
			- (,	Tuit	novers			22	10	J I		1	st	2nd	Т	ОТ	
Bes	Scoring Run	10(2 nd 11:05)	8(1 st	1:51)	Pair	nt		- 1	38	20	11	O11			20		70	

									04.0	٠.,
	CIN	IOW	Points from	CIN	IOW	ln				
iggest lead	5 (1st 17:34)	15 (2 nd 16:51)		-	-	Period	,,		Scoring	
			Turnovers	22	10		1st	2nd	TOT	
est Scoring Run	10(2 nd 11:05)	8(1 st 1:51)	Paint	38	20			-00	9	
ead Changes		9	Second Chance	9	13	CIN	31	39	70	
imes Tied		5	Fast Breaks	14	10	IOW	39	38	77	
ime with Lead	07:26	28:45	Bench	17	25	IOW	39	36	- //	

Game 13 - Iowa 93, Kennesaw State 51

				FG	3P	FT	Re	bou	nds	Fo	uls					Blo	cks		Shootii	ng By Pe	riod
NO.	. Name		Min	M-A	M-A	M-A		DR	TOT	PF		TP	AS	то	ST	BS	ВА	+/-	1st FG%	11-26	42.39
15	Ugo Obineke	F	35:01	5-10	3-6	0-0	0	5	5	3	0	13	0	4	0	0	0	-32	3PT%	3-8	37.59
24	Bryson Lockley	F	30:27	2-11	0-3	2-2	2	4	6	3	3	6	1	4	0	1	2	-41	FT%	5-7	71.49
41	Drew Romich	F	26:28	1-2	0-0	0-0	3	2	5	1	1	2	1	1	0	0	1	-21	2 nd FG%	8-28	28,69
1	Terrell Burden	G	37:35	6-12	0-3	2-3	0	2	2	1	5	14	3	8	0	0	2	-40	3PT%	2-10	20.09
3	Adili Kuerban	G	21:13	2-7	1-4	2-2	0	5	5	2	2	7	0	2	0	0	1	-15	FT%	3-3	1009
12	Jamie Lewis		19:26	2-9	1-1	2-2	1	2	3	1	2	7	1	3	1	0	2	-25	GM FG%	19-54	35.2
45	Pietro Agostini		13:17	0-1	0-0	0-1	4	0	4	3	1	0	0	0	0	0	0	-21	3PT%	5-18	27.89
13	C.J. Washington		08:10	1-1	0-0	0-0	0	0	0	1	0	2	0	2	1	0	0	-6	FT%	8-10	80.09
10	John Ogwuche		08:23	0-1	0-1	0-0	0	0	0	0	0	0	1	0	0	0	0	-9	Dead	Ball Rebo	unds: 1
Tea	n				•	•	2	2	4			0		0							
Tota	als			19-54	5-18	8-10	12	22	34	15	14	51	7	24	2	1	8	-42			

owa	- 93		Re	cord: 1	0-3													
				FG	3P	FT	Re	bοι	ınds	Fo	uls	TD	40	то	ет	Blo	cks	+/-
NO.	Name		Min	M-A	M-A	M-A	OR	DR	TOT	PF	FD	110	AS	10	31	BS	BA	Τ/-
55	Luka Garza	С	22:58	9-11	0-1	5-8	2	6	8	1	6	23	2	0	2	1	0	29
1	Joe Toussaint	G	21:54	2-5	0-0	2-2	0	1	1	2	1	6	7	2	5	0	0	29
5	CJ Fredrick	G	25:18	3-5	2-3	0-0	0	4	4	2	0	8	5	1	2	1	0	27
10	Joe Wieskamp	G	21:59	8-12	1-4	1-1	2	1	3	2	2	18	2	1	1	0	1	30
30	Connor McCaffery	G	29:26	2-8	1-4	0-2	0	3	3	2	1	5	2	0	2	1	0	40
4	Bakari Evelyn		19:19	1-2	1-2	0-0	0	1	1	2	0	3	3	2	1	0	0	21
15	Ryan Kriener		16:53	9-9	1-1	1-1	1	4	5	1	2	20	2	0	0	2	0	17
35	Corde Pems		19:12	4-6	0-0	0-0	1	0	1	1	0	8	3	0	1	1	0	12
20	Riley Til		13:29	0-4	0-0	0-2	1	1	2	0	2	0	1	0	0	2	0	7
0	Michael Baer		05:28	1-1	0-0	0-2	1	2	3	1	1	2	0	0	0	0	0	0
24	Nicolas Hobbs		04:04	0-2	0-1	0-0	0	0	0	0	0	0	0	0	0	0	0	-2
Tean	n			•	•		1	0	1			0		1				
Tota	ls			39-65	6-16	9-18	9	23	32	14	15	93	27	7	14	8	1	42
													Т	echi	nical	Fou	s: N	40

Blo	cks	4		Period
BS	BA		1st FG% 19-3	
1	0	29		
0	0	29		63.6
1	0	27	2nd FG% 20-3	4 58.8
0	1	30		33.3
1	0	40		
0	0	21		
2	0	17		
1	0	12		
2	0	7	Dead Ball R	ebounds:
0	0	0		
0	0	-2		
8	1	42		
	1 0 1 0 1 0 2 1 1 2 0 0 0	1 0 0 0 1 0 0 1 1 0 0 0 2 0 1 0 2 0 0 0 0 0	BS BA +/- 1 0 29 0 0 29 1 0 27 0 1 30 1 0 40 0 0 21 2 0 17 1 0 12 2 0 7 1 0 0 0 0 0 0 0	BS BA N-1 41 FGV 19.3 19.5 19

Feriod 61.3% 40.0% 63.6% 58.8% 33.3% 28.6% 60.0% 37.5% 50.0% cunds: 4 4

Game 14 - #21/21 Penn State 89 Iowa 86

				FG	3P	FT	Re	bou	nds	Fo	uls	Ŧ	AS	τ0	СТ	Blo	cks	+/-
NO.	Name		Min	M-A	M-A	M-A	OR	DR	тот	PF	FD	IP	AS	10	31	BS	ВА	+/
55	Luka Garza	С	34:56	13-19	1-3	7-14	6	6	12	3	10	34	0	1	1	2	1	-4
1	Joe Toussaint	G	28:32	6-14	2-4	4-4	0	1	1	3	3	18	4	3	2	0	2	-1
5	CJ Fredrick	G	13:47	0-4	0-2	0-0	1	0	1	1	0	0	2	0	0	0	1	-7
10	Joe Wieskamp	G	35:02	8-15	5-10	2-2	2	8	10	2	1	23	1	4	0	0	0	0
30	Connor McCaffery	G	29:01	1-6	1-3	0-0	0	4	4	3	0	3	4	0	0	0	1	3
4	Bakari Evelyn		22:32	0-1	0-0	0-0	1	1	2	3	0	0	2	2	0	0	0	6
15	Ryan Kriener		25:07	3-6	2-4	0-0	1	1	2	1	2	8	2	2	0	3	0	0
35	Cordell Pemsl		11:03	0-0	0-0	0-0	1	5	6	0	0	0	1	3	1	0	0	2
Tear	m						2	3	5			0		0				Т
Tota	nls			31-65	11-26	13-20	14	29	43	16	16	86	16	15	4	5	5	7

s	+/-		Shooti	ng By Pe	riod
BA	+/-	1 st	FG%	13-28	46.4%
1	-4		3РТ%	5-12	41.7%
2	-15		FT%	7-10	70%
1	-7	2 nd	FG%	18-37	48.6%
0	0		3PT%	6-14	42.9%
1	3		FT%	6-10	60%
0	6	GM	FG%	31-65	47.7%
0	0		3PT%	11-26	42.3%
0	2		FT%	13-20	65.0%
5	-3 ONE		Dead	Ball Rebo	unds: 3, (
5 ::N	-				
5 ::N	-		Shooti	ng By Pe	eriod
5 ::Ne	+/-		Shooti FG%	ng By Pe	eriod 44.1%
S:No	+/- 9		Shooti FG% 3PT%	ng By Pe 15-34 4-15	eriod 44.1% 26.7%
ks BA 0	+/- 9 1	1 st	Shooti FG% 3PT% FT%	ng By Pe	eriod 44.1% 26.7%
5 ks BA 0 2	+/- 9 1 -3	1 st	Shooti FG% 3PT% FT%	ng By Pe 15-34 4-15	44.1% 26.7% 62.5%
5 ks 0 2 1	+/- 9 1 -3 6	1 st	Shooti FG% 3PT% FT%	ng By Pe 15-34 4-15 5-8	44.1% 26.7% 62.5% 47.4%
5 ks BA 0 2 1 1	+/- 9 1 -3 6	1 st	Shooti FG% 3PT% FT% FG% 3PT%	ng By Pe 15-34 4-15 5-8 18-38	44.1% 26.7% 62.5% 47.4% 30.8%
5 ks BA 0 2 1 1 1 0	+/- 9 1 -3 6 0 6	1 st	Shooti FG% 3PT% FT% FG% 3PT% FT%	15-34 4-15 5-8 18-38 4-13	44.1% 26.7% 62.5% 47.4% 30.8% 71.4%
5 ks 0 2 1 1 0 0	+/- 9 1 -3 6 0 6	1 st	Shooti FG% 3PT% FT% FG% 3PT% FT%	ng By Pe 15-34 4-15 5-8 18-38 4-13 10-14	44.1% 26.7% 62.5% 47.4% 30.8% 71.4% 45.8%
5 ks BA 0 2 1 1 1 0 0 0	+/- 9 1 -3 6 0 6 0 4	1 st	Shooti FG% 3PT% FT% FG% 3PT% FT%	15-34 4-15 5-8 18-38 4-13 10-14 33-72	44.1% 26.7% 62.5% 47.4% 30.8% 71.4% 45.8% 28.6%
5 ks 0 2 1 1 0 0	+/- 9 1 -3 6 0 6	1 st	Shooti FG% 3PT% FT% 3PT% FT% 1FG% 3PT% FT%	15-34 4-15 5-8 18-38 4-13 10-14 33-72 8-28	44.1% 26.7% 62.5% 47.4% 30.8% 71.4% 45.8% 28.6% 68.2%

enn	St 89		Re	cord: 12	-2 (2-1)												
				FG	3P	FT	Re	bou	nds	Fo	uls	TP	40	то	СТ	Blo	cks	+/-
NO.	Name		Min	M-A	M-A	M-A	OR	DR	TOT	PF	FD	IP	AS	10	31	BS	BA	+/-
11	Lamar Stevens	F	23:27	6-11	0-2	4-8	2	2	4	4	4	16	1	3	2	0	0	9
24	Mike Watkins	С	21:17	2-5	0-0	0-1	3	1	4	5	1	4	1	1	1	3	2	1
0	Myreon Jones	G	29:16	2-9	1-6	0-0	2	1	3	2	0	5	0	1	1	0	1	-3
2	Myles Dread	G	27:42	3-11	2-8	6-6	2	5	7	0	4	14	4	0	1	0	1	6
5	Jamari Wheeler	G	25:24	2-5	0-1	0-0	0	1	1	1	1	4	3	1	2	0	1	0
21	John Harrar		13:37	0-0	0-0	0-0	3	3	6	2	0	0	0	1	1	0	0	6
12	Izaiah Brockington		24:16	9-15	0-3	5-7	1	1	2	2	4	23	0	0	2	0	0	0
4	Curtis Jones		22:39	6-9	4-6	0-0	0	4	4	0	1	16	3	0	0	2	0	4
1	Seth Lundy		10:15	3-6	1-2	0-0	2	1	3	0	1	7	1	0	1	0	0	-3
15	Trent Buttrick		02:07	0-1	0-0	0-0	0	0	0	0	0	0	0	0	0	0	0	-5
Tear	n						0	5	5			0		1				
Tota	İs			33-72	8-28	15-22	15	24	39	16	16	89	13	8	11	5	5	3

 Points from Turnovers
 IOA

 7
 Paint
 34

 Second Chance
 19

PSU	Period	by Pe	eriod S	coring
20		1st	2nd	TOT
38	IOA	38	48	86
18				
22	PSU	39	50	89
46	F30	33	50	09

	KSU	IOWA
Biggest lead	0 (1 st 20:00)	46 (2 nd 3:14)
Best Scoring Run	5 (1 st 8:39)	16 (2 nd 12:20)
Lead Changes		0
Times Tied		0
Time with Lead	00:00	39:41

Points from	KSU	IOWA
Turnovers	4	34
Paint	22	64
Second Chance	6	8
Fast Breaks	3	21
Bench	9	33

Period I	ру Ре	riod S	coring
	1st	2nd	TOT
KSU	30	21	51
IOWA	49	44	93

Lead Changes
Times Tied
Time with Lead

7 (2nd 9:30) 8 (1st 3:48) Best Scoring Run 9(1st 0:37) 6(1st 3:48)

10 19:25 14:53

Game 15 - Nebraska 76, Iowa 70

owa -	- 70		Record: 10	-5 (1-3)	,															
			FG	3P	FT	Re	bou	nds	Fo	uls	ΤP	40	то	ст	Blo	cks	+/-	Shooti	ng By Pe	riod
NO.	Name	Mi	n M-A	M-A	M-A	OR	DR	TOT	PF	FD	11-	AS	10	31	BS	BA	+/-	1 st FG%	14-36	38.9%
15	Ryan Kriener	F 28:	27 3-7	0-3	0-0	3	4	7	2	1	6	2	1	1	0	0	-7	3PT%	2-19	10.5%
55	Luka Garza	36:	01 7-15	0-4	2-3	6	12	18	2	6	16	2	0	1	1	0	0	FT%	1-1	100%
1	Joe Toussaint (34:	34 7-18	0-5	0-0	3	3	6	4	2	14	4	4	0	0	0	-15	2 nd FG%	18-41	43.9%
10	Joe Wieskamp	35:	33 10-23	1-10	0-0	3	4	7	2	0	21	2	3	1	0	1	-1	3PT%	2-14	14.3%
30	Connor McCaffery (37:	17 3-8	3-7	0-2	0	2	2	4	4	9	4	0	3	0	0	0	FT%	1-4	25%
4	Bakari Evelyn	140	39 0-3	0-3	0-0	0	0	0	3	1	0	2	0	0	1	0	-4	GM FG%	32-77	41.6%
35	Cordell Pemsl	09:	11 2-3	0-1	0-0	1	2	3	0	0	4	1	2	0	1	0	2	3PT%	4-33	12.1%
20	Riley Till	04:	18 0-0	0-0	0-0	0	0	0	3	0	0	0	1	0	0	0	-5	FT%	2-5	40.0%
Tean	n					3	2	5			0		0					Dead	Ball Rebo	unds: 1, I
Tota	ls		32-77	4-33	2-5	19	29	48	21	14	70	17	11	6	3	1	-6			

Ŧ.	 Fouls:Coach	48147-00

Nebra	ıska - 76		Re	cord: 7-	8 (2-2)													
				FG	3P	FT	Re	bou	nds	Fo	uls		AS		~=	Blo	cks	
NO.	Name		Min	M-A	M-A	M-A	OR	DR	тот	PF	FD	IP	AS	10	51	BS	BA	+
24	Yvan Ouedraogo	F	21:50	2-4	0-0	1-2	0	7	7	2	1	5	3	3	1	0	1	-4
3	Cam Mack	G	39:26	6-13	2-7	1-2	0	2	2	0	2	15	10	1	0	0	0	6
11	Dachon Burke	G	28:25	5-8	1-3	2-3	0	1	1	4	3	13	0	2	0	0	0	-
22	Haanif Cheatham	G	33:25	4-8	3-4	3-8	2	4	6	0	3	14	0	2	1	0	1	:
34	Thorir Thorbjarnarson	G	35:40	6-9	3-6	2-4	1	8	9	3	3	17	1	2	2	0	0	1
1	Kevin Cross		18:10	3-8	1-3	4-5	1	4	5	3	6	11	0	1	1	0	1	1
25	Matej Kavas		07:23	0-0	0-0	0-0	0	0	0	0	0	0	1	0	0	1	0	;
30	Charlie Easley	15:41	0-3	0-3	1-2	0	1	1	2	2	1	1	0	2	0	0		
Tear	n		2	1	3			0		0								
Tota	ls		26-53	10-26	14-26	6	28	34	14	20	76	16	11	7	1	3	6	
													To	ohni	anl I	Coul	ou NIC	7

	Shooti	ng By Pe	eriod
1 st	FG%	14-30	46.7%
	3РТ%	7-16	43.8%
	FT%	3-6	50%
2 nd	FG%	12-23	52.2%
	3PT%	3-10	30.0%
	FT%	11-20	55%
GM	IFG%	26-53	49.1%
1	3PT%	10-26	38.5%
	FT%	14-26	53.8%

	IOWA	NEB							
Diament lead			Points from	IOWA	NEB	Period b	y Pei	riod S	coring
Biggest lead	1 (2 nd 12:41)	(,	Turnovers	16	10		1st	2nd	TOT
Best Scoring Run	8(2 nd 18:08)	8(1 st 10:59)	Paint	52	26				
Lead Changes	2	2	Second Chance	17	3	IOWA	31	39	70
Times Tied	4	1	Fast Breaks	7	9	NEB	38	38	76
Time with Lead	00:38	37:41	Bench	4	12	NED	30	36	76

Game 16 - Iowa 67, #12/14 Maryland 49

Maryl	and - 49		Re	cord: 13	3-3 (3-2)												
				FG	3P	FT	Re	bou	nds	Fo	uls	тп	AS	то	ет	Blo	cks	+
NO.	Name		Min	M-A	M-A	M-A	OR	DR	тот	PF	FD	IP	AS	10	31	BS	BA	+1
24	Donta Scott	F	25:08	2-7	1-4	2-2	1	2	3	1	3	7	2	1	2	0	0	-1
25	Jalen Smith	F	29:21	5-7	0-0	3-4	1	4	5	0	3	13	0	2	1	2	0	-1
1	Anthony Cowan	G	35:34	2-10	2-9	3-7	1	3	4	1	5	9	3	3	0	1	0	-2
2	Aaron Wiggins	G	16:24	0-4	0-2	0-0	0	0	0	3	0	0	1	3	1	0	0	-7
11	Darryl Morsell	G	29:51	3-9	0-1	1-2	2	4	6	1	1	7	2	1	3	0	1	-1
5	Eric Ayala		27:17	0-6	0-3	2-2	0	5	5	2	1	2	1	4	0	1	2	-2
4	Ricky Lindo Jr.		06:39	2-2	0-0	0-0	0	2	2	2	0	4	0	0	0	1	0	8
10	Serrel Smith Jr.		13:48	2-4	1-2	0-2	1	0	1	3	1	5	1	1	1	0	1	-6
0	Joshua Tomaic		03:24	1-1	0-0	0-0	1	1	2	0	0	2	0	0	0	0	0	-2
12	Reese Mona		03:24	0-0	0-0	0-1	1	0	1	0	1	0	0	0	0	0	0	-2
15	Chol Marial		07:15	0-1	0-0	0-0	1	1	2	1	0	0	1	2	0	0	1	-1
13	Hakim Hart		01:55	0-1	0-1	0-0	0	0	0	0	0	0	0	0	0	0	0	4
Tear	n						0	1	1			0		0				
Tota	ls			17-52	4-22	11-20	9	23	32	14	15	49	11	17	8	5	5	-1

Shooti	ng By Pe	riod
1 st FG%	7-23	30.4%
3PT%	2-9	22.2%
FT%	8-16	50%
2 nd FG%	10-29	34.5%
3PT%	2-13	15.4%
FT%	3-4	75%
GM FG%	17-52	32.7%
3PT%	4-22	18.2%
FT%	11-20	55.0%

Iowa	- 67	Re	cord: 11	-5 (2-3)												
			FG	3P	FT	Re	bor	ınds	Fo	uls	TP	•	то		Blo	cks	+/-
NO.	Name	Min	M-A	M-A	M-A	OR	DR	TOT	PF	FD	IP	AS	10	31	BS	BA	+/-
15	Ryan Kriener F	22:05	2-2	0-0	3-3	2	4	6	2	2	7	1	3	0	1	0	8
55	Luka Garza C	35:13	8-21	1-4	4-6	5	8	13	3	6	21	1	1	1	2	3	14
1	Joe Toussaint G	16:05	1-4	0-0	2-2	1	0	1	2	2	4	5	5	3	1	1	13
10	Joe Wieskamp G	39:10	9-16	5-9	3-3	3	8	11	1	3	26	0	2	4	1	0	17
30	Connor McCaffery G	31:12	1-7	1-3	0-0	0	3	3	2	0	3	2	1	1	0	0	7
4	Bakari Evelyn	30:02	1-7	1-6	0-0	2	3	5	4	0	3	2	3	0	0	1	10
35	Cordell Pemsl	22:42	1-3	1-1	0-0	0	2	2	0	1	3	4	2	1	0	0	14
20	Riley Till	03:31	0-1	0-0	0-0	0	0	0	1	0	0	1	0	0	0	0	7
Tear	n					2	1	3			0		1				
Tota	ls		23-61	9-23	12-14	15	29	44	16	14	67	16	18	10	5	5	18

ng By Pe	riod
13-32	40.6%
6-10	60.0%
6-7	85.7%
10-29	34.5%
3-13	23.1%
6-7	85.7%
23-61	37.7%
9-23	39.1%
12-14	85.7%
	13-32 6-10 6-7 10-29 3-13 6-7 23-61 9-23

Technical Fouls:Coach 1st14:36

	UMD	IOWA							
		_	Points from	UMD	IOWA	Period b	v Pe	riod S	corina
	- (,	22 (2 nd 2:03)	Turnovers	17	13		1st	2nd	TOT
Best Scoring Run	5(1st 2:26)	14(1st 6:37)	Paint	24	26				
Lead Changes		3	Second Chance	9	13	UMD	24	25	49
Times Tied		3	Fast Breaks	11	12	IOWA	38	29	67
Time with Lead	07:58	29:27	Bench	13	6	IOWA	38	29	6/

| Fig. 2 | Fig. 3 | Fig. 4 | F

Game 18 - Iowa 90, #19/20 Michigan 83

Game 17 - Iowa 75, Northwestern 62

Iowa	- 75	Re	cord: 12	2-5 (3-3)																
			FG	3P	FT	Re	bou	nds	Fo	uls	Ŧ	AS	τ0	СТ	Blo	cks	+/-	Shooti	ng By Pe	eriod
NO.	Name	Min	M-A	M-A	M-A	OR	DR	тот	PF	FD	IP	AS	10	31	BS	BA	+/-	1 st FG%	15-28	53.6%
55	Luka Garza (23:56	10-14	2-3	5-6	0	3	3	3	7	27	0	2	0	2	0	11	3PT%	8-15	53.3%
1	Joe Toussaint (15:50	0-5	0-0	0-0	0	0	0	0	0	0	1	0	0	0	1	-6	FT%	3-4	75%
5	CJ Fredrick (30:55	4-10	3-7	0-0	0	2	2	1	0	11	5	2	2	0	0	14	2 nd FG%	11-27	40.7%
10	Joe Wieskamp (35:12	2-8	0-3	7-7	2	4	6	3	4	11	3	0	2	1	0	12	3PT%	2-7	28.6%
30	Connor McCaffery (30:49	3-5	2-3	0-0	2	5	7	3	0	8	3	1	0	0	0	7	FT%	10-11	90.9%
15	Ryan Kriener	20:20	4-5	1-1	1-2	1	4	5	1	4	10	1	1	0	1	1	1	GM FG%	26-55	47.3%
4	Bakari Evelyn	27:31	3-7	2-4	0-0	0	5	5	2	2	8	7	0	0	0	0	16	3PT%	10-22	45.5%
35	Cordell Pemsl	15:27	0-1	0-1	0-0	0	2	2	3	1	0	4	1	1	1	0	10	FT%	13-15	86.7%
Tea	n					0	2	2			0		0					Dead	Ball Rebo	unds: 2, 0
Tota	ils		26-55	10-22	13-15	5	27	32	16	18	75	24	7	5	5	2	13			

North	western - 62		Re	cord: 6-	10 (1-5)													
				FG	3P	FT	Re	bou	ınds	Fo	uls	ΤP	40	то	СТ	Blo	cks	+/-	łſ
NO.	Name		Min	M-A	M-A	M-A	OR	DR	TOT	PF	FD	115	AS	10	31	BS	BA	+/-	Н
10	Miller Kopp	F	33:52	5-17	2-8	3-4	4	3	7	0	3	15	1	1	1	1	0	-15	Н
22	Pete Nance	F	28:07	4-9	0-0	3-5	3	7	10	2	2	11	1	0	0	0	1	-6	Н
31	Robbie Beran	F	27:40	4-11	1-1	0-0	1	4	5	3	0	9	0	2	2	1	2	-8	Ш
15	Ryan Young	С	18:12	3-5	1-1	1-3	2	2	4	5	4	8	1	1	0	0	0	-6	Н
12	Pat Spencer	G	28:54	1-4	0-1	3-3	0	2	2	1	1	5	4	4	0	0	0	-15	Н
21	A.J. Turner		31:49	2-7	1-5	3-4	1	0	-1	2	4	8	4	0	0	0	1	-14	Н
4	Jared Jones		14:56	1-3	0-0	2-2	0	2	2	5	2	4	0	0	0	0	1	-4	Н
2	Ryan Greer		14:30	1-2	0-1	0-0	0	2	2	0	0	2	1	0	1	0	0	-1	Н
33	Tino Malnati		02:00	0-0	0-0	0-0	0	0	0	0	0	0	1	0	0	0	0	4	ľ
Tear	n		•		•		2	1	3			n		1					1

10W NWU 18 (2nd 5:01) 4 (1st 10:18)

Best Scoring Run 9(2nd 6:03) 5(1st 18:47)

Lead Changes

	FG	3P	FT	Re	bou	nds	Fo	uls	TP	۸.	то	ет	Blo	cks	+/-	Shooti	ng By Pe	riod
n	M-A	M-A	M-A	OR	DR	TOT	PF	FD	11	АЗ	10	31	BS	BA	+/-	1 st FG%	12-33	36.4%
52	5-17	2-8	3-4	4	3	7	0	3	15	1	1	1	1	0	-15	3PT%	4-12	33.3%
)7	4-9	0-0	3-5	3	7	10	2	2	11	1	0	0	0	1	-6	FT%	7-10	70%
10	4-11	1-1	0-0	1	4	5	3	0	9	0	2	2	1	2	-8	2 nd FG%	9-25	36.0%
12	3-5	1-1	1-3	2	2	4	5	4	8	1	1	0	0	0	-6	3PT%	1-5	20.0%
54	1-4	0-1	3-3	0	2	2	1	1	5	4	4	0	0	0	-15	FT%	8-11	72.7%
19	2-7	1-5	3-4	1	0	1	2	4	8	4	0	0	0	1	-14	GM FG%	21-58	36.2%
56	1-3	0-0	2-2	0	2	2	5	2	4	0	0	0	0	1	-4	3PT%	5-17	29.4%
30	1-2	0-1	0-0	0	2	2	0	0	2	1	0	1	0	0	-1	FT%	15-21	71.4%
00	0-0	0-0	0-0	0	0	0	0	0	0	1	0	0	0	0	4	Dead	Ball Rebo	unds: 3,
				2	1	3			0		1							
	21-58	5-17	15-21	13	23	36	18	16	62	13	9	4	2	5	-13			

														Te	echn	nical	F
oti	ng By Pe	riod	low	a - 90		Re	cord: 13	-5 (4-3)								
6	12-33	36.4%					FG	3P	FT	Re	bou	ınds	Fo	uls	TD	AS	٦
%	4-12	33.3%	NO). Name		Min	M-A	M-A	M-A	OR	DR	TOT	PF	FD	IP	AS	ľ
•	7-10	70%	55	Luka Garza	С	32:39	10-18	2-3	11-13	1	6	7	2	12	33	0	ī
6	9-25	36.0%	1	Joe Toussaint	G	13:07	1-3	0-0	0-0	1	1	2	0	0	2	1	
%	1-5	20.0%	5	CJ Fredrick	G	38:04	6-9	3-4	6-6	0	4	4	1	3	21	3	ī
,	8-11	72.7%	10) Joe Wieskamp	G	34:29	4-11	3-5	9-10	1	4	5	2	4	20	3	
6	21-58	36.2%	30	Connor McCaffery	G	34:24	0-2	0-0	0-0	4	9	13	2	0	0	5	ī
%	5-17	29.4%	4	Bakari Evelyn		19:34	0-2	0-1	0-0	0	1	1	2	0	0	5	
•	15-21	71.4%	15	Ryan Kriener		22:24	6-8	1-3	1-1	1	1	2	2	3	14	3	ı
ad	Ball Rebo	unds: 3, 1	35	Cordell Pemsl		05:19	0-0	0-0	0-0	0	0	0	2	0	0	2	
			Te	am						1	3	4		\neg	0		ī

NO. Name

NO. Name
23 Brandon Johns Jr.
15 Jon Teske
3 Zavier Simpson
21 Franz Wagner
55 Eli Brooks
51 Austin Davis
0 David DeJulius
5 Adrien Nunez
11 Colin Castleton

	Shooti	ng By Pe	riod
1 st	FG%	18-37	48.6%
	3PT%	5-17	29.4%
	FT%	2-2	100%
2 nd	FG%	16-31	51.6%
	3PT%	6-17	35.3%
	FT%	2-3	66.7%
GM	FG%	34-68	50.0%
	3PT%	11-34	32.4%
	FT%	4-5	80.0%
	Dead	Ball Rebo	unds: 0, 0

Iowa	- 90		Re	cord: 13	-5 (4-3)												
				FG	3P	FT	Re	bou	ınds	Fo	uls	ΤP	۸.	то	ст	Blo	cks	+/-
NO.	Name		Min	M-A	M-A	M-A	OR	DR	TOT	PF	FD	11-	АЗ	10	31	BS	BA	+/-
55	Luka Garza	О	32:39	10-18	2-3	11-13	1	6	7	2	12	33	0	2	1	1	2	4
1	Joe Toussaint	G	13:07	1-3	0-0	0-0	1	1	2	0	0	2	1	3	0	0	0	-9
5	CJ Fredrick	G	38:04	6-9	3-4	6-6	0	4	4	1	3	21	3	4	0	1	0	8
10	Joe Wieskamp	G	34:29	4-11	3-5	9-10	1	4	5	2	4	20	3	1	0	0	2	-8
30	Connor McCaffery	G	34:24	0-2	0-0	0-0	4	9	13	2	0	0	5	2	1	0	1	5
4	Bakari Evelyn		19:34	0-2	0-1	0-0	0	1	-1	2	0	0	5	1	0	0	0	10
15	Ryan Kriener		22:24	6-8	1-3	1-1	1	1	2	2	3	14	3	1	0	0	0	18
35	Cordell Pemsl		05:19	0-0	0-0	0-0	0	0	0	2	0	0	2	0	0	0	0	7
Tear	n						1	3	4			0		1				
Tota	ls			27-53	9-16	27-30	9	29	38	13	22	90	22	15	2	2	5	7
						•				•			Te	chn	ical	Foul	s::N	ONE

	Shooti	ng By Pe	riod
1 st	FG%	15-29	51.7%
	3PT%	5-11	45.5%
	FT%	12-12	100%
2 nd	FG%	12-24	50.0%
	3PT%	4-5	80.0%
	FT%	15-18	83.3%
GM	FG%	27-53	50.9%
	3PT%	9-16	56.3%
	FT%	27-30	90.0%

	MICH	IOWA	Points from	MICH	IOWA	Period b	v Do	riod C	ooring
Biggest lead	7 (1st 15:01)	11 (1st 7:48)	Turnovers	15	6	renou L	,		
	,	,	Turriovers				1st	2nd	TOT
Best Scoring Run	7(2 nd 12:46)	10(1st 10:37)	Paint	34	30				-00
Lead Changes		5	Second Chance	7	2	MICH	43	40	83
Times Tied		2	Fast Breaks	12	16	IOWA			-00
Time with Lead	14:11	24:05	Bench	17	14	IOWA	4/	43	90

Game 19 - Iowa 85, #24/25 Rutgers 80

18 14

Period by Period Scoring

1st 2nd TOT

IOW 41 34 75

NWU 35 27 62

Rutge	ers - 80		Re	cord: 14	-5 (5-3	3)												
				FG	3P	FT	Re	bou	ınds	Fo	uls	TD		то	СТ	Blo	cks	
NO.	Name		Min	M-A	M-A	M-A	OR	DR	TOT	PF	FD	TP	Ao	10	51	BS	ВА	+/-
1	Akwasi Yeboah	F	26:51	6-11	3-7	2-2	1	2	3	3	2	17	2	0	0	0	0	11
15	Myles Johnson	C	27:01	4-5	0-0	2-4	2	2	4	3	3	10	4	0	3	0	0	1
22	Caleb McConnell	G	25:09	2-6	1-2	1-3	0	1	1	4	2	6	5	2	0	0	0	4
23	Montez Mathis	G	17:15	2-10	0-1	2-4	3	1	4	1	3	6	1	0	0	0	4	-7
24	Ron Harper Jr.	G	31:24	10-14	3-6	6-6	2	7	9	4	4	29	0	1	0	0	1	4
0	Geo Baker		21:36	1-6	0-4	2-2	0	0	0	1	1	4	2	0	0	0	0	-3
4	Paul Mulcahy		16:36	1-2	0-0	0-0	0	5	5	3	0	2	2	2	1	0	0	-1
13	Shaq Carter		11:37	2-2	0-0	0-0	0	2	2	1	0	4	0	2	0	0	0	-2
42	Jacob Young		21:18	1-6	0-1	0-0	0	0	0	1	1	2	1	2	1	0	0	-12
11	Mamadou Doucoure		01:13	0-1	0-0	0-0	0	0	0	0	0	0	0	0	0	0	0	-3
Tean	n	_					2	0	2	Г	_	0		0				
Tota	ls			29-63	7-21	15-21	10	20	30	21	16	80	17	9	5	0	5	-5
													Te	echn	ical	Fou	ls::N	ON
owa -	- 85		Re	cord: 14	1-5 (5-3	3)												
				FG	3P	FT	Re	bou	ınds	Fo	uls	TP	40	то	ет	Blo	cks	+/
NO.	Name		Min	M-A	M-A	M-A	OR	DR	TOT	PF	FD	IF	AS	10	31	BS	BA	+/
55	Luka Garza	С	34:32	11-17	2-4	4-7	5	8	13	3	6	28	0	0	2	4	0	11

3PT% 6-11 54.5% FT% 3-4 75% 2nd FG% 12-34 35.3% 3PT% 1-10 10.0% FT% 12-17 70.6% GM FG% 29-63 46.0% 3PT% 7-21 33.3%	Sho	oting By P	eriod
FT% 3-4 75% 2nd FG% 12-34 35.3% 3PT% 1-10 10.0% FT% 12-17 70.6% GM FG% 29-63 46.0% 3PT% 7-21 33.3% FT% 15-21 71.4%	1 st FG	% 17-29	58.6%
2nd FG% 12-34 35.3% 3PT% 1-10 10.0% FT% 12-17 70.6% GM FG% 29-63 46.0% 3PT% 7-21 33.3% FT% 15-21 71.4%	3P1	Γ% 6-11	54.5%
3PT% 1-10 10.0% FT% 12-17 70.6% GM FG% 29-63 46.0% 3PT% 7-21 33.3% FT% 15-21 71.4%	FT?	6 3-4	75%
FT% 12-17 70.6% GM FG% 29-63 46.0% 3PT% 7-21 33.3% FT% 15-21 71.4%	2 nd FG ^c	% 12-34	35.3%
GM FG% 29-63 46.0% 3PT% 7-21 33.3% FT% 15-21 71.4%	3P1	T% 1-10	10.0%
3PT% 7-21 33.3% FT% 15-21 71.4%	FT?	6 12-17	70.6%
FT% 15-21 71.4%	GM FG	% 29-63	46.0%
	3P1	T% 7-21	33.3%
Dead Ball Rebounds: 2.	FT?	6 15-21	71.4%
	De	ad Ball Reb	ounds: 2, 0

		Shooti	ng By Pe	eriod
	1 st	FG%	16-26	61.5%
		3PT%	5-12	41.7%
		FT%	1-4	25%
	2 nd	FG%	13-29	44.8%
		3PT%	4-13	30.8%
		FT%	17-21	81%
	GM	FG%	29-55	52.7%
		3PT%	9-25	36.0%
2		FT%	18-25	72 0%

Game 20 - Iowa 68, Wisconsin 62

				FG	3P	FT	Re	bou	nds	Fo	uls		AS		~=	Blo	cks	
NO.	Name		Min	M-A	M-A	M-A	OR	DR	тот	PF	FD	TP	AS	10	SI	BS	ВА	+/-
2	Aleem Ford	F	19:07	2-8	1-3	1-2	1	1	2	3	2	6	0	1	0	0	1	-3
5	Tyler Wahl	F	25:52	2-6	0-2	0-1	2	5	7	3	3	4	1	2	0	0	2	-2
35	Nate Reuvers	F	28:33	6-15	0-2	1-3	0	3	3	4	2	13	0	0	0	2	1	-8
0	D'Mitrik Trice	G	36:46	5-10	3-6	3-4	1	8	9	4	3	16	6	1	1	0	1	-5
34	Brad Davison	G	33:03	2-8	2-7	0-0	1	4	5	5	2	6	1	2	0	0	0	-7
11	Micah Potter		14:55	3-7	0-2	1-1	3	3	6	4	2	7	1	1	1	2	1	3
1	Brevin PritzI		31:33	3-8	2-6	0-0	0	4	4	3	0	8	2	1	0	0	0	-8
12	Trevor Anderson		10:11	1-2	0-0	0-0	1	1	2	2	0	2	1	1	0	0	1	0
Fear	n						0	2	2			0		0				
Tota	ls			24-64	8-28	6-11	9	31	40	28	14	62	12	9	2	4	7	-6

/-	Shootii	ng By Pe	riod
1	1 st FG%	11-33	33.3%
1	3PT%	4-12	33.3%
П	FT%	4-7	57.1%
3	2 nd FG%	13-31	41.9%
П	3PT%	4-16	25.0%
	FT%	2-4	50%
	GM FG%	24-64	37.5%
П	3PT%	8-28	28.6%
ı	FT%	6-11	54.5%
1	Dead	Ball Rebo	unds: 3, 0

owa -	- 68	Re	cord: 15	-5 (6-3)													
			FG	3P	FT	Re	bou	nds	Fo	uls	TD	AS	то	QТ	Blo	cks	+/-	Г
NO.	Name	Min	M-A	M-A	M-A	OR	DR	TOT	PF	FD		~5		٥.	BS	BA	T /-	ŀ
55	Luka Garza C	36:54	6-17	0-2	9-13	6	12	18	3	12	21	0	4	0	3	1	7	
1	Joe Toussaint G	25:19	4-8	0-1	3-3	0	2	2	2	4	11	4	1	1	0	1	16	
5	CJ Fredrick G	36:51	5-11	2-5	5-6	3	1	4	2	4	17	2	2	1	0	0	6	:
10	Joe Wieskamp G	34:45	4-12	1-5	3-4	1	9	10	0	4	12	1	0	0	1	2	7	ı
30	Connor McCaffery G	30:32	0-4	0-4	3-4	1	5	6	2	2	3	2	1	0	0	0	2	ı
4	Bakari Evelyn	10:50	0-2	0-1	0-0	0	0	0	1	0	0	1	0	0	0	0	-3	ŀ
15	Ryan Kriener	20:07	1-5	0-2	2-2	0	1	1	4	1	4	0	1	0	2	0	-3	
35	Cordell PemsI	04:42	0-1	0-0	0-0	0	1	1	1	0	0	0	0	0	1	0	-2	
Tear	n					2	2	4			0		0					-
Tota	ls		20-60	3-20	25-32	13	33	46	15	27	68	10	9	2	7	4	6	
										-	Tech	nnica	l Fo	uls:0	arza	a 2 nd	0:02	

Shooti	ng By Pe	eriod
1 st FG%	11-31	35.5%
3PT%	1-11	9.1%
FT%	7-10	70%
2 nd FG%	9-29	31.0%
3PT%	2-9	22.2%
FT%	18-22	81.8%
GM FG%	20-60	33.3%
3PT%	3-20	15.0%
FT%	25-32	78.1%
Dead	Ball Rebo	unds: 3, 0

	WIS	IOWA	Points from	WIS	IOWA	Period b	D		
Biggest lead	12 (2 nd 7:13)	7 (2 nd 0:14)	Turnovers	9	9	Period L		2nd	TOT
Best Scoring Run	7(2 nd 13:39)	12(2 nd 2:18)	Paint	20	28				
Lead Changes		5	Second Chance	6	16	WIS	30	32	62
Times Tied	1	7	Fast Breaks	4	25	IOWA	30	38	68
Time with Lead	22:24	14:09	Bench	17	4	IOWA	30	36	00

T-4-	1-			00 55	0.05	10.05	4.4	07	20	47	04	O.F.	10	4.5	0	-	0	-	
Tea	m						1	1	2			0		2					1-
35	Cordell Pemsl		11:00	1-1	0-0	0-0	1	1	2	0	0	2	0	2	0	0	0	-13	ΙL
15	Ryan Kriener		18:17	4-7	2-4	1-2	1	1	2	1	2	11	2	3	0	0	0	9	H
4	Bakari Evelyn		12:05	0-1	0-1	0-0	0	2	2	3	0	0	3	2	0	0	0	-2	Н
30	Connor McCaffery	G	24:05	0-4	0-3	4-4	0	4	4	3	2	4	3	2	0	0	0	-4	iΙ
10	Joe Wieskamp	G	34:23	5-9	2-5	6-6	0	4	4	1	4	18	4	1	0	1	0	9	iΙ
5	CJ Fredrick	G	35:30	3-8	2-7	0-0	1	1	2	2	1	8	3	1	0	0	0	4	H
1	Joe Toussaint	G	30:08	5-8	1-1	3-6	2	5	7	3	6	14	4	2	1	0	0	6	iΙ
55	Luka Garza	C	34:32	11-17	2-4	4-/	5	8	13	3	ь	28	U	U	2	4	U	16	11

т.	achr	nical	Foul	le-C	nach	2nd	20.0
	eciii	iicai	rou	15.0	Uaci		20.0

	RU	IOWA							
n:		_	Points from	RU	IOWA	Period b	y Pe	riod S	coring
	- (10 (2 nd 10:25)	Tuttiovers	26	12		1st	2nd	TOT
Best Scoring Run	10(2 nd 2:25)	10(1st 12:11)	Paint	38	36				
Lead Changes		7	Second Chance	10	11	RU	43	37	80
Times Tied		12	Fast Breaks	9	13	IOWA	38	47	85
Time with Lead	13:55	20:13	Bench	12	13	IOWA	36	4/	85



Game 21 - #15/15 Maryland 82, Iowa 72

owa	- /2		ne	cora: 15														
				FG	3P	FT	Re	bou	nds	Fo	uls	ΤP	AS	то	ст	Blo	cks	+/-
NO.	Name		Min	M-A	M-A	M-A	OR	DR	TOT	PF	FD	11-	AS	10	31	BS	BA	+/-
55	Luka Garza	С	24:46	9-19	2-5	1-2	1	3	4	4	3	21	2	2	0	2	3	2
1	Joe Toussaint	G	26:46	2-10	0-1	4-4	0	2	2	5	4	8	4	1	2	0	0	-4
5	CJ Fredrick	G	35:12	4-12	3-8	1-1	0	2	2	3	2	12	1	1	1	0	1	-3
10	Joe Wieskamp	G	37:53	5-14	2-5	5-7	1	5	6	1	5	17	1	2	3	1	1	-6
30	Connor McCaffery	G	28:22	1-3	1-2	0-0	2	4	6	5	0	3	5	1	0	0	1	-6
15	Ryan Kriener		13:18	2-5	0-1	1-1	2	1	3	2	1	5	1	1	0	0	1	-8
4	Bakari Evelyn		11:55	0-2	0-1	2-2	0	0	0	0	1	2	1	0	1	0	0	-10
35	Cordell Pemsl		15:20	2-3	0-0	0-0	5	3	8	2	2	4	0	0	0	0	1	-12
20	Riley Till		06:16	0-0	0-0	0-0	1	1	2	0	0	0	0	0	0	1	0	-3
13	Austin Ash		00:12	0-1	0-1	0-0	0	0	0	0	0	0	0	0	0	0	0	0
Tear	n			•		•	2	3	5			0		0				
Tota	ls			25-69	8-24	14-17	14	24	38	22	18	72	15	8	7	4	8	-10

Shooti	ing By Pe	eriod
1st FG%	13-34	38.2%
3PT%	5-13	38.5%
FT%	1-1	100%
2 nd FG%	12-35	34.3%
3PT%	3-11	27.3%
FT%	13-16	81.3%
GM FG%	25-69	36.2%
3PT%	8-24	33.3%
FT%	14-17	82.4%

Dead Ball Rebounds: 1, 0

Technical	Fouls:Kriener	18110-3

Maryl	and - 82		Re	cord: 17	-4 (7-3)												
				FG	3P	FT	Re	bou	ınds	Fo	uls	ΤP	AS	τ0	СТ	Blo	cks	+/
NO.	Name		Min	M-A	M-A	M-A	OR	DR	TOT	PF	FD	IP	AS	10	31	BS	BA	+/
24	Donta Scott	F	14:30	1-3	0-1	1-2	1	3	4	1	2	3	0	2	0	0	0	1
25	Jalen Smith	F	37:50	5-9	0-2	8-8	3	11	14	3	6	18	0	1	0	5	0	9
1	Anthony Cowan	G	36:27	9-15	3-8	10-11	1	5	6	3	7	31	6	2	1	0	1	8
5	Eric Ayala	G	34:48	2-5	2-5	0-0	0	3	3	1	1	6	3	2	0	0	0	1
11	Darryl Morsell	G	31:37	4-6	0-0	2-2	2	2	4	4	2	10	2	1	0	2	1	1
2	Aaron Wiggins		29:30	5-18	2-9	2-3	3	2	5	3	3	14	1	1	0	0	1	7
00	Joshua Tomaic		01:21	0-0	0-0	0-0	0	0	0	2	0	0	0	0	0	0	0	1
4	Ricky Lindo Jr.		02:47	0-0	0-0	0-0	0	0	0	0	0	0	0	0	0	1	0	-3
10	Serrel Smith Jr.		11:10	0-1	0-0	0-0	0	5	5	1	0	0	2	1	0	0	1	6
Tean	n						0	1	1			0		0				
Tota	ls			26-57	7-25	23-26	10	32	42	18	21	82	14	10	1	8	4	1
										•			Te	chn	ical	Foul	s::N	10

Chasti	ng By Pe	nia d
Snooti	ng By Pe	rioa
1st FG%	14-29	48.3%
3PT%	4-12	33.3%
FT%	4-4	100%
2 nd FG%	12-28	42.9%
3PT%	3-13	23.1%
FT%	19-22	86.4%
GM FG%	26-57	45.6%
3PT%	7-25	28.0%
FT%	23-26	88.5%
Dead	Ball Rebo	unds: 0, 0

Shooti	ng By Pe	riod
1 st FG%	14-29	48.3%
3PT%	4-12	33.3%
FT%	4-4	100%
2 nd FG%	12-28	42.9%
3PT%	3-13	23.1%
FT%	19-22	86.4%
GM FG%	26-57	45.6%
3PT%	7-25	28.0%
FT%	23-26	88.5%

+/-	Shooti	ng By Pe	eriod
+/-	1 st FG%	14-29	48.3%
1	3PT%	4-12	33.3%
9	FT%	4-4	100%
8	2 nd FG%	12-28	42.9%
11	3PT%	3-13	23.1%
10	FT%	19-22	86.4%
7	GM FG%	26-57	45.6%
1	3PT%	7-25	28.0%
-3	FT%	23-26	88.5%
6	Dead	Ball Rebo	ounds: 0, 0

Lead Changes Times Tied Time with Lead 11:27

IOWA UMD

Biggest lead 6 (1st 12:29) 13 (2nd 6:24)
Best Scoring Run 8(1st 15:44) 10(2nd 6:24)
Lead Changes 6

Biggest lead

Points from	IOWA	UMD	Period by Period Scoring								
Turnovers	9	12		1st	2nd	TOT					
Paint	24	34									
Second Chance	14	6	IOWA	32	40	72					
Fast Breaks	9	16	UMD	36	46	82					
Bench	11	14	OWD	36	46	62					

Game 23 - Purdue 104, Iowa 68

				FG	3P	FT	Re	bou	nds	Fo	uls					Blo	cks	Π.
NO.	Name		Min	M-A	M-A	M-A	OR	DR	тот	PF	FD	TP	AS	то	ST	BS	ВА	+/-
55	Luka Garza	С	30:41	10-17	1-4	5-7	1	0	1	3	6	26	0	2	2	1	0	-32
1	Joe Toussaint	G	18:48	0-2	0-1	2-2	1	1	2	2	2	2	1	1	1	0	1	-12
5	CJ Fredrick	G	24:48	3-6	2-2	0-0	0	1	1	1	1	8	2	4	1	0	1	-18
10	Joe Wieskamp	G	26:23	3-8	1-5	1-2	1	3	4	3	1	8	0	2	2	0	0	-23
30	Connor McCaffery	G	26:40	0-5	0-4	0-0	0	3	3	2	1	0	2	1	0	0	0	-40
15	Ryan Kriener		18:44	4-8	0-2	1-2	3	1	4	1	1	9	1	0	0	0	0	-14
4	Bakari Evelyn		22:33	1-4	1-4	1-2	1	1	2	1	1	4	5	2	0	0	0	-30
35	Cordell Pemsl		14:13	0-1	0-1	6-6	0	1	1	0	4	6	1	0	0	0	0	-11
20	Riley Till		09:06	1-1	0-0	0-0	0	0	0	0	0	2	0	1	1	0	0	-2
13	Austin Ash		04:13	1-2	1-2	0-0	0	1	-1	1	0	3	1	1	0	0	0	1
0	Michael Baer		02:12	0-0	0-0	0-0	0	0	0	0	0	0	0	0	0	0	0	1
24	Nicolas Hobbs		01:39	0-0	0-0	0-0	0	0	0	0	0	0	0	0	0	0	0	0
Tear	eam				•	2	3	5			0		0					
Tota	ls			23-54	6-25	16-21	9	15	24	14	17	68	13	14	7	1	2	-36

Ш		Shooti	ng By Pe	riod
ŀ	ıst	FG%	13-30	43.3%
Ш		3PT%	2-13	15.4%
Ш		FT%	8-11	72.7%
1	2 nd	FG%	10-24	41.7%
Ш		3PT%	4-12	33.3%
Ш		FT%	8-10	80%
H	GM	FG%	23-54	42.6%
П		3PT%	6-25	24.0%
Ш		FT%	16-21	76.2%
-		Dead	Ball Rebo	unds: 3, 1

													To	echn	ical	Foul	s::N	ONE
PURD	DUE - 104		Re	ord: 13	-10 (6-6).												
				FG	3P	FT	Re	bou	ınds	Fo	uls	TP	40	то	ST	Blo	cks	+/-
NO.	Name		Min	M-A	M-A	M-A	OR	DR	TOT	PF	FD	11-	AS	10	31	BS	BA	+/-
12	Evan Boudreaux	Ŧ	24:25	7-9	4-6	0-0	1	7	8	3	3	18	2	0	2	1	0	40
50	Trevion Williams	F	13:41	4-6	0-0	1-3	0	2	2	3	2	9	2	0	1	0	0	20
2	Eric Hunter Jr.	G	30:23	5-12	3-8	0-0	0	2	2	1	1	13	7	2	1	0	0	41
20	Nojel Eastern	G	18:23	1-1	0-0	0-0	3	1	4	1	0	2	6	1	1	0	0	17
55	Sasha Stefanovic	G	24:56	5-11	5-9	0-0	0	1	1	4	1	15	3	1	0	0	1	34
32	Matt Haarms		18:30	6-8	1-1	2-5	2	1	3	2	4	15	1	1	1	1	0	14
11	Isaiah Thompson		19:12	0-3	0-2	0-0	0	0	0	0	2	0	1	3	1	0	0	11
3	Jahaad Proctor		20:41	6-6	3-3	0-0	0	3	3	0	0	15	3	0	1	0	0	7
1	Aaron Wheeler		16:59	4-5	1-2	0-0	2	5	7	0	0	9	2	0	1	0	0	0
4	Emmanuel Dowuona		04:13	1-1	0-0	0-0	0	0	0	3	0	2	0	1	1	0	0	-1
15	Tommy Luce		04:13	2-3	2-3	0-0	0	0	0	0	1	6	0	0	0	0	0	-1
	1 1147 0		00 40			0 0												

10.	Haine						٠			• •						-	-	
12	Evan Boudreaux	F 2	24:25	7-9	4-6	0-0	1	7	8	3	3	18	2	0	2	1	0	40
50	Trevion Williams	F 1	13:41	4-6	0-0	1-3	0	2	2	3	2	9	2	0	1	0	0	20
2	Eric Hunter Jr.	G 3	30:23	5-12	3-8	0-0	0	2	2	1	1	13	7	2	1	0	0	41
20	Nojel Eastern	G 1	18:23	1-1	0-0	0-0	3	1	4	1	0	2	6	1	1	0	0	17
55	Sasha Stefanovic	G 2	24:56	5-11	5-9	0-0	0	1	1	4	1	15	3	1	0	0	1	34
32	Matt Haarms	1	18:30	6-8	1-1	2-5	2	1	3	2	4	15	1	1	1	1	0	14
11	Isaiah Thompson	1	19:12	0-3	0-2	0-0	0	0	0	0	2	0	1	3	1	0	0	11
3	Jahaad Proctor	2	20:41	6-6	3-3	0-0	0	3	3	0	0	15	3	0	1	0	0	7
1	Aaron Wheeler	1	16:59	4-5	1-2	0-0	2	5	7	0	0	9	2	0	1	0	0	0
4	Emmanuel Dowuona	0	04:13	1-1	0-0	0-0	0	0	0	3	0	2	0	1	1	0	0	-1
15	Tommy Luce	0	04:13	2-3	2-3	0-0	0	0	0	0	1	6	0	0	0	0	0	-1
14	Jared Wulbrun	0	02:12	0-0	0-0	0-0	0	0	0	0	0	0	2	0	0	0	0	-1
21	Matt Frost	0	02:12	0-0	0-0	0-0	0	0	0	0	0	0	0	0	0	0	0	-1
ear	n		,				2	0	2			0		0				
ota	ıls			41-65	19-34	3-8	10	22	32	17	14	104	29	9	10	2	1	36
													Te	chn	ical	Foul	s::N	ONE

14 Jared Wulbrur	n	02:12	0-0	0-0	0-0	0	0	0	0	0	0	2	0	0	0	0	-
21 Matt Frost		02:12	0-0	0-0	0-0	0	0	0	0	0	0	0	0	0	0	0	-
Team						2	0	2			0		0				
Totals			41-65	19-34	3-8	10	22	32	17	14	104	29	9	10	2	1	3
												Te	echn	ical	Fouls	::N	ЛC
	IOWA	PURD	UE	D-i-t-	.		101	Ara I	2110	DIII	a —					_	_
Biggest lead	_	_		Points		ı	_	WA			P	erioc	l by		od Sc		
	2 (1 st 19:42)	39 (2 nd 6	3:32)	Points Turnov		ı	_	WA I	PUR 2		P	erioc	l by		od So		
	2 (1 st 19:42)	39 (2 nd 6	3:32)			1	1	_		7	P			1st	2nd	то	ıΤ
	2 (1 st 19:42)	39 (2 nd 6	3:32)	Turnov	ers		1	4	3	7	P	IOW					T
Best Scoring Run	2 (1 st 19:42)	39 (2 nd 6	3:32)	Turnov Paint	ers I Cha	ance	1	4 !6 9	3	7 6 6			'A	1st	2nd	то	iT 3

Game 22 - Iowa 72, #19/19 Illinois 65

				FG	3P	FT	Re	bou	nds	Fo	uls	TP	••	то	~=	Blo	cks	
NO.	Name		Min	M-A	M-A	M-A	OR	DR	тот	PF	FD	IP	AS	10	SI	BS	ВА	+/-
15	Giorgi Bezhanishvili	F	28:18	3-9	0-0	1-1	4	2	6	2	2	7	1	4	0	0	1	-11
21	Kofi Cockburn	С	26:31	2-6	0-0	2-2	3	3	6	3	1	6	1	3	0	0	1	2
1	Trent Frazier	G	37:04	4-12	3-8	1-2	1	2	3	3	5	12	2	1	3	0	0	-14
11	Ayo Dosunmu	G	29:34	5-8	1-3	0-1	0	1	1	2	1	11	3	1	0	0	0	-9
20	Da'Monte Williams	G	10:45	0-0	0-0	0-0	0	2	2	2	2	0	1	0	0	0	0	2
0	Alan Griffin		19:03	2-7	2-7	0-0	0	5	5	1	0	6	2	3	1	0	0	3
10	Andres Feliz		28:26	6-11	2-4	3-3	2	2	4	2	3	17	1	0	2	0	1	0
2	Kipper Nichols		20:19	2-5	0-0	2-2	3	2	5	4	1	6	1	1	0	0	0	-8
Tean	n						0	1	1			0		0				
Tota	ls			24-58	8-22	9-11	13	20	33	19	15	65	12	13	6	0	3	-7

,	Shooti	ng By Pe	eriod
-	1st FG%	13-30	43.3%
1	3PT%	4-13	30.8%
2	FT%	1-1	100%
4	2 nd FG%	11-28	39.3%
9	3PT%	4-9	44.4%
2	FT%	8-10	80%
3	GM FG%	24-58	41.4%
)	3PT%	8-22	36.4%
В	FT%	9-11	81.8%
	Dead	Ball Rebo	unds: 1, 0

owa-	- 72	Re	cord: 1	6-6 (7-4)														
			FG	3P	FT	Re	bou	nds	Fo	uls	ΤP	AS	то	ст	Blo	cks	+/-	ıF
NO.	Name	Min	M-A	M-A	M-A	OR	DR	TOT	PF	FD	ir.	AS	10	31	BS	BA	+/-	1
55	Luka Garza C	33:12	9-16	4-9	3-5	4	6	10	2	8	25	1	4	1	1	0	12	ıl
1	Joe Toussaint G	11:49	1-5	0-0	0-0	0	2	2	2	2	2	2	3	1	0	0	3	ıl
5	CJ Fredrick G	35:53	6-8	2-4	4-5	1	2	3	1	3	18	1	0	0	0	0	9	12
10	Joe Wieskamp G	32:39	6-11	1-3	5-7	1	5	6	2	5	18	1	3	1	0	0	13	Ш
30	Connor McCaffery G	37:46	3-5	3-5	0-0	0	3	3	2	1	9	7	0	3	0	0	8	Н
4	Bakari Evelyn	15:55	0-1	0-1	0-0	0	1	1	3	0	0	2	0	0	0	0	-6	c
15	Ryan Kriener	19:53	0-3	0-1	0-0	1	2	3	2	0	0	1	1	1	2	0	-10	ıl
35	Cordell PemsI	12:04	0-1	0-0	0-0	1	1	2	1	0	0	4	2	0	0	0	8	Н
20	Riley Till	00:49	0-0	0-0	0-0	0	0	0	0	0	0	0	0	0	0	0	-2	-
Tear	n					1	0	1			0		0					
Tota	ils		25-50	10-23	12-17	9	22	31	15	19	72	19	13	7	3	0	7	

Shooti	ng By Pe	riod
1 st FG%	11-25	44.0%
3PT%	5-11	45.5%
FT%	3-4	75%
2 nd FG%	14-25	56.0%
3PT%	5-12	41.7%
FT%	9-13	69.2%
GM FG%	25-50	50.0%
3PT%	10-23	43.5%
FT%	12-17	70.6%
Dead	Ball Rebo	unds: 1, 0

Technical Fouls::NONE

	ILL	AWOI	Points from	ILL	IOWA				
Biggest lead	0 (1St E-10)	10 (2 nd 0:12)			-	Period b	y Pe	riod S	coring
	. (/	,	Tuttiovers	9	13		1st	2nd	TOT
Best Scoring Run	8(1st 10:05)	11(2 nd 0:12)	Paint	32	30				0.5
Lead Changes		14	Second Chance	14	9	ILL	31	34	65
Times Tied		8	Fast Breaks	5	15	IOWA	30	42	72
Time with Lead	15:42	19:02	Bench 2		0	IOWA	30	42	12

Game 24 - Iowa 96, Nebraska 72

				FG	3P	FT	Re	bou	nds	Fo	uls	į	•		~=	Blo	cks	
NO.	Name		Min	M-A	M-A	M-A	OR	DR	TOT	PF	FD	TP	AS	то	51	BS	ВА	+/-
24	Yvan Ouedraogo	F	18:36	1-5	0-0	0-0	4	0	4	1	0	2	0	0	0	0	1	-9
3	Cam Mack	G	31:27	5-12	1-5	2-2	0	4	4	3	3	13	3	5	3	1	0	-30
11	Dachon Burke	G	22:12	5-10	0-1	2-2	2	2	4	1	5	12	0	2	1	0	1	-29
22	Haanif Cheatham	G	14:45	0-2	0-0	0-0	0	0	0	2	0	0	1	0	0	0	0	-29
34	Thorir Thorbjarnarson	G	23:08	2-6	0-3	2-2	0	1	1	3	1	6	1	1	2	0	0	-35
1	Kevin Cross		16:26	1-6	0-4	2-2	0	5	5	3	1	4	5	2	0	0	0	-12
23	Jervay Green		26:17	8-12	2-5	0-0	1	6	7	0	2	18	2	1	0	0	0	7
30	Charlie Easley		14:46	2-5	1-3	2-2	0	2	2	0	1	7	3	1	1	0	0	8
25	Matej Kavas		21:23	2-6	1-4	1-3	0	3	3	1	2	6	0	0	0	0	0	9
0	Akol Arop		11:00	2-2	0-0	0-1	2	1	3	3	2	4	0	0	0	1	0	0
Tear	n			•		•	2	1	3			0		0				
Tota	ls			28-66	5-25	11-14	11	25	36	17	17	72	15	12	7	2	2	-24

Shooti	ng By Pe	eriod
1 st FG%	12-34	35.3%
3PT%	1-10	10.0%
FT%	5-5	100%
2 nd FG%	16-32	50.0%
3PT%	4-15	26.7%
FT%	6-9	66.7%
GM FG%	28-66	42.4%
3PT%	5-25	20.0%
FT%	11-14	78.6%

lowa	- 96		Re	cord: 1	7-7 (8-5)													
				FG	3P	FT	Re	bou	nds	Fo	uls	1	AS			Blo	cks	
NO.	Name		Min	M-A	M-A	M-A	OR	DR	TOT	PF	FD	TP	AS	10	31	BS	BA	+/-
55	Luka Garza	С	26:39	9-13	2-4	2-3	2	6	8	2	5	22	2	2	2	1	0	33
1	Joe Toussaint	G	23:29	3-5	0-1	0-0	0	1	1	2	3	6	3	1	2	0	0	32
5	CJ Fredrick	G	29:05	2-9	2-6	0-0	1	2	3	2	0	6	3	1	1	0	0	32
10	Joe Wieskamp	G	28:10	10-15	2-4	8-8	1	6	7	0	5	30	3	0	2	1	1	35
30	Connor McCaffery	G	26:53	3-6	2-4	0-0	0	0	0	3	0	8	4	0	3	0	0	27
15	Ryan Kriener		14:41	2-3	0-0	0-0	2	5	7	2	0	4	1	1	0	0	0	6
4	Bakari Evelyn		16:31	1-7	1-4	2-2	1	1	2	4	1	5	2	1	0	0	1	-8
35	Cordell Pemsl		11:35	1-1	0-0	1-2	1	3	4	0	2	3	1	1	1	0	0	-1
13	Austin Ash		09:02	2-5	2-5	2-2	0	2	2	1	1	8	0	0	0	0	0	-8
20	Riley Till		06:37	1-3	0-0	0-0	0	1	1	0	0	2	1	0	0	0	0	-12
0	Michael Baer		03:39	0-1	0-0	0-0	1	0	1	1	0	0	0	0	0	0	0	-8
24	Nicolas Hobbs		03:39	1-4	0-0	0-0	0	1	1	0	0	2	0	1	0	0	0	-8
Tear	n			•			4	1	5			0		0				
Tota	ls			35-72	11-28	15-17	13	29	42	17	17	96	20	8	11	2	2	24

Sh	ooti	ng By Pe	eriod
1 st FG	%	16-35	45.7%
3P	T%	5-16	31.3%
FT	%	4-5	80%
2 nd FG	%	19-37	51.4%
3P	T%	6-12	50.0%
FT	%	11-12	91.7%
GM FG	%	35-72	48.6%
3P	T%	11-28	39.3%
FT	%	15-17	88.2%

Technical Fouls::NONE

	NEB	IOWA							
			Points from	NEB	IOWA	Period b	v Pe	riod S	corina
	,	38 (2 nd 6:54)	Turriovers	10	19		_	2nd	TOT
Best Scoring Run	12(1st 5:41)	13(1st 16:28)	Paint	44	40				70
Lead Changes		0	Second Chance	6	14	NEB	30	42	72
Times Tied		1	Fast Breaks	12	20	IOWA	41	55	96
Time with Lead	00:00	38:49	Bench	39	24	IOWA	41	20	96

Game 25 - Indiana 89, Iowa 77

lowa	- 77	Re	cord: 17	7-8 (8-E	i)													
			FG	3P	FT	Re	bou	nds	Fo	uls	TD	AS	то	ст	Blo	cks	+/-	ıF
NO.	Name	Min	M-A	M-A	M-A	OR	DR	TOT	PF	FD	11-	AS	10	31	BS	BA	+/-	15
55	Luka Garza C	39:40	14-22	3-6	7-8	2	6	8	3	7	38	0	3	0	4	1	-9	1
1	Joe Toussaint G	16:12	1-3	0-0	1-1	1	0	1	2	3	3	5	5	1	0	1	-16	1
5	CJ Fredrick G	11:11	0-1	0-1	0-0	0	0	0	1	0	0	0	1	0	0	0	-10	2 ⁿ
10	Joe Wieskamp G	37:43	5-11	1-3	5-8	0	6	6	1	5	16	0	2	2	0	0	-10	1
30	Connor McCaffery G	34:36	0-4	0-2	4-4	2	0	2	4	1	4	2	2	1	0	0	-1	1
15	Ryan Kriener	18:27	3-4	0-0	0-0	0	3	3	4	0	6	0	1	0	1	1	-15	GI
4	Bakari Evelyn	27:28	3-5	0-1	3-4	0	2	2	2	2	9	1	4	1	0	1	2	ıl
20	Riley Till	09:33	0-1	0-0	0-0	1	1	2	4	0	0	0	0	0	0	1	0	ıl
13	Austin Ash	05:10	0-1	0-1	1-2	0	2	2	0	1	1	1	0	2	0	0	-1	ı —
Tear	n			•	•	1	1	2			0		1					1
Tota	ls		26-52	4-14	21-27	7	21	28	22	19	77	9	19	7	5	5	-12	l

-/-		Shooti	ng By Pe	riod
	1 st	FG%	12-28	42.9%
9		зрт%	2-7	28.6%
16		FT%	8-11	72.7%
10	2 nd	FG%	14-24	58.3%
10		3PT%	2-7	28.6%
-1		FT%	13-16	81.3%
15	GM	FG%	26-52	50.0%
2		3PT%	4-14	28.6%
0	П	FT%	21-27	77.8%
-1		Dead	Ball Rebo	unds: 2, 0

.	Shooti	ng By Pe	eriod
1	1 st FG%	12-28	42.9%
	3PT%	2-7	28.6%
6	FT%	8-11	72.7%
0	2 nd FG%	14-24	58.3%
0	3PT%	2-7	28.6%
	FT%	13-16	81.3%
5	GM FG%	26-52	50.0%
	3PT%	4-14	28.6%
	FT%	21-27	77.8%

···u··u·				0014. 10														
				FG	3P	FT	Re	bou	nds	Fo	uls	ΤP	AS	Τ0	7	Blo	cks	+/
NO.	Name		Min	M-A	M-A	M-A	OR	DR	тот	PF	FD	IP	AS	10	31	BS	BA	+1
3	Justin Smith	F	31:31	1-5	0-0	4-6	4	3	7	2	3	6	1	1	0	0	1	2
4	Trayce Jackson-Davis	F	33:51	6-12	0-0	5-6	7	3	10	1	6	17	2	2	1	2	2	11
50	Joey Brunk	С	09:40	1-3	0-0	1-2	0	1	1	4	1	3	0	1	0	0	0	0
1	Aljami Durham	G	28:38	2-6	1-5	1-2	0	2	2	1	2	6	4	1	1	0	0	9
10	Rob Phinisee	G	26:15	4-9	2-3	2-2	0	2	2	4	1	12	5	5	3	0	0	-1
25	Race Thompson		24:44	4-6	0-0	2-5	0	4	4	2	3	10	0	2	4	2	0	16
11	Devonte Green		24:34	7-15	7-11	6-7	1	3	4	0	3	27	2	3	2	0	2	12
21	Jerome Hunter		08:29	1-2	1-2	0-0	0	4	4	3	1	3	0	1	0	0	0	10
20	De'Ron Davis		10:00	2-3	0-0	1-2	1	1	2	3	1	5	1	0	0	1	0	0
2	Armaan Franklin		02:18	0-0	0-0	0-0	0	0	0	0	0	0	1	0	0	0	0	1
Tear	n						3	0	3			0		1				
Tota	ls			28-61	11-21	22-32	16	23	39	20	21	89	16	17	11	5	5	12
											т.					ntor	ond.	0.0

4 (1st 16:56) 20 (2nd 15:32) Best Scoring Run 7(1st 1:21) 12(1st 9:48)

Time with Lead 03:42 35:03 Bench

Lead Changes

Shootii	ng By Pe	riod
1 st FG%	16-34	47.1%
3PT%	7-12	58.3%
FT%	10-17	58.8%
2 nd FG%	12-27	44.4%
3PT%	4-9	44.4%
FT%	12-15	80%
GM FG%	28-61	45.9%
3PT%	11-21	52.4%
FT%	22-32	68.8%
Dead	Ball Rebo	unds: 6,

| Record: 18-8 (9-9) | FT | Rebounds | Fouls | NO. Name 15 Ryan Kriener 55 Luka Garza 1 Joe Toussaint 10 Joe Wieskamp 30 Connor McCaffery 4 Bakari Evelyn 35 Cordell Pemsl 20 Riley Till

Game 26 - Iowa 58, Minnesota 55

Shooting By Period

1st FG% 12-26 46.2%

3PT% 1-6 16.7%

FF% 1-3 33.3%

2nd FG% 11-30 36.7%

3PT% 3-7 42.9%

FF% 7-11 63.6%

GM FG% 23-56 41.1%

3PT% 8-14 57.1%

Dead Ball Rebounds: 3.0

Dead Ball Rebounds: 3.0

Minne	esota - 55		Red	ord: 12	-12 (6-	B)												
				FG	3P	FT	Re	bou	nds	Fo	uls	TP	AS	то	ст	Blo	cks	+/-
NO.	Name		Min	M-A	M-A	M-A	OR	DR	TOT	PF	FD	IP	AS	10	31	BS	BA	+/-
30	Alihan Demir	F	23:18	2-7	0-1	1-2	1	8	9	5	1	5	2	2	0	0	1	-2
25	Daniel Oturu	С	36:23	6-13	0-1	3-7	2	4	6	3	8	15	0	4	1	3	2	-4
0	Payton Willis	G	34:14	3-9	2-7	0-0	0	1	1	3	0	8	4	0	2	0	0	-1
5	Marcus Carr	G	40:00	3-12	2-7	2-3	2	6	8	2	6	10	6	3	0	0	2	-3
22	Gabe Kalscheur	G	36:08	5-12	2-5	0-0	0	4	4	1	1	12	3	2	0	0	0	-6
1	Tre' Williams		07:34	0-1	0-0	0-0	0	1	1	1	0	0	0	0	0	1	1	-2
35	Isaiah Ihnen		15:46	2-5	1-4	0-0	3	1	4	2	0	5	2	0	0	3	0	-1
21	Jarvis Omersa		04:33	0-0	0-0	0-0	1	0	1	0	0	0	0	0	0	0	0	1
42	Michael Hurt		02:04	0-0	0-0	0-0	0	0	0	0	0	0	0	0	0	0	0	3
Tear	n				•	•	3	2	5			0		2				
Tota	ls			21-59	7-25	6-12	12	27	39	17	16	55	17	13	3	7	6	-3

Shooti	ng By Pe	riod
1st FG%	11-37	29.7%
3PT%	4-15	26.7%
FT%	5-8	62.5%
2 nd FG%	10-22	45.5%
3PT%	3-10	30.0%
FT%	1-4	25%
GM FG%	21-59	35.6%
3PT%	7-25	28.0%
FT%	6-12	50.0%
Dead	Ball Rebo	unds: 2, 0

							reci	iiiicai	rouis
	IOWA	MINN	Points from	IOWA	MINN				
Biggest lead	8 (1st 17:32)	8 (1st 1:12)	Turnovers	11	9	Period b	y Per	2nd	TOT
Best Scoring Run	11(2 nd 0:02)	14(1 st 2:21)	Paint	32	20				
Lead Changes	2	2	Second Chance	8	15	IOWA	26	32	58
Times Tied	3	3	Fast Breaks	1	15	MINN	31	24	55
Time with Lead	16:25	21:52	Bench	13	5	MINIM	31	24	55

Game 27 - Iowa 85, #25 Ohio State 76

				FG	3P	FT	Re	bou	nds	Fo	uls	TP	40	то	7.	Blo	cks		П
NO.	Name		Min	M-A	M-A	M-A	OR	DR	TOT	PF	FD	IP	AS	10	31	BS	BA	+/-	15
24	Andre Wesson	F	32:20	4-6	1-2	0-0	0	2	2	5	0	9	5	1	1	1	0	-6	ıll
25	Kyle Young	F	25:11	2-4	0-0	4-4	6	1	7	3	2	8	1	2	0	0	1	-12	ıll
34	Kaleb Wesson	F	26:23	4-10	1-5	1-2	1	6	7	5	3	10	3	4	2	0	0	-8	2r
1	Luther Muhammad	G	23:14	1-4	1-4	0-0	0	1	1	1	0	3	1	1	0	0	0	-13	
13	CJ Walker	G	30:43	4-11	2-7	1-1	0	3	3	2	3	11	7	1	2	0	0	-5	ı
4	Duane Washington Jr.		26:03	5-13	3-8	2-2	2	3	5	1	2	15	1	0	0	0	0	0	G
32	E.J. Liddell		26:21	5-11	0-1	7-9	3	5	8	3	6	17	0	2	0	2	1	2	ı
10	Justin Ahrens		08:56	1-3	1-3	0-0	0	3	3	1	0	3	0	0	0	0	0	-4	Ш
0	Alonzo Gaffney		00:49	0-0	0-0	0-0	0	0	0	1	0	0	0	0	0	0	0	1	_
Tean	n			-	•		2	0	2			0		3					
Tota	ls			26-62	9-30	15-18	14	24	38	22	16	76	18	14	5	3	2	-9	

+/-	Sh	ooting By	Period
+/-	1 st FG	% 14-32	43.8%
-6	3P	T% 3-13	23.1%
-12	FT	% 4-4	100%
-8	2 nd FG	% 12-30	40.0%
-13	3P	T% 6-17	35.3%
-5	FT	% 11-14	78.6%
0	GM FG	% 26-62	41.9%
2	3P	T% 9-30	30.0%
-4	FT	% 15-18	83.3%
1	D	ead Ball Re	bounds: 1, 0
0			

				FG	3P	FT	Re	bou	nds	Fo	uls	TD	AS	то	ст	Blo	cks	+/-
NO.	Name		Min	M-A	M-A	M-A	OR	DR	TOT	PF	FD	11-	AS	10	31	BS	BA	+/-
15	Ryan Kriener	F	18:10	7-12	2-4	2-2	2	5	7	5	1	18	0	1	1	1	0	2
55	Luka Garza	С	39:36	8-21	0-5	4-7	5	4	9	4	7	20	3	2	0	0	4	-4
1	Joe Toussaint	G	22:28	2-5	1-2	0-0	2	1	3	4	2	5	3	2	0	1	0	1
10	Joe Wieskamp	G	33:57	1-8	0-5	2-2	3	2	5	2	1	4	0	2	1	0	0	-2
30	Connor McCaffery	G	38:19	4-8	2-5	1-2	0	2	2	1	2	11	7	0	3	0	0	-6
4	Bakari Evelyn		26:55	3-7	1-5	2-2	1	2	3	3	1	9	1	3	0	0	0	-14
35	Cordell Pemsl		20:04	1-3	0-0	1-3	2	6	8	0	4	3	0	2	0	1	0	-11
20	Riley Till		00:19	0-0	0-0	0-0	0	0	0	2	0	0	0	0	0	0	0	-3
13	Austin Ash		00:12	0-1	0-1	0-0	0	0	0	0	0	0	0	0	0	0	0	-3
Tear	n						1	2	3			0		1				
Tota	ıls			26-65	6-27	12-18	16	24	40	21	18	70	14	13	5	3	4	-8

Game 28 - #24 Michigan State 78, Iowa 70

Shooti	ng By Pe	riod
1st FG%	14-32	43.8%
3PT%	3-12	25.0%
FT%	2-5	40%
2 nd FG%	12-33	36.4%
3PT%	3-15	20.0%
FT%	10-13	76.9%
GM FG%	26-65	40.0%
3PT%	6-27	22.2%
FT%	12-18	66.7%

Iowa	- 85		Re	cord: 19	9-8 (10-6)													
				FG	3P	FT	Re	bou	ınds	Fo	uls	τn	AS	τ0	СТ	Blo	cks		ı
NO.	Name		Min	M-A	M-A	M-A	OR	DR	TOT	PF	FD	IP	AS	10	31	BS	BA	+/-	ı
15	Ryan Kriener	F	25:59	3-4	1-2	5-6	0	4	4	5	6	12	0	1	0	1	0	9	
55	Luka Garza	С	35:01	9-15	2-7	4-9	2	4	6	2	6	24	4	2	0	0	-1	9	ı
1	Joe Toussaint	G	18:49	3-6	2-2	1-1	1	2	3	3	2	9	3	3	1	0	0	11	
10	Joe Wieskamp	G	36:42	4-12	1-6	4-4	1	3	4	1	3	13	1	0	1	0	1	11	ı
30	Connor McCaffery	G	35:25	1-3	1-3	0-0	0	1	1	1	0	3	4	1	2	0	0	9	ı
35	Cordell Pemsl		18:45	4-4	0-0	1-3	1	7	8	3	4	9	3	1	2	0	0	-2	ı
4	Bakari Evelyn		29:19	5-8	3-5	2-2	0	0	0	1	1	15	3	1	0	1	1	-2	ı
Tea	m		•	•	•		0	3	3			0		1					ı
Tota	als			29-52	10-25	17-25	5	24	29	16	22	85	18	10	6	2	3	9	ı
													_					0115	

Shooti	ng By Pe	riod
1 st FG%	18-29	62.1%
3PT%	6-14	42.9%
FT%	4-6	66.7%
2 nd FG%	11-23	47.8%
3PT%	4-11	36.4%
FT%	13-19	68.4%
GM FG%	29-52	55.8%
3PT%	10-25	40.0%
FT%	17-25	68.0%
Dead	Ball Rebo	unds: 2, 0

			Re	FG	3P	FT	Do	hou	ınds	Ea	ulo					Dia	cks	
				-							-	TP	AS	то	ST	-		+/-
NO.	Name		Min	M-A	M-A	M-A	OR	DR	TOT		FD					BS	BA	
11	Aaron Henry	F	32:49	5-10	1-4	6-8	0	6	6	2	4	17	4	1	1	0	0	10
23	Xavier Tillman	F	24:48	2-4	0-0	2-4	2	4	6	3	2	6	1	1	2	2	1	11
30	Marcus Bingham Jr.	F	13:21	2-2	0-0	0-0	0	0	0	2	1	4	2	1	1	2	0	-3
2	Rocket Watts	G	27:00	9-17	2-7	1-1	0	2	2	0	2	21	1	2	0	0	0	1
5	Cassius Winston	G	37:22	5-9	4-5	6-8	1	4	5	1	7	20	9	3	1	0	1	9
15	Thomas Kithier		10:34	1-2	0-0	0-0	1	2	3	4	1	2	0	1	0	0	0	4
44	Gabe Brown		09:27	0-2	0-2	0-0	0	1	1	0	0	0	0	0	0	0	0	-3
0	Kyle Ahrens		15:08	0-1	0-1	2-2	0	1	1	1	1	2	0	2	1	0	0	9
25	Malik Hall		21:16	2-5	0-1	0-0	1	5	6	2	2	4	1	0	0	0	1	3
3	Foster Loyer		02:38	0-0	0-0	0-0	0	0	0	1	0	0	1	0	0	0	0	-1
34	Julius Marble		05:37	1-2	0-0	0-0	1	0	1	2	1	2	0	0	0	0	0	0
Tear	n						1	0	1			0		0				
Tota	ls			27-54	7-20	17-23	7	25	32	18	21	78	19	11	6	4	3	8

Shooti	ng By Pe	riod
1 st FG%	12-29	41.4%
3PT%	1-9	11.1%
FT%	2-3	66.7%
2 nd FG%	15-25	60.0%
3PT%	6-11	54.5%
FT%	15-20	75%
GM FG%	27-54	50.0%
3PT%	7-20	35.0%
FT%	17-23	73.9%
Dead	Ball Rebo	unds: 2,

							Tech	nnical	Fouls::	,
	lowa	MSU	Points from	lowa	MSU	Period	L D.			
Biggest lead	10 (2 nd 17:29)	8 (2 nd 1:05)		18	17	Period	1st	2nd	TOT	
Best Scoring Run	7(1 st 4:49)	9(2 nd 11:03)		34	34					
Lead Changes	10)	Second Chance	20	11	lowa	33	37	70	
Times Tied	4		Fast Breaks	0	24	MSU	27	51	78	
Time with Lead	27:22	07:59	Bench	12	10	MSU	21	51	76	

	OSU	IOWA
Biggest lead	0 (1st 20:00)	19 (1 st 10:08)
Best Scoring Run	6(2 nd 5:10)	12(1st 14:16)
Lead Changes		0
Times Tied		0
Time with Lead	00:00	38:29

- 50	IOWA	Period b	y Per	riod S	coring
13	19		1st	2nd	TOT
32	34	0011	0.5		70
17	7	USU	35	41	76
4	10	IOWA	40	00	85
35	24	IOWA	46	39	85
	32 17 4	32 34 17 7 4 10	32 34 17 7 4 10 IOWA	32 34 17 7 4 10 IOWA 46	32 34 17 7 4 10 IOWA 46 39

Game 29 - Iowa 77, #16 Penn State 68

Penn	St 68		Re	cord: 21	I-8 (11-7)															
				FG	3P	FT	Re	ebou	ınds	Fo	uls	TD	AS	τ0	СТ	Blo	cks	+/-	Shooti	ng By Pe	eriod
NO.	Name		Min	M-A	M-A	M-A	OR	DR	TOT	PF	FD	IP	AS	10	31	BS	BA	+/-	1st FG%	14-36	38.9%
1	Seth Lundy	F	26:10	7-16	5-12	0-0	1	3	4	2	2	19	0	0	2	1	0	-1	3PT%	5-14	35.7%
11	Lamar Stevens	F	36:16	8-18	1-3	3-5	2	8	10	2	5	20	2	3	1	1	2	-9	FT%	1-1	100%
21	John Harrar	F	17:11	1-2	0-0	2-4	4	4	8	1	3	4	0	2	0	0	1	-14	2 nd FG%	12-34	35.3%
2	Myles Dread	G	27:32	4-9	3-7	0-0	2	3	5	1	0	11	1	0	0	0	0	-5	3PT%	5-17	29.4%
5	Jamari Wheeler	G	16:40	0-1	0-1	0-0	3	3	6	4	0	0	2	1	0	0	0	-11	FT%	5-9	55.6%
0	Myreon Jones		23:12	2-9	0-3	0-0	0	-1	1	1	0	4	1	2	1	1	2	-7	GM FG%	26-70	37.1%
12	Izaiah Brockington		15:17	0-5	0-1	0-0	0	1	1	0	0	0	3	0	0	0	1	-3	3PT%	10-31	32.3%
24	Mike Watkins		17:38	2-5	0-0	1-1	1	2	3	3	2	5	0	2	1	2	1	3	FT%	6-10	60.0%
4	Curtis Jones		19:32	2-5	1-4	0-0	0	1	1	1	0	5	4	0	1	0	0	1	Dead	Ball Rebo	unds: 2,
15	Trent Buttrick		00:32	0-0	0-0	0-0	0	0	0	0	0	0	0	0	0	0	0	1			
Tea	m						1	1	2			0		0		•					
Tota	de			26.70	10.31	6-10	1/	27	41	15	12	68	13	10	6	5	7	-0			

Tankadad Faulad	Wheeler 2 nd 12-57Watkin	ond 4.00

Iowa	- 77		Re	cord: 20	-9 (11-	7)															
				FG	3P	FT	Re	bou	nds	Fo	uls	3	40	то	СТ	Blo	cks		Shooti	ng By Pe	eriod
NO.	Name		Min	M-A	M-A	M-A	OR	DR	TOT	PF	FD	IP	AS	10	31	BS	BA	+/-	1st FG%	14-38	36.8%
55	Luka Garza	С	35:16	11-28	1-4	2-4	7	10	17	2	4	25	1	1	0	4	2	6	3PT%	5-12	41.7%
1	Joe Toussaint	G	16:22	1-5	0-0	0-0	0	0	0	1	1	2	8	1	2	0	2	9	FT%	2-2	100%
5	CJ Fredrick	G	32:29	4-8	2-4	0-0	0	2	2	3	0	10	3	0	0	1	0	11	2 nd FG%	14-28	50.0%
10	Joe Wieskamp	G	35:27	3-10	1-4	6-6	1	5	6	0	2	13	1	2	0	0	-1	11	3PT%	2-5	40.0%
30	Connor McCaffery	G	28:09	2-2	2-2	0-1	0	2	2	3	2	6	4	0	1	0	0	7	FT%	12-15	80%
4	Bakari Evelyn		20:07	1-4	1-2	4-4	0	1	1	1	2	7	4	2	1	0	0	-9	GM FG%	28-66	42.4%
15	Ryan Kriener		17:28	3-6	0-1	2-2	1	4	5	1	1	8	0	1	0	1	0	6	3PT%	7-17	41.2%
35	Cordell Pemsl		14:42	3-3	0-0	0-0	2	4	6	1	1	6	1	2	0	1	0	4	FT%	14-17	82.4%
Tear	m						2	4	6			0		1		•			Dead	Ball Rebo	unds: 1,
Tota	nls			28-66	7-17	14-17	13	32	45	12	13	77	22	10	4	7	5	9			

	MOIA.

	PSU	IOWA	Points from	DCII	IOWA				
Biggest lead	0 (4810.40)	17 (2 nd 4:07)			-	Period b	y Pe	riod S	coring
	,	,	Turnovers	12	13		1st	2nd	TOT
Best Scoring Run	7(1st 10:42)	9(2 nd 4:07)	Paint	30	38				
Lead Changes		7	Second Chance	10	12	PSU	34	34	68
Times Tied		2	Fast Breaks	19	21	IOWA	35	42	77
Time with Lead	13:31	25:16	Bench	14	21	IOWA	35	42	11

Game 30 - Purdue 77, Iowa 68

urd	ле - 77		Re	cord: 16	-14 (9-	10)														
				FG	3P	FT	Re	bou	nds	Fo	uls	TP	40	то	ет	Blo	cks	+/-	Shooti	ng By
NO.	Name		Min	M-A	M-A	M-A	OR	DR	тот	PF	FD	IP	AS	10	31	BS	BA	+/-	1 st FG%	17-35
12	Evan Boudreaux	F	33:38	4-12	2-4	4-4	7	7	14	1	4	14	3	1	0	0	3	7	3PT%	3-13
50	Trevion Williams	F	21:45	4-13	0-0	1-2	4	4	8	3	1	9	1	3	0	0	3	19	FT%	5-6
2	Eric Hunter Jr.	G	32:40	5-12	2-8	7-8	1	1	2	2	6	19	3	2	3	0	0	8	2 nd FG%	8-32
20	Nojel Eastern	G	25:54	1-1	0-0	0-0	3	1	4	1	3	2	6	2	2	0	0	4	3PT%	5-14
55	Sasha Stefanovic	G	15:50	2-4	2-4	0-0	0	3	3	3	0	6	3	2	1	0	0	4	FT%	14-16
3	Jahaad Proctor		26:55	4-9	2-4	2-2	0	3	3	2	1	12	3	1	2	1	1	8	GM FG%	25-67
32	Matt Haarms		16:40	3-7	0-2	0-0	1	3	4	4	1	6	0	3	0	3	0	-7	3PT%	8-27
1	Aaron Wheeler		07:57	2-5	0-2	0-0	1	1	2	3	0	4	0	0	0	0	0	-1	FT%	19-22
11	Isaiah Thompson		18:41	0-4	0-3	5-6	0	2	2	0	4	5	2	0	0	0	1	3	Dead	Ball Re
Tear	n						4	1	5			0		1		•				
Tota	ls			25-67	8-27	19-22	21	26	47	19	20	77	21	15	8	4	8	9		

;	.,		Shooti	ng By Pe	riod
	+/-	1 st	FG%	17-35	48.6%
	7	ĺ	3PT%	3-13	23.1%
	19		FT%	5-6	83.3%
	8	2 nd	FG%	8-32	25.0%
	4		3PT%	5-14	35.7%
	4		FT%	14-16	87.5%
	8	GM	FG%	25-67	37.3%
	-7		3PT%	8-27	29.6%
	-1		FT%	19-22	86.4%
	3		Dead	Ball Rebo	unds: 1, 0

lowa	- 68	- 1	Record: 2	0-10 (1	1-8)												
			FG	3P	FT	Re	bοι	ınds	Fo	uls	тп	AS	то	ет	Blo	cks	+/-
NO.	Name	Mir	M-A	M-A	M-A	OR	DR	TOT	PF	FD	11-	AS	10	31	BS	BA	+/-
55	Luka Garza	38:2	9 9-17	2-5	6-8	5	7	12	3	9	26	1	4	4	4	1	-7
1	Joe Toussaint	3 14:5	4 1-2	0-1	2-2	0	3	3	4	2	4	4	3	0	0	0	-8
5	CJ Fredrick	34:5	3 2-7	2-5	2-2	1	0	1	1	1	8	5	0	0	0	2	-11
10	Joe Wieskamp	30:3	1 3-7	0-2	4-4	1	6	7	4	3	10	0	3	0	1	0	0
30	Connor McCaffery	3 27:4	4 2-8	2-8	0-0	0	3	3	4	1	6	3	2	2	0	0	-16
15	Ryan Kriener	22:3	5 3-9	2-5	1-2	0	2	2	3	1	9	0	2	1	3	1	4
4	Bakari Evelyn	24:3	0 1-5	0-4	2-2	0	1	1	0	1	4	4	1	0	0	0	-7
35	Cordell Pemsl	04:0	3 0-1	0-0	0-0	0	0	0	0	0	0	0	0	0	0	0	-3
20	Riley Till	02:2	1 0-0	0-0	1-2	1	0	1	1	1	1	0	0	0	0	0	3
Tear	n					2	1	3			0		0				
Tota	ls		21-56	8-30	18-22	10	23	33	21	19	68	17	15	7	8	4	-9
											T	L-1-	-1		.n	-1- 45	tr.oz

Shooti	ing By Pe	riod
1 st FG%	9-29	31.0%
3PT%	3-16	18.8%
FT%	4-6	66.7%
2 nd FG%	12-27	44.4%
3PT%	5-14	35.7%
FT%	14-16	87.5%
GM FG%	21-56	37.5%
3PT%	8-30	26.7%
FT%	18-22	81.8%

Ī	Toobnicol	Fouls: Bench	18tc-0

						recii	ilicai	i ouis	.Donon
	PUR	IOWA	Points from	DUD	IOWA				
Biggest lead	ot	ot			IUWA	Period b	y Pe	riod S	coring
Diggest lead	21 (1" 1:52)	1 (1 st 18:05)	Turnovers	25	10		1st	2nd	TOT
Best Scoring Run	9(1st 1:52)	9(2 nd 17:34)	Paint	30	20		40	0.5	-
Lead Changes		2	Second Chance	20	9	PUR	42	35	77
Times Tied		0	Fast Breaks	12	11	IOWA	25	43	68
Time with Lead	30:15	00.30	Rench	27	14	IOWA	25	43	66



2019-20 Iowa Men's Basketball Combined Team Statistics In Conference games

Page 1/1 as of Mar 09, 2020

Game Records

Record	Overall	Home	Away	Neutral
ALL GAMES	11-9	9-1	2-7	0-1
CONFERENCE	11-9	9-1	2-7	0-1
NON-CONFERENCE	0-0	0-0	0-0	0-0

Score by Periods

	Team	1st	2nd	ОТ	тот
l	lowa	717	806	0	1523
	Opponents	748	752	0	1500

Team Box Score

Na	Player				Total		3-Poi	nt	F-Thre	ow		Rebo	unds	3								
NO.	riayei	GP-GS	MIN	AVG	FG-FGA	FG%	3FG-FGA	3FG%	FT-FTA	FT%	OFF	DEF	TOT	AVG	PF	DQ	Α	то	BLK	STL	PTS	AVG
55	GARZA, Luka	20-20	671:26	33.6	201-380	.529	28-83	.337	94-139	.676	73	120	193	9.7	60	1	22	39	36	18	524	26.2
10	WIESKAMP, Joe	20-20	683:21	34.2	95-227	.419	33-97	.340	76-87	.874	26	102	128	6.4	33	0	28	31	9	19	299	15.0
5	FREDRICK, CJ	15-15	447:48	29.9	47-110	.427	26-64	.406	18-21	.857	8	20	28	1.9	26	0	40	19	2	6	138	9.2
15	KRIENER, Ryan	20-5	402:29	20.1	61-121	.504	11-39	.282	22-28	.786	26	54	80	4.0	46	2	17	25	20	5	155	7.8
1	TOUSSAINT, Joe	20-18	391:49	19.6	47-122	.385	9-24	.375	27-32	.844	14	29	43	2.2	45	1	61	44	2	21	130	6.5
30	MCCAFFERY, Connor	20-20	629:35	31.5	33-104	.317	25-69	.362	25-32	.781	17	64	81	4.1	54	1	79	17	0	23	116	5.8
4	EVELYN, Bakari	20-0	401:30	20.1	24-74	.324	13-48	.271	20-22	.909	9	25	34	1.7	38	0	47	26	2	4	81	4.1
3	BOHANNON, Jordan	2-2	54:24	27.2	3-15	.200	2-8	.250	0-0	.000	0	5	5	2.5	5	0	13	1	0	0	8	4.0
35	PEMSL, Cordell	19-0	237:32	12.5	18-30	.600	1-4	.250	14-22	.636	16	48	64	3.4	17	0	25	21	6	6	51	2.7
13	ASH, Austin	6-0	18:49	3.1	3-10	.300	3-10	.300	3-4	.750	0	5	5	0.8	2	0	2	1	0	2	12	2.0
24	HOBBS, Nicolas	2-0	05:18	2.7	1-4	.250	0-0	.000	0-0	.000	0	1	1	0.5	0	0	0	1	0	0	2	1.0
20	TILL, Riley	13-0	50:07	3.9	3-7	.429	0-0	.000	1-2	.500	3	3	6	0.5	11	0	2	3	1	1	7	0.5
0	BAER, Michael	2-0	05:51	2.9	0-1	.000	0-0	.000	0-0	.000	1	0	1	0.5	1	0	0	0	0	0	0	0.0
Tea	im										31	38	69					10				
Tot	al	20	4000		536-1205	.445	151-446	.339	300-389	.771	224	514	738	36.9	338	5	336	238	78	105	1523	76.2
Op	ponents	20	4000		539-1225	.440	167-509	.328	255-361	.706	231	490	721	36.1	367	9	335	224	79	120	1500	75.0

Team Statistics

	IOWA	OPF
Scoring	1523	1500
Points per game	76.2	75.0
Scoring margin	+1.2	-
Field goals-att	536-1205	539-1225
Field goal pct	.445	.440
3 point fg-att	151-446	167-509
3-point FG pct	.339	.328
3-pt FG made per game	7.6	8.4
Free throws-att	300-389	255-361
Free throw pct	.771	.706
F-Throws made per game	15.0	12.8
Rebounds	738	721
Rebounds per game	36.9	36.1
Rebounding margin	+0.9	-
Assists	336	335
Assists per game	16.8	16.8
Turnovers	238	224
Turnovers per game	11.9	11.2
Turnover margin	-0.7	-
Assist/turnover ratio	1.4	1.5
Steals	105	120
Steals per game	5.3	6.0
Blocks	78	79
Blocks per game	3.9	4.0
Winning streak	0	-
Home win streak	0	-
Attendance	131256	126813
Home games-Avg/Game	10-13126	9-14090
Neutral site-Avg/Game	- 1	1-7881

Team Results

ream kesuits				
Date	Opponent		Score	Att.
12/06/2019	at Michigan	L	91-103	12707
12/09/2019	Minnesota	W	72-52	10442
01/04/2020	vs Penn St.	L	86-89	7881
01/07/2020	at Nebraska	L	70-76	14722
01/10/2020	Maryland	W	67-49	11721
01/14/2020	at Northwestern	W	75-62	6023
01/17/2020	Michigan	w	90-83	14136
01/22/2020	Rutgers	W	85-80	10006
01/27/2020	Wisconsin	w	68-62	12566
01/30/2020	at Maryland	L	72-82	16369
02/02/2020	Illinois	W	72-65	15056
02/05/2020	at Purdue	L	68-104	14804
02/08/2020	Nebraska	W	96-72	15056
02/13/2020	at Indiana	L	77-89	17222
02/16/2020	at Minnesota	W	58-55	14625
02/20/2020	Ohio St.	W	85-76	14001
02/25/2020	at Michigan St.	L	70-78	14797
02/29/2020	Penn St.	W	77-68	15056
03/03/2020	Purdue	L	68-77	13216
03/08/2020	at Illinois	L	76-78	15544





2019-20 Iowa Men's Basketball **Combined Team Statistics** All games

Neutral

2-2 0-1

2-1

Page 1/1 as of Mar 09, 2020

Game Records Record
ALL GAMES
CONFERENCE
NON-CONFERENCE Overall Home Away 20-11 11-9 14-2 9-1 5-1 4-7 2-7 2-0

9-2

Score by Periods				
Team	1st	2nd	ОТ	ТОТ
lowa	1148	1262	0	2410
Opponents	1099	1142	0	2241

	1				Total		3-Poi	nt	F-Thr	ow		Reb	ounds									
NO. P	layer	GP-GS	MIN	AVG	FG-FGA	FG%	3FG-FGA	3FG%	FT-FTA	FT%	OFF	DEF	TOT	AVG	PF	DQ	Α	то	BLK	STL	PTS	AVG
55 C	GARZA, Luka	31-31	992:21	32.0	287-530	.542	39-109	.358	127-195	.651	111	194	305	9.8	78	1	36	57	55	26	740	23.9
10 V	VIESKAMP, Joe	31-31	1009:36	32.6	144-337	.427	52-150	.347	95-111	.856	45	143	188	6.1	45	0	49	50	15	32	435	14.0
5 F	REDRICK, CJ	25-25	715:25	28.6	87-180	.483	47-102	.461	35-44	.795	16	32	48	1.9	43	0	69	32	5	17	256	10.2
3 E	OHANNON, Jordan	10-6	250:06	25.0	25-84	.298	20-61	.328	18-18	1.000	1	15	16	1.6	17	0	33	11	0	8	88	8.8
15 K	(RIENER, Ryan	31-6	564:13	18.2	92-169	.544	15-46	.326	40-52	.769	43	84	127	4.1	60	2	26	40	24	10	239	7.7
1 T	OUSSAINT, Joe	31-20	553:26	17.9	68-180	.378	11-37	.297	54-65	.831	20	42	62	2.0	62	1	90	62	2	36	201	6.5
30 N	ACCAFFERY, Connor	31-31	933:24	30.1	55-160	.344	33-97	.340	50-64	.781	21	103	124	4.0	80	2	124	27	3	35	193	6.2
2 N	IUNGE, Jack	5-5	88:20	17.7	12-33	.364	3-14	.214	3-4	.750	7	16	23	4.6	7	0	9	6	0	1	30	6.0
4 E	VELYN, Bakari	31-0	568:31	18.3	34-100	.340	20-67	.299	27-31	.871	13	35	48	1.5	51	0	61	43	2	11	115	3.7
22 N	MCCAFFERY, Patrick	2-0	26:44	13.4	3-10	.300	0-4	.000	0-0	.000	2	3	5	2.5	2	0	1	0	0	1	6	3.0
35 P	EMSL, Cordell	28-0	354:32	12.7	26-53	.491	1-4	.250	26-42	.619	22	67	89	3.2	30	0	34	26	9	8	79	2.8
13 A	ASH, Austin	9-0	24:60	2.8	3-12	.250	3-11	.273	3-4	.750	0	5	5	0.6	3	0	2	2	0	3	12	1.3
20 T	TLL, Riley	19-0	91:20	4.8	4-12	.333	0-0	.000	4-11	.364	6	8	14	0.7	15	0	4	4	5	3	12	0.6
0 E	BAER, Michael	4-0	13:57	3.5	1-2	.500	0-0	.000	0-2	.000	2	3	5	1.3	2	0	0	0	0	0	2	0.5
24 F	HOBBS, Nicolas	5-0	13:03	2.6	1-6	.167	0-1	.000	0-0	.000	0	1	1	0.2	1	0	0	2	0	0	2	0.4
Team	1										46	56	102					14				
Total	ļ	31	6200		842-1868	.451	244-703	.347	482-643	.750	355	807	1162	37.5	496	6	538	376	120	191	2410	77.7
Oppo	nents	31	6200		815-1895	.430	243-758	.321	368-507	.726	338	757	1095	35.3	589	13	478	384	115	192	2241	72.3

	IOWA	OPF
Scoring	2410	2241
Points per game	77.7	72.3
Scoring margin	+5.5	-
Field goals-att	842-1868	815-1895
Field goal pct	.451	.430
3 point fg-att	244-703	243-758
3-point FG pct	.347	.321
3-pt FG made per game	7.9	7.8
Free throws-att	482-643	368-507
Free throw pct	.750	.726
F-Throws made per game	15.5	11.9
Rebounds	1162	1095
Rebounds per game	37.5	35.3
Rebounding margin	+2.2	-
Assists	538	478
Assists per game	17.4	15.4
Turnovers	376	384
Turnovers per game	12.1	12.4
Turnover margin	+0.3	-
Assist/turnover ratio	1.4	1.2
Steals	191	192
Steals per game	6.2	6.2
Blocks	120	115
Blocks per game	3.9	3.7
Winning streak	0	-
Home win streak	0	-
Attendance	197713	162041
Home games-Avg/Game	16-12357	11-14731
Neutral site-Avg/Game	-	4-6101

Date	Opponent		Score	Att.
11/08/2019	SIUE	W	87-60	10300
11/11/2019	DePaul	L	78-93	9961
11/15/2019	Oral Roberts	w	87-74	11021
11/21/2019	North Florida	W	83-68	9389
11/24/2019	Cal Poly	w	85-59	10730
11/28/2019	vs Texas Tech	W	72-61	4855
11/29/2019	vs San Diego St.	L	73-83	4855
12/03/2019	at Syracuse	W	68-54	20844
12/06/2019	at Michigan	L	91-103	12707
12/09/2019	Minnesota	W	72-52	10442
12/12/2019	at Iowa St.	w	84-68	14384
12/21/2019	vs Cincinnati	W	77-70	6814
12/29/2019	Kennesaw St.	W	93-51	15056
01/04/2020	vs Penn St.	L	86-89	7881
01/07/2020	at Nebraska	L	70-76	14722
01/10/2020	Maryland	W	67-49	11721
01/14/2020	at Northwestern	w	75-62	6023
01/17/2020	Michigan	W	90-83	14136
01/22/2020	Rutgers	w	85-80	10006
01/27/2020	Wisconsin	W	68-62	12566
01/30/2020	at Maryland	L	72-82	16369
02/02/2020	Illinois	W	72-65	15056
02/05/2020	at Purdue	L	68-104	14804
02/08/2020	Nebraska	W	96-72	15056
02/13/2020	at Indiana	L	77-89	17222
02/16/2020	at Minnesota	W	58-55	14625
02/20/2020	Ohio St.	w	85-76	14001
02/25/2020	at Michigan St.	L	70-78	14797
02/29/2020	Penn St.	w	77-68	15056
03/03/2020	Purdue	L	68-77	13216
03/08/2020	at Illinois	L	76-78	15544

