IOWA HAWKEYES 18-5 Overall, 7-5 Big Ten

3 FINAL FOURS | 8 BIG TEN CHAMPIONSHIPS | 2 BIG TEN TOURNAMENT TITLES | 25 NCAA TOURNAMENTS

NORTHWESTERN (12-10, 3-8) vs. #20/20 IOWA (18-5, 7-5) Feb. 10, 2019 // Iowa City, Iowa // Carver-Hawkeye Arena (15,056) // 5:31 p.m. CT

Pos.	No.	Name	Ht.	Wt.	Yr.	Hometown	Statistical Summary
G	14	Ryan Taylor	6-6	195	Sr.	Gary, Ind.	11.4 ppg, 1.8 rpg, 1.2 apg
-	4	Vic Law	6-7	200	RS-Sr.	South Holland, Ill.	15.0 ppg, 6.8 rpg, 2.85 apg
-	11	Anthony Gaines	6-4	205	So.	Kingston, N.Y.	6.5 ppg, 4.5 rpg, 2.2 apg
-	35	Aaron Falzon	6-8	225	RS-Jr.	Newton, Mass.	5.1 ppg, 1.0 rpg, 0.6 apg
2	5	Dererk Pardon	6-8	235	Sr.	Cleveland, Ohio	14.0 ppg, 7.8 rpg, 1.1 bpg
	Conste	Chain Calling (Duly 10)		-		(100 07) C: th	(100, 10, 10, 10, 10, 10, 10, 10, 10, 10,
	Coach		96); Sixth S	Season	at North	western (100-87); Sixth	Season Overall (100-87)
IOW/			96); Sixth S Ht.	Season Wt.	at North Yr.	western (100-87); Sixth	Season Overall (100-87) Statistical Summary
OWA Pos.	HAW	KEYES					
OWA Pos.	A HAW No.	KEYES Name	Ht.	Wt.	Yr.	Hometown	Statistical Summary
OWA Pos. G	HAW No. 3	KEYES Name Jordan Bohannon	Ht. 6-1	Wt. 185	Yr. Jr.	Hometown Marion, Iowa	Statistical Summary 10.9 ppg, 2.2 rpg, 3.4 apg
	No. 3 4	KEYES Name Jordan Bohannon Isaiah Moss	Ht. 6-1 6-5	Wt. 185 208	Yr. Jr. RS-Jr.	Hometown Marion, Iowa Chicago, III.	Statistical Summary 10.9 ppg, 2.2 rpg, 3.4 apg 9.3 ppg, 2.6 rpg, 2.2 apg

55 Luka Garza 6-11 245 So. Washington, D.C. 14.5 ppg, 4.9 rpg, 0.8 apg Head Coach: Fran McCaffery (Penn, 1979); Ninth Season at Iowa (169-125); 23rd Season Overall (420-302)

GAME #24 STORYLINES

- Freshman Joe Wieskamp has been named Big Ten Freshman of the Week two of the last three weeks. Wieskamp earned the honor for a second time last Monday after helping lead Iowa to a 15-point win over No. 5 Michigan on Feb. 1.
- In last year's home game versus Northwestern, Jordan Bohannon made his first two free throw attempts to tie Chris Street's consecutive free throw record (34) before missing the potential record-breaking shot on purpose. Bohannon was recognized for this selfless act at the Musial Awards last November, which celebrates the greatest moments of sportsmanship and those in sports who embody class and character.
- Jordan Bohannon (1,068 points) is closing in on brothers Matt (1,092 at Northern Iowa) and Jason (1,170 at Wisconsin) for most points scored in a career by a Bohannon.
- Iowa has been nationally ranked in either the Associated Press or Coaches Poll the last • 13 weeks (Nov. 19-present). Iowa is ranked No. 20 in this week's AP and Coaches polls.
- lowa posted back-to-back wins over Michigan and Indiana for the first time since 2007.
- Tyler Cook and Jordan Bohannon have each netted 20 points or more 15 times in their careers. The duo topped 20 points in Iowa's Thursday contest at Indiana.
- Junior Isaiah Moss has risen to third in the Big Ten in 3-point accuracy (.444, 36-of-81) in large part to making 15 of his last 25 attempts (.600) over the last six games.
- Fran McCaffery surpassed Lute Olson for second on Iowa's all-time win chart with 169 • wins with Iowa's 77-72 victory over Indiana Thursday night in Bloomington.
- The Hawkeyes have won two of their last three road games (Northwestern, Penn State).
- Tyler Cook had his streak of 15+ points and 5+ rebounds snapped at ten versus Illinois on Jan. 20. Cook was the first Hawkeye in 25 years to total 15+ points and 5+ rebounds in ten straight games (James Winters, 1993-94).
- Junior Jordan Bohannon shot 29 percent (14-of-48) from 3-point range over the first nine games, but is 45.7 percent (37-of-81) from long distance over the last 13 contests.
- Senior Nicholas Baer is the only player in program history to total 700 points, 500 • rebounds, 100 blocked shots, 100 steals, and 100 3-pointers.
- Junior Tyler Cook is one of 20 Hawkeyes to total 1,100 points and 500 rebounds.
- Iowa won all of its non-conference games for the first time since the 1986-87 season.

MULTIMEDIA GAME INFORMATION

 FOXSPORTSGO Brandon Gaudin (PxP)

MOBILE APPS/ONLINE

- RADIO
- Hawkeye Radio Network • Sirius 133; XM 195
 - Gary Dolphin (PxP) Bob Hansen (analyst)

2019-19 SCHEDULE/RESULTS

Date	Opponent (TV)	Time
Nov. 8	UMKC^	W, 77-63
Nov. 11	Green Bay^	W, 93-82
Nov. 15	vs. #13 Oregon#	W, 77-69
Nov. 16	vs. Connecticut#	W, 91-72
Nov. 21	Alabama State	W, 105-78
Nov. 27	Pitt%	W, 69-68
Nov. 30	#22/22 Wisconsin	L, 66-72
Dec. 3	at #9/8 Michigan State	L, 68-90
Dec. 6	Iowa State+	W, 98-84
Dec. 15	vs. Northern Iowa*	W, 77-54
Dec. 18	Western Carolina	W, 78-60
Dec. 22	Savannah State	W, 110-64
Dec. 29	Bryant	W, 72-67
an. 3	at Purdue	L, 70-86
an. 6	#24/23 Nebraska	W, 93-84
an. 9	at Northwestern	W, 73-63
an. 12	#16/17 Ohio State	W, 72-62
an. 16	at Penn State	W, 89-82
an. 20	Illinois	W, 95-71
an. 24	#6/5 Michigan State	L, 67-82
an. 27	at Minnesota	L, 87-92
eb. 1	#5/5 Michigan	W, 74-59
eb. 7	at Indiana	W, 77-72
eb. 10	Northwestern (BTN)	5:31 p.m.
eb. 16	at Rutgers (FS1)	5 p.m.
eb. 19	Maryland (BTN)	7 p.m.
eb. 22	Indiana (FS1)	8 p.m.
eb. 26	at Ohio State (BTN)	6 p.m.
March 2	Rutgers (BTN)	4 p.m.
March 7	at Wisconsin (ESPN/2)	6 p.m.
March 10	at Nebraska (BTN)	1 p.m.

all times listed are central

- ^ -- 2K Empire Classic Preliminary Game
- # -- 2K Empire Classic New York City
- % -- ACC/Big Ten Challenge
- + -- Iowa Corn Cy-Hawk Series
- * -- The Hy-Vee Classic Des Moines, Iowa

PRONUNCIATION GUIDE

Kirk Speraw	SPEAR-awe
Michael/Nicholas Baer	BEAR
Maishe Dailey	MAY-she
Luka Garza	LOU-kah
Ryan Kriener	KREEN-ir
Jack NungeNONE-gee (rhymes	with bungee)
Cordell Pemsl	PEM-sul
Joe Wieskamp	. WEEZ-camp

LIVE STATISTICS

StatBroadcast

hawkeyesports.com

Robbie Hummel (analyst)

TELEVISION

• BTN



INSIDE THE NUMBERS

	IOWA	NW
Scoring Average	81.7	67.7
Scoring Defense	72.9	64.3
Scoring Margin	+8.8	+3.4
FG%	.474	.409
FG% Defense	.440	.426
FT%	.752	.736
3-PT FG%	.375	.333
3-PT FG% Defense	.311	.291
Rebound Margin	+2.9	-1.5
Assists Per Game	16.5	14.5
Turnovers Per Game	12.0	11.4
Steals Per Game	6.7	5.5
Blocks Per Game	3.5	4.5

MISCELLEANOUS STATS

Double-Figure Sco	oring Ga	mes			
Player	15-16	16-17	17-18	18-19	Career
Tyler Cook Jordan Bohannon		19 17	25 22	17 12	61 51
Isaiah Moss		9	19	10	51 38
Luka Garza	5	10	20	14	34
Nicholas Baer Cordell Pemsl	5	10	5 8	5	25 23
Joe Wieskamp				15	15
Ryan Kriener Jack Nunge		2	2 7	6	10 7
Maishe Dailey Connor McCaffery			4	1	5
Connor McCaffery Riley Till	/			3 1	3 1
				1	1
20-Point Scoring Player Tyler Cook	Games 15-16		17-18	18-19	Career
Tyler Cook		2	9	4	15
Jordan Bohannon Luka Garza		5	8 4	2 6	15 10
Isaiah Moss		1	3	3	7
Joe Wieskamp				3	3
Double-Figure Re	boundir	ng Game	es		
Player Tyler Cook	15-16	16-17 3	17-18 7 3	18-19	Career
Nicholas Baer		6	3	-	10
Luka Garza		2	5	1	6 3
Cordell Pemsl Joe Wieskamp Isaiah Moss			1	1	5 1
iouiun moooo				1	1
Ryan Kriener				1	1
Double-Doubles	15-16	16-17	17 10	10 10	Caroor
Player Tyler Cook		2	7	18-19 4	Career 13
Jordan Bohannon		3	3 4	1	6
Luka Garza Nicholas Baer		3	4		5 4
Cordell Pemsl		1			1
Joe Wieskamp Isaiah Moss				1 1	1 1
Ryan Kriener				1	1
4+ Three-Pointer	Games.				
4+ Three-Pointer Player	15-16	16-17	17-18	18-19	Career
Player Jordan Bohannon Isaiah Moss	15-16	16-17	14	18-19 5 4	27
Player Jordan Bohannon Isaiah Moss Nicholas Baer	15-16	16-17		5 4 1	27 11 5
Player Jordan Bohannon Isaiah Moss	15-16 	16-17 8 2	14	5 4	27 11
Player Jordan Bohannon Isaiah Moss Nicholas Baer Joe Wieskamp 5+ Assists Games	15-16 1 	16-17 8 2 3	14 5 	5 4 1 4	27 11 5 4
Player Jordan Bohannon Isaiah Moss Nicholas Baer Joe Wieskamp 5+ Assists Games Player Jordan Bohannon	15-16 1 1 15-16	16-17 8 2 3	14 5 17-18 22	5 4 1 4 18-19 8	27 11 5 4 Career 50
Player Jordan Bohannon Isaiah Moss Nicholas Baer Joe Wieskamp 5+ Assists Games Player Jordan Bohannon Connor McCaffery	15-16 1 1 1 15-16	16-17 8 3 16-17 20	14 5 17-18 22	5 4 1 4 18-19 8 6	27 11 5 4 Career 50 6
Player Jordan Bohannon Isaiah Moss Nicholas Baer Joe Wieskamp 5+ Assists Games Player Jordan Bohannon	15-16 1 15-16 	16-17 8 2 3 16-17 20	14 5 17-18 22 2	5 4 1 4 18-19 8 6 3	27 11 5 4 Career 50 6 5
Player Jordan Bohannon Isaiah Moss Nicholas Baer Joe Wieskamp 5+ Assists Games Player Jordan Bohannon Connor McCaffery Tyler Cook Isaiah Moss Nicholas Baer	15-16 1 15-16 	16-17 8 2 3 16-17 20 1 2	14 5 17-18 22 2 2 1	5 4 1 4 18-19 8 6 3 2	27 11 5 4 Career 50 6 5
Player Jordan Bohannon Isaiah Moss Nicholas Baer Joe Wieskamp S+ Assists Games Player Jordan Bohannon Connor McCaffery Tyler Cook Isaiah Moss Nicholas Baer Cordell Pemsl	15-16 1 15-16 	16-17 8 2 3 16-17 20 1	14 5 17-18 22 2 2 1 1	5 4 1 4 18-19 8 6 3 2	27 11 5 4 Career 50 6 5 5 3 2
Player Jordan Bohannon Isaiah Moss Nicholas Baer Joe Wieskamp 5+ Assists Games Player Jordan Bohannon Connor McCaffery Tyler Cook Isaiah Moss Nicholas Baer Cordell Pemsl Maishe Dailey Joe Wieskamp	15-16 1 15-16 	16-17 8 3 16-17 20 1 2 1	14 5 17-18 22 2 2 1	5 4 1 4 18-19 8 6 3 2 2 1	27 11 5 4 Career 50 6 5 5 5 3 2 1 1
Player Jordan Bohannon Isaiah Moss Nicholas Baer Joe Wieskamp 5+ Assists Games Player Jordan Bohannon Connor McCaffery Tyler Cook Isaiah Moss Nicholas Baer Cordell Pemsl Maishe Dailey Joe Wieskamp	15-16 1 15-16 	16-17 8 2 3 16-17 20 1 2 1 	14 5 17-18 22 2 2 1 1	5 4 1 4 18-19 8 6 3 2 2 	27 11 5 4 Career 50 6 5 5 5 3 2 1
Player Jordan Bohannon Isaiah Moss Nicholas Baer Joe Wieskamp 5+ Assists Games Player Jordan Bohannon Connor McCaffery Tyler Cook Isaiah Moss Nicholas Baer Cordell Pemsl Maishe Dailey Joe Wieskamp	15-16 1 15-16 	16-17 8 2 3 16-17 20 1 2 1 	14 5 2 2 2 1 1 1 	5 4 1 4 18-19 8 6 3 2 1 1	27 11 5 4 Career 50 6 5 5 3 2 1 1 1
Player Jordan Bohannon Isaiah Moss Nicholas Baer Joe Wieskamp 5+ Assists Games Player Jordan Bohannon Connor McCaffery Tyler Cook Isaiah Moss Nicholas Baer Cordell Pemsl Maishe Dailey Joe Wieskamp	15-16 1 15-16 	16-17 8 2 3 16-17 20 1 2 1 16-17 16-17 16-17	14 5 17-18 22 2 2 1 1	5 4 1 4 18-19 8 6 3 2 2 1	27 11 5 4 Career 50 6 5 5 5 3 2 1 1
Player Jordan Bohannon Isaiah Moss Nicholas Baer Joe Wieskamp 5+ Assists Games Player Jordan Bohannon Connor McCaffery Tyler Cook Isaiah Moss Nicholas Baer Cordell Pemsl Maishe Dailey Joe Wieskamp Ryan Kriener 3+ Steals Games. Player Nicholas Baer Jordan Bohannon	15-16 1 15-16 	16-17 8 2 3 16-17 20 1 2 1 	14 5 2 2 1 1 1 1 17-18 8 3	5 4 1 4 18-19 8 6 3 2 2 1 1 1 18-19 2 1	27 11 5 4 Career 50 6 5 5 3 2 1 1 1 Career 6 5 5 3 2 1 1 1 2 4
Player Jordan Bohannon Isaiah Moss Nicholas Baer Joe Wieskamp 5+ Assists Games Player Jordan Bohannon Connor McCaffery Tyler Cook Isaiah Moss Nicholas Baer Cordell Pemsl Maishe Dailey Joe Wieskamp	15-16 1 15-16 15-16 	16-17 8 2 3 16-17 20 1 2 1 1 -	14 5 2 2 1 1 1 1 17-18 8	5 4 1 4 18-19 8 6 3 2 1 1 1 18-19 2	27 11 5 4 Career 50 6 5 5 3 2 1 1 1 1 Career 10 4 3 2
Player Jordan Bohannon Isaiah Moss Nicholas Baer Joe Wieskamp 5+ Assists Games Player Jordan Bohannon Connor McCaffer Tyler Cook Isaiah Moss Nicholas Baer Cordell Pemsl Maishe Dailey Joe Wieskamp Ryan Kriener 3+ Steals Games. Player Nicholas Baer Jordan Bohannon Tyler Cook Cordell Pemsl Jack Nunge	15-16 1 15-16 	16-17 8 2 3 16-17 2 1 16-17 16-17	14 5 2 2 1 1 1 1 17-18 8 3 2 2 2 2	5 4 1 4 18-19 8 6 3 2 2 1 1 1 18-19 2 1 1	27 11 5 4 Career 50 6 5 5 3 2 1 1 1 1 Career 10 4 3 2 2
Player Jordan Bohannon Isaiah Moss Nicholas Baer Joe Wieskamp 5+ Assists Games Player Jordan Bohannon Connor McCaffery Tyler Cook Isaiah Moss Nicholas Baer Cordell Pemsl Maishe Dailey Joe Wieskamp Ryan Kriener 3+ Steals Games. Player Nicholas Baer Jordan Bohannon Tyler Cook Cordell Pemsl Jack Nunge Isaiah Moss	15-16 1 15-16 15-16 	16-17 8 2 3 16-17 20 1 2 1 1 -	14 5 2 2 1 1 1 1 17-18 8 3 2 2	5 4 1 4 18-19 8 6 3 2 1 1 18-19 2 1 1 	27 11 5 4 Career 50 6 5 5 3 2 1 1 1 1 Career 10 4 3 2
Player Jordan Bohannon Isaiah Moss Nicholas Baer Joe Wieskamp 5+ Assists Games Player Jordan Bohannon Connor McCaffer, Tyler Cook Isaiah Moss Nicholas Baer Cordell Pemsl Maishe Dailey Joe Wieskamp Ryan Kriener 3+ Steals Games. Player Nicholas Baer Jordan Bohannon Tyler Cook Cordell Pemsl Jack Nunge Isaiah Moss Luka Garza Joe Wieskamp	15-16 1 	16-17 8 2 3 16-17 20 1 2 1 1 -	14 5 2 2 1 1 1 1 1 17-18 8 3 2 2 2 2 2 2 2 2	5 4 1 4 18-19 8 6 3 2 1 1 1 1 18-19 2 1 1 1 1 1 1 	27 111 5 4 Career 50 6 5 3 2 1 1 1 5 3 2 1 1 1 5 Career 10 4 3 2 2 2 1 1
Player Jordan Bohannon Isaiah Moss Nicholas Baer Joe Wieskamp 5+ Assists Games Player Jordan Bohannon Connor McCaffery Tyler Cook Isaiah Moss Nicholas Baer Cordell Pemsl Maishe Dailey Joe Wieskamp Ryan Kriener 3+ Steals Games. Player Nicholas Baer Jordan Bohannon Tyler Cook Cordell Pemsl Jack Nunge Isaiah Moss Luka Garza	15-16 1 	16-17 8 2 3 16-17 20 1 2 1 1 -	14 5 2 2 1 1 1 1 1 17-18 8 3 2 2 2 2 2 2 2 2	5 4 1 4 18-19 8 6 3 2 1 1 18-19 2 1 1 	27 111 5 4 Career 50 6 5 5 3 2 1 1 1 1 Career 10 4 3 2 2 2 1
Player Jordan Bohannon Isaiah Moss Nicholas Baer Joe Wieskamp 5+ Assists Games Player Jordan Bohannon Connor McCaffery Tyler Cook Isaiah Moss Nicholas Baer Cordell Pemsl Maishe Dailey Joe Wieskamp Ryan Kriener 3+ Steals Games. Player Nicholas Baer Jordan Bohannon Tyler Cook Cordell Pemsl Jack Nunge Isaiah Moss Luka Garza Joe Wieskamp Connor McCaffery 3+ Blocks Games.	15-16 1 15-16 15-16 	16-17 8 2 3 16-17 20 1 2 1 1 -	14 5 2 2 1 1 1 1 2 2 1 1 1 1 17-18 8 3 2 2 2 2 1 1 	5 4 1 4 18-19 8 6 3 2 1 1 1 18-19 2 1 1 1 1	27 11 5 4 Career 50 6 5 3 2 1 1 1 5 3 2 1 1 1 5 Career 1 1 1
Player Jordan Bohannon Isaiah Moss Nicholas Baer Joe Wieskamp 5+ Assists Games Player Jordan Bohannon Connor McCaffery Tyler Cook Isaiah Moss Nicholas Baer Cordell Pemsl Maishe Dailey Joe Wieskamp Ryan Kriener 3+ Steals Games. Player Nicholas Baer Jordan Bohannon Tyler Cook Cordell Pemsl Jordan Bohannon Tyler Cook Cordell Pemsl Jack Nunge Isaiah Moss Luka Garza Joe Wieskamp Connor McCaffery	15-16 1 	16-17 8 2 3 16-17 20 1 2 1 1 -	14 5 2 2 1 1 1 1 1 17-18 8 3 2 2 2 2 2 2 2 2	5 4 1 4 18-19 8 6 3 2 1 1 1 1 18-19 2 1 1 1 1 1 1 	27 11 5 4 Career 50 6 5 5 3 2 1 1 1 1 Career 10 4 3 2 2 2 1 1 1 1 Career
Player Jordan Bohannon Isaiah Moss Nicholas Baer Joe Wieskamp 5+ Assists Games Player Jordan Bohannon Connor McCaffery Tyler Cook Isaiah Moss Nicholas Baer Cordell Pemsl Maishe Dailey Joe Wieskamp Ryan Kriener 3+ Steals Games. Player Nicholas Baer Jordan Bohannon Tyler Cook Cordell Pemsl Jack Nunge Isaiah Moss Luka Garza Joe Wieskamp Connor McCaffery 3+ Blocks Games. Player Nicholas Baer Luka Garza	15-16 1 	16-17 8 2 3 16-17 2 1 1 1 	14 5 2 2 1 1 1 2 2 1 1 1 1 17-18 8 3 2 2 2 2 1 1 17-18 17-18	5 4 1 4 18-19 8 6 3 2 1 1 1 18-19 2 1 1 1 18-19 3 1	27 111 5 4 Career 50 6 5 5 3 2 1 1 1 1 Career 10 4 3 2 2 1 1 1 1 Career 50 6 5 5 3 2 1 1 1 5 Career 50 6 5 5 5 3 2 1 1 1 5 5 6 5 5 5 6 5 5 5 5 6 5 5 5 6 5 5 5 6 5 5 5 6 5 5 5 6 5 5 5 6 5 5 5 6 5 5 5 6 5 5 5 6 5 5 5 6 5 5 5 5 6 5 5 5 6 5 5 5 6 5 5 5 5 6 5 5 5 5 6 6 5 5 5 5 5 6 6 5 5 5 5 6 6 5 5 5 5 6 6 5 5 5 5 6 6 5 5 5 5 6 6 5 5 5 5 6 6 5 5 5 7 10 1 10 10 10 10 10 10 10 10 10 10 10 1
Player Jordan Bohannon Isaiah Moss Nicholas Baer Joe Wieskamp 5+ Assists Games Player Jordan Bohannon Connor McCaffery Tyler Cook Isaiah Moss Nicholas Baer Cordell Pemsl Maishe Dailey Joe Wieskamp Ryan Kriener 3+ Steals Games. Player Nicholas Baer Jordan Bohannon Tyler Cook Cordell Pemsl Jack Nunge Isaiah Moss Luka Garza Joe Wieskamp Connor McCaffery 3+ Blocks Games. Player Nicholas Baer Luka Garza Ryan Kriener	15-16 1 15-16 	16-17 8 2 3 16-17 2 1 1 16-17 	14 5 2 2 1 1 1 2 2 1 1 1 17-18 8 3 2 2 2 2 1 17-18 8 3 2 2 2 2 1 1 1 1 	5 4 1 4 18-19 8 6 3 2 1 1 1 18-19 2 1 1 1 18-19 3	27 111 5 4 Career 50 6 5 5 3 2 1 1 1 1 Career 10 4 3 2 2 2 1 1 1 5 3
Player Jordan Bohannon Isaiah Moss Nicholas Baer Joe Wieskamp 5+ Assists Games Player Jordan Bohannon Connor McCaffery Tyler Cook Isaiah Moss Nicholas Baer Cordell Pemsl Maishe Dailey Joe Wieskamp Ryan Kriener 3+ Steals Games. Player Nicholas Baer Jordan Bohannon Tyler Cook Cordell Pemsl Jack Nunge Isaiah Moss Luka Garza Joe Wieskamp Connor McCaffery 3+ Blocks Games. Player Nicholas Baer Luka Garza	15-16 1 15-16 	16-17 8 2 3 1 2 1 1 1 1 1 	14 5 2 2 1 1 1 2 2 1 1 1 17-18 8 3 2 2 2 2 2 1 1 17-18 8 3 2 2 2 2 1 1 17-18 8 3 2 2 2 1 1 1 17-18 8 3 2 2 2 17-18 8 3 2 2 2 17-18 8 3 2 2 2 17-18 8 3 2 2 17-18 8 3 2 2 2 17-18 8 3 2 2 2 17-18 8 3 2 2 2 17-18 8 3 2 2 2 17-18 8 3 2 2 2 2 1 1 1 1 1 1 1 1 1 1 1 1 1 1 1	5 4 1 4 18-19 8 6 3 2 1 1 1 18-19 2 1 1 1 1 18-19 3 1 1	27 111 5 4 Career 50 6 5 5 3 2 1 1 1 1 Career 10 4 3 2 2 1 1 1 1 Career 50 6 5 5 3 2 1 1 1 5 Career 50 6 5 5 5 3 2 1 1 1 5 5 6 5 5 5 6 5 5 5 5 6 5 5 5 6 5 5 5 6 5 5 5 6 5 5 5 6 5 5 5 6 5 5 5 6 5 5 5 6 5 5 5 6 5 5 5 6 5 5 5 5 6 5 5 5 6 5 5 5 6 5 5 5 5 6 5 5 5 5 6 6 5 5 5 5 5 6 6 5 5 5 5 6 6 5 5 5 5 6 6 5 5 5 5 6 6 5 5 5 5 6 6 5 5 5 5 6 6 5 5 5 7 10 1 10 10 10 10 10 10 10 10 10 10 10 1

MARGIN OF VICTORY/DEFEAT												
Points	1	2	3	4	5	6	7	8	9	10+	15+	20+
Wins	1	0	0	0	2	0	1	1	1	5	3	4
Losses	0	0	0	0	1	1	0	0	0	0	2	1

THE SETTING

No. 20/20 Iowa (18-5, 7-5) will entertain Northwestern (12-10, 3-8) on Sunday at 5:31 p.m. (CT) on Mediacom Court at Carver-Hawkeye Arena (15,056). Tickets are available for Sunday's contest at hawkeyesports.com/tickets.

SUNDAY PROMOTIONS

- "Super Hero Game" -- Fans can meet and get photos with some of their favorite super heroes on the north concourse from 4-5:30 pm. There will also be a bat car on display.
- The 2019 Outback Bowl Trophy will be on display on the concourse at the top of section C through the second half. Fans can also register for 2019 Iowa Football season tickets.
- Fans are encouraged to download the 'Hawkeye Lights' App to join the pregame light show: apple.co/2sRZDwt (Apple) & tinyurl.com/y7ge3fgg (Android).

<u>ON THE AI</u>R

Radio: lowa games are broadcast on the Hawkeye Radio Network. Gary Dolphin (play-byplay) and Bob Hansen (analysis) call the action. The network includes more than 40 stations that blanket the state of lowa and include portions of Illinois, Nebraska, Minnesota, Missouri and Wisconsin. The Hawkeye Radio Network coverage includes a 60-minute pregame show. TV: Sunday night's game will be televised nationally on BTN (FOXSPORTSGO). Brandon Gaudin and Robbie Hummel will call the action.

HAWKEYES WIN AT INDIANA

Jordan Bohannon scored Iowa's final 11 points over the final 90 seconds to preserve a 77-72 road win at Indiana Thursday evening inside Assembly Hall.

- The win snapped a three-game losing streak to the Hoosiers.
- Jordan Bohannon (25) and Tyler Cook (21) tallied 20 points for the 15th time in their careers.
- Tyler Cook netted 13 of his 21 points in the first half. The junior moved into a tie with Val Barnes for 26th on Iowa's all-time scoring list.
- Jordan Bohannon tied a season best with 25 points, passing Reggie Evans, Carl Cain, and Glen Worley for 42nd on Iowa's career scoring chart. Bohannon also dished out a team-best six assists with no turnovers.
- Freshman Joe Wieskamp was Iowa's third player to score in double figures, netting 12 of his 13 points in the first half on 4-of-4 shooting from 3-point range.
- The Hawkeyes scored 46 points in the first 20 minutes, the second-highest first-half total Indiana has allowed all season.
- Redshirt freshman Connor McCaffery was credited with a personal-best three steals.
- Iowa has now won three of its last four road games in the Big Ten.
- Iowa improved to 6-2 in games decided by single digits this season. •
- Freshman Romeo Langford led the Hoosiers with 22 points and five rebounds. Senior Juwan Morgan contributed 17 points and four rebounds.

2018-19 IOWA HAWKEYES ROSTER

No.	Name	Pos.	Ht.	Wt.	Yr.	Hometown (High School)
						, ,
0	Michael Baer	F	6-6	200	So.	Bettendorf, Iowa (Bettendorf)
1	Maishe Dailey	G	6-7	200	Jr.	Beachwood, Ohio (Beachwood)
2	Jack Nunge	F	6-11	235	So.	Newburgh, Ind. (Castle)
3	Jordan Bohannon	G	6-1	185	Jr.	Marion, Iowa (Linn-Mar)
4	Isaiah Moss	G	6-5	208	RS-Jr.	Chicago, Ill. (Simeon)
5	CJ Fredrick	G	6-3	190	Fr.	Cincinnati, Kentucky (Covington Catholic)
10	Joe Wieskamp	G	6-6	205	Fr.	Muscatine, Iowa (Muscatine)
13	Austin Ash	G	6-2	170	RS-Fr.	Cedar Rapids, Iowa (Mount Vernon)
15	Ryan Kriener	F	6-9	255	Jr.	Spirit Lake, Iowa (Spirit Lake)
20	Riley Till	F	6-7	205	RS-So.	Dubuque, Iowa (Wahlert)
24	Nicolas Hobbs	G	6-2	200	So.	Chicago, III. (Fenwick)
25	Tyler Cook	F	6-9	250	Jr.	St. Louis, Mo. (Chaminade Prep)
30	Connor McCaffery	G	6-5	205	RS-Fr.	Iowa City, Iowa (West)
35	Cordell Pemsl	F	6-8	230	Jr.	Dubuque, Iowa (Wahlert)
51	Nicholas Baer	F	6-7	218	Sr.^	Bettendorf, Iowa (Bettendorf)
55	Luka Garza	F	6-11	245	So.	Washington, D.C. (Maret)

Head Coach: Fran McCaffery

Assistant Coaches: Kirk Speraw, Sherman Dillard, Andrew Francis





HEAD COACH FRAN McCAFFERY

Fran McCaffery, who is signed through the 2023 season, is in his ninth season as the head basketball coach at the University of Iowa and his 23rd year overall as a college head coach. McCaffery has reached the 20-win plateau eight of the last 12 seasons, including four of the last six years.

McCaffery spent five seasons (2005-10) as the head coach at Siena, six years at UNC-Greensboro (1999-2005) and three seasons at Lehigh (1985-88) before joining the Hawkeyes.

McCaffery has three decades of Division I coaching experience. He completed his 36th season as a

collegiate coach in 2018, which includes 22 years as a head coach and 14 as an assistant. McCaffery is one of 12 coaches to lead four different Division I teams to the NCAA Tournament.

McCaffery, 59, holds a career mark of 420-302 (.582) and guided his teams to 11 postseason appearances (seven NCAA & four NIT). He is 169-125 (.575) at Iowa; the third winningest coach in program history. McCaffery led Iowa to NCAA Tournament wins in two of the last four years (2015 & 2016), the first time Hawkeye teams have won tournament games in consecutive seasons since 1996-97.

Since taking over the Iowa program in 2010, the Hawkeyes have earned six postseason tournament berths (3 NCAA, 3 NIT). McCaffery coached Iowa to 25 victories in 2013, equaling the second-most win total in program history. McCaffery has guided five different Hawkeyes to all-conference honors, including four straight first team honorees. The last time lowa had four consecutive first-team all-league honorees was 1945-48.

McCaffery has posted upper division finishes in five of the last six seasons at Iowa and 17 of 22 seasons as a head coach. He has posted 20 wins or more eight of the last 12 seasons, including four of the last six years at Iowa (2013, 2014, 2015, and 2016).

McCaffery and the Hawkeyes have made Carver-Hawkeye Arena one of the most feared arenas to play nationally. Fans have embraced McCaffery and his team's style of play with attendance increasing by more than 50 percent since 2010. The Hawkeyes boast a 82-23 (.781) home record the last six seasons, which includes a school-record 18 wins in 2014.

McCaffery's five years at Siena were the best in its 70-year history. He led the Saints on an incredible run that ended with three straight Metro Atlantic Athletic Conference championships and NCAA Tournament appearances.

McCaffery's Saints owned a 112-51 (.687) record in his five years with the program. He guided the Saints to four consecutive 20-win seasons. McCaffery's achievements earned the head coach Siena Hall of Fame recognition in 2017.

The 2009 MAAC Coach of the Year and 2010 District I Coach of the Year is the third winningest coach, by percentage, in league history (68-22, .756). He is the only coach to guide a MAAC program to two NCAA Tournament wins. McCaffery led his 2008 and 2009 teams to first round NCAA Tournament victories over Vanderbilt and Ohio State, respectively.

In his final two seasons at Siena, he coached the Saints to back-to-back 27-win campaigns and boasted a combined 39-3 (.929) record against MAAC opponents, which included MAAC Tournament contests.

McCaffery began his coaching career as an assistant at Penn (1982-83) and Lehigh (1983-85). After three seasons as head coach at Lehigh, he spent 11 seasons as an assistant at Notre Dame (1988-99).

McCaffery played basketball at Wake Forest his freshman year (1977-78) and then concluded his collegiate playing career at Penn his final three seasons (1979-82).

He earned his B.S. degree in Economics from The Wharton School (Penn) in 1982. McCaffery also earned a Master of Education from Lehigh in 1985.

COACHING HONORS

NABC District I Coach of the Year, 2009-10 MAAC Coach of the Year, 2008-09

HEAD COACHING EXPERIENCE

Lehigh (1985-88):49	-39 (.557); 8-6 (.571) League
UNC-Greensboro (1999-05)90	-87 (.508); 49-47 (.510) League
Siena (2005-10)11	.2-51 (.687); 68-22 (.756) League
lowa (2010-present):16	9-125 (.575); 75-81 (.481) League

THE McCAFFERY FILE

Born:	May 23, 1959
Hometown:	Philadelphia, Pennsylvania
High School:	LaSalle, 1977
College:	B.S. in Economics, The Wharton School (Penn), 1982
	Master of Education, Lehigh, 1985
Family:	Wife, Margaret
	Sons, Connor, Patrick and Jonathan Francis
	Daughter, Marit Katherine
	Brother, Jack (sportswriter in Philadelphia area)

Coaching Honors

MAAC Coach of the Year, 2009 NABC District I Coach of the Year, 2009-10

Coaching History (36 years)

1982-83	Assistant Coach, Penn
1983-85	Assistant Coach, Lehigh
1985-88	Head Coach, Lehigh
1988-99	Assistant Coach, Notre Dame
1999-05	Head Coach, UNC-Greensboro
2005-10	Head Coach, Siena
2010-present	Head Coach, University of Iowa

Coaching Chart

Overall (23 seasons): 420-302 (.582) At Iowa (nine seasons): 169-125 (.575) At Siena (five seasons): 112-51 (.688) At UNCG (six seasons): 90-87 (.508) At Lehigh (three seasons): 49-40 (.551) NCAA Tournament (eight appearances*): 4-8 NIT (four appearances): 6-4

*McCaffery is the first coach to bring three different programs from one-bid leagues to the NCAA Tournament (conferences that sent just one team the year his program advanced).

McCaffery in Postseason Play

1988	NCAA Tournament Lehigh
1989	NCAA Tournament Notre Dame
1990	NCAA Tournament Notre Dame
1992	NIT Notre Dame
1997	NIT Notre Dame
2001	NCAA Tournament UNC-Greensboro
2002	NIT UNC-Greensboro
2008	NCAA Tournament Siena
2009	NCAA Tournament Siena
2010	NCAA Tournament Siena
2012	NIT Iowa
2013	NIT Iowa
2014	NCAA Tournament Iowa
2015	NCAA Tournament Iowa
2016	NCAA Tournament Iowa
2017	NIT Iowa

Playing Experience

Wake Forest, 1977-78 Penn, 1979-82



Big Ten Standings/Schedule

Team	Big Ten	Pct.	Overall	Pct.
Michigan	10-2	.833	21-2	.913
Purdue	9-2	.818	16-6	.727
Michigan State	e 9-3	.750	18-5	.783
Wisconsin	9-3	.750	17-6	.739
Maryland	9-4	.692	18-6	.750
IOWA	7-5	.583	18-5	.783
Minnesota	6-6	.500	16-7	.696
Ohio State	5-6	.455	15-7	.682
Indiana	4-8	.333	13-10	.565
Rutgers	4-8	.333	11-11	.500
Illinois	4-8	.333	8-15	.348
Northwestern	3-8	.273	12-10	.545
Nebraska	3-9	.250	13-10	.565
Penn State	1-11	.083	8-15	.348

Saturday, Feb. 9

Wisconsin at Michigan, 11 a.m. Minnesota at Michigan State, 1 p.m. Rutgers at Illinois, 3 p.m. Nebraska at Purdue, 7:30 p.m.

Sunday, Feb. 10 Ohio State at Indiana, Noon Northwestern at IOWA, 5:31 p.m.

Tuesday, Feb. 12

Purdue at Maryland, 5:30 p.m. Michigan State at Wisconsin, 6 p.m. Michigan at Penn State, 7:30 p.m.

Wednesday, Feb. 13

Rutgers at Northwestern, 6 p.m. Minnesota at Nebraska, 8 p.m.

All times are central

National Rankings

AP I	Poll	USA	Today Poll
Feb.	. 4	Feb.	4
1.	Tennessee	1.	Tennessee
2.	Duke	2.	Duke
3.	Virginia	3.	Virginia
4.	Gonzaga	4.	Gonzaga
5.	Kentucky	5.	Kentucky
6.	Nevada	6.	Nevada
7.	Michigan	7.	Michigan
8.	North Carolina	8.	North Carolin
9.	Michigan State	9.	Marquette
10.	Marquette	10.	Virginia Tech
11.	Virginia Tech	11.	Michigan Stat
12.	Houston	12.	Houston
13.	Kansas	13.	Villanova
14.	Villanova	14.	Kansas
15.	Purdue	15.	Purdue
16.	Louisville	16.	Iowa State
17.	Iowa State	17.	Louisville
18.	Texas Tech	18.	Texas Tech
19.	Wisconsin	19.	Wisconsin
20.	IOWA	20.	IOWA
21.	LSU	21.	Mississippi St
22.	Florida State	22.	LSU
23.	Buffalo	23.	Cincinnati
24.	Maryland	24.	Florida State

25. Buffalo

2018-19 IOWA CAPTAINS

Iowa captains are senior Nicholas Baer, and juniors Jordan Bohannon and Tyler Cook.

ALL-TIME SERIES RECORDS

lowa holds a 117-60 advantage over Northwestern in the series. The Hawkeyes have won nine of the last 12 meetings, including a 73-63 win in Evanston earlier this season on Jan. 9, 2019. This season marks the first time since 2014-15 that Iowa and Northwestern will meet twice during the regular season.

Iowa holds a 68-18 advantage in games played in Iowa City, including a 28-4 record in Carver-Hawkeye Arena. The Hawkeyes have won the last five contests played against the Wildcats in Iowa City, dating back to 2013. Iowa's 28 wins over Northwestern in Carver-Hawkeye Arena are the most over any other opponent. The Hawkeyes won last season's only meeting, 77-70, in the regular season finale in Iowa City on Feb. 25, 2018.

SCOUTING NORTHWESTERN

- Northwestern enters Sunday's contest having lost three straight games.
- Sunday will be the fifth time Northwestern will be on the road in seven games. The Wildcats are 1-5 in road games during conference play, recording their lone victory at Rutgers (65-57) on Jan. 18.
- Northwestern dropped a 59-52 decision to Penn State in its last outing on Monday at home. Dererk Pardon (18) and Vic Law (10) were the only Wildcats who netted double figures. Aaron Falzon, who was held scoreless, started his first game of the season in 23 minutes of action. Northwestern (7) made four more triples than Penn State (3), however the Nittany Lions (37.7 percent) had a better shooting percentage fromt he field than the Wildcats (31.8 percent).
- Three Wildcats average double figures in scoring: Vic Law (15.0), Dererk Pardon (14.0), and Ryan Taylor (11.4). Taylor (52) and Law (37) are Northwestern's two main 3-point threats, combining for 89 of the team's 164 triples. Pardon leads the Wildcats in rebounding (7.8) and blocked shots (1.1).
- Northwestern ranks first in the Big Ten in 3-point field goal percentage defense (.291); third in free throw percentage (.736) and blocked shots (4.5); and fourth in scoring defense (64.3). Individually, Vic Law ranks 14th in the league in scoring (15.0) and ninth in minutes played (33.0). Dererk Pardon ranks seventh in field goal percentage (.591) and eighth in rebounding (7.8). A.J. Turner is ninth in free throw accuracy (.800), while Ryan Taylor is sixth in 3-pointers made per game (2.4).
- Chris Collins is in his sixth season as a head coach, all at Northwestern (100-87, .535). Collins led the Wildcats to their first-ever NCAA Tournament in 2017.

LAST MEETING

Iowa rallied from a seven-point second half deficit to upend Northwestern, 73-62, on Jan. 9, at Welsh-Ryan Arena in Evanston, Illinois.

- lowa played without its leading scorer and rebounder, Tyler Cook, who did not play due to a sore knee.
- Freshman Joe Wieskamp led the Hawkeyes in scoring, netting 15 of his game-best 19 points in the second half.
- After starting 4-of-8 from the free throw line, Iowa finished the game making 17 of its final 18 free throw attempts.
- Luka Garza netted ten of his 16 points from the free throw line; Isaiah Moss chipped in nine points, while Jordan Bohannon scored Iowa's final six points.
- Vic Law and Anthony Gaines each scored 13 points to lead the Wildcats.

COOK, BOHANNON JOIN 1,000-POINT CLUB

Jordan Bohannon joined classmate Tyler Cook in the 1,000-point club on Jan. 12. Bohannon is 70 assists from becoming the sixth Hawkeye to amass 1,000 points and 500 assists. Bohannon is also three 3-pointers from tying Matt Gatens for second in career triples made as a Hawkeye.

Cook became the 20th Hawkeye to total 1,100 points and 500 rebounds with his rebounding totals in Iowa's win over Illinois on Jan. 20. Cook is one of 21 players in Iowa history to have 10 or more double-doubles.

25. Cincinnati

twitter.com/iowahoops 👧 facebook.com/hawkeyehoops 👧 hawkeyebasketball.com 👧 hawkeyesports.com



JOE WIESKAMP NAMED BIG TEN FRESHMAN OF THE WEEK

Joe Wieskamp was named Big Ten Freshman of the Week on Monday by the conference office. The honor is the second in three weeks for the native of Muscatine, Iowa.

Wieskamp helped Iowa knock off No. 5 Michigan, 74-59, in Iowa City on Feb. 1, finishing with 16 points, seven rebounds, two assists, and a personal-best five steals in the victory. He shot 60 percent (6-of-10) from the field and 75 percent (3-of-4) from the foul line.

The five steals are the most by a Hawkeye in a Big Ten game in two years. Wieskamp became the fourth freshman nationally to register 16+ points, 7+ rebounds and 5+ steals versus a ranked opponent in the last five seasons (LSU's Ben Simmons; NC State's Dennis Smith, Jr.; Pitt's Trey McGowens).

Iowa finished with 74 points against the Wolverines -- the most Michigan has allowed in Big Ten play and second most this season (78 vs. South Carolina). The win is Iowa's fourth over a ranked opponent this season and highest victory over a ranked opponent since beating No. 4 Michigan State on Jan. 14, 2016.

Wieskamp followed up the Michigan performance with a 13-point effort in Iowa's win at Indiana. Wieskamp made all four of his 3-point attempts in the first half against the Hoosiers.

COOK ELEVATING HIS GAME

Tyler Cook has led the Hawkeyes in scoring seven of the last 15 games played and has led the squad in rebounding in ten of the 15. Cook recorded career point No. 1,000, in Iowa's win over Northern Iowa on Dec. 15. He netted 15+ points and 5+ rebounds in ten straight contests played, dating back to the Michigan State road game on Dec. 3. He is the first Hawkeye to accomplish the feat since James Winters 25 years ago (1993-94).

Cook is one of two Big Ten student-athletes to average better than 16 points and eight rebounds per game (Wisconsin's Ethan Happ). Cook ranks in the top ten in the league in scoring (seventh), rebounding (fifth), and ninth in field goal percentage (.561). The St. Louis native totaled 21 points, seven rebounds, four assists, and a pair of steals in Thursday's road triumph at Indiana.

MOSS FILLIN' IT UP

Redshirt junior Isaiah Moss has been on fire shooting the basketball the last six games. Moss is 15-of-25 (.600) from 3-point range during that span. The Chicago native made all four 3-point attempts at Penn State -- all in the first half -- was 5-of-6 from long distance versus Illinois and 6-of-10 at Minnesota on Jan. 27.

Moss is tied for third in the Big Ten in 3-point accuracy (.444).

RYAN KRIENER TAKING THE NEXT STEP

Junior Ryan Kriener posted his first career double-double in Iowa's 15-point win over No. 5 Michigan on Feb. 1. Kriener was 6-of-9 shooting from the field, including making his only 3-point attempt, and was 2-of-4 from the foul line.

Kriener has registered single-season bests in nearly every statistical category as a junior. His scoring (5.7) and rebounding (3.1) averages have improved, along with his shooting percentages. His 3-point accuracy (.364) has nearly doubled from his freshman (.200) and sophomore (.200) seasons.

The native of Spirit Lake, Iowa, has tallied double figures in scoring in five of Iowa's last ten contests.

MAKING THE FREEBIES

Iowa has made 45 more free throws than any other Big Ten team. The Hawkeyes have made 445 fouls shots, while Minnesota is second behind Iowa with 400 makes.

The Hawkeyes are the only team with three players ranked in the top 11 in the league free throw percentage. Jordan Bohannon ranks second (.865, 64-of-74), Luka Garza is fourth (.853, 64-of-75), and Connor McCaffery is 11th (.789, 60-of-76).

RECENT TRENDS

Iowa has been shooting the basketball at a good clip over the last five contests. During the five-game stretch spanning games played Jan. 20-Feb. 1, Iowa is shooting 49.3 percent (146-of-296) and 45 percent (46-of-102) from 3-point range. The Hawkeyes are also averaging 17.8 assists and 10.8 turnovers (1.6 assist-to-turnover ratio).

LAST FIVE GAMES STATISTICS

					Total		3-Poi	nt	F-Thr	ow		Rebou	nds									
##	Player	gp-gs	min	avg	fg-fga	fg%	3fg-fga	3fg%	ft-fta	ft%	off	def	tot	avg	pf	dq	а	to	blk	stl	pts	avg
55	Luka Garza	5-5	118	23.6	35-58	.603	5-12	.417	13-15	.867	7	14	21	4.2	14	1	3	6	4	1	88	17.6
25	Tyler Cook	5-5	158	31.6	29-59	.492	0-0	.000	12-22	.545	4	33	37	7.4	11	0	14	15	2	3	70	14.0
10	Joe Wieskamp	5-5	144	28.8	20-33	.606	12-21	.571	9-12	.750	2	18	20	4.0	9	0	7	3	0	9	61	12.2
03	Jordan Bohannon	5-5	141	28.2	14-33	.424	10-21	.476	10-11	.909	1	5	6	1.2	6	0	20	7	0	2	48	9.6
04	Isaiah Moss	5-5	111	22.2	16-44	.364	11-21	.524	3-4	.750	2	11	13	2.6	7	0	11	4	1	4	46	9.2
51	Nicholas Baer	5-0	94	18.8	12-26	.462	7-19	.368	4-4	1.000	9	14	23	4.6	8	0	8	3	5	3	35	7.0
15	Ryan Kriener	5-0	73	14.6	10-20	.500	1-3	.333	2-4	.500	8	11	19	3.8	12	0	7	7	1	2	23	4.6
30	Connor McCaffery	5-0	93	18.6	4-11	.364	0-1	.000	7-10	.700	2	4	6	1.2	10	0	16	4	0	6	15	3.0
01	Maishe Dailey	5-0	56	11.2	5-9	.556	0-2	.000	0-0	.000	1	5	6	1.2	5	0	3	1	0	1	10	2.0
20	Riley Till	3-0	8	2.7	1-2	.500	0-1	.000	2-2	1.000	0	0	0	0.0	0	0	0	0	0	2	4	1.3
13	Austin Ash	1-0	2	2.0	0-1	.000	0-1	.000	0-0	.000	0	1	1	1.0	0	0	0	0	0	1	0	0.0
00	Michael Baer	1-0	2	2.0	0-0	.000	0-0	.000	0-2	.000	0	0	0	0.0	0	0	0	0	0	0	0	0.0
	Team										6	9	15					4				
	Total	5	1000		146-296	.493	46-102	.451	62-86	.721	42	125	167	33.4	82	1	89	54	13	34	400	80.0
	Opponents	5	1000		133-294	.452	41-123	.333	69-91	.758	48	119	167	33.4	83	3	84	60	14	31	376	75.2

twitter.com/iowahoops 👧 facebook.com/hawkeyehoops 👧 hawkeyebasketball.com

IOWA IN BIG TEN STATISTICS

	All G	iames	Con	f Only	I N	ICAA
Category	Stat	Rank	Stat	Rank	Stat	Rank
Free Throw %	.752	1st	.757	2nd	.752	32nd
Scoring Offense	81.7	2nd	77.6	1st	81.7	28th
Assists	16.5	2nd	15.8	2nd	16.5	22nd
3-Pt. FG Per Gar	ne 8.4	3rd	7.8	3rd	8.4	117th
Field Goal %	.474	3rd	.457	2nd	.474	41st
3-Pt. Field Goal	% .375	4th	.379	4th	.375	47th
Steals	6.7	4th	6.5	T-5th	6.7	149th
3-PT FG Defense	.311	5th	.321	6th	.311	45th
Assist/TO Ratio	1.4	5th	1.4	2nd	1.4	29th
Rebound Margir	า +2.9	6th	+1.3	4th	+2.9	98th
Scoring Margin	+8.8	7th	+1.3	6th	+8.8	51st
Turnover Margir	n +1.1	8th	-0.2	8th	+1.1	131st
Blocked Shots	3.5	12th	3.1	12th	3.5	138th
FG% Defense	.440	12th	.457	13th	.440	185th
Scoring Defense	72.9	13th	76.3	14th	72.9	215th
			All Ga	mos	NCA	Λ
Category	Player		Stat	Rank	Stat	Rank
FG%	Tyler Cook		.561	9th	.561	42nd
10/0	Luka Garza		.547	12th	.547	46th
Rebounding			8.0	5th	8.0	95th
Scoring	Tyler Cook		16.4	7th	16.4	195th
Jeoning	Luka Garza		14.5	19th		
Assists			3.4	9th		
3-point FG%	Isaiah Moss		.444	T-3rd		
5 point 1 070	Joe Wieska		.444	T-3rd		
	JUC IVICONUI					

11/0	Jordan Donamon	.005	2110	.005	17 011		
	Luka Garza	.853	4th	.853	68th		
	Connor McCaffery	.789	11th	.789	186th		
Blocked Shots	Nicholas Baer	1.1	T-13th	1.1	175th		
Assist/TO Ratio	Connor McCaffery	2.9	2nd	2.9	24th		
	Jordan Bohannon	2.5	T-5th	2.5	67th		
FAST START FO	R WIESKAMP						
Joe Wieskamp is off to a fast start for the Hawkeyes as a freshman.							
The shooting guard ranks third on the team in scoring (11.5 ppg),							
and second in rehounding (4.9 rng) and steals (23) Wieskamn							

Nicholas Baer

Jordan Bohannon

Iordan Bohannon

1.3

2.2

865

T-9th

T-7th

2nd

- - -

865

47th

g), and second in rebounding (4.9 rpg) and steals (23). Wieskamp is shooting at a 44.4 percent clip from 3-point range (40-of-90) -- tied for first on the team -- and 50.6 percent overall from the field (87-of-172).

Wieskamp led the team in scoring for the fifth time this season in Iowa's win over Illinois (Jan. 20), matching a personal-best with 24 points. His efforts in Iowa's two victories three weeks ago earned the native of Muscatine, Iowa, Big Ten Freshman of the Week accolades on Jan. 21. Wieskamp helped Iowa set a Carver-Hawkeye Arena team record for field goal percentage, making 68 percent of its attempts (34-of-50) versus the Fighting Illini. He also helped the Hawkeyes total 89 points at Penn State, its highest point total ever at State College, dating back to 1955.

Wieskamp earned Big Ten Freshman of the Week accolades for the second time in three weeks after totaling 16 points, seven rebounds, five steals, and two assists in Iowa's 15-point win over No. 5 Michigan.

Wieskamp posted his first career double-double versus Pittsburgh on Nov. 27, totaling a team-best in points (18) and rebounds (11).

BOHANNON RECEIVED MUSIAL AWARD

Jordan Bohannon was one of the honorees at the 2018 Musial Awards, which celebrated the greatest moments of sportsmanship and those in sports who embody class and character.

Last February, Bohannon, an Iowa sophomore, was approaching the Hawkeyes' consecutive free throws made record. The record was held by the late Chris Street, an Iowa basketball legend who died in a car accident in 1993 at age 20. With a chance to break the record, Bohannon intentionally -- and selflessly -- missed a free throw to honor Street and keep the record in his name.

The awards ceremony took place in St. Louis on Nov. 17. Bohannon traveled with the Street family from New York to St. Louis after Iowa's two games in New York City.

Other honorees included recently-inducted Baseball Hall of Famer Jim Thome, Loyola men's basketball team chaplain Sister Jean Dolores Schmidt, Florida State softball head coach Lonni Alameda, Minnesota high school pitcher Ty Koehn, and Hall of Fame shortstop Ozzie Smith.

The event is named for Stan Musial, the late St. Louis Cardinals legend who was beloved for his approach on and off the field. The mission of the Musial Awards is to encourage selflessness, integrity and civility in sports and society -- and to inspire people across the country to be good sports.

IOWA'S STATISTICAL COMPARISONS

	All Games	Big Ten	Home Games	Away Games	lowa Wins	lowa Losses
Record	18-5	7-5	12-2	6-3	18-0	0-5
Points	81.7	77.6	83.5	78.8	84.4	71.6
Opp. Pts	72.9	76.2	71.1	75.6	69.7	84.4
FG%	.474	.457	.485	.458	.491	.421
FG Def.	.440	.457	.430	.456	.417	.526
3-PT%	.375	.379	.377	.371	.390	.314
3-pt. Def.	.311	.321	.324	.289	.301	.361
FT%	.752	.757	.748	.758	.756	.732
REB	36.3	35.1	36.2	36.3	37.4	32.0
AST	16.5	15.8	16.9	15.8	17.0	14.6
ТО	12.0	11.3	12.0	12.1	12.3	11.2
STL	6.7	6.5	6.9	6.3	7.0	5.6
BLK	3.5	3.1	4.6	1.9	3.8	2.4

IOWA HISTORY

Iowa has played 2,796 games since beginning basketball in 1902. Iowa's overall record is 1,644-1,151 (.588). Iowa's 1,644 wins are 41st most among Division I programs. That includes a 1,051-368 (.740) record in home games, a 587-781 (.429) record in contests away from Iowa City, a 773-783 (.497) mark in Big Ten games and a 456-142 (.762) record in Carver-Hawkeye Arena.

HAWKEYES RETURN EXPERIENCE

Iowa returns 90.5 percent of minutes played a year ago, a percentage that is fourth most in the country: Washington (95.2 percent), Wisconsin (93.9 percent), and Syracuse (90.8 percent). Returning Iowa players scored 94.9 percent (2,496 of 2,630) of its offense a year ago and a combined 4,246 career points entering the 2018-19 season.

Iowa is one of four schools nationally to have all five starters return with all five being its top five scorers in 2017-18 (Syracuse, Brown, Harvard).

Steals

FT%

3-pointers



IOWA SIGNS 2 PREP STANDOUTS

Joe Toussaint and Patrick McCaffery signed a National Letter of Intent to attend the University of Iowa on Nov. 14, 2018.

Joe Toussaint (pronounced TOO-saunt) Guard, 6-foot, 165 pounds Bronx, New York (Cardinal Hayes High School)

- Averaged 22.5 points, 5.3 assists, 4.7 rebounds, and 1.7 assists helping lead Cardinal Hayes High School to a 21-8 record and a berth in the Catholic High School Athletic Association (CHSAA) semifinals
- Helped lead Cardinal Hayes HS to its first CHSAA city championship on the "AA" level since 1990 in 2017, earning MVP honors as a sophomore
- Enters his senior year with 1,059 points, 279 assists, 202 rebounds, 112 steals
- No. 5 ranked player in the state of New York, according to 247Sports
- Competed on varsity all four years
- Played with the PSA Cardinals on the Nike EYBL circuit, averaging 5.7 points and 4.2 assists per game helping lead the team to a berth at the 2018 Nike Peach Jam
- Averaged 5.4 points, 3.4 assists, and three rebounds in five games at the Nike Peach Jam
- Selected to participate in the Pangos All-American Camp and the NBPA Top 100 Camp along with Iowa recruit Patrick McCaffery

FRAN McCAFFERY ON JOE TOUSSAINT

"I love Joe's game. Joe can score, he's quick, defends, and loves moving the ball. His speed is at another level. He's special. Joe can really push the tempo and is incredibly unselfish, but he can also score. He'll impact the game in a variety of ways, not the least of which is his ability to pressure the ball. Joe has a great temperament; he's a terrific young man and has a great family. We are thrilled to have somebody of his ability, but more importantly his character join the program."

Patrick McCaffery

Forward, 6-foot-9, 190 pounds Iowa City, Iowa (West High School)

- · First team all-state, first team all-conference, and first team all-sub state as a junior
- Second team all-state, first team all-conference, and first team all-sub state as a sophomore
- Helped lead West High School to the 2017 4A State Championship; state runner-up finishes in 2016 and 2018
- Ranked as the 58th-best recruit in the nation according to ESPN.com
- Two-time team captain (2018, 2019)
- Played on teams that won 20 or more games each of the last three years: 21 (2016), 23 (2017), and 21 (2018)
- Shooting the basketball better than 50 percent during his prep career at West High School
- Averaged 19.9 points and six rebounds per game as a junior, and 13.8 points and five rebounds as a sophomore
- Invited for USA Basketball U18 Trials
- Member of the USA Basketball 3-on-3 Youth Olympics team that competed in Brazil in October, 2018
- Three-year starter and four-year letterwinner
- Competed on D1 Minnesota's AAU team last year
- Will join older brother, Connor, on Iowa's 2019-20 roster

FRAN McCAFFERY ON PATRICK McCAFFERY

"I'm really excited to have Patrick join our team. I think he's a great fit. He has grown up being in the locker room, at practice and games, and traveling with the team. To finally be able to put the Hawkeye jersey on is exciting for our entire family. His game continues to mature. Patrick had a terrific summer. He has had some great opportunities with USA Basketball, his AAU program, and West High School. One of his strengths is his versatility. He's doing so much more off the dribble and his 3-point shot is getting better. I think his complete skill set is going to be beneficial to our team."

SHOOTING FOR PERFECTION

Iowa had a player make all his 3-point attempts in the first half (min. four attempts) four times this season.

Freshman Joe Wieskamp made all four of his 3-point attempts at Indiana (Feb. 7) and was 4-of-4 vs. Illinois (Jan. 20). Junior Isaiah Moss was 4-of-4 at Penn State (Jan. 16) and was 5-of-5 vs. Illinois (Jan. 20).

FAMILY AFFAIR

In addition to brothers Nicholas and Michael Baer on the Iowa men's basketball team, the Baers have two cousins competing on other sports at the University of Iowa. Molly Kelly is a senior on the volleyball team, while Joe Kelly is a freshman on the Iowa wrestling team. Additionally, cousin Kristin Baer is a senior on the Notre Dame volleyball team.

MEASURING THE HAWKEYES

Iowa has four players with wingspans over seven feet: Ryan Kriener (7-3), Jack Nunge (7-2), Luka Garza (7-1.5), and Tyler Cook (7-1). Guards Maishe Dailey (6-11) and Joe Wieskamp (6-11) have longest wingspans among backcourt players.

McCAFFERY REACHES MILESTONES

Iowa's regular season opener against UMKC was Fran McCaffery's 700th career game as a head coach. The 2018-19 season is McCaffery's ninth as Iowa's head coach and 23rd overall as a collegiate head coach. McCaffery has 420 overall wins and 169 victories while on the Iowa sidelines. He recently surpassed Lute Olson for second on Iowa's coaching win chart with Iowa's win at Indiana last Thursday. Tom Davis is Iowa's all-time winningest coach with 269 wins.

COACHING EXPERIENCE

Fran McCaffery has the most experienced coaching staffs in the country. The Iowa men's basketball staff has 58 years of combined collegiate head coaching experience and more than 125 years of collegiate coaching under their belts. Listed below are the number of years of head coaching experience on the Iowa staff.

Coach	Years
Fran McCaffery	22 years
Kirk Speraw	20 years
Sherman Dillard	10 years
Andrew Francis	2 years
Al Seibert	5 years

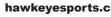
COOK ATTENDS NIKE BASKETBALL ACADEMY

Tyler Cook attended the prestigious Nike Basketball Academy last summer in California. The camp provided Cook the opportunity to train alongside some of the best NBA players and coaches. The prestigious skills development camp was limited to 25 of the nation's top collegiate players, which included a combine experience, drills, off-court workouts, film sessions, and competition.

Cook is the fourth Hawkeye in five years to be invited to this elite basketball camp, joining Aaron White (2014), Jarrod Uthoff (2015), and Peter Jok (2016).

RECENT GRADUATES PLAYING PROFESSIONAL BASKETBALL

A number of recent Iowa basketball graduates are playing professionally: Devyn Marble (Italy), Anthony Clemmons (Kazakhstan), Gabriel Olaseni (Germany), Jarrod Uthoff (Russia), Melsahn Basabe (Israel), Peter Jok (NBA G League: Northern Arizona Suns), Adam Woodbury (NBA G League: Stockton Kings), and Aaron White (Lithuania).



UI ATHLETIC COMMUNICATIONS

S300 Carver-Hawkeye Arena, Iowa City, IA 52242 hawkeyesports.com • hawkeyebasketball.com

MBB CONTACT: MATTHEW WEITZEL

office: 319-335-6590 • cell: 319-430-8176 email: matthew-weitzel@hawkeyesports.com Twitter: @BigWeitz

UI IN THE RANKINGS

NCAA NET	22
KenPom	23
Sagarin	24
BPI	27

UI CAREER 3-POINT FGM

1.	262	Jeff Horner	2003-06
2.	239	Matt Gatens	2009-12
3.	236	Jordan Bohannon	2016-
4.	226	Chris Kingsbury	1994-96

UI CAREER SCORING

22.	1,230	Kenyon Murray	1993-96
23.	1,189	Kevin Boyle	1979-82
24.	1,188	Dave Gunther	1957-59
	1,188	Bill Logan	1954-56
26.	1,181	Tyler Cook	2016-
	1,181	Val Barnes	1991-93
28.	1,176	Sam Williams	1967-68
29.	1,172	John Johnson	1969-70
30.	1,168	Chad Calabria	1968-70
31.	1,145	Kevin Kunnert	1971-73
	1,145	Bob Hansen	1980-83
33.	1,119	Melsahn Basabe	2011-14
34.	1,118	Chris Kingsbury	1994-96
	1,118	Michael Payne	1982-85
36.	1,112	Kenny Arnold	1979-82
37.	1,094	Charles Darling	1950-52
38.	1,091	Fred Brown	1970-71
39.	1,090	Ryan Bowen	1995-98
40.	1,072	Pierre Pierce	2002, '04-05
	1,072	Mike Gesell	2013-16
42.	1,068	Jordan Bohannon	2016-

UI CAREER ASSISTS

1.	612	Jeff Horner	2003-06
1.	012	Jell Horner	
2.	575	Andre Woolridge	1995-97
3.	561	Dean Oliver	1998-01
4.	557	Mike Gesell	2012-16
5.	517	B.J. Armstrong	1986-89
6.	480	Ronnie Lester	1977-80
7.	432	Jordan Bohannon	2016-

UI CAREER BLOCKED SHOTS

1.	365	Acie Earl	1990-93			
2.	229	Greg Stokes	1982-85			
3.	212	Erek Hansen	2004-06			
4.	177	Jarrod Uthoff	2013-16			
5.	148	Melsahn Basabe	2011-14			
6.	141	Gabriel Olaseni	2011-15			
7.	124	Ryan Bowen	1995-98			
8.	120	Michael Payne	1982-85			
9.	111	Nicholas Baer	2015-			
UI	CAREI	ER B1G COACHIN	IG WINS			
1.	125	Tom Davis	1986-99			
2.	92	Lute Olson	1975-83			
3.	75	Fran McCaffery	2010-			
1	UI CAREER COACHING WINS					

1.	269	Tom Davis	1986-99
2.	169	Fran McCaffery	2010
3.	168	Lute Olson	1975-83

IOWA VS. RANKED TEAMS

The Hawkeyes are 4-3 against nationally-ranked teams, beating No. 13 Oregon in New York City, No. 24 Nebraska, No. 16 Ohio State, and No. 5 Michigan in Iowa City. Iowa lost to No. 22 Wisconsin in Iowa City, No. 10 Michigan State in East Lansing, and No. 6 Michigan State in Iowa City.

Iowa's 15-point win over No. 5 Michigan is its highest win over a ranked opponent since beating No. 4 Michigan State on Jan. 14, 2016. Additionally, it marked the first time an unranked Iowa team (AP Poll) beat an AP Top 5 team by 15+ points since beating then-No. 5 Purdue, 88-69, on Feb. 18, 1998.

Below are lowa's most recent results versus nationally-ranked opponents:

At Home:	74-59 win over 5th-ranked Michigan, 2/1/19 82-67 loss to 6th-ranked Michigan State, 1/24/19 72-62 win over 16th-ranked Ohio State, 1/12/19 93-84 win over 24th-ranked Nebraska, 1/6/19 72-66 loss to 22nd-ranked Wisconsin, 11/30/18 96-93 loss to 4th-ranked Michigan State, 2/6/18 87-64 loss to 3rd-ranked Purdue, 1/20/18 84-76 loss to 25th-ranked Maryland, 1/19/17 83-78 win over 17th-ranked Purdue, 1/21/17 78-64 win over 25th-ranked Iowa State, 12/8/16 83-71 win over 22nd-ranked Purdue, 1/24/16
On the Road:	90-68 loss to 10th-ranked Michigan State, 12/3/18 74-59 loss to 21st-ranked Michigan, 2/14/18 82-64 loss to 14th-ranked Ohio State, 2/10/18 59-57 win over 21st-ranked Wisconsin, 3/2/17 83-69 win over 24th-ranked Maryland, 2/25/17 89-67 loss to 15th-ranked Purdue, 12/28/16 83-82 loss to 2nd-ranked Iowa State, 12/10/15 76-59 win over 4th-ranked Michigan State, 1/14/16
Neutral Court:	77-69 win over 13th-ranked Witchigan State, 1714/10 77-69 win over 13th-ranked Oregon, 11/15/18 77-71 (OT) loss to 15th-ranked Michigan, 3/1/18 74-41 loss to 6th-ranked Virginia, 11/25/16 87-68 loss to 6th-ranked Villanova, 3/20/16 68-62 loss to 17th-ranked Notre Dame, 11/27/15 84-61 win over 20th-ranked Wichita State, 11/29/15

CONNOR MCCAFFERY RETURNS HEALTHY

Guard Connor McCaffery received a medical redshirt following last season. McCaffery (6foot-5, 205 pounds) has four years of men's basketball eligibility remaining after averaging 13.3 minutes in only four games last December as a true freshman. The native of Iowa City missed two games due to a sprained ankle, eight contests due to mononucleosis, and 19 games after undergoing a tonsillectomy in December.

McCaffery is the son of head coach Fran McCaffery. Iowa is one of 12 Division I teams in which the head coach has a son on the 2018-19 roster (Alabama, Cal State Bakersfield, Central Connecticut State, Central Florida, Detroit Mercy, Kentucky, Oregon State, Portland, Syracuse, Southern Illinois, Tennessee Martin).

McCaffery is believed to be one of three Division I men's basketball student-athletes who are dual-sport athletes in 2018-19. McCaffery (basketball and baseball), joins South Carolina junior Evan Hinson (football and basketball) and Buffalo sophomore Dominic Johnson (football and basketball).

lowa is 21-5 in games in which Connor McCaffery has played, dating back to last season. McCaffery is second on the team in assists (66) and eighth in scoring (5.0 ppg).

PEMSL HAS SEASON ENDING SURGERY

Junior Cordell Pemsl underwent season-ending surgery on Dec. 18.

"Cordell's procedure removed hardware near his knee from a previous surgery when he was in high school," said McCaffery.

Pemsl saw action in only two games this season, playing 13 minutes against UMKC (Nov. 8) and 18 minutes versus Iowa State (Dec. 6).

"I tried to give playing this season another shot in the Iowa State game, but after a week of rest and recovery, the chronic irritation caused by the hardware has remained resulting in my inability to play in Saturday's game versus UNI. After further discussions with the medical staff, we determined that the best course of action is to correct the problem at this time."

The native of Dubuque, Iowa, has played in 68 career games, averaging 7.2 points and 4.7 rebounds per game.



HAWKEYE FASTBREAKS

- Iowa's 74 points versus No. 5 Michigan are the most the Wolverines have allowed in Big Ten play this year and the second most this season (78 vs. South Carolina). The Hawkeyes also limited the Wolverines to a season-low 32.3 percent (21-of-65) shooting from the field on Feb. 1.
- Iowa started the year 16-3, matching its best start in the Fran • McCaffery era (2015-16).
- Iowa established a Carver-Hawkeye Arena field goal percentage ٠ record, making 68 percent of its attempts (34-of-50) in a 95-71 convincing victory over Illinois on Jan. 20.
- In both Iowa home Big Ten losses (Wisconsin and Michigan State), the Hawkeyes had eight point leads in the second half, but were unable to extend their advantage to double digits before the visitors came back to win.
- lowa's 89 points in a seven-point win at Penn State on Jan. 16, are the most scored by the Hawkeyes in State College, dating back to 1955. The previous high was 86 on Jan. 6, 2001.
- ٠ Iowa has scored 94 points or more in the last three games versus Illinois (104 at Illinois on Jan. 11, 2018; 96 in New York on Feb. 28, 2018; 95 in Iowa City on Jan. 20, 2019).
- Iowa is one of 20 schools nationally to have five or more redshirts on their roster. Iowa's five redshirts are tied for second most in the B1G with Michigan State (Wisconsin, 8).
- Two Hawkeyes were named to the 2K Empire Classic All-Tournament Team: Luka Garza (MVP) and Tyler Cook. Cook averaged 16.5 points and nine rebounds, while Garza averaged 16 points and 6.5 rebounds in the two victories. Iowa trailed for only two minutes in the two victories over No. 13 Oregon and Connecticut.
- Iowa is 84-20 when scoring 80 points or more, the last nine seasons. The Hawkeyes are 70-2 when holding opponents to fewer than 61 points, the last eight years.
- Iowa has won 59 of its last 63 nonconference home games, • dating back to 2012.
- Iowa made a school record with 19 3-pointers made versus Savannah State on Dec. 22, besting the previous mark of 18 previously set in 2016 against Savannah State.
- lowa posted 98 points in its 14-point win over lowa State. The last time lowa scored 90 points or more against lowa State was Dec. 10, 1988, in Iowa City (Iowa won 91-71).
- Iowa improved to 6-1 all-time in The Hy-Vee Classic with its 77-54 win over Northern Iowa on Dec. 15 in Des Moines. In the sevenyear history of four-team Hy-Vee Classic, Nicholas Baer is the only player to win four games in four years. Baer averaged 10 points, nine rebounds, 2.75 assists, 2.5 blocked shots, and two steals in four games played.
- Iowa's 105 points versus Alabama State, equaled the fourth highest point total by the Hawkeyes in a single-game in the Fran McCaffery era.
- Iowa torched Alabama State for 68 first-half points, the most points scored by Iowa in a half in the Fran McCaffery era besting a 63-point outburst in the second half at Minnesota a year ago.
- Fran McCaffery and his coaching staff are the first in program history to win 18 games or more in six straight seasons (2013-18).
- Fran McCaffery has guided Iowa to upper division finishes in the Big Ten in five of the last six seasons. McCaffery has accumulated 17 first division finishes in 22 years as a head coach.

NUNGE, FREDRICK TO REDSHIRT

Sophomore forward Jack Nunge and freshman guard CJ Fredrick plan to redshirt the 2018-19 season. Nunge, one of seven forwards on this season's roster, saw action in all 33 games a year ago, ranking second on the team in blocked shots (25), fourth in steals (21), and fifth in scoring (5.7). Fredrick was the 2018 Kentucky Gatorade Player of the Year his senior year at Covington Catholic High School.

WEEKLY NEWS CONFERENCE SCHEDULE

Head coach Fran McCaffery will hold a weekly news conference and teleconferences to discuss his team preview upcoming games. Below are the upcoming dates:

Upcoming News Conference Schedule

Feb. 14 (Thurs., 2 pm) Feb. 21 (Thurs., 2 pm)

Upcoming Teleconferences

Feb. 18 (Mon., 10:30 am)

ON THE HORIZON

The Hawkeyes will have five days between games, returning to action Saturday, Feb. 16 at Rutgers. Tipoff is set for 5 p.m. (CT) in Piscataway, New Jersey.

Tickets are available for Iowa's remaining home contests versus Maryland (Tuesday, Feb. 19); Indiana (Friday, Feb. 22); and Rutgers (Saturday, March, 2) at hawkeyesports.com/tickets.



51 NICHOLAS BAER

POINTS

SEASON: 16 VS. PITTSBURGH (11/27/18) CAREER: 20 VS. PENN STATE (3/5/17)

REBOUNDS

SEASON: 10 AT NORTHWESTERN (1/9/19) CAREER: 14 VS. DRAKE (12/16/17)

ASSISTS

SEASON: 3, 4x, LAST VS. MICHIGAN STATE (1/24/19) CAREER: 6 VS. SAVANNAH STATE (11/13/16)

BLOCKS SEASON: 5 VS. BRYANT (12/29/18) CAREER: 6, 2X, LAST AT NEBRASKA (1/5/17)

STEALS

SEASON: 4 VS. NEBRASKA (1/6/19) CAREER: 5 VS. DRAKE (12/16/17)

MINUTES

SEASON: 34 VS. BRYANT (12/29/18) CAREER: 35 VS. INDIANA (2/21/17)

FIELD GOALS MADE SEASON: 5 VS. IOWA STATE (12/6/18) CAREER: 8 VS. TENNESSEE TECH (12/22/15)

FIELD GOALS ATTEMPTED

SEASON: 10 VS. MICHIGAN STATE (1/24/19) CAREER: 13 VS. VILLANOVA (3/20/16)

3-POINT FIELD GOALS MADE

SEASON: 4 VS. IOWA STATE (12/6/18) CAREER: 4, 5x, LAST VS. IOWA STATE (12/6/18)

3-POINT FIELD GOALS ATTEMPTED

SEASON: 7, 2x, LAST VS. MICHIGAN STATE (1/24/19) CAREER: 7, 4x, LAST VS. MICHIGAN STATE (1/24/19)

FREE THROWS MADE SEASON: 5, 2X, LAST VS. PITTSBURGH (11/11/18)

CAREER: 6 VS. IOWA STATE (12/8/16)

FREE THROWS ATTEMPTED SEASON: 8 VS. GREEN BAY (11/11/18) CAREER: 8 VS. GREEN BAY (11/11/18)

CAREER STATS

YEAR	G/GS	FG-A	РСТ	3-PT	РСТ	FT-A	РСТ	RB	AVG	PF-FO	AS	то	ВК	ST	PTS	AVG
Fresh.	33/0	61-123	.496	26-66	.394	10-15	.667	85	2.6	49-0	17	17	19	23	158	4.8
Soph.	34/10	91-203	.448	46-116	.397	27-44	.614	197	5.8	78-1	59	27	43	48	255	7.5
Junior	27/17	53-132	.402	23-75	.307	13-22	.591	134	5.0	54-1	49	29	23	27	142	5.3
Senior	23/5	48-112	.429	26-72	.361	30-46	.652	108	4.7	33-0	30	18	26	29	152	6.6
TOTALS	117/32	253-570	.444	121-329	.368	80-127	.630	524	4.5	214-2	155	91	111	127	707	6.0

2018-19 GAME-BY-GAME STATS

							1													
0	Date			Total		3-Poin		Free th ft-fta		off	Rebou def					41-	ь.н.	- 41		
Opponent UMKC	11/08/18	gs	min 15	fg-fga 1-2		3fg-fga 0-1	.000	<u>π-πa</u> 1-4		<u>οπ</u> 0	der 6	tot 6	avg 6.0	pf 1	a 0	t/o	blk	stl 2	pts 3	avg 3.0
GREEN BAY	11/11/18		19	3-5	.600	1-2	.500	5-8	.625	1	5	6	6.0	2	0	1	1	1	12	7.5
vs Oregon	11/15/18		16	3-3 1-7	.143	1-7	.143	4-4	1.000	2	2	4	5.3	2	0	0	0	1	7	7.3
vs Connecticut	11/16/18		20	1-4	.250	0-0	.000	0-0	.000	3	5	8	6.0	0	1	1	1	1	2	6.0
ALABAMA STATE	11/21/18		11	0-3	.000	0-2	.000	0-0	.000	0	3	3	5.4	0	1	0	1	1	0	4.8
PITTSBURGH	11/27/18		18	4-7	.571	3-5	.600	5-7	.714	2	3	5	5.3	2	0	2	0	1	16	6.7
WISCONSIN	11/30/18		23	2-4	.500	2-4	.500	2-4	.500	3	3	6	5.4	1	1	2	3	1	.0	6.9
at Michigan State	12/03/18		11	2-4	.500	0-1	.000	0-0	.000	0	1	1	4.9	4	0	0	0	0	4	6.5
IOWA STATE	12/06/18		24	5-6	.833	4-5	.800	0-0	.000	4	3	7	5.1	2	3	2	0	1	14	7.3
vs Northern Iowa	12/15/18		20	2-5	.400	1-4	.250	0-0	.000	1	3	4	5.0	2	1	0	1	1	5	7.1
WESTERN CAROLINA	12/18/18		24	1-2	.500	1-2	.500	1-2	.500	1	1	2	4.7	1	1	0	4	3	4	6.8
SAVANNAH STATE	12/22/18	*	17	1-2	.500	0-0	.000	2-2	1.000	0	5	5	4.8	1	3	0	1	1	4	6.6
BRYANT	12/29/18	*	34	4-9	.444	2-4	.500	2-4	.500	0	4	4	4.7	1	2	0	5	2	12	7.0
at Purdue	01/03/19	*	26	2-4	.500	1-3	.333	1-2	.500	0	3	3	4.6	2	2	0	2	1	6	6.9
NEBRASKA	01/06/19		14	1-4	.250	1-3	.333	1-2	.500	0	1	1	4.3	2	0	0	1	4	4	6.7
at Northwestern	01/09/19	*	27	3-6	.500	2-4	.500	1-1	1.000	1	9	10	4.7	2	2	0	0	2	9	6.9
OHIO STATE	01/12/19		16	2-8	.250	0-4	.000	0-0	.000	2	3	5	4.7	0	3	1	0	1	4	6.7
at Penn State	01/16/19	*	21	1-4	.250	0-2	.000	1-2	.500	0	5	5	4.7	0	2	2	0	2	3	6.5
ILLINOIS	01/20/19		14	2-3	.667	2-3	.667	0-0	.000	0	3	3	4.6	1	1	1	1	0	6	6.5
MICHIGAN STATE	01/24/19		20	4-10	.400	2-7	.286	0-0	.000	3	0	3	4.6	1	3	0	0	1	10	6.7
at Minnesota	01/27/19		16	3-4	.750	1-1	1.000	2-2	1.000	3	2	5	4.6	3	2	1	1	1	9	6.8
MICHIGAN	02/01/19		19	1-2	.500	1-2	.500	2-2	1.000	0	6	6	4.6	0	1	0	2	0	5	6.7
at Indiana	02/07/19		25	2-7	.286	1-6	.167	0-0	.000	3	3	6	4.7	3	1	1	1	1	5	6.6
Totals		5	450	48-112	.429	26-72	.361	30-46	.652	29	79	108	4.7	33	30	18	26	29	152	6.6

RS-Senior • Forward • 6-7 • 218

Bettendorf, Iowa • Bettendorf HS

- First Hawkeye to lead the team in steals in back-to-back seasons (1.3 spg in 2017 and 1.0 spg in 2018) since Jeff Horner in 2005 and 2006
- Made at least one 3-pointer in each of the last five games, dating back to Jan. 20
- Only player in program history to surpass 700 points, 500 rebounds, 100 steals, 100 blocks, and 100 3-pointers
- Only player to win all four games in the seven-year history of the four-team Hy-Vee Classic
- . Leads team in blocks (1.1) and steals (1.3), and third in rebounding (4.7) as a reserve
- Leading scorer off the bench (6.6)
- Scored 14 of his season-high 16 points in the second half to help Iowa edge Pitt in the ACC/Big Ten Challenge Made a season-high four 3-pointers in win over Iowa State

Career

26

5

1 4

10

9 13

2

21

1

32

44

4

PRODUCTION TRACKER

	Season
Scored 10+ Points:	5
Scored 15+ Points:	1
Scored 20+ Points:	0
Had 5+ Assists:	0
Had 3+ Blocks:	2
Had 3+ Steals:	1
Made 3+ 3-Pointers:	2
Led Team in Scoring:	0
Led Team in Rebounding:	2
Led Team in Assists:	0
Led Team in Steals:	8
Led Team in Blocks:	10
Double-Double:	0



twitter.com/iowahoops 👧 facebook.com/hawkeyehoops 👧 hawkeyebasketball.com 👧 hawkeyesports.com



3 JORDAN BOHANNON

Junior • Guard • 6-1 • 185 Marion, Iowa • Linn-Mar HS



POINTS

Season: 25, 2x, last at Indiana (2/7/19) Career: 30 vs. UAB (11/22/17)

REBOUNDS

SEASON: 4, 4x, LAST VS. OHIO STATE (1/12/19) CAREER: 6, 2x, LAST VS. NORTHWESTERN (2/25/18)

ASSISTS

Season: 8, 2x, last vs. Ohio State (1/12/19) Career: 13 vs. TCU (3/19/17)

BLOCKS

Season: ---Career: 1, 2x, last at Minnesota (2/8/17)

STEALS

Season: 6 vs. Pittsburgh (11/27/18) Career: 6 vs. Pittsburgh (11/27/18)

MINUTES

Season: 38 vs. Bryant (12/29/18) Career: 45 at Minnesota (2/8/17)

FIELD GOALS MADE SEASON: 7 AT INDIANA (2/7/19) CAREER: 9 VS. UAB (11/22/17)

FIELD GOALS ATTEMPTED Season: 14 vs. Savannah State (12/22/18) Career: 18 at Notre Dame (11/29/16)

3-POINT FIELD GOALS MADE

Season: 6 vs. Savannah State (12/22/18) Career: 8 at Maryland (2/25/17)

3-POINT FIELD GOALS ATTEMPTED

Season: 14 vs. Savannah State (12/22/18) Career: 15 at Notre Dame (11/29/16)

FREE THROWS MADE Season: 10 vs. Nebraska (1/6/19) Career: 10, 2x, last vs. Nebraska (1/6/19)

FREE THROWS ATTEMPTED SEASON: 10, 2x, LAST VS. NEBRASKA (1/7/19)

CAREER: 10, 4X, LAST VS. NEBRASKA (1/7/19)

CAREER STATS

Greeker																
YEAR	G/GS	FG-A	РСТ	3-PT	РСТ	FT-A	РСТ	RB	AVG	PF-FO	AS	то	ВК	ST	PTS	AVG
Fresh.	34/28	118-304	.388	89-214	.416	47-55	.855	76	2.2	55-0	175	76	2	29	372	10.9
Soph.	33/33	137-324	.423	96-223	.430	75-83	.904	74	2.2	59-0	178	68	0	22	445	13.5
Junior	23/23	68-180	.378	51-129	.395	64-74	.865	51	2.2	35-0	79	32	0	15	251	10.9
TOTALS	90/84	323-808	.400	236-566	.417	186-212	.877	201	2.2	149-0	432	176	2	66	1,068	11.9

2018-19 GAME-BY-GAME STATS

				Total		3-Poin	ters	Free th	rows		Rebou	nds								
Opponent	Date	gs	min	fg-fga	pct	3fg-fga	pct	ft-fta	pct	off	def	tot	avg	pf	а	t/o	blk	stl	pts	avg
UMKC	11/08/18	*	25	2-6	.333	1-5	.200	7-8	.875	0	4	4	4.0	3	3	4	0	0	12	12.0
GREEN BAY	11/11/18	*	36	4-8	.500	3-6	.500	2-3	.667	0	4	4	4.0	1	3	0	0	1	13	12.5
vs Oregon	11/15/18	*	34	3-8	.375	1-5	.200	9-10	.900	0	4	4	4.0	2	8	4	0	2	16	13.7
vs Connecticut	11/16/18	*	23	1-4	.250	0-2	.000	5-6	.833	0	1	1	3.3	3	2	1	0	0	7	12.0
ALABAMA STATE	11/21/18	*	20	0-2	.000	0-1	.000	0-0	.000	0	2	2	3.0	0	3	1	0	0	0	9.6
PITTSBURGH	11/27/18	*	37	4-12	.333	3-9	.333	1-2	.500	0	2	2	2.8	3	2	3	0	6	12	10.0
WISCONSIN	11/30/18	*	33	3-12	.250	3-8	.375	2-2	1.000	0	3	3	2.9	1	0	0	0	0	11	10.1
at Michigan State	12/03/18	*	25	4-12	.333	2-7	.286	1-2	.500	0	1	1	2.6	1	0	1	0	0	11	10.3
IOWA STATE	12/06/18	*	26	2-7	.286	1-5	.200	2-2	1.000	1	1	2	2.6	3	5	2	0	0	7	9.9
vs Northern Iowa	12/15/18	*	23	3-6	.500	3-5	.600	0-0	.000	0	2	2	2.5	1	1	0	0	0	9	9.8
WESTERN CAROLINA	12/18/18	*	26	1-4	.250	1-3	.333	1-2	.500	0	1	1	2.4	1	1	1	0	0	4	9.3
SAVANNAH STATE	12/22/18	*	26	6-14	.429	6-14	.429	0-0	.000	0	3	3	2.4	1	4	0	0	0	18	10.0
BRYANT	12/29/18	*	38	5-12	.417	5-12	.417	2-2	1.000	0	2	2	2.4	2	2	0	0	1	17	10.5
at Purdue	01/03/19	*	33	2-5	.400	1-3	.333	3-4	.750	1	2	3	2.4	0	5	3	0	1	8	10.4
NEBRASKA	01/06/19	*	35	5-11	.455	5-8	.625	10-10	1.000	0	3	3	2.5	2	5	2	0	0	25	11.3
at Northwestern	01/09/19	*	32	2-7	.286	0-4	.000	4-4	1.000	0	1	1	2.4	1	1	0	0	0	8	11.1
OHIO STATE	01/12/19	*	34	1-7	.143	1-3	.333	3-4	.750	1	3	4	2.5	2	8	2	0	2	6	10.8
at Penn State	01/16/19	*	34	6-10	.600	5-8	.625	2-2	1.000	1	2	3	2.5	2	6	1	0	0	19	11.3
ILLINOIS	01/20/19	*	22	3-4	.750	2-2	1.000	2-2	1.000	0	3	3	2.5	1	4	1	0	1	10	11.2
MICHIGAN STATE	01/24/19	*	34	1-7	.143	1-7	.143	0-0	.000	1	1	2	2.5	1	3	1	0	0	3	10.8
at Minnesota	01/27/19	*	21	1-3	.333	0-0	.000	0-0	.000	0	0	0	2.4	2	5	3	0	0	2	10.4
MICHIGAN	02/01/19	*	28	2-6	.333	2-4	.500	2-2	1.000	0	1	1	2.3	1	2	2	0	0	8	10.3
at Indiana	02/07/19	*	36	7-13	.538	5-8	.625	6-7	.857	0	0	0	2.2	1	6	0	0	1	25	10.9
Totals		23	681	68-180	.378	51-129	.395	64-74	.865	5	46	51	2.2	35	79	32	0	15	251	10.9

• His six career double-doubles in points/assists are the most in program history

- Made 29 of his last 31 free throw attempts, dating back to Jan. 6
- Three 3-pointers from tying Matt Gatens (2009-12) for second on Iowa's all-time 3-pointers made list
- Leads team in assists (3.4) and is fourth on the team in scoring (10.9)
- Seventh in the Big Ten with a team-leading 51 3-pointers made
- Ranks second in the Big Ten in free throw accuracy (.865, 64-of-74) and tied for fourth in assist-to-turnover-ratio (2.5)
- Dished out five assists or more in four of the last seven outings
- Dished out a game-high eight assists and led team in scoring in win over No. 13 Oregon at 2K Empire Classic
- Recorded a career-high six steals in win over Pittsburgh in ACC/Big Ten Challenge
- Notched a game and season-high 25 points (22 in the second half) in win over Nebraska
 - Equaled a season high with eight assists in home win over #16 Ohio State
- Scored Iowa's last 11 points in the final 90 seconds in road win over Indiana to tie a season-high 25 points (5-8 3FG), while adding six assists with no turnovers

PRODUCTION TRACKER

	Season	Career
Scored 10+ Points:	12	51
Scored 15+ Points:	6	30
Scored 20+ Points:	2	15
Had 5+ Assists:	7	45
Had 3+ Blocks:	0	0
Had 3+ Steals:	1	4
Made 3+ 3-Pointers:	9	39
Led Team in Scoring:	3	18
Led Team in Rebounding:	0	0
Led Team in Assists:	10	60
Led Team in Steals:	5	60
Led Team in Blocks:	0	0
Double-Double:	0	6



TYLER COOK



POINTS

SEASON: 26, 2X, LAST VS. IOWA STATE (12/6/18) CAREER: 29 VS. UAB (11/22/17)

REBOUNDS

SEASON: 15 VS. WISCONSIN (11/30/18) CAREER: 15 VS. WISCONSIN (11/30/18)

ASSISTS SEASON: 6 VS. BRYANT (12/29/18) CAREER: 6, 2x, LAST VS. BRYANT (12/29/18)

BLOCKS SEASON: 3 VS. UMKC (11/8/18) CAREER: 3 VS. UMKC (11/8/18)

STEALS

SEASON: 3 VS. GREEN BAY (11/11/18) CAREER: 3, 3X, LAST VS. GREEN BAY (11/11/18)

MINUTES

SEASON: 40 VS. BRYANT (12/29/18) SEASON: 40 VS. BRYANT (12/29/18)

FIELD GOALS MADE

SEASON: 12 VS. IOWA STATE (12/6/18) CAREER: 12 VS. IOWA STATE (12/6/18)

FIELD GOALS ATTEMPTED

SEASON: 17, 2x, LAST AT INDIANA (2/7/19) CAREER: 22 VS. MICHIGAN STATE (2/6/18)

3-POINT FIELD GOALS MADE

SEASON: --CAREER: 1, 3X, LAST AT INDIANA (12/4/17)

3-POINT FIELD GOALS ATTEMPTED SEASON: 2 VS. ALABAMA STATE (11/21/18) CAREER: 3 VS. SETON HALL (11/17/16)

FREE THROWS MADE SEASON: 9, 2x, LAST VS. BRYANT (12/29/18) CAREER: 13 VS. UAB (11/22/17)

FREE THROWS ATTEMPTED SEASON: 13 VS. BRYANT (12/29/18) CAREER: 16 VS. UAB (11/22/17)

GAREER	V DIAID															
YEAR	G/GS	FG-A	РСТ	3-PT	РСТ	FT-A	РСТ	RB	AVG	PF-FO	AS	то	ВК	ST	PTS	AVG
Fresh.	27/26	128-231	.554	2-8	.250	73-122	.598	143	5.3	67-0	26	65	11	18	331	12.3
Soph.	33/33	192-339	.566	1-7	.143	121-183	.661	224	6.8	87-2	58	82	20	21	506	15.3
Junior	21/21	124-221	.561	0-4	.000	96-141	.681	169	8.0	43-0	55	66	12	16	344	16.4
TOTALS	81/80	444-791	.561	3-19	.158	290-446	.650	536	6.6	197-2	139	213	43	55	1,181	14.6

Junior • Forward • 6-9 • 250 St. Louis, Missouri • Chaminade Prep

2018-19 GAME-BY-GAME STATS

				Tota	. I	3-Point	ars	Free th	ows		Rebou	nde	1							
Opponent	Date	as	min	fq-fqa	pct	3fq-fqa	pct	ft-fta	pct	off	def	tot	avq	pf	а	t/o	blk	stl	pts	avg
UMKC	11/08/18	*	30	4-7	.571	0-1	.000	4-7	.571	3	5	8	8.0	3	5	2	3	0	12	12.0
GREEN BAY	11/11/18	*	25	4-6	.667	0-0	.000	9-11	.818	1	5	6	7.0	2	1	6	0	3	17	14.5
vs Oregon	11/15/18	*	29	3-8	.375	0-0	.000	3-4	.750	2	8	10	8.0	3	0	4	0	1	9	12.7
vs Connecticut	11/16/18	*	38	10-14	.714	0-0	.000	6-10	.600	3	5	8	8.0	1	2	2	0	1	26	16.0
ALABAMA STATE	11/21/18	*	22	6-11	.545	0-2	.000	4-4	1.000	0	2	2	6.8	0	3	3	0	0	16	16.0
PITTSBURGH	11/27/18	*	31	1-5	.200	0-1	.000	7-12	.583	5	3	8	7.0	1	3	0	1	0	9	14.8
WISCONSIN	11/30/18	*	37	8-15	.533	0-0	.000	3-4	.750	6	9	15	8.1	3	4	4	0	0	19	15.4
at Michigan State	12/03/18	*	37	6-13	.462	0-0	.000	3-5	.600	1	7	8	8.1	4	3	2	0	2	15	15.4
IOWA STATE	12/06/18	*	36	12-16	.750	0-0	.000	2-4	.500	7	4	11	8.4	0	2	4	0	0	26	16.6
vs Northern Iowa	12/15/18	*	28	6-7	.857	0-0	.000	5-6	.833	2	11	13	8.9	2	5	3	0	0	17	16.6
WESTERN CAROLINA	12/18/18	*	33	6-12	.500	0-0	.000	6-8	.750	2	3	5	8.5	2	2	4	1	2	18	16.7
SAVANNAH STATE	12/22/18	*	18	6-8	.750	0-0	.000	4-6	.667	3	2	5	8.3	1	4	1	0	1	16	16.7
BRYANT	12/29/18	*	40	5-8	.625	0-0	.000	9-13	.692	6	6	12	8.5	2	6	4	1	0	19	16.8
at Purdue	01/03/19	*	33	9-16	.563	0-0	.000	6-7	.857	3	3	6	8.4	3	0	2	2	0	24	17.4
NEBRASKA	01/06/19	*	30	4-6	.667	0-0	.000	8-9	.889	2	5	7	8.3	4	1	5	0	1	16	17.3
OHIO STATE	01/12/19	*	30	5-10	.500	0-0	.000	5-9	.556	2	6	8	8.3	1	0	5	2	2	15	17.1
ILLINOIS	01/20/19	*	29	2-2	1.000	0-0	.000	3-4	.750	0	7	7	8.2	2	4	5	1	0	7	16.5
MICHIGAN STATE	01/24/19	*	35	8-17	.471	0-0	.000	1-1	1.000	2	4	6	8.1	2	2	1	0	1	17	16.6
at Minnesota	01/27/19	*	31	8-14	.571	0-0	.000	2-7	.286	0	9	9	8.1	2	4	5	0	0	18	16.6
MICHIGAN	02/01/19	*	26	2-9	.222	0-0	.000	3-6	.500	1	7	8	8.1	2	0	2	1	0	7	16.2
at Indiana	02/07/19	*	37	9-17	.529	0-0	.000	3-4	.750	1	6	7	8.0	3	4	2	0	2	21	16.4
Totals		21	655	124-221	.561	0-4	.000	96-141	.681	52	117	169	8.0	43	55	66	12	16	344	16.4

- Recorded least 15 points and five rebounds over 10-game span from Nov. 30 (vs. Wisconsin) to Jan. 12 (vs. Ohio State), becoming the first Hawkeye to do so in 10 straight games since James Winters (1993-94)
- . Named to the 2K Empire Classic All-Tournament Team, averaging 17.5 points and 9.0 rebounds in two wins
- Netted 17 points or more in three of the last four contests
- Leads team in scoring (16.4) and rebounding (8.8), both ranking top 10 in the conference
- Shooting a team-best 56.1 percent (124-of-221) from the floor, which ranks ninth best in the Big Ten
- Attempted a team-best 141 free throws (6.7 per game), the sixth most in the Big Ten
- Four double-doubles (Wisconsin, Iowa State, Northern Iowa, Bryant) are 10th most in the conference

RODUCTION TRACKER

	Season	Career	
Scored 10+ Points:	17	61	
Scored 15+ Points:	16	40	28
Scored 20+ Points:	4	15	1
Had 5+ Assists:	3	5	UCON
Had 3+ Blocks:	1	1	12
Had 3+ Steals:	1	3	- 6
Made 3+ 3-Pointers:	0	0	
Led Team in Scoring:	7	17	
Led Team in Rebounding:	13	38	
Led Team in Assists:	5	8	
Led Team in Steals:	3	13	
Led Team in Blocks:	3	21	210
Double-Double:	4	13	-



twitter.com/iowahoops 👧 facebook.com/hawkeyehoops 👧 hawkeyebasketball.com 👧 hawkeyesports.com



MAISHE DAILEY



POINTS

SEASON: 11 VS. UMKC (11/8/18) CAREER: 16 VS. COLORADO (12/22/17)

REBOUNDS

SEASON: 5 VS. SAVANNAH STATE (12/22/18) CAREER: 7 VS. DELAWARE STATE (12/22/16)

ASSISTS

SEASON: 3, 2x, LAST VS. UNI (12/15/18) CAREER: 6 AT MINNESOTA (2/21/18)

BLOCKS

SEASON: ---CAREER: 1, 3X, LAST VS. ILLINOIS (2/28/18)

STEALS

SEASON: 1, 5x, LAST AT MINNESOTA (1/27/19) CAREER: 2, 2X, LAST VS. ALABAMA ST (11/12/17)

MINUTES

SEASON: 24 VS. SAVANNAH STATE (12/22/18) CAREER: 28 AT MINNESOTA (2/21/18)

FIELD GOALS MADE

CAREER: 5, 2x, LAST VS. MICH STATE (2/6/18)

FIELD GOALS ATTEMPTED

CAREER: 10, 2X, LAST VS. OHIO STATE (1/4/18)

3-POINT FIELD GOALS MADE

SEASON: 1, 8x, LAST AT PENN STATE (1/16/19)

3-POINT FIELD GOALS ATTEMPTED

SEASON: 5 VS. SAVANNAH STATE (12/22/18) CAREER: 7 VS. DELAWARE STATE (12/22/16)

SEASON: 4 VS. UMKC (11/8/18) CAREER: 4, 3x, LAST VS. UMKC (11/8/18)

FREE THROWS ATTEMPTED SEASON: 4, 2x, LAST VS. W. CAROLINA (12/18/18)

SEASON: 3, 2x, LAST VS. UNI (12/15/18)

SEASON: 7 VS. UNI (12/15/18)

CAREER: 3, 2X, LAST VS. MICH STATE (2/6/18)

FREE THROWS MADE

CAREER: 6 VS. COLORADO (12/22/17)

CAREER STATS

unnau																
YEAR	G/GS	FG-A	РСТ	3-PT	РСТ	FT-A	РСТ	RB	AVG	PF-FO	AS	то	BK	ST	PTS	AVG
Fresh.	12/0	10-22	.455	4-12	.333	3-6	.500	19	1.6	6-0	5	5	1	4	27	2.3
Soph.	33/0	58-136	.426	28-72	.389	19-33	.576	64	1.9	23-0	52	29	2	10	163	4.9
Junior	23/0	24-64	.375	8-39	.205	13-17	.765	36	1.6	22-0	25	14	0	7	69	3.0
TOTALS	68/0	92-222	.414	40-123	.325	35-56	.625	119	1.8	51-0	82	48	3	21	259	3.8

2018-19 GAME-BY-GAME STATS

Junior • Guard • 6-7 • 200 Beachwood, Ohio • Beachwood HS

			1		. 1		1		1				1							
Opponent	Date	as	min	Tota fg-fga	n pct	3-Point 3fg-fga	ers pct	Free th ft-fta	rows pct	off	Rebou def	tot	avq	pf		t/o	blk	stl	pts	
UMKC	11/08/18	gs	21	<u>1g-iga</u> 3-6	.500	<u>3ig-iga</u> 1-4	.250	4-4	1.000	01	0	0	0.0	0	2 2	2	0	0	11	avg 11.0
GREEN BAY	11/11/18		14	0-2	.000	0-1	.000	2-2	1.000	0	2	2	1.0	1	3	2	0	0	2	6.5
vs Oregon	11/15/18		14	1-2	.500	1-2	.500	0-1	.000	0	3	3	1.0	2	1	0	0	1	3	5.3
vs Connecticut	11/16/18		13	0-1	.000	0-1	.000	0-0	.000	0	0	0	1.3	0	2	1	0	0	0	4.0
ALABAMA STATE	11/21/18		20	2-5	.400	1-4	.250	3-3	1.000	0	3	3	1.6	0	1	0	0	0	8	4.8
PITTSBURGH	11/27/18		18	1-5	.200	1-4	.250	1-1	1.000	0	1	1	1.5	0	0	1	0	0	4	4.7
WISCONSIN	11/30/18		9	0-0	.000	0-0	.000	0-0	.000	0	1	1	1.4	0	0	0	0	0	0	4.0
at Michigan State	12/03/18		14	2-4	.500	1-3	.333	0-0	.000	0	0	0	1.3	1	0	0	0	1	5	4.1
IOWA STATE	12/06/18		4	0-0	.000	0-0	.000	0-0	.000	0	2	2	1.3	2	1	0	0	0	0	3.7
vs Northern Iowa	12/15/18		16	3-7	.429	1-4	.250	0-0	.000	0	0	0	1.2	2	3	1	0	1	7	4.0
WESTERN CAROLINA	12/18/18		16	1-3	.333	0-2	.000	2-4	.500	0	0	0	11	0	1	1	0	0	4	4.0
SAVANNAH STATE	12/22/18		24	1-6	.167	1-5	.200	1-2	.500	0	5	5	1.4	0	2	0	0	0	4	4.0
BRYANT	12/29/18		20	1-3	.333	0-1	.000	0-0	.000	0	3	3	1.5	0	1	0	0	1	2	3.8
at Purdue	01/03/19		12	0-2	.000	0-1	.000	0-0	.000	0	1	1	1.5	2	1	1	0	0	0	3.6
NEBRASKA	01/06/19		13	2-3	.667	0-1	.000	0-0	.000	0	2	2	1.5	2	0	2	0	0	4	3.6
at Northwestern	01/09/19		17	1-1	1.000	0-0	.000	0-0	.000	0	3	3	1.6	3	2	1	0	1	2	3.5
OHIO STATE	01/12/19		8	0-1	.000	0-0	.000	0-0	.000	0	2	2	1.6	1	1	1	0	1	0	3.3
at Penn State	01/16/19		14	1-4	.250	1-4	.250	0-0	.000	0	2	2	1.7	1	1	0	0	0	3	3.3
ILLINOIS	01/20/19		12	2-2	1.000	0-0	.000	0-0	.000	0	0	0	1.6	0	0	0	0	0	4	3.3
MICHIGAN STATE	01/24/19		8	1-3	.333	0-1	.000	0-0	.000	0	0	0	1.5	1	0	0	0	0	2	3.3
at Minnesota	01/27/19		11	0-1	.000	0-0	.000	0-0	.000	1	0	1	1.5	3	1	0	0	1	0	3.1
MICHIGAN	02/01/19		12	0-0	.000	0-0	.000	0-0	.000	0	2	2	1.5	1	2	0	0	0	0	3.0
at Indiana	02/07/19		13	2-3	.667	0-1	.000	0-0	.000	0	3	3	1.6	0	0	1	0	0	4	3.0
Totals		0	323	24-64	.375	8-39	.205	13-17	.765	1	35	36	1.6	22	25	14	0	7	69	3.0

Netted a season-best 11 points and had two assists in season opening victory over UMKC

- Scored seven points, all in the second half in win over Northern Iowa
- . Grabbed a season-high five rebounds in win over Savannah State

PRODUCTION TRACKER

	Season	Career	
Scored 10+ Points:	1	5	A STATEMENT
Scored 15+ Points:	0	1	
Scored 20+ Points:	0	0	2 S 2
Had 5+ Assists:	0	1	
Had 3+ Blocks:	0	0	
Had 3+ Steals:	0	0	a Hitt
Made 3+ 3-Pointers:	0	2	
Led Team in Scoring:	0	1	
Led Team in Rebounding:	0	1	
Led Team in Assists:	2	6	
Led Team in Steals:	0	5	
Led Team in Blocks:	0	2	
Double-Double:	0	0	



twitter.com/iowahoops 👧 facebook.com/hawkeyehoops 👧 hawkeyebasketball.com 👧 hawkeyesports.com

55 LUKA GARZA



POINTS

SEASON: 25 AT MINNESOTA (1/27/19) CAREER: 25, 2x, LAST AT MINNESOTA (1/27/19)

REBOUNDS

SEASON: 12 AT PENN STATE (1/16/19) CAREER: 16 VS. WISCONSIN (1/23/17)

ASSISTS

SEASON: 3 AT MICHIGAN STATE (12/3/18) CAREER: 3, 5x, AT MICHIGAN STATE (12/3/18)

BLOCKS

SEASON: 3 VS. GREEN BAY (11/11/18) CAREER: 5 VS. NORTHERN ILLINOIS (12/29/17)

STEALS

SEASON: 2, 3X, LAST VS. WESTERN CARO. (12/18/18) CAREER: 3 VS. DRAKE (12/16/17)

MINUTES

SEASON: 31 VS. CONNECTICUT (11/16/18) CAREER: 31, 2X, LAST VS. CONNECTICUT (11/16/18)

FIELD GOALS MADE

SEASON: 9, 2x, LAST AT MINNESOTA (1/27/19) CAREER: 10 AT MICHIGAN (2/14/18)

FIELD GOALS ATTEMPTED SEASON: 15 VS. ILLINOIS (1/20/19) CAREER: 16 AT MICHIGAN (2/14/18)

3-POINT FIELD GOALS MADE SEASON: 3 AT MINNESOTA (1/27/19)

CAREER: 3, 2x, LAST AT MINNESOTA (1/27/19)

3-POINT FIELD GOALS ATTEMPTED SEASON: 5, 2x, vs. UNI (12/15/18) CAREER: 5, 3X, LAST VS. UNI (12/15/18)

FREE THROWS MADE SEASON: 10 AT NORTHWESTERN (1/9/19) CAREER: 10 AT NORTHWESTERN (1/9/19)

FREE THROWS ATTEMPTED

SEASON: 11 AT NORTHWESTERN (1/9/19) CAREER: 11, 2X, LAST AT NORTHWESTERN (1/9/19)

Sophomore • Forward • 6-11 • 245 Washington, D.C. • Maret School

2018-19 GAME-BY-GAME STATS

				Tota	ı	3-Poin	ters	Free th	rows		Rebou	nds								
Opponent	Date	gs	min	fg-fga	pct	3fg-fga	pct	ft-fta	pct	off	def	tot	avg	pf	а	t/o	blk	stl	pts	avg
UMKC	11/08/18	*	17	2-5	.400	0-2	.000	4-4	1.000	1	2	3	3.0	2	0	1	0	0	8	8.0
GREEN BAY	11/11/18	*	26	8-12	.667	0-1	.000	1-3	.333	1	4	5	4.0	2	2	1	3	2	17	12.5
vs Oregon	11/15/18	*	25	3-5	.600	2-2	1.000	4-4	1.000	2	5	7	5.0	3	0	1	0	0	12	12.3
vs Connecticut	11/16/18	*	31	7-14	.500	2-5	.400	6-6	1.000	3	3	6	5.3	1	0	2	1	0	22	14.8
ALABAMA STATE	11/21/18	*	21	8-8	1.000	1-1	1.000	5-6	.833	2	2	4	5.0	2	1	1	2	2	22	16.2
PITTSBURGH	11/27/18	*	17	2-4	.500	1-1	1.000	0-0	.000	0	2	2	4.5	2	2	1	0	0	5	14.3
WISCONSIN	11/30/18	*	24	4-8	.500	0-3	.000	3-4	.750	1	2	3	4.3	4	2	1	0	0	11	13.9
at Michigan State	12/03/18	*	22	1-10	.100	1-3	.333	4-4	1.000	6	3	9	4.9	3	3	2	1	0	7	13.0
IOWA STATE	12/06/18	*	16	2-6	.333	0-1	.000	0-0	.000	1	3	4	4.8	2	0	2	0	0	4	12.0
vs Northern Iowa	12/15/18	*	26	7-14	.500	2-5	.400	1-2	.500	2	2	4	4.7	2	1	2	0	0	17	12.5
WESTERN CAROLINA	12/18/18	*	22	5-9	.556	1-3	.333	4-5	.800	2	4	6	4.8	3	0	0	0	2	15	12.7
NEBRASKA	01/06/19		10	3-6	.500	0-1	.000	2-2	1.000	1	1	2	4.6	2	1	1	0	0	8	12.3
at Northwestern	01/09/19		25	3-9	.333	0-3	.000	10-11	.909	2	3	5	4.6	3	0	2	0	0	16	12.6
OHIO STATE	01/12/19	*	27	6-7	.857	1-2	.500	3-4	.750	1	3	4	4.6	3	1	1	1	1	16	12.9
at Penn State	01/16/19	*	30	9-17	.529	0-2	.000	4-5	.800	3	9	12	5.1	3	0	4	0	0	22	13.5
ILLINOIS	01/20/19	*	30	9-15	.600	0-3	.000	2-2	1.000	0	2	2	4.9	0	2	1	2	0	20	13.9
MICHIGAN STATE	01/24/19	*	26	8-14	.571	1-2	.500	3-3	1.000	0	3	3	4.8	2	0	1	0	1	20	14.2
at Minnesota	01/27/19	*	28	9-13	.692	3-4	.750	4-4	1.000	1	2	3	4.7	4	1	2	0	0	25	14.8
MICHIGAN	02/01/19	*	21	8-12	.667	1-3	.333	2-4	.500	2	6	8	4.8	3	0	1	2	0	19	15.1
at Indiana	02/07/19	*	13	1-4	.250	0-0	.000	2-2	1.000	4	1	5	4.9	5	0	1	0	0	4	14.5
Totals		18	457	105-192	.547	16-47	.340	64-75	.853	35	62	97	4.9	51	16	28	12	8	290	14.5

- Named to the 2K Empire Classic MVP, averaging 17 points & 6.5 rebounds in two wins
- Reached 20 or more points in four straight games (at Penn State, Illinois, #6 Michigan State, at Minnesota), becoming the first Hawkeye to do so since Aaron White in 2015
- Ranks second on the team in scoring (14.5) and tied for second in rebounding (4.9) •
- Ranks fourth in the Big Ten in free throw percentage (.853, 64-of-75)
- Ranks 12th in the conference in field goal percentage (.547, 105-of-192) •
- Scored 22 points -- 18 in the first half -- in win over UConn in 2K Empire Classic Championship •
- Made all ten free throw attempts in the second half at Northwestern to help lead lowa to its first road win •
- Posted first double-double of the season (22 points, 12 rebounds) in win at Penn State •
- Scored a game-high 19 points (8-of-12 FG) in home win over #5 Michigan

PRODUCTION TRACKER

	Season	Caree
Scored 10+ Points:	14	34
Scored 15+ Points:	12	25
Scored 20+ Points:	6	10
Had 5+ Assists:	0	0
Had 3+ Blocks:	1	5
Had 3+ Steals:	0	1
Made 3+ 3-Pointers:	1	1
Led Team in Scoring:	7	13
Led Team in Rebounding:	3	15
Led Team in Assists:	1	3
Led Team in Steals:	1	4
Led Team in Blocks:	6	18
Double-Double:	1	5



CAREEF	R STATS															
YEAR	G/GS	FG-A	РСТ	3-PT	РСТ	FT-A	РСТ	RB	AVG	PF-FO	AS	то	ВК	ST	PTS	AVG
Fresh.	33/26	146-262	.557	16-46	.348	92-135	.681	211	6.4	80-2	35	35	32	11	400	12.1
Soph.	20/18	105-192	.547	16-47	.340	64-75	.853	97	4.9	51-1	16	28	12	8	290	14.5
TOTALS	53/44	251-454	.553	32-93	.344	156-210	.743	308	5.8	131-3	51	63	44	19	690	13.0



15 RYAN KRIENER |



POINTS

SEASON: 15, 2x, LAST VS. MICHIGAN (2/1/19) CAREER: 15, 3x, LAST VS. MICHIGAN (2/1/19)

REBOUNDS

SEASON: 10 VS. MICHIGAN (2/1/19) CAREER: 10 VS. MICHIGAN (2/1/19)

ASSISTS

SEASON: 5 AT PENN STATE (1/16/19) CAREER: 5 AT PENN STATE (1/16/19)

BLOCKS

SEASON: 3 VS. NEBRASKA (1/6/19) CAREER: 3, 3X, LAST VS. NEBRASKA (1/6/19)

STEALS

SEASON: 2, 2X, LAST AT PENN STATE (1/16/19) CAREER: 2, 6X, LAST AT PENN STATE (1/16/19)

MINUTES

SEASON: 26 VS. NEBRASKA (1/6/19) CAREER: 26, 2x, LAST VS. NEBRASKA (1/6/19)

FIELD GOALS MADE

SEASON: 6, 2x, LAST VS. MICHIGAN (2/1/19) CAREER: 7 AT MINNESOTA (2/21/18)

FIELD GOALS ATTEMPTED

SEASON: 9 VS. MICHIGAN (2/1/19) CAREER: 11 AT MINNESOTA (2/21/18)

3-POINT FIELD GOALS MADE

SEASON: 2 AT PENN STATE (1/16/19) CAREER: 2 AT PENN STATE (1/16/19)

3-POINT FIELD GOALS ATTEMPTED

SEASON: 3, 3x, LAST AT PENN STATE (1/16/19) CAREER: 3, 3X, LAST AT PENN STATE (1/16/19)

FREE THROWS MADE SEASON: 4 AT PURDUE (1/3/19) CAREER: 4 AT PURDUE (1/3/19)

FREE THROWS ATTEMPTED SEASON: 4, 3x, LAST VS. MICHIGAN (2/1/19) CAREER: 4, 4X, LAST VS. MICHIGAN (2/1/19)

2018-19 GAME-BY-GAME STATS

				Tota	.	3-Poin	ters	Free th	rows		Rebou	nds								
Opponent	Date	gs	min	fg-fga	pct	3fg-fga	pct	ft-fta	pct	off	def	tot	avg	pf	а	t/o	blk	stl	pts	avg
UMKC	11/08/18		16	2-5	.400	0-3	.000	2-4	.500	1	7	8	8.0	0	0	2	1	0	6	6.0
GREEN BAY	11/11/18		8	3-5	.600	1-2	.500	1-2	.500	0	1	1	4.5	1	0	0	0	0	8	7.0
vs Oregon	11/15/18		17	4-8	.500	1-3	.333	2-2	1.000	0	3	3	4.0	0	0	0	1	1	11	8.3
vs Connecticut	11/16/18		10	3-4	.750	0-0	.000	0-0	.000	2	0	2	3.5	2	1	1	0	0	6	7.8
ALABAMA STATE	11/21/18		16	3-4	.750	1-1	1.000	1-1	1.000	1	2	3	3.4	2	1	0	2	1	8	7.8
PITTSBURGH	11/27/18		9	0-0	.000	0-0	.000	0-0	.000	0	1	1	3.0	2	0	1	0	2	0	6.5
WISCONSIN	11/30/18		7	0-1	.000	0-1	.000	1-2	.500	0	0	0	2.6	1	0	2	0	0	1	5.7
at Michigan State	12/03/18		12	0-3	.000	0-2	.000	1-2	.500	0	1	1	2.4	2	0	0	1	1	1	5.1
IOWA STATE	12/06/18		4	0-1	.000	0-0	.000	0-0	.000	0	1	1	2.2	1	0	0	0	0	0	4.6
vs Northern Iowa	12/15/18		18	2-3	.667	0-0	.000	1-2	.500	0	4	4	2.4	1	1	1	0	1	5	4.6
WESTERN CAROLINA	12/18/18		12	2-3	.667	0-1	.000	1-1	1.000	0	4	4	2.5	2	1	1	1	1	5	4.6
SAVANNAH STATE	12/22/18		18	1-2	.500	0-0	.000	0-1	.000	1	8	9	3.1	3	4	1	0	1	2	4.4
BRYANT	12/29/18		3	0-0	.000	0-0	.000	2-2	1.000	0	1	1	2.9	0	0	1	0	0	2	4.2
at Purdue	01/03/19		17	3-3	1.000	0-0	.000	4-4	1.000	0	3	3	2.9	2	2	4	0	1	10	4.6
NEBRASKA	01/06/19	*	26	5-8	.625	1-1	1.000	3-3	1.000	1	2	3	2.9	4	1	0	3	0	14	5.3
at Northwestern	01/09/19	*	15	1-6	.167	0-1	.000	0-0	.000	2	2	4	3.0	1	0	1	0	0	2	5.1
OHIO STATE	01/12/19		13	5-7	.714	1-1	1.000	0-0	.000	1	1	2	2.9	1	0	2	1	0	11	5.4
at Penn State	01/16/19		21	6-8	.750	2-3	.667	1-3	.333	1	2	3	2.9	2	5	1	0	2	15	5.9
ILLINOIS	01/20/19		10	0-1	.000	0-0	.000	0-0	.000	1	0	1	2.8	3	1	3	0	0	0	5.6
MICHIGAN STATE	01/24/19		11	0-0	.000	0-0	.000	0-0	.000	1	3	4	2.9	3	0	0	0	0	0	5.4
at Minnesota	01/27/19		17	3-6	.500	0-0	.000	0-0	.000	3	0	3	2.9	1	3	1	0	0	6	5.4
MICHIGAN	02/01/19		22	6-9	.667	1-1	1.000	2-4	.500	3	7	10	3.2	2	1	2	0	1	15	5.8
at Indiana	02/07/19		13	1-4	.250	0-2	.000	0-0	.000	0	1	1	3.1	3	2	1	1	1	2	5.7
Totals		2	315	50-91	.549	8-22	.364	22-33	.667	18	54	72	3.1	39	23	25	11	13	130	5.7

Junior • Forward • 6-9 • 255

Spirit Lake, Iowa • Spirit Lake HS

Has posted single-season bests in nearly every statistical category 22 games into his junior season

- Led team in rebounding for the first time in his career in win over Savannah State, grabbing a then career-best nine boards to go along with a season-high four assists
- Scored 14 points and swatted a career-high three shots in first career start in win over Nebraska
- . Posted first career double-double in home win over #5 Michigan, tying a career-high 15 points and grabbing a career-high and team-high 10 rebounds

PRODUCTION TRACKER


L		Season	Career	
L	Scored 10+ Points:	8	10	
L	Scored 15+ Points:	3	3	
L	Scored 20+ Points:	0	0	
L	Had 5+ Assists:	1	1	
L	Had 3+ Blocks:	1	3	
L	Had 3+ Steals:	0	0	
L	Made 3+ 3-Pointers:	0	0	
L	Led Team in Scoring:	1	2	
L	Led Team in Rebounding:	2	2	A A
L	Led Team in Assists:	0	0	G V
L	Led Team in Steals:	8	8	
L	Led Team in Blocks:	7	10	
	Double-Double:	1	1	

YEAR	G/GS	FG-A	РСТ	3-PT	РСТ	FT-A	РСТ	RB	AVG	PF-FO	AS	то	BK	ST	PTS	AVG
Fresh.	28/0	38-69	.551	1-5	.200	9-15	.600	61	2.2	39-0	11	18	9	6	86	3.1
Soph.	27/0	43-78	.551	2-10	.200	8-21	.381	52	1.9	48-1	26	20	7	13	96	3.6
Junior	23/2	50-91	.549	8-22	.364	22-33	.667	72	3.1	39-0	23	25	11	13	130	5.7
TOTALS	78/2	131-238	.550	11-37	.297	39-69	.565	185	2.4	126-1	60	63	27	32	312	4.0

CAREER STATS

twitter.com/iowahoops 👧 facebook.com/hawkeyehoops 👧 hawkeyebasketball.com 👧 hawkeyesports.com

30 CONNOR MCCAFFERY RS-Freshman • Guard • 6-5 • 205 Iowa City, Iowa • Iowa West HS



POINTS

SEASON: 19 VS. CONNECTICUT (11/16/18) CAREER: 19 VS. CONNECTICUT (11/16/18)

REBOUNDS

SEASON: 4 AT MICHIGAN STATE (12/3/18) CAREER: 4 AT MICHIGAN STATE (12/3/18)

ASSISTS

SEASON: 8 VS. ILLINOIS (1/20/19) CAREER: 8 VS. ILLINOIS (1/29/19)

BLOCKS

SEASON: 1, 2X, LAST VS. BRYANT (12/29/18) CAREER: 1, 2X, LAST VS. BRYANT (12/29/18)

STEALS

SEASON: 3 AT INDIANA (2/7/19) CAREER: 3 AT INDIANA (2/7/19)

MINUTES

SEASON: 29 VS. CONNECTICUT (11/16/18) CAREER: 29 VS. CONNECTICUT (11/16/18)

FIELD GOALS MADE

SEASON: 5 VS. CONNECTICUT (11/16/18) CAREER: 5 VS. CONNECTICUT (11/16/18)

FIELD GOALS ATTEMPTED SEASON: 8 VS. CONNECTICUT (11/16/18) CAREER: 8 VS. CONNECTICUT (11/16/18)

3-POINT FIELD GOALS MADE SEASON: 1 VS. OREGON (11/15/18) CAREER: 1, 2X, LAST VS. OREGON (11/15/18)

3-POINT FIELD GOALS ATTEMPTED SEASON: 2, 2X, LAST AT PENN STATE (1/16/19) CAREER: 2, 2X, LAST AT PENN STATE (1/16/19)

FREE THROWS MADE SEASON: 9 VS. CONNECTICUT (11/16/18) CAREER: 9 VS. CONNECTICUT (11/16/18)

FREE THROWS ATTEMPTED SEASON: 11 VS. CONNECTICUT (11/16/18)

CAREER: 11 VS. CONNECTICUT (11/16/18)

2018-19 GAME-BY-GAME STATS

				Tota	al	3-Poin	ters	Free th	rows		Rebou	nds								
Opponent	Date	gs	min	fg-fga	pct	3fg-fga	pct	ft-fta	pct	off	def	tot	avg	pf	а	t/o	blk	stl	pts	avg
UMKC	11/08/18		19	1-2	.500	0-1	.000	5-5	1.000	0	0	0	0.0	1	3	0	0	0	7	7.0
GREEN BAY	11/11/18		25	2-4	.500	0-1	.000	7-8	.875	0	1	1	0.5	3	3	1	0	2	11	9.0
vs Oregon	11/15/18		15	1-3	.333	1-1	1.000	4-4	1.000	0	1	1	0.7	4	1	1	0	0	7	8.3
vs Connecticut	11/16/18		29	5-8	.625	0-1	.000	9-11	.818	1	2	3	1.3	3	5	1	0	0	19	11.0
ALABAMA STATE	11/21/18		22	3-4	.750	0-0	.000	3-4	.750	0	1	1	1.2	2	7	2	0	1	9	10.6
PITTSBURGH	11/27/18		20	0-3	.000	0-1	.000	1-2	.500	0	2	2	1.3	3	4	0	0	0	1	9.0
WISCONSIN	11/30/18		22	2-3	.667	0-1	.000	2-2	1.000	0	1	1	1.3	1	1	1	0	0	6	8.6
at Michigan State	12/03/18		19	0-5	.000	0-2	.000	1-3	.333	3	1	4	1.6	3	3	1	0	0	1	7.6
IOWA STATE	12/06/18		21	2-5	.400	0-0	.000	8-8	1.000	1	2	3	1.8	3	5	2	1	0	12	8.1
vs Northern Iowa	12/15/18		19	0-1	.000	0-0	.000	0-0	.000	0	3	3	1.9	0	1	2	0	2	0	7.3
WESTERN CAROLINA	12/18/18		23	1-1	1.000	0-0	.000	7-10	.700	0	3	3	2.0	0	5	2	0	1	9	7.5
BRYANT	12/29/18		12	0-0	.000	0-0	.000	3-4	.750	0	0	0	1.8	3	2	1	1	1	3	7.1
at Purdue	01/03/19		18	0-3	.000	0-1	.000	0-0	.000	1	2	3	1.9	0	3	1	0	0	0	6.5
NEBRASKA	01/06/19		12	0-1	.000	0-0	.000	0-0	.000	1	2	3	2.0	4	1	1	0	0	0	6.1
at Northwestern	01/09/19		18	2-6	.333	0-0	.000	1-1	1.000	0	2	2	2.0	1	4	1	0	1	5	6.0
OHIO STATE	01/12/19		14	0-1	.000	0-0	.000	1-2	.500	1	0	1	1.9	1	0	1	0	1	1	5.7
at Penn State	01/16/19		25	1-4	.250	0-2	.000	1-2	.500	0	2	2	1.9	1	2	1	0	2	3	5.5
ILLINOIS	01/20/19		21	1-2	.500	0-0	.000	1-2	.500	0	1	1	1.9	2	8	2	0	0	3	5.4
MICHIGAN STATE	01/24/19		21	1-5	.200	0-0	.000	2-2	1.000	2	0	2	1.9	2	5	0	0	1	4	5.3
at Minnesota	01/27/19		19	0-1	.000	0-1	.000	1-2	.500	0	1	1	1.9	3	3	0	0	1	1	5.1
MICHIGAN	02/01/19		17	1-2	.500	0-0	.000	2-2	1.000	0	1	1	1.8	3	0	1	0	1	4	5.0
at Indiana	02/07/19		15	1-1	1.000	0-0	.000	1-2	.500	0	1	1	1.8	0	0	1	0	3	3	5.0
Totals		0	426	24-65	.369	1-12	.083	60-76	.789	10	29	39	1.8	43	66	23	2	17	109	5.0

. Iowa is 21-5 in games in which Connor McCaffery has played, dating back to last season

- Second on team in assists (3.0)
- Ranks ninth in the Big Ten in free throw percentage (.789, 60-of-76)
- Tallied a season-best 19 points, bolstered by 9-of-11 at the FT line, in 2K Empire Classic title game vs. Connecticut
- Made 8-of-8 free throws down the stretch in win over instate rival Iowa State
- Recorded a career best and game-high eight assists in Iowa's fifth straight Big Ten win over Illinois ٠
- Dished out a team-best five assists in home loss to #6 Michigan State
- Registered a career-high three steals in road win over Indiana

PRODUCTION TRACKER

	Season	Career
Scored 10+ Points:	3	3
Scored 15+ Points:	1	1
Scored 20+ Points:	0	0
Had 5+ Assists:	5	5
Had 3+ Blocks:	0	0
Had 3+ Steals:	0	0
Made 3+ 3-Pointers:	0	0
Led Team in Scoring:	0	0
Led Team in Rebounding:	0	0
Led Team in Assists:	9	9
Led Team in Steals:	3	3
Led Team in Blocks:	1	1
Double-Double:	0	0



CAREER	STATS															
YEAR	G/GS	FG-A	РСТ	3-PT	РСТ	FT-A	РСТ	RB	AVG	PF-FO	AS	то	ВК	ST	PTS	AVG
Fresh.	4/0	2-3	.667	1-2	.500	3-4	.750	4	1.0	2-0	7	4	0	2	8	2.0
RS-Fresh.	22/0	24-65	.369	1-12	.083	60-76	.789	39	1.8	43-0	66	23	2	17	109	5.0
TOTALS	26/0	26-68	.382	2-14	.143	63-80	.788	43	1.7	45-0	73	27	2	19	117	4.5

ISAIAH MOSS



POINTS

Season: 23 at Minnesota (1/27/19) CAREER: 32 AT MINNESOTA (2/21/18)

REBOUNDS

SEASON: 10 VS. NEBRASKA (1/6/19) CAREER: 10 VS. NEBRASKA (1/6/19)

ASSISTS

SEASON: 6, 2x, LAST VS. ILLINOIS (1/20/19) CAREER: 6, 2X, LAST VS. ILLINOIS (1/20/19)

BLOCKS

SEASON: 2 VS. WESTERN CARO. (12/18/18) CAREER: 2, 4X, LAST VS. WESTERN CARO. (12/18/18)

STEALS

SEASON: 2, 4X, LAST VS. MICHIGAN STATE (1/24/19) CRAEER: 5 VS. INDIANA (3/9/17)

MINUTES

SEASON: 34 AT NORTHWESTERN (1/9/19) CAREER: 37 AT NEBRASKA (1/5/17)

FIELD GOALS MADE

SEASON: 8, 2x, LAST AT MINNESOTA (1/27/19) CAREER: 12 AT MINNESOTA (2/21/18)

FIELD GOALS ATTEMPTED SEASON: 14 AT MINNESOTA (1/27/19)

CAREER: 18 AT MINNESOTA (2/21/18)

3-POINT FIELD GOALS MADE

SEASON: 6 AT MINNESOTA (1/27/19) CAREER: 6 AT MINNESOTA (1/27/19)

3-POINT FIELD GOALS ATTEMPTED SEASON: 10 AT MINNESOTA (1/27/19) CAREER: 10 AT MINNESOTA (1/27/19)

FREE THROWS MADE SEASON: 5 VS. NEBRASKA (1/6/19) CAREER: 10 VS. LOUISIANA (11/20/17)

FREE THROWS ATTEMPTED SEASON: 6 VS. NEBRASKA (1/6/19) CAREER: 10 VS. LOUISIANA (11/20/17)

CADEED CTAT

GAREER	JIAID															
YEAR	G/GS	FG-A	РСТ	3-PT	РСТ	FT-A	РСТ	RB	AVG	PF-FO	AS	то	ВК	ST	PTS	AVG
Fresh.	34/28	84-204	.412	29-81	.358	23-31	.742	55	1.6	42-1	29	36	13	19	220	6.5
Soph.	33/33	129-307	.420	49-127	.386	58-66	.879	74	2.2	46-0	62	41	7	22	365	11.1
Junior	23/23	73-174	.420	36-81	.444	33-39	.846	59	2.6	40-0	51	27	6	20	215	9.3
TOTALS	90/84	286-685	.418	114-289	.394	114-136	.838	188	2.1	128-1	142	104	26	61	800	8.9

2018-19 GAME-BY-GAME STATS

RS-Junior • Guard • 6-5 • 208

Chicago, Illinois • Simeon HS

					. 1		. 1		1				1							
	_			Tota	·	3-Poin		Free th			Rebou									
Opponent	Date	gs *	min	fg-fga	pct	3fg-fga	pct	ft-fta	pct	off	def	tot	avg	pf	<u>a</u>			stl	pts	avg
UMKC	11/08/18	*	15	1-4	.250	1-2	.500	0-0	.000	0	2	2	2.0	1	0	1	0	1	3	3.0
GREEN BAY	11/11/18	*	16	0-5	.000	0-3	.000	3-4	.750	0	1	1	1.5	1	2	2	0	1	3	3.0
vs Oregon	11/15/18	*	17	2-5	.400	2-5	.400	2-2	1.000	0	3	3	2.0	2	2	1	0	0	8	4.7
vs Connecticut	11/16/18	*	17	2-6	.333	2-3	.667	2-2	1.000	0	1	1	1.8	3	0	2	0	1	8	5.5
ALABAMA STATE	11/21/18	*	20	6-9	.667	3-4	.750	0-0	.000	0	2	2	1.8	0	0	0	0	2	15	7.4
PITTSBURGH	11/27/18	*	16	0-3	.000	0-2	.000	4-4	1.000	1	0	1	1.7	4	1	4	1	1	4	6.8
WISCONSIN	11/30/18	*	12	1-5	.200	0-3	.000	0-0	.000	0	1	1	1.6	2	1	1	0	0	2	6.1
at Michigan State	12/03/18	*	33	4-8	.500	2-3	.667	3-3	1.000	1	0	1	1.5	1	3	2	0	1	13	7.0
IOWA STATE	12/06/18	*	31	8-12	.667	4-5	.800	0-0	.000	0	7	7	2.1	3	2	1	0	2	20	8.4
vs Northern Iowa	12/15/18	*	21	1-4	.250	0-3	.000	2-2	1.000	0	4	4	2.3	1	4	0	0	1	4	8.0
WESTERN CAROLINA	12/18/18	*	24	3-8	.375	1-4	.250	2-2	1.000	0	0	0	2.1	3	4	1	2	0	9	8.1
SAVANNAH STATE	12/22/18	*	25	6-10	.600	2-5	.400	1-2	.500	1	3	4	2.3	2	6	1	1	1	15	8.7
BRYANT	12/29/18	*	26	3-7	.429	1-3	.333	0-0	.000	0	4	4	2.4	2	2	1	0	1	7	8.5
at Purdue	01/03/19	*	31	5-9	.556	1-3	.333	2-2	1.000	0	0	0	2.2	2	2	3	0	0	13	8.9
NEBRASKA	01/06/19	*	31	3-10	.300	1-4	.250	5-6	.833	3	7	10	2.7	0	5	1	1	1	12	9.1
at Northwestern	01/09/19	*	34	5-12	.417	0-0	.000	2-4	.500	2	2	4	2.8	2	4	1	0	1	12	9.3
OHIO STATE	01/12/19	*	26	3-7	.429	1-4	.250	2-2	1.000	0	1	1	2.7	4	0	0	0	1	9	9.2
at Penn State	01/16/19	*	21	4-6	.667	4-4	1.000	0-0	.000	0	0	0	2.6	0	2	1	0	1	12	9.4
ILLINOIS	01/20/19	*	23	7-12	.583	5-6	.833	2-2	1.000	0	3	3	2.6	1	6	0	1	0	21	10.0
MICHIGAN STATE	01/24/19	*	18	1-7	.143	0-2	.000	0-0	.000	0	0	0	2.5	1	0	1	0	2	2	9.6
at Minnesota	01/27/19	*	33	8-14	.571	6-10	.600	1-2	.500	1	5	6	2.6	3	3	1	0	2	23	10.2
MICHIGAN	02/01/19	*	23	0-7	.000	0-1	.000	0-0	.000	0	2	2	2.6	0	2	0	0	0	0	9.8
at Indiana	02/07/19	*	14	0-4	.000	0-2	.000	0-0	.000	1	1	2	2.6	2	0	2	0	0	0	9.3
Totals		23	527	73-174	.420	36-81	.444	33-39	.846	10	49	59	2.6	40	51	27	6	20	215	9.3

Tied for the team lead in 3-point field goal percentage (.444, 36-of-81), which ties for third best in the conference

- Sank four straight 3-point field goals in three games this season (Penn State, Illinois, Minnesota)
- Recorded first career double-double (12 points, 10 rebounds) and added five assists in win over Nebraska
- Scored 18 first-half points en route to 20 points with four 3-pointers made in win over Iowa State
- Made all four 3-point attempts, all in the first half, in win at Penn State
- Sank 5-of-6 3-point attempts, netting a then season-best 21 points, while tying a career-high six assists with zero . turnovers versus Illinois
- Scored a season-best 23 points on a career-best six 3-point field goals made at Minnesota

PRODUCTION TRACKER

	Season	Career	
Scored 10+ Points:	10	38	
Scored 15+ Points:	5	18	
Scored 20+ Points:	3	7	
Had 5+ Assists:	3	6	
Had 3+ Blocks:	0	0	
Had 3+ Steals:	0	2	
Made 3+ 3-Pointers:	5	16	
Led Team in Scoring:	0	5	
Led Team in Rebounding:	1	1	
Led Team in Assists:	4	7	
Led Team in Steals:	4	15	
Led Team in Blocks:	1	13	
Double-Double:	1	1	



20 RILEY TILL

RS-Sophomore • Forward • 6-7 • 205 **Dubuque, Iowa • Wahlert HS**



POINTS

SEASON: 10 VS. SAVANNAH STATE (12/22/18) CAREER: 10 VS. SAVANNAH STATE (12/22/18)

REBOUNDS

SEASON: 3, 2x, LAST VS. SAVANNAH ST. (12/22/18) CAREER: 3, 2x, LAST VS. SAVANNAH ST. (12/22/18)

ASSISTS

SEASON: 2 VS. SAVANNAH STATE (12/22/18) CAREER: 2 VS. SAVANNAH STATE (12/22/18)

BLOCKS

SEASON: 1, 2X, LAST VS. OREGON (11/15/18) CAREER: 1, 2X, LAST VS. OREGON (11/15/18)

STEALS

SEASON: 2 VS. SAVANNAH STATE (12/22/18) CAREER: 2 VS. SAVANNAH STATE (12/22/18)

MINUTES

SEASON: 20 VS. SAVANNAH STATE (12/22/18) CAREER: 20 VS. SAVANNAH STATE (12/22/18)

FIELD GOALS MADE

SEASON: 4 VS. SAVANNAH STATE (12/22/18) CAREER: 4 VS. SAVANNAH STATE (12/22/18)

FIELD GOALS ATTEMPTED SEASON: 5 VS. SAVANNAH STATE (12/22/18)

CAREER: 5 VS. SAVANNAH STATE (12/22/18) **3-POINT FIELD GOALS MADE**

SEASON: ---CAREER: ----

3-POINT FIELD GOALS ATTEMPTED SEASON: 2 VS. ALABAMA STATE (11/21/18)

CAREER: 2, 2X, LAST VS. ALABAMA STATE (11/21/18)

FREE THROWS MADE SEASON: 3 AT MICHIGAN STATE (12/3/18) CAREER: 3 AT MICHIGAN STATE (12/3/18)

FREE THROWS ATTEMPTED SEASON: 5 VS. SAVANNAH STATE (12/22/18) CAREER: 5 VS. SAVANNAH STATE (12/22/18)

2018-19 GAME-BY-GAME STATS

				Tota	al	3-Point	ers	Free th	rows		Rebou	nds								
Opponent	Date	gs	min	fg-fga	pct	3fg-fga	pct	ft-fta	pct	off	def	tot	avg	pf	а	t/o	blk	stl	pts	avg
UMKC	11/08/18		1	0-0	.000	0-0	.000	0-0	.000	0	0	0	0.0	0	0	0	1	0	0	0.0
vs Oregon	11/15/18		6	0-0	.000	0-0	.000	0-0	.000	3	0	3	1.5	0	1	0	1	0	0	0.0
ALABAMA STATE	11/21/18		16	0-3	.000	0-2	.000	1-2	.500	0	2	2	1.7	3	0	1	0	0	1	0.3
at Michigan State	12/03/18		4	0-0	.000	0-0	.000	3-4	.750	1	0	1	1.5	2	0	0	0	0	3	1.0
vs Northern Iowa	12/15/18		6	0-0	.000	0-0	.000	0-0	.000	0	0	0	1.2	0	0	1	0	0	0	0.8
SAVANNAH STATE	12/22/18		20	4-5	.800	0-0	.000	2-5	.400	1	2	3	1.5	2	2	1	0	2	10	2.3
at Purdue	01/03/19		2	0-0	.000	0-0	.000	0-0	.000	0	0	0	1.3	3	0	0	0	0	0	2.0
NEBRASKA	01/06/19		0	0-0	.000	0-0	.000	0-0	.000	0	0	0	1.1	1	0	0	0	0	0	1.8
at Penn State	01/16/19		3	1-1	1.000	0-0	.000	0-0	.000	0	0	0	1.0	0	0	0	0	0	2	1.8
ILLINOIS	01/20/19		2	0-0	.000	0-0	.000	0-0	.000	0	0	0	0.9	0	0	0	0	0	0	1.6
MICHIGAN STATE	01/24/19		2	1-1	1.000	0-0	.000	2-2	1.000	0	0	0	0.8	0	0	0	0	1	4	1.8
at Minnesota	01/27/19		4	0-1	.000	0-1	.000	0-0	.000	0	0	0	0.8	0	0	0	0	1	0	1.7
Totals		0	66	6-11	.545	0-3	.000	8-13	.615	5	4	9	0.8	11	3	3	2	4	20	1.7

- Non-scholarship athlete
- Played six meaningful minutes, grabbing three offensive rebounds, blocking one shot and collecting an assist in • win over #13 Oregon at 2K Empire Classic game in New York City
- Posted career highs in minutes (20), points (10), assists (2), steals (2), and field goals made and attempted (4of-5) in win over Savannah State

Scored two meaningful points during Iowa's second half comeback at Penn State •

PRODUCTION TRACKER

	Season	Career
Scored 10+ Points:	0	0
Scored 15+ Points:	0	0
Scored 20+ Points:	0	0
Had 5+ Assists:	0	0
Had 3+ Blocks:	0	0
Had 3+ Steals:	0	0
Made 3+ 3-Pointers:	0	0
Led Team in Scoring:	0	0
Led Team in Rebounding:	0	0
Led Team in Assists:	0	0
Led Team in Steals:	1	1
Led Team in Blocks:	1	1
Double-Double:	0	0



CAREE	R STATS	5														
YEAR	G/GS	FG-A	РСТ	3-PT	РСТ	FT-A	РСТ	RB	AVG	PF-FO	AS	то	ВК	ST	PTS	AVG
Fresh.	8/0	1-5	.200	0-4	.000	0-0	.000	1	0.1	2-0	0	1	0	2	2	0.3
Soph.	12/0	6-11	.545	0-3	.000	8-13	.615	9	0.8	11-0	3	3	2	4	20	1.7
TOTALS	20/0	7-16	.438	0-7	.000	8-13	.615	10	0.5	13-0	3	4	2	6	22	1.1

twitter.com/iowahoops 👧 facebook.com/hawkeyehoops 👰 hawkeyebasketball.com 👧 hawkeyesports.com

10 JOE WIESKAMP



BLOCKS SEASON: 2, 2x, LAST VS. OHIO STATE (1/12/19) STEALS SEASON: 5 VS. MICHIGAN (2/1/19) NINUTES SEASON: 34, 2x, LAST AT INDIANA (2/7/19) FIELD GOALS MADE SEASON: 5, 2x, LAST VS. LUNIOS (1/20/19) FIELD GOALS ATTEMPTED SEASON: 5, 2x, LAST VS. LUNIOS (1/20/19) FIELD GOALS ATTEMPTED SEASON: 6, 2x, LAST VS. LUNIOS (1/20/19) 3-POINT FIELD GOALS TATEMPTED SEASON: 6, VS. J.LINIOS (1/20/19) 3-POINT FIELD GOALS TATEMPTED SEASON: 6, VS. J.LINIOS (1/20/19) 3-POINT FIELD GOALS ATTEMPTED SEASON: 6, VS. J.LINIOS (1/20/19) 3-POINT FIELD GOALS ATTEMPTED SEASON: 6, VS. ALABAMA SUIE (11/27/18) FREE THROWS MADE SEASON: 7, 2x, LAST AT MICHIGAN STATE (12/318) FREE THROWS ATTEMPTED SEASON: 7, 2x, LAST AT MICHIGAN STATE (12/318) FREE THROWS ATTEMPTED SEASON: 7, 2x, LAST AT MICHIGAN STATE (12/318) FREE THROWS ATTEMPTED SEASON: 7, 2x, LAST AT MICHIGAN STATE (12/318) FREE THROWS ATTEMPTED SEASON: 7, 2x, LAST AT MICHIGAN STATE (12/318) FREE THROWS ATTEMPTED SEASON: 7, 2x,	/ CAREER STATS	POINTS SEASON: 24, 2x, LAST REBOUNDS SEASON: 11 VS. PITTS ASSISTS SEASON: 3, 2x, LAST	SBURGH (1	1/27/18)		BRYANT at Purdue NEBRASKA at Northwestern OHIO STATE at Penn State ILLINOIS MICHIGAN STA at Minnesota MICHIGAN at Indiana Totals	01/2 02/0	3/19 * 6/19 * 9/19 * 2/19 * 6/19 * 0/19 *	27 28 29 32 31 33 25 20 32 34 615	3-7 3-8 4-10 7-11 3-7 3-10 8-8 2-6 0-2 6-10 4-7 87-172	.429 .375 .400 .636 .429 .300 1.000 .333 .000 .600 .571 .506	1-5 3-6 2-4 2-5 0-2 0-3 6-6 1-5 0-1 1-3 4-6 40-90	.200 .500 .500 .400 .000 1.000 .200 .000 .333 .667 .444	3-6 0-0 3-5 4-4 2-2 0-0 3-4 3-4 3-4 1-2 50-69	.500 .000 .000 .600 1.000 1.000 1.000 .750 .750 .500 .725	3 2 3 2 1 2 0 1 0 1 0 1 0 30	2 2 4 5 5 5 2 3 6 2 82	7 5 3 3 7 2	4.6 4.7 4.9 5.0 5.1 5.1 5.0 4.9 5.0 4.9	3 1 1 0 1 2 2 1 2 2 2 0 1 3 3 0 2 1 2 2 1 3 2 1 2 2 1 1 2 2 1 1 2 24	1 1 0 1 0	0	1 3 5 16	11.0 10.9 11.4 11.4 11.3 11.9 11.6 11.6 11.2 11.4 11.4 11.5
SPOINT FIELD GOALS ATTEMPTED SEASON: 8 vs. PITTSBURGH (11/27/18) FREE THROWS MADE SEASON: 6 vs. ALABAMA STATE (11/21/18) FREE THROWS ATTEMPTED SEASON: 7, 2x, LAST AT MICHIGAN STATE (12/3/18) FREE THROWS ATTEMPTED SEASON: 7, 2x, LAST AT MICHIGAN STATE (12/3/18) Greet 10+ Points: 15 Scored 10+ Points: 7 Scored 10+ Points: 7 Scored 10+ Points: 3 Had 5+ Assists: 0 0 Had 3+ Steals: 0 0 Had 3+ Steals: 0 0 Mad 6 3+ 3-Pointers: 5 5 Led Team in Rebounding: 3 3 Led Team in Blocks: 3 3 Double-Double: 1 1		STEALS SEASON: 5 VS. MICHI MINUTES SEASON: 34, 2X, LAST FIELD GOALS MAD SEASON: 8, 2X, LAST FIELD GOALS ATTE SEASON: 13 VS. PITTS 3-POINT FIELD GO	IGAN (2/1, T AT INDIAI DE VS. ILLINO EMPTED SBURGH (1 IALS MAT	/19) NA (2/7/1 IS (1/20/1 L1/27/18) DE	9)	 Reached Recorde Pittsbur Third or Tied for Tied a p (1995, a) Joined M NBA, as 	I double fig d first care gh in ACC/E the team i the team le ersonal-bes t Ohio State Aichigan's N the only Big	ures in er dou ig Ten n scori ad in 3- at 24 pc e) for lo lik Stau g Ten fi	12 o ble-d Chall ng (1 points (powa's uskas reshn	f 14 hoi louble (enge 1.5) and t field go (8-8 FG, progra (2012-1 nen to g	me ga 18 pc d tied cal pe 6-6 3 m rec L3) an go 6-o	mes bints, 2 for se rcenta FG, 2- ord fo d Ohio f-6 or	11 reb cond i age (.4 2 FT), r 3-po o State better	n rebo 44, 40 tying . int pe e's D'A	oundin I-of-90 Jeff Ho rcenta ngelo 3-poir	g (4.9), whi rner ge in Russe nt ran	9) ich ti (200 a sir ell (2) ige ir	es fo 4, vs ngle 014- n a g	or this s. Per game -15),	rd be nn St e ver who over	st in ate) sus are the	the and Illinc curr last	confe Jim E bis ently 10 se	erence Bartles in the easons
FREE THROWS MADE SEASON: 6 VS. ALABAMA STATE (11/21/18)Season CareerScored 10+ Points:1515Scored 15+ Points:7777Scored 20+ Points:33Had 5+ Assists:00Had 3+ Blocks:00Had 3+ Steals:00Made 3+ 3-Pointers:55Led Team in Rebounding:33Led Team in Blocks:33Led Team in Blocks:33Double-Double:11CAREER STATS						five or n	nore steals	versus	a ran	ked opp								115, 5	sever	TOLL	nore	ereb	ouna	s, anu
FREE THROWS ATTEMPTED SEASON: 7, 2X, LAST AT MICHIGAN STATE (12/3/18)Scored 10+ Points: Scored 15+ Points: Scored 20+ Points: Had 3+ Blocks: Had 3+ Steals: Led Team in Scoring: Led Team in Rebounding: Had 3+ 3 Led Team in Steals: Double-Double:15 T <th></th> <th></th> <th></th> <th>(11/21/1</th> <th>8)</th> <th>TRODO</th> <th></th> <th>AAC</th> <th></th> <th></th> <th>-</th> <th>aroor</th> <th></th> <th>~</th>				(11/21/1	8)	TRODO		AAC			-	aroor												~
SEASON: 7, 2x, LAST AT MICHIGAN STATE (12/3/18) Scored 20+ Points: 3 3 Had 5+ Assists: 0 0 Had 3+ Blocks: 0 0 Had 3+ Steals: 0 0 Made 3+ 3-Pointers: 5 5 Led Team in Scoring: 5 5 Led Team in Rebounding: 3 3 Led Team in Steals: 8 8 Led Team in Blocks: 3 3 Double-Double: 1 1					-,	Scored 10+	Points:										é		5		-		-	2
Had 5+ Assists:00Had 3+ Blocks:00Had 3+ Steals:00Made 3+ 3-Pointers:55Led Team in Scoring:55Led Team in Rebounding:33Led Team in Steals:88Led Team in Blocks:33Double-Double:11					3/18)							-				1	Z	Ĵ	1		B			10
Had 3+ Blocks:00Had 3+ Steals:00Made 3+ 3-Pointers:55Led Team in Scoring:55Led Team in Rebounding:33Led Team in Steals:88Led Team in Blocks:33Double-Double:11CAREER STATS					. ,											C.	ION	VA		1			1	and a
Had 3+ Steals:00Made 3+ 3-Pointers:55Led Team in Scoring:55Led Team in Rebounding:33Led Team in Assists:11Led Team in Steals:88Led Team in Blocks:33Double-Double:11						TIQU DI HOS	1313.																	
Led Team in Scoring: 5 5 Led Team in Rebounding: 3 3 Led Team in Assists: 1 1 Led Team in Steals: 8 8 Led Team in Blocks: 3 3 Double-Double: 1 1						Had 3+ Blo	cks:									2	11	Re			1	133		NE -
Led Team in Rebounding: 3 3 Led Team in Assists: 1 1 Led Team in Steals: 8 8 Led Team in Blocks: 3 3 Double-Double: 1 1										0		0				Ŷ	10	in the			8	133		15
Led Team in Assists: 1 1 Led Team in Steals: 8 8 Led Team in Blocks: 3 3 Double-Double: 1 1						Had 3+ Ste	als:			0 0		0 0				K	10	a .	2		1			15
Led Team in Steals: 8 8 Led Team in Blocks: 3 3 Double-Double: 1 1						Had 3+ Ste Made 3+ 3-	als: Pointers:			0 0 5 5		0 0 5 5					10				8			ALE .
Led Team in Blocks: 3 3 Double-Double: 1 1						Had 3+ Ste Made 3+ 3 Led Team in Led Team in	als: Pointers: n Scoring: n Rebound	ing:		0 0 5 5 3		0 0 5 5 3					10				Real Property in the second se	R		
Double-Double: 1 1 CAREER STATS I I						Had 3+ Ste Made 3+ 3- Led Team in Led Team in Led Team in	als: Pointers: n Scoring: n Rebound n Assists:	ing:		0 0 5 5 3 1		0 0 5 3 1		1 1 1 1 1 1 1 1 1 1 1 1 1 1 1 1 1 1 1							8			
CAREER STATS						Had 3+ Ste Made 3+ 3- Led Team in Led Team in Led Team in Led Team in	als: Pointers: n Scoring: n Rebound n Assists: n Steals:	ing:		0 0 5 5 3 1 8		0 5 5 3 1 8				「					2		である	
YEAR G/GS FG-A PCT 3-PT PCT FT-A PCT RB AVG PF-FO AS TO BK ST PTS AVG						Had 3+ Ste Made 3+ 3 Led Team in Led Team in Led Team in Led Team in Led Team in	als: Pointers: n Scoring: n Rebound n Assists: n Steals: n Blocks:	ing:		0 0 5 3 1 8 3		0 5 5 1 8 3			Kin /	いいの					A A A A A A A A A A A A A A A A A A A			
Fresh. 23/23 87-172 .506 40-90 .444 50-69 .725 112 4.9 42-0 24 27 9 23 264 11.5	GA	REER STATS				Had 3+ Ste Made 3+ 3 Led Team in Led Team in Led Team in Led Team in Led Team in	als: Pointers: n Scoring: n Rebound n Assists: n Steals: n Blocks:	ing:		0 0 5 3 1 8 3		0 5 5 1 8 3			Kan 1	うちま					A A A A A A A A A A A A A A A A A A A			

2018-19 GAME-BY-GAME STATS

Opponent																				
	Date	gs *	min	fg-fga	pct	3fg-fga	pct	ft-fta	pct	off	def	tot	avg	pf	a	t/o	blk	stl	pts	avg
UMKC	11/08/18		28	5-10	.500	4-6	.667	1-2	.500	1	3	4	4.0	2	1	1	0	0	15	15.0
GREEN BAY	11/11/18	×	31	3-6	.500	0-2	.000	4-4	1.000	3	4	7	5.5	2	2	4	0	0	10	12.5
vs Oregon	11/15/18	*	27	1-6	.167	1-4	.250	1-2	.500	0	3	3	4.7	2	0	3	1	0	4	9.7
vs Connecticut	11/16/18	*	19	0-2	.000	0-1	.000	1-2	.500	1	4	5	4.8	2	1	3	0	2	1	7.5
ALABAMA STATE	11/21/18	*	20	6-7	.857	2-3	.667	6-7	.857	1	4	5	4.8	2	3	0	0	1	20	10.0
PITTSBURGH	11/27/18	*	34	7-13	.538	4-8	.500	0-0	.000	2	9	11	5.8	1	0	1	2	1	18	11.3
WISCONSIN	11/30/18	*	33	3-11	.273	1-4	.250	1-1	1.000	1	7	8	6.1	3	0	0	1	1	8	10.9
at Michigan State	12/03/18	*	23	2-5	.400	0-1	.000	4-7	.571	2	2	4	5.9	2	1	2	1	2	8	10.5
IOWA STATE	12/06/18	*	22	2-5	.400	0-2	.000	3-5	.600	1	0	1	5.3	2	2	2	0	0	7	10.1
vs Northern Iowa	12/15/18	*	18	4-5	.800	2-3	.667	0-1	.000	1	0	1	4.9	3	0	2	0	0	10	10.1
WESTERN CAROLINA	12/18/18	*	18	3-6	.500	1-3	.333	3-3	1.000	1	1	2	4.6	1	0	0	0	1	10	10.1
SAVANNAH STATE	12/22/18	*	19	8-10	.800	5-7	.714	3-4	.750	1	3	4	4.6	0	1	0	0	1	24	11.3
BRYANT	12/29/18	*	27	3-7	.429	1-5	.200	3-6	.500	3	2	5	4.6	3	1	2	0	0	10	11.2
at Purdue	01/03/19	*	28	3-8	.375	3-6	.500	0-0	.000	2	2	4	4.6	1	0	0	0	0	9	11.0
NEBRASKA	01/06/19	*	29	4-10	.400	2-4	.500	0-0	.000	3	4	7	4.7	1	2	1	1	0	10	10.9
at Northwestern	01/09/19	*	32	7-11	.636	2-5	.400	3-5	.600	2	5	7	4.9	2	1	1	0	1	19	11.4
OHIO STATE	01/12/19	*	32	3-7	.429	0-2	.000	4-4	1.000	1	6	7	5.0	2	2	1	2	2	10	11.4
at Penn State	01/16/19	*	31	3-10	.300	0-3	.000	4-4	1.000	2	5	7	5.1	2	0	1	1	2	10	11.3
ILLINOIS	01/20/19	*	33	8-8	1.000	6-6	1.000	2-2	1.000	0	5	5	5.1	1	3	1	0	1	24	11.9
MICHIGAN STATE	01/24/19	*	25	2-6	.333	1-5	.200	0-0	.000	1	2	3	5.0	3	0	1	0	2	5	11.6
at Minnesota	01/27/19	*	20	0-2	.000	0-1	.000	3-4	.750	0	3	3	4.9	2	1	0	0	1	3	11.2
MICHIGAN	02/01/19	*	32	6-10	.600	1-3	.333	3-4	.750	1	6	7	5.0	2	2	1	0	5	16	11.4
at Indiana	02/07/19	*	34	4-7	.571	4-6	.667	1-2	.500	0	2	2	4.9	1	1	0	0	0	13	11.5
Totals		23	615	87-172	.506	40-90	.444	50-69	.725	30	82	112	4.9	42	24	27	9	23	264	11.5

Freshman • Guard • 6-6 • 205

Muscatine, Iowa • Muscatine HS

Total 3-Pointers Free throws

Rebounds

- over
- rence
- artles
- n the asons
- , and

twitter.com/iowahoops	64





GAME-BY-GAME RESULTS

	Overall:	18-5 Big Ten:	7-5	Home:	12-2	Away:	3-3	Neutral:	3-0
	Date	Opponent	Result	Attend.	Top Score	r		Top Rebounder	
	Nov. 8	UMKC	W, 77-63	9,317	Joe Wiesk	amp, 15		Tyler Cook, 9	
	Nov. 11	Green Bay	W, 93-82	10,597	Garza/Co	ok, 17		Joe Wieskamp, 7	
۸	Nov. 15	vs. #13 Oregon	W, 77-69	14,417	Jordan Bo	hannon, 16		Tyler Cook, 10	
۸	Nov. 16	vs. Connecticut	W, 91-72	10,909	Tyler Coo	k, 26		Cook, Baer, 8	
	Nov. 21	Alabama State	W, 105-78	12,939	Luka Garz	a, 22		Joe Wieskamp, 5	
\$	Nov. 27	Pittsburgh	W, 69-68	10,158	Joe Wiesk	amp, 18		Joe Wieskamp,11	
*	Nov. 30	#22 Wisconsin	L, 66-72	15,056	Tyler Coo	k, 19		Tyler Cook, 15	
*	Dec. 3	at #10 Michigan State	L, 68-90	14,797	Tyler Coo	k, 15		Luka Garza, 15	
+	Dec. 6	Iowa State	W, 98-84	13,414	Tyler Coo	k, 26		Tyler Cook, 11	
#	Dec. 15	vs. Northern Iowa	W, 77-54	12,236	Garza/Co	ok, 17		Tyler Cook, 13	
	Dec. 18	Western Carolina	W, 78-60	9,642	Tyler Coo	k, 18		Luka Garza, 6	
	Dec. 22	Savannah State	W, 110-64	13,444	Joe Wiesk	amp, 24		Ryan Kriener, 9	
	Dec. 29	Bryant	W, 72-67	13,726	Tyler Coo	k, 19		Tyler Cook, 12	
*	Jan. 3	at Purdue	L, 70-86	13,701	Tyler Coo	k, 24		Tyler Cook, 6	
*	Jan. 6	Nebraska	W, 93-84	11,782	Jordan Bo	hannon, 25		Isaiah Moss, 10	
*	Jan. 9	at Northwestern	W, 73-63	7,039	Joe Wiesk	amp, 19		Nicholas Baer, 10	
*	Jan. 12	#16 Ohio State	W, 72-62	14,528	Luka Garz	a, 16		Joe Wieskamp, 7	
*	Jan. 16	at Penn State	W, 89-82	7,733	Luka Garz	a, 22		Luka Garza, 12	
*	Jan. 20	Illinois	W, 95-71	13,589	Joe Wiesk	amp, 24		Tyler Cook, 7	
*	Jan. 24	#5 Michigan State	L, 67-82	14,416	Luka Garz	a, 20		Tyler Cook, 6	
*	Jan. 27	at Minnesota	L, 87-92	11,582	Luka Garz	a, 25		Tyler Cook, 9	
*	Feb. 1	#5 Michigan	W, 74-59	15,056	Luka Garz	a, 19		Ryan Kriener, 10	
*	Feb. 7	at Indiana	W, 77-72	17,222	Jordan Bo	hannon, 25		Tyler Cook, 7	

^ - 2K Empire Classic -- New York City

\$ - ACC/Big Ten Challenge

+ - Iowa Corn Cy-Hawk Series

- # The Hy-Vee Classic -- Des Moines, Iowa
- * Big Ten Conference Game
- % Big Ten Tournament -- Chicago

Attendance Summary	Games	Totals	Average
Home	14	177,664	12,690
Away	6	72,074	12,012
Neutral	3	37,472	12,491
Totals	23	287,210	12,487





😪 🛛 GAME-BY-GAME STATISTICS

Team	Score	FG-A	РСТ	3-PT. FG	РСТ	FT-FTA	РСТ	REB	PF	AST	то	BLK	STL
at Iowa	77	21-47	.447	7-25	.280	28-38	.737	38	15	15	16	6	3
ИМКС	63	23-64	.359	9-27	.333	8-12	.667	36	27	10	12	0	11
at Iowa	93	27-53	,509	5-18	.278	34-45	.756	38	15	16	17	4	10
Green Bay	82	32-69	.464	7-26	.269	11-16	.688	32	30	17	20	2	9
lowa	77	19-52	.365	10-29	.345	29-33	.879	45	20	13	14	3	6
vs. #13 Oregon	69	23-64	.359	6-19	.316	17-24	.708	35	24	14	9	6	8
Iowa	91	29-57	.509	4-13	.308	29-37	.784	43	15	14	18	2	5
vs. Connecticut	72	29-69	.420	4-26	.154	10-15	.667	31	24	10	15	0	11
at Iowa	105	36-61	.590	9-23	.391	24-29	.828	30	13	20	8	5	8
Alabama State	78	33-73	.452	10-29	.345	2-8	.250	40	19	19	18	1	3
at Iowa	69	19-52	.365	12-31	.387	19-28	.679	36	18	12	14	4	11
Pitt	68	26-55	.473	8-19	.421	8-13	.615	37	23	13	17	2	5
at Iowa	66	23-59	.390	6-24	.250	14-19	.737	38	16	9	11	4	2
#22 Wisconsin	72	27-56	.482	8-24	.333	10-14	.714	32	24	13	9	1	5
Iowa	68	21-64	.328	6-22	.273	20-30	.667	37	23	13	11	3	7
at #10 Michigan State	90	31-60	.517	3-12	.250	25-32	.781	44	25	28	8	6	7
at Iowa	98	35-61	.574	9-18	.500	19-23	.826	44	21	21	18	2	3
lowa State	84	30-64	.469	6-23	.261	18-29	.621	24	21	14	11	2	11
Iowa	77	29-54	.537	10-25	.400	9-14	.643	36	14	18	12	1	6
vs. Northern Iowa	54	20-55	.364	6-29	.207	8-15	.533	28	16	12	12	0	3
at Iowa	78	23-49	.469	5-18	.278	27-37	.730	26	13	15	10	8	10
Western Carolina	60	21-43	.488	7-16	.438	11-18	.611	30	24	11	26	0	4
at Iowa	110	39-70	.557	19-42	.452	13-22	.591	45	10	30	6	2	8
Savannah State	64	25-68	.368	9-33	.273	5-9	.556	36	17	16	16	1	3
at Iowa	72	21-46	.457	9-25	.360	21-31	.677	32	13	16	9	7	6
Bryant	67	25-58	.431	10-26	.385	7-12	.583	32	23	10	13	0	3
Iowa	70	24-50	.480	6-17	.353	16-19	.842	25	15	15	14	4	3
at Purdue	86	33-62	.532	9-24	.375	11-12	.917	28	18	22	7	3	4
at Iowa	93	27-59	.458	10-22	.455	29-32	.906	40	22	16	13	6	6
Nebraska	84	30-65	.462	4-23	.174	20-26	.769	31	25	17	8	3	8
Iowa	73	24-58	.414	4-17	.235	21-26	.808	40	15	14	7	0	6
at Northwestern	63	22-57	.386	7-27	.259	12-16	.750	32	21	13	8	4	4
at Iowa	72	25-55	.455	4-16	.250	18-25	.720	37	15	15	14	6	11
<u>#16 Ohio State</u>	62	22-59	.373	10-25	.400	8-11	.727	37	23	14	21	1	9
Iowa	89	32-64	.500	12-28	.429	13-18	.722	37	11	18	11	1	9
at Penn State	82	30-64	.469	12-35	.343	10-13	.769	35	20	23	12	5	6
at Iowa	95	34-50	.680	15-21	.714	12-16	.750	29	11	29	15	5	3
Illinois	71	27-69	.391	11-32	.344	6-9	.667	30	18	15	12	3	9
at Iowa	67	27-70	.386	5-24	.208	8-8	1.000	26	16	13	7	0	9
<u>#5 Michigan State</u>	82	27-51	.529	8-19	.421	20-21	.952	42	13	16	19	2	3
Iowa	87	32-59	.542	10-18	.556	13-21	.619	34	23	23	13	1	7
at Minnesota	92	32-56	.571	7-18	.389	21-31	.677	26	17	25	9	3	7
at Iowa	74	26-57	.456	6-14	.429	16-24	.667	48	14	10	10	5	7
<u>#5 Michigan</u>	59	21-65	.323	8-33	.242	9-12	.750	36	20	11	8	3	5
Iowa	77	27-60	.450	10-25	.400	13-17	.765	30	18	14	9	2	8
<u>at Indiana</u>	72	26-53	.491	7-21	.333	13-18	.722	33	15	17	12	3	7





SEASON & CAREER BESTS/THE LAST TIME...

Season Bests

Player	Points	3-Pointers	Rebounds	Assists	Blocks	<u>Steals</u>
Austin Ash	9, Savannah State	3, Savannah State	1, three times	2, Savannah State		1, twice
Michael Baer	3, twice	1, Savannah State	2, Savannah State			
Nicholas Baer	16, Pitt	4, Iowa State	10, Northwestern	3, four times	5, Bryant	4, Nebraska
Jordan Bohannon	25, twice	6, Savannah State	4, four times	8, twice		6, Pitt
Tyler Cook	26, twice		15, Wisconsin	6, Bryant	3, UMKC	3, Green Bay
Maishe Dailey	11, UMKC	1, seven times	5, Savannah State	3, twice		1, seven times
Luka Garza	25, Minnesota	3, Minnesota	12, Penn State	3, Michigan State	3, Green Bay	2, three times
Niko Hobbs	5, Savannah State	1, Savannah State	1, Savannah State	2, Savannah State		
Ryan Kriener	15, twice	2, Penn State	10, Michigan	5, Penn State	3, Nebraska	2, twice
Connor McCaffery	19, UConn	1, Oregon	4, Michigan State	8, Illinois	1, twice	3, Indiana
Isaiah Moss	23, Minnesota	6, Minnesota	10, Nebraska	6, twice	2, Western Carolina	2, four times
Cordell Pemsl	8, Iowa State		6, Iowa State	1, twice	1, Iowa State	
Riley Till	10, Savannah State		3, twice	2, Savannah State	1, twice	2, Savannah State
Joe Wieskamp	24, twice	6, Illinois	11, Pitt	3, twice	2, twice	5, Michigan

Career Bests

Player	Points	3-Pointers	Rebounds	Assists	Blocks	Steals
Austin Ash	9, Savannah St., '18	3, Savannah St., '18	1, three times	2, Savannah St., '18		1, twice
Michael Baer	3, twice	1, Savannah St., '18	2, Savannah St., '18			
Nicholas Baer	20, Penn State, '17	4, four times	14, Drake, '17	6, Savannah St, '16	6, twice	5, Drake, '17
Jordan Bohannon	30, UAB, '17	8, Maryland, '17	6, Colorado, '17	13, TCU, '17	1, Nebraska '17	6, Pitt, '18
Tyler Cook	29, UAB, '17	1, three times	15, Wisconsin '18	6, twice	3, twice	3, three times
Maishe Dailey	16, Colorado, '17	3, twice	7, Delaware St, '16	6, Minnesota, '18	1, three times	2, twice
Luka Garza	25, twice	3, twice	16, Wisconsin, '18	3, five times	5, NIU, '17	3, Drake, '17
Niko Hobbs	5, Savannah St., '18	1, Savannah St., '18	1, Savannah St., '18	2, Savannah St., '18		
Ryan Kriener	15, three times	2, Penn State, '19	10, Michigan, '19	5, Penn State, '19	3, twice	2, six times
Connor McCaffery	19, UConn, '18	1, twice	4, Michigan St., '18	8, Illinois, '18	1, twice	3, Indiana, '19
Isaiah Moss	32, Minnesota, '18	6, Minnesota, '19	10, Nebraska, '19	6, twice	2, four times	5, Indiana, '17
Jack Nunge	18, Ohio State, '18	3, Grambling St, '17	8, Iowa State, '17	4, twice	4, Southern, '17	4, Chicago St, '17
Cordell Pemsl	21, Stetson, '16		14, Virginia Tech, '17	6, Virginia Tech, '17	3, Rutgers, '17	4, South Dakota, '17
Riley Till	10, Savannah St., '18	3	3, twice	2, Savannah St., '18	1, three times	2, Savannah St., '18
Joe Wieskamp	24, twice	6, Illinois, '18	11, Pitt, '18	3, twice	2, twice	5, Michigan, '19

The Last Time a Player . . . Had 30 or more points

Iowa -- 32, Isaiah Moss at Minnesota, 2/21/18 Opponent -- 31, Kipper Nichols, Illinois, 2/28/18

Made at least 90% of his FGA (10 att.) Iowa -- .900 (9-10), Aaron White vs. Md.-Eastern Shore, 11/14/13 Opponent -- .900 (9-10), Mike Watkins, Penn State, 2/3/18

Made 100% of his FTA (10 att.)

Iowa -- 1.000 (10-10), Jordan Bohannon vs. Nebraska 1/6/19 Opponent -- 1.000 (12-12), Bonzie Colson, Notre Dame, 11/29/16

Had 15 or more rebounds

Iowa -- 15, Tyler Cook vs. Wisconsin, 11/30/18 Opponent --17, Jordan Murphy, Minnesota 1/30/18

Had 10 or more assists

Iowa -- 10, Jordan Bohannon vs. Minnesota, 1/30/18 Opponent -- 10, Nick Weiler-Babb, Iowa State, 12/7/17

Had 5 or more blocks

Iowa -- 5, Nicholas Baer vs. Bryant, 12/29/18 Opponent -- 5, Bol Bol, Oregon, 11/15/18

Had 5 or more steals

Iowa -- 5, Joe Wieskamp vs. Michigan, 2/1/19 Opponent -- 5, Jordan Murphy, Minnesota, 2/21/18

twitter.com/iowahoops 👧 facebook.com/hawkeyehoops 👧 hawkeyebasketball.com 👧 hawkeyesports.com







The Last Time a Team . . . Scored 100 or more points Iowa -- 110 vs. Savannah State, 12/22/18 Opponent -- 101 by Minnesota, 2/8/17

Scored 40 or fewer points Iowa -- 40 at Wisconsin, 3/3/10 Opponent -- 39 by UNC Wilmington, 11/8/13

Won an overtime game Iowa -- 104-97 (OT) at Illinois, 1/11/18 Opponent -- 77-71 (OT) by Michigan, 3/1/18

Made at least 60% of its FGA (20 att.) lowa -- .680 (34-50) vs. Illinois, 1/20/19 Opponent -- .603 (35-58) by Indiana, 3/9/17

Made at least 50% of its 3-pt. FGA (8 att.) lowa -- .556 (10-18) vs. Minnesota, 1/27/19 Opponent -- .520 (13-25) by Northwestern, 2/25/18

Made at least 90% of its FTA (10 att.) Iowa -- .906 (29-32) vs. Nebraska, 1/6/19 Opponents -- .952 (20-21) by Michigan State, 1/24/19



SEASON HIGHS & LOWS/SPECIALITY STATS

CATEGORY			IOWA	
Points	High	110	Savannah State	
	Low	66	Wisconsin	
FG Made	High	39	Savannah State	
	Low	19	Oregon/Pitt	
FG Att.	High	70	Savannah State	
	Low	46	Bryant	
<u>FG%</u>	High	.680	Illinois	
	Low	.328	Michigan State	
3FG Made	High	19	Savannah State	
	Low	4	three times	
<u>3FG Att.</u>	High	42	Savannah State	
	Low	13	UConn	
<u>3FG%</u>	High	.714	Illinois	
	Low	.235	Northwestern	
FTM	High	34	Green Bay	
	Low	9	Northern Iowa	
<u>FTA</u>	High	45	Green Bay	
	Low	14	Northern Iowa	
<u>FT% (min. 10)</u>	High	.906	Nebraska	
	Low	.591	Savannah State	
Off. Reb.	High	21	Michigan State	
	Low	3	Illinois	
<u>Def. Reb.</u>	High	41	Michigan	
	Low	16	Michigan State	
Total Reb.	High	48	Michigan	
	Low	25	Purdue	
<u>Assists</u>	High	30	Savannah State	
	Low	9	Wisconsin	
<u>Steals</u>	High	11	Pitt/Ohio State	
	Low	2	Wisconsin	
Blocks	High	8	Western Carolina	
	Low	0	Northwestern	
Turnovers	High	18	UConn/Iowa State	
	Low	6	Savannah State	
<u>Fouls</u>	High	23	Michigan State	
	Low	10	Savannah State	

OPPONENTS

	OFFORENTO
90	Michigan State
54	Northern Iowa
33	Alabama State/Purdue
20	Northern Iowa
73	Alabama State
43	Western Carolina
.532	Purdue
.323	Michigan
12	Penn State
3	Michigan State
35	Penn State
12	Michigan State
.438	Western Carolina
.154	UConn
25	Michigan State
2	Alabama State
32	Michigan State
8	Alabama State
.917	Purdue
.250	Alabama State
17	Alabama State/Illinois
5	Wisconsin
30	Pitt/Michigan
11	Iowa State
44	Michigan State
24	Iowa State
28	Michigan State
10	UMKC/UConn/Bryant
11	UMKC/UConn/Iowa State
3	four teams
6	Oregon/Michigan State
0	five teams
26	Western Carolina
7	Purdue
30	Green Bay
16	Northern Iowa

GAME-BY-GAME SPECIALTY STATS

		Pts. Off	Pts. in	2nd	Bench
		TO's	Paint	Chance	Points
Date	<u>Opponent</u>				
11/8	UMKC	11	22	12	27
11/11	Green Bay	17	42	16	33
11/15	vs. #13 Oregon	8	16	16	28
11/16	vs. Connecticut	13	44	20	27
11/21	Alabama State	29	52	6	32
11/27	Pitt	9	14	9	21
11/30	#22 Wisconsin	7	26	15	15
12/3	at #10 Mich State	11	20	16	14
12/6	Iowa State	11	42	21	34
12/15	vs. Northern Iowa	13	26	11	20
12/18	Western Carolina	28	34	10	22
12/22	Savannah State	23	34	13	33
12/29	Bryant	17	22	15	7
1/3	at Purdue	4	30	11	10
1/6	Nebraska	7	34	18	16
1/9	at Northwestern	9	30	15	23
1/12	#16 Ohio State	18	36	10	16
1/16	at Penn State	18	40	11	23
1/20	Illinois	20	32	5	13
1/24	#5 Michigan State	9	40	14	20
1/27	at Minnesota	10	38	16	16
2/1	#5 Michigan	7	40	11	24
<u>2/7</u>	at Indiana	19	32	2	14
AVG.		14.8	32.3	12.7	21.2

IOWA AND OPPONENT INDIVIDUAL HIGH PERFORMANCES

CATEGORY

Points	2
Field Goals Made	12 (12-10
Field Goals Attempted	17 (9-1)
Field Goal Percentage (min. 5 made)	1.000 (8-8
3-Point Field Goals Made	
3-Point Field Goals Attempted	14 (6-14
3-Point Field Goals Pct. (min. 5 made)	1.000 (6-0
Free Throws Made	1
Free Throws Attempted	13 (9-13
Free Throw Pct. (min. 7 made)	1.00
Offensive Rebounds	
Defensive Rebounds	1
Total Rebounds	1
Assists	
Steals	
Blocks	
Turnovers	

	IOWA	
26	Tyler Cook vs. UConn/Iowa State	26
-16)	Tyler Cook vs. Iowa State 1	0 (10-10)
·17)	Garza at Penn State/Cook at Indiana	20 (9-20)
8-8)	Luka Garza vs. Alabama State 1.00	0 (10-10)
6	3 players, last by Moss at Minnesota	5
-14)	Jordan Bohannon vs. Savannah State	12
6-6)	Joe Wieskamp vs. Illinois	625 (5-8)
10	Bohannon vs. Nebraska/Garza at Northwestern	8
·13)	Tyler Cook vs. Bryant	11
000	2 players	1.000
7	Tyler Cook vs. Iowa State	10
11	Tyler Cook vs. UNI	12
15	Tyler Cook vs. Wisconsin	14
8	Bohannon vs. Ohio State/McCaffery vs. Illinois	12
6	Jordan Bohannon vs. Pitt	4
5	Nicholas Baer vs. Bryant	4
6	Tyler Cook vs. Green Bay	6

OPPONENTS

Nick Ward (Michigan State)
Jalen Adams (UConn)
Adam Grant (Bryant)
Nick Ward (Michigan State)
Ehab Amin (Oregon)/Adam Grant (Bryant)
Adam Grant (Bryant)
Ehab Amin (Oregon)
Palmer (Nebraska)/Winston (Michigan St.)
Ward (Michigan State)/Palmer (Nebraska)
3 players, last by Winston/Ward (Michigan St)
Fausto Pichardo (Alabama State)
Kenny Goins (Michigan State)
Goins (Michigan State) / Dotson (Savannah State)
Cassius Winston (Michigan State)
Tarin Smith (UConn)/Josh Reaves (Penn State)
3 players, last by Mike Watkins (Penn State)
3 players, last by Giorgi Bezhanishvili (Illinois)





2018-19 IOWA RECORD WHEN...

When playing at home:12-When playing on the road:3-When playing on a neutral court:3-	3 When trailing at	the half: 3-3	When wearing When wearing When wearing When wearing	Black: Gold:	10-0 4-3 1-1 3-1
When Iowa scores 100 points or more: When Iowa scores 90-99 points: When Iowa scores 80-89 points: When Iowa scores 70-79 points: When Iowa scores under 70 points:	2-0 5-0 1-1 9-1 1-3	Iowa field goal p Iowa 3-point per Iowa 3-point per Iowa free throw	ercentage at home: ercentage on road: rcentage at home: rcentage on road: percentage at home: percentage on road:	383-793 237-518 122-321 72-194 273-371 163-197	.483 .458 .380 .371 .736 .827
When opponent scores 100 points or mo When opponent scores 90-99 points: When opponent scores 80-89 points: When opponent scores 70-79 points: When opponent scores 60-69 points: When opponent scores fewer than 60 points When lowa shoots at least 50% from the When lowa shoots less than 50% from the	0-2 4-2 4-1 8-0 2-0 field: 8-1	On Sunday: On Monday: On Tuesday: On Wednesday: On Thursday: On Friday: On Saturday:	3-1 0-1 2-0	100 107	.027
When opponent shoots at least 50% from When opponent shoots less than 50% fro When Iowa has higher FG% than opponen When opponent has higher FG%: When FG% is equal:	n the field: 0-4 m the field: 18-1 nt: 14-0 4-5 0-0	On BTN: On CBS: On ESPN: On ESPN2: On ESPNU: On BTN Plus: On FS1 On CBS SN:	8-2 0-0 1-0 2-0 2-0 3-0 2-3 0-0		
When Iowa outrebounds opponent: When opponent has more rebounds: When rebounds are equal:	11-2 5-3 2-0	On NBC SN: truTV:	0-0 0-0		
When Iowa shoots at least 80% from the When Iowa shoots less than 80% from th When opponent shoots at least 80% from When opponent shoots less than 80% fro When Iowa shoots more free throws thar When opponent shoots more free throws When free throws attempts are equal: When Iowa has higher FT% than opponent When opponent has higher FT%: When FT% is equal:	e line: 14-3 a the line: 0-2 m the line: 18-3 a opponent: 15-2 :: 3-3 0-0	Fewest Points, F Most Points Allo Fewest Points Allo Most Points, Sec Fewest Points, S Most Points Allow Fewest Points Al Largest Halftime	t Half: 68 vs. Alabama S irst Half: 24 vs. Ohio St wed, First Half: 55 by I owed, First Half: 18 by N cond Half: 56 vs. Illinois econd Half: 29 vs. Pitt, wed, Second Half: 51 by llowed, Second Half: 2 Advantage: 31 vs. Alab Deficit: 10 vs. Michiga	ate Minnesota Northern Iowa s /Bryant / Michigan State 2 by Pitt ama State	
When Iowa shoots at least 50% from 3-pc When Iowa shoots less than 50% from 3- When opponent shoots at least 50% from When opponent shoots less than 50% fro When Iowa has a higher 3-point FG% than When opponent has a higher 3-point FG% When 3-point FG% is equal:	point range: 1 3-point range: m 3-point range: n opponent:	2-1 16-4 0-0 18-5 12-2 6-3 0-0			
When Iowa has more assists than oppone When opponent has more assists: When assists are equal:	ent:	11-0 7-5 0-0			
When Iowa has fewer turnovers than opp When opponent has fewer turnovers: When turnovers are equal: When Iowa has more steals than oppone When opponent has more steals: When steals are equal:		9-1 8-4 1-0 12-1 6-2 0-2			





🗞 UNDER McCAFFERY... IOWA RECORD WHEN...

When playing at home: When playing on the road:		hen leading at t hen trailing at t		142-34 22-87	When wearing When wearing		108-38 40-76
When playing on a neutral court:		hen tied at the		4-3	When wearing When wearing	Gold:	18-9 3-1
When Iowa scores 100 points or m	iore:	9-0	lowa	ı field goal per	centage at home:	4156-8969	.463
When Iowa scores 90-99 points:		31-5	lowa	i field goal per	centage on road:	3501-8117	.431
When lowa scores 80-89 points:		47-14			entage at home:	1050-2891	
When lowa scores 70-79 points:		56-33			entage on road:	870-2555	
When lowa scores under 70 points	5:	26-73			ercentage at home:	2710-3782	
					ercentage on road:	1953-2629	
When opponent scores 100 points	or more:	0-4			0		
When opponent scores 90-99 poir		3-20	On S	unday:	31-21		
When opponent scores 80-89 poir		9-33		/onday:	10-5		
When opponent scores 70-79 poir		42-43		uesday:	25-18		
When opponent scores 60-69 poin		56-23		Vednesday:	19-20		
When opponent scores fewer than		59-2		hursday:	24-28		
when opponent scores rewer that		552		riday:	19-11		
When Iowa shoots at least 50% fro	m the field.	56-14		aturday:	39-21		
When Iowa shoots less than 50% f		113-111	0113	aturuay.	55-21		
When opponent shoots at least 50		3-53	On E		70-62		
When opponent shoots less than 5			On C		1-2		
When Iowa has higher FG% than o	pponent:	23-21		SPN:	11-16		
When opponent has higher FG%:		21-101		SPN2:	15-16		
When FG% is equal:		2-2		SPNU:	16-9		
			On F		4-4		
	1 .	125 54		Aediacom:	12-0		
When Iowa outrebounds opponen		125-51		BS SN:	1-3		
When opponent has more reboun	as:	39-68		NBC SN:	2-1		
When rebounds are equal:		5-6	truT	V:	1-0		
When Iowa shoots at least 80% fro	om the line:	42-25	Mos	t Points, First H	lalf: 68 vs. Alabama S	State, '18	
When Iowa shoots less than 80% f	rom the line:	127-98			t Half: 14 vs. Indiana		
When opponent shoots at least 80		29-26			d, First Half: 55, twice		esota. '19
When opponent shoots less than 8					ved, First Half: 12 vs.		
When Iowa shoots more free throw					nd Half: 63 at Minne		0
When opponent shoots more free		23-67			ond Half: 15 vs. Nor		14
When free throws attempts are eq		6-4			ed, Second Half: 61 a		
When Iowa has higher FT% than o		113-55			wed, Second Half: 10		
When opponent has higher FT%:		53-67			dvantage: 37 vs. Ark		
When FT% is equal:		3-3			eficit: 31 vs. Purdue,		- , -
			22.0				
When Iowa shoots at least 50% fro			23-9				
When Iowa shoots less than 50% f			145-117				
When opponent shoots at least 50			3-22				
When opponent shoots less than 5			167-103				
When Iowa has a higher 3-point F		t:	120-40				
When opponent has a higher 3-po	int FG%:		44-87				
When 3-point FG% is equal:			0-1				
When lowa has more assists than	opponent:		125-32				
When opponent has more assists:			39-82				
When assists are equal:			5-10				
When Iowa has fewer turnovers th	an opponent:		109-41				
When opponent has fewer turnov			50-73				
When turnovers are equal:			11-11				
When Iowa has more steals than c	pponent:		103-41				
When opponent has more steals:			50-71				
When steals are equal:			16-12				
'							





IOWA SUPERLATIVES UNDER McCAFFERY

Field Goals Made

Field Goals Attempted

3-Point FG Made

Most Rebounds:

Most Assists

Most Blocks

1.

5.

3.

2.

4.

3.

5.

9

Id Goals Made
12 -- Isaiah Moss at Minnesota (2/21/18)
12 -- Jarrod Uthoff vs. Iowa State (12/10/15)
12 -- Matt Gatens vs Wisconsin (2/23/12)
12 -- Peter Jok vs. Nebraska (1/5/17)
11 -- Tyler Cook vs. Michigan State (2/6/18)
11 -- Jarrod Uthoff vs. Michigan (3/5/16)
11 -- Aaron White vs. Davidson (3/20/15)
11 -- Parer Jok vs. Memphis (11/26/16)

11 -- Peter Jok vs. Memphis (11/26/16) 11 -- Peter Jok vs. Seton Hall (11/17/16)

24 -- Devyn Marble vs. Wisconsin (1/5/14) 24 -- Devyn Marble vs. Wisconsin (1/5/14)
 24 -- Peter Jok vs. Nebraska (1/5/17)
 23 -- Devyn Marble vs. Xavier (11/28/13)
 23 -- Devyn Marble vs. Villanova (11/30/13)
 22 -- Tyler Cook vs. Michigan State (2/6/18)

8 --- Peter Jok vs. Memphis (11/26/16) 8 -- Jordan Bohannon vs. Maryland (2/25/17) 7 -- Jordan Bohannon vs. N'western (2/25/18)

7 -- Jordan Bohannon vs Notre Dame (11/29/16)

15 – Jordan Bohannon at Notre Dame (12/3/16) **14 – Jordan Bohannon vs. Savannah St. (12/22/18)** 14 – Jordan Bohannon vs. N'western (2/25/18) 12 – Jordan Bohannon at Illinois (1/11/18)

12 -- Jordan Bohannon vs. Omaha (12/3/16)

 Free Throws Made

 1. 22 -- Peter Jok vs. Indiana (2/21/17) *

 2. 14 -- Roy Devyn Marble vs. UNI (12/15/12) 14 -- Aaron White vs. Texas (11/20/14)

 4. 13 -- Tyler Cook vs. UAB (11/22/17) 13 -- Aaron White vs. Wisconsin (1/19/13)

ost Rebounds: 18 -- Adam Woodbury vs. Wisconsin (2/24/16) 17 -- Aaron White vs. Iowa State (12/13/13) 16 -- Luka Garza vs. Wisconsin (1/23/18) 16 -- Gabriel Olaseni at Purude (1/24/15) 15 -- Luka Garza at Michigan State (12/3/18) 15 -- Jarrod Uthoff vs. Minnesota (2/14/16) 15 -- Adam Woodbury vs. Indiana (2/11/16) 15 -- Adam Woodbury vs. Penn State (2/3/16) 15 -- Aaron White vs. Omaha (11/10/13)

ost Assists 13 -- Jordan Bohannon vs. TCU (3/19/17) 12 -- Mike Gesell vs. Minnesota (2/14/16) 12 -- Mike Gesell vs. Coppin State (11/15/15) 11 -- Jordan Bohannon vs. Wisconsin (1/23/18) 11 -- Jordan Bohannon vs. South Dakota (3/15/17) 11 -- Mike Gesell vs. Michigan (3/5/16) 11 -- Devyn Marble vs. Wisconsin (2/22/14) 11 -- Bryce Cartwright vs. Dayton (3/13/12) 10 -- Jordan Bohannon vs. Minnesota (1/30/18) 10 -- Jordan Bohannon vs. Ohio State (1/4/18)

10 -- Jordan Boahnnon vs. Ohio State (1/4/18) 10 -- Jordan Boahnnon vs. Ohio State (1/4/18) 10 -- Jordan Bohannon vs. Indiana (3/9/17) 10 -- Mike Gesell vs. Nebraska (1/5/16) 10 -- Mike Gesell vs. Tenn. Tech (12/22/15)

Most Steals 1. 7 -- Eric May vs. SIUE (11/26/10) 2. 6 -- Jordan Bohannon vs. Pitt (11/27/18) 6 -- Roy Devyn Marble vs. Penn (11/22/13) 6 -- Eric May at Wake Forest (11/30/10) 4. 5 -- Nicholas Baer vs. Drake (12/16/17) 5 -- Isaiah Moss vs. Indiana (3/9/17) 5 -- Jarryd Cole at Mich St (3/2/11) 5 -- Matt Gatens vs. Idaho St (12/4/10) 5 -- Aaron White vs. North Florida (12/22/14)

5 -- Mike Gesell at Penn State (2/28/15)

-- Aaron White vs. North Florida (12/22/14)

ost Blocks 7 -- Melsahn Basabe vs. Iowa St (12/10/10) 7 -- Gabriel Olaseni vs. Illinois (3/5/13) 6 -- Nicholas Baer at Nebraska (1/5/17) 6 -- Jarrod Uthoff vs. Minnesota (2/14/16) 6 -- Nicholas Baer vs. Drake (12/19/15) 6 -- Nicholas Baer vs. Drake (12/19/15) 6 -- Nicholas Baer vs. Drake (12/19/15)

-- Melsahn Basabe vs. Ohio St (1/4/11)

7 - Jordan Bohannon vs TCU (3/19/17)
7 - Devyn Marble vs Oregon (3/18/12)
7 - Matt Gatens vs Wisconsin (2/23/12)
7 - Matt Gatens vs Indiana (2/19/12)

3-Point Field Goals Attempted

TEAM

Most Points Scored

- 116 -- Savannah State (11/13/16) 1.
- 2. 111 -- SIU Edwardsville (11/26/10) 3. 110 -- Savannah State (12/22/18)
- 4. 109 -- Md. Eastern Shore (11/14/13)
 5. 105 -- Alabama State (11/21/18)
- 105 Central Arkansas (12/19/11)

Fewest Points Allowed

- 36 -- Howard (11/15/12) 1.
- 39 -- UNC Wilmington (11/8/13) 39 -- Northern Iowa (12/7/10) 2.
- 4. 40 -- Louisiana Monroe (11/16/10)
- 5. 41 -- Abilene Christian (11/17/13)

Field Goals Made

- 42 -- Savannah State (11/13/16) 1.
- 42 -- Central Arkansas (12/19/11)
- 3 40 -- Coppin State (11/15/15) 4.
- 39 -- Savannah State (12/22/18) 5. 38 -- Abilene Christian (11/17/13)

Field Goals Attempted

- 1. 87 -- Savannah State (11/13/16)
- 2. 79 -- Oregon (3/18/12)
- 3. 77 -- Nebraska (1/5/17)
- 76 -- Central Arkansas (12/19/11) 4. 76 -- South Dakota (12/4/12)

Field Goal Percentage (20 Made)

- 1. .680 -- Illinois (1/20/19)
- .643 -- Maryland (2/8/15) 2.
- 3. .630 Indiana (1/29/12)
- .627 -- Michigan (2/5/15) 4.
- 5. .623 -- Abilene Christian (11/17/13)
- .617 -- Arkansas-Pine Bluff (12/22/13) 6.

3-Point Field Goals Made

- 19 -- Savannah State (12/22/18)*
 18 -- Savannah State (11/13/16)
- 3. 16 -- Maryland (2/25/17) 16 -- TCU (3/19/17)

- **5. 15** -- Illinois (1/20/19) 6. 14 -- Omaha (12/3/16) 5. 13 -- Southern (12/10/17)
- 13 -- Northern Illinois (11/17/11)

3-Point Field Goals Attempted

- 1. 43 -- Savannah State (11/13/16) * 2. 42 -- Savannah State (12/22/18)
- 3. 36 -- Iowa State (12/7/17)
- 4. 35 -- Notre Dame (11/29/16)
- 5. 34 -- Omaha (12/3/16)

3-Point FG Percentage (10 Made)

- 1. .714 (15-21) Illinois (1/20/19)
- .619 (13-21) Northern Illinois (11/17/11) 2.
- .615 (16-26) Maryland (2/25/17) 3.
- 4. .611 (11-18) Rutgers (1/31/17)
- .588 (10-17) Arkansas-Pine Bluff (12/22/13) 5.
- .588 (10-17) Michigan (2/1/14)

Free Throws Made

- 1. 39 -- Indiana (2/21/17)
- 2. 38 -- Omaha (11/10/13)
- **34 -- Green Bay (11/11/18)** 34 -- Illinois (2/28/18) 3.
- 5. 33 -- Illinois (1/11/18)
- 6. 32 -- Md. Eastern Shore (11/14/13)

Free Throws Attempted

- 1. 49 -- Omaha (11/10/13) 2. 47 -- Indiana (2/21/17)
- 3. 45 -- Green Bay (11/11/18) 4.
- 43 -- UM Eastern Shore (11/14/13)
- 43 -- Michigan State (1/28/14)
 6. 41 -- Illinois (2/28/18)
 7. 40 -- Illinois (1/11/18)
 (2/28/18)
- 40 -- Penn State (2/15/14)

Free Throw Percentage (10 Made)

- 1.000 (15-15) Virginia (3/27/13) 1.000 (13-13) Purdue (12/28/16)
- 2
- 3. .929 (26-28) North Florida (12/22/14)
- .926 (25-27) Penn State (2/28/15) .923 (12-13) Iowa State (12/12/14) 4.
- 5.
- .917 (11-12) Michigan St (3/15/13)

Most Rebounds

- 57 -- Md. Eastern Shore (11/14/13)
- 56 -- UNC Wilmington (11/8/13)
- 56 Brown (12/3/11)
- 56 -- SC State (12/19/12) 54 -- Fairleigh Dickinson (12/9/13)
- 5. 54 -- Coppin State (12/22/12)

Most Assists

- 34 -- Northern Illinois (12/29/17) 1.
- 33 -- Savannah State (11/13/16) 32 -- Central Arkansas (12/19/11) 2.
- 3.

- 32 -- Central Arkansas (12/19/11)
 31 -- Coppin State (11/15/15)
 30 -- Savannah State (12/22/18)
 629 -- Illinois (1/20/19)
 26 -- Northern Illinois (11/17/11) 26 -- TCU (3/19/17)
 25 -- Southern Utah (12/19/17)

Most Steals

1. 19 – SIU Edwardsville (11/26/10)

13 -- UT-Pan American (11/9/12)

12 -- Northern Illinois (11/26/14) 11 -- Michigan State (12/29/15)

10 -- Penn State (2/15/14) 10 -- UT-Pan American (11/9/12)

Fewest Turnovers 1. 3 -- Temple (3/18/16) 3 -- Drake (12/19/15) 3. 4 -- Michigan (1/17/16) 4 -- Northwestern (2/15/15) 5. 5 -- Stetson (12/5/16) 5 -- Davidson (3/20/15) 5 -- Abilene Christian (11/17/13) 5 -- Drake (12/7/13) 5 -- UTEP (11/29/13) 5 -- Purdue (3/2/14)

INDIVIDUAL

1. 42 -- Peter Jok vs. Memphis (11/26/16)

35 -- Peter Jok vs. Indiana (2/21/17)

34 -- Peter Jok vs. Nebraska (1/5/17)

33 -- Peter Jok vs. Omaha (12/3/16)

33 -- Matt Gatens vs. Wisconsin (2/23/12) 32 -- Isaiah Moss at Minnesota (2/21/18)

32 -- Jarrod Uthoff vs. Iowa State (12/10/15) 31 -- Devyn Marble vs. Oregon (3/18/12)

twitter.com/iowahoops 👧 facebook.com/hawkeyehoops 👧 hawkeyebasketball.com 👧 hawkeyesports.com

5 -- Purdue (3/2/14) 5 – Boise St (12/22/11)

* -- denotes school record

Most Points:

2.

3.

6.

8.

- 2. 16 -- UMBC (12/6/14)
- 15 -- Rutgers (1/31/17)
 14 -- Maryland (1/19/17) 14 -- Marquette (11/19/15)
 - 14 -- Penn (11/22/13)
 - 14 Idaho St (12/4/10)
- 14 Chicago St (11/11/11) 13 -- Rutgers (2/19/15) 13 IPFW (11/26/11) 9.

1. 14 -- Drake (12/19/15) *

13 -- Illinois (3/5/13) 12 -- UNC Wilmington (11/8/13)

Most Blocked Shots

Fewest Turnovers

6.

Game 1 - Iowa 77, UMKC 63

Official Basketball Box Score -- Game Totals -- Final Statistics UMKC vs Iowa 11/08/18 7:00 p.m. at Carver-Hawkeye Arena - Iowa City, IA

UMKC 63 • 0-2 Total 3-Ptr Rebounds

			Total				Jouin	us .							
##	Player		FG-FGA	FG-FGA	FT-FTA	Off	Def	Tot	PF	TP	A	то	Blk	Stl	Min
04	Danny Dixon	f	1-2	0-0	3-4	1	1	2	5	5	0	0	0	1	12
05	Jordan Giles	f	2-6	1-3	0-0	0	3	3	3	5	1	1	0	1	26
30	Aleer Leek	f	2-4	1-1	0-1	3	3	6	1	5	0	1	0	1	19
00	Xavier Bishop	g	6-17	2-7	0-0	1	3	4	5	14	4	1	0	1	30
03	Brandon McKissic	g	5-13	2-4	2-2	1	4	5	4	14	2	1	0	0	30
02	Rob Whitfield		3-13	2-8	0-0	0	2	2	3	8	1	2	0	3	31
12	Kaleb Roy		0-0	0-0	0-0	0	1	1	0	0	0	0	0	0	4
13	Jamel Allen		2-4	1-3	1-3	0	2	2	2	6	1	1	0	0	18
22	Brandon Suggs		0-0	0-0	0-0	1	1	2	2	0	0	2	0	3	18
25	Steve Dulley		1-3	0-1	2-2	1	0	1	1	4	0	0	0	1	4
33	Marvin Nesbitt Jr.		1-2	0-0	0-0	1	1	2	1	2	1	0	0	0	8
	Team					3	3	6				3			
	Totals		23-64	9-27	8-12	12	24	36	27	63	10	12	0	11	200
FG % 1st Half: 10-32 31.3% 2nd half: 13-32 40.6% Game: 23-64 35.9% Deadball 3FG % 1st Half: 3-14 21.4% 2nd half: 6-13 46.2% Game: 9-27 33.3% Rebounds FT % 1st Half: 3-5 60.0% 2nd half: 5-7 71.4% Game: 8-12 66.7% 2 Iowa 77 • 1-0 1-0 1-0 1-0 1-0 1-0 1-0 1-0 1-0															
	Total 3-Ptr Rebounds														

			Iotai	3-Ptr		кер	oun	as							
##	Player		FG-FGA	FG-FGA	FT-FTA	Off I	Def	Tot	PF	TP	Α	то	Blk	Stl	Min
55	Luka Garza	f	2-5	0-2	4-4	1	2	3	2	8	0	1	0	0	17
25	Tyler Cook	с	4-7	0-1	4-7	3	5	8	3	12	5	2	3	0	30
03	Jordan Bohannon	g	2-6	1-5	7-8	0	4	4	3	12	3	4	0	0	25
04	Isaiah Moss	g	1-4	1-2	0-0	0	2	2	1	3	0	1	0	1	15
10	Joe Wieskamp	g	5-10	4-6	1-2	1	3	4	2	15	1	1	0	0	28
01	Maishe Dailey		3-6	1-4	4-4	0	0	0	0	11	2	2	0	0	21
15	Ryan Kriener		2-5	0-3	2-4	1	7	8	0	6	0	2	1	0	16
20	Riley Till		0-0	0-0	0-0	0	0	0	0	0	0	0	1	0	1
30	Connor McCaffery		1-2	0-1	5-5	0	0	0	1	7	3	0	0	0	19
35	Cordell Pemsl		0-0	0-0	0-0	1	1	2	2	0	1	2	0	0	13
51	Nicholas Baer		1-2	0-1	1-4	0	6	6	1	3	0	1	1	2	15
	Team					0	1	1							
	Totals		21-47	7-25	28-38	7	31	38	15	77	15	16	6	3	200
3F0	FG % 1st Half: 8-25 32.0% 2nd half: 13-22 59.1% Game: 21-47 44.7% Deadball 3FG % 1st Half: 5-17 29.4% 2nd half: 2-5.0% Game: 7-25 28.0% Rebounds FF % 1st Half: 15-13% 2nd half: 15-22 68.2% Game: 2-8.38 73.7% 5														
	Officials: Terry Oglesby, Rob Riley, John Floyd Technical fouls: UMKC-None. Iowa-None.														

Attendance: 9317 2K Empire Classic - Iowa City Regional Round - Game 1

1st 2nd Total Score by periods

26 37 63 34 43 77 UMKC Iowa

Game 3 - Iowa 77, #13 Oregon 69

Official Basketball Box Score -- Game Totals -- Final Statistics

11/15/18 9:35 p.m. at Madison Square Garden - New York, NY

Iowa 77 • 3-0

10/	10wa 77 • 3-0														
			Total	3-Ptr		Reb	ooun	ds							
##	Player		FG-FGA	FG-FGA	FT-FTA	Off	Def	Tot	PF	TP	Α	то	Blk	Stl	Min
03	Bohannon, Jordan	f	3-8	1-5	9-10	0	4	4	2	16	8	4	0	2	34
04	Moss, Isaiah	f	2-5	2-5	2-2	0	3	3	2	8	2	1	0	0	17
10	Joe Wieskamp	f	1-6	1-4	1-2	0	3	3	2	4	0	3	1	0	27
55	Luka Garza	f	3-5	2-2	4-4	2	5	7	3	12	0	1	0	0	25
25	Tyler Cook	g	3-8	0-0	3-4	2	8	10	3	9	0	4	0	1	29
01	Dailey, Maishe		1-2	1-2	0-1	0	3	3	2	3	1	0	0	1	14
15	Ryan Kriener		4-8	1-3	2-2	0	3	3	0	11	0	0	1	1	17
20	Riley Till		0-0	0-0	0-0	3	0	3	0	0	1	0	1	0	6
30	Connor McCaffery		1-3	1-1	4-4	0	1	1	4	7	1	1	0	0	15
51	Nicholas Baer		1-7	1-7	4-4	2	2	4	2	7	0	0	0	1	16
	Team					3	1	4							
	Totals		19-52	10-29	29-33	12	33	45	20	77	13	14	3	6	200
3FG	FG % 1st Half: 15:31 48.4% 2nd half: 4:21 19.0% Game: 19.52 36.5% Deadball 3FG % Ist Half: 8-17 47.1% 2nd half: 2-12 16.7% Game: 10-29 34.5% Rebounds FT % ist Half: 1-3 3.3% 2nd half: 28-30 93.3% Game: 2-9.38 87.9% 2														

Oregon 69 • 2-1

			Total	3-Ptr		, Rep	oun	us .							
##	Player		FG-FGA	FG-FGA	FT-FTA	Off	Def	Tot	PF	TP	Α	то	Blk	Stl	Min
13	WHITE, PAUL	f	3-13	0-4	1-2	1	6	7	1	7	2	0	1	1	35
14	WOOTEN, KENNY	f	1-4	0-0	0-0	2	4	6	4	2	0	1	0	0	14
01	BOL,BOL	с	5-11	0-1	4-6	3	4	7	1	14	1	0	4	0	25
03	PRITCHARD, PAYTON	g	1-9	0-4	3-6	1	5	6	5	5	5	2	0	0	35
04	AMIN, EHAB	g	7-16	5-8	6-7	1	0	1	2	25	1	3	1	3	29
00	RICHARDSON, WILL		0-1	0-0	0-0	0	1	1	2	0	1	2	0	2	18
10	BAILEY JR, VICTOR		4-8	1-2	3-3	1	1	2	4	12	1	0	0	1	20
24	KIGAB,ABU		2-2	0-0	0-0	2	0	2	3	4	4	0	0	1	18
33	OKORO, FRANCIS		0-0	0-0	0-0	1	0	1	2	0	0	0	0	0	6
	Team					0	2	2							
	Totals		23-64	6-19	17-24	12	23	35	24	69	15	8	6	8	200
3FC	FG % 1st Half: 8-33 24.2% 2nd half: 15-31 48.4% Game: 23-64 35.9% Deadball 3FG % 1st Half: 2-11 18.2% 2nd half: 4-8 50.0% Game: 6-19 31.6% Rebounds FF % 1st Half: 10-13 7-9% 2nd half: 7-11 63.6% Game: 7-24 70.8% 3														

Doboundo

Total 2 Dtr

Officials: Larry Scirotto, Bill Ek, Lewis Garrison Technical fouls: Iowa-None. Oregon-None. Attendance: 14417 2K Empire Classic

Z٨	Empire	Ciassi

Score by periods	1st	2nd	Total
Iowa	39	38	77
Oregon	28	41	69

Game 2 - Iowa 93, Green Bay 82

Official Basketball Box Score -- Game Totals -- Final Statistics Green Bay vs Iowa 11/11/18 2:00 pm at Carver-Hawkeye Arena - Iowa City, IA

Green Bay 82 • 1-2

			Total	3-Ptr		Ret	ooun	ds							
##	Player		FG-FGA	FG-FGA	FT-FTA	Off	Def	Tot	PF	TP	Α	то	Blk	Stl	Min
10	ShanQuan Hemphill	f	4-5	0-0	0-1	3	1	4	3	8	0	0	0	1	20
01	Sandy Cohen III	g	7-12	2-6	1-2	0	6	6	3	17	8	3	1	3	37
21	Kameron Hankerson	g	2-6	1-4	2-2	1	1	2	2	7	1	3	0	1	20
24	Jevon Smith	g	0-0	0-0	1-2	0	2	2	3	1	2	2	0	0	12
33	Cody Schwartz	g	1-6	1-4	0-0	1	2	3	4	3	1	3	0	1	22
00	TJ Parham		0-3	0-2	0-0	1	0	1	0	0	0	0	0	1	6
02	Pj Pipes		2-8	0-4	2-2	0	0	0	4	6	0	2	0	1	14
11	JayQuan McCloud		3-10	2-5	0-0	1	1	2	2	8	3	2	1	0	25
12	Josh McNair		2-3	0-0	1-1	0	3	3	1	5	1	1	0	0	11
13	Trevian Bell		4-4	1-1	1-3	1	0	1	4	10	0	1	0	0	9
15	Manny Patterson		7-12	0-0	3-3	3	2	5	3	17	1	1	0	0	21
30	Hunter Crist		0-0	0-0	0-0	0	0	0	1	0	0	2	0	1	3
	Team					0	3	3							
	Totals		32-69	7-26	11-16	11	21	32	30	82	17	20	2	9	200
FG	6 % 1st Half: 18-40 45.0%	2nc	i half: 14	-29 48.3	% Gan	ne: 3	2-69	46	.4%					(Deadball
				10 20.0			7-26		.9%					R	ebounds
FT	% 1st Half: 5-9 55.6%	2nc	i half: 6	-7 85.7	'% Gan	ne: 1	1-16	68	.8%						1
To	wa 93 • 2-0														
101	Na 93 • 2-0		Total	3-Ptr			ooun								
	8								-	TO		то		cul	
##	Player			FG-FGA		-	Def			TP	A		Blk		
55	Luka Garza	f	8-12	0-1	1-3	1	4	5	2	17	2	1	3	2	26
25	Tyler Cook	с	4-6	0-0	9-11	1	5	6	2	17	1	6	0	3	25
03	Jordan Bohannon	g	4-8	3-6	2-3	0	4	4	1	13	3	0	0	1	36

25	I yier Cook	с	4-0	0-0	9-11	1	5	ы	2	1/1	1	ъ	0	3	25
03	Jordan Bohannon	g	4-8	3-6	2-3	0	4	4	1	13	3	0	0	1	36
04	Isaiah Moss	g	0-5	0-3	3-4	0	1	1	1	3	2	2	0	1	16
10	Joe Wieskamp	g	3-6	0-2	4-4	3	4	7	2	10	2	4	0	0	31
01	Maishe Dailey		0-2	0-1	2-2	0	2	2	1	2	3	2	0	0	14
15	Ryan Kriener		3-5	1-2	1-2	0	1	1	1	8	0	0	0	0	8
30	Connor McCaffery		2-4	0-1	7-8	0	1	1	3	11	3	1	0	2	25
51	Nicholas Baer		3-5	1-2	5-8	1	5	6	2	12	0	1	1	1	19
	Team					2	3	5							
	Totals		27-53	5-18	34-45	8	30	38	15	93	16	17	4	10	200
3FC	5 % 1st Half: 14-28 50.0% 5 % 1st Half: 1-8 12.5% 5 % 1st Half: 18-24 75.0%	2nd	i half: 13 i half: 4- i half: 16	10 40.0	9% Gan	ne: 2 ne: ! ne: 3	5-18	27	.8%						Deadball tebounds 8

3FG % 1st Half: 1-8 12.5% 2nd half: 4-10 40.0% Game: 5-18 27.8% FT % 1st Half: 18-24 75.0% 2nd half: 16-21 76.2% Game: 34-45 75.6%

Officials: Paul Szelc, Rob Kueneman, Kelly Pfeifer Technical fouls: Green Bay-None. Iowa-None. Attendance: 10597 2K Empire Classic - Iowa City Regional Round - Game 2

	 	,				
Cases but			4 - 4	2 m d	Tetal	

Score by perious	151	Zilu	Total
Green Bay	46	36	82
Iowa	47	46	93

Game 4 - Iowa 91, Connecticut 72

Official Basketball Box Score -- Game Totals -- Final Statistics

Connecticut vs Iowa 11/16/18 7 p.m. at Madison Square Garden - New York, NY

Connecticut 72 • 3-1

			Total	3-Ptr		Reb	ooun	ds							
##	Player		FG-FGA	FG-FGA	FT-FTA	Off	Def	Tot	PF	TP	Α	то	Blk	Stl	Min
12	POLLEY, TYLER	f	2-7	0-1	0-0	2	1	3	4	4	0	1	0	1	20
25	CARLTON, JOSH	f	0-2	0-0	2-2	1	1	2	1	2	0	1	0	0	10
01	VITAL, CHRISTIAN	g	3-7	1-3	3-5	0	0	0	5	10	1	2	0	1	23
03	GILBERT,ALTERIQUE	g	5-14	1-9	1-2	0	5	5	2	12	4	4	0	2	33
04	ADAMS, JALEN	g	8-18	2-6	2-2	1	1	2	2	20	2	3	0	1	37
00	COBB,ERIC		7-8	0-0	2-3	6	1	7	4	16	0	1	0	2	23
02	SMITH, TARIN		2-9	0-6	0-1	0	2	2	1	4	1	2	0	4	29
05	WHALEY, ISAIAH		0-0	0-0	0-0	0	0	0	2	0	0	0	0	0	3
10	ADAMS, BRENDAN		1-2	0-1	0-0	1	1	2	0	2	2	0	0	0	10
14	YAKWE,KASSOUM		1-2	0-0	0-0	1	1	2	3	2	0	0	0	0	10
22	WILLIAMS, KWINTIN		0-0	0-0	0-0	0	0	0	0	0	0	0	0	0	1
45	AIYEGBUSI,TEMI		0-0	0-0	0-0	0	0	0	0	0	0	0	0	0	1
	Team					4	2	6				1			
	Totals		29-69	4-26	10-15	16	15	31	24	72	10	15	0	11	200
3FC	5 % 1st Half: 11-30 36.7% 5 % 1st Half: 0-8 0.0% Γ % 1st Half: 5-8 62.5%	2nd		-39 46.2 -18 22.2 -7 71.4	% Gan	ne: 2 ne: 4 ne: 1	4-26	15	.0% .4% .7%						Deadball ebounds 1

Iowa 91 • 4-0

			Total	3-Ptr		Reb	ooun	ds							
##	Player		FG-FGA	FG-FGA	FT-FTA	Off	Def	Tot	PF	TP	Α	то	Blk	Stl	Min
03	BOHANNON, JORDAN	f	1-4	0-2	5-6	0	1	1	3	7	2	1	0	0	23
04	MOSS, ISAIAH	f	2-6	2-3	2-2	0	1	1	3	8	0	2	0	1	17
10	Joe Wieskamp	f	0-2	0-1	1-2	1	4	5	2	1	1	3	0	2	19
55	Luka Garza	f	7-14	2-5	6-6	3	3	6	1	22	0	2	1	0	31
25	Tyler Cook	g	10-14	0-0	6-10	3	5	8	1	26	2	2	0	1	38
01	DAILEY, MAISHE		0-1	0-1	0-0	0	0	0	0	0	2	1	0	0	13
15	Ryan Kriener		3-4	0-0	0-0	2	0	2	2	6	1	1	0	0	10
30	Connor McCaffery		5-8	0-1	9-11	1	2	3	3	19	5	1	0	0	29
51	Nicholas Baer		1-4	0-0	0-0	3	5	8	0	2	1	4	1	1	20
	Team					3	6	9				1			
	Totals		29-57	4-13	29-37	16	27	43	15	91	14	18	2	5	200
FG % 1st Half: 14-31 45.2% 2nd half: 15-26 57.7% Game: 29-57 50.9% Deadball 3FG % 1st Half: 4-10 40.0% 2nd half: 0.3 0.0% Game: 4-13 30.8% Rebounds FT % 1st Half: 11-17 64.7% 2nd half: 18-20 90.0% Game: 29-37 78.4% 6															
Offic	ials: Terry Oglesby, Bo Boros	ki, E	Brandon Ci	ruz											

Technical fouls: Connecticut-TEAM. Iowa-TEAM.

Attendance: 10909 2K EMPIRE CLASSIC-CHAMPIONSHIP CLASSIC

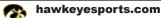
All Tournament Team Jalen Carey Syracuse, Bol Bol Oregon, Eric Cobb UConn Tyler Cook Iowa, Luka Garza -MVP-Iowa

Score by periods 1st 2nd Total
 Connecticut
 27
 45
 72

 Iowa
 43
 48
 91

Points UCONN IOWA	In Paint 46 44	Off T/O 20 13	2nd Chance 13 20	Fast Break 10 6	Bench 24 27
			- 1 time. ged - 3 ti	mes.	

Last FG - UCONN 2nd-00:31, IOWA 2nd-00:04. Largest lead - UCONN by 2 1st-19:01, IOWA by 25 2nd-07:04. UCONN led for 01:57. IOWA led for 36:25. Game was tied for 01:38.



Official Basketball Box Score -- Game Totals -- Final Statistics Alabama St. vs Iowa

11/21/18 7:37 p.m. at Carver-Hawkeye Arena - Iowa City, IA

Alabama	St.	78	٠	2-3	
---------	-----	----	---	-----	--

				Total	3-Ptr		Rel	ooun	ds							
##	Player			FG-FGA	FG-FGA	FT-FTA	Off	Def	Tot	PF	TP	Α	то	Blk	Stl	Min
15	Fausto Pichardo		f	5-9	0-0	2-5	10	3	13	5	12	0	3	0	1	17
24	Branden Johnson		с	3-5	0-0	0-2	1	5	6	2	6	0	2	0	0	23
10	Jacoby Ross		g	5-10	4-7	0-0	0	1	1	1	14	5	4	0	1	25
11	Austin Rogers		g	1-5	0-2	0-1	0	0	0	0	2	5	0	0	0	18
12	Reginald Gee		g	6-12	4-7	0-0	1	2	3	2	16	2	1	0	0	30
01	Therrell Gosier			0-0	0-0	0-0	0	0	0	1	0	0	0	0	0	5
02	Kevin Holston			1-1	0-0	0-0	0	0	0	0	2	0	2	0	0	2
03	Gene Davis			1-2	0-1	0-0	0	2	2	4	2	4	2	0	0	16
04	Leon Daniels			1-6	1-4	0-0	1	1	2	0	3	1	2	0	0	13
05	Tobi Ewuosho			2-8	0-3	0-0	2	3	5	0	4	1	1	1	1	22
13	AJ Farrar			2-4	1-3	0-0	1	2	3	0	5	0	0	0	0	7
14	Ed Jones			6-11	0-2	0-0	0	2	2	4	12	1	1	0	0	22
	Team						1	2	3							
	Totals			33-73	10-29	2-8	17	23	40	19	78	19	18	1	3	200
3FC	5 % 1st Half: 16-34 5 % 1st Half: 4-13 7 % 1st Half: 1-3	30.8% 2	nd		-39 43.6 -16 37.5 -5 20.0	5% Gan		3-73 0-29 2-8	34	.2% .5% .0%						Deadball Lebounds 3

Iowa 105 • 5-0

			Total	3-Ptr		Reb	oun	ds							
##	Player		FG-FGA	FG-FGA	FT-FTA	Off	Def	Tot	PF	TP	Α	то	Blk	Stl	Min
55	Luka Garza	f	8-8	1-1	5-6	2	2	4	2	22	1	1	2	2	21
25	Tyler Cook	с	6-11	0-2	4-4	0	2	2	0	16	3	3	0	0	22
03	Jordan Bohannon	g	0-2	0-1	0-0	0	2	2	0	0	3	1	0	0	20
04	Isaiah Moss	g	6-9	3-4	0-0	0	2	2	0	15	0	0	0	2	20
10	Joe Wieskamp	g	6-7	2-3	6-7	1	4	5	2	20	3	0	0	1	20
00	Michael Baer		1-2	0-0	1-2	0	1	1	1	3	0	0	0	0	3
01	Maishe Dailey		2-5	1-4	3-3	0	3	3	0	8	1	0	0	0	20
13	Austin Ash		1-3	1-3	0-0	0	1	1	1	3	0	0	0	0	7
15	Ryan Kriener		3-4	1-1	1-1	1	2	3	2	8 1	1	0	2	1	16
20	Riley Till		0-3	0-2	1-2	0	2	2	3		0	1	0	0	16
24	Nicolas Hobbs		0-0	0-0	0-0	0	0	0	0	0	0	0	0	0	2
30	Connor McCaffery		3-4	0-0	3-4	0	1	1	2	9	7	2	0	1	22
51	Nicholas Baer		0-3	0-2	0-0	0	3	3	0	0	1	0	1	1	11
	Team					0	1	1							
	Totals		36-61	9-23	24-29	4	26	30	13	105	20	8	5	8	200
3FG FT Offic Tech	FG % 1st Half: 23-35 65.7% 2nd half: 13-26 50.0% Game: 36-61 59.0% Deadball 3FG % 1st Half: 15 53.3% 2nd half: 1-8 12.5% Game: 9-23 39.1% Rebounds FT % 1st Half: 14-15 53.3% 2nd half: 10-14 71.4% Game: 24-29 82.8% 3 Officials: Edwin Young,Brandon Cruz, Chris Beaver Technical fouls: Alabama StNone. Iowa-None. Altendance: 123-9 3														
Sco	re by periods	1st	2nd To	otal					In	0	ff	2nd	E	ist	
	pama St.	37		78			Point	s	Paint			Chanc			Bench
Iow		68		05			ASU		42 52	2		14 6		9 5	28 32
1000	4	1 00 1	<u>, </u>				IOW	A,	52	2	9	o	4	C	32

Last FG - ASU 2nd-00:21, IOWA 2nd-01:49. Largest lead - ASU None, IOWA by 38 2nd-04:17. ASU led for 00:00. IOWA led for 39:46, Game was tied for 00:14.

Score tied - 0 times. Lead changed - 0 times.

Stl Min

3 1 23

5 200 1

Deadball Rebounds

Game 7 - #22 Wisconsin 72, Iowa 66

Official Basketball Box Score -- Game Totals -- Final Statistics Wisconsin vs Iowa 11/30/18 7:11 p.m. at Carver-Hawkeye Arena - Iowa City, IA

			Total	3-Ptr		Ret	ooun	ds							
##	Player		FG-FGA	FG-FGA	FT-FTA	Off	Def	Tot	PF	TP	Α	то	Blk	Stl	Ľ
22	Ethan Happ	f	6-10	0-0	1-4	0	7	7	5	13	5	2	1	2	Ē
35	Nate Reuvers	f	1-3	0-2	0-0	0	2	2	4	2	0	1	0	0	Ľ
00	D'Mitrik Trice	g	6-14	4-8	4-4	0	7	7	3	20	1	3	0	1	
21	Khalil Iverson	g	2-3	0-0	3-4	1	2	3	3	7	2	1	0	1	L
84	Brad Davison	g	3-8	1-4	2-2	1	3	4	3	9	1	1	0	0	L
)1	Brevin Pritzl		5-9	2-6	0-0	1	3	4	1	12	0	0	0	1	L
2	Aleem Ford		2-4	0-1	0-0	1	0	1	4	4	1	0	0	0	
2	Trevor Anderson		1-1	0-0	0-0	0	0	0	0	2	0	0	0	0	L
3	Tai Strickland		0-0	0-0	0-0	0	0	0	1	0	0	1	0	0	
15	Charles Thomas IV		0-0	0-0	0-0	0	1	1	0	0	0	0	0	0	L
23	Kobe King		1-4	1-3	0-0	0	2	2	0	3	3	0	0	0	L
	Team					1	0	1							L
_	Totals		27-56	8-24	10-14	5	27	32	24	72	13	9	1	5	Ē

 FG % 1st Half:
 11-25
 44.0%
 2nd half:
 16-31
 51.6%
 Game:
 27-56
 48.2%

 3FG % 1st Half:
 3-11
 27.3%
 2nd half:
 5-13
 38.5%
 Game:
 8-24
 33.3%

 FT % 1st Half:
 2-5
 40.0%
 2nd half:
 8-9
 88.9%
 Game:
 10-14
 71.4%
 Iowa 66 • 6-1, 0-1

Total 3-Ptr Rebounds
 FG-FGA
 FG-FGA
 FG-FGA
 FG-FGA
 FF-FTA
 Off Def Tot
 PF
 TP

 4-8
 0-3
 3-4
 1
 2
 3
 4
 11

 8-15
 0-0
 3-4
 6
 9
 15
 3
 19

 3-12
 3-8
 2-2
 0
 3
 3
 1
 11

 A
 TO
 Blk
 Stl
 Min

 2
 1
 0
 0
 24

 4
 4
 0
 0
 37

 0
 0
 0
 0
 33
 ## Player 55 Luka Garza 25 Tyler Cook 19 11 2 8 0 1 6 8 03 Jordan Bohannon 1-5 3-11 0-3 1-4 0-0 1-1 12 33 04 Isaiah Moss g 10 Joe Wieskamp g 0-0 0-1 2-3 0-0 1-2 2-2 0-0 01 Maishe Dailey 9 Ryan Kriener Connor McCaffery 0-0 0-1 0-1 15 22 30 51 Nicholas Baer 2-4 2-4 2-4 23 0 Team 0 0 66 9 11 4 2 200 23-59 6-24 14-19 11 27 38 16 Totals
 FG %
 1st Half:
 11-30
 36.7%
 2nd half:
 12-29
 41.4%
 Game:
 23-59
 39.0%

 3FG %
 1st Half:
 2-12
 16.7%
 2nd half:
 4-12
 33.3%
 Game:
 6-24
 25.0%

 FT %
 1st Half:
 3-4
 75.0%
 2nd half:
 11-15
 73.3%
 Game:
 14-19
 73.7%
 Deadball Rebounds

Officials: Steve McJunkins,Bill Ek,Bo Boroski Technical fouls: Wisconsin-None. Iowa-None Attendance: 15056

Score by periods	1st	2nd	Total		In	Off	2nd	Fast	
Wisconsin	27	45	72	Points	Paint	T/O 13	Chance	Break	Be
Iowa	27	39	66	WISC IOWA	38 26	13	4	8	2

Largest lead - WISC by 6 1st-06:32, IOWA by 8 2nd-12:56. WISC led for 19:31. IOWA led for 16:02. Game was tied for 04:27.

Game 6 - Iowa 69, Pittsburgh 68

Official Basketball Box Score -- Game Totals -- Final Statistics Pittsburgh vs Iowa 11/27/18 8:05 p.m. at Carver-Hawkeye Arena - Iowa City, IA

Pittsburgh 68 • 6-1

			Total	3-Ptr		Reb	oun	ds							
##	Player		FG-FGA	FG-FGA	FT-FTA	Off	Def	Tot	PF	TP	Α	то	Blk	Stl	Min
15	Kene Chukwuka	f	4-5	1-2	0-0	2	1	3	4	9	0	0	1	0	23
01	Xavier Johnson	g	6-14	2-5	4-5	0	4	4	5	18	6	6	0	1	40
02	Trey McGowens	g	3-6	2-3	2-2	0	5	5	2	10	1	3	0	1	31
03	Malik Ellison	g	2-4	0-1	0-0	1	2	3	3	4	1	2	0	0	19
05	Au'diese Toney	g	2-3	0-0	0-0	0	3	3	3	4	0	2	0	0	11
04	Jared Wilson-Frame		3-6	1-2	0-0	0	5	5	3	7	0	3	0	1	19
11	Sidy N'Dir		3-11	2-5	1-4	2	3	5	1	9	3	0	0	1	32
13	Khameron Davis		1-2	0-1	0-0	0	1	1	1	2	0	0	0	1	8
21	Terrell Brown		2-4	0-0	1-2	1	5	6	1	5	2	1	1	0	17
	Team					1	1	2							
	Totals		26-55	8-19	8-13	7	30	37	23	68	13	17	2	5	200
3FC	6 % 1st Half: 19-31 61.3% 6 % 1st Half: 5-11 45.5% 7 % 1st Half: 3-3 100.0	2nd	half: 3	24 29.2 -8 37.5 10 50.0	% Gan	ne: 8	6-55 3-19 3-13	42	.3% .1% .5%						Deadball ebounds 1

Iowa 69 • 6-0

10															
			Total	3-Ptr		Reb	oun	ds							
##	Player		FG-FGA	FG-FGA	FT-FTA	Off I	Def	Tot	PF	TP	Α	то	Blk	Stl	Min
55	Luka Garza	f	2-4	1-1	0-0	0	2	2	2	5	2	1	0	0	17
25	Tyler Cook	с	1-5	0-1	7-12	5	3	8	1	9	3	0	1	0	31
03	Jordan Bohannon	g	4-12	3-9	1-2	0	2	2	3	12	2	3	0	6	37
04	Isaiah Moss	g	0-3	0-2	4-4	1	0	1	4	4	1	4	1	1	16
10	Joe Wieskamp	g	7-13	4-8	0-0	2	9	11	1	18	0	1	2	1	34
01	Maishe Dailey		1-5	1-4	1-1	0	1	1	0	4	0	1	0	0	18
15	Ryan Kriener		0-0	0-0	0-0	0	1	1	2	0	0	1	0	2	9
30	Connor McCaffery		0-3	0-1	1-2	0	2	2	3	1	4	0	0	0	20
51	Nicholas Baer		4-7	3-5	5-7	2	3	5	2	16	0	2	0	1	18
	Team					0	3	3				1			
	Totals		19-52	12-31	19-28	10	26	36	18	69	12	14	4	11	200
3FC	5 % 1st Half: 11-26 42.3% 5 % 1st Half: 8-15 53.3% 7 % 1st Half: 10-13 76.9%	2nd	half: 4	-26 30.8 -16 25.0 -15 60.0	% Gar	ne: 1 ne: 1 ne: 1	2-31	38	.7%						Deadball tebounds 2
Tecl Atte	cials: Courtney Green,Rob Kue nnical fouls: Pittsburgh-None. 1 ndance: 10158 /Big Ten Challenge			Scirotto											

 Score by periods
 1st
 2nd
 Total

 Pittsburgh
 46
 22
 68

 Iowa
 40
 29
 69
 Score by periods Iowa

In Points Paint PITT 34 IOWA 14
 Off
 2nd
 Fast

 T/O
 Chance
 Break
 Bench

 21
 6
 13
 23

 9
 9
 11
 21
 Score tied - 9 times. Lead changed - 14 times.

Last FG - PITT 2nd-01:09, IOWA 2nd-04:47. Largest lead - PITT by 7 1st-00:56, IOWA by 4 1st-16:41. PITT led for 20:26. IOWA led for 14:23. Game was tied for 04:52.

Game 8 - #9 Michigan State 90, Iowa 68

Debounde

Official Basketball Box Score -- Game Totals -- Final Statistics 10WA vs Michigan State 12/03/18 6:30 PM ET at East Lansing, Mich. // Breslin Center

IOWA 68 • 6-2, 0-2 Big Ten Total 2 Dtr

			Iotai	3-Ptr		кес	boun	ias .							
##	Player		FG-FGA	FG-FGA	FT-FTA	Off	Def	Tot	PF	TP	Α	то	Blk	Stl	Min
10	Wieskamp,Joe	f	2-5	0-1	4-7	2	2	4	2	8	1	2	1	2	23
25	Cook,Tyler	f	6-13	0-0	3-5	1	7	8	4	15	3	2	0	2	37
55	Garza,Luka	с	1-10	1-3	4-4	6	3	9	3	7	3	2	1	0	22
03	Bohannon,Jordan	g	4-12	2-7	1-2	0	1	1	1	11	0	1	0	0	25
04	Moss,Isaiah	g	4-8	2-3	3-3	1	0	1	1	13	3	2	0	1	33
01	Dailey,Maishe		2-4	1-3	0-0	0	0	0	1	5	0	0	0	1	14
15	Kriener,Ryan		0-3	0-2	1-2	0	1	1	2	1	0	0	1	1	12
20	Till,Riley		0-0	0-0	3-4	1	0	1	2	3	0	0	0	0	4
30	McCaffery,Connor		0-5	0-2	1-3	3	1	4	3	1	3	1	0	0	19
51	Baer, Nicholas		2-4	0-1	0-0	0	1	1	4	4	0	0	0	0	11
_	Team					7	0	7				1			
	Totals		21-64	6-22	20-30	21	16	37	23	68	13	11	3	7	200
3Fi	G % 1st Half: 11-27 40.7% G % 1st Half: 2-6 33.3% T % 1st Half: 9-16 56.3%	2nc		-37 27.0 -16 25.0 -14 78.6)% Gan	ne: (21-64 6-22 20-30	27	.8% .3% .7%						Deadball ebounds 4,1

Michigan State 90 • 7-2, 2-0 Big Ten

			Total	3-Ptr		Re	bour	nds .							
##	Player		FG-FGA	FG-FGA	FT-FTA	Off	Def	Tot	PF	TP	Α	то	Blk	Stl	Min
00	Kyle Ahrens	f	0-3	0-2	0-0	2	1	3	4	0	1	0	0	3	19
25	Kenny Goins	f	6-11	0-2	7-8	2	12	14	3	19	7	1	0	2	30
44	Nick Ward	f	10-10	0-0	6-11	4	5	9	4	26	0	3	2	0	23
01	Joshua Langford	g	5-13	2-4	2-2	0	1	1	2	14	5	1	0	1	31
05	Cassius Winston	g	2-9	1-3	3-4	0	0	0	1	8	12	1	0	1	30
03	Foster Loyer		0-0	0-0	0-0	0	0	0	1	0	1	1	0	0	8
10	Jack Hoiberg		0-1	0-0	0-0	0	0	0	0	0	0	0	0	0	2
11	Aaron Henry		2-3	0-0	1-1	0	0	0	3	5	0	0	0	0	20
13	Gabe Brown		0-0	0-0	2-2	0	0	0	0	2	0	0	0	0	8
15	Thomas Kithier		0-1	0-0	0-0	3	0	3	1	0	0	1	0	0	3
23	Xavier Tillman		5-6	0-0	4-4	1	7	8	4	14	1	0	4	0	18
30	Marcus Bingham Jr.		0-1	0-1	0-0	0	0	0	0	0	1	0	0	0	4
40	Braden Burke		1-2	0-0	0-0	1	0	1	1	2	0	0	0	0	2
41	Conner George		0-0	0-0	0-0	0	0	0	1	0	0	0	0	0	2
	Team					3	2	5							
	Totals		31-60	3-12	25-32	16	28	44	25	90	28	8	6	7	200
3FG FT	6 % 1st Half: 2-7 28.6% 2	nc	half: 16	-5 20.0 -19 84.2	% Gan	ne: 3 ne: ne: 3	3-12	25	.7% .0% .1%						Deadball ebounds 3
Onic	lais. D.J. Carstensen, Faul 32er	ς,	KOD KUEII	eman											

Technical fouls: IOWA-None. Michigan State-None. Attendance: 14797

Score by periods	1st	2nd	Total
OWA	33	35	68
Michigan State	43	47	90

ts A	In Paint 20 48	Off T/O 11 14	2nd Chance 16 14	Fast Break 8 13	Bench 14 23	
			- 3 times ged - 2 tir			

Point IOW MSU

hawkeyesports.com

Official Basketball Box Score -- Game Totals -- Final Statistics Iowa State vs Iowa 12/06/18 7:00 p.m. at Carver-Hawkeye Arena - Iowa City, IA

Iowa State 84 • 7-2

			Total	3-Ptr		Reb	ooun	ds							
##	Player		FG-FGA	FG-FGA	FT-FTA	Off	Def	Tot	PF	TP	Α	то	Blk	Stl	Min
12	Michael Jacobson	f	4-8	1-2	3-5	2	0	2	4	12	1	1	0	1	24
01	Nick Weiler-Babb	g	2-5	1-3	3-7	1	1	2	2	8	3	1	0	0	40
03	Marial Shayok	g	7-15	1-5	4-6	2	1	3	3	19	2	4	0	3	37
11	Talen Horton-Tucker	g	9-19	0-4	3-4	2	4	6	4	21	2	3	0	2	28
22	Tyrese Haliburton	g	3-6	2-5	2-3	0	1	1	1	10	5	1	0	3	36
02	Cameron Lard		1-3	0-0	1-2	2	1	3	5	3	1	0	1	0	11
04	George Conditt		0-0	0-0	2-2	1	1	2	1	2	0	0	1	1	7
23	Zoran Talley Jr.		2-4	0-1	0-0	0	1	1	0	4	0	0	0	1	11
24	Terrence Lewis		2-4	1-3	0-0	0	0	0	1	5	0	0	0	0	6
	Team					3	1	4				1			
	Totals		30-64	6-23	18-29	13	11	24	21	84	14	11	2	11	200
3F0	5 % 1st Half: 14-33 42.4% 5 % 1st Half: 4-13 30.8% 7 % 1st Half: 6-9 66.7%	2nd	i half: 16 i half: 2- i half: 12	10 20.0	% Gan	ne: 3 ne: 0 ne: 1	6-23	26	.9% .1% .1%						Deadball Lebounds 5

FT % 1st Half: 6-9 66.7% 2nd half: 12-20 60.0% Game: 18-29 62.1%

Iowa	98	• 7-2	
------	----	-------	--

			Total	3-Ptr		Reb	oun	ds							
##	Player		FG-FGA	FG-FGA	FT-FTA	Off I	Def	Tot	PF	TP	Α	то	Blk	Stl	Min
55	Luka Garza	f	2-6	0-1	0-0	1	3	4	2	4	0	2	0	0	16
25	Tyler Cook	с	12-16	0-0	2-4	7	4	11	0	26	2	4	0	0	36
03	Jordan Bohannon	g	2-7	1-5	2-2	1	1	2	3	7	5	2	0	0	26
04	Isaiah Moss	g	8-12	4-5	0-0	0	7	7	3	20	2	1	0	2	31
10	Joe Wieskamp	g	2-5	0-2	3-5	1	0	1	2	7	2	2	0	0	22
01	Maishe Dailey		0-0	0-0	0-0	0	2	2	2	0	1	0	0	0	4
15	Ryan Kriener		0-1	0-0	0-0	0	1	1	1	0	0	0	0	0	4
30	Connor McCaffery		2-5	0-0	8-8	1	2	3	3	12	5	2	1	0	21
35	Cordell Pemsl		2-3	0-0	4-4	2	4	6	3	8	1	3	1	0	16
51	Nicholas Baer		5-6	4-5	0-0	4	3	7	2	14	3	2	0	1	24
	Team					0	0	0							
	Totals		35-61	9-18	19-23	17	27	44	21	98	21	18	2	3	200
3FC	5 % 1st Half: 17-30 56.7% 5 % 1st Half: 6-10 60.0% 7 % 1st Half: 5-6 83.3%	2nd	i half: 18 i half: 3 i half: 14	-8 37.5	5% Gan	ne: 3 ne: 9 ne: 1	9-18	50	.4% .0% .6%						Deadball ebounds 2

Officials: Mike Eades, Keith Kimble, Terry Wymer Technical fouls: Iowa State-Michael Jacobson. Iowa-Connor McCaffery; Cordell

Pemsl. Attendance: 13414 Iowa Corn Cy-Hawk Series

Score by periods	1st	2nd	Total
Iowa State	38	46	84
Iowa	45	53	98
FG - ISU 2nd-00 Jest lead - ISU by			2nd-11

Last FG - ISU 2nd-00:07, IOWA 2nd-00:12. Largest lead - ISU by 4 1st-18:53, IOWA by 20 2nd-11:59. ISU led for 05:50. IOWA led for 32:35. Game was tied for 01:35.

Game 11 - Iowa 78, Western Carolina 60

Official Basketball Box Score -- Game Totals -- Final Statistics Western Carolina vs Iowa

12/18/18 8:07 p.m. at Carver-Hawkeye Arena - Iowa City, IA

Western Carolina 60 • 3-10, 0-1

			Total	3-Ptr		Reb	oun	ds							
##	Player		FG-FGA	FG-FGA	FT-FTA	Off	Def	Tot	PF	TP	Α	то	Blk	Stl	Min
04	Carlos Dotson	f	5-11	0-0	0-1	0	8	8	5	10	0	6	0	0	30
12	Marc Gosselin	f	5-7	2-4	5-6	5	1	6	3	17	0	3	0	1	29
33	Onno Steger	f	1-3	1-2	0-0	1	3	4	2	3	3	5	0	1	27
02	Matt Halvorsen	g	5-9	2-6	4-4	0	2	2	3	16	3	3	0	1	34
14	Kameron Gibson	g	5-8	2-2	0-2	0	2	2	3	12	2	1	0	0	29
03	Jason McMillan		0-1	0-1	0-0	0	1	1	2	0	1	2	0	1	14
05	D.J. Myers		0-1	0-0	0-0	0	4	4	2	0	0	1	0	0	13
15	Josh Cottrell		0-1	0-1	2-3	0	0	0	2	2	1	0	0	0	8
21	Marcus Thomas		0-1	0-0	0-0	0	0	0	1	0	1	1	0	0	7
44	Adam Sledd		0-1	0-0	0-2	0	0	0	1	0	0	1	0	0	9
	Team					1	2	3				3			
	Totals		21-43	7-16	11-18	7	23	30	24	60	11	26	0	4	200
3FG	6 % 1st Half: 11-17 64.7 6 % 1st Half: 4-6 66.7 7 % 1st Half: 3-7 42.9	7% 2nd		-26 38.5 -10 30.0 -11 72.7	0% Gan	ne: 2 ne: 3 ne: 1	7-16	43	.8% .8% .1%						Deadball ebounds 4

Iowa 78 • 9-2, 0-2

10	wa 78 ● 9-2, 0-2														
			Total	3-Ptr		Reb	oun	ds							
##	Player		FG-FGA	FG-FGA	FT-FTA	Off	Def	Tot	PF	TP	Α	то	Blk	Stl	Min
55	Luka Garza	f	5-9	1-3	4-5	2	4	6	3	15	0	0	0	2	22
25	Tyler Cook	с	6-12	0-0	6-8	2	3	5	2	18	2	4	1	2	33
03	Jordan Bohannon	g	1-4	1-3	1-2	0	1	1	1	4	1	1	0	0	26
04	Isaiah Moss	g	3-8	1-4	2-2	0	0	0	3	9	4	1	2	0	24
10	Joe Wieskamp	g	3-6	1-3	3-3	1	1	2	1	10	0	0	0	1	18
00	Michael Baer		0-0	0-0	0-0	0	0	0	0	0	0	0	0	0	1
01	Maishe Dailey		1-3	0-2	2-4	0	0	0	0	4	1	1	0	0	16
13	Austin Ash		0-1	0-0	0-0	0	0	0	0	0	0	0	0	0	1
15	Ryan Kriener		2-3	0-1	1-1	0	4	4	2	5	1	1	1	1	12
24	Nicolas Hobbs		0-0	0-0	0-0	0	0	0	0	0	0	0	0	0	0+
30	Connor McCaffery		1-1	0-0	7-10	0	3	3	0	9	5	2	0	1	23
51	Nicholas Baer		1-2	1-2	1-2	1	1	2	1	4	1	0	4	3	24
	Team					2	1	3							
	Totals		23-49	5-18	27-37	8	18	26	13	78	15	10	8	10	200
3FG FT Offic Tech	6 % 1st Half: 16-28 57.1% 6 % 1st Half: 4-8 50.0% 6 % 1st Half: 12-15 80.0% cials: Brian Dorsey,Kelly Pfei nnical fouls: Western Carolin ndance: 9642	2nd 2nd fer,La	i half: 1 i half: 15 rry Scirot	to	0% Gan	ne: 2 ne: ! ne: 2	5-18	27	.9% .8% .0%						Deadball ebounds 5
Fee	ore by periods	1st	2nd Te	otal					In	01	F F	2nd		st	
	stern Carolina	29		50			Poin		Paint	T/	0 0	hano	e Bre	eak	Bench
Iow		48		78			WCL IOW		28 34	7		12 10		7 .9	2 22
	-			-			1010	м	34	20	0	10	1	.9	44

Game 10 - Iowa 77, Northern Iowa 54

. .

Official Basketball Box Score -- Game Totals -- Final Statistics Iowa vs Northern Iowa 12/15/18 6:04 p.m. at Wells Fargo Arena - Des Moines, Iowa

Iowa 77 • 8-2

			Total	3-Ptr		Reb	ooun	ds							
##	Player		FG-FGA	FG-FGA	FT-FTA	Off	Def	Tot	PF	TP	А	то	Blk	Stl	Min
03	Jordan Bohannon	*	3-6	3-5	0-0	0	2	2	1	9	1	0	0	0	23
04	Isaiah Moss	*	1-4	0-3	2-2	0	4	4	1	4	4	0	0	1	21
10	Joe Wieskamp	*	4-5	2-3	0-1	1	0	1	3	10	0	2	0	0	18
25	Tyler Cook	*	6-7	0-0	5-6	2	11	13	2	17	5	3	0	0	28
55	Luka Garza	*	7-14	2-5	1-2	2	2	4	2	17	1	2	Ō	Õ	26
00	Michael Baer		0-0	0-0	0-0	0	0	0	0	0	0	0	0	0	2
01	Maishe Dailey		3-7	1-4	0-0	0	0	Ō	2	7	3	1	0	1	16
13	Austin Ash		1-1	1-1	0-1	0	1	1	0	3	0	0	0	0	2
15	Rvan Kriener		2-3	0-0	1-2	Ő	4	4	1	5	1	1	ŏ	1	18
20	Riley Till		0-0	0-0	0-0	0	0	0	0	0	0	1	0	0	6
24	Nicolas Hobbs		0-1	0-0	0-0	Ő	õ	õ	õ	Ő	1	Ô	õ	ŏ	1
30	Connor McCaffery		0-1	0-0	0-0	0	3	3	0	ŏ	1	2	0	2	19
51	Nicholas Baer		2-5	1-4	0-0	1	3	4	2	5	1	0	1	1	20
51	Team		2.5	1 1		0	0	0	2		-	0	-	-	20
_	Totals		29-54	10-25	9-14	6	30	36	14	77	18	12	1	6	200
			25 54							.,,	10	12	-	0	200
	% 1st Half: 14-26 53.8%		half: 15			ne: 2			.7%						Deadball
	% 1st Half: 5-11 45.5% % 1st Half: 6-9 66.7%			-14 35.7 -5 60.0		ne: 1 ne: '			.0% .3%					R	ebounds 2
FI	% 1st Hair: 6-9 66.7%	200	i nair: 3	-5 60.0	J‰ Gar	ne:	9-14	64	.3%						2
No	rthern Iowa 54 • 4-6														
			Total	3-Ptr		Roł	ooun	de							
##	Player			FG-FGA			Def		PF	тр		то	Blk	Stl	Min
	Green, AJ	*	1-8	0-4	0-2	0	3	3	0	2	2	1	0	0	31
04	Berhow, Trae	*	3-8	0-4	1-1	0	5	5	3	7	2	4	0	0	23
11 22	Lohaus, Wyatt	*	5-7	2-3	3-6	0	2	2	3	15	1	2	0	1	23
22		*	3-8	3-5	0-0	0	2	2	1	15	3	2	0	0	29
	Brown, Isaiah	*		0-0	0-0	3	2	2	3	2	0		-	1	29
34	McDonnell, Luke	*	1-2				2	2		2		1	0		
03	Pickford, Tywhon		1-3	0-2	0-0	0	2	2	0	2	0	1	0	0	16
10	Wentzien, Miles		2-3	0-1		1					2		0	1	12
12	Conrey, Lincoln		0-0	0-0	0-0	0	0	0	0	0	0	0	0	0	1
15	Dahl, Justin		0-1	0-0	0-0	1	1	2	1	0	0	0	0	0	6
20	Goldman, Shandon		4-9	1-4	1-2	1	5	6	3	10	1	1	0	0	29
30	Haldeman, Spencer		0-6	0-6	2-2	0	0	0	0	2	2	0	0	0	19
	Team					0	1	1				1			
	Totals		20-55	6-29	8-15	6	22	28	16	54	12	12	0	3	200
FG	% 1st Half: 6-28 21.4%	200	half: 14	-27 51.9	% Gar	ne: 2	0-55	36	.4%					r	Deadball
	% 1st Half: 2-15 13.3%		i half: 4-			ne:			.7%						ebounds
FT	% 1st Half: 4-6 66.7%	2nd	half: 4	-9 44.4	1% Gan	ne:	8-15	53	.3%						6
	ials: Tyler Kumpf, Steve Hor inical fouls: Iowa-None. Nort														
	ndance: 12236	.nem	10wa-inoii	ie.											
	3 Hv-Vee Classic														
	ankings: UI #22														
Foul	ed Out: none														
Sec	re by periods	1st	2nd To	otal					In	0	ee .	2nd		ast	
Iow		1st 39		77			Point	ts	Paint	T/			ra e Bre		Bench
		18		54			IOW		26	1	3	11		0	20
Nor	thern Iowa	10	101	74			UNI		20	1	1	4		0	19

Game 12 - Iowa 110, Savannah State 64

Official Basketball Box Score -- Game Totals -- Final Statistics Savannah State vs Iowa 12/22/18 12:00 p.m. at Carver-Hawkeye Arena - Iowa City, IA

Savannah State 64 • 3-11 Total 3-Ptr Rebounds
 TP
 A
 TO
 Blk
 Stl
 Min

 7
 8
 4
 0
 1
 34

 3
 1
 0
 1
 34

 31
 1
 0
 1
 35

 5
 0
 1
 0
 0
 1

 13
 2
 4
 1
 0
 38

 8
 1
 3
 0
 0
 18

 0
 0
 0
 0
 13
 35

 5
 0
 1
 0
 0
 17

 13
 2
 4
 1
 0
 38

 10
 0
 0
 0
 8
 30

 0
 0
 0
 0
 20
 20

 ##
 Player

 00
 Tyrel Harper
 f

 01
 Zaquavian "Qua" Smit
 g
 03 Zach Sellers 10 Adam Saeed Jaquan Dotson 11 g 02 Collins Joseph 04 John Grant Jr. 05 Romani Hansen Team Totals 64 16 16 3 200 1
 FG % 1st Half:
 10-35
 28.6%
 2nd half:
 15-33
 45.5%

 3FG % 1st Half:
 5-18
 27.8%
 2nd half:
 4-15
 26.7%

 FT % 1st Half:
 3-6
 50.0%
 2nd half:
 2-3
 66.7%
 Game: 25-68 36.8% Game: 9-33 27.3% Game: 5-9 55.6% Deadball Rebounds 2 Iowa 110 • 10-2 Total 3-Ptr Rebounds A TO Blk Stl Min 3 0 1 1 17 ## Player FG-FGA FG-FGA FT-FTA Off Def Tot PF TP 0 5 3 2 0 3 1 3 1 3 1 1 1-2 6-8 6-14 6-10 8-10 1 1 0 1 1 51 Nicholas Baer 0-0 2-2 5 5 3 4 2 5 1 9 3 1 4 16 18 15 24 3 4 9 2 10 5 1 1 2 0 3 4 6 1 0 2 2 4 2 2 Tyler Cook Jordan Bohannon Isaiah Moss 4-6 0-0 1-2 3-4 18 26 25 19 25 0-0 6-14 2-5 5-7 03 Joe Wieskamp 10 1-1 1-6 3-9 1-2 4-5 7 24 19 00 Michael Baer 1-1 0-0 0 1 1 2 0 0 0 3 2 Maishe Dailey 1-5 3-8 0-0 0-0 1-2 0-0 0-1 2-5 01 13 Austin Ash 18 20 Ryan Kriener 15 20 Riley Till Nicolas Hobbs 2-3 1-2 0-0 0 1 Õ 24 Team 39-70 19-42 13-22 10 35 45 10 110 30 2 8 200 6 Totals
 FG % 1st Half:
 20-37
 54.1%
 2nd half:
 19-33
 57.6%

 3FG % 1st Half:
 9-21
 42.9%
 2nd half:
 10-21
 47.6%

 FT % 1st Half:
 9-14
 64.3%
 2nd half:
 4-8
 50.0%
 Game: 39-70 55.7% Game: 19-42 45.2% Game: 13-22 59.1% Deadball Rebounds 4 Officials: Luke Schumer, Brian McNutt, Lewis Garrison Technical fouls: Savannah State-None. Iowa-None. Attendance: 13444
 1st
 2nd
 Total

 28
 36
 64

 58
 52
 110
 Score by periods
 Off
 2nd
 Fast

 T/O
 Chance
 Break

 3
 14
 7

 23
 13
 27
 In Paint 28 34 Points SSU Bench 18 33 Savannah State Iowa Last FG - SSU 2nd-00:16, IOWA 2nd-00:29. Largest lead - SSU None, IOWA by 51 2nd-07:51. SSU led for 00:00. IOWA led for 39:42. Game wa Score tied - 0 times. Lead changed - 0 times. . as tied for 00-18



Game 13 - Iowa 72, Bryant 67

Official Basketball Box Score -- Game Totals -- Final Statistics vs Tow Bryant

12/29/18 7:05 p.m. at Carver-Hawkeye Arena - Iowa City, IA

Brya	ant 67 • 3-8														
			Total	3-Ptr		Reb	ooun	ds							
##	Player		FG-FGA	FG-FGA	FT-FTA	Off	Def	Tot	PF	TP	А	то	Blk	Stl	Min
54	Sabastian Townes	f	2-7	0-1	1-2	4	1	5	5	5	2	0	0	0	24
03 I	Byron Hawkins	g	2-4	1-1	2-2	0	7	7	4	7	1	3	0	1	34
10	Taylor McHugh	g	1-4	0-2	0-1	1	3	4	0	2	1	1	0	1	24
	Adam Grant	g	9-20	5-12	0-0	2	0	2	2	23	1	0	0	1	38
	Tanner Johnson	g	5-10	4-9	2-3	1	4	5	4	16	1	0	0	0	36
	Brandon Carroll		0-0	0-0	0-0	1	0	1	2	0	0	1	0	0	4
	Joe Kasperzyk		6-12	0-1	1-2	1	3	4	2	13	2	5	0	0	25
	Patrick Harding		0-1	0-0	1-2	1	1	2	4	1	2	0	0	0	15
	Team					2	0	2				3			
-	Totals		25-58	10-26	7-12	13	19	32	23	67	10	13	0	3	200
3FG 9	% 1st Half: 6-14 42.9%	2nd		-30 40.0 12 33.3 -7 71.4	% Gan	ne: 2 ne: 1 ne:	0-26	38							Deadball ebounds 2
Iow	a 72 • 11-2														
			Total	3-Ptr		Ret	ooun	ds							
##	Player		FG-FGA	FG-FGA	FT-FTA	Off	Def	Tot	PF	TP	Α	TO	Blk	Stl	Min
51 I	Nicholas Baer	f	4-9	2-4	2-4	0	4	4	1	12	2	0	5	2	34
	Tyler Cook	с	5-8	0-0	9-13	6	6	12	2	19	6	4	1	0	40
03	Jordan Bohannon	g	5-12	5-12	2-2	0	2	2	2	17	2	0	0	1	38
o. 1	taatala Maaa		2 7	1 2	0.0	0		- 4	2		2	-	0		20

04	Isaiah Moss	g	3-7	1-3	0-0	0	4	4	2	7	2	1	0	1	26
10	Joe Wieskamp	g	3-7	1-5	3-6	3	2	5	3	10	1	2	0	0	27
01	Maishe Dailey		1-3	0-1	0-0	0	3	3	0	2	1	0	0	1	20
15	Ryan Kriener		0-0	0-0	2-2	0	1	1	0	2	0	1	0	0	3
30	Connor McCaffer	/	0-0	0-0	3-4	0	0	0	3	3	2	1	1	1	12
	Team					0	1	1							
	Totals		21-46	9-25	21-31	9	23	32	13	72	16	9	7	6	200
3FC	6 % 1st Half: 13-27 6 % 1st Half: 5-14 7 % 1st Half: 12-14	35.7% 2n	d half: 8 d half: 4 d half: 9	-11 36.4	1% Gan	ne: 2 ne: 9 ne: 2	9-25	36	.0%						Deadball ebounds 7

Officials: Rob Sneddon,Bill McCarthy,Rob Kueneman Technical fouls: Bryant-None. Iowa-None.

Attendance: 13/26			
Score by periods	1st	2nd	Total
Bryant	34	33	67
Iowa	43	29	72

Points BRY IOWA	In Paint 24 22	Off T/O 11 15	2nd Chance 7 15	Fast Break 9 14	Bench 14 7
			- 6 times ged - 3 ti		

Last FG - BRY 2nd-03:08, IOWA 2nd-02:23. Largest lead - BRY by 3 1st-19:10, IOWA by 12 1st-03:28. BRY led for 00:49. IOWA led for 33:49. Game was tied for 05:22.

Game 15 - Iowa 93, Nebraska 84

Official Basketball Box Score -- Game Totals -- Final Statistics Nebraska vs Iowa

01/06/19 4:31 p.m. at Carver-Hawkeye Arena - Iowa City, IA

Nebraska 84 • 11-4, 1-3

			Total	3-Ptr		Reb	oun	ds							
##	Player		FG-FGA	FG-FGA	FT-FTA	Off	Def	Tot	PF	TP	Α	то	Blk	Stl	Min
14	Isaac Copeland	f	8-16	1-4	7-8	4	2	6	4	24	2	0	1	2	30
15	Isaiah Roby	f	8-10	1-1	0-0	2	7	9	4	17	0	0	1	0	23
00	James Palmer	g	6-15	0-5	8-11	0	2	2	3	20	4	5	0	3	39
05	Glynn Watson Jr.	g	3-10	0-5	0-0	0	2	2	4	6	5	1	0	1	30
12	Thomas Allen	g	3-8	1-4	3-4	2	2	4	2	10	4	1	0	1	35
20	Tanner Borchardt		0-0	0-0	0-0	0	0	0	4	0	0	0	1	0	14
25	Nana Akenten		2-6	1-4	2-3	0	5	5	3	7	1	0	0	1	21
34	Thorir Thorbjarnarso		0-0	0-0	0-0	0	0	0	0	0	0	0	0	0	0+
45	Brady Heiman		0-0	0-0	0-0	0	0	0	1	0	1	0	0	0	8
	Team					1	2	3				1			
	Totals		30-65	4-23	20-26	9	22	31	25	84	17	8	3	8	200
3F F	G % 1st Half: 15-31 48.4% G % 1st Half: 3-13 23.1% T % 1st Half: 7-9 77.8% Wa 93 ● 12-3, 1-3	2nd	l half: 15 l half: 1- l half: 13	10 10.0	9% Gan	ne: 3 ne: 4 ne: 2	4-23	17	.2% .4% .9%						Deadball ebounds 4
	na 55 ° 12 5, 1 5		Total	3-Ptr		Reł	oun	ds							

##	Player		FG-FGA	FG-FGA	FT-FTA	Off	Def	Tot	PF	TP	Α	TO	Blk	Stl	Min
15	Ryan Kriener	f	5-8	1-1	3-3	1	2	3	4	14	1	0	3	0	26
25	Tyler Cook	с	4-6	0-0	8-9	2	5	7	4	16	1	5	0	1	30
03	Jordan Bohannon	g	5-11	5-8	10-10	0	3	3	2	25	5	2	0	0	35
04	Isaiah Moss	g	3-10	1-4	5-6	3	7	10	0	12	5	1	1	1	31
10	Joe Wieskamp	g	4-10	2-4	0-0	3	4	7	1	10	2	1	1	0	29
01	Maishe Dailey		2-3	0-1	0-0	0	2	2	2	4	0	2	0	0	13
20	Riley Till		0-0	0-0	0-0	0	0	0	1	0	0	0	0	0	0+
30	Connor McCaffery		0-1	0-0	0-0	1	2	3	4	0	1	1	0	0	12
51	Nicholas Baer		1-4	1-3	1-2	0	1	1	2	4	0	0	1	4	14
55	Luka Garza		3-6	0-1	2-2	1	1	2	2	8	1	1	0	0	10
	Team					1	1	2							
	Totals		27-59	10-22	29-32	12	28	40	22	93	16	13	6	6	200
3FG FT Offic Tech	5 % 1st Half: 15-32 46.9% 5 % 1st Half: 4-9 44.4% 7 % 1st Half: 10-11 90.9% cials: Earl Walton,Bill Ek,Lar inical fouls: Nebraska-None ndance: 11782	2nd 2nd 2nd		13 46.2	% Gan	ne: 2 ne: 1 ne: 2	0-22	2 45	.5%						Deadball ebounds 1
Sco	re by periods	1st	2nd To	otal					In	0		2nd		st	
Neb	raska	40	44 8	34			Poin	ts	Paint 46	T/ 19		hanco 9		eak 6	Bench 7
Iow	а	44	49 9	93			IOW	A	34	7		18		9	16

44 49 **93** Iowa

Last FG - NEB 2nd-00:07, IOWA 2nd-02:03. Largest lead - NEB by 4 1st-14:48, IOWA by 11 2nd-13:14. NEB led for 05:34. IOWA led for 33:11. Game was tied for 01:15.

Game 14 - Purdue 86, Iowa 70

Official Basketball Box Score -- Game Totals -- Final Statistics Towa vs Purdue

01/03/19 7:00 p.m. at Mackey Arena - West Lafayette, IN

Towa 70 • 11-3, 0-3

			Total	3-Ptr		Reb	oun	ds							
##	Player		FG-FGA	FG-FGA	FT-FTA	Off	Def	Tot	PF	TP	Α	то	Blk	Stl	Min
51	Nicholas Baer	f	2-4	1-3	1-2	0	3	3	2	6	2	0	2	1	26
25	Tyler Cook	с	9-16	0-0	6-7	3	3	6	3	24	0	2	2	0	33
03	Jordan Bohannon	g	2-5	1-3	3-4	1	2	3	0	8	5	3	0	1	33
04	Isaiah Moss	g	5-9	1-3	2-2	0	0	0	2	13	2	3	0	0	31
10	Joe Wieskamp	g	3-8	3-6	0-0	2	2	4	1	9	0	0	0	0	28
01	Maishe Dailey		0-2	0-1	0-0	0	1	1	2	0	1	1	0	0	12
15	Ryan Kriener		3-3	0-0	4-4	0	3	3	2	10	2	4	0	1	17
20	Riley Till		0-0	0-0	0-0	0	0	0	3	0	0	0	0	0	2
30	Connor McCaffery		0-3	0-1	0-0	1	2	3	0	0	3	1	0	0	18
	Team					0	2	2							
	Totals		24-50	6-17	16-19	7	18	25	15	70	15	14	4	3	200
3FC	6 % 1st Half: 11-25 44.0% 6 % 1st Half: 6-10 60.0% 7 % 1st Half: 7-8 87.5%	2nc		-25 52.0 -7 0.0 -11 81.8	% Gan	ne: 2 ne: 0 ne: 1	5-17	35	.0% .3% .2%						Deadball ebounds 2,2

Purdue 86 • 9-5, 2-1

Pu	rdue 86 • 9-5, 2-1														
			Total	3-Ptr		Reb	oun	ds							
##	Player		FG-FGA	FG-FGA	FT-FTA	Off	Def	Tot	PF	TP	Α	то	Blk	Stl	Min
12	Evan Boudreaux	f	4-7	0-0	0-0	2	3	5	2	8	1	0	0	0	19
24	Grady Eifert	f	1-2	1-1	0-0	2	2	4	3	3	4	0	0	0	25
03	Carsen Edwards	g	8-17	3-9	2-2	0	5	5	1	21	2	1	0	1	29
14	Ryan Cline	g	2-6	2-4	0-0	0	0	0	3	6	6	0	0	0	34
20	Nojel Eastern	g	4-7	0-0	1-2	2	1	3	2	9	4	3	0	0	21
01	Aaron Wheeler		4-5	2-2	0-0	0	1	1	1	10	1	0	1	0	15
02	Eric Hunter Jr.		2-6	0-4	2-2	0	1	1	2	6	1	2	0	1	19
32	Matt Haarms		4-6	0-1	6-6	2	3	5	2	14	1	0	2	0	15
50	Trevion Williams		2-2	0-0	0-0	1	0	1	1	4	0	0	0	0	5
55	Sasha Stefanovic		2-4	1-3	0-0	0	1	1	1	5	2	1	0	2	18
	Team					0	2	2							
	Totals		33-62	9-24	11-12	9	19	28	18	86	22	7	3	4	200
3FG FT	% 1st Half: 5-10 50.0% % 1st Half: 9-10 90.0%	2nc 2nc	half: 2	-32 43.8 -14 28.6 -2 100	% Gan	ne: 3 ne: 9 ne: 1	9-24	37	.5%						Deadball ebounds 1,1
Offic	ials: Brian Dorsey,Bill Ek,D.J.	_ar	stensen												

Technical fouls: Iowa-None. Purdue-None. Attendance: 13701

Score by periods	1st	2nd	Total		In	Off	2nd	Fast	
Iowa	35	35	70	Points	Paint	T/O	Chance	Break	B
Purdue	52	34	86	IOWA PUR	30 42	4 23	9	10	

Largest lead - IOWA by 1 Ist-14:37, PUR by 26 2nd-07:36. IOWA led for 01:34. PUR led for 37:19. Game was tied for 01:07.

Game 16 - Iowa 73, Northwestern 63

Official Basketball Box Score -- Game Totals -- Final Statistics Iowa vs Northwestern

01/09/19 8:12 p.m. at Carver-Hawkeye Arena - Iowa City, IA

Iowa 73 • 13-3, 2-3

			Total	3-Ptr		Reb	oun	ds							
##	Player		FG-FGA	FG-FGA	FT-FTA	Off I	Def	Tot	PF	TP	Α	то	Blk	Stl	Min
15	Ryan Kriener	f	1-6	0-1	0-0	2	2	4	1	2	0	1	0	0	15
51	Nicholas Baer	f	3-6	2-4	1-1	1	9	10	2	9	2	0	0	2	27
03	Jordan Bohannon	g	2-7	0-4	4-4	0	1	1	1	8	1	0	0	0	32
04	Isaiah Moss	g	5-12	0-0	2-4	2	2	4	2	12	4	1	0	1	34
10	Joe Wieskamp	g	7-11	2-5	3-5	2	5	7	2	19	1	1	0	1	32
01	Maishe Dailey		1-1	0-0	0-0	0	3	3	3	2	2	1	0	1	17
30	Connor McCaffery		2-6	0-0	1-1	0	2	2	1	5	4	1	0	1	18
55	Luka Garza		3-9	0-3	10-11	2	3	5	3	16	0	2	0	0	25
	Team					2	2	4							
	Totals		24-58	4-17	21-26	11	29	40	15	73	14	7	0	6	200
3FC	5 % 1st Half: 14-32 43.8% 5 % 1st Half: 2-11 18.2% 7 % 1st Half: 4-7 57.1%	2nc	l half: 10 l half: 2 l half: 17	-6 33.3	% Gan	ne: 2 ne: 4 ne: 2	-17	23	.5%						Deadball Bebounds 3

Northwestern 63 • 10-6, 1-4 Total 3-Ptr

140	i tiiwesteini 05 v	, 10-0,	÷	-												
				Total	3-Ptr		Rel	bour	ids _							
##	Player			FG-FGA	FG-FGA	FT-FTA	Off	Def	Tot	PF	TP	Α	то	Blk	Stl	Min
04	Vic Law		f	4-13	0-5	5-6	0	10	10	4	13	2	1	0	3	33
10	Miller Kopp		f	1-3	1-2	0-0	0	1	1	0	3	1	2	0	0	11
21	A.J. Turner		f	4-12	2-6	0-2	2	3	5	1	10	6	1	0	0	39
05	Dererk Pardon		с	3-5	0-1	0-1	3	2	5	5	6	1	1	1	0	29
14	Ryan Taylor		g	4-11	3-7	0-0	0	2	2	4	11	2	0	3	1	31
02	Ryan Greer			1-3	0-1	0-0	0	0	0	0	2	0	1	0	0	8
11	Anthony Gaines			3-3	0-0	7-7	2	4	6	2	13	1	1	0	0	29
22	Pete Nance			2-7	1-5	0-0	0	1	1	1	5	0	0	0	0	9
25	Barret Benson			0-0	0-0	0-0	0	0	0	4	0	0	1	0	0	11
	Team						0	2	2							
	Totals			22-57	7-27	12-16	7	25	32	21	63	13	8	4	4	200
3FG	% 1st Half: 12-31 % 1st Half: 3-14 % 1st Half: 7-7	21.4%	2nc		-26 38.5 -13 30.8 -9 55.6	% Gan	ne: 2 ne: 1	7-27	25	.9%						Deadball ebounds 3

Officials: Lewis Garrison, Terry Oglesby, Terry Wymer Technical fouls: Iowa-None. Northwestern-None. Attendance: 7039

Score by periods	1st	2nd	Total		In	Off	2nd	Fast	
Iowa	34	39	73	Points	Paint	T/O	Chance	Break 20	1
Northwestern	34	29	63	IOWA NW	30 28	9	15	10	

IOWA led for 30:09. NW led for 05:26. Game was tied for 04:25.

Score tied - 2 times. Lead changed - 10 times.



Official Basketball Box Score -- Game Totals -- Final Statistics Ohio State vs Iowa 01/12/19 1:42 p.m. at Carver-Hawkeye Arena - Iowa City, IA

Ohio State 62 • 12-4, 2-3

0	hio State 62 • 12-4, 2-3	3													
			Total	3-Ptr		Reb	oun	ds							
##	Player		FG-FGA	FG-FGA	FT-FTA	Off I	Def	Tot	PF	TP	Α	то	Blk	Stl	Min
24	Andre Wesson	f	4-7	2-3	3-4	3	0	3	4	13	4	1	1	1	19
25	Kyle Young	f	3-5	0-1	0-0	1	4	5	3	6	2	1	0	0	26
34	Kaleb Wesson	f	1-5	0-2	0-0	3	3	6	4	2	3	5	0	2	23
01	Luther Muhammad	g	2-9	1-5	2-2	0	1	1	0	7	2	1	0	1	28
32	Keyshawn Woods	g	1-5	0-1	0-0	0	5	5	0	2	0	3	0	0	18
02	Musa Jallow		3-6	2-3	0-0	2	2	4	1	8	0	2	0	3	21
03	C.J. Jackson		3-7	3-4	1-2	0	4	4	5	10	3	4	0	1	22
04	Duane Washington Jr.		1-4	0-2	0-0	0	1	1	2	2	0	3	0	0	14
10	Justin Ahrens		2-3	2-3	0-0	0	3	3	1	6	0	0	0	1	10
23	Jaedon LeDee		2-8	0-1	2-3	2	2	4	3	6	0	0	0	0	19
	Team					1	0	1				1			
	Totals		22-59	10-25	8-11	12	25	37	23	62	14	21	1	9	200
3F	G % 1st Half: 10-27 37.0% G % 1st Half: 4-11 36.4% T % 1st Half: 2-3 66.7%	2nc	half: 6	-32 37.5 -14 42.9 -8 75.0	% Gan	ne: 2 ne: 1 ne: 8		40	.3% .0% .7%						Deadball ebounds 0

Iowa 72 • 14-3, 3-3

0	wa 72 • 14-3, 3-3														
			Total	3-Ptr		Rel	boun	ds							
#	Player		FG-FGA	FG-FGA	FT-FTA	Off	Def	Tot	PF	TP	Α	то	Blk	Stl	Min
5	Luka Garza	f	6-7	1-2	3-4	1	3	4	3	16	1	1	1	1	27
5	Tyler Cook	с	5-10	0-0	5-9	2	6	8	1	15	0	5	2	2	30
3	Jordan Bohannon	g	1-7	1-3	3-4	1	3	4	2	6	8	2	0	2	34
4	Isaiah Moss	g	3-7	1-4	2-2	0	1	1	4	9	0	0	0	1	26
0	Joe Wieskamp	g	3-7	0-2	4-4	1	6	7	2	10	2	1	2	2	32
1	Maishe Dailey		0-1	0-0	0-0	0	2	2	1	0	1	1	0	1	8
5	Ryan Kriener		5-7	1-1	0-0	1	1	2	1	11	0	2	1	0	13
0	Connor McCaffery		0-1	0-0	1-2	1	0	1	1	1	0	1	0	1	14
1	Nicholas Baer		2-8	0-4	0-0	2	3	5	0	4	3	1	0	1	16
	Team					0	3	3							
	Totals		25-55	4-16	18-25	9	28	37	15	72	15	14	6	11	200
BFG	6 % 1st Half: 10-28 35.7% 6 % 1st Half: 2-10 20.0% 7 % 1st Half: 2-5 40.0%	2nd	i half: 15 i half: 2 i half: 2	-6 33.3	% Gan	ne:	25-55 4-16 18-25	25	.5% .0% .0%						eadba eboun 3

FT % 1st Half: 2-5 40.0% 2nd half: 16-20 80.0% Game: 18-25 72.0%

Officials: Kelly Pfeifer, Rob Riley, Paul Szelc Technical fouls: Ohio State-None. Iowa-None. Attendance: 14528

1st	2nd	Total		In	Off	2nd	Fast
26	36	62	Points	Paint	T/O	Chance	Break
24	48	72	OSU IOWA	18 36	7	13	6 8
	26	26 36	26 36 62	26 36 62 Points OSU	26 36 62 Points Paint 0SU 18	26 36 62 Points Paint T/O OSU 18 7	26 36 62 Points Paint T/O Chance OSU 18 7 13

Largest lead - OSU by 4 1st-10:13, IOWA by 16 2nd-05:14. OSU led for 13:04. IOWA led for 24:03. Game was tied for 02:53.

Game 19 - Iowa 95, Illinois 71

Rebounds

Rebounds

Official Basketball Box Score -- Game Totals -- Final Statistics

Illinois vs Iowa 01/20/19 12:00 p.m. at Carver-Hawkeye Arena - Iowa City, IA

Total 3-Ptr

Total 3-Ptr

Illinois	71 •	5-13,	1-6
----------	------	-------	-----

			, iotai	510		, INCL	Joun	us .							
##	Player		FG-FGA	FG-FGA	FT-FTA	Off	Def	Tot	PF	TP	Α	то	Blk	Stl	Min
02	Kipper Nichols	f	0-1	0-0	0-2	1	0	1	3	0	1	0	0	0	11
15	Giorgi Bezhanishvili	f	5-9	0-0	1-1	6	1	7	5	11	0	6	0	0	24
01	Trent Frazier	g	4-18	3-11	1-2	0	2	2	1	12	2	1	0	1	34
11	Ayo Dosunmu	g	6-15	1-6	2-2	2	2	4	0	15	6	1	0	2	32
20	Da'Monte Williams	g	1-4	1-3	0-0	2	0	2	0	3	1	0	0	1	27
00	Alan Griffin		3-4	2-3	0-0	0	1	1	0	8	0	1	0	1	7
04	Zach Griffith		0-0	0-0	0-0	0	1	1	0	0	0	0	0	0	3
05	Tevian Jones		1-3	1-3	0-0	1	0	1	3	3	1	0	0	2	16
10	Andres Feliz		1-4	0-0	2-2	0	1	1	0	4	0	1	0	2	14
23	Aaron Jordan		4-9	3-6	0-0	2	2	4	5	11	3	1	0	0	19
32	Tyler Underwood		0-0	0-0	0-0	0	0	0	0	0	0	0	0	0	2 8
34	Samba Kane		2-2	0-0	0-0	0	0	0	0	4	1	0	3	0	8
35	Samson Oladimeji		0-0	0-0	0-0	1	0	1	1	0	0	0	0	0	3
	Team					2	3	5				1			
	Totals		27-69	11-32	6-9	17	13	30	18	71	15	12	3	9	200
3FC	6 % 1st Half: 8-28 28.6% 6 % 1st Half: 5-18 27.8% 7 % 1st Half: 3-6 50.0%	2nd		-41 46.3 14 42.9 -3 100	% Gan	ne: 2 ne: 1 ne:		34							Deadball ebounds 2,1

Iowa 95 • 16-3, 5-3

##	Player			FG-FGA	FG-FGA	FT-FTA	Off	Def	Tot	PF	TP	Α	то	Blk	Stl	Min
55	Luka Garza		f	9-15	0-3	2-2	0	2	2	0	20	2	1	2	0	30
25	Tyler Cook		с	2-2	0-0	3-4	0	7	7	2	7	4	5	1	0	29
03	Jordan Bohannon		g	3-4	2-2	2-2	0	3	3	1	10	4	1	0	1	22
04	Isaiah Moss		g	7-12	5-6	2-2	0	3	3	1	21	6	0	1	0	23
10	Joe Wieskamp		g	8-8	6-6	2-2	0	5	5	1	24	3	1	0	1	33
00	Michael Baer			0-0	0-0	0-2	0	0	0	0	0	0	0	0	0	2
01	Maishe Dailey			2-2	0-0	0-0	0	0	0	0	4	0	0	0	0	12
13	Austin Ash			0-1	0-1	0-0	0	1	1	0	0	0	0	0	1	2
15	Ryan Kriener			0-1	0-0	0-0	1	0	1	3	0	1	3	0	0	10
20	Riley Till			0-0	0-0	0-0	0	0	0	0	0	0	0	0	0	2
30	Connor McCaffery			1-2	0-0	1-2	0	1	1	2	3	8	2	0	0	21
51	Nicholas Baer			2-3	2-3	0-0	0	3	3	1	6	1	1	1	0	14
	Team						2	1	3				1			
	Totals			34-50	15-21	12-16	3	26	29	11	95	29	15	5	3	200
3FG	6 % 1st Half: 13-19 6 % 1st Half: 5-6 7 % 1st Half: 8-10	83.3%	2nd	i half: 21 i half: 10 i half: 4		% Gan	ne: 1 ne: 1 ne: 1	5-21	L 71							Deadball ebounds 3
	ials: Rob Kueneman, inical fouls: Illinois-N				Scirotto											

Attendance: 13589

Score by periods	1st	2nd	Total
Illinois	24	47	71
Iowa	39	56	95
Last FG - ILLINOIS 2nd-00 Largest lead - ILLINOIS No			

Last FG - ILLINOIS 2nd-00:19, IOWA 2nd-02:47. Largest lead - ILLINOIS None, IOWA by 27 2nd-02:47. ILLINOIS led for 00:00. IOWA led for 38:49. Game was tied for 01:11.

Game 18 - Iowa 89, Penn State 82

Official Basketball Box Score -- Game Totals -- Final Statistics Iowa vs Penn State 01/16/19 7:00 p.m. at Bryce Jordan Center, University Park, PA

Iowa 89 • 15-3, 4-3

IO	wa 89 • 15-3, 4-3														
			Total	3-Ptr		Reb	oun	ds							
##	Player		FG-FGA	FG-FGA	FT-FTA	Off	Def	Tot	PF	TP	Α	то	Blk	Stl	Min
51	Nicholas Baer	f	1-4	0-2	1-2	0	5	5	0	3	2	2	0	2	21
55	Luka Garza	f	9-17	0-2	4-5	3	9	12	3	22	0	4	0	0	30
03	Jordan Bohannon	g	6-10	5-8	2-2	1	2	3	2	19	6	1	0	0	34
04	Isaiah Moss	g	4-6	4-4	0-0	0	0	0	0	12	2	1	0	1	21
10	Joe Wieskamp	g	3-10	0-3	4-4	2	5	7	2	10	0	1	1	2	31
01	Maishe Dailey		1-4	1-4	0-0	0	2	2	1	3	1	0	0	0	14
15	Ryan Kriener		6-8	2-3	1-3	1	2	3	2	15	5	1	0	2	21
20	Riley Till		1-1	0-0	0-0	0	0	0	0	2	0	0	0	0	3
30	Connor McCaffery		1-4	0-2	1-2	0	2	2	1	3	2	1	0	2	25
	Team					1	2	3							
_	Totals		32-64	12-28	13-18	8	29	37	11	89	18	11	1	9	200
3FG	6 % 1st Half: 13-31 41.9% 6 % 1st Half: 9-19 47.4% 7 % 1st Half: 5-6 83.3%	2nd		-33 57.6 -9 33.3 -12 66.7	3% Gan	ne: 3 ne: 1 ne: 1	2-28	42	.0% .9% .2%						Deadball ebounds 1

			Total	3-Ptr		Reb	ooun	ds							
##	Player		FG-FGA	FG-FGA	FT-FTA	Off	Def	Tot	PF	TP	Α	то	Blk	Stl	Min
1	Stevens, Lamar	f	4-18	0-5	0-0	1	7	8	2	8	4	1	1	0	37
4	Watkins, Mike	f	5-5	0-0	1-4	2	9	11	2	11	2	0	4	2	26
2	Dread, Myles	g	5-10	4-9	0-0	0	2	2	3	14	1	2	0	0	33
5	Wheeler, Jamari	g	1-4	1-3	2-2	0	4	4	3	5	7	1	0	0	21
3	Reaves, Josh	g	6-12	4-9	0-0	0	1	1	4	16	7	5	0	4	31
1	Zemgulis, Deivis		1-1	1-1	0-0	0	0	0	0	3	0	1	0	0	3
0	McCloskey, Kyle		1-2	1-2	0-0	0	0	0	0	3	0	0	0	0	8
3	Bolton, Rasir		5-10	1-6	5-5	0	1	1	3	16	2	2	0	0	27
1	Harrar, John		2-2	0-0	2-2	2	3	5	3	6	0	0	0	0	14
	Team					2	1	3							
	Totals		30-64	12-35	10-13	7	28	35	20	82	23	12	5	6	200
BFG	% 1st Half: 7-19 36.8% 2	nd		-28 42.9 16 31.3 11 72.7	% Gan	ne: 3 ne: 1 ne: 1	2-35	5 34	.9% .3% .9%						Deadba eboun 1

Officials: Bo Boroski, Steve McJunkins, Chris Beaver Technical fouls: Iowa-Luka Garza. Penn State-None. Attendance: 7733

Score by periods 1st 2nd Total

40 49 89 Points Paint T/O Chance Bre State 45 37 82 IOWA 40 18 11 11
mistate 45 57 62 PSU 30 13 3 19

Largest lead - IOWA by 9 1st-07:34, PSU by 8 1st-18:49. IOWA led for 11:56. PSU led for 24:31. Game was tied for 03:33.

Game 20 - #6 Michigan State 82, Iowa 67

Official Basketball Box Score -- Game Totals -- Final Statistics Michigan State vs Iowa 01/24/19 6:00 p.m. at Carver-Hawkeye Arena - Iowa City, IA

Michigan State 82 • 18-2, 9-0

			-												
			Total	3-Ptr		Rel	oour	ids _							
##	Player		FG-FGA	FG-FGA	FT-FTA	Off	Def	Tot	PF	TP	Α	то	Blk	Stl	Min
11	Aaron Henry	f	2-3	0-0	2-3	1	3	4	2	6	2	3	0	2	24
25	Kenny Goins	f	3-6	1-4	0-0	2	6	8	3	7	2	2	0	0	31
44	Nick Ward	f	7-10	0-0	7-7	1	9	10	2	21	0	3	1	0	28
05	Cassius Winston	g	6-14	3-5	8-8	0	1	1	1	23	7	3	1	0	35
20	Matt McQuaid	g	3-12	3-9	0-0	1	2		0	9	3	1	0	1	34
00	Kyle Ahrens		2-2	1-1	0-0	1	2	3	0	5	0	1	0	0	13
03	Foster Loyer		0-0	0-0	0-0	0	2	2	1	0	2	1	0	0	4
10	Jack Hoiberg		0-0	0-0	0-0	0	0	0	0	0	0	1	0	0	1
13	Gabe Brown		0-0	0-0	0-0	0	1	1	0	0	0	0	0	0	4
14	Brock Washington		0-0	0-0	0-0	0	0	0	0	0	0	0	0	0	1
15	Thomas Kithier		2-2	0-0	2-2	3	2	5	0	6	0	0	0	0	9
23	Xavier Tillman		2-2	0-0	1-1	2	2	4	3	5	0	1	0	0	13
30	Marcus Bingham Jr.		0-0	0-0	0-0	0	0	0	1	0	0	0	0	0	2
41	Conner George		0-0	0-0	0-0	0	0	0	0	0	0	0	0	0	1
	Team					0	1	1				3			
	Totals		27-51	8-19	20-21	11	31	42	13	82	16	19	2	3	200
FG	6 % 1st Half: 9-24 37.5%	2nd	i half: 18	-27 66.7	'% Gan	ne: 2	27-51	L 52	.9%					0	Deadball
	6 % 1st Half: 2-9 22.2%	2nd	d half: 6	-10 60.0	1% Gan	ne:			.1%					R	ebounds
FT	Г % 1st Half: 11-11 100.0	2nc	d half: 9	-10 90.0	% Gan	ne: 2	20-21	L 95	.2%						0
_															

Iowa 67 • 16-4, 5-4

	Nu 07 + 10 +, 5 +														
			Total	3-Ptr		Reb	ound	ds .							
##	Player		FG-FGA	FG-FGA	FT-FTA	Off	Def ⁻	Tot	PF	TP	Α	то	Blk	Stl	Min
55	Luka Garza	f	8-14	1-2	3-3	0	3	3	2	20	0	1	0	1	26
25	Tyler Cook	с	8-17	0-0	1-1	2	4	6	2	17	2	1	0	1	35
03	Jordan Bohannon	g	1-7	1-7	0-0	1	1	2	1	3	3	1	0	0	34
04	Isaiah Moss	g	1-7	0-2	0-0	0	0	0	1	2	0	1	0	2	18
10	Joe Wieskamp	g	2-6	1-5	0-0	1	2	3	3	5	0	1	0	2	25
01	Maishe Dailey		1-3	0-1	0-0	0	0	0	1	2	0	0	0	0	8
15	Ryan Kriener		0-0	0-0	0-0	1	3	4	3	0	0	0	0	0	11
20	Riley Till		1-1	0-0	2-2	0	0	0	0	4	0	0	0	1	2
30	Connor McCaffery		1-5	0-0	2-2	2	0	2	2	4	5	0	0	1	21
51	Nicholas Baer		4-10	2-7	0-0	3	0	3	1	10	3	0	0	1	20
	Team					2	1	3				2			
	Totals		27-70	5-24	8-8	12	14	26	16	67	13	7	0	9	200
3F0	6 % 1st Half: 14-35 40.0% 6 % 1st Half: 4-13 30.8% 7 % 1st Half: 3-3 100.0	2no	d half: 13 d half: 1 d half: 5		% Gan	ne: 2 ne: 1 ne:		20	.6% .8% 00.0						Deadball ebounds 0
Tec	cials: Bill Ek,Kelly Pfeifer,Pau nnical fouls: Michigan State- ndance: 14416			ıe.											
Sco	ore by periods	1st	2nd Te	otal					In	0	ff	2nd	Fa	ast	
	higan State	31	51 8	32			Point	s	Paint	Т/		hanc			Bench
Iow		35	32 6	57			MSU IOWA		28 40	6		14 14		.7 8	16 20
Larg	FG - MSU 2nd-00:46, IOWA 2r est lead - MSU by 19 2nd-02:2 led for 25:01. IOWA led for 11	3, IOW	A by 8 2nd		13.		10107		So	ore t	ied - I lange	3 tim	es.	-	23

Official Basketball Box Score -- Game Totals -- Final Statistics Iowa vs Minnesota 01/27/19 4:05 p.m. at Williams Arena - Minneapolis, MN

Iowa 87 • 16-5, 5-5

			Total	3-Ptr		Re	boun	ds							
##	Player		FG-FGA	FG-FGA	FT-FTA	Off	Def	Tot	PF	TP	Α	то	Blk	Stl	Min
55	Luka Garza	f	9-13	3-4	4-4	1	2	3	4	25	1	2	0	0	28
25	Tyler Cook	с	8-14	0-0	2-7	0	9	9	2	18	4	5	0	0	31
03	Jordan Bohannon	g	1-3	0-0	0-0	0	0	0	2	2	5	3	0	0	21
04	Isaiah Moss	g	8-14	6-10	1-2	1	5	6	3	23	3	1	0	2	33
10	Joe Wieskamp	g	0-2	0-1	3-4	0	3	3	2	3	1	0	0	1	20
01	Maishe Dailey		0-1	0-0	0-0	1	0	1	3	0	1	0	0	1	11
15	Ryan Kriener		3-6	0-0	0-0	3	0	3	1	6	3	1	0	0	17
20	Riley Till		0-1	0-1	0-0	0	0	0	0	0	0	0	0	1	4
30	Connor McCaffery		0-1	0-1	1-2	0	1	1	3	1	3	0	0	1	19
51	Nicholas Baer		3-4	1-1	2-2	3	2	5	3	9	2	1	1	1	16
	Team					1	2	3							
	Totals		32-59	10-18	13-21	10	24	34	23	87	23	13	1	7	200
3FC	6 % 1st Half: 18-30 60.0% 6 % 1st Half: 6-9 66.7% 7 % 1st Half: 4-6 66.7%	2nd		-29 48.3 -9 44.4 -15 60.0	% Gan	ne: :	32-59 10-18 13-21	55	.2% .6% .9%						Deadball ebounds 5

Minnesota 92 • 15-5, 5-4

			Total	3-Ptr		Reb	oun	ds							
##	Player		FG-FGA	FG-FGA	FT-FTA	Off	Def	Tot	PF	TP	Α	то	Blk	Stl	Min
03	Jordan Murphy	f	7-9	1-1	8-11	5	6	11	3	23	6	1	2	0	34
24	Eric Curry	f	3-4	0-0	2-4	0	2	2	1	8	3	2	0	1	28
01	Dupree McBrayer	g	1-4	0-2	4-7	0	4	4	4	6	7	1	0	2	31
05	Amir Coffey	g	8-15	2-4	5-7	0	3	3	2	23	5	3	0	1	36
22	Gabe Kalscheur	g	7-16	3-10	2-2	0	1	1	1	19	3	0	1	2	36
11	Isaiah Washington		3-4	1-1	0-0	0	0	0	1	7	0	2	0	0	13
21	Jarvis Omersa		0-0	0-0	0-0	0	0	0	2	0	0	0	0	0	2
31	Brock Stull		0-0	0-0	0-0	0	0	0	0	0	1	0	0	0	4
35	Matz Stockman		3-4	0-0	0-0	1	1	2	3	6	0	0	0	1	16
	Team					0	3	3							
	Totals		32-56	7-18	21-31	6	20	26	17	92	25	9	3	7	200
3FC FT	6 % 1st Half: 5-11 45.5%	2nd 2nd	half: 13	-7 28.6 -23 56.5	% Gan	ne: 3 ne: 3 ne: 2	7-18	38	.1% .9% .7%						Deadball ebounds 4

Officials: Rob Kueneman, Steve McJunkins, Terry Wymer Technical fouls: Iowa-None. Minnesota-None. Attendance: 11582

core by periods	1st	2nd	Total		In	Off	2nd	Fast	
owa	46	41	87	Points	Paint	T/O 10	Chance	Break	B
Minnesota	55	37	92	IOWA MINN	38 40	16	16 9	18	
Last FG - IOWA 2nd-00:01,	MINN 2nd-00	:35.			Sco	ore tied	- 2 times	i.	
Largest lead - IOWA by 1 1s	st-16:53, MIN	N by 10	5 2nd-05:50.		Lea	d chan	ged - 8 ti	mes.	

Largest lead - TOWA by 1 1st-16:53, MINN by 16 2nd-05:50. TOWA led for 02:02. MINN led for 36:20. Game was tied for 01:38.

Game 23 - Iowa 77, Indiana 72

Official Basketball Box Score -- Game Totals -- Final Statistics Iowa vs Indiana 02/07/19 9:05 p.m. at Assembly Hall - Bloomington, IN

Iowa	77	•	18-5,	7-5

10/	wa // • 18-5, /-5														
			Total	3-Ptr		Reb	oun	ds							
##	Player		FG-FGA	FG-FGA	FT-FTA	Off	Def	Tot	PF	TP	Α	то	Blk	Stl	Min
55	Luka Garza	f	1-4	0-0	2-2	4	1	5	5	4	0	1	0	0	13
25	Tyler Cook	с	9-17	0-0	3-4	1	6	7	3	21	4	2	0	2	37
03	Jordan Bohannon	g	7-13	5-8	6-7	0	0	0	1	25	6	0	0	1	36
04	Isaiah Moss	g	0-4	0-2	0-0	1	1	2	2	0	0	2	0	0	14
10	Joe Wieskamp	g	4-7	4-6	1-2	0	2	2	1	13	1	0	0	0	34
01	Maishe Dailey		2-3	0-1	0-0	0	3	3	0	4	0	1	0	0	13
15	Ryan Kriener		1-4	0-2	0-0	0	1	1	3	2	2	1	1	1	13
30	Connor McCaffery		1-1	0-0	1-2	0	1	1	0	3	0	1	0	3	15
51	Nicholas Baer		2-7	1-6	0-0	3	3	6	3	5	1	1	1	1	25
	Team					1	2	3							
	Totals		27-60	10-25	13-17	10	20	30	18	77	14	9	2	8	200
3FG	6 % 1st Half: 7-16 43.8%	2nd		-25 40.0 -9 33.3 -11 72.7	% Gan	ne: 2 ne: 1 ne: 1	0-25	40	.0% .0% .5%						Deadball ebounds 2,3

Indiana 72 • 13-10, 4-8

Inc	liana 72 • 13-10, 4-8														
			Total	3-Ptr		Reb	oun	ds .							
##	Player		FG-FGA	FG-FGA	FT-FTA	Off	Def	Tot	PF	TP	Α	то	Blk	Stl	Min
03	Justin Smith	f	3-6	0-0	0-0	0	2	2	1	6	2	2	0	1	28
13	Juwan Morgan	f	7-9	1-2	2-3	3	1	4	4	17	1	1	0	1	22
00	Romeo Langford	g	7-12	3-7	5-7	1	4	5	2	22	2	1	0	0	38
01	Aljami Durham	g	3-8	2-5	4-4	0	2	2	1	12	1	1	2	0	35
10	Rob Phinisee	g	4-9	0-2	0-0	0	5	5	3	8	4	1	0	2	28
04	Jake Forrester		0-0	0-0	0-2	0	2	2	2	0	0	0	0	0	3
11	Devonte Green		1-5	1-3	0-0	1	2	3	0	3	0	4	1	3	17
20	De'Ron Davis		1-2	0-0	2-2	3	2	5	2	4	7	0	0	0	22
23	Damezi Anderson		0-1	0-1	0-0	0	0	0	0	0	0	1	0	0	2
55	Evan Fitzner		0-1	0-1	0-0	0	2	2	0	0	0	1	0	0	5
	Team					0	3	3							
	Totals		26-53	7-21	13-18	8	25	33	15	72	17	12	3	7	200
3FG	% 1st Half: 4-12 33.3%	2nc		-27 48.1 -9 33.3 -11 63.6	3% Gan	ne: 2 ne: 1 ne: 1	7-21	33	.1% .3% .2%						Deadball ebounds 1
Offic	ials: Rob Riley Courtney Green	n Bi	ILEK												

Officials: Rob Riley, Courtney Green, Bill Ek Technical fouls: Iowa-None. Indiana-None. Attendance: 17222

Score by periods	1st	2nd	Total		In	Off	2nd	Fast	
Iowa	46	31	77	Points	Paint	T/O	Chance	Break	Ben
Indiana	36	36	72	IOWA IND	32 36	19 9	2	8 14	14

Largest lead - IOWA 210-00.29, IND 210-00.00, IND by 4 1st-14:33. IOWA led for 36:55. IND led for 02:48. Game was tied for 00:17.

Game 22 - Iowa 74, #5 Michigan 59

Official Basketball Box Score -- Game Totals -- Final Statistics Michigan vs Iowa

02/01/19 6:00 p.m. at Carver-Hawkeye Arena - Iowa City, IA

Michigan 59 • 20-2, 9-2

		Total	3-Ptr			oun	ds							
## Player		FG-FGA	FG-FGA	FT-FTA	Off	Def	Tot	PF	TP	Α	то	Blk	Stl	Min
13 Ignas Brazdeikis	f	6-15	2-4	2-4	1	5	6	3	16	1	2	0	3	35
15 Jon Teske	с	4-7	0-1	0-1	4	4	8	5	8	1	0	1	0	13
01 Charles Matthews	q	2-12	2-7	0-0	0	7	7	2	6	1	0	0	0	36
02 Jordan Poole	g	5-12	3-9	3-3	0	2	2	3	16	1	3	0	1	27
03 Zavier Simpson	g	3-8	0-5	4-4	0	8	8	1	10	7	3	0	0	38
Do David DeJulius		0-1	0-1	0-0	1	0	1	0	0	0	0	0	0	4
04 Isaiah Livers		1-4	1-4	0-0	0	1	1	4	3	0	0	1	0	14
5 Adrien Nunez		0-0	0-0	0-0	0	0	0	0	0	0	0	0	0	1
11 Colin Castleton		0-1	0-1	0-0	0	2	2	0	0	0	0	1	0	3
23 Brandon Johns Jr.		0-1	0-0	0-0	0	0	0	1	0	0	0	0	0	10
51 Austin Davis		0-1	0-0	0-0	0	0	0	0	0	0	0	0	0	5
55 Eli Brooks		0-3	0-1	0-0	0	0	0	1	0	0	0	0	1	14
Team					0	1	1							
Totals		21-65	8-33	9-12	6	30	36	20	59	11	8	3	5	200
FT % 1st Half: 7-9 77.8%			-20 20.0		ne: 8 ne: 9			.2% .0%					ĸ	ebound 0
					ne: 9		75						ĸ	
Iowa 74 • 17-5, 6-5		Total	-3 66.7	% Gar	ne: 9	9-12	75 ds		TP	А	то	Blk		0
Iowa 74 ● 17-5, 6-5		Total	-3 66.7 3-Ptr	% Gar	ne: 9 Reb	9-12	75 ds	.0% PF 3	TP 19	<u>A</u>	<u>то</u>	Blk 2		0
Iowa 74 ● 17-5, 6-5 ## Player 55 Luka Garza	2nd	Total	-3 66.7 3-Ptr FG-FGA	% Gar	Reb	oun	75 ds Tot	.0%					Stl	0 Min
Lowa 74 • 17-5, 6-5 ## Player 55 Luka Garza 25 Tyler Cook	2nd	Total FG-FGA 8-12	-3 66.7 3-Ptr FG-FGA 1-3	% Gar FT-FTA 2-4	Reb Off 2	9-12 ooun <u>Def</u>	75 ds Tot 8	.0% PF 3	19	0	1	2	Stl 0	0 <u>Min</u> 21
Iowa 74 ● 17-5, 6-5 ## Player 55 Luka Garza 25 Tyler Cook 33 Jordan Bohannon	2nd f c	Total FG-FGA 8-12 2-9	-3 66.7 3-Ptr <u>FG-FGA</u> 1-3 0-0	% Gar FT-FTA 2-4 3-6	Reb Off 2	9-12 00un Def 6 7	75 ds <u>Tot</u> 8 8	PF 3 2	19 7	0 0	1 2	2 1	Stl 0 0	0 Min 21 26
Iowa 74 • 17-5, 6-5 Player Vuka Garza S Tyler Cook J Jordan Bohannon I Isaiah Moss	2nd f c g	Total FG-FGA 8-12 2-9 2-6	-3 66.7 3-Ptr FG-FGA 1-3 0-0 2-4	% Gar FT-FTA 2-4 3-6 2-2	Reb Off 2 1 0	00000 00000 00000 00000 00000 00000 0000	75 ds Tot 8 8 1 2 7	PF 3 2 1	19 7 8	0 0 2 2 2	1 2 2	2 1 0	Stl 0 0	0 Min 21 26 28
Iowa 74 • 17-5, 6-5 Player S5 Luka Garza S7 Tyler Cook Jordan Bohannon Jaiah Moss Jo Joe Wieskamp	2nd f c g g	Total FG-FGA 8-12 2-9 2-6 0-7	-3 66.7 3-Ptr FG-FGA 1-3 0-0 2-4 0-1	6 Gar FT-FTA 2-4 3-6 2-2 0-0	Reb Off 2 1 0 0	9-12 00un Def 6 7 1 2	75 ds <u>Tot</u> 8 8 1 2	PF 3 2 1 0	19 7 8 0	0 0 2 2	1 2 2 0	2 1 0 0	Stl 0 0 0	0 Min 21 26 28 23
Iowa 74 • 17-5, 6-5 ## Player 55 Luka Garza 25 Tyler Cook 30 Jordan Bohannon 41 Isaiah Moss 10 Joe Wieskamp 10 Joe Wieskamp 10 Maishe Dailey	2nd f c g g	Total FG-FGA 8-12 2-9 2-6 0-7 6-10	-3 66.7 3-Ptr FG-FGA 1-3 0-0 2-4 0-1 1-3	% Gar <u>FT-FTA</u> 2-4 3-6 2-2 0-0 3-4	Reb Off 2 1 0 0 1	00000 00000 00000 00000 00000 00000 0000	75 ds Tot 8 8 1 2 7	PF 3 2 1 0 2	19 7 8 0 16	0 0 2 2 2	1 2 2 0 1	2 1 0 0	Stl 0 0 0 0 5	0 Min 21 26 28 23 32
Iowa 74 • 17-5, 6-5 Player 55 Luka Garza 25 Tyler Cook 23 Jordan Bohannon 41 Isaiah Moss 10 Joe Wieskamp 20 Maishe Dailey 15 Ryan Kriener	2nd f c g g	Total FG-FGA 8-12 2-9 2-6 0-7 6-10 0-0	-3 66.7 <u>FG-FGA</u> 1-3 0-0 2-4 0-1 1-3 0-0	% Gar 2-4 3-6 2-2 0-0 3-4 0-0	Reb Off 2 1 0 0 1 0	00000 00000 00000 00000 00000 00000 0000	75 ds Tot 8 1 2 7 2	PF 3 2 1 0 2 1	19 7 8 0 16 0 15 4	0 2 2 2 2 2	1 2 0 1	2 1 0 0 0	Stl 0 0 0 5 0	0 Min 21 26 28 23 32 12
Iowa 74 • 17-5, 6-5 Player Luka Garza S Tyler Cook Jordan Bohannon Jordan Bohannon Joadia Bohannon Jo	2nd f c g g	Total FG-FGA 8-12 2-9 2-6 0-7 6-10 0-0 6-9	-3 66.7 3-Ptr FG-FGA 1-3 0-0 2-4 0-1 1-3 0-0 1-1	% Gar 2-4 3-6 2-2 0-0 3-4 0-0 2-4	Reb Off 2 1 0 0 1 0 3	-12 boun Def 6 7 1 2 6 2 7 1 6 2 7 1 6	75 ds Tot 8 8 1 2 7 2 10 1 6	PF 3 2 1 0 2 1 2	19 7 8 0 16 0 15	0 2 2 2 2 2 1	1 2 0 1 0 2	2 1 0 0 0 0 0	Stl 0 0 0 5 0 1	0 Min 21 26 28 23 32 12 22
Iowa 74 • 17-5, 6-5 ## Player 55 Luka Garza 25 Tyler Cook 30 Jordan Bohannon 41 Isaiah Moss 10 Joe Wieskamp 10 Maishe Dailey 15 Ryan Kriener 30 Connor McCaffery	2nd f c g g	Total FG-FGA 8-12 2-9 2-6 0-7 6-10 0-0 6-9 1-2	-3 66.7 3-Ptr FG-FGA 1-3 0-0 2-4 0-1 1-3 0-0 1-1 0-0	FT-FTA 2-4 3-6 2-2 0-0 3-4 0-0 2-4 2-2 2-2 2-2	Reb Off 2 1 0 0 1 0 3 0	00000 0000 0000 0000 0000 0000 0000 0000	75 ds Tot 8 8 1 2 7 2 10 1 6 3	PF 3 2 1 0 2 1 2 3 0	19 7 8 0 16 0 15 4	0 2 2 2 2 1 0	1 2 0 1 0 2 1	2 1 0 0 0 0 0 0 2	Stl 0 0 0 5 0 1 1	0 Min 21 26 28 23 32 12 22 17
Iowa 74 • 17-5, 6-5 Player 55 Luka Garza 25 Tyler Cook 03 Jordan Bohannon 04 Isaiah Moss 10 Joe Wieskamp 10 Maishe Dailey 15 Ryan Kriener 30 Connor McCaffery 31 Nicholas Baer	2nd f c g g	Total FG-FGA 8-12 2-9 2-6 0-7 6-10 0-0 6-9 1-2	-3 66.7 3-Ptr FG-FGA 1-3 0-0 2-4 0-1 1-3 0-0 1-1 0-0	% Gar 2-4 3-6 2-2 0-0 3-4 0-0 2-4 2-2	Reb Off 2 1 0 0 1 0 3 0 0 0 0 0	-12 boun Def 6 7 1 2 6 2 7 1 6 2 7 1 6	75 ds Tot 8 8 1 2 7 2 10 1 6	PF 3 2 1 0 2 1 2 3 0	19 7 8 0 16 0 15 4 5	0 2 2 2 2 1 0	1 2 0 1 0 2 1 0	2 1 0 0 0 0 0 0	Stl 0 0 0 5 0 1 1	0 Min 21 26 28 23 32 12 22 17 19

Officials: Lewis Garrison,D.J. Carstensen,Terry Wymer Technical fouls: Michigan-None. Iowa-None. Attendance: 15056

Score by periods	1st	2nd	Total
Michigan	29	30	59
Iowa	42	32	74

In Off 2nd Fast Points Paint T/O Chance Break Bench MICHIG 20 2 8 4 3 IOWA 40 7 11 13 24

Last FG - MICHIGAN 2nd-02:22, IOWA 2nd-02:34. Largest lead - MICHIGAN by 5 1st-10:48, IOWA by 16 2nd-05:18. MICHIGAN led for 03:39. IOWA led for 30:46. Game was tied for 05:35.

Score tied - 7 times. Lead changed - 6 times.



IOWA HAWKEYE BASKETBALL Iowa Combined Team Statistics (as of Feb 08, 2019) Conference games only

RECORD:	OVERALL	HOME	AWAY	NEUTRAL
ALL GAMES	7-5	4-2	3-3	0-0
CONFERENCE	7-5	4-2	3-3	0-0
NON-CONFERENCE	0-0	0-0	0-0	0-0

					Total		3-Poi	nt	F-Thro	w	I	Rebou	nds									
##	Player	gp-gs	min	avg	fg-fga	fg%	3fg-fga	3fg%	ft-fta	ft%	off	def	tot	avg	pf	dq	а	to	blk	stl	pts	avg
25	Tyler Cook	10-10	325	32.5	61-119	.513	0-0	.000	37-56	.661	18	63	81	8.1	26	0	22	33	6	8	159	15.9
55	Luka Garza	11-9	256	23.3	61-115	.530	7-26	.269	39-45	.867	21	35	56	5.1	32	1	10	17	6	2	168	15.3
03	Jordan Bohannon	12-12	367	30.6	37-97	.381	27-62	.435	35-39	.897	4	20	24	2.0	15	0	45	16	0	5	136	11.3
10	Joe Wieskamp	12-12	352	29.3	45-95	.474	20-46	.435	25-33	.758	15	49	64	5.3	22	0	13	9	6	17	135	11.3
04	Isaiah Moss	12-12	299	24.9	41-101	.406	20-42	.476	17-21	.810	8	22	30	2.5	18	0	28	13	2	9	119	9.9
15	Ryan Kriener	12-2	184	15.3	30-56	.536	5-12	.417	12-18	.667	13	22	35	2.9	25	0	15	17	6	6	77	6.4
51	Nicholas Baer	12-3	232	19.3	25-60	.417	13-40	.325	10-15	.667	15	39	54	4.5	19	0	18	8	11	14	73	6.1
30	Connor McCaffery	12-0	221	18.4	9-34	.265	0-7	.000	13-20	.650	8	14	22	1.8	21	0	30	11	0	10	31	2.6
01	Maishe Dailey	12-0	143	11.9	11-24	.458	2-11	.182	0-0	.000	1	16	17	1.4	15	0	8	6	0	4	24	2.0
20	Riley Till	7-0	17	2.4	2-3	.667	0-1	.000	5-6	.833	1	0	1	0.1	6	0	0	0	0	2	9	1.3
00	Michael Baer	1-0	2	2.0	0-0	.000	0-0	.000	0-2	.000	0	0	0	0.0	0	0	0	0	0	0	0	0.0
13	Austin Ash	1-0	2	2.0	0-1	.000	0-1	.000	0-0	.000	0	1	1	1.0	0	0	0	0	0	1	0	0.0
	Team										17	19	36					5				
	Total	12	2400		322-705	.457	94-248	.379	193-255	.757	121	300	421	35.1	199	1	189	135	37	78	931	77.6
	Opponents	12	2400		328-717	.457	94-293	.321	165-215	.767	113	293	406	33.8	239	6	214	133	37	74	915	76.2

TEAM STATISTICS	IOWA	OPP		Date	Opponent		Score	Att.
SCORING	931	915	-	11/30/18	WISCONSIN	1	66-72	15056
Points per game	77.6	76.2	*	12/03/18	at Michigan State	1	68-90	14797
Scoring margin	+1.3	-	*		at Purdue	-	70-86	13701
FIELD GOALS-ATT	322-705	328-717	*		NEBRASKA	W	93-84	11782
Field goal pct	.457	.457	*		at Northwestern	W	73-63	7039
3 POINT FG-ATT	94-248	94-293	*	01/12/19	OHIO STATE	W	72-62	14528
3-point FG pct	.379	.321	*	01/16/19	at Penn State	W	89-82	7733
3-pt FG made per game	7.8	7.8	*	01/20/19	ILLINOIS	W	95-71	13589
FREE THROWS-ATT	193-255	165-215	*	01/24/19	MICHIGAN STATE	L	67-82	14416
Free throw pct	.757	.767	*	01/27/19	at Minnesota	L	87-92	11582
F-Throws made per game	16.1	13.8	*	02/01/19	MICHIGAN	W	74-59	15056
REBOUNDS	421	406	*	02/07/19	at Indiana	W	77-72	17222
Rebounds per game	35.1	33.8						
Rebounding margin	+1.3	-	^	= 2K Empire	Classic - New York, NY			
ASSISTS	189	214	*	= Conference	game			
Assists per game	15.8	17.8	C	% = The Hy-Ve	ee Classic - Des Moines, IA			
TURNOVERS	135	133						
Turnovers per game	11.3	11.1						
Turnover margin	-0.2	-						
Assist/turnover ratio	1.4	1.6						
STEALS	78	74						
Steals per game	6.5	6.2						
BLOCKS	37	37						
Blocks per game	3.1	3.1						
ATTENDANCE	84427	72074						

Score by Periods	1st	2nd	Totals
lowa	445	486	931
Opponents	442	473	915

6-14071

-

6-12012 0-0

Home games-Avg/Game Neutral site-Avg/Game

IOWA HAWKEYE BASKETBALL Iowa Combined Team Statistics (as of Feb 08, 2019) All games

RECORD:	OVERALL	HOME	AWAY	NEUTRAL
ALL GAMES	18-5	12-2	3-3	3-0
CONFERENCE	7-5	4-2	3-3	0-0
NON-CONFERENCE	11-0	8-0	0-0	3-0

					Total		3-Poir	nt	F-Thro	w		Rebou	inds									
<u>##</u>	Player	gp-gs	min	avg	fg-fga	fg%	3fg-fga	3fg%	ft-fta	ft%	off	def	tot	avg	pf	dq	а	to	blk	stl	pts	avg
25	Tyler Cook	21-21	655	31.2	124-221	.561	0-4	.000	96-141	.681	52	117	169	8.0	43	0	55	66	12	16	344	16.4
55	Luka Garza	20-18	457	22.9	105-192	.547	16-47	.340	64-75	.853	35	62	97	4.9	51	1	16	28	12	8	290	14.5
10	Joe Wieskamp	23-23	615	26.7	87-172	.506	40-90	.444	50-69	.725	30	82	112	4.9	42	0	24	27	9	23	264	11.5
03	Jordan Bohannon	23-23	681	29.6	68-180	.378	51-129	.395	64-74	.865	5	46	51	2.2	35	0	79	32	0	15	251	10.9
04	Isaiah Moss	23-23	527	22.9	73-174	.420	36-81	.444	33-39	.846	10	49	59	2.6	40	0	51	27	6	20	215	9.3
51	Nicholas Baer	23-5	450	19.6	48-112	.429	26-72	.361	30-46	.652	29	79	108	4.7	33	0	30	18	26	29	152	6.6
15	Ryan Kriener	23-2	315	13.7	50-91	.549	8-22	.364	22-33	.667	18	54	72	3.1	39	0	23	25	11	13	130	5.7
30	Connor McCaffery	22-0	426	19.4	24-65	.369	1-12	.083	60-76	.789	10	29	39	1.8	43	0	66	23	2	17	109	5.0
35	Cordell Pemsl	2-0	29	14.5	2-3	.667	0-0	.000	4-4	1.000	3	5	8	4.0	5	0	2	5	1	0	8	4.0
13	Austin Ash	5-0	31	6.2	5-15	.333	5-13	.385	0-1	.000	0	4	4	0.8	1	0	2	0	0	2	15	3.0
01	Maishe Dailey	23-0	323	14.0	24-64	.375	8-39	.205	13-17	.765	1	35	36	1.6	22	0	25	14	0	7	69	3.0
20	Riley Till	12-0	66	5.5	6-11	.545	0-3	.000	8-13	.615	5	4	9	0.8	11	0	3	3	2	4	20	1.7
24	Nicolas Hobbs	4-0	10	2.5	2-4	.500	1-2	.500	0-0	.000	0	1	1	0.3	0	0	3	1	0	0	5	1.3
00	Michael Baer	5-0	15	3.0	2-3	.667	1-1	1.000	1-4	.250	1	2	3	0.6	1	0	0	1	0	0	6	1.2
	Team										29	37	66					7				
	Total	23	4600		620-1307	.474	193-515	.375	445-592	.752	228	606	834	36.3	366	1	379	277	81	154	1878	81.7
	Opponents	23	4600		615-1399	.440	176-566	.311	270-386	.699	237	530	767	33.3	487	15	361	301	51	145	1676	72.9

TEAM STATISTICS	IOWA	OPP		Date	Opponent		Score	Att.
SCORING	1878	1676		11/08/18	UMKC	W	77-63	9317
Points per game	81.7	72.9		11/11/18	GREEN BAY	W	93-82	10597
Scoring margin	+8.8	-	٨	11/15/18	vs Oregon	W	77-69	14417
FIELD GOALS-ATT	620-1307	615-1399	٨	11/16/18	vs Connecticut	W	91-72	10909
Field goal pct	.474	.440		11/21/18	ALABAMA STATE	W	105-78	12939
3 POINT FG-ATT	193-515	176-566		11/27/18	PITTSBURGH	W	69-68	10158
3-point FG pct	.375	.311	*	11/30/18	WISCONSIN	L	66-72	15056
3-pt FG made per game	8.4	7.7	*	12/03/18	at Michigan State	L	68-90	14797
FREE THROWS-ATT	445-592	270-386		12/06/18	IOWA STATE	W	98-84	13414
Free throw pct	.752	.699	%	12/15/18	vs Northern Iowa	W	77-54	12236
F-Throws made per game	19.3	11.7		12/18/18	WESTERN CAROLINA	W	78-60	9642
REBOUNDS	834	767		12/22/18	SAVANNAH STATE	W	110-64	13444
Rebounds per game	36.3	33.3		12/29/18	BRYANT	W	72-67	13726
Rebounding margin	+2.9	-	*	01/03/19	at Purdue	L	70-86	13701
ASSISTS	379	361	*	01/06/19	NEBRASKA	W	93-84	11782
Assists per game	16.5	15.7	*	01/09/19	at Northwestern	W	73-63	7039
TURNOVERS	277	301	*	01/12/19	OHIO STATE	W	72-62	14528
Turnovers per game	12.0	13.1	*	01/16/19	at Penn State	W	89-82	7733
Turnover margin	+1.0	-	*	01/20/19	ILLINOIS	W	95-71	13589
Assist/turnover ratio	1.4	1.2	*	01/24/19	MICHIGAN STATE	L	67-82	14416
STEALS	154	145	*	01/27/19	at Minnesota	L	87-92	11582
Steals per game	6.7	6.3	*	02/01/19	MICHIGAN	W	74-59	15056
BLOCKS	81	51	*	02/07/19	at Indiana	W	77-72	17222
Blocks per game	3.5	2.2						
ATTENDANCE	177664	109636	^ -	= 2K Empire	Classic - New York, NY			
Home games-Avg/Game	14-12690	6-12012		= Conference				
Neutral site-Avg/Game	-	3-12521			e Classic - Des Moines, IA			

Score by Periods	1st	2nd	Totals
lowa	949	929	1878
Opponents	799	877	1676