

# **IOWA HAWKEYES**

ESTABLISHED 1890 | 8 BIG TEN CHAMPIONSHIPS | 5 NCAA REGIONAL APPEARANCES | 1 COLLEGE WORLD SERIES APPEARANCE | 20 ALL-AMERICANS

ESTABLISHED 1890   8 BIG TEN CHAMPIONSHII				
2019 SCHEDULE				
<u>Date</u>	<u>Opponent</u>	<u>Time</u>		
Feb. 15	\$ vs. George Mason	L, 2-7		
Feb. 16	\$ vs. Pittsburgh	W, 10-1		
Feb. 17	\$ vs. Marshall	W, 10-0		
Feb. 22 Feb. 23	at Hawaii at Hawaii	L, 1-7 W, 10-8		
Feb. 23	at Hawaii	W, 6-4		
Feb. 24	at Hawaii	L, 7-8		
March 1	at #19 Oklahoma State	L, 4-5		
March 1	at #19 Oklahoma State	W, 5-4		
March 2	at #19 Oklahoma State	W, 3-2		
March 6	Simpson College	Cancelled		
March 9	! at Evansville	W, 18-7		
March 10	! at Evansville	L, 0-6		
March 10 March 12	! at Evansville	L, 1-3 Cancelled		
March 15	Illinois-Chicago (BTN Plus) CSUN (BTN Plus)	Cancelled		
March 16	CSUN (BTN Plus)	L, 5-7		
March 17	CSUN (BTN Plus)	W, 5-4		
March 17	CSUN (BTN Plus)	W, 3-1		
March 19	Simpson College	W, 7-2		
March 20	Chicago State (BTN Plus)	W, 5-4		
March 22	*at Indiana (BTN Plus)	L, 2-3		
March 23	*at Indiana (BTN Plus)	L, 1-13		
March 24	*at Indiana (BTN Plus)	L, 1-7		
March 26 March 29	Bradley (BTN Plus) * #23 Illinois (BTN Plus)	W, 4-2 W, 8-4		
March 30	* #23 Illinois (BTN Plus)	W, 0-4 W, 2-1		
March 31	* #23 Illinois (BTN Plus)	W, 3-1		
April 2	Clarke University (BTN Plus)			
April 3	Illinois State (BŤN Plus)	L, 6-11		
April 5	*Rutgers (BTN Plus)	W, 6-1		
April 6	*Rutgers (BTN Plus)	W, 9-5		
April 6	*Rutgers (BTN)	L, 3-15		
April 10	at Bradley	L, 1-3		
April 12 April 13	*at Purdue (BTN Plus) *at Purdue (BTN Plus)	W, 10-4 L, 5-9		
April 13	*at Purdue (BTN Plus)	W, 6-3		
April 16	Northern Illinois (BTN Plus)			
April 19	* #30 Nebraska (BTN Plus)	W, 3-2		
April 20	* #30 Nebraska (BTN)	W, 17-9		
April 21	* #30 Nebraska (BTN Plus)	L, 2-3		
April 23	Milwaukee (BTN Plus)	W, 5-4		
April 26	*at Ohio State (BTN Plus)	W, 4-2		
April 27	*at Ohio State (BTN Plus)	W, 11-4		
April 28	*at Ohio State (BTN Plus) & Northwestern	L, 1-5 Cancelled		
May 1 May 1	Western Illinois (BTN Plus)	W, 8-7		
May 3	#18 UC Irvine (BTN Plus)	W, 6-3		
May 4	#18 UC Irvine (BTN Plus)	W, 1-0		
May 5	#18 UC Irvine (BTN Plus)	L, 4-15		
May 10	*Michigan State (BTN Plus)	Ŵ, 7-5		
May 11	*Michigan State (BTN Plus)	L, 4-9		
May 12	*Michigan State (BTN Plus)	L, 5-7		
May 14	at Western Illinois	Cancelled		
May 16	*at Maryland (BTN Plus)	L, 6-8		
May 17 May 18	*at Maryland (BTN Plus) *at Maryland (BTN Plus)	L, 4-8 L, 8-10		
May 22	# vs. #21 Indiana (BTN)	5 p.m.		

All times Central and subject to change | \$ Diamond 9 Sunshine State Classic Series (Kissimmee, Fla.) |! Played in Marion, III. | & Played in Rosemont, III. at Impact Field | \* Big Ten Conference contest | # Big Ten Tournament (Omaha, Neb.) | Big Ten Network (BTN) | BTN Plus on BTN2Go (BTN Plus)

Instagram: UIBaseball

NCAA Regionals

May 31-June 4



# *IOWA HAWKEYES (30-22, 12-12)*

HEAD COACH | RICK HELLER (6TH SEASON) | CAREER RECORD: 893-696-4

# **#21 INDIANA HOOSIERS (36-19, 17-7)**

HEAD COACH | JEFF MERCER (1ST SEASON) | CAREER RECORD: 113-67

#### LEADING OFF

- The Hawkeyes finished the regular season 30-22 overall and 12-12 in conference play to earn the No. 8 seed in the Big Ten Tournament. It is the sixth straight season head coach Rick Heller has won at least 30 wins and qualified for the Big Ten Tournament.
- lowa is making its 14th appearance in the conference tournament, having won the Big Ten Tournament in 2017 with a runner-up finish in 2016. The Hawkeyes were the eight seed in 2016.
- Junior closer Grant Leonard (2-3, 2.84 ERA) was named second-team All-Big Ten after going a perfect 13-for-13 in save opportunities during the regular season. Leonard's 13 saves are the second most in the Big Ten and are tied for the most in a single season in Hawkeye history.
- The Hawkeyes are 9-3 against top-30 opponents (at No. 19 Oklahoma State, vs. No. 23 Illinois, vs. No. 30 Nebraska, and vs. No. 18 UC Irvine).
- Iowa won six straight series from the end of March to early May over No. 23 Illinois, Rutgers, Purdue, No. 30 Nebraska, Ohio State, and No. 18 UC Irvine.
- lowa finished the home slate 19-7 at Duane Banks Field this season, running its home record to 91-27 since 2015.
- Senior Tanner Wetrich hit two home runs and recorded seven RBIs in game three at Maryland, becoming the first Hawkeye to have six more RBIs in one game since Matt Hoeg did so last season against Oklahoma State.
- Junior Grant Judkins is second in the Big Ten with a 2.32 ERA, having allowed two or fewer earned runs in 11 of his 14 starts. Judkins' eight quality starts are tied for the team lead with senior Cole McDonald.
- Sophomore Izaya Fullard (.310) and junior Austin Martin (.307) rank in the top 13 in the Big Ten in batting average. Iowa's .269 team batting average is the fourth-best in the Big Ten, while its .365 on-base percentage ranks third-best.
- Senior outfielder Chris Whelan is fourth in the Big Ten in on-base percentage (.437), tied for fourth in walks (35), and tied for sixth in hit-by-pitches (12).
- lowa has 15 come-from-behind victories this season with four walk-off winners.
- lowa is 18-9 in games decided by two runs or less and 17-4 when scoring first.

#### PITCHING PROBABLES

#### Wednesday, May 22 | 5 p.m. (CT) | #8 Iowa vs. #1 Indiana

lowa: RHP Cole McDonald Previous Meeting: 7.0 IP, 6 H, 2 ER, 11 K, 1 BB

(5-3, 3.78 ERA)

Indiana: RHP Pauly Milto Previous Meeting: 8.1 IP, 7 H, 2 R (1 ER), 10 K, 1 BB

(8-5, 3.51 ERA)

#### **MULTIMEDIA GAME INFORMATION**

#### LIVE STREAMING/TV

Wednesday: BTN (BTN2Go.com) Kevin Kugler, Scott Pose, Danan Hughes

#### RADIO

Hawkeye Radio Network: Zach Mackey (PBP) & Steve Duncan (color) (KJAN 1220 AM and 101.1 FM Atlantic, KDEC 1240 AM Decorah, KKFD 95.9 Fairfield, KMJM 1360 AM Cedar Rapids, Hawkeye All-Access, Tuneln Radio)

#### LIVE STATISTICS

hawkeyesports.com



Twitter: @UIBaseball





#### HEAD COACH RICK HELLER 6TH SEASON | IOWA'S 3RD BASE COACH

#### **OVERALL RECORD**

- 893-696-4 (31st season)
- At lowa: 203-131-0 (6th season)
- Signed a seven-year contract extension in 2017, keeping him in lowa City through 2024
- · Coaches third base on game days

#### **COACHING EXPERIENCE**

- University of Iowa | 2014-present
- Indiana State | 2010-13
- Northern Iowa | 2000-09
- Upper Iowa | 1988-1999

#### **EDUCATION**

2005 No. lowa

2006 No. lowa

26-28

481

Instagram: UIBaseball

Upper Iowa, 1986

#### **IOWA COACHING HIGHLIGHTS**

- Two NCAA Regional appearances in three seasons (2015, 2017)
- $\bullet$  Led Iowa to first NCAA Tournament victory since 1972
- $\bullet$  2017 Big Ten Tournament champions -- first in school history
- Led USA Team to a silver medal at the 2017 World University Games -- USA's first medal in Universiade history
- Six straight 30-win seasons... 203 victories in six years
- $\bullet$  Coached six All-Americans and 23 All-Big Ten selections in six seasons
- Coached 20 Major League Baseball Draft picks in five seasons

#### **HELLER'S YEAR-BY-YEAR RECORD**

Year	School	Record	Pct.	2007	No. Iowa	23-28	.450
1988	Upper IA	7-30	.189	2008	No. Iowa	30-24	.556
1989	Upper IA	10-23	.303	2009	No. Iowa	23-26	.469
1990	Upper IA	19-17	.527	2010	Ind. State	35-19	.648
1991	Upper IA	22-13	.629	2011	Ind. State	29-28	.509
1992	Upper IA	23-16	.590	2012	Ind. State	41-19	.683
1993	Upper IA	21-15-1	.581	2013	Ind. State	26-25	.510
1994	Upper IA	21-18-1	.538	2014	lowa	30-23	.566
1995	Upper IA	31-13	.705	2015	lowa	41-18	.695
1996	Upper IA	37-14	.725	2016	lowa	30-26	.536
1997	Upper IA	30-14	.682	2017	lowa	39-22	.639
1998	Upper IA	38-8	.826	2018	lowa	33-20	.623
1999	Upper IA	30-15-1	.663	2019	lowa	30-22	.577
2000	No. Iowa	23-33	.411	Totals	893-696-4	1	
2001	No. Iowa	35-28	.556				
2002	No. Iowa	30-25-1	.545				
2003	No. Iowa	27-28	.491				
2004	No. Iowa	25-31	.446				

#### **ABOUT HEAD COACH RICK HELLER**

Rick Heller has turned the University of Iowa baseball program into a perennial Big Ten Conference and NCAA contender in his first five seasons as the Hawkeyes' head coach.

Heller has injected new life into the lowa program, leading the Hawkeyes to the best four-year stretch in program history, winning 173 games, advancing to two NCAA Regionals, and claiming the first Big Ten Tournament title in program history. It was lowa's first conference title since winning the regular season crown in 1990.

Under Heller's watch, lowa has advanced to the postseason in five consecutive years for the first time in program history, he has coached six All-Americans and at least one first-team All-Big Ten selection each season, and lowa has had 20 Major League Baseball Draft picks in five seasons -- the most in a five-year stretch all-time.

Heller has also given the Hawkeyes an international flavor, taking the team to the Dominican Republic in 2016 and Taipei, Taiwan, as the United States representative at the 2017 World University Games. Heller led USA to a silver medal, as the team became the first American squad to medal in Universide history.

The Eldon, Iowa, native became the 20th head coach in program history in 2013 -- his fourth stop as a collegiate head coach. He has enjoyed stints at Iowa (2014-present), Indiana State (2009-13), Northern Iowa (1999-2009), and Upper Iowa (1987-99), leading all four schools to NCAA postseason play. He is one of nine coaches all-time and one of five active coaches to lead three different Division I programs to NCAA Regional play.

Heller guided lowa to an at-large berth into NCAA Regional play in 2015 -- a first for the program since 1990 -- and the team posted the school's first NCAA Tournament win since 1972. It wasn't a fluke; in the two seasons since, lowa was runner-up at the 2016



#### **MARTY SUTHERLAND**

- Associate Head Coach
- Recruiting Coordinator
- 6th Season
- otn Season
- Alma Mater: Northern Iowa, 2002



#### **ROBIN LUND**

- Assistant Coach
- Hitting Coach
- 1st Season
- Alma Mater: Whitworth College, 1995
- Coaches first base on game days•



#### TOM GORZELANNY

- Volunteeer Assistant Coach
- Pitching Coach
- 1st Season
- 12-Year MLB veteran



#### **NIC UNGS**

- Director, Baseball Operations
- 2nd Season
- Alma Mater: Northern Iowa, 2001

Big Ten Tournament before claiming the program's first tournament title in 2017 to lock up the school's second NCAA Regional appearance in three seasons.

lowa made just three NCAA Tournament appearances in its history prior to Heller's arrival.

Heller led Indiana State to its first outright Missouri Valley Conference title in 2012, and Northern Iowa to the MVC title and into the NCAA Tournament in 2001, the first and only regional appearance for the Panthers as a Division I program.

On the recruiting trail, Heller has turned the Hawkeyes into a major player on the national recruiting scene by keeping the best in-state players at home. lowa had the top-rated class in the Big Ten -- and 18th-best nationally -- in 2015, and the 2016 class was ranked third in the league.

In 31 seasons as a head coach, Heller owns a career record of 893-696-4. He is one of two lowa head coaches to lead the program to the NCAA Tournament.



Twitter: @UIBaseball



#### **THIS WEEK**

- •The University of Iowa baseball team heads to Omaha, Nebraska, for the 2019 Big Ten Tournament at TD Ameritrade Park. The eighth-seeded Hawkeyes face top-seeded and 21st-ranked Indiana on Wednesday at 5 p.m. (CT).
- lowa will face either No. 4 Minnesota or No. 5 Nebraska in its second game Thursday.

#### **FOLLOW ALONG**

- The duration of the Big Ten Tournament will be televised live on BTN. Kevin Kugler, Scott Pose, and Danan Hughes will be on the call for Wednesday's opener.
- All Iowa games will also be available via the Hawkeye Radio Network with Zach Mackey and Steve Duncan on the call. The games can be heard KJAN 1220 AM and 101.1 FM Atlantic, KDEC 1240 AM Decorah, KKFD 95.9 Fairfield, KMJM 1360 AM Cedar Rapids, Hawkeye All-Access, and Tuneln Radio.
- Live stats are available on hawkeyesports.com and fans can follow along on Twitter @UIBaseball.

#### **QUICK HITTERS**

- Senior Tanner Wetrich took over the team lead in home runs after hitting two home runs -- his sixth and seventh of the season -- at Maryland. The two blasts accounted for seven RBIs. Ben Norman (6) and Izaya Fullard (5) trail Wetrich in home runs.
- Sophomore Izaya Fullard owns a 10-game hitting streak, which is one game shy of tying lowa's longest of the season set by Tanner Wetrich. Fullard's current 21-game on-base streak is tied for the longest of the season by a Hawkeye.
- Junior catcher Austin Martin, who was named to the Buster Posey National Collegiate Catcher of the Year Award Watch List, leads all Big Ten catchers in batting average (.307) and leads lowa in multi-hit games (18) and multi-RBI games (8),
- Junior outfielder Ben Norman, who is the only Hawkeye to start all 52 games, leads lowa in RBIs (34), and stolen bases (12).
- •The Hawkeyes have recorded 24 games of 10+ hits. lowa's seasons highs in hits (19) and runs (18) came against Evansville on March 9.
- lowa's 57 stolen bases are the fifth-most in the Big Ten. The Hawkeyes only swiped 39 bags last season. Ben Norman leads lowa with 12 steals and Tanner Wetrich has nine, while seven other Hawkeyes have swiped at least three bags.
- lowa's 43 double plays turned rank second-most in the Big Ten and 53rd nationally.

#### **IOWA B1G TOURNAMENT HISTORY**

- The Hawkeyes are making their sixth straight Big Ten Tournament appearance a program record and the 14th in school history. Iowa is 16-24 all-time in tournament history, including its first ever Big Ten Tournament title in 2017. The Hawkeyes have made championship appearances in 1983, 2010, 2016, and 2017.
- In 2016 as the eight-seed, lowa took down topseeded Minnesota, 8-2, followed by a 5-4 victory over fourth-seeded Ohio State. lowa beat sixth-seeded

Instagram: UIBaseball

- Maryland, 11-0, before falling to Ohio State, 8-7, in the championship game.
- Iowa has won at least one game in four of the five last tournaments and is 7-4 over the past three Big Ten Tournaments.
- Head coach Rick Heller owns a 9-8 career record in the Big Ten Tournament.

#### **BACK FOR AN ENCORE**

- Four Hawkeyes -- Mitchell Boe, Luke Farley, Cole McDonald, and Shane Ritter -- were on the 2016 team that advanced to the Big Ten Tournament final as a No. 8 seed
- Eleven players on the current roster -- Boe, Farley, McDonald, Ritter, Justin Jenkins, Grant Judkins, Derek Lieurance, Chris Whelan, Grant Leonard, and Kyle Shimp -- were on the roster when lowa won the Big Ten Tournament title in 2017.

#### **IOWA VS. B1G FIELD**

- lowa played five of the other seven Big Ten Tournament qualifiers this season, going 7-8 against the tournament field: at Indiana (0-3), Illinois (3-0), Nebraska (2-1), at Ohio State (2-1), and at Maryland (0-3).
- The Hawkeyes haven't faced the Hoosiers in the Big Ten Tournament since 2015 when lowa lost 10-2.

#### REMATCH WITH THE HOOSIERS

- The Hawkeyes will get another crack at top-seeded Indiana on Wednesday. The Hoosiers swept lowa in the Big Ten opening series from March 22-24 in Bloomington.
- Indiana is ranked No. 21 by D1Baseball.com and Collegiate Baseball, 22nd by Baseball America, and 25th by the NCBWA.
- Indiana leads the nation with 90 home runs with three players connecting on 12 or more home runs.
- The Hoosiers also lead the Big Ten in runs per game (7.1) and slugging percentage (.464), while also owning the second-best ERA (3.58) and strikeouts per nine innings (9.7).
- Senior Pauly Milto (8-5, 3.51 ERA), who lowa faced in game one of the regular-season series, will start for the Hoosiers. Milto worked into the ninth inning, allowing seven hits with 10 strikeouts in a no-decision. Last season, Milto only lasted 1 2/3 innings in lowa 5-1 win over then-ranked No. 11 Indiana as lowa scored three runs on five hits off the right-hander.

#### **ALL-B1G TEN HONORS**

- Junior closer Grant Leonard was named second-team All-Big Ten and senior Mitchell Boe was lowa's Sportsmanship Award honoree.
- Leonard's went a perfect 13-for-13 in save opportunities during the regular season the second most saves in the Big Ten. The right-hander from Mokena, Illinois, finished the regular season with a 2.84 ERA in 26 appearances spanning 31 2/3 innings with 32 strikeouts and only nine walks.
- Leonard becomes lowa's 23rd All-Big Ten selection during head coach Rick Heller's six-year tenure.

#### **TEAM COMPARISON**

Below is a look at how lowa stacks up against this week's opponent in overall statistics.

Overall Record Home/Away/Neutral Conference Record vs. Top 30 Last 10 games	10WA 30-22 19-7/9-14/2-1 12-12 9-3 4-6	INDIANA 36-19 21-5/11-12/4-2 17-7 3-3 6-4
Batting Avg.	.269	.257
Runs	276	389
Hits	477	487
2B-3B-HR	92-10-29	109-6-90
RBIs	247	352
ERA	4.51	3.58
Innings	459.0	492.1
Hits	452	424
Runs-Earned	272-230	241-196
BB-K	223-420	178-528
Fielding Pct.	.967	.970
Errors	64	61
Double Plays	43	40

#### 2019 B1G STANDINGS (As of 5/20)

Team	B1G	Pct.	<b>Overall</b>	Pct.
Indiana	17-7	.708	36-19	.655
Michigan	16-7	.696	38-16	.704
Illinois	15-9	.625	36-17	.679
Nebraska	15-9	.625	28-20	.583
Minnesota	15-9	.625	26-25	.510
IOWA	12-12	.500	30-22	.577
Ohio State	12-12	.500	31-24	.564
Maryland	12-12	.500	28-27	.509
Northwestern	11-13	.458	24-27	.471
Rutgers	9-14	.391	20-31	.392
Michigan State	8-15	.348	20-34	.370
Purdue	7-16	.304	20-34	.370
Penn State	4-18	.182	21-27	.438

#### **Big Ten Tournament**

- #3 Illinois vs. #6 Maryland 9 a.m.
- #2 Michigan vs. #7 Ohio State 1 p.m.
- #1 Indiana vs. #8 Iowa 5 p.m.
- #4 Minnesota vs. #5 Nebraska 9 p.m.



123

#### **UNIVERSITY QUICK FACTS**

Location:	lowa City, lowa
	33,564
Founded:	1847
	Hawkeyes
Colors	Black and Gold
	Big Ten
National Affiliation	NCAA, Division I
President:	Bruce Harreld
Director of Athletics:	Gary A. Barta
Baseball Secretary:	Kendra Wieditz
Baseball Office	232 Carver-Hawkeye Arena
	Iowa City, Iowa 52242
	(319) 335-9389

#### **BASEBALL INFORMATION**

Head Coach	Rick Heller/6th season
Alma Mater/Year	Upper lowa/1986
Associate Head Coach/RC	Marty Sutherland/6th season
Alma Mater/Year	Northern Iowa/2002
Assistant Coach/Year	Robin Lund/1st Season
Alma Mater/Year	Whitworth College/1995
Volunteer Assistant (Pitching)	Tom Gorzelanny
Director of Baseball Operations	S Nic Ungs/2nd Season
Alma Mater/Year	Northern Iowa/2001

#### **2018 TEAM INFORMATION**

2018 Record	33-20
Home	20-6
Away	9-10
Neutral	4-4
Big Ten Record/Finish	13-9/6th

#### **2019 OUTLOOK**

Letterwinners Returning/Lost	19/11
Starters Returning/Lost	4 + DH/4
Pitchers Returning/Lost	10/5
Newcomers	16

#### STADIUM INFORMATION

Home Facility	Duane Banks Field
Capacity	3,000
Opened	1974
Dimensions	329-373-395-373-329
Surface	AstroTurf

#### MEDIA INFORMATION

		<u>··</u>
Assoc	iate SID/Baseball Contact	James Allan
Email		james-allan@uiowa.edu
Cell P	hone	(319) 530-5792
Secon	dary Contact	Shane Sturtz
Email		shane-sturtz@uiowa.edu
Cell P	hone	(319) 541-0119
Athle	tic Communications Phone	2 (319) 335-9411
Athle	tic Communications Fax _	(319) 335-9417
Press	Box Phone	(319) 335-9520
Webs	ite	hawkeyesports.com
Twitte	er	@UIBaseball
Faceb	ook:	facebook.com/iowabaseball
Instac	gram:	UIBaseball

#### TANNERS RAKE AT MARYLAND

- Redshirt sophomore Tanner Padgett (7-for-14) and senior Tanner Wetrich (5-for-10) both hit .500 during lowa's threegame series at Maryland.
- run on a 4-for-5 day in Iowa's 10-8 loss to Maryland in the series finale.
- Wetrich's damage also came in game three with two gametying home runs. The Moberly, Missouri, native launched a three-run home run to dead center to tie the game at four in the third inning and added a grand slam to nearly the same spot to tie the game at eight in the eighth inning.
- season, becoming the first Hawkeye with six or more RBIs in a game since Matt Hoeg's six-RBI game against Oklahoma State last season.

#### **FULLARD'S HEATING UP**

- · Sophomore infielder Izaya Fullard is riding career-long hitting (10) and on-base streaks (21).
- Over his last 10 games, Fullard is hitting a team-best .400 (16-for-40) with four extra-base hits and eight RBIs. He had his first career four-hit game in lowa's series-opening victory over Michigan State on May 10.
- The North Liberty, Iowa, native leads the team in batting average (.310), is tied for the team lead in hits (58), and tied for second in runs (32) and RBIs (30).
- Fullard became the first Hawkeye this season to hit two home runs in the same game against No. 18 UC Irvine on May 3. They came against the Anteaters' Trenton Denholm, a potential first-round MLB Draft pick.
- Fullard has hit safely in 38 games and reached safely in 45 of 49 games played.

#### **30 WINS X 6**

With Iowa's 7-5 win over Michigan State on May 10, Iowa reached the 30-win plateau for the sixth straight season. It is the program's longest stretch since posting seven straight 30-win seasons from 1979-85.

2014: 30-23

2015: 41-18 (2nd-most wins all-time)

2016: 30-26

- Padgett, a Wichita, Kansas, native hit his first career home
- Wetrich's seven-RBI game are the most by a Hawkeye this

#### **HELLER JOINS IOWA'S 200-CLUB**

• 19-3 when leading after six innings.

2017: 39-22 (5th-most wins all-time)

• 18-9 in games decided by two runs or less.

• 25-6 when allowing five or fewer runs.

2018: 33-20

2019: 30-19

THE HAWKEYES ARE...

• 17-4 when scoring first.

• 11-5 in night games.

• In Iowa's 8-7 win over Western Illinois on May 1, head coach Rick Heller became the fourth Hawkeye to reach 200 wins at the University of Iowa.

• 17-4 when scoring 6+ runs and 7-0 when scoring 10+ runs.

- It took Heller just six seasons to amass 200 wins, winning at least 30 games in each of his first five seasons, including a career-best 41 wins in 2015.
- Heller is only seven wins from 900 career victories.

#### FRIDAY NIGHT STARTER COLE MCDONALD

- In 14 total starts this season, Friday night starter Cole McDonald's ERA sits at 3.78 with a team-leading 74 strikeouts.
- In six Big Ten starts, McDonald went 3-0 with a 3.28 ERA, striking out 48 in 49 1/3 innings. McDonald's 48 strikeouts in league play were tied for the 10th-most.
- In four starts against ranked opponents, McDonald is 1-0 with a 2.88 ERA, while holding hitters to a .242 average.
- The senior from New Hampton, Iowa, went 1-3 in five nonconference starts with a 5.47 ERA.
- McDonald had a streak of five straight quality starts and is tied for the team lead with eight total.

#### **BACK AT THE TOP**

- Senior Chris Whelan saw his name appear in five different spots in the Hawkeyes' batting order before returning to the top of the lineup April 2 against Clarke. Whelan was lowa's primary leadoff hitter in 2018.
- In 27 games since returning to the leadoff role, Whelan is hitting .330 (34-for-103) with a .442 on-base percentage, both of which lead the team. Whelan was hitting .210 (13-for-62) with a .430 OBP in 25 games not in the leadoff spot.

#### 2019 B1G OVERALL STATS (As of 5/20)

#### **Batting Average**

4.	IOWA	.269
3.	Ohio State	.273
2.	Illinois	.282
1.	Michigan	.285

#### **ERA**

R.	IOWA	4 51
3.	Indiana	3.58
2.	Illinois	3.58
1.	Michigan	3.40

#### **Fielding Percentage**

10.	IOWA	.967
3.	Michigan	.973
2.	Northwestern	.974
1.	Illinois	.982

#### 2019 B1G-ONLY OVERALL STATS (As of 5/20)

#### **Batting Average**

4.	IOWA	.264
3.	Northwestern	.271
2.	Illinois	.271
1.	Michigan	.293

#### EDA

12.	IOWA	5.00
3.	Indiana	3.51
2.	Nebraska	3.43
1.	Penn State	3.38
ERA		

#### **Fielding Percentage**

8.	IOWA	.970
3.	Minneosta	.978
2.	Indiana	.983
1.	Illinois	.987

Instagram: UIBaseball



Twitter: @UIBaseball



2019 WEEK	019 WEEKEND IN STATS																		
					ATTING	i							PIT	CHING			FIELDING		
SERIES	W-L	AVG	R	Н	2B	3B	HR	RBI	BB-SO	SB-A	ERA	IP	Н	R-ER	BB-SO	BAA	PO-A	E	FLD%
at Diamond 9	2-1	.283	22	30	10	1	3	19	25-20	4-4	2.77	26.0	10	8-8	20-41	.114	78-18	5	.950
at Hawaii	2-2	.245	24	35	5	0	2	22	24-40	13-16	6.31	35.2	37	27-25	28-24	.266	107-41	4	.974
at Oklahoma State	2-1	.245	12	25	3	1	1	11	11-26	0-1	2.70	26.2	16	11-8	18-31	.188	80-30	3	.973
at Evansville	1-2	.270	19	30	8	0	3	18	14-22	3-3	3.60	25.0	29	16-10	9-19	.290	75-30	5	.955
vs. Cal State-Northridg	e 2-1	.274	13	29	4	1	1	12	11-25	4-5	4.00	27.0	23	13-12	12-26	.230	81-40	4	.968
at Indiana	0-3	.219	4	21	1	0	1	3	5-34	0-2	7.66	24.2	30	23-21	13-31	.300	74-18	3	.968
vs. Illinois	3-0	.239	13	22	3	1	0	12	20-24	3-4	2.00	27.0	26	6-6	10-20	.255	81-35	3	.975
vs. Rutgers	2-1	.268	18	26	7	0	2	18	13-21	4-4	4.67	27.0	36	21-14	12-27	.316	81-34	5	.958
at Purdue	2-1	.263	21	25	5	0	2	17	19-17	2-5	4.85	26.0	28	16-14	13-14	.286	78-38	1	.991
vs. Nebraska	2-1	.296	22	32	5	1	3	21	8-17	1-1	3.33	27.0	22	14-10	9-25	.212	81-32	6	.950
at Ohio State	2-1	.267	16	28	7	0	2	16	16-27	5-5	3.46	26.0	24	11-10	9-18	.242	78-28	1	.991
vs. UC Irvine	2-1	.274	11	26	4	0	2	11	8-18	3-4	5.33	27.0	31	18-16	6-17	.282	81-41	3	.976
vs. Michigan State	1-2	.260	16	27	7	1	1	13	7-16	1-2	6.33	27.0	32	21-19	11-22	.294	81-35	4	.967
at Maryland	0-3	.292	18	31	7	0	3	16	13-23	3-3	8.14	24.1	31	26-22	14-23	.316	73-17	4	.957
at B1G Tournament																			
Midweek	7-2	.292	47	90	16	4	3	38	33-58	11-14	3.80	83.0	77	41-35	39-82	.254	249-87	123	.963

- Whelan's .285 average has risen 85 points since March 26 when his average dipped to a season-low .200.
- The Hawkeyes are 15-12 since Whelan's return to the leadoff role and lowa has averaged 5.6 runs in those games, compared to 4.9 when he was not batting leadoff.
- Whelan leads the team in on-base percentage (.437), walks (35), hit-by-pitches (12), and doubles (12).

#### **LEONARD LOCKS DOWN THE NINTH**

- Redshirt junior Grant Leonard has relished in Iowa's closer role, going a perfect 13-for-13 in save opportunities, to earn a spot on the NCBWA Stopper of the Year Midseason List.
- The junior right-hander has a team-leading 13 saves, which are the second-most in the Big Ten and tied for the seventh-most in the nation.
- Leonard's 13 saves this season are tied for the single season school record with Kevin Lee (2010), while his 15 career saves are the fifth-most in school history.
- $\bullet$  He recorded his second save of 2+ innings in lowa's 1-0 win over No. 18 UC Irvine.
- Leonard's 14-inning scoreless streak was snapped against Western Illinois on May 1. He owns a 2.84 ERA in 26 appearances, spanning 31.2 innings with 32 strikeouts and nine walks.

#### **IOWA SINGLE-SEASON SAVES**

1.	Kevin Lee (2010)	13
	Grant Leonard (2019)	13

#### **IOWA CAREER SAVES**

1. Kurt Belger (1993-97)	22
2. Tim Gudex (2004-06)	20
3. Reed Pawelk (2000-03)	18
4. Nick Hibbing (2012-15)	17
5. Grant Leonard (2017-pres.)	15

#### JUNIOR GRANT JUDKINS...

- is second in the Big Ten with a 2.32 ERA.
- has posted eight quality starts (vs. Marshall, vs. CSUN, at Indiana, vs. Illinois, at Purdue, vs. No. 30 Nebraska, at Ohio State, vs. Michigan State) in 14 chances.
- has allowed two or fewer earned runs in 11 of his 14 starts.
- pitched five or more innings in 12 of 14 starts along with four starts of seven or more innings.
- ranks ninth in the Big Ten, allowing 7.19 hits per nine

#### innings.

 owns a .219 batting average against, which is the best amongst lowa's starting pitchers and tied for ninth in the Big Ten.

# SHER NAMED BACK-TO-BACK B1G FRESHMAN OF THE WEEK

- Freshman infielder Brendan Sher became the first Hawkeye ever to earn two consecutive Big Ten Freshman of the Week honors on April 29 and May 6.
- Sher is one of three Hawkeyes to earn Big Ten weekly awards. Grant Judkins was named Big Ten Pitcher of the Week on February 18 and Zeb Adreon was named Big Ten Player of the Week on April 28.

#### ARMS OUT OF THE 'PEN

- After closer Grant Leonard, junior Trace Hoffman (28 appearances), senior Jason Foster (23 appearances), and Kyle Shimp (20 appearances) have been lowa's go-to guys out of the bullpen. Hoffman has the fourth-most appearances in the Big Ten.
- Junior left-hander Adam Ketelsen has settled in as a nice bullpen piece, allowing only one earned run in his last seven appearances, spanning seven innings.
- Freshman Duncan Davitt pitched 4 1/3 innings out of the bullpen in game two against Maryland on May 17, tying a career-high six strikeouts with only one run allowed on two hits. In relief, Davitt has struck out 31 batters in 24 innings.

#### JENKS MAGIC

Senior outfielder Justin Jenkins was lowa's hero in its 5-4 walkoff in 12 innings over Milwaukee. The Terre Haute, Indiana, native hit lowa's first walk-off home run since Tyler Cropley's in 2018 over No. 7 Michigan to win the game. Jenkins' heroics started in the top of the 12th by preserving a 4-4 tie after making a catch in shallow center field and firing home to gun down a Milwaukee base runner at the plate to complete the inning-ending double play.

#### **NOW THAT'S A 2-OUT RALLY**

During lowa's 17-9 victory over No. 30 Nebraska on April 20, the Hawkeyes scored eight runs in the fifth inning and five more in the sixth -- all with two outs. lowa had 16 two-out RBIs in the game, hit .565 with two outs, and had a .529 average with runners in scoring position in the game.

Twitter: @UIBaseball

#### **2019 QUALITY STARTS LOG**

#### Cole McDonald (8)

at No. 19 Oklahoma State -- 6 IP, 3 H, 1 ER, 4 K, 2 BB at Evansville -- 6 IP, 5 H, 1 ER, 5 K, 3 BB at Indiana -- 7 IP, 6 H, 2 ER, 11 K, 1 BB vs. Rutgers -- 6.1 IP, 7 H, 0 ER, 8 K, 3 BB at Purdue -- 6.0 IP, 4 H, 1 ER, 1 K, 3 BB vs. No. 30 Nebraska -- 6.0 IP, 6 H, 2 ER, 4 K, 2 BB at Ohio State -- 8.0 IP, 6 H, 2 ER, 8 K, 1 BB vs. No. 18 UC Irvine -- 7.0 IP, 5 H, 2 R (1 ER), 5 K, 2 BB

#### **Grant Judkins (8)**

vs. Marshall -- 6 IP, 0 H, 0 ER, 11 K, 0 BB vs. CSUN -- 8 IP, 3 H,1 ER, 5 K, 1 BB at Indiana -- 6 IP, 5 H, 4 R (2 ER), 4 K, 2 BB vs. Illinois -- 7 IP, 6 H, 1 ER, 5 K, 1 BB at Purdue -- 7.2 IP, 7 H, 3 ER, 3 K, 2 BB vs. No. 30 Nebraska -- 7.0 IP, 3 H, 3 R (1 ER), 4 K, 0 BB at Ohio State -- 6.0 IP, 6 H, 4 R (3 ER), 4 K, 2 BB vs. Michigan State -- 6.0 IP, 5 H, 1 ER, 7 K, 1 BB

#### Cam Baumann (2)

vs. Illinois -- 6 IP, 5 H, 1 ER, 4 K, 3 BB vs. Rutgers -- 6.1 IP,8 H, 3 ER, 5 K, 1 BB

#### **IOWA IN-SEASON ACCOLADES**

#### **Grant Judkins**

Big Ten Pitcher of the Week - Feb. 18 Collegiate Baseball National Player of Week - Feb. 18 NCBWA National Pitcher of the Week - Feb. 18

#### **Zeb Adreon**

Big Ten Player of the Week - April 29

#### **Brendan Sher**

Big Ten Freshman of the Week - April 29 Big Ten Freshman of the Week - May 6

Instagram: UIBaseball





• The eight-run inning was lowa's largest of the season and the 17 total runs were the most scored in a Big Ten game since beating Purdue, 17-5, on May 17, 2014.

#### MCCAFFERY'S DOUBLE DUTY

Redshirt freshman multi-sport athlete Connor McCaffery made his lowa debut against Cal-State Northridge on March 16 as a pinch hitter. McCaffery made his first career start in game three of the series, finishing 3-for-4 with two doubles.

- McCaffery was a reserve guard for the lowa men's basketball team that nearly completed a 25-point comeback win over second-seeded Tennessee on March 24, but fell in overtime in the Round of 32 of the NCAA Tournament. McCaffery finished the season averaging 4.4 points and 3.0 assists in 34 games.
- McCaffery is believed to be the first Hawkeye since the late 1980s to play both basketball and baseball at lowa since Randy Norton (79-82), Todd Berkenpas (82-85) Tom Norman (1979), and Kurt Stange (1983-86).
- Basketball-baseball combinations are rare. A select few who have done it recently are Notre Dame's Pat Connaughton and Washington State's Mark Hendrickson as pitchers. Other notables are Chris Young (Princeton), Kenny Lofton (Arizona), and Tony Gwynn (San Diego State).

#### MASTERS OF THE MIDWEEK

• lowa went 7-2 in midweek contests this season to move to 32-7 in midweek contests since the start of 2016.

#### DON'T COUNT 'EM OUT

The Hawkeyes have posted 15 come-from-behind victories this season, including four in walk-off fashion.

- Trailing 3-1 through three innings, lowa came back against Western Illinois, scoring four runs in the fourth inning and three in the sixth to win 8-7.
- lowa's first walk-off home run since 2018 came off the bat of senior Justin Jenkins in the bottom of the 12th against Milwaukee. It was Jenkins' second career home run that lifted lowa to a 5-4 win.
- Junior Zeb Adreon added his name to the list of walk-off heroes with a single in the bottom of the ninth to beat No. 30 Nebraska in game one of the series.
- Junior Grant Judkins had a pinch-hit, RBI double, giving the Hawkeyes a 5-4 walk-off win over Cal-State Northridge on March 17. lowa trailed 4-3 heading into the ninth.
- lowa posted its second walk-off win of the season against Chicago State. Trailing 4-3 entering the ninth, Austin Martin's RBI double tied the score at four and Ben Norman's fly ball to center field was misplayed, giving the Hawkeyes their 11th win.
- The Hawkeyes have overcome deficits to win 44 games since the start of the 2017 season and posted 11 walk-offs. Twenty-four of those victories have come with lowa trailing or being tied entering or through seven innings. Sixteen have come in the final at-bat.

#### **BANKS MAGIC**

- The Hawkeyes are 91-27 at home since the start of the 2015 season
- lowa won 20 games last season, the second-most in a single-season in school history, trailing only the 22 wins in 1977.
- lowa has 16 walk-off victories at Duane Banks Field since the start of 2015.

Instagram: UIBaseball

#### ON THE MEND

- Sophomore Ben Probst will miss the remainder of the season with a partial tear to his UCL. He suffered the injury at Hawaii on Feb. 23.
- Junior Hunter Lee made just two appearances before going down because of injury. He had season-ending surgery in March.
- Sophomore Jack Dreyer is out for the remainder of the season with a shoulder injury. He left his start at Hawaii after three innings.
- Sophomore Tanner Padgett re-injured his hamstring on March 20. He initially suffered the injury in the series finale at Oklahoma State.
- Senior Mitchell Boe missed the UC Irvine series after suffering four facial breaks, which required surgery, on April 28 at Ohio State. He collided with Zeb Adreon on a shallow fly ball in right field.
- Redshirt junior Kyle Shimp will not be available at the Big Ten Tournament because of a nerve issue in his pitching arm.

#### **COACHING STAFF CHANGES**

lowa welcomed Robin Lund and Tom Gorzelanny to the Hawkeye coaching staff after Desi Druschel and Joe Migliaccio accepted positions within the New York Yankees organization. Lund, who served as the volunteer hitting coach for the Northern Iowa softball program in 2018 and UNI's volunteer strength and conditioning coach under Heller in 2005-06, replaces Migliaccio as the team's hitting coach. Gorzelanny, who pitched for six MLB teams over a 12-year span, replaces Druschel as the team's volunteer pitching coach.

#### **TEAM CAPTAINS**

Three seniors -- Mitchell Boe, Cole McDonald, and Chris Whelan -- and redshirt junior Kyle Shimp were voted team captains in January. Shimp is a team captain for a second straight season.

#### ROSTER BREAKDOWN

- lowa's 35-man roster features six freshmen, eight sophomores, 14 juniors, and seven seniors. Fifteen newcomers (five freshman and 10 transfers) joined lowa's roster this season.
- The Hawkeyes come from seven different states: 22 from lowa, eight from Illinois, and one from Missouri, Indiana, Ohio, Kansas, and California.
- Iowa has two sets of junior college teammates. Zeb Adreon, Austin Martin, and Trace Hoffman were teammates at Southeastern CC, while Izaya Fullard, Hunter Lee, Adam Ketelsen, and Jake McLaughlin were teammates at Kirkwood CC. Junior Lorenzo Elion also played with Lee, Ketelsen, and McLaughlin at Kirkwood in 2017.
- The Hawkeyes also have two sets of teammates who played together in high school. Freshmen Brendan Sher and Duncan Davitt were teammates at Indianola, while Izaya Fullard and Connor McCaffery were teammates at Iowa City West.

#### #HELLERBALL

- UI head coach Rick Heller is one of nine coaches all-time to lead three different NCAA Division I teams to regional play.
- Heller recorded his 800th career win against Lehigh on March 12 at the Snowbird Classic in Florida. Heller won his 200th game at Iowa on May 1 in a victory over Western Illinois.
- The Hawkeyes have won 30 or more games in each of

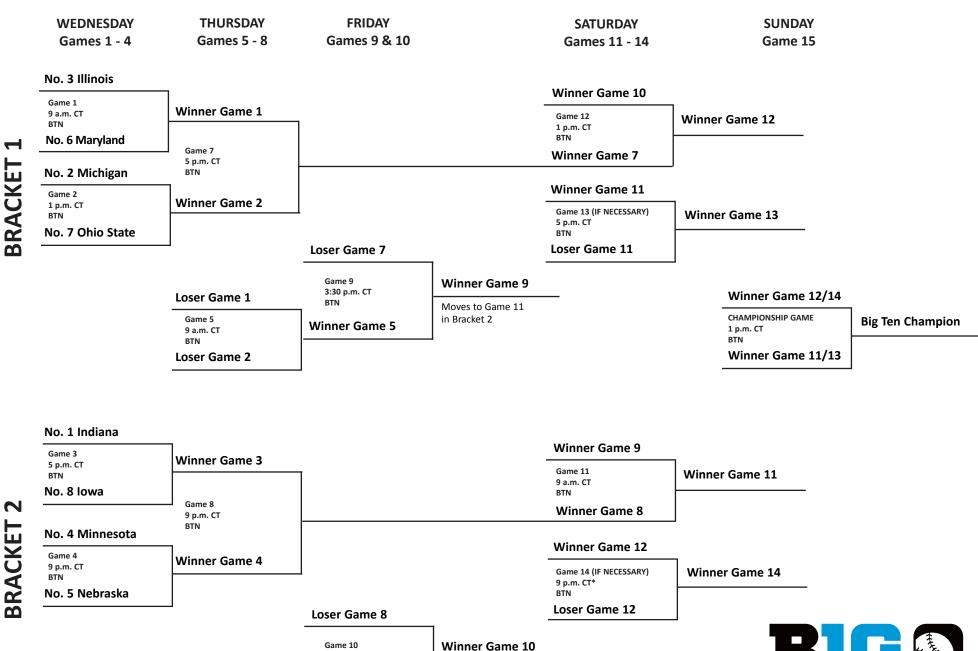
- Heller's six seasons as the helm of the program. It's a first for the team since winning 30 or more in seven straight seasons from 1979-85.
- Heller has led the Hawkeyes to two NCAA Regional appearances; the program had three regional appearances in its history prior to his arrival.
- Heller is fourth in school history in career wins with 203 at lowa, including the second (41) and fifth-most (39) in school history.
- Heller led lowa to its first Big Ten Tournament title in 2017 the first conference title since 1990 and he guided the Hawkeyes to the Big Ten Tournament title game in consecutive seasons. lowa has advanced to the league tournament in six straight years for the first time in program history.
- Heller has coached at least one first-team All-Big Ten selection in five of his first six seasons, and has 20 Major League Baseball Draft picks in five seasons -- the most in a five-year stretch in school history.
- Iowa had a school-record six All-Big Ten selections in 2015 and five in 2017. The Hawkeyes have had 23 All-Big Ten honorees in six seasons under Heller.
- lowa has posted winning streaks of nine games (in 2015) and eight games (in 2017) -- the longest streaks for the program since 2012.

#### **FOLLOW THE HAWKEYES**

lowa baseball fans can follow the Hawkeyes on Facebook @io-wabaseball, Twitter @UIBaseball, and Instagram @UIBaseball in addition to coverage on hawkeyesports.com.



133



Moves to Game 12

in Bracket 1

7:30 p.m. CT

Winner Game 6

BTN

Loser Game 3

Loser Game 4

Game 6

1 p.m. CT BTN





TOURNAMENT

May 22-26, 2019 TD Ameritrade Park | Omaha, Neb.

# 1 LORENZO ELION

#### Jr. • IF • 6-2 • 190 Chicago, Ill. • Kirkwood CC • Simeon Academy

#1 Elion, Lorenzo - 30 games (All games)



¥	TIDE OF ENGLISH VS. COL COLLEGE, IF I I FO
<u>-</u>	<b>H:</b> 5 vs. Coe College, 4/11/18
H H	<b>R:</b> 4 vs. Coe College, 4/11/18
AR	<b>2B:</b> 1, 4X, LAST VS. WESTERN ILLINOIS, 5/1/19
	<b>3B:</b> 1, 2X, last at Oklahoma State, 3/2/19
	HR: 2 vs. Coe College, 4/11/18

Date Opponent Pos AB R H RBI 2B 3B HR BB SB CS HBP SAC SF GDP		PO	A	E	Avg
Feb 15 vs George Mason *3b 3 0 0 0 0 0 0 0 0 0 0 0 0 0	0	4	1	2	.000
Feb 17 vs Marsĥall ph/3b 2 0 0 0 0 0 0 0 0 0 0 0 0 0	1	0	0	0	.000
Feb 22 at Hawai'i ph/3b 2 0 1 0 0 0 0 0 0 0 0 0 0 0	1	1	1	0	.143
Feb 23 at Hawai'i-1 *3b 2 1 0 0 0 0 0 0 0 0 1 0 1	- 1	0	1	0	.111
Feb 24 at Hawai'i *3b 4 0 0 1 0 0 0 0 0 0 0 0 0	- 1	1	1	0	.077
Mar 01 at Oklahoma State-2 pr 0 1 0 0 0 0 0 0 0 0 0 0 0 0	0	0	0	0	.077
Mar 02 at Oklahoma State ph/dh 2 1 1 0 0 1 0 0 0 0 0 0 0 0	0	0	0	0	.133
Mar 09 at Evansville *3b 2 0 0 1 0 0 0 0 0 0 0 0 0 0	0	Ō	0	0	.118
Mar 16 CAL STATE NORTHRI *3b 4 2 2 0 0 0 0 0 0 0 0 0 0 0 0	0	1	6	0	.190
Mar 17 CAL STATE NORTHRI *3b 4 1 1 0 0 0 0 0 0 0 0 0 0 0 0	2	1	0	0	.200
Mar 19 SIMPSON COLLEGE *3b 3 0 0 0 0 0 1 0 0 0 0 0 0	0	1	3	0	.179
Mar 20 CHICAGO STATE *3b 4 0 2 0 0 0 0 0 0 0 0 0 0 0	1	Ō	3	0	.219
Mar 22 at Indiana *3b 3 0 0 0 0 0 0 0 0 0 0 0 0 0 0	2	1	0	0	.200
Mar 23 at Indiana *3b 2 0 0 0 0 0 0 0 0 0 0 0 0 0	2	0	0	Q	.189
Mar 24 at Indiana *3b 1 0 1 0 0 0 0 0 0 0 0 0 0 0	0	0	Ü	1	.211
Mar 26 BRADLEY ph/3b 2 0 0 0 0 0 0 0 0 0 0 0 0 0 0	0	0	1	0	.200
Mar 29   ILLINOIS   *5b 4 0 0 0 0 0 0 0 0 0 0 0 0 0 0 0 0	Ŏ	Ũ	1	Ü	.182
Mar 30   ILLINOIS 3b 0 0 0 0 0 0 0 0 0 0 0 0 0	Ũ	Ŭ	Ŭ	Ü	.182
Mar 31 ILLINOIS *3b 4 0 0 0 0 0 0 0 0 0 0 0 0 0	2	Ü	Ŭ	Ü	.167
Apr 02 CLARKE UNIVERSITY *3b 3 0 1 0 0 0 0 1 0 0 0 0 0	Ŭ	Ų	Ŭ	Ü	.176
Apr 03 ILLINOIS STATE *3b 2 0 0 0 0 0 0 0 0 0 0 0 0	Ų	1	3	Ü	.170
Apr 23 MILWAUKEE ph 1 0 0 0 0 0 0 0 0 0 0 0	Ŭ	Ü	Ü	Ü	.167
Apr 27 at Ohio State pr/dh 0 1 0 1 0 0 0 1 0 0 0 0 0	Ų	Ü	Ŭ	Ü	.167
Apr 28 at Ohio State ph/3b 1 0 0 0 0 0 0 0 0 0 0 0 0 0	0	0	0	0	.164
May 01 WESTERN ILLINOIS *3b 4 1 1 3 1 0 0 0 0 0 0 0 0 0 0 0 0 0 0 0 0	Ų	2	2	Ü	.169

On base pct. .186 • Slugging pct. .194

UC IRVINE UC IRVINE UC IRVINE MICHIGAN STATE

**2019 GAME-BY-GAME STATS** 

#### **SEASON HIGHLIGHTS**

**SB:** 2 vs. Oakland, 2/17/18

**RBIs:** 6 vs. Coe College, 4/11/18

**BB:** 1, 7X, LAST AT OHIO STATE, 4/27/19


- Has team's best infield arm... has started 17 games -- all at third base... hitting .149 (10-of-67) with 10 runs and seven RBIs... has two multi hit games (two 2-hit)... missed the Rutgers (4/5-6), Purdue (4/12-13), and Nebraska (4/19-21) series because of injury... went 1-for-4 with a double and three RBIs in win over Western Illinois (5/1)... had his first multi-hit game of the season, finishing 2-for-4 with two runs in game one against Cal State Northridge (3/16)... had a ninth-inning triple and scored the game-winning run in the series-clinching win at No. 19 Oklahoma State (3/2).
- Started 37 games last season where he hit .275 (39-of-142) with 13 runs and 27 RBIs... hit safely in 26 games and reached safely in 29 contests... became the second Hawkeye in the last decade to hit for the cycle, finishing 5-for-6 with two home runs, six RBIs, and four runs in the 16-1 win over Coe College (4/11)... the five hits tied a single-game school record... the two home runs were the first two of his career... the five hits tied for a Big Ten high last season.

CAREE	CAREER STATS												
YEAR	AVG.	G-GS	AB	R	Н	2B	3B	HR	RBIS	ВВ	НВР	so	SB-A
2018	.275	45-37	142	13	39	3	1	2	27	4	3	30	5-7
2019	.149	30-18	67	10	10	1	1	0	7	3	0	16	0-0
TOTALS	.234	75-55	209	23	49	4	2	2	34	7	3	46	5-7



# **2 BRENDAN SHER**

#### Fr. • IF • 6-1 • 190 Indianola, Iowa • Indianola HS



-	AD. 3 V3. IVIILWAUKEE, 4/23/19
111(	H: 3, 3X, LAST VS. UC IRVINE, 5/5/19
HH	R: 2, 5X, LAST AT MARYLAND, 5/18/19
AR	2B: 1, 5X, last at Maryland, 5/17/19
_	3B: 1 vs. Western Illinois, 5/1/19
	HR: 1 AT OHIO STATE, 4/26/19

RBIs: 1, 4X, LAST AT OHIO STATE, 4/27/19

BB: 2, 2X, LAST AT MARYLAND, 5/18/19

SB: 1, 2X, LAST AT OHIO STATE, 4/27/19

AR. 5 vs. Milwalikee 4/23/19

	#Z Sher, Brendan - 30 games (All games)																				
Date Feb 23	Opponent at Hawai'i-2	Pos *3b	AB 2	<b>R</b> 0	Н 0	RBI 0	<b>2B</b>	3B 0	HR 0	<b>BB</b> 0	<b>SB</b> 0	cs H	IBP SA	0	0	GDP 0	<b>K</b> 0	<b>PO</b>	A 2	E 0	Avg .000
Mar 09 Mar 10	at Evansville at Evansville-2	ph/2b *3b	3	0	1	1	0	0	0	0	0	0	0	0	0	0	1	0	4	0	.200 .250
Mar 17	CAL STATE NORTHRI	*3b	3	'n	1	n	'n	0	n	'n	ñ	ň	ñ	0	0	0	0	2	3	n	.273
Mar 19	SIMPSON COLLEGE	*SS	š	ŏ	Ó	ĭ	ŏ	ŏ	ŏ	ĭ	ŏ	ŏ	ŏ	ŏ	ĭ	ŏ	ĭ	1	š	ŏ	.214
Mar 23	at Indiana	SS	0	0	0	0	0	0	0	0	0	0	0	0	0	0	0	0	0	0	.214
Mar 24	at Indiana	_3b	3	0	1	0	0	0	0	0	0	0	0	0	Ŏ	0	2	0	- 1	0	.235
Mar 26 Mar 29	BRADLEY ILLINOIS	*ss	2	0	0	0	0	0	0	1	0	0	0	0	0	0	2	1	1	0	.211
Mar 30	ILLINOIS	ss *3b	3	0	Ů	0	Ů	0	Ü	0	0	0	0	0	0	0	1	0	1	1	.174
Apr 02	CLARKE UNIVERSITY	SS	2	ŏ	ĭ	ŏ	ŏ	ŏ	ŏ	ŏ	ŏ	ŏ	ŏ	ŏ	ŏ	ŏ	1	2	2	Ó	.200
Apr 06	RUTGERS-2	ph/3b	0	0	0	0	0	0	0	1	0	0	0	0	0	0	0	0	0	0	.200
Apr 13	at Purdue-1	*3b	2	1	1	0	1	0	0	0	0	0	0	0	Ŏ	0	0	1	1	0	.222
Apr 13 Apr 16	at Purdue-2 NORTHERN ILLINOIS	ph *2b	1	0	1	0	0	0	0	0	0	0	0	0	0	0	0	1	0	0	.214
Apr 10 Apr 21	NEBRASKA	3b	0	0	Ó	0	Ó	0	0	Ó	Ô	0	0	0	0	0	Ó	Ó	Ó	0	.226
Apr 21 Apr 23	MILWAUKEE	*3b	5	ž	š	ŏ	ĭ	ŏ	ŏ	ŏ	ĭ	ŏ	ŏ	ŏ	ŏ	ŏ	ŏ	ĭ	š	ŏ	.278
Apr 26 Apr 27 Apr 28	at Ohio State	*3b	4	1	1	1	0	0	1	0	0	0	0	0	0	0	2	0	2	0	.275
Apr 27	at Ohio State	*3b	4	0	2	1	0	0	0	0	1	0	0	1	0	0	1	0	5	0	.295
Apr 28 May 01	at Ohio State WESTERN ILLINOIS	*ss/2b *2b	2	0	0	0	0	1	0	1	0	0	0	0	0	0	0	1	3	0	.283 .320
May 03	UC IRVINE	*2b	2	0	1	0	0	0	0	2	0	0	0	0	0	0	1	1	1	1	.327
May 03 May 04	ÚČ IRVINE	*3b	3	Ŏ	Ó	Ŏ	Ŏ	Ŏ	Ŏ	ō	ŏ	Ŏ	Ŏ	Ŏ	Ŏ	Ŏ	1	1	ż	1	.309
May 05	UC IRVINE	*2b/3b	4	2	3	0	0	0	0	0	0	0	0	0	0	0	0	1	1	0	.339
May 10	MICHIGAN STATE	*3b	3	0	0	0	0	0	0	1	0	0	0	0	0	0	1	1	1	0	.323
May 11 May 12	MICHIGAN STATE MICHIGAN STATE	*ss *3b	4	0	0	0	0	0	0	0	0	0	0	0	0	1	1	Ų	3	1	.303 .286
May 16	at Maryland	3b	1	Õ	1	Ö	Ö	0	Ö	0	0	0	Õ	Ŏ	Ŏ	Ó	Ó	Õ	0	Ó	.296
May 17	at Maryland	*3b	3	2	1	Ŏ	1	Ŏ	Ŏ	ĭ	Ŏ	Ő	Õ	0	Õ	Ŏ	2	Ŏ	Ŏ	Ő	.297
May 10	ot Mondond	*2h	2	2	- 1	Λ	Λ	Λ	Λ	2	Λ.	Λ	Λ	Λ	Λ	Λ	- 1	Λ	- 1	Λ	202

On base pct. .393 • Slugging pct. .434

**2019 GAME-BY-GAME STATS** 

#### SEASON HIGHLIGHTS

- Has started 21 games -- 13 at third base, four at shortstop, and four at second base... hitting .303 (23-for-76) with 14 runs and four RBIs... two-time Big Ten Freshman of the Week honor-ee... earned his second straight accolade after hitting .538 (7-of-13) with four runs in leading lowa to a 3-1 week... hit .500 (3-of-6) with four runs scored in series at Maryland (5/16-18)... went 3-for-4 with two runs in series finale against No. 18 UC Irvine (5/5)... earned his first accolade April 29 after hitting .400 (7-of-15) in helping lowa to a 3-1 week... is lowa's first player to receive honor since Robert Neustrom in 2016... went 3-for-4 with two runs against Western Illinois (5/1)... hit his first career home run -- a solo shot -- in game one at Ohio State (4/26)... had his second career multi-hit game, finishing 2-for-4 with an RBI in a game two series-clinching win at Ohio State (4/27)... tallied his first career multi-hit game, finishing 3-for-5 with a double and two runs scored against Milwaukee (4/23)... singled and scored the game-tying run in the 11th... went 1-for-3 with a double and run scored at Evansville (3/10)... made his lowa debut, starting game two at Hawaii (2/23).
- Four-time all-conference and two-time first-team all-state selection while at Indianola high school... named lowa High School Baseball Coaches Association Player of the Year as a senior... ranked as a top-500 prospect nationally by Perfect Game... tabbed as an "Impact Freshman" in the Big Ten by D1Baseball.com.

CAREE	R STATS	5											
YEAR	AVG.	G-GS	AB	R	Н	2B	3B	HR	RBIS	ВВ	НВР	so	SB-A
2019	.303	30-21	76	14	23	5	1	1	4	12	0	20	2-2
TOTALS	.303	30-21	76	14	23	5	1	1	4	12	0	20	2-2

Instagram: UIBaseball




Twitter: @UIBaseball



# 4 MITCHELL BOE

#### Sr. • IF • 5-10 • 175 Naperville, Ill. • Joilet Catholic HS

**2019 GAME-BY-GAME STATS** 



£	AB: 6, 2X, LAST VS. ILLINOIS, 3/29/19
H)   H	H: 3, 3X, LAST VS. ILLINOIS, 3/29/19
FR	R: 3, 3X, last vs. Illinois, 3/29/19
ARE	2B: 2 vs. Penn State, 5/18/18
<u>.</u>	3B: 1, 4X, last vs. Nebraska, 4/20/19
	HR: 1, 2X, last vs. CS Northridge, 3/17/19
	RBIs: 3, 6X, last vs. Nebraska, 4/20/19
	BB: 4, 2X, last at Hawaii, 2/22/19
	SB: 2 at Western Illinois, 5/15/18

	#4 Boe, Mitchell - 45 games (All games) e Opponent Pos AB R H RBI 2B 3B HR BB SB CS HBP SAC SF GDP K PO A E Avg																			
Date Feb 15 Feb 16 Feb 17 Feb 23 Feb 23 Feb 24 Mar 01 Mar 02 Mar 09 Mar 10 Mar 10 Mar 16	Opponent vs George Mason vs Pittsburgh vs Marshall at Hawai'i at Hawai'i-1 at Hawai'i-2 at Hawai'i-2 at Hawai's at Hawai'i-2 at Oklahoma State-1 at Oklahoma State-2 at Oklahoma State at Evansville at Evansville-1 at Evansville-1 CAL STATE NORTHRI	Pos *2b	AB 4 3 4 1 3 4 6 4 4 4 4 3 5 5	R 0 1 1 0 2 1 0 0 0 0 0 0	Boe, H 1 1 1 0 1 2 0 2 0 1 2 0 1 3	RBI 0 1 2 0 0 0 0 0 0 0 1 1 1 0 0 2	2B 0 1 0 0 0 0 0 1 0 1 0 0	3B 0 0 1 0 0 0 0 0 0 0	HR 0 0 0 0 0 0 0 0 0 0 0 0 0 0 0 0 0 0 0	BB 0 3 2 4 2 1 0 1 0 0 0 0 1 0	SB 0 1 0 1 1 1 0 0 0 0 0 0 0 0 0 0 0 0 0	CS HBP S. 0 0 0 0 0 0 0 0 0 0 0 0 0 0 0 0 0 0	0 0 0 0 0 0 0 0 0 0 1 0 0	0 0 0 0 0 0 0 0 0 0 0 0 0 0 0 0 0 0 0 0	0 0 0 0 0 0 0 0 0 0 0 0 0 0 0 0 0 0 0 0	K 1 0 0 0 0 2 1 2 3 1 0 0 0 0	PO 0 1 3 1 1 4 2 1 3 0 0 1 1 2	A 1 3 1 4 2 4 5 4 4 1 2 2 3 6	E 0 0 0 1 0 0 0 0 0 0 0 0 0 0 0 0 0 0 0	Avg .250 .286 .273 .250 .267 .316 .240 .276 .242 .243 .268 .244 .250 .283
Mar 17 Mar 17 Mar 19 Mar 20 Mar 22 Mar 23 Mar 24 Mar 26 Mar 29 Mar 30 Mar 31 Apr 02 Apr 03 Apr 05 Apr 06	CAL STATE NORTHRI CAL STATE NORTHRI SIMPSON COLLEGE CHICAGO STATE at Indiana at Indiana BRADLEY ILLINOIS ILLINOIS ILLINOIS ILLINOIS STATE RUTGERS RUTGERS-1 RUTGERS-2	*2b *2b pr/2b *2b *2b *2b *2b *2b *2b *2b *2b *2b *	5 3 0 4 4 3 5 4 6 3 2 5 5 2 4 3 3 4 3	120001000301111011	1 1 0 1 1 1 1 1 1 0	3 0 0 0 0 0 0 0 0 0 0 0	0 0 0 0 0 0 0 0 0 0 0 0 0 0	000000000000000000000000000000000000000	100000000000000000000000000000000000000	000000000000000000000000000000000000000	0 0 1 0 0 0 0 0 0 0 0 0 0 0 0 0 0 0 0 0	0 0 1 0 0 0 0 0 0 0 0 0 0 0 0 0 0 0 0 0	000000000000000000000000000000000000000	0 0 0 0 0 0 0 0 0 0 0 0	0 0 0 0 0 0 0 0 0 0 0 0 0 0 0 0 0 0 0 0	10000011011000012	1 2 0 1 0 2 0 3 3 1 0 4 1 2 2	3 4 0 1 2 2 1 4 4 7 2 1 1 3 4	000000000000000000000000000000000000000	.276 .279 .279 .277 .275 .264 .260 .259 .276 .278 .272 .268 .265 .269 .269
Apr 10 Apr 12 Apr 13 Apr 13 Apr 19 Apr 20 Apr 21 Apr 23 Apr 26 Apr 27 Apr 28 May 16 May 17 May 18 Totals	at Bradley at Purdue at Purdue-1 at Purdue-2 NEBRASKA NEBRASKA NEBRASKA MILWAUKEE at Ohio State at Maryland at Maryland at Maryland at Maryland	*2b	2 3 4 5 4 3 4 2 3 5 3 4 5 1 3 1 6 1 1 6 1 1 1 1 1 1 1 1 1 1 1 1 1	1 0 1 0 1 1 0 0 2 0 0 0	0 1 2 1 1 1 0 2 1 1 2 1 0 1 43	0 0 0 0 0 3 0 0 0 0 1 0 0	0 0 0 0 0 0 0 0 0 0 0 0 7	0 0 0 0 1 0 0 0 0 0 0 0	000000000000000000000000000000000000000	2 1 0 0 1 0 1 1 1 1 0 0 0 2 8	0 0 0 0 0 0 0 1 1 0 0 0 0	0 0 0 1 0 0 0 0 0 0 0 0 0 0 0 0 0 0 0 0	0 0 1 0 0 1 0 0 0 0 0 0 0 0 0	0 0 0 0 0 0 0 0 0 0	1 0 0 0 0 0 0 0 0 0 0 0	0 1 0 1 1 0 0 0 2 0 0 2 1 0	2 1 3 0 0 1 0 2 1 3 2 0 2	0 5 3 2 1 2 4 0 3 0 2 2 2 1 1	0 0 0 0 1 1 1 0 0 0 0 1 0	.257 .250 .256 .256 .258 .257 .254 .262 .262 .262 .268 .266 .264 .265

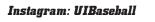
On base pct. .388 • Slugging pct. .352

#### **SEASON HIGHLIGHTS**

• lowa's Big Ten Sportsmanship honoree... missed the UC Irvine series after colliding with Zeb Adreon in shallow right field at Ohio State (4/28)... suffered four facial breaks, which required surgery... returned to lineup May 12 against Michigan State, finishing 2-for-4 with a double and two runs scored... has started 43 games -- all at second base... has hit safely in 33 games... has eight multi-hit games (six 2-hit, two 3-hit)... had a career-best 17-game on-base streak from March 24-April 21... hitting .265 (43-of-162) with 27 runs and 18 RBIs... has 28 walks... is 7-for-9 in steal attempts... notched his seventh multi-hit game, going 2-for-3 with a steal in game one at Ohio State (4/26)... went 1-for-3 with a triple and three RBIs in game two win over No. 30 Nebraska (4/20)... had a pair of two-RBI games and two doubles in lowa's series win over Rutgers (4/5-6)... went 3-for-6 with three runs scored in series opener over No. 23 Illinois (3/29)... went 3-for-5 with two RBIs in game one against Cal State Northridge (3/16) and went 1-for-3 with a game-tying three-run home run in game two (3/17)... it was his second career home run... went 2-for-4 with a double in game one at No. 19 Oklahoma State (3/1) and had the game-tying RBI double in the eighth in the series finale (3/2)... tied a school record with four walks against Hawaii (2/22)... it is the second time Boe has had four walks in a single game... went 1-for-4 with two RBIs and at triple against Marshall (2/17).

• One one of four team captains in 2019... is lowa's best defender... started 50 games last season -- 49 at second base and one at shortstop... hit .266 with 23 RBIs, 23 runs and 10 doubles... hit safely in 30 games and reached safely in 38 contests... had 10 multi-hit games.

CAREER	R STATS	;											
YEAR	AVG.	G-GS	AB	R	Н	2B	3B	HR	RBIS	ВВ	НВР	SO	SB-A
2016	.190	33-18	58	12	11	1	0	0	4	13	0	13	2-2
2017	.244	61-59	197	29	48	10	2	0	26	23	1	28	5-7
2018	.266	51-50	154	23	41	10	0	1	23	20	2	30	7-10
2019	.265	45-43	162	27	43	7	2	1	18	28	5	26	7-9
TOTALS	.250	190-170	571	91	143	28	4	2	71	84	8	97	21-28









### 5 ZEB ADREON

# Jr. • OF/1B • 6-2 • 210 Pleasantville, Iowa • Southeastern CC • Pleasantville HS



#### AB: 5, 2X, LAST VS. MICHIGAN STATE, 5/10/19

H: 3, 3X, LAST AT MARYLAND, 5/16/19

R: 2, 3X, LAST AT OHIO STATE, 4/26/19

2B: 3 AT EVANSVILLE, 3/9/19

3B: 1 vs. Clarke, 4/2/19

HR: 1, 2X, LAST VS. MICHIGAN STATE, 5/10/19

RBIs: 4, 3X, LAST VS. MICHIGAN STATE, 5/10/19

BB: 1, 12X, LAST AT MARYLAND, 5/18/19

SB: --

#### 2019 GAME-BY-GAME STATS

				#5	Adre	on, Z	eb - 4	3 ga	mes	(All g	ames	5)									
Date Feb 15 Feb 16 Feb 17 Feb 27 Feb 23 Feb 23 Feb 24 Mar 01 Mar 09 Mar 10 Mar 16 Mar 23 Mar 23 Mar 22 Mar 30 Mar 24 Mar 30 Mar 29 Mar 30 Mar 29 Mar 30 Apr 06 Apr 10 Apr 10 Apr 12 Apr 16 Apr 12 Apr 12 Apr 23 Apr 24 Apr 24 Apr 24 Apr 24 Apr 25 Apr 27 Apr 27 Apr 27 Apr 27 Apr 27 Apr 27	Opponent vs George Mason vs Pittsburgh vs Marshall at Hawaii-1 at Hawaii-1 at Hawaii-2 at Hawaii-1 at Oklahoma State-1 at Oklahoma State-2 at Oklahoma State-2 at Oklahoma State at Evansville-1 at Evansville-1 at Evansville-1 at Evansville-1 at Lindiana at Indiana BRADLEY ILLINOIS ILLINOIS ILLINOIS ILLINOIS ILLINOIS ILLINOIS CLARKE UNIVERSITY ILLINOIS STATE RUTGERS-1 RUTGERS-1 RUTGERS-2 at Bradley at Purdue NORTHERN ILLINOIS NEBRASKA NEBRASKA NEBRASKA NEBRASKA MILWAUKEE at Ohio State	Pos ph/of pr ph/1b ph/of of o	AB 1 1 1 1 5 4 4 4 4 4 3 5 5 4 1 4 2 3 0 0 0 0 3 1 2 1 3 2 3 1 2 4 2 4 2 3 2	R011002200011200000011000111111100221	Adre H0001033111200133000011100033000011221000222	RBI 0 0 0 1 1 2 0 0 0 0 0 0 0 0 0 0 0 0 0 0	28 0 0 0 0 0 0 0 0 0 0 0 0 0 0 0 0 0 0 0	3BOOOOOOOOOOOOOOOOOOOOOOOOOOOOOOOOOOOO	HR 0 0 0 0 0 0 0 0 0 0 0 0 0 0 0 0 0 0 0	BB 0 0 1 1 1 0 0 0 0 1 1 1 0 0 0 0 0 0 0	\$B000000000000000000000000000000000000	C 0 0 0 0 0 0 0 0 0 0 0 0 0 0 0 0 0 0 0	000000000000000000000000000000000000000	SAC 0 0 0 0 0 0 0 0 0 0 0 0 0 0 0 0 0 0 0		GDP 0 0 0 0 0 0 0 0 0 0 0 0 0 0 0 0 0 0 0	K 1 1 0 1 2 2 2 1 1 3 1 0 3 1 1 1 1 2 0 0 0 0 1 0 0 2 2 0 0 0 1 1 2 1 0 0 0	P000322269983050333302110360337033000005500	A0000000010000000000000000000000000000	E0000000000000000000000000000000000000	Avg .000 .333 .333 .344 .344 .315 .353 .324 .316 .324 .316 .327 .277 .277 .277 .277 .277 .277 .277 .278 .278 .305 .298 .298 .298 .298 .298 .298 .298 .298 .298 .298 .298 .298 .298 .298 .298 .298 .298 .298 .298 .298 .298 .298 .298 .298 .298 .298 .298 .298 .298 .298 .298 .298 .298 .298 .298 .298 .298 .298 .298 .298 .298 .298 .298 .298 .298 .298 .298 .298 .298 .298 .298 .298 .298 .298 .298 .298 .298 .298 .298 .298 .298 .298 .298 .298 .298 .298 .298 .298 .298 .298 .298 .298 .298 .298 .298 .298 .298 .298 .298 .298 .298 .298 .298 .298 .298 .298 .298 .298 .298 .298 .298 .298 .298 .298 .298 .298 .298 .298 .298 .298 .298 .298 .298 .298 .298 .298 .298 .298 .298 .298 .298 .298 .298 .298 .298 .298 .298 .298 .298 .298 .298 .298 .298 .298 .298 .298 .298 .298 .298 .298 .298 .298 .298 .298 .298 .298 .298 .298 .298 .298 .298 .298 .298 .298 .298 .298 .298 .298 .298 .298 .298 .298 .298 .298 .298 .298 .298 .298 .298 .298 .298 .298 .298 .298 .298 .298 .298 .298 .298 .298 .298 .298 .298 .298 .298 .298 .298 .298 .298 .298 .298 .298 .298 .298 .298 .298 .298 .298 .298 .298 .298 .298 .298 .298 .298 .298 .298 .298 .298 .298 .298 .298 .298 .298 .298 .298 .298 .298 .298 .298 .298 .298 .298 .298 .298 .298 .298 .298 .298 .298 .298 .298 .298 .298 .298 .298 .298 .298 .298 .298 .298 .298 .298 .298 .298 .298 .298 .298 .298 .298 .298 .298 .298 .298 .298 .298 .298 .298 .298 .298 .298 .298 .298 .298 .298 .298 .298 .298 .298 .298 .298 .298 .298 .298 .298 .298 .298 .298 .298 .298 .298 .298 .298 .298 .298 .298 .298 .298 .298 .298 .298 .298 .298 .298 .298 .298 .298 .298 .298 .298 .298 .298 .298 .298 .298 .298 .298 .298 .298 .298 .298 .298 .298 .298 .298 .298 .298 .298 .298 .298 .298 .298 .298 .298 .298 .298 .298 .298
Apr 26 Apr 27 Apr 28 May 04 May 05 May 10 May 11 May 12 May 16 May 17 May 18 Totals	at Ohio State	*dh	3	1 0 0 0 1 0 0 1 0 1 0	2	2	1 1 1 0 0 0 0 0 1 0	0	1	1	0	0	0	0	0	0		0	0	0	.300

On base pct. .385 • Slugging pct. .465

#### **SEASON HIGHLIGHTS**

• Has started 27 games -- 14 at first base, eight in right field, five at designated hitter, and once in left field... hitting .298 (31-of-103) with 24 RBIs, 20 runs, and 11 doubles... has nine multi-hit games (five 2-hit, four 3-hit)... had eight doubles in Big Ten play, which are tied for fifth in the league... went 3-for-4 with a double and RBI in series opener at Maryland (5/16)... went 1-for-5 with a first-inning grand slam -- lowa's first of the season --in a series-opening victory over Michigan State (5/10)... named Big Ten Player of the Week on April 29 -- lowa's first since Jake Adams in 2017 -- after hitting .714 (5-of-7) in three game series at Ohio State (4/26-28) with five RBIs and three runs... had back-to-back two-hit games, finishing 2-for-3 with a double and home run -- the first of his career -- in game one and 2-for-2 with a double and three RBIs in a game two, series-clinching win... had the game-winning RBI single in the bottom of the ninth inning in lowa's 3-2 series-opening victory over No. 30 Nebraska (4/19) and finished 2-for-4 with a double and run scored in the victory... went 3-for-3 with two doubles, four RBIs, and a run scored in series-clinching victory over Rutgers (4/6)... had a pinch-hit triple in the win over Clarke (4/2)... went 3-for-5 with three doubles, four RBIs and two runs scored in series opener at Evansville (3/9)... three doubles tie a single-game school record... went 3-for-5 with two runs and an RBI at Hawaii (2/23) for his first career multi-hit game... had his first career hit against Marshall on Feb. 17.

• Junior college transfer from Southeastern CC... two-time second-team all-region honoree... four-sport (baseball, basketball, football, track) athlete at Pleasantville High School.

CAREE	R STATS	<b>i</b>											
YEAR	AVG.	G-GS	AB	R	Н	2B	3B	HR	RBIS	ВВ	НВР	so	SB-A
2019	.298	43-27	114	20	34	11	1	2	24	12	4	41	0-1
TOTALS	.298	43-27	114	20	34	11	1	2	24	12	4	41	0-1

Instagram: UIBaseball




Twitter: @UIBaseball



# **6 JUSTIN JENKINS**

Jr. • OF • 5-10 • 190 Terre Haute, Ind. • Terre Haute South HS



Ŧ	AB: 5, 4X, LAST AT EVANSVILLE, 3/9/19
E C	H: 2, 13X, LAST AT OHIO STATE, 4/27/19
FR	R: 2, 6X, LAST AT OHIO STATE, 4/27/19
AR	2B: 2 AT NEBRASKA, 4/13/18
-	3B: N/A
	HR: 1, 2X, last vs. Milwaukee, 4/23/19
	RBIs: 3 vs. Cornell College, 2/27/18
	BB: 3 vs. Coe College, 4/11/18
	SB: 1, 12X, LAST AT OHIO STATE, 4/27/19

			;	#6 Je	nkir	ıs, Ju	stin -	43 g	ames	(All	game	es)									
Date Feb 16 Feb 17 Feb 22 Feb 23 Feb 23 Feb 24 Mar 01 Mar 02 Mar 17 Mar 17 Mar 17 Mar 12 Mar 22 Mar 23 Mar 24 Mar 24 Mar 24 Mar 24 Mar 24 Mar 25 Mar 24 Mar 27 Mar 24 Mar 24 Mar 27 Mar 27 Mar 27 Mar 28 Mar 28 Mar 28 Mar 28 Mar 29 Mar 20 Mar	Opponent vs Pittsburgh vs Marshall at Hawaii at Hawaii-1 at Hawaii-2 at Hawaii-2 at Hawaii-2 at Oklahoma State-1 at Oklahoma State-2 at Oklahoma State-2 at Oklahoma State-2 at Oklahoma State-2 at Oklahoma State-1 at Oklahoma State-2 at Oklahoma State-2 at Oklahoma State-2 at Ioklahoma State-2 at Evansville-2 CAL STATE NORTHRI CAL STATE NORTHRI CAL STATE NORTHRI CAL STATE NORTHRI SIMPSON COLLEGE CHICAGO STATE at Indiana at Indiana at Indiana at Indiana at Indiana BRADLEY ILLINOIS ILLINOIS ILLINOIS ILLINOIS ILLINOIS CLARKE UNIVERSITY RUTGERS-1 RUTGERS-2 at Purdue at Purdue-1 at Purdue-1 at Purdue-1 at Purdue-1 at Purdue-2 NORTHERN ILLINOIS NEBRASKA MILWAUKEE at Ohio State at ORIVERSITE ORIVERSITE UC REVINE	Pos "of of of pr/of "of of of of of pr/of "of of o	<b>AB</b> 3124233002510041322132444000001400101120230012	R0110000000000000000000000000000000000	enkir H 0 0 0 2 2 0 0 0 0 0 2 0 0 0 0 0 0 0 0	RBI 0 0 0 0 0 0 0 0 0 0 0 0 0 0 0 0 0 0 0	2B 0 0 0 0 0 0 0 0 0 0 0 0 0 0 0 0 0 0 0	380000000000000000000000000000000000000	HR 000000000000000000000000000000000000	BB 120 0 0 0 1 0 0 0 0 0 0 0 0 0 0 0 0 0 0	SB0110100000000000000000000000000000000	CO000000000000000000000000000000000000	HBP 1 0 0 0 0 0 0 0 0 0 0 0 0 0 0 0 0 0 0	SAC 000000000000000000000000000000000000	\$F000000000000000000000000000000000000	GDP 0 0 0 0 0 0 0 0 0 0 0 0 0 0 0 0 0 0 0	K11100112000111003001110010000001110001000	PO1002211410233005502124121101000010111033211	<b>A</b> 000000000000000000000000000000000000	E0000000000000000000000000000000000000	Avg 0000 0000 0000 2000 1677 1333 1111 1111 1154 167 161 176 176 176 176 176 176 176 176
May 04 May 05 May 10 May 16 May 17	UC IRVINE UC IRVINE MICHIGAN STATE at Maryland at Maryland	*of of of pr/dh of	3 1 0 0	0 0 0 1 1 1	0 0 0	0 0 0	0	0	0 0 0	0 0 0 0	0	0	0	0 0 1 0 0	0 0 0	0 0 0	1 0 0 0	1 0 1 0 2	0 0 0 0	0 0 0 0	.246 .243 .243 .243 .239
Totals	at man plante	20gs	71	12	17	6	Ö	Ŏ	1	14	6	1	1	3	Ö	Ö	22	48	1	Ŏ	.239

On base pct. .372 • Slugging pct. .282

**2019 GAME-BY-GAME STATS** 

#### **SEASON HIGHLIGHTS**

- Has started 20 games in center field... has lowa's best outfield arm and is the Hawkeyes' best baserunner... primarily a late-inning defensive replacement... hitting .239 (17-of-71) with 12 runs... has five multi-hit games (five 2-hit)... went 2-for-2 with an RBI and two runs scored in game two win at Ohio State (4/27)... hit a no-doubt, walk-off, solo home run to right field -- his first career walk-off and second career home run -- in the 12-inning victory over Milwaukee (4/23)... also had an outfield assist to gun down the Panthers' go-ahead run at the plate in the top of the 12th to complete a 8-2 double play... had two hits, finishing 2-for-4 in the series opener at Purdue (4/12)... went 2-for-3 with a walk in the series finale at Indiana (3/24)... went 2-for-4 with two RBIs in lowa's 10-8 win at Hawaii (2/23).
- Started 45 games last season -- all in center field... hit .245 (35-of-143) with 20 RBIs and 23 runs... drew 25 walks... hit safely in 28 games and reached safely in 36 contests... had seven multi-hit games -- all two-hit contests.


CAREE	R STATS												
YEAR	AVG.	G-GS	AB	R	Н	2B	3B	HR	RBIS	ВВ	НВР	so	SB-A
2017	.148	41-6	27	7	4	2	0	0	3	5	3	10	2-2
2018	.245	50-45	143	23	35	7	0	1	20	25	7	45	4-7
2019	.239	43-20	71	12	17	0	0	1	6	14	1	22	6-7
TOTALS	.232	134-71	241	42	56	9	0	2	29	44	11	77	12-16

Instagram: UIBaseball



Twitter: @UIBaseball





AB: 6 vs. MINNESOTA, 5/27/17

H: 2, 7X, LAST VS. MINNESOTA, 5/27/17

R: 2 vs. Northwestern, 5/28/17

2B: 1, 4X, LAST VS. CS NORTHRIDGE, 3/17/19

3B: N/A

HR: 1, 2X, LAST AT WESTERN ILLINOIS, 5/2/17

RBIs: 3 vs. Northern Illinois, 3/7/17

BB: 3 vs. Bucknell, 3/11/17

SB: 1, 2X, LAST VS. OAKLAND, 2/17/18

#### **PITCHING**

IP: 8.0 vs. CS Northridge, 3/17/19

H: 8 AT EVANSVILLE, 3/10/19

R: 6 vs. Rutgers, 4/6/19

ER: 5 vs. Northern Illinois, 3/7/17

SO: 11 vs. Marshall, 5/18/18

BB: 5 AT OKLAHOMA STATE, 3/2/19

#### 2019 GAME-BY-GAME STATS

Opponent vs Marshall at Hawai'i-1 at Hawai'i-2

	#	‡7 Jι	ıdkiı	ns, Gr	ant -	32 g	ames	(All	game	es)									
	AB	<b>R</b> 0	Н	RBI 0	2B	3B ()	HR	ВВ	SB ()	cs 0	НВР		SF ()	GDP	<b>K</b> 0	PO	A	<b>E</b>	Avg .000
	0	0	0	0	0	0	0	0	0	0	0	0	0	0	0	0	0	0	.000
	ĭ	ŏ	ŏ	ŏ	ŏ	ŏ	ŏ	Ó	ŏ	ŏ	ŏ	ŏ	ŏ	ŏ	ŏ	ŏ	ŏ	ŏ	.000
	0	0	0	0	0	0	0	0	0	0	0	0	0	0	0	1	0	0	.000
	0	0	0	0	0	0	0	1	0	0	0	0	0	0	0	0	0	0	.000
	0	0	0	0	0	0	0	0	0	0	0	0	0	0	0	0	1	0	.000
	0	Ŭ.	0	Ŭ.	0	0	0	Ŏ	0	0	0	Ü	0	0	0	.0	1	Ŭ.	.000
	3	0	0	Ü	0	0	0	Ü	0	0	0	0	0	0	1	11	1	0	.000
	1	0	0	0	0	0	0	0	0	0	0	0	0	0	0	0	0	0	.200
	2	1	0	ő	0	0	Ŭ	1	Ü	0	0	Ö	0	ő	0	6	6	0	.143
	1	Ó	ŏ	Ŏ	ŏ	Ŏ	Ŏ	Ó	Ŏ	Ŏ	Ŏ	Ŏ	Ŏ	ŏ	Ŏ	ő	Ŏ	Ŏ	.125
b	2	Ō	Ť	Ō	0	Ō	Ō	Õ	Õ	Õ	Õ	Õ	0	0	Ť	3	Ō	Ō	.200
	2	0	0	0	0	0	0	0	0	0	0	0	0	0	1	0	0	0	.167
	0	0	0	0	0	0	0	0	0	0	0	0	0	0	0	0	3	0	.167
	Q	0	0	0	0	0	0	1	0	0	0	0	0	0	0	0	0	0	.167
	1	Ü	1	2	0	Ü	0	Ü	Ü	0	0	Ü	Ü	0	0	0	Ü	0	.231

Feb 17	vs Marshall	*D	AΒ	0	n	NDI ()	2 <b>B</b>	0	ΠK	0	0	0	ПВР	OAC	0	GDP U	0	1	A 1	5	.000
Feb 23	at Hawai'i-1	ph	Õ	ñ	ň	ñ	ñ	ñ	ñ	1	ñ	ñ	ñ	ñ	Õ	ŏ	Õ	Ó	Ó	Õ	.000
Feb 23	at Hawai'i-2	ph	1	ň	ň	ň	ñ	ň	ň	'n	ñ	ň	ň	ň	ň	ň	ň	ñ	ň	ň	.000
Feb 24	at Hawai'i	*p	'n	ň	ň	ň	ñ	ñ	ñ	ñ	ñ	ñ	ñ	ñ	ň	ň	ñ	1	ň	ň	.000
Mar 01	at Oklahoma State-2	ph	ň	ň	ň	ň	ñ	ñ	ň	1	ñ	ñ	ñ	ñ	ň	ň	ñ	'n	ň	ň	.000
Mar 02	at Oklahoma State	*p	ň	ň	ň	ň	ñ	ñ	ñ	'n	ñ	ñ	ñ	ñ	ň	ň	ñ	ñ	1	ň	.000
Mar 10	at Evansville-2	*p	ň	ň	ň	ň	ñ	ñ	ň	ñ	ñ	ñ	ñ	ñ	ň	ň	ñ	ñ	1	ň	.000
Mar 16	CAL STATE NORTHRI	*1b	3	ñ	ñ	ŏ	ñ	ñ	ñ	ñ	ñ	ñ	ñ	ñ	Õ	ŏ	1	11	1	ñ	.000
Mar 17	CAL STATE NORTHRI	ph	1	ñ	1	ž	1	ñ	ŏ	Õ	ñ	ñ	Õ	ñ	ñ	ŏ	Ó	.0	ó	ň	.200
Mar 17	CAL STATE NORTHRI	*n	Ó	ň	Ò	Ō	Ó	ň	ň	ň	ň	ň	ň	ň	ň	ŏ	ň	ň	2	ň	.200
Mar 19	SIMPSON COLLEGE	*p *1b	ž	1	ň	ň	ň	ň	ň	ĭ	ň	ň	ň	ň	ň	ň	ň	6	ō	ň	.143
Mar 20	CHICAGO STATE	dq	1	Ó	ň	ň	ň	ň	ň	Ò	ň	ň	ň	ň	ň	ŏ	ň	ň	ň	ň	.125
Mar 22	at Indiana	ph/1b	ż	ň	1	ň	ň	ň	ň	ň	ň	ň	ň	ň	ň	ň	ĭ	3	ň	ň	.200
Mar 23	at Indiana	*dh	2	Ŏ	Ó	ŏ	Ŏ	Ŏ	Ŏ	Ŏ	ŏ	Ŏ	Ŏ	Ŏ	Ŏ	ŏ	1	ŏ	ŏ	Ŏ	.167
Mar 24	at Indiana	*p	ō	Ŏ	Ŏ	ŏ	Ŏ	Ŏ	Ŏ	Ŏ	Ŏ	Ŏ	Ŏ	Ŏ	Ŏ	ŏ	Ó	Ŏ	3	Ŏ	.167
Mar 26	BRADLEY	ph	Ō	Õ	Õ	Õ	Õ	Õ	Õ	1	Ō	Õ	Ō	Ō	Ō	Õ	Õ	Ō	Ō	Ō	.167
Mar 29	ILLINOIS	ph	Ĭ.	Õ	1	2	Õ	Õ	Õ	Ó	Õ	Õ	Õ	Õ	Õ	Õ	Õ	Õ	Õ	Õ	.231
Mar 30	ILLINOIS	ph	1	Õ	Ó	0	Õ	Ō	Ō	Ō	Ō	Ō	Ō	Ō	Ō	Ō	1	Ō	Ō	Ō	.214
Mar 31	ILLINOIS	*p	0	0	0	0	0	0	0	0	0	0	0	Ó	0	0	0	0	1	0	.214
Apr 02	CLARKE UNIVERSITY	ph	1	0	1	0	0	0	0	0	0	0	0	0	0	0	0	0	0	0	.267
Apr 03	ILLINOIS STATE	*1b	2	0	0	0	0	0	0	0	0	0	0	Ó	0	0	1	5	0	0	.235
Apr 06	RUTGERS-2	*p	0	0	0	0	0	0	0	0	0	0	0	0	0	0	0	1	1	0	.235
Apr 10	at Bradley	ph	1	0	0	0	0	0	0	0	0	0	0	0	0	0	0	0	0	0	.222
Apr 13	at Purdué-1	ph	1	0	0	0	0	0	0	0	0	0	0	0	0	1	0	0	0	0	.211
Apr 13	at Purdue-2	*p	0	0	0	0	0	0	0	0	0	0	0	0	0	0	0	2	1	0	.211
Apr 21	NEBRASKA	*p	0	0	0	0	0	0	0	0	0	0	0	0	0	0	0	0	3	1	.211
Apr 28	at Ohio State	*p	0	0	0	0	0	0	0	0	0	0	0	0	0	0	0	0	0	1	.211
May 01	WESTERN ILLINOIS	ph/dh	0	0	0	1	0	0	0	0	0	0	0	0	1	0	0	0	0	0	.211
May 03	UC IRVINE	ph/dh	1	0	0	1	0	0	0	1	0	0	0	0	0	0	- 1	0	0	0	.200
May 05	UC IRVINE	*p	0	0	0	0	0	0	0	0	0	0	0	0	0	0	0	0	1	0	.200
May 12	MICHIGAN STATE	*p	0	0	0	0	0	0	0	0	0	0	0	0	0	0	0	0	2	0	.200
May 18	at Maryland	*p	0	0	0	0	0	0	0	0	0	0	0	0	0	0	0	3	_1_	0	.200
Totals		18gs	20	1	4	6	1	0	0	5	0	0	0	0	1	1	6	33	19	2	.200

On base pct. .346 • Slugging pct. .250

#### #7 Judkins, Grant - 14 appearances (All games)

Date	Opponent	GS	IP	н	R	ER	BB	SO	2B	3B	HR	WP	BK	HBP	IBB	Score	W-L	Sv	ERA	NP
Feb 17	vs Marshall	*	6.0	0	0	0	3	11	0	0	0	0	0	1	0	10-0	1-0	0	0.00	83
Feb 24	at Hawai'i	*	5.0	3	1	1	3	3	1	0	0	0	0	0	0	7-8	1-0	0	0.82	89
Mar 02	at Oklahoma State	*	5.0	3	0	0	5	6	0	0	0	0	0	1	0	3-2	1-0	0	0.56	90
Mar 10	at Evansville-2	*	5.2	8	3	3	2	5	3	0	0	1	0	0	0	1-3	1-1	0	1.66	95
Mar 17	CAL STATE NORTHRI	*	8.0	3	1	1	1	5	1	0	0	0	0	0	0	3-1	2-1	0	1.52	102
Mar 24	at Indiana	*	6.0	5	4	2	2	4	1	0	2	1	0	0	0	1-7	2-2	0	1.77	103
Mar 31	ILLINOIS	*	7.0	6	1	1	1	5	1	- 1	0	0	0	0	0	3-1	3-2	0	1.69	100
Apr 06	RUTGERS-2	*	5.0	7	6	1	2	2	1	1	1	0	0	0	0	3-15	3-3	0	1.70	89
Apr 13	at Purdue-2	*	7.2	7	3	3	2	3	1	0	1	0	0	0	0	6-3	4-3	0	1.95	113
Apr 21	NEBRASKA	*	7.0	3	3	1	0	4	0	0	1	0	0	0	0	2-3	4-4	0	1.88	93
Apr 28	at Ohio State	*	6.0	6	4	3	2	4	1	1	0	1	0	0	0	1-5	4-5	0	2.11	94
May 05	UC IRVINE	*	4.0	6	3	2	2	3	1	0	1	1	0	0	0	4-15	4-6	0	2.24	88
May 12	MICHIGAN STATE	*	6.0	5	1	1	1	7	2	0	0	0	0	0	0	5-7	4-6	0	2.18	85
May 18	at Maryland	*	3.0	3	4	2	3	2	0	0	2	1	0	0	0	8-10	4-6	0	2.32	59
Totals	•	14	81.1	65	34	21	29	64	13	3	8	5	0	2	0	57-80	4-6	0	2.32	

#### **SEASON HIGHLIGHTS**

• lowa's No. 3 starter... is 4-6 with a 2.32 ERA with 64 strikeouts in 14 starts...has also started three games at first base and one at designated hitter... has allowed three earned runs or less in all 14 starts... ranks in top 11 in the Big Ten in three categories -- second in ERA (2.32), eighth in batting average against (.219) and 11th in innings (81.1)... in Big Ten games is tied for ninth in ERA (2.64), 12th in batting average against (.235), and tied for 12th in innings (47.2)... hitting .400 (4-of-10) as a pinch hitter with five RBIs and three walks... named the Collegiate Baseball National Player of the Week (2/18), NCBWA National Pitcher of the Week Big Ten Pitcher of the Week (2/19), and Big Ten Pitcher of the Week (2/18) for his efforts against Marshall (2/17)... notched a quality start, pitching a career-high six innings of no-hit ball, allowing no runs with a career-high 11 strikeouts... went five innings, allowing one run on three hits in a no-decision at Hawaii (2/24)...tossed five shutout innings, scattering three hits and fanning six in a no-decision at No. 19 Oklahoma State (3/2)... logged a career-high eight innings, allowing one run on three hits and fanning five in a victory over Cal State Northridge (3/17) in game three of the series... had a pinch-hit, game-winning two-run double in the bottom of the ninth inning in a 5-4 win over Cal State Northridge (3/17) in game two... had a pinch-hit, two-run single in game one win over No. Illinois (3/29)... earned his third win, allowing one run on six hits and fanning five over seven innings against No. 23 Illinois (3/31)... notched his fourth win. allowing three runs on seven hits over 7 2/3 innings at Purdue (4/13)... scattered three hits and allowed three runs (one earned) over seven innings against No. 30 Nebraska (4/21)... had his shortest outing of the season, allowing three runs (two earned) on six hits over four innings in a loss to No. 18 UC Irvine (5/5)... went six innings, allowing one run on five hits with seven strikeouts in a no-decision against Michigan State (5/12).

CAREER	STATS												
YEAR	AVG.	G-GS	AB	R	Н	2B	3B	HR	RBIS	ВВ	НВР	so	SB-A
2017	.270	37-31	111	11	30	1	0	2	16	19	4	27	1-3
2018	.167	18-9	30	3	5	2	0	0	3	11	2	8	1-1
2019	.200	18-4	20	1	4	1	0	0	6	5	0	6	0-0
TOTALS	.242	73-44	161	15	39	4	0	2	25	35	6	41	2-4
YEAR	ERA	W-L	APP	GS	CG	SHO	sv	IP	н	R	ER	ВВ	so
2017	7.59	1-0	10	5	0	0/0	0	21.1	28	20	18	10	23
2018	4.12	1-0	13	1	0	0/0	0	39.1	40	20	18	11	37
2019	2.32	4-6	14	14	0	0/1	0	81.1	65	34	21	29	64
TOTALS	3.61	6-6	37	20	0	0/1	0	142.0	133	74	57	50	124

Instagram: UIBaseball




Twitter: @UIBaseball



# 8 LUKE FARLEY

Sr. • OF • 6-0 • 200

Denver, Iowa • Waterloo Columbus HS



#### **2019 GAME-BY-GAME STATS**

On base pct. .389 • Slugging pct. .256

#### AB: 4, 3X, LAST AT PURDUE, 4/13/19

H: 2, 4X, LAST AT PURDUE, 4/12/19

R: 2, 3X, LAST VS. SAVANNAH STATE, 3/13/16

2B: 1, 7X, LAST AT OHIO STATE, 4/28/19

3B: 1 AT ILLINOIS, 3/31/18

HR: 1 vs. MICHIGAN, 4/23/16

RBIs: 4 vs. Northwestern College, 3/8/16

BB: 2, 3X, LAST AT OHIO STATE, 4/28/19

SB: 1 vs. UNLV, 3/31/17

#### **SEASON HIGHLIGHTS**

- Plays primarily as a pinch-hitter... has started 12 games -- seven times as the designated hitter, twice in left field, and three times in right field... has scored four runs... finished 2-for-4 with an RBI in series opener at Purdue (4/12)... went 1-for-3 with a run and RBI against Simpson College (3/19).
- Appeared in 20 games last season, making two starts -- once in left field and once as the DH... hit .167 (5-for-30) with four runs and two RBIs

CAREE	R STATS	5											
YEAR	AVG.	G-GS	AB	R	н	2B	3B	HR	RBIS	ВВ	НВР	so	SB-A
2016	.239	29-14	46	10	11	3	0	1	12	13	2	16	1-1
2017	.235	22-7	34	3	8	1	0	0	1	7	1	18	1-2
2018	.167	20-2	30	4	5	2	1	0	2	1	1	10	0-0
2019	.233	22-12	43	4	10	1	0	0	3	8	3	14	0-0
TOTALS	.222	93-35	153	21	34	7	1	1	18	29	7	58	2-3

Instagram: UIBaseball




Twitter: @UIBaseball



# 9 BEN NORMAN

Jr. • OF • 6-2 • 200
Des Moines, Iowa • Roosevelt HS

**2019 GAME-BY-GAME STATS** 



¥	AB: 6, 3X, LAST VS. MILWAUKEE, 4/23/19
91.H	H: 4 at Kansas State, 3/19/17
	R: 3, 4X, last vs. Nebraska, 4/20/19
AR	2B: 2, 2X, LAST VS. MICHIGAN STATE, 5/11/19
_	3B: 1, 4X, last vs. Indiana, 3/23/18
	HR: 1, 7X, last vs. Nebraska, 4/20/19
	RBIs: 4, 2X, LAST AT PURDUE, 4/12/19
	BB: 2, 8X, LAST AT OHIO STATE, 4/27/19
	SB: 2. 3X. LAST VS. CS NORTHRIDGE, 3/17/19

			#	Nor	nan, E	3en - 5	i2 ga	mes	(All g	james	s)								
Date Feb 15 Feb 16 Feb 17 Feb 22 Feb 23 Feb 23 Feb 23 Mar 01 Mar 01 Mar 10 Mar 10 Mar 10 Mar 17 Mar 17 Mar 17 Mar 17 Mar 17 Mar 17 Mar 20 Mar 20 Mar 20 Mar 23 Mar 24 Mar 29 Mar 29	Opponent vs George Mason vs Pittsburgh vs Marshall at Hawaii-1 at Hawaii-1 at Hawaii-1 at Oklahoma State-1 at Oklahoma State-1 at Oklahoma State at Evansville-1 at Evansville-1 at Evansville-1 cal STATE NORTHRI CAL STATE AUGRENE	Pos "of "of/of "of/of "of/of "of/of "of/of "of/of "of "of "of "of "of "of "of "of "of "	AB342354554334535544544444	RO 133 300 00 11 11 11 10 00 11 11 11 11 11 11 1	RBI 0 0 4 4 0 0 0 1 1 0 0 0 0 1 1 1 1 0 0 0 1 1 1 0 0 1 1 1 0 0 1 1 1 1 0 0 1 1 1 1 0 0 1 1 1 1 1 1 1 1 1 1 1 1 1 1 1 1 1 1 1 1	2B 1 1 0 0 0 0 0 0 0 0 0 0 0 0 0 0 0 0 0	3B 0 0 0 0 0 0 0 0 0 0 0 0 0 0 0 0 0 0 0	HR 0 1 0 0 0 0 0 0 0 0 0 0 0 0 0 0 0 0 0	BB 1 1 2 1 0 0 0 0 0 1 0 0 0 0 0 0 0 0 0 0	SB 0 2 0 1 1 0 0 0 0 0 0 0 0 0 0 0 0 0 0 0	CS H 0 0 0 0 0 0 0 0 0 0 0 0 0 0 0 0 0 0 0	BBP SA(A) (1) (1) (1) (1) (1) (1) (1) (1) (1) (1		000000000000000000000000000000000000000	K1000122000300111100100011221111	PO 23 30 0 44 03 11 31 14 22 22 11 11 11	A 0 0 0 0 0 0 0 0 0 0 0 0 0 0 0 0 0 0 0	E0000000000000000000000000000000000000	Avg .333 .571 .444 .333 .235 .190 .226 .220 .220 .220 .220 .220 .226 .258 .273 .268 .273 .268 .273 .266 .275 .276 .276 .276 .276
Mar 17 Mar 19 Mar 19 Mar 22 Mar 22 Mar 22 Mar 23 Mar 26 Mar 26 Mar 30 Mar 30 Apr 02 Apr 03 Apr 03 Apr 04 Apr 10 Apr 10 Apr 11 Apr 12 Apr 12 Apr 13 Apr 14 Apr 12 Apr 13 Apr 14 Apr 15 Apr 19 Apr 21 Apr 20 Apr 21 Apr 21 Apr 21 Apr 21 Apr 20 Apr 21 Apr 21 Ap	CAL STATE NORTHRI CAL STATE NORTHRI SIMPSON COLLEGE CHICAGO STATE at Indiana at Indiana at Indiana BRADLEY ILLINOIS ILLINOIS ILLINOIS ILLINOIS CLARKE UNIVERSITY ILLINOIS STATE RUTGERS-1 RUTGERS-1 RUTGERS-2 at Bradley at Purdue at Purdue-1 at Purd	*of/of	5 4 4 4 4 4 4 4 2 4 3 5 4 4 3 3 3 4 4 4 2 4 4 4 6 6 4 6 4 3 2 3 3 3 3 3 4		0 1 1 1 1 0 0 0 1 1 1 1 0 0 0 0 0 0 0 0	001000000000000000000000000000000000000		000000000000000000000000000000000000000	0 0 1 0 0 1 1 0 0 1 0 0 0 0 0 0 0 0 0 0	2000000001000000010000010010000	010000000000000000000000000000000000000	0 0 0 0 0 0 0 0 0 0 0 0 0 0 0 0 0 0 0			10000112221111200112000112002110000	3 1 4 2 2 2 1 1 1 1 1 1 6 1 2 2 2 2 1 1 2 1 2		000000000000000000000000000000000000000	259 267 268 267 266 267 266 275 269 268 256 256 256 256 256 248 244 236 241 236 241 238 241 236 241 236
May 11 May 12 May 16 May 17 May 18 Totals	MICHIGAN STATE MICHIGAN STATE at Maryland at Maryland at Maryland	*of *of *of *of *of 52gs	4 5 2 4 197 3	1 2 1 1 1 3 0 0 1 0	0 2 0 0	2 0 1 0 0	0 0 0 0	0 0 0 0 0	0 0 0 0 1	0 0 1 0 0	0 0 0 0 0	0 (0 0 (0 0 (0 0 (0 5	0 0 0	0	0 1 0 1 0 40	4 0 4 1 3 105	0 0 0 0 0	0 0 0 0 0	.242 .242 .251 .249 .244

On base pct. .329 • Slugging pct. .396

#### **SEASON HIGHLIGHTS**

- Only Hawkeye to start all 52 games -- 16 in right field, 28 in center field, and eight in left field... hitting .244 (48-of-197) with six home runs, 34 RBIs, and 31 runs... has 11 multi-hit games (five 2-hit, six 3-hit)... tied for 10th in the Big Ten in steals (12)... in Big Ten games, is tied for eighth in runs (18)... went 3-for-4 with a double and two RBIs in series opener at Maryland (5/16)... had two doubles, finishing 2-for-4 in game two against Michigan State (5/11)... went 3-for-6 with a three-run home run and double and three runs scored in lowa's series-clinching win over No. 30 Nebraska (4/20)... finished 2-for-4 and tied a career-high with four RBIs in game one win at Purdue (4/12)... hit his fifth home run and drove in a pair in series finale (4/13)... went 3-for-4 with a double and run scored against Bradley (3/26)... hit his fourth home run at Indiana (3/23), finishing 1-for-4... went 2-for-4 with a double and RBI against Simpson College (3/19)... went 3-for-5 with two steals in game two against Cal State Northridge (3/17)... hit his third homer at Evansville (3/9), going 1-for-3 with two runs and two RBIs... went 3-for-5 with three runs and three RBIs at Hawaii (2/24)... hit a two-run home run and had a double and steal... had a career day against Pittsburgh (2/16), finishing 3-for-4 with a home run and a career-high 4 RBIs, while tying career bests of three runs scored and two stolen bases.
- One of the best athletes on the team... started 29 games in 2018... hit safely in 16 games and reached base safely in 26 contests... hit .189 with 12 RBIs and 12 runs scored... had three triples on the season, which were tied for fourth in the Big Ten... played in the Cape Cod League for the Harwich Mariners in summer of 2018.

CAREER	R STATS												
YEAR	AVG.	G-GS	AB	R	Н	2B	3B	HR	RBIS	ВВ	НВР	so	SB-A
2017	.296	59-56	206	34	61	12	1	1	20	29	6	33	14-19
2018	.189	47-29	106	12	20	5	3	0	12	12	4	31	1-2
2019	.244	52-52	197	31	48	12	0	6	34	21	5	40	12-14
TOTALS	.253	158-137	509	77	129	29	4	7	66	62	15	104	27-35

Instagram: UIBaseball



Twitter: @UIBaseball



# **10 DEREK LIEURANCE**

RS Jr. • RHP • 6-0 • 210 Cascade, Iowa • NIACC • Cascade HS



#### 2019 GAME-BY-GAME STATS

#10 Lieurance, Derek - 2 appearances (All games)

Date	Opponent	GS	IP	н	R	ER	BB	SO	2B	3B	HR	WP	BK	HBP	IBB	Score	W-L	Sv	ERA	NP
Feb 15	vs George Mason		0.0	0	0	0	2	0	0	0	0	0	0	0	0	2-7	0-0	0	0.00	9
Apr 03 Totals	ILLINOIŠ STATE		0.0	2	3	2	0	0	1	0	0	0	0	0	0	6-11	0-0	0 9	99.00	6
Totals		0	0.0	2	3	2	2	0	1	0	0	0	0	0	0	8-18	0-0	0 9	99.00	_

IP: 2.0 vs. COE COLLEGE, 4/11/18

H: 2 vs. Illinois State, 4/3/19

R: 2, 3X, LAST VS. ILLINOIS STATE, 4/3/19

ER: 2, 2X, LAST VS. ILLINOIS STATE, 4/3/19

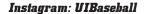
SO: 2, 2X, LAST VS. MISSOURI, 5/1/18

BB: 3 AT NEBRASKA, 4/13/18

#### **SEASON HIGHLIGHTS**

- Has appeared in two games.
- Went1-0 with a 4.26 ERA in seven appearances... had seven strikeouts in 6 1/3 innings

CAREER	R STATS												
YEAR	ERA	W-L	APP	GS	CG	SHO	SV	IP	Н	R	ER	ВВ	so
2018	4.26	1-0	7	0	0	0/0	0	6.1	2	5	3	5	7
2019	99.00	0-0	2	0	0	0/0	0	0.0	2	3	2	2	0
TOTALS	7.11	1-0	9	0	0	0/0	0	6.1	4	8	5	7	7









# 11 COLE MCDONALD

Sr. • RHP • 6-1 • 220 New Hampton, Iowa • New Hampton HS

# EIG

#### **2019 GAME-BY-GAME STATS**

On base per ... On Oragging per ...

	#11	McDonald.	Cole - 14	appearances	(All gan	nes)
--	-----	-----------	-----------	-------------	----------	------

Date	Opponent	GS	IP	Н	R	ER	BB	SO	2B	3B	HR	WP	BK	HBP	IBB	Score	W-L	Sv	ERA	NP
Feb 15	vs George Mason	*	4.0	5	4	4	2	4	0	1	1	1	0	0	0	2-7	0-1	0	9.00	75
Feb 22	at Hawai'i	*	3.2	7	5	5	2	4	2	1	0	0	0	0	0	1-7	0-2	0	10.57	85
Mar 01	at Oklahoma State-1	*	6.0	3	3	1	2	4	2	0	0	0	0	2	0	4-5	0-2	0	6.59	96
Mar 09	at Evansville	*	6.0	5	1	1	3	5	2	0	0	1	0	0	0	18-7	1-2	0	5.03	84
Mar 16	CAL STATE NORTHRI	*	5.0	6	4	4	3	4	3	0	0	0	0	0	0	5-8	1-3	0	5.47	88
Mar 22	at Indiana	*	7.0	6	2	2	1	11	1	0	1	2	0	0	0	2-3	1-3	0	4.83	108
Mar 29	ILLINOIS	*	6.0	8	4	4	3	5	4	0	0	0	0	0	0	8-4	1-3	0	5.02	95
Apr 05	RUTGERS	*	6.1	7	0	0	3	8	0	0	0	1	0	0	0	6-1	2-3	0	4.30	117
Apr 12	at Purdue	*	6.0	4	1	1	3	1	1	1	0	1	0	0	0	10-4	3-3	0	3.96	95
Apr 19	NEBRASKA	*	6.0	6	2	2	2	4	0	0	0	0	0	1	0	3-2	3-3	0	3.86	108
Apr 26	at Ohio State	*	8.0	6	2	2	1	8	3	0	0	0	0	0	0	4-2	4-3	0	3.66	110
May 03	UC IRVINE	*	7.0	5	2	1	2	5	2	0	0	0	0	1	0	6-3	5-3	0	3.42	108
May 10	MICHIGAN STATE	*	5.0	7	3	3	1	7	2	0	0	1	0	0	0	7-5	5-3	0	3.55	89
May 16	at Maryland	*	5.0	6	4	4	0	4	0	0	1	2	0	0	0	6-8	5-3	0	3.78	96
Totals	•	14	81.0	81	37	34	28	74	22	3	3	9	0	4	0	82-66	5-3	0	3.78	-

### IP: 8.0 AT OHIO STATE, 4/26/19

H: 8 vs. ILLINOIS, 3/29/19

R: 5, 3X, LAST AT HAWAII, 2/22/19

ER: 5, 3X, LAST AT HAWAII, 2/22/19

SO: 11 AT INDIANA, 3/22/19

BB: 4, 2X, LAST AT ILLINOIS, 4/1/18

#### SEASON HIGHLIGHTS

• Friday night starter... has a low 90's fastball with a sharp breaking ball/slider and excellent command... one of four team captains... named to Big Ten Preseason Honors List... rated as the 13th-best draft prospect in the Big Ten Conference and the 335th-best prospect nationally by D1Baseball.com... is 5-3 with a 3.78 ERA in 14 starts... is 3-0 with a 3.28 ERA with 48 strikeouts in 49 1/3 innings in Big Ten play... has four games with seven or more strikeouts... is tied for ninth in Big Ten in strikeouts looking (23), 12th in innings (81.0), and tied for 15th in strikeouts (74)... in leagues games, ranked in top-10 in three categories -- tied for fifth in strikeouts looking (16), tied for seventh in innings (49.1), and tied for 10th in strikeouts (48)... logged five innings, allowing three runs on seven hits with seven strikeouts in a no-decision against Michigan State (5/10)... tallied his third consecutive win, allowing two runs (one earned) on five hits over seven innings against UC Irvine (5/3)... notched his second straight win and fourth overall, pitching a career-high eight innings at Ohio State (4/26)... allowed two runs on six hits and fanned eight while issuing one walk... tallied his third win, allowing one run on four hits over six innings at Purdue (4/12)... notched tallied his second win, scattering seven hits and striking out eight over 6 1/3 innings against Rutgers (4/5)... notched his third quality start at Indiana (3/22), allowing two runs on six hits over seven innings... had a career-high 11 strikeouts... notched his first win and a quality start at Evansville (3/9), allowing one run on five hits over six innings, fanning five... posted his first quality start, allowing three runs (one earned) on three hits over six innings in a no-decision at No. 19 Oklahoma State (3/1).

• Went 3-2 with a 3.23 ERA in 11 starts last season... had 52 strikeouts in 55 2/3 innings... allowed two earned runs or fewer in eight of his 11 starts... went 2-0 with a 3.00 ERA in Big Ten play... ERA ranked 13th and

CAREE	R STAT	5											
YEAR	ERA	W-L	APP	GS	CG	SHO	sv	IP	н	R	ER	ВВ	so
2016	3.33	4-1	10	8	0	0/2	0	24.1	23	9	9	6	29
2017	6.96	2-4	13	11	0	0/0	0	42.2	52	34	33	22	39
2018	3.23	3-2	11	11	0	0/0	0	55.2	52	24	20	17	52
2019	3.78	5-3	14	14	0	0/0	0	81.0	81	37	34	28	74
TOTALS	4.24	14-10	48	44	0	0/2	0	203.2	208	104	96	73	194

Instagram: UIBaseball




Twitter: @UIBaseball



# 12 DREW IRVINE

Fr. • RHP • 6-3 • 175 Waukee, Iowa • Waukee HS



# #12 Irvine, Drew - 14 appearances (All games) #12 Irvine, Drew - 14 appearances (All games) #13 Irvine, Drew - 14 appearances (All games) #14 Irvine, Drew - 14 appearances (All games) #15 Irvine, Drew - 14 appearances (All games) #16 Irvine, Drew - 14 appearances (All games) #17 Irvine, Drew - 14 appearances (All games) #18 Irvine, Drew - 14 appearances (All games) #19 Irvine, Drew - 14 appearances (All games) #19 Irvine, Drew - 14 appearances (All games) #19 Irvine, Drew - 14 appearances (All games) #10 Irvine, Drew - 14 appearances (All games) #18 Irvine, Drew - 14 appearances (All games) #19 Irvine, Drew - 14 appearances (All games) #10 Irvine, Drew - 14 appearances (All games) #18 Irvine, Drew - 14 app

# IP: 2.0, 2X, LAST AT INDIANA, 3/23/19 H: 4 AT INDIANA, 3/23/19 R: 3, 2X, LAST VS. NEBRASKA, 4/20/19 ER: 3 AT INDIANA, 3/23/19 SO: 1, 4X, LAST VS. MICHIGAN STATE, 5/11/19 BB: 2, 3X, VS. MICHIGAN STATE, 5/11/19

#### **SEASON HIGHLIGHTS**

- Is 1-0 with a 7.04 ERA in 14 appearances, spanning 15 1/3 innings... earned his first career win, pitching two scoreless innings at Hawaii (2/23)... made his Hawkeye debut against George Mason (2/15).
- Two-time all-state, all-district, and all-conference selection at Waukee High School... went 8-2 with a 1.27 ERA as a senior and 9-2 with a 1.13 ERA as a junior... ranked as a top-500 prospect nationally by Perfect Game.

CAREER	STATS	5											
YEAR	ERA	W-L	APP	GS	CG	SHO	sv	IP	н	R	ER	ВВ	so
2019	7.04	1-0	14	0	0	0/0	0	15.1	18	14	12	8	4
TOTALS	7.04	1-0	14	0	0	0/0	0	15.1	18	14	12	8	4


Instagram: UIBaseball



Twitter: @UIBaseball

# 13 MATT BERST

#### So. • C • 6-0 • 200 Cedar Rapids, Iowa • Cedar Rapids Kennedy HS



#### **2019 GAME-BY-GAME STATS**

				#13	Ве	rst, M	att -	9 gar	nes (	All ga	ames	)									
Date Feb 16	Opponent vs Pittsburgh	Pos ph	AB 1	R O	Н	RBI 0	2B ∩	3B ()	HR O	BB ()	SB	cs 0	НВР ∩	SAC	SF ()	GDP ()	<b>K</b>	<b>PO</b>	<b>A</b>	E 0	Avg .000
Feb 17	vs Marshall	ph/dh	3	Ŏ	Ĭ	Ŏ	Ĭ	Ŏ	Ŏ	Ŏ	Ŏ	Ŏ	Ŏ	Ŏ	Ŏ	Ŏ	Ĭ	Ŏ	Ŏ	Ŏ	.250
Feb 23	at Hawai'i-1	pr/dh	1	1	0	0	0	0	0	0	1	0	0	0	0	0	1	0	0	0	.200
Feb 23	at Hawai'i-2	pr	0	1	0	0	0	0	0	0	- 1	0	0	0	0	0	0	0	0	0	.200
Mar 01	at Oklahoma State-2	pr	0	0	0	0	0	0	0	0	0	- 1	0	0	0	0	0	0	0	0	.200
Mar 09	at Evansville	ph	1	0	0	0	0	0	0	0	0	0	0	0	0	0	0	0	0	0	.167
Mar 10	at Evansville-2	*'c	3	0	0	0	0	0	0	0	0	0	0	0	0	0	- 1	7	1	0	.111
Mar 17	CAL STATE NORTHRI	С	0	1	0	0	0	0	0	1	0	0	0	0	0	0	0	1	0	0	.111
Mar 23	at Indiana	ph	1	0	0	0	0	0	0	0	0	0	0	0	0	0	0	0	0	0	.100
Totals		1gs	10	3	1	0	1	0	0	1	2	1	0	0	0	0	3	8	1	0	.100

On base pct. .182 • Slugging pct. .200

#### AB: 3, 2X, LAST AT EVANSVILLE, 3/10/19

H: 2 vs. Coe College, 4/11/18

R: 1, 5X, LAST VS. CS NORTHRIDGE, 3/17/19

2B: 1 vs. Marshall, 2/17/19

3B: --

HR: --

RBIs: --

BB: 1 vs. CS Northridge, 3/17/19

SB: 1, 2X, LAST AT HAWAII, 2/23/19

#### **SEASON HIGHLIGHTS**

• Reserve catcher who is battling a shoulder injury... has started one game and appeared in nine contests, primarily as a pinch runner... hitting .100 (1-for-10) with a double.... has two steals... drew a two-out walk in the ninth inning and scored the game-tying run in the come-from-behind win over Cal State Northridge (3/17).

CAREE	R STAT	5												
YEAR	AVG.	G-GS	AB	R	Н	2B	3B	HR	RBIs	ВВ	НВР	so	SB-A	
2018	.222	10-3	9	2	2	0	0	0	0	0	0	5	0-0	
2019	.100	9-1	10	3	1	1	0	0	0	1	0	3	2-3	
TOTALS	.158	19-4	19	5	3	1	0	0	0	1	0	8	2-3	











# 14 BRAYDEN FRAZIER

Fr. • IF/C • 6-0 • 195 Cedar Rapids, Iowa • Cedar Rapids Jefferson HS

#### 2019 GAME-BY-GAME STATS





#### **SEASON HIGHLIGHTS**

• Transitioned to being a catcher in the fall... two-time second-team all-state, two-time all-district, and two-time all-conference honoree at Cedar Rapids Jefferson High School...rated as the 440th-best prospect nationally by Perfect Game... ranked as the No. 6 Player in the state of lowa by Prep Baseball Report.

CAREE	R STATS	j											
YEAR	AVG.	G-GS	AB	R	н	2B	3B	HR	RBIS	ВВ	НВР	so	SB-A
2019													
TOTALS													

Instagram: UIBaseball







# TANNER WETRICH

Sr. • IF/OF • 6-0 • 185 Moberly, Mo. • Mineral Area CC • Moberly HS



AB: 6 vs. M	ILWAUKEE, 4/23/19
-------------	-------------------

H: 3, 3X, LAST AT MARYLAND, 5/17/19

R: 4 AT EVANSVILLE, 3/9/19

2B: 2, 2X, LAST VAT PURDUE, 4/13/19

3B: 1, 3X, LAST VS. NORTHERN ILLINOIS, 4/16/19

HR: 2 AT MARYLAND, 5/18/19

RBIs: 7 AT MARYLAND, 5/18/19

BB: 3 vs. Marshall, 2/17/19

SB: 2, 2X, LAST VS. ILLINOIS, 3/30/19

	Date Feb 15	Opponent vs George Mason	Pos *SS	AB 4	<b>R</b> 0	H 0	RBI 0	<b>2B</b> 0	3B 0	HR 0	<b>BB</b> 0	<b>SB</b> 0	cs 0	<b>НВР</b> 0	SAC 0	SF 0		<b>K</b>	<b>PO</b> 2	<b>A</b> 0	<b>E</b> 1	Avg .000
	Feb 16	vs Pittsburgh	*ss	4	0	1	1	0	0	0	0	0	0	1	0	0	0	0	0	3	0	.125
	Feb 17	vs Marshall	*ss	3	3	2	1	1	Ó	1	3	0	0	0	0	0	0	0	0	3	0	.273
	Feb 22	at Hawai'i	*ss	3	0	2	0	0	0	0	1	1	0	0	0	0	0	1	1	2	0	.357
	Feb 23	at Hawai'i-1	*ss	5	1	2	Ĭ.	Õ	Õ	Õ	Ò	1	Õ	Õ	Õ	Õ		2	2	1	Õ	.368
	Feb 23	at Hawai'i-2	*SS	5	1	ī	4	Ŏ	Ŏ	Ĭ	Ŏ	Ó	Ŏ	Ŏ	Ŏ	Ŏ		2	1	6	Ĭ	.333
	Feb 24	at Hawai'i	*SS	š	ż	Ó	Ó	ŏ	ŏ	Ó	ž	ĭ	1	ŏ	ŏ	ŏ		ō	ż	ĭ	Ó	.296
	Mar 01	at Oklahoma State-1	*SS	5	Ō	2	Ŏ	Ŏ	Ŏ	ŏ	ō	Ó	Ó	Ŏ	Ŏ	ŏ		1	1	1	Ŏ	.312
	Mar 01	at Oklahoma State-2	*SS	ă	ŏ	1	ŏ	ŏ	ŏ	ŏ	ŏ	ŏ	ŏ	ŏ	1	ŏ		2		3	ŏ	.306
	Mar 02	at Oklahoma State	*SS	Ā	ŏ	Ó	ŏ	ŏ	ŏ	ŏ	ŏ	ŏ	ŏ	ŏ	Ó	ŏ		1	2	ŏ	2	.275
	Mar 09	at Evansville	*SS	7	4	3	ŏ	1	ŏ	ŏ	1	2	ŏ	1	ŏ	ŏ		- 1	5	3	1	.318
	Mar 10	at Evansville-1	*SS	7	Ö	1	ŏ	Ó	ŏ	ŏ	Ó	ō	Õ	Ó	ŏ	Ŏ	ŏ	2	ŏ	3	Ó	.312
	Mar 10	at Evansville-2	*SS	7	ŏ	Ó	ő	Õ	Õ	ő	1	ŏ	ŏ	ŏ	ŏ	ŏ	ŏ	2	2	1	ŏ	.288
	Mar 16	CAL STATE NORTHRI	*SS	7	Ö	0	Õ	Ö	0	Ö	- 1	Ö	Ö	Ö	ő	0		2	Ó	3	Ŏ	.268
	Mar 17	CAL STATE NORTHRI	*SS	7	ŏ	1	ő	Õ	1	ő	Ó	ŏ	ŏ	1	ŏ	ő		1	ő	3	2	.267
	Mar 17	CAL STATE NORTHRI	*SS	2	1	Ó	Õ	Ö	Ó	Ö	2	Ö	Ö	Ó	Ő	0	Ö	- 1	2	2	Ó	.258
	Mar 20	CHICAGO STATE	*SS	2	Ó	1	ő	Õ	Õ	ő	0	ŏ	ő	Õ	2	ŏ		2	Ó	4	ŏ	.262
	Mar 22	at Indiana	*SS	1	Ö	Ó	Õ	Ö	0	Ö	0	Ö	Ö	Ö	0	0		1	3	3	Ö	.246
	Mar 23	at Indiana	*SS	3	ŏ	Õ	ő	Õ	Õ	ő	ő	ő	ŏ	ŏ	ŏ	ő		2	2	2	ŏ	.236
	Mar 24	at Indiana	*SS	1	Ö	0	Õ	Ö	0	Ö	0	Ö	Ö	Ö	ő	0		1	0	1	Ö	.224
	Mar 26	BRADLEY	pr/ss	7	1	0	ő	Ő	ő	ő	ő	ŏ	0	ő	ő	ő		Ó	Ő	Ó	ő	.224
	Mar 29	ILLINOIS	*SS	3	Ó	0	Ö	Ö	0	Ő	Ö	Ö	0	0	0	0		1	3	5	Ö	.215
	Mar 30	ILLINOIS	*SS	1	Õ	1	2	Ő	ő	ő	2	2	ő	1	ő	0		Ó	3	3	ő	.225
	Mar 31	ILLINOIS	*SS	1	0	Ó	0	0	0	Ő	0	0	0	Ó	0	0		2	1	4	1	.214
	Apr 02	CLARKE UNIVERSITY	*SS	4	ő	0	Ő	Ő	ő	ő	ő	ő	0	ő	ő	0		0	Ó	Ö	Ó	.212
1	Apr 05	RUTGERS	*SS	2	Ö	0	0	0	0	Ő	1	0	0	0	0	0		0	2	2	Ö	.207
	Apr 06	RUTGERS-1	*SS	2	3	1	1	Ő	ő	1	Ó	1	0	1	ő	ő		1	4	4	ŏ	.211
1	Apr 06	RUTGERS-2	*SS	3	1	2	Ó	0	0	Ó	Ö	Ó	0	Ó	Ö	0	0	- 1	2	4	Ö	.223
	Apr 10	at Bradley	*SS	3	Ó	1	Ő	1	0	ő	ő	ő	0	Õ	ő	ő		2	4	1	ő	.227
1	Apr 12	at Purdue	*SS	3	0	1	1	1	0	0	2	Ö	1	0	1	0		1	1	2	Ö	.232
	Apr 13	at Purdue-1	*SS	7	1	2	3	Ó	0	1	0	ő	Ó	ő	Ó	0		- 1	Õ	3	ő	.243
1	Apr 13	at Purdue-2	*SS	3	- 1	2	0	2	0	Ó	Ö	Ö	0	1	0	0		Ó	Ö	4	Ö	.255
	Apr 16	NORTHERN ILLINOIS	*SS	3	2	2	2	Ó	1	1	ő	ŏ	0	Ó	ő	ő		ő	1	1	1	.264
	Apr 19	NEBRASKA	*SS	7	0	1	0	Ö	Ó	Ó	Ö	Ö	0	0	0	0	0	2	3	4	Ó	.263
	Apr 20	NEBRASKA	*SS	3	2	2	1	Õ	Õ	ő	2	ŏ	ŏ	ŏ	ŏ	ő		Ó	2	1	ŏ	.274
- 1	Apr 21	NEBRASKA	*SS	1	Ő	1	Ó	Ö	0	Ö	Ó	Ö	0	Ö	Ő	0	Ö	Ő	0	2	Ö	.273
	Apr 23	MILWAUKEE	*SS	6	2	1	Ő	1	ő	ő	ő	ő	0	ő	ő	0		1	4	6	1	.268
- 1	Apr 26	at Ohio State	*SS	1	Ó	Ó	Ö	Ó	Ő	Ö	Ö	Ö	0	Ö	Ő	0	Ö	2	Ö	2	Ó	.260
	Apr 27	at Ohio State	*SS	7	1	Õ	Õ	Õ	Õ	ő	Õ	ő	ŏ	ŏ	1	ő		3	3	2	ŏ	.252
- 1	Apr 28	at Ohio State	SS	ň	Ó	Ö	Ö	Ö	0	Ö	1	Ö	0	Ö	Ó	0		Ő	Õ	Ó	Ö	.252
- 1	May 01	WESTERN ILLINOIS	*SS	1	2	2	Õ	Õ	Õ	ő	Ó	ő	ŏ	ŏ	ŏ	ő		1	1	1	ŏ	.259
	May 03	UC IRVINE	*SS	7	0	0	Ö	Ö	0	Ö	Ö	Ö	Ö	Ö	Ő	0		2	1	7	Ö	252
	May 04	UC IRVINE	*SS	3	Ŏ	1	1	Õ	Õ	ő	Õ	ő	1	ŏ	ŏ	ő		Ó	3	5	ŏ	.252
	May 05	UC IRVINE	*SS	1	Ö	1	1	Ö	0	Ö	Ö	Ö	Ó	Ö	Ő	0	Ö	1	Ő	6	Ö	253
	May 10	MICHIGAN STATE	*SS	4	1	1	Ó	Ő	ő	ő	ő	ő	0	ő	ő	0		Ó	2	4	1	.253
	May 12	MICHIGAN STATE	*SS	3	1	1	Ö	Ö	0	Ö	1	Ö	Ö	Ö	Ő	0	Ö	Ő	1		1	.255
	May 16	at Maryland	*SS	3	1	Ó	Õ	Õ	Õ	ő	Ó	ő	ŏ	1	ŏ	ő	ŏ	ő	Ó	2	Ó	.250
	May 17	at Maryland	*SS	3	1	3	1	1	0	0	1	1	0	Ó	0	0	0	0	0	1	0	.264
	May 17	at Mandand	*00	4	2	3	7		ŏ	2		0	0	0	0	0	Ŏ	1	2	1	0	260

#16 Wetrich, Tanner - 49 games (All games)

RUTGERS-1 RUTGERS-2 \*SS \*SS \*SS \*SS at Bradley at Purdue at Purdue-1 at Purdue-2 NORTHERN ILLINOIS \*SS \*SS \*SS \*SS NEBRASKA NEBRASKA NEBRASKA MILWAUKEE \*SS \*SS at Ohio State at Ohio State \*SS \*SS 00000000 at Ohio State
WESTERN ILLINOIS
UC IRVINE
UC IRVINE
UC IRVINE
MICHIGAN STATE
MICHIGAN STATE
At Mayland \$\$ \*\$\$ \*\$\$ \*\$\$ 0

On base pct. .374 • Slugging pct. .467

2019 GAME-BY-GAME STATS

#### **SEASON HIGHLIGHTS**

• lowa's starting shortstop after bouncing around as a junior... started 47 games at shortstop... hitting .269 (45-for-167) with 34 runs and 27 RBIs... has hit safely in 30 games... has 12 multi-hit games (11 2-hit, two 3-hit)... is 9-of-12 in stolen base attempts... had a career-long hitting streak from April 6-23 and a career-long 12-game on-base streak from April 5-23... hit .400 (16-of-40) with 12 runs, nine extra base hits (5 2B, 1 3B, 3 HR), and eight RBIs during the hitting streak... hit .500 (5-of-10) with four runs and eight RBIs at Maryland (5/16-18)... went 3-for-3 with a double and RBI in game two and 2-for-4 with two home runs -- a three-run shot and grand slam -- and seven RBIs in series finale... went 2-for-4 with two runs scored in win over Western Illinois (5/1)... finished 2-for-3 with an RBI, two runs, and two walks in game two win over Nebraska (4/20)... went 2-for-4 with a home run, triple, two RBIs, and two runs in a midweek win over Northern Illinois (4/16)... hit .556 (5-of-9) in three-game series at Purdue (4/12-13)... went 2-for-4 with a home run and three RBIs in game two and 2-for-3 with two doubles in series finale... hit his third home run -- a solo shot -- in game two against Rutgers (4/6) before going 2-for-4 with a run scored in the series finale (4/6)... went 1-for-1 with a two-run single and two steals in a game two win over No. 23 Illinois (3/30)... went 3-for-4 with a career-high four runs and two steals in game one at Evansville (3/9)... hit a grand slam for his second home run of the season in lowa's 6-4 win at Hawaii (2/23)... went 2-for-3 with a double and home run in lowa's 10-0 win over Marshall... also walked a career-high three times.

• Started 20 games last season -- 15 in left field, two at second base and at designated hitter, and one at shortstop... hit .224 (17-of-76) with 14 runs and 11 RBIs... hit safely in 10 games with six multi-hit contests.

CAREE	R STAT	5												
YEAR	AVG.	G-GS	AB	R	Н	2B	3B	HR	RBIs	BB	НВР	SO	SB-A	
2018	.224	35-20	76	14	17	4	1	1	11	10	2	25	3-5	
2019	.269	49-47	167	34	45	8	2	7	27	21	7	46	9-12	
TOTALS	.255	84-67	243	48	62	12	3	8	38	31	9	71	12-17	

Instagram: UIBaseball




Twitter: @UIBaseball



# 17 CLAYTON NETTLETON

Fr. • RHP • 6-2 • 220
Davenport, Iowa • Davenport HS



### 

# IP: 3.0 vs. Simpson College, 3/19/19 H: 3 vs. Western Illinois, 5/1/19 R: 1, 4X, last vs. Western Illinois, 5/1/19 ER: 1, 4X, last vs. Western Illinois, 5/1/19 SO: 2, 3X, last vs. Western Illinois, 5/1/19 BB: 3 vs. Rutgers, 4/6/19

#### **SEASON HIGHLIGHTS**

- Is 0-0 with a 2.84 ERA in eight appearances, including two starts... has 12 strikeouts in 12 2/3 innings... pitched two innings, allowing one hit and fanning two against Milwaukee (4/23)... made his first career start against Simpson College (3/19), allowing one run without allowing a hit over three innings... tossed two scoreless innings, fanning two at Evansville (3/9)... made his lowa debut Feb. 22 at Hawaii.
- Tabbed as an "Impact Freshman" by D1Baseball.com... rated as No. 245-best prospect nationally by Perfect Game... first-team all-state, all-district, and all-conference as a senior after going 5-2 with a 1.80 ERA with 103 strikeouts.

CAREE	R STATS	5											
YEAR	ERA	W-L	APP	GS	CG	SHO	SV	IP	н	R	ER	ВВ	so
2019	2.84	0-0	8	2	0	0/0	0	12.2	7	4	4	9	12
TOTALS	2.84	0-0	8	2	0	0/0	0	12.2	7	4	4	9	12

Instagram: UIBaseball




Twitter: @UIBaseball



# **18 SHANE RITTER**

Sr. • RHP • 6-4 • 200 Plainfield, Ill. • Plainfield South HS



#### 2019 GAME-BY-GAME STATS

			7	718 F	KITTEI	r, Sna	ine -	14 ap	pearai	nces	(All g	ames	)							
Date Feb 16	Opponent vs Pittsburgh	GS	IP 1.1	<b>H</b> 0	<b>R</b> 0	ER 0	<b>вв</b> 2	<b>so</b> 2	<b>2B</b> 0	3B 0	HR 0	<b>WP</b> 0	<b>вк</b> 0	<b>НВР</b> 1	<b>IBB</b> 0	Score 10-1	<b>W-L</b> 0-0	<b>Sv</b> 0	ERA 0.00	NP 27
Feb 24	at Hawai'i		0.2	0	0	0	0	0	0	0	0	0	0	0	0	7-8	0-0	0	0.00	6
Mar 02	at Oklahoma State		0.0	0	Ü	Ü	1	Ü	Ü	Ü	Ü	Ü	Ü	1	Ü	3-2	0-0	Ü	0.00	,6
Mar 19	SIMPSON COLLEGE		0.0	Ō	0	Ū	2	Ų	Ū	Ū	Ū	Ū	Ū	Ū	0	7-2	0-0	Ū	0.00	11
Apr 02	CLARKE UNIVERSITY		1.0	0	0	0	0	1	0	0	0	0	0	0	0	3-2	0-0	0	0.00	9
Apr 03	ILLINOIS STATE		0.2	0	0	0	2	0	0	0	0	0	0	0	0	6-11	0-0	0	0.00	16
Apr 06	RUTGERS-2		0.1	0	0	0	0	1	0	0	0	0	0	0	0	3-15	0-0	0	0.00	5
Apr 13	at Purdue-1		1.0	1	0	0	0	0	0	0	0	0	0	0	0	5-9	0-0	0	0.00	12
Apr 16	NORTHERN ILLINOIS		1.0	0	0	0	0	1	0	0	0	0	0	0	0	8-6	0-0	0	0.00	9
Apr 20	NEBRASKA		0.1	0	1	1	2	1	0	0	0	0	0	0	0	17-9	0-0	0	1.42	14
Apr 23	MILWAUKEE		0.2	0	0	0	0	0	0	0	0	0	0	0	0	5-4	1-0	0	1.29	2
May 05	UC IRVINE		0.0	1	2	2	0	0	0	0	1	0	0	1	0	4-15	1-0	0	3.86	6
May 11	MICHIGAN STATE		1.0	1	0	0	1	0	0	0	0	1	0	0	0	4-9	1-0	0	3.38	18
May 17	at Maryland		0.1	0	0	0	0	1	0	0	0	0	0	0	0	4-8	1-0	0	3.24	6
Totals	•	0	8.1	3	3	3	10	7	0	0	1	1	0	3	0	86-101	1-0	0	3.24	_

# IP: 4.0 vs. Air Force, 4/12/16 H: 6 vs. Air Force, 4/12/16 R: 4 vs. Air Force, 4/12/16 ER: 4, 2X, last vs. Michigan, 4/23/16 SO: 6 vs. Air Force, 4/12/16 BB: 3, 3X, last vs. Missouri, 5/1/18

#### **SEASON HIGHLIGHTS**

- A right-handed reliever... is 1-0 with a 3.24 ERA in 14 appearances, spanning 8 1/3 innings... recorded his first win, pitching 2/3 of an inning in a midweek victory over Milwaukee (4/23).
- Went 0-0 with a 8.31 ERA in 17 appearances last season

CAREE	R STAT	5											
YEAR	ERA	W-L	APP	GS	CG	SHO	sv	IP	Н	R	ER	ВВ	so
2016	3.00	2-1	13	2	0	0/2	0	27.0	26	10	9	14	19
2017	5.33	2-2	22	1	0	0/0	5	27.0	30	16	16	22	24
2018	8.31	0-0	17	0	0	0/1	0	13.0	13	12	12	17	9
2019	3.24	1-0	14	0	0	0/0	0	8.1	3	3	3	10	7
TOTALS	4.78	5-3	66	3	0	0/3	5	75.1	72	41	40	63	59

Instagram: UIBaseball



Twitter: @UIBaseball



# **19 BEN PROBST**

So. • RHP • 6-1 • 200 Urbandale, Iowa • Dowling Catholic HS

# BIG

#### **2019 GAME-BY-GAME STATS**

#19 Probst, Ben - 2 appearances (All games)

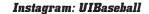
Opponent GS IP H R ER BB SO 2B 3B HR WP BK HBP IBB Score W-L SV ERA NP IS Pittsburgh 1,2 1 1 1 2 2 0 0 0 1 0 0 0 0 10-1 0-0 0 5.40 37 at Hawaii-2 1,1 0 1 1 0 0 0 0 0 0 0 1 0 6-4 0-0 0 6.00 23 0 0 0 0 0 0 0 1 0 16-5 0-0 0 6.00 23

100	(0)
Ŧ	IP: 2.1 vs. Missouri, 5/1/18
国	H: 4, 3X, last at Northwestern, 5/13/18
H.	R: 4 vs. Missouri, 5/1/18
ARE	ER: 4 vs. Missouri, 5/1/18
-	SO: 4 vs. Milwaukee, 4/25/18
	BB: 2, 4X, LAST VS. PITTSBURGH, 2/16/19

#### **SEASON HIGHLIGHTS**

• Will miss the remainder of the season because of injury... had season-ending surgery on March 12... went 0-0 with a 6.00 ERA in two appearances... left his final outing at Hawaii (2/23) because of injury... has a power fastball, topping out at 96... went 1-0 with a 4.35 ERA in 16 appearances last season... had 21 strikeouts in 20 2/3 innings.

CAREE	R STAT	5											
YEAR	ERA	W-L	APP	GS	CG	SHO	SV	IP	Н	R	ER	ВВ	so
2018	4.35	1-0	16	0	0	0/1	0	20.2	25	13	10	9	21
2019	6.00	0-0	2	0	0	0/0	0	3.0	1	2	2	2	2
TOTALS	4.56	1-0	18	0	0	0/1	0	23.2	26	15	12	11	23









# **20 IZAYA FULLARD**

#### So. • IF/OF • 5-10 • 235 North Liberty, Iowa • Kirkwood CC • Iowa City West HS



AB: 6 vs. Nebraska, 4/20/19

H: 4 vs. Michigan State, 5/10/19

R: 3, 3X, LAST VS. UC IRVINE, 5/3/19

2B: 2 AT OHIO STATE, 4/27/19

3B: --

HR: 2 vs. UC IRVINE, 5/3/19

RBIs: 5 AT EVANSVILLE, 3/9/19

BB: 1, 22X, LAST AT MARYLAND, 5/17/19

SB: 2 vs. CHICAGO STATE, 3/20/19

				#20	Fulla	rd, Iz	aya -	49 ga	ames	(All	game	es)									_
Date Feb 15 Feb 17 Feb 22 Feb 23 Feb 23 Feb 23 Feb 23 Feb 20 Mar 01 Mar 10 Mar 10 Mar 17 Mar 17 Mar 17 Mar 17 Mar 20 Mar 20 Mar 30 Apr 05 Apr 105 Apr 105 Apr 105 Apr 107 Apr 12 Apr 13 Apr 13 Apr 13 Apr 14 Apr 12 Apr 13 Apr 15 Apr 16 Apr 12 Apr 21 Apr 22 Apr 23 May 01 May 01 May 01 May 01 May 01 May 01 May 11 May 16 May 18 May 18	Opponent vs George Mason vs Pittsburgh vs Marshall at Hawaii at Hawaii-1 at Hawaii-1 at Hawaii-1 at Okiahoma State-1 at Okiahoma State-1 at Okiahoma State-2 at Okiahoma State at Evansville at Evansville-1 at Evansville-1 at Evansville-1 ot Evansville-2 CAL STATE NORTHRI CAL STATE RORTHRI SIMPSON COLLEGE CHICAGO STATE at Indiana at Indiana at Indiana BRADLEY ILLINOIS ILL	Pos *1b *1b *1b *1b *3b *4h *1b	<b>A</b> 4543543443435454143544441445324333463535343335455357	#20 R01111111111300000000011110001011100003000111000032	Fulla H211102011110221102111111110211101011122111030113111411112158	rd, Iz: RBI0000002000000000000000000000000000000	2B 0 0 0 0 1 0 0 0 0 0 0 0 0 0 0 0 0 0 0	49 g; 3B 00000000000000000000000000000000000	## R 0 0 0 0 0 0 0 0 0 0 0 0 0 0 0 0 0 0	(All BBB 0 1 1 0 0 0 0 0 1 1 1 1 1 0 0 0 0 0	\$B000000000000000000000000000000000000	,	HBP 3	5AC 0 0 0 0 0 0 0 0 0 0 0 0 0 0 0 0 0 0 0	\$ 000000000000000000000000000000000000	GDP 000 110000000000000000000000000000000	K0011111020000101000001200000012011000010310100000101	P3629877300300709852088000469999893611187117514975602	A10101111300000100000000000000000000000	E0000011000000000000000000000000000000	Avg 5500 3333 3333 2500 2500 2500 2500 2500
Totals		47gs	101	JZ	50	30	U	U	J	22	J	U			J	J	20	302	31	J	.010

On base pct. .383 • Slugging pct. .433

**2019 GAME-BY-GAME STATS** 

#### **SEASON HIGHLIGHTS**

- Has started 47 games 34 at first base, four at second base, three at third base, and six at designated hitter... hitting .310 (58-of-187) with five home runs, 32 runs, and 30 RBIs... is 12th in Big Ten in batting average... tied for 11th in the Big Ten in hits (28)... has hit safely in 40 games and reached safely in 49 contests... currently riding a career-high 10 game hitting streak and a 21-game on-base streak... hitting .400 (16-of-40) during his 10-game hitting streak... scored a run in 10 straight games from Feb. 16-March 9... has 13 multi-hit contests (nine 2-hit, three 3-hit, one 4-hit)... collected four hits, finishing 4-for-5 in series opener against Michigan State (5/10)... went 3-for-3 with three runs, three RBIs, and two home runs a solo and two-run shot in the series opening win over No. 18 UC Irvine (5/3)... finished 3-for-5 with two doubles, two runs and two RBIs in game two win at 0hio State (4/27)... hit .385 (5-of-13) in series win against No. 30 Nebraska... went 2-for-4 in game on and 2-for-6 with a two-run home run his third of the season and three RBIs in game two (4/20)... went 2-for-3 with a three-run home run in the series opening win over Rutgers (4/5)... went 3-for-4 with three runs, an RBI and two steals against Chicago State (3/20)... scored the game-tying run in the ninth after walking and stealing two bases... went 2-for-4 with a home run, double, five RBIs, and three runs scored in game one at Evansville (3/9)... went 2-for-5 with two RBIs at Hawaii (2/23).
- lowa's top overall hitter... plays first base, second base, third base, and will DH... hit .470 at Kirkwood CC with an NJCAA-leading 102 hits, seven home runs, and 14 doubles to earn first-team NJCAA Division II All-America honors... led Kirkwood to a conference tournament, regional title, and to the NJCAA College World Series -- the first appearance since 1999
- Two-time first-team all-state selection at lowa City West High School... played high school baseball and basketball with teammate Connor McCaffery... father played basketball at lowa from 1983-85.

CAREE	R STATS	5											
YEAR	AVG.	G-GS	AB	R	Н	2B	3B	HR	RBIS	ВВ	НВР	so	SB-A
2019	.310	49-47	187	32	58	8	0	5	30	22	2	25	5-5
TOTALS	.310	49-47	187	32	58	8	0	5	30	22	2	25	5-5

Instagram: UIBaseball



Twitter: @UIBaseball



# 22 TANNER PADGETT

RS So. • 1B/OF • 6-6 • 240 Wichita, Kan. • Johnson County CC • Valley Center HS



AB: 5, 5X, LAST AT MARYLAND, 5/18/19

H: 4, 2X, LAST AT MARYLAND, 5/18/19

R: 2 AT MARYLAND, 5/18/19

2B: 1, 6X, LAST AT MARYLAND, 5/17/19

3B: --

HR: 1 at Maryland, 5/18/19

RBIs: 2 AT HAWAII, 2/24/19

BB: 1, 2X, LAST AT HAWAII, 2/23/19

SB: 1 at Maryland, 5/18/19

2019 GAME-BY-GAME STATS
-------------------------

			#2	22 P	adge	ett, Ta	nner	- 26	game	es (Al	l gan	nes)									
Date Feb 15	Opponent vs George Mason	Pos *dh	AB 4	<b>R</b> 0	Н 1	RBI 1	<b>2B</b>	3B 0	HR 0	<b>BB</b> 0	<b>SB</b> 0	cs 0	<b>HBP</b> 0	SAC 0	<b>SF</b> 0	GDP 0	<b>K</b> 1	<b>PO</b> 0	<b>A</b> 0	<b>E</b> 0	Avg .250
Feb 16	vs Pittsburgh	*dh	4	1	3	1	0	0	0	0	0	0	0	0	0	0	0	0	0	0	.500
Feb 17	vs Marshall	*dh	3	0	- 1	0	0	0	0	0	0	0	0	0	0	0	- 1	0	0	0	.455
Feb 22	at Hawai'i	*dh	5	0	0	0	0	0	0	0	0	0	0	0	0	0	2	0	0	0	.312
Feb 23	at Hawai'i-1	*dh	3	0	- 1	1	1	0	0	- 1	0	0	0	0	0	0	0	0	0	0	.316
Feb 23	at Hawai'i-2	*dh	3	0	- 1	0	0	0	0	- 1	0	0	0	0	0	0	0	0	0	0	.318
Feb 24	at Hawai'i	*dh	5	1	4	2	1	0	0	0	0	0	0	0	0	0	- 1	0	0	0	.407
Mar 01	at Oklahoma State-1	*dh	5	0	2	1	0	0	0	0	0	0	0	0	0	0	- 1	0	0	0	.406
Mar 01	at Oklahoma State-2	*dh	4	0	2	0	0	0	0	0	0	0	0	0	0	0	1	0	0	0	.417
Mar 02	at Oklahoma State	*dh	2	0	0	0	0	0	0	0	0	0	0	0	0	0	0	0	0	0	.395
Mar 16	CAL STATE NORTHRI	ph	1	0	0	0	0	0	0	0	0	0	0	0	0	0	1	0	0	0	.385
Mar 17	CAL STATE NORTHRI	ph	0	0	0	0	0	0	0	0	0	0	1	0	0	0	0	0	0	0	.385
Apr 19	NEBRASKA	ph	1	0	0	0	0	0	0	0	0	0	0	0	0	0	1	0	0	0	.375
Apr 20	NEBRASKA	*dh	2	0	0	0	0	0	0	0	0	0	0	0	0	0	0	0	0	0	.357
Apr 21	NEBRASKA	ph	1	0	0	0	0	0	0	0	0	0	0	0	0	0	0	0	0	0	.349
Apr 23	MILWAUKEE	*dh	3	0	0	0	0	0	0	0	0	0	0	0	0	0	Ó	0	0	0	.326
Apr 27	at Ohio State	*dh	2	0	0	0	0	0	0	0	0	0	0	0	0	0	1	0	0	0	.312
Apr 28	at Ohio State	ph *dh	1	0	0	0	Ų	0	0	0	0	0	0	0	0	0	Ų	0	0	0	.306
May 04	UC IRVINE	*dh	2	0	1	Ŏ	1	0	0	0	0	0	Ũ	0	0	0	1	Ũ	0	0	.314
May 05	UC IRVINE	*dh	2	0	0	0	Ų	0	0	0	0	0	0	0	0	0	2	Ü	0	0	.302
May 10	MICHIGAN STATE	*dh		0	2	Ų	1	Ũ	0	Ü	Ũ	Ü	1	0	0	Ŏ	0	Ü	0	0	.327
May 11	MICHIGAN STATE	*dh	4	0	0	1	0	0	0	Ü	0	0	Ü	0	0	0	0	Ü	0	0	.305
May 12	MICHIGAN STATE	*dh	4	Ŭ.	Ü	Ų	Ŏ	Ũ	0	Ü	Ũ	Ü	Ü	0	Ũ	Ŏ	2	Ü	Ŏ	Ü	.286
May 16	at Maryland	*dh	5	0	2	1	Ų	0	0	0	0	0	Ü	0	0	0	0	0	0	0	.294
May 17	at Maryland	*dh	4	0	1	Ų	1	Ü	Ų	0	Ų	Ü	0	0	0	0	2	Ü	Ú	0	.292
<u>May 18</u>	at Maryland	*dh	5		4	1	<u> 0</u>	0	1_	0	1	0	0	0	0	0	0	0	0	<u>U</u>	.325
Totals		21gs	77	4	25	9	6	0	1	2	1	0	2	0	0	0	17	U	0	U	.325

On base pct. .358 • Slugging pct. .442

#### **SEASON HIGHLIGHTS**

- One of lowa's top power hitters... nickname is "Sarg"... has started 21 games as lowa's designated hitter... hitting .325 (25-of-77) with nine RBIs and four runs scored... has seven multi-hit games (four 2-hit, one 3-hit, two 4-hit)... returned to action and started against Nebraska (4/20)... missed series against Evansville (3/9-10), Indiana (3/22-24), Illinois (3/29-31), Rutgers (4/5-6), and Purdue (4/12-13) and was limited to pinch-hitting duties against Cal State Northridge (3/16-17) with a hamstring injury... hit .500 (7-of-14) in three-game series at Maryland (5/16-18)... went 2-for-4 in the series opener and 4-for-5 with a home run and double in the series finale (5/18)... went 2-for-4 with a double in series opener against Michigan State (5/10)... had a double, which led to the game-winning run in a 1-0 series-clinching victory over No. 18 UC Irvine (5/5)... had back-to-back two-hit games at No. 19 Oklahoma State (3/1)... had his first career multi-hit game, going 3-for-4 against Pittsburgh (2/16)... went 4-for-5 with two RBIs and a run scored at Hawaii (2/24).
- Junior college transfer from Johnson County CC... missed a majority of 2018 season with a wrist injury... first-team All-East Jayhawk Conference selection and second-team All-Region VI honoree as a designated hitter as a freshman... hit .382 with 16 home runs, 14 doubles, and 61 RBIs in 2017... his 86 hits were the most ever by a Johnson County CC freeshman and second-most in a single season in school history.

CAREE	R STATS	5											
YEAR	AVG.	G-GS	AB	R	Н	2B	3B	HR	RBIS	ВВ	НВР	so	SB-A
2019	.325	26-21	77	4	25	6	0	1	9	2	2	17	1-1
TOTALS	.325	26-21	77	4	25	6	0	1	9	2	2	17	1-1

Instagram: UIBaseball



Twitter: @UIBaseball



# 24 HUNTER LEE

Jr. • RHP • 6-1 • 225
Des Moines, Iowa • Kirkwood CC • Lincoln HS



#### 2019 GAME-BY-GAME STATS

#24 Lee, Hunter - 2 appearances (All games)

 Date
 Opponent
 GS
 IP
 H
 R
 ER
 BB
 SO
 2B
 3B
 HR
 WP
 BK
 HBP
 IBB
 Score
 W-L
 Sv
 ERA
 NF

 Feb
 22
 at Hawaii
 1.2
 2
 0
 0
 0
 0
 0
 0
 0
 0
 0
 0
 0
 0
 0
 0
 0
 0
 0
 0
 0
 0
 0
 0
 0
 0
 0
 0
 0
 0
 0
 0
 0
 0
 0
 0
 0
 0
 0
 0
 0
 0
 0
 0
 0
 0
 0
 0
 0
 0
 0
 0
 0
 0
 0
 0
 0
 0
 0
 0
 0
 0
 0
 0
 0
 0
 0
 0
 0
 0
 0
 0
 0
 0
 0
 0
 0
 0
 0

IP: 1.2 AT HAWAII, 2/22/19

H: 2, 2X, LAST AT HAWAII, 2/24/19

R: 1 at Hawaii, 2/24/19

ER: 1 at Hawaii, 2/24/19

SO: 1 AT HAWAII, 2/22/19

BB: 1 AT HAWAII, 2/24/19

#### **SEASON HIGHLIGHTS**

- Will miss the remainder of the season after undergoing surgery... went 0-1 with a 3.86 ERA in two appearances... made his lowa debut at Hawaii (2/22).
- Junior college transfer from Kirkwood CC... went 9-2 with a 3.93 ERA over 12 appearance to help lead the team to the NJCAA World Series... had 79 strikeouts in 55 innings.

CAREE	R STATS	5											
YEAR	ERA	W-L	APP	GS	CG	SHO	sv	IP	Н	R	ER	ВВ	so
2019	3.86	0-1	2	0	0	0/1	0	2.1	4	1	1	1	1
TOTALS	3.86	0-1	2	0	0	0/1	0	2.1	4	1	1	1	1

Instagram: UIBaseball








# **26 ADAM KETELSEN**

Jr. • LHP • 6-3 • 195 Mt. Vernon, Iowa • Kirkwood CC • Mount Vernon HS



# 

# IP: 2.2 vs. Simpson College, 3/19/19 H: 1, 11X, last at Maryland, 5/16/19 R: 1, 7X, last at Maryland, 5/16/19 ER: 1, 5X, last at Maryland, 5/16/19 SO: 5 at Indiana, 3/23/19 BB: 2, 3X, last vs. Clarke, 4/3/19

#### **SEASON HIGHLIGHTS**

- One of lowa's only left-handed relievers in the bullpen... is 1-0 with a 3.14 ERA in 13 appearances, spanning 14 1/3 innings... notched his first win, allowing one unearned run in one inning against Michigan State (5/10)... pitched two innings at Indiana (3/23), allowing one hit and striking out a career-high five batters... logged 2 2/3 innings against Simpson College (3/19), allowing one run on one hit and fanning two... made his lowa debut against Hawaii (2/22)... junior college transfer from Kirkwood CC... all-regional selection as a sophomore, going 8-2 with a 2.92... started career at Winona State, but transferred after fall semester.
- Three-time all-state, four-time all-district, and three-time all-conference selection at Mount Vernon High School... posted 25 victories as a high schooler, tying the school record for career wins

CAREE	R STAT	5											
YEAR	ERA	W-L	APP	GS	CG	SHO	SV	IP	Н	R	ER	ВВ	so
2019	3.14	1-0	13	0	0	0/0	0	14.1	11	7	5	9	16
TOTALS	3.14	1-0	13	0	0	0/0	0	14.1	11	7	5	9	16

Instagram: UIBaseball




Twitter: @UIBaseball



# **27 JASON FOSTER**

RS Sr. • RHP • 6-2 • 190 Grove City, Ohio • Wright State • Bishop Ready HS



# IP: 2.1, 2X, LAST VS. MICHIGAN STATE, 5/11/19 H: 2, 8X, LAST VS. UC IRVINE, 5/5/19 R: 4 AT INDIANA, 3/23/19 ER: 4 AT INDIANA, 3/23/19 SO: 5 AT OKLAHOMA STATE, 3/1/19 BB: 2, 2X, LAST AT OHIO STATE, 4/27/19

#### 

#### **SEASON HIGHLIGHTS**

• Is 1-0 with a 5.81 ERA in 23 apperances, spanning 26 1/3 innings... has 21 strikeouts to 15 walks... went 2 1/3 innings allowing one run on one hit against Michigan State (5/11)... pitched two perfect innings to combine for a 1-0 shutout series-clinching win over No. 18 UC Irvine (5/4)... tossed 1 1/3 perfect innings against Western Illinois, striking out a pair... pitched a careerbest 2 1/3 innings against Illinois State (4/3)... earned his first win as a Hawkeye, tossing 1 1/3 perfect innings against Clarke (4/2)... logged two shutout innings at No. 19 Oklahoma State, fanning five... made three appearances at Hawaii... tallied his first save at Hawaii (2/23), allowing one run on two hits over two innings.

**2019 GAME-BY-GAME STATS** 

• Graduate transfer from Wright State... made 39 appearances, posting a 3.40 ERA over 76 2/3 innings in 2017... helped team to three Horizon League titles, three NCAA Regionals, and two NCAA Regional Championships... spent last summer training at Driveline Baseball in Seattle.

CAREE	R STAT	5											
YEAR	ERA	W-L	APP	GS	CG	SHO	SV	IP	Н	R	ER	ВВ	so
2019	5.81	1-0	23	0	0	0/2	1	26.1	21	17	17	15	21
TOTALS	5.81	1-0	23	0	0	0/2	1	26.1	21	17	17	15	21

Instagram: UIBaseball




Twitter: @UIBaseball



# **28 CHRIS WHELAN**

RS Sr. • IF/OF • 6-1 • 195 Naperville, Ill. • Parkland College • Benet

#28 Whelan, Chris - 48 games (All games)



# H: 4, 2X, LAST VS. NEBRASKA, 4/20/19 R: 4, 2X, LAST VS. NEBRASKA, 4/20/19

2B: 3 vs. Marshall, 2/17/19

3B: N/A

HR: 2 vs. Rutgers, 4/22/17

RBIs: 3, 2X, LAST VS. ILLINOIS STATE, 4/3/19

BB: 3, 2X, LAST AT NORTHWESTERN, 5/13/18

SB: 1, 11X, LAST VS. MICHIGAN STATE, 5/12/19

#### **2019 GAME-BY-GAME STATS**

						,		•		•	•	,									
Date	Opponent	Pos	AB	R	Н	RBI	2B	3B	HR	BB	SB	CS	HBP	SAC	SF	GDP	K	PO	Α	Е	Avg
Feb 15	vs George Mason	*of	3	1	- 1	0	0	0	0	1	0	0	0	0	0	1	1	2	1	0	Avg .333
Feb 16	vs Pittsburgh	*of	3	1	0	0	0	0	0	1	0	0	1	0	0	1	1	0	0	0	.167
Feb 17	vs Marshall	*of/of	4	2	3	2	3	0	0	1	0	0	1	0	0	0	0	1	0	0	.400
Feb 22	at Hawai'i	*of	3	0	1	0	0	0	0	1	0	0	0	0	0	0	0	1	0	0	.385
Feb 24	at Hawai'i	of	Ĭ.	Õ	Ó	Õ	Õ	Õ	Õ	Ò	Õ	Õ	Õ	Õ	Õ	Õ	1	Ó	Õ	Õ	.357
Mar 01	at Oklahoma State-1	*of	À	1	2	1	Ŏ	Ŏ	ŏ	ĭ	Ŏ	Ŏ	Ŏ	Ŏ	Ŏ	Ŏ	1	3	Ŏ	Ŏ	.389
Mar 01	at Oklahoma State-2	*of	3	Ó	1	2	1	ŏ	ŏ	2	ŏ	ŏ	ŏ	ŏ	ŏ	ŏ	1	1	ŏ	ŏ	381
Mar 02	at Oklahoma State	*of	3	Ŏ	Ó	Ō	Ó	Ŏ	Ő	1	Ŏ	Ő	ŏ	ŏ	ŏ	Õ	Ó	2	Ŏ	ŏ	.381
Mar 09	at Evansville	*of	7	1	ő	Ŏ	Õ	ő	ő	- 1	ő	Ő	ő	ŏ	ŏ	Õ	Õ	Ó	ŏ	ŏ	.286
Mar 10	at Evansville-1	*of	3	0	0	0	0	0	0	0	0	0	1	0	0	0	1	4	0	1	.258
			3	0	1	0	0		0	0	0	0	1		0	0				Ó	.200
Mar 10	at Evansville-2	*of	4	Ų				0						0			0	5	0		.257
Mar 16	CAL STATE NORTHRI	*of	3	1	0	0	0	0	0	2	0	0	0	0	0	0	1	0	0	0	.237
Mar 17	CAL STATE NORTHRI	*of	2	0	0	0	0	0	0	2	0	0	0	0	0	0	2	0	0	0	.225
Mar 20	CHICAGO STATE	*of	4	0	1	0	0	0	0	Ó	0	Q	0	0	0	0	1	0	0	0	.227
Mar 22	at Indiana	*of	2	0	0	0	0	0	0	1	0	1	0	0	0	0	2	2	0	0	.217
Mar 23	at Indiana	ph/of	2	0	0	0	0	0	0	0	0	0	0	0	0	0	1	0	0	0	.208
Mar 24	at Indiana	*dh	4	0	- 1	0	0	0	0	0	0	1	0	0	0	0	1	0	0	0	.212
Mar 26	BRADLEY	*dh	3	0	0	0	0	0	0	0	0	0	1	0	0	0	2	0	0	0	.200
Mar 29	ILLINOIS	*dh	3	2	- 1	1	1	0	0	2	0	0	0	0	0	0	0	0	0	0	.207
Mar 30	ILLINOIS	*dh	3	0	1	0	0	0	0	0	0	0	0	- 1	0	0	2	0	0	0	.213
Mar 31	ILLINOIS	*dh	1	0	0	0	0	0	0	2	0	0	1	0	0	0	0	0	0	0	.210
Apr 02	CLARKE UNIVERSITY	*of	2	0	1	1	0	0	0	1	0	0	1	0	1	0	0	3	0	0	.219
Apr 03	ILLINOIS STATE	*of	4	3	2	3	1	0	1	1	0	0	0	0	0	0	0	0	0	1	.235
Apr 05	RUTGERS	*of	3	2	2	0	0	0	0	1	0	0	0	0	0	0	0	1	0	0	.254
Apr 06	RÚTGERS-1	*of	4	1	1	0	0	0	0	1	0	0	0	0	0	0	0	0	0	0	.253
Apr 06	RUTGERS-2	*of	3	Ó	Ó	Ö	Ō	Ō	Ō	1	Ō	Ō	Ō	Ō	Ō	Õ	2	3	1	Ō	.244
Apr 10	at Bradley	*of	4	Õ	2	Õ	Õ	Õ	Õ	Ó	Õ	Õ	Õ	Õ	Õ	Õ	1	5	1	Õ	.256
Apr 12	at Purdue	*of	4	1	0	Ö	Ō	Ō	Ō	2	Õ	Ō	Ō	Ō	Ō	1	0	3	Ó	Õ	.244
Apr 13	at Purdue-1	*of	ż	1	Ŏ	Ŏ	Ŏ	Ŏ	Ŏ	2	ĭ	Ŏ	ĭ	Ŏ	Ŏ	i	Ŏ	Ŏ	ĭ	Ŏ	.239
Apr 13	at Purdue-2	*of	3	1	ĭ	ŏ	Ŏ	ŏ	ŏ	1	Ó	Ŏ	Ó	ŏ	ŏ	Ó	Ŏ	2	Ó	Ŏ	.242
Apr 16	NORTHERN ILLINOIS	*of	ă	- 1	ż	ŏ	ŏ	ŏ	ŏ	Ó	ŏ	ŏ	1	ŏ	ŏ	ŏ	ŏ	ō	ŏ	ĭ	.253
Apr 19	NEBRASKA	*of	À	1	2	1	ĭ	Ŏ	ŏ	Ŏ	Ŏ	Ŏ	Ó	Ŏ	Ŏ	Ŏ	Ŏ	Ŏ	Ŏ	Ó	.263
Apr 20	NEBRASKA	*of	5	4	4	- 1	Ó	ŏ	ŏ	ŏ	ŏ	Õ	1	ŏ	ŏ	ŏ	Õ	2	ŏ	ŏ	.288
Apr 21	NEBRASKA	*of	2	Ö	Ö	Ó	0	Ő	Ö	1	Ö	0	1	ő	Ö	Ö	0	1	Ö	ő	283
Apr 23	MILWAUKEE	*of	4	ŏ	2	1	1	ŏ	ŏ	2	1	ŏ	Ó	ŏ	ŏ	ŏ	1	Ó	ŏ	ŏ	.283
Apr 26	at Ohio State	*of	3	ŏ	1	- 1	Ó	ŏ	ŏ	Ō	Ó	Ŏ	ŏ	ŏ	1	Õ	- 1	3	ŏ	ŏ	.292
Apr 27	at Ohio State	*of	6	1	2	2	1	Õ	ő	ő	ő	ő	ŏ	ő	Ó	ŏ	1	5	ő	ő	.294
Apr 28	at Ohio State	*of	5	Ó	0	0	Ó	Ö	Ö	Ö	Ő	0	Ö	Ö	ő	0	Ó	1	0	Ŏ	.282
May 01	WESTERN ILLINOIS	*of	5	2	3	1	1	ő	ŏ	ő	ő	ő	ő	ő	ő	Õ	ő	2	ő	ŏ	.295
May 03	UC IRVINE	*of	3	4	3	0	1	0	0	0		0	0	0	0	0	1	2	0	0	.293
		*of	4	Ó	1	0	ľ	0	0	0	0	0	0	0	0	0	1	1	0	0	.293
May 04	UC IRVINE		4	0	- 1		0									0	1				.292
May 05	UC IRVINE	*of	4	ļ	ı	0	0	0	0	1	0	0	0	0	0		0	2	0	0	.291
May 10	MICHIGAN STATE	*of	4	2	2	0	1	0	0	0	0	0	1	0	0	0	1	2	0	0	.297
May 11	MICHIGAN STATE	*of	4	0	1	0	0	0	0	0	0	0	0	0	0	1	0	2	0	0	.295
May 12	MICHIGAN STATE	*of	4	0	2	_ ]_	0	0	0	1	Ţ	1	0	0	0	0	0	4	0	0	.301
May 16	at Maryland	*of	3	1	1	1	0	0	0	2	0	0	0	0	0	0	0	3	0	0	.301
May 17	at Maryland	*of	4	0	0	1	0	0	0	0	0	0	0	0	1	0	1	3	0	0	.294
<u>May 18</u>	at Maryland	*of	5	0	0	0	0	0	0	0	0	0	0	0	0	<u>0</u>	7	0	0	0	.285
Totals		46gs	165	32	47	20	12	U	1	35	3	3	12	1	3	5	29	71	4	3	.285

On base pct. .437 • Slugging pct. .376

#### **SEASON HIGHLIGHTS**

- Has started 46 games -- 41 in left field and five times at designated hitter... hitting .285 (47-for-165) with 32 runs, 20 RBIs, and 12 doubles... is fourth in the Big Ten in on-base percentage (.437), tied for fourth in walks (35), and tied for sixth in hit by pitches (12)... in league games, tied for sixth in walks (17), ninth in OBP (.411), and tied for ninth in hit by pitches (5)... has 13 multi-hit games (10 2-hit, two 3-hit, one 4-hit)... had a career-long 21-game on-base streak from March 24-April 27... returned to the leadoff spot April 2, where he is hitting .330 (34-of-103) with 23 runs, 14 RBIs, 11 multi-hit games, and a .442 on-base percentage... hit .417 (5-of-12) with two multi-hit games in series against Michigan State (5/10-12)... tallied his second three-hit game of the season, finishing 3-for-5 with a double, two runs, and RBI in win over Western Illinois (5/1)... went 2-for-6 with a double and two RBIs in game two win at Ohio State (4/27)... hit a team-best .545 (6-of-11) with five runs in series win over No. 30 Nebraska (4/19-21)... tied a career-high in hits and runs, finishing 4-for-5 with four runs and a double in game two win (4/20)... finished 2-for-3 with two runs scored in series opener against Rutgers (4/5)... went 2-for-4 with a three-run home run and a double and three runs scored against Illinois State (4/3)... went 1-for-3 with two runs and a double in series opener against No. 23 Illinois (3/29)... went 2-for 4 in game one (3/1) at No. 19 Oklahoma State and had a two-run double in game two (3/1)... went 3-for-4 with three doubles, two runs, and two RBIs in the win over Marshall (2/17)... the three doubles tied a school record, becoming the 10th Hawkeye to accomplish the feat.
- One of four team captains... named to the Big Ten Preseason Honors List... will move down from his leadoff spot into the middle of the order... third-team All-Big Ten selection at designated hitter last season... started 38 games -- 27 as the DH, five in left field, and six at first base... hit .308 (48-of-156) with 36 runs... hit safely in 31-of-38 games with 13 multi-hit games (nine 2-hit, two 3-hit, one 4-hit)... scored at least one run in 23 contests... Big Ten Tournament Most Outstanding Player and All-Tournament Team selection in 2017.

CAREER	R STATS												
YEAR	AVG.	G-GS	AB	R	н	2B	3B	HR	RBIS	ВВ	НВР	so	SB-A
2017	.309	57-57	207	37	64	11	0	7	25	32	15	40	6-9
2018	.308	38-38	156	36	48	4	0	4	10	17	8	19	2-3
2019	.285	48-46	165	32	47	12	0	1	20	35	12	29	3-6
TOTALS	.301	143-141	528	105	159	27	0	12	55	84	35	88	11-18

Instagram: UIBaseball



Twitter: @UIBaseball



# 30 CONNOR MCCAFFERY

RS Fr. • OF/1B • 6-6 • 205 North Liberty, Iowa • Iowa City West HS



Ŧ	AB: 4, 8X, last vs. Nebraska, 4/21/19
Ē	H: 3, 2X, LAST VS. UC IRVINE, 5/5/19
ER	R: 1, 5X, last vs. Michigan State, 5/11/19
AR	2B: 2 vs. CS Northridge, 3/17/19
_	3B:
	HR: 1 vs. Nebraska, 4/21/19
	RBIs: 1, 5X, last vs. UC Irvine, 5/5/19

			#30	Mc	Caffe	ery, C	onno	or - 30	0 gan	nes (A	All ga	mes	)								
Date	Opponent	Pos	AB	R	H	RBI	2B	3B	HR	BB	SB		нвр	SAC	SF	GDP	Ķ	PO	A	E	Avg
Mar 16	CAL STATE NORTHRI	ph	1	0	0	0	0	0	0	0	0	0	0	0	0	0	1	0	0	0	.000
Mar 17	CAL STATE NORTHRI	ph *ef	0	0	0	Ü	Ü	0	0	1	1	0	Ü	Ü	0	0	0	0	0	0	.000
Mar 17 Mar 19	CAL STATE NORTHRI SIMPSON COLLEGE	*of *of	4	0	3	0	2	0	0	1	0	0	0	0	0	0	1	2	0	0	.600 .500
Mar 26	BRADLEY	*of	3	0	Ų	0	0	0	0	1	1	0	0	0	0	0	2	1	0	0	.364
Mar 29	ILLINOIS	*of	3	0	1	0	0	0	0	1	Ų	0	0	0	0	0	1	n I	0	1	.357
Mar 30	ILLINOIS	*of	7	1	1	0	0	0	Ő		0	ň	ň	0	ň	ň	3	2	0	0	.333
Mar 31	ILLINOIS	*of	3	Ó	1	ñ	ñ	ő	Ö	1	Ő	1	ñ	Ŏ	ő	Ö	1	3	Ö	ő	.333
Apr 02	CLARKE UNIVERSITY	*1b/of	ă	ŏ	1	ň	ñ	ŏ	ŏ	Ó	ŏ	ó	ň	Õ	ŏ	ŏ	1	7	1	ñ	.320
Apr 03	ILLINOIS STATE	*of	4	Ŏ	Ó	Ŏ	Ŏ	Ŏ	Ŏ	Ŏ	ŏ	ŏ	Ŏ	Õ	ŏ	Ŏ	2	2	Ö	ĭ	.276
Apr 03 Apr 05	RUTGERS	*of	4	ŏ	ŏ	ŏ	ŏ	ŏ	ŏ	ŏ	ŏ	ŏ	ŏ	ŏ	ŏ	ĭ	1	Ō	ŏ	Ó	.242
Apr 06	RUTGERS-1	*of	4	Ĭ	2	Ŏ	Ĭ	Ŏ	Ŏ	Ŏ	Ŏ	Ŏ	Ŏ	Ŏ	Ŏ	Ó	Ó	3	Ŏ	Ŏ	.270
Apr 06	RUTGERS-2	*of/1b	4	Ó	Ō	Ĭ.	Ó	Õ	Õ	Õ	Õ	Õ	Õ	Õ	Õ	Ŏ	Õ	2	Õ	Ž	.244
Apr 10	at Bradley	*of	3	0	0	0	0	0	0	0	0	0	0	0	0	0	2	2	0	0	.227
Apr 13	at Purdué-1	*dh	3	0	1	0	0	0	0	1	0	0	0	0	0	0	0	0	0	0	.234
Apr 13	at Purdue-2	*of	2	0	0	0	0	0	0	0	0	0	0	0	0	0	2	0	0	0	.224
Apr 19	NEBRASKA	*of	3	0	1	0	0	0	0	0	0	0	0	0	0	0	2	2	0	0	.231
Apr 20	NEBRASKA	ph	1	1	1	1	0	0	0	0	0	0	0	0	0	0	0	0	0	0	.245
Apr 21	NEBRASKA_	*of	4	1	2	1	0	0	1	0	0	0	0	0	0	0	0	0	0	0	.263
Apr 23	MILWAUKEE	*of	3	0	0	0	0	0	0	1	0	0	0	0	0	0	1	2	0	0	.250
Apr 26	at Ohio State	*of	3	Ŭ.	0	Ŏ	0	0	0	1	Ŭ.	Ŭ.	Ŏ	0	0	0	1	1	Ŭ.	0	.238
Apr 28	at Ohio State	of *••f	Ų	Ŏ	Ŭ	Ŭ	Ŭ	0	0	0	Ų	Ŭ	0	Ŭ	0	0	Ŏ	2	0	0	.238
May 01	WESTERN ILLINOIS	*of *of	S	0	0	1	0	0	0	0	1	0	1	0	0	0	0	2		0	.227
May 03 May 04	UC IRVINE UC IRVINE		ى 1	0	0	1	0	0	0	0	0	Ŭ	0	0	Ŭ	0	1	0	0	0	.217
May 05	UC IRVINE	ph of	3	0	3	1	0	Ŏ	Ö	0	0	0	0	Ö	0	Ö		Ŏ	Ö	Ŏ	.247
May 10	MICHIGAN STATE	*of	3	0	0	'n	0	0	Ő	ň	Ŭ	ň	ň	0	ň	ő	1	0	0	ő	.237
May 11	MICHIGAN STATE	of	1	1	1	ñ	ñ	ő	Ö	Ŏ	Ŏ	ñ	ñ	ñ	ŏ	Ö	Ó	ñ	Ö	0	.247
May 16	at Maryland	ph	1	Ó	Ó	Õ	Õ	ñ	Õ	Õ	Õ	Õ	Õ	Õ	ñ	Õ	ñ	Õ	ñ	Õ	.244
May 17	at Maryland	ph/of	3	ŏ	ŏ	ŏ	ŏ	ŏ	ŏ	ŏ	ŏ	ŏ	ŏ	ŏ	ŏ	Õ	ŏ	ĭ	ŏ	ŏ	.235
Totals		21gs	81	5	19	5	3	Ŏ	1	8	3	1	1	Ŏ	Ŏ	1	24	37	1	3	.235

On base pct. .311 • Slugging pct. .309

**2019 GAME-BY-GAME STATS** 

#### **SEASON HIGHLIGHTS**

BB: 1, 8X, LAST AT OHIO STATE, 4/26/19

SB: 1, 3X, LAST VS. WESTERN ILLINOIS, 5/1/19

- Has started 21 games -- 17 in right field, twice in left field, and once at first base and designated hitter... hitting .235 (19-for-81) with three doubles, one home run, and eight walks... tallied his second three-hit game, going 3-for-3 with an RBI in game three against No. 18 UC Irvine (5/5)... went 2-for-4 with a solo home run -- the first of his career -- in series finale against Nebraska (4/21)... finished 2-for-4 with a double in game two against Rutgers (4/6)... went 3-for-4 with two doubles in his first career start against Cal State Northridge (3/17) on Selection Sunday... made his lowa debut as a pinch-hitter against Cal State Northridge (3/16).
- Two-sport athlete at the University of Iowa -- baseball, men's basketball... officially joined the Iowa baseball program on March 26 following the Iowa men's basketball team's second round NCAA Tournament run... played in 34 games for a 23-12 team, averaging 4.4 points and 1.4 rebounds and had 102 assists... son of Iowa head men's basketball coach Fran McCaffery... played high school baseball and basketball with teammate Izaya Fullard.
- Draft eligible as a redshirt freshman... rated as the seventh-best draft prospect in the Big Ten and the 231st-best prospect nationally by D1Baseball.com.

CAREE	R STATS	5											
YEAR	AVG.	G-GS	AB	R	Н	2B	3B	HR	RBIS	ВВ	НВР	SO	SB-A
2019	.235	30-21	81	5	19	3	0	1	5	8	1	24	3-4
TOTALS	.235	30-21	81	5	19	3	0	1	5	8	1	24	3-4









# **31 MATTHEW SOSA**

RS Sr. • IF • 6-2 • 210 Whittier, Calif. • East Los Angeles CC • Whittier HS



### AB: 5 vs. Nebraska, 4/20/19 H: 2, 3X, LAST VS. RUTGERS, 4/6/19 R: 3 vs. SIMPSON COLLEGE, 3/19/19

2B: 1, 2X, LAST VS. NEBRASKA, 4/20/19

3B: 1 vs. SIMPSON COLLEGE, 3/19/19

HR: 1 at Evansville, 3/9/19

RBIs: 3, 2X, LAST AT EVANSVILLE, 3/9/19

BB: 1, 4X, LAST VS. UC IRVINE, 5/3/19

SB: 1, 4X, LAST VS. UC IRVINE, 5/3/19

2019 GAME-BY-GAME STATS	2	0	1	9	F	1	L	И	E-	B	۲	-	G	A	R	1	P	5	1	ļ	V	S
-------------------------	---	---	---	---	---	---	---	---	----	---	---	---	---	---	---	---	---	---	---	---	---	---

Date   Opponent   Pos   AB   R   H   RBI   2B   3B   HR   BB   SB   CS   HBP   SAC   SF   GDP   K   PO   A   E   Avg   Feb   16   vs   Pittsburgh   "3b   3   0   1   3   0   0   1   0   0   0   0   0   1   0   0
Mav 10 MICHIGAN STATE pr 0 1 0 0 0 0 0 0 0 0 0 0 0 0 0 0 0 0 0

On base pct. .293 • Slugging pct. .328

#### **SEASON HIGHLIGHTS**

- Has started 20 games -- 18 at third base and once at second base and shortstop... hitting .224 (15-of-67) with 14 RBIs and 12 runs... went 1-for-5 with a double and two RBIs in game two win (4/20)... tallied his second two-hit game, finishing 2-for-3 with an RBI in game three against Rutgers (4/6)... finished 2-for-3 with three runs and an RBI against Simpson College (3/19), hitting a double and triple... went 2-for-4 with a home run -- an inside-the-parker -- three RBIs and two runs in series opener at Evansville (3/9)... drove in three runs, finishing 1-for-3, in his Hawkeye debut against Pittsburgh (2/16).
- Junior college transfer from East Los Angeles CC... two-time first-team All-South Coast Conference selection... hit .353 with 40 runs and 17 steals as a sophomore.

CAREE	R STATS	5											
YEAR	AVG.	G-GS	AB	R	Н	2B	3B	HR	RBIS	ВВ	НВР	so	SB-A
2019	.224	34-20	67	12	15	2	1	1	14	4	3	18	4-4
TOTALS	224	24.20	67	12	15	2	1	1	1.4	4	2	10	4.4

Instagram: UIBaseball




Twitter: @UIBaseball



# **32 BRETT MCCLEARY**

So. • C • 6-2 • 215 Iowa City, Iowa • City HS



	(a)
2	AB: 4, 3X, last vs. Northern Illinois, 4/16/19
1	H: 2, 2X, last vs. Northern Illinois, 4/16/19
	R: 2, 2X, last vs. Northern Illinois, 4/16/19
	2B: 1 at Maryland, 5/18/19
1	3B:
	HR:

<b>2</b> U.	9 UAME-BI-U	AME	517		7																
	_		#:	32 M	cCle	ary,	Brett	- 21	game	s (Al	l gam	ies)									
Date	Opponent	Pos	<b>AB</b> 0	<b>R</b> 0	Н	RBI	2B	3B	HR	ВВ	<b>SB</b> 0	cs	нвр	SAC	SF	GDP	K	P0 3	A	<b>E</b>	Avg .000
Feb 16 Feb 17	vs Pittsburgh vs Marshall	C	2	0	0	0	0	0	0	0	0	0	0	0	0	0	0	5	0	0	.000
Feb 17	at Hawai'i	С	1	0	0	0	0	0	ő	0	0	0	0	0	0	1	6	3	0	0	.000
Feb 24	at Hawai'i	°C *C	3	0	1	0	0	0	0	Ö	0	0	0	0	0	Ó	0	3	0	0	.167
Mar 02	at Oklahoma State	ph	1	ň	'n	ñ	ñ	ñ	ñ	ñ	ň	ň	ñ	ñ	ň	ň	ñ	ñ	ñ	ñ	.143
Mar 09	at Evansville	C	2	ñ	ñ	ñ	ñ	ñ	ŏ	ñ	ñ	ñ	ñ	ñ	Õ	1	ñ	3	ñ	ñ	.111
Mar 10	at Evansville-1	C	ń	ň	ň	ň	ň	ñ	ŏ	ñ	ñ	ñ	ñ	ñ	ñ	ó	ň	1	ñ	Õ	.111
Mar 10	at Evansville-2	C	ŏ	Ŏ	Õ	Ŏ	Ŏ	Õ	Ŏ	Õ	Õ	Õ	Õ	Õ	Õ	Ŏ	Ŏ	Ó	Õ	Ŏ	.111
Mar 17	CAL STATE NORTHRI	Č	ĭ	Ŏ	Ŏ	Ŏ	Ŏ	Ŏ	Ŏ	Ŏ	Ŏ	Ŏ	Ŏ	Ŏ	Ŏ	ŏ	ĭ	ĭ	Ŏ	Ŏ	.100
Mar 19	SIMPSON COLLEGE	*c	2	1	1	1	Ō	Ō	Ō	1	Ō	Ō	Ō	Ō	Ō	Ö	Ó	6	Ō	Ō	.167
Mar 23	at Indiana	C	1	0	1	0	0	0	0	0	0	0	0	0	0	0	0	5	0	0	.231
Apr 02	CLARKE UNIVERSITY	*c	3	0	1	0	0	0	0	1	0	0	0	0	0	0	0	9	0	0	.250
Apr 03	ILLINOIS STATE	ph	1	0	0	0	0	0	0	0	0	0	0	0	0	0	1	0	0	0	.235
Apr 03 Apr 06 Apr 10	RUTGERS-2	C	1	0	0	0	0	0	0	0	0	0	0	0	0	0	0	2	0	0	.222
Apr 10	at Bradley	С	3	0	1	0	0	0	0	0	0	0	0	0	0	0	1	6	0	1	.238
Apr 16	NORTHERN ILLINOIS	*C	4	2	2	0	0	0	0	0	0	0	0	0	0	0	0	13	0	1	.280
Apr 20	NEBRASKA	C.	. 1	0	1	0	0	0	0	0	0	0	0	0	0	0	0	2	0	0	.308
Apr 23	MILWAUKEE	ph	1	0	Ŭ.	Ŭ.	Ŭ.	0	0	Ũ	0	0	0	0	0	0	0	0	Ŭ.	0	.296
May 05	UC IRVINE	C.	]	Ŏ	Ŏ	Ũ	Ũ	Ü	Ŭ	Ü	Ü	Ŭ	Ũ	Ŭ	Ũ	Ü	Ų	Ü	Ŏ	Ü	.286
May 11	MICHIGAN STATE	ph	1	Ú	0	0	0	0	0	Ü	0	0	0	0	0	0	1	Ų	Ų	Ų	.276
May 18	at Marvland	C	22	- Ú	1	- 0	1	0	0	0	0	0	0	0	0	0	0	- 4	1		.281
Totals		4gs	32	3	9	- 1		0	0	2	0	0	0	U	0	2	6	66		3	.281

On base pct. .324 • Slugging pct. .312

#### **SEASON HIGHLIGHTS**

SB: --

RBIs: 2 vs. Cornell College, 2/27/18

BB: 2, 2x, LAST VS. SAINT LOUIS, 3/20/18

- Reserve catcher... has started four games and appeared in 20 contests... hitting .281 (9-of-32) with three runs and one RBI.... went 2-for-4 with two runs in midweek win over Northern Illinois (4/16).
- Started nine games last season -- three at designated hitter and six behind the plate... hit .172 (5-of-29) with three runs and five RBIs.

CAREER	STATS												
YEAR	AVG.	G-GS	AB	R	Н	2B	3B	HR	RBIS	ВВ	НВР	so	SB-A
2018	.172	16-9	29	3	5	0	0	0	5	8	1	8	0-1
2019	.281	21-4	32	3	9	1	0	0	1	2	0	6	0-0
TOTALS	.230	37-13	61	6	14	1	0	0	6	10	1	14	0-1









# **33 JACK DREYER**

So. • LHP • 6-2 • 200 Johnston, Iowa • Johnston HS

# BIG

#### **2019 GAME-BY-GAME STATS**

#33 Dreyer, Jack - 2 appearances (All games)

Opponent GS IP H R ER BB SO 2B 3B HR WP BK HBP IBB Score W-L SV ERA NP vs Pittsburgh \* 5.1 2 0 0 4 10 0 0 0 0 0 0 10-1 1-0 0 0.00 92 at Hawaii-1 \* 2.0 4 2 2 1 1 1 0 0 1 0 0 10 0 10-1 0 0 245 45 2 7.1 6 2 2 5 11 1 0 0 1 0 0 0 20-9 1-0 0 245 45 2 10 1 1 0 0 1 0 0 0 10-1 0 0 10-1 0 10 0 10-1 0 10-1 0 10-1 0 10-1 0 10-1 0 10-1 0 10-1 0 10-1 0 10-1 0 10-1 0 10-1 0 10-1 0 10-1 0 10-1 0 10-1 0 10-1 0 10-1 0 10-1 0 10-1 0 10-1 0 10-1 0 10-1 0 10-1 0 10-1 0 10-1 0 10-1 0 10-1 0 10-1 0 10-1 0 10-1 0 10-1 0 10-1 0 10-1 0 10-1 0 10-1 0 10-1 0 10-1 0 10-1 0 10-1 0 10-1 0 10-1 0 10-1 0 10-1 0 10-1 0 10-1 0 10-1 0 10-1 0 10-1 0 10-1 0 10-1 0 10-1 0 10-1 0 10-1 0 10-1 0 10-1 0 10-1 0 10-1 0 10-1 0 10-1 0 10-1 0 10-1 0 10-1 0 10-1 0 10-1 0 10-1 0 10-1 0 10-1 0 10-1 0 10-1 0 10-1 0 10-1 0 10-1 0 10-1 0 10-1 0 10-1 0 10-1 0 10-1 0 10-1 0 10-1 0 10-1 0 10-1 0 10-1 0 10-1 0 10-1 0 10-1 0 10-1 0 10-1 0 10-1 0 10-1 0 10-1 0 10-1 0 10-1 0 10-1 0 10-1 0 10-1 0 10-1 0 10-1 0 10-1 0 10-1 0 10-1 0 10-1 0 10-1 0 10-1 0 10-1 0 10-1 0 10-1 0 10-1 0 10-1 0 10-1 0 10-1 0 10-1 0 10-1 0 10-1 0 10-1 0 10-1 0 10-1 0 10-1 0 10-1 0 10-1 0 10-1 0 10-1 0 10-1 0 10-1 0 10-1 0 10-1 0 10-1 0 10-1 0 10-1 0 10-1 0 10-1 0 10-1 0 10-1 0 10-1 0 10-1 0 10-1 0 10-1 0 10-1 0 10-1 0 10-1 0 10-1 0 10-1 0 10-1 0 10-1 0 10-1 0 10-1 0 10-1 0 10-1 0 10-1 0 10-1 0 10-1 0 10-1 0 10-1 0 10-1 0 10-1 0 10-1 0 10-1 0 10-1 0 10-1 0 10-1 0 10-1 0 10-1 0 10-1 0 10-1 0 10-1 0 10-1 0 10-1 0 10-1 0 10-1 0 10-1 0 10-1 0 10-1 0 10-1 0 10-1 0 10-1 0 10-1 0 10-1 0 10-1 0 10-1 0 10-1 0 10-1 0 10-1 0 10-1 0 10-1 0 10-1 0 10-1 0 10-1 0 10-1 0 10-1 0 10-1 0 10-1 0 10-1 0 10-1 0 10-1 0 10-1 0 10-1 0 10-1 0 10-1 0 10-1 0 10-1 0 10-1 0 10-1 0 10-1 0 10-1 0 10-1 0 10-1 0 10-1 0 10-1 0 10-1 0 10-1 0 10-1 0 10-1 0 10-1 0 10-1 0 10-1 0 10-1 0 10-1 0 10-1 0 10-1 0 10-1 0 10-1 0 10-1 0 10-1 0 10-1 0 10-1 0 10-1 0 10-1 0 10-1 0 10-1 0 10-1 0 10-1 0 10-1 0 10-1 0 10-1 0 10-1 0 10-1 0 10-1 0 10-1 0 10-1 0 10-1 0 10-1 0 10-1 0 10-1 0 10-1 0 10-1 0 10-1 0

# IP: 6.0 vs. Penn State, 5/19/18 H: 4, 4X, last at Hawaii, 2/23/19 R: 4 vs. Missouri State, 3/14/18 ER: 3, 2X, last vs. Missouri State, 3/14/18 SO: 10 vs. Pittsburgh, 2/16/19 BB: 4 vs. Pittsburgh, 2/16/19

#### **SEASON HIGHLIGHTS**

- Will miss the remainder of the season with a shoulder injury... was lowa's Saturday starter to start the season... named to the Big Ten Preseason Honors List... rated as the 17th-best draft prospect in 2020 by D1Baseball.com... pitched in the Cape Cod League in the summer of 2018... went 1-0 with a 2.45 ERA in two starts... struck out a career-high 10 batters in 5 1/3 shutout innings against Pitt en route to his first win of season.
- Went 5-2 with a 3.69 ERA in 14 appearances (four starts) last season, spanning 31 2/3 innings... had 42 strikeouts to 15 walks... went 3-1 with a 2.95 ERA as a starter last season, striking out 24 batters in 18 1/3 innings.


CAREE	R STATS	5											
YEAR	ERA	W-L	APP	GS	CG	SHO	SV	IP	Н	R	ER	ВВ	SO
2018	3.69	5-2	14	4	0	0/1	0	31.2	26	18	13	15	42
2019	2.45	1-0	2	2	0	0/0	0	7.1	6	2	2	5	11
TOTALS	3.46	6-2	16	6	0	0/1	0	39.0	32	20	15	20	53

Instagram: UIBaseball



Twitter: @UIBaseball





Ş	AB: 6, 2X, LAST AT OHIO STATE, 4/28/19
(I)	H: 4 vs. Illinois State, 4/3/19
	R: 3 at Evansville, 3/9/19
ARE	2B: 1, 10X, LAST VS. MICHIGAN STATE, 5/12/19
_	3B: 1, 2X, last vs. Michigan State, 5/11/19
	HR: 1, 2X, last at Oklahoma State, 3/1/19
	RBIs: 2, 8X, last vs. Nebraska, 4/20/19
	BB: 2, 2X, AT PURDUE, 4/12/19
	SB: 1, 3X, last vs. Clarke, 4/2/19

			1	‡34 I	Marti	n, Au	stin -	52 g	ames	(All	game	es)								_
Date	Opponent	Pos	AB	Ŗ	Н	RBI	2B	3B	HŖ	вв	SB	CS HB		SF	GDP	K	РО	Α	E	Avg .667
Feb 15	vs George Mason	*c	3	1	2	1	Q	0	1	0	0		0 0	0	0	0	10	0	0	.667
Feb 16	vs Pittsburgh	*c	4	2	1	0	1	0	0	1	0		0 0	0	0	0	13	0	0	.429
Feb 17	vs Marshall	*c	3	0	0	0	0	0	0	1	0		0 0	0	0	1	11	0	1	.300
Feb 22 Feb 23	at Hawai'i	*c	3	0	0	0	0	0	0	0	0		0 0	0	0	1	6	0	0	.231
	at Hawai'i-1	*C	5	1	3	0	0	0	0	0	0		0 0	0	0	0		0	0	.333
Feb 23 Feb 24	at Hawai'i-2 at Hawai'i	*c c	4	0	2	0	0	0	0	0	0		0 0	0	0	0	2	0	0	.333
Mar 01	at Oklahoma State-1	*C	3		0	0	0	0	0	1	0		0 0	0	0	0	10	2	1	.296
Mar 01	at Oklahoma State-2	*c	4	0	3	2	ő	ő	1	Ó	ő		0 0	ŏ	ő	ő	9	1	Ó	.355
Mar 02	at Oklahoma State	*c	3	Ō	ŏ	1	Ŏ	ŏ	Ó	Ŏ	ŏ		ŏ ŏ	1	Ŏ	Ŏ	14	1	ŏ	.324
Mar 09	at Evansville	*c	ž	0	2	Ò	ĭ	ŏ	ŏ	ĭ	ŏ		n i	Ó	ŏ	ŏ	4	Ó	ŏ	.361
Mar 10	at Evansville-1	*c	4	Ŏ	0	Ŏ	Ó	Ŏ	Ŏ	Ó	Ŏ		Ŏ Ó	Ŏ	Ŏ	Ŏ	6	Ŏ	Ŏ	.325
Mar 10	at Evansville-2	*dh	4	Õ	2	Õ	Õ	Õ	Ó	Ĭ.	Õ	Ŏ	Ŏ Ŏ	Õ	0	Õ	Õ	Õ	Õ	.341
Mar 16	CAL STATE NORTHRI	*c	5	1	2	0	0	0	0	0	0	0	0 0	0	0	0	9	1	0	.347
Mar 17	CAL STATE NORTHRI	*c		0	0	0	0	0	0	0	0		0 0	0	1	1	10	0	0	.333
Mar 17	CAL STATE NORTHRI	*c	4	0	1	1	0	0	0	0	0		0 0	0	0	0	5	1	0	.327
Mar 19	SIMPSON COLLEGE	*dh/c	4	0	0	1	0	0	0	1	0		0 0	0	1	0	0	0	0	.305
Mar 20	CHICAGO STATE	*c	4	1	2	2	1	0	0	1	1		0 0	0	0	1	10	0	0	.317
Mar 22	at Indiana	*c	3	0	2	1	0	0	0	0	0		0 0	1	0	0	11	2	0	.333
Mar 23	at Indiana	*c	3	0	0	0	0	0	0	0	0		0 0	0	0	2	5	0	0	.319
Mar 24	at Indiana	*c	2	1		0	0	0		0	0		0 0	0	0	0	11	0	0	.324
Mar 26 Mar 29	BRADLEY ILLINOIS	*c *c	3	1	2	0	1	0	0	1	0		0 0	0	0	0	6	4	0	.359
Mar 30	ILLINOIS	*C	3	0	0	0	0	0	0	1	0		0 0	0	0	1	8	0	0	.346
Mar 31	ILLINOIS	*c	3	1	1	2	Õ	1	Õ	1	ő		ŏŏ	Õ	Õ	Ó	6	1	Õ	.345
Apr 02	CLARKE UNIVERSITY	*dh	3	1	1	Ō	Ŏ	Ó	ŏ	Ó	1		1 0	Õ	Ŏ	2	ŏ	Ó	Ŏ	.345
Apr 03	ILLINOIS STATE	*c	5	Ó	4	2	ĭ	ŏ	ŏ	ŏ	Ó		o ŏ	ŏ	ŏ	ō	5	ŏ	ŏ	.370
Apr 05	RUTGERS	*c	4	1	2	1	1	Ō	Ō	Ō	Ō	Ö	Ŏ Ŏ	Ō	Ö	1	12	1	Ō	.375
Apr 06	RÚTGERS-1	*c	5	0	1	0	0	0	0	0	0		0 0	0	0	0	6	2	0	.366
Apr 06	RUTGERS-2	*c	3	0	0	0	0	0	0	1	0		0 0	0	0	1	6	2	0	.356
Apr 10	at Bradley	*c	1	0	0	0	0	0	0	0	0		0 0	0	0	0	3	0	0	.352
Apr 12	at Purdue	*c	3	2	0	0	0	0	0	2	0		0 0	0	0	- 1	5	1	0	.343
Apr 13	at Purdue-1	*c	4	1	0	0	0	0	0	1	0		0 0	0	0	1	5	1	0	.330
Apr 13 Apr 16	at Purdue-2 NORTHERN ILLINOIS	*c *dh	5	0	3	2	0	0	0	0	0		0 0	0	0	0	4	2	0	.328
Apr 19	NEBRASKA	*C	4	0	1	1	0	0	Ö	Ö	0		0 0	0	Ö	Ö	9	3	Ö	.336
Apr 20	NEBRASKA	*c	5	1	- 1	2	1	ő	Õ	ő	ő		ŏŏ	Õ	Õ	1	7	ŏ	Õ	.331
Apr 21	NEBRASKA	*c	3	Ó	Ó	Ō	Ó	ŏ	ŏ	ĭ	ŏ		Ŏ Ŏ	ŏ	ĭ	Ö	6	ĭ	Ŏ	.323
Apr 23	MILWAUKEE	*c	ő	Ŏ	ž	ĭ	Ŏ	Ŏ	Ŏ	Ó	Ŏ		ŏ ŏ	Ŏ	Ó	š	1ž	1	Ŏ	.324
Apr 26	at Ohio State	*c	4	Ō	2	Ó	Ō	Ō	Ō	Ō	Ō	Ö	Õ Õ	Ō	Ō	1		Ó	Ō	.315
Apr 27	at Ohio State	*c	6	1	3	1	0	0	0	0	0		0 0	0	0	1	8 5	0	0	.322
Apr 28	at Ohio State	*c	5	0	1	0	0	0	0	0	0		0 0	0	0	1	6	0	0	.318
May 01	WESTERN ILLINOIS	*c	4	0	1	0	0	0	0	1	0		0 0	0	0	1	9	2	0	.316
May 03	UC IRVINE	*c	4	1	1	1	1	0	0	0	0		0 0	0	0	1	6	0	0	.315
May 04	UC IRVINE	*c	3	0	0	0	0	0	0	0	0		1 0	0	0	0	_/	0	0	.309
May 05	UC IRVINE MICHIGAN STATE	*c *c	4	0	1	0	0	0	0	0	0	0	0 0	0	0	0	5	2	0	.308
May 10 May 11	MICHIGAN STATE	*C	4	1	2	1	1	1	0	0	0		0 0	0	0	0	6	0	0	.311
May 12	MICHIGAN STATE	*C	3	1	1	1	Ó	Ó	0	1	0		0 0	1	0	0	8	1	0	.311
May 16	at Maryland	*c	5	1	2	Ó	0	Ŏ	0	Ó	Ö		0 0	Ó	1	Ő	7	Ó	0	.314
May 17	at Maryland	*c	š	Ó	ō	ŏ	ŏ	ŏ	ŏ	ĭ	ŏ		ŏŏ	ŏ	1	2	10	ĭ	ŏ	.309
May 18	at Maryland	*c	1	0	Ō	Ŏ	Ō	0	Ŏ	1	Ŏ		Ŏ Ŏ	Ŏ	1	0	2	Ó	Ŏ	.307
Totals		51gs	189	29	58	30	10	2	2	21	3	2	4 1	3	6	28	351	37	3	.307
		-																		

On base pct. .382 • Slugging pct. .413

2019 GAME-BY-GAME STATS

#### **SEASON HIGHLIGHTS**

• lowa's starting catcher... has started 51 games -- 47 behind the plate and four times as the DH... hitting .307 (58-of-189) with 10 doubles, two triples, and two home runs... has hit safely in 34 games... has a team-leading 18 multi-hit games (12 2-hit, five 3-hit, one 4-hit)... ranks 13th in the Big Ten in batting average (.307)... tied for second in Big Ten games with two triples... had two hits, finishing 2-for-4 with a double and triple in game two against Michigan State (5/11)... finished 3-for-6 with an RBI and run scored in game two win at Ohio State (4/27)... went 2-for-6 with a game-tying RBI single in the 11th in the walk-off win over Milwaukee (4/23)... went 3-for-5 with two RBIs in midweek win over Northern Illinois (4/16)... went 3-for-3 with a double, two runs and two RBIs in series opener against No. 23 Illinois (3/29)... had a two-run triple in the series finale (3/30)... had a career-high four hits, finishing 4-for-5 with a double and two RBIs against Illinois State (4/3)... went 2-for-4 with a double and two RBIs against Chicago State (3/20)... had the game-tying RBI double in the ninth and scored the game-winning run in the 5-4 walk-off victory... had a pair of two-hit games at Evansville (3/9-10), going 2-for-2 with three runs in opener and 2-for-4 in finale... finished 3-for-5 with two RBIs, and two runs scored in the game two win at No. 19 Oklahoma State... hit his second home run of the season... had the go-ahead sacrifice fly in the ninth to give lowa a 3-2 win in the series finale (3/2) in Stillwater... went 3-for-5 with a double and RBI at Hawaii (2/23)... went 2-for-3 with his first career home run in the season opener against George Mason (2/15).

• Junior college transfer from Southeastern CC... hit .309 with 32 RBIs, 46 runs, and three home runs as a sophomore... helped guide Southeast Polk High School to back-to-back state titles in 2014 and 2015... member of Southeast Polk's Wall of Fame.

CAREE	R STATS												
YEAR	AVG.	G-GS	AB	R	Н	2B	3B	HR	RBIS	ВВ	НВР	so	SB-A
2019	.307	52-51	189	29	58	10	2	2	30	21	4	28	3-5
TOTALS	.307	52-51	189	29	58	10	2	2	30	21	4	28	3-5

Instagram: UIBaseball



Twitter: @UIBaseball



# **35 CAM BAUMANN**

So. • LHP • 6-2 • 197
Fairfield, Iowa • Fairfield HS

# EIG

#### **2019 GAME-BY-GAME STATS**

On base pct. .000 - Stugging pct. .000

#35	Baumann,	Cam -	14	appearances	(All	games)	
-----	----------	-------	----	-------------	------	--------	--

Date Feb 17	Opponent vs Marshall	GS	1.0	H	R ∩	ER	BB	SO 1	2B ∩	3B ∩	HR ∩	WP	BK	HBP	IBB ∩	Score 10-0	<b>W-L</b> 0-0	Sv 0	ERA 0.00	NP 7
Feb 23	at Hawai'i-2	*	4.0	3	2	2	7	3	ŏ	ñ	ñ	2	ñ	ñ	ñ	6-4	0-0	ň	3.60	80
Mar 01	at Oklahoma State-2	*	5.0	4	4	4	3	3	š	ŏ	ŏ	ō	ŏ	ĭ	ŏ	5-4	0-0	ŏ	5.40	91
Mar 10	at Evansville-1	*	5.0	6	4	2	1	4	2	Ō	Ō	Ö	Ō	1	Ō	0-6	0-1	Ö	4.80	85
Mar 17	CAL STATE NORTHRI	*	4.1	6	3	3	1	8	2	1	0	0	1	0	0	5-4	0-1	0	5.12	101
Mar 23	at Indiana	*	2.1	4	4	4	4	3	1	0	0	0	0	0	0	1-13	0-2	0	6.23	70
Mar 30	ILLINOIS _	*	6.0	5	1	1	3	4	Ō	0	0	0	1	1	0	2-1	1-2	0	5.20	92
Apr 06	RUTGERS-1	*	6.1	8	3	3	1	5	2	0	1	0	0	1	0	9-5	2-2	0	5.03	104
Apr 13	at Purdue-1	*	5.0	8	4	4	1	1	0	1	1	0	0	0	0	5-9	2-2	0	5.31	89
Apr 20	NEBRASKA	*	5.0	6	3	2	1	7	2	0	2	0	0	1	0	17-9	3-2	0	5.11	86
Apr 27	at Ohio State	*	5.0	6	2	2	3	2	0	0	1	0	0	0	0	11-4	3-2	0	4.96	85
May 04	UC IRVINE	*	5.0	7	0	0	1	3	0	0	0	0	- 1	2	0	1-0	4-2	0	4.50	74
May 11	MICHIGAN STATE	*	3.1	5	4	4	2	3	1	0	0	1	- 1	1	0	4-9	4-3	0	4.87	61
May 17	at Maryland	*	3.1	6	7_	6	5	3	0	1_	2	0	0	0	0	4-8	4-4	0	5.49	80
Totals	-	13	60.2	74	41	37	33	50	13	3	7	3	4	8	0	80-76	4-4	0	5.49	-

# IP: 6.1 vs. Rutgers, 4/6/19

H: 8, 2X, LAST AT PURDUE, 4/13/19

R: 7 at Maryland, 5/17/19

ER: 6 AT MARYLAND, 5/17/19

SO: 8 vs. CS Northridge, 3/17/19

BB: 7 AT HAWAII, 2/23/19

#### **SEASON HIGHLIGHTS**

- lowa's No. 2 starter... is 4-4 with a 5.49 ERA in 14 appearances (13 starts)... made first career start, allowing two runs on three hits over four innings at Hawaii (2/23)... pitched five innings, allowing four runs on four hits at No. 19 Oklahoma State (3/1)... logged five innings allowing four runs (two earned) on six hits at Evansville (3/10)... fanned a career-high eight batters over 4 1/3 innings vs. Cal State Northridge (3/17), allowing three runs on six hits in a no-decision... earned his first win, tossing six innings of five-hit ball against No. 23 Illinois... allowed one run and fanned four... tallied his second win, logging 6 1/3 innings, allowing three runs on eight hits and striking out five against Rutgers (4/6)... recorded his third win, allowing three runs (two earned) on six hits over five innings and fanning seven against No. 30 Nebraska (4/20)... notched his fourth win, scattering seven hits and not allowing a run over five innings against No. 18 UC Irvine (5/4).
- Pitched for the LaCrosse Loggers last summer... went 1-1 with a 7.20 ERA in 18 appearances, spanning 15 innings, as a freshman.

CAREER STATS													
YEAR	ERA	W-L	APP	GS	CG	SHO	sv	IP	Н	R	ER	ВВ	so
2018	7.20	1-1	18	0	0	0/1	0	15.0	24	12	12	13	22
2019	5.49	4-4	14	13	0	0/2	0	60.2	74	41	37	33	50
TOTALS	5.83	5-5	32	13	0	0/3	0	75.2	98	53	49	46	72

Instagram: UIBaseball




Twitter: @UIBaseball



# **36 JAKE MCLAUGHLIN**

Jr. • RHP • 6-5 • 230
Frankfort, Ill. • Kirkwood CC • Lincoln Way North HS



#### 2019 GAME-BY-GAME STATS

#36 McLaughlin, Jake - 2 appearances (All games)

Date	Opponent	GS	IΡ	Н	R	ER	BB	SO	2B	3B	HR	WP	BK	HBP	IBB	Score	W-L	Sv	ERA	NP
Mar 09	at Evansville		1.0	6	6	2	0	0	1	0	0	0	0	1	0	18-7	0-0	0	18.00	27
Apr 03	ILLINOIS STATE		1.0	3	2	0	0	0	0	1	0	0	0	0	0	6-11	0-0	0	9.00	17
Totals		0	2.0	9	8	2	0	0	1	1	0	0	0	1	0	24-18	0-0	0	9.00	

# IP: 1.0, 2X, LAST VS. ILLINOIS STATE, 4/3/19 H: 6 AT EVANSVILLE, 3/9/19 R: 6 AT EVANSVILLE, 3/9/19 ER: 2 AT EVANSVILLE, 3/9/19 SO: - BB: --

#### **SEASON HIGHLIGHTS**

- Has appeared in two games... made his lowa debut at Evansville (3/9).
- Junior college transfer from Kirkwood CC... helped team to a NJCAA World Series Appearance.


CAREER	STATS												
YEAR	ERA	W-L	APP	GS	CG	SHO	sv	IP	н	R	ER	ВВ	so
2019	9.00	0-0	2	0	0	0/0	0	2.0	9	8	2	0	0
TOTALS	9.00	0-0	2	0	0	0/0	0	2.0	9	8	2	0	0











#### AB: 4, 3X, LAST AT INDIANA, 3/23/19

H: 2 at Indiana, 3/23/19

R: 1, 3X, LAST AT PURDUE, 4/13/19

2B: 1, 3X, LAST AT INDIANA, 3/23/19

3B: --

HR: --

RBIs: 2, 2X, LAST VS. CS NORTHRIDGE, 3/16/19

BB: 2, 2X, LAST AT PURDUE, 4/13/19

SB: --

#### **PITCHING**

IP: 4.1 vs. Bradley, 3/26/19

H: 6 vs. MILWAUKEE, 4/25/18

R: 4 at Hawaii, 2/24/19

ER: 4 AT HAWAII, 2/24/19

SO: 6, 2X, LAST VS. BRADLEY, 3/26/19

BB: 3 vs. Old Dominion, 2/18/18

#### **2019 GAME-BY-GAME STATS**

			#3	8 W	allac	e, Tre	enton	- 31	gam	es (A	II gan	nes)									
Date	Opponent	Pos *of	AB	<b>R</b> 0	<b>н</b> 0	RBI ()	<b>2B</b> 0	3B ()	HR ()	<b>BB</b> 0	SB 0	cs 0	HBP ()	SAC		GDP ()	<b>K</b> 0	<b>PO</b> 0	<b>A</b> 0	<b>E</b>	Avg .000
Feb 15 Feb 16	vs George Mason vs Pittsburgh	of	J 1	0	0	0	0	0	0	0	0	0	0	0	0	0	0	0	0	0	.000
Feb 17	vs Marshall	*of	2	ň	0	0	ő	ő	ő	1	ň	ŏ	ň	0	ő	Õ	1	1	0	ő	.000
Feb 22	at Hawai'i	of	1	ñ	Ö	ñ	ñ	ñ	ñ	Ó	ñ	ő	ñ	ñ	Ö	ñ	Ó	Ó	ñ	0	.000
Mar 01	at Oklahoma State-1	ph/of	i	ň	1	ž	ŏ	ň	ŏ	ŏ	ň	ŏ	ň	ŏ	ŏ	ñ	Õ	Õ	1	Õ	.125
Mar 01	at Oklahoma State-2	*of	3	ĭ	1	1	Ŏ	Ŏ	Ŏ	ĭ	Ŏ	ŏ	ŏ	Ŏ	ŏ	Ŏ	ĭ	2	Ó	Ŏ	.182
Mar 02	at Oklahoma State	D.	ŏ	Ó	Ó	Ó	Ŏ	Ŏ	Ŏ	Ó	Ŏ	Ŏ	Ŏ	Ŏ	Ŏ	Ŏ	Ó	ō	ĭ	Ŏ	.182
Mar 09	at Evansville	of	2	1	1	Ō	1	Ō	Ō	Ō	Ō	Ō	Ō	Ō	Ō	Ō	Ō	Ō	Ó	Ō	.231
Mar 10	at Evansville-1	*of	3	0	0	0	0	0	0	0	0	0	0	0	0	0	1	1	1	0	.188
Mar 10	at Evansville-2	ph/of	0	0	0	0	0	0	0	2	0	0	0	0	0	0	0	0	0	0	.188
Mar 16	CAL STATE NORTHRI	ph/of	1	0	1	2	1	0	0	0	0	0	0	0	0	0	0	0	0	0	.235
Mar 17	CAL STATE NORTHRI	*of	4	0	1	0	0	0	0	0	0	0	0	0	0	0	- 1	1	0	0	.238
Mar 17	CAL STATE NORTHRI	*dh	4	0	0	Q	0	Ŏ	0	0	0	0	Ŭ.	0	0	0	1	0	Ŭ.	0	.200
Mar 19	SIMPSON COLLEGE	ph	1	0	1	1	0	0	0	0	0	0	0	0	0	0	0	0	0	0	.231
Mar 20 Mar 22	CHICAGO STATE at Indiana	*p/dh	2	0	0	U	0	0	0	0	0	0	0	0	0	0	0	0	0	0	.214
Mar 23	at Indiana at Indiana	ph/of *of/of	1	0	0	0	0	Ü	0	0	0	0	0	0	0	Ü	0	0	0	0	.207 .242
Mar 24	at Indiana	*of	4	0	1	1	1	0	0	0	0	0	1	0	0	1	0	3	0	0	.250
Mar 29	ILLINOIS	ph/of	1	0	1	1	Ó	ň	n	1	ň	0		Õ	ő	Ų	0	6	0	0	.270
Mar 31	ILLINOIS	*of	3	Ö	Ó	'n	Ö	ñ	Ö	1	0	Ö	0	Õ	Ö	0	Ö	1	ñ	0	.250
Apr 02	CLARKE UNIVERSITY	*of	3	ň	ŏ	1	ŏ	ň	ñ	Ó	ň	ň	ň	ñ	ŏ	Õ	ŏ	1	ñ	Õ	.233
Apr 03	ILLINOIS STATE	*p	ŏ	Ŏ	Ŏ	Ó	Õ	Ŏ	Õ	Ŏ	Ŏ	Õ	Õ	Õ	ŏ	Õ	Õ	Ó	ĭ	ĭ	.233
Apr 06	RUTGERS-2	ph/of	ĭ	Ŏ	ĭ	Ŏ	Ŏ	Ŏ	Ŏ	Ŏ	Ŏ	Ŏ	Ŏ	Ŏ	Ŏ	Ŏ	Ŏ	Ŏ	Ó	Ó	.250
Apr 13	at Purdue-1	*of	1	1	Ó	Ŏ	Ŏ	Ō	Ŏ	2	Ō	Ō	Ō	Ō	Ō	Ō	1	3	Ŏ	Ō	.244
Apr 13	at Purdue-2	of	1	0	0	0	0	0	0	0	0	0	0	0	0	0	0	1	0	0	.239
Apr 21	NEBRASKA	ph	1	0	0	0	0	0	0	0	0	0	0	0	0	0	0	0	0	0	.234
Apr 28	at Ohio State	of	0	0	0	0	0	0	0	0	0	0	0	0	0	0	0	1	0	0	.234
May 01	WESTERN ILLINOIS	p	0	0	0	0	0	0	0	0	0	0	0	0	0	Q	0	0	1	0	.234
May 03	UC IRVINE	*dh	2	Ú	0	0	0	0	0	0	0	0	0	0	0	1	0	0	0	0	.224
May 05	UC IRVINE	р	Ü	0	0	0	0	Ü	0	0	0	0	0	0	0	0	0	Ų	7	0	.224
May 18	at Maryland	D 14==	49	3	11	9	3	0	0	<u>0</u> 8	0	0	<u> </u>	0	0	2	<u> </u>	10	6	Ú	.224
Totals		14gs	49	3	11	9	3	U	U	Ö	U	U	- 1	U	U	2	- /	18	Ь	- 1	.224

On base pct. .345 • Slugging pct. .286

#### #38 Wallace, Trenton - 14 appearances (All games)

Date	Opponent	GS	IP	н	R	ER	BB	SO	2B	3B	HR	WP	BK	HBP	IBB	Score	W-L	Sv	ERA	NP
Feb 24	at Hawai'i		1.1	3	4	4	2	1	1	0	1	1	0	1	0	7-8	0-0	0	27.00	34
Mar 02	at Oklahoma State		0.1	0	2	1	2	0	0	0	0	1	0	0	0	3-2	0-0	0	27.00	16
Mar 20	CHICAGO STATE	*	4.0	4	3	3	1	6	0	1	0	0	0	0	0	5-4	0-0	0	12.71	74
Mar 26	BRADLEY		4.1	2	0	0	1	6	1	0	0	0	0	0	0	4-2	1-0	0	7.20	59
Mar 30	ILLINOIS		3.0	1	0	0	1	4	0	0	0	0	1	0	0	2-1	1-0	1	5.54	49
Apr 03	ILLINOIS STATE	*	2.2	5	3	3	2	4	2	0	0	1	0	0	0	6-11	1-1	1	6.32	49
Apr 10	at Bradley	*	1.0	0	0	0	1	1	0	0	0	0	0	0	0	1-3	1-1	1	5.94	17
Apr 12	at Purdué		2.0	4	2	1	2	4	0	0	0	0	0	0	0	10-4	1-1	1	5.79	60
Apr 20	NEBRASKA		1.0	0	1	1	2	0	0	0	0	0	0	0	0	17-9	1-1	1	5.95	22
Apr 23	MILWAUKEE		1.2	1	0	0	0	2	1	0	0	0	0	0	0	5-4	1-1	1	5.48	30
May 01	WESTERN ILLINOIS		0.2	3	2	2	1	0	0	1	0	1	0	0	0	8-7	1-1	1	6.14	23
May 05	UC IRVINE		1.0	1	1	1	0	0	0	0	1	0	0	0	0	4-15	1-1	1	6.26	9
May 11	MICHIGAN STATE		1.1	3	2	2	0	1	1	0	0	0	0	0	0	4-9	1-1	1	6.66	20
May 18	at Maryland		2.1	4	2	1_	1_	2	3	0	0	0	0	0	0	8-10	1-1	1	6.41	47
Totals	•	3	26.2	31	22	19	16	31	9	2	2	4	1	1	0	84-89	1-1	1	6.41	-

#### **SEASON HIGHLIGHTS**

- Two-way player... left-handed pitcher and an outfielder... has started 13 games -- nine in right field, twice in left field, and twice at designated hitter... hitting .224 (11-of-49) with nine RBIs... is 1-1 with a 6.41 ERA with one save in 14 appearances with 31 strikeouts in 26 2/3 innings... hitting .714 (5-of-7) with six RBIs as a pinch-hitter... earned his first career save, tossing three innings of one-hit ball and fanning four against No. 23 Illinois (3/30)... logged his first win of the season, tossing 4 1/3 innings of two-hit ball against Bradley (3/26)... had six strikeouts and retired 10 straight from fourth to eighth innings... went 2-for-4 for his first career multi-hit game at Indiana (3/23)... made his first start of the season, tossing four innings and striking out six against Chicago State (3/20)... had a pinch-hit RBI single against Simpson College (3/19)... had a pinch-hit two-run double in game one against Cal State Northridge (3/16)... had a pinch-hit, two-run single in the eighth inning in game one at No. 19 Oklahoma State (3/1)... drew a walk with the bases loaded in the eighth inning for the game-winning RBI in a 5-4 game two win at Oklahoma State (3/1).
- Went 1-0 with a 3.75 ERA in 13 appearances (eight starts) last season... had 27 strikeouts against nine walks over 24.0 innings... missed the final month of the season because of injury.

CAREE	R STATS	5											
YEAR	AVG.	G-GS	AB	R	Н	2B	3B	HR	RBIS	ВВ	НВР	so	SB-A
2018	.200	8-0	5	0	1	0	0	0	0	1	0	2	0-0
2019	.224	26-13	49	3	11	3	0	0	9	8	1	7	0-0
TOTALS	.222	33-13	54	3	12	3	0	0	9	9	1	9	0-0
YEAR	ERA	W-L	APP	GS	CG	SHO	sv	IP	н	R	ER	ВВ	so
2018	3.75	1-0	13	8	0	0/1	0	24.0	25	11	10	9	27
2019	6.41	1-1	14	3	0	0/0	0	26.2	31	22	19	16	31
TOTALS	5.15	2-1	27	11	0	0/1	0	50.2	56	33	29	25	58
					_					_			

Instagram: UIBaseball



Twitter: @UIBaseball



# **42 TRACE HOFFMAN**

Jr. • RHP • 6-1 • 195 Cascade, Iowa • Southeastern CC • Cascade HS



웊	IP: 3.2 at Hawaii, 2/23/19
三	H: 4 at Maryland, 5/18/19
	R: 5 vs. Michigan State, 5/12/19
AR	ER: 5 vs. Michigan State, 5/12/19
_	SO: 4 vs. Rutgers, 4/5/19
	BB: 1, 6X, last at Maryland, 5/18/19

			#4	12 H	offma	an, T	race ·	- 28 ap	peara	ances	s (All	game	s)							
Date Feb 15	Opponent vs George Mason	GS	1P 1.0	H	<b>R</b> 1	ER 1	BB	so 2	2B	3B ()	HR ()	WP 0	<b>BK</b> 0	HBP 0	IBB ()	Score 2-7	<b>W-L</b> 0-0	Sv 0	<b>ERA</b> 9.00	NP 13
Feb 16	vs Pittsburgh		0.2	0	Ó	١	Ó	1	Ó	0	Ö	Ö	0	Ö	0	10-1	0-0	0	5.40	5
Feb 23	at Hawai'i-1		3.2	1	ň	0	0	- 1	ň	0	0	Õ	0	Ŏ	ő	10-1	1-0	ő	1.69	23
Feb 23	at Hawai'i-2		0.1	1	1	1	Ö	'n	Ő	ñ	ñ	Ö	Ö	Ö	Ö	6-4	1-0	0	3.18	7
Feb 24	at Hawai'i		0.1	ó	ó	ó	ŏ	1	ŏ	ñ	Õ	ŏ	ŏ	ŏ	ŏ	7-8	1-0	ŏ	3.00	6
Mar 01	at Oklahoma State-1		0.2	3	2	2	Ŏ	Ó	2	Ŏ	ñ	Ŏ	ŏ	ŏ	Ŏ	4-5	1-1	ŏ	5.40	10
Mar 02	at Oklahoma State		1.0	ŏ	ō	ō	ŏ	ž	ō	ŏ	ŏ	ŏ	ŏ	ŏ	ŏ	3-2	2-1	ŏ	4.70	14
Mar 10	at Evansville-2		1.1	Ŏ	Ŏ	Ŏ	Ŏ	ī	Ŏ	Ŏ	Ŏ	Ŏ	Ŏ	Ĭ	Ŏ	1-3	2-1	Ŏ	4.00	13
Mar 16	CAL STATE NORTHRI		0.1	Ĭ.	Õ	Õ	Õ	Ó	Ŏ	Õ	Õ	Ŏ	Õ	Ó	Õ	5-8	2-1	Ŏ	3.86	7
Mar 19	SIMPSON COLLEGE		1.1	0	0	0	0	2	0	0	0	0	0	0	0	7-2	3-1	0	3.38	16
Mar 24	at Indiana		1.0	2	3	3	1	2	0	0	0	0	0	0	0	1-7	3-1	0	5.40	25
Mar 26	BRADLEY		1.1	1	1	0	0	2	0	0	0	0	0	1	0	4-2	3-1	0	4.85	28
Mar 29	ILLINOIS		1.0	- 1	0	0	0	1	0	0	0	0	0	0	0	8-4	3-1	0	4.50	18
Mar 31	ILLINOIS		1.0	1	0	0	1	0	0	0	0	0	0	0	0	3-1	3-1	0	4.20	13
Apr 05	RUTGERS		2.2	2	1	1	0	4	0	0	0	0	0	0	0	6-1	3-1	1	4.08	53
Apr 10	at Bradley		1.1	1	1	1	- 1	0	1	0	0	0	0	0	- 1	1-3	3-1	1	4.26	17
Apr 13	at Purdué-1		0.2	3	2	2	1	Ò	0	0	0	0	0	0	1	5-9	3-1	1	5.03	20
Apr 16	NORTHERN ILLINOIS		1.0	2	0	0	0	1	0	0	0	0	0	0	0	8-6	4-1	1	4.79	13
Apr 19	NEBRASKA		1.2	Q	Ŏ	Ŭ.	Ŭ.	2	Ü	Ŭ.	Ŏ	0	0	1	0	3-2	5-1	1	4.43	19
Apr 21	NEBRASKA		1.0	- ]	0	Ũ	0	1	0	0	0	0	0	0	0	2-3	5-1	1	4.24	. 9
Apr 23	MILWAUKEE		1.0	1	Ų	Ų	0	Ų	Ü	Ü	Ų	0	0	1	Ü	5-4	5-1	- 1	4.07	15
Apr 27	at Ohio State		2.0	1	1	1	0	1	0	0	1	0	0	0	0	11-4	5-1	1	4.10	19
May 01	WESTERN ILLINOIS		2.0	0	Ų	Ų	0	- 1	0	Ų	Ü	1	0	0	0	8-7	5-1	1	3.81	17
May 03	UC IRVINE		2.0	2	1	1	0	1	0	1	0	0	0	2	Ü	6-3	5-1	2	3.86	28
May 05	UC IRVINE		1.0	4	3	3	0	0	2	0	0	1	0	4	0	4-15	5-1	2	4.60	14
May 10	MICHIGAN STATE		1.2	1	1	-	1	0	0	0	0	0	0	1	0	7-5 5-7	5-1 5-2	2	4.64	26 28
May 12 May 18	MICHIGAN STATE		0.2	3	2	2	1	0	1	0	0	Ü	0	1	0	5-7 8-10	5-2 5-2	2	5.88	14
Totals	at Maryland	0	34.1	35	25	24	6	26	8	<del>- Y</del>	<del>- 1</del>	- 3	<u> </u>	8	- 3	0-10 150-141	5-2	- 5	6.29	

#### **SEASON HIGHLIGHTS**

• A right-handed reliever... is 5-2 with a 6.29 ERA in a team-high 28 appearances, spanning 34 1/3 innings... his 28 appearances are tied for fourth in the Big Ten... tallied his second save, getting the final six outs in the series-opening win over No. 18 UC Irvine (5/3)... notched his fifth win, tossing 1 2/3 innings and fanning a pair in game one win over No. 30 Nebraska (4/19)... recorded his fourth win, allowing two hits in one scoreless inning against Northern Illinois (4/16)... logged 2 2/3 innings and struck out four against Rutgers (4/5) to record his first career save... made two appearances, tossing two shutout innings in the sweep of No. 23 Illinois (3/29-31)... recorded his third win, tossing 1 1/3 innings of perfect relief against Simpson College (3/19)... notched his second win, pitching a perfect eighth with two strikeouts in the road win at No. 19 Oklahoma State (3/2)... earned his first career win, tossing 3 2/3 innings of one hit ball in relief at Hawaii (2/23).

2019 GAME-BY-GAME STATS

• Junior college transfer from Southeastern CC, where he led the nation with 13 saves as a sophomore, going 3-3 with a 2.60 ERA over 34 2/3 innings... from Cascade, lowa, the same hometown as associate head coach Marty Sutherland and junior Derek Lieurance.

CAREEI	R STAT	5											
YEAR	ERA	W-L	APP	GS	CG	SHO	SV	IP	Н	R	ER	ВВ	so
2019	6.29	5-2	28	0	0	0/0	2	34.1	35	25	24	6	26
TOTALS	6.29	5-2	28	0	0	0/0	2	34.1	35	25	24	6	26






Twitter: @UIBaseball



# **43 GRANT LEONARD**

Jr. • RHP • 5-11 • 180 Mokena, Ill • Lincoln Way HS

**2019 GAME-BY-GAME STATS** 



IP: 6.0 at Western Illinois, 5/15/18
H: 4, 2X, last at Hawaii, 2/22/19
R: 4 vs. Missouri, 5/1/18
ER: 4 vs. Missouri, 5/1/18
SO: 6 AT WESTERN ILLINOIS, 5/15/18
BB: 2 vs. George Mason, 2/15/19

			#4	43 L	eona	rd, G	rant ·	26 ap	opeara	nces	(All	game	s)							
Date	Opponent	GS	IP	Н	R	ER	ВВ	so	2B	3B	HR	WP	вк		IBB	Score	W-L	Sv	ERA	NP
Feb 15	vs George Mason		1.0	0	0	0	2	0	0	0	0	0	0	0	1	2-7	0-0	0	0.00	10
Feb 22	at Hawai'i		1.0	4	2	2	0	- 1	2	0	0	0	0	0	0	1-7	0-0	0	9.00	23
Feb 23	at Hawai'i-2		1.1	0	0	Ü	0	- 1	0	0	Ü	Ü	0	0	0	6-4	0-0	1	5.40	14
Mar 01	at Oklahoma State-2		1.0	- ]	0	0	0	1	0	0	0	0	0	0	Ü	5-4	0-0	2	4.15	16
Mar 02	at Oklahoma State		1.0	1	0	Ü	Ų	2	0	0	Ü	0	0	0	0	3-2	0-0	3	3.38	17
Mar 17	CAL STATE NORTHRI		2.0 1.0	Ų	0	Ų	1	1	0	0	Ŭ	Ŭ	0	0	0	5-4 3-1	1-0	3 4	2.45 2.16	22 13
Mar 17 Mar 22	CAL STATE NORTHRI		0.2	1	1	1	1	0	0	0	0	Ŭ	0	0	0	2-3	1-0 1-1	4	3.00	22
Mar 24	at Indiana at Indiana		1.0	2	0	Ų	1	3	0	0	0	0	0	0	0	2-3 1-7	1-1	4	2.70	22
Mar 26	BRADLEY		1.0	2	0	Ö	1	1	Ö	0	0	0	0		0	4-2	1-1	5	2.45	27
Mar 29	ILLINOIS		1.1	1	0	0	- 1	- 1	1	ő	0	ň	0	0	1	8-4	2-1	5	2.19	21
Mar 31	ILLINOIS		1.0	2	Ö	Ő	Ó	'n	Ó	Ö	n	Ő	Ő	0	Ó	3-1	2-1	6	2.03	23
Apr 06	RUTGERS-1		2.2	2	ŏ	ň	ő	2	ŏ	ő	ñ	ň	ő	Õ	ő	9-5	2-1	7	1.69	34
Apr 10	at Bradley		0.1	1	Ŏ	Ŏ	Ŏ	1	Ŏ	Ŏ	Ŏ	ŏ	ŏ	ŏ	ŏ	1-3	2-1	7	1.65	9
Apr 13	at Purdue-2		1.1	Ó	ŏ	ŏ	ŏ	3	ŏ	ŏ	ŏ	ĭ	ŏ	ŏ	ŏ	6-3	2-1	8	1.53	19
Apr 16	NORTHERN ILLINOIS		1.0	ĭ		Õ		ž			Õ	Ó	Ŏ		Ŏ	8-6	2-1	9	1.45	21
Apr 21	NEBRASKA		1.0	Ó	0	Ŏ	0	2	0	0	Ŏ	Ŏ	Ŏ	0	Ŏ	2-3	2-1 2-1	ğ	1.37	13
Apr 23	MILWAUKEE		1.1	1	0	0	1	3	0	0	0	1	0	0	0	5-4	2-1	9	1.29	23
Apr 26	at Ohio State		1.0	1	0	0	0	0	1	0	0	0	0	0	0	4-2	2-1	10	1.23	10
Apr 28	at Ohio State		1.0	0	0	0	0	0	0	0	0	0	0	0	0	1-5	2-1	10	1.17	6
May 01	WESTERN ILLINOIS		1.0		2		0	1	0	0	0	0	0	1	0	8-7	2-1	11	1.88	18
May 04	UC IRVINE		2.0	0	0	0	0	3	0	0	0	0	0	0	0	1-0	2-1	12	1.73	25
May 10	MICHIGAN STATE		1.1		0	0	0	0	1	0	0	0	0	0	0	7-5	2-1	13	1.65	17
May 12	MICHIGAN STATE		2.1	3	1	1	1	1	0	1	0	0	0	0	0	5-7	2-1	13	1.82	37
May 16	at Maryland		0.1	2	2	2	0	0	0	0	1	0	0	0	0	6-8	2-2	13	2.40	10
May 18	at Maryland		1.2	2	2	2	0	2_		0	0	0	0	1_	0	8-10	2-3	13	2.84	29
Totals		0	31.2	33	10	10	9	32	- (	1	1	2	0	2	3	114-114	2-3	13	2.84	-

#### **SEASON HIGHLIGHTS**

• lowa's closer... second-team All-Big Ten relief pitcher... joined the team as a walk-on in 2017... named to the NCBWA Midseason Closer of the Year List... is 2-3 with a 2.84 ERA with 13 saves in 13 chances... 13 saves are tied for the most in a single season in school history... has 15 career saves, fifth-most all-time... has made 26 appearances, logging 31 2/3 innings... save total is second in the Big Ten... is tied for fifth in saves in Big Ten games (5) and tied for fifth in appearances (13)... didn't surrender a run during a 12 appearance stretch, spanning 14 innings from March 24 to April 28... upper 80s fastball with excellent slider... got final four outs to notch 13th save and tie school record against Michigan State (5/10)... recorded his 12th save, getting the final six outs and fanning three batters in a series-clinching win over No. 18 UC Irvine (5/4)... notched his 11th save of the season against Western Illinois (5/1)... tallied his 10th save at 0hio State (4/26)... ninth save came in midweek win over Northern Illinois (4/16)... recorded his eighth save to clinch series win at Purdue (4/13) with three strikeouts in 1 1/3 innings...notched his seventh save, going 2 2/3 innings, scattering two hits and fanning two in game two against Rutgers (4/6)... earned a win and a save in series sweep of No. 23 Illinois (3/29-31)... tossed 1 1/3 innings, allowing one run in opener for his second win and got final three outs in series finale to earn his sixth save... notched his fifth save against Bradley (3/26), freezing the final batter with the bases loaded... earned his first win in game two against Cal State Northridge, logging two shutout innings (3/17)... also got the final three outs in game two of the doubleheader to tally his four save... notched saves in back-to-back games at No. 19 0klahoma State (3/1, 3/2)... pitched 1 1/3 innings -- fanning one -- to notch his first save at Hawaii (2/23).

• Went 2-1 with a 4.64 ERA with two saves in 21 appearances last season... had 23 strikeouts in 21 1/3 innings of relief.

CAREE	R STAT	5											
YEAR	ERA	W-L	APP	GS	CG	SHO	sv	IP	Н	R	ER	ВВ	so
2017	4.50	0-0	2	0	0	0/0	0	2.0	3	1	1	1	0
2018	4.64	2-1	21	0	0	0/0	2	21.1	29	13	11	5	23
2019	2.84	2-3	26	0	0	0/1	13	31.2	33	10	10	9	32
TOTALS	3.60	4-4	49	0	0	0/1	15	55.0	65	24	22	15	55

Instagram: UIBaseball




Twitter: @UIBaseball



# **44 DUNCAN DAVITT**

Fr. • RHP • 6-3 • 200 Indianola, Iowa • Indianola HS



#### **2019 GAME-BY-GAME STATS**

Date	Opponent	GS	IP	Н	R	ER	BB	SO	2B	3B	HR	WP	BK	HBP	IBB	Score	W-L	Sv	ERA	NP
Feb 17	vs Marshall		1.0	1	0	0	0	3	0	0	0	0	0	0	0	10-0	0-0	0	0.00	14
Feb 23	at Hawai'i-1		0.1	ż	5	ž	ž	ň	ĭ	ň	ň	ž	ň	ĭ	ň	10-8	0-0	ň	20.25	27
Mar 01	at Oklahoma State-2		3.0	1	ň	ň	2	5	'n	ň	ň	ń	ň	'n	ň	5-4	1-0	ň	6.23	59
				1	0	0	2	3	0	0	0	4	4	0	Ŏ			0		
Mar 10	at Evansville-1		3.0	3	4	2	3	Ţ	2	Ŭ	Ŭ	Ţ	ļ	- !	Ŭ	0-6	1-0	Ŭ	6.14	53
Mar 17	CAL STATE NORTHRI		2.2	2	1	0	2	3	U	0	U	0	U	1	U	5-4	1-0	0	4.50	57
Mar 20	CHICAGO STATE		3.0	1	0	0	0	2	1	0	0	0	0	0	0	5-4	1-0	0	3.46	40
Mar 26	BRADLEY	*	2.1	3	1	- 1	3	2	0	0	0	0	0	1	0	4-2	1-0	0	3.52	51
Apr 02	CLARKE UNIVERSITY	*	5.0	1	0	0	2	6	0	0	0	0	0	0	0	3-2	1-0	0	2.66	70
Apr 06	RUTGERS-2		2.0	3	3	- 1	1	3	1	0	0	2	0	0	0	3-15	1-0	0	2.82	42
Apr 10	at Bradley		1.1	2	1	1	2	2	1	0	0	0	0	0	0	1-3	1-0	0	3.04	32
Apr 13	at Purdué-1		1.1	1	3	3	3	2	0	1	0	0	0	0	0	5-9	1-1	0	3.96	37
Apr 16	NORTHERN ILLINOIS	*	3.1	7	5	4	0	4	3	0	1	1	0	0	0	8-6	1-1	0	4.76	67
Apr 23	MILWAUKEE	*	2.0	5	3	3	1	3	0	- 1	0	0	0	0	0	5-4	1-1	0	5.34	49
May 01	WESTERN ILLINOIS		2.0	0	0	0	0	4	0	0	0	0	0	0	0	8-7	2-1	0	5.01	26
May 05	UC IRVINE		0.0	3	4	4	1	0	1	0	0	1	0	0	0	4-15	2-1	0	6.12	20
May 17	at Maryland		4.1	2	1	1_	2	6	0	0	1	1	0	0	0	4-8	2-1	0	5.65	81
Totals	•	4	36.2	37	29	23	24	46	10	2	2	8	1	4	0	80-97	2-1	0	5.65	

#44 Davitt, Duncan - 16 appearances (All games)

#### IP: 5.0 vs. CLARKE, 4/2/19

H: 7 vs. Northern Illinois, 4/16/19

R: 5, 2X, LAST VS. NORTHERN ILLINOIS, 4/16/19

ER: 4, 2X, LAST VS. UC IRVINE, 5/5/19

SO: 6, 2X, LAST AT MARYLAND, 5/17/19

BB: 3, 2X, LAST VS. BRADLEY, 3/26/19

#### **SEASON HIGHLIGHTS**

- Is 2-1 with a 5.65 ERA in 16 appearances (four starts), spanning 36 2/3 innings... has 46 strikeouts, but has issued 24 walks... tied a career-high, fanning six over 4 1/3 innings in relief at Maryland (5/17)... notched his second win, tossing two perfect innings and striking out four against Western Illinois (5/1)... went a career-long five innings against Clarke (4/2), allowing one hit and fanning six... made his first career start against Bradley (3/26), allowing one run on three hits over 2 1/3 innings... tossed three shutout innings, allowing one hit and fanning two against Chicago State (3/20)... notched his first career win at No. 19 Oklahoma State (3/1), allowing one hit and fanning five over three shutout innings... struck out the side in Hawkeye debut against Marshall (2/17), combining for the one-hit shutout.
- Tabbed as an "Impact Freshman" in the Big Ten by D1Baseball.com... named to the All-State Super team by the lowa High School Coaches Baseball Association as a senior... went 11-1 with a 0.37 ERA, allowing 26 hits with a school-record 133 strikeouts and only 14 walks over 75 innings... ranked as a top-500 prospect nationally by Perfect Game and the No. 11 player in lowa by Prep Baseball Report.

CAREE	R STAT	5											
YEAR	ERA	W-L	APP	GS	CG	SHO	SV	IP	Н	R	ER	ВВ	so
2019	5.65	2-1	16	4	0	0/1	0	36.2	37	29	23	24	46
TOTALS	5.65	2-1	16	4	0	0/1	0	36.2	37	29	23	24	46

Instagram: UIBaseball




Twitter: @UIBaseball



# **45 KYLE SHIMP**

RS Jr. • LHP • 6-7 • 235 Yorkville, Ill • Yorkville HS



# 2019 GAME-BY-GAME STATS

#45 Shimp, Kyle - 20 appearances (All games)																				
Date Feb 15	Opponent vs George Mason	GS	1P 1.0	H 0	<b>R</b> 2	ER 2	<b>BB</b> 2	<b>so</b> 3	<b>2B</b> 0	3B 0	HR 0	WP 1	<b>BK</b> 0	<b>НВР</b> 0	<b>IBB</b> 0	Score 2-7	<b>W-L</b> 0-0	Sv 0	ERA 18.00	NP 24
Feb 23	at Hawaiji-1		1.0	Q	0	0	1	2	0	0	0	0	0	0	0	10-8	0-0	0	9.00	17
Feb 23	at Hawai'i-2		0.0	1	Ų	Ų	0	Ü	Ü	1	0	Ü	Ü	Ü	Ü	6-4	0-0	Ü	9.00	3
Feb 24	at Hawai'i		0.2	Ü	1	1	2	Ü	Ü	Ŭ	Ü	3	Ų	Ü	Ŭ	7-8	0-0	Ü	10.12	21
Mar 02	at Oklahoma State		1.0	0	0	U	U	2	0	0	0	Ü	U	0	0	3-2	0-0	0	7.36	10
Mar 10	at Evansville-2		1.0	ı	Ü	Ü	Ų	ı	ı	Ü	Ü	Ü	Ü	I	0	1-3	0-0	Ü	5.79	16
Mar 16 Mar 19	CAL STATE NORTHRI SIMPSON COLLEGE		1.0	Ü	0	U	1	4	Ü	0	Ü	Ü	Ü	0	0	5-8 7-2	0-0	U	4.76	18 17
Mar 20	CHICAGO STATE		1.0	Ü	Ü	Ü	1	1	Ŭ	Ü	Ü	Ü	Ü	U	Ü		0-0	Ü	4.05	20
Mar 23			1.0 1.0	0	Ü	Ü	1	1	Ü	0	0	Ü	Ü	0	0	5-4 1-13	1-0	U	3.52	27
Apr 06	at Indiana RUTGERS-2			2	2	2	1	1	0	0	ı	0	0	0	0	3-15	1-0 1-0	Ü	5.19 8.00	20
Apr 10	at Bradley		0.1 1.0	2	1	1	Ų	- 1	- 1	Ŭ	Ŭ	7	Ŭ	0	0	1-3	1-1	0	8.10	22
Apr 16	NORTHERN ILLINOIS		1.0	6		Ų	0	2	4	ň	Ŏ	ň	ň	0	0	8-6	1-1	Ŭ	7.36	15
Apr 19	NEBRASKA		1.1	0	0	0	1	2	0	0	0	0	0	0	0	3-2	1-1	0	6.57	19
Apr 20	NEBRASKA		1.0	1	ň	ň	- 1	1	ň	ň	ň	1	ň	ň	ň	17-9	1-1	ň	6.08	19
Apr 23	MILWAUKEE		0.2	2	ň	ň	'n	- 1	1	ñ	ň	'n	ň	ñ	Õ	5-4	1-1	n	5.79	9
Apr 27	at Ohio State		0.1	1	ň	ň	1	1	'n	ň	ň	ñ	ň	ñ	Õ	11-4	2-1	ň	5.65	17
Apr 28	at Ohio State		1.0	2	1	1	'n	1	ň	1	ň	ň	ň	ň	Õ	1-5	2-1	ñ	5.87	24
May 01	WESTERN ILLINOIS		0.0	ñ	2	ż	3	Ó	ŏ	ó	Õ	ŏ	ñ	ñ	ň	8-7	2-1	ñ	7.04	19
May 11	MICHIGAN STATE		0.0	Õ	1	Ō	1	Õ	ŏ	Õ	Õ	ŏ	Õ	Õ	Õ	4-9	2-1	Õ	7.04	5
Totals		0	15.1	14	13	12	17	23	4	2	1	6	Ö	1	Ö	108-123	2-1	Ŏ	7.04	

# IP: 3.0 vs. Minnesota, 5/27/17 H: 3, 3X, last at Illinois, 3/31/18 R: 4 at Illinois, 5/19/17 ER: 3, 5X, last vs. Rutgers, 4/6/19 SO: 4 vs. Loras College, 3/21/18 BB: 3, 3X, last vs. Western Illinois, 5/1/19

#### **SEASON HIGHLIGHTS**

- One of four team captains... two-year team captain... is 2-1 with a 7.04 ERA in 20 appearances... has 23 strikeouts in 15 1/3 innings... notched his second win at Ohio State (4/27)... made two scoreless appearances against Nebraska, allowing one hit and fanning four over 2 1/3 innings... earned his first win against Chicago State (3/20), tossing a hitless ninth... got out of a bases loaded, nobody out jam against Simpson College (3/19).
- Battled injury as a redshirt sophomore, missing the final two months of the season... went 0-0 with a 10.24 ERA in nine appearances with one save last season... was a freshman All-American in 2017, going 5-1 with a 3.18 ERA with 26 strikeouts in 28 1/3 innings.

CAREE	CAREER STATS												
YEAR	ERA	W-L	APP	GS	CG	SHO	sv	IP	Н	R	ER	ВВ	so
2017	3.18	5-1	18	0	0	0/0	0	28.1	18	15	10	23	26
2018	10.24	0-0	9	0	0	0/0	1	9.2	11	11	11	10	10
2019	7.04	2-1	20	0	0	0/0	0	15.1	14	13	12	17	23
TOTALS	5.57	7-2	47	0	0	0/0	1	53.1	43	39	33	50	59

Instagram: UIBaseball



Twitter: @UIBaseball



#### **STARTING LINEUPS BY GAME**

Date	Onn	,	1D	2B	2D	cc	16	CF	DE	DH
<b>Date</b> 2/15	opp. vs. GMU	<b>C</b> Martin	1B Fullard	Boe Boe	3B Elion	<b>SS</b> Wetrich	<b>LF</b> Whelan	Norman	<b>RF</b> Wallace	Padgett
2/13	vs. Givio vs. Pitt	Martin	Fullard	Boe	Sosa	Wetrich	Whelan	Jenkins	Norman	Padgett
2/10	vs. Fitt vs. Marshall		Fullard	Boe	Sosa	Wetrich	Whelan	Norman	Wallace	Padgett
2/17	at Hawaii		Fullard	Boe	Sosa	Wetrich	Whelan	Jenkins	Norman	Padgett
2/22	at Hawaii		Fullard	Boe	Elion	Wetrich	Norman	Jenkins	Adreon	Padgett
2/23	at Hawaii		Fullard	Boe	Sher	Wetrich	Norman	Jenkins	Adreon	Padgett
2/24		McCleary		Boe	Elion	Wetrich	Adreon	Jenkins	Norman	Padgett
3/1	at OSU	Martin	Adreon	Boe	Fullard	Wetrich	Whelan	Jenkins	Norman	Padgett
3/1	at OSU	Martin	Adreon	Boe	Fullard	Wetrich	Whelan	Norman	Wallace	Padgett
3/2	at OSU	Martin	Adreon	Boe	Fulard	Wetrich	Whelan	Jenkins	Norman	Padgett
3/9	at UE	Martin	Adreon	Boe	Elion	Wetrich	Whelan	Jenkins	Norman	Fullard
3/9	at UE	Martin	Adreon	Boe	Sosa	Wetrich	Whelan	Norman	Wallace	Fullard
3/10	at UE	Berst	Fullard	Boe	Sher	Wetrich	Whelan	Jenkins	Norman	Martin
3/16	CSUN	Martin	Judkins	Boe	Elion	Wetrich	Whelan	Norman	Whelan	Fullard
3/17	CSUN	Martin	Fullard	Boe	Elion	Wetrich	Whelan	Norman	Wallace	Farley
3/17	CSUN	Martin	Fullard	Boe	Sher	Wetrich	McCaffery		Norman	Wallace
3/19	Simpson	McCleary		Sosa	Elion	Sher	Farley	Norman	McCaffery	
3/20	Chicago St.	,	Fullard	Boe	Elion	Wetrich	Whelan	Jenkins	Norman	Wallace
3/22	at Indiana		Adreon	Boe	Elion	Wetrich	Whelan	Jenkins	Norman	Fullard
3/23	at Indiana		Adreon	Boe	Elion	Wetrich	Wallace	Jenkins	Norman	Judkins
3/24	at Indiana		Fullard	Boe	Elion	Wetrich	Wallace	Jenkins	Norman	Whelan
3/26	Bradley	Martin	Fullard	Boe	Sosa	Sher	Norman	Jenkins	McCaffery	
3/29	Illinois	Martin	Fullard	Boe	Elion	Wetrich	Norman	Jenkins	McCaffery	
3/30	Illinois	Martin	Fullard	Boe	Sher	Wetrich	McCaffery		Norman	Whelan
3/31	Illinois	Martin	Adreon	Boe	Elion	Wetrich	Wallace	Norman	McCaffery	
4/2	Clarke	McCleary			Elion	Wetrich	Whelan	Norman	Wallace	Martin
4/3	Illinois St.		Judkins	Boe	Elion	Sosa	Whelan	Norman	McCaffery	
4/5	Rutgers	Martin	Fullard	Boe	Sosa	Wetrich	Whelan	Norman	McCaffery	
4/6	Rutgers	Martin	Adreon	Boe	Sosa	Wetrich	Whelan	Norman	McCaffery	,
4/6	Rutgers	Martin	Adreon	Boe	Sosa	Wetrich	Whelan	Norman	McCaffery	
4/10	at Bradley		Fullard	Boe	Sosa	Wetrich	Whelan	Norman	McCaffery	
4/12	at Purdue		Fullard	Boe	Sosa	Wetrich	Whelan	Jenkins	Norman	Farley
4/13	at Purdue		Fullard	Boe	Sher	Wetrich	Whelan	Norman	Wallace	McCaffery
4/13	at Purdue		Fullard	Boe	Sosa	Wetrich	Whelan	Norman	McCaffery	,
4/16			Fullard	Sher	Sosa	Wetrich	Whelan	Norman	Farley	Martin
4/19	Nebraska	,	Fullard	Boe	Sosa	Wetrich	Whelan	Norman	McCaffery	
4/20	Nebraska	Martin	Fullard	Boe	Sosa	Wetrich	Whelan	Norman	Farley	Padgett
4/21	Nebraska		Fullard	Boe	Sosa	Wetrich	Whelan	Norman	McCaffery	-
4/23	Milwaukee		Adreon	Fullard	Sher	Wetrich	Whelan	Norman	McCaffery	
4/26	at Ohio St.		Fullard	Boe	Sher	Wetrich	Whelan	Norman	McCaffery	-
4/27	at Ohio St.		Fullard	Boe	Sher	Wetrich	Whelan	Norman	Farley	Padgett
4/28	at Oho St.		Fullard	Boe	Sosa	Sher	Whelan	Jenkins	Norman	Farley
5/1	W. Illinois		Fullard	Sher	Elion	Wetrich	Whelan	Norman	McCaffery	,
5/3	UC Irvine	Martin	Fullard	Sher	Sosa	Wetrich	Whelan	Norman	McCaffery	Wallace
5/4	UC Irvine	Martin	Adreon	Fullard	Sher	Wetrich	Whelan	Jenkins	Norman	Padgett
5/5	UC Irvine	Martin	Fullard	Sher	Sosa	Wetrich	Whelan	Norman	Adreon	Padgett
5/10	Michigan St.		Adreon	Fullard	Sher	Wetrich	Whelan	Norman	McCaffery	Padgett
5/11	Michigan St.		Adreon	Fullard	Elion	Sher	Whelan	Norman	Farley	Padgett
5/12	Michigan St.		Fulllard	Boe	Sher	Wetrich	Whelan	Norman	Adreon	Padgett
5/16	at Maryland		Fullard	Boe	Elion	Wetrich	Whelan	Norman	Adreon	Padgett
5/17	at Maryland		Fullard	Boe	Sher	Wetrich	Whelan	Norman	Adreon	Padgett
5/18	at Maryland		Fullard	Boe	Sher	Wetrich	Whelan	Norman	Adreon	Padgett
	,									

#### PINCH-HITTING BREAKDOWN

Player	Avg.	AB-H-RBI	2B-3B-HR	BB-HBP-SO
Zeb Adreon	.500	8-4-0	1-1-0	1-0-3
Matt Berst	.000	4-0-0	0-0-0	0-0-1
Lorenzo Elion	.000	7-0-0	0-0-0	0-0-2
Luke Farley	.200	5-1-0	0-0-0	4-0-2
Grant Judkins	.400	10-4-5	1-0-0	3-0-2
Connor McCaffery	.200	5-1-1	0-0-0	1-0-2
Brett McCleary	.000	4-0-0	0-0-0	0-0-2
Tanner Padgett	.000	4-0-0	0-0-0	0-1-2
Brendan Sher	.000	2-0-0	0-0-0	1-0-0
Matthew Sosa	.000	1-0-0	0-0-0	0-0-0
Trenton Wallace	.714	7-5-6	1-0-0	1-0-1
Chris Whelan	.000	1-0-0	0-0-0	0-0-0

#### **STARTING LINEUPS - BATTING ORDER**

- 1. Whelan (27), Boe (24), Sher (1)
- 2. Fullard (26), Boe (14), Whelan (5), Norman (5), Wetrich (2)
- 3. Martin (33), Wetrich (12), Whelan (4), Fullard (2), Norman (1)
- 4. Fullard (14), Padgett (11), Martin (9), McCaffery (6), Adreon (6), Wallace (2), Farley (2), Wetrich (1), Judkins (1)
- 5. Norman (33), Martin (4), Adreon (4), Padgett (4), Fullard (2), Wallace (2), Wetrich (1), Elion (1), Whelan (1)
- 6. Wetrich (10), Whelan (6), Adreon (5), McCaffery (6), Farley (5), Sher (5), Norman (5), Padgett (2), Fullard (2), Wallace (2), Martin (1), Judkins (1), Elion (1)
- 7. Wetrich (9), McCaffery (7), Adreon (6), Norman (6), Sher (6), Whelan (3), Elion (3), Wallace (3), Sosa (2), Padgett (2), Martin (1), Fullard (1), Judkins (1), Berst (1)
- 8. Elion (9), Wetrich (8), Sosa (6), Adreon (4), Boe (4), Martin (3), Sher (3), McCleary (3), Farley (3), McCaffery (2), Jenkins (2), Padgett (2), Norman (2), Wallace (1)
- 9. Jenkins (18), Sosa (12), Sher (6), Elion (4), Wetrich (4), Wallace (2), Adreon (2), Boe (1), Farley (1), Judkins (1), McCleary (1)

#### **CAREER MULTI-HIT GAMES**

Player	2016	2017	2018	2019	Total
Zeb Adron				9	9
Matt Berst			1		1
Mitchell Boe	2	12	10	8	32
Lorenzo Elion			7	2	9
Luke Farley	2		1	1	4
Izaya Fullard				13	13
Justin Jenkins			8	5	13
Grant Judkins		7			7
Austin Martin				18	18
Connor McCaffery				4	4
Brett McCleary			1	1	2
Ben Norman		18	3	11	22
Tanner Padgett				7	7
Brendan Sher				4	4
Matthew Sosa				3	3
Trenton Wallace				1	1
Tanner Wetrich			6	13	19
Chris Whelan		22	13	13	48

#### **CAREER MULTI-RBI GAMES**

Player	2016	2017	2018	2019	Total
Zeb Adron				6	6
Mitchell Boe		6	5	6	17
Lorenzo Elion			7	1	8
Luke Farley	3				3
Izaya Fullard				7	7
Justin Jenkins		1	5	1	7
Grant Judkins		4	1	2	7
Austin Martin				8	8
Brett McCleary			1		1
Ben Norman		7	3	7	17
Tanner Padgett				1	1
Matthew Sosa				3	3
Tanner Wetrich			3	5	8
Trenton Wallace				2	2
Chric Wholan		6	2	4	12

#### HITTING/ON-BASE STREAKS

<b>Player</b> Zeb Adreon	Hitting 	Career 4	On-Base	Career 6
Matt Berst		1		1
Mitchell Boe	1	8	1	17
Lorenzo Elion		4		6
Luke Farley		3		7
Izaya Fullard	10	10	21	21
Justin Jenkins		5	1	8
Grant Judkins		6	1	15
Austin Martin		5	12	12
Connor McCaffery		4		8
Brett McCleary	1	3	1	4
Ben Norman		8	1	15
Tanner Padgett	3	5	3	5
Brendan Sher	3	4	3	7
Matthew Sosa		3		3
Trenton Wallace		3		4
Tanner Wetrich	2	11	7	12
Chris Whelan		8		21

Instagram: UIBaseball



Twitter: @UIBaseball



# **STARTING PITCHERS**

Pitcher	Date	Opp.	Dec.	IP	н	R	ER	ВВ	so	NP	Score	Final
McDonald	2/15	vs. G. Mason	L	4.0	5	4	4	2	4	75	0-3	2-7
Dreyer	2/16	vs. Pittsburgh	W	5.1	2	0	0	4	10	92	7-0	10-1
Judkins	2/17	vs. Marshall	W	6.0	0	0	0	3	11	83	6-0	10-0
McDonald	2/22	at Hawaii	Ĺ	3.2	7	5	5	2	4	85	0-5	1-7
Dreyer	2/23	at Hawaii-1	ND	2.0	4	2	2	1	1	42	0-2	10-8
Baumann	2/23	at Hawaii-2	ND	4.0	3	2	2	7	3	80	4-2	6-4
Judkins	2/24	at Hawaii	ND	5.0	3	1	1	3	3	89	6-1	7-8
McDonald	3/1	at Okla. St1	ND	6.0	3	3	1	2	4	96	2-3	4-5
Baumann	3/1	at Okla. St2	ND	5.0	4	4	4	3	3	91	4-4	5-4
Judkins	3/2	at Okla. St.	ND	5.0	3	0	0	5	6	90	1-0	3-2
McDonald	3/9	at Evansville	W	6.0	5	1	1	3	5	84	17-1	18-7
Baumann	3/9	at Evansville	L	5.0	6	4	2	1	4	85	0-4	0-6
Judkins	3/10	at Evansville	Ĺ	5.2	8	3	3	2	5	95	1-3	1-3
McDonald	3/16	CSUN	L	5.0	6	4	4	3	4	88	3-4	5-8
Baumann	3/17	CSUN	ND	4.1	6	3	3	1	8	101	0-2	5-4
Judkins	3/17	CSUN	W	8.0	3	1	1	1	5	102	3-0	3-1
Nettleton	3/19	Simpson	ND	3.0	0	1	1	2	1	55	4-1	7-2
Wallace	3/20	Chicago St.	ND	4.0	4	3	3	1	6	74	2-3	5-4
McDonald	3/22	at Indiana	ND	7.0	6	2	2	1	11	108	0-2	2-3
Baumann	3/23	at Indiana	L	2.1	4	4	4	4	3	70	0-4	1-13
Judkins	3/24	at Indiana	Ĺ	6.0	5	4	2	2	4	103	1-4	1-7
Davitt	3/26	Bradley	ND	2.1	3	1	1	3	2	51	0-0	4-2
McDonald	3/29	Illinois	ND	6.0	8	4	4	3	5	95	3-4	8-4
Baumann	3/30	Illinois	W	6.0	5	1	1	3	4	92	2-1	2-1
Judkins	3/31	Illinois	W	7.0	6	1	1	1	5	100	3-1	3-1
Davitt	4/2	Clarke	ND	5.0	1	0	0	2	6	70	2-0	3-2
Wallace	4/3	Illinois State	L	2.2	5	3	3	2	4	49	1-3	6-11
McDonald	4/5	Rutgers	W	6.1	7	0	0	3	8	117	4-0	6-1
Baumann	4/6	Rutgers	W	6.1	8	3	3	1	5	104	6-0	9-5
Judkins	4/6	Rutgers	Ľ	5.0	7	6	1	2	2	89	1-6	3-15
Wallace	4/10	at Bradley	ND	1.0	0	0	0	1	1	17	0-0	1-3
McDonald	4/12	at Purdue	W	6.0	4	1	1	3	1	95	7-1	10-4
Baumann	4/13	at Purdue	ND	5.0	8	4	4	1	1	89	4-4	5-9
Judkins	4/13	at Purdue	W	7.2	7	3	3	2	3	113	6-2	6-3
Davitt	4/16	N. Illinois	ND	3.1	7	5	4	0	4	67	2-5	8-6
McDonald	4/19	Nebraska	ND	6.0	6	2	2	2	4	108	2-2	3-2
Baumann	4/20	Nebraska	W	5.0	6	3	2	1	7	86	11-3	17-9
Judkins	4/21	Nebraska	Ĺ	7.0	3	3	1	0	4	93	1-3	2-3
Davitt	4/23	Milwaukee	ND	2.0	5	3	3	1	3	49	2-3	5-4
McDonald	4/26	at Ohio State	W	8.0	6	2	2	1	8	110	2-1	4-2
Baumann	4/27	at Ohio State	ND	5.0	6	2	2	3	2	85	2-2	11-4
Judkins	4/28	at Ohio State	L	6.0	6	4	3	2	4	94	0-4	1-5
Nettleton	5/1	W. Illinois	ND	2.0	3	1	1	2	2	43	1-1	8-7
McDonald	5/3	UC Irvine	W	7.0	5	2	1	2	5	108	4-2	6-3
Baumann	5/4	UC Irvine	W	5.0	7	0	0	1	3	74	1-0	1-0
Judkins	5/5	UC Irvine	L	4.0	6	3	2	2	3	88	1-3	4-15
McDonald	5/10	Michigan St.	ND	5.0	7	3	3	1	7	89	4-3	7-5
Baumann	5/11	Michigan St.	L	3.1	5	4	4	2	3	61	0-4	4-9
Judkins	5/12	Michigan St.	ND	6.0	5	1	1	1	7	85	4-1	5-7
McDonald	5/16	at Maryland	ND	5.0	6	4	4	0	4	96	1-4	6-8
Baumann	5/17	at Maryland	L	3.1	6	7	6	5	3	80	0-7	4-8
Judkins	5/18	at Maryland	ND	3.0	3	4	2	3	2	59	1-4	8-10
Jaaniii	3/ 10	ac mai jiana	110	5.0	,		-	,	-	3,		5 10

# **STARTING PITCHER RECORDS**

Pitcher	2019	Career
Cam Baumann	4-4	4-4
Duncan Davitt	0-0	0-0
Jack Dreyer	1-0	4-1
Grant Judkins	4-6	5-6
Cole McDonald	5-3	14-9
Clayton Nettleton	0-0	0-0
Shane Ritter		0-1
Trenton Wallace	0-1	1-1

## **STARTING PITCHER STATS**

Pitcher	Starts	IP	W-L	R-ER	BB-K	ERA	B/AVG.
Cam Baumann	13	59.2	4-4	41-37	33-49	5.58	.303
Duncan Davitt	4	12.2	0-0	9-8	6-15	5.68	.327
Jack Dreyer	2	7.1	1-0	2-2	5-11	2.45	.207
Grant Judkins	14	81.1	4-6	34-21	29-64	2.32	.219
Cole McDonald	14	81.0	5-3	37-34	28-74	3.78	.260
Clayton Nettleton	2	5.0	0-0	2-2	4-3	3.60	.214
Trenton Wallace	3	7.2	0-1	6-6	4-11	7.04	.290
TOTALS	52	254.2	14-14	131-110	109-227	3.89	.260

# **RUN SUPPORT**

		Starts	Total Runs	Avg.
Cam Bauman	ın	13	79	6.1
	<b>High:</b> 17 vs. Nebraska, 4/20/19 <b>Low:</b> 1, 2X, last vs. UC Irvine, 5/			
Duncan Davi	tt	4	20	5.0
	<b>High:</b> 8 vs. Northern Illinois, 4/ <b>Low:</b> 3 vs. Clarke University, 4/2			
Jack Dreyer		2	20	10.0
	<b>High:</b> 10, 2X, last at Hawaii, 2/2 <b>Low:</b> 10, 2X, last at Hawaii, 2/2			
Grant Judkin	s	14	57	4.1
	<b>High:</b> 10 vs. Marshall, 2/16/19 <b>Low:</b> 1, 3X, last at Ohio State, 4	/29/19		
Cole McDona	ld	14	82	5.9
	<b>High:</b> 10 at Purdue, 4/12/19 <b>Low:</b> 1, 2X, last at Evansville, 3/	/9/19		
Clayton Nett	leton	2	15	7.5
	High: 8 vs. Western Illinois, 5/1 Low: 7 vs. Simpson, 3/19/19	/19		
Trenton Wall	ace	3	12	4.0

**High:** 6 vs. Illinois State, 4/3/19 **Low:** 1 vs. Bradley, 4/10/19



123

# **BULLPEN STATISTICS**

Pitcher	W-L-S	App.	ERA	IP	Н	R	ER	BB	K	B/Avg.
Cam Baumann	0-0-0	1	0.00	1.0	0	0	0	0	1	.000
Duncan Davitt	2-1-0	12	5.62	24.0	21	20	15	18	31	.226
Jason Foster	1-0-1	23	5.81	26.1	21	17	17	15	21	.221
Trace Hoffman	5-2-2	28	6.29	34.1	35	25	24	6	26	.269
Drew Irvine	1-0-0	14	7.04	15.1	18	14	12	8	4	.321
Adam Ketelsen	1-0-0	13	3.14	14.1	11	7	5	9	16	.216
Hunter Lee	0-1-0	2	3.86	2.1	4	1	1	1	1	.400
Grant Leonard	2-3-13	26	2.84	31.2	33	10	10	9	32	.264
Derek Lieurance	0-0-0	2	99.00	0.0	2	3	2	2	0	1.000
Clayton Nettleton	0-0-0	6	2.35	7.2	4	2	2	5	9	.160
Ben Probst	0-0-0	2	6.00	3.0	1	2	2	2	2	.091
Shane Ritter	1-0-0	14	3.24	8.1	3	3	3	10	7	.125
Kyle Shimp	2-1-0	20	7.04	15.1	14	13	12	17	23	.237
Trenton Wallace	1-0-1	11	6.16	19.0	22	16	13	12	20	.297
TOTALS	16-8-17		5.28	204.2	198	141	120	114	193	.256

# **BULLPEN STATISTICS**

Opponent	Date	W-L-S	Pitchers	Inn.	Н	R-ER	BB-SO
v. George Maso	n 2/15	0-0-0	Leonard, Shimp, Hoffman, Lieurance, Irvine	5.0	1	3-3	6-6
v. Pittsburgh	2/16	0-0-0	Hoffman, Probst, Ritter	3.2	1	1-1	4-4
v. Marshall	2/17	0-0-0	Baumann, Davitt, Foster	3.0	1	0-0	0-5
at Hawaii	2/22	0-0-0	Leonard, Ketelsen, Lee, Nettleton	4.1	7	0-0	1-4
at Hawaii	2/23	1-0-1	Davitt, Hoffman, Shimp, Foster	7.0	5	6-4	3-4
at Hawaii	2/23	1-0-1	Irvine, Probst, Hoffman, Shimp, Foster, Leonard	5.0	2	2-2	1-1
at Hawaii	2/24	0-1-0	Wallace, Ketelsen, Foster, Ritter, Shimp, Hoffman, Lee	4.2	6	7-7	8-3
at Oklahoma State	e 3/1	0-1-0	Foster, Hoffman	2.2	3	2-2	2-5
at Oklahoma State		1-0-1	Davitt, Leonard	4.0	2	0-0	2-6
at Oklahoma State		1-0-1	Shimp, Wallace, Foster, Ritter, Hoffman, Leonard	4.0	1	2-1	4-7
at Evansville	3/9	0-0-0	Nettleton, McLaughlin	3.0	6	6-2	0-2
at Evansville	3/9	0-0-0	Davitt	3.0	3	2-2	3-1
at Evansville	3/10	0-0-0	Shimp, Hoffman	2.1	1	0-0	0-2
CSUN	3/16	0-0-0	Shimp, Foster, Irvine, Hoffman	4.0	5	4-4	4-5
CSUN	3/17	1-0-0	Davitt, Leonard	4.2	2	1-0	3-4
CSUN	3/17	0-0-1	Leonard	1.0	1	0-0	0-0
Simpson	3/19	1-0-0	Ketelsen, Hoffman, Ritter, Shimp, Irvine	6.0	1	1-1	5-5
Chicago State	3/20	1-0-0	Davitt, Foster, Shimp	5.0	3	1-1	2-3
at Indiana	3/22	0-1-0	Irvine, Leonard	1.2	2	1-1	1-1
at Indiana	3/23	0-0-0	Shimp, Foster, Irvine, Ketelsen	5.2	9	9-9	3-7
at Indiana	3/24	0-0-0	Hoffman, Leonard	2.0	4	3-3	2-5
Bradley	3/26	1-0-1	Hoffman, Wallace, Leonard	6.2	5	1-0	2-9
Illinois	3/29	1-0-0	Hoffman, Irvine, Leonard	3.0	3	0-0	1-2
Illinois	3/30	0-0-1	Wallace	3.0	1	0-0	1-4
Illinois	3/31	0-0-1	Hoffman, Leonard	2.0	3	0-0	1-0
Clarke	4/2	1-0-0	Ritter, Nettleton, Ketelsen, Foster	4.0	3	2-2	2-3
Illinois State	4/3	0-0-0	Irvine, Ketelsen, Ritter, Foster, Lieurance, McLaughlin	6.1	11	8-5	3-1
Rutgers	4/5	0-0-1	Hoffman	2.2	2	1-1	0-4
Rutgers	4/6	0-0-1	Foster, Leonard	2.2	4	2-2	1-2
Rutgers	4/6	0-0-0	Davitt, Shimp, Irvine, Nettleton, Ritter	4.0	8	9-7	5-6
at Bradley	4/10	0-1-0	Nettleton, Ketelsen, Foster, Shimp, Davitt, Hoffman, Leonard		7	3-3	5-8
at Purdue	4/12	0-0-0	Wallace, Irvine	3.0	4	3-1	3-4
at Purdue	4/12	0-1-0	Davitt, Hoffman, Ritter	3.0	5	5-5	4-2
at Purdue	4/13	0-0-1	Leonard	1.1	0	0-0	0-3
Northern Illinois	4/16	1-0-1	Ketelsen, Ritter, Shimp, Foster, Hoffman, Leonard	5.2	6	1-1	0-8
Nebraska	4/19	1-0-0	Shimp, Hoffman	3.0	0	0-0	1-5
Nebraska	4/20	0-0-0	Wallace, Foster, Ritter, Irvine, Shimp	4.0	6	6-5	5-2
Nebraska	4/21	0-0-0	Hoffman, Leonard	2.0	1	0-0	0-3
Milwaukee	4/23	1-0-0	Wallace, Foster, Nettleton, Shimp, Leonard, Hoffman, Ketelsen, Irvine, Ritter	10.0	7	1-0	2-8
at Ohio State	4/26	0-0-1	Leonard	1.0	1	0-0	0-0
at Ohio State	4/27	1-0-0	Foster, Shimp, Hoffman, Ketelsen	4.0	3	2-2	3-3
at Ohio State	4/28	0-0-0	Shimp, Leonard	2.0	2	1-1	0-1
W. Illinois	5/1	1-0-1	Wallace, Foster, Davitt, Shimp, Hoffman, Leonard	7.0	6	6-6	4-8
UC Irvine	5/3	0-0-1	Hoffman	2.0	2	1-1	0-1
UC Irvine	5/4	0-0-1	Foster, Leonard	4.0	0	0-0	0-1
			•	5.0	11	12-12	1-1
UC Irvine	5/5	0-0-0	Davitt, Ritter, Hoffman, Foster, Ketelsen, Irvine, Wallace		4		
Michigan State	5/10	1-0-1 0-0-0	Ketelsen, Hoffman, Leonard	4.0	5	2-1 5-5	0-1 5-3
Michigan State	5/11		Foster, Wallace, Shimp, Ritter, Irvine	5.2			
Michigan State	5/12	0-1-0	Hoffman, Leonard	3.0	6	6-6	2-1
at Maryland	5/16	0-1-0	Foster, Ketelsen, Leonard	3.1	4	4-4	2-3
at Maryland	5/17	0-0-0	Davitt, Ritter	4.2	2	1-1	2-7
at Maryland	5/18	0-1-0	Hoffman, Wallace, Foster, Leonard	5.0	10	6-5	2-4

# **SAVE OPPORTUNITIES**

Pitcher	2019	Career
Jason Foster	1/1	1/1
Trace Hoffman	2/4	2/4
Grant Leonard	13/13	14/15
Shane Ritter		5/5
Kyle Shimp	0/1	1/2
Trenton Wallace	1/1	1/1

# **INHERITED RUNNERS**

Pitcher	2019	Career
Cam Baumann	0/0	13/2
Duncan Davitt	2/2	2/2
Jack Dreyer		2/2
Jason Foster	20/4	20/4
Trace Hoffman	30/9	30/9
Drew Irvine	11/4	11/4
Grant Judkins		13/5
Adam Ketelsen	8/4	8/4
Hunter Lee	1/0	1/0
Grant Leonard	26/12	59/30
Derek Lieurance	0/0	8/3
Cole McDonald		0/0
Jake McLaughlin	1/1	1/1
Clayton Nettleton	0/0	0/0
Ben Probst	0/0	7/1
Shane Ritter	14/4	37/18
Kyle Shimp	8/2	21/4
Trenton Wallace	6/0	14/1





Twitter: @UIBaseball



#### 2019 IOWA BASEBALL OVERALL STATISTICS

Record: 30-21 Home: 19-7 Away: 9-13 Neutral: 2-1 B1G: 12-11

Player	avg	gp-gs	ab	r	h	2b	3b	hr	rbi	tb	slg%	bb	hp	so	gdp	ob%	sf	sh	sb-att	ро	а	е	fld%
20 Fullard, Izaya	.313	48-46	182	32	57	8	0	5	30	80	.440	22	2	24	5	.388	3	2	5-5	296	37	5	.985
34 Martin, Austin	.309	51-50	188	29	58	10	2	2	30	78	.415	20	4	28	5	.381	3	1	3-5	349	37	3	.992
28 Whelan, Chris	.294	47-45	160	32	47	12	0	1	20	62	.388	35	12	28	5	.448	3	1	3-6	71	4	3	.962
4 Boe, Mitchell	.264	44-42	159	27	42	7	2	1	18	56	.352	28	4	26	2	.385	1	4	7-9	60	109	5	.971
16 Wetrich, Tanner	.264	48-46	163	32	43	8	2	5	20	70	.429	21	7	45	1	.372	0	5	9-12	63	122	12	.939
9 Norman, Ben	.249	51-51	193	30	48	12	0	6	34	78	.404	20	5	40	2	.332	2	1	12-14	102	2	2	.981
5 Adreon, Zeb	.306	42-26	111	19	34	11	1	2	24	53	.477	11	3	39	1	.384	0	0	0-1	149	3	2	.987
2 Sher, Brendan	.297	29-20	74	12	22	5	1	1	4	32	.432	10	0	19	1	.376	1	1	2-2	17	50	4	.944
22 Padgett, Tanner	.292	25-20	72	2	21	6	0	0	8	27	.375	2	2	17	0	.329	0	0	0-0	0	0	0	.000
32 McCleary, Brett	.276	20-4	29	3	8	0	0	0	1	8	.276	2	0	6	2	.323	0	0	0-0	62	0	2	.969
6 Jenkins, Justin	.239	43-20	71	12	17	0	0	1	6	20	.282	14	1	22	0	.372	0	3	6-7	48	1	0	1.000
30 McCaffery, Connor	.235	30-21	81	5	19	3	0	1	5	25	.309	8	1	24	1	.311	0	0	3-4	37	1	3	.927
8 Farley, Luke	.233	22-12	43	4	10	1	0	0	3	11	.256	8	3	14	0	.389	0	0	0-0	5	0	0	1.000
38 Wallace, Trenton	.224	26-13	49	3	11	3	0	0	9	14	.286	8	1	7	2	.345	0	0	0-0	17	6	1	.958
31 Sosa, Matthew	.224	34-20	67	12	15	2	1	1	14	22	.328	4	3	18	0	.293	1	4	4-4	15	46	9	.871
7 Judkins, Grant	.200	18-4	20	1	4	1	0	0	6	5	.250	5	0	6	1	.346	1	0	0-0	30	18	2	.960
1 Elion, Lorenzo	.149	30-18	67	10	10	1	1	0	7	13	.194	3	0	16	2	.186	0	1	0-0	15	28	3	.935
13 Berst, Matt	.100	9-1	10	3	1	1	0	0	0	2	.200	1	0	3	0	.182	0	0	2-3	8	1	0	1.000
Totals	.269	51	1739	268	467	91	10	26	239	656	.377	222	48	382	30	.364	15	23	56-72	1354	519	61	.968
Opponents	.256	51	1715	262	439	97	20	30	238	666	.388	218	45	414	29	.352	17	37	42-53	1338	486	64	.966

LOB - Team (441), Opp (417). DPs turned - Team (42), Opp (37). CI - Team (1), Martin 1. IBB - Team (4), B. Norman 2, Whelan 1, Martin 1, Opp (7). Picked off - Boe 4, Sosa 2, Elion 1, B. Norman 1.

#### (All games Sorted by Earned run avg)

Player	era	w-l	app gs	cg	sho	sv	ip	h	r	er	bb	so	2b	3b	hr	b/avg	wp	hp	bk s	sfa s	sha_
7 Judkins, Grant	2.18	4-6	13 13	0	0/1	0	78.1	62	30	19	26	62	13	3	6	.218	4	2	0	2	5
11 McDonald, Cole	3.78	5-3	14 14	0	0/0	0	81.0	81	37	34	28	74	22	3	3	.260	9	4	0	1	3
35 Baumann, Cam	5.49	4-4	14 13	0	0/2	0	60.2	74	41	37	33	50	13	3	7	.300	3	8	4	1	9
43 Leonard, Grant	2.40	2-2	25 0	0	0/1	13	30.0	31	8	8	9	30	6	1	1	.263	2	1	0	2	2
33 Dreyer, Jack	2.45	1-0	2 2	0	0/0	0	7.1	6	2	2	5	11	1	0	0	.207	1	0	0	0	0
17 Nettleton, Clayton	2.84	0-0	8 2	0	0/0	0	12.2	7	4	4	9	12	1	1	0	.179	5	3	1	1	1
26 Ketelsen, Adam	3.14	1-0	13 0	0	0/0	0	14.1	11	7	5	9	16	5	0	1	.216	1	2	0	2	2
18 Ritter, Shane	3.24	1-0	14 0	0	0/0	0	8.1	3	3	3	10	7	0	0	1	.125	1	3	0	1	0
24 Lee, Hunter	3.86	0-1	2 0	0	0/0	0	2.1	4	1	1	1	1	0	0	0	.400	1	0	0	0	0
44 Davitt, Duncan	5.65	2-1	16 4	0	0/1	0	36.2	37	29	23	24	46	10	2	2	.261	8	4	1	0	3
42 Hoffman, Trace	5.88	5-2	27 0	0	0/0	2	33.2	31	23	22	6	26	7	1	1	.248	2	8	0	2	1
27 Foster, Jason	5.88	1-0	22 0	0	0/2	1	26.0	21	17	17	14	21	6	0	2	.221	2	4	0	2	3
19 Probst, Ben	6.00	0-0	2 0	0	0/0	0	3.0	1	2	2	2	2	0	0	1	.091	0	1	0	0	0
38 Wallace, Trenton	6.66	1-1	13 3	0	0/0	1	24.1	27	20	18	15	29	6	2	2	.284	4	1	1	0	3
45 Shimp, Kyle	7.04	2-1	20 0	0	0/0	0	15.1	14	13	12	17	23	4	2	1	.237	6	1	0	0	1
12 Irvine, Drew	7.04	1-0	14 0	0	0/0	0	15.1	18	14	12	8	4	1	1	2	.321	3	2	0	3	3
36 McLaughlin, Jake	9.00	0-0	2 0	0	0/0	0	2.0	9	8	2	0	0	1	1	0	.600	0	1	0	0	0
10 Lieurance, Derek	99.00	0-0	2 0	0	0/0	0	0.0	2	3	2	2	0	1	0	0	1.000	0	0	0	0	_1
Totals	4.45	30-21	51 51	0	2/2	17	451.1	439	262	223	218	414	97	20	30	.256	52	45	7	17	37
Opponents	4.60	21-30	51 51	1	1/1	10	446.0	467	268	228	222	382	91	10	26	.269	36	48	5	15	23

PB - Team (12), Martin 8, McCleary 3, Berst 1, Opp (9). Pickoffs - Team (5), Judkins 4, Nettleton 1, Opp (7). SBA/ATT -Martin (35-44), McDonald (10-14), Baumann (9-9), Judkins (6-8), Davitt (4-6), McCleary (6-6), Leonard (3-3), Ketelsen (1-2), Hoffman (1-2), Nettleton (1-2), Berst (1-2), McLaughlin (1-1), Irvine (1-1), Dreyer (1-1), Wallace (1-1), Shimp (1-1), Ritter (1-1), Foster (1-1).

Instagram: UIBaseball

Twitter: @UIBaseball

#### **2019 IOWA BASEBALL OVERALL STATISTICS - BIG TEN ONLY**

Record: 12-11 Home: 8-4 Away: 4-7 B1G: 12-11

Player	avg	gp-gs	ab	r	h	2b	3b	hr	rbi	tb	slg%	bb	hp	so	gdp	ob%	sf	sh	sb-att	ро	а	е	fld%
20 Fullard, Izaya	.321	21-21	84	11	27	4	0	2	13	37	.440	9	1	14	3	.389	1	0	1-1	146	14	0	1.000
28 Whelan, Chris	.282	23-22	78	17	22	4	0	0	9	26	.333	17	5	12	3	.431	2	1	2-5	37	2	0	1.000
4 Boe, Mitchell	.276	21-21	76	15	21	3	1	0	8	26	.342	11	3	14	0	.385	1	2	2-3	27	53	3	.964
34 Martin, Austin	.267	23-23	86	14	23	4	2	0	15	31	.360	12	2	15	3	.363	2	0	0-0	163	23	1	.995
16 Wetrich, Tanner	.261	22-21	69	13	18	4	0	2	9	28	.406	10	4	18	1	.386	0	2	4-5	32	57	3	.967
9 Norman, Ben	.214	23-23	84	17	18	6	0	3	16	33	.393	8	3	20	1	.299	2	0	4-4	52	1	2	.964
32 McCleary, Brett	.500	4-0	4	0	2	0	0	0	0	2	.500	0	0	1	0	.500	0	0	0-0	9	0	0	1.000
5 Adreon, Zeb	.327	20-13	52	10	17	8	0	2	15	31	.596	6	0	16	1	.397	0	0	0-0	65	1	1	.985
6 Jenkins, Justin	.321	20-7	28	7	9	0	0	0	2	9	.321	4	0	8	0	.406	0	2	2-3	20	0	0	1.000
38 Wallace, Trenton	.313	10-4	16	1	5	1	0	0	2	6	.375	4	1	2	1	.476	0	0	0-0	11	0	0	1.000
7 Judkins, Grant	.286	5-1	7	0	2	0	0	0	2	2	.286	0	0	3	1	.286	0	0	0-0	6	11	2	.895
8 Farley, Luke	.261	11-7	23	1	6	1	0	0	2	7	.304	5	1	6	0	.414	0	0	0-0	1	0	0	1.000
31 Sosa, Matthew	.258	13-9	31	4	8	1	0	0	6	9	.290	1	0	6	0	.281	0	3	2-2	8	23	3	.912
30 McCaffery, Connor	.239	17-12	46	5	11	1	0	1	3	15	.326	4	0	12	1	.300	0	0	0-1	14	0	2	.875
2 Sher, Brendan	.200	16-9	35	4	7	2	0	1	2	12	.343	4	0	11	1	.282	0	1	1-1	4	22	2	.929
22 Padgett, Tanner	.192	10-7	26	0	5	2	0	0	2	7	.269	0	1	6	0	.222	0	0	0-0	0	0	0	.000
1 Elion, Lorenzo	.045	10-7	22	1	1	0	0	0	2	1	.045	1	0	9	1	.087	0	0	0-0	3	6	1	.900
13 Berst, Matt	.000	1-0	1	0	0	0	0	0	0	0	.000	0	0	0	0	.000	0	0	0-0	0	0	0	.000
Totals	.263	23	768	120	202	41	3	11	108	282	.367	96	21	173	17	.357	8	11	18-25	603	232	24	.972
Opponents	.273	23	790	128	216	37	10	20	117	333	.422	86	11	174	13	.351	6	14	19-23	599	207	33	.961

LOB - Team (185), Opp (176). DPs turned - Team (18), Opp (20). IBB - Team (3), Martin 1, Whelan 1, B. Norman 1, Opp (3). Picked off - Elion 1, Sosa 1, Boe 1.

#### (B1G games only Sorted by Earned run avg)

Player	era	w-l	арр д	js	сg	sho	sv	ip	h	r	er	bb	so	2b	3b	hr	b/avg	wp	hp	bk s	sfa s	sha_
7 Judkins, Grant	2.42	2-4	7	7	0	0/0	0	44.2	39	22	12	10	29	7	3	5	.234	2	0	0	2	2
11 McDonald, Cole	3.28	3-0	8	8	0	0/0	0	49.1	50	18	18	14	48	11	1	2	.259	7	1	0	0	0
35 Baumann, Cam	6.44	3-3	8	8	0	0/0	o	36.1	48	28	26	20	28	6	2	7	.320	1	4	2	0	6
26 Ketelsen, Adam	1.80	1-0	4	0	0	0/0	0	5.0	4	2	1	1	8	3	0	0	.211	0	0	0	1	0
43 Leonard, Grant	2.40	1-2	12	0	0	0/0	5	15.0	16	4	4	4	13	3	1	1	.262	1	0	0	0	1
18 Ritter, Shane	3.00	0-0	5	0	0	0/0	0	3.0	2	1	1	3	3	0	0	0	.200	1	0	0	0	0
38 Wallace, Trenton	4.91	0-0	4	0	0	0/0	1	7.1	8	5	4	5	9	1	0	0	.267	0	0	1	0	0
44 Davitt, Duncan	5.87	0-1	3	0	0	0/0	0	7.2	6	7	5	6	11	1	1	1	.207	3	0	0	0	1
42 Hoffman, Trace	8.78	1-1	10	0	0	0/0	1	13.1	15	13	13	4	11	1	0	1	.288	0	3	0	0	1
12 Irvine, Drew	10.29	0-0	7	0	0	0/0	0	7.0	11	10	8	4	2	0	1	2	.393	2	1	0	3	1
45 Shimp, Kyle	10.80	1-0	7	0	0	0/0	0	5.0	8	7	6	6	7	1	1	1	.364	2	0	0	0	0
27 Foster, Jason	13.50	0-0	6	0	0	0/0	0	6.2	8	10	10	6	4	3	0	0	.308	1	2	0	0	2
17 Nettleton, Clayton	13.50	0-0	1	0	0	0/0	0	0.2	1	1	1	3	1	0	0	0	.333	0	0	0	0	0
Totals	4.88	12-11	23 2	23	0	0/0	7	201.0	216	128	109	86	174	37	10	20	.273	20	11	3	6	14
Opponents	4.37	11-12	23 2	23	0	0/0	5	199.2	202	120	97	96	173	41	3	11	.263	19	21	3	8	11

PB - Team (3), Martin 3, Opp (3). Pickoffs - Team (1), Judkins 1, Opp (3). SBA/ATT - Martin (19-23), McDonald (6-9), Baumann (4-4), Hoffman (1-2), Leonard (2-2), Judkins (2-2), Ritter (1-1), Irvine (1-1), Shimp (1-1), Ketelsen (1-1).

Twitter: @UIBaseball Instagram: UIBaseball Facebook: iowabaseball

<b>Score by innings</b> IOWA Opponents	<b>1 2</b> 19 25 24 23	<b>3 4</b> 38 28 37 24		6 7 27 33 21 45	3 37	<b>9</b> E 24 32	EX Total 2 268 2 262
Confe Non-Confe Home g Away g Neutra Day g Night g vs Left s vs Right s 1-Run g 2-Run g 5+Run g	verall 3 rence 1 rence 1 ames ames al site ames 1 ames ames arter tarter 1 ames ames ames runs runs runs runs runs runs runs	0-21 2-11 8-10 19-7 9-13 2-1 9-16 11-5 13-8 7-13 10-4 8-9 1-1 2-1 2-1 2-10 11-8 10-3 7-0 13-0 12-6 5-11			After  After  After  Hit 0 1 2+  ment 0  Macon	nome r home 2+ de 0 er 1 e 2+ er	tiling 5-18 tied 6-0 ding 20-1 tiling 2-20 tied 8-0 ding 25-2 tiling 2-19 tied 3-0  runs 15-15 e run 11-6 runs 4-0  runs 22-9 e run 6-7 HRs 2-5 error 9-5 errors 9-5 errors 9-5 errors 6-8 errors 12-7 error 9-6
Scored in 1st i Opp. scored Score Opp. score	nning n 1st s first	10-2 7-8 17-3 3-18			Out-hit t-hit by	oppor	nent 20-5 nent 6-15
Record when team sco           Runs         0         1         2           W-L         0-1         1-6         1-	3	4 2-4	5 4-3	6 4-2	7 2-1	8 3-0	9 10+ 1-0 7-0
Record when opponent Runs 0 1 2 W-L 2-0 5-0 6-	3	4 8-0	5 2-2	6 1-1	7 2-4	8 1-4	9 10+ 1-2 0-4
<b>Record when leading a</b> Inn. 1 2 3 W-L 7-2 13-0 17	-3 18-2	5 19-2	6 19-3	7 20-1	8 25-2	Trailed 2 Trailed 2 Trailed 1	ITS OVERCOME (15-8) 2-0 through 1, 7-3 through 3 at Hawaii (2/23)
Record when trailing at Inn. 1 2 3 W-L 5-8 6-11 8-3	4	5 5-17	6 5-18	7 2-20	8 2-19	Trailed 2 Trailed 1 Trailed 2 *Trailed	2-0 through 1, 4-2 through 3 at Oklahoma State (3/1)
Record when tied after Inn. 1 2 3 W-L 18-11 11-10 5- Current losing streak: 4 Longest winning streak: 5 Longest losing streak: 4 Home attendance: 2236 Away attendance: 2435 Total attendance: 46722	4 4 5-2 4 ( 24 dat 3 ( 22 dat	es avg =	= 11(		8 3-0	Trailed 2 Trailed 1 Trailed 4 Trailed 4 Trailed 1 Trailed 3 Trailed 2 Trailed 1 *Trailed 1 Trailed 2 Trailed 2 Trailed 3 Trailed 3 Trailed 4	2-0 through 7.5 vs. Bradley (3/26)
						vvain-U	viis





## **2019 IOWA BASEBALL HITTING STATS**

*Maý 12 MICHIGAN STATE 34 5 8 3 1 0 0 9 4 0 1 1 0 0 1 1 4 27 11 2 7 .267 *May 16 at Maryland 40 6 14 5 2 0 0 16 3 0 1 0 1 0 0 2 5 25 7 0 11 .269 *May 17 at Maryland 31 4 7 3 4 0 0 11 5 0 1 0 0 0 1 2 12 24 5 1 6 .269 *May 18 at Maryland 35 8 10 8 1 0 3 20 5 0 1 0 2 0 0 2 6 24 5 3 7 .269																							
Feb 16 vs Pittsburgh 36 10 11 10 3 0 1 17 9 0 3 0 3 0 1 1 4 27 6 1 12 276 Feb 17 vs Marshal 38 10 11 7 5 1 1 21 14 0 1 0 1 0 1 0 0 1 12 7 7 1 16 283 Feb 22 at Hawaii 39 10 1 4 0 0 0 0 0 4 8 0 3 0 3 0 0 2 10 24 7 1 13 250 Feb 23 at Hawaii 39 10 1 4 9 0 0 0 0 4 8 0 0 3 0 3 0 0 0 2 10 24 7 1 13 250 Feb 23 at Hawaii 39 10 1 4 9 1 0 1 0 1 9 27 7 1 16 283 Feb 23 at Hawaii 39 10 1 4 9 0 0 0 1 1 10 5 0 2 1 0 0 0 0 1 1 27 17 1 6 283 Feb 23 at Hawaii 39 10 1 4 9 0 0 0 1 1 10 5 0 2 1 0 0 0 0 1 1 27 17 1 6 283 Feb 23 at Hawaii 39 10 1 4 9 0 0 0 0 1 1 10 5 0 2 1 1 0 0 0 0 0 1 1 27 17 1 6 283 Feb 24 at Hawaii 40 7 10 7 2 0 1 1 15 6 0 4 4 1 0 0 0 0 1 1 27 17 1 6 283 Feb 24 at Hawaii 40 7 10 7 2 0 1 1 15 6 0 4 4 1 0 0 0 0 1 1 27 17 1 6 283 Feb 24 at Hawaii 40 7 10 7 2 0 1 1 10 5 0 2 1 1 0 0 0 0 1 1 27 17 1 6 283 Feb 24 at Hawaii 40 7 10 7 2 0 1 1 15 6 0 4 4 1 0 0 0 0 1 1 27 17 1 6 283 Feb 24 at Hawaii 40 7 10 7 10 7 2 0 1 1 15 6 0 4 4 1 0 0 0 0 1 1 27 17 1 1 6 283 Feb 24 at Hawaii 40 7 10 7 10 7 2 0 1 1 15 6 0 4 1 0 0 0 0 1 1 27 17 1 1 0 231 1 1 0 284 Feb 24 1 1 0 0 1 1 1 1 0 1 1 1 0 1 1 1 0 1 1 1 0 1 1 1 0 1 1 1 0 1 1 1 0 1 1 1 1 1 1 1 1 1 1 1 1 1 1 1 1 1 1 1 1									hŗ								gdp		po				avg
Feb 17 vs Marshall 38 10 11 7 7 5 1 1 21 14 0 1 0 1 0 1 0 1 1 27 7 1 16 283 Feb 22 at Hawaii 30 1 4 0 0 0 0 4 8 0 3 0 3 0 0 0 11 27 7 1 16 283 Feb 22 at Hawaii 39 10 14 9 3 0 0 1 7 5 0 4 1 0 0 1 0 1 0 1 9 27 7 1 18 275 Feb 23 at Hawaii 34 6 7 6 0 0 1 10 5 0 2 1 0 0 0 0 1 1 27 7 1 18 275 Feb 23 at Hawaii 34 6 7 6 0 0 1 10 5 0 2 1 0 0 0 0 1 1 27 7 1 1 6 284 Feb 24 at Hawaii 34 6 7 6 0 0 1 10 5 0 2 1 0 0 0 0 1 1 27 7 1 1 6 284 Feb 24 at Hawaii 34 6 7 6 0 0 1 10 5 0 2 1 0 0 0 0 1 1 27 7 1 7 1 6 284 Feb 24 at Hawaii 34 6 7 6 0 0 1 10 5 0 2 1 0 0 0 0 1 1 27 7 1 7 1 6 284 Feb 24 at Hawaii 34 6 7 6 0 0 1 10 5 0 2 1 0 0 0 0 1 1 27 7 1 7 1 6 284 Feb 24 at Hawaii 34 6 7 6 0 0 1 1 0 5 0 2 0 0 1 1 0 2 0 0 1 1 0 9 261 Mart 10 1 1 1 1 1 1 1 1 1 1 1 1 1 1 1 1 1 1					•		2	•	1			•	•	•			1		24			5	
Feb 22 at Hawaii 30 1 4 0 0 0 0 4 8 0 3 0 3 0 0 2 10 24 7 1 13 250 Feb 23 at Hawaii 39 10 14 9 3 0 0 17 5 0 4 1 0 1 0 1 9 27 7 1 8 250 Feb 23 at Hawaii 39 10 14 9 3 0 0 17 5 0 4 1 0 1 0 1 0 1 9 27 7 1 8 250 Feb 24 at Hawaii 40 7 10 7 2 0 1 15 6 0 4 1 0 0 0 0 1 1 27 17 1 6 263 Mar 01 at Oklahoma State 34 5 9 5 1 0 1 13 3 0 0 0 0 0 0 0 1 1 27 17 1 6 263 Mar 01 at Oklahoma State 34 5 9 5 1 0 1 1 3 5 0 0 0 1 0 2 0 0 1 4 27 1 3 0 9 268 Mar 02 at Oklahoma State 34 5 9 5 1 0 1 1 1 3 5 0 0 0 1 0 2 0 0 1 4 27 1 3 0 9 268 Mar 02 at Oklahoma State 34 5 9 5 1 0 1 1 3 5 0 0 0 0 0 0 0 1 1 0 0 0 1 4 27 1 2 1 11 274 Mar 10 at Evansville 47 18 19 17 7 0 3 3 5 7 0 3 0 0 1 0 1 0 2 0 0 1 4 27 1 2 1 11 274 Mar 10 at Evansville 47 18 19 17 7 0 3 3 5 7 0 3 0 0 1 1 0 1 6 27 12 1 11 1 274 Mar 10 at Evansville 33 1 0 3 0 0 0 0 0 0 3 1 0 0 0 0 1 2 1 0 0 10 24 7 4 8 261 Mar 10 at Evansville 33 1 8 1 1 1 0 0 9 6 0 0 0 0 1 2 1 0 0 1 0 24 7 4 8 261 Mar 10 at Evansville 33 1 8 1 1 1 0 0 9 6 0 0 0 0 1 0 0 1 8 27 20 0 12 260 Mar 16 CAL STATE NORTHRID 33 5 10 5 10 5 1 1 0 1 1 5 0 0 0 1 1 0 0 1 8 27 20 0 12 260 Mar 16 CAL STATE NORTHRID 36 5 10 5 1 1 1 1 16 4 0 4 0 2 0 0 1 1 1 2 3 27 10 0 8 265 Mar 20 CHICAGO STATE 35 5 12 4 1 1 0 0 1 3 4 0 3 0 0 0 0 0 0 1 1 1 3 3 2 7 10 0 8 256 Mar 20 CHICAGO STATE 35 5 12 4 1 1 0 0 0 1 3 4 0 3 0 0 0 0 0 0 0 0 0 1 1 1 3 27 10 0 8 256 Mar 20 CHICAGO STATE 35 5 12 4 1 1 0 0 0 1 8 0 0 0 0 0 0 0 0 0 0 0 0 0							3	•					-	-									
Feb 23														•									
Feb 23 at Hawafi					-			-	-					0			2						
Feb 24							-		-			-		1	•	•	1			•	1	-	
Mar OI at Oklahoma Slate 38 4 12 4 1 0 0 133 3 0 0 0 0 0 0 1 18 26 13 1 10 286 Mar OZ at Oklahoma Slate 34 5 9 5 1 0 1 13 5 0 0 1 1 0 2 0 0 14 27 13 0 9 268 Mar OZ at Oklahoma Slate 30 3 4 2 1 1 1 0 7 3 3 0 0 0 1 0 0 1 1 0 0 4 27 4 2 5 256 Mar OZ at Oklahoma Slate 30 3 4 2 1 1 1 0 7 3 3 0 0 0 0 0 1 1 1 0 0 1 6 27 12 1 11 274 Mar IO at Evansville 31 1 8 1 1 1 0 0 0 0 3 5 7 0 0 0 0 1 1 1 0 0 1 6 27 12 1 11 274 Mar IO at Evansville 33 1 0 3 0 0 0 0 0 0 3 1 1 0 0 0 0 2 1 0 0 10 24 7 7 4 8 261 Mar IO at Evansville 33 1 8 1 1 0 0 0 0 0 0 3 1 1 0 0 0 0 0 1 1 1 0 0 1 6 27 12 1 1 274 Mar IO at Evansville 33 1 8 1 1 0 0 0 0 0 0 3 1 1 0 0 0 0 0 1 1 1 0 0 1 6 27 12 1 1 274 Mar IO at Evansville 33 1 8 1 1 0 0 0 0 0 0 1 1 1 0 0 0 1 0 24 7 7 4 8 261 Mar IO at Evansville 33 1 8 1 1 0 0 0 0 0 0 1 1 1 0 0 0 1 1 8 27 20 0 1 12 260 Mar IO at Evansville 33 2 3 9 2 2 0 0 1 11 2 0 0 0 1 1 1 2 0 0 0 1 1 1 2 0 0 0 1 1 1 2 0 0 0 1 1 1 2 0 0 0 1 1 1 2 0 0 0 1 1 1 2 0 0 0 1 1 1 2 0 0 0 1 1 1 2 0 0 0 1 1 1 2 0 0 0 1 1 1 2 0 0 0 1 1 1 2 0 0 0 1 1 1 2 0 0 0 1 1 1 2 0 0 0 1 1 1 2 0 0 0 1 1 1 2 0 0 0 1 1 1 2 0 0 0 1 1 1 2 0 0 0 1 1 1 2 0 0 0 1 1 1 2 0 0 0 1 1 1 2 0 0 0 1 1 1 2 0 0 0 1 1 1 2 0 0 0 1 1 1 2 0 0 0 1 1 1 2 0 0 0 1 1 1 2 0 0 0 1 1 1 2 0 0 0 1 1 1 2 0 0 0 1 1 1 2 0 0 0 1 1 1 2 0 0 0 1 1 1 2 0 0 0 1 1 1 2 0 0 0 1 1 1 2 0 0 0 1 1 1 2 0 0 0 1 1 1 2 0 0 0 1 1 1 2 0 0 0 1 1 1 2 0 0 0 1 1 1 2 0 0 0 1 1 1 2 0 0 0 0									1					1			-				1		
Mar Ol at Oklahoma State 34 5 9 5 1 0 1 13 5 0 0 0 1 0 2 0 0 14 27 13 0 9 268 Mar Og at Evansville 47 18 19 17 7 0 3 3 55 7 0 3 0 0 1 1 0 1 0 4 7 4 27 4 2 5 256 Mar Og at Evansville 31 0 3 0 0 0 0 0 0 1 1 0 0 0 2 1 0 0 1 6 27 12 1 11 274 Mar Og Aller Evansville 31 0 3 0 0 0 0 0 0 1 1 0 0 0 0 2 1 0 0 0 1 0 24 7 4 8 261 Mar 10 at Evansville 33 1 8 8 1 1 0 0 0 9 6 0 0 0 0 1 2 0 0 0 6 24 11 0 1 4 260 Mar 11 0 4 Evansville 33 1 8 8 1 1 1 0 0 0 9 6 0 0 0 0 1 2 0 0 0 6 24 11 0 0 14 260 Mar 17 CAL STATE MORTHRID 36 5 10 5 1 1 0 1 11 5 6 0 0 0 1 1 2 0 0 1 1 1 2 7 8 3 11 261 Mar 10 2 2 0 0 1 1 1 1 274 8 3 2 1 1 261 Mar 10 2 2 0 0 1 1 1 2 0 0 1 2 2 0 0 1 2 2 0 0 1 2 2 0 0 1 2 2 0 0 1 2 2 0 0 1 2 2 0 0 1 2 2 0 0 1 2 2 0 0 1 2 2 0 0 1 2 2 0 0 1 2 2 0 0 1 2 2 0 0 1 2 2 0 0 1 2 2 0 0 1 2 2 0 0 1 2 2 0 0 1 2 2 0 0 1 2 2 0 0 1 2 2 0 0 1 2 2 0 0 1 2 2 0 0 1 2 2 0 0 1 2 2 0 0 1 2 2 0 0 1 2 2 0 0 1 2 2 0 0 1 2 2 0 0 1 2 2 0 0 1 2 2 0 0 1 2 2 0 0 1 2 2 0 0 1 2 2 0 0 1 2 2 0 0 1 2 2 0 0 1 2 2 0 0 1 2 2 0 0 1 2 2 0 0 1 2 2 0 0 1 2 2 0 0 1 2 2 0 0 1 2 2 0 0 1 2 2 0 0 1 2 2 0 0 1 2 2 0 0 1 2 2 0 0 1 2 2 0 0 1 2 2 0 0 1 2 2 0 0 1 2 2 0 0 1 2 2 0 0 1 2 2 0 0 1 2 2 0 0 1 2 2 0 0 1 2 2 0 0 1 2 2 0 0 1 2 2 0 0 1 2 2 0 0 1 2 2 0 0 1 2 2 0 0 1 2 2 0 0 1 2 2 0 0 1 2 2 0 0 1 2 2 0 0 1 2 2 0 1 2 2 0 1 2 2 0 1 2 2 0 1 2 2 0 1 2 2 0 1 2 2 0 1 2 2 0 1 2 2 0 1 2 2 0 1 2 2 0 1 2 2 0 1 2 2 0 1 2 2 0 1 2 2 0 1 2 2 0 1 2 2 0 1 2 2 0 1 2 2 0 2 0				-				•	1				•	1			0					-	
Mar O2 at Oklahoma State									-			-	-	-			1						
Mar 90 at Evansville								-					-	•			-						
Mar 10 at Evansville 31 0 3 0 0 0 0 3 1 0 0 0 0 2 1 0 0 10 24 7 4 8 261 Mar 10 at Evansville 33 1 8 1 1 0 0 0 9 6 6 0 0 0 1 2 0 0 6 24 1 0 0 12 0 0 6 24 1 1 0 14 261 Mar 17 CAL STATE NORTHRID 38 5 10 5 1 1 1 1 16 4 0 4 0 2 0 0 1 1 1 2 0 0 6 24 1 1 0 14 2 80 Mar 18 CAL STATE NORTHRID 38 5 10 5 1 1 1 1 16 4 0 4 0 2 0 0 1 1 1 2 0 0 0 1 8 27 20 0 12 260 Mar 18 CAL STATE NORTHRID 32 3 3 9 2 2 2 0 0 1 11 2 0 0 0 1 1 0 0 0 1 8 27 12 1 8 260 Mar 19 SIMPSON COLLEGE 29 7 9 9 7 3 1 0 1 1 1 1 1 1 1 1 1 1 1 1 1 1 1 1 1													•	•	0 1		0			-		-	
Mar 10												-	-	•	1 1	•	1						
Mar 16 CAL STATE NORTHRID 38 5 10 5 1 0 0 11 1 5 0 0 0 0 1 1 0 0 1 1 8 27 20 0 12 260 Mar 17 CAL STATE NORTHRID 36 5 10 5 1 1 1 16 4 0 4 0 2 0 0 1 1 1 1 27 8 3 1 261 Mar 17 CAL STATE NORTHRID 32 3 3 9 2 2 0 0 1 1 1 2 0 0 1 1 1 0 0 0 6 6 27 12 1 8 262 Mar 20 CHICAGO STATE 35 5 12 4 1 0 0 0 1 3 4 0 0 1 0 1 0 1 1 1 3 27 10 0 8 265 Mar 20 CHICAGO STATE 35 5 12 4 1 0 0 0 1 3 4 0 0 1 0 1 1 1 0 0 1 1 6 27 10 0 1 2 260 Mar 22 3 1 1 5 1 0 0 1 8 0 0 0 0 1 1 1 0 0 1 1 1 26 8 0 1 4 267 Mar 23 at Indiana 30 2 1 5 1 0 0 1 1 8 0 0 0 0 0 1 1 1 0 0 1 1 1 1				-							•		•	•								-	
Mar 17													•	•			0						
Mar 17														-			1						
Mar 19														0			•						
Mar 20 CHICAGO STATE 35 5 12 4 1 0 0 0 13 4 0 3 0 0 2 0 1 6 27 10 0 11 289 Mar 22 at Indiana 30 2 7 1 0 0 0 1 8 0 0 0 0 0 0 0 0 0 1 1 1 1 1								-	•				•	1			0						
Mar 22   at Indiana   30   2   7   1   0   0   0   7   1   0   0   1   1   0   1   1   1   1						•	-					•		•			1						
Mar 23					12	4					4			0			1						
Mar 24				2		1					1		•	1			1						
Mar 26 BRADLEY 31 4 7 0 3 3 0 0 10 4 0 1 1 0 0 0 0 9 27 11 1 8 261 Mar 30 ILLINOIS 37 8 13 8 2 0 0 0 15 8 2 0 0 0 1 0 0 0 4 27 15 1 1 4 265 Mar 30 ILLINOIS 28 2 5 2 0 0 0 0 5 4 0 3 0 3 1 0 0 11 27 11 1 10 262 Mar 31 ILLINOIS 27 3 4 2 1 1 0 7 8 0 0 1 1 0 0 0 0 9 27 9 1 9 259 Mar 31 ILLINOIS 37 8 1 3 1 0 3 0 1 0 1 1 27 11 1 10 262 Mar 31 ILLINOIS STATE 37 6 10 6 2 0 1 1 15 2 0 0 0 0 0 2 0 0 0 0 8 27 12 4 8 261 Apr 03 ILLINOIS STATE 37 6 10 6 2 0 1 1 15 2 0 0 0 0 0 2 0 0 0 0 8 27 12 4 8 261 Apr 05 RUTGERS 34 9 12 9 5 0 1 12 4 0 2 0 1 0 0 2 6 27 10 1 4 261 Apr 05 RUTGERS 34 9 12 9 5 0 1 12 4 0 2 0 1 0 0 0 2 6 27 10 1 4 261 Apr 05 RUTGERS 34 9 12 9 5 0 1 20 3 0 1 0 1 0 1 0 1 0 3 27 12 0 6 264 Apr 10 at Bradley 30 1 4 0 1 0 0 5 2 0 0 0 0 0 1 0 1 0 12 27 12 4 11 269 Apr 13 at Purdue 31 10 9 8 2 0 0 11 1 9 1 0 2 1 3 0 1 0 0 1 0 1 0 1 2 2 7 12 4 11 269 Apr 13 at Purdue 29 5 6 3 1 0 1 1 1 1 1 1 1 20 2 0 0 1 1 0 0 0 0				1		1							•	0			0			4			
Mar 29				1		1		•					•	1									
									•					1			•						
Mar 31 ILLINOIS 27 3 4 2 1 1 0 0 7 8 0 0 0 1 1 0 0 0 0 9 27 9 1 9 259 Apr 02 CLARKE UNIVERSITY 31 3 10 3 0 1 0 12 4 0 2 0 2 0 1 0 4 27 6 0 11 261 Apr 03 ILLINOIS STATE 37 6 10 6 2 0 1 15 2 0 0 0 0 2 0 0 0 8 27 12 4 8 261 Apr 05 RUTGERS 29 6 7 6 2 0 1 12 4 0 2 0 1 0 0 0 2 6 27 10 1 4 261 Apr 06 RUTGERS 34 9 12 9 5 0 1 20 3 0 1 0 1 0 1 0 1 2 27 12 4 11 262 Apr 10 at Bradley 30 1 4 0 1 0 0 5 2 0 0 0 0 1 1 0 1 2 27 12 4 11 262 Apr 11 at Purdue 31 10 9 8 2 0 0 11 9 1 0 2 1 3 2 1 4 27 11 0 9 259 Apr 13 at Purdue 35 6 10 6 2 0 1 15 2 0 0 1 1 0 0 0 0 1 0 1 9 24 6 2 5 258 Apr 13 at Purdue 35 6 10 6 2 0 1 15 2 0 0 1 1 0 0 0 6 27 12 0 5 258 Apr 14 NORTHERN ILLINOIS 35 8 14 7 1 1 1 20 2 0 0 1 1 0 0 0 0 6 27 12 0 5 259 Apr 19 NEBRASKA 42 17 17 16 3 1 2 28 5 0 0 0 2 1 0 0 7 27 10 2 9 268 Apr 20 NEBRASKA 42 17 17 16 3 1 2 28 5 0 0 0 0 1 1 0 1 0 1 2 7 10 2 9 268 Apr 20 NEBRASKA 42 17 17 16 3 1 2 28 5 0 0 0 0 0 1 1 0 1 0 1 2 7 10 2 9 268 Apr 20 NEBRASKA 42 17 16 1 1 4 0 2 13 4 0 1 1 0 0 0 0 0 0 0 0 0 0 0 0 0 0 0 0					13			•					•	•			•						
Apr 02								-	-				-	0		-	-						
Apr 03 ILLINOIS STATE									•					1			•					•	
Apr 05									0					•									
"Apr 06 RUTGERS 34 9 12 9 5 0 1 20 3 0 1 0 1 0 1 0 1 0 3 27 12 0 6 .264   "Apr 06 RUTGERS 34 3 7 3 0 0 0 7 6 0 1 0 0 0 1 0 12 27 12 4 11 .262   "Apr 10 at Bradley 30 1 4 0 1 0 0 5 2 0 0 0 0 1 0 1 9 24 6 2 5 .258   "Apr 12 at Purdue 31 10 9 8 2 0 0 11 9 1 0 2 1 3 2 1 4 27 11 0 9 .259   "Apr 13 at Purdue 29 5 6 3 1 0 1 10 1 10 8 0 2 0 2 1 3 2 1 4 27 11 0 9 .259   "Apr 13 at Purdue 35 6 10 6 2 0 1 15 2 0 0 0 1 1 0 0 0 6 27 12 0 5 .258   "Apr 14 Rayland 35 8 14 7 1 1 1 20 2 0 0 1 1 2 0 0 1 0 5 27 9 3 8 .263   "Apr 19 NEBRASKA 35 3 10 3 2 0 0 12 0 0 1 2 0 0 1 0 0 7 27 10 2 7 .263   "Apr 20 NEBRASKA 42 17 17 16 3 1 2 28 5 0 0 0 1 1 0 0 7 7 7 10 2 9 .268   "Apr 23 MILWAUKEE 47 5 13 5 3 0 1 19 4 0 3 0 0 0 1 1 0 1 3 27 12 2 7 .263   "Apr 26 at Ohio State 31 4 6 4 1 0 2 13 4 0 1 0 1 0 0 1 0 1 27 9 0 5 .264   "Apr 28 at Ohio State 42 11 16 11 4 0 0 2 2 13 4 0 1 0 1 2 0 0 0 1 0 1 2 7 9 5 .264   "Apr 28 at Ohio State 32 1 6 1 2 0 0 8 7 0 0 0 0 0 0 0 0 0 8 24 8 1 11 .266   May 01 WESTERN ILLINOIS 33 8 11 6 2 1 0 15 3 0 1 1 1 2 0 0 0 0 0 0 0 0 2 7 7 1 1 0 1 2 .264   "Apr 28 at Ohio State 32 1 6 1 2 0 0 8 7 0 0 0 0 0 0 0 0 8 24 8 1 11 .266   May 04 UC IRVINE 38 1 6 1 1 0 0 1 16 3 0 0 0 1 1 1 0 0 4 27 17 1 10 .268   "May 10 MICHIGAN STATE 34 7 11 6 2 0 1 16 3 0 0 0 1 1 1 0 0 2 7 7 27 10 .268   "May 11 MICHIGAN STATE 34 7 11 6 2 0 1 16 3 0 0 0 0 1 2 1 0 0 1 2 2 2 5 5 5 7 0 11 .266   "May 17 at Maryland 31 4 7 3 4 0 0 1 1 5 0 0 1 0 0 0 2 5 5 5 5 7 0 11 .266   "May 17 at Maryland 31 4 7 3 4 0 0 1 1 5 0 0 1 0 0 0 2 5 5 5 5 7 0 11 .266   "May 17 at Maryland 35 8 10 8 1 0 0 3 20 5 0 1 0 0 2 0 2 6 24 5 3 7 .269   "May 18 at Maryland 35 8 10 8 1 0 0 3 20 5 0 1 0 0 2 0 2 6 24 5 3 7 .269   "May 18 at Maryland 35 8 10 8 1 0 3 20 5 0 1 0 0 2 0 2 6 24 5 3 7 .269   "May 18 at Maryland 35 8 10 8 1 0 3 20 5 0 1 0 0 2 0 2 6 24 5 3 7 .269   "May 18 at Maryland 35 8 10 8 10 8 1 0 0 3 20 5 0 1 0 0 2 0 2 6 24 5 3 7 .269   "May 18 at Maryland 35 8 10 8 10 8 10 0 0 1 0 0 0 2 2 6 24 5 3 7 .269   "May 18 at Maryland 35 8 10 8 10 8 10 0 0 0 1 0 0 0 2 2				-				-	1			-		•		-						-	
*Apr 06 RUTGERS 34 3 7 3 0 0 0 0 7 6 0 1 0 0 0 1 0 12 27 12 4 11 .26C Apr 10 at Bradley 30 1 4 0 1 0 0 5 2 0 0 0 0 0 1 0 1 9 24 6 2 5 .258 Apr 13 at Purdue 31 10 9 8 2 0 0 11 9 1 0 2 1 3 2 1 4 27 11 0 9 .259 **  *Apr 13 at Purdue 29 5 6 3 1 0 1 10 1 10 8 0 2 0 2 1 0 3 7 24 15 1 8 .258 **  *Apr 13 at Purdue 35 6 10 6 2 0 1 15 2 0 0 1 1 0 0 0 6 27 12 0 5 .259 **  *Apr 13 at Purdue 35 6 10 6 2 0 1 15 2 0 0 1 1 0 0 0 6 27 12 0 5 .259 **  *Apr 14 NORTHERN ILLINOIS 35 8 14 7 1 1 1 1 20 2 0 0 1 1 0 0 0 0 6 27 12 0 5 .259 **  *Apr 15 NEBRASKA 35 3 10 3 2 0 0 12 0 0 1 0 0 1 0 0 7 27 10 2 7 .263 **  *Apr 20 NEBRASKA 42 17 17 16 3 1 2 28 5 0 0 0 2 1 0 0 7 27 10 2 9 .268 **  *Apr 23 MILWAUKEE 47 5 13 5 3 0 1 1 8 4 0 3 0 0 0 1 1 0 1 3 27 12 2 7 .266 **  *Apr 26 at Ohio State 31 4 6 4 1 0 2 13 4 0 1 0 0 0 0 0 9 36 15 2 12 .266 **  *Apr 26 at Ohio State 42 11 16 11 4 0 0 2 13 4 0 1 0 0 0 0 0 8 24 8 1 11 .266 **  *May 01 WESTERN ILLINOIS 33 8 11 6 2 1 0 15 3 0 1 1 1 2 0 0 0 0 0 0 8 27 11 0 12 .266 **  *May 03 UC IRVINE 30 6 7 6 2 0 2 15 6 1 3 0 0 0 1 0 0 0 8 27 11 1 1 .266 **  *May 04 UC IRVINE 37 4 13 4 1 0 0 14 2 0 0 0 1 0 0 5 27 8 1 1 0 .268 **  *May 05 UC IRVINE 37 4 13 4 1 0 0 14 2 0 0 0 1 1 0 0 2 5 27 12 1 0 .268 **  *May 10 MICHIGAN STATE 34 5 8 3 1 0 0 0 1 1 0 0 0 1 1 0 0 2 5 25 7 0 1 1 0 .268 **  *May 11 MICHIGAN STATE 34 5 8 3 1 0 0 0 0 1 1 0 0 0 1 1 1 0 0 2 5 25 5 7 0 1 1 0 .268 **  *May 17 at Maryland 31 4 7 3 4 0 0 1 1 5 0 0 0 0 1 1 1 0 0 2 5 25 25 7 0 1 1 0 .268 **  *May 17 at Maryland 31 4 7 3 4 0 0 0 1 1 5 0 0 0 0 1 1 1 0 0 2 5 25 25 5 7 0 1 1 0 .268 **  *May 18 Augland 40 6 14 5 2 0 0 16 3 0 1 0 0 0 0 1 1 1 1 0 0 2 5 25 25 5 7 0 1 1 0 .268 **  *May 18 Augland 40 6 14 5 2 0 0 16 3 0 1 0 0 0 0 1 1 1 1 1 1 1 1 1 1 1 1 1									1														
Apr 10 at Bradley 30 1 4 0 1 0 0 5 2 0 0 0 0 1 0 1 9 24 6 2 5 .258 Apr 12 at Purdue 31 10 9 8 2 0 0 11 9 1 0 2 1 3 2 1 4 27 11 0 9 .259 Apr 13 at Purdue 29 5 6 3 1 0 1 10 8 0 2 0 2 1 0 3 7 24 15 1 8 .258 Apr 13 at Purdue 35 6 10 6 2 0 1 15 2 0 0 1 1 0 0 0 6 27 12 0 5 .259 Apr 16 NORTHERN ILLINOIS 35 8 14 7 1 1 1 20 2 0 0 1 1 0 0 0 6 27 12 0 5 .259 Apr 16 NORTHERN ILLINOIS 35 8 14 7 1 1 1 1 20 2 0 0 1 0 0 1 0 0 7 27 10 2 7 .263 Apr 19 NEBRASKA 35 3 10 3 2 0 0 12 0 0 1 0 0 1 0 0 7 27 10 2 7 .263 Apr 21 NEBRASKA 42 17 17 16 3 1 2 28 5 0 0 0 0 1 1 0 0 7 27 10 2 9 .268 Apr 21 NEBRASKA 31 2 5 2 0 0 1 8 3 0 0 0 1 1 0 0 7 27 10 2 9 .268 Apr 23 MILWAUKEE 47 5 13 5 3 0 1 19 4 0 3 0 0 0 0 0 0 9 36 15 2 12 .266 Apr 23 at Ohio State 31 4 6 4 1 0 2 13 4 0 1 0 0 0 1 0 10 27 9 0 5 .264 Apr 28 at Ohio State 42 11 16 11 4 0 0 2 0 5 0 4 0 1 2 0 0 9 27 11 0 12 .268 Apr 28 at Ohio State 32 1 6 1 2 0 0 8 7 0 0 0 0 0 0 0 8 24 8 1 11 .266 May 01 WESTERN ILLINOIS 33 8 11 6 2 1 0 15 3 0 1 1 2 0 0 0 0 0 8 27 11 10 2 .268 May 04 UC IRVINE 30 6 7 6 2 0 2 15 6 1 3 0 0 0 0 0 0 0 0 8 27 11 10 .268 May 04 UC IRVINE 37 4 13 4 1 0 0 14 2 0 0 0 1 1 1 0 0 4 27 17 1 10 .268 May 10 MICHIGAN STATE 34 5 8 3 1 0 0 9 4 0 1 1 0 0 1 2 12 24 5 1 6 .269 May 10 MICHIGAN STATE 34 5 8 3 1 0 0 9 4 0 1 1 0 0 0 1 2 12 24 5 1 6 .269 May 10 MICHIGAN STATE 34 5 8 3 1 0 0 9 4 0 1 1 0 0 0 1 2 12 24 5 1 6 .269 May 17 at Maryland 31 4 7 3 4 0 0 1 5 0 1 0 0 0 2 6 24 5 3 7 .269 May 17 at Maryland 31 4 7 3 4 0 0 1 1 5 0 1 0 0 0 2 6 24 5 3 7 .269 May 17 at Maryland 31 4 7 3 4 0 0 1 1 5 0 1 0 0 0 2 6 24 5 3 7 .269 May 18 at Maryland 31 4 7 3 4 0 0 1 1 5 0 1 0 0 0 2 6 24 5 3 7 .269 May 18 at Maryland 31 4 7 3 4 0 0 1 1 5 0 1 0 0 0 2 6 24 5 3 7 .269 May 18 at Maryland 31 4 7 3 4 0 0 1 1 5 0 1 0 0 0 2 6 24 5 3 7 .269 May 18 at Maryland 31 4 7 3 4 0 0 1 1 5 0 1 0 0 0 2 6 24 5 3 7 .269 May 19 at Maryland 31 4 7 3 4 0 0 1 1 5 0 1 0 0 0 2 6 24 5 3 7 .269 May 19 at Maryland 31 4 7 3 4 0 0 1 1 5 0 1 0 0 0 2 6 24 5 3 7 .269 May 19 at Maryland 31 4 7 3 4 0 0 1 1 5 0 1 0 0 0 2 6 24 5 3				•		-	-	-					•	•			-						
*Apr 12 at Purdue				3	-			-	-		6			•			0						
'Apr 13         at Purdue         29         5         6         3         1         0         1         10         8         0         2         0         2         1         0         3         7         24         15         1         8         .258           Apr 13         at Purdue         35         6         10         6         2         0         1         15         2         0         0         1         0         0         6         27         12         0         5         .259           Apr 16         NORTHERN ILLINOIS         35         8         14         7         1         1         20         2         0         0         1         0         0         5         27         9         3         8         .263           Apr 20         NEBRASKA         42         17         17         16         3         1         2         28         5         0         0         0         0         7         27         10         2         9         .268           Apr 23         MILWAUKEE         47         5         13         5         3         0         1         <		,		1		-		-	-	-	2		-	•	•	•	1	-		-		-	
*Apr 13								-	0		9	•		_			1						
Apr 16         NORTHERN ILLINOIS         35         8         14         7         1         1         20         2         0         0         1         2         0         1         0         5         27         9         3         8         .263           'Apr 19         NEBRASKA         35         3         10         3         2         0         0         12         0         0         1         0         0         7         27         10         2         7         .263           'Apr 20         NEBRASKA         42         17         17         16         3         1         2         28         5         0         0         0         0         7         27         10         2         9         .268           'Apr 21         NEBRASKA         31         2         5         2         0         0         1         1         0         0         0         0         0         0         0         0         0         0         0         0         0         0         0         0         0         0         0         0         0         0         0         0 <td< td=""><td></td><td></td><td></td><td></td><td></td><td></td><td></td><td>-</td><td>1</td><td></td><td></td><td></td><td></td><td>•</td><td></td><td></td><td></td><td></td><td></td><td></td><td></td><td></td><td></td></td<>								-	1					•									
*Apr 19 NEBRASKA 35 3 10 3 2 0 0 12 0 0 1 0 0 1 0 0 7 27 10 2 7 .263 *Apr 20 NEBRASKA 42 17 17 16 3 1 2 28 5 0 0 0 2 1 0 0 7 27 10 2 9 .268 *Apr 21 NEBRASKA 31 2 5 2 0 0 1 8 3 0 0 0 1 1 0 0 7 27 10 2 9 .268 *Apr 23 MILWAUKEE 47 5 13 5 3 0 1 19 4 0 3 0 0 0 0 0 0 9 36 15 2 12 .266 *Apr 26 at Ohio State 31 4 6 4 1 0 2 13 4 0 1 0 0 0 0 1 0 10 27 9 0 5 .264 *Apr 27 at Ohio State 42 11 16 11 4 0 0 20 5 0 4 0 1 2 0 0 9 27 11 0 12 .268 *Apr 28 at Ohio State 32 1 6 1 2 0 0 8 7 0 0 0 0 0 0 0 8 24 8 1 11 .266 *May 01 WESTERN ILLINOIS 33 8 11 6 2 1 0 15 3 0 1 1 2 0 1 0 5 27 8 1 7 .268 *May 03 UC IRVINE 30 6 7 6 2 0 2 15 6 1 3 0 0 0 0 1 6 27 11 1 6 .266 *May 05 UC IRVINE 30 6 7 6 2 0 2 15 6 1 3 0 0 0 0 1 0 1 0 4 27 17 1 10 .268 *May 05 UC IRVINE 37 4 13 4 1 0 0 14 2 0 0 0 1 1 1 0 0 8 27 13 1 5 .266 *May 10 MICHIGAN STATE 34 7 11 6 2 0 1 16 3 0 0 0 0 1 1 1 4 27 11 2 7 .267 *May 11 MICHIGAN STATE 34 5 8 3 1 0 0 9 4 0 1 1 0 0 1 1 4 2 7 11 2 7 .268 *May 12 MICHIGAN STATE 34 5 8 3 1 0 0 9 4 0 1 1 0 0 1 1 0 0 2 5 5 5 7 0 11 .269 *May 16 at Maryland 35 8 10 8 1 0 3 20 5 0 1 0 2 0 0 2 6 24 5 3 7 .269								-			2			1									
*Apr 20 NEBRASKA 42 17 17 16 3 1 2 28 5 0 0 0 2 1 0 0 7 27 10 2 9 268   *Apr 21 NEBRASKA 31 2 5 2 0 0 1 8 3 0 0 0 1 1 0 1 3 27 12 2 7 266   Apr 23 MILWAUKEE 47 5 13 5 3 0 1 19 4 0 3 0 0 0 0 0 9 36 15 2 12 266   *Apr 26 at Ohio State 31 4 6 4 1 0 2 13 4 0 1 0 0 0 1 0 10 27 9 0 5 264   *Apr 27 at Ohio State 42 11 16 11 4 0 0 20 5 0 4 0 1 2 0 0 9 27 11 0 12 268   *Apr 28 at Ohio State 32 1 6 1 2 0 0 8 7 0 0 0 0 0 0 0 8 24 8 1 11 266   *May 01 WESTERN ILLINOIS 33 8 11 6 2 1 0 15 3 0 1 1 2 0 1 0 5 27 8 1 7 268    May 03 UC IRVINE 30 6 7 6 2 0 2 15 6 1 3 0 0 0 0 1 6 27 11 1 6 267    May 04 UC IRVINE 37 4 13 4 1 0 0 14 2 0 0 0 1 1 1 0 0 8 27 13 1 5 266    May 05 UC IRVINE 37 4 13 4 1 0 0 14 2 0 0 0 1 0 1 0 4 27 17 1 10 268   *May 10 MICHIGAN STATE 34 7 11 6 2 0 1 16 3 0 0 0 0 1 0 1 0 4 27 17 1 10 268   *May 11 MICHIGAN STATE 34 5 8 3 1 0 0 9 4 0 1 1 0 0 1 1 4 27 11 2 7 268    *May 12 MICHIGAN STATE 34 5 8 3 1 0 0 9 4 0 1 1 0 0 1 1 0 1 2 7 1 1 2 7 268     *May 13 MILWAUKEE 40 1 1 1 0 0 1 1 0 1 1 0 0 1 1 0 1 0 1	Apr 16												Ō	1							3		
*Apr 21 NEBRASKA 31 2 5 2 0 0 1 8 3 0 0 0 1 1 0 1 3 27 12 2 7 266 *Apr 23 MILWAUKEE 47 5 13 5 3 0 1 19 4 0 3 0 0 0 0 0 0 9 36 15 2 12 266 *Apr 26 at Ohio State 31 4 6 4 1 0 2 13 4 0 1 0 0 0 1 0 10 27 9 0 5 264 *Apr 27 at Ohio State 42 11 16 11 4 0 0 20 5 0 4 0 1 2 0 0 9 27 11 0 12 268 *Apr 28 at Ohio State 32 1 6 1 2 0 0 8 7 0 0 0 0 0 0 0 8 24 8 1 11 266 *May 01 WESTERN ILLINOIS 33 8 11 6 2 1 0 15 3 0 1 1 2 0 1 0 5 27 8 1 7 268 *May 03 UC IRVINE 30 6 7 6 2 0 2 15 6 1 3 0 0 0 0 1 6 27 11 1 6 267 *May 04 UC IRVINE 28 1 6 1 1 0 0 7 0 0 0 1 1 1 0 0 8 27 13 1 5 266 *May 05 UC IRVINE 37 4 13 4 1 0 0 14 2 0 0 0 1 0 4 27 17 1 10 268 *May 10 MICHIGAN STATE 34 7 11 6 2 0 1 16 3 0 0 0 0 1 0 1 0 4 27 17 1 10 268 *May 11 MICHIGAN STATE 34 5 8 3 1 0 0 9 4 0 1 1 0 0 1 4 27 17 1 1 2 7 267 *May 12 MICHIGAN STATE 34 5 8 3 1 0 0 9 4 0 1 1 0 0 1 1 4 27 11 2 7 267 *May 13 MICHIGAN STATE 34 5 8 3 1 0 0 9 4 0 1 1 0 0 1 1 4 27 17 1 1 2 7 267 *May 14 MICHIGAN STATE 34 5 8 3 1 0 0 9 4 0 1 1 0 0 1 1 1 1 1 2 7 2 7 1 1 2 7 267 *May 15 MICHIGAN STATE 34 5 8 3 1 0 0 9 4 0 1 1 0 0 1 1 1 1 1 1 1 1 1 1 1 1 1 1													1	•								-	
Apr 23 MILWAUKEE 47 5 13 5 3 0 1 19 4 0 3 0 0 0 0 0 9 36 15 2 12 266 Apr 26 at Ohio State 31 4 6 4 1 0 2 13 4 0 1 0 0 0 1 0 10 27 9 0 5 264 Apr 27 at Ohio State 42 11 16 11 4 0 0 20 5 0 4 0 1 2 0 0 9 27 11 0 12 268 Apr 28 at Ohio State 32 1 6 1 2 0 0 8 7 0 0 0 0 0 0 0 0 8 24 8 1 11 266 May 01 WESTERN ILLINOIS 33 8 11 6 2 1 0 15 3 0 1 1 2 0 1 0 5 27 8 1 7 268 May 03 UC IRVINE 30 6 7 6 2 0 2 15 6 1 3 0 0 0 0 1 6 27 11 1 6 267 May 04 UC IRVINE 28 1 6 1 1 0 0 7 0 0 0 1 1 1 0 0 8 27 13 1 5 266 May 05 UC IRVINE 37 4 13 4 1 0 0 14 2 0 0 0 1 1 1 1 0 0 8 27 13 1 5 266 May 10 MICHIGAN STATE 34 7 11 6 2 0 1 16 3 0 0 0 0 1 0 1 0 4 27 17 1 10 268 May 11 MICHIGAN STATE 34 5 8 3 1 0 0 9 4 0 1 1 0 0 1 4 27 17 1 1 2 7 267 May 11 MICHIGAN STATE 34 5 8 3 1 0 0 9 4 0 1 1 0 0 1 4 27 17 1 1 2 7 267 May 12 MICHIGAN STATE 34 5 8 3 1 0 0 9 4 0 1 1 0 0 0 2 5 25 25 7 0 11 269 May 17 at Maryland 35 8 10 8 1 0 3 20 5 0 1 0 2 0 0 2 6 24 5 3 7 269 May 18 at Maryland 35 8 10 8 1 0 3 20 5 0 1 0 2 0 0 2 6 24 5 3 7 269													-	-			0						
*Apr 26 at Ohio State 31 4 6 4 1 0 2 13 4 0 1 0 0 0 1 0 10 27 9 0 5 264   *Apr 27 at Ohio State 42 11 16 11 4 0 0 20 5 0 4 0 1 2 0 0 9 27 11 0 12 268   *Apr 28 at Ohio State 32 1 6 1 2 0 0 8 7 0 0 0 0 0 0 0 0 8 24 8 1 11 266   May 01 WESTERN ILLINOIS 33 8 11 6 2 1 0 15 3 0 1 1 2 0 1 0 5 27 8 1 7 268   May 03 UC IRVINE 30 6 7 6 2 0 2 15 6 1 3 0 0 0 0 1 6 27 11 1 6 267   May 04 UC IRVINE 28 1 6 1 1 0 0 7 0 0 0 1 1 1 0 0 8 27 11 1 5 266   May 05 UC IRVINE 37 4 13 4 1 0 0 14 2 0 0 0 1 0 1 0 4 27 17 1 10 268   May 10 MICHIGAN STATE 34 7 11 6 2 0 1 16 3 0 0 0 0 3 1 0 0 5 27 12 1 10 269   May 11 MICHIGAN STATE 36 4 8 4 4 1 0 14 0 0 0 0 0 0 0 0 0 2 7 27 12 1 5 268   May 12 MICHIGAN STATE 34 5 8 3 1 0 0 9 4 0 1 1 0 0 0 2 7 27 12 1 5 268   May 12 MICHIGAN STATE 34 5 8 3 1 0 0 9 4 0 1 1 0 0 0 2 5 25 7 0 11 269   May 16 at Maryland 31 4 7 3 4 0 0 11 5 0 1 0 0 0 0 1 2 12 24 5 1 6 269   May 18 at Maryland 35 8 10 8 1 0 3 20 5 0 1 0 2 0 0 2 6 24 5 3 7 269	*Apr 21													•			1						
*Apr 27 at Ohio State	Apr 23													•									
*Apr 28 at Ohio State 32 1 6 1 2 0 0 8 7 0 0 0 0 0 0 0 0 8 24 8 1 11 .266 May 01 WESTERN ILLINOIS 33 8 11 6 2 1 0 15 3 0 1 1 2 0 1 0 5 27 8 1 7 .268 May 03 UC IRVINE 30 6 7 6 2 0 2 15 6 1 3 0 0 0 0 1 6 27 11 1 6 .267 May 04 UC IRVINE 28 1 6 1 1 0 0 7 0 0 0 1 1 1 1 0 0 8 27 13 1 5 .266 May 05 UC IRVINE 37 4 13 4 1 0 0 14 2 0 0 0 1 0 1 0 1 0 4 27 17 1 10 .268 May 10 MICHIGAN STATE 34 7 11 6 2 0 1 16 3 0 0 0 3 1 0 0 5 27 12 1 10 .268 May 11 MICHIGAN STATE 36 4 8 4 4 1 0 14 0 0 0 0 0 0 0 0 2 7 27 12 1 5 .268 May 12 MICHIGAN STATE 34 5 8 3 1 0 0 9 4 0 1 1 0 0 0 1 1 4 27 17 2 7 .267 May 12 MICHIGAN STATE 34 5 8 3 1 0 0 9 4 0 1 1 0 0 1 1 4 27 11 2 7 .267 May 12 MICHIGAN STATE 34 5 8 3 1 0 0 9 4 0 1 1 0 0 1 1 4 27 11 2 7 .267 May 13 At Maryland 31 4 7 3 4 0 0 11 5 0 1 0 0 0 1 2 5 25 7 0 11 .269 May 17 at Maryland 31 4 7 3 4 0 0 11 5 0 1 0 0 0 1 2 12 24 5 1 6 .269 May 18 at Maryland 35 8 10 8 1 0 3 20 5 0 1 0 2 0 0 2 6 24 5 3 7 .269					6						4			•					27				
May 01 WESTERN ILLINOIS 33 8 11 6 2 1 0 15 3 0 1 1 2 0 1 0 5 27 8 1 7 .268 May 03 UC IRVINE 30 6 7 6 2 0 2 15 6 1 3 0 0 0 0 0 1 6 27 11 1 6 .267 May 04 UC IRVINE 28 1 6 1 1 0 0 7 0 0 0 1 1 1 1 0 0 8 27 13 1 5 .266 May 05 UC IRVINE 37 4 13 4 1 0 0 14 2 0 0 0 1 0 1 0 1 0 4 27 17 1 10 .268 May 10 MICHIGAN STATE 34 7 11 6 2 0 1 16 3 0 0 0 3 1 0 0 5 27 12 1 10 .269 May 11 MICHIGAN STATE 36 4 8 4 4 1 0 14 0 0 0 0 0 0 0 0 0 2 7 27 12 1 5 .268 May 12 MICHIGAN STATE 34 5 8 3 1 0 0 9 4 0 1 1 0 0 0 1 1 4 27 11 2 7 .267 May 12 MICHIGAN STATE 34 6 14 5 2 0 0 16 3 0 1 0 1 0 0 2 5 25 7 0 11 .269 May 17 at Maryland 31 4 7 3 4 0 0 11 5 0 1 0 0 0 1 2 12 24 5 1 6 .269 May 18 at Maryland 35 8 10 8 1 0 3 20 5 0 1 0 2 0 0 2 6 24 5 3 7 .269													•	•									
May 03         UC IRVINE         30         6         7         6         2         0         2         15         6         1         3         0         0         0         0         1         6         27         11         1         6         266           May 04         UC IRVINE         28         1         6         1         1         0         0         0         1         1         1         0         0         8         27         13         1         5         266           May 05         UC IRVINE         37         4         13         4         1         0         0         1         0         1         0         1         0         1         0         1         0         1         0         1         0         0         1         0         0         4         27         17         1         10         268           May 10         MICHIGAN STATE         34         7         11         6         2         0         1         4         0         0         0         0         0         2         7         27         12         1         5         2.69 </td <td></td> <td></td> <td>32</td> <td></td> <td></td> <td></td> <td>2</td> <td>•</td> <td></td> <td></td> <td></td> <td></td> <td>•</td> <td>0</td> <td></td> <td></td> <td></td> <td>8</td> <td></td> <td>8</td> <td></td> <td></td> <td></td>			32				2	•					•	0				8		8			
May 04       UC IRVINE       28       1       6       1       1       0       0       7       0       0       0       1       1       1       0       0       8       27       13       1       5       266         May 05       UC IRVINE       37       4       13       4       1       0       0       14       2       0       0       0       1       0       1       0       4       27       17       1       10       268         May 10       MICHIGAN STATE       34       7       11       6       2       0       1       16       3       0       0       0       3       1       0       0       5       27       12       1       10       269         May 11       MICHIGAN STATE       36       4       8       4       4       1       0       14       0       0       0       0       0       0       2       7       27       12       1       5       2.66         May 12       MICHIGAN STATE       34       5       8       3       1       0       0       0       0       0       1							2				-			1			0						
May 05         UC IRVINE         37         4         13         4         1         0         0         14         2         0         0         1         0         1         0         4         27         17         1         10         .268           May 10         MICHIGAN STATE         34         7         11         6         2         0         1         16         3         0         0         0         3         1         0         0         5         27         12         1         10         .269           May 11         MICHIGAN STATE         36         4         8         4         4         1         0         14         0         0         0         0         0         0         2         7         27         12         1         5         .268           May 12         MICHIGAN STATE         34         5         8         3         1         0         0         0         0         0         0         2         7         27         12         1         5         .268           May 16         at Maryland         40         6         14         5         2													•	0			1					-	
May 10 MICHIGAN STATE 34 7 11 6 2 0 1 16 3 0 0 0 3 1 0 0 5 27 12 1 10 .269 May 11 MICHIGAN STATE 36 4 8 4 4 1 0 14 0 0 0 0 0 0 0 0 2 7 27 12 1 5 .268 May 12 MICHIGAN STATE 34 5 8 3 1 0 0 9 4 0 1 1 0 0 1 1 4 27 11 2 7 .267 May 16 at Maryland 40 6 14 5 2 0 0 16 3 0 1 0 1 0 0 2 5 25 7 0 11 .269 May 17 at Maryland 31 4 7 3 4 0 0 11 5 0 1 0 0 0 1 2 12 24 5 1 6 .269 May 18 at Maryland 35 8 10 8 1 0 3 20 5 0 1 0 2 0 0 2 6 24 5 3 7 .269								•	•				•	1									
May 11 MICHIGAN STATE 36 4 8 4 4 1 0 14 0 0 0 0 0 0 0 0 2 7 27 12 1 5 .268 May 12 MICHIGAN STATE 34 5 8 3 1 0 0 9 4 0 1 1 0 0 1 1 4 27 11 2 7 .267 May 16 at Maryland 40 6 14 5 2 0 0 16 3 0 1 0 1 0 0 2 5 25 7 0 11 .269 May 17 at Maryland 31 4 7 3 4 0 0 11 5 0 1 0 0 0 1 2 12 24 5 1 6 .269 May 18 at Maryland 35 8 10 8 1 0 3 20 5 0 1 0 2 0 0 2 6 24 5 3 7 .269						-	•	-	-			-	•	-			-						
'Maý 12 MICHIGAN STATE 34 5 8 3 1 0 0 9 4 0 1 1 0 0 1 1 4 27 11 2 7 .267 'May 16 at Maryland 40 6 14 5 2 0 0 16 3 0 1 0 1 0 0 2 5 25 7 0 11 .269 'May 17 at Maryland 31 4 7 3 4 0 0 11 5 0 1 0 0 0 1 2 12 24 5 1 6 .269 'May 18 at Maryland 35 8 10 8 1 0 3 20 5 0 1 0 2 0 0 2 6 24 5 3 7 .269				•		-		-				-	-	•		•							
May 16 at Maryland 40 6 14 5 2 0 0 16 3 0 1 0 1 0 0 2 5 25 7 0 11 .269 May 17 at Maryland 31 4 7 3 4 0 0 11 5 0 1 0 0 0 1 2 12 24 5 1 6 .269 May 18 at Maryland 35 8 10 8 1 0 3 20 5 0 1 0 2 0 0 2 6 24 5 3 7 .269	*May 11								-				0	0			2						
*May 17 at Maryland 31 4 7 3 4 0 0 11 5 0 1 0 0 0 1 2 12 24 5 1 6 .269 *May 18 at Maryland 35 8 10 8 1 0 3 20 5 0 1 0 2 0 0 2 6 24 5 3 7 .269	*May 12			•				-	-			-	1	1			1						
'Maý 18 at Marýland 35 8 10 8 1 0 3 20 5 0 1 0 2 0 0 2 6 24 5 3 7 .269	*May 16	,						-	-			-	1	•		-		-					
	*May 17				-	•		-	-			-	1	•									
Totals 1774 276 477 247 92 10 29 676 227 4 57 16 50 23 15 32 388 1378 524 64 448 269	*May 18	at Maryland							-				1			-							
2.0 2.1 02 10 20 10 10 00 10 00 10 00 10 00 10 00 10 00 10 00 10 00 10 00 10 00 10 00 10 00 10 00 10 00 10 00 10 00 10 00 10 00 10 00 10 00 10 00 10 00 10 00 10 00 10 00 10 00 10 00 10 00 10 00 10 00 10 00 10 00 10 00 10 00 10 00 10 00 10 00 10 00 10 00 10 00 10 00 10 00 10 00 10 00 10 00 10 00 10 00 10 00 10 00 10 00 10 00 10 00 10 00 10 00 10 00 10 00 10 00 10 00 10 00 10 00 10 00 10 00 10 00 10 00 10 00 10 00 10 00 10 00 10 00 10 00 10 00 10 00 10 00 10 00 10 00 10 00 10 00 10 00 10 00 10 00 10 00 10 00 10 00 10 00 10 00 10 00 10 00 10 00 10 00 10 00 10 00 10 00 10 00 10 00 10 00 10 00 10 00 10 00 10 00 10 00 10 00 10 00 10 00 10 00 10 00 10 00 10 00 10 00 10 00 10 00 10 00 10 00 10 00 10 00 10 00 10 00 10 00 10 00 10 00 10 00 10 00 10 00 10 00 10 00 10 00 10 00 10 00 10 00 10 00 10 00 10 00 10 00 10 00 10 00 10 00 10 00 10 00 10 00 10 00 10 00 10 00 10 00 10 00 10 00 10 00 10 00 10 00 10 00 10 00 10 00 10 00 10 00 10 00 10 00 10 00 10 00 10 00 10 00 10 00 10 00 10 00 10 00 10 00 10 00 10 00 10 00 10 00 10 00 10 00 10 00 10 00 10 00 10 00 10 00 10 00 10 00 10 00 10 00 10 00 10 00 10 00 10 00 10 00 10 00 10 00 10 00 10 00 10 00 10 00 10 00 10 00 10 00 10 00 10 00 10 00 10 00 10 00 10 00 0	Totals		1774	276	477	247	92	10	29	676	227	4	57	16	50 23	15	32	388	1378	524	64	448	.269





Instagram: UIBaseball Twitter: @UIBaseball

## **2019 IOWA BASEBALL PITCHING SUMMARY**

Feb 15	vs George Mason	8.0	6	7	7	9	10	1	1	1	2	0	0	1	1	2-7	0-1	0	7.88
Feb 16	vs Pittsburgh	9.0	3	1	1	8	15	0	0	1	0	0	1	0	0	10-1	1-1	0	4.24
Feb 17	vs Marshall	9.0	1	0	0	3	16	0	0	0	0	0	1	0	0	10-0	2-1	0	2.77
Feb 22	at Hawai'i	8.0	14	7	7	3	9	5	1	0	2	0	0	1	0	1-7	2-2	0	3.97
Feb 23	at Hawai'i	9.0	9	8	6	4	5	3	0	1	3	0	1	0	0	10-8	3-2	1	4.40
Feb 23	at Hawai'i	9.0	5	4	4	10	4	0	1	0	2	0	2	2	0	6-4	4-2	2	4.33
Feb 24	at Hawai'i	9.2	9	8	8	11	6	2	0	1	4	0	2	3	0	7-8	4-3	2	4.82
Mar 01	at Oklahoma State	8.2	6	5	3	4	9	4	0	0	0	0	2	0	0	4-5	4-4	2	4.61
Mar 01	at Oklahoma State	9.0	6	4	4	5	9	3	0	0	0	0	1	1	0	5-4	5-4	3	4.54
Mar 02	at Oklahoma State	9.0	4	2	1	9	13	0	0	0	1	0	2	0	0	3-2	6-4	4	4.18
Mar 09	at Evansville	9.0	11	7	3	3	7	3	0	0	1	0	1	2	0	18-7	7-4	4	4.07
Mar 10	at Evansville	8.0	9	6	4	4	5	4	0	0	1	1	2	1	0	0-6	7-5	4	4.10
Mar 10	at Evansville	8.0	9	3	3	2	7	4	Õ	Ö	1	Ó	2	1	Õ	1-3	7-6	4	4.05
Mar 16	CAL STATE NORTHRID	9.0	11	8	8	7	9	4	Ŏ	Ĭ	1	Õ	0	Ö	Õ	5-8	7-7	4	4.34
Mar 17	CAL STATE NORTHRID	9.0	8	4	3	4	12	2	1	0	Ó	1	Ĭ.	Ō	1	5-4	8-7	4	4.25
Mar 17	CAL STATE NORTHRID	9.0	4	1	1	1	5	2	Ö	Ŏ	Õ	Ö	Ö	Õ	0	3-1	9-7	5	4.04
Mar 19	SIMPSON COLLEGE	9.0	1	2	2	7	6	0	Ŏ	Õ	1	Õ	3	1	Õ	7-2	10-7	5	3.92
Mar 20	CHICAGO STATE	9.0	7	4	4	3	9	1	1	Ö	1	Õ	Õ	Ö	1	5-4	11-7	5	3.92
*Mar 22	at Indiana	8.2	8	3	3	2	12	1	Ó	ĭ	2	Õ	Õ	1	Ò	2-3	11-8	5	3.88
*Mar 23	at Indiana	8.0	13	13	13	7	10	3	1	1	0	Õ	2	1	0	1-13	11-9	5	4.37
*Mar 24	at Indiana	8.0	9	7	5	4	9	1	Ó	2	1	Õ	0	Ò	Õ	1-7	11-10	5	4.43
Mar 26	BRADLEY	9.0	8	2	1	5	11	1	Ŏ	0	Ö	Õ	2	1	Ö	4-2	12-10	6	4.27
*Mar 29	ILLINOIS	9.0	11	4	4	4	7	5	Ŏ	Õ	Ŏ	Ŏ	0	2	1	8-4	13-10	6	4.25
*Mar 30	ILLINOIS	9.0	6	1	1	4	8	0	Ŏ	Õ	Õ	2	1	2	Ö	2-1	14-10	7	4.11
*Mar 31	ILLINOIS	9.0	9	1	<u>i</u>	2	5	1	1	Õ	Õ	0	Ò	0	Õ	3-1	15-10	8	3.99
Apr 02	CLARKE UNIVERSITY	9.0	4	2	2	4	9	i	1	1	Õ	Õ	Õ	1	0	3-2	16-10	8	3.91
Apr 03	ILLINOIS STATE	9.0	16	11	8	5	5	4	1	Ò	1	Ŏ	1	i 1	Õ	6-11	16-11	8	4.06
*Apr 05	RUTGERS	9.0	9	1	1	3	12	Ö	Ö	Õ	1	Ő	Ö	1	Ö	6-1	17-11	9	3.95
*Apr 06	RUTGERS	9.0	12	5	5	2	7	2	ŏ	1	Ö	ŏ	1	1	ŏ	9-5	18-11	10	3.99
*Apr 06	RUTGERS	9.0	15	15	8	7	8	3	1	2	4	Õ	Ó	1	Õ	3-15	18-12	10	4.12
Apr 10	at Bradley	8.0	7	3	3	6	9	3	Ó	0	Ö	ŏ	Õ	1	1	1-3	18-13	10	4.10
*Apr 12	at Purdue	9.0	8	4	2	6	5	1	1	0	1	Õ	0	Ö	Ö	10-4	19-13	10	4.04
*Apr 13	at Purdue	8.0	13	9	9	5	3	Ö	2	1	Ö	Õ	Õ	2	1	5-9	19-14	10	4.20
*Apr 13	at Purdue	9.0	7	3	3	2	6	1	0	1	1	Õ	0	2	Ö	6-3	20-14	11	4.17
Apr 16	NORTHERN ILLINOIS	9.0	13	6	5	0	12	4	Õ	1	i	Õ	Õ	1	Õ	8-6	21-14	12	4.19
*Apr 19	NEBRASKA	9.0	6	2	2	3	9	Ō	Ö	Ó	Ó	Ö	2	Ó	Ö	3-2	22-14	12	4.13
*Apr 20	NEBRASKA	9.0	12	9	7	6	9	3	ŏ	3	1	ŏ	1	ŏ	ŏ	17-9	23-14	12	4.21
*Apr 21	NEBRASKA	9.0	4	3	1	Õ	7	0	Õ	1	Ö	Õ	Ó	1	Õ	2-3	23-15	12	4.12
Apr 23	MILWAUKEE	12.0	12	4	3	3	11	2	1	Ó	2	ŏ	2	2	ŏ	5-4	24-15	12	4.06
*Apr 26	at Ohio State	9.0	7	2	2	1	8	4	Ó	0	0	Ö	0	0	0	4-2	25-15	13	4.01
*Apr 27	at Ohio State	9.0	9	4	4	6	5	Ō	ŏ	2	Ŏ	ŏ	Õ	Õ	1	11-4	26-15	13	4.01
*Apr 28	at Ohio State	8.0	8	5	4	2	5	1	2	0	1	0	0	1	Ó	1-5	26-16	13	4.02
May 01	WESTERN ILLINOIS	9.0	9	7	7	6	10	Ó	1	0	5	1	1	1	ő	8-7	27-16	14	4.09
May 03	UC IRVINE	9.0	7	3	2	2	6	2	1	0	0	Ó	1	1	0	6-3	28-16	15	4.04
May 04	UC IRVINE	9.0	7	Ő	0	1	7	0	Ó	0	0	1	2	i	Ö	1-0	29-16	16	3.95
May 05	UC IRVINE	9.0	17	15	14	3	4	5	0	3	3	Ó	4	1	0	4-15	29-17	16	4.17
*May 10	MICHIGAN STATE	9.0	11	5	4	1	8	4	0	0	1	0	1	2	0	7-5	30-17	17	4.17
*May 11	MICHIGAN STATE	9.0	10	9	8	7	6	2	0	0	4	1	2	0	0	7-3 4-9	30-17	17	4.17
*May 12	MICHIGAN STATE	9.0	11	7	7	3	8	3	1	0	0	0	1	1	0	4-9 5-7	30-16	17	4.25
		8.1	10	8	8	2	7	2	0	2	2	0	0	0	0	6-8	30-19	17	4.38
*May 16 *May 17	at Maryland	8.0	8	8	7	7	10	0	1	3	1	0	0	0	0	0-0 4-8	30-20	17	4.45
*May 17 *May 18	at Maryland at Maryland	8.0	13	10	7	5	6	5	0	2	1	0	1	1	1	4-o 8-10	30-21	17	4.45
Totals	at iviai yiailu	459.1	452	272	230	223	420	102	20	32	53	7	46	43	8	276-272	30-22	17	4.51
iolais		4JJ. I	402	<u> </u>	200	223	420	102	20	JZ	JJ	'	40	40	O	210-212	JU-22	17	4.51





# **2019 IOWA BASEBALL MISCELLANEOUS STATS**

<b>Multiple Hit Games</b>	2	3	4	5+	Total	Multiple RBI Games	2	3	4	5+	Total
34 Martin, Austin	12	5	1	-	18	34 Martin, Austin	8	-	-	-	8
20 Fullard, Izaya	9	3	1	-	13	20 Fullard, Izaya	3	3	-	1	7
28 Whelan, Chris	10	2	1	-	13	9 Norman, Ben	3	2	2	-	7
16 Wetrich, Tanner	10	2	-	-	12	4 Boe, Mitchell	4	2	-	-	6
9 Norman, Ben	5	6	-	-	11	5 Adreon, Zeb	2	1	3	-	6
5 Adreon, Zeb	5	4	-	-	9	28 Whelan, Chris	3	1	-	-	4
4 Boe, Mitchell	6	2	-	-	8	16 Wetrich, Tanner	2	1	1	-	4
22 Padgett, Tanner	4	1	1	-	6	31 Sosa, Matthew	1	2	-	-	3
6 Jenkins, Justin	5	-	-	-	5	38 Wallace, Trenton	2	-	-	-	2
2 Sher, Brendan	1	3	-	-	4	7 Judkins, Grant	2	-	-	-	2
30 McCaffery, Connor	2	2	-	-	4	6 Jenkins, Justin	1	-	-	-	1
31 Sosa, Matthew	3	-	-	-	3	1 Elion, Lorenzo	-	1	-	-	1
1 Elion, Lorenzo	2	-	-	-	2	22 Padgett, Tanner	1	-	-	-	1
32 McCleary, Brett	1	-	-	-	1	TEAM	32	13	6	1	52
38 Wallace, Trenton	1	-	-	-	1						
8 Farley, Luke	1	-	-	-	1						
TEAM	77	30	4	0	111						

Hitting Streaks	Longest	Current	Reached Base Streaks	Longest	Current
16 Wetrich, Tanner	11	1	28 Whelan, Chris	21	-
20 Fullard, Izaya	9	9	20 Fullard, Izaya	20	20
28 Whelan, Chris	8	-	4 Boe, Mitchell	17	-
9 Norman, Ben	8	-	9 Norman, Ben	15	-
4 Boe, Mitchell	6	-	16 Wetrich, Tanner	12	6
22 Padgett, Tanner	5	2	34 Martin, Austin	11	11
34 Martin, Austin	5	-	30 McCaffery, Connor	8	-
2 Sher, Brendan	4	2	2 Sher, Brendan	7	2
5 Adreon, Zeb	4	-	8 Farley, Luke	7	-
30 McCaffery, Connor	4	-	5 Adreon, Zeb	6	-
8 Farley, Luke	3	-	22 Padgett, Tanner	5	2
32 McCleary, Brett	3	-	1 Elion, Lorenzo	4	-
38 Wallace, Trenton	3	-	38 Wallace, Trenton	4	-
6 Jenkins, Justin	3	-	6 Jenkins, Justin	4	1
31 Sosa, Matthew	3	-	31 Sosa, Matthew	3	-
1 Elion, Lorenzo	2	-	32 McCleary, Brett	3	-
13 Berst, Matt	1	-	7 Judkins, Grant	2	1
7 Judkins, Grant	1	-	13 Berst, Matt	1	-

# THE LAST TIME...

History Control of the control	
Hitting Categories: A Hawkeye hit a walk-off home run	Justin Jankins Anuil 22 2010 us Milwaukoo (W. E. 4.12 innings)
A Hawkeye nit a walk-off nome run	
A Hawkeye hit a grand slam	
A Hawkeye hit an inside-the-park home run	
A Hawkeye hit for the cycle	
A Hawkeye hit four home runs in a game	
A Hawkeye hit two home runs in a game	
A Hawkeye had three doubles in a game	^Zeb Adreon vs. Evansville, 3/9/19 (3-for-5, 2 R, 4 RBIs), W, 18-7
A Hawkeye hit two triples in a game	Zach McCool, April 20, 2010 vs Western Illinois (W, 6-5)
A Hawkeye had six or more RBIs in a game	
A Hawkeye stole five bases in a game	Lance Platz at Purdue in 1979
A Hawkeye stole home	Mitchell Boe at Western Illinois, 5/15/18 (T9th) (W, 5-4)
A Hawkeye walked four times in a game	
A Hawkeye had three sacrifice hits in a game	
A Hawkeye scored five runs in a game	
A Hawkeye was hit by three pitches in a game	
A Hawkeye hit a home run in five consecutive games	
A Hawkeye hit triples in consecutive games	
The Hawkeyes hit back-to-back triples in a game	
	(Cropley, Hoeg, Neustrom, Crowl, Cropley, Boe, Whelan)
The Hawkeyes hit two grand slams in the same game	
The Hawkeyes hit back-to-back home runs in same game	
The Hawkeyes left 15 or more people on base	
The Hawkeyes hit into five double plays	May 23, 2007 vs. Illinois (L, 12-3 in Big Ten Tournament)
Ditching Catagories	
Pitching Categories: A Hawkeye pitcher threw a no-hitter (7 innings)	Bill Dyamahal 1070 va Vannas State
A Hawkeye pitcher threw a perfect game (7 innings)	
A Hawkeye pitcher threw a one-hitter (9 innings)	
A Hawkeye pitcher threw a two-hitter (7 innings)	
lowa was one hit	
lowa was no-hit	
A Hawkeye pitcher threw a complete game (7 innings)	
A Hawkeye pitcher threw a complete game shutout (9 innings)	
The Hawkeyes were shut out	
A Hawkeye pitcher recorded nine or more wins in a season	
A Hawkeye closer recorded 10 or more saves in a season	
A Hawkeye pitcher recorded 10 or more strikeouts	
Fielding Categories:	April 20 2012 is Minnesets / O. F.\ committed five
The Hawkeyes committed five errors or more in a game	
A Hawkeye had 20 or more putouts	
A Hawkeye had 15 or more putouts	
A Hawkeye had eight or more assists in a game	
The nawkeyes turned live double plays in a game	
Scoring and Misc. Categories:	
The Hawkeyes recorded 20 or more hits	
The Hawkeyes scored 20 or more runs	
lowa swept a four-game Big Ten series	
lowa swept a three-game Big Ten series	
lowa swept consecutive three-game Big Ten series	vs. No. 19 Indiana (March 27-29, 2015); at Purdue (April 3-5, 2015)
	at Indiana (March 22-24, 2019) (L, 2-3, 1-13, 1-7); at Maryland (5/16-18/19)
lowa defeated a ranked team	
lowa swept a series over a ranked opponent	
lowa won a road series over a ranked opponent	
lowa defeated a top-10 team	
The Hawkeyes played 14 or more innings	
lowa played a game over four and a half hours	
Longest game in school history	5:40 vs. Sacramento State, 4/28/15 (W, 4-3, 18 innings)

<sup>\*</sup> Bolded items are from the 2019 season ^Tied school record





#### 2019 IOWA BASEBALL ROSTER

NUMERIC	NUMERICAL ROSTER						
No.	Name	Pos.	Ht.	Wt	Yr.	B/T	Hometown/High School (Last School)
1	Lorenzo Elion	IF	6-2	190	Jr.	R/R	Chicago, III./Simeon Academy (Kirkwood CC)
2	Brendan Sher	IF	6-1	190	Fr.	R/R	Indianola, Iowa/Indianola
4	Mitchell Boe	IF	5-10	175	Sr.	L/R	Naperville, III./Joilet Catholic
5	Zeb Adreon	0F/1B	6-2	210	Jr.	L/L	Pleasantville, Iowa/Pleasantville (Southeastern CC)
6	Justin Jenkins	0F	5-10	190	Jr.	L/L	Terre Haute, Ind./Terre Haute South
7	Grant Judkins	IF/RHP	6-3	200	Jr.	L/R	Pella, Iowa/Pella
8	Luke Farley	0F	6-0	200	Sr.	R/R	Denver, Iowa/Waterloo Columbus
9	Ben Norman	0F	6-2	200	Jr.	L/R	Des Moines, Iowa/Roosevelt
10	Derek Lieurance	RHP	6-0	210	RS Jr.	R/R	Cascade, Iowa/NIACC
11	Cole McDonald	RHP	6-1	220	Sr.	L/R	New Hampton, Iowa/New Hampton
12	Drew Irvine	RHP	6-3	175	Fr.	S/R	Waukee, Iowa/Waukee
13	Matt Berst	C	6-0	200	So.	R/R	Cedar Rapids, Iowa/Cedar Rapids Kennedy
14	Brayden Frazier	IF/C	6-0	195	Fr.	R/R	Cedar Rapids, Iowa/Cedar Rapids Jefferson
16	Tanner Wetrich	IF/OF	6-0	185	Sr.	R/R	Moberly, Mo./Moberly (Mineral Area CC)
17	Clayton Nettleton	RHP	6-2	220	Fr.	L/R	Davenport, Iowa/Davenport West
18	Shane Ritter	RHP	6-4	200	Sr.	R/R	Plainfield, III./Plainfield South
19	Ben Probst	RHP	6-1	200	So.	R/R	Urbandale, lowa/Dowling Catholic
20	Izaya Fullard	IF	5-10	235	So.	R/R	North Liberty, Iowa/Iowa City West (Kirkwood CC)
22	Tanner Padgett	1B/0F	6-6	240	RS So.	R/R	Wichita, Kan./Valley Center (Johnson City CC)
24	Hunter Lee	RHP	6-1	225	Jr.	R/R	Des Moines, Iowa/Lincoln (Kirkwood CC)
26	Adam Ketelsen	LHP	6-3	195	Jr.	L/L	Mount Vernon, Iowa/Mount Vernon (Kirkwood CC)
27	Jason Foster	RHP	6-2	190	RS Sr.	R/R	Grove City, Ohio/Bishop Ready (Wright State)
28	Chris Whelan	IF/OF	6-1	195	RS Sr.	R/R	Naperville, III./Benet (Parkland College)
30	Connor McCaffery	0F/1B	6-6	205	RS Fr.	L/L	North Liberty, Iowa/Iowa City West
31	Matthew Sosa	IF	6-2	210	Jr.	R/R	Whittier, Calif./Whittier (East Los Angeles CC)
32	Brett McCleary	C	6-2	215	So.	R/R	lowa City, lowa/City High
33	Jack Dreyer	LHP	6-2	200	So.	R/L	Johnston, lowa/Johnston
34	Austin Martin	C	6-1	205	Jr.	R/R	Altoona, Iowa/Southeast Polk (Southeastern CC)
35	Cam Baumann	LHP	6-2	197	So.	L/L	Fairfield, Iowa/Fairfield
36	Jake McLaughlin	RHP	6-5	230	Jr.	R/R	Frankfort, III./Lincoln Way North (Kirkwood CC)
38	Trenton Wallace	LHP/OF	6-1	200	So.	L/L	Rock Island, III./Davenport Assumption
42	Trace Hoffman	RHP	6-1	195	Jr.	R/R	Cascade, Iowa/Cascade (Southeastern CC)
43	Grant Leonard	RHP	5-11	180	Jr.	R/R	Mokena, III./Lincoln Way
44	Duncan Davitt	RHP	6-3	200	Fr.	R/R	Indianola, lowa/Indianola
45	Kyle Shimp	LHP	6-7	235	RS Jr.	R/L	Yorkville, Ill./Yorkville

ALPHABETICAL ROSTER		
5	ADREON, Zeb	
35	BAUMANN, Cam	
13	BERST, Matt	
4	BOE, Mitchell	
44	DAVITT, Duncan	
33	<b>DREYER</b> , Jack	
1	ELION, Lorenzo	
8	FARLEY, Luke	
27	FOSTER, Jason	
14	FRAZIER, Brayden	
20	FULLARD, Izaya	
42	HOFFMAN, Trace	
12	IRVINE, Drew	
6	JENKINS, Justin	
7	JUDKINS, Grant	
26	KETELSEN, Adam	
24	LEE, Hunter	
43	LEONARD, Grant	
10	LIEURANCE, Derek	
34	MARTIN, Austin	
30	MCCAFFERY, Connor	
32	MCCLEARY, Brett	
11	MCDONALD, Cole	
36	MCLAUGHLIN, Jake	
17	NETTLETON, Clayton	
9	NORMAN, Ben	
22	PADGETT, Tanner	
19	PROBST, Ben	
18	RITTER, Shane	
2	SHER, Brendan	
45	SHIMP, Kyle	
31	SOSA, Matthew	
38	WALLACE, Trenton	
16	WETRICH, Tanner	
28	WHELAN, Chris	

ALDUADETICAL DOCTED

#### **COACHING STAFF**

**Head Coach:** #21 Rick Heller (Upper Iowa, '86, 6th year at Iowa)

Associate Head Coach/Recruiting Coordinator: #15 Marty Sutherland (Northern Iowa, '02, 6th Year at Iowa)

Assistant Coach (Hitting): #23 Robin Lund (Whitworth College, 1995, 1st year at lowa) Volunteer Assistant Coach (Pitching): #37 Tom Gorzelanny (1st year at lowa) **Graduate Assistant:** #38 Shane Schmidt (Truman State, '16, 2nd year at lowa) **Director of Baseball Operations:** Nic Ungs (Northern Iowa, '01, 2nd year at Iowa)

Athletic Trainer: Connor Leichtle

SUPPORT STAFF

Strength & Conditioning Coach: Zach Walrod

**Equipment Manager:** Kevin Foor Academic Advisor: Troy Wulf

**Baseball Communication Contact:** James Allan

**Baseball Communication Secondary Contact:** Shane Sturtz

Baseball Hawk Vision: Matt Nelson Baseball Marketing: Michael Murtagh

**Nutritionist:** Nicole White Baseball Secretary: Kendra Wieditz

Student Managers: Sam Bornstein, Ethan Ekstrom, T.J. Feldman, Walker Gentz, Ryan Gorman, Madeline Hoswell, Matthew Murray, Noah Peyton, Cooper Rettinger,

Adam Schuck, Haley Schulte, Jake Stone, Tyler Vanarkel

**SQUAD ANALYSIS** 

Position Starters Returning/Lost: 4+DH/4 **Letterwinners Returning/Lost:** 19/11 **Total Players/Newcomers:** 35/15 **Total Pitchers Returning/Lost:** 10/5

Class Breakdown: 35 (6 - Freshmen, 8 - Sophomores, 14 -

Juniors, 7 - Seniors)

How they hit: Right - 23, Left - 11, Switch - 1 How they throw: Right - 29, Left - 6 How they pitch: Right - 13 Left - 5

PRONUNCIATION GUIDE

Zeb Adreon: Adrian Cam Baumann: Bauw-man Lorenzo Elion: E-Lon Izaya Fullard: Isaiah FULL-lard **Tom Gorzelanny:** Gore-zeh-LAHN-ee Derek Lieurance: La -rahn-ce **Brendan Sher:** Sure Tanner Wetrich: We-trich

Chris Whelan: Way-lin

Newcomer Breakdown: 15 (5 Freshman, 10 Transfers) States: lowa - 22, Illinois - 8, Missouri - 1, Indiana - 1, Ohio - 1, Kansas - 1, California - 1

Twitter: @UIBaseball



Instagram: UIBaseball Facebook: iowabaseball