IOWA HAWKEYES

10-9 Overall, 1-5 Big Ten

3 FINAL FOURS | 8 BIG TEN CHAMPIONSHIPS | 2 BIG TEN TOURNAMENT TITLES | 25 NCAA TOURNAMENTS

IOWA (10-9, 1-5) vs. RUTGERS (11-8, 1-5) Jan. 17, 2018 // Piscataway, New Jersey // The RAC // 6 p.m. CT

IOWA	IOWA HAWKEYES								
Pos.	No.	Name	Ht.	Wt.	Yr.	Hometown	Statistical Summary		
G	3	Jordan Bohannon	6-0	190	So.	Marion, Iowa	13.0 ppg, 2.3 rpg, 5.0 apg		
G	4	Isaiah Moss	6-5	205	RS-Jr.	Chicago, Ill.	12.1 ppg, 2.1 rpg, 1.8 apg		
F	51	Nicholas Baer	6-7	210	RS-Jr.	Bettendorf, Iowa	5.9 ppg, 5.8 rpg, 1.3 spg		
F	55	Luka Garza	6-11	235	Fr.	Washington, D.C.	10.6 ppg, 6.4 rpg, 1.3 bpg		
С	5	Tyler Cook	6-9	255	So.	St. Louis, Mo.	15.1 ppg, 6.6 rpg, 1.6 apg		
Head	Coach	: Fran McCaffery (Penn, 1	979); Eig	hth Se	ason at I	owa (147-110); 21st Sea	son Overall (398-287)		
RUTG	FRS SC	ARLET KNIGHTS							
Pos.	No.	Name	Ht.	Wt.	Yr.	Hometown	Statistical Summary		
G	0	Coo Delver	C 4	400			Statistical Summary		
		Geo Baker	6-4	180	Fr.	Derry, N.H.	11.4 ppg, 2.4 rpg, 3.4 apg		
G	3	Geo Baker Corey Sanders	6-4 6-2	180 176	Fr. Jr.	Derry, N.H. Lakeland, Florida	,		
G F	3 35		- ·			- //	11.4 ppg, 2.4 rpg, 3.4 apg		
	-	Corey Sanders	6-2	176	Jr.	Lakeland, Florida	11.4 ppg, 2.4 rpg, 3.4 apg 14.2 ppg, 4.6 rpg, 3.3 apg		

Head Coach: Steve Pikiell (Connecticut, 1990); Second Season at Rutgers (26-26; 13th Season Overall (218-182)

GAME #20 STORYLINES

- Iowa is 5-0 all-time against Rutgers, including a 2-0 mark in games played at The RAC.
- Thursday concludes a stretch of playing three straight road games.
- Iowa is 10-1 when scoring 80 points or more and 5-0 when Iowa has fewer turnovers than its opponent this season.
- Iowa trailed Illinois, 49-29, with 3:53 left in the first half and ultimately prevailed in overtime. The 20-point comeback is its third largest in school history and second largest on the road. Iowa had a 22-point comeback, also at Illinois, in 1987. The largest comeback in program history is 23 points against Gardner-Webb in 2012 in Iowa City.
- Fran McCaffery has 398 wins in 22 seasons as a head coach; he is two victories from reaching the 400-win milestone.
- Jordan Bohannon ranks first in the Big Ten in 3-pointers made (2.73). Bohannon made five triples in each of Iowa's last game games -- both on the road (Maryland & Illinois).
- Jordan Bohannon has four 10+ assists games in his career, which ties Andre Woolridge for fourth most by a Hawkeye in program history.
- The Hawkeyes rank sixth in the country in assists per game, averaging 19.2 per contest. Additionally, Iowa ranks 18th in total free throw attempts (439), 26th nationally in total rebounds per contest (40.26), 34th in rebounding margin (+6.5), 35th in assistto-turnover ratio (1.35), and 40th in field goal percentage (.483).
- Tyler Cook has averaged 1.9 dunks per game over the last nine games. Cook has 37 dunks this season, including a season-best six in Iowa's win over Drake on Dec. 16. Cook is averaging a team-best 18.2 points and eight rebounds in Iowa's six Big Ten games.
- Luka Garza is a two-time Big Ten Freshman of the Week honoree (Nov. 13 and Jan. 2). Garza was rewarded for a second time after posting personal bests in scoring (25), 3-pointers made (3), and blocks (5), while also grabbing a game-best seven rebounds in only 16 minutes of action in Iowa's win over Northern Illinois. Garza made all eight of his field goal attempts, including three 3-pointers, and was 6-of-8 from the foul line.
- Iowa's top seven scorers are underclassmen with sophomore Tyler Cook leading the pack (14.7) and rebounding (6.3). Freshman Luka Garza ranks first on the team in blocks (1.3), while sophomore Jordan Bohannon ranks first in assists (5.0).

Iowa averages 7.5 3-pointers made in games played away from Carver-Hawkeye Arena.

MULTIMEDIA GAME INFORMATION **MOBILE APPS/ONLINE** LIVE STATISTICS TELEVISION RADIO BTN2GO Hawkeye Radio Network • BTN StatBroadcast • Sirius 81, XM 81 Kevin Kugler (PxP) hawkeyesports.com Gary Dolphin (PxP) Shon Morris (analyst) Bob Hansen (analyst) twitter.com/iowahoops facebook.com/hawkeyehoops hawkeyebasketball.com hawkeyesports.com

2017-18 SCHEDULE/RESULTS

Date	Opponent (TV)	Time
Nov. 10	Chicago State	W, 95-62
Nov. 12	Alabama State ^	W, 92-58
Nov. 16	Grambling State	W, 85-74
Nov. 20	vs. Louisiana #	L, 71-80
Nov. 21	vs. South Dakota State #	L, 72-80
Nov. 22	vs. UAB #	W, 95-85
Nov. 28	at Virginia Tech %	L, 55-79
Dec. 2	Penn State	L, 73-77
Dec. 4	at Indiana	L, 64-77
Dec. 7	at Iowa State +	L, 78-84
Dec. 10	Southern	W, 91-60
Dec. 16	vs. Drake *	W, 94-60
Dec. 19	Southern Utah	W, 92-64
Dec. 22	vs. Colorado !	W, 80-73
Dec. 29	Northern Illinois	W, 98-75
Jan. 2	Michigan	L, 68-75
Jan. 4	Ohio State	L, 81-92
Jan. 7	at Maryland	L, 73-91
Jan. 11	at Illinois	W, 104-97 (OT)
Jan. 17	at Rutgers (BTN)	6 p.m.
Jan. 20	Purdue (ESPN/2)	11 a.m.
Jan. 23	Wisconsin (ESPN2)	6 p.m.
Jan. 27	at Nebraska (BTN)	7 p.m.
Jan. 30	Minnesota (BTN)	8 p.m.
Feb. 3	at Penn State (BTN)	5/7 p.m.
Feb. 6	Michigan State (ESPN/2)	8 p.m.
Feb. 10	at Ohio State (BTN)	5/7 p.m.
Feb. 14	at Michigan (BTN)	5:30 p.m.
Feb. 17	Indiana (ESPN/2)	1 p.m.
Feb. 21	at Minnesota (BTN)	8 p.m.
Feb. 25	Northwestern (BTN)	6:30 p.m.

all times listed are central

- ^ -- Cayman Islands Classic Preliminary Game
- # -- Cayman Islands Classic Cayman Islands
- % -- Big Ten/ACC Challenge
- + -- Iowa Corn Cy-Hawk Series
- * -- The Hy-Vee Classic Des Moines, Iowa
- ! -- Played in Sioux Falls, South Dakota
- \$ -- Big Ten Tournament New York City

PRONUNCIATION GUIDE

Kirk Speraw	SPEAR-awe
Nicholas Baer	BAY-IR
Maishe Dailey	MAY-she
Luka Garza	LOU-kah
Ryan Kriener	KREEN-ir
Jack NungeNONE-gee (rhyr	nes with bungee)
Cordell Pemsl	PEM-sul
Dom Uhl	YULE

INSIDE THE NUMBERS

	IOWA	RUT
Scoring Average	81.9	68.9
Scoring Defense	76.2	62.1
Scoring Margin	+5.8	+6.9
FG%	.483	.408
FG% Defense	.440	.387
FT%	.681	.619
3-PT FG%	.379	.296
3-PT FG% Defense	.341	.307
Rebound Margin	+6.5	+4.2
Assists Per Game	18.9	11.2
Turnovers Per Game	14.0	10.8
Steals Per Game	5.5	7.5
Blocks Per Game	4.9	5.2

MISCELLEANOUS STATS

Double-Figure Sco	oring Ga	ames			
Player	14-15	15-16	16-17	17-18	Career
Tyler Cook			19	14	33
Jordan Bohannon			17	12	29
Isaiah Moss Cordell Pemsl			9 15	13 4	22 19
Nicholas Baer		5	10	3	18
Luka Garza				10	10
Dom Uhl	1	7	1		9
Brady Ellingson		1	6	1	8
Ahmad Wagner		1	4	1	6
Jack Nunge Maishe Dailey				6 3	6 3
Ryan Kriener			2		2
nyun niteriei			-		-
20-Point Scoring	Games	•			
Player	14-15			17-18	Career
Jordan Bohannon Tyler Cook			5 2	3 6	8 8
Isaiah Moss			1	2	3
Brady Ellingson		1	1		2
Luka Garza				2	2
Double Figure De	الم الم الم				
Double-Figure Re Player		15-16		17-18	Career
Nicholas Baer			6	3	9
Tyler Cook			3	2	5
Luka Garza				4	4
Cordell Pemsl			2 1	1	3 2
Dom Uhl		1	T		2
Double-Doubles					
Player	14-15	15-16	16-17	17-18	
Nicholas Baer			3	1	4
Jordan Bohannon			3	1 2	4 4
Tyler Cook Luka Garza			2	2	4
Dom Uhl		1			1
Cordell Pemsl			1		1
4+ Three-Pointer	Comos				
4+ Inree-Pointer Player	Games. 14-15		16-17	17-18	Career
Jordan Bohannon			8	8	16
Isaiah Moss			2	3	5
Nicholas Baer		1	3		4
Brady Ellingson			2		2
5+ Assists Games					
Player	14-15	15-16	16-17	17-18	Career
Jordan Bohannon			20	11	31
Brady Ellingson			2	1	3
Nicholas Baer Cordell Pemsl			2 1	1 1	3 2
Isaiah Moss			1	1	2
Ahmad Wagner			1		1
Dom Uhl			1		1
Tyler Cook				1	1
3+ Steals Games.					
Player		15-16	16-17	17-18	Career
Nicholas Baer				8	8
Jordan Bohannon				2	2
Cordell Pemsl				2	2
Jack Nunge Tyler Cook				2 2	2 2
Dom Uhl			1		1
Ahmad Wagner			1		1
Isaiah Moss				1	1
Luka Garza				1	1
3+ Blocks Games.					
Player	 14-15	15-16	16-17	17-18	Career
Nicholas Baer		1	6	1	8
Luka Garza		 1		4	4 2
Dom Hhl			1		2
Dom Uhl Ryan Kriener			2		2
Ryan Kriener Jack Nunge			2	2	2 2
Ryan Kriener			2		

2017-18 MARGIN OF VICTORY/DEFEAT												
Points	1	2	3	4	5	6	7	8	9	10+	15+	20+
Wins	0	0	0	0	0	0	1	0	0	2	0	6
Losses	0	0	0	1	0	1	1	1	1	2	0	1

<u>THE SETTING</u>

lowa (10-9, 1-5) remains on the road for its third straight contest on Wednesday when the Hawkeyes face Rutgers (11-8, 1-5). Tipoff is set for 6 p.m. (CT) inside The RAC in Piscataway, New Jersey. Wednesday will be the only regular season meeting between the two teams in 2017-18.

<u>ON THE AIR</u>

Radio: Iowa games are broadcast on the Hawkeye Radio Network. Gary Dolphin handles the play-by-play, along with color commentator Bob Hansen. The network includes more than 40 stations that blanket the state of Iowa and include portions of Illinois, Nebraska, Minnesota, Missouri and Wisconsin. The Hawkeye Radio Network coverage includes a 60-minute pregame show.

TV: Wednesday's game will be televised nationally on BTN (BTN2GO). Kevin Kugler and Shon Morris will call the action.

HAWKEYES RALLY TO UPEND ILLINOIS IN OVERTIME

lowa trailed by as many as 20 points and ultimately prevailed over Illinois, 104-97, in overtime at the State Farm Center in Champaign.

- Iowa trailed 49-29 with 3:53 remaining in the first half. The Hawkeyes outscored the Illini in the overtime period, 14-7. The 20-point comeback is its third largest in school history and second largest on the road. Iowa had a 22-point comeback in 1987 at Illinois. The largest comeback is 23 points against Gardner-Webb in 2012 in Iowa City.
- Iowa's 104 points are the most it has ever scored against Illinois in the 109-year series history. Iowa's 104 points are the most it has scored in a Big Ten game since 1995 against Northwestern (W, 116-77). Iowa topped 100 points in a Big Ten road game for the first time since beating Michigan State, 103-87, on March 3, 1998.
- All five Hawkeye starters netted double figures: Jordan Bohannon (29), Tyler Cook (21), Luka Garza (19), Isaiah Moss (12), and Nicholas Baer (10). Garza scored 17 of his 19 points in the second half and overtime periods.
- In addition to his 19 points, Garza pulled down 11 boards for his team-best third doubledouble. Cook snagged a game-best 13 rebounds for his second double-double of the season.
- Iowa made a season-high 33 free throws, making 22 more foul shots than the Illini. The Hawkeyes made their first 17 attempts, before Ryan Kriener split a pair with 9:27 remaining in the second half.
- The Hawkeyes owned the glass, outrebounding the Illini by 19 (45-26).
- Four Illinois players scored in double figures: Trent Frazier (27), Aaron Jordan (18), Leron Black (18), and Kipper Nicholas (13). Frazier drained a 3-pointer at the end of regulation to send the game into overtime.
- Four Illinois players fouled out of the game: Leron Black, Da'Monte Williams, Mark Alstork, and Kipper Nichols.

	2017-18 IOWA HAWKEYES ROSTER							
No.	Name	Pos.	Ht.	Wt.	Yr.	Hometown (High School)		
0	Ahmad Wagner	F	6-7	235	Jr.	Yellow Springs, Ohio (Wayne)		
1	Maishe Dailey	G	6-7	195	So.	Beachwood, Ohio (Beachwood)		
2	Jack Nunge	F	6-11	225	Fr.	Newburgh, Ind. (Castle)		
3	Jordan Bohannon	G	6-0	180	So.	Marion, Iowa (Linn-Mar)		
4	Isaiah Moss	G	6-5	205	So.^	Chicago, Ill. (Simeon)		
5	Tyler Cook	F	6-9	255	So.	St. Louis, Mo. (Chaminade Prep)		
11	Charlie Rose	G	6-4	190	Sr.	Elmhurst, Ill. (York Community)		
13	Austin Ash	G	6-2	160	Fr.	Cedar Rapids, Iowa (Mount Vernon)		
15	Ryan Kriener	F	6-9	250	So.	Spirit Lake, Iowa (Spirit Lake)		
20	Riley Till	F	6-7	200	Fr.^	Dubuque, Iowa (Wahlert)		
24	Brady Ellingson	G	6-4	196	Jr.^	Menomonee Falls, Wis. (Hamilton)		
25	Dom Uhl	F	6-9	220	Sr.	Frankfurt, Germany (Point Pleasant Beach, NJ)		
30	Connor McCaffery	G	6-5	200	Fr.	Iowa City, Iowa (West)		
35	Cordell Pemsl	F	6-8	240	So.	Dubuque, Iowa (Wahlert)		
51	Nicholas Baer	F	6-7	210	Jr.^	Bettendorf, Iowa (Bettendorf)		
55	Luka Garza	F	6-11	235	Fr.	Washington, D.C. (Maret)		

Head Coach: Fran McCaffery

Assistant Coaches: Kirk Speraw, Sherman Dillard, Andrew Francis

HEAD COACH FRAN McCAFFERY

Fran McCaffery, who is signed through the 2023 season, is in his eighth season as the head basketball coach at the University of Iowa and his 22nd year overall as a college head coach. McCaffery has reached the 20-win plateau eight of the last 11 seasons, including four of the last five years.

McCaffery spent five seasons (2005-10) as the head coach at Siena, six years at UNC-Greensboro (1999-2005) and three seasons at Lehigh (1985-88) before joining the Hawkeyes.

McCaffery has three decades of Division I coaching experience. He completed his 35th season as a

collegiate coach in 2017, which includes 21 years as a head coach and 14 as an assistant. McCaffery is one of 12 coaches to lead four different Division I teams to the NCAA Tournament.

McCaffery, 57, holds a career mark of 398-287 (.581) and guided his teams to 11 postseason appearances (seven NCAA and four NIT). He is 147-110 (.572) at Iowa. McCaffery led Iowa to NCAA Tournament victories in two of the last three years (2015 and 2016), the first time Hawkeye teams have won tournament games in consecutive seasons since 1996-97.

Since taking over the Iowa program in 2010, the Hawkeyes have earned six postseason tournament berths (3 NCAA, 3 NIT). McCaffery coached Iowa to 25 victories in 2013, equaling the second-most win total in program history. McCaffery has guided five different Hawkeyes to all-conference honors, including four straight first team honorees. The last time Iowa had four consecutive first-team all-league honorees was 1945-48.

McCaffery has posted upper division finishes in each of the past five seasons at lowa and 17 of 21 seasons as a head coach. He has posted 20 wins or more eight of the last 11 seasons, including four of the last five years at lowa (2013, 2014, 2015, and 2016).

McCaffery and the Hawkeyes have made Carver-Hawkeye Arena one of the most feared arenas to play nationally. Fans have embraced McCaffery and his team's style of play with attendance increasing by more than 50 percent since 2010. The Hawkeyes boast a 73-17 (.811) home record the last five seasons, which includes a school-record 18 wins in 2014.

McCaffery's five years at Siena were the best in its 70-year history. He led the Saints on an incredible run that ended with three straight Metro Atlantic Athletic Conference championships and NCAA Tournament appearances. In so doing, Siena became the only program in the country to win its regular season and postseason title 2008-10.

McCaffery's Saints owned a 112-51 (.687) record in his five years with the program. He guided the Saints to four consecutive 20-win seasons.

The 2009 MAAC Coach of the Year and 2010 District I Coach of the Year is the third winningest coach, by percentage, in league history (68-22, .756). He is the only coach to guide a MAAC program to two NCAA Tournament wins. McCaffery led his 2008 and 2009 teams to first round NCAA Tournament victories over Vanderbilt and Ohio State, respectively.

In his final two seasons at Siena, he coached the Saints to back-to-back 27-win campaigns and boasted a combined 39-3 (.929) record against MAAC opponents, which included MAAC Tournament contests.

McCaffery began his coaching career as an assistant at Penn (1982-83) and Lehigh (1983-85). After three seasons as head coach at Lehigh, he spent 11 seasons as an assistant at Notre Dame (1988-99).

McCaffery played basketball at Wake Forest his freshman year (1977-78) and then concluded his collegiate playing career at Penn his final three seasons (1979-82).

He earned his B.S. degree in Economics from The Wharton School (Penn) in 1982. McCaffery also earned a Master of Education from Lehigh in 1985.

COACHING HONORS

NABC District I Coach of the Year, 2009-10 MAAC Coach of the Year, 2008-09

HEAD COACHING EXPERIENCE

Lehigh (1985-88):49	-39 (.557); 8-6 (.571) League
UNC-Greensboro (1999-05)90	-87 (.508); 49-47 (.510) League
Siena (2005-10)11	2-51 (.687); 68-22 (.756) League
Iowa (2010-present):14	7-110 (.572); 65-67 (.492) League

Born:May 23, 1959Hometown:Philadelphia, Pa.High School:LaSalle, 1977College:B.S. in Economics

0	,
College:	B.S. in Economics, The Wharton School (Penn), 1982
	Master of Education, Lehigh, 1985
Family:	Wife, Margaret
	Sons, Connor, Patrick and Jonathan Francis
	Daughter, Marit Katherine
	Brother, Jack (sportswriter in Philadelphia area)

THE McCAFFERY FILE

Coaching Honors

MAAC Coach of the Year, 2009 NABC District I Coach of the Year, 2009-10

Coaching History (30 years)

1982-83	Assistant Coach, Penn
1983-85	Assistant Coach, Lehigh
1985-88	Head Coach, Lehigh
1988-99	Assistant Coach, Notre Dame
1999-05	Head Coach, UNC-Greensboro
2005-10	Head Coach, Siena
2010-present	Head Coach, University of Iowa

Coaching Chart

Overall (21 seasons): 398-287 (.581) At Iowa (eight seasons): 147-110 (.572) At Siena (five seasons): 112-51 (.688) At UNCG (six seasons): 90-87 (.508) At Lehigh (three seasons): 49-40 (.551) NCAA Tournament (eight appearances*): 4-8 NIT (four appearances): 6-4

*McCaffery is the first coach to bring three different programs from one-bid leagues to the NCAA Tournament (conferences that sent just one team the year his program advanced).

McCaffery in Postseason Play

1988	NCAA Tournament Lehigh
1989	NCAA Tournament Notre Dame
1990	NCAA Tournament Notre Dame
1992	NIT Notre Dame
1997	NIT Notre Dame
2001	NCAA Tournament UNC-Greensboro
2002	NIT UNC-Greensboro
2008	NCAA Tournament Siena
2009	NCAA Tournament Siena
2010	NCAA Tournament Siena
2012	NIT Iowa
2013	NIT Iowa
2014	NCAA Tournament Iowa
2015	NCAA Tournament Iowa
2016	NCAA Tournament Iowa
2017	NIT Iowa

Playing Experience

Wake Forest, 1977-78 Penn, 1979-82

Big Ten Standings/Schedule

Team	Big Ten	Pct.	Overall	Pct.
Purdue	6-0	1.000	17-2	.895
Ohio State	6-0	1.000	15-4	.789
Michigan State	e 4-2	.667	16-3	.842
Michigan	4-2	.667	15-4	.789
Indiana	4-2	.667	11-7	.611
Maryland	3-3	.500	14-5	.737
Penn State	3-3	.500	13-6	.684
Nebraska	3-3	.500	12-7	.632
Wisconsin	2-3	.400	9-9	.500
Minnesota	2-4	.333	13-6	.684
Northwestern	2-4	.333	11-8	.579
Rutgers	1-5	.167	11-8	.579
IOWA	1-5	.167	10-9	.526
Illinois	0-5	.000	10-8	.556

Monday, Jan. 15

Maryland at Michigan, 5:30 p.m. Minnesota at Penn State, 6 p.m. Illinois at Purdue, 8 p.m.

Tuesday, Jan. 16 Wisconsin at Purdue, 6 p.m.

Wednesday, Jan. 17 IOWA at Rutgers, 6 p.m. Ohio State at Northwestern, 8 p.m.

Thursday, Jan. 18

Minnesota at Maryland, 7:30 p.m. Michigan at Nebraska, 8 p.m.

All times are central

National Rankings

AP I	Poll	USA	Today Poll
Jan.	15	Jan.	15
1.	Villanova	1.	Villanova
2.	Virginia	2.	Virginia
3.	Purdue		Purdue
4.	Oklahoma	4.	Wichita State
5.	Duke	5.	Duke
6.	West Virginia	6.	Oklahoma
7.	Wichita State	7.	West Virginia
8.	Texas Tech	8.	Texas Tech
9.	Michigan State	9.	Michigan State
10.	Kansas	10.	Kansas
11.	Xavier	11.	Cincinnati
12.	Cincinnati	12.	Xavier
13.	Gonzaga	13.	Gonzaga
14.	Arizona	14.	North Carolina
15.	North Carolina		Arizona State
16.	Arizona State	16.	Kentucky
17.	Auburn	17.	Arizona
18	Kentucky	18.	Clemson
19.	Seton Hall	19.	Seton Hall
20.	Clemson	20.	Auburn
21.	Tennessee	21.	Tennessee
	Ohio State	22.	Ohio State
	Michigan	23.	Miami
24.	TCU		Michigan
25.	Miami	25.	TCU

2017-18 IOWA CAPTAINS

Iowa captains are senior Dom Uhl and junior Nicholas Baer.

ALL-TIME SERIES RECORDS

Wednesday will be only the sixth meeting between lowa and Rutgers. The Hawkeyes are 5-0 against the Scarlet Knights, including a 2-0 record in Piscataway, New Jersey.

Iowa swept the season series against Rutgers last season, winning 68-62 in Iowa City and 83-63 in Piscataway.

SCOUTING RUTGERS

- Rutgers is 11-8 overall, winning its first six games of the season. Since the hot start, the Scarlet Knights have gone 5-8. Four of Rutgers' eight setbacks have come by five points or less, including overtime losses to Stony Brook (78-73) and at nationally-ranked Michigan State (76-72).
- Wednesday will be the third time in four games that Rutgers will be playing at home. The Scarlet Knights dropped their last outing, 68-48, to Ohio State on Sunday. The Buckeyes led by as many as 30 points in the second half. Geo Baker (14) and Corey Sanders (13) led the Scarlet Knights. Rutgers shot only 29 percent from the field and were outrebounded by the Buckeyes by 16 (46-30).
- Rutgers is 11-5 at home this season, losing three of its last four. The Scarlet Knights edged Wisconsin (64-60) at The RAC on Jan. 5.
- Three starters average in double figures for Rutgers: Corey Sanders (14.2), Deshawn Freeman (11.5), and Geo Baker (11.4).
- Rutgers ranks first in the Big Ten in scoring defense (62.1), second in turnover margin (+4.5), third in field goal percentage defense (.387) and steals (7.5), and sixth in blocked shots (5.2). Rutgers has allowed only five opponents to score more than 70 points in a contest. Deshawn Freeman ranks fifth in the league in steals per game (1.5) and 10th in rebounding (7.2).
- Rutgers ranks ninth in the country in scoring defense (62.1), 11th in turnover margin (+4.5), 13th in field goal percentage defense (.387), 16th in fewest turnovers per game (10.8), and 27th in 3-point field goal percentage defense (.307). Individually, Deshawn Freeman is 83rd in the country with five double-doubles. Corey Sanders' 275 field goal attempts is 31st most in the nation.
- Steve Pikiell is in his 13th season as a head coach (218-182, .545) and his second season at Rutgers (26-26, .500).

LAST MEETING

lowa led start-to-finish, leading by as many as 28 points in an 83-63 triumph over Rutgers on Jan. 31, 2017, at The RAC in Piscataway, New Jersey.

- lowa played at Rutgers without Big Ten-leading scorer Peter Jok (21.0 ppg) due to injury.
- Iowa assisted on 24 of its 30 field goals (80 percent). •
- lowa made 11 3-pointers (11-of-18, .611). The 61 percent shooting was a season best from 3-point range and second best by a Hawkeye squad in the Fran McCaffery era.
- lowa was credited with a season-best 15 steals, converting those Scarlet Knight miscues into 20 points. The 15 steals are the third most in a game by a Hawkeye team under Fran McCaffery (since 2010).
- Four Hawkeyes scored double figures: Jordan Bohannon (17), Cordell Pemsl (15), Isaiah Moss (11), and Tyler Cook (10). Bohannon's team-best 17 points was bolstered by 5-of-7 shooting from 3-point range.
- Starting forward Deshawn Freeman paced the Scarlet Knights with his ninth doubledouble of the season (17 points, 13 rebounds). Mike Williams contributed 16 points, nine boards, four assists, and four steals off the bench.

<u>STANDING TALL</u>

Iowa has a nine players on its 16-play roster who stand 6-foot-7 or taller. The Hawkeyes own a +6.5 rebounding margin, which ranks third in the Big Ten and 34th nationally. Iowa averages 40.3 rebounds per game, which ranks 26th in the country. Iowa has only averaged 40 rebounds or more per game once since the 1996-97 season (40.3 in 2013-14).

twitter.com/iowahoops

facebook.com/hawkeyehoops

hawkeyebasketball.com



GARZA SHINES IN FRESHMAN CAMPAIGN

Freshman Luka Garza leads the team in blocked shots (1.3), second in rebounding (6.4), free throws made (56) and attempts (88), and is fourth in scoring (10.6).

Garza has made 40 of his last 49 free throws (.816) after starting the season 16-of-39 (.410) from the charity stripe. Additionally, he has shot 50 percent or better from the field in 10 of the last 12 games.

Garza has netted double figures in six of Iowa's last nine games. Garza netted 17 of his 19 points in the second half and overtime and snagged 11 rebounds for his team-leading third double-double in Iowa's come-from-behind-victory at Illinois. He was a perfect 9-of-9 from the foul line against the Fighting Illini.

Garza had his best game as a collegiate player against Northern Illinois, going 8-of-8 from the field, including making all three 3-pointers, and 6-of-8 from the charity stripe, scoring a personalbest 25 points. He also denied a season-best five shots. His efforts garnered the forward Big Ten Freshman of the Week accolades for the second time this season (Nov. 13 and Jan. 2).

Against Chicago State on Nov. 10, Garza became the second Hawkeye in the last 20 years to register 16 points and five rebounds in their debut (Aaron White in 2011).

Garza followed up that performance against Chicago State (16 points, 5 rebounds) with a double-double against Alabama State. The native of Washington, D.C., had 11 points and a game-best 13 rebounds. Garza is the fifth Hawkeye to post a double-double in either his first or second game over the last 20 years, joining Dean Oliver, Reggie Evans, Devon Archie, and Aaron White. Garza's efforts in those first two wins garnered the forward Big Ten Freshman of the Week accolades.

CONNOR McCAFFERY OUT INDEFINITELY

Freshman guard Connor McCaffery underwent a tonsillectomy on Dec. 27 at the University of Iowa Hospitals and Clinics as a result of recurrent bouts of throat infections and his recent case of mono-nucleosis.

McCaffery, who already missed 10 games of his freshman campaign due to a sprained ankle and mononucleosis, will be out for an indeterminate period of time.

The native of Iowa City has played limited minutes in four non-conference games.

COOKIN' WITH TYLER

Tyler Cook ranks first in scoring (15.1) and rebounding (6.6). Cook has made a team-best 59 percent of his field goal attempts (minimum 150 attempts).

He had the best game of his collegiate career against UAB (29 points on 8-of-11 shooting from the field and 13-of-16 from the free throw line).

During Iowa's five-game win streak (Dec. 10-Dec. 29), Cook averaged 15.2 points. He made 30-of-44 (.682) field goals and 16of-24 (.667) free throws. He dunked the ball nine times during that stretch, including a season-high six versus Drake. Overall, Cook has 32 dunks this season.

Cook is eighth in the league in field goal accuracy (.589) and is 14th in rebounding (6.6). The native of St. Louis has two double-double to his credit this season (Penn State and Illinois).

Not only has Cook done a good job getting to the free throw line, but making his foul shots. Cook ranks 51st nationally in free throw attempts (114) and 82nd in free throw makes (79). He also ranks 42nd in field goal percentage (.589).

BACK IN ACTION

Sophomore forward Cordell Pemsl had successful sports hernia surgery in May. Pemsl did not participate in the Prime Time League nor Iowa's exhibition games overseas.

Pemsl is averaging 5.8 points and 5.3 rebounds this season. The native of Dubuque, Iowa, reached double figures four times this season, including netting 10 points in Iowa's win over Colorado. He scored 10 points and snagged eight rebounds before leaving Iowa's game at Iowa State on Dec. 7, due to injury. Pemsl did not play against Southern on Dec. 10, however returned to action versus Drake posting eight rebounds and six points.

Pemsl netted a game-high 15 points in Iowa's win over Alabama State on Nov. 12. He had a personal-best 14 rebounds and a careerbest six assists at Virginia Tech. The 14 boards against the Hokies are the fifth most by a Big Ten player this season.

Pemsl started 14 of 34 games a year ago, averaging 8.9 points and five rebounds per contest. The forward shot a single-season school record 61.7 percent (116-of-188) from the field his during freshman campaign.

LAST THREE GAMES STATISTICS

					Total		3-Poi	nt	F-Thre	w	Rebounds		nds									
##	Player	gp-gs	min	avg	fg-fga	fg%	3fg-fga	3fg%	ft-fta	ft%	off	def	tot	avg	pf	dq	а	to	blk	stl	pts	avg
03	Bohannon, Jordan	3-3	107	35.7	18-42	.429	11-27	.407	14-14	1.000	0	4	4	1.3	8	0	20	11	0	1	61	20.3
05	Cook, Tyler	3-3	93	31.0	19-36	.528	0-1	.000	11-17	.647	7	16	23	7.7	10	1	4	5	2	4	49	16.3
04	Moss, Isaiah	3-3	86	28.7	17-37	.459	5-12	.417	5-7	.714	2	5	7	2.3	3	0	5	4	1	2	44	14.7
55	Garza, Luka	3-3	72	24.0	12-18	.667	1-4	.250	15-17	.882	9	9	18	6.0	8	0	1	3	3	0	40	13.3
51	Baer, Nicholas	3-3	81	27.0	9-20	.450	5-11	.455	4-6	.667	7	10	17	5.7	9	1	7	1	3	2	27	9.0
01	Dailey, Maishe	3-0	62	20.7	6-17	.353	2-5	.400	2-5	.400	1	9	10	3.3	0	0	7	2	1	0	16	5.3
35	Pemsl, Cordell	3-0	46	15.3	2-5	.400	0-0	.000	3-4	.750	2	8	10	3.3	6	0	3	7	0	0	7	2.3
15	Kriener, Ryan	3-0	25	8.3	3-4	.750	0-0	.000	1-2	.500	3	3	6	2.0	4	0	0	2	2	1	7	2.3
24	Ellingson, Brady	2-0	18	9.0	1-5	.200	0-0	.000	0-0	.000	0	0	0	0.0	0	0	0	3	0	0	2	1.0
02	Nunge, Jack	3-0	14	4.7	1-3	.333	1-1	1.000	0-0	.000	1	2	3	1.0	3	0	0	3	0	1	3	1.0
00	Wagner, Ahmad	3-0	21	7.0	1-2	.500	0-1	.000	0-1	.000	3	2	5	1.7	4	0	1	2	0	0	2	0.7
	Team										6	4	10		2			2				
	Total	3	625		89-189	.471	25-62	.403	55-73	.753	41	72	113	37.7	57	2	48	45	12	11	258	86.0
	Opponents	3	624		105-200	.525	25-67	.373	45-62	.726	31	64	95	31.7	67	5	57	32	9	13	280	93.3

facebook.com/hawkeyehoops

hawkeyebasketball.com

<u>IOWA HISTORY</u>

Iowa has played 2,759 games since beginning basketball in 1902. Iowa's overall record is 1,622-1,137 (.588). Iowa's 1,622 wins are 39th most among Division I programs. That includes a 1,036-363 (.740) record in home games, a 582-771 (.430) record in contests away from Iowa City, a 763-769 (.498) mark in Big Ten games and a 441-137 (.763) record in Carver-Hawkeye Arena.

IOWA'S 2017-18 STATISTICAL COMPARISONS

	All Games	Big Ten	Home Games	Away Games	lowa Wins	lowa Losses
Record	10-9	1-5	6-3	4-6	10-0	0-9
Points	81.9	77.2	86.1	78.2	92.2	70.6
Opp. Pts	76.2	84.8	70.8	81.0	71.2	81.7
FG%	.483	.463	.505	.463	.527	.435
FG Def.	.440	.486	.417	.460	.411	.473
3-PT%	.379	.398	.405	.355	.389	.368
3-pt. Def.	.341	.412	.343	.339	.316	.371
FT%	.681	.700	.672	.691	.707	.626
REB	40.3	37.5	40.7	39.9	41.4	39.0
AST	18.9	16.2	22.0	16.2	21.7	15.9
то	14.0	15.7	12.0	15.8	12.7	15.4
STL	5.5	4.3	6.1	5.0	7.0	3.9
BLK	4.9	4.7	6.2	3.7	5.6	4.1

MISSING IN ACTION

Iowa has played two games this season with a full active roster of 16 (Drake and Southern Utah).

- Connor McCaffery: 15 games (combination of ankle, mono, tonsils)
- Nicholas Baer: first six games (finger)
- Ahmad Wagner: UAB (shoulder) and Colorado (ankle)
- Ryan Kriener: Indiana (concussion)
- Cordell Pemsl: Southern University (leg laceration)

FRAN McCAFFERY TO BE INDUCTED INTO SIENA HALL OF FAME

The Siena Athletics Hall of Fame Class of 2017 includes former men's basketball head coach Fran McCaffery. McCaffery and three others, including former player Ronald Moore (2009-12), will be enshrined in a special ceremony on Feb. 18 at the Times Union Center, prior to the men's basketball game versus Monmouth.

McCaffery led Siena to the most decorated five-year run in program history, which culminated with the Saints being the only Division I program to win both their regular season and tournament championships for three consecutive years from 2008-10. The Philadelphia native amassed a 112-51 (.687) overall record from 2005-10, including a 68-22 (.756) mark in the MAAC. McCaffery guided Siena to four straight 20-win seasons and MAAC Tournament Championship Game appearances. Named the 2009-10 NABC District I Coach of the Year and 2008-09 MAAC Coach of the Year, he led Siena to school record-tying 27-win seasons in each of his last two years at the helm, which included a program record 15-game winning streak in his final campaign. McCaffery both recruited and coached four fellow Siena Athletics Hall of Famers, and three of the top-five scorers in program history.

BOHANNON NAMED CANDIDATE FOR BOB COUSY AWARD

Sophomore Jordan Bohannon is on the 20-player watch list for the 2018 Bob Cousy Point Guard of the Year Award. The annual honor recognizes the top point guards in Division I men's college basketball. A national committee comprised of top college basketball personnel determined the watch list of 20 candidates.

Bohannon has four 10+ assists games in his career (Indiana, South Dakota, TCU, and Ohio State), which ties Andre Woolridge for fourth most by a Hawkeye in program history.

The native of Marion, Iowa, has had a solid sophomore campaign, dishing out a team-best 95 assists, and averaging 13 points. He is averaging 2.73 3-pointers made per game, which ranks first in the league and 87th in the country. He has made five 3-pointers or more in a game four times, including each of Iowa's last two contests (at Maryland and at Illinois).

Bohannon, one of five players named to the All-Big Ten Freshman Team, led the Hawkeyes in assists (175) and 3-pointers made (89), and was third in scoring (10.9 ppg). He was one of only two freshmen in the country over the last 25 seasons to register 175+ assists and 85+ 3-pointers. His 89 triples shattered Iowa's singleseason freshman record, besting Matt Gatens' previous mark of 52 set in 2009. Bohannon's 175 assists are the most by an Iowa freshman and rank eighth-best by any Hawkeye player in a single season. He finished the season by posting a school-record three straight double-doubles in points and assists (Indiana, South Dakota, and TCU).

COACHING EXPERIENCE

Fran McCaffery has the most experienced coaching staffs in the country. The lowa men's basketball staff has 58 years of combined collegiate head coaching experience and more than 125 years of collegiate coaching under their belts. Listed below are the number of years of head coaching experience on the lowa staff.

Coach	Years
Fran McCaffery	21 years
Kirk Speraw	20 years
Sherman Dillard	10 years
Andrew Francis	2 years
Al Seibert	5 years

<u>HAWKEYE FASTBREAKS</u>

- Iowa is 75-16 when scoring 80 points or more, the last eight seasons. The Hawkeyes are 67-2 when holding opponents to fewer than 61 points, the last eight years.
- Iowa was credited with 34 assists on 36 field goals in its nonconference finale against Northern Illinois. The 34 assists tie the school single-game record previously set on Dec. 1, 1984 against George Mason and are the most by a Big Ten team this season.
- Iowa is one of only three teams to have posted a Big Ten record of .500 or better each of the last five seasons (Michigan State and Wisconsin).
- Iowa has won 51 of its last 55 nonconference home games, dating back to 2012.
- Fran McCaffery and his coaching staff are the first in program history to win 18 games or more in six straight seasons. McCaffery's 137 victories rank second behind Tom Davis (152) for most in the first seven seasons as Iowa's head coach.
- Fran McCaffery has guided lowa to upper division finishes in the Big Ten in each of the last five seasons. McCaffery has accumulated 17 first division finishes in 21 years as a head coach.

twitter.com/iowahoops

facebook.com/hawkeyehoops

nawkeyebasketball.com

IOWA SIGNS 2 PREP STANDOUTS

Joe Wieskamp and C.J. Fredrick signed a National Letter of Intent to attend the University of Iowa on Nov. 8, 2017.

C.J. Fredrick

Guard, 6-foot-4, 185 pounds Cincinnati, Ohio (Covington Catholic High School)

- Averaged 19.7 ppg, 3.2 rpg, and 1.5 spg in 19 games as a junior
- Helped led Covington HS to district championship & regional runners-up honors... team ranked sixth in the state both his junior & senior seasons
 Team captain as a junior and senior
- leam captain as a junior and senior
 Made 124 of 240 field applications (E4)
- Made 134-of-246 field goal attempts (.545), including 38-of-94 (.404) from 3-point range as a junior
- Averaged 10.7 ppg, 2.7 rpg, and 1.6 apg as a sophomore
- 2017 Most Outstanding Player 35th District Boys Basketball Tournament
- Helped his team place third at the 2016 King of the Bluegrass Tournament, while earning all-tournament team accolades
- Played on the Indian Elite AAU squad and head coach Mike Fox
- 2016 and 2017 All-Conference Division 1 All-Star Team
- 2016 & 2017 Northern Kentucky Coaches Association All-Star Team
- 2017 Adidas AAU No. 1 Class of 2018 Top 3-Point Percentage Shooter (.506)

FRAN McCAFFERY ON C.J. FREDRICK

"C.J. is a good shooter and scorer, but also is a good ball handler and creates shots for other people. He's equally adept at making plays for himself and his teammates that help you win. C.J. is fiercely competitive and can play multiple positions. He felt comfortable here during the recruiting process, watched us on TV, and really studied our program. I coached his uncle and have known his father for a long time."

Joe Wieskamp (pronounced WEEZ-kamp) Guard, 6-foot-7, 195 pounds

Muscatine, Iowa (Muscatine High School)

- School record holder in career points (1,573), points in a single-game (50), 3-pointers in a single-season (62), scoring average (30.4 ppg), and career rebounds
- Averaged a school-record 30.4 points per game as a junior
- Made a school-record 62 3-pointers last season as a junior
- Team captain his senior year
- Two-time first team all-state honoree
- 2017 Iowa Gatorade Player of the Year
- Currently ranked 40th and 68th by Rivals and ESPN, respectively, in the Class of 2018
- Averaged 18.6 points as a freshman, 21.6 points as a sophomore, and 30.4 points as a junior
- 2017 All-Iowa Boys Basketball Elite Team (Des Moines Register)
- MAC Player of the Year as a junior
- Three-time first-team All-MAC Player
- Also played on the Iowa Barnstormers AAU program
- Member of the Adidas US-Select Team
- NBPA Top 100 All-Tournament Team
- Excels in the classroom, boasting a 4.0 GPA
- National Honor Society member

FRAN McCAFFERY ON JOE WIESKAMP

"Not only is Joe is an incredibly versatile player, but he is a person with terrific character, basketball intellect, and commitment to the team. He has one of the best 3-point shooting strokes I have ever seen. We could not be more thrilled because he epitomizes everything you look for. He understands how to win and does what it takes to win."

HAWKEYES GO UNDEFEATED IN EUROPE

Iowa finished its European Tour with a perfect record in August notching wins in Germany, Switzerland, and Italy.

Four Hawkeyes averaged in double figures in the four games. Freshman Luka Garza averaged a double-double (22.5 points, 10.3 rebounds), sophomore Isaiah Moss averaged 12.5 points, Cook averaged 12.3 points, while Ryan Kriener averaged 11.3 points. As a team, the Hawkeyes shot 48.6 percent from the field, out-rebounded their opponents by 18, and had a +5.8 turnover margin.

lowa played its first game in Germany, the home of Hawkeye senior Dom Uhl. The native of Frankfurt, Germany, had seven points, seven rebounds, three assists, two steals, and a block in his homecoming.

Garza led the team in scoring in all four games.

RECENT GRADUATES PLAYING PROFESSIONAL BASKETBALL

A number of recent Iowa basketball graduates are playing professionally: Melsahn Basabe (Poland), Anthony Clemmons (Kazakhstan), Gabriel Olaseni (Spain), Jarrod Uthoff (NBA G League: Fort Wayne Mad Ants), Peter Jok (NBA G League: Northern Arizona Suns), Adam Woodbury (NBA G League: Westchester Knicks), and Aaron White (Lithuania).

RECENT BIG TEN SUCCESS

Below is a list of conference wins the last three years and four years. The Hawkeyes rank high in both breakdowns.

1.

2

3.

Last 3 Years (2015-17)

- 9. Northwestern 24
- 10. Illinois......22
- 11. Minnesota......19
- 12. Nebraska 17
- Penn State......17 14. Rutgers......6

WEEKLY NEWS CONFERENCE SCHEDULE

Head coach Fran McCaffery will hold a weekly news conference and teleconferences to discuss his team preview upcoming games. Below are the upcoming dates:

News Conference Schedule

Jan. 19 (Fri.); Jan. 29 (Mon., 2 pm); Feb. 5 (Mon, 2 pm); Feb. 16 (Fri.)

Teleconferences (10:30 a.m.)

Jan. 16 (Tues.); Jan. 22 (Mon.); Jan. 26 (Fri.); Feb. 2 (Fri.); Feb. 9 (Fri.)

IOWA HEADSHOTS AVAILABLE ONLINE

Up-to-date head shots of all Iowa players and coaches are available on the internet at **pics.hawkeyesports.com**.

ON THE HORIZON

After three consecutive road games, Iowa returns home to host nationally-ranked Purdue on Saturday. Tipoff is set for 11 a.m. (CT) inside Carver-Hawkeye Arena in Iowa City.



Last 4 Years (2014-17)

Wisconsin 52

Michigan State 47

IOWA...... 43

51 NICHOLAS BAER

1210

POINTS

SEASON: 11 VS. DRAKE (12/16/17) CAREER: 20 VS. PENN STATE (3/5/17)

REBOUNDS

SEASON: 14 VS. DRAKE (12/16/17) CAREER: 14 VS. DRAKE (12/16/17)

ASSISTS SEASON: 5 VS. DRAKE (12/16/17) CAREER: 6 VS. SAVANNAH STATE (11/13/16)

BLOCKS SEASON: 3 AT INDIANA (12/4/17) CAREER: 6, 2X, LAST AT NEBRASKA (1/5/17)

STEALS SEASON: 5 VS. DRAKE (12/16/17) CAREER: 5 VS. DRAKE (12/16/17)

MINUTES SEASON: 29, AT ILLINOIS (1/11/18) CAREER: 35 VS. INDIANA (2/21/17)

FIELD GOALS MADE SEASON: 5 VS. DRAKE (12/16/17) CAREER: 8 VS. TENNESSEE TECH (12/22/15)

FIELD GOALS ATTEMPTED SEASON: 12 VS. DRAKE (12/16/17) CAREER: 13 VS. VILLANOVA (3/20/16)

3-POINT FIELD GOALS MADE SEASON: 2, 3X, LAST AT ILLINOIS (1/11/18) CAREER: 4, 4X, LAST VS. TCU (3/19/17)

3-POINT FIELD GOALS ATTEMPTED SEASON: 5, 3x, LAST AT ILLINOIS (1/11/18) CAREER: 7, 2X, LAST VS. ILLINOIS (2/18/17)

FREE THROWS MADE SEASON: 4 AT ILLINOIS (1/11/18) CAREER: 6 VS. IOWA STATE (12/8/16)

FREE THROWS ATTEMPTED Season: 6 at Illinois (1/11/18) CAREER: 7 VS. IOWA STATE (12/8/16)

GAREE	C SIAIS															
YEAR	G/GS	FG-A	РСТ	3-PT	РСТ	FT-A	РСТ	RB	AVG	PF-FO	AS	то	ВК	ST	PTS	AVG
Fresh.	33/0	61-123	.496	26-66	.394	10-15	.667	85	2.6	49-0	17	17	19	23	158	4.8
Soph.	34/10	91-203	.448	46-116	.397	27-44	.614	197	5.8	78-1	59	27	43	48	255	7.5
Junior	13/10	29-74	.392	13-40	.325	6-13	.462	75	5.8	29-1	22	18	12	17	77	5.9
TOTALS	80/20	181-400	.453	85-222	.383	43-72	.597	357	4.5	156-2	98	62	74	88	490	6.1

2017-18 GAME-BY-GAME STATS

				Tota	al	3-Poin	ters	Free th	rows		Rebou	nds								
Opponent	Date	gs	min	fg-fga	pct	3fg-fga	pct	ft-fta	pct	off	def	tot	avg	pf	а	t/o	blk	stl	pts	avg
at Virginia Tech	11/28/17		22	2-9	.222	1-5	.200	0-0	.000	1	3	4	4.0	2	0	2	0	1	5	5.0
PENN STATE	12/02/17	*	26	2-7	.286	0-3	.000	0-0	.000	3	2	5	4.5	1	0	2	2	0	4	4.5
at Indiana	12/04/17		14	1-3	.333	1-3	.333	0-0	.000	0	3	3	4.0	4	1	3	3	1	3	4.0
at Iowa State	12/07/17		21	3-7	.429	2-5	.400	0-0	.000	5	2	7	4.8	4	2	2	0	0	8	5.0
SOUTHERN	12/10/17	*	12	1-3	.333	1-2	.500	1-3	.333	1	2	3	4.4	2	2	1	0	1	4	4.8
vs Drake	12/16/17	*	23	5-12	.417	1-4	.250	0-1	.000	5	9	14	6.0	1	5	2	1	5	11	5.8
SOUTHERN UTAH	12/19/17	*	21	2-4	.500	0-2	.000	1-1	1.000	3	7	10	6.6	1	2	2	1	2	5	5.7
vs Colorado	12/22/17	*	19	1-5	.200	0-2	.000	0-0	.000	0	3	3	6.1	2	1	1	1	2	2	5.3
NORTHERN ILLINOIS	12/29/17	*	12	2-3	.667	1-2	.500	0-0	.000	1	1	2	5.7	1	0	0	0	1	5	5.2
MICHIGAN	01/02/18	*	26	1-1	1.000	1-1	1.000	0-2	.000	3	4	7	5.8	2	2	2	1	2	3	5.0
OHIO STATE	01/04/18	*	24	4-7	.571	2-4	.500	0-0	.000	1	1	2	5.5	5	1	1	1	1	10	5.5
at Maryland	01/07/18	*	28	3-6	.500	1-2	.500	0-0	.000	4	7	11	5.9	2	4	0	2	0	7	5.6
at Illinois	01/11/18	*	29	2-7	.286	2-5	.400	4-6	.667	2	2	4	5.8	2	2	0	0	1	10	5.9
Totals		10	277	29-74	.392	13-40	.325	6-13	.462	29	46	75	5.8	29	22	18	12	17	77	5.9

RS-Junior • Forward • 6-7 • 210

Bettendorf, Iowa • Bettendorf HS

- Missed Iowa's first six games due to a broken pinky finger in non-shooting hand (left)
- Netted 10 points in two of the last three games (Ohio State & Illinois)
- Made at least one 3-pointer in 10 of 13 games played
- Started 10 games, including the last nine (six wins)
- . Grabbed a game-high 11 rebounds, along with seven points, four assists, and no turnovers at Maryland
- Tallied 10 points on 4-of-7 shooting from the field versus Ohio State
- Stuffed the stat sheet in win over Drake with a career-high 14 rebounds and five steals, while also being credited with five assists and 11 points
- Started first game of the year posting season bests in rebounds (5) and blocks (2) versus Penn State
 - Awarded the 2017 Big Ten Sixth Man of the Year as a sophomore
- Only Division I player in 2016-17 and only Big Ten player over the last 25 seasons to amass 250 points, 45 steals, 45 3-pointers, and 40+ blocked shots in a season

PRODUCTION TRACKER

	Season	Career
Scored 10+ Points:	3	18
Scored 15+ Points:	0	4
Scored 20+ Points:	0	1
Had 5+ Assists:	1	3
Had 3+ Blocks:	1	8
Had 3+ Steals:	1	8
Made 3+ 3-Pointers:	0	10
Led Team in Scoring:	0	2
Led Team in Rebounding:	3	16
Led Team in Assists:	0	1
Led Team in Steals:	6	19
Led Team in Blocks:	5	26
Double-Double:	1	4



twitter.com/iowahoops

facebook.com/hawkeyehoops

hawkeyebasketball.com

3 JORDAN BOHANNON

Sophomore • Guard • 6-0 • 180 Marion, Iowa • Linn-Mar HS



POINTS

Season: 30 vs. UAB (11/22/17) Career: 30 vs. UAB (11/22/17)

REBOUNDS

Season: 6 vs. Colorado (12/22/17) Career: 6 vs. Colorado (12/22/17)

ASSISTS SEASON: 10 VS. OHIO STATE (1/4/18) CAREER: 13 VS. TCU (3/19/17)

BLOCKS Season: - - -

CAREER: 1, 2X, LAST AT MINNESOTA (2/8/17)

STEALS

Season: 2, 2x, last vs. Grambling St (11/16/17) Career: 4, 2x, last vs. Indiana (2/21/17)

MINUTES

Season: 41 at Illinois (1/11/18) Career: 45 at Minnesota (2/8/17)

FIELD GOALS MADE

SEASON: 9 VS. UAB (11/22/17) CAREER: 9 VS. UAB (11/22/17)

FIELD GOALS ATTEMPTED SEASON: 16, 2X, LAST AT ILLINOIS (1/11/18) CAREER: 18 AT NOTRE DAME (11/29/16)

3-POINT FIELD GOALS MADE SEASON: 6 VS. UAB (11/22/17) CAREER: 8 AT MARYLAND (2/25/17)

3-POINT FIELD GOALS ATTEMPTED SEASON: 12 AT ILLINOIS (1/11/18) CAREER: 15 AT NOTRE DAME (11/29/16)

FREE THROWS MADE SEASON: 10 AT ILLINOIS (1/11/18) CAREER: 10 AT ILLINOIS (1/11/18)

FREE THROWS ATTEMPTED Season: 10, 2x, last at Illinois (1/11/18) Career: 10, 2x, last at Illinois (1/11/18)

2017-18 GAME-BY-GAME STATS

				Total		3-Point	ers	Free th	rows		Rebou	nds								
Opponent	Date	gs	min	fg-fga	pct	3fg-fga	pct	ft-fta	pct	off	def	tot	avg	pf	а	t/o	blk	stl	pts	avg
CHICAGO STATE	11/10/17	*	21	4-10	.400	4-7	.571	0-0	.000	0	1	1	1.0	1	6	0	0	1	12	12.0
ALABAMA STATE	11/12/17	*	18	1-4	.250	1-4	.250	2-2	1.000	0	1	1	1.0	1	6	1	0	0	5	8.5
GRAMBLING STATE	11/16/17	*	28	1-7	.143	1-4	.250	9-10	.900	1	1	2	1.3	2	7	1	0	2	12	9.7
vs Louisiana	11/20/17	*	36	7-16	.438	4-9	.444	3-4	.750	0	1	1	1.3	2	1	4	0	0	21	12.5
vs South Dakota State	11/21/17	*	32	2-5	.400	2-5	.400	1-2	.500	1	1	2	1.4	3	7	1	0	0	7	11.4
vs UAB	11/22/17	*	35	9-12	.750	6-8	.750	6-6	1.000	0	1	1	1.3	1	4	2	0	1	30	14.5
at Virginia Tech	11/28/17	*	36	4-12	.333	4-8	.500	0-0	.000	0	2	2	1.4	1	3	2	0	0	12	14.1
PENN STATE	12/02/17	*	34	3-6	.500	2-4	.500	0-0	.000	0	2	2	1.5	2	4	3	0	1	8	13.4
at Indiana	12/04/17	*	29	2-8	.250	2-6	.333	1-2	.500	0	4	4	1.8	1	4	5	0	0	7	12.7
at Iowa State	12/07/17	*	31	7-13	.538	5-10	.500	0-0	.000	0	1	1	1.7	3	2	4	0	0	19	13.3
SOUTHERN	12/10/17	*	25	1-6	.167	0-3	.000	2-2	1.000	0	3	3	1.8	1	5	0	0	1	4	12.5
vs Drake	12/16/17	*	29	6-8	.750	3-4	.750	0-1	.000	0	2	2	1.8	0	7	1	0	0	15	12.7
SOUTHERN UTAH	12/19/17	*	29	1-7	.143	1-4	.250	0-0	.000	1	4	5	2.1	2	7	2	0	0	3	11.9
vs Colorado	12/22/17	*	27	4-7	.571	1-4	.250	5-7	.714	0	6	6	2.4	2	2	3	0	1	14	12.1
NORTHERN ILLINOIS	12/29/17	*	21	2-7	.286	1-5	.200	0-0	.000	0	2	2	2.3	0	7	0	0	0	5	11.6
MICHIGAN	01/02/18	*	33	4-11	.364	4-7	.571	0-0	.000	0	4	4	2.4	3	3	2	0	0	12	11.6
OHIO STATE	01/04/18	*	30	6-13	.462	1-5	.200	2-2	1.000	0	1	1	2.4	4	10	1	0	0	15	11.8
at Maryland	01/07/18	*	36	5-13	.385	5-10	.500	2-2	1.000	0	2	2	2.3	3	5	6	0	0	17	12.1
at Illinois	01/11/18	*	41	7-16	.438	5-12	.417	10-10	1.000	0	1	1	2.3	1	5	4	0	1	29	13.0
Totals		19	571	76-181	.420	52-119	.437	43-50	.860	3	40	43	2.3	33	95	42	0	8	247	13.0

- In B1G stats, ranks first in 3-poiners made (2.73), and third in assists (5.0) and ninth in assist-to-turnover ratio (2.3)
 Ranks second on the team in scoring (13) and first in assists (5.0)
- Made four or more 3-pointers eight times, including a season-high six in victory versus UAB
- Credited with seven or more assists six times this season
- Made all 10 FT attempts and drained five triples, scoring a game-high 29 points, in an overtime win at Illinois
- Tallied 17 points, bolstered by 5-of-10 shooting from 3-point range, at Maryland
 - Had a season-best 10 assists versus Ohio State, along with 15 points
- Dished out a game-high five assists and had zero turnovers in win over Southern University
- Tallied a team-best 19 points, bolstered by 5-of-10 shooting from 3-point range, at Iowa State
- Made first four 3-point attempts at Virginia Tech, finishing the game with 12 points on 4-of-8 from 3-point range
- Posted career bests in free throws made (9) and attempted (10) in win over Grambling State
- Scored a career-best 30 points, bolstered by 6-of-8 shooting from 3-point range, in win over UAB
- One of only two freshmen nationally the last 25 years to register 175+ assists and 85+ 3-pointers
- His 175 assists are most by a Hawkeye freshman in a single-season, besting Jeff Horner's 140 in 2003

PRODUCTION TRACKER

•

	Season	Career
Scored 10+ Points:	12	29
Scored 15+ Points:	7	17
Scored 20+ Points:	3	8
Had 5+ Assists:	10	29
Had 3+ Blocks:	0	0
Had 3+ Steals:	0	2
Made 3+ 3-Pointers:	8	21
Led Team in Scoring:	3	10
Led Team in Rebounding:	0	0
Led Team in Assists:	17	40
Led Team in Steals:	2	9
Led Team in Blocks:	0	0
Double-Double:	0	3



CAREER STATS																
YEAR	G/GS	FG-A	РСТ	3-PT	РСТ	FT-A	РСТ	RB	AVG	PF-FO	AS	то	ВК	ST	PTS	AVG
Fresh.	34/28	118-304	.388	89-214	.416	47-55	.855	76	2.2	55-0	175	76	2	29	372	10.9
Soph.	19/19	76-181	.420	52-119	.437	43-50	.860	43	2.3	33-0	95	42	0	8	247	13.0
TOTALS	53/47	194-485	.400	141-333	.423	90-105	.857	119	2.2	88-0	270	118	2	37	619	11.7

twitter.com/iowahoops

facebook.com/hawkeyehoops

hawkeyebasketball.com

5 TYLER COOK



Season: 29 vs. UAB (11/22/17) Career: 30 vs. UAB (11/22/17)

REBOUNDS

Season: 13 at Illinois (1/11/18) Career: 13 at Illinois (1/11/18)

ASSISTS

Season: 5 at Iowa State (12/7/17) Career: 5 at Iowa State (12/7/17)

BLOCKS

Season: 2, 4x, last vs. Colorado (12/22/17) Career: 2, 4x, last vs. Colorado (12/22/17)

STEALS

Season: 3 at Illinois (1/11/18) Career: 3, 2x, last at Illinois (1/11/18)

MINUTES

Season: 39 at Illinois (1/11/18) Season: 39 at Illinois (1/11/18)

FIELD GOALS MADE

Season: 10, 2x, last vs. Michigan (1/2/18) Career: 10, 2x, last vs. Michigan (1/2/18)

FIELD GOALS ATTEMPTED SEASON: 15, 2X, LAST VS. OHIO STATE (1/4/18) CAREER: 15, 2X, LAST VS. OHIO STATE (1/4/18)

3-POINT FIELD GOALS MADE SEASON: 1 AT INDIANA (12/4/17) CAREER: 1, 2X, LAST AT INDIANA (12/4/16)

3-POINT FIELD GOALS ATTEMPTED SEASON: 2 AT IOWA STATE (12/7/17) CAREER: 3 VS. SETON HALL (11/17/16)

FREE THROWS MADE SEASON: 13 VS. UAB (11/22/17) CAREER: 13 VS. UAB (11/22/17)

FREE THROWS ATTEMPTED Season: 13, 2X last vs. Penn State (12/2/17) Career: 13, 2X last vs. Penn State (12/2/17)

Sophomore • Forward • 6-9 • 255 St. Louis, Missouri • Chaminade Prep

2017-18 GAME-BY-GAME STATS

				Tota	.	3-Poin	ters	Free th	rows	Rebounds		nds								
Opponent	Date	gs	min	fg-fga	pct	3fg-fga	pct	ft-fta	pct	off	def	tot	avg	pf	а	t/o	blk	stl	pts	avg
CHICAGO STATE	11/10/17	*	21	4-4	1.000	0-0	.000	4-7	.571	2	4	6	6.0	1	3	0	0	1	12	12.0
ALABAMA STATE	11/12/17	*	16	4-8	.500	0-1	.000	2-4	.500	2	4	6	6.0	2	2	0	0	1	10	11.0
GRAMBLING STATE	11/16/17	*	29	4-6	.667	0-0	.000	7-8	.875	4	3	7	6.3	4	1	3	1	1	15	12.3
vs Louisiana	11/20/17	*	22	2-5	.400	0-0	.000	2-2	1.000	2	4	6	6.3	2	0	0	0	0	6	10.8
vs South Dakota State	11/21/17	*	28	4-10	.400	0-0	.000	3-4	.750	1	5	6	6.2	5	1	1	2	0	11	10.8
vs UAB	11/22/17	*	35	8-11	.727	0-0	.000	13-16	.813	1	5	6	6.2	4	1	3	0	0	29	13.8
at Virginia Tech	11/28/17	*	29	6-10	.600	0-0	.000	4-6	.667	1	8	9	6.6	3	1	2	2	0	16	14.1
PENN STATE	12/02/17	*	34	7-13	.538	0-0	.000	9-13	.692	7	5	12	7.3	1	4	5	0	1	23	15.3
at Indiana	12/04/17	*	14	4-8	.500	1-1	1.000	0-0	.000	4	1	5	7.0	3	0	3	0	1	9	14.6
at Iowa State	12/07/17	*	25	1-5	.200	0-2	.000	0-2	.000	4	4	8	7.1	2	5	3	0	0	2	13.3
SOUTHERN	12/10/17	*	17	3-5	.600	0-0	.000	2-2	1.000	0	4	4	6.8	4	0	1	2	0	8	12.8
vs Drake	12/16/17	*	26	10-13	.769	0-1	.000	3-3	1.000	1	3	4	6.6	3	3	6	0	1	23	13.7
SOUTHERN UTAH	12/19/17	*	22	7-12	.583	0-0	.000	2-4	.500	1	6	7	6.6	2	1	0	1	0	16	13.8
vs Colorado	12/22/17	*	31	4-7	.571	0-0	.000	4-8	.500	3	3	6	6.6	2	0	4	2	0	12	13.7
NORTHERN ILLINOIS	12/29/17	*	17	6-7	.857	0-0	.000	5-7	.714	2	1	3	6.3	0	3	3	0	0	17	13.9
MICHIGAN	01/02/18	*	34	10-15	.667	0-0	.000	8-11	.727	0	8	8	6.4	1	1	4	1	1	28	14.8
OHIO STATE	01/04/18	*	27	7-15	.467	0-0	.000	7-8	.875	6	3	9	6.6	3	0	1	1	0	21	15.2
at Maryland	01/07/18	*	27	3-7	.429	0-0	.000	1-4	.250	0	1	1	6.3	5	1	3	0	1	7	14.7
at Illinois	01/11/18	*	39	9-14	.643	0-1	.000	3-5	.600	1	12	13	6.6	2	3	1	1	3	21	15.1
Totals		19	493	103-175	.589	1-6	.167	79-114	.693	42	84	126	6.6	49	30	43	13	11	286	15.1

- In B1G stats, ranks eighth in field goal percentage (.589), 13th in scoring (15.1), and 14th in rebounds (6.6) Dunked the ball 37 times this season, including a season-best six in Iowa's win over Drake
- Made a team-best 58.9% of his field goal attempts and has team bests in FTs made (79) and attempted (114)
- Posted second double-double of the season in OT win at Illinois with 21 points and a career-high 13 rebounds
- Scored in double figures a team-best 14 times, including seven of the last eight contests
- Led team in scoring (21) and rebounds (9) versus Ohio State, including making 7-of-8 free throws
- Registered game highs in scoring (28) and rebounds (8) versus Michigan
- Netted a game-high 23 points on 10-of-13 shooting from the field and 3-of-3 from the FT line in win over Drake
- Posted first double-double of the season, totaling game bests in scoring (23) and rebounding (12) vs. Penn State
- Averaged 15.3 points and six rebounds in three games at the Cayman Islands Classic
- Poured in a career-best 29 points (8-of-11 FG, 13-of-16 FT) in win over UAB
- His 13 free throws made versus UAB are the fourth most in the Fran McCaffery era (2010-present)
 Had his 22 consecutive field goals made streak snapped on his first attempt against Alabama State; streak spanned four games, dating back to the second half of the Indiana game at the Big Ten Tournament on March 9

PRODUCTION TRACKER

	Season	Career
Scored 10+ Points:	14	33
Scored 15+ Points:	10	17
Scored 20+ Points:	6	8
Had 5+ Assists:	0	0
Had 3+ Blocks:	0	0
Had 3+ Steals:	1	2
Made 3+ 3-Pointers:	0	0
Led Team in Scoring:	4	6
Led Team in Rebounding:	7	17
Led Team in Assists:	1	2
Led Team in Steals:	4	7
Led Team in Blocks:	6	13
Double-Double:	2	4



CAREER	R STATS															
YEAR	G/GS	FG-A	РСТ	3-PT	РСТ	FT-A	РСТ	RB	AVG	PF-FO	AS	то	BK	ST	PTS	AVG
Fresh.	27/26	128-231	.554	2-8	.250	73-122	.598	143	5.3	67-0	26	65	11	18	331	12.3
Soph.	19/19	103-175	.589	1-6	.167	79-114	.693	126	6.6	49-2	30	43	13	11	286	15.1
TOTALS	46/45	231-406	.569	3-14	.214	152-236	.644	269	5.8	116-2	56	108	24	29	617	13.4

twitter.com/iowahoops

facebook.com/hawkeyehoops

hawkeyebasketball.com

MAISHE DAILEY



POINTS

Season: 16 vs. Colorado (12/22/17) Career: 16 vs. Colorado (12/22/17)

REBOUNDS

Season: 6 at Iowa State (12/7/17) Career: 7 vs. Delaware State (12/22/16)

ASSISTS

Season: 4, 2x, last vs. N. Illinois (12/29/17) Career: 8 vs. Alabama State (11/12/17)

BLOCKS

Season: 1 at Illinois (1/11/18) Career: 1, 2x, last at Illinois (1/11/18)

STEALS

Season: 2 vs. Alabama State (11/12/17) Career: 2, 2x, last vs. Alabama St (11/12/17)

MINUTES

Season: 27 vs. Colorado (12/22/17) Career: 27 vs. Colorado (12/22/17)

FIELD GOALS MADE

Season: 5 vs. Colorado (12/22/17) Career: 5 vs. Colorado (12/22/17)

FIELD GOALS ATTEMPTED

Season: 10, 2x, last vs. Ohio State (1/4/18) Career: 10, 2x, last vs. Ohio State (1/4/18)

3-POINT FIELD GOALS MADE SEASON: 3 VS. SOUTHERN (12/10/17) CAREER: 3 VS. SOUTHERN (12/10/17)

3-POINT FIELD GOALS ATTEMPTED SEASON: 6, 2X, LAST VS. SOUTHERN (12/10/17) CAREER: 7 VS. DELAWARE STATE (12/22/16)

FREE THROWS MADE SEASON: 4, 2X, LAST VS. COLORADO (12/22/17) CAREER: 4, 2X, LAST VS. COLORADO (12/22/17)

FREE THROWS ATTEMPTED SEASON: 6 VS. COLORADO (12/22/17) CAREER: 6 VS. COLORADO (12/22/17)

2017-18 GAME-BY-GAME STATS

Sophomore • Guard • 6-7 • 195

Beachwood, Ohio • Beachwood HS

			1	Tota	al	3-Poin	ters	Free th	rows		Rebou	nds								
Opponent	Date	gs	min	fg-fga	pct	3fg-fga	pct	ft-fta	pct	off	def	tot	avg	pf	а	t/o	blk	stl	pts	avg
CHICAGO STATE	11/10/17		18	3-5	.600	1-2	.500	3-3	1.000	1	1	2	2.0	1	1	3	0	0	10	10.0
ALABAMA STATE	11/12/17		20	4-10	.400	2-6	.333	1-2	.500	0	2	2	2.0	0	3	0	0	2	11	10.5
GRAMBLING STATE	11/16/17		7	1-2	.500	1-2	.500	0-0	.000	0	0	0	1.3	0	1	0	0	0	3	8.0
vs Louisiana	11/20/17		17	1-2	.500	0-1	.000	2-2	1.000	0	1	1	1.3	0	2	0	0	0	4	7.0
vs South Dakota State	11/21/17		5	0-2	.000	0-2	.000	0-0	.000	0	0	0	1.0	0	0	0	0	0	0	5.6
vs UAB	11/22/17		20	1-2	.500	1-1	1.000	4-4	1.000	0	2	2	1.2	1	1	0	0	0	7	5.8
at Virginia Tech	11/28/17		12	2-5	.400	0-2	.000	0-0	.000	0	0	0	1.0	1	0	2	0	0	4	5.6
PENN STATE	12/02/17		4	0-0	.000	0-0	.000	0-0	.000	0	0	0	0.9	0	0	0	0	0	0	4.9
at Indiana	12/04/17		21	1-7	.143	1-4	.250	0-0	.000	0	5	5	1.3	0	4	0	0	0	3	4.7
at Iowa State	12/07/17		18	2-4	.500	2-3	.667	0-0	.000	0	6	6	1.8	1	0	1	0	0	6	4.8
SOUTHERN	12/10/17		21	3-9	.333	3-6	.500	0-0	.000	2	2	4	2.0	0	2	0	0	0	9	5.2
vs Drake	12/16/17		13	0-1	.000	0-1	.000	0-0	.000	0	1	1	1.9	0	1	1	0	0	0	4.8
SOUTHERN UTAH	12/19/17		18	3-6	.500	2-4	.500	0-0	.000	0	3	3	2.0	0	2	1	0	1	8	5.0
vs Colorado	12/22/17		27	5-7	.714	2-3	.667	4-6	.667	1	4	5	2.2	0	1	0	0	0	16	5.8
NORTHERN ILLINOIS	12/29/17		12	3-3	1.000	1-1	1.000	1-2	.500	0	0	0	2.1	0	4	0	0	0	8	5.9
MICHIGAN	01/02/18		16	2-4	.500	1-2	.500	0-0	.000	0	1	1	2.0	1	2	3	0	0	5	5.9
OHIO STATE	01/04/18		23	4-10	.400	1-2	.500	0-0	.000	0	3	3	2.1	0	1	0	0	0	9	6.1
at Maryland	01/07/18		22	2-6	.333	1-2	.500	0-1	.000	1	3	4	2.2	0	3	0	0	0	5	6.0
at Illinois	01/11/18		17	0-1	.000	0-1	.000	2-4	.500	0	3	3	2.2	0	3	2	1	0	2	5.8
Totals		0	311	37-86	.430	19-45	.422	17-24	.708	5	37	42	2.2	5	31	13	1	3	110	5.8

- Posted career bests in scoring (16), minutes played (27), and free throws made (4) and attempted (6) in win over Colorado
- Played double-digit minutes in 16 of 19 games, including 20 minutes or more in seven games in 2017-18
- Sank at least one 3-pointer in 13 contests this year, including a career-best three in win over Southern Univ.
- Contributed nine points and three rebounds in 23 minutes versus Ohio State
- Pulled down a season-best six rebounds to go along with six points at Iowa State
- Tied a career best playing 21 minutes at Indiana, while dishing out a season-best four assists with zero turnovers
- Scored seven points, including crucial 3-pointer from the baseline late in the game, in win over UAB
- Netted double figures in two of Iowa's first six games, including scoring a career-high 11 points vs. Alabama State

PRODUCTION TRACKER

	Season	Career
Scored 10+ Points:	3	3
Scored 15+ Points:	1	1
Scored 20+ Points:	0	0
Had 5+ Assists:	0	0
Had 3+ Blocks:	0	0
Had 3+ Steals:	0	0
Made 3+ 3-Pointers:	1	1
Led Team in Scoring:	1	1
Led Team in Rebounding:	1	1
Led Team in Assists:	2	2
Led Team in Steals:	1	1
Led Team in Blocks:	1	1
Double-Double:	0	0

CAREEI	R STATS															
YEAR	G/GS	FG-A	РСТ	3-PT	РСТ	FT-A	РСТ	RB	AVG	PF-FO	AS	то	BK	ST	PTS	AVG
Fresh.	12/0	10-22	.455	4-12	.333	3-6	.500	19	1.6	6-0	5	5	1	4	27	2.3
Soph.	19/0	37-86	.430	19-45	.422	17-24	.708	42	2.2	5-0	31	13	1	3	110	5.8
TOTALS	31/0	47-108	.435	23-57	.404	20-30	.667	61	2.0	11-0	36	18	2	7	137	4.4
twitter.c	om/iowa	ahoops	i fa	acebook	.com/h	awkeyel	noops		nawkeye	basketb	all.com	א 🖂	hav	vkeye	sport	s.com

24 BRADY ELLINGSON

RS-Junior • Guard • 6-4 • 196 Menomonee Falls, Wisconsin • Hamilton HS



POINTS

SEASON: 16 AT INDIANA (12/4/17) CAREER: 23 VS. SAVANNAH STATE (11/13/16)

REBOUNDS

SEASON: 4 AT IOWA STATE (12/7/17) CAREER: 4, 3x, LAST AT IOWA STATE (12/7/17)

ASSISTS

SEASON: 5 AT IOWA STATE (12/7/17) CAREER: 5, 3X, LAST AT IOWA STATE (12/7/17)

BLOCKS

SEASON: 1, 2X, LAST AT INDIANA (12/4/17) CAREER: 1, 2x, LAST AT INDIANA (12/4/17)

STEALS

SEASON: 2 AT IOWA STATE (12/7/17) CAREER: 2, 2X, LAST AT IOWA STATE (12/7/17)

MINUTES

SEASON: 30 AT IOWA STATE (12/7/17) CAREER: 30 AT IOWA STATE (12/7/17)

FIFLD GOALS MADE SEASON: 6 AT INDIANA (12/4/17) CAREER: 7, 2x, LAST VS. SAVANNAH ST (11/13/16)

FIELD GOALS ATTEMPTED SEASON: 11 AT IOWA STATE (12/7/17) CAREER: 11 AT IOWA STATE (12/7/17)

3-POINT FIELD GOALS MADE

Season: 3, 3x, last at Indiana (12/4/17) CAREER: 5 VS. OHIO STATE (1/28/17)

3-POINT FIELD GOALS ATTEMPTED SEASON: 6 AT IOWA STATE (12/7/17) CAREER: 7 VS. OHIO STATE (1/28/17)

FREE THROWS MADE Season: 1 at Indiana (12/4/17) CAREER: 5, 2X, LAST VS. SAVANNAH ST (11/13/16)

FREE THROWS ATTEMPTED SEASON: 1 AT IOWA STATE (12/7/17) CAREER: 6 VS. COPPIN STATE (11/15/15)

twitter.com/iowahoops

LAKLER	SIAIS															
YEAR	G/GS	FG-A	РСТ	3-PT	РСТ	FT-A	РСТ	RB	AVG	PF-FO	AS	то	BK	ST	PTS	AVG
Fresh.	7/0	4-8	.500	4-6	.667	1-2	.500	0	0.0	1-0	4	1	0	1	13	1.9
RS-Fresh.	27/0	28-61	.459	12-44	.273	7-10	.700	18	0.7	21-0	12	11	0	5	75	2.9
Soph.	34/0	49-111	.441	32-68	.471	18-18	1.000	39	1.1	28-0	37	14	0	11	148	4.4
Junior	18/1	24-61	.393	14-37	.378	2-4	.500	15	0.8	5-0	27	12	2	7	64	3.6
TOTALS	86/1	105-241	.436	62-155	.400	28-34	.824	72	0.8	55-0	80	38	2	24	2300	3.5

2017-18 GAME-BY-GAME STATS

			1	Tota	al	3-Point	ters	Free th	rows		Rebou	nds								
Opponent	Date	gs	min	fg-fga	pct	3fg-fga	pct	ft-fta	pct	off	def	tot	avg	pf	а	t/o	blk	stl	pts	avg
CHICAGO STATE	11/10/17		28	3-5	.600	3-5	.600	0-0	.000	0	1	1	1.0	0	4	1	0	0	9	9.0
ALABAMA STATE	11/12/17		20	3-6	.500	3-5	.600	0-0	.000	0	1	1	1.0	0	4	0	0	0	9	9.0
GRAMBLING STATE	11/16/17		15	1-3	.333	0-2	.000	0-0	.000	0	2	2	1.3	0	3	1	0	0	2	6.7
vs Louisiana	11/20/17		10	0-3	.000	0-2	.000	0-0	.000	0	1	1	1.3	0	0	0	0	1	0	5.0
vs South Dakota State	11/21/17		9	0-1	.000	0-1	.000	0-0	.000	0	1	1	1.2	0	0	2	0	0	0	4.0
vs UAB	11/22/17		6	0-1	.000	0-1	.000	0-0	.000	0	0	0	1.0	0	0	1	0	1	0	3.3
at Virginia Tech	11/28/17		7	0-2	.000	0-2	.000	0-0	.000	0	0	0	0.9	2	0	0	1	1	0	2.9
PENN STATE	12/02/17		6	0-0	.000	0-0	.000	0-0	.000	0	0	0	0.8	1	3	0	0	0	0	2.5
at Indiana	12/04/17		24	6-9	.667	3-4	.750	1-2	.500	0	1	1	0.8	1	4	0	1	1	16	4.0
at Iowa State	12/07/17	*	30	3-11	.273	1-6	.167	0-1	.000	0	4	4	1.1	1	5	2	0	2	7	4.3
SOUTHERN	12/10/17		15	3-5	.600	2-4	.500	0-0	.000	0	1	1	1.1	0	1	0	0	0	8	4.6
vs Drake	12/16/17		12	1-3	.333	0-0	.000	0-0	.000	0	0	0	1.0	0	0	0	0	0	2	4.4
SOUTHERN UTAH	12/19/17		3	1-1	1.000	0-0	.000	1-1	1.000	0	0	0	0.9	0	0	0	0	0	3	4.3
vs Colorado	12/22/17		1	0-0	.000	0-0	.000	0-0	.000	0	0	0	0.9	0	0	1	0	0	0	4.0
NORTHERN ILLINOIS	12/29/17		17	2-4	.500	2-4	.500	0-0	.000	0	2	2	0.9	0	2	1	0	1	6	4.1
MICHIGAN	01/02/18		10	0-2	.000	0-1	.000	0-0	.000	0	1	1	0.9	0	1	0	0	0	0	3.9
OHIO STATE	01/04/18		6	0-2	.000	0-0	.000	0-0	.000	0	0	0	0.9	0	0	0	0	0	0	3.6
at Illinois	01/11/18		12	1-3	.333	0-0	.000	0-0	.000	0	0	0	0.8	0	0	3	0	0	2	3.6
Totals		1	231	24-61	.393	14-37	.378	2-4	.500	0	15	15	0.8	5	27	12	2	7	64	3.6

Thirty seven of his 61 field goal attempts have come from 3-point territory

- Shifted from shooting guard to point guard the first 10 games due to Connor McCaffery missing time
- Played only three minutes and one minute versus Southern Utah and Colorado, respectively, due to injury (ankle) .
- . Started first game in his 78 career game played at Iowa State on Dec. 7
- Registered season bests in rebounds (4), assists (5), and blocks (1) at Iowa State
- Tallied a game and season-best 16 points, while being credited with four assists at Indiana

Career

8

4

2 2

0

0 5

3

0

4

5

0

0

hawkeyebasketball.com

PRODUCTION TRACKER

	Season
Scored 10+ Points:	1
Scored 15+ Points:	1
Scored 20+ Points:	0
Had 5+ Assists:	0
Had 3+ Blocks:	0
Had 3+ Steals:	0
Made 3+ 3-Pointers:	0
Led Team in Scoring:	0
Led Team in Rebounding:	0
Led Team in Assists:	2
Led Team in Steals:	2
Led Team in Blocks:	0
Double-Double:	0

facebook.com/hawkeyehoops



55 LUKA GARZA



UWA	NORTHERN ILLINOIS MICHIGAN OHIO STATE	01/02/18 2 01/04/18 * 2	6 8-8 1 3-8 6 4-7	1.000 .375 .571	0-0 1-3	1.000 .000 .333	0-0 6-8		0 7 3 2 2 4	7 5 6	6.6 2 6.5 1 6.5 2	1 0 1 0	1 5 1 1 0 1	0 25 10 1 6 10 0 15 10	.4
POINTS Season: 25 vs. Northern Illinois (12/29/17)	at Maryland at Illinois Totals	01/11/18 * 3	6 3-3 0 5-8 59 70-120	1.000 .625 .583	0-0 0-1 6-18	.000 .000 .333	9-9 1	.000	0 1 7 4 13 79		6.2 3 6.4 3 6.4 39	1	1 1	0 6 10 0 19 10 8 202 10	.6
REBOUNDS Season: 13, 2x, last vs. Southern (12/10/17)															
ASSISTS Season: 2, 4x, last vs. Colorado (12/22/17)															
BLOCKS Season: 5 vs. Northern Illinois (12/29/17)															
STEALS Season: 3 vs. Drake (12/16/17)															
MINUTES Season: 30 at Illinois (1/11/18)	Two-time Big Te	n Freshman	of the We	ek (No	ov. 13 a	and la	n. 2)								
FIELD GOALS MADE SEASON: 8 VS. NORTHERN ILLINOIS (12/29/17)	In B1G stats, rarPosted double f	nks 12th in bl igures 10 tim	ocked sho es, includ	ots (1.3 ling six	3), 10th of the	h in fie e last r	eld goal nine con	itests	0						
FIELD GOALS ATTEMPTED Season: 10 vs. Southern (12/10/17)	Scored 17 of his third double-do	19 points in uble of the s	the secor eason in a	nd half a come	and o	overtin -behin	ne, whil nd overt	le also ime vi	snag ctory	ging 1 at Illir	1 rebo nois		0		
3-POINT FIELD GOALS MADE	 Contributed 15 Registered personal 	onal bests in	scoring (2	, 25), blo	ocked s	shots ((5), and	3-poir	nters ((3) in 1	win ov				
SEASON: 3 VS. NORTHERN ILLINOIS (12/29/17) 3-POINT FIELD GOALS ATTEMPTED	 Posted second of Led team in reb Grabbed a team 	ounding (7) a	nd block	s (3) w	hile als	so sco	ring 14	points	in wi	n ove	r UAB		South	em	
Season: 3 vs. Northern Illinois (12/29/17)	 Grabbed a team Led team in sco Fifth Hawkeye t 	ring (13.5), r	boundin	g (9.0),	, and b	olocks	(2.5) in	wins o	over C	hicag	o State	e and			
FREE THROWS MADE Season: 9 at Illinois (1/11/18)	Reggie Evans, D	evon Archie,	Aaron W			115 1115	t or sec	onu ga	anne o	iver ti		. 20 y	ears (L		er,
FREE THROWS ATTEMPTED	PRODUCTION	I TRACKI	R												
Season: 11 vs. Alabama State (11/12/17)			Season	С	areer										
	Scored 10+ Points: Scored 15+ Points:		10 6		10 6										
	Scored 20+ Points:		2		2					6		1			
	Had 5+ Assists:		0		0						1				
	Had 3+ Blocks:		4		4					-				Ta	
	Had 3+ Steals:		1		1			T	1	-	1	3			
	Made 3+ 3-Pointer	rs:	0		0						1	100	-		
	Led Team in Scorir	0	4		4				V	2.7	0.1	1-			
	Led Team in Rebou	0	6		6		-		100	V	X	19			
	Led Team in Assist		1		1							11	24		
	Led Team in Steals Led Team in Blocks		2 8		2 8						1	100	4		
	Double-Double:		3		3		12			6			2		
AREER STATS															

Freshman • Forward • 6-11 • 235

Washington, D.C. • Maret School

18

19

28

28

29

14

14

15

7

19

17

19

11

16

Total

fg-fga

6-6

2-8

6-9

0-2

2-7

6-8

2-6

2-4

3-4

1-1 1.000 0-0

7-10

4-8

5-9

1-4

8-8

3-Pointers

3fg-fga

0-0

1-1

0-1

3-3

pct

1.000

.250 0-1

.667 0-1

.000. 0-1

.286 0-2

.750 0-0

.333 0-0

.500 0-1

.750 0-0

.700

.500 1-2

.556 0-1

.250

1.000

Free throws

pct

.500

.636 5

.250

.000

.000 2 8 10 8.4 1 1 0 1 0 4 8.8

.667 2 5 7

.000 2 2 4 7.6 2 0 0 1 0 4 8.9

.500 0 3 3

.000

.000

.800

.667

.875

.000 2

.750

ft-fta

4-8

8-10

6-8

pct

.000.

.000 7-11

.000 1-4

.000 0-0

.000 0-3

.000 2-3

.000. 0-2

.000 2-4

.000. 0-2

.000 0-2

1.000

.500 4-6

.000 7-8

.000 0-0

1.000

Rebounds off def tot

4

2 3 6.6 2 1 1 0 0 6 8.2

3 4 6.3 2

4

2

7 7 6.6 2

1

2 7

1 4

6 7 13

3

3

0

avg pf

6.9

6.9

6.8

7

5

1 1

5 5.0

9 9.0 3 2 2 3 2

a t/o blk stl

8.2 4 1 1 3 0 14 9.7

1 2 0 0

0 23 9.0

0 3

5 0

1

2 2 0 17 9.9

1 3 0

8 13 9.0 1 1 1 2 0 11 13.5

5 8.0 2 2 2 0 1

7.0 0 0 0 0 1

2

3 1 0

1 1

2 4 6.6 3 2 1 0 0 2 9.4

3

1 1 pts avg

16 16.0

13 13.3

0 10.0

6 8.5

2 7.6

13 9.3

25 10.4

2017-18 GAME-BY-GAME STATS

Date gs min

11/10/17 *

11/12/17 *

11/16/17

11/20/17 * 12

11/21/17

11/22/17

11/28/17

12/02/17

12/04/17

12/07/17

12/10/17

12/16/17

12/19/17

12/22/17

12/29/17

*

*

Opponent

CHICAGO STATE

ALABAMA STATE

vs Louisiana

at Virginia Tech

PENN STATE

at Iowa State

SOUTHERN

vs Colorado

SOUTHERN UTAH

NORTHERN ILLINOIS

vs Drake

at Indiana

vs UAB

GRAMBLING STATE

vs South Dakota State

G/GS

19/12

FG-A

70-120

PCT

.583

3-PT

6-18

YEAR

Fresh.

FT-A

56-88

PCT

.636

RB

122

AVG

6.4

PCT

.333

PF-FO

39-0

AS

18

то

19

 \ge

вк

25

ST

8


PTS

202

AVG

10.6

15 RYAN KRIENER



POINTS

SEASON: 6, VS. SOUTHERN (12/10/17) CAREER: 14, 2x, LAST VS. OHIO STATE (1/28/17)

REBOUNDS

SEASON: 4, 5x, LAST AT ILLINOIS (1/11/18) CAREER: 7 VS. OHIO STATE (1/28/17)

ASSISTS

SEASON: 4 VS. ALABAMA STATE (11/12/17) CAREER: 4 VS. ALABAMA STATE (11/12/17)

BLOCKS

SEASON: 2 VS. CHICAGO STATE (11/10/17) CAREER: 3, 2X, LAST VS. INDIANA (2/21/17)

STEALS

SEASON: 2, 3x, LAST VS. SOUTHERN (12/10/17) CAREER: 2, 3X, LAST VS. SOUTHERN (12/10/17)

MINUTES

SEASON: 26 VS. LOUISIANA (11/20/17) CAREER: 26 VS. LOUISIANA (11/20/17)

FIELD GOALS MADE

SEASON: 3 VS. SOUTHERN (12/10/17) CAREER: 6, 2x, LAST VS. OHIO STATE (1/28/17)

FIELD GOALS ATTEMPTED

SEASON: 6, 2X LAST VS. DRAKE (12/16/17) CAREER: 7, 2X, LAST VS. OHIO STATE (1/28/17)

3-POINT FIELD GOALS MADE

SEASON: 1, 2X, LAST VS. PENN STATE (12/2/17) CAREER: 1, 3X, LAST VS. PENN STATE (12/2/17)

3-POINT FIELD GOALS ATTEMPTED SEASON: 1, 4x, LAST VS. DRAKE (12/16/17)

CAREER: 1, 5x, LAST VS. DRAKE (12/16/17)

FREE THROWS MADE

SEASON: 1, 4x, LAST AT ILLINOIS (1/11/18) CAREER: 2, 3X, LAST VS. OHIO STATE (1/28/17)

FREE THROWS ATTEMPTED

SEASON: 3 VS. LOUISANA (11/20/17) CAREER: 3, 3x, LAST VS. LOUISIANA (11/20/17)

2017-18 GAME-BY-GAME STATS

				Tota	al	3-Poin	ters	Free th	rows		Rebou	nds								
Opponent	Date	gs	min	fg-fga	pct	3fg-fga	pct	ft-fta	pct	off	def	tot	avg	pf	а	t/o	blk	stl	pts	avg
CHICAGO STATE	11/10/17		14	2-3	.667	0-0	.000	0-1	.000	0	1	1	1.0	3	2	3	2	0	4	4.0
ALABAMA STATE	11/12/17		17	2-2	1.000	0-0	.000	0-0	.000	1	3	4	2.5	4	4	0	0	1	4	4.0
GRAMBLING STATE	11/16/17		11	2-2	1.000	0-0	.000	0-0	.000	1	0	1	2.0	1	1	1	0	0	4	4.0
vs Louisiana	11/20/17		26	1-5	.200	0-0	.000	1-3	.333	1	3	4	2.5	5	2	0	1	2	3	3.8
vs South Dakota State	11/21/17		10	2-2	1.000	1-1	1.000	0-0	.000	0	1	1	2.2	1	0	3	0	0	5	4.0
vs UAB	11/22/17		11	1-1	1.000	0-0	.000	0-0	.000	0	1	1	2.0	4	0	2	0	0	2	3.7
at Virginia Tech	11/28/17		5	0-1	.000	0-0	.000	0-0	.000	0	0	0	1.7	3	0	0	0	2	0	3.1
PENN STATE	12/02/17		7	2-3	.667	1-1	1.000	0-0	.000	3	1	4	2.0	2	2	0	1	1	5	3.4
at Iowa State	12/07/17		6	1-4	.250	0-1	.000	0-0	.000	2	1	3	2.1	1	0	0	0	0	2	3.2
SOUTHERN	12/10/17		12	3-6	.500	0-1	.000	0-0	.000	0	3	3	2.2	0	2	1	1	2	6	3.5
vs Drake	12/16/17		15	2-6	.333	0-1	.000	0-0	.000	0	2	2	2.2	2	2	0	0	0	4	3.5
SOUTHERN UTAH	12/19/17		10	2-3	.667	0-0	.000	1-2	.500	1	3	4	2.3	0	3	1	0	1	5	3.7
vs Colorado	12/22/17		5	1-1	1.000	0-0	.000	0-0	.000	1	1	2	2.3	0	1	2	0	0	2	3.5
NORTHERN ILLINOIS	12/29/17		17	2-5	.400	0-1	.000	1-2	.500	2	1	3	2.4	1	2	0	0	0	5	3.6
MICHIGAN	01/02/18		4	0-1	.000	0-0	.000	0-0	.000	0	0	0	2.2	0	1	0	0	0	0	3.4
OHIO STATE	01/04/18		8	0-0	.000	0-0	.000	0-0	.000	1	1	2	2.2	0	0	1	1	0	0	3.2
at Maryland	01/07/18		5	1-2	.500	0-0	.000	0-0	.000	0	0	0	2.1	3	0	1	0	0	2	3.1
at Illinois	01/11/18		12	2-2	1.000	0-0	.000	1-2	.500	2	2	4	2.2	1	0	0	1	1	5	3.2
Totals		0	195	26-49	.531	2-6	.333	4-10	.400	15	24	39	2.2	31	22	15	7	10	58	3.2

Sophomore • Forward • 6-9 • 250

Spirit Lake, Iowa • Spirit Lake HS

Did not play at Indiana on Dec. 4 (concussion)

- Scored four points or more in 10 games this season
- Tallied five crucial points in the second half and equaled a season high with four boards in overtime win at Illinois
- . Netted five points and had three rebounds in victory over Northern Illinois
- Scored a season-high six points and led team in steals with two in win over Southern University
- Tallied five points, four rebounds, one block, and one steal before leaving game in the second half due to injury Saturday versus Penn State
- Dished out a career-best four assists in win over Alabama State
- Led team in steals (2) at Virginia Tech
- . Netted a season-best five points, sinking second career 3-pointer, versus SDSU at Cayman Islands Classic
- Led team in steals (2), assists (2), and blocked shots) versus Louisiana

PRODUCTION TRACKER

	Season	Career
Scored 10+ Points:	0	2
Scored 15+ Points:	0	0
Scored 20+ Points:	0	0
Had 5+ Assists:	0	0
Had 3+ Blocks:	0	2
Had 3+ Steals:	0	0
Made 3+ 3-Pointers:	0	0
Led Team in Scoring:	0	1
Led Team in Rebounding:	0	0
Led Team in Assists:	0	0
Led Team in Steals:	4	4
Led Team in Blocks:	3	6
Double-Double:	0	0




CAREE	R STATS															
YEAR	G/GS	FG-A	РСТ	3-PT	РСТ	FT-A	РСТ	RB	AVG	PF-FO	AS	то	вк	ST	PTS	AVG
Fresh.	28/0	38-69	.551	1-5	.200	9-15	.600	61	2.2	39-0	11	18	9	6	86	3.1
Soph.	18/0	26-49	.531	2-6	.333	4-10	.400	39	2.2	31-1	22	15	7	10	58	3.2
TOTALS	46/0	64-118	.542	3-11	.273	13-25	.520	100	2.2	70-1	33	33	16	16	144	3.1

twitter.com/iowahoops

facebook.com/hawkeyehoops 🔀 hawkeyebasketball.com 🔀

30 CONNOR MCCAFFERY | Freshman • Guard • 6-5 • 200 Iowa City, Iowa • Iowa West HS



SEASON: 5 VS. SOUTHERN (12/10/17)

SEASON: 3 VS. SOUTHERN (12/10/17)

SEASON: 4 VS. SOUTHERN (12/10/17)

SEASON: 1 VS. SOUTHERN (12/10/17)

SEASON: 17 VS. SOUTHERN (12/10/17)

SEASON: 1 VS. SOUTHERN (12/10/17)

SEASON: 1, 2x, LAST VS. SOUTHERN UTAH (12/19/17)

FIELD GOALS ATTEMPTED

3-POINT FIELD GOALS MADE SEASON: 1 VS. SOUTHERN (12/10/17) **3-POINT FIELD GOALS ATTEMPTED** SEASON: 1, 2X, LAST VS. SOUTHERN UTAH (12/19/17)

SEASON: 2 VS. SOUTHERN (12/10/17)

FREE THROWS MADE

REBOUNDS

ASSISTS

BLOCKS SEASON: - - -STEALS

MINUTES

FIELD GOALS MADE

				Tota	al	3-Poin	ters	Free th	rows		Rebou	nds								
Opponent	Date	gs	min	fg-fga	pct	3fg-fga	pct	ft-fta	pct	off	def	tot	avg	pf	а	t/o	blk	stl	pts	avg
SOUTHERN	12/10/17		17	1-1	1.000	1-1	1.000	2-3	.667	0	3	3	3.0	0	4	1	0	1	5	5.0
vs Drake	12/16/17		9	0-0	.000	0-0	.000	0-0	.000	0	0	0	1.5	0	0	0	0	0	0	2.5
SOUTHERN UTAH	12/19/17		15	0-1	.000	0-1	.000	0-0	.000	0	1	1	1.3	1	2	0	0	0	0	1.7
vs Colorado	12/22/17		12	1-1	1.000	0-0	.000	1-1	1.000	0	0	0	1.0	1	1	3	0	1	3	2.0
Totals		0	53	2-3	.667	1-2	.500	3-4	.750	0	4	4	1.0	2	7	4	0	2	8	2.0

- Underwent tonsillectomy on Dec. 26; out indefinetly
- Missed first two games due to a sprained ankle .

2017-18 GAME-BY-GAME STATS

- Missed following eight outings due to illness (mono)
- Played in first collegiate game on Dec. 10 in win over Southern University, collecting five points, four assists, three rebounds, and one steal

PRODUCTION TRACKER

02/10011			, 20, 27,					Season	Career							
FREE T	HROWS A	TTEMPT	ED		Scored 10-	- Points:		0	0							
Season	1: 3 vs. Sou	THERN (12	2/10/17)		Scored 15-			0	0		1.14					
					Scored 20-			0	0							e
					Had 5+ As			0	0				VI			
					Had 3+ Blo	cks:		0	0				OWA		1	
					Had 3+ Ste	als:		0	0				37	-	1.1	
					Made 3+ 3	-Pointers:		0	0	-8			1		1.1	
					Led Team i	n Scoring:		0	0		11	100	-			10
					Led Team i	n Rebound	ding:	0	0	38 .		-		8	127	
					Led Team i	n Assists:	-	0	0	-		-	200		200	1000
					Led Team i	n Steals:		0	0	100	COLUMN T		100	1	A 10	
					Led Team i	n Blocks:		0	0				122	100		1 1 1
					Double-Do	uble:		0	0				1100	1.1		a 2 2
REER	STATS															
AR	G/GS	FG-A	РСТ	3-PT	РСТ	FT-A	РСТ	RB	AVG	PF-FO	AS	то	BK	ST	PTS	AVG
	. / .										_			-	-	

CAREE	R STATS															
YEAR	G/GS	FG-A	РСТ	3-PT	РСТ	FT-A	РСТ	RB	AVG	PF-FO	AS	то	ВК	ST	PTS	AVG
Fresh.	4/0	2-3	.667	1-2	.500	3-4	.750	4	1.0	2-0	7	4	0	2	8	2.0

 \searrow

4 ISAIAH MOSS



POINTS

Season: 25 at Maryland (1/7/18) Career: 25 at Maryland (1/7/18)

REBOUNDS

Season: 4, 3x, last vs. Ohio State (1/4/18) Career: 6 vs. Stetson (12/5/16)

ASSISTS

Season: 5 vs. Northern Illinois (12/29/17) Career: 5, 2x, last vs. N. Illinois (12/29/17)

BLOCKS

Season: 1, 4x, last vs. Ohio State (1/4/18) Career: 2, 3x, last vs. S. Dakota (3/15/17)

STEALS

Season: 2, 3x, last vs. Southern Utah (12/19/17) Craeer: 5 vs. Indiana (3/9/17)

MINUTES

Season: 33 at Illinois (1/11/18) Career: 37 at Nebraska (1/5/17)

FIELD GOALS MADE SEASON: 10 AT MARYLAND (1/7/18) CAREER: 10 AT MARYLAND (1/7/18)

FIELD GOALS ATTEMPTED Season: 17 vs. Louisiana (11/20/17) Career: 17 vs. Louisiana (11/20/17)

3-POINT FIELD GOALS MADE SEASON: 4, 3X LAST AT MARYLAND (1/7/18) CAREER: 5 VS. STETSON (12/5/16)

3-POINT FIELD GOALS ATTEMPTED SEASON: 9 VS. SOUTHERN (12/10/17) CAREER: 9, 2X, LAST VS. SOUTHERN (12/10/17)

FREE THROWS MADE Season: 10 vs. Louisiana (11/20/17) Career: 10 vs. Louisiana (11/20/17)

FREE THROWS ATTEMPTED SEASON: 10 VS. LOUISIANA (11/20/17) CAREER: 10 VS. LOUISIANA (11/20/17)

Chicago, Illinois • Simeon HS

RS-Sophomore • Guard • 6-5 • 205

2017-18 GAME-BY-GAME STATS

				Tota		3-Point	ers	Free th	rows		Rebou	nds								
Opponent	Date	gs	min	fg-fga	pct	3fg-fga	pct	ft-fta	pct	off	def	tot	avg	pf	а	t/o	blk	stl	pts	avg
CHICAGO STATE	11/10/17	*	13	5-7	.714	4-6	.667	0-0	.000	0	1	1	1.0	2	1	1	0	1	14	14.0
ALABAMA STATE	11/12/17	*	18	4-7	.571	2-5	.400	2-2	1.000	0	2	2	1.5	3	1	2	1	0	12	13.0
GRAMBLING STATE	11/16/17	*	30	4-9	.444	3-6	.500	4-4	1.000	0	2	2	1.7	3	1	0	0	2	15	13.7
vs Louisiana	11/20/17	*	20	6-17	.353	2-5	.400	10-10	1.000	2	1	3	2.0	4	1	1	0	0	24	16.3
vs South Dakota State	11/21/17	*	32	8-16	.500	2-7	.286	0-0	.000	0	2	2	2.0	1	3	4	0	2	18	16.6
vs UAB	11/22/17	*	32	5-11	.455	1-2	.500	1-2	.500	0	2	2	2.0	2	4	1	0	1	12	15.8
at Virginia Tech	11/28/17	*	22	1-6	.167	0-2	.000	0-0	.000	0	2	2	2.0	2	1	4	0	0	2	13.9
PENN STATE	12/02/17	*	31	6-13	.462	1-3	.333	0-0	.000	0	3	3	2.1	2	2	4	0	1	13	13.8
at Indiana	12/04/17	*	17	1-5	.200	0-1	.000	0-0	.000	0	4	4	2.3	0	1	2	0	0	2	12.4
at Iowa State	12/07/17	*	17	2-8	.250	0-4	.000	0-0	.000	0	2	2	2.3	0	1	1	1	0	4	11.6
SOUTHERN	12/10/17	*	21	4-10	.400	4-9	.444	0-0	.000	1	1	2	2.3	0	2	0	0	1	12	11.6
vs Drake	12/16/17	*	22	4-8	.500	1-4	.250	0-0	.000	0	0	0	2.1	1	2	0	0	1	9	11.4
SOUTHERN UTAH	12/19/17	*	24	6-14	.429	3-8	.375	1-1	1.000	1	2	3	2.2	2	1	1	0	2	16	11.8
vs Colorado	12/22/17	*	32	5-12	.417	0-4	.000	6-8	.750	0	4	4	2.3	4	2	3	0	0	16	12.1
NORTHERN ILLINOIS	12/29/17	*	25	4-7	.571	3-4	.750	0-0	.000	0	1	1	2.2	0	5	1	0	1	11	12.0
MICHIGAN	01/02/18	*	23	2-4	.500	0-2	.000	2-2	1.000	0	0	0	2.1	2	1	1	1	0	6	11.6
OHIO STATE	01/04/18	*	21	3-10	.300	1-2	.500	0-2	.000	2	2	4	2.2	2	3	2	1	0	7	11.4
at Maryland	01/07/18	*	32	10-16	.625	4-6	.667	1-1	1.000	0	1	1	2.1	0	2	1	0	1	25	12.1
at Illinois	01/11/18	*	33	4-11	.364	0-4	.000	4-4	1.000	0	2	2	2.1	1	0	1	0	1	12	12.1
Totals		19	465	84-191	.440	31-84	.369	31-36	.861	6	34	40	2.1	31	34	30	4	14	230	12.1

- Ranks third on the team, averaging 12.1 points per game
- Scored in double figures 13 times, second most on the squad
- Netted a career-best 25 points, bolstered by 4-of-6 shooting from 3-point territory, at Maryland
- Tied career high with five assists and netted 11 points, bolstered by 3-of-4 shooting from 3-point range, in win over NIU
- Missed only five free throw attempts this season (31-of-36, .861)
- Made at least one 3-pointer in all but six games this season
- Voted to the Cayman Islands Classic All-Tournament Team, averaging 18 points in three games played
- Poured in a career-best 24 points, bolstered by a perfect 10-of-10 at the FT line, versus Louisiana
 - Registered team bests in scoring (18) and steals (2) versus South Dakota State

PRODUCTION TRACKER

	Season	Career	
Scored 10+ Points:	13	22	
Scored 15+ Points:	6	10	
Scored 20+ Points:	2	3	
Had 5+ Assists:	1	2	-
Had 3+ Blocks:	0	0	
Had 3+ Steals:	0	1	
Made 3+ 3-Pointers:	5	9	
Led Team in Scoring:	4	4	1000
Led Team in Rebounding:	0	0	
Led Team in Assists:	2	2	4
Led Team in Steals:	5	8	
Led Team in Blocks:	3	10	1000
Double-Double:	0	0	



CAREEI	R STATS															
YEAR	G/GS	FG-A	РСТ	3-PT	РСТ	FT-A	РСТ	RB	AVG	PF-FO	AS	то	BK	ST	PTS	AVG
Fresh.	34/28	84-204	.412	29-81	.358	23-31	.742	55	1.6	42-1	29	36	13	19	220	6.5
Soph.	19/19	84-191	.440	31-84	.369	31-36	.861	40	2.1	31-0	34	30	4	14	230	12.1
TOTALS	53/47	168-395	.425	60-165	.364	54-67	.806	95	1.8	73-1	63	66	17	33	450	8.5

 \sim

twitter.com/iowahoops

facebook.com/hawkeyehoops

hawkeyebasketball.com

2 JACK NUNGE



	at ivial yianu	01/07/10	3 0-0	.000 0-0	.000
POINTS	at Illinois Totals	01/11/18	<u>3 0-0</u> 321 46-88	.000 0-0	.000
SEASON: 17 VS. GRAMBLING STATE (11/16/17)	TOLDIS	9	321 40-00	.020 10-00	.3/1 23
SEASON: 8 AT IOWA STATE (12/7/17) ASSISTS SEASON: 4, 2x, LAST VS. SOUTHERN UTAH (12/19/17) BLOCKS SEASON: 4 VS. SOUTHERN (12/10/17) STEALS SEASON: 4 VS. CHICAGO STATE (11/10/17)					
ASSISTS					
SEASON: 4, 2X, LAST VS. SOUTHERN UTAH (12/19/17)					
BLOCKS					
Season: 4 vs. Southern (12/10/17)					
STEALS					
SEASON: 4 VS. CHICAGO STATE (11/10/17)		d on the team		,	
	Played a sease	son-low three	minutes in e	ach of Iowa	i's last tv
IVIINUTES	Scored in do	ouble figures fo	or the sixth	time, and tl	hird stra
Season: 28 vs. Louisiana (11/20/17)		st four shots in			
		ame-high eight		0 0	
FIELD GOALS MADE		pints and snage			
Season: 7 at Iowa State (12/7/17)	, ,	ame-best three			0
FIELD GOALS ATTEMPTED		le figures in th		-	
SEASON: 14 AT IOWA STATE (12/7/17)		career-best th			
		oints, bolstered			
3-POINT FIELD GOALS MADE	Posted sease	on bests in scor	ring (17), reb	ounding (7)), and 3-
SEASON: 3 VS. GRAMBLING STATE (11/16/17)					
3-POINT FIELD GOALS ATTEMPTED					
SEASON: 5, 2X, LAST AT IOWA STATE (12/7/17)	DRODICT	ION TRACK	(TD		
	FRODUCT	ION I KAGA	MAN		
FREE THROWS MADE SEASON: 6, 2x, LAST VS. SOUTHERN (12/10/17)			Season	Career	
SLASON, 0, 27, LAST VS. SOUTHERN (12/10/17)	Scored 10+ Poi	nts:	6	6	
FREE THROWS ATTEMPTED	Scored 15+ Poin		2	2	
SEASON: 7 VS. CHICAGO STATE (11/10/17)	Scored 20+ Poi		0	0	
	Had 5+ Assists:		0	0	
	Had 3+ Blocks:		0	0	
	Had 3+ Steals:		2	2	
	Made 3+ 3-Poir	ntors	2	2	-
			1	1	
	Led Team in Sco				
	Led Team in Re	0	2	2	
	Led Team in As		0	0	
	Led Team in Ste		4	4	
	Led Team in Blo		5	5	1
		•			
	Double-Double		0	0	
			0	0	
AREER STATS			U	0	

2017-18

CHICAGO STATE

ALABAMA STATE

vs Louisiana

at Virginia Tech

PENN STATE

at Iowa State

SOUTHERN

vs Colorado

MICHIGAN

at Maryland

OHIO STATE

SOUTHERN UTAH

NORTHERN ILLINOIS

at Indiana

vs Drake

vs UAB

GRAMBLING STATE

vs South Dakota State

Opponent

 \searrow

CAREE	R STATS	5														
YEAR	G/GS	FG-A	РСТ	3-PT	РСТ	FT-A	РСТ	RB	AVG	PF-FO	AS	то	ВК	ST	PTS	AVG
Fresh.	19/9	46-88	.523	13-35	.371	25-35	.714	56	2.9	24-0	22	20	17	14	130	6.8

											-	-			<u> </u>	-		
vs. Grambling State (11/16/17)	Totals		9 321	46-88	.523	13-35	.371	25-35	.714	17	39	56	2.9	24 22	20	17	14 130	6.8
5 NT IOWA STATE (12/7/17)																		
s, last vs. Southern Utah (12/19/17)																		
/s. Southern (12/10/17)																		
rs. Chicago State (11/10/17)	Ranks seconPlayed a sea			•	,			•	, ,	ames	5 (Ma	aryla	nd 8	k Illin	ois)			
vs. Louisiana (11/20/17)	 Scored in do personal-be 	st four shots	in wir	n over So	outhe	rn Uni	versit	у					oints	and	deni	ed a	i gam	e and
LS MADE	 Grabbed a g Netted 12 p 		-							owa	State	e						
at Iowa State (12/7/17)	 Rejected a g 		00							versi	us Pe	enn S	State					
LS ATTEMPTED	Netted doub												Stat	e, So	uth (Dako	ta Sta	ite)
at Iowa State (12/7/17)	 Dished out a Scored 14 p 												oint	rang	e. ve	rsus	SDSU	
ELD GOALS MADE	Posted sease					•												
S GRAMBLING STATE (11/16/17)																		

- & Illinois)
- and denied a game and

Freshman • Forward • 6-11 • 225

GAME-BY-GAME STATS

min

19

20 2-6

27

28

25

14

20

15

26

23

20

10

21

10

8

3

*

* 8

Date

11/10/17

11/12/17

11/16/17

11/20/17

11/21/17

11/22/17

11/28/17

12/02/17

12/04/17

12/07/17

12/10/17

12/16/17

12/19/17 *

12/22/17 *

12/29/17 * 21

01/02/18

01/04/18

01/07/18

Newburgh, Indiana • New Castle HS

Total

fg-fga

2-4

6-8

3-6

5-5

0-3

2-4

1-1 1.000 0-0

4-8

7-14

2-5

2-3

4-5

1-2

3-8

1-3

1-3

0-0

3-Pointers

pct

.000 6-7

.500 0-0

.600

.000 3-5

.000 0-0

000 0-0

.000 0-0

.500 2-2 1.000

.200 1-3

.500 6-6 1.000 0 2 2 4.2 1 2

.000 1-1

.000

.000 1-1 1.000 0 1

.250 0-0

.000 0-0

1.000

.000 0-0

1.000

3fg-fga

3-5

2-2

pct

.500 0-1

.333 2-4

.750

.500 0-1

1.000

.000 0-1

.500 0-1

.500 2-4

.500 1-5

.400 1-2

.667 0-0

.800 0-1

.500 0-1

.375 1-4

.333 0-2

.333

.000 0-0

1-1

Free throws

pct

.857

.000 2 3

.500

.600

.500

.000

.000 2 4 6 4.1 1 0 1 0 1 4 8.6

.000 0 1

.333

1.000 0 0 0 3.8 2 0 2

.500

.000

.000

.000

.000

.000 0 0 0 2.9 2 0 1 0 1 0 6.8

ft-fta

2-4

2-4

1-2

0-0

0-0

Rebounds

3 4 4.0

6

0

1 2

2

5 6 4.0 3 1 0 1 1 12 8.2

4 8 4.4 4 4 0

4 4 3.8 0 4

1

0

1

1

0

0

1

0 1

def tot

avg pf

5.3 0

4.0 2

2 4.5

3 3.8

1 3.8

3.6 0 1 0 0 0 3 8.4

1

2 3.5 0

2 3.2

0 3.3

7

t/o blk stl pts avg

2

2

1

1

1

2

1 3.1 0 0 0 0 0 0 7.2

1

1 2 0

0

1

1 4

0 1

1

4 0 11 9.2

2

0 0

0

1 0

1

0 16 9.0

0

2

0 3 7.6

10 10.0

6 8.0

11.0

9 10.5

14 11.2

0 9.3

5 8.8

9

7

2 7.9

8.8

8.3

0

5 4.5 1 1 1 2 3

2 0 1 0 17

1

1 0 4 0

2 3 0 0 0

2 0 2 3 0 2 7.8

1

- te, South Dakota State)
- range, versus SDSU over Grambling State

twitter.com/iowahoops

35 CORDELL PEMSL

110

POINTS

SEASON: 15 VS. ALABAMA STATE (11/12/17) CAREER: 21 VS. STETSON (12/5/16)

REBOUNDS

SEASON: 14 AT VIRGINIA TECH (11/28/17) CAREER: 14 AT VIRGINIA TECH (11/28/17)

ASSISTS

SEASON: 6 AT VIRGINIA TECH (11/28/17) CAREER: 6 AT VIRGINIA TECH (11/28/17)

BLOCKS SEASON: 2 VS. COLORADO (12/22/17) CAREER: 3 VS. RUTGERS (1/8/17)

STEALS

SEASON: 2 VS. COLORADO (12/22/17) CAREER: 4 VS. SOUTH DAKOTA (3/15/17)

MINUTES

SEASON: 25 VS. COLORADO (12/22/17) Career: 34 at Nebraska (1/5/17)

FIFLD GOALS MADE

SEASON: 6 VS. ALABAMA STATE (11/12/17) CAREER: 9 VS. STETSON (12/5/16)

FIELD GOALS ATTEMPTED SEASON: 9 VS. ALABAMA STATE (11/12/17) CAREER: 12 VS. INDIANA (3/9/17)

3-POINT FIELD GOALS MADE SEASON: - - -

CAREER: ---

3-POINT FIELD GOALS ATTEMPTED SEASON: - - -CAREER: 1 VS. SETON HALL (11/17/16)

FREE THROWS MADE SEASON: 4 VS. COLORADO (12/22/17) CAREER: 6, 2x, LAST AT MICH. ST. (2/11/17)

FREE THROWS ATTEMPTED

Season: 8 vs. Alabama State (11/12/17) CAREER: 8, 2x, LAST VS. ALABAMA ST (11/12/17)

2017-18 GAME-BY-GAME STATS

				Tota	al	3-Point	ers	Free th	rows		Rebou	nds								
Opponent	Date	gs	min	fg-fga	pct	3fg-fga	pct	ft-fta	pct	off	def	tot	avg	pf	а	t/o	blk	stl	pts	avg
CHICAGO STATE	11/10/17		13	2-5	.400	0-0	.000	1-3	.333	1	4	5	5.0	4	1	2	0	0	5	5.0
ALABAMA STATE	11/12/17		24	6-9	.667	0-0	.000	3-8	.375	4	1	5	5.0	1	1	2	1	1	15	10.0
GRAMBLING STATE	11/16/17		13	0-0	.000	0-0	.000	3-4	.750	1	1	2	4.0	1	1	3	0	0	3	7.7
vs Louisiana	11/20/17		18	2-3	.667	0-0	.000	0-0	.000	1	7	8	5.0	2	1	2	1	0	4	6.8
vs South Dakota State	11/21/17		12	0-1	.000	0-0	.000	2-2	1.000	0	3	3	4.6	1	2	1	0	0	2	5.8
vs UAB	11/22/17		16	0-1	.000	0-0	.000	1-4	.250	0	5	5	4.7	0	4	0	1	0	1	5.0
at Virginia Tech	11/28/17		21	2-8	.250	0-0	.000	2-2	1.000	7	7	14	6.0	1	6	0	1	0	6	5.1
PENN STATE	12/02/17		19	4-6	.667	0-0	.000	2-4	.500	0	5	5	5.9	2	1	2	0	0	10	5.8
at Indiana	12/04/17		18	1-4	.250	0-0	.000	0-1	.000	0	2	2	5.4	2	1	2	1	1	2	5.3
at Iowa State	12/07/17		17	5-6	.833	0-0	.000	0-0	.000	4	4	8	5.7	1	3	1	0	0	10	5.8
vs Drake	12/16/17		12	2-3	.667	0-0	.000	2-3	.667	3	5	8	5.9	1	1	1	0	0	6	5.8
SOUTHERN UTAH	12/19/17		9	3-3	1.000	0-0	.000	2-2	1.000	0	4	4	5.8	1	0	1	0	1	8	6.0
vs Colorado	12/22/17		25	3-7	.429	0-0	.000	4-5	.800	4	4	8	5.9	1	2	1	2	0	10	6.3
NORTHERN ILLINOIS	12/29/17		23	4-8	.500	0-0	.000	1-2	.500	0	4	4	5.8	2	4	1	1	1	9	6.5
MICHIGAN	01/02/18		17	2-3	.667	0-0	.000	2-2	1.000	0	4	4	5.7	2	2	0	0	0	6	6.5
OHIO STATE	01/04/18		18	0-1	.000	0-0	.000	1-2	.500	0	5	5	5.6	1	1	2	0	0	1	6.1
at Maryland	01/07/18		21	0-2	.000	0-0	.000	2-2	1.000	0	2	2	5.4	1	2	3	0	0	2	5.9
at Illinois	01/11/18		7	2-2	1.000	0-0	.000	0-0	.000	2	1	3	5.3	4	0	2	0	0	4	5.8
Totals		0	303	38-72	.528	0-0	.000	28-46	.609	27	68	95	5.3	28	33	26	8	4	104	5.8

Sophomore • Forward • 6-8 • 240

Dubuque, Iowa • Wahlert HS

Attempted at least one free throw in 15 of 18 games played

- Ranks fourth on the squad in rebounding, pulling down 5.3 per contest
- Grabbed eight rebounds and scored six points in 26-point win over Drake
- Posted team highs in rebounding (8), assists (2), and blocks (2) while also scoring 10 points in win over Colorado
- . Missed Southern University game due to deep laceration of right leg sustained at Iowa State

- Registered 10 points, three assists, and a team-best eight rebounds before leaving game due to injury at ISU
- Posted game and career highs in rebounding (14) and assists (6), while also scoring six points and rejecting one shot at Virginia Tech
- Tallied a game-best 15 points, bolstered by 6-of-9 shooting from the field, in Iowa's win over Alabama State
 - Shared team high assists honors with a season-best four in Iowa's win over UAB
- Made a school single-season record 61.7 percent of his field goal attempts as a freshman, besting Russ Millard's 60.9 percent set in 1996

PRODUCTION TRACKER

	Season	Career
Scored 10+ Points:	4	19
Scored 15+ Points:	1	6
Scored 20+ Points:	0	1
Had 5+ Assists:	1	2
Had 3+ Blocks:	0	1
Had 3+ Steals:	0	0
Made 3+ 3-Pointers:	0	0
Led Team in Scoring:	1	3
Led Team in Rebounding:	4	10
Led Team in Assists:	3	3
Led Team in Steals:	1	6
Led Team in Blocks:	2	11
Double-Double:	0	1



CAREER	R STATS															
YEAR	G/GS	FG-A	РСТ	3-PT	РСТ	FT-A	РСТ	RB	AVG	PF-FO	AS	то	ВК	ST	PTS	AVG
Fresh.	34/14	116-188	.617	0-1	.000	69-120	.575	169	5.0	84-0	37	53	24	25	301	8.9
Soph.	18/0	38-72	.528	0-0	.000	28-46	.609	95	5.3	28-0	33	26	8	4	104	5.8
TOTALS	52/14	154-260	.592	0-1	.000	97-166	.584	264	5.1	112-0	70	79	32	29	405	7.8

twitter.com/iowahoops

facebook.com/hawkeyehoops

hawkeyebasketball.com

11 CHARLIE ROSE

Senior • Guard • 6-4 • 190 Elmhurst, Illinois • York Community



POINTS

SEASON: 2 VS. DRAKE (12/16/17) CAREER: 3 VS. NORTH DAKOTA ST (11/17/14)

REBOUNDS

SEASON: 1, 3X, LAST VS. SOUTHERN UTAH (12/19/17) CAREER: 1, 4X, LAST VS. SOUTHERN UTAH (12/19/17)

ASSISTS

SEASON: 1, 2x, LAST VS. N. ILLINOIS (12/29/17) CAREER: 1, 3X, LAST VS. SOUTHERN UTAH (12/19/17)

BLOCKS

SEASON: - - -CAREER: - - -

STEALS

SEASON: - - -CAREER: - - -

MINUTES

SEASON: 3 VS. CHICAGO STATE (11/10/17) CAREER: 3, 4X, LAST VS. CHICAGO ST (11/10/17)

FIELD GOALS MADE

SEASON: 1 VS. DRAKE (12/16/17) CAREER: 1, 3X, LAST VS. DRAKE (12/16/17)

FIELD GOALS ATTEMPTED

SEASON: 2 VS. ALABAMA STATE (11/12/17) CAREER: 2, 2x, LAST VS. ALABAMA ST (11/12/17)

3-POINT FIELD GOALS MADE SEASON: - - -

CAREER: 1 VS. NORTH DAKOTA ST (11/17/14)

3-POINT FIELD GOALS ATTEMPTED SEASON: 1, 3x, LAST VS. SOUTHERN UTAH (12/19/17)

CAREER: 1, 4X, LAST VS. SOUTHERN UTAH (12/19/17)

FREE THROWS MADE SEASON: - - -CAREER: - - -

FREE THROWS ATTEMPTED SEASON: - - -

CAREER: - - -

CAREE	R STATS			
YEAR	G/GS	FG-A	РСТ	

TOTALS	21/0	4-9	.444	1-5	.20
Senior	6/0	2-5	.400	0-3	.00
Junior	7/0	1-3	.333	0-1	.00

2017-18 GAME-BY-GAME STATS

				Tot	al	3-Point	ers	Free th	rows		Rebou	nds								
Opponent	Date	gs	min	fg-fga	pct	3fg-fga	pct	ft-fta	pct	off	def	tot	avg	pf	а	t/o	blk	stl	pts	avg
CHICAGO STATE	11/10/17		3	0-0	.000	0-0	.000	0-0	.000	0	0	0	0.0	1	0	0	0	0	0	0.0
ALABAMA STATE	11/12/17		4	1-2	.500	0-1	.000	0-0	.000	1	0	1	0.5	0	0	1	0	0	2	1.0
SOUTHERN	12/10/17		2	0-1	.000	0-1	.000	0-0	.000	0	1	1	0.7	0	0	0	0	0	0	0.7
vs Drake	12/16/17		1	1-1	1.000	0-0	.000	0-0	.000	0	0	0	0.5	0	0	0	0	0	2	1.0
SOUTHERN UTAH	12/19/17		2	0-1	.000	0-1	.000	0-0	.000	0	1	1	0.6	0	1	1	0	0	0	0.8
NORTHERN ILLINOIS	12/29/17		2	0-0	.000	0-0	.000	0-0	.000	0	0	0	0.5	0	1	0	0	0	0	0.7
Totals		0	14	2-5	.400	0-3	.000	0-0	.000	1	2	3	0.5	1	2	2	0	0	4	0.7

- Non-scholarship athlete ٠
- Had an assist in victory over Northern Illinois last Friday .
- . Played in six games this season, scoring his first bucket in Iowa's win over Alabama State
- . Scored a bucket in the remaining seconds in Iowa's 26-point win over Drake

PRODUCTION TRACKER

	Season	Career	
Scored 10+ Points:	0	0	
Scored 15+ Points:	0	0	
Scored 20+ Points:	0	0	
Had 5+ Assists:	0	0	
Had 3+ Blocks:	0	0	011 20
Had 3+ Steals:	0	0	
Made 3+ 3-Pointers:	0	0	
Led Team in Scoring:	0	0	
Led Team in Rebounding:	0	0	
Led Team in Assists:	0	0	
Led Team in Steals:	0	0	A REAL PROPERTY AND A REAL
Led Team in Blocks:	0	0	A REAL PROPERTY AND ADDRESS OF TAXABLE PARTY.
Double-Double:	0	0	A CONTRACTOR OF THE OWNER

3-PT РСТ FT-A РСТ RB AVG PF-FO AS то ST PTS AVG BK G/GS FG-A РСТ 1.000 0-0 .000 0 0.0 0-0 0.4 Fresh. 8/0 1-1 1.000 1-1 1 1 0 0 3 00 0-0 .000 1 0.2 3-0 0 0 2 0.3 1 1 00 0-0 .000 3 0.5 1-0 2 2 0 0 4 0.7 0-0 4 0.2 9 00 .000 4-0 4 4 0 0 0.4 \times \ge

twitter.com/iowahoops

facebook.com/hawkeyehoops

hawkeyebasketball.com

20 RILEY TILL


RS-Freshman • Forward • 6-7 • 200 Dubuque, Iowa • Wahlert HS



2017-18 GAME-BY-GAME STATS

				Tota	al	3-Point	ers	Free th	rows		Rebou	nds	1							
Opponent	Date	gs	min	fg-fga	pct	3fg-fga	pct	ft-fta	pct	off	def	tot	avg	pf	а	t/o	blk	stl	pts	avg
CHICAGO STATE	11/10/17		5	0-0	.000	0-0	.000	0-0	.000	0	1	1	1.0	0	0	1	0	1	0	0.0
ALABAMA STATE	11/12/17		4	0-1	.000	0-1	.000	0-0	.000	0	0	0	0.5	0	0	0	0	0	0	0.0
vs South Dakota State	11/21/17		0	0-0	.000	0-0	.000	0-0	.000	0	0	0	0.3	0	0	0	0	0	0	0.0
SOUTHERN	12/10/17		4	0-2	.000	0-2	.000	0-0	.000	0	0	0	0.3	1	0	0	0	0	0	0.0
vs Drake	12/16/17		2	0-0	.000	0-0	.000	0-0	.000	0	0	0	0.2	0	0	0	0	0	0	0.0
SOUTHERN UTAH	12/19/17		3	1-1	1.000	0-0	.000	0-0	.000	0	0	0	0.2	1	0	0	0	0	2	0.3
NORTHERN ILLINOIS	12/29/17		2	0-1	.000	0-1	.000	0-0	.000	0	0	0	0.1	0	0	0	0	1	0	0.3
Totals		0	20	1-5	.200	0-4	.000	0-0	.000	0	1	1	0.1	2	0	1	0	2	2	0.3

YE/	AR	G/GS	FG-A	РСТ	3-PT	РСТ	FT-A	РСТ	RB	AVG	PF
GA	REER	STATS									
	SEASON: FREE TH SEASON:	ROWS A	TTEMPTE	D		Led Team Led Team	+ Points: + Points: sists: ocks: eals: 3-Pointers: in Scoring: in Rebound in Assists: in Steals: in Blocks:		Season 0 0 0 0 0 0 0 0 0 0 0 0 0 0 0 0 0 0 0	Career 0 0 0 0 0 0 0 0 0 0 0 0 0 0 0 0 0 0	
	SEASON: 3-POINT SEASON: 3-POINT SEASON: FREE TH	2 vs. Sou FIELD G FIELD G 7 FIELD G 2 vs. Sou ROWS N	TEMPTED THERN (12 OALS MAI OALS ATT THERN (12 IADE	DE EMPTED		PRODI	JCTION '	TRACI	(ER		
SEASON /	SEASON: STEALS SEASON: MINUTE SEASON: FIELD G	1, 2х, las [.] S 5 vs. Сніс OALS MA	cago State	NOIS (12/29) = (11/10/17) AH (12/19/1)	Had a sPlayed	holarship at steal in victo limited min rted last sea	ory over iutes in s	even games	s this seaso	
SON / CAREER STATS	REBOUN	ids 1 vs. Ala		ан (12/19/1 е (11/12/17	ŕ						



CAREER	STATS															
YEAR	G/GS	FG-A	РСТ	3-PT	РСТ	FT-A	РСТ	RB	AVG	PF-FO	AS	то	ВК	ST	PTS	AVG
Fresh.	7/0	1-5	.200	0-4	.000	0-0	.000	1	0.1	2-0	0	1	0	2	2	0.3





Senior • Forward • 6-9 • 220 Frankfurt, Germany • Point Pleasant Beach HS (NJ)

017-18 GAME-BY-GAME STATS

				Tota	ı	3-Point	ers	Free th	rows		Rebou	nds								
Opponent	Date	gs	min	fg-fga	pct	3fg-fga	pct	ft-fta	pct	off	def	tot	avg	pf	а	t/o	blk	stl	pts	avg
CHICAGO STATE	11/10/17		8	0-1	.000	0-1	.000	1-2	.500	0	3	3	3.0	2	0	2	1	0	1	1.0
ALABAMA STATE	11/12/17		8	1-2	.500	0-0	.000	0-2	.000	2	2	4	3.5	0	1	0	0	0	2	1.5
vs South Dakota State	11/21/17		2	0-0	.000	0-0	.000	0-0	.000	0	0	0	2.3	0	0	0	0	0	0	1.0
vs UAB	11/22/17		2	0-0	.000	0-0	.000	0-0	.000	0	0	0	1.8	0	0	1	0	0	0	0.8
at Indiana	12/04/17		2	0-1	.000	0-0	.000	0-0	.000	0	0	0	1.4	0	0	1	0	0	0	0.6
SOUTHERN	12/10/17		4	0-0	.000	0-0	.000	0-0	.000	0	1	1	1.3	0	0	0	0	0	0	0.5
vs Drake	12/16/17		2	0-0	.000	0-0	.000	0-0	.000	0	0	0	1.1	0	0	1	0	0	0	0.4
SOUTHERN UTAH	12/19/17		3	0-0	.000	0-0	.000	0-0	.000	0	1	1	1.1	0	1	0	1	0	0	0.4
NORTHERN ILLINOIS	12/29/17		4	0-0	.000	0-0	.000	0-0	.000	0	0	0	1.0	0	0	0	0	0	0	0.3
Totals		0	35	1-4	.250	0-1	.000	1-4	.250	2	7	9	1.0	2	2	5	2	0	3	0.3

POINTS

SEASON: 2 VS. ALABAMA STATE (11/12/17) CAREER: 18 VS. COPPIN STATE (11/15/15)

REBOUNDS

SEASON: 4 VS. ALABAMA STATE (11/12/17) CAREER: 10, 2x, LAST VS. SETON HALL (11/17/16)

ASSISTS

SEASON: 1, 2X, LAST VS. SOUTHERN UTAH (12/19/17) CAREER: 6 VS. OHIO STATE (1/28/17)

BLOCKS

SEASON: 1, 2X, LAST VS. SOUTHERN UTAH (12/19/17) CAREER: 5 VS. RUTGERS (1/8/17)

STEALS SEASON: - - -CAREER: 3 AT MARQUETTE (11/19/15)

MINUTES

SEASON: 8, 2x, LAST VS. ALABAMA ST (11/12/17) CAREER: 28 VS. DRAKE (12/19/15)

FIELD GOALS MADE SEASON: 1 VS. ALABAMA STATE (11/12/17) CAREER: 7 VS. COPPIN STATE (11/15/15)

FIELD GOALS ATTEMPTED SEASON: 2 VS. ALABAMA STATE (11/12/17) CAREER: 10, 2x, LAST VS. UMKC (12/5/15)

3-POINT FIELD GOALS MADE SEASON: - - -

CAREER: 3 VS. COPPIN STATE (11/15/15)

3-POINT FIELD GOALS ATTEMPTED SEASON: 2 VS. ALABAMA STATE (11/12/17)

CAREER: 5, 2X, LAST VS. COPPIN ST (11/15/15)

FREE THROWS MADE SEASON: 1 VS. CHICAGO STATE (11/10/17) CAREER: 6, 2X, LAST VS. KENN. ST. (11/11/16)

FREE THROWS ATTEMPTED SEASON: 2, 2x, LAST VS. ALABAMA ST (11/12/17)

CAREER: 10, 2x, LAST VS. KENN. ST. (11/11/16)

Played eight minutes and scored in each of Iowa's first two games of the season

Career

9

2

0

1

2

1 1

1

5

0

5

8

1

Seen limited minutes in nine games ٠

PRODUCTION TRACKER

	Season
Scored 10+ Points:	0
Scored 15+ Points:	0
Scored 20+ Points:	0
Had 5+ Assists:	0
Had 3+ Blocks:	0
Had 3+ Steals:	0
Made 3+ 3-Pointers:	0
Led Team in Scoring:	0
Led Team in Rebounding:	0
Led Team in Assists:	0
Led Team in Steals:	0
Led Team in Blocks:	0
Double-Double:	0



CAREEI	R STATS															
YEAR	G/GS	FG-A	РСТ	3-PT	РСТ	FT-A	РСТ	RB	AVG	PF-FO	AS	то	BK	ST	PTS	AVG
Fresh.	33/0	26-72	.361	5-27	.185	11-21	.524	61	1.8	25-0	14	23	7	8	68	2.1
Soph.	33/1	69-166	.416	27-60	.450	34-58	.586	119	3.6	40-0	27	25	12	16	199	6.0
Junior	32/7	34-97	.351	10-42	.238	35-52	.673	102	3.2	31-0	38	31	9	5	113	3.5
Senior	9/0	1-4	.250	0-1	.000	1-4	.250	9	1.0	2-0	2	5	2	0	3	0.3
TOTALS	107/8	130-339	.383	42-130	.323	81-135	.600	291	2.7	98-0	81	84	30	29	383	3.6
								-				N	-			

twitter.com/iowahoops 📉 facebook.com/hawkeyehoops 📉 hawkeyebasketball.com 📉 hawkeyesports.com

AHMAD WAGNER

POINTS

Season: 11 vs. SDSU (11/21/17) Career: 12, 4x, last at Illinois (1/25/17)

REBOUNDS

Season: 7 vs. Alabama State (11/12/17) Career: 9, 2x, last vs. Savannah St (11/13/16)

ASSISTS

Season: 4, 2x, last vs. N. Illinois (12/29/17) Career: 5 at Northwestern (1/15/17)

BLOCKS

SEASON: 1, 2X, LAST AT IOWA STATE, 12/7/17 CAREER: 4 VS. KENNESAW STATE (11/11/16)

STEALS

Season: 1, 4x, last vs. SDSU (11/21/17) Career: 3 vs. Northwestern (1/31/16)

MINUTES

Season: 20 at Indiana (12/4/17) Career: 26 vs. Northern Iowa (12/17/16)

FIELD GOALS MADE SEASON: 5 VS. SDSU (11/21/17) CAREER: 5, 3X, LAST VS. SDSU (11/21/17)

FIELD GOALS ATTEMPTED Season: 8 at Indiana (12/4/17)

Career: 8, 2x, last at Indiana (12/4/17)

3-POINT FIELD GOALS MADE

Season: 1, 2x, last vs. SDSU (11/21/17) Career: 1, 2x, last vs. SDSU (11/21/17)

3-POINT FIELD GOALS ATTEMPTED SEASON: 1, 4X, LAST VS. DRAKE (12/16/17) CAREER: 1, 7X, LAST VS. DRAKE (12/16/17)

FREE THROWS MADE SEASON: 2 VS. CHICAGO STATE (11/10/17) CAREER: 6 VS. MARYLAND (1/19/17)

FREE THROWS ATTEMPTED SEASON: 4 vs. CHICAGO STATE (11/10/17)

CAREER: 8 VS. MARYLAND (1/19/17)

CAREER STATS

YEAR	G/GS	FG-A	РСТ	3-PT	РСТ	FT-A	РСТ	RB	AVG	PF-FO	AS	то	BK	ST	PTS	AVG
Fresh.	32/0	32-47	.681	0-1	.000	19-37	.514	84	2.6	49-2	6	11	13	9	83	2.6
Soph.	34/18	63-123	.512	0-2	.000	38-82	.463	116	3.4	71-0	46	30	14	27	164	4.8
Junior	17/6	13-30	.433	2-6	.333	4-11	.364	38	2.2	25-0	15	13	2	5	32	1.9
TOTALS	83/24	108-200	.540	2-9	.222	61-130	.469	238	2.9	145-2	67	54	29	41	279	3.4

2017-18 GAME-BY-GAME STATS

				Tota	il I	3-Poin	ters	Free th	rows		Rebou	nds								
Opponent	Date	gs	min	fg-fga	pct	3fg-fga	pct	ft-fta	pct	off	def	tot	avg	pf	а	t/o	blk	stl	pts	avg
CHICAGO STATE	11/10/17	*	19	0-2	.000	0-0	.000	2-4	.500	2	4	6	6.0	2	4	1	0	0	2	2.0
ALABAMA STATE	11/12/17	*	12	2-3	.667	1-1	1.000	0-2	.000	4	3	7	6.5	1	1	1	0	1	5	3.5
GRAMBLING STATE	11/16/17	*	12	0-0	.000	0-0	.000	1-2	.500	0	1	1	4.7	0	1	2	1	1	1	2.7
vs Louisiana	11/20/17	*	11	0-1	.000	0-0	.000	0-0	.000	0	1	1	3.8	1	1	2	0	1	0	2.0
vs South Dakota State	11/21/17	*	17	5-6	.833	1-1	1.000	0-0	.000	2	1	3	3.6	3	1	1	0	1	11	3.8
at Virginia Tech	11/28/17	*	12	1-3	.333	0-0	.000	0-0	.000	1	1	2	3.3	1	0	1	0	0	2	3.5
PENN STATE	12/02/17		10	1-2	.500	0-0	.000	0-0	.000	0	1	1	3.0	2	0	0	0	0	2	3.3
at Indiana	12/04/17		20	2-8	.250	0-1	.000	0-0	.000	4	0	4	3.1	4	0	1	0	1	4	3.4
at Iowa State	12/07/17		5	1-1	1.000	0-0	.000	0-0	.000	0	1	1	2.9	0	0	1	1	0	2	3.2
SOUTHERN	12/10/17		11	0-0	.000	0-0	.000	1-2	.500	0	3	3	2.9	3	0	1	0	0	1	3.0
vs Drake	12/16/17		7	0-1	.000	0-1	.000	0-0	.000	1	0	1	2.7	1	1	0	0	0	0	2.7
SOUTHERN UTAH	12/19/17		1	0-0	.000	0-0	.000	0-0	.000	0	0	0	2.5	0	0	0	0	0	0	2.5
NORTHERN ILLINOIS	12/29/17		11	0-1	.000	0-1	.000	0-0	.000	1	2	3	2.5	2	4	0	0	0	0	2.3
MICHIGAN	01/02/18		8	0-0	.000	0-0	.000	0-0	.000	0	0	0	2.4	1	1	0	0	0	0	2.1
OHIO STATE	01/04/18		9	0-0	.000	0-0	.000	0-1	.000	2	1	3	2.4	2	1	0	0	0	0	2.0
at Maryland	01/07/18		10	1-2	.500	0-1	.000	0-0	.000	1	1	2	2.4	1	0	1	0	0	2	2.0
at Illinois	01/11/18		2	0-0	.000	0-0	.000	0-0	.000	0	0	0	2.2	1	0	1	0	0	0	1.9
Totals		6	177	13-30	.433	2-6	.333	4-11	.364	18	20	38	2.2	25	15	13	2	5	32	1.9

Junior • Forward • 6-7 • 235

Yellow Springs, Ohio • Wayne HS

- Tied a career high with four assists in win over Northern Illinois
- Started the first five games of the season
- Missed two games due to injury: UAB (shoulder) and Colorado (ankle)
- Made his first career 3-pointer in the first half of win over Alabama State
- Netted a season-best 11 points, including making second career triple, versus SDSU at Cayman Islands Classic

PRODUCTION TRACKER

	Season	Career	
Scored 10+ Points:	1	6	
Scored 15+ Points:	0	0	
Scored 20+ Points:	0	0	
Had 5+ Assists:	0	1	
Had 3+ Blocks:	0	1	
Had 3+ Steals:	0	1	
Made 3+ 3-Pointers:	0	0	
Led Team in Scoring:	0	0	372 0
Led Team in Rebounding:	1	2	1
Led Team in Assists:	0	2	A DALE DO
Led Team in Steals:	1	7	10.12.10
Led Team in Blocks:	1	6	
Double-Double:	0	0	

facebook.com/hawkeyehoops

hawkeyebasketball.com

hawkeyesports.com

 \sim



GAME-BY-GAME RESULTS

Overall:	10-9 Big Ten:	1-5	Home:	6-3 Away:	1-4	Neutral:	3-2
Date	Opponent	Result	Attend.	Top Scorer		Top Rebounder	
Nov. 10	Chicago State	W, 95-62	12,100	Luka Garza, 16		Wagner/Cook, 6	
Nov. 12	Alabama State	W, 92-58	11,637	Cordell Pemsl, 15		Luka Garza, 13	
Nov. 16	Grambling State	W, 85-74	10,540	Jack Nunge, 17		Luka Garza, 9	
^ Nov. 20	vs. Louisiana	L, 71-80	1,200	Isaiah Moss, 24		Cordell Pemsl, 8	
^ Nov. 21	vs. South Dakota State	L, 72-80	1,275	Isaiah Moss, 18		Luka Garza, 10	
^ Nov. 22	vs. UAB	W, 95-85	1,020	Jordan Bohannon, 30		Luka Garza, 7	
\$ Nov. 28	at Virginia Tech	L, 55-79	7,101	Tyler Cook, 16		Cordell Pemsl, 14	
* Dec. 2	Penn State	L, 73-77	12,805	Tyler Cook, 23		Tyler Cook, 12	
* Dec. 4	at Indiana	L, 64-77	17,222	Brady Ellingson, 16		Jack Nunge, 6	
+ Dec. 7	at Iowa State	L, 78-84	14,384	Jordan Bohannon, 19		Nunge/Cook/Pemsl, 8	
Dec. 10	Southern	W, 91-60	11,397	Luka Garza, 23		Luka Garza, 13	
# Dec. 16	vs. Drake	W, 90-64	13,828	Tyler Cook, 23		Nicholas Baer, 14	
Dec. 19	Southern Utah	W, 92-64	10,220	Luka Garza, 17		Nicholas Baer, 10	
@ Dec. 22	vs. Colorado	W, 80-73	3,250	Moss/Dailey, 16		Cordell Pemsl, 8	
Dec. 29	Northern Illinois	W, 98-75	14,665	Luka Garza, 25		Luka Garza, 7	
* Jan. 2	Michigan	L, 68-75	11,363	Tyler Cook, 28		Tyler Cook, 8	
* Jan. 4	Ohio State	L, 81-92	10,933	Tyler Cook, 21		Tyler Cook, 9	
* Jan. 7	at Maryland	L, 73-91	13,352	Isaiah Moss, 25		Nicholas Baer, 11	
* Jan. 11	at Illinois	W, 104-97	11,326	Jordan Bohannon, 29		Tyler Cook, 13	

^ - Cayman Islands Classic -- George Town, Cayman Islands

- \$ Big Ten/ACC Challenge
- + Iowa Corn Cy-Hawk Series
- # The Hy-Vee Classic -- Des Moines, Iowa

@ - Played in Sioux Falls, South Dakota

* - Big Ten Conference Game

% - Big Ten Tournament -- New York City

Attendance Summary	Games	Totals	Average
Home	9	105,660	11,740
Away	5	63,385	12,677
Neutral	5	20,573	4,114
Totals	19	189,618	9,980





😪 🛛 GAME-BY-GAME STATISTICS

Team	Score	FG-A	РСТ	3-PT. FG	РСТ	FT-A	РСТ	REB	PF	AS	то	BS	ST
at Iowa	95	31-52	.596	12-22	.545	21-35	.600	38	19	23	17	7	8
Chicago State	62	23-61	.377	6-26	.231	10-18	.556	33	33	10	20	2	9
at Iowa	92	32-68	.471	11-29	.379	17-33	.515	53	14	25	9	6	9
Alabama State	58	24-64	.375	4-14	.286	6-11	.545	38	22	10	17	6	5
at Iowa	85	25-46	.543	8-20	.400	27-36	.750	36	14	20	13	6	8
Grambling State	74	29-68	.426	10-24	.417	6-6	1.000	27	25	19	11	2	7
lowa	71	22-60	.367	6-19	.316	21-26	.808.	39	19	10	15	2	6
vs. Louisiana	80	30-61	.492	5-21	.238	15-22	.682	39	23	25	13	5	9
lowa	72	28-55	.509	8-21	.381	8-15	.533	35	17	16	15	3	4
vs. South Dakota State	80	27-61	.443	10-20	.500	16-19	.842	32	15	10	11	1	9
lowa	95	30-50	.600	8-13	.615	27-35	.771	29	18	18	11	4	3
vs. UAB	85	31-69	.449	7-25	.280	16-18	.889	35	22	15	9	1	7
lowa	55	22-66	.333	5-20	.250	6-10	.600	44	20	11	14	5	5
at Virginia Tech	79	25-58	.431	7-23	.304	22-28	.786	40	13	15	10	4	6
at Iowa	73	28-55	.509	4-12	.333	13-21	.619	39	15	16	18	6	5
Penn State	77	28-64	.438	12-23	.522	9-11	.818	30	22	19	14	7	8
lowa	64	25-65	.385	10-24	.417	4-9	.444	42	20	17	18	6	6
at Indiana	77	27-66	.409	8-21	.381	15-23	.652	47	16	14	10	6	11
lowa	78	33-74	.446	11-36	.306	1-8	.125	53	19	23	18	3	2
at Iowa State	84	30-65	.462	9-27	.333	15-20	.750	31	13	16	8	1	9
at Iowa	91	28-63	.444	13-32	.406	22-28	.786	46	15	22	7	8	6
Southern	60	21-70	.300	3-21	.143	15-20	.750	45	22	4	11	2	4
lowa	90	37-67	.552	6-18	.333	10-15	.667	41	14	23	14	2	10
vs. Drake	64	24-55	.436	9-26	.346	7-9	.778	24	17	14	19	2	6
at Iowa	92	35-67	.522	6-22	.273	16-21	.762	48	11	25	12	6	7
Southern Utah	64	24-61	.393	8-26	.308	8-14	.571	29	22	17	12	0	6
lowa	80	26-53	.491	3-15	.200	25-36	.694	43	15	13	19	5	4
vs. Colorado	73	29-68	.426	6-23	.261	9-17	.529	31	25	10	11	2	12
at Iowa	98	36-62	.581	12-26	.462	14-21	.667	35	8	34	8	8	7
Northern Illinois	75	30-69	.435	8-22	.364	7-10	.700	35	17	13	12	1	8
at Iowa	68	25-52	.481	6-15	.400	12-17	.706	31	14	16	13	4	4
Michigan	75	28-57	.491	11-25	.440	8-10	.800	30	15	18	10	0	8
at Iowa	81	29-68	.426	7-17	.412	16-23	.696	40	20	17	11	5	1
Ohio State	92	35-66	.530	7-20	.350	15-23	.652	38	22	16	9	5	6
lowa	73	28-57	.491	11-2	.524	6-10	.600	28	10	17	17	3	2
at Maryland	91	34-60	.567	4-17	.235	19-25	.760	31	14	19	9	1	2
lowa	104	32-64	.500	7-24	.292	33-40	.825	45	17	14	17	4	8
at Illinois (OT)	97	36-74	.486	14-30	.467	11-14	.786	26	31	22	14	3	5





SEASON & CAREER BESTS/THE LAST TIME...

Season Bests

Player	Points	3-Pointers	Rebounds	Assists	Blocks	Steals
Nicholas Baer	11, Drake	2, Iowa State	14, Drake	5, Drake	3, Indiana	5, Drake
Jordan Bohannon	30, UAB	6, UAB	6, Colorado	10, Ohio State		2, Grambling St
Tyler Cook	29, UAB	1, Indiana	13, Illinois	5, Iowa State	2, four times	3, Illinois
Maishe Dailey	16, Colorado	3, Southern	6, Iowa State	4, twice	1, Illinois	2, Alabama State
Brady Ellingson	16, Indiana	3, three times	4, Iowa State	5, Iowa State	1, twice	2, Iowa State
Luka Garza	25, NIU	3, NIU	13, twice	2, four times	5, NIU	2, Grambling St
Ryan Kriener	6, Southern	1, twice	4, five times	4, Alabama State	2, Chicago State	3, Drake
Connor McCaffery	5, Southern	1, Southern	3, Southern	4, Southern		1, twice
Isaiah Moss	25, Maryland	4, three times	4, twice	5, NIU	1, three times	2, three times
Jack Nunge	17, Grambling St	3, Grambling St	8, Iowa State	4, twice	4, Southern	4, Chicago State
Cordell Pemsl	15, Alabama State		14, Virginia Tech	6, Virginia Tech	2, Colorado	1, four times
Charlie Rose	2, twice		1, three times	1, twice		
Riley Till	2, Southern Utah		1, Chicago State			1, twice
Dom Uhl	2, Alabama State		4, Alabama State	1, twice	1, twice	
Ahmad Wagner	11, SDSU	1, twice	7, Alabama State	4, twice	1, twice	1, five times

Career Bests

Player	Points	3-Pointers	Rebounds	Assists	Blocks	Steals
Nicholas Baer	20, Penn State, '17	4, three times	14, Drake, '17	6, Savannah St, '16	6, twice	5, Drake, '17
Jordan Bohannon	30, UAB, '17	8, Maryland, '17	6, Colorado, '17	13, TCU, '17	1, Nebraska '17	4, twice
Tyler Cook	29, UAB, '17	1, three times	13, Illinois '18	5, Iowa State, '17	2, four times	3, twice
Maishe Dailey	16, Colorado, '17	3, Southern, '17	7, Delaware St, '16	4, twice	1, twice	2, twice
Brady Ellingson	23, Savannah St, '16	5, Ohio State, '17	4, twice	5, three times	1, twice	2, twice
Luka Garza	25, NIU, '17	3, NIU, '17	13, twice	2, four times	5, NIU, '17	3, Drake, '17
Ryan Kriener	14, twice	1, three times	7, Ohio State	4, Alabama St, '17	3, twice	2, three times
Connor McCaffery	5, Southern, '17	1, Southern, '17	3, Southern, '17	4, Southern, '17		1, twice
Isaiah Moss	25, Maryland, '18	5, Stetson, '16	6, Stetson, '16	5, twice	2, three times	5, Indiana, '17
Jack Nunge	17, Grambling St, '17	3, Grambling St, '17	8, Iowa State, '17	4, twice	4, Southern, '17	4, Chicago St, '17
Cordell Pemsl	21, Stetson, '16		14, Virginia Tech, '17	6, Virginia Tech, '17	3, Rutgers, '17	4, South Dakota, '17
Charlie Rose	3, NDSU, '14	1, NDSU, '14	1, four times	1, four times		
Riley Till			1, Chicago St, '17			1, twice
Dom Uhl	18, Coppin St, '15	3, Coppin St, '15	10, twice	6, Ohio State, '17	5, Rutgers, '17	3, Marquette, '15
Ahmad Wagner	12, four times	1, twice	9, twice	5, Northwestern, '17	7 4, KSU, '16	3, Northwestern, '16

The Last Time a Player . . .

Had 30 or more points Iowa -- 30, Jordan Bohannon vs. UAB, 11/22/17 Opponent -- 34, Glynn Watson Jr., Nebraska, 1/5/17

Made at least 90% of his FGA (10 att.) Iowa -- .900 (9-10), Aaron White vs. Md.-Eastern Shore, 11/14/13 Opponent -- .900 (9-10), E.J. Singler, Oregon, 3/18/12

Made 100% of his FTA (10 att.)

Iowa -- 1.000 (10-10), Jordan Bohannon at Illinois 1/11/18 Opponent -- 1.000 (12-12), Bonzie Colson, Notre Dame, 11/29/16

Had 15 or more rebounds

Iowa -- 18, Adam Woodbury vs. Wisconsin, 2/24/16 Opponent --17, Bonzie Colson, Notre Dame 11/29/16

Had 10 or more assists

Iowa -- 10, Jordan Bohannon vs. Ohio State, 1/4/18 Opponent -- 10, Nick Weiler-Babb, Iowa State, 12/7/17

Had 5 or more blocks Iowa -- 5, Luka Garza vs. Northern Illinois, 12/29/17 Opponent -- 5, Alex Olah, Northwestern, 2/15/15

Had 5 or more steals

Iowa -- 5, Nicholas Baer vs. Drake, 12/16/17 Opponent -- 5, Tevin King, South Dakota State, 11/21/17

The Last Time a Team . . .

Scored 100 or more points Iowa -- 104 at Illinois, 1/11/18 Opponent -- 101 by Minnesota, 2/8/17

Scored 40 or fewer points Iowa -- 40 at Wisconsin, 3/3/10 Opponent -- 39 by UNC Wilmington, 11/8/13

Won an overtime game Iowa -- 96-90 (OT) vs. Indiana, 2/21/17 Opponent -- 95-92 (OT) by TCU, 3/19/17

Made at least 60% of its FGA (20 att.) Iowa -- .600 (30-50) vs. UAB, 11/22/17 Opponent -- .603 (35-58) by Indiana, 3/9/17

Made at least 50% of its 3-pt. FGA (8 att.) Iowa -- .615 (18-13) vs. UAB, 11/22/17 Opponent -- .500 (12-23) by Penn State, 12/1/17

Made at least 90% of its FTA (10 att.) lowa -- 1.000 (13-13) at Purdue, 12/28/16 Opponents -- .939 (15-16) by Illinois, 2/25/15





SEASON HIGHS & LOWS/SPECIALITY STATS

CATEGORY			IOWA		OPPONENTS
Points	High	104	Illinois	97	Illinois
	Low	55	Virginia Tech	58	Alabama State
FG Made	High	37	Drake	36	Illinois
	Low	22	Louisiana/Virginia Tech	21	Southern
FG Att.	High	74	Iowa State	70	Southern
	Low	46	Grambling State	55	Drake
<u>FG%</u>	High	.600	UAB	.567	Maryland
	Low	.333	Virginia Tech	.300	Southern
3FG Made	High	13	Southern	14	Illinois
	Low	3	Colorado	3	Southern
3FG Att.	High	36	Iowa State	30	Illinois
	Low	12	Penn State	14	Alabama State
<u>3FG%</u>	High	.615	UAB	.522	Penn State
	Low	.200	Colorado	.143	Southern
<u>FTM</u>	High	33	Illinois	22	Virginia Tech
	Low	1	Iowa State	6	Alabama State/Grambling State
<u>FTA</u>	High	40	Illinois	28	Virginia Tech
	Low	8	Iowa State	6	Grambling State
<u>FT% (min. 10)</u>	High	.825	Illinois	.889	UAB
	Low	.515	Alabama State	.529	Colorado
Off. Reb.	High	22	Alabama State	16	Indiana/Southern
	Low	4	UAB	3	Southern Utah
Def. Reb.	High	38	Southern Utah	31	Virginia Tech/Indiana
	Low	19	Maryland	14	Grambling State/Illinois
Total Reb.	High	53	Alabama State/Iowa State	47	Indiana
	Low	28	Maryland	23	Alabama State
<u>Assists</u>	High	34	Northern Illinois	25	Louisiana
	Low	10	Louisiana	4	Southern
<u>Steals</u>	High	10	Drake	12	Colorado
	Low	1	Ohio State	2	Maryland
<u>Blocks</u>	High	8	Southern/Northern Illinois	7	Penn State
	Low	2	Louisiana/Drake	0	Southern Utah/Michigan
<u>Turnovers</u>	High	19	Colorado	20	Chicago State
	Low	7	Southern	8	Iowa State
<u>Fouls</u>	High	20	Four times	33	Chicago State
	Low	8	Northern Illinois	13	Virginia Tech/Iowa State

GAME-BY-GAME SPECIALTY STATS

		Pts. Off	Pts. in	2nd	Bench
		TO's	Paint	Chance	Points
<u>Date</u>	<u>Opponent</u>				
11/10	Chicago State	15	30	17	39
11/12	Alabama State	33	38	27	49
11/16	Grambling State	12	30	13	29
11/20	vs. Louisiana	14	26	13	20
11/21	vs. South Dakota St	: 15	28	6	21
11/22	vs. UAB	13	36		10
11/28	at Virginia Tech	3	30	13	19
12/2	Penn State	14	42	13	19
12/4	at Indiana	10	26	12	28
12/7	at Iowa State	9	38	16	30
12/10	Southern	14	24	17	52
12/16	vs. Drake	25	52	19	27
12/19	Southern Utah	15	52	13	43
12/22	vs. Colorado	15	34	15	33
12/29	Northern Illinois	21	42	2	53
1/2	Michigan	9	30	2	17
1/4	Ohio State	8	26	24	13
1/7	at Maryland	15	22	15	11
<u>1/11</u>	at Illinois	15	38	18	13
AVG.		14.5	33.9	13.7	27.7

IOWA AND OPPONENT INDIVIDUAL HIGH PERFORMANCES

CATEGORY

O	NA	
		_

Points	30
Field Goals Made	10
Field Goals Attempted	17 (6-17)
Field Goal Percentage (min. 5 made)	1.000 (8-8)
3-Point Field Goals Made	6 (6-8)
3-Point Field Goals Attempted	12
3-Point Field Goals Pct. (min. 4 made)	.750 (6-8)
Free Throws Made	13 (13-16)
Free Throws Attempted	16 (13-16)
Free Throw Pct. (min. 7 made)	1.000 (10-10)
Offensive Rebounds	7
Defensive Rebounds	12
Total Rebounds	14
Assists	10
<u>Steals</u>	5
Blocks	5
Turnovers	6

	IOWA	
0	Jordan Bohannon vs. UAB	27
.0	Cook vs. Drake/Moss at Maryland	10
7)	Isaiah Moss vs. Louisiana	20
8)	Luka Garza vs. Northern Illinois	1.000 (6-6)
8)	Jordan Bohannon vs. UAB	7
2	Bohannon at Illinois	11 (7-11)
8)	Jordan Bohannon vs. UAB	.636 (7-11)
5)	Tyler Cook vs. UAB	7
5)	Tyler Cook vs. UAB	9 (7-9)
D)	Moss vs. Louisiana/Bohannon at Illino	is .875 (7-8)
7	3x, last by Luka Garza at Illinois	5
.2	Tyler Cook at Illinois	12
.4	Pemsl at Virginia Tech/Baer vs. Drake	13
.0	Jordan Bohannon vs. Ohio State	11
5	Nicholas Baer vs. Drake	5
5	Luka Garza vs. Northern Illinois	4
6	Tyler Cook vs. Drake	7

OPPONENTS

- 2x, last by Trent Frazier (Illinois) 2x, last by Trent Frazier (Illinois) Trent Frazier (Illinois) Bryce Washington (Louisiana) Trent Frazier (Illinois) Trent Frazier (Illinois) Trent Frazier (Illinois) Chris Cokely (UAB)/Anthony Cowan (Maryland) Anthony Cowan (Maryland) Chris Cokely (UAB) Axel Mpoyo (Grambling State) Keita Bates-Diop (Ohio State) Keita Bates-Diop (Ohio State) Marcus Stroman (Louisiana) Tevin King (SDSU) 3x, last by De'Ron Davis (Indiana)
- Graham Woodward (Drake)





2017-18 IOWA RECORD WHEN...

When playing at home:		hen leading at the			aring White:	7-3
When playing on the road:		hen trailing at the h			aring Black:	3-6
When playing on a neutral court:	3-2 W	'hen tied at the half	: 0-1	When wea	aring Gold:	0-0
When Iowa scores 100 points or more		1-0	lowa field go	al percentage at hon	ne: 269-533	.505
When Iowa scores 90-99 points:	•	7-0		al percentage on roa		.463
When Iowa scores 80-89 points:		2-1		percentage at home		.405
When Iowa scores 70-79 points:		0-5		percentage on road:		.355
When Iowa scores under 70 points:		0-3		ow percentage at ho		.672
				ow percentage on ro		.691
When opponent scores 100 points or r	nore:	0-0				
When opponent scores 90-99 points:		1-2	On Sunday:	2-1		
When opponent scores 80-89 points:		1-3	On Monday:	0-2		
When opponent scores 70-79 points:		3-4	On Tuesday:	1-3		
When opponent scores 60-69 points:		4-0	On Wednesd	ay: 1-0		
When opponent scores fewer than 60	points:	1-0	On Thursday:			
			On Friday:	3-0		
When Iowa shoots at least 50% from t		7-2	On Saturday:	1-1		
When Iowa shoots less than 50% from		3-7				
When opponent shoots at least 50% fr		0-2	On BTN:	4-2		
When opponent shoots less than 50%			On CBS:	0-0		
When Iowa has higher FG% than oppo	nent:	10-2	On ESPN:	0-0		
When opponent has higher FG%:		0-7	On ESPN2:	0-3		
When FG% is equal:		0-0	On ESPNU:	0-1		
			On BTN Plus:			
			On FS1	1-1		
M/hon lowe outrebounds on one the		0.0	On CBS SN:	0-0		
When lowa outrebounds opponent:		8-6	On NBC SN:	0-0		
When opponent has more rebounds: When rebounds are equal:		1-2 1-1	truTV:	0-0		
When Iowa shoots at least 80% from t	ha lina:	1-1 1-1	Most Doints	First Half: 56 vs. Nort	horn Illinoic	
When Iowa shoots less than 80% from		9-8		s, First Half: 17 vs. Lo		
When opponent shoots at least 80% fr		2-4		Allowed, First Half: 5		
When opponent shoots less than 80%				Allowed, First Half: 22		oto
When Iowa shoots more free throws t				Second Half: 54 vs. L		
When opponent shoots more free throws		0-5		s, Second Half: 17 at		
When free throws attempts are equal:		0-1		Allowed, Second Hali		va State
When Iowa has higher FT% than oppo		6-2		s Allowed, Second H		
When opponent has higher FT%:		5-8		me Advantage: 25 vs.		
When FT% is equal:		0-0		ime Deficit: 20 vs. Lo		
Million Journals	a a luct un		2.4			
When Iowa shoots at least 50% from 3			2-1			
When Iowa shoots less than 50% from			8-8 0-2			
When opponent shoots at least 50% fr When opponent shoots less than 50%			0-2 10-7			
When Iowa has a higher 3-point FG% t			6-3			
When opponent has a higher 3-point FG% t		ι.	0-3 4-6			
When 3-point FG% is equal:	070.		0-0			
When Iowa has more assists than opp	onent:		9-4			
When opponent has more assists:			1-5			
When assists are equal:			0-0			
When lowa has fewer turnovers than o	opponent:		5-0			
When opponent has fewer turnovers:			4-9			
When turnovers are equal:			1-0			
When lowa has more steals than oppo	nent:		5-0			
When opponent has more steals:			5-8			
When steals are equal:			0-1			

twitter.com/iowahoops 👧 facebook.com/hawkeyehoops 👧 hawkeyebasketball.com 👧 hawkeyesports.com





When playing at home: 101-33 Whe	en leading at the h	nalf: 125-31	When wearing	White	95-37
	en trailing at the h		When wearing		36-66
	en tied at the half:		When wearing		15-6
		52		Colui	10 0
When Iowa scores 100 points or more:	7-0	Iowa field goal	percentage at home:	3615-7772	.465
When Iowa scores 90-99 points:	24-4		percentage on road:	3067-7176	.427
When Iowa scores 80-89 points:	45-10		rcentage at home:	883-2439	.362
When Iowa scores 70-79 points:	46-31		rcentage on road:	752-2226	.338
When Iowa scores under 70 points:	25-65		percentage at home:	2341-3286	.712
·			percentage on road:	1690-2373	.712
When opponent scores 100 points or more:	0-4				
When opponent scores 90-99 points:	3-16	On Sunday:	27-20		
When opponent scores 80-89 points:	3-25	On Monday:	10-4		
When opponent scores 70-79 points:	37-40	On Tuesday:	21-17		
When opponent scores 60-69 points:	47-23	On Wednesday:			
When opponent scores fewer than 60 points:	57-2	On Thursday:	20-25		
		On Friday:	17-10		
When Iowa shoots at least 50% from the field:	45-10	On Saturday:	35-16		
When Iowa shoots less than 50% from the field:	102-100				
When opponent shoots at least 50% from the field:	3-43	On BTN:	58-53		
When opponent shoots less than 50% from the field:	144-67	On CBS:	1-2		
When Iowa has higher FG% than opponent:	130-19	On ESPN:	10-13		
When opponent has higher FG%:	16-88	On ESPN2:	12-16		
When FG% is equal:	2-2	On ESPNU:	14-9		
		On FS1	2-1		
		On Mediacom:	12-0		
When Iowa outrebounds opponent:	111-44	On CBS SN:	1-3		
When opponent has more rebounds:	33-61	ON NBC SN:	2-1		
When rebounds are equal:	3-5	truTV:	1-0		
When Iowa shoots at least 80% from the line:	36-20		st Half: 59 vs. Savannah		
When Iowa shoots less than 80% from the line:	111-88		First Half: 14 vs. Indiana		
When opponent shoots at least 80% from the line:	29-23		owed, First Half: 55 vs.		
When opponent shoots less than 80% from the line:	119-86		llowed, First Half: 12 vs.		
When Iowa shoots more free throws than opponent:	121-48		cond Half: 58 vs. SIU-Ed		
When opponent shoots more free throws:	20-58		Second Half: 15 vs. Nor		
When free throws attempts are equal:	6-4		owed, Second Half: 61 a		2
When Iowa has higher FT% than opponent:	95-47		llowed, Second Half: 10		<i>ss</i> (110
When opponent has higher FT%:	49-60		e Advantage: 37 vs. Ark		uff, '13
When FT% is equal:	3-3	Largest Halftime	e Deficit: 25 vs. Villanov	/a, 16	
When Iowa shoots at least 50% from 3-point range:		20-8			
When Iowa shoots less than 50% from 3-point range:	126	5-103			
When opponent shoots at least 50% from 3-point range		2-19			
When opponent shoots less than 50% from 3-point rar					
When Iowa has a higher 3-point FG% than opponent:)5-37			
When opponent has a higher 3-point FG%:	3	37-75			
When 3-point FG% is equal:		0-1			
When lowa has more assists than opponent:		2-28			
		80-71			
When opponent has more assists: When assists are equal:	3	5-10			
ייווכוו מסוסנס מוכ בקעמו.		2-10			
When Iowa has fewer turnovers than opponent:		98-38			
When opponent has fewer turnovers:		1-61			
When turnovers are equal:		9-10			
When Iowa has more steals than opponent:		0-37			
When opponent has more steals:		13-62			
When steals are equal:	1	4-10			

twitter.com/iowahoops 👧 facebook.com/hawkeyehoops 👧 hawkeyebasketball.com 👧 hawkeyesports.com





IOWA SUPERLATIVES UNDER McCAFFERY

 Field Goals Made

 1. 12 -- Jarrod Uthoff vs. Iowa State (12/10/15)

 12 -- Matt Gatens vs Wisconsin (2/23/12)

 12 -- Peter Jok vs. Nebraska (1/5/17)

 4. 11 -- Jarrod Uthoff vs. Michigan (3/5/16)

 11 -- Aaron White vs. Davidson (3/20/15)

 11 -- Aaron White vs. Iowa State (12/13/13)

 11 -- Peter Jok vs. Memphis (11/26/16)

 11 -- Peter Jok vs. Seton Hall (11/17/16)

 11 -- Peter Jok vs. Kennesaw St. (11/11/16)

 11 -- Peter Jok vs. Purdue (1/12/17)

24 -- Devyn Marble vs. Wisconsin (1/5/14)
24 -- Devyn Marble vs. Nebraska (1/5/17)
23 -- Devyn Marble vs. Xavier (11/28/13)
23 -- Devyn Marble vs. Villanova (11/30/13)
21 -- Jarrod Uthoff vs. Temple (3/18/16)
21 -- Matt Gatens vs. Minnesota (1/16/11)
21 -- Peter Jok vs. Seton Hall (11/17/16)
21 -- Peter Jok vs. Omaha (12/3/16)

Point FG Made 8 -- Peter Jok vs. Memphis (11/26/16) 8 -- Jordan Bohannon vs. Maryland (2/25/17) 7 -- Jordan Bohannon vs Notre Dame (11/29/16) 7 -- Devyn Marble vs Oregon (3/18/12) 7 - Matt Gatens vs Wisconsin (2/23/12) 7 - Matt Gatens vs Indiana (2/19/12)

3-Point Field Goals Attempted
15 -- Jordan Bohannon at Notre Dame (12/3/16)
12 -- Jordan Bohannon vs. Omaha (12/3/16)
11 -- Peter Jok at Notre Dame (11/29/16)
11 -- Peter Jok vs. Memphis (11/26/16)
11 -- Peter Jok vs. Nebraska (1/5/17)
11 -- Peter Jok vs. Nebraska (1/5/17)
11 -- Pater Jok vs. Penn State (2/17/16)
11 -- Jarrod Uthoff vs. N'western (2/15/15)
11 -- Josh Oglesby at Wisconsin (2/6/13)

Free Throws Made 1. 22 -- Peter Jok vs. Indiana (2/21/17) * 2. 14 -- Roy Devyn Marble vs. UNI (12/15/12) 14 -- Aaron White vs. Texas (11/20/14) 4. 13 -- Tyler Cook vs. UAB (11/22/17) 13 -- Aaron White vs. Wisconsin (1/19/13) 6. 12 -- Peter Jok vs. Omaha (12/3/16) 12 -- Peter Jok vs. Memphis (11/26/16) 12 -- Devyn Marble vs. Indiana (12/31/12) 12 -- Aaron White vs. Nebraska (1/5/15) 12 -- Gabriel Olaseni vs. Nebraska (1/5/15)

12 -- Gabriel Olaseni vs. Nebraska (1/5/15)

bast Rebounds:
18 -- Adam Woodbury vs. Wisconsin (2/24/16)
17 -- Aaron White vs. Iowa State (12/13/13)
16 -- Gabriel Olaseni at Purude (1/24/15)
15 -- Jarrod Uthoff vs. Minnesota (2/14/16)
15 -- Adam Woodbury vs. Indiana (2/11/16)
15 -- Adam Woodbury vs. Penn State (2/3/16)
15 -- Aaron White vs. Omaha (11/10/13)
15 -- Jarryd Cole vs. UNI (12/7/10)

ost Assists 13 -- Jordan Bohannon vs. TCU (3/19/17) 12 -- Mike Gesell vs. Minnesota (2/14/16) 12 -- Mike Gesell vs. Coppin State (11/15/15) 11 -- Jordan Bohannon vs. South Dakota (3/15/17) 11 -- Devyn Marble vs. Wisconsin (2/22/14) 11 -- Bryce Cartwright vs. Dayton (3/13/12) 10 -- Jordan Bohannon vs. Ohio State (1/4/18) 10 -- Jordan Bohannon vs. Indiana (3/9/17) 10 -- Mike Gesell vs. Nebraska (1/5/16) 10 -- Mike Gesell vs. Tenn. Tech (12/22/15) 10 -- Bryce Cartwright at Oregon (3/18/12) 10 -- Bryce Cartwright vs. Mich St (2/2/11)

ost Steals 7 -- Eric May vs SIUE (11/26/10) 6 -- Roy Devyn Marble vs. Penn (11/22/13) 6 -- Eric May at Wake Forest (11/30/10) **5 -- Nicholas Baer vs. Drake (12/16/17)** 5 -- Isaiah Moss vs. Indiana (3/9/17) 5 -- Jarryd Cole at Mich St (3/2/11) 5 -- Matt Gatens vs. Idaho St (12/4/10) 5 -- Aaron White vs. North Florida (12/22/14) 5 -- Mike Gesell at Penn State (2/28/15)

ost Blocks 7 -- Melsahn Basabe vs. Iowa St (12/10/10) 7 -- Gabriel Olaseni vs. Illinois (3/5/13) 6 -- Nicholas Baer at Nebraska (1/5/17) 6 -- Jarrod Uthoff vs. Minnesota (2/14/16) 6 -- Jarrod Uthoff vs. Michigan State (12/29/15) 6 -- Nicholas Baer vs. Drake (12/19/15) 6 -- Melsahn Basabe vs. Ohio St (1/4/11)

hawkeyesports.com

Field Goals Attempted

3-Point FG Made

Most Rebounds:

Most Assists

Most Steals

Most Blocks

1. 2. 3.

4.

2

4

1.

4.

3.

hawkeyebasketball.com

5.

3.

TEAM

- Most Points Scored
- 1. 116 -- Savannah State (11/13/16) 111 -- SIU Edwardsville (11/26/10) 2.
- 3. 109 -- Md. Eastern Shore (11/14/13)
- 4. 105 Central Arkansas (12/19/11)
- 5. 104 -- Illinois (1/11/18)

Fewest Points Allowed

- 36 -- Howard (11/15/12) 1.
- 39 -- UNC Wilmington (11/8/13) 2.
- 39 -- Northern Iowa (12/7/10) 4. 40 – Louisiana Monroe (11/16/10)
- 5. 41 -- Abilene Christian (11/17/13)

Field Goals Made

- 1. 42 -- Savannah State (11/13/16)
- 42 -- Central Arkansas (12/19/11)
- 40 -- Coppin State (11/15/15) 3.
- 4. 38 -- Abilene Christian (11/17/13)
- 5. 37 -- Drake (12/16/17)
 - 37 SIU Edwardsville (11/26/10) 37 – Oregon (3/18/12)

Field Goals Attempted

- 1. 87 -- Savannah State (11/13/16)
- 2. 77 -- Nebraska (1/5/17)
- 79 -- Oregon (3/18/12) 76 -- Central Arkansas (12/19/11) 4. 76 -- South Dakota (12/4/12)

Field Goal Percentage (20 Made)

- 1. .643 -- Maryland (2/8/15)
- 2. .630 Indiana (1/29/12)
- 3. .627 -- Michigan (2/5/15)
- 4. .623 -- Abilene Christian (11/17/13)
- 5. .617 -- Arkansas-Pine Bluff (12/22/13)

3-Point Field Goals Made

- 1. 18 -- Savannah State (11/13/16) *
- 2. 16 -- Maryland (2/25/17) 16 -- TCU (3/19/17)
- 4. 14 -- Omaha (12/3/16)
- 13 -- Southern (12/10/17) 5.
- 13 -- Northern Illinois (11/17/11)

3-Point Field Goals Attempted

- 1. 43 -- Savannah State (11/13/16) *
- 2. 36 -- Iowa State (12/7/17)
- 3. 35 -- Notre Dame (11/29/16)
- 4. 34 -- Omaha (12/3/16)
- 5. 32 -- Southern (12/10/17)

3-Point FG Percentage (10 Made)

- 1. .619 (13-21) Northern Illinois (11/17/11)
- 2. .615 (16-26) Maryland (2/25/17)
- 3. .611 (11-18) Rutgers (1/31/17)
- 4. .588 (10-17) Arkansas-Pine Bluff (12/22/13) .588 (10-17) Michigan (2/1/14)

Free Throws Made

- 1. 39 -- Indiana (2/21/17)
- 2 38 -- Omaha (11/10/13)
- 33 -- Illinois (1/11/18) 3.
- 4. 32 -- Md. Eastern Shore (11/14/13)
- 5. 31 -- Penn State (2/15/14)
- 31 -- Wichita State (11/21/12) 31 -- Penn State (1/31/13)
 - 31 -- Nebraska (1/5/15)

Free Throws Attempted

- 1. 49 -- Omaha (11/10/13)
- 2. 47 -- Indiana (2/21/17)
- 43 -- UM Eastern Shore (11/14/13)
- 43 -- Michigan State (1/28/14)
- 40 -- Illinois (1/11/18) 5. 40 -- Penn State (2/15/14)

twitter.com/iowahoops

- Free Throw Percentage (10 Made)
- 1. 1.000 (15-15) Virginia (3/27/13)
- 2. 1.000 (13-13) Purdue (12/28/16)
- .929 (26-28) North Florida (12/22/14) 3.
- .926 (25-27) Penn State (2/28/15) 4.
- 5. .923 (12-13) Iowa State (12/12/14)
- 6. .917 (11-12) Michigan St (3/15/13)

Most Rebounds

- 1. 57 -- Md. Eastern Shore (11/14/13) 2. 56 -- UNC Wilmington (11/8/13)
- 56 Brown (12/3/11) 56 -- SC State (12/19/12)
 - 54 -- Fairleigh Dickinson (12/9/13)
- 5. 54 -- Coppin State (12/22/12)

Most Assists

- 1. 34 -- Northern Illinois (12/29/17)
- 33 -- Savannah State (11/13/16) 2.
- 3. 32 -- Central Arkansas (12/19/11)
- 4. 31 -- Coppin State (11/15/15)
- 26 -- Northern Illinois (11/17/11) 5.
- 26 -- TCU (3/19/17) 7.
- 25 -- Southern Utah (12/19/17) 25 -- Alabama State (11/12/17)
- 25 -- Abilene Christian (11/17/13)

Most Steals

- 1. 19 SIU Edwardsville (11/26/10)
- 2. 16 -- UMBC (12/6/14)
- 3. 15 -- Rutgers (1/31/17)
- 4. 14 -- Maryland (1/19/17) 14 -- Marguette (11/19/15) 14 -- Penn (11/22/13) 14 - Idaho St (12/4/10)
- 14 Chicago St (11/11/11)
- 13 -- Rutgers (2/19/15)
- 13 IPFW (11/26/11)
- 13 -- UT-Pan American (11/9/12)

Most Blocked Shots

Fewest Turnovers

1. 3 -- Temple (3/18/16)

3 -- Drake (12/19/15)

3. 4 -- Michigan (1/17/16)

5. 5 -- Stetson (12/5/16) 5 -- Davidson (3/20/15)

5 -- Drake (12/7/13)

5 -- UTEP (11/29/13)

5 -- Purdue (3/2/14) 5 - Boise St (12/22/11)

* -- denotes school record

Most Points:

2.

3.

4.

6.

facebook.com/hawkeyehoops

- 1. 14 -- Drake (12/19/15) *
- 2. 13 -- Illinois (3/5/13)
- 3. 12 -- UNC Wilmington (11/8/13)
- 12 -- Northern Illinois (11/26/14)
- 5. 11 -- Michigan State (12/29/15)
- 6. 10 -- Penn State (2/15/14) 10 -- UT-Pan American (11/9/12)

4 -- Northwestern (2/15/15)

5 -- Abilene Christian (11/17/13)

INDIVIDUAL

1. 42 -- Peter Jok vs. Memphis (11/26/16)

35 -- Peter Jok vs. Indiana (2/21/17)

34 -- Peter Jok vs. Nebraska (1/5/17)

33 -- Peter Jok vs. Omaha (12/3/16)

7. 31 -- Devyn Marble vs. Oregon (3/18/12)

33 -- Matt Gatens vs. Wisconsin (2/23/12)

32 -- Jarrod Uthoff vs. Iowa State (12/10/15)

Official Basketball Box Score -- Game Totals -- Final Statistics Chicago State vs Iowa 11/10/17 8:05 p.m. at Carver-Hawkeye Arena - Iowa City, IA

Ch	icago State 62 • 0-1														
			Total	3-Ptr		Rel	oour	ıds							
##	Player		FG-FGA	FG-FGA	FT-FTA	Off	Def	Tot	PF	TP	А	то	Blk	Stl	Min
10	Harris, Anthony	f	3-4	1-2	0-1	1	2	3	4	7	1	3	0	1	24
23	Szpir, Patrick	с	2-6	0-1	2-2	3	3	6	4	6	1	4	0	0	19
00	Burns, Glen	g	0-1	0-1	2-2	1	0	1	4	2	2	2	0	1	19
14	Sims, Jr., Fred	g	6-16	2-8	1-2	0	2	2	2	15	0	0	0	0	29
35	Shaw, Rob	g	5-11	0-3	0-0	0	1	1	2	10	6	3	0	4	30
02	Pruitt, Jelani		1-4	0-0	2-2	2	1	3	2	4	0	1	0	0	11
03	Simmons, Deionte		1-2	0-0	2-3	1	1	2	4	4	0	0	0	0	5
11	Townsen, Jr., Nathan		1-1	1-1	0-2	0	0	0	1	3	0	0	0	0	3
15	Henton, Simeon		0-1	0-0	1-2	0	0	0	0	1	0	0	0	1	6
21	Bowles, Cameron		1-4	0-1	0-2	2	1	3	3	2	0	2	1	1	12
30	Bell, Travon		0-5	0-4	0-0	0	3	3	1	0	0	0	0	0	11
32	Byrd, Montana		0-1	0-1	0-0	0	0	0	1	0	0	1	0	0	5
33	Joyce, John		2-4	2-4	0-0	1	0	1	2	6	0	1	0	1	14
42	Stephens-Holmes, Jale		1-1	0-0	0-0	1	2	3	3	2	0	2	1	0	12
	Team					3	2	5				1			
	Totals		23-61	6-26	10-18	15	18	33	33	62	10	20	2	9	200
3FG	w 1st Half: 11-37 29.7% w 1st Half: 0-14 0.0% w 1st Half: 5-7 71.4%	2nd		-24 50.0 -12 50.0 -11 45.5	% Gan	ne: 2 ne: ne: 1	6-26	23	.1%						Deadball ebounds 3
Ιο	wa 95 • 1-0														
			Total	3-Ptr			oour								
##	Player			FG-FGA				Tot		TP	Α	TO	Blk		
00	Wagner, Ahmad	f	0-2	0-0	2-4	2	4	6	2	2	4	1	0	0	19
05	Cook, Tyler	f	4-4	0-0	4-7	2	4	6		12	3	0	0	1	21
55	Garza, Luka	с	6-6	0-0	4-8	1	4	5	1	16	1	1	3	0	18
00	Rohannon Jordan	-	4 10	47					- 1	10	<i>c</i>	0	0	- 1	2.1

03	Bohannon, Jordan	g	4-10	4-7	0-0	0	1	1	1	12	6	0	0	1	21
04	Moss, Isaiah	g	5-7	4-6	0-0	0	1	1	2	14	1	1	0	1	13
01	Dailey, Maishe		3-5	1-2	3-3	1	1	2	1	10	1	3	0	0	18
02	Nunge, Jack		2-4	0-1	6-7	1	3	4	1	10	0	2	1	4	19
11	Rose, Charlie		0-0	0-0	0-0	0	0	0	1	0	0	0	0	0	3
15	Kriener, Ryan		2-3	0-0	0-1	0	1	1	3	4	2	3	2	0	14
20	Till, Riley		0-0	0-0	0-0	0	1	1	0	0	0	1	0	1	5
24	Ellingson, Brady		3-5	3-5	0-0	0	1	1	0	9	4	1	0	0	28
25	Uhl, Dom		0-1	0-1	1-2	0	3	3	2	1	0	2	1	0	8
35	Pemsl, Cordell		2-5	0-0	1-3	1	4	5	4	5	1	2	0	0	13
	Team					2	0	2							
	Totals		31-52	12-22	21-35	10	28	38	19	95	23	17	7	8	200
			half: 12	-21 57.1		ne: 3									Deadball

3FG % 1st Half: 7-14 50.0% 2nd half: 5-8 62.5% Game: 12-22 54.5% FT % 1st Half: 7-14 50.0% 2nd half: 14-21 66.7% Game: 21-35 60.0%

Officials: Glenn Mayborg, Lewis Garrison, Brooks Wells Technical fouls: Chicago State-None. Iowa-None. Attendance: 12100

ore by periods	1st	2nd	Total		In	Off	2nd	Fast	
icago State	27	35	62	Points	Paint	T/O	Chance		Be
wa	52	43	95	CSU IOWA	30 30	14 15	8 17	14 5	2
ast FG - CSU 2nd-00:14, I argest lead - CSU by 2 1st	-19:39, IOWA	by 40					l - 0 times iged - 1 ti		

Largest lead - CSU by 2 1st-19:39, IOWA by 40 2nd-09:36. CSU led for 00:45. IOWA led for 38:54. Game was tied for 00:21.

Game 3 - Iowa 85, Grambling State 74

Official Basketball Box Score -- Game Totals -- Final Statistics

Grambling State vs Iowa 11/16/17 7:00 p.m. at Carver-Hawkeye Arena - Iowa City, IA

Grambling State 74 • 0-2

Gra	ambling State 74 • 0-2														
			Total	3-Ptr		Reb	oun	ds							
##	Player		FG-FGA	FG-FGA	FT-FTA	Off	Def	Tot	PF	TP	Α	то	Blk	Stl	Min
11	Mpoyo, Axel	f	8-18	1-1	4-4	5	1	6	1	21	2	1	1	2	35
32	Jackson, DeVante	f	0-2	0-1	0-0	0	1	1	3	0	1	0	0	0	15
01	Smith, Jr., Ivy	g	3-7	1-1	0-0	1	1	2	4	7	8	1	0	0	30
04	Gaston, Anthony	g	6-14	4-10	0-0	2	1	3	4	16	4	1	0	1	37
05	Thomas, Shirmane	g	2-6	1-3	0-0	1	4	5	3	5	2	3	0	1	25
02	Ribeiro, Nigel		5-9	2-3	0-0	0	0	0	2	12	2	0	0	1	16
03	Wright, Kareem		0-1	0-1	0-0	0	0	0	0	0	0	0	0	0	2
10	Wilks, Drake		0-2	0-2	0-0	0	0	0	1	0	0	1	0	0	6
12	Jackson, Bobby		0-2	0-0	0-0	2	4	6	3	0	0	1	1	1	14
23	Wol, Diing Diing		0-0	0-0	0-0	0	0	0	0	0	0	1	0	1	4
24	Jones, Diontae		5-7	1-2	2-2	0	2	2	4	13	0	2	0	0	16
	Team					2	0	2							
	Totals		29-68	10-24	6-6	13	14	27	25	74	19	11	2	7	200
3FG	6 % 1st Half: 5-10 50.0%	2nc		-36 41.7 14 35.7 -4 100	% Gan	ne: 2 ne: 1 ne:		41	.6% .7% 00.0						Deadball Lebounds 0

Iowa 85 • 3-0

Io	wa 85 • 3-0														
			Total	3-Ptr		Reb	oun	ds							
##	Player		FG-FGA	FG-FGA	FT-FTA	Off	Def	Tot	PF	TP	Α	то	Blk	Stl	Min
00	Wagner, Ahmad	f	0-0	0-0	1-2	0	1	1	0	1	1	2	1	1	12
05	Cook, Tyler	f	4-6	0-0	7-8	4	3	7	4	15	1	3	1	1	29
55	Garza, Luka	с	6-9	0-1	1-4	2	7	9	3	13	2	2	3	2	28
03	Bohannon, Jordan	g	1-7	1-4	9-10	1	1	2	2	12	7	1	0	2	28
04	Moss, Isaiah	g	4-9	3-6	4-4	0	2	2	3	15	1	0	0	2	30
01	Dailey, Maishe		1-2	1-2	0-0	0	0	0	0	3	1	0	0	0	7
02	Nunge, Jack		6-8	3-5	2-4	1	6	7	0	17	2	0	1	0	27
15	Kriener, Ryan		2-2	0-0	0-0	1	0	1	1	4	1	1	0	0	11
24	Ellingson, Brady		1-3	0-2	0-0	0	2	2	0	2	3	1	0	0	15
35	Pemsl, Cordell		0-0	0-0	3-4	1	1	2	1	3	1	3	0	0	13
	Team					0	3	3							
	Totals		25-46	8-20	27-36	10	26	36	14	85	20	13	6	8	200
3F0 F	6 % 1st Half: 12-22 54.5% 6 % 1st Half: 6-14 42.9% 7 % 1st Half: 13-18 72.2%	2nc 2nc	half: 14	-6 33.3 -18 77.8	3% Gan	ne: 2 ne: 8 ne: 2	3-20	40	.3% .0% .0%						Deadball ebounds 6

Officials: Keith Kimble, Edwin Young, John Floyd Technical fouls: Grambling State-None. Iowa-None. Attendance: 10540

Score by periods	1st	2nd	Total		In	Off	2nd	Fast	
Grambling State	35	39	74	Points	Paint	T/O	Chance		Ben
Iowa	43	42	85	GRAMMB IOWA	30 30	21 12	12 13	6 2	25 29
Last FG - GRAMMBB 2nd-00:31, I Largest lead - GRAMMBB by 3 2nd GRAMMBB led for 01:14, IOWA le	1-10:58	, IOWA	by 13 2nd				l - 7 times iged - 4 ti		

Game 2 - Iowa 92, Alabama State 58

Official Basketball Box Score -- Game Totals -- Final Statistics Alabama State vs Iowa 11/12/17 3:00 p.m. at Carver-Hawkeye Arena - Iowa City, IA

Alabama State 58 • 0-2

			Total	3-Ptr		Reb									
					I									I	
##	Player			FG-FGA						TP	Α		Blk		Min
14	Jones, Ed	f	2-8	0-1	1-1	1	1	2	5	5	0	0	1	0	23
24	Johnsen, Branden	f	6-8	0-0	1-4	0	7	7	3	13	0	1	4	2	34
03	Davis, Gene	g	3-6	2-2	0-1	1	1	2	1	8	2	4	0	0	21
05	Ewuosho, Tobi	g	6-14	0-0	1-2	4	6	10	4	13	4	1	0	2	32
12	Gee, Reginald	g	5-12	2-4	3-3	3	5	8	0	15	0	1	0	0	26
02	Johnson, Micah		1-1	0-0	0-0	0	1	1	1	2	2	3	0	0	7
10	Ross, Jacoby		0-3	0-3	0-0	0	0	0	0	0	1	1	0	0	12
11	Rogers, Austin		0-2	0-1	0-0	0	0	0	2	0	0	1	0	0	12
13	Deneus, Fredens		0-0	0-0	0-0	0	0	0	0	0	0	0	0	0	2
15	Pichardo, Fausto		0-1	0-0	0-0	0	0	0	4	0	0	1	0	0	5
21	Wright, Marice		1-4	0-1	0-0	4	2	6	1	2	1	0	1	1	15
30	LeFlore, Terrance		0-4	0-2	0-0	1	0	1	1	0	0	2	0	0	7
52	Rogers, Steve		0-1	0-0	0-0	0	0	0	0	0	0	1	0	0	4
	Team					1	0	1				1			
	Totals		24-64	4-14	6-11	15	23	38	22	58	10	17	6	5	200
3FC	5 % 1st Half: 10-34 29.4% 5 % 1st Half: 1-8 12.5% 7 % 1st Half: 1-4 25.0%	2nd		-30 46.7 -6 50.0 -7 71.4	9% Gan	ne: 2 ne: 4 ne: 6	1-14	28	.5% .6% .5%						Deadball ebounds 0
Io	wa 92 • 2-0		Total	3-Ptr		Reh	nun	сh							
			Total	3-Ptr	FT-FTA		oun		DE	тр	۵	то	BIL	5+1	Min
##	Player		FG-FGA	FG-FGA		Off	Def	Tot		ТР	<u>A</u>		Blk		
##	Player Wagner, Ahmad	f	FG-FGA 2-3	FG-FGA 1-1	0-2	Off I	Def 3	Tot 7	1	5	1	1	0	1	12
## 00 05	Player Wagner, Ahmad Cook, Tyler	f	FG-FGA 2-3 4-8	FG-FGA 1-1 0-1	0-2 2-4	0ff 1 4 2	Def 3 4	Tot 7 6	1 2	5 10	1 2	1 0	0	1 1	12 16
## 00 05 55	Player Wagner, Ahmad Cook, Tyler Garza, Luka	f	FG-FGA 2-3 4-8 2-8	FG-FGA 1-1 0-1 0-1	0-2 2-4 7-11	Off 1 4 2 5	Def 3 4 8	Tot 7 6 13	1 2 1	5 10 11	1 2 1	1 0 1	0 0 2	1 1 0	12 16 19
## 00 05 55 03	Player Wagner, Ahmad Cook, Tyler Garza, Luka Bohannon, Jordan	f f g	FG-FGA 2-3 4-8 2-8 1-4	FG-FGA 1-1 0-1 0-1 1-4	0-2 2-4 7-11 2-2	Off 1 4 2 5 0	Def 3 4 8 1	Tot 7 6 13 1	1 2 1 1	5 10 11 5	1 2 1 6	1 0 1	0 0 2 0	1 1 0 0	12 16 19 18
## 00 05 55 03 04	Player Wagner, Ahmad Cook, Tyler Garza, Luka Bohannon, Jordan Moss, Isaiah	f	FG-FGA 2-3 4-8 2-8 1-4 4-7	FG-FGA 1-1 0-1 0-1 1-4 2-5	0-2 2-4 7-11 2-2 2-2	Off 1 4 2 5 0 0	Def 3 4 8 1 2	Tot 7 6 13 1 2	1 2 1 1 3	5 10 11 5 12	1 2 1 6 1	1 0 1 1 2	0 0 2 0 1	1 1 0 0	12 16 19 18 18
## 00 05 55 03 04 01	Player Wagner, Ahmad Cook, Tyler Garza, Luka Bohannon, Jordan Moss, Isaiah Dailey, Maishe	f f g	FG-FGA 2-3 4-8 2-8 1-4 4-7 4-10	FG-FGA 1-1 0-1 1-4 2-5 2-6	0-2 2-4 7-11 2-2 2-2 1-2	Off 1 4 2 5 0 0 0	Def 3 4 8 1 2 2	Tot 7 6 13 1 2 2	1 2 1 1 3 0	5 10 11 5 12 11	1 2 1 6 1 3	1 0 1 1 2 0	0 0 2 0 1	1 0 0 0 2	12 16 19 18 18 20
## 00 05 55 03 04 01 02	Player Wagner, Ahmad Cook, Tyler Garza, Luka Bohannon, Jordan Moss, Isaiah Dailey, Maishe Nunge, Jack	f f g	FG-FGA 2-3 4-8 2-8 1-4 4-7 4-7 4-10 2-6	FG-FGA 1-1 0-1 1-4 2-5 2-6 2-4	0-2 2-4 7-11 2-2 2-2 1-2 0-0	Off 1 4 2 5 0 0 0 0 2	Def 3 4 8 1 2 2 3	Tot 7 6 13 1 2 2 5	1 2 1 3 0	5 10 11 5 12 11 6	1 2 1 6 1 3	1 0 1 1 2 0 1	0 2 0 1 0 2	1 1 0 0 0 2 3	12 16 19 18 18 20 20
## 00 05 55 03 04 01 02 11	Player Wagner, Ahmad Cook, Tyler Garza, Luka Bohannon, Jordan Moss, Isalah Dailey, Maishe Nunge, Jack Rose, Charlie	f f g	FG-FGA 2-3 4-8 2-8 1-4 4-7 4-10 2-6 1-2	FG-FGA 1-1 0-1 0-1 1-4 2-5 2-6 2-4 0-1	0-2 2-4 7-11 2-2 2-2 1-2 0-0 0-0	Off 4 2 5 0 0 0 0 2 1	Def 3 4 8 1 2 2 3 0	Tot 7 6 13 1 2 2 5 1	1 2 1 3 0 1 0	5 10 11 5 12 11 6 2	1 2 1 6 1 3 1 0	1 0 1 2 0 1 1	0 2 0 1 0 2 0	1 0 0 2 3 0	12 16 19 18 18 20 20 4
## 00 05 55 03 04 01 02 11 15	Player Wagner, Ahmad Cook, Tyler Garza, Luka Bohannon, Jordan Moss, Isaiah Dailey, Maishe Nunge, Jack Rose, Charlie Kriener, Ryan	f f g	FG-FGA 2-3 4-8 2-8 1-4 4-7 4-10 2-6 1-2 2-2	FG-FGA 1-1 0-1 0-1 1-4 2-5 2-6 2-4 0-1 0-0	0-2 2-4 7-11 2-2 2-2 1-2 0-0 0-0 0-0 0-0	Off 1 4 2 5 0 0 0 0 2 1 1	Def 3 4 8 1 2 2 3 0 3	Tot 7 6 13 1 2 2 5 1 4	1 2 1 1 3 0 1 0 4	5 10 11 5 12 11 6 2 4	1 2 1 6 1 3 1 0 4	1 0 1 2 0 1 1 0	0 2 0 1 0 2 0 0 0	1 1 0 0 2 3 0 1	12 16 19 18 18 20 20 4 17
## 00 05 55 03 04 01 02 11 15 20	Player Wagner, Ahmad Cook, Tyler Garza, Luka Bohannon, Jordan Moss, Isalah Dailey, Maishe Nunge, Jack Rose, Charlie Kriener, Ryan Till, Riley	f f g	FG-FGA 2-3 4-8 2-8 1-4 4-7 4-10 2-6 1-2 2-2 0-1	FG-FGA 1-1 0-1 1-4 2-5 2-6 2-4 0-1 0-0 0-1	0-2 2-4 7-11 2-2 2-2 1-2 0-0 0-0 0-0 0-0 0-0	Off 1 4 2 5 0 0 0 0 2 1 1 1 0	Def 3 4 8 1 2 2 3 0 3 0 3 0	Tot 7 6 13 1 2 2 5 1 4 0	1 2 1 3 0 1 0 4 0	5 10 11 5 12 11 6 2 4 0	1 2 1 6 1 3 1 0 4 0	1 0 1 2 0 1 1 0 0 0	0 0 2 0 1 0 2 0 0 0 0 0	1 1 0 0 2 3 0 1 0	12 16 19 18 18 20 20 4 17 4
## 00 05 55 03 04 01 02 11 15 20 24	Player Wagner, Ahmad Cook, Tyler Garza, Luka Bohannon, Jordan Moss, Isaiah Dailey, Maishe Nunge, Jack Rose, Charlie Kriener, Ryan Till, Riley Ellingson, Brady	f f g	FG-FGA 2-3 4-8 2-8 1-4 4-7 4-10 2-6 1-2 2-2 0-1 3-6	FG-FGA 1-1 0-1 1-4 2-5 2-6 2-4 0-1 0-0 0-1 3-5	0-2 2-4 7-11 2-2 2-2 1-2 0-0 0-0 0-0 0-0 0-0 0-0	Off 1 4 2 5 0 0 0 0 2 1 1 1 0 0	Def 3 4 8 1 2 2 3 0 3 0 3 0 1	Tot 7 6 13 1 2 2 5 1 4 0 1	1 2 1 1 3 0 1 0 4 0 0	5 10 11 5 12 11 6 2 4 0 9	1 2 1 6 1 3 1 0 4 0 4	1 0 1 2 0 1 1 0 0 0 0 0	0 0 2 0 1 0 2 0 0 0 0 0 0	1 1 0 0 2 3 0 1 0 0 0	12 16 19 18 18 20 20 4 17 4 20
## 00 05 55 03 04 01 02 11 15 20 24 25	Player Wagner, Ahmad Cook, Tyler Garza, Luka Bohannon, Jordan Moss, Isaiah Dailey, Maishe Nunge, Jack Rose, Charlie Kriener, Ryan Till, Riley Ellingson, Brady Uhl, Dom	f f g	FG-FGA 2-3 4-8 2-8 1-4 4-7 4-10 2-6 1-2 2-2 0-1 3-6 1-2	FG-FGA 1-1 0-1 1-4 2-5 2-6 2-4 0-1 0-0 0-1 3-5 0-0	0-2 2-4 7-11 2-2 2-2 1-2 0-0 0-0 0-0 0-0 0-0 0-0 0-0 0-2	Off 1 4 2 5 0 0 0 2 1 1 1 0 0 2	Def 3 4 8 1 2 2 3 0 3 0 3 0 1 2	Tot 7 6 13 1 2 2 5 1 4 0 1 4	1 2 1 3 0 1 0 4 0 0 0 0	5 10 11 5 12 11 6 2 4 0 9 2	1 2 1 6 1 3 1 0 4 0 4 0 4 1	1 0 1 2 0 1 1 0 0 0 0 0	0 0 2 0 1 0 2 0 0 0 0 0 0 0	1 0 0 2 3 0 1 0 0 0 0 0	12 16 19 18 18 20 20 4 17 4 20 8
## 00 05 55 03 04 01 02 11 15 20 24	Player Wagner, Ahmad Cook, Tyler Bohannon, Jordan Moss, Isaiah Dailey, Maishe Nunge, Jack Rose, Charlie Kriener, Ryan Till, Riley Ellingson, Brady Uhi, Dom Pemsl, Cordell	f f g	FG-FGA 2-3 4-8 2-8 1-4 4-7 4-10 2-6 1-2 2-2 0-1 3-6	FG-FGA 1-1 0-1 1-4 2-5 2-6 2-4 0-1 0-0 0-1 3-5	0-2 2-4 7-11 2-2 2-2 1-2 0-0 0-0 0-0 0-0 0-0 0-0	Off 1 4 2 5 0 0 0 2 1 1 1 0 0 2 4	Def 3 4 8 1 2 2 3 0 3 0 3 0 1 2 1	Tot 7 6 13 1 2 2 5 1 4 0 1 4 5	1 2 1 1 3 0 1 0 4 0 0	5 10 11 5 12 11 6 2 4 0 9	1 2 1 6 1 3 1 0 4 0 4	1 0 1 2 0 1 1 0 0 0 0 0	0 0 2 0 1 0 2 0 0 0 0 0 0	1 1 0 0 2 3 0 1 0 0 0	12 16 19 18 18 20 20 4 17 4 20
## 00 05 55 03 04 01 02 11 15 20 24 25	Player Wagner, Ahmad Cook, Tyler Garza, Luka Bohannon, Jordan Moss, Isaiah Dailey, Maishe Nunge, Jack Rose, Charlie Kriener, Ryan Till, Riley Ellingson, Brady Uhi, Dom Pemsl, Cordell Team	f f g	FG-FGA 2-3 4-8 2-8 1-4 4-7 4-10 2-6 1-2 2-2 0-1 3-6 1-2 6-9	FG-FGA 1-1 0-1 1-4 2-5 2-6 2-4 0-1 0-0 0-1 3-5 0-0 0-0	0-2 2-4 7-11 2-2 2-2 1-2 0-0 0-0 0-0 0-0 0-0 0-0 0-0 0-2 3-8	Off 1 4 2 5 0 0 0 2 1 1 0 0 2 4 1	Def 3 4 8 1 2 2 3 0 3 0 1 2 1 1	Tot 7 6 13 1 2 2 5 1 4 0 1 4 5 2	1 2 1 3 0 1 0 4 0 0 0 1	5 10 11 5 12 11 6 2 4 0 9 2 15	1 2 1 6 1 3 1 0 4 0 4 1 1	1 0 1 1 2 0 1 1 1 0 0 0 0 0 2	0 0 2 0 1 0 2 0 0 0 0 0 0 0 1	1 1 0 0 2 3 0 1 0 0 0 0 1	12 16 19 18 20 20 4 17 4 20 8 24
## 00 05 55 03 04 01 02 11 15 20 24 25	Player Wagner, Ahmad Cook, Tyler Bohannon, Jordan Moss, Isaiah Dailey, Maishe Nunge, Jack Rose, Charlie Kriener, Ryan Till, Riley Ellingson, Brady Uhi, Dom Pemsl, Cordell	f f g	FG-FGA 2-3 4-8 2-8 1-4 4-7 4-10 2-6 1-2 2-2 0-1 3-6 1-2	FG-FGA 1-1 0-1 1-4 2-5 2-6 2-4 0-1 0-0 0-1 3-5 0-0	0-2 2-4 7-11 2-2 2-2 1-2 0-0 0-0 0-0 0-0 0-0 0-0 0-0 0-2	Off 1 4 2 5 0 0 0 2 1 1 1 0 0 2 4	Def 3 4 8 1 2 2 3 0 3 0 3 0 1 2 1	Tot 7 6 13 1 2 2 5 1 4 0 1 4 5	1 2 1 3 0 1 0 4 0 0 0 1	5 10 11 5 12 11 6 2 4 0 9 2	1 2 1 6 1 3 1 0 4 0 4 0 4 1	1 0 1 2 0 1 1 0 0 0 0 0	0 0 2 0 1 0 2 0 0 0 0 0 0 0	1 0 0 2 3 0 1 0 0 0 0 0	12 16 19 18 20 20 4 17 4 20 8 24
## 00 05 55 03 04 01 02 11 15 20 24 25 35 35	Player Wagner, Ahmad Cook, Tyler Garza, Luka Bohannon, Jordan Moss, Isaiah Dailey, Maishe Nunge, Jack Rose, Charlie Kriener, Ryan Till, Riley Ellingson, Brady Uhi, Dom Pemsl, Cordell Team	f f g g	FG-FGA 2-3 4-8 2-8 1-4 4-7 4-10 2-6 1-2 2-2 0-1 3-6 1-2 6-9	FG-FGA 1-1 0-1 0-1 1-4 2-5 2-6 0-1 0-0 0-1 3-5 0-0 0-0 11-29 -37 48.6 18 33.3	0-2 2-4 7-11 2-2 2-2 1-2 0-0 0-0 0-0 0-0 0-0 0-0 0-2 3-8 17-33 \$% Gar	Off 1 4 2 5 0 0 0 2 1 1 0 0 2 4 1	Def 3 4 8 1 2 2 3 0 3 0 1 2 1 1 2 -68 1-29	Tot 7 6 13 1 2 2 5 1 4 0 1 4 5 2 5 3 7 4 7 5 3 7 7 6 13 1 2 2 5 14 0 1 5 3 3 7 7 7 6 13 12 2 5 5 3 3 7 7 7 7 8 9 8 9 9 9 9 9 9 9 9 9 9 9 9 9	1 2 1 1 3 0 1 0 4 0 0 0 1 1 14 .1%	5 10 11 5 12 11 6 2 4 0 9 2 15	1 2 1 6 1 3 1 0 4 0 4 1 1	1 0 1 1 2 0 1 1 1 0 0 0 0 0 2	0 0 2 0 1 0 2 0 0 0 0 0 0 0 1	1 1 0 0 2 3 0 1 0 0 0 0 1 1 9	12 16 19 18 20 20 4 17 4 20 8 24

FG % 1st Half: 14-31 45.2% 2nd half: 18-37 48.6% Game: 32-68 47.1% 3FG % 1st Half: 5-11 45.5% 2nd half: 6-18 33.3% Game: 11-29 37.9% FT % 1st Half: 14-23 60.9% 2nd half: 3-10 30.0% Game: 17-33 51.5%

Officials: Bill Ek, Rob Riley, Brian McNutt Technical fouls: Alabama State-None. Iowa-None. Attendance: 11637 Cayman Islands Classic Preliminary Game Fouled Out - Alabama State: Jones (1:09)

1st 2nd Total Score by periods Alabama State 22 36 **58** 47 45 **92** Iowa

Last FG - ALST 2nd-00:42, IOWA 2nd-00:18. Largest lead - ALST by 2 1st-19:02, IOWA by 42 2nd-11:12. ALST led for 00:48. IOWA led for 37:37. Game was tied for 01:35.

Game 4 - Louisiana 80, Iowa 71

Official Basketball Box Score -- Game Totals -- Final Statistics

Louisiana vs Iowa 11/20/17 Noon at Cayman Islands Classic

Louisiana 80 • 3-1

			Total	3-Ptr		Rel	boun	ds							
##	Player		FG-FGA	FG-FGA	FT-FTA	Off	Def	Tot	PF	TP	Α	то	Blk	Stl	Min
01	Marquetti, Malik	f	2-8	1-4	1-2	1	3	4	4	6	1	2	0	0	28
23	Gant, JaKeenan	f	7-11	0-1	2-3	0	4	4	4	16	2	2	4	0	18
32	Washington, Bryce	f	6-6	0-0	3-4	0	10	10	4	15	1	1	0	2	32
04	Bartley, Frank	g	7-13	2-6	1-4	1	3	4	4	17	4	1	1	2	30
35	Stroman, Marcus	g	0-8	0-4	2-3	1	2	3	2	2	11	4	0	4	33
00	Russell, Cedric		2-6	1-4	0-0	0	0	0	2	5	3	0	0	0	22
03	Miller, Justin		4-6	0-0	6-6	3	4	7	2	14	2	3	0	1	25
15	Hardy, P.J.		1-2	1-2	0-0	0	2	2	0	3	1	0	0	0	7
33	Stalcup, Larenz		1-1	0-0	0-0	1	0	1	1	2	0	0	0	0	5
	Team					3	1	4							
	Totals		30-61	5-21	15-22	10	29	39	23	80	25	13	5	9	200
3FG	% 1st Half: 3-8 37.5%	2nd	half: 2	-30 46.7 -13 15.4 -19 68.4	% Gan	ne:	80-61 5-21 15-22	23	.2% .8% .2%						Deadball ebounds 2

Towa 71 + 3-1

10	wa /1 • 3-1														
			Total	3-Ptr		Reb	ooun	ds							
##	Player		FG-FGA	FG-FGA	FT-FTA	Off	Def	Tot	PF	TP	Α	то	Blk	Stl	Min
00	Wagner, Ahmad	f	0-1	0-0	0-0	0	1	1	1	0	1	2	0	1	11
05	Cook, Tyler	f	2-5	0-0	2-2	2	4	6	2	6	0	0	0	0	22
55	Garza, Luka	f	0-2	0-1	0-0	1	4	5	2	0	2	2	0	1	12
03	Bohannon, Jordan	g	7-16	4-9	3-4	0	1	1	2	21	1	4	0	0	36
04	Moss, Isaiah	g	6-17	2-5	10-10	2	1		4	24	1	1	0	0	20
01	Dailey, Maishe		1-2	0-1	2-2	0	1	1	0	4	2	0	0	0	17
02	Nunge, Jack		3-6	0-1	3-5	2	0	2	1	9	0	4	0	1	28
15	Kriener, Ryan		1-5	0-0	1-3	1	3	4	5	3	2	0	1	2	26
24	Ellingson, Brady		0-3	0-2	0-0	0	1	1	0	0	0	0	0	1	10
35	Pemsl, Cordell		2-3	0-0	0-0	1	7	8	2	4	1	2	1	0	18
	Team					4	3	7							
	Totals		22-60	6-19	21-26	13	26	39	19	71	10	15	2	6	200
3FC Fl Offic Tech Atte	6 % 1st Half: 1-9 11.1% 2	nd nd Ro va-	half: 5- half: 19 bb Kuene None.	-22 86.4	0% Gan	ne: 2 ne: 1 ne: 2	6-19	31	.7% .6% .8%						Deadball ebounds 1
Sco	ore by periods 1st			otal					In	Of		2nd		st	
Lou	isiana 37			30			Point	ts	Paint 48	T/0 16		hanc 13		eak .6	Bench 24
Iow	a 17	'	54 7	/1			IOW	A	26	14		16		7	24
	FG - LA 2nd-00:33, IOWA 2nd-00: est lead - LA by 24 2nd-18:06, IOW			8:51.						core ti ad ch					

LA led for 31:15. IOWA led for 04:46. Game was tied for 03:59.

hawkeyesports.com

 Off
 2nd
 Fast

 T/O
 Chance
 Break

 9
 12
 6

 33
 27
 11

Score tied - 1 time. Lead changed - 3 times.

Bench 4 49

Paint 36 38

Points ALST IOWA

Official Basketball Box Score -- Game Totals -- Final Statistics Iowa vs South Dakota State 11/21/17 Noon at Cayman Island Classic

Iowa 72 • 3-2

			Total	3-Ptr		Reb	ooun	ds							
##	Player		FG-FGA	FG-FGA	FT-FTA	Off	Def	Tot	PF	TP	Α	то	Blk	Stl	Min
00	Wagner, Ahmad	f	5-6	1-1	0-0	2	1	3	3	11	1	1	0	1	17
05	Cook, Tyler	f	4-10	0-0	3-4	1	5	6	5	11	1	1	2	0	28
55	Garza, Luka	f	2-7	0-2	0-3	2	8	10	1	4	1	0	1	0	28
03	Bohannon, Jordan	g	2-5	2-5	1-2	1	1	2	3	7	7	1	0	0	32
04	Moss, Isaiah	g	8-16	2-7	0-0	0	2	2	1	18	3	4	0	2	32
01	Dailey, Maishe		0-2	0-2	0-0	0	0	0	0	0	0	0	0	0	5
02	Nunge, Jack		5-5	2-2	2-4	1	1	2	2	14	1	2	0	1	25
15	Kriener, Ryan		2-2	1-1	0-0	0	1	1	1	5	0	3	0	0	10
20	Till, Riley		0-0	0-0	0-0	0	0	0	0	0	0	0	0	0	0+
24	Ellingson, Brady		0-1	0-1	0-0	0	1	1	0	0	0	2	0	0	9
25	Uhl, Dom		0-0	0-0	0-0	0	0	0	0	0	0	0	0	0	2
35	Pemsl, Cordell		0-1	0-0	2-2	0	3	3	1	2	2	1	0	0	12
_	Team					2	3	5							
	Totals		28-55	8-21	8-15	9	26	35	17	72	16	15	3	4	200
3FC	6 % 1st Half: 14-33 42.4% 6 % 1st Half: 3-11 27.3% 7 % 1st Half: 2-2 100.0	2nd		-22 63.6	9% Gan	ne:	8-55 8-21 8-15	38	.9% .1%						Deadball ebounds 3

 3FG % 1st Half:
 3-11
 27.3%
 2nd half:
 5-10
 50.0%
 Game:
 8-21
 38.1%

 FT % 1st Half:
 2-2
 100.0
 2nd half:
 6-13
 46.2%
 Game:
 8-15
 53.3%

South Dakota State 80 • 4-2

			Total	3-Ptr		Ret	ooun	ds							
##	Player		FG-FGA	FG-FGA	FT-FTA	Off	Def	Tot	PF	TP	Α	то	Blk	Stl	Min
23	Reed Tellinghuisen	f	4-12	2-4	5-5	0	3	3	3	15	2	0	0	0	36
24	Mike Daum	f	4-11	1-3	1-2	1	2	3	2	10	4	4	0	1	31
45	Ian Theisen	f	2-2	1-1	0-0	2	7	9	4	5	0	0	0	2	20
02	Tevin King	g	7-13	1-3	1-2	2	5	7	0	16	3	0	0	5	33
03	Chris Howell	g	0-4	0-0	0-0	0	0	0	0	0	1	1	0	0	11
00	Brandon Key		1-2	0-0	0-0	0	2	2	1	2	0	2	0	1	7
01	Skyler Flatten		0-1	0-0	0-0	0	0	0	0	0	0	0	0	0	6
05	David Jenkins Jr.		7-12	3-7	6-7	1	2	3	2	23	0	1	0	0	28
25	Lane Severyn		2-4	2-2	3-3	2	1	3	3	9	0	1	1	0	28
	Team					2	0	2				2			
	Totals		27-61	10-20	16-19	10	22	32	15	80	10	11	1	9	200
3FC FT	6 % 1st Half: 12-30 40.0% 6 % 1st Half: 4-9 44.4% 6 % 1st Half: 8-8 100.0 1 tials: Ron Groover, Steve Olse	2nc 2nc	half: 8-	11 54.5 11 72.7	5% Gan	ne: 2 ne: 1 ne: 1	0-20	50	.3% .0% .2%						Deadball ebounds 1
Tech	nical fouls: Iowa-None. South														

Score by periods	1st	2nd	Total		In	Off	2nd	Fast	
Iowa	33	39	72	Points	Paint	T/O	Chance	Break	Bench
South Dakota State	36	44	80	IOWA SDSU	28 26	15 25	6 11	7	21 34
Last FG - IOWA 2nd-00:13, SDSU 2 Largest lead - IOWA by 6 1st-18:10			2nd-00:42				- 10 time ged - 9 ti		

Last FG - IOWA 2nd-00:13, SDSU 2nd-02:08. Largest lead - IOWA by 6 1st-18:16, SDSU by 9 2nd-00:42. IOWA led for 09:22. SDSU led for 26:25. Game was tied for 04:13.

Game 7 - Virginia Tech 79, Iowa 55

Official Basketball Box Score -- Game Totals -- Final Statistics Inva vs Virginia Tech 11/28/17 9:00 PM at Cassell Coliseum, Blacksburg, Va.

Iowa 55 • 4-3

			Total	3-Ptr		Reb	oun	ds							
##	Player		FG-FGA	FG-FGA	FT-FTA	Off	Def	Tot	PF	TP	А	то	Blk	Stl	Min
00	Wagner, Ahmad	*	1-3	0-0	0-0	1	1	2	1	2	0	1	0	0	12
03	Bohannon, Jordan	*	4-12	4-8	0-0	0	2	2	1	12	3	2	0	0	36
04	Moss, Isaiah	*	1-6	0-2	0-0	0	2	2	2	2	1	4	0	0	22
05	Cook, Tyler	*	6-10	0-0	4-6	1	8	9	3	16	1	2	2	0	29
55	Garza, Luka	*	2-6	0-0	0-2	2	2	4	2	4	0	0	1	0	14
01	Dailey, Maishe		2-5	0-2	0-0	0	0	0	1	4	0	2	0	0	12
02	Nunge, Jack		2-4	0-1	0-0	2	4	6	1	4	0	1	0	1	20
15	Kriener, Ryan		0-1	0-0	0-0	0	0	0	3	0	0	0	0	2	5
24	Ellingson, Brady		0-2	0-2	0-0	0	0	0	2	0	0	0	1	1	7
35	Pemsl, Cordell		2-8	0-0	2-2	7	7	14	1	6	6	0	1	0	21
51	Baer, Nicholas		2-9	1-5	0-0	1	3	4	2	5	0	2	0	1	22
	Team					1	0	1	1						
	Totals		22-66	5-20	6-10	15	29	44	20	55	11	14	5	5	200
3F0	5 % 1st Half: 15-29 51.7% 5 % 1st Half: 4-8 50.0% 7 % 1st Half: 4-4 100.0	2nc	half: 1-	37 18.9 12 8.3 -6 33.3	% Gan		2-66 5-20 5-10	25	.3% .0% .0%						Deadball ebounds 1,1

Virginia Tech 79 • 6-1

•	gina recit / 5 • 0-1														
			Total	3-Ptr		Reb	oun	ds .							
##	Player		FG-FGA	FG-FGA	FT-FTA	Off	Def	Tot	PF	TP	Α	то	Blk	Stl	Min
04	N. Alexander-Walker	*	1-4	1-2	2-2	0	4	4	2	5	1	2	2	0	22
05	Justin Robinson	*	2-8	0-1	0-0	2	5	7	2	4	6	3	0	2	30
10	Justin Bibbs	*	4-13	2-7	4-4	0	3	3	1	14	2	1	0	0	28
13	Ahmed Hill	*	6-13	3-9	3-5	1	6	7	2	18	2	0	0	1	30
24	Kerry Blackshear Jr.	*	2-3	0-1	3-4	3	7	10	3	7	0	1	1	0	17
01	Tyrie Jackson		0-0	0-0	0-0	0	2	2	0	0	1	0	0	0	5
03	Wabissa Bede		0-0	0-0	0-0	0	1	1	0	0	0	0	0	0	2
11	Devin Wilson		1-1	0-0	1-2	0	0	0	1	3	1	1	0	1	18
14	P.J. Horne		6-7	0-0	4-6	2	0	2	2	16	0	0	0	0	21
15	Chris Clarke		3-8	1-3	5-5	1	2	3	0	12	2	1	1	2	25
21	Nick Fullard		0-0	0-0	0-0	0	0	0	0	0	0	0	0	0	1
22	Justin Ammerman		0-1	0-0	0-0	0	0	0	0	0	0	0	0	0	1
	Team					0	1	1				1			
	Totals		25-58	7-23	22-28	9	31	40	13	79	15	10	4	6	200
3FG Fl Offic Tech Atte	S % 1st Half: 11-27 40.7% S % 1st Half: 5-12 41.7% T % 1st Half: 11-15 73.3% cials: Roger Ayers, Lee Cass cass: nical fouls: Iowa-TEAM. Virg virg Ten/ACC Challenge Finite Finite	2nd 2nd ell, Pa		-11 18.2 -13 84.6	% Gan	ne: 2 ne: 7 ne: 2	-23	30	.4%						Deadball ebounds 0,1
Sco	ore by periods	1st		otal					In	Of		2nd		ast	
Iow	a	38		55			Point IOW/		Paint 30	T/0 3		2hanc 13	e Br	eak D	Bench 19
Virg	jinia Tech	38	41 7	79			VT	<u> </u>	36	12		13		.2	31
Larg	FG - IOWA 2nd-02:35, VT 2nd- est lead - IOWA by 5 1st-15:52 A led for 11:34. VT led for 24:4	, VT b	y 27 2nd-0		5.					core ti ad ch					

Game 6 - Iowa 95, UAB 85

Official Basketball Box Score -- Game Totals -- Final Statistics Iowa vs UAB 11/22/17 Noon at Cayman Island Classic

Iowa 95	5 • 4-2														
			Total	3-Ptr		Reb	oun	ds							
## Playe	r		FG-FGA	FG-FGA	FT-FTA	Off	Def	Tot	PF	TP	А	то	Blk	Stl	Min
02 Nung	je, Jack	f	0-3	0-1	0-0	1	2	3	2	0	3	0	0	0	14
05 Cook	, Tyler	f	8-11	0-0	13-16	1	5	6	4	29	1	3	0	0	35
55 Garza	a, Luka	f	6-8	0-0	2-3	2	5	7	4	14	1	1	3	0	29
03 Boha	nnon, Jordan	g	9-12	6-8	6-6	0	1	1	1	30	4	2	0	1	35
04 Moss	, Isaiah	g	5-11	1-2	1-2	0	2	2	2	12	4	1	0	1	32
01 Daile	ey, Maishe		1-2	1-1	4-4	0	2	2	1	7	1	0	0	0	20
15 Krien	ner, Ryan		1-1	0-0	0-0	0	1	1	4	2	0	2	0	0	11
24 Elling	gson, Brady		0-1	0-1	0-0	0	0	0	0	0	0	1	0	1	6
25 Uhl, I	Dom		0-0	0-0	0-0	0	0	0	0	0	0	1	0	0	2
35 Pems	sl, Cordell		0-1	0-0	1-4	0	5	5	0	1	4	0	1	0	16
Team	n					0	2	2							
Total	s		30-50	8-13	27-35	4	25	29	18	95	18	11	4	3	200
FT % 1st		2nd		-17 70.6	% Gan	ne: 2			.1%						3
UAB 85	• 3-3	2nd	Total	3-Ptr		Ret	oun	ds							
UAB 85	• 3-3		Total FG-FGA	3-Ptr FG-FGA	FT-FTA	Reb Off	ooun Def	ds Tot	PF	TP	A		Blk		Min
UAB 85 ## Player 03 COKL	• 3-3 r LEY, Chris	f	Total FG-FGA 9-15	3-Ptr FG-FGA 0-0	FT-FTA 7-8	Reb Off 3	ooun Def 5	ds Tot 8	PF 2	25	0	0	0	1	Min 31
UAB 85 ## Playee 03 COKL 34 LEE,	• 3-3 Intrest of the second se	f f	Total FG-FGA 9-15 3-12	3-Ptr FG-FGA 0-0 0-3	FT-FTA 7-8 0-0	Reb Off 3 3	Doun Def 5 2	ds Tot 8 5	PF 2 5	25 6	0	0	0	1 2	Min 31 28
UAB 85 ## Player 03 COKL 34 LEE, 01 BRYA	• 3-3 Ir LEY, Chris William ANT, Zack	f f g	Total FG-FGA 9-15 3-12 4-10	3-Ptr FG-FGA 0-0 0-3 0-3	FT-FTA 7-8 0-0 1-2	Reb Off 3 3 2	ooun Def 5 2 1	ds Tot 8 5 3	PF 2 5 3	25 6 9	0 0 5	0 2 3	0 1 0	1 2 1	Min 31 28 31
UAB 85 ## Player 03 COKL 34 LEE, 01 BRYA 02 NOR	• 3-3 IEY, Chris William MT, Zack TON, Nick	f f g g	Total FG-FGA 9-15 3-12 4-10 3-7	3-Ptr FG-FGA 0-0 0-3 0-3 2-6	FT-FTA 7-8 0-0 1-2 2-2	Reb Off 3 3 2 0	ooun Def 5 2 1	ds Tot 8 5 3	PF 2 5 3 2	25 6 9 10	0 0 5 5	0 2 3 3	0 1 0 0	1 2 1	Min 31 28 31 21
## Playee 03 COKL 34 LEE, 01 BRYA 02 NORT 13 DARL	• 3-3 LEY, Chris William ANT, Zack TON, Nick LING, Nate	f f g	Total FG-FGA 9-15 3-12 4-10 3-7 5-11	3-Ptr FG-FGA 0-0 0-3 0-3 2-6 1-5	FT-FTA 7-8 0-0 1-2 2-2 2-2	Ret Off 3 3 2 0 0	Doun Def 5 2 1 1 3	ds Tot 8 5 3 1 3	PF 2 5 3 2 3	25 6 9 10 13	0 0 5 5 3	0 2 3 3 0	0 1 0 0	1 2 1 1	Min 31 28 31 21 31
## Playe 03 COKI 34 LEE, 01 BRYA 02 NORT 13 DARL 05 LAVE	• 3-3 IEY, Chris William ANT, Zack TON, Nick LING, Nate NDER, Deion	f f g g	Total FG-FGA 9-15 3-12 4-10 3-7 5-11 0-0	3-Ptr FG-FGA 0-0 0-3 0-3 2-6 1-5 0-0	FT-FTA 7-8 0-0 1-2 2-2 2-2 2-2 0-0	Reb Off 3 3 2 0 0 0	00un Def 2 1 1 3 0	ds Tot 8 5 3 1 3 0	PF 2 5 3 2 3 2 3	25 6 9 10 13 0	0 5 5 3 0	0 2 3 3 0 0	0 1 0 0 0	1 2 1 1 1 0	Min 31 28 31 21 31 4
## Playee 03 COKL 34 LEE, 02 NORT 13 DARL 05 LAVE 11 GUEY	• 3-3 IEY, Chris William NAT, Zack TON, Nick LING, Nate ENDER, Deion YE, Makhtar	f f g g	Total FG-FGA 9-15 3-12 4-10 3-7 5-11 0-0 0-0	3-Ptr FG-FGA 0-0 0-3 0-3 2-6 1-5 0-0 0-0	FT-FTA 7-8 0-0 1-2 2-2 2-2 2-2 0-0 0-0	Reb Off 3 3 2 0 0 0 0 0 0	00un Def 2 1 1 3 0 0	ds Tot 8 5 3 1 3 0 0	PF 2 5 3 2 3 2 3 2 2	25 6 9 10 13 0 0	0 5 5 3 0	0 2 3 0 0 0	0 1 0 0 0 0 0	1 2 1 1 1 0 0	Min 31 28 31 21 31 4 5
## Playee 03 COKL 34 LEE, 01 BRYA 02 NORT 13 DARL 05 LAVE 11 GUEY 21 PERR	• 3-3 LEY, Chris William NNT, Zack TON, Nick LING, Nate INDER, Deion YE, Makhtar Y, Jalen	f f g g	Total FG-FGA 9-15 3-12 4-10 3-7 5-11 0-0 0-0 3-9	3-Ptr FG-FGA 0-0 0-3 0-3 2-6 1-5 0-0 0-0 3-6	FT-FTA 7-8 0-0 1-2 2-2 2-2 2-2 0-0 0-0 4-4	Reb Off 3 3 2 0 0 0 0 0 0 0 0 0 0	00un <u>Def</u> 2 1 1 3 0 0 5	ds Tot 8 5 3 1 3 0 0 5	PF 2 5 3 2 3 2 3 2 2 0	25 6 9 10 13 0 0 13	0 5 5 3 0 0 2	0 2 3 0 0 0 1	0 1 0 0 0 0 0 0	1 2 1 1 1 0 0	Min 31 28 31 21 31 4 5 31
## Playee 03 COKL 34 LEE, 01 BRYA 02 NORT 13 DARL 05 LAVE 11 GUEY 21 PERR 23 SULL	• 3-3 EY, Chris William NT, Zack TON, Nick LING, Nate NDER, Deion YE, Makhtar YY, Jalen LVAN, Lewis	f f g g	Total FG-FGA 9-15 3-12 4-10 3-7 5-11 0-0 0-0 3-9 4-5	3-Ptr FG-FGA 0-0 0-3 0-3 2-6 1-5 0-0 0-0 3-6 1-2	FT-FTA 7-8 0-0 1-2 2-2 2-2 2-2 0-0 0-0 4-4 0-0	Reb Off 3 3 2 0 0 0 0 0 0 0 0 3	00un Def 2 1 1 3 0 0 5 1	ds Tot 8 5 3 1 3 0 0 5 4	PF 2 5 3 2 3 2 2 2 0 3	25 6 9 10 13 0 0 13 9	0 5 3 0 0 2 0	0 2 3 0 0 0 0 1 0	0 1 0 0 0 0 0 0 0	1 2 1 1 1 0 0 1 0	Min 31 28 31 21 31 4 5 31 15
## Playee 03 COKU 34 LEE, 01 BRYA 02 NORT 13 DARL 05 LAVE 21 PERR 23 SULL 33 SMAL	• 3-3 EFY, Chris William NNT, Zack TON, Nick LING, Nate NDER, Deion YE, Makhtar KY, Jalen IVAN, Lewis LIWOOD, Thomas	f f g g	Total FG-FGA 9-15 3-12 4-10 3-7 5-11 0-0 0-0 3-9	3-Ptr FG-FGA 0-0 0-3 0-3 2-6 1-5 0-0 0-0 3-6	FT-FTA 7-8 0-0 1-2 2-2 2-2 2-2 0-0 0-0 4-4	Ret Off 3 3 2 0 0 0 0 0 0 0 0 3 0 0	00un Def 2 1 1 3 0 0 5 1 1	ds Tot 8 5 3 1 3 0 0 5 4 1	PF 2 5 3 2 3 2 3 2 2 0	25 6 9 10 13 0 0 13	0 5 5 3 0 0 2	0 2 3 0 0 0 1	0 1 0 0 0 0 0 0	1 2 1 1 1 0 0	Min 31 28 31 21 31 4 5 31
## Playe 03 COKL 34 LEE, 01 BRYA 02 NORT 13 DARL 05 LAVE 11 GUEY 21 PERR 23 SULL 33 SMAL	• 3-3 LEY, Chris William NNT, Zack TON, Nick LING, Nate NDER, Deion YE, Makhtar YE, Makhtar YY, Jalen IVAN, Lewis LLWOOD, Thomas n	f f g g	Total FG-FGA 9-15 3-12 4-10 3-7 5-11 0-0 0-0 3-9 4-5 0-0	3-Ptr FG-FGA 0-0 0-3 2-6 1-5 0-0 0-0 3-6 1-2 0-0	FT-FTA 7-8 0-0 1-2 2-2 2-2 0-0 0-0 4-4 0-0 0-0	Ret Off 3 3 2 0 0 0 0 0 0 0 3 0 3 0 3	0000 Def 5 2 1 1 3 0 0 5 1 1 2 1 2 1 2 1 3 0 0 5 1 1 2 1 3 0 0 5 1 1 2 2 1 2 2 1 2 2 2 2 2 2 2 2 2 2 2 2 2	ds <u>Tot</u> 8 5 3 1 3 0 5 4 1 5	PF 2 5 3 2 3 2 2 0 3 0 3 0	25 6 9 10 13 0 13 9 0	0 5 5 3 0 0 2 0 0	0 2 3 0 0 0 1 0 0	0 1 0 0 0 0 0 0 0 0	1 2 1 1 0 0 1 0 0	Min 31 28 31 21 31 4 5 31 15 3
## Playe 03 COKI 34 LEE, 01 BRYA 02 NORT 13 DARL 05 LAVE 11 GUEN 21 PERR 23 SULL 33 SMAI Team Total FG % 1st State	• 3-3 LEY, Chris William WIT, Zack TON, Nick LING, Nate ENDER, Deion YE, Makhtar XY, Jalen LVAN, Lewis LLWOOD, Thomas n Is Half: 16-33 48.5%	f f g g	Total FG-FGA 9-15 3-12 4-10 3-7 5-11 0-0 0-0 3-9 4-5	3-Ptr FG-FGA 0-0 0-3 0-3 2-6 1-5 0-0 0-0 3-6 1-2 0-0 7-25 -36 41.7	FT-FTA 7-8 0-0 1-2 2-2 2-2 0-0 0-0 4-4 0-0 0-0 16-18	Ret Off 3 3 2 0 0 0 0 0 0 0 0 3 0 0	00000 Def 5 2 1 1 3 0 0 5 1 1 2 21 1-69	ds <u>Tot</u> 8 5 3 1 3 0 0 5 4 1 5 35 44	PF 2 5 3 2 3 2 2 0 3 0 3 0 22	25 6 9 10 13 0 0 13 9	0 5 5 3 0 0 2 0 0	0 2 3 0 0 0 0 1 0	0 1 0 0 0 0 0 0 0	1 2 1 1 0 0 1 0 7	Min 31 28 31 21 31 4 5 31 15

 3FG % 1st Half:
 3-11
 27.3%
 2nd half:
 4-14
 28.6%
 Game:
 7-25
 28.0%

 FT % 1st Half:
 2-3
 66.7%
 2nd half:
 14-15
 93.3%
 Game:
 16-18
 88.9%
 Officials: Pat Adams, Eric Curry, Mark Riggs Technical fouls: Iowa-None. UAB-TEAM. Attendance: 1020

Score by periods	1st	2nd	Total		In	Off	2nd	Fa
Iowa	49	46	95	Points	Paint	T/0	Chance	Bre
UAB	37	48	85	IOWA UAB	36 40	13 11	20	1.
Last FG - IOWA 2nd-00:42, Largest lead - IOWA by 15	2nd-16:59, U/	B by 9					l - 4 times iged - 2 ti	

Largest lead - IOWA by 15 2nd-16:59, UAB by 9 1st-06:35. IOWA led for 33:04. UAB led for 05:22. Game was tied for 01:34.

Game 8 - Penn State 77, Iowa 73

Official Basketball Box Score -- Game Totals -- Final Statistics Penn State vs Iowa 12/02/17 4 p.m. at Carver-Hawkeye Arena - Iowa City, IA

Penn State 77 • 7-2, 1-0

			Total	3-Ptr		Reb	oun	ds							
##	Player		FG-FGA	FG-FGA	FT-FTA	Off	Def	Tot	PF	TP	Α	то	Blk	Stl	Min
11	Stevens, Lamar	f	7-15	2-4	6-6	2	3	5	3	22	0	1	2	2	28
24	Watkins, Mike	f	9-13	0-0	1-3	3	4	7	4	19	0	3	3	1	36
10	Carr, Tony	g	5-15	4-6	2-2	2	4	6	2	16	9	2	0	1	39
23	Reaves, Josh	g	3-9	2-5	0-0	1	2	3	4	8	3	0	1	2	31
33	Garner, Shep	g	4-7	4-6	0-0	0	2	2	4	12	2	4	0	1	27
03	Pierce, Satchel		0-1	0-0	0-0	1	1	2	3	0	0	1	0	0	5
04	Bostick, Nazeer		0-1	0-0	0-0	0	1	1	0	0	1	1	0	1	8
05	Wheeler, Jamari		0-3	0-2	0-0	0	1	1	0	0	4	1	0	0	20
21	Harrar, John		0-0	0-0	0-0	0	0	0	2	0	0	0	0	0	3
44	Moore, Julian		0-0	0-0	0-0	0	1	1	0	0	0	0	1	0	3
	Team					2	0	2				1			
	Totals		28-64	12-23	9-11	11	19	30	22	77	19	14	7	8	200
3FC	5 % 1st Half: 15-31 48.4% 5 % 1st Half: 7-12 58.3% 7 % 1st Half: 2-2 100.0	2nd		-33 39.4 -11 45.5 '-9 77.8	% Gan	ne: 2 ne: 1 ne: 1		52	.8% .2% .8%						Deadball bounds 2

Debeurde

T-t-1 2 Dt-

Iowa 73 • 4-4, 0-1

			Total	3-Ptr		Reb	oun	ds .							
##	Player		FG-FGA	FG-FGA	FT-FTA	Off	Def	Tot	PF	TP	Α	то	Blk	Stl	Min
05	Cook, Tyler	f	7-13	0-0	9-13	7	5	12	1	23	4	5	0	1	34
51	Baer, Nicholas	f	2-7	0-3	0-0	3	2	5	1	4	0	2	2	0	26
55	Garza, Luka	с	2-4	0-1	2-4	0	3	3	0	6	0	0	0	1	14
03	Bohannon, Jordan	g	3-6	2-4	0-0	0	2	2	2	8	4	3	0	1	34
04	Moss, Isaiah	g	6-13	1-3	0-0	0	3		2	13	2	4	0	1	31
00	Wagner, Ahmad		1-2	0-0	0-0	0	1	1	2	2	0	0	0	0	10
01	Dailey, Maishe		0-0	0-0	0-0	0	0	0	0	0	0	0	0	0	4
02	Nunge, Jack		1-1	0-0	0-0	0	1	1	2	2	0	2	3	0	15
15	Kriener, Ryan		2-3	1-1	0-0	3	1	4	2	5	2	0	1	1	7
24	Ellingson, Brady		0-0	0-0	0-0	0	0	0	1	0	3	0	0	0	6
35	Pemsl, Cordell		4-6	0-0	2-4	0	5	5	2	10	1	2	0	0	19
	Team					1	2	3							
	Totals		28-55	4-12	13-21	14	25	39	15	73	16	18	6	5	200
3FC	5 % 1st Half: 13-29 44.8% 5 % 1st Half: 1-5 20.0% 7 % 1st Half: 7-11 63.6%	5 2nd		-26 57.7 -7 42.9 -10 60.0	9% Gan	ne: 2 ne: 4 ne: 1	4-12	33	.9% .3% .9%						Deadball ebounds 2
Tech	cials: D.J. Carstensen, Larry nnical fouls: Penn State-Nor ndance: 12805			۲ 											
	re by periods	1st		otal					In	Of		2nd		st	
Pen	n State	39		77			Poin	ts	Paint 26	T/ 22		hanc 11		eak 2	Bench
Iow	а	34	39 7	73			IOW	A	42	14		13		5	19
Larg	FG - PSU 2nd-00:20, IOWA 2n est lead - PSU by 10 1st-17:14 led for 39:17. IOWA led for 00	, IOWA	None.	ied for 00:-	43.					ore ti ad ch					

hawkeyesports.com

2nd Fast Chance Break Bench 5 14 10 20 0 22

Game 9 - Indiana 77, Iowa 64

Official Basketball Box Score -- Game Totals -- Final Statistics Iowa vs Indiana 12/04/17 8:00 p.m. at Simon Skjodt Assembly Hall

Iowa 64 • 4-5, 0-2

Nu 04 0 4 5, 0 L														
		Total	3-Ptr		Re	boun	ds							
Player		FG-FGA	FG-FGA	FT-FTA	Off	Def	Tot	PF	TP	Α	то	Blk	Stl	Min
Nunge, Jack	f	4-8	2-4	2-2	1	5	6	3	12	1	0	1	1	26
Cook, Tyler	f	4-8	1-1	0-0	4	1	5	3	9	0	3	0	1	14
Garza, Luka	f	3-4	0-0	0-2	1	2	3	2	6	1	1	0	0	15
Bohannon, Jordan	g	2-8	2-6	1-2	0	4	4	1	7	4	5	0	0	29
Moss, Isaiah	g	1-5	0-1	0-0	0	4	4	0	2	1	2	0	0	17
Wagner, Ahmad		2-8	0-1	0-0	4	0	4	4	4	0	1	0	1	20
Dailey, Maishe		1-7	1-4	0-0	0	5	5	0	3	4	0	0	0	21
Ellingson, Brady		6-9	3-4	1-2	0	1	1	1	16	4	0	1	1	24
Uhl, Dom		0-1	0-0	0-0	0	0	0	0	0	0	1	0	0	2
Pemsl, Cordell		1-4	0-0	0-1	0	2	2	2		1	2	1	1	18
Baer, Nicholas		1-3	1-3	0-0	0	3	3	4	3	1	3	3	1	14
Team					4	1	5							
Totals		25-65	10-24	4-9	14	28	42	20	64	17	18	6	6	200
% 1st Half: 9-31 29.0%	2nc	half: 16	-34 47.1	% Gan	ne: 2	25-65	5 38	.5%					0	Deadball
% 1st Half: 6-14 42.9%													R	ebounds
% 1st Half: 2-5 40.0%	2nc	i half: 2	-4 50.0	% Gan	ne:	4-9	44	.4%						U
	Player Nunge, Jack Cook, Tyler Garza, Luka Bohannon, Jordan Moss, Isaiah Wagner, Ahmad Dailey, Maishe Ellingson, Brady Uhl, Dom Pemsl, Cordell Baer, Nicholas Team Totals % 1st Half: 9-31 29.0%	Player Nunge, Jack f Cook, Tyler f Garza, Luka f Bohannon, Jordan g Moss, Isaiah g Wagner, Ahmad Dailey, Maishe Ellingson, Brady Uhl, Dom Pemsl, Cordell Baer, Nicholas Team Totals % 1st Half: 6-11 42.9% 2nc	Total Player FG-FGA Nunge, Jack f 4-8 Cook, Tyler f 4-8 Garza, Luka f 3-4 Bohannon, Jordan g 2-8 Moss, Isaiah g 1-5 Wagner, Ahmad 2-8 2-8 Dailey, Maishe 1-7 1-5 Uhl, Dom 0-1 -9 Uhl, Cond 0-1 1-3 Team 25-65 % 1st Half. 9-31 29.0% % 1st Half. 5-14 42.9% 2nd half. 16	Total 3-Ptr Player FG-FGA FG-FGA Nunge, Jack f 4-8 1-1 Goza, Luka f 4-8 1-1 Garza, Luka f 3-4 0-0 Bohannon, Jordan g 2-8 2-6 Moss, Isaiah g 1-5 0-1 Dailey, Maishe 1-7 1-4 Ellingson, Brady 6-9 3-4 Uhl, Dom 0-1 0-0 Pensl, Cordell 1-4 0-0 Baer, Nicholas 1-3 1-3 Team 25-65 10-24 % 1st Half: 9-31 29.0% 2nd half: 16-34	Total 3-Ptr Player FG-FGA FG-FGA FT-FTA Nunge, Jack r 4-8 2-4 2-2 Cook, Tyler r 4-8 1-1 0-0 Garza, Luka r 3-4 0-0 0-2 Bohannon, Jordan g 2-8 2-6 1-2 Moss, Isaiah g 1-5 0-1 0-0 Wagner, Ahmad 2-8 0-1 0-0 Dailey, Maishe 1-7 1-4 0-0 Ellingson, Brady 6-9 3-4 1-2 Uhl, Dom 0-1 0-0 0-1 Baer, Nicholas 1-3 1-3 0-0 Pemsl, Cordell 1-4 0-0 0-1 Baer, Nicholas 1-3 1-3 0-0 Team 25-65 10-24 4-9 % 1st Half: 9-11 29.0% 2nd half: 16-34 47.1% Gar	Total Player FG-FGA FFFT Rel Player FG-FGA FG-FGA FT-FTA Off Off	Player FG-FGA FG-FGA FG-FGA FT-FTA Off Def Nunge, Jack f 4-8 2-4 2-2 1 5 Cook, Tyler f 4-8 1-1 0-0 4 1 Garza, Luka f 3-4 0-0 0-2 1 2 Bohannon, Jordan g 2-8 2-6 1-2 0 4 Moss, Isaiah g 1-5 0-1 0-0 0 4 Dailey, Maishe 1-7 1-4 0-0 0 4 Uhl, Dom 0-1 0-0 0 0 1 Ber, Nicholas 1-3 1-3 0-0 0 3 Team - 25-65 10-24 4-9 14 28 % Ist Half: 9-31 29.0% 2nd half: 16-34 4.71.% Game: 12-24	Total -Ptr Rebounds Player FG-FGA FG-FGA FT-FTA Off Def Total S Nunge, Jack r 4.8 2-4 2-2 1 5 6 Cook, Tyler r 4.8 1-1 0-0 4 1 5 Garza, Luka r 3-4 0-0 0-2 1 2 3 Bohannon, Jordan g 2-8 2-6 1-2 0 4 4 Magner, Ahmad 2-8 0-1 0-0 0 4 4 Dailey, Maishe 1-7 1-4 0-0 0 5 5 Ellingson, Brady 6-9 3-4 1-2 0 0 0 0 0 2 2 3 2 3 2 3 2 3 2 3 3 3 0 0 0 0 2 3 3 3 3 3	Total 3-Ptr Rebounds Player FG-FGA FGA GA J S 3 3 3 3 3 5 3 3 4 1-0 0 0 1	Total 3-Ptr Rebounds Player FG-FGA FG-FGA FG-FGA FT-FTA Off Def PT PT Nunge, Jack f 4-8 2-4 2-2 1 5 3 9 Gook, Tyler f 4-8 1-1 0-0 4 1 5 3 9 Garza, Luka f 3-4 0-0 0-2 1 2 3 2 6 Bohannon, Jordan g 2-8 2-6 1-2 0 4 4 0 2 2 6 Bohannon, Jordan g 2-8 0-1 0-0 0 4 4 1 7 Magner, Ahmad 2-8 0-1 0-0 0 0 0 2 <td>Total 3-Ptr Rebounds Player FG-FGA FG-FGA FG-FGA FG-FGA FT-FTA Off Def Tot PF TP A Nunge, Jack f 4-8 2-4 2-2 1 5 3 9 0 Garza, Luka f 4-8 1-1 0-0 4 1 5 3 9 0 Garza, Luka f 3-4 0-0 0-2 1 2 3 2 6 1 Bohannon, Jordan g 2-8 2-6 1-2 0 4 4 0 2 1 1 1 6 1 Bohannon, Jordan g 2-8 0-1 0-0 0 0 2 1 1 1 1 4 4 0 2 1 1 1 1 1 1 1 1 1 1 1 1 1 1 1 1 <</td> <td>Total 3-Ptr Rebounds Player FG-FGA FG FG TA TO O GA 1 5 3 9 0 3 GA 3 GA 3 GA 3 GA 3 GA 3 9 0 3 3 9 0 3 GA 3 GA 3 9 0 3 3 9 0 3 3 1 4 1 7 4 5 1 1 1 4 1 1 1</td> <td>Total 3-Ptr Rebounds Player FG-FGA FG G 3 9 0 3 0 G 3 0 0 3 0 0 3 0 0 3 0 0 3 4 0 0 0 0 0 0 0 0 0 0 0 0 0 0 0 0<td>Total 3-Ptr Rebounds Player FG-FGA FG FG T P A TO BK Still Gook, Tyler f 4.8 1-1 0-0 4 1 5 3 9 0 3 0 1 Garza, Luka f 3.4 0 0 0 2 1 2 0 0 0 0 0 0 0 0 0 0 0 0 0 0 0 0 0 0 0</td></td>	Total 3-Ptr Rebounds Player FG-FGA FG-FGA FG-FGA FG-FGA FT-FTA Off Def Tot PF TP A Nunge, Jack f 4-8 2-4 2-2 1 5 3 9 0 Garza, Luka f 4-8 1-1 0-0 4 1 5 3 9 0 Garza, Luka f 3-4 0-0 0-2 1 2 3 2 6 1 Bohannon, Jordan g 2-8 2-6 1-2 0 4 4 0 2 1 1 1 6 1 Bohannon, Jordan g 2-8 0-1 0-0 0 0 2 1 1 1 1 4 4 0 2 1 1 1 1 1 1 1 1 1 1 1 1 1 1 1 1 <	Total 3-Ptr Rebounds Player FG-FGA FG FG TA TO O GA 1 5 3 9 0 3 GA 3 GA 3 GA 3 GA 3 GA 3 9 0 3 3 9 0 3 GA 3 GA 3 9 0 3 3 9 0 3 3 1 4 1 7 4 5 1 1 1 4 1 1 1	Total 3-Ptr Rebounds Player FG-FGA FG G 3 9 0 3 0 G 3 0 0 3 0 0 3 0 0 3 0 0 3 4 0 0 0 0 0 0 0 0 0 0 0 0 0 0 0 0 <td>Total 3-Ptr Rebounds Player FG-FGA FG FG T P A TO BK Still Gook, Tyler f 4.8 1-1 0-0 4 1 5 3 9 0 3 0 1 Garza, Luka f 3.4 0 0 0 2 1 2 0 0 0 0 0 0 0 0 0 0 0 0 0 0 0 0 0 0 0</td>	Total 3-Ptr Rebounds Player FG-FGA FG FG T P A TO BK Still Gook, Tyler f 4.8 1-1 0-0 4 1 5 3 9 0 3 0 1 Garza, Luka f 3.4 0 0 0 2 1 2 0 0 0 0 0 0 0 0 0 0 0 0 0 0 0 0 0 0 0

Indiana 77 • 5-4, 1-1

	-		Total	3-Ptr		Rel	ooun	ds							
##	Player		FG-FGA	FG-FGA	FT-FTA	Off	Def	Tot	PF	TP	Α	то	Blk	Stl	Min
13	Morgan, Juwan	f	6-9	0-1	3-4	4	6	10	3	15	0	1	1	2	29
20	Davis, De'Ron	f	5-11	0-0	3-9	4	2	6	0	13	1	2	4	2	18
01	Aljami Durham	g	3-7	1-3	0-0	1	1	2	3	7	0	1	0	1	22
02	Newkirk, Josh	g	2-5	1-1	1-2	2	5	7	0	6	1	1	0	2	28
04	Johnson, Robert	g	2-9	1-6	4-4	0	7	7	1	9	3	2	0	1	32
03	Smith, Justin		0-4	0-0	0-0	1	1	2	0	0	1	1	1	0	7
10	Jager, Johnny		0-0	0-0	0-0	0	0	0	0	0	0	0	0	0	1
11	Green, Devonte		4-8	2-4	2-2	1	1	2	2	12	4	2	0	1	25
15	McRoberts, Zach		1-2	0-0	0-0	1	1	2	2	2	1	0	0	1	12
21	McSwain Jr., Freddie		0-1	0-0	0-0	0	2	2	2	0	1	0	0	0	4
22	Moore, Clifton		0-1	0-0	0-0	0	0	0	1	0	0	0	0	0	2
30	Hartman, Collin		4-9	3-6	2-2	0	5	5	2	13	2	0	0	1	20
35	Priller, Tim		0-0	0-0	0-0	0	0	0	0	0	0	0	0	0	0+
	Team					2	0	2							
	Totals		27-66	8-21	15-23	16	31	47	16	77	14	10	6	11	200
3FC	5 % 1st Half: 14-33 42.4% 5 % 1st Half: 5-13 38.5% 7 % 1st Half: 8-11 72.7%	2nd	half: 3	-33 39.4 -8 37.5 -12 58.3	% Gar	ne: 2 ne: ne: 1	8-21	38	.9% .1% .2%						Deadball Lebounds 3
Tech	cials: Bo Boroski, Gene Stera nnical fouls: Iowa-None. Ind ndance: 17222			ble											
	re by periods	1st		otal					In	01		2nd		ast	
Iow		26		54			Poin IOW		Paint 26	T/ 10		Lhance 12		eak 7	Bench 28
		41	26	77											

Score by periods	1st	2nd	Total		In	Off	2nd	Fast	
Iowa	26	38	64	Points	Paint	T/O 10	Chance 12	Break	Bench 28
Indiana	41	36	77	IOWA IND	26 36	22	12	15	28
Last FG - IOWA 2nd-00:19, IND 2n Largest lead - IOWA by 3 1st-19:41 IOWA led for 04:06. IND led for 34	1, IND	by 22		02.			l - 3 times iged - 9 ti		

Game 11 - Iowa 91, Southern 60

Official Basketball Box Score -- Game Totals -- Final Statistics Southern vs Iowa 12/10/17 4 p.m. at Carver-Hawkeye Arena - Iowa City, IA

Southern 60 • 2-8, 0-0

30	u = 0, 0 = 0														
			Total	3-Ptr		Reb	oun	ds							
##	Player		FG-FGA	FG-FGA	FT-FTA	Off	Def	Tot	PF	TP	Α	то	Blk	Stl	Min
02	Emanuel Sheperd	f	0-4	0-0	2-2	3	3	6	2	2	1	1	1	0	22
12	Jared Sam	f	3-10	0-0	5-6	2	8	10	2	11	1	1	0	1	36
03	Eddie Reese	g	3-9	1-5	1-2	1	4	5	0	8	1	3	0	1	26
04	Chris Thomas	g	4-10	1-3	1-2	2	1	3	3	10	0	1	0	1	26
10	Jamar Sandifer	g	1-6	0-2	0-0	1	4	5	4	2	0	0	0	0	15
00	Richard Lee		1-5	0-3	0-0	0	2	2	2	2	0	0	0	0	8
01	LaQuentin Collins		0-3	0-1	2-2	0	1	1	0	2	0	1	0	0	14
14	Aaron Ray		4-7	1-2	3-4	0	0	0	4	12	0	0	0	1	21
22	Shaquille Benson		3-7	0-0	1-2	5	1	6	1	7	0	0	1	0	15
30	DeRias Johnson		2-8	0-5	0-0	1	1	2	1	4	1	1	0	0	10
44	Mubashar Ali		0-1	0-0	0-0	0	1	1	3	0	0	1	0	0	7
	Team					1	3	4				2			
	Totals		21-70	3-21	15-20	16	29	45	22	60	4	11	2	4	200
3FG	6 % 1st Half: 10-33 30.3% 6 % 1st Half: 1-8 12.5% 7 % 1st Half: 10-14 71.4%	2nd		-37 29.7 -13 15.4 i-6 83.3	% Gan	ne: 2 ne: 3	3-21	14	.0%						Deadball ebounds 2

 3FG % 1st Half:
 1-8
 12.5%
 2nd half:
 2-13
 15.4%
 Game:
 3-21
 14.3%

 FT % 1st Half:
 10-14
 71.4%
 2nd half:
 5-6
 83.3%
 Game:
 15-20
 75.0%

Iowa 91 • 5-6, 0-2

10/	wa 91 • 5-6, 0-2														
			Total	3-Ptr		Reb	oun	ds							
##	Player		FG-FGA	FG-FGA	FT-FTA	Off	Def	Tot	PF	TP	Α	то	Blk	Stl	Min
02	Nunge, Jack	f	2-5	1-2	6-6	0	2	2	1	11	2	1	4	0	20
05	Cook, Tyler	f	3-5	0-0	2-2	0	4	4	4	8	0	1	2	0	17
51	Baer, Nicholas	f	1-3	1-2	1-3	1	2	3	2	4	2	1	0	1	12
03		g	1-6	0-3	2-2	0	3	3 2 3	1	4	5	0	0	1	25
04		g	4-10	4-9	0-0	1	1	2	0	12	2	0	0	1	21
00	Wagner, Ahmad		0-0	0-0	1-2	0	3		3	1	0	1	0	0	11
01	Dailey, Maishe		3-9	3-6	0-0	2	2	4	0	9	2	0	0	0	21
11	Rose, Charlie		0-1	0-1	0-0	0	1	1	0	0	0	0	0	0	2
15	Kriener, Ryan		3-6	0-1	0-0	0	3	3	0	6	2	1	1	2	12
20	Till, Riley		0-2	0-2	0-0	0	0	0	1	0	0	0	0	0	4
24	Ellingson, Brady		3-5	2-4	0-0	0	1	1	0	8	1	0	0	0	15
25	Uhl, Dom		0-0	0-0	0-0	0	1	1	0	0	0	0	0	0	4
30	McCaffery, Connor		1-1	1-1	2-3	0	3		0	5	4	1	0	1	17
55	Garza, Luka		7-10	1-1	8-10	6	7	13	3	23	2	1	1	0	19
	Team					0	3	3							
	Totals		28-63	13-32	22-28	10	36	46	15	91	22	7	8	6	200
3FG FT Offic Tech	6 % 1st Half: 7-15 46.7% 2	nd nd	i half: 6 i half: 12 nn Gaffne	y	% Gan	ne: 2 ne: 1 ne: 2	3-32	2 40	.6%						Deadball ebounds 2

re by periods	1st	2nd	Total		In	Off	2nd	Fast	
uthern	31	29	60	Points	Paint	T/0	Chance		Ben
wa	41	50	91	SOUTHE IOWA	28 24	11 14	13	6 12	27 52

Game 10 - Iowa State 84, Iowa 78

Official Basketball Box Score -- Game Totals -- Final Statistics Iowa vs Iowa State 12/07/17 7:01 p.m. at Hilton Coliseum - Ames, Iowa

Iowa 78 • 4-6

10	wa 70 • 4-0														
			Total	3-Ptr			ooun								
##	Player		FG-FGA	FG-FGA	FT-FTA	Off	Def	Tot	PF	TP	Α	TO	Blk	Stl	Min
02	Nunge, Jack	*	7-14	1-5	1-3	4	4	8	4	16	4	0	1	0	23
03	Bohannon, Jordan	*	7-13	5-10	0-0	0	1	1	3	19	2	4	0	0	31
04	Moss, Isaiah	*	2-8	0-4	0-0	0	2	2	0	4	1	1	1	0	17
05	Cook, Tyler	*	1-5	0-2	0-2	4	4	8	2	2	5	3	0	0	25
24	Ellingson, Brady	*	3-11	1-6	0-1	0	4	4	1	7	5	2	0	2	30
00	Wagner, Ahmad		1-1	0-0	0-0	0	1	1	0	2	0	1	1	0	5
01	Dailey, Maishe		2-4	2-3	0-0	0	6	6	1	6	0	1	0	0	18
15	Kriener, Ryan		1-4	0-1	0-0	2	1	3	1	2	0	0	0	0	6
35	Pemsl, Cordell		5-6	0-0	0-0	4	4	8	1	10	3	1	0	0	17
51	Baer, Nicholas		3-7	2-5	0-0	5	2	7	4	8	2	2	0	0	21
55	Garza, Luka		1-1	0-0	0-2	1	3	4	2	2	1	2	0	0	7
	Team					0	1	1				1			
	Totals		33-74	11-36	1-8	20	33	53	19	78	23	18	3	2	200
FO	5 % 1st Half: 17-40 42.5%	200	d half: 16	-34 47 1	% Gar	ne: 3	3-74	44	.6%						Deadball
	5 % 1st Half: 7-18 38.9%			-18 22.2		ne: 1			.6%						ebounds
	% 1st Half: 0-5 0.0%			-3 33.3			1-8		.5%						3
_															
101	wa State 84 • 6-2														
			Total	3-Ptr			ooun								
##	Player			FG-FGA			Def			TP		TO		Stl	
01	Weiler-Babb, Nick	*	5-10	1-3	4-5	0	6	6	1	15	10	3	0	4	37
04	Jackson, Donovan	*	4-13	2-8	2-2	0	1	1	3	12	0	2	0	1	34
05	Wigginton, Lindell	*	9-18	4-8	2-3	0	2	2	2	24	2	0	0	0	37
33	Young, Solomon	*	4-8	0-0	0-1	2	5	7	2	8	0	0	0	1	28
55	Beverly, Jeff	*	3-4	0-1	0-0	1	2	3	1	6	1	1	1	0	13
02	Lard, Cameron		3-5	0-0	0-1	3	0	3	3	6	0	1	0	0	12
13	Long, Jakolby		0-0	0-0	0-0	0	0	0	0	0	0	0	0	0	3
24	Lewis, Terrence		2-5	2-5	2-2	0	1	1	0	8	0	0	0	1	9
30	Brase, Hans		0-2	0-2	5-6	0	7	7	1	5	3	1	0	2	27
	Team					0	1	1							
	Totals		30-65	9-27	15-20	6	25	31	13	84	16	8	1	9	200
FO	5 % 1st Half: 15-34 44.1%	200	d half: 15	-31 48.4	- Gan	ne: 3	0-65	46	.2%					ſ	Deadball
	5 % 1st Half: 3-13 23.1%		d half: 6				9-27		.3%						ebounds
FI	5 % 1st Half: 3-5 60.0%	2nc	d half: 12	-15 80.0	9% Gan	ne: 1	5-20	75	.0%						1
Offic	cials: Tom Eades, Mike Eade	c Koii	th Kimblo												
	nical fouls: Iowa-None. Iow														
	ndance: 14384	u otu	te none.												
Iowa	a Corn Cy-Hawk Series														
Sco	re by periods	1st	2nd Te	otal					In	0	ff	2nd	F	st	
Iow		41		78			Point		Paint	Τ/	0 0	hanc	e Bre	eak	Bench
_	a State	36		34			IOWA	۹.	38 28	9		16 6		2	30 19
100	- 5101C	50		<u> </u>			ISU		28	2	8	6		2	19

Last FG - IOWA 2nd-00:06, ISU 2nd-00:01. Largest lead - IOWA by 5 1st-00:36, ISU by 10 2nd-04:20. IOWA led for 15:20. ISU led for 21:21. Game was tied for 03:14.

Game 12 - Iowa 90, Drake 64

Score tied - 7 times. Lead changed - 17 times.

Official Basketball Box Score -- Game Totals -- Final Statistics 12/16/17 1:04 p.m. at Wells Fargo Arena (Des Moines, Iowa)

Iowa	90	٠	6-6
------	----	---	-----

101	wa 90 • 6-6														
			Total	3-Ptr		Reb	oun	ds							
##	Player		FG-FGA	FG-FGA	FT-FTA	Off I	Def	Tot	PF	TP	Α	то	Blk	Stl	Min
02	Nunge, Jack	f	2-3	0-0	1-1	0	0	0	2	5	0	2	1	0	10
05	Cook, Tyler	f	10-13	0-1	3-3	1	3	4	3	23	3	6	0	1	26
51	Baer, Nicholas	f	5-12	1-4	0-1	5	9	14	1	11	5	2	1	5	23
03	Bohannon, Jordan	q	6-8	3-4	0-1	0	2	2	0	15	7	1	0	0	29
04	Moss, Isaiah	q	4-8	1-4	0-0	0	0	0	1	9	2	0	0	1	22
00	Wagner, Ahmad		0-1	0-1	0-0	1	0	1	1	0	1	0	0	0	7
01	Dailey, Maishe		0-1	0-1	0-0	0	1	1	0	0	1	1	0	0	13
11	Rose, Charlie		1-1	0-0	0-0	0	0	0	0	2	0	0	0	0	1
15	Kriener, Ryan		2-6	0-1	0-0	0	2	2	2	4	2	0	0	0	15
20	Till, Riley		0-0	0-0	0-0	0	0	0	0	0	0	0	0	0	2
24	Ellingson, Brady		1-3	0-0	0-0	0	0	0	0	2	0	0	0	0	12
25	Uhl, Dom		0-0	0-0	0-0	0	0	0	0	0	0	1	0	0	2
30	McCaffery, Connor		0-0	0-0	0-0	0	0	0	0	0	0	0	0	0	9
35	Pemsl, Cordell		2-3	0-0	2-3	3	5	8	1	6	1	1	0	0	12
55	Garza, Luka		4-8	1-2	4-6	3	4	7	3	13	1	0	0	3	17
	Team					1	1	2							
	Totals		37-67	6-18	10-15	14	27	41	14	90	23	14	2	10	200
3FC	6 % 1st Half: 18-36 50.0% 6 % 1st Half: 2-8 25.0% 7 % 1st Half: 2-2 100.0	2nd		-31 61.3 -10 40.0 -13 61.5	% Gan	ne: 3 ne: 6 ne: 1	5-18	33	.2% .3% .7%						Deadball ebounds 1

Drake 64 • 5-6

			Total	3-Ptr		Reb	ooun	ds							
##	Player		FG-FGA	FG-FGA	FT-FTA	Off	Def	Tot	PF	TP	А	то	Blk	Stl	Min
35	McGlynn, Nick	f	7-8	0-1	0-0	1	0	1	4	14	0	1	0	1	15
00	Rivers, C.J.	g	1-2	0-0	0-0	1	3	4	1	2	2	0	0	0	25
03	Woodward, Graham	g	2-3	2-3	0-0	0	3	3	1	6	2	7	0	1	15
04	McMurray, De'Antae	g	3-9	3-6	2-2	1	4	5	1	11	4	4	0	0	30
12	Timmer, Reed	g	5-14	2-7	1-3	0	1	1	0	13	3	1	0	0	34
02	Gibbs, Jalen		1-3	0-2	0-0	0	2	2	2	2	0	1	0	1	13
14	Thomas, Noah		2-7	1-4	0-0	0	2	2	0	5	3	3	0	2	22
22	Schlatter, Casey		0-2	0-0	0-0	0	0	0	4	0	0	1	0	0	15
23	Arogundade, Ore		3-7	1-3	0-0	0	2	2	1	7	0	1	1	1	21
32	Kuenstling, Kory		0-0	0-0	4-4	1	1	2	3	4	0	0	1	0	10
	Team					1	1	2							
	Totals		24-55	9-26	7-9	5	19	24	17	64	14	19	2	6	200
3FC F Offic Tecl	5 % 1st Half: 12-27 44.4% 5 % 1st Half: 6-12 50.0% f % 1st Half: 3-4 75.0% cials: Bo Boroski, Owen Shoi nnical fouls: Iowa-None. Dra andance: 13828	2nd 2nd 10 2nd	d half: 4 Iddy Mayb	-14 21.4 -5 80.0	% Gan	ne:	24-55 9-26 7-9	34	.6% .6% .8%						Deadball ebounds 1,1
Sco	ore by periods	1st	2nd To	otal					In	0		2nd		st	
Iow	a	40		90			Point IOW		Paint 52	T/ 2		hanc 19		eak S	Bench 27
Dra	ke	33	31 6	54			DU	`	26	1		7		3	18

Score by periods	1st	2nd	Total		In	Off	2nd	Fast	
Iowa	40	50	90	Points	Paint	T/0	Chance		Bench
Drake	33	31	64	IOWA DU	52 26	25 12	19 7	3	27 18
Last FG - IOWA 2nd-00:29, DU 2nd Largest lead - IOWA by 28 2nd-01: IOWA led for 31:24. DU led for 05:	54, DI	J by 4					l - 5 times iged - 9 ti		

Official Basketball Box Score -- Game Totals -- Final Statistics Southern Utah vs Iowa

12/19/17 8:05 p.m. at Carver-Hawkeye Arena - Iowa City, IA

Southern Utah 64 • 6-5, 0-0

			Total	3-Ptr		Reb	oun	ds							
##	Player		FG-FGA	FG-FGA	FT-FTA	Off	Def	Tot	PF	TP	Α	то	Blk	Stl	Min
10	Calloway, Jacob	f	3-6	2-4	0-2	1	1	2	2	8	2	3	0	2	18
34	Musoko, Christian	f	2-2	0-0	0-0	0	1	1	4	4	0	1	0	0	15
04	Marin, Dre	g	3-8	0-3	0-0	0	6	6	1	6	3	3	0	1	34
12	Cohee, Jadon	g	5-14	1-4	1-2	1	5	6	0	12	5	2	0	0	34
14	McGee, James	g	2-7	2-7	0-0	0	1	1	3	6	4	1	0	0	31
02	Better, Brandon		3-11	2-6	4-4	0	0	0	4	12	1	0	0	0	17
05	Lyons, Jordan		0-0	0-0	0-0	0	0	0	0	0	1	0	0	0	9
15	Aytes, Jamal		4-9	0-0	0-0	0	3	3	3	8	0	1	0	0	15
22	Madunic, Ivan		1-2	1-2	2-4	0	5	5	4	5	1	1	0	3	16
33	Johnson, Matthew		0-0	0-0	0-0	0	0	0	1	0	0	0	0	0	2
44	Swallow, Joel		1-2	0-0	1-2	1	1	2	0	3	0	0	0	0	9
	Team					0	3	3							
	Totals		24-61	8-26	8-14	3	26	29	22	64	17	12	0	6	200
FG % 1st Half: 12-33 36.4% 2nd half: 12-28 42.9% Game: 24-61 39.3% De										Deadball ebounds 2					

Iowa 92 • 7-6, 0-2

10/	wa 92 ● 7-6, 0-2														
			Total	3-Ptr		Reb	oun	ds							
##	Player		FG-FGA	FG-FGA	FT-FTA	Off I	Def	Tot	PF	TP	Α	то	Blk	Stl	Min
02	Nunge, Jack	f	4-5	0-1	1-2	0	4	4	0	9	4	1	1	0	21
05	Cook, Tyler	f	7-12	0-0	2-4	1	6	7	2	16	1	0	1	0	22
51	Baer, Nicholas	f	2-4	0-2	1-1	3	7	10	1	5			1	2	21
03	Bohannon, Jordan	g	1-7	1-4	0-0	1	4	5	2	3	7	2	0	0	29
04	Moss, Isaiah	g	6-14	3-8	1-1	1	2	3	2	16	1	1	0	2	24
00	Wagner, Ahmad		0-0	0-0	0-0	0	0	0	0	0	0	0	0	0	1
01	Dailey, Maishe		3-6	2-4	0-0	0	3	3	0	8	2	1	0	1	18
11	Rose, Charlie		0-1	0-1	0-0	0	1	1	0	0	1	1	0	0	2
15	Kriener, Ryan		2-3	0-0	1-2	1	3	4	0	5	3	1	0	1	10
20	Till, Riley		1-1	0-0	0-0	0	0	0	1	2	0	0	0	0	3 3 3
24	Ellingson, Brady		1-1	0-0	1-1	0	0	0	0	3	0	0	0	0	3
25	Uhl, Dom		0-0	0-0	0-0	0	1	1	0	0	1	0	1	0	3
30	McCaffery, Connor		0-1	0-1	0-0	0	1	1	1	0	2	0	0	0	15
35	Pemsl, Cordell		3-3	0-0	2-2	0	4	4	1	8	0	1	0	1	9
55	Garza, Luka		5-9	0-1	7-8	3	2	5	1	17	1	2	2	0	19
	Team					0	0	0							
	Totals		35-67	6-22	16-21	10	38	48	11	92	25	12	6	7	200
FG	6 % 1st Half: 17-32 53.1%	2nd	half: 18	3-35 51.4	% Gan	ne: 3	5-67	7 52	.2%					1	Deadball
3FG	% 1st Half: 4-10 40.0%	2nd	half: 2	-12 16.7	% Gan	ne: 6	5-22	27	.3%					R	ebounds
FT	% 1st Half: 13-16 81.3%	2nc	d half: 3	8-5 60.0	9% Gan	ne: 1	6-21	76	.2%						1
000			Line Dill	F 1.											
	ials: Gene Steratore, Steve M nical fouls: Southern Utah-No														
	ndance: 10220	e.	10110-1101	ic.											

by periods	1st	2nd	Total		In	Off	2nd	Fa
n Utah	31	33	64	Points	Paint	T/0	Chance	Brea
	51	41	92	SUU IOWA	24 52	15 15	13	4

Last FG - SUU 2nd-01:47, IOWA 2nd-01:12. Largest lead - SUU by 1 1st-18:04, IOWA by 30 2nd-03:34. SUU led for 00:15. IOWA led for 38:34. Game was tied for 01:11.

Game 15 - Iowa 98, Northern Illinois 75

Official Basketball Box Score -- Game Totals -- Final Statistics Northern Illinois vs Iowa 12/29/17 7:05 p.m. at Carver-Hawkeye Arena - Iowa City, IA

Northern Illinois 75 • 7-6, 0-0

No	rthern Illinois 75 • 7-	6, C)-0												
			Total	3-Ptr		Reb	ooun	ds							
##	Player		FG-FGA	FG-FGA	FT-FTA	Off	Def	Tot	PF	TP	Α	то	Blk	Stl	Min
04	James, Lacey	f	0-1	0-0	1-2	2	2	4	4	1	0	1	0	0	12
42	Bradley, Levi	f	1-8	0-2	0-0	3	0	3	2	2	0	1	0	2	23
00	Thorpe, Dante	g	5-10	1-2	0-0	1	3	4	0	11	1	2	0	0	22
02	Daow, Gairges	g	5-8	2-4	0-0	1	5	6	1	12	2	3	0	2	23
10	German, Eugene	g	8-15	2-5	2-2	0	3	3	0	20	3	3	0	1	23
05	Thomas, Justin		6-11	2-4	2-2	0	2	2	1	16	2	0	0	1	29
11	McCarty, Noah		0-1	0-0	0-0	1	0	1	4	0	0	0	0	0	11
12	Demogerontas, A.		0-3	0-1	1-2	0	2	2	1	1	3	2	0	1	17
22	Henry-Hayes, Rod		1-3	1-3	0-0	0	1	1	0	3	0	0	1	0	14
32	Zelis, Andrew		1-3	0-0	0-0	1	0	1	0	2	1	0	0	0	4
33	Hamilton, Owen		3-6	0-1	1-2	2	4	6	4	7	1	0	0	1	21
55	Danowski, Brandon		0-0	0-0	0-0	0	0	0	0	0	0	0	0	0	1
	Team					2	0	2							
	Totals		30-69	8-22	7-10	13	22	35	17	75	13	12	1	8	200
3FC	5 % 1st Half: 13-33 39.4% 5 % 1st Half: 3-11 27.3% 7 % 1st Half: 3-4 75.0%	2nd	half: 5	-36 47.2 -11 45.5 -6 66.7	% Gan	ne:	80-69 8-22 7-10	36	.5% .4% .0%						Deadba ebound 1

3FG % 1st Half: 3-11 27.3% 2nd half: 5-11 45.5% Game: 8-22 36.4% FT % 1st Half: 3-4 75.0% 2nd half: 4-6 66.7% Game: 7-10 70.0%

Total 3-Ptr

Iowa 98 • 9-6, 0-2

			Total	3-Ptr		Ret	oun	us .							
##	Player		FG-FGA	FG-FGA	FT-FTA	Off	Def	Tot	PF	TP	Α	то	Blk	Stl	Min
02	Nunge, Jack	1	3-8	1-4	0-0	1	1	2	0	7	1	1	2	2	21
51	Baer, Nicholas	1	2-3	1-2	0-0	1	1	2	1	5	0	0	0	1	12
05	Cook, Tyler		6-7	0-0	5-7	2	1	3	0	17	3	3	0	0	17
03	Bohannon, Jordan	ç	2-7	1-5	0-0	0	2	2	0	5	7	0	0	0	21
04	Moss, Isaiah	g	4-7	3-4	0-0	0	1	1	0	11	5	1	0	1	25
00	Wagner, Ahmad		0-1	0-1	0-0	1	2	3	2	0	4	0	0	0	11
01	Dailey, Maishe		3-3	1-1	1-2	0	0	0	0	8	4	0	0	0	12
11	Rose, Charlie		0-0	0-0	0-0	0	0	0	0	0	1	0	0	0	2
15	Kriener, Ryan		2-5	0-1	1-2	2	1	3	1	5	2	0	0	0	17
20	Till, Riley		0-1	0-1	0-0	0	0	0	0	0	0	0	0	1	2
24	Ellingson, Brady		2-4	2-4	0-0	0	2	2	0	6	2	1	0	1	17
25	Uhl, Dom		0-0	0-0	0-0	0	0	0	0	0	0	0	0	0	4
35	Pemsl, Cordell		4-8	0-0	1-2	0	4	4	2	9	4	1	1	1	23
55	Garza, Luka		8-8	3-3	6-8	0	7	7	2	25	1	1	5	0	16
	Team					0	6	6							
	Totals		36-62	12-26	14-21	7	28	35	8	98	34	8	8	7	200
3FC	6 % 1st Half: 7-13	53.8% 21		-32 50.0 -13 38.5 -10 50.0	% Gan	ne: 3 ne: 1 ne: 1	2-26	46							Deadball ebounds 4

Poboundo

Officials: Paul Szelc, Lamont Simpson, Chris Beaver Technical fouls: Northern Illinois-None. Iowa-None. Attendance: 14665

ore by periods	1st	2nd	Total			In	Off	2nd	Fast	
orthern Illinois	32	43	75		oints	Paint	T/O	Chance		B
owa	56	42	98		UIU OWA	42 42	13 21	9 2	12 9	
owa st FG - NIU 2nd-00:03, IOV			98	I	OWA	42	21	2 - 0 times	-	

Game 14 - Iowa 80, Colorado 73

Official Basketball Box Score -- Game Totals -- Final Statistics Colorado vs Iowa 12/22/17 8:10 p.m. at Sioux Falls, SD (Sanford Pentagon)

Colorado 73 • 8-4

CO	iorado 73 • 8-4														
			Total	3-Ptr		Reb	oun	ds							
##	Player		FG-FGA	FG-FGA	FT-FTA	Off	Def	Tot	PF	TP	Α	то	Blk	Stl	Min
00	Schwartz, D'Shawn	*	1-4	0-2	0-0	1	3	4	2	2	0	1	0	0	20
01	Bey, Tyler	*	2-7	0-0	1-4	4	3	7	2	5	1	2	1	1	25
05	Brown, Deleon	*	2-5	1-3	0-0	0	1	1	4	5	1	4	0	2	20
24	King, George	*	5-11	0-4	0-0	1	3	4	4	10	0	0	0	3	20
25	Wright, McKinley	*	6-11	3-5	6-8	1	1	2	0	21	6	0	0	3	35
11	Nikolic, Lazar		0-0	0-0	0-0	0	1	1	1	0	0	0	0	0	7
13	Wright, Namon		5-15	1-5	1-3	1	4	5	3	12	0	0	0	1	23
15	Collier, Dominique		1-4	0-3	0-0	0	1	1	1	2	2	0	0	1	18
23	Siewert, Lucas		1-1	1-1	0-0	0	1	1	5	3	0	1	0	0	11
35	Walton, Dallas		6-10	0-0	1-2	1	1	2	3	13	0	0	1	1	21
	Team					3	0	3				3			
	Totals		29-68	6-23	9-17	12	19	31	25	73	10	11	2	12	200
3FG	6 % 1st Half: 12-29 41.4% 6 % 1st Half: 1-8 12.5% 6 % 1st Half: 6-10 60.0%	2nd		-39 43.6 -15 33.3 -7 42.9	% Gan		9-68 5-23 9-17	26	.6% .1% .9%						Deadball Bebounds 4

Dahamada

Tabal 2 Dha

Iowa 80 • 8-6

			Total	3-Ptr		Reb	oun	ds							
##	Player		FG-FGA	FG-FGA	FT-FTA	Off	Def	Tot	PF	TP	Α	то	Blk	Stl	Min
02	Nunge, Jack	*	1-2	0-1	1-1	0	1	1	0	3	1	0	0	0	10
03	Bohannon, Jordan	*	4-7	1-4	5-7	0	6	6	2	14	2	3	0	1	27
04	Moss, Isaiah	*	5-12	0-4	6-8	0	4	4	4	16	2	3	0	0	32
05	Cook, Tyler	*	4-7	0-0	4-8	3	3	6	2	12	0	4	2	0	31
51	Baer, Nicholas	*	1-5	0-2	0-0	0	3	3	2	2	1	1	1	2	19
01	Dailey, Maishe		5-7	2-3	4-6	1	4	5	0	16	1	0	0	0	27
15	Kriener, Ryan		1-1	0-0	0-0	1	1	2	0	2	1	2	0	0	5
24	Ellingson, Brady		0-0	0-0	0-0	0	0	0	0	0	0	1	0	0	1
30	McCaffery, Connor		1-1	0-0	1-1	0	0	0	1	3	1	3	0	1	12
35	Pemsl, Cordell		3-7	0-0	4-5	4	4	8	1	10	2	1	2	0	25
55	Garza, Luka		1-4	0-1	0-0	2	2	4	3	2	2	1	0	0	11
	Team					1	3	4							
	Totals		26-53	3-15	25-36	12	31	43	15	80	13	19	5	4	200
3FC	% 1st Half: 11-27 40.7% % 1st Half: 2-8 25.0% % 1st Half: 8-10 80.0%	2nc	i half: 15 i half: 1 i half: 17	-7 14.3	% Gan	ne: 2 ne: 3 ne: 2	3-15	20	.1% .0% .4%						Deadball ebounds 7
Tech	ials: Terry Wymer, DJ Carster inical fouls: Colorado-TEAM. I ndance: 3250			Eppley											

Score by periods	1st	2nd	Total
Colorado	31	42	73
Iowa	32	48	80

Last FG - COLO 2nd-00:17, IOWA 2nd-01:14. Largest lead - COLO by 5 2nd-15:36, IOWA by 10 1st-12:35. COLO led for 06:55. IOWA led for 30:02. Game was tied for 03:03.

 Off
 2nd
 Fast

 T/O
 Chance
 Break
 Bench

 23
 7
 16
 30

 15
 15
 2
 33

Score tied - 5 times. Lead changed - 4 times.

Paint 42 34

Points COLO IOWA

Game 16 - Michigan 75, Iowa 68

Official Basketball Box Score -- Game Totals -- Final Statistics Michigan vs Iowa

01/02/18 6 p.m. at Carver-Hawkeye Arena - Iowa City, IA

Michigan 75 • 13-3, 2-1	Michigan	75	•	13-3,	2-1
-------------------------	----------	----	---	-------	-----

			Total	3-Ptr		Reb	oun	ds							
##	Player		FG-FGA	FG-FGA	FT-FTA	Off	Def	Tot	PF	TP	Α	то	Blk	Stl	Min
13	Wagner, Moritz	f	2-6	0-1	0-0	2	2	4	2	4	0	2	0	0	16
22	Robinson, Duncan	f	1-5	1-3	2-2	0	0	0	3	5	2	1	0	0	13
01	Matthews, Charles	g	5-11	1-4	3-4	0	7	7	3	14	0	2	0	1	36
12	Abdur-Rahkman, M-A	g	5-13	3-8	2-2	1	6	7	1	15	6	0	0	2	37
55	Brooks, Eli	g	0-0	0-0	0-0	0	0	0	0	0	0	1	0	0	8
02	Poole, Jordan		1-2	1-2	0-0	0	0	0	1	3	0	0	0	1	5
03	Simpson, Zavier		6-9	2-4	1-2	0	3	3	1	15	7	0	0	2	32
04	Livers, Isaiah		5-6	3-3	0-0	1	1	2	1	13	3	1	0	2	27
15	Teske, Jon		3-5	0-0	0-0	2	5	7	3	6	0	0	0	0	24
23	Watson, Ibi		0-0	0-0	0-0	0	0	0	0	0	0	0	0	0	2
	Team					0	0	0				3			
	Totals		28-57	11-25	8-10	6	24	30	15	75	18	10	0	8	200
3FG	6 % 1st Half: 18-29 62.1% 6 % 1st Half: 8-15 53.3% 7 % 1st Half: 4-5 80.0%	2nc	half: 3	-28 35.7 -10 30.0 -5 80.0	% Gan	ne: 2 ne: 1 ne: 1		44	.1% .0% .0%						Deadball ebounds 1

Deheunde

Points MICH

Tabal 2 Dhu

Iowa 68 • 9-7, 0-3

			Total	3-Ptr		Reb	oun	Ids							
##	Player		FG-FGA	FG-FGA	FT-FTA	Off	Def	Tot	PF	TP	Α	то	Blk	Stl	Min
02	Nunge, Jack	f	1-3	0-2	0-0	0	0	0	1	2	2	0	0	0	8
05	Cook, Tyler	f	10-15	0-0	8-11	0	8	8	1	28	1	4	1	1	34
51	Baer, Nicholas	f	1-1	1-1	0-2	3	4	7	2	3	2	2	1	2	26
03	Bohannon, Jordan	g	4-11	4-7	0-0	0	4	4	3	12	3	2	0	0	33
04	Moss, Isaiah	g	2-4	0-2	2-2	0	0	0	2	6	1	1	1	0	23
00	Wagner, Ahmad		0-0	0-0	0-0	0	0	0	1	0	1	0	0	0	8
01	Dailey, Maishe		2-4	1-2	0-0	0	1	1	1	5	2	3	0	0	16
15	Kriener, Ryan		0-1	0-0	0-0	0	0	0	0	0	1	0	0	0	4
24	Ellingson, Brady		0-2	0-1	0-0	0	1	1	0	0	1	0	0	0	10
35	Pemsl, Cordell		2-3	0-0	2-2	0	4	4	2	6	2	0	0	0	17
55	Garza, Luka		3-8	0-0	0-0	3	2	5	1	6	0	1	1	1	21
	Team					1	0	1							
	Totals		25-52	6-15	12-17	7	24	31	14	68	16	13	4	4	200
3FC Fl Offic Tech	6 % 1st Half: 3-10 30.0%	2nd 2nd nbl	l half: 3 e, Steve M	-5 60.0 -6 50.0	9% Gan 9% Gan	ne: 2 ne: 6 ne: 1	5-15	40	.1% .0% .6%						Deadball ebounds 1

Score by periods	1st	2nd	Total
Michigan	48	27	75
Iowa	36	32	68

Last FG - MICH 2nd-00:15, IOWA 2nd-00:01. Largest lead - MICH by 18 1st-02:34, IOWA by 3 1st-16:34. MICH led for 33:17. IOWA led for 04:12. Game was tied for 02:31.

Off2ndFastT/OChanceBreak18710922 In Paint 28 30 Bench 37 17 Score tied - 2 times. Lead changed - 3 times.

Official Basketball Box Score -- Game Totals -- Final Statistics Ohio State vs Iowa 01/04/18 6 p.m. at Carver-Hawkeye Arena - Iowa City, IA

Ohio State 92 • 12-4, 3-0

			Total	3-Ptr		Rel	ooun	ds							
##	Player		FG-FGA	FG-FGA	FT-FTA	Off	Def	Tot	PF	TP	Α	то	Blk	Stl	Min
01	Tate, Jae'Sean	f	6-12	1-2	5-7	0	7	7	1	18	0	4	1	1	34
33	Bates-Diop, Keita	f	10-17	2-6	5-6	1	12	13	2	27	1	0	2	1	34
34	Wesson, Kaleb	f	4-6	0-0	2-2	2	1	3	5	10	1	0	0	0	19
03	Jackson, C.J.	g	5-10	1-3	1-2	2	0	2	3	12	4	3	0	1	22
15	Williams, Kam	g	5-8	3-6	0-1	0	3	3	1	13	0	1	1	1	26
00	Potter, Micah		3-7	0-1	0-0	3	2	5	4	6	0	0	0	0	15
02	Jallow, Musa		1-2	0-1	0-0	0	0	0	0	2	3	0	0	1	8
13	Dakich, Andrew		1-2	0-0	0-1	1	1	2	2	2	6	0	0	1	26
24	Wesson, Andre		0-1	0-1	1-2	0	0	0	3	1	1	1	1	0	12
25	Young, Kyle		0-1	0-0	1-2	1	1	2	1	1	0	0	0	0	4
	Team					0	1	1							
	Totals		35-66	7-20	15-23	10	28	38	22	92	16	9	5	6	200
3FC	5 % 1st Half: 18-33 54.5% 5 % 1st Half: 5-13 38.5% Γ % 1st Half: 5-6 83.3%	2nd		-33 51.5 -7 28.6 -17 58.8	% Gan	ne: 3 ne: ne: 1	7-20	35	.0% .0% .2%						Deadball ebounds 4

Iowa 81 • 9-8, 0-4

10/	wa 81 • 9-8, 0-4														
			Total	3-Ptr		Reb	oun	ds							
##	Player		FG-FGA	FG-FGA	FT-FTA	Off	Def	Tot	PF	TP	A	то	Blk	Stl	Min
05	Cook, Tyler	f	7-15	0-0	7-8	6	3	9	3	21	0	1	1	0	27
51	Baer, Nicholas	f	4-7	2-4	0-0	1	1	2	5	10	1	1	1	1	24
55	Garza, Luka	f	4-7	1-3	6-8	2	4	6	2	15	0	0	1	0	26
03	Bohannon, Jordan	g	6-13	1-5	2-2	0	1	1	4	15	10	1	0	0	30
04	Moss, Isaiah	g	3-10	1-2	0-2	2	2	4	2	7	3	2	1	0	21
00	Wagner, Ahmad		0-0	0-0	0-1	2	1	3	2	0	1	0	0	0	9
01	Dailey, Maishe		4-10	1-2	0-0	0	3	3	0	9	1	0	0	0	23
02	Nunge, Jack		1-3	1-1	0-0	1	1	2	1	3	0	2	0	0	8
15	Kriener, Ryan		0-0	0-0	0-0	1	1	2	0	0	0	1	1	0	8
24	Ellingson, Brady		0-2	0-0	0-0	0	0	0	0	0	0	0	0	0	6
35	Pemsl, Cordell		0-1	0-0	1-2	0	5	5	1	1	1	2	0	0	18
	Team					0	3	3				1			
	Totals		29-68	7-17	16-23	15	25	40	20	81	17	11	5	1	200
3FC	6 % 1st Half: 12-29 41.4% 6 % 1st Half: 3-7 42.9% 7 % 1st Half: 5-11 45.5%	2nd	i half: 17 i half: 4- i half: 11	10 40.0	9% Gan	ne: 2 ne: 1 ne: 1	7-17	41	.6% .2% .6%						Deadball ebounds 3

Officials: Terry Wymer, Larry Scirotto, Brooks Wells Technical fouls: Ohio State-None. Iowa-None.

Attendance: 10933 Fouled Out - Ohio State: Wesson (00:43); Iowa: Baer (00:09)

ore by periods	1st	2nd	Total		In	Off	2nd	Fast	
io State	46	46	92	Points	Paint	T/0	Chance	Break	
owa	32	49	81	OSU IOWA	42 26	11 8	14 24	2	

Largest lead - OSU by 17 1st-01:20, IOWA by 3 1st-17:58. OSU led for 35:08. IOWA led for 01:50. Game was tied for 03:02.

Game 19 - Iowa 104, Illinois 97 (OT)

Official Basketball Box Score -- Game Totals -- Final Statistics Iowa vs Illinois

01/11/18 7 p.m. at State Farm Center; Champaign, Ill.

Iowa 104 • 10-9, 1-5

			Total	3-Ptr		Reb	ooun	ds							
##	Player		FG-FGA	FG-FGA	FT-FTA	Off	Def	Tot	PF	TP	Α	то	Blk	Stl	Min
05	Cook, Tyler	f	9-14	0-1	3-5	1	12	13	2	21	3	1	1	3	39
51	Baer, Nicholas	f	2-7	2-5	4-6	2	2	4	2	10	2	0	0	1	29
55	Garza, Luka	с	5-8	0-1	9-9	7	4	11	3	19	1	1	1	0	30
03	Bohannon, Jordan	g	7-16	5-12	10-10	0	1	1	1	29	5	4	0	1	41
04	Moss, Isaiah	g	4-11	0-4	4-4	0	2	2	1	12	0	1	0	1	33
00	Wagner, Ahmad		0-0	0-0	0-0	0	0	0	1	0	0	1	0	0	2
01	Dailey, Maishe		0-1	0-1	2-4	0	3	3	0	2	3	2	1	0	17
02	Nunge, Jack		0-0	0-0	0-0	0	0	0	2	0	0	1	0	1	3
15	Kriener, Ryan		2-2	0-0	1-2	2	2	4	1	5	0	0	1	1	12
24	Ellingson, Brady		1-3	0-0	0-0	0	0	0	0	2	0	3	0	0	12
35	Pemsl, Cordell		2-2	0-0	0-0	2	1	3	4	4	0	2	0	0	7
	Team					3	1	4				1			
	Totals		32-64	7-24	33-40	17	28	45	17	104	14	17	4	8	225
3FC	6 % 1st Half: 13-29 44.8% 6 % 1st Half: 1-8 12.5% 7 % 1st Half: 14-14 100.0	2nc	half: 5	-30 53.3 -15 33.3 -15 80.0	3% OT:	3-5 1-1 7-1		0.0% 100.0 3.6%	ō d	Game: Game: Game:	7-2	24	50.0% 29.2% 32.5%	6 R	Deadball ebounds 6

Illinois 97 • 10-8, 0-5

			Total	3-Ptr		Reb	oun	ds							
##	Player		FG-FGA	FG-FGA	FT-FTA	Off [Def	Tot	PF	TP	Α	то	Blk	Stl	Min
12	Black, Leron	f	8-12	0-0	2-3	2	1	3	5	18	0	0	0	0	18
43	Finke, Michael	f	2-7	0-3	0-0	2	2	4	3	4	2	0	0	1	21
01	Frazier, Trent	g	10-20	7-11	0-1	0	2	2	2	27	3	3	0	1	40-
20	Williams, Da'Monte	g	1-3	1-2	1-1	0	2	2	5	4	3	3	0	0	27
24	Alstork, Mark	g	1-3	1-2	0-0	0	1	1	5	3	3	3	1	0	21
02	Nichols, Kipper		3-7	1-2	6-6	2	3	5	5	13	2	2	1	1	22
11	Eboigbodin, Greg		4-7	0-0	0-1	3	1	4	2	8	2	0	0	0	25
13	Smith, Mark		1-5	0-2	0-0	1	1	2	2	2	3	1	0	1	17
23	Jordan, Aaron		6-10	4-8	2-2	2	0	2	2	18	4	1	1	1	34
	Team					0	1	1				1			
	Totals		36-74	14-30	11-14	12	14	26	31	97	22	14	3	5	225
3FG	6 % 1st Half: 20-37 54.1% 6 % 1st Half: 9-15 60.0% 7 % 1st Half: 5-6 83.3%	2nc	half: 4	-26 50.0 -8 50.0 -8 75.0	% OT:	3-11 1-7 0-0	1	7.3% 4.3% 0.0%	6 (Game: Game: Game:	14-	30 4	48.69 46.79 78.69	6 R	Deadball ebounds 1,2

Officials: Paul Szelc, Lamont Simpson, Bill Ek

Technical fou	ıls: Iowa-	None. Ill	inois-None
Attendance:	11326		

Score by periods	1st	2nd	ОТ	Total		In	Off	2nd	Fast	
Iowa	41	49	14	104	Points	Paint	T/O	Chance	Break	E
Illinois	54	36	7	97	IOWA ILL	38 42	15 22	18 16	4 9	
Last FG - IOWA OT-01:45, ILL O Largest lead - IOWA by 10 OT-01 IOWA led for 08:42, ILL led for 3	:12, ILL	by 20						- 5 times ged - 2 ti		

Game 18 - Maryland 91, Iowa 73

Official Basketball Box Score -- Game Totals -- Final Statistics Iowa vs Maryland 01/07/18 8:00 pm at College Park, Md.

Iowa 73 • 9-9 (0-5)

			Total	3-Ptr		Reb	oun	ds							
##	Player		FG-FGA	FG-FGA	FT-FTA	Off	Def	Tot	PF	TP	Α	то	Blk	Stl	Min
05	Cook, Tyler	f	3-7	0-0	1-4	0	1	1	5	7	1	3	0	1	27
51	Baer, Nicholas	f	3-6	1-2	0-0	4	7	11	2	7	4	0	2	0	28
55	Garza, Luka	f	3-3	0-0	0-0	0	1	1	3	6	0	2	1	0	16
03	Bohannon, Jordan	g	5-13	5-10	2-2	0	2	2	3	17	5	6	0	0	36
04	Moss, Isaiah	g	10-16	4-6	1-1	0	1	1	0	25	2	1	0	1	32
00	Wagner, Ahmad		1-2	0-1	0-0	1	1	2	1	2	0	1	0	0	10
01	Dailey, Maishe		2-6	1-2	0-1	1	3	4	0	5	3	0	0	0	22
02	Nunge, Jack		0-0	0-0	0-0	0	1	1	0	0	0	0	0	0	3 5
15	Kriener, Ryan		1-2	0-0	0-0	0	0	0	3	2	0	1	0	0	5
35	Pemsl, Cordell		0-2	0-0	2-2	0	2	2	1	2	2	3	0	0	21
	Team					3	0	3	2						
	Totals		28-57	11-21	6-10	9	19	28	20	73	17	17	3	2	200
3FG % 1st Half: 7-10 70.0% 2nd half: 4-11 36.4% Game: 11-21 52.4% Rebo									Deadball ebounds 2						

Maryland 91 • 14-4 (3-2)

			Total	3-Ptr		Reb	oun	ds							
##	Player		FG-FGA	FG-FGA	FT-FTA	Off	Def	Tot	PF	TP	Α	то	Blk	Stl	Min
04	Kevin Huerter	f	4-9	2-5	2-2	1	5	6	2	12	6	1	0	0	34
15	Michal Cekovsky	f	5-5	0-0	3-5	1	1	2	3	13	1	5	0	0	23
23	Bruno Fernando	с	8-11	0-0	5-7	2	5	7	2	21	2	2	1	0	34
01	Anthony Cowan	g	4-11	0-4	7-9	0	1	1	2	15	7	0	0	1	37
10	Darryl Morsell	g	6-12	0-1	2-2	2	6	8	3	14	3	1	0	1	31
05	Dion Wiley		4-5	2-3	0-0	0	2	2	0	10	0	0	0	0	15
11	Jared Nickens		0-4	0-4	0-0	0	0	0	2	0	0	0	0	0	14
33	Joshua Tomaic		3-3	0-0	0-0	3	1	4	0	6	0	0	0	0	11
	Team					0	1	1							
Totals 34-60 4-17 19-25 9 22 31 14 91 19 9 1 2									199						
3FG % 1st Half: 3-8 37.5% 2nd half: 1-9 11.1% Game: 4-17 23.5% Rebo										Deadball ebounds 4					

Officials: Bo Boroski, Rob Riley, Donnie Eppley Technical fouls: Iowa-Cook, Tyler; TEAM 2. Maryland-Bruno Fernando. Attendance: 13352 (2) Technical fouls on Iowa Coach @: :44.9 of the 1st. Coach was ejected. Technical foul on Iowa #5 at 6:15 of the 2nd. Technical foul on Maryland #23 at 6:15 of the 2nd.

Score by periods	1st	2nd	Total
Iowa	44	29	73
Maryland	48	43	91

Points IOWA UMD	In Paint 22 56	Off T/O 15 21	2nd Chance 15 12	Fast Break 9 9	Bench 11 16
UMD			12 - 4 times		16

Last FG - IOWA 2nd-03:05, UMD 2nd-00:59. Largest lead - IOWA by 10 1st-14:50, UMD by 18 2nd-00:59. IOWA led for 11:16. UMD led for 25:02. Game was tied for 03:19.

Lead changed - 8 times.



IOWA HAWKEYE BASKETBALL Iowa Combined Team Statistics (as of Jan 12, 2018) Conference games only

RECORD:	OVERALL	HOME	AWAY	NEUTRAL
ALL GAMES	1-5	0-3	1-2	0-0
CONFERENCE	1-5	0-3	1-2	0-0
NON-CONFERENCE	0-0	0-0	0-0	0-0

					Total		3-Poi	nt	F-Thro	w	I	Rebou	nds									
##	Player	gp-gs	min	avg	fg-fga	fg%	3fg-fga	3fg%	ft-fta	ft%	off	def	tot	avg	pf	dq	а	to	blk	stl	pts	avg
05	Cook, Tyler	6-6	175	29.2	40-72	.556	1-2	.500	28-41	.683	18	30	48	8.0	15	1	9	17	3	7	109	18.2
03	Bohannon, Jordan	6-6	203	33.8	27-67	.403	19-44	.432	15-16	.938	0	14	14	2.3	14	0	31	21	0	2	88	14.7
04	Moss, Isaiah	6-6	157	26.2	26-59	.441	6-18	.333	7-9	.778	2	12	14	2.3	7	0	9	11	2	3	65	10.8
55	Garza, Luka	6-5	122	20.3	20-34	.588	1-5	.200	17-23	.739	13	16	29	4.8	11	0	2	5	4	2	58	9.7
51	Baer, Nicholas	6-5	147	24.5	13-31	.419	7-18	.389	4-8	.500	13	19	32	5.3	16	1	10	8	9	5	37	6.2
35	Pemsl, Cordell	6-0	100	16.7	9-18	.500	0-0	.000	7-11	.636	2	19	21	3.5	12	0	7	11	1	1	25	4.2
01	Dailey, Maishe	6-0	103	17.2	9-28	.321	4-11	.364	2-5	.400	1	15	16	2.7	1	0	13	5	1	0	24	4.0
24	Ellingson, Brady	5-0	58	11.6	7-16	.438	3-5	.600	1-2	.500	0	2	2	0.4	2	0	8	3	1	1	18	3.6
02	Nunge, Jack	6-2	63	10.5	7-15	.467	3-7	.429	2-2	1.000	2	8	10	1.7	9	0	3	5	4	2	19	3.2
15	Kriener, Ryan	5-0	36	7.2	5-8	.625	1-1	1.000	1-2	.500	6	4	10	2.0	6	0	3	2	3	2	12	2.4
00	Wagner, Ahmad	6-0	59	9.8	4-12	.333	0-2	.000	0-1	.000	7	3	10	1.7	11	0	2	3	0	1	8	1.3
25	Uhl, Dom	1-0	2	2.0	0-1	.000	0-0	.000	0-0	.000	0	0	0	0.0	0	0	0	1	0	0	0	0.0
	Team										12	7	19		2			2				
	Total	6	1225		167-361	.463	45-113	.398	84-120	.700	76	149	225	37.5	106	2	97	94	28	26	463	77.2
	Opponents	6	1224		188-387	.486	56-136	.412	77-106	.726	64	138	202	33.7	120	5	108	66	22	40	509	84.8

TEAM STATISTICS			IOW	а с	PP
SCORING			46	3	509
Points per game			77.	28	84.8
Scoring margin			-7.	7	-
FIELD GOALS-ATT			167-36	1 188-	387
Field goal pct			.46	3.	486
3 POINT FG-ATT			45-11	3 56-	136
3-point FG pct			.39	в.	412
3-pt FG made per gam	е		7.	5	9.3
FREE THROWS-ATT			84-12	0 77-	106
Free throw pct			.70).	726
F-Throws made per ga	me		14.	0 1	2.8
REBOUNDS			22	5 2	202
Rebounds per game			37.	53	3.7
Rebounding margin			+3.	8	-
ASSISTS			9		108
Assists per game			16.		8.0
TURNOVERS			9,	4	66
Turnovers per game			15.		1.0
Turnover margin			-4.		-
Assist/turnover ratio			1.	-	1.6
STEALS			2	-	40
Steals per game			4.	-	6.7
BLOCKS			2		22
Blocks per game			4.		3.7
ATTENDANCE			3510		900
Home games-Avg/Gan		ć	3-1170		
Neutral site-Avg/Game				-	0-0
Score by Periods	1st	2nd	ОТ	Totals	
lowa	213	236	14	463	
Opponents	276	226	7	509	

	Date	Opponent		Score	Att.
*	12/02/17	PENN STATE	L	73-77	12805
*	12/04/17	at Indiana	L	64-77	17222
*	01/02/18	MICHIGAN	L	68-75	11363
*	01/04/18	OHIO STATE	L	81-92	10933
*	01/07/18	at Maryland	L	73-91	13352
*	01/11/18	at Illinois	Wot	104-97	11326

= Cayman Islands Classic, George Town, Cayman Islands % = The Hy-Vee Classic, Des Moines, Iowa

+ = Played in Sioux Falls, South Dakota
 ^ = Big Ten Tournament, New York City
 * = Conference game

IOWA HAWKEYE BASKETBALL Iowa Combined Team Statistics (as of Jan 12, 2018) All games

RECORD:	OVERALL	HOME	AWAY	NEUTRAL
ALL GAMES	10-9	6-3	1-4	3-2
CONFERENCE	1-5	0-3	1-2	0-0
NON-CONFERENCE	9-4	6-0	0-2	3-2

					Total		3-Poir	nt	F-Thro	w	I	Rebou	nds									
##	Player	gp-gs	min	avg	fg-fga	fg%	3fg-fga	3fg%	ft-fta	ft%	off	def	tot	avg	pf	dq	а	to	blk	stl	pts	avg
05	Cook, Tyler	19-19	493	25.9	103-175	.589	1-6	.167	79-114	.693	42	84	126	6.6	49	2	30	43	13	11	286	15.1
03	Bohannon, Jordan	19-19	571	30.1	76-181	.420	52-119	.437	43-50	.860	3	40	43	2.3	33	0	95	42	0	8	247	13.0
04	Moss, Isaiah	19-19	465	24.5	84-191	.440	31-84	.369	31-36	.861	6	34	40	2.1	31	0	34	30	4	14	230	12.1
55	Garza, Luka	19-12	359	18.9	70-120	.583	6-18	.333	56-88	.636	43	79	122	6.4	39	0	18	19	25	8	202	10.6
02	Nunge, Jack	19-9	321	16.9	46-88	.523	13-35	.371	25-35	.714	17	39	56	2.9	24	0	22	20	17	14	130	6.8
51	Baer, Nicholas	13-10	277	21.3	29-74	.392	13-40	.325	6-13	.462	29	46	75	5.8	29	1	22	18	12	17	77	5.9
01	Dailey, Maishe	19-0	311	16.4	37-86	.430	19-45	.422	17-24	.708	5	37	42	2.2	5	0	31	13	1	3	110	5.8
35	Pemsl, Cordell	18-0	303	16.8	38-72	.528	0-0	.000	28-46	.609	27	68	95	5.3	28	0	33	26	8	4	104	5.8
24	Ellingson, Brady	18-1	231	12.8	24-61	.393	14-37	.378	2-4	.500	0	15	15	0.8	5	0	27	12	2	7	64	3.6
15	Kriener, Ryan	18-0	195	10.8	26-49	.531	2-6	.333	4-10	.400	15	24	39	2.2	31	1	22	15	7	10	58	3.2
30	McCaffery, Connor	4-0	53	13.3	2-3	.667	1-2	.500	3-4	.750	0	4	4	1.0	2	0	7	4	0	2	8	2.0
00	Wagner, Ahmad	17-6	177	10.4	13-30	.433	2-6	.333	4-11	.364	18	20	38	2.2	25	0	15	13	2	5	32	1.9
11	Rose, Charlie	6-0	14	2.3	2-5	.400	0-3	.000	0-0	.000	1	2	3	0.5	1	0	2	2	0	0	4	0.7
25	Uhl, Dom	9-0	35	3.9	1-4	.250	0-1	.000	1-4	.250	2	7	9	1.0	2	0	2	5	2	0	3	0.3
20	Till, Riley	7-0	20	2.9	1-5	.200	0-4	.000	0-0	.000	0	1	1	0.1	2	0	0	1	0	2	2	0.3
	Team										24	33	57		3			3				
	Total	19	3825		552-1144	.483	154-406	.379	299-439	.681	232	533	765	40.3	309	4	360	266	93	105	1557	81.9
	Opponents	19	3824		535-1217	.440	148-434	.341	229-318	.720	205	436	641	33.7	389	8	286	230	51	137	1447	76.2

TEAM STATISTICS	IOWA	OPP	_	Date Opponent Score						
SCORING	1557	1447		11/10/17	CHICAGO STATE	W	95-62	12100		
Points per game	81.9	76.2		11/12/17	ALABAMA STATE	W	92-58	11637		
Scoring margin	+5.8	-		11/16/17	GRAMBLING STATE	W	85-74	10540		
FIELD GOALS-ATT	552-1144	535-1217	#	11/20/17	vs Louisiana	L	71-80	1200		
Field goal pct	.483	.440	#	11/21/17	vs South Dakota State	L	72-80	1275		
3 POINT FG-ATT	154-406	148-434		11/22/17	vs UAB	W	95-85	1020		
3-point FG pct	.379	.341		11/28/17	at Virginia Tech	L	55-79	7101		
3-pt FG made per game	8.1	7.8	*	12/02/17	PENN STATE	L	73-77	12805		
FREE THROWS-ATT	299-439	229-318	*	12/04/17	at Indiana	L	64-77	17222		
Free throw pct	.681	.720		12/07/17	at Iowa State	L	78-84	14384		
F-Throws made per game	15.7	12.1		12/10/17	SOUTHERN	W	91-60	11397		
REBOUNDS	765	641	%	12/16/17	vs Drake	W	90-64	13828		
Rebounds per game	40.3	33.7		12/19/17	SOUTHERN UTAH	W	92-64	10220		
Rebounding margin	+6.5	-	+	12/22/17	vs Colorado	W	80-73	3250		
ASSISTS	360	286		12/29/17	NORTHERN ILLINOIS	W	98-75	14665		
Assists per game	18.9	15.1	*	01/02/18	MICHIGAN	L	68-75	11363		
TURNOVERS	266	230	*	01/04/18	OHIO STATE	L	81-92	10933		
Turnovers per game	14.0	12.1	*	01/07/18	at Maryland	L	73-91	13352		
Turnover margin	-1.9	-	*	01/11/18	at Illinois	Wot	104-97	11326		
Assist/turnover ratio	1.4	1.2								
STEALS	105	137	#=	= Cayman Is	lands Classic, George Town, Cay	man Islands				
Steals per game	5.5	7.2	%	= The Hy-Ve	ee Classic, Des Moines, Iowa					
BLOCKS	93	51			Sioux Falls, South Dakota					
Blocks per game	4.9	2.7	^ =	= Big [`] Ten To	urnament, New York City					

A = Big Ten Tournament, New York City
 * = Conference game

Score by Periods	1st	2nd	ОТ	Totals
lowa	753	790	14	1557
Opponents	702	738	7	1447

105660

9-11740

-

83958

5-12677 5-4115

ATTENDANČE

Home games-Avg/Game Neutral site-Avg/Game