

# Scoring Summary (Final) IOWA HAWKEYE FOOTBALL



Maryland vs IOWA (Oct 20, 2018 at Iowa City, Iowa)

Maryland (4-3,2-2) vs. IOWA (6-1,3-1)

Date: Oct 20, 2018 • Site: Iowa City, Iowa • Stadium: Kinnick Stadium

Attendance: 69250

Score by Quarters	1	2	3	4	Total
Maryland	0	0	0	0	0
IOWA	3	10	10	0	23

Qtr Time	Scoring Play	V-H
1st 00:03	IOWA - Recinos, Miguel 23 yd field goal, 17-72 9:04	0 - 3
2nd 09:03	IOWA - Recinos, Miguel 25 yd field goal, 11-40 5:00	0 - 6
00:08	IOWA - Smith, Brandon 10 yd pass from Stanley, Nate (Recinos, Miguel kick), 10-58 4:09	0 - 13
3rd 07:37	IOWA - Recinos, Miguel 36 yd field goal, 10-27 5:11	0 - 16
03:31	IOWA - Nelson, Anthony 0 yd fumble recovery (Recinos, Miguel kick)	0 - 23

Kickoff time: 11:01 am • End of Game: 1:50 pm • Total elapsed time: 2:49

Officials: Referee: Daniel Capron; Umpire: Ed Feaster; Linesman: John Wiercenski; Line judge: Ron Tipton; Back judge: Dennis Morris; Field judge: Steven Thielen;

Side judge: Kyle DeBuse; Center judge: Brent Durbin; Temperature: 48 • Wind: 22 mph • Weather: Clear



# Team Statistics (Final) IOWA HAWKEYE FOOTBALL



Maryland vs IOWA (Oct 20, 2018 at Iowa City, Iowa)

	UMD	IOWA
FIRST DOWNS	7	22
Rushing	4	14
Passing	3	7
Penalty	0	1
NET YARDS RUSHING	68	224
Rushing Attempts	23	52
Average Per Rush	3.0	4.3
Rushing Touchdowns	0	0
Yards Gained Rushing	101	228
Yards Lost Rushing	33	4
NET YARDS PASSING	47	86
Completions-Attempts-Int	6-16-1	11-24-1
Average Per Attempt	2.9	3.6
Average Per Completion	7.8	7.8
Passing Touchdowns	0 115	1
TOTAL OFFENSE YARDS	39	310
Total offense plays	2.9	76 4.1
Average Gain Per Play Fumbles: Number-Lost	2.9 2-1	0-0
Penalties: Number-Yards	6-46	0-0
PUNTS-YARDS	6-208	2-93
Average Yards Per Punt	34.7	46.5
Net Yards Per Punt	34.7	49.0
Inside 20	0	2
50+ Yards	0	0
Touchbacks	0	0
Fair catch	3	0
KICKOFFS-YARDS	1-50	6-352
Average Yards Per Kickoff	50.0	58.7
Net Yards Per Kickoff	37.0	38.0
Touchbacks	0	3
Fair Catch Yards	0	0
Punt returns: Number-Yards-TD	15-0	0-0-0
Average Per Return	-5.0	0.0
Kickoff returns: Number-Yds-TD	3-49-0	1-13-0
Average Per Return	16.3	13.0
Interceptions: Number-Yds-TD	1-10-0	1-13-0
Fumble Returns: Number-Yds-TD	0-0-0	0-0-1
Miscellaneous Yards	0	0
Possession Time	19:05	40:55
1st Quarter	1:20	13:40
2nd Quarter	5:51	9:09
3rd Quarter	8:16	6:44
4th Quarter	3:38	11:22
Third-Down Conversions	4 of 10	9 of 18
Fourth-Down Conversions	0 of 0	3 of 4
Red-Zone Scores-Chances	0-0	4-5
Touchdowns	0-0	1-5
Field goals	0-0	3-5
Sacks By: Number-Yards	0-0	2-13
PAT Kicks	0-0	2-2
Field Goals	0-0	3-3
Points off turnovers	0	14



# Individual Statistics (Final) IOWA HAWKEYE FOOTBALL



Maryland vs IOWA (Oct 20, 2018 at Iowa City, Iowa)

### Maryland

Rushing	No.	Gain L	oss	Net	TD	Lg	Avg
Leake, Javon	1	16	0	16	0	16	16.0
McFarland, A.	6	24	9	15	0	19	2.5
Johnson, Ty	4	15	0	15	0	10	3.8
Jones, Darryl	1	7	0	7	0	7	7.0
Jones, Jeshaun	1	7	0	7	0	7	7.0
Fleet-Davis, T.	2	7	1	6	0	7	3.0
Pigrome, T.	4	21	16	5	0	15	1.2
Cobbs, Brian	2	2	0	2	0	2	1.0
Hill, Kasim	2	2	7	-5	0	2	-2.5
Totals	23	101	33	68	0	19	3.0

Passing	C-A-I	Yds	TD	Long	Sack
Hill, Kasim	6-15-1	47	0	17	1
Pigrome, T.	0-1-0	0	0	0	1
Totals	6-16-1	47	0	17	2

Receiving	No.	Yards	TD	Long
Johnson, Ty	2	2	0	2
Jones, Jeshaun	1	17	0	17
Davenport, J.	1	12	0	12
Jacobs, Taivon	1	11	0	11
Edwards, Avery	1	5	0	5
Totals	6	47	0	17

Punting	No.	Yds	Avg	Long	In20	TB
Lees, Wade	6	208	34.7	41	0	0
Totals	6	208	34.7	41	0	0

	Punt			Kickoff			Intercept		
Returns	No	Yds	Lg	No	Yds	Lg	No	Yds	Lg
Jacobs, Taivon	1	-5	0	0	0	0	0	0	0
Miller, Bruce	0	0	0	1	7	7	0	0	0
Watson, Tre	0	0	0	0	0	0	1	10	10
Johnson, Ty	0	0	0	2	42	22	0	0	0
Totals	1	-5	0	3	49	22	1	10	10

Field goals	Qtr	Time	Dist	Result

No. Yards

Petrino, Joseph	1	50	50	0.0	0	0
All-purpose	Run	Rcv	KR	PR	IR	Total
Johnson, Ty	15	2	42	0	0	59
Jones, Jeshaun	7	17	0	0	0	24
Leake, Javon	16	0	0	0	0	16
McFarland, A.	15	0	0	0	0	15

**IOWA** 

Rushing	No.	Gain	Loss	Net	TD	Lg	Avg
Kelly-Martin, I.	24	99	1	98	0	10	4.1
Sargent,Mekhi	10	54	0	54	0	14	5.4
Young, Toren	9	22	1	21	0	6	2.3
Mansell, Peyton	3	17	0	17	0	10	5.7
Smith-Marsette	1	16	0	16	0	16	16.0
Stanley, Nate	2	13	0	13	0	13	6.5
Kelly, Austin	2	7	0	7	0	4	3.5
Easley, Nick	1	0	2	-2	0	0	-2.0
Totals	52	228	4	224	0	16	4.3

<u>Passing</u>	C-A-I	Yds	TD	Long	Sack
Stanley, Nate	11-22-1	86	1	16	0
Mansell, Peyton	0-1-0	0	0	0	0
Petras, Spencer	0-1-0	0	0	0	0
Totals	11-24-1	86	1	16	0

Receiving	No.	Yards	TD	Long
Hockenson, T.J.	3	30	0	16
Fant, Noah	3	14	0	9
Easley, Nick	2	27	0	15
Smith, Brandon	1	10	1	10
Smith-Marsette	1	7	0	7
Kelly-Martin, I.	1	-2	0	0
Totals	11	86	1	16

Punting	No.	Yds	Avg	Long	In20	<u>TB</u>
Rastetter, C.	2	93	46.5	48	2	0
Totals	2	93	46.5	48	2	0

	Punt				icko		Intercept		
Returns	No	Yds	Lg	No	Yds	Lg	No	Yds	Lg
Smith-Marsette	0	0	0	1	13	13	0	0	0
Hooker, Amani	0	0	0	0	0	0	1	13	13
Totals	0	0	0	1	13	13	1	13	13

Field goals	Qtr	Time	Dist	Result
Recinos, Miguel	1st	00:03	23 yards	Good
Recinos, Miguel	2nd	09:03	25 yards	Good
Recinos, Miguel	3rd	07:37	36 yards	Good

Kickoffs	No.	Yards	Avg	TB	OB
Recinos Miguel	6	352	58.7	3	0

All-purpose	Run	Rcv	KR	PR	IR	Total
Kelly-Martin, I.	98	-2	0	0	0	96
Sargent, Mekhi	54	0	0	0	0	54
Smith-Marsette	16	7	13	0	0	36
Hockenson, T.J.	0	30	0	0	0	30

FUMBLES: Maryland-Jacobs, Taivon 1-0; Pigrome, T. 1-1. IOWA-None.



# Defensive Statistics (Final) IOWA HAWKEYE FOOTBALL Maryland vs IOWA (Oct 20, 2018 at Iowa City, Iowa)



33 Marson, Tre	# Maryland	Solo	Ast	Total S	Sacks-Yds	TFL-Yds	FF	FR-Yds	Int-Yds	BrUp	Blks	QBH
91 McLean, Adam 6 Aniebonam, J. 6 Aniebonam, J. 7 Cowart, Byron 7 Cowart, Byron 7 Cowart, Byron 9 Cowart, Byro	33 Watson, Tre	7	8	15	-	1.0-2	-	-	1-10	-	-	_
6 Aniebonam, J. 1 6 7 - 0.5-0	22 Davis, Isaiah	7	7	14	-	-	-	-	_	-	-	-
6 Anlebonam, J.         1         6         7         -         0.5-0         -	91 McLean, Adam	2	5	7	-	-	-	-	_	-	-	-
4         Savage, Darnell         4         2         6         -         1,0-2         -		1	6	7	-	0.5-0	-	-	-	-	-	-
14 Jones, Deon 94 1 1 5 - 1.0-1	9 Cowart, Byron	0	7	7	-	-	-	-	-	-	-	-
93 Saine, Oseh	4 Savage, Darnell	4	2	6	-	1.0-2	-	-	-	-	-	_
2R Richardson, A. 1	14 Jones, Deon	4	1	5	-	1.0-1	-	-	-	-	-	_
25 Brooks, Antoine         2         1         3         -	93 Saine, Oseh	1	4	5	-	-	-	-	-	-	-	-
59 Howard, Keiron         1         2         3         -         0.5-1         -	2R Richardson, A.	1	3	4	-	-	-	-	-	-	-	_
50 Tanyl, Mbi         1         2         3         -         <	25 Brooks, Antoine	2	1	3	-	-	-	-	-	-	-	-
7 Ellis, Tino         0         2         2         -         <	59 Howard, Keiron	1	2	3	-	0.5-1	-	-	-	-	-	_
52 Oluwatimi, Seun         0         2         2         -	50 Tanyi, Mbi	1	2	3	-	-	-	-	-	-	-	-
24 Johnson, Ty 1 0 1 0 1 15 Cobbs, Brian 1 0 1	7 Ellis, Tino	0	2	2	-	_	-	-	_	-	-	_
15 Cobbs, Brian         1         0         1         -	52 Oluwatimi, Seun	0	2	2	-	-	-	-	-	-	-	-
8 Lewis, Marcus         1         0         1         -	24 Johnson, Ty	1	0	1	-	-	-	-	-	-	-	-
30 Nchami, Durell         0         1         1         -	15 Cobbs, Brian	1	0	1	-	-	-	-	-	-	-	-
1L Lewis, Rayshad         0         1         1         -	8 Lewis, Marcus	1	0	1	-	-	-	-	_	-	-	_
2 Davis, RaVon         0         1         1         -	30 Nchami, Durell	0	1	1	-	-	-	-	-	-	-	-
95 Rogers, Lawtez         0         1         1         -	1L Lewis, Rayshad	0	1	1	-	-	-	-	_	-	-	-
Totals         34         56         90         0.0-0         4.0-6         0         0-0         1-10         0         0         0           # IOWA         Solo         Ast Total Sacks-Yds         TFL-Yds         FF         FR-Yds         Int-Yds         BrUp         Blks         OBH           30 Gervase, Jake         3         3         6         -         <	2 Davis, RaVon	0	1	1	-	-	-	-	-	-	-	-
# IOWA	95 Rogers, Lawtez	0	1	1	-	-	-	-	-	-	-	_
30 Gervase, Jake 3 3 6	Totals	34	56	90	0.0-0	4.0-6	0	0-0	1-10	0	0	0
30 Gervase, Jake 3 3 6												
34 Welch,Kristian       3       2       5       -	# IOWA	Solo	Δct	Total 9	Sacks_Vds	TFI -Vds	FF	FR-Vds	Int-Vds	Brlin	Riks	OBH
40 Hesse, Parker       3       2       5       1.0-7       2.0-11       -<								FR-Yds			Blks	QBH
94 Epenesa, A.J. 2 1 3 1.0-6 2.0-7 1 32 Colbert, Djimon 2 1 3	30 Gervase, Jake	3	3	6				FR-Yds - -			Blks - -	<u>QBH</u> - -
32 Colbert, Djimon 2 1 3	30 Gervase, Jake 34 Welch, Kristian	3 3	3 2	6 5	-	-	-	FR-Yds - - -	-		Blks - -	QBH - -
33 Moss,Riley 1 2 3 2 2 57 Golston,C 1 2 3 - 1.0-5 2	30 Gervase,Jake 34 Welch,Kristian 40 Hesse,Parker	3 3 3	3 2 2	6 5 5	- - 1.0-7	- - 2.0-11	- - -	FR-Yds - - - -	-		Blks - - -	- - -
57 Golston,C       1       2       3       -       1.0-5       -	30 Gervase,Jake 34 Welch,Kristian 40 Hesse,Parker 94 Epenesa,A.J.	3 3 3 2	3 2 2 1	6 5 5 3	- - 1.0-7 1.0-6	- - 2.0-11 2.0-7	- - -	- - -	- - -	- - -	- - -	- - -
49 Niemann,Nick       2       0       2       -	30 Gervase,Jake 34 Welch,Kristian 40 Hesse,Parker 94 Epenesa,A.J. 32 Colbert,Djimon	3 3 3 2 2	3 2 2 1 1	6 5 5 3 3	- 1.0-7 1.0-6	- - 2.0-11 2.0-7	- - -	- - -	- - -	- - - -	- - -	- - -
91 Reiff,Brady 0 2 2	30 Gervase,Jake 34 Welch,Kristian 40 Hesse,Parker 94 Epenesa,A.J. 32 Colbert,Djimon 33 Moss,Riley	3 3 3 2 2 1	3 2 2 1 1 2	6 5 5 3 3	- 1.0-7 1.0-6 -	- 2.0-11 2.0-7 - -	- - -	- - -	- - - -	- - - - 2	- - -	- - -
95 Lattimore, C. 0 2 2	30 Gervase, Jake 34 Welch, Kristian 40 Hesse, Parker 94 Epenesa, A.J. 32 Colbert, Djimon 33 Moss, Riley 57 Golston, C	3 3 2 2 1 1	3 2 2 1 1 2 2	6 5 5 3 3 3	- 1.0-7 1.0-6 - -	- 2.0-11 2.0-7 - -	-	- - -	- - - -	- - - - 2	- - -	- - -
98 Nelson, Anthony       1       0       1       -       -       1-0       -	30 Gervase, Jake 34 Welch, Kristian 40 Hesse, Parker 94 Epenesa, A. J. 32 Colbert, Djimon 33 Moss, Riley 57 Golston, C 49 Niemann, Nick	3 3 2 2 1 1 2	3 2 2 1 1 2 2	6 5 5 3 3 3 2	- 1.0-7 1.0-6 - -	- 2.0-11 2.0-7 - - 1.0-5	- - - - -	- - - - - -	- - - - -	- - - - 2 -	- - -	- - -
27 Hooker, Amani       1       0       1       -       -       -       -       1-13       -       -       -         38 Hockenson, T.J.       1       0       1       -	30 Gervase, Jake 34 Welch, Kristian 40 Hesse, Parker 94 Epenesa, A. J. 32 Colbert, Djimon 33 Moss, Riley 57 Golston, C 49 Niemann, Nick 91 Reiff, Brady	3 3 3 2 2 1 1 1 2	3 2 2 1 1 2 2 0 2	6 5 5 3 3 3 2 2	- 1.0-7 1.0-6 - -	- 2.0-11 2.0-7 - - 1.0-5	- - - - -	- - - - - -	- - - - -	- - - - 2 -	- - -	- - -
38 Hockenson, T. J.       1       0       1       -	30 Gervase, Jake 34 Welch, Kristian 40 Hesse, Parker 94 Epenesa, A. J. 32 Colbert, Djimon 33 Moss, Riley 57 Golston, C 49 Niemann, Nick 91 Reiff, Brady 95 Lattimore, C.	3 3 3 2 2 1 1 2 0	3 2 2 1 1 2 2 0 2	6 5 5 3 3 3 2 2 2	- 1.0-7 1.0-6 - - - -	- 2.0-11 2.0-7 - 1.0-5 - -	-		- - - - - -	- - - - 2 - -	-	- - -
8       Koerner, Jack       0       1       1       -       <	30 Gervase, Jake 34 Welch, Kristian 40 Hesse, Parker 94 Epenesa, A. J. 32 Colbert, Djimon 33 Moss, Riley 57 Golston, C 49 Niemann, Nick 91 Reiff, Brady 95 Lattimore, C. 98 Nelson, Anthony	3 3 3 2 2 1 1 2 0 0	3 2 2 1 1 2 2 0 2 2	6 5 5 3 3 3 2 2 2	- 1.0-7 1.0-6 - - - -	- 2.0-11 2.0-7 - 1.0-5 - -	-		- - - - - - -	- - - - 2 - -	-	- - -
96 Nelson,Matt       0       1       1       -       -       -       -       -       1       -	30 Gervase, Jake 34 Welch, Kristian 40 Hesse, Parker 94 Epenesa, A. J. 32 Colbert, Djimon 33 Moss, Riley 57 Golston, C 49 Niemann, Nick 91 Reiff, Brady 95 Lattimore, C. 98 Nelson, Anthony 27 Hooker, Amani	3 3 3 2 2 1 1 2 0 0	3 2 2 1 1 2 2 0 2 2 0	6 5 5 3 3 3 2 2 2 1 1	- 1.0-7 1.0-6 - - - -	- 2.0-11 2.0-7 - 1.0-5 - -	-		- - - - - - -	- - - - 2 - -	-	- - -
9 Stone,Geno 0 1 1	30 Gervase, Jake 34 Welch, Kristian 40 Hesse, Parker 94 Epenesa, A. J. 32 Colbert, Djimon 33 Moss, Riley 57 Golston, C 49 Niemann, Nick 91 Reiff, Brady 95 Lattimore, C. 98 Nelson, Anthony 27 Hooker, Amani 38 Hockenson, T. J.	3 3 3 2 2 1 1 2 0 0 1 1 1	3 2 2 1 1 2 2 0 2 2 0 0	6 5 5 3 3 3 2 2 2 1 1	- 1.0-7 1.0-6 - - - -	- 2.0-11 2.0-7 - 1.0-5 - -	-		- - - - - - -	- - - - 2 - -	-	- - -
1C Milani, John       0       1       1       -	30 Gervase, Jake 34 Welch, Kristian 40 Hesse, Parker 94 Epenesa, A. J. 32 Colbert, Djimon 33 Moss, Riley 57 Golston, C 49 Niemann, Nick 91 Reiff, Brady 95 Lattimore, C. 98 Nelson, Anthony 27 Hooker, Amani 38 Hockenson, T. J. 8 Koerner, Jack	3 3 3 2 2 1 1 2 0 0 1 1 1	3 2 2 1 1 2 2 0 2 2 0 0 0	6 5 5 3 3 3 2 2 2 1 1 1	- 1.0-7 1.0-6 - - - - - - -	- 2.0-11 2.0-7 - 1.0-5 - -	-	- - - - - - - - 1-0	- - - - - - - 1-13	- - - 2 - - - - - -	-	- - -
90 Brincks,Sam 0 1 1	30 Gervase, Jake 34 Welch, Kristian 40 Hesse, Parker 94 Epenesa, A.J. 32 Colbert, Djimon 33 Moss, Riley 57 Golston, C 49 Niemann, Nick 91 Reiff, Brady 95 Lattimore, C. 98 Nelson, Anthony 27 Hooker, Amani 38 Hockenson, T.J. 8 Koerner, Jack 96 Nelson, Matt	3 3 3 2 2 1 1 2 0 0 1 1 1 1 0	3 2 2 1 1 2 2 0 2 2 0 0 0	6 5 5 3 3 3 2 2 2 1 1 1 1	- 1.0-7 1.0-6 - - - - - - -	- 2.0-11 2.0-7 - 1.0-5 - -	-	- - - - - - - - 1-0	- - - - - - - 1-13	- - - 2 - - - - - -	-	- - -
43 Doyle, Dillon 0 1 1 23 Dafney, D. 0 1 1	30 Gervase, Jake 34 Welch, Kristian 40 Hesse, Parker 94 Epenesa, A.J. 32 Colbert, Djimon 33 Moss, Riley 57 Golston, C 49 Niemann, Nick 91 Reiff, Brady 95 Lattimore, C. 98 Nelson, Anthony 27 Hooker, Amani 38 Hockenson, T.J. 8 Koerner, Jack 96 Nelson, Matt 9 Stone, Geno	3 3 3 2 2 1 1 2 0 0 1 1 1 0 0	3 2 2 1 1 2 2 0 2 2 0 0 0 1 1 1 1 1 1 1 1	6 5 3 3 3 2 2 2 1 1 1 1	- 1.0-7 1.0-6 - - - - - - - - -	- 2.0-11 2.0-7 - 1.0-5 - -	-	- - - - - - - 1-0 - -	- - - - - - - 1-13	- - - 2 - - - - - - 1	-	- - -
23 Dafney,D. 0 1 1	30 Gervase, Jake 34 Welch, Kristian 40 Hesse, Parker 94 Epenesa, A.J. 32 Colbert, Djimon 33 Moss, Riley 57 Golston, C 49 Niemann, Nick 91 Reiff, Brady 95 Lattimore, C. 98 Nelson, Anthony 27 Hooker, Amani 38 Hockenson, T.J. 8 Koerner, Jack 96 Nelson, Matt 9 Stone, Geno 1C Milani, John	3 3 3 2 2 1 1 2 0 0 1 1 1 0 0 0	3 2 2 1 1 2 2 0 2 2 0 0 0 1 1 1 1 1 1 1 1	6 5 3 3 3 2 2 2 1 1 1 1 1	- 1.0-7 1.0-6 - - - - - - - - -	- 2.0-11 2.0-7 - 1.0-5 - -	-	- - - - - - - 1-0 - -	- - - - - - - 1-13	- - - 2 - - - - - - 1	-	- - -
· · · · · · · · · · · · · · · · · · ·	30 Gervase, Jake 34 Welch, Kristian 40 Hesse, Parker 94 Epenesa, A.J. 32 Colbert, Djimon 33 Moss, Riley 57 Golston, C 49 Niemann, Nick 91 Reiff, Brady 95 Lattimore, C. 98 Nelson, Anthony 27 Hooker, Amani 38 Hockenson, T.J. 8 Koerner, Jack 96 Nelson, Matt 9 Stone, Geno 1C Milani, John 90 Brincks, Sam	3 3 3 2 2 1 1 2 0 0 1 1 1 0 0 0 0	3 2 2 1 1 2 2 0 2 2 0 0 0 1 1 1 1 1 1 1 1	6 5 3 3 3 2 2 2 1 1 1 1 1 1	- 1.0-7 1.0-6 - - - - - - - - - -	- 2.0-11 2.0-7 - - 1.0-5 - - - - - - - -	-	- - - - - - - 1-0 - - -	- - - - - - - 1-13 - - -	- - - 2 - - - - - 1 1		- - -
	30 Gervase, Jake 34 Welch, Kristian 40 Hesse, Parker 94 Epenesa, A.J. 32 Colbert, Djimon 33 Moss, Riley 57 Golston, C 49 Niemann, Nick 91 Reiff, Brady 95 Lattimore, C. 98 Nelson, Anthony 27 Hooker, Amani 38 Hockenson, T.J. 8 Koerner, Jack 96 Nelson, Matt 9 Stone, Geno 1C Milani, John 90 Brincks, Sam 43 Doyle, Dillon	3 3 3 2 2 1 1 1 2 0 0 1 1 1 0 0 0 0 0	3 2 2 1 1 2 2 0 2 2 0 0 0 1 1 1 1 1 1 1 1	6 5 3 3 3 2 2 2 1 1 1 1 1 1 1	- 1.0-7 1.0-6 - - - - - - - - - -	- 2.0-11 2.0-7 - - 1.0-5 - - - - - - - -	-	- - - - - - - 1-0 - - -	- - - - - - - 1-13 - - -	- - - 2 - - - - - 1 1		- - -



# Participation Report (Final) IOWA HAWKEYE FOOTBALL



Maryland vs IOWA (Oct 20, 2018 at Iowa City, Iowa)

Maryland IOWA

Pos	##	OFFENSE	Pos	##	OFFENSE
WR	9	Davenport, J.	WR	12	Smith, Brandon
WR	12	Jacobs, Taivon	TE	87	Fant,Noah
WR	15	Cobbs, Brian	LT	77	Jackson,Alaric
WR	6	Jones, Jeshaun	LG	59	Reynolds, Ross
LT	50	Gray, Derwin	С	69	Render, Keegan
LG	70	Christie, Sean	RG	76	Ferguson, D.
С	64	Moore, Brendan	RT	74	Wirfs,Tristan
RG	75	Davis, Terrance	TE	38	Hockenson, T.J.
RT	58	Prince, Damian	WR	84	Easley,Nick
RB	24	Johnson, Ty	QB	4	Stanley,Nate
QB	11	Hill, Kasim	RB	21	Kelly-Martin, I.
Pos	##	DEFENSE	Pos	##	DEFENSE
Pos DE	## 9D	DEFENSE Cowart, Byron	Pos DE	## 98	DEFENSE Nelson,Anthony
DE	9D	Cowart, Byron	DE	98	Nelson, Anthony
DE NG	9D 91	Cowart, Byron McLean, Adam	DE DT	98 90	Nelson,Anthony Brincks,Sam
DE NG DT	9D 91 50	Cowart, Byron McLean, Adam Tanyi, Mbi	DE DT DT	98 90 96	Nelson,Anthony Brincks,Sam Nelson,Matt
DE NG DT BUCK	9D 91 50 6D	Cowart, Byron McLean, Adam Tanyi, Mbi Aniebonam, J.	DE DT DT DE	98 90 96 40	Nelson,Anthony Brincks,Sam Nelson,Matt Hesse,Parker
DE NG DT BUCK LB	9D 91 50 6D 22	Cowart, Byron McLean, Adam Tanyi, Mbi Aniebonam, J. Davis, Isaiah	DE DT DT DE LB	98 90 96 40 49	Nelson,Anthony Brincks,Sam Nelson,Matt Hesse,Parker Niemann,Nick
DE NG DT BUCK LB LB	9D 91 50 6D 22 33	Cowart, Byron McLean, Adam Tanyi, Mbi Aniebonam, J. Davis, Isaiah Watson, Tre	DE DT DT DE LB LB	98 90 96 40 49 34	Nelson,Anthony Brincks,Sam Nelson,Matt Hesse,Parker Niemann,Nick Welch,Kristian
DE NG DT BUCK LB LB DB	9D 91 50 6D 22 33 25	Cowart, Byron McLean, Adam Tanyi, Mbi Aniebonam, J. Davis, Isaiah Watson, Tre Brooks, Antoine	DE DT DT DE LB LB	98 90 96 40 49 34 32	Nelson,Anthony Brincks,Sam Nelson,Matt Hesse,Parker Niemann,Nick Welch,Kristian Colbert,Djimon
DE NG DT BUCK LB LB DB CB	9D 91 50 6D 22 33 25 8D	Cowart, Byron McLean, Adam Tanyi, Mbi Aniebonam, J. Davis, Isaiah Watson, Tre Brooks, Antoine Lewis, Marcus	DE DT DT DE LB LB LB CB	98 90 96 40 49 34 32 20	Nelson,Anthony Brincks,Sam Nelson,Matt Hesse,Parker Niemann,Nick Welch,Kristian Colbert,Djimon Brents,Julius

Maryland: 1L-Lewis, Rayshad, 1A-McCullough, A., 2D-Davis, RaVon, 2P-Petrino, Joseph, 3-Pigrome, T., 5-McFarland, A., 7-Demus, Dontay, 8-Fleet-Davis, T., 10-Comma, Jayden, 14-Jones, Deon, 16-Eley, Ayinde, 17-Okonkwo, C., 20-Leake, Javon, 21-Jones, Darryl, 27-Brand, Bryce, 30-Nchami, Durell, 31-Egbuaba, Nnamdi, 32-Miller, Bruce, 36-Oliveira, Matt, 42-Underwood, Nick, 44-Campbell, C., 52-Oluwatimi, Seun, 57-Bradley, TJ, 59-Howard, Keiron, 67-Hunt, Tyran, 68-McKennie, Ellis, 73-Jordan, Johnny, 80-Barnes, Noah, 82-Edwards, Avery, 83-Carriere, C., 85-Nelson, Sean, 87-Cornwell, M., 88-Lees, Wade, 93-Saine, Oseh, 95-Rogers, Lawtez.

IOWA: 1C-Milani, John, 1D-Young, Devonte, 2-Mansell, Peyton, 6-Smith-Marsette, 7-Petras, Spencer, 7B-Rastetter, C., 8D-Koerner, Jack, 9B-Recinos, Miguel, 9-Stone, Geno, 10-Sargent, Mekhi, 11-Ojemudia, M., 14-Groeneweg, Kyle, 18-Cook, Drew, 23-Dafney, D., 26-Merriweather, K., 28-Young, Toren, 39-Wieting, Nate, 42-Beyer, Shaun, 43-Doyle, Dillon, 45-Ludwig, Joe, 46-Kelly, Austin, 50-Subbert, J., 52-Jones, Amani, 53-Jansen, Garret, 57-Golston, C, 61-Banwart, Cole, 66-Paulsen, Levi, 68-Paulsen, Landan, 71-Kallenberger, M, 72-Kirkpatrick, C., 91-Reiff, Brady, 94-Epenesa, A.J., 95-Lattimore, C..



# Drive Chart (By Team) (Final) IOWA HAWKEYE FOOTBALL Maryland vs IOWA (Oct 20, 2018 at Iowa City, Iowa)



			Drive S	Started		Driv	Consum	ned	
Team	Qtr	Spot	Time	Obtained	Spot	Time	How lost	PI - Yds	TOP
UMD	1st	V26	10:24	Interception	V45	09:07	Punt	4 - 19	1:17
UMD		V25	00:03	Kickoff	V18	14:03	Punt	3 - (7)	1:00
UMD	2nd	V25	09:03	Kickoff	H47	04:17	Interception	8 - 28	4:46
UMD		V36	00:08	Kickoff	V37	00:00	End of half	1 - 1	0:08
UMD	3rd	V25	15:00	Kickoff	V17	12:48	Punt	3 - (8)	2:12
UMD		V25	07:37	Kickoff	V26	05:51	Punt	3 - 1	1:46
UMD		V10	04:18	Punt	V00	03:31	Fumble	2 - (10)	0:47
UMD		V26	03:31	Kickoff	V35	00:00	Punt	6 - 9	3:31
UMD	4th	V06	11:14	Punt	V33	08:47	Punt	6 - 27	2:27
UMD		V16	01:11	Downs	V41	00:00	End of half	3 - 25	1:11

	1st	2nd	3rd	4th	1st	2nd	
Maryland	Qtr	Qtr	Qtr	Qtr	Half	Half	Total
Time of possession	01:20	05:51	08:16	03:38	07:11	11:54	19:05
3rd down conversions	0-1	2-3	1-4	1-2	2-4	2-6	4-10
Average field position	V25	V30	V21	V11	V28	V18	V22
4th down conversions	0-0	0-0	0-0	0-0	0-0	0-0	0-0

	Drive Started						e Ended	Consumed		
Team	Qtr	Spot	Time	Obtained	Spot	Time	How lost	PI - Yds	TOP	
IOWA	1st	H28	15:00	Kickoff	V26	10:24	Interception	8 - 46	4:36	
IOWA		H23	09:07	Punt	V05	00:03	*FIELD GOAL	17 - 72	9:04 .	
IOWA	2nd	V47	14:03	Punt	V07	09:03	*FIELD GOAL	11 - 40	5:00 .	
IOWA		H42	04:17	Interception	V00	00:08	*TOUCHDOWN	10 - 58	4:09.	
IOWA	3rd	V45	12:48	Punt	V18	07:37	*FIELD GOAL	10 - 27	5:11 .	
IOWA		H39	05:51	Punt	H40	04:18	Punt	3 - 1	1:33	
IOWA		V00	03:31	Fumble	V00	03:31	*TOUCHDOWN	0 - 0	0:00	
IOWA	4th	H27	15:00	Punt	H46	11:14	Punt	6 - 19	3:46	
IOWA		H26	08:47	Punt	V16	01:11	Downs	14 - 58	7:36 .	

	1st	2nd	3rd	4th	1st	2nd	
IOWA	Qtr	Qtr	Qtr	Qtr	Half	Half	Total
Time of possession	13:40	09:09	06:44	11:22	22:49	18:06	40:55
3rd down conversions	2-4	3-5	2-4	2-5	5-9	4-9	9-18
Average field position	H25	H47	H47	H26	H36	H36	H36
4th down conversions	1-1	1-1	0-0	1-2	2-2	1-2	3-4



# Drive Chart (By Quarter) (Final) IOWA HAWKEYE FOOTBALL

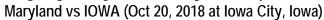


Maryland vs IOWA (Oct 20, 2018 at Iowa City, Iowa)

			Drive S	tarted	_	Driv	Consumed		
Team	Qtr	Spot	Time	Obtained	Spot	Time	How lost	PI - Yds	TOP
IOWA	1st	H28	15:00	Kickoff	V26	10:24	Interception	8 - 46	4:36
UMD		V26	10:24	Interception	V45	09:07	Punt	4 - 19	1:17
IOWA		H23	09:07	Punt	V05	00:03	*FIELD GOAL	17 - 72	9:04 .
UMD		V25	00:03	Kickoff	V18	14:03	Punt	3 - (7)	1:00
IOWA	2nd	V47	14:03	Punt	V07	09:03	*FIELD GOAL	11 - 40	5:00 .
UMD		V25	09:03	Kickoff	H47	04:17	Interception	8 - 28	4:46
IOWA		H42	04:17	Interception	V00	80:00	*TOUCHDOWN	10 - 58	4:09 .
UMD		V36	00:08	Kickoff	V37	00:00	End of half	1 - 1	0:08
UMD	3rd	V25	15:00	Kickoff	V17	12:48	Punt	3 - (8)	2:12
IOWA		V45	12:48	Punt	V18	07:37	*FIELD GOAL	10 - 27	5:11.
UMD		V25	07:37	Kickoff	V26	05:51	Punt	3 - 1	1:46
IOWA		H39	05:51	Punt	H40	04:18	Punt	3 - 1	1:33
UMD		V10	04:18	Punt	V00	03:31	Fumble	2 - (10)	0:47
IOWA		V00	03:31	Fumble	V00	03:31	*TOUCHDOWN	0 - 0	0:00
UMD		V26	03:31	Kickoff	V35	00:00	Punt	6 - 9	3:31
IOWA	4th	H27	15:00	Punt	H46	11:14	Punt	6 - 19	3:46
UMD		V06	11:14	Punt	V33	08:47	Punt	6 - 27	2:27
IOWA		H26	08:47	Punt	V16	01:11	Downs	14 - 58	7:36 .
UMD		V16	01:11	Downs	V41	00:00	End of half	3 - 25	1:11



# Play-by-Play Summary (1st quarter)





Maryland wins coin toss and defers to 2nd half Iowa will receive and defend the north goal

Iowa will receive and	I defend the north goal	
1-10 UMD 35	UMD ball on UMD35, Petrino, Joseph kickoff 50 yards to the IOWA15, Smith-Marsette return	
	13 yards to the IOWA28 (Cobbs, Brian).	
1-10 Iowa 28	Kelly-Martin, I. rush left for 6 yards to the IOWA34 (Davis, Isaiah; McLean, Adam).	
2-4 Iowa 34	Kelly-Martin, I. rush up middle for 7 yards to the IOWA41, 1ST DOWN IOWA (Davis, Isaiah).	R1
1-10 Iowa 41		
2-8 Iowa 43		
3-10 Iowa 41		R2
	(Jones, Deon).	
1-10 UMD 43		R3
	(Richardson, A.).	
1-10 UMD 29		
2-7 UMD 26		
	the UMD26 (Hockenson, T.J.).	
	8 plays, 46 yards, 4:36	
MARYLAND drive s		
1-10 UMD 26	[SG], Hill, Kasim pass complete to Davenport, J. for 12 yards to the UMD38, 1ST DOWN UMD	P1
	(Welch, Kristian).	
1-10 UMD 38	Fleet-Davis, T. rush right for 7 yards to the UMD45 (Gervase, Jake).	
2-3 UMD 45	[SG], Hill, Kasim pass incomplete to Johnson, Ty, dropped pass.	
3-3 UMD 45	[SG], Hill, Kasim pass incomplete.	
4-3 UMD 45	Lees, Wade punt 32 yards to the IOWA23, fair catch by Groeneweg, Kyle.	
	4 plays, 19 yards, 1:17	
IOWA drive start a		
1-10 Iowa 23		
2-8 Iowa 25		R4
	(Watson, Tre).	
1-10 Iowa 33	Kelly-Martin, I. rush up middle for no gain to the IOWA33 (Watson, Tre; McLean, Adam).	
2-10 Iowa 33		P5
	out-of-bounds (Savage, Darnell).	
1-10 Iowa 48	Stanley, Nate pass incomplete to Fant, Noah.	
2-10 Iowa 48	Kelly-Martin, I. rush right for 10 yards to the UMD42, 1ST DOWN IOWA (Davis,	R6
	Isalah; Richardson, A.).	
1-10 UMD 42	Kelly-Martin, I. rush up middle for 4 yards to the UMD38 (Savage, Darnell; Rogers, Lawtez).	
2-6 UMD 38	Kelly-Martin, I. rush right for 3 yards to the UMD35, out-of-bounds (Davis, Isaiah; Watson,	
	Tre).	
3-3 UMD 35	Kelly-Martin, I. rush right for 1 yard to the UMD34 (Howard, Keiron; Tanyi, Mbi).	
4-2 UMD 34		P7
	(Davis, RaVon; Ellis, Tino).	
1-10 UMD 22	[SG], Stanley,Nate pass incomplete to Easley,Nick.	
2-10 UMD 22	Kelly-Martin, I. rush left for 4 yards to the UMD18 (Aniebonam, J.; Watson, Tre).	
3-6 UMD 18	[SG], Stanley, Nate pass complete to Smith-Marsette for 7 yards to the UMD11, 1ST DOWN	P8
	IOWA (Davis, Isaiah).	
1-10 UMD 11	Kelly-Martin, I. rush right for 4 yards to the UMD7 (McLean, Adam).	
2-6 UMD 07		
3-4 UMD 05		
4-4 UMD 05		
4 4 LIMD OF		

#### IOWA 3, Maryland 0

17 plays, 72 yards, 9:04

Recinos, Miguel kickoff 65 yards to the UMDO, touchback.

Recinos, Miguel field goal attempt from 23 GOOD, clock 00:03.

#### MARYLAND drive start at 00:03.

**UMD 05** 

4-4

1-10 UMD 25 PENALTY UMD false start (Gray, Derwin) 5 yards to the UMD20.

[SG], McFarland, A. rush left for 2 yards to the UMD22 (Nelson, Matt; Hesse, Parker).

END OF 1st QUARTER: IOWA 3, Maryland 0 1-15 UMD 20

		Time		1st D	owns	•	Conver	sions			
Quarter Summary	Score	Poss	R	Р	Х	Т	3rd	4th	Rushing	Passing	Penalties
Maryland	0	01:20	0	1	0	1	0-1	0-0	2-9	1-3-0-12	1-5
IOWA	3	13:40	5	3	0	8	2-4	1-1	18-84	3-6-1-34	0-0



## Quickie Statistics (1st quarter) Maryland vs IOWA (Oct 20, 2018 at Iowa City, Iowa)

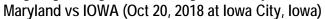


	UMD	IOWA
Score	0	3
FIRST DOWNS	1	8
RUSHES-YARDS (NET)	2-9	18-84
PASSING YDS (NET)	12	34
Passes Att-Comp-Int	3-1-0	6-3-1
TOTAL OFFENSE PLAYS-YARDS	5-21	24-118
Fumble Returns-Yards	0-0	0-0
Punt Returns-Yards	0-0	0-0
Kickoff Returns-Yards	0-0	1-13
Interception Returns-Yards	1-10	0-0
Punts (Number-Avg)	1-32.0	0-0.0
Fumbles-Lost	0-0	0-0
Penalties-Yards	1-5	0-0
Possession Time	01:20	13:40
Third-Down Conversions	0 of 1	2 of 4
Fourth-Down Conversions	0 of 0	1 of 1

Maryland		IOWA	
Rushing	No. Gain Loss Net TD Lg Avg	Rushing	No. Gain Loss Net TD Lg Avg
Fleet-Davis, T.	1 7 0 7 0 7 7.0	Kelly-Martin, I.	12 51 0 51 0 10 4.2
McFarland, A.	1 2 0 2 0 2 2.0	Sargent, Mekhi	2 17 0 17 0 14 8.5
		Smith-Marsette	1 16 0 16 0 16 16.0
		Young,Toren	1 2 0 2 0 2 2.0
Passing	C-A-I Yds TD Long Sack	Passing	C-A-I Yds TD Long Sack
Hill, Kasim	1-3-0 12 0 12 0	Stanley, Nate	3-6-1 34 0 15 0
Receiving	No. Yards TD Long	Receiving	No. Yards TD Long
Davenport, J.	1 12 0 12	Easley, Nick	2 27 0 15
·		Smith-Marsette	1 7 0 7
Punting	No. Yds Avg Long In20 TB	Punting	No. Yds Avg Long In20 TB
Lees, Wade	1 32 32.0 32 0 0		
Punt Returns	No. Yards TD Long	Punt Returns	No. Yards TD Long
Punt Returns Kick Returns	No. Yards TD Long  No. Yards TD Long	Punt Returns Kick Returns	No. Yards TD Long  No. Yards TD Long
		-	<del></del>
		Kick Returns	No. Yards TD Long
Kick Returns	No. Yards TD Long	Kick Returns Smith-Marsette	No. Yards TD Long 1 13 0 13
Kick Returns  Tackles	No. Yards         TD         Long           UA-A         Total         Sacks         TFL           2-3         5         0.0         0.0           2-3         5         0.0         0.0	Kick Returns Smith-Marsette Tackles	No. Yards TD Long 1 13 0 13  UA-A Total Sacks TFL
Kick Returns  Tackles Davis, Isaiah	No.         Yards         TD         Long           UA-A         Total         Sacks         TFL           2-3         5         0.0         0.0           2-3         5         0.0         0.0           1-2         3         0.0         0.0	Kick Returns Smith-Marsette  Tackles Hockenson, T.J.	No.         Yards         TD         Long           1         13         0         13           UA-A         Total         Sacks         TFL           1-0         1         0.0         0.0           1-0         1         0.0         0.0           1-0         1         0.0         0.0           1-0         1         0.0         0.0
Tackles Davis, Isaiah Watson, Tre	No. Yards         TD         Long           UA-A         Total         Sacks         TFL           2-3         5         0.0         0.0           2-3         5         0.0         0.0	Kick Returns Smith-Marsette  Tackles Hockenson,T.J. Welch,Kristian	No.         Yards         TD         Long           1         13         0         13           UA-A         Total         Sacks         TFL           1-0         1         0.0         0.0           1-0         1         0.0         0.0
Tackles Davis, Isaiah Watson, Tre Aniebonam, J.	No.         Yards         TD         Long           UA-A         Total         Sacks         TFL           2-3         5         0.0         0.0           2-3         5         0.0         0.0           1-2         3         0.0         0.0	Kick Returns Smith-Marsette  Tackles Hockenson,T.J. Welch,Kristian Gervase,Jake	No.         Yards         TD         Long           1         13         0         13           UA-A         Total         Sacks         TFL           1-0         1         0.0         0.0           1-0         1         0.0         0.0           1-0         1         0.0         0.0           1-0         1         0.0         0.0



# Play-by-Play Summary (2nd quarter)





2 12 11MD 22	Chart of 2nd superton plack 15:00								
2-13 UMD 22 2-13 UMD 22	Start of 2nd quarter, clock 15:00.  McFarland, A. rush left for loss of 4 yards to the UMD18 (Hesse, Parker).								
3-17 UMD 18	[SG], Hill, Kasim pass incomplete to Demus, Dontay (Moss,Riley).								
4-17 UMD 18	Lees, Wade punt 29 yards to the UMD47, out-of-bounds.								
	3 plays, minus 7 yards, 1:00								
IOWA drive start a									
1-10 UMD 47 2-6 UMD 43		R9							
2 0 01110 43	Isaiah; Aniebonam, J.).	1(7							
1-10 UMD 34	1-10 UMD 34 Sargent, Mekhi rush left for 10 yards to the UMD24, 1ST DOWN IOWA, out-of-bounds (Davis, R10 Isaiah).								
1-10 UMD 24	[SG], Stanley, Nate screen pass complete to Hockenson, T.J. for 1 yard to the UMD23 (Oluwatimi, Seun; Aniebonam, J.).								
2-9 UMD 23									
3-3 UMD 17		D4.4							
4-3 UMD 17	Stanley, Nate screen pass complete to Fant, Noah for 7 yards to the UMD10, 1ST DOWN IOWA (Savage, Darnell).	P11							
1-G UMD 10									
2-G UMD 07	[SG], Stanley,Nate pass incomplete to Fant,Noah.								
3-G UMD 07									
4-G UMD 07	Recinos,Miguel field goal attempt from 25 GOOD, clock 09:03.  IOWA 6, Maryland 0								
	11 plays, 40 yards, 5:00								
	Recinos, Miguel kickoff 60 yards to the UMD5, Johnson, Ty return 20 yards to the UMD25								
	(Doyle, Dillon; Dafney, D.).								
MARYLAND drive st									
1-10 UMD 25 2-3 UMD 32	Jones, Jeshaun rush right for 7 yards to the UMD32 (Golston,C; Reiff, Brady). Cobbs, Brian rush left for 2 yards to the UMD34 (Welch, Kristian).								
3-1 UMD 34	Hill, Kasim rush up middle for 2 yards to the UMD34 (Weich, Kristian).	R2							
	(Reiff, Brady; Lattimore, C.).								
1-10 UMD 36	McFarland, A. rush left for 2 yards to the UMD38 (Welch, Kristian; Moss, Riley).								
2-8 UMD 38	Hill, Kasim pass complete to Edwards, Avery for 5 yards to the UMD43, out-of-bounds								
3-3 UMD 43	(Colbert,Djimon). [SG], Hill, Kasim pass complete to Jacobs, Taivon for 11 yards to the IOWA46, 1ST DOWN	P3							
O O OME TO	UMD, out-of-bounds (Moss,Riley).	. 0							
1-10 Iowa 46	[SG], Fleet-Davis, T. rush right for loss of 1 yard to the IOWA47 (Epenesa, A.J.).								
2-11 Iowa 47	[SG], Hill, Kasim pass intercepted by Hooker, Amani at the IOWA29, Hooker, Amani return 13								
	yards to the IOWA42 (Johnson, Ty).								
IOWA drive start a	8 plays, 28 yards, 4:46								
1-10 Iowa 42									
2-11 Iowa 41									
3-4 Iowa 48	[SG], Stanley, Nate pass complete to Hockenson, T.J. for 16 yards to the UMD36, 1ST DOWN IOWA.	P12							
1-10 UMD 36	Kelly-Martin, I. rush right for 1 yard to the UMD35 (Davis, Isaiah; Saine, Oseh).								
2-9 UMD 35	[SG], Stanley, Nate pass incomplete to Fant, Noah.								
3-9 UMD 35	[SG], Stanley, Nate rush up middle for 13 yards to the UMD22, 1ST DOWN IOWA (Tanyi, Mbi).	R13							
1-10 UMD 22	· ·								
1-10 UMD 22		V11							
2-10 UMD 22	[SG], Stanley, Nate pass incomplete to Hockenson, T.J., PENALTY UMD personal foul (Cowart, Byron) 11 yards to the UMD11, 1ST DOWN IOWA, NO PLAY.	X14							
1-10 UMD 11	Stanley, Nate screen pass incomplete to Fant, Noah, dropped pass.								
2-10 UMD 11	[SG], Kelly-Martin,I. rush up middle for 1 yard to the UMD10 (Saine, Oseh).								
3-9 UMD 10									
3-9 UMD 10		D1 E							
3-9 UMD 10	[SG], Stanley, Nate pass complete to Smith, Brandon for 10 yards to the UMDO, 1ST DOWN IOWA, TOUCHDOWN, clock 00:08, PENALTY UMD pass interference declined.	P15							
1-G UMD 03	Timeout Maryland, clock 00:08.								
	d and the call on the field stands								
1-G UMD 03	Recinos, Miguel kick attempt good.								
	IOWA 13, Maryland 0 10 plays, 58 yards, 4:09								
	Recinos Miguel kickoff 36 yards to the HMD29 Miller Bruce return 7 yards to the HMD36								

Recinos, Miguel kickoff 36 yards to the UMD29, Miller, Bruce return 7 yards to the UMD36 (Colbert, Djimon).

#### MARYLAND drive start at 00:08.

1-10 UMD 36 McFarland, A. rush right for 1 yard to the UMD37 (Nelson,Anthony). End of half, clock 00:00.

1 play, 1 yard, 0:08



# Play-by-Play Summary (2nd quarter) Maryland vs IOWA (Oct 20, 2018 at Iowa City, Iowa)



		Time		1st D	owns	3	Conve	rsions			
Quarter Summary	Score	Poss	R	Р	Х	T	3rd	4th	Rushing	Passing	Penalties
Maryland	0	05:51	1	1	0	2	2-3	0-0	7-9	2-4-1-16	1-11
IOWA	10	09:09	3	3	1	7	3-5	1-1	11-53	4-9-0-34	0-0



00:03

00:08

2nd 09:03

## **Quickie Statistics (Halftime)** Maryland vs IOWA (Oct 20, 2018 at Iowa City, Iowa)



0 - 3

0 - 13

0 - 6

	UMD	IOWA
Score	0	13
FIRST DOWNS	3	15
RUSHES-YARDS (NET)	9-18	29-137
PASSING YDS (NET)	28	68
Passes Att-Comp-Int	7-3-1	15-7-1
TOTAL OFFENSE PLAYS-YARDS	16-46	44-205
Fumble Returns-Yards	0-0	0-0
Punt Returns-Yards	0-0	0-0
Kickoff Returns-Yards	2-27	1-13
Interception Returns-Yards	1-10	1-13
Punts (Number-Avg)	2-30.5	0-0.0
Fumbles-Lost	0-0	0-0
Penalties-Yards	2-16	0-0
Possession Time	07:11	22:49
Third-Down Conversions	2 of 4	5 of 9
Fourth-Down Conversions	0 of 0	2 of 2

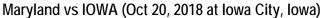
Maryland		IOWA	
Rushing	No. Gain Loss Net TD Lg Avg	Rushing	No. Gain Loss Net TD Lg Avg
Jones, Jeshaun	1 7 0 7 0 7 7.0		16 60 1 59 0 10 3.7
Fleet-Davis, T.	2 7 1 6 0 7 3.0		8 49 0 49 0 14 6.1
Hill, Kasim	1 2 0 2 0 2 2.0	Smith-Marsette	1 16 0 16 0 16 16.0
Cobbs, Brian	1 2 0 2 0 2 2.0	Stanley, Nate	2 13 0 13 0 13 6.5
Passing	C-A-I Yds TD Long Sacl	Passing	C-A-I Yds TD Long Sack
Hill, Kasim	3-7-1 28 0 12 (		7-15-1 68 1 16 0
Receiving	No. Yards TD Long	Receiving	No. Yards TD Long
Davenport, J.	1 12 0 12	Easley, Nick	2 27 0 15
Jacobs, Taivon	1 11 0 11	Hockenson, T.J.	2 17 0 16
Edwards, Avery	1 5 0 5	Smith, Brandon	1 10 1 10
. ,		Fant,Noah	1 7 0 7
Punting	No. Yds Avg Long In20 1	B Punting	No. Yds Avg Long In20 TB
Punting Lees, Wade	No.         Yds         Avg         Long         In20         T           2         61         30.5         32         0	<b>B</b> Punting 0	No. Yds Avg Long In20 TB
			No. Yds Avg Long In20 TB  No. Yards TD Long
Lees, Wade	2 61 30.5 32 0  No. Yards TD Long	0	No. Yards TD Long
Lees, Wade  Punt Returns	2 61 30.5 32 0  No. Yards TD Long	Punt Returns	No. Yards TD Long
Lees, Wade  Punt Returns  Kick Returns	2 61 30.5 32 0  No. Yards TD Long  No. Yards TD Long	Punt Returns  Kick Returns	No. Yards TD Long  No. Yards TD Long
Punt Returns  Kick Returns  Miller, Bruce	2 61 30.5 32 0  No. Yards TD Long  No. Yards TD Long  1 7 0 7	Punt Returns  Kick Returns	No.         Yards         TD         Long           No.         Yards         TD         Long           1         13         0         13
Punt Returns  Kick Returns  Miller, Bruce Johnson, Ty	2 61 30.5 32 0  No. Yards TD Long  No. Yards TD Long  1 7 0 7 1 20 0 20	Punt Returns  Kick Returns  Smith-Marsette  Tackles	No. Yards TD Long  No. Yards TD Long  1 13 0 13
Lees, Wade  Punt Returns  Kick Returns  Miller, Bruce Johnson, Ty  Tackles	2 61 30.5 32 0  No. Yards TD Long  No. Yards TD Long  1 7 0 7 1 20 0 20  UA-A Total Sacks TFL	Punt Returns  Kick Returns  Smith-Marsette	No. Yards TD Long  No. Yards TD Long  1 13 0 13  UA-A Total Sacks TFL
Lees, Wade  Punt Returns  Kick Returns  Miller, Bruce Johnson, Ty  Tackles  Davis, Isaiah	2 61 30.5 32 0  No. Yards TD Long  No. Yards TD Long  1 7 0 7 1 20 0 20  UA-A Total Sacks TFL  4-5 9 0.0 0.0 3-4 7 0.0 0.0 1-4 5 0.0 0.0	Punt Returns  Kick Returns  Smith-Marsette  Tackles  Welch, Kristian	No.         Yards         TD         Long           No.         Yards         TD         Long           1         13         0         13           UA-A         Total         Sacks         TFL           2-1         3         0.0         0.0
Lees, Wade  Punt Returns  Kick Returns  Miller, Bruce Johnson, Ty  Tackles  Davis, Isaiah Watson, Tre	2 61 30.5 32 0  No. Yards TD Long  No. Yards TD Long  1 7 0 7 1 20 0 20  UA-A Total Sacks TFL  4-5 9 0.0 0.0 3-4 7 0.0 0.0	Punt Returns  Kick Returns  Smith-Marsette  Tackles  Welch, Kristian Colbert, Djimon	No.         Yards         TD         Long           No.         Yards         TD         Long           1         13         0         13           UA-A         Total         Sacks         TFL           2-1         3         0.0         0.0           2-0         2         0.0         0.0

IOWA - Recinos, Miguel 23 yd field goal, 17-72 9:04 IOWA - Recinos, Miguel 25 yd field goal, 11-40 5:00

IOWA - Smith, Brandon 10 yd pass from Stanley, Nate (Recinos, Miguel kick), 10-58 4:09



## Play-by-Play Summary (3rd quarter)





P4

Start of 3rd quarter, clock 15:00, IOWA ball on IOWA35.

Recinos, Miguel kickoff 65 yards to the UMDO, touchback.

#### MARYLAND drive start at 15:00.

1-10	UMD 25	Hill, Kasim pass complete to Johnson, Ty for no gain to the UMD25 (Niemann, Nick).
2-10	UMD 25	PENALTY UMD holding (Fleet-Davis, T.) 10 yards to the UMD15.
2-20	UMD 15	Timeout Maryland, clock 13:51.
2-20	UMD 15	[SG], Hill, Kasim pass complete to Johnson, Ty for 2 yards to the UMD17 (Hesse, Parker).
3-18	UMD 17	ISG1. Hill. Kasim pass incomplete. OB hurry by Epenesa.A.J

4-18 UMD 17 Lees, Wade punt 33 yards to the 50 yardline, downed, PENALTY UMD illegal formation 5 yards to the UMD45, 1st and 10, IOWA ball on UMD45.

3 plays, minus 8 yards, 2:12

#### IOWA drive start at 12:48.

1-10	UMD 45	Young, Toren rush up middle for 2 yards to the UMD43 (Watson, Tre; Cowart, Byron).	
2-8	UMD 43	Young, Toren rush right for 1 yard to the UMD42 (Cowart, Byron; McLean, Adam).	
3-7	UMD 42	[SG], Stanley, Nate screen pass complete to Hockenson, T.J. for 13 yards to the UMD29, 1ST	P16
		DOWN IOWA, out-of-bounds (Watson, Tre).	
1-10	UMD 29	[SG], Young,Toren rush up middle for loss of 1 yard to the UMD30 (Howard,	
		Keiron; Aniebonam, J.).	
2-11	UMD 30	Stanley, Nate pass complete to Fant, Noah for 9 yards to the UMD21, out-of-bounds (Savage,	
		Darnell).	
3-2	UMD 21	Kelly, Austin rush up middle for 3 yards to the UMD18, 1ST DOWN IOWA (Watson, Tre; Saine,	R17
		Oseh).	
1-10	UMD 18	Young, Toren rush up middle for 2 yards to the UMD16 (Lewis, Marcus).	
2-8	UMD 16	Stanley, Nate pass incomplete to Groeneweg, Kyle.	
3-8	UMD 16	[SG], Stanley, Nate pass complete to Kelly-Martin, I. for loss of 2 yards to the UMD18	
		(Watson, Tre).	

# Recinos, Miguel field goal attempt from 36 GOOD, clock 07:37. IOWA 16, Maryland 0

10 plays, 27 yards, 5:11 Recinos, Miguel kickoff 65 yards to the UMDO, touchback.

#### MARYLAND drive start at 07:37.

4-10 UMD 18

1-10	UMD 25	Pigrome,	Τ.	at	QB	for	Mary	yland.
------	--------	----------	----	----	----	-----	------	--------

- 1-10 UMD 25 [SG], Pigrome, T. rush up middle for 6 yards to the UMD31 (Welch, Kristian; Gervase, Jake).
- 2-4 UMD 31 [SG], McFarland, A. rush right for loss of 5 yards to the UMD26 (Golston,C).
- 3-9 UMD 26 [SG], Pigrome, T. pass incomplete to Davenport, J. (Moss,Riley).
- 4-9 UMD 26 Lees, Wade punt 35 yards to the IOWA39, downed.

  3 plays, 1 yard, 1:46

#### IOWA drive start at 05:51.

- 1-10 Iowa 39 [SG], Kelly-Martin, I. rush left for 3 yards to the IOWA42 (Brooks, Antoine).
- 2-7 Iowa 42 Stanley, Nate pass incomplete to Easley, Nick.
- 3-7 Iowa 42 [SG], Stanley, Nate pass complete to Fant, Noah for loss of 2 yards to the IOWA40 (Savage, Darnell).
- 4-9 Iowa 40 Rastetter, C. punt 45 yards to the UMD15, Jacobs, Taivon return -5 yards to the UMD10, fumble by Jacobs, Taivon recovered by UMD TEAM at UMD10.

3 plays, 1 yard, 1:33

#### MARYLAND drive start at 04:18.

1-10 UMD 10 Cobbs, Brian rush left for no gain to the UMD10 (Niemann, Nick).

2-10 UMD 10 Pigrome, T. rush for loss of 2 yards to the UMD8, fumble by Pigrome, T. recovered by IOWA Nelson, Anthony at UMD0, TOUCHDOWN, clock 03:31.

2 plays, minus 10 yards, 0:47

1-G UMD 03 Recinos, Miguel kick attempt good.

#### IOWA 23, Maryland 0

Recinos, Miguel kickoff 61 yards to the UMD4, Johnson, Ty return 22 yards to the UMD26 (Koerner, Jack; Milani, John).

#### MARYLAND drive start at 03:31.

1-10	UMD 26	Hill, Kasim at QB for Maryland.
1-10	UMD 26	Hill, Kasim rush left for 6 yards to the UMD32, out-of-bounds, PENALTY UMD holding
		(Spence, Cam) 10 yards to the UMD16, NO PLAY.
1-20	UMD 16	Johnson, Ty rush up middle for 3 yards to the UMD19 (Colbert,Djimon;Lattimore,C.).
2-17	UMD 19	[SG], Johnson, Ty rush right for 10 yards to the UMD29 (Gervase, Jake).
3-7	UMD 29	[SG], Hill, Kasim pass complete to Jones, Jeshaun for 17 yards to the UMD46, 1ST DOWN UMD
		(Stone, Geno; Gervase, Jake).
1-10	UMD 46	[SG], Johnson, Ty rush up middle for 1 yard to the UMD47 (Epenesa, A.J.; Golston, C).
2-9	UMD 47	[SG], Hill, Kasim pass incomplete to Davenport, J

3-9 UMD 47 PENALTY UMD false start (Spence, Cam) 5 yards to the UMD42.

3-14 UMD 42 [SG], Hill, Kasim sacked for loss of 7 yards to the UMD35 (Hesse, Parker).

4-21 UMD 35 Timeout IOWA, clock 00:01.

4-21 UMD 35 Lees, Wade punt 38 yards to the IOWA27, fair catch by Groeneweg, Kyle.

6 plays, 9 yards, 3:31



# Play-by-Play Summary (3rd quarter) Maryland vs IOWA (Oct 20, 2018 at Iowa City, Iowa)



#### IOWA drive start at 00:00.

END OF 3	rd QUARTER:	<b>IOWA 23</b> ,	Maryland 0
----------	-------------	------------------	------------

		Time		1st D	owns	6	Conve	rsions			
Quarter Summary	Score	Poss	R	Р	Χ	Т	3rd	4th	Rushing	Passing	Penalties
Maryland	0	08:16	0	1	0	1	1-4	0-0	8-(-2)	3-6-0-19	4-30
IOWA	10	06:44	1	1	0	2	2-4	0-0	6-10	4-6-0-18	0-0



09:03

00:08

07:37

03:31

2nd

3rd

## **Quickie Statistics (3rd quarter)** Maryland vs IOWA (Oct 20, 2018 at Iowa City, Iowa)



0 - 6

0 - 13 0 - 16 0 - 23

	UMD	IOWA
Score	0	23
FIRST DOWNS	4	17
RUSHES-YARDS (NET)	17-16	35-147
PASSING YDS (NET)	47	86
Passes Att-Comp-Int	13-6-1	21-11-1
TOTAL OFFENSE PLAYS-YARDS	30-63	56-233
Fumble Returns-Yards	0-0	0-0
Punt Returns-Yards	15	0-0
Kickoff Returns-Yards	3-49	1-13
Interception Returns-Yards	1-10	1-13
Punts (Number-Avg)	5-33.4	1-45.0
Fumbles-Lost	2-1	0-0
Penalties-Yards	6-46	0-0
Possession Time	15:27	29:33
Third-Down Conversions	3 of 8	7 of 13
Fourth-Down Conversions	0 of 0	2 of 2

Maryland		IOWA
Rushing	No. Gain Loss Net TD Lg Avg	Rushing No. Gain Loss Net TD Lg Avg
Johnson, Ty	3 14 0 14 0 10 4.7	Kelly-Martin, I. 17 63 1 62 0 10 3.6
Jones, Jeshaun	1 7 0 7 0 7 7.0	Sargent, Mekhi 8 49 0 49 0 14 6.1
Fleet-Davis, T.	2 7 1 6 0 7 3.0	Smith-Marsette 1 16 0 16 0 16 16.0
Cobbs, Brian	2 2 0 2 0 2 1.0	Stanley, Nate 2 13 0 13 0 13 6.5
Passing	C-A-I Yds TD Long Sack	Passing C-A-I Yds TD Long Sack
Hill, Kasim	6-12-1 47 0 17 1	Stanley, Nate 11-21-1 86 1 16 0
Pigrome, T.	0-1-0 0 0 0 0	•
Receiving	No. Yards TD Long	Receiving No. Yards TD Long
Johnson, Ty	2 2 0 2	Hockenson, T.J. 3 30 0 16
Jones, Jeshaun	1 17 0 17	Fant,Noah 3 14 0 9
Davenport, J.	1 12 0 12	Easley, Nick 2 27 0 15
Jacobs, Taivon	1 11 0 11	Smith, Brandon 1 10 1 10
Punting	No. Yds Avg Long In20 TB	Punting No. Yds Avg Long In20 TB
Lees, Wade	5 167 33.4 38 0 0	Rastetter, C. 1 45 45.0 45 1 0
<b>Punt Returns</b>	No. Yards TD Long	Punt Returns No. Yards TD Long
Jacobs, Taivon	1 -5 0 0	<del></del>
Kick Returns	No. Yards TD Long	Kick Returns No. Yards TD Long
Johnson, Ty	2 42 0 22	Smith-Marsette 1 13 0 13
Miller, Bruce	1 7 0 7	
Tackles	UA-A Total Sacks TFL	Tackles UA-A Total Sacks TFL
Watson, Tre	5-6 11 0.0 1.0	Hesse, Parker 3-1 4 1.0 2.0
Davis, Isaiah	4-5 9 0.0 0.0	Gervase, Jake 2-2 4 0.0 0.0
Savage, Darnell	4-2 6 0.0 1.0	Welch,Kristian 2-2 4 0.0 0.0
McLean, Adam	1-5 6 0.0 0.0	Colbert, Djimon 2-1 3 0.0 0.0
Qtr Time	Scoring Play	V-H
1st 00:03	IOWA - Recinos, Miguel 23 yd field goal,	, 17-72 9:04 0 - 3
00 00	LOWA Desires Misses OF and field week	11 40 5.00

IOWA - Recinos, Miguel 25 yd field goal, 11-40 5:00

IOWA - Recinos, Miguel 36 yd field goal, 10-27 5:11

IOWA - Smith, Brandon 10 yd pass from Stanley, Nate (Recinos, Miguel kick), 10-58 4:09

IOWA - Nelson, Anthony 0 yd fumble recovery (Recinos, Miguel kick)



## Play-by-Play Summary (4th quarter) Maryland vs IOWA (Oct 20, 2018 at Iowa City, Iowa)



3 plays, 25 yards, 1:11

#### FINAL SCORE: IOWA 23, Maryland 0

End of game, clock 00:00.

		Time		1st D	owns	5	Conve	rsions			
Quarter Summary	Score	Poss	R	Р	Χ	Т	3rd	4th	Rushing	Passing	Penalties
Maryland	0	03:38	3	0	0	3	1-2	0-0	6-52	0-3-0-0	0-0
IOWA	0	11:22	5	0	0	5	2-5	1-2	17-77	0-3-0-0	0-0



Jones, Jeshaun

### Quickie Statistics (4th quarter) Maryland vs IOWA (Oct 20, 2018 at Iowa City, Iowa)



	UMD	IOWA
Score	0	23
FIRST DOWNS	7	22
RUSHES-YARDS (NET)	23-68	52-224
PASSING YDS (NET)	47	86
Passes Att-Comp-Int	16-6-1	24-11-1
TOTAL OFFENSE PLAYS-YARDS	39-115	76-310
Fumble Returns-Yards	0-0	0-0
Punt Returns-Yards	15	0-0
Kickoff Returns-Yards	3-49	1-13
Interception Returns-Yards	1-10	1-13
Punts (Number-Avg)	6-34.7	2-46.5
Fumbles-Lost	2-1	0-0
Penalties-Yards	6-46	0-0
Possession Time	19:05	40:55
Third-Down Conversions	4 of 10	9 of 18
Fourth-Down Conversions	0 of 0	3 of 4

Maryland								
Rushing	No.	Gain	Loss	Net	TD	Lg	Avg	Rush
Leake, Javon	1	16	0	16	0	16	16.0	Kelly-
McFarland, A.	6	24	9	15	0	19	2.5	Sarge
Johnson, Tv	4	15	0	15	0	10	3.8	Young

7 0

7 7.0

 Passing
 C-A-I
 Yds
 TD
 Long
 Sack

 Hill, Kasim
 6-15-1
 47
 0
 17
 1

 Pigrome, T.
 0-1-0
 0
 0
 0
 1

7

No. Yards Receiving Johnson, Ty 2 2 1 17 17 Jones, Jeshaun 0 Davenport, J. 1 12 0 12 Jacobs, Taivon 1 0 11 11

 Punting
 No.
 Yds
 Avg
 Long
 In20
 TB

 Lees, Wade
 6
 208
 34.7
 41
 0
 0

Punt ReturnsNo. YardsTDLongJacobs, Taivon1-500

Kick ReturnsNo. YardsTDLongJohnson, Ty242022Miller, Bruce1707

UA-A	Total	Sacks	<u> </u>
7-8	15	0.0	1.0
7-7	14	0.0	0.0
2-5	7	0.0	0.0
1-6	7	0.0	0.5
	7-8 7-7 2-5	7-8 15 7-7 14 2-5 7	7-8 15 0.0 7-7 14 0.0 2-5 7 0.0

# IOWA

hing No. Gain Loss Net TD Lg Avg -Martin, I. 24 99 98 0 10 4.1 ent,Mekhi 10 54 0 54 0 14 5.4 9 22 21 ıg,Toren 1 0 6 2.3 Mansell, Peyton 3 17 0 17 0 10 5.7

 Passing
 C-A-I
 Yds
 TD
 Long
 Sack

 Stanley,Nate
 11-22-1
 86
 1
 16
 0

 Petras,Spencer
 0-1-0
 0
 0
 0
 0

Receiving	No.	Yards	TD	Long
Hockenson, T.J.	3	30	0	16
Fant, Noah	3	14	0	9
Easley, Nick	2	27	0	15
Smith, Brandon	1	10	1	10

 Punting
 No.
 Yds
 Avg
 Long
 In20
 TB

 Rastetter, C.
 2
 93
 46.5
 48
 2
 0

Punt Returns No. Yards TD Long

Kick ReturnsNo. YardsTDLongSmith-Marsette113013

Tackles	UA-A	Total	Sacks	TFL
Gervase, Jake	3-3	6	0.0	0.0
Welch, Kristian	3-2	5	0.0	0.0
Hesse,Parker	3-2	5	1.0	2.0
Colbert, Djimon	2-1	3	0.0	0.0

Qtr	Time	Scoring Play	V-H
1st	00:03	IOWA - Recinos, Miguel 23 yd field goal, 17-72 9:04	0 - 3
2nd	09:03	IOWA - Recinos, Miguel 25 yd field goal, 11-40 5:00	0 - 6
	00:08	IOWA - Smith, Brandon 10 yd pass from Stanley, Nate (Recinos, Miguel kick), 10-58 4:09	0 - 13
3rd	07:37	IOWA - Recinos, Miguel 36 yd field goal, 10-27 5:11	0 - 16
	03:31	IOWA - Nelson, Anthony 0 yd fumble recovery (Recinos, Miguel kick)	0 - 23