

7-2 Overall, 0-2 Big Ten

3 FINAL FOURS | 8 BIG TEN CHAMPIONSHIPS | 2 BIG TEN TOURNAMENT TITLES | 25 NCAA TOURNAMENTS

NORTHERN IOWA (4-5, 0-0) vs. #22/22 IOWA (7-2, 0-2)

Dec. 15, 2018 // Des Moines, Iowa // Wells Fargo Arena // 6 p.m. CT

NORTHERN IOWA PANTHERS

Pos.	No.	Name	Ht.	Wt.	Yr.	Hometown	Statistical Summary		
G	4	AJ Green	6-4	175	Fr.	Cedar Falls, Iowa	15.8 ppg, 3.1 rpg, 1.4 apg		
G	11	Trae Berhow	6-5	195	So.	Mayer, Minn.	7.9 ppg, 6.4 rpg, 0.9 apg		
G	22	Wyatt Lohaus	6-2	192	RS-Sr.	North Lberty, Iowa	8.2 ppg, 2.7 rpg, 1.3 spg		
G	24	Isaiah Brown	6-7	180	Jr.	Flower Mound, Texas	8.3 ppg, 4.4 rpg, 2.0 apg		
С	34	Luke McDonnell	6-9	212	RS-Jr.	Dubuque, Iowa	9.1 ppg, 4.4 rpg, 1.3 apg		
Head Coach: Ben Jacobson (North Dakota, 1994); 13th Season at UNI (250-150); 13th Season Overall (250-150)									

Pos.	No.	Name	Ht.	Wt.	Yr.	Hometown	Statistical Summary		
G	3	Jordan Bohannon	6-1	185	Jr.	Marion, Iowa	9.9 ppg, 2.6 rpg, 2.9 apg		
G	4	Isaiah Moss	6-5	208	RS-Jr.	Chicago, III.	8.4 ppg, 2.1 rpg, 1.2 apg		
G	10	Joe Wieskamp	6-6	205	Fr.	Muscatine, Iowa	10.1 ppg, 5.3 rpg, 1.1 apg		
F	25	Tyler Cook	6-9	250	Jr.	St. Louis, Mo.	16.6 ppg, 8.4 rpg, 2.6 apg		
С	55	Luka Garza	6-11	245	So.	Washington, D.C.	12.0 ppg, 4.8 rpg, 1.1 apg		
Head	Head Coach: Fran McCaffery (Penn. 1979): Ninth Season at Jowa (158-122): 23rd Season Overall (409-299)								

THE HY-VEE CLASSIC STORYLINES

- lowa is 4-1 all-time in The Hy-Vee Big Four Classic, beating UNI in 2012 and 2016, and Drake in 2013 and 2015. The Panthers topped the Hawkeyes in 2014.
- · Last Thursday's game versus Iowa State concluded a stretch of playing six of seven games against major conference opponents (Nov. 15-Dec. 6).
- Nicholas Baer has been red-hot shooting the basketball from 3-point range recently. The redshirt senior has made nine of his last 15 attempts over the last four games against Pitt, Wisconsin, Michigan State, and Iowa State.
- Four of Iowa's remaining five games in December will be played inside Carver-Hawkeye Arena with the fifth contest being played Saturday in Des Moines on a neutral court.
- Tyler Cook has 986 career points, 14 shy of becoming the 47th player in program history to reach the 1,000-point plateau.
- The Hawkeyes rank first in the country in free throw makes per game (24.0) and attempts (31.3). Iowa has made 19 or more free throws in eight of nine contests.
- lowa is 11-2 in games in which Connor McCaffery has played, dating back to last season. McCaffery is tops in the Big Ten in assist-to-turnover ratio (3.6) and ninth in assists (3.6).
- Tyler Cook has led the Hawkeyes in scoring in the last three games: Wisconsin (19 points), Michigan State (15 points), and Iowa State (26 points).
- Luka Garza surpassed 500 points and 250 rebounds with his game totals against tenthranked Michigan State on Dec. 3, in East Lansing, Michigan.
- Jordan Bohannon made one 3-pointer last Thursday versus Iowa State. The junior now has 199 career 3-pointers, one shy of becoming the seventh Hawkeye with 200 triples.
- Iowa has had a player post a double-double three of the last four games. Joe Wieskamp versus Pitt (18 points, 11 rebounds), and Tyler Cook against Wisconsin (19 points, 15 rebounds) and Iowa State (26 points, 11 rebounds).
- lowa's 105 points versus Alabama State on Nov. 21, equaled the fourth most point total by the Hawkeyes in a single-game in the Fran McCaffery era.
- Nicholas Baer is 38 rebounds and eight blocks from becoming the fifth player in program history to total 500 points, 500 rebounds, 100 blocked shots, and 100 steals.
- Luka Garza (MVP) and Tyler Cook were named to the 2K Empire Classic All-Tournament Team.

2019-19 SCHEDULE/RESULTS

	<u>Date</u>	Opponent (TV)	<u>Time</u>
	Nov. 8	UMKC^	W, 77-63
	Nov. 11	Green Bay^	W, 93-82
	Nov. 15	vs. #13 Oregon#	W, 77-69
	Nov. 16	vs. Connecticut#	W, 91-72
	Nov. 21	Alabama State	W, 105-78
	Nov. 27	Pitt%	W, 69-68
	Nov. 30	#22 Wisconsin	L, 66-72
	Dec. 3	at #10 Michigan State	L, 68-90
	Dec. 6	Iowa State+	W, 98-84
	Dec. 15	vs. Northern Iowa* (BTI	N) 6 p.m.
	Dec. 18	Western Carolina (BTN)	8 p.m.
	Dec. 22	Savannah State (BTN Plu	s) Noon
	Dec. 29	Bryant (ESPNU)	7 p.m.
	Jan. 3	at Purdue (BTN)	6 p.m.
	Jan. 6	Nebraska (BTN)	2:15/4:30 p.m.
	Jan. 9	at Northwestern (BTN)	8 p.m.
	Jan. 12	Ohio State (BTN)	1:30 p.m.
	Jan. 16	at Penn State (BTN)	6 p.m.
	Jan. 20	Illinois (BTN)	Noon
	Jan. 24	Michigan State (FS1)	6 p.m.
	Jan. 27	at Minnesota (FS1)	4 p.m.
	Feb. 1	Michigan (FS1)	6 p.m.
	Feb. 7	at Indiana (ESPN/2)	8 p.m.
	Feb. 10	Northwestern (BTN)	5:30 p.m.
	Feb. 16	at Rutgers (FS1)	5 p.m.
	Feb. 19	Maryland (BTN)	7 p.m.
	Feb. 22	Indiana (FS1)	8 p.m.
	Feb. 26	at Ohio State (BTN)	6 p.m.
	March 2	Rutgers (BTN)	4 p.m.
	March 7	at Wisconsin (ESPN/2)	6 p.m.
	March 10	at Nebraska (BTN)	1 p.m.
ı			

all times listed are central

^ -- 2K Empire Classic Preliminary Game

-- 2K Empire Classic - New York City

% -- ACC/Big Ten Challenge

+ -- Iowa Corn Cy-Hawk Series

* -- The Hy-Vee Classic - Des Moines, Iowa

PRONUNCIATION GUIDE

Kirk Speraw	SPEAR-awe
Michael/Nicholas Baer	BAY-IR
Maishe Dailey	MAY-she
Luka Garza	LOU-kah
Ryan Kriener	KREEN-ir
Jack NungeNONE-gee (rh	ymes with bungee)
Cordell Pemsl	PEM-sul
Joe Wieskamp	WEEZ-camp

MULTIMEDIA GAME INFORMATION

TELEVISION

• BTN

Jeff Levering (PxP) Shon Morris (analyst)

MOBILE APPS/ONLINE BTN2GO

- Hawkeye Radio Network
- Sirius 106; XM 196

Gary Dolphin (PxP) Bob Hansen (analyst)

LIVE STATISTICS

StatBroadcast

hawkeyesports.com







INSIDE THE NUMBERS							
	IOWA	UNI					
Scoring Average	82.7	68.8					
Scoring Defense	75.3	70.3					
Scoring Margin	+7.3	-1.6					
FG%	.455	.402					
FG% Defense	.443	.419					
FT%	.766	.757					
3-PT FG%	.335	.303					
3-PT FG% Defense	.298	.326					
Rebound Margin	+4.2	+1.0					
Assists Per Game	14.8	11.1					
Turnovers Per Game	14.1	12.7					
Steals Per Game	6.1	4.9					
Blocks Per Game	3.7	2.3					

Steals Per Game		6.1	4.9 2.3		
Blocks Per Game		3.7			
MISCE	<i> </i>	ANO	US S	TAT	5
Double-Figure Sco					
Player Tyler Cook	15-16	16-17 19	17-18 25	18-19 7	Career 51
Jordan Bohannon		17	22	6	45
Isaiah Moss Luka Garza		9	19 20	3 5	31 25
Cordell Pemsl		15	8		23
Nicholas Baer	5	10	5	3	23
Jack Nunge Maishe Dailey			7 4	1	7 5
Ryan Kriener		2	2	1	5
Joe Wieskamp Connor McCaffery				4	4
Connor McCanery				Э	3
20-Point Scoring G			17-18	10 10	Canaan
Jordan Bohannon	15-16	16-17 5	8	18-19	Career 13
Tyler Cook		2	9	2	13
Luka Garza Isaiah Moss		1	4	2 1	6 5
Joe Wieskamp				1	1
Double-Figure Rel	houndir	ng Game	ac .		
		16-17	17-18	18-19	Career
Tyler Cook		3	7	3	13
Nicholas Baer Luka Garza		6	3 5		9 5
Cordell Pemsl		2	1		3
Joe Wieskamp				1	1
Double-Doubles					
Player Tyler Cook	15-16	16-17 2	17-18 7	18-19 2	Career 11
Jordan Bohannon		3	3		6
Nicholas Baer		3	1		4
Luka Garza Cordell Pemsl		1	4		4 1
Joe Wieskamp				1	1
4+ Three-Pointer (Games.				
Player	15-16	16-17	17-18	18-19	Career
Jordan Bohannon Isaiah Moss		8 2	14 5	1	22 8
Nicholas Baer	1	3		1	5
Joe Wieskamp				2	2
5+ Assists Games.					
Player	15-16	16-17	17-18	18-19	Career
Jordan Bohannon Nicholas Baer		20 2	22 1	2	44 3
Isaiah Moss Tyler Cook		1	2		3
Tyler Cook			2	1	3
Connor McCaffery Cordell Pemsl		1	1		2
Maishe Dailey			1		1
3+ Steals Games					
Player	15-16	16-17	17-18	18-19	Career
Nicholas Baer Jordan Bohannon			8	1	8 4
Tyler Cook			2	1	3
Cordell Pemsl Jack Nunge			2		2
Isaiah Moss			2		2
Luka Garza			1		1
3+ Blocks Games					
Player	15-16	16-17	17-18	18-19	Career 9
Nicholas Baer Luka Garza	1	6	4	1	5
Ryan Kriener		2			2
Jack Nunge Cordell Pemsl		1	2		2 1
Tyler Cook				1	1

MARGIN OF VICTORY/DEFEAT												
Points	1	2	3	4	5	6	7	8	9	10+	15+	20+
Wins	1	0	0	0	0	0	0	1	0	3	1	1
Losses	0	0	0	0	0	1	0	0	0	0	0	1

THE SETTING

No. 22/22 Iowa (7-2, 0-2) will face Northern Iowa (4-5, 0-0) on Saturday at The Hy-Vee Classic. Tipoff is scheduled for 6 p.m. (CT) at Wells Fargo Arena (15,424). Drake will face Iowa State in the first game of the doubleheader at approximately 3:30 p.m. (CT).

Tickets, which range in price from \$30-75, are on sale through Hy-VeeTix.com, 844-55-HYVEE, 22 Hy-Vee Stores in Des Moines and Ames, or the Wells Fargo Arena Box Office. Tickets are good for admission to both games of the doubleheader.

Radio: lowa games are broadcast on the Hawkeye Radio Network. Gary Dolphin handles the play-by-play, along with color commentator Bob Hansen. The network includes more than 40 stations that blanket the state of lowa and include portions of Illinois, Nebraska, Minnesota, Missouri and Wisconsin. The Hawkeye Radio Network coverage includes a 60-minute pregame show.

TV: Saturday's contest will be televised nationally on BTN (BTN2GO). Jeff Levering and Shon Morris will call the action.

HY-CLASSIC PREGAME PEP RALLY

There will be a four-team Spirit Rally prior to Saturday's game against Northern Iowa in Des Moines. The Huddle will be held from 1:30-3 p.m. in Veterans Memorial Hall in the Community Choice Credit Union Convention Center (730 Third Street). The convention Center is located across the street from the Wells Fargo Arena.

Admission to the Huddle is free and it includes cash refreshments and concessions, giveaways, live music, and performances by each school's band and spirit squads. Visit jointheiclub.com for more information.

In the spirit of the season the event will be collecting gently used or new winter weather items for those in need in central Iowa. Please feel free to bring hats, gloves, mittens, coats and other winter weather gear to the event and we will donate them to Central Iowa Shelter & Services in Downtown Des Moines.

BAER LIGHTS IT UP AT WELLS FARGO ARENA

Nicholas Baer has provided a spark for the Hawkeyes the last three games played at The Hy-Vee Classic in Des Moines. The redshirt senior averages 11.7 points, 10.7 rebounds, 3.3 assists, 3.0 blocks, 2.3 steals in two games played versus Drake and one against Northern Iowa.

In 2015 against Drake, the native of Bettendorf, Iowa, tallied 13 points, seven rebounds, an arena record six blocked shots, two assists, and a steal.

In 2016 versus Northern Iowa, Baer recorded his first career double-double, 11 points and 11 rebounds, to go along with three assists, two blocked shots and a steal.

Last year versus Drake, Baer totaled 11 points, 14 rebounds, five assists, five steals, and a block.

	2018-19 IOWA HAWKEYES ROSTER										
No.	Name	Pos.	Ht.	Wt.	Yr.	Hometown (High School)					
0	Michael Baer	F	6-6	200	So.	Bettendorf, Iowa (Bettendorf)					
1	Maishe Dailey	G	6-7	200	Jr.	Beachwood, Ohio (Beachwood)					
2	Jack Nunge	F	6-11	235	So.	Newburgh, Ind. (Castle)					
3	Jordan Bohannon	G	6-1	185	Jr.	Marion, Iowa (Linn-Mar)					
4	Isaiah Moss	G	6-5	208	RS-Jr.	Chicago, III. (Simeon)					
5	CJ Fredrick	G	6-3	190	Fr.	Cincinnati, Ohio (Covington Catholic)					
10	Joe Wieskamp	G	6-6	205	Fr.	Muscatine, Iowa (Muscatine)					
13	Austin Ash	G	6-2	170	RS-Fr.	Cedar Rapids, Iowa (Mount Vernon)					
15	Ryan Kriener	F	6-9	255	Jr.	Spirit Lake, Iowa (Spirit Lake)					
20	Riley Till	F	6-7	205	RS-So.	Dubuque, Iowa (Wahlert)					
24	Nicolas Hobbs	G	6-2	200	So.	Chicago, III. (Fenwick)					
25	Tyler Cook	F	6-9	250	Jr.	St. Louis, Mo. (Chaminade Prep)					
30	Connor McCaffery	G	6-5	205	RS-Fr.	Iowa City, Iowa (West)					
35	Cordell Pemsl	F	6-8	230	Jr.	Dubuque, Iowa (Wahlert)					
51	Nicholas Baer	F	6-7	218	Sr.^	Bettendorf, Iowa (Bettendorf)					

6-11 245

Head Coach: Fran McCaffery

Luka Garza

Assistant Coaches: Kirk Speraw, Sherman Dillard, Andrew Francis





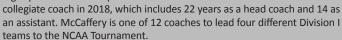
Washington, D.C. (Maret)

HEAD COACH FRAN McCAFFERY

Fran McCaffery, who is signed through the 2023 season, is in his ninth season as the head basketball coach at the University of Iowa and his 23rd year overall as a college head coach. McCaffery has reached the 20-win plateau eight of the last 12 seasons, including four of the last six years.

McCaffery spent five seasons (2005-10) as the head coach at Siena, six years at UNC-Greensboro (1999-2005) and three seasons at Lehigh (1985-88) before joining the Hawkeyes.

McCaffery has three decades of Division I coaching experience. He completed his 36th season as a



McCaffery, 59, holds a career mark of 409-299 (.577) and guided his teams to 11 postseason appearances (seven NCAA & four NIT). He is 158-122 (.564) at Iowa; the third winningest coach in program history. McCaffery led Iowa to NCAA Tournament wins in two of the last four years (2015 & 2016), the first time Hawkeye teams have won tournament games in consecutive seasons since 1996-97.

Since taking over the Iowa program in 2010, the Hawkeyes have earned six postseason tournament berths (3 NCAA, 3 NIT). McCaffery coached Iowa to 25 victories in 2013, equaling the second-most win total in program history. McCaffery has guided five different Hawkeyes to all-conference honors, including four straight first team honorees. The last time Iowa had four consecutive first-team all-league honorees was 1945-48.

McCaffery has posted upper division finishes in five of the last six seasons at Iowa and 17 of 22 seasons as a head coach. He has posted 20 wins or more eight of the last 12 seasons, including four of the last six years at lowa (2013, 2014, 2015, and 2016).

McCaffery and the Hawkeyes have made Carver-Hawkeye Arena one of the most feared arenas to play nationally. Fans have embraced McCaffery and his team's style of play with attendance increasing by more than 50 percent since 2010. The Hawkeyes boast a 82-23 (.781) home record the last six seasons, which includes a school-record 18 wins in 2014.

McCaffery's five years at Siena were the best in its 70-year history. He led the Saints on an incredible run that ended with three straight Metro Atlantic Athletic Conference championships and NCAA Tournament appearances.

McCaffery's Saints owned a 112-51 (.687) record in his five years with the program. He guided the Saints to four consecutive 20-win seasons. McCaffery's achievements earned the head coach Siena Hall of Fame recognition in 2017.

The 2009 MAAC Coach of the Year and 2010 District I Coach of the Year is the third winningest coach, by percentage, in league history (68-22, .756). He is the only coach to guide a MAAC program to two NCAA Tournament wins. McCaffery led his 2008 and 2009 teams to first round NCAA Tournament victories over Vanderbilt and Ohio State, respectively.

In his final two seasons at Siena, he coached the Saints to back-to-back 27-win campaigns and boasted a combined 39-3 (.929) record against MAAC opponents, which included MAAC Tournament contests.

McCaffery began his coaching career as an assistant at Penn (1982-83) and Lehigh (1983-85). After three seasons as head coach at Lehigh, he spent 11 seasons as an assistant at Notre Dame (1988-99).

McCaffery played basketball at Wake Forest his freshman year (1977-78) and then concluded his collegiate playing career at Penn his final three seasons (1979-82).

He earned his B.S. degree in Economics from The Wharton School (Penn) in 1982. McCaffery also earned a Master of Education from Lehigh in 1985.

COACHING HONORS

NABC District I Coach of the Year, 2009-10 MAAC Coach of the Year, 2008-09

HEAD COACHING EXPERIENCE

Lehigh (1985-88):	49-39 (.557); 8-6 (.571) League
UNC-Greensboro (1999-05)	90-87 (.508); 49-47 (.510) League
Siena (2005-10)	112-51 (.687); 68-22 (.756) League
Iowa (2010-present):	158-122 (.564); 68-78 (.466) League

THE McGAFFERY FILE

Born: May 23, 1959

Philadelphia, Pennsylvania Hometown:

High School: LaSalle, 1977

College: B.S. in Economics, The Wharton School (Penn), 1982

Master of Education, Lehigh, 1985

Family: Wife, Margaret

Sons, Connor, Patrick and Jonathan Francis

Daughter, Marit Katherine

Brother, Jack (sportswriter in Philadelphia area)

Coaching Honors

MAAC Coach of the Year, 2009

NABC District I Coach of the Year, 2009-10

Coaching History (36 years)

1982-83	Assistant Coach, Penn
1983-85	Assistant Coach, Lehigh
1985-88	Head Coach, Lehigh

1988-99 Assistant Coach, Notre Dame 1999-05 Head Coach, UNC-Greensboro

2005-10 Head Coach, Siena

2010-present Head Coach, University of Iowa

Coaching Chart

Overall (23 seasons): 409-299 (.577) At Iowa (nine seasons): 158-122 (.564) At Siena (five seasons): 112-51 (.688) At UNCG (six seasons): 90-87 (.508) At Lehigh (three seasons): 49-40 (.551) NCAA Tournament (eight appearances*): 4-8

NIT (four appearances): 6-4

*McCaffery is the first coach to bring three different programs from one-bid leagues to the NCAA Tournament (conferences that sent just one team the year his program advanced).

McCaffery in Postseason Play

1988	NCAA Tournament Lehigh
1989	NCAA Tournament Notre Dame
1990	NCAA Tournament Notre Dame

1992 NIT - - Notre Dame 1997 NIT - - Notre Dame

2001 NCAA Tournament -- UNC-Greensboro

NIT - - UNC-Greensboro 2002 2008 NCAA Tournament -- Siena 2009 NCAA Tournament -- Siena 2010 NCAA Tournament -- Siena

NIT -- Iowa 2012 2013 NIT -- Iowa

2014 NCAA Tournament -- Iowa 2015 NCAA Tournament -- Iowa 2016 NCAA Tournament -- Iowa

2017 NIT -- Iowa

Playing Experience

Wake Forest, 1977-78 Penn, 1979-82







Big Ten Standings/Schedule

Team	Big Ten	Pct.	Overall	Pct.
Michigan	2-0	1.000	10-0	1.000
Ohio State	1-0	1.000	8-1	.889
Indiana	2-0	1.000	8-2	.800
Michigan State	e 2-0	1.000	8-2	.800
Wisconsin	2-0	1.000	8-2	.800
Maryland	1-1	.500	9-2	.818
Minnesota	1-1	.500	9-2	.818
Nebraska	1-1	.500	8-2	.800
Purdue	1-1	.500	6-4	.600
IOWA	0-2	.000	7-2	.778
Northwestern	0-2	.000	7-3	.700
Penn State	0-2	.000	5-4	.556
Rutgers	0-2	.000	5-4	.556
Illinois	0-2	.000	3-7	.300

Thursday, Dec. 13

Savannah State at Wisconsin, 7 p.m.

Saturday, Dec. 15

Bucknell at Ohio State, 11 a.m. Notre Dame vs. Purdue, 12:30 p.m. (Indianapolis) East Tennessee State at Illinois, 1 p.m. Western Michigan at Michigan, 1 p.m. N.C. State vs. Penn State, 1 p.m. Rutgers at Seton Hall, 1 p.m. Butler vs. Indiana, 2:45 p.m. (Indianapolis) Northern Iowa vs. IOWA, 6 p.m.

Sunday, Dec. 16

Green Bay at Michigan State, 4 p.m. Oklahoma State vs. Nebraska, 6 p.m. (Sioux Falls)

Monday, Dec. 17

Chicago State at Northwestern, 8 p.m.

All times are central

National Rankings												
AP I	Poll	USA	Today Poll									
Dec	. 10	Dec	. 10									
1.	Kansas	1.	Kansas									
2.	Duke	2.	Duke									
3.	Tennessee	3.	Virginia									
4.	Gonzaga	4.	Tennessee									
5.	Michigan	5.	Michigan									
6.	Virginia	6.	Gonzaga									
	Nevada	7.	Nevada									
8.	Auburn	8.	Auburn									
9.	Michigan State	9.										
10.	Florida State	10.	Florida State									
11.	Texas Tech	11.	Texas Tech									
12.	North Carolina		North Carolina									
13.	Virginia Tech	13.	Virginia Tech									
14.	Buffalo	14.	Ohio State									
15.	Ohio State	15.	Buffalo									
16.	Wisconsin	16.	Villanova									
17.	Villanova	17.	Mississippi St.									
18.	Mississippi St.	18.	Kentucky									
19.	Kentucky	19.	Wisconsin									
20.	Arizona State	20.	Arizona State									
21.	Marquette	21.	IOWA									
22.	IOWA	22.	Houston									
23.	Furman	23.	Maryland									
24.	Houston	24.	Kansas State									
25.	Syracuse	25.	Nebraska									

2018-19 IOWA CAPTAINS

Iowa captains are senior Nicholas Baer, and juniors Jordan Bohannon and Tyler Cook.

IOWA BEATS INSTATE RIVAL IOWA STATE

Tyler Cook (26) and Isaiah Moss (20) combined for 46 of Iowa's 98 points in a 98-84 Iowa win over Iowa State in an Iowa Corn Cy-Hawk Series contest in Iowa City.

- lowa led by as many as 20 points in the second half. The Cyclones closed to within eight points with 6:05 remaining in the contest, but Iowa responded by scoring eight straight points over the next two minutes to seal the win.
- lowa outrebounded lowa State by 20 (44-24) and outscored the Cyclones 23-13 in second-chance opportunities. Over the last two years, Iowa has outrebounded Iowa State, 97-55.
- The last time lowa scored 90 points or more against lowa State was Dec. 10, 1988, in Iowa City (Iowa won 91-71).
- Isaiah Moss posted season highs in scoring (20) and rebounds (7). Moss scored 18 of his 20 points playing all 20 minutes in the first half.
- Tyler Cook reached the 20-point plateau for the second time this season, finishing with 26 points. Cook also grabbed a team-best 11 rebounds to post his second double-double of the year and 11th of his career. Cook is the fourth player with a 20-point, 10-rebound performance in an Iowa-Iowa State game since 2002-03 (ISU's Jared Homan in 2004; Iowa's Aaron White in 2013; ISU's Jameel McKay in 2015; Iowa's Tyler Cook in 2018).
- Nicholas Baer (14) and Connor McCaffery (12) also scored in double figures for the Hawkeyes. McCaffery was a perfect 8-of-8 from the free throw line and had five assists, while Baer snagged seven rebounds to go along with his 14 points.
- Iowa was white-hot shooting the basketball, making 57 percent of its field goal attempts (35-of-61), including 50 percent from 3-point range (9-of-18). Isaiah Moss and Nicholas Baer combined to shoot 8-of-10 from distance, each making 4-of-5 attempts.
- Four Cyclones scored in double figures: Talen Horton-Tucker (21), Marial Shayok (19), Michael Jacobson (12), and Tyrese Haliburton (10).
- The home team has won 14 of the last 16 in the series, dating back to 2004.

HAWKEYES NATIONALLY RANKED

The Hawkeyes are one of five Big Ten ranked in this week's AP Top 25: Michigan (5), Michigan State (9), Ohio State (15), Wisconsin (16), and Iowa (22). This marks Iowa's highest national ranking in the AP Poll this early in the season since being ranked No. 7 on Nov. 26, 2001. Iowa is ranked No. 22 in this week's Coaches Poll and No. 44 in the NCAA NET Rankings.

SCOUTING NORTHERN IOWA

- Northern Iowa (UNI) moved to 4-5 overall after a 75-67 triumph over the University of Dubuque last Saturday in Cedar Falls, Iowa.
- Freshman AJ Green is the only Panther averaging double figures in scoring (15.8 ppg). Green ranks 12th nationally in free throw accuracy, sinking 92.6 percent of his attempts.
- As a team, the Panthers rank first in the Missouri Valley Conference (MVC) in free throw percentage (.757).
- While AJ Green leads the Panthers with 21 made 3-pointers, Luke McDonnell leads the Panthers in 3-point field goal percentage (.500, 5-of-10).
- Sophomore Trae Berhow's 58 rebounds ranks sixth in the MVC, while his 5.7 defensive rebounds rank fifth in the league.
- The Panthers have rebounded well as a team, hauling in 289 total boards, third most in the MVC.
- Redshirt senior Wyatt Lohaus, who won an lowa state high school championship with Connor McCaffery in 2014, netted 10 points in 20 minutes off the bench against the Hawkeyes in the Panthers' 23-point loss to Iowa in 2016 at The Hy-Vee Classic.
- Ben Jacobson is in his 13th season as head coach, all at Northern Iowa. Jacobson is the UNI men's basketball program's all-time wins leader with 250 victories. He has guided the Panthers to four NCAA Tournament appearances and four NCAA victories.

ALL-TIME SERIES RECORDS

lowa holds a 35-10 advantage in the series with UNI that began with a 51-9 lowa win in 1906. The two teams have split the last 14 meetings. Saturday will be the fourth meeting between the two teams on neutral floors at The Hy-Vee Classic; Iowa has won twice (2012, 2016) and UNI once (2014).





LAST MEETING

Iowa held Northern Iowa (UNI) to 27 percent shooting from the field en route to a convincing 69-46 win over the Panthers on Dec. 17, 2016, at The Hy-Vee Classic in Des Moines.

- The 23-point win is lowa's largest margin of victory over UNI since Dec. 5, 2000 (74-42 in Iowa City).
- Peter Jok led all scorers with 21 points. Also scoring in double figures for the Hawkeyes were Nicholas Baer (11) and Cordell Pemsl (10). Pemsl has netted double figures in all five starts this
- The Hawkeyes outrebounded the Panthers by 14 (43-29), led by Nicholas Baer's 11 rebounds. Baer posted his first career double-double (11 points, 11 rebounds). Peter Jok snagged eight
- Iowa grabbed 10 offensive rebounds and outscored the Panthers 11-1 in second chance points.
- UNI senior Jeremy Morgan scored 14 points, grabbed nine rebounds, handed out four assists, and blocked a shot to lead the Panthers. Redshirt freshman guard Spencer Haldeman added 12 points.

IOWA IN THE BIG TEN STATISTICS

Iowa ranks first in the Big Ten in free throw percentage (.766), free throw makes (216) and attempted (282); second in scoring offense (82.7); and fifth in steals (6.1). Individually, Luka Garza ranks third in the league in free throw percentage (.871, 27-of-31), Tyler Cook is eighth in rebounding (8.4) and 10th in scoring (16.6), Connor McCaffery ranks first in assist-to-turnover ratio (3.6) and ninth in assists (3.6), while Isaiah Moss is fifth in 3-point percentage (.467).

MILESTONES APPROACHING FOR BOHANNON, COOK

Jordan Bohannon and Tyler Cook are closing in on becoming the 47th and 48th Hawkeyes to score 1,000 points. Bohannon is 94 points and 121 assists from becoming the sixth Hawkeye to amass 1,000 points and 500 assists. Cook is 14 points and 57 rebounds from becoming the 26th Hawkeye to total 1,000 points and 500 rebounds.

BOHANNON RECEIVED MUSIAL AWARD

Jordan Bohannon was one of the honorees at the 2018 Musial Awards, which celebrated the greatest moments of sportsmanship and those in sports who embody class and character.

Last February, Bohannon, an Iowa sophomore, was approaching the Hawkeyes' consecutive free throws made record. The record was held by the late Chris Street, an Iowa basketball legend who died in a car accident in 1993 at age 20. With a chance to break the record, Bohannon intentionally -- and selflessly -- missed a free throw to honor Street and keep the record in his name.

The awards ceremony took place in St. Louis on Nov. 17. Bohannon traveled with the Street family from New York to St. Louis after Iowa's two games in New York City.

Other honorees included recently-inducted Baseball Hall of Famer Jim Thome, Loyola men's basketball team chaplain Sister Jean Dolores Schmidt, Florida State softball head coach Lonni Alameda, Minnesota high school pitcher Ty Koehn, and Hall of Fame shortstop Ozzie Smith.

The event is named for Stan Musial, the late St. Louis Cardinals legend who was beloved for his approach on and off the field. The mission of the Musial Awards is to encourage selflessness, integrity and civility in sports and society -- and to inspire people across the country to be good sports.

HAWKEYES RETURN EXPERIENCE

lowa returns 90.5 percent of minutes played a year ago, a percentage that is fourth most in the country: Washington (95.2 percent), Wisconsin (93.9 percent), and Syracuse (90.8 percent). Returning lowa players scored 94.9 percent (2,496 of 2,630) of its offense a year ago and a combined 4,246 career points entering the 2018-19 season.

Iowa is one of four schools nationally to have all five starters return with all five being its top five scorers in 2017-18 (Syracuse, Brown, Harvard).

McCAFFERY REACHES MILESTONES

Iowa's regular season opener against UMKC was Fran McCaffery's 700th career game as a head coach. The 2018-19 season is McCaffery's ninth as Iowa's head coach and 23rd overall as a collegiate head coach. McCaffery has 409 overall wins and 158 victories while on the Iowa sidelines. He is third on Iowa's coaching win chart and 11 victories from surpassing Lute Olson for second. Tom Davis is Iowa's all-time winningest coach with 269 wins.

IOWA WELCOMES 4 HAWKEYES TO 2018-19 ROSTER

lowa added two scholarship and two non-scholarship studentathletes to its 2018-19 roster. Guards CJ Fredrick (Kentucky) and Joe Wieskamp (Iowa) were their respective state's Gatorade Player of the Year in 2018. Guard Nicholas Hobbs and forward Michael Baer join the Hawkeye roster as walk-on. Baer is the younger brother of senior Nicholas Baer.

FAST START FOR WIESKAMP

Joe Wieskamp is off to a fast start for the Hawkeyes as a freshman. The shooting guard ranks third on the team in scoring (10.1 ppg) and second in rebounding (5.3 rpg). Wieskamp is shooting at a 39 percent clip from 3-point range (12-of-31) and 45 percent overall from the field (29-of-65).

Wieskamp sustained a sprained ankle in the second half of Iowa's game at No. 10 Michigan State on Dec. 3, and was able to play the following game versus Iowa State totaling seven points, two assists, and one rebound.

Wieskamp posted his first career double-double versus Pitt on Nov. 27, totaling a team-best in points (18) and rebounds (11).

BAER APPROACHING ELITE COMPANY

Redshirt senior Nicholas Baer is 38 rebounds and eight blocked shots from becoming the fifth Hawkeye in program history to amass 500 points, 500 rebounds, 100 blocked shots, and 100 steals. The four other players who have accomplished that feat include Greg Stokes, Acie Earl, Michael Payne, and Ryan Bowen.

Baer has been red-hot shooting the basketball from 3-point range recently. The native of Bettendorf, Iowa, has made nine of his last 15 attempts over the last four games against Pitt, Wisconsin, Michigan State, and Iowa State.

FAMILY AFFAIR

In addition to brothers Nicholas and Michael Baer on the Iowa men's basketball team, the Baers have two cousins competing on other sports at the University of Iowa. Molly Kelly is a senior on the volleyball team, while Joe Kelly is a freshman on the Iowa wrestling team. Additionally, cousin Kristin Baer is a senior on the Notre Dame volleyball team.





BREAKING DOWN IOWA'S BIG TEN SCHEDULE

Of the 10 Big Ten homes games played in Iowa City, eight will be played on weekends: three on Friday nights (Wisconsin, Michigan, Indiana), two on Saturday afternoons (Ohio State, Rutgers), three on Sunday afternoons (Nebraska, Illinois, Northwestern).

Other than playing two straight Big Ten road games one month apart (Michigan State on Dec. 3 and Purdue on Jan. 3), Iowa has only one other back-to-back road game sequence (Wisconsin on March 7 and Nebraska on March 10).

This season will mark the seventh time in nine years that the Hawkeyes will open league play at home and just the second time in nine years that Iowa will play its regular season finale on the road under head coach Fran McCaffery.

MEASURING THE HAWKEYES

Iowa has four players with wingspans over seven feet: Ryan Kriener (7-3), Jack Nunge (7-2), Luka Garza (7-1.5), and Tyler Cook (7-1). Guards Maishe Dailey (6-11) and Joe Wieskamp (6-11) have longest wingspans among backcourt players.

NUNGE, FREDRICK TO REDSHIRT

Sophomore forward Jack Nunge and freshman guard CJ Fredrick plan to redshirt the 2018-19 season. Nunge, one of seven forwards on this season's roster, saw action in all 33 games a year ago, ranking second on the team in blocked shots (25), fourth in steals (21), and fifth in scoring (5.7). Fredrick was the 2018 Kentucky Gatorade Player of the Year his senior year at Covington Catholic High School.

COOK ATTENDS NIKE BASKETBALL ACADEMY

Tyler Cook attended the prestigious Nike Basketball Academy this past summer in California. The camp provided Cook the opportunity to train alongside some of the best NBA players and coaches. The prestigious skills development camp was limited to 25 of the nation's top collegiate players, which included a combine experience, drills, off-court workouts, film sessions, and competition.

Cook is the fourth Hawkeye in five years to be invited to this elite basketball camp, joining Aaron White (2014), Jarrod Uthoff (2015), and Peter Jok (2016).

PEMSL RETURNS TO ACTION VERSUS IOWA STATE

After sitting out eight straight games after the season opener due to injury, Cordell Pemsl returned to action in Iowa's win over instate rival Iowa State on Dec. 6. Pemsl played 16 minutes off the bench, totaling eight points, six rebounds, one assist, and one block.

After it was announced the Pemsl was scheduled to have season-ending surgery later this month after final exams to remove hardware near his knee from a previous surgery, the junior forward decided to try to give playing this season a second chance after a few weeks of rest and treatment. Pemsl and the training staff will take it day by day with planning moving forward.

The native of Dubuque, Iowa, has played in 68 career games, averaging 7.2 points and 4.7 rebounds per game.

CONNOR MCCAFFERY RETURNS HEALTHY

Guard Connor McCaffery received a medical redshirt following last season. McCaffery (6-foot-5, 205 pounds) has four years of men's basketball eligibility remaining after averaging 13.3 minutes in only four games last December as a true freshman. The native of Iowa City missed two games due to a sprained ankle, eight contests due to mononucleosis, and 19 games after undergoing a tonsillectomy in December.

McCaffery is the son of head coach Fran McCaffery. Iowa is one of nine Division I teams in which the head coach has a son on the 2018-19 roster (Cal State Bakersfield, Central Connecticut State, Central Florida, Detroit Mercy, Kentucky, Portland, Syracuse, Tennessee Martin).

Iowa is 11-2 in games in which Connor McCaffery has played, dating back to last season. McCaffery is first on the team in assists (32) and is sixth in scoring (8.1 ppg). The redshirt freshman is shooting 85 percent (40-of-47) from the free throw line, and ranks first in the league in assist-to-turnover ratio (3.6) and ninth in assists per game (3.6)

FANS FLOCK TO CARVER-HAWKEYE ARENA

Iowa ranked 28th in the country in average home attendance (12,026) in 2017-18. The Hawkeyes have ranked in the top 30 nationally in attendance each of the past six seasons, including ranking in the top 25 five of the last six years.

Iowa's Big Ten opener versus No. 22 Wisconsin was its first sellout of the 2018-19 season.

IOWA'S STATISTICAL COMPARISONS

	All Games	Big Ten	Home Games	Away Games	lowa Wins	lowa Losses
Record	7-2	0-2	5-1	2-1	7-0	0-2
Points	82.7	67.0	84.7	78.7	87.1	67.0
Opp. Pts	75.3	81.0	74.5	77.0	73.7	81.0
FG%	.455	.358	.483	.399	.486	.358
FG Def.	.443	.500	.449	.430	.428	.500
3-PT%	.335	.261	.345	.313	.357	.261
3-pt. Def.	.298	.306	.324	.228	.296	.306
FT%	.766	.694	.758	.780	.781	.694
REB	38.8	37.5	37.3	41.7	39.1	37.5
AST	14.8	11.0	15.5	13.3	15.9	11.0
TO	14.1	11.0	14.0	14.3	15.0	11.0
STL	6.1	4.5	6.2	6.0	6.6	4.5
BLK	3.7	3.5	4.2	2.7	3.7	3.5

RECENT GRADUATES PLAYING PROFESSIONAL BASKETBALL

A number of recent lowa basketball graduates are playing professionally: Devyn Marble (Italy), Anthony Clemmons (Kazakhstan), Gabriel Olaseni (Germany), Jarrod Uthoff (Russia), Melsahn Basabe (Israel), Peter Jok (NBA G League: Northern Arizona Suns), Adam Woodbury (NBA G League: Stockton Kings), and Aaron White (Lithuania).

IOWA VS. RANKED TEAMS

Iowa is 1-2 this season against nationally-ranked teams, beating No. 13 Oregon in New York City, and losing to No. 22 Wisconsin on in Iowa City and No. 10 Michigan State in East Lansing.

IOWA. CINCINNATI TO PLAY IN CHICAGO IN 2019

Iowa has signed a contract to play the University of Cincinnati as part of the Chicago Legends next season.

The Hawkeyes and Bearcats will play on a neutral court at the United Center in Chicago on Dec. 21, 2019, as part of a four-team men's college basketball doubleheader. Dayton will face Colorado in the other contest.

Iowa and Cincinnati have played eight previous times, with the last contest coming in the 2005 NCAA Tournament in Indianapolis.

Each of the 2019 teams has advanced to the NCAA Tournament at least twice in the past four seasons. Tickets will go on sale to the general public in 2019.





IOWA SIGNS 2 PREP STANDOUTS

Joe Toussaint and Patrick McCaffery signed a National Letter of Intent to attend the University of Iowa on Nov. 14, 2018.

Joe Toussaint (pronounced TOO-saunt)

Guard, 6-foot, 165 pounds Bronx, New York (Cardinal Hayes High School)

- Averaged 22.5 points, 5.3 assists, 4.7 rebounds, and 1.7 assists helping lead Cardinal Hayes High School to a 21-8 record and a berth in the Catholic High School Athletic Association (CHSAA) semifinals
- Helped lead Cardinal Hayes HS to its first CHSAA city championship on the "AA" level since 1990 in 2017, earning MVP honors as a sophomore
- Enters his senior year with 1,059 points, 279 assists, 202 rebounds, 112 steals
- No. 5 ranked player in the state of New York, according to 247Sports
- Competed on varsity all four years
- Played with the PSA Cardinals on the Nike EYBL circuit, averaging 5.7 points and 4.2 assists per game helping lead the team to a berth at the 2018 Nike
- Averaged 5.4 points, 3.4 assists, and three rebounds in five games at the Nike Peach Jam
- Selected to participate in the Pangos All-American Camp and the NBPA Top 100 Camp along with Iowa recruit Patrick McCaffery

FRAN McCAFFERY ON JOE TOUSSAINT

"I love Joe's game. Joe can score, he's quick, defends, and loves moving the ball. His speed is at another level. He's special. Joe can really push the tempo and is incredibly unselfish, but he can also score. He'll impact the game in a variety of ways, not the least of which is his ability to pressure the ball. Joe has a great temperament; he's a terrific young man and has a great family. We are thrilled to have somebody of his ability, but more importantly his character join the program."

Patrick McCaffery

Forward, 6-foot-9, 190 pounds Iowa City, Iowa (West High School)

- First team all-state, first team all-conference, and first team all-sub state as a junior
- Second team all-state, first team all-conference, and first team all-sub state as a sophomore
- Helped lead West High School to the 2017 4A State Championship; state runner-up finishes in 2016 and 2018
- Ranked as the 49th-best recruit in the nation according to ESPN.com
- Two-time team captain (2018, 2019)
- Played on teams that won 20 or more games each of the last three years: 21 (2016), 23 (2017), and 21 (2018)
- Shooting the basketball better than 50 percent during his prep career at West High School
- Averaged 19.9 points and six rebounds per game as a junior, and 13.8 points and five rebounds as a sophomore
- Invited for USA Basketball U18 Trials
- Member of the USA Basketball 3-on-3 Youth Olympics team that competed in Brazil in October, 2018
- Three-year starter and four-year letterwinner
- Competed on D1 Minnesota's AAU team last year
- Will join older brother, Connor, on Iowa's 2019-20 roster

FRAN McCAFFERY ON PATRICK McCAFFERY

"I'm really excited to have Patrick join our team. I think he's a great fit. He has grown up being in the locker room, at practice and games, and traveling with the team. To finally be able to put the Hawkeye jersey on is exciting for our entire family. His game continues to mature. Patrick had a terrific summer. He has had some great opportunities with USA Basketball, his AAU program, and West High School. One of his strengths is his versatility. He's doing so much more off the dribble and his 3-point shot is getting better. I think his complete skill set is going to be beneficial to our team."

HAWKEYE FASTBREAKS

- Junior Tyler Cook is one of 21 players in Iowa history to have 10 or more double-doubles.
- Iowa has won 56 of its last 60 non-conference home games, dating back to 2012.
- Iowa is one of 20 schools nationally to have five or more redshirts on their roster. Iowa's five redshirts are tied for second most in the B1G with Michigan State (Wisconsin, 8).
- lowa started 6-0 for the first time since the 2013-14 season.
- Two Hawkeyes were named to the 2K Empire Classic All-Tournament Team: Luka Garza (MVP) and Tyler Cook. Cook averaged 16.5 points and nine rebounds, while Garza averaged 16 points and 6.5 rebounds in the two victories. Iowa trailed for only two minutes in the two victories over No. 13 Oregon and Connecticut.
- Iowa is 80-19 when scoring 80 points or more, the last eight seasons. The Hawkeyes are 67-2 when holding opponents to fewer than 61 points, the last eight years.
- Iowa's 105 points versus Alabama State, equaled the fourth highest point total by the Hawkeyes in a single-game in the Fran McCaffery era.
- Iowa torched Alabama State for 68 first-half points, the most points scored by Iowa in a half in the Fran McCaffery era besting a 63-point outburst in the second half at Minnesota a year ago.
- Fran McCaffery and his coaching staff are the first in program history to win 18 games or more in six straight seasons (2013-18).
- Fran McCaffery has guided Iowa to upper division finishes in the Big Ten in five of the last six seasons. McCaffery has accumulated 17 first division finishes in 22 years as a head coach.

COACHING EXPERIENCE

Fran McCaffery has the most experienced coaching staffs in the country. The Iowa men's basketball staff has 58 years of combined collegiate head coaching experience and more than 125 years of collegiate coaching under their belts. Listed below are the number of years of head coaching experience on the Iowa staff.

Coach	Years
Fran McCaffery	22 years
Kirk Speraw	20 years
Sherman Dillard	10 years
Andrew Francis	2 years
Al Seibert	5 years

IOWA HISTORY

Iowa has played 2,782 games since beginning basketball in 1902. lowa's overall record is 1,633-1,149 (.587). Iowa's 1,633 wins are 41st most among Division I programs. That includes a 1,044-367 (.740) record in home games, a 583-779 (.428) record in contests away from Iowa City, a 766-780 (.495) mark in Big Ten games and a 449-141 (.761) record in Carver-Hawkeye Arena.

ON THE TUBE


All but one of lowa's remaining regular season games will be televised nationally on BTN, FS1, or an ESPN network. Iowa's game versus Savannah State on Dec. 22, will be available on BTN2GO.

ON THE HORIZON

lowa will finish out its nonconference portion of the schedule with home games against Western Carolina (Tues., Dec. 18), Savannah State (Sat., Dec. 22), and Bryant University (Sat., Dec. 29). Tickets are available for all three games (\$15 adults; \$10 youth/UI Students) at hawkeyesports.com/tickets.







				Tota	ı	3-Point	ters	Free th	rows		Rebou	nds								
Opponent	Date	gs	min	fg-fga	pct	3fg-fga	pct	ft-fta	pct	off	def	tot	avg	pf	а	t/o	blk	stl	pts	avg
UMKC	11/08/18		15	1-2	.500	0-1	.000	1-4	.250	0	6	6	6.0	1	0	1	1	2	3	3.0
GREEN BAY	11/11/18		19	3-5	.600	1-2	.500	5-8	.625	1	5	6	6.0	2	0	1	1	1	12	7.5
vs Oregon	11/15/18		16	1-7	.143	1-7	.143	4-4	1.000	2	2	4	5.3	2	0	0	0	1	7	7.3
vs Connecticut	11/16/18		20	1-4	.250	0-0	.000	0-0	.000	3	5	8	6.0	0	1	4	1	1	2	6.0
ALABAMA STATE	11/21/18		11	0-3	.000	0-2	.000	0-0	.000	0	3	3	5.4	0	1	0	1	1	0	4.8
PITTSBURGH	11/27/18		18	4-7	.571	3-5	.600	5-7	.714	2	3	5	5.3	2	0	2	0	1	16	6.7
WISCONSIN	11/30/18		23	2-4	.500	2-4	.500	2-4	.500	3	3	6	5.4	1	1	2	3	1	8	6.9
at Michigan State	12/03/18		11	2-4	.500	0-1	.000	0-0	.000	0	1	1	4.9	4	0	0	0	0	4	6.5
IOWA ST.	12/06/18		24	5-6	.833	4-5	.800	0-0	.000	4	3	7	5.1	2	3	2	0	1	14	7.3
Totals		0	157	19-42	.452	11-27	.407	17-27	.630	15	31	46	5.1	14	6	12	7	9	66	7.3

POINTS

SEASON: 16 vs. PITTSBURGH (11/27/18) CAREER: 20 VS. PENN STATE (3/5/17)

SEASON: 8 vs. CONNECTICUT (11/16/18) CAREER: 14 VS. DRAKE (12/16/17)

SEASON: 3 VS. IOWA STATE (12/6/18) CAREER: 6 VS. SAVANNAH STATE (11/13/16)

BLOCKS

SEASON: 3 VS. WISCONSIN (11/30/18) CAREER: 6, 2x, LAST AT NEBRASKA (1/5/17)

SEASON: 2 vs. UMKC (11/8/18) CAREER: 5 VS. DRAKE (12/16/17)

SEASON: 24 VS. IOWA STATE (12/6/18) CAREER: 35 VS. INDIANA (2/21/17)

FIELD GOALS MADE

SEASON: 5 VS. IOWA STATE (12/6/18) CAREER: 8 vs. Tennessee Tech (12/22/15)

FIELD GOALS ATTEMPTED

SEASON: 7, 2x, LAST VS. PITTSBURGH (11/27/18) CAREER: 13 VS. VILLANOVA (3/20/16)

3-POINT FIELD GOALS MADE

SEASON: 4 vs. IOWA STATE (12/6/18) CAREER: 4, 5x, LAST VS. IOWA STATE (12/6/18)

3-POINT FIELD GOALS ATTEMPTED

SEASON: 7 VS. CONNECTICUT (11/16/18) CAREER: 7, 3x, LAST VS. CONNECTICUT (11/16/18)

FREE THROWS MADE

SEASON: 5, 2x, LAST VS. PITTSBURGH (11/11/18) CAREER: 6 VS. IOWA STATE (12/8/16)

FREE THROWS ATTEMPTED

SEASON: 8 VS. GREEN BAY (11/11/18) CAREER: 8 VS. GREEN BAY (11/11/18)

- First Hawkeye to lead the team in steals in back-to-back seasons (1.3 spg in 2017 and 1.0 spg in 2018) since Jeff Horner in 2005 and 2006
- 38 rebounds and eight blocks from surpassing 500, points, 500 rebounds, 100 steals, and 100 career blocks
- Tied for team lead in blocks (0.77), second on team in steals (0.77), and third in rebounding (5.1) as a reserve
- Pulled down five or more rebounds in six of nine games
- Netted a career-high eight free throws in victory over Green Bay
- Scored 14 of his season-high 16 points in the second half to help lowa edge Pitt in the ACC/Big Ten Challenge
- Blocked a season-high three shots against #22 Wisconsin
- Made a season-high four three-pointers in win over Iowa State
- Shooting 60 percent (9-of-15) from three-point range over last four games

	Season	Career
Scored 10+ Points:	3	24
Scored 15+ Points:	1	5
Scored 20+ Points:	0	1
Had 5+ Assists:	0	4
Had 3+ Blocks:	0	8
Had 3+ Steals:	0	8
Made 3+ 3-Pointers:	2	13
Led Team in Scoring:	0	2
Led Team in Rebounding:	1	20
Led Team in Assists:	0	1
Led Team in Steals:	2	26
Led Team in Blocks:	2	36
Double-Double:	0	4



CAREER	STATS															
YEAR	G/GS	FG-A	PCT	3-PT	PCT	FT-A	PCT	RB	AVG	PF-FO	AS	то	ВК	ST	PTS	AVG
Fresh.	33/0	61-123	.496	26-66	.394	10-15	.667	85	2.6	49-0	17	17	19	23	158	4.8
Soph.	34/10	91-203	.448	46-116	.397	27-44	.614	197	5.8	78-1	59	27	43	48	255	7.5
Junior	27/17	53-132	.402	23-75	.307	13-22	.591	134	5.0	54-1	49	29	23	27	142	5.3
Senior	9/0	19-42	.452	11-27	.407	17-27	.630	46	5.1	14-0	6	12	7	9	66	7.3
TOTALS	103/27	224-500	.448	106-284	.373	67-108	.620	462	4.5	195-2	131	85	92	107	621	6.0









				Total		3-Point	ers	Free th	rows		Rebou	nds								
Opponent	Date	gs	min	fg-fga	pct	3fg-fga	pct	ft-fta	pct	off	def	tot	avg	pf	а	t/o	blk	stl	pts	avg
UMKC	11/08/18	*	25	2-6	.333	1-5	.200	7-8	.875	0	4	4	4.0	3	3	4	0	0	12	12.0
GREEN BAY	11/11/18	*	36	4-8	.500	3-6	.500	2-3	.667	0	4	4	4.0	1	3	0	0	1	13	12.5
vs Oregon	11/15/18	*	34	3-8	.375	1-5	.200	9-10	.900	0	4	4	4.0	2	8	4	0	2	16	13.7
vs Connecticut	11/16/18	*	23	1-4	.250	0-2	.000	5-6	.833	0	1	1	3.3	3	2	1	0	0	7	12.0
ALABAMA STATE	11/21/18	*	20	0-2	.000	0-1	.000	0-0	.000	0	2	2	3.0	0	3	1	0	0	0	9.6
PITTSBURGH	11/27/18	*	37	4-12	.333	3-9	.333	1-2	.500	0	2	2	2.8	3	2	3	0	6	12	10.0
WISCONSIN	11/30/18	*	33	3-12	.250	3-8	.375	2-2	1.000	0	3	3	2.9	1	0	0	0	0	11	10.1
at Michigan State	12/03/18	*	25	4-12	.333	2-7	.286	1-2	.500	0	1	1	2.6	1	0	1	0	0	11	10.3
IOWA ST.	12/06/18	*	26	2-7	.286	1-5	.200	2-2	1.000	1	1	2	2.6	3	5	2	0	0	7	9.9
Totals		9	259	23-71	.324	14-48	.292	29-35	.829	1	22	23	2.6	17	26	16	0	9	89	9.9

POINTS

SEASON: 16 VS. OREGON (11/15/18) CAREER: 30 vs. UAB (11/22/17)

REBOUNDS

SEASON: 4, 3x, LAST VS. OREGON (11/15/18) CAREER: 6, 2x, LAST VS. NORTHWESTERN (2/25/18)

SEASON: 8 VS. CONNECTICUT (11/16/18) CAREER: 13 VS. TCU (3/19/17)

BLOCKS

SEASON: ---

CAREER: 1, 2x, LAST AT MINNESOTA (2/8/17)

SEASON: 6 vs. PITTSBURGH (11/27/18) CAREER: 6 vs. PITTSBURGH (11/27/18)

SEASON: 37 vs. PITTSBURGH (11/27/18) CAREER: 45 AT MINNESOTA (2/8/17)

FIELD GOALS MADE

SEASON: 4, 3x, LAST AT MICHIGAN STATE (12/3/18) CAREER: 9 vs. UAB (11/22/17)

FIELD GOALS ATTEMPTED

SEASON: 12, 3x, LAST AT MICHIGAN STATE (12/3/18) CAREER: 18 AT NOTRE DAME (11/29/16)

3-POINT FIELD GOALS MADE

SEASON: 3, 4x, LAST VS. WISCONSIN (11/30/18) CAREER: 8 AT MARYLAND (2/25/17)

3-POINT FIELD GOALS ATTEMPTED

SEASON: 9 VS. PITTSBURGH (11/27/18) CAREER: 15 AT NOTRE DAME (11/29/16)

FREE THROWS MADE

SEASON: 9 VS. OREGON (11/15/18) CAREER: 10 AT ILLINOIS (1/11/18)

FREE THROWS ATTEMPTED

SEASON: 10 VS. OREGON (11/15/18) CAREER: 10, 3x, LAST VS. OREGON (11/15/18)

- Received the Musial Award for sportsmanship on Nov. 17 recognizing his FT miss honoring the late Chris Street
- His six career double-doubles in points/assists are the most in program history
- Only player nationally to post 150+ assists & 80+ 3-pointers as a freshman and sophomore over the last 25 years
- Ranked fourth on the team in scoring (9.9) and tied for second in assists (2.8)
- Netted double figures in six of nine games
- Dished out a game-high eight assists and led team in scoring in win over No. 13 Oregon at 2K Empire Classic
- Recorded a career-high six steals in win over Pittsburgh in ACC/Big Ten Challenge

	Season	Caree
Scored 10+ Points:	6	46
Scored 15+ Points:	1	25
Scored 20+ Points:	0	13
Had 5+ Assists:	2	40
Had 3+ Blocks:	0	0
Had 3+ Steals:	1	4
Made 3+ 3-Pointers:	3	33
Led Team in Scoring:	1	16
Led Team in Rebounding:	0	0
Led Team in Assists:	3	53
Led Team in Steals:	2	57
Led Team in Blocks:	0	0
Double-Double:	0	6



CAREER	STATS															
YEAR	G/GS	FG-A	PCT	3-PT	PCT	FT-A	PCT	RB	AVG	PF-FO	AS	то	ВК	ST	PTS	AVG
Fresh.	34/28	118-304	.388	89-214	.416	47-55	.855	76	2.2	55-0	175	76	2	29	372	10.9
Soph.	33/33	137-324	.423	96-223	.430	75-83	.904	74	2.2	59-0	178	68	0	22	445	13.5
Junior	9/9	23-71	.324	14-48	.292	29-35	.829	23	2.6	17-0	26	16	0	9	89	9.9
TOTALS	76/70	278-699	398	199-485	.410	151-173	.873	173	2.3	131-0	379	160	2	60	906	11.9









				Tota		3-Point	ers	Free th	rows		Rebou	nds								
Opponent	Date	gs	min	fg-fga	pct	3fg-fga	pct	ft-fta	pct	off	def	tot	avg	pf	а	t/o	blk	stl	pts	avg
UMKC	11/08/18	*	30	4-7	.571	0-1	.000	4-7	.571	3	5	8	8.0	3	5	2	3	0	12	12.0
GREEN BAY	11/11/18	*	25	4-6	.667	0-0	.000	9-11	.818	1	5	6	7.0	2	1	6	0	3	17	14.5
vs Oregon	11/15/18	*	29	3-8	.375	0-0	.000	3-4	.750	2	8	10	8.0	3	0	4	0	1	9	12.7
vs Connecticut	11/16/18	*	38	10-14	.714	0-0	.000	6-10	.600	3	5	8	8.0	1	2	2	0	1	26	16.0
ALABAMA STATE	11/21/18	*	22	6-11	.545	0-2	.000	4-4	1.000	0	2	2	6.8	0	3	3	0	0	16	16.0
PITTSBURGH	11/27/18	*	31	1-5	.200	0-1	.000	7-12	.583	5	3	8	7.0	1	3	0	1	0	9	14.8
WISCONSIN	11/30/18	*	37	8-15	.533	0-0	.000	3-4	.750	6	9	15	8.1	3	4	4	0	0	19	15.4
at Michigan State	12/03/18	*	37	6-13	.462	0-0	.000	3-5	.600	1	7	8	8.1	4	3	2	0	2	15	15.4
IOWA ST.	12/06/18	*	36	12-16	.750	0-0	.000	2-4	.500	7	4	11	8.4	0	2	4	0	0	26	16.6
Totals		9	285	54-95	.568	0-4	.000	41-61	.672	28	48	76	8.4	17	23	27	4	7	149	16.6

POINTS

SEASON: 26, 2x, LAST VS. IOWA STATE (12/6/18) CAREER: 29 vs. UAB (11/22/17)

REBOLINDS

SEASON: 15 VS. WISCONSIN (11/30/18) CAREER: 15 VS. WISCONSIN (11/30/18)

SEASON: 5 VS. UMKC (11/8/18) CAREER: 6 vs. NORTHWESTERN (2/25/18)

SEASON: 3 VS. UMKC (11/8/18) CAREER: 3 VS. UMKC (11/8/18)

SEASON: 3 VS. GREEN BAY (11/11/18) CAREER: 3, 3x, LAST VS. GREEN BAY (11/11/18)

SEASON: 38 VS. CONNECTICUT (11/16/18) SEASON: 39, 2x, LAST VS. MICHIGAN (3/1/18)

FIELD GOALS MADE

SEASON: 12 VS. IOWA STATE (12/6/18) CAREER: 12 VS. IOWA STATE (12/6/18)

FIELD GOALS ATTEMPTED

SEASON: 16 VS. IOWA STATE (12/6/18) CAREER: 22 VS. MICHIGAN STATE (2/6/18)

3-POINT FIELD GOALS MADE

SEASON: --

CAREER: 1, 3x, LAST AT INDIANA (12/4/17)

3-POINT FIELD GOALS ATTEMPTED

SEASON: 2 VS. ALABAMA STATE (11/21/18) CAREER: 3 VS. SETON HALL (11/17/16)

FREE THROWS MADE

SEASON: 9 VS. GREEN BAY (11/11/18) CAREER: 13 VS. UAB (11/22/17)

FREE THROWS ATTEMPTED

SEASON: 12 VS. PITTSBURGH (11/27/18) CAREER: 16 VS. UAB (11/22/17)

- Named to the 2K Empire Classic All-Tournament Team, averaging 17.5 points and 9.0 rebounds in two wins
- Leads team in rebounding (8.4) and scoring (16.6)
- Shooting a team-best 56.8 percent from the floor, which ranks sixth best in the Big Ten
- Attempted a team-best 61 free throws (6.7 per game), the sixth most in the conference
- Scored a game and season-high 26 points in win over Connecticut in 2K Empire Classic Championship Game
- Rejected a career-best three shots and dished out a season-high five assists in season opening win over UMKC
- Scored 19 points and grabbed a career-high 15 rebounds against #22 Wisconsin to record his first double-double of the season and 10th of his career
- Posted his second double-double of the season in win over Iowa State (26 points, 11 rebounds)
- Scored 15 or more points in three straight games, shooting 59 percent (26-of-44) from the field in that span

	Season	Career
Scored 10+ Points:	7	51
Scored 15+ Points:	6	30
Scored 20+ Points:	2	13
Had 5+ Assists:	1	3
Had 3+ Blocks:	1	1
Had 3+ Steals:	1	3
Made 3+ 3-Pointers:	0	0
Led Team in Scoring:	3	13
Led Team in Rebounding:	5	30
Led Team in Assists:	3	6
Led Team in Steals:	2	12
Led Team in Blocks:	1	19
Double-Double:	2	11



A.	R	E	P	R	5	T	1	T	5

YEAR	G/GS	FG-A	PCT	3-PT	РСТ	FT-A	PCT	RB	AVG	PF-FO	AS	то	ВК	ST	PTS	AVG
Fresh.	27/26	128-231	.554	2-8	.250	73-122	.598	143	5.3	67-0	26	65	11	18	331	12.3
Soph.	33/33	192-339	.566	1-7	.143	121-183	.661	224	6.8	87-2	58	82	20	21	506	15.3
Junior	9/9	54-95	.568	0-4	.000	41-61	.672	76	8.4	17-0	23	27	4	7	149	16.6
TOTALS	69/68	374-665	.562	3-19	.158	235-366	.642	443	6.4	171-2	107	174	35	46	986	14.3








MAISHE DAILEY

Junior • Guard • 6-7 • 200 Beachwood, Ohio • Beachwood HS



2018-19 GAME-BY-GAME STATS

			Tota	ıl	3-Point	ters	Free th	rows		Rebou	nds								
Opponent	Date g	s min	fg-fga	pct	3fg-fga	pct	ft-fta	pct	off	def	tot	avg	pf	а	t/o	blk	stl	pts	avg
UMKC	11/08/18	21	3-6	.500	1-4	.250	4-4	1.000	0	0	0	0.0	0	2	2	0	0	11	11.0
GREEN BAY	11/11/18	14	0-2	.000	0-1	.000	2-2	1.000	0	2	2	1.0	1	3	2	0	0	2	6.5
vs Oregon	11/15/18	14	1-2	.500	1-2	.500	0-1	.000	0	3	3	1.7	2	1	0	0	1	3	5.3
vs Connecticut	11/16/18	13	0-1	.000	0-1	.000	0-0	.000	0	0	0	1.3	0	2	1	0	0	0	4.0
ALABAMA STATE	11/21/18	20	2-5	.400	1-4	.250	3-3	1.000	0	3	3	1.6	0	1	0	0	0	8	4.8
PITTSBURGH	11/27/18	18	1-5	.200	1-4	.250	1-1	1.000	0	1	1	1.5	0	0	1	0	0	4	4.7
WISCONSIN	11/30/18	9	0-0	.000	0-0	.000	0-0	.000	0	1	1	1.4	0	0	0	0	0	0	4.0
at Michigan State	12/03/18	14	2-4	.500	1-3	.333	0-0	.000	0	0	0	1.3	1	0	0	0	1	5	4.1
IOWA ST.	12/06/18	4	0-0	.000	0-0	.000	0-0	.000	0	2	2	1.3	2	1	0	0	0	0	3.7
Totals	C	127	9-25	.360	5-19	.263	10-11	.909	0	12	12	1.3	6	10	6	0	2	33	3.7

SEASON: 11 vs. UMKC (11/8/18) CAREER: 16 VS. COLORADO (12/22/17)

REBOUNDS

SEASON: 3, 2x, LAST VS. ALABAMA STATE (11/21/18) CAREER: 7 VS. DELAWARE STATE (12/22/16)

SEASON: 3 VS. GREEN BAY (11/11/18) CAREER: 6 AT MINNESOTA (2/21/18)

SEASON: ---

CAREER: 1, 3x, LAST VS. ILLINOIS (2/28/18)

SEASON: 1 VS. OREGON (11/15/18)

CAREER: 2, 2x, LAST VS. ALABAMA ST (11/12/17)

SEASON: 21 VS. UMKC (11/8/18) CAREER: 28 AT MINNESOTA (2/21/18)

FIELD GOALS MADE

SEASON: 3 VS. UMKC (11/8/18) CAREER: 5, 2x, LAST VS. MICH STATE (2/6/18)

FIELD GOALS ATTEMPTED

SEASON: 6 VS. UMKC (11/8/18) CAREER: 10, 2x, LAST VS. OHIO STATE (1/4/18)

3-POINT FIELD GOALS MADE

SEASON: 1, 5x, LAST AT MICHIGAN STATE (12/3/18) CAREER: 3, 2x, LAST VS. MICH STATE (2/6/18)

3-POINT FIELD GOALS ATTEMPTED

SEASON: 4, 3x, LAST VS. PITTSBURGH (11/27/18) CAREER: 7 VS. DELAWARE STATE (12/22/16)

FREE THROWS MADE

SEASON: 4 vs. UMKC (11/8/18) CAREER: 4, 3x, LAST VS. UMKC (11/8/18)

FREE THROWS ATTEMPTED

SEASON: 4 VS. UMKC (11/8/18) CAREER: 6 VS. COLORADO (12/22/17)

- Scored in three of Iowa's four games and played double digit minutes in all five contests
- Netted a season-best 11 points and had two assists in season opening victory over UMKC

PRODUCTION TRACKER

	Season	Career
Scored 10+ Points:	1	5
Scored 15+ Points:	0	1
Scored 20+ Points:	0	0
Had 5+ Assists:	0	1
Had 3+ Blocks:	0	0
Had 3+ Steals:	0	0
Made 3+ 3-Pointers:	0	2
Led Team in Scoring:	0	1
Led Team in Rebounding:	0	1
Led Team in Assists:	1	5
Led Team in Steals:	0	5
Led Team in Blocks:	0	2
Double-Double:	0	0



CAREER STATS

YEAR	G/GS	FG-A	PCT	3-PT	PCT	FT-A	PCT	RB	AVG	PF-FO	AS	то	BK	ST	PTS	AVG
Fresh.	12/0	10-22	.455	4-12	.333	3-6	.500	19	1.6	6-0	5	5	1	4	27	2.3
Soph.	33/0	58-136	.426	28-72	.389	19-33	.576	64	1.9	23-0	52	29	2	10	163	4.9
Junior	9/0	9-25	.360	5-19	.263	10-11	.909	12	1.3	6-0	10	6	0	2	33	3.7
TOTALS	54/0	77-183	.421	37-103	.359	32-50	.640	95	1.8	36-0	67	40	3	16	223	4.1







				Tota	al	3-Poin	ters	Free th	rows		Rebou	nds								
Opponent	Date	gs	min	fg-fga	pct	3fg-fga	pct	ft-fta	pct	off	def	tot	avg	pf	а	t/o	blk	stl	pts	avg
UMKC	11/08/18	*	17	2-5	.400	0-2	.000	4-4	1.000	1	2	3	3.0	2	0	1	0	0	8	8.0
GREEN BAY	11/11/18	*	26	8-12	.667	0-1	.000	1-3	.333	1	4	5	4.0	2	2	1	3	2	17	12.5
vs Oregon	11/15/18	*	25	3-5	.600	2-2	1.000	4-4	1.000	2	5	7	5.0	3	0	1	0	0	12	12.3
vs Connecticut	11/16/18	*	31	7-14	.500	2-5	.400	6-6	1.000	3	3	6	5.3	1	0	2	1	0	22	14.8
ALABAMA STATE	11/21/18	*	21	8-8	1.000	1-1	1.000	5-6	.833	2	2	4	5.0	2	1	1	2	2	22	16.2
PITTSBURGH	11/27/18	*	17	2-4	.500	1-1	1.000	0-0	.000	0	2	2	4.5	2	2	1	0	0	5	14.3
WISCONSIN	11/30/18	*	24	4-8	.500	0-3	.000	3-4	.750	1	2	3	4.3	4	2	1	0	0	11	13.9
at Michigan State	12/03/18	*	22	1-10	.100	1-3	.333	4-4	1.000	6	3	9	4.9	3	3	2	1	0	7	13.0
IOWA ST.	12/06/18	*	16	2-6	.333	0-1	.000	0-0	.000	1	3	4	4.8	2	0	2	0	0	4	12.0
Totals		9	199	37-72	.514	7-19	.368	27-31	.871	17	26	43	4.8	21	10	12	7	4	108	12.0

SEASON: 22, 2x, LAST VS, ALABAMA STATE (11/21/18) CAREER: 25 vs. NORTHERN ILLINOIS (12/29/17)

SEASON: 9 AT MICHIGAN STATE (12/3/18) CAREER: 16 VS. WISCONSIN (1/23/17)

SEASON: 3 AT MICHIGAN STATE (12/3/18) CAREER: 3, 5x, AT MICHIGAN STATE (12/3/18)

BLOCKS

SEASON: 3 vs. GREEN BAY (11/11/18) CAREER: 5 VS. NORTHERN ILLINOIS (12/29/17)

SEASON: 2, 2x, LAST VS. ALABAMA STATE (11/21/18) CAREER: 3 VS. DRAKE (12/16/17)

SEASON: 31 VS. CONNECTICUT (11/16/18) CAREER: 31, 2x, LAST VS. CONNECTICUT (11/16/18)

FIELD GOALS MADE

SEASON: 8, 2x, LAST VS. ALABAMA STATE (11/21/18) CAREER: 10 AT MICHIGAN (2/14/18)

FIELD GOALS ATTEMPTED

SEASON: 14 vs. CONNECTICUT (11/16/18) CAREER: 16 AT MICHIGAN (2/14/18)

3-POINT FIELD GOALS MADE

SEASON: 2, 3x, LAST VS. CONNECTICUT (11/16/18) CAREER: 3 vs. Northern Illinois (12/29/17)

3-POINT FIELD GOALS ATTEMPTED

SEASON: 5 VS. CONNECTICUT (11/16/18) CAREER: 5, 2x, LAST VS. CONNECTICUT (11/16/18)

FREE THROWS MADE

SEASON: 6 vs. CONNECTICUT (11/16/18) CAREER: 9 AT ILLINOIS (1/11/18)

FREE THROWS ATTEMPTED

SEASON: 6 vs. CONNECTICUT (11/16/18) CAREER: 11 VS. ALABAMA STATE (11/12/17)

- Named to the 2K Empire Classic MVP, averaging 17 points & 6.5 rebounds in two wins
- Ranks second on the team in scoring (12.0), tied for first in blocks (0.77), and fourth in rebounding (4.8)
- Ranks third in the Big Ten in free throw percentage (.871, 27-of-31)
- Netted 22 points in back-to-back games against Connecticut and Alabama State
- Scored a season-high 22 points -- 18 in the first half -- in win over UConn in 2K Empire Classic Championship
- Made two 3-pointers in both 2K Empire Classic games in New York City (#13 Oregon and Connecticut)
- Tied a season-best 22 points in 21 minutes (8-8 FG, 1-1 3-pt FG, 5-6 FT) in win over Alabama State Grabbed a season-high nine rebounds and tied a career-high three assists at #10 Michigan State

	Season	Career
Scored 10+ Points:	5	25
Scored 15+ Points:	3	16
Scored 20+ Points:	2	6
Had 5+ Assists:	0	0
Had 3+ Blocks:	1	5
Had 3+ Steals:	0	1
Made 3+ 3-Pointers:	0	0
Led Team in Scoring:	1	7
Led Team in Rebounding:	1	13
Led Team in Assists:	1	3
Led Team in Steals:	1	4
Led Team in Blocks:	4	16
Double-Double:	0	4



CAREER	R STATS															
YEAR	G/GS	FG-A	PCT	3-PT	PCT	FT-A	PCT	RB	AVG	PF-FO	AS	то	ВК	ST	PTS	AVG
Fresh.	33/26	146-262	.557	16-46	.348	92-135	.681	211	6.4	80-2	35	35	32	11	400	12.1
Soph.	9/9	37-72	.514	7-19	.368	27-31	.871	43	4.8	21-0	10	12	7	4	104	12.0
TOTALS	42/35	183-334	.548	23-65	.354	119-166	.717	254	6.0	101-2	45	47	39	15	504	12.1





WISCONSIN

IOWA ST.

Totals

at Michigan State

11/30/18

12/03/18

12/06/18

0-1

0-1

15-31

12 0-3


0 99

.000 0-1

.000 0-2

.000 0-0

.484 3-12



2018-19 GAME-BY-GAME STATS Total 3-Pointers Free throws Rebounds Date fg-fga 3fg-fga ft-fta def tot UMKC 11/08/18 16 2-5 .400 0-3 .000 2-4 .500 8 8.0 0 0 2 1 0 **GREEN BAY** 11/11/18 8 3-5 .600 1-2 .500 1-2 .500 1 4.5 1 0 0 0 0 8 7.0 vs Oregon 11/15/18 17 4-8 .500 1-3 .333 1.000 3 4.0 0 0 0 11 8.3 vs Connecticut 11/16/18 10 3-4 .750 0-0 .000 0-0 .000 0 2 3.5 2 1 1 0 0 ALABAMA STATE 11/21/18 16 .750 1.000 PITTSBURGH 11/27/18 9 0-0 .000 .000 0-0

.000

.000 1-2

.000

.250 8-13

1-2

0-0

.000

0 2.6

0 1 1 2.4 2 0 0 1 1

.615 4 16 20 2.2 11 2 6 5 5 41 4.6

0 2 0 0

0

5.7

POINTS

SEASON: 11 vs. OREGON (11/15/18) CAREER: 15 AT MINNESOTA (2/21/18)

REBOUNDS

SEASON: 8 vs. UMKC (11/8/18) CAREER: 8 VS. UMKC (11/8/18)

SEASON: 1, 2x, LAST VS. ALABAMA STATE (11/21/18) CAREER: 4 VS. ALABAMA STATE (11/12/17)

SEASON: 2 VS. ALABAMA STATE (11/21/18) CAREER: 3, 2x, LAST VS. INDIANA (2/21/17)

SEASON: 2 VS. PITTSBURGH (11/27/18) CAREER: 2, 5x, LAST VS. PITTSBURGH (11/27/18)

SEASON: 17 VS. OREGON (11/15/18) CAREER: 26 VS. LOUISIANA (11/20/17)

FIELD GOALS MADE

SEASON: 4 VS. OREGON (11/15/18) CAREER: 7 AT MINNESOTA (2/21/18)

FIELD GOALS ATTEMPTED

SEASON: 8 VS. OREGON (11/15/18) CAREER: 11 AT MINNESOTA (2/21/18)

3-POINT FIELD GOALS MADE

SEASON: 1, 3x, LAST VS. ALABAMA STATE (11/21/18) CAREER: 1, 6x, vs. Alabama State (11/21/18)

3-POINT FIELD GOALS ATTEMPTED

SEASON: 3, 2x, LAST VS. OREGON (11/15/18) CAREER: 3, 2x, LAST VS. OREGON (11/15/18)

FREE THROWS MADE

SEASON: 2, 2x, LAST VS. OREGON (11/15/18 CAREER: 2, 6x, LAST VS. OREGON (11/15/18)

FREE THROWS ATTEMPTED

SEASON: 4 VS. UMKC (11/8/18) CAREER: 4, 2x, LAST VS. UMKC (11/8/18)


- Led team in blocks in six of nine games this season
- Registered a season-high 11 points in Iowa's win over #13 Oregon in New York City
- Grabbed a career-high eight rebounds in season opening victory over UMKC

	Season	Career
Scored 10+ Points:	3	5
Scored 15+ Points:	1	1
Scored 20+ Points:	0	0
Had 5+ Assists:	0	0
Had 3+ Blocks:	0	2
Had 3+ Steals:	0	0
Made 3+ 3-Pointers:	0	0
Led Team in Scoring:	1	2
Led Team in Rebounding:	0	0
Led Team in Assists:	0	0
Led Team in Steals:	6	6
Led Team in Blocks:	6	9
Double-Double:	0	0



CAREE	R STATE															
YEAR	G/GS	FG-A	PCT	3-PT	PCT	FT-A	PCT	RB	AVG	PF-FO	AS	то	ВК	ST	PTS	AVG
Fresh.	28/0	38-69	.551	1-5	.200	9-15	.600	61	2.2	39-0	11	18	9	6	86	3.1
Soph.	27/0	43-78	.551	2-10	.200	8-21	.381	52	1.9	48-1	26	20	7	13	96	3.6
Junior	9/0	15-31	.484	3-12	.250	8-13	.615	20	2.2	11-0	2	6	5	5	41	4.6
TOTALS	64/0	96-178	.539	6-27	.222	25-49	.510	133	2.1	98-1	39	44	21	24	223	3.5





				Tota		3-Poin	ters	Free th	rows		Rebou	nds								
Opponent	Date	gs	min	fg-fga	pct	3fg-fga	pct	ft-fta	pct	off	def	tot	avg	pf	а	t/o	blk	stl	pts	avg
UMKC	11/08/18		19	1-2	.500	0-1	.000	5-5	1.000	0	0	0	0.0	1	3	0	0	0	7	7.0
GREEN BAY	11/11/18		25	2-4	.500	0-1	.000	7-8	.875	0	1	1	0.5	3	3	1	0	2	11	9.0
vs Oregon	11/15/18		15	1-3	.333	1-1	1.000	4-4	1.000	0	1	1	0.7	4	1	1	0	0	7	8.3
vs Connecticut	11/16/18		29	5-8	.625	0-1	.000	9-11	.818	1	2	3	1.3	3	5	1	0	0	19	11.0
ALABAMA STATE	11/21/18		22	3-4	.750	0-0	.000	3-4	.750	0	1	1	1.2	2	7	2	0	1	9	10.6
PITTSBURGH	11/27/18		20	0-3	.000	0-1	.000	1-2	.500	0	2	2	1.3	3	4	0	0	0	1	9.0
WISCONSIN	11/30/18		22	2-3	.667	0-1	.000	2-2	1.000	0	1	1	1.3	1	1	1	0	0	6	8.6
at Michigan State	12/03/18		19	0-5	.000	0-2	.000	1-3	.333	3	1	4	1.6	3	3	1	0	0	1	7.6
IOWA ST.	12/06/18		21	2-5	.400	0-0	.000	8-8	1.000	1	2	3	1.8	3	5	2	1	0	12	8.1
Totals		0	192	16-37	.432	1-8	.125	40-47	.851	5	11	16	1.8	23	32	9	1	3	73	8.1

SEASON: 19 VS. CONNECTICUT (11/16/18) CAREER: 19 VS. CONNECTICUT (11/16/18)

SEASON: 4 AT MICHIGAN STATE (12/3/18) CAREER: 4 AT MICHIGAN STATE (12/3/18)

SEASON: 7 VS. ALABAMA STATE (11/21/18) CAREER: 7 VS. ALABAMA STATE (11/21/18)

SEASON: 1 vs. IOWA STATE (12/6/18) CAREER: 1 VS. IOWA STATE (12/6/18)

SEASON: 2 VS. GREEN BAY (11/11/18) CAREER: 2 VS. GREEN BAY (11/11/18)

SEASON: 29 VS. CONNECTICUT (11/16/18) CAREER: 29 VS. CONNECTICUT (11/16/18)

FIELD GOALS MADE

SEASON: 5 vs. CONNECTICUT (11/16/18) CAREER: 5 VS. CONNECTICUT (11/16/18)

FIELD GOALS ATTEMPTED

SEASON: 8 vs. CONNECTICUT (11/16/18) CAREER: 8 VS. CONNECTICUT (11/16/18)

3-POINT FIELD GOALS MADE

SEASON: 1 VS. OREGON (11/15/18) CAREER: 1, 2x, LAST VS. OREGON (11/15/18)

3-POINT FIELD GOALS ATTEMPTED

SEASON: 2 AT MICHIGAN STATE (12/3/18) CAREER: 2 AT MICHIGAN STATE (12/3/18)

FREE THROWS MADE

SEASON: 9 vs. CONNECTICUT (11/16/18) CAREER: 9 vs. CONNECTICUT (11/16/18)

FREE THROWS ATTEMPTED

SEASON: 11 vs. CONNECTICUT (11/16/18) CAREER: 11 VS. CONNECTICUT (11/16/18)

- Iowa is 11-2 in games in which Connor McCaffery has played, dating back to last season
- Iowa's leading scorer off the bench (8.1) and leads team in assists (3.5)
- Leads the Big Ten and ranks 23rd nationally in assist-to-turnover ratio (3.6)
- Ranks fifth in the Big Ten in free throw percentage (.851, 40-of-47)
- Made and attempted the second most free throws of any player on the team (40-of-47)
- Tallied a season-best 19 points, bolstered by 9-of-11 at the FT line, in 2K Empire Classic title game vs. Connecticut
- Recorded a personal-high seven assists in victory over Alabama State
- Grabbed a personal-best four rebounds at #10 Michigan State
- Made 8-of-8 free throws down the stretch in win over instate rival Iowa State

	Season	Caree
Scored 10+ Points:	3	3
Scored 15+ Points:	1	1
Scored 20+ Points:	0	0
Had 5+ Assists:	2	2
Had 3+ Blocks:	0	0
Had 3+ Steals:	0	0
Made 3+ 3-Pointers:	0	0
Led Team in Scoring:	0	0
Led Team in Rebounding:	0	0
Led Team in Assists:	5	5
Led Team in Steals:	0	0
Led Team in Blocks:	1	1
Double-Double:	0	0



CAREER	STATS															
YEAR	G/GS	FG-A	PCT	3-PT	PCT	FT-A	PCT	RB	AVG	PF-FO	AS	то	ВК	ST	PTS	AVG
Fresh.	4/0	2-3	.667	1-2	.500	3-4	.750	4	1.0	2-0	7	4	0	2	8	2.0
RS-Fresh.	9/0	16-37	.432	1-8	.125	40-47	.851	16	1.8	23-0	32	9	1	3	73	8.1
TOTALS	13/0	18-40	.450	2-10	.200	43-51	.843	20	1.5	25-0	39	13	1	5	81	6.2







ISAIAH MOSS

RS-Junior • Guard • 6-5 • 208 Chicago, Illinois • Simeon HS



2018-19 GAME-BY-GAME STATS

				Tota	ı	3-Point	ters	Free th	rows		Rebou	nds								
Opponent	Date	gs	min	fg-fga	pct	3fg-fga	pct	ft-fta	pct	off	def	tot	avg	pf	а	t/o	blk	stl	pts	avg
UMKC	11/08/18	*	15	1-4	.250	1-2	.500	0-0	.000	0	2	2	2.0	1	0	1	0	1	3	3.0
GREEN BAY	11/11/18	*	16	0-5	.000	0-3	.000	3-4	.750	0	1	1	1.5	1	2	2	0	1	3	3.0
vs Oregon	11/15/18	*	17	2-5	.400	2-5	.400	2-2	1.000	0	3	3	2.0	2	2	1	0	0	8	4.7
vs Connecticut	11/16/18	*	17	2-6	.333	2-3	.667	2-2	1.000	0	1	1	1.8	3	0	2	0	1	8	5.5
ALABAMA STATE	11/21/18	*	20	6-9	.667	3-4	.750	0-0	.000	0	2	2	1.8	0	0	0	0	2	15	7.4
PITTSBURGH	11/27/18	*	16	0-3	.000	0-2	.000	4-4	1.000	1	0	1	1.7	4	1	4	1	1	4	6.8
WISCONSIN	11/30/18	*	12	1-5	.200	0-3	.000	0-0	.000	0	1	1	1.6	2	1	1	0	0	2	6.1
at Michigan State	12/03/18	*	33	4-8	.500	2-3	.667	3-3	1.000	1	0	1	1.5	1	3	2	0	1	13	7.0
IOWA ST.	12/06/18	*	31	8-12	.667	4-5	.800	0-0	.000	0	7	7	2.1	3	2	1	0	2	20	8.4
Totals		9	177	24-57	.421	14-30	.467	14-15	.933	2	17	19	2.1	17	11	14	1	9	76	8.4

POINTS

SEASON: 20 VS. IOWA STATE (12/6/18) CAREER: 32 AT MINNESOTA (2/21/18)

REBOUNDS

SEASON: 7 vs. IOWA STATE (12/6/18) CAREER: 7 vs. IOWA STATE (12/6/18)

SEASON: 3 AT MICHIGAN STATE (12/3/18) CAREER: 5, 3X, LAST VS. PURDUE (1/20/18)

SEASON: 1 VS. PITTSBURGH (11/27/18) CAREER: 2, 3x, LAST VS. S. DAKOTA (3/15/17)

SEASON: 2, 2x, LAST VS. IOWA STATE (12/6/18) CRAEER: 5 VS. INDIANA (3/9/17)

SEASON: 33 AT MICHIGAN STATE (12/3/18) CAREER: 37 AT NEBRASKA (1/5/17)

FIELD GOALS MADE

SEASON: 8 vs. IOWA STATE (12/6/18) CAREER: 12 AT MINNESOTA (2/21/18)

FIELD GOALS ATTEMPTED

SEASON: 12 VS. IOWA STATE (12/6/18) CAREER: 18 AT MINNESOTA (2/21/18)

3-POINT FIELD GOALS MADE

SEASON: 4 vs. IOWA STATE (12/618) CAREER: 5 vs. STETSON (12/5/16)

3-POINT FIELD GOALS ATTEMPTED

SEASON: 5, 2x, LAST VS. IOWA STATE (12/6/18) CAREER: 9, 3x, LAST VS. SOUTHERN (12/10/17)

FREE THROWS MADE

SEASON: 4 VS. PITTSBURGH (11/27/18) CAREER: 10 VS. LOUISIANA (11/20/17)

FREE THROWS ATTEMPTED

SEASON: 4, 2x, LAST VS. PITTSBURGH (11/11/18) CAREER: 10 VS. LOUISIANA (11/20/17)

- Scored eight points in each of Iowa's two victories at 2K Empire Classic in New York City
- Scored a season-high 15 points on 6-of-9 shooting, including 3-of-4 from 3-point range, in win over Alabama State
- Scored 18 first-half points en route to a season-high 20 points with four three-pointers made in win over lowa State
- Grabbed a career-high seven rebounds in win over Iowa State
- Leads team with 46.7 (14-of-30) three-point field goal percentage, which ranks sixth in the Big Ten

PRODUCTION TRACKER

	Season	Career
Scored 10+ Points:	3	31
Scored 15+ Points:	2	15
Scored 20+ Points:	1	5
Had 5+ Assists:	0	3
Had 3+ Blocks:	0	0
Had 3+ Steals:	0	2
Made 3+ 3-Pointers:	2	13
Led Team in Scoring:	0	5
Led Team in Rebounding:	0	0
Led Team in Assists:	1	4
Led Team in Steals:	2	13
Led Team in Blocks:	0	12
Double-Double:	0	0



CAREE	R STATS															
YEAR	G/GS	FG-A	PCT	3-PT	PCT	FT-A	PCT	RB	AVG	PF-FO	AS	то	ВК	ST	PTS	AVG
Fresh.	34/28	84-204	.412	29-81	.358	23-31	.742	55	1.6	42-1	29	36	13	19	220	6.5
Soph.	33/33	129-307	.420	49-127	.386	58-66	.879	74	2.2	46-0	62	41	7	22	365	11.1
Junior	9/9	24-57	.421	14-30	.467	14-15	.933	19	2.1	17-0	11	14	1	9	76	8.4
TOTALS	76/70	237-568	.417	92-238	.387	95-112	.848	148	1.9	105-1	102	91	21	50	661	8.7







				Total		3-Point	ers	Free th	rows		Rebou	nds								
Opponent	Date	gs n	nin	fg-fga	pct	3fg-fga	pct	ft-fta	pct	off	def	tot	avg	pf	а	t/o	blk	stl	pts	avg
UMKC	11/08/18		13	0-0	.000	0-0	.000	0-0	.000	1	1	2	2.0	2	1	2	0	0	0	0.0
IOWA ST.	12/06/18		16	2-3	.667	0-0	.000	4-4	1.000	2	4	6	4.0	3	1	3	1	0	8	4.0
Totals		0 2	29	2-3	.667	0-0	.000	4-4	1.000	3	5	8	4.0	5	2	5	1	0	8	4.0

POINTS

SEASON: 8 VS. IOWA STATE (12/6/18) CAREER: 21 vs. STETSON (12/5/16)

SEASON: 6 VS. IOWA STATE (12/6/18) CAREER: 14 AT VIRGINIA TECH (11/28/17)

SEASON: 1, 2x, LAST VS. IOWA STATE (12/6/18) CAREER: 6 AT VIRGINIA TECH (11/28/17)

SEASON: 1 VS. IOWA STATE (12/6/18) CAREER: 3 VS. RUTGERS (1/8/17)

STEALS

SEASON: ---

CAREER: 4 VS. SOUTH DAKOTA (3/15/17)

MINUTES

SEASON: 16 VS. IOWA STATE (12/6/18) CAREER: 34 AT NEBRASKA (1/5/17)

FIELD GOALS MADE

SEASON: 2 VS. IOWA STATE (12/6/18) CAREER: 9 vs. STETSON (12/5/16)

FIELD GOALS ATTEMPTED

SEASON: 3 VS. IOWA STATE (12/6/18) CAREER: 12 VS. INDIANA (3/9/17)

3-POINT FIELD GOALS MADE

SEASON: ---CAREER: ---

3-POINT FIELD GOALS ATTEMPTED

SEASON: ---

CAREER: 1 VS. SETON HALL (11/17/16)

FREE THROWS MADE

SEASON: 4 VS. IOWA STATE (12/6/18) CAREER: 7 VS. WISCONSIN (1/23/18)

FREE THROWS ATTEMPTED

SEASON: 4 VS. (12/6/18)

CAREER: 8, 3x, LAST VS. WISCONSIN (1/23/18)

- Played in only two games this season due to injury
- Played 16 minutes off the bench in win over lowa State, recording eight points and six rebounds

	Season	Career
Scored 10+ Points:	7	22
Scored 15+ Points:	1	6
Scored 20+ Points:	0	1
Had 5+ Assists:	1	2
Had 3+ Blocks:	0	1
Had 3+ Steals:	0	0
Made 3+ 3-Pointers:	0	0
Led Team in Scoring:	1	3
Led Team in Rebounding:	5	11
Led Team in Assists:	3	3
Led Team in Steals:	2	7
Led Team in Blocks:	5	14
Double-Double:	0	1



CAREER	STATS															
YEAR	G/GS	FG-A	PCT	3-PT	PCT	FT-A	PCT	RB	AVG	PF-FO	AS	то	ВК	ST	PTS	AVG
Fresh.	34/14	116-188	.617	0-1	.000	69-120	.575	169	5.0	84-0	37	53	24	25	301	8.9
Soph.	32/0	65-115	.565	0-0	.000	51-76	.671	144	4.5	53-0	47	45	10	7	181	5.7
Junior	2/0	2-3	.667	0-0	.000	4-4	1.000	8	4.0	5-0	2	5	1	0	8	4.0
TOTALS	68/14	183-306	.598	0-1	.000	124-200	.620	321	4.7	142-0	86	103	35	32	490	7.2





				Total		3-Point	ers	Free th	rows		Rebou	nds								
Opponent	Date	gs	min	fg-fga	pct	3fg-fga	pct	ft-fta	pct	off	def	tot	avg	pf	а	t/o	blk	stl	pts	avg
UMKC	11/08/18		1	0-0	.000	0-0	.000	0-0	.000	0	0	0	0.0	0	0	0	1	0	0	0.0
vs Oregon	11/15/18		6	0-0	.000	0-0	.000	0-0	.000	3	0	3	1.5	0	1	0	1	0	0	0.0
ALABAMA STATE	11/21/18		16	0-3	.000	0-2	.000	1-2	.500	0	2	2	1.7	3	0	1	0	0	1	0.3
at Michigan State	12/03/18		4	0-0	.000	0-0	.000	3-4	.750	1	0	1	1.5	2	0	0	0	0	3	1.0
Totals		0	27	0-3	.000	0-2	.000	4-6	.667	4	2	6	1.5	5	1	1	2	0	4	1.0

POINTS

SEASON: 3 AT MICHIGAN STATE (12/3/18) CAREER: 3 AT MICHIGAN STATE (12/3/18)

SEASON: 3 VS. OREGON (11/15/18) CAREER: 3 VS. OREGON (11/15/18)

SEASON: 1 VS. OREGON (11/15/18) CAREER: 1 VS. OREGON (11/15/18)

SEASON: 1, 2x, LAST VS. OREGON (11/15/18) CAREER: 1, 2x, LAST VS. OREGON (11/15/18)

STEALS

SEASON: --

CAREER: 1, 2x, LAST VS. N. ILLINOIS (12/29/17)

SEASON: 16 VS. ALABAMA STATE (11/21/18) CAREER: 16 VS. ALABAMA STATE (11/21/18)

FIELD GOALS MADE

SEASON: ---

CAREER: 1 vs. SOUTHERN UTAH (12/19/17)

FIELD GOALS ATTEMPTED

SEASON: 3 VS. ALABAMA STATE (11/21/18) CAREER: 3 VS. ALABAMA STATE (11/21/18)

3-POINT FIELD GOALS MADE

SEASON: ---CAREER: ---

3-POINT FIELD GOALS ATTEMPTED

SEASON: 2 VS. ALABAMA STATE (11/21/18) CAREER: 2, 2x, LAST VS. ALABAMA STATE (11/21/18)

FREE THROWS MADE

SEASON: 3 AT MICHIGAN STATE (12/3/18) CAREER: 3 AT MICHIGAN STATE (12/3/18)

FREE THROWS ATTEMPTED

SEASON: 4 AT MICHIGAN STATE (12/3/18) CAREER: 4 AT MICHIGAN STATE (12/3/18)

- Non-scholarship athlete
- Played six meaningful minutes, grabbing three offensive rebounds, blocking one shot and collecting an assist in win over #13 Oregon at 2K Empire Classic game in New York City
- Saw a career-high 16 minutes of action in win over Alabama State
- Netted a personal-best three points at #10 Michigan State

	Season	Caree
Scored 10+ Points:	0	0
Scored 15+ Points:	0	0
Scored 20+ Points:	0	0
Had 5+ Assists:	0	0
Had 3+ Blocks:	0	0
Had 3+ Steals:	0	0
Made 3+ 3-Pointers:	0	0
Led Team in Scoring:	0	0
Led Team in Rebounding:	0	0
Led Team in Assists:	0	0
Led Team in Steals:	0	0
Led Team in Blocks:	1	1
Double-Double:	0	0



CAREE	R STATS	5														
YEAR	G/GS	FG-A	PCT	3-PT	PCT	FT-A	PCT	RB	AVG	PF-FO	AS	то	ВК	ST	PTS	AVG
Fresh.	8/0	1-5	.200	0-4	.000	0-0	.000	1	0.1	2-0	0	1	0	2	2	0.3
Soph.	4/0	0-3	.000	0-2	.000	4-6	.667	6	1.5	5-0	1	1	2	0	4	1.0
TOTALS	12/0	1-8	.125	0-6	.000	4-6	.667	7	0.6	7-0	1	2	2	2	6	0.5





				Total		3-Point	ers	Free th	rows		Rebou	nds	- 1							
Opponent	Date	gs	min	fg-fga	pct	3fg-fga	pct	ft-fta	pct	off	def	tot	avg	pf	а	t/o	blk	stl	pts	avg
UMKC	11/08/18	*	28	5-10	.500	4-6	.667	1-2	.500	1	3	4	4.0	2	1	1	0	0	15	15.0
GREEN BAY	11/11/18	*	31	3-6	.500	0-2	.000	4-4	1.000	3	4	7	5.5	2	2	4	0	0	10	12.5
vs Oregon	11/15/18	*	27	1-6	.167	1-4	.250	1-2	.500	0	3	3	4.7	2	0	3	1	0	4	9.7
vs Connecticut	11/16/18	*	19	0-2	.000	0-1	.000	1-2	.500	1	4	5	4.8	2	1	3	0	2	1	7.5
ALABAMA STATE	11/21/18	*	20	6-7	.857	2-3	.667	6-7	.857	1	4	5	4.8	2	3	0	0	1	20	10.0
PITTSBURGH	11/27/18	*	34	7-13	.538	4-8	.500	0-0	.000	2	9	11	5.8	1	0	1	2	1	18	11.3
WISCONSIN	11/30/18	*	33	3-11	.273	1-4	.250	1-1	1.000	1	7	8	6.1	3	0	0	1	1	8	10.9
at Michigan State	12/03/18	*	23	2-5	.400	0-1	.000	4-7	.571	2	2	4	5.9	2	1	2	1	2	8	10.5
IOWA ST.	12/06/18	*	22	2-5	.400	0-2	.000	3-5	.600	1	0	1	5.3	2	2	2	0	0	7	10.1
Totals		9	237	29-65	.446	12-31	.387	21-30	.700	12	36	48	5.3	18	10	16	5	7	91	10.1

SEASON: 20 VS. ALABAMA STATE (11/21/18)

REBOUNDS

SEASON: 11 VS. PITTSBURGH (11/27/18)

ASSISTS

SEASON: 3 VS. ALABAMA STATE (11/21/18)

SEASON: 2 VS. PITTSBURGH (11/27/18)

SEASON: 2, 2x, LAST AT MICHIGAN STATE (12/3/18)

SEASON: 34 vs. PITTSBURGH (11/27/18)

FIELD GOALS MADE

SEASON: 7 VS. PITTSBURGH (11/27/18)

FIELD GOALS ATTEMPTED

SEASON: 13 vs. PITTSBURGH (11/27/18)

3-POINT FIELD GOALS MADE

SEASON: 4, 2x, LAST VS. PITTSBURGH (11/27/18)

3-POINT FIELD GOALS ATTEMPTED

SEASON: 8 VS. PITTSBURGH (11/27/18)

FREE THROWS MADE

SEASON: 6 VS. ALABAMA STATE (11/21/18)

FREE THROWS ATTEMPTED

SEASON: 7, 2x, LAST AT MICHIGAN STATE (12/3/18)

- Scored at least seven points in Iowa's six home games
- Scored a team-best 15 points, bolstered by 4-of-6 shooting from 3-point range, in season opening win over UMKC
- Posted season highs in points (20), assists (3), and FT made (6) in win over Alabama State
- Recorded first career double-double (18 points, 11 rebounds) on 7-of-13 shooting (4-8 3-pt FG) in win over Pittsburgh in ACC/Big Ten Challenge
- Second on the team in rebounding (5.3)
- Sustained a sprained ankle in the second half at #10 Michigan State after totaling eight points, four rebounds, two steals, one block, and an assist

	Season	Career
Scored 10+ Points:	4	4
Scored 15+ Points:	3	3
Scored 20+ Points:	1	1
Had 5+ Assists:	0	0
Had 3+ Blocks:	0	0
Had 3+ Steals:	0	0
Made 3+ 3-Pointers:	2	2
Led Team in Scoring:	2	2
Led Team in Rebounding:	3	3
Led Team in Assists:	0	0
Led Team in Steals:	3	3
Led Team in Blocks:	2	2
Double-Double:	0	0



C F			_	и.	ij		٠r٠	

YEAR	G/GS	FG-A	PCT	3-PT	PCT	FT-A	PCT	RB	AVG	PF-FO	AS	то	ВК	ST	PTS	AVG
Fresh	9/9	29-65	446	12-31	387	21-30	700	48	5.3	18-0	10	16	5	7	91	10 1







GAME-BY-GAME RESULTS

	Overall:	7-2 Big Te	en: 0-2	Home:	5-1 A	way:	0-1	Neutral:	2-0
	Date	Opponent	Result	Attend.	Top Scorer			Top Rebounder	
	Nov. 8	UMKC	W, 77-63	9,317	Joe Wieskamp,	15		Tyler Cook, 9	
	Nov. 11	Green Bay	W, 93-82	10,597	Garza/Cook, 17	7		Joe Wieskamp, 7	
٨	Nov. 15	vs. #13 Oregon	W, 77-69	14,417	Jordan Bohann	on, 16		Tyler Cook, 10	
٨	Nov. 16	vs. Connecticut	W, 91-72	10,909	Tyler Cook, 26			Cook, Baer, 8	
	Nov. 21	Alabama State	W, 105-78	12,939	Luka Garza, 22			Joe Wieskamp, 5	
\$	Nov. 27	Pittsburgh	W, 69-68	10,158	Joe Wieskamp,	18		Joe Wieskamp,11	
*	Nov. 30	#22 Wisconsin	L, 66-72	15,056	Tyler Cook, 19			Tyler Cook, 15	
*	Dec. 3	at #10 Michigan State	e L, 68-90	14,797	Tyler Cook, 15			Luka Garza, 15	
+	Dec. 6	Iowa State	W, 98-84	13,414	Tyler Cook, 26			Tyler Cook, 11	

^{^ - 2}K Empire Classic -- New York City

^{% -} Big Ten Tournament -- Chicago

Attendance Summary	Games	Totals	Average
Home	6	71,481	11,914
Away	1	14, 797	14,797
Neutral	2	25,326	12,663
Totals	9	111,604	12,400







^{\$ -} ACC/Big Ten Challenge

^{+ -} Iowa Corn Cy-Hawk Series

^{# -} The Hy-Vee Classic -- Des Moines, Iowa

^{* -} Big Ten Conference Game



GAME-BY-GAME STATISTICS

Team	Score	FG-A	PCT	3-PT. FG	PCT	FT-FTA	PCT	REB	PF	AST	то	BLK	STL
at Iowa	77	21-47	.447	7-25	.280	28-38	.737	38	15	15	16	6	3
UMKC	63	23-64	.359	9-27	.333	8-12	.667	36	27	10	12	0	11
at Iowa	93	27-53	,509	5-18	.278	34-45	.756	38	15	16	17	4	10
Green Bay	82	32-69	.464	7-26	.269	11-16	.688	32	30	17	20	2	9
Iowa	77	19-52	.365	10-29	.345	29-33	.879	45	20	13	14	3	6
vs. #13 Oregon	69	23-64	.359	6-19	.316	17-24	.708	35	24	14	9	6	8
Iowa	91	29-57	.509	4-13	.308	29-37	.784	43	15	14	18	2	5
vs. Connecticut	72	29-69	.420	4-26	.154	10-15	.667	31	24	10	15	0	11
at Iowa	105	36-61	.590	9-23	.391	24-29	.828	30	13	20	8	5	8
Alabama State	78	33-73	.452	10-29	.345	2-8	.250	40	19	19	18	1	3
at Iowa	69	19-52	.365	12-31	.387	19-28	.679	36	18	12	14	4	11
Pitt	68	26-55	.473	8-19	.421	8-13	.615	37	23	13	17	2	5
at Iowa	66	23-59	.390	6-24	.250	14-19	.737	38	16	9	11	4	2
#22 Wisconsin	72	27-56	.482	8-24	.333	10-14	.714	32	24	13	9	1	<u>5</u>
Iowa	68	21-64	.328	6-22	.273	20-30	.667	37	23	13	11	3	7
at #10 Michigan State	e 90	31-60	.517	3-12	.250	25-32	.781	44	25	28	8	6	7
Iowa	98	35-61	.574	9-18	.500	19-23	.826	44	21	21	18	2	3
Iowa State	84	30-64	469	6-23	261	18-29	621	24	21	14	11	2	11







SEASON & CAREER BESTS/THE LAST TIME...

Season Bests

Player	Points	3-Pointers	Rebounds	Assists	Blocks	<u>Steals</u>
Austin Ash	3, Alabama State	1, Alabama State	1, Alabama State			
Michael Baer	3, Alabama State		1, Alabama State			
Nicholas Baer	16, Pitt	4, Iowa State	8, UConn	3, Iowa State	3, Wisconsin	2, UMKC
Jordan Bohannon	16, Oregon	3, three times	4, three times	8, Oregon		6, Pitt
Tyler Cook	26, twice		15, Wisconsin	5, UMKC	3, UMKC	3, Green Bay
Maishe Dailey	11, UMKC	1, five times	4, Oregon	3, Green Bay		1, twice
Luka Garza	22, twice	2, twice	9, Michigan State	3, Michigan State	3, Green Bay	2, twice
Niko Hobbs						
Ryan Kriener	11, Oregon	1, three times	8, UMKC	1, twice	2, Alabama State	2, Pitt
Connor McCaffery	19, UConn	1, Oregon	4, Michigan State	7, Alabama State	1, Iowa State	2, Green Bay
Isaiah Moss	20, Iowa State	4, Iowa State	7, Iowa State	2, three times	1, Pitt	2, twice
Cordell Pemsl	8, Iowa State		6, Iowa State	1, twice	1, Iowa State	
Riley Till	3, Michigan State		3, Oregon	1, Oregon	1, twice	
Joe Wieskamp	20, Alabama State	4, twice	11, Pitt	3, Alabama State	2, Pitt	2, twice

Career Bests

Player	Points	3-Pointers	Rebounds	Assists	Blocks	<u>Steals</u>
Austin Ash	3, Alabama St., '18	1, Alabama St., '18	1, Alabama St., '18			
Michael Baer	3, Alabama St., '18		1, Alabama St., '18			
Nicholas Baer	20, Penn State, '17	4, four times	14, Drake, '17	6, Savannah St, '16	6, twice	5, Drake, '17
Jordan Bohannon	30, UAB, '17	8, Maryland, '17	6, Colorado, '17	13, TCU, '17	1, Nebraska '17	6, Pitt, '18
Tyler Cook	29, UAB, '17	1, three times	15, Wisconsin '18	6, Northwestern, '18	3, UMKC, '18	3, three times
Maishe Dailey	16, Colorado, '17	3, twice	7, Delaware St, '16	6, Minnesota, '18	1, three times	2, twice
Luka Garza	25, NIU, '17	3, NIU, '17	16, Wisconsin, '18	3, five times	5, NIU, '17	3, Drake, '17
Niko Hobbs						
Ryan Kriener	15, Minnesota, 18'	1, six times	8, UMKC, '18	4, Alabama St., '17	3, twice	2, five times
Connor McCaffery	19, UConn, '18	1, twice	4, Michigan St., '18	7, Alabama St., '18	1, Iowa State, '18	2, Green Bay, '18
Isaiah Moss	32, Minnesota, '18	5, Stetson, '16	7, Iowa State, '18	5, twice	2, three times	5, Indiana, '17
Jack Nunge	18, Ohio State, '18	3, Grambling St, '17	8, Iowa State, '17	4, twice	4, Southern, '17	4, Chicago St, '17
Cordell Pemsl	21, Stetson, '16		14, Virginia Tech, '17	6, Virginia Tech, '17	3, Rutgers, '17	4, South Dakota, '17
Riley Till	3, Michigan St., '18		3, Oregon, '18	1, Oregon, '18	1, three times	1, twice
Joe Wieskamp	20, Alabama St., '18	4, twice	11, Pitt, '18	3, Alabama St., '18	2, Pitt, '18	2, twice

The Last Time a Player . . .

Had 30 or more points

Iowa -- 32, Isaiah Moss at Minnesota, 2/21/18 Opponent -- 31, Kipper Nichols, Illinois, 2/28/18

Made at least 90% of his FGA (10 att.)

Iowa -- .900 (9-10), Aaron White vs. Md.-Eastern Shore, 11/14/13 Opponent -- .900 (9-10), Mike Watkins, Penn State, 2/3/18

Made 100% of his FTA (10 att.)

Iowa -- 1.000 (10-10), Jordan Bohannon at Illinois 1/11/18 Opponent -- 1.000 (12-12), Bonzie Colson, Notre Dame, 11/29/16

Had 15 or more rebounds

Iowa -- 15, Tyler Cook vs. Wisconsin, 11/30/18 Opponent --17, Jordan Murphy, Minnesota 1/30/18

Had 10 or more assists

Iowa -- 10, Jordan Bohannon vs. Minnesota, 1/30/18 Opponent -- 10, Nick Weiler-Babb, Iowa State, 12/7/17

Had 5 or more blocks

Iowa -- 5, Luka Garza vs. Northern Illinois, 12/29/17 Opponent -- 5, Bol Bol, Oregon, 11/15/18

Had 5 or more steals

Iowa -- 6, Jordan Bohannon vs. Pitt, 11/27/18 Opponent -- 5, Jordan Murphy, Minnesota, 2/21/18

The Last Time a Team . . .

Scored 100 or more points

Iowa -- 105 vs. Alabama St., 11/21/18 Opponent -- 101 by Minnesota, 2/8/17

Scored 40 or fewer points

Iowa -- 40 at Wisconsin, 3/3/10 Opponent -- 39 by UNC Wilmington, 11/8/13

Won an overtime game

Iowa -- 104-97 (OT) at Illinois, 1/11/18 Opponent -- 77-71 (OT) by Michigan, 3/1/18

Made at least 60% of its FGA (20 att.)

Iowa -- .600 (30-50) vs. UAB, 11/22/17 Opponent -- .603 (35-58) by Indiana, 3/9/17

Made at least 50% of its 3-pt. FGA (8 att.)

Iowa -- .500 (9-18) vs. Iowa State, 12/6/18 Opponent -- .520 (13-25) by Northwestern, 2/25/18

Made at least 90% of its FTA (10 att.)

Iowa -- 1.000 (13-13) at Purdue, 12/28/16 Opponents -- .939 (15-16) by Illinois, 2/25/15







SEASON HIGHS & LOWS/SPECIALITY STATS

CATEGORY			IOWA		OPPONENTS	G
<u>Points</u>	High	105	Alabama State	90	Michigan State	Ť
	Low	66	Wisconsin	63	UMKC	ı
FG Made	High	36	Alabama State	33	Alabama State	Da
	Low	19	Oregon/Pitt	23	UMKC/Oregon	11
FG Att.	High	64	Michigan State	73	Alabama State	11
	Low	47	UMKC	55	Pitt	11
FG%	High	.590	Alabama State	.517	Michigan State	11
	Low	.328	Michigan State	.359	UMKC/Oregon	11
3FG Made	High	12	Pitt	10	Alabama State	11
	Low	4	UConn	3	Michigan State	11
3FG Att.	High	31	Pitt	29	Alabama State	12
	Low	13	UConn	12	Michigan State	12 AV
3FG%	High	.500	Iowa State	.421	Alabama State	-Av
	Low	.250	Green Bay	.154	UConn	
FTM	High	34	Green Bay	25	Michigan State	
	Low	14	Wisconsin	2	Alabama State	
<u>FTA</u>	High	45	Green Bay	32	Michigan State	
	Low	24	Wisconsin	8	Alabama State	
FT% (min. 10)	High	.879	Oregon	.781	Michigan State	
	Low	.667	Michigan State	.250	Alabama State	
Off. Reb.	High	21	Michigan State	17	Alabama State	
	Low	4	Alabama State	5	Wisconsin	
Def. Reb.	High	33	Oregon	30	Pitt	
	Low	16	Michigan State	11	Iowa State	
Total Reb.	High	45	Oregon	44	Michigan State	
	Low	30	Alabama State	24	Iowa State	
<u>Assists</u>	High	21	Iowa State	28	Michigan State	
	Low	9	Wisconsin	10	UMKC/UConn	
<u>Steals</u>	High	11	Pitt	11	UMKC/UConn/Iowa State	
	Low	2	Wisconsin	3	Alabama State	
<u>Blocks</u>	High	6	UMKC	6	Oregon/Michigan State	
	Low	2	UConn/Iowa State	0	UMKC/UConn	
<u>Turnovers</u>	High	18	UConn/Iowa State	20	Green Bay	
	Low	8	Alabama State	8	Oregon/Michigan State	
<u>Fouls</u>	High	23	Michigan State	30	Green Bay	
	Low	13	Alabama State	19	Alabama StateLorent plignat quunti	

Date Opponent 11/8 UMKC 11 22 12 27 11/11 Green Bay 17 42 16 33 11/15 vs. #13 Oregon 8 16 16 28 11/16 vs. Connecticut 13 44 20 27 11/21 Alabama State 29 52 6 32 11/27 Pitt 9 14 9 21 11/30 #22 Wisconsin 7 26 15 15 12/3 at #10 Mich State 11 20 16 14	Date Opponent 11/8 UMKC 11 22 12 27 11/11 Green Bay 17 42 16 33 11/15 vs. #13 Oregon 8 16 16 28 11/16 vs. Connecticut 13 44 20 27 11/21 Alabama State 29 52 6 32 11/27 Pitt 9 14 9 21 11/30 #22 Wisconsin 7 26 15 15 12/3 at #10 Mich State 11 20 16 14 12/6 lows State 11 42 21 34	<u>GAI</u>	ME-BY-GAN	ЛЕ SP	ECIA	LTY S	TATS
Date Opponent 11/8 UMKC 11 22 12 27 11/11 Green Bay 17 42 16 33 11/15 vs. #13 Oregon 8 16 16 28 11/16 vs. Connecticut 13 44 20 27 11/21 Alabama State 29 52 6 32 11/27 Pitt 9 14 9 21 11/30 #22 Wisconsin 7 26 15 15 12/3 at #10 Mich State 11 20 16 14 12/6 lows State 11 42 21 34	Date Opponent 11/8 UMKC 11 22 12 27 11/11 Green Bay 17 42 16 33 11/15 vs. #13 Oregon 8 16 16 28 11/16 vs. Connecticut 13 44 20 27 11/21 Alabama State 29 52 6 32 11/27 Pitt 9 14 9 21 11/30 #22 Wisconsin 7 26 15 15 12/3 at #10 Mich State 11 20 16 14 12/6 lows State 11 42 21 34			Pts. Off	Pts. in	2nd	Bench
11/8 UMKC 11 22 12 27 11/11 Green Bay 17 42 16 33 11/15 vs. #13 Oregon 8 16 16 28 11/16 vs. Connecticut 13 44 20 27 11/21 Alabama State 29 52 6 32 11/27 Pitt 9 14 9 21 11/30 #22 Wisconsin 7 26 15 15 12/3 at #10 Mich State 11 20 16 14 12/6 Iowa State 11 42 21 34	11/8 UMKC 11 22 12 27 11/11 Green Bay 17 42 16 33 11/15 vs. #13 Oregon 8 16 16 28 11/16 vs. Connecticut 13 44 20 27 11/21 Alabama State 29 52 6 32 11/27 Pitt 9 14 9 21 11/30 #22 Wisconsin 7 26 15 15 12/3 at #10 Mich State 11 20 16 14 12/6 Iowa State 11 42 21 34			TO's	Paint	Chance	Points
11/11 Green Bay 17 42 16 33 11/15 vs. #13 Oregon 8 16 16 28 11/16 vs. Connecticut 13 44 20 27 11/21 Alabama State 29 52 6 32 11/27 Pitt 9 14 9 21 11/30 #22 Wisconsin 7 26 15 15 12/3 at #10 Mich State 11 20 16 14 12/6 lowa State 11 42 21 34	11/11 Green Bay 17 42 16 33 11/15 vs. #13 Oregon 8 16 16 28 11/16 vs. Connecticut 13 44 20 27 11/21 Alabama State 29 52 6 32 11/27 Pitt 9 14 9 21 11/30 #22 Wisconsin 7 26 15 15 12/3 at #10 Mich State 11 20 16 14 12/6 lowa State 11 42 21 34	<u>Date</u>	<u>Opponent</u>				
11/15 vs. #13 Oregon 8 16 16 28 11/16 vs. Connecticut 13 44 20 27 11/21 Alabama State 29 52 6 32 11/27 Pitt 9 14 9 21 11/30 #22 Wisconsin 7 26 15 15 12/3 at #10 Mich State 11 20 16 14 12/6 lowa State 11 42 21 34	11/15 vs. #13 Oregon 8 16 16 28 11/16 vs. Connecticut 13 44 20 27 11/21 Alabama State 29 52 6 32 11/27 Pitt 9 14 9 21 11/30 #22 Wisconsin 7 26 15 15 12/3 at #10 Mich State 11 20 16 14 12/6 lowa State 11 42 21 34	11/8	UMKC	11	22	12	27
11/16 vs. Connecticut 13 44 20 27 11/21 Alabama State 29 52 6 32 11/27 Pitt 9 14 9 21 11/30 #22 Wisconsin 7 26 15 15 12/3 at #10 Mich State 11 20 16 14 12/6 lowa State 11 42 21 34	11/16 vs. Connecticut 13 44 20 27 11/21 Alabama State 29 52 6 32 11/27 Pitt 9 14 9 21 11/30 #22 Wisconsin 7 26 15 15 12/3 at #10 Mich State 11 20 16 14 12/6 lowa State 11 42 21 34	11/11	Green Bay	17	42	16	33
11/21 Alabama State 29 52 6 32 11/27 Pitt 9 14 9 21 11/30 #22 Wisconsin 7 26 15 15 12/3 at #10 Mich State 11 20 16 14 12/6 lowa State 11 42 21 34	11/21 Alabama State 29 52 6 32 11/27 Pitt 9 14 9 21 11/30 #22 Wisconsin 7 26 15 15 12/3 at #10 Mich State 11 20 16 14 12/6 lowa State 11 42 21 34	11/15	vs. #13 Oregon	8	16	16	28
11/27 Pitt 9 14 9 21 11/30 #22 Wisconsin 7 26 15 15 12/3 at #10 Mich State 11 20 16 14 12/6 lowa State 11 42 21 34	11/27 Pitt 9 14 9 21 11/30 #22 Wisconsin 7 26 15 15 12/3 at #10 Mich State 11 20 16 14 12/6 lowa State 11 42 21 34	11/16	vs. Connecticut	13	44	20	27
11/30 #22 Wisconsin 7 26 15 15 12/3 at #10 Mich State 11 20 16 14 12/6 lowa State 11 42 21 34	11/30 #22 Wisconsin 7 26 15 15 12/3 at #10 Mich State 11 20 16 14 12/6 lowa State 11 42 21 34	11/21	Alabama State	29	52	6	32
12/3 at #10 Mich State 11 20 16 14 12/6 lowa State 11 42 21 34	12/3 at #10 Mich State 11 20 16 14 12/6 lowa State 11 42 21 34	11/27	Pitt	9	14	9	21
12/6 lowa State 11 42 21 34	12/6 lowa State 11 42 21 34	11/30	#22 Wisconsin	7	26	15	15
		12/3	at #10 Mich State	11	20	16	14
AVG. 12.9 30.9 14.6 25.7	AVG. 12.9 30.9 14.6 25.7	12/6	Iowa State	11	42	21	34
		AVG.		12.9	30.9	14.6	25.7

IOWA AND OPPONENT INDIVIDUAL HIGH PERFORMANCES

CATEGORY		IOWA		OPPONENTS
<u>Points</u>	26	Tyler Cook vs. UConn/Iowa State	26	Nick Ward (Michigan State)
Field Goals Made	12 (12-16)	Tyler Cook vs. Iowa State	10 (10-10)	Jalen Adams (UConn)
Field Goals Attempted	16 (12-16)	Tyler Cook vs. Iowa State	19 (9-19)	Talen Horton-Tucker (Iowa State)
Field Goal Percentage (min. 5 made)	1.000 (8-8)	Luka Garza vs. Alabama State	1.000 (10-10)	Nick Ward (Michigan State)
3-Point Field Goals Made	4	Wieskamp, twice/Moss vs. Iowa State	5 (5-8)	Ehab Amin (Oregon)
3-Point Field Goals Attempted	9 (3-9)	Jordan Bohannon vs. Pitt	9 (1-9)	Alterique Gilbert (UConn)
3-Point Field Goals Pct. (min. 5 made)			.625 (5-8)	Ehab Amin (Oregon)
Free Throws Made	9	Three players	7 (7-8)	Kenny Goins (Michigan State)
Free Throws Attempted	12 (7-12)	Tyler Cook vs. Pitt	11 (6-11)	Nick Ward (Michigan State)
Free Throw Pct. (min. 7 made)	1.000 (8-8)	Connor McCaffery vs. Iowa State	.875 (7-8)	Kenny Goins (Michigan State)
Offensive Rebounds	7	Tyler Cook vs. Iowa State	10	Fausto Pichardo (Alabama State)
Defensive Rebounds	9	Wieskamp vs. Pitt/Cook vs. Wisconsin	12	Kenny Goins (Michigan State)
Total Rebounds	15	Tyler Cook vs. Wisconsin	14	Kenny Goins (Michigan State)
<u>Assists</u>	7	Two players	12	Cassius Winston (Michigan State)
<u>Steals</u>	6	Jordan Bohannon vs. Pitt	4	Tarin Smith (UConn)
<u>Blocks</u>	3	Three players	4	Bol (Oregon)/Tillman (Michigan State)
Turnovers	6	Tyler Cook vs. Green Bay	6	Xavier Johnson (Pitt)







2018-19 IOWA RECORD WHEN...

When playing at home: When playing on the road: When playing on a neutral court:	0-1 When t	eading at the h railing at the h ied at the half	nalf: 1-1	When wearing When wearing When wearing When wearing	Black: Gold:	5-0 0-1 0-1 2-0
When lowa scores 100 points or more When lowa scores 90-99 points: When lowa scores 80-89 points: When lowa scores 70-79 points: When lowa scores under 70 points:	::	1-0 3-0 0-0 2-0 1-2	Iowa field goal p Iowa 3-point pe Iowa 3-point pe Iowa free throw	percentage at home: percentage on road: rcentage at home: rcentage on road: percentage at home: percentage on road:	161-333 69-173 49-139 20-64 138-182 78-100	.483 .399 .353 .313 .758 .780
When opponent scores 100 points or When opponent scores 90-99 points: When opponent scores 80-89 points: When opponent scores 70-79 points: When opponent scores 60-69 points: When opponent scores fewer than 60		0-0 0-1 2-0 2-1 3-0 0-0	On Sunday: On Monday: On Tuesday: On Wednesday: On Thursday:	1-0 0-1 1-0 1-0 3-0		
When Iowa shoots at least 50% from the When Iowa shoots less than 50% from When opponent shoots at least 50% for When opponent shoots less than 50% When Iowa has higher FG% than oppowhen opponent has higher FG%: When FG% is equal:	n the field: from the field: from the field:	4-0 3-2 0-1 7-1 6-0 1-2 0-0	On Friday: On Saturday: On BTN: On CBS: On ESPN: On ESPN2: On ESPNU:	1-1 0-0 1-1 0-0 0-0 2-0 1-0		
When lowa outrebounds opponent: When opponent has more rebounds: When rebounds are equal:		5-1 2-1 0-0	On BTN Plus: On FS1 On CBS SN: On NBC SN: truTV:	2-0 1-1 0-0 0-0 0-0		
When lowa shoots at least 80% from the When lowa shoots less than 80% from When opponent shoots at least 80% for When opponent shoots less than 80% When lowa shoots more free throws the When opponent shoots more free throws attempts are equal When lowa has higher FT% than opponent has higher FT%: When FT% is equal:	n the line: rom the line: from the line: than opponent: ows:	2-0 5-2 0-0 7-2 6-1 1-1 0-0 7-1 0-1	Fewest Points, F Most Points Allo Fewest Points, Se Fewest Points, S Most Points Allo Fewest Points A Largest Halftime	st Half: 68 vs. Alabama Sirst Half: 27 vs. Wiscon owed, First Half: 46 by Cowed, First Half: 26 by Cond Half: 53 vs. Iowa Sircond Half: 29 vs. Pitt owed, Second Half: 47 llowed, Second Half: 2. Advantage: 31 vs. Alaba Deficit: 10 vs. Michiga	sin Green Bay/Pitt JMKC State by Michigan S 2 by Pitt ama State	
When Iowa shoots at least 50% from 3 When Iowa shoots less than 50% from When opponent shoots at least 50% f When opponent shoots less than 50% When Iowa has a higher 3-point FG% When opponent has a higher 3-point When 3-point FG% is equal:	n 3-point range: rom 3-point range: 5 from 3-point range than opponent:	:	1-0 6-2 0-0 7-2 5-1 2-1 0-0			
When lowa has more assists than opp When opponent has more assists: When assists are equal:	onent:		4-0 3-2 0-0			
When Iowa has fewer turnovers than When opponent has fewer turnovers: When turnovers are equal: When Iowa has more steals than oppowent has more steals: When steals are equal:			3-0 4-2 0-0 3-0 4-1 0-1			









UNDER McCAFFERY... IOWA RECORD WHEN...

When playing at home: 109-37 When playing on the road: 29-57 When playing on a neutral court: 20-26	When leading at the When trailing at the When tied at the ha	half: 19-85	When wearing When wearing When wearing When wearing	Black: Gold:	103-38 36-74 17-9 2-0
When Iowa scores 100 points or more: When Iowa scores 90-99 points: When Iowa scores 80-89 points: When Iowa scores 70-79 points: When Iowa scores under 70 points:	8-0 29-5 46-13 49-32 26-72	Iowa field goal per Iowa field goal per Iowa 3-point perce Iowa 3-point perce Iowa free throw pe Iowa free throw pe	centage on road: entage at home: entage on road: ercentage at home:	3973-8513 3333-7772 977-2709 818-2425 2566-3587 1868-2614	.467 .429 .361 .337 .715
When opponent scores 100 points or more: When opponent scores 90-99 points: When opponent scores 80-89 points: When opponent scores 70-79 points: When opponent scores 60-69 points:	0-4 3-19 7-31 40-43 51-23	On Sunday: On Monday: On Tuesday: On Wednesday:	29-20 10-5 24-18 17-20	1000 2014	.713
When opponent scores fewer than 60 points: When Iowa shoots at least 50% from the field: When Iowa shoots less than 50% from the field when opponent shoots at least 50% from the When opponent shoots less than 50% from the	field: 3-50	On Thursday: On Friday: On Saturday: On BTN: On CBS:	23-26 18-11 35-21 62-61 1-2		
When Iowa has higher FG% than opponent: When opponent has higher FG%: When FG% is equal:	15-21 18-98 2-2	On ESPN: On ESPN2: On ESPNU: On FS1 On Mediacom:	10-16 15-16 15-9 3-2 12-0		
When lowa outrebounds opponent: When opponent has more rebounds: When rebounds are equal:	119-50 36-66 3-6	On CBS SN: ON NBC SN: truTV:	1-3 2-1 1-0		
When lowa shoots at least 80% from the line: When lowa shoots less than 80% from the line When opponent shoots at least 80% from the When opponent shoots less than 80% from the When lowa shoots more free throws than opp When opponent shoots more free throws: When free throws attempts are equal: When lowa has higher FT% than opponent: When opponent has higher FT%: When FT% is equal:	line: 29-24 e line: 130-97	Fewest Points, Firs Most Points Allow Fewest Points Allow Most Points, Secon Fewest Points, Secon Most Points Allow Fewest Points Allow Largest Halftime A	Half: 68 vs. Alabama 9 t Half: 14 vs. Indiana ed, First Half: 55 vs. wed, First Half: 12 vs. nd Half: 63 at Minne ond Half: 15 vs. Nor ed, Second Half: 61 a wed, Second Half: 10 dvantage: 37 vs. Ark eficit: 31 vs. Purdue	a, '13 Michigan Stat UNC Wilming sota, '18 thern Iowa, '1 at Oregon, '1 6 vs. UNI, '10 ansas-Pine Bl	gton, '13 14 2
When Iowa shoots at least 50% from 3-point ra When Iowa shoots less than 50% from 3-point When opponent shoots at least 50% from 3-po When opponent shoots less than 50% from 3-po When Iowa has a higher 3-point FG% than opp When opponent has a higher 3-point FG%: When 3-point FG% is equal:	range: 13 pint range: 15 point range: 15	22-8 35-115 3-22 56-100 113-39 40-85 0-1			
When lowa has more assists than opponent: When opponent has more assists: When assists are equal:	•	118-32 35-79 5-10			
When Iowa has fewer turnovers than opponent When opponent has fewer turnovers: When turnovers are equal: When Iowa has more steals than opponent: When opponent has more steals: When steals are equal:	t: :	102-40 47-71 10-11 94-40 48-70 16-11			









IOWA SUPERLATIVES UNDER McCAFFERY

Most Points Scored

- 1. 116 -- Savannah State (11/13/16)
- 111 -- SIU Edwardsville (11/26/10)
- 3. 109 -- Md. Eastern Shore (11/14/13)
- 4. 105 -- Alabama State (11/21/18)
 - 105 Central Arkansas (12/19/11)

Fewest Points Allowed

- 36 -- Howard (11/15/12)
- 39 -- UNC Wilmington (11/8/13)
- 39 -- Northern Iowa (12/7/10)
- 4. 40 Louisiana Monroe (11/16/10)
- 5. 41 -- Abilene Christian (11/17/13)

Field Goals Made

- 1. 42 -- Savannah State (11/13/16) 42 -- Central Arkansas (12/19/11)
- 3. 40 -- Coppin State (11/15/15)
- 38 -- Abilene Christian (11/17/13)
- 37 -- Drake (12/16/17)
 - 37 SIU Edwardsville (11/26/10)
 - 37 Oregon (3/18/12)

Field Goals Attempted

- 1. 87 -- Savannah State (11/13/16)
- 77 -- Nebraska (1/5/17)
- 79 -- Oregon (3/18/12) 76 -- Central Arkansas (12/19/11)
- 76 -- South Dakota (12/4/12)

Field Goal Percentage (20 Made)

- .643 -- Maryland (2/8/15)
- 2. .630 Indiana (1/29/12)
- .627 -- Michigan (2/5/15)
- .623 -- Abilene Christian (11/17/13)
- 5. .617 -- Arkansas-Pine Bluff (12/22/13)

3-Point Field Goals Made

- 1. 18 -- Savannah State (11/13/16) *
- 16 -- Maryland (2/25/17) 16 -- TCU (3/19/17)
- 14 -- Omaha (12/3/16) 13 -- Southern (12/10/17)
 - 13 -- Northern Illinois (11/17/11)

3-Point Field Goals Attempted

- 1. 43 -- Savannah State (11/13/16) *
- 2. 36 -- Iowa State (12/7/17)
- 35 -- Notre Dame (11/29/16)
- 4. 34 -- Omaha (12/3/16)
- 5. 32 -- Southern (12/10/17)

3-Point FG Percentage (10 Made)

- 1. .619 (13-21) Northern Illinois (11/17/11)
- .615 (16-26) Maryland (2/25/17)
- 3. .611 (11-18) Rutgers (1/31/17)
- 4. .588 (10-17) Arkansas-Pine Bluff (12/22/13) .588 (10-17) Michigan (2/1/14)

Free Throws Made

- 1. 39 -- Indiana (2/21/17)
- 38 -- Omaha (11/10/13)
- **34 -- Green Bay (11/11/18)** 34 -- Illinois (2/28/18)
- 5. 33 -- Illinois (1/11/18)
- 32 -- Md. Eastern Shore (11/14/13)

Free Throws Attempted

- 1. 49 -- Omaha (11/10/13)
- 2. 47 -- Indiana (2/21/17)
- 3. 45 -- Green Bay (11/11/18)
- 43 -- UM Eastern Shore (11/14/13)
 - 43 -- Michigan State (1/28/14) 41 -- Illinois (2/28/18) 40 -- Illinois (1/11/18)
- 40 -- Penn State (2/15/14)

Free Throw Percentage (10 Made)

- 1. 1.000 (15-15) Virginia (3/27/13)
- 2. 1.000 (13-13) Purdue (12/28/16)
- 3. .929 (26-28) North Florida (12/22/14)
- .926 (25-27) Penn State (2/28/15) 5. .923 (12-13) Iowa State (12/12/14)
- 6. .917 (11-12) Michigan St (3/15/13)

Most Rebounds

- 1. 57 -- Md. Eastern Shore (11/14/13)
- 2. 56 -- UNC Wilmington (11/8/13)
 - 56 Brown (12/3/11)
 - 56 -- SC State (12/19/12)
- 54 -- Fairleigh Dickinson (12/9/13)
 - 54 -- Coppin State (12/22/12)

Most Assists

- 1. 34 -- Northern Illinois (12/29/17)
- 33 -- Savannah State (11/13/16)
- 3. 32 -- Central Arkansas (12/19/11)
- 4. 31 -- Coppin State (11/15/15)
- 26 -- Northern Illinois (11/17/11)
- 26 -- TCU (3/19/17)
- 25 -- Southern Utah (12/19/17)
 - 25 -- Alabama State (11/12/17)
 - 25 -- Abilene Christian (11/17/13)

- 1. 19 SIU Edwardsville (11/26/10)
- 2. 16 -- UMBC (12/6/14)
- 3. 15 -- Rutgers (1/31/17)
- 4. 14 -- Maryland (1/19/17)
 - 14 -- Marquette (11/19/15)
 - 14 -- Penn (11/22/13)
 - 14 Idaho St (12/4/10)
 - 14 Chicago St (11/11/11)
 - 13 -- Rutgers (2/19/15)
 - 13 IPFW (11/26/11)
 - 13 -- UT-Pan American (11/9/12)

Most Blocked Shots

- 1. 14 -- Drake (12/19/15) *
- 2. 13 -- Illinois (3/5/13)
- 3. 12 -- UNC Wilmington (11/8/13)
- 12 -- Northern Illinois (11/26/14)
- 5. 11 -- Michigan State (12/29/15) 6. 10 -- Penn State (2/15/14)
- 10 -- UT-Pan American (11/9/12)

Fewest Turnovers

- 1. 3 -- Temple (3/18/16)
- 3 -- Drake (12/19/15)
- 3. 4 -- Michigan (1/17/16) 4 -- Northwestern (2/15/15)
- 5 -- Stetson (12/5/16)
- 5 -- Davidson (3/20/15)
- 5 -- Abilene Christian (11/17/13)
- 5 -- Drake (12/7/13)
- 5 -- UTEP (11/29/13)
- 5 -- Purdue (3/2/14)
- 5 Boise St (12/22/11) * -- denotes school record

INDIVIDUAL

Most Points:

- 1. 42 -- Peter Jok vs. Memphis (11/26/16)
- 35 -- Peter Jok vs. Indiana (2/21/17)
- 34 -- Peter Jok vs. Nebraska (1/5/17) 33 -- Peter Jok vs. Omaha (12/3/16)
- 33 -- Matt Gatens vs. Wisconsin (2/23/12) 32 -- Isaiah Moss at Minnesota (2/21/18)
- 32 -- Jarrod Uthoff vs. Iowa State (12/10/15)
- 31 -- Devyn Marble vs. Oregon (3/18/12)

Field Goals Made

- 12 -- Isaiah Moss at Minnesota (2/21/18) 12 -- Jarrod Uthoff vs. Iowa State (12/10/15) 12 -- Matt Gatens vs Wisconsin (2/23/12) 12 -- Peter Jok vs. Nebraska (1/5/17) 11 -- Tyler Cook vs. Michigan State (2/6/18) 11 -- Tyler Cook at Nebraska (1/27/18) 11 -- Jarrod Uthoff vs. Michigan (3/5/16)

 - 11 -- Aaron White vs. Davidson (3/20/15
 - 11 -- Aaron White vs. Iowa State (12/13/13) 11 -- Peter Jok vs. Memphis (11/26/16) 11 -- Peter Jok vs. Seton Hall (11/17/16)

Field Goals Attempted

- 24 -- Devyn Marble vs. Wisconsin (1/5/14)
 24 -- Peter Jok vs. Nebraska (1/5/17)
 23 -- Devyn Marble vs. Xavier (11/28/13)
 23 -- Devyn Marble vs. Villanova (11/30/13)
 22 -- Tyler Cook vs. Michigan State (2/6/18)

- 3-Point FG Made
 1. 8 -- Peter Jok vs. Memphis (11/26/16)
 8 -- Jordan Bohannon vs. Maryland (2/25/17)
 - 7 -- Jordan Bohannon vs. N'western (2/25/18) 7 -- Jordan Bohannon vs Notre Dame (11/29/16)
 - 7 Jordan Bohannon vs TCU (3/19/17)

 - 7 Devyn Marble vs Oregon (3/18/12) 7 Matt Gatens vs Wisconsin (2/23/12) 7 Matt Gatens vs Indiana (2/19/12)

- 3-Point Field Goals Attempted
- 15 -- Jordan Bohannon at Notre Dame (12/3/16) 14 -- Jordan Bohannon vs. N'western (2/25/18)
- 12 -- Jordan Bohannon at Illinois (1/11/18)
- 12 -- Jordan Bohannon vs. Omaha (12/3/16)
- Free Throws Made

- 22 -- Peter Jok vs. Indiana (2/21/17) *
 14 -- Roy Devyn Marble vs. UNI (12/15/12)
 14 -- Aaron White vs. Texas (11/20/14)
 13 -- Tyler Cook vs. UAB (11/22/17) 13 -- Aaron White vs. Wisconsin (1/19/13)

- Most Rebounds:

 1. 18 -- Adam Woodbury vs. Wisconsin (2/24/16)
- 17 -- Aaron White vs. Iowa State (12/13/13) 16 -- Luka Garza vs. Wisconsin (1/23/18) 16 -- Gabriel Olaseni at Purude (1/24/15)
- 15 -- Tyler Cook vs. Wisconsin (11/30/18)
- 15 -- Jarrod Uthoff vs. Minnesota (2/14/16) 15 -- Adam Woodbury vs. Indiana (2/11/16) 15 -- Adam Woodbury vs. Penn State (2/3/16) 15 -- Aaron White vs. Omaha (11/10/13)

- **Most Assists**
- 13 -- Jordan Bohannon vs. TCU (3/19/17) 12 -- Mike Gesell vs. Minnesota (2/14/16)
 - 12 -- Mike Gesell vs. Coppin State (2/14/16) 12 -- Mike Gesell vs. Coppin State (11/15/15) 11 -- Jordan Bohannon vs. Wisconsin (1/23/18) 11 -- Jordan Bohannon vs. South Dakota (3/15/17) 11 -- Mike Gesell vs. Michigan (3/5/16) 11 -- Devyn Marble vs. Wisconsin (2/22/14) 11 -- Bryce Cartwright vs. Dayton (3/13/12) 10 -- Jordan Bohannon vs. Minnesota (1/30/18)

- 10 -- Jordan Boahnnon vs. Ohio State (1/4/18)
- 10 -- Jordan Bohannon vs. Indiana (3/9/17) 10 -- Mike Gesell vs. Nebraska (1/5/16) 10 -- Mike Gesell vs. Tenn. Tech (12/22/15)

- Most Steals
- Most Steals

 1. 7 -- Eric May vs. SIUE (11/26/10)

 2. 6 -- Jordan Bohannon vs. Pitt (11/27/18)

 6 -- Roy Devyn Marble vs. Penn (11/22/13)

 6 -- Eric May at Wake Forest (11/30/10)

 4. 5 -- Nicholas Baer vs. Drake (12/16/17)

 5 -- Isaiah Moss vs. Indiana (3/9/17)

 5 -- Isarped Cole at Mich St (3/2/11)

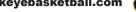
 - 5 -- Jarryd Cole at Mich St (3/2/11) 5 -- Matt Gatens vs. Idaho St (12/4/10) 5 -- Aaron White vs. North Florida (12/22/14)

5 -- Mike Gesell at Penn State (2/28/15)

- **Most Blocks** 7 -- Melsahn Basabe vs. Iowa St (12/10/10)
 7 -- Gabriel Olaseni vs. Illinois (3/5/13)
 6 -- Nicholas Baer at Nebraska (1/5/17)
 6 -- Jarrod Uthoff vs. Minnesota (2/14/16)
 6 -- Jarrod Uthoff vs. Michigan State (12/29/15)
 6 -- Nicholas Baer vs. Drake (12/19/15)
 6 -- Nicholas Baer vs. Drake (12/19/15)
- - -- Melsahn Basabe vs. Ohio St (1/4/11)









Game 1 - Iowa 77, UMKC 63

Official Basketball Box Score -- Game Totals -- Final Statistics UMKC vs Iowa 11/08/18 7:00 p.m. at Carver-Hawkeye Arena - Iowa City, IA

UMKC 63 • 0-2

		Total	3-Ptr		Reb	ooun	ds							
##	Player	FG-FGA	FG-FGA	FT-FTA	Off	Def	Tot	PF	TP	Α	TO	Blk	Stl	Min
04	Danny Dixon f	1-2	0-0	3-4	1	1	2	5	5	0	0	0	1	12
05	Jordan Giles f	2-6	1-3	0-0	0	3	3	3	5	1	1	0	1	26
30	Aleer Leek f	2-4	1-1	0-1	3	3	6	1	5	0	1	0	1	19
00	Xavier Bishop g	6-17	2-7	0-0	1	3	4	5	14	4	1	0	1	30
03	Brandon McKissic g	5-13	2-4	2-2	1	4	5	4	14	2	1	0	0	30
02	Rob Whitfield	3-13	2-8	0-0	0	2	2	3	8	1	2	0	3	31
12	Kaleb Roy	0-0	0-0	0-0	0	1	1	0	0	0	0	0	0	4
13	Jamel Allen	2-4	1-3	1-3	0	2	2	2	6	1	1	0	0	18
22	Brandon Suggs	0-0	0-0	0-0	1	1	2	2	0	0	2	0	3	18
25	Steve Dulley	1-3	0-1	2-2	1	0	1	1	4	0	0	0	1	4
33	Marvin Nesbitt Jr.	1-2	0-0	0-0	1	1	2	1	2	1	0	0	0	8
	Team				3	3	6				3			
	Totals	23-64	9-27	8-12	12	24	36	27	63	10	12	0	11	200

FG % 1st Half: 10-32 31.3% 2nd half: 13-32 40.6% Game: 23-64 35.9% 3FG % 1st Half: 3-14 21.4% 2nd half: 6-13 46.2% Game: 9-27 33.3% FT % 1st Half: 3-5 60.0% 2nd half: 5-7 71.4% Game: 8-12 66.7%

Deadball

Towa 77 • 1-0

		lotai	3-Ptr		. Kei	ooun	ıas į							
##	Player	FG-FGA	FG-FGA	FT-FTA	Off	Def	Tot	PF	TP	Α	TO	Blk	Stl	Min
55	Luka Garza f	2-5	0-2	4-4	1	2	3	2	8	0	1	0	0	17
25	Tyler Cook	4-7	0-1	4-7	3	5	8	3	12	5	2	3	0	30
03	Jordan Bohannon	2-6	1-5	7-8	0	4	4	3	12	3	4	0	0	25
04	Isaiah Moss	1-4	1-2	0-0	0	2	2	1	3	0	1	0	1	15
10	Joe Wieskamp	5-10	4-6	1-2	1	3	4	2	15	1	1	0	0	28
01	Maishe Dailey	3-6	1-4	4-4	0	0	0	0	11	2	2	0	0	21
15	Ryan Kriener	2-5	0-3	2-4	1	7	8	0	6	0	2	1	0	16
20	Riley Till	0-0	0-0	0-0	0	0	0	0	0	0	0	1	0	1
30	Connor McCaffery	1-2	0-1	5-5	0	0	0	1	7	3	0	0	0	19
35	Cordell Pemsl	0-0	0-0	0-0	1	1	2	2	0	1	2	0	0	13
51	Nicholas Baer	1-2	0-1	1-4	0	6	6	1	3	0	1	1	2	15
	Team				0	1	1							
	Totals	21-47	7-25	28-38	7	31	38	15	77	15	16	6	3	200

D-1-----

FG % 1st Half: 8-25 32.0% 2nd half: 13-22 59.1% Game: 21-47 44.7% 3FG % 1st Half: 5-17 29.4% 2nd half: 2-8 25.0% Game: 7-25 28.0% FT % 1st Half: 13-16 81.3% 2nd half: 15-22 68.2% Game: 28-38 73.7%

Officials: Terry Oglesby, Rob Riley, John Floyd Technical fouls: UMKC-None. Iowa-None. Attendance: 9317

Attendance: 9317
2K Empire Classic - Iowa City Regional Round - Game 1

Score by periods	1st	2nd	Total
UMKC	26	37	63
Iowa	34	43	77

Game 2 - Iowa 93, Green Bay

Official Basketball Box Score -- Game Totals -- Final Statistics Green Bay vs Iowa 11/11/18 2:00 pm at Carver-Hawkeye Arena - Iowa City, IA

_ . . _ _ .

Green Bay 82 • 1-2

			Total	3-Ptr		Reb	ooun	ds							
##	Player		FG-FGA	FG-FGA	FT-FTA	Off	Def	Tot	PF	TP	Α	TO	Blk	Stl	Min
10	ShanQuan Hemphill	f	4-5	0-0	0-1	3	1	4	3	8	0	0	0	1	20
01	Sandy Cohen III	g	7-12	2-6	1-2	0	6	6	3	17	8	3	1	3	37
21	Kameron Hankerson	g	2-6	1-4	2-2	1	1	2	2	7	1	3	0	1	20
24	Jevon Smith	g	0-0	0-0	1-2	0	2	2	3	1	2	2	0	0	12
33	Cody Schwartz	g	1-6	1-4	0-0	1	2	3	4	3	1	3	0	1	22
00	TJ Parham		0-3	0-2	0-0	1	0	1	0	0	0	0	0	1	6
02	Pj Pipes		2-8	0-4	2-2	0	0	0	4	6	0	2	0	1	14
11	JayQuan McCloud		3-10	2-5	0-0	1	1	2	2	8	3	2	1	0	25
12	Josh McNair		2-3	0-0	1-1	0	3	3	1	5	1	1	0	0	11
13	Trevian Bell		4-4	1-1	1-3	1	0	1	4	10	0	1	0	0	9
15	Manny Patterson		7-12	0-0	3-3	3	2	5	3	17	1	1	0	0	21
30	Hunter Crist		0-0	0-0	0-0	0	0	0	1	0	0	2	0	1	3
	Team					0	3	3							
	Totals		32-69	7-26	11-16	11	21	32	30	82	17	20	2	9	200

FG % 1st Half: 18-40 45.0% 2nd half: 14-29 48.3% Game: 32-69 46.4% 3FG % 1st Half: 5-16 31.3% 2nd half: 2-10 20.0% Game: 7-26 26.9% FT% 1st Half: 5-9 55.6% 2nd half: 6-7 85.7% Game: 11-16 68.2%

Iowa 93 • 2-0

		Total	3-PLF		Rei	Journ	us							
##	Player	FG-FGA	FG-FGA	FT-FTA	Off	Def	Tot	PF	TP	Α	TO	Blk	Stl	Min
55	Luka Garza f	8-12	0-1	1-3	1	4	5	2	17	2	1	3	2	26
25	Tyler Cook c	4-6	0-0	9-11	1	5	6	2	17	1	6	0	3	25
03	Jordan Bohannon g	4-8	3-6	2-3	0	4	4	1	13	3	0	0	1	36
04	Isaiah Moss g	0-5	0-3	3-4	0	1	1	1	3	2	2	0	1	16
10	Joe Wieskamp g	3-6	0-2	4-4	3	4	7	2	10	2	4	0	0	31
01	Maishe Dailey	0-2	0-1	2-2	0	2	2	1	2	3	2	0	0	14
15	Ryan Kriener	3-5	1-2	1-2	0	1	1	1	8	0	0	0	0	8
30	Connor McCaffery	2-4	0-1	7-8	0	1	1	3	11	3	1	0	2	25
51	Nicholas Baer	3-5	1-2	5-8	1	5	6	2	12	0	1	1	1	19
	Team				2	3	5							
	Totals	27-53	5-18	34-45	8	30	38	15	93	16	17	4	10	200

FG % 1st Half: 14-28 50.0% 2nd half: 13-25 52.0% Game: 27-53 50.9% 3FG % 1st Half: 1-8 12.5% 2nd half: 4-10 40.0% Game: 5-18 27.8% FT % 1st Half: 18-24 75.0% 2nd half: 16-21 76.2% Game: 34-45 75.0%

Officials: Paul Szelc, Rob Kueneman, Kelly Pfeifer Technical fouls: Green Bay-None. Iowa-None. Attendance: 10597 2K Empire Classic - Iowa City Regional Round - Game 2

Score by periods	1st	2nd	Total
Green Bay	46	36	82
Iowa	47	46	93

Game 3 - Iowa 77, #13 Oregon 69

Official Basketball Box Score -- Game Totals -- Final Statistics Iowa vs Oregon 11/15/18 9:35 p.m. at Madison Square Garden - New York, NY

Iowa 77 • 3-0

			Total	3-Ptr											
##	Player		FG-FGA	FG-FGA	FT-FTA	Off	Def	Tot	PF	TP	Α	TO	Blk	StI	Min
03	Bohannon, Jordan	f	3-8	1-5	9-10	0	4	4	2	16	8	4	0	2	34
04	Moss, Isaiah	f	2-5	2-5	2-2	0	3	3	2	8	2	1	0	0	17
10	Joe Wieskamp	f	1-6	1-4	1-2	0	3	3	2	4	0	3	1	0	27
55	Luka Garza	f	3-5	2-2	4-4	2	5	7	3	12	0	1	0	0	25
25	Tyler Cook	g	3-8	0-0	3-4	2	8	10	3	9	0	4	0	1	29
01	Dailey, Maishe		1-2	1-2	0-1	0	3	3	2	3	1	0	0	1	14
15	Ryan Kriener		4-8	1-3	2-2	0	3	3	0	11	0	0	1	1	17
20	Riley Till		0-0	0-0	0-0	3	0	3	0	0	1	0	1	0	6
30	Connor McCaffery		1-3	1-1	4-4	0	1	1	4	7	1	1	0	0	15
51	Nicholas Baer		1-7	1-7	4-4	2	2	4	2	7	0	0	0	1	16
	Team					3	1	4							
	Totals		19-52	10-29	29-33	12	33	45	20	77	13	14	3	6	200

FG % 1st Half: 15-31 48.4% 2nd half: 4-21 19.0% Game: 19-52 36.5% 3FG % 1st Half: 8-17 47.1% 2nd half: 2-12 16.7% Game: 19-52 34.5% FT % 1st Half: 1-3 33.3% 2nd half: 28-30 93.3% Game: 29-93 87.9%

Oregon 69 • 2-1

			Total	3-Ptr		Reb	oun	ds .							
##	Player		FG-FGA	FG-FGA	FT-FTA	Off	Def	Tot	PF	TP	Α	TO	Blk	Stl	Min
13	WHITE,PAUL	f	3-13	0-4	1-2	1	6	7	1	7	2	0	1	1	35
14	WOOTEN,KENNY	f	1-4	0-0	0-0	2	4	6	4	2	0	1	0	0	14
01	BOL,BOL	С	5-11	0-1	4-6	3	4	7	1	14	1	0	4	0	25
03	PRITCHARD, PAYTON	g	1-9	0-4	3-6	1	5	6	5	5	5	2	0	0	35
04	AMIN,EHAB	g	7-16	5-8	6-7	1	0	1	2	25	1	3	1	3	29
00	RICHARDSON, WILL		0-1	0-0	0-0	0	1	1	2	0	1	2	0	2	18
10	BAILEY JR, VICTOR		4-8	1-2	3-3	1	1	2	4	12	1	0	0	1	20
24	KIGAB,ABU		2-2	0-0	0-0	2	0	2	3	4	4	0	0	1	18
33	OKORO,FRANCIS		0-0	0-0	0-0	1	0	1	2	0	0	0	0	0	6
	Team					0	2	2							
	Totals		23-64	6-19	17-24	12	23	35	24	69	15	8	6	8	200

FG % 1st Half: 8-33 24.2% 2nd half: 15-31 48.4% Game: 23-64 35.9% 3FG % 1st Half: 2-11 18.2% 2nd half: 4-8 50.0% Game: 6-19 31.6% FT% 1st Half: 10-13 76.9% 2nd half: 7-11 63.6% Game: 17-24 70.8%

Officials: Larry Scirotto, Bill Ek, Lewis Garrison Technical fouls: Iowa-None. Oregon-None. Attendance: 14417 2K Empire Classic

Score by periods	1st	2nd	Total
Iowa	39	38	77
Oregon	28	41	69

Game 4 - Iowa 91, Connecticut 72

Official Basketball Box Score -- Game Totals -- Final Statistics Connecticut vs Iowa 11/16/18 7 p.m. at Madison Square Garden - New York, NY

Connecticut 72 • 3-1

			lotal	3-Ptr		Rel	oour	ds .							
##	Player		FG-FGA	FG-FGA	FT-FTA	Off	Def	Tot	PF	TP	Α	TO	Blk	Stl	Min
12	POLLEY,TYLER	f	2-7	0-1	0-0	2	1	3	4	4	0	1	0	1	20
25	CARLTON, JOSH	f	0-2	0-0	2-2	1	1	2	1	2	0	1	0	0	10
01	VITAL, CHRISTIAN	g	3-7	1-3	3-5	0	0	0	5	10	1	2	0	1	23
03	GILBERT, ALTERIQUE	g	5-14	1-9	1-2	0	5	5	2	12	4	4	0	2	33
04	ADAMS, JALEN	g	8-18	2-6	2-2	1	1	2	2	20	2	3	0	1	37
00	COBB,ERIC		7-8	0-0	2-3	6	1	7	4	16	0	1	0	2	23
02	SMITH,TARIN		2-9	0-6	0-1	0	2	2	1	4	1	2	0	4	29
05	WHALEY,ISAIAH		0-0	0-0	0-0	0	0	0	2	0	0	0	0	0	3
10	ADAMS, BRENDAN		1-2	0-1	0-0	1	1	2	0	2	2	0	0	0	10
14	YAKWE,KASSOUM		1-2	0-0	0-0	1	1	2	3	2	0	0	0	0	10
22	WILLIAMS,KWINTIN		0-0	0-0	0-0	0	0	0	0	0	0	0	0	0	1
45	AIYEGBUSI,TEMI		0-0	0-0	0-0	0	0	0	0	0	0	0	0	0	1
	Team					4	2	6				1			
	Totals		29-69	4-26	10-15	16	15	31	24	72	10	15	0	11	200

FG % 1st Half: 11-30 36.7% 2nd half: 18-39 46.2% Game: 29-69 42.0% 3FG % 1st Half: 0-8 0.0% 2nd half: 4-18 22.2% Game: 4-26 15.4% FT % 1st Half: 5-8 62.5% 2nd half: 5-7 71.4% Game: 10-15 66.7%

Iowa 91 • 4-0

			Total	3-Ptr		Rel	ooun	ds .							
##	Player		FG-FGA	FG-FGA	FT-FTA	Off	Def	Tot	PF	TP	Α	TO	Blk	Stl	Min
03	BOHANNON, JORDAN	f	1-4	0-2	5-6	0	1	1	3	7	2	1	0	0	23
04	MOSS,ISAIAH	f	2-6	2-3	2-2	0	1	1	3	8	0	2	0	1	17
10	Joe Wieskamp	f	0-2	0-1	1-2	1	4	5	2	1	1	3	0	2	19
55	Luka Garza	f	7-14	2-5	6-6	3	3	6	1	22	0	2	1	0	31
25	Tyler Cook	g	10-14	0-0	6-10	3	5	8	1	26	2	2	0	1	38
01	DAILEY, MAISHE		0-1	0-1	0-0	0	0	0	0	0	2	1	0	0	13
15	Ryan Kriener		3-4	0-0	0-0	2	0	2	2	6	1	1	0	0	10
30	Connor McCaffery		5-8	0-1	9-11	1	2	3	3	19	5	1	0	0	29
51	Nicholas Baer		1-4	0-0	0-0	3	5	8	0	2	1	4	1	1	20
	Team					3	6	9				1			
	Totals		29-57	4-13	29-37	16	27	43	15	91	14	18	2	5	200

FG % 1st Half: 14-31 45.2% 2nd half: 15-26 57.7% Game: 29-57 50.9% 3FG % 1st Half: 4-10 40.0% 2nd half: 0-3 0.0% Game: 4-13 30.8% FT % 1st Half: 11-17 64.7% 2nd half: 18-20 90.0% Game: 29-37 78.4%

Officials: Terry Oglesby, Bo Boroski, Brandon Cruz Technical fouls: Connecticut-TEAM. Iowa-TEAM. Attendance: 10909 2K EMPIRE CLASSIC-CHAMPIONSHIP CLASSIC

All Tournament Team- Jalen Carey Syracuse, Bol Bol Oregon, Eric Cobb UConn Tyler Cook Iowa, Luka Garza -MVP-Iowa

Score by periods 1st 2nd Total

 Connecticut
 27
 45
 72

 Iowa
 43
 48
 91
 Last FG - UCONN 2nd-00:31, IOWA 2nd-00:04. Largest lead - UCONN by 2 1st-19:01, IOWA by 25 2nd-07:04. UCONN led for 01:57. IOWA led for 36:25. Game was tied for 01:38.









Deadball Rebounds

Game 5 - Iowa 105, Alabama State 78

Official Basketball Box Score -- Game Totals -- Final Statistics Alabama St. vs Iowa

11/21/18 7:37 p.m. at Carver-Hawkeye Arena - Iowa City, IA

Alahama St. 78 ● 2-3

		Total	3-Ptr		Reb	ooun	ds							
##	Player	FG-FGA	FG-FGA	FT-FTA	Off	Def	Tot	PF	TP	Α	TO	Blk	Stl	Min
15	Fausto Pichardo	5-9	0-0	2-5	10	3	13	5	12	0	3	0	1	17
24	Branden Johnson	3-5	0-0	0-2	1	5	6	2	6	0	2	0	0	23
10	Jacoby Ross	5-10	4-7	0-0	0	1	1	1	14	5	4	0	1	25
11	Austin Rogers	1-5	0-2	0-1	0	0	0	0	2	5	0	0	0	18
12	Reginald Gee	6-12	4-7	0-0	1	2	3	2	16	2	1	0	0	30
01	Therrell Gosier	0-0	0-0	0-0	0	0	0	1	0	0	0	0	0	5
02	Kevin Holston	1-1	0-0	0-0	0	0	0	0	2	0	2	0	0	2
03	Gene Davis	1-2	0-1	0-0	0	2	2	4	2	4	2	0	0	16
04	Leon Daniels	1-6	1-4	0-0	1	1	2	0	3	1	2	0	0	13
05	Tobi Ewuosho	2-8	0-3	0-0	2	3	5	0	4	1	1	1	1	22
13	AJ Farrar	2-4	1-3	0-0	1	2	3	0	5	0	0	0	0	7
14	Ed Jones	6-11	0-2	0-0	0	2	2	4	12	1	1	0	0	22
	Team				1	2	3							
	Totals	33-73	10-29	2-8	17	23	40	19	78	19	18	1	3	200

FG % 1st Half: 16-34 47.1% 2nd half: 17-39 43.6% Game: 33-73 45.2% 3FG % 1st Half: 4-13 30.8% 2nd half: 6-16 37.5% Game: 10-29 34.5% FT% 1st Half: 1-3 33.3% 2nd half: 1-5 20.0% Game: 28 25.0%

Total 3-Ptr

Deadball Rebounds

Iowa 105 • 5-0

		iotai	J-F (I		I/CI	Journ	us							
##	Player	FG-FGA	FG-FGA	FT-FTA	Off	Def	Tot	PF	TP	Α	TO	Blk	Stl	Min
55	Luka Garza f	8-8	1-1	5-6	2	2	4	2	22	1	1	2	2	21
25	Tyler Cook c	6-11	0-2	4-4	0	2	2	0	16	3	3	0	0	22
03	Jordan Bohannon g	0-2	0-1	0-0	0	2	2	0	0	3	1	0	0	20
04	Isaiah Moss g	6-9	3-4	0-0	0	2	2	0	15	0	0	0	2	20
10	Joe Wieskamp g	6-7	2-3	6-7	1	4	5	2	20	3	0	0	1	20
00	Michael Baer	1-2	0-0	1-2	0	1	1	1	3	0	0	0	0	3
01	Maishe Dailey	2-5	1-4	3-3	0	3	3	0	8	1	0	0	0	20
13	Austin Ash	1-3	1-3	0-0	0	1	1	1	3	0	0	0	0	7
15	Ryan Kriener	3-4	1-1	1-1	1	2	3	2	8	1	0	2	1	16
20	Riley Till	0-3	0-2	1-2	0	2	2	3	1	0	1	0	0	16
24	Nicolas Hobbs	0-0	0-0	0-0	0	0	0	0	0	0	0	0	0	2
30	Connor McCaffery	3-4	0-0	3-4	0	1	1	2	9	7	2	0	1	22
51	Nicholas Baer	0-3	0-2	0-0	0	3	3	0	0	1	0	1	1	11
	Team				0	1	1							
	Totals	36-61	9-23	24-29	4	26	30	13	105	20	8	- 5	8	200

Rehounds

FG % 1st Half: 23-35 65.7% 2nd half: 13-26 50.0% Game: 36-61 59.0% 3FG % 1st Half: 8-15 53.3% 2nd half: 1-8 12.5% Game: 9-23 39.1% FT % 1st Half: 14-15 93.3% 2nd half: 10-14 71.4% Game: 24-29 82.8%

Officials: Edwin Young, Brandon Cruz, Chris Beaver Technical fouls: Alabama St.-None. Iowa-None. Attendance: 12939

Score by periods	1st	2nd	Total
Alabama St.	37	41	78
Iowa	68	37	105

Last FG - ASU 2nd-00:21, IOWA 2nd-01:49. Largest lead - ASU None, IOWA by 38 2nd-04:17. ASU led for 00:00. IOWA led for 39:46. Game was tied for 00:14.

	In	Off	2nd	Fast	
Points	Paint	T/O	Chance	Break	Bench
ASU	42	0	14	9	28
IOWA	52	29	6	25	32

Score tied - 0 times. Lead changed - 0 times.

Game 7 - Wisconsin 72, Iowa 66

Official Basketball Box Score -- Game Totals -- Final Statistics 11/30/18 7:11 p.m. at Carver-Hawkeye Arena - Iowa City, IA

Wisconsin 72 • 7-1, 1-0

			Total	3-Ptr		Re	bour	ıds							
##	Player		FG-FGA	FG-FGA	FT-FTA	Off	Def	Tot	PF	TP	Α	TO	Blk	Stl	Min
22	Ethan Happ	f	6-10	0-0	1-4	0	7	7	5	13	5	2	1	2	32
35	Nate Reuvers	f	1-3	0-2	0-0	0	2	2	4	2	0	1	0	0	12
00	D'Mitrik Trice	g	6-14	4-8	4-4	0	7	7	3	20	1	3	0	1	36
21	Khalil Iverson	g	2-3	0-0	3-4	1	2	3	3	7	2	1	0	1	23
34	Brad Davison	g	3-8	1-4	2-2	1	3	4	3	9	1	1	0	0	27
01	Brevin Pritzl		5-9	2-6	0-0	1	3	4	1	12	0	0	0	1	29
02	Aleem Ford		2-4	0-1	0-0	1	0	1	4	4	1	0	0	0	11
12	Trevor Anderson		1-1	0-0	0-0	0	0	0	0	2	0	0	0	0	3
13	Tai Strickland		0-0	0-0	0-0	0	0	0	1	0	0	1	0	0	1
15	Charles Thomas IV		0-0	0-0	0-0	0	1	1	0	0	0	0	0	0	3
23	Kobe King		1-4	1-3	0-0	0	2	2	0	3	3	0	0	0	23
	Team					1	0	1							
	Totals		27-56	8-24	10-14	-5	27	32	24	72	13	9	1	- 5	200

FG % 1st Half: 11-25 44.0% 2nd half: 16-31 51.6% Game: 27-56 48.2% 3FG % 1st Half: 3-11 27.3% 2nd half: 5-13 38.5% Game: 8-24 33.3% FT % 1st Half: 2-5 40.0% 2nd half: 8-9 88.9% Game: 10-14 71.4%

Deadball Rebounds

Iowa 66 • 6-1, 0-1

			Total	3-Ptr		Rel	ooun	ds .							
##	Player		FG-FGA	FG-FGA	FT-FTA	Off	Def	Tot	PF	TP	Α	TO	Blk	Stl	Min
55	Luka Garza	f	4-8	0-3	3-4	1	2	3	4	11	2	1	0	0	24
25	Tyler Cook	С	8-15	0-0	3-4	6	9	15	3	19	4	4	0	0	37
03	Jordan Bohannon	g	3-12	3-8	2-2	0	3	3	1	11	0	0	0	0	33
04	Isaiah Moss	g	1-5	0-3	0-0	0	1	1	2	2	1	1	0	0	12
10	Joe Wieskamp	g	3-11	1-4	1-1	1	7	8	3	8	0	0	1	1	33
01	Maishe Dailey		0-0	0-0	0-0	0	1	1	0	0	0	0	0	0	9
15	Ryan Kriener		0-1	0-1	1-2	0	0	0	1	1	0	2	0	0	7
30	Connor McCaffery		2-3	0-1	2-2	0	1	1	1	6	1	1	0	0	22
51	Nicholas Baer		2-4	2-4	2-4	3	3	6	1	8	1	2	3	1	23
	Team					0	0	0							
	Totals		23-59	6-24	14-19	11	27	38	16	66	9	11	4	2	200

FG % 1st Half: 11-30 36.7% 2nd half: 12-29 41.4% Game: 23-59 39.0% 3FG % 1st Half: 2-12 16.7% 2nd half: 4-12 33.3% Game: 6-24 25.0% FT % 1st Half: 3-4 75.0% 2nd half: 11-15 73.3% Game: 14-19 73.7%

Officials: Steve McJunkins,Bill Ek,Bo Boroski Technical fouls: Wisconsin-None. Iowa-None. Attendance: 15056

Score by periods	1st	2nd	Total
Wisconsin	27	45	72
Iowa	27	39	66

Last FG - WISC 2nd-00:20, IOWA 2nd-00:16. Largest lead - WISC by 6 1st-06:32, IOWA by 8 2nd-12:56. WISC led for 19:31. IOWA led for 16:02. Game was tied for 04:27.

Off 2nd Fast T/O Chance Break Bench 13 4 8 21 7 15 18 15

Game 6 - Iowa 69, Pittsburgh 68

Official Basketball Box Score -- Game Totals -- Final Statistics 11/27/18 8:05 p.m. at Carver-Hawkeye Arena - Iowa City, IA

T-4-1 2 Dt...

Pittsburgh 68 • 6-1

		Total	3-PLF		Rei	oour	ius							
##	Player	FG-FG/	FG-FGA	FT-FTA	Off	Def	Tot	PF	TP	Α	TO	Blk	Stl	Min
15	Kene Chukwuka	4-5	1-2	0-0	2	1	3	4	9	0	0	1	0	23
01	Xavier Johnson	6-14	2-5	4-5	0	4	4	5	18	6	6	0	1	40
02	Trey McGowens	3-6	2-3	2-2	0	5	5	2	10	1	3	0	1	31
03	Malik Ellison	2-4	0-1	0-0	1	2	3	3	4	1	2	0	0	19
05	Au'diese Toney	2-3	0-0	0-0	0	3	3	3	4	0	2	0	0	11
04	Jared Wilson-Frame	3-6	1-2	0-0	0	5	5	3	7	0	3	0	1	19
11	Sidy N'Dir	3-11	2-5	1-4	2	3	5	1	9	3	0	0	1	32
13	Khameron Davis	1-2	0-1	0-0	0	1	1	1	2	0	0	0	1	8
21	Terrell Brown	2-4	0-0	1-2	1	5	6	1	5	2	1	1	0	17
	Team				1	1	2							
	Totals	26-55	8-19	8-13	7	30	37	23	68	13	17	2	5	200

FG % 1st Half: 19-31 61.3% 2nd half: 7-24 29.2% 3FG % 1st Half: 5-11 45.5% 2nd half: 3-8 37.5% FT % 1st Half: 3-3 100.0 2nd half: 5-10 50.0% Game: 8-19 42.1% Game: 8-13 61.5%

Deadball Rebounds

Iowa 69 • 6-0

		Total	3-Ptr		Rel	ooun	ıds							
##	Player	FG-FGA	FG-FGA	FT-FTA	Off	Def	Tot	PF	TP	Α	TO	Blk	Stl	Min
55	Luka Garza f	2-4	1-1	0-0	0	2	2	2	5	2	1	0	0	17
25	Tyler Cook c	1-5	0-1	7-12	5	3	8	1	9	3	0	1	0	31
03	Jordan Bohannon g	4-12	3-9	1-2	0	2	2	3	12	2	3	0	6	37
04	Isaiah Moss g	0-3	0-2	4-4	1	0	1	4	4	1	4	1	1	16
10	Joe Wieskamp g	7-13	4-8	0-0	2	9	11	1	18	0	1	2	1	34
01	Maishe Dailey	1-5	1-4	1-1	0	1	1	0	4	0	1	0	0	18
15	Ryan Kriener	0-0	0-0	0-0	0	1	1	2	0	0	1	0	2	9
30	Connor McCaffery	0-3	0-1	1-2	0	2	2	3	1	4	0	0	0	20
51	Nicholas Baer	4-7	3-5	5-7	2	3	5	2	16	0	2	0	1	18
	Team				0	3	3				1			
	Totals	19-52	12-31	19-28	10	26	36	18	69	12	14	4	11	200

FG % 1st Half: 11-26 42.3% 2nd half: 8-26 30.8% 3FG % 1st Half: 8-15 53.3% 2nd half: 4-16 25.0% FT % 1st Half: 10-13 76.9% 2nd half: 9-15 60.0%

Deadball Rebounds

Officials: Courtney Green,Rob Kueneman,Larry Scirotto Technical fouls: Pittsburgh-None. Iowa-None. Attendance: 10158
ACC/Big Ten Challenge

Score by periods	1st	2nd	Total
Pittsburgh	46	22	68
Iowa	40	29	69

Last FG - PITT 2nd-01:09, IOWA 2nd-04:47. Largest lead - PITT by 7 1st-00:56, IOWA by 4 1st-16:41. PITT led for 20:26. IOWA led for 14:23. Game was tied for 04:52.

Off 2nd Fast T/O Chance Break Bench 21 6 13 23 9 9 11 21

Score tied - 9 times. Lead changed - 14 times.

Game 8 - Michigan State 90, Iowa 68

Official Basketball Box Score -- Game Totals -- Final Statistics Iowa State vs Iowa 12/06/18 7:00 p.m. at Carver-Hawkeye Arena - Iowa City, IA

Iowa State 84 • 7-2

			Total	3-Ptr		Rel	ooun	ds .							
##	Player		FG-FGA	FG-FGA	FT-FTA	Off	Def	Tot	PF	TP	Α	TO	Blk	Stl	Min
12	Michael Jacobson	f	4-8	1-2	3-5	2	0	2	4	12	1	1	0	1	24
01	Nick Weiler-Babb	g	2-5	1-3	3-7	1	1	2	2	8	3	1	0	0	40
03	Marial Shayok	g	7-15	1-5	4-6	2	1	3	3	19	2	4	0	3	37
11	Talen Horton-Tucker	g	9-19	0-4	3-4	2	4	6	4	21	2	3	0	2	28
22	Tyrese Haliburton	g	3-6	2-5	2-3	0	1	1	1	10	5	1	0	3	36
02	Cameron Lard		1-3	0-0	1-2	2	1	3	5	3	1	0	1	0	11
04	George Conditt		0-0	0-0	2-2	1	1	2	1	2	0	0	1	1	7
23	Zoran Talley Jr.		2-4	0-1	0-0	0	1	1	0	4	0	0	0	1	11
24	Terrence Lewis		2-4	1-3	0-0	0	0	0	1	5	0	0	0	0	6
	Team					3	1	4				1			
	Totals		30-64	6-23	18-29	13	11	24	21	84	14	11	2	11	200

FG % 1st Half: 14-33 42.4% 2nd half: 16-31 51.6% Game: 30-64 46.9% 3FG % 1st Half: 4-13 30.8% 2nd half: 2-10 20.0% Game: 6-23 26.1% FT% 1st Half: 6-9 66.7% 2nd half: 12-20 60.0% Game: 18-29 62.1%

Iowa 98 • 7-2

		Total	3-Ptr		Rel	boun	ds							
##	Player	FG-FG	A FG-FGA	FT-FTA	Off	Def	Tot	PF	TP	Α	TO	Blk	Stl	Min
55	Luka Garza	2-6	0-1	0-0	1	3	4	2	4	0	2	0	0	16
25	Tyler Cook	12-16	0-0	2-4	7	4	11	0	26	2	4	0	0	36
03	Jordan Bohannon	2-7	1-5	2-2	1	1	2	3	7	5	2	0	0	26
04	Isaiah Moss	8-12	4-5	0-0	0	7	7	3	20	2	1	0	2	31
10	Joe Wieskamp	2-5	0-2	3-5	1	0	1	2	7	2	2	0	0	22
01	Maishe Dailey	0-0	0-0	0-0	0	2	2	2	0	1	0	0	0	4
15	Ryan Kriener	0-1	0-0	0-0	0	1	1	1	0	0	0	0	0	4
30	Connor McCaffery	2-5	0-0	8-8	1	2	3	3	12	5	2	1	0	21
35	Cordell Pemsl	2-3	0-0	4-4	2	4	6	3	8	1	3	1	0	16
51	Nicholas Baer	5-6	4-5	0-0	4	3	7	2	14	3	2	0	1	24
	Team				0	0	0							
	Totals	35-6	9-18	19-23	17	27	44	21	98	21	18	2	3	200

FG % 1st Half: 17-30 56.7% 2nd half: 18-31 58.1% Game: 35-61 57.4% 3FG % 1st Half: 6-10 60.0% 2nd half: 3-8 37.5% Game: 9-18 50.0% FT % 1st Half: 5-6 83.3% 2nd half: 14-17 82.4% Game: 19-23 82.6%

Deadball Rebounds

Officials: Mike Eades,Keith Kimble,Terry Wymer Technical fouls: Iowa State-Michael Jacobson. Iowa-Connor McCaffery; Cordell Pemsl. Attendance: 13414 Iowa Corn Cy-Hawk Series

 1st
 2nd
 Total

 38
 46
 84

 45
 53
 98
 Score by periods Iowa State

Last FG - ISU 2nd-00:07, IOWA 2nd-00:12. Largest lead - ISU by 4 1st-18:53, IOWA by 20 2nd-11:59. ISU led for 05:50. IOWA led for 32:35. Game was tied for 01:35.

Score tied - 2 times. Lead changed - 3 times.









Game 9 - Iowa 98, Iowa State 84

Official Basketball Box Score -- Game Totals -- Final Statistics Iowa State vs Iowa 12/06/18 7:00 p.m. at Carver-Hawkeye Arena - Iowa City, IA

Iowa State 84 • 7-2

			Total	3-Ptr		Rel	ooun	ds .							
##	Player		FG-FGA	FG-FGA	FT-FTA	Off	Def	Tot	PF	TP	Α	TO	Blk	Stl	Min
12	Michael Jacobson	f	4-8	1-2	3-5	2	0	2	4	12	1	1	0	1	24
01	Nick Weiler-Babb	g	2-5	1-3	3-7	1	1	2	2	8	3	1	0	0	40
03	Marial Shayok	g	7-15	1-5	4-6	2	1	3	3	19	2	4	0	3	37
11	Talen Horton-Tucker	g	9-19	0-4	3-4	2	4	6	4	21	2	3	0	2	28
22	Tyrese Haliburton	g	3-6	2-5	2-3	0	1	1	1	10	5	1	0	3	36
02	Cameron Lard		1-3	0-0	1-2	2	1	3	5	3	1	0	1	0	11
04	George Conditt		0-0	0-0	2-2	1	1	2	1	2	0	0	1	1	7
23	Zoran Talley Jr.		2-4	0-1	0-0	0	1	1	0	4	0	0	0	1	11
24	Terrence Lewis		2-4	1-3	0-0	0	0	0	1	5	0	0	0	0	6
	Team					3	1	4				1			
	Totals		30-64	6-23	18-29	13	11	24	21	84	14	11	2	11	200

FG % 1st Half: 14-33 42.4% 2nd half: 16-31 51.6% Game: 30-64 46.9% 3FG % 1st Half: 4-13 30.8% 2nd half: 2-10 20.0% Game: 6-23 26.1% FT % 1st Half: 6-9 66.7% 2nd half: 12-20 60.0% Game: 18-29 62.1%

Iowa 98 ● 7-2

		lotai	3-Ptr		Ker	ooun	as							
##	Player	FG-FGA	FG-FGA	FT-FTA	Off	Def	Tot	PF	TP	Α	TO	Blk	Stl	Min
55	Luka Garza f	2-6	0-1	0-0	1	3	4	2	4	0	2	0	0	16
25	Tyler Cook c	12-16	0-0	2-4	7	4	11	0	26	2	4	0	0	36
03	Jordan Bohannon g	2-7	1-5	2-2	1	1	2	3	7	5	2	0	0	26
04	Isaiah Moss g	8-12	4-5	0-0	0	7	7	3	20	2	1	0	2	31
10	Joe Wieskamp g	2-5	0-2	3-5	1	0	1	2	7	2	2	0	0	22
01	Maishe Dailey	0-0	0-0	0-0	0	2	2	2	0	1	0	0	0	4
15	Ryan Kriener	0-1	0-0	0-0	0	1	1	1	0	0	0	0	0	4
30	Connor McCaffery	2-5	0-0	8-8	1	2	3	3	12	5	2	1	0	21
35	Cordell Pemsl	2-3	0-0	4-4	2	4	6	3	8	1	3	1	0	16
51	Nicholas Baer	5-6	4-5	0-0	4	3	7	2	14	3	2	0	1	24
	Team				0	0	0							
	Totals	25 61	0.10	10 22	17	27	11	21	00	21	10	2	3	200

FG % 1st Half: 17-30 56.7% 2nd half: 18-31 58.1% Game: 35-61 57.4% 3FG % 1st Half: 6-10 60.0% 2nd half: 3-8 37.5% Game: 9-18 50.0% FT % 1st Half: 5-6 83.3% 2nd half: 14-17 82.4% Game: 19-23 82.6%

Officials: Mike Eades,Keith Kimble,Terry Wymer Technical fouls: Iowa State-Michael Jacobson. Iowa-Connor McCaffery; Cordell Pemsl. Attendance: 13414 Iowa Corn Cy-Hawk Series

Score by periods	1st	2nd	Total
Iowa State	38	46	84
Iowa	45	53	98

Last FG - ISU 2nd-00:07, IOWA 2nd-00:12. Largest lead - ISU by 4 1st-18:53, IOWA by 20 2nd-11:59. ISU led for 05:50. IOWA led for 32:35. Game was tied for 01:35.

| In Off 2nd Fast | Points | Paint | T/O | Chance Break | Bench | ISU | 46 | 24 | 13 | 8 | 14 | IOWA | 42 | 11 | 21 | 18 | 34 |

Score tied - 2 times. Lead changed - 3 times.





2018-19 IOWA HAWKEYES RADIO/TV ROSTER



#0 MICHAEL BAER F, 6-6, 200, So.



#1 MAISHE DAILEY G, 6-7, 200, Jr.



JACK NUNGE F, 6-11, 235, So.



#3 JORDAN BOHANNON G, 6-1, 185, Jr.



#4 ISAIAH MOSS G, 6-5, 208, RS-Jr.



#5 CJ FREDRICK G, 6-3, 190, Fr.



#10 JOE WIESKAMP G, 6-6, 205, Fr.



#13 AUSTIN ASH G, 6-2, 170, RS-Fr.



#15 RYAN KRIENER F, 6-9, 255, Jr.



#20 RILEY TILL F, 6-7, 205, RS-So.



#24 NICOLAS HOBBS G, 6-2, 200, So.



#25 TYLER COOK F, 6-9, 250, Jr.



#30 CONNOR MCCAFFERY G, 6-5, 205, RS-Fr.



#35 CORDELL PEMSL F, 6-8, 230, Jr.



#51 NICHOLAS BAER F, 6-7, 218, RS-Sr.



#55 LUKA GARZA F, 6-11, 245, So.



FRAN MCCAFFERY Head Coach



KIRK SPERAW Assistant Coach



SHERMAN DILLARD
Assistant Coach



ANDREW FRANCIS
Assistant Coach

IOWA HAWKEYE BASKETBALL Iowa Combined Team Statistics (as of Dec 06, 2018) All games

RECORD:	OVERALL	HOME	AWAY	NEUTRAL
ALL GAMES	7-2	5-1	0-1	2-0
CONFERENCE	0-2	0-1	0-1	0-0
NON-CONFERENCE	7-0	5-0	0-0	2-0

					Total		3-Poi	nt	F-Thro	W		Rebou	nds									
##	Player	gp-gs	min	avg	fg-fga	fg%	3fg-fga	3fg%	ft-fta	ft%	off	def	tot	avg	pf	dq	а	to	blk	stl	pts	avg
25	Tyler Cook	9-9	285	31.7	54-95	.568	0-4	.000	41-61	.672	28	48	76	8.4	17	0	23	27	4	7	149	16.6
55	Luka Garza	9-9	199	22.1	37-72	.514	7-19	.368	27-31	.871	17	26	43	4.8	21	0	10	12	7	4	108	12.0
10	Joe Wieskamp	9-9	237	26.3	29-65	.446	12-31	.387	21-30	.700	12	36	48	5.3	18	0	10	16	5	7	91	10.1
03	Jordan Bohannon	9-9	259	28.8	23-71	.324	14-48	.292	29-35	.829	1	22	23	2.6	17	0	26	16	0	9	89	9.9
04	Isaiah Moss	9-9	177	19.7	24-57	.421	14-30	.467	14-15	.933	2	17	19	2.1	17	0	11	14	1	9	76	8.4
30	Connor McCaffery	9-0	192	21.3	16-37	.432	1-8	.125	40-47	.851	5	11	16	1.8	23	0	32	9	1	3	73	8.1
51	Nicholas Baer	9-0	157	17.4	19-42	.452	11-27	.407	17-27	.630	15	31	46	5.1	14	0	6	12	7	9	66	7.3
15	Ryan Kriener	9-0	99	11.0	15-31	.484	3-12	.250	8-13	.615	4	16	20	2.2	11	0	2	6	5	5	41	4.6
35	Cordell Pemsl	2-0	29	14.5	2-3	.667	0-0	.000	4-4	1.000	3	5	8	4.0	5	0	2	5	1	0	8	4.0
01	Maishe Dailey	9-0	127	14.1	9-25	.360	5-19	.263	10-11	.909	0	12	12	1.3	6	0	10	6	0	2	33	3.7
00	Michael Baer	1-0	3	3.0	1-2	.500	0-0	.000	1-2	.500	0	1	1	1.0	1	0	0	0	0	0	3	3.0
13	Austin Ash	1-0	7	7.0	1-3	.333	1-3	.333	0-0	.000	0	1	1	1.0	1	0	0	0	0	0	3	3.0
20	Riley Till	4-0	27	6.8	0-3	.000	0-2	.000	4-6	.667	4	2	6	1.5	5	0	1	1	2	0	4	1.0
24	Nicolas Hobbs	1-0	2	2.0	0-0	.000	0-0	.000	0-0	.000	0	0	0	0.0	0	0	0	0	0	0	0	0.0
	Team										15	15	30					3				
	Total	9	1800		230-506	.455	68-203	.335	216-282	.766	106	243	349	38.8	156	0	133	127	33	55	744	82.7
	Opponents	9	1800		254-574	.443	61-205	.298	109-163	.669	109	202	311	34.6	217	8	139	118	20	70	678	75.3

TEAM STATISTICS	IOWA	OPP
SCORING	744	678
Points per game	82.7	75.3
Scoring margin	+7.3	-
FIELD GOALS-ATT	230-506	254-574
Field goal pct	.455	.443
3 POINT FG-ATT	68-203	61-205
3-point FG pct	.335	.298
3-pt FG made per game	7.6	6.8
FREE THROWS-ATT	216-282	109-163
Free throw pct	.766	.669
F-Throws made per game	24.0	12.1
REBOUNDS	349	311
Rebounds per game	38.8	34.6
Rebounding margin	+4.2	-
ASSISTS	133	139
Assists per game	14.8	15.4
TURNOVERS	127	118
Turnovers per game	14.1	13.1
Turnover margin	-1.0	-
Assist/turnover ratio	1.0	1.2
STEALS	55	70
Steals per game	6.1	7.8
BLOCKS	33	20
Blocks per game	3.7	2.2
ATTENDANCE	71481	40123
Home games-Avg/Game	6-11914	1-14797
Neutral site-Avg/Game	-	2-12663

Score by Periods	1st	2nd	Totals
lowa	376	368	744
Opponents	318	360	678

	Date	Opponent		Score	Att.
	11/08/18	UMKC	W	77-63	9317
	11/11/18	GREEN BAY	W	93-82	10597
٨	11/15/18	vs Oregon	W	77-69	14417
٨	11/16/18	vs Connecticut	W	91-72	10909
	11/21/18	ALABAMA STATE	W	105-78	12939
	11/27/18	PITTSBURGH	W	69-68	10158
*	11/30/18	WISCONSIN	L	66-72	15056
*	12/03/18	at Michigan State	L	68-90	14797
	12/06/18	IOWA STATE	W	98-84	13414

^{^ = 2}K Empire Classic - New York, NY * = Conference game