# IOWA HAWKEYES

## 4-2 Overall, 0-0 Big Ten

3 FINAL FOURS | 8 BIG TEN CHAMPIONSHIPS | 2 BIG TEN TOURNAMENT TITLES | 25 NCAA TOURNAMENTS

#### IOWA (4-2) at VIRGINIA TECH (5-1) Nov. 29, 2017 // Blacksburg, Virginia // Cassell Coliseum // 8 p.m. CT

Pos.	No.	Name	Ht.	Wt.	Yr.	Hometown	Statistical Summary
G	3	Jordan Bohannon	6-0	190	So.	Marion, Iowa	14.5 ppg, 1.3 rpg, 5.2 apg
	-					,	
G	4	Isaiah Moss	6-5	205	RS-JR.	Chicago, Ill.	15.8 ppg, 2.0 rpg, 1.8 apg
F	2	Jack Nunge	6-11	225	Fr.	Newburgh, Ind.	9.3 ppg, 3.8 rpg, 1.5 spg
F	5	Tyler Cook	6-9	255	So.	St. Louis, Mo.	13.8 ppg, 6.2 rpg, 1.3 apg
С	55	Luka Garza	6-11	235	Fr.	Washington. D.C.	9.7 ppg, 8.2 rpg, 2.0 bpg
•	00		0 11	235		Washington, D.c.	21, hhe or the Tro phe
-		: Fran McCaffery (Penn, 19)				0,	110, 10, 10
Head	Coach.	: Fran McCaffery (Penn, 19)				0,	110, 10, 10
Head	Coach.					0,	ason Overall (392-279)
Head	Coach.	: Fran McCaffery (Penn, 19)				0,	110, 10, 10
Head	Coach.	: Fran McCaffery (Penn, 19)	79); Eig	hth See	ason at le	owa (141-102); 21st Sec	ason Overall (392-279)
Head VIRGI Pos.	Coach. NIA TE No.	: Fran McCaffery (Penn, 19) CH HOKIES Name	79); Eig Ht.	wt.	ason at la <b>Yr.</b>	owa (141-102); 21st Sec Hometown	ason Overall (392-279) Statistical Summary
Head VIRGI Pos. G	Coach NIA TE No. 5	: Fran McCaffery (Penn, 19) CH HOKIES Name Justin Robinson	79); Eig <b>Ht.</b> 6-1	wt. 190	ason at la <b>Yr.</b> Jr.	bwa (141-102); 21st Sec Hometown Manassas, Va.	sson Overall (392-279) Statistical Summary 10.8 ppg, 1.7 rpg, 5.0 apg
Head VIRG Pos. G G	Coach. NIA TE No. 5 10	: Fran McCaffery (Penn, 19) CH HOKIES Name Justin Robinson Justin Bibbs	<b>Ht.</b> 6-1 6-5 6-5	<b>Wt.</b> 190 220	ason at la <b>Yr.</b> Jr. Sr.	owa (141-102); 21st Sea Hometown Manassas, Va. Dayton, Ohio	sson Overall (392-279) Statistical Summary 10.8 ppg, 1.7 rpg, 5.0 apg 21.3 ppg, 1.8 rpg, 1.5 apg

12.8 ppg. 7.0 rpg. 2.2 apg 24 Kerry Blackshear Jr. 6-10 252 So. Orlanda, Fla. Head Coach: Buzz Williams (Oklahoma State, 1994); Fourth Season at Iowa (57-49); 11th Season Overall (210-135)

#### **BIG TEN/ACC CHALLENGE STORYLINES**

- lowa is 5-11 in Challenges games, winning three of its last four Big Ten/ACC Challenge contests. ٠
- After playing its first three games of the regular season at home, lowa is in the middle ٠ of a stretch playing six of seven away from Iowa City.
- Isaiah Moss was named to the Cayman Islands Classic All-Tournament Team after averaging 18 points, leading the team in scoring in its first two games of the tournament.
- lowa has yet to play a regular season game at full strength. Ahmad Wagner missed the last game due to a sore shoulder, while Connor McCaffery (ankle and mono) and Nicholas Baer (finger) have yet to play a regular season game.
- lowa's top seven scorers are underclassmen with sophomore Isaiah Moss leading the pack averaging 15.8 points per game. Freshman Luka Garza leads the squad in rebounding (8.2) and blocked shots (2.0).
- Iowa's 42.7 shooting percentage from 3-point range is second-best in the Big Ten. lowa shot 61.5 percent (8-of-13) from long distance in its last outing, which is the best shooting performance of any Big Ten team this season.
- Jordan Bohannon (30) and Tyler Cook (29) poured in career highs in scoring in Iowa's 95-85 triumph over UAB last Wednesday at the Cayman Islands Classic.
- Tyler Cook had his consecutive field goals made streak of 22 straight snap on his first attempt in Iowa's last outing against Alabama State (Nov. 12). The power forward's streak spanned four games, dating back to the second half versus Indiana at the Big Ten Tournament on March 9, 2017.
- ٠ Fran McCaffery has 392 wins in 22 seasons as a head coach; he is eight victories from reaching the 400-win milestone.
- Iowa's first six regular season games were not televised, however all but one remaining game will be on BTN, FS1, or an ESPN network.
- Iowa is 69-15 when scoring 80 points or more, the last eight seasons.
- Iowa ranked first in Big Ten steals (7.4) and scoring offense (80.5), and second in assists (17.7) a year ago.
- Freshmen Cordell Pemsl, Jordan Bohannon, Tyler Cook, and Isaiah Moss accounted for 44.7 percent of Iowa's offense. Three of Iowa's top four scorers were true freshmen; Tyler Cook was second (12.3), followed by Jordan Bohannon (10.9), and Cordell Pemsl (8.9).

## MULTIMEDIA GAME INFORMATION

TELEVISIONMOBILE APPS/ONLINE• ESPN2• WatchESPNMike Couzens (PxP)• WatchESPNDebbie Antonelli (analyst)• WatchESPN	RADIO • Hawkeye Radio Network • Sirius 83, XM 83 Gary Dolphin (PxP) Bob Hansen (analyst)	LIVE STATISTICS • StatBroadcast hawkeyesports.com
--	--	---

#### *2017-18 SCHEDULE/RESULTS*

Date	Opponent (TV)	<u>Time</u>	
lov. 10	Chicago State	W, 95-62	
lov. 12	Alabama State ^	W, 92-58	
lov. 16	Grambling State	W, 85-74	
lov. 20	vs. Louisiana # (FloHoops)	L, 71-80	
lov. 21	vs. South Dakota State #	L, 72-80	
lov. 22	vs. UAB #	W, 95-85	
lov. 28	at Virginia Tech % (ESPN2)	8 p.m.	
Dec. 2	Penn State (BTN)	4 p.m.	
Dec. 4	at Indiana (BTN)	7 p.m.	
Dec. 7	at Iowa State + (ESPN2)	7 p.m.	
Dec. 10	Southern (BTN)	4 p.m.	
Dec. 16	vs. Drake * (BTN)	1 p.m.	
Dec. 19	Southern Utah (BTN)	8 p.m.	
Dec. 22	vs. Colorado ! (BTN)	8 p.m.	
Dec. 29	Northern Illinois (BTN Plus)	7 p.m.	
an. 2	Michigan (ESPN/2)	6 p.m.	
an. 4	Ohio State (ESPNU)	4 p.m.	
an. 7	at Maryland (FS1)	7 p.m.	
an. 11	at Illinois (FS1)	7 p.m.	
an. 17	at Rutgers (BTN)	6 p.m.	
an. 20	Purdue (ESPN/2)	11 a.m.	
an. 23	Wisconsin (ESPN/2)	6 p.m.	
an. 27	at Nebraska (BTN)	7 p.m.	
an. 30	Minnesota (BTN)	8 p.m.	
eb. 3	at Penn State (BTN)	5/7 p.m.	
eb. 6	Michigan State (ESPN/2)	8 p.m.	
eb. 10	at Ohio State (BTN)	5/7 p.m.	
eb. 14	at Michigan (BTN)	5:30 p.m.	
eb. 17	Indiana (ESPN/2)	1 p.m.	
eb. 21	at Minnesota (BTN)	8 p.m.	
eb. 25	Northwestern (BTN)	6:30 p.m.	

all times listed are central

- ^ -- Cayman Islands Classic Preliminary Game
- # -- Cayman Islands Classic Cayman Islands
- % -- Big Ten/ACC Challenge
- + -- Iowa Corn Cy-Hawk Series
- \* -- The Hy-Vee Classic Des Moines, Iowa
- ! -- Played in Sioux Falls, South Dakota
- \$ -- Big Ten Tournament New York City

#### PRONUNCIATION GUIDE

Kirk Speraw	SPEAR-awe
Nicholas Baer	BAY-IR
Maishe Dailey	MAY-she
Luka Garza	LOU-kah
Ryan Kriener	KREEN-ir
Jack NungeNONE-gee (rhyme	es with bungee)
Cordell Pemsl	PEM-sul
Dom Uhl	YULE

#### INSIDE THE NUMBERS

	IOWA	VT
Scoring Average	85.0	102.0
Scoring Defense	73.2	77.3
Scoring Margin	+11.8	+24.7
FG%	.508	.583
FG% Defense	.427	.426
FT%	.672	.742
3-PT FG%	.427	.496
3-PT FG% Defense	.323	.323
Rebound Margin	+4.3	+6.2
Assists Per Game	18.7	22.2
Turnovers Per Game	13.3	15.3
Steals Per Game	6.3	6.0
Blocks Per Game	4.7	3.7

#### MISCELLEANOUS STATS

Double-Figure Sco					
Player Tulan Caalu	14-15		16-17		Career
Tyler Cook			19 17	5 4	24 21
Jordan Bohannon Cordell Pemsl			17	4	16
Nicholas Baer		5	10		15
Isaiah Moss			9	6	15
Dom Uhl	1	7	1		9
Brady Ellingson		1	6		7
Ahmad Wagner		1	4	1	6
Luka Garza				4	4
Jack Nunge Ryan Kriener			2	3	3 2
Maishe Dailey			2	2	2
Waishe Dalley				2	2
20-Point Scoring (	Games				
Player		15-16	16-17	17-18	Career
Jordan Bohannon			5	2	7
Tyler Cook			2	1	3
Brady Ellingson Isaiah Moss		1	1 1		2 2
ISdidii IVIUSS			T	T	2
Double-Figure Rel	boundir	ng Game	es		
Player		15-16		17-18	Career
Nicholas Baer			6		6
Tyler Cook			3		3
Dom Uhl		1	1		2
Cordell Pemsl				2	2 2
Luka Garza				2	2
Double-Doubles					
Player	14-15	15-16	16-17	17-18	Career
Nicholas Baer			3		3
Jordan Bohannon			3		3
Tyler Cook			2		2
Dom Uhl		1			1
Cordell Pemsl Luka Garza			1	1	1 1
				1	
4+ Three-Pointer	Games.				
4+ Three-Pointer Player	Games. 14-15		16-17	17-18	Career
Player Jordan Bohannon	14-15	15-16	8	<b>17-18</b> 3	11
<b>Player</b> Jordan Bohannon Nicholas Baer	14-15 	<b>15-16</b>  1	8 3	3	11 4
Player Jordan Bohannon Nicholas Baer Isaiah Moss	14-15  	15-16	8 3 2	3  1	11 4 3
<b>Player</b> Jordan Bohannon Nicholas Baer	14-15 	<b>15-16</b>  1	8 3	3	11 4
Player Jordan Bohannon Nicholas Baer Isaiah Moss Brady Ellingson	14-15  	<b>15-16</b>  1	8 3 2	3  1	11 4 3
Player Jordan Bohannon Nicholas Baer Isaiah Moss	14-15  	<b>15-16</b>  1	8 3 2	3  1	11 4 3
Player Jordan Bohannon Nicholas Baer Isaiah Moss Brady Ellingson 5+ Assists Games.	14-15     14-15	15-16 1 	8 3 2 2	3  1 	11 4 3 2 <b>Career</b> 24
Player Jordan Bohannon Nicholas Baer Isaiah Moss Brady Ellingson 5+ Assists Games. Player	14-15    14-15	15-16 1  15-16	8 3 2 2 <b>16-17</b> 20 2	3 1  17-18	11 4 3 2 <b>Career</b> 24 2
Player Jordan Bohannon Nicholas Baer Isaiah Moss Brady Ellingson 5+ Assists Games. Player Jordan Bohannon Nicholas Baer Brady Ellingson	14-15    14-15  	15-16 1  15-16 	8 3 2 2 <b>16-17</b> 20 2 2	3 1  17-18 4 	11 4 3 2 <b>Career</b> 24 2 2
Player Jordan Bohannon Nicholas Baer Isaiah Moss Brady Ellingson 5+ Assists Games. Player Jordan Bohannon Nicholas Baer Brady Ellingson Isaiah Moss	14-15    14-15  	15-16 1  15-16   	8 3 2 2 <b>16-17</b> 20 2 2 2 1	3 1  17-18 4 	11 4 3 2 <b>Career</b> 24 2 2 1
Player Jordan Bohannon Nicholas Baer Isaiah Moss Brady Ellingson 5+ Assists Games. Player Jordan Bohannon Nicholas Baer Brady Ellingson Isaiah Moss Ahmad Wagner	14-15   14-15   	15-16  15-16  	8 3 2 2 <b>16-17</b> 20 2 2 1 1	3  1  <b>17-18</b> 4  	11 4 3 2 <b>Career</b> 24 2 2 1 1
Player         Jordan Bohannon         Nicholas Baer         Isaiah Moss         Brady Ellingson         5+ Assists Games.         Player         Jordan Bohannon         Nicholas Baer         Brady Ellingson         Isaiah Moss         Ahmad Wagner         Cordell Pemsl	14-15    14-15  	15-16 1  15-16   	8 3 2 2 16-17 20 2 2 1 1 1	3 1  17-18 4 	11 4 3 2 <b>Career</b> 24 2 2 1 1 1
Player Jordan Bohannon Nicholas Baer Isaiah Moss Brady Ellingson 5+ Assists Games. Player Jordan Bohannon Nicholas Baer Brady Ellingson Isaiah Moss Ahmad Wagner	14-15  14-15  14-15  	15-16 1  15-16  	8 3 2 2 <b>16-17</b> 20 2 2 1 1	3 1  17-18 4   	11 4 3 2 <b>Career</b> 24 2 2 1 1
Player         Jordan Bohannon         Nicholas Baer         Isaiah Moss         Brady Ellingson         5+ Assists Games.         Player         Jordan Bohannon         Nicholas Baer         Brady Ellingson         Isaiah Moss         Ahmad Wagner         Cordell Pemsl         Dom Uhl         3+ Steals Games.	14-15   14-15  	15-16 1  15-16     	8 3 2 2 16-17 20 2 2 1 1 1	3 1  17-18 4   	11 4 3 2 <b>Career</b> 24 2 2 1 1 1
Player         Jordan Bohannon         Nicholas Baer         Isaiah Moss         Brady Ellingson         5+ Assists Games.         Player         Jordan Bohannon         Nicholas Baer         Brady Ellingson         Isaiah Moss         Ahmad Wagner         Cordell Pemsl         Dom Uhl         3+ Steals Games         Player	14-15   14-15       	15-16 1 15-16 15-16 15-16 15-16	8 3 2 2 16-17 20 2 2 1 1 1 1 1 1 1 1 1 16-17	3 1  17-18 4     17-18	11 4 3 2 <b>Career</b> 24 2 2 1 1 1 1 1 <b>Career</b>
Player         Jordan Bohannon         Nicholas Baer         Isaiah Moss         Brady Ellingson         5+ Assists Games.         Player         Jordan Bohannon         Nicholas Baer         Brady Ellingson         Isaiah Moss         Ahmad Wagner         Cordell Pemsl         Dom Uhl         3+ Steals Games         Player         Nicholas Baer	14-15  14-15     	15-16 1  15-16   15-16 	8 3 2 2 16-17 20 2 2 1 1 1 1 1 1 1	3 1 1 17-18 4    17-18 7	11 4 3 2 <b>Career</b> 24 2 2 1 1 1 1 <b>Career</b> 7
Player         Jordan Bohannon         Nicholas Baer         Isaiah Moss         Brady Ellingson         5+ Assists Games.         Player         Jordan Bohannon         Nicholas Baer         Brady Ellingson         Isaiah Moss         Ahmad Wagner         Cordell Pemsl         Dom Uhl         3+ Steals Games         Player         Nicholas Baer         Jordan Bohannon	14-15  14-15     14-15  	15-16 1 15-16  15-16  15-16 	8 3 2 2 1 6-17 2 2 2 1 1 1 1 1 1 1 6-17	3 1 1 17-18 4    17-18 7 2	11 4 3 2 <b>Career</b> 2 2 1 1 1 1 2 <b>Career</b> 7 2
Player         Jordan Bohannon         Nicholas Baer         Isaiah Moss         Brady Ellingson         5+ Assists Games.         Player         Jordan Bohannon         Nicholas Baer         Brady Ellingson         Isaiah Moss         Ahmad Wagner         Cordell Pemsl         Dom Uhl         3+ Steals Games         Player         Nicholas Baer         Jordan Bohannon         Cordell Pemsl         Ordan Bohannon         Cordell Pemsl	14-15  14-15     14-15   	15-16 1 15-16  15-16  15-16 	8 3 2 2 16-17 20 2 2 1 1 1 1 1 1 1 1 1 1 1 1 1 1 1 1	3 1 1  17-18 4     17-18 7 2 2	11 4 3 2 <b>Career</b> 2 4 2 2 1 1 1 1 1 <b>Career</b> 7 2 2
Player Jordan Bohannon Nicholas Baer Isaiah Moss Brady Ellingson 5+ Assists Games. Player Jordan Bohannon Nicholas Baer Brady Ellingson Isaiah Moss Ahmad Wagner Cordell Pemsl Dom Uhl 3+ Steals Games Player Nicholas Baer Jordan Bohannon Cordell Pemsl Jack Nunge	14-15  14-15     14-15  	15-16 1 15-16  15-16  15-16 	8 3 2 2 3 <b>16-17</b> 20 2 2 1 1 1 1 1 1 1 1 1 	3 1 1       17-18 7 2 2 2 2	11 4 3 2 <b>Career</b> 24 2 2 1 1 1 1 1 <b>Career</b> 7 2 2 2
Player         Jordan Bohannon         Nicholas Baer         Isaiah Moss         Brady Ellingson         5+ Assists Games.         Player         Jordan Bohannon         Nicholas Baer         Brady Ellingson         Isaiah Moss         Ahmad Wagner         Cordell Pemsl         Dom Uhl         3+ Steals Games         Player         Nicholas Baer         Jordan Bohannon         Cordell Pemsl         Jordan Bohannon         Cordell Pemsl         Jordan Bohannon         Cordell Pemsl         Jorden Bohannon         Cordell Pemsl         Jack Nunge         Dom Uhl	14-15  14-15     14-15   	15-16 1 15-16  15-16  15-16 	8 3 2 2 1 1 1 1 1 1 1 1 1 1 1 1 1 1 1 1 1	3 1 1  17-18 4     17-18 7 2 2	11 4 3 2 2 2 2 2 1 1 1 1 1 2 2 2 2 2 1
Player Jordan Bohannon Nicholas Baer Isaiah Moss Brady Ellingson 5+ Assists Games. Player Jordan Bohannon Nicholas Baer Brady Ellingson Isaiah Moss Ahmad Wagner Cordell Pemsl Dom Uhl 3+ Steals Games Player Nicholas Baer Jordan Bohannon Cordell Pemsl Jack Nunge	14-15  14-15     14-15   	15-16 1 15-16  15-16  15-16 	8 3 2 2 3 <b>16-17</b> 20 2 2 1 1 1 1 1 1 1 1 1 	3 1 1       17-18 7 2 2 2 2	11 4 3 2 <b>Career</b> 24 2 2 1 1 1 1 <b>Career</b> 7 2 2 2
Player         Jordan Bohannon         Nicholas Baer         Isaiah Moss         Brady Ellingson         5+ Assists Games.         Player         Jordan Bohannon         Nicholas Baer         Brady Ellingson         Isaiah Moss         Ahmad Wagner         Cordell Pemsl         Dom Uhl         3+ Steals Games         Player         Nicholas Baer         Jordan Bohannon         Cordell Pemsl         Jack Nunge         Dom Uhl	14-15  14-15     14-15   	15-16 1 15-16  15-16  15-16 	8 3 2 2 16-17 20 2 2 1 1 1 1 1 1 1 1 1 1 1 1	3 1 1  17-18 4    17-18 7 2 2 2 2 2 2	11 4 3 2 <b>Career</b> 24 2 2 1 1 1 1 2 2 2 2 2 1 1
Player Jordan Bohannon Nicholas Baer Isaiah Moss Brady Ellingson 5+ Assists Games. Player Jordan Bohannon Nicholas Baer Brady Ellingson Isaiah Moss Ahmad Wagner Cordell Pemsl Dom Uhl 3+ Steals Games Player Nicholas Baer Jordan Bohannon Cordell Pemsl Jack Nunge Dom Uhl Ahmad Wagner Tyler Cook Isaiah Moss	14-15  14-15   14-15   14-15  	15-16 1 15-16  15-16  15-16 	8 3 2 2 16-17 20 2 2 1 1 1 1 1 1 1 1 1 1 1 1	3  1  17-18 4     1 17-18 7 2 2 2 2  1	11 4 3 2 <b>Career</b> 24 2 1 1 1 1 <b>Career</b> 7 2 2 2 1 1 1
Player Jordan Bohannon Nicholas Baer Isaiah Moss Brady Ellingson S+ Assists Games. Player Jordan Bohannon Nicholas Baer Brady Ellingson Isaiah Moss Ahmad Wagner Cordell Pemsl Dom Uhl 3+ Steals Games Player Nicholas Baer Jordan Bohannon Cordell Pemsl Jack Nunge Dom Uhl Ahmad Wagner Tyler Cook Isaiah Moss 3+ Blocks Games.	14-15  14-15      	15-16 1 15-16 15-16 15-16 15-16 	8 3 2 2 16-17 20 2 2 1 1 1 1 1 1 1 1 1 1 1 1 1 1 1 1	3  1  17-18 4     17-18 7 2 2 2 2  1 1	11 4 3 2 <b>Career</b> 2 1 1 1 1 <b>Career</b> 7 2 2 2 1 1 1 1
Player         Jordan Bohannon         Nicholas Baer         Isaiah Moss         Brady Ellingson         5+ Assists Games.         Player         Jordan Bohannon         Nicholas Baer         Brady Ellingson         Isaiah Moss         Ahmad Wagner         Cordell Pemsl         Dom Uhl         3+ Steals Games         Player         Jordan Bohannon         Cordell Pemsl         Jordan Bohannon         Cordell Pemsl         Jordan Bohannon         Cordell Pemsl         Jordan Bohannon         Cordell Pemsl         Dom Uhl         Ahmad Wagner         Tyler Cook         Isaiah Moss         3+ Blocks Games.         Player	14-15  14-15  14-15  14-15     	15-16 1 15-16 15-16 15-16 15-16 15-16 15-16	8 3 2 2 16-17 20 2 2 1 1 1 1 1 1 1 1 1 1 1 1 1 1 1 1	3  1        	11 4 3 2 <b>Career</b> 24 2 2 1 1 1 1 <b>Career</b> 7 2 2 2 1 1 1 1 1 <b>Career</b>
Player         Jordan Bohannon         Nicholas Baer         Isaiah Moss         Brady Ellingson         5+ Assists Games.         Player         Jordan Bohannon         Nicholas Baer         Brady Ellingson         Isaiah Moss         Ahmad Wagner         Cordell Pemsl         Dom Uhl         3+ Steals Games         Player         Nicholas Baer         Jordan Bohannon         Cordell Pemsl         Jordan Bohannon         Cordell Pemsl         Jordan Bohannon         Cordell Pemsl         Jordan Bohannon         Vicholas Baer         Jordan Bohannon         Cordell Pemsl         Jack Nunge         Dom Uhl         Ahmad Wagner         Tyler Cook         Isaiah Moss         3+ Blocks Games.         Player         Nicholas Baer	14-15  14-15      	15-16 1 15-16 15-16 15-16 15-16 	8 3 2 2 16-17 20 2 2 1 1 1 1 1 1 1 1 1 1 1 1 1 1 1 1	3  1  17-18 4    17-18 7 2 2 2 2 2 2 1 1 1 1 17-18	11 4 3 2 2 2 1 1 1 1 1 2 2 2 2 2 1 1 1 1 1 1
Player         Jordan Bohannon         Nicholas Baer         Isaiah Moss         Brady Ellingson         5+ Assists Games.         Player         Jordan Bohannon         Nicholas Baer         Brady Ellingson         Isaiah Moss         Ahmad Wagner         Cordell Pemsl         Dom Uhl         3+ Steals Games         Player         Jordan Bohannon         Cordell Pemsl         Jordan Bohannon         Cordell Pemsl         Jordan Bohannon         Cordell Pemsl         Jordan Bohannon         Cordell Pemsl         Jord Mohannon         Cordell Pemsl         Jack Nunge         Dom Uhl         Ahmad Wagner         Tyler Cook         Isaiah Moss         3+ Blocks Games.         Player	14-15  14-15  14-15  14-15  14-15 	15-16  15-16  15-16  15-16  15-16  15-16	8 3 2 2 16-17 20 2 2 1 1 1 1 1 1 1 1 1 1 1 1 1 1 1 1	3  1        	11 4 3 2 <b>Career</b> 24 2 2 1 1 1 1 <b>Career</b> 7 2 2 2 1 1 1 1 1 <b>Career</b>
Player         Jordan Bohannon         Nicholas Baer         Isaiah Moss         Brady Ellingson         5+ Assists Games.         Player         Jordan Bohannon         Nicholas Baer         Brady Ellingson         Isaiah Moss         Ahmad Wagner         Cordell Pemsl         Dom Uhl         3+ Steals Games         Player         Nicholas Baer         Jordan Bohannon         Cordell Pemsl         Jack Nunge         Dom Uhl         Ahmad Wagner         Tyler Cook         Isaiah Moss         3+ Blocks Games.         Player         Nicholas Baer         Jack Nunge         Dom Uhl         Ahmad Wagner         Tyler Cook         Isaiah Moss         3+ Blocks Games.         Player         Nicholas Baer         Luka Garza	14-15  14-15     14-15       	15-16 1 15-16 15-16 15-16 15-16 15-16 1 15-16	8 3 2 2 16-17 20 2 2 1 1 1 1 1 1 1 1 1 1 1 1 1 1 1 1	3  1  17-18 4     17-18 7 2 2 2 2  1 1 1 1  1 1  3	11 4 3 2 <b>Career</b> 2 4 2 2 1 1 1 1 1 <b>Career</b> 7 2 2 2 1 1 1 1 1 1 <b>Career</b> 7 2 2 2 1 1 1 1 2 2 2 2 2 2 2 2 2 2 2 2
Player         Jordan Bohannon         Nicholas Baer         Isaiah Moss         Brady Ellingson         5+ Assists Games.         Player         Jordan Bohannon         Nicholas Baer         Brady Ellingson         Isaiah Moss         Ahmad Wagner         Cordell Pemsl         Dom Uhl         3+ Steals Games         Player         Nicholas Baer         Jordan Bohannon         Cordell Pemsl         Dom Uhl         Ahmad Wagner         Tyler Cook         Isaiah Moss         3+ Blocks Games.         Player         Nicholas Baer         Jordan Bohannon         Cordell Pemsl         Dom Uhl         Ahmad Wagner         Tyler Cook         Isaiah Moss         3+ Blocks Games.         Player         Nicholas Baer         Luka Garza         Dom Uhl	14-15  14-15  14-15  14-15     14-15 	15-16 1 15-16 15-16 15-16 15-16 15-16 1 15-16	8 3 2 2 16-17 20 2 2 1 1 1 1 1 1 1 1 1 1 1 1 1 1 1 1	3 1 1  17-18 4   17-18 7 2 2 2  1 1 1 1 1 1 17-18 3 	11 4 3 2 <b>Career</b> 24 2 2 1 1 1 1 <b>Career</b> 7 2 2 2 1 1 1 1 1 <b>Career</b> 7 2 2 1 1 1 1 2 2 2 2 1 2 2 2 1 1 1 1 2 2

#### 2017-18 MARGIN OF VICTORY/DEFEAT Points 1 2 3 4 5 6 8 9 10+ 15+ 20+ 7 0 0 0 0 0 0 0 Wins 0 0 2 0 2 0 0 0 0 0 0 0 1 1 0 0 0 Losses

#### <u>THE SETTING</u>

Iowa (4-2) will play at Virginia Tech (5-1) on Tuesday as part of the Big Ten/ACC Challenge. Tipoff is set for 8 p.m. (CT) inside Cassell Coliseum at Blacksburg, Virginia.

#### <u>ON THE AIR</u>

**Radio:** Iowa games are broadcast on the Hawkeye Radio Network. Gary Dolphin handles the play-by-play, along with color commentator Bob Hansen. The network includes more than 40 stations that blanket the state of Iowa and include portions of Illinois, Nebraska, Minnesota, Missouri and Wisconsin. The Hawkeye Radio Network coverage includes a 60-minute pregame show.

*Stream:* Tuesday's game will be televised nationally on ESPN2 (WATCHESPN). Mike Couzens and Debbie Antonelli will call the action.

#### SCOUTING VIRGINIA TECH

- Virginia Tech is averaging 102 points per game through six games. The Hokies have scored 90 points or more in five games, including topping the century mark in three contests. Virginia Tech's lone setback was a 77-71 decision to Saint Louis in Madison Square Garden on Nov. 16.
- Five players average in double figures through with senior guard Justin Bibbs pacing the squad averaging 21.3 points per game. Ahmad Hill averages 19.8 points, followed by Nicheil Alexander-Walker (16.8), Kerry Blackshear Jr. (12.8), and Justin Robinson (10.8). Blackshear leads the squad in rebounding, pulling down seven boards per game.
- Virginia Tech exploded for 132 points in a 39-point win over The Citadel on Nov. 12. The 132 points are the highest by an ACC team in any game since Maryland defeated North Texas, 132-57, on Dec. 23, 1998.
- The Hokies won their last outing, 96-63, over Morehead State Saturday in Blacksburg. The Hokies made 10 triples (10-of-23) and shot 89 percent (24-of-27) from the foul line.
- Virginia Tech's roster consists of eight upperclassmen (three seniors and five juniors).
- Virginia Tech posted a 22-11 overall record a year ago earning and its first NCAA Tournament berth in ten years and first under head coach Buzz Williams. The Hokies were a No. 9 seed and lost to eighth-seeded Wisconsin in the first round in Buffalo, New York.
- Buzz Williams is in his 11th season as a head coach and fourth at Virginia Tech. He previously was the head coach at New Orleans for one year (2007) and Marquette for six seasons (2008-14). Williams guided Marquette to five NCAA Tournaments.

#### ALL-TIME SERIES RESULTS

Tuesday will be the fourth meeting between Iowa and Virginia Tech, with the Hokies winning the previous three contests.

All three previous games were part of the Big Ten/ACC Challenge. Virginia Tech won 69-65 in 2006 and 95-79 in Blacksburg in 2012, and 70-64 in Iowa City in 2009.

#### 2017-18 IOWA HAWKEYES ROSTER

No.	Name	Pos.	Ht.	Wt.	Yr.	Hometown (High School)
0	Ahmad Wagner	F	6-7	235	Jr.	Yellow Springs, Ohio (Wayne)
1	Maishe Dailey	G	6-7	195	So.	Beachwood, Ohio (Beachwood)
2	Jack Nunge	F	6-11	225	Fr.	Newburgh, Ind. (Castle)
3	Jordan Bohannon	G	6-0	180	So.	Marion, Iowa (Linn-Mar)
4	Isaiah Moss	G	6-5	205	So.^	Chicago, Ill. (Simeon)
5	Tyler Cook	F	6-9	255	So.	St. Louis, Mo. (Chaminade Prep)
11	Charlie Rose	G	6-4	190	Sr.	Elmhurst, Ill. (York Community)
13	Austin Ash	G	6-2	160	Fr.	Cedar Rapids, Iowa (Mount Vernon)
15	Ryan Kriener	F	6-9	250	So.	Spirit Lake, Iowa (Spirit Lake)
20	Riley Till	F	6-7	200	Fr.^	Dubuque, Iowa (Wahlert)
24	Brady Ellingson	G	6-4	196	Jr.^	Menomonee Falls, Wis. (Hamilton)
25	Dom Uhl	F	6-9	220	Sr.	Frankfurt, Germany (Point Pleasant Beach, NJ)
30	Connor McCaffery	G	6-5	200	Fr.	Iowa City, Iowa (West)
35	Cordell Pemsl	F	6-8	240	So.	Dubuque, Iowa (Wahlert)
51	Nicholas Baer	F	6-7	210	Jr.^	Bettendorf, Iowa (Bettendorf)
55	Luka Garza	F	6-11	235	Fr.	Washington, D.C. (Maret)

Head Coach: Fran McCaffery

Assistant Coaches: Kirk Speraw, Sherman Dillard, Andrew Francis

#### HEAD COACH FRAN McCAFFERY

Fran McCaffery, who is signed through the 2020 season, is in his eighth season as the head basketball coach at the University of Iowa and his 22nd year overall as a college head coach. McCaffery has reached the 20-win plateau eight of the last 11 seasons, including four of the last five years.

McCaffery spent five seasons (2005-10) as the head coach at Siena, six years at UNC-Greensboro (1999-2005) and three seasons at Lehigh (1985-88) before joining the Hawkeyes.

McCaffery has three decades of Division I coaching experience. He completed his 35th season as a

collegiate coach in 2017, which includes 21 years as a head coach and 14 as an assistant. McCaffery is one of 12 coaches to lead four different Division I teams to the NCAA Tournament.

McCaffery, 57, holds a career mark of 392-280 (.583) and guided his teams to 11 postseason appearances (seven NCAA and four NIT). He is 141-103 (.578) at Iowa. McCaffery led Iowa to NCAA Tournament victories in two of the last three years (2015 and 2016), the first time Hawkeye teams have won tournament games in consecutive seasons since 1996-97.

Since taking over the Iowa program in 2010, the Hawkeyes have earned six postseason tournament berths (3 NCAA, 3 NIT). McCaffery coached Iowa to 25 victories in 2013, equaling the second-most win total in program history. McCaffery has guided five different Hawkeyes to all-conference honors, including four straight first team honorees. The last time Iowa had four consecutive first-team all-league honorees was 1945-48.

McCaffery has posted upper division finishes in each of the past five seasons at lowa and 17 of 21 seasons as a head coach. He has posted 20 wins or more eight of the last 11 seasons, including four of the last five years at lowa (2013, 2014, 2015, and 2016).

McCaffery and the Hawkeyes have made Carver-Hawkeye Arena one of the most feared arenas to play nationally. Fans have embraced McCaffery and his team's style of play with attendance increasing by more than 50 percent since 2010. The Hawkeyes boast a 73-17 (.811) home record the last five seasons, which includes a school-record 18 wins in 2014.

McCaffery's five years at Siena were the best in its 70-year history. He led the Saints on an incredible run that ended with three straight Metro Atlantic Athletic Conference championships and NCAA Tournament appearances. In so doing, Siena became the only program in the country to win its regular season and postseason title 2008-10.

McCaffery's Saints owned a 112-51 (.687) record in his five years with the program. He guided the Saints to four consecutive 20-win seasons.

The 2009 MAAC Coach of the Year and 2010 District I Coach of the Year is the third winningest coach, by percentage, in league history (68-22, .756). He is the only coach to guide a MAAC program to two NCAA Tournament wins. McCaffery led his 2008 and 2009 teams to first round NCAA Tournament victories over Vanderbilt and Ohio State, respectively.

In his final two seasons at Siena, he coached the Saints to back-to-back 27-win campaigns and boasted a combined 39-3 (.929) record against MAAC opponents, which included MAAC Tournament contests.

McCaffery began his coaching career as an assistant at Penn (1982-83) and Lehigh (1983-85). After three seasons as head coach at Lehigh, he spent 11 seasons as an assistant at Notre Dame (1988-99).

McCaffery played basketball at Wake Forest his freshman year (1977-78) and then concluded his collegiate playing career at Penn his final three seasons (1979-82).

He earned his B.S. degree in Economics from The Wharton School (Penn) in 1982. McCaffery also earned a Master of Education from Lehigh in 1985.

#### **COACHING HONORS**

NABC District I Coach of the Year, 2009-10 MAAC Coach of the Year, 2008-09

#### **HEAD COACHING EXPERIENCE**

Lehigh (1985-88):	.49-39 (.557); 8-6 (.571) League
UNC-Greensboro (1999-05)	.90-87 (.508); 49-47 (.510) League
Siena (2005-10)	.112-51 (.687); 68-22 (.756) League
Iowa (2010-present):	.141-103 (.578); 64-62 (.508) League

## THE McCAFFERY FILE

Born:	May 23, 1959
Hometown:	Philadelphia, Pa.
High School:	LaSalle, 1977
College:	B.S. in Economics, The Wharton School (Penn), 1982
	Master of Education, Lehigh, 1985
Family:	Wife, Margaret
	Sons, Connor, Patrick and Jonathan Francis
	Daughter, Marit Katherine
	Brother, Jack (sportswriter in Philadelphia area)

#### **Coaching Honors**

MAAC Coach of the Year, 2009 NABC District I Coach of the Year, 2009-10

#### **Coaching History (30 years)**

1982-83	Assistant Coach, Penn
1983-85	Assistant Coach, Lehigh
1985-88	Head Coach, Lehigh
1988-99	Assistant Coach, Notre Dame
1999-05	Head Coach, UNC-Greensboro
2005-10	Head Coach, Siena
2010-present	Head Coach, University of Iowa

#### **Coaching Chart**

Overall (21 seasons): 392-280 (.583) At Iowa (eight seasons): 141-103 (.578) At Siena (five seasons): 112-51 (.688) At UNCG (six seasons): 90-87 (.508) At Lehigh (three seasons): 49-40 (.551) NCAA Tournament (eight appearances\*): 4-8 NIT (four appearances): 6-4

\*McCaffery is the first coach to bring three different programs from one-bid leagues to the NCAA Tournament (conferences that sent just one team the year his program advanced).

#### **McCaffery in Postseason Play**

1988	NCAA Tournament Lehigh
1989	NCAA Tournament Notre Dame
1990	NCAA Tournament Notre Dame
1992	NIT Notre Dame
1997	NIT Notre Dame
2001	NCAA Tournament UNC-Greensboro
2002	NIT UNC-Greensboro
2008	NCAA Tournament Siena
2009	NCAA Tournament Siena
2010	NCAA Tournament Siena
2012	NIT Iowa
2013	NIT Iowa
2014	NCAA Tournament Iowa
2015	NCAA Tournament Iowa
2016	NCAA Tournament Iowa
2017	NIT Iowa

#### **Playing Experience**

Wake Forest, 1977-78 Penn, 1979-82

#### **Big Ten Standings/Schedule**

Team	Big Ten	Pct.	Overall Pct.	Overall P
Minnesota	0-0	.000	7-0 1.000	7-0 1.0
Illinois	0-0	.000	6-0 1.000	6-0 1.0
Rutgers	0-0	.000	6-0 1.000	6-0 1.0
Maryland	0-0	.000	6-1 .857	6-1.8
Penn State	0-0	.000	6-1 .857	6-1.8
Michigan	0-0	.000	6-1 .857	6-1.8
Michigan State	e 0-0	.000	5-1 .833	5-1.8
Nebraska	0-0	.000	5-2 .714	5-2.7
Ohio State	0-0	.000	5-2 .714	5-2.7
Purdue	0-0	.000	5-2 .714	5-2.7
Indiana	0-0	.000	4-2 .667	4-2 .6
IOWA	0-0	.000	4-2 .667	4-2.6
Northwestern	0-0	.000	4-2 .667	4-2 .6
Wisconsin	0-0	.000	3-3 .500	3-3 .5

#### Monday, Nov. 27

Maryland at Syracuse, 6 p.m. Wisconsin at Virginia, 8 p.m.

#### Tuesday, Nov. 28

Northwestern at Georgia Tech, 6 p.m. Florida State at Rutgers, 6 p.m. Louisville at Purdue, 7 p.m. Illinois at Wake Forest, 8 p.m. Iowa at Virginia Tech, 8 p.m.

#### Wednesday, Nov. 29

Clemson at Ohio State, 6:15 p.m. Penn State at NC State, 6:15 p.m. Michigan at North Carolina, 6:30 p.m. Miami at Minnesota, 8:15 p.m. Boston College at Nebraska, 8:15 p.m. Duke at Indiana, 8:30 p.m.

All times are central

#### **National Rankings**

AP Poll	USA Today Poll
Nov. 27	Nov. 27
1. Duke	1. Duke
2. Michigan State	2. Michigan State
3. Arizona	3. Kansas
4. Kansas	4. Kentucky
5. Villanova	5. Arizona
6. Wichita State	6. Villanova
7. Kentucky	7. Florida
8. Florida	8. Wichita State
9. North Carolina	9. North Carolina
10. USC	10. West Virginia
11. Miami	11. USC
12. Cincinnati	12. Miami
13. Notre Dame	13. Cincinnati
14. Minnesota	14. Notre Dame
15. Xavier	15. Minnesota
16. Texas A&M	16. Louisville
17. Gonzaga	17. Xavier
18. Louisville	18. UCLA
19. Purdue	19. Gonzaga
20. Northwestern	20. Northwestern
21. Saint Mary's	21. Purdue
22. Seton Hall	22. Saint Mary's
23. UCLA	23. Seton Hall
24. West Virginia	24. Baylor
25. Baylor	25. Alabama

#### 2017-18 IOWA CAPTAINS

Iowa captains are senior Dom Uhl and junior Nicholas Baer.

#### HAWKEYES WIN ONE GAME AT CAYMAN ISLANDS CLASSIC

- Iowa was edged by Louisiana and South Dakota State by nearly identical scores, 80-71 and 80-72, respectively, the first two days at the Cayman Islands Classic. The Hawkeyes won the final game on the third day, upending UAB in a high scoring contest, 95-85.
- Jordan Bohannon (30) and Tyler Cook (29) posted career highs in Iowa's win over UAB. Bohannon shot 9-of-12 from the field, including 6-of-8 from 3-point range. Cook was 13-of-16 from the foul line, with the 13 makes the fourth most by a Hawkeye in the Fran McCaffery era.
- Iowa shot 60 percent from the field in its win over UAB, including 61.5 percent from 3-point territory. Iowa's 60 percent shooting is the first time since playing Maryland (64 percent) on Feb. 8, 2015, that the Hawkeyes shot 60 percent or better from the field.
- Against Louisiana, the Hawkeyes were unable to make a field goal for a nine minute stretch in the first half and the Ragin' Cajuns capitalized on Iowa's cold shooting going on a 21-1 run and never looked back in the tournament opener.
- South Dakota State went 10-of-20 from 3-point range and freshman guard David Jenkins Jr. came off the bench to score a career-best 23 points to lift the Jackrabbits over Iowa on the second day of the tournament.

#### HAWKEYES SHOOTING THE BALL WITH ACCURACY

Other than lowa's game against Louisiana, the Hawkeyes have been shooting the basketball well. The Hawkeyes have shot 50 percent or better in four of their six games, including shooting a white-hot 60 percent in their last outing against UAB. The Hawkeyes shot 59.6 percent against Chicago State, 54.3 percent versus Grambling State, and 50.9 percent in a loss to South Dakota State.

Iowa is shooting 50.8 percent from the field, ranking fourth in the Big Ten.

#### GARZA SHINES IN EARLY SEASON GAMES

Freshman center Luka Garza leads the team in rebounding (8.2 rpg) and blocked shots (2.0), is second in free throw attempts (29), and fourth in scoring (9.7).

Garza became just the second Hawkeye in the last 20 years to register 16 points and five rebounds in their debut (Aaron White in 2011).

Garza followed up that performance against Chicago State (16 points, 5 rebounds) with a double-double against Alabama State. The native of Washington, D.C. had 11 points and a game-best 13 rebounds. Garza is the fifth Hawkeye to post a double-double in either his first or second game over the last 20 years, joining Dean Oliver, Reggie Evans, Devon Archie, and Aaron White. Garza's efforts in those first two wins garnered the forward Big Ten Freshman of the Week accolades.

#### BOHANNON NAMED CANDIDATE FOR BOB COUSY AWARD

Iowa sophomore Jordan Bohannon has been named to the 20-player watch list for the 2018 Bob Cousy Point Guard of the Year Award. The annual honor recognizes the top point guards in Division I men's college basketball. A national committee comprised of top college basketball personnel determined the watch list of 20 candidates.

Bohannon joins Minnesota's Nate Mason and Bryant McIntosh of Northwestern as the only Big Ten student-athletes on the national list.

The native of Marion, Iowa, has had a great start to the 2017-18 campaign, dishing out 31 assists to only nine turnovers, and averaging 14.5 points in six games. He is shooting 48.6 percent (18-of-37) from 3-point range and 87.5 percent (21-of-24) from the free throw line. His 3.4 assist-to-turnover ratio is sixth best in the Big Ten.

Bohannon, one of five players named to the All-Big Ten Freshman Team, led the Hawkeyes in assists (175) and 3-pointers made (89), and was third in scoring (10.9 ppg). He was one of only two freshmen in the country over the last 25 seasons to register 175+ assists and 85+ 3-pointers. His 89 triples shattered Iowa's single-season freshman record, besting Matt Gatens' previous mark of 52 set in 2009. Bohannon's 175 assists are the most by an Iowa freshman and rank eighth-best by any Hawkeye player in a single season. He finished the season by posting a school-record three straight double-doubles in points and assists (Indiana, South Dakota, and TCU). Bohannon helped lead Iowa to a win at nationally-ranked Maryland, draining eight 3-pointers (8-of-10) -- the most by a Hawkeye rookie and one shy of Chris Kingsbury's school record.

twitter.com/iowahoops

facebook.com/hawkeyehoops

hawkeyebasketball.com

#### MOSS ELEVATING HIS GAME

Last year as a redshirt freshman playing alongside honorable mention All-American Peter Jok, Isaiah Moss averaged 6.5 points per game. Through six games his sophomore campaign, the native of Chicago is averaging a team-best 15.8 points per contest, a 9.3 points per game improvement.

Moss is the only Hawkeye to have netted double figures in all six games this season. He is shooting 48 percent from the field and has missed only one free throw in 18 attempts.

#### COOKIN' WITH TYLER

Tyler Cook is having a solid start to his sophomore campaign. Cook ranks second in team rebounding (6.2) and third in scoring (13.8). Cook has made a team-best 59 percent of his field goal attempts (minimum 40 attempts). The native of St. Louis has grabbed six or more rebounds in all six games and had the best game of his collegiate career in Iowa's last game against UAB (29 points on 8-of-11 shooting from the field and 13-of-16 from the free throw line).

#### **BAER HOPEFUL TO RETURN TO ACTION SOON**

Head coach Fran McCaffery announced on Nov. 6, that junior forward Nicholas Baer is to miss 3-4 weeks after suffering a broken bone in his left pinky finger in a practice. Baer was re-evaluated by team medical personnel last weekend and he is hopeful to rejoin his teammates on the court soon.

Baer, a team co-captain, is the reigning Big Ten Sixth Man of the Year after averaging team bests in rebounding (5.8), steals (1.4), and blocked shots (1.3). The native of Bettendorf, Iowa, also averaged 7.5 points per game in 2016-17. Baer became one of only four Hawkeyes in school history to lead the team in both blocks (48) and steals (43) in the same season as a sophomore.

#### CONNOR McCAFFERY TO PLAY FRESHMAN SEASON

Freshman guard Connor McCaffery announced his decision earlier this month to play his freshman season on the basketball court. McCaffery will join the baseball team upon conclusion of the basketball season. A decision as to whether or not McCaffery will redshirt baseball this spring will be determined at that time.

However, the guard's start to his freshman year has been off to a slow start. After playing in Iowa's two exhibition games, McCaffery missed Iowa's first six regular season games. McCaffery sat out the first two games due to a sprained ankle, while he missed Iowa's last four outings due to illness (mono).

#### BACK IN ACTION

Sophomore forward Cordell Pemsl had successful sports hernia surgery in May. Pemsl did not participate in the Prime Time League nor lowa's exhibition games overseas.

Pemsl is averaging five points and 4.7 rebounds after six contests. The native of Dubuque, Iowa, netted a game-high 15 points in Iowa's win over Alabama State on Nov. 12. He had five rebounds and a career-best four assists in Iowa's last game versus UAB.

Pemsl started 14 of 34 games a year ago, averaging 8.9 points and five rebounds per contest. The forward shot a single-season school record 61.7 percent (116-of-188) from the field his during freshman campaign.

#### **RECENT GRADUATES PLAYING PROFESSIONAL BASKETBALL**

A number of recent Iowa basketball graduates are playing professionally: Melsahn Basabe (Poland), Anthony Clemmons (Kazakhstan), Gabriel Olaseni (Spain), Jarrod Uthoff (NBA G League: Fort Wayne Mad Ants), Peter Jok (NBA G League: Northern Arizona Suns), Adam Woodbury (NBA G League: Westchester Knicks), and Aaron White (Lithuania).

#### LOTS RETURNING

Iowa is one of 16 teams in the country returning 70%+ of points, rebounds, and assists.

#### Team | % points | % rebounds | % assists

Bradley | 96.8 | 95.8 | 98.4 Colgate | 93 | 93.5 | 90.1 Cornell | n/a | n/a | n/a Hawai'i | 71 | 75 | 77 Idaho | 84.8 | 74.6 | 81.5 Iowa | 73.7 | 82 | 77 Lipscomb | 81 | 79 | 85 Minnesota | 87.1 | 91.8 | 90.9 Navy | 82 | 73 | 87 Northern Kentucky | 77 | 84 | 84 Oakland | 82 | 82 | 82 Saint Joseph's | 89 | 82 | 88 Seton Hall | 90.5 | 89.8 | 72 SFA | 75 | 84.1 | 70.7 USC | 97.9 | 96.6 | 99.3 Wichita State | 91.2 | 91.2 | 83.5

					<b>C</b> A	YMA	N ISL/	AND5	CLASS	JC ST	ATT(	5711(1	5									
					Tota	I	3-Poi	nt	F-Thro	w	I	Rebou	nds									
##	Player	gp-gs	min	avg	fg-fga	fg%	3fg-fga	3fg%	ft-fta	ft%	off	def	tot	avg	pf	dq	а	to	blk	stl	pts	avg
03	Bohannon, Jordan	3-3	103	34.3	18-33	.545	12-22	.545	10-12	.833	1	3	4	1.3	6	0	12	7	0	1	58	19.3
04	Moss, Isaiah	3-3	84	28.0	19-44	.432	5-14	.357	11-12	.917	2	5	7	2.3	7	0	8	6	0	3	54	18.0
05	Cook, Tyler	3-3	85	28.3	14-26	.538	0-0	.000	18-22	.818	4	14	18	6.0	11	1	2	4	2	0	46	15.3
02	Nunge, Jack	3-1	67	22.3	8-14	.571	2-4	.500	5-9	.556	4	3	7	2.3	5	0	4	6	0	2	23	7.7
55	Garza, Luka	3-3	69	23.0	8-17	.471	0-3	.000	2-6	.333	5	17	22	7.3	7	0	4	3	4	1	18	6.0
00	Wagner, Ahmad	2-2	28	14.0	5-7	.714	1-1	1.000	0-0	.000	2	2	4	2.0	4	0	2	3	0	2	11	5.5
01	Dailey, Maishe	3-0	42	14.0	2-6	.333	1-4	.250	6-6	1.000	0	3	3	1.0	1	0	3	0	0	0	11	3.7
15	Kriener, Ryan	3-0	47	15.7	4-8	.500	1-1	1.000	1-3	.333	1	5	6	2.0	10	1	2	5	1	2	10	3.3
35	Pemsl, Cordell	3-0	46	15.3	2-5	.400	0-0	.000	3-6	.500	1	15	16	5.3	3	0	7	3	2	0	7	2.3
24	Ellingson, Brady	3-0	25	8.3	0-5	.000	0-4	.000	0-0	.000	0	2	2	0.7	0	0	0	3	0	2	0	0.0
20	Till, Riley	1-0	0	0.0	0-0	.000	0-0	.000	0-0	.000	0	0	0	0.0	0	0	0	0	0	0	0	0.0
25	Uhl, Dom	2-0	4	2.0	0-0	.000	0-0	.000	0-0	.000	0	0	0	0.0	0	0	0	1	0	0	0	0.0
	Team										6	8	14									
	Total	3	600		80-165	.485	22-53	.415	56-76	.737	26	77	103	34.3	54	2	44	41	9	13	238	79.3
	Opponents	3	600		88-191	.461	22-66	.333	47-59	.797	34	72	106	35.3	60	1	50	33	7	25	245	81.7

twitter.com/iowahoops

facebook.com/hawkeyehoops

hawkeyebasketball.com

#### HAWKEYES GO UNDEFEATED IN EUROPE

lowa finished its European Tour with a perfect record in August notching wins in Germany, Switzerland, and Italy.

Four Hawkeyes averaged in double figures in the four games. Freshman Luka Garza averaged a double-double (22.5 points, 10.3 rebounds), sophomore Isaiah Moss averaged 12.5 points, Cook averaged 12.3 points, while Ryan Kriener averaged 11.3 points. As a team, the Hawkeyes shot 48.6 percent from the field, out-rebounded their opponents by 18, and had a +5.8 turnover margin.

lowa played its first game in Germany, the home of Hawkeye senior Dom Uhl. The native of Frankfurt, Germany, had seven points, seven rebounds, three assists, two steals, and a block in his homecoming.

Garza led the team in scoring in all four games.

#### IOWA HISTORY

Iowa has played 2,746 games since beginning basketball in 1902. Iowa's overall record is 1,616-1,130 (.588). Iowa's 1,616 wins are 39th most among Division I programs. That includes a 1,033-360 (.741) record in home games, a 579-767 (.430) record in contests away from Iowa City, a 762-765 (.499) mark in Big Ten games and a 438-134 (.765) record in Carver-Hawkeye Arena.

#### TRIPLE PLAY

Jordan Bohannon finished his rookie season with a flurry, posting a school-record three straight double-doubles in points and assists.

Bohannon tallied 24 points and 10 assists against Indiana at the Big Ten Tournament on March 9. The native of Marion, Iowa, then registered 19 points and 11 assists against South Dakota on March 15 in the first round of the NIT. Bohannon bested that performance again on March 19, posting personal bests in scoring (25) and assists (13). The 13 helpers are the most by a Hawkeye in a postseason game.

#### HAWKEYE FASTBREAKS

- lowa scored 90 points or more nine times in 2016-17. The Hawkeyes netted 90-plus points in three of their four victories.
- Iowa is one of only three teams to have posted a Big Ten record of .500 or better each of the last five seasons (Michigan State and Wisconsin).
- Iowa has won 48 of its last 52 nonconference home games, dating back to 2012.
- Iowa is 69-15 when scoring 80 points or more, the last eight seasons. The Hawkeyes are 66-2 when holding opponents to fewer than 61 points, the last eight years.
- Fran McCaffery and his coaching staff are the first in program history to win 18 games or more in six straight seasons. McCaffery's 137 victories rank second behind Tom Davis (152) for most in the first seven seasons as Iowa's head coach.
- Fran McCaffery has guided Iowa to upper division finishes in the Big Ten in each of the last five seasons. McCaffery has accumulated 17 first division finishes in 21 years as a head coach.

#### IOWA HEADSHOTS AVAILABLE ONLINE

Up-to-date head shots of all Iowa players and coaches are available on the internet at **pics.hawkeyesports.com**.

#### **RECENT BIG TEN SUCCESS**

Below is a list of conference wins the last three years and four years. The Hawkeyes rank high in both breakdowns.

#### Last 3 Years (2015-17)

Wisconsin	40	
Purdue	38	
Maryland	38	
Michigan State	35	
IOWA	34	
Indiana	31	
Ohio State	29	
Michigan	28	
Northwestern	24	
Illinois	22	
Minnesota	19	
Nebraska	17	
	Purdue Maryland Michigan State IOWA Indiana Ohio State Michigan Northwestern Illinois Minnesota	Maryland

#### Last 4 Years (2014-17)

1.	WISCONSIN	52
2.	Michigan State	47
3.	IOWA	43
	Michigan	43
	Purdue	43
6.	Ohio State	39
7.	Indiana	38
8.	Northwestern	30
9.	Illinois	29
10.	Nebraska	28
11.	Minnesota	27
12.	Penn State	23

#### A CLOSER LOOK AT IOWA'S FRESHMEN PRODUCTION IN 2016-17

- Iowa's six freshmen accounted for 48.8 percent of Iowa's offense, besting Iowa's 1943-44 freshmen class who averaged 40.7 points.
- Iowa freshmen scored in double figures a program-best 62 times, besting the 1997-98 squad (42).
- For the first time in program history, Iowa had four freshmen score at least 20 points in a single game: Tyler Cook (24 vs. Seton Hall; 21 at Maryland); Jordan Bohannon (24 at Maryland; 23 at Notre Dame; 24 vs. Indiana; 25 vs. TCU); Isaiah Moss (21 vs. Stetson); Cordell Pemsl (21 vs. Stetson).
- For the first time in school history, Iowa had five freshmen reach double digits in scoring in a game throughout the season: Tyler Cook, Jordan Bohannon, Cordell Pemsl, Ryan Kriener, and Isaiah Moss.
- Iowa freshmen accumulated 96 combined starts, which is the most in program history.
- Iowa rookies combined to average 15.4 rebounds per game, second behind the 2000-01 squad (16.3 rpg).

#### COACHING EXPERIENCE

Fran McCaffery has the most experienced coaching staffs in the country. The lowa men's basketball staff has 58 years of combined collegiate head coaching experience and more than 125 years of collegiate coaching under their belts. Listed below are the number of years of head coaching experience on the lowa staff.

Coach	Years
Fran McCaffery	21 years
Kirk Speraw	20 years
Sherman Dillard	10 years
Andrew Francis	2 years
Al Seibert	5 years

#### WEEKLY NEWS CONFERENCE SCHEDULE

Head coach Fran McCaffery will hold a weekly news conference and teleconferences to discuss his team preview upcoming games. Below are the upcoming dates:

News Conference Schedule (2 p.m. CT)

Dec. 1 (Fri.); Jan. 16 (Tues.); Jan. 29 (Mon.)

#### Teleconferences (10:30 a.m. CT)

Nov. 27 (Mon.); Dec. 6 (Wed.); Dec. 18 (Mon.); Dec. 21 (Thurs.)

#### <u>ON THE HORIZON</u>

The Hawkeyes will play a pair of conference games this weekend, hosting Penn State on Saturday (4 p.m. CT) followed by a contest at Indiana on Monday, Dec. 4 (7 p.m. CT). Both games will be televised on BTN (BTN2GO).

Penn State......17 14. Rutgers......6

## IOWA SIGNS 2 PREP STANDOUTS

Joe Wieskamp and C.J. Fredrick signed a National Letter of Intent to attend the University of Iowa on Nov. 8, 2017.

#### **C.J. Fredrick**

#### Guard, 6-foot-4, 185 pounds Cincinnati, Ohio (Covington Catholic High School)

- Averaged 19.7 ppg, 3.2 rpg, and 1.5 spg in 19 games as a junior
- Helped led Covington HS to district championship & regional runners-up honors... team ranked sixth in the state both his junior & senior seasons
   Team contain as a junior and conjert
- Team captain as a junior and senior
- Made 134-of-246 field goal attempts (.545), including 38-of-94 (.404) from 3-point range as a junior
- Averaged 10.7 ppg, 2.7 rpg, and 1.6 apg as a sophomore
- 2017 Most Outstanding Player 35th District Boys Basketball Tournament
- Helped his team place third at the 2016 King of the Bluegrass Tournament, while earning all-tournament team accolades
- Played on the Indian Elite AAU squad and head coach Mike Fox
- 2016 and 2017 All-Conference Division 1 All-Star Team
- 2016 & 2017 Northern Kentucky Coaches Association All-Star Team
- 2017 Adidas AAU No. 1 Class of 2018 Top 3-Point Percentage Shooter (.506)

#### FRAN McCAFFERY ON C.J. FREDRICK

"C.J. is a good shooter and scorer, but also is a good ball handler and creates shots for other people. He's equally adept at making plays for himself and his teammates that help you win. C.J. is fiercely competitive and can play multiple positions. He felt comfortable here during the recruiting process, watched us on TV, and really studied our program. I coached his uncle and have known his father for a long time."

#### Joe Wieskamp (pronounced WEEZ-kamp) Guard, 6-foot-7, 195 pounds Muscatine, Iowa (Muscatine High School)

- School record holder in career points (1,573), points in a single-game (50), 3-pointers in a single-season (62), scoring average (30.4 ppg), and career rebounds
- Averaged a school-record 30.4 points per game as a junior
- Made a school-record 62 3-pointers last season as a junior
- Team captain his senior year
- Two-time first team all-state honoree
- 2017 Iowa Gatorade Player of the Year
- Currently ranked 40th and 68th by Rivals and ESPN, respectively, in the Class of 2018
- Averaged 18.6 points as a freshman, 21.6 points as a sophomore, and 30.4 points as a junior
- 2017 All-Iowa Boys Basketball Elite Team (Des Moines Register)
- MAC Player of the Year as a junior
- Three-time first-team All-MAC Player
- Also played on the Iowa Barnstormers AAU program
- Member of the Adidas US-Select Team
- NBPA Top 100 All-Tournament Team
- Excels in the classroom, boasting a 4.0 GPA
- National Honor Society member

#### FRAN McCAFFERY ON JOE WIESKAMP

"Not only is Joe is an incredibly versatile player, but he is a person with terrific character, basketball intellect, and commitment to the team. He has one of the best 3-point shooting strokes I have ever seen. We could not be more thrilled because he epitomizes everything you look for. He understands how to win and does what it takes to win."

twitter.com/iowahoops



## 51 NICHOLAS BAER

RS-Junior • Forward • 6-7 • 210 Bettendorf, Iowa • Bettendorf HS

# TOWA

**POINTS** Season: - - -Career: 20 vs. Penn State (3/5/17)

**REBOUNDS** Season: - - -Career: 12 at Notre Dame (11/29/16)

ASSISTS Season:---Career: 6 vs. Savannah State (11/13/16)

BLOCKS Season: - - -Career: 6, 2x, last at Nebraska (1/5/17)

**STEALS** Season: - - -Career: 4 at Rutgers (1/31/17)

MINUTES Season: - - -Career: 35 vs. Indiana (2/21/17)

FIELD GOALS MADE Season: - - -Career: 8 vs. Tennessee Tech (12/22/15)

FIELD GOALS ATTEMPTED Season: - - -Career: 13 vs. Villanova (3/20/16)

**3-POINT FIELD GOALS MADE** SEASON: - - -CAREER: 4, 4x, LAST VS. TCU (3/19/17)

**3-POINT FIELD GOALS ATTEMPTED** SEASON: - - -CAREER: 7, 2x, LAST VS. ILLINOIS (2/18/17)

FREE THROWS MADE Season: - - -Career: 6 vs. Iowa State (12/8/16)

**FREE THROWS ATTEMPTED** SEASON: - - -CAREER: 7 VS. IOWA STATE (12/8/16)

#### CAREER STATS

YEAR	G/GS	FG-A	РСТ	3-PT	РСТ	FT-A	РСТ	RB	AVG	PF-FO	AS	то	BK	ST	PTS	AVG
Fresh.	33/0	61-123	.496	26-66	.394	10-15	.667	85	2.6	49-0	17	17	19	23	158	4.8
Soph.	34/10	91-203	.448	46-116	.397	27-44	.614	197	5.8	78-1	59	27	43	48	255	7.5
Junior	0/0	0-0	.000	0-0	.000	0-0	.000	0	0.0	0-0	0	0	0	0	0	0.0
TOTALS	67/10	152-326	.466	72-182	.396	37-59	.627	282	4.2	127-1	76	44	62	71	413	6.2

2017-18 GAME-BY-GAME STATS

Missed Iowa's first six games due to a broken pinky finger in non-shooting hand (left); hopeful to soon

- Awarded the 2017 Big Ten Sixth Man of the Year as a sophomore
- Two-time Academic All-Big Ten honoree

• Only Division I player in 2016-17 and only Big Ten player over the last 25 seasons to amass 250 points, 45 steals, 45 3-pointers, and 40+ blocked shots in a season

#### **PRODUCTION TRACKER**

	Season	Career	
Scored 10+ Points:	0	15	
Scored 15+ Points:	0	4	
Scored 20+ Points:	0	1	
Had 5+ Assists:	0	2	
Had 3+ Blocks:	0	7	
Had 3+ Steals:	0	7	51
Made 3+ 3-Pointers:	0	10	
Led Team in Scoring:	0	2	A PATA
Led Team in Rebounding:	0	13	A A A A A A A A A A A A A A A A A A A
Led Team in Assists:	0	1	
Led Team in Steals:	0	13	
Led Team in Blocks:	0	21	
Double-Double:	0	3	



facebook.com/hawkeyehoops

hawkeyebasketball.com

# **3 JORDAN BOHANNON**

Sophomore • Guard • 6-0 • 180 Marion, Iowa • Linn-Mar HS



### POINTS

SEASON: 30 VS. UAB (11/22/17) CAREER: 25 VS. TCU (3/19/17)

#### REBOUINDS

SEASON: 2 VS. GRAMBLING STATE (11/16/17) CAREER: 5, 3X, LAST VS. NEBRASKA (2/5/17)

ΔSSISTS SEASON: 7, 2x, LAST VS. SDSU (11/21/17) CAREER: 13 VS. TCU (3/19/17)

BLOCKS SEASON: - - -CAREER: 1, 2X, LAST AT MINNESOTA (2/8/17)

STEALS SEASON: 2, 2X, LAST VS. GRAMBLING ST (11/16/17)

CAREER: 4, 2X, LAST VS. INDIANA (2/21/17)

#### MINUTES

SEASON: 36 VS. LOUISIANA (11/20/17) CAREER: 45 AT MINNESOTA (2/8/17)

FIELD GOALS MADE SEASON: 9 VS. UAB (11/22/17)

CAREER: 9 VS. UAB (11/22/17)

FIELD GOALS ATTEMPTED SEASON: 16 VS. LOUISIANA (11/20/17) CAREER: 18 AT NOTRE DAME (11/29/16)

**3-POINT FIELD GOALS MADE** SEASON: 6 VS. UAB (11/22/17) CAREER: 8 AT MARYLAND (2/25/17)

3-POINT FIFLD GOALS ATTEMPTED SEASON: 9 VS. LOUISIANA (11/20/17) CAREER: 15 AT NOTRE DAME (11/29/16)

FREE THROWS MADE SEASON: 9 VS. GRAMBLING STATE (11/16/17) CAREER: 9 VS. GRAMBLING STATE (11/16/17)

FREE THROWS ATTEMPTED SEASON: 10 VS. GRAMBLING STATE (11/16/17) CAREER: 10 VS. GRAMBLING STATE (11/16/17)

### 2017-18 GAME-BY-GAME STATS

				Tota	a	3-Point	ers	Free th	rows		Rebou	nds								
Opponent	Date	gs	min	fg-fga	pct	3fg-fga	pct	ft-fta	pct	off	def	tot	avg	pf	а	t/o	blk	stl	pts	avg
CHICAGO STATE	11/10/17	*	21	4-10	.400	4-7	.571	0-0	.000	0	1	1	1.0	1	6	0	0	1	12	12.0
ALABAMA STATE	11/12/17	*	18	1-4	.250	1-4	.250	2-2	1.000	0	1	1	1.0	1	6	1	0	0	5	8.5
GRAMBLING STATE	11/16/17	*	28	1-7	.143	1-4	.250	9-10	.900	1	1	2	1.3	2	7	1	0	2	12	9.7
vs Louisiana	11/20/17	*	36	7-16	.438	4-9	.444	3-4	.750	0	1	1	1.3	2	1	4	0	0	21	12.5
vs South Dakota State	11/21/17	*	32	2-5	.400	2-5	.400	1-2	.500	1	1	2	1.4	3	7	1	0	0	7	11.4
vs UAB	11/22/17	*	35	9-12	.750	6-8	.750	6-6	1.000	0	1	1	1.3	1	4	2	0	1	30	14.5
Totals		6	170	24-54	.444	18-37	.486	21-24	.875	2	6	8	1.3	10	31	9	0	4	87	14.5

- Dished out six or more assists in four of six games
- Ranks third in the Big Ten in assists (5.2) and sixth in assist-to-turnover ratio (3.4)
- Posted career bests in free throws made (9) and attempted (10) in Iowa's win over Grambling State •
  - Missed only three free throws attempts six games (21-of-24, .875)
- Averaged a team-best 19.3 points and 4.0 assists in three games at the Cayman Islands Classic last week
- Scored a career-best 30 points, bolstered by 6-of-8 shooting from 3-point range, in win over UAB last Wednesday
- Made four or more 3-pointers three times, including a season-high six in Iowa's victory versus UAB
  - Scored 18 of 21 points in the second half versus Louisiana •
  - Voted to the five-member All-Big Ten Freshman Team last season •
  - One of only two freshmen nationally the last 25 years to register 175+ assists and 85+ 3-pointers .
  - First Hawkeye ever to post three consecutive double-doubles in points and assists
- lowa's freshman single-season 3-pt field goals record holder (89), shattering Matt Gatens' 52 set in 2009
- His 175 assists are most by a Hawkeye freshman in a single-season, besting Jeff Horner's 140 in 2003

#### PRODUCTION TRACKER

	Season	Career
Scored 10+ Points:	4	21
Scored 15+ Points:	2	12
Scored 20+ Points:	2	7
Had 5+ Assists:	4	23
Had 3+ Blocks:	0	0
Had 3+ Steals:	0	2
Made 3+ 3-Pointers:	3	16
Led Team in Scoring:	1	8
Led Team in Rebounding:	0	0
Led Team in Assists:	5	28
Led Team in Steals:	1	8
Led Team in Blocks:	0	0
Double-Double:	0	3



CAREE	R STATS															
YEAR	G/GS	FG-A	РСТ	3-PT	РСТ	FT-A	РСТ	RB	AVG	PF-FO	AS	то	BK	ST	PTS	AVG
Fresh.	34/28	118-304	.388	89-214	.416	47-55	.855	76	2.2	55-0	175	76	2	29	372	10.9
Soph.	6/6	24-54	.444	18-37	.486	21-24	.875	8	1.3	10-0	31	9	0	4	87	14.5
TOTALS	40/34	142-358	.397	107-251	.426	68-79	.861	84	2.1	65-0	206	85	2	33	459	11.5

twitter.com/iowahoops

facebook.com/hawkeyehoops

hawkeyebasketball.com

## TYLER COOK



### POINTS

SEASON: 29 VS. UAB (11/22/17) CAREER: 30 VS. UAB (11/22/17)

#### REBOUNDS

SEASON: 7 VS. GRAMBLING STATE (11/16/17) CAREER: 10, 3x, LAST VS. PENN STATE (3/5/17)

#### ASSISTS

SEASON: 3 VS. CHICAGO STATE (11/10/17) CAREER: 3, 2x, LAST VX. CHICAGO ST (11/10/17)

BLOCKS

SEASON: 2 VS. SDSU (11/21/17) CAREER: 2, 2x, LAST VS. SDSU (11/21/17)

#### STEALS

SEASON: 1, 3x, LAST VS. GRAMBLING ST (11/16/17) CAREER: 3 AT RUTGERS (1/31/17)

#### MINUTES

SEASON: 35 VS. UAB (11/22/17) SEASON: 35 VS. UAB (11/22/17)

FIELD GOALS MADE SEASON: 8 VS. UAB (11/22/17) CAREER: 9 VS. SETON HALL (11/17/16)

FIELD GOALS ATTEMPTED SEASON: 11 VS. UAB (11/22/17) CAREER: 15 VS. SETON HALL (11/17/16)

**3-POINT FIELD GOALS MADE** SEASON: - - -CAREER: 1 VS. SETON HALL (11/17/16)

**3-POINT FIELD GOALS ATTEMPTED** SEASON: 1 VS. ALABAMA STATE (11/12/17) CAREER: 3 VS. SETON HALL (11/17/16)

FREE THROWS MADE SEASON: 13 VS. UAB (11/22/17) CAREER: 13 VS. UAB (11/22/17)

FREE THROWS ATTEMPTED SEASON: 13 VS. UAB (11/22/17) CAREER: 13 VS. UAB (11/22/17)

#### Sophomore • Forward • 6-9 • 255 St. Louis, Missouri • Chaminade Prep

## 2017-18 GAME-BY-GAME STATS

				Tota	al	3-Point	ers	Free th	rows		Rebou	nds								
Opponent	Date	gs	min	fg-fga	pct	3fg-fga	pct	ft-fta	pct	off	def	tot	avg	pf	а	t/o	blk	stl	pts	avg
CHICAGO STATE	11/10/17	*	21	4-4	1.000	0-0	.000	4-7	.571	2	4	6	6.0	1	3	0	0	1	12	12.0
ALABAMA STATE	11/12/17	*	16	4-8	.500	0-1	.000	2-4	.500	2	4	6	6.0	2	2	0	0	1	10	11.0
GRAMBLING STATE	11/16/17	*	29	4-6	.667	0-0	.000	7-8	.875	4	3	7	6.3	4	1	3	1	1	15	12.3
vs Louisiana	11/20/17	*	22	2-5	.400	0-0	.000	2-2	1.000	2	4	6	6.3	2	0	0	0	0	6	10.8
vs South Dakota State	11/21/17	*	28	4-10	.400	0-0	.000	3-4	.750	1	5	6	6.2	5	1	1	2	0	11	10.8
vs UAB	11/22/17	*	35	8-11	.727	0-0	.000	13-16	.813	1	5	6	6.2	4	1	3	0	0	29	13.8
Totals		6	151	26-44	.591	0-1	.000	31-41	.756	12	25	37	6.2	18	8	7	3	3	83	13.8

- Grabbed six or more rebounds in each of Iowa's first six games
- Ranks 17th in the Big Ten in rebounding (6.2) and 23rd in scoring (13.8)
- Averaged 15.3 points and six rebounds in three games at the Cayman Islands Classic last week
- Poured in a career-best 29 points (8-of-11 FG, 13-of-16 FT) in win over UAB last Wednesday
- His 13 free throws made versus UAB are the fourth most in the Fran McCaffery era (2010-present)
- Ranks third on the squad in scoring (13.8 ppg) and second in rebounding (6.2 rpg)
- Equaled a career best with two rejections versus South Dakota State at Cayman Islands Classic
- Netted seven of his 15 points at the free throw line in win over Grambling State
- . Voted to the five-member All-Big Ten Freshman Team last season
- Had his 22 consecutive field goals made streak snapped on his first attempt against Alabama State (Nov. 12); streak spanned four games, dating back to the second half of the Indiana game at the Big Ten Tournament on March 9
- His 55.4 field goal percentage in 2016-17 ranks fifth best by an Iowa freshman in school history

#### **PRODUCTION TRACKER**

	Season	Career	
Scored 10+ Points:	5	24	- Statel
Scored 15+ Points:	2	9	- Guille - Stater
Scored 20+ Points:	1	3	
Had 5+ Assists:	0	0	
Had 3+ Blocks:	0	0	
Had 3+ Steals:	0	1	
Made 3+ 3-Pointers:	0	0	A B
Led Team in Scoring:	0	2	
Led Team in Rebounding:	1	11	
Led Team in Assists:	0	1	
Led Team in Steals:	0	3	
Led Team in Blocks:	1	8	The second second second second second
Double-Double:	0	2	

CAREER	l STATS															
YEAR	G/GS	FG-A	РСТ	3-PT	РСТ	FT-A	РСТ	RB	AVG	PF-FO	AS	то	BK	ST	PTS	AVG
Fresh.	27/26	128-231	.554	2-8	.250	73-122	.598	143	5.3	67-0	26	65	11	18	331	12.3
Soph.	6/6	26-44	.591	0-1	.000	31-41	.756	37	6.2	18-1	8	7	3	3	83	13.8
TOTALS	33/32	154-275	.560	2-9	.222	104-163	.638	180	5.5	85-1	34	72	14	21	414	12.5

twitter.com/iowahoops 🚗 facebook.com/hawkeyehoops 🧖 hawkeyebasketball.com 🧖 hawkeyesports.com

## MAISHE DAILEY



#### POINTS

SEASON: 12 VS. ALABAMA STATE (11/12/17) CAREER: 10 VS. CHICAGO STATE (11/10/17)

#### REBOUNDS

SEASON: 2, 3X, LAST VS. UAB (11/22/17) CAREER: 7 VS. DELAWARE STATE (12/22/16)

#### ASSISTS

SEASON: 3 VS. ALABAMA STATE (11/12/17) CAREER: 8 VS. ALABAMA STATE (11/12/17)

BLOCKS

SEASON: -CAREER: 1 VS. SAVANNAH STATE (11/13/16)

STEALS

SEASON: 2 VS. ALABAMA STATE (11/12/17) CAREER: 2, 2X, LAST VS. ALABAMA ST (11/12/17)

MINUTES

SEASON: 20 VS. UAB (11/22/17) CAREER: 21 VS. DELAWARE STATE (12/22/16)

#### FIELD GOALS MADE

SEASON: 4 VS. ALABAMA STATE (11/12/17) CAREER: 4 VS. ALABAMA STATE (11/12/17)

FIELD GOALS ATTEMPTED SEASON: 10 VS. ALABAMA STATE (11/12/17) CAREER: 10 VS. ALABAMA STATE (11/12/17)

#### **3-POINT FIELD GOALS MADE** SEASON: 2 VS. ALABAMA STATE (11/12/17) CAREER: 2, 3X, LAST VS. ALABAMA ST (11/12/17)

**3-POINT FIELD GOALS ATTEMPTED** SEASON: 6 VS. ALABAMA STATE (11/12/17) CAREER: 7 VS. DELAWARE STATE (12/22/16)

FREE THROWS MADE SEASON: 4 VS. UAB (11/22/17) CAREER: 4 VS. UAB (11/22/17)

FREE THROWS ATTEMPTED SEASON: 4 VS. UAB (11/22/17) CAREER: 4 VS. UAB (11/22/17)

#### 2017-18 GAME-BY-GAME STATS

Sophomore • Guard • 6-7 • 195

Beachwood, Ohio • Beachwood HS

				Tota	I	3-Poin	ters	Free th	rows		Rebou	nds								
Opponent	Date	gs	min	fg-fga	pct	3fg-fga	pct	ft-fta	pct	off	def	tot	avg	pf	а	t/o	blk	stl	pts	avg
CHICAGO STATE	11/10/17		18	3-5	.600	1-2	.500	3-3	1.000	1	1	2	2.0	1	1	3	0	0	10	10.0
ALABAMA STATE	11/12/17		20	4-10	.400	2-6	.333	1-2	.500	0	2	2	2.0	0	3	0	0	2	11	10.5
GRAMBLING STATE	11/16/17		7	1-2	.500	1-2	.500	0-0	.000	0	0	0	1.3	0	1	0	0	0	3	8.0
vs Louisiana	11/20/17		17	1-2	.500	0-1	.000	2-2	1.000	0	1	1	1.3	0	2	0	0	0	4	7.0
vs South Dakota State	11/21/17		5	0-2	.000	0-2	.000	0-0	.000	0	0	0	1.0	0	0	0	0	0	0	5.6
vs UAB	11/22/17		20	1-2	.500	1-1	1.000	4-4	1.000	0	2	2	1.2	1	1	0	0	0	7	5.8
Totals		0	87	10-23	.435	5-14	.357	10-11	.909	1	6	7	1.2	2	8	3	0	2	35	5.8

- Averaged 14 minutes of play in three games at the Cayman Islands Classic last week •
- Scored seven points, including crucial 3-pointer from the baseline late in the game, in Iowa's win over UAB
- Netted double figures in two of Iowa's first six games, including scoring a career-high 11 points against Alabama State (Nov. 12)
- Registered four points, two assists, and one rebound versus Louisiana

#### **PRODUCTION TRACKER**

	Season	Career	
Scored 10+ Points:	2	2	
Scored 15+ Points:	0	0	CP 7
Scored 20+ Points:	0	0	
Had 5+ Assists:	0	0	
Had 3+ Blocks:	0	0	Tax.
Had 3+ Steals:	0	0	WA
Made 3+ 3-Pointers:	0	0	
Led Team in Scoring:	0	0	
Led Team in Rebounding:	1	1	
Led Team in Assists:	1	1	
Led Team in Steals:	1	1	I make the second se
Led Team in Blocks:	0	0	6 - C
Double-Double:	0	0	



CAREE	R STATS	5														
YEAR	G/GS	FG-A	РСТ	3-PT	РСТ	FT-A	РСТ	RB	AVG	PF-FO	AS	то	BK	ST	PTS	AVG
Fresh.	12/0	10-22	.455	4-12	.333	3-6	.500	19	1.6	6-0	5	5	1	4	27	2.3
Soph.	6/0	10-23	.435	5-14	.357	10-11	.909	7	1.2	2-0	8	3	0	2	35	5.8
TOTALS	18/0	20-45	.444	9-26	.346	13-17	.765	26	1.4	8-0	13	8	1	6	62	3.4
twitter.c	om/iow	ahoops	👧 fa	acebool	k.com/h	awkeyel	noops	🥋 ł	awkeye	basketb	all.cor	n 👩	hav	vkeye	esport	s.com

# 24 BRADY ELLINGSON

#### RS-Junior • Guard • 6-4 • 196 Menomonee Falls, Wisconsin • Hamilton HS



#### POINTS

SEASON: 9, 2x, LAST VS. ALABAMA ST (11/12/17) CAREER: 23 VS. SAVANNAH STATE (11/13/16)

#### REBOUNDS

SEASON: 2 VS. GRAMBLING STATE (11/16/17) CAREER: 4, 2x, LAST AT MINNESOTA (2/8/17)

#### ASSISTS

r

SEASON: 4, 2x, LAST VS. ALABAMA ST (11/12/17) CAREER: 5, 2X, LAST VS. NEBRASKA (2/5/17)

BLOCKS

SEASON: - - -CARFER: ---

#### STEALS

CAREER: 2 AT MINNESOTA (2/8/17)

CAREER: 9 VS. CHICAGO STATE (11/10/17)

SEASON: 3, 2x, LAST VS. ALABAMA ST (11/12/17) CAREER: 7, 2x, LAST VS. SAVANNAH ST (11/13/16)

#### FIELD GOALS ATTEMPTED

SEASON: 6 VS. ALABAMA STATE (11/12/17) CAREER: 9 VS. OHIO STATE (1/28/17)

SEASON: 3, 2x, LAST VS. ALABAMA ST (11/12/17) CAREER: 5 VS. OHIO STATE (1/28/17)

#### **3-POINT FIELD GOALS ATTEMPTED**

SEASON: 5, 2x, LAST VS. ALABAMA ST (11/12/17) CAREER: 7 VS. OHIO STATE (1/28/17)

FREE THROWS MADE SEASON: -CAREER: 5, 2x, LAST VS. SAVANNAH ST (11/13/16)

#### FREE THROWS ATTEMPTED SEASON: - -

CAREER: 6 VS. COPPIN STATE (11/15/15)

#### CAREER STATS

twitter.com/iowahoops

UAALLA																
YEAR	G/GS	FG-A	РСТ	3-PT	РСТ	FT-A	РСТ	RB	AVG	PF-FO	AS	то	BK	ST	PTS	AVG
Fresh.	7/0	4-8	.500	4-6	.667	1-2	.500	0	0.0	1-0	4	1	0	1	13	1.9
RS-Fresh.	27/0	28-61	.459	12-44	.273	7-10	.700	18	0.7	21-0	12	11	0	5	75	2.9
Soph.	34/0	49-111	.441	32-68	.471	18-18	1.000	39	1.1	28-0	37	14	0	11	148	4.4
Junior	6/0	7-19	.368	6-16	.375	0-0	.000	6	1.0	0-0	11	5	0	2	20	3.3
TOTALS	74/0	88-199	.442	54-134	.403	26-30	.867	63	0.9	50-0	64	31	0	19	256	3.5

#### 2017-18 GAME-BY-GAME STATS

			Tota	a	3-Point	ters	Free th	rows		Rebou	nds								
Opponent	Date	gs min	fg-fga	pct	3fg-fga	pct	ft-fta	pct	off	def	tot	avg	pf	а	t/o	blk	stl	pts	avg
CHICAGO STATE	11/10/17	28	3-5	.600	3-5	.600	0-0	.000	0	1	1	1.0	0	4	1	0	0	9	9.0
ALABAMA STATE	11/12/17	20	3-6	.500	3-5	.600	0-0	.000	0	1	1	1.0	0	4	0	0	0	9	9.0
GRAMBLING STATE	11/16/17	15	1-3	.333	0-2	.000	0-0	.000	0	2	2	1.3	0	3	1	0	0	2	6.7
vs Louisiana	11/20/17	10	0-3	.000	0-2	.000	0-0	.000	0	1	1	1.3	0	0	0	0	1	0	5.0
vs South Dakota State	11/21/17	9	0-1	.000	0-1	.000	0-0	.000	0	1	1	1.2	0	0	2	0	0	0	4.0
vs UAB	11/22/17	6	0-1	.000	0-1	.000	0-0	.000	0	0	0	1.0	0	0	1	0	1	0	3.3
Totals		0 88	7-19	.368	6-16	.375	0-0	.000	0	6	6	1.0	0	11	5	0	2	20	3.3

Shifted from shooting guard to point guard the first six games due to Connor McCaffery missing time

- Posted nine points, four assists, and one rebound in each of the first two games
- Sixteen of his 19 field goal attempts have come from 3-point territory •

#### **PRODUCTION TRACKER**

	Season	Career
Scored 10+ Points:	0	7
Scored 15+ Points:	0	3
Scored 20+ Points:	0	2
Had 5+ Assists:	0	2
Had 3+ Blocks:	0	0
Had 3+ Steals:	0	0
Made 3+ 3-Pointers:	0	5
Led Team in Scoring:	0	3
Led Team in Rebounding:	0	0
Led Team in Assists:	0	2
Led Team in Steals:	0	3
Led Team in Blocks:	0	0
Double-Double:	0	0



facebook.com/hawkeyehoops

hawkeyebasketball.com

SEASON: 1, 2X, LAST VS. UAB (11/22/17)

#### MINUTES

SEASON: 28 VS. CHICAGO STATE (11/10/17)

FIELD GOALS MADE

**3-POINT FIELD GOALS MADE** 

#### LUKA GARZA 55



SEASON: 16 VS. CHICAGO STATE (11/10/17)

SEASON: 13 VS. ALABAMA STATE (11/12/17)

SEASON: 2, 2x, LAST VS. LOUISIANA (11/20/17)

SEASON: 2 VS. GRAMBLING STATE (11/16/17)

SEASON: 3, 3x, LAST VS. UAB (11/22/17)

SEASON: 6, 3x, LAST VS. UAB (11/22/17)

SEASON: 9 VS. GRAMBLING STATE (11/16/17)

SEASON: 29 VS. UAB (11/22/17)

FIELD GOALS ATTEMPTED

**3-POINT FIELD GOALS MADE** 

FREE THROWS MADE

FREE THROWS ATTEMPTED

**3-POINT FIELD GOALS ATTEMPTED** SEASON: 1, 3x, LAST VS. LOUISIANA (11/20/17)

SEASON: 7 VS. ALABAMA STATE (11/12/17)

FIELD GOALS MADE

REBOUNDS

ASSISTS

BLOCKS

STEALS

MINUTES

SEASON: - - -

#### Freshman • Forward • 6-11 • 235 Washington, D.C. • Maret School

#### 2017-18 GAME-BY-GAME STATS

				Tota	al	3-Point	ers	Free th	ows		Rebou	nds								
Opponent	Date	gs	min	fg-fga	pct	3fg-fga	pct	ft-fta	pct	off	def	tot	avg	pf	а	t/o	blk	stl	pts	avg
CHICAGO STATE	11/10/17	*	18	6-6	1.000	0-0	.000	4-8	.500	1	4	5	5.0	1	1	1	3	0	16	16.0
ALABAMA STATE	11/12/17	*	19	2-8	.250	0-1	.000	7-11	.636	5	8	13	9.0	1	1	1	2	0	11	13.5
GRAMBLING STATE	11/16/17	*	28	6-9	.667	0-1	.000	1-4	.250	2	7	9	9.0	3	2	2	3	2	13	13.3
vs Louisiana	11/20/17	*	12	0-2	.000	0-1	.000	0-0	.000	1	4	5	8.0	2	2	2	0	1	0	10.0
vs South Dakota State	11/21/17	*	28	2-7	.286	0-2	.000	0-3	.000	2	8	10	8.4	1	1	0	1	0	4	8.8
vs UAB	11/22/17	*	29	6-8	.750	0-0	.000	2-3	.667	2	5	7	8.2	4	1	1	3	0	14	9.7
Totals		6	134	22-40	.550	0-5	.000	14-29	.483	13	36	49	8.2	12	8	7	12	3	58	9.7

- Leads team in rebounding (8.2) and blocked shots (2.0), while ranking fourth in scoring (9.7)
- Ranks eighth in the Big Ten rebounding (8.2) and is fifth in blocked shots (2.0)
- Averaged six points and a team-best 7.3 rebounds in three games at the Cayman Islands Classic last week
- Led team in rebounding (7) and blocks (3) while also scoring 14 points in win over UAB last Wednesday ٠
- Grabbed a team-best 10 rebounds versus South Dakota State at Cayman Islands Classic
- Tabbed Big Ten Freshman of the Week on Nov. 13 after leading the team in scoring (13.5), rebounding (9.0), and • blocked shots (2.5) in wins over Chicago State and Alabama State
- Fifth Hawkeye to post a double-double in either his first or second game over the last 20 years (Dean Oliver, Reggie Evans, Devon Archie, Aaron White)

#### **PRODUCTION TRACKER**

Season: 11 vs. Alabama State (11/12/17)		Season	Career		
	Scored 10+ Points:	4	4	10	
	Scored 15+ Points:	1	1		
	Scored 20+ Points:	0	0		
	Had 5+ Assists:	0	0		
	Had 3+ Blocks:	3	3		
	Had 3+ Steals:	0	0		
	Made 3+ 3-Pointers:	0	0		1
	Led Team in Scoring:	1	1		1
	Led Team in Rebounding:	4	4		
	Led Team in Assists:	0	0		
	Led Team in Steals:	1	1		
	Led Team in Blocks:	3	3		
	Double-Double:	1	1		
REER STATS					

GAREEN	C DIAIS															
YEAR	G/GS	FG-A	РСТ	3-PT	РСТ	FT-A	РСТ	RB	AVG	PF-FO	AS	то	BK	ST	PTS	AVG
Fresh.	6/6	22-40	0-5	.000	14-29	.483	49	8.2	12-0	12-0	8	7	12	3	58	9.7

## **15 RYAN KRIENER**

#### Sophomore • Forward • 6-9 • 250 Spirit Lake, Iowa • Spirit Lake HS



#### POINTS

SEASON: 5 VS. SDSU (11/21/17) CAREER: 14, 2x, LAST VS. OHIO STATE (1/28/17)

#### REBOUNDS

SEASON: 4, 2x, LAST VS. LOUISIANA (11/20/17) CAREER: 7 VS. OHIO STATE (1/28/17)

#### ASSISTS

SEASON: 4 VS. ALABAMA STATE (11/12/17) CAREER: 4 VS. ALABAMA STATE (11/12/17)

#### BLOCKS

SEASON: 2 VS. CHICAGO STATE (11/10/17) CAREER: 3, 2X, LAST VS. INDIANA (2/21/17)

STEALS

SEASON: 2 VS. LOUISIANA (11/20/17) CAREER: 2 VS. LOUISIANA (11/20/17)

#### MINUTES

SEASON: 26 VS. LOUISIANA (11/20/17) CAREER: 26 VS. LOUISIANA (11/20/17)

#### FIELD GOALS MADE

SEASON: 2, 2x, LAST VS. ALABAMA ST (11/12/17) CAREER: 6, 2x, LAST VS. OHIO STATE (1/28/17)

FIELD GOALS ATTEMPTED SEASON: 5 VS. LOUISIANA (11/20/17) CAREER: 7, 2x, LAST VS. OHIO STATE (1/28/17)

#### 3-POINT FIFLD GOALS MADE SEASON: 1 VS. SDSU (11/21/17) CAREER: 1, 2x, LAST VS. SDSU (11/21/17)

**3-POINT FIELD GOALS ATTEMPTED** SEASON: 1 VS. SDSU (11/21/17) CAREER: 2 AT NORTHWESTERN (1/15/17)

FREE THROWS MADE SEASON: 1 VS. LOUISIANA (11/20/17) CAREER: 2, 3X, LAST VS. OHIO STATE (1/28/17)

### FREE THROWS ATTEMPTED

SEASON: 1 VS. CHICAGO STATE (11/10/17) CAREER: 3, 3X, LAST VS. LOUISIANA (11/20/17)

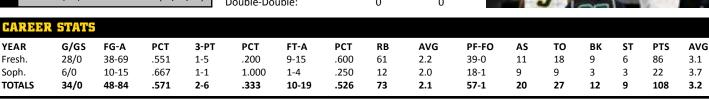
#### 2017-18 GAME-BY-GAME STATS

					1		1													
				Tota	al	3-Poin	iters	Free th	rows		Rebou	nds								
Opponent	Date	gs	min	fg-fga	pct	3fg-fga	pct	ft-fta	pct	off	def	tot	avg	pf	а	t/o	blk	stl	pts	avg
CHICAGO STATE	11/10/17		14	2-3	.667	0-0	.000	0-1	.000	0	1	1	1.0	3	2	3	2	0	4	4.0
ALABAMA STATE	11/12/17		17	2-2	1.000	0-0	.000	0-0	.000	1	3	4	2.5	4	4	0	0	1	4	4.0
GRAMBLING STATE	11/16/17		11	2-2	1.000	0-0	.000	0-0	.000	1	0	1	2.0	1	1	1	0	0	4	4.0
vs Louisiana	11/20/17		26	1-5	.200	0-0	.000	1-3	.333	1	3	4	2.5	5	2	0	1	2	3	3.8
vs South Dakota State	11/21/17		10	2-2	1.000	1-1	1.000	0-0	.000	0	1	1	2.2	1	0	3	0	0	5	4.0
vs UAB	11/22/17		11	1-1	1.000	0-0	.000	0-0	.000	0	1	1	2.0	4	0	2	0	0	2	3.7
Totals		0	89	10-15	.667	1-1	1.000	1-4	.250	3	9	12	2.0	18	9	9	3	3	22	3.7

- Dished out a career-best four assists in win over Alabama State (Nov. 12)
- Netted a season-best five points, sinking second career 3-pointer, versus SDSU at Cayman Islands Classic •
- Led team in steals (2), assists (2), and blocked shots) versus Louisiana
- Missed only five field goal attempts this season (10-of-15, .667)
- Scored four points or more in four of Iowa's six contests

#### **PRODUCTION TRACKER**

	Season	Career	
Scored 10+ Points:	0	2	
Scored 15+ Points:	0	0	123
Scored 20+ Points:	0	0	888 · · · · · ·
Had 5+ Assists:	0	0	54585
Had 3+ Blocks:	0	2	
Had 3+ Steals:	0	0	
Made 3+ 3-Pointers:	0	0	
Led Team in Scoring:	0	1	The second s
Led Team in Rebounding:	0	0	and the second s
Led Team in Assists:	0	0	
Led Team in Steals:	1	1	
Led Team in Blocks:	1	4	
Double-Double:	0	0	5



twitter.com/iowahoops

YFAR

Fresh.

Soph.

facebook.com/hawkeyehoops

hawkeyebasketball.com

### CONNOR McCAFFERY | Freshman • Guard • 6-5 • 200 Iowa City, Iowa • Iowa West HS



	_			
7 POINTS				
SEASON:				
REBOUNDS				
REBOUNDS SEASON: ASSISTS SEASON: BLOCKS SEASON: STEALS SEASON:				
ASSISTS				
SEASON:				
BLOCKS				
Season:				
STEALS				
Season:				
	Missed first two games de	ue to a spraine	ed ankle	
MINUTES SEASON:	<ul> <li>Did not play in Iowa's last</li> </ul>			mono)
SEASON	Two-sport athlete, also pl	-		-
FIELD GOALS MADE				
Season:				
FIELD GOALS ATTEMPTED				
SEASON:				
3-POINT FIELD GOALS MADE				
SEASON:				
3-POINT FIELD GOALS ATTEMPTED				
SEASON:				
FREE THROWS MADE				
SEASON:	PRODUCTION TRAC	KER		
		Season	Career	
FREE THROWS ATTEMPTED	Scored 10+ Points:	0	0	
SEASON:	Scored 15+ Points:	0	0	100
	Scored 20+ Points:	0	0	
	Had 5+ Assists:	0	0	
	Had 3+ Blocks:	0	0	
	Had 3+ Steals:	0	0 0	
		-	-	5
	Had 3+ Steals:	0	0	K
	Had 3+ Steals: Made 3+ 3-Pointers:	0	0	
	Had 3+ Steals: Made 3+ 3-Pointers: Led Team in Scoring:	0 0 0	0 0 0	
	Had 3+ Steals: Made 3+ 3-Pointers: Led Team in Scoring: Led Team in Rebounding:	0 0 0 0	0 0 0 0	
	Had 3+ Steals: Made 3+ 3-Pointers: Led Team in Scoring: Led Team in Rebounding: Led Team in Assists:	0 0 0 0 0	0 0 0 0 0	\$. \$.

# OWA

CAREE	R STATS															
YEAR	G/GS	FG-A	РСТ	3-PT	РСТ	FT-A	РСТ	RB	AVG	PF-FO	AS	то	ВК	ST	PTS	AVG
Fresh.	0/0	0-0	.000	0-0	.000	0-0	.000	0	0.0	0-0	0	0	0	0	0	0.0

2017-18 GAME-BY-GAME STATS

## ISAIAH MOSS



#### POINTS

SEASON: 24 VS. LOUISIANA (11/20/17) CAREER: 24 VS. LOUISIANA (11/20/17)

#### REBOUNDS

SEASON: 3 VS. LOUISIANA (11/20/17) CAREER: 6 VS. STETSON (12/5/16)

#### ASSISTS

SEASON: 4 VS. UAB (11/22/17) CAREER: 5 AT NOTRE DAME (11/29/16)

#### BLOCKS

SEASON: 1 VS. ALABAMA STATE (11/12/17) CAREER: 2, 3x, LAST VS. S. DAKOTA (3/15/17)

#### STEALS

SEASON: 2, 2X, LAST VS. SDSU (11/21/17) CRAEER: 5 VS. INDIANA (3/9/17)

#### MINUTES

SEASON: 32, 2x, LAST VS. UAB (11/22/17) CAREER: 37 AT NEBRASKA (1/5/17)

#### FIELD GOALS MADE

SEASON: 8 VS. SDSU (11/21/17) SEASON: 8, 2x, LAST VS. SDSU (11/21/17)

FIELD GOALS ATTEMPTED SEASON: 17 VS. LOUISIANA (11/20/17) CAREER: 17 VS. LOUISIANA (11/20/17)

#### 3-POINT FIFLD GOALS MADE SEASON: 4 VS. CHICAGO STATE (11/10/17) CAREER: 5 VS. STETSON (12/5/16)

**3-POINT FIELD GOALS ATTEMPTED** SEASON: 7 VS. SDSU (11/21/17) CAREER: 9, 2X, LAST VS. S. DAKOTA (3/15/17)

FREE THROWS MADE SEASON: 10 VS. LOUISIANA (11/20/17) CAREER: 10 VS. LOUISIANA (11/20/17)

FREE THROWS ATTEMPTED SEASON: 10 VS. LOUISIANA (11/20/17) CAREER: 10 VS. LOUISIANA (11/20/17)

twitter.com/iowahoops

CAREER	l STATS															
YEAR	G/GS	FG-A	РСТ	3-PT	РСТ	FT-A	РСТ	RB	AVG	PF-FO	AS	то	ВК	ST	PTS	AVG
Fresh.	34/28	84-204	.412	29-81	.358	23-31	.742	55	1.6	42-1	29	36	13	19	220	6.5
Soph.	6/6	32-67	.478	14-31	.452	17-18	.944	12	2.0	15-0	11	9	1	6	95	15.8
TOTALS	40/34	116-271	.428	43-112	.384	40-49	.816	67	1.7	57-1	40	45	14	25	315	7.9

#### RS-Sophomore • Guard • 6-5 • 205 Chicago, Illinois • Simeon XS

#### 2017-18 GAME-BY-GAME STATS

				Tota	ı	3-Pointers		Free th	rows		Rebou	nds								
Opponent	Date	gs	min	fg-fga	pct	3fg-fga	pct	ft-fta	pct	off	def	tot	avg	pf	а	t/o	blk	stl	pts	avg
CHICAGO STATE	11/10/17	*	13	5-7	.714	4-6	.667	0-0	.000	0	1	1	1.0	2	1	1	0	1	14	14.0
ALABAMA STATE	11/12/17	*	18	4-7	.571	2-5	.400	2-2	1.000	0	2	2	1.5	3	1	2	1	0	12	13.0
GRAMBLING STATE	11/16/17	*	30	4-9	.444	3-6	.500	4-4	1.000	0	2	2	1.7	3	1	0	0	2	15	13.7
vs Louisiana	11/20/17	*	20	6-17	.353	2-5	.400	10-10	1.000	2	1	3	2.0	4	1	1	0	0	24	16.3
vs South Dakota State	11/21/17	*	32	8-16	.500	2-7	.286	0-0	.000	0	2	2	2.0	1	3	4	0	2	18	16.6
vs UAB	11/22/17	*	32	5-11	.455	1-2	.500	1-2	.500	0	2	2	2.0	2	4	1	0	1	12	15.8
Totals		6	145	32-67	.478	14-31	.452	17-18	.944	2	10	12	2.0	15	11	9	1	6	95	15.8

- Team leader and ranks ninth in the Big Ten in scoring, averaging 15.8 points per game
- Voted to the Cayman Islands Classic All-Tournament Team, averaging 18 points in three games played •
- Missed only one free throw attempt through six games this season (17-of-18, .944)
- Only Hawkeye to score in double figures in all six games
- Poured in a career-best 24 points, bolstered by a perfect 10-of-10 at the FT line, versus Louisiana
- Registered team bests in scoring (18) and steals (2) versus South Dakota State

#### **PRODUCTION TRACKER**

facebook.com/hawkeyehoops

	Season	Career	- 18680 - 1
Scored 10+ Points:	6	15	1200
Scored 15+ Points:	3	7	- P200
Scored 20+ Points:	1	2	-
Had 5+ Assists:	0	1	
Had 3+ Blocks:	0	0	
Had 3+ Steals:	0	1	
Made 3+ 3-Pointers:	2	6	
Led Team in Scoring:	2	2	
Led Team in Rebounding:	0	0	
Led Team in Assists:	1	1	
Led Team in Steals:	2	5	A CALL OF ANY
Led Team in Blocks:	0	7	
Double-Double:	0	0	



# **14** JACK NUNGE



SEASON: 17 VS. GRAMBLING STATE (11/16/17)

SEASON: 7 VS. GRAMBLING STATE (11/16/17)

SEASON: 2 VS. ALABAMA STATE (11/12/17)

SEASON: 4 VS. CHICAGO STATE (11/10/17)

SEASON: 28 VS. LOUISIANA (11/20/17)

SEASON: 6 VS. GRAMBLING STATE (11/16/17)

SEASON: 8 VS. GRAMBLING STATE (11/16/17)

SEASON: 3 VS. UAB (11/22/17)

REBOUNDS

ASSISTS

BLOCKS

STEALS

MINUTES

FIELD GOALS MADE

FIELD GOALS ATTEMPTED

3-POINT FIELD GOALS MADE SEASON: 3 VS. GRAMBLING STATE (11/16/17) 3-POINT FIELD GOALS ATTEMPTED SEASON: 5 VS. GRAMBLING STATE (11/16/17)

Freshman • Forward • 6-11 • 225
Newburgh, Indiana • New Castle HS

#### 2017-18 GAME-BY-GAME STATS

				Tota	al			Free th	rows		Rebou	nds								
Opponent	Date	gs	min	fg-fga	pct	3fg-fga	pct	ft-fta	pct	off	def	tot	avg	pf	а	t/o	blk	stl	pts	avg
CHICAGO STATE	11/10/17		19	2-4	.500	0-1	.000	6-7	.857	1	3	4	4.0	1	0	2	1	4	10	10.0
ALABAMA STATE	11/12/17		20	2-6	.333	2-4	.500	0-0	.000	2	3	5	4.5	1	1	1	2	3	6	8.0
GRAMBLING STATE	11/16/17		27	6-8	.750	3-5	.600	2-4	.500	1	6	7	5.3	0	2	0	1	0	17	11.0
vs Louisiana	11/20/17		28	3-6	.500	0-1	.000	3-5	.600	2	0	2	4.5	1	0	4	0	1	9	10.5
vs South Dakota State	11/21/17		25	5-5	1.000	2-2	1.000	2-4	.500	1	1	2	4.0	2	1	2	0	1	14	11.2
vs UAB	11/22/17	*	14	0-3	.000	0-1	.000	0-0	.000	1	2	3	3.8	2	3	0	0	0	0	9.3
Totals		1	133	18-32	.563	7-14	.500	13-20	.650	8	15	23	3.8	7	7	9	4	9	56	9.3

- Credited with a team-best nine steals through six games
- Netted double figures in three of Iowa's first six games (Chicago State, Grambling State, South Dakota State)
- Dished out a career-best three assists in first career start in Iowa's win over UAB last Wednesday
- Scored 14 points, bolstered by 5-of-5 shooting from the field and 2-of-2 from 3-point range, versus SDSU
- Posted season bests in scoring (17), rebounding (7), and 3-pointers made (3) in win over Grambling State
- Shooting 56 percent from the field (18-of-32), 50 percent (7-of-14) from 3-point range


#### **PRODUCTION TRACKER**

FREE 1	THROWS N	IADE														
SEASON	N: 6 VS. CHI	CAGO STATE	(11/10/17	')				Season	Career							
					Scored 10	+ Points:		3	3		0.00	tion Wester	10 3	-		-
FREE 1	THROWS A	TTEMPTE	D		Scored 15	+ Points:		1	1	19 C		AREA IN	-			10 - F
SEASON	N: 7 VS. CHI	cago State	(11/10/17	')	Scored 20	+ Points:		0	0			-			100	1000
					Had 5+ As	sists:		0	0		1	-				-
					Had 3+ Blo	ocks:		0	0		1	-			Ser	144
					Had 3+ Ste	eals:		2	2			1	-	-	-	1
					Made 3+ 3	8-Pointers:		1	1		4	- P-	100	1	VP	1.00
					Led Team	in Scoring:		1	1			NU.	78	i la	10	Hand
					Led Team	in Rebound	ding:	0	0		-	Mag 1		3	10	320
					Led Team	in Assists:		0	0	24		20.	125		- Sel	P-1-Y
					Led Team	in Steals:		2	2		-	1			34.5	ast
					Led Team	in Blocks:		1	1	124		100	-	-	- 1	-
					Double-Do	ouble:		0	0	1					<u> </u>	N. 1.
AREER	R STATS															
AR	G/GS	FG-A	РСТ	3-PT	РСТ	FT-A	РСТ	RB	AVG	PF-FO	AS	TO	BK	ST	PTS	AVG
esh.	6/1	18-32	.563	7-14	.500	13-20	.650	23	3.8	7-0	7	9	4	9	56	9.3

twitter.com/iowahoops
-----------------------

35 CORDELL PEMSL

Sophomore • Forward • 6-8 • 240 Dubuque, Iowa • Wahlert KS



#### POINTS

SEASON: 15 VS. ALABAMA STATE (11/12/17) CAREER: 21 VS. STETSON (12/5/16)

#### REBOUNDS

SEASON: 8 VS. LOUISIANA (11/20/17) CAREER: 11, 2X, LAST VS. INDIANA (3/9/17)

## ASSISTS

SEASON: 4 VS. UAB (11/22/17) CAREER: 5 VS. OHIO STATE (1/28/17)

#### BLOCKS

SEASON: 1, 3X, LAST VS. UAB (11/22/17) CAREER: 3 VS. RUTGERS (1/8/17)

#### STEALS

SEASON: 1 VS. ALABAMA STATE (11/12/17) CAREER: 4 VS. SOUTH DAKOTA (3/15/17)

#### MINUTES

SEASON: 24 VS. ALABAMA STATE (11/12/17) CAREER: 34 AT NEBRASKA (1/5/17)

#### FIELD GOALS MADE

SEASON: 6 VS. ALABAMA STATE (11/12/17) CAREER: 9 VS. STETSON (12/5/16)

#### FIELD GOALS ATTEMPTED SEASON: 9 VS. ALABAMA STATE (11/12/17) CAREER: 12 VS. INDIANA (3/9/17)

**3-POINT FIELD GOALS MADE** SEASON: - - -CAREER: ---

**3-POINT FIELD GOALS ATTEMPTED** SEASON: - -CAREER: 1 VS. SETON HALL (11/17/16)

#### FREE THROWS MADE

SEASON: 3, 2x, LAST VS. GRAMBLING ST (11/16/17) CAREER: 6, 2x, LAST AT MICH. ST. (2/11/17)

#### FREE THROWS ATTEMPTED

SEASON: 8 VS. ALABAMA STATE (11/12/17) CAREER: 8, 2X, LAST VS. ALABAMA ST (11/12/17)

#### 2017-18 GAME-BY-GAME STATS

			1	Tota	ı	3-Pointers		Free th	rows		Rebou	nds								
Opponent	Date	gs	min	fg-fga	pct	3fg-fga	pct	ft-fta	pct	off	def	tot	avg	pf	а	t/o	blk	stl	pts	avg
CHICAGO STATE	11/10/17		13	2-5	.400	0-0	.000	1-3	.333	1	4	5	5.0	4	1	2	0	0	5	5.0
ALABAMA STATE	11/12/17		24	6-9	.667	0-0	.000	3-8	.375	4	1	5	5.0	1	1	2	1	1	15	10.0
GRAMBLING STATE	11/16/17		13	0-0	.000	0-0	.000	3-4	.750	1	1	2	4.0	1	1	3	0	0	3	7.7
vs Louisiana	11/20/17		18	2-3	.667	0-0	.000	0-0	.000	1	7	8	5.0	2	1	2	1	0	4	6.8
vs South Dakota State	11/21/17		12	0-1	.000	0-0	.000	2-2	1.000	0	3	3	4.6	1	2	1	0	0	2	5.8
vs UAB	11/22/17		16	0-1	.000	0-0	.000	1-4	.250	0	5	5	4.7	0	4	0	1	0	1	5.0
Totals		0	96	10-19	.526	0-0	.000	10-21	.476	7	21	28	4.7	9	10	10	3	1	30	5.0

- Tallied a game-best 15 points, bolstered by 6-of-9 shooting from the field, in Iowa's win over Alabama State
- Shared team high assists honors with a season-best four in Iowa's win over UAB last Wednesday
  - Posted team bests in rebounds (8) and blocked shots (1) versus Louisiana
- ٠ Made a school single-season record 61.7 percent of his field goal attempts as a freshman, besting Russ Millard's 60.9 percent set in 1996

#### **PRODUCTION TRACKER**

	Season	Career
Scored 10+ Points:	1	16
Scored 15+ Points:	1	6
Scored 20+ Points:	0	1
Had 5+ Assists:	0	1
Had 3+ Blocks:	0	1
Had 3+ Steals:	0	0
Made 3+ 3-Pointers:	0	0
Led Team in Scoring:	1	3
Led Team in Rebounding:	1	7
Led Team in Assists:	1	1
Led Team in Steals:	0	5
Led Team in Blocks:	1	10
Double-Double:	0	1



CAREE	CAREER STATS															
YEAR	G/GS	FG-A	РСТ	3-PT	РСТ	FT-A	РСТ	RB	AVG	PF-FO	AS	то	ВК	ST	PTS	AVG
Fresh.	34/14	116-188	.617	0-1	.000	69-120	.575	169	5.0	84-0	37	53	24	25	301	8.9
Soph.	6/0	10-19	.526	0-0	.000	10-21	.476	28	4.7	9-0	10	10	3	1	30	5.0
TOTALS	40/14	126-207	.609	0-1	.000	79-141	.560	197	4.9	93-0	47	63	27	26	331	8.3

twitter.com/iowahoops

facebook.com/hawkeyehoops 🦰 hawkeyebasketball.com

# **11** CHARLIE ROSE

Senior • Guard • 6-4 • 190 Elmhurst, Illinois • York Community

3-Pointers

3fg-fga

pct

.000 0-0

.500 0-1

.500 0-1 Free throws

pct

.000

.000 1 0

.000

ft-fta

pct

.000 0-0

.000 0-0

.000 0-0

Total

fg-fga

0-0

1-2

1-2

Rebounds

0

0

1

off def tot avg pf

1 0.5

a t/o blk stl pts avg

0 0 0.0 1 0 0 0 0 0.0

1 0.5 1 0 1 0 0 2 1.0

0 0 1 0 0 2 1.0

2017-18 GAME-BY-GAME STATS

gs min

0 7

3

Λ

Date

11/10/17

11/12/17

Opponent

Totals

CHICAGO STATE

ALABAMA STATE



### POINTS

SEASON: ---CAREER: 3 VS. NORTH DAKOTA ST (11/17/14)

#### REBOUNDS

SEASON: 1 VS. ALABAMA STATE (11/12/17) CAREER: 1, 2X, LAST VS. ALABAMA ST (11/12/17)

#### ASSISTS SEASON: -

CAREER: 1, 2X, LAST VS. DEL. STATE (12/22/16)

BLOCKS SEASON: - - -

CAREER: - - -

STEALS SEASON: - - -CAREER: - - -

#### MINUTES

SEASON: 3 VS. CHICAGO STATE (11/10/17) CAREER: 3, 4X, LAST VS. CHICAGO ST (11/10/17)

FIELD GOALS MADE SEASON: - - -CAREER: 1, 2X, LAST VS. SAVANNAH ST (11/13/16)

#### FIELD GOALS ATTEMPTED

SEASON: 2 VS. ALABAMA STATE (11/12/17) CAREER: 2, 2x, LAST VS. ALABAMA ST (11/12/17)

#### **3-POINT FIELD GOALS MADE** SEASON: - - -

CAREER: 1 VS. NORTH DAKOTA ST (11/17/14)

## **3-POINT FIELD GOALS ATTEMPTED**

SEASON: 8 VS. ALABAMA STATE (11/12/17) CAREER: 1, 2x, LAST VS. ALABAMA ST (11/12/17)

FREE THROWS MADE SEASON: - - -CAREER: - - -

#### FREE THROWS ATTEMPTED SEASON: - - -

## CAREER: - - -

CARE YEAR

Fresh.

Junior

Senior

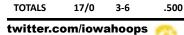
R STATS	5										
G/GS	FG-A	РСТ	3-PT	РСТ	FT-A	РСТ	RB	AVG	PF-FO	AS	
8/0	1-1	1.000	1-1	1.000	0-0	.000	0	0.0	0-0	1	
7/0	1-3	.333	0-1	.000	0-0	.000	1	0.2	3-0	1	
2/0	1-2	.500	0-1	.000	0-0	.000	1	0.5	1-0	0	

0-0

2

.000

0.1



facebook.com/hawkeyehoops

.333

1-3

4-0 hawkeyebasketball.com

1

1

1

3

2

0

0

0

0

0

0

0

0

7 hawkeyesports.com

3

2

2

0.4

0.3

1.0

0.4

## Non-scholarship athlete

Played in two games this season, scoring his first bucket in Iowa's win over Alabama State .

## **PRODUCTION TRACKER**

1										
		Season	Career							
	Scored 10+ Points:	0	0	1			-	100		
1)	Scored 15+ Points:	0	0		1000	1.00	PAL .			5
	Scored 20+ Points:	0	0	1.1			198-			200
	Had 5+ Assists:	0	0	11	1.14		N.			
	Had 3+ Blocks:	0	0	1.1	16.1		-0%	3	÷	1 25
)	Had 3+ Steals:	0	0	1.00		i di B	D.	10.00		
	Made 3+ 3-Pointers:	0	0	12	1 1 4		P	20	10.0	<b></b> (C
	Led Team in Scoring:	0	0		AN I		6	31.7	1 mar	
	Led Team in Rebounding:	0	0	- A 1	-			4 4	1.2.5	
	Led Team in Assists:	0	0		1.0	101		- 21	100	
	Led Team in Steals:	0	0	1.2		10 1	- 9		1	-
	Led Team in Blocks:	0	0	1					Ante	A Contraction
	Double-Double:	0	0	5			-	-	- And and	-
B-PT	PCT FT-A PCT	RB	AVG	PF-FO	AS	то	BK	ST	PTS	AVG

# **20 RILEY TILL**

RS-Freshman • Forward • 6-7 • 200 Dubuque, Iowa • Wahlert HS

# 310

POINTS

FREE THROWS MADE

#### 2017-18 GAME-BY-GAME STATS

				Tota	al 🛛	3-Point	ers	Free th	nrows		Rebou	nds								
Opponent	Date	gs	min	fg-fga	pct	3fg-fga	pct	ft-fta	pct	off	def	tot	avg	pf	а	t/o	blk	stl	pts	avg
CHICAGO STATE	11/10/17		5	0-0	.000	0-0	.000	0-0	.000	0	1	1	1.0	0	0	1	0	1	0	0.0
ALABAMA STATE	11/12/17		4	0-1	.000	0-1	.000	0-0	.000	0	0	0	0.5	0	0	0	0	0	0	0.0
GRAMBLING STATE	11/16/17		dnp	-	-		-		-	-	-	-	-	-	-	-	-	-	-	-
vs Louisiana	11/20/17		dnp	-	-	-	-	-	-	-	-	-	-	-	-	-	-	-	-	-
vs South Dakota State	11/21/17		0	0-0	.000	0-0	.000	0-0	.000	0	0	0	0.3	0	0	0	0	0	0	0.0
vs UAB	11/22/17		dnp	-	-	-	-	-	-	-	-	-	-	-	-	-	-	-	-	-
Totals		0	9	0-1	.000	0-1	.000	0-0	.000	0	1	1	0.3	0	0	1	0	1	0	0.0

POINTS SEASON:	
<b>REBOUNDS</b> Season: 1 vs. Alabama State (11/12/17)	
<b>ASSISTS</b> SEASON:	
<b>BLOCKS</b> SEASON:	
<b>STEALS</b> Season: 1 vs. Chicago State (11/10/17)	
<b>MINUTES</b> Season: 5 vs. Chicago State (11/10/17)	<ul> <li>Non-scholarship athlete</li> <li>Redshirted last season as a true freshman</li> <li>Played limited minutes in three games this season</li> </ul>
FIELD GOALS MADE SEASON:	
FIELD GOALS ATTEMPTED Season: 1 vs. Alabama State (11/12/17)	
<b>3-POINT FIELD GOALS MADE</b> SEASON:	
<b>3-POINT FIELD GOALS ATTEMPTED</b> Season: 1 vs. Alabama State (11/12/17)	

## PRODUCTION TRACKER

SEASON:				
		Season	Career	
FREE THROWS ATTEMPTED	Scored 10+ Points:	0	0	
Season:	Scored 15+ Points:	0	0	2007
	Scored 20+ Points:	0	0	
	Had 5+ Assists:	0	0	
	Had 3+ Blocks:	0	0	
	Had 3+ Steals:	0	0	1A
	Made 3+ 3-Pointers:	0	0	UNG S
	Led Team in Scoring:	0	0	
	Led Team in Rebounding:	0	0	
	Led Team in Assists:	0	0	
	Led Team in Steals:	0	0	
	Led Team in Blocks:	0	0	
	Double-Double:	0	0	The second
REER STATS				

LAREE	K STATS															
YEAR	G/GS	FG-A	РСТ	3-PT	РСТ	FT-A	РСТ	RB	AVG	PF-FO	AS	то	BK	ST	PTS	AVG
Fresh.	3/0	0-1	.000	0-1	.000	0-0	.000	1	0.3	0-0	0	1	0	1	0	0.0



20





#### POINTS

Season: 2 vs. Alabama State (11/12/17) Career: 18 vs. Coppin state (11/15/15)

#### REBOUNDS

Season: 4 vs. Alabama State (11/12/17) Career: 10, 2x, last vs. Seton Hall (11/17/16)

#### ASSISTS

Season: 1 vs. Alabama State (11/12/17) Career: 6 vs. Ohio State (1/28/17)

BLOCKS

SEASON:1 VS. CHICAGO STATE (11/10/17) CAREER: 5 VS. RUTGERS (1/8/17)

**STEALS** Season: - - -Career: 3 at Marquette (11/19/15)

#### MINUTES

Season: 8, 2x, last vs. Alabama St (11/12/17) Career: 28 vs. Drake (12/19/15)

FIELD GOALS MADE Season: 1 vs. Alabama State (11/12/17) Career: 7 vs. Coppin State (11/15/15)

FIELD GOALS ATTEMPTED SEASON: 2 VS. ALABAMA STATE (11/12/17) CAREER: 10, 2X, LAST VS. UMKC (12/5/15)

#### 3-POINT FIELD GOALS MADE SEASON: - - -

CAREER: 3 VS. COPPIN STATE (11/15/15)

#### **3-POINT FIELD GOALS ATTEMPTED** SEASON: 2 VS. ALABAMA STATE (11/12/17)

CAREER: 5, 2x, LAST VS. COPPIN ST (11/15/15)

**FREE THROWS MADE** Season: 1 vs. Chicago State (11/10/17) Career: 6, 2x, last vs. Kenn. St. (11/11/16)

#### FREE THROWS ATTEMPTED SEASON: 2, 2X, LAST VS. ALABAMA ST (11/12/17)

CAREER: 10, 2x, LAST VS. KENN. ST. (11/11/16)

#### Senior • Forward • 6-9 • 220 Frankfurt, Germany • Point Pleasant Beach HS (NJ)

#### 2017-18 GAME-BY-GAME STATS

				Tota	ı	3-Point	ters	Free th	rows		Rebou	nds								
Opponent	Date	gs m	in	fg-fga	pct	3fg-fga	pct	ft-fta	pct	off	def	tot	avg	pf	а	t/o	blk	stl	pts	avg
CHICAGO STATE	11/10/17		8	0-1	.000	0-1	.000	1-2	.500	0	3	3	3.0	2	0	2	1	0	1	1.0
ALABAMA STATE	11/12/17		В	1-2	.500	0-0	.000	0-2	.000	2	2	4	3.5	0	1	0	0	0	2	1.5
GRAMBLING STATE	11/16/17	d	np	-	-	-	-	-	-	-	-	-	-	-	-	-	-	-	-	-
vs Louisiana	11/20/17	d	np	-	-	-	-	-	-	-	-	-	-	-	-	-	-	-	-	-
vs South Dakota State	11/21/17		2	0-0	.000	0-0	.000	0-0	.000	0	0	0	2.3	0	0	0	0	0	0	1.0
vs UAB	11/22/17		2	0-0	.000	0-0	.000	0-0	.000	0	0	0	1.8	0	0	1	0	0	0	0.8
Totals		0 2	0	1-3	.333	0-1	.000	1-4	.250	2	5	7	1.8	2	1	3	1	0	3	0.8

• Played eight minutes and scored in each of Iowa's first two games of the season

Career

9

2

0

1

2

1 1

1

5

0

5

8

1

• Seen limited minutes in four games in November

#### PRODUCTION TRACKER

	Season
Scored 10+ Points:	0
Scored 15+ Points:	0
Scored 20+ Points:	0
Had 5+ Assists:	0
Had 3+ Blocks:	0
Had 3+ Steals:	0
Made 3+ 3-Pointers:	0
Led Team in Scoring:	0
Led Team in Rebounding:	0
Led Team in Assists:	0
Led Team in Steals:	0
Led Team in Blocks:	0
Double-Double:	0



GAREEI	( STATS															
YEAR	G/GS	FG-A	РСТ	3-PT	РСТ	FT-A	РСТ	RB	AVG	PF-FO	AS	то	ВК	ST	PTS	AVG
Fresh.	33/0	26-72	.361	5-27	.185	11-21	.524	61	1.8	25-0	14	23	7	8	68	2.1
Soph.	33/1	69-166	.416	27-60	.450	34-58	.586	119	3.6	40-0	27	25	12	16	199	6.0
Junior	32/7	34-97	.351	10-42	.238	35-52	.673	102	3.2	31-0	38	31	9	5	113	3.5
Senior	4/0	1-3	.333	0-1	.000	1-4	.250	7	1.8	2-0	1	3	1	0	3	0.8
TOTALS	102/8	130-338	.385	42-130	.323	81-135	.600	289	2.8	98-0	80	82	29	29	383	3.8

facebook.com/hawkeyehoops

hawkeyebasketball.com

AHMAD WAGNER

#### POINTS

Season: 11 vs. SDSU (11/21/17) Career: 12, 4x, last at Illinois (1/25/17)

#### REBOUNDS

Season: 7 vs. Alabama State (11/12/17) Career: 9, 2x, last vs. Savannah St (11/13/16)

#### ASSISTS

Season: 4 vs. Chicago State (11/10/17) Career: 5 at Northwestern (1/15/17)

BLOCKS

Season: 1 vs. Grambling State (11/16/17) Career: 4 vs. Kennesaw State (11/11/16)

#### STEALS

Season: 1, 4x, last vs. SDSU (11/21/17) Career: 3 vs. Northwestern (1/31/16)

MINUTES SEASON: 19 VS. CHICAGO STATE (11/10/17)

CAREER: 26 VS. NORTHERN IOWA (12/17/16)

FIELD GOALS MADE Season: 5 vs. SDSU (11/21/17) Career: 5, 3x, last vs. SDSU (11/21/17)

### FIELD GOALS ATTEMPTED

Season: 6 vs. SDSU (11/21/17) Career: 8, 2x, last vs. Nebraska (2/5/17)

#### **3-POINT FIELD GOALS MADE**

Season: 1, 2x, last vs. SDSU (11/21/17) Career: 1, 2x, last vs. SDSU (11/21/17)

#### **3-POINT FIELD GOALS ATTEMPTED**

Season: 1, 2x, last vs. SDSU (11/21/17) Career: 1, 5x, last vs. SDSU (11/21/17)

FREE THROWS MADE Season: 2 vs. Chicago State (11/10/17) Career: 6 vs. Maryland (1/19/17)

#### FREE THROWS ATTEMPTED SEASON: 4 VS. CHICAGO STATE (11/10/17)

CAREER: 8 VS. MARYLAND (1/19/17)

#### **CAREER STATS**

YEAR	G/GS	FG-A	РСТ	3-PT	РСТ	FT-A	РСТ	RB	AVG	PF-FO	AS	то	BK	ST	PTS	AVG
Fresh.	32/0	32-47	.681	0-1	.000	19-37	.514	84	2.6	49-2	6	11	13	9	83	2.6
Soph.	34/18	63-123	.512	0-2	.000	38-82	.463	116	3.4	71-0	46	30	14	27	164	4.8
Junior	5/5	7-12	.583	2-2	1.000	3-8	.375	18	3.6	7-0	8	7	1	4	19	3.8
TOTALS	71/23	102-182	.560	2-5	.400	60-127	.472	218	3.1	127-2	60	48	28	40	266	3.7

#### 2017-18 GAME-BY-GAME STATS

				Tota	ı	3-Poin	ters	Free th	rows		Rebou	nds								
Opponent	Date	gs	min	fg-fga	pct	3fg-fga	pct	ft-fta	pct	off	def	tot	avg	pf	а	t/o	blk	stl	pts	avg
CHICAGO STATE	11/10/17	*	19	0-2	.000	0-0	.000	2-4	.500	2	4	6	6.0	2	4	1	0	0	2	2.0
ALABAMA STATE	11/12/17	*	12	2-3	.667	1-1	1.000	0-2	.000	4	3	7	6.5	1	1	1	0	1	5	3.5
GRAMBLING STATE	11/16/17	*	12	0-0	.000	0-0	.000	1-2	.500	0	1	1	4.7	0	1	2	1	1	1	2.7
vs Louisiana	11/20/17	*	11	0-1	.000	0-0	.000	0-0	.000	0	1	1	3.8	1	1	2	0	1	0	2.0
vs South Dakota State	11/21/17	*	17	5-6	.833	1-1	1.000	0-0	.000	2	1	3	3.6	3	1	1	0	1	11	3.8
vs UAB	11/22/17		dnp	-	-	-	-	-	-	-	-	-	-	-	-	-	-	-	-	-
Totals		5	71	7-12	.583	2-2	1.000	3-8	.375	8	10	18	3.6	7	8	7	1	4	19	3.8

Junior • Forward • 6-7 • 235

Yellow Springs, Ohio • Wayne HS

• Made both 3-point attempts this season

- Started the first five games at forward, missing lowa's last game versus UAB due to a sore shoulder
- Made his first career 3-pointer in the first half of Iowa's win over Alabama State
- Netted a season-best 11 points, including making second career triple, versus SDSU at Cayman Islands Classic

#### PRODUCTION TRACKER

Scored 10+ Points:16Scored 15+ Points:00Scored 20+ Points:00Had 5+ Assists:01Had 3+ Blocks:01Had 3+ Steals:01Made 3+ 3-Pointers:00Led Team in Scoring:00Led Team in Rebounding:12Led Team in Steals:06Led Team in Steals:05Double-Double:00	Scored 15+ Points:00Scored 20+ Points:00Had 5+ Assists:01Had 3+ Blocks:01Had 3+ Steals:01Made 3+ 3-Pointers:00Led Team in Scoring:00Led Team in Rebounding:12Led Team in Steals:06Led Team in Steals:05		Career
Scored 20+ Points:00Had 5+ Assists:01Had 3+ Blocks:01Had 3+ Steals:01Made 3+ 3-Pointers:00Led Team in Scoring:00Led Team in Rebounding:12Led Team in Steals:02Led Team in Steals:06Led Team in Blocks:05	Scored 20+ Points:00Had 5+ Assists:01Had 3+ Blocks:01Had 3+ Steals:01Made 3+ 3-Pointers:00Led Team in Scoring:00Led Team in Rebounding:12Led Team in Assists:02Led Team in Steals:06Led Team in Blocks:05	Scored 10+ Points:	6
Had 5+ Assists:01Had 3+ Blocks:01Had 3+ Steals:01Made 3+ 3-Pointers:00Led Team in Scoring:00Led Team in Rebounding:12Led Team in Assists:02Led Team in Steals:06Led Team in Blocks:05	Had 5+ Assists:01Had 3+ Blocks:01Had 3+ Steals:01Made 3+ 3-Pointers:00Led Team in Scoring:00Led Team in Rebounding:12Led Team in Assists:02Led Team in Steals:06Led Team in Blocks:05	Scored 15+ Points:	0
Had 3+ Blocks:01Had 3+ Steals:01Made 3+ 3-Pointers:00Led Team in Scoring:00Led Team in Rebounding:12Led Team in Assists:02Led Team in Steals:06Led Team in Blocks:05	Had 3+ Blocks:01Had 3+ Steals:01Made 3+ 3-Pointers:00Led Team in Scoring:00Led Team in Rebounding:12Led Team in Assists:02Led Team in Steals:06Led Team in Blocks:05	Scored 20+ Points:	0
Had 3+ Steals:01Made 3+ 3-Pointers:00Led Team in Scoring:00Led Team in Rebounding:12Led Team in Assists:02Led Team in Steals:06Led Team in Blocks:05	Had 3+ Steals:01Made 3+ 3-Pointers:00Led Team in Scoring:00Led Team in Rebounding:12Led Team in Assists:02Led Team in Steals:06Led Team in Blocks:05	Had 5+ Assists:	1
Made 3+ 3-Pointers:00Led Team in Scoring:00Led Team in Rebounding:12Led Team in Assists:02Led Team in Steals:06Led Team in Blocks:05	Made 3+ 3-Pointers:00Led Team in Scoring:00Led Team in Rebounding:12Led Team in Assists:02Led Team in Steals:06Led Team in Blocks:05	Had 3+ Blocks:	
Led Team in Scoring:00Led Team in Rebounding:12Led Team in Assists:02Led Team in Steals:06Led Team in Blocks:05	Led Team in Scoring:00Led Team in Rebounding:12Led Team in Assists:02Led Team in Steals:06Led Team in Blocks:05	Had 3+ Steals:	1
Led Team in Rebounding:12Led Team in Assists:02Led Team in Steals:06Led Team in Blocks:05	Led Team in Rebounding:12Led Team in Assists:02Led Team in Steals:06Led Team in Blocks:05	Made 3+ 3-Pointers:	0
Led Team in Assists:02Led Team in Steals:06Led Team in Blocks:05	Led Team in Assists:02Led Team in Steals:06Led Team in Blocks:05	Led Team in Scoring:	
Led Team in Steals: 0 6 Led Team in Blocks: 0 5	Led Team in Steals:06Led Team in Blocks:05	Led Team in Rebounding:	2
Led Team in Blocks: 0 5	Led Team in Blocks: 0 5	Led Team in Assists:	2
		Led Team in Steals:	6
Double-Double: 0 0	Double-Double: 0 0	Led Team in Blocks:	5
		Double-Double:	

facebook.com/hawkeyehoops

hawkeyebasketball.com



# **GAME-BY-GAME RESULTS**

Overall:	4-2 Big Ten:	0-0	Home:	3-0 Away:	0-0	Neutral:	1-2
Date	Opponent	Result	Attend.	Top Scorer		Top Rebounder	
Nov. 10	Chicago State	W, 95-62	12,100	Luka Garza, 16		Wagner/Cook, 6	
Nov. 12	Alabama State	W, 92-58	11,637	Cordell Pemsl, 15		Luka Garza, 13	
Nov. 16	Grambling State	W, 85-74	10,540	Jack Nunge, 17		Luka Garza, 9	
^ Nov. 20	vs. Louisiana	L, 71-80	1,200	Isaiah Moss, 24		Cordell Pemsl, 8	
^ Nov. 21	vs. South Dakota State	L, 72-80	1,275	Isaiah Moss, 18		Luka Garza, 10	
^ Nov. 22	vs. UAB	W, 95-85	1,020	Jordan Bohannon, 30		Luka Garza, 7	

- ^ Cayman Islands Classic -- George Town, Cayman Islands
- \$ Big Ten/ACC Challenge
- + Iowa Corn Cy-Hawk Series
- # The Hy-Vee Classic -- Des Moines, Iowa
- \* Big Ten Conference Game
- % Big Ten Tournament -- New York City

Attendance Summary	Games	Totals	Average
Home	3	34,277	11,426
Away	0	0	0
Neutral	3	3,495	1,165
Totals	6	37,772	6,295





# 😪 GAME-BY-GAME STATISTICS

Team	Score	FG-A	РСТ	3-PT. FG	РСТ	FT-A	РСТ	REB	PF	AS	то	BS	ST
at Iowa	95	31-52	.596	12-22	.545	21-35	.600	38	19	23	17	7	8
Chicago State	62	23-61	.377	6-26	.231	10-18	.556	33	33	10	20	2	9
at Iowa	92	32-68	.471	11-29	.379	17-33	.515	53	14	25	9	6	9
Alabama State	58	24-64	.375	4-14	.286	6-11	.545	38	22	10	17	6	5
at lowa	85	25-46	.543	8-20	.400	27-36	.750	36	14	20	13	6	8
Grambling State	74	29-68	.426	10-24	.417	6-6	1.000	27	25	19	11	2	7
lowa	71	22-60	.367	6-19	.316	21-26	.808	39	19	10	15	2	6
vs. Louisiana	80	30-61	.492	5-21	.238	15-22	.682	39	23	25	13	5	9
lowa	72	28-55	.509	8-21	.381	8-15	.533	35	17	16	15	3	4
vs. South Dakota State	80	27-61	.443	10-20	.500	16-19	.842	32	15	10	11	1	9
lowa	95	30-50	.600	8-13	.615	27-35	.771	29	18	18	11	4	3
vs. UAB	85	31-69	.449	7-25	.280	16-18	.889	35	22	15	9	1	7





# SEASON & CAREER BESTS/THE LAST TIME...

## Season Bests

Player	Points	3-Pointers	Rebounds	Assists	Blocks	Steals
Nicholas Baer						
Jordan Bohannon	30, UAB	6, UAB	2, twice	7, twice		2, Grambling St
Tyler Cook	29, UAB		7, Grambling St	3, Chicago State	2, SDSU	1, three times
Maishe Dailey	11, Alabama State	2, Alabama State	2, three times	3, Alabama State		2, Alabama State
Brady Ellingson	9, twice	3, twice	2, Grambling St	4, twice		1, twice
Luka Garza	16, Chicago State		13, Alabama State	2, twice	3, three times	2, Grambling St
Ryan Kriener	5, SDSU	1, SDSU	4, twice	4, Alabama State	2, Chicago State	2, Louisiana
Connor McCaffery						
Isaiah Moss	24, Louisiana	4, Chicago State	3, Louisiana	4, UAB	1, Alabama State	2, twice
Jack Nunge	17, Grambling St	3, Grambling St	7, Grambling St	3, UAB	2, Alabama State	4, Chicago State
Cordell Pemsl	15, Alabama State		8, Louisiana	4, UAB	1, four times	1, Alabama State
Charlie Rose	2, Alabama State		1, Alabama State			
Riley Till			1, Chicago State			1, Chicago State
Dom Uhl	2, Alabama State		4, Alabama State	1, Alabama State	1, Chicago State	
Ahmad Wagner	11, SDSU	1, twice	7, Alabama State	4, Chicago State	1, Grambling St	1, four times

## Career Bests

Player	Points	3-Pointers	Rebounds	Assists	Blocks	Steals
Nicholas Baer	20, Penn State, '17	4, three times	12, Notre Dame '16	6, Savannah St, '16	6, twice	4, Rutgers, '17
Jordan Bohannon	30, UAB, '17	8, Maryland, '17	5, three times	13, TCU, '17	1, Nebraska '17	4, twice
Tyler Cook	29, UAB, '17	1, twice	10, three times	3, twice	2, twice	3, Rutgers, '17
Maishe Dailey	11, Alabama St, '17	2, three times	7, Delaware St, '16	3, Alabama St, '17	1, Savannah St, '16	2, twice
Brady Ellingson	23, Savannah St, '16	5, Ohio State, '17	4, Ohio State, '17	5, twice		2, Minnesota, '17
Luka Garza	16, Chicago St, '17		13, Alabama St, '17	2, twice	3, three times	2, Grambling St, '17
Ryan Kriener	14, twice	1, twice	7, Ohio State	4, Alabama St, '17	3, twice	1, seven times
Connor McCaffery						
Isaiah Moss	24, Louisiana, '17	5, Stetson, '16	6, Stetson, '16	5, Notre Dame	2, three times	5, Indiana, '17
Jack Nunge	17, Grambling St, '17	3, Grambling St, '17	7, Grambling St, '17	3, UAB, '17	2, Alabama St, '17	4, Chicago St, '17
Cordell Pemsl	21, Stetson, '16		11, twice	5, Ohio State, '17	3, Rutgers, '17	4, South Dakota, '17
Charlie Rose	3, NDSU, '14	1, NDSU, '14	1, twice	1, twice		
Riley Till			1, Chicago St, '17			1, Chicago State
Dom Uhl	18, Coppin St, '15	3, Coppin St, '15	10, twice	6, Ohio State, '17	5, Rutgers, '17	3, Marquette, '15
Ahmad Wagner	12, four times	1, twice	9, twice	5, Northwestern, '17	4, KSU, '16	3, Northwestern, '16

## The Last Time a Player . . .

Had 30 or more points Iowa -- 30, Jordan Bohannon vs. UAB, 11/22/17 Opponent -- 34, Glynn Watson Jr., Nebraska, 1/5/17

Made at least 90% of his FGA (10 att.) Iowa -- .900 (9-10), Aaron White vs. Md.-Eastern Shore, 11/14/13 Opponent -- .900 (9-10), E.J. Singler, Oregon, 3/18/12

#### Made 100% of his FTA (10 att.)

Iowa -- 1.000 (10-10), Isaiah Moss vs. Louisiana, 11/20/17 Opponent -- 1.000 (12-12), Bonzie Colson, Notre Dame, 11/29/16

Had 15 or more rebounds Iowa -- 18, Adam Woodbury vs. Wisconsin, 2/24/16 Opponent --17, Bonzie Colson, Notre Dame 11/29/16

Had 10 or more assists

Iowa -- 13. Jordan Bohannon vs. TCU. 3/19/17 Opponent -- 11, Marcus Stroman, Louisiana, 11/20/17

Had 5 or more blocks Iowa -- 5, Dom Uhl vs. Rutgers, 1/8/17 Opponent -- 5, Alex Olah, Northwestern, 2/15/15

#### Had 5 or more steals

Iowa -- 5, Isaiah Moss vs. Indiana, 3/9/17 Opponent -- 5, Tevin King, South Dakota State, 11/21/17

## The Last Time a Team . . .

Scored 100 or more points lowa -- 116 vs. Savannah State, 11/13/16 Opponent -- 101 by Minneosta, 2/8/17

Scored 40 or fewer points Iowa -- 40 at Wisconsin, 3/3/10 Opponent -- 39 by UNC Wilmington, 11/8/13

Won an overtime game Iowa -- 96-90 (OT) vs. Indiana, 2/21/17 Opponent -- 95-92 (OT) by TCU, 3/19/17

Made at least 60% of its FGA (20 att.) Iowa -- .600 (30-50) vs. UAB, 11/22/17 Opponent -- .603 (35-58) by Indiana, 3/9/17

Made at least 50% of its 3-pt. FGA (8 att.) lowa -- .615 (18-13) vs. UAB, 11/22/17 Opponent -- .500 (10-20) by South Dakota State, 11/20/17

Made at least 90% of its FTA (10 att.) lowa -- 1.000 (13-13) at Purdue, 12/28/16 Opponents -- .939 (15-16) by Illinois, 2/25/15







# **SEASON HIGHS & LOWS/SPECIALITY STATS**

CATEGORY			IOWA		OPPONENTS
<u>Points</u>	High	95	Chicago State/UAB	85	UAB
	Low	71	Louisiana	58	Alabama State
FG Made	High	32	Alabama State	31	UAB
	Low	22	Louisiana	23	Chicago State
FG Att.	High	68	Alabama State	69	UAB
	Low	46	Grambling State	61	Three times
<u>FG%</u>	High	.600	UAB	.492	Louisiana
	Low	.367	Louisiana	.375	Alabama State
3FG Made	High	12	Chicago State	10	Grambling St/South Dakota St
	Low	6	Louisiana	4	Alabama State
<u>3FG Att.</u>	High	29	Alabama State	26	Chicago State
	Low	13	UAB	14	Alabama State
<u>3FG%</u>	High	.615	UAB	.500	South Dakota State
	Low	.316	Louisiana	.231	Chicago State
<u>FTM</u>	High	27	Grambling State/UAB	16	South Dakota State/UAB
	Low	8	South Dakota State	6	Alabama State/Grambling State
<u>FTA</u>	High	36	Grambling State	22	Louisiana
	Low	15	South Dakota State	6	Grambling State
<u>FT% (min. 10)</u>	High	.808	Louisiana	.889	UAB
	Low	.515	Alabama State	.545	Alabama State
Off. Reb.	High	22	Alabama State	15	Chicago State/Alabama State
	Low	4	UAB	10	Louisiana/South Dakota State
Def. Reb.	High	31	Alabama State	29	Louisiana
	Low	25	UAB	14	Grambling State
Total Reb.	High	53	Alabama State	39	Louisiana
	Low	29	UAB	23	Alabama State
<u>Assists</u>	High	25	Alabama State	25	Louisiana
	Low	10	Louisiana	10	Three times
<u>Steals</u>	High	9	Alabama State	9	Three times
	Low	3	UAB	5	Alabama State
<u>Blocks</u>	High	7	Chicago State	6	Alabama State
	Low	2	Louisiana	1	South Dakota State/UAB
<u>Turnovers</u>	High	17	Chicago State	20	Chicago State
	Low	9	Alabama State	9	UAB
<u>Fouls</u>	High	19	Chicago State/Louisiana	33	Chicago State
	Low	14	Alabama State/Grambling State	15	South Dakota State

#### GAME-BY-GAME SPECIALTY STATS Pts. Off Pts. in 2nd Bench TO's Paint Chance Points Date Opponent 11/10 Chicago State 15 30 17 39 11/12 Alabama State 33 38 49 11/16 Grambling State 11/20 vs. Louisiana 14 11/21 vs. South Dakota St 15 28 6 21 11/22 vs. UAB 13 36 10 AVG. 17.0 31.3 13.5 28.0

#### **IOWA AND OPPONENT INDIVIDUAL HIGH PERFORMANCES**

#### CATEGORY

Points	30
Field Goals Made	9 (9-12)
Field Goals Attempted	17 (6-17)
Field Goal Percentage (min. 5 made)	1.000 (6-6)
3-Point Field Goals Made	6 (6-8)
3-Point Field Goals Attempted	9 (4-9)
3-Point Field Goals Pct. (min. 4 made)	.750 (6-8)
Free Throws Made	13 (13-16)
Free Throws Attempted	16 (13-16)
Free Throw Pct. (min. 7 made)	1.000 (10-10)
Offensive Rebounds	5
Defensive Rebounds	8
Total Rebounds	13
Assists	7
<u>Steals</u>	4
Blocks	3
Turnovers	4

	IOWA	
)	Jordan Bohannon vs. UAB	2
)	Jordan Bohannon vs. UAB	9 (9-15
)	Isaiah Moss vs. Louisiana	18 (8-18
)	Tyler Cook vs. Chicago State	1.000 (6-6
)	Jordan Bohannon vs. UAB	4 (4-10
)	Jordan Bohannon vs. Louisiana	10 (4-10
)	Jordan Bohannon vs. UAB	.400 (4-10
)	Tyler Cook vs. UAB	7 (7-8
)	Tyler Cook vs. UAB	8 (7-8
)	Isaiah Moss vs. Louisiana	.875 (7-8
5	Luka Garza vs. Alabama State	
3	Luka Garza vs. Alabama St/SDSU	1
3	Luka Garza vs. Alabama State	1
,	Jordan Bohannon vs. Grambling St/S	DSU 1
Ļ	Jack Nunge vs. Chicago State	
3	Garza, 3x, last vs. UAB	
ŀ	3x, last by Isaiah Moss vs. SDSU	

#### **OPPONENTS**

	OFFORENTO
25	Chris Cokely (UAB)
-15)	Chris Cokely (UAB)
-18)	Axel Mpoyo (Grambling State)
6-6)	Bryce Washington (Louisiana)
-10)	Anthony Gaston (Grambling State)
-10)	Anthony Gaston (Grambling State)
-10)	Anthony Gaston (Grambling State)
7-8)	Chris Cokely (UAB)
7-8)	Chris Cokely (UAB)
7-8)	Chris Cokely (UAB)
5	Axel Mpoyo (Grambling State)
10	Bryce Washington (Louisiana)
10	2x, last by Bryce Washington (Louisiana)
11	Marcus Stroman (Louisiana)
5	Tevin King (SDSU)
4	2x, last by JaKeenan Gant (Louisiana)
4	4x, last by Mike Daum (SDSU)

twitter.com/iowahoops 👧 facebook.com/hawkeyehoops 👧 hawkeyebasketball.com 👧 hawkeyesports.com





# 2017-18 IOWA RECORD WHEN...

When playing at home:	3-0		nding at the h		4-0	When wearing W		3-1
When playing on the road:	0-0		iling at the h	alf:	0-2	When wearing B		1-1
When playing on a neutral court:	1-2	When tie	d at the half:		0-0	When wearing G	iold:	0-0
When lowa scores 100 points or more	<u>.</u>		0-0	lowa fiel	d goal pe	rcentage at home:	88-166	.530
When Iowa scores 90-99 points:			3-0			rcentage on road:	80-165	.485
When Iowa scores 80-89 points:			1-0			entage at home:	31-71	.437
When Iowa scores 70-79 points:			0-2			entage on road:	22-53	.415
When Iowa scores under 70 points:			0-0			ercentage at home:	65-104	.625
						ercentage on road:	56-76	.737
When opponent scores 100 points or	more:		0-0					
When opponent scores 90-99 points:			0-0	On Sunda		1-0		
When opponent scores 80-89 points:			1-2	On Mono		0-1		
When opponent scores 70-79 points:			1-0	On Tuesc		0-1		
When opponent scores 60-69 points:			1-0	On Wedr		1-0		
When opponent scores fewer than 60	) points:		1-0	On Thurs		1-0		
				On Friday		1-0		
When Iowa shoots at least 50% from			3-1	On Satur	day:	0-0		
When Iowa shoots less than 50% from			1-1					
When opponent shoots at least 50% f			0-0	On BTN:		0-0		
When opponent shoots less than 50%		held:	4-2	On CBS:		0-0		
When Iowa has higher FG% than oppo	onent:		4-1	On ESPN		0-0		
When opponent has higher FG%:			0-1	On ESPN		0-0		
When FG% is equal:			0-0	On ESPN		0-0		
				On BTN F	nus:	3-0		
				On FS1	NI.	0-0		
When Iowa outrebounds opponent:			3-1	On CBS S On NBC S		0-0 0-0		
When opponent has more rebounds:			1-0	truTV:	514.	0-0		
When rebounds are equal:			0-1	tiuiv.		0-0		
When Iowa shoots at least 80% from	the line:		0-1	Most Poi	nts First	Half: 52 vs. Chicago Sta	ato	
When Iowa shoots less than 80% from			4-1			st Half: 17 vs. Louisian		
When opponent shoots at least 80% f		ie.	2-1			ed, First Half: 37 by Lo		R
When opponent shoots less than 80%			2-1			wed, First Half: 22 vs. Al		
When Iowa shoots more free throws			4-1			nd Half: 54 vs. Louisia		•
When opponent shoots more free thr			0-1			cond Half: 39 vs. South		te
When free throws attempts are equal			0-0			ed, Second Half: 48 by		
When Iowa has higher FT% than oppo			1-1			wed, Second Half: 35		State
When opponent has higher FT%:			3-1			dvantage: 25 vs. Chicag		
When FT% is equal:			0-0			Deficit: 20 vs. Louisiana		
	2			2.0				
When Iowa shoots at least 50% from 3				2-0				
When Iowa shoots less than 50% from When opponent shoots at least 50% f				2-2 0-1				
When opponent shoots less than 50%				0-1 4-1				
When Iowa has a higher 3-point FG%				4-1 3-0				
When opponent has a higher 3-point		nent.		1-2				
When 3-point FG% is equal:	10/0.			0-0				
				00				
When Iowa has more assists than opp	onent:			4-1				
When opponent has more assists:				0-1				
When assists are equal:				0-0				
When Iowa has fewer turnovers than	opponent.			2-0				
When opponent has fewer turnovers:				2-2				
When turnovers are equal:				0-0				
When Iowa has more steals than oppo	onent:			1-0				
When opponent has more steals:				3-2				
When steals are equal:				0-0				

twitter.com/iowahoops 👧 facebook.com/hawkeyehoops 👧 hawkeyebasketball.com 👧 hawkeyesports.com





When playing at home: 98-3	0		When wearing		91-35
When playing on the road:28-4	5		When wearing		34-61
When playing on a neutral court: 15-2	5 When tied at the h	alf: 3-1	When wearing	Gold:	15-6
When Iowa scores 100 points or more:	6-0	lowa field goal pe	rcentage at home:	3434-7405	.464
When Iowa scores 90-99 points:	20-4	lowa field goal pe		2864-6730	.425
When Iowa scores 80-89 points:	44-9	lowa 3-point perc		835-2315	.361
When Iowa scores 70-79 points:	46-28	lowa 3-point perc		699-2068	.338
When Iowa scores under 70 points:	25-62		ercentage at home:	2248-3155	.713
		lowa free throw p	ercentage on road:	1605-2245	.715
When opponent scores 100 points or mor	re: 0-4				
When opponent scores 90-99 points:	2-14	On Sunday:	26-19		
When opponent scores 80-89 points:	3-24	On Monday:	10-3		
When opponent scores 70-79 points:	35-36	On Tuesday:	20-15		
When opponent scores 60-69 points:	44-23	On Wednesday:	15-17		
When opponent scores fewer than 60 poi	nts: 57-2	On Thursday:	19-23		
		On Friday:	15-10		
When Iowa shoots at least 50% from the		On Saturday:	34-15		
When Iowa shoots less than 50% from the		0.071			
When opponent shoots at least 50% from		On BTN:	54-51		
When opponent shoots less than 50% fro		On CBS:	1-2		
When Iowa has higher FG% than opponer		On ESPN:	10-13		
When opponent has higher FG%:	16-82	On ESPN2:	12-13		
When FG% is equal:	2-2	On ESPNU:	14-8		
		On FS1	1-0		
When lows outrobounds opponents	106.30	On Mediacom:	12-0 1-3		
When lowa outrebounds opponent: When opponent has more rebounds:	106-39 33-59	On CBS SN: ON NBC SN:	1-3 2-1		
When rebounds are equal:	2-5	truTV:	1-0		
When rebounds are equal.	2-5	tiuiv.	1-0		
When Iowa shoots at least 80% from the	ine: 35-20	Most Points, First I	Half: 59 vs. Savannah	State, '16	
When Iowa shoots less than 80% from the	e line: 106-83	Fewest Points, Firs	st Half: 14 vs. Indiana	a, '13	
When opponent shoots at least 80% from	the line: 29-21	Most Points Allow	ed, First Half: 55 vs.	Michigan Stat	e, '12
When opponent shoots less than 80% fro	m the line: 113-81	Fewest Points Allo	wed, First Half: 12 vs.	UNC Wilming	gton, '13
When Iowa shoots more free throws than			nd Half: 58 vs. SIU-Ec		
When opponent shoots more free throws	: 20-54	Fewest Points, Sec	cond Half: 15 vs. Nor	thern Iowa, '1	L4
When free throws attempts are equal:	6-4		ed, Second Half: 61		2
When Iowa has higher FT% than opponen			wed, Second Half: 1		
When opponent has higher FT%:	47-54		dvantage: 37 vs. Ark		uff, '13
When FT% is equal:	3-3	Largest Halftime D	eficit: 25 vs. Villanov	/a, '16	
When Iowa shoots at least 50% from 3-pc	int range:	20-7			
When Iowa shoots less than 50% from 3-r		120-97			
When opponent shoots at least 50% from		2-18			
When opponent shoots less than 50% fro		140-85			
When Iowa has a higher 3-point FG% than		102-34			
When opponent has a higher 3-point FG%		34-71			
When 3-point FG% is equal:		0-1			
When lows has more assists than ennone	nt.	107-25			
When lowa has more assists than oppone When opponent has more assists:	int.	29-67			
When assists are equal:		5-10			
		5 10			
When Iowa has fewer turnovers than opp	onent:	95-38			
When opponent has fewer turnovers:		39-54			
When turnovers are equal:		8-10			
When Iowa has more steals than opponer	nt:	86-37			
When opponent has more steals:		41-56			
When steals are equal:		14-9			

twitter.com/iowahoops 👧 facebook.com/hawkeyehoops 👧 hawkeyebasketball.com 👧 hawkeyesports.com





# IOWA SUPERLATIVES UNDER McCAFFERY

Field Goals Made 1. 12 -- Jarrod Uthoff vs. Iowa State (12/10/15) 12 -- Matt Gatens vs Wisconsin (2/23/12) 12 -- Peter Jok vs. Nebraska (1/5/17) 4. 11 -- Jarrod Uthoff vs. Michigan (3/5/16) 11 -- Aaron White vs. Davidson (3/20/15) 11 -- Aaron White vs. Iowa State (12/13/13) 11 -- Peter Jok vs. Memphis (11/26/16) 11 -- Peter Jok vs. Seton Hall (11/17/16) 11 -- Peter Jok vs. Kennesaw St. (11/11/16) 11 -- Peter Jok vs. Purdue (1/12/17)

Field Goals Attempted
1. 24 -- Devyn Marble vs. Wisconsin (1/5/14) 24 -- Peter Jok vs. Nebraska (1/5/17)
3. 23 -- Devyn Marble vs. Xavier (11/28/13) 23 -- Devyn Marble vs. Villanova (11/30/13)
5. 21 -- Jarrod Uthoff vs. Temple (3/18/16) 21 -- Matt Gatens vs. Minnesota (1/16/11) 21 -- Peter Jok vs. Seton Hall (11/17/16) 21 -- Peter Jok vs. Omaha (12/3/16)

3-Point FG Made
8 -- Peter Jok vs. Memphis (11/26/16)
8 -- Jordan Bohannon vs. Maryland (2/25/17)
7 -- Jordan Bohannon vs Notre Dame (11/29/16)
7 -- Jordan Bohannon vs TCU (3/19/17)
7 - Devyn Marble vs Oregon (3/18/12)
7 - Matt Gatens vs Wisconsin (2/23/12)
7 - Matt Gatens vs Indiana (2/19/12)

3-Point Field Goals Attempted
15 -- Jordan Bohannon at Notre Dame (12/3/16)
12 -- Jordan Bohannon vs. Omaha (12/3/16)
11 -- Peter Jok at Notre Dame (11/29/16)
11 -- Peter Jok vs. Memphis (11/26/16)
11 -- Peter Jok vs. Nebraska (1/5/17)
11 -- Peter Jok vs. Penraska (1/5/17)
11 -- Peter Jok vs. Penraska (2/15/15)
11 -- Jordo Uthoff vs. N'western (2/15/15)
11 -- Josh Oglesby at Wisconsin (2/6/13)

ee Throws Made 22 -- Peter Jok vs. Indiana (2/21/17) \* 14 -- Roy Devyn Marble vs. UNI (12/15/12) 14 -- Aaron White vs. Texas (11/20/14) 13 -- Tyler Cook vs. UAB (11/22/17) 13 -- Aaron White vs. Wisconsin (1/19/13) 12 -- Peter Jok vs. Omaha (12/3/16) 12 -- Devyn Marble vs. Indiana (12/31/12) 12 -- Aaron White vs. Nebraska (1/5/15) 12 -- Gerial Olaseni vs. Nebraska (1/5/15)

12 -- Gabriel Olaseni vs. Nebraska (1/5/15)

ost Rebounds: 18 -- Adam Woodbury vs. Wisconsin (2/24/16) 17 -- Aaron White vs. Iowa State (12/13/13) 16 -- Gabriel Olaseni at Purude (1/24/15) 15 -- Jarrod Uthoff vs. Minnesota (2/14/16) 15 -- Adam Woodbury vs. Indiana (2/11/16) 15 -- Adam Woodbury vs. Penn State (2/3/16) 15 -- Aaron White vs. Omaha (11/10/13) 15 -- Jarryd Cole vs. UNI (12/7/10)

Most Assists
1. 13 -- Jordan Bohannon vs. TCU (3/19/17)
2. 12 -- Mike Gesell vs. Minnesota (2/14/16) 12 -- Mike Gesell vs. Coppin State (11/15/15)
4. 11 -- Jordan Bohannon vs. South Dakota (3/15/16) 11 -- Devyn Marble vs. Wisconsin (2/22/14) 11 -- Bryce Cartwright vs. Dayton (3/13/12)
8. 10 -- Jordan Bohannon vs. Indiana (3/9/17) 10 -- Mike Gesell vs. Nebraska (1/5/16) 10 -- Mike Gesell vs. Nebraska (1/5/16) 10 -- Mike Gesell vs. Tenn. Tech (12/22/15) 10 -- Bryce Cartwright at Oregon (3/18/12) 10 -- Bryce Cartwright vs. Mich St (2/2/11)

ost Steals 7 -- Eric May vs SIUE (11/26/10) 6 -- Roy Devyn Marble vs. Penn (11/22/13) 6 -- Eric May at Wake Forest (11/30/10) 5 -- Isaiah Moss vs. Indiana (3/9/17) 5 -- Jarryd Cole at Mich St (3/2/11) 5 -- Matt Gatens vs. Idaho St (12/4/10) 5 -- Aaron White vs. North Florida (12/22/14) 5 -- Mike Gesell at Penn State (2/28/15)

ost Blocks 7 -- Melsahn Basabe vs. Iowa St (12/10/10) 7 -- Gabriel Olaseni vs. Illinois (3/5/13) 6 -- Nicholas Baer at Nebraska (1/5/17) 6 -- Jarrod Uthoff vs. Minnesota (2/14/16) 6 -- Jarrod Uthoff vs. Michigan State (12/29/15) 6 -- Nicholas Baer vs. Drake (12/19/15) 6 -- Melsahn Basabe vs. Ohio St (1/4/11)

hawkeyesports.com

Free Throws Made

Most Rebounds:

**Most Steals** 

Most Blocks

2.

4.

3

1. 2.

4.

6.

3.

4.

#### TEAM

#### **Most Points Scored**

- 116 -- Savannah State (11/13/16) 111 -- SIU Edwardsville (11/26/10) 109 -- Md. Eastern Shore (11/14/13) 105 -- Central Arkansas (12/19/11) 103 -- Coppin State (11/15/15) 1. 2.
- 3.
- 4
- 5.
- 103 -- Abilene Christian (11/17/13)

#### **Fewest Points Allowed**

- 36 -- Howard (11/15/12) 39 -- UNC Wilmington (11/8/13) 2.
- 39 -- Northern Iowa (12/7/10) 4. 40 Louisiana Monroe (11/16/10)
- 5. 41 -- Abilene Christian (11/17/13)

#### **Field Goals Made**

- 42 -- Savannah State (11/13/16) 1.
- 42 -- Central Arkansas (12/19/11) 40 -- Coppin State (11/15/15)
- 4. 38 -- Abilene Christian (11/17/13) 5.
- 37 SIU Edwardsville (11/26/10) 37 Oregon (3/18/12)

#### Field Goals Attempted

- 87 -- Savannah State (11/13/16) 77 -- Nebraska (1/5/17) 1.
- 2.
- 79 -- Oregon (3/18/12) 76 -- Central Arkansas (12/19/11)
- 4. 76 -- South Dakota (12/4/12)

- Field Goal Percentage (20 Made) 1. .643 -- Maryland (2/8/15) 2. .630 Indiana (1/29/12) 3. .627 -- Michigan (2/5/15) 4. .623 -- Abilene Christian (11/17/13) 5. .617 Arkingan Bing Pluff (22/22) .617 -- Arkansas-Pine Bluff (12/22/13) 5.

#### **3-Point Field Goals Made**

- 18 -- Savannah State (11/13/16) \* 16 -- Maryland (2/25/17) 16 -- TCU (3/19/17) 1.
- 2.
- 4. 14 -- Omaha (12/3/16)
- 5. 13 -- Northern Illinois (11/17/11)

#### **3-Point Field Goals Attempted**

- 1. 43 -- Savannah State (11/13/16) \*
- 35 -- Notre Dame (11/29/16) 2.
- 3.
- 34 -- Omaha (12/3/16) 30 -- Tennessee Tech (12/22/15) 30 -- Longwood (11/29/14) 4.
- 30 -- TCU (3/19/17) 29 -- Alabama State (11/12/17) 6.
- 29 -- Nebraska (1/5/17)
  - 29 -- UT Rio Grande Valley (11/20/16)
- 29 -- Rutgers (1/21/16)

- **3-Point FG Percentage (10 Made)** 1. .619 (13-21) Northern Illinois (11/17/11) 2. .615 (16-26) Maryland (2/25/17) 3. .611 (11-18) Rutgers (1/31/17) 4. .588 (10-17) Arkansas-Pine Bluff (12/22/13) .588 (10-17) Michigan (2/1/14)

#### **Free Throws Made**

#### 1.

- 2.
- 39 -- Indiana (2/21/17)
  38 -- Omaha (11/10/13)
  32 -- Md. Eastern Shore (11/14/13)
  31 -- Penn State (2/15/14)
  21 Wichita State (11/21/12) 3.
- 4.
  - 31 -- Wichita State (11/21/12) 31 -- Penn State (1/31/13) 31 -- Nebraska (1/5/15)

#### **Free Throws Attempted**

- 49 -- Omaha (11/10/13)
   47 -- Indiana (2/21/17)
- 43 -- UM Eastern Shore (11/14/13) 3.
- 43 -- Michigan State (1/28/14) 40 -- Penn (11/22/13) 5.
- 40 -- Penn State (2/15/14)

twitter.com/iowahoops

#### Free Throw Percentage (10 Made)

- 1. 1.000 (15-15) Virginia (3/27/13)
- 1. 1.000 (13-13) Purdue (12/28/16)
   .929 (26-28) North Florida (12/22/14)
   .926 (25-27) Penn State (2/28/15)

- 5. .923 (12-13) Iowa State (12/12/14)
- 6. .917 (11-12) Michigan St (3/15/13)

#### Most Rebounds

- 1. 57 -- Md. Eastern Shore (11/14/13)
- 2. 56 -- UNC Wilmington (11/8/13) 56 – Brown (12/3/11)
  - 56 -- SC State (12/19/12)
- 54 -- Fairleigh Dickinson (12/9/13) 5. 54 -- Coppin State (12/22/12)

#### Most Assists

- 1. 33 -- Savannah State (11/13/16)
- 2. 32 -- Central Arkansas (12/19/11)
- 31 -- Coppin State (11/15/15) 3.
- 4. 26 -- Northern Illinois (11/17/11)
- 26 -- TCU (3/19/17) 6.
- 25 -- Alabama State (11/12/17) 25 -- Abilene Christian (11/17/13)

#### Most Steals

- 1. 19 SIU Edwardsville (11/26/10)
- 2. 16 -- UMBC (12/6/14)
- 3. 15 -- Rutgers (1/31/17)
- 4. 14 -- Maryland (1/19/17) 14 -- Marquette (11/19/15)
  - 14 -- Penn (11/22/13)
  - 14 Idaho St (12/4/10)
- 14 Chicago St (11/11/11) 9. 13 -- Rutgers (2/19/15)
- 13 IPFW (11/26/11)
- 13 -- UT-Pan American (11/9/12)

#### **Most Blocked Shots**

Fewest Turnovers

5.

1. 3 -- Temple (3/18/16) 3 -- Drake (12/19/15)

3. 4 -- Michigan (1/17/16)

5 -- Stetson (12/5/16)

5 -- Drake (12/7/13) 5 -- UTEP (11/29/13) 5 -- Purdue (3/2/14) 5 -- Boise St (12/22/11)

5 -- Davidson (3/20/15)

12. 6 -- Notre Dame (11/29/16) 6 -- UMKC (12/5/15)

6 -- Northwestern (3/7/15)

INDIVIDUAL

1. 42 -- Peter Jok vs. Memphis (11/26/16)

35 -- Peter Jok vs. Indiana (2/21/17)

33 -- Peter Jok vs. Omaha (12/3/16)

33 -- Matt Gatens vs. Wisconsin (2/23/12) 32 -- Jarrod Uthoff vs. Iowa State (12/10/15) 7. 31 -- Devyn Marble vs. Oregon (3/18/12)

facebook.com/hawkeyehoops 👧 hawkeyebasketball.com

3. 34 -- Peter Jok vs. Nebraska (1/5/17)

6 -- Penn State (2/15/14)

6 -- Tennessee (3/19/14)

6 - Illinois (3/8/12)

\* -- denotes school record

Most Points:

4.

6 -- Michigan (2/5/15)

4 -- Northwestern (2/15/15)

5 -- Abilene Christian (11/17/13)

- 1. 14 -- Drake (12/19/15) \* 2. 13 -- Illinois (3/5/13)

6. 10 -- Penn State (2/15/14)

- 3. 12 -- UNC Wilmington (11/8/13)
- 12 -- Northern Illinois (11/26/14) 5. 11 -- Michigan State (12/29/15)

10 -- UT-Pan American (11/9/12)

#### Official Basketball Box Score -- Game Totals -- Final Statistics Chicago State vs Iowa 11/10/17 8:05 p.m. at Carver-Hawkeye Arena - Iowa City, IA

Ch	icago State 62 • 0-1														
			Total	3-Ptr		Reb	our	ıds							
##	Player		FG-FGA	FG-FGA	FT-FTA	Off	Def	Tot	PF	TP	А	то	Blk	Stl	Min
10	Harris, Anthony	f	3-4	1-2	0-1	1	2	3	4	7	1	3	0	1	24
23	Szpir, Patrick	с	2-6	0-1	2-2	3	3	6	4	6	1	4	0	0	19
00	Burns, Glen	g	0-1	0-1	2-2	1	0	1	4	2	2	2	0	1	19
14	Sims, Jr., Fred	g	6-16	2-8	1-2	0	2	2	2	15	0	0	0	0	29
35	Shaw, Rob	g	5-11	0-3	0-0	0	1	1	2	10	6	3	0	4	30
02	Pruitt, Jelani		1-4	0-0	2-2	2	1	3	2	4	0	1	0	0	11
03	Simmons, Deionte		1-2	0-0	2-3	1	1	2	4	4	0	0	0	0	5
11	Townsen, Jr., Nathan		1-1	1-1	0-2	0	0	0	1	3	0	0	0	0	3
15	Henton, Simeon		0-1	0-0	1-2	0	0	0	0	1	0	0	0	1	6
21	Bowles, Cameron		1-4	0-1	0-2	2	1	3	3	2	0	2	1	1	12
30	Bell, Travon		0-5	0-4	0-0	0	3	3	1	0	0	0	0	0	11
32	Byrd, Montana		0-1	0-1	0-0	0	0	0	1	0	0	1	0	0	5
33	Joyce, John		2-4	2-4	0-0	1	0	1	2	6	0	1	0	1	14
42	Stephens-Holmes,Jale		1-1	0-0	0-0	1	2	3	3	2	0	2	1	0	12
	Team					3	2	5				1			
	Totals		23-61	6-26	10-18	15	18	33	33	62	10	20	2	9	200
3FG	w 1st Half:         11-37         29.7%           w 1st Half:         0-14         0.0%           w 1st Half:         5-7         71.4%	2nd		-24 50.0 -12 50.0 -11 45.5	% Gan	ne: 2 ne: ( ne: 1	5-26	23	.7% .1% .6%						Deadball Lebounds 3
I٥	wa 95 • 1-0														
			Total	3-Ptr			our								
##	Player		FG-FGA	FG-FGA	FT-FTA	Off	Def	Tot	PF	TP	A	TO	Blk	Stl	Min
00	Wagner, Ahmad	f	0-2	0-0	2-4	2	4	6	2	2	4	1	0	0	19
05	Cook, Tyler	f	4-4	0-0	4-7	2	4	6	1	12	3	0	0	1	21
55	Garza, Luka	с	6-6	0-0	4-8	1	4	5	1	16	1	1	3	0	18
0.2	Debeware landes		4 10	47			- 1		- 1	10	~	0	0	4	21

03	Bohannon, Jordan		g	4-10	4-7	0-0	0	1	1	1	12	6	0	0	1	21
04	Moss, Isaiah		g	5-7	4-6	0-0	0	1	1	2	14	1	1	0	1	13
01	Dailey, Maishe			3-5	1-2	3-3	1	1	2	1	10	1	3	0	0	18
02	Nunge, Jack			2-4	0-1	6-7	1	3	4	1	10	0	2	1	4	19
11	Rose, Charlie			0-0	0-0	0-0	0	0	0	1	0	0	0	0	0	3
15	Kriener, Ryan			2-3	0-0	0-1	0	1	1	3	4	2	3	2	0	14
20	Till, Riley			0-0	0-0	0-0	0	1	1	0	0	0	1	0	1	5
24	Ellingson, Brady			3-5	3-5	0-0	0	1	1	0	9	4	1	0	0	28
25	Uhl, Dom			0-1	0-1	1-2	0	3	3	2	1	0	2	1	0	8
35	Pemsl, Cordell			2-5	0-0	1-3	1	4	5	4	5	1	2	0	0	13
	Team						2	0	2							
	Totals			31-52	12-22	21-35	10	28	38	19	95	23	17	7	8	200
3FC	6 % 1st Half: 19-31 6 % 1st Half: 7-14 7 % 1st Half: 7-14	50.0%	2nc	i half: 12 I half: 5 I half: 14	-8 62.5	5% Gan	ne: 3 ne: 1 ne: 2	2-22	54							eadball ebounds 7

 3FG % 1st Half:
 7-14
 50.0%
 2nd half:
 5-8
 62.5%
 Game:
 12-22
 54.5%

 FT % 1st Half:
 7-14
 50.0%
 2nd half:
 14-21
 66.7%
 Game:
 21-35
 60.0%

Officials: Glenn Mayborg, Lewis Garrison, Brooks Wells Technical fouls: Chicago State-None. Iowa-None. Attendance: 12100

ore by periods	1st	2nd	Total		In	Off	2nd	Fast	
icago State	27	35	62	Points	Paint	T/O	Chance	Break	Be
wa	52	43	95	CSU IOWA	30 30	14 15	8 17	14 5	2 3
ast FG - CSU 2nd-00:14, I argest lead - CSU by 2 1st	-19:39, IOWA	by 40					l - 0 times iged - 1 ti		

Largest lead - CSU by 2 1st-19:39, IOWA by 40 2nd-09:36. CSU led for 00:45. IOWA led for 38:54. Game was tied for 00:21.

#### Game 3 - Iowa 85, Grambling State 74

#### Official Basketball Box Score -- Game Totals -- Final Statistics

Grambling State vs Iowa 11/16/17 7:00 p.m. at Carver-Hawkeye Arena - Iowa City, IA

#### Grambling State 74 • 0-2

Gra	ambling State 74 • 0-2														
			Total	3-Ptr		Reb	oun	ds							
##	Player		FG-FGA	FG-FGA	FT-FTA	Off	Def	Tot	PF	TP	Α	то	Blk	Stl	Min
11	Mpoyo, Axel	f	8-18	1-1	4-4	5	1	6	1	21	2	1	1	2	35
32	Jackson, DeVante	f	0-2	0-1	0-0	0	1	1	3	0	1	0	0	0	15
01	Smith, Jr., Ivy	g	3-7	1-1	0-0	1	1	2	4	7	8	1	0	0	30
04	Gaston, Anthony	g	6-14	4-10	0-0	2	1	3	4	16	4	1	0	1	37
05	Thomas, Shirmane	g	2-6	1-3	0-0	1	4	5	3	5	2	3	0	1	25
02	Ribeiro, Nigel		5-9	2-3	0-0	0	0	0	2	12	2	0	0	1	16
03	Wright, Kareem		0-1	0-1	0-0	0	0	0	0	0	0	0	0	0	2
10	Wilks, Drake		0-2	0-2	0-0	0	0	0	1	0	0	1	0	0	6
12	Jackson, Bobby		0-2	0-0	0-0	2	4	6	3	0	0	1	1	1	14
23	Wol, Diing Diing		0-0	0-0	0-0	0	0	0	0	0	0	1	0	1	4
24	Jones, Diontae		5-7	1-2	2-2	0	2	2	4	13	0	2	0	0	16
	Team					2	0	2							
	Totals		29-68	10-24	6-6	13	14	27	25	74	19	11	2	7	200
3FG	6 % 1st Half: 5-10 50.0%	2nc		-36 41.7 -14 35.7 -4 100	% Gan	ne: 2 ne: 1 ne:		41	.6% .7% 00.0						Deadball ebounds 0

#### Iowa 85 • 3-0

IO	wa 85 • 3-0														
			Total	3-Ptr		Reb	oun	ds							
##	Player		FG-FGA	FG-FGA	FT-FTA	Off	Def	Tot	PF	TP	Α	то	Blk	Stl	Min
00	Wagner, Ahmad	f	0-0	0-0	1-2	0	1	1	0	1	1	2	1	1	12
05	Cook, Tyler	f	4-6	0-0	7-8	4	3	7	4	15	1	3	1	1	29
55	Garza, Luka	с	6-9	0-1	1-4	2	7	9	3	13	2	2	3	2	28
03	Bohannon, Jordan	g	1-7	1-4	9-10	1	1	2	2	12	7	1	0	2	28
04	Moss, Isaiah	g	4-9	3-6	4-4	0	2	2	3	15	1	0	0	2	30
01	Dailey, Maishe		1-2	1-2	0-0	0	0	0	0	3	1	0	0	0	7
02	Nunge, Jack		6-8	3-5	2-4	1	6	7	0	17	2	0	1	0	27
15	Kriener, Ryan		2-2	0-0	0-0	1	0	1	1	4	1	1	0	0	11
24	Ellingson, Brady		1-3	0-2	0-0	0	2	2	0	2	3	1	0	0	15
35	Pemsl, Cordell		0-0	0-0	3-4	1	1	2	1	3	1	3	0	0	13
	Team					0	3	3							
	Totals		25-46	8-20	27-36	10	26	36	14	85	20	13	6	8	200
3FC	6 % 1st Half: 6-14 42.9%	2nc	l half: 13 l half: 2 l half: 14	-6 33.3	% Gan	ne: 2 ne: 8 ne: 2	3-20	40	.3% .0% .0%						Deadball ebounds 6

Officials: Keith Kimble, Edwin Young, John Floyd Technical fouls: Grambling State-None. Iowa-None. Attendance: 10540

1st	2nd	Total		In	Off	2nd	Fast	
35	39	74	Points	Paint	T/O			Be
43	42	85	GRAMMB TOWA	30			5	2
	35		35 39 <b>74</b>	35 39 <b>74</b> Points GRAMMB	35         39         74         Points         Paint           42         42         85         GRAMMB         30	35         39         74         Points         Paint         T/O           43         42         95         GRAMMB         30         21	35         39         74         Points         Paint         T/O         Chance           42         42         95         GRAMMB         30         21         12	35         39         74         Points         Paint         T/O         Chance         Break           43         42         95         GRAMMB         30         21         12         6

#### Game 2 - Iowa 92, Alabama State 58

Official Basketball Box Score -- Game Totals -- Final Statistics Alabama State vs Iowa 11/12/17 3:00 p.m. at Carver-Hawkeye Arena - Iowa City, IA

#### Alabama State 58 • 0-2

		Total	3-Ptr		Rel	boun	ds							
## Player		FG-FGA	FG-FGA	FT-FTA	Off	Def	Tot	PF	тр	А	то	Blk	Stl	Min
14 Jones, Ed	f	2-8	0-1	1-1	1	1	2	5	5	0	0	1	0	23
24 Johnsen, Branden	f	6-8	0-0	1-4	0	7	7	3	13	0	1	4	2	34
03 Davis, Gene	q	3-6	2-2	0-1	1	1	2	1	8	2	4	0	0	21
05 Ewuosho, Tobi	g	6-14	0-0	1-2	4	6	10	4	13	4	1	0	2	32
12 Gee, Reginald	g	5-12	2-4	3-3	3	5	8	0	15	0	1	0	0	26
02 Johnson, Micah		1-1	0-0	0-0	0	1	1	1	2	2	3	0	0	7
10 Ross, Jacoby		0-3	0-3	0-0	0	0	0	0	0	1	1	0	0	12
11 Rogers, Austin		0-2	0-1	0-0	0	0	0	2	0	0	1	0	0	12
13 Deneus, Fredens		0-0	0-0	0-0	0	0	0	0	0	0	0	0	0	2
15 Pichardo, Fausto		0-1	0-0	0-0	0	0	0	4	0	0	1	0	0	5
21 Wright, Marice		1-4	0-1	0-0	4	2	6	1	2	1	0	1	1	15
30 LeFlore, Terrance		0-4	0-2	0-0	1	0	1	1	0	0	2	0	0	7
52 Rogers, Steve		0-1	0-0	0-0	0	0	0	0	0	0	1	0	0	4
Team					1	0	1				1		_	
Totals		24-64	4-14	6-11	15	23	38	22	58	10	17	6	5	200
FG % 1st Half: 10-34 29.4% 3FG % 1st Half: 1-8 12.5% FT % 1st Half: 1-4 25.0%	2nd		-6 50.0 -7 71.4	0% Gar		4-14 6-11	28	.5% .6% .5%						eadball ebounds 0
Iowa 92 • 2-0														
Iowa 92 • 2-0		Total	3-Ptr		Rel	boun	ds							
Iowa 92 • 2-0			3-Ptr FG-FGA	FT-FTA		boun Def		PF	тр	А	то	Blk	Stl	Min
	f			FT-FTA				PF 1	TP 5	A 1	<u>то</u> 1	Blk 0	Stl	Min 12
## Player	f	FG-FGA	FG-FGA		Off	Def	Tot 7 6							
## Player 00 Wagner, Ahmad		FG-FGA 2-3	FG-FGA 1-1	0-2	Off 4 2 5	Def 3 4 8	Tot 7 6 13	1 2 1	5 10 11	1 2 1	1	0 0 2	1 1 0	12
## Player 00 Wagner, Ahmad 05 Cook, Tyler	f	FG-FGA 2-3 4-8	FG-FGA 1-1 0-1 0-1 1-4	0-2 2-4	Off 4 2	Def 3 4 8 1	Tot 7 6 13 1	1 2 1 1	5 10 11 5	1 2	1 0 1	0	1 1 0 0	12 16 19 18
##     Player       00     Wagner, Ahmad       05     Cook, Tyler       55     Garza, Luka       03     Bohannon, Jordan       04     Moss, Isaiah	f f	FG-FGA 2-3 4-8 2-8 1-4 4-7	FG-FGA 1-1 0-1 0-1 1-4 2-5	0-2 2-4 7-11 2-2 2-2	Off 4 2 5 0 0	Def 3 4 8 1 2	Tot 7 6 13 1 2	1 2 1 1 3	5 10 11 5 12	1 2 1 6 1	1 0 1 1 2	0 0 2 0 1	1 1 0 0	12 16 19 18 18
Player     Wagner, Ahmad     Scook, Tyler     SGarza, Luka     Bohannon, Jordan     Moss, Isaiah     Dailey, Maishe	f f g	FG-FGA 2-3 4-8 2-8 1-4 4-7 4-10	FG-FGA 1-1 0-1 1-4 2-5 2-6	0-2 2-4 7-11 2-2 2-2 1-2	Off 4 2 5 0 0 0	Def 3 4 8 1 2 2	Tot 7 6 13 1 2 2	1 2 1 1 3 0	5 10 11 5 12 11	1 2 1 6	1 0 1	0 0 2 0 1	1 1 0 0 0 2	12 16 19 18 18 20
## Player     00 Wagner, Ahmad     05 Cook, Tyler     55 Garza, Luka     03 Bohannon, Jordan     04 Moss, Isaiah     01 Dailey, Maishe     02 Nunge, Jack	f f g	FG-FGA 2-3 4-8 2-8 1-4 4-7 4-7 4-10 2-6	FG-FGA 1-1 0-1 0-1 1-4 2-5 2-6 2-4	0-2 2-4 7-11 2-2 2-2 1-2 0-0	Off 4 2 5 0 0 0 0 2	Def 3 4 8 1 2 2 3	Tot 7 6 13 1 2 2 5	1 2 1 1 3 0 1	5 10 11 5 12 11 6	1 2 1 6 1 3	1 0 1 1 2 0	0 2 0 1 0 2	1 1 0 0 0 2 3	12 16 19 18 18 20 20
## Player     Oo Wagner, Ahmad     Cook, Tyler     S Garza, Luka     Bohannon, Jordan     Moss, Isalah     D alley, Maishe     Nunge, Jack     I Rose, Charlie	f f g	FG-FGA 2-3 4-8 2-8 1-4 4-7 4-10 2-6 1-2	FG-FGA 1-1 0-1 0-1 1-4 2-5 2-6 2-4 0-1	0-2 2-4 7-11 2-2 2-2 1-2 0-0 0-0	Off 4 2 5 0 0 0 0 2 1	Def 3 4 8 1 2 2 3 0	Tot 7 6 13 1 2 2 5 1	1 2 1 3 0 1 0	5 10 11 5 12 11 6 2	1 2 1 6 1 3 1 0	1 0 1 2 0 1 1	0 2 0 1 0 2 0	1 1 0 0 2 3 0	12 16 19 18 18 20 20 4
##         Player           00         Wagner, Ahmad           05         Cook, Tyler           55         Garza, Luka           03         Bohannon, Jordan           04         Moss, Isaiah           01         Dailey, Maishe           02         Nunge, Jack           11         Rose, Charlie           15         Kriener, Ryan	f f g	FG-FGA 2-3 4-8 2-8 1-4 4-7 4-10 2-6 1-2 2-2	FG-FGA 1-1 0-1 0-1 1-4 2-5 2-6 2-4 0-1 0-0	0-2 2-4 7-11 2-2 2-2 1-2 0-0 0-0 0-0 0-0	Off 4 2 5 0 0 0 0 2 1 1	Def 3 4 8 1 2 2 3 0 3 0 3	Tot 7 6 13 1 2 2 5 1 4	1 2 1 1 3 0 1 0 4	5 10 11 5 12 11 6 2 4	1 2 1 6 1 3 1 0 4	1 0 1 2 0 1 1 0	0 2 0 1 0 2 0 0 0	1 1 0 0 2 3 0 1	12 16 19 18 18 20 20 4 17
Player     Owagner, Ahmad     Cook, Tyler     S Garza, Luka     Bohannon, Jordan     Moss, Isalah     Dailey, Maishe     Nunge, Jack     It Rose, Charlie     S Kriener, Ryan     O Till, Riley	f f g	FG-FGA 2-3 4-8 2-8 1-4 4-7 4-10 2-6 1-2 2-2 0-1	FG-FGA 1-1 0-1 1-4 2-5 2-6 2-4 0-1 0-0 0-1	0-2 2-4 7-11 2-2 2-2 1-2 0-0 0-0 0-0 0-0 0-0	Off 4 2 5 0 0 0 2 1 1 0	Def 3 4 8 1 2 2 3 0 3 0 3 0	Tot 7 6 13 1 2 2 5 1 4 0	1 2 1 1 3 0 1 0 4 0	5 10 11 5 12 11 6 2 4 0	1 2 1 6 1 3 1 0 4 0	1 0 1 2 0 1 1 0 0 0	0 0 2 0 1 0 2 0 0 0 0	1 1 0 0 2 3 0 1 0	12 16 19 18 18 20 20 4 17 4
Player     Wagner, Ahmad     Cook, Tyler     Garza, Luka     Garza, Luka     Bohannon, Jordan     Moss, Isaiah     Dailey, Maishe     Nunge, Jack     Rose, Charlie     Kriener, Ryan     Til, Riley     Ellingson, Brady	f f g	FG-FGA 2-3 4-8 2-8 1-4 4-7 4-10 2-6 1-2 2-2 0-1 3-6	FG-FGA 1-1 0-1 1-4 2-5 2-6 2-4 0-1 0-0 0-1 3-5	0-2 2-4 7-11 2-2 2-2 1-2 0-0 0-0 0-0 0-0 0-0 0-0	Off 4 2 5 0 0 0 2 1 1 0 0 0	Def 3 4 8 1 2 2 3 0 3 0 3 0 1	Tot 7 6 13 1 2 2 5 1 4 0 1	1 2 1 3 0 1 0 4 0 0	5 10 11 5 12 11 6 2 4 0 9	1 2 1 6 1 3 1 0 4 0 4	1 0 1 2 0 1 1 0 0 0 0 0	0 0 2 0 1 0 2 0 0 0 0 0 0	1 1 0 0 2 3 0 1 0 0 0	12 16 19 18 18 20 20 4 17 4 20
## Player     Oo Wagner, Ahmad     Cook, Tyler     S Garza, Luka     Bohannon, Jordan     Moss, Isalah     Dailey, Maishe     Nunge, Jack     In Rose, Charlie     Kriener, Ryan     O Till, Riley     Ellingson, Brady     S Uhl, Dom	f f g	FG-FGA 2-3 4-8 2-8 1-4 4-7 4-10 2-6 1-2 2-2 0-1 3-6 1-2	FG-FGA 1-1 0-1 0-1 1-4 2-5 2-6 2-4 0-1 0-0 0-1 3-5 0-0	0-2 2-4 7-11 2-2 2-2 1-2 0-0 0-0 0-0 0-0 0-0 0-0 0-0 0-2	Off 4 2 5 0 0 0 2 1 1 0 0 2 2	Def 3 4 8 1 2 2 3 0 3 0 1 2	Tot 7 6 13 1 2 2 5 1 4 0 1 4	1 2 1 3 0 1 0 4 0 0 0 0	5 10 11 5 12 11 6 2 4 0 9 2	1 2 1 6 1 3 1 0 4 0 4 0 4 1	1 0 1 2 0 1 1 0 0 0 0 0 0	0 0 2 0 1 0 2 0 0 0 0 0 0 0	1 1 0 0 2 3 0 1 0 0 0 0 0	12 16 19 18 18 20 20 4 17 4 20 8
## Player     O     Wagner, Ahmad     Cook, Tyler     Garza, Luka     Garza, Luka     Bohanon, Jordan     Moss, Isalah     Dailey, Maishe     Nunge, Jack     Till, Rose, Charlie     Kriener, Ryan     Till, Riley     Hingson, Brady     Uhi, Dom     S     Pemsi, Cordell	f f g	FG-FGA 2-3 4-8 2-8 1-4 4-7 4-10 2-6 1-2 2-2 0-1 3-6	FG-FGA 1-1 0-1 1-4 2-5 2-6 2-4 0-1 0-0 0-1 3-5	0-2 2-4 7-11 2-2 2-2 1-2 0-0 0-0 0-0 0-0 0-0 0-0	Off 4 2 5 0 0 0 2 1 1 1 0 0 2 4	Def 3 4 8 1 2 2 3 0 3 0 1 2 1	Tot 7 6 13 1 2 2 5 1 4 0 1 4 5	1 2 1 3 0 1 0 4 0 0	5 10 11 5 12 11 6 2 4 0 9	1 2 1 6 1 3 1 0 4 0 4	1 0 1 2 0 1 1 0 0 0 0 0	0 0 2 0 1 0 2 0 0 0 0 0 0	1 1 0 0 2 3 0 1 0 0 0	12 16 19 18 18 20 20 4 17 4 20
Player     O     Wagner, Ahmad     Cook, Tyler     Garza, Luka     Bohannon, Jordan     Moss, Isaiah     Dailey, Maishe     Nunge, Jack     Rose, Charlie     Kriener, Ryan     Till, Riley     Ellingson, Brady     Uhl, Dom     Semsl, Cordell     Team	f f g	FG-FGA 2-3 4-8 2-8 1-4 4-7 4-10 2-6 1-2 2-2 0-1 3-6 1-2 6-9	FG-FGA 1-1 0-1 1-4 2-5 2-6 2-4 0-1 0-0 0-1 3-5 0-0 0-0	0-2 2-4 7-11 2-2 2-2 1-2 0-0 0-0 0-0 0-0 0-0 0-0 0-2 3-8	Off 4 2 5 0 0 0 2 1 1 0 0 2 4 1	Def 3 4 8 1 2 2 3 0 3 0 1 2 1 1	Tot 7 6 13 1 2 2 5 1 4 0 1 4 5 2	1 2 1 3 0 1 0 4 0 0 0 1	5 10 11 5 12 11 6 2 4 0 9 2 15	1 2 1 6 1 3 1 0 4 0 4 1 1	1 0 1 2 0 1 1 0 0 0 0 0 2	0 0 2 0 1 0 2 0 0 0 0 0 0 0 1	1 1 0 0 2 3 0 1 0 0 0 1	12 16 19 18 20 20 4 17 4 20 8 24
## Player     O     Wagner, Ahmad     Cook, Tyler     Garza, Luka     Garza, Luka     Bohanon, Jordan     Moss, Isalah     Dailey, Maishe     Nunge, Jack     Till, Rose, Charlie     Kriener, Ryan     Till, Riley     Hingson, Brady     Uhi, Dom     S     Pemsi, Cordell	f f g	FG-FGA 2-3 4-8 2-8 1-4 4-7 4-10 2-6 1-2 2-2 0-1 3-6 1-2	FG-FGA 1-1 0-1 0-1 1-4 2-5 2-6 2-4 0-1 0-0 0-1 3-5 0-0	0-2 2-4 7-11 2-2 2-2 1-2 0-0 0-0 0-0 0-0 0-0 0-0 0-0 0-2	Off 4 2 5 0 0 0 2 1 1 1 0 0 2 4	Def 3 4 8 1 2 2 3 0 3 0 1 2 1	Tot 7 6 13 1 2 2 5 1 4 0 1 4 5 2	1 2 1 3 0 1 0 4 0 0 0 0	5 10 11 5 12 11 6 2 4 0 9 2	1 2 1 6 1 3 1 0 4 0 4 1 1	1 0 1 2 0 1 1 0 0 0 0 0 0	0 0 2 0 1 0 2 0 0 0 0 0 0 0	1 1 0 0 2 3 0 1 0 0 0 0 0	12 16 19 18 20 20 4 17 4 20 8 24

Officials: Bill Ek, Rob Riley, Brian McNutt Technical fouls: Alabama State-None. Iowa-None. Attendance: 11637 Cayman Islands Classic Preliminary Game Fouled Out - Alabama State: Jones (1:09)

Iowa

Score by periods 1st 2nd Total Off 2nd Fast T/O Chance Break 9 12 6 33 27 11 Paint 36 38 Points ALST IOWA Alabama State 22 36 **58** 47 45 **92** Score tied - 1 time. Lead changed - 3 times.

Bench 4 49

Last FG - ALST 2nd-00:42, IOWA 2nd-00:18. Largest lead - ALST by 2 1st-19:02, IOWA by 42 2nd-11:12. ALST led for 00:48. IOWA led for 37:37. Game was tied for 01:35.

#### Game 4 - Louisiana 80, Iowa 71

#### Official Basketball Box Score -- Game Totals -- Final Statistics

Louisiana vs Iowa 11/20/17 Noon at Cayman Islands Classic

Louisiana	80	•	3-1		

			Total	3-Ptr		Rel	ooun	ds							
##	Player		FG-FGA	FG-FGA	FT-FTA	Off	Def	Tot	PF	TP	Α	то	Blk	Stl	Min
01	Marquetti, Malik	f	2-8	1-4	1-2	1	3	4	4	6	1	2	0	0	28
23	Gant, JaKeenan	f	7-11	0-1	2-3	0	4	4	4	16	2	2	4	0	18
32	Washington, Bryce	f	6-6	0-0	3-4	0	10	10	4	15	1	1	0	2	32
04	Bartley, Frank	g	7-13	2-6	1-4	1	3	4	4	17	4	1	1	2	30
35	Stroman, Marcus	g	0-8	0-4	2-3	1	2	3	2	2	11	4	0	4	33
00	Russell, Cedric		2-6	1-4	0-0	0	0	0	2	5	3	0	0	0	22
03	Miller, Justin		4-6	0-0	6-6	3	4	7	2	14	2	3	0	1	25
15	Hardy, P.J.		1-2	1-2	0-0	0	2	2	0	3	1	0	0	0	7
33	Stalcup, Larenz		1-1	0-0	0-0	1	0	1	1	2	0	0	0	0	5
	Team					3	1	4							
	Totals		30-61	5-21	15-22	10	29	39	23	80	25	13	5	9	200
3FG	% 1st Half: 3-8 37.5%	2nd		-30 46.7 -13 15.4 -19 68.4	% Gan	ne:	80-61 5-21 .5-22	23	.2% .8% .2%						Deadball ebounds 2

#### Iowa 71 • 3-1

10	wa /1 • 3-1														
			Total	3-Ptr		Reb	oun	ds							
##	Player		FG-FGA	FG-FGA	FT-FTA	Off	Def	Tot	PF	TP	Α	TO	Blk	Stl	Min
00	Wagner, Ahmad	f	0-1	0-0	0-0	0	1	1	1	0	1	2	0	1	11
05	Cook, Tyler	f	2-5	0-0	2-2	2	4	6	2	6	0	0	0	0	22
55	Garza, Luka	f	0-2	0-1	0-0	1	4	5	2	0	2	2	0	1	12
03	Bohannon, Jordan	g	7-16	4-9	3-4	0	1	1	2	21	1	4	0	0	36
04	Moss, Isaiah	g	6-17	2-5	10-10	2	1	3	4	24	1	1	0	0	20
01	Dailey, Maishe		1-2	0-1	2-2	0	1	1	0	4	2	0	0	0	17
02	Nunge, Jack		3-6	0-1	3-5	2	0	2	1	9	0	4	0	1	28
15	Kriener, Ryan		1-5	0-0	1-3	1	3	4	5	3	2	0	1	2	26
24	Ellingson, Brady		0-3	0-2	0-0	0	1	1	0	0	0	0	0	1	10
35	Pemsl, Cordell		2-3	0-0	0-0	1	7	8	2	4	1	2	1	0	18
	Team					4	3	7							
	Totals		22-60	6-19	21-26	13	26	39	19	71	10	15	2	6	200
3F0 F1 Offic Tech Atte 201	3 % 1st Half: 1-9 11.1% : 7 % 1st Half: 2-4 50.0% : ials: Doug Shows, Steve Olsen nical fouls: Louisiana-None. Io ndance: 1200 7 Cayman Islands Classic Game	2nd 2nd , R wa	I half: 5- I half: 19 ob Kuene -None. 1	nan	% Gan	ne: 2 ne: 0 ne: 2	5-19	31	.6%						Deadball ebounds 1
	re by periods 1s			otal			Point	te.	In Paint	01 T/		2nd hanc		est Pak	Bench
	isiana 3			30			LA	LS	48	10		13		6	24
Iow	a 11	/	54 7	71			IOW	A	26	14	1	16		7	20
Larg	FG - LA 2nd-00:33, IOWA 2nd-00: est lead - LA by 24 2nd-18:06, IOV	NA	by 2 1st-1							core ti ad ch					

Largest lead - LA by 24 2nd-18:06, IOWA by 2 1st-18:51. LA led for 31:15. IOWA led for 04:46. Game was tied for 03:59.

#### Official Basketball Box Score -- Game Totals -- Final Statistics Iowa vs South Dakota State 11/21/17 Noon at Cayman Island Classic

#### Iowa 72 • 3-2

			Total	3-Ptr		Reb	ooun	ds							
##	Player		FG-FGA	FG-FGA	FT-FTA	Off	Def	Tot	PF	TP	Α	то	Blk	Stl	Min
00	Wagner, Ahmad	f	5-6	1-1	0-0	2	1	3	3	11	1	1	0	1	17
05	Cook, Tyler	f	4-10	0-0	3-4	1	5	6	5	11	1	1	2	0	28
55	Garza, Luka	f	2-7	0-2	0-3	2	8	10	1	4	1	0	1	0	28
03	Bohannon, Jordan	g	2-5	2-5	1-2	1	1	2	3	7	7	1	0	0	32
04	Moss, Isaiah	g	8-16	2-7	0-0	0	2	2	1	18	3	4	0	2	32
01	Dailey, Maishe		0-2	0-2	0-0	0	0	0	0	0	0	0	0	0	5
02	Nunge, Jack		5-5	2-2	2-4	1	1	2	2	14	1	2	0	1	25
15	Kriener, Ryan		2-2	1-1	0-0	0	1	1	1	5	0	3	0	0	10
20	Till, Riley		0-0	0-0	0-0	0	0	0	0	0	0	0	0	0	0+
24	Ellingson, Brady		0-1	0-1	0-0	0	1	1	0	0	0	2	0	0	9
25	Uhl, Dom		0-0	0-0	0-0	0	0	0	0	0	0	0	0	0	2
35	Pemsl, Cordell		0-1	0-0	2-2	0	3	3	1	2	2	1	0	0	12
	Team					2	3	5							
	Totals		28-55	8-21	8-15	9	26	35	17	72	16	15	3	4	200
3FC	6 % 1st Half: 14-33 42.4% 6 % 1st Half: 3-11 27.3% 7 % 1st Half: 2-2 100.0	2nd		-22 63.6 -10 50.0 -13 46.2	9% Gan	ne:	28-55 8-21 8-15	38	.9% .1% .3%						Deadball Bebounds 3

 3FG % 1st Half:
 3-11
 27.3%
 2nd half:
 5-10
 50.0%
 Game:
 8-21
 38.1%

 FT % 1st Half:
 2-2
 100.0
 2nd half:
 6-13
 46.2%
 Game:
 8-15
 53.3%

#### South Dakota State 80 • 4-2

			Total	3-Ptr		Reb	oun	ds							
##	Player		FG-FGA	FG-FGA	FT-FTA	Off	Def	Tot	PF	TP	Α	то	Blk	Stl	Min
23	Reed Tellinghuisen	f	4-12	2-4	5-5	0	3	3	3	15	2	0	0	0	36
24	Mike Daum	f	4-11	1-3	1-2	1	2	3	2	10	4	4	0	1	31
45	Ian Theisen	f	2-2	1-1	0-0	2	7	9	4	5	0	0	0	2	20
02	Tevin King	g	7-13	1-3	1-2	2	5	7	0	16	3	0	0	5	33
03	Chris Howell	g	0-4	0-0	0-0	0	0	0	0	0	1	1	0	0	11
00	Brandon Key		1-2	0-0	0-0	0	2	2	1	2	0	2	0	1	7
01	Skyler Flatten		0-1	0-0	0-0	0	0	0	0	0	0	0	0	0	6
05	David Jenkins Jr.		7-12	3-7	6-7	1	2	3	2	23	0	1	0	0	28
25	Lane Severyn		2-4	2-2	3-3	2	1	3	3	9	0	1	1	0	28
	Team					2	0	2				2			
	Totals		27-61	10-20	16-19	10	22	32	15	80	10	11	1	9	200
3FG	6 % 1st Half:         12-30         40.0%           6 % 1st Half:         4-9         44.4%           7% 1st Half:         8-8         100.0	2nd		-31 48.4 -11 54.5 -11 72.7	% Gan	ne: 2 ne: 1 ne: 1	0-20	50	.3% .0% .2%						Deadball ebounds 1
	ials: Ron Groover, Steve Olse														

Technical fouls: Iowa-None. South Dakota State-None. Attendance: 1275

	In			
Points				
IOWA				
SDSU	SDSU 26	SDSU 26 25	SDSU 26 25 11	SDSU 26 25 11 7

Last FG - IOWA 2nd-00:13, SDSU 2nd-02:08. Largest lead - IOWA by 6 1st-18:16, SDSU by 9 2nd-00:42. IOWA led for 09:22. SDSU led for 26:25. Game was tied for 04:13.

```
Score tied - 10 times.
Lead changed - 9 times.
```

#### Game 6 - Iowa 95, UAB 85

Official Basketball Box Score -- Game Totals -- Final Statistics Iowa vs UAB 11/22/17 Noon at Cayman Island Classic

Iowa 95 • 4-2

			Total	3-Ptr			oun								
#	Player			FG-FGA						TP	Α		Blk		Mir
)2	Nunge, Jack	f	0-3	0-1	0-0	1	2	3	2	0	3	0	0	0	14
)5	Cook, Tyler	f	8-11	0-0	13-16	1	5	6	4	29	1	3	0	0	35
55	Garza, Luka	f	6-8	0-0	2-3	2	5	7	4	14	1	1	3	0	29
)3	Bohannon, Jordan	g	9-12	6-8	6-6	0	1	1	1	30	4	2	0	1	35
)4	Moss, Isaiah	g	5-11	1-2	1-2	0	2	2	2	12	4	1	0	1	32
)1	Dailey, Maishe		1-2	1-1	4-4	0	2	2	1	7	1	0	0	0	20
15	Kriener, Ryan		1-1	0-0	0-0	0	1	1	4	2	0	2	0	0	1
24	Ellingson, Brady		0-1	0-1	0-0	0	0	0	0	0	0	1	0	1	(
25	Uhl, Dom		0-0	0-0	0-0	0	0	0	0	0	0	1	0	0	2
35	Pemsl, Cordell		0-1	0-0	1-4	0	5	5	0	1	4	0	1	0	10
	Team					0	2	2							
	Totals		30-50	8-13	27-35	4	25	29	18	95	18	11	4	3	200
FI	6 % 1st Half: 4-7 57.1%	2nc	l half: 15 l half: 4 l half: 12	-6 66.7	% Gan	ne: 3 ne: 1 ne: 2	3-13	61	.5%						
FI	5 % 1st Half: 4-7 57.1% 7 % 1st Half: 15-18 83.3%	2nc	half: 4	-6 66.7	% Gan	ne: 1 ne: 2	3-13	61 77	.5%						ebou
FT JA	5 % 1st Half: 4-7 57.1% 7 % 1st Half: 15-18 83.3%	2nc	half: 4 half: 12	-6 66.7 -17 70.6	% Gan % Gan	ne: 1 ne: 2	8-13 7-35	61 77 ds	.5%	TP	A	то	Blk	R	ebou 3
JA	6 % 1st Half: 4-7 57.1% ∶ 7 % 1st Half: 15-18 83.3% ∶ В 85 ● 3-3	2nc	half: 4 half: 12	-6 66.7 -17 70.6 3-Ptr	% Gan % Gan	ne: 1 ne: 2 Ret	3-13 7-35 00un Def 5	61 77 ds Tot 8	.5% .1% PF 2	TP 25	<u>A</u>	<u>то</u> 0	Blk 0	R	ebou 3 Mi
3FG FT JA	3 % 1st Half: 4-7 57.1% : 7 % 1st Half: 15-18 83.3% : 8 85 ● 3-3 Player	2nc 2nc	half: 4 half: 12 Total FG-FGA	-6 66.7 -17 70.6 3-Ptr FG-FGA	% Gan % Gan FT-FTA	ne: 2 ne: 2 Reb	8-13 7-35 ooun <u>Def</u>	61 77 ds Tot 8 5	.5% .1%			0		R Stl	ebou 3 <u>Mi</u> 3
3FG FT JA 13	3 % 1st Half: 4-7 57.1% : 7 % 1st Half: 15-18 83.3% : B 85 ● 3-3 Player COKLEY, Chris	2nc 2nc	Total FG-FGA 9-15	-6 66.7 -17 70.6 3-Ptr FG-FGA 0-0	% Gan % Gan FT-FTA 7-8	ne: 2 ne: 2 Reb Off 3	3-13 7-35 00un Def 5	61 77 ds <u>Tot</u> 8 5 3	.5% .1% PF 2	25	0 0 5	0 2 3	0	R Stl	ebou 3 Mi 3 2
3FG FT JA 13 14	3 % 1st Half: 4-7 57.1% : 7 % 1st Half: 15-18 83.3% : B 85 ● 3-3 Player COKLEY, Chris LEE, William	2nd 2nd f	Total FG-FGA 9-15 3-12	-6 66.7 -17 70.6 3-Ptr FG-FGA 0-0 0-3	% Gan % Gan FT-FTA 7-8 0-0	Reb Off 3	3-13 7-35 00un Def 5 2 1 1	61 77 ds <u>Tot</u> 8 5 3 1	.5% .1% PF 2 5	25 6	0	0	0	R Stl 1 2	Mil 3 2 3 2 3 2
FT	3 % 1st Half: 4-7 57.1% : 7 % 1st Half: 15-18 83.3% : <b>B 85 3-3</b> Player COKLEY, Chris LEE, William BRYANT, Zack	2nc 2nc f f g	Total FG-FGA 9-15 3-12 4-10	-6 66.7 -17 70.6 3-Ptr FG-FGA 0-0 0-3 0-3 0-3	% Gan % Gan FT-FTA 7-8 0-0 1-2	Ret Off 3 2	3-13 7-35 00un <u>Def</u> 5 2 1	61 77 ds Tot 8 5 3 1 3	.5% .1% PF 2 5 3	25 6 9	0 0 5	0 2 3	0 1 0	R Stl 1 2 1	Mi 3 2 3 2 3 2
3FG FT JA 34 34 31 32	3% Ist Half: 4-7 57.1% : 7% Ist Half: 15-18 83.3% : B 85 ● 3-3 Player COKLEY, Chris LEE, William BRYANT, Zack NORTON, Nick	2nd 2nd f f g g	Total FG-FGA 9-15 3-12 4-10 3-7	-6 66.7 -17 70.6 3-Ptr FG-FGA 0-0 0-3 0-3 0-3 2-6	% Gan % Gan FT-FTA 7-8 0-0 1-2 2-2	Reb 0ff 3 2 0	3-13 7-35 00un Def 5 2 1 1	61 77 ds <u>Tot</u> 8 5 3 1	PF 2 5 3 2	25 6 9 10	0 0 5 5	0 2 3 3	0 1 0 0	R Stl 1 2 1 1	Mi 3 2 3 2 3 2 3
3FG FT JA 13 14 11 12 13	3 % 1st Half: 4-7 57.1% : 7% 1st Half: 15-18 83.3% : <b>B 85 • 3-3</b> Player COKLEY, Chris LEE, William BRYANT, Zack NORTON, Nick DARLING, Nate	2nd 2nd f f g g	Total FG-FGA 9-15 3-12 4-10 3-7 5-11	-6 66.7 -17 70.6 3-Ptr FG-FGA 0-0 0-3 0-3 0-3 2-6 1-5	% Gan % Gan FT-FTA 7-8 0-0 1-2 2-2 2-2 2-2	Ret Off 3 3 2 0 0	3-13 7-35 00un Def 5 2 1 1 3 0 0	61 77 ds Tot 8 5 3 1 3 0 0	PF 2 5 3 2 3	25 6 9 10 13	0 0 5 5 3	0 2 3 3 0	0 1 0 0	R Stl 1 2 1 1 1	Mii 3 2 3 2 3 2
3FG FT JA 13 13 14 11 12 .3	3% 1st Half: 4-7 57.1% : 7% 1st Half: 15-18 83.3% : <b>B 85 • 3-3</b> Player COKLEY, Chris LEE, William BRYANT, Zack NORTON, Nick DARLING, Nate LAVENDER, Deion	2nd 2nd f f g g	Total FG-FGA 9-15 3-12 4-10 3-7 5-11 0-0	-6 66.7 -17 70.6 <u>FG-FGA</u> 0-0 0-3 0-3 0-3 2-6 1-5 0-0	% Gan % Gan FT-FTA 7-8 0-0 1-2 2-2 2-2 2-2 0-0	Ret Off 3 3 2 0 0 0	3-13 7-35 00un <u>Def</u> 5 2 1 1 3 0	61 77 ds Tot 8 5 3 1 3 0	PF 2 5 3 2 3 2	25 6 9 10 13 0	0 5 5 3 0	0 2 3 3 0 0	0 1 0 0 0	R Stl 1 2 1 1 1 1 0	Mi
3FG FT JA 34 12 35 15 1	3 % 1st Half: 4-7 57.1% : 7 % 1st Half: 15-18 83.3% : <b>B 85 • 3-3</b> Player COKLEY, Chris LEE, William BRYANT, Zack NORTON, Nick DARLING, Nate LAVENDER, Deion GUEYE, Makhtar	2nd 2nd f f g g	Total FG-FGA 9-15 3-12 4-10 3-7 5-11 0-0 0-0	-6 66.7 -17 70.6 FG-FGA 0-0 0-3 0-3 2-6 1-5 0-0 0-0 0-0	<ul> <li>Gan</li> <li>Gan</li> <li>Gan</li> <li>FT-FTA</li> <li>7-8</li> <li>0-0</li> <li>1-2</li> <li>2-2</li> <li>2-2</li> <li>2-2</li> <li>0-0</li> <li>0-0</li> </ul>	Ret Off 3 3 2 0 0 0 0 0 0 3	3-13 7-35 0000 0000 5 2 1 3 0 0 5 1	61 77 ds Tot 8 5 3 1 3 0 0 5 4	PF 2 5 3 2 3 2 2 2	25 6 9 10 13 0 0 13 9	0 5 5 3 0	0 2 3 0 0 0	0 1 0 0 0 0 0	R Stl 1 2 1 1 1 0 0	Mii 3 2 3 2 3 2 3 1
3 5 7 3 4 1 2 3 5 1 1 3 3 5 1 3	3% Ist Half: 4-7 57.1% : 7% Ist Half: 15-18 83.3% : <b>B 85 • 3-3</b> Player COKLEY, Chris LEE, William BRYANT, Zack NORTON, Nick DARLING, Nate LAVENDER, Deion GUEYE, Makhtar PERRY, Jalen	2nd 2nd f f g g	Total FG-FGA 9-15 3-12 4-10 3-7 5-11 0-0 0-0 3-9	-6 66.7 -17 70.6 FG-FGA 0-3 0-3 2-6 1-5 0-0 0-0 3-6	% Gan % Gan 7-8 0-0 1-2 2-2 2-2 2-2 0-0 0-0 4-4	Ret Off 3 3 2 0 0 0 0 0 0	3-13 7-35 00un Def 5 2 1 1 3 0 0 5	61 77 ds Tot 8 5 3 1 3 0 0 5	PF 2 5 3 2 3 2 2 0	25 6 9 10 13 0 0 13	0 5 5 3 0 0 2	0 2 3 0 0 0 1	0 1 0 0 0 0 0 0	R Stl 1 1 1 1 1 0 0 1	<sup>ebou</sup> 3 Mi 3 2 3 2 3 3 3
# 33 4 12 3 5 1 12 12 12	3% Ist Half: 4-7 57.1% : 7% Ist Half: 15-18 83.3% : <b>B 85 • 3-3</b> Player COKLEY, Chris LEE, William BRYANT, Zack NORTON, Nick DARLING, Nate LAVENDER, Deion GUEYE, Makhtar PERRY, Jalen SULLIVAN, Lewis	2nd 2nd f f g g	I half: 4 half: 12 Total FG-FGA 9-15 3-12 4-10 3-7 5-11 0-0 0-0 0-0 3-9 4-5	-6 66.7 -17 70.6 FG-FGA 0-0 0-3 0-3 2-6 1-5 0-0 0-0 0-0 0-0 0-0 3-6 1-2	% Gan % Gan 7-8 0-0 1-2 2-2 2-2 0-0 0-0 0-0 4-4 0-0	Ret Off 3 3 2 0 0 0 0 0 0 3	3-13 7-35 0000 0000 5 2 1 3 0 0 5 1	61 77 ds Tot 8 5 3 1 3 0 0 5 4	PF 2 5 3 2 3 2 2 0 3 0 3 0	25 6 9 10 13 0 0 13 9	0 5 3 0 0 2 0	0 2 3 0 0 0 0 1 0	0 1 0 0 0 0 0 0 0 0	R Stl 1 1 1 1 1 1 0 0 1 0	Mi 3 2 3 2 3 2 3 1

 
 FG %
 1st Half:
 16-33
 48.5%
 2nd half:
 15-36
 41.7%
 Game:
 31-69
 44.9%

 3FG %
 1st Half:
 127.3%
 2nd half:
 4-14
 28.6%
 Game:
 7-25
 28.0%

 FT %
 1st Half:
 2-3
 66.7%
 2nd half:
 14-15
 93.3%
 Game:
 16-18
 88.9%
 Deadball Rebounds

Officials: Pat Adams, Eric Curry, Mark Riggs Technical fouls: Iowa-None. UAB-TEAM. Attendance: 1020

Score by periods	1st	2nd	Total
Iowa	49	46	95
UAB	37	48	85

Points IOWA UAB	In Paint 36 40	Off T/O 13 11	2nd Chance 5 20	Fast Break 14 0	Bench 10 22							
Score tied - 4 times. Lead changed - 2 times.												

Last FG - IOWA 2nd-00:42, UAB 2nd-02:42. Largest lead - IOWA by 15 2nd-16:59, UAB by 9 1st-06:35. IOWA led for 33:04. UAB led for 05:22. Game was tied for 01:34.



## **IOWA HAWKEYE BASKETBALL** Iowa Combined Team Statistics (as of Nov 22, 2017) All games

RECORD:	OVERALL	HOME	AWAY	NEUTRAL
ALL GAMES	4-2	3-0	0-0	1-2
CONFERENCE	0-0	0-0	0-0	0-0
NON-CONFERENCE	4-2	3-0	0-0	1-2

					Total		3-Poi	nt	F-Thro	w	I	Rebou	nds									
##	Player	gp-gs	min	avg	fg-fga	fg%	3fg-fga	3fg%	ft-fta	ft%	off	def	tot	avg	pf	dq	а	to	blk	stl	pts	avg
04	Moss, Isaiah	6-6	145	24.2	32-67	.478	14-31	.452	17-18	.944	2	10	12	2.0	15	0	11	9	1	6	95	15.8
03	Bohannon, Jordan	6-6	170	28.3	24-54	.444	18-37	.486	21-24	.875	2	6	8	1.3	10	0	31	9	0	4	87	14.5
05	Cook, Tyler	6-6	151	25.2	26-44	.591	0-1	.000	31-41	.756	12	25	37	6.2	18	1	8	7	3	3	83	13.8
55	Garza, Luka	6-6	134	22.3	22-40	.550	0-5	.000	14-29	.483	13	36	49	8.2	12	0	8	7	12	3	58	9.7
02	Nunge, Jack	6-1	133	22.2	18-32	.563	7-14	.500	13-20	.650	8	15	23	3.8	7	0	7	9	4	9	56	9.3
01	Dailey, Maishe	6-0	87	14.5	10-23	.435	5-14	.357	10-11	.909	1	6	7	1.2	2	0	8	3	0	2	35	5.8
35	Pemsl, Cordell	6-0	96	16.0	10-19	.526	0-0	.000	10-21	.476	7	21	28	4.7	9	0	10	10	3	1	30	5.0
00	Wagner, Ahmad	5-5	71	14.2	7-12	.583	2-2	1.000	3-8	.375	8	10	18	3.6	7	0	8	7	1	4	19	3.8
15	Kriener, Ryan	6-0	89	14.8	10-15	.667	1-1	1.000	1-4	.250	3	9	12	2.0	18	1	9	9	3	3	22	3.7
24	Ellingson, Brady	6-0	88	14.7	7-19	.368	6-16	.375	0-0	.000	0	6	6	1.0	0	0	11	5	0	2	20	3.3
11	Rose, Charlie	2-0	7	3.5	1-2	.500	0-1	.000	0-0	.000	1	0	1	0.5	1	0	0	1	0	0	2	1.0
25	Uhl, Dom	4-0	20	5.0	1-3	.333	0-1	.000	1-4	.250	2	5	7	1.8	2	0	1	3	1	0	3	0.8
20	Till, Riley	3-0	9	3.0	0-1	.000	0-1	.000	0-0	.000	0	1	1	0.3	0	0	0	1	0	1	0	0.0
	Team										9	12	21									
	Total	6	1200		168-331	.508	53-124	.427	121-180	.672	68	162	230	38.3	101	2	112	80	28	38	510	85.0
	Opponents	6	1200		164-384	.427	42-130	.323	69-94	.734	77	127	204	34.0	140	2	89	81	17	46	439	73.2

TEAM STATISTICS			IOWA	OPP
SCORING			510	439
Points per game			85.0	73.2
Scoring margin			+11.8	-
FIELD GOALS-ATT			168-331	164-384
Field goal pct			.508	.427
3 POINT FG-ATT			53-124	42-130
3-point FG pct			.427	.323
3-pt FG made per game	Э		8.8	7.0
FREE THROWS-ATT			121-180	69-94
Free throw pct			.672	.734
F-Throws made per gar	me		20.2	11.5
REBOUNDS			230	204
Rebounds per game			38.3	34.0
Rebounding margin			+4.3	-
ASSISTS			112	89
Assists per game			18.7	14.8
TURNOVERS			80	81
Turnovers per game			13.3	13.5
Turnover margin			+0.2	-
Assist/turnover ratio			1.4	1.1
STEALS			38	46
Steals per game			6.3	7.7
BLOCKS			28	17
Blocks per game			4.7	2.8
ATTENDANCE			34277	3495
Home games-Avg/Gam	ie		3-11426	0-0
Neutral site-Avg/Game			-	3-1165
Score by Periods	1st	2nd	Totals	
lowa	241	269	510	
Opponents	194	245	439	

	Date	Opponent		Score	Att.
	11/10/17	CHICAGO STATE	W	95-62	12100
	11/12/17	ALABAMA STATE	W	92-58	11637
	11/16/17	GRAMBLING STATE	W	85-74	10540
#	11/20/17	vs Louisiana	L	71-80	1200
#	11/21/17	vs South Dakota State	L	72-80	1275
#	11/22/17	vs UAB	W	95-85	1020

 $\ensuremath{\#}$  = Cayman Islands Classic - George Town, Cayman Islands  $\ensuremath{^*}$  = Conference game