APRIL 28-30 | IOWA CITY, IOWA



Date

# IOWA HAWKEYES

ESTABLISHED 1890 | 7 BIG TEN CHAMPIONSHIPS | 4 NCAA REGIONAL APPEARANCES | 1 COLLEGE WORLD SERIES APPEARANCE | 16 ALL-AMERICANS

ZUI/ JCIILDULL	
<u>Opponent</u>	<u>Time</u>
at South Florida	L, 4-9

2017 CCHEDIII E

<u>vate</u>	<u>opponent</u>	rime
Feb. 17	at South Florida	L, 4-9
Feb. 18	at South Florida	W, 4-2
Feb. 19	at South Florida	L, 0-6
Feb. 22	Loras College	W, 8-1
Feb. 24	^ vs. Alabama State	W, 9-2
Feb. 25	↑ vs. Alabama State	L, 3-4
Feb. 26	^ vs. Morehead State	W, 14-7
March 3	% vs. Hawai'i	W, 7-6
March 4	% vs. Oral Roberts	W, 7-5
March 5	% at Minnesota (BTN Plus)	L, 3-6
March 7	Northern Illinois (BTN Plus)	W, 12-8
March 10	! vs. Villanova	L, 1-10
March 11	! vs. Bucknell	L, 1-7
March 12	! vs. Lehigh	W, 15-7
March 12	! vs. Lehigh	W, 8-3
March 17	at Kansas State	L, 0-3
March 18	at Kansas State	L, 4-5 (10)
March 19	at Kansas State	W, 12-11 (10
March 22	Bradley (BTN Plus)	W, 12-1
March 24	* Purdue (BTN Plus)	L, 0-2
March 25	* Purdue (HAA)	W, 5-1
March 26	* Purdue (HAA)	W, 7-2
March 28	Grand View (BTN Plus)	W, 6-5
March 31	UNLV (BTN Plus)	W, 3-0
April 1	UNLV (BTN Plus)	W, 6-5
April 1	UNLV (BTN Plus)	W, 7-6
April 4	South Dakota State (BTN Plus)	W, 4-3
April 7	* at Northwestern	W, 14-2
April 8	* at Northwestern	L, 5-7
April 9	* at Northwestern	L, 5-6
April 11	Western Illinois (BTN Plus)	W, 4-1
April 14	* at Nebraska	W, 7-6 (10)
April 15	* at Nebraska	W, 5-3
April 16	* at Nebraska (BTN)	L, 6-8
April 19	at Bradley (ESPN3)	L, 4-6
April 21	* Rutgers (BTN Plus)	W, 8-3
April 22	* Rutgers (BTN)	L, 3-5
April 23	* Rutgers (BTN Plus)	L, 5-13
April 25	Milwaukee (BTN Plus)	W, 4-3
April 28	* Penn State (BTN Plus)	2:05 p.m.
April 28	* Penn State (BTN Plus)	5:30 p.m.
April 29/30	* Penn State (HAA)	2 p.m./11 a.
May 2	at Western Illinois	4 p.m.
May 5	* at Michigan State (BTN Plus)	2:05 p.m.
May 6	* at Michigan State (BTN Plus)	12:05 p.m.
May 7	* at Michigan State (BTN Plus)	12:05 p.m.
May 12	* Ohio State (BTN Plus)	6:05 p.m.
May 13	* Ohio State (BTN Plus)	2:05 p.m.
May 14	* Ohio State (BTN Plus)	1:05 p.m.
May 16	Nebraska Omaha (BTN Plus)	6:05 p.m.
May 18	* at Illinois	6 p.m.
May 19	* at Illinois	6 p.m.

All times Central and subject to change | ^ Hoover Classic at Hoover, Ala. | ! Snowbird Baseball Classic (Port Charlotte, Fla.) | % DQ Classic (Minneapolis) | \* Big Ten Conference contest | @ Big Ten Tournament (Bloomington, Ind..) | Big Ten Network (BTN) | BTN Plus on BTN2Go (BTN Plus) | Hawkeye All-Access (HAA) |

Instagram: UIBaseball

@ at Big Ten Tournament

\* at Illinois

NCAA Regionals

May 20

May 24-28

June 2-4



Internet

Live Stats

Internet

Live Stats

# *IOWA HAWKEYES (24-15, 6-6)*

HEAD COACH | RICK HELLER (4TH SEASON) | CAREER RECORD: 815-647-4

# PENN STATE NITTANY LIONS (14-26, 2-10)

HEAD COACH | ROB COOPER (4TH SEASON) | CAREER RECORD: 364-345

# GAMES 40-42 | IOWA CITY, IOWA | DUANE BANKS FIELD | PITCHING PROBABLES

# GAME 40 | APRIL 28 | 2:05 P.M. (CT)

GAME 41 | APRIL 28 | 5:30 P.M. (CT)

GAME 42 | APRIL 29 | 2:05 P.M. (CT)

Radio Hawkeye Radio Network/AM-800 KXIC/WDQB/HAA
Internet BTN Plus on BTN2Go
Live Stats hawkeyesports.com

Radio Hawkeve Radio Network/AM-800 KXIC/WDOB/HAA

\_\_\_Hawkeye Radio Network/KKFD/WDQB/HAA

BTN Plus on BTN2Go

\_Hawkeye All-Access

hawkeyesports.com

\_ hawkeyesports.com

RHP Nick Gallagher (5-1, 2.60 ERA, 47 K, 17 BB)

# **(3)**

RHP Sal Biasi

(4-4, 3.96 ERA, 69 K, 26 BB)



**LHP Ryan Erickson** (1-2, 3.23 ERA, 27 K, 15 BB)



RHP Justin Hagenman



(1-7, 4.55 ERA, 57 K, 18 BB)



**LHP Elijah Wood** (0-0, 3.48 ERA, 11 K, 5 BB)



**RHP Eric Mock** (0-3, 5.83 ERA, 33 K, 14 BB)

# **LEADING OFF**

- lowa has won four of its last six Big Ten series dating back to the 2016 season. The Hawkeyes won their first ever Big Ten road series at Nebraska from April 14-16 before Rutgers handed lowa its first home series loss of the season from April 21-23.
- lowa ranks in the top half of the Big Ten in hitting, fielding, and pitching. The Hawkeyes rank in the top five in the conference in five offensive categories, sitting second in hits (375) and slugging percentage (.433), third in doubles (75), fourth in batting average (.283), RBIs (218) and on-base percentage (218), and fifth in home runs (37), runs (232) and total bases (573). lowa is sixth in team ERA (4.16) and fielding percentage (.977).
- The Hawkeyes are 13-3 at Duane Banks Field this season and 46-13 at home dating back to the 2015 season. lowa won eight straight home games from March 24-April 21 before dropping 2-of-3 games to Rutgers.
- In Big Ten play, lowa is third in team batting average (.308), fourth in team ERA (4.16), and fifth in fielding percentage (.979).
- Junior Jake Adams ranks in the top-11 in the Big Ten in nine different offensive categories, including leading the league in home runs (15), total bases (108), and slugging percentage (.708). His 48 RBIs are second, his .344 average is sixth, and 53 hits are tied for sixth.
- Adams is tied for sixth nationally with 15 home runs -- four off the NCAA lead. He is the third Hawkeye since 2000 to hit 10 or more home runs in a season. The 15 blasts are the most by an lowa player since 2002. Adams is on pace to hit 20 home runs; lowa's school record is 22 by John Knapp in 1986.
- Junior Nick Gallagher is 3-0 with a 1.59 ERA over his last five starts, allowing 20 hits over 28 1/3 innings with 21 strikeouts
- Sophomore Zach Daniels is second in the Big Ten with six victories, which are tied for the 34th-most nationally. He is 6-2 with a 4.08 ERA in 16 relief appearances.
- University of Iowa All-American and 2015 Jim Thorpe Award winner Desmond King will throw out the first pitch before the second game of the Friday doubleheader against Penn State. There will be postgame fireworks Friday.
- Follow the Hawkeyes on social media via Facebook/iowa baseball, Twitter/UIBaseball, and Instagram/UIBaseball.



1 p.m.

TBA

Twitter: @UIBaseball





lowa native Rick Heller is entering his fourth season as head coach of the University of Iowa baseball program. Heller was tabbed as the 20th head coach in program history on July 12, 2013.

Heller, an Eldon, lowa, native, has been head coach at four institutions -- lowa (2014-present), Indiana State (2009-13), Northern lowa (1999-2009), and Upper lowa (1987-99) -- leading all four schools to NCAA postseason play. He is one of nine coaches all-time and one of five active coaches to lead three different Division I programs to NCAA Regional play.

In 2015, Heller guided the Hawkeyes to an at-large berth into NCAA Regional play and posted the school's first NCAA Tournament win since 1972. He led Indiana State to its first outright Missouri Valley Conference title in 2012, and Northern lowa to the MVC title and into the NCAA Tournament in 2001, the first and only regional appearance for the Panthers as a Division I program.

Heller has rejuvenated the lowa program in just three seasons, going 101-67, making him the winningest coach in his first three seasons in school history. He is the first lowa coach to lead the program to the postseason in three consecutive years, he has coached at least one first-team All-Big Ten selection each season, and has 11 Major League Baseball Draft picks in three seasons — the most in a three-year stretch since 1991-93.

The success has translated on the recruiting trail, where Heller has turned the Hawkeyes into a major player on the national recruiting scene. Iowa had the top-rated class in the Big Ten -- and 18th-best nationally -- in 2015, and the 2016 class was ranked third in the league.

In 30 seasons as a head coach, Heller owns a career record of 815-647-4. He is one of two lowa head coaches to lead the program to the NCAA Tournament.

**HELLER YEAR-BY-YEAR** 

School

Upper IA

No. Iowa

No. Iowa

No. Iowa

30-15-1

23-33

35-28

30-25-1

.663

.411

.556

.545

1999

2000

2001

2002

1988	Upper IA	7-30	.189	2004	No. Iowa	25-31	.446
1989	Upper IA	10-23	.303	2005	No. Iowa	26-28	.481
1990	Upper IA	19-17	.527	2006	No. Iowa	28-27	.509
1991	Upper IA	22-13	.629	2007	No. Iowa	23-28	.450
1992	Upper IA	23-16	.590	2008	No. Iowa	30-24	.556
1993	Upper IA	21-15-1	.581	<u>2009</u>	No. Iowa	23-26	.469
1994	Upper IA	21-18-1	.538	2010	Ind. State	35-19	.648
1995	Upper IA	31-13	.705	2011	Ind. State	29-28	.509
1996	Upper IA	37-14	.725	2012	Ind. State	41-19	.683
1997	Upper IA	30-14	.682	<u>2013</u>	Ind. State	26-25	.510
1998	Upper IA	38-8	.826	2014	lowa	30-23	.566

2015

2016

2017

**Totals** 

Record Pct. | 2003

# THIS WEEK

The University of Iowa baseball team hosts Penn State for a three-game Big Ten Conference series from April 28-30 at Duane Banks Field. With Mother Nature expected to put a wrench in the weekend schedule, the teams will play a Friday doubleheader beginning at 2 p.m. (CT). The series finale is scheduled for a 2 p.m. Saturday or 11 a.m. Sunday. (Follow UIBaseball on Twitter for the latest updates).

# **GAME COVERAGE**

- All three games will be carried on select stations around the state via the Hawkeye Radio Network and be streamed online via Hawkeye All-Access with Zach Mackey and Steve Duncan on the call.
- Select games will be available on AM-800 KXIC in lowa City and all three contests will be on WDBQ in Dubuque.
- Friday's games will be streamed on BTN Plus on BTN2Go. The series finale will be on Hawkeye All-Access.
- Live statistics will be available at www.hawkeyesports.com and fans can follow the action via Twitter/UIBaseball.

### **IOWA TIDBITS**

- lowa has won 19 of its last 20 midweek games dating back to the 2015 season. The Hawkeyes downed Milwaukee, 4-3, on Tuesday night in walk-off fashion. Mason McCoy's RBI single in the bottom of the ninth inning sent the Hawkeyes to their second walk-off victory of the season.
- Sophomore Chris Whelan missed his first game of the season Wednesday against Milwaukee. The outfielder injured his wrist after making a diving catch against Rutgers on April 23. He is day-to-day.
- The Hawkeyes have overcome deficits in 14 of their 24 victories this season.
- lowa hit two grand slams -- one from Tyler Cropley and one from Robert Neustrom -- in a 12-1 midweek victory over Bradley on March 22. It was the team's third grand slam of the season.
- The Hawkeyes have had 10 or more hits in 21 games this season and have scored 10 or more runs in six contests. Iowa has scored seven or more runs in 14 games.
- lowa won its first 13 games when finishing with 10 or more hits. The team is 16-5 when reaching the 10-hit mark.

### **PENN STATE NOTABLES**

- The Nittany Lions enter the weekend with a 14-26 overall and 2-10 Big Ten record, putting the team in 13th place in the conference standings. Penn State lost 2-of-3 against Northwestern last weekend in Happy Valley; the other conference win came over Ohio State on April 8.
- Offensively, Penn State is last in the Big Ten with a .233 team batting average. Jordan Bowersox is the only Nittany Lion regular hitting above .300. He has a .333 average with 18 RBIs. Willie Burger has a team-high four home runs and 22 RBIs.
- Penn State's pitching staff has a 5.47 team ERA with 313 strikeouts over 345 1/3 innings. The Nittany Lions will start RHP Sal Biasi (4-4, 3.96 ERA) in game one, RHP Justin Hagenman (1-7, 4.55

- ERA) in game two, and RHP Eric Mock (0-3, 5.83 ERA) in the finale.
- Biasi is leading the Big Ten with a .171 batting average against and he is third in the conference with 69 strikeouts over 52 1/3 innings.
- lowa beat Biasi and the Nittany Lions, 8-0, last season in University Park to clinch a Big Ten Tournament berth. The Hawkeyes had eight hits and scored three runs (one earned) in five innings. Biasi had six strikeouts.
- The Hawkeyes also roughed up Hagenman last season, scoring four runs on nine hits in 2 1/3 innings. Penn State won the finale, 5-4, in 12 innings.

### **SERIES RECORD**

- lowa won 2-of-3 games over Penn State last season in Happy Valley to clinch a berth into the Big Ten Tournament. It was the first series between the two teams since 2012.
- The Nittany Lions lead the all-time series, 39-30, but lowa has won three of the last four series.
- Penn State won 2-of-3 games in Iowa City in 2012. In game two, PSU's Steven Hill faced two batters over the minimum to no-hit Iowa in a 2-0 victory.

### INSIDE THE NUMBERS

- lowa is out-scoring its opponents, 34-19, in the first inning this season. The Hawkeyes are 13-5 when scoring first.
- Over the first three innings, lowa is out-scoring its opposition, 91-58.
- The Hawkeyes are 17-1 when scoring six or more runs this season. Iowa is 7-14 when scoring five runs or less.
- lowa is 14-7 when hitting a home run this season. The team is 9-3 when hitting two or more long balls.
- The Hawkeyes are 18-3 when leading after six innings, 18-2 after seven innings, and 19-1 after eight innings this season.
- Nineteen games have been decided by two runs or less this season; lowa is 11-8.

## **BANKS MAGIC**

- lowa is 13-3 at home this season running its record to 46-13 at Banks Field since the start of the 2015 season.
- The Hawkeyes went 17-3 in 2015 the most home victories since 1996 and followed it up with 16 home wins in 2016. lowa has eight walk-off victories at Duane Banks Field since the start of 2015.

# SET THEM UP, SIT THEM DOWN

The Hawkeyes are third in the Big Ten with 317 strikeouts in 2017, averaging 8.1 per game. Iowa is on pace to shatter the program's single-season record for a second straight season. Iowa had a record 382 strikeouts in 2016; the team is on pace for 430 this season.

Instagram: UIBaseball Twitter: @UIBaseball

815-647-4

lowa

lowa

lowa

41-18

27-25

24-15

.519

No. Iowa 27-28



### **HELLER WINS NO. 800**

UI head coach Rick Heller won the 800th game of his collegiate coaching career when the Hawkeyes swept a March 12 doubleheader over Lehigh at the Snowbird Baseball Classic.

### **#SWINGFASTER**

The Hawkeyes are tied for fifth in the Big Ten with 37 home runs this season. Nine different players have hit at least one home run.

- The 37 home runs are the most for the team in the Rick Heller era and the most for the Hawkeyes since 2010. Iowa hit 40 home runs in 2009.
- lowa had 26 home runs in 56 games during the 2016 season.

# GOING, GOING...

Junior Jake Adams is leading the Big Ten with 15 home runs this season. The South Dakota native hit is 15th blast against Milwaukee on April 25

- -- a shot that went 400 feet and had a 118 mph exit velocity.
- The South Dakota native is tied for sixth nationally with 15 home runs. Morehead State's Niko Hulsizer is the national leader with 19 blasts.
- Adams' 15 home runs are the most by a Hawkeye since Brad Carlson hit 16 in 2002. Just three lowa players have reached 10 home runs since 2002.
- Iowa is 11-2 when Adams hits a home run this season.
- Adams hit three home runs (and had seven RBIs) in Iowa's 12-11, 10-inning victory at Kansas State on March 19. Adams is the first Hawkeye since Jason White in 2007 to hit three home runs in the same game.
- Adams is one of five Big Ten players to hit three home runs in a game this season.
- lowa's single-season home run record is 22, set by John Knapp in 1986. Adams is currently on pace to hit 20 home runs in 2017.
- Adams hit a school-record 25 home runs last year during his All-America season at DMACC. In two junior-college seasons, Adams hit 42 career home runs -- a school record.

# **MORE THAN A HOME RUN HITTER**

Sure, Jake Adams has a Big Ten-best 15 home runs, but he's more than a home run hitter. Adams has hit safely in 30 games, reached safely in 34 contests, and posted 19 multi-hit games. He ranks sixth in the Big Ten with a .344 batting average and ninth with a .424 on-base percentage. He leads the Big Ten in slugging percentage

(.708), is second in RBIs (48), and tied for sixth in hits (53).

### **FLIP-FLOP**

Jake Adams and Robert Neustrom flip-flopped spots in Iowa's batting order after Purdue pitched around Adams in the March 24 series opener. lowa is 11-4 since making the switch.

 Adams is hitting .361 with six home runs, 19 runs, and 19 RBIs since moving to the three hole. Neustrom has a .338 average as lowa's cleanup hitter with nine doubles, one home run, and 16 RBIs.

### **RBI KINGS**

Junior Jake Adams and sophomore Robert Neustrom are second and third in the Big Ten in RBIs. Adams is second with 48 RBIs; he has driven in at least one run in 24 games. Neustrom is third with 40 RBIs; he had the game-winning RBI double in Iowa's 4-3 win over South Dakota State on April 4.

- Adams drove in seven runs (on three home runs) in Iowa's 12-11 victory over Kansas State on March 19. It was Adams' second game with six or more RBIs this season. He is tied for 22nd nationally in RBIs.
- Iowa is 20-4 when Adams has at least one RBI.
- · Adams is on pace for 65 RBIs this season, which would be the sixth-most in a single-season in program history.
- · Adams' 48 RBIs surpass last season's leader; Nick Roscetti had 39 RBIs to pace the team.
- Neustrom had a career-best four hits and five RBIs to complete lowa's doubleheader sweep of Lehigh on March 12. Neustrom has six games with three or more RBIs.

### **CONSISTENT SOPHOMORE**

Sophomore Robert Neustrom has hit safely in all but four games this season (34-of-39 games). The outfielder is currently riding a career-best 13game hitting streak dating back to April 4.

- Neustrom now has two 10-plus game hitting streaks as he opened the year with an 11-game hitting streak.
- Neustrom's 59 hits are second in the Big Ten lead, he's tied for the league-lead with 13 doubles, and has a team-best 20 multi-hit games. His .358 average is third in the conference and he has 24 runs and 40 RBIs. He has nine games this season with two or more RBIs and has driven in at least one run in 22 games. Iowa is 16-6 when Neustrom has at least one RBI.
- He tallied his first career four-hit game against Lehigh, finishing 4-for-5 with a career-best five
- The Sioux City, Iowa native, has a career-best four home runs, including a three-run shot in lowa's road loss at Minnesota and a grand slam against Bradley.

# **MCCOY: THE SHORTSTOP**

After being lowa's primary third baseman as a junior, Mason McCoy is back at his natural position at shortstop in 2017; he's comfortable and producing. The Illinois native is tied for the Big Ten lead in doubles (13) and is tied for second with 36 runs.

- McCoy is currently riding a season-long 13 game hitting streak -- the second-longest streak of his career. His 13 doubles are a career season-high.
- McCoy has 16 multi-hit games this season and has hit safely in 32 contests. He has scored at least one run in 23 games.
- He is tied for ninth in the conference with a .338 batting average and his 53 hits are tied for sixthmost in the Big Ten.
- · McCoy was an Northwest League All-Star selection in both 2015 and 2016, playing for the La Crosse Loggers.
- McCoy is one of the top all-around shortstops in

### **TEAM COMPARISON**

Below is a look at how lowa stacks up against this week's opponent in overall statistics.

Overall Record Home/Away/Neutral Conference Record vs. Top 25 Last 10 games	10WA 24-15 13-3/5-9/6-3 6-6 0-0 5-5	PSU 14-26 8-8/4-16/2-2 2-10 0-6 3-7
Batting Avg.	.283	.233
Runs	232	164
Hits	375	303
2B-3B-HR	75-6-37	52-8-21
RBIs	218	142
ERA	4.27	5.47
Innings	345.2	345.1
Hits	360	346
Runs-Earned	190-164	260-210
ВВ-К	142-317	165-313
Fielding Pct.	.977	.958
Errors	34	61
Double Plays	45	27

# 2017 B1G STANDINGS (As of April 26)

Team	B1G	Pct.	<b>Overall</b>	Pct.
Maryland	12-3	.800	28-11	.718
Minnesota	8-4	.667	24-12	.667
Nebraska	7-4-1	.625	24-15-1	.613
Purdue	9-6	.600	23-18	.561
Michigan	7-5	.583	31-9	.775
Indiana	8-6-1	.567	22-16-2	.575
IOWA	6-6	.500	24-15	.615
Rutgers	4-5	.444	15-23	.395
Michigan State	5-7	.417	21-16	.568
Northwestern	5-7	.417	16-23	.410
Ohio State	4-8	.333	16-24	.400
Illinois	3-9	.250	16-22	.421
Penn State	2-10	.167	14-26	.350

**April 28-30**Michigan at Rutgers
Michigan State at Northwestern Saint Louis at Purdue Maryland at Indiana Illinóis at Minnesota Nebraska at Ohio State Penn State at Iowa

May 2

Wagner at Rutgers lowa at Western Illinois Illinois at Southern Illinois Texas Tech at Ohio State Northwestern at Notre Dame Georgia State at Minnesota

May 3

Texas Tech at Ohio State Towson at Maryland Georgia State at Minnesota

May 5-7 Iowa at Michigan State Maryland at Illinois Ohio State at Michigan Northwestern at Purdue Xavier at Indiana Minnesota at Penn State Rutgers at Nebraska

May 9 UMBC at Maryland Purdue at Valparaiso Central Michigan at Michigan Penn State at West Virginia
Western Michigan at Michigan State
Bowling Green at Ohio State
Indiana at Kentucky

Eastern Michigan at Michigan State James Madison at Maryland Butler at Purdue Ball State at Ohio State Nebraska at Creighton





UNIVERSITY QUICK FACTS	
	lowa City, lowa
	33,33
Founded:	
Nickname:	
Colors	Black and Gold
Conference:	Big Ter
	NCAA, Division
President:	
Director of Athletics:	Gary A. Bart
Racahall Sacratary	Kendra Wiedit
Racaball Office	232 Carver-Hawkeye Aren
	232 Carver-Hawkeye Arend
	10wa City, 10wa 3224.
	(218)
BASEBALL INFORMATION	
	Rick Heller/4th seasor
Pocruiting Coordinator	Upper lowa/1986 _ Marty Sutherland/4th season
Allila Malei/ feai	Northern Iowa/2003 Scott Brickman/4th season
Alma Mater/Veer	Scott Brickman/4th season Northern Iowa/1998
Alma Mater/Year	
Volunteer Assistant Coach (Hitting	Coach) _ Sean Moore/1st season
Alma Mater/ Year	University of lowa/201: ns Desi Druschel/3rd season
	ns Desi Druschei/3rd seasoi Mount Mercy/1998
2017 TEAM INFORMATION 2016 Record	30-20
Home	16-7
	7-1!
Neutral	7-4
	12/12/t8tl
Postseason	
<b>2017 OUTLOOK</b> Letterwinners Returning/Los	t17/1:
Starters Returning/Lost	3+DH/5
Pitchers Returning/Lost	10/8
Newcomers	18
STADIUM INFORMATION	
	Duane Banks Field
	3,000
Opened	1974
Dimensions	329-373-395-373-329
Surface	AstroTur
MEDIA INFORMATION	
Associate SID/Baseball Conta	ct James Allar
Associate SID/Baseball Conta Email	ct James Allar james-allan@uiowa.edu (319) 530-5792

Student Assistant/Secondary Contact \_\_\_\_\_ Austin Bramley

Email \_\_\_\_\_\_ austin-bramley@uiowa.edu

Athletic Communications Phone \_\_\_\_\_\_\_(319) 335-9411
Athletic Communications Fax \_\_\_\_\_\_(319) 335-9417
Press Box Phone \_\_\_\_\_\_\_(319) 335-9520

\_\_\_\_\_ hawkeyesports.com

facebook.com/iowabaseball

Cell Phone \_

Website

Facebook:

Instagram: \_

Twitter \_

\_\_\_\_ (712) 298-1705

@UIBaseball

UIBaseball

the Big Ten. Iowa has had an all-conference selection at shortstop in each of Rick Heller's first three seasons. (Jake Yacinich, first-team, 2014; Nick Roscetti, third-team, 2015, first-team, 2016).

### **WAY TO GO WHELAN**

Sophomore Chris Whelan has a team-best .361 average during lowa's last 10 games with seven RBIs and six runs scored.

- The Illinois native hit two home runs in lowa's 5-3 loss to Rutgers on April 22. He posted three-straight multihit games against the Scarlet Knights before leaving Sunday's finale because of injury after making a diving catch in left field.
- Whelan has 15 multi-hit games this season and he has reached base safely in a career-best 14 straight games.
- As lowa's leadoff hitter, Whelan is hitting .358 with 39 hits and 19 runs scored.

# **IMPRESSIVE FRESHMAN**

As lowa's every day center fielder, freshman Ben Norman is hitting .289 with 10 multi-hit games.

- Norman is Jowa's top base-stealing threat, swiping 13 bags in 15 chances this season. He is ninth in the Big Ten.
- Norman went 4-for-6 with two runs and two RBIs at Kansas State, which included a game-winning RBI double in the 10th inning of lowa's 12-11 extra inning win at Kansas State.

### AROUND, AROUND THE MULBERRY BUSH

lowa has batted around the lineup six times during the 2017 season. The Hawkeyes batted around twice in an April 7, 14-2 victory at Northwestern. Iowa is 4-1 in such games.

- Feb. 24 vs. Alabama St. 9 batters 3rd 3 runs
- Feb. 26 vs. Morehead St. 10 batters 2nd 6 runs
- March 7 N. Illinois 10 batters 1st 5 runs
- April 7 at N'western 9 batters 2nd 5 runs
- April 7 at N'western 13 batters 8th 7 runs
- April 9 at N'western 9 batters 4th 3 runs

# **OFFENSIVE TIDBITS**

• Sophomore Mitchell Boe had the game-winning RBI single in the 10th inning in lowa's 7-6 victory at Nebraska on April 14. It was his third late-inning gametying or go-ahead hit since April 1.

- Junior Tyler Cropley has hit safely in 12 of the last 16 contests with 12 RBIs and nine extra base hits. Cropley has a .288 average during the stretch collecting 17 hits and scoring 11 runs. He hit home runs in consecutive games at Northwestern on April 8-9.
- Sophomore Luke Farley is hitting .500 (5-of-10) as a pinch-hitter.
- lowa's 3-4-5 hitters are all hitting above .340 with runners in scoring position. Neustrom has a team-best .473 (26-of-55) clip, Jake Adams is hitting .379 (22-of-58), and Ben Norman has a .344 (11-of-32) average.
- Adams has 17 two-out RBIs; Neustrom has 16.

### **BALLS & STRIKES**

- The Hawkeyes are sixth in the Big Ten with a 4.27 team ERA. Iowa's staff ranks third in the league with 317 strikeouts, averaging 8.2 per game.
- Senior Ryan Erickson will make his seventh consecutive start this weekend against Rutgers. The southpaw is 1-2 with a 2.81 ERA since joining the starting rotation March 17 at Kansas State. He has allowed 33 hits over 32 innings and fanned 20. Erickson earned his first career victory as a starter at Nebraska on April 15, allowing three runs (two earned) on six hits over six innings. It was his first career quality start.
- Junior Elijah Wood will make his first career weekend start against Penn State on Sunday. Wood has made two midweek starts this season -- against Western Illinois and Milwaukee -- and didn't figure into the decision. He is 0-0 with a 3.48 ERA this season.
- Senior Josh Martsching has allowed three earned runs over his last nine appearances, spanning 14 2/3 innings, and has 21 strikeouts during the stretch. The right-hander tied a career-high with five strikeouts April 25 against Milwaukee. Martsching is 1-0 with a 2.28 ERA in 16 appearances and is second on the team with three saves. His 16 appearances are second-most on the team.
- Sophomore Shane Ritter has allowed one run over his last 11 appearances, spanning 15 1/3 innings. He has allowed 13 hits during the stretch and fanned 16. Ritter notched his team-leading fourth save at Nebraska via his first career three-inning save. He scattered three hits over three shutout innings April 15.

## B1G OVERALL STATS (As of 4/19)

# Batting Average 1. Michigan .299 2. Minnesota .292 3. Michigan State .289 4. IOWA .285 ERA

ERA		
1.	Michigan	3.04
2.	Nebraska	3.37
3.	Maryland	3.63
6.	IOWA	4.16

# Fielding Percentage

3.	IOWA	.979
2.	Minnesota	.983
1.	Michigan	.984

## **B1G-ONLY OVERALL STATS (4/16)**

### 

1.	Maryland	2.72
2.	IOWA	3.53
3.	Nebraska	3.54

Fiel	Fielding Percentage							
1.	Northwestern	.990						
า	Michigan	007						

Michigan .987
 IOWA .983

Instagram: UIBaseball Twitter: @UIBaseball



2017 WEEKEND	017 WEEKEND IN STATS																		
	BATTING												PIT	CHING			FI	ELDIN	G
SERIES	W-L	AVG	R	Н	2B	3B	HR	RBI	BB-SO	SB-A	ERA	IP	Н	R-ER	BB-SO	BAA	PO-A	E	FLD
at South Florida	1-2	.179	8	17	2	1	3	8	11-39	3-4	4.68	25.0	26	17-13	11-21	.271	75-32	4	.964
at Hoover Classic	2-1	.307	26	31	10	0	3	23	22-12	5-5	4.00	27.0	29	13-12	11-21	.279	81-37	1	.992
at DQ Classic	2-1	.304	17	31	5	0	6	16	9-17	5-7	5.88	26.0	27	17-17	11-23	.281	78-40	1	.992
at Snowbird Classic	2-2	.321	25	44	9	0	1	23	23-28	3-8	6.00	36.0	45	27-24	13-40	.310	108-39	2	.987
at Kansas State	1-2	.226	16	24	2	0	4	15	12-17	0-0	5.86	27.2	36	19-18	13-21	.321	83-41	2	.984
Purdue	2-1	.351	12	33	6	2	0	12	8-13	3-7	1.67	27.0	22	5-5	10-30	.250	81-36	1	.992
UNLV	3-0	.263	16	26	11	1	1	13	10-13	4-4	2.00	27.0	24	11-6	10-20	.242	81-31	5	.957
at Northwestern	1-2	.312	24	34	7	0	5	23	20-21	5-8	4.68	25.0	27	15-13	8-20	.287	75-37	1	.991
at Nebraska	2-1	.296	18	34	8	0	3	18	9-13	1-2	4.33	27.0	31	17-13	15-20	.284	81-36	4	.967
Rutgers	1-2	.277	16	28	4	1	5	15	8-17	1-5	6.00	27.0	35	21-18	14-17	.330	81-41	4	.968
Penn State																			
at Michigan State																			
Ohio State																			
at Illinois																			
Midweek	7-1	.274	54	73	11	1	6	51	33-55	11-12	3.17	71.0	58	28-25	26-84	.222	213-68	9	.969

### JUNIOR NICK GALLAGHER...

- is 13-4 with a 2.53 ERA in 32 career appearances, including 18 starts. He has 123 strikeouts against 46 walks in 139 innings.
- is 5-1 with a 2.60 ERA in 2017 -- his ERA ranks fifth in the Big Ten. He has 47 strikeouts to rank ninth and his 55 1/3 innings are 11th despite him missing his March 17 start at Kansas State.
- in five starts since, Gallagher is 3-0 with a 1.59 ERA. He has allowed 20 hits and fanned 21 over 28 1/3 innings against Purdue, UNLV, Northwestern, Nebraska, and Rutgers.
- has six quality starts in 2017 in games against South Florida, Alabama State, Hawai'i, UNLV, Northwestern, and Rutgers. He has logged at least seven innings in five of his nine starts.
- went a career-high eight innings in lowa's 7-6 victory over Hawai'i at the DQ Classic. He had a season-high eight strikeouts (without walking a batter) in the game.
- tied for second in the Big Ten with eight victories as a sophomore, which were the sixth-most in a singleseason in program history.
- was named to the 2016 Big Ten All-Tournament team after allowing one hit over six innings and fanning a career-high nine in a victory over Maryland.

## MISSING HAWKEYES

The Hawkeyes have dealt with adversity on the mound for much of the 2017 season. Left-handed pitchers Kole Kampen and Nick Allgeyer have missed the entire season following Tommy John surgery, and junior C.J. Eldred had season-ending surgery for a partial repair of the UCL on March 15 after making just one start in 2017.

- Sophomore Derek Lieurance also hasn't logged an inning because of a season-ending injury.
- Iowa will be without redshirt freshman Kyle Shimp for at least four weeks after he was diagnosed with mono on April 11. The southpaw is one of the team's top bullpen arms; he is 3-0 with a 1.35 ERA this season.

# **IOWA'S BACKBONE**

The Hawkeyes have been built on pitching and defense under UI head coach Rick Heller.

• lowa has ranked in the top 14 nationally in the nation in team fielding percentage in each of the past two years. The Hawkeyes have been in the top four in the Big Ten throughout Heller's tenure.

• Iowa has posted team ERA records in each of the past two seasons (2.95 in 2015, 3.56 in 2016). The Hawkeyes ranked in the top four in the conference in both seasons.

### **TEAM CAPTAINS**

lowa's team captains for the 2017 season are seniors Josh Martsching, Mason McCoy, and Corbin Woods, and junior C.J. Eldred.

The Hawkeyes have won 30 or more games in each of the past three seasons under UI head coach Rick Heller. lowa won 41 games in 2015 en route to the program's first NCAA Regional appearance since 1990 before winning 30 games last season in a run to the Big Ten Tournament title game.

# #HELLERBALL

- UI head coach Rick Heller is one of nine coaches alltime (one of four active) to lead three different NCAA Division I teams to regional play.
- Heller recorded his 800th career win against Lehigh on March 12 at the Snowbird Classic in Florida.
- lowa ended the 2016 season with a 30-26 record, reaching the 30-win plateau for a third straight season -- a first for the program since 1983-85.
- Heller is the winningest coach in his first three seasons in program history, winning 101 games.
- Iowa has advanced to the Big Ten Tournament in three straight years for the first time in program history.
- Heller has coached at least one first-team All-Big Ten selection each season, and has 11 Major League Baseball Draft picks in three seasons -- the most in a three-year stretch since 1991-93.
- Iowa had a school-record six All-Big Ten selections in 2015. The Hawkeyes have had 13 All-Big Ten honorees in three seasons under Heller.
- lowa has posted winning streaks of nine games (in 2015) and seven games (in 2014) -- the longest streaks for the program since 2012.

# **FOLLOW THE HAWKEYES**

lowa baseball fans can follow the Hawkeyes on Facebook/iowabaseball, Twitter: @UIBaseball, and Instagram/UIBaseball in addition to coverage on hawkeyesports.com.

# **2017 QUALITY STARTS LOG**

# C.J. Eldred (1)

at South Florida - 6 IP, 3 H, 1 ER, 4 K, 0 BB

## Ryan Erickson (1)

at Nebraska - 6 IP, 3 R (2 ER), 5 K, 2 BB

### Nick Gallagher (6)

at South Florida - 7 IP, 5 H, 1 ER, 4 K, 1 BB vs. Alabama State - 7 IP, 7 H, 2 R, 7 K, 2 BB vs. Hawai'i - 7 IP, 7 H, 3 ER, 8 K, 0 BB vs. UNLV - 7 IP, 3 H, 0 R, 6 K, 0 BB at Northwestern - 7 IP, 3 H, 0 R, 5 K, 2 BB vs. Rutgers - 6 IP, 5 H, 2 R, 4 K, 4 BB

# Cole McDonald (1)

vs. Bucknell - 6.1 IP, 3 ER, 5 H, 5 K, 2 BB

# **IOWA IN-SEASON ACCOLADES**

### **Jake Adams**

Big Ten Player of the Week - March 6 **DQ Classic All-Tournament Team** 

## **Zach Daniels**

Big Ten Pitcher of the Week - March 27

# **Matt Hoeg**

DO Classic All-Tournament Team

### Mason McCov

Big Ten Player of the Week - Feb. 27

# **Robert Neustrom**


DQ Classic All-Tournament Team



Twitter: @UIBaseball Facebook: iowabaseball

# 1 MASON McCOY

# Sr. • SS • 6-0 • 182 Washington, Ill. • Illinois Central CC • Washington HS



AB:	7 vs.	Air	FORCE,	4/1	3/16	ó
-----	-------	-----	--------	-----	------	---

**H:** 5 vs. Air Force, 4/13/16

R: 4 vs. Northwestern College, 3/8/16

**2B:** 2 vs. Air Force, 4/13/16

**3B:** 1, 4X, LAST VS. RUTGERS, 4/21/17

HR: 1, 4X, LAST AT NORTHWESTERN, 4/7/17

**RBIs:** 6 vs. AIR FORCE, 4/14/16

**BB:** 2, 6X, LAST VS. LEHIGH, 3/12/17

**SB:** 2, 2X, LAST AT PENN STATE, 5/20/16

20	П	7	G	A	L	1	Ε.	B	Y-	G	ŀ	M	1>		'n	ŀ	V	S
----	---	---	---	---	---	---	----	---	----	---	---	---	----	--	----	---	---	---

#1 McCoy, Mason - 39 games (All games)

Date Feb 17	Opponent at South Florida	Pos *SS	AΒ	R 1	Н 3	RBI ∩	<b>2B</b> ∩	3B 1	HR 0	BB ()	SB 0	cs 0	HBP ()	SAC ()	SF ()	GDP ()	<b>Κ</b> 0	P0 3	A 5	E 1	Avg .750
Feb 18	at South Florida	*SS	3	1	1	1	Õ	Ó	1	1	n	ñ	0	0	Ö	ň	2	2	5	Ó	.571
Feb 19	at South Florida	*SS	1	'n	'n	'n	ň	ő	Ó	'n	ň	ň	Õ	Õ	ň	ň	ń	Ó	3	ŏ	.364
Feb 22	LORAS COLLEGE	*SS	7	2	1	1	n	0	Õ	1	1	ñ	0	0	0	Ö	0	2	0	ő	.333
Feb 24	vs Alabama State	*SS	4	2	2		1	0	0	1	Ų	Ŏ	0	0	Ŏ	ň	0	2	1	0	.368
Feb 25	vs Alabama State	*SS	4	4	2	1	1	0	0	1	1	0	0	0	0	0	0	3	3	0	.391
Feb 26	vs Morehead State	*SS	4	1	2	1	1	0	0	0	Ų	0	1	0	0	Ŭ	0	3	5	1	.407
			4	1	2	4	- 1	V	V	V	V	U	1	V	0	Ů,	V	- 1	3	1	.407
Mar 03	vs Hawaii	*ss	5	ı	2	Ų	ı	U	U	Ü	Ü	Ų	0	Ü	Ų	Ų	Ų	1	Ļ	0	.400
Mar 04	vs Oral Roberts	*ss	5	Ų	Ų	Ŭ	Ú	0	Ŭ	Ų	Ŭ	1	0	Ü	Ŭ	1	1	1	5	0	.351
Mar 05	at Minnesota	*ss	3	1	1	Ŭ	Ų	0	0	- 1	Ŭ	Ü	0	Ŭ	0	0	0	2	3	0	.350
Mar 07	NORTHERN ILLINOIS	*ss	5	3	2	Ü	1	Ü	Ü	1	Ü	Ü	0	0	Ü	Ü	Ü	Ü	Ü	0	.356
Mar 10	vs Villanova	*ss	4	0	Ų	Ų	Ų	0	0	Q	0	0	0	Ų	Ų	0	2	2	2	0	.327
Mar 11	vs Bucknell	*ss	2	0	1	1	- 1	0	0	1	0	0	0	1	1	Ó	0	3	6	0	.333
Mar 12	vs Lehigh-1	*ss	4	3	2	2	1	Ū	Ū	2	Ų	0	0	Ū	0	1	Ū	2	6	0	.345
Mar 12	vs Lehiğh-2	*ss	4	2	2	1	1	0	0	2	1	0	0	0	0	0	0	4	2	0	.356
Mar 17	at Kansas State	*ss	4	0	3	0	0	0	0	0	0	0	0	0	0	0	0	2	4	0	.381
Mar 18	at Kansas State	*ss	5	1	- 1	0	0	0	0	0	0	0	0	0	0	0	0	4	6	0	.368
Mar 19	at Kansas State	ph	1	0	0	0	0	0	0	0	0	0	0	0	0	0	1	0	0	0	.362
Mar 22	BRADLEY	*ss	4	2	1	1	0	0	0	1	0	0	0	0	0	0	0	2	3	0	.356
Mar 24	PURDUE	*ss	3	0	2	0	0	0	0	1	0	0	0	0	0	0	0	4	2	0	.368
Mar 25	PURDUE	*ss	4	2	3	0	0	0	0	0	1	0	0	0	0	0	0	1	2	0	.387
Mar 26	PURDUE	*ss	3	2	1	0	1	0	0	1	0	0	0	0	0	0	1	4	3	0	.386
Mar 28	GRAND VIEW	*ss	4	1	0	0	0	0	0	0	0	0	0	0	0	0	0	3	6	0	.368
Mar 31	UNLV	*ss	3	0	0	0	0	0	0	1	0	0	0	0	0	0	0	2	5	0	.356
Apr 01	ÜNLV-1	*ss	4	Õ	- Ĭ	Ŏ	Õ	Õ	Õ	Ó	Õ	Õ	Õ	Õ	Õ	Õ	Õ	2	3	Õ	.351
Apr 01	UNLV-2	*ss	5	Õ	Ó	1	Õ	Ō	Õ	Õ	Õ	Õ	Ō	Ō	Õ	1	Õ	2	Ĭ.	1	.333
Apr 04	SOUTH DAKOTA STA	*SS	4	1	ĭ	Ó	1	Ŏ	Ŏ	Ŏ	Ŏ	ŏ	Ŏ	Õ	ŏ	Ó	ĭ	2	4	Ó	.330
Apr 07	at Northwestern	*SS	5	3	3	4	1	Ŏ	Ĭ.	Ĭ.	Õ	Ŏ	Ŏ	Õ	Ŏ	Ŏ	1	4	6	Ŏ	.343
Apr 08	at Northwestern	*SS	5	1	ĭ	Ó	Ó	ň	Ó	Ó	ň	ň	ŏ	ň	ň	ĭ	Ó	- i	š	Ŏ	.336
Apr 09	at Northwestern	*SS	ă	- 1	ż	Ŏ	ĭ	Õ	ň	ĭ	Ŏ	1	Ŏ	Ŏ	Ŏ	Ó	ŏ	À	ă	Ŏ	.342
Apr 11	WESTERN ILLINOIS	*SS	À	'n	2	ň	'n	ň	ň	'n	ň	'n	ŏ	ň	ň	ň	ň	તું	i	ň	.347
Apr 14	at Nebraska	*SS	Ž.	ñ	1	ň	ñ	Õ	ñ	1	ñ	ñ	ő	ñ	ñ	ň	1	1	3	1	.344
Apr 15	at Nebraska	*SS		1	1	ň	1	ň	ň	Ó	ň	ň	Õ	ň	ň	ň	'n	- 1	3	- 1	.338
Apr 16	at Nebraska	*SS	5	'n	1	ň		0	ň	ň	ň	0	Ö	ň	0	ň	0	2	2	Ó	.333
Apr 19	at Bradley	*SS	5	0	- 1	1	0	0	0	0	0	Ŏ	ő	0	Ŏ	ň	0	6	1	ő	.329
Apr 13	RUTGERS	*SS	1	2	2	,	Ŏ	1	0	0	Ŏ	0	0	Ŏ	0	0	0	4	Ė	Ö	.340
Apr 21 Apr 22	RUTGERS		4	2	1	0	0	0	0	0	0	1	0	0	0	0	1	4	3	0	.336
Apr 22		*SS	2	0	١	Ŭ	Ü	•	U	0	U	1	Ų	U	Ü	Ü	1	1	4		.330
Apr 23	RUTGERS	*ss	3	I	4	U	0	0	U	I	U	Ü	1	Ü	Ü	Ü	U	3	0	0	.342
<u>Apr 25</u>	MILWAUKEE	*SS	157	36	53	40	42	<u> 0</u>	2	19	Ų	<u> 0</u>	<u> 0</u>	<u> </u>	<u> </u>	Ų	40	00	133	5	.338
Totals		38qs	15/	36	ರಿತ	19	13	2		19	4	3	2			4	12	82	133	5	.338

On base pct. .413 • Slugging pct. .484

# **SEASON HIGHLIGHTS**

- Hitting .338 with 13 doubles, two triples, and two home runs... has 36 runs, 19 RBIs, and 19 walks
- Tied for the Big Ten lead in doubles (13)... tied for second in runs (36), tied for sixth in hits (53), tied for ninth in batting average (.338), tied for 10th in total bases (86), and 14th in on-base percentage (.413)
- Has hit safely in 31 games, including 16 multi-hit (11 two-hit, five three-hit) contests... reached base safely in 32 contests
- Currently riding a 13-game hitting streak -- the second-longest of his career
- Has started 38-of-39 games at shortstop... missed his first game as a Hawkeye in the series finale at Kansas State (3/9)
- Had a walk-off RBI single in the bottom of the ninth inning to give lowa a 4-3 victory over Milwaukee on April 25... it was his second career walk-off hit (vs. Ohio State, 2016 Big Ten Tournament)
- Big Ten Player of the Week on Feb. 27
- One of four Iowa team captains...two-time Northwoods League All-Star
- Started 56 games in 2016, primarily at third base

CAREER	STATS	5											
YEAR	AVG.	G-GS	AB	R	Н	2B	3B	HR	RBIS	ВВ	НВР	so	SB-A
2016	.291	56-56	223	37	65	12	2	2	34	24	3	48	7-11
2017	.338	39-38	157	36	53	13	2	2	19	19	2	12	4-7
TOTALS	.311	95-94	380	73	118	25	4	4	53	43	5	60	11-18

Instagram: UIBaseball



Twitter: @UIBaseball



# 2017 GAME-BY-GAME STATS

#2 Daniels, Zach - 17 appearances (All games)

Date Feb 17 Feb 26 Mar 03 Mar 05 Mar 15 Mar 18 Mar 22 Mar 28 Apr 01 Apr 04 Apr 04 Apr 16 Apr 16 Apr 17 Apr 16 Apr 25	Opponent at South Florida LORAS COLLEGE vs Morehead State vs Hawaii at Minnesota vs Lehigh-2 at Kansas State BRADLEY PURDUE GRAND VIEW UNLV-1 SOUTH DAKOTA STA at Northwestern at Nebraska at Nebraska RUTGERS MILWAUKEE	GS	1P 0.2 1.0 3.0 1.0 2.1 3.0 1.1 2.0 3.2 2.2 2.1 3.0 2.2 2.1 3.0	H30242121203144142	R40030010002121011	ER 4 0 0 3 0 0 1 0 0 2 1 2 1 1	BB 2 1 0 1 1 1 2 1 2 0 0 0 0 2 0 1 1 1	so 3 1 1 2 4 0 5 4 3 2 3 3 1 1 3 1	2B 0 0 0 0 0 0 0 0 0 0 0 0 0 0 0 0 0 0 0	3B 1 0 0 0 0 0 0 0 0 0 0 0 0 0 0 0 0 0 0	HR 000000000000000000000000000000000000	WP 0 0 0 0 0 0 0 0 0 0 0 0 0 1 1 1	8K 0 0 0 0 0 0 0 0 0 0 0 0 0 0 0 0 0 0 0	HBP 0 0 0 0 0 0 0 0 0 0 0 0 0 0 0 0 0 0 0	IBB 0 0 0 0 0 0 0 0 0 0 0 0 0 0 0 0 0 0	Score 4-9 8-1 14-7 7-66 8-3 4-5 12-1 5-1 6-55 4-3 5-7 6-8 8-3	W-L 0-1 0-1 1-1 1-1 2-1 2-1 3-1 5-1 6-2 6-2 6-2 6-2 6-2	Sv 0 0 0 0 0 0 0 0 0 0 0 0 0 1 1 1	54.00 21.60 7.71 11.12 7.88 5.73 5.84 5.02 4.00 3.48 3.91 3.81 4.08 4.06 4.02 3.93 4.08	NP 30 21 37 33 31 43 38 39 49 27 29 35 39 48 7 53
Apr 25 Totals		0		36	16	16	15	37 37	1 3	0	3	3	0	3	0			1		

# AB: 4, 9X, LAST VS. MINNESOTA, 5/25/16

H: 3 vs. Savannah State, 5/13/16

R: 2, 4X, vs. Maryland, 5/28/16

2B: 1, 2X, LAST AT MINNESOTA, 4/1/16

3B: N/A

HR: N/A

RBIs: 4 vs. Northwestern College, 3/8/16

BB: 3 vs. Maryland, 5/28/16

SB: 1, 6X, LAST VS. AT WESTERN ILLINOIS, 5/17/16

# **PITCHING**

IP: 3.2 vs. Purdue, 3/25/17

H: 4, 2X, LAST VS. RUTGERS, 4/21/17

R: 4 AT SOUTH FLORIDA, 2/17/17

ER: 4 AT SOUTH FLORIDA, 2/17/17

SO: 5 vs. Bradley, 3/22/17

BB: 2, 4X, LAST AT NEBRASKA, 4/14/17

# **SEASON HIGHLIGHTS**

- Focusing solely on pitching after being a two-way player as a freshman
- Is 6-2 with a 4.08 ERA in 17 appearances... has 37 strikeouts over 35 1/3 innings
- Tied for second in the Big Ten with six victories
- Big Ten Pitcher of the Week March 27
- Notched his first save of the season, allowing one run on four hits over three innings against Rutgers (4/21)
- Tallied his sixth win, going 2 1/3 innings against UNLV (4/1)... recorded his fifth win, tossing 2 2/3 perfect innings, fanning three, against Grand View (3/28)... picked up his fourth win, going a career-long 3 2/3 shutout innings against Purdue (3/25)... allowed just two hits and fanned four... tallied his third win of the season against Bradley (3/22), tossing two shutout innings, allowing one hit and fanning a career-high five... earned the win against Lehigh (3/12), pitching three shutout innings, allowing one hit and fanning four... tallied his first win, scattering two hits over three shutout innings against Morehead State (2/26).


CAREE	R STAT	5											
YEAR	ERA	W-L	APP	GS	CG	SHO	sv	IP	Н	R	ER	ВВ	so
2016	1.50	1-1	16	0	0	0	5	18.0	14	3	3	4	15
2017	4.08	6-2	17	0	0	0	1	35.1	36	16	16	15	37
TOTALS	3.21	7-3	33	0	0	0	6	53.1	50	19	19	19	52

Instagram: UIBaseball



Twitter: @UIBaseball





₹.	AB: 5, 3X, last at Nebraska, 4/14/17
<u>+</u> (+	H: 2, 9X, last vs. Rutgers, 4/21/17
7 A	R: 3, 2X, last vs. Oral Roberts, 3/4/17
ARE	2B: 2 vs. Morehead State, 2/26/17
ū	3B: 1 vs. Loras College, 2/22/17
	HR: 1, 3X, last vs. Rutgers, 4/23/17
	RBIs: 4 vs. Rutgers, 4/21/17
	BB: 2, 2X, LAST VS. UNLV, 3/31/17

				#3	Hoe	g, Ma	tt - 38	gan gan	nes (/	All ga	ımes)	)								
Date	Opponent	Pos	AB	R	Н	RBI	2B	3B	HR	ВВ	SB	CS HB	P SAC	SF	GDP	K	РО	Α	Е	Avg .250
Feb 17	at South Florida	*3b	4	0	1	1	0	0	0	0	0		0 0	0	0	3	0	1	0	.250
Feb 19	at South Florida	ph/3b	2	0	0	0	0	0	0	0	0		0 0	0	0	1	1	1	0	.167
Feb 22	LORAS COLLEGE	*3b	3	0	1	3	0	1	0	0	0		0 0	0	1	0	0	1	0	.222
Feb 24	vs Alabama State	*3b	4	1	2	1	1	0	0	1	0		0 0	0	0	0	0	3	0	.308
Feb 25	vs Alabama State	ph/3b	1	0	1	0	0	0	0	0	0	•	0 0	0	0	0	0	0	0	.357
Feb 26	vs Morehead State	*3b	5	3	2	0	2	0	0	0	0		0 0	0	0	Ó	0	6	0	.368
Mar 03	vs Hawaii	*3b	4	0	1	Ų	0	0	0	Ų	0	0	0 0	0	0	1	Ų	3	0	.348
Mar 04	vs Oral Roberts	*3b	3	3	2	1	0	0	1	- 1	0	0	0 0	0	0	Q	- ]	3	0	.385
Mar 05	at Minnesota	*3b	3	0	0	0	0	0	0	- 1	0	Ü	0 0	0	0	1	- 1	2	0	.345
Mar 07	NORTHERN ILLINOIS	*3b	4	1	0	0	0	0	0	1	0		0 0	0	0	1	1	0	0	.303
Mar 10	vs Villanova	*3b/of	2	0	1	Ü	1	0	0	0	0	0	0 0	0		1	Ų	2	0	.306
Mar 11 Mar 12	vs Bucknell	*3b *3b/of	5	0	2	Ü	0	0	0	0	0	Q	0 0	0	0	2	1	1	0	.317 .310
Mar 12	vs Lehigh-1 vs Lehigh-2	*3b	1	0	1	0	0	0	0	0	0	0	0 0	0	0	3	1	2	0	.304
Mar 17	at Kansas State	*3b	4	ő	Ų	ň	ő	ő	ő	0	Õ	0	0 0	0	ő	3	Ó	1	ő	.280
Mar 18	at Kansas State	3b	7	0	Ő	Ŏ	0	Ö	Ö	0	Ö	0	0 0	0	Ő	Ő	0	Ó	0	.280
Mar 19	at Kansas State	*3b	1	ň	1	1	Õ	0	ő	1	Õ	0	0 0	ő	0	0	0	3	0	.278
Mar 22	BRADLEY	*3b	2	1	Ó	- 1	Ö	Ö	Ö	Ó	Ö	ő	1 0	Ö	Ö	0	Ö	1	0	.268
Mar 24	PURDUE	*3b	4	Ó	ő	'n	Õ	ŏ	ő	Õ	Õ	Õ	o ŏ	ŏ	Õ	1	1	- 1	ő	.250
Mar 25	PURDUE	*3b	3	ŏ	2	1	ŏ	Ŏ	ŏ	ŏ	Ŏ		ŏŏ	1	ŏ	Ó	Ó	2	Ŏ	.270
Mar 26	PURDUE	*3b	ă	ň	ō	ó	ň	ŏ	ŏ	ň	ŏ	ĭ	ŏŏ	Ó	ŏ	ĭ	ĭ	3	ŏ	.254
Mar 28	GRAND VIEW	*3b	ż	Ŏ	ĭ	Õ	Ŏ	Ŏ	ŏ	ĭ	Ŏ	Ó	ŏŏ	ŏ	Ŏ	Ó	Ó	Ŏ	Ŏ	.261
Mar 31	UNLV	*3b	1	ŏ	Ó	ŏ	ŏ	ŏ	ŏ	2	ŏ		ŏŏ	ŏ	ŏ	ŏ	ĭ	ŏ	ŏ	.257
Apr 01	ÜNLV-1	*3b	3	Ŏ	Ŏ	Ŏ	Ŏ	Ŏ	Ŏ	ō	Ŏ	Ŏ	Ŏ Ŏ	Ŏ	Ŏ	ĭ	1	Ŏ	Ŏ	.247
Apr 01	UNLV-2	3b	ĭ	ĭ	ĭ	Ŏ	ĭ	Ŏ	Ŏ	Ŏ	Ŏ	Ŏ	ŏ ŏ	Ŏ	ŏ	Ó	Ó	ĭ	Ŏ	.257
Apr 04	SOUTH DAKOTA STA	*3b	4	Ó	Ó	Ō	Ó	Ō	Ō	Õ	Õ	Ō	Õ Õ	Õ	Ö	2	1	1	Ō	.244
Apr 07	at Northwestern	*3b	3	2	2	2	Ĭ.	Ŏ	Õ	2	Õ	ĺ	Ŏ Ŏ	Õ	Ŏ	Ō	1	1	Õ	.259
Apr 08	at Northwestern	*3b	4	0	0	0	0	0	0	0	0	0	0 0	0	0	2	0	3	0	.247
Apr 09	at Northwestern	*dh	2	0	0	0	0	0	0	0	0	0	0 0	0	0	1	0	0	0	.241
Apr 11	WESTERN ILLINOIS	*3b	2	0	1	2	1	0	0	0	0	0	0 0	1	0	0	0	2	0	.247
Apr 14	at Nebraska	*3b	5	0	1	0	0	0	0	0	0	0	0 0	0	0	0	0	1	1	.245
Apr 15	at Nebraska	*3b	3	0	1	1	0	0	0	1	0	0	0 0	0	0	1	1	3	0	.247
Apr 16	at Nebraska	*3b	4	1	2	2	0	0	0	0	0	0	0 0	0	1	0	0	1	0	.257
Apr 19	at Bradley	*3b	4	1	2	0	0	0	0	0	0		0 0	0	0	0	0	1	0	.267
Apr 21	RUTGERS	*3b	4	1	2	4	1	0	1	0	0	0	0 0	0	0	1	0	0	0	.275
Apr 22	RUTGERS	*3b	4	1	1	0	0	0	0	0	0		0 0	0	1	0	1	2	1	.274
Apr 23	RUTGERS	*3b/2b	4	1	1	2	0	0	1	0	0	0	0 0	0	0	0	1	3	0	.274
Apr 25	MILWAUKEE	*3b	3	0	0	0	0	0	0	0	0	0	0 0	0	0	3	0	0	1_	.267 .267
Totals		34gs	120	18	32	22	8	1	3	13	0	3	1 0	2	3	29	15	56	3	.267

On base pct. .338 • Slugging pct. .425

**2017 GAME-BY-GAME STATS** 

# **SEASON HIGHLIGHTS**

SB: N/A

- Hitting .267 with 18 RBIs and 22 runs... has eight doubles, one triple, and three home runs
- Started 34 games... 33 at third base and one as designated hitter
- Has hit safely in 22 games with nine multi-hit contests -- all two-hit games
- Had a career-best eight-game hitting streak April 11-23
- Had a career-high four RBIs in game one against Rutgers (4/24), finishing 2-for-4 with a two-run double and two-run home run... also hit a two-run home run in game three of the series (4/23), finishing 1-for-4 with two RBIs.
- Went 2-for-4 with two RBIs in series finale at Nebraska... had his third multi-RBI game of the season against Western Illinois, finishing 1-for-2 with a double and two RBIs
- Named to DQ Classic All-Tournament team after hitting .300 with three runs scored
- Hit his first collegiate home run against Oral Roberts (3/4)
- Junior-college All-American at Iowa Western Community College

CAREEI	R STATS	,											
YEAR	AVG.	G-GS	AB	R	н	2B	3B	HR	RBIS	ВВ	НВР	SO	SB-A
2017	.267	38-34	120	18	32	8	1	3	22	13	1	29	0-3
TOTALS	.267	38-34	120	18	32	8	1	3	22	13	1	29	0-3

Instagram: UIBaseball




Twitter: @UIBaseball



# MITCHELL BOE

# So. • IF • 5-10 • 175 Naperville, Ill. • Joilet Catholic HS



HITS: 3 AT OHIO STATE, 5/7/16

RUNS: 3, 2X, LAST AT OHIO STATE, 5/7/16

2B: 1, 6X, LAST VS. UNLV, 4/1/17

3B: 1 vs. UNLV, 3/31/17

HR: N/A

RBIs: 3 vs. UNLV, 4/1/17

BB: 4 vs. Air Force, 4/13/16

SB: 1, 5X, LAST AT NORTHWESTERN, 4/8/17

Date	Opponent	Pos	AB	R	Н	RBI	2B	3B	HR	BB	SB	CS	HBP S	AC	SF	GDP	K	PO	Α	Ε	Avg
Feb 17	at South Florida	*2b	3	0	1	1	0	0	0	1	0	0	0	0	0	0	1	1	3	0	.333
Feb 18	at South Florida	*2b	4	0	0	0	0	0	0	0	0	0	0	0	0	0	1	1	5	0	.143
Feb 19	at South Florida	*2b	2	0	0	0	0	0	0	1	0	0	0	0	0	0	0	2	1	0	.111
Feb 22	LORAS COLLEGE	*2b	3	1	0	0	0	0	0	1	0	0	0	0	0	0	0	0	1	0	.083
Feb 24	vs Alabama State	*2b	4	1	1	0	0	0	0	1	0	0	0	0	0	0	1	1	2	0	.125
Feb 25	vs Alabama State	*2b	3	0	0	0	0	0	0	1	0	0	0	0	0	0	0	2	2	0	.105
Feb 26	vs Morehead State	*2b	1	1	0	1	0	0	0	2	0	0	0	1	- 1	0	0	1	4	0	.100
Mar 03	vs Hawaii	*2b	4	0	1	0	0	0	0	0	0	0	0	0	0	0	0	2	4	0	.125
Mar 04	vs Oral Roberts	*2b	3	0	0	0	0	0	0	1	0	0	0	0	0	0	0	1	4	0	.111
Mar 05	at Minnesota	*2b	2	0	0	0	0	0	0	1	1	0	0	0	0	0	0	2	4	0	.103
Mar 07	NORTHERN ILLINOIS	*2b	4	0	1	2	0	0	0	1	0	0	0	0	0	0	0	0	0	0	.121
Mar 10	vs Villanova	*2b	2	0	1	0	0	0	0	0	0	0	0	0	0	0	1	1	1	1	.143
Mar 11	vs Bucknell	*2b	3	1	1	0	0	0	0	1	0	0	0	0	0	0	0	1	4	0	.158
Mar 12	vs Lehigh-1	*2b	4	2	1	2	1	0	0	1	0	0	0	0	0	0	0	1	0	0	.167
Mar 12	vs Lehiğh-2	*2b	4	2	2	0	1	0	0	0	0	0	0	1	0	0	1	2	4	0	.196
Mar 17	at Kansas State	*2b	3	0	2	0	0	0	0	0	0	0	0	0	0	0	0	1	1	0	.224
Mar 18	at Kansas State	*2b	4	0	0	0	0	0	0	0	0	0	0	0	0	0	1	1	4	0	.208
Mar 19	at Kansas State	*2b	5	1	1	0	0	0	0	0	0	0	0	0	0	0	1	1	3	0	.207
Mar 22	BRADLEY	*2b	2	1	0	1	0	0	0	1	1	0	0	0	0	0	0	1	1	0	.200
Mar 24	PURDUE	*2b	3	0	0	0	0	0	0	0	0	0	0	0	0	0	0	2	1	0	.190
Mar 25	DUDDUE	*2h	A	n	1	Ò	Ò	n	ń	n	Ò	n	ń	0	Ò	ń	1	2	2	Ò	10/

#4 Boe, Mitchell - 39 games (All games)

PURDUE PURDUE GRAND VIEW UNLV UNLV-1 UNLV-2 SOUTH DAKOTA STA at Northwestern at Northwestern at Northwestern WESTERN ILLINOIS at Nebraska at Nebraska at Nebraska at Bradley RUTGERS RUTGERS

On base pct. .326 • Slugging pct. .283

RUTGERS MILWAUKEE

**2017 GAME-BY-GAME STATS** 

# **SEASON HIGHLIGHTS**

- Started 37 games -- all at second base... hitting .226 with 18 runs and 15 RBIs... has 18 walks -- second-most on the team
- Reached safely in a career-best 14 games from Feb. 19-March 17
- Had the game-winning RBI single in the 10th inning in lowa's 7-6 game one victory at Nebraska... has three game-tying or game-winning hits in the eighth inning or beyond this season
- Hit .500 with three doubles and a triple, four runs, and five RBIs against UNLV (3/31-4/1)... went 2-for-4 with two doubles, two runs and two RBIs in game two... had a gametying two-run double in bottom of ninth inning and scored game-winning run... went 2-for-4 with a career-high three RBIs in game three, which included a game-tying two-run double in eighth... score go-ahead run in eighth


CAREE	R STATS	5											
YEAR	AVG.	G-GS	AB	R	Н	2B	3B	HR	RBIS	ВВ	НВР	so	SB-A
2016	.190	33-18	58	12	11	1	0	0	4	13	0	13	2.2
2017	.225	39-37	120	18	27	5	1	0	15	18	1	15	3-4
TOTALS	.213	72-55	178	30	38	6	1	0	19	31	1	28	5-6

Instagram: UIBaseball



Twitter: @UIBaseball





# AB: 5, 2X, LAST AT NEBRASKA, 4/15/17 H: 3, 2X, LAST VS. RUTGERS, 4/22/17 R: 2, 6X, LAST AT NEBRASKA, 4/14/17 2B: 2 vs. UNLV, 3/31/17 3B: 1 vs. Pudue, 3/24/17 HR: 1, 5X, LAST AT NEBRASKA, 4/14/17 RBIs: 4 vs. Bradley, 3/22/17 BB: 2 AT NORHTWESTERN, 4/7/17 SB: 2 vs. UNLV, 4/1/17

Date Feb 17	Opponent at South Florida	Pos *C	AB 3	R 1	<b>H</b> 0	RBI ()	2B 0	3B ()	HR ()	BB 1	SB 0	cs 0	HBP S	SAC 0	SF 0	GDP ()	<b>K</b> 3	<b>PO</b> 5	<b>A</b> 0	E 1	Avg .000
Feb 18	at South Florida	*c	4	Ó	Ŏ	Ŏ	Ŏ	Ŏ	Ŏ	Ó	Ŏ	Ŏ	Ŏ	Ŏ	Ŏ	Ŏ	2	8	Ŏ	Ó	.000
Feb 19	at South Florida	*c	3	Õ	Ĭ.	Õ	Õ	Õ	Õ	Õ	Õ	Õ	Ŏ	Õ	Õ	Ŏ	1	9	Õ	Õ	.100
Feb 22	LORAS COLLEGE	*c	5	2	2	1	0	0	0	0	0	0	0	0	0	0	1	15	0	0	.200
Feb 24	vs Alabama State	*c	4	- 1	1	1	0	0	0	1	0	0	0	0	0	0	1	7	1	0	.211
Feb 25	vs Alabama State	*c	4	1	0	0	0	0	0	1	0	0	0	0	0	0	0	8	1	0	.174
Feb 26	vs Morehead State	*c	1	1	0	0	0	0	0	0	0	0	1	0	0	0	0	3	0	0	.167
Mar 03	vs Hawaii	*c	4	0	0	0	0	0	0	0	0	0	0	0	0	0	1	9	0	0	.143
Mar 04	vs Oral Roberts	*c	3	0	0	0	0	0	0	1	0	0	0	0	0	0	1	8	0	0	.129
Mar 05	at Minnesota	C	0	0	0	0	0	0	0	Q	0	0	0	0	0	0	0	.1	1	0	.129
Mar 07	NORTHERN ILLINOIS	*c	3	0	0	0	0	0	0	1	0	0	0	1	0	0	2	14	0	0	.118
Mar 10	vs Villanova	*c	2	0	0	0	0	0	0	0	0	0	0	0	0	0	0	8	3	0	.111
Mar 11	vs Bucknell	*c	2	0	0	0	0	0	0	0	0	0	0	0	0	0	1	1/	0	0	.105
Mar 12	vs Lehigh-1	*c	4	2	1	0	0	0	0	Ţ	0	0	0	0	0	0	0	14 10	0	0	.119
Mar 12	vs Lehigh-2	*c *c	3		1	0	0	0	0	0	0	1	0		0		0	10	0	0	.133
Mar 17 Mar 18	at Kansas State	*C	4	0	1	2	0	0	0	0	0	0	0	0	0	0	0	5	3	0	.143
Mar 19	at Kansas State at Kansas State	*C	4	1	1	0	0	0	0	1	0	0	0	0	0	0	1	7	3	0	.143
Mar 22	BRADLEY	*C	4	2	1	4	0	0	1	- 1	0	0	0	0	0	0	0	11	0	0	.155
Mar 24	PURDUE	*C	4	0	3	0	0	1	Ó	Ó	Ö	1	0	0	0	0	Ö	12	3	0	.194
Mar 25	PURDUE	*c	3	1	1	Õ	ŏ	Ó	ŏ	Õ	Õ	Ó	1	ő	ŏ	ő	ő	10	Õ	ő	.200
Mar 26	PURDUE	*c	ă	Ó	Ó	Ŏ	Õ	ŏ	ŏ	Õ	ŏ	ŏ	Ó	ŏ	ŏ	Ŏ	Ŏ	9	4	Ŏ	.188
Mar 28	GRAND VIEW	C	1	ŏ	ŏ	ŏ	ŏ	ŏ	ŏ	ŏ	ŏ	Õ	Õ	ŏ	ŏ	ŏ	ŏ	3	Ö	ŏ	.186
Mar 31	UNLV	*C	4	Ŏ	2	ž	2	Ŏ	Ŏ	Ŏ	Ŏ	Ŏ	Ŏ	ŏ	ŏ	Ŏ	ĭ	7	ŏ	Ŏ	.203
Apr 01	ÜNLV-1	*c	4	Ŏ	ō	ō	ō	Ŏ	Ŏ	Ŏ	Ŏ	Ŏ	Ŏ	Ŏ	Ŏ	ŏ	1	6	ĭ	Ŏ	.192
Apr 01	UNLV-2	*c	2	1	1	Ō	1	Ō	Ō	1	2	Ō	Ö	1	Ō	Ŏ	Ó	7	1	1	.200
Apr 04	SOUTH DAKOTA STA	*c	4	0	1	0	0	0	0	0	0	0	0	0	0	0	2	5	0	0	.202
Apr 07	at Northwestern	*c	3	2	1	1	0	0	0	2	0	0	0	0	0	0	0	6	0	0	.207
Apr 08	at Northwestern	*c	4	2	2	2	0	0	1	0	0	0	0	0	0	0	0	8	1	0	.220
Apr 09	at Northwestern	*c	5	1	1	2	0	0	1	0	0	0	0	0	0	0	2	7	1	0	.219
Apr 11	WESTERN ILLINOIS	*c	3	2	1	0	1	0	0	1	0	0	0	0	0	0	1	8	1	0	.222
Apr 14	at Nebraska	*c	4	2	1	3	0	0	1	0	0	0	1	0	0	0	1	10	0	0	.223
Apr 15	at Nebraska	*c	5	0	0	0	0	0	0	0	0	0	0	0	0	0	2	6	1	0	.213
Apr 16	at Nebraska	*c	3	1	1	Q	- 1	0	Õ	1	Õ	Õ	0	0	0	0	- 1	4	Õ	0	.216
Apr 19	at Bradley	*c	4	0	2	1	1	0	0	0	0	0	0	0	0	0	1	8	0	0	.226
Apr 21	RUTGERS	*c	4	0	0	0	0	0	0	0	0	0	0	0	0	0	1	/	1	0	.218
Apr 22	RUTGERS	*c *c	2	0	3	0	0	0	0	0	0	0	0	0	0	0	0	5	0	0	.236
Apr 23 Apr 25	RUTGERS MILWAUKEE	*of	2	0	1	1	0	0	0	0	0	0	0	0	0	0	0	0	0	0	.232
Totals	IVIILVVAUNEE	37gs	129	24	30	21	6	1	5	13	2	2	3	5	0	0	28	287	26	3	.233
i Ulais		3142	129	24	30	21	U	- 1	J	10	_	_	J	J	U	U	20	201	20	J	.200

On base pct. .317 • Slugging pct. .411

2017 GAME-BY-GAME STATS

# **SEASON HIGHLIGHTS**

- lowa's primary starting catcher... has started 37 games -- 36 behind the plate and one in left field
- Hitting .233 with 24 runs and 21 RBIs... has six doubles, one triple, and five home runs -- second-most on the team
- Had his second career three-hit game, finishing 3-for-4 in game two against Rutgers (4/22)
- Connected on his fifth home run, a three-run shot in Iowa's 7-6 series-opening win at Nebraska
- Hit a home run in back-to-back games at Northwestern, giving him four for the year, second-most on the team
- Had a career-high three hits, finishing 3-for-4 with a triple in series opener against Purdue (3/24)
- Hit his first career home run -- a two-run shot -- in game two at Kansas State (3/18)
- First-team all-region selection at lowa Western CC in 2016

CAREE	R STATS	5											
YEAR	AVG.	G-GS	AB	R	Н	2B	3B	HR	RBIS	ВВ	НВР	so	SB-A
2017	.225	39-37	120	18	27	5	1	0	15	18	1	15	3-4
TOTALS	.225	39-37	120	18	27	5	1	0	15	18	1	15	3-4

Instagram: UIBaseball




Twitter: @UIBaseball



# 6 JUSTIN JENKINS |

# Fr. • OF • 5-10 • 196 Terre Haute, Ind. • Terre Haute South HS



H: 1, 4X, last vs. Milwaukee, 4/25/17
R: 2 vs. Lehigh, 3/12/17
2B: 1, 2X, last vs. Milwaukee, 4/25/17
3B: N/A
HR: N/A

			#	#6 Je	nkir	ıs, Ju	stin -	25 g	ames	s (All	gam	es)									
Date Feb 17	Opponent at South Florida	Pos *Of	<b>AB</b> 2	<b>R</b> 0	<b>Н</b> 0	RBI 0	<b>2B</b> 0	<b>3B</b> 0	HR 0	вв 1	<b>SB</b> 0	cs 0	<b>НВР</b> 0	SAC 0	SF 0	GDP 0	<b>K</b> 1	PO 4	<b>A</b> 1	<b>E</b> 0	Avg .000
Feb 18	at South Florida	of	0	0	0	0	0	0	0	Ō	0	0	0	0	0	0	0	0	0	0	.000
Feb 19	at South Florida	*of	1	0	0	0	0	0	0	1	0	0	0	0	0	0	0	1	0	0	.000
Feb 22	LORAS COLLEGE	of	0	0	0	0	0	0	0	0	0	0	0	0	0	0	0	0	0	0	.000
Feb 24	vs Alabama State	*of	2	0	0	0	0	0	0	0	0	0	0	0	0	0	0	0	0	0	.000
Feb 26	vs Morehead State	of	1	0	0	0	0	0	0	0	0	0	0	0	0	0	0	1	0	0	.000
Mar 07	NORTHERN ILLINOIS	of	0	0	0	0	0	0	0	0	0	0	0	0	0	0	0	0	0	0	.000
Mar 10	vs Villanova	ph	1	0	1	0	0	0	0	0	0	0	0	0	0	0	0	0	0	0	.143
Mar 12	vs Lehigh-1	of _	2	2	0	0	0	0	0	0	0	0	1	0	0	0	0	1	0	0	.111
Mar 12	vs Lehigh-2	pr/of	1	1	1	1	1	0	0	1	0	0	0	0	0	0	0	1	0	0	.200
Mar 18	at Kansas State	of	1	0	0	0	0	0	0	0	0	0	0	0	0	0	0	0	0	0	.182
Mar 19	at Kansas State	of	0	0	0	0	0	0	0	0	0	0	1	0	0	0	0	1	1	0	.182
Mar 25	PURDUE	of	1	1	1	2	0	0	0	0	0	0	0	0	1	0	0	2	0	0	.250
Mar 26	PURDUE	*of	2	0	0	0	0	0	0	0	0	0	0	0	0	0	2	2	0	0	.214
Mar 28	GRAND VIEW	of	1	0	0	0	0	0	0	0	0	0	0	0	0	0	1	1	0	0	.200
Mar 31	UNLV	of	0	0	0	0	0	0	0	0	0	0	0	0	0	0	0	1	0	0	.200
Apr 04	SOUTH DAKOTA STA	of	0	0	0	0	0	0	0	0	0	0	0	0	0	0	0	0	0	0	.200
Apr 07	at Northwestern	of	1	0	0	0	0	0	0	0	0	0	0	0	0	0	1	1	0	0	.188
Apr 08	at Northwestern	pr	0	0	0	0	0	0	0	0	0	0	0	0	0	0	0	0	0	0	.188
Apr 09	at Northwestern	pr	0	0	0	0	0	0	0	0	1	0	0	0	0	0	0	0	0	0	.188
Apr 11	WESTERN ILLINOIS	of	0	0	0	0	0	0	0	0	0	0	0	0	0	0	0	0	0	0	.188
Apr 14	at Nebraska	of _	0	0	0	0	0	0	0	0	0	0	0	0	0	0	0	1	0	0	.188
Apr 15	at Nebraska	pr/of	0	0	0	0	0	0	0	0	0	0	0	0	0	0	0	0	0	0	.188

On base pct. .385 • Slugging pct. .316

2017 GAME-BY-GAME STATS

# **SEASON HIGHLIGHTS**

- Has appeared in 25 games, primarily as a defensive replacement
- Started five games, all in center field

RBIs: 2 vs. Purdue, 3/25/17

BB: 1, 3X, LAST VS. LEHIGH

SB: 1 AT NORTHWESTERN, 4/9/17

• Went 1-for-1 with two RBIs and a run scored in game two win over Purdue (3/25)... had game-tying sacrifice fly and had an RBI single in lowa's eighth-inning rally

CAREE	R STATS	5											
YEAR	AVG.	G-GS	AB	R	н	2B	3B	HR	RBIS	ВВ	НВР	SO	SB-A
2017	.211	25-5	19	4	4	2	0	0	3	3	3	6	1-1
TOTALS	.211	25-5	19	4	4	2	0	0	3	3	3	6	1-1

Instagram: UIBaseball




Twitter: @UIBaseball



# **GRANT JUDKINS**

Fr. • RHP/IF • 6-3 • 207 Pella, Iowa • Pella HS



# 2017 GAME-BY-GAME STATS

	#	‡7 Jι	ıdkiı	ns, Gı	rant -	17 g	ames	(All	game	es)									
	<b>AB</b> 1	<b>R</b> 0	<b>Н</b> 0	RBI 0	<b>2B</b> 0	3B 0	HR 0	<b>BB</b> 0	SB 0	cs 0	<b>HBP</b> 0	SAC 0	SF 0	GDP 0	<b>K</b> 1	<b>PO</b> 0	<b>A</b> 0	E 0	Avg .000
f	1	0	1	0	0	0	0	0	0	0	0	0	0	0	0	0	0	0	.500
	4	1	2	3	0	0	0	1	0	0	0	0	0	0	2	1	0	0	.333
	1 4	0	0	0	0	0	0	3	0	2	1	0	0	0	1	0	0	0	.333
	3	0	0	Ŏ	Ŏ	Ŏ	Ŏ	0	Ŏ	0	0	Ŏ	0	1	0	Ŏ	0	Ŏ	.211
	4	Ó	2	0	Ŏ	Ŏ	Ŏ	0	Ŏ	Ŏ	Ŏ	0	Ŏ	Ŏ	1	Ŏ	Ŏ	Ŏ	.240

Feb 24	vs Alabama State	ph/of	1	0	1	0	0	0	0	0	0	0	0	0	0	0	0	0	0	0	.500
Mar 05	at Minnesota	*dh	3	0	0	0	0	0	0	0	0	0	0	0	0	0	1	0	0	0	.200
Mar 07	NORTHERN ILLINOIS	*p/dh	4	1	2	3	0	0	0	1	0	0	0	0	0	0	2	1	0	0	.333
Mar 10	vs Villanova	*ˈdh	2	0	1	0	0	0	0	0	0	0	1	0	0	0	0	0	0	0	.364
Mar 11	vs Bucknell	*dh	1	0	0	0	0	0	0	3	0	2	1	0	0	0	1	0	0	0	.333
Mar 12	vs Lehigh-2	*p/dh	4	0	0	0	0	0	0	1	0	0	0	0	0	1	1	0	0	0	.250
Mar 17	at Kansas State	*dh	3	0	0	0	0	0	0	0	0	0	0	0	0	1	0	0	0	0	.211
Mar 18	at Kansas State	*dh	2	1	0	0	0	0	0	2	0	0	0	0	0	0	1	0	0	0	.190
Mar 24	PURDUE	*dh	4	0	2	0	0	0	0	0	0	0	0	0	0	0	1	0	0	0	.240
Mar 25	PURDUE	*dh	3	0	1	0	0	0	0	0	0	0	0	0	0	0	0	0	0	0	.250
Mar 26	PURDUE	*dh	3	0	1	2	0	0	0	1	0	0	0	0	0	0	0	0	0	0	.258
Mar 28	GRAND VIEW	*p/dh	4	0	0	0	0	0	0	0	0	0	0	0	0	0	1	0	0	0	.229
Apr 01	UNLV-1	*dh	3	0	1	0	0	0	0	0	0	0	0	0	0	0	0	0	0	0	.237
Apr 01	UNLV-2	ph	1	0	0	0	0	0	0	0	0	0	0	0	0	0	0	0	0	0	.231
Apr 09	at Northwestern	ph	0	0	0	0	0	0	0	0	0	0	1	0	0	0	0	0	0	0	.231
Apr 23	RUTGERS	ph/dh	2	1	0	0	0	0	0	1	0	0	0	0	0	0	1	0	0	0	.220
Totals		12gs	41	3	9	5	0	0	0	9	0	2	3	0	0	2	10	1	0	0	.220

On base pct. .396 • Slugging pct. .220

Date Opponent Feb 19 at South Florida

# AB: 4, 3X, LAST VS. GRAND VIEW, 3/28/17

H: 2, 2X, LAST VS. PURDUE, 3/24/17

R: 1, 2X, LAST AT. KANSAS STATE, 3/18/17

2B: N/A

3B: N/A

HR: N/A

RBIs: 3 vs. Northing Illinois, 3/7/17

BB: 3 vs. BUCKNELL, 3/11/17

SB: N/A

# **PITCHING**

IP: 4.0 vs. Lehigh, 3/12/17

H: 5, 2X, LAST AT KANSAS STATE, 3/19/17

R: 5 vs. Northern Illinois, 3/7/17

ER: 5 vs. Northern Illinois, 3/7/17

SO: 5, 2X, LAST VS. LEHIGH, 3/12/17

BB: 2 vs. Northern Illinois, 3/7/17

# #7 Judkins, Grant - 9 appearances (All games)

Date	Opponent	GS	IP	Н	R	ER	BB	SO	2B	3B	HR	WP	BK	HBP	IBB	Score	W-L	Sv	ERA	NP
Feb 19	at South Florida		1.0	2	1	1	1	0	0	0	0	0	0	0	0	0-6	0-0	0	9.00	17
Feb 22	LORAS COLLEGE	*	3.0	1	0	0	1	4	1	0	0	0	0	0	0	8-1	1-0	0	2.25	46
Mar 07	NORTHERN ILLINOIS	*	3.0	5	5	5	2	5	0	0	0	0	0	0	0	12-8	1-0	0	7.71	62
Mar 12	vs Lehigh-2	*	4.0	3	1	1	1	5	1	0	0	1	0	2	0	8-3	1-0	0	5.73	69
Mar 19	at Kansas State		1.0	5	4	4	0	0	0	1	2	0	0	0	0	12-11	1-0	0	8.25	27
Mar 22	BRADLEY	*	3.0	1	1	1	1	3	1	0	0	1	0	1	0	12-1	1-0	0	7.20	46
Mar 28	GRAND VIEW	*	2.0	3	3	2	1	3	0	0	0	0	1	2	0	6-5	1-0	0	7.41	45
Apr 11	WESTERN ILLINOIS		2.0	4	1	1	1	1	0	0	0	1	0	0	0	4-1	1-0	0	7.11	33
Apr 19	at Bradley		0.1	3	2	2	0	0	1	0	1	0	0	0	0	4-6	1-0	0	7.91	19
Totals		5	19 1	27	18	17	8	21	4	1	3	3	1	- 5	0	66-42	1_0	n	7 91	

# **SEASON HIGHLIGHTS**

- Hitting .220 with three runs and five RBIs... is 1-0 with a 7.91 ERA in nine appearances (five starts)
- Started 12 games as designated hitter, hitting for himself as a pitcher in three starts
- Went 2-for-4 with three RBIs in a win over Northern Illinois (3/7)... recorded his first career hit -- a pinch-hit single -against Alabama State (2/24)
- Earned a win in his first career start... tossed three shutout innings, allowing one hit and fanning four against Loras (2/22)
- Rated as the eight-best freshman in the Big Ten by Baseball America


CAREE	R STATS	5											
YEAR	AVG.	G-GS	AB	R	Н	2B	3B	HR	RBIS	ВВ	НВР	so	SB-A
2017	.220	17-12	41	3	9	0	0	0	5	9	3	10	0-2
TOTALS	.220	17-12	41	3	9	0	0	0	5	9	3	10	0-2
YEAR	ERA	W-L	APP	GS	CG	SHO	sv	IP	Н	R	ER	ВВ	so
2017	7.91	1-0	9	5	0	0	0	19.1	27	18	17	8	21
TOTALS	7.91	1-0	9	5	0	0	0	19.1	27	18	17	8	21

Instagram: UIBaseball



Twitter: @UIBaseball





# 2017 GAME-BY-GAME STATS

				#8 I	Farle	y, Lu	ke - 1	I9 ga	mes	(All g	ames	s)									
Date Feb 19	Opponent at South Florida	Pos *dh	AB 2	<b>R</b> 0	Н	RBI ∩	<b>2B</b>	3B ()	HR 0	BB	SB	cs	HBP ()	SAC 0	SF ()	GDP ()	K 2	<b>PO</b>	<b>A</b> 0	E 0	Avg .000
Feb 22	LORAS COLLEGE	ph	Õ	ŏ	ŏ	ŏ	Ŏ	Ŏ	Ŏ	1	Ŏ	1	ŏ	Ŏ	ŏ	Ŏ	Ō	ŏ	Ŏ	Ŏ	.000
Feb 24	vs Alabama State	ph	1	0	1	0	0	0	0	0	0	0	0	0	0	0	0	0	0	0	.333
Feb 25	vs Alabama State	ph	1	0	0	0	0	0	0	0	0	0	0	0	0	0	1	0	0	0	.250
Mar 10	vs Villanova	ph	1	0	1	0	0	0	0	0	0	0	0	0	0	0	0	0	0	0	.400
Mar 11	vs Bucknell	ph *dh	1	Ó	0	0	0	0	0	Ō	0	0	Q	0	0	0	0	0	0	0	.333
Mar 12	vs Lehigh-1	*dh	3	1	Q	0	Ŏ	Ŭ.	Ŭ.	- 1	0	0	1	Ŭ.	Ŏ	Ŏ	2	Ŏ	0	0	.222
Mar 22	BRADLEY	ph/dh	- 1	0	1	Q	Q	0	0	1	0	0	0	0	0	0	0	0	0	0	.300
Mar 25	PURDUE	ph	1	0	1	1	1	Ü	Ü	Ų	Ü	Ü	0	0	0	Ü	Ü	Ü	0	0	.364
Mar 26	PURDUE	ph *of	0	0	0	Ü	Ü	0	0	Ţ	0	Ü	0	0	0	0	Ų	0	0	0	.364
Mar 28 Mar 31	GRAND VIEW UNLV	*dh	3	0	1	0	0	0	U	U	U	U	0	0	Ü	Ü	1	0	0	0	.357
	UNLV UNLV-1		4	Ü	1	0	Ü	0	0	0	0	Ü	0	0	Ü	0	2	0	0	0	.316
Apr 01 Apr 01	UNLV-1 UNLV-2	ph *dh	3	1	1	0	0	0	0	1	1	0	0	0	0	0	1	0	0	0	.318
Apr 04	SOUTH DAKOTA STA	*dh	3		'n	Ö	ň	0	0	1	'n	0	0	ň	ň	0	2	0	0	ő	.280
Apr 04	at Northwestern	ph	2	Ö	ñ	Ö	ñ	0	Ö	'n	0	n	0	Ö	0	ň	1	Õ	0	0	.259
Apr 22	RUTGERS	ph	1	ň	ň	ň	ň	ň	ň	ñ	ñ	ñ	ň	ň	ň	ň	- 1	ň	ñ	ŏ	.250
Apr 23	RUTGERS	of	- 1	ő	ñ	Õ	ñ	ñ	ŏ	ñ	Ŏ	ñ	Ŏ	Ő	ñ	ñ	1	Õ	Ŏ	Ŏ	.241
Apr 25	MILWAUKEE	*dh	2	ŏ	ŏ	Ŏ	ŏ	ŏ	ŏ	Ŏ	ŏ	ŏ	ŏ	ŏ	ŏ	ŏ	2	Ŏ	ŏ	Ŏ	.226
Totals		7gs	31	2	7	1	1	Ŏ	Ö	6	1	1	1	Ŏ	Ö	Ö	16	Ö	Ö	Ö	.226

On base pct. .368 • Slugging pct. .258

# AB: 4 vs. UNLV, 3/31/17

H: 2, 2X, LAST VS. NORTHWESTERN COLLEGE, 3/8/16

R: 2, 3X, LAST VS. SAVANNAH STATE, 3/13/16

2B: 14X, LAST VS. PURDUE, 3/25/17

3B: N/A

HR: 1 vs. Michigan, 4/23/16

RBIs: 4 vs. Northwestern College, 3/8/16

BB: 2, 2X, vs. MICHIGAN, 4/24/16

SB: 1 vs. UNLV, 3/31/17

# **SEASON HIGHLIGHTS**

- Hitting .226 with two runs and one RBI... lowa's top pinch hitter
- Has started six games -- five at DH, one in left field.
- Hitting .500 (5-of-10) as a pinch hitter, including a pinch-hit double on March 25 against Purdue

CAREE	R STATS												
YEAR	AVG.	G-GS	AB	R	Н	2B	3B	HR	RBIS	ВВ	НВР	so	SB-A
2016	.239	29-14	46	10	11	3	0	1	12	13	2	16	1-1
2017	.226	19-7	31	2	7	1	0	0	1	6	1	16	1-2
TOTALS	.234	48-21	77	12	18	4	0	1	13	19	3	32	2-3

Instagram: UIBaseball



Twitter: @UIBaseball





# H: 4 at Kansas State, 3/19/17 R: 3 vs. Northern Illinois, 3/7/17

2B: 2 AT KANSAS STATE, 3/19/17

3B: N/A

HR: 1 vs. Oral Roberts, 3/4/17

RBIs: 3 vs. Oral Roberts, 3/4/17

BB: 2 AT NORTHWESTERN, 4/7/17

SB: 2 vs. Hawaii, 3/3/17

# 2017 GAME-BY-GAME STATS

				#9 I	Norm	an, B	en - 3	37 ga	mes	(All ç	jame	s)									
Date Feb 18	Opponent at South Florida	Pos *of/of	AB 4	<b>R</b> 0	<b>H</b> 0	RBI ()	<b>2B</b> ()	3B ()	HR 0	<b>BB</b> 0	SB 1	cs 0	HBP ()	SAC ()	SF 0	GDP ()	<b>K</b> 3	PO 2	<b>A</b> 0	<b>E</b> 0	Avg .000
Feb 19	at South Florida	of	4	0	0	0	0	0	0	0	Ó	0	0	0	0	0	0	0	0	0	.000
Feb 22	LORAS COLLEGE	*of	3	ŏ	Õ	Õ	Õ	Õ	ő	ő	ő	Õ	ŏ	Õ	Õ	ő	ő	1	ŏ	Õ	.000
Feb 24	vs Alabama State	pr/of	1	ő	1	1	0	Ő	Ö	Ö	Ö	Ö	Ő	Ő	ő	Ö	0	3	Ö	Ö	.111
Feb 25	vs Alabama State	*of	3	ŏ	Ó	Ó	Õ	ŏ	ŏ	1	ŏ	Õ	ŏ	ŏ	ŏ	ŏ	ŏ	2	ŏ	ŏ	.083
Feb 26	vs Morehead State	pr/dh	ĭ	2	ĭ	ž	ĭ	Ŏ	Ŏ	Ó	ĭ	Õ	Ŏ	Ŏ	Ŏ	Ŏ	ŏ	Ō	Ŏ	Ŏ	.154
Mar 03	vs Hawaii	*of	4	1	3	ō	Ò	ŏ	ŏ	ŏ	2	ŏ	ŏ	ŏ	ŏ	ŏ	ĭ	š	ŏ	ŏ	.294
Mar 04	vs Oral Roberts	*of	4	1	3	3	ĭ	Ŏ	Ĭ	Ŏ	Ō	Ŏ	Ŏ	Ŏ	Ŏ	Ŏ	Ó	1	Ŏ	Ŏ	.381
Mar 05	at Minnesota	*of	4	Ó	Ŏ	Ŏ	Ó	Ŏ	Ó	Ŏ	ĭ	Ŏ	Ŏ	Ŏ	Ŏ	Ŏ	ĭ	1	ĭ	Ŏ	.320
Mar 07	NORTHERN ILLINOIS	*of	3	3	2	Ō	1	Ō	Ō	1	Ó	Õ	1	Ō	Ō	Ō	Ó	3	Ó	Ō	.357
Mar 10	vs Villanova	*of	3	0	0	0	0	0	0	0	0	0	0	0	0	0	0	2	0	0	.323
Mar 11	vs Bucknell	*of	3	0	1	0	0	0	0	1	0	0	1	0	0	0	0	1	0	0	.324
Mar 12	vs Lehigh-1	*of/of	3	1	1	0	0	0	0	1	0	0	0	0	0	0	0	1	0	0	.324
Mar 12	vs Lehigh-2	*of/of	5	1	3	0	0	0	0	0	1	0	0	0	0	0	2	2	0	0	.357
Mar 17	at Kansas State	*of	3	0	1	0	0	0	0	1	0	0	0	0	0	0	0	2	0	0	.356
Mar 18	at Kansas State	*of/of	4	0	0	0	0	0	0	0	0	0	0	0	0	0	0	2	0	0	.327
Mar 19	at Kansas State	*of/of	6	2	4	2	2	0	0	0	0	0	0	0	0	0	1_	2	0	0	.364
Mar 22	BRADLEY	*of	5	0	2	0	1	0	0	0	0	0	0	0	0	0	1	1	0	0	.367
Mar 24	PURDUE	*of	5	0	1	0	0	0	0	0	0	1	0	0	0	0	1_	1	0	0	.354
Mar 25	PURDUE	*of/of	2	0	0	0	0	0	0	0	0	0	1	1	0	0	1	4	1	0	.343
Mar 26	PURDUE	*of/of	4	1	2	2	1	0	0	0	0	0	0	0	0	0	0	0	0	0	.352
Mar 28	GRAND VIEW UNLV	*of/of	4	0	1	1	0	0	0	0	1	0	0	0	0	0	0	2	0	1	.347
Mar 31	UNLV UNLV-1	*of/of *of	3	1	0	0	0	0	0	0	0	0	0	0	0	0	0	0	0	0	.333
Apr 01 Apr 01	UNLV-1	*of	4	0	3	0	0	0	0	0	0	0	0	0	0	0	1	2	0	Ó	.337
Apr 04	SOUTH DAKOTA STA	*of/of	4	0	2	0	0	0	0	0	1	0	0	0	0	0	0	2	0	0	.344
Apr 04	at Northwestern	*of/of	4	1	1	2	0	ő	ő	2	- 1	1	ő	ő	0	Õ	1	3	ő	ő	.340
Apr 08	at Northwestern	*of	4	1	1	0	0	0	0	0	Ó	Ó	Ö	0	Ö	Ö	Ó	2	Ö	Ö	.337
Apr 09	at Northwestern	*of	4	1	2	ŏ	Õ	Õ	Õ	1	Õ	Õ	ŏ	Õ	Õ	Õ	Õ	1	1	Õ	.343
Apr 11	WESTERN ILLINOIS	*of/of	3	1	Õ	ŏ	Õ	Ŏ	Ő	1	1	Õ	ŏ	ő	ŏ	Õ	1	1	Ó	Ŏ	.333
Apr 14	at Nebraska	*of/of	3	- 1	ĭ	ŏ	ŏ	ŏ	ŏ	- 1	- 1	ň	ĭ	ŏ	ŏ	ŏ	Ó	3	ŏ	ŏ	.333
Apr 15	at Nebraska	*of/of	4	1	1	Ŏ	Ŏ	ŏ	Ŏ	1	Ó	Ŏ	Ó	Ŏ	Ŏ	Ŏ	ŏ	2	Ŏ	ŏ	.330
Apr 16	at Nebraska	*of	3	Ó	Ó	Ŏ	Õ	Ŏ	Ŏ	- i	Ŏ	Ŏ	Ŏ	Ŏ	Ŏ	Ŏ	Õ	1	Ŏ	Ŏ	.322
Apr 19	at Bradley	*of	4	Ĭ	Ŏ	Ŏ	Ŏ	Ŏ	Ŏ	1	Ĭ	Ŏ	Ŏ	Ŏ	Ŏ	Ŏ	Ŏ	5	Ŏ	Ŏ	.311
Apr 21	RUTGERS	*of/of	2	1	Õ	Ō	Ō	Ō	Õ	1	1	Ō	1	Ō	Ō	Õ	Ō	2	Õ	Ō	.306
Apr 22	RUTGERS	*of	4	0	0	0	0	0	0	0	0	0	0	0	0	0	2	1	1	0	.296
Apr 23	RUTGERS	*of	3	0	0	0	0	Ó	0	0	0	1	0	0	0	0	0	0	0	0	.289
Totals		34gs	128	21	37	13	7	0	1	15	13	3	5	1	0	0	17	62	4	2	.289

On base pct. .385 • Slugging pct. .367

# **SEASON HIGHLIGHTS**

- Hitting .289 with 21 runs and 13 RBIs... has seven doubles and one home run... lowa's top base stealer with 13 swipes in 16 chances, which are tied for ninth in the Big Ten
- Has hit safely in 21 games with 10 multi-hit games (five two-hit, four three-hit, and one four-hit)
- Has started 34 games -- 33 in center field and one in left field
- Had a career-high four hits, finishing 4-for-6 with two doubles and two RBIs in series finale at Kansas State... had the game-winning RBI double in the 10th inning
- Named to the DQ Classic All-Tournament team after hitting .500 (6-of-12) with three RBIs, three steals, and two runs scored... shared the batting title at DQ Classic with .500 average

CAREE	R STATS	5											
YEAR	AVG.	G-GS	AB	R	Н	2B	3B	HR	RBIS	ВВ	HBP	so	SB-A
2017	.289	37-34	128	21	37	7	0	1	13	15	4	17	13-16
TOTALS	.289	37-34	128	21	37	7	0	1	13	15	4	17	13-16

Instagram: UIBaseball




Twitter: @UIBaseball



# 11 COLE MCDONALD

So. • RHP • 6-1 • 195 New Hampton, Iowa • New Hampton HS



# 2017 GAME-BY-GAME STATS

			#	I'I IVI	CDOL	iaid, i	Cole	- 10 a	ppear	ance	s (All	game	S)							
Date Feb 18	Opponent at South Florida	GS	1 <b>P</b> 3.0	Н 2	<b>R</b> 1	ER 1	<b>BB</b> 0	so 4	<b>2B</b> 0	3B 0	HR 1	<b>WP</b> 0	<b>BK</b> 0	<b>НВР</b> 1	<b>IBB</b> 0	Score 4-2	<b>W-L</b> 1-0	<b>Sv</b> 0	ERA 3.00	NP 44
Feb 25	vs Alabama State	*	3.0	7	4	4	2	4	0	0	1	1	0	0	0	3-4	1-1	0	7.50	76
Mar 04	vs Oral Roberts	*	5.0	4	3	3	3	4	1	0	0	0	0	0	0	7-5	2-1	0	6.55	85
Mar 11	vs Bucknell	*	6.1	5	3	3	2	5	1	1	0	1	0	0	0	1-7	2-2	0	5.71	-
Mar 18	at Kansas State	*	5.0	4	1	1	2	4	2	0	0	0	0	0	0	4-5	2-2	0	4.84	83
Mar 26	PURDUE	*	2.2	1	1	1	2	2	0	0	0	0	0	2	0	7-2	2-2	0	4.68	51
Apr 01	UNLV-2	*	4.0	6	2	2	1	4	0	0	0	0	0	0	0	7-6	2-2	0	4.66	65
Apr 09	at Northwestern	*	3.0	6	4	4	1	4	1	0	0	0	0	1	0	5-6	2-2	0	5.34	56
Apr 16	at Nebraska	*	3.0	5	3	2	2	1	0	0	0	0	0	0	0	6-8	2-2	0	5.40	62
Apr 23	RUTGERS	*	2.0	2	4	4	4	2	1_	0	0	1_	0	0	0	5-13	2-3	00	6.08	42
Totals		9	37.0	42	26	25	19	34	6	- 1	2	3	0	4	0	49-58	2-3	0	6.08	-

ā	IP: 6.1 vs. Bucknell, 3/11/17
H G	H: 7 vs. Alabama State, 2/25/17
7	R: 4, 3X, last vs. Rutgers, 4/23/17
RRB	ER: 4, 3X, last vs. Rutgers, 4/23/17
Ξ	SO: 6 vs. Western Illinois, 5/17/16
	BB: 4 vs. Rutgers, 4/23/17
	BB: 4 vs. Rutgers, 4/23/17

# **SEASON HIGHLIGHTS**

- Is 2-3 with a 6.08 ERA in 10 appearances... tied for the team lead with nine starts
- Tossed a career-high 6 1/3 innings in a loss to Bucknell, allowing three runs on five hits with five strikeouts
- Notched a victory against Oral Roberts (3/4), allowing three runs on four hits over five innings... had four strikeouts
- Made his first career weekend start against Alabama State (2/25)
- Earned his first win of the season, allowing one run on two hits over three innings at South Florida (2/18)... struck out four without issuing a walk

CAREE	R STAT	5											
YEAR	ERA	W-L	APP	GS	CG	SHO	sv	IP	Н	R	ER	ВВ	so
2016	3.33	4-1	10	8	0	0	0	24.1	23	9	9	6	29
2017	6.08	2-3	10	9	0	0	0	37.0	42	26	25	19	34
TOTALS	4.99	6-4	20	17	0	0	0	61.1	65	35	34	25	63

Instagram: UIBaseball




Twitter: @UIBaseball



# 12 NICK NELSEN

# Jr. • RHP • 6-0 • 180 West Des Moines, Iowa • Johnson County CC • Valley HS



# 2017 GAME-BY-GAME STATS

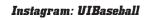
				#12 <b>I</b>	Nelse	n, Ni	ick - '	16 арр	oearar	ices	(All g	ames)								
Date Feb 17 Feb 22	Opponent at South Florida LORAS COLLEGE	GS	0.1 1.0	<b>Н</b> 0	<b>R</b> 0	<b>ER</b> 0	BB 1 0	<b>so</b> 0 2	2B 0 0	3B 0	HR 0 0	<b>WP</b> 0	<b>вк</b> н 0	<b>BP</b> 0	1 <b>BB</b> 0	Score 4-9 8-1	<b>W-L</b> 0-0 0-0	<b>Sv</b> 0 0	ERA 0.00 0.00	NP 7 12
Feb 25 Mar 05	vs Alabama State at Minnesota		4.0 1.0	0	0	0	0	2	0	0	0	0	0	1	0	3-4 3-6	0-0 0-0	0	0.00	32 20
Mar 10 Mar 11	vs Villanova vs Bucknell		0.1	0	0	0	0	0	0	0	0	0	0	0	0	1-10 1-7	0-0 0-0	0	1.35	4
Mar 17 Mar 18	at Kansas State at Kansas State		0.0	2	1	1	1	0	0	0	0	0	0	0	0	0-3 4-5	0-0 0-1	0	4.05 4.91	11 12
Mar 22 Mar 24	BRADLEY PURDUE		0.2	0	0	0	0	1	0	0	0	0	0	0	0	12-1 0-2	0-1 0-1	0	4.50	11
Mar 28 Apr 07	GRAND VIEW at Northwestern		1.1	1 5	2	1	1	1	0	0	0	1	0	0	0	6-5 14-2	0-1 0-1	0	4.35 5.11	29 1
Apr 14 Apr 16	at Nebraska at Nebraska		2.0	2	0	0	0	4	0	0	0	1	0	0	0	7-6 6-8	0-1 0-2	0	4.40 5.17	26 18
Apr 19 Apr 23	at Bradley RUTGERS		1.0	2	3	2	0	1	0	0	0	0	0	1	0	4-6 5-13	0-3 0-3	0	5.94 8.15	28 27
Totals		0	17.2	22	18	16	7	15	1	2	0	2	0	3	0	78-88	0-3	0	8.15	

# IP: 4.0 vs. Alabama State, 2/25/17 H: 5 at Northwestern, 4/7/17 R: 5 vs. Rutgers, 4/23/17 ER: 5 vs. Rutgers, 4/23/17 SO: 4 at Nebraska, 4/14/17 BB: 1, 7X, last vs. Rutgers, 4/23/17

# **SEASON HIGHLIGHTS**

- Submarine style pitcher... is 0-3 with a 8.15 ERA in 16 appearances... has 15 strikeouts in 17 2/3 innings
- Pitched two shutout innings, scattering two hits and fanning four in a 7-6, series-opening win at Nebraska (4/14)
- Tossed four perfect innings, striking out a pair, against Alabama State (2/25)
- Was an honorable mention all-conference selection at Johnson County (Kansas) Community College after going 5-1 with a 2.36 ERA in 22 appearances... struck out 44 over 26 2/3 innings

	CAREER	STATE												
Ī	YEAR	ERA	W-L	APP	GS	CG	SHO	sv	IP	н	R	ER	ВВ	so
	2017	8.15	0-3	16	0	0	0	0	17.2	22	18	16	7	15
	TOTALS	8.15	0-3	16	0	0	0	0	17.2	22	18	16	7	15










# 14 CORBIN WOODS

# Sr. • IF • 6-2 • 203 Cedar Rapids, Iowa • Heartland CC • Xavier



# 2017 GAME-BY-GAME STATS

			#	14 V	lood	ls, Co	rbin	- 14 ç	jame	s (All	gam	es)									
Date Feb 17	Opponent at South Florida	Pos	AB	R	Н	RBI	2B	3B	HR	ВВ	SB	cs	НВР	SAC	SF	GDP	K	PO O	A	E	Avg .000
Feb 19	at South Florida	pr ph	1	Ó	1	Õ	0	0	0	Õ	0	0	0	Ö	0	0	Õ	Õ	0	Õ	1.000
Feb 22 Feb 26	LORAS COLLEGE vs Morehead State	ph/of *of	1	1	0	0	0	0	0	0	0	0	0	0	0	0	0	0	0	0	.500
Mar 10	vs Villanova	ph	1	Ó	Ö	ŏ	Ö	Ö	Ö	Ó	Ö	Ö	Ö	ő	Ő	ő	1	Ó	ŏ	Ö	.167
Mar 12 Mar 22	vs Lehigh-1 BRADLEY	ph/of of	1	0	0	0	0	0	0	0	0	0	0	0	0	0	0	0	0	0	.143
Mar 24	PURDUE	pr	Ó	0	Ö	Ö	0	Ö	Ö	Ö	Ö	0	Ö	Ő	0	Ö	0	Ö	ő	0	.125
Mar 25 Mar 26	PURDUE PURDUE	pr	0	0	0	0	0	0	0	0	0	0	0	0	0	0	0	0	0	0	.125 .125
Apr 01	UNLV-1	pr	ŏ	1	Ö	ŏ	Ö	Ö	Ö	Ö	Ö	Ö	Ö	ő	Ő	ő	Ö	ŏ	ŏ	Ö	.125
Apr 09 Apr 23	at Northwestern RUTGERS	*3b of	3	1	1	0	0	0	0	0	0	0	0	0	0	0	0	0	2	0	.182
Apr 25	MILWAUKEE	pr	Ó	1	Ö	Ö	Ö	Ö	Ö	Ö	Ö	Ö	0	Ö	Ö	Ö	0	Ŏ	Ö	Ö	.167
Totals		2gs	12	7	2	0	0	0	0	1	0	0	0	0	0	0	3	1	2	0	.167

On base pct. .231 • Slugging pct. .167

# AB: 4, 4X, LAST VS. GRAND VIEW, 4/26/16

H: 2, 2X, LAST VS. MICHIGAN, 4/24/16

R: 2 vs. Michigan, 4/24/16

2B: N/A

3B: N/A

HR: 1 AT DALLAS BAPTIST, 2/20/16

RBIs: 1, 5X, LAST VS. AIR FORCE, 4/13/16

BB: 2, 3X, LAST VS. MICHIGAN STATE, 5/15/16

SB: 2 vs. Western Illinois, 5/3/16

# **SEASON HIGHLIGHTS**

- Has appeared in 14 games, primarily a pinch-runner... has started two games -- one left field and one at third base
- Has scored seven runs on the season
- Scored the game-winning run in lowa's walk-off 4-3 victory over Milwaukee on April 25
- Earned his first start of the season at third base in series finale at Northwestern... finished 1-for-3 with a run scored
- One of four team captains


CAREE	R STATS	•											
YEAR	AVG.	G-GS	AB	R	Н	2B	3B	HR	RBIS	ВВ	НВР	so	SB-A
2015	.167	15-1	6	5	1	0	0	0	0	1	1	0	1-2
2016	.164	39-21	61	11	10	0	0	1	5	14	2	13	4-6
2017	.167	14-2	12	7	2	0	0	0	0	1	0	3	0-0
TOTALS	.165	68-24	9	23	13	0	0	1	5	16	3	16	5-8

Instagram: UIBaseball



Twitter: @UIBaseball





# **2017 GAME-BY-GAME STATS**

				#16	Fric	ke, Za	ich -	14 ga	ames	(All ç	game	s)									
Date	Opponent	Pos	AB	R	Н	RBI	2B	3B	HR	ВВ	SB	cs	НВР	SAC	SF	GDP	K	PO	A	E	Avg
Feb 17 Feb 19	at South Florida at South Florida	ph ph/c	1	0	0	0	0	0	0	0	0	0	0	0	0	Ŭ	1	1	0	0	.000
Feb 19	LORAS COLLEGE	ph/c	1	0	Ŭ	0	0	0	0	0	0	Ŭ	0	0	0	0	1	Ų	0	0	.000
Feb 26	vs Morehead State	*dh	2	2	1	1	1	n	0	2	0	0	0	n	0	0	Ų	0	n	ñ	.200
Mar 03	vs Hawaii	*dh	Δ	1	2	Ó	- 1	Õ	Õ	Ó	Õ	Õ	Õ	ñ	Õ	Õ	Õ	Õ	Õ	Õ	.333
Mar 04	vs Oral Roberts	*dh	4	Ó	ō	Õ	Ó	Õ	Õ	Õ	Õ	Õ	Õ	Õ	ŏ	ŏ	3	Õ	Õ	Õ	.231
Mar 05	at Minnesota	ph	1	Ŏ	Ŏ	Ŏ	Ŏ	Ŏ	Ŏ	Ŏ	Ŏ	Ŏ	Ŏ	Ŏ	Ŏ	Ŏ	Ŏ	Ŏ	Ŏ	Ŏ	.214
Mar 10	vs Villanova	Ċ	0	0	0	1	0	0	0	0	0	0	0	0	1	0	0	2	0	0	.214
Mar 11	vs Bucknell	ph/c	1	0	0	0	0	0	0	0	0	0	0	0	0	0	0	1	0	0	.200
			4	0	1	1	0	0	0	1	0	0	0	0	0	0	1	0	0	0	.211
		ph/c	2	0	0	0	0	0	0	0	0	0	0	0	0	0	1	2	0	0	.190
		ph	1	0	0	0	0	0	0	0	0	0	0	0	0	0	1	0	0	0	.182
Apr 23		ph/c	2	0	0	0	0	0	0	0	0	0	0	0	0	0	1	3	0	0	.167
Mar 05 Mar 10	at Minnesota vs Villanova	ph c ph/c *dh ph/c	1 0 1 4 2 1 2	0	0 0 0 1 0 0 0 0	0 1 0 1 0 0	0 0 0 0 0 0 0 0	0 0 0 0 0 0 0 0	0 0 0 0 0 0 0 0	0 0 0 1 0 0	0 0 0 0 0 0 0 0	0 0 0 0 0 0 0 0 0 0 0 0 0 0 0 0 0 0 0 0	0 0 0 0 0 0 0	0 0 0 0 0 0 0	0 1 0 0 0 0 0 0 0	0 0 0 0 0 0 0	0 0 0 1 1 1	0 2 1 0 2 0 3	0 0 0 0 0 0 0 0 0 0 0 0 0 0 0 0 0 0 0 0	0 0 0 0 0 0 0 0	.21 .21 .20 .21 .19

On base pct. .267 • Slugging pct. .240

# AB: 4, 3X, vs. Hawaii, 3/3/17

H: 2 vs. Hawaii, 3/3/17

R: 2 vs. Morehead State, 2/26/17

2B: 1 vs. Morehead State, 2/26/17

3B: N/A

HR: N/A

RBIs: 1, 3X, LAST VS. KANSAS STATE, 3/19/17

BB: 2 vs. Morehead State, 2/26/17

SB: N/A

# **SEASON HIGHLIGHTS**

- lowa's No. 2 catcher... has started four games -- all as designated hitter... appeared in 14 games
- Collected his first multi-hit game, going 2-for-4 with a double and run scored against Hawai'i (3/3)

CAREE	R STATS	5												
YEAR	AVG.	G-GS	AB	R	н	2B	3B	HR	RBIS	ВВ	НВР	so	SB-A	
2017	.160	14-4	25	3	4		0	0	3	4	0	10	0-0	
TOTALS	.160	14-4	25	3	4		0	0	3	4	0	10	0-0	

Instagram: UIBaseball








# 17 JOSH MARTSCHING

# Sr. • RHP • 6-2 • 210 Bloomfield, Iowa • Davis County HS



# 2017 GAME-BY-GAME STATS

			#1	/ IVIa	rtsci	ıırıg,	JUSII	- 10 8	appear	ance	S (All	game	:5)							
Date	Opponent	GS	IP	H	R	ER	BB	so	2B	3B	HR	WP	вк н	IBP	IBB	Score	W-L	Sv	ERA	NP
Feb 17	at South Florida		0.0	3	4	Ũ	Ü	Ü	2	Ŭ	Ŭ	Ú	Ŭ	1	Ũ	4-9	0-0	0	0.00	10
Feb 25	vs Alabama State		2.0	1	Ų	Ų	2	2	Ū	Ū	0	Ū	Ū	Ū	Ū	3-4	0-0	Ū	0.00	33
Mar 04	vs Oral Roberts		1.0	2	1	1	Q	1	Ō	0	0	Ō	Ō	0	0	7-5	0-0	Q	3.00	19
Mar 07	NORTHERN ILLINOIS		1.2	0	0	0	0	2	0	0	0	0	0	0	0	12-8	0-0	1	1.93	17
Mar 11	vs Bucknell		0.2	0	1	- 1	- 1	0	0	0	0	0	0	1	0	1-7	0-0	- 1	3.38	-
Mar 17	at Kansas State		2.0	0	0	0	0	3	0	0	0	0	0	0	0	0-3	0-0	1	2.45	26
Mar 19	at Kansas State		1.2	4	1	1	0	1	2	0	0	0	0	0	0	12-11	0-0	1	3.00	20
Mar 24	PURDUE		2.0	0	0	0	0	5	0	0	0	0	0	0	0	0-2	0-0	1	2.45	31
Mar 26	PÜRDÜE		1.0	0	0	0	0	2	0	0	0	0	0	0	0	7-2	0-0	1	2.25	9
Mar 31	UNLV		2.0	0	0	0	1	1	0	0	0	0	0	0	0	3-0	0-0	2	1.93	28
Apr 04	SOUTH DAKOTA STA		1.0	0	0	0	0	1	0	0	0	0	0	0	0	4-3	0-0	3	1.80	16
Apr 09	at Northwestern		1.0	2	1	1	1	1	1	0	0	0	0	1	0	5-6	0-0	3	2.25	19
Apr 14	at Nebraska		2.1	0	0	0	1	3	0	0	0	0	0	0	0	7-6	1-0	3	1.96	38
Apr 16	at Nebraska		0.1	1	1	1	0	1	0	1	0	0	0	1	0	6-8	1-0	3	2.41	8
Apr 22	RUTGERS		3.0	4	1	1	1	2	0	0	0	0	0	0	0	3-5	1-0	3	2.49	45
Apr 25	MILWAUKEE		2.0	1	Ó	Ó	Ó	5	Ö	Ō	Ō	Ō	Ó	Ō	Ō	4-3	1-0	3	2.28	29
Totals		0	23.2	18	10	6	7	30	5	1	0	0	0	4	0	78-82	1-0	3	2 28	

IP: 4.1 vs. Michigan State, 5/12/13
H: 7 vs. Wichita State, 3/3/13
R: 5, 2X, last vs. Omaha, 5/7/13
ER: 4, 2X, LAST AT WESTERN ILLINOIS, 4/1/15
SO: 5, 2X, LAST VS. MILWAUKEE, 4/25/17
BB: 2, 5X, last vs. Alabama State, 2/25/17

# **SEASON HIGHLIGHTS**

- Is 1-0 with a 2.28 ERA in 16 appearances... has 30 strikeouts in 23 2/3 innings... has converted 3-of-4 save opportunities this season
- Has allowed eight hits and three earned runs over his last nine appearances, spanning 14 2/3 innings... has 21 strikeouts during stretch
- Tied a career-high by striking out five batters in two innings against Milwaukee (4/25)
- Notched his first win of the season, tossing 2 1/3 shutout innings and fanning three at Nebraska (4/14)
- Over four appearances and six innings from March 24-April 4, didn't allow a hit or run and had nine strikeouts to one walk
- Tallied his third save, tossing a perfect ninth in the win over South Dakota State (4/4)... went two innings without allowing a hit against UNLV (3/31) to earn his second save... notched his first save, striking out a pair in 1 2/3 shutout innings against Northern Illinois (3/7)

CAREE	R STAT	5											
YEAR	ERA	W-L	APP	GS	CG	SHO	sv	IP	Н	R	ER	ВВ	so
2013	4.98	0-2	18	2	0	0	1	34.1	43	25	19	14	23
2015	3.44	0-1	11	2	0	0	0	18.1	11	7	7	10	11
2016	1.50	1-1	16	0	0	0	5	18.0	14	3	3	4	15
2017	2.28	1-0	16	0	0	0	3	23.2	18	10	6	7	30
TOTALS	3.51	3-4	61	4	0	0	8	95.0	90	47	37	40	80

Instagram: UIBaseball



Twitter: @UIBaseball



# **18 SHANE RITTER**

# So. • RHP • 6-4 • 196 Plainfield, Ill. • Plainfield South HS

### 2017 GAME-BY-GAME STATS

On base per .000 oragging per .000

#18 Ritter	Shane -	16 a	ppearances	(All	games)	
------------	---------	------	------------	------	--------	--

Date Feb 19	Opponent at South Florida	GŞ *	1.0	H	R	ER	BB	SO	2B	3B	HR	WP	BK	HBP	IBB	Score 0-6	<b>W-L</b> 0-1	Sv	ERA 27.00	NP 23
Feb 19	LORAS COLLEGE		1.0	0	0	0	0	2	0	0	0	0	0	0	0	8-1	0-1	0	13.50	16
Feb 26	vs Morehead State		1.0	2	2	2	1	0	Ž	Ō	Ŏ	Ō	Ŏ	1	Ō	14-7	0-1	Ō	15.00	31
Mar 07	NORTHERN ILLINOIS		2.1	- 1	2	2	2	4	0	0	1	0	0	0	0	12-8	1-1	0	11.81	43
Mar 12	vs Lehigh-2		2.0	4	2	2	2	1	1	0	0	0	0	0	0	8-3	1-1	0	11.05	28
Mar 18	at Kansas State		0.2	- 1	0	0	0	1	0	- 1	0	0	0	0	0	4-5	1-1	0	10.12	15
Mar 19	at Kansas State		0.1	0	0	0	0	1	0	0	0	0	0	0	0	12-11	1-1	1	9.72	6
Mar 22	BRADLEY		1.0	0	0	0	1	3	0	0	0	0	0	0	0	12-1	1-1	1	8.68	17
Mar 25	PURDUE		0.2	0	0	0	0	1	0	0	0	0	0	0	0	5-1	1-1	2	8.10	9
Mar 26	PURDUE		1.0	- 1	0	0	0	2	0	0	0	1	0	0	0	7-2	1-1	2	7.36	22
Apr 01	UNLV-2		2.0	2	0	0	1	1	0	0	0	0	0	0	1	7-6	2-1	2	6.23	28
Apr 09	at Northwestern		3.0	2	1	1	1	2	0	0	0	0	0	2	0	5-6	2-2	2	5.62	40
Apr 11	WESTERN ILLINOIS		1.0	0	0	0	1	1	0	0	0	0	0	0	0	4-1	2-2	3	5.29	20
Apr 15	at Nebraska		3.0	3	0	0	2	1	1	0	0	0	0	0	0	5-3	2-2	4	4.50	47
Apr 19	at Bradley		0.2	1	0	0	1	2	1	0	0	0	0	0	0	4-6	2-2	4	4.35	12
Apr 23	RUTGERS		2.0	3	0	0	0	1_	0	1_	0	0	0	0	0	5-13	2-2	4	3.97	27
Totals		1	22.2	22	10	10	14	24	5	2	1	1	0	3	1	112-80	2-2	4	3.97	-

# IP: 4.0 vs. Air Force, 4/12/16 H: 6 vs. Air Force, 4/12/16 R: 4 vs. Air Force, 4/12/16 ER: 4, 2X, last vs. Michigan, 4/23/16 SO: 6 vs. Air Force, 4/12/16 BB: 3 at Indiana, 4/16/16

# **SEASON HIGHLIGHTS**

- Is 2-2 with a 3.97 ERA in 16 appearances (one start)... leading the team with four saves, which are tied for 10th in Big Ten
- Allowed one run over his last 11 appearances, spanning 15 1/3 innings... allowed 13 hits during the stretch and fanned 16
- Notched his first career three-inning save, scattering three hits over three shutout innings at Nebraska (4/15)... earned his third save against Western Illinois (4/11)
- Earned his second win, tossing two shutout innings, scattering two hits and fanning one against UNLV (4/1)
- Recorded his second save in a game two victory over Purdue... notched his first career save, striking out the only batter he faced in series finale at Kansas State (3/19)
- Recorded his first win of the season, allowing two runs on one hit and fanning four over 2 1/3 innings against Northern Illinois (3/7)
- Made his first career weekend start at South Florida (2/19)

CAREE	R STATS	5											
YEAR	ERA	W-L	APP	GS	CG	SHO	SV	IP	Н	R	ER	ВВ	SO
2016	3.00	2-1	13	2	0	0	0	27.0	26	10	9	14	19
2017	3.97	2-2	16	1	0	0	4	22.2	22	10	10	14	24
TOTALS	3.44	4-3	29	3	0	0	4	49.2	48	20	19	28	43






Twitter: @UIBaseball



# 20 *AUSTIN GUZZO*

# Jr. • C/IF • 6-2 • 203 Brooklin, Ontario • All Saints Catholic HS



H: 3, 4X, last vs. Rutgers, 4/21/17
R: 5 vs. Northwestern College, 3/8/16
2B: 2 vs. Maryland, 3/25/16
3B: 1 vs. AIB, 3/11/15
HR: 1, 5X, LAST VS. GRAND VIEW, 3/28/17
RBIs: 3, 2X, last vs. Alabama State, 2/24/17

Date   Opponent   Pos   AB   R   H   RBI   2B   3B   HR   BB   SB   CS   HBP   SAC   SF   GDP   K   PO   A   E   Avg   Feb 17   at South Florida   "dh   2   0   0   0   0   0   0   0   0   0
Feb 18         at South Florida         "dh         4         0         1         1         0         0         0         0         1         1         0
Feb 19         at South Florida         ph         1         0
Feb 22         LORAS COLLEGE         *dh         2         1         1         1         0         0         1         0         0         1         0         0         1         0         0         1         0         0         1         0         0         1         0         0         0         0         0         1         0         0         0         1         0         0         0         1         0         0         0         1         1         0
Feb 24         vs Alabama State         "dh         5         1         1         3         0         0         1         0          Mar 10         W S Villanova
Feb 25         vs Alabama State         *dh         2         0         0         0         0         1         1         0         0         0         1         0         0         0         1         0         0         0         1         0          Mar 21         Mar 22         Ma
Feb 26         vs Morehead State         c         1         1         0         0         0         2         0
Mar 05         at Minnesota         *c         2         0         0         0         0         0         0         0         1         1         6         0         1.05           Mar 10         vs Villanova         ph         0         1         0
Mar 10         vs Villanova         ph         0         1         0
Mar 11         vs Bucknell         c         1         0
Mar 18         at Kansas State         ph         1         0
Mar 22         BRADLEY         *dh         1         2         0         0         0         2         0
Apr 01         UNLV-1         ph         0         1         0         0         0         1         1         0 <t< td=""></t<>
Apr 07         at Northwestern         *dh         3         1         1         0         0         0         1         0         0         1         0         0         1         0         0         1         0         0         1         0         0         0         1         0         0         0         1         0         0         0         1         0         0         0         1         0         0         0         0         1         0         0         0         1         0
Apr 08         at Northwestern         *dh         1         0         0         0         0         1         1         0         0         0         1         1         0
Apr 09         at Northwestern         ph         2         0
Apr 11         WESTERN ILLINOIS         *dh         3         1         2         1         0
Apr 14         at Nebraska         *dh         4         0         0         0         0         0         0         0         1         0         0         0         1.89           Apr 15         at Nebraska         *dh         5         0         1         1         0
Apr 15         at Nebraska         *dh         5         0         1         1         0
Apr 16 at Nebraska *dh 4 0 1 1 0 0 0 0 0 0 0 0 0 1 0 0 .196
Apr 16 at Nebraska
Apr 19 at Bradley *dh 3 0 0 0 0 0 0 0 0 1 0 0 0 1 0 0 0 .184
Apr 21 RUTGERS *dh 4 2 3 0 0 0 0 0 1 0 0 0 0 0 0 0 226
Apr 22 RUTGERS *dh 2 0 0 0 0 0 1 0 0 0 0 1 0 0 0 218
Apr 23         RUTGERS         *dh         1         0
Totals 190s 59 13 13 8 0 0 2 15 3 1 1 2 0 1 17 27 1 0 220

On base pct. .387 • Slugging pct. .322

2017 GAME-BY-GAME STATS

# **SEASON HIGHLIGHTS**

BB: 2, 7X, LAST VS. BRADLEY, 3/22/17

SB: 1, 4X, LAST AT NORTHWESTERN, 4/8/17

- Hitting .220 with 13 runs and eight RBIs... has two home runs... has started 19 games -- 16 at DH and three as catcher
- Has started the last nine games, collecting eight hits and driving in three during the stretch
- Tied a career-high with three hits in game one against Rutgers (4/21), finishing 3-for-4 with two runs scored
- Finished 2-for-3 with a run and RBI in 4-1 win over Western Illinois (4/11)
- Posted his first multi-hit game of the season against Grand View, finishing 2-for-2 with two runs and an RBI... hit a solo home run in the game -- his second of the season
- Big Ten All-Tournament team honoree as a sophomore

CAREE	R STATS	5											
YEAR	AVG.	G-GS	AB	R	Н	2B	3B	HR	RBIS	ВВ	НВР	so	SB-A
2015	.217	26-15	60	7	13	3	1	0	7	5	1	15	1-1
2016	.264	43-30	106	18	28	4	0	3	25	20	1	36	0-2
2017	.220	26-19	59	13	13	0	0	2	8	15	1	17	3-4
TOTALS	.240	95-64	225	38	54	7	1	5	40	40	3	68	4-7


Instagram: UIBaseball



Twitter: @UIBaseball



# Fr. • IF • 6-2 • 195 Council Bluffs, Iowa • Abraham Lincoln HS



# 2017 GAME-BY-GAME STATS

	#23 Crowl, kyle - 1/ games (All games)																				
Date Feb 17	Opponent at South Florida	Pos ph *3b	AB 1	<b>R</b> 0	<b>H</b> 0	RBI 0	<b>2B</b> 0	3B 0	HR 0	<b>BB</b> 0	<b>SB</b> 0	cs 0	0	SAC 0	SF 0	GDP 1	<b>K</b> 0	<b>PO</b> 0	<b>A</b> 0	E 0	Avg .000
Feb 18	at South Florida	*3b	4	1	1	2	0	0	1	0	0	0	0	0	0	0	1	0	1	0	.200
Feb 19	at South Florida	*3b	2	0	0	0	0	0	0	0	0	0	0	0	0	0	2	0	3	0	.143
Feb 22	LORAS COLLEGE	ph/3b	1	0	0	0	0	0	0	0	0	0	0	0	0	0	1	0	0	0	.125
Feb 25	vs Alabama State	*3b	3	0	0	0	0	0	0	0	0	0	0	0	0	0	1	0	2	0	.091
Mar 10	vs Villanova	ph/3b	2	Ō	0	Q	0	0	0	Q	0	0	0	Ō	0	Ō	1	0	Ō	0	.077
Mar 12	vs Lehigh-1	3b	1	0	0	1	0	0	0	1	0	0	0	0	0	0	0	0	0	0	.071
Mar 12	vs Lehigh-2	ph/3b	1	0	0	0	0	0	0	0	0	0	0	0	0	0	0	0	0	0	.067
Mar 17	at Kansas State	ph	1	0	0	0	0	0	0	0	0	0	0	0	0	0	0	0	0	0	.062
Mar 18	at Kansas State	*3b	3	0	0	0	0	0	0	0	0	0	0	0	0	0	0	0	- 1	0	.053
Mar 19	at Kansas State	*ss	4	0	0	0	0	0	0	0	0	0	1	0	0	0	2	4	3	- 1	.043
Mar 22	BRADLEY	ph/3b	2	0	0	0	0	0	0	0	0	0	0	0	0	0	1	0	0	0	.040
Mar 26	PURDUE	pr	0	0	0	0	0	0	0	0	0	0	0	0	0	0	0	0	0	0	.040
Apr 01	UNLV-2	pr *3b	2	0	0	0	0	0	0	0	0	0	0	0	0	0	1	0	1	0	.037
Apr 09	at Northwestern	3b	0	0	0	0	0	0	0	0	0	0	0	0	0	0	0	0	0	0	.037
Apr 23	RUTGERS	ph/3b	2	0	0	0	0	0	0	0	0	0	0	0	0	0	1	0	1	0	.034
Apr 25	MILWAUKEE	Зb	1	0	0	0	0	0	0	0	0	0	0	0	0	0	1	0	1	0	.033
Totals		6gs	30	1	1	3	0	0	1	1	0	0	1	0	0	1	12	4	13	1	.033

On base pct. .094 • Slugging pct. .133

AR· 4	ЭV	LACT	AT KAA	CAC CTA	TF 2/	10/17
AD 4	/ /	IASI	AI LAN	1545 714	UF 3/	19/1/

H: 1 AT SOUTH FLORIDA, 2/18/17

R: 1 AT SOUTH FLORIDA, 2/18/17

2B: N/A

3B: N/A

HR: 1 at South Florida, 2/18/17

RBIs: 2 AT SOUTH FLORIDA, 2/18/17

BB: 1 vs. Lehigh, 3/12/17

SB: N/A

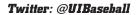
# **SEASON HIGHLIGHTS**

- Has played in 17 games with six starts (five at third base, one at shortstop)
- Hit a two-run home run for his first collegiate hit at South Florida (2/18)

CAREE	R STATS	5											
YEAR	AVG.	G-GS	AB	R	Н	2B	3B	HR	RBIS	ВВ	НВР	so	SB-A
2017	.033	17-6	30	1	1	0	0	1	3	1	1	12	0-0
TOTALS	.033	17-6	30	1	1	0	0	1	3	1	1	12	0-0

Instagram: UIBaseball








# **26 ELIJAH WOOD**

# Jr. • LHP • 6-3 • 213 Washington, Iowa • Marshalltown CC • Washington HS



# **2017 GAME-BY-GAME STATS**

	#26 Wood, Elijah - 10 appearances (All games)																			
Date Mar 07	Opponent NORTHERN ILLINOIS	GS	IP 2.0	Н 2	<b>R</b> 1	ER 1	<b>BB</b> 0	so 3	<b>2B</b> 0	3 <b>B</b> 0	HR 0	WP 3	<b>BK</b> 0	<b>НВР</b> 0	<b>IBB</b> 0	Score 12-8	<b>W-L</b> 0-0	<b>Sv</b> 0	<b>ERA</b> 4.50	NP 31
Mar 11	vs Bucknell		2.0	3	0	0	0	0	0	0	0	0	0	1	0	1-7	0-0	0	2.25	-
Mar 18	at Kansas State		2.0	2	2	1	1	0	1	0	0	0	0	1	0	4-5	0-0	0	3.00	36
Mar 22	BRADLEY		1.0	0	0	0	0	0	0	0	0	0	0	0	0	12-1	0-0	0	2.57	11
Mar 28	GRAND VIEW		3.0	3	0	0	0	3	1	0	0	0	0	0	0	6-5	0-0	0	1.80	45
Apr 01	UNLV-2		1.2	2	1	1	1	0	1	0	0	0	0	0	0	7-6	0-0	0	2.31	28
Apr 04	SOUTH DAKOTA STA		1.0	3	1	1	1	0	0	0	0	0	1	0	0	4-3	0-0	0	2.84	29
Apr 11	WESTERN ILLINOIS	*	3.0	2	0	0	1	2	0	1	0	0	0	0	0	4-1	0-0	0	2.30	48
Apr 16	at Nebraska		3.0	3	2	2	1	1	0	0	0	0	0	0	0	6-8	0-0	0	2.89	37
Apr 25	MILWAUKEE	*	2.0	4	2	2	0	2	1	0	1	0	0	0	0	4-3	0-0	0	3.48	31

# IP: 3.0, 3X, LAST AT NEBRASKA, 4/16/17 H: 4 vs. MILWAUKEE, 4/25/17 R: 2, 3X, LAST vs. MILWAUKEE, 4/25/17 ER: 2, 2X, LAST vs. MILWAUKEE, 4/25/17 SO: 3, 2X, LAST vs. GRAND VIEW, 3/28/17 BB: 1, 5X, LAST AT NEBRASKA, 4/16/17

# **SEASON HIGHLIGHTS**

- Is 0-0 with a 3.48 ERA in 10 appearances (two starts)... has 11 strikeouts over 20 2/3 innings
- Will make his first career weekend start against Penn State on April 30
- Made his first career start against Western Illinois on April 11, scattering two hits in three shutout innings
- Junior-college transfer after playing two seasons at Marshalltown Community College

CAREER	R STATS	5											
YEAR	ERA	W-L	APP	GS	CG	SHO	sv	IP	Н	R	ER	ВВ	so
2017	3.48	0-0	10	2	0	0	0	20.2	24	9	8	5	11
TOTALS	3.48	0-0	10	2	0	0	0	20.2	24	9	8	5	11


Instagram: UIBaseball



Twitter: @UIBaseball



2017 GAME-BY-GAME STATS



¥	AB: 6 vs. Northern Illinois, 3/17/17
五日	H: 3, 3X, last vs. Northern Illinois, 3/7/17
FR	R: 2, 5X, last vs. Rutgers, 4/22/17
A R E	2B: 1, 7X, last at Northwestern, 4/8/17
ü	3B: N/A
	HR: 2 vs. Rutgers, 4/22/17
	RBIs: 3 vs. Rutgers, 4/22/17
	BB: 2, 4X, last vs. South Dakota State, 4/4/17
	SB: 1, 5X, last vs. Western Illinois, 4/11/17

Date   Opponent   Pos   AB   R   H   RBI   2B   3B   HR   BB   SB   CS   HBP   SAC   SF   GDP   K   PO   A   Feb 17   at South Florida   *fof   4   1   1   0   1   0   0   0   0   0   0	E Avg 0 .250 0 .286 0 .200 0 .182 0 .231 0 .176 0 .286
Feb 18       at South Florida       *of       3       1       1       0       1       0 <td>0 .286 0 .200 0 .182 0 .231 0 .176</td>	0 .286 0 .200 0 .182 0 .231 0 .176
Feb 19         at South Florida         *of         3         0	0 .200 0 .182 0 .231 0 .176
Feb 22         LORAS COLLEGE         *of         1         0         0         0         0         0         1         0	0 .182 0 .231 0 .176
Feb 24         vs Alabama State         *of         2         1         1         0         1         0         2         0	0 .231 0 .176
Feb 25 vs Alabama State *of 4 0 0 0 0 0 0 0 0 0 0 0 0 0 1 1 0 Feb 26 vs Morehead State *of 4 1 3 2 0 0 0 1 1 0 0 0 0 0 2 0	0 .176
Feb 26 vs Morehead State *of 4 1 3 2 0 0 0 1 1 0 0 0 0 0 2 0	
Mar 03 vs Hawaii *of 5 2 3 2 0 0 1 0 1 0 0 0 0 0 1 1 0	1 .346
Mar 04 vs Oral Roberts *of 4 1 2 0 0 0 0 1 0 0 0 0 0 1 0 0 0 0 1 0 0 0 Mar 05 at Minnesota *of 3 1 1 0 0 0 0 1 0 0 0 0 1 5 0	0 .367
	0 .364 0 .385
Mar 07 NORTHERN ILLINOIS *of 6 2 3 2 0 0 0 0 0 0 0 0 0 0 1 1 0 Mar 10 vs Villanova *of/2b 2 0 0 0 0 0 0 2 0 0 0 0 0 0 1	0 .366
Mar 11 vs Villatiova	0 .356
Mar 12 vs Lehigh-1 *of 2 0 1 1 0 0 0 0 0 0 0 1 0 0 0 0	0 .362
Mar 12 vs Lehigh-2 *of 4 1 2 0 0 0 0 0 0 0 0 0 0 0 0 0 0	0 .302
Mar 12 v3 Letting 1/2	0 .345
Mar 17 at Kansas State *of 4 0 0 0 0 0 0 0 0 0 0 0 0 0 0 2 0 0 0 0	0 .333
Mar 19 at Kansas State *of 3 2 0 0 0 0 0 0 0 0 1 0 0 0 0 0	0 .317
Mar 22 BRADLEY *of/2b 3 2 2 0 0 0 0 1 0 0 0 0 0 0 0 0	1 .333
Mar 24 PURDUE *of 3 0 0 0 0 0 1 1 0 0 0 0 1 0 0	0 .318
Mar 25 PURDUE *of 4 0 2 0 1 0 0 0 0 0 0 0 0 0 0 0	0 .329
Mar 26 PURDUE *2b/of 3 1 2 0 1 0 0 0 1 0 1 0 0 1 1 2	0 .342
Mar 28 GRAND VIEW *2b 4 0 1 0 0 0 0 0 0 0 0 0 0 3 3	1 .338
Mar 31 UNLV *of 4 0 0 1 0 0 0 0 0 0 0 0 1 1 0	0 .321
Apr 01 UNLV-1 *of 4 0 1 1 0 0 0 1 0 0 0 0 0 3 0	0 .318
Abr 01 UNLV-2 *of 4 1 2 0 1 0 0 1 0 0 0 0 1 0 2 0	0 .326
Apr 04 SOUTH DAKOTA STA *of 2 1 0 0 0 0 0 2 0 0 0 0 0 1 1 0	0 .319
Apr 07 at Northwestern *of 3 1 0 1 0 0 0 1 0 0 0 3 1 0	0 .309
Apr 08 at Northwestern *of 5 0 2 0 1 0 0 0 0 0 0 0 0 0 0 0 1 0	0 .313
Apr 09 at Northwestern *of 4 0 1 1 0 0 0 1 0 0 0 0 0 0 0 0	0 .311
Apr 11 WESTERN ILLINOIS *of 2 0 0 0 0 0 0 1 0 2 0 0 0 1 0 0	0 .305
Apr 14 at Nebraska *of 5 1 2 2 0 0 1 0 0 0 0 0 0 1 3 0	0 .309
Apr 15 at Nebraska *of 4 1 2 0 0 0 0 1 0 0 0 0 0 0 0 0 0	0 .316
Apr 16 at Nebraska *of 5 1 1 1 0 0 0 0 0 0 0 0 0 0 2 1 0	0 .311
Apr 19 at Bradley *of 4 0 1 0 0 0 0 1 0 0 0 0 0 1 0 0	0 .309
Apr 21 RUTGERS *of 4 0 2 0 0 0 0 0 1 0 0 0 0 1 1 0	0 .315
Apr 22 RUTGERS *of 4 2 2 3 0 0 2 1 0 0 0 0 0 0 0 2 0	0 .321
Apr 23 RUTGERS *of 4 1 2 0 0 0 0 0 0 0 0 0 0 0 1 0	0 .326

On base pct. .439 • Slugging pct. .467

# **SEASON HIGHLIGHTS**

- Hitting .326 with 26 runs and 17 RBIs... has seven doubles and two home runs... started 38 games -- 36 in left field, two at second base
- Tied for fifth in the Big Ten with a .439 on-base percentage... tied for 11th with 22 walks and tied for 14th with a .326 batting average
- Has 15 multi-hit (12 two-hit, three three-hit) contests... is 5-for-6 in steal attempts
- Currently riding a seven-game hitting streak dating back to April 14
- Missed his first game of the season April 25 against Milwaukee because of injury... suffered the injury after making a diving catch in series finale against Rutgers
- Had three straight multi-hit games against Rutgers... went 2-fo-4 with two runs and three RBIs in game two... hit two home runs -- a solo home run and a two-run shot in the bottom of the ninth
- Had two multi-hit games at Nebraska... finished 2-for-5 with a two-run home run in the 7-6 series-opening victory
- Had the game-winning RBI single in the bottom of the ninth inning to give lowa a 7-6 walk-off victory over UNLV (3/31)
- Shared the DQ Classic batting title after hitting .500 (6-of-12) in three games... went 3-for-5 with two RBIs and two runs against Hawai'i (3/3) and 2-for-4 against Oral Roberts (3/4)
- Started his career at Bradley (2015) before playing at Parkland College in 2016.

CAREE	R STATS	j											
YEAR	AVG.	G-GS	AB	R	н	2B	3B	HR	RBIS	ВВ	НВР	so	SB-A
2017	.338	38-38	135	26	44	7	0	4	17	22	6	24	5-7
TOTALS	.338	38-38	135	26	44	7	0	4	17	22	6	24	5-7

Instagram: UIBaseball



Twitter: @UIBaseball



# SAMMY LIZARRAGA

# So. • RHP • 6-6 • 248 Cedar Rapids, Iowa • Cedar Rapids Kennedy HS



# 2017 GAME-BY-GAME STATS #29 Lizarraga, Sammy - 7 appearances (All games) Opponent LORAS COLLEGE vs Morehead State vs Lehigh-1 at Kansas State at Bradley RUTGERS MILWAUKEE 3B 0 0 0 0 0 BB Score 0 8-1 0 14-7 0 15-7 0 12-11 0 4-6 0 5-13 0 4-3 NP 24 26 48 18 34 27 21

# IP: 3.0, 2X, LAST VS. NEBRASKA, 4/23/17 H: 5 vs. Lehigh, 3/12/17 R: 2, 3X, LAST AT KANSAS STATE, 3/19/17 ER: 2, 2X, LAST AT. KANSAS STATE, 3/19/17 SO: 5 vs. Lehigh, 3/12/17 BB: 2, 2X, LAST AT KANSAS STATE, 3/19/17

# **SEASON HIGHLIGHTS**

- Is 0-0 with a 4.76 ERA in seven appearances... has 11 strikeouts in 11 1/3 innings
- · Hasn't allowed a run over his last three appearances... scattered six hits over six innings during the stretch with three strikeouts
- Scattered three hits in three shutout innings against Rutgers -- hist best outing of the season
- Tossed a career-high three innings, allowing two runs on five hits against Lehigh (3/12)... had a career-high five strikeouts without issuing a walk
- Went 1-0 with a 0.79 ERA as a freshman before missing the final month because of injury.

CAREE	EAREER STATS													
YEAR	ERA	W-L	APP	GS	CG	SHO	SV	IP	Н	R	ER	ВВ	so	
2016	0.79	1-0	8	0	0	0	0	11.1	6	1	1	3	12	
2017	4.76	0-0	7	0	0	0	0	11.1	16	7	6	5	11	
TOTALS	2.78	1-0	15	0	0	0	0	22.2	22	8	7	8	23	





# **NICK GALLAGHER**

Jr. • RHP • 6-3 • 205 Iowa City, Iowa • Iowa City West HS

# 2017 GAME-BY-GAME STATS

	#30 Gallagher, Nick - 9 appearances (All games)																		
Opponent at South Florida	GŞ *	1 <b>P</b> 7.0	н 5	<b>R</b> 1	ER 1	вв 1	so 4	<b>2B</b> 0	3B 0	HR 0	<b>WP</b> 0	<b>вк</b> 0	<b>HBP</b> 0	IBB 0	Score 4-9	<b>W-L</b> 0-0	Sv 0	<b>ERA</b> 1.29	NP 82
vs Alabama State	*	7.0	7	2	2	2	7	1	0	0	0	0	0	0	9-2	1-0	0	1.93	103
vs Hawaii	*	8.0	7	3	3	0	8	0	0	1	0	0	0	0	7-6	2-0	0	2.45	107
vs Villanova	*	5.0	8	5	5	1	7	1	0	2	0	0	1	0	1-10	2-1	0	3.67	83
PURDUE	*	5.0	5	0	0	2	4	1	0	0	0	0	0	0	0-2	2-1	0	3.09	75
UNLV	*	7.0	3	0	0	0	6	0	0	0	0	0	0	0	3-0	3-1	0	2.54	97
at Northwestern	*	7.0	3	0	0	2	5	1	0	0	0	0	0	0	14-2	4-1	0	2.15	101
at Nebraska	*	3.1	4	5	3	5	2	1	0	0	2	0	0	0	7-6	4-1	0	2.55	79
RUTGERS	*	6.0	5	2	2	4	4	0	0	Ó	0	0	0	0	8-3	5-1	0	2.60	113
	9	55.1	47	18	16	17	47	5	0	3	2	0	1	0	53-40	5-1	0	2.60	-

# **SEASON HIGHLIGHTS**

- lowa's Friday night starter... 90-93 fastball... excellent slider and change-up
- Is 5-1 with a 2.60 ERA... five wins are tied for fifth in Big Ten... also ranks fifth in ERA (2.60), seventh in batting average against (.233), tied for eighth in strikeouts (47), and 11th in innings (55.1)
- Has six quality starts and pitched at least seven innings in five starts
- Is 3-0 with a 1.59 ERA over his last five starts, allowing 20 hits over 28 1/3 innings with 21 strikeouts
- Won his fifth game, allowing two runs on five hits over six innings against Rutgers (4/21)
- Posted his second straight and fourth victory overall, scattering three hits and fanning five over seven innings at Northwestern (4/7)... earned his third victory, throwing seven shutout innings, scattering three hits and fanning six against UNLV (3/31)... retired 15 straight batters from the second to the seventh inning
- Missed start at Kansas State (3/18) with arm discomfort
- Logged a career-high eight innings, allowing three runs on seven hits in a win over Hawai'i... struck out eight without issuing a walk... went seven innings, allowing two runs on seven hits and fanned seven in a win over Alabama State (2/24)... notched a quality start in his first career Friday start at South Florida (2/17).
- Named to the Big Ten preseason honors list
- Voted to have the best breaking ball in the Big Ten by Baseball America... rated as the 13th-best draft prospect in the Big Ten by Perfect Game and 15th-best by Baseball America

CAREE	CAREER STATS														
YEAR	ERA	W-L	APP	GS	CG	SHO	SV	IP	Н	R	ER	ВВ	so		
2015	2.18	0-0	9	5	0	0	0	20.2	15	5	5	7	17		
2016	2.57	8-3	14	4	0	0	0	63.0	49	20	18	22	59		
2017	2.60	5-1	9	9	0	0	0	55.1	47	18	16	17	47		
TOTALS	2.53	13-4	32	18	0	0	0	139.0	111	43	39	46	123		

Instagram: UIBaseball



Twitter: @UIBaseball



# **32 SAM NORMAN**

Sr. • LHP • 6-5 • 223
Des Moines, Iowa • Creighton • Roosevelt HS

# BIG

# 

ā	IP: 2.0 vs. Villanova, 3/10/17
	H: 2 vs. Villanova, 3/10/17
ER-H	R: 3 vs. Villanova, 3/10/17
ARE	ER: N/A
Ξ	SO: 3 vs. Villanova
	BB: 1 at Kansas State, 3/17/17

# **SEASON HIGHLIGHTS**

- Graduate transfer from Creighton University... went 2-0 with a 2.25 ERA in 23 career appearances
- Older brother of freshman Ben Norman


CAREE	R STATS	5											
YEAR	ERA	W-L	APP	GS	CG	SHO	sv	IP	Н	R	ER	ВВ	so
2017	0.00	0-0	3	0	0	0	0	2.2	3	3	0	1	3
TOTALS	0.00	0-0	3	0	0	0	0	2.2	3	3	0	1	3

Instagram: UIBaseball









1	<b>H:</b> 3, 4X, last at Nebraska, 4/14/17
	<b>R:</b> 4 AT KANSAS STATE, 3/19/17
	<b>2B:</b> 1, 7X, last vs. Rutgers, 4/22/17
	<b>3B:</b> N/A
	<b>HR:</b> 3 AT KANSAS STATE, 3/19/17
	RBIs: 7 at Kansas State, 3/19/17

				#35	Adaı	ns, Ja	ake -	39 ga	ames	(All	game	s)									
Date Feb 17 Feb 18	Opponent at South Florida at South Florida	Pos *1b *1b	AB 4 4	<b>R</b> 0	<b>H</b> 0	RBI 1	2B 0 0	3B 0 0	<b>HR</b> 0	<b>BB</b> 0	<b>SB</b> 1	<b>сs</b> н 0		<b>c</b> 0 0	<b>SF</b> 0	<b>GDP</b> 1 0	<b>K</b> 1	<b>PO</b> 9	<b>A</b> 1	1 0	Avg .000 .125
Feb 19 Feb 22	at South Florida LORAS COLLEGE	*1b *1b	2 5	0	0	0	0	0	0	2	0	0		0	0	0	1	7 6	0	0	.100 .133
Feb 24	vs Alabama State	*1b	4	1	2	3	Õ	Õ	Ť	1	0	Ō	Ŏ	Ō	0	0	0	9	1	Ó	.211
Feb 25 Feb 26	vs Alabama State vs Morehead State	*1b *1b	4	0	2	0	0	0	0	1	0	0		0	0	0	0	8 16	0	0	.273
Mar 03 Mar 04	vs Hawaii vs Oral Roberts	*1b *1b	4	1	3	3	1	0	1	0	0	0	0	0	0	0	1	10	1	0	.300
Mar 05	at Minnesota	*1b	4	0	1	0	0	Ō	0	Ŏ	Ō	Ŏ		Ō	Ō	Ŏ	0	6	0	0	.289
Mar 07 Mar 10	NORTHERN ILLINOIS vs Villanova	*1b *1b	4	0	2	1	0	0	0	0	0	0		0	0	0	1	3	1	1	.310
Mar 11 Mar 12	vs Bucknell vs Lehigh-1	*1b *1b	5 5	Ŏ	2	Ŏ 6	Ŏ	Ŏ	Ŏ	Ŏ O	Ŏ	0	0	Ŏ	Ŏ	Ŏ	1	8	1	Ŏ	.294
Mar 12	vs Lehiğh-2	*1b	5	Ó	2	Ō	Ó	Õ	Ó	Õ	Õ	Ō	Ŏ	Ō	Õ	Õ	2	5	Ť	Ŏ	.328
Mar 17 Mar 18	at Kansas State at Kansas State	*1b *1b	4	0	1	0	0	0	0	0	0	0		0	0	0	0	5 12	2	0	.323
Mar 19 Mar 22	at Kansas State BRADLEY	*1b *1b	4	4	3	7	0	0	3	2	0	0		0	0	0	1	12	0	0	.329
Mar 24	PURDUE	*1b	2	Ó	0	Ó	0	Ŏ	Ō	2	Ō	Ŏ	0	0	Ŏ	Ō	1	5	2	Ŏ	.325
Mar 25 Mar 26	PURDUE PURDUE	*1b *1b	4	1	2	1	0	0	0	0	0	0		0	0	0	0	9	0	0	.333
Mar 28 Mar 31	GRAND VIEW UNLV	*1b *1b	3 4	2	1	1	0	0	1	1	0	0		0	0	0	1	5 10	2	0	.344
Apr 01	UNLV-1 UNLV-2	*1b *1b	3	2	1	2	ġ	Õ	Ť	ĭ	0	Ō	0	0	Õ	Õ	Ó	12	1	Ŏ	.340
Apr 01 Apr 04	SOUTH DAKOTA STA	*1b	5 4	1	2	3	0	0	0	0	0	0	0	0	0	0	1	8 12	1	0	.343 .340
Apr 07 Apr 08	at Northwestern at Northwestern	*1b *1b	5 4	1	2	2	1	0	0	1	0	0		0	0	0	1	9 10	2	0	.342 .348
Apr 09 Apr 11	at Northwestern WESTERN ILLINOIS	*1b *1b	4	1	2	2	0	0	1	1	1	0		0	0	0	0	5	1	0	.353
Apr 14	at Nebraska	*1b	5	1	3	Ĭ	Ŏ	Ŏ	1	Õ	Ō	Ŏ	Ö	Ō	Ŏ	Ó	Ó	10	1	Ŏ	.352
Apr 15 Apr 16	at Nebraska at Nebraska	*1b *1b	4 5	2	2	2	2	0	0	0	0	0	Ö	0	0	0	0	10	2	0	.356 .358
Apr 19 Apr 21	at Bradley RUTGERS	*1b *1b	5 2	1	1	0	0	0	0	0	1	0		0	0	0	1	10	0	0	.352
Apr 22 Apr 23	RUTGERS RUTGERS	*1b *1b	5	Ŏ	2	0	1	Ŏ	Ŏ	0	0	0	0	Ŏ O	0	1 0	2	9 11	1	Ŏ	.349
Apr 25	MILWAUKEE	*1b	2	2	1	Ĭ	Õ	0	Ť	0	Õ	Ö	2	0	Ŏ	Ŏ	0	8	1	ĭ	.344
Totals		39gs	154	32	53	48	11	U	15	18	3	U	4	U	Т	4	30	337	31	5	.344

On base pct. .424 • Slugging pct. .708

**2017 GAME-BY-GAME STATS** 

# SEASON HIGHLIGHTS

BB: 2, 3X, LAST VS PURDUE, 3/24/17

**SB:** 1, 3X, LAST AT BRADLEY, 4/19/17

- lowa's starting first baseman... hitting .344 with 53 hits, 32 runs, and 48 RBIs... has 11 doubles and 15 home runs and a .708 slugging percentage
- Leads the Big Ten in home runs (15), slugging percentage (.708), and total bases (108)... second in RBIs (48)... also tied for sixth in hits (53), sixth in batting average (.344), tied for ninth in on-base percentage(.424), tied for 10th in doubles (10), and tied for 11th in runs (32)
- Tied for sixth nationally in home runs and tied for 22nd in RBIs... most home runs by a Hawkeye since 2002
- Has hit safely in 30-of-39 games and reached safely in 35-of-39 contests... has 19 multi-hit (15 two-hit, four three-hit) and 11 multi-RBI (five two-RBI, three three-RBI, one six-RBI, one seven-RBI) games
- Belted his 15th home run -- a solo blast -- in lowa's 4-3 victory over Milwaukee... the home run traveled 400 feet and had a 118 mph exit velocity
- Had three-straight multi-hit games at Nebraska, including hitting his 14th home run -- a solo shot -- in game one... had three straight multi-hit and multi-RBI games at Northwestern... hit home runs No. 12 and No. 13 in games two and three
- Hit his 11th home run -- a two-run shot -- and had three RBIs against South Dakota State (4/4)... hit his 10th home run of the season in game two, finishing 1-for-3 with two RBIs and two runs scored... finished 1-for-3 with two runs, including slugging a game-winning, seventh-inning home run in lowa's 6-5 victory over Grand View (3/28)
- Went 3-for-4 with three home runs, seven RBIs, and four runs in series finale at Kansas State... first Hawkeye since 2007 to hit three home runs in a game
- Hit .368 with six RBIs at the Snowbird Classic (3/10-12)... had multi-hit games in 3-of-4 contests, including a 3-for-5, six-RBI game in win over Lehigh... hit a second inning grand slam his fifth home run of season
- Named to the DQ Classic All-Tournament Team after hitting .417 (5-of-12) with two home runs and six RBls... went 3-for-4 with three RBls against Hawai'i (3/3)... hit a two-run home run and a double... went 1-for-3 with a three-run home run against Oral Roberts (3/4)
- Hit 42 home runs in two seasons at DMACC... ranked second in the nation during All-America sophomore season with 25 home runs... was committed to play baseball at North Dakota before the program was eliminated.

CAREE	R STATS	•											
YEAR	AVG.	G-GS	AB	R	Н	2B	3B	HR	RBIS	ВВ	НВР	SO	SB-A
2017	.344	39-39	154	32	53	11	0	15	48	18	4	30	3-3
TOTALS	.344	39-39	154	32	53	11	0	15	48	18	4	30	3-3

Instagram: UIBaseball



Twitter: @UIBaseball



# 41 RYAN ERICKSON

# Sr. • LHP • 6-3 • 200 Mason City, Iowa • Johnson County CC • Mason City HS

# BIG

# 2017 GAME-BY-GAME STATS

On base per. .000 - Glagging per. .000

		_				
#41	Erickson.	Rvan -	- 10	appearances	(AII	games)

Date Feb 19	Opponent at South Florida	GS	1 <b>P</b> 2.0	Н 4	<b>R</b>	ER 1	8B 3	so 3	2B 0	3B 0	HR 1	<b>WP</b> 0	В <b>К</b> 1	<b>HBP</b> 0	IBB 0	Score 0-6	<b>W-L</b> 0-0	<b>Sv</b> 0	<b>ERA</b> 4.50	NP 55
Feb 24	vs Alabama State		2.0	1	0	0	1	1	0	0	0	0	0	0	0	9-2	0-0	0	2.25	27
Mar 04	vs Oral Roberts		3.0	1	1	1	0	3	0	0	1	0	0	0	0	7-5	0-0	1	2.57	31
Mar 11	vs Bucknell		0.0	3	2	2	0	0	1	- 1	0	0	0	0	0	1-7	0-0	1	5.14	-
Mar 17	at Kansas State	*	5.2	7	2	2	1	4	1	0	0	4	0	0	0	0-3	0-1	1	4.26	86
Mar 25	PURDUE	*	4.2	6	1	1	0	3	2	0	0	0	0	1	0	5-1	0-1	1	3.63	77
Apr 01	UNLV-1	*	6.2	5	3	1	4	4	1	0	1	0	0	0	0	6-5	0-1	1	3.00	91
Apr 08	at Northwestern	*	3.0	3	5	3	2	1	1	0	0	0	0	0	0	5-7	0-1	1	3.67	56
Apr 15	at Nebraska	*	6.0	6	3	2	2	5	0	0	0	0	1	0	1	5-3	1-1	1	3.55	100
Apr 22	RUTGERS	*	6.0	6	4	1	2	3	3	0	0	0	0	0	0	3-5	1-2	1	3.23	97
Totals		6	39.0	42	22	14	15	27	9	1	3	4	2	1	1	41-44	1-2	1	3.23	

# IP: 6.2 vs. UNLV, 4/1/17

H: 7, 3X, LAST AT KANSAS STATE, 3/17/17

R: 7 vs. Michigan State, 4/23/16

ER: 5 vs. Ohio State, 5/29/16

SO: 5, 2X, LAST AT NEBRASKA, 4/15/17

BB: 4, 2X, LAST VS. UNLV, 4/1/17

# **SEASON HIGHLIGHTS**

- lowa's Saturday starter... is 1-2 with a 3.23 ERA over 39.0 innings... has 27 strikeouts to 15 walks and has one save
- Has gone at least six innings in three of his last four starts
- Earned his first career victory as a starter at Nebraska... notched a quality start, going six innings, allowing three runs (two earned) on six hits... fanned five
- Went a career-long 6 2/3 innings against UNLV (4/1), allowing three runs (one earned) on five hits in a no-decision

CAREE	R STAT	5											
YEAR	ERA	W-L	APP	GS	CG	SHO	sv	IP	Н	R	ER	ВВ	so
2015	2.79	4-1	18	0	0	0	1	42.0	47	18	13	20	27
2016	3.00	0-1	7	3	0	0	1	24.0	27	10	8	9	18
2017	3.23	1-2	10	6	0	0	1	39.0	42	22	14	15	27
TOTALS	3.43	7-4	44	9	0	0	2	128.2	136	73	49	59	79

Instagram: UIBaseball




Twitter: @UIBaseball



# 42 DRAKE ROBISON

# Sr. • RHP • 6-1 • 165 Machesney Park, Ill. • Ole Miss • Harlem HS



# 2017 GAME-BY-GAME STATS

			#4	42 R	obiso	on, D	rake ·	- 14 a	ppeara	ances	s (All	game	s)							
Date Feb 19	Opponent at South Florida	GS	<b>IP</b> 4.0	Н 2	<b>R</b> 1	ER 1	вв 1	<b>so</b> 5	<b>2B</b> 0	3B 0	HR 0	<b>WP</b> 0	<b>BK</b> 0	<b>HBP</b> 0	<b>IBB</b> 0	Score 0-6	<b>W-L</b> 0-0	<b>Sv</b> 0	ERA 2.25	NP 58
Feb 26	vs Morehead State	*	4.0	7	3	3	2	3	2	1	Ō	Q	0	1	0	14-7	0-0	0	4.50	86
Mar 05	at Minnesota		3.2	5	4	4	4	3	1	0	1	1	0	0	0	3-6	0-1	0	6.17	75
Mar 12	vs Lehigh-1	*	6.0	6	5	5	0	9	1	0	1	1	0	0	0	15-7	1-1	0	6.62	94
Mar 19	at Kansas State	*	5.0	8	4	4	0	5	2	0	1	0	0	0	0	12-11	1-1	0	6.75	64
Mar 24	PURDUE		1.0	2	2	2	1	2	1	1	0	0	0	0	0	0-2	1-2	0	7.23	21
Mar 26	PURDUE		2.1	4	1	1	1	1	1	0	0	0	0	0	0	7-2	1-2	0	6.92	40
Apr 01	UNLV-2		0.2	2	Q	Q	1	1	1	0	Ō	Q	0	Q	0	7-6	1-2	Ō	6.75	26
Apr 04	SOUTH DAKOTA STA	*	2.0	0	1	1	3	1	0	0	0	1	0	1	0	4-3	1-2	0	6.59	33
Apr 09	at Northwestern		1.0	1	0	0	0	0	0	0	0	0	0	0	0	5-6	1-2	0	6.37	7
Apr 11	WESTERN ILLINOIS		3.0	4	0	0	0	3	0	0	0	0	0	0	0	4-1	2-2	0	5.79	43
Apr 19	at Bradley	*	4.0	4	1	- 1	2	3	2	0	0	1	0	0	0	4-6	2-2	0	5.40	66
Apr 23	RUTGERS		1.0	4	4	4	1	0	1	0	- 1	0	0	0	0	5-13	2-2	0	6.21	32
Apr 25	MILWAUKEE		2.0	0	0	0	0	4	0	0	0	0	0	0	0	4-3	3-2	0	5.90	30
Totals		6	39.2	49	26	26	16	40	12	2	4	4	0	2	0	84-79	3-2	0	5.90	-

# IP: 6.0 vs. Lehigh, 3/12/17 H: 8 at Kansas State, 3/19/17 R: 5 vs. Lehigh, 3/12/17 ER: 5 vs. Lehigh, 3/12/17 SO: 9 vs. Lehigh, 3/12/17 BB: 4 at Minnesota, 3/5/17

# **SEASON HIGHLIGHTS**

- Is 3-2 with a 5.90 ERA in 14 appearances, including six starts... has 40 strikeouts in 39 2/3 innings
- Picked up his third win, tossing two perfect innings against Milwaukee (4/25)... struck out four batters
- Earned his second win, allowing four hits over three shutout innings against Western Illinois... struck out three
- Notched his first career victory against Lehigh (3/12), allowing five runs on six hits and fanning a career-high nine without issuing a walk
- Made his first career weekend start against Morehead State (2/26), allowing three runs on seven hits in four innings in a no-decision
- First season back after sitting out due to NCAA transfer regulations... spent 2015 season at Ole Miss following a two-year stint at lowa Western CC.

CAREE	R STATS	5											
YEAR	ERA	W-L	APP	GS	CG	SHO	SV	IP	Н	R	ER	ВВ	so
2017	5.90	3-2	14	6	0	0	0	39.2	49	26	26	16	40
TOTALS	5.90	3-2	14	6	0	0	0	39.2	49	26	26	16	40

Instagram: UIBaseball



Twitter: @UIBaseball



# 43 GRANT LEONARD

Fr. • RHP • 5-11 • 166 Mokena, Ill • Lincoln Way HS

# RIG

# 2017 GAME-BY-GAME STATS

#43 Leonard, Grant - 2 appearances (All games)

Date	Opponent	GS	IP	н	ĸ	EK	BB	SO	2B	3B	HK	WP	BK	HBP	IBB	Score	W-L	Sv	EKA	NP
Mar 10	vs Villanova		1.0	2	1	1	1	0	0	1	0	0	0	0	0	1-10	0-0	0	9.00	21
Apr 25 Totals	MILWAUKEE		1.0	1	0	0	0	0	1	0	0	0	0	0	0	4-3	0-0	0	4.50	11
Totals		0	2.0	3	1	1	1	0	1	1	0	0	0	0	0	5-13	0-0	0	4.50	

Ŧ	IP: 1.0, 2X, last vs. Milwaukee, 4/25/17
<mark>- 1</mark> (다	H: 2 vs. Villanova, 3/10/17
	R: 1 vs. Villanova, 3/10/17
4 RE	ER: 1 vs. Villanova, 3/10/17
<u> </u>	SO: N/A
	BB: 1 vs. Villanova, 3/10/17

# **SEASON HIGHLIGHTS**


- Has made two appearances in 2017
- Joined team as a walk-on

CAREEI	R STAT	5											
YEAR	ERA	W-L	APP	GS	CG	SHO	sv	IP	Н	R	ER	ВВ	so
2017	4.50	0-0	2	0	0	0	0	2.0	3	1	1	1	0
TOTALS	4.50	0-0	2	0	0	0	0	2.0	3	1	1	1	0



# 44 ROBERT NEUSTROM

# So. • OF • 6-3 • 209 Sioux City, Iowa • Sioux City North HS



HZ	AB: 6 vs. Savannah State, 3/13/16
프	H: 4 vs. Lehigh, 3/12/17
품	R: 2, 9X, last vs. Rutgers, 4/21/17
ARE	2B: 2, 2X, LAST AT NEBRASKA, 4/15/17
H	3B: 1, 4X, LAST VS. PURDUE, 3/26/17
	HR: 1, 5X, last vs. Rutgers, 4/21/17
	RBIs: 5 vs. Lehigh, 3/12/17
	BB: 2, 2X, LAST VS. MARYLAND, 5/28/16
	SB: 2 at Bradley, 4/19/17

			#4	4 Ne	ustr	om, R	ober	t - 39	gam	es (A	II gar	mes)								
Date Feb 17 Feb 18 Feb 29 Feb 24 Feb 25 Feb 26 Mar 04 Mar 05 Mar 01 Mar 10 Mar 11 Mar 12 Mar 12 Mar 12 Mar 18 Mar 18 Mar 19 Mar 18 Mar 19 Mar 18	Opponent af South Florida at South Florida at South Florida at South Florida LORAS COLLEGE vs Alabama State vs Alabama State vs Morehead State vs Hawaii vs Oral Roberts at Minnesota NORTHERN ILLINOIS vs Villanova vs Bucknell vs Lehigh-1 vs Lehigh-2 at Kansas State at Kansas State at Kansas State BRADLEY	Pos *of	<b>AB</b> 3444545454543553455	R 0 0 0 1 1 1 1 2 0 0 0 2 1 1 0 0 0 2 1	H 1 2 2 2 2 1 1 2 2 1 3 0 1 3 4 0 2 2 1	RBI 1 0 0 0 1 1 1 1 1 0 3 3 3 0 0 0 1 1 5 0 0 1 1 1 4	2B 0 0 0 0 0 1 1 0 0 0 0 0 0 0 0 0 0 0 0	3B 0 0 0 0 0 0 0 0 0 0 0 0 0 0 0 0 0 0 0	HR 0 0 0 0 0 0 0 0 0 0 0 0 0 0 0 0 1	BB 1 0 0 0 1 0 0 0 0 0 0 0 1 1	SB 0 0 0 0 0 0 0 0 0 0 0 0 0 0 0 0 0 0 0	CS HBP 0		\$F 0 0 0 0 0 0 0 0 0 0 0 0 0 0 0 0 0 0 0	GDP 0 0 0 0 0 0 0 0 0 0 0 0 0 0 0 0 0 0 0	K 1 1 0 0 0 1 1 0 0 0 1 0 0 1	PO 0 2 1 2 3 3 0 0 4 0 3 4 2 1 2 2 2 3 3 0	A 0 0 0 0 0 0 0 0 0 0 0 0 0 0 0 0 0 0 0	E 0 0 0 0 0 0 0 0 0 0 0 0 0 0 0 0 0 0 0	Avg 333 429 455 467 457 457 457 379 394 395 381 404 373 370 390 402 403 408 408 395
Mar 22 Mar 24 Mar 25 Mar 26 Mar 28 Mar 31 Apr 01 Apr 04 Apr 07 Apr 08 Apr 09 Apr 14 Apr 15 Apr 15 Apr 19 Apr 21 Apr 22 Apr 23	BRADLEY PURDUE PURDUE GRAND VIEW UNLV-1 UNLV-2 SOUTH DAKOTA STA at Northwestern at Nebraska at Nebraska at Rebraska at Rebraska RUTGERS RUTGERS RUTGERS	*of	54244445455545555434	1 0 0 1 1 1 0 0 0 0 0 0 1 1 1 1 0 0 0 0	101212102211112222211	4002301011000012020203	0 0 0 0 1 0 1 0 0 0 0 0 0 0 0 0 0 0 0 0		100000000000000000000000000000000000000	000000000000000000000000000000000000000	001000000000000000000000000000000000000				000000000000000000000000000000000000000	100000000000000000000000000000000000000	0 0 1 1 2 4 2 2 1 0 1 1 3 3 3 3	0 0 0 0 0 0 0 0 0 0 0 0 0 0 0 0 0 0 0	000000000000000000000000000000000000000	.395 .376 .379 .385 .379 .364 .379 .366 .368 .361 .354 .353 .355 .356 .358
Apr 25 Totals	MILWAUKEE	*of 39gs	3 165	24	1 59	40	13	1	0 4	8	6	3 2	Ŏ	1	5	16	72	5	0	.358

On base pct. .392 • Slugging pct. .521

**2017 GAME-BY-GAME STATS** 

# **SEASON HIGHLIGHTS**

- lowa's starting right fielder, starting all 39 games -- 38 in right field, one in centerfield... hitting .358 with 59 hits, 24 runs, and 40 RBIs... has 13 doubles, one triple, and four home runs
- Second in the Big Ten lead in hits (59), third in RBIs (40) and batting average (.358), seventh in total bases (86), and ninth in slugging percentage (.521)... has hit safely in 35 games and reached safely in 36 contests... currently riding a career-long 13-game hitting streak dating back to April 4... also had an 11-game hitting streak from Feb. 17-March 5
- Has 20 multi-hit games (17 two-hit, two three-hit, one four-hit contests) and nine multi-RBI contests
- Hit his fourth home run, connecting on a two-run shot in game one against Rutgers (4/21)... also was 1-for-4 with a three-run double in series finale (4/23)
- Posted three-straight two-hit games at Nebraska... went 2-for-5 with two doubles in game two and 2-for-5 with two RBIs in series finale
- Had the game-winning RBI double during a 2-for-4 day against South Dakota State (4/4)
- Went 1-for-5 with a grand slam in lowa's 12-1 win over Bradley (3/22)
- Had three hits, going 3-for-5 with a double and two runs in game one against Lehigh (3/12) before going 4-for-5 with five RBIs in game two... the four hits and five RBIs were career highs
- Named to DQ Classic All-Tournament Team after hitting .385 (5-of-13) with three runs and four RBIs... had multi-hit games against Hawai'i (3/3) (2-for-4) and Oral Roberts (3/4) (2-for-5) before hitting a three-run home run against Minnesota (3/5)
- Preseason All-Big Ten selection by Perfect Game... named to the Big Ten preseason honors list
- Will play in the Cape Cod League in the summer of 2017 for the Hyannis Harbor Hawks
- Rated as the ninth-best draft prospect in the Big Ten for 2018 MLB Draft by Baseball America, 10th-best by D1Baseball.com, and 10th-best by Perfect Game.

CAREER	R STATS												
YEAR	AVG.	G-GS	AB	R	н	2B	3B	HR	RBIS	ВВ	НВР	so	SB-A
2016	.307	52-38	153	24	47	6	3	1	21	17	4	34	4-6
2017	.358	39-39	165	24	59	13	1	4	40	8	2	16	6-9
TOTALS	.333	91-77	318	48	106	19	4	5	61	25	6	50	10-15

Instagram: UIBaseball




Twitter: @UIBaseball



# 45 KYLE SHIMP

# RS Fr. • LHP • 6-7 • 220 Yorkville, Ill • Yorkville HS



### 2017 GAME-BY-GAME STATS #45 Shimp, Kyle - 9 appearances (All games) HBP 0 0 0 0 0 0 2B 0 0 0 0 0 0 3B 0 0 0 0 0 0 0 0 0 0 0 0 0 Pate Feb 22 Mar 05 Mar 10 Mar 19 Mar 22 Mar 26 Apr 01 Apr 04 Apr 08 Totals Opponent LORAS COLLEGE 0 0 0 0 0 0 \$v 0 0 0 0 0 0 0 0 0.00 3.00 4.91 3.38 2.84 2.16 2.00 1.64 1.35 8-1 3-6 1-10 12-11 12-1 7-2 7-6 4-3 0-0 0-0 0-0 1-0 1-0 2-0 2-0 3-0 3-0 NP 39 19 29 23 21 35 18 27 39 1 0 0 0 0 0 0 0 0 LORAS COLLEGE at Minnesota vs Villanova at Kansas State BRADLEY PURDUE UNLV-2 SOUTH DAKOTA STA at Northwestern

ā	IP: 2.1 at Northwestern, 4/8/17
110	H: 1, 6X, last at Northwestern, 4/9/17
H	R: 3 vs. UNLV, 4/1/17
ARE	ER: 1, 2X, LAST VS. VILLANOVA, 3/10/17
Ξ	SO: 3, 2X, last vs. Purdue, 3/26/17
	BB: 3 vs. Villanova, 3/10/17

# **SEASON HIGHLIGHTS**

- Expected to be miss four weeks after being diagosed with mono on April 11
- Is 3-0 with a 1.35 ERA over nine appearances... has allowed just six hits over 13 1/3 innings and has 13 strikeouts, but 12 walks... holding opponents to a .133 batting average
- Tallied his third win, tossing two shutout innings, allowing one hit against South Dakota State (4/4)
- Notched his second win, allowing one hit and fanning three in two shutout innings in series-clinching victory over Purdue (3/26)
- Earned his first career victory, tossing 1 2/3 shutout innings at Kansas State (3/19)

CAREE	R STATS	5											
YEAR	ERA	W-L	APP	GS	CG	SHO	sv	IP	Н	R	ER	ВВ	so
2017	1.35	3-0	9	0	0	0	0	13.1	6	5	2	12	13
TOTALS	1.35	3-0	9	0	0	0	0	13.1	6	5	2	12	13

Instagram: UIBaseball



Twitter: @UIBaseball



# **STARTING LINEUPS BY GAME**

Date	Opp.	c	1B	2B	3B	SS	LF	CF	RF	DH/P
2/17	at USF	Cropley	Adams	Boe	Hoeg	McCoy	Whelan	Jenkins	Neustrom	Guzzo
2/18	at USF	Cropley	Adams	Boe	Crowl	McCoy	Whelan	Norman	Neustrom	Guzzo
2/19	at USF	Cropley	Adams	Boe	Crowl	McCoy	Whelan	Jenkins	Neustrom	Farley
2/22	Loras	Cropley	Adams	Boe	Hoeg	McCoy	Whelan	Norman	Neustrom	,
2/24	vs. Ala. St	. Cropley	Adams	Boe	Hoeg	McCoy	Whelan	Jenkins	Neustrom	Guzzo
2/25	vs. Ala. St		Adams	Boe	Crowl	McCoy	Whelan	Norman	Neustrom	Guzzo
2/26	vs. More. St	t. Cropley	Adams	Boe	Hoeg	McCoy	Whelan	Neustrom	Woods	Fricke
3/3	vs. Hawai'i	Cropley	Adams	Boe	Hoeg	McCoy	Whelan	Norman	Neustrom	Fricke
3/4	vs. ORU	Cropley	Adams	Boe	Hoeg	McCoy	Whelan	Norman	Neustrom	Fricke
3/5	at Minn.	Guzzo	Adams	Boe	Hoeg	McCoy	Whelan	Norman	Neustrom	Judkins
3/7	N. Illinois	Cropley	Adams	Boe	Hoeg	McCoy	Whelan	Norman	Neustrom	Judkins
3/10	vs. Villanova		Adams	Boe	Hoeg	McCoy	Whelan	Norman	Neustrom	Judkins
3/11	vs. Bucknell	Cropley	Adams	Boe	Hoeg	McCoy	Whelan	Norman	Neustrom	Judkins
3/12	vs. Lehigh-1	Cropley	Adams	Boe	Hoeg	McCoy	Whelan	Norman	Neustrom	Farley
3/13	vs. Lehigh-2	Cropley	Adams	Boe	Hoeg	McCoy	Whelan	Norman	Neustrom	Judkins
3/17	at K-State	Cropley	Adams	Boe	Hoeg	McCoy	Whelan	Norman	Neustrom	Judkins
3/18	at K-State	Cropley	Adams	Boe	Crowl	McCoy	Whelan	Norman	Neustrom	Judkins
3/19	at K-State	Cropley	Adams	Boe	Hoeg	Crowl	Whelan	Norman	Neustrom	Fricke
3/22	Bradley	Cropley	Adams	Boe	Hoeg	McCoy	Whelan	Norman	Neustrom	Guzzo
3/24	Purdue	Cropley	Adams	Boe	Hoeg	McCoy	Whelan	Norman	Neustrom	Judkins
3/25	Purdue	Cropley	Adams	Boe	Hoeg	McCoy	Whelan	Norman	Neustrom	Judkins
3/26	Purdue	Cropley	Adams	Whelan	Hoeg	McCoy	Norman	Jenkins	Neustrom	Judkins
3/28	Grand View	Guzzo	Adams	Whelan	Hoeg	McCoy	Farley	Norman	Neustrom	Judkins
3/31	UNLV	Cropley	Adams	Boe	Hoeg	McCoy	Whelan	Norman	Neustrom	Farley
4/1	UNLV	Cropley	Adams	Boe	Hoeg	McCoy	Whelan	Norman	Neustrom	Judkins
4/1	UNLV	Cropley	Adams	Boe	Crowl	McCoy	Whelan	Norman	Neustrom	Farley
4/4	SD State	Cropley	Adams	Boe	Hoeg	McCoy	Whelan	Norman	Neustrom	Farley
4/7	at NW	Cropley	Adams	Boe	Hoeg	McCoy	Whelan	Norman	Neustrom	Guzzo
4/8	at NW	Cropley	Adams	Boe	Hoeg	McCoy	Whelan	Norman	Neustrom	Guzzo
4/9	at NW	Cropley	Adams	Boe	Woods	McCoy	Whelan	Norman	Neustrom	Hoeg
4/11	W. Illinois	Cropley	Adams	Boe	Hoeg	McCoy	Whelan	Norman	Neustrom	Guzzo
4/14	at Nebraska	a Cropley	Adams	Boe	Hoeg	McCoy	Whelan	Norman	Neustrom	Guzzo
4/15	at Nebraska	a Cropley	Adams	Boe	Hoeg	McCoy	Whelan	Norman	Neustrom	Guzzo
4/16	at Nebraska	a Cropley	Adams	Boe	Hoeg	McCoy	Whelan	Norman	Neustrom	Guzzo
4/19	at Bradley	y Cropley	Adams	Boe	Hoeg	McCoy	Whelan	Norman	Neustrom	
4/21	Rutgers	Cropley	Adams	Boe	Hoeg	McCoy	Whelan	Norman	Neustrom	Guzzo
4/22	Rutgers	Cropley	Adams	Boe	Hoeg	McCoy	Whelan	Norman	Neustrom	Guzzo
4/23	Rutgers	Cropley	Adams	Boe	Hoeg	McCoy	Whelan	Norman	Neustrom	Guzzo
4/25	Milwaukee	Guzzo	Adams	Boe	Hoeg	McCoy	Cropley	Jenkins	Neustrom	Farley

# **PINCH-HITTING BREAKDOWN**

Player	Avg.	AB-H-RBI	2B-3B-HR	BB-HBP-SO
Kyle Crowl	.000	7-0-0	0-0-0	0-0-1
Luke Farley	.556	10-5-1	1-0-0	2-0-3
Zach Fricke	.000	9-0-0	0-0-0	0-0-4
Austin Guzzo	.000	3-0-0	0-0-0	2-0-1
Matt Hoeg	.500	2-1-1	0-0-0	0-0-0
Justin Jenkins	1.000	1-1-0	0-0-0	0-0-0
Grant Judkins	.500	2-1-0	0-0-0	1-1-0
Mason McCoy	.000	1-0-0	0-0-0	0-0-1
Corbin Woods	.250	4-1-0	0-0-0	0-0-1

# **STARTING LINEUPS - BATTING ORDER**

- 1. Whelan (29), Cropley (6), Norman (3), McCoy (1)
- 2. McCoy (37), Whelan (1), Adams (1)
- 3. Neustrom (21), Adams (18)
- 4. Adams (20), Neustrom (18), Hoeg (1)
- Norman (19), Judkins (5), Whelan (5), Guzzo (3), Fricke (3), Hoeg (2), Farley (1), Cropley (1)
- Cropley (17), Hoeg (11), Guzzo (5), Farley (2), Whelan (1), Fricke (1), Norman (1), Crowl (1)
- Guzzo (10), Norman (7), Judkins (6), Crowl (4), Hoeg (4), Farley (4), Whelan (2), Cronley (2)
- Hoeg (15), Cropley (11), Boe (7), Norman (1), Judkins (1), Guzzo (1), Crowl (1), Woods (1), Jenkins (1)
- Boe (30), Jenkins (4), B. Norman (3), Woods (1), Hoeg (1)

# **CAREER MULTI-HIT GAMES**

Player	2015	2016	2017	Total
Jake Adams			19	19
Mitchell Boe		2	5	7
Tyler Cropley			6	6
Zach Daniels		4		4
Luke Farley		2		2
Zach Fricke			1	1
Austin Guzzo	2	6	3	11
Matt Hoeg			9	9
Grant Judkins			2	2
Mason McCoy		17	16	33
Robert Neustrom		12	20	32
Ben Norman			10	10
Chris Whelan			15	15
Corbin Woods		2		2

# **CAREER MULTI-RBI GAMES**

Player	2015	2016	2017	Total
Jake Adams			11	11
Mitchell Boe			4	4
Tyler Cropley			6	6
Kyle Crowl			1	1
Zach Daniels		1		1
Luke Farley		3		3
Austin Guzzo	1	6	1	8
Matt Hoeg			6	6
Justin Jenkins			1	1
Grant Judkins			2	2
Mason McCoy		7	3	10
Robert Neustrom		5	9	14
Ben Norman			5	5
Chris Whelan			5	5

# **HITTING/ON-BASE STREAKS**

Player	Hitting	Career	On-Base	Career
Jake Adams	1	10	8	13
Mitchell Boe	1	8	1	14
Tyler Cropley	1	7	1	8
Kyle Crowl		1		1
Zach Daniels		5		5
Luke Farley		3		6
Zach Fricke		2	1	2
Matt Hoeg		8		12
Austin Guzzo	1	5	1	11
Justin Jenkins	1	1	1	3
Grant Judkins		3	2	4
Mason McCoy	13	15	13	13
Robert Neustrom	13	13	13	13
Ben Norman		5		11
Corbin Woods		2		3
Chris Whelan	7	7	14	14

Instagram: UIBaseball



II 📝

# **STARTING PITCHERS**

Nick Gallagher   2/17   at USF   ND   7.0   5   1   1   1   4   82   4-0   4-9	Pitcher	Date	Opp.	Dec.	IP	Н	R	ER	ВВ	SO	NP	Score	Final
Shane Ritter         1/19         at USF         L         1.0         2         3         3         2         1         23         0-3         0-6           Grant Judkins         2/22         Loras College         W         3.0         1         0         0         1         4         46         5-0         8-1           Nick Gallagher         2/24         vs. Alabama St.         L         3.0         7         4         4         2         2         7         103         6-2         9-2           Cole McDonald         2/26         vs. Morehead St. ND         4.0         7         3         3         2         3         75         6-3         14-7           Nick Gallagher         3/2         vs. Hawai'i         W         8.0         7         3         3         3         4         85         4-2         7-5           Drake Robison         3/5         at Minnesota         L         5.0         4         3         3         4         85         4-2         7-5           Drake Robison         3/10         vs. Villanova         L         5.0         8         5         5         2         5         6         5 <td>Nick Gallagher</td> <td>2/17</td> <td>at USF</td> <td>ND</td> <td>7.0</td> <td>5</td> <td>1</td> <td>1</td> <td>1</td> <td>4</td> <td>82</td> <td>4-0</td> <td>4-9</td>	Nick Gallagher	2/17	at USF	ND	7.0	5	1	1	1	4	82	4-0	4-9
Grant Judkins	C.J. Eldred	2/18	at USF	ND	6.0	3	1	1	0	4	70	2-1	4-2
Nick Gallagher   2/24   vs. Alabama St. W   7.0   7   2   2   2   2   7   103   6-2   9-2	Shane Ritter	2/19	at USF	L	1.0	2	3	3	2	1	23	0-3	0-6
Cole McDonald   2/25   vs. Alabama 5t.	Grant Judkins	2/22	Loras College	W	3.0	1	0	0	1	4	46	5-0	8-1
Drake Robison   2/26   vs. Morehead St. ND   4.0   7   3   3   2   3   75   6-3   14-7     Nick Gallagher   3/3   vs. Hawai'i   W   8.0   7   3   3   0   8   107   6-3   7-6     Cole McDonald   3/4   vs. Oral Roberts   W   5.0   4   3   3   3   4   85   4-2   7-5     Drake Robison   3/5   at Minnesota   L   3.2   5   4   4   4   4   3   75   3-4   3-6     Grant Judkins   3/7   N. Illiinois   ND   3.0   5   5   5   2   5   66   2   5-2   12-8     Nick Gallagher   3/10   vs. Villanova   L   5.0   8   5   5   1   7   83   0-5   1-10     Cole McDonald   3/11   vs. Bucknell   L   6.1   5   3   3   3   2   5     1-1   1-7     Drake Robison   3/12-1   vs. Lehigh   W   6.0   6   5   5   5   0   9   94   13-5   15-7     Grant Judkins   3/12-2   vs. Lehigh   ND   4.0   3   1   1   1   5   69   1-1   8-3     Kole McDonald   3/18   at K-State   ND   5.0   8   4   4   0   5   64   7-4   12-11     Grant Judkins   3/22   Bradley   ND   3.0   1   1   1   1   3   46   12-1   12-1     Drake Robison   3/19   at K-State   ND   5.0   8   4   4   0   5   64   7-4   12-11     Grant Judkins   3/22   Bradley   ND   3.0   1   1   1   1   3   46   12-1   12-1     Nick Gallagher   3/24   Purdue   ND   5.0   5   0   0   2   4   75   0-0   0-2     Grant Judkins   3/26   Purdue   ND   2.2   1   1   1   0   3   77   0-1   5-1     Cole McDonald   3/26   Purdue   ND   2.2   1   1   1   1   2   2   2   51   1-1   7-2     Grant Judkins   3/28   Grand View   ND   2.0   3   3   2   1   3   45   0-3   6-5     Nick Gallagher   3/31   UNLV   W   7.0   3   0   0   0   0   6   97   1-0   3-0     Ryan Erickson   4/4   UNLV   ND   6.2   5   3   1   4   4   4   91   2-3   6-5     Cole McDonald   4/1   UNLV   ND   4.0   6   2   2   1   4   65   5-4   5-7     Cole McDonald   4/1   W. Illinois   ND   3.0   5   3   2   2   1   56   2-5   5-7     Cole McDonald   4/16   at Nebraska   ND   3.0   5   3   2   2   2   1   62   0-3   6-8     Drake Robison   4/19   at Bradley   ND   3.0   5   3   2   2   2   1   62   0-3   6-8     Ryan Erickson   4/19   at Robiss	Nick Gallagher	2/24	vs. Alabama St.	W	7.0	7	2	2	2	7	103	6-2	9-2
Nick Gallagher 3/3 vs. Hawaii W 8.0 7 3 3 3 0 8 107 6-3 7-6 Cole McDonald 3/4 vs. Oral Roberts W 5.0 4 3 3 3 3 4 85 4-2 7-5 Drake Robison 3/5 at Minnesota L 3.2 5 4 4 4 4 3 75 3-4 3-6 Grant Judkins 3/7 N. Illinois ND 3.0 5 5 5 2 5 62 5-2 12-8 Nick Gallagher 3/10 vs. Villanova L 5.0 8 5 5 5 1 7 7 83 0-5 1-10 Cole McDonald 3/11 vs. Bucknell L 6.1 5 3 3 3 2 5 1-1 1-1 7-7 Drake Robison 3/12-1 vs. Lehigh W 6.0 6 5 5 5 0 9 9 94 13-5 15-7 Grant Judkins 3/12-2 vs. Lehigh ND 4.0 3 1 1 1 1 5 69 1-1 8-3 Ryan Erickson 3/17 at K-State L 5.2 7 2 2 1 1 4 86 0-2 0-3 Cole McDonald 3/18 at K-State ND 5.0 4 1 1 1 2 4 83 2-1 4-5 Drake Robison 3/19 at K-State ND 5.0 8 4 4 4 0 5 5 64 7-4 12-11 Nick Gallagher 3/24 Purdue ND 5.0 5 0 0 2 4 75 0-0 0-2 Ryan Erickson 3/25 Purdue ND 5.0 5 0 0 2 4 75 0-0 0-2 Ryan Erickson 3/26 Purdue ND 2.2 1 1 1 1 2 2 2 51 1-1 7-2 Grant Judkins 3/28 Grand View ND 2.0 3 3 2 1 3 45 0-3 6-5 Cole McDonald 4/1 UNLV ND 6.2 5 3 1 1 4 4 9 1 2-3 6-5 Cole McDonald 4/1 UNLV ND 6.2 5 3 1 1 4 4 9 1 2-3 6-5 Cole McDonald 4/1 UNLV ND 6.2 5 3 1 1 4 4 9 1 2-3 6-5 Cole McDonald 4/1 UNLV ND 6.0 6 2 2 2 1 1 4 65 3-2 7-6 Drake Robison 4/4 SD State ND 3.0 3 5 3 2 1 5 5 0 0 0 2 5 5 101 5-0 4-2 Ryan Erickson 4/1 UNLV ND 6.2 5 3 1 1 4 4 9 1 2-3 6-5 Cole McDonald 4/1 UNLV ND 6.2 5 3 1 1 4 4 9 1 2-3 6-5 Cole McDonald 4/1 UNLV ND 6.0 6 2 2 2 1 1 4 65 3-2 7-6 Drake Robison 4/4 SD State ND 3.0 3 5 3 2 1 5 5 6 2-5 5-7 Cole McDonald 4/1 UNLV ND 6.0 6 2 2 2 1 1 4 65 5-4 5-7 Elijah Wood 4/11 Willinois ND 3.0 5 3 2 2 2 5 100 5-3 5-3 Cole McDonald 4/1 At Newstern ND 3.0 6 4 4 4 1 4 5 5 5 5 2 5 5 5 5 5 5 5 5 5 5 5 5 5 5	Cole McDonald	2/25	vs. Alabama St.	L	3.0	7	4	4	2	4	76	4-0	3-4
Cole McDonald         3/4         vs. Oral Roberts         W         5.0         4         3         3         3         4         85         4-2         7-5           Drake Robison         3/5         at Minnesota         L         3.2         5         4         4         4         3         75         3-4         3-6           Grant Judkins         3/7         N. Illinois         ND         3.0         5         5         5         2         5         62         5-2         12-8           Nick Gallagher         3/10         vs. Villanova         L         5.0         8         5         5         1         7         83         0-5         1-10           Ole McDonald         3/11         vs. Lehigh         W         6.0         6         5         5         0         9         94         13-5         15-7           Grant Judkins         3/12-2         vs. Lehigh         ND         4.0         3         1         1         1         5         69         1-1         8-3           Ryan Erickson         3/19         at K-State         ND         5.0         4         1         1         2         4         83	Drake Robison	2/26	vs. Morehead St	.ND	4.0	7	3	3	2	3	75	6-3	14-7
Drake Robison         3/5         at Minnesota         L         3.2         5         4         4         4         3         75         3-4         3-6           Grant Judkins         3/7         N. Illinois         ND         3.0         5         5         5         2         5         62         5-2         12-8           Nick Gallagher         3/10         vs. Villanova         L         5.0         8         5         5         1         7         83         0-5         1-10           Cole McDonald         3/11         vs. Lehigh         W         6.0         6         5         5         0         9         94         13-5         15-7           Grant Judkins         3/12-2         vs. Lehigh         ND         4.0         3         1         1         5         69         9         94         13-5         15-7           Grant Judkins         3/12-2         vs. Lehigh         ND         4.0         3         1         1         1         5         69         9         94         13-1         18-3           Ryan Erickson         3/17         at K-State         ND         5.0         4         1         1<	Nick Gallagher	3/3	vs. Hawai'i	W	8.0	7	3	3	0	8	107	6-3	7-6
Grant Judkins 3/7 N. Illinois ND 3.0 5 5 5 5 2 5 62 5-2 12-8 Nick Gallagher 3/10 vs. Villanova L 5.0 8 5 5 5 1 7 7 83 0-5 1-10 Cole McDonald 3/11 vs. Bucknell L 6.1 5 3 3 3 2 5 1-1 1-7 Drake Robison 3/12-1 vs. Lehigh W 6.0 6 5 5 5 0 9 9 94 13-5 15-7 Grant Judkins 3/12-2 vs. Lehigh ND 4.0 3 1 1 1 1 5 69 1-1 8-3 Ryan Erickson 3/17 at K-State L 5.2 7 2 2 2 1 1 4 86 0-2 0-3 Cole McDonald 3/18 at K-State ND 5.0 4 1 1 1 2 4 83 2-1 4-5 Drake Robison 3/19 at K-State ND 5.0 8 4 4 4 0 5 6 64 7-4 12-11 Grant Judkins 3/22 Bradley ND 3.0 1 1 1 1 2 4 83 2-1 4-5 Drake Robison 3/19 at K-State ND 5.0 8 4 4 4 0 5 6 64 7-4 12-11 Grant Judkins 3/22 Bradley ND 3.0 1 1 1 1 1 3 46 12-1 12-1 Nick Gallagher 3/24 Purdue ND 5.0 5 0 0 2 4 75 0-0 0-2 Grant Judkins 3/28 Grand View ND 2.2 1 1 1 1 2 2 2 51 1-1 7-2 Grant Judkins 3/28 Grand View ND 2.0 3 3 2 2 1 3 45 0-3 6-5 Nick Gallagher 3/31 UNLV W 7.0 3 0 0 0 6 6 97 1-0 3-0 Ryan Erickson 4/1 UNLV ND 6.2 5 3 1 1 4 4 91 2-3 6-5 Drake Robison 4/4 SD State ND 2.0 0 1 1 1 3 1 3 3 0-1 4-3 Nick Gallagher 4/7 at N'western ND 3.0 3 5 3 2 1 5 6 2-5 5-7 Cole McDonald 4/1 W. Illinois ND 3.0 2 0 0 1 2 48 1-0 4-1 Nick Gallagher 4/1 W. Illinois ND 3.0 2 0 0 1 2 48 1-0 4-1 Nick Gallagher 4/1 W. Illinois ND 3.0 5 3 5 2 79 3-5 7-6 Ryan Erickson 4/1 W. Illinois ND 3.0 5 3 2 2 2 1 62 0-3 6-8 Ryan Erickson 4/1 W. Illinois ND 3.0 5 3 2 2 2 1 62 0-3 6-8 Ryan Erickson 4/1 W. Illinois ND 3.0 5 2 2 2 4 4 113 8-2 8-3 Ryan Erickson 4/1 Rugers L 6.0 6 4 1 1 2 3 97 7 1-4 3-5 Cole McDonald 4/1 Rugers L 6.0 6 4 1 1 2 3 97 7 1-4 3-5 Cole McDonald 4/1 Rugers L 6.0 6 4 1 1 2 3 97 7 1-4 3-5 Cole McDonald 4/1 Rugers L 6.0 6 4 1 1 2 3 97 7 1-4 3-5	Cole McDonald	3/4	vs. Oral Roberts	W	5.0	4	3	3	3	4	85	4-2	7-5
Nick Gallagher   3/10	Drake Robison	3/5	at Minnesota	L	3.2	5	4	4	4	3	75	3-4	3-6
Cole McDonald         3/11         vs. Bucknell         L         6.1         5         3         3         2         5          1-1         1-7           Drake Robison         3/12-1         vs. Lehigh         W         6.0         6         5         5         0         9         94         13-5         15-7           Grant Judkins         3/12-2         vs. Lehigh         ND         4.0         3         1         1         1         5         69         1-1         8-3           Ryan Erickson         3/17         at K-State         L         5.2         7         2         2         1         4         86         0-2         0-3           Cole McDonald         3/18         at K-State         ND         5.0         4         1         1         2         4         83         2-1         4-5         12-1         1         4         86         0-2         0-3           Drake Robison         3/19         at K-State         ND         5.0         4         1         1         2         4         83         2-1         1-2-1         1         1         1         1         1         0         5	Grant Judkins	3/7	N. Illinois	ND	3.0	5	5	5	2	5	62	5-2	12-8
Drake Robison   3/12-1 vs. Lehigh   W   6.0   6   5   5   0   9   94   13-5   15-7	Nick Gallagher	3/10	vs. Villanova	L	5.0	8	5	5	1	7	83	0-5	1-10
Grant Judkins         3/12-2         Vs. Lehigh         ND         4.0         3         1         1         5         69         1-1         8-3           Ryan Erickson         3/17         at K-State         L         5.2         7         2         2         1         4         86         0-2         0-3           Gole McDonald         3/18         at K-State         ND         5.0         4         1         1         2         4         83         2-1         4-5           Drake Robison         3/19         at K-State         ND         5.0         8         4         4         0         5         64         7-4         12-11           Grant Judkins         3/22         Bradley         ND         3.0         1         1         1         1         3         46         12-11         12-1           Grant Judkins         3/22         Bradley         ND         3.0         1         1         1         1         3         46         12-11         12-1           Grant Judkins         3/22         Purdue         ND         4.2         6         1         1         1         0         3         77 <td< td=""><td>Cole McDonald</td><td>3/11</td><td>vs. Bucknell</td><td>L</td><td>6.1</td><td>5</td><td>3</td><td>3</td><td>2</td><td>5</td><td></td><td>1-1</td><td>1-7</td></td<>	Cole McDonald	3/11	vs. Bucknell	L	6.1	5	3	3	2	5		1-1	1-7
Ryan Erickson         3/17         at K-State         L         5.2         7         2         2         1         4         86         0-2         0-3           Cole McDonald         3/18         at K-State         ND         5.0         4         1         1         2         4         83         2-1         4-5           Drake Robison         3/19         at K-State         ND         5.0         8         4         4         0         5         64         7-4         12-11           Grant Judkins         3/22         Pardley         ND         5.0         8         4         4         0         5         64         7-4         12-11           Grant Judkins         3/22         Purdue         ND         5.0         5         0         0         2         4         75         0-0         0-2           Ryan Erickson         3/25         Purdue         ND         4.2         6         1         1         0         3         77         0-1         5-1         7-2           Grant Judkins         3/28         Grand View         ND         2.0         3         3         2         1         3         4 <td>Drake Robison</td> <td>3/12-1</td> <td>vs. Lehigh</td> <td>W</td> <td>6.0</td> <td>6</td> <td>5</td> <td>5</td> <td>0</td> <td>9</td> <td>94</td> <td>13-5</td> <td>15-7</td>	Drake Robison	3/12-1	vs. Lehigh	W	6.0	6	5	5	0	9	94	13-5	15-7
Cole McDonald         3/18         at K-State         ND         5.0         4         1         1         2         4         83         2-1         4-5           Drake Robison         3/19         at K-State         ND         5.0         8         4         4         0         5         64         7-4         12-11           Grant Judkins         3/22         Bradley         ND         5.0         5         0         0         2         4         75         0-0         0-2           Kyan Erickson         3/25         Purdue         ND         5.0         5         0         0         2         4         75         0-0         0-2           Gole McDonald         3/26         Purdue         ND         2.2         1         1         1         0         3         77         0-1         5-1           Gole McDonald         3/26         Furdue         ND         2.0         3         3         2         1         3         45         0-3         6-5           Nick Gallagher         3/31         UNLV         W         7.0         3         0         0         0         6         97         1-0	Grant Judkins	3/12-2	vs. Lehigh	ND	4.0	3	1	1	1	5	69	1-1	8-3
Drake Robison         3/19         at K-State         ND         5.0         8         4         4         0         5         64         7-4         12-11           Grant Judkins         3/22         Bradley         ND         3.0         1         1         1         1         3         46         12-1         12-11           Nick Gallagher         3/24         Purdue         ND         5.0         5         0         0         2         4         75         0-0         0-2           Ryan Erickson         3/25         Purdue         ND         4.2         6         1         1         0         3         77         0-1         5-1           Cole McDonald         3/26         Purdue         ND         2.2         1         1         1         2         2         51         1-1         7-2           Grant Judkins         3/28         Grand View         ND         2.2         1         1         1         2         2         51         1-1         7-2           Grant Judkins         3/28         Grand View         ND         2.0         3         3         2         1         3         4         4	Ryan Erickson	3/17	at K-State	L	5.2	7	2	2	1	4	86	0-2	0-3
Grant Judkins         3/22         Bradley         ND         3.0         1         1         1         1         3         46         12-1         12-1           Nick Gallagher         3/24         Purdue         ND         5.0         5         0         0         2         4         75         0-0         0-2           Ryan Erickson         3/25         Purdue         ND         4.2         6         1         1         0         3         77         0-1         5-1           Cole McDonald         3/26         Purdue         ND         2.2         1         1         1         2         2         51         1-1         7-2           Grant Judkins         3/28         Grand View         ND         2.0         3         3         2         1         3         45         0-3         6-5           Kick Gallagher         3/31         UNLV         W         7.0         3         0         0         0         6         97         1-0         3-0           Ryan Erickson         4/1         UNLV         ND         4.0         6         2         2         1         4         4         91         2-3<	Cole McDonald	3/18	at K-State	ND	5.0	4	1	1	2	4	83	2-1	4-5
Nick Gallagher         3/24         Purdue         ND         5.0         5         0         0         2         4         75         0-0         0-2           Ryan Erickson         3/25         Purdue         ND         4.2         6         1         1         0         3         77         0-1         5-1           Cole McDonald         3/26         Purdue         ND         2.2         1         1         1         2         2         51         1-1         7-2           Grant Judkins         3/28         Grand View         ND         2.0         3         3         2         1         3         45         0-3         6-5           Nick Gallagher         3/31         UNLV         W         7.0         3         0         0         0         6         97         1-0         3-0           Nick Gallagher         4/1         UNLV         ND         4.0         6         2         2         1         4         4         91         2-3         6-5           Cole McDonald         4/4         SD State         ND         2.0         0         1         1         3         1         33         0 <td>Drake Robison</td> <td>3/19</td> <td>at K-State</td> <td>ND</td> <td>5.0</td> <td>8</td> <td>4</td> <td>4</td> <td>0</td> <td>5</td> <td>64</td> <td>7-4</td> <td>12-11</td>	Drake Robison	3/19	at K-State	ND	5.0	8	4	4	0	5	64	7-4	12-11
Ryan Erickson         3/25         Purdue         ND         4.2         6         1         1         0         3         77         0-1         5-1           Cole McDonald         3/26         Purdue         ND         2.2         1         1         1         2         2         51         1-1         7-2           Grant Judkins         3/28         Grand View         ND         2.0         3         3         2         1         3         45         0-3         6-5           Nick Gallagher         3/31         UNLV         ND         6.2         5         3         1         4         4         91         2-3         6-5           Cole McDonald         4/1         UNLV         ND         6.0         6         2         2         1         4         4         91         2-3         6-5           Cole McDonald         4/4         SD State         ND         2.0         0         1         1         3         1         33         0-1         4-3           Nick Gallagher         4/7         at N'western         ND         3.0         3         5         3         2         10         5	Grant Judkins	3/22	Bradley	ND	3.0	1	1	1	1	3	46	12-1	12-1
Cole McDonald         3/26         Purdue         ND         2.2         1         1         1         2         2         51         1-1         7-2           Grant Judkins         3/28         Grand View         ND         2.0         3         3         2         1         3         45         0-3         6-5           Nick Gallagher         3/31         UNLV         ND         6.2         5         3         1         4         91         2-3         6-5           Nick Gallagher         3/1         UNLV         ND         6.2         5         3         1         4         4         91         2-3         6-5           Drake Robison         4/4         SD State         ND         2.0         0         1         1         3         1         33         0-1         4-3           Nick Gallagher         4/7         at N'western         W         7.0         3         0         0         2         5         101         5-0         14-2           Ryan Erickson         4/8         at N'western         ND         3.0         3         5         3         2         1         56         2-5         5-7	Nick Gallagher	3/24	Purdue	ND	5.0	5	0	0	2	4	75	0-0	0-2
Grant Judkins         3/28         Grand View         ND         2.0         3         3         2         1         3         45         0-3         6-5           Nick Gallagher         3/31         UNLV         W         7.0         3         0         0         0         6         97         1-0         3-0           Ryan Erickson         4/1         UNLV         ND         6.2         5         3         1         4         4         91         2-3         6-5           Cole McDonald         4/1         UNLV         ND         4.0         6         2         2         1         4         65         3-2         7-6           Drake Robison         4/4         SD State         ND         2.0         0         1         1         3         1         33         0-1         4-3           Ryan Erickson         4/8         at N'western         ND         3.0         3         5         3         2         1         56         2-5         5-7           Cole McDonald         4/9         at N'western         ND         3.0         2         0         0         1         2         48         1-0 <t< td=""><td>Ryan Erickson</td><td>3/25</td><td>Purdue</td><td>ND</td><td>4.2</td><td>6</td><td>1</td><td>1</td><td>0</td><td>3</td><td>77</td><td>0-1</td><td>5-1</td></t<>	Ryan Erickson	3/25	Purdue	ND	4.2	6	1	1	0	3	77	0-1	5-1
Nick Gallagher   3/31   UNLV   W   7.0   3   0   0   0   6   97   1-0   3-0     Ryan Erickson   4/1   UNLV   ND   6.2   5   3   1   4   4   91   2-3   6-5     Cole McDonald   4/1   UNLV   ND   4.0   6   2   2   1   4   65   3-2   7-6     Drake Robison   4/4   SD State   ND   2.0   0   1   1   3   1   33   0-1   4-3     Nick Gallagher   4/7   at N'western   ND   3.0   3   5   3   2   1   56   2-5   5-7     Cole McDonald   4/9   at N'western   ND   3.0   3   5   3   2   1   56   2-5   5-7     Elijah Wood   4/11   W. Illinois   ND   3.0   2   0   0   1   2   48   1-0   4-1     Nick Gallagher   4/14   at Nebraska   ND   3.1   4   5   3   5   2   79   3-5   7-6     Ryan Erickson   4/15   at Nebraska   W   6.0   6   3   2   2   2   5   100   5-3   5-3     Cole McDonald   4/16   at Nebraska   W   6.0   6   3   2   2   2   5   100   5-3   5-3     Cole McDonald   4/16   at Nebraska   ND   3.0   5   3   2   2   2   4   4   4   1   4   4     Drake Robison   4/19   at Bradley   ND   4.0   4   1   1   2   3   97   1-4   3-5     Cole McDonald   4/23   Rutgers   L   6.0   6   4   1   2   3   97   1-4   3-5     Cole McDonald   4/23   Rutgers   L   6.0   6   4   1   2   3   97   1-4   3-5     Cole McDonald   4/23   Rutgers   L   6.0   6   4   1   2   3   97   1-4   3-5     Cole McDonald   4/23   Rutgers   L   6.0   6   4   1   2   3   3   97   1-4   3-5     Cole McDonald   4/23   Rutgers   L   6.0   6   4   4   4   4   4   4   4   4   4	Cole McDonald	3/26	Purdue	ND	2.2	1	1	1	2	2	51	1-1	7-2
Ryan Erickson         4/1         UNLV         ND         6.2         5         3         1         4         4         91         2-3         6-5           Cole McDonald         4/1         UNLV         ND         4.0         6         2         2         1         4         65         3-2         7-6           Drake Robison         4/4         SD State         ND         2.0         0         1         1         3         1         33         0-1         4-3           Nick Gallagher         4/7         at N'western         ND         3.0         3         5         3         2         1         56         2-5         5-7           Gole McDonald         4/9         at N'western         ND         3.0         6         4         4         1         4         56         2-5         5-7           Gole McDonald         4/9         at Nebraska         ND         3.0         2         0         0         1         2         48         1-0         4-1           Nick Gallagher         4/14         at Nebraska         ND         3.1         4         5         3         5         2         79         3-5	Grant Judkins	3/28	Grand View	ND	2.0	3	3	2	1	3	45	0-3	6-5
Cole McDonald         4/1         UNLV         ND         4.0         6         2         2         1         4         65         3-2         7-6           Drake Robison         4/4         SD State         ND         2.0         0         1         1         3         1         33         0-1         4-3           Nick Gallagher         4/7         at N'western         W         7.0         3         0         0         2         5         101         5-0         14-2           Ryan Erickson         4/8         at N'western         ND         3.0         3         5         3         2         1         56         2-5         5-7           Cole McDonald         4/9         at N'western         ND         3.0         6         4         4         1         4         56         5-4         5-7           Elijah Wood         4/11         Willinois         ND         3.0         2         0         0         1         2         48         1-0         4-1           Nick Gallagher         4/14         at Nebraska         ND         3.1         4         5         3         5         2         79         3-5<	Nick Gallagher	3/31	UNLV	W	7.0	3	0	0	0	6	97	1-0	3-0
Drake Robison         4/4         SD State         ND         2.0         0         1         1         3         1         33         0-1         4-3           Nick Gallagher         4/7         at N'western         W         7.0         3         0         0         2         5         101         5-0         14-2           Ryan Erickson         4/8         at N'western         ND         3.0         3         5         3         2         1         56         2-5         5-7           Cole McDonald         4/9         at N'western         ND         3.0         6         4         4         1         4         56         5-4         5-7           Ryan Erickson         4/11         will Illinois         ND         3.0         2         0         0         1         2         48         1-0         4-1           Nick Gallagher         4/14         at Nebraska         ND         3.1         4         5         3         5         2         279         3-5         7-6           Ryan Erickson         4/15         at Nebraska         ND         3.0         5         3         2         2         5         100	Ryan Erickson	4/1	UNLV	ND	6.2	5	3	1	4	4	91	2-3	6-5
Nick Gallagher         4/7         at N'western         W         7.0         3         0         0         2         5         101         5-0         14-2           Ryan Erickson         4/8         at N'western         ND         3.0         3         5         3         2         1         56         2-5         5-7           Cole McDonald         4/9         at N'western         ND         3.0         6         4         4         1         4         56         5-4         5-7           Elijah Wood         4/11         W. Illinois         ND         3.0         2         0         0         1         2         48         1-0         4-1           Nick Gallagher         4/14         at Nebraska         ND         3.1         4         5         3         5         2         79         3-5         7-6           Ryan Erickson         4/15         at Nebraska         ND         3.0         5         3         2         2         5         100         5-3         5-3         5-3         5-3         5-3         5-3         5-3         5-3         5-3         5-3         5-3         5-3         5-3         5-3	Cole McDonald	4/1	UNLV	ND	4.0	6	2	2	1	4	65	3-2	7-6
Ryan Erickson         4/8         4 N'western         ND         3.0         3         5         3         2         1         56         2-5         5-7           Cole McDonald         4/9         at N'western         ND         3.0         6         4         4         1         4         56         5-4         5-7           Elijah Wood         4/11         W. Illinois         ND         3.0         2         0         0         1         2         48         1-0         4-1           Nick Gallagher         4/14         at Nebraska         ND         3.1         4         5         3         5         2         79         3-5         7-6           Ryan Erickson         4/15         at Nebraska         ND         3.0         5         3         2         2         5         100         5-3         5-	Drake Robison	4/4	SD State	ND	2.0	0	1	1	3	1	33	0-1	4-3
Cole McDonald         4/9         at N'western         ND         3.0         6         4         4         1         4         56         5-4         5-7           Elijah Wood         4/11         W. Illinois         ND         3.0         2         0         0         1         2         48         1-0         4-1           Nick Gallagher         4/14         at Nebraska         ND         3.1         4         5         3         5         2         79         3-5         7-6           Ryan Erickson         4/15         at Nebraska         W         6.0         6         3         2         2         5         100         5-3         5-3           Cole McDonald         4/16         at Nebraska         ND         3.0         5         3         2         2         1         62         0-3         6-8           Drake Robison         4/19         at Bradley         ND         4.0         4         1         1         2         3         66         0-1         4-6           Nick Gallagher         4/21         Rutgers         W         6.0         5         2         2         4         4         113	Nick Gallagher	4/7	at N'western	W	7.0	3	0	0	2	5	101	5-0	14-2
Elijah Wood         4/11         W. Illinois         ND         3.0         2         0         0         1         2         48         1-0         4-1           Nick Gallagher         4/14         at Nebraska         ND         3.1         4         5         3         5         2         79         3-5         7-6           Ryan Erickson         4/15         at Nebraska         W         6.0         6         3         2         2         5         100         5-3         5-3           Cole McDonald         4/16         at Nebraska         ND         3.0         5         3         2         2         1         62         0-3         6-8           Drake Robison         4/19         at Bradley         ND         4.0         4         1         1         2         3         66         0-1         4-6           Nick Gallagher         4/21         Rutgers         W         6.0         5         2         2         4         4         113         8-2         8-3           Ryan Erickson         4/23         Rutgers         L         2.0         2         4         4         4         2         42         0	Ryan Erickson	4/8	at N'western	ND	3.0	3	5	3	2	1	56	2-5	
Nick Gallagher         4/14         at Nebraska         ND         3.1         4         5         3         5         2         79         3-5         7-6           Ryan Erickson         4/15         at Nebraska         W         6.0         6         3         2         2         5         100         5-3         5-3           Cole McDonald         4/16         at Nebraska         ND         3.0         5         3         2         2         1         62         0-3         6-8           Drake Robison         4/19         at Bradley         ND         4.0         4         1         1         2         3         66         0-1         4-6           Nick Gallagher         4/21         Rutgers         W         6.0         5         2         2         4         4         113         8-2         8-3           Ryan Erickson         4/22         Rutgers         L         2.0         2         4         4         1         2         3         97         1-4         3-5           Cole McDonald         4/23         Rutgers         L         2.0         2         4         4         4         2         42 <td>Cole McDonald</td> <td>4/9</td> <td>at N'western</td> <td>ND</td> <td>3.0</td> <td>6</td> <td>4</td> <td>4</td> <td>1</td> <td>4</td> <td>56</td> <td>5-4</td> <td>5-7</td>	Cole McDonald	4/9	at N'western	ND	3.0	6	4	4	1	4	56	5-4	5-7
Ryan Erickson         4/15         at Nebraska         W         6.0         6         3         2         2         5         100         5-3         5-3           Cole McDonald         4/16         at Nebraska         ND         3.0         5         3         2         2         1         62         0-3         6-8           Drake Robison         4/19         at Bradley         ND         4.0         4         1         1         2         3         66         0-1         4-6           Nick Gallagher         4/21         Rutgers         W         6.0         5         2         2         4         4         113         8-2         8-3           Ryan Erickson         4/22         Rutgers         L         6.0         6         4         1         2         3         97         1-4         3-5           Cole McDonald         4/23         Rutgers         L         2.0         2         4         4         4         2         42         0-3         5-13	Elijah Wood	4/11	W. Illinois	ND	3.0	2	0	0	1	2	48	1-0	4-1
Cole McDonald Robison         4/16 4/18 at Nebraska Prake Robison         ND 4/19 4/18 at Bradley         ND 4/10 4/19 4/19 at Bradley         ND 4/10 4/19 4/1	Nick Gallagher	4/14		ND	3.1	4	5	3	5	2	79	3-5	7-6
Drake Robison         4/19         at Bradley         ND         4.0         4         1         1         2         3         66         0-1         4-6           Nick Gallagher         4/21         Rutgers         W         6.0         5         2         2         4         4         113         8-2         8-3           Ryan Erickson         4/22         Rutgers         L         6.0         6         4         1         2         3         97         1-4         3-5           Cole McDonald         4/23         Rutgers         L         2.0         2         4         4         4         2         42         0-3         5-13	Ryan Erickson	4/15	at Nebraska	W	6.0	6	3	2	2	5	100	5-3	5-3
Nick Gallagher         4/21         Rutgers         W         6.0         5         2         2         4         4         113         8-2         8-3           Ryan Erickson         4/22         Rutgers         L         6.0         6         4         1         2         3         97         1-4         3-5           Cole McDonald         4/23         Rutgers         L         2.0         2         4         4         4         2         42         0-3         5-13	Cole McDonald	4/16	at Nebraska	ND	3.0	5	3	2	2	1	62	0-3	6-8
Ryan Erickson 4/22 Rutgers L 6.0 6 4 1 2 3 97 1-4 3-5 Cole McDonald 4/23 Rutgers L 2.0 2 4 4 4 2 2 42 0-3 5-13	Drake Robison	4/19	at Bradley	ND	4.0	4	1	1	2	3	66	0-1	4-6
Cole McDonald 4/23 Rutgers L 2.0 2 4 4 4 2 42 0-3 5-13	Nick Gallagher	4/21	Rutgers	W	6.0	5	2	2	4	4	113	8-2	
			Rutgers	L	6.0	6	4	1	2	-		1-4	
Elijah Wood 4/25 Milwaukee ND 2.0 4 2 2 0 2 31 2-2 4-3	Cole McDonald	4/23	Rutgers	L	2.0	2	4	4	4		42	0-3	
	Elijah Wood	4/25	Milwaukee	ND	2.0	4	2	2	0	2	31	2-2	4-3

# **STARTING PITCHER RECORDS**

Pitcher	2017	Career
Nick Allgeyer		0-0
C.J. Eldred		3-8
Ryan Erickson	1-2	1-3
Nick Gallagher	5-1	6-3
Grant Judkins	1-0	1-0
Cole McDonald	2-3	6-3
Shane Ritter	0-1	0-1
Drake Robison	1-1	1-1
Eliiah Wood	0-0	0-0

# **STARTING PITCHER STATS**

Pitcher	Starts	IP	W-L	R-ER	BB-K	ERA	B/AVG.
C.J. Eldred	1	6.0	0-0	1-1	0-4	1.50	.150
Ryan Erickson	6	32.0	1-2	18-10	11-20	2.81	.277
Nick Gallagher	*	55.1	5-1	18-16	17-47	2.60	.233
Grant Judkins	5	15.0	1-0	10-9	6-20	5.40	.220
Cole McDonald	9	34.0	1-3	25-24	19-30	6.35	.310
Shane Ritter	1	1.0	0-1	3-3	2-1	27.00	.500
Drake Robison	6	24.2	1-1	18-18	11-24	6.57	.306
Elijah Wood	2	5.0	0-0	2-2	1-4	3.60	.316
TOTALS	39	173.0	9-8	95-83	67-150	4.32	.268

# **RUN SUPPORT**

		Starts	Total Runs	Avg.
C.J. Eldred	<b>High:</b> 4, at South Florida, 2/18/1		4	4.0
Ryan Erickson	<b>High:</b> 6, vs. UNLV, 4/1/17 <b>Low:</b> 0, at K-State, 3/17/17	6	24	4.0
Nick Gallaghe	r High: 14 at Northwestern, 4/7/1 Low: 0, vs. Purdue, 3/24/17	<b>9</b> 17	53	5.9
Grant Judkins	<b>High:</b> 12, 2X, last vs. Bradley, 3/. <b>Low:</b> 6 vs. Grand View, 3/28/17	<b>5</b> 22/17	46	9.2
Cole McDonal	d High: 7, 3X, last vs. UNLV, 4/1/17 Low: 1, vs. Bucknell, 3/11/17	<b>9</b> 7	45	5.0
Shane Ritter	<b>High:</b> 0. at South Florida, 2/19 <b>Low:</b> 0, at South Florida, 2/19	1	0	0.0
Drake Robisor	<b>High:</b> 15 vs. Lehigh, 3/12/17 <b>Low:</b> 3 vs. Minnesota, 3/5/17	6	52	8.7
Elijah Wood	<b>High:</b> 4, 2X, last vs. Milwaukee, <b>Low:</b> 4, 2X, last vs. Milwaukee, 4		8	4.0

Instagram: UIBaseball



Twitter: @UIBaseball



# **BULLPEN STATISTICS**

Pitcher	W-L-S	App.	ERA	IP	Н	R	ER	BB	K	B/Avg.
Zach Daniels	6-2-1	17	4.08	35.1	36	16	16	15	37	.279
Ryan Erickson	0-0-1	4	5.14	7.0	9	4	4	4	7	.310
Grant Judkins	0-0-0	4	16.62	4.1	14	8	8	2	1	.583
Grant Leonard	0-0-0	2	4.50	2.0	3	1	1	1	0	.375
Sammy Lizarraga	0-0-0	7	4.76	11.1	16	7	6	5	11	.327
Josh Martsching	1-0-3	16	2.28	23.2	18	10	6	7	30	.212
Cole McDonald	1-0-0	1	3.00	3.0	2	1	1	0	4	.200
Nick Nelsen	0-3-0	16	8.15	17.2	22	18	16	7	15	.314
Sam Norman	0-0-0	3	0.00	2.2	3	3	0	1	3	.300
Shane Ritter	2-1-4	15	2.91	21.2	20	7	7	12	23	.253
Drake Robison	2-1-0	8	4.80	15.0	19	8	8	5	16	.317
Kyle Shimp	3-0-0	9	1.35	13.1	6	5	2	12	13	.133
Elijah Wood	0-0-0	8	3.45	15.2	18	7	6	4	7	.290
TOTALS	15-7-9		4.22	172.2	186	95	81	75	167	.282

# **BULLPEN STATISTICS**

Opponent	Date	W-L-S	Pitchers	Inn.	Н	R-ER	BB-SO
at South Florida	a 2/17	0-1-0	Daniels, Martsching, Nelsen	1.0	6	8-4	3-0
at South Florida	a 2/18	1-0-0	McDonald	3.0	2	1-1	0-4
at South Florida	a 2/19	0-0-0	Erickson, Robison, Judkins	7.0	8	3-3	5-8
Loras College	2/22	0-0-0	Shimp, Nelsen, Lizarraga, Ritter, Daniels	6.0	2	1-1	4-11
vs. Alabama St.	2/24	0-0-0	Erickson	2.0	1	0-0	1-1
vs. Alabama St.	2/25	0-0-0	Martsching, Nelson	6.0	1	0-0	2-4
vs. Morehead S	t. 2/26	1-0-0	Ritter, Lizarraga, Daniels	5.0	6	4-3	2-2
vs. Hawai'i	3/3	0-0-0	Daniels	1.0	4	3-3	1-1
vs. Oral Roberts	3/4	0-0-1	Martsching, Erickson	4.0	3	2-2	0-4
at Minnesota	3/5	0-0-0	Daniels, Shimp, Nelsen	4.0	4	2-2	3-3
Northern Illinoi	is 3/7	1-0-1	Wood, Ritter, Martsching	6.0	3	3-3	2-9
vs. Villanova	3/10	0-0-0	Shimp, Nelsen, Norman, Leonard	4.0	5	5-2	4-4
vs. Bucknell	3/11	0-0-0	Erickson, Martsching, Nelsen, Wood	2.2	8	4-4	2-0
vs. Lehigh-1	3/12	0-0-0	Lizarraga	3.0	5	2-2	0-5
vs. Lehigh-2	3/12	1-0-0	Ritter, Daniels	5.0	5	2-2	3-5
at K-State	3/17	0-0-0	Nelsen, Norman, Martsching	2.1	2	1-1	2-3
at K-State	3/18	0-1-0	Wood, Daniels, Nelsen, Ritter	4.2	5	4-3	4-1
at K-State	3/19	1-0-1	Judkins, Lizarraga, Martsching, Shimp, Ritter	5.0	10	7-7	4-4
Bradley	3/22	1-0-0	Wood, Daniels, Ritter, Nelsen, Norman, Shimp	6.0	3	0-0	2-10
Purdue	3/24	0-1-0	Martsching, Robison, Nelsen	4.0	2	2-2	2-8
Purdue	3/25	1-0-1	Daniels, Ritter	4.1	2	0-0	2-4
Purdue	3/26	1-0-0	Robison, Martsching, Shimp, Ritter	6.1	6	1-1	2-8
Grand View	3/28	1-0-0	Wood, Nelsen, Daniels	7.0	4	2-1	0-3
UNLV	3/31	0-0-1	Martsching	2.0	0	0-0	1-1
UNLV	4/1	1-0-0	Daniels	2.1	3	2-2	0-2
UNLV	4/1	1-0-0	Wood, Robison, Shimp, Ritter	5.0	7	4-1	4-3
South Dakota S	t. 4/4	1-0-1	Wood, Daniels, Shimp, Martsching	7.0	5	2-2	1-3
at N'western	4/7	0-0-0	Nelsen	2.0	5	2-2	0-1
at N'western	4/8	0-1-0	Daniels, Shimp	5.0	5	2-2	1-3
at N'western	4/9	0-1-0	Martsching, Ritter, Robison	5.0	5	2-2	2-3
W. Illinois	4/11	1-0-1	Judkins, Robison, Ritter	6.0	8	1-1	2-5
at Nebraska	4/14	1-0-0	Daniels, Nelsen, Martsching	6.2	6	1-1	3-8
at Nebraska	4/15	0-0-1	Ritter	3.0	3	0-0	2-1
at Nebraska	4/16	0-1-0	Wood, Nelsen, Martsching, Daniels	5.0	7	5-5	1-3
at Bradley	4/19	0-1-0	Lizarraga, Judkins, Nelsen, Ritter	4.0	8	5-4	1-5
Rutgers	4/21	0-0-1	Daniels	3.0	4	1-1	1-3
Rutgers	4/22	0-0-0	Martsching	3.0	4	1-1	1-2
Rutgers	4/23	0-0-0	Robison, Nelsen, Lizarraga, Ritter	7.0	14	9-9	2-3
Milwaukee	4/25	1-0-0	Lizarraga, Martsching, Leonard, Daniels, Robison	7.0	5	1-1	2-10

# **SAVE OPPORTUNITIES**

Pitcher	2017	Career		
Nick Allgeyer		3/3		
Zach Daniels	1/2	6/8		
Ryan Erickson	1/1	2/2		
Josh Martsching	3/4	8/9		
Shane Ritter	4/4	4/4		

# **INHERITED RUNNERS**

Pitcher	2017	Caree
Nick Allgeyer		14/3
Zach Daniels	20/8	35/11
C.J. Eldred		2/1
Ryan Erickson	2/2	39/17
Nick Gallagher		11/1
Grant Judkins	2/0	2/0
Grant Leonard	0/0	0/0
Sammy Lizarraga	3/3	6/4
Josh Martsching	15/7	41/19
Cole McDonald	0/0	0/0
Nick Nelsen	15/4	15/4
Sam Norman	3/1	3/1
Shane Ritter	13/6	15/8
Drake Robison	7/1	7/1
Kyle Shimp	5/0	5/0
Elijah Wood	5/3	5/3







# **2017 IOWA BASEBALL OVERALL STATISTICS**

Record: 24-15 Home: 13-3 Away: 5-9 Neutral: 6-3 B1G: 6-6

Player	avg	gp-gs	ab	r	h	2b	3b	hr	rbi	tb	slg%	bb	hp	so	gdp	ob%	sf	sh	sb-att	ро	а	e i	fld%
44 Neustrom, Robert	.358	39-39	165	24	59	13	1	4	40	86	.521	8	2	16	5	.392	1	0	6-9	72	5	0	1.000
35 Adams, Jake	.344	39-39	154	32	53	11	0	15	48	109	.708	18	4	30	4	.424	1	0	3-3	337	31	5	.987
1 McCoy, Mason	.338	39-38	157	36	53	13	2	2	19	76	.484	19	2	12	4	.413	1	1	4-7	82	133	5	.977
28 Whelan, Chris	.326	38-38	135	26	44	7	0	4	17	63	.467	22	6	24	2	.439	1	2	5-7	45	7	3	.945
9 Norman, Ben	.289	37-34	128	21	37	7	0	1	13	47	.367	15	5	17	0	.385	0	1	13-16	62	4	2	.971
3 Hoeg, Matt	.267	38-34	120	18	32	8	1	3	22	51	.425	13	1	29	3	.338	2	0	0-3	15	56	3	.959
5 Cropley, Tyler	.233	39-37	129	24	30	6	1	5	21	53	.411	13	3	28	0	.317	0	5	2-4	287	26	3	.991
4 Boe, Mitchell	.225	39-37	120	18	27	5	1	0	15	34	.283	18	1	15	0	.326	2	3	3-4	54	107	3	.982
8 Farley, Luke	.226	19-7	31	2	7	1	0	0	1	8	.258	6	1	16	0	.368	0	0	1-2	0	0	0	.000
20 Guzzo, Austin	.220	26-19	59	13	13	0	0	2	8	19	.322	15	1	17	1	.387	0	2	3-4	27	1	0	1.000
7 Judkins, Grant	.220	17-12	41	3	9	0	0	0	5	9	.220	9	3	10	2	.396	0	0	0-2	1	0	0	1.000
6 Jenkins, Justin	.211	25-5	19	4	4	2	0	0	3	6	.316	3	3	6	0	.385	1	0	1-1	18	2	0	1.000
14 Woods, Corbin	.167	14-2	12	7	2	0	0	0	0	2	.167	1	0	3	0	.231	0	0	0-0	1	2	0	1.000
16 Fricke, Zach	.160	14-4	25	3	4	2	0	0	3	6	.240	4	0	10	0	.267	1	0	0-0	9	0	0	1.000
23 Crowl, Kyle	.033	17-6	30	1	1	0	0	1	3	4	.133	1	1	12	1	.094	0	0	0-0	4	13	1	.944
2 Daniels, Zach	.000	1-0	0	0	0	0	0	0	0	0	.000	0	0	0	0	.000	0	0	0-0	3	3	0	1.000
Totals	.283	39	1325	232	375	75	6	37	218	573	.432	165	33	245	22	.374	10	14	41-62	1037	438	34	.977
Opponents	.275	39	1310	190	360	59	14	21	175	510	.389	142	28	317	36	.356	7	25	26-39	1013	373	35	.975

LOB - Team (303), Opp (285). DPs turned - Team (45), Opp (32). CI - Team (0), Opp (1). IBB - Team (4), Adams 3, B. Norman 1, Opp (2). Picked off - B. Norman 2, Whelan 2, McCoy 1, Judkins 1, Boe 1, Fricke 1.

# (All games Sorted by Earned run avg)

Player	era	w-l	app gs	c c	sho	sv	ip	h	r	er	bb	so	2b	3b	hr	b/avg	wp	hp	bk s	sfa :	<u>sha</u>
30 Gallagher, Nick	2.60	5-1	9 9	(	0/1	0	55.1	47	18	16	17	47	5	0	3	.233	2	1	0	0	4
41 Erickson, Ryan	3.23	1-2	10 6	(	0/0	1	39.0	42	22	14	15	27	9	1	3	.284	4	1	2	1	5
42 Robison, Drake	5.90	3-2	14 6		0/0	0	39.2	49	26	26	16	40	12	2	4	.310	4	2	0	2	2
32 Norman, Sam	0.00	0-0	3 (	(	0/0	0	2.2	3	3	0	1	3	1	0	0	.300	1	0	0	1	1
45 Shimp, Kyle	1.35	3-0	9 (	(	0/0	0	13.1	6	5	2	12	13	0	0	0	.133	1	0	0	0	1
33 Eldred, CJ.	1.50	0-0	1 1	. (	0/0	0	6.0	3	1	1	0	4	0	1	0	.150	0	0	0	0	0
17 Martsching, Josh	2.28	1-0	16 (	(	0/1	3	23.2	18	10	6	7	30	5	1	0	.212	0	4	0	0	1
26 Wood, Elijah	3.48	0-0	10 2	. (	0/0	0	20.2	24	9	8	5	11	4	1	1	.296	3	2	1	0	1
18 Ritter, Shane	3.97	2-2	16 1	. (	0/0	4	22.2	22	10	10	14	24	5	2	1	.265	1	3	0	1	1
2 Daniels, Zach	4.08	6-2	17 (	(	0/0	1	35.1	36	16	16	15	37	3	1	3	.279	3	3	0	1	2
43 Leonard, Grant	4.50	0-0	2 (	(	0/0	0	2.0	3	1	1	1	0	1	1	0	.375	0	0	0	0	0
29 Lizarraga, Sammy	4.76	0-0	7 (	(	0/0	0	11.1	16	7	6	5	11	3	0	1	.327	2	0	0	0	0
11 McDonald, Cole	6.08	2-3	10 9	(	0/0	0	37.0	42	26	25	19	34	6	1	2	.302	3	4	0	0	4
7 Judkins, Grant	7.91	1-0	9 5	(	0/0	0	19.1	27	18	17	8	21	4	1	3	.325	3	5	1	0	0
12 Nelsen, Nick	8.15	0-3	16 (	(	0/0	0	17.2	22	18	16	7	15	1	2	0	.314	2	3	0	1	3
Totals	4.27	24-15	39 39	) (	1/1	9	345.2	360	190	164	142	317	59	14	21	.275	29	28	4	7	25
Opponents	5.60	15-24	39 39	) (	3/3	7	337.2	375	232	210	165	245	75	6	37	.283	31	33	4	10	14

PB - Team (10), Cropley 6, Guzzo 2, Fricke 2, Opp (7). Pickoffs - Team (5), Robison 2, Martsching 1, Daniels 1, Cropley 1, Opp (8). SBA/ATT - Cropley (22-34), Daniels (4-6), McDonald (3-6), Nelsen (5-6), Gallagher (2-5), Judkins (3-3), Guzzo (2-3), Erickson (3-3), Martsching (2-2), Shimp (1-2), Robison (1-2), Fricke (2-2), Lizarraga (2-2), Ritter (0-1), Wood (0-1).

25

Instagram: UIBaseball

733

Twitter: @UIBaseball

# 2017 IOWA BASEBALL B1G-ONLY STATISTICS

Record: 6-6 Home: 3-3 Away: 3-3 B1G: 6-6

Player	avg	gp-gs	ab	r	h	2b	3b	hr	rbi	tb	slg%	bb	hp	so g	gdp	ob%	sf	sh	sb-att	ро	а	e fld%
1 McCoy, Mason	.420	12-12	50	13	21	4	1	1	4	30	.600	6	1	4	1	.491	0	0	1-3	30	43	2 .973
35 Adams, Jake	.413	12-12	46	10	19	7	0	3	12	35	.761	9	0	5	1	.500	1	0	1-1	102	13	0 1.000
28 Whelan, Chris	.375	12-12	48	8	18	3	0	3	8	30	.625	5	1	9	0	.444	0	1	1-3	11	2	0 1.000
44 Neustrom, Robert	.333	12-12	51	8	17	6	1	1	11	28	.549	2	0	5	3	.358	0	0	1-1	20	1	0 1.000
5 Cropley, Tyler	.289	12-12	45	9	13	1	1	3	8	25	.556	3	2	7	0	.360	0	0	0-1	87	11	1 .990
3 Hoeg, Matt	.273	12-12	44	6	12	2	0	2	12	20	.455	3	0	7	2	.313	1	0	0-2	6	20	2 .929
9 Norman, Ben	.214	12-12	42	7	9	1	0	0	4	10	.238	7	3	5	0	.365	0	1	3-6	20	3	0 1.000
4 Boe, Mitchell	.189	12-11	37	2	7	0	0	0	2	7	.189	4	1	4	0	.286	0	0	1-2	23	36	1 .983
7 Judkins, Grant	.333	5-3	12	1	4	0	0	0	2	4	.333	2	1	2	0	.467	0	0	0-0	0	0	0 .000
14 Woods, Corbin	.250	5-1	4	2	1	0	0	0	0	1	.250	0	0	1	0	.250	0	0	0-0	0	2	0 1.000
6 Jenkins, Justin	.250	8-1	4	1	1	0	0	0	2	1	.250	0	0	3	0	.200	1	0	1-1	6	0	0 1.000
20 Guzzo, Austin	.231	9-8	26	3	6	0	0	0	2	6	.231	3	0	6	0	.310	0	2	1-2	0	0	0 .000
8 Farley, Luke	.200	5-0	5	0	1	1	0	0	1	2	.400	1	0	3	0	.333	0	0	0-0	0	0	0 .000
16 Fricke, Zach	.000	2-0	3	0	0	0	0	0	0	0	.000	0	0	2	0	.000	0	0	0-0	3	0	0 1.000
23 Crowl, Kyle	.000	3-0	2	0	0	0	0	0	0	0	.000	0	0	1	0	.000	0	0	0-0	0	1	0 1.000
2 Daniels, Zach	.000	1-0	0	0	0	0	0	0	0	0	.000	0	0	0	0	.000	0	0	0-0	1	0	0 1.000
Totals	.308	12	419	70	129	25	3	13	68	199	.475	45	9	64	7	.384	3	4	10-22	318	150	10 .979
Opponents	.290	12	397	58	115	20	4	1	51	146	.368	47	12	87	14	.380	2	12	10-16	318	130	12 .974

LOB - Team (92), Opp (94). DPs turned - Team (17), Opp (12). IBB - Team (1), Adams 1, Opp (1). Picked off - B. Norman 1, Whelan 1.

# (B1G games only Sorted by Earned run avg)

Player	era	w-l	арр д	s c	g	sho	sv	ip	h	r	er	bb	so	2b	3b	hr	b/avg	wp	hp	bk:	sfa	<u>sha</u>
30 Gallagher, Nick	2.11	2-0	4 4	4	0	0/0	0	21.1	17	7	5	13	15	3	0	0	.221	2	0	0	0	1
2 Daniels, Zach	3.00	1-1	5 (	)	0	0/0	1	12.0	15	4	4	5	12	2	0	0	.319	1	3	0	0	0
41 Erickson, Ryan	3.20	1-1	4 4	4	0	0/0	0	19.2	21	13	7	6	12	6	0	0	.280	0	1	1	0	5
45 Shimp, Kyle	0.00	1-0	2 (	)	0	0/0	0	4.1	2	0	0	2	6	0	0	0	.154	0	0	0	0	1
29 Lizarraga, Sammy	0.00	0-0	1 (	)	0	0/0	0	3.0	3	0	0	0	1	1	0	0	.273	0	0	0	0	0
18 Ritter, Shane	0.93	0-1	5 (	)	0	0/0	2	9.2	9	1	1	3	7	1	1	0	.265	1	2	0	0	0
17 Martsching, Josh	2.79	1-0	6	)	0	0/0	0	9.2	7	3	3	3	14	1	1	0	.219	0	2	0	0	1
26 Wood, Elijah	6.00	0-0	1 (	)	0	0/0	0	3.0	3	2	2	1	1	0	0	0	.273	0	0	0	0	1
11 McDonald, Cole	9.28	0-1	4 4	4	0	0/0	0	10.2	14	12	11	9	9	2	0	0	.350	1	3	0	0	2
12 Nelsen, Nick	11.05	0-1	5 (	)	0	0/0	0	7.1	13	9	9	2	7	1	1	0	.382	1	1	0	1	0
42 Robison, Drake	11.81	0-1	4 (	)	0	0/0	0	5.1	11	7	7	3	3	3	1	1	.478	0	0	0	1	1
Totals	4.16	6-6	12 1	2	0	0/0	3	106.0	115	58	49	47	87	20	4	1	.290	6	12	1	2	12
Opponents	5.60	6-6	12 1	2	0	1/1	3	106.0	129	70	66	45	64	25	3	13	.308	9	9	2	3	4

PB - Team (4), Cropley 4. Pickoffs - Team (1), Martsching 1, Opp (2). SBA/ATT - Cropley (10-16), Gallagher (1-3), McDonald (1-2), Shimp (1-2), Robison (1-2), Daniels (2-2), Nelsen (2-2), Erickson (2-2), Ritter (0-1).

Twitter: @UIBaseball Instagram: UIBaseball

# **2017 IOWA BASEBALL GAME SUMMARY**

Score by inning IOWA Opponents	j <b>s 1</b> 34 19	1 26	31 1	<b>4 5</b> 4 28 1 24	6 23 24 18 25		9 I 10 8	<b>EX</b> 2 1
Scoree	cord when Over Conferer On-Conferer Home gam Away gam Neutral s Day gam Night gam vs Left star s Right star 1-Run gam 5+Run gam 5+Run gam 5-Run gam 6-9 ru 10+ ru onent 0-2 ru 10+ ru onent 0-1 ru onent 0-2 ru 10+ ru onent 0-2 ru 0-10+ ru onent 0-2 ru	rall creation rall creation rall creation rall creation rate rate rate rate rate rate rate rate	24-15 6-6 18-9 13-3 5-9 6-3 18-12 6-3 7-5 17-10 8-3 9-5 2-1 1-3 0-5 7-9 11-1 6-0 9-1 8-4 6-8 1-2		Oppoi	After  After  After  After  Hit 0 I 1 2+ I 1  Mac  Op. mac  Out-hit by	6 lea tra 7 lea tra 7 lea tra 1 6 lea tra 1 6 lea 1	ading ailing tied ading ailing tied ading ailing tied runs e run runs e run HRs errors errors errors errors errors errors errors errors enent enent
Record when to	op. scores fi eam scores 1 2 0-2 0-0		11-10 4 4-3	5 2-3	6 2-1	7 5-0	8 3-0	) 1·
Record when o			4 0-1	5 3-2	6 3-4	7 2-2	8 1-1	
Record when let Inn. 1 W-L 11-3 1	eading afte 2 3 3-4 20-3	e <b>r:</b> 4 17-2	5 17-3	6 18-3	7 18-2	8 19-1		<b>DEFICI</b> Trailed
Record when tr Inn. 1 W-L 4-3	railing afte 2 3 1-6 3-7	e <b>r:</b> 4 3-10	5 6-7	6 1-10	7 1-11	8 1-14		Trailed 2 Trailed 2 Trailed 3
Record when ti Inn. 1 W-L 9-9 7	<b>ed after:</b> 2 3 7-5 1-5	4 4-3	5 1-5	6 5-2	7 5-2	8 4-0		Trailed ( Trailed 2 Trailed 2

Current winning streak: 1 Longest winning streak: 8 Longest losing streak: 2

Home attendance : 9623 ( 15 dates avg = 641 ) Away attendance : 36139 ( 23 dates avg = 1571 ) Total attendance: 45762 ( 38 dates avg = 1204 )

# **DEFICITS OVERCOME**

1-0

0-1

Total

232 190

18-3

1-10 5-2 18-2

5-2 19-1

1-14 4-0 10-8

5-4

9-3

15-9 7-5

2-1

10-6

11-7

8-5 5-3

18-2 5-11

1-2

10+

6-0

10+

1-2

9-6 5-3

Trailed 1-0 after 1 inning at South Florida (2/18)	Won, 4-2
Trailed 2-0 after 2.5 innings vs. Alabama State (2/24)	Won, 9-2
Trailed 3-0 after 1.5 innings vs. Morehead State (2/26)	Won, 14-7
Trailed 1-0 after .5 inning vs. Hawai'i (3/3)	Won, 7-6
Trailed 6-5 after 4.5 innings vs. Northern Illinois (3/7)	Won, 12-8
Trailed 2-1 after 2.5 innings vs. Bucknell (3/11)	Lost, 7-1
Trailed 1-0 through 4 innings at Kansas State (3/18)	Lost, 5-4 (10)
Trailed 1-0 through 5.5 innings vs. Purdue (3/25)	Won, 5-1
Trailed 3-0 through 2.5 innings vs. Grand View (3/28)	Won, 6-5
*Trailed 5-3 through 8.5 innings vs. UNLV (4/1)	Won, 6-5
Trailed 6-4 through 7.5 innings vs. UNLV (4/1)	Won, 7-6
Trailed 3-2 through 6.5 innings vs. South Dakota State (4/4)	Won, 4-3
Trailed 5-2 through 3, 5-3 through 4 innings vs. N'western (4/8)	Lost, 5-7
Trailed 6-3 through 5 innings at Nebraska (4/14)	Won, 7-6 (10)
Trailed 1-0 through 3 innings at Nebraska (4/15)	Won, 5-3
Trailed 5-4 through 7 innings at Nebraska (4/16)	Lost, 6-8
Trailed 1-0 through 4 innings at Bradley (4/19)	Lost, 4-6
Trailed 1-0 through 1.5 innings vs. Rutgers (4/21)	Won, 8-3
* Trailed 1-0 through .5 innings vs. Milwaukee (4/25)	Won, 4-3

<sup>\*</sup> Walkoff wins





# **2017 IOWA BASEBALL HITTING STATS**

Date	Opponent	ab	r	h	rbi	2b	3b	hr	tb	bb	ibb	sb	cs	hbp	sac	sf	gdp	k	ро	а	е	lob	avg
Feb 17	at South Florida	31	4	7	4	1	1	0	10	5	0	1	1	0	0	0	2	13	24	12	3	5	.226
Feb 18	at South Florida	34	4	6	4	1	0	3	16	2	0	2	0	0	0	0	0	16	27	11	0	5	.200
Feb 19	at South Florida	30	0	4	0	0	0	0	4	4	0	0	0	0	0	0	1	10	24	9	1	7	.179
Feb 22	LORAS COLLEGE	33	8	8	8	0	1	0	10	6	0	1	1	1	0	0	1	6	27	4	2	8	.195
Feb 24	vs Alabama State	37	9	15	9	4	0	2	25	7	0	0	0	0	0	0	0	5	27	13	0	11	.242
Feb 25	vs Alabama State	32	3	6	3	1	0	1	10	6	0	2	0	0	0	0	0	6	27	8	0	8	.234
Feb 26	vs Morehead State	32	14	10	11	5	0	0	15	9	0	3	0	2	1	1	1	1	27	16	1	7	.245
Mar 03	vs Hawaii	38	7	17	6	4	0	2	27	0	0	3	1	0	0	0	0	5	27	13	1	7	.273
Mar 04	vs Oral Roberts	35	7	10	7	1	0	3	20	4	0	0	1	1	0	0	1	7	27	15	0	6	.275
Mar 05	at Minnesota	29	3	4	3	0	0	1	7	5	0	2	0	0	0	0	1	5	24	12	0	4	.263
Mar 07	NORTHERN ILLINOIS	38	12	15	11	2	0	0	17	6	0	0	0	2	1	0	0	8	27	3	1	11	.276
Mar 10	vs Villanova	31	1	5	1	1	0	0	6	3	0	0	0	1	0	1	0	10	27	9	2	8	.268
Mar 11	vs Bucknell	31	1	9	1	1	0	0	10	7	0	0	2	4	1	1	0	6	27	13	0	16	.269
Mar 12	vs Lehigh	35	15	12	14	4	0	1	19	9	0	1	1	3	0	1	1	3	27	7	0	9	.275
Mar 12	vs Lehigh	40	8	18	7	3	0	0	21	4	0	2	2	0	3	1	1	9	27	10	0	13	.289
Mar 17	at Kansas State	33	0	8	0	0	0	0	8	2	0	0	0	0	0	0	3	5	24	11	0	8	.286
Mar 18	at Kansas State	33	4	4	3	0	0	1	7	4	0	0	0	0	1	0	0	4	29	14	1	4	.276
Mar 19	at Kansas State	40	12	12	12	2	0	3	23	6	1	0	0	2	1	0	0	8	30	16	1	8	.278
Mar 22	BRADLEY	35	12	10	12	1	0	2	17	7	0	1	0	2	0	0	0	7	27	6	1	8	.278
*Mar 24	PURDUE	33	0	8	0	0	1	0	10	4	0	1	2	0	0	0	0	6	27	11	0	10	.276
*Mar 25	PURDUE	31	5	15	5	3	0	0	18	0	0	2	0	2	1	2	0	2	27	10	0	7	.286
*Mar 26	PURDUE	30	7	10	7	3	1	0	15	4	0	0	2	0	1	0	0	5	27	15	1	4	.287
Mar 28	GRAND VIEW	32	6	8	6	1	0	2	15	3	1	1	0	0	0	0	0	4	27	12	2	5	.286
Mar 31	UNLV	29	3	6	3	3	1	0	11	4	1	0	0	0	1	0	0	7	27	10	1	7	.283
Apr 01	UNLV	34	6	8	6	3	0	1	14	3	0	1	0	0	0	0	0	3	27	11	1	5	.281
Apr 01	UNLV	36	7	12	5	5	0	0	17	3	0	3	0	0	1	0	2	3	27	10	3	9	.283
Apr 04	SOUTH DAKOTA STAT	32	4	8	4	2	0	1	13	4	0	2	0	0	0	0	0	10	27	12	0	8	.282
*Apr 07	at Northwestern	36	14	13	13	5	0	1	21	12	0	1	2	1	1	0	1	10	27	13	0	9	.285
*Apr 08	at Northwestern	36	5	10	5	1	0	2	17	4	1	2	0	0	0	0	1	6	24	12	1	8	.285
*Apr 09	at Northwestern	37	5	11	5	1	0	2	18	4	0	2	1	1	0	0	0	5	24	12	0	10	.285
Apr 11	WESTERN ILLINOIS	27	4	7	4	2	0	0	9	2	0	2	0	2	0	2	1	4	27	12	0	5	.285
*Apr 14	at Nebraska	40	7	13	7	0	0	3	22	2	0	1	1	2	1	0	1	5	30	10	2	8	.286
*Apr 15	at Nebraska	37	5	10	5	5	0	0	15	5	0	0	0	1	0	0	0	4	27	14	1	11	.286
*Apr 16	at Nebraska	38	6	11	6	3	0	0	14	2	0	0	0	0	0	0	1	4	24	12	1	7	.286
Apr 19	at Bradley	38	4	10	2	1	0	0	11	2	0	4	0	1	0	0	0	6	24	9	1	10	.285
*Apr 21	RUTGERS	31	8	12	7	2	1	2	22	2	0	1	2	1	0	1	1	3	27	11	0	3	.288
*Apr 22	RUTGERS	36	3	10	3	1	0	2	17	3	0	0	1	0	0	0	2	8	27	15	3	9	.287
*Apr 23	RUTGERS	34	5	6	5	1	0	1	10	3	0	0	1	1	0	0	0	6	27	15	1	6	.284
Apr 25	MILWAUKEE	31	4	7	4	2	0	1	12	3	0	0	0	3	0	0	0	10	27	10	2	9	.283
Totals		1325	232	375	218	75	6	37	573	165	4	41	21	33	14	10	22	245	1037	438	34	303	.283





# **2017 IOWA BASEBALL PITCHING SUMMARY**

Date	Opponent	ip	h	r	er	bb	so	2b	3b	hr	wp	bk	hbp	dp	ibb	score	w-l	sv	era
Feb 17	at South Florida	8.0	11	9	5	4	4	2	1	0	0	0	1	2	0	4-9	0-1	0	5.62
Feb 18	at South Florida	9.0	5	2	2	0	8	0	1	1	0	0	1	2	0	4-2	1-1	0	3.71
Feb 19	at South Florida	8.0	10	6	6	7	9	1	0	1	0	1	0	1	0	0-6	1-2	0	4.68
Feb 22	LORAS COLLEGE	9.0	3	1	1	5	15	2	0	0	1	0	0	0	0	8-1	2-2	0	3.71
Feb 24	vs Alabama State	9.0	8	2	2	3	8	1	0	0	0	0	0	2	0	9-2	3-2	0	3.35
Feb 25	vs Alabama State	9.0	8	4	4	4	8	0	0	1	1	0	1	1	0	3-4	3-3	0	3.46
Feb 26	vs Morehead State	9.0	13	7	6	4	5	4	1	0	1	0	2	1	0	14-7	4-3	0	3.84
Mar 03	vs Hawaii	9.0	11	6	6	1	9	0	0	1	0	0	0	1	0	7-6	5-3	0	4.11
Mar 04	vs Oral Roberts	9.0	7	5	5	3	8	1	0	1	0	0	0	0	0	7-5	6-3	1	4.22
Mar 05	at Minnesota	8.0	9	6	6	7	6	1	0	1	2	0	0	1	0	3-6	6-4	1	4.45
Mar 07	NORTHERN ILLINOIS	9.0	8	8	8	4	14	0	0	1	3	0	0	0	0	12-8	7-4	2	4.78
Mar 10	vs Villanova	9.0	13	10	7	5	11	2	1	2	0	0	1	0	0	1-10	7-5	2	4.97
Mar 11	vs Bucknell	9.0	13	7	7	4	5	2	3	0	1	0	2	3	0	1-7	7-6	2	5.13
Mar 12	vs Lehigh	9.0	11	7	7	0	14	1	0	1	2	0	0	0	0	15-7	8-6	2	5.27
Mar 12	vs Lehigh	9.0	8	3	3	4	10	2	0	0	1	0	2	0	0	8-3	9-6	2	5.11
Mar 17	at Kansas State	8.0	9	3	3	3	7	1	0	0	5	0	0	0	0	0-3	9-7	2	5.01
Mar 18	at Kansas State	9.2	9	5	4	6	5	3	1	0	0	0	1	3	0	4-5	9-8	2	4.93
Mar 19	at Kansas State	10.0	18	11	11	4	9	4	1	4	0	0	0	1	0	12-11	10-8	3	5.24
Mar 22	BRADLEY	9.0	4	1	1	3	13	1	0	0	1	0	1	0	0	12-1	11-8	3	5.02
*Mar 24	PURDUE	9.0	7	2	2	4	12	2	1	0	0	0	0	1	0	0-2	11-9	3	4.86
*Mar 25	PURDUE	9.0	8	1	1	2	8	3	0	0	0	0	1	1	0	5-1	12-9	4	4.68
*Mar 26	PURDUE	9.0	7	2	2	4	10	1	0	0	1	0	2	1	0	7-2	13-9	4	4.55
Mar 28	GRAND VIEW	9.0	7	5	3	2	10	1	0	0	1	1	2	0	0	6-5	14-9	4	4.49
Mar 31	UNLV	9.0	3	0	0	1	7	0	0	0	0	0	0	0	0	3-0	15-9	5	4.30
Apr 01	UNLV	9.0	8	5	3	4	6	1	0	3	0	0	0	3	0	6-5	16-9	5	4.24
Apr 01	UNLV	9.0	13	6	3	5	7	2	0	0	0	0	0	1	1	7-6	17-9	5	4.20
Apr 04	SOUTH DAKOTA STAT	9.0	5	3	3	4	5	0	0	1	1	1	1	1	0	4-3	18-9	6	4.15
*Apr 07	at Northwestern	9.0	8	2	2	2	6	1	0	0	0	0	0	1	0	14-2	19-9	6	4.07
*Apr 08	at Northwestern	8.0	8	7	5	3	7	1	0	0	0	0	2	1	0	5-7	19-10	6	4.12
*Apr 09	at Northwestern	8.0	11	6	6	3	7	2	0	0	0	0	4	2	0	5-6	19-11	6	4.20
Apr 11	WESTERN ILLINOIS	9.0	10	1	1	3	7	0	1	0	1	0	0	2	0	4-1	20-11	7	4.10
*Apr 14	at Nebraska	10.0	10	6	4	8	10	2	0	0	3	0	1	1	0	7-6	21-11	7	4.08
*Apr 15	at Nebraska	9.0	9	3	2	4	6	1	0	0	0	1	0	1	1	5-3	22-11	8	4.01
*Apr 16	at Nebraska	8.0	12	8	7	3	4	0	1	0	0	0	1	2	0	6-8	22-12	8	4.12
Apr 19	at Bradley	8.0	12	6	5	3	8	4	0	1	1	0	1	0	0	4-6	22-13	8	4.16
*Apr 21	RUTGERS	9.0	9	3	3	5	7	0	0	0	1	0	0	2	0	8-3	23-13	9	4.12
*Apr 22	RUTGERS	9.0	10	5	2	3	5	3	0	0	0	0	0	2	0	3-5	23-14	9	4.07
*Apr 23	RUTGERS	9.0	16	13	13	6	5	4	2	1	1	0	1	2	0	5-13	23-15	9	4.30
Apr 25	MILWAUKEE	9.0	9	3	3	2	12	3	0	1	1	0	0	3	0	4-3	24-15	9	4.27
Totals		345.2	360	190	164	142	317	59	14	21	29	4	28	45	2	232-190	24-15	9	4.27





# **2017 IOWA BASEBALL MISCELLANEOUS STATS**

<b>Multiple Hit Games</b>	2	3	4	5+	Total
44 Neustrom, Robert	17	2	1	-	20
35 Adams, Jake	15	4	-	-	19
1 McCoy, Mason	11	5	-	-	16
28 Whelan, Chris	12	3	-	-	15
9 Norman, Ben	5	4	1	-	10
3 Hoeg, Matt	9	-	-	-	9
5 Cropley, Tyler	4	2	-	-	6
4 Boe, Mitchell	5	-	-	-	5
20 Guzzo, Austin	2	1	-	-	3
7 Judkins, Grant	2	-	-	-	2
16 Fricke, Zach	1	-	-	-	1
TEAM	83	21	2	0	106

Multiple RBI Games	2	3	4	5+	Total
35 Adams, Jake	5	4	-	2	11
44 Neustrom, Robert	3	4	1	1	9
3 Hoeg, Matt	4	1	1	-	6
5 Cropley, Tyler	4	1	1	-	6
9 Norman, Ben	4	1	-	-	5
28 Whelan, Chris	4	1	-	-	5
4 Boe, Mitchell	3	1	-	-	4
1 McCoy, Mason	1	-	2	-	3
7 Judkins, Grant	1	1	-	-	2
23 Crowl, Kyle	1	-	-	-	1
6 Jenkins, Justin	1	-	-	-	1
20 Guzzo, Austin	-	1	-	-	1
TEAM	31	15	5	3	54

Hitting Streaks	Longest	Current
44 Neustrom, Robert	13	13
1 McCoy, Mason	13	13
35 Adams, Jake	10	1
3 Hoeg, Matt	8	-
4 Boe, Mitchell	8	1
28 Whelan, Chris	7	7
5 Cropley, Tyler	7	1
9 Norman, Ben	5	-
7 Judkins, Grant	3	-
8 Farley, Luke	3	-
16 Fricke, Zach	2	-
20 Guzzo, Austin	2	1
6 Jenkins, Justin	1	1
23 Crowl, Kyle	1	-
14 Woods, Corbin	1	-

<b>Reached Base Streaks</b>	Longest	Current
4 Boe, Mitchell	14	1
28 Whelan, Chris	14	14
1 McCoy, Mason	13	13
44 Neustrom, Robert	13	13
35 Adams, Jake	13	8
3 Hoeg, Matt	12	-
9 Norman, Ben	11	-
5 Cropley, Tyler	8	1
20 Guzzo, Austin	6	1
8 Farley, Luke	5	-
7 Judkins, Grant	4	2
6 Jenkins, Justin	3	1
16 Fricke, Zach	2	1
23 Crowl, Kyle	1	-
14 Woods, Corbin	1	-

Twitter: @UIBaseball Instagram: UIBaseball

# THE LAST TIME...

Hitting Categories:	N' I D. M. 20 2045 - Ol' Cr. (W.2.2)
A Hawkeye hit a walk-off home run	
A Hawkeye hit a lead-off home run	
A Hawkeye hit a grand slam	
A Hawkeye hit for the cycle	
A Hawkeye had 8 or more at-bats	
A Hawkeye hit four home runs in a game	
A Hawkeye hit three home runs in a game	
A Hawkeye hit two home runs in a game	
A Hawkeye had five hits in a game	
A Hawkeye had three doubles in a game	
A Hawkeye hit two triples in a game	·
A Hawkeye had six RBIs in a game	
A Hawkeye stole five bases in a game	
A Hawkeye stole home	
A Hawkeye walked four times in a game	
A Hawkeye had three sacrifice hits in a game	
A Hawkeye scored five runs in a game	
A Hawkeye was hit by three pitches in a game	
A Hawkeye hit a home run in consecutive games	
A Hawkeye hit triples in consecutive games	
The Hawkeyes hit back-to-back triples in a game	
The Hawkeyes hit five or more home runs in a game	
The Hawkeyes hit four home runs in a game	
The Hawkeyes hit two grand slams in the same game	
The Hawkeyes left 15 or more people on base	
The nawkeyes lift into live double plays	
Pitching Categories:	
A Hawkeye pitcher threw a no-hitter (7 innings)	Pill Drambal 1070 vs. Vancas State
A Hawkeye pitcher threw a perfect game (7 innings)	
A Hawkeye pitcher threw a one-hitter (9 innings)	
A Hawkeye pitcher threw a two-hitter (7 innings)	
lowa was one hit	
lowa was one int	· · · · · · · · · · · · · · · · · · ·
A Hawkeye pitcher threw a complete game (7 innings)	
A Hawkeye pitcher threw a complete game (9 innings)	
A Hawkeye pitcher threw a complete game shutout (9 innings)	
The Hawkeyes were shut out	
A Hawkeye pitcher recorded nine or more wins in a season	
A Hawkeye closer recorded 10 or more saves in a season	
A Hawkeye pitcher recorded 10 or more strikeouts	
A hawkeye piteler recorded to of more strikeouts	
Fielding Categories:	
The Hawkeyes committed five errors or more in a game	
A Hawkeye had 20 or more putouts	
A Hawkeye had 15 or more putouts	
A Hawkeye had eight or more assists in a game	
The Hawkeyes turned five double plays in a game	
,	
Scoring and Misc. Categories:	
The Hawkeyes recorded 20 or more hits	
The Hawkeyes scored 20 or more runs	
lowa swept a four-game Big Ten series	
lowa swept a three-game Big Ten series	·
lowa swept consecutive three-game Big Ten series	
lowa was swept in a Big Ten three-game series	
lowa defeated a ranked team	
lowa swept a series over a ranked opponent	
lowa defeated a top-10 team	
The Hawkeyes played 14 or more innings	
lowa played a game over four and a half hours	
	• • • • • • • • • • • • • • • • • • • •

Instagram: UIBaseball

\* Bolded items are from the 2017 season



^Tied school record



# **2017 IOWA BASEBALL ROSTER**

No.	Name	Pos.	B/T	Ht./Wt.	Yr.	Hometown/Last School
1	Mason McCoy	IF	R/R	6-0/182	Sr.	Washington, III./Illinois Central College
2	Zach Daniels	RHP	L/R	5-11/166	So.	Robins, Iowa/Cedar Rapids Kennedy
3	Matt Hoeg	IF	R/R	6-1/196	Jr.	Waukee, Iowa/Iowa Western CC
4	Mitchell Boe	IF	L/R	5-10/175	So.	Naperville, III./Joilet Catholic
5	Tyler Cropley	C/OF	R/R	5-11/185	Jr.	McCook Lake, S.D./Iowa Western CC
6	Justin Jenkins	0F	L/L	5-10/196	Fr.	Terre Haute, Ind./Terre Haute South
7	Grant Judkins	3B/RHP	L/R	6-3/207	Fr.	Pella, Iowa/Pella
8	Luke Farley	0F	R/R	6-0/212	So.	Denver, Iowa/Waterloo Columbus
9	Ben Norman	0F	L/R	6-2/189	Fr.	Des Moines, Iowa/Roosevelt
10	Derek Lieurance	RHP	R/R	6-0/207	So.	Cascade, Iowa/NIACC
11	Cole McDonald	RHP	L/R	6-1/195	So.	New Hampton, Iowa/New Hampton
12	Nick Nelsen	RHP	S/R	6-2/180	Jr.	West Des Moines, Iowa/Johnson County CC
14	Corbin Woods	IF	R/R	6-2/203	Sr.	Cedar Rapids, Iowa/Heartland CC
16	Zach Fricke	(	L/R	6-0/202	RS Jr.	Waterloo, Iowa/NIACC
17	Josh Martsching	RHP	L/R	6-2/210	RS Sr.	Bloomfield, Iowa/Davis County
18	Shane Ritter	RHP	R/R	6-4/196	So.	Plainfield, III./Plainfield South
19	Adam LaRock	IF/OF	S/R	6-1/180	Fr.	Eau Claire, Wis./Eau Claire North
20	Austin Guzzo	C/3B	L/R	6-2/203	Jr.	Brooklin, Ontario/All Saints Catholic
22	Kole Kampen	LHP	S/L	6-1/200	Fr.	Fort Dodge, Iowa/Fort Dodge
23	Kyle Crowl	IF	R/R	6-2/195	Fr.	Council Bluffs, Iowa/Abraham Lincoln
24	Nick Allgeyer	LHP	L/L	6-3/210	Jr.	St. Louis, Mo./Vianney
26	Elijah Wood	LHP	R/L	6-3/213	Jr.	Washington, Iowa/Marshalltown CC
28	Chris Whelan	IF/OF	R/R	6-1/196	RS So.	Naperville, III./Parkland College
29	Sammy Lizarraga	RHP	R/R	6-6/248	So.	Cedar Rapids, Iowa/Kennedy
30	Nick Gallagher	RHP	R/R	6-3/205	Jr.	Iowa City, Iowa/West High
32	Sam Norman	LHP	L/L	6-5/223	Sr.	Des Moines, Iowa/Creighton
33	C.J. Eldred	RHP	R/R	6-1/231	RS Jr.	Mount Vernon, Iowa/Indiana University
34	Cole Pennock	LHP	R/L	6-8/247	Fr.	Clinton, Iowa/Clinton
35	Jake Adams	1B	R/R	6-2/250	Jr.	Brandon, S.D./DMACC
36	Connor Lindaman	1B	R/R	6-5/235	Fr.	Davenport, Iowa/Davenport Assumption
37	Kace Massner	0F	L/R	6-5/225	Fr.	Burlington, lowa/Burlington
41	Ryan Erickson	LHP	L/L	6-3/200	RS Sr.	Mason City, Iowa/Johnson County CC
42	Drake Robison	RHP	R/R	6-1/165	Sr.	Machesney Park, III./Ole Miss
43	Grant Leonard	RHP	R/R	5-11/166	Fr.	Mokena, III./Lincoln Way
44	Robert Neustrom	0F	L/L	6-3/209	So.	Sioux City, Iowa/Sioux City North
45	Kyle Shimp	LHP	R/L	6-7/220	RS Fr.	Yorkville, Ill./Yorkville

# **COACHING STAFF**

21	Rick Heller - Head Coach
25	Scott Brickman - Pitching Coach
15	Marty Sutherland - Recruiting Coordinator
40	Sean Moore - Volunteer Assistant Coach/Hitting Coach
38	Shane Schmidt - Graduate Assistant
	Desi Druschel - Director of Baseball Operations

PRONUNCIATION GUIDE	
Nick Allgeyer	All-Guy-ur
Kyle Crowl	Rhymes with Growl
Zach Fricke	
Austin Guzzo	
Matt Hoeg	
Derek Lieurance	
Sammy Lizarraga	
Josh Martsching	Mart-shing
Kace Massner	Case Mazzner
Robert Neustrom	
Cole Pennock	
Drake Robison	
Chris Whelan	



Twitter: @UIBaseball Facebook: iowabaseball