

6-1 Overall, 0-0 Big Ten

3 FINAL FOURS | 8 BIG TEN CHAMPIONSHIPS | 2 BIG TEN TOURNAMENT TITLES | 26 NCAA TOURNAMENTS

PURDUE (6-2, 1-0) at #4/5 IOWA (6-1, 0-0)

Dec. 22, 2020 // Iowa City, Iowa // Carver-Hawkeye Arena // 8:07 p.m. CT

IOWA HAWKEYES

Pos.	No.	Name	Ht.	Wt.	Yr.	Hometown	Statistical Summary		
G	3	Jordan Bohannon	6-1	175	RS-Sr.	Marion, Iowa	6.6 ppg, 2.4 rpg, 4.9 apg		
G	5	CJ Fredrick	6-3	195	RS-So.	Cincinnati, Ohio	9.3 ppg, 0.7 rpg, 2.7 apg		
F	10	Joe Wieskamp	6-6	212	Jr.	Muscatine, Iowa	15.9 ppg, 6.3 rpg, 1.9 apg		
F	30	Connor McCaffery	6-5	205	RS-Jr.	Iowa City, Iowa	3.9 ppg, 4.3 rpg, 4.0 apg		
С	55	Luka Garza	6-11	265	Sr.	Washington, D.C.	29.3 ppg, 9.1 rpg, 2.3 bpg		
Head Coach: Fran McCaffery (Penn, 1979); 11th Season at Iowa (200-144); 23rd Season Overall (451-321)									

CONFERENCE OPENER STORYLINES

- Iowa has won 19 of its last 20 games inside Carver-Hawkeye Arena, dating back to last season. The lone setback during that span was to Purdue (77-68) on March 3, 2020.
- The last time Iowa won its conference opener was on Dec. 29, 2015, against top-ranked Michigan State (83-70) in Iowa City.
- Luka Garza seeks to extend his streak of scoring 20+ points to 17 straight Big Ten games on Tuesday. Garza netted 20+ in the final 16 conference games of the 2019-20 season (Jan. 10-March 3, 2020). The 16-game streak against Big Ten opponents is the longest streak since Ohio State's Dennis Hopson accomplished the feat in 1987. Garza scored 20+ points in 19-of-20 Big Ten games in 2019-20.
- lowa has scored 88+ points in its first seven games. The Hawkeyes opened their season with 93+ points in each of their first six games for the first time in program history.
- · lowa, who has led the Big Ten in scoring each of the last two seasons, is the highest scoring offense in the country, averaging 98.7 points per game.
- Luka Garza has scored at least 30 points on 72 percent shooting or better three times in seven games to start the season. He is five points from passing Greg Stokes for fourth and 16 points from passing Acie Earl for third in Iowa career scoring.
- Jack Nunge has been lowa's biggest producer off the bench, averaging 10.6 points and 6.8 rebounds per game, which ranks third and second best on the team, respectively.
- lowa has made 10+ 3-pointers in five of seven games this season. The Hawkeyes have four players who have made 12+ triples: Luka Garza, CJ Fredrick, Jordan Bohannon, and Joe Wieskamp.
- The Hawkeyes have played on Dec. 22 seven straight years. Iowa is 23-8 in contests played on Dec. 22, winning nine straight, dating back to 2005.
- Luka Garza (29.3) and Joe Wieskamp (15.9) combined to average 45.2 points, which is 45.7 percent of Iowa's offensive production.
- · Head Coach Fran McCaffery, who is in his 25th season as a head coach, recorded his 450th career victory on Dec. 11 and victory No. 200 as Iowa's head coach on Dec. 13.
- Luka Garza, who ranks first in the country in points per game (29.3 ppg), has scored 366 points against AP Top 25 teams, the most of any player since the start of the 2019-20
- lowa has made more free throws (125) than its opponents have attempted (109).
- lowa returns a large percentage of its production: scoring (81%), rebounding (76%), assists (77%), steals (83%), and blocks (67%). Iowa is one of eight schools from Power 5 conferences to have at least 65 percent of its production return from the previous season.

2020-21 SCHEDULE/RESULTS

<u>Date</u>	Opponent (TV)	<u>Time</u>
Nov. 25	N.C. Central	W, 97-67
Nov. 27	Southern University	W, 103-76
Dec. 3	Western Illinois	W, 99-58
Dec. 8	#16 North Carolina %	W, 93-80
Dec. 11	Iowa State +	W, 105-77
Dec. 13	Northern Illinois	W, 106-53
Dec. 19	vs. #1 Gonzaga ^	L, 88-99
Dec. 22	Purdue (BTN)	8:07 p.m.
Dec. 25	at Minnesota (BTN)	7 p.m.
Dec. 29	Northwestern (FS1)	8 p.m.
Jan. 2	at Rutgers (ESPN2/U)	1/3 p.m.
Jan. 7	at Maryland (ESPN/2)	6 p.m.
Jan. 10/11	Minnesota (BTN)	TBD
Jan. 14	Michigan State (FS1)	8 p.m.
Jan. 17/18	at Northwestern (BTN)	TBD
Jan. 21	Indiana (FS1)	TBD
Jan. 24	Nebraska (BTN)	TBD
Jan. 29	at Illinois (FS1)	TBD
Feb. 4	Ohio State (ESPN/2)	TBD
Feb. 7	at Indiana (FS1)	TBD
Feb. 10	Rutgers (BTN)	TBD
Feb. 13	at Michigan State (FOX)	TBD
Feb. 18	at Wisconsin (ESPN/2)	TBD
Feb. 21	Penn State (FS1)	TBD
Feb. 28	at Ohio State (CBS)	TBD
March 4	at Michigan (ESPN/2)	TBD
March 7	Wisconsin (FOX)	TBD
March 10-14	at Big Ten Tournament*	

all times listed are central

^ -- played at Sioux Falls, South Dakota

% -- ACC/Big Ten Challenge

+ -- Presented by Iowa Corn

* -- Big Ten Tournament - Chicago

PRONUNCIATION GUIDE

Michael Baer	BEAR
Luka Garza	LOU-kuh
Jack Nunge NONE	-jee (rhymes with bungee)
Josh Ogundele	Oh-GOON-duh-lay
Joe Toussaint	two-SAHNT
Ahron Ulis	YOU-liss
Joe Wieskamp	WEEZ-camp

MULTIMEDIA GAME INFORMATION

TELEVISION

BTN

MOBILE APPS/ONLINE

FOX SPORTS APP

Kevin Kugler (PxP) Robbie Hummel (analyst)

RADIO


- Hawkeye Radio Network
- XM TBA / Sirius TBA

Gary Dolphin (PxP) Bob Hansen (analyst)

LIVE STATISTICS

Statbroadcast

hawkeyesports.com





facebook.com/hawkeyehoops 👧 instagram.com/iowahoops



INSIDE TH	ie num	BERS
	IOWA	PUR
Scoring Average	98.7	74.6
Scoring Defense	72.9	65.0
Scoring Margin	+25.9	+9.6
FG%	.503	.475
FG% Defense	.408	.411
FT%	.714	.713
3-PT FG%	.374	.388
3-PT FG% Defense	.333	.294
Rebound Margin	+2.0	+9.8
Assists Per Game	22.9	17.5
Turnovers Per Game	9.7	14.3
Steals Per Game	7.1	5.4
Blocks Per Game	5.7	2.8

MISCELLANEOUS STATS

Double-Figure Scoring Games								
Player	16-17	17-18	18-19	19-20	20-21	Career		
Luka Garza		20	20	30	7	77		
Jordan Bohannon	17	22	20	4	1	64		
Joe Wieskamp			21	24	6	51		
CJ Fredrick				13	2	15		
Jack Nunge		7		2	3	12		
Connor McCaffery	y		3	6		9		
Joe Toussaint				8	1	9		
Patrick McCaffery					3	3		
Keegan Murray					2	2		

20-Point Scoring Games

Player	16-17	17-18	18-19	19-20	20-21	Career
Luka Garza		4	8	25	6	43
Jordan Bohannon	5	8	3	1	1	18
Joe Wieskamp			4	5	2	11
CJ Fredrick				3	1	4

Double-Figure Rebounding Games...

Player	17-18	18-19	19-20	20-21	Career
Luka Garza	5	1	15	4	25
Joe Wieskamp		1	3		4
Jack Nunge			1	1	2
Connor McCaffery			1		1

Double-Doubles..

Player	16-17	17-18	18-19	19-20	20-21	Career
Luka Garza		4	1	15	4	24
Jordan Bohannon	3	3				6
Joe Wieskamp			1	3		4
Jack Nunge				1	1	2

4+ Three-Pointer Games...

16-17	17-18	18-19	19-20	20-21	Career
8	14	7	2	1	32
		6	3	2	11
			1	1	2
			1	1	2
			8 14 7	8 14 7 2	

5+ Assists Games.

Player	16-17	17-18	18-19	19-20	20-21	Caree
Jordan Bohannon	20	22	11	1	5	59
Connor McCaffery	/		9	8	3	20
CJ Fredrick				7	1	8
Joe Toussaint				4	1	5
Joe Wieskamp			1	2	1	4

3+ Steals Games..

Player	16-17	17-18	18-19	19-20	20-21	Career
Connor McCaffer	У		1	5		6
Joe Wieskamp				4	1	5
Jordan Bohannon		3	1			4
Jack Nunge		2				2
Luka Garza		1		1		2
Joe Toussaint				1	1	2

3+ Blocks Games					
Player	17-18	18-19	19-20	20-21	Career
Luka Garza	4	1	8	4	17
Jack Nunge	2				2
Keegan Murray				2	2

MARGIN OF VICTORY/DEFEAT												
Points	1	2	3	4	5	6	7	8	9	10+	15+	20+
Wins	0	0	0	0	0	0	0	0	0	1	0	5
Losses	0	0	0	0	0	0	0	0	0	0	0	0

THE SETTING

No. 4/5 Iowa (6-1, 0-0) will host Purdue (6-2, 1-0) on Tuesday. Tipoff for the Hawkeyes' conference opener is set for 8:07 p.m. (CT) on Mediacom Court at Carver-Hawkeye Arena. Due to the pandemic, there will be no general admission admittance for this game.

ON THE AIR

Radio: Iowa games are broadcast on the Hawkeye Radio Network. Gary Dolphin handles the play-by-play, along with color commentator Bob Hansen. The network includes more than 40 stations that blanket the state of lowa and include portions of Illinois, Nebraska, Minnesota, Missouri and Wisconsin. The Hawkeye Radio Network coverage includes a 60-minute pregame show.

TV: Tuesday's contest will be televised on Big Ten Network. Kevin Kugler and former Boilermaker Robbie Hummel will call the action.

TOP-RANKED GONZAGA UPENDS HAWKEYES IN SOUTH DAKOTA

Top-ranked Gonzaga recorded a 99-88 victory over No. 3 Iowa last Saturday at the Sanford Pentagon in South Dakota. It was Iowa's first setback of the 2020-21 campaign (6-1).

- Luka Garza led all scorers with 30 points, marking the 12th time in 13 games the All-American topped 20 points against an AP Top 25 opponent, dating back to last season. Garza eclipsed 30 points for the fourth time of seven games this season and ninth time in his career. Garza also snagged a team-best 10 rebounds for his fourth double-double of the season.
- Luka Garza (30) and Joe Wieskamp (20) combined for 50 of Iowa's 88 points. Wieskamp's 20 points and nine rebounds both equaled season bests for the junior. Sophomore Joe Toussaint tallied 12 of his season-high 14 points in the second half.
- Gonzaga (13) made nine more 3-pointers than Iowa (4). The Zags sank 10 if their 13 triples in the first half, while the Hawkeyes shot a season-low 18 percent from beyond the arc.
- Joe Toussaint provided a spark off the bench, scoring 12 of his season-high 14 points in the second stanza.
- Five players reached double figures in scoring for Gonzaga, led by freshman Jalen Suggs' 27 points. Suggs tallied 21 of his 27 points via the long ball, draining 7-of-10 (.700) from 3-point range.

RAINING THREES

Three Hawkeyes sank five or more 3-pointers in Iowa's victory over No. 16 North Carolina: Jordan Bohannon (7), CJ Fredrick (5), and Joe Wieskamp (5). It was the first time in UNC history that three opponent players made five or more triples in a game. It is also the only time in the last 25 years that three teammates (on any team) have made 5+ threes apiece in regulation against an AP Top 25 opponent.

No.	Name	Pos.	Ht.	Wt.	Yr.	Hometown (Last School)
0	Michael Baer	F	6-7	215	Jr.^	Bettendorf, Iowa (Bettendorf)
1	Joe Toussaint	G	6-0	190	So.	Bronx, N.Y. (Cardinal Hayes)
2	Jack Nunge	F	6-11	245	So.^	Newburgh, Ind. (Castle)
3	Jordan Bohannon	G	6-1	175	Sr.^	Marion, Iowa (Linn-Mar)
4	Ahron Ulis	G	6-3	190	Fr.	Chicago, III. (Marion Catholic)
5	CJ Fredrick	G	6-3	195	So.^	Cincinnati, Ohio (Covington Cathlic)
10	Joe Wieskamp	G/F	6-6	212	Jr.	Muscatine, Iowa (Muscatine)
11	Tony Perkins	G	6-4	210	Fr.	Indianapolis, Ind. (Lawrence North)
13	Austin Ash	G	6-3	179	Jr.^	Cedar Rapids, Iowa (Mount Vernon)
15	Keegan Murray	F	6-8	215	Fr.	Cedar Rapids, Iowa (Prairie/DME Academy, FL)
20	Kris Murray	F	6-8	215	Fr.	Cedar Rapids, Iowa (Prairie/DME Academy, FL)
22	Patrick McCaffery	F	6-9	200	Fr.^	Iowa City, Iowa (West)
23	Josh Ogundele	С	6-10	285	Fr.	London, England (Worcester Academy)
24	Nicolas Hobbs	G	6-2	200	Jr.^	Chicago, III. (Fenwick)
30	Connor McCaffery	G/F	6-5	205	Jr.^	Iowa City, Iowa (West)
55	Luka Garza	С	6-11	265	Sr.	Washington, D.C. (Maret)

Head Coach: Fran McCaffery

Assistant Coaches: Kirk Speraw, Sherman Dillard, Billy Taylor



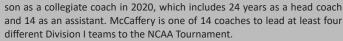


HEAD COACH FRAN McCAFFERY

Fran McCaffery, who is signed through the 2024 season, is in his 1th season as the head basketball coach at the University of Iowa and his 25th year overall as a college head coach. McCaffery has reached the 20-win plateau nine of the last 13 seasons, including four of the last six years.

McCaffery spent five seasons (2005-10) as the head coach at Siena, six years at UNC-Greensboro (1999-2005) and three seasons at Lehigh (1985-88) before joining the Hawkeyes.

McCaffery has over three decades of Division I coaching experience. He concluded his 38th sea-



McCaffery, 61, holds a career mark of 451-321 (.584) and guided his teams to 12 postseason appearances (nine NCAA & four NIT). Iowa likely would have competed in another NCAA Tournament in 2020, if not for the NCAA canceling the postseason due to COVID-19. He is 200-144 (.581) at lowa; the second winningest coach in program history. McCaffery led Iowa to wins in three of the last five NCAA Tournaments (2015, 2016, and 2019).

Since taking over the Iowa program in 2010, Iowa has earned seven postseason tournament berths (4 NCAA, 3 NIT). McCaffery coached Iowa to 25 victories in 2013, equaling the second-most win total in program history. Mc-Caffery has guided five different first team honorees over the last seven years, including the 2020 National and Big Ten Player of the Year, Luka Garza.

McCaffery has posted upper division finishes in seven of the last eight seasons at Iowa and 19 of 24 seasons as a head coach. He has posted 20 wins or more 10 of the last 14 seasons, including six of the last eight years at lowa (2013, 2014, 2015, 2016, 2019, and 2020). Iowa's 163 victories between 2013-19 are the most over an eight-year span at Iowa since 1987-94.

McCaffery and the Hawkeyes boast a 110-29 (.791) home record the last eight seasons, which includes a school-record 18 wins in 2014 and 13 consecutive victories in 2019-20.

McCaffery's five years at Siena were the best in its 70-year history. He led the Saints on an incredible run that ended with three straight Metro Atlantic Athletic Conference championships and NCAA Tournament appearances.

McCaffery's Saints owned a 112-51 (.687) record in his five years with the program. He guided the Saints to four consecutive 20-win seasons. McCaffery's achievements earned the head coach Siena Hall of Fame recognition in 2017.

The 2009 MAAC Coach of the Year and 2010 District I Coach of the Year is the third winningest coach, by percentage, in league history (68-22, .756). He is the only coach to guide a MAAC program to two NCAA Tournament wins. McCaffery led his 2008 and 2009 teams to first round NCAA Tournament victories over Vanderbilt and Ohio State, respectively.

In his final two seasons at Siena, he coached the Saints to back-to-back 27win campaigns and boasted a combined 39-3 (.929) record against MAAC opponents, which included MAAC Tournament contests.

McCaffery began his coaching career as an assistant at Penn (1982-83) and Lehigh (1983-85). After three seasons as head coach at Lehigh, he spent 11 seasons as an assistant at Notre Dame (1988-99).

McCaffery played basketball at Wake Forest his freshman year (1977-78) and then concluded his collegiate playing career at Penn his final three seasons (1979-82).

He earned his B.S. degree in Economics from The Wharton School (Penn) in 1982. McCaffery also earned a Master of Education from Lehigh in 1985.

COACHING HONORS

NABC District I Coach of the Year, 2009-10 MAAC Coach of the Year, 2008-09

HEAD COACHING EXPERIENCE

Lehigh (1985-88):	.49-39 (.557); 8-6 (.571) League
UNC-Greensboro (1999-05)	.90-87 (.508); 49-47 (.510) League
Siena (2005-10)	.112-51 (.687); 68-22 (.756) League
Iowa (2010-present):	.200-144 (.581); 89-95 (.484) League

THE McCAFFERY FILE

Born: May 23, 1959

Hometown: Philadelphia, Pennsylvania

LaSalle, 1977 **High School:**

College: B.S. in Economics, The Wharton School (Penn), 1982

Master of Education, Lehigh, 1985

Family: Wife, Margaret

Sons, Connor, Patrick and Jonathan Francis

Daughter, Marit Katherine

Brother, Jack (sportswriter in Philadelphia area)

Coaching Honors

MAAC Coach of the Year, 2009

NABC District I Coach of the Year, 2009-10

Coaching History (38 years)

1982-83	Assistant Coach, Penn
1983-85	Assistant Coach, Lehigh
1985-88	Head Coach, Lehigh

1988-99 Assistant Coach, Notre Dame 1999-05 Head Coach, UNC-Greensboro

2005-10 Head Coach, Siena

2010-present Head Coach, University of Iowa

Coaching Chart

Overall (25 seasons): 451-321 (.584) At Iowa (11 seasons): 200-144 (.581) At Siena (five seasons): 112-51 (.688) At UNCG (six seasons): 90-87 (.508) At Lehigh (three seasons): 49-40 (.551) NCAA Tournament (nine appearances*): 5-8

NIT (four appearances): 6-4

*McCaffery is the first coach to bring three different programs from one-bid leagues to the NCAA Tournament (conferences that sent just one team the year his program advanced).

McCaffery in Postseason Play

1988	NCAA Tournament Lehigh
1989	NCAA Tournament Notre Dame
1990	NCAA Tournament Notre Dame

1992 NIT - - Notre Dame 1997 NIT - - Notre Dame

2001 NCAA Tournament -- UNC-Greensboro

2002 NIT - - UNC-Greensboro 2008 NCAA Tournament -- Siena 2009 NCAA Tournament -- Siena 2010 NCAA Tournament -- Siena

NIT -- Iowa 2012 2013 NIT -- Iowa

2014 NCAA Tournament -- Iowa 2015 NCAA Tournament -- Iowa 2016 NCAA Tournament -- Iowa

NIT -- Iowa 2017

2019 NCAA Tournament -- Iowa

2020 NCAA Tournament postponed (COVID-19)

Playing Experience

Wake Forest, 1977-78 Penn, 1979-82







Big Ten Standings/Schedule

Team	Big Ten	Pct.	Overall	Pct.
Michigan	1-0	1.000	6-0	1.000
Rutgers	2-0	1.000	6-0	1.000
Purdue	1-0	1.000	6-2	.750
Illinois	1-1	.500	5-3	.625
IOWA	0-0	.000	6-1	.857
Wisconsin	0-0	.000	6-1	.857
Northwestern	0-0	.000	3-1	.750
Indiana	0-0	.000	5-2	.714
Nebraska	0-0	.000	4-3	.571
Minnesota	0-1	.000	7-1	.875
Michigan State	e 0-1	.000	6-1	.857
Ohio State	0-1	.000	6-1	.857
Maryland	0-1	.000	4-2	.667
Penn State	0-1	.000	3-2	.600

Tuesday, Dec. 22

Nebraska at Wisconsin, 6 p.m. La Salle at Maryland, 6 p.m.

Purdue at IOWA, 8 p.m.

Wednesday, Dec. 23

Rutgers at Ohio State, 3:30 p.m. Illinois at Penn State, 5:30 p.m. Northwestern at Indiana, 7:30 p.m.

Friday, Dec. 25

Wisconsin at Michigan State, 11:30 a.m. Maryland at Purdue, 1:30 p.m. Michigan at Nebraska, 5 p.m. IOWA at Minnesota, 7 p.m.

Saturday, Dec. 26

Ohio State at Northwestern, 1 p.m. Indiana at Illinois, 3 p.m.

All times are central

National Rankings					
AP	Poll	USA	Today Poll		
Dec	. 21	Dec	. 21		
1.	Gonzaga	1.	Gonzaga		
2.	Baylor	2.	Baylor		
3.	Kansas	3.	Villanova		
4.	IOWA	4.	Kansas		
	Villanova	5.	IOWA		
	Houston	6.	West Virginia		
7.	West Virginia	7.	Houston		
8.	Tennessee	8.	Tennessee		
9.	Wisconsin	9.	Wisconsin		
10.	Texas	10.	Texas		
11.	Rutgers	11.	Michigan State		
12.	Michigan State	12.	Rutgers		
13.	Creighton		Creighton		
14.	Missouri	14.	Missouri		
15.	Texas Tech		Virginia		
16.	Virginia	16.	Texas Tech		
17.	North Carolina	17.	North Carolina		
18.	Illinois	18.	Illinois		
19.	Michigan	19.	Michigan		
20.	Duke	20.	Ohio State		
21.	Florida State	21.	Florida State		
22.	Xavier	22.	Xavier		
23.	Ohio State	23.	Richmond		
24.	Virginia Tech	24.	Oregon		
25.	Oregon	25.	Duke		

2020-21 IOWA CAPTAINS

Iowa captains are Jordan Bohannon, Luka Garza, Connor McCaffery, and Joe Wieskamp.

LUKA GARZA CONTINUES WHERE HE LEFT OFF

- Luka Garza has passed seven former players (Dean Oliver, Adam Haluska, Jess Settles, Matt Gatens, Ronnie Lester, Devyn Marble, and B.J. Armstrong) on Iowa's all-time scoring chart in only seven games played so far this season.
- Reached the 30-point plateau four times this season, the most by any player nationally. Garza has topped 30 points nine career times, third most in program history trailing only John Johnson (13) and Fred Brown (10).
- Twice has been named Big Ten Player of the Week this season (Nov. 30 and Dec. 14). Garza was named Co-Big Ten Player of the Week after averaging 24.3 points, 8.3 rebounds, and 1.7 blocks in wins over No. 16 North Carolina, Iowa State, and Northern Illinois. Garza was named Big Ten Player of the Week after averaging 33.5 points, 9.5 rebounds, and 3.0 blocks in victories over N.C. Central and Southern.
- Garza scored 44 points at Michigan (Dec. 7, 2019) and 41 points versus Southern University (Nov. 27, 2020). He is one of two players in program history to score 40 points or more in two games in a career (John Johnson, 49 and 46).
- He tallied 102 points in three games; that is the most points by any Division I player over his first 3 games of a season since Davidson's Stephen Curry had 106 in 2008-09.
- Garza is the only Division I player in the last 25 years to score 100+ points on 75.0 percent shooting over any 3-game span. The last NBA player to accomplish that over a 3-game span was Shaquille O'Neal in January, 1996.
- Torched Southern University for 41 points, nine rebounds, and three blocks. Garza netted 36 first-half points, which is believed to be the most points scored by a Hawkeye in a half in program history. In the first half, Garza made all 12 field-goal attempts and was 10-of-12 from the free throw line.
- His 41 points are the most points scored by a Hawkeye in a single-game in Carver-Hawkeye Arena history (1983), besting 36 scored by Adam Haluska (2006) and Rob Griffin (2000). The arena record is 45 points by Brian Quinnett of Washington State in a neutral site contest contested against Loyola Marymount (1986).
- Finished the Southern University contest with a .933 field goal percentage (14-of-15), including a perfect 1.000 (3-of-3) from 3-point range, which is the best single-game mark by a Big Ten player since 1984 (Minnesota's Tommy Davis, 15-of-16, at Indiana).
- Posted his third double-double of the season and 23rd of his career with 16 points, 14 rebounds, and a season-high four blocks against No. 16 North Carolina.

VALUING THE BASKETBALL

Three of Iowa's guards have outstanding assist-to-turnover numbers through seven games. Connor McCaffery, who led the nation in assist-to-turnover ratio last season, has a 5.6 ratio (28 assists, 5 turnovers). CJ Fredrick has a 4.75 ratio (19 assists, 4 turnovers), while Jordan Bohannon has a 2.8 ratio (34 assists, 12 turnovers).

IN THE RANKINGS

- The Hawkeyes were ranked No. 3 in the AP Poll three of the first four weeks of the season. The last time Iowa was ranked as high as third nationally was Jan. 25, 2016.
- lowa's No. 5 preseason ranking is its highest preseason position in 65 years (No. 4 in the 1955-56 preseason poll). This marks the eighth time in program history that lowa is ranked in the AP Preseason Top 10: No. 4 in 1954-55, No. 4 in 1955-56, No. 9 in 1981-82, No. 7 in 1983-84, No. 7 in 1988-89, No. 8 in 1995-96, and No. 9 in 2001-02. Iowa last started a season ranked in the AP Poll 15 seasons ago (No. 20 in 2005-06).
- Saturday's game against Gonzaga was just the second time in program history that Iowa played in a contest pitting No. 1 against No. 3.
- Half of the Big Ten teams (7) are ranked in this week's AP Top 25, led by No. 4 Iowa. Wisconsin is No. 9, followed by No. 11 Rutgers, No. 12 Michigan State, No. 18 Illinois, No. 19 Michigan, and No. 23 Ohio State.

ALL-TIME SERIES RECORDS

Purdue holds a 92-76 advantage in the series. The Boilermakers have won the last four in the series, including sweeping both contests a season ago.

Iowa holds a 52-29 advantage in Iowa City, including winning four of the last six meetings, dating back to 2014. The Hawkeyes hold an 18-14 edge over the Boilermakers in Carver-Hawkeye Arena.





SCOUTING PURDUE

- Purdue enters Tuesday's game having won five of its last six, including three straight. The Boilermakers posted home wins over Indiana State and Ohio State and a neutral site victory over Notre Dame over the past 10 days.
- The Boilermakers are 0-1 in true road games this season. Purdue let a 20-point lead getaway in a 58-54 loss at Miami in the ACC/ Big Ten Challenge.
- · Four Boilermakers average double figures in scoring: Eric Hunter, Jr. (14.3); Trevion Williams (13.8); Sasha Stefanovic (12.5); and Zach Edey (11.3). Williams pulls down a conference-best 9.8 rebounds, while Stefanovic leads the league in 3-pointers made (26-of-50, .520).
- Purdue's leading scorer, Eric Hunter, Jr., missed Purdue's first four games of the season due to a fractured tibia.
- Purdue averages 9.8 more rebounds per contest than their op-
- Purdue ranks first in the Big Ten in defensive rebounding (27.4); third in rebounding margin (+9.8); fourth in 3-point field goal percentage (.388) and 3-point field goal percentage defense
- Matt Painter is in his 16th season as head coach at Purdue (343-176, .661). Painter has guided the Boilermakers to 11 NCAA Tournaments.

LAST MEETING VERSUS PURDUE

Purdue snapped Iowa's 13-game home win streak with a 77-68 victory on March 3, 2020, at Carver-Hawkeye Arena in Iowa City. The loss was the Hawkeyes' only home setback in Big Ten 2019-20 play.

- The 13-game win streak is the second longest in a single-season in Carver-Hawkeye Arena history (17 in 2006). The Hawkeyes were the last team to lose a Big Ten home game in 2019-20.
- Luka Garza's free throw in the second half was point No. 700. He became the first Hawkeye in program history to register 700 points in a season, breaking John Johnson's 50-year old singleseason record of 699 points in 1970.
- Garza recorded a double-double (26 points, 12 rebounds). Garza surpassed 20 points for the 15th consecutive Big Ten game, posted his NCAA-leading 12th 20-point/10-rebound performance, and seventh 25-point/10-rebound effort of the season.
- Purdue outrebounded Iowa by 14, and scored 20 second-chance points after grabbing 21 offensive rebounds. The Boilermakers also netted 25 points off 15 Hawkeye turnovers.
- Purdue was led by senior Evan Boudreaux (14 points, 14 rebounds), Eric Hunter Jr. (19 points, 3 steals), and Jahaad Proctor (12 points).

IOWA HAD 4 BIG TEN STAT CHAMPIONS IN 2019-20

The Hawkeyes had four different players lead the conference in four major statistical categories. Luka Garza was first in points per game (23.9), Joe Wieskamp led all players in free throw accuracy (.856), CJ Fredrick was tops in 3-point field goal percentage (.461), while Connor McCaffery led the league and nation in assist-toturnover ratio (4.6).

All four return in 2020-21, along with redshirt senior Jordan Bohannon, who is Iowa's all-time 3-point leader.

HAWKEYE TRIFECTA

Iowa has had a student-athlete lead the Big Ten in free throw percentage (league games only) each of the past three seasons. Jordan Bohannon led the conference in 2018 (.949) and 2019 (.901), while Joe Wieskamp was first in 2020 (.874).

GARZA RETURNS FOR SENIOR SEASON

All-American Luka Garza has been named to every major preseason All-America list, including headlining the AP Preseason All-America Team. Garza, who is the first Iowa men's basketball player named to a preseason AP All-American, was the lone unanimous selection, receiving all 64 votes. Below is a sampling of Garza's preseason recognition:

- Associated Press Unanimous Preseason All-American
- Blue Ribbon First Team Preseason All-American
- CBS Sports First Team Preseason All-American
- USA Today First Team Preseason All-American
- Dick Vitale Preseason Player of the Year
- Big Ten Preseason Player of the Year
- NABC Player of the Year Watch List
- Wooden Award Top 50 Watch List
- Naismith Trophy Player of the Year Watch List
- Unanimous All-Big Ten Preseason Team
- Kareem Abdul Jabbar Center of the Year Watch List

EMOTIONAL YEAR FOR NUNGE

It has been a difficult 12 months for forward Jack Nunge. On Nov. 24, 2019, Nunge tore his ACL (right knee) in the fifth game of the 2019-20 season after sitting out the previous season (redshirt). Nearly 12 months to the day later, Nunge's father (Dr. Mark Nunge) passed away unexpectedly at the age of 53 on Nov. 28, 2020.

Nunge did not play in Iowa's first two games against N.C. Central and Southern University as the redshirt sophomore was with family back home in Indiana. Nunge returned to Iowa City on Dec. 1, and played in his first game in over a year, tying a career high with 18 points and snagging five rebounds versus Western Illinois (Dec. 3).

Nunge is Iowa's leading scorer off the bench (10.6) and secondleading rebounder overall (6.8).

CJ FREDRICK MADE IMMEDIATE IMPACT

CJ Fredrick made an impact in 2019-20 as a freshman. He was third in team scoring (10.2), and first in the Big Ten in 3-point accuracy (.461, 47-of-102) and 14th in field goal accuracy (.483, 87-of-180). His 10.2 points per game ranked third among Big Ten freshmen.

The native of Cincinnati, Ohio, has made 12 of his first 23 (.522) 3-point attempts in 2020-21. He also has dished out 19 assists to only four turnovers this season. Fredrick ranks fourth on the team in scoring, averaging 9.3 points per contest.

Fredrick was one of only three players nationally -- and only player from a major conference dating back to 1993 -- with 65+ assists, 32 or fewer turnovers, and shoot 46%+ from 3-point range.

Last season, Fredrick missed six full games and two second halves due to different injuries (quad, ankle, stress reaction in foot).

Fredrick was named to the All-Big Ten Freshman Team, Big Ten Freshman of the Week (Jan. 20, 2020), and earned all-tournament honors at the Las Vegas Invitational.

FAMILY AFFAIR

Redshirt junior Connor McCaffery and redshirt freshman Patrick McCaffery are one of 16 father/coach and son/player duos in Division I in 2020-21 (Boise State, Connecticut, Detroit Mercy, Illinois, Liberty, Memphis, Michigan State, USC Upstate, Southern, Syracuse, Texas Southern, Utah, Western Illinois, Western Kentucky, and Wright State). Of the 16 schools, the McCaffery's are the only program with a father/coach and two sons on the roster.





UI ATHLETIC COMMUNICATIONS

S300 Carver-Hawkeye Arena, Iowa City, IA 52242 <u>hawkeyesports.com</u> • <u>hawkeyebasketball.com</u>

MBB CONTACT: MATTHEW WEITZEL

office: 319-335-6590 • cell: 319-430-8176 email: matthew-weitzel@hawkeyesports.com

UI IN THE RANKINGS

NCAA NET	
KenPom5	
Sagarin3	
BPI	

UI CAREER 3-POINT FGM

1.	297	Jordan Bohannon	2016-
2.	262	Jeff Horner	2003-06
3.	239	Matt Gatens	2009-12
4.	226	Chris Kingsbury	1994-96

UI CAREER SCORING

1.	2,116	Roy Marble	1986-89
2.	1,859	Aaron White	2012-15
3.	1,779	Acie Earl	1990-93
4.	1,768	Greg Stokes	1982-85
5.	1,764	Luka Garza	2018-
6.	1,705	B.J. Armstrong	1986-89
7.	1,694	Roy Devyn Marble	2011-14
8.	1,675	Ronnie Lester	1977-80
9.	1,635	Matt Gatens	2009-12
10.	1,611	Jess Settles	1994-97, 99
11.	1,578	Adam Haluska	2005-07
12.	1,561	Dean Oliver	1998-01
13.	1,525	Andre Woolridge	1995-97
14.	1,522	Don Nelson	1960-62
15.	1,516	Greg Brunner	2003-06
16.	1,508	Peter Jok	2014-17
17.	1,502	Jeff Horner	2003-06
18.	1,372	Ed Horton	1986-89
19.	1,361	Bruce King	1975-77
20.	1,356	Jordan Bohannon	2016-

UI CAREER ASSISTS

1.	612	Jeff Horner	2003-06
2.	575	Andre Woolridge	1995-97
3.	561	Dean Oliver	1998-01
4.	557	Mike Gesell	2012-16
5.	538	Jordan Bohannon	2016-

UI CAREER BLOCKED SHOTS

1. 2. 3. 4. 5. 6. 7. 8.	365 229 212 177 148 141 124 121 120	Acie Earl Greg Stokes Erek Hansen Jarrod Uthoff Melsahn Basabe Gabriel Olaseni Ryan Bowen Nicholas Baer Luka Garza	1990-93 1982-85 2004-06 2013-16 2011-14 2011-15 1995-98 2016-19 2017 -
9.	120 120	Luka Garza Michael Payne	2017- 1982-85

UI CAREER BIG COACHING WINS

1.	125	Tom Davis	1986-99
2.	92	Lute Olson	1975-83
3.	89	Fran McCaffery	2010-

UI CAREER COACHING WINS

2. 200 Fran McCaffery 2010	1.	269	Tom Davis	1986-99
	2.	200	Fran McCaffery	2010 -

CONNOR McCAFFERY VALUES THE BASKETBALL

Connor McCaffery was the nation's best in taking care of the basketball in 2019-20. He was the only player in the country with 120+ assists and less than 30 turnovers. He finished the 2019-20 campaign as the national leader in assist-to-turnover ratio (4.6).

He was the only player nationally, dating back to 1993, with 120+ assists, 120+ rebounds, 175+ points, 25+ steals, and 27 or fewer turnovers in a season.

McCaffery has dished out 28 assists to only five turnovers through the first seven games of the 2020-21 season.

McCaffery, who played multiple positions in 2019-20 due to lack of depth (1-4), had more steals (35) than turnovers (27).

In addition to his accolades on the court, the two-sport student-athlete is a role model off the court. McCaffery (finance major) was named UI's Male Big Ten Sportsmanship Award honoree, and earned NABC Honors Court, Big Ten Distinguished Scholar, Academic All-District First Team, and Academic All-Big Ten recognition in 2020. He is also on the Big Ten Anti-Hate and Anti-Racism Coalition.

LUKA GARZA HAD HISTORIC SEASON

Luka Garza had a historic season in 2019-20, earning National Player of the Year honors by six major news outlets, recognized as the Big Ten and USBWA District VI Player of the Year, Pete Newell Big Man of the Year and Kareem Abdul-Jabbar Center of the Year, as well as being honored as a unanimous consensus first-team All-American.

The six news outlets to name Garza National Player of the Year include: Sporting News, Basketball Times, Stadium, Bleacher Report, FOX, and ESPN. He is the first Iowa men's basketball player to earn national player of the year distinction. Garza was also a unanimous consensus first-team All-America selection. He joins former Hawkeyes Murray Wier (1948) and Charles Darling (1952) as the program's only consensus first team All-Americans. Garza is also the first Hawkeye to win the Abdul-Jabbar and Newell national awards.

Garza (740 points and 305 rebounds) is one of three Big Ten players to ever total 740+ points and 300+ rebounds in a single-season (Purdue's Glenn Robinson in 1994 and Purdue's Joe Barry Carroll in 1979). He ranked second nationally with 12 20-point/10-rebound performances, 20-point games (25); third in total field goals made (287) and points per 40 minutes played (29.8), fifth in scoring (23.9), 10th in 30-point games (5), 19th in doubledoubles (15) and offensive rebounds per game (3.58), and 34th in rebounding (9.8). His 15 double-doubles are third most in a single-season by a Hawkeye in three decades. Garza averaged 26.7 points, 11.1 rebounds, and 1.7 blocks in 12 games against AP ranked opponents in 2019-20, including recording 11 straight 20-point performances, the longest streak by any player since UConn's Kemba Walker in 2011.

Iowa's Male Athlete of the Year, Garza finished the 20-game league schedule averaging 26.2 points per game, becoming the first player to average at least 26 points in Big Ten play since Purdue's Glenn Robinson in 1994 (31.1 ppg). Garza scored a school-record 740 points, breaking the program's 50-year old record previously set by John Johnson in 1970. He scored 20 points or more in a school-record 16 straight Big Ten games, the longest streak by any player in the Big Ten since Ohio State's Dennis Hopson 16 in 1987.

Garza is the only Big Ten player to register seven 25-point/10-rebound performances in the same season in more than 17 years. He produced the two highest point totals in a game by a Big Ten player last season (44 at Michigan; 38 at Indiana).

LUKA GARZA HONORS (2019-20)

- National POY (Sporting News, Basketball Times, ESPN, Stadium, Bleacher Report, FOX)
- Unanimous Consensus First-Team All-America
- NABC Pete Newell Big Man of the Year
- Naismith Kareem Abdul-Jabbar Center of the Year
- Big Ten Men's Basketball Player of the Year
- USBWA District VI Player of the Year
- · Naismith, Wooden, Oscar Robertson, and Lute Olson award finalist
- Iowa Male Athlete of the Year





JORDAN BOHANNON RETURNS FOR REDSHIRT SENIOR SEASON

Jordan Bohannon had surgery on his left hip last December after playing in 10 games in 2019-20. The native of Marion, Iowa, had the same procedure successfully performed on his right hip May, 2019. He played in 10 games prior to his latest procedure, averaging 8.8 points and 3.3 assists per game.

Bohannon enters this week tied with Wisconsin's D'Mitrik Trice for most games played among active Division I players with 119.

Bohannon has made a school-record 294 3-pointers and is 80 triples from tying the all-time Big Ten record (374, Jon Diebler). His 297 triples are the most of any active player from a Power 5 conference. He is three 3-pointers from 300 and cracking the Big Ten's top 10.

A third-team All-Big Ten performer in 2019, Bohannon was credited with a team-best 118 assists, becoming just the seventh Hawkeye to register three 100-assist seasons. He is one of 10 Division I basketball players since 1992, to total at least 79 3-pointers and 118 assists in each of his first three seasons.

Bohannon became the seventh Hawkeye to register three 100-assist seasons (Dean Oliver, Jeff Horner, B.J. Armstrong, Andre Woolridge, Mike Gesell, Devyn Marble).

Bohannon, who ranks fifth in Iowa career assists, has dished out 10 assists or more seven times in his career.

HAWKEYE FASTBREAKS

- lowa is 101-24 when scoring 80 points or more, the last 11 seasons. The Hawkeyes are 80-2 when holding opponents to fewer than 61 points, the last 10 years.
- Iowa's 53-point win win over Northern Illinois (106-53) tied the 18th largest margin of victory in program history.
- Iowa, who leads the country in scoring, netted a season-high 106 points. The Hawkeyes have topped the century mark in three of six games.
- Iowa won by 53 points, tying the 18th largest margin of victory in program history.
- The Hawkeyes have won 70 of its last 75 nonconference home games, dating back to 2012.
- Iowa is one of six teams from last year's final AP Top 25 that returns their leading scorer; the other five teams include Baylor, Illinois, Houston, West Virginia, and Wisconsin.
- Iowa's second conference game will be played on Christmas Day at Minnesota. It marks just the third time in program history that the Hawkeyes will play on Christmas; the previous two times were in holiday tournaments in Hawaii in 1984 and 1988.
- Iowa's 105 points and 28-point victory on Dec. 11, are the most points scored and the largest margin of victory, respectively, in the 74-game series history with Iowa State.
- Iowa led the Big Ten in scoring offense (77.7) in 2019-20; the Hawkeyes have led the conference in scoring three of the last seven seasons, including the last two years.
- The Hawkeyes sank 17 3-pointers against the Tar Heels. The 17 triples were two shy of a school record (19 against Savannah State on Dec. 22, 2018). Additionally, the 17 3-pointers tie for the third most ever against North Carolina.
- Assistant Coach Billy Taylor has been named to the class of 2021 for the Illinois Basketball Coaches Association Hall of Fame.
- Luka Garza scored 20+ points in 19 straight games (Jan. 10-Dec. 3, 2020), including 16 straight against Big Ten opponents, breaking the school's 49-year old record. The 16-game streak against Big Ten opponents is the longest streak since Ohio State's Dennis Hopson accomplished the feat in 1987. Garza scored 20+ points in 19-of-20 Big Ten games in 2019-20.

- Jordan Bohannon joined Bob Hansen, Kevin Boyle, and Mark Gannon as the only Hawkeyes to register four victories over the Cyclones in their career.
- Luka Garza (23.9) and Joe Wieskamp (14.0) combined to average 37.9 points per game, which was the fifth best scoring duo in the country in 2019-20. Garza and Wieskamp combined for 1,175 points, the third highest scoring duo in program history. Garza and Wieskamp are one of four returning tandems who averaged 37+ points per game from last season (IUPUI, Austin Peay, Texas-San Antonio).
- Head Coach Fran McCaffery has coached a first-team All-Big Ten honoree five of the last seven seasons, the most over a sevenyear span since 1956-62. Garza joins Devyn Marble (2014), Aaron White (2015), Jarrod Uthoff (2016), and Peter Jok (2017) as first team selections.
- As a result of Iowa's win over No. 16 North Carolina, the Hawkeyes have won six of their last eight ACC/Big Ten Challenge games and four straight Challenge home games.
- Fran McCaffery has guided Iowa to 20 wins or more in six of the last eight seasons. He has led Iowa to Big Ten upper division finishes seven of the last eight years. Only Michigan State (8) has more first division finishes than Iowa (7) and Wisconsin (7) since the 2013 season.
- If not for the COVID-19 global pandemic, Iowa would have competed in its 27th NCAA Tournament in 2020, including its fifth appearance in seven seasons.
- The Hawkeyes have won 10 or more Big Ten games five of the last six seasons.
- Iowa had the Big Ten Athlete of the Year in five sports in 2019-20: Luka Garza (men's basketball), Kathleen Doyle (women's basketball), Spencer Lee (wrestling), Wayne Lawrence (indoor track & field), and Laulauga Tausaga (women's track & field).
- lowa posted a 14-2 record at home in 2019-20, winning 13 straight contests between Nov. 15 and Feb. 29. The 13-game home winning streak was the second longest in a single-season in Carver-Hawkeye Arena history (17 in 2006). Iowa was the last team to win a loose a Big Ten home game in 2019-20.
- Iowa has qualified for four NCAA tournaments over the last six completed seasons (2014, 2015, 2016, 2019) and seven postseason tournaments over the last eight completed seasons (4 NCAA; 3 NIT).

5 NEWCOMERS TO JOIN ROSTER IN 2020-21

The Iowa basketball program welcome five freshmen to the 2020-21 roster: Keegan Murray, Kris Murray, Josh Ogundele, Tony Perkins, and Ahron Ulis.

Perkins was one of 13 seniors named to the 2020 Indiana All-Star Team. As a senior, Perkins averaged 18.6 points, 5.6 rebounds, 3.5 assists and 1.8 steals leading Lawrence North to a 25-2 record. He shot 58 percent from the field and 35 percent from 3-point range.

Ulis was the ESCC Player of the Year and named to the AP All-State Class 4A First Team. The three-year starter finished with over 1,500 points, trailing only his brother, Tyler, in the school's record book.

3 HAWKEYES GRANTED MEDICAL HARDSHIP WAIVERS

Forwards Jack Nunge and Patrick McCaffery, and guard Jordan Bohannon were each granted medical hardship waivers in 2019-20.

Nunge suffered a season-ending torn anterior cruciate ligament (ACL) of his right knee in November. Bohannon had season-ending hip surgery in December, while McCaffery was dealing with residual health and wellness issues related to his thyroid.





IOWA SIGNS PAYTON SANDFORT

PAYTON SANDFORT // F, 6-7, 210 // Waukee, Iowa (Waukee High School)

- Averaged 19.8 points, 8.7 rebounds, and 4.0 assists as a junior team captain in 2019-20
- Shot at a 45 percent clip from 3-point range each of the last two seasons
- First-team All-State (Iowa Newspaper Writers Association), first-team allconference, State All-Tournament Team, and All Substate Team honoree
- Led Waukee High School to a school-record 23 wins, conference and substate championship, and State tournament runner-up finish last season as
- Member of the Waukee 2018 and 2019 conference and substate championship team that also placed third at the Iowa State tournament both
- Competed on Kingdom Hoops AAU team in 2020, averaging 21 points, nine rebounds, and seven assists
- Starter on the Waukee Golf Team that won the 2020 state and district championship
- Individual runner-up at the district tournament, shooting an even-par 71
- National Honor Society member
- Three-time All-Academic Award (Central Iowa Metro League)
- Powerlife Leader for Lutheran Church of Hope middle school students the

FRAN McCAFFERY ON PAYTON SANDFORT

"We're thrilled to have Payton join our program. I offered a scholarship the very first time I saw him play. He is perfectly suited for our style of play with his size, versatility, competitiveness, 3-point accuracy, ball handling and post-up skill. I believe he is going to have a tremendous career here at the University of Iowa."

COOL HAND LUKA

Last season, Luka Garza became the sixth Hawkeye to average 22+ points per game and first in 49 years since Fred Brown averaged 27.6 points per game in 1971. He became the fourth Big Ten player since 1993 to average at least 23 points per game (Glenn Robinson, Shawn Respert, and Carsen Edwards).

Garza finished the 20-game conference schedule averaging 26.2 points per game to become lowa's first scoring leader in Big Ten games only since Adam Haluska (21.3 ppg) in 2007. Garza's 26.2 Big Ten scoring average is the highest by a true center since Minnesota's Tom Kondla (28.3 ppg) in 1967.

Garza tallied 38 points at Indiana (Feb. 13, 2020). The 38 points were two points shy of matching the Assembly Hall single-game record by an opponent. Garza had the two highest single-game point totals in the Big Ten in 2019-20: 44 at Michigan & 38 at Indiana. He amassed 77 points in two games against Michigan, the most points by any Big Ten player versus a single opponent in regular season conference play over the last 20 seasons.

Garza, who is 12th on Iowa's career scoring chart with 1,559 points, is the fourth Hawkeye over the last four decades to average better than 20 points per game. He totaled 287 field goals and 530 field goal attempts; two field goals from John Johnson's record of 289 in 1970 and five attempts from tying Fred Brown's record of 535 in 1971.

He is one of six Hawkeyes in school history with 1,550 points and 650 rebounds and is the only lowa player to post those numbers through his junior season. Garza joined Jarrod Uthoff (2015 & 2016) as the only players in program history to total 50+ blocks and 35+ 3-pointers in a season.

Garza is also one of only five Big Ten players since the 2011 season to post multiple 30-point/10-rebounds games in the same season.

Garza scored 25 points or more 13 times in 2019-20 (fifth nationally). He controlled 10 rebounds or more in 14 games. He snagged a career-best 18 boards twice in 2019-20.

20-YEAR ANNIVERSARY

This season is the 20-year anniversary of Iowa's first Big Ten Tournament championship. The Hawkeyes won four games in four days, knocking off Northwestern (72-55), Ohio State (75-66), Penn State (94-74), and Indiana (63-61). Reggie Evans was voted the Most Outstanding Player of the tournament.

RECENT GRADUATES PLAYING PROFESSIONAL BASKETBALL

A number of recent Iowa basketball graduates are playing professionally: Jarrod Uthoff (NBA Washington Wizards), Devyn Marble (Kazakhstan), Tyler Cook (NBA Denver Nuggets), Adam Woodbury (NBA G League: Grand Rapids Drive), Anthony Clemmons (Bosnia), Gabriel Olaseni (Turkey), Peter Jok (Spain), and Aaron White (Greece).

IOWA VS. RANKED TEAMS

Iowa is 1-1 against ranked teams. The Hawkeyes beat No. 16 North Carolina (93-80) in Iowa City, but fell to No. 1 Gonzaga (99-88) in Sioux Falls, South Dakota.

The Hawkeyes have won seven straight home games against AP ranked opponents. That's the longest such streak in program history during the AP Poll era (since 1948-49).

lowa won seven contests against ranked opponents last season, the most by any team nationally and the most by a Hawkeye team in a single-season since 2006 (8).

Below are Iowa's most recent victories over nationally-ranked opponents:

At Home: 93-80 over 16th-ranked North Carolina, 12/8/20 77-68 over 16th-ranked Penn State, 2/29/20 85-76 over 25th-ranked Ohio State, 2/20/20 On the Road: 59-57 over 21st-ranked Wisconsin, 3/2/17 83-69 over 24th-ranked Maryland, 2/25/17 76-59 over 4th-ranked Michigan State, 1/14/16 **Neutral Court:** 72-61 over 12th-ranked Texas Tech, 11/28/19 79-72 over 22nd-ranked Cincinnati, 3/22/19

McCAFFERY RECORDS WIN NO. 20

Fran McCaffery and the Iowa Hawkeyes have reached the 20-win plateau six of the last eight seasons. McCaffery joins Lute Olson (6) and Tom Davis (10) as the only Iowa head coaches to win 20 or more games in at least five seasons.

77-69 over 13th-ranked Oregon, 11/15/18

McCaffery has taken Iowa to the NCAA Tournament four times, and likely a fifth time last March if not for the postseason cancellation due to the COVID-19 pandemic. Among Iowa's head basketball coaches, McCaffery ranks third in tournament appearances behind Davis (9) and Olson (5). Davis is Iowa's all-time winningest coach, while McCaffery is second.

COACHING EXPERIENCE

Fran McCaffery has the most experienced coaching staffs in the country. The Iowa men's basketball staff has 73 years of combined collegiate head coaching experience and more than 125 years of collegiate coaching under their belts.

Iowa is one of two programs nationwide who have four current/ former Division I head coaches on their active coaching staffs (Pitt).

Coach	Years
Fran McCaffery	24 years
Kirk Speraw	20 years
Sherman Dillard	10 years
Billy Taylor	14 years
Al Seibert	5 years





				Tot	al	3-Point	ers	Free throws Rebounds					Т								
Opponent	Date	GS	MIN	FG-FGA	PCT	3FG-3FGA	PCT	FT-FTA	PCT	OFF	DEF T	OT AV	GP	FΑ	T/O	BLK	STL I	PTS	AVG		
N.C. Central	11/25/2020		03:26	0-1	.000	0-1	.000	0-0	.000	0	1	1 1.	0	0 1	0	0	0	0	0.0		
Western III.	12/03/2020		03:41	1-3	.333	0-1	.000	0-0	.000	0	1	1 1.	0	1 1	0	0	0	2	1.0		
Iowa St.	12/11/2020		01:38	1-1	1.000	1-1	1.000	0-0	.000	0	0	0 0.	7	0 0	0	0	0	3	1.7		
Northern III.	12/13/2020		03:56	2-3	.667	2-2	1.000	0-0	.000	0	0	0 0.	5	0 0	0	0	1	6	2.8		
Totals		0	12:41	4-8	.500	3-5	.600	0-0	.000	0	2	2 0.	5	1 2	0	0	1	11	2.8		

SEASON: 6 VS. N. ILLINOIS (12/13/20) CAREER: 9 VS. SAVANNAH STATE (12/22/18)

SEASON: 1, 2x, LAST VS. W. ILLINOIS (12/3/20) CAREER: 2, 2x, LAST AT INDIANA (2/13/20)

SEASON: 1, 2x, LAST VS. W. ILLINOIS (12/3/20) CAREER: 2 VS. SAVANNAH STATE (12/22/18)

BLOCKS

SEASON: - - -CAREER: - - -

STEALS

SEASON: 1 VS. N. ILLINOIS (12/13/20) CAREER: 2 AT INDIANA (2/13/20)

SEASON: 4, 2x, LAST VS. N. ILLINOIS (12/13/20) CAREER: 19 VS. SAVANNAH STATE (12/22/18)

FIELD GOALS MADE

SEASON: 2 VS. N. ILLINOIS (12/13/20) CAREER: 3 VS. SAVANNAH STATE (12/22/18)

FIELD GOALS ATTEMPTED

SEASON: 3, 2x, LAST VS. N. ILLINOIS (12/13/20) CAREER: 9 vs. SAVANNAH STATE (12/22/18)

3-POINT FIELD GOALS MADE

SEASON: 2 VS. N. ILLINOIS (12/13/20) CAREER: 3 vs. SAVANNAH STATE (12/22/18)

3-POINT FIELD GOALS ATTEMPTED

SEASON: 2 VS. N. ILLINOIS (12/13/20) CAREER: 8 VS. SAVANNAH STATE (12/22/18)

FREE THROWS MADE

SEASON: - -

CAREER: 2 VS. NEBRASKA (2/8/20)

FREE THROWS ATTEMPTED

SEASON: - -

CAREER: 2, 2x, LAST AT INDIANA (2/13/20)

- Non-scholarship athlete
- Academic All-Big Ten honoree (2019)

	Season	Career
Scored 10+ Points:	0	0
Scored 15+ Points:	0	0
Scored 20+ Points:	0	0
Had 5+ Assists:	0	0
Had 3+ Blocks:	0	0
Had 3+ Steals:	0	0
Made 3+ 3-Pointers:	0	1
Led Team in Scoring:	0	0
Led Team in Rebounding:	0	0
Led Team in Assists:	0	0
Led Team in Steals:	0	2
Led Team in Blocks:	0	0
Double-Double:	0	0



DAREER	R STATS															
YEAR	G/GS	FG-A	PCT	3-PT	PCT	FT-A	PCT	REB	AVG	PF-FO	AST	то	BLK	STL	PTS	AVG
Fresh.	9/0	5-18	.278	5-16	.313	0-1	.000	5	0.6	1-0	4	0	0	3	15	1.7
Soph.	8/0	3-12	.250	3-11	.273	3-4	.750	5	0.6	3-0	2	2	0	3	12	1.5
Junior	4/0	4-8	.500	3-5	.600	0-0	.000	2	0.5	1-0	2	0	0	1	11	2.8
TOTALS	21/0	12-38	.316	11-32	.344	3-5	.600	12	0.6	5-0	8	2	0	7	38	1.8



MICHAEL BAER

RS-Junior • Forward • 6-7 • 215 Bettendorf, Iowa • Bettendorf HS

2020-21 GAME-BY-GAME STATS

			Total 3-Pointers				Free throws Rebounds				5								
Opponent	Date	GS	MIN	FG-FGA	PCT	3FG-3FGA	PCT	FT-FTA	PCT	OFF	DEF	тот	AVG	PF	Α	T/O	BLK	STL	PTS AVG
N.C. Central	11/25/2020		01:03	0-0	.000	0-0	.000	0-0	.000	0	0	0	0.0	0	0	0	0	0	0.0
Western III.	12/03/2020		01:08	0-0	.000	0-0	.000	0-0	.000	0	0	0	0.0	0	0	0	0	0	0.0
Northern III.	12/13/2020		01:28	0-0	.000	0-0	.000	0-0	.000	0	1	1	0.3	0	0	0	1	0	0.0
Totals		0	03:39	0-0	.000	0-0	.000	0-0	.000	0	1	1	0.3	0	0	0	1	0	0.0

POINTS

SEASON: - - -

CAREER: 3, 2x, LAST VS. SAVANNAH ST. (12/22/18)

SEASON: 1 VS. N. ILLINOIS (12/13/20) SEASON: 3 VS. KENNESAW STATE (12/29/19)

ASSISTS

SEASON: - - -CAREER: - - -

SEASON: 1 VS. N. ILLINOIS (12/13/20)

CAREER: - - -

STEALS

SEASON: - - -CAREER: - - -

MINUTES

SEASON: 1, 3x, LAST VS. N. ILLINOIS (12/13/20) CAREER: 7 VS. SAVANNAH STATE (12/22/18)

FIELD GOALS MADE

SEASON: - - -

CAREER: 1, 3x, LAST VS. KENNESAW STATE (12/29/19)

FIELD GOALS ATTEMPTED

SEASON: - - -

CAREER: 2 VS. ALABAMA STATE (11/21/18)

3-POINT FIELD GOALS MADE

SEASON: - - -

CAREER: 1 VS. SAVANNAH STATE (12/22/18)

3-POINT FIELD GOALS ATTEMPTED

SEASON: - - -

CAREER: 1 vs. SAVANNAH STATE (12/22/18)

FREE THROWS MADE

CAREER: 1 VS. ALABAMA STATE (11/21/18)

FREE THROWS ATTEMPTED

SEASON: - -

CAREER: 2, 3x, LAST VS. KENNESAW STATE (12/29/19)

- Brother of former Hawkeye and 2017 Big Ten Sixth Man of the Year Nicholas Baer
- Non-scholarship athlete
- Two-time Academic All-Big Ten honoree

	Season	Career
Scored 10+ Points:	0	0
Scored 15+ Points:	0	0
Scored 20+ Points:	0	0
Had 5+ Assists:	0	0
Had 3+ Blocks:	0	0
Had 3+ Steals:	0	0
Made 3+ 3-Pointers:	0	0
Led Team in Scoring:	0	0
Led Team in Rebounding:	0	0
Led Team in Assists:	0	0
Led Team in Steals:	0	0
Led Team in Blocks:	0	0
Double-Double:	0	0



CAREER	STATE															
YEAR	G/GS	FG-A	PCT	3-PT	PCT	FT-A	PCT	REB	AVG	PF-FO	AST	то	BLK	STL	PTS	AVG
Fresh.	9/0	2-4	.500	1-1	1.000	1-4	.250	4	0.4	1-0	0	1	0	0	6	0.7
Soph.	4/0	1-2	.500	0-0	.000	0-2	.000	5	1.3	2-0	0	0	0	0	2	0.5
Junior	3/0	0-0	.000	0-0	.000	0-0	.000	1	0.0	0-0	0	0	1	0	0	0.0
TOTALS	16/0	3-6	.500	1-1	1.000	1-6	.167	10	0.6	3-0	0	1	1	0	8	0.5





				Tota	al	3-Point	ers	Free th	rows	-	Rebo	und	5							
Opponent	Date	GS	MIN	FG-FGA	PCT	3FG-3FGA	PCT	FT-FTA	PCT	OFF	DEF	тот	AVG	PF	Α	T/O	BLK	STL	PTS	AVG
N.C. Central	11/25/2020	*	25:30	2-8	.250	2-7	.286	0-0	.000	0	5	5	5.0	1	2	1	0	1	6	6.0
Southern U.	11/27/2020	*	28:02	2-7	.286	1-5	.200	0-0	.000	1	1	2	3.5	1	7	0	0	0	5	5.5
Western III.	12/03/2020	*	19:07	0-3	.000	0-2	.000	0-0	.000	0	6	6	4.3	0	5	2	0	0	0	3.7
North Carolina	12/08/2020	*	31:26	8-17	.471	7-16	.438	1-2	.500	0	0	0	3.3	0	6	4	0	0	24	8.8
Iowa St.	12/11/2020	*	26:43	1-7	.143	1-6	.167	0-0	.000	0	2	2	3.0	1	5	1	0	2	3	7.6
Northern III.	12/13/2020	*	16:38	2-5	.400	2-5	.400	0-0	.000	0	0	0	2.5	1	6	0	0	2	6	7.3
vs Gonzaga	12/19/2020	*	23:58	1-8	.125	0-5	.000	0-0	.000	0	2	2	2.4	1	3	4	0	1	2	6.6
Totals		7	171:24	16-55	.291	13-46	.283	1-2	.500	1	16	17	2.4	5	34	12	0	6	46	6.6

SEASON: 24 VS. NORTH CAROLINA (12/8/20) CAREER: 30 VS. UAB (11/22/17)

SEASON: 6 VS. W. ILLINOIS (12/3/20) CAREER: 6, 4x, LAST VS. W. ILLINOIS (12/3/20)

SEASON: 7 vs. SOUTHERN (11/27/20) CAREER: 13 VS. TCU (3/19/17)

SEASON: - - -

CAREER: 1, 2x, LAST AT MINNESOTA (2/8/17)

SEASON: 2, 2x, LAST VS. N. ILLINOIS (12/13/20) CAREER: 6 VS. PITTSBURGH (11/27/18)

MINUTES

SEASON: 31 vs. North Carolina (12/8/20) CAREER: 45 AT MINNESOTA (2/8/17)

FIELD GOALS MADE

SEASON: 8 vs. NORTH CAROLINA (12/8/20) CAREER: 9 vs. UAB (11/22/17)

FIELD GOALS ATTEMPTED

SEASON: 17 VS. NORTH CAROLINA (12/8/20) CAREER: 18 AT NOTRE DAME (11/29/16)

3-POINT FIELD GOALS MADE

SEASON: 7 vs. North Carolina (12/8/20) CAREER: 8 AT MARYLAND (2/25/17)

3-POINT FIELD GOALS ATTEMPTED

SEASON: 16 VS. NORTH CAROLINA (12/8/20) CAREER: 16 VS. NORTH CAROLINA (12/8/20)

FREE THROWS MADE

SEASON: 1 VS. NORTH CAROLINA (12/8/20) CAREER: 10, 2x, LAST VS. NEBRASKA (1/6/19)

FREE THROWS ATTEMPTED

SEASON: 2 VS. NORTH CAROLINA (12/8/20) CAREER: 10, 4x, LAST VS. NEBRASKA (1/7/19)

- Needs six points to move into 19th all-time on lowa's career scoring list and 17 points to move into 18th place
- Three 3-point field goals away from 300 career makes, which would rank 10th all-time in Big Ten history
- Ranks sixth in the Big Ten in assists per game (4.9) and assist-to-turnover ratio (2.8)
- Ranks third in the conference in 3-point field goal attempts (46) and tied for 10th in 3-pointers made (13)
- Posted season highs in points (24) and 3-pointers made (7) in win over #16 North Carolina -- his seven triples tied for the second most by an individual in any ACC/Big Ten Challenge contest and one shy of a career high
- Part of a trio (Fredrick, Wieskamp) that had three individual players sink five or more 3-pointers for the first time ever against North Carolina and the first time, in regulation, against an AP Top 25 opponent in the last 25 years
- Sank lowa's 17th 3-pointer in win over #16 North Carolina to help set the record for most 3-pointers made by a team in the 21-year history of the ACC/Big Ten Challenge
- Passed B.J. Armstrong for fifth all-time in career assists against Western Illinois
- Underwent two hip surgeries: right hip (May, 2019) and left hip (December, 2020)
- Tied with Wisconsin's D'Mitrik Trice for most games played among active Division I players with 119
- His 297 3-pointers are most in school history and most of any active player from a Power 5 conference
- Sixth Hawkeye in program history to total 1,000+ points and 500+ assists
- Seven career games with 10 or more assists

PRODUCTION TRACKER

	Season	Career
Scored 10+ Points:	1	64
Scored 15+ Points:	1	39
Scored 20+ Points:	1	18
Had 5+ Assists:	4	54
Had 3+ Blocks:	0	0
Had 3+ Steals:	0	4
Made 3+ 3-Pointers:	1	49
Led Team in Scoring:	1	22
Led Team in Rebounding:	0	0
Led Team in Assists:	2	71
Led Team in Steals:	2	68
Led Team in Blocks:	0	0
Double-Double:	0	6



YEAR	G/GS	FG-A	PCT	3-PT	PCT	FT-A	PCT	REB	AVG	PF-FO	AST	то	BLK	STL	PTS	AVG
Fresh.	34/28	118-304	.388	89-214	.416	47-55	.855	76	2.2	55-0	175	76	2	29	372	10.9
Soph.	33/33	137-324	.423	96-223	.430	75-83	.904	74	2.2	59-0	178	68	0	22	445	13.5
Junior	35/35	112-294	.381	79-206	.383	102-117	.880	84	2.4	61-0	118	58	0	23	405	11.6
Senior	10/6	25-84	.298	20-61	.328	18-18	1.000	16	1.6	17-0	33	11	0	8	88	8.8
RS-Senior	7/7	16-55	.291	13-46	.283	1-2	.500	17	2.4	5-0	34	12	0	6	46	6.6
TOTALS	119/109	408-1061	.385	297-750	.396	243-275	.884	267	2.2	197-0	538	225	2	88	1,356	11.4





				Tota	al	3-Point	ers	Free tl	hrows		Rebo	und	5							
Opponent	Date	GS	MIN	FG-FGA	PCT	3FG-3FGA	PCT	FT-FTA	PCT	OFF	DEF	тот	AVG	PF	Α	T/O	BLK	STL	PTS	AVG
N.C. Central	11/25/2020	*	21:21	3-5	.600	3-5	.600	1-1	1.000	0	1	1	1.0	0	3	0	0	0	10	10.0
Southern U.	11/27/2020	*	24:48	2-6	.333	1-4	.250	2-2	1.000	1	1	2	1.5	2	6	1	0	0	7	8.5
Western III.	12/03/2020	*	23:00	1-2	.500	1-1	1.000	3-4	.750	0	1	1	1.3	0	4	1	0	0	6	7.7
North Carolina	12/08/2020	*	34:21	8-11	.727	5-7	.714	0-0	.000	0	0	0	1.0	1	0	1	0	2	21	11.0
Iowa St.	12/11/2020	*	26:10	4-8	.500	1-3	.333	0-0	.000	0	0	0	0.8	0	2	0	0	0	9	10.6
Northern III.	12/13/2020	*	17:44	2-3	.667	0-0	.000	0-0	.000	0	1	1	0.8	0	2	0	0	1	4	9.5
vs Gonzaga	12/19/2020	*	23:09	2-7	.286	1-3	.333	3-3	1.000	0	0	0	0.7	4	2	1	0	1	8	9.3
Totals		7	170:33	22-42	.524	12-23	.522	9-10	.900	1	4	5	0.7	7	19	4	0	4	65	9.3

POINTS

SEASON: 21 vs. NORTH CAROLINA (12/8/20) CAREER: 21, 4x, LAST VS. N. CAROLINA (12/8/20)

REBOLINDS

SEASON: 2 vs. SOUTHERN (11/27/20) CAREER: 5 VS. ORAL ROBERTS (11/15/19)

SEASON: 6 vs. SOUTHERN (11/27/20) CAREER: 6 vs. SOUTHERN (11/27/20)

BLOCKS

SEASON: - - -

CAREER: 1, 5x, LAST VS. PENN ST (2/29/20)

SEASON: 2 VS. NORTH CAROLINA (12/8/20) CAREER: 2, 5x, LAST AT N. CAROLINA (12/3/20)

SEASON: 34 VS. NORTH CAROLINA (12/8/20) CAREER: 38 VS. MICHIGAN (1/17/20)

FIELD GOALS MADE

SEASON: 8 VS. NORTH CAROLINA (12/8/20) CAREER: 8 vs. North Carolina (12/8/20)

FIELD GOALS ATTEMPTED

CAREER: 11 VS. NORTH CAROLINA (12/8/20) SEASON: 12 AT MARYLAND (1/30/20)

3-POINT FIELD GOALS MADE

SEASON: 5 VS. NORTH CAROLINA (12/8/20) CAREER: 5, 2x, LAST VS. N. CAROLINA (12/8/20)

3-POINT FIELD GOALS ATTEMPTED

SEASON: 7 VS. NORTH CAROLINA (12/8/20) CAREER: 8 AT MARYLAND (1/30/20)

FREE THROWS MADE

SEASON: 3, 2x, LAST VS. GONZAGA (12/19/20) CAREER: 6, 2x, LAST VS. MICHIGAN (1/17/20)

FREE THROWS ATTEMPTED

SEASON: 4 vs. W. ILLINOIS (12/3/20) CAREER: 8 vs. CINCINNATI (12/21/19)

- Shooting 52.4 percent from long distance (12-of-23) -- his 12 3-pointers made is 18th-best in the Big Ten
- Scored 16 of season-high 21 points in the first half against #16 North Carolina, tying a career high with five 3-point field goals
- Part of a trio (Bohannon, Wieskamp) that had three individual players sink five or more triples for the first time ever against North Carolina and the first time, in regulation, against an AP Top 25 opponent in the last 25 years
- Voted to the five-player All-Big Ten Freshman Team by the league head coaches last season
- One of only three players nationally -- and only player from a major conference dating back to 1993 -- with 65+ assists, 32 or fewer turnovers, and shoot 46 percent or better from 3-point range last season
- Missed six full games and two second halves due to different injuries last season
- Iowa's third-leading scorer (10.2) and ranked sixth among Big Ten freshmen in 2019-20
- Shot a Big Ten-best 46.1 percent (47-of-102) from 3-point range in 2019-20
- Named to the 2019 Las Vegas Invitational All-Tournament Team

RODUCTION TRACKER

	Season	Caree
Scored 10+ Points:	2	15
Scored 15+ Points:	1	8
Scored 20+ Points:	1	4
Had 5+ Assists:	1	7
Had 3+ Blocks:	0	0
Had 3+ Steals:	0	0
Made 3+ 3-Pointers:	2	8
Led Team in Scoring:	0	2
Led Team in Rebounding:	0	0
Led Team in Assists:	0	4
Led Team in Steals:	1	6
Led Team in Blocks:	0	1
Double-Double:	0	0



YEAR	G/GS	FG-A	PCT	3-PT	PCT	FT-A	PCT	REB	AVG	PF-FO	AST	то	BLK	STL	PTS	AVG
Fresh.	25/25	87-180	.483	47-102	.461	35-44	.795	48	1.9	43-0	69	32	5	17	256	10.2
Soph.	7/7	22-42	.524	12-23	.522	9-10	.900	5	0.7	7-0	19	4	0	4	65	9.3
TOTALS	32/32	109-222	.491	59-125	.472	44-54	.815	53	1.7	50-0	88	36	5	21	321	10.0





SEASON: 41 vs. Southern (11/27/20) CAREER: 44 AT MICHIGAN (12/6/19)

SEASON: 14 VS. NORTH CAROLINA (12/8/20) CAREER: 18, 2x, LAST VS. WISCONSIN (1/27/20)

SEASON: 2, 2x, LAST VS. GONZAGA (12/19/20)

CAREER: 4 VS. OHIO STATE (2/20/20)

BLOCKS

SEASON: 4 VS. NORTH CAROLINA (12/8/20) CAREER: 5, 2x, LAST VS. CINCINNATI (12/21/19)

SEASON: 2 VS. N.C. CENTRAL (11/25/20) CAREER: 4 vs. PURDUE (3/3/20)

SEASON: 37 VS. GONZAGA (12/19/20) CAREER: 40 AT ILLINOIS (3/8/20)

FIELD GOALS MADE

SEASON: 14 vs. SOUTHERN (11/27/20) CAREER: 17 AT MICHIGAN (12/6/19)

FIELD GOALS ATTEMPTED

SEASON: 21 VS. W. ILLINOIS (12/3/20) CAREER: 32 AT MICHIGAN (12/6/19)

3-POINT FIELD GOALS MADE

SEASON: 6 vs. IOWA STATE (12/11/20) CAREER: 6 VS. IOWA STATE (12/11/20)

3-POINT FIELD GOALS ATTEMPTED

SEASON: 7 vs. IOWA STATE (12/11/20) CAREER: 9 VS. ILLINOIS (2/2/20)

FREE THROWS MADE

SEASON: 10 vs. SOUTHERN (11/27/20) CAREER: 11 VS. MICHIGAN (1/17/20)

FREE THROWS ATTEMPTED

SEASON: 12 vs. SOUTHERN (11/27/20) CAREER: 14 VS. PENN STATE (1/4/20)

2020-21 GAME-BY-GAME STATS

				Tota	al	3-Point	ers	Free th	irows	ı	Rebo	und	5							
Opponent	Date	GS	MIN	FG-FGA	PCT	3FG-3FGA	PCT	FT-FTA	PCT	OFF	DEF	тот	AVG	PF	Α	T/O	BLK	STL	PTS	AVG
N.C. Central	11/25/2020	*	23:30	11-14	.786	0-1	.000	4-4	1.000	7	3	10	10.0	1	1	1	3	2	26	26.0
Southern U.	11/27/2020	*	29:03	14-15	.933	3-3	1.000	10-12	.833	1	8	9	9.5	4	0	2	3	0	41	33.5
Western III.	12/03/2020	*	25:14	13-21	.619	2-4	.500	7-10	.700	3	7	10	9.7	2	1	2	2	1	35	34.0
North Carolina	12/08/2020	*	34:39	6-20	.300	0-1	.000	4-8	.500	7	7	14	10.8	4	2	1	4	1	16	29.5
Iowa St.	12/11/2020	*	16:35	13-14	.929	6-7	.857	2-4	.500	3	0	3	9.2	3	1	1	0	0	34	30.4
Northern III.	12/13/2020	*	19:38	8-10	.800	2-3	.667	5-7	.714	2	6	8	9.0	0	2	0	1	0	23	29.2
vs Gonzaga	12/19/2020	*	37:02	13-18	.722	0-2	.000	4-7	.571	1	9	10	9.1	3	2	1	3	0	30	29.3
Totals		7	185:41	78-112	.696	13-21	.619	36-52	.692	24	40	64	9.1	17	9	8	16	4	205	29.3

ARE YOU SERIOUS?! *Dick Vitale voice*

- Has more points (205) than minutes played (186) this season
- Since last season, Garza has topped 20 points 12 times in 13 games against AP Top 25 opponents
- One of three major conference players in the last 25 years to have two games with at least 30 points on 90
- Garza's 34 points in 17 minutes against Iowa State were the most scored by a Division I player who has played less than 20 minutes over the last 25 seasons
- One of only two players (Doug McDermott, 2011-12) to shoot 60 percent from the field and 60 percent from 3 in his team's first five games of the season
- Only Division I player in the last 25 years to score 100+ points on 75 percent shooting over a three-game span (the last NBA player to put up equivalent numbers was Shaquille O'Neal in January, 1996)
- Garza's 102 points in his first three games are the most by any Division I player over his first three games of a season since Davidson's Stephen Curry had 106 in 2008-09
- Recorded 19 straight games of 20+ points to tie T.J Warren (N.C. State, 2013-14) for the longest streak by a major conference player over the last 20 seasons

ACCOLADES

- Headlines the Wooden Award Top-50 List
- Earned two Big Ten Player of the Week honors in first month of the 2020-21 season (Nov. 30; Dec. 14)
- Fourth Hawkeye in program history and first since 1968 to be named Player of the Year in the Big Ten
- First player in Iowa history to be named National Player of the Year (six national news outlets)
- Voted 2020 USBWA District VI Player of the Year and to its 10-player all-district team
- Winner of the 2020 Kareem Abdul-Jabbar Award Center of the Year and Pete Newell Big Man of the Year
- 2020 Big Ten Player of the Year; lowa's first honoree for the top conference honor since 1968 (Sam Williams)
- Finalist for the 2020 Wooden Award; Naismith Trophy; Oscar Robertson Trophy; Lute Olson Award
- Named to 2020 Las Vegas Invitational All-Tournament Team

STATISTICAL RANKINGS

- Leads the NCAA with a 55.12 Player Efficiency Rating (PER) -- only player with a PER above 50
- Leads the country in points per game (29.3) and 30-point games (4)
- Only post player in the NCAA and one of 11 players shooting 60 percent or better on 3-pointser (min. 10 makes)
- Leads the Big Ten and ranks 16th in the NCAA in field goal percentage (.696), while ranking first in the country in field goals made (78) and 23rd in field goals attempted (112)
- Ranks second the Big Ten in offensive rebounding (3.4) and fourth in overall rebounding (9.1)
- Ranks second in the conference in double-doubles (4) and tied for eighth in the country
- Ranks third in the conference in free throw makes (36) and fourth in attempts (52), while ranking 21st in the NCAA in FTM and 11th in FTA
- Ranks second in the conference in total blocks (16) and ranks second in blocks per game (2.3)
- Tied for 11th in the Big Ten in 3-point field goals made (13)

STATISTICAL SEASON HIGHLIGHTS

- Scored 20+ points in six of seven games this season and shot 70 percent or better in five of seven
- Posted fourth 30-point game of the season against #1 Gonzaga, recording 30 points on 13-of-18 shooting
- Garza's 34 points against Iowa State are the most points scored by a Hawkeye in the Cy-Hawk series
- Scored 21 straight points, spanning 5:15 in the second half of the Iowa State game, including four consecutive 3-pointers on four straight possessions
- Posted second double-double (16 points & 14 rebounds) of the season and 23rd of his career in win over #16 North Carolina
- Scored 30 or more points in the first half in back-to-back games (Southern, Western Illinois)
- Garza's 41 points against Southern (Nov. 27) are the most points scored by a Hawkeye in a single-game in Carver-Hawkeye Arena and his 36 first-half points (12-12 FG, 10-12 FT) are believed to be the most points scored by a Hawkeye in a half in program history
- Garza's efficient performance (14-15 FG; .933) against Southern was the best single-game field goal percentage by a Big Ten player since 1984 and became the only player in the last decade to score 40 points and shoot 90% with 41-point performance

GAREE	Calvia															
YEAR	G/GS	FG-A	PCT	3-PT	PCT	FT-FTA	PCT	REB	AVG	PF-FO	AST	то	BLK	STL	PTS	AVG
Fresh.	33/26	146-262	.557	16-46	.348	92-135	.681	211	6.4	80-2	35	35	32	11	400	12.1
Soph.	32/30	156-294	.531	21-72	.292	86-107	.804	144	4.5	74-1	28	42	17	10	419	13.1
Junior	31/31	287-530	.542	39-109	.358	127-195	.651	305	9.8	78-1	36	57	55	26	740	23.9
Senior	7/7	78-112	.696	13-21	.619	36-52	.692	64	9.1	17-0	9	8	16	4	205	29.3
TOTALS	103/94	667-1198	.557	89-248	.359	341-489	.697	724	7.0	249-3	108	142	120	51	1,764	17.1



MORE GARZA STATS AND FACTS

BIG TEN'S LEADING SCORER | PLAYER OF THE YEAR & FIRST

HISTORICAL MILESTONES

- Ranks fifth in Iowa career scoring (1,764) and needs five points to pass Greg Stokes for fourth and 16 points to pass Acie Earl for third all-time
- His 24 career double-doubles are the seventh most in Hawkeye history
- Fourth Hawkeye in program history and first since Sam Williams in 1968 to win Big Ten MVP honors
- lowa's single-season scoring record holder; the only Hawkeye to score over 700 points in a single season
- Only player in the country to amass 700+ points, 300+ rebounds, 50+ blocks and 35+ 3-pointers last season; the last three D-I players to do that in a season: Frank Kaminsky (2014-15); Michael Beasley (2007-08); Kevin Durant (2006-07)
- One of two players in Hawkeye history to score 40+ points in two career games (John Johnson, 49 and 46)
- His 740 points are the most points by a junior in Iowa single-season history, shattering B.J. Armstrong's previous benchmark of 592 points scored in 34 games during the 1988 season
- One of only four Hawkeyes in school history with 1,600+ points and 650+ rebounds
- His 44 points at Michigan last season were the most in a single-game by an lowa big man, third most in a single-game in program history, most scored by a Hawkeye in a single-game since guard John Johnson (49) in 1970, and most scored by a visiting player in Crisler Center history
- First player since Ohio State's Dennis Hopson in 1987 to score 20+ points in 16 straight Big Ten games; Garza's active 16-game streak against Big Ten competition is an Iowa school record

MISCELLANEOUS STATS

- Scored 366 points against AP Top 25 teams, the most of any player since the start of the 2019-20 season
- Averaged 26.7 points, 11.1 rebounds, and 1.7 blocks in 12 games against AP Top-25 teams last season
- Recorded 11 straight 20-point games against AP Top-25 teams last season -- the longest streak by any player in the country over the last 15 seasons
- Became fourth Big Ten player since 1993 to average 23 points or better (Shawn Respert, Carson Edwards, Glenn
- His scoring average of 26.2 points per game in 20 Big Ten games last year is the highest by any player since Glenn Robinson in 1994 (31.1 ppg) and highest by a true center since Minnesota's Tom Kondla (28.3 ppg) in 1967
- No player averaged more than 26 points per game in Big Ten play since Purdue's Glenn Robinson in 1994 (31.1 ppg); Garza finished the 20-game schedule averaging 26.2 points per contest



PRODUCTION TRACKER

	Season	Career
Scored 10+ Points:	7	77
Scored 15+ Points:	7	62
Scored 20+ Points:	6	43
Had 5+ Assists:	0	0
Had 3+ Blocks:	4	16
Had 3+ Steals:	0	2
Made 3+ 3-Pointers:	2	5
Led Team in Scoring:	6	43
Led Team in Rebounding:	6	48
Led Team in Assists:	0	4
Led Team in Steals:	1	11
Led Team in Blocks:	4	41
Double-Double:	4	24

AP Unanimous Preseason All-American

Blue Ribbon First Team Preseason All-American

CBS Sports First Team Preseason All-American

USA Today First Team Preseason All-American

Dick Vitale Preseason Player of the Year

Big Ten Preseason Player of the Year

Naismith Trophy Player of the Year Watch List

Wooden Award Top 50 Watch List

Unanimous All-Big Ten Preseason Team

Kareem Abdul Jabbar Center of the Year Watch List

Big Ten Player of the Week (Nov. 30, 2020)





Gonzaga Head Coach Mark Few (12/19/20)

"He's a handful. He's a wonderful player. He about fouled our whole team out."

North Carolina Head Coach Roy Williams (12/7/20)

"(Luka Garza) is really good. He's the real deal. He has gotten better every year. Luka is expected to be one of the best player in the country, if not the best."

"And you look at the numbers that he's put up and I think it boils down to one thing is he's got probably tons more sweat than a lot of the guys have, and that's something I really have always admired."

Western Illinois Head Coach Rob Jeter (12/3/20)

"You can watch film on Luka all you want, until you have to guard him. I think our guys have a different appreciation for him and how tough he is."

Seth Greenberg (12/4/20)

'Luka Garza is the hardest playing player in all of America. The dude is relentless. He plays every single possession like it is his last of his career."

Michigan State Head Coach Tom Izzo (2/24/20)

"Luka Garza has one of the highest basketball IQ's for a big guy that I have ever seen."

Casey Jacobsen (2/20/20)

'The Big Ten is completely loaded with big guys and Luka Garza has separated himself among this group. He is clearly better inside and out, and is tougher than nails. I saw him get his face cracked open twice in one game and come back both times & still deliver."

Dave Revsine (2/16/20)

"Luka Garza is phenomenal. As good as he looks on TV, it's that much more impressive in person. He made himself into a great player through hard work and dedication."

Minnesota Head Coach Richard Pitino (2/16/20)

"Luka Garza is terrific, one of the best players in the country."

Nebraska Head Coach Fred Hoiberg (2/8/20)

"Luka Garza is as good a player as there is in the country. He obviously has a skillset; you can't stop him in the paint when he gets an angle. He carves out space as well as anybody I have seen at this level. He is able to step out and knock down the three, but the thing I like most is his intensity, effort, and relentlessness and it is a good lesson for our young players to go out there and play with that type of effort every possession."

Lefty Driesell, Maryland legend and father of Garza's high school coach, via BTN The Journey (2/5/20)

"Right now, he's the best post-up big man in America. He has all kinds of moves: hook shots, up-and-unders, goes underneath the basket, turnaround jumper."

Wisconsin Head Coach Greg Gard (1/27/20)

"His growth and development is similar to what I saw with Frank Kaminsky. Watching last year's film and then seeing him this year up close, he's made a tremendous jump, and he's done a terrific job with his body. He plays with a tremendous motor.

Jon Rothstein (1/27/20)

"America is officially running out of adjectives for Luka Garza. First-Team All-American."

Rutgers Head Coach Steve Pikiell (1/22/20)

"(Luka) can post guys up and play angles. He's relentless. He's a problem for a lot of people. This league is filled with a lot of good guys and he's at the top of the list.

Stephen Bardo (1/22/20)

"Luka Garza does everything, but sell popcorn and posters.

Michigan Head Coach Juwan Howard (1/17/20)

"(Luka) has proven that he is one of the best college basketball players in the country."

"If you look up the word, 'work' in the dictionary, you see a picture of Luka Garza. He can't go on vacation without working on his game. He can beat you inside and outside. Luka is one of the premiere players in the country. He keeps coming at you. Luka is a joy to watch."

Seth Greenberg (12/12/19)

"Luka Garza is a terrific player. He has great foot work, he can step out and shoot the three, and is a very good passer. He has a complete offensive game. He is a relentless worker. Luka is a tough match-up because of his energy, passion, work ethic, and how versatile he is around the basket.'

Dan Dakich (12/12/19)

"Luka Garza can do everything. He's as tough a player you are ever going to find. He can shoot it, and plays harder than anybody on the court. He's fun to watch. He's everything you want in a college basketball player."

Robbie Hummel (12/9/19)

"He wears you down. He's so good at getting position. He draws contact and draws fouls as good as anyone in the country. He puts pressure on your defense. He's such a nimble athlete. You love his balance. He gets to where he wants to go and takes contact. He is so impressive.

facebook.com/hawkeyehoops









				Tota	al	3-Point	ers	Free th	rows	-	Rebo	unds	5						
Opponent	Date	GS	MIN	FG-FGA	PCT	3FG-3FGA	PCT	FT-FTA	PCT	OFF	DEF	тот	AVG	PF /	۸ T/	O BLK	STL	PTS	AVG
Northern III.	12/13/2020		01:28	0-1	.000	0-1	.000	0-0	.000	0	0	0	0.0	0	0 (0 0	1	0	0.0
Totals		0	01:28	0-1	.000	0-1	.000	0-0	.000	0	0	0	0.0	0 () (0 0	1	0	0.0

POINTS

SEASON: - - -

CAREER: 5 VS. SAVANNAH STATE (12/22/18)

REBOUNDS

SEASON: --

CAREER: 1, 3x, LAST VS. NEBRASKA (2/8/20)

ASSISTS

SEASON: - - -

CAREER: 2 VS. SAVANNAH STATE (12/22/18)

BLOCKS

SEASON: - - -CAREER: - - -

STEALS

SEASON: 1 VS. N. ILLINOIS (12/13/20) CAREER: 1 VS. N. ILLINOIS (12/13/20)

MINUTES

SEASON: - - -

CAREER: 7 VS. SAVANNAH STATE (12/22/18)

FIELD GOALS MADE

SEASON: - - -

CAREER: 2 VS. SAVANNAH STATE (12/22/18)

FIELD GOALS ATTEMPTED

SEASON: 1 vs. N. ILLINOIS (12/13/20) CAREER: 4 VS. NEBRASKA (2/8/20)

3-POINT FIELD GOALS MADE

SEASON: - - -

CAREER: 1, 2x, LAST VS. MICHIGAN (3/15/19)

3-POINT FIELD GOALS ATTEMPTED

SEASON: 1 VS. N. ILLINOIS (12/13/20) CAREER: 2 VS. SAVANNAH STATE (12/22/18)

FREE THROWS MADE

SEASON: - - -CAREER: - - -

FREE THROWS ATTEMPTED

SEASON: - - -CAREER: - - - Non-scholarship athlete

	Season	Career
Scored 10+ Points:	0	0
Scored 15+ Points:	0	0
Scored 20+ Points:	0	0
Had 5+ Assists:	0	0
Had 3+ Blocks:	0	0
Had 3+ Steals:	0	0
Made 3+ 3-Pointers:	0	0
Led Team in Scoring:	0	0
Led Team in Rebounding:	0	0
Led Team in Assists:	0	0
Led Team in Steals:	0	0
Led Team in Blocks:	0	0
Double-Double:	0	0



CAREEI	R STATS	j														
YEAR	G/GS	FG-A	PCT	3-PT	PCT	FT-A	PCT	REB	AVG	PF-FO	AST	то	BLK	STL	PTS	AVG
Fresh.	6/0	3-5	.600	2-3	.667	0-0	.000	2	0.3	0-0	3	1	0	0	8	1.3
Soph.	5/0	1-6	.167	0-1	.000	0-0	.000	1	0.2	1-0	0	2	0	0	2	0.4
Junior	1/0	0-1	.000	0-1	.000	0-0	.000	0	0.0	0-0	0	0	0	1	0	0.0
TOTALS	12/0	4-12	.333	2-5	.400	0-0	.000	3	0.3	1-0	3	3	0	1	10	0.8





				Tot	:al	3-Point	ers	Free t	hrows		Rebo	und	5							
Opponent	Date	GS	MIN	FG-FGA	PCT	3FG-3FGA	PCT	FT-FTA	PCT	OFF	DEF	тот	AVG	PF	Α	T/O	BLK	STL	PTS	AVG
N.C. Central	11/25/2020	*	20:29	1-2	.500	1-2	.500	0-0	.000	0	3	3	3.0	3	4	1	0	1	3	3.0
Southern U.	11/27/2020	*	26:27	2-2	1.000	1-1	1.000	2-2	1.000	2	4	6	4.5	2	5	1	1	0	7	5.0
Western III.	12/03/2020	*	23:19	1-3	.333	0-2	.000	0-0	.000	1	5	6	5.0	2	6	1	0	1	2	4.0
North Carolina	12/08/2020	*	16:48	0-0	.000	0-0	.000	0-0	.000	0	2	2	4.3	4	2	0	0	2	0	3.0
Iowa St.	12/11/2020	*	23:30	1-6	.167	0-4	.000	5-6	.833	1	5	6	4.6	1	2	0	0	0	7	3.8
Northern III.	12/13/2020	*	20:28	2-4	.500	1-3	.333	0-2	.000	1	3	4	4.5	1	7	1	0	0	5	4.0
vs Gonzaga	12/19/2020	*	24:57	1-2	.500	0-0	.000	1-2	.500	0	3	3	4.3	4	2	1	0	1	3	3.9
Totals		7	155:59	8-19	.421	3-12	.250	8-12	.667	5	25	30	4.3	17	28	5	1	5	27	3.9

POINTS

SEASON: 7, 2x, LAST VS. IOWA ST (12/11/20) CAREER: 19 VS. CONNECTICUT (11/16/18)

SEASON: 6, 2x, LAST VS. W. ILLINOIS (12/3/20) CAREER: 13 VS. MICHIGAN (1/17/20)

SEASON: 7 VS. N. ILLINOIS (12/13/20) CAREER: 8, 3x, LAST AT ILLINOIS (3/8/20)

SEASON: 1 VS. SOUTHERN (11/27/20) CAREER: 1, 7x, LAST VS. SOUTHERN (11/27/20)

SEASON: 2 vs. NORTH CAROLINA (12/8/20) CAREER: 3, 6x, LAST AT MICH. STATE (2/25/20)

MINUTES

SEASON: 27 vs. SOUTHERN (11/27/20) CAREER: 39 AT MINNESOTA (2/16/20)

FIELD GOALS MADE

SEASON: 2, 2x, LAST VS. N. ILLINOIS (12/13/20) CAREER: 5, 2x, LAST VS. SAN DIEGO STATE (11/29/19)

FIELD GOALS ATTEMPTED

SEASON: 6 VS. IOWA STATE (12/11/20) CAREER: 8, 6x, LAST VS. PURDUE (3/3/20)

3-POINT FIELD GOALS MADE

SEASON: 1, 3x, LAST VS. N. ILLINOIS (12/13/20) CAREER: 3, 2x, LAST VS. ILLINOIS (2/2/20)

3-POINT FIELD GOALS ATTEMPTED

SEASON: 4 VS. IOWA ST (12/11/20) CAREER: 8 VS. PURDUE (3/3/20)

FRFF THROWS MADE

SEASON: 5 VS. IOWA STATE (12/11/20) CAREER: 9 VS. CONNECTICUT (11/16/18)

FREE THROWS ATTEMPTED

SEASON: 6 VS. IOWA STATE (12/11/20) CAREER: 11 VS. CONNECTICUT (11/16/18)

- Ranks second in the Big Ten and 10th in the nation in assist-to-turnover ratio (5.6)
- Ranks 12th in the conference in assists per game (4.0)
- Dished out season high and game-high seven assists in win over Northern Illinois
- Two-sport athlete, playing basketball and baseball
- Led the NCAA in assist-to-turnover ratio (4.6; 124 assists, 27 turnovers) in 2019-20
- Only player in the country last season with more than 120 assists and less than 30 turnovers
- One of 10 representatives from the University of Iowa on the Big Ten Anti-Hate And Anti-Racism Coalition
- Big Ten Distinguished Scholar, First Team Academic All-District (finance major; 3.5 GPA), two-time academic all-conference, and NABC Honors Court honoree
- Led team and ranked seventh in the Big Ten in assists (4.0) and 10th in steals per game (1.1) last season

	Season	Career
Scored 10+ Points:	0	9
Scored 15+ Points:	0	2
Scored 20+ Points:	0	0
Had 5+ Assists:	3	20
Had 3+ Blocks:	0	0
Had 3+ Steals:	0	4
Made 3+ 3-Pointers:	0	2
Led Team in Scoring:	0	0
Led Team in Rebounding:	0	2
Led Team in Assists:	3	33
Led Team in Steals:	2	16
Led Team in Blocks:	0	2
Double-Double:	0	0



CAREER	STATS															
YEAR	G/GS	FG-A	PCT	3-PT	PCT	FT-A	PCT	REB	AVG	PF-FO	AST	то	BLK	STL	PTS	AVG
Fresh.	4/0	2-3	.667	1-2	.500	3-4	.750	4	1.0	2-0	7	4	0	2	8	2.0
RS-Fresh.	34/0	35-97	.361	6-29	.207	73-97	.753	49	1.4	61-0	102	43	3	23	149	4.4
Soph.	31/31	55-160	.344	33-97	.340	50-64	.781	124	4.0	80-2	124	27	3	35	193	6.2
RS-Junior	7/7	8-19	.421	3-12	.250	8-12	.667	30	4.3	17-0	28	5	1	5	27	3.9
TOTALS	76/38	100-279	358	43-140	307	134-177	757	207	27	160-2	261	79	7	65	377	5.0



22 PATRICK McCAFFERY

RS-Freshman • Forward • 6-9 • 200 Iowa City, Iowa • Iowa City West

2020-21 GAME-BY-GAME STATS

				Tota	ıl	3-Point	ers	Free tl	hrows		Rebo	und	5							
Opponent	Date	GS	MIN	FG-FGA	PCT	3FG-3FGA	PCT	FT-FTA	PCT	OFF	DEF	тот	AVG	PF	Α	T/O	BLK	STL	PTS	AVG
N.C. Central	11/25/2020		21:07	5-10	.500	1-4	.250	5-8	.625	3	0	3	3.0	0	1	0	1	1	16	16.0
Southern U.	11/27/2020		20:10	3-7	.429	0-2	.000	1-4	.250	1	2	3	3.0	3	2	1	0	1	7	11.5
Western III.	12/03/2020		14:45	3-9	.333	1-4	.250	3-4	.750	1	5	6	4.0	2	3	0	0	0	10	11.0
North Carolina	12/08/2020		10:56	0-3	.000	0-3	.000	0-0	.000	1	3	4	4.0	0	2	0	0	1	0	8.3
Iowa St.	12/11/2020		17:02	1-4	.250	1-1	1.000	3-4	.750	2	3	5	4.2	0	0	1	1	2	6	7.8
Northern III.	12/13/2020		20:52	4-9	.444	2-5	.400	4-4	1.000	1	3	4	4.2	2	2	0	1	0	14	8.8
vs Gonzaga	12/19/2020		10:21	0-1	.000	0-0	.000	0-0	.000	0	0	0	3.6	1	0	0	0	0	0	7.6
Totals		0	115:13	16-43	.372	5-19	.263	16-24	.667	9	16	25	3.6	8	10	2	3	5	53	7.6

POINTS

SEASON: 16 VS. N.C. CENTRAL (11/25/20) CAREER: 16 VS. N.C. CENTRAL (11/25/20)

REBOUNDS

SEASON: 6 vs. W. ILLINOIS (12/3/20) CAREER: 6 vs. W. ILLINOIS (12/3/20)

SEASON: 3 vs. W. ILLINOIS (12/3/20) CAREER: 3 vs. W. ILLINOIS (12/3/20)

SEASON: 1, 3x, LAST VS. N. ILLINOIS (12/13/20) CAREER: 1, 3x, LAST VS. N. ILLINOIS (12/13/20)

SEASON: 2, 2x, LAST VS. IOWA ST (12/11/20) CAREER: 2, 2x, LAST VS. IOWA ST (12/11/20)

SEASON: 21, 2x, LAST VS. N. ILLINOIS (12/13/20) CAREER: 21, 2x, LAST VS. N. ILLINOIS (12/13/20)

FIELD GOALS MADE

SEASON: 5 vs. N.C. CENTRAL (11/25/20) CAREER: 5 vs. N.C. CENTRAL (11/25/20)

FIELD GOALS ATTEMPTED

SEASON: 10 VS. N.C. CENTRAL (11/25/20) CAREER: 10 VS. N.C. CENTRAL (11/25/20)

3-POINT FIELD GOALS MADE

SEASON: 2 VS. N. ILLINOIS (12/13/20) CAREER: 2 VS. N. ILLINOIS (12/13/20)

3-POINT FIELD GOALS ATTEMPTED

SEASON: 5 VS. N. ILLINOIS (12/13/20) CAREER: 5 vs. N. ILLINOIS (12/13/20)

FREE THROWS MADE

SEASON: 5 vs. N.C. CENTRAL (11/25/20) CAREER: 5 vs. N.C. CENTRAL (11/25/20)

FREE THROWS ATTEMPTED

SEASON: 8 VS. N.C. CENTRAL (11/25/20) CAREER: 8 VS. N.C. CENTRAL (11/25/20)

- Sank season-best two triples in 14-point game against Northern Illinois
- Led Iowa off the bench in season opener versus N.C. Central with a career-high 16 points
- Medical redshirted last season due to residual health and wellness issues related to his thyroid
- Granted retired uniform number #22 by All-American Bill Seaberg (1954-56) in honor of his friend Austin "Flash" Schroeder, who passed away in 2015

	Season	Caree
Scored 10+ Points:	3	3
Scored 15+ Points:	1	1
Scored 20+ Points:	0	0
Had 5+ Assists:	0	0
Had 3+ Blocks:	0	0
Had 3+ Steals:	0	0
Made 3+ 3-Pointers:	0	0
Led Team in Scoring:	0	0
Led Team in Rebounding:	0	0
Led Team in Assists:	0	0
Led Team in Steals:	2	2
Led Team in Blocks:	0	0
Double-Double:	0	0



т	-1	-		-		·			1
a	31	-	м	5	¥	41	ч	н	4

YEAR	G/GS	FG-A	PCT	3-PT	PCT	FT-A	PCT	REB	AVG	PF-FO	AST	то	BLK	STL	PTS	AVG
Fresh.	2/0	3-10	.300	0-4	.000	0-0	.000	5	2.5	2-0	1	0	0	1	6	3.0
RS-Fresh.	7/0	16-43	.372	5-19	.263	16-24	.667	25	3.6	8-0	10	2	3	5	53	7.6
TOTALS	9/0	19-53	.358	5-23	.217	16-24	.667	30	3.3	10-0	11	2	3	6	59	6.6





				Tot	al	3-Point	ers	Free tl	hrows		Rebo	und	5							
Opponent	Date	GS	MIN	FG-FGA	PCT	3FG-3FGA	PCT	FT-FTA	PCT	OFF	DEF	тот	AVG	PF	Α	T/O E	BLK	STL	PTS	AVG
N.C. Central	11/25/2020		20:33	4-10	.400	2-6	.333	2-2	1.000	3	4	7	7.0	2	1	0	1	0	12	12.0
Southern U.	11/27/2020		15:59	3-4	.750	1-1	1.000	2-3	.667	0	4	4	5.5	2	0	1	2	3	9	10.5
Western III.	12/03/2020		15:02	1-4	.250	0-1	.000	3-4	.750	0	6	6	5.7	1	1	0	3	0	5	8.7
North Carolina	12/08/2020		06:31	1-1	1.000	0-0	.000	1-1	1.000	1	0	1	4.5	0	0	0	1	1	3	7.3
Iowa St.	12/11/2020		17:10	0-2	.000	0-2	.000	0-0	.000	1	4	5	4.6	2	1	0	0	2	0	5.8
Northern III.	12/13/2020		14:53	4-5	.800	2-3	.667	0-0	.000	2	3	5	4.7	0	2	1	3	2	10	6.5
vs Gonzaga	12/19/2020		05:01	0-2	.000	0-0	.000	1-2	.500	0	1	1	4.1	1	0	0	0	0	1	5.7
Totals		0	95:09	13-28	.464	5-13	.385	9-12	.750	7	22	29	4.1	8	5	2	10	8	40	5.7

SEASON: 12 VS. N.C. CENTRAL (11/25/20)

REBOUNDS

SEASON: 7 VS. N.C. CENTRAL (11/25/20)

SEASON: 2 VS. N. ILLINOIS (12/13/20)

BLOCKS

SEASON: 3, 2x, LAST VS. N. ILLINOIS (12/13/20)

STEALS

SEASON: 3 VS. SOUTHERN (11/27/20)

MINUTES

SEASON: 21 VS. N.C. CENTRAL (11/25/20)

FIELD GOALS MADE

SEASON: 4, 2x, LAST VS. N. ILLINOIS (12/13/20)

FIELD GOALS ATTEMPTED

SEASON: 10 VS. N.C. CENTRAL (11/25/20)

3-POINT FIELD GOALS MADE

SEASON: 2, 2x, LAST VS. N. ILLINOIS (12/13/20)

3-POINT FIELD GOALS ATTEMPTED

SEASON: 6 VS. N.C. CENTRAL (11/25/20)

FREE THROWS MADE

SEASON: 3 VS. W. ILLINOIS (12/3/20)

FREE THROWS ATTEMPTED

SEASON: 4 vs. W. ILLINOIS (12/3/20)

- Stuffed the stat sheet in just 15 minutes of work in win over Northern Illinois: 10 points (4-5 FG, 2-3 3pt FG), 5 rebounds, career-high two assists, two steals, and three blocks
- Ranks 10th in the Big Ten in blocks per game (1.4)
- Scored 12 points and grabbed seven rebounds in collegiate debut against N.C. Central
- Identical twin of teammate Kris Murray

PRODUCTION TRACKER

	Season	Career
Scored 10+ Points:	2	2
Scored 15+ Points:	0	0
Scored 20+ Points:	0	0
Had 5+ Assists:	0	0
Had 3+ Blocks:	2	2
Had 3+ Steals:	1	1
Made 3+ 3-Pointers:	0	0
Led Team in Scoring:	0	0
Led Team in Rebounding:	0	0
Led Team in Assists:	0	0
Led Team in Steals:	2	2
Led Team in Blocks:	2	2
Double-Double:	0	0



YEAR	G/GS	FG-A	PCT	3-PT	PCT	FT-A	PCT	REB	AVG	PF-FO	AST	то	BLK	STL	PTS	AVG
Fresh.	7/0	13-28	.464	5-13	.385	9-12	.750	29	4.1	8-0	5	2	10	8	40	5.7





20 KRIS MURRAY

Freshman • Forward • 6-8 • 215 Cedar Rapids, Iowa • Prairie/DME Academy (FL)



2020-21 GAME-BY-GAME STATS

				Tota	al	3-Point	ers	Free th	rows		Rebo	unds	5						
Opponent	Date	GS	MIN	FG-FGA	PCT	3FG-3FGA	PCT	FT-FTA	PCT	OFF	DEF	тот	AVG	PF .	A T	O BLK	STL	PTS	AVG
N.C. Central	11/25/2020		05:59	1-4	.250	0-1	.000	0-0	.000	2	0	2	2.0	1	0	1 1	0	2	2.0
Western III.	12/03/2020		01:56	0-1	.000	0-0	.000	0-0	.000	0	2	2	2.0	1	0	0 0	0	0	1.0
Iowa St.	12/11/2020		03:33	0-1	.000	0-0	.000	0-0	.000	0	1	1	1.7	0	0	0 0	0	0	0.7
Northern III.	12/13/2020		03:56	0-0	.000	0-0	.000	0-0	.000	0	0	0	1.3	0	0	1 0	1	0	0.5
Totals		0	15:24	1-6	.167	0-1	.000	0-0	.000	2	3	5	1.3	2	0	2 1	1	2	0.5

SEASON: 2 VS. N.C. CENTRAL (11/25/20)

REBOUNDS

SEASON: 2, 2x, LAST VS. W. ILLINOIS (12/3/20)

ASSISTS

SEASON: - - -

BLOCKS

SEASON: 1 VS. N.C. CENTRAL (11/25/20)

SEASON: 1 VS. N. ILLINOIS (12/13/20)

MINUTES

SEASON: 6 vs. N.C. CENTRAL (11/25/20)

FIELD GOALS MADE

SEASON: 1 vs. N.C. CENTRAL (11/25/20)

FIELD GOALS ATTEMPTED

SEASON: 4 VS. N.C. CENTRAL (11/25/20)

3-POINT FIELD GOALS MADE

SEASON: - - -

3-POINT FIELD GOALS ATTEMPTED

SEASON: 1 vs. N.C. CENTRAL (11/25/20)

FREE THROWS MADE

SEASON: - - -

FREE THROWS ATTEMPTED

SEASON: - - -

- Made Hawkeye debut against N.C. Central, recording two points, two rebounds, and a block in six minutes
- Identical twin of teammate Keegan Murray
- Son of former Hawkeye Kenyon Murray (1993-96), who named Kris as a tribute to former teammate Chris Street, who died in an auto accident midway through his junior season in 1993

PRODUCTION TRACKER

	Season	Caree
Scored 10+ Points:	0	0
Scored 15+ Points:	0	0
Scored 20+ Points:	0	0
Had 5+ Assists:	0	0
Had 3+ Blocks:	0	0
Had 3+ Steals:	0	0
Made 3+ 3-Pointers:	0	0
Led Team in Scoring:	0	0
Led Team in Rebounding:	0	0
Led Team in Assists:	0	0
Led Team in Steals:	0	0
Led Team in Blocks:	0	0
Double-Double:	0	0



YEAR	G/GS	FG-A	PCT	3-PT	PCT	FT-A	PCT	REB	AVG	PF-FO	AST	то	BLK	STL	PTS	AVG
Fresh.	4/0	1-6	.167	0-1	.000	0-0	.000	5	1.3	2-0	0	2	1	1	2	0.5

2 JACK NUNGE

RS-Sophomore • Forward • 6-11 • 245 Newburgh, Indiana • New Castle HS



2020-21 GAME-BY-GAME STATS

				Tota	al	3-Pointe	ers	Free th	irows	F	Rebo	unds	5							
Opponent	Date	GS	MIN	FG-FGA	PCT	3FG-3FGA	PCT	FT-FTA	PCT	OFF	DEF	тот	AVG	PF	Α	T/O	BLK	STL	PTS	AVG
Western III.	12/03/2020		18:30	8-11	.727	2-4	.500	0-0	.000	2	3	5	5.0	3	0	0	1	1	18	18.0
North Carolina	12/08/2020		22:02	2-9	.222	0-5	.000	0-0	.000	2	1	3	4.0	3	2	0	0	0	4	11.0
Iowa St.	12/11/2020		18:51	7-9	.778	1-2	.500	2-2	1.000	6	4	10	6.0	2	1	3	2	0	17	13.0
Northern III.	12/13/2020		14:06	2-6	.333	0-2	.000	0-0	.000	3	5	8	6.5	2	2	0	1	0	4	10.8
vs Gonzaga	12/19/2020		23:12	4-10	.400	0-2	.000	2-5	.400	6	2	8	6.8	2	1	0	2	0	10	10.6
Totals		0	96:41	23-45	.511	3-15	.200	4-7	.571	19	15	34	6.8	12	6	3	6	1	53	10.6

SEASON: 18 VS. W. ILLINOIS (12/3/20) CAREER: 18, 2x, LAST VS. W. ILLINOIS (12/3/20)

SEASON: 10 VS. IOWA STATE (12/11/20) CAREER: 10, 2x, LAST VS. IOWA ST (12/11/20)

SEASON: 2, 2x, LAST VS. N. ILLINOIS (12/13/20) CAREER: 4, 2x, LAST VS. SOUTHERN UTAH (12/19/17)

BLOCKS

SEASON: 2, 2x, LAST VS. GONZAGA (12/19/20) CAREER: 4 vs. SOUTHERN (12/10/17)

STEALS

SEASON: 1 VS. W. ILLINOIS (12/3/20) CAREER: 4 VS. CHICAGO STATE (11/10/17)

SEASON: 23 VS. GONZAGA (12/19/20) CAREER: 28 VS. LOUISIANA (11/20/17)

FIELD GOALS MADE

SEASON: 8 VS. W. ILLINOIS (12/3/20) CAREER: 8 VS. W. ILLINOIS (12/3/20)

FIELD GOALS ATTEMPTED

SEASON: 11 VS. W. ILLINOIS (12/3/20) CAREER: 14 AT IOWA STATE (12/7/17)

3-POINT FIELD GOALS MADE

SEASON: 2 VS. W. ILLINOIS (12/3/20) CAREER: 3 vs. GRAMBLING STATE (11/16/17)

3-POINT FIELD GOALS ATTEMPTED

SEASON: 4 VS. W. ILLINOIS (12/3/20) CAREER: 5, 4x, LAST VS. NORTH FLORIDA (11/21/19)

FREE THROWS MADE

SEASON: 2, 2x, LAST VS. GONZAGA (12/19/20) CAREER: 6, 2x, LAST VS. SOUTHERN (12/10/17)

FREE THROWS ATTEMPTED

SEASON: 5 VS. GONZAGA (12/19/20) CAREER: 7 VS. CHICAGO STATE (11/10/17)

- lowa's leading scorer off the bench (10.8) and second leading rebounder (6.8)
- Tied for eighth in the conference in double-doubles (1)
- Posted three straight games with eight or more rebounds
- Registered second career double-double (17 points, 10 rebounds) in win over Iowa State -- recorded 15 points and 8 rebounds in the first half when Garza was in foul trouble
- Scored 18 points (8-of-11 FG) to tie a career high in 18 minutes of work in his first game of the season
- Missed first two games of season after father unexpectedly passed away on Nov. 21
- Redshirted his true sophomore season, followed by a medical redshirt last year
- Started the first five games last season before suffering season-ending ACL injury (right knee)
- Two-time Academic All-Big Ten honoree

	Season	Career
Scored 10+ Points:	3	12
Scored 15+ Points:	2	5
Scored 20+ Points:	0	0
Had 5+ Assists:	0	0
Had 3+ Blocks:	0	0
Had 3+ Steals:	0	2
Made 3+ 3-Pointers:	0	1
Led Team in Scoring:	0	2
Led Team in Rebounding:	1	5
Led Team in Assists:	0	0
Led Team in Steals:	0	7
Led Team in Blocks:	1	10
Double-Double:	0	1



CAREER	STATE															
YEAR	G/GS	FG-A	PCT	3-PT	PCT	FT-A	PCT	REB	AVG	PF-FO	AST	то	BLK	STL	PTS	AVG
Fresh.	33/14	66-149	.443	19-57	.333	37-49	.755	91	2.8	38-0	34	32	25	21	188	5.7
Soph.	5/5	12-33	.364	3-14	.214	3-4	.750	23	4.6	7-0	9	6	0	1	30	6.0
RS-Soph.	5/0	23-45	.511	3-15	.200	4-7	.571	34	6.8	12-0	6	3	6	1	53	10.6
TOTALS	43/19	101-227	.445	25-86	.291	44-60	.733	148	3.4	57-0	49	41	31	23	271	6.3



				Tota	al	3-Pointe	ers	Free th	rows		Rebo	und	5							
Opponent	Date	GS	MIN	FG-FGA	PCT	3FG-3FGA	PCT	FT-FTA	PCT	OFF	DEF	тот	AVG	PF	Α .	T/O	BLK	STL	PTS	AVG
N.C. Central	11/25/2020		03:26	0-1	.000	0-0	.000	1-2	.500	2	0	2	2.0	1	0	0	0	0	1	1.0
Western III.	12/03/2020		01:56	1-2	.500	0-0	.000	0-0	.000	2	0	2	2.0	0	0	0	0	0	2	1.5
Iowa St.	12/11/2020		01:38	0-0	.000	0-0	.000	0-0	.000	0	1	1	1.7	0	0	0	0	0	0	1.0
Northern III.	12/13/2020		03:56	0-0	.000	0-0	.000	0-0	.000	0	0	0	1.3	1	0	0	0	0	0	0.8
Totals		0	10:56	1-3	.333	0-0	.000	1-2	.500	4	1	5	1.3	2	0	0	0	0	3	0.8

POINTS

SEASON: 2 VS. W. ILLINOIS (12/3/20)

REBOUNDS

SEASON: 2, 2x, LAST VS. W. ILLINOIS (12/3/20)

SEASON: - - -

BLOCKS

SEASON: - - -

STEALS

SEASON: - - -

MINUTES

SEASON: 3 VS. N.C. CENTRAL (11/25/20)

FIELD GOALS MADE

SEASON: 1 vs. W. ILLINOIS (12/3/20)

FIELD GOALS ATTEMPTED

SEASON: 2 VS. W. ILLINOIS (12/3/20)

3-POINT FIELD GOALS MADE

SEASON: - - -

3-POINT FIELD GOALS ATTEMPTED

SEASON: - - -

FREE THROWS MADE

SEASON: 1 VS. N.C. CENTRAL (11/25/20)

FREE THROWS ATTEMPTED

SEASON: 2 VS. N.C. CENTRAL (11/25/20)

- Made Hawkeye debut against N.C. Central
- Second London native to be recruited by Fran McCaffery (Gabe Olaseni, 2012-15)
- Moved to U.S.A. when he was 16 years old

PRODUCTION TRACKER

	Season	Career
Scored 10+ Points:	0	0
Scored 15+ Points:	0	0
Scored 20+ Points:	0	0
Had 5+ Assists:	0	0
Had 3+ Blocks:	0	0
Had 3+ Steals:	0	0
Made 3+ 3-Pointers:	0	0
Led Team in Scoring:	0	0
Led Team in Rebounding:	0	0
Led Team in Assists:	0	0
Led Team in Steals:	0	0
Led Team in Blocks:	0	0
Double-Double:	0	0



YEAR	G/GS	FG-A	PCT	3-PT	PCT	FT-A	PCT	REB	AVG	PF-FO	AST	TO	BLK	STL	PTS	AVG
Fresh.	4/0	1-3	.333	0-0	.000	1-2	.500	5	1.3	2-0	0	0	0	0	3	0.8





11 TONY PERKINS

Freshman • Guard • 6-4 • 210 Indianapolis, Indiana • Lawrence North



2020-21 GAME-BY-GAME STATS

				Tot	al	3-Point	ers	Free t	hrows		Rebo	und	s							
Opponent	Date	GS	MIN	FG-FGA	PCT	3FG-3FGA	PCT	FT-FTA	PCT	OFF	DEF	тот	AVG	PF	Α	T/O	BLK	STL	PTS	AVG
N.C. Central	11/25/2020		09:15	2-5	.400	0-0	.000	0-0	.000	0	0	0	0.0	2	2	0	0	1	4	4.0
Southern U.	11/27/2020		05:35	0-1	.000	0-0	.000	0-0	.000	1	0	1	0.5	1	0	0	0	0	0	2.0
Western III.	12/03/2020		06:39	0-0	.000	0-0	.000	0-0	.000	0	1	1	0.7	1	0	0	0	0	0	1.3
Iowa St.	12/11/2020		03:33	1-1	1.000	0-0	.000	2-2	1.000	1	0	1	0.8	1	0	0	0	0	4	2.0
Northern III.	12/13/2020		10:20	2-6	.333	0-1	.000	0-0	.000	4	3	7	2.0	0	2	0	0	2	4	2.4
Totals		0	35:22	5-13	.385	0-1	.000	2-2	1.000	6	4	10	2.0	5	4	0	0	3	12	2.4

SEASON: 4, 3x, LAST VS. N. ILLINOIS (12/13/20)

SEASON: 7 VS. N. ILLINOIS (12/13/20)

SEASON: 2, 2x, LAST VS. N. ILLINOIS (12/13/20)

BLOCKS

SEASON: - - -

STEALS

SEASON: 2 VS. N. ILLINOIS (12/13/20)

MINUTES

SEASON: 10 VS. N. ILLINOIS (12/13/20)

FIELD GOALS MADE

SEASON: 2, 2x, LAST VS. N. ILLINOIS (12/13/20)

FIELD GOALS ATTEMPTED

SEASON: 6 VS. N. ILLINOIS (12/13/20)

3-POINT FIELD GOALS MADE

SEASON: - - -

3-POINT FIELD GOALS ATTEMPTED

SEASON: 1 vs. N. ILLINOIS (12/13/20)

FREE THROWS MADE

SEASON: 2 VS. IOWA STATE (12/11/20)

FREE THROWS ATTEMPTED

SEASON: 2 vs. IOWA STATE (12/11/20)

- Recorded personal bests in minutes played (10), field goal attempts (6) rebounds (7), points (4), and steals (2) in win over Northern Illinois
- Made Hawkeye debut against N.C. Central

PRODUCTION TRACKER

	Season	Career
Scored 10+ Points:	0	0
Scored 15+ Points:	0	0
Scored 20+ Points:	0	0
Had 5+ Assists:	0	0
Had 3+ Blocks:	0	0
Had 3+ Steals:	0	0
Made 3+ 3-Pointers:	0	0
Led Team in Scoring:	0	0
Led Team in Rebounding:	0	0
Led Team in Assists:	0	0
Led Team in Steals:	1	1
Led Team in Blocks:	0	0
Double-Double:	0	0



YEAR	G/GS	FG-A	PCT	3-PT	PCT	FT-A	PCT	REB	AVG	PF-FO	AST	то	BLK	STL	PTS	AVG
Fresh.	5/0	5-13	.385	0-1	.000	2-2	1.000	10	2.0	5-0	4	0	0	3	12	2.4





JOE TOUSSAINT

Sophomore • Guard • 6-0 • 190 Bronx, New York • Cardinal Hayes HS



2020-21 GAME-BY-GAME STATS

				Tota	al	3-Point	ers	Free t	hrows		Rebo	und	5							
Opponent	Date	GS	MIN	FG-FGA	PCT	3FG-3FGA	PCT	FT-FTA	PCT	OFF	DEF	тот	AVG	PF	Α	T/O	BLK	STL	PTS	AVG
N.C. Central	11/25/2020		16:27	1-2	.500	1-1	1.000	0-0	.000	0	2	2	2.0	2	3	3	0	3	3	3.0
Southern U.	11/27/2020		16:44	2-5	.400	1-1	1.000	0-0	.000	0	0	0	1.0	1	4	2	0	0	5	4.0
Western III.	12/03/2020		14:14	2-5	.400	0-0	.000	2-3	.667	0	1	1	1.0	2	2	2	1	1	6	4.7
North Carolina	12/08/2020		11:38	2-3	.667	0-1	.000	2-3	.667	0	1	1	1.0	2	3	1	0	0	6	5.0
Iowa St.	12/11/2020		12:55	2-5	.400	0-1	.000	0-0	.000	0	0	0	0.8	2	7	0	0	0	4	4.8
Northern III.	12/13/2020		17:44	2-4	.500	0-0	.000	2-2	1.000	0	2	2	1.0	1	2	2	0	0	6	5.0
vs Gonzaga	12/19/2020		17:27	6-11	.545	0-2	.000	2-4	.500	2	0	2	1.1	2	2	3	0	1	14	6.3
Totals		0	107:09	17-35	.486	2-6	.333	8-12	.667	2	6	8	1.1	12	23	13	1	5	44	6.3

POINTS

SEASON: 14 vs. GONZAGA (12/19/20) CAREER: 18 vs. PENN STATE (1/4/20)

REBOLINDS

SEASON: 2, 3x, LAST VS. GONZAGA (12/19/20) CAREER: 8 VS. CAL POLY (11/24/19)

SEASON: 7 VS. IOWA STATE (12/11/20) CAREER: 8 VS. PENN STATE (2/29/20)

SEASON: 1 vs. W. ILLINOIS (12/3/20) CAREER: 1, 3x, LAST VS. W. ILLINOIS (12/3/20)

SEASON: 3 vs. N.C. CENTRAL (11/25/20) CAREER: 5 VS. KENNESAW STATE (12/29/19)

SEASON: 17, 2x, LAST VS. GONZAGA (12/19/20) CAREER: 34 AT NEBRAKSA (1/7/20)

FIELD GOALS MADE

SEASON: 6 VS. GONZAGA (12/19/20) CAREER: 7 AT NEBRAKSA (1/7/20)

FIELD GOALS ATTEMPTED

SEASON: 11 VS. GONZAGA (12/19/20) CAREER: 18 AT NEBRASKA (1/7/20)

3-POINT FIELD GOALS MADE

SEASON: 1, 2x, LAST VS. SOUTHERN (11/27/20) CAREER: 2, 4x, LAST AT ILLINOIS (3/8/20)

3-POINT FIELD GOALS ATTEMPTED

SEASON: 2 VS. GONZAGA (12/19/20) CAREER: 5 AT NEBRAKSA (1/7/20)

FREE THROWS MADE

SEASON: 2, 4x, LAST VS. GONZAGA (12/19/20) CAREER: 9 vs. SAN DIEGO STATE (11/29/19)

FREE THROWS ATTEMPTED

SEASON: 4 VS. GONZAGA (12/19/20) CAREER: 9 VS. SAN DIEGO STATE (11/29/19)

- Scored 12 of his season-high 14 points in the first half against #1 Gonzaga
- Ranks 17th in the Big Ten in assist-to-turnver ratio (1.8)
- Dished out a season-best seven assists (one shy of career high) against Iowa State with zero turnovers
- Recorded three steals for third time of his career in season opener against N.C. Central
- Started the last 20 games at point guard last season as a freshman
- Led lowa in steals (36) and tied for seventh in the Big Ten in steals per game (1.2) a year ago
- His 2.9 assists per game in 2019-20 were second most by Big Ten freshmen

PRODUCTION TRACKER

	Season	Career
Scored 10+ Points:	1	8
Scored 15+ Points:	0	1
Scored 20+ Points:	0	0
Had 5+ Assists:	1	5
Had 3+ Blocks:	0	1
Had 3+ Steals:	1	3
Made 3+ 3-Pointers:	0	0
Led Team in Scoring:	0	0
Led Team in Rebounding:	0	0
Led Team in Assists:	1	10
Led Team in Steals:	1	9
Led Team in Blocks:	0	1
Double-Double:	0	0



YEAR	G/GS	FG-A	PCT	3-PT	PCT	FT-A	РСТ	REB	AVG	PF-FO	AST	то	BLK	STL	PTS	AVG
Fresh.	31/20	68-180	.378	11-37	.297	54-65	.831	62	2.0	62-1	90	62	2	36	201	6.5
Soph.	7/0	17-35	.486	2-6	.333	8-12	.667	8	1.1	12-0	23	13	1	5	44	6.3
TOTALS	38/20	85-215	.395	13-43	.302	62-77	.805	70	1.8	74-1	113	75	3	41	245	6.4



				Tota	al	3-Pointe	ers	Free th	irows		Rebo	unds	5							
Opponent	Date	GS	MIN	FG-FGA	PCT	3FG-3FGA	PCT	FT-FTA	PCT	OFF	DEF	гот	AVG	PF	Α	T/O	BLK	STL	PTS	AVG
N.C. Central	11/25/2020		09:40	0-0	.000	0-0	.000	5-6	.833	1	1	2	2.0	0	1	0	0	0	5	5.0
Southern U.	11/27/2020		10:26	1-2	.500	0-1	.000	4-4	1.000	0	0	0	1.0	1	1	0	0	0	6	5.5
Western III.	12/03/2020		08:49	0-0	.000	0-0	.000	2-2	1.000	1	0	1	1.0	0	2	2	0	0	2	4.3
Iowa St.	12/11/2020		05:34	0-1	.000	0-1	.000	2-2	1.000	0	0	0	0.8	0	1	0	0	0	2	3.8
Northern III.	12/13/2020		13:47	2-4	.500	0-1	.000	0-0	.000	0	0	0	0.6	0	2	2	0	0	4	3.8
Totals		0	48:16	3-7	.429	0-3	.000	13-14	.929	2	1	3	0.6	1	7	4	0	0	19	3.8

POINTS

SEASON: 6 VS. SOUTHERN (11/27/20)

REBOUNDS

SEASON: 2 vs. N.C. CENTRAL (11/25/20)

ASSISTS

SEASON: 2, 2x, LAST VS. N. ILLINOIS (12/13/20)

BLOCKS

SEASON: - - -

STEALS

SEASON: - - -

MINUTES

SEASON: 14 vs. N. ILLINOIS (12/13/20)

FIFLD GOALS MADE

SEASON: 2 VS. N. ILLINOIS (12/13/20)

FIELD GOALS ATTEMPTED

SEASON: 4 vs. N. ILLINOIS (12/13/20)

3-POINT FIELD GOALS MADE

SEASON: - - -

3-POINT FIELD GOALS ATTEMPTED

SEASON: 1, 3x, LAST VS. N. ILLINOIS (12/13/20)

FREE THROWS MADE

SEASON: 5 VS. N.C. CENTRAL (11/25/20)

FREE THROWS ATTEMPTED

SEASON: 6 VS. N.C. CENTRAL (11/25/20)

- Ranks fourth best in the conference in free throw percentage (13-of-14; 92.9 percent)
- Set career highs in minutes player (14), field goals made (2), and field goals attempted (4)
- Drained five three throws in his collegiate debut against N.C. Central
- Older brother, Tyler, played two seasons at Kentucky (2015-16) and picked 34th overall in the 2016 NBA Draft by the Phoenix Suns

	Season	Career
Scored 10+ Points:	0	0
Scored 15+ Points:	0	0
Scored 20+ Points:	0	0
Had 5+ Assists:	0	0
Had 3+ Blocks:	0	0
Had 3+ Steals:	0	0
Made 3+ 3-Pointers:	0	0
Led Team in Scoring:	0	0
Led Team in Rebounding:	0	0
Led Team in Assists:	0	0
Led Team in Steals:	0	0
Led Team in Blocks:	0	0
Double-Double:	0	0



YEAR	G/GS	FG-A	PCT	3-PT	PCT	FT-A	PCT	REB	AVG	PF-FO	AST	то	BLK	STL	PTS	AVG
Fresh.	5/0	3-7	.429	0-3	.000	13-14	.929	3	0.6	1-0	7	4	0	0	19	3.8









			Total 3-Pointer		ers	Free throws		Rebounds			5									
Opponent	Date	GS	MIN	FG-FGA	PCT	3FG-3FGA	PCT	FT-FTA	PCT	OFF	DEF	тот	AVG	PF	Α	T/O	BLK	STL	PTS	AVG
N.C. Central	11/25/2020	*	18:14	2-4	.500	0-2	.000	5-6	.833	2	4	6	6.0	3	1	2	1	0	9	9.0
Southern U.	11/27/2020	*	22:46	5-12	.417	4-6	.667	2-4	.500	2	5	7	6.5	0	3	1	0	0	16	12.5
Western III.	12/03/2020	*	22:40	2-6	.333	2-4	.500	5-6	.833	1	4	5	6.0	2	0	1	0	0	11	12.0
North Carolina	12/08/2020	*	31:39	7-12	.583	5-7	.714	0-0	.000	2	7	9	6.8	3	5	3	0	1	19	13.8
Iowa St.	12/11/2020	*	25:08	6-9	.667	0-1	.000	4-4	1.000	0	4	4	6.2	0	0	1	0	0	16	14.2
Northern III.	12/13/2020	*	19:06	9-13	.692	1-4	.250	1-3	.333	2	2	4	5.8	1	0	1	0	2	20	15.2
vs Gonzaga	12/19/2020	*	34:52	8-16	.500	3-8	.375	1-3	.333	3	6	9	6.3	2	4	2	0	3	20	15.9
Totals		7	174:25	39-72	.542	15-32	.469	18-26	.692	12	32	44	6.3	11	13	11	1	6	111	15.9

SEASON: 20, 2x, LAST VS. GONZAGA (12/19/20) CAREER: 30 VS. NEBRASKA (2/8/20)

SEASON: 9, 2x, LAST VS. GONZAGA (12/19/20) CAREER: 11, 2x, LAST VS. MARYLAND (1/10/20)

SEASON: 5 VS. NORTH CAROLINA (12/8/20) CAREER: 5 vs. North Carolina (12/8/20)

BLOCKS

SEASON: 1 vs. N.C. CENTRAL (11/25/20) CAREER: 2, 6x, LAST VS. MINNESOTA (12/9/19)

STFALS

SEASON: 3 VS. GONZAGA (12/19/20) CAREER: 5 VS. MICHIGAN (2/1/19)

SEASON: 32 VS. NORTH CAROLINA (12/8/20) CAREER: 40 AT NEBRASKA (3/10/19)

FIELD GOALS MADE

SEASON: 9 vs. N. ILLINOIS (12/13/20) CAREER: 10, 2x, LAST VS. NEBRASKA (2/8/20)

FIFLD GOALS ATTEMPTED

SEASON: 16 VS. GONZAGA (12/19/20) CAREER: 23 AT NEBRASKA (1/7/20)

3-POINT FIELD GOALS MADE

SEASON: 5 VS. NORTH CAROLINA (12/8/20) CAREER: 6 vs. ILLINOIS (1/20/19)

3-POINT FIELD GOALS ATTEMPTED

SEASON: 8 VS. GONZAGA (12/19/20) CAREER: 10, 2x, LAST AT NEBRASKA (1/7/20)

FREE THROWS MADE

SEASON: 5, 2x, LAST VS. W. ILLINOIS (12/3/20) CAREER: 9 vs. MICHIGAN (1/17/20)

FREE THROWS ATTEMPTED

SEASON: 6, 2x, LAST VS. W. ILLINOIS (12/3/20) CAREER: 10 VS. MICHIGAN (1/17/20)

- Tied season highs in points (20) and rebounds (9) against #1 Gonzaga
- 66 points from joining the 1,000-point club
- Recorded six straight games in double digits
- lowa's second leading scorer (15.9), ranking ninth in the Big Ten, and lowa's third-leading rebounder (6.3)
- Ranks sixth in the conference in 3-point field goals made (15) and eighth in 3-pointers made per game (2.1)
- Ranks fifth in the Big Ten in field goal percentage (54.2 percent)
- Sank season-high five triples in win over #16 North Carolina
- Part of a trio (Fredrick, Bohannon) that had three individual players sink five or more 3-pointers for the first time ever against North Carolina and the first time, in regulation, against an AP Top 25 opponent in the last 25 years
- Named to the Wooden Award Top 50 Watch List
- One of 20 shooting guards named to the 2021 Jerry West Award, in which he was a semifinalist last season
- One of 10 players voted to the media's Preseason All-Big Ten Team each of the last two seasons
- 2020 Third Team All-Big Ten and USBWA All-District honoree
- Led the Big Ten in free throw accuracy (.856; 95-of-111) in 2019-20
- lowa's second-leading scorer (14.0) and rebounder (6.1) a year ago, ranking ninth in the Big Ten scoring and 14th in rebounding

	Season	Career
Scored 10+ Points:	6	51
Scored 15+ Points:	5	28
Scored 20+ Points:	2	12
Had 5+ Assists:	1	1
Had 3+ Blocks:	0	0
Had 3+ Steals:	0	4
Made 3+ 3-Pointers:	3	21
Led Team in Scoring:	0	10
Led Team in Rebounding:	0	9
Led Team in Assists:	1	7
Led Team in Steals:	1	22
Led Team in Blocks:	0	8
Double-Double:	0	4



CARDER	STATS															
YEAR	G/GS	FG-A	PCT	3-PT	PCT	FT-A	PCT	REB	AVG	PF-FO	AS	то	BLK	STL	PTS	AVG
Fresh.	35/35	125-256	.488	59-139	.424	79-103	.767	172	4.9	65-0	39	38	16	31	388	11.1
Soph.	31/31	144-337	.427	52-150	.347	95-111	.856	188	6.1	45-0	49	50	15	32	435	14.0
Junior	7/7	39-72	.542	15-32	.469	18-26	.692	44	6.3	11-0	13	11	1	6	111	15.9
TOTALS	73/73	308-665	.463	126-321	.393	192-240	.800	404	5.5	121-0	101	99	32	69	934	12.8







GAME-BY-GAME RESULTS

Overall:	6-1 Big Ter	n: 0-0	Home:	6-0 Away:	0-0	Neutral:	0-1
Date	Opponent	Result	Attend.	Top Scorer		Top Rebounder	
Nov. 25	N.C. Central	W, 97-67	535	Luka Garza, 26		Luka Garza, 10	
Nov. 27	Southern	W, 103-76	535	Luka Garza, 41		Luka Garza, 9	
Dec. 3	Western Illinois	W, 99-58	543	Luka Garza, 35		Luka Garza, 10	
^ Dec. 8	#16 North Carolina	W, 93-80	583	Jordan Bohannon, 24		Luka Garza, 14	
+ Dec. 11	Iowa State	W, 105-77	560	Luka Garza, 34		Jack Nunge, 10	
Dec. 13	Northern Illinois	W, 106-53	546	Luka Garza, 23		Luka Garza, 8	
# Dec. 19	#1 Gonzaga	L, 88-99	243	Luka Garza, 30		Luka Garza, 10	

^{^ -} ACC/Big Ten Challenge

^{% -} Big Ten Tournament -- Chicago

Attendance Summary	Games	Totals	Average
Home	6	3,302	550
Away	0	0	0
Neutral	1	243	243
Totals	7	3,545	506



^{+ -} Iowa Corn Cy-Hawk Game

^{# -} Sioux Falls, South Dakota

^{* -} Big Ten Conference Game



GAME-BY-GAME STATISTICS

Team	Score	FG-A	PCT	3-PT. FG	PCT	FT-FTA	PCT	REB	PF	AST	то	BLK	STL
at Iowa	97	32-66	.485	10-30	.333	23-29	.793	44	16	20	9	7	9
N.C. Central	67	24-57	.421	6-19	.316	13-17	.765	28	24	13	15	2	4
at Iowa	103	34-61	.557	12-24	.500	23-31	.742	36	17	28	10	6	4
Southern	76	27-70	.386	7-21	.333	15-19	.789	42	28	12	16	2	<u>5</u>
at Iowa	99	33-70	.471	8-23	.348	25-33	.758	57	17	25	11	7	4
Western Illinois	58	24-80	.300	6-31	.194	4-10	.400	44	23	17	14	5	6
at Iowa	93	34-76	.447	17-40	.425	8-14	.571	38	17	22	11	5	8
#16 North Carolina	80	31-65	.477	6-15	.400	12-20	.600	47	18	22	18	2	7
at Iowa	105	37-68	.544	11-29	.379	20-24	.833	38	12	20	7	3	6
Iowa State	77	28-64	.438	13-32	.406	8-10	.800	32	17	11	17	3	4
at Iowa	106	41-73	.562	12-18	.400	12-18	.667	45	9	29	8	7	12
Iowa State	53	24-70	.343	2-15	.133	3-9	.333	39	17	10	18	1	<u>5</u>
Iowa	88	35-75	.467	4-11	.182	14-26	.538	37	20	16	12	5	7
vs #1 Gonzaga	99	36-70	514	13-26	500	14-24	583	49	23	25	18	2	8







SEASON & CAREER BESTS/THE LAST TIME...

Season Bests

Player	Points	3-Pointers	Rebounds	Assists	Blocks	<u>Steals</u>
Austin Ash	6, N. Illinois	2, N. Illinois	1, twice	1, twice		1, N. Illinois
Michael Baer			1, N. Illinois		1, N. Illinois	
Jordan Bohannon	14, North Carolina	7, North Carolina	6, W. Illinois	7, Southern		2, twice
CJ Fredrick	21, North Carolina	5, North Carolina	2, Southern	6, Southern		2, North Carolina
Luka Garza	41, Southern	6, Iowa State	14, North Carolina	2, three times	4, North Carolina	2, NC Central
Nicolas Hobbs						1, N. Illinois
Connor McCaffery	7, Southern	1, three times	6, three times	7, N. Illinois	1, Southern	2, North Carolina
Patrick McCaffery	16, NC Central	2, N. Illinois	6, W. Illinois	3, W. Illinois	1, NC Central	2, twice
Keegan Murray	12, NC Central	2, twice	7, NC Central	2, N. Illinois	3, N. Illinois	3, twice
Kris Murray	2, NC Central		2, twice		1, NC Central	1, N. Illinois
Jack Nunge	18, W. Illinois	2, W. Illinois	10, Iowa State	2, twice	2, twice	1, twice
Josh Ogundele	2, W. Illinois		2, twice			
Tony Perkins	4, three times		7, N. Illinois	2, twice		2, N. Illinois
Joe Toussaint	14, Gonzaga	1, twice	2, three times	7, Iowa State	1, W. Illinois	3, NC Central
Ahron Ulis	6, Southern		2, NC Central	2, twice		
Joe Wieskamp	20, twice	5, North Carolina	9, twice	5, North Carolina	1, NC Central	3, Gonzaga

Career Bests

Player	Points	3-Pointers	Rebounds	Assists	Blocks	<u>Steals</u>
Austin Ash	9, Savannah St., '18	3, Savannah St., '18	3 2, twice	2, Savannah St., '18		2, Indiana
Michael Baer	3, twice	1, Savannah St., '18	3, Kennesaw St, '19		1, N. Illinois, '20	
Jordan Bohannon	30, UAB, '17	8, Maryland, '17	6, four times	13, TCU, '17	1, Nebraska '17	6, Pitt, '18
CJ Fredrick	21, four times	5, twice	5, Oral Roberts, '19	6, Southern, '20	1, five times	2, five times
Luka Garza	44, Michigan, '19	6, Iowa State, '20	18, twice	4, Ohio State	5, twice	4, Purdue, '20
Nicolas Hobbs	5, Savannah St., '18	1, Savannah St., '18	3 1, twice	2, Savannah St., '18		1, N. Illinois, '20
Connor McCaffery	19, UConn, '18	3, twice	13, Michigan, '20	8, three times	1, seven times	3, five times
Patrick McCaffery	16, NC Central, '20	2, N. Illinois, '20	6, W. Illinois, '20	3, W. Illinois, '20	1, NC Central, '20	2, twice
Keegan Murray	12, NC Central, '20	2, twice	7, NC Central, '20	2, N. Illinois, '20	2, N. Illinois, '20	3, twice
Kris Murray	2, NC Central, '20		2, twice		1, NC Central, '20	1, N. Illinois, '20
Jack Nunge	18, twice	3, Grambling St, '17	10, twice	4, twice	4, Southern, '17	4, Chicago St, '17
Josh Ogundele	1, W. Illinois, '20		2, twice			
Tony Perkins	4, three times		7, N. Illinois, '20	2, twice		1, N. Illinois, '20
Joe Toussaint	18, Penn State, '20	2, three times	8, Cal Poly, '19	8, Penn State, '20	1, W. Illinois, '20	5, Kennesaw St, '19
Ahron Ulis	6, Southern, '20		2, NC Central, '20	2, twice		
Joe Wieskamp	30, Nebraska, '20	6, Illinois, '18	11, twice	5, North Carolina	2, three times	5, Michigan, '19

The Last Time a Player . . .

Had 30 or more points

Iowa -- 30, Luka Garza vs. Gonzaga, 12/19/20 Opponent -- 31, Anthony Cowan, Maryland, 1/30/20

Made at least 90% of his FGA (10 att.)

Iowa -- .928 (13-14), Luka Garza vs. Iowa State, 12/11/20 Opponent -- .900 (9-10), Mike Watkins, Penn State, 2/3/18

Made 100% of his FTA (10 att.)

Iowa -- 1.000 (10-10), Jordan Bohannon vs. Nebraska 1/6/19 Opponent -- 1.000 (12-12), Bonzie Colson, Notre Dame, 11/29/16

Had 15 or more rebounds

Iowa -- 18, Luka Garza vs. Penn State, 2/29/20 Opponent --18, Joel Ayayi, Gonzaga, 12/29/20

Had 10 or more assists

Iowa -- 10, Jordan Bohannon vs. Minnesota, 12/9/19 Opponent -- 10, Cam Mack, Nebraska, 1/7/20

Had 5 or more blocks

Iowa -- 5, Luka Garza vs. Cincinnati, 12/21/19 Opponent -- 5, Jalen Smith, Maryland, 1/30/20

Had 5 or more steals

Iowa -- 5, Joe Toussaint vs. Kennesaw State, 12/29/19 Opponent -- 5, Chris McNeal, Cincinnati, 12/21/19

The Last Time a Team . . .

Scored 100 or more points

Iowa -- 106 vs. Northern Illinois, 12/13/20 Opponent -- 104 by Purdue, 2/5/20

Scored 40 or fewer points

Iowa -- 40 at Wisconsin, 3/3/10 Opponent -- 39 by UNC Wilmington, 11/8/13

Won an overtime game

Iowa -- 76-70 (OT) at Indiana, 2/22/19 Opponent -- 83-77 (OT) by Tennessee, 3/24/19

Made at least 60% of its FGA (20 att.)

Iowa -- .600 (39-65) vs. Kennesaw State, 12/29/19 Opponent -- .631 (41-65) by Purdue, 2/5/20


Made at least 50% of its 3-pt. FGA (8 att.)

lowa -- .500 (12-24) vs. Southern, 11/27/20 Opponent -- .500 (13-26) by Gonzaga, 12/19/20

Made at least 90% of its FTA (10 att.)

Iowa -- 1.000 (15-15) at Illinois, 3/8/20 Opponent -- .947 (18-19) by San Diego State, 11/29/19







SEASON HIGHS & LOWS/SPECIALITY STATS

CATEGORY			IOWA		OPPONENTS	GAME-BY-GAM
<u>Points</u>	High	106	Northern Illinois	99	Gonzaga	GAME-BI-GAM
	Low	88	Gonzaga	53	Northern Illinois	
FG Made	High	41	Northern Illinois	36	Gonzaga	Date Opponent
	Low	32	N.C. Central	24	N.C. Central/Northern Illinois	11/25 N.C. Central
FG Att.	High	76	North Carolina	70	4x, last by Gonzaga	11/27 Southern
	Low	62	Southern	57	N.C. Central	12/3 Western Illinois
FG%	High	.562	Northern Illinois	.514	Gonzaga	12/8 #16 N. Carolina
	Low	.447	North Carolina	.300	Western Illinois	12/11 Iowa State 12/13 Northern Illinois
3-FG Made	High	17	North Carolina	13	Iowa State/Gonzaga	12/19 #1 Gonzaga
	Low	4	Gonzaga	2	Northern Illinois	AVG.
3-FG Att.	High	40	North Carolina	32	Iowa State	
	Low	22	Gonzaga	15	North Carolina/Northern Illinois	
<u>3-FG%</u>	High	.500	Southern	.500	Gonzaga	
	Low	.182	Gonzaga	.133	Northern Illinois	
<u>FTM</u>	High	25	Western Illinois	15	Southern	
	Low	8	North Carolina	3	Northern Illinois	
<u>FTA</u>	High	33	Western Illinois	24	Gonzaga	
	Low	14	North Carolina	9	Northern Illinois	
FT% (min. 10)	High	.833	Iowa State	.800	Iowa State	
	Low	.538	Gonzaga	.400	Western Illinois	
Off. Reb.	High	20	N.C. Central	20	Northern Illinois	
	Low	9	Southern	11	N.C. Central	
Def. Reb.	High	44	Western Illinois	33	Gonzaga	
	Low	24	4x, last vs. Gonzaga	17	N.C. Central	
Total Reb.	High	57	Western Illinois	49	Gonzaga	
	Low	36	Southern	28	N.C. Central	
<u>Assists</u>	High	29	Northern Illinois	25	Gonzaga	
	Low	16	Gonzaga	10	Northern Illinois	
<u>Steals</u>	High	12	Northern Illinois	8	Gonzaga	
	Low	4	Southern/Western Illinois	4	N.C. Central/Iowa State	
<u>Blocks</u>	High	7	3x, last vs. Northern Illinois	5	Western Illinois	
	Low	3	Iowa State	1	Northern Illinois	
<u>Turnovers</u>	High	12	Gonzaga	18	3x, last by Gonzaga	
	Low	7	Iowa State	14	Western Illinois	
<u>Fouls</u>	High	20	Gonzaga	28	Southern	
	Low	9	Northern Illinois	17	Iowa State/Northern Illinois	

<u>GAN</u>	ME-BY-GAN	IE SP	ECIA	LTY S	TATS
		Pts. Off	Pts. in	2nd	Bench
		TO's	Paint	Chance	Points
<u>Date</u>	<u>Opponent</u>				
11/25	N.C. Central	22	38	27	43
11/27	Southern	28	38	6	27
12/3	Western Illinois	19	46	16	45
12/8	#16 N. Carolina	23	30	21	13
12/11	Iowa State	26	44	15	36
12/13	Northern Illinois	20	58	22	48
12/19	#1 Gonzaga	17	50	6	<u> 25</u>
AVG.		22.1	43.4	16.1	33.8

IOWA AND OPPONENT INDIVIDUAL HIGH PERFORMANCES

CATEGORY		IOWA		OPPONENTS
<u>Points</u>	41	Luka Garza vs. Southern	27	Jalen Suggs (Gonzaga)
Field Goals Made	14 (14-15)	Luka Garza vs. Southern	8	Johnson (Iowa State)/Suggs (Gonzaga)
Field Goals Attempted	21 (13-21)	Luka Garza vs. Western Illinois	17 (8-17)	Jalen Suggs (Gonzaga)
Field Goal Percentage (min. 5 made)	.933 (14-15)	Luka Garza vs. Southern	.636 (7-11)	Garrison Brooks (North Carolina)
3-Point Field Goals Made	7 (7-16)	Jordan Bohannon vs. North Carolina	7 (7-10)	Jalen Suggs (Gonzaga)
3-Point Field Goals Attempted	16 (7-16)	Jordan Bohannon vs. North Carolina	10 (7-10)	Jalen Suggs (Gonzaga)
3-Point Field Goals Pct. (min. 5 made)	.857 (6-7)	Luka Garza vs. Iowa State	.714 (5-7)	Jalen Coleman-Lands (Iowa State)
Free Throws Made	10 (10-12)	Luka Garza vs. Southern	5	Perkins (N.C. Central)/Coleman-Lands (ISU)
Free Throws Attempted	12 (10-12)	Luka Garza vs. Southern	7	Coleman-Lands (Iowa State)/Suggs (Gonzaga)
Free Throw Pct. (min. 7 made)	.833 (10-12)	Luka Garza vs. Southern		
Offensive Rebounds	7	Luka Garza vs. NCCU/North Carolina	5	3x, last by Timme/Ayayi (Gonzaga)
<u>Defensive Rebounds</u>	9	Luka Garza vs. Gonzaga	13	Joel Ayayi (Gonzaga)
<u>Total Rebounds</u>	14	Luka Garza vs. North Carolina	18	Joel Ayayi (Gonzaga)
<u>Assists</u>	7	3x, last by Connor McCaffery vs. N. Illinois	8	RJ Davis (North Carolina)
<u>Steals</u>	3	3x, last by Joe Wieskamp vs. Gonzaga	3	4x last by Suggs/Nembhard (Gonzaga)
<u>Blocks</u>	4	Luka Garza vs. North Carolina	3	Will Carius (Western Illinois)
Turnovers	4	Bohannon vs. North Carolina/Gonzaga	8	Trendon Hankerson (Northern Illinois)





2020-21 IOWA RECORD WHEN...

When playing at home: When playing on the road: When playing on a neutral court:	0-0 When	leading at the laterial trailing at the half	nalf: 0-1	When wearing When wearing When wearing When wearing	Black: Gold:	5-0 0-0 1-0 0-1
When Iowa scores 100 points or more When Iowa scores 90-99 points: When Iowa scores 80-89 points: When Iowa scores 70-79 points: When Iowa scores under 70 points:	:	3-0 3-0 0-1 0-0 0-0	lowa field goal lowa 3-point po lowa 3-point po lowa free throw	percentage at home: percentage on road: ercentage at home: ercentage on road: w percentage at home: w percentage on road:	211-414 35-75 70-176 4-22 111-149 14-26	.510 .467 .398 .182 .745
When opponent scores 100 points or When opponent scores 90-99 points: When opponent scores 80-89 points: When opponent scores 70-79 points: When opponent scores 60-69 points: When opponent scores fewer than 60		0-0 0-1 1-0 2-0 1-0 2-0	On Sunday: On Monday: On Tuesday: On Wednesday On Thursday:	1-0 0-0 1-0 1-0 1-0		
When Iowa shoots at least 50% from the When Iowa shoots less than 50% from When opponent shoots at least 50% for When opponent shoots less than 50% When Iowa has higher FG% than opposed when opponent has higher FG%: When FG% is equal:	the field: rom the field: from the field:	3-0 3-1 0-1 6-0 4-0 1-1 0-0	On Friday: On Saturday: On BTN: On CBS: On ESPN: On ESPN2: On ESPNU: On BTN Plus: On FS1	2-0 0-1 4-0 0-1 1-0 0-0 0-0 0-0		
When lowa outrebounds opponent: When opponent has more rebounds: When rebounds are equal:		4-0 2-1 0-0	On CBS SN: On NBC SN: truTV:	0-0 0-0 0-0		
When Iowa shoots at least 80% from the When Iowa shoots less than 80% from When opponent shoots at least 80% for When opponent shoots less than 80% When Iowa shoots more free throws the When opponent shoots more free throws attempts are equal when Iowa has higher FT% than opponent has higher FT%: When FT% is equal:	n the line: rom the line: from the line: chan opponent: ows:	1-0 5-1 1-0 5-1 5-1 1-0 0-0 4-0 2-1 0-0	Fewest Points, Most Points All Fewest Points, Se Fewest Points, Most Points All Fewest Points All Largest Halftime	rst Half: 58 vs. Southern First Half: 37 vs. Gonzag lowed, First Half: 51 vs. Illowed, First Half: 26 vs. Vecond Half: 55 vs. North Second Half: 45 vs. Sou lowed, Second Half: 49 Allowed, Second Half: 2 e Advantage: 24 vs. North the Deficit: 14 vs. Gonzag	ga Gonzaga Western Illino Iern Illinois thern vs. North Car 6 vs. Norther thern Illinois	olina
When Iowa shoots at least 50% from 3 When Iowa shoots less than 50% from When opponent shoots at least 50% f When opponent shoots less than 50% When Iowa has a higher 3-point FG% When opponent has a higher 3-point When 3-point FG% is equal:	n 3-point range: rom 3-point range from 3-point rang than opponent:		1-0 5-1 0-1 6-0 5-0 1-1			
When Iowa has more assists than opp When opponent has more assists: When assists are equal:	onent:		5-0 0-1 1-0			
When lowa has fewer turnovers than When opponent has fewer turnovers: When turnovers are equal: When lowa has more steals than oppowhen opponent has more steals: When steals are equal:			6-1 0-0 0-0 4-0 2-1 0-0			







UNDER McCAFFERY... IOWA RECORD WHEN...

When playing on the road: 37-69 Whe	en leading at the l en trailing at the h en tied at the half	nalf: 28-102	When wearing When wearing When wearing When wearing	Black: Gold:	127-42 49-88 21-10 3-3
When Iowa scores 100 points or more: When Iowa scores 90-99 points: When Iowa scores 80-89 points: When Iowa scores 70-79 points: When Iowa scores under 70 points:	12-0 37-7 56-16 65-43 30-78	Iowa field goal percer Iowa field goal percer Iowa 3-point percenta Iowa 3-point percenta Iowa free throw perce Iowa free throw perce	ntage on road: age at home: age on road: entage at home:	4945-10669 4047-9360 1270-3490 1046-3079 3156-4386 2274-3069	.463 .432 .364 .340 .719
When opponent scores 100 points or more:	0-6	lowa free timow pere	cittage off road.	2274 3003	., 41
When opponent scores 90-99 points:	3-24	On Sunday:	37-24		
When opponent scores 80-89 points:	12-39	On Monday:	12-6		
When opponent scores 70-79 points:	51-48	On Tuesday:	28-23		
When opponent scores 60-69 points:	67-25	On Wednesday:	20-21		
When opponent scores fewer than 60 points:	67-2	On Thursday:	29-31		
		On Friday:	28-13		
When Iowa shoots at least 50% from the field:	68-16	On Saturday:	42-25		
When Iowa shoots less than 50% from the field:	132-128	,			
When opponent shoots at least 50% from the field:	6-61	On BTN:	85-74		
When opponent shoots less than 50% from the field:	52-83	On CBS:	2-4		
When Iowa has higher FG% than opponent:	50-25	On ESPN:	13-17		
When opponent has higher FG%:	25-116	On ESPN2:	17-17		
When FG% is equal:	2-2	On ESPNU:	17-9		
		On FS1	12-7		
		On Mediacom:	12-0		
When Iowa outrebounds opponent:	145-56	On CBS SN:	1-3		
When opponent has more rebounds:	48-79	ON NBC SN:	2-1		
When rebounds are equal:	7-9	truTV:	1-0		
When lowa shoots at least 80% from the line: When lowa shoots less than 80% from the line: When opponent shoots at least 80% from the line: When opponent shoots less than 80% from the line: When lowa shoots more free throws than opponent: When opponent shoots more free throws: When free throws attempts are equal: When lowa has higher FT% than opponent: When opponent has higher FT%: When FT% is equal:	51-30 149-112 39-33 163-110 165-63 27-76 7-5 132-62 65-79 3-3	Most Points, First Half Fewest Points, First H Most Points Allowed, F Fewest Points, Second I Fewest Points, Second Most Points Allowed, Fewest Points Allowed, Fewest Points Allowe Largest Halftime Adva Largest Halftime Defice	lalf: 14 vs. Indiana First Half: 61 at Pui d, First Half: 12 vs Half: 63 at Minne d Half: 15 vs. Nor Second Half: 61 d, Second Half: 1 antage: 37 vs. Ark	a, '13 rdue, '20 . UNC Wilming sota, '18 thern Iowa, '1 at Oregon, '12 6 vs. UNI, '10 cansas-Pine Bli	14 2
When lowa shoots at least 50% from 3-point range: When lowa shoots less than 50% from 3-point range: When opponent shoots at least 50% from 3-point rang When opponent shoots less than 50% from 3-point rar When lowa has a higher 3-point FG% than opponent: When opponent has a higher 3-point FG%: When 3-point FG% is equal:	173 ge: nge: 198 14	28-10 I-135 3-27 3-117 17-44 3-102 0-1			
When lowa has more assists than opponent: When opponent has more assists: When assists are equal:		18-36 14-96 8-11			
When Iowa has fewer turnovers than opponent: When opponent has fewer turnovers: When turnovers are equal: When Iowa has more steals than opponent: When opponent has more steals: When steals are equal:	1:	28-50 58-81 15-13 21-44 51-86 18-13			







IOWA SUPERLATIVES UNDER McCAFFERY

TEAM

Most Points Scored

- 116 -- Savannah State (11/13/16)
- 111 -- SIU Edwardsville (11/26/10) 110 -- Savannah State (12/22/18)
- 109 -- Md. Eastern Shore (11/14/13)
- 106 -- Northern Illinois (12/13/20) 105 -- lowa State (12/11/20) 105 -- Alabama State (11/21/18) 105 -- Central Arkansas (12/19/11)

Fewest Points Allowed

- 1. 36 -- Howard (11/15/12) 2. 39 -- UNC Wilmington (11/8/13) 39 -- Northern Iowa (12/7/10) 4. 40 -- Louisiana Monroe (11/16/10) 5. 41 -- Abilene Christian (11/17/13)

- Field Goals Made

 1. 42 -- Savannah State (11/13/16)
 42 -- Central Arkansas (12/19/11)

 3. 41 -- Northern Illinois (12/13/20)
 4. 40 -- Coppin State (11/15/15)

- 39 -- Savannah State (12/22/18)
- 39 -- Kennesaw State (12/29/19)

Field Goals Attempted

- 87 -- Savannah State (11/13/16) 79 -- Oregon (3/18/12)

- 77 -- Nebraska (1/7/20) 77 -- Nebraska (1/5/17)
- 76 -- North Carolina (12/8/20)
 - 76 -- Central Arkansas (12/19/11) 76 -- South Dakota (12/4/12)

Field Goal Percentage (20 Made)

- .680 Illinois (1/20/19) .643 -- Maryland (2/8/15) .630 Indiana (1/29/12) .627 -- Michigan (2/5/15) .623 -- Abilene Christian (11/17/13)
- .617 -- Arkansas-Pine Bluff (12/22/13)

3-Point Field Goals Made

- 19 -- Savannah State (12/22/18)*
 18 -- Savannah State (11/13/16)
 17 -- North Carolina (12/8/20)

- 16 -- Rorut Carolina (12/8) 16 -- Maryland (2/25/17) 16 -- TCU (3/19/17) 15 -- Illinois (1/20/19)

- 14 -- Omaha (12/3/16)

3-Point Field Goals Attempted

- 43 -- Savannah State (11/13/16) *
 42 -- Savannah State (12/22/18)
 40 -- North Carolina (12/8/20)

- 36 -- Iowa State (12/7/17) 35 -- Notre Dame (11/29/16) 34 -- Syracuse (12/3/19)
- - 34 -- Omaha (12/3/16)

3-Point FG Percentage (10 Made)

- .714 (15-21) Illinois (1/20/19) .619 (13-21) Northern Illinois (11/17/11)

- .615 (16-26) Maryland (2/25/17) .611 (11-18) Rutgers (1/31/17) .588 (10-17) Arkansas-Pine Bluff (12/22/13) .588 (10-17) Michigan (2/1/14)

Free Throws Made

- ae Throws Made
 39 -- Indiana (2/21/17)
 38 -- Omaha (11/10/13)
 34 -- Green Bay (11/11/18)
 34 -- Illinois (2/28/18)
 33 -- Illinois (1/11/18)
 32 -- Md. Eastern Shore (11/14/13)

Free Throws Attempted

- 49 -- Omaha (11/10/13) 47 -- Indiana (2/21/17) 45 -- Green Bay (11/11/18) 43 -- UM Eastern Shore (11/14/13) 43 -- Michigan State (1/28/14) 41 -- Illinois (2/28/18)

Free Throw Percentage (10 Made)

- 1. 1.000 (15-15) Illinois (3/8/20)

- 1.000 (15-15) Virginia (3/27/13) 1.000 (13-13) Purdue (12/28/16) .929 (26-28) North Florida (12/22/14)
- .926 (25-27) Penn State (2/28/15)
- .923 (12-13) Iowa State (12/12/14)
- .917 (11-12) Michigan St (3/15/13)

Most Rebounds

- 1. 57 -- Western Illinois (12/3/20)
 - 57 -- Md. Eastern Shore (11/14/13)
- 56 -- UNC Wilmington (11/8/13)
- 56 Brown (12/3/11)
- 56 -- SC State (12/19/12)
- 54 -- Fairleigh Dickinson (12/9/13)
 - 54 -- Coppin State (12/22/12)

Most Assists

- 1. 34 -- Northern Illinois (12/29/17)
- 33 -- Savannah State (11/13/16)
- 32 -- Central Arkansas (12/19/11)
- 31 -- Coppin State (11/15/15)
- 30 -- Savannah State (12/22/18)
- 29 -- Northern Illinois (12/13/20)
- 29 -- Illinois (1/20/19)

Most Steals

- 1. 19 SIU Edwardsville (11/26/10)
- 2. 16 -- UMBC (12/6/14)
- 3. 15 -- Rutgers (1/31/17)
- 4. 14 -- Kennesaw State (12/29/19)

 - 14 -- Maryland (1/19/17)

 - 14 -- Marquette (11/19/15) 14 -- Penn (11/22/13) 14 -- Idaho St (12/4/10)
 - 14 Chicago St (11/11/11)
 - 13 -- Rutgers (2/19/15)
 - 13 IPFW (11/26/11)
 - 13 -- UT-Pan American (11/9/12)

Most Blocked Shots

- 1. 14 -- Drake (12/19/15) *

- 1. 14 -- Drake (12/13/13) 2. 13 -- Illinois (3/5/13) 3. 12 -- UNC Wilmington (11/8/13) 12 -- Northern Illinois (11/26/14)
- 11 -- Michigan State (12/29/15)
- 10 -- Penn State (2/15/14)
- 10 -- UT-Pan American (11/9/12)

- Fewest Turnovers 1. 3 -- Temple (3/18/16)
 - 3 -- Drake (12/19/15)
- 3. 4 -- Michigan (1/17/16) 4 -- Northwestern (2/15/15) 5. 5 -- Stetson (12/5/16)
- - 5 -- Davidson (3/20/15)
 - 5 -- Abilene Christian (11/17/13)
 - 5 -- Drake (12/7/13)
 - 5 -- UTEP (11/29/13)
 - 5 -- Purdue (3/2/14) 5 - Boise St (12/22/11)
- * -- denotes school record

INDIVIDUAL

Most Points:

- 1. 44 -- Luka Garza at Michigan (12/6/19)
- 42 -- Peter Jok vs. Memphis (11/26/16)
- 3. 41 -- Luka Garza vs. Southern (11/27/20)
- 38 -- Luka Garza at Indiana (2/13/20) 35 -- Luka Garza vs. Western Illinois (12/3/20)
- 35 -- Peter Jok vs. Indiana (2/21/17)
- 34 -- Luka Garza vs. Iowa State (12/11/20) 34 -- Luka Garza vs. Penn State (1/4/20)
- 34 -- Peter Jok vs. Nebraska (1/5/17)

- Field Goals Made
 1. 17 -- Luka Garza at Michigan (12/6/19)
 2. 14 -- Luka Garza at Indiana (2/13/20)
 14 -- Luka Garza at Indiana (2/13/20)
 4. 13 -- Luka Garza vs. Iowa State (12/1/20)
 13 -- Luka Garza vs. Western Illinois (12/3/20)
 13 -- Luka Garza vs. Penn State (1/4/20)
 7. 12 -- Luka Garza at Illinois (3/8/20)
 12 -- Luka Garza at Illinois (3/8/20)
 12 -- Luka Garza vs. North Florida (11/21/19)
 12 -- Luka Garza vs. Oral Roberts (11/15/19)
 12 -- Isaiah Moss at Minnesota (2/21/18)
 12 -- Jarrod Uthoff vs. Iowa State (12/10/15)
 12 -- Matt Gatens vs Wisconsin (2/23/12)
 12 -- Pettr Jok vs. Nebraska (1/5/17)

- Field Goals Attempted
 1. 32 -- Luka Garza at Michigan (12/6/19)
 2. 28 -- Luka Garza vs. Penn State (2/29/20)
 3. 24 -- Devyn Marble vs. Wisconsin (1/5/14)
 24 -- Peter Jok vs. Nebraska (1/5/17)
 5. 23 -- Joe Wieskamp at Nebraska (1/7/20)
 23 -- Devyn Marble vs. Xavier (11/28/13)
 23 -- Devyn Marble vs. Villanova (11/30/13)

- Point FG Made
 8 -- Peter Jok vs. Memphis (11/26/16)
 8 -- Jordan Bohannon vs. Maryland (2/25/17)
 7 -- Jordan Bohannon vs. N. Carolina (12/8/20)
 7 -- Jordan Bohannon vs. N'western (2/25/18)
 7 -- Jordan Bohannon vs Notre Dame (11/29/16)
 7 -- Jordan Bohannon vs TCU (3/19/17)
 7 -- Devyn Marble vs Oregon (3/18/12)
 7 -- Matt Gatens vs Wisconsin (2/23/12)
 7 -- Matt Gatens vs Indiana (2/19/12)

- 3-Point Field Goals Attempted
 16 -- Jordan Bohannon vs. N. Carolina (12/8/20)
 15 -- Jordan Bohannon at Notre Dame (12/3/16)
 14 -- Jordan Bohannon at Syracuse (12/3/19)
 14 -- Jordan Bohannon vs. Savannah St. (12/22/18)
 14 -- Jordan Bohannon vs. N'western (2/25/18)
 12 -- Jordan Bohannon at Illinois (1/11/18)
 12 -- Jordan Bohannon vs. Omaha (12/3/16)

- Free Throws Made
- 22 -- Peter Jok vs. Indiana (2/21/17) *
 14 -- Roy Devyn Marble vs. UNI (12/15/12)
 14 -- Aaron White vs. Texas (11/20/14)
 13 -- Tyler Cook vs. UAB (11/22/17)
- 13 -- Aaron White vs. Wisconsin (1/19/13)
- 18 -- Luka Garza vs. Wisconsin (1/27/20) 18 -- Luka Garza at Nebraska (1/7/20) 18 -- Adam Woodbury vs. Wisconsin (2/24/16) 17 -- Aaron White vs. Iowa State (12/13/13) 16 -- Luka Garza vs. Wisconsin (1/23/18) 16 -- Gabriel Olaseni at Purdue (1/24/15)

- ost Assists

 13 -- Jordan Bohannon vs. TCU (3/19/17)
 12 -- Mike Gesell vs. Minnesota (2/14/16)
 12 -- Mike Gesell vs. Coppin State (11/15/15)
 11 -- Jordan Bohannon vs. Wisconsin (1/23/18)
 11 -- Jordan Bohannon vs. South Dakota (3/15/17)
 11 -- Mike Gesell vs. Michigan (3/5/16)
 11 -- Devyn Marble vs. Wisconsin (2/22/14)
 11 -- Bryce Cartwright vs. Dayton (3/13/12)
 10 -- Jordan Bohannon vs. Minnesota (12/9/19)
 10 -- Jordan Bohannon vs. Minnesota (1/30/18)
 10 -- Jordan Bohannon vs. Ohio State (1/4/18)
 10 -- Jordan Bohannon vs. Indiana (3/9/17)
 10 -- Mike Gesell vs. Nebraska (1/5/16)
 10 -- Mike Gesell vs. Tenn. Tech (12/22/15) **Most Assists**

- Most Steals
 1. 7 -- Eric May vs. SIUE (11/26/10)
 2. 6 -- Jordan Bohannon vs. Pitt (11/27/18)
 6 -- Roy Devyn Marble vs. Penn (11/22/13)
 6 -- Eric May at Wake Forest (11/30/10)
 5. 5 -- Joe Toussaint vs. Kennesaw St (12/29/19)
 5 -- Nicholas Baer vs. Drake (12/16/17)
 5 -- Isaiah Moss vs. Indiana (3/9/17)
 5 -- Jarryd Cole at Mich St (3/2/11)
 5 -- Matt Gatens vs. Idaho St (12/4/10)
 5 -- Aaron White vs. North Florida (12/22/14)
 5 -- Mike Gesell at Penn State (2/28/15)

- **Most Blocks**
- ost Blocks
 7 -- Melsahn Basabe vs. Iowa St (12/10/10)
 7 -- Gabriel Olaseni vs. Illinois (3/5/13)
 6 -- Nicholas Baer at Nebraska (1/5/17)
 6 -- Jarrod Uthoff vs. Minnesota (2/14/16)
 6 -- Jarrod Uthoff vs. Michigan State (12/29/15)
 6 -- Nicholas Baer vs. Drake (12/19/15)
 - -- Melsahn Basabe vs. Ohiò St (1/4/11)

Game 1 - #5 Iowa 97, N.C. Central 67

N.C. Central vs Iowa Game Totals -- Final Statistics November 25, 2020 at Carver-Hawkeye Arena - Iowa City



N.C. Cer	ntral 67																
No. Player			S	Pts	FG	3FG	FT	OR	DR	TR	PF	Α	TO	Blk	Stl	Min	+/-
00 MOUL	TRIE, JAMIR	1	G	9	3-7	3-6	0-0	1	0	1	1	2	1	1	0	28	-26
05 PALM	ER, DEVEN		G	7	3-8	0-5	1-2	1	1	2	4	1	1	0	0	20	-14
12 PERK	INS, JORDAI	N	G	7	1-4	0-0	5-6	- 1	3	4	3	4	5	0	0	25	-18
24 FENN	IELL, NICOLA	NS .	G	12	5-10	0-1	2-2	2	5	7	3	- 1	5	1	1	38	-31
25 KABE	YA, NEHEMI	E	F	2	1-2	0-0	0-0	1	3	4	5	0	0	0	0	8	4
01 MELV	IN, MIKE		G	3	1-1	0-0	1-3	1	0	1	0	3	2	0	2	15	-12
02 WRIG	HT, JUSTIN		G	0	0-3	0-2	0-0	0	3	3	2	1	0	0	- 1	9	-5
03 GRAV	/ES, TY		G	8	2-4	2-3	2-2	0	0	0	0	- 1	0	0	0	20	-15
21 AYET	EY, KOBBY		F	4	2-3	0-0	0-0	2	1	3	5	0	1	0	0	14	-5
22 KEYS	ER, C.J.		G	15	6-15	1-2	2-2	0	0	0	1	0	0	0	0	23	-28
TEAN	1							2	1	3	0		0				
TOTA	LS			67	24-57	6-19	13-17	11	17	28	24	13	15	2	4	200	
Shooting By P Period	enod FG	FG%	3FG	3F	G%	FT	FT%		dball R								
1st Half	12-30	40%	4-10	4	0%	1-3	33%	Bigg	est Rui	n: 5-0							
2nd Half	12-27	44%	2-9	2	2%	12-14	86%		est lead			-15:0	0				
Camo	24-57	12 1%	6-10	31 6	20/-	13-17	76 5%	160	miledi F	ouis. IV	ond.						

Gai	me 24-57 42.1%	6-19	31.0	5%	13-17	76.5%										
low	va 97															
No.		S	Pts	FG	3FG	FT	OR	DR	TR	PF	Α	TO	Blk	Stl		+/-
03	BOHANNON, JORDAN	G	6	2-8	2-7	0-0	0	5	5	1	2	1	0	1	26	23
05	FREDRICK, CJ	G	10	3-5	3-5	1-1	0	1	1	0	3	0	0	0	21	12
10	WIESKAMP, JOE	G	9	2-4	0-2	5-6	2	4	6	3	- 1	2	1	0	18	19
30	MCCAFFERY, CONNOR	G	3	1-2	1-2	0-0	0	3	3	3	4	1	0	- 1	20	11
55	GARZA, LUKA	С	26	11-14	0-1	4-4	7	3	10	- 1	- 1	1	3	2	24	16
00	BAER, MICHAEL	F	0	0-0	0-0	0-0	0	0	0	0	0	0	0	0	1	2
01	TOUSSAINT, JOE	G	3	1-2	1-1	0-0	0	2	2	2	3	3	0	3	16	25
04	ULIS, AHRON	G	5	0-0	0-0	5-6	1	1	2	0	- 1	0	0	0	10	3
11	PERKINS, TONY	G	4	2-5	0-0	0-0	0	0	0	2	2	0	0	-1	9	2
13	ASH, AUSTIN	G	0	0-1	0-1	0-0	0	1	1	0	- 1	0	0	0	3	3
15	MURRAY, KEEGAN	F	12	4-10	2-6	2-2	3	4	7	2	- 1	0	1	0	21	29
20	MURRAY, KRIS	F	2	1-4	0-1	0-0	2	0	2	1	0	1	1	0	6	-5
22	MCCAFFERY, PATRICK	F	16	5-10	1-4	5-8	3	0	3	0	- 1	0	1	1	21	9
23	OGUNDELE, JOSH	С	1	0-1	0-0	1-2	2	0	2	1	0	0	0	0	3	1
	TEAM						0	0	0	0		0				
	TOTALS		97	32-66	10-30	23-29	20	24	44	16	20	9	7	9	200	

Shooting By Period	od FG	FG%	3FG	3FG%	FT	FT%	Deadball Rebounds: 3,0 Last FG: 2nd-00:36
1st Half	15-28	54%	4-13	31%	10-12	83%	Biggest Run: 14-0
2nd Half	17-38	45%	6-17	35%	13-17	76%	Largest lead: By 33 at 2nd-07:02 Technical Fouls: None.
Game	32-66	48.5%	10-30	33.3%	23-29	79.3%	recrifical rouls. Notice.

Game Notes:	Score	1st	2nd	TOT	Points from	
Officials: Chris Beaver, Steve Honacki, Mike Kashirsky	NCC	29	38	67	In the Paint	
Attendance: 535	U-I	44	53	97	Off Turns	Π
					2nd Chance	Π
Start Time: 04:04 PM ET End Time: 05:58 PM ET	NCC led for 8: Game was tied		or 29:56.		Fast Break	Τ
Game Duration: 1:54	Times tied: 2		hannes 5		Bench	

Game 2 - #5 Iowa 103, Southern 76

Southern U. vs Iowa Game Totals -- Final Statistics November 27, 2020 at Carver-Hawkeye Arena - Iowa City



So	uthern U	1. 76																
No.	Player			S	Pts	FG	3FG	FT	OR	DR	TR	PF	Α	TO	Blk	Stl	Min	+/-
01	SHIVERS	, AHSAN	TE	G	13	5-12	1-5	2-2	0	3	3	1	3	1	0	1	30	-16
05	SADDLE	R, JAYDEI	N	G	12	4-10	0-1	4-6	2	3	5	4	5	2	0	0	31	-27
20	LEE, LAN	IARCUS		G	11	4-7	3-4	0-0	2	2	4	3	2	0	0	0	25	-24
35	PARKER,	KIRK		С	8	3-4	0-0	2-2	3	5	8	4	1	2	1	0	19	-13
40	BURNS, I	DAMIREE		F	10	3-8	0-0	4-4	2	0	2	4	0	3	- 1	0	18	-18
00	WILLIAM	S, TERRE	LL	F	0	0-1	0-1	0-0	0	1	1	2	0	- 1	0	0	4	-3
02	HENDER	SON, HAF	RRISON	F	8	3-7	1-2	1-2	3	1	4	5	0	3	0	0	15	-9
04	ROLLINS	, ISAIAH		G	0	0-4	0-4	0-0	0	0	0	2	0	2	0	1	5	-7
10	JOHNSO	N, DELOF	₹	G	2	1-1	0-0	0-0	- 1	0	1	- 1	0	0	0	0	7	-2
22	ALLEN, A	NDRE		F	0	0-0	0-0	0-0	0	0	0	2	0	- 1	0	0	6	-5
24	TOURE,	ANDRE		F	4	1-4	0-0	2-2	2	2	4	0	1	- 1	0	1	14	0
25	CELE, SA	MKELO		G	3	1-6	1-2	0-0	0	2	2	0	0	0	0	1	14	-6
30	BROOKS	, BRENDO	NC	G	5	2-6	1-2	0-1	0	1	- 1	0	0	0	0	1	14	-5
	TEAM								4	3	7	0		0				
	TOTALS				76	27-70	7-21	15-19	19	23	42	28	12	16	2	5	200	
Shoo	ting By Period	FG FG	FG%	3FG	25	G%	FT	FT%		dball R								
	Half	13-34	38%	3-11		7%	6-6	100%		FG: 2n est Rui		1						
	Half	14-36	39%	4-10		0%	9-13	69%	Larg	est lead	d: By 0	at -						
Ga		27-70	38.6%	7-21	33.3		15-19	78.9%	Tech	nical F	ouls: N	one.						
Ga	me	21-70	30.6%	7-27	33.3	70	15-19	70.9%										

low	ra 103															
No.	Player	S	Pts	FG	3FG	FT	OR	DR	TR	PF	Α	TO	Blk	Stl	Min	+/-
03	BOHANNON, JORDAN	G	5	2-7	1-5	0-0	1	2	3	1	7	0	0	1	28	24
05	FREDRICK, CJ	G	7	2-6	1-4	2-2	1	1	2	2	6	- 1	0	0	25	23
10	WIESKAMP, JOE	G	16	5-12	4-6	2-4	2	5	7	0	3	- 1	0	0	23	21
30	MCCAFFERY, CONNOR	G	7	2-2	1-1	2-2	2	4	6	2	5	- 1	- 1	0	26	25
55	GARZA, LUKA	С	41	14-15	3-3	10-12	1	8	9	4	0	2	3	0	29	18
01	TOUSSAINT, JOE	G	5	2-5	1-1	0-0	0	0	0	1	3	2	0	0	17	4
04	ULIS, AHRON	G	6	1-2	0-1	4-4	0	0	0	- 1	1	0	0	0	10	3
11	PERKINS, TONY	G	0	0-2	0-0	0-0	2	0	2	1	0	0	0	0	6	-3
15	MURRAY, KEEGAN	F	9	3-4	1-1	2-3	0	3	3	2	0	- 1	2	1	16	6
22	MCCAFFERY, PATRICK	F	7	3-7	0-2	1-4	1	2	3	3	2	- 1	0	2	20	14
	TEAM						0	2	2	0		1				
	TOTALS		103	34-62	12-24	23-31	10	27	37	17	27	10	6	4	200	
	tion D. Davied															

Come Notes				Score	1et	2nd	TOT	Pointe from	9.1
Game	34-62	54.8%	12-24	50.0%	23-31	74.2	:%	Similar i buis. None.	
2nd Half	15-32	47%	6-13	46%	9-10	90		rgest lead: By 34 at 2nd-01:1 chnical Fouls: None.	8
1st Half	19-30	63%	6-11	55%	14-21		°% Big	gest Run: 11-0	
Shooting By Per Period	iod FG	FG%	3FG	3FG%	FT	F		adball Rebounds: 3,0 st FG: 2nd-01:18	

ame Notes:	Score	1st	2nd	TOT	Points from	S-U	U-I
fficials: Paul Szelc, Scott Siville, Brian McNutt	S-U	35	41	76	In the Paint	34	38
tendance: 535	U-I	58	45	103	Off Turns	9	28
art Time: 05:04 PM ET					2nd Chance	14	6
nd Time: 06:59 PM ET ame Duration: 1:55	S-U led for 0:0		or 39:10.		Fast Break	13	11
and Editaton. 1.00	Game was tied: 0		Changes: 0		Bench	22	27

Game 3 - #3 Iowa 99, Western Illinois 58



					١	Nest	ern III.	vs low	а									
			Dec	ember 0	Gan	ne Tot	als Fi	nal Statis lawkeye	stics	a - lov	va Ci	ity				1	Ĉ	6
	stern III	. 58																
	Player			S	Pts		3FG	FT	OR	DR	TR	PF	A	TO	Blk	Stl	Min	+/-
		ANTHONY		G	0	0-4	0-3	0-0	1	2	3	3	1	1	0	0	18	-16
		N, TAMEL		F	12		0-1	0-2	2	4	6	3	2	2	0	0	26	-23
		ENS, JUST	IN	G	7	3-9	1-4	0-0	0	0	0	0	1	2	0	0	14	-16
	JOHNSC			F	11	4-12	1-5	2-2	3	7	10	3	2	1	1	0	32	-3
	CARIUS			F	10	4-11	2-6	0-0	3	2	5	3	2	0	3	3	23	-2
		L, CAMER		F	6	2-5	1-2	1-3	4	5	9	3	0	2	0	0	21	-1
20	SANDAC	SE, COLTO	N	G	2	1-6	0-4	0-1	0	0	0	2	5	1	- 1	0	13	-
21	JETER I	V, ROBER	Γ	G	0	0-0	0-0	0-0	0	0	0	0	0	0	0	0	5	-1
22	MATSON	N, MARCUS	S	G	5	2-12	0-3	1-2	0	4	4	2	4	4	0	2	30	-3
23	HINTON	, RAMEAN		F	5	2-7	1-2	0-0	1	1	2	2	0	0	0	- 1	7	-1
35	TALTON.	ERIK		G	0	0-1	0-1	0-0	0	0	0	2	0	1	0	0	8	-2
	TEAM								3	2	5	0		0				
	TOTALS				58	24-80	6-31	4-10	17	27	44	23	17	14	5	6	198	
Shooti	ing By Perio	d							Dea	adball R	ehound	fs: 1 0						
Perio		FG 11-39	FG% 28%	2-16		3FG% 13%	2-4	FT% 50%	- Las	t FG: 2n	d-03:5							
1st F										gest Rui gest lea	1:7-0 d:Rv∩	at .						
2nd		13-41	32%	4-15		27%	2-6	33%	Tec	hnical F								
Gan	ne	24-80	30.0%	6-31	19	9.4%	4-10	40.0%										
No.	a 99 Player			s	Pts		3FG	FT	OR	DR	TR	PF	Α	то	Blk	Stl	Min	
		NON, JORE	JAN	G	0	0-3	0-2	0-0	0	6	6	0	5	2	0	0	19	1
	FREDRI			G	6	1-2	1-1	3-4	0	1	1	0	4	1	0	0	23	1
	WIESKA			G	11	2-6	2-4	5-6	1	4	5	2	0	1	0	0	23	2
		ERY, CON	INOR	G	2	1-3	0-2	0-0	1	5	6	2	6	1	0	1	23	1
	GARZA,			С	35		1 2-4	7-10	3	7	10	2	1	2	2	1	25	2
00	BAER, N	IICHAEL		F	0	0-0	0-0	0-0	0	0	0	0	0	0	0	0	1	
01	TOUSSA	INT, JOE		G	6	2-5	0-0	2-3	0	1	1	2	2	2	1	1	14	- 1
02	NUNGE,	JACK		F	18	8-11	2-4	0-0	2	3	5	3	0	0	1	- 1	19	2
04	ULIS, AF	IRON		G	2	0-0	0-0	2-2	1	0	- 1	0	2	2	0	0	9	
11	PERKIN:	S, TONY		G	0	0-0	0-0	0-0	0	1	- 1	- 1	0	0	0	0	6	
13	ASH, AU	STIN		G	2	1-3	0-1	0-0	0	1	- 1	- 1	- 1	0	0	0	3	1
15	MURRAY	, KEEGAN	I	F	5	1-4	0-1	3-4	0	6	6	- 1	- 1	0	3	0	15	- 1
20	MURRAY	, KRIS		F	0	0-1	0-0	0-0	0	2	2	- 1	0	0	0	0	- 1	
22	MCCAFF	ERY, PATE	RICK	F	10	3-9	1-4	3-4	1	5	6	2	3	0	0	0	15	2
23	OGUNDI	ELE, JOSH	1	С	2	1-2	0-0	0-0	2	0	2	0	0	0	0	0	- 1	
	TEAM	,							2	2	4	0		0				
	TOTALS				99	33-70	8-23	25-33	13	44	57	17	25	11	7	4	198	
Ch#	ina Bv Perio																	
Perio		FG FG	FG%	3FG	3F	G%	FT	FT%	Dea	adball Ri	abound	ds: 5,0						
1st F		16-36	44%	4-15	2	7%	12-17	71%	Big	gest Rui	7: 16-0							
2nd	Half	17-34	50%	4-8	5	0%	13-16	81%	Lar	gest lea	d: By 4	1 at 2	nd-00	:33				
Game 33-70 47.1% 8-23 3				34.	8%	25-33	75.8%	rec	hnical F	ouis: N	une.							
Game	Notes:				Sc	ore	1st	2nd 1	тот	Poir	nts fro	m			WIU		J-I	
Officia	ils: Rob Rile	, Kelly Pfeifer,	Rob Kuenem	nan	WI		26	32	58		e Pain				28		46	
Attend	fance: 543				- 111		40				Turns	_	_	_	16		19	

Game 4 - #3 Iowa 93, #16 North Carolina 80

North Carolina vs Iowa Game Totals -- Final Statistics December 08, 2020 at Carver-Hawkeye Arena - Iowa City

No.	Player	S	Pts	FG	3FG	FT	OR	DR	TR	PF	Α	TO	Blk	StI	Min	+/
01	BLACK, LEAKY	G	9	4-10	1-1	0-0	1	8	9	2	2	- 1	0	2	28	-17
02	LOVE, CALEB	G	11	4-13	1-4	2-3	2	2	4	- 1	6	4	0	1	32	-17
04	DAVIS, RJ	G	12	4-8	2-5	2-4	0	2	2	1	8	3	0	0	33	-10
05	BACOT, ARMANDO	F	4	2-4	0-0	0-0	3	8	11	5	0	2	1	0	22	-2
15	BROOKS, GARRISON	F	17	7-11	0-0	3-3	4	4	8	4	2	2	0	0	33	-4
03	PLATEK, ANDREW	G	10	3-7	2-3	2-2	0	1	1	0	0	2	0	0	16	-6
11	SHARPE, DAY'RON	F	13	5-6	0-0	3-6	2	4	6	4	1	3	0	2	14	-4
13	KESSLER, WALKER	F	2	1-3	0-0	0-2	1	0	1	- 1	0	0	1	0	6	-6
14	JOHNSON, PUFF	G	2	1-1	0-0	0-0	0	0	0	0	0	0	0	0	4	
24	WALTON, KERWIN	G	0	0-2	0-2	0-0	0	2	2	0	3	1	0	2	12	
	TEAM						2	1	3	0		0				
	TOTALS		80	31-65	6-15	12-20	15	32	47	18	22	18	2	7	200	

Shooting By Period Period	FG	FG%	3FG	3FG%	FT	FT%	Deadball Rebounds: 3,0 Last FG: 2nd-02:34
1st Half	13-32	41%	2-8	25%	3-4	75%	Biggest Run: 6-0
2nd Half	18-33	55%	4-7	57%	9-16	56%	Largest lead: By 1 at 2nd-09:30 Technical Fouls: None.
Game	31-65	47.7%	6-15	40.0%	12-20	60.0%	recrirical rouls: None.

No.	/a 93 Plaver			s	Pts	FG	3FG	FT	OF	R DE	R TR	PF	А	то	Blk	Stl	Min	+/
03		NON, JOR	DAN	G	24	8-17	7-16	1-2	- (0	6	4	0	0	31	12
05	FREDR			G	21	8-11	5-7	0-0	Ċ) (0	1	0	1	0	2	34	3
10	WIESKA	AMP, JOE		G	19	7-12	5-7	0-0	2	2 7	7 9	3	5	3	0	1	32	12
30	MCCAF	FERY, CO	NNOR	G	0	0-0	0-0	0-0	() 2	2 2	4	2	0	0	2	17	5
55	GARZA	LUKA		С	16	6-20	0-1	4-8	7	7 7	7 14	4	2	1	4	- 1	35	9
01	TOUSS.	AINT, JOE		G	6	2-3	0-1	2-3	() '	1 1	2	3	- 1	0	0	12	13
02	NUNGE	, JACK		F	4	2-9	0-5	0-0	2	· ·	1 3	3	2	0	0	0	22	3
15	MURRA	Y, KEEGA	N	F	3	1-1	0-0	1-1	1	1 () 1	0	0	0	1	- 1	7	9
22	MCCAF	FERY, PAT	RICK	F	0	0-3	0-3	0-0	1	1 3	3 4	0	2	0	0	- 1	11	-1
	TEAM								1	1 3	3 4	0		1				
	TOTALS	3			93	34-76	17-40	8-14	14	24	38	17	22	11	5	8	200	
Shooting By Period Period FG FGW 3FG 3FGW FT FTV Last FG: 2nd-0058 1St Half 15:35 43% 11:22 50% 2-4 50% 50gest Run: 14:0																		
2nd	Half	19-41	46%	6-	18	33%	6-10	60	1%	Larges	t lead: By cal Fouls	16 at	1st-12	:53				
Gai	me	34-76	44.7%	17-4	10	42.5%	8-14	57.1	%	recrimi	cai rouis	None.						

13-41	7070	0-10	0070	0-10	- 00	70	Sophologi Fouls: None		
34-76	44.7%	17-40	42.5%	8-14	57.1	%	COMMON TOURS. TROTTE.		
			Score	1st	2nd	тот	Points from	UNC	U-I
oski, Larry Scin	otto, Courtney	Green	UNC	31	49	80	In the Paint	42	30
			U-I	43	50	93	Off Turns	9	23
PM ET							2nd Chance	14	21
					or 37:52.		Fast Break	24	6
:55			Game was tied Times tied: 1		Changes: 4		Bench	27	13
	34-76 oski, Larry Scire	34-76 44.7% oski, Larry Scirotto, Courtney PM ET PM ET	34-76 44.7% 17-40 sski, Larry Scirotto, Courtney Green PM ET	34-76 44.7% 17-40 42.5% oski, Larry Scirotto, Courtney Green UNC U-I PM ET M ET UNC 104 for 0:5 Same was tellow.	34-76 44.7% 17-40 42.5% 8-14 Score 1st UIC 31 UI 43 PM ET UIC UIC 0.51 UI 164 Same was telof fro 9.51 UI 164 Same was telof from was	34-76 44.7% 17-40 42.5% 8-14 57.1 Score 1st 2nd UNC 31 49 PM ET UNC 104 73 50 UNC 1051 UH lad for 37:52 Game was Beld for 7:52 Game was Beld for 7:53	34-76 44.7% 17-40 42.5% 8-14 57.1% bask, Larry Scirotto, Courtney Green Score 1st 2nd TOT UNC 31 49 80 UH 43 50 93 PM ET UNK Leef for 951. UH lad for 37-52. Game was lad (for 17.5) Game was lad (for 17.5)	34-76 44.7% 17-40 42.5% 8-14 57.1% Technical Fouls: None. pask, Larry Scirette, Courtney Green Score 1st 2nd TOT Points from Intelligence of Intelligenc	34-76

WIU led for 0:00. U-I led for 39:11. Game was tied for 0:19. Times tied: 0 Lead Changes: 0





Start Time: 08:03 PM ET End Time: 09:56 PM ET Game Duration: 1:53

Game 5 - #3 Iowa 105, Iowa State 77

Iowa St. vs Iowa Game Totals -- Final Statistics December 11, 2020 at Carver-Hawkeye Arena - Iowa City



low	owa St. 77																	
No.	Player			S	Pts	FG	3FG	FT	OR	DR	TR	PF	Α	TO	Blk	StI	Min	+/-
05	COLEMA	N-LANDS	, JALEN	G	17	6-9	5-7	0-0	2	4	6	4	1	2	0	0	31	-29
13	JOHNSC	N, JAVAN		F	20	8-16	2-8	2-2	1	1	2	3	2	3	0	0	30	-8
33	YOUNG,	SOLOMO	N	F	6	2-5	0-0	2-2	5	1	6	2	0	0	- 1	0	28	-6
45	BOLTON	, RASIR		G	18	7-13	2-5	2-3	1	4	5	1	5	2	0	3	33	-11
55	DUBAR,	DARLINS'	TONE	G	0	0-0	0-0	0-0	0	0	0	0	0	2	0	0	10	-14
01	HARRIS,	TYLER		G	8	2-9	2-8	2-2	0	3	3	3	2	0	0	1	28	-21
04	CONDIT	T, GEORG	E	F	0	0-2	0-0	0-1	0	1	- 1	- 1	- 1	2	0	0	10	-16
10	FOSTER	, XAVIER		F	8	3-7	2-2	0-0	2	2	4	2	0	- 1	1	0	14	-7
11	BLACKW	ELL, DUD	LEY	F	0	0-2	0-1	0-0	0	1	- 1	0	0	2	- 1	0	9	-11
21	WALKER	R, JADEN		G	0	0-1	0-1	0-0	0	1	1	1	0	0	0	0	7	-17
	TEAM								3	0	3	0		3				
	TOTALS				77	28-64	13-32	8-10	14	18	32	17	11	17	3	4	200	
Shoo	tina Bv Perio	d																
Perio		FG	FG%	3FG		3FG%	FT	FT%		dball Ri FG: 2n								
1st	Half	15-32	47%	5-14		36%	6-8	75%	Bigg	est Rui	n: 9-0							
2nd	Half	13-32	41%	8-18		44%	2-2	100%		est lea nical F			-07:39	9				
0-		20.04	42 00/	42 22	40	C0/	0.40	00 00/	recr	niicai F	ouis. IV	und.						

lov	va 105																	
No.	Player			s	Pts	FG	3FG	FT	OR	DR	TR	PF	Α	TO	Blk	Stl	Min	+/-
03	BOHAN	NON, JOR	DAN	G	3	1-7	1-6	0-0	0	2	2	1	5	1	0	2	27	13
05	FREDR	ICK, CJ		G	9	4-8	1-3	0-0	0	0	0	0	2	0	0	0	26	26
10	WIESKA	AMP, JOE		G	16	6-9	0-1	4-4	0	4	4	0	0	1	0	0	25	11
30	MCCAF	FERY, COI	NNOR	G	7	1-6	0-4	5-6	1	5	6	1	2	0	0	0	24	16
55	GARZA			С	34	13-14	6-7	2-4	3	0	3	3	1	1	0	0	17	28
01	TOUSS	AINT, JOE		G	4	2-5	0-1	0-0	0	0	0	2	7	0	0	0	13	19
02	NUNGE	, JACK		F	17	7-9	1-2	2-2	6	4	10	2	1	3	2	0	19	4
04	ULIS, A	HRON		G	2	0-1	0-1	2-2	0	0	0	0	1	0	0	0	5	3
11		IS, TONY		G	4	1-1	0-0	2-2	1	0	1	1	0	0	0	0	3	2
13	ASH, Al			G	3	1-1	1-1	0-0	0	0	0	0	0	0	0	0	2	3
15		Y, KEEGAI	N	F	0	0-2	0-2	0-0	1	4	5	2	1	0	0	2	17	-1
20	MURRA	Y, KRIS		F	0	0-1	0-0	0-0	0	1	1	0	0	0	0	0	3	2
22	MCCAF	FERY, PAT	RICK	F	6	1-4	1-1	3-4	2	3	5	0	0	1	1	2	17	11
23		ELE, JOSI	Н	С	0	0-0	0-0	0-0	0	1	1	0	0	0	0	0	2	3
	TEAM								0	0	0	0		0				
	TOTALS	S			105	37-68	11-29	20-24	14	24	38	12	20	7	3	6	200	
	ntina Bv Peri																	
Peri		FG	FG%	3FG	3F	G%	FT	FT%		ibali Re FG: 2n								
1st	Half	18-34	53%	3-15		0%	13-14	93%	Bigg	est Run	: 12-0							
2nd	Half	19-34	56%	8-14	5	7%	7-10	70%	Larg	est lead nical Fo	f: By 30	at 2n	d-00:	26				

Game Notes: Officials: Paul Szelc, Kipp Kissinger, Brooks Wells	
Attendance: 560	

Score	1st	2nd	TOT
ISU	41	36	77
U-I	52	53	105
ISU led for 1:08. Game was tied: Times tied: 1	for 1:08.	or 37:38. Changes: 2	

37-68 54.4% 11-29 37.9% 20-24 83.3%

2nd	TOT	Points from	ISU	U-
36	77	In the Paint	24	44
53	105	Off Turns	13	2
		2nd Chance	13	1:
37:38.		Fast Break	9	5

Game 7 - #1 Gonzaga 99, #3 Iowa 88

Iowa vs Gonzaga Game Totals -- Final Statistics December 19, 2020 at Sanford Pentagon



lov	∕a 88																	
No.	Player			S	Pts	FG	3FG	FT	OF		TR	PF	A	TO	Blk	Sti	Min	+
03	BOHANN	ON, JOR	DAN	G	2	1-8	0-5	0-0	C	2	2	1	3	4	0	1	24	
05	FREDRIC	CK, CJ		G	8	2-7	1-3	3-3	C	0	0	4	2	1	0	1	23	
10	WIESKAN	MP, JOE		G	20	8-16	3-8	1-3	3	6	9	2	4	2	0	3	35	
30	MCCAFF	ERY, COI	NNOR	G	3	1-2	0-0	1-2	C	3	3	4	2	1	0	1	25	
55	GARZA, I	UKA		С	30	13-18	0-2	4-7	1	9	10	3	2	1	3	0	37	
01	TOUSSA	INT, JOE		G	14	6-11	0-2	2-4	2	. 0	2	2	2	3	0	1	18	
02	NUNGE,	JACK		F	10	4-10	0-2	2-5	6	2	8	2	1	0	2	0	23	
15	MURRAY	KEEGA	N	F	1	0-2	0-0	1-2	C	1	1	1	0	0	0	0	5	
22	MCCAFF	ERY, PAT	RICK	F	0	0-1	0-0	0-0	C	0 (0	1	0	0	0	0	10	
	TEAM								1	1	2	0		0				
	TOTALS				88	35-75	4-22	14-26	13	24	37	20	16	12	5	7	200	
Shoo	ting By Perioa	FG	FG%	3FG		3FG%	FT	-	г%	Last FG:								
	Half	16-35	46%	2-10		20%	3-6	50		Largest II Technica								
	Half	19-40	48%	2-12		17%	11-20	55		recimica	r r ouis.	NOTIE.						
Ga	mo	35-75	46 7%	1-22		18 2%	14-26	53.8										

Shooting By Period Period	FG	FG%	3FG	3FG%	FT	FT%	Last FG: 2nd-00:39 Largest lead: By 4 at
1st Half	16-35	46%	2-10	20%	3-6	50%	Technical Fouls: None.
2nd Half	19-40	48%	2-12	17%	11-20	55%	
Game	35-75	46.7%	4-22	18.2%	14-26	53.8%	

No.	Player	S	Pts	FG	3FG	FT	OR	DR	TR	PF	A	TO	Blk	StI	Min	+/-
01	SUGGS, JALEN	G	27	8-17	7-10	4-7	1	6	7	2	4	- 7	1	3	33	
02	TIMME, DREW	F	15	6-10	0-0	3-4	5	4	9	5	3	4	0	0	25	
11	AYAYI, JOEL	G	11	5-10	0-1	1-2	5	13	18	2	6	2	0	0	38	
22	WATSON, ANTON	F	5	2-4	0-0	1-3	1	2	3	4	1	1	1	0	16	
24	KISPERT, COREY	F	13	5-10	3-7	0-0	0	2	2	5	6	1	0	1	25	
00	STRAWTHER, JULIAN	G	0	0-0	0-0	0-0	0	0	0	1	0	0	0	0	3	
03	NEMBHARD, ANDREW	G	13	4-10	1-3	4-6	2	3	5	3	3	1	0	3	30	
04	COOK, AARON	G	9	3-5	2-4	1-2	2	1	3	0	2	1	0	1	19	
21	BALLO, OUMAR	С	6	3-3	0-0	0-0	0	1	1	1	0	- 1	0	0	9	
55	HARRIS, DOMINICK	G	0	0-1	0-1	0-0	0	1	1	0	0	0	0	0	2	
	TEAM						0	0	0	0		0				
	TOTALS		99	36-70	13-26	14-24	16	33	49	23	25	18	2	8	200	

Shooting By Pe Period	riod FG	FG%	3FG	3FG%	FT	FT%	Last FG: 2nd-00:51 Largest lead: By 20 at
1st Half	19-33	58%	10-16	63%	3-5	60%	Technical Fouls: None
2nd Half	17-37	46%	3-10	30%	11-19	58%	
Game	36-70	51.4%	13-26	50.0%	14-24	58.3%	

Game Notes: Officials: Larry Scirotto, Keith Kimble, Kelly Pfei Attendance:	ifer
Start Time: 05:00 PM Neutral Court;	

	Score	1st	2nd	TOT							
	IOWA	37	51	88							
	GONZ	51	48	99							
G	IOWA led for 3:02. GONZ led for 34:48. Game was tied for 0:0.										

Points from	IOWA	GONZ
In the Paint	50	44
Off Turns	17	12
2nd Chance	6	13
Fast Break	11	18
Bench	25	28

Game 6 - #3 Iowa 106, Northern Illinois 53

Northern III. vs Iowa Game Totals -- Final Statistics December 13, 2020 at Carver-Hawkeye Arena - Iowa City



No.	Player	s	Pts	FG	3FG	FT	OR	DR	TR	PF	Α	TO	Blk	Stl	Min	+/-
01	HANKERSON, TRENDON	G	8	3-9	2-7	0-0	2	5	7	3	2	8	0	1	27	-40
12	KUETH, ZOOL	F	7	3-7	0-3	1-1	2	3	5	1	1	2	0	0	24	-30
13	MAKUOI, ADONG	С	14	7-10	0-0	0-0	4	0	4	4	0	0	0	0	26	-33
24	BEANE, DARIUS	G	5	2-11	0-2	1-4	4	2	6	3	1	2	0	1	28	-45
50	CRUMP, ANTHONY	G	10	5-12	0-1	0-2	1	4	5	- 1	2	2	1	1	34	-34
00	JOHNSON, CHRIS	F	0	0-2	0-0	0-0	1	1	2	0	0	0	0	0	4	-1
02	THORNTON, KALEB	G	6	3-11	0-1	0-0	0	2	2	0	3	2	0	1	29	-39
11	OKANU, CHINEDU KINGSLEY	F	0	0-2	0-0	0-0	3	0	3	3	1	0	0	1	13	-20
20	FILIPPONE, DANIEL	G	0	0-1	0-0	0-0	0	0	0	0	0	0	0	0	1	-1
32	COLE, KEENON	F	3	1-5	0-1	1-2	2	1	3	2	0	- 1	0	0	12	-22
	TEAM						1	1	2	0		1				
	TOTALC		ro.	24 70	2 45	2.0	20	40	20	47	40	40	- 4	-	400	

2nd Half Game	11-34 24-70	32%	2-9 2-15	22% 13.3%	2-7	29% 33.3%	Largest lead: By 3 at 1st-17:33 Technical Fouls: None.
1st Half	13-36	36%	0-6	00%	1-2	50%	Biggest Run: 7-0
Shooting By Period Period	FG	FG%	3FG	3FG%	FT	FT%	Deadball Rebounds: 2,0 Last FG: 2nd-01:02

low	ra 106															
No.	Player	S	Pts	FG	3FG	FT	OR	DR	TR	PF	Α	TO	Blk	StI	Min	+/-
03	BOHANNON, JORDAN	G	6	2-5	2-5	0-0	0	0	0	1	6	0	0	2	17	17
05	FREDRICK, CJ	G	4	2-3	0-0	0-0	0	1	1	0	2	0	0	1	18	33
10	WIESKAMP, JOE	G	20	9-13	1-4	1-3	2	2	4	- 1	0	- 1	0	2	19	25
30	MCCAFFERY, CONNOR	G	5	2-4	1-3	0-2	1	3	4	1	7	- 1	0	0	20	25
55	GARZA, LUKA	С	23	8-10	2-3	5-7	2	6	8	0	2	0	- 1	0	20	29
00	BAER, MICHAEL	F	0	0-0	0-0	0-0	0	1	1	0	0	0	1	0	1	1
01	TOUSSAINT, JOE	G	6	2-4	0-0	2-2	0	2	2	1	2	2	0	0	18	26
02	NUNGE, JACK	F	4	2-6	0-2	0-0	3	5	8	2	2	0	1	0	14	29
04	ULIS, AHRON	G	4	2-4	0-1	0-0	0	0	0	0	2	2	0	0	14	8
11	PERKINS, TONY	G	4	2-6	0-1	0-0	4	3	7	0	2	0	0	2	10	8
13	ASH, AUSTIN	G	6	2-3	2-2	0-0	0	0	0	0	0	0	0	1	4	3
15	MURRAY, KEEGAN	F	10	4-5	2-3	0-0	2	3	5	0	2	- 1	3	2	15	17
20	MURRAY, KRIS	F	0	0-0	0-0	0-0	0	0	0	0	0	- 1	0	1	4	1
22	MCCAFFERY, PATRICK	F	14	4-9	2-5	4-4	1	3	4	2	2	0	1	0	21	39
23	OGUNDELE, JOSH	С	0	0-0	0-0	0-0	0	0	0	1	0	0	0	0	4	3
24	HOBBS, NICOLAS	G	0	0-1	0-1	0-0	0	0	0	0	0	0	0	1	1	1
	TEAM						0	1	1	0		0				
	TOTALS		106	41-73	12-30	12-18	15	30	45	9	29	8	7	12	199	

Shooting By Pen Period	iod FG	FG%	3FG	3FG%	FT	FT%	Deadball Rebounds: 4,0 Last FG: 2nd-00:25
1st Half	19-34	56%	7-16	44%	6-10	60%	Biggest Run: 15-0
2nd Half	22-39	56%	5-14	36%	6-8	75%	Largest lead: By 53 at 2nd-00:25 Technical Fouls: None.
Game	41-73	56.2%	12-30	40.0%	12-18	66.7%	recinical robis. Note.

Game Notes:			
Officials: D.J.	Carstensen.	Donnie	Eppley, Steve
Honacki			
Attendance: 5-	46		

Attendance, 940
Start Time: 02:06 PM ET End Time: 04:00 PM ET

Score	1st	2nd	- 10
NIU	27	26	5
U-I	51	55	10
NIU led for 2:0		or 34:15.	

Points from	NIU	U-I
In the Paint	34	58
Off Turns	9	20
2nd Chance	20	22
Fast Break	5	30







2020-21 Iowa Men's Basketball Combined Team Statistics All games

Page 1/1 as of Dec 19, 2020

Game Records

Record	Overall	Home	Away	Neutral
ALL GAMES	6-1	6-0	0-0	0-1
CONFERENCE	0-0	0-0	0-0	0-0
NON-CONFERENCE	6-1	6-0	0-0	0-1

Score by Periods

l	Team	1st	2nd	ОТ	тот
l	Iowa	333	358	0	691
l	Opponents	240	270	0	510

Team Box Score

	Total 3-Point F-Throw Rebounds																					
No.	Player	CD CC 14111 41/C													_							
	•	GP-GS	MIN	AVG	FG-FGA	FG%	3FG-FGA	3FG%	FT-FTA	FT%	OFF	DEF	тот	AVG	PF	DQ	Α	то	BLK	STL	PTS	AVG
55	GARZA, Luka	7-7	185:41	26.5	78-112	.696	13-21	.619	36-52	.692	24	40	64	9.1	17	0	9	8	16	4	205	29.3
10	WIESKAMP, Joe	7-7	174:25	24.9	39-72	.542	15-32	.469	18-26	.692	12	32	44	6.3	11	0	13	11	1	6	111	15.9
2	NUNGE, Jack	5-0	96:41	19.3	23-45	.511	3-15	.200	4-7	.571	19	15	34	6.8	12	0	6	3	6	1	53	10.6
5	FREDRICK, CJ	7-7	170:33	24.4	22-42	.524	12-23	.522	9-10	.900	1	4	5	0.7	7	0	19	4	0	4	65	9.3
22	MCCAFFERY, Patrick	7-0	115:13	16.5	16-43	.372	5-19	.263	16-24	.667	9	16	25	3.6	8	0	10	2	3	5	53	7.6
3	BOHANNON, Jordan	7-7	171:24	24.5	16-55	.291	13-46	.283	1-2	.500	1	16	17	2.4	5	0	34	12	0	6	46	6.6
1	TOUSSAINT, Joe	7-0	107:09	15.3	17-35	.486	2-6	.333	8-12	.667	2	6	8	1.1	12	0	23	13	1	5	44	6.3
15	MURRAY, Keegan	7-0	95:09	13.6	13-28	.464	5-13	.385	9-12	.750	7	22	29	4.1	8	0	5	2	10	8	40	5.7
30	MCCAFFERY, Connor	7-7	155:59	22.3	8-19	.421	3-12	.250	8-12	.667	5	25	30	4.3	17	0	28	5	1	5	27	3.9
4	ULIS, Ahron	5-0	48:16	9.7	3-7	.429	0-3	.000	13-14	.929	2	1	3	0.6	1	0	7	4	0	0	19	3.8
13	ASH, Austin	4-0	12:41	3.2	4-8	.500	3-5	.600	0-0	.000	0	2	2	0.5	1	0	2	0	0	1	11	2.8
11	PERKINS, Tony	5-0	35:22	7.1	5-13	.385	0-1	.000	2-2	1.000	6	4	10	2.0	5	0	4	0	0	3	12	2.4
23	OGUNDELE, Josh	4-0	10:56	2.7	1-3	.333	0-0	.000	1-2	.500	4	1	5	1.3	2	0	0	0	0	0	3	0.8
20	MURRAY, Kris	4-0	15:24	3.8	1-6	.167	0-1	.000	0-0	.000	2	3	5	1.3	2	0	0	2	1	1	2	0.5
0	BAER, Michael	3-0	03:39	1.2	0-0	.000	0-0	.000	0-0	.000	0	1	1	0.3	0	0	0	0	1	0	0	0.0
24	HOBBS, Nicolas	1-0	01:28	1.5	0-1	.000	0-1	.000	0-0	.000	0	0	0	0.0	0	0	0	0	0	1	0	0.0
Tea	m										4	9	13					2				
Tot	:al	7	1400		246-489	.503	74-198	.374	125-175	.714	98	197	295	42.1	108	0	160	68	40	50	691	98.7
Op	ponents	7	1400		194-476	.408	53-159	.333	69-109	.633	112	169	281	40.1	150	6	110	116	17	39	510	72.9

Team Statistics

	IOWA	OPP
Scoring	691	510
Points per game	98.7	72.9
Scoring margin	+25.9	-
Field goals-att	246-489	194-476
Field goal pct	.503	.408
3 point fg-att	74-198	53-159
3-point FG pct	.374	.333
3-pt FG made per game	10.6	7.6
Free throws-att	125-175	69-109
Free throw pct	.714	.633
F-Throws made per game	17.9	9.9
Rebounds	295	281
Rebounds per game	42.1	40.1
Rebounding margin	+2.0	-
Assists	160	110
Assists per game	22.9	15.7
Turnovers	68	116
Turnovers per game	9.7	16.6
Turnover margin	+6.9	-
Assist/turnover ratio	2.4	0.9
Steals	50	39
Steals per game	7.1	5.6
Blocks	40	17
Blocks per game	5.7	2.4
Winning streak	0	-
Home win streak	6	-
Attendance	3302	0
Home games-Avg/Game	6-550	0-0
Neutral site-Avg/Game	-	1-243

Team Results

Date	Opponent		Score	Att.
11/25/2020	N.C. Central	W	97-67	535
11/27/2020	Southern U.	W	103-76	535
12/03/2020	Western III.	w	99-58	543
12/08/2020	North Carolina	w	93-80	583
12/11/2020	Iowa St.	w	105-77	560
12/13/2020	Northern III.	w	106-53	546
12/19/2020	vs Gonzaga	L	88-99	243

