

# 3-0 Overall, 0-0 Big Ten

3 FINAL FOURS | 8 BIG TEN CHAMPIONSHIPS | 2 BIG TEN TOURNAMENT TITLES | 26 NCAA TOURNAMENTS

# 

Dec. 8, 2020 // Iowa City, Iowa // Carver-Hawkeye Arena // 6:35 p.m. CT

#### IOWA HAWKEYES

| Pos. | No.   | Name                     | Ht.        | Wt.     | Yr.       | Hometown                  | Statistical Summary        |
|------|-------|--------------------------|------------|---------|-----------|---------------------------|----------------------------|
| G    | 3     | Jordan Bohannon          | 6-1        | 175     | RS-Sr.    | Marion, Iowa              | 3.7 ppg, 4.3 rpg, 4.6 apg  |
| G    | 5     | CJ Fredrick              | 6-3        | 195     | RS-So.    | Cincinnati, Ohio          | 7.7 ppg, 1.3 rpg, 4.3 apg  |
| F    | 10    | Joe Wieskamp             | 6-6        | 212     | Jr.       | Muscatine, Iowa           | 12.0 ppg, 6.0 rpg, 1.3 apg |
| F    | 30    | Connor McCaffery         | 6-5        | 205     | RS-Jr.    | Iowa City, Iowa           | 4.0 ppg, 5.0 rpg, 5.0 apg  |
| С    | 55    | Luka Garza               | 6-11       | 265     | Sr.       | Washington, D.C.          | 34.0 ppg, 9.7 rpg, 2.6 bpg |
| Head | Coach | · Fran McCaffery (Penn 1 | 1979) · 11 | th Seas | on at lov | va (196-143): 23rd Season | Overall (447-320)          |

• lowa opened its season with 97+ points in each of its first three games for the first time since 1997-98.

ACC/BIG TEN CHALLENGE STORYLINES

- Iowa is 7-12 in ACC/Big Ten Challenge games, notching five of its seven Challenge wins at home. The two road victories came at nationally-ranked North Carolina (60-55) in 2015 and at Syracuse (68-52) in 2019.
- All-American Luka Garza has scored 30 points or more in the first half in each of Iowa's last two contests. He is averaging 27.3 points in the first half of lowa's first three contests.
- All-American Luka Garza was named Big Ten Player of the Week. Garza averaged 33.5 points, 9.5 rebounds, and 3.0 blocks in wins over N.C. Central and Southern. Garza scorched the nets making 86.2 percent (25-of-29) of his field goal attempts, 75 percent from 3-point range (3-of-4), and 87.5 percent from the foul line (14-of-16).
- Six Big Ten teams are ranked in the AP Top 25, led by No. 3 Iowa. Michigan State is No. 4, followed by No. 6 Illinois, No. 13 Wisconsin, No. 21 Rutgers, and No. 22 Ohio State.
- The last time the Hawkeyes were ranked No. 3 in the AP Poll was Jan. 25, 2016.
- Luka Garza surpassed Matt Gatens for eighth in Iowa career scoring in Iowa's last outing. He is 15 points from passing Ronnie Lester and 34 points from passing Devyn Marble.
- Iowa has won 16 of its last 17 games inside Carver-Hawkeye Arena. The Hawkeyes have won 67 of its last 72 nonconference home games, dating back to 2012.
- Luka Garza tallied 20 points or more in Iowa's first three games and 19 straight, dating back to last season, which ties N.C. State's T.J. Warren (2013-14) for the longest streak by a major conference player over the last 20 seasons.
- Four Hawkeyes average double digits in scoring; Luka Garza averages an NCAA-best 34.0 points, followed by Jack Nunge (18.0), Joe Wieskamp (12.0), and Patrick McCaffery (11.0).
- Iowa's No. 5 preseason ranking is its highest preseason position in 65 years (No. 4 in the 1955-56 preseason poll). This marks the eighth time in program history that Iowa is ranked in the AP Preseason Top 10: No. 4 in 1954-55, No. 4 in 1955-56, No. 9 in 1981-82, No. 7 in 1983-84, No. 7 in 1988-89, No. 8 in 1995-96, and No. 9 in 2001-02. Iowa last started a season ranked in the AP Poll 15 seasons ago (No. 20 in 2005-06).
- Jordan Bohannon (518) surpassed B.J. Armstrong (517) for fifth in Iowa career assists in Iowa's last outing against Western Illinois.
- lowa returns a large percentage of its production: scoring (81%), rebounding (76%), assists (77%), steals (83%), and blocks (67%). Iowa is one of eight schools from Power 5 conferences to have at least 65 percent of its production return from the previous season.
- Head Coach Fran McCaffery, who is in his 25th season as a head coach, is two victories from his 450th career victory and three wins from victory No. 200 as Iowa's head coach.
- Jordan Bohannon has made 24 straight free throws, dating back to the 2018-19 season.

# *2020-21 SCHEDULE/RESULTS*

| <u>Date</u> | Opponent (TV)               | <u>Time</u> |
|-------------|-----------------------------|-------------|
| Nov. 25     | N.C. Central                | W, 97-67    |
| Nov. 27     | Southern University         | W, 103-76   |
| Dec. 3      | Western Illinois            | W, 99-58    |
| Dec. 8      | #16 North Carolina (ESPN) % | 6:35 p.m.   |
| Dec. 11     | Iowa State (BTN) +          | 8 p.m.      |
| Dec. 13     | Northern Illinois (FS1)     | 1 p.m.      |
| Dec. 19     | vs. Gonzaga ^ (CBS)         | 11 a.m.     |
| Dec. 22     | Purdue (BTN)                | 8 p.m.      |
| Dec. 25     | at Minnesota (BTN)          | 7 p.m.      |
| Dec. 29     | Northwestern (FS1)          | 8 p.m.      |
| Jan. 2      | at Rutgers                  | ESPN/2/U    |
| Jan. 7      | at Maryland                 | ESPN/2      |
| Jan. 10/11  | Minnesota                   | BTN         |
| Jan. 14     | Michigan State              | FS1         |
| Jan. 17/18  | at Northwestern             | BTN         |
| Jan. 21     | Indiana                     | FS1         |
| Jan. 24     | Nebraska                    | BTN         |
| Jan. 29     | at Illinois                 | FS1         |
| Feb. 4      | Ohio State                  | ESPN/2      |
| Feb. 7      | at Indiana                  | FS1         |
| Feb. 10     | Rutgers                     | BTN         |
| Feb. 13     | at Michigan State           | FOX         |
| Feb. 18     | at Wisconsin                | ESPN/2      |
| Feb. 21     | Penn State                  | FS1         |
| Feb. 28     | at Ohio State               | CBS         |
| March 4     | at Michigan                 | ESPN/2      |
| March 7     | Wisconsin                   | FOX         |
| March 10-14 | at Big Ten Tournament*      |             |
|             |                             |             |

all times listed are central

^ -- played at Sioux Falls, South Dakota

% -- ACC/Big Ten Challenge

+ -- Iowa Corn Cy-Hawk Series

\* -- Big Ten Tournament - Chicago

# PRONUNCIATION GUIDE

| Michael Baer              | BEAR            |
|---------------------------|-----------------|
| Luka Garza                | LOU-kuh         |
| Jack Nunge NONE-jee (rhym | es with bungee) |
| Josh OgundeleOl           | h-GOON-duh-lay  |
| Joe Toussaint             | two-SAHNT       |
| Ahron Ulis                | YOU-liss        |
| Joe Wieskamp              | WEEZ-camp       |

# MULTIMEDIA GAME INFORMATION

**TELEVISION** ESPN

# **MOBILE APPS/ONLINE**

WATCHESPN APP

Jason Benetti (PxP) Jimmy Dykes (analyst)

# **RADIO**


- Hawkeye Radio Network
- XM 195 / Sirius 138

Gary Dolphin (PxP) Bob Hansen (analyst)

# LIVE STATISTICS

Statbroadcast

hawkeyesports.com











| INSIDE TH          | ie num. | BERS  |
|--------------------|---------|-------|
|                    | IOWA    | UNC   |
| Scoring Average    | 99.7    | 72.8  |
| Scoring Defense    | 67.0    | 60.8  |
| Scoring Margin     | +32.7   | +12.0 |
| FG%                | .503    | .419  |
| FG% Defense        | .362    | .373  |
| FT%                | .763    | .652  |
| 3-PT FG%           | .390    | .271  |
| 3-PT FG% Defense   | .268    | .294  |
| Rebound Margin     | +7.7    | +18.0 |
| Assists Per Game   | 24.3    | 10.0  |
| Turnovers Per Game | 10.0    | 15.8  |
| Steals Per Game    | 5.7     | 6.3   |
| Blocks Per Game    | 6.7     | 5.8   |

# MISCELLEANOUS STATS

| Double-Figure | Scoring 6 | iames. | ••   |
|---------------|-----------|--------|------|
| Player        | 16-17     | 17-18  | 18-1 |

| 16-17 | 17-18 | 18-19                | 19-20                               | 20-21  | Caree                                 |
|-------|-------|----------------------|-------------------------------------|--|---------------------------------------|
|       | 20    | 20                   | 30                                  | 3  | 73                                    |
| 17    | 22    | 20                   | 4                                   |  | 63                                    |
|       |       | 21                   | 24                                  | 2  | 47                                    |
|       |       |                      | 13                                  | 1  | 14                                    |
|       | 7     |                      | 2                                   | 1  | 10                                    |
| /     |       | 3                    | 6                                   |  | 9                                     |
|       |       |                      | 8                                   |  | 8                                     |
|       |       |                      |                                     | 2  | 2                                     |
|       |       |                      |                                     | 1  | 1                                     |
|       | 17    | 20<br>17 22<br><br>7 | 20 20<br>17 22 20<br>21<br>7<br>/ 3 | 20 20 30<br>17 22 20 4<br>21 24<br>13<br>7 2<br>7 3 6<br>8 | 17 22 20 4 21 24 2 13 1 7 2 1 / 3 6 8 |

#### 20-Point Scoring Games.

| Player          | 16-17 | 17-18 | 18-19 | 19-20 | 20-21 | Career |
|-----------------|-------|-------|-------|-------|-------|--------|
| Luka Garza      |       | 4     | 8     | 25    | 3     | 40     |
| Jordan Bohannon | 5     | 8     | 3     | 1     |       | 17     |
| Joe Wieskamp    |       |       | 4     | 5     |       | 9      |
| CJ Fredrick     |       |       |       | 3     |       | 3      |

# **Double-Figure Rebounding Games...**

| 17-18 | 18-19 | 19-20    | 20-21              | Career   |
|-------|-------|----------|--------------------|----------|
| 5     | 1     | 15       | 2                  | 23       |
|       | 1     | 3        |                    | 4        |
|       |       | 1        |                    | 1        |
|       |       | 1        |                    | 1        |
|       | 5     | 5 1<br>1 | 5 1 15<br>1 3<br>1 | 1 3<br>1 |

### Double-Doubles..

| Player          | 16-17 | 17-18 | 18-19 | 19-20 | 20-21 | Career |
|-----------------|-------|-------|-------|-------|-------|--------|
| Luka Garza      |       | 4     | 1     | 15    | 2     | 22     |
| Jordan Bohannon | 3     | 3     |       |       |       | 6      |
| Joe Wieskamp    |       |       | 1     | 3     |       | 4      |
| Jack Nunge      |       |       |       | 1     |       | 1      |

### 4+ Three-Pointer Games...

| Player          | 16-17 | 17-18 | 18-19 | 19-20 | 20-21 | Career |
|-----------------|-------|-------|-------|-------|-------|--------|
| Jordan Bohannon | 8     | 14    | 7     | 2     |       | 31     |
| Joe Wieskamp    |       |       | 6     | 3     | 1     | 10     |
| CJ Fredrick     |       |       |       | 1     |       | 1      |
| Luka Garza      |       |       |       | 1     |       | 1      |

### 5+ Assists Games.

| Player          | 16-17 | 17-18 | 18-19 | 19-20 | 20-21 | Caree |
|-----------------|-------|-------|-------|-------|-------|-------|
| Jordan Bohannon | 20    | 22    | 11    | 1     | 2     | 56    |
| Connor McCaffer | У     |       | 9     | 8     | 2     | 19    |
| CJ Fredrick     |       |       |       | 7     | 1     | 8     |
| Joe Toussaint   |       |       |       | 4     |       | 4     |
| Joe Wieskamp    |       |       | 1     | 2     |       | 3     |

### 3+ Steals Games

| Player          | 16-17 | 17-18 | 18-19 | 19-20 | 20-21 | Caree |
|-----------------|-------|-------|-------|-------|-------|-------|
| Connor McCaffer | у     |       | 1     | 5     |       | 6     |
| Jordan Bohannon |       | 3     | 1     |       |       | 4     |
| Joe Wieskamp    |       |       |       | 4     |       | 4     |
| Jack Nunge      |       | 2     |       |       |       | 2     |
| Luka Garza      |       | 1     |       | 1     |       | 2     |
| Joe Toussaint   |       |       |       | 1     | 1     | 2     |
|                 |       |       |       |       |       |       |

| 17-18 | 18-19            | 19-20    | 20-21   | Career |
|-------|------------------|----------|---------|--------|
| 4     | 1                | 8        | 2       | 15     |
| 2     |                  |          |         | 2      |
|       |                  |          | 1       | 1      |
|       | <b>17-18</b> 4 2 | 4 1<br>2 | 4 1 8 2 | 2      |

| MARGIN OF VICTORY/DEFEAT |   |   |   |   |   |   |   |   |   |     |     |     |
|--------------------------|---|---|---|---|---|---|---|---|---|-----|-----|-----|
| Points                   | 1 | 2 | 3 | 4 | 5 | 6 | 7 | 8 | 9 | 10+ | 15+ | 20+ |
| Wins                     | 0 | 0 | 0 | 0 | 0 | 0 | 0 | 0 | 0 | 0   | 0   | 3   |
| Losses                   | 0 | 0 | 0 | 0 | 0 | 0 | 0 | 0 | 0 | 0   | 0   | 0   |

### **THE SETTING**

No. 3 Iowa (3-0) begins a stretch of three games in six games on Tuesday against No. 16 North Carolina (3-1). Tipoff is slated for 6:35 p.m. (CT) on Mediacom Court at Carver-Hawkeye Arena. The Tar Heels are making their first visit to Iowa City in 31 years (1989). Due to the pandemic, there will be no general admission admittance for this game.

# **ON THE AIR**

Radio: Iowa games are broadcast on the Hawkeye Radio Network. Gary Dolphin handles the play-by-play, along with color commentator Bob Hansen. The network includes more than 40 stations that blanket the state of Iowa and include portions of Illinois, Nebraska, Minnesota, Missouri and Wisconsin. The Hawkeye Radio Network coverage includes a 60-minute pregame show.

TV: Tuesday's contest will be televised nationally on ESPN. Jason Benetti and Jimmy Dykes will call the action.

## FIGHT WITH US FAN CUTOUTS AVAILABLE FOR CARVER-HAWKEYE ARENA

Four options of fan cutouts are available for purchase for its basketball and wrestling arena. Prices are \$35 for students, \$50 for season ticket holders and \$70 for fans who are not season ticket holders. For \$250, fans may purchase a cutout that will be signed by head coaches Tom Brands, Lisa Bluder or Fran McCaffery after the season and returned via mail.

Twenty percent of revenue from the cutouts will go toward University of Iowa Dance Marathon, the remainder of the profits will support the I-Club General Scholarship Fund for all student-athletes. To purchase a fan cutout, go to hawkeyesports.com/fancutouts.

# HAWKEYES CRUISE PAST WESTERN ILLINOIS

lowa led by as many as 41 points in a convincing 99-58 triumph over Western Illinois last Thursday evening in Iowa City. The win was Iowa's 10th straight over the Leathernecks.

- Four Hawkeyes netted double figures in scoring: Luka Garza (35), Jack Nunge (18), Joe Wieskamp (11), and Patrick McCaffery (10).
- Jack Nunge played in his first game of the season following the unexpected passing of his father, equaling a career high with 18 points.
- Garza recorded his 23rd career double-double, totaling 35 points, 10 rebounds, and two blocks. He has posted 20 points or more 19 straight games, dating back to last season, tying N.C. State's T.J. Warren (2013-14) for the longest streak by a major conference player over the last 20 seasons. Garza outscored the Leathernecks by himself in the first half, 30-26.
- lowa recorded scoring runs of 18-2 (spanning 3:51) in the first half and 22-2 (spanning 4:27) in the second half.
- Iowa grabbed 57 rebounds, tying the most by a team in the Fran McCaffery era.
- Jordan Bohannon dished out five assists surpassing B.J. Armstrong for fifth in Iowa career assists.

# *2020-21 IOWA HAWKEYES ROSTER*

| No. | Name              | Pos. | Ht.  | Wt. | Yr.  | Hometown (Last School)                       |
|-----|-------------------|------|------|-----|------|--|
| 0   | Michael Baer      | F    | 6-7  | 215 | Jr.^ | Bettendorf, Iowa (Bettendorf)                |
| 1   | Joe Toussaint     | G    | 6-0  | 190 | So.  | Bronx, N.Y. (Cardinal Hayes)                 |
| 2   | Jack Nunge        | F    | 6-11 | 245 | So.^ | Newburgh, Ind. (Castle)                      |
| 3   | Jordan Bohannon   | G    | 6-1  | 175 | Sr.^ | Marion, Iowa (Linn-Mar)                      |
| 4   | Ahron Ulis        | G    | 6-3  | 190 | Fr.  | Chicago, III. (Marion Catholic)              |
| 5   | CJ Fredrick       | G    | 6-3  | 195 | So.^ | Cincinnati, Ohio (Covington Cathlic)         |
| 10  | Joe Wieskamp      | G/F  | 6-6  | 212 | Jr.  | Muscatine, Iowa (Muscatine)                  |
| 11  | Tony Perkins      | G    | 6-4  | 210 | Fr.  | Indianapolis, Ind. (Lawrence North)          |
| 13  | Austin Ash        | G    | 6-3  | 179 | Jr.^ | Cedar Rapids, Iowa (Mount Vernon)            |
| 15  | Keegan Murray     | F    | 6-8  | 215 | Fr.  | Cedar Rapids, Iowa (Prairie/DME Academy, FL) |
| 20  | Kris Murray       | F    | 6-8  | 215 | Fr.  | Cedar Rapids, Iowa (Prairie/DME Academy, FL) |
| 22  | Patrick McCaffery | F    | 6-9  | 200 | Fr.^ | Iowa City, Iowa (West)                       |
| 23  | Josh Ogundele     | С    | 6-10 | 285 | Fr.  | London, England (Worcester Academy)          |
| 24  | Nicolas Hobbs     | G    | 6-2  | 200 | Jr.^ | Chicago, III. (Fenwick)                      |
| 30  | Connor McCaffery  | G/F  | 6-5  | 205 | Jr.^ | Iowa City, Iowa (West)                       |
| 55  | Luka Garza        | С    | 6-11 | 265 | Sr.  | Washington, D.C. (Maret)                     |

Head Coach: Fran McCaffery

Assistant Coaches: Kirk Speraw, Sherman Dillard, Billy Taylor



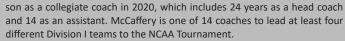


# HEAD COACH FRAN McCAFFERY

Fran McCaffery, who is signed through the 2024 season, is in his 1th season as the head basketball coach at the University of Iowa and his 25th year overall as a college head coach. McCaffery has reached the 20-win plateau nine of the last 13 seasons, including four of the last six years.

McCaffery spent five seasons (2005-10) as the head coach at Siena, six years at UNC-Greensboro (1999-2005) and three seasons at Lehigh (1985-88) before joining the Hawkeyes.

McCaffery has over three decades of Division I coaching experience. He concluded his 38th sea-



McCaffery, 61, holds a career mark of 448-320 (.583) and guided his teams to 12 postseason appearances (nine NCAA & four NIT). Iowa likely would have competed in another NCAA Tournament in 2020, if not for the NCAA canceling the postseason due to COVID-19. He is 197-143 (.579) at lowa; the second winningest coach in program history. McCaffery led Iowa to wins in three of the last five NCAA Tournaments (2015, 2016, and 2019).

Since taking over the Iowa program in 2010, Iowa has earned seven postseason tournament berths (4 NCAA, 3 NIT). McCaffery coached Iowa to 25 victories in 2013, equaling the second-most win total in program history. Mc-Caffery has guided five different first team honorees over the last seven years, including the 2020 National and Big Ten Player of the Year, Luka Garza.

McCaffery has posted upper division finishes in seven of the last eight seasons at Iowa and 19 of 24 seasons as a head coach. He has posted 20 wins or more 10 of the last 14 seasons, including six of the last eight years at lowa (2013, 2014, 2015, 2016, 2019, and 2020). Iowa's 163 victories between 2013-19 are the most over an eight-year span at Iowa since 1987-94.

McCaffery and the Hawkeyes boast a 110-29 (.791) home record the last eight seasons, which includes a school-record 18 wins in 2014 and 13 consecutive victories in 2019-20.

McCaffery's five years at Siena were the best in its 70-year history. He led the Saints on an incredible run that ended with three straight Metro Atlantic Athletic Conference championships and NCAA Tournament appearances.

McCaffery's Saints owned a 112-51 (.687) record in his five years with the program. He guided the Saints to four consecutive 20-win seasons. McCaffery's achievements earned the head coach Siena Hall of Fame recognition in 2017.

The 2009 MAAC Coach of the Year and 2010 District I Coach of the Year is the third winningest coach, by percentage, in league history (68-22, .756). He is the only coach to guide a MAAC program to two NCAA Tournament wins. McCaffery led his 2008 and 2009 teams to first round NCAA Tournament victories over Vanderbilt and Ohio State, respectively.

In his final two seasons at Siena, he coached the Saints to back-to-back 27win campaigns and boasted a combined 39-3 (.929) record against MAAC opponents, which included MAAC Tournament contests.

McCaffery began his coaching career as an assistant at Penn (1982-83) and Lehigh (1983-85). After three seasons as head coach at Lehigh, he spent 11 seasons as an assistant at Notre Dame (1988-99).

McCaffery played basketball at Wake Forest his freshman year (1977-78) and then concluded his collegiate playing career at Penn his final three seasons (1979-82).

He earned his B.S. degree in Economics from The Wharton School (Penn) in 1982. McCaffery also earned a Master of Education from Lehigh in 1985.

# **COACHING HONORS**

NABC District I Coach of the Year, 2009-10 MAAC Coach of the Year, 2008-09

# **HEAD COACHING EXPERIENCE**

| Lehigh (1985-88):        | 49-39 (.557); 8-6 (.571) League     |
|--------------------------|-------------------------------------|
| UNC-Greensboro (1999-05) | 90-87 (.508); 49-47 (.510) League   |
| Siena (2005-10)          | 112-51 (.687); 68-22 (.756) League  |
| Iowa (2010-present):     | 197-143 (.579); 89-95 (.484) League |



Born: May 23, 1959

Hometown: Philadelphia, Pennsylvania

LaSalle, 1977 **High School:** 

College: B.S. in Economics, The Wharton School (Penn), 1982

Master of Education, Lehigh, 1985

Family: Wife, Margaret

Sons, Connor, Patrick and Jonathan Francis

Daughter, Marit Katherine

Brother, Jack (sportswriter in Philadelphia area)

# **Coaching Honors**

MAAC Coach of the Year, 2009

NABC District I Coach of the Year, 2009-10

# **Coaching History (38 years)**

| 1982-83 | Assistant Coach, Penn   |
|---------|-------------------------|
| 1983-85 | Assistant Coach, Lehigh |
| 1985-88 | Head Coach, Lehigh      |

1988-99 Assistant Coach, Notre Dame 1999-05 Head Coach, UNC-Greensboro

2005-10 Head Coach, Siena

2010-present Head Coach, University of Iowa

# **Coaching Chart**

Overall (25 seasons): 448-320 (.583) At Iowa (11 seasons): 197-143 (.579) At Siena (five seasons): 112-51 (.688) At UNCG (six seasons): 90-87 (.508) At Lehigh (three seasons): 49-40 (.551) NCAA Tournament (nine appearances\*): 5-8

NIT (four appearances): 6-4

\*McCaffery is the first coach to bring three different programs from one-bid leagues to the NCAA Tournament (conferences that sent just one team the year his program advanced).

# **McCaffery in Postseason Play**

| 1988 | NCAA Tournament Lehigh     |
|------|----------------------------|
| 1989 | NCAA Tournament Notre Dame |
| 1990 | NCAA Tournament Notre Dame |

1992 NIT - - Notre Dame 1997 NIT - - Notre Dame

2001 NCAA Tournament -- UNC-Greensboro

2002 NIT - - UNC-Greensboro 2008 NCAA Tournament -- Siena 2009 NCAA Tournament -- Siena 2010 NCAA Tournament -- Siena

NIT -- Iowa 2012 2013 NIT -- Iowa

2014 NCAA Tournament -- Iowa 2015 NCAA Tournament -- Iowa 2016 NCAA Tournament -- Iowa

NIT -- Iowa 2017

2019 NCAA Tournament -- Iowa

2020 NCAA Tournament postponed (COVID-19)

# **Playing Experience**

Wake Forest, 1977-78 Penn, 1979-82









# Big Ten Standings/Schedule

| Team E         | Big Ten | Pct. | Overall | Pct.  |
|----------------|---------|------|---------|-------|
| Michigan State | 0-0     | .000 | 5-0     | 1.000 |
| Maryland       | 0-0     | .000 | 4-0     | 1.000 |
| Minnesota      | 0-0     | .000 | 4-0     | 1.000 |
| Michigan       | 0-0     | .000 | 4-0     | 1.000 |
| IOWA           | 0-0     | .000 | 3-0     | 1.000 |
| Rutgers        | 0-0     | .000 | 3-0     | 1.000 |
| Ohio State     | 0-0     | .000 | 3-0     | 1.000 |
| Northwestern   | 0-0     | .000 | 2-0     | 1.000 |
| Illinois       | 0-0     | .000 | 3-1     | .750  |
| Indiana        | 0-0     | .000 | 3-1     | .750  |
| Nebraska       | 0-0     | .000 | 3-1     | .750  |
| Purdue         | 0-0     | .000 | 3-1     | .750  |
| Wisconsin      | 0-0     | .000 | 3-1     | .750  |
| Penn State     | 0-0     | .000 | 2-1     | .667  |

#### Tuesday, Dec. 8

Boston College at Minnesota Purdue at Miami, 4 p.m. Ohio State at Notre Dame, 6:30 p.m.

North Carolina at IOWA, 6:30 p.m. Penn State at Virginia Tech, 8 p.m.

Illinois at Duke, 8:30 p.m. Syracuse at Rutgers, 8:30 p.m.

### Wednesday, Dec. 9

Mary; and at Clemson, 4 p.m. N.C. State at Michigan, 6:15 p.m. Georgia Tech at Nebraska, 6:15 p.m. Louisville at Wisconsin, 6:15 p.m. Indiana at Florida State, 8:15 p.m. Michigan State at Virginia, 8:15 p.m. Pittsburgh at Northwestern, 8:15 p.m.

All times are central

|     | National Rankings |      |                |  |  |  |
|-----|-------------------|------|----------------|--|--|--|
| AP  | Poll              | USA  | Today Poll     |  |  |  |
| Dec | . 7               | Pres | season         |  |  |  |
| 1.  | Gonzaga           | 1.   | Baylor         |  |  |  |
| 2.  | Baylor            | 2.   | Gonzaga        |  |  |  |
| 3.  | IOWA              | 3.   | Villanova      |  |  |  |
| 4.  | Michigan State    | 4.   | Virginia       |  |  |  |
| 5.  | Kansas            | 5.   | Kansas         |  |  |  |
| 6.  | Illinois          | 6.   | IOWA           |  |  |  |
| 7.  | Houston           | 7.   | Wisconsin      |  |  |  |
| 8.  | Creighton         | 8.   | Duke           |  |  |  |
| 9.  | Villanova         | 9.   | Kentucky       |  |  |  |
| 10. | Duke              | 10.  | Illinois       |  |  |  |
| 11. | West Virginia     | 11.  | Creighton      |  |  |  |
| 12. | Tennessee         | 12.  | Michigan State |  |  |  |
| 13. | Wisconsin         | 13.  | Texas Tech     |  |  |  |
| 14. | Texas             | 14.  | Tennessee      |  |  |  |
| 15. | Virginia Tech     | 15.  | West Virginia  |  |  |  |
| 16. | North Carolina    | 16.  | North Carolina |  |  |  |
| 17. | Texas Tech        | 17.  | Arizona State  |  |  |  |
| 18. | Virginia          | 18.  | Houston        |  |  |  |
| 19. | Richmond          |      | Florida State  |  |  |  |
|     | Florida State     | 20.  | Oregon         |  |  |  |
| 21. | Rutgers           | 21.  | UCLA           |  |  |  |
| 22. | Ohio State        | 22.  | Texas          |  |  |  |
| 23. | Arizona State     | 23.  | Rutgers        |  |  |  |
| 24. | San Diego State   | 24.  | Ohio State     |  |  |  |
| 25. | Louisville        | 25.  | Alabama        |  |  |  |

# 2020-21 IOWA CAPTAINS

Iowa captains are Jordan Bohannon, Luka Garza, Connor McCaffery, and Joe Wieskamp.

# LUKA GARZA CONTINUES WHERE HE LEFT OFF

- Garza scored 44 points at Michigan (Dec. 7, 2019) and 41 points versus Southern University (Nov. 27, 2020). He is one of two players in program history to score 40 points or more in two games in a career (John Johnson, 49 and 46).
- Has tallied 102 points in three games; that is the most points by any Division I player over his first 3 games of a season since Davidson's Stephen Curry had 106 in 2008-09.
- Garza is the only Division I player in the last 25 years to score 100+ points on 75.0 percent shooting over any 3-game span. The last NBA player to accomplish that over a 3-game span was Shaquille O'Neal in January, 1996.
- · Torched Southern University for 41 points, nine rebounds, and three blocks. Garza netted 36 first-half points, which is believed to be the most points scored by a Hawkeye in a half in program history. In the first half, Garza made all 12 field-goal attempts and was 10-of-12 from the free throw line.
- His 41 points are the most points scored by a Hawkeye in a single-game in Carver-Hawkeye Arena history (1983), besting 36 scored by Adam Haluska (2006) and Rob Griffin (2000). The arena record is 45 points by Brian Quinnett of Washington State in a neutral site contest contested against Loyola Marymount (1986).
- Finished the Southern University contest with a .933 field goal percentage (14-of-15), including a perfect 1.000 (3-of-3) from 3-point range, which is the best single-game mark by a Big Ten player since 1984 (Minnesota's Tommy Davis, 15-of-16, at Indiana).

# **IOWA IN THE ACC/BIG TEN CHALLENGE**

The Hawkeyes have won five of their last seven Challenge games, including a 2014 victory over the Tar Heels (60-55) in Chapel Hill, North Carolina. lowa enters Tuesday's matchup having won three straight Challenge home games: Notre Dame (2013), Florida State (2015), and Pitt (2018).

## 4 YEARS AGO...

Jordan Bohannon was spectacular in his first career start when the Hawkeyes visited Notre Dame in the Big Ten/ACC Challenge on Nov. 29, 2016. Bohannon netted 23 points and dished out seven assists with only one turnover in 32 minutes of action. He was 7-of-15 from 3-point range with the 15 attempts tying for second most in a single game in lowa history.

## **SCOUTING NORTH CAROLINA**

- No. 16 North Carolina won its first three games of the season over College of Charleston, UNLV, and Stanford, before being edged by No. 17 Texas on a last-second shot in the Maui Invitational Championship Game.
- The Tar Heels' roster features nine returners and seven newcomers. A trio of returning starters head the Tar Heels' lineup, led by second-team All-ACC honoree Garrison Brooks, and Armando Bacot and Leaky Black.
- Four Tar Heels average double figures in scoring: Garrison Brooks (12.3), RJ Davis (12.3), Caleb Love (11.0), and Armando Bacot (10.8).
- North Carolina's last two contests have been decided by a combined six points: 67-63 win over Stanford and 69-67 loss to Texas.
- The Tar Heels are shooting 46.7 (85-of-182) inside the 3-point arc, and 27 percent from 3-point territory (16-of-59). RJ Davis has made a team-best six triples (6-of-13, .462).
- North Carolina has more turnovers (63) than assists (40) through four games. The Tar Heels have owned the glass so far this season, boasting an +18.0 rebounding margin.
- North Carolina was plagued by injuries a year ago, posting a 14-19 overall mark, including a 6-14 conference record.
- The Tar Heels are coached by Roy Williams, who is in his 19th season at North Carolina and 33rd season overall as a collegiate head coach. Williams has led North Carolina to NCAA championships in 2005, 2009, and 2017, nine ACC regular season championships and three ACC Tournament titles. Willians has the fourth most wins by a Division I coach behind Mike Krzyzewski, Jim Boeheim and Bob Knight.



# ALL-TIME SERIES RECORDS

Tuesday will be the fifth overall meeting between the two programs. Iowa posted wins in Chapel Hill in 1989 (98-97) and 2014 (60-55) and in Iowa City in 1989 (87-74). North Carolina's lone victory in the series came in the 2004 Maui Invitational Championship Game (106-92).

# **IOWA HAD 4 BIG TEN STAT CHAMPIONS IN 2019-20**

The Hawkeyes had four different players lead the conference in four major statistical categories. Luka Garza was first in points per game (23.9), Joe Wieskamp led all players in free throw accuracy (.856), CJ Fredrick was tops in 3-point field goal percentage (.461), while Connor McCaffery led the league and nation in assist-toturnover ratio (4.6).

All four return in 2020-21, along with redshirt senior Jordan Bohannon, who is Iowa's all-time 3-point leader.

# **GARZA RETURNS FOR SENIOR SEASON**

All-American Luka Garza has been named to every major preseason All-America list, including headlining the AP Preseason All-America Team. Garza, who is the first Iowa men's basketball player named to a preseason AP All-American, was the lone unanimous selection, receiving all 64 votes. Below is a sampling of Garza's preseason recognition:

- Associated Press Unanimous Preseason All-American
- Blue Ribbon First Team Preseason All-American
- CBS Sports First Team Preseason All-American
- USA Today First Team Preseason All-American
- · Dick Vitale Preseason Player of the Year
- Big Ten Preseason Player of the Year
- NABC Player of the Year Watch List
- Wooden Award Top 50 Watch List
- Naismith Trophy Player of the Year Watch List
- Unanimous All-Big Ten Preseason Team
- Kareem Abdul Jabbar Center of the Year Watch List

# **EMOTIONAL YEAR FOR NUNGE**

It has been a difficult 12 months for forward Jack Nunge. On Nov. 24, 2019, Nunge tore his ACL (right knee) in the fifth game of the 2019-20 season after sitting out the previous season (redshirt). Nearly 12 months to the day later, Nunge's father (Dr. Mark Nunge) passed away unexpectedly at the age of 53 on Nov. 28, 2020.

Nunge did not play in Iowa's first two games against N.C. Central and Southern University as the redshirt sophomore was with family back home in Indiana. Nunge returned to Iowa City last week and played in his first game in over a year, tying a career high with 18 points and snagging five rebounds versus Western Illinois.

# CJ FREDRICK MADE IMMEDIATE IMPACT

CJ Fredrick made an impact in 2019-20 as a freshman. He was third in team scoring (10.2), and first in the Big Ten in 3-point accuracy (.461, 47-of-102) and 14th in field goal accuracy (.483, 87-of-180). His 10.2 points per game ranked third among Big Ten freshmen.

The native of Cincinnati, Ohio, has made five of his first ten (.500) 3-point attempts in 2020-21. He also has dished out 13 assists to only two turnovers through three games this season.

Fredrick was one of only three players nationally -- and only player from a major conference dating back to 1993 -- with 65+ assists, 32 or fewer turnovers, and shoot 46%+ from 3-point range.

Fredrick missed six full games and two second halves due to different injuries (quad, ankle, stress reaction in foot).

Fredrick was named to the All-Big Ten Freshman Team, Big Ten Freshman of the Week (Jan. 20, 2020), and earned all-tournament honors at the Las Vegas Invitational.

#### VALUING THE BASKETBALL

Three of Iowa's guards have outstanding assist-to-turnover numbers through three games. Connor McCaffery, who led the nation in assist-to-turnover ratio last season, has a 5.0 ratio (15 assists, 3 turnovers). Jordan Bohannon has a 4.67 ratio (14 assists, 3 turnovers), while CJ Fredrick has a 6.5 ratio (13 assists, 2 turnovers).

# CONNOR McCAFFERY VALUES THE BASKETBALL

Connor McCaffery was the nation's best in taking care of the basketball in 2019-20 as a redshirt sophomore. He was the only player in the country with 120+ assists and less than 30 turnovers. He finished the 2019-20 campaign as the national leader in assist-to-turnover ratio (4.6) and was only player in the country averaging at least six points, four rebounds, four assists, and fewer than one turnover per game.

He was the only player nationally, dating back to 1993, with 120+ assists, 120+ rebounds, 175+ points, 25+ steals, and 27 or fewer turnovers in a season.

McCaffery has dished out 15 assists to only three turnovers through the first three games of the 2020-21 season.

Over the last 10 games a year ago, he had three seven-assist/0turnover efforts, boasting a 6.85 assist-to-turnover ratio (48 assists; seven turnovers in a combined 322 minutes).

McCaffery, who played multiple positions in 2019-20 due to lack of depth (1-4), had more steals (35) than turnovers (27).

In addition to his accolades on the court, the two-sport studentathlete is a role model off the court. McCaffery (finance major) was named UI's Male Big Ten Sportsmanship Award honoree, and earned NABC Honors Court, Big Ten Distinguished Scholar, Academic All-District First Team, and Academic All-Big Ten recognition in 2020. He is also on the Big Ten Anti-Hate and Anti-Racism Coalition.

# JORDAN BOHANNON RETURNS FOR REDSHIRT SENIOR SEASON

Jordan Bohannon had surgery on his left hip last December after playing in 10 games in 2019-20. The native of Marion, Iowa, had the same procedure successfully performed on his right hip May, 2019. He played in 10 games prior to his latest procedure, averaging 8.8 points and 3.3 assists per game.

Bohannon enters this week tied with Wisconsin's D'Mitrik Trice for most games played among active Division I players with 115.

Bohannon has made a school-record 287 3-pointers and is 87 triples from tying the all-time Big Ten record (374, Jon Diebler). His 287 triples are the most of any active player from a Power 5 conference.

A third-team All-Big Ten performer in 2019, Bohannon was credited with a team-best 118 assists, becoming just the seventh Hawkeye to register three 100-assist seasons. He is one of 10 Division I basketball players since 1992, to total at least 79 3-pointers and 118 assists in each of his first three seasons. As a junior, Bohannon ranked third on the team in scoring (11.6 ppg) and led the Big Ten in free throw accuracy during league play.

Bohannon became the seventh Hawkeye to register three 100-assist seasons (Dean Oliver, Jeff Horner, B.J. Armstrong, Andre Woolridge, Mike Gesell, Devyn Marble).

Bohannon has dished out 10 assists or more seven times in his career. His five assists last week against Western Illinois pushed him past B.J. Armstrong for fifth all-time in assists at Iowa.

## **HAWKEYE TRIFECTA**

Iowa has had a student-athlete lead the Big Ten in free throw percentage (league games only) each of the past three seasons. Jordan Bohannon led the conference in 2018 (.949) and 2019 (.901), while Joe Wieskamp was first in 2020 (.874).







# UI ATHLETIC COMMUNICATIONS

S300 Carver-Hawkeye Arena, Iowa City, IA 52242 <u>hawkeyesports.com</u> • <u>hawkeyebasketball.com</u>

#### MBB CONTACT: MATTHEW WEITZEL

office: 319-335-6590 • cell: 319-430-8176 email: matthew-weitzel@hawkeyesports.com

# **UI IN THE RANKINGS**

| NCAA NET | - | - | - |  |
|----------|---|---|---|--|
| KenPom   | - | - | - |  |
| Sagarin  | - | - | - |  |
| BPI      | _ | _ | _ |  |

# **UI CAREER 3-POINT FGM**

| 1. | 287 | Jordan Bohannon | 2016-   |
|----|-----|-----------------|---------|
| 2. | 262 | Jeff Horner     | 2003-06 |
| 3. | 239 | Matt Gatens     | 2009-12 |
| 4. | 226 | Chris Kingsbury | 1994-96 |

# **UI CAREER SCORING**

| 6.  | 1,694 | Roy Devyn Marble | 2011-14     |
|-----|-------|------------------|-------------|
| 7.  | 1,675 | Ronnie Lester    | 1977-80     |
| 8.  | 1,661 | Luka Garza       | 2018-       |
| 9.  | 1,635 | Matt Gatens      | 2009-12     |
| 10. | 1,611 | Jess Settles     | 1994-97, 99 |
| 11. | 1,578 | Adam Haluska     | 2005-07     |
| 12. | 1,561 | Dean Oliver      | 1998-01     |
| 13. | 1,525 | Andre Woolridge  | 1995-97     |
| 14. | 1,522 | Don Nelson       | 1960-62     |
| 15. | 1,516 | Greg Brunner     | 2003-06     |
| 16. | 1,508 | Peter Jok        | 2014-17     |
| 17. | 1,502 | Jeff Horner      | 2003-06     |
| 18. | 1,372 | Ed Horton        | 1986-89     |
| 19. | 1,361 | Bruce King       | 1975-77     |
| 20. | 1,343 | James Moses      | 1989-92     |
| 21. | 1,321 | Jordan Bohannon  | 2016-       |

# **UI CAREER ASSISTS**

| 1. | 612 | Jeff Horner     | 2003-06 |
|----|-----|-----------------|---------|
| 2. | 575 | Andre Woolridge | 1995-97 |
| 3. | 561 | Dean Oliver     | 1998-01 |
| 4. | 557 | Mike Gesell     | 2012-16 |
| 5. | 518 | Jordan Bohannon | 2016-   |
| 6. | 517 | B.J. Armstrong  | 1986-89 |

# *UI CAREER BLOCKED SHOTS*

| 1.  | 365 | Acie Earl       | 1990-93 |
|-----|-----|-----------------|---------|
| 2.  | 229 | Greg Stokes     | 1982-85 |
| 3.  | 212 | Erek Hansen     | 2004-06 |
| 4.  | 177 | Jarrod Uthoff   | 2013-16 |
| 5.  | 148 | Melsahn Basabe  | 2011-14 |
| 6.  | 141 | Gabriel Olaseni | 2011-15 |
| 7.  | 124 | Ryan Bowen      | 1995-98 |
| 8.  | 121 | Nicholas Baer   | 2016-19 |
| 9.  | 120 | Michael Payne   | 1982-85 |
| 10. | 112 | Luka Garza      | 2017-   |

# *UI CAREER BIG COACHING WINS*

| 1. | 125 | Tom Davis      | 1986-99 |
|----|-----|----------------|---------|
| 2. | 92  | Lute Olson     | 1975-83 |
| 3. | 89  | Fran McCaffery | 2010-   |

# **UI CAREER COACHING WINS**

| 1. | 269 | Tom Davis      | 1986-99 |
|----|-----|----------------|---------|
| 2. | 197 | Fran McCaffery | 2010-   |

# LUKA GARZA HAD HISTORIC SEASON

Luka Garza had a historic season in 2019-20, earning National Player of the Year honors by six major news outlets, recognized as the Big Ten and USBWA District VI Player of the Year, Pete Newell Big Man of the Year and Kareem Abdul-Jabbar Center of the Year, as well as being honored as a unanimous consensus first-team All-American.

The six news outlets to name Garza National Player of the Year include: Sporting News, Basketball Times, Stadium, Bleacher Report, FOX, and ESPN. He is the first Iowa men's basketball player to earn national player of the year distinction. Garza was also a unanimous consensus first-team All-America selection. He joins former Hawkeyes Murray Wier (1948) and Charles Darling (1952) as the program's only consensus first team All-Americans. Garza is also the first Hawkeye to win the Abdul-Jabbar and Newell national awards.

Garza (740 points and 305 rebounds) is one of three Big Ten players to ever total 740+ points and 300+ rebounds in a single-season (Purdue's Glenn Robinson in 1994 and Purdue's Joe Barry Carroll in 1979). He ranked second nationally with 12 20-point/10-rebound performances, 20-point games (25); third in total field goals made (287) and points per 40 minutes played (29.8), fifth in scoring (23.9), 10th in 30-point games (5), 19th in doubledoubles (15) and offensive rebounds per game (3.58), and 34th in rebounding (9.8). His 15 double-doubles are third most in a single-season by a Hawkeye in three decades. Garza averaged 26.7 points, 11.1 rebounds, and 1.7 blocks in 12 games against AP ranked opponents in 2019-20, including recording 11 straight 20-point performances, the longest streak by any player since UConn's Kemba Walker in 2011.

Iowa's Male Athlete of the Year, Garza finished the 20-game league schedule averaging 26.2 points per game, becoming the first player to average at least 26 points in Big Ten play since Purdue's Glenn Robinson in 1994 (31.1 ppg). Garza scored a school-record 740 points, breaking the program's 50-year old record previously set by John Johnson in 1970. He scored 20 points or more in a school-record 16 straight Big Ten games, the longest streak by any player in the Big Ten since Ohio State's Dennis Hopson 16 in 1987.

Garza is the only Big Ten player to register seven 25-point/10-rebound performances in the same season in more than 17 years. He produced the two highest point totals in a game by a Big Ten player last season (44 at Michigan; 38 at Indiana).

# **LUKA GARZA HONORS (2019-20)**

- National POY (Sporting News, Basketball Times, ESPN, Stadium, Bleacher Report, FOX)
- Unanimous Consensus First-Team All-America
- NABC Pete Newell Big Man of the Year
- Naismith Kareem Abdul-Jabbar Center of the Year
- Big Ten Men's Basketball Player of the Year
- USBWA District VI Player of the Year
- Naismith, Wooden, Oscar Robertson, and Lute Olson award finalist
- Iowa Male Athlete of the Year

# **TOUSSAINT SHINED AS POINT GUARD IN FRESHMAN SEASON**

Joe Toussaint started lowa's last 20 games after coming off the bench the first 11 contests as a freshman in 2019-20. He was first on the squad in steals per game (1.15), second in assists (2.9) and fifth among active players in scoring (6.5).

Toussaint made his last 17 free throw attempts last season, before missing his first attempt of the 2020-21 season last week against Western Illinois.

The New York native was named Big Ten Freshman of the Week (Jan. 6, 2020) for his efforts versus No. 21 Penn State. He scored a personal-best 18 points to go along with team bests in assists (4) and steals (2). Toussaint netted 16 of his 18 points in the second half and tied a personal best sinking two 3-pointers.

## **5 NEWCOMERS TO JOIN ROSTER IN 2020-21**

The Iowa basketball program welcome five freshmen to the 2020-21 roster: Keegan Murray, Kris Murray, Josh Ogundele, Tony Perkins, and Ahron Ulis.

Perkins was one of 13 seniors named to the 2020 Indiana All-Star Team. As a senior, Perkins averaged 18.6 points, 5.6 rebounds, 3.5 assists and 1.8 steals leading Lawrence North to a 25-2 record. He shot 58 percent from the field and 35 percent from 3-point

Ulis was the ESCC Player of the Year and named to the AP All-State Class 4A First Team. The three-year starter finished with over 1,500 points, trailing only his brother, Tyler, in the school's record book.





### **COOL HAND LUKA**

Last season, Luka Garza became the sixth Hawkeye to average 22+ points per game and first in 49 years since Fred Brown averaged 27.6 points per game in 1971. He became the fourth Big Ten player since 1993 to average at least 23 points per game (Glenn Robinson, Shawn Respert, and Carsen Edwards).

Garza finished the 20-game conference schedule averaging 26.2 points per game to become lowa's first scoring leader in Big Ten games only since Adam Haluska (21.3 ppg) in 2007. Garza's 26.2 Big Ten scoring average is the highest by a true center since Minnesota's Tom Kondla (28.3 ppg) in 1967.

Garza tallied 38 points at Indiana (Feb. 13, 2020). The 38 points were two points shy of matching the Assembly Hall single-game record by an opponent. Garza had the two highest single-game point totals in the Big Ten in 2019-20: 44 at Michigan & 38 at Indiana. He amassed 77 points in two games against Michigan, the most points by any Big Ten player versus a single opponent in regular season conference play over the last 20 seasons.

Garza, who is 12th on Iowa's career scoring chart with 1,559 points, is the fourth Hawkeye over the last four decades to average better than 20 points per game. He totaled 287 field goals and 530 field goal attempts; two field goals from John Johnson's record of 289 in 1970 and five attempts from tying Fred Brown's record of 535 in 1971.

He is one of six Hawkeyes in school history with 1,550 points and 650 rebounds and is the only lowa player to post those numbers through his junior season. Garza joined Jarrod Uthoff (2015 & 2016) as the only players in program history to total 50+ blocks and 35+ 3-pointers in a season.

Garza is also one of only five Big Ten players since the 2010-11 season to register multiple 30-point/10-rebounds games in the same season.

Garza scored 25 points or more 13 times in 2019-20 (fifth nationally). He controlled 10 rebounds or more in 14 games. He snagged a career-best 18 boards twice in 2019-20.

# **OVERCOMING ADVERSITY**

Last season, Iowa had six players miss time due to injuries or illness: Patrick McCaffery (29), Jack Nunge (26), Jordan Bohannon (21), CJ Fredrick (5), Cordell Pemsl (3), and Riley Till (1). Collectively the group missed 86 games, which ranked fourth highest amongst Division I teams.

1. Louisiana 105 2. North Carolina 104 3. George Mason 91 4. IOWA 86

### 3 HAWKEYES GRANTED MEDICAL HARDSHIP WAIVERS

Forwards Jack Nunge and Patrick McCaffery, and guard Jordan Bohannon were each granted medical hardship waivers in 2019-20.

Nunge suffered a season-ending torn anterior cruciate ligament (ACL) of his right knee in November. Bohannon had season-ending hip surgery in December, while McCaffery was dealing with residual health and wellness issues related to his thyroid.

# **FAMILY AFFAIR**

Redshirt junior Connor McCaffery and redshirt freshman Patrick McCaffery are one of 16 father/coach and son/player duos in Division I in 2020-21 (Boise State, Connecticut, Detroit Mercy, Illinois, Liberty, Memphis, Michigan State, USC Upstate, Southern, Syracuse, Texas Southern, Utah, Western Illinois, Western Kentucky, and Wright State). Of the 16 schools, the McCaffery's are the only program with a father/coach and two sons on the roster.

# HAWKEYE FASTBREAKS

- Iowa is 99-23 when scoring 80 points or more, the last 11 seasons. The Hawkeyes are 79-2 when holding opponents to fewer than 61 points, the last 10 years.
- Iowa is one of six teams from last year's final AP Top 25 that returns their leading scorer; the other five teams include Baylor, Illinois, Houston, West Virginia, and Wisconsin.
- Iowa's second conference game will be played on Christmas Day at Minnesota. It marks just the third time in program history that the Hawkeyes will play on Christmas; the previous two times were in holiday tournaments in Hawaii in 1984 and 1988.
- Iowa led the Big Ten in scoring offense (77.7) in 2019-20; the Hawkeyes have led the conference in scoring three of the last seven seasons, including the last two years.
- Luka Garza has scored 20+ points in 19 straight games, including 16 straight against Big Ten opponents, breaking the school's 49-year old record. The 16-game streak is the most in the Big Ten since Ohio State's Dennis Hopson accomplished the feat in 1987. Garza scored 20+ points in 19-of-20 Big Ten games in 2019-20.
- Luka Garza (23.9) and Joe Wieskamp (14.0) combined to average 37.9 points per game, which was the fifth best scoring duo in the country in 2019-20. Garza and Wieskamp combined for 1,175 points, the third highest scoring duo in program history. Garza and Wieskamp are one of four returning tandems who averaged 37+ points per game from last season (IUPUI, Austin Peay, Texas-San Antonio).
- Fran McCaffery has guided Iowa to 20 wins or more in six of the last eight seasons. He has led Iowa to Big Ten upper division finishes seven of the last eight years. Only Michigan State (8) has more first division finishes than Iowa (7) and Wisconsin (7) since the 2013 season.
- If not for the COVID-19 global pandemic, Iowa would have competed in its 27th NCAA Tournament in 2020, including its fifth appearance in seven seasons.
- Iowa had seven victories over ranked opponents, the most by an Iowa team since 2006 (8) and the most by any team in the country in 2019-20.
- The Hawkeyes have won 10 or more Big Ten games five of the last six seasons.
- Iowa had the Big Ten Athlete of the Year in five sports in 2019-20: Luka Garza (men's basketball), Kathleen Doyle (women's basketball), Spencer Lee (wrestling), Wayne Lawrence (indoor track & field), and Laulauga Tausaga (women's track & field).
- lowa posted a 14-2 record at home in 2019-20, winning 13 straight contests between Nov. 15 and Feb. 29. The 13-game home winning streak was the second longest in a single-season in Carver-Hawkeye Arena history (17 in 2006). Iowa was the last team to win a loose a Big Ten home game in 2019-20.
- Iowa was nationally ranked in the AP Poll each of the last eight weeks and in the Coaches Poll nine straight weeks last year. The Hawkeyes were ranked No. 25 in the final AP Poll.
- Iowa won five straight Big Ten games during the month of January, marking the fourth time in the last six seasons that the Hawkeyes have won at least five consecutive Big Ten games (2019-20; 2018-19; 2015-16; 2014-15).
- Iowa has qualified for four NCAA tournaments over the last six completed seasons (2014, 2015, 2016, 2019) and seven postseason tournaments over the last eight completed seasons (4) NCAA; 3 NIT).



# IOWA SIGNS PAYTON SANDFORT

### PAYTON SANDFORT // F, 6-7, 210 // Waukee, Iowa (Waukee High School)

- Averaged 19.8 points, 8.7 rebounds, and 4.0 assists as a junior team captain in 2019-20
- Shot at a 45 percent clip from 3-point range each of the last two seasons
- First-team All-State (Iowa Newspaper Writers Association), first-team allconference, State All-Tournament Team, and All Substate Team honoree
- Led Waukee High School to a school-record 23 wins, conference and substate championship, and State tournament runner-up finish last season as
- Member of the Waukee 2018 and 2019 conference and substate championship team that also placed third at the Iowa State tournament both seasons
- Competed on Kingdom Hoops AAU team in 2020, averaging 21 points, nine rebounds, and seven assists
- Starter on the Waukee Golf Team that won the 2020 state and district championship
- Individual runner-up at the district tournament, shooting an even-par 71
- National Honor Society member
- Three-time All-Academic Award (Central Iowa Metro League)
- Powerlife Leader for Lutheran Church of Hope middle school students the

# FRAN McCAFFERY ON PAYTON SANDFORT

"We're thrilled to have Payton join our program. I offered a scholarship the very first time I saw him play. He is perfectly suited for our style of play with his size, versatility, competitiveness, 3-point accuracy, ball handling and post-up skill. I believe he is going to have a tremendous career here at the University of Iowa."

# McCAFFERY RECORDS WIN NO. 20

Fran McCaffery and the Iowa Hawkeyes have reached the 20-win plateau six of the last eight seasons. McCaffery joins Lute Olson (6) and Tom Davis (10) as the only Iowa head coaches to win 20 or more games in at least five seasons.

McCaffery has taken Iowa to the NCAA Tournament four times, and likely a fifth time last March if not for the postseason cancellation due to the COVID-19 pandemic. Among Iowa's head basketball coaches, McCaffery ranks third in tournament appearances behind Davis (9) and Olson (5). Davis is Iowa's all-time winningest coach, while McCaffery is second.

# **20-YEAR ANNIVERSARY**

This season is the 20-year anniversary of Iowa's first Big Ten Tournament championship. The Hawkeyes won four games in four days, knocking off Northwestern (72-55), Ohio State (75-66), Penn State (94-74), and Indiana (63-61). Reggie Evans was voted the Most Outstanding Player of the tournament.

# RECENT GRADUATES PLAYING PROFESSIONAL BASKETBALL

A number of recent Iowa basketball graduates are playing professionally: Jarrod Uthoff (NBA Washington Wizards), Devyn Marble (Kazakhstan), Tyler Cook (NBA Denver Nuggets), Adam Woodbury (NBA G League: Grand Rapids Drive), Anthony Clemmons (Bosnia), Gabriel Olaseni (Turkey), Peter Jok (Spain), and Aaron White (Greece).

## **HAWKEYES EARN POSTSEASON HONORS**

In addition to Luka Garza being named Big Ten Men's Basketball Player of the Year, Garza was also a unanimous first-team allconference selection by both the media and coaches in 2019-20. Sophomore Joe Wieskamp was a third-team all-conference honoree, while CJ Fredrick was selected to the five-player All-Freshman Team. Redshirt sophomore Connor McCaffery was the recipient of Iowa's Big Ten Men's Basketball Sportsmanship Award.

Head Coach Fran McCaffery has coached a first-team All-Big Ten honoree five of the last seven seasons, the most over a sevenyear span since 1956-62. Garza joins Devyn Marble (2014), Aaron White (2015), Jarrod Uthoff (2016), and Peter Jok (2017) as first team selections.

Fredrick is the ninth Hawkeye to be voted to the five-player All-Freshman Team since the honor was first introduced in 2003. Fredrick is the seventh rookie to be recognized on the All-Freshman Team under Fran McCaffery and the fourth in four years (Jordan Bohannon and Tyler Cook in 2017; Joe Wieskamp in 2019).

Garza was also voted the United States Basketball Writers Association (USBWA) District VI Player of the Year on Tuesday, as well as the all-district team. Joining Garza on the 10-player all-district squad was teammate Joe Wieskamp.

Garza and Wieskamp's honor marks the sixth time in seven seasons that a Hawkeye has garnered all-district recognition (Devyn Marble in 2014; Aaron White in 2015; Jarrod Uthoff and Peter Jok in 2016; Jok in 2017; Cook in 2019; Luka Garza and Joe Wieskamp in 2020).

# LUKA GARZA MAKES HISTORY

- Luka Garza netted a career-high 44 points at Michigan on Dec. 6, 2020. Garza's 44 points are the most by an Iowa big man, third most in a game in program history, and are the most scored by a Hawkeye in a single-game since guard John Johnson poured in a school-record 49 points against Northwestern on Feb. 24, 1970.
- Garza's 44 points are the most scored by a visiting player in Crisler Center history, besting Ohio State's Dennis Hopson's 39 points on Jan. 8, 1987. The 44-point outburst is the second highest scoring output by any player in Crisler Center history (48 by Rudy Tomjanovich vs. Indiana on Jan. 7, 1969).
- Garza's 44 points are believed to be the most in a game by a Big Ten player since Purdue's Glenn Robinson scored 44 against Kansas on March 24, 1994.
- Garza made 17 field goals, tying Bruce King (vs. Michigan on Jan. 31, 1976) for third most in a game in Iowa history. Garza's 32 attempts tie three others (Fred Brown, Murray Wier and Charles Darling) for fourth most in Iowa history.
- Garza's 27 first-half points are the most by a Hawkeye in a half since Jarrod Uthoff had 30 at Iowa State (Dec. 10, 2015).
- Garza scored all 44 of his points against the Wolverines at the free throw line and inside the 3-point arc. Garza is the first Big Ten player to score 40 points or more without making a 3-pointer since Jared Sullinger had 40 points without a triple against IUPUI in 2010.

### **COACHING EXPERIENCE**

Fran McCaffery has the most experienced coaching staffs in the country. The Iowa men's basketball staff has 73 years of combined collegiate head coaching experience and more than 125 years of collegiate coaching under their belts.

Iowa is one of two programs nationwide who have four current/ former Division I head coaches on their active coaching staffs (Pitt).

Listed below are the number of years of head coaching experience on the lowa staff.

| Coach           | Years    |
|-----------------|----------|
| Fran McCaffery  | 24 years |
| Kirk Speraw     | 20 years |
| Sherman Dillard | 10 years |
| Billy Taylor    | 14 years |
| Al Seibert      | 5 years  |
|                 |          |





#### **IOWA HISTORY**

Iowa has played 2,839 games since beginning basketball in 1902. Iowa's overall record is 1,671-1,168 (.588). Iowa's 1,671 wins are 38th most among Division I programs. That includes a 1,069-372 (.742) record in home games, a 596-795 (.428) record in contests away from Iowa City, a 786-797 (.496) mark in Big Ten games and a 474-146 (.764) record in Carver-Hawkeye Arena.

# MEN'S BASKETBALL REPRESENTED ON BIG TEN COALITION

In June 2020, the Big Ten Conference formed the Anti-Hate and Anti-Racism Coalition, which includes student-athletes, coaches, athletic directors, chancellors, presidents and other members of the Big Ten family representing all 14 member institutions.

The University of Iowa has 10 representatives on the Coalition, including head coach Fran McCaffery, assistant coach Billy Taylor, and redshirt junior Connor McCaffery.

The Coalition will leverage, support, and complement the extraordinary efforts already taking place across the Big Ten through initiatives on our campuses, as well as through existing conferencewide organizations like the Big Ten Advisory Commission.

# **IOWA VS. RANKED TEAMS**

Tuesday will be Iowa's first contest of the 2020-21 season against a ranked opponent.

lowa won seven games against ranked opponents last season, the most by any team nationally and the most by a Hawkeye team in a single-season since 2006 (8).

Below are Iowa's most recent victories over nationally-ranked opponents:

At Home: 77-68 over 16th-ranked Penn State, 2/29/20

85-76 over 25th-ranked Ohio State, 2/20/20

72-65 over 19th-ranked Illinois, 2/2/20

85-80 over 24th-ranked Rutgers, 1/22/20 On the Road:

59-57 over 21st-ranked Wisconsin, 3/2/17

83-69 over 24th-ranked Maryland, 2/25/17 76-59 over 4th-ranked Michigan State, 1/14/16

**Neutral Court:** 72-61 over 12th-ranked Texas Tech, 11/28/19

79-72 over 22nd-ranked Cincinnati, 3/22/19

77-69 over 13th-ranked Oregon, 11/15/18 84-61 over 20th-ranked Wichita State, 11/29/15





# 2020-21 GAME-BY-GAME STATS

|              |            |    |       | Tota   | al   | 3-Pointe | ers  | Free th | rows | ws Rebounds |     |     |     |    |   |     |     |     |     |     |
|--------------|------------|----|-------|--------|------|----------|------|---------|------|-------------|-----|-----|-----|----|---|-----|-----|-----|-----|-----|
| Opponent     | Date       | GS | MIN   | FG-FGA | PCT  | 3FG-3FGA | PCT  | FT-FTA  | PCT  | OFF         | DEF | тот | AVG | PF | Α | T/O | BLK | STL | PTS | AVG |
| N.C. Central | 11/25/2020 |    | 03:26 | 0-1    | .000 | 0-1      | .000 | 0-0     | .000 | 0           | 1   | 1   | 1.0 | 0  | 1 | 0   | 0   | 0   | 0   | 0.0 |
| Western III. | 12/03/2020 |    | 03:41 | 1-3    | .333 | 0-1      | .000 | 0-0     | .000 | 0           | 1   | 1   | 1.0 | 1  | 1 | 0   | 0   | 0   | 2   | 1.0 |
| Totals       |            | 0  | 07:07 | 1-4    | .250 | 0-2      | .000 | 0-0     | .000 | 0           | 2   | 2   | 1.0 | 1  | 2 | 0   | 0   | 0   | 2   | 1.0 |

SEASON: 2 VS. W. ILLINOIS (12/3/20) CAREER: 9 vs. SAVANNAH STATE (12/22/18)

SEASON: 1, 2x, LAST VS. W. ILLINOIS (12/3/20) CAREER: 2, 2x, LAST AT INDIANA (2/13/20)

SEASON: 1, 2x, LAST VS. W. ILLINOIS (12/3/20) CAREER: 2 VS. SAVANNAH STATE (12/22/18)

### **BLOCKS**

SEASON: - - -CAREER: - - -

### **STEALS**

SEASON: - - -

CAREER: 2 AT INDIANA (2/13/20)

SEASON: 4 VS. W. ILLINOIS (12/3/20) CAREER: 19 VS. SAVANNAH STATE (12/22/18)

### FIELD GOALS MADE

SEASON: 1 vs. W. ILLINOIS (12/3/20) CAREER: 3 VS. SAVANNAH STATE (12/22/18)

# FIELD GOALS ATTEMPTED

SEASON: 3 VS. W. ILLINOIS (12/3/20) CAREER: 9 vs. SAVANNAH STATE (12/22/18)

# **3-POINT FIELD GOALS MADE**

SEASON: - - -

CAREER: 3 vs. SAVANNAH STATE (12/22/18)

## **3-POINT FIELD GOALS ATTEMPTED**

SEASON: 1, 2x, LAST VS. W. ILLINOIS (12/3/20) CAREER: 8 VS. SAVANNAH STATE (12/22/18)

# FREE THROWS MADE

SEASON: - -

CAREER: 2 VS. NEBRASKA (2/8/20)

# FREE THROWS ATTEMPTED

SEASON: - -

CAREER: 2, 2x, LAST AT INDIANA (2/13/20)

- Non-scholarship athlete
- Academic All-Big Ten honoree (2019)

# PRODUCTION TRACKER

|                         | Season | Career |
|-------------------------|--------|--------|
| Scored 10+ Points:      | 0      | 0      |
| Scored 15+ Points:      | 0      | 0      |
| Scored 20+ Points:      | 0      | 0      |
| Had 5+ Assists:         | 0      | 0      |
| Had 3+ Blocks:          | 0      | 0      |
| Had 3+ Steals:          | 0      | 0      |
| Made 3+ 3-Pointers:     | 0      | 1      |
| Led Team in Scoring:    | 0      | 0      |
| Led Team in Rebounding: | 0      | 0      |
| Led Team in Assists:    | 0      | 0      |
| Led Team in Steals:     | 0      | 2      |
| Led Team in Blocks:     | 0      | 0      |
| Double-Double:          | 0      | 0      |



| CAREE  | K STATS |      |      |      |      |      |      |     |     |       |     |    |     |     |     |     |
|--------|---------|------|------|------|------|------|------|-----|-----|-------|-----|----|-----|-----|-----|-----|
| YEAR   | G/GS    | FG-A | PCT  | 3-PT | PCT  | FT-A | PCT  | REB | AVG | PF-FO | AST | то | BLK | STL | PTS | AVG |
| Fresh. | 9/0     | 5-18 | .278 | 5-16 | .313 | 0-1  | .000 | 5   | 0.6 | 1-0   | 4   | 0  | 0   | 3   | 15  | 1.7 |
| Soph.  | 8/0     | 3-12 | .250 | 3-11 | .273 | 3-4  | .750 | 5   | 0.6 | 3-0   | 2   | 2  | 0   | 3   | 12  | 1.5 |
| Junior | 2/0     | 1-4  | .250 | 0-2  | .000 | 0-0  | .000 | 2   | 1.0 | 1-0   | 2   | 0  | 0   | 0   | 2   | 1.0 |
| TOTALS | 19/0    | 9-34 | .265 | 8-29 | .286 | 3-5  | .600 | 12  | 0.6 | 5-0   | 8   | 2  | 0   | 6   | 29  | 1.5 |

# MICHAEL BAER

# RS-Junior • Forward • 6-7 • 215 Bettendorf, Iowa • Bettendorf HS

# 2020-21 GAME-BY-GAME STATS

|              |            |    |       | Tota   | al   | 3-Point  | ers  | Free th | rows | s Rebounds |     |     |     |    |    |             |     |     |     |     |
|--------------|------------|----|-------|--------|------|----------|------|---------|------|------------|-----|-----|-----|----|----|-------------|-----|-----|-----|-----|
| Opponent     | Date       | GS | MIN   | FG-FGA | PCT  | 3FG-3FGA | PCT  | FT-FTA  | PCT  | OFF        | DEF | тот | AVG | PF | ΑΊ | Γ/ <b>Ο</b> | BLK | STL | PTS | AVG |
| N.C. Central | 11/25/2020 |    | 01:03 | 0-0    | .000 | 0-0      | .000 | 0-0     | .000 | 0          | 0   | 0   | 0.0 | 0  | 0  | 0           | 0   | 0   | 0   | 0.0 |
| Western III. | 12/03/2020 |    | 01:08 | 0-0    | .000 | 0-0      | .000 | 0-0     | .000 | 0          | 0   | 0   | 0.0 | 0  | 0  | 0           | 0   | 0   | 0   | 0.0 |
| Totals       |            | 0  | 02:11 | 0-0    | .000 | 0-0      | .000 | 0-0     | .000 | 0          | 0   | 0   | 0.0 | 0  | 0  | 0           | 0   | 0   | 0   | 0.0 |

# POINTS

SEASON: - - -

CAREER: 3, 2x, LAST VS. SAVANNAH ST. (12/22/18)

SEASON: - - -

SEASON: 3 VS. KENNESAW STATE (12/29/19)

#### **ASSISTS**

SEASON: - - -CAREER: - - -

# **BLOCKS**

SEASON: - - -CAREER: - - -

### STEALS

SEASON: - - -CAREER: - - -

# MINUTES

SEASON: 1, 2x, LAST VS. W. ILLINOIS (12/3/20) CAREER: 7 VS. SAVANNAH STATE (12/22/18)

# FIELD GOALS MADE

SEASON: - - -

CAREER: 1, 3x, LAST VS. KENNESAW STATE (12/29/19)

## FIELD GOALS ATTEMPTED

SEASON: - - -

CAREER: 2 VS. ALABAMA STATE (11/21/18)

# **3-POINT FIELD GOALS MADE**

SEASON: - - -

CAREER: 1 VS. SAVANNAH STATE (12/22/18)

# **3-POINT FIELD GOALS ATTEMPTED**

SEASON: - - -

CAREER: 1 VS. SAVANNAH STATE (12/22/18)

### FREE THROWS MADE

CAREER: 1 VS. ALABAMA STATE (11/21/18)

# FREE THROWS ATTEMPTED

SEASON: - -

CAREER: 2, 3x, LAST VS. KENNESAW STATE (12/29/19)

- Non-scholarship athlete
- Two-time Academic All-Big Ten honoree

# PRODUCTION TRACKER

|                     | Season   | Caree |
|---------------------|----------|-------|
| Scored 10+ Points:  | 0        | 0     |
| Scored 15+ Points:  | 0        | 0     |
| Scored 20+ Points:  | 0        | 0     |
| Had 5+ Assists:     | 0        | 0     |
| Had 3+ Blocks:      | 0        | 0     |
| Had 3+ Steals:      | 0        | 0     |
| Made 3+ 3-Pointer   | s: 0     | 0     |
| Led Team in Scorin  | g: 0     | 0     |
| Led Team in Rebou   | nding: 0 | 0     |
| Led Team in Assists | s: 0     | 0     |
| Led Team in Steals  | 0        | 0     |
| Led Team in Blocks  | : 0      | 0     |
| Double-Double:      | 0        | 0     |
|                     |          |       |



| LA   | REER | STATS |      |      |      |       |      |      |     |     |       |     |    |     |     |     |     |
|------|------|-------|------|------|------|-------|------|------|-----|-----|-------|-----|----|-----|-----|-----|-----|
| YEA  | AR.  | G/GS  | FG-A | PCT  | 3-PT | PCT   | FT-A | PCT  | REB | AVG | PF-FO | AST | то | BLK | STL | PTS | AVG |
| Fres | sh.  | 9/0   | 2-4  | .500 | 1-1  | 1.000 | 1-4  | .250 | 4   | 0.4 | 1-0   | 0   | 1  | 0   | 0   | 6   | 0.7 |
| Sop  | h.   | 4/0   | 1-2  | .500 | 0-0  | .000  | 0-2  | .000 | 5   | 1.3 | 2-0   | 0   | 0  | 0   | 0   | 2   | 0.5 |
| Juni | ior  | 2/0   | 0-0  | .000 | 0-0  | .000  | 0-0  | .000 | 0   | 0.0 | 0-0   | 0   | 0  | 0   | 0   | 0   | 0.0 |
| TOT  | ALS  | 15/0  | 3-6  | .500 | 1-1  | 1.000 | 1-6  | .167 | 9   | 0.6 | 3-0   | 0   | 1  | 0   | 0   | 8   | 0.5 |









# 2020-21 GAME-BY-GAME STATS

|              |            |    |       | Tota   | al   | 3-Point  | ers  | Free throws Rebounds |      |     |     |     |     |    |    |     |     |       |    |     |
|--------------|------------|----|-------|--------|------|----------|------|----------------------|------|-----|-----|-----|-----|----|----|-----|-----|-------|----|-----|
| Opponent     | Date       | GS | MIN   | FG-FGA | PCT  | 3FG-3FGA | PCT  | FT-FTA               | PCT  | OFF | DEF | тот | AVG | PF | Α  | T/O | BLK | STL P | TS | AVG |
| N.C. Central | 11/25/2020 | *  | 25:30 | 2-8    | .250 | 2-7      | .286 | 0-0                  | .000 | 0   | 5   | 5   | 5.0 | 1  | 2  | 1   | 0   | 1     | 6  | 6.0 |
| Southern U.  | 11/27/2020 | *  | 28:02 | 2-7    | .286 | 1-5      | .200 | 0-0                  | .000 | 1   | 1   | 2   | 3.5 | 1  | 7  | 0   | 0   | 0     | 5  | 5.5 |
| Western III. | 12/03/2020 | *  | 19:07 | 0-3    | .000 | 0-2      | .000 | 0-0                  | .000 | 0   | 6   | 6   | 4.3 | 0  | 5  | 2   | 0   | 0     | 0  | 3.7 |
| Totals       |            | 3  | 72:39 | 4-18   | .222 | 3-14     | .214 | 0-0                  | .000 | 1   | 12  | 13  | 4.3 | 2  | 14 | 3   | 0   | 1     | 11 | 3.7 |

# **POINTS**

SEASON: 6 VS. N.C. CENTRAL (11/25/20) CAREER: 30 VS. UAB (11/22/17)

SEASON: 6 VS. W. ILLINOIS (12/3/20) CAREER: 6, 4x, LAST VS. W. ILLINOIS (12/3/20)

SEASON: 7 vs. SOUTHERN (11/27/20) CAREER: 13 VS. TCU (3/19/17)

SEASON: - - -

CAREER: 1, 2x, LAST AT MINNESOTA (2/8/17)

SEASON: 1 VS. N.C. CENTRAL (11/25/20) CAREER: 6 VS. PITTSBURGH (11/27/18)

# **MINUTES**

SEASON: 28 VS. SOUTHERN (11/27/20) CAREER: 45 AT MINNESOTA (2/8/17)

# FIELD GOALS MADE

SEASON: 2, 2x, LAST VS. SOUTHERN (11/27/20) CAREER: 9 vs. UAB (11/22/17)

## FIELD GOALS ATTEMPTED

SEASON: 8 vs. N.C. CENTRAL (11/25/20) CAREER: 18 AT NOTRE DAME (11/29/16)

### **3-POINT FIELD GOALS MADE**

SEASON: 2 VS. N.C. CENTRAL (11/25/20) CAREER: 8 AT MARYLAND (2/25/17)

### 3-POINT FIELD GOALS ATTEMPTED

SEASON: 7 vs. N.C. CENTRAL (11/25/20) CAREER: 15 AT NOTRE DAME (11/29/16)

# FREE THROWS MADE

SEASON: -

CAREER: 10, 2x, LAST VS. NEBRASKA (1/6/19)

## FREE THROWS ATTEMPTED

SEASON: - -

CAREER: 10, 4x, LAST VS. NEBRASKA (1/7/19)

- Passed B.J. Armstrong for fifth all-time in career assists (518) against Western Illinois
- Ranks sixth in the Big Ten in assist-to-turnover ratio (4.67) and 12th in assists per game (4.7)
- Dished out seven assists (no turnovers) in win over Southern University
- Underwent two hip surgeries: right hip (May, 2019) and left hip (December, 2020)
- Tied with Wisconsin's D'Mitrik Trice for most games played among active Division I players with 115
- His 287 3-pointers are most in school history and most of any active player from a Power 5 conference
- Sixth Hawkeye in program history to total 1,000+ points and 500+ assists
- Seven career games with 10 or more assists
- Ranks 21st on Iowa's all-time career scoring list and 24 points from passing James Moses for 20th
- Made 24 straight FTs dating back to his junior season

# PRODUCTION TRACKER

|                         | Season | Career |
|-------------------------|--------|--------|
| Scored 10+ Points:      | 0      | 63     |
| Scored 15+ Points:      | 0      | 38     |
| Scored 20+ Points:      | 0      | 17     |
| Had 5+ Assists:         | 2      | 52     |
| Had 3+ Blocks:          | 0      | 0      |
| Had 3+ Steals:          | 0      | 4      |
| Made 3+ 3-Pointers:     | 0      | 48     |
| Led Team in Scoring:    | 0      | 21     |
| Led Team in Rebounding: | 0      | 0      |
| Led Team in Assists:    | 1      | 70     |
| Led Team in Steals:     | 0      | 66     |
| Led Team in Blocks:     | 0      | 0      |
| Double-Double:          | 0      | 6      |



| YEAR      | G/GS   | FG-A       | PCT  | 3-PT    | PCT  | FT-A    | PCT   | REB | AVG | PF-FO | AST | то  | BLK | STL | PTS   | AVG  |
|-----------|--------|------------|------|---------|------|---------|-------|-----|-----|-------|-----|-----|-----|-----|-------|------|
| Fresh.    | 34/28  | 118-304    | .388 | 89-214  | .416 | 47-55   | .855  | 76  | 2.2 | 55-0  | 175 | 76  | 2   | 29  | 372   | 10.9 |
| Soph.     | 33/33  | 137-324    | .423 | 96-223  | .430 | 75-83   | .904  | 74  | 2.2 | 59-0  | 178 | 68  | 0   | 22  | 445   | 13.5 |
| Junior    | 35/35  | 112-294    | .381 | 79-206  | .383 | 102-117 | .880  | 84  | 2.4 | 61-0  | 118 | 58  | 0   | 23  | 405   | 11.6 |
| Senior    | 10/6   | 25-84      | .298 | 20-61   | .328 | 18-18   | 1.000 | 16  | 1.6 | 17-0  | 33  | 11  | 0   | 8   | 88    | 8.8  |
| RS-Senior | 3/3    | 4-18       | .222 | 3-14    | .214 | 0-0     | .000  | 13  | 4.3 | 2-0   | 14  | 3   | 0   | 1   | 11    | 3.7  |
| TOTALS    | 115/10 | 5 396-1024 | .387 | 287-716 | .400 | 242-273 | .886  | 263 | 2.3 | 194-0 | 518 | 216 | 2   | 83  | 1,321 | 11.5 |



# CJ FREDRICK

# RS-Sophomore • Guard • 6-3 • 195 Cincinnati, Ohio • Covington Catholic



# 2020-21 GAME-BY-GAME STATS

|              |            |    |       | Tota   | al   | 3-Point  | ers   | Free th | irows | -   | Rebo | unds | 5   |    |    |       |     |     |     |      |
|--------------|------------|----|-------|--------|------|----------|-------|---------|-------|-----|------|------|-----|----|----|-------|-----|-----|-----|------|
| Opponent     | Date       | GS | MIN   | FG-FGA | PCT  | 3FG-3FGA | PCT   | FT-FTA  | PCT   | OFF | DEF  | тот  | AVG | PF | Α  | T/O I | BLK | STL | PTS | AVG  |
| N.C. Central | 11/25/2020 | *  | 21:21 | 3-5    | .600 | 3-5      | .600  | 1-1     | 1.000 | 0   | 1    | 1    | 1.0 | 0  | 3  | 0     | 0   | 0   | 10  | 10.0 |
| Southern U.  | 11/27/2020 | *  | 24:48 | 2-6    | .333 | 1-4      | .250  | 2-2     | 1.000 | 1   | 1    | 2    | 1.5 | 2  | 6  | 1     | 0   | 0   | 7   | 8.5  |
| Western III. | 12/03/2020 | *  | 23:00 | 1-2    | .500 | 1-1      | 1.000 | 3-4     | .750  | 0   | 1    | 1    | 1.3 | 0  | 4  | 1     | 0   | 0   | 6   | 7.7  |
| Totals       |            | 3  | 69:09 | 6-13   | .462 | 5-10     | .500  | 6-7     | .857  | 1   | 3    | 4    | 1.3 | 2  | 13 | 2     | 0   | 0   | 23  | 7.7  |

### **POINTS**

SEASON: 10 VS. N.C. CENTRAL (11/25/20) CAREER: 21, 3x, LAST VS. MICHIGAN (1/17/20)

#### **RFBOUNDS**

SEASON: 2 vs. SOUTHERN (11/27/20) CAREER: 5 VS. ORAL ROBERTS (11/15/19)

SEASON: 6 VS. SOUTHERN (11/27/20) CAREER: 6 vs. SOUTHERN (11/27/20)

# **BLOCKS**

SEASON: - - -

CAREER: 1, 5x, LAST VS. PENN ST (2/29/20)

## **STFALS**

SEASON: - - -

CAREER: 2, 4x, LAST AT NORTHWESTERN (1/14/20)

SEASON: 25 VS. SOUTHERN (11/27/20) CAREER: 38 VS. MICHIGAN (1/17/20)

### FIELD GOALS MADE

SEASON: 3 vs. N.C. CENTRAL (11/25/20) CAREER: 7 VS. CAL POLY (11/24/19)

# FIELD GOALS ATTEMPTED

CAREER: 6 vs. SOUTHERN (11/27/20) SEASON: 12 AT MARYLAND (1/30/20)

# 3-POINT FIELD GOALS MADE

SEASON: 3 VS. N.C. CENTRAL (11/25/20) CAREER: 5 VS. CAL POLY (11/24/19)

# 3-POINT FIELD GOALS ATTEMPTED

SEASON: 5 VS. N.C. CENTRAL (11/25/20) CAREER: 8 AT MARYLAND (1/30/20)

# FREE THROWS MADE

SEASON: 3 vs. W. ILLINOIS (12/3/20) CAREER: 6, 2x, LAST VS. MICHIGAN (1/17/20)

## FREE THROWS ATTEMPTED

SEASON: 4 vs. W. ILLINOIS (12/3/20) CAREER: 8 VS. CINCINNATI (12/21/19)

- Ranks second in the Big Ten and 18th in the country in assist-to-turonver ratio (6.5)
- Voted to the five-player All-Big Ten Freshman Team by the league head coaches last season
- One of only three players nationally -- and only player from a major conference dating back to 1993 -- with 65+ assists, 32 or fewer turnovers, and shoot 46 percent or better from 3-point range last season
- Missed six full games and two second halves due to different injuries last season
- Named B1G Freshman of the Week (Jan. 20, 2020)
- lowa's third-leading scorer (10.2) and ranked sixth among Big Ten freshmen in 2019-20
- Shot a Big Ten-best 46.1 percent (47-of-102) from 3-point range
- His 2.7 assists per game average tied for the third most among Big Ten rookies last season
- Named to the 2019 Las Vegas Invitational All-Tournament Team

# RODUCTION TRACKER

|                         | Season | Career |
|-------------------------|--------|--------|
| Scored 10+ Points:      | 1      | 14     |
| Scored 15+ Points:      | 0      | 7      |
| Scored 20+ Points:      | 0      | 3      |
| Had 5+ Assists:         | 1      | 7      |
| Had 3+ Blocks:          | 0      | 0      |
| Had 3+ Steals:          | 0      | 0      |
| Made 3+ 3-Pointers:     | 1      | 7      |
| Led Team in Scoring:    | 0      | 2      |
| Led Team in Rebounding: | 0      | 0      |
| Led Team in Assists:    | 0      | 4      |
| Led Team in Steals:     | 0      | 5      |
| Led Team in Blocks:     | 0      | 1      |
| Double-Double:          | 0      | 0      |



| YEAR   | G/GS  | FG-A   | PCT  | 3-PT   | PCT  | FT-A  | PCT  | REB | AVG | PF-FO | AST | то | BLK | STL | PTS | AVG  |
|--------|-------|--------|------|--------|------|-------|------|-----|-----|-------|-----|----|-----|-----|-----|------|
| Fresh. | 25/25 | 87-180 | .483 | 47-102 | .461 | 35-44 | .795 | 48  | 1.9 | 43-0  | 69  | 32 | 5   | 17  | 256 | 10.2 |
| Soph.  | 3/3   | 6-13   | .462 | 5-10   | .500 | 6-7   | .857 | 4   | 1.3 | 2-0   | 13  | 2  | 0   | 0   | 23  | 7.7  |
| TOTALS | 28/28 | 93-193 | .482 | 52-112 | .464 | 41-51 | .804 | 52  | 1.9 | 45-0  | 82  | 34 | 5   | 17  | 279 | 10.0 |





# 2020-21 GAME-BY-GAME STATS

|              |            |    |       | Tota   | al   | 3-Point  | ers   | Free th | nrows |     | Rebo | und | s    |    |   |     |     |     |     |      |
|--------------|------------|----|-------|--------|------|----------|-------|---------|-------|-----|------|-----|------|----|---|-----|-----|-----|-----|------|
| Opponent     | Date       | GS | MIN   | FG-FGA | PCT  | 3FG-3FGA | PCT   | FT-FTA  | PCT   | OFF | DEF  | тот | AVG  | PF | Α | T/O | BLK | STL | PTS | AVG  |
| N.C. Central | 11/25/2020 | *  | 23:30 | 11-14  | .786 | 0-1      | .000  | 4-4     | 1.000 | 7   | 3    | 10  | 10.0 | 1  | 1 | 1   | 3   | 2   | 26  | 26.0 |
| Southern U.  | 11/27/2020 | *  | 29:03 | 14-15  | .933 | 3-3      | 1.000 | 10-12   | .833  | 1   | 8    | 9   | 9.5  | 4  | 0 | 2   | 3   | 0   | 41  | 33.5 |
| Western III. | 12/03/2020 | *  | 25:14 | 13-21  | .619 | 2-4      | .500  | 7-10    | .700  | 3   | 7    | 10  | 9.7  | 2  | 1 | 2   | 2   | 1   | 35  | 34.0 |
| Totals       |            | 3  | 77:47 | 38-50  | .760 | 5-8      | .625  | 21-26   | .808  | 11  | 18   | 29  | 9.7  | 7  | 2 | 5   | 8   | 3   | 102 | 34.0 |

SEASON: 41 vs. Southern (11/27/20) CAREER: 44 AT MICHIGAN (12/6/19)

SEASON: 10, 2x, LAST VS. W. ILLINOIS (12/3/20) CAREER: 18, 2x, LAST VS. WISCONSIN (1/27/20)

SEASON: 1, 2x, LAST VS. W. ILLINOIS (12/3/20) CAREER: 4 VS. OHIO STATE (2/20/20)

#### **BLOCKS**

SEASON: 3, 2x, LAST VS. SOUTHERN (11/27/20) CAREER: 5, 2x, LAST VS. CINCINNATI (12/21/19)

SEASON: 2 VS. N.C. CENTRAL (11/25/20) CAREER: 4 vs. PURDUE (3/3/20)

SEASON: 29 vs. SOUTHERN (11/27/20) CAREER: 40 AT ILLINOIS (3/8/20)

# FIELD GOALS MADE

SEASON: 14 vs. SOUTHERN (11/27/20) CAREER: 17 AT MICHIGAN (12/6/19)

### FIELD GOALS ATTEMPTED

SEASON: 21 VS. W. ILLINOIS (12/3/20) CAREER: 32 AT MICHIGAN (12/6/19)

# 3-POINT FIELD GOALS MADE

SEASON: 3 vs. SOUTHERN (11/27/20) CAREER: 4 VS. ILLINOIS (2/2/20)

### **3-POINT FIELD GOALS ATTEMPTED**

SEASON: 4 VS. W. ILLINOIS (12/3/20) CAREER: 9 VS. ILLINOIS (2/2/20)

# FREE THROWS MADE

CAREER CHARC

SEASON: 10 vs. SOUTHERN (11/27/20) CAREER: 11 VS. MICHIGAN (1/17/20)

### FREE THROWS ATTEMPTED

SEASON: 12 vs. SOUTHERN (11/27/20) CAREER: 14 VS. PENN STATE (1/4/20)

#### ARE YOU SERIOUS?! \*Dick Vitale voice\*

- Only Division I player in the last 25 years to score 100+ points on 75 percent shooting over a three-game span (the last NBA player to put up equivalent numbers was Shaquille O'Neal in Januaray, 1996)
- Garza's 102 points in his first three games are the most by any Division I player over his first three games of a season since Davidson's Stephen Curry had 106 in 2008-09
- Recorded 19 straight games of 20+ points to tie T.J Warren (N.C. State, 2013-14) for the longest streak by a major conference player over the last 20 seasons

#### **ACCOLADES**

- Headlines the Wooden Award Top-50 List
- Earned the season's first Big Ten Player of the Week Award (Nov. 30) after averaging 33.5 points, 9.5 rebounds, and 3.0 blocks in wins over NCCU and Southern; he scorched the nets making 86.2 percent (25-of-29) of his field goal attempts, 75 percent from 3-point range (3-of-4), and 87.5 percent from the foul line (14-of-16)
- Fourth Hawkeye in program history and first since 1968 to be named Player of the Year in the Big Ten
- First player in Iowa history to be named National Player of the Year (six national news outlets)
- Voted 2020 USBWA District VI Player of the Year and to its 10-player all-district team
- Winner of the 2020 Kareem Abdul-Jabbar Award Center of the Year and Pete Newell Big Man of the Year
- 2020 Big Ten Player of the Year; Iowa's first honoree for the top conference honor since 1968 (Sam Williams)
- Finalist for the 2020 Wooden Award; Naismith Trophy; Oscar Robertson Trophy; Lute Olson Award
- First ever Hawkeye to earn Oscar Robertson National Player of the Week (Dec. 10, 2020) after averaging 33.5 points and 8.5 rebounds in road games at Syracuse and Michigan
- Named to 2020 Las Vegas Invitational All-Tournament Team

# STATISTICAL RANKINGS

- Leads the country in points per game (34.0) and one of only two players to average more than 30 points Ranks six in the nation and second in the conference in total points (102)
- Ranks fifth in the nation in and second in the conference in field goals made (38)
- Leads the conference and 13th in the nation in field goal percentage (.760)
- Leads the conference in offensive rebounding (3.7) and ranks fourth in rebounds per game (9.7)
- Ranks fifth in the conferce in blocked shots (8)

### STATISTICAL SEASON HIGHLIGHTS

- Scored 30 or more points in the first half in last two games and averaging 27.3 points per game in first halves this season
- Posted second double-double (35 points, 10 rebounds) of the season and 23rd of his career in win over WIU
- Garza's 41 points against Southern (Nov. 27) are the most points scored by a Hawkeye in a single-game in Carver-Hawkeve Arena
- Garza's 36 first-half points (12-12 FG, 10-12 FT) against Southern (Nov. 27) are believed to be the most points scored by a Hawkeye in a half in program history
- Became the only player in the last decade to score 40 points and shoot 90% with 41-point performance against Southern (Nov. 27)
- Garza's efficient performance (14-15 FG; .933) against Southern (Nov. 27) was the best single-game field goal percentage by a Big Ten player since 1984

| GAREE  | CIMIS |          |      |        |      |         |      |     |     |       |     |     |     |     |       |      |
|--------|-------|----------|------|--------|------|---------|------|-----|-----|-------|-----|-----|-----|-----|-------|------|
| YEAR   | G/GS  | FG-A     | PCT  | 3-PT   | PCT  | FT-FTA  | PCT  | REB | AVG | PF-FO | AST | то  | BLK | STL | PTS   | AVG  |
| Fresh. | 33/26 | 146-262  | .557 | 16-46  | .348 | 92-135  | .681 | 211 | 6.4 | 80-2  | 35  | 35  | 32  | 11  | 400   | 12.1 |
| Soph.  | 32/30 | 156-294  | .531 | 21-72  | .292 | 86-107  | .804 | 144 | 4.5 | 74-1  | 28  | 42  | 17  | 10  | 419   | 13.1 |
| Junior | 31/31 | 287-530  | .542 | 39-109 | .358 | 127-195 | .651 | 305 | 9.8 | 78-1  | 36  | 57  | 55  | 26  | 740   | 23.9 |
| Senior | 3/3   | 38-50    | .760 | 5-8    | .625 | 21-26   | .808 | 29  | 9.7 | 7-0   | 2   | 5   | 8   | 3   | 102   | 34.0 |
| TOTALS | 99/90 | 627-1136 | .552 | 81-235 | .345 | 326-463 | .704 | 689 | 7.0 | 239-3 | 101 | 139 | 112 | 50  | 1,661 | 16.8 |





# MORE GARZA STATS AND FACTS

# rig ten's leading scorer | Player of the year & first team all-america

#### **HISTORICAL MILESTONES**

- Fourth Hawkeye in program history and first since Sam Williams in 1968 to win Big Ten MVP honors
- lowa's single-season scoring record holder; the only Hawkeye to score over 700 points in a single season
- Only player in the country to amass 700+ points, 300+ rebounds, 50+ blocks and 35+ 3-pointers last season; the last  $three \ D-I\ players\ to\ do\ that\ in\ a\ season: Frank\ Kaminsky\ (2014-15);\ Michael\ Beasley\ (2007-08);\ Kevin\ Durant\ (2006-07)$
- Ranks eighth on Iowa's all-time career scoring list (1,661); needs 15 points to pass Ronnie Lester for seventh all-time and 45 points to move into the top five
- Tied for seventh all-time in school history with 23 career double-doubles
- One of two players in Hawkeye history to score 40+ points in two career games (John Johnson, 49 and 46)
- His 740 points are the most points by a junior in Iowa single-season history, shattering B.J. Armstrong's previous benchmark of 592 points scored in 34 games during the 1988 season
- One of only four Hawkeyes in school history with 1,600+ points and 650+ rebounds
- His 44 points at Michigan last season were the most in a single-game by an lowa big man, third most in a single-game in program history, most scored by a Hawkeye in a single-game since guard John Johnson (49) in 1970, and most scored by a visiting player in Crisler Center history
- First player since Ohio State's Dennis Hopson in 1987 to score 20+ points in 16 straight Big Ten games; Garza's active 16-game streak against Big Ten competition is an Iowa school record

### **MISCELLANEOUS STATS**

- Averaged 26.7 points, 11.1 rebounds, and 1.7 blocks in 12 games against AP Top-25 teams last season
- Recorded 11 straight 20-point games against AP Top-25 teams last season -- the longest streak by any player in the country over the last 15 seasons
- Became fourth Big Ten player since 1993 to average 23 points or better (Shawn Respert, Carson Edwards, Glenn Robinson)
- His scoring average of 26.2 points per game in 20 Big Ten games last year is the highest by any player since Glenn Robinson in 1994 (31.1 ppg) and highest by a true center since Minnesota's Tom Kondla (28.3 ppg) in 1967
- No player averaged more than 26 points per game in Big Ten play since Purdue's Glenn Robinson in 1994 (31.1 ppg); Garza finished the 20-game schedule averaging 26.2 points per contest



# PRODUCTION TRACKER

|                         | Season | Career |
|-------------------------|--------|--------|
| Scored 10+ Points:      | 3      | 73     |
| Scored 15+ Points:      | 3      | 58     |
| Scored 20+ Points:      | 3      | 40     |
| Had 5+ Assists:         | 0      | 0      |
| Had 3+ Blocks:          | 2      | 14     |
| Had 3+ Steals:          | 0      | 2      |
| Made 3+ 3-Pointers:     | 1      | 4      |
| Led Team in Scoring:    | 3      | 40     |
| Led Team in Rebounding: | 3      | 45     |
| Led Team in Assists:    | 0      | 4      |
| Led Team in Steals:     | 1      | 11     |
| Led Team in Blocks:     | 2      | 39     |
| Double-Double:          | 2      | 23     |

AP Unanimous Preseason All-American

Blue Ribbon First Team Preseason All-American

CBS Sports First Team Preseason All-American

USA Today First Team Preseason All-American

Dick Vitale Preseason Player of the Year

Big Ten Preseason Player of the Year

Naismith Trophy Player of the Year Watch List

Wooden Award Top 50 Watch List

Unanimous All-Big Ten Preseason Team

Kareem Abdul Jabbar Center of the Year Watch List

Big Ten Player of the Week (Nov. 30, 2020)







# Western Illinois Head Coach Rob Jeter (12/3/20)

"You can watch film on Luka all you want, until you have to guard him. I think our guys have a different appreciation for him and how tough he is."

# Seth Greenberg (12/4/20)

"Luka Garza is the hardest playing player in all of America. The dude is relentless. He plays every single possession like it is his last of his career."

### Michigan State Head Coach Tom Izzo (2/24/20)

"Luka Garza has one of the highest basketball IQ's for a big guy that I have ever seen."

### Casey Jacobsen (2/20/20)

"The Big Ten is completely loaded with big guys and Luka Garza has separated himself among this group. He is clearly better inside and out, and is tougher than nails. I saw him get his face cracked open twice in one game and come back both times & still deliver."

## Dave Revsine (2/16/20)

"Luka Garza is phenomenal. As good as he looks on TV, it's that much more impressive in person. He made himself into a great player through hard work and dedication."

## Minnesota Head Coach Richard Pitino (2/16/20)

"Luka Garza is terrific, one of the best players in the country."

### Nebraska Head Coach Fred Hoiberg (2/8/20)

"Luka Garza is as good a player as there is in the country. He obviously has a skillset; you can't stop him in the paint when he gets an angle. He carves out space as well as anybody I have seen at this level. He is able to step out and knock down the three, but the thing I like most is his intensity, effort, and relentlessness and it is a good lesson for our young players to go out there and play with that type of effort every possession."

## Lefty Driesell, Maryland legend and father of Garza's high school coach, via BTN The Journey (2/5/20)

"Right now, he's the best post-up big man in America. He has all kinds of moves: hook shots, up-and-unders, goes underneath the basket, turnaround jumper."

# Wisconsin Head Coach Greg Gard (1/27/20)

"His growth and development is similar to what I saw with Frank Kaminsky. Watching last year's film and then seeing him this year up close, he's made a tremendous jump, and he's done a terrific job with his body. He plays with a tremendous motor."

# Jon Rothstein (1/27/20)

"America is officially running out of adjectives for Luka Garza. First-Team All-American."

# Rutgers Head Coach Steve Pikiell (1/22/20)

"(Luka) can post guys up and play angles. He's relentless. He's a problem for a lot of people. This league is filled with a lot of good guys and he's at the top of the list."

## Stephen Bardo (1/22/20)

"Luka Garza does everything, but sell popcorn and posters.

### Michigan Head Coach Juwan Howard (1/17/20)

"(Luka) has proven that he is one of the best college basketball players in the country."

# Stephen Bardo (1/4/20)

"If you look up the word, 'work' in the dictionary, you see a picture of Luka Garza. He can't go on vacation without working on his game. He can beat you inside and outside. Luka is one of the premiere players in the country. He keeps coming at you. Luka is a joy to watch."

## Seth Greenberg (12/12/19)

"Luka Garza is a terrific player. He has great foot work, he can step out and shoot the three, and is a very good passer. He has a complete offensive game. He is a relentless worker. Luka is a tough match-up because of his energy, passion, work ethic, and how versatile he is around the basket."

# Dan Dakich (12/12/19)

"Luka Garza can do everything. He's as tough a player you are ever going to find. He can shoot it, and plays harder than anybody on the court. He's fun to watch. He's everything you want in a college basketball player."

## Robbie Hummel (12/9/19)

"He wears you down. He's so good at getting position. He draws contact and draws fouls as good as anyone in the country. He puts pressure on your defense. He's such a nimble athlete. You love his balance. He gets to where he wants to go and takes contact. He is so impressive."









**POINTS** 

SEASON: - - -

CAREER: 5 VS. SAVANNAH STATE (12/22/18)

**REBOUNDS** 

SEASON: --

CAREER: 1, 3x, LAST VS. NEBRASKA (2/8/20)

ASSISTS

SEASON: - - -

CAREER: 2 VS. SAVANNAH STATE (12/22/18)

**BLOCKS** 

SEASON: - - -

CAREER: - - -

**STEALS** 

SEASON: - - -CAREER: - - -

**MINUTES** 

SEASON: - - -

CAREER: 7 VS. SAVANNAH STATE (12/22/18)

FIELD GOALS MADE

SEASON: - - -

CAREER: 2 VS. SAVANNAH STATE (12/22/18)

FIELD GOALS ATTEMPTED

SEASON: - -

CAREER: 4 VS. NEBRASKA (2/8/20)

**3-POINT FIELD GOALS MADE** 

SEASON: - - -

CAREER: 1, 2x, LAST VS. MICHIGAN (3/15/19)

**3-POINT FIELD GOALS ATTEMPTED** 

SEASON: - - -

CAREER: 2 VS. SAVANNAH STATE (12/22/18)

**FREE THROWS MADE** 

SEASON: - - -CAREER: - - -

FREE THROWS ATTEMPTED

SEASON: - - -CAREER: - - - Non-scholarship athlete

# PRODUCTION TRACKER

|                         | Season | Caree |
|-------------------------|--------|-------|
| Scored 10+ Points:      | 0      | 0     |
| Scored 15+ Points:      | 0      | 0     |
| Scored 20+ Points:      | 0      | 0     |
| Had 5+ Assists:         | 0      | 0     |
| Had 3+ Blocks:          | 0      | 0     |
| Had 3+ Steals:          | 0      | 0     |
| Made 3+ 3-Pointers:     | 0      | 0     |
| Led Team in Scoring:    | 0      | 0     |
| Led Team in Rebounding: | 0      | 0     |
| Led Team in Assists:    | 0      | 0     |
| Led Team in Steals:     | 0      | 0     |
| Led Team in Blocks:     | 0      | 0     |
| Double-Double:          | 0      | 0     |
|                         |        |       |



| CAREE  | R STATS | 5    |      |      |      |      |      |     |     |       |     |    |     |     |     |     |
|--------|---------|------|------|------|------|------|------|-----|-----|-------|-----|----|-----|-----|-----|-----|
| YEAR   | G/GS    | FG-A | PCT  | 3-PT | PCT  | FT-A | PCT  | REB | AVG | PF-FO | AST | то | BLK | STL | PTS | AVG |
| Fresh. | 6/0     | 3-5  | .600 | 2-3  | .667 | 0-0  | .000 | 2   | 0.3 | 0-0   | 3   | 1  | 0   | 0   | 8   | 1.3 |
| Soph.  | 5/0     | 1-6  | .167 | 0-1  | .000 | 0-0  | .000 | 1   | 0.2 | 1-0   | 0   | 2  | 0   | 0   | 2   | 0.4 |
| Junior | 0/0     | 0-0  | .000 | 0-0  | .000 | 0-0  | .000 | 0   | 0.0 | 0-0   | 0   | 0  | 0   | 0   | 0   | 0.0 |
| TOTALS | 11/0    | 4-1  | .364 | 2-4  | .500 | 0-0  | .000 | 3   | 0.3 | 1-0   | 3   | 3  | 0   | 0   | 10  | 0.9 |





# 2020-21 GAME-BY-GAME STATS

|              |            |    |       | Tot    | al    | 3-Point  | ers   | Free t | hrows |     | Rebo | und | 5   |    |    |     |     |     |     |     |
|--------------|------------|----|-------|--------|-------|----------|-------|--------|-------|-----|------|-----|-----|----|----|-----|-----|-----|-----|-----|
| Opponent     | Date       | GS | MIN   | FG-FGA | PCT   | 3FG-3FGA | PCT   | FT-FTA | PCT   | OFF | DEF  | тот | AVG | PF | Α  | T/O | BLK | STL | PTS | AVG |
| N.C. Central | 11/25/2020 | *  | 20:29 | 1-2    | .500  | 1-2      | .500  | 0-0    | .000  | 0   | 3    | 3   | 3.0 | 3  | 4  | 1   | 0   | 1   | 3   | 3.0 |
| Southern U.  | 11/27/2020 | *  | 26:27 | 2-2    | 1.000 | 1-1      | 1.000 | 2-2    | 1.000 | 2   | 4    | 6   | 4.5 | 2  | 5  | 1   | 1   | 0   | 7   | 5.0 |
| Western III. | 12/03/2020 | *  | 23:19 | 1-3    | .333  | 0-2      | .000  | 0-0    | .000  | 1   | 5    | 6   | 5.0 | 2  | 6  | 1   | 0   | 1   | 2   | 4.0 |
| Totals       |            | 3  | 70:15 | 4-7    | .571  | 2-5      | .400  | 2-2    | 1.000 | 3   | 12   | 15  | 5.0 | 7  | 15 | 3   | 1   | 2   | 12  | 4.0 |

# **POINTS**

SEASON: 7 vs. SOUTHERN (11/27/20) CAREER: 19 VS. CONNECTICUT (11/16/18)

SEASON: 6, 2x, LAST VS. W. ILLINOIS (12/3/20) CAREER: 13 VS. MICHIGAN (1/17/20)

SEASON: 6 vs. W. ILLINOIS (12/3/20) CAREER: 8, 3x, LAST AT ILLINOIS (3/8/20)

SEASON: 1 VS. SOUTHERN (11/27/20) CAREER: 1, 7x, LAST VS. SOUTHERN (11/27/20)

SEASON: 1, 2x, LAST VS. W. ILLINOIS (12/3/20) CAREER: 3, 6x, LAST AT MICH. STATE (2/25/20)

### MINUTES

SEASON: 27 VS. SOUTHERN (11/27/20) CAREER: 39 AT MINNESOTA (2/16/20)

# FIELD GOALS MADE

SEASON: 2 vs. SOUTHERN (11/27/20) CAREER: 5, 2x, LAST VS. SAN DIEGO STATE (11/29/19)

### FIELD GOALS ATTEMPTED

SEASON: 3 vs. W. ILLINOIS (12/3/20) CAREER: 8, 6x, LAST VS. PURDUE (3/3/20)

# 3-POINT FIELD GOALS MADE

SEASON: 1, 2x, LAST VS. SOUTHERN (11/27/20) CAREER: 3, 2x, LAST VS. ILLINOIS (2/2/20)

# **3-POINT FIELD GOALS ATTEMPTED**

SEASON: 2, 2x, LAST VS. W. ILLINOIS (12/3/20) CAREER: 8 VS. PURDUE (3/3/20)

### FRFF THROWS MADE

SEASON: 2 VS. SOUTHERN (11/27/20) CAREER: 9 VS. CONNECTICUT (11/16/18)

# FREE THROWS ATTEMPTED

SEASON: 2 vs. SOUTHERN (11/27/20) CAREER: 11 vs. CONNECTICUT (11/16/18)

- Ranks fourth in the Big Ten in assist-to-turnover ratio (5.0) and ninth in assists per game (5.0)
- Two-sport athlete, playing basketball and baseball
- Led the NCAA in assist-to-turnover ratio (4.6; 124 assists, 27 turnovers) in 2019-20
- Only player in the country last season with more than 120 assists and less than 30 turnovers
- One of 10 representatives from the University of Iowa on the Big Ten Anti-Hate And Anti-Racism Coalition
- Big Ten Distinguished Scholar, First Team Academic All-District (finance major; 3.5 GPA), two-time academic all-conference, and NABC Honors Court honoree
- Boasted a 6.85 assist-to-turnover ratio (48 assists, seven turnovers) over the last 10 games last year (322 minutes)
- Led team and ranked seventh in the Big Ten in assists (4.0) and 10th in steals per game (1.1) last season

# PRODUCTION TRACKER

|                         | Season | Career |
|-------------------------|--------|--------|
| Scored 10+ Points:      | 0      | 9      |
| Scored 15+ Points:      | 0      | 2      |
| Scored 20+ Points:      | 0      | 0      |
| Had 5+ Assists:         | 2      | 19     |
| Had 3+ Blocks:          | 0      | 0      |
| Had 3+ Steals:          | 0      | 4      |
| Made 3+ 3-Pointers:     | 0      | 2      |
| Led Team in Scoring:    | 0      | 0      |
| Led Team in Rebounding: | 0      | 2      |
| Led Team in Assists:    | 2      | 32     |
| Led Team in Steals:     | 1      | 15     |
| Led Team in Blocks:     | 0      | 2      |
| Double-Double:          | 0      | 0      |



| DARIEER   | STYATES |        |      |        |      |         |       |     |     |       |     |    |     |     |     |     |
|-----------|---------|--------|------|--------|------|---------|-------|-----|-----|-------|-----|----|-----|-----|-----|-----|
| YEAR      | G/GS    | FG-A   | PCT  | 3-PT   | PCT  | FT-A    | PCT   | REB | AVG | PF-FO | AST | то | BLK | STL | PTS | AVG |
| Fresh.    | 4/0     | 2-3    | .667 | 1-2    | .500 | 3-4     | .750  | 4   | 1.0 | 2-0   | 7   | 4  | 0   | 2   | 8   | 2.0 |
| RS-Fresh. | 34/0    | 35-97  | .361 | 6-29   | .207 | 73-97   | .753  | 49  | 1.4 | 61-0  | 102 | 43 | 3   | 23  | 149 | 4.4 |
| Soph.     | 31/31   | 55-160 | .344 | 33-97  | .340 | 50-64   | .781  | 124 | 4.0 | 80-2  | 124 | 27 | 3   | 35  | 193 | 6.2 |
| RS-Junior | 3/3     | 4-7    | .571 | 2-5    | .400 | 2-2     | 1.000 | 15  | 5.0 | 7-0   | 15  | 3  | 1   | 2   | 12  | 4.0 |
| TOTALS    | 72/34   | 96-267 | .360 | 42-133 | .316 | 128-167 | .766  | 192 | 2.7 | 150-2 | 248 | 77 | 7   | 62  | 362 | 5.0 |



# 22 PATRICK McCAFFERY

RS-Freshman • Forward • 6-9 • 200 Iowa City, Iowa • Iowa City West

# 2020-21 GAME-BY-GAME STATS

|              |            |    |       | Tota   | al   | 3-Point  | ers  | Free th | rows | F   | Rebo | unds | 5   |    |      |       |      |     |      |
|--------------|------------|----|-------|--------|------|----------|------|---------|------|-----|------|------|-----|----|------|-------|------|-----|------|
| Opponent     | Date       | GS | MIN   | FG-FGA | PCT  | 3FG-3FGA | PCT  | FT-FTA  | PCT  | OFF | DEF  | тот  | AVG | PF | A T/ | O BLI | (STL | PTS | AVG  |
| N.C. Central | 11/25/2020 |    | 21:07 | 5-10   | .500 | 1-4      | .250 | 5-8     | .625 | 3   | 0    | 3    | 3.0 | 0  | 1    | 0 1   | . 1  | 16  | 16.0 |
| Southern U.  | 11/27/2020 |    | 20:10 | 3-7    | .429 | 0-2      | .000 | 1-4     | .250 | 1   | 2    | 3    | 3.0 | 3  | 2    | 1 (   | ) 1  | 7   | 11.5 |
| Western III. | 12/03/2020 |    | 14:45 | 3-9    | .333 | 1-4      | .250 | 3-4     | .750 | 1   | 5    | 6    | 4.0 | 2  | 3    | 0 (   | 0    | 10  | 11.0 |
| Totals       |            | 0  | 56:02 | 11-26  | .423 | 2-10     | .200 | 9-16    | .563 | 5   | 7    | 12   | 4.0 | 5  | 6    | 1 1   | . 2  | 33  | 11.0 |

#### **POINTS**

SEASON: 16 VS. N.C. CENTRAL (11/25/20) CAREER: 16 vs. N.C. CENTRAL (11/25/20)

#### **REBOUNDS**

SEASON: 6 vs. W. ILLINOIS (12/3/20) CAREER: 6 VS. W. ILLINOIS (12/3/20)

SEASON: 3 vs. W. ILLINOIS (12/3/20) CAREER: 3 vs. W. ILLINOIS (12/3/20)

SEASON: 1 vs. N.C. CENTRAL (11/25/20) CAREER: 1 VS. N.C. CENTRAL (11/25/20)

SEASON: 2 VS. SOUTHERN (11/27/20) CAREER: 2 VS. SOUTHERN (11/27/20)

SEASON: 21 VS. N.C. CENTRAL (11/25/20) CAREER: 21 VS. N.C. CENTRAL (11/25/20)

### FIELD GOALS MADE

SEASON: 5 vs. N.C. CENTRAL (11/25/20) CAREER: 5 vs. N.C. CENTRAL (11/25/20)

# FIELD GOALS ATTEMPTED

SEASON: 10 VS. N.C. CENTRAL (11/25/20) CAREER: 10 VS. N.C. CENTRAL (11/25/20)

### **3-POINT FIELD GOALS MADE**

SEASON: 1, 2x, LAST VS. W. ILLINOIS (12/3/20) CAREER: 1, 2x, LAST VS. W. ILLINOIS (12/3/20)

# **3-POINT FIELD GOALS ATTEMPTED**

SEASON: 4, 2x, LAST VS. W. ILLINOIS (12/3/20) CAREER: 4, 2x, LAST VS. W. ILLINOIS (12/3/20)

# FREE THROWS MADE

SEASON: 5 VS. N.C. CENTRAL (11/25/20) CAREER: 5 vs. N.C. CENTRAL (11/25/20)

# FREE THROWS ATTEMPTED

SEASON: 8 VS. N.C. CENTRAL (11/25/20) CAREER: 8 VS. N.C. CENTRAL (11/25/20)

- Grabbed career-best six rebounds in win over Western Illinois and reached double-figures for second time this
- Led Iowa off the bench in season opener versus N.C. Central with a career-high 16 points
- Fourth on the team in scoring (11.0)
- Medical redshirted last season due to residual health and wellness issues related to his thyroid
- Granted retired uniform number #22 by All-American Bill Seaberg (1954-56) in honor of his friend Austin "Flash" Schroeder, who passed away in 2015

# PRODUCTION TRACKER

|                         | Season | Career |
|-------------------------|--------|--------|
| Scored 10+ Points:      | 2      | 2      |
| Scored 15+ Points:      | 1      | 1      |
| Scored 20+ Points:      | 0      | 0      |
| Had 5+ Assists:         | 0      | 0      |
| Had 3+ Blocks:          | 0      | 0      |
| Had 3+ Steals:          | 0      | 0      |
| Made 3+ 3-Pointers:     | 0      | 0      |
| Led Team in Scoring:    | 0      | 0      |
| Led Team in Rebounding: | 0      | 0      |
| Led Team in Assists:    | 0      | 0      |
| Led Team in Steals:     | 1      | 1      |
| Led Team in Blocks:     | 0      | 0      |
| Double-Double:          | 0      | 0      |



| YEAR      | G/GS | FG-A  | PCT  | 3-PT | PCT  | FT-A | PCT  | REB | AVG | PF-FO | AST | TO | BLK | STL | PTS | AVG  |
|-----------|------|-------|------|------|------|------|------|-----|-----|-------|-----|----|-----|-----|-----|------|
| Fresh.    | 2/0  | 3-10  | .300 | 0-4  | .000 | 0-0  | .000 | 5   | 2.5 | 2-0   | 1   | 0  | 0   | 1   | 6   | 3.0  |
| RS-Fresh. | 3/0  | 11-26 | .423 | 2-10 | .200 | 9-16 | .563 | 12  | 4.0 | 5-0   | 6   | 1  | 1   | 2   | 33  | 11.0 |
| TOTALS    | 5/0  | 14-36 | .389 | 2-14 | .143 | 9-16 | .563 | 17  | 3.4 | 7-0   | 7   | 1  | 1   | 3   | 39  | 7.8  |



# 2020-21 GAME-BY-GAME STATS

|              |            |    |       | Tota   | al   | 3-Point  | ers   | Free th | irows |     | Rebo | und | 5   |    |   |     |     |     |     |      |
|--------------|------------|----|-------|--------|------|----------|-------|---------|-------|-----|------|-----|-----|----|---|-----|-----|-----|-----|------|
| Opponent     | Date       | GS | MIN   | FG-FGA | PCT  | 3FG-3FGA | PCT   | FT-FTA  | PCT   | OFF | DEF  | тот | AVG | PF | Α | T/O | BLK | STL | PTS | AVG  |
| N.C. Central | 11/25/2020 |    | 20:33 | 4-10   | .400 | 2-6      | .333  | 2-2     | 1.000 | 3   | 4    | 7   | 7.0 | 2  | 1 | 0   | 1   | 0   | 12  | 12.0 |
| Southern U.  | 11/27/2020 |    | 15:59 | 3-4    | .750 | 1-1      | 1.000 | 2-3     | .667  | 0   | 4    | 4   | 5.5 | 2  | 0 | 1   | 2   | 3   | 9   | 10.5 |
| Western III. | 12/03/2020 |    | 15:02 | 1-4    | .250 | 0-1      | .000  | 3-4     | .750  | 0   | 6    | 6   | 5.7 | 1  | 1 | 0   | 3   | 0   | 5   | 8.7  |
| Totals       |            | 0  | 51:33 | 8-18   | .444 | 3-8      | .375  | 7-9     | .778  | 3   | 14   | 17  | 5.7 | 5  | 2 | 1   | 6   | 3   | 26  | 8.7  |

SEASON: 12 VS. N.C. CENTRAL (11/25/20)

#### REBOUNDS

SEASON: 7 VS. N.C. CENTRAL (11/25/20)

SEASON: 1, 2x, LAST VS. W. ILLINOIS (12/3/20)

#### **BLOCKS**

SEASON: 3 VS. W. ILLINOIS (12/3/20)

#### **STEALS**

SEASON: 3 VS. SOUTHERN (11/27/20)

### **MINUTES**

SEASON: 21 VS. N.C. CENTRAL (11/25/20)

# FIELD GOALS MADE

SEASON: 4 VS. N.C. CENTRAL (11/25/20)

# **FIELD GOALS ATTEMPTED**

SEASON: 10 VS. N.C. CENTRAL (11/25/20)

# **3-POINT FIELD GOALS MADE**

SEASON: 2 VS. N.C. CENTRAL (11/25/20)

# **3-POINT FIELD GOALS ATTEMPTED**

SEASON: 6 VS. N.C. CENTRAL (11/25/20)

# FREE THROWS MADE

SEASON: 3 VS. W. ILLINOIS (12/3/20)

## FREE THROWS ATTEMPTED

SEASON: 4 vs. W. ILLINOIS (12/3/20)

- Ranks sixth in the Big Ten in blocks per game (2.0)
- Scored 12 points and grabbed seven rebounds in collegiate debut against N.C. Central
- Identical twin of teammate Kris Murray

# PRODUCTION TRACKER

|                         | Season | Career |
|-------------------------|--------|--------|
| Scored 10+ Points:      | 1      | 1      |
| Scored 15+ Points:      | 0      | 0      |
| Scored 20+ Points:      | 0      | 0      |
| Had 5+ Assists:         | 0      | 0      |
| Had 3+ Blocks:          | 1      | 1      |
| Had 3+ Steals:          | 1      | 1      |
| Made 3+ 3-Pointers:     | 0      | 0      |
| Led Team in Scoring:    | 0      | 0      |
| Led Team in Rebounding: | 0      | 0      |
| Led Team in Assists:    | 0      | 0      |
| Led Team in Steals:     | 0      | 0      |
| Led Team in Blocks:     | 1      | 1      |
| Double-Double:          | 0      | 0      |



| YEAR   | G/GS | FG-A | PCT  | 3-PT | PCT  | FT-A | PCT  | REB | AVG | PF-FO | AST | то | BLK | STL | PTS | AVG |
|--------|------|------|------|------|------|------|------|-----|-----|-------|-----|----|-----|-----|-----|-----|
| Fresh. | 3/0  | 8-18 | .444 | 3-8  | .375 | 7-9  | .778 | 17  | 5.7 | 5-0   | 2   | 1  | 6   | 3   | 26  | 8.7 |





# 20 KRIS MURRAY

# Freshman • Forward • 6-8 • 215 Cedar Rapids, Iowa • Prairie/DME Academy (FL)

# 2020-21 GAME-BY-GAME STATS

|              |            |    |       | Tota   | al   | 3-Point  | ers  | Free th | rows |     | Rebou | ınds | 5   |    |       |     |     |     |     |
|--------------|------------|----|-------|--------|------|----------|------|---------|------|-----|-------|------|-----|----|-------|-----|-----|-----|-----|
| Opponent     | Date       | GS | MIN   | FG-FGA | PCT  | 3FG-3FGA | PCT  | FT-FTA  | PCT  | OFF | DEF 1 | гот  | AVG | PF | A T/C | BLK | STL | PTS | AVG |
| N.C. Central | 11/25/2020 |    | 05:59 | 1-4    | .250 | 0-1      | .000 | 0-0     | .000 | 2   | 0     | 2    | 2.0 | 1  | 0 1   | . 1 | 0   | 2   | 2.0 |
| Western III. | 12/03/2020 |    | 01:56 | 0-1    | .000 | 0-0      | .000 | 0-0     | .000 | 0   | 2     | 2    | 2.0 | 1  | 0 0   | 0   | 0   | 0   | 1.0 |
| Totals       |            | 0  | 07:55 | 1-5    | .200 | 0-1      | .000 | 0-0     | .000 | 2   | 2     | 4    | 2.0 | 2  | 0 1   | . 1 | 0   | 2   | 1.0 |

SEASON: 2 VS. N.C. CENTRAL (11/25/20)

# REBOUNDS

SEASON: 2, 2x, LAST VS. W. ILLINOIS (12/3/20)

#### ASSISTS

SEASON: - - -

### BLOCKS

SEASON: 1 VS. N.C. CENTRAL (11/25/20)

#### **STEALS**

SEASON: - - -

## MINUTES

SEASON: 6 vs. N.C. CENTRAL (11/25/20)

### FIELD GOALS MADE

SEASON: 1 VS. N.C. CENTRAL (11/25/20)

### **FIELD GOALS ATTEMPTED**

SEASON: 4 VS. N.C. CENTRAL (11/25/20)

# **3-POINT FIELD GOALS MADE**

SEASON: - - -

# **3-POINT FIELD GOALS ATTEMPTED**

SEASON: 1 vs. N.C. CENTRAL (11/25/20)

# FREE THROWS MADE

SEASON: - - -

# FREE THROWS ATTEMPTED

SEASON: - - -

- Made Hawkeye debut against N.C. Central, recording two points, two rebounds, and a block in six minutes
- Identical twin of teammate Keegan Murray
- Son of former Hawkeye Kenyon Murray (1993-96), who named Kris as a tribute to former teammate Chris Street, who died in an auto accident midway through his junior season in 1993

# PRODUCTION TRACKER

|                         | Season | Caree |
|-------------------------|--------|-------|
| Scored 10+ Points:      | 0      | 0     |
| Scored 15+ Points:      | 0      | 0     |
| Scored 20+ Points:      | 0      | 0     |
| Had 5+ Assists:         | 0      | 0     |
| Had 3+ Blocks:          | 0      | 0     |
| Had 3+ Steals:          | 0      | 0     |
| Made 3+ 3-Pointers:     | 0      | 0     |
| Led Team in Scoring:    | 0      | 0     |
| Led Team in Rebounding: | 0      | 0     |
| Led Team in Assists:    | 0      | 0     |
| Led Team in Steals:     | 0      | 0     |
| Led Team in Blocks:     | 0      | 0     |
| Double-Double:          | 0      | 0     |



| YEAR   | G/GS | FG-A | PCT  | 3-PT | PCT  | FT-A | PCT  | REB | AVG | PF-FO | AST | то | BLK | STL | PTS | AVG |
|--------|------|------|------|------|------|------|------|-----|-----|-------|-----|----|-----|-----|-----|-----|
| Fresh. | 2/0  | 1-5  | .200 | 0-1  | .000 | 0-0  | .000 | 4   | 2.0 | 2-0   | 0   | 1  | 1   | 0   | 2   | 1.0 |



# 2 JACK NUNGE

# RS-Sophomore • Forward • 6-11 • 245 Newburgh, Indiana • New Castle HS



# 2020-21 GAME-BY-GAME STATS

|              |            |    |       | Tota   | al   | 3-Pointe | ers  | Free th | rows | F   | Rebo | unds | 5   |      |       |     |     |     |      |
|--------------|------------|----|-------|--------|------|----------|------|---------|------|-----|------|------|-----|------|-------|-----|-----|-----|------|
| Opponent     | Date       | GS | MIN   | FG-FGA | PCT  | 3FG-3FGA | PCT  | FT-FTA  | PCT  | OFF | DEF  | тот  | AVG | PF / | A T/C | BLK | STL | PTS | AVG  |
| Western III. | 12/03/2020 |    | 18:30 | 8-11   | .727 | 2-4      | .500 | 0-0     | .000 | 2   | 3    | 5    | 5.0 | 3 (  | 0 0   | 1   | 1   | 18  | 18.0 |
| Totals       |            | 0  | 18:30 | 8-11   | .727 | 2-4      | .500 | 0-0     | .000 | 2   | 3    | 5    | 5.0 | 3 (  | 0     | 1   | 1   | 18  | 18.0 |

SEASON: 18 VS. W. ILLINOIS (12/3/20) CAREER: 18, 2x, LAST VS. W. ILLINOIS (12/3/20)

SEASON: 5 VS. W. ILLINOIS (12/3/20) CAREER: 10 VS. ORAL ROBERTS (11/15/19)

## **ASSISTS**

SEASON: - - -

CAREER: 4, 2x, LAST VS. SOUTHERN UTAH (12/19/17)

### BLOCKS

SEASON: 1 VS. W. ILLINOIS (12/3/20) CAREER: 4 vs. Southern (12/10/17)

### **STEALS**

SEASON: 1 VS. W. ILLINOIS (12/3/20) CAREER: 4 VS. CHICAGO STATE (11/10/17)

SEASON: 18 VS. W. ILLINOIS (12/3/20) CAREER: 28 VS. LOUISIANA (11/20/17)

# FIELD GOALS MADE

SEASON: 8 VS. W. ILLINOIS (12/3/20) CAREER: 8 VS. W. ILLINOIS (12/3/20)

# FIELD GOALS ATTEMPTED

SEASON: 11 VS. W. ILLINOIS (12/3/20) CAREER: 14 AT IOWA STATE (12/7/17)

# **3-POINT FIELD GOALS MADE**

SEASON: 2 VS. W. ILLINOIS (12/3/20) CAREER: 3 vs. GRAMBLING STATE (11/16/17)

## **3-POINT FIELD GOALS ATTEMPTED**

SEASON: 4 VS. W. ILLINOIS (12/3/20) CAREER: 5, 4x, LAST VS. NORTH FLORIDA (11/21/19)

### FREE THROWS MADE

CAREER: 6, 2x, LAST VS. SOUTHERN (12/10/17)

# FREE THROWS ATTEMPTED

CAREER: 7 VS. CHICAGO STATE (11/10/17)

- Scored 18 points (8-11 FG) to tie a career high in 18 minutes of work in his first game of the season
- Missed first two games of season after father unexpectedly passed away on Nov. 21
- Redshirted his true sophomore season, followed by a medical redshirt last year
- Started the first five games last season before suffering season-ending ACL injury (right knee)
- Two-time Academic All-Big Ten honoree

# PRODUCTION TRACKER

|                         | Season | Caree |
|-------------------------|--------|-------|
| Scored 10+ Points:      | 1      | 10    |
| Scored 15+ Points:      | 1      | 4     |
| Scored 20+ Points:      | 0      | 0     |
| Had 5+ Assists:         | 0      | 0     |
| Had 3+ Blocks:          | 0      | 0     |
| Had 3+ Steals:          | 0      | 2     |
| Made 3+ 3-Pointers:     | 0      | 1     |
| Led Team in Scoring:    | 0      | 2     |
| Led Team in Rebounding: | 0      | 4     |
| Led Team in Assists:    | 0      | 0     |
| Led Team in Steals:     | 0      | 7     |
| Led Team in Blocks:     | 0      | 9     |
| Double-Double:          | 0      | 1     |



| CAREER   | STATS |        |      |       |      |       |      |     |     |       |     |    |     |     |     |      |
|----------|-------|--------|------|-------|------|-------|------|-----|-----|-------|-----|----|-----|-----|-----|------|
| YEAR     | G/GS  | FG-A   | PCT  | 3-PT  | PCT  | FT-A  | PCT  | REB | AVG | PF-FO | AST | то | BLK | STL | PTS | AVG  |
| Fresh.   | 33/14 | 66-149 | .443 | 19-57 | .333 | 37-49 | .755 | 91  | 2.8 | 38-0  | 34  | 32 | 25  | 21  | 188 | 5.7  |
| Soph.    | 5/5   | 12-33  | .364 | 3-14  | .214 | 3-4   | .750 | 23  | 4.6 | 7-0   | 9   | 6  | 0   | 1   | 30  | 6.0  |
| RS-Soph. | 1/0   | 8-11   | .727 | 2-4   | .500 | 0-0   | .000 | 5   | 5.0 | 3-0   | 0   | 0  | 1   | 1   | 18  | 18.0 |
| TOTALS   | 39/19 | 86-193 | .446 | 24-75 | .320 | 40-53 | .755 | 119 | 3.1 | 48-0  | 43  | 38 | 26  | 23  | 236 | 6.1  |



# 2020-21 GAME-BY-GAME STATS

|              |            |    |       | Tota   | al   | 3-Pointe | ers  | Free th | rows |     | Rebou | ınds | 5   |    |       |     |     |     |     |
|--------------|------------|----|-------|--------|------|----------|------|---------|------|-----|-------|------|-----|----|-------|-----|-----|-----|-----|
| Opponent     | Date       | GS | MIN   | FG-FGA | PCT  | 3FG-3FGA | PCT  | FT-FTA  | PCT  | OFF | DEF 1 | гот  | AVG | PF | A T/C | BLK | STL | PTS | AVG |
| N.C. Central | 11/25/2020 |    | 03:26 | 0-1    | .000 | 0-0      | .000 | 1-2     | .500 | 2   | 0     | 2    | 2.0 | 1  | 0 0   | 0   | 0   | 1   | 1.0 |
| Western III. | 12/03/2020 |    | 01:56 | 1-2    | .500 | 0-0      | .000 | 0-0     | .000 | 2   | 0     | 2    | 2.0 | 0  | 0 0   | 0   | 0   | 2   | 1.5 |
| Totals       |            | 0  | 05:22 | 1-3    | .333 | 0-0      | .000 | 1-2     | .500 | 4   | 0     | 4    | 2.0 | 1  | 0 0   | 0   | 0   | 3   | 1.5 |

## **POINTS**

SEASON: 2 VS. W. ILLINOIS (12/3/20)

#### **REBOUNDS**

SEASON: 2, 2x, LAST VS. W. ILLINOIS (12/3/20)

SEASON: - - -

## **BLOCKS**

SEASON: - - -

#### **STEALS**

SEASON: - - -

## **MINUTES**

SEASON: 3 VS. N.C. CENTRAL (11/25/20)

# FIELD GOALS MADE

SEASON: 1 VS. W. ILLINOIS (12/3/20)

# FIELD GOALS ATTEMPTED

SEASON: 2 VS. W. ILLINOIS (12/3/20)

### 3-POINT FIELD GOALS MADE

# **3-POINT FIELD GOALS ATTEMPTED**

SEASON: - - -

# FREE THROWS MADE

SEASON: 1 VS. N.C. CENTRAL (11/25/20)

## FREE THROWS ATTEMPTED

SEASON: 2 VS. N.C. CENTRAL (11/25/20)

- Made Hawkeye debut against N.C. Central
- Second London native to be recruited by Fran McCaffery (Gabe Olaseni, 2012-15)
- Moved to U.S.A. when he was 16 years old

# PRODUCTION TRACKER

|                         | Season | Career |
|-------------------------|--------|--------|
| Scored 10+ Points:      | 0      | 0      |
| Scored 15+ Points:      | 0      | 0      |
| Scored 20+ Points:      | 0      | 0      |
| Had 5+ Assists:         | 0      | 0      |
| Had 3+ Blocks:          | 0      | 0      |
| Had 3+ Steals:          | 0      | 0      |
| Made 3+ 3-Pointers:     | 0      | 0      |
| Led Team in Scoring:    | 0      | 0      |
| Led Team in Rebounding: | 0      | 0      |
| Led Team in Assists:    | 0      | 0      |
| Led Team in Steals:     | 0      | 0      |
| Led Team in Blocks:     | 0      | 0      |
| Double-Double:          | 0      | 0      |



| YEAR   | G/GS | FG-A | PCT  | 3-PT | PCT  | FT-A | PCT  | REB | AVG | PF-FO | AST | то | BLK | STL | PTS | AVG |
|--------|------|------|------|------|------|------|------|-----|-----|-------|-----|----|-----|-----|-----|-----|
| Fresh. | 2/0  | 1-4  | .333 | 0-0  | .000 | 1-2  | .500 | 4   | 2.0 | 1-0   | 0   | 0  | 0   | 0   | 3   | 1.5 |





# 11 TONY PERKINS

# Freshman • Guard • 6-4 • 210 Indianapolis, Indiana • Lawrence North



# 2020-21 GAME-BY-GAME STATS

|              |            |    |       | Tota   | al   | 3-Pointe | ers  | Free th | rows |     | Rebou | und | 5   |    |   |     |     |     |     |     |
|--------------|------------|----|-------|--------|------|----------|------|---------|------|-----|-------|-----|-----|----|---|-----|-----|-----|-----|-----|
| Opponent     | Date       | GS | MIN   | FG-FGA | PCT  | 3FG-3FGA | PCT  | FT-FTA  | PCT  | OFF | DEF 1 | гот | AVG | PF | Α | T/O | BLK | STL | PTS | AVG |
| N.C. Central | 11/25/2020 |    | 09:15 | 2-5    | .400 | 0-0      | .000 | 0-0     | .000 | 0   | 0     | 0   | 0.0 | 2  | 2 | 0   | 0   | 1   | 4   | 4.0 |
| Southern U.  | 11/27/2020 |    | 05:35 | 0-1    | .000 | 0-0      | .000 | 0-0     | .000 | 1   | 0     | 1   | 0.5 | 1  | 0 | 0   | 0   | 0   | 0   | 2.0 |
| Western III. | 12/03/2020 |    | 06:39 | 0-0    | .000 | 0-0      | .000 | 0-0     | .000 | 0   | 1     | 1   | 0.7 | 1  | 0 | 0   | 0   | 0   | 0   | 1.3 |
| Totals       |            | 0  | 21:29 | 2-6    | .333 | 0-0      | .000 | 0-0     | .000 | 1   | 1     | 2   | 0.7 | 4  | 2 | 0   | 0   | 1   | 4   | 1.3 |

SEASON: 4 vs. N.C. CENTRAL (11/25/20)

SEASON: 2 vs. SOUTHERN (11/27/20)

SEASON: 2 VS. N.C. CENTRAL (11/25/20)

#### **BLOCKS**

SEASON: - - -

#### STEALS

SEASON: 1 VS. N.C. CENTRAL (11/25/20)

#### MINUTES

SEASON: 9 vs. N.C. CENTRAL (11/25/20)

# FIELD GOALS MADE

SEASON: 2 VS. N.C. CENTRAL (11/25/20)

# FIELD GOALS ATTEMPTED

SEASON: 5 VS. N.C. CENTRAL (11/25/20)

# **3-POINT FIELD GOALS MADE**

SEASON: - - -

## **3-POINT FIELD GOALS ATTEMPTED**

SEASON: - - -

# FREE THROWS MADE

SEASON: - - -

# FREE THROWS ATTEMPTED

SEASON: - - -

Made Hawkeye debut against N.C. Central

# PRODUCTION TRACKER

|                         | Season | Career |
|-------------------------|--------|--------|
| Scored 10+ Points:      | 0      | 0      |
| Scored 15+ Points:      | 0      | 0      |
| Scored 20+ Points:      | 0      | 0      |
| Had 5+ Assists:         | 0      | 0      |
| Had 3+ Blocks:          | 0      | 0      |
| Had 3+ Steals:          | 0      | 0      |
| Made 3+ 3-Pointers:     | 0      | 0      |
| Led Team in Scoring:    | 0      | 0      |
| Led Team in Rebounding: | 0      | 0      |
| Led Team in Assists:    | 0      | 0      |
| Led Team in Steals:     | 0      | 0      |
| Led Team in Blocks:     | 0      | 0      |
| Double-Double:          | 0      | 0      |



| YEAR   | G/GS | FG-A | PCT  | 3-PT | PCT  | FT-A | PCT  | REB | AVG | PF-FO | AST | то | BLK | STL | PTS | AVG |
|--------|------|------|------|------|------|------|------|-----|-----|-------|-----|----|-----|-----|-----|-----|
| Fresh. | 3/0  | 2-7  | .286 | 0-0  | .000 | 0-0  | .000 | 2   | 0.7 | 4-0   | 2   | 0  | 0   | 1   | 4   | 1.3 |





# JOE TOUSSAINT

# Sophomore • Guard • 6-0 • 190 Bronx, New York • Cardinal Hayes HS



# 2020-21 GAME-BY-GAME STATS

|              |            |    |       | Tota   | al   | 3-Point  | ers   | Free th | rows |     | Rebo | unds | 5   |    |    |            |     |     |     |     |
|--------------|------------|----|-------|--------|------|----------|-------|---------|------|-----|------|------|-----|----|----|------------|-----|-----|-----|-----|
| Opponent     | Date       | GS | MIN   | FG-FGA | PCT  | 3FG-3FGA | PCT   | FT-FTA  | PCT  | OFF | DEF  | тот  | AVG | PF | АΊ | <b>r/O</b> | BLK | STL | PTS | AVG |
| N.C. Central | 11/25/2020 |    | 16:27 | 1-2    | .500 | 1-1      | 1.000 | 0-0     | .000 | 0   | 2    | 2    | 2.0 | 2  | 3  | 3          | 0   | 3   | 3   | 3.0 |
| Southern U.  | 11/27/2020 |    | 16:44 | 2-5    | .400 | 1-1      | 1.000 | 0-0     | .000 | 0   | 0    | 0    | 1.0 | 1  | 4  | 2          | 0   | 0   | 5   | 4.0 |
| Western III. | 12/03/2020 |    | 14:14 | 2-5    | .400 | 0-0      | .000  | 2-3     | .667 | 0   | 1    | 1    | 1.0 | 2  | 2  | 2          | 1   | 1   | 6   | 4.7 |
| Totals       |            | 0  | 47:25 | 5-12   | .417 | 2-2      | 1.000 | 2-3     | .667 | 0   | 3    | 3    | 1.0 | 5  | 9  | 7          | 1   | 4   | 14  | 4.7 |

### **POINTS**

SEASON: 6 VS. W. ILLINOIS (12/3/20) CAREER: 18 VS. PENN STATE (1/4/20)

#### **REBOUNDS**

SEASON: 2 vs. N.C. CENTRAL (11/25/20) CAREER: 8 VS. CAL POLY (11/24/19)

SEASON: 4 vs. SOUTHERN (11/27/20) CAREER: 8 VS. PENN STATE (2/29/20)

SEASON: 1 vs. W. ILLINOIS (12/3/20) CAREER: 1, 3x, LAST VS. W. ILLINOIS (12/3/20)

SEASON: 3 vs. N.C. CENTRAL (11/25/20) CAREER: 5 vs. KENNESAW STATE (12/29/19)

SEASON: 16, 2x, LAST VS. SOUTHERN (11/27/20) CAREER: 34 AT NEBRAKSA (1/7/20)

### FIELD GOALS MADE

SEASON: 2, 2x, LAST VS. W. ILLINOIS (12/3/20) CAREER: 7 AT NEBRAKSA (1/7/20)

# FIELD GOALS ATTEMPTED

SEASON: 5, 2x, LAST VS. W. ILLINOIS (12/3/20) CAREER: 18 AT NEBRASKA (1/7/20)

# **3-POINT FIELD GOALS MADE**

SEASON: 1, 2x, LAST VS. SOUTHERN (11/27/20) CAREER: 2, 4x, LAST AT ILLINOIS (3/8/20)

### 3-POINT FIELD GOALS ATTEMPTED

SEASON: 1, 2x, LAST VS. SOUTHERN (11/27/20) CAREER: 5 AT NEBRAKSA (1/7/20)

# FREE THROWS MADE

SEASON: 2 VS. W. ILLINOIS (12/3/20) CAREER: 9 VS. SAN DIEGO STATE (11/29/19)

## FREE THROWS ATTEMPTED

SEASON: 3 VS. W. ILLINOIS (12/3/20) CAREER: 9 VS. SAN DIEGO STATE (11/29/19)

- Recorded three steals for third time of his career in season opener against N.C. Central
- Started the last 20 games at point guard last season as a freshman
- Led Iowa in steals (36) and tied for seventh in the Big Ten in steals per game (1.2) a year ago
- His 2.9 assists per game in 2019-20 were second most by Big Ten freshmen
- Named Big Ten Freshman of the Week (Jan. 6, 2020)

# PRODUCTION TRACKER

|                         | Season | Caree |
|-------------------------|--------|-------|
| Scored 10+ Points:      | 0      | 7     |
| Scored 15+ Points:      | 0      | 1     |
| Scored 20+ Points:      | 0      | 0     |
| Had 5+ Assists:         | 0      | 4     |
| Had 3+ Blocks:          | 0      | 1     |
| Had 3+ Steals:          | 1      | 3     |
| Made 3+ 3-Pointers:     | 0      | 0     |
| Led Team in Scoring:    | 0      | 0     |
| Led Team in Rebounding: | 0      | 0     |
| Led Team in Assists:    | 0      | 9     |
| Led Team in Steals:     | 1      | 9     |
| Led Team in Blocks:     | 0      | 1     |
| Double-Double:          | 0      | 0     |
|                         |        |       |



| YEAR   | G/GS  | FG-A   | PCT  | 3-PT  | PCT   | FT-A  | PCT  | REB | AVG | PF-FO | AST | то | BLK | STL | PTS | AVG |
|--------|-------|--------|------|-------|-------|-------|------|-----|-----|-------|-----|----|-----|-----|-----|-----|
| Fresh. | 31/20 | 68-180 | .378 | 11-37 | .297  | 54-65 | .831 | 62  | 2.0 | 62-1  | 90  | 62 | 2   | 36  | 201 | 6.5 |
| Soph.  | 3/0   | 5-12   | .417 | 2-2   | 1.000 | 2-3   | .667 | 3   | 1.0 | 5-0   | 9   | 7  | 1   | 4   | 14  | 4.7 |
| TOTALS | 34/20 | 73-192 | .380 | 13-39 | .333  | 56-68 | .824 | 65  | 1.9 | 67-1  | 99  | 69 | 3   | 40  | 215 | 6.3 |





# Freshman • Guard • 6-3 • 190 Chicago, Illinois • Marion Catholic

# 2020-21 GAME-BY-GAME STATS

|              |            |    |       | Tota   | al   | 3-Point  | ers  | Free th | irows |     | Rebo | und | 5   |    |   |     |     |     |       |     |
|--------------|------------|----|-------|--------|------|----------|------|---------|-------|-----|------|-----|-----|----|---|-----|-----|-----|-------|-----|
| Opponent     | Date       | GS | MIN   | FG-FGA | PCT  | 3FG-3FGA | PCT  | FT-FTA  | PCT   | OFF | DEF  | тот | AVG | PF | Α | T/O | BLK | STL | PTS / | AVG |
| N.C. Central | 11/25/2020 |    | 09:40 | 0-0    | .000 | 0-0      | .000 | 5-6     | .833  | 1   | 1    | 2   | 2.0 | 0  | 1 | 0   | 0   | 0   | 5     | 5.0 |
| Southern U.  | 11/27/2020 |    | 10:26 | 1-2    | .500 | 0-1      | .000 | 4-4     | 1.000 | 0   | 0    | 0   | 1.0 | 1  | 1 | 0   | 0   | 0   | 6     | 5.5 |
| Western III. | 12/03/2020 |    | 08:49 | 0-0    | .000 | 0-0      | .000 | 2-2     | 1.000 | 1   | 0    | 1   | 1.0 | 0  | 2 | 2   | 0   | 0   | 2     | 4.3 |
| Totals       |            | 0  | 28:55 | 1-2    | .500 | 0-1      | .000 | 11-12   | .917  | 2   | 1    | 3   | 1.0 | 1  | 4 | 2   | 0   | 0   | 13    | 4.3 |

# **POINTS**

SEASON: 6 VS. SOUTHERN (11/27/20)

#### REBOUNDS

SEASON: 2 vs. N.C. CENTRAL (11/25/20)

# **ASSISTS**

SEASON: 2 VS. W. ILLINOIS (12/3/20)

#### **BLOCKS**

SEASON: - - -

#### **STEALS**

SEASON: - - -

# **MINUTES**

SEASON: 10, 2x, LAST VS. SOUTHERN (11/27/20)

### FIELD GOALS MADE

SEASON: 1 vs. SOUTHERN (11/27/20)

### FIELD GOALS ATTEMPTED

SEASON: 2 vs. SOUTHERN (11/27/20)

# **3-POINT FIELD GOALS MADE**

SEASON: - - -

# **3-POINT FIELD GOALS ATTEMPTED**

SEASON: 1 VS. SOUTHERN (11/27/20)

# FREE THROWS MADE

SEASON: 5 VS. N.C. CENTRAL (11/25/20)

# FREE THROWS ATTEMPTED

SEASON: 6 VS. N.C. CENTRAL (11/25/20)

- Drained five three throws in his collegiate debut against N.C. Central
- Leads Iowa in free throw percentrage (11-12; .917) and ranks third in the Big Ten
- Older brother, Tyler, played two seasons at Kentucky (2015-16) and picked 34th overall in the 2016 NBA Draft by the Phoenix Suns

# PRODUCTION TRACKER

|                         | Season | Career |
|-------------------------|--------|--------|
| Scored 10+ Points:      | 0      | 0      |
| Scored 15+ Points:      | 0      | 0      |
| Scored 20+ Points:      | 0      | 0      |
| Had 5+ Assists:         | 0      | 0      |
| Had 3+ Blocks:          | 0      | 0      |
| Had 3+ Steals:          | 0      | 0      |
| Made 3+ 3-Pointers:     | 0      | 0      |
| Led Team in Scoring:    | 0      | 0      |
| Led Team in Rebounding: | 0      | 0      |
| Led Team in Assists:    | 0      | 0      |
| Led Team in Steals:     | 0      | 0      |
| Led Team in Blocks:     | 0      | 0      |
| Double-Double:          | 0      | 0      |



| YEAR   | G/GS | FG-A | PCT  | 3-PT | PCT  | FT-A  | PCT  | REB | AVG | PF-FO | AST | то | BLK | STL | PTS | AVG |
|--------|------|------|------|------|------|-------|------|-----|-----|-------|-----|----|-----|-----|-----|-----|
| Fresh. | 3/0  | 1-2  | .500 | 0-1  | .000 | 11-12 | .917 | 3   | 1.0 | 1-0   | 4   | 2  | 0   | 0   | 13  | 4.3 |







# 2020-21 GAME-BY-GAME STATS

|              |            |    |       | Tota   | al   | 3-Pointe | ers  | Free th | rows | F   | Rebo | unds | 5   |    |   |     |     |     |     |      |
|--------------|------------|----|-------|--------|------|----------|------|---------|------|-----|------|------|-----|----|---|-----|-----|-----|-----|------|
| Opponent     | Date       | GS | MIN   | FG-FGA | PCT  | 3FG-3FGA | PCT  | FT-FTA  | PCT  | OFF | DEF  | тот  | AVG | PF | Α | T/O | BLK | STL | PTS | AVG  |
| N.C. Central | 11/25/2020 | *  | 18:14 | 2-4    | .500 | 0-2      | .000 | 5-6     | .833 | 2   | 4    | 6    | 6.0 | 3  | 1 | 2   | 1   | 0   | 9   | 9.0  |
| Southern U.  | 11/27/2020 | *  | 22:46 | 5-12   | .417 | 4-6      | .667 | 2-4     | .500 | 2   | 5    | 7    | 6.5 | 0  | 3 | 1   | 0   | 0   | 16  | 12.5 |
| Western III. | 12/03/2020 | *  | 22:40 | 2-6    | .333 | 2-4      | .500 | 5-6     | .833 | 1   | 4    | 5    | 6.0 | 2  | 0 | 1   | 0   | 0   | 11  | 12.0 |
| Totals       |            | 3  | 63:40 | 9-22   | .409 | 6-12     | .500 | 12-16   | .750 | 5   | 13   | 18   | 6.0 | 5  | 4 | 4   | 1   | 0   | 36  | 12.0 |

SEASON: 16 vs. Southern (11/27/20) CAREER: 30 VS. NEBRASKA (2/8/20)

SEASON: 7 vs. SOUTHERN (11/27/20) CAREER: 11, 2x, LAST VS. MARYLAND (1/10/20)

SEASON: 3 vs. SOUTHERN (11/27/20) CAREER: 4, 3x, LAST VS. RUTGERS (1/22/20)

#### BLOCKS

SEASON: 1 vs. N.C. CENTRAL (11/25/20) CAREER: 2, 6x, LAST VS. MINNESOTA (12/9/19)

### STEALS

SEASON: - - -

CAREER: 5 VS. MICHIGAN (2/1/19)

SEASON: 23, 2x, LAST VS. W. ILLINOIS (12/3/20) CAREER: 40 AT NEBRASKA (3/10/19)

# FIELD GOALS MADE

SEASON: 5 VS. SOUTHERN (11/27/20) CAREER: 10, 2x, LAST VS. NEBRASKA (2/8/20)

# FIFLD GOALS ATTEMPTED

SEASON: 12 VS. SOUTHERN (11/27/20) CAREER: 23 AT NEBRASKA (1/7/20)

# **3-POINT FIELD GOALS MADE**

SEASON: 4 vs. SOUTHERN (11/27/20) CAREER: 6 vs. ILLINOIS (1/20/19)

## **3-POINT FIELD GOALS ATTEMPTED**

SEASON: 6 VS. SOUTHERN (11/27/20) CAREER: 10, 2x, LAST AT NEBRASKA (1/7/20)

# FREE THROWS MADE

SEASON: 5, 2x, LAST VS. W. ILLINOIS (12/3/20) CAREER: 9 VS. MICHIGAN (1/17/20)

# FREE THROWS ATTEMPTED

SEASON: 6, 2x, LAST VS. W. ILLINOIS (12/3/20) CAREER: 10 VS. MICHIGAN (1/17/20)

- Named to the Wooden Award Top 50 Watch List
- One of 20 shooting guards named to the 2021 Jerry West Award, in which he was a semifinalist last season
- One of 10 players voted to the media's Preseason All-Big Ten Team each of the last two seasons
- 2020 Third Team All-Big Ten and USBWA All-District honoree
- Led the Big Ten in free throw accuracy (.856; 95-of-111) in 2019-20
- lowa's second-leading scorer (14.0) and rebounder (6.1) a year ago, ranking ninth in the Big Ten scoring and 14th in rebounding

# PRODUCTION TRACKER

|                         | Season | Caree |
|-------------------------|--------|-------|
| Scored 10+ Points:      | 2      | 47    |
| Scored 15+ Points:      | 1      | 24    |
| Scored 20+ Points:      | 0      | 10    |
| Had 5+ Assists:         | 0      | 0     |
| Had 3+ Blocks:          | 0      | 0     |
| Had 3+ Steals:          | 0      | 4     |
| Made 3+ 3-Pointers:     | 1      | 19    |
| Led Team in Scoring:    | 0      | 10    |
| Led Team in Rebounding: | 0      | 9     |
| Led Team in Assists:    | 0      | 6     |
| Led Team in Steals:     | 0      | 21    |
| Led Team in Blocks:     | 0      | 8     |
| Double-Double:          | 0      | 4     |



| L-/A | REER | STATS |         |      |         |      |         |      |     |     |       |    |    |     |     |     |      |
|------|------|-------|---------|------|---------|------|---------|------|-----|-----|-------|----|----|-----|-----|-----|------|
| YE   | AR   | G/GS  | FG-A    | PCT  | 3-PT    | PCT  | FT-A    | PCT  | REB | AVG | PF-FO | AS | то | BLK | STL | PTS | AVG  |
| Fre  | sh.  | 35/35 | 125-256 | .488 | 59-139  | .424 | 79-103  | .767 | 172 | 4.9 | 65-0  | 39 | 38 | 16  | 31  | 388 | 11.1 |
| Sop  | h.   | 31/31 | 144-337 | .427 | 52-150  | .347 | 95-111  | .856 | 188 | 6.1 | 45-0  | 49 | 50 | 15  | 32  | 435 | 14.0 |
| Jun  | ior  | 3/3   | 9-22    | .409 | 6-12    | .500 | 12-16   | .750 | 18  | 6.0 | 5-0   | 4  | 4  | 1   | 0   | 36  | 12.0 |
| TO   | TALS | 69/69 | 278-615 | .452 | 117-301 | .389 | 186-230 | .809 | 378 | 5.5 | 115-0 | 92 | 92 | 32  | 63  | 859 | 12.4 |





# **GAME-BY-GAME RESULTS**

| 3-0             | Big Ten:                 | 0-0                      | Home:   | 3-0  | Away:  | 0-0  | Neutral:   | 0-0  |
|-----------------|--------------------------|--------------------------|---|--|--|--|--|--|
| Opponent        |                          | Result                   | Attend.   | Top Scorer   |  |  | Top Rebounder  |  |
| N.C. Central    |                          | W, 97-67                 | 535   | Luka Garza, 2  | 26   |  | Luka Garza, 10   |  |
| Southern        |                          | W, 103-76                | 535   | Luka Garza, 4  | 41   |  | Luka Garza, 9  |  |
| Western Illinoi | S                        | W, 99-58                 | 543   | Luka Garza, 3  | 35   |  | Luka Garza, 10   |  |
|                 | N.C. Central<br>Southern | Opponent<br>N.C. Central | OpponentResultN.C. CentralW, 97-67SouthernW, 103-76 | Opponent         Result         Attend.           N.C. Central         W, 97-67         535           Southern         W, 103-76         535 | OpponentResultAttend.Top ScorerN.C. CentralW, 97-67535Luka Garza, 2SouthernW, 103-76535Luka Garza, 2 | OpponentResultAttend.Top ScorerN.C. CentralW, 97-67535Luka Garza, 26SouthernW, 103-76535Luka Garza, 41 | OpponentResultAttend.Top ScorerN.C. CentralW, 97-67535Luka Garza, 26SouthernW, 103-76535Luka Garza, 41 | OpponentResultAttend.Top ScorerTop RebounderN.C. CentralW, 97-67535Luka Garza, 26Luka Garza, 10SouthernW, 103-76535Luka Garza, 41Luka Garza, 9 |

<sup>^ -</sup> ACC/Big Ten Challenge

<sup>% -</sup> Big Ten Tournament -- Chicago

| Attendance Summary | Games | Totals | Average |
|--------------------|-------|--------|---------|
| Home               | 3     | 1,613  | 537     |
| Away               | 0     | 0      | 0       |
| Neutral            | 0     | 0      | 0       |
| Totals             | 3     | 1,613  | 537     |



<sup>+ -</sup> Iowa Corn Cy-Hawk Series

<sup># -</sup> Sioux Falls, South Dakota

<sup>\* -</sup> Big Ten Conference Game



# GAME-BY-GAME STATISTICS

| Team             | Score | FG-A  | PCT  | 3-PT. FG | PCT  | FT-FTA | PCT  | REB | PF | AST | то | BLK | STL      |
|------------------|-------|-------|------|----------|------|--------|------|-----|----|-----|----|-----|----------|
| at Iowa          | 97    | 32-66 | .485 | 10-30    | .333 | 23-29  | .793 | 44  | 16 | 20  | 9  | 7   | 9        |
| N.C. Central     | 67    | 24-57 | .421 | 6-19     | .316 | 13-17  | .765 | 28  | 24 | 13  | 15 | 2   | 4        |
| at Iowa          | 103   | 34-61 | .557 | 12-24    | .500 | 23-31  | .742 | 36  | 17 | 28  | 10 | 6   | 4        |
| Southern         | 76    | 27-70 | .386 | 7-21     | .333 | 15-19  | .789 | 42  | 28 | 12  | 16 | 2   | <u>5</u> |
| at Iowa          | 99    | 33-70 | .471 | 8-23     | .348 | 25-33  | .758 | 57  | 17 | 25  | 11 | 7   | 4        |
| Western Illinois | 58    | 24-80 | .300 | 6-31     | .194 | 4-10   | .400 | 44  | 23 | 17  | 14 | 5   | 6        |







# SEASON & CAREER BESTS/THE LAST TIME...

# **Season Bests**

| Player            | Points          | 3-Pointers                   | Rebounds       | Assists        | Blocks         | Steals         |
|-------------------|-----------------|------------------------------|----------------|----------------|----------------|----------------|
| Austin Ash        | 2, W. Illinois  |                              | 1, twice       | 1, twice       |                |                |
| Michael Baer      |                 |                              |                |                |                |                |
| Jordan Bohannon   | 6, NC Central   | 2, NC Central                | 6, W. Illinois | 7, Southern    |                |                |
| CJ Fredrick       | 10, NC Central  | <ol><li>NC Central</li></ol> | 2, Southern    | 6, Southern    |                |                |
| Luka Garza        | 41, Southern    | 3, Southern                  | 10, twice      | 1, twice       | 3, twice       | 2, NC Central  |
| Nicolas Hobbs     |                 |                              |                |                |                |                |
| Connor McCaffery  | 7, Southern     | 1, twice                     | 6, twice       | 6, W. Illinois | 1, Southern    | 1, twice       |
| Patrick McCaffery | 16, NC Central  | 1, twice                     | 6, W. Illinois | 3, W. Illinois | 1, NC Central  | 2, Southern    |
| Keegan Murray     | 12, NC Central  | 2, NC Central                | 7, NC Central  | 1, three times | 2, Southern    | 3, twice       |
| Kris Murray       | 2, NC Central   |                              | 2, twice       |                | 1, NC Central  |                |
| Jack Nunge        | 18, W. Illinois | 2, W. Illinois               | 5, W. Illinois |                | 1, W. Illinois | 1, W. Illinois |
| Josh Ogundele     | 2, W. Illinois  |                              | 2, twice       |                |                |                |
| Tony Perkins      | 4, NC Central   |                              | 2, Southern    | 2, NC Central  |                | 1, NC Central  |
| Joe Toussaint     | 6, W. Illinois  | 1, twice                     | 2, NC Central  | 4, Southern    | 1, W. Illinois | 3, NC Central  |
| Ahron Ulis        | 6, Southern     |                              | 2, NC Central  | 2, W. Illinois |                |                |
| Joe Wieskamp      | 16, Southern    | 4, Southern                  | 7, Southern    | 3, Southern    | 1, NC Central  |                |

# **Career Bests**

| Player            | Points               | 3-Pointers           | Rebounds              | Assists              | Blocks              | <u>Steals</u>       |
|-------------------|----------------------|----------------------|-----------------------|----------------------|---------------------|---------------------|
| Austin Ash        | 9, Savannah St., '18 | 3, Savannah St., '18 | 2, twice              | 2, Savannah St., '18 |                     | 2, Indiana          |
| Michael Baer      | 3, twice             | 1, Savannah St., '18 | 3, Kennesaw St, '19   |                      |                     |                     |
| Jordan Bohannon   | 30, UAB, '17         | 8, Maryland, '17     | 6, four times         | 13, TCU, '17         | 1, Nebraska '17     | 6, Pitt, '18        |
| CJ Fredrick       | 21, three times      | 5, Cal Poly, '19     | 5, Oral Roberts, '19  | 6, Southern, '20     | 1, five times       | 2, four times       |
| Luka Garza        | 44, Michigan, '19    | 4, Illinois, '20     | 18, twice             | 4, Ohio State        | 5, twice            | 4, Purdue, '20      |
| Nicolas Hobbs     | 5, Savannah St., '18 | 1, Savannah St., '18 | 1, twice              | 2, Savannah St., '18 |                     |                     |
| Connor McCaffery  | 19, UConn, '18       | 3, twice             | 13, Michigan, '20     | 8, three times       | 1, seven times      | 3, five times       |
| Patrick McCaffery | 16, NC Central, '20  | 1, twice             | 6, W. Illinois, '20   | 3, W. Illinois, '20  | 1, NC Central, '20  | 2, Southern, '20    |
| Keegan Murray     | 12, NC Central, '20  | 2, NC Central, '20   | 7, NC Central, '20    | 1, three times       | 2, Southern, '20    | 3, twice            |
| Kris Murray       | 2, NC Central, '20   |                      | 2, twice              |                      | 1, NC Central, '20  |                     |
| Jack Nunge        | 18, twice            | 3, Grambling St, '17 | 10, Oral Roberts, '19 | 4, twice             | 4, Southern, '17    | 4, Chicago St, '17  |
| Josh Ogundele     | 1, W. Illinois, '20  |                      | 2, twice              |                      |                     |                     |
| Tony Perkins      | 4, NC Central, '20   |                      | 2, Southern, '20      | 2, NC Central, '20   |                     | 1, NC Central, '20  |
| Joe Toussaint     | 18, Penn State, '20  | 2, three times       | 8, Cal Poly, '19      | 8, Penn State, '20   | 1, W. Illinois, '20 | 5, Kennesaw St, '19 |
| Ahron Ulis        | 6, Southern, '20     |                      | 2, NC Central, '20    | 1, twice             |                     |                     |
| Joe Wieskamp      | 30, Nebraska, '20    | 6, Illinois, '18     | 11, twice             | 4, three times       | 2, three times      | 5, Michigan, '19    |

# The Last Time a Player . . .

## Had 30 or more points

Iowa -- 45, Luka Garza vs. Western Illinois, 12/3/20 Opponent -- 31, Anthony Cowan, Maryland, 1/30/20

## Made at least 90% of his FGA (10 att.)

Iowa -- .933 (14-15), Luka Garza vs. Southern, 11/27/20 Opponent -- .900 (9-10), Mike Watkins, Penn State, 2/3/18

# Made 100% of his FTA (10 att.)

Iowa -- 1.000 (10-10), Jordan Bohannon vs. Nebraska 1/6/19 Opponent -- 1.000 (12-12), Bonzie Colson, Notre Dame, 11/29/16

### Had 15 or more rebounds

Iowa -- 18, Luka Garza vs. Penn State, 2/29/20 Opponent --17, Jordan Murphy, Minnesota 1/30/18

### Had 10 or more assists

Iowa -- 10, Jordan Bohannon vs. Minnesota, 12/9/19 Opponent -- 10, Cam Mack, Nebraska, 1/7/20

# Had 5 or more blocks

Iowa -- 5, Luka Garza vs. Cincinnati, 12/21/19 Opponent -- 5, Jalen Smith, Maryland, 1/30/20

# Had 5 or more steals

Iowa -- 5, Joe Toussaint vs. Kennesaw State, 12/29/19 Opponent -- 5, Chris McNeal, Cincinnati, 12/21/19

# The Last Time a Team . . .

## Scored 100 or more points

Iowa -- 103 vs. Southern, 11/27/20 Opponent -- 104 by Purdue, 2/5/20

# Scored 40 or fewer points

Iowa -- 40 at Wisconsin, 3/3/10 Opponent -- 39 by UNC Wilmington, 11/8/13

### Won an overtime game

Iowa -- 76-70 (OT) at Indiana, 2/22/19 Opponent -- 83-77 (OT) by Tennessee, 3/24/19

# Made at least 60% of its FGA (20 att.)

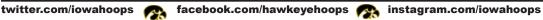
Iowa -- .600 (39-65) vs. Kennesaw State, 12/29/19 Opponent -- .631 (41-65) by Purdue, 2/5/20

# Made at least 50% of its 3-pt. FGA (8 att.)

lowa -- .500 (12-24) vs. Southern, 11/27/20 Opponent -- .524 (11-21) by Indiana, 2/13/20

# Made at least 90% of its FTA (10 att.)

Iowa -- 1.000 (15-15) at Illinois, 3/8/20 Opponent -- .947 (18-19) by San Diego State, 11/29/19







# **SEASON HIGHS & LOWS/SPECIALITY STATS**

| CATEGORY         |      |      | IOWA                          |      | OPPONENTS                     | GAME-BY-GAME          |
|------------------|------|------|-------------------------------|------|-------------------------------|-----------------------|
| <u>Points</u>    | High | 103  | Southern                      | 76   | Southern                      | Pt                    |
|                  | Low  | 97   | N.C. Central                  | 58   | Western Illinois              |                       |
| FG Made          | High | 34   | Southern                      | 33   | Western Illinois              | Date Opponent         |
|                  | Low  | 32   | N.C. Central                  | 24   | N.C. Central                  | 11/25 N.C. Central    |
| FG Att.          | High | 70   | Western Illinois              | 70   | Southern/Western Illinois     | 11/27 Southern        |
|                  | Low  | 62   | Southern                      | 57   | N.C. Central                  | 12/3 Western Illinois |
| FG%              | High | .557 | Southern                      | .421 | N.C. Central                  | AVG.                  |
|                  | Low  | .471 | Western Illinois              | .300 | Western Illinois              |                       |
| 3-FG Made        | High | 12   | Southern                      | 7    | Southern                      |                       |
|                  | Low  | 8    | Western Illinois              | 6    | N.C. Central/Western Illinois |                       |
| 3-FG Att.        | High | 30   | N.C. Central                  | 31   | Western Illinois              |                       |
|                  | Low  | 23   | Western Illinois              | 19   | N.C. Central                  |                       |
| 3-FG%            | High | .500 | Southern                      | .333 | Southern                      |                       |
|                  | Low  | .333 | N.C. Central                  | .194 | Western Illinois              |                       |
| <u>FTM</u>       | High | 25   | Western Illinois              | 15   | Southern                      |                       |
|                  | Low  | 23   | N.C. Central/Southern         | 4    | Western Illinois              |                       |
| <u>FTA</u>       | High | 33   | Western Illinois              | 19   | Southern                      |                       |
|                  | Low  | 29   | N.C. Central                  | 10   | Western Illinois              |                       |
| FT% (min. 10)    | High | .793 | N.C. Central                  | .789 | Southern                      |                       |
|                  | Low  | .742 | Southern                      | .400 | Western Illinois              |                       |
| Off. Reb.        | High | 20   | N.C. Central                  | 19   | Southern                      |                       |
|                  | Low  | 9    | Southern                      | 11   | N.C. Central                  |                       |
| Def. Reb.        | High | 44   | Western Illinois              | 27   | Western Illinois              |                       |
|                  | Low  | 24   | N.C. Central                  | 17   | N.C. Central                  |                       |
| Total Reb.       | High | 57   | Western Illinois              | 44   | Western Illinois              |                       |
|                  | Low  | 36   | Southern                      | 28   | N.C. Central                  |                       |
| <u>Assists</u>   | High | 28   | Southern                      | 17   | Western Illinois              |                       |
|                  | Low  | 20   | N.C. Central                  | 12   | Southern                      |                       |
| <u>Steals</u>    | High | 9    | N.C. Central                  | 6    | Western Illinois              |                       |
|                  | Low  | 4    | Southern/Western Illinois     | 4    | N.C. Central                  |                       |
| <u>Blocks</u>    | High | 7    | N.C. Central/Western Illinois | 5    | Western Illinois              |                       |
|                  | Low  | 6    | Southern                      | 2    | N.C. Central/Southern         |                       |
| <u>Turnovers</u> | High | 11   | Western Illinois              | 16   | Southern                      |                       |
|                  | Low  | 9    | N.C. Central                  | 14   | Western Illinois              |                       |
| <u>Fouls</u>     | High | 17   | Southern/Western Illinois     | 28   | Southern                      |                       |
|                  | Low  | 16   | N.C. Central                  | 23   | Western Illinois              |                       |

| Date         Opponent           11/25         N.C. Central         22         38         27         43           11/27         Southern         28         38         6         27           12/3         Western Illinois         19         46         16         45 | <u>GAI</u>  | <u>NE-BY-GAN</u> | ИЕ SP    | ECIA    | LTY S  | <u>TATS</u> |
|--|-------------|------------------|----------|---------|--------|-------------|
| Date         Opponent           11/25         N.C. Central         22         38         27         43           11/27         Southern         28         38         6         27           12/3         Western Illinois         19         46         16         45 |             |                  | Pts. Off | Pts. in | 2nd    | Bench       |
| 11/25     N.C. Central     22     38     27     43       11/27     Southern     28     38     6     27       12/3     Western Illinois     19     46     16     45   |             |                  | TO's     | Paint   | Chance | Points      |
| 11/27 Southern         28         38         6         27           12/3 Western Illinois         19         46         16         45  | <u>Date</u> | <u>Opponent</u>  |          |         |        |             |
| 12/3 Western Illinois 19 46 16 45  | 11/25       | N.C. Central     | 22       | 38      | 27     | 43          |
|  | 11/27       | Southern         | 28       | 38      | 6      | 27          |
| AVG. 23.0 40.6 16.3 38.3   | 12/3        | Western Illinois | 19       | 46      | 16     | <u>45</u>   |
|  | AVG.        |                  | 23.0     | 40.6    | 16.3   | 38.3        |
|  |             |                  |          |         |        |             |
|  |             |                  |          |         |        |             |
|  |             |                  |          |         |        |             |
|  |             |                  |          |         |        |             |
|  |             |                  |          |         |        |             |
|  |             |                  |          |         |        |             |
|  |             |                  |          |         |        |             |
|  |             |                  |          |         |        |             |
|  |             |                  |          |         |        |             |
|  |             |                  |          |         |        |             |
|  |             |                  |          |         |        |             |
|  |             |                  |          |         |        |             |
|  |             |                  |          |         |        |             |
|  |             |                  |          |         |        |             |
|  |             |                  |          |         |        |             |
|  |             |                  |          |         |        |             |
|  |             |                  |          |         |        |             |
|  |             |                  |          |         |        |             |
|  |             |                  |          |         |        |             |
|  |             |                  |          |         |        |             |
|  |             |                  |          |         |        |             |
|  |             |                  |          |         |        |             |
|  |             |                  |          |         |        |             |
|  |             |                  |          |         |        |             |
|  |             |                  |          |         |        |             |
|  |             |                  |          |         |        |             |
|  |             |                  |          |         |        |             |
|  |             |                  |          |         |        |             |
|  |             |                  |          |         |        |             |
|  |             |                  |          |         |        |             |
|  |             |                  |          |         |        |             |
|  |             |                  |          |         |        |             |
|  |             |                  |          |         |        |             |
|  |             |                  |          |         |        |             |

# **IOWA AND OPPONENT INDIVIDUAL HIGH PERFORMANCES**

| CATEGORY                               |              | IOWA   |             | OPPONENTS                                |
|--|--------------|--|-------------|--|
| <u>Points</u>                          | 41           | Luka Garza vs. Southern                      | 15          | C.J. Keyser (N.C. Central)               |
| Field Goals Made                       | 14 (14-15)   | Luka Garza vs. Southern                      | 6           | Keyser (N.C. Central) / Pearsen (WIU)    |
| Field Goals Attempted                  | 21 (13-21)   | Luka Garza vs. Western Illinois              | 15 (6-15)   | C.J. Keyser (N.C. Central)               |
| Field Goal Percentage (min. 5 made)    | .933 (14-15) | Luka Garza vs. Southern                      | .500 (5-10) | Nicolas Fennell (N.C. Central)           |
| 3-Point Field Goals Made               | 4 (4-6)      | Joe Wieskamp vs. Southern                    | 3           | Moultrie (N.C. Central) / Lee (Southern) |
| 3-Point Field Goals Attempted          | 7 (2-7)      | Jordan Bohannan vs. N.C. Central             | 6           | Moultrie (N.C. Central) / Carius (WIU)   |
| 3-Point Field Goals Pct. (min. 5 made) |              |  |             |  |
| Free Throws Made                       | 10 (10-12)   | Luka Garza vs. Southern                      | 5 (5-6)     | Jordan Perkins (N.C. Central)            |
| Free Throws Attempted                  | 12 (10-12)   | Luka Garza vs. Southern                      | 6 5-6)      | Jordan Perkins (N.C. Central)            |
| Free Throw Pct. (min. 7 made)          | .833 (10-12) | Luka Garza vs. Southern                      |             |  |
| Offensive Rebounds                     | 7            | Luka Garza vs. N.C. Central                  | 3           | Four players                             |
| Defensive Rebounds                     | 8            | Luka Garza vs. Southern                      | 7           | Rod Johnson (Western Illinois)           |
| <u>Total Rebounds</u>                  | 10           | Luka Garza vs. N.C. Central/Western Illinois | 10          | Rod Johnson (Western Illinois)           |
| <u>Assists</u>                         | 7            | Jordan Bohannon vs. Southern                 | 5           | Saddler (Southern) / Watson (WIU)        |
| <u>Steals</u>                          | 3            | Toussaint vs. NCCU/Murray vs. Southern       | 3           | Will Carius (Western Illinois)           |
| <u>Blocks</u>                          | 3            | Luka Garza vs. N.C. Central/Southern         | 3           | Will Carius (Western Illinois)           |
| Turnovers                              | 3            | Joe Toussaint vs. N.C. Central               | 5           | Jordan Perkins (N.C. Central)            |







# 2020-21 IOWA RECORD WHEN...

| When playing at home:<br>When playing on the road:<br>When playing on a neutral court:  | 0-0 Wh   | en leading at the h<br>en trailing at the h<br>en tied at the half: | alf: 0-0   | When wearing When wearing When wearing When wearing   | Black:<br>Gold:  | 3-0<br>0-0<br>0-0<br>0-0             |
|---|--|---|--|---|--|--------------------------------------|
| When lowa scores 100 points or more When lowa scores 90-99 points: When lowa scores 80-89 points: When lowa scores 70-79 points: When lowa scores under 70 points:  | :  | 1-0<br>2-0<br>0-0<br>0-0<br>0-0                                     | Iowa field goal p<br>Iowa 3-point per<br>Iowa 3-point per<br>Iowa free throw   | ercentage at home:<br>ercentage on road:<br>rcentage at home:<br>rcentage on road:<br>percentage at home:<br>percentage on road:  | 99-197<br>0-0<br>30-77<br>0-0<br>71-93<br>0-0                                  | .503<br>.000<br>.390<br>.000<br>.763 |
| When opponent scores 100 points or When opponent scores 90-99 points: When opponent scores 80-89 points: When opponent scores 70-79 points: When opponent scores 60-69 points: When opponent scores fewer than 60   |  | 0-0<br>0-0<br>0-0<br>1-0<br>1-0                                     | On Sunday:<br>On Monday:<br>On Tuesday:<br>On Wednesday:<br>On Thursday:   | 0-0<br>0-0<br>0-0<br>1-0<br>1-0   |  | .000                                 |
| When Iowa shoots at least 50% from the When Iowa shoots less than 50% from When opponent shoots at least 50% from When opponent shoots less than 50% When Iowa has higher FG% than opponent has higher FG%: When FG% is equal:  | the field:<br>rom the field:<br>from the field:                          | 1-0<br>2-0<br>0-0<br>3-0<br>3-0<br>0-0                              | On Friday: On Saturday: On BTN: On CBS: On ESPN: On ESPN2: On ESPNU: On BTN Plus: On FSS                                 | 1-0<br>0-0<br>3-0<br>0-0<br>0-0<br>0-0<br>0-0<br>0-0  |  |                                      |
| When lowa outrebounds opponent:<br>When opponent has more rebounds:<br>When rebounds are equal:   |  | 2-0<br>1-0<br>0-0   | On CBS SN:<br>On NBC SN:<br>truTV:   | 0-0<br>0-0<br>0-0   |  |                                      |
| When lowa shoots at least 80% from the When lowalshoots less than 80% from When opponent shoots at least 80% from When opponent shoots less than 80% When lowalshoots more free throws the When opponent shoots more free throws attempts are equalshed when lowal has higher FT% than opposition opponent has higher FT%: When FT% is equal: | n the line:<br>rom the line:<br>from the line:<br>han opponent:<br>ows:  | 0-0<br>3-0<br>0-0<br>3-0<br>3-0<br>0-0<br>0-0<br>2-0<br>1-0<br>0-0  | Fewest Points, F<br>Most Points Allo<br>Fewest Points, Sec<br>Fewest Points, S<br>Most Points Allo<br>Fewest Points Allo | t Half: 58 vs. Southern irst Half: 44 vs. N.C. Ceiwed, First Half: 35 vs. Sowed, First Half: 26 vs. Vond Half: 53 vs. N.C. Ceecond Half: 45 vs. Soutwed, Second Half: 41 vlowed, Second Half: 32 Advantage: 23 vs. Soutl Deficit: | Southern<br>Vestern Illino<br>entral<br>:hern<br>vs. Southern<br>2 vs. Western |                                      |
| When Iowa shoots at least 50% from 3 When Iowa shoots less than 50% from When opponent shoots at least 50% from When opponent shoots less than 50% When Iowa has a higher 3-point FG% to When opponent has a higher 3-point I When 3-point FG% is equal:  | n 3-point range:<br>rom 3-point ran<br>from 3-point ra<br>than opponent: |   | 1-0<br>2-0<br>0-0<br>3-0<br>3-0<br>0-0   |   |  |                                      |
| When lowa has more assists than opp<br>When opponent has more assists:<br>When assists are equal:   | onent:   |   | 3-0<br>0-0<br>0-0  |   |  |                                      |
| When lowa has fewer turnovers than when opponent has fewer turnovers: When turnovers are equal: When lowa has more steals than oppowhen opponent has more steals: When steals are equal:  |  |   | 3-0<br>0-0<br>0-0<br>1-0<br>2-0<br>0-0   |   |  |                                      |







# UNDER McCAFFERY... IOWA RECORD WHEN...

| When playing on the road: 37-69 W  | hen leading at the I<br>hen trailing at the h<br>hen tied at the half | nalf: 28-101  | When wearing<br>When wearing<br>When wearing<br>When wearing               | Black: 49<br>Gold: 20   | 5-42<br>9-88<br>0-10<br>3-2          |
|--|---|---|--|---|--------------------------------------|
| When Iowa scores 100 points or more:<br>When Iowa scores 90-99 points:<br>When Iowa scores 80-89 points:<br>When Iowa scores 70-79 points:<br>When Iowa scores under 70 points:  | 10-0<br>36-7<br>56-15<br>65-43<br>30-78                               | Iowa field goal perd<br>Iowa field goal perd<br>Iowa 3-point perce<br>Iowa 3-point perce<br>Iowa free throw per<br>Iowa free throw per  | centage on road:<br>ntage at home:<br>ntage on road:<br>ercentage at home: | 4047-9360   | .462<br>.432<br>.363<br>.340<br>.719 |
| When opponent scores 100 points or more: When opponent scores 90-99 points: When opponent scores 80-89 points: When opponent scores 70-79 points: When opponent scores 60-69 points: When opponent scores fewer than 60 points:  | 0-6<br>3-23<br>11-39<br>50-48<br>67-25<br>66-2                        | On Sunday: On Monday: On Tuesday: On Wednesday: On Thursday: On Friday:   | 36-24<br>12-6<br>27-23<br>20-21<br>29-31<br>27-13                          |   |                                      |
| When Iowa shoots at least 50% from the field: When Iowa shoots less than 50% from the field: When opponent shoots at least 50% from the field: When opponent shoots less than 50% from the field: When Iowa has higher FG% than opponent: When opponent has higher FG%: When FG% is equal:   | 66-16<br>131-127<br>6-60<br>1: 49-83<br>48-25<br>24-115<br>2-2        | On Saturday: On BTN: On CBS: On ESPN: On ESPN2: On ESPNU: On FS1  | 42-24<br>84-74<br>2-3<br>12-17<br>17-17<br>17-9<br>11-7                    |   |                                      |
| When lowa outrebounds opponent:<br>When opponent has more rebounds:<br>When rebounds are equal:  | 143-56<br>47-78<br>7-9  | On Mediacom:<br>On CBS SN:<br>ON NBC SN:<br>truTV:  | 12-0<br>1-3<br>2-1<br>1-0  |   |                                      |
| When lowa shoots at least 80% from the line: When lowa shoots less than 80% from the line: When opponent shoots at least 80% from the line: When opponent shoots less than 80% from the line: When lowa shoots more free throws than opponent When opponent shoots more free throws: When free throws attempts are equal: When lowa has higher FT% than opponent: When opponent has higher FT%: When FT% is equal: |   | Fewest Points, First<br>Most Points Allowed<br>Fewest Points Allow<br>Most Points, Secon<br>Fewest Points, Secon<br>Most Points Allowed | wed, Second Half: 1<br>dvantage: 37 vs. Ark                                | a, '13 rdue, '20 . UNC Wilmingtor sota, '18 thern Iowa, '14 at Oregon, '12 6 vs. UNI, '10 ansas-Pine Bluff, |                                      |
| When Iowa shoots at least 50% from 3-point range: When Iowa shoots less than 50% from 3-point range When opponent shoots at least 50% from 3-point rawhen opponent shoots less than 50% from 3-point When Iowa has a higher 3-point FG% than opponent When opponent has a higher 3-point FG%: When 3-point FG% is equal:   | e: 168<br>nge:<br>range: 199<br>t: 14                                 | 28-10<br>3-134<br>3-26<br>5-117<br>45-44<br>7-101<br>0-1  |  |   |                                      |
| When lowa has more assists than opponent:<br>When opponent has more assists:<br>When assists are equal:  |   | 46-36<br>44-95<br>7-11  |  |   |                                      |
| When lowa has fewer turnovers than opponent: When opponent has fewer turnovers: When turnovers are equal: When lowa has more steals than opponent: When opponent has more steals: When steals are equal:   | :<br>:<br>1:  | 25-49<br>58-81<br>15-13<br>18-44<br>51-85<br>18-13  |  |   |                                      |







# IOWA SUPERLATIVES UNDER McCAFFERY

# **TEAM**

## **Most Points Scored**

- 116 -- Savannah State (11/13/16)
- 111 -- SIU Edwardsville (11/26/10)
- 110 -- Savannah State (12/22/18)
- 109 -- Md. Eastern Shore (11/14/13)
   105 -- Alabama State (11/21/18)
- 105 Central Arkansas (12/19/11)

## **Fewest Points Allowed**

- 1. 36 -- Howard (11/15/12)
- 39 -- UNC Wilmington (11/8/13) 39 -- Northern Iowa (12/7/10)
- 40 -- Louisiana Monroe (11/16/10)
- 41 -- Abilene Christian (11/17/13)

#### Field Goals Made

- 42 -- Savannah State (11/13/16)
- 42 -- Central Arkansas (12/19/11) 3. 40 -- Coppin State (11/15/15)
- 39 -- Savannah State (12/22/18)
- 39 -- Kennesaw State (12/29/19)

### **Field Goals Attempted**

- 1. 87 -- Savannah State (11/13/16)

- 79 -- Oregon (3/18/12) 77 -- Nebraska (1/7/20) 77 -- Nebraska (1/5/17)
- 76 -- Central Arkansas (12/19/11)
  - 76 -- South Dakota (12/4/12)

# Field Goal Percentage (20 Made) 1. .680 -- Illinois (1/20/19) 2. .643 -- Maryland (2/8/15) 3. .630 -- Indiana (1/29/12)

- .627 -- Michigan (2/5/15)
- 5. .623 -- Abilene Christian (11/17/13)
- .617 -- Arkansas-Pine Bluff (12/22/13)

# 3-Point Field Goals Made

- 19 -- Savannah State (12/22/18)\*
  18 -- Savannah State (11/13/16)
  16 -- Maryland (2/25/17)

- 16 -- TCU (3/19/17)
- 15 -- Illinois (1/20/19)
- 6. 14 -- Omaha (12/3/16) 13 -- Southern (12/10/17)
- 13 -- Northern Illinois (11/17/11)

# 3-Point Field Goals Attempted

- 43 -- Savannah State (11/13/16) \*
- 42 -- Savannah State (12/22/18)
- 3. 36 -- lowa State (12/7/17) 4. 35 -- Notre Dame (11/29/16) 5. 34 -- Syracuse (12/3/19)
- 34 -- Omaha (12/3/16)

## 3-Point FG Percentage (10 Made)

- .714 (15-21) Illinois (1/20/19)
- 2. .619 (13-21) Northern Illinois (11/17/11)

- .615 (16-26) Maryland (2/25/17) .611 (11-18) Rutgers (1/31/17) .588 (10-17) Arkansas-Pine Bluff (12/22/13) .588 (10-17) Michigan (2/1/14)

# Free Throws Made

- 1. 39 -- Indiana (2/21/17) 2. 38 -- Omaha (11/10/13)
- 34 -- Green Bay (11/11/18)
- 34 -- Illinois (2/28/18) 33 -- Illinois (1/11/18)
- 6. 32 -- Md. Eastern Shore (11/14/13)

# **Free Throws Attempted**

- 1. 49 -- Omaha (11/10/13) 2. 47 -- Indiana (2/21/17)
- 45 -- Green Bay (11/11/18)
- 43 -- UM Eastern Shore (11/14/13)
- 43 -- Michigan State (1/28/14)
- 41 -- Illinois (2/28/18)

# Free Throw Percentage (10 Made)

- 1. 1.000 (15-15) Illinois (3/8/20)

- 1.000 (15-15) Virginia (3/27/13) 1.000 (13-13) Purdue (12/28/16) .929 (26-28) North Florida (12/22/14)
- .926 (25-27) Penn State (2/28/15)
- .923 (12-13) Iowa State (12/12/14)
- .917 (11-12) Michigan St (3/15/13)

### **Most Rebounds**

- 1. 57 -- Western Illinois (12/3/20)
  - 57 -- Md. Eastern Shore (11/14/13)
- 56 -- UNC Wilmington (11/8/13)
- 56 Brown (12/3/11)
- 56 -- SC State (12/19/12)
- 54 -- Fairleigh Dickinson (12/9/13)
  - 54 -- Coppin State (12/22/12)

#### Most Assists

- 1. 34 -- Northern Illinois (12/29/17)
- 2. 33 -- Savannah State (11/13/16)
- 32 -- Central Arkansas (12/19/11)
- 31 -- Coppin State (11/15/15)
- 30 -- Savannah State (12/22/18) 29 -- Illinois (1/20/19) 27 -- Kennesaw State (12/29/19)
  - 27 -- Southern (11/27/20)

# Most Steals

- 1. 19 SIU Edwardsville (11/26/10)
- 2. 16 -- UMBC (12/6/14)
- 15 -- Rutgers (1/31/17)
- 4. 14 -- Kennesaw State (12/29/19)
  - 14 -- Maryland (1/19/17) 14 -- Marquette (11/19/15)

  - 14 -- Penn (11/22/13)
  - 14 Idaho St (12/4/10)
  - 14 Chicago St (11/11/11)
- 13 -- Rutgers (2/19/15) 13 -- IPFW (11/26/11)
  - 13 -- UT-Pan American (11/9/12)

# **Most Blocked Shots**

- 1. 14 -- Drake (12/19/15) \* 2. 13 -- Illinois (3/5/13) 3. 12 -- UNC Wilmington (11/8/13)
  - 12 -- Northern Illinois (11/26/14)
- 11 -- Michigan State (12/29/15)
- 6. 10 -- Penn State (2/15/14)
  - 10 -- UT-Pan American (11/9/12)

# **Fewest Turnovers**

- 1. 3 -- Temple (3/18/16) 3 -- Drake (12/19/15) 3. 4 -- Michigan (1/17/16)
- 4 -- Northwestern (2/15/15)
- 5 -- Stetson (12/5/16) 5 -- Davidson (3/20/15)
- 5 -- Abilene Christian (11/17/13)
- 5 -- Drake (12/7/13)
- 5 -- UTEP (11/29/13) 5 -- Purdue (3/2/14)
- 5 Boise St (12/22/11)
- \* -- denotes school record

# **INDIVIDUAL**

# **Most Points:**

- 1. 44 -- Luka Garza at Michigan (12/6/19)
- 42 -- Peter Jok vs. Memphis (11/26/16)
- 3. 41 -- Luka Garza vs. Southern (11/27/20)
- 38 -- Luka Garza at Indiana (2/13/20) 35 -- Luka Garza vs. Western Illinois (12/3/20)
- 35 -- Peter Jok vs. Indiana (2/21/17) 34 -- Luka Garza vs. Penn State (1/4/20)
  - 34 -- Peter Jok vs. Nebraska (1/5/17)

- 17 -- Luka Garza at Michigan (12/6/19) 14 -- Luka Garza vs. Southern (11/27/20) 14 -- Luka Garza at Indiana (2/13/20)

- 14 -- Luka Garza at Indiana (2/13/20)

  13 -- Luka Garza vs. Western Illinois (12/3/20)

  13 -- Luka Garza vs. Penn State (1/4/20)

  12 -- Luka Garza at Illinois (3/8/20)

  12 -- Luka Garza vs. North Florida (11/21/19)

  12 -- Luka Garza vs. Oral Roberts (11/15/19)

  12 -- Isaiah Moss at Minnesota (2/21/18)

  12 -- Jarrod Uthoff vs. Iowa State (12/10/15)

  12 -- Matt Gatens vs Wisconsin (2/23/12)

  12 -- Peter Jok vs. Nebraska (1/5/17)

- Field Goals Attempted
  1. 32 -- Luka Garza at Michigan (12/6/19)
  2. 28 -- Luka Garza vs. Penn State (2/29/20)
  3. 24 -- Devyn Marble vs. Wisconsin (1/5/14)
  24 -- Peter Jok vs. Nebraska (1/5/17)
  5. 23 -- Joe Wieskamp at Nebraska (1/7/20)
  23 -- Devyn Marble vs. Xavier (11/28/13)
  23 -- Devyn Marble vs. Villanova (11/30/13)

- 3-Point FG Made

  1. 8 -- Peter Jok vs. Memphis (11/26/16)
  8 -- Jordan Bohannon vs. Maryland (2/25/17)
  3. 7 -- Jordan Bohannon vs. N'western (2/25/18)
  7 -- Jordan Bohannon vs Notre Dame (11/29/16)
  7 -- Jordan Bohannon vs TCU (3/19/17)
  7 -- Devyn Marble vs Oregon (3/18/12)
  7 -- Matt Gatens vs Wisconsin (2/23/12)
  7 -- Matt Gatens vs Indiana (2/19/12)

- 3-Point Field Goals Attempted
- 15 Jordan Bohannon at Notre Dame (12/3/16) 14 Jordan Bohannon at Syracuse (12/3/19) 14 Jordan Bohannon vs. Savannah St. (12/22/18) 14 Jordan Bohannon vs. N'western (2/25/18) 12 Jordan Bohannon at Illinois (1/11/18)

- 12 -- Jordan Bohannon vs. Omaha (12/3/16)
- Free Throws Made
- 22 -- Peter Jok vs. Indiana (2/21/17) \*
  14 -- Roy Devyn Marble vs. UNI (12/15/12)
  14 -- Aaron White vs. Texas (11/20/14)
  13 -- Tyler Cook vs. UAB (11/22/17)
  13 -- Aaron White vs. Wisconsin (1/19/13)

- Most Rebounds:
- ost Rebounds:

  18 -- Luka Garza vs. Wisconsin (1/27/20)

  18 -- Luka Garza at Nebraska (1/7/20)

  18 -- Adam Woodbury vs. Wisconsin (2/24/16)

  17 -- Aaron White vs. Iowa State (12/13/13)

  16 -- Luka Garza vs. Wisconsin (1/23/18)

  16 -- Gabriel Olaseni at Purude (1/24/15)

- **Most Assists**

- ost Assists

  13 -- Jordan Bohannon vs. TCU (3/19/17)

  12 -- Mike Gesell vs. Minnesota (2/14/16)

  12 -- Mike Gesell vs. Coppin State (11/15/15)

  11 -- Jordan Bohannon vs. Wisconsin (1/23/18)

  11 -- Jordan Bohannon vs. South Dakota (3/15/17)

  11 -- Mike Gesell vs. Michigan (3/5/16)

  11 -- Devyn Marble vs. Wisconsin (2/22/14)

  11 -- Bryce Cartwright vs. Dayton (3/13/12)

  10 -- Jordan Bohannon vs. Minnesota (12/9/19)

  10 -- Jordan Bohannon vs. Minnesota (1/30/18)
- 10 -- Jordan Bohannon vs. Milliesota (1/5/16) 10 -- Jordan Bohannon vs. Ohio State (1/4/18) 10 -- Jordan Bohannon vs. Indiana (3/9/17) 10 -- Mike Gesell vs. Nebraska (1/5/16) 10 -- Mike Gesell vs. Tenn. Tech (12/22/15)

- ost Steals
  7 -- Eric May vs. SIUE (11/26/10)
  6 -- Jordan Bohannon vs. Pitt (11/27/18)
  6 -- Roy Devyn Marble vs. Penn (11/22/13)
  6 -- Eric May at Wake Forest (11/30/10)
  5 -- Joe Toussaint vs. Kennesaw St (12/29/19)
  5 -- Nicholas Baer vs. Drake (12/16/17)
  5 -- Isaiah Moss vs. Indiana (3/9/17)
  5 -- Jarryd Cole at Mich St (3/2/11)
  5 -- Matt Gatens vs. Idaho St (12/4/10)
  5 -- Aaron White vs. North Florida (12/22/14)
  5 -- Mike Gesell at Penn State (2/28/15)

- **Most Blocks**
- 7 -- Melsahn Basabe vs. lowa St (12/10/10) 7 -- Gabriel Olaseni vs. Illinois (3/5/13) 6 -- Nicholas Baer at Nebraska (1/5/17) 6 -- Jarrod Uthoff vs. Minnesota (2/14/16)
- 6 -- Jarrod Uthoff vs. Michigan State (12/29/15) 6 -- Nicholas Baer vs. Drake (12/19/15)
- 6 -- Melsahn Basabe vs. Ohio St (1/4/11)

# Game 1 - #5 Iowa 97, N.C. Central 67

# N.C. Central vs Iowa Game Totals – Final Statistics November 25, 2020 at Carver-Hawkeye Arena - Iowa City



| N.C  | C. Centra     | al 67     |       |      |      |       |       |       |      |          |         |        |       |     |     |     |     |     |
|------|---------------|-----------|-------|------|------|-------|-------|-------|------|----------|---------|--------|-------|-----|-----|-----|-----|-----|
| No.  | Player        |           |       | S    | Pts  | FG    | 3FG   | FT    | OR   | DR       | TR      | PF     | Α     | TO  | Blk | StI | Min | +/- |
| 00   | MOULTR        | IE, JAMIR |       | G    | 9    | 3-7   | 3-6   | 0-0   | 1    | 0        | 1       | 1      | 2     | 1   | 1   | 0   | 28  | -26 |
| 05   | PALMER        | , DEVEN   |       | G    | 7    | 3-8   | 0-5   | 1-2   | 1    | 1        | 2       | 4      | - 1   | 1   | 0   | 0   | 20  | -14 |
| 12   | PERKINS       | S, JORDAN |       | G    | 7    | 1-4   | 0-0   | 5-6   | - 1  | 3        | 4       | 3      | 4     | 5   | 0   | 0   | 25  | -18 |
| 24   | FENNEL        | L, NICOLA | 3     | G    | 12   | 5-10  | 0-1   | 2-2   | 2    | 5        | 7       | 3      | - 1   | 5   | 1   | 1   | 38  | -31 |
| 25   | KABEYA        | , NEHEMIE |       | F    | 2    | 1-2   | 0-0   | 0-0   | - 1  | 3        | 4       | 5      | 0     | 0   | 0   | 0   | 8   | 4   |
| 01   | MELVIN,       | MIKE      |       | G    | 3    | 1-1   | 0-0   | 1-3   | 1    | 0        | 1       | 0      | 3     | 2   | 0   | 2   | 15  | -12 |
| 02   | WRIGHT        | JUSTIN    |       | G    | 0    | 0-3   | 0-2   | 0-0   | 0    | 3        | 3       | 2      | - 1   | 0   | 0   | - 1 | 9   | -5  |
| 03   | GRAVES        | , TY      |       | G    | 8    | 2-4   | 2-3   | 2-2   | 0    | 0        | 0       | 0      | - 1   | 0   | 0   | 0   | 20  | -15 |
| 21   | AYETEY,       | KOBBY     |       | F    | 4    | 2-3   | 0-0   | 0-0   | 2    | - 1      | 3       | 5      | 0     | - 1 | 0   | 0   | 14  | -5  |
| 22   | KEYSER        | , C.J.    |       | G    | 15   | 6-15  | 1-2   | 2-2   | 0    | 0        | 0       | 1      | 0     | 0   | 0   | 0   | 23  | -28 |
|      | TEAM          |           |       |      |      |       |       |       | 2    | - 1      | 3       | 0      |       | 0   |     |     |     |     |
|      | TOTALS        |           |       |      | 67   | 24-57 | 6-19  | 13-17 | 11   | 17       | 28      | 24     | 13    | 15  | 2   | 4   | 200 |     |
|      |               |           |       |      |      |       |       |       |      |          |         |        |       |     |     |     |     |     |
| Shoo | ting By Perio | d<br>FG   | FG%   | 3FG  | 25   | G%    | FT    | FT%   |      | dball Re |         |        |       |     |     |     |     |     |
|      | Half          | 12-30     | 40%   | 4-10 |      | 0%    | 1-3   | 33%   |      | FG: 2n   |         | 3      |       |     |     |     |     |     |
|      | l Half        | 12-30     | 44%   | 2-9  |      | 2%    | 12-14 | 86%   | Larg | est lead | d: By 4 | at 1st | -15:0 | 0   |     |     |     |     |
| _    |               |           |       |      |      |       |       |       | Tech | nnical F | ouls: N | one.   |       |     |     |     |     |     |
| Ga   | me            | 24-57     | 42.1% | 6-19 | 31.0 | 5%    | 13-17 | 76.5% |      |          |         |        |       |     |     |     |     |     |

|                    | S   | Pts   | FG   | 3FG  | FT   | OR  | DR  | TR   | PF  | A  | TO  | Blk   | StI  | Min  | +/-   |
|--------------------|---|---|--|--|--|---|---|--|---|--|---|---|--|--|---|
| Player             |   |   |  |  |  |   |   |  | 4   |  | 10  |   | Sti<br>4   |  | 23  |
|                    |   |   |  |  |  | -   | 5   |  | - 1   |  | - 1   | -   | - 1  |  |   |
|                    |   |   |  |  |  |   | 1   |  | -   | 3  |   | 0   |  |  | 12  |
|                    | -   | -   |  |  |  | _   |   | -  | -   | 1  | 2   | 1   | 0  |  | 19  |
|                    | G   | 3   | 1-2  | 1-2  | 0-0  |   | 3   |  | 3   | 4  | 1   | 0   | 1  | 20   | 11  |
| GARZA, LUKA        | С   | 26  | 11-14  | 0-1  | 4-4  | 7   | 3   | 10   | 1   | 1  | 1   | 3   | 2  | 24   | 16  |
| BAER, MICHAEL      | F   | 0   | 0-0  | 0-0  | 0-0  | 0   | 0   | 0  | 0   | 0  | 0   | 0   | 0  | 1  | 2   |
| TOUSSAINT, JOE     | G   | 3   | 1-2  | 1-1  | 0-0  | 0   | 2   | 2  | 2   | 3  | 3   | 0   | 3  | 16   | 25  |
| ULIS, AHRON        | G   | 5   | 0-0  | 0-0  | 5-6  | 1   | 1   | 2  | 0   | 1  | 0   | 0   | 0  | 10   | 3   |
| PERKINS, TONY      | G   | 4   | 2-5  | 0-0  | 0-0  | 0   | 0   | 0  | 2   | 2  | 0   | 0   | 1  | 9  | 2   |
| ASH, AUSTIN        | G   | 0   | 0-1  | 0-1  | 0-0  | 0   | 1   | 1  | 0   | 1  | 0   | 0   | 0  | 3  | 3   |
| MURRAY, KEEGAN     | F   | 12  | 4-10   | 2-6  | 2-2  | 3   | 4   | 7  | 2   | 1  | 0   | 1   | 0  | 21   | 29  |
| MURRAY, KRIS       | F   | 2   | 1-4  | 0-1  | 0-0  | 2   | 0   | 2  | 1   | 0  | 1   | 1   | 0  | 6  | -5  |
| MCCAFFERY, PATRICK | F   | 16  | 5-10   | 1-4  | 5-8  | 3   | 0   | 3  | 0   | 1  | 0   | 1   | 1  | 21   | 9   |
| OGUNDELE, JOSH     | С   | 1   | 0-1  | 0-0  | 1-2  | 2   | 0   | 2  | 1   | 0  | 0   | 0   | 0  | 3  | 1   |
| TEAM               |   |   |  |  |  | 0   | 0   | 0  | 0   |  | 0   |   |  |  |   |
| TOTALS             |   | 97  | 32-66  | 10-30  | 23-29  | 20  | 24  | 44   | 16  | 20   | 9   | 7   | 9  | 200  |   |
|                    | BOHANNON, JORDAN FREDRICK, CJ WIESKAMP, JOE MCCAFFERY, CONNOR GARZA, LUKA BAER, MICHAEL TOUSSAINT, JOE ULIS, AHRON PERKINS, TONY ASH, AUSTIN MURRAY, KEEGAN MURRAY, KEEGAN MURRAY, KEEGAN MURRAY, KEEGAN MORAPH, KEEGAN TOUSH | BOHANNON, JORDAN G FREDRICK, C. G WIESKAMP, JOE G WIESKAMP, JOE G GARZA, LUKA C GARZA C GARZA C GARZA C GARZA C GARZA C GARZA C G G G G G G G G G G G G G G G G G G | BÖHANNON, JÖRDAN         G         6           FREDRICK, CJ         G         10           WIESKAMP, JOE         G         9           MCCAFFERY, CONNOR         G         3           GARZA, LUKÁ         C         26           BAER, MICHAEL         F         0           TOUSSAINT, JOE         G         3           JULIS, AHRON         G         5           PERKINS, TONY         G         4           ASH, AUSTIN         G         0           MURRAY, KEEGAN         F         12           MUCAFFERY, PATRICK         F         16           OGUNDELE, JOSH         C         1           TEAM         TEAM         1 | BÖHANNON, JÖRDAN         G         6         2-8           FEREDRICK, CD, J         G         10         3-2           WIESKAMP, JOB         G         9         2-4           MCCAFFERY, CONNOR         G         3         1-2           GARZA, LUKA         C         26         11-14           BAER, MICHAEL         F         0         0-0           TOUSSAINT, JOE         G         3         1-2           ULIS, AHRON         G         5         0-0           PERKINS, TONY         G         4         2-5           ASH, AUSTIN         G         0         0-1           MURRAY, KEEGAN         F         12         4-1           MURRAY, KEIS         F         2         1-4           MUCAFFERY, PATRICK         F         16         5-1           OGUNDELE, JOSH         C         1         0-1           TEAM         TEAM | BÖHANNON, JÖRDAN         G         6         2.8         2.7           FREDRICK, CJ         G         10         3.5         3.5         3.5           WIESKAMP, JOE         G         9         2.4         0.2           MCCAFFERY, CONNOR         G         3         1.2         1.2           GARZA, LUKA         C         26         11-14         0.1           BAER, MICHAEL         F         0         0.0         0.0           TOUSSAINT, JOE         G         3         1.2         1.2         1.1           ULIS, AHRON         G         5         0.0 | BÖHANNON, JÖRDAN         G         6         2-8         2-7         0-0           FREDRICK, CJ         G         10         3-5         3-5         1-1           WIESKAMP, JOE         G         9         2-4         0-2         5-6           MCCAFFERY, CONNOR         G         3         1-2         1-2         0-0           GARZA, LUKA         C         26         11-14         0-1         4-4           BAER, MICHAEL         F         0         0-0         0-0         0-0           TOUSSAINT, JOE         G         3         1-2         1-1         0-0           JULIS, AHRON         G         5         0-0         0-0         5-6           PERKINS, TONY         G         4         2-5         0-0         0-0           ASH, AUSTIN         G         0         0-1         0-1         0-0           MURRAY, KEEGAN         F         1         4-10         2-6         2-2           MUCAFFERY, PATRICK         F         16         5-10         1-4         5-8           OGUNDELE, JOSH         C         1         0-1         0-0         1-2 | BÖHANNON, JÖRDAN         G         6         2.8         2.7         0.0         0           FREDRICK, CJ         G         10         3.5         3.5         1.1         0.0           WIESKAMP, JOE         G         9         2.4         0.2         5.6         2           MCCAFFERY, CONNOR         G         3         1.2         1.2         0.0         1         1         0         0         0         0         1         1         0         0         0         0         0         0         0         0         0         0         0         0         1         0         0         0 <td>BÖHANNON, JÖRDAN         G         6         2-8         2-7         0-0         0         5           FREDRICK, CJ         G         10         3-5         3-5         1-1         0         0         6         10         3-5         3-5         1-1         0         0         1         1         0         2         4         0         2         5-6         2         4         MCKAFERY, CONNOR         G         3         1-2         1-2         0-0         0         0         0         3         3         1-2         1-2         0-0         0</td> <td>BÖHANNON, JÖRDAN         G         6         2-8         2-7         0-0         0         5         5           FERDRICK, CJ         G         10         3-5         3-5         1-1         0         1         1           WIESKAMP, JOE         G         9         2-4         0-2         5-6         2         4         6           MCCAFFERY, CONNOR         G         3         1-2         1-2         0-0         0         3         3           GARZA, LUKA         C         26         11-14         0-1         4-4         7         3         10           TOUSSAINT, JOE         G         3         1-2         1-2         0-0         0-0         0<!--</td--><td>BÖHANNON, JÖRDAN         G         6         2-8         2-7         0-0         0         5         5         1           FREDRICK, CJ         G         10         3-5         3-5         1-1         0         1         1         0           WIESKAMP, JOE         G         9         2-4         0-2         5-6         2         4         6         3           MCCAFFERY, CONNOR         G         3         1-2         1-2         0-0         0         3         3         3         1         1         0         0         3         3         3         1         1         1         0</td><td>BÖHANNON, JÖRDAN         G         6         2-8         2-7         0-0         0         5         5         1         0         3         5         3-5         3-5         3-5         1-1         0         1         1         0         3         WIESKAMP, JOE         G         9         2-4         0-2         5-6         2         4         6         3         1         WIESKAMP, JOE         G         9         2-4         0-2         5-6         2         4         6         3         1         2         1-2         0-0         0         3         3         3         4         GARZA, LUKA         C         2         11-1         0-0         0</td><td>BÖHANNON, JÖRDAN         G         6         2-8         2-7         0-0         0         5         5         1         2         1           FERENRICK, CJ         G         10         3-5         3-5         1-1         0         1         1         0         3         1         2           WIESKAMP, JOE         G         9         2-4         0-2         5-6         2         4         6         3         1         2           MCCAFFERY, CONNOR         G         3         1-2         1-2         0         0         3         3         3         4         4           GARZA, LUKA         C         26         11-14         0-1         4-4         7         3         10         1         1         1         1           BAER, MICHAEL         F         0         0-0         0-0         0</td><td>BÖHANNON, JÖRDAN         G         6         2.8         2.7         0.0         0         5         5         1         2         1         0           FERDRICK, CJ         G         10         3.5         3.5         1.1         0         1         1         0         3         0         0           WIESKAMP, JOE         G         9         2.4         0.2         5.6         2         4         6         3         1         2         1         0         0         3         3         3         4         1         0         0         0         0         3         3         4         1         0</td><td>BÖHANNON, JÖRDAN         G         6         2.8         2.7         0.0         0         5         5         1         2         1         0         1           FERDRICK, CJ         G         10         3.5         3.5         1.1         0         1         1         0         3         0         0         0         WIESKAMP, JOE         G         9         2.4         0.2         5.6         2         4         6         3         1         2         1         0         0         0         3         3         4         1         0         1         0         3         3         4         1         0         1         0         3         3         4         1         0         1         0         3         3         4         1         0         1         0</td><td>BÖHANNON, JÖRDAN         G         6         2-8         2-7         0-0         0         5         5         1         2         1         0         1         26           FERDRICK, CJ         G         10         3-5         3-5         1-1         0         1         1         0         0         0         1         26           WESKAMP, JOE         G         9         2-4         0-2         5-6         2         4         6         3         1         2         1         0         18           MCCAFFERY, CONNOR         G         3         1.2         1.2         0         0         3         3         3         4         1         0         1         8           GARZA, LUKA         C         28         11-14         0-1         0-4         0</td></td> | BÖHANNON, JÖRDAN         G         6         2-8         2-7         0-0         0         5           FREDRICK, CJ         G         10         3-5         3-5         1-1         0         0         6         10         3-5         3-5         1-1         0         0         1         1         0         2         4         0         2         5-6         2         4         MCKAFERY, CONNOR         G         3         1-2         1-2         0-0         0         0         0         3         3         1-2         1-2         0-0         0 | BÖHANNON, JÖRDAN         G         6         2-8         2-7         0-0         0         5         5           FERDRICK, CJ         G         10         3-5         3-5         1-1         0         1         1           WIESKAMP, JOE         G         9         2-4         0-2         5-6         2         4         6           MCCAFFERY, CONNOR         G         3         1-2         1-2         0-0         0         3         3           GARZA, LUKA         C         26         11-14         0-1         4-4         7         3         10           TOUSSAINT, JOE         G         3         1-2         1-2         0-0         0-0         0 </td <td>BÖHANNON, JÖRDAN         G         6         2-8         2-7         0-0         0         5         5         1           FREDRICK, CJ         G         10         3-5         3-5         1-1         0         1         1         0           WIESKAMP, JOE         G         9         2-4         0-2         5-6         2         4         6         3           MCCAFFERY, CONNOR         G         3         1-2         1-2         0-0         0         3         3         3         1         1         0         0         3         3         3         1         1         1         0</td> <td>BÖHANNON, JÖRDAN         G         6         2-8         2-7         0-0         0         5         5         1         0         3         5         3-5         3-5         3-5         1-1         0         1         1         0         3         WIESKAMP, JOE         G         9         2-4         0-2         5-6         2         4         6         3         1         WIESKAMP, JOE         G         9         2-4         0-2         5-6         2         4         6         3         1         2         1-2         0-0         0         3         3         3         4         GARZA, LUKA         C         2         11-1         0-0         0</td> <td>BÖHANNON, JÖRDAN         G         6         2-8         2-7         0-0         0         5         5         1         2         1           FERENRICK, CJ         G         10         3-5         3-5         1-1         0         1         1         0         3         1         2           WIESKAMP, JOE         G         9         2-4         0-2         5-6         2         4         6         3         1         2           MCCAFFERY, CONNOR         G         3         1-2         1-2         0         0         3         3         3         4         4           GARZA, LUKA         C         26         11-14         0-1         4-4         7         3         10         1         1         1         1           BAER, MICHAEL         F         0         0-0         0-0         0</td> <td>BÖHANNON, JÖRDAN         G         6         2.8         2.7         0.0         0         5         5         1         2         1         0           FERDRICK, CJ         G         10         3.5         3.5         1.1         0         1         1         0         3         0         0           WIESKAMP, JOE         G         9         2.4         0.2         5.6         2         4         6         3         1         2         1         0         0         3         3         3         4         1         0         0         0         0         3         3         4         1         0</td> <td>BÖHANNON, JÖRDAN         G         6         2.8         2.7         0.0         0         5         5         1         2         1         0         1           FERDRICK, CJ         G         10         3.5         3.5         1.1         0         1         1         0         3         0         0         0         WIESKAMP, JOE         G         9         2.4         0.2         5.6         2         4         6         3         1         2         1         0         0         0         3         3         4         1         0         1         0         3         3         4         1         0         1         0         3         3         4         1         0         1         0         3         3         4         1         0         1         0</td> <td>BÖHANNON, JÖRDAN         G         6         2-8         2-7         0-0         0         5         5         1         2         1         0         1         26           FERDRICK, CJ         G         10         3-5         3-5         1-1         0         1         1         0         0         0         1         26           WESKAMP, JOE         G         9         2-4         0-2         5-6         2         4         6         3         1         2         1         0         18           MCCAFFERY, CONNOR         G         3         1.2         1.2         0         0         3         3         3         4         1         0         1         8           GARZA, LUKA         C         28         11-14         0-1         0-4         0</td> | BÖHANNON, JÖRDAN         G         6         2-8         2-7         0-0         0         5         5         1           FREDRICK, CJ         G         10         3-5         3-5         1-1         0         1         1         0           WIESKAMP, JOE         G         9         2-4         0-2         5-6         2         4         6         3           MCCAFFERY, CONNOR         G         3         1-2         1-2         0-0         0         3         3         3         1         1         0         0         3         3         3         1         1         1         0 | BÖHANNON, JÖRDAN         G         6         2-8         2-7         0-0         0         5         5         1         0         3         5         3-5         3-5         3-5         1-1         0         1         1         0         3         WIESKAMP, JOE         G         9         2-4         0-2         5-6         2         4         6         3         1         WIESKAMP, JOE         G         9         2-4         0-2         5-6         2         4         6         3         1         2         1-2         0-0         0         3         3         3         4         GARZA, LUKA         C         2         11-1         0-0         0 | BÖHANNON, JÖRDAN         G         6         2-8         2-7         0-0         0         5         5         1         2         1           FERENRICK, CJ         G         10         3-5         3-5         1-1         0         1         1         0         3         1         2           WIESKAMP, JOE         G         9         2-4         0-2         5-6         2         4         6         3         1         2           MCCAFFERY, CONNOR         G         3         1-2         1-2         0         0         3         3         3         4         4           GARZA, LUKA         C         26         11-14         0-1         4-4         7         3         10         1         1         1         1           BAER, MICHAEL         F         0         0-0         0-0         0 | BÖHANNON, JÖRDAN         G         6         2.8         2.7         0.0         0         5         5         1         2         1         0           FERDRICK, CJ         G         10         3.5         3.5         1.1         0         1         1         0         3         0         0           WIESKAMP, JOE         G         9         2.4         0.2         5.6         2         4         6         3         1         2         1         0         0         3         3         3         4         1         0         0         0         0         3         3         4         1         0 | BÖHANNON, JÖRDAN         G         6         2.8         2.7         0.0         0         5         5         1         2         1         0         1           FERDRICK, CJ         G         10         3.5         3.5         1.1         0         1         1         0         3         0         0         0         WIESKAMP, JOE         G         9         2.4         0.2         5.6         2         4         6         3         1         2         1         0         0         0         3         3         4         1         0         1         0         3         3         4         1         0         1         0         3         3         4         1         0         1         0         3         3         4         1         0         1         0 | BÖHANNON, JÖRDAN         G         6         2-8         2-7         0-0         0         5         5         1         2         1         0         1         26           FERDRICK, CJ         G         10         3-5         3-5         1-1         0         1         1         0         0         0         1         26           WESKAMP, JOE         G         9         2-4         0-2         5-6         2         4         6         3         1         2         1         0         18           MCCAFFERY, CONNOR         G         3         1.2         1.2         0         0         3         3         3         4         1         0         1         8           GARZA, LUKA         C         28         11-14         0-1         0-4         0 |

| Game                      | 32-66 | 48.5% | 10-30 | 33.3% | 23-29 | 79.3% | Technical Fouls: None.                       |
|---------------------------|-------|-------|-------|-------|-------|-------|--|
| 2nd Half                  | 17-38 | 45%   | 6-17  | 35%   | 13-17 | 76%   | Largest lead: By 33 at 2nd-07:02             |
| 1st Half                  | 15-28 | 54%   | 4-13  | 31%   | 10-12 | 83%   | Biggest Run: 14-0                            |
| Shooting By Per<br>Period | FG    | FG%   | 3FG   | 3FG%  | FT    | FT%   | Deadball Rebounds: 3,0<br>Last FG: 2nd-00:36 |

| Game Notes:                                      | Score                          | 1st | 2nd        | TOT | Points from  | NCC | U-I |
|--|--------------------------------|-----|------------|-----|--------------|-----|-----|
| Officials: Chris Beaver, Steve Honacki, Mike     | NCC                            | 29  | 38         | 67  | In the Paint | 32  | 38  |
| Kashirsky<br>Attendance: 535                     | U-I                            | 44  | 53         | 97  | Off Turns    | 4   | 22  |
|  |                                |     |            |     | 2nd Chance   | 9   | 27  |
| Start Time: 04:04 PM ET<br>End Time: 05:58 PM ET | NCC led for 8:                 |     | for 29:56. |     | Fast Break   | 2   | 16  |
| Game Duration: 1:54                              | Game was tier<br>Times tied: 2 |     | Changes: 5 |     | Bench        | 30  | 43  |

# Game 3 - #3 Iowa 99, Western Illinois 58

# Western III. vs Iowa



|   |   |          |   | Gam  | ie lota  | 115 FII  | ıal Statis  | tics   |   |  |   |   |  |   |   |   |  |
|---|---|----------|---|--|--|--|---|--|---|--|---|---|--|---|---|---|--|
|   |   | Dec      | ember 03  | , 202  | 20 at C  | arver-H  | awkeye /  | Arena  | a - lov   | va Ci  | ty  |   |  |   | 7   |   | •  |
|   | n III. 58   |          |   |  |  |  |   |  |   |  |   |   |  |   |   |   |  |
| No. Playe   |   |          | S   | Pts  | FG   | 3FG  | FT  | OR   | DR  | TR   | PF  | A   | TO   | Blk   | StI   | Min   | - 1  |
|   | ES, ANTHONY   |          | G   | 0  | 0-4  | 0-3  | 0-0   | 1  | 2   | 3  | 3   | 1   | 1  | 0   | 0   | 18  | -1   |
|   | RSON, TAMELI  |          | F   | 12   | 6-13   | 0-1  | 0-2   | 2  | 4   | 6  | 3   | 2   | 2  | 0   | 0   | 26  | -2   |
|   | OKENS, JUSTI  | IN       | G   | 7  | 3-9  | 1-4  | 0-0   | 0  | 0   | 0  | 0   | 1   | 2  | 0   | 0   | 14  | -1   |
|   | NSON, ROD   |          | F   | 11   | 4-12   | 1-5  | 2-2   | 3  | 7   | 10   | 3   | 2   | 1  | 1   | 0   | 32  | -3   |
|   | RIUS, WILL  |          | F   | 10   | 4-11   | 2-6  | 0-0   | 3  | 2   | 5  | 3   | 2   | 0  | 3   | 3   | 23  | -2   |
|   | RELL, CAMER   |          | F   | 6  | 2-5  | 1-2  | 1-3   | 4  | 5   | 9  | 3   | 0   | 2  | 0   | 0   | 21  | -1   |
|   | IDAGE, COLTO  |          | G   | 2  | 1-6  | 0-4  | 0-1   | 0  | 0   | 0  | 2   | 5   | 1  | 1   | 0   | 13  |  |
|   | ER IV, ROBERT   |          | G   | 0  | 0-0  | 0-0  | 0-0   | 0  | 0   | 0  | 0   | 0   | 0  | 0   | 0   | 5   | -1   |
|   | SON, MARCUS   | 3        | G   | 5  | 2-12   | 0-3  | 1-2   | 0  | 4   | 4  | 2   | 4   | 4  | 0   | 2   | 30  | -3   |
|   | TON, RAMEAN   |          | F   | 5  | 2-7  | 1-2  | 0-0   | 1  | 1   | 2  | 2   | 0   | 0  | 0   | 1   | 7   |  |
|   | ΓΟΝ, ERIK   |          | G   | 0  | 0-1  | 0-1  | 0-0   | 0  | 0   | 0  | 2   | 0   | 1  | 0   | 0   | 8   | -2   |
| TEA   |   |          |   |  |  |  |   | 3  | 2   | 5  | 0   |   | 0  | _   | _   |   |  |
| тот   | ALS   |          |   | 58   | 24-80  | 6-31   | 4-10  | 17   | 27  | 44   | 23  | 17  | 14   | 5   | 6   | 198   |  |
| Shooting By   | Period  |          |   |  |  |  |   | Dea  | dball R   | ohnunn   | e-1∩  |   |  |   |   |   |  |
| Period  | FG  | FG%      | 3FG   |  | FG%  | FT   | FT%   | Last   | FG: 2n  | d-03:5   | 2. 1,0  |   |  |   |   |   |  |
| 1st Half  | 11-39   | 28%      | 2-16  |  | 13%  | 2-4  | 50%   |  | jest Rui<br>jest leai   |  |   |   |  |   |   |   |  |
| 2nd Half  | 13-41   | 32%      | 4-15  |  | 27%  | 2-6  | 33%   |  | nnical F  |  |   |   |  |   |   |   |  |
| Game  | 24-80   | 30.0%    | 6-31  | 19   | .4%  | 4-10   | 40.0%   |  |   |  |   |   |  |   |   |   |  |
| owa 99  | ,   |          |   |  | ,•   |  | ,   |  |   |  |   |   |  |   |   |   |  |
| No. Playe   | er  |          | s   | Pts  | FG   | 3FG  | FT  | OR   | DR  | TR   | PF  | A   | то   | Blk   | StI   | Min   |  |
| No. Playe   | er<br>HANNON, JORD  | OAN      | G   | 0  | FG<br>0-3  | 3FG<br>0-2   | FT 0-0  | 0  | 6   | 6  | 0   | 5   | 2  | 0   | 0   | 19  | 1  |
| No. Playe<br>03 BOH<br>05 FRE   | er<br>HANNON, JORD<br>DRICK, CJ   | )AN      | G<br>G  | 0<br>6   | FG<br>0-3<br>1-2   | 3FG<br>0-2<br>1-1  | FT<br>0-0<br>3-4  | 0  | 6<br>1  | 6<br>1   | 0   | 5<br>4  | 2  | 0   | 0   | 19<br>23  | 1  |
| No. Playe<br>03 BOH<br>05 FRE   | er<br>HANNON, JORD  | )AN      | G<br>G<br>G   | 0<br>6<br>11   | FG<br>0-3<br>1-2<br>2-6  | 3FG<br>0-2   | FT 0-0  | 0  | 6<br>1<br>4   | 6  | 0 0 2   | 5   | 2  | 0   | 0   | 19<br>23<br>23  |  |
| No. Playe<br>03 BOH<br>05 FRE<br>10 WIE<br>30 MCC   | er<br>HANNON, JORD<br>DRICK, CJ<br>SKAMP, JOE<br>CAFFERY, CON   |          | G<br>G<br>G   | 0<br>6<br>11<br>2  | FG<br>0-3<br>1-2<br>2-6<br>1-3   | 3FG<br>0-2<br>1-1<br>2-4<br>0-2  | FT<br>0-0<br>3-4<br>5-6<br>0-0  | 0<br>0<br>1  | 6<br>1<br>4<br>5  | 6<br>1<br>5<br>6   | 0<br>0<br>2<br>2  | 5<br>4<br>0<br>6  | 2<br>1<br>1  | 0 0 0   | 0<br>0<br>0   | 19<br>23<br>23<br>23  | 1 2  |
| No. Playe<br>03 BOH<br>05 FRE<br>10 WIE<br>30 MCC   | er<br>HANNON, JORD<br>DRICK, CJ<br>SKAMP, JOE   |          | G<br>G<br>G<br>C                                    | 0<br>6<br>11<br>2  | FG<br>0-3<br>1-2<br>2-6  | 3FG<br>0-2<br>1-1<br>2-4   | FT<br>0-0<br>3-4<br>5-6   | 0 0 1  | 6<br>1<br>4   | 6<br>1<br>5  | 0 0 2   | 5<br>4<br>0   | 1  | 0   | 0   | 19<br>23<br>23  | 1 2  |
| No. Playe<br>03 BOH<br>05 FRE<br>10 WIE<br>30 MC0<br>55 GAF   | er<br>HANNON, JORD<br>DRICK, CJ<br>SKAMP, JOE<br>CAFFERY, CON   |          | G<br>G<br>G   | 0<br>6<br>11<br>2  | FG<br>0-3<br>1-2<br>2-6<br>1-3   | 3FG<br>0-2<br>1-1<br>2-4<br>0-2  | FT<br>0-0<br>3-4<br>5-6<br>0-0  | 0<br>0<br>1  | 6<br>1<br>4<br>5  | 6<br>1<br>5<br>6   | 0<br>0<br>2<br>2  | 5<br>4<br>0<br>6  | 2<br>1<br>1  | 0 0 0   | 0<br>0<br>0   | 19<br>23<br>23<br>23  | 2  |
| No. Playe<br>03 BOH<br>05 FRE<br>10 WIE<br>30 MC0<br>55 GAF<br>00 BAE   | er<br>HANNON, JORD<br>DRICK, CJ<br>SKAMP, JOE<br>CAFFERY, CON<br>RZA, LUKA  |          | G<br>G<br>G<br>C<br>F<br>G                          | 0<br>6<br>11<br>2<br>35  | FG<br>0-3<br>1-2<br>2-6<br>1-3<br>13-21  | 3FG<br>0-2<br>1-1<br>2-4<br>0-2<br>2-4   | FT<br>0-0<br>3-4<br>5-6<br>0-0<br>7-10  | 0<br>0<br>1<br>1<br>3<br>0   | 6<br>1<br>4<br>5<br>7   | 6<br>1<br>5<br>6<br>10   | 0<br>0<br>2<br>2<br>2   | 5<br>4<br>0<br>6<br>1   | 2<br>1<br>1<br>1<br>2  | 0<br>0<br>0<br>0<br>2   | 0<br>0<br>0<br>1                                    | 19<br>23<br>23<br>23<br>23<br>25                                      | 1 2 1 2  |
| No. Playe<br>03 BOH<br>05 FRE<br>10 WIE<br>30 MC0<br>55 GAF<br>00 BAE<br>01 TOL   | er<br>HANNON, JORD<br>DRICK, CJ<br>SKAMP, JOE<br>CAFFERY, CON<br>RZA, LUKA<br>IR, MICHAEL   |          | G<br>G<br>G<br>C<br>F                               | 0<br>6<br>11<br>2<br>35<br>0   | FG<br>0-3<br>1-2<br>2-6<br>1-3<br>13-21<br>0-0<br>2-5<br>8-11  | 3FG<br>0-2<br>1-1<br>2-4<br>0-2<br>2-4<br>0-0  | FT<br>0-0<br>3-4<br>5-6<br>0-0<br>7-10<br>0-0   | 0<br>0<br>1<br>1<br>3<br>0   | 6<br>1<br>4<br>5<br>7<br>0  | 6<br>1<br>5<br>6<br>10<br>0  | 0<br>0<br>2<br>2<br>2<br>2  | 5<br>4<br>0<br>6<br>1   | 1<br>1<br>1<br>2<br>0  | 0<br>0<br>0<br>0<br>2   | 0<br>0<br>0<br>1<br>1                               | 19<br>23<br>23<br>23<br>25<br>1                                       | 1 2 2  |
| No. Plays<br>03 BOH<br>05 FRE<br>10 WIE<br>30 MC0<br>55 GAF<br>00 BAE<br>01 TOL<br>02 NUN   | er<br>HANNON, JORD<br>DRICK, CJ<br>SKAMP, JOE<br>CAFFERY, CON<br>RZA, LUKA<br>ER, MICHAEL<br>ISSAINT, JOE   |          | G<br>G<br>G<br>C<br>F<br>G                          | 0<br>6<br>11<br>2<br>35<br>0<br>6  | FG<br>0-3<br>1-2<br>2-6<br>1-3<br>13-21<br>0-0<br>2-5  | 3FG<br>0-2<br>1-1<br>2-4<br>0-2<br>2-4<br>0-0<br>0-0   | FT<br>0-0<br>3-4<br>5-6<br>0-0<br>7-10<br>0-0<br>2-3  | 0<br>0<br>1<br>1<br>3<br>0   | 6<br>1<br>4<br>5<br>7<br>0  | 6<br>1<br>5<br>6<br>10<br>0  | 0<br>0<br>2<br>2<br>2<br>0<br>2   | 5<br>4<br>0<br>6<br>1<br>0<br>2   | 1<br>1<br>1<br>2<br>0<br>2   | 0<br>0<br>0<br>0<br>2<br>0  | 0<br>0<br>0<br>1<br>1<br>0                          | 19<br>23<br>23<br>23<br>25<br>1                                       | 1 2 2  |
| No. Plays<br>03 BOH<br>05 FRE<br>10 WIE<br>30 MC0<br>55 GAF<br>00 BAE<br>01 TOU<br>02 NUN<br>04 ULIS  | er<br>HANNON, JORD<br>DRICK, CJ<br>SKAMP, JOE<br>CAFFERY, CON<br>RZA, LUKA<br>IR, MICHAEL<br>ISSAINT, JOE<br>IGE, JACK  |          | G<br>G<br>G<br>C<br>F<br>G                          | 0<br>6<br>11<br>2<br>35<br>0<br>6<br>18  | FG<br>0-3<br>1-2<br>2-6<br>1-3<br>13-21<br>0-0<br>2-5<br>8-11  | 3FG<br>0-2<br>1-1<br>2-4<br>0-2<br>2-4<br>0-0<br>0-0<br>2-4                                    | FT<br>0-0<br>3-4<br>5-6<br>0-0<br>7-10<br>0-0<br>2-3<br>0-0                                 | 0<br>0<br>1<br>1<br>3<br>0<br>0  | 6<br>1<br>4<br>5<br>7<br>0<br>1<br>3  | 6<br>1<br>5<br>6<br>10<br>0<br>1<br>5  | 0<br>0<br>2<br>2<br>2<br>0<br>2<br>3  | 5<br>4<br>0<br>6<br>1<br>0<br>2   | 1<br>1<br>1<br>2<br>0<br>2   | 0<br>0<br>0<br>0<br>2<br>0<br>1   | 0<br>0<br>0<br>1<br>1<br>0<br>1                     | 19<br>23<br>23<br>23<br>25<br>1<br>14<br>19                           | 2  |
| No. Plays<br>03 BOH<br>05 FRE<br>10 WIE<br>30 MC0<br>55 GAF<br>00 BAE<br>01 TOU<br>02 NUN<br>04 ULIS<br>11 PER  | er<br>HANNON, JORD<br>DRICK, CJ<br>SKAMP, JOE<br>CAFFERY, CON<br>RZA, LUKA<br>R, MICHAEL<br>ISSAINT, JOE<br>IGE, JACK<br>S, AHRON   |          | G<br>G<br>G<br>C<br>F<br>G<br>F<br>G                | 0<br>6<br>11<br>2<br>35<br>0<br>6<br>18<br>2                                     | FG<br>0-3<br>1-2<br>2-6<br>1-3<br>13-21<br>0-0<br>2-5<br>8-11<br>0-0                                 | 3FG<br>0-2<br>1-1<br>2-4<br>0-2<br>2-4<br>0-0<br>0-0<br>2-4<br>0-0                             | FT<br>0-0<br>3-4<br>5-6<br>0-0<br>7-10<br>0-0<br>2-3<br>0-0<br>2-2                          | 0<br>0<br>1<br>1<br>3<br>0<br>0<br>2   | 6<br>1<br>4<br>5<br>7<br>0<br>1<br>3  | 6<br>1<br>5<br>6<br>10<br>0<br>1<br>5  | 0<br>0<br>2<br>2<br>2<br>0<br>2<br>3<br>0   | 5<br>4<br>0<br>6<br>1<br>0<br>2<br>0<br>2                               | 1<br>1<br>1<br>2<br>0<br>2<br>0<br>2   | 0<br>0<br>0<br>0<br>2<br>0<br>1<br>1                                    | 0<br>0<br>0<br>1<br>1<br>0<br>1<br>1<br>0           | 19<br>23<br>23<br>23<br>25<br>1<br>14<br>19<br>9                      | 4  |
| No. Plays<br>03 BOH<br>05 FRE<br>10 WIE<br>30 MCC<br>55 GAF<br>00 BAE<br>01 TOU<br>02 NUN<br>04 ULIS<br>11 PER<br>13 ASH  | er ANNON, JORD DRICK, CJ DRICK, CJ SKAMP, JOE CAFFERY, CON RZA, LUKA R, MICHAEL ISSAINT, JOE IGE, JACK S, AHRON IKINS, TONY   | NOR      | G G G F G G   | 0<br>6<br>11<br>2<br>35<br>0<br>6<br>18<br>2                                     | FG<br>0-3<br>1-2<br>2-6<br>1-3<br>13-21<br>0-0<br>2-5<br>8-11<br>0-0<br>0-0                          | 3FG<br>0-2<br>1-1<br>2-4<br>0-2<br>2-4<br>0-0<br>0-0<br>2-4<br>0-0                             | FT<br>0-0<br>3-4<br>5-6<br>0-0<br>7-10<br>0-0<br>2-3<br>0-0<br>2-2<br>0-0                   | 0<br>0<br>1<br>1<br>3<br>0<br>0<br>2<br>1  | 6<br>1<br>4<br>5<br>7<br>0<br>1<br>3<br>0   | 6<br>1<br>5<br>6<br>10<br>0<br>1<br>5<br>1   | 0<br>0<br>2<br>2<br>2<br>0<br>2<br>3<br>0   | 5<br>4<br>0<br>6<br>1<br>0<br>2<br>0<br>2                               | 2<br>1<br>1<br>1<br>2<br>0<br>2<br>0<br>2  | 0<br>0<br>0<br>0<br>2<br>0<br>1<br>1<br>0                               | 0<br>0<br>0<br>1<br>1<br>0<br>1<br>0<br>0           | 19<br>23<br>23<br>23<br>25<br>1<br>14<br>19<br>9                      | 4  |
| No. Playe<br>03 BOH<br>05 FRE<br>10 WIE<br>30 MCC<br>55 GAF<br>00 BAE<br>01 TOU<br>02 NUN<br>04 ULIS<br>11 PER<br>13 ASH<br>15 MUF  | OF TANNON, JORD DRICK, CJ SKAMP, JOE CAFFERY, CON AZA, LUKA R, MICHAEL ISSAINT, JOE IGE, JACK S, AHRON KKINS, TONY I, AUSTIN  | NOR      | G<br>G<br>G<br>C<br>F<br>G<br>G<br>G<br>F           | 0<br>6<br>11<br>2<br>35<br>0<br>6<br>18<br>2<br>0                                | FG<br>0-3<br>1-2<br>2-6<br>1-3<br>13-21<br>0-0<br>2-5<br>8-11<br>0-0<br>0-0<br>1-3                   | 3FG<br>0-2<br>1-1<br>2-4<br>0-2<br>2-4<br>0-0<br>0-0<br>2-4<br>0-0<br>0-0<br>0-1               | FT 0-0 3-4 5-6 0-0 7-10 0-0 2-3 0-0 2-2 0-0 0-0   | 0<br>0<br>1<br>1<br>3<br>0<br>0<br>2<br>1<br>0   | 6<br>1<br>4<br>5<br>7<br>0<br>1<br>3<br>0<br>1<br>1<br>1<br>6<br>2  | 6<br>1<br>5<br>6<br>10<br>0<br>1<br>5<br>1   | 0<br>0<br>2<br>2<br>2<br>0<br>2<br>3<br>0<br>1<br>1<br>1  | 5<br>4<br>0<br>6<br>1<br>0<br>2<br>0<br>2<br>0<br>1<br>1                | 2<br>1<br>1<br>1<br>2<br>0<br>2<br>0<br>2<br>0<br>0  | 0<br>0<br>0<br>0<br>2<br>0<br>1<br>1<br>0<br>0                          | 0<br>0<br>0<br>1<br>1<br>0<br>1<br>1<br>0<br>0      | 19<br>23<br>23<br>23<br>25<br>1<br>14<br>19<br>9<br>6                 | 1 1 2 2 1 1 2 2                                |
| No. Play(03) BOH 05 FRE 10 WIE 330 MCC 55 GAF 00 BAE 01 TOU 02 NUN 04 ULIS 11 PER 113 ASH 15 MUF 22 MCC 22 MCC 03 BOH 05 FRE 15 MUF 25 MUF 25 MCC 05 FRE 15 MUF 25 MUF 25 MUF 25 MUF 25 MCC 05 FRE 15 MUF 25 | BY  ANNON, JORD  DRICK, CJ  SKAMP, JOE  CAFFERY, CON  ZZA, LUKA  R, MICHAEL  ISSAINT, JOE  IGE, JACK  S, AHRON  EKINS, TONY  J, AUSTIN  RRAY, KEEGAN  | NOR      | G G G C F G G G F F F F                             | 0<br>6<br>11<br>2<br>35<br>0<br>6<br>18<br>2<br>0<br>2<br>5<br>0                 | FG<br>0-3<br>1-2<br>2-6<br>1-3<br>13-21<br>0-0<br>2-5<br>8-11<br>0-0<br>0-0<br>1-3<br>1-4            | 3FG<br>0-2<br>1-1<br>2-4<br>0-2<br>2-4<br>0-0<br>0-0<br>2-4<br>0-0<br>0-1<br>0-1               | FT 0-0 3-4 5-6 0-0 7-10 0-0 2-3 0-0 2-2 0-0 3-4   | 0<br>0<br>1<br>1<br>3<br>0<br>0<br>2<br>1<br>0<br>0<br>0   | 6<br>1<br>4<br>5<br>7<br>0<br>1<br>3<br>0<br>1<br>1<br>1<br>6   | 6<br>1<br>5<br>6<br>10<br>0<br>1<br>5<br>1<br>1<br>1<br>6<br>2<br>6                          | 0<br>0<br>2<br>2<br>2<br>0<br>2<br>3<br>0<br>1<br>1   | 5<br>4<br>0<br>6<br>1<br>0<br>2<br>0<br>2<br>0<br>1                     | 2<br>1<br>1<br>1<br>2<br>0<br>2<br>0<br>2<br>0<br>0<br>0   | 0<br>0<br>0<br>0<br>2<br>0<br>1<br>1<br>0<br>0<br>0<br>3<br>0           | 0<br>0<br>0<br>1<br>1<br>0<br>1<br>1<br>0<br>0<br>0 | 19<br>23<br>23<br>25<br>1<br>14<br>19<br>9<br>6<br>3                  | 1 1 2 2 1 1 1 1                                |
| No. Plays<br>03 BOH<br>05 FRE<br>10 WIE<br>33 MCC<br>55 GAF<br>00 BAE<br>01 TOU<br>02 NUN<br>04 ULIS<br>11 PER<br>13 ASH<br>15 MUF<br>20 MUF<br>22 MCC  | or  ATANNON, JORD  DRICK, CJ  SKAMP, JOE  SAFFERY, CON  SZA, LUKA  R, MICHAEL  ISSAINT, JOE  IGE, JACK  S, AHRON  IKINS, TONY  I, AUSTIN  RRAY, KEEGAN  RRAY, KEIS  | NOR      | G<br>G<br>G<br>C<br>F<br>G<br>G<br>G<br>F           | 0<br>6<br>11<br>2<br>35<br>0<br>6<br>18<br>2<br>0<br>2<br>5<br>0                 | FG 0-3<br>1-2<br>2-6<br>1-3<br>13-21<br>0-0<br>2-5<br>8-11<br>0-0<br>0-0<br>1-3<br>1-4<br>0-1        | 3FG 0-2 1-1 2-4 0-2 2-4 0-0 0-0 2-4 0-0 0-1 0-1  | FT 0-0 3-4 5-6 0-0 2-3 0-0 2-2 0-0 3-4 0-0  | 0<br>0<br>1<br>1<br>3<br>0<br>0<br>2<br>1<br>0<br>0  | 6<br>1<br>4<br>5<br>7<br>0<br>1<br>3<br>0<br>1<br>1<br>1<br>6<br>2  | 6<br>1<br>5<br>6<br>10<br>0<br>1<br>5<br>1<br>1<br>1<br>6<br>2                               | 0<br>0<br>2<br>2<br>2<br>0<br>2<br>3<br>0<br>1<br>1<br>1  | 5<br>4<br>0<br>6<br>1<br>0<br>2<br>0<br>2<br>0<br>1<br>1                | 2<br>1<br>1<br>1<br>2<br>0<br>2<br>0<br>2<br>0<br>0<br>0<br>0                                    | 0<br>0<br>0<br>0<br>2<br>0<br>1<br>1<br>0<br>0<br>0<br>3                | 0<br>0<br>0<br>1<br>1<br>0<br>1<br>1<br>0<br>0<br>0 | 19<br>23<br>23<br>25<br>1<br>14<br>19<br>9<br>6<br>3<br>15            | 1 1 2 2 1 1 1 1                                |
| No. Plays<br>03 BOH<br>05 FRE<br>10 WIE<br>33 MCC<br>55 GAF<br>00 BAE<br>01 TOU<br>02 NUN<br>04 ULIS<br>11 PER<br>13 ASH<br>15 MUF<br>20 MUF<br>22 MCC  | or  ANNON, JORD  DRICK, CJ  SKAMP, JOE  SAFFERY, CON  ZAF, LUKA  R, MICHAEL  SSAINT, JOE  GGE, JACK  S, AHRON  KINS, TONY  I, AUSTIN  RRAY, KEEGAN  RRAY, KRIS  ZAFFERY, PATF  JINDELE, JOSH  | NOR      | G G G C F G G G F F F F                             | 0<br>6<br>11<br>2<br>35<br>0<br>6<br>18<br>2<br>0<br>2<br>5<br>0                 | FG 0-3<br>1-2<br>2-6<br>1-3<br>13-21<br>0-0<br>2-5<br>8-11<br>0-0<br>0-0<br>1-3<br>1-4<br>0-1<br>3-9 | 3FG<br>0-2<br>1-1<br>2-4<br>0-2<br>2-4<br>0-0<br>0-0<br>2-4<br>0-0<br>0-1<br>0-1<br>0-0<br>1-4 | FT 0-0 3-4 0-0 3-4 0-0 3-4  | 0<br>0<br>1<br>1<br>3<br>0<br>0<br>2<br>1<br>0<br>0<br>0<br>0<br>1<br>1<br>2<br>2<br>1<br>2<br>2<br>2  | 6<br>1<br>4<br>5<br>7<br>0<br>1<br>3<br>0<br>1<br>1<br>6<br>2<br>5  | 6<br>1<br>5<br>6<br>10<br>0<br>1<br>5<br>1<br>1<br>1<br>6<br>2<br>6                          | 0<br>0<br>2<br>2<br>2<br>2<br>0<br>2<br>3<br>0<br>1<br>1<br>1<br>1<br>1<br>2<br>0<br>0                | 5<br>4<br>0<br>6<br>1<br>0<br>2<br>0<br>2<br>0<br>1<br>1<br>0<br>3      | 2<br>1<br>1<br>1<br>2<br>0<br>2<br>0<br>2<br>0<br>0<br>0<br>0<br>0                               | 0<br>0<br>0<br>0<br>2<br>0<br>1<br>1<br>0<br>0<br>0<br>3<br>0           | 0<br>0<br>0<br>1<br>1<br>1<br>0<br>0<br>0<br>0<br>0 | 19<br>23<br>23<br>25<br>1<br>14<br>19<br>9<br>6<br>3<br>15<br>1       | 1 1 2 2 1 1 1 1                                |
| No. Plays<br>03 BOH<br>05 FRE<br>10 WIE<br>30 MCG<br>555 GAF<br>00 BAE<br>01 TOU<br>02 NUN<br>04 ULIS<br>11 PER<br>13 ASH<br>15 MUF<br>22 MUF<br>22 MCG<br>23 OGU   | BY  HANNON, JORD  DRICK, CJ  SKAMP, JOE  CAFFERY, CON  LZA, LUKA  R, MICHAEL  ISSAINT, JOE  IGE, JACK  S, AHRON  KINIS, TONY  I, AUSTIN  RRAY, KEEGAN  RRAY, KRIS  SAFFERY, PATF  JNDELE, JOSH  MINNON, JORN  RAY  RAY  RES  RES  RES  RES  RES  RES  RES  RE   | NOR      | G G G C F G G G F F F F                             | 0<br>6<br>11<br>2<br>35<br>0<br>6<br>18<br>2<br>0<br>2<br>5<br>0                 | FG 0-3<br>1-2<br>2-6<br>1-3<br>13-21<br>0-0<br>2-5<br>8-11<br>0-0<br>0-0<br>1-3<br>1-4<br>0-1<br>3-9 | 3FG<br>0-2<br>1-1<br>2-4<br>0-2<br>2-4<br>0-0<br>0-0<br>2-4<br>0-0<br>0-1<br>0-1<br>0-0<br>1-4 | FT 0-0 3-4 0-0 3-4 0-0 3-4  | 0<br>0<br>1<br>1<br>3<br>0<br>0<br>2<br>1<br>0<br>0<br>0<br>0<br>1<br>1<br>2   | 6<br>1<br>4<br>5<br>7<br>0<br>1<br>3<br>0<br>1<br>1<br>6<br>2<br>5  | 6<br>1<br>5<br>6<br>10<br>0<br>1<br>5<br>1<br>1<br>1<br>6<br>2<br>6                          | 0<br>0<br>2<br>2<br>2<br>0<br>2<br>3<br>0<br>1<br>1<br>1<br>1<br>2<br>0                               | 5<br>4<br>0<br>6<br>1<br>0<br>2<br>0<br>2<br>0<br>1<br>1<br>0<br>3      | 2<br>1<br>1<br>1<br>2<br>0<br>2<br>0<br>2<br>0<br>0<br>0<br>0<br>0<br>0<br>0                     | 0<br>0<br>0<br>0<br>2<br>0<br>1<br>1<br>0<br>0<br>0<br>3<br>0           | 0<br>0<br>0<br>1<br>1<br>1<br>0<br>0<br>0<br>0<br>0 | 19<br>23<br>23<br>25<br>1<br>14<br>19<br>9<br>6<br>3<br>15<br>1       | 1<br>1<br>2<br>1<br>2<br>1<br>2<br>1<br>1<br>2 |
| No. Plays<br>03 BOF<br>03 BOF<br>10 WIE<br>30 MCC<br>55 GAR<br>00 BAE<br>00 BAE<br>01 TOL<br>02 NUM<br>04 ULIS<br>11 PER<br>13 ASH<br>15 MUF<br>22 MCC<br>23 OGL<br>TEA   | ar JANNON, JORE DRICK, CJ SKAMP, JOE DRICK, CJ SKAMP, JOE SAFFERY, CON KZA, LUKA R, MICHAEL SSAINT, JOE IGE, JACK G, AHRON KINS, TONY J, AUSTIN RRAY, KEEGAN RRAY, KRIS CAFFERY, PATF JNDELE, JOSH M ALS  | NOR      | G G G C F G G G F F F F                             | 0<br>6<br>11<br>2<br>35<br>0<br>6<br>18<br>2<br>0<br>2<br>5<br>0<br>0<br>10<br>2 | FG 0-3 1-2 2-6 1-3 13-21 0-0 2-5 8-11 0-0 1-3 1-4 0-1 3-9 1-2  | 3FG 0-2 1-1 2-4 0-2 2-4 0-0 0-0 2-4 0-0 0-1 0-1 0-1 0-0  | FT 0-0<br>3-4<br>5-6<br>0-0<br>7-10<br>0-0<br>2-3<br>0-0<br>2-2<br>0-0<br>0-0<br>3-4<br>0-0 | 0<br>0<br>1<br>1<br>3<br>0<br>0<br>2<br>1<br>0<br>0<br>0<br>0<br>0<br>1<br>1<br>2<br>1<br>1<br>2<br>1<br>1<br>2<br>1<br>1<br>1<br>1  | 6<br>1<br>4<br>5<br>7<br>0<br>1<br>3<br>0<br>1<br>1<br>6<br>2<br>5<br>0<br>2  | 6<br>1<br>5<br>6<br>10<br>0<br>1<br>5<br>1<br>1<br>1<br>6<br>2<br>6<br>6<br>2<br>4<br>5<br>7 | 0<br>0<br>2<br>2<br>2<br>2<br>0<br>2<br>3<br>0<br>1<br>1<br>1<br>1<br>2<br>0<br>0<br>0                | 5<br>4<br>0<br>6<br>1<br>0<br>2<br>0<br>2<br>0<br>1<br>1<br>0<br>3<br>0 | 2<br>1<br>1<br>1<br>2<br>0<br>2<br>0<br>0<br>0<br>0<br>0<br>0<br>0<br>0<br>0                     | 0<br>0<br>0<br>0<br>2<br>0<br>1<br>1<br>1<br>0<br>0<br>0<br>3<br>0<br>0 | 0<br>0<br>0<br>1<br>1<br>1<br>0<br>0<br>0<br>0<br>0 | 19<br>23<br>23<br>25<br>1<br>14<br>19<br>9<br>6<br>3<br>15<br>1<br>15 | 1<br>1<br>2<br>1<br>2<br>1<br>2<br>1<br>1<br>2 |
| 03 BOF<br>05 FRE<br>10 WIE<br>30 MCG<br>555 GAF<br>00 BAE<br>01 TOU<br>02 NUN<br>04 ULIS<br>11 PER<br>13 ASH<br>15 MUF<br>22 MUF<br>22 MCG<br>23 OGU  | ar Jannon, Jord Drick, CJ | NOR RICK | G G G C F G G G F F F F                             | 0 6 11 2 35 0 6 18 2 0 2 5 0 10 2 99 3F  | FG 0-3 1-2 2-6 6 1-3 13-21 0-0 2-5 8-11 0-0 1-3 1-4 0-1 3-9 1-2 33-70                                | 3FG 0-2 1-1 2-4 0-2 2-4 0-0 0-0 2-4 0-0 0-1 0-1 0-1 0-0 8-23                                   | FT 0-0 3-4 5-6 0-0 7-10 0-0 2-3 0-0 0-0 3-4 0-0 3-4 0-0 25-33                               | 0<br>0<br>1<br>1<br>3<br>0<br>0<br>0<br>2<br>1<br>0<br>0<br>0<br>0<br>1<br>1<br>2<br>2<br>1<br>3   | 6 1 4 5 7 0 1 3 0 1 1 1 6 2 5 0 2 44 4 4 dball Ri   | 6<br>1<br>5<br>6<br>10<br>0<br>1<br>5<br>1<br>1<br>1<br>1<br>6<br>2<br>6<br>6<br>2<br>4      | 0<br>0<br>2<br>2<br>2<br>2<br>0<br>2<br>3<br>0<br>1<br>1<br>1<br>1<br>2<br>0<br>0<br>0<br>7           | 5<br>4<br>0<br>6<br>1<br>0<br>2<br>0<br>2<br>0<br>1<br>1<br>0<br>3<br>0 | 2<br>1<br>1<br>1<br>2<br>0<br>2<br>0<br>0<br>0<br>0<br>0<br>0<br>0<br>0<br>0                     | 0<br>0<br>0<br>0<br>2<br>0<br>1<br>1<br>1<br>0<br>0<br>0<br>3<br>0<br>0 | 0<br>0<br>0<br>1<br>1<br>1<br>0<br>0<br>0<br>0<br>0 | 19<br>23<br>23<br>25<br>1<br>14<br>19<br>9<br>6<br>3<br>15<br>1<br>15 | 1<br>1<br>2<br>1<br>2<br>1<br>2<br>1<br>1<br>2 |
| No. Plays<br>03 BOH<br>05 FRE<br>10 WIE<br>30 MCC<br>55 GAR<br>01 TOU<br>02 NUN<br>04 ULIS<br>13 ASH<br>15 MUF<br>20 MUF<br>22 MCC<br>23 OGL<br>TEA   | Brannon, Jord<br>Drick, CJ<br>Skamp, Joe<br>Saffery, Con<br>KZA, Luka<br>R, Michael<br>ISSAINT, JOE<br>IGE, JACK<br>S, AHRON<br>KKINS, TONY<br>J, AUSTIN<br>RRAY, KEEGAN<br>RRAY, KRIS<br>JAFFERY, PATF<br>JNDELE, JOSH<br>M<br>ALS   | NOR      | G<br>G<br>G<br>G<br>G<br>G<br>G<br>F<br>F<br>C      | 0 6 11 2 35 0 6 18 2 0 2 5 0 10 2 99 3F  | FG 0-3<br>1-2<br>2-6<br>1-3<br>13-21<br>0-0<br>2-5<br>8-11<br>0-0<br>1-3<br>1-4<br>0-1<br>3-9<br>1-2 | 3FG 0-2 1-1 2-4 0-2 2-4 0-0 0-0 2-4 0-0 0-1 0-1 0-1 0-0 1-4 0-0                                | FT 0-0 3-4 5-6 0-0 0-0 2-3 0-0 0-0 3-4 0-0 3-4 0-0 25-33                                    | 0<br>0<br>1<br>1<br>3<br>0<br>0<br>2<br>1<br>1<br>0<br>0<br>0<br>0<br>1<br>2<br>2<br>1<br>2<br>2<br>1<br>3<br>0<br>0<br>0<br>0<br>1<br>1<br>2<br>2<br>2<br>1<br>3<br>1<br>3<br>1<br>3<br>1<br>2<br>2<br>1<br>3<br>1<br>3<br>1<br>3 | 6<br>1<br>4<br>5<br>7<br>0<br>1<br>1<br>3<br>0<br>1<br>1<br>1<br>6<br>2<br>5<br>5<br>0<br>2<br>44<br>44<br>44<br>44<br>46<br>46<br>47<br>47<br>47<br>47<br>47<br>47<br>47<br>47<br>47<br>47<br>47<br>47<br>47 | 6<br>1<br>5<br>6<br>10<br>0<br>1<br>5<br>1<br>1<br>1<br>6<br>2<br>4<br>5<br>5<br>7           | 0<br>0<br>2<br>2<br>2<br>2<br>0<br>2<br>3<br>0<br>1<br>1<br>1<br>1<br>1<br>2<br>0<br>0<br>0<br>1<br>7 | 5<br>4<br>0<br>6<br>1<br>0<br>2<br>0<br>2<br>0<br>1<br>1<br>0<br>3<br>0 | 2<br>1<br>1<br>1<br>2<br>0<br>2<br>2<br>0<br>0<br>0<br>0<br>0<br>0<br>0<br>0<br>0<br>0<br>0<br>0 | 0<br>0<br>0<br>0<br>2<br>0<br>1<br>1<br>1<br>0<br>0<br>0<br>3<br>0<br>0 | 0<br>0<br>0<br>1<br>1<br>1<br>0<br>0<br>0<br>0<br>0 | 19<br>23<br>23<br>25<br>1<br>14<br>19<br>9<br>6<br>3<br>15<br>1<br>15 | 1<br>1<br>2<br>1<br>2<br>1<br>2<br>1<br>1<br>2 |
| No. Plays  O3 BOF  O5 FREE  10 WIE  30 MCC  5GAF  00 BAE  01 TOL  02 NUN  04 ULIS  11 PER  13 ASH  15 MUF  22 MCC  23 OGU  TEA  TOT  Shooting By  Period  | ar Jannon, Jord Drick, CJ | NOR RICK | G<br>G<br>G<br>C<br>F<br>G<br>G<br>G<br>F<br>F<br>C | 0 6 11 2 35 0 6 18 2 0 2 5 0 10 2 99 3F 22                                       | FG 0-3 1-2 2-6 6 1-3 13-21 0-0 2-5 8-11 0-0 1-3 1-4 0-1 3-9 1-2 33-70                                | 3FG 0-2 1-1 2-4 0-2 2-4 0-0 0-0 2-4 0-0 0-1 0-1 0-1 0-0 8-23                                   | FT 0-0 3-4 5-6 0-0 7-10 0-0 2-3 0-0 0-0 3-4 0-0 3-4 0-0 25-33                               | 0<br>0<br>1<br>1<br>3<br>0<br>0<br>2<br>1<br>0<br>0<br>0<br>0<br>1<br>1<br>2<br>2<br>1<br>3<br>0<br>0<br>0<br>0<br>0<br>0<br>1<br>1<br>1<br>2<br>1<br>1<br>1<br>2<br>1<br>1<br>1<br>1<br>1<br>1                                    | 6 1 4 5 7 0 1 3 0 0 1 1 6 2 5 0 2 44 dball RR iFG: 2r   | 6 1 5 6 10 0 1 5 1 1 1 6 2 6 2 4 4 57 ebourned d-00:3: 25 8 9 4                              | 0 0 2 2 2 2 0 0 2 3 0 0 1 1 1 1 2 0 0 0 17 (ss. 5,0 8)  | 5<br>4<br>0<br>6<br>1<br>0<br>2<br>0<br>2<br>0<br>1<br>1<br>0<br>3<br>0 | 2<br>1<br>1<br>1<br>2<br>0<br>2<br>2<br>0<br>0<br>0<br>0<br>0<br>0<br>0<br>0<br>0<br>0<br>0<br>0 | 0<br>0<br>0<br>0<br>2<br>0<br>1<br>1<br>1<br>0<br>0<br>0<br>3<br>0<br>0 | 0<br>0<br>0<br>1<br>1<br>1<br>0<br>0<br>0<br>0<br>0 | 19<br>23<br>23<br>25<br>1<br>14<br>19<br>9<br>6<br>3<br>15<br>1<br>15 | 1<br>1<br>2<br>1<br>2<br>1<br>2<br>1<br>1<br>2 |

WIU led for 0:00. U-I led for 39:11. Game was tied for 0:19. Times tied: 0 Lead Changes: 0

# Game 2 - #5 Iowa 103, Southern 76

# Southern U. vs Iowa Game Totals -- Final Statistics November 27, 2020 at Carver-Hawkeye Arena - Iowa City



#### Southern U. 76

| No. | Player              | S | Pts | FG    | 3FG  | FT    | OR | DR | TR  | PF | Α  | TO | Blk | StI | Min | +/- |
|-----|---------------------|---|-----|-------|------|-------|----|----|-----|----|----|----|-----|-----|-----|-----|
| 01  | SHIVERS, AHSANTE    | G | 13  | 5-12  | 1-5  | 2-2   | 0  | 3  | 3   | 1  | 3  | 1  | 0   | 1   | 30  | -16 |
| 05  | SADDLER, JAYDEN     | G | 12  | 4-10  | 0-1  | 4-6   | 2  | 3  | 5   | 4  | 5  | 2  | 0   | 0   | 31  | -27 |
| 20  | LEE, LAMARCUS       | G | 11  | 4-7   | 3-4  | 0-0   | 2  | 2  | 4   | 3  | 2  | 0  | 0   | 0   | 25  | -24 |
| 35  | PARKER, KIRK        | С | 8   | 3-4   | 0-0  | 2-2   | 3  | 5  | 8   | 4  | 1  | 2  | 1   | 0   | 19  | -13 |
| 40  | BURNS, DAMIREE      | F | 10  | 3-8   | 0-0  | 4-4   | 2  | 0  | 2   | 4  | 0  | 3  | 1   | 0   | 18  | -18 |
| 00  | WILLIAMS, TERRELL   | F | 0   | 0-1   | 0-1  | 0-0   | 0  | 1  | 1   | 2  | 0  | 1  | 0   | 0   | 4   | -3  |
| 02  | HENDERSON, HARRISON | F | 8   | 3-7   | 1-2  | 1-2   | 3  | 1  | 4   | 5  | 0  | 3  | 0   | 0   | 15  | -9  |
| 04  | ROLLINS, ISAIAH     | G | 0   | 0-4   | 0-4  | 0-0   | 0  | 0  | 0   | 2  | 0  | 2  | 0   | 1   | 5   | -7  |
| 10  | JOHNSON, DELOR      | G | 2   | 1-1   | 0-0  | 0-0   | 1  | 0  | - 1 | 1  | 0  | 0  | 0   | 0   | 7   | -2  |
| 22  | ALLEN, ANDRE        | F | 0   | 0-0   | 0-0  | 0-0   | 0  | 0  | 0   | 2  | 0  | 1  | 0   | 0   | 6   | -5  |
| 24  | TOURE, ANDRE        | F | 4   | 1-4   | 0-0  | 2-2   | 2  | 2  | 4   | 0  | 1  | 1  | 0   | 1   | 14  | 0   |
| 25  | CELE, SAMKELO       | G | 3   | 1-6   | 1-2  | 0-0   | 0  | 2  | 2   | 0  | 0  | 0  | 0   | 1   | 14  | -6  |
| 30  | BROOKS, BRENDON     | G | 5   | 2-6   | 1-2  | 0-1   | 0  | 1  | 1   | 0  | 0  | 0  | 0   | 1   | 14  | -5  |
|     | TEAM                |   |     |       |      |       | 4  | 3  | 7   | 0  |    | 0  |     |     |     |     |
|     | TOTALS              |   | 76  | 27-70 | 7-21 | 15-19 | 19 | 23 | 42  | 28 | 12 | 16 | 2   | 5   | 200 |     |

| Shooting By Period<br>Period | FG    | FG%   | 3FG  | 3FG%  | FT    | FT%   | Deadball Rebounds: 1,0                           |
|------------------------------|-------|-------|------|-------|-------|-------|--|
| 1st Half                     | 13-34 | 38%   | 3-11 | 27%   | 6-6   | 100%  | Biggest Run: 8-0                                 |
| 2nd Half                     | 14-36 | 39%   | 4-10 | 40%   | 9-13  | 69%   | Largest lead: By 0 at -<br>Technical Fouls: None |
| Game                         | 27-70 | 38.6% | 7-21 | 33.3% | 15-19 | 78.9% | recrimicar r duis. None.                         |

## lowa 103

| No. | Player             | S | Pts | FG    | 3FG   | FT    | OR | DR | TR | PF  | Α  | TO  | Blk | StI | Min | +/- |
|-----|--------------------|---|-----|-------|-------|-------|----|----|----|-----|----|-----|-----|-----|-----|-----|
| 03  | BOHANNON, JORDAN   | G | 5   | 2-7   | 1-5   | 0-0   | 1  | 2  | 3  | 1   | 7  | 0   | 0   | 1   | 28  | 24  |
| 05  | FREDRICK, CJ       | G | 7   | 2-6   | 1-4   | 2-2   | 1  | 1  | 2  | 2   | 6  | - 1 | 0   | 0   | 25  | 23  |
| 10  | WIESKAMP, JOE      | G | 16  | 5-12  | 4-6   | 2-4   | 2  | 5  | 7  | 0   | 3  | - 1 | 0   | 0   | 23  | 21  |
| 30  | MCCAFFERY, CONNOR  | G | 7   | 2-2   | 1-1   | 2-2   | 2  | 4  | 6  | 2   | 5  | - 1 | - 1 | 0   | 26  | 25  |
| 55  | GARZA, LUKA        | С | 41  | 14-15 | 3-3   | 10-12 | 1  | 8  | 9  | 4   | 0  | 2   | 3   | 0   | 29  | 18  |
| 01  | TOUSSAINT, JOE     | G | 5   | 2-5   | 1-1   | 0-0   | 0  | 0  | 0  | 1   | 3  | 2   | 0   | 0   | 17  | 4   |
| 04  | ULIS, AHRON        | G | 6   | 1-2   | 0-1   | 4-4   | 0  | 0  | 0  | - 1 | 1  | 0   | 0   | 0   | 10  | 3   |
| 11  | PERKINS, TONY      | G | 0   | 0-2   | 0-0   | 0-0   | 2  | 0  | 2  | 1   | 0  | 0   | 0   | 0   | 6   | -3  |
| 15  | MURRAY, KEEGAN     | F | 9   | 3-4   | 1-1   | 2-3   | 0  | 3  | 3  | 2   | 0  | - 1 | 2   | 1   | 16  | 6   |
| 22  | MCCAFFERY, PATRICK | F | 7   | 3-7   | 0-2   | 1-4   | 1  | 2  | 3  | 3   | 2  | - 1 | 0   | 2   | 20  | 14  |
|     | TEAM               |   |     |       |       |       | 0  | 2  | 2  | 0   |    | 1   |     |     |     |     |
|     | TOTALS             |   | 103 | 34-62 | 12-24 | 23-31 | 10 | 27 | 37 | 17  | 27 | 10  | 6   | 4   | 200 |     |
|     |                    |   |     |       |       |       |    |    |    |     |    |     |     |     |     |     |

| 1st Half<br>2nd Half | 19-30<br>15-32 | 63%<br>47% | 6-11<br>6-13 | 55%<br>46% | 14-21<br>9-10 | 67%<br>90% | Last FG: 2nd-01:18<br>Biggest Run: 11-0<br>Largest lead: By 34 at 2nd-01:18 |
|----------------------|----------------|------------|--------------|------------|---------------|------------|---|
| Game                 | 34-62          | 54.8%      | 12-24        | 50.0%      | 23-31         | 74.2%      | Technical Fouls: None.  |

| Game Notes:   | Score                            | 1st | 2nd        | TOT | Points from  | S-U | U-I |
|---|----------------------------------|-----|------------|-----|--------------|-----|-----|
| Officials: Paul Szelc, Scott Siville, Brian McNutt<br>Attendance: 535 | S-U                              | 35  | 41         | 76  | In the Paint | 34  | 38  |
| Attendance: 535   | U-I                              | 58  | 45         | 103 | Off Turns    | 9   | 28  |
| Start Time: 05:04 PM ET   |                                  |     |            |     | 2nd Chance   | 14  | 6   |
| End Time: 06:59 PM ET<br>Game Duration: 1:55                          | S-U led for 0:0<br>Game was tied |     | or 39:10.  |     | Fast Break   | 13  | 11  |
| Carrie Salation. 1.00   | Times tied: 0                    |     | Changes: 0 |     | Bench        | 22  | 27  |



Game Notes: Officials: Rob Riley, Kelly Pfeifer, Rob Kueneman Attendance: 543

Start Time: 08:03 PM ET End Time: 09:56 PM ET Game Duration: 1:53



# 2020-21 Iowa Men's Basketball Combined Team Statistics All games

Page 1/1 as of Nov 28, 2020

**Game Records** 

| Record         | Overall | Home | Away | Neutral |
|----------------|---------|------|------|---------|
| ALL GAMES      | 2-0     | 2-0  | 0-0  | 0-0     |
| CONFERENCE     | 0-0     | 0-0  | 0-0  | 0-0     |
| NON-CONFERENCE | 2-0     | 2-0  | 0-0  | 0-0     |

Score by Periods

| Team      | 1st | 2nd | ОТ | тот |
|-----------|-----|-----|----|-----|
| Iowa      | 102 | 98  | 0  | 200 |
| Opponents | 64  | 79  | 0  | 143 |

# **Team Box Score**

| NI. | Diamar             |       |       |      | Total  |      | 3-Point |       | F-Throw |       | Rebounds |     |     |      |    |     |    |    |     |     |     |       |
|-----|--------------------|-------|-------|------|--------|------|---------|-------|---------|-------|----------|-----|-----|------|----|-----|----|----|-----|-----|-----|-------|
| NO. | Player             | GP-GS | MIN   | AVG  | FG-FGA | FG%  | 3FG-FGA | 3FG%  | FT-FTA  | FT%   | OFF      | DEF | тот | AVG  | PF | DQ  | Α  | то | BLK | STL | PTS | AVG   |
| 55  | GARZA, Luka        | 2-2   | 52:33 | 26.3 | 25-29  | .862 | 3-4     | .750  | 14-16   | .875  | 8        | 11  | 19  | 9.5  | 5  | 0   | 1  | 3  | 6   | 2   | 67  | 33.5  |
| 10  | WIESKAMP, Joe      | 2-2   | 41:00 | 20.5 | 7-16   | .438 | 4-8     | .500  | 7-10    | .700  | 4        | 9   | 13  | 6.5  | 3  | 0   | 4  | 3  | 1   | 0   | 25  | 12.5  |
| 22  | MCCAFFERY, Patrick | 2-0   | 41:17 | 20.6 | 8-17   | .471 | 1-6     | .167  | 6-12    | .500  | 4        | 2   | 6   | 3.0  | 3  | 0   | 3  | 1  | 1   | 2   | 23  | 11.5  |
| 15  | MURRAY, Keegan     | 2-0   | 36:31 | 18.3 | 7-14   | .500 | 3-7     | .429  | 4-5     | .800  | 3        | 8   | 11  | 5.5  | 4  | 0   | 1  | 1  | 3   | 3   | 21  | 10.5  |
| 5   | FREDRICK, CJ       | 2-2   | 46:09 | 23.1 | 5-11   | .455 | 4-9     | .444  | 3-3     | 1.000 | 1        | 2   | 3   | 1.5  | 2  | 0   | 9  | 1  | 0   | 0   | 17  | 8.5   |
| 3   | BOHANNON, Jordan   | 2-2   | 53:32 | 26.8 | 4-15   | .267 | 3-12    | .250  | 0-0     | .000  | 1        | 6   | 7   | 3.5  | 2  | 0   | 9  | 1  | 0   | 1   | 11  | 5.5   |
| 4   | ULIS, Ahron        | 2-0   | 20:06 | 10.1 | 1-2    | .500 | 0-1     | .000  | 9-10    | .900  | 1        | 1   | 2   | 1.0  | 1  | 0   | 2  | 0  | 0   | 0   | 11  | 5.5   |
| 30  | MCCAFFERY, Connor  | 2-2   | 46:56 | 23.5 | 3-4    | .750 | 2-3     | .667  | 2-2     | 1.000 | 2        | 7   | 9   | 4.5  | 5  | 0   | 9  | 2  | 1   | 1   | 10  | 5.0   |
| 1   | TOUSSAINT, Joe     | 2-0   | 33:11 | 16.6 | 3-7    | .429 | 2-2     | 1.000 | 0-0     | .000  | 0        | 2   | 2   | 1.0  | 3  | 0   | 7  | 5  | 0   | 3   | 8   | 4.0   |
| 11  | PERKINS, Tony      | 2-0   | 14:50 | 7.4  | 2-6    | .333 | 0-0     | .000  | 0-0     | .000  | 1        | 0   | 1   | 0.5  | 3  | 0   | 2  | 0  | 0   | 1   | 4   | 2.0   |
| 20  | MURRAY, Kris       | 1-0   | 05:59 | 6.0  | 1-4    | .250 | 0-1     | .000  | 0-0     | .000  | 2        | 0   | 2   | 2.0  | 1  | 0   | 0  | 1  | 1   | 0   | 2   | 2.0   |
| 23  | OGUNDELE, Josh     | 1-0   | 03:26 | 3.4  | 0-1    | .000 | 0-0     | .000  | 1-2     | .500  | 2        | 0   | 2   | 2.0  | 1  | 0   | 0  | 0  | 0   | 0   | 1   | 1.0   |
| 0   | BAER, Michael      | 1-0   | 01:03 | 1.1  | 0-0    | .000 | 0-0     | .000  | 0-0     | .000  | 0        | 0   | 0   | 0.0  | 0  | 0   | 0  | 0  | 0   | 0   | 0   | 0.0   |
| 13  | ASH, Austin        | 1-0   | 03:26 | 3.4  | 0-1    | .000 | 0-1     | .000  | 0-0     | .000  | 0        | 1   | 1   | 1.0  | 0  | 0   | 1  | 0  | 0   | 0   | 0   | 0.0   |
| Tea | m                  |       |       |      |        |      |         |       |         |       |          | 2   | 2   |      |    |     |    | 1  |     |     |     |       |
| Tot | al                 | 2     | 400   |      | 66-127 | .520 | 22-54   | .407  | 46-60   | .767  | 29       | 51  | 80  | 40.0 | 33 | 0 4 | 48 | 19 | 13  | 13  | 200 | 100.0 |
| Op  | ponents            | 2     | 400   |      | 51-127 | .402 | 13-40   | .325  | 28-36   | .778  | 30       | 40  | 70  | 35.0 | 52 | 3 2 | 25 | 31 | 4   | 9   | 143 | 71.5  |

# **Team Statistics**

|                        | IOWA   | OPI    |
|------------------------|--------|--------|
| Scoring                | 200    | 143    |
| Points per game        | 100.0  | 71.5   |
| Scoring margin         | +28.5  | -      |
| Field goals-att        | 66-127 | 51-127 |
| Field goal pct         | .520   | .402   |
| 3 point fg-att         | 22-54  | 13-40  |
| 3-point FG pct         | .407   | .325   |
| 3-pt FG made per game  | 11.0   | 6.5    |
| Free throws-att        | 46-60  | 28-36  |
| Free throw pct         | .767   | .778   |
| F-Throws made per game | 23.0   | 14.0   |
| Rebounds               | 80     | 70     |
| Rebounds per game      | 40.0   | 35.0   |
| Rebounding margin      | +5.0   | -      |
| Assists                | 48     | 25     |
| Assists per game       | 24.0   | 12.5   |
| Turnovers              | 19     | 31     |
| Turnovers per game     | 9.5    | 15.5   |
| Turnover margin        | +6.0   |        |
| Assist/turnover ratio  | 2.5    | 0.8    |
| Steals                 | 13     | 9      |
| Steals per game        | 6.5    | 4.5    |
| Blocks                 | 13     | 4      |
| Blocks per game        | 6.5    | 2.0    |
| Winning streak         | 2      |        |
| Home win streak        | 2      | -      |
| Attendance             | 1070   | C      |
| Home games-Avg/Game    | 2-535  | 0-0    |
| Neutral site-Avg/Game  |        | 0-0    |

# **Team Results**

| Date       | Opponent     | Score | Att.   |     |
|------------|--------------|-------|--------|-----|
| 11/25/2020 | N.C. Central | W     | 97-67  | 535 |
| 11/27/2020 | Southern U.  | W     | 103-76 | 535 |

