

10-2 Overall, 4-1 Big Ten

3 FINAL FOURS | 8 BIG TEN CHAMPIONSHIPS | 2 BIG TEN TOURNAMENT TITLES | 26 NCAA TOURNAMENTS

#16 MINNESOTA (10-3, 3-3) at #5 IOWA (10-2, 4-1)

Jan. 10, 2021 // Iowa City, Iowa // Carver-Hawkeye Arena // 1:33 p.m. CT

IOWA HAWKEYES

Pos.	No.	Name	Ht.	Wt.	Yr.	Hometown	Statistical Summary			
G	3	Jordan Bohannon	6-1	175	RS-Sr.	Marion, Iowa	9.8 ppg, 3.1 rpg, 4.2 apg			
G	5	CJ Fredrick	6-3	195	RS-So.	Cincinnati, Ohio	10.2 ppg, 1.1 rpg, 2.5 apg			
F	10	Joe Wieskamp	6-6	212	Jr.	Muscatine, Iowa	13.8 ppg, 6.5 rpg, 1.3 apg			
F	30	Connor McCaffery	6-5	205	RS-Jr.	Iowa City, Iowa	3.3 ppg, 3.8 rpg, 4.6 apg			
С	55	Luka Garza	6-11	265	Sr.	Washington, D.C.	27.2 ppg, 8.9 rpg, 1.8 bpg			
Head	Head Coach: Fran McCaffery (Penn, 1979); 11th Season at Iowa (204-145); 23rd Season Overall (455-322)									

GAME #13 STORYLINES

- lowa has won 21 of its last 22 games inside Carver-Hawkeye Arena, dating back to last season.
- The Hawkeyes have won eight straight home games against AP ranked opponents, dating back to last season. That's the longest such streak in program history during the AP Poll era (since 1948-49).
- Minnesota is Iowa's first conference rematch of the 2021 season. The Gophers handed the Hawkeyes their only Big Ten defeat on Christmas Night in Minneapolis (102-95 OT).
- Freshman forward Keegan Murray is one of five players nationally, and the only bench player, to record at least 80 points, 50 rebounds, 15 blocks, and 15 steals this season. Murray was a staggering +30 in Iowa's win at Maryland on Thursday. Murray totaled 12 points, five rebounds, and a game-best two blocked shots.
- Joe Wieskamp is 11 points from becoming the 50th Hawkeye to score 1,000 career points.
- Iowa is 7-0 this season when Jordan Bohannon makes multiple 3-pointers. Bohannon has made three or more triples in four of lowa's last five outings.
- The Hawkeyes have posted 18 runs of 10-0 or better this season, which includes a 20-0 run in Iowa's last outing at Maryland (via @Hlas).
- The Hawkeyes rank first in the country in assist-to-turnover ratio (2.1); second in assists per game (20.8); fourth in scoring offense (92.4) and 3-pointers made (127); and sixth in free throws made (204). Iowa also leads the Big Ten in turnover margin (+4.6) and is second in rebounds per game (41.7).
- · Luka Garza surpassed Aaron White for second place on Iowa's all-time scoring chart at Rutgers on Jan. 2. Garza is 115 points from point No. 2,000 and 232 points from surpassing Roy Marble to become Iowa's all-time leading scorer.
- Fran McCaffery passed Lute Olson for the second most Big Ten wins as an lowa head coach with 93 as a result of Thursday's victory at Maryland.
- Luka Garza (1,083) is one of four Hawkeyes to score 1,000 Big Ten points, joining Roy Marble (1,113), Ronnie Lester (1,026), and Greg Stokes (1,009). Garza has tallied 121 points in five Big Ten contests this season; 496 in 20 games in 2019-20; 243 in 19 contests in 2018-19; and 223 in 18 games in 2017-18.
- Iowa, who has led the Big Ten in scoring each of the last two seasons, ranks fourth in the country, averaging 92.4 points per game.
- · Luka Garza ranks first in the country in points per game (27.2 ppg) and seventh in double-doubles (5). He has scored 409 points against AP Top 25 teams, the most of any player since the start of the 2019-20 season.
- Iowa has made 10+ 3-pointers in nine of 12 games. The Hawkeyes have four players who have made 19+ triples: Luka Garza, CJ Fredrick, Jordan Bohannon, and Joe Wieskamp.
- lowa has made more free throws (204) than its opponents have attempted (171).

2020-21 SCHEDULE/RESULTS

<u>Date</u>	Opponent (TV)	<u>Time</u>
Nov. 25	N.C. Central	W, 97-67
Nov. 27	Southern University	W, 103-76
Dec. 3	Western Illinois	W, 99-58
Dec. 8	#16 North Carolina %	W, 93-80
Dec. 11	Iowa State +	W, 105-77
Dec. 13	Northern Illinois	W, 106-53
Dec. 19	vs. #1 Gonzaga ^	L, 88-99
Dec. 22	Purdue	W, 70-55
Dec. 25	at Minnesota	L, 95-102 (OT)
Dec. 29	#19 Northwestern	W, 87-72
Jan. 2	at #14 Rutgers	W, 77-75
Jan. 7	at Maryland	W, 89-67
Jan. 10	#16 Minnesota (BTN)	1:33 p.m.
Jan. 14	Michigan State (FS1)	8 p.m.
Jan. 18	at Northwestern (BTN)	TBD
Jan. 21	Indiana (FS1)	TBD
Jan. 24	Nebraska (BTN)	1 p.m.
Jan. 29	at Illinois (FS1)	TBD
Feb. 4	Ohio State (ESPN/2)	TBD
Feb. 7	at Indiana (FS1)	TBD
Feb. 10	Rutgers (BTN)	TBD
Feb. 13	at Michigan State (FOX)	TBD
Feb. 18	at Wisconsin (ESPN/2)	TBD
Feb. 21	Penn State (FS1)	TBD
Feb. 28	at Ohio State (CBS)	TBD
March 4	at Michigan (ESPN/2)	TBD
March 7	Wisconsin (FOX)	TBD
March 10-14	at Big Ten Tournament*	:

all times listed are central

^ -- played at Sioux Falls, South Dakota

% -- ACC/Big Ten Challenge

+ -- Presented by Iowa Corn

* -- Big Ten Tournament - Chicago

PRONUNCIATION GUIDE

Michael BaerBEAR
Luka Garza LOU-kuh
Jack Nunge NONE-jee (rhymes with bungee)
Josh Ogundele Oh-GOON-duh-lay
Joe Toussainttwo-SAHNT
Ahron UlisYOU-liss
Joe WieskampWEEZ-camp

MULTIMEDIA GAME INFORMATION

TELEVISION

Big Ten Network

MOBILE APPS/ONLINE

FOX SPORTS APP APP

Chris Vosters (PxP) Stephen Bardo (analyst)

RADIO


- Hawkeye Radio Network
- XM 84 / Sirius 84

Gary Dolphin (PxP) Bob Hansen (analyst)

LIVE STATISTICS

Statbroadcast

hawkeyesports.com











INSIDE TI	ie num	BERS
	IOWA	MINN
Scoring Average	92.4	79.7
Scoring Defense	73.4	73.2
Scoring Margin	+19.0	+6.5
FG%	.484	.415
FG% Defense	.417	.412
FT%	.726	.759
3-PT FG%	.383	.304
3-PT FG% Defense	.355	.309
Rebound Margin	+3.6	-1.4
Assists Per Game	20.8	15.6
Turnovers Per Game	10.1	11.4
Steals Per Game	7.1	6.0
Blocks Per Game	4.8	5.2

MISCELLANEOUS STATS

Double-Figure Scoring Games							
	Player	16-17	17-18	18-19	19-20	20-21	Caree
	Luka Garza		20	20	30	12	82
	Jordan Bohannon	17	22	20	4	4	67
	Joe Wieskamp			21	24	9	54
	CJ Fredrick				13	4	17
	Jack Nunge		7		2	3	12
	Connor McCaffer	У		3	6		9
	Joe Toussaint				8	1	9
	Patrick McCaffery	,				4	4
	Keegan Murray					4	4

20-Point	Scoring	Games

Player	16-17	17-18	18-19	19-20	20-21	Career
Luka Garza		4	8	25	10	47
Jordan Bohannon	5	8	3	1	2	19
Joe Wieskamp			4	5	2	11
CJ Fredrick				3	2	5

Double-Figure Rebounding Games...

Player	17-18	18-19	19-20	20-21	Career
Luka Garza	5	1	15	5	26
Joe Wieskamp		1	3		4
Jack Nunge			1	1	2
Connor McCaffery			1		1

Double-Doubles...

Player	16-17	17-18	18-19	19-20	20-21	Career
Luka Garza		4	1	15	5	25
Jordan Bohannon	3	3				6
Joe Wieskamp			1	3		4
Jack Nunge				1	1	2

4+ Three-Pointer Games...

Player	10-11	11-18	18-19	19-20	20-21	Career
Jordan Bohannon	8	14	7	2	3	34
Joe Wieskamp			6	3	2	11
Luka Garza				1	2	3
CJ Fredrick				1	2	3

5+ Assists Games...

Player	16-17	17-18	18-19	19-20	20-21	Career
Jordan Bohannon	20	22	11	1	6	60
Connor McCaffery	/		9	8	7	24
CJ Fredrick				7	2	9
Joe Toussaint				4	1	5
Joe Wieskamp			1	2	1	4

3+ Steals Games...

Player	16-17	17-18	18-19	19-20	20-21	Caree
Connor McCaffer	У		1	5		6
Joe Wieskamp				4	2	6
Jordan Bohannon		3	1			4
Joe Toussaint				1	2	3
Jack Nunge		2				2
Luka Garza		1		1		2
Keegan Murray					2	2

3+ Blocks Games

Player	17-18	18-19	19-20	20-21	Career
Luka Garza	4	1	8	4	17
Jack Nunge	2			1	3
Keegan Murray				3	3

MARGIN OF VICTORY/DEFEAT												
Points	1	2	3	4	5	6	7	8	9	10+	15+	20+
Wins	0	1	0	0	0	0	0	0	0	1	2	6
Losses	0	0	0	0	0	0	1	0	0	1	0	0

THE SETTING

No. 5 Iowa (10-2, 3-1) returns home to host No. 16 Minnesota (10-3, 3-3) on Sunday. Tipoff is scheduled for 1:33 p.m. (CT) on Mediacom Court at Carver-Hawkeye Arena. Due to the pandemic, there will be no general admission admittance for this game.

ON THE AIR

Radio: Iowa games are broadcast on the Hawkeye Radio Network. Gary Dolphin handles the play-by-play, along with color commentator Bob Hansen. The network includes more than 40 stations that blanket the state of lowa and include portions of Illinois, Nebraska, Minnesota, Missouri and Wisconsin. The Hawkeye Radio Network coverage includes a 60-minute pregame show.

TV: Sunday's game will be televised on Big Ten Network. Chris Vosters and Stephen Bardo will call the action.

HAWKEYES CRUISE PAST MARYLAND

A 35-7 scoring run to close the first half was more than enough to lift No. 5 lowa to an 89-67 triumph over Maryland at the Xfinity Center in College Park, Maryland on Thursday.

- lowa's 89 points are the most lowa has scored in the 12-game series. The 22-point win is the largest margin of victory by either team in the series.
- All-American center Luka Garza returned for his final collegiate game near his hometown of Washington, D.C. Garza finished with 24 points, seven rebounds, and four assists. The senior netted eight straight points in the first half.
- Iowa improved to 7-0 when redshirt senior Jordan Bohannon makes multiple 3-pointers. Bohannon (18 points) made a game-high six triples.
- Two Hawkeyes posted career bests. Connor McCaffery dished out 10 assists (0 turnovers), while Joe Toussaint was credited with six steals.
- Iowa, who leads the Big Ten in 3-pointers made, made 13 triples. The Hawkeyes have drained 10+ 3-pointers in nine of 12 games this season.
- lowa scored 20 straight points spanning 8:28 in the first half. Furthermore, the Hawkeyes scored 35 of the final 42 points over the last 12:51 (35-7 run).
- Thursday was the only regular season meeting between lowa and Maryland.

ALL-TIME SERIES RECORDS

Minnesota holds a 107-97 advantage in the series. The 204 meetings are the most lowa has played against any opponent. The two teams have split the last 10 contests, dating back to 2015. Eight of the last 11 meetings, dating back to 2014, have been decided by seven points or less.

Iowa holds a 58-41 advantage in games played in Iowa City and a 22-10 advantage at Carver-Hawkeye Arena. lowa has won 13 of the last 18 meetings in lowa City, including six of the last seven.

Τ,	T .	T . 1		т,	T	_	r.	11		/ , .	14	<i>,</i>	. /	Ι,	4 /	4 .	L٧,	4 -	r		т.	Τ₌	 	1
_			11	$\overline{}$	4		•	• 4	14	4		4	•	w		-		12	_	m		-	12	m

No.	Name	Pos.	Ht.	Wt.	Yr.	Hometown (Last School)
0	Michael Baer	F	6-7	215	Jr.^	Bettendorf, Iowa (Bettendorf)
1	Joe Toussaint	G	6-0	190	So.	Bronx, N.Y. (Cardinal Hayes)
2	Jack Nunge	F	6-11	245	So.^	Newburgh, Ind. (Castle)
3	Jordan Bohannon	G	6-1	175	Sr.^	Marion, Iowa (Linn-Mar)
4	Ahron Ulis	G	6-3	190	Fr.	Chicago, III. (Marion Catholic)
5	CJ Fredrick	G	6-3	195	So.^	Cincinnati, Ohio (Covington Cathlic)
10	Joe Wieskamp	G/F	6-6	212	Jr.	Muscatine, Iowa (Muscatine)
11	Tony Perkins	G	6-4	210	Fr.	Indianapolis, Ind. (Lawrence North)
13	Austin Ash	G	6-3	179	Jr.^	Cedar Rapids, Iowa (Mount Vernon)
15	Keegan Murray	F	6-8	215	Fr.	Cedar Rapids, Iowa (Prairie/DME Academy, FL)
20	Kris Murray	F	6-8	215	Fr.	Cedar Rapids, Iowa (Prairie/DME Academy, FL)
22	Patrick McCaffery	F	6-9	200	Fr.^	Iowa City, Iowa (West)
23	Josh Ogundele	C	6-10	285	Fr.	London, England (Worcester Academy)
24	Nicolas Hobbs	G	6-2	200	Jr.^	Chicago, III. (Fenwick)
30	Connor McCaffery	G/F	6-5	205	Jr.^	Iowa City, Iowa (West)
55	Luka Garza	С	6-11	265	Sr.	Washington, D.C. (Maret)

Head Coach: Fran McCaffery

Assistant Coaches: Kirk Speraw, Sherman Dillard, Billy Taylor



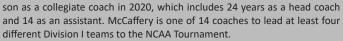


HEAD COACH FRAN McCAFFERY

Fran McCaffery, who is signed through the 2024 season, is in his 1th season as the head basketball coach at the University of Iowa and his 25th year overall as a college head coach. McCaffery has reached the 20-win plateau nine of the last 13 seasons, including four of the last six years.

McCaffery spent five seasons (2005-10) as the head coach at Siena, six years at UNC-Greensboro (1999-2005) and three seasons at Lehigh (1985-88) before joining the Hawkeyes.

McCaffery has over three decades of Division I coaching experience. He concluded his 38th sea-



McCaffery, 61, holds a career mark of 455-322 (.585) and guided his teams to 12 postseason appearances (nine NCAA & four NIT). Iowa likely would have competed in another NCAA Tournament in 2020, if not for the NCAA canceling the postseason due to COVID-19. He is 204-145 (.584) at lowa; the second winningest coach in program history. McCaffery led Iowa to wins in three of the last five NCAA Tournaments (2015, 2016, and 2019).

Since taking over the Iowa program in 2010, Iowa has earned seven postseason tournament berths (4 NCAA, 3 NIT). McCaffery coached Iowa to 25 victories in 2013, equaling the second-most win total in program history. Mc-Caffery has guided five different first team honorees over the last seven years, including the 2020 National and Big Ten Player of the Year, Luka Garza.

McCaffery has posted upper division finishes in seven of the last eight seasons at Iowa and 19 of 24 seasons as a head coach. He has posted 20 wins or more 10 of the last 14 seasons, including six of the last eight years at lowa (2013, 2014, 2015, 2016, 2019, and 2020). Iowa's 163 victories between 2013-19 are the most over an eight-year span at Iowa since 1987-94.

McCaffery and the Hawkeyes boast a 110-29 (.791) home record the last eight seasons, which includes a school-record 18 wins in 2014 and 13 consecutive victories in 2019-20.

McCaffery's five years at Siena were the best in its 70-year history. He led the Saints on an incredible run that ended with three straight Metro Atlantic Athletic Conference championships and NCAA Tournament appearances.

McCaffery's Saints owned a 112-51 (.687) record in his five years with the program. He guided the Saints to four consecutive 20-win seasons. McCaffery's achievements earned the head coach Siena Hall of Fame recognition in 2017.

The 2009 MAAC Coach of the Year and 2010 District I Coach of the Year is the third winningest coach, by percentage, in league history (68-22, .756). He is the only coach to guide a MAAC program to two NCAA Tournament wins. McCaffery led his 2008 and 2009 teams to first round NCAA Tournament victories over Vanderbilt and Ohio State, respectively.

In his final two seasons at Siena, he coached the Saints to back-to-back 27win campaigns and boasted a combined 39-3 (.929) record against MAAC opponents, which included MAAC Tournament contests.

McCaffery began his coaching career as an assistant at Penn (1982-83) and Lehigh (1983-85). After three seasons as head coach at Lehigh, he spent 11 seasons as an assistant at Notre Dame (1988-99).

McCaffery played basketball at Wake Forest his freshman year (1977-78) and then concluded his collegiate playing career at Penn his final three seasons (1979-82).

He earned his B.S. degree in Economics from The Wharton School (Penn) in 1982. McCaffery also earned a Master of Education from Lehigh in 1985.

COACHING HONORS

NABC District I Coach of the Year, 2009-10 MAAC Coach of the Year, 2008-09

HEAD COACHING EXPERIENCE

Lehigh (1985-88):	.49-39 (.557); 8-6 (.571) League
UNC-Greensboro (1999-05)	.90-87 (.508); 49-47 (.510) League
Siena (2005-10)	.112-51 (.687); 68-22 (.756) League
Iowa (2010-present):	. 204-145 (.584); 93-96 (.492) League

THE McCAFFERY FILE

Born: May 23, 1959

Hometown: Philadelphia, Pennsylvania

LaSalle, 1977 **High School:**

College: B.S. in Economics, The Wharton School (Penn), 1982

Master of Education, Lehigh, 1985

Family: Wife, Margaret

Sons, Connor, Patrick and Jonathan Francis

Daughter, Marit Katherine

Brother, Jack (sportswriter in Philadelphia area)

Coaching Honors

MAAC Coach of the Year, 2009

NABC District I Coach of the Year, 2009-10

Coaching History (38 years)

1982-83	Assistant Coach, Penn
1983-85	Assistant Coach, Lehigh
1985-88	Head Coach, Lehigh

1988-99 Assistant Coach, Notre Dame 1999-05 Head Coach, UNC-Greensboro

2005-10 Head Coach, Siena

2010-present Head Coach, University of Iowa

Coaching Chart

Overall (25 seasons): 455-322 (.585) At Iowa (11 seasons): 204-145 (.584) At Siena (five seasons): 112-51 (.688) At UNCG (six seasons): 90-87 (.508) At Lehigh (three seasons): 49-40 (.551) NCAA Tournament (nine appearances*): 5-8

NIT (four appearances): 6-4

*McCaffery is the first coach to bring three different programs from one-bid leagues to the NCAA Tournament (conferences that sent just one team the year his program advanced).

McCaffery in Postseason Play

1988	NCAA Tournament Lehigh
1989	NCAA Tournament Notre Dame
1990	NCAA Tournament Notre Dame

1992 NIT - - Notre Dame 1997 NIT - - Notre Dame

2001 NCAA Tournament -- UNC-Greensboro

2002 NIT - - UNC-Greensboro 2008 NCAA Tournament -- Siena 2009 NCAA Tournament -- Siena 2010 NCAA Tournament -- Siena

NIT -- Iowa 2012 2013 NIT -- Iowa

2014 NCAA Tournament -- Iowa 2015 NCAA Tournament -- Iowa 2016 NCAA Tournament -- Iowa

NIT -- Iowa 2017

2019 NCAA Tournament -- Iowa

2020 NCAA Tournament postponed (COVID-19)

Playing Experience

Wake Forest, 1977-78 Penn, 1979-82







Big Ten Standings/Schedule

Team	Big Ten	Pct.	Overall	Pct.
Michigan	5-0	1.000	10-0	1.000
Illinois	5-1	.833	9-3	.750
IOWA	4-1	.800	10-2	.833
Wisconsin	4-1	.800	10-2	.833
Minnesota	3-3	.500	10-3	.769
Rutgers	3-3	.500	7-3	.700
Northwestern	3-3	.500	6-4	.600
Indiana	2-3	.400	7-5	.583
Ohio State	2-3	.400	8-3	.727
Purdue	2-3	.400	7-5	.583
Michigan State	e 2-3	.400	8-3	.727
Maryland	1-5	.167	6-6	.500
Penn State	0-3	.000	3-4	.429
Nebraska	0-4	.000	4-7	.364

Friday, Jan. 8

Purdue at Michigan State, 6 p.m.

Saturday, Jan. 9

Ohio State at Rutgers, 11 a.m. Michigan at Penn State, 1:15 p.m.

Sunday, Jan. 10

Minnesota at IOWA, 1:30 p.m.

Indiana at Nebraska, 5 p.m. Maryland at Illinois, 7 p.m.

Tuesday, Jan. 12

Wisconsin at Michigan, 6 p.m.

Wednesday, Jan. 13

Northwestern at Ohio State, 6 p.m. Illinois at Nebraska, 8 p.m.

All times are central

	National :	Rank	ings
AP	Poll	USA	A Today Poll
Jan.	. 4	Jan.	. 4
1.	Gonzaga	1.	Gonzaga
2.	Baylor	2.	Baylor
3.	Villanova	3.	Villanova
4.	Texas	4.	Texas
5.	IOWA	5.	Creighton
6.	Kansas	6.	Kansas
7.	Creighton	7.	IOWA
8.	Wisconsin	8.	Tennessee
9.	Tennessee	9.	Michigan
10.	Michigan	10.	Wisconsin
11.	Houston	11.	Houston
12.	Illinois	12.	Illinois
13.	Missouri	13.	Missouri
14.	West Virginia		Rutgers
	Rutgers	15.	Oregon
16.	Minnesota	16.	West Virginia
17.	Oregon	17.	Minnesota
18.	Texas Tech	18.	Clemson
19.	Virginia Tech		Texas Tech
	Clemson		Virginia Tech
21.	Duke	21.	Virginia
	Virginia		Florida State
23.	Saint Louis	23.	Saint Louis
	Michigan State		Duke
25.	Florida State	25.	Louisville

2020-21 IOWA CAPTAINS

Iowa captains are Jordan Bohannon, Luka Garza, Connor McCaffery, and Joe Wieskamp.

<u>LUKA GARZA CONTINUES WHERE HE LEFT OFF</u>

- Luka Garza has passed ten former players (Dean Oliver, Adam Haluska, Jess Settles, Matt Gatens, Ronnie Lester, Devyn Marble, B.J. Armstrong, Greg Stokes, Acie Earl, and Aaron White) on Iowa's all-time scoring list this season. Only one player in program history has scored more points than Garza (Roy Marble).
- Luka Garza tallied 18 points against Northwestern (Dec. 29), halting his streak of scoring 20+ points at 18 straight Big Ten games, dating back to last season. His 18-game streak is the longest by any player against a Big Ten team in over three decades.
- Reached the 30-point plateau five times this season, the most by any player nationally. Garza has topped 30 points ten career times, tying Fred Brown for second most in program history trailing only John Johnson (13).
- Shot 70 percent or better from the field in six games in 2020-21, including 80 percent or better in four games (93% vs. Southern; 93% vs. Iowa State; 80% vs. Northern Illinois; 80% at Rutgers).
- Twice has been named Big Ten Player of the Week this season (Nov. 30 and Dec. 14). Garza was named Co-Big Ten Player of the Week after averaging 24.3 points, 8.3 rebounds, and 1.7 blocks in wins over No. 16 North Carolina, Iowa State, and Northern Illinois. Garza was named Big Ten Player of the Week after averaging 33.5 points, 9.5 rebounds, and 3.0 blocks in victories over N.C. Central and Southern.
- Garza scored 44 points at Michigan (Dec. 7, 2019) and 41 points versus Southern University (Nov. 27, 2020). He is one of two players in program history to score 40 points or more in two games in a career (John Johnson, 49 and 46).
- Tallied 102 points in three games; that is the most points by any Division I player over his first 3 games of a season since Davidson's Stephen Curry had 106 in 2008-09.
- Garza is the only Division I player in the last 25 years to score 100+ points on 75.0 percent shooting over any 3-game span. The last NBA player to accomplish that over a 3-game span was Shaquille O'Neal in January, 1996.
- Torched Southern University for 41 points, nine rebounds, and three blocks. Garza netted 36 first-half points, which is believed to be the most points scored by a Hawkeye in a half in program history. In the first half, Garza made all 12 field-goal attempts and was 10-of-12 from the free throw line.
- · His 41 points are the most points scored by a Hawkeye in a single-game in Carver-Hawkeye Arena history (1983), besting 36 scored by Adam Haluska (2006) and Rob Griffin (2000). The arena record is 45 points by Brian Quinnett of Washington State in a neutral site contest contested against Loyola Marymount (1986).
- Finished the Southern University contest with a .933 field goal percentage (14-of-15), including a perfect 1.000 (3-of-3) from 3-point range, which is the best single-game mark by a Big Ten player since 1984 (Minnesota's Tommy Davis, 15-of-16, at Indiana).
- Recorded his fifth double-double of the season and 25th of his career at Minnesota (Dec. 25). Garza scored a game-high 32 points and snagged a season-best 17 rebounds.
- Posted a double-double (16 points and 14 rebounds) to go along with a season-high four blocks against No. 16 North Carolina.

- The Hawkeyes were ranked No. 3 in the AP Poll three of the first four weeks of the season. The last time lowa was ranked as high as third nationally was Jan. 25, 2016.
- Iowa's No. 5 preseason ranking is its highest preseason position in 65 years (No. 4 in the 1955-56 preseason poll). This marks the eighth time in program history that Iowa is ranked in the AP Preseason Top 10: No. 4 in 1954-55, No. 4 in 1955-56, No. 9 in 1981-82, No. 7 in 1983-84, No. 7 in 1988-89, No. 8 in 1995-96, and No. 9 in 2001-02. Iowa last started a season ranked in the AP Poll 15 seasons ago (No. 20 in 2005-06).
- lowa's game against Gonzaga on Dec. 19, was just the second time in program history that Iowa played in a contest pitting No. 1 against No. 3.
- Seven of the 14 Big Ten teams are ranked in this week's AP Top 25, led by No. 5 Iowa. Wisconsin is No. 8, followed by No. 10 Michigan, No. 12 Illinois, No. 15 Rutgers, No. 16 Minnesota, and No. 23 Michigan State.



SCOUTING MINNESOTA

- Minnesota won all seven nonconference games, all contested in Minneapolis. The Golden Gophers are a perfect 10-0 inside Williams Arena this season and are 0-3 on the road.
- Minnesota's three road setbacks have come by an average of 21.3 points but were played at three of the top teams in the league (Illinois, Wisconsin, and Michigan).
- · Four Gophers average double figures in scoring: Marcus Carr (21.5); Liam Robbins (13.5); Both Gach (10.3); and Gabe Kalscheur (10.0). Carr leads the league in assists (5.6) and also leads the team in steals (0.8) and 3-pointers (2.3). Robbins leads the Big Ten in blocks (2.7) and pulls down a team best 7.3 rebounds.
- Liam Robbins is an Iowa native (Davenport), who transferred to Minnesota after playing his first two seasons at Drake University.
- The Gophers ranks first in the Big Ten in 3-point field goal percentage defense (.309); fourth in scoring offense (79.7), blocked shots (5.1), and free throw percentage (.757); and fifth in steals per game (6.0). In addition to ranking first in the league in assists (5.6), Marcus Carr ranks third in the Big Ten in scoring (21.5)
- Richard Pitino is in his eighth season as head coach at Minnesota (137-111, .552). Pitino has led the Gophers to NCAA Tournaments two of the last four seasons.

LAST MEETING VERSUS MINNESOTA

Minnesota made a season-high 17 3-pointers en route to a 102-95 overtime win over Iowa on Christmas Night at Williams Arena in

- Luka Garza registered his fifth double-double of the season and 25th of his career (32 points and 17 rebounds).
- CJ Fredrick tallied a career-high 23 points, bolstered by 5-of-7 shooting from 3-point range. The five triples equal a personal best.
- lowa led by seven points (80-73) with 44 seconds remaining in regulation. The Gophers made all four free throw attempts and Marcus Carr sank two step-back 3-pointers, including the gametying triple with 5.7 seconds left to send the game to overtime.
- Luka Garza and CJ Fredrick combined to score Iowa's first 17 points of the second half.
- lowa dominated the glass, outrebounding the Gophers by 17 (55-38). The Hawkeyes controlled a season-high 27 offensive rebounds, scoring 22 second-chance points.
- Marcus Carr (30), Brandon Johnson (26), and Liam Robbins (18) combined for 74 points. Johnson made 8-of-10 (.800) from 3-point range, including all four attempts from long distance in the extra session.

Redshirt junior Connor McCaffery and redshirt freshman Patrick McCaffery are one of 16 father/coach and son/player duos in Division I in 2020-21 (Boise State, Connecticut, Detroit Mercy, Illinois, Liberty, Memphis, Michigan State, USC Upstate, Southern, Syracuse, Texas Southern, Utah, Western Illinois, Western Kentucky, and Wright State). Of the 16 schools, the McCaffery's are the only program with a father/coach and two sons on the roster.

3 HAWKEYES GRANTED MEDICAL HARDSHIP WAIVERS

Forwards Jack Nunge and Patrick McCaffery, and guard Jordan Bohannon were each granted medical hardship waivers in 2019-20.

Nunge suffered a season-ending torn anterior cruciate ligament (ACL) of his right knee in November. Bohannon had season-ending hip surgery in December, while McCaffery was dealing with residual health and wellness issues related to his thyroid.

GARZA RETURNS FOR SENIOR SEASON

All-American Luka Garza has been named to every major preseason All-America list, including headlining the AP Preseason All-America Team. Garza, who is the first Iowa men's basketball player named to a preseason AP All-American, was the lone unanimous selection, receiving all 64 votes. Below is a sampling of Garza's preseason recognition:

- Associated Press Unanimous Preseason All-American
- Blue Ribbon First Team Preseason All-American
- CBS Sports First Team Preseason All-American
- USA Today First Team Preseason All-American
- Dick Vitale Preseason Player of the Year
- Big Ten Preseason Player of the Year
- NABC Player of the Year Watch List
- Wooden Award Top 50 Watch List
- Naismith Trophy Player of the Year Watch List
- Unanimous All-Big Ten Preseason Team
- · Kareem Abdul Jabbar Center of the Year Watch List

HEALTHY CJ FREDRICK PAYING DIVIDENDS

Last season, CJ Fredrick missed six full games and two second halves due to different injuries (quad, ankle, stress reaction in foot). After undergoing foot surgery this past July, Fredrick entered the 2020-21 season fully healthy.

Fredrick ranks first on the team in 3-point accuracy (.523, 23-of-44), second in 3-pointers made (23) and leads the conference in assistto-turnover ratio (7.5). He ranks third on the squad in scoring (10.2).

Fredrick has been fantastic in three of Iowa's last four outings. He scored 23 points at Minnesota, netted 19 versus Northwestern, and contributed seven points and two assists at Rutgers. The Cincinnati native sank a combined 9-of-15 (.600) from long distance in those three contests.

In his redshirt freshman season in 2019-20, Fredrick was one of only three players nationally -- and only player from a major conference dating back to 1993 -- with 65+ assists, 32 or fewer turnovers, and shoot 46%+ from 3-point range.

Fredrick was named to the All-Big Ten Freshman Team, Big Ten Freshman of the Week (Jan. 20, 2020), and earned all-tournament honors at the Las Vegas Invitational.

WISE BEYOND HIS YEARS

Small forward Keegan Murray is playing with a quiet confidence when his name is called coming off the bench. All-American center Luka Garza has tabbed him "Nicholas Baer 2.0."

Murray is one of five players nationally, and the only bench player, to record at least 80 points, 50 rebounds, 15 blocks, and 15 steals

He ranks fourth on the team in rebounding (4.3), second in blocked shots per game (1.2), and fifth in 3-pointers made (8).

Murray was one of the team's key contributors in its last two road wins at No. 14 Rutgers and Maryland. The native of Cedar Rapids, Iowa, scored a personal-best 14 points and led the team in rebounding (9), steals (3), and blocked shots (3) against the Scarlet Knights. Murray was a staggering +30, totaling 12 points, five rebounds, and a game-best two blocks at Maryland. Murray's plus-minus is the third highest of any Hawkeye this season (Patrick McCaffery +39 and Fredrick +33 vs. Northern Illinois).

Although technically a freshman, Murray and his twin brother Kris gained a year of experience following high school graduation playing at DME Academy in Florida in 2019-20 prior to arriving in Iowa City. The Murray twins are legacy Hawkeyes; their father Kenyon played for head coach Tom Davis for four seasons (1993-96).



UI ATHLETIC COMMUNICATIONS

S300 Carver-Hawkeye Arena, Iowa City, IA 52242 <u>hawkeyesports.com</u> • <u>hawkeyebasketball.com</u>

MBB CONTACT: MATTHEW WEITZEL

office: 319-335-6590 • cell: 319-430-8176 email: matthew-weitzel@hawkeyesports.com

UI IN THE RANKINGS

NCAA NET6	
KenPom4	
Sagarin3	
BPI	

UI CAREER SCORING

1.	2,116	Roy Marble	1986-89
2.	1,885	Luka Garza	2018-
3.	1,859	Aaron White	2012-15
4.	1,779	Acie Earl	1990-93
5.	1,768	Greg Stokes	1982-85
6.	1,705	B.J. Armstrong	1986-89
7.	1,694	Roy Devyn Marble	2011-14
8.	1,675	Ronnie Lester	1977-80
9.	1,635	Matt Gatens	2009-12
10.	1,611	Jess Settles	1994-97, 99
11.	1,578	Adam Haluska	2005-07
12.	1,561	Dean Oliver	1998-01
13.	1,525	Andre Woolridge	1995-97
14.	1,522	Don Nelson	1960-62
15.	1,516	Greg Brunner	2003-06
16.	1,508	Peter Jok	2014-17
17.	1,502	Jeff Horner	2003-06
18.	1,427	Jordan Bohannon	2016-

BIG TEN CAREER 3-POINT FGM

3.	332	Pete Lisicky (PSU)	1995-98
4.	331	Shawn Respert (MSU)	1992-95
5.	327	Cory Bradford (ILL)	1998-02
6.	320	Craig Moore (NW)	2006-09
7.	317	Talor Battle (PSU)	2008-11
8.	316	Jordan Bohannon	2016-

UI CAREER 3-POINT FGM

1.	316	Jordan Bohannon	2016-
2.	262	Jeff Horner	2003-06

UI CAREER ASSISTS

1.	612	Jeff Horner	2003-06
2.	575	Andre Woolridge	1995-97
3.	561	Dean Oliver	1998-01
4.	557	Mike Gesell	2012-16
5.	554	Jordan Bohannon	2016-

UI CAREER BLOCKED SHOTS

Ī	1.	365	Acie Earl	1990-93
	2.	229	Greg Stokes	1982-85
	3.	212	Erek Hansen	2004-06
	4.	177	Jarrod Uthoff	2013-16
	5.	148	Melsahn Basabe	2011-14
	6.	141	Gabriel Olaseni	2011-15
	7.	126	Luka Garza	2017-

UI CAREER BIG COACHING WINS

1.	125	Tom Davis	1986-99
2.	93	Fran McCaffery	2010-

UI CAREER COACHING WINS

1.	269	Tom Davis	1986-99
2.	204	Fran McCaffery	2010-

EFFICIENCY AT ITS FINEST: Players to shoot at least 60 percent on FGAs and 48 percent on 3-FGAs (Four qualified players, min. 20 3-FGMs, sorted by FGAs)								
	FGM	FGA	FG%	3FG	3-FGA	3FG%		
Luka Garza (IOWA)	120	192	.625	21	43	.488		
Corey Kispert (Gonzaga)	87	139	.626	33	66	.500		
Nate Laszewski (Notre Dame)	52	79	.658	23	39	.590		
Da'Monte Williams (Illinois)	27	44	614	21	32	656		

LUKA GARZA HAD HISTORIC SEASON

Luka Garza had a historic season in 2019-20, earning National Player of the Year honors by six major news outlets, recognized as the Big Ten and USBWA District VI Player of the Year, Pete Newell Big Man of the Year and Kareem Abdul-Jabbar Center of the Year, as well as being honored as a unanimous consensus first-team All-American.

The six news outlets to name Garza National Player of the Year include: Sporting News, Basketball Times, Stadium, Bleacher Report, FOX, and ESPN. He is the first Iowa men's basketball player to earn national player of the year distinction. Garza was also a unanimous consensus first-team All-America selection. He joins former Hawkeyes Murray Wier (1948) and Charles Darling (1952) as the program's only consensus first team All-Americans. Garza is also the first Hawkeye to win the Abdul-Jabbar and Newell national awards.

Garza (740 points and 305 rebounds) is one of three Big Ten players to ever total 740+ points and 300+ rebounds in a single-season (Purdue's Glenn Robinson in 1994 and Purdue's Joe Barry Carroll in 1979). He ranked second nationally with 12 20-point/10-rebound performances, 20-point games (25); third in total field goals made (287) and points per 40 minutes played (29.8), fifth in scoring (23.9), 10th in 30-point games (5), 19th in doubledoubles (15), and 34th in rebounding (9.8). Garza averaged 26.7 points, 11.1 rebounds, and 1.7 blocks in 12 games against AP ranked opponents in 2019-20, including recording 11 straight 20-point performances.

Iowa's Male Athlete of the Year, Garza finished the 20-game league schedule averaging 26.2 points per game, becoming the first player to average at least 26 points in Big Ten play since Purdue's Glenn Robinson in 1994 (31.1 ppg). Garza scored a school-record 740 points, breaking the program's 50-year old record previously set by John Johnson in 1970.

Garza is the only Big Ten player to register seven 25-point/10-rebound performances in the same season in more than 17 years.

LUKA GARZA HONORS (2019-20)

- National POY (Sporting News, Basketball Times, ESPN, Stadium, Bleacher Report, FOX)
- Unanimous Consensus First-Team All-America
- NABC Pete Newell Big Man of the Year
- Naismith Kareem Abdul-Jabbar Center of the Year
- Big Ten Men's Basketball Player of the Year
- USBWA District VI Player of the Year
- · Naismith, Wooden, Oscar Robertson, and Lute Olson award finalist
- Iowa Male Athlete of the Year

JORDAN BOHANNON RETURNS FOR REDSHIRT SENIOR SEASON

Jordan Bohannon had surgery on his left hip last December after playing in 10 games in 2019-20. The native of Marion, Iowa, had the same procedure done on his right hip in May, 2019. He played in 10 games prior to his latest procedure, averaging 8.8 points and 3.3 assists per game.

Bohannon has played the most games among active Division I players with 124. He is the only player other than Luka Garza to lead the Hawkeyes in game scoring this season, scoring a team-best 24 points in wins over No. 16 North Carolina and No. 19 Northwestern.

Thirty-two of Bohannon's 40 made field goals have been 3-pointers. He is shooting 65.2 percent (15-of-23) from behind the arc over the last three contests.

Bohannon has made a school-record 316 3-pointers and is 58 triples from tying the alltime Big Ten record (374, Jon Diebler). His 316 triples are the most of any active player from a Power 5 conference and rank eighth best in Big Ten history. Bohannon has made three or more 3-pointers in four of lowa's last five games, including making six at Maryland on Thursday. Iowa is 7-0 this season when Bohannon makes multiple 3-pointers.

A third-team All-Big Ten performer in 2019, Bohannon was credited with a team-best 118 assists, becoming just the seventh Hawkeye to register three 100-assist seasons.

Bohannon, who ranks fifth in Iowa career assists, is one of seven Hawkeyes to post three 100-assist seasons (Dean Oliver, Jeff Horner, B.J. Armstrong, Andre Woolridge, Mike Gesell, Devyn Marble).





HAWKEYE FASTBREAKS

- lowa is 103-24 when scoring 80 points or more, the last 11 seasons. The Hawkeyes are 81-2 when holding opponents to fewer than 61 points, the last 10 years.
- Iowa has two of the top four active scorers in the Big Ten: Luka Garza is first with 1,885 points, while Jordan Bohannon is fourth with 1,427 points.
- Iowa has won eight straight games over ranked opponents at home, dating back to last season. That is the longest such streak in program history during the AP Poll Era (since 1948-49).
- The Hawkeyes opened their season with 93+ points in each of their first six games for the first time in program history.
- Iowa's 22-point win (89-67) at Maryland on Jan. 7, is the largest margin of victory for either team in the series. The 89 points are the most points lowa has scored in the 12-game series.
- Iowa's 53-point win over Northern Illinois (106-53) tied the 18th largest margin of victory in program history.
- Iowa beat Northern Illinois by 53 points, tying the 18th largest margin of victory in program history.
- The Hawkeyes have won 70 of its last 75 nonconference home games, dating back to 2012.
- Iowa is one of six teams from last year's final AP Top 25 that returns their leading scorer; the other five teams include Baylor, Illinois, Houston, West Virginia, and Wisconsin.
- lowa's 105 points and 28-point victory on Dec. 11, are the most points scored and the largest margin of victory, respectively, in the 74-game series history with Iowa State.
- lowa returns a large percentage of its production: scoring (81%), rebounding (76%), assists (77%), steals (83%), and blocks (67%). Iowa is one of eight schools from Power 5 conferences to have at least 65 percent of its production return from the previous season.
- The Hawkeyes sank 17 3-pointers against the Tar Heels. The 17 triples were two shy of a school record (19 against Savannah State on Dec. 22, 2018). Additionally, the 17 3-pointers tie for the third most ever against North Carolina.
- Assistant Coach Billy Taylor has been named to the class of 2021 for the Illinois Basketball Coaches Association Hall of Fame.
- Luka Garza scored 20+ points in 19 straight games (Jan. 10-Dec. 3, 2020), including 16 straight against Big Ten opponents, breaking the school's 49-year old record. The 16-game streak against Big Ten opponents is the longest streak since Ohio State's Dennis Hopson accomplished the feat in 1987. Garza scored 20+ points in 19-of-20 Big Ten games in 2019-20.
- Jordan Bohannon joined Bob Hansen, Kevin Boyle, and Mark Gannon as the only Hawkeyes to register four victories over the Cyclones in their career.
- Coach Fran McCaffery has coached a first-team All-Big Ten honoree five of the last seven seasons, the most over a seven-year span since 1956-62. Garza joins Devyn Marble (2014), Aaron White (2015), Jarrod Uthoff (2016), and Peter Jok (2017) as first team selections.
- As a result of Iowa's win over No. 16 North Carolina, the Hawkeyes have won six of their last eight ACC/Big Ten Challenge games and four straight Challenge home games.
- Fran McCaffery has guided Iowa to 20 wins or more in six of the last eight seasons. He has led Iowa to Big Ten upper division finishes seven of the last eight years. Only Michigan State (8) has more first division finishes than Iowa (7) and Wisconsin (7) since the 2013 season.
- The Hawkeyes have won 10 or more Big Ten games five of the last six seasons.
- Iowa has qualified for four NCAA tournaments over the last six completed seasons (2014, 2015, 2016, 2019) and seven postseason tournaments over the last eight completed seasons (4 NCAA; 3 NIT).

EMOTIONAL YEAR FOR NUNGE

It has been a difficult 12 months for forward Jack Nunge. On Nov. 24, 2019, Nunge tore his ACL (right knee) in the fifth game of the 2019-20 season after sitting out the previous season (redshirt). Nearly 12 months to the day later, Nunge's father (Dr. Mark Nunge) passed away unexpectedly at the age of 53 on Nov. 28, 2020.

Nunge did not play in Iowa's first two games against N.C. Central and Southern University as the redshirt sophomore was with family back home in Indiana. Nunge returned to Iowa City on Dec. 1, and played in his first game in over a year, tying a career high with 18 points and snagging five rebounds versus Western Illinois (Dec. 3).

Nunge is Iowa's leading scorer (7.1) and rebounder (5.6) off the bench.

RAINING THREES

Three Hawkeyes sank five or more 3-pointers in Iowa's victory over No. 16 North Carolina: Jordan Bohannon (7), CJ Fredrick (5), and Joe Wieskamp (5). It was the first time in UNC history that three opponent players made five or more triples in a game. It is also the only time in the last 25 years that three teammates (on any team) have made 5+ threes apiece in regulation against an AP Top 25 opponent.

5 NEWCOMERS TO JOIN ROSTER IN 2020-21

The Iowa basketball program welcome five freshmen to the 2020-21 roster: Keegan Murray, Kris Murray, Josh Ogundele, Tony Perkins, and Ahron Ulis.

Perkins was one of 13 seniors named to the 2020 Indiana All-Star Team. As a senior, Perkins averaged 18.6 points, 5.6 rebounds, 3.5 assists and 1.8 steals leading Lawrence North to a 25-2 record. He shot 58 percent from the field and 35 percent from 3-point range.

Ulis was the ESCC Player of the Year and named to the AP All-State Class 4A First Team. The three-year starter finished with over 1,500 points, trailing only his brother, Tyler, in the school's record book.

<u>IOWA VS. RANKED TEAMS</u>

lowa is 3-1 versus ranked teams. The Hawkeyes beat No. 16 North Carolina (93-80) and No. 19 Northwestern (87-72) in Iowa City. Iowa fell at No. 1 Gonzaga (99-88) in South Dakota, and beat No. 14 Rutgers (77-75) in New Jersey. The road victory over Rutgers was lowa's first road win over a ranked opponent since March, 2017.

The Hawkeyes have won eight straight home games against AP ranked opponents. That's the longest such streak in program history during the AP Poll era (since 1948-49).

Iowa won seven contests against ranked opponents last season, the most by any team nationally and the most by a Hawkeye team in a single-season since 2006 (8).

Below are Iowa's most recent victories over nationally-ranked opponents:

At Home: 87-72 over 19th-ranked Northwestern, 12/29/20

93-80 over 16th-ranked North Carolina, 12/8/20 77-68 over 16th-ranked Penn State, 2/29/20

On the Road: 77-75 over 14th-ranked Rutgers, 1/2/21

59-57 over 21st-ranked Wisconsin, 3/2/17 83-69 over 24th-ranked Maryland, 2/25/17 76-59 over 4th-ranked Michigan State, 1/14/16

Neutral Court: 72-61 over 12th-ranked Texas Tech, 11/28/19

79-72 over 22nd-ranked Cincinnati, 3/22/19 77-69 over 13th-ranked Oregon, 11/15/18





IOWA SIGNS PAYTON SANDFORT

PAYTON SANDFORT // F, 6-7, 210 // Waukee, Iowa (Waukee High School)

- Averaged 19.8 points, 8.7 rebounds, and 4.0 assists as a junior team captain in 2019-20
- Shot at a 45 percent clip from 3-point range each of the last two seasons
- First-team All-State (Iowa Newspaper Writers Association), first-team allconference, State All-Tournament Team, and All Substate Team honoree
- Led Waukee High School to a school-record 23 wins, conference and substate championship, and State tournament runner-up finish last season as
- Member of the Waukee 2018 and 2019 conference and substate championship team that also placed third at the Iowa State tournament both seasons
- Competed on Kingdom Hoops AAU team in 2020, averaging 21 points, nine rebounds, and seven assists
- Starter on the Waukee Golf Team that won the 2020 state and district championship
- Individual runner-up at the district tournament, shooting an even-par 71
- National Honor Society member
- Three-time All-Academic Award (Central Iowa Metro League)
- Powerlife Leader for Lutheran Church of Hope middle school students the

FRAN McCAFFERY ON PAYTON SANDFORT

"We're thrilled to have Payton join our program. I offered a scholarship the very first time I saw him play. He is perfectly suited for our style of play with his size, versatility, competitiveness, 3-point accuracy, ball handling and post-up skill. I believe he is going to have a tremendous career here at the University of Iowa."

COOL HAND LUKA

Last season, Luka Garza became the sixth Hawkeye to average 22+ points per game and first in 49 years since Fred Brown averaged 27.6 points per game in 1971. He became the fourth Big Ten player since 1993 to average at least 23 points per game (Glenn Robinson, Shawn Respert, and Carsen Edwards).

Garza finished the 20-game conference schedule averaging 26.2 points per game to become lowa's first scoring leader in Big Ten games only since Adam Haluska (21.3 ppg) in 2007. Garza's 26.2 Big Ten scoring average is the highest by a true center since Minnesota's Tom Kondla (28.3 ppg) in 1967.

Garza tallied 38 points at Indiana (Feb. 13, 2020). The 38 points were two points shy of matching the Assembly Hall single-game record by an opponent. Garza had the two highest single-game point totals in the Big Ten in 2019-20: 44 at Michigan & 38 at Indiana. He amassed 77 points in two games against Michigan, the most points by any Big Ten player versus a single opponent in regular season conference play over the last 20 seasons.

Garza became the fourth Hawkeye over the last four decades to average better than 20 points per game. He totaled 287 field goals and 530 field goal attempts; two field goals from John Johnson's record of 289 in 1970 and five attempts from tying Fred Brown's record of 535 in 1971.

Garza joined Jarrod Uthoff (2015 & 2016) as the only players in program history to total 50+ blocks and 35+ 3-pointers in a season

Garza is also one of only five Big Ten players since the 2011 season to post multiple 30-point/10-rebounds games in the same season.

Garza scored 25 points or more 13 times in 2019-20 (fifth nationally). He controlled 10 rebounds or more in 14 games. He snagged a career-best 18 boards twice in 2019-20.

20-YEAR ANNIVERSARY

This season is the 20-year anniversary of Iowa's first Big Ten Tournament championship. The Hawkeyes won four games in four days, knocking off Northwestern (72-55), Ohio State (75-66), Penn State (94-74), and Indiana (63-61). Reggie Evans was voted the Most Outstanding Player of the tournament.

RECENT GRADUATES PLAYING PROFESSIONAL BASKETBALL

A number of recent Iowa basketball graduates are playing professionally: Jarrod Uthoff (NBA Washington Wizards), Devyn Marble (Kazakhstan), Tyler Cook (NBA Denver Nuggets), Adam Woodbury (NBA G League: Grand Rapids Drive), Anthony Clemmons (Bosnia), Gabriel Olaseni (Turkey), Peter Jok (Spain), and Aaron White (Greece).

McCAFFERY CLIMBING WINS CHART

Fran McCaffery tied Lute Olson (92) for second place on Iowa's conference wins chart as a result of Iowa's win at No. 14 Rutgers last Saturday. Tom Davis is Iowa's all-time winningest coach with 125 Big Ten victories.

McCaffery and the Iowa Hawkeyes have reached the 20-win plateau six of the last eight seasons. McCaffery joins Lute Olson (6) and Tom Davis (10) as the only Iowa head coaches to win 20 or more games in at least five seasons.

McCaffery has taken Iowa to the NCAA Tournament four times, and likely a fifth time last March if not for the postseason cancellation due to the COVID-19 pandemic. Among Iowa's head basketball coaches, McCaffery ranks third in tournament appearances behind Davis (9) and Olson (5). Davis is Iowa's all-time winningest coach, while McCaffery is second.

COACHING EXPERIENCE

Fran McCaffery has the most experienced coaching staffs in the country. The Iowa men's basketball staff has 73 years of combined collegiate head coaching experience and more than 125 years of collegiate coaching under their belts.

Iowa is one of two programs nationwide who have four current/ former Division I head coaches on their active coaching staffs (Pitt).

Coach	Years
Fran McCaffery	24 years
Kirk Speraw	20 years
Sherman Dillard	10 years
Billy Taylor	14 years
Al Seibert	5 years

MEN'S BASKETBALL REPRESENTED ON BIG TEN COALITION

In June 2020, the Big Ten Conference formed the Anti-Hate and Anti-Racism Coalition, which includes student-athletes, coaches, athletic directors, chancellors, presidents and other members of the Big Ten family representing all 14 member institutions.

The University of Iowa has 10 representatives on the Coalition, including head coach Fran McCaffery, assistant coach Billy Taylor, and redshirt junior Connor McCaffery.

The Coalition will leverage, support, and complement the extraordinary efforts already taking place across the Big Ten through initiatives on our campuses, as well as through existing conferencewide organizations like the Big Ten Advisory Commission.

IOWA HISTORY

Iowa has played 2,848 games since beginning basketball in 1902. lowa's overall record is 1,678-1,170 (.589). lowa's 1,678 wins are 38th most among Division I programs. That includes a 1,074-372 (.742) record in home games, a 598-797 (.429) record in contests away from Iowa City, a 790-797 (.497) mark in Big Ten games and a 479-147 (.765) record in Carver-Hawkeye Arena.





					al	3-Point	3-Pointers		Free throws		Rebounds								
Opponent	Date	GS	MIN	FG-FGA	PCT	3FG-3FGA	PCT	FT-FTA	PCT	OFF	DEF T	OT AV	G P	FΑ	T/O	BLK	STL I	PTS	AVG
N.C. Central	11/25/2020		03:26	0-1	.000	0-1	.000	0-0	.000	0	1	1 1.	0 (1	0	0	0	0	0.0
Western III.	12/03/2020		03:41	1-3	.333	0-1	.000	0-0	.000	0	1	1 1.	0 1	. 1	0	0	0	2	1.0
Iowa St.	12/11/2020		01:38	1-1	1.000	1-1	1.000	0-0	.000	0	0	0 0.	7 (0 (0	0	0	3	1.7
Northern III.	12/13/2020		03:56	2-3	.667	2-2	1.000	0-0	.000	0	0	0 0.	5 0	0 (0	0	1	6	2.8
Totals		0	12:41	4-8	.500	3-5	.600	0-0	.000	0	2	2 0.	5 1	2	0	0	1	11	2.8

SEASON: 6 VS. N. ILLINOIS (12/13/20) CAREER: 9 VS. SAVANNAH STATE (12/22/18)

SEASON: 1, 2x, LAST VS. W. ILLINOIS (12/3/20) CAREER: 2, 2x, LAST AT INDIANA (2/13/20)

SEASON: 1, 2x, LAST VS. W. ILLINOIS (12/3/20) CAREER: 2 VS. SAVANNAH STATE (12/22/18)

BLOCKS

SEASON: - - -CAREER: - - -

STEALS

SEASON: 1 VS. N. ILLINOIS (12/13/20) CAREER: 2 AT INDIANA (2/13/20)

SEASON: 4, 2x, LAST VS. N. ILLINOIS (12/13/20) CAREER: 19 VS. SAVANNAH STATE (12/22/18)

FIELD GOALS MADE

SEASON: 2 VS. N. ILLINOIS (12/13/20) CAREER: 3 VS. SAVANNAH STATE (12/22/18)

FIELD GOALS ATTEMPTED

SEASON: 3, 2x, LAST VS. N. ILLINOIS (12/13/20) CAREER: 9 vs. SAVANNAH STATE (12/22/18)

3-POINT FIELD GOALS MADE

SEASON: 2 VS. N. ILLINOIS (12/13/20) CAREER: 3 vs. SAVANNAH STATE (12/22/18)

3-POINT FIELD GOALS ATTEMPTED

SEASON: 2 VS. N. ILLINOIS (12/13/20) CAREER: 8 VS. SAVANNAH STATE (12/22/18)

FREE THROWS MADE

SEASON: - -

CAREER: 2 VS. NEBRASKA (2/8/20)

FREE THROWS ATTEMPTED

SEASON: - -

CAREER: 2, 2x, LAST AT INDIANA (2/13/20)

- Non-scholarship athlete
- Academic All-Big Ten honoree (2019)

PRODUCTION TRACKER

	Season	Career
Scored 10+ Points:	0	0
Scored 15+ Points:	0	0
Scored 20+ Points:	0	0
Had 5+ Assists:	0	0
Had 3+ Blocks:	0	0
Had 3+ Steals:	0	0
Made 3+ 3-Pointers:	0	1
Led Team in Scoring:	0	0
Led Team in Rebounding:	0	0
Led Team in Assists:	0	0
Led Team in Steals:	0	2
Led Team in Blocks:	0	0
Double-Double:	0	0



DAREER	R STATS															
YEAR	G/GS	FG-A	PCT	3-PT	PCT	FT-A	PCT	REB	AVG	PF-FO	AST	то	BLK	STL	PTS	AVG
Fresh.	9/0	5-18	.278	5-16	.313	0-1	.000	5	0.6	1-0	4	0	0	3	15	1.7
Soph.	8/0	3-12	.250	3-11	.273	3-4	.750	5	0.6	3-0	2	2	0	3	12	1.5
Junior	4/0	4-8	.500	3-5	.600	0-0	.000	2	0.5	1-0	2	0	0	1	11	2.8
TOTALS	21/0	12-38	.316	11-32	.344	3-5	.600	12	0.6	5-0	8	2	0	7	38	1.8



MICHAEL BAER

RS-Junior • Forward • 6-7 • 215 Bettendorf, Iowa • Bettendorf HS

2020-21 GAME-BY-GAME STATS

				Total		3-Pointers		Free throws		Rebounds			5						
Opponent	Date	GS	MIN	FG-FGA	PCT	3FG-3FGA	PCT	FT-FTA	PCT	OFF	DEF	тот	AVG	PF	Α	T/O	BLK	STL	PTS AVG
N.C. Central	11/25/2020		01:03	0-0	.000	0-0	.000	0-0	.000	0	0	0	0.0	0	0	0	0	0	0.0
Western III.	12/03/2020		01:08	0-0	.000	0-0	.000	0-0	.000	0	0	0	0.0	0	0	0	0	0	0.0
Northern III.	12/13/2020		01:28	0-0	.000	0-0	.000	0-0	.000	0	1	1	0.3	0	0	0	1	0	0.0
Totals		0	03:39	0-0	.000	0-0	.000	0-0	.000	0	1	1	0.3	0	0	0	1	0	0.0

POINTS

SEASON: - - -

CAREER: 3, 2x, LAST VS. SAVANNAH ST. (12/22/18)

SEASON: 1 VS. N. ILLINOIS (12/13/20) SEASON: 3 VS. KENNESAW STATE (12/29/19)

ASSISTS

SEASON: - - -CAREER: - - -

SEASON: 1 VS. N. ILLINOIS (12/13/20)

CAREER: - - -

STEALS

SEASON: - - -CAREER: - - -

MINUTES

SEASON: 1, 3x, LAST VS. N. ILLINOIS (12/13/20) CAREER: 7 VS. SAVANNAH STATE (12/22/18)

FIELD GOALS MADE

SEASON: - - -

CAREER: 1, 3x, LAST VS. KENNESAW STATE (12/29/19)

FIELD GOALS ATTEMPTED

SEASON: - - -

CAREER: 2 VS. ALABAMA STATE (11/21/18)

3-POINT FIELD GOALS MADE

SEASON: - - -

CAREER: 1 VS. SAVANNAH STATE (12/22/18)

3-POINT FIELD GOALS ATTEMPTED

SEASON: - - -

CAREER: 1 vs. SAVANNAH STATE (12/22/18)

FREE THROWS MADE

CAREER: 1 VS. ALABAMA STATE (11/21/18)

FREE THROWS ATTEMPTED

SEASON: - -

CAREER: 2, 3x, LAST VS. KENNESAW STATE (12/29/19)

- Brother of former Hawkeye and 2017 Big Ten Sixth Man of the Year Nicholas Baer
- Non-scholarship athlete
- Two-time Academic All-Big Ten honoree

PRODUCTION TRACKER

	Season	Career
Scored 10+ Points:	0	0
Scored 15+ Points:	0	0
Scored 20+ Points:	0	0
Had 5+ Assists:	0	0
Had 3+ Blocks:	0	0
Had 3+ Steals:	0	0
Made 3+ 3-Pointers:	0	0
Led Team in Scoring:	0	0
Led Team in Rebounding:	0	0
Led Team in Assists:	0	0
Led Team in Steals:	0	0
Led Team in Blocks:	0	0
Double-Double:	0	0



CAREER	STATE															
YEAR	G/GS	FG-A	PCT	3-PT	PCT	FT-A	PCT	REB	AVG	PF-FO	AST	то	BLK	STL	PTS	AVG
Fresh.	9/0	2-4	.500	1-1	1.000	1-4	.250	4	0.4	1-0	0	1	0	0	6	0.7
Soph.	4/0	1-2	.500	0-0	.000	0-2	.000	5	1.3	2-0	0	0	0	0	2	0.5
Junior	3/0	0-0	.000	0-0	.000	0-0	.000	1	0.0	0-0	0	0	1	0	0	0.0
TOTALS	16/0	3-6	.500	1-1	1.000	1-6	.167	10	0.6	3-0	0	1	1	0	8	0.5





				Tota	ıl	3-Pointe	ers	Free ti	hrows	ı	Rebo	unds	5							
Opponent	Date	GS	MIN	FG-FGA	PCT	3FG-3FGA	PCT	FT-FTA	PCT	OFF	DEF	тот	AVG	PF	Α	T/O	BLK	STL	PTS	AVG
N.C. Central	11/25/2020	*	25:30	2-8	.250	2-7	.286	0-0	.000	0	5	5	5.0	1	2	1	0	1	6	6.0
Southern U.	11/27/2020	*	28:02	2-7	.286	1-5	.200	0-0	.000	1	1	2	3.5	1	7	0	0	0	5	5.5
Western III.	12/03/2020	*	19:07	0-3	.000	0-2	.000	0-0	.000	0	6	6	4.3	0	5	2	0	0	0	3.7
North Carolina	12/08/2020	*	31:26	8-17	.471	7-16	.438	1-2	.500	0	0	0	3.3	0	6	4	0	0	24	8.8
Iowa St.	12/11/2020	*	26:43	1-7	.143	1-6	.167	0-0	.000	0	2	2	3.0	1	5	1	0	2	3	7.6
Northern III.	12/13/2020	*	16:38	2-5	.400	2-5	.400	0-0	.000	0	0	0	2.5	1	6	0	0	2	6	7.3
vs Gonzaga	12/19/2020	*	23:58	1-8	.125	0-5	.000	0-0	.000	0	2	2	2.4	1	3	4	0	1	2	6.6
Purdue	12/22/2020	*	28:46	3-8	.375	3-8	.375	0-0	.000	0	2	2	2.4	1	2	1	0	1	9	6.9
at Minnesota	12/25/2020	*	28:06	3-9	.333	1-7	.143	0-0	.000	0	5	5	2.7	4	3	0	0	0	7	6.9
Northwestern	12/29/2020	*	35:40	7-11	.636	6-9	.667	4-4	1.000	1	4	5	2.9	2	5	2	0	0	24	8.6
at Rutgers	01/02/2021	*	32:52	5-7	.714	3-5	.600	0-0	.000	0	4	4	3.0	1	4	4	0	2	13	9.0
at Maryland	01/07/2021	*	32:33	6-10	.600	6-9	.667	0-0	.000	0	4	4	3.1	0	2	1	0	0	18	9.8
Totals		12	329:22	40-100	.400	32-84	.381	5-6	.833	2	35	37	3.1	13	50	20	0	9	117	9.8

SEASON: 24, 2x, LAST VS. N'WESTERN (12/29/20) CAREER: 30 vs. UAB (11/22/17)

SEASON: 6 VS. W. ILLINOIS (12/3/20) CAREER: 6, 4x, LAST VS. W. ILLINOIS (12/3/20)

SEASON: 7 vs. SOUTHERN (11/27/20) CAREER: 13 VS. TCU (3/19/17)

SEASON: - - -

CAREER: 1, 2x, LAST AT MINNESOTA (2/8/17)

SEASON: 2, 3x, LAST AT RUTGERS (1/2/21) CAREER: 6 vs. PITTSBURGH (11/27/18)

MINUTES

SEASON: 36 vs. Northwestern (12/29/20) CAREER: 45 AT MINNESOTA (2/8/17)

FIELD GOALS MADE

SEASON: 8 VS. NORTH CAROLINA (12/8/20) CAREER: 9 VS. UAB (11/22/17)

FIELD GOALS ATTEMPTED

SEASON: 17 VS. NORTH CAROLINA (12/8/20) CAREER: 18 AT NOTRE DAME (11/29/16)

3-POINT FIELD GOALS MADE

SEASON: 7 vs. North Carolina (12/8/20) CAREER: 8 AT MARYLAND (2/25/17)

3-POINT FIELD GOALS ATTEMPTED

SEASON: 16 VS. NORTH CAROLINA (12/8/20) CAREER: 16 vs. North Carolina (12/8/20)

FREE THROWS MADE

SEASON: 4 vs. Northwestern (12/29/20) CAREER: 10, 2x, LAST VS. NEBRASKA (1/6/19)

FREE THROWS ATTEMPTED

SEASON: 4 vs. Northwestern (12/29/20) CAREER: 10, 4x, LAST VS. NEBRASKA (1/7/19)

- 32 of 40 made field goals are 3-pointers; 2.7 3-point field goals per game ranks fourth in the Big Ten and 38.1 percent 3-point accuracy ranks third in the conference
- Shooting 65.2 percent (15-of-23) from behind the arc over the last three contests; drained 3+3-pointers in four of last five games and six more more 3-pointers three times this season
- Leads the conference in 3-point field goal percentage (.500; 19-38) and 3-pointers made per game (3.8) in Big Ten play; averaging 14.2 points per game in conference action
- Iowa is 7-0 this season when Bohannon makes multiple 3-pointers
- Leads the conference in 3-point field goal attempts (84) and second in 3-pointers made (32)
- Ranks ninth in the Big Ten in assist-to-turnover ratio (2.5) and 11th in assists per game (4.2)
- Ranks 16th in Iowa career scoring (1,427) and fifth in assists (554); four assists away from passing Mike Gesell for fourth all-time
- 316 made 3-pointers are most in school history, most of any active Power 5 player, and rank eighth all-time in Big Ten history; two 3-pointers away from passing Talor Battle for seventh and five away from sixth place
- His season-high seven triples against #16 North Carolina tied for the second most by an individual in any ACC/ Big Ten Challenge contest and one shy of a career high and part of a trio (Fredrick, Wieskamp) that had three individual players sink five or more 3-pointers for the first time ever against North Carolina and the first time, in regulation, against an AP Top 25 opponent in the last 25 years
- Sank Iowa's 17th 3-pointer in win over #16 North Carolina to help set the record for most 3-pointers made by a team in the 21-year history of the ACC/Big Ten Challenge
- Underwent two hip surgeries: right hip (May, 2019) and left hip (December, 2020)
- Has played the most games among active Division I players with 124
- Fifth Hawkeye in program history to total 1,000+ points and 550+ assists
- Seven career games with 10 or more assists

PRODUCTION TRACKER

	Season	Career
Scored 10+ Points:	4	67
Scored 15+ Points:	3	41
Scored 20+ Points:	2	19
Had 5+ Assists:	5	55
Had 3+ Blocks:	0	0
Had 3+ Steals:	0	4
Made 3+ 3-Pointers:	5	53
Led Team in Scoring:	2	23
Led Team in Rebounding:	0	0
Led Team in Assists:	4	73
Led Team in Steals:	2	68
Led Team in Blocks:	0	0
Double-Double:	0	6



YEAR	G/GS	FG-A	PCT	3-PT	PCT	FT-A	PCT	REB	AVG	PF-FO	AST	то	BLK	STL	PTS	AVG
Fresh.	34/28	118-304	.388	89-214	.416	47-55	.855	76	2.2	55-0	175	76	2	29	372	10.9
Soph.	33/33	137-324	.423	96-223	.430	75-83	.904	74	2.2	59-0	178	68	0	22	445	13.5
Junior	35/35	112-294	.381	79-206	.383	102-117	.880	84	2.4	61-0	118	58	0	23	405	11.6
Senior	10/6	25-84	.298	20-61	.328	18-18	1.000	16	1.6	17-0	33	11	0	8	88	8.8
RS-Senior	12/12	40-100	.400	32-84	.381	5-6	.833	37	3.1	13-0	50	20	0	9	117	9.8
TOTALS	124/114	432-1106	.391	316-788	.401	247-279	.885	287	2.3	205-0	554	233	2	91	1,427	11.5



Total 3-Pointers Free throws Rebounds GS MIN FG-FGA PCT 3FG-3FGA PCT FT-FTA PCT OFF DEF TOT AVG PF A T/O BLK STL PTS AVG Date Opponent 11/25/2020 N.C. Central 21:21 3-5 .600 .600 1.000 1 1.0 0 3-5 1-1 0 3 0 0 Southern U. 11/27/2020 2-6 .333 .250 2-2 1.000 2 1.5 2 6 1 Western III 12/03/2020 23:00 .500 1.000 12/08/2020 0 0 0 1.0 1 0 1 0 2 21 11.0 North Carolina 34:21 8-11 .727 .714 0-0 12/11/2020 4-8 333 .000 0 0.8 owa St. 26:10 500 0-0 Northern III. 12/13/2020 * 17:44 .000 0-0 .000 1 0.8 0 2 0 0 1 4 9.5 2-3 .667 0-0 vs Gonzaga 12/19/2020 23:09 2-7 .286 1-3 .333 3-3 1.000 0 0 0.7 0 9.3 Purdue 12/22/2020 33:36 2-6 333 2-5 400 0-2 .000 2 0.9 0 5 0 0 0 6 89 at Minnesota 12/25/2020 38:43 7-12 .583 5-6 .833 4-7 .571 2 1.0 1 2 0 0 0 23 10.4 Northwestern | 12/29/2020 * 33:48 6-10 .600 3-6 .500 4-6 .667 1 2 3 1.2 0 1 0 0 0 19 11.3 .000 2 at Rutgers 01/02/2021 24:45 3-9 .333 1-3 .333 0-0 0 0 0 1.1 3 0 1 0 10.9 01/07/2021 * at Maryland 18:22 1-3 .333 0-1 .000 0-0 .000 0 1 1 1.1 1 1 0 0 0 2 10.2 Totals 12 319:47 41-82 .500 23-44 .523 17-25 .680 2 11 13 1.1 12 30 4 1 4 122 10.2

POINTS

SEASON: 23 AT MINNESOTA (12/25/20) CAREER: 23 AT MINNESOTA (12/25/20)

REBOLINDS

SEASON: 2 vs. NORTHWESTERN (12/29/20) CAREER: 5 VS. ORAL ROBERTS (11/15/19)

SEASON: 6 VS. SOUTHERN (11/27/20) CAREER: 6 vs. SOUTHERN (11/27/20)

SEASON: 1 AT RUTGERS (1/2/21) CAREER: 1, 6x, LAST AT RUTGERS (1/2/21)

SEASON: 2 VS. NORTH CAROLINA (12/8/20) CAREER: 2, 5x, LAST AT N. CAROLINA (12/3/20)

SEASON: 39 AT MINNESOTA (12/25/20) CAREER: 39 AT MINNESOTA (12/25/20)

FIELD GOALS MADE

SEASON: 8 VS. NORTH CAROLINA (12/8/20) CAREER: 8 vs. North Carolina (12/8/20)

FIELD GOALS ATTEMPTED

SEASON: 12 AT MINNESOTA (12/25/20) CAREER: 12, 2x, LAST AT MINNESOTA (12/25/20)

3-POINT FIELD GOALS MADE

SEASON: 5, 2, LAST AT MINNESOTA (12/25/20) CAREER: 5, 3x, LAST AT MINNEAOTS (12/25/20)

3-POINT FIELD GOALS ATTEMPTED

SEASON: 7 VS. NORTH CAROLINA (12/8/20) CAREER: 8 AT MARYLAND (1/30/20)

FREE THROWS MADE

SEASON: 4, 2x, LAST VS. N'WESTERN (12/29/20) CAREER: 6, 2x, LAST VS. MICHIGAN (1/17/20)

FREE THROWS ATTEMPTED

SEASON: 7 AT MINNESOTA (12/25/20) CAREER: 8 VS. CINCINNATI (12/21/19)

- Iowa's third-leading scorer (10.2)
- 47.9 percent career 3-pointer shooter -- 52.3 percent (23-of-44) this season
- 23 3-point field goals made ranks eighth in the Big Ten and 1.9 made 3-pointers per game ranks 11th best
- Owns a 7.5 assist-to-turnover ratio (30 assists, four turnovers) in 12 games this season
- Scored 17 of his 19 points vs. #19 Northwestern in the first half
- Scored career-high 23 points (7-12 FG, 5-6 3FG) vs. Minnesota, tying career-high five 3-pointers for second time this season
- Part of a trio (Bohannon, Wieskamp) that had three individual players sink five or more triples for the first time ever against North Carolina and the first time, in regulation, against an AP Top 25 opponent in the last 25 years
- Voted to the five-player All-Big Ten Freshman Team by the league head coaches last season
- One of only three players nationally -- and only player from a major conference dating back to 1993 -- with 65+ assists, 32 or fewer turnovers, and shoot 46 percent or better from 3-point range last season
- Missed six full games and two second halves due to different injuries last season
- lowa's third-leading scorer (10.2) and ranked sixth among Big Ten freshmen in 2019-20
- Shot a Big Ten-best 46.1 percent (47-of-102) from 3-point range in 2019-20

RODUCTION TRACKER

	Season	Caree
Scored 10+ Points:	4	17
Scored 15+ Points:	3	10
Scored 20+ Points:	2	5
Had 5+ Assists:	2	8
Had 3+ Blocks:	0	0
Had 3+ Steals:	0	0
Made 3+ 3-Pointers:	4	10
Led Team in Scoring:	0	2
Led Team in Rebounding:	0	0
Led Team in Assists:	0	4
Led Team in Steals:	1	6
Led Team in Blocks:	0	1
Double-Double:	0	0



YEAR	G/GS	FG-A	PCT	3-PT	PCT	FT-A	PCT	REB	AVG	PF-FO	AST	то	BLK	STL	PTS	AVG
Fresh.	25/25	87-180	.483	47-102	.461	35-44	.795	48	1.9	43-0	69	32	5	17	256	10.2
Soph.	12/12	41-82	.500	23-44	.523	17-25	.680	13	1.1	12-0	30	4	1	4	122	10.2
TOTALS	37/37	128-262	.489	70-146	.479	52-69	.754	61	1.6	55-0	99	36	6	21	378	10.2







SEASON: 41 vs. Southern (11/27/20) CAREER: 44 AT MICHIGAN (12/6/19)

SEASON: 17 AT MINNESOTA (12/25/20) CAREER: 18, 2x, LAST VS. WISCONSIN (1/27/20)

SEASON: 4 AT MARYLAND (1/7/21) CAREER: 4, 2x, LAST AT MARYLAND (1/7/21)

BLOCKS

SEASON: 4 VS. NORTH CAROLINA (12/8/20) CAREER: 5, 2x, LAST VS. CINCINNATI (12/21/19)

SEASON: 2, 2x, LAST AT MINNESOTA (12/25/20) CAREER: 4 vs. PURDUE (3/3/20)

SEASON: 39 AT MINNESOTA (12/25/20) CAREER: 40 AT ILLINOIS (3/8/20)

FIELD GOALS MADE

SEASON: 14 VS. SOUTHERN (11/27/20) CAREER: 17 AT MICHIGAN (12/6/19)

FIELD GOALS ATTEMPTED

SEASON: 27 AT MINNESOTA (12/25/20) CAREER: 32 AT MICHIGAN (12/6/19)

3-POINT FIELD GOALS MADE

SEASON: 6 VS. IOWA STATE (12/11/20) CAREER: 6 VS. IOWA STATE (12/11/20)

3-POINT FIELD GOALS ATTEMPTED

SEASON: 8 VS. PURDUE (12/22/20) CAREER: 9 VS. ILLINOIS (2/2/20)

FREE THROWS MADE

SEASON: 10 vs. SOUTHERN (11/27/20) CAREER: 11 VS. MICHIGAN (1/17/20)

FREE THROWS ATTEMPTED

SEASON: 12, 2x, LAST AT MINNESOTA (12/25/20) CAREER: 14 VS. PENN STATE (1/4/20)

2020-21 GAME-BY-GAME STATS

				Tota	I	3-Point	ers	Free th	e throws Rebounds		5									
Opponent	Date	GS	MIN	FG-FGA	PCT	3FG-3FGA	PCT	FT-FTA	PCT	OFF	DEF	TOT	AVG	PF	Α	T/O	BLK	STL	PTS	AVG
N.C. Central	11/25/2020	*	23:30	11-14	.786	0-1	.000	4-4	1.000	7	3	10	10.0	1	1	1	3	2	26	26.0
Southern U.	11/27/2020	*	29:03	14-15	.933	3-3	1.000	10-12	.833	1	8	9	9.5	4	0	2	3	0	41	33.5
Western III.	12/03/2020	*	25:14	13-21	.619	2-4	.500	7-10	.700	3	7	10	9.7	2	1	2	2	1	35	34.0
North Carolina	12/08/2020	*	34:39	6-20	.300	0-1	.000	4-8	.500	7	7	14	10.8	4	2	1	4	1	16	29.5
Iowa St.	12/11/2020	*	16:35	13-14	.929	6-7	.857	2-4	.500	3	0	3	9.2	3	1	1	0	0	34	30.4
Northern III.	12/13/2020	*	19:38	8-10	.800	2-3	.667	5-7	.714	2	6	8	9.0	0	2	0	1	0	23	29.2
vs Gonzaga	12/19/2020	*	37:02	13-18	.722	0-2	.000	4-7	.571	1	9	10	9.1	3	2	1	3	0	30	29.3
Purdue	12/22/2020	*	31:07	7-14	.500	4-8	.500	4-6	.667	2	7	9	9.1	3	1	0	2	0	22	28.4
at Minnesota	12/25/2020	*	38:53	11-27	.407	1-5	.200	9-12	.750	11	6	17	10.0	2	1	2	1	2	32	28.8
Northwestern	12/29/2020	*	34:05	6-14	.429	0-3	.000	6-6	1.000	2	4	6	9.6	1	1	1	1	0	18	27.7
at Rutgers	01/02/2021	*	35:16	9-11	.818	1-2	.500	6-7	.857	2	2	4	9.1	1	1	2	2	0	25	27.5
at Maryland	01/07/2021	*	34:51	9-14	.643	2-4	.500	4-4	1.000	3	4	7	8.9	3	4	4	0	0	24	27.2
Totals		12	359:54	120-192	.625	21-43	.488	65-87	.747	44	63	107	8.9	27	17	17	22	6	326	27.2

ARE YOU SERIOUS?! *Dick Vitale voice*

- If he averages 15.5 points per game in the remaining Big Ten schedule, he will become lowa's all-time leading scorer during the regular season
- Recorded 18 straight Big Ten games with 20+ points (not active) -- the longest streak over three decades
- Since last season, Garza has topped 20 points 13 times in 15 games against AP Top 25 opponents
- One of three major conference players in the last 25 years to have two games with at least 30 points on 90 percent shooting
- Garza's 34 points in 17 minutes against Iowa State were the most scored by a Division I player who has played less than 20 minutes over the last 25 seasons
- One of only two players (Doug McDermott, 2011-12) to shoot 60 percent from the field and 60 percent from 3 in his team's first five games of the season
- Only Division I player in the last 25 years to score 100+ points on 75 percent shooting over a three-game span (the last NBA player to put up equivalent numbers was Shaquille O'Neal in January, 1996)
- Garza's 102 points in his first three games are the most by any Division I player over his first three games of a season since Davidson's Stephen Curry had 106 in 2008-09
- Recorded 19 straight games of 20+ points to tie T.J Warren (N.C. State, 2013-14) for the longest streak by a major conference player over the last 20 seasons

STATISTICAL RANKINGS

- Leads the NCAA with a 45.05 Player Efficiency Rating (PER)
- Leads the country in points per game (27.2) and 30-point games (5)
- Ranks third in the Big Ten in field goal percentage (.625), while ranking first in the country in field goals made (120) and fourth in field goals attempted (192)
- Leads the conference in offensive rebounds (3.7) and ranks fourth in overall rebounding (8.9)
- Tied for second in the conference in double-doubles (5) and tied for seventh nationally
- Ranks sixth in the NCAA in free throws made (65) and free throw attempts (87)
- Ranks second in the conference in total blocks (22) and third in blocks per game (1.8)
- Ranks eighth in the Big Ten in 3-pointers made (23)

ACCOLADES

- Headlines the Wooden Award Mid-Season Top 25 List
- Earned two Big Ten Player of the Week honors in first month of the 2020-21 season (Nov. 30; Dec. 14)
- Fourth Hawkeye in program history and first since 1968 to be named Player of the Year in the Big Ten
- First player in Iowa history to be named National Player of the Year (six national news outlets)
- Voted 2020 USBWA District VI Player of the Year and to its 10-player all-district team
- Winner of the 2020 Kareem Abdul-Jabbar Award Center of the Year and Pete Newell Big Man of the Year
- 2020 Big Ten Player of the Year; lowa's first honoree for the top conference honor since 1968 (Sam Williams)
- Finalist for the 2020 Wooden Award; Naismith Trophy; Oscar Robertson Trophy; Lute Olson Award
- Named to 2020 Las Vegas Invitational All-Tournament Team

EFFICIENCY AT ITS FINEST: Players to shoot at least 60 percent on FGAs and 48 percent on 3-FGAs (Four qualified players, min. 20 3-FGMs, sorted by FGAs)									
	FGM	FGA	FG%	3FG	3-FGA	3FG%			
Luka Garza (IOWA)	120	192	.625	21	43	.488			
Corey Kispert (Gonzaga)	87	139	.626	33	66	.500			
Nate Laszewski (Notre Dame)	52	79	.658	23	39	.590			
Da'Monte Williams (Illinois)	27	44	.614	21	32	.656			

LAKELI	Calvia															
YEAR	G/GS	FG-A	PCT	3-PT	PCT	FT-FTA	PCT	REB	AVG	PF-FO	AST	то	BLK	STL	PTS	AVG
Fresh.	33/26	146-262	.557	16-46	.348	92-135	.681	211	6.4	80-2	35	35	32	11	400	12.1
Soph.	32/30	156-294	.531	21-72	.292	86-107	.804	144	4.5	74-1	28	42	17	10	419	13.1
Junior	31/31	287-530	.542	39-109	.358	127-195	.651	305	9.8	78-1	36	57	55	26	740	23.9
Senior	12/12	120-192	.625	21-43	.488	65-87	.747	107	8.9	27-0	17	17	22	6	326	27.2
TOTALS	108/99	709-1278	.555	97-270	.359	370-524	.706	767	7.1	259-3	116	151	126	53	1,885	17.5



MORE GARZA STATS AND FACTS

BIG TEN'S LEADING SCORER | PLAYER OF THE YEAR & FIRST TEAM ALL-AMERICA

STATISTICAL SEASON HIGHLIGHTS

- In final collegiate game near his hometown of Washington, D.C., Garza scored 24 points (9-14 FG, 2-4 3FG, 4-4 FT), including eight straight in the first half, along with seven boards and four assists
- Scored game-high 25 points against #14 Rutgers to pass Aaron White for second on Iowa's all-time scoring list; scored 15 points in the second half without missing a shot (5-5 FG, 5-5 FT)
- Recorded 32 points and season-high 17 rebounds against Minnesota for his fifth double-double of the season and 25th of his career; also extended his streak of 20+ points against Big Ten opponents to 18 straight games -- the longest streak in over three decades
- Sank four triples and scored a game-high 22 points vs. Purdue to become lowa's third all-time leading scorer
- Posted fourth 30-point game of the season against #1 Gonzaga, recording 30 points on 13-of-18 shooting
- Garza's 34 points against Iowa State are the most points scored by a Hawkeye in the Cy-Hawk Series
- Scored 21 straight points, spanning 5:15 in the second half of the Iowa State game, including four consecutive 3-pointers on four straight possessions
- Posted second double-double (16 points & 14 rebounds) of the season and 23rd of his career in win over #16 North Carolina
- Scored 30 or more points in the first half in back-to-back games (Southern, Western Illinois)
- Garza's 41 points against Southern (Nov. 27) are the most points scored by a Hawkeye in a single-game in Carver-Hawkeye Arena and his 36 first-half points (12-12 FG, 10-12 FT) are believed to be the most points scored by a Hawkeye in a half in program history
- $Garza's\ efficient\ performance\ (14-15\ FG;\ .933)\ against\ Southern\ was\ the\ best\ single-game\ field\ goal\ percentage$ by a Big Ten player since 1984 and became the only player in the last decade to score 40 points and shoot 90% with 41-point performance

HISTORICAL MILESTONES

- Second (1,885) on Iowa's all-time career scoring list, trailing only Roy Marble (2,116)
- His 25 career double-doubles are the seventh most in Hawkeye history
- One of only two Hawkeyes (Aaron White) with 1,800+ points and 750+ rebounds
- One of only four Hawkeyes (Roy Marble, Ronnie Lester, Greg Stokes) to score 1,000+ points in conference
- Fourth Hawkeye in program history and first since Sam Williams in 1968 to win Big Ten MVP honors
- Iowa's single-season scoring record holder; the only Hawkeye to score over 700 points in a single season
- Only player in the country to amass 700+ points, 300+ rebounds, 50+ blocks and 35+ 3-pointers last season; the last three D-I players to do that in a season: Frank Kaminsky (2014-15); Michael Beasley (2007-08); Kevin Durant (2006-07)
- One of two players in Hawkeye history to score 40+ points in two career games (John Johnson, 49 and 46)
- His 740 points are the most points by a junior in Iowa single-season history, shattering B.J. Armstrong's previous benchmark of 592 points scored in 34 games during the 1988 season
- His 44 points at Michigan last season were the most in a single-game by an lowa big man, third most in a single-game in program history, most scored by a Hawkeye in a single-game since guard John Johnson (49) in 1970, and most scored by a visiting player in Crisler Center history

- Scored 409 points against AP Top 25 teams, the most of any player since the start of the 2019-20 season
- Averaged 26.7 points, 11.1 rebounds, and 1.7 blocks in 12 games against AP Top-25 teams last season
- Recorded 11 straight 20-point games against AP Top-25 teams last season -- the longest streak by any player in the country over the last 15 seasons
- Became fourth Big Ten player since 1993 to average 23 points or better (Shawn Respert, Carson Edwards, Glenn
- His scoring average of 26.2 points per game in 20 Big Ten games last year is the highest by any player since Glenn Robinson in 1994 (31.1 ppg) and highest by a true center since Minnesota's Tom Kondla (28.3 ppg) in 1967
- No player averaged more than 26 points per game in Big Ten play since Purdue's Glenn Robinson in 1994 (31.1 ppg); Garza finished the 20-game schedule averaging 26.2 points per contest



PRODUCTION TRACKER

	Season	Career
Scored 10+ Points:	12	82
Scored 15+ Points:	12	67
Scored 20+ Points:	10	47
Had 5+ Assists:	0	0
Had 3+ Blocks:	4	16
Had 3+ Steals:	0	2
Made 3+ 3-Pointers:	3	6
Led Team in Scoring:	10	47
Led Team in Rebounding:	10	52
Led Team in Assists:	0	4
Led Team in Steals:	2	12
Led Team in Blocks:	7	44
Double-Double:	5	25

AP Unanimous Preseason All-American

Blue Ribbon First Team Preseason All-American

CBS Sports First Team Preseason All-American

USA Today First Team Preseason All-American

Dick Vitale Preseason Player of the Year

Big Ten Preseason Player of the Year

Naismith Trophy Player of the Year Watch List

Wooden Award Top 25 Mid-Season Watch List

Unanimous All-Big Ten Preseason Team

Kareem Abdul Jabbar Center of the Year Watch List

Big Ten Player of the Week (Nov. 30; Dec. 14, 2020)





Jay Bilas (1/7/20)

"I don't know who can take National Player of the Year away from (Luka Garza). I don't think anybody can. It's going to be Garza and everybody else for that award.

Dan Dakich (1/7/20)

"What he's done off the court to get ready to have those numbers is other-worldly. A lot of kids want to be great, but very kids prepare to be great. Nobody works harder than Luka Garza for crying out loud. I mean nobody."

Gonzaga Head Coach Mark Few (12/19/20)

"He's a handful. He's a wonderful player. He about fouled our whole team out."

Jim Jackson (12/13/20)

"The National Player of the Year conversation starts with Luka Garza. His game is so dynamic. He can beat you inside, outside can get to the free throw line, and he can finish."

Jess Settles (12/13/20)

"It's almost an impossible task trying to guard Luka Garza. It doesn't matter if there are three defenders trying to put a body on him. He is stronger than everybody else. He works harder than everybody else. He is more skilled than anyone else in the game and that is rare to stay about a center."

North Carolina Head Coach Roy Williams (12/7/20)

"(Luka Garza) is really good. He's the real deal. He has gotten better every year. Luka is expected to be one of the best players in the country, if not the best.

"And you look at the numbers that he's put up and I think it boils down to one thing is he's got probably tons more sweat than a lot of the guys have, and that's something I really have always admired."

Western Illinois Head Coach Rob Jeter (12/3/20)

"You can watch film on Luka all you want, until you have to guard him. I think our guys have a different appreciation for him and how tough he is."

Seth Greenberg (12/4/20)

"Luka Garza is the hardest playing player in all of America. The dude is relentless. He plays every single possession like it is his last of his career."

Stephen Bardo (12/23/20 & 12/26/20)

"Luka Garza is the best player in the country. He is so good and so efficient. He is one of the best players this conference has seen in quite a while."

Michigan State Head Coach Tom Izzo (2/24/20)

"Luka Garza has one of the highest basketball IQ's for a big guy that I have ever seen."

Casey Jacobsen (2/20/20)

"The Big Ten is completely loaded with big guys and Luka Garza has separated himself among this group. He is clearly better inside and out, and is tougher than nails. I saw him get his face cracked open twice in one game and come back both times & still deliver."

Dave Revsine (2/16/20)

"Luka Garza is phenomenal. As good as he looks on TV, it's that much more impressive in person. He made himself into a great player through hard work and dedication."

Minnesota Head Coach Richard Pitino (2/16/20)

"Luka Garza is terrific, one of the best players in the country."

Nebraska Head Coach Fred Hoiberg (2/8/20)

"Luka Garza is as good a player as there is in the country. He obviously has a skillset; you can't stop him in the paint when he gets an angle. He carves out space as well as anybody I have seen at this level. He is able to step out and knock down the three, but the thing I like most is his intensity, effort, and relentlessness and it is a good lesson for our young players to go out there and play with that type of effort every possession.

Lefty Driesell, Maryland legend and father of Garza's high school coach, via BTN The Journey (2/5/20)

"Right now, he's the best post-up big man in America. He has all kinds of moves: hook shots, up-and-unders, goes underneath the basket, turnaround jumper."

Wisconsin Head Coach Greg Gard (1/27/20)

"His growth and development is similar to what I saw with Frank Kaminsky. Watching last year's film and then seeing him this year up close, he's made a tremendous jump, and he's done a terrific job with his body. He plays with a tremendous motor.







					al	3-Point	ers	Free th	rows	-	Rebo	unds	5						
Opponent	Date	GS	MIN	FG-FGA	PCT	3FG-3FGA	PCT	FT-FTA	PCT	OFF	DEF	тот	AVG	PF .	ΑТ	/O BL	K STI	. PTS	AVG
Northern III.	12/13/2020		01:28	0-1	.000	0-1	.000	0-0	.000	0	0	0	0.0	0	0	0	0 1	. 0	0.0
Totals		0	01:28	0-1	.000	0-1	.000	0-0	.000	0	0	0	0.0	0	0	0	0 1	0	0.0

POINTS

SEASON: - - -

CAREER: 5 VS. SAVANNAH STATE (12/22/18)

REBOUNDS

SEASON: --

CAREER: 1, 3x, LAST VS. NEBRASKA (2/8/20)

ASSISTS

SEASON: - - -

CAREER: 2 VS. SAVANNAH STATE (12/22/18)

BLOCKS

SEASON: - - -CAREER: - - -

STEALS

SEASON: 1 VS. N. ILLINOIS (12/13/20) CAREER: 1 VS. N. ILLINOIS (12/13/20)

MINUTES

SEASON: - - -

CAREER: 7 VS. SAVANNAH STATE (12/22/18)

FIELD GOALS MADE

SEASON: - - -

CAREER: 2 VS. SAVANNAH STATE (12/22/18)

FIELD GOALS ATTEMPTED

SEASON: 1 vs. N. ILLINOIS (12/13/20) CAREER: 4 VS. NEBRASKA (2/8/20)

3-POINT FIELD GOALS MADE

SEASON: - - -

CAREER: 1, 2x, LAST VS. MICHIGAN (3/15/19)

3-POINT FIELD GOALS ATTEMPTED

SEASON: 1 VS. N. ILLINOIS (12/13/20) CAREER: 2 VS. SAVANNAH STATE (12/22/18)

FREE THROWS MADE

SEASON: - - -CAREER: - - -

FREE THROWS ATTEMPTED

SEASON: - - -CAREER: - - - Non-scholarship athlete

PRODUCTION TRACKER

	Season	Career
Scored 10+ Points:	0	0
Scored 15+ Points:	0	0
Scored 20+ Points:	0	0
Had 5+ Assists:	0	0
Had 3+ Blocks:	0	0
Had 3+ Steals:	0	0
Made 3+ 3-Pointers:	0	0
Led Team in Scoring:	0	0
Led Team in Rebounding:	0	0
Led Team in Assists:	0	0
Led Team in Steals:	0	0
Led Team in Blocks:	0	0
Double-Double:	0	0



CAREE	R STATS	j														
YEAR	G/GS	FG-A	PCT	3-PT	PCT	FT-A	PCT	REB	AVG	PF-FO	AST	то	BLK	STL	PTS	AVG
Fresh.	6/0	3-5	.600	2-3	.667	0-0	.000	2	0.3	0-0	3	1	0	0	8	1.3
Soph.	5/0	1-6	.167	0-1	.000	0-0	.000	1	0.2	1-0	0	2	0	0	2	0.4
Junior	1/0	0-1	.000	0-1	.000	0-0	.000	0	0.0	0-0	0	0	0	1	0	0.0
TOTALS	12/0	4-12	.333	2-5	.400	0-0	.000	3	0.3	1-0	3	3	0	1	10	0.8





				Tot	al	3-Point	ers	Free t	hrows		Rebo	unds	5							
Opponent	Date	GS	MIN	FG-FGA	PCT	3FG-3FGA	PCT	FT-FTA	PCT	OFF	DEF	тот	AVG	PF	Α	T/O	BLK	STL	PTS	AVG
N.C. Central	11/25/2020	*	20:29	1-2	.500	1-2	.500	0-0	.000	0	3	3	3.0	3	4	1	0	1	3	3.0
Southern U.	11/27/2020	*	26:27	2-2	1.000	1-1	1.000	2-2	1.000	2	4	6	4.5	2	5	1	1	0	7	5.0
Western III.	12/03/2020	*	23:19	1-3	.333	0-2	.000	0-0	.000	1	5	6	5.0	2	6	1	0	1	2	4.0
North Carolina	12/08/2020	*	16:48	0-0	.000	0-0	.000	0-0	.000	0	2	2	4.3	4	2	0	0	2	0	3.0
Iowa St.	12/11/2020	*	23:30	1-6	.167	0-4	.000	5-6	.833	1	5	6	4.6	1	2	0	0	0	7	3.8
Northern III.	12/13/2020	*	20:28	2-4	.500	1-3	.333	0-2	.000	1	3	4	4.5	1	7	1	0	0	5	4.0
vs Gonzaga	12/19/2020	*	24:57	1-2	.500	0-0	.000	1-2	.500	0	3	3	4.3	4	2	1	0	1	3	3.9
Purdue	12/22/2020	*	23:35	1-5	.200	0-4	.000	0-0	.000	1	2	3	4.1	3	6	4	0	1	2	3.6
at Minnesota	12/25/2020	*	33:44	1-2	.500	1-2	.500	0-0	.000	0	2	2	3.9	3	6	0	0	1	3	3.6
Northwestern	12/29/2020	*	21:57	0-3	.000	0-2	.000	1-2	.500	0	5	5	4.0	3	5	1	0	0	1	3.3
at Rutgers	01/02/2021	*	03:02	0-0	.000	0-0	.000	0-0	.000	0	0	0	3.6	0	0	1	0	0	0	3.0
at Maryland	01/07/2021	*	26:07	2-6	.333	2-4	.500	0-0	.000	0	5	5	3.8	2	10	0	0	1	6	3.3
Totals		12	264:24	12-35	.343	6-24	.250	9-14	.643	6	39	45	3.8	28	55	11	1	8	39	3.3

POINTS

SEASON: 7, 2x, LAST VS. IOWA ST (12/11/20) CAREER: 19 VS. CONNECTICUT (11/16/18)

SEASON: 6, 2x, LAST VS. W. ILLINOIS (12/3/20) CAREER: 13 VS. MICHIGAN (1/17/20)

SEASON: 10 AT MARYLAND (1/7/21) CAREER: 10 AT MARYLAND (1/7/21)

SEASON: 1 VS. SOUTHERN (11/27/20) CAREER: 1, 7x, LAST VS. SOUTHERN (11/27/20)

SEASON: 2 vs. NORTH CAROLINA (12/8/20) CAREER: 3, 6x, LAST AT MICH. STATE (2/25/20)

MINUTES

SEASON: 34 AT MINNESOTA (12/25/20) CAREER: 39 AT MINNESOTA (2/16/20)

FIELD GOALS MADE

SEASON: 2, 2x, LAST VS. N. ILLINOIS (12/13/20) CAREER: 5, 2x, LAST VS. SAN DIEGO STATE (11/29/19)

FIELD GOALS ATTEMPTED

SEASON: 6 VS. IOWA STATE (12/11/20) CAREER: 8, 6x, LAST VS. PURDUE (3/3/20)

3-POINT FIELD GOALS MADE

SEASON: 2 AT MARYLAND (1/7/21) CAREER: 3, 2x, LAST VS. ILLINOIS (2/2/20)

3-POINT FIELD GOALS ATTEMPTED

SEASON: 4, 2x, LAST AT MARYLAND (1/7/21) CAREER: 8 VS. PURDUE (3/3/20)

FRFF THROWS MADE

SEASON: 5 VS. IOWA STATE (12/11/20) CAREER: 9 vs. CONNECTICUT (11/16/18)

FREE THROWS ATTEMPTED

SEASON: 6 VS. IOWA STATE (12/11/20) CAREER: 11 vs. CONNECTICUT (11/16/18)

- Dished out career-high 10 assists (zero turnovers) in win at Maryland -- one of three Hawkeyes (Bohannon 10 vs. Minnesota on Dec. 9, 2019 & Mike Gesell 12 vs. Minnesota on Feb. 14, 2016) since 2010-11 season to record at least 10 assists and no turnovers
- Leads the Big Ten in assist-to-turnover ratio (5.0) and ranks sixth in the nation
- Ranks eighth in the conference in assists per game (4.6)
- Sustained right ankle injury in first half of Rutgers game; missed remainder of game but substituted back in to inbounds the ball in the final seconds
- Two-sport athlete, playing basketball and baseball
- Led the NCAA in assist-to-turnover ratio (4.6; 124 assists, 27 turnovers) in 2019-20
- Only player in the country last season with more than 120 assists and less than 30 turnovers
- One of 10 representatives from the University of Iowa on the Big Ten Anti-Hate And Anti-Racism Coalition
- Big Ten Distinguished Scholar, First Team Academic All-District (finance major; 3.5 GPA), two-time academic

PRODUCTION TRACKER

	Season	Career
Scored 10+ Points:	0	9
Scored 15+ Points:	0	2
Scored 20+ Points:	0	0
Had 5+ Assists:	7	24
Had 3+ Blocks:	0	0
Had 3+ Steals:	0	4
Made 3+ 3-Pointers:	0	2
Led Team in Scoring:	0	0
Led Team in Rebounding:	0	2
Led Team in Assists:	7	37
Led Team in Steals:	2	16
Led Team in Blocks:	0	2
Double-Double:	0	0



CAREER	STATS															
YEAR	G/GS	FG-A	PCT	3-PT	PCT	FT-A	PCT	REB	AVG	PF-FO	AST	то	BLK	STL	PTS	AVG
Fresh.	4/0	2-3	.667	1-2	.500	3-4	.750	4	1.0	2-0	7	4	0	2	8	2.0
RS-Fresh.	34/0	35-97	.361	6-29	.207	73-97	.753	49	1.4	61-0	102	43	3	23	149	4.4
Soph.	31/31	55-160	.344	33-97	.340	50-64	.781	124	4.0	80-2	124	27	3	35	193	6.2
RS-Junior	12/12	12-35	.343	6-24	.250	9-14	.643	45	3.8	28-0	55	11	1	8	39	3.3
TOTALS	81/43	104-295	.353	46-152	.303	135-179	.754	222	2.7	171-2	288	85	7	68	389	4.8



22 PATRICK McCAFFERY

RS-Freshman • Forward • 6-9 • 200 Iowa City, Iowa • Iowa City West



2020-21 GAME-BY-GAME STATS

				Tot	al	3-Point	ers	Free th	throws Rebounds		5									
Opponent	Date	GS	MIN	FG-FGA	PCT	3FG-3FGA	PCT	FT-FTA	PCT	OFF	DEF	тот	AVG	PF	Α	T/O	BLK	STL	PTS	AVG
N.C. Central	11/25/2020		21:07	5-10	.500	1-4	.250	5-8	.625	3	0	3	3.0	0	1	0	1	1	16	16.0
Southern U.	11/27/2020		20:10	3-7	.429	0-2	.000	1-4	.250	1	2	3	3.0	3	2	1	0	1	7	11.5
Western III.	12/03/2020		14:45	3-9	.333	1-4	.250	3-4	.750	1	5	6	4.0	2	3	0	0	0	10	11.0
North Carolina	12/08/2020		10:56	0-3	.000	0-3	.000	0-0	.000	1	3	4	4.0	0	2	0	0	1	0	8.3
Iowa St.	12/11/2020		17:02	1-4	.250	1-1	1.000	3-4	.750	2	3	5	4.2	0	0	1	1	2	6	7.8
Northern III.	12/13/2020		20:52	4-9	.444	2-5	.400	4-4	1.000	1	3	4	4.2	2	2	0	1	0	14	8.8
vs Gonzaga	12/19/2020		10:21	0-1	.000	0-0	.000	0-0	.000	0	0	0	3.6	1	0	0	0	0	0	7.6
Purdue	12/22/2020		12:19	1-1	1.000	1-1	1.000	0-0	.000	0	1	1	3.3	0	0	2	0	0	3	7.0
at Minnesota	12/25/2020		12:49	1-5	.200	0-1	.000	3-4	.750	3	1	4	3.3	1	0	1	0	0	5	6.8
Northwestern	12/29/2020		14:01	2-3	.667	0-1	.000	0-0	.000	2	2	4	3.4	1	2	2	1	0	4	6.5
at Rutgers	01/02/2021		10:05	1-4	.250	0-0	.000	0-0	.000	0	3	3	3.4	1	0	0	0	0	2	6.1
at Maryland	01/07/2021		19:01	4-6	.667	2-2	1.000	0-0	.000	1	2	3	3.3	0	1	0	0	0	10	6.4
Totals		0	183:28	25-62	.403	8-24	.333	19-28	.679	15	25	40	3.3	11	13	7	4	5	77	6.4

POINTS

SEASON: 16 VS. N.C. CENTRAL (11/25/20) CAREER: 16 vs. N.C. CENTRAL (11/25/20)

REBOUNDS

SEASON: 6 vs. W. ILLINOIS (12/3/20) CAREER: 6 VS. W. ILLINOIS (12/3/20)

SEASON: 3 vs. W. ILLINOIS (12/3/20) CAREER: 3 vs. W. ILLINOIS (12/3/20)

SEASON: 1, 3x, LAST VS. N. ILLINOIS (12/13/20) CAREER: 1, 3x, LAST VS. N. ILLINOIS (12/13/20)

SEASON: 2, 2x, LAST VS. IOWA ST (12/11/20) CAREER: 2, 2x, LAST VS. IOWA ST (12/11/20)

SEASON: 21, 2x, LAST VS. N. ILLINOIS (12/13/20) CAREER: 21, 2x, LAST VS. N. ILLINOIS (12/13/20)

FIELD GOALS MADE

SEASON: 5 vs. N.C. CENTRAL (11/25/20) CAREER: 5 vs. N.C. CENTRAL (11/25/20)

FIELD GOALS ATTEMPTED

SEASON: 10 VS. N.C. CENTRAL (11/25/20) CAREER: 10 VS. N.C. CENTRAL (11/25/20)

3-POINT FIELD GOALS MADE

SEASON: 2, 2x, LAST AT MARYLAND (1/7/21) CAREER: 2, 2x, LAST AT MARYLAND (1/7/21)

3-POINT FIELD GOALS ATTEMPTED

SEASON: 5 VS. N. ILLINOIS (12/13/20) CAREER: 5 vs. N. ILLINOIS (12/13/20)

FREE THROWS MADE

SEASON: 5 vs. N.C. CENTRAL (11/25/20) CAREER: 5 vs. N.C. CENTRAL (11/25/20)

FREE THROWS ATTEMPTED

SEASON: 8 VS. N.C. CENTRAL (11/25/20) CAREER: 8 VS. N.C. CENTRAL (11/25/20)

- Recorded fourth double-digit game of season in 10-point effort at Maryland
- Medical redshirted last season due to residual health and wellness issues related to his thyroid
- Granted retired uniform number #22 by All-American Bill Seaberg (1954-56) in honor of his friend Austin "Flash" Schroeder, who passed away in 2015

PRODUCTION TRACKER

	Season	Career
Scored 10+ Points:	4	4
Scored 15+ Points:	1	1
Scored 20+ Points:	0	0
Had 5+ Assists:	0	0
Had 3+ Blocks:	0	0
Had 3+ Steals:	0	0
Made 3+ 3-Pointers:	0	0
Led Team in Scoring:	0	0
Led Team in Rebounding:	0	0
Led Team in Assists:	0	0
Led Team in Steals:	2	2
Led Team in Blocks:	1	1
Double-Double:	0	0



YEAR	G/GS	FG-A	PCT	3-PT	PCT	FT-A	PCT	REB	AVG	PF-FO	AST	TO	BLK	STL	PTS	AVG
Fresh.	2/0	3-10	.300	0-4	.000	0-0	.000	5	2.5	2-0	1	0	0	1	6	3.0
RS-Fresh.	12/0	25-62	.403	8-24	.333	19-28	.679	40	3.3	11-0	13	7	4	5	77	6.4
TOTALS	14/0	28-72	.389	8-28	.286	19-28	.679	42	3.2	13-0	14	7	4	6	83	5.9





				Tot	al	3-Point	ers	Free t	nrows		Rebo	unds	5							
Opponent	Date	GS	MIN	FG-FGA	PCT	3FG-3FGA	PCT	FT-FTA	PCT	OFF	DEF	тот	AVG	PF	Α	T/O	BLK	STL	PTS	AVG
N.C. Central	11/25/2020		20:33	4-10	.400	2-6	.333	2-2	1.000	3	4	7	7.0	2	1	0	1	0	12	12.0
Southern U.	11/27/2020		15:59	3-4	.750	1-1	1.000	2-3	.667	0	4	4	5.5	2	0	1	2	3	9	10.5
Western III.	12/03/2020		15:02	1-4	.250	0-1	.000	3-4	.750	0	6	6	5.7	1	1	0	3	0	5	8.7
North Carolina	12/08/2020		06:31	1-1	1.000	0-0	.000	1-1	1.000	1	0	1	4.5	0	0	0	1	1	3	7.3
Iowa St.	12/11/2020		17:10	0-2	.000	0-2	.000	0-0	.000	1	4	5	4.6	2	1	0	0	2	0	5.8
Northern III.	12/13/2020		14:53	4-5	.800	2-3	.667	0-0	.000	2	3	5	4.7	0	2	1	3	2	10	6.5
vs Gonzaga	12/19/2020		05:01	0-2	.000	0-0	.000	1-2	.500	0	1	1	4.1	1	0	0	0	0	1	5.7
Purdue	12/22/2020		12:09	3-3	1.000	1-1	1.000	0-0	.000	0	3	3	4.0	1	0	1	0	1	7	5.9
at Minnesota	12/25/2020		08:29	1-2	.500	0-0	.000	0-0	.000	1	3	4	4.0	1	0	2	0	1	2	5.4
Northwestern	12/29/2020		20:53	4-5	.800	1-2	.500	0-1	.000	0	2	2	3.8	3	0	1	0	2	9	5.8
at Rutgers	01/02/2021		22:23	4-8	.500	1-2	.500	5-5	1.000	4	5	9	4.3	2	1	0	3	3	14	6.5
at Maryland	01/07/2021		20:46	6-9	.667	0-1	.000	0-1	.000	0	5	5	4.3	0	0	1	2	1	12	7.0
Totals		0	179:48	31-55	.564	8-19	.421	14-19	.737	12	40	52	4.3	15	6	7	15	16	84	7.0

SEASON: 14 AT RUTGERS (1/2/21)

REBOUNDS

SEASON: 9 AT RUTGERS (1/2/21)

SEASON: 2 VS. N. ILLINOIS (12/13/20)

BLOCKS

SEASON: 3, 3x, LAST AT RUTGERS (1/2/21)

STEALS

SEASON: 3, 2x, LAST AT RUTGERS (1/2/21)

MINUTES

SEASON: 22 AT RUTGERS (1/2/21)

FIELD GOALS MADE

SEASON: 6 AT MARYLAND (1/7/21)

FIELD GOALS ATTEMPTED

SEASON: 10 VS. N.C. CENTRAL (11/25/20)

3-POINT FIELD GOALS MADE

SEASON: 2, 2x, LAST VS. N. ILLINOIS (12/13/20)

3-POINT FIELD GOALS ATTEMPTED

SEASON: 6 vs. N.C. CENTRAL (11/25/20)

FREE THROWS MADE

SEASON: 5 AT RUTGERS (1/2/21)

FREE THROWS ATTEMPTED

SEASON: 5 AT RUTGERS (1/2/21)

- One of five players nationally, and only bench player, to record at least 80 points, 50 rebounds, 15 steals, and 15 blocks this season
- Posted game-high +30 plus/minus in win at Maryland; third highest of any Hawkeye this season (Patrick McCaffery +39 and Fredrick +33 vs. Northern Illinois)
- Back-to-back double-digit games in Big Ten road games
- Averaging 8.8 points, 4.6 rebounds, and 16.9 minutes per game in Big Ten play
- Leads team in steals and ranks fourth in the Big Ten in total steals (16) and 13th in blocks per game (1.3)
- Posted personal bests in points (14) and rebounds (9) in win at #14 Rutgers; sank two free clutch free throws with 16 seconds left to give Iowa a 76-75 lead
- Identical twin of teammate Kris Murray

PRODUCTION TRACKER

	Season	Career
Scored 10+ Points:	4	4
Scored 15+ Points:	0	0
Scored 20+ Points:	0	0
Had 5+ Assists:	0	0
Had 3+ Blocks:	3	3
Had 3+ Steals:	2	2
Made 3+ 3-Pointers:	0	0
Led Team in Scoring:	0	0
Led Team in Rebounding:	1	1
Led Team in Assists:	0	0
Led Team in Steals:	3	3
Led Team in Blocks:	4	4
Double-Double:	0	0



YEAR	G/GS	FG-A	PCT	3-PT	PCT	FT-A	PCT	REB	AVG	PF-FO	AST	то	BLK	STL	PTS	AVG
Fresh.	12/0	31-55	.564	8-19	.421	14-19	.737	52	4.3	15-0	6	7	15	16	84	7.0





20 KRIS MURRAY

Freshman • Forward • 6-8 • 215 Cedar Rapids, Iowa • Prairie/DME Academy (FL)



2020-21 GAME-BY-GAME STATS

				Tot	al	3-Pointe	ers	Free th	rows		Rebo	und	5							
Opponent	Date	GS	MIN	FG-FGA	PCT	3FG-3FGA	PCT	FT-FTA	PCT	OFF	DEF	тот	AVG	PF	A 1	Γ/O E	3LK	STL	PTS	AVG
N.C. Central	11/25/2020		05:59	1-4	.250	0-1	.000	0-0	.000	2	0	2	2.0	1	0	1	1	0	2	2.0
Western III.	12/03/2020		01:56	0-1	.000	0-0	.000	0-0	.000	0	2	2	2.0	1	0	0	0	0	0	1.0
Iowa St.	12/11/2020		03:33	0-1	.000	0-0	.000	0-0	.000	0	1	1	1.7	0	0	0	0	0	0	0.7
Northern III.	12/13/2020		03:56	0-0	.000	0-0	.000	0-0	.000	0	0	0	1.3	0	0	1	0	1	0	0.5
at Maryland	01/07/2021		02:02	1-1	1.000	0-0	.000	0-0	.000	0	0	0	1.0	0	0	0	0	0	2	0.8
Totals		0	17:26	2-7	.286	0-1	.000	0-0	.000	2	3	5	1.0	2	0	2	1	1	4	0.8

SEASON: 2, 2x, LAST AT MARYLAND (1/7/21)

REBOUNDS

SEASON: 2, 2x, LAST VS. W. ILLINOIS (12/3/20)

ASSISTS

SEASON: - - -

BLOCKS

SEASON: 1 VS. N.C. CENTRAL (11/25/20)

SEASON: 1 VS. N. ILLINOIS (12/13/20)

MINUTES

SEASON: 6 vs. N.C. CENTRAL (11/25/20)

FIFLD GOALS MADE

SEASON: 1, 2x, LAST AT MARYLAND (1/7/21)

FIELD GOALS ATTEMPTED

SEASON: 4 VS. N.C. CENTRAL (11/25/20)

3-POINT FIELD GOALS MADE

SEASON: - - -

3-POINT FIELD GOALS ATTEMPTED

SEASON: 1 vs. N.C. CENTRAL (11/25/20)

FREE THROWS MADE

SEASON: - - -

FREE THROWS ATTEMPTED

SEASON: - - -

- Played in first career Big Ten game at Maryland, scoring two points
- Made Hawkeye debut against N.C. Central, recording two points, two rebounds, and a block in six minutes
- Identical twin of teammate Keegan Murray
- Son of former Hawkeye Kenyon Murray (1993-96), who named Kris as a tribute to former teammate Chris Street, who died in an auto accident midway through his junior season in 1993

PRODUCTION TRACKER

	Season	Caree
Scored 10+ Points:	0	0
Scored 15+ Points:	0	0
Scored 20+ Points:	0	0
Had 5+ Assists:	0	0
Had 3+ Blocks:	0	0
Had 3+ Steals:	0	0
Made 3+ 3-Pointers:	0	0
Led Team in Scoring:	0	0
Led Team in Rebounding:	0	0
Led Team in Assists:	0	0
Led Team in Steals:	0	0
Led Team in Blocks:	0	0
Double-Double:	0	0



YEAR	G/GS	FG-A	PCT	3-PT	PCT	FT-A	PCT	REB	AVG	PF-FO	AST	то	BLK	STL	PTS	AVG
Fresh.	5/0	2-7	.286	0-1	.000	0-0	.000	5	1.0	2-0	0	2	1	1	4	0.8



2 JACK NUNGE

RS-Sophomore • Forward • 6-11 • 245 Newburgh, Indiana • New Castle HS



2020-21 GAME-BY-GAME STATS

				Tota	al	3-Pointe	ers	Free t	nrows	F	Rebo	unds	5							
Opponent	Date	GS	MIN	FG-FGA	PCT	3FG-3FGA	PCT	FT-FTA	PCT	OFF	DEF	тот	AVG	PF	Α	T/O	BLK	STL	PTS	AVG
Western III.	12/03/2020		18:30	8-11	.727	2-4	.500	0-0	.000	2	3	5	5.0	3	0	0	1	1	18	18.0
North Carolina	12/08/2020		22:02	2-9	.222	0-5	.000	0-0	.000	2	1	3	4.0	3	2	0	0	0	4	11.0
Iowa St.	12/11/2020		18:51	7-9	.778	1-2	.500	2-2	1.000	6	4	10	6.0	2	1	3	2	0	17	13.0
Northern III.	12/13/2020		14:06	2-6	.333	0-2	.000	0-0	.000	3	5	8	6.5	2	2	0	1	0	4	10.8
vs Gonzaga	12/19/2020		23:12	4-10	.400	0-2	.000	2-5	.400	6	2	8	6.8	2	1	0	2	0	10	10.6
Purdue	12/22/2020		15:18	1-5	.200	0-4	.000	2-2	1.000	3	2	5	6.5	1	2	0	1	0	4	9.5
at Minnesota	12/25/2020		08:26	1-2	.500	0-1	.000	0-0	.000	1	1	2	5.9	2	0	1	0	0	2	8.4
Northwestern	12/29/2020		08:46	0-2	.000	0-0	.000	2-2	1.000	1	1	2	5.4	0	3	0	0	0	2	7.6
at Rutgers	01/02/2021		19:22	1-3	.333	1-2	.500	2-2	1.000	1	6	7	5.6	2	1	3	3	1	5	7.3
at Maryland	01/07/2021		13:03	2-6	.333	1-2	.500	0-0	.000	1	5	6	5.6	3	3	3	0	1	5	7.1
Totals		0	161:36	28-63	.444	5-24	.208	10-13	.769	26	30	56	5.6	20	15	10	10	3	71	7.1

SEASON: 18 VS. W. ILLINOIS (12/3/20) CAREER: 18, 2x, LAST VS. W. ILLINOIS (12/3/20)

SEASON: 10 VS. IOWA STATE (12/11/20) CAREER: 10, 2x, LAST VS. IOWA ST (12/11/20)

SEASON: 3 AT MARYLAND (1/7/21) CAREER: 4, 2x, LAST VS. SOUTHERN UTAH (12/19/17)

BLOCKS

SEASON: 3 AT RUTGERS (1/2/21) CAREER: 4 VS. SOUTHERN (12/10/17)

STEALS

SEASON: 1, 3x, LAST AT MARYLAND (1/7/21) CAREER: 4 VS. CHICAGO STATE (11/10/17)

SEASON: 23 VS. GONZAGA (12/19/20) CAREER: 28 VS. LOUISIANA (11/20/17)

FIELD GOALS MADE

SEASON: 8 VS. W. ILLINOIS (12/3/20) CAREER: 8 VS. W. ILLINOIS (12/3/20)

FIELD GOALS ATTEMPTED

SEASON: 11 VS. W. ILLINOIS (12/3/20) CAREER: 14 AT IOWA STATE (12/7/17)

3-POINT FIELD GOALS MADE

SEASON: 2 VS. W. ILLINOIS (12/3/20) CAREER: 3 VS. GRAMBLING STATE (11/16/17)

3-POINT FIELD GOALS ATTEMPTED

SEASON: 4, 2x, LAST VS. PURDUE (12/22/20) CAREER: 5, 4x, LAST VS. NORTH FLORIDA (11/21/19)

FREE THROWS MADE

SEASON: 2, 4x, LAST AT RUTGERS (1/2/21) CAREER: 6, 2x, LAST VS. SOUTHERN (12/10/17)

FREE THROWS ATTEMPTED

SEASON: 5 VS. GONZAGA (12/19/20) CAREER: 7 VS. CHICAGO STATE (11/10/17)

- Iowa's leading scorer (7.1) and rebounder (5.6) off the bench
- Ranks eighth in the Big Ten in offensive rebounds per game (2.6) and 14th in blocks per game (1.0)
- Registered second career double-double (17 points, 10 rebounds) in win over Iowa State -- recorded 15 points and 8 rebounds in the first half when Garza was in foul trouble
- Scored 18 points (8-of-11 FG) to tie a career high in 18 minutes of work in his first game of the season
- Missed first two games of season after father unexpectedly passed away on Nov. 21
- Redshirted his true sophomore season, followed by a medical redshirt last year
- Started the first five games last season before suffering season-ending ACL injury (right knee)
- Two-time Academic All-Big Ten honoree

PRODUCTION TRACKER

	Season	Caree
Scored 10+ Points:	3	12
Scored 15+ Points:	2	5
Scored 20+ Points:	0	0
Had 5+ Assists:	0	0
Had 3+ Blocks:	1	1
Had 3+ Steals:	0	2
Made 3+ 3-Pointers:	0	1
Led Team in Scoring:	0	2
Led Team in Rebounding:	1	5
Led Team in Assists:	0	0
Led Team in Steals:	0	7
Led Team in Blocks:	2	11
Double-Double:	0	1



CAREER	STATE															
YEAR	G/GS	FG-A	PCT	3-PT	PCT	FT-A	PCT	REB	AVG	PF-FO	AST	то	BLK	STL	PTS	AVG
Fresh.	33/14	66-149	.443	19-57	.333	37-49	.755	91	2.8	38-0	34	32	25	21	188	5.7
Soph.	5/5	12-33	.364	3-14	.214	3-4	.750	23	4.6	7-0	9	6	0	1	30	6.0
RS-Soph.	10/0	28-63	.444	5-24	.208	10-13	.769	56	5.6	20-0	15	10	10	3	71	7.1
TOTALS	48/19	106-245	.433	27-95	.284	50-66	.758	170	3.5	65-0	58	48	35	25	289	6.0



				Tota	al	3-Pointe	ers	Free th	rows		Rebo	und	5							
Opponent	Date	GS	MIN	FG-FGA	PCT	3FG-3FGA	PCT	FT-FTA	PCT	OFF	DEF	тот	AVG	PF	Α.	T/O I	BLK	STL	PTS	AVG
N.C. Central	11/25/2020		03:26	0-1	.000	0-0	.000	1-2	.500	2	0	2	2.0	1	0	0	0	0	1	1.0
Western III.	12/03/2020		01:56	1-2	.500	0-0	.000	0-0	.000	2	0	2	2.0	0	0	0	0	0	2	1.5
Iowa St.	12/11/2020		01:38	0-0	.000	0-0	.000	0-0	.000	0	1	1	1.7	0	0	0	0	0	0	1.0
Northern III.	12/13/2020		03:56	0-0	.000	0-0	.000	0-0	.000	0	0	0	1.3	1	0	0	0	0	0	0.8
Totals		0	10:56	1-3	.333	0-0	.000	1-2	.500	4	1	5	1.3	2	0	0	0	0	3	0.8

POINTS

SEASON: 2 VS. W. ILLINOIS (12/3/20)

REBOUNDS

SEASON: 2, 2x, LAST VS. W. ILLINOIS (12/3/20)

SEASON: - - -

BLOCKS

SEASON: - - -

STEALS

SEASON: - - -

MINUTES

SEASON: 3 VS. N.C. CENTRAL (11/25/20)

FIELD GOALS MADE

SEASON: 1 vs. W. ILLINOIS (12/3/20)

FIELD GOALS ATTEMPTED

SEASON: 2 VS. W. ILLINOIS (12/3/20)

3-POINT FIELD GOALS MADE

SEASON: - - -

3-POINT FIELD GOALS ATTEMPTED

SEASON: - - -

FREE THROWS MADE

SEASON: 1 VS. N.C. CENTRAL (11/25/20)

FREE THROWS ATTEMPTED

SEASON: 2 VS. N.C. CENTRAL (11/25/20)

- Made Hawkeye debut against N.C. Central
- Second London native to be recruited by Fran McCaffery (Gabe Olaseni, 2012-15)
- Moved to U.S.A. when he was 16 years old

PRODUCTION TRACKER

	Season	Career
Scored 10+ Points:	0	0
Scored 15+ Points:	0	0
Scored 20+ Points:	0	0
Had 5+ Assists:	0	0
Had 3+ Blocks:	0	0
Had 3+ Steals:	0	0
Made 3+ 3-Pointers:	0	0
Led Team in Scoring:	0	0
Led Team in Rebounding:	0	0
Led Team in Assists:	0	0
Led Team in Steals:	0	0
Led Team in Blocks:	0	0
Double-Double:	0	0



YEAR	G/GS	FG-A	PCT	3-PT	PCT	FT-A	PCT	REB	AVG	PF-FO	AST	то	BLK	STL	PTS	AVG
Fresh.	4/0	1-3	.333	0-0	.000	1-2	.500	5	1.3	2-0	0	0	0	0	3	0.8





11 TONY PERKINS

Freshman • Guard • 6-4 • 210 Indianapolis, Indiana • Lawrence North



2020-21 GAME-BY-GAME STATS

				Tot	al			Rebo	und	5										
Opponent	Date	GS	MIN	FG-FGA	PCT	3FG-3FGA	PCT	FT-FTA	PCT	OFF	DEF	тот	AVG	PF	Α	T/O	BLK	STL	PTS	AVG
N.C. Central	11/25/2020		09:15	2-5	.400	0-0	.000	0-0	.000	0	0	0	0.0	2	2	0	0	1	4	4.0
Southern U.	11/27/2020		05:35	0-1	.000	0-0	.000	0-0	.000	1	0	1	0.5	1	0	0	0	0	0	2.0
Western III.	12/03/2020		06:39	0-0	.000	0-0	.000	0-0	.000	0	1	1	0.7	1	0	0	0	0	0	1.3
Iowa St.	12/11/2020		03:33	1-1	1.000	0-0	.000	2-2	1.000	1	0	1	0.8	1	0	0	0	0	4	2.0
Northern III.	12/13/2020		10:20	2-6	.333	0-1	.000	0-0	.000	4	3	7	2.0	0	2	0	0	2	4	2.4
at Minnesota	12/25/2020		00:13	0-0	.000	0-0	.000	0-0	.000	0	0	0	1.7	1	0	0	0	0	0	2.0
at Rutgers	01/02/2021		05:28	0-1	.000	0-0	.000	1-2	.500	0	0	0	1.4	0	0	1	0	0	1	1.9
at Maryland	01/07/2021		01:16	0-0	.000	0-0	.000	0-0	.000	0	0	0	1.3	0	0	0	0	0	0	1.6
Totals		0	42:19	5-14	.357	0-1	.000	3-4	.750	6	4	10	1.3	6	4	1	0	3	13	1.6

SEASON: 4, 3x, LAST VS. N. ILLINOIS (12/13/20)

SEASON: 7 VS. N. ILLINOIS (12/13/20)

SEASON: 2, 2x, LAST VS. N. ILLINOIS (12/13/20)

BLOCKS

SEASON: - - -

STEALS

SEASON: 2 VS. N. ILLINOIS (12/13/20)

MINUTES

SEASON: 10 VS. N. ILLINOIS (12/13/20)

FIELD GOALS MADE

SEASON: 2, 2x, LAST VS. N. ILLINOIS (12/13/20)

FIELD GOALS ATTEMPTED

SEASON: 6 VS. N. ILLINOIS (12/13/20)

3-POINT FIELD GOALS MADE

SEASON: - - -

3-POINT FIELD GOALS ATTEMPTED

SEASON: 1 vs. N. ILLINOIS (12/13/20)

FREE THROWS MADE

SEASON: 2 VS. IOWA STATE (12/11/20)

FREE THROWS ATTEMPTED

SEASON: 2, 2x, LAST AT RUTGERS (1/2/21)

- Played five minutes in the first half against #14 Rutgers
- Recorded personal bests in minutes played (10), field goal attempts (6) rebounds (7), points (4), and steals (2) in win over Northern Illinois
- Made Hawkeye debut against N.C. Central

PRODUCTION TRACKER

	Season	Caree
Scored 10+ Points:	0	0
Scored 15+ Points:	0	0
Scored 20+ Points:	0	0
Had 5+ Assists:	0	0
Had 3+ Blocks:	0	0
Had 3+ Steals:	0	0
Made 3+ 3-Pointers:	0	0
Led Team in Scoring:	0	0
Led Team in Rebounding:	0	0
Led Team in Assists:	0	0
Led Team in Steals:	1	1
Led Team in Blocks:	0	0
Double-Double:	0	0



YEAR	G/GS	FG-A	PCT	3-PT	PCT	FT-A	PCT	REB	AVG	PF-FO	AST	то	BLK	STL	PTS	AVG
Fresh.	8/0	5-14	.357	0-1	.000	3-4	.750	10	1.3	6-0	4	1	0	3	13	1.6





JOE TOUSSAINT

Sophomore • Guard • 6-0 • 190 Bronx, New York • Cardinal Hayes HS



2020-21 GAME-BY-GAME STATS

				Tota	al	3-Point	ers	Free ti	hrows		Rebo	und	5							
Opponent	Date	GS	MIN	FG-FGA	PCT	3FG-3FGA	PCT	FT-FTA	PCT	OFF	DEF	тот	AVG	PF	Α	T/O	BLK	STL	PTS	AVG
N.C. Central	11/25/2020		16:27	1-2	.500	1-1	1.000	0-0	.000	0	2	2	2.0	2	3	3	0	3	3	3.0
Southern U.	11/27/2020		16:44	2-5	.400	1-1	1.000	0-0	.000	0	0	0	1.0	1	4	2	0	0	5	4.0
Western III.	12/03/2020		14:14	2-5	.400	0-0	.000	2-3	.667	0	1	1	1.0	2	2	2	1	1	6	4.7
North Carolina	12/08/2020		11:38	2-3	.667	0-1	.000	2-3	.667	0	1	1	1.0	2	3	1	0	0	6	5.0
Iowa St.	12/11/2020		12:55	2-5	.400	0-1	.000	0-0	.000	0	0	0	0.8	2	7	0	0	0	4	4.8
Northern III.	12/13/2020		17:44	2-4	.500	0-0	.000	2-2	1.000	0	2	2	1.0	1	2	2	0	0	6	5.0
vs Gonzaga	12/19/2020		17:27	6-11	.545	0-2	.000	2-4	.500	2	0	2	1.1	2	2	3	0	1	14	6.3
Purdue	12/22/2020		11:14	0-1	.000	0-0	.000	0-0	.000	0	0	0	1.0	1	4	2	0	1	0	5.5
at Minnesota	12/25/2020		17:09	1-6	.167	0-1	.000	5-8	.625	1	1	2	1.1	4	3	0	0	0	7	5.7
Northwestern	12/29/2020		04:20	0-2	.000	0-0	.000	0-0	.000	0	0	0	1.0	1	0	1	0	1	0	5.1
at Rutgers	01/02/2021		07:05	0-2	.000	0-0	.000	0-0	.000	0	0	0	0.9	0	0	1	0	1	0	4.6
at Maryland	01/07/2021		15:16	2-6	.333	0-1	.000	0-0	.000	0	2	2	1.0	1	1	2	0	6	4	4.6
Totals		0	162:13	20-52	.385	2-8	.250	13-20	.650	3	9	12	1.0	19	31	19	1	14	55	4.6

POINTS

SEASON: 14 vs. GONZAGA (12/19/20) CAREER: 18 VS. PENN STATE (1/4/20)

REBOLINDS

SEASON: 2, 5x, LAST AT MARYLAND (1/7/21) CAREER: 8 VS. CAL POLY (11/24/19)

SEASON: 7 VS. IOWA STATE (12/11/20) CAREER: 8 VS. PENN STATE (2/29/20)

SEASON: 1 vs. W. ILLINOIS (12/3/20) CAREER: 1, 3x, LAST VS. W. ILLINOIS (12/3/20)

STFALS

SEASON: 6 AT MARYLAND (1/7/21) CAREER: 6 AT MARYLAND (1/7/21)

SEASON: 17, 3x, LAST AT MINNESOTA (12/25/20) CAREER: 34 AT NEBRAKSA (1/7/20)

FIELD GOALS MADE

SEASON: 6 VS. GONZAGA (12/19/20) CAREER: 7 AT NEBRAKSA (1/7/20)

FIELD GOALS ATTEMPTED

SEASON: 11 VS. GONZAGA (12/19/20) CAREER: 18 AT NEBRASKA (1/7/20)

3-POINT FIELD GOALS MADE

SEASON: 1, 2x, LAST VS. SOUTHERN (11/27/20) CAREER: 2, 4x, LAST AT ILLINOIS (3/8/20)

3-POINT FIELD GOALS ATTEMPTED

SEASON: 2 VS. GONZAGA (12/19/20) CAREER: 5 AT NEBRAKSA (1/7/20)

FREE THROWS MADE

SEASON: 5 AT MINNESOTA (12/25/20) CAREER: 9 vs. SAN DIEGO STATE (11/29/19)

FREE THROWS ATTEMPTED

SEASON: 8 AT MINNESOTA (12/25/20) CAREER: 9 VS. SAN DIEGO STATE (11/29/19)

- Recorded game and career-high six steals at Maryland
- Tied for second on the team in steals (14) and tied for seventh in the conference
- Did not play in second half of Northwestern game (sprained ankle) and only one minute of the second half of the Rutgers game (poked in the eye)
- Scored 12 of his season-high 14 points in the first half against #1 Gonzaga
- Dished out a season-best seven assists (one shy of career high) against Iowa State with zero turnovers
- Started the last 20 games at point guard last season as a freshman
- Led lowa in steals (36) and tied for seventh in the Big Ten in steals per game (1.2) a year ago
- His 2.9 assists per game in 2019-20 were second most by Big Ten freshmen

PRODUCTION TRACKER

	Season	Career
Scored 10+ Points:	1	8
Scored 15+ Points:	0	1
Scored 20+ Points:	0	0
Had 5+ Assists:	1	5
Had 3+ Blocks:	0	1
Had 3+ Steals:	2	4
Made 3+ 3-Pointers:	0	0
Led Team in Scoring:	0	0
Led Team in Rebounding:	0	0
Led Team in Assists:	1	10
Led Team in Steals:	2	10
Led Team in Blocks:	0	1
Double-Double:	0	0



YEAR	G/GS	FG-A	PCT	3-PT	PCT	FT-A	PCT	REB	AVG	PF-FO	AST	то	BLK	STL	PTS	AVG
Fresh.	31/20	68-180	.378	11-37	.297	54-65	.831	62	2.0	62-1	90	62	2	36	201	6.5
Soph.	12/0	20-52	.385	2-8	.250	13-20	.650	12	1.0	19-0	31	19	1	14	55	4.6
TOTALS	43/20	88-232	.379	13-45	.289	67-85	.788	74	1.7	81-1	121	81	3	50	256	6.0



Freshman • Guard • 6-3 • 190 Chicago, Illinois • Marion Catholic



2020-21 GAME-BY-GAME STATS

				Tota	al	3-Point	ers	Free ti	irows	I	Rebo	unds	5							
Opponent	Date	GS	MIN	FG-FGA	PCT	3FG-3FGA	PCT	FT-FTA	PCT	OFF	DEF	тот	AVG	PF	Α	T/O	BLK	STL	PTS	AVG
N.C. Central	11/25/2020		09:40	0-0	.000	0-0	.000	5-6	.833	1	1	2	2.0	0	1	0	0	0	5	5.0
Southern U.	11/27/2020		10:26	1-2	.500	0-1	.000	4-4	1.000	0	0	0	1.0	1	1	0	0	0	6	5.5
Western III.	12/03/2020		08:49	0-0	.000	0-0	.000	2-2	1.000	1	0	1	1.0	0	2	2	0	0	2	4.3
Iowa St.	12/11/2020		05:34	0-1	.000	0-1	.000	2-2	1.000	0	0	0	0.8	0	1	0	0	0	2	3.8
Northern III.	12/13/2020		13:47	2-4	.500	0-1	.000	0-0	.000	0	0	0	0.6	0	2	2	0	0	4	3.8
at Rutgers	01/02/2021		14:20	1-2	.500	0-0	.000	0-0	.000	1	2	3	1.0	0	4	0	0	0	2	3.5
at Maryland	01/07/2021		02:02	0-0	.000	0-0	.000	0-0	.000	0	0	0	0.9	0	0	0	0	0	0	3.0
Totals		0	64:38	4-9	.444	0-3	.000	13-14	.929	3	3	6	0.9	1	11	4	0	0	21	3.0

POINTS

SEASON: 6 VS. SOUTHERN (11/27/20)

REBOUNDS

SEASON: 3 AT RUTGERS (1/2/21)

ASSISTS

SEASON: 4 AT RUTGERS (1/2/21)

BLOCKS

SEASON: - - -

STEALS

SEASON: - - -

MINUTES

SEASON: 14, 2x, LAST AT RUTGERS (1/2/21)

FIFLD GOALS MADE

SEASON: 2 VS. N. ILLINOIS (12/13/20)

FIELD GOALS ATTEMPTED

SEASON: 4 vs. N. ILLINOIS (12/13/20)

3-POINT FIELD GOALS MADE

SEASON: - - -

3-POINT FIELD GOALS ATTEMPTED

SEASON: 1, 3x, LAST VS. N. ILLINOIS (12/13/20)

FREE THROWS MADE

SEASON: 5 VS. N.C. CENTRAL (11/25/20)

FREE THROWS ATTEMPTED

SEASON: 6 VS. N.C. CENTRAL (11/25/20)

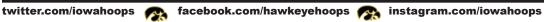
- Played 14 key minutes off the bench in first career Big Ten game at #14 Rutgers, recording two points and a personal-best four assists
- Missed only one free throw (13-of-14, .929)
- Drained five three throws in his collegiate debut against N.C. Central
- Older brother, Tyler, played two seasons at Kentucky (2015-16) and picked 34th overall in the 2016 NBA Draft by the Phoenix Suns

PRODUCTION TRACKER

	Season	Career
Scored 10+ Points:	0	0
Scored 15+ Points:	0	0
Scored 20+ Points:	0	0
Had 5+ Assists:	0	0
Had 3+ Blocks:	0	0
Had 3+ Steals:	0	0
Made 3+ 3-Pointers:	0	0
Led Team in Scoring:	0	0
Led Team in Rebounding:	0	0
Led Team in Assists:	1	1
Led Team in Steals:	0	0
Led Team in Blocks:	0	0
Double-Double:	0	0



YEAR	G/GS	FG-A	PCT	3-PT	PCT	FT-A	PCT	REB	AVG	PF-FO	AST	то	BLK	STL	PTS	AVG
Fresh.	7/0	4-9	.444	0-3	.000	13-14	.929	6	0.9	1-0	11	4	0	0	21	3.0







				Tota	al	3-Pointe	ers	Free ti	nrows			5								
Opponent	Date	GS	MIN	FG-FGA	PCT	3FG-3FGA	PCT	FT-FTA	PCT	OFF	DEF	тот	AVG	PF	Α	T/O	BLK	STL	PTS	AVG
N.C. Central	11/25/2020	*	18:14	2-4	.500	0-2	.000	5-6	.833	2	4	6	6.0	3	1	2	1	0	9	9.0
Southern U.	11/27/2020	*	22:46	5-12	.417	4-6	.667	2-4	.500	2	5	7	6.5	0	3	1	0	0	16	12.5
Western III.	12/03/2020	*	22:40	2-6	.333	2-4	.500	5-6	.833	1	4	5	6.0	2	0	1	0	0	11	12.0
North Carolina	12/08/2020	*	31:39	7-12	.583	5-7	.714	0-0	.000	2	7	9	6.8	3	5	3	0	1	19	13.8
Iowa St.	12/11/2020	*	25:08	6-9	.667	0-1	.000	4-4	1.000	0	4	4	6.2	0	0	1	0	0	16	14.2
Northern III.	12/13/2020	*	19:06	9-13	.692	1-4	.250	1-3	.333	2	2	4	5.8	1	0	1	0	2	20	15.2
vs Gonzaga	12/19/2020	*	34:52	8-16	.500	3-8	.375	1-3	.333	3	6	9	6.3	2	4	2	0	3	20	15.9
Purdue	12/22/2020	*	31:56	6-13	.462	1-3	.333	4-4	1.000	3	6	9	6.6	0	1	1	1	2	17	16.0
at Minnesota	12/25/2020	*	38:28	3-13	.231	2-7	.286	6-7	.857	4	5	9	6.9	3	2	1	0	2	14	15.8
Northwestern	12/29/2020	*	26:30	3-8	.375	1-3	.333	3-4	.750	0	5	5	6.7	1	0	1	0	3	10	15.2
at Rutgers	01/02/2021	*	25:22	2-9	.222	0-4	.000	4-7	.571	1	6	7	6.7	3	0	3	0	1	8	14.5
at Maryland	01/07/2021	*	16:43	3-6	.500	0-2	.000	0-1	.000	1	3	4	6.5	0	0	0	0	0	6	13.8
Totals		12	313:24	56-121	.463	19-51	.373	35-49	.714	21	57	78	6.5	18	16	17	2	14	166	13.8

SEASON: 20, 2x, LAST VS. GONZAGA (12/19/20) CAREER: 30 VS. NEBRASKA (2/8/20)

SEASON: 9, 4x, LAST AT MINNESOTA (12/25/20) CAREER: 11, 2x, LAST VS. MARYLAND (1/10/20)

SEASON: 5 vs. North Carolina (12/8/20) CAREER: 5 vs. North Carolina (12/8/20)

BLOCKS

SEASON: 1 vs. N.C. CENTRAL (11/25/20) CAREER: 2, 6x, LAST VS. MINNESOTA (12/9/19)

STFALS

SEASON: 3, 2x, LAST VS. N'WESTERN (12/29/20) CAREER: 5 VS. MICHIGAN (2/1/19)

SEASON: 38 AT MINNESOTA (12/25/20) CAREER: 40 AT NEBRASKA (3/10/19)

FIELD GOALS MADE

SEASON: 9 vs. N. ILLINOIS (12/13/20) CAREER: 10, 2x, LAST VS. NEBRASKA (2/8/20)

FIFLD GOALS ATTEMPTED

SEASON: 16 VS. GONZAGA (12/19/20) CAREER: 23 AT NEBRASKA (1/7/20)

3-POINT FIELD GOALS MADE

SEASON: 5 VS. NORTH CAROLINA (12/8/20) CAREER: 6 vs. ILLINOIS (1/20/19)

3-POINT FIELD GOALS ATTEMPTED

SEASON: 8 VS. GONZAGA (12/19/20) CAREER: 10, 2x, LAST AT NEBRASKA (1/7/20)

FREE THROWS MADE

SEASON: 6 AT MINNESOTA (12/25/20) CAREER: 9 VS. MICHIGAN (1/17/20)

FREE THROWS ATTEMPTED

SEASON: 7, 2x, LAST AT RUTGERS (1/2/21) CAREER: 10 VS. MICHIGAN (1/17/20)

- 11 points from joining the 1,000-point club
- lowa's second leading scorer (13.8) and second-leading rebounder (6.5)
- Tied for second on the team in steals (14) and tied for seventh in the conference
- Tied season highs in points (20) and rebounds (9) against #1 Gonzaga
- Sank season-high five triples in win over #16 North Carolina
- Part of a trio (Fredrick, Bohannon) that had three individual players sink five or more 3-pointers for the first time ever against North Carolina and the first time, in regulation, against an AP Top 25 opponent in the last 25 years
- Named to the Wooden Award Top 50 Watch List
- One of 20 shooting guards named to the 2021 Jerry West Award, in which he was a semifinalist last season
- One of 10 players voted to the media's Preseason All-Big Ten Team each of the last two seasons
- 2020 Third Team All-Big Ten and USBWA All-District honoree
- Led the Big Ten in free throw accuracy (.856; 95-of-111) in 2019-20

PRODUCTION TRACKER

	Season	Caree
Scored 10+ Points:	9	54
Scored 15+ Points:	6	29
Scored 20+ Points:	2	12
Had 5+ Assists:	1	1
Had 3+ Blocks:	0	0
Had 3+ Steals:	2	6
Made 3+ 3-Pointers:	3	21
Led Team in Scoring:	0	10
Led Team in Rebounding:	1	10
Led Team in Assists:	1	7
Led Team in Steals:	4	25
Led Team in Blocks:	0	8
Double-Double:	0	4



LAREE	R STATS															
YEAR	G/GS	FG-A	PCT	3-PT	PCT	FT-A	PCT	REB	AVG	PF-FO	AS	то	BLK	STL	PTS	AVG
Fresh.	35/35	125-256	.488	59-139	.424	79-103	.767	172	4.9	65-0	39	38	16	31	388	11.1
Soph.	31/31	144-337	.427	52-150	.347	95-111	.856	188	6.1	45-0	49	50	15	32	435	14.0
Junior	12/12	56-121	.463	19-51	.373	35-49	.714	78	6.5	18-0	16	17	2	14	166	13.8
TOTALS	78/78	325-714	.455	130-340	.382	209-263	.795	438	5.6	128-0	104	105	33	77	989	12.7





GAME-BY-GAME RESULTS

O۱	verall:	10-2	Big Ten: 4-1	Home:	8-0	Away:	2-1	Neutral:	0-1
[Date	Opponent	Result	Attend.	Top Score	r		Top Rebounder	
1	Nov. 25	N.C. Central	W, 97-67	535	Luka Garz	a, 26		Luka Garza, 10	
1	Nov. 27	Southern	W, 103-76	535	Luka Garz	a, 41		Luka Garza, 9	
[Dec. 3	Western Illinois	W, 99-58	543	Luka Garz	a, 35		Luka Garza, 10	
^ [Dec. 8	#16 North Caro	lina W, 93-80	583	Jordan Bo	hannon, 24		Luka Garza, 14	
+ [Dec. 11	Iowa State	W, 105-77	560	Luka Garz	a, 34		Jack Nunge, 10	
[Dec. 13	Northern Illinois	s W, 106-53	546	Luka Garz	a, 23		Luka Garza, 8	
# [Dec. 19	#1 Gonzaga	L, 88-99	243	Luka Garz	a, 30		Luka Garza, 10	
* [Dec. 22	Purdue	W, 70-55	536	Luka Garz	a, 22		Garza/Wieskamp, 9	
* [Dec. 25	at Minnesota	L, 95-102	(OT) 0	Luka Garz	a, 32		Luka Garza, 17	
* [Dec. 29	#19 Northweste	ern W, 87-72	464	Jordan Bo	hannon, 24		Luka Garza, 6	
* J	lan. 2	at #14 Rutgers	W, 77-75	0	Luka Garz	a, 25		Keegan Murray, 9	
* J	lan. 7	at Maryland	W, 89-67	0	Luka Garz	a, 24		Luka Garza, 7	

^{^ -} ACC/Big Ten Challenge

^{% -} Big Ten Tournament -- Chicago

Attendance Summary	Games	Totals	Average
Home	8	4,302	537
Away	3	0	0
Neutral	1	243	243
Totals	12	4.545	378





^{+ -} Iowa Corn Cy-Hawk Game

^{# -} Sioux Falls, South Dakota

^{* -} Big Ten Conference Game



GAME-BY-GAME STATISTICS

Team	Score	FG-A	PCT	3-PT. FG	PCT	FT-FTA	PCT	REB	PF	AST	то	BLK	STL
at Iowa	97	32-66	.485	10-30	.333	23-29	.793	44	16	20	9	7	9
N.C. Central	67	24-57	.421	6-19	.316	13-17	.765	28	24	13	15	2	4
at Iowa	103	34-61	.557	12-24	.500	23-31	.742	36	17	28	10	6	4
Southern	76	27-70	.386	7-21	.333	15-19	.789	42	28	12	16	2	<u>5</u>
at Iowa	99	33-70	.471	8-23	.348	25-33	.758	57	17	25	11	7	4
Western Illinois	58	24-80	.300	6-31	.194	4-10	.400	44	23	17	14	5	6
at Iowa	93	34-76	.447	17-40	.425	8-14	.571	38	17	22	11	5	8
#16 North Carolina	80	31-65	.477	6-15	.400	12-20	.600	47	18	22	18	2	7
at Iowa	105	37-68	.544	11-29	.379	20-24	.833	38	12	20	7	3	6
Iowa State	77	28-64	.438	13-32	.406	8-10	.800	32	17	11	17	3	4
at Iowa	106	41-73	.562	12-18	.400	12-18	.667	45	9	29	8	7	12
Iowa State	53	24-70	.343	2-15	.133	3-9	.333	39	17	10	18	1	5
Iowa	88	35-75	.467	4-11	.182	14-26	.538	37	20	16	12	5	7
vs. #1 Gonzaga	99	36-70	.514	13-26	.500	14-24	.583	49	23	25	18	2	8
at Iowa	70	24-56	.429	12-34	.353	10-14	.714	37	10	21	11	4	6
<u>Purdue</u>	55	23-58	.397	8-25	.320	1-3	.333	35	16	17	14	3	6
Iowa	95	29-78	.372	10-30	.300	27-38	.711	55	22	17	7	1	6
at Minnesota (OT)	102	30-67	.448	17-43	.395	25-29	.862	38	22	22	8	5	3
Iowa	87	28-58	.483	11-26	.423	20-25	.800	36	12	17	9	2	6
#19 Northwestern	72	26-59	.441	11-25	.440	9-12	.750	32	17	15	12	2	5
Iowa	77	26-56	.464	7-18	.389	18-23	.783	40	13	13	15	9	8
at #14 Rutgers	75	31-71	.437	9-23	.391	4-12	.333	39	21	19	10	8	11
Iowa	89	36-67	.537	13-26	.500	4-6	.667	37	10	22	11	2	9
at Maryland	67	26-60	.433	12-35	.343	3-6	.500	32	10	18	16	1	4







SEASON & CAREER BESTS/THE LAST TIME...

Season Bests

Player	Points	3-Pointers	Rebounds	Assists	Blocks	<u>Steals</u>
Austin Ash	6, N. Illinois	2, N. Illinois	1, twice	1, twice		1, N. Illinois
Michael Baer			1, N. Illinois		1, N. Illinois	
Jordan Bohannon	24, twice	7, North Carolina	6, W. Illinois	7, Southern		2, three times
CJ Fredrick	23, Minnesota	5, twice	3, Northwestern	6, Southern	1, Rutgers	2, North Carolina
Luka Garza	41, Southern	6, Iowa State	17, Minnesota	4, Maryland	4, North Carolina	2, twice
Nicolas Hobbs						1, N. Illinois
Connor McCaffery	7, Southern	2, Maryland	6, three times	10, Maryland	1, Southern	2, North Carolina
Patrick McCaffery	16, NC Central	2, twice	6, W. Illinois	3, W. Illinois	1, twice	2, twice
Keegan Murray	14, Rutgers	2, twice	9, Rutgers	2, N. Illinois	3, three times	3, twice
Kris Murray	2, twice		2, twice		1, NC Central	1, N. Illinois
Jack Nunge	18, W. Illinois	2, W. Illinois	10, Iowa State	3, twice	3, Rutgers	1, four times
Josh Ogundele	2, W. Illinois		2, twice			
Tony Perkins	4, three times		7, N. Illinois	2, twice		2, N. Illinois
Joe Toussaint	14, Gonzaga	1, twice	2, four times	7, Iowa State	1, W. Illinois	6, Maryland
Ahron Ulis	6, Southern		3, Rutgers	4, Rutgers		
Joe Wieskamp	20, twice	5, North Carolina	9, four times	5, North Carolina	1, twice	3, twice

Career Bests

Player	Points	3-Pointers	Rebounds	Assists	Blocks	Steals
Austin Ash	9, Savannah St., '18	3, Savannah St., '18	3 2, twice	2, Savannah St., '18		2, Indiana
Michael Baer	3, twice	1, Savannah St., '18	3, Kennesaw St, '19		1, N. Illinois, '20	
Jordan Bohannon	30, UAB, '17	8, Maryland, '17	6, four times	13, TCU, '17	1, Nebraska '17	6, Pitt, '18
CJ Fredrick	23, Minnesota, '20	5, three times	5, Oral Roberts, '19	6, Southern, '20	1, six times	2, five times
Luka Garza	44, Michigan, '19	6, Iowa State, '20	18, twice	4, twice	5, twice	4, Purdue, '20
Nicolas Hobbs	5, Savannah St., '18	1, Savannah St., '18	3 1, twice	2, Savannah St., '18		1, N. Illinois, '20
Connor McCaffery	19, UConn, '18	3, twice	13, Michigan, '20	10, Maryland, '21	1, seven times	3, five times
Patrick McCaffery	16, NC Central, '20	2, twice	6, W. Illinois, '20	3, W. Illinois, '20	1, twice	2, twice
Keegan Murray	14, Rutgers, '21	2, twice	9, Rutgers, '21	2, N. Illinois, '20	3, three times	3, twice
Kris Murray	2, twice		2, twice		1, NC Central, '20	1, N. Illinois, '20
Jack Nunge	18, twice	3, Grambling St, '17	10, twice	4, twice	4, Southern, '17	4, Chicago St, '17
Josh Ogundele	1, W. Illinois, '20		2, twice			
Tony Perkins	4, three times		7, N. Illinois, '20	2, twice		1, N. Illinois, '20
Joe Toussaint	18, Penn State, '20	2, three times	8, Cal Poly, '19	8, Penn State, '20	1, W. Illinois, '20	6, Maryland, '21
Ahron Ulis	6, Southern, '20		3, Ulis, '21	4, Rutgers, '21		
Joe Wieskamp	30, Nebraska, '20	6, Illinois, '18	11, twice	5, North Carolina	2, three times	5, Michigan, '19

The Last Time a Player . . .

Had 30 or more points

Iowa -- 32, Luka Garza at Minnesota, 12/25/20 Opponent -- 30, Marcus Carr, Minnesota, 12/25/20

Made at least 90% of his FGA (10 att.)

Iowa -- .928 (13-14), Luka Garza vs. Iowa State, 12/11/20 Opponent -- .900 (9-10), Mike Watkins, Penn State, 2/3/18

Made 100% of his FTA (10 att.)

Iowa -- 1.000 (10-10), Jordan Bohannon vs. Nebraska 1/6/19 Opponent -- 1.000 (12-12), Bonzie Colson, Notre Dame, 11/29/16

Had 15 or more rebounds

Iowa -- 17, Luka Garza at Minnesota, 12/25/20 Opponent --18, Joel Ayayi, Gonzaga, 12/29/20

Had 10 or more assists

Iowa -- 10, Connor McCaffery at Maryland, 1/7/21 Opponent -- 10, Cam Mack, Nebraska, 1/7/20

Had 5 or more blocks

Iowa -- 5, Luka Garza vs. Cincinnati, 12/21/19 Opponent -- 5, Jalen Smith, Maryland, 1/30/20

Had 5 or more steals

Iowa -- 6, Joe Toussaint at Maryland, 1/7/21 Opponent -- 5, Chris McNeal, Cincinnati, 12/21/19

The Last Time a Team . . .

Scored 100 or more points

Iowa -- 106 vs. Northern Illinois, 12/13/20 Opponent -- 102 by Minnesota, 12/25/20

Scored 40 or fewer points

Iowa -- 40 at Wisconsin, 3/3/10 Opponent -- 39 by UNC Wilmington, 11/8/13

Won an overtime game

Iowa -- 76-70 (OT) at Indiana, 2/22/19 Opponent -- 102-95 (OT) by Minnesota, 12/25/20

Made at least 60% of its FGA (20 att.)

Iowa -- .600 (39-65) vs. Kennesaw State, 12/29/19 Opponent -- .631 (41-65) by Purdue, 2/5/20

Made at least 50% of its 3-pt. FGA (8 att.)

Iowa -- .500 (13-26) at Maryland, 1/7/21 Opponent -- .500 (13-26) by Gonzaga, 12/19/20

Made at least 90% of its FTA (10 att.)

Iowa -- 1.000 (15-15) at Illinois, 3/8/20 Opponent -- .947 (18-19) by San Diego State, 11/29/19









SEASON HIGHS & LOWS/SPECIALITY STATS

CATEGORY			IOWA		OPPONENTS	GAM	IE-BY-GAN	IE SP	ECIA	LTY S	TAT
<u>Points</u>	High	106	Northern Illinois	102	Minnesota			Pts. Off		2nd	Ben
	Low	70	Purdue	53	Northern Illinois			TO's	Paint	Chance	Poir
FG Made	High	41	Northern Illinois	36	Gonzaga	<u>Date</u>	<u>Opponent</u>				
	Low	24	Purdue	23	Purdue	11/25	N.C. Central	22	38	27	43
FG Att.	High	78	Minnesota	70	4x, last by Gonzaga		Southern	28	38	6	27
	Low	56	Purdue/Rutgers	57	N.C. Central		Western Illinois	19	46	16	45
FG%	High	.562	Northern Illinois	.514	Gonzaga		#16 N. Carolina	23	30	21	13
	Low	.372	Minnesota	.300	Western Illinois		Iowa State Northern Illinois	26 20	44 58	15 22	36 48
3-FG Made	High	17	North Carolina	17	Minnesota		#1 Gonzaga	20 17	50	6	25
	Low	4	Gonzaga	2	Northern Illinois	12/22	_	20	22	7	14
3-FG Att.	High	40	North Carolina	43	Minnesota		at Minnesota	12	32	22	16
	Low	18	Rutgers	15	North Carolina/Northern Illinois	12/29	#19 Northwester	n 13	24	13	15
3-FG%	High	.500	Southern/Maryland	.500	Gonzaga	1/2	at #14 Rutgers	12	28	13	24
	Low	.182	Gonzaga	.133	Northern Illinois		at Maryland	20	44	8	33
FTM	High	27	Minnesota	25	Minnesota	AVG.		19.3	37.8	14.7	28.
	Low	4	Maryland	1	Purdue						
<u>FTA</u>	High	38	Minnesota	29	Minnesota						
	Low	6	Maryland	3	Purdue						
FT% (min. 10)	High	.833	Iowa State	.862	Minnesota						
	Low	.538	Gonzaga	.333	Rutgers						
Off. Reb.	High	27	Minnesota	20	Northern Illinois						
	Low	6	Maryland	5	Maryland						
Def. Reb.	High	44	Western Illinois	33	Gonzaga						
	Low	24	4x, last vs. Gonzaga	17	N.C. Central						
Total Reb.	High	57	Western Illinois	49	Gonzaga						
	Low	36	Southern/Northwestern	28	N.C. Central						
<u>Assists</u>	High	29	Northern Illinois	25	Gonzaga						
	Low	13	Rutgers	10	Northern Illinois						
<u>Steals</u>	High	12	Northern Illinois	11	Rutgers						
	Low	4	Southern/Western Illinois	3	Minnesota						
Blocks	High	9	Rutgers	8	Rutgers						
	Low	1	Minnesota	1	Northern Illinois/Maryland						
Turnovers	High	15	Rutgers	18	3x, last by Gonzaga						
	Low	7	Iowa State/Minnesota	8	Minnesota						
<u>Fouls</u>	High	22	Minnesota	28	Southern						
	Low	9	Northern Illinois	10	Maryland						
		-			,						

IOWA AND OPPONENT INDIVIDUAL HIGH PERFORMANCES

CATEGORY		IOWA		OPPONENTS
<u>Points</u>	41	Luka Garza vs. Southern	30	Marcus Carr (Minnesota)
Field Goals Made	14 (14-15)	Luka Garza vs. Southern	9	Carr (Minnesota)/Nance (Northwestern)
Field Goals Attempted	27 (11-27)	Luka Garza at Minnesota	17 (8-17)	Jalen Suggs (Gonzaga)
Field Goal Percentage (min. 5 made)	.933 (14-15)	Luka Garza vs. Southern	.800 (8-10)	Brandon Johnson (Minnesota)
3-Point Field Goals Made	7 (7-16)	Jordan Bohannon vs. North Carolina	8 (8-10)	Brandon Johnson (Minnesota)
3-Point Field Goals Attempted	16 (7-16)	Jordan Bohannon vs. North Carolina	10	Suggs (Gonzaga)/Johnson (Minnesota)
3-Point Field Goals Pct. (min. 5 made)	.857 (6-7)	Luka Garza vs. Iowa State	.800 (8-10)	Brandon Johnson (Minnesota)
Free Throws Made	10 (10-12)	Luka Garza vs. Southern	7 (7-9)	Liam Robbins (Minnesota)
Free Throws Attempted	12	2x, last by Luka Garza at Minnesota	9 (7-9)	Liam Robbins (Minnesota)
Free Throw Pct. (min. 7 made)	.833 (10-12)	Luka Garza vs. Southern	.778 (7-9)	Liam Robbins (Minnesota)
Offensive Rebounds	11	Luka Garza at Minnesota	5	5x, last by Myles Johnson (Rutgers)
Defensive Rebounds	9	Luka Garza vs. Gonzaga	13	Joel Ayayi (Gonzaga)
<u>Total Rebounds</u>	17	Luka Garza at Minnesota	18	Joel Ayayi (Gonzaga)
<u>Assists</u>	10	Connor McCaffery at Maryland	8	3x, last by Boo Buie (Northwestern)
<u>Steals</u>	6	Joe Toussaint at Maryland	3	6x last by Donta Scott (Maryland)
<u>Blocks</u>	4	Luka Garza vs. North Carolina	4	Liam Robbins (Minnesota)
Turnovers	4	5x, last by Luka Garza at Maryland	8	Trendon Hankerson (Northern Illinois)







2020-21 IOWA RECORD WHEN...

When playing at home: When playing on the road: When playing on a neutral court:	2-1 Whe	en leading at the hen trailing at the hen tied at the half	alf: 0-2	When wearing When wearing When wearing When wearing	Black: Gold:	7-0 2-1 1-0 0-1
When Iowa scores 100 points or more When Iowa scores 90-99 points: When Iowa scores 80-89 points: When Iowa scores 70-79 points: When Iowa scores under 70 points:	:	3-0 3-1 2-1 2-0 0-0	Iowa field goal p Iowa 3-point per Iowa 3-point per Iowa free throw	percentage at home: percentage on road: reentage at home: reentage on road: percentage at home: percentage on road:	261-529 126-276 93-235 34-96 130-175 63-93	.493 .456 .396 .354 .743
When opponent scores 100 points or When opponent scores 90-99 points: When opponent scores 80-89 points: When opponent scores 70-79 points: When opponent scores 60-69 points: When opponent scores fewer than 60		0-1 0-1 1-0 4-0 2-0 3-0	On Sunday: On Monday: On Tuesday: On Wednesday: On Thursday: On Friday:	1-0 0-0 3-0 1-0 2-0 2-1		
When lowa shoots at least 50% from the When lowa shoots less than 50% from When opponent shoots at least 50% for When opponent shoots less than 50% When lowa has higher FG% than oppound that higher FG%: When FG% is equal:	the field: rom the field: from the field:	4-0 6-2 0-1 10-1 8-0 1-2 0-0	On Saturday: On BTN: On CBS: On ESPN: On ESPN2: On ESPNU: On BTN Plus: On FS1 On CBS SN:	1-1 5-1 0-1 1-0 2-0 0-0 0-0 2-0 0-0		
When lowa outrebounds opponent: When opponent has more rebounds: When rebounds are equal:		8-1 2-1 0-0	On NBC SN: truTV:	0-0 0-0 0-0		
When Iowa shoots at least 80% from the When Iowa shoots less than 80% from When opponent shoots at least 80% from When opponent shoots less than 80% When Iowa shoots more free throws the When opponent shoots more free throws attempts are equals when Iowa has higher FT% than opponent has higher FT%: When FT% is equal:	n the line: rom the line: from the line: than opponent: ows:	1-0 9-2 1-1 9-1 8-2 1-0 1-0 8-0 2-2 0-0	Fewest Points, F Most Points Allo Fewest Points Allo Most Points, Sec Fewest Points, S Most Points Allo Fewest Points Al Largest Halftime	t Half: 58 vs. Southern irst Half: 33 at Minnesowed, First Half: 51 vs. wed, First Half: 26 vs. wood, First Half: 26 vs. wood Half: 55 vs. North econd Half: 33 vs. Purciwed, Second Half: 49 vllowed, Second Half: 26 Advantage: 24 vs. North Deficit: 14 vs. Gonzag	Gonzaga VIU/Marylan ern Illinois due vs. North Car 6 vs. Norther hern Illinois	olina
When Iowa shoots at least 50% from 3 When Iowa shoots less than 50% from When opponent shoots at least 50% f When opponent shoots less than 50% When Iowa has a higher 3-point FG% When opponent has a higher 3-point When 3-point FG% is equal:	n 3-point range: rom 3-point rang from 3-point ra than opponent:		2-0 8-2 0-1 10-1 7-0 3-2 0-0			
When Iowa has more assists than opp When opponent has more assists: When assists are equal:	onent:		8-0 1-1 1-0			
When lowa has fewer turnovers than When opponent has fewer turnovers: When turnovers are equal: When lowa has more steals than oppowhen opponent has more steals: When steals are equal:			9-2 1-0 0-0 6-1 3-1 1-0			







UNDER McCAFFERY... IOWA RECORD WHEN...

When playing at home: When playing on the road: When playing on a neutral court:	39-70 Wh	en leading at th en trailing at th en tied at the h	e half:	168-37 28-103 7-4	When wearing When wearing When wearing When wearing	Black: Gold:	129-42 51-89 21-10 3-3
When Iowa scores 100 points or m When Iowa scores 90-99 points: When Iowa scores 80-89 points: When Iowa scores 70-79 points: When Iowa scores under 70 points		12-0 37-8 58-16 67-43 30-78	lowa : lowa : lowa :	field goal pero 3-point perce 3-point perce	centage at home: centage on road: ntage at home: ntage on road: ercentage at home:	4995-10784 4138-9561 1293-3549 1076-3153 3175-4412	.463 .433 .364 .341
When opponent scores 100 points When opponent scores 90-99 poin		0-7 3-24		free throw pe inday:	ercentage on road: 37-24	2323-3136	.740
When opponent scores 80-89 poin When opponent scores 70-79 poin When opponent scores 60-69 poin When opponent scores fewer than	ts: ts:	12-39 53-48 68-25 68-2	On Tu On W	onday: esday: ednesday: ursday:	12-6 30-23 20-21 30-31		
When Iowa shoots at least 50% fro When Iowa shoots less than 50% fi When opponent shoots at least 50	om the field:	69-16 135-129 6-61	On Fr On Sa On BT	turday:	28-14 43-25 86-75		
When opponent shoots less than 5 When lowa has higher FG% than o When opponent has higher FG%: When FG% is equal:	0% from the field:	56-84 53-25 26-117 2-2	On CE On ES On ES On ES On FS	SS: PN: PN2: PNU:	2-4 13-17 19-17 17-9 13-7 12-0		
When lowa outrebounds opponent When opponent has more rebound When rebounds are equal:		149-57 48-79 7-9	On CE	BS SN: BC SN:	1-3 2-1 1-0		
When lowa shoots at least 80% from When lowa shoots less than 80% from When opponent shoots at least 80 When opponent shoots less than 80 When lowa shoots more free throw When opponent shoots more free When free throws attempts are equivalently when loward has higher FT% than opponent has higher FT%: When FT% is equal:	om the line: % from the line: 0% from the line: vs than opponent: throws: ual:	52-30 152-113 39-34 167-110 168-64 27-76 8-5 136-62 65-80 3-3	Fewes Most Fewes Most Fewes Most Fewes Larges	st Points, First Points Allowed St Points Allow Points, Secon st Points, Seco Points Allowe st Points Allow st Halftime Ad	lalf: 68 vs. Alabama t Half: 14 vs. Indiana d, First Half: 61 at Pur ved, First Half: 12 vs ad Half: 63 at Minne and Half: 15 vs. Nor ed, Second Half: 61 wed, Second Half: 1 dvantage: 37 vs. Ark eficit: 31 vs. Purdue	a, '13 rdue, '20 LUNC Wilmin sota, '18 thern Iowa, ' at Oregon, '1 6 vs. UNI, '10 kansas-Pine B	′14 .2)
When Iowa shoots at least 50% fro When Iowa shoots less than 50% fro When opponent shoots at least 50 When opponent shoots less than 5 When Iowa has a higher 3-point FG When opponent has a higher 3-poi When 3-point FG% is equal:	om 3-point range: % from 3-point ran 0% from 3-point ra % than opponent:	ge: nge: 2	29-10 174-136 3-27 202-118 149-44 50-103 0-1				
When lowa has more assists than owner when opponent has more assists: When assists are equal:	ppponent:		151-36 45-97 8-11				
When lowa has fewer turnovers the When opponent has fewer turnover When turnovers are equal: When lowa has more steals than oo When opponent has more steals: When steals are equal:	ers:		131-51 59-81 15-13 123-45 62-86 19-13				







IOWA SUPERLATIVES UNDER McCAFFERY

TEAM

Most Points Scored

- 116 -- Savannah State (11/13/16)
- 111 -- SIU Edwardsville (11/26/10)
- 110 -- Savannah State (12/22/18) 109 -- Md. Eastern Shore (11/14/13) 106 -- Northern Illinois (12/13/20) 105 -- Iowa State (12/11/20)

- 105 -- Alabama State (11/21/18)
- 105 Central Arkansas (12/19/11)

Fewest Points Allowed

- 36 -- Howard (11/15/12)
- 39 -- UNC Wilmington (11/8/13)
- 39 -- Northern Iowa (12/7/10) 4. 40 -- Louisiana Monroe (11/16/10)
- 5. 41 -- Abilene Christian (11/17/13)

Field Goals Made

- 42 -- Savannah State (11/13/16)
- 42 -- Central Arkansas (12/19/11) 41 -- Northern Illinois (12/13/20)
- 40 -- Coppin State (11/15/15)
- 39 -- Savannah State (12/22/18)
- 39 -- Kennesaw State (12/29/19)

Field Goals Attempted

- 1. 87 -- Savannah State (11/13/16) 2. 79 -- Oregon (3/18/12) 3. 78 -- Minnesota (12/25/20) 4. 77 -- Nebraska (1/7/20)

- 77 -- Nebraska (1/5/17)
- 76 -- North Carolina (12/8/20)
- 76 -- Central Arkansas (12/19/11)
- 76 -- South Dakota (12/4/12)

Field Goal Percentage (20 Made) 1. .680 -- Illinois (1/20/19)

- .683 -- Hilliols (1/20/19) .643 -- Maryland (2/8/15) .630 -- Indiana (1/29/12) .627 -- Michigan (2/5/15) .623 -- Abilene Christian (11/17/13)
- .617 -- Arkansas-Pine Bluff (12/22/13)

3-Point Field Goals Made

- 1. 19 -- Savannah State (12/22/18)*
- 18 -- Savannah State (11/13/16)
- 17 -- North Carolina (12/8/20)
- 16 -- Maryland (2/25/17) 16 -- TCU (3/19/17) 15 -- Illinois (1/20/19) 14 -- Omaha (12/3/16)

3-Point Field Goals Attempted

- 43 -- Savannah State (11/13/16) *
- 42 -- Savannah State (12/22/18)
- 3. 40 -- North Carolina (12/8/20)
- 36 -- Iowa State (12/7/17) 35 -- Notre Dame (11/29/16)

- 3-Point FG Percentage (10 Made)
 1. .714 (15-21) Illinois (1/20/19)
 2. .619 (13-21) Northern Illinois (11/17/11)
 3. .615 (16-26) Maryland (2/25/17)
 4. .611 (11-18) Rutgers (1/31/17)
 6. .612 (10-13) Arther (1/31/17)
 6. .613 (10-13) Arther (1/31/17)
 6. .614 (11-18) Rutgers (1/31/17)
 6. .615 (10-13) Arther (1/31/17)
 6. .616 (10-13) Arther (1/31/17)
 6. .617 (10-13) Arther (1/31/17)
 6. .618 (10-13) Arther (1/31/17)
 6. .619 (1/31/17)
 6. .619 (1/31/17)
 6. .619 (1/31/17)
 6. .619 (1/31/17)
 6. .619 (1/31/17)
 6. .619 (1/31/17)
 6. .619 (1/31/17)
 6. .619 (1/31/17)
 6. .619 (1/31/17)
 6. .619 (1/31/17)
 6. .619 (1/31/17)
 6. .619 (1/31/17)
 6. .619 (1/31/17)
 6. .619 (1/31/17)
 6. .619 (1/31/17)
 6. .619 (1/31/17)
 6. .619 (1/31/17)
 6. .619 (1/31/17)
 6. .619 (1/31/17)
 6. .619 (1/31/17)
 6. .619 (1/31/17)
 6. .619 (1/31/17)
 6. .619 (1/31/17)
 6. .619 (1/31/17)
 6. .619 (1/31/17)
 6. .619 (1/31/17)
 6. .619 (1/31/17)
 6. .619 (1/31/17)
 6. .619 (1/31/17)
 6. .619 (1/31/17)
 6. .619 (1/31/17)
 6. .619 (1/31/17)
 6. .619 (1/31/17)
 6. .619 (1/31/17)
 6. .619 (1/31/17)
 6. .619 (1/31/17)
 6. .619 (1/31/17)
 6. .619 (1/31/17)
 6. .619 (1/31/17)
 6. .619 (1/31/17)
 6. .619 (1/31/17)
 6. .619 (1/31/17)
 6. .619 (1/31/17)
 6. .619 (1/31/17)
 6. .619 (1/31/17)
 6. .619 (1/31/17)
 6. .619 (1/31/17)
 6. .619 (1/31/17)
 6. .619 (1/31/17)
 6. .619 (1/31/17)
 6. .619 (1/31/17)
 6. .619 (1/31/17)
 6. .619 (1/31/17)
 6. .619 (1/31/17)
 6

- .588 (10-17) Arkansas-Pine Bluff (12/22/13) .588 (10-17) Michigan (2/1/14)

Free Throws Made

- 39 -- Indiana (2/21/17) 38 -- Omaha (11/10/13)
- 34 -- Green Bay (11/11/18) 34 -- Illinois (2/28/18) 33 -- Illinois (1/11/18)

- 6. 32 -- Md. Eastern Shore (11/14/13)

Free Throws Attempted

- 49 -- Omaha (11/10/13)
- 47 -- Indiana (2/21/17)
- 45 -- Green Bay (11/11/18) 43 -- UM Eastern Shore (11/14/13)
- 43 -- Michigan State (1/28/14)
- 41 -- Illinois (2/28/18)

Free Throw Percentage (10 Made)

- 1. 1.000 (15-15) Illinois (3/8/20)
- 1.000 (15-15) Virginia (3/27/13) 1.000 (13-13) Purdue (12/28/16)
- .929 (26-28) North Florida (12/22/14)
- .926 (25-27) Penn State (2/28/15)
- .923 (12-13) Iowa State (12/12/14) .917 (11-12) Michigan St (3/15/13)
- **Most Rebounds**
- 1. 57 -- Western Illinois (12/3/20)
- 57 -- Md. Eastern Shore (11/14/13)
- 56 -- UNC Wilmington (11/8/13)
- 56 Brown (12/3/11)
- 56 -- SC State (12/19/12)
- 6. 55 -- Minnesota (12/25/20)

Most Assists

- 1. 34 -- Northern Illinois (12/29/17)
- 33 -- Savannah State (11/13/16)
- 3. 32 -- Central Arkansas (12/19/11)
- 31 -- Coppin State (11/15/15)
- 30 -- Savannah State (12/22/18)
- 29 -- Northern Illinois (12/13/20)
 - 29 -- Illinois (1/20/19)

- 1. 19 SIU Edwardsville (11/26/10)
- 2. 16 -- UMBC (12/6/14)
- 3. 15 -- Rutgers (1/31/17)
- 4. 14 -- Kennesaw State (12/29/19)
 - 14 -- Maryland (1/19/17)
 - 14 -- Marquette (11/19/15)

 - 14 -- Penn (11/22/13)
 - 14 Idaho St (12/4/10)
- 14 Chicago St (11/11/11)
- 13 -- Rutgers (2/19/15) 13 - IPFW (11/26/11)
- 13 -- UT-Pan American (11/9/12)

Most Blocked Shots

- 1. 14 -- Drake (12/19/15) *
- 2. 13 -- Illinois (3/5/13)
- 12 -- UNC Wilmington (11/8/13) 12 -- Northern Illinois (11/26/14)
- 11 -- Michigan State (12/29/15)
- 10 -- Penn State (2/15/14)
- 10 -- UT-Pan Amèrican (11/9/12)

Fewest Turnovers

- 1. 3 -- Temple (3/18/16)
- 3 -- Drake (12/19/15)
- 4 -- Michigan (1/17/16) 4 -- Northwestern (2/15/15)
- 5. 5 -- Stetson (12/5/16)
 - 5 -- Davidson (3/20/15)
 - 5 -- Abilene Christian (11/17/13) 5 -- Drake (12/7/13)
 - 5 -- UTEP (11/29/13)
 - 5 -- Purdue (3/2/14) 5 - Boise St (12/22/11)
- * -- denotes school record

INDIVIDUAL

Most Points:

- 1. 44 -- Luka Garza at Michigan (12/6/19)
- 2. 42 -- Peter Jok vs. Memphis (11/26/16)
- 41 -- Luka Garza vs. Southern (11/27/20)
- 4. 38 -- Luka Garza at Indiana (2/13/20) 35 -- Luka Garza vs. Western Illinois (12/3/20)
- 35 -- Peter Jok vs. Indiana (2/21/17) 34 -- Luka Garza vs. Iowa State (12/11/20)
 - 34 -- Luka Garza vs. Penn State (1/4/20)
 - 34 -- Peter Jok vs. Nebraska (1/5/17)

- Field Goals Made
 1. 17 -- Luka Garza at Michigan (12/6/19)
 2. 14 -- Luka Garza at Indiana (2/13/20)
 14 -- Luka Garza at Indiana (2/13/20)
 4. 13 -- Luka Garza vs. Iowa State (12/11/20)
 13 -- Luka Garza vs. Western Illinois (12/3/20)
 13 -- Luka Garza vs. Penn State (1/4/20)
 7. 12 -- Luka Garza at Illinois (3/8/20)
 12 -- Luka Garza at Illinois (3/8/20)
 12 -- Luka Garza vs. North Florida (11/21/19)
 12 -- Luka Garza vs. Oral Roberts (11/15/19)
 12 -- Isaiah Moss at Minnesota (2/11/18)
 12 -- Jarrod Uthoff vs. Iowa State (12/10/15)
 12 -- Matt Gatens vs Wisconsin (2/23/12)
 12 -- Peter Jok vs. Nebraska (1/5/17)
- **Field Goals Attempted**

- 22 Luka Garza at Michigan (12/6/19) 28 -- Luka Garza vs. Penn State (2/29/20) 27 -- Luka Garza at Minnesota (12/25/20) 24 -- Devyn Marble vs. Wisconsin (1/5/14) 24 -- Peter Jok vs. Nebraska (1/5/17)

- 3-Point FG Made
 8 -- Peter Jok vs. Memphis (11/26/16)
 8 -- Jordan Bohannon vs. Maryland (2/25/17)
 3. 7 -- Jordan Bohannon vs. N. Carolina (12/8/20)
 7 -- Jordan Bohannon vs. N'western (2/25/18)
 7 -- Jordan Bohannon vs Notre Dame (11/29/16)
 7 -- Jordan Bohannon vs TCU (3/19/17)
 7 Devyn Marble vs Oregon (3/18/12)
 7 Matt Gatens vs Wisconsin (2/23/12)
 7 Matt Gatens vs Indiana (2/19/12)
- 3-Point Field Goals Attempted
 16 -- Jordan Bohannon vs. N. Carolina (12/8/20)
 15 -- Jordan Bohannon at Notre Dame (12/3/16)

- 14 -- Jordan Bohannon at Syracuse (12/3/19) 14 -- Jordan Bohannon vs. Savannah St. (12/22/18) 14 -- Jordan Bohannon vs. N'western (2/25/18) 12 -- Jordan Bohannon at Illinois (1/11/18) 12 -- Jordan Bohannon vs. Omaha (12/3/16)

- Free Throws Made
 1. 22 -- Peter Jok vs. Indiana (2/21/17) *
 2. 14 -- Roy Devyn Marble vs. UNI (12/15/12) 14 -- Aaron White vs. Texas (11/20/14)
 4. 13 -- Tyler Cook vs. UAB (11/22/17) 13 -- Aaron White vs. Wisconsin (1/19/13)
- ost Rebounds:

 18 -- Luka Garza vs. Wisconsin (1/27/20)

 18 -- Luka Garza at Nebraska (1/7/20)

 18 -- Adam Woodbury vs. Wisconsin (2/24/16)

 17 -- Luka Garza at Minnesota (12/25/20)

 17 -- Aaron White vs. Iowa State (12/13/13)

 16 -- Luka Garza vs. Wisconsin (1/23/18)

 16 -- Gabriel Olaseni at Purdue (1/24/15)

- ost Assists

 13 -- Jordan Bohannon vs. TCU (3/19/17)
 12 -- Mike Gesell vs. Minnesota (2/14/16)
 12 -- Mike Gesell vs. Coppin State (11/15/15)
 11 -- Jordan Bohannon vs. Wisconsin (1/23/18)
 11 -- Jordan Bohannon vs. South Dakota (3/15/17)
 11 -- Mike Gesell vs. Michigan (3/5/16)
 11 -- Devyn Marble vs. Wisconsin (2/22/14)
 11 -- Bryce Cartwright vs. Dayton (3/13/12)
 10 -- Connor McCaffery at Maryland (1/7/21)
 10 -- Jordan Bohannon vs. Minnesota (1/30/18)
 10 -- Jordan Bohannon vs. Ohio State (1/4/18)
 10 -- Jordan Bohannon vs. Indiana (3/9/17)
 10 -- Mike Gesell vs. Nebraska (1/5/16)

- Most Steals
 1. 7 -- Eric May vs. SIUE (11/26/10)
 2. 6 -- Joe Toussaint at Maryland (1/7/21)
 6 -- Jordan Bohannon vs. Pitt (11/27/18)
 6 -- Roy Devyn Marble vs. Penn (11/22/13)
 6 -- Eric May at Wake Forest (11/30/10)
 6. 5 -- Joe Toussaint vs. Kennesaw St (12/29/19)
 5 -- Nicholas Baer vs. Drake (12/16/17)
 5 -- Isaiah Moss vs. Indiana (3/9/17)
 5 -- Jarryd Cole at Mich St (3/2/11)
 5 -- Matt Gatens vs. Idaho St (12/4/10)
 5 -- Aaron White vs. North Florida (12/22/14)
 5 -- Mike Gesell at Penn State (2/28/15)

- **Most Blocks**

- ost Blocks
 7 -- Melsahn Basabe vs. Iowa St (12/10/10)
 7 -- Gabriel Olaseni vs. Illinois (3/5/13)
 6 -- Nicholas Baer at Nebraska (1/5/17)
 6 -- Jarrod Uthoff vs. Minnesota (2/14/16)
 6 -- Jarrod Uthoff vs. Michigan State (12/2/9/15)
 6 -- Nicholas Baer vs. Drake (12/19/15)
 6 -- Melsahn Basabe vs. Ohio St (1/4/11)

Game 1 - #5 Iowa 97, N.C. Central 67

N.C. Central vs Iowa Game Totals -- Final Statistics November 25, 2020 at Carver-Hawkeye Arena - Iowa City



N.C	C. Centra	al 67																
No.	Player			S	Pts	FG	3FG	FT	OR	DR	TR	PF	Α	TO	Blk	StI	Min	+/-
00	MOULTR	IE, JAMIR		G	9	3-7	3-6	0-0	1	0	1	1	2	1	1	0	28	-26
05	PALMER	, DEVEN		G	7	3-8	0-5	1-2	1	1	2	4	1	1	0	0	20	-14
12	PERKINS	S, JORDAN	I	G	7	1-4	0-0	5-6	- 1	3	4	3	4	5	0	0	25	-18
24	FENNELI	L, NICOLA	S	G	12	5-10	0-1	2-2	2	5	7	3	1	5	1	1	38	-31
25	KABEYA,	NEHEMIE		F	2	1-2	0-0	0-0	- 1	3	4	5	0	0	0	0	8	4
01	MELVIN,	MIKE		G	3	1-1	0-0	1-3	1	0	1	0	3	2	0	2	15	-12
02	WRIGHT	JUSTIN		G	0	0-3	0-2	0-0	0	3	3	2	- 1	0	0	- 1	9	-5
03	GRAVES	, TY		G	8	2-4	2-3	2-2	0	0	0	0	1	0	0	0	20	-15
21	AYETEY,	KOBBY		F	4	2-3	0-0	0-0	2	1	3	5	0	- 1	0	0	14	-5
22	KEYSER	, C.J.		G	15	6-15	1-2	2-2	0	0	0	1	0	0	0	0	23	-28
	TEAM								2	1	3	0		0				
	TOTALS				67	24-57	6-19	13-17	11	17	28	24	13	15	2	4	200	
Shoo	ting By Perior od	f FG	FG%	3FG	3F	G%	FT	FT%		dball R								
1st	Half	12-30	40%	4-10	4	0%	1-3	33%		est Rui		3						
2nd	Half	12-27	44%	2-9	2	2%	12-14	86%		est lead			-15:0	0				
Gai	me	24-57	42.1%	6-19	31.6	6%	13-17	76.5%	recr	Iriicai F	ouis. IN	one.						

5-28 7-38							79.3%										
5-28	7-38 45	% 6	-17	3	5%	13-17	76%	Larg	est lead inical Fi	7: By 33	3 at 2r	nd-07:	:02				
			-13		1%	10-12	83%	Bigg	est Rur	1: 14-0	-						
FG			BFG		G%	FT	FT%		dball Re								
				97	32-66	10-30	23-29	20	24	44	16	20	9	7	9	200	
								0	0	0	0		0				
, JOSI	, JOSH		С	1	0-1	0-0	1-2	2	0	2	- 1	0	0	0	0	3	1
	Y, PATRICK		F	16	5-10	1-4	5-8	3	0	3	0	1	0	1	1	21	ç
RIS	રાડ		F	2	1-4	0-1	0-0	2	0	2	- 1	0	1	1	0	6	-5
EEGA	EEGAN		F	12	4-10	2-6	2-2	3	4	7	2	1	0	1	0	21	29
N			G	0	0-1	0-1	0-0	0	1	1	0	1	0	0	0	3	3
ONY			G	4	2-5	0-0	0-0	0	0	0	2	2	0	0	1	9	2
N			G	5	0-0	0-0	5-6	1	1	2	0	1	0	0	0	10	-3
JOE			Ğ	3	1-2	1-1	0-0	0	2	2	2	3	3	0	3	16	25
IAEL			F	0	0-0	0-0	0-0	0	0	0	0	0	0	0	0	1	2
1, CO (A			C	26	11-14	0-1	4-4	7	3	10	1	1	1	3	2	24	16
JOE	Y, CONNOR		G	3	1-2	1-2	0-0	0	3	3	3	4	4	0	0	20	11
CJ			G	10	3-5 2-4	3-5 0-2	1-1 5-6	0	1	1	0	3	2	0	0	21 18	12
	I, JORDAN		G	6	2-8	2-7	0-0	0	5	5	1	2	1	0	1	26	23
												Α	TO		StI		+,
				s													

Ounic	02-00	40.070	10-00	00.070	20-20	70.0	J /0			
Game Notes:				Score	1st	2nd	TOT	Points from	NCC	U
Officials: Chris I	Beaver, Steve H	lonacki, Mike		NCC	29	38	67	In the Paint	32	3
Kashirsky Attendance: 535				U-I	44	53	97	Off Turns	4	2
								2nd Chance	9	2
Start Time: 04:0 End Time: 05:58				NCC led for 8		or 29:56.		Fast Break	2	1
Game Duration:				Game was tie Times tied: 2		hanges: 5		Bench	30	4

Game 2 - #5 Iowa 103, Southern 76

Southern U. vs Iowa Game Totals -- Final Statistics November 27, 2020 at Carver-Hawkeye Arena - Iowa City



Sou	ıthern U	. 76																
No.	Player			S	Pts	FG	3FG	FT	OR	DR	TR	PF	Α	TO	Blk	Stl	Min	+/-
01	SHIVERS	, AHSAN	TE	G	13	5-12	1-5	2-2	0	3	3	1	3	1	0	1	30	-16
05	SADDLEF		N	G	12	4-10	0-1	4-6	2	3	5	4	5	2	0	0	31	-27
20	LEE, LAM	IARCUS		G	11	4-7	3-4	0-0	2	2	4	3	2	0	0	0	25	-24
35	PARKER,	KIRK		С	8	3-4	0-0	2-2	3	5	8	4	1	2	1	0	19	-13
40	BURNS, D	DAMIREE		F	10	3-8	0-0	4-4	2	0	2	4	0	3	1	0	18	-18
00	WILLIAMS	S, TERRE	LL	F	0	0-1	0-1	0-0	0	1	- 1	2	0	- 1	0	0	4	-3
02	HENDERS	SON, HAI	RRISON	F	8	3-7	1-2	1-2	3	1	4	5	0	3	0	0	15	-9
04	ROLLINS.	, ISAIAH		G	0	0-4	0-4	0-0	0	0	0	2	0	2	0	1	5	-7
10	JOHNSON	N, DELOF	3	G	2	1-1	0-0	0-0	- 1	0	- 1	1	0	0	0	0	7	-2
22	ALLEN, A	NDRE		F	0	0-0	0-0	0-0	0	0	0	2	0	1	0	0	6	-5
24	TOURE, A	ANDRE		F	4	1-4	0-0	2-2	2	2	4	0	1	1	0	1	14	0
25	CELE, SA	MKELO		G	3	1-6	1-2	0-0	0	2	2	0	0	0	0	1	14	-6
30	BROOKS.	BREND	ON	G	5	2-6	1-2	0-1	0	1	1	0	0	0	0	1	14	-5
	TEAM								4	3	7	0		0				
	TOTALS				76	27-70	7-21	15-19	19	23	42	28	12	16	2	5	200	
	ina Bv Period																	
Perio		FG	FG%	3FG	3F	G%	FT	FT%		dball Re								
1st I	Half	13-34	38%	3-11	2	7%	6-6	100%		est Rui								
2nd	Half	14-36	39%	4-10	40	0%	9-13	69%		est lead								
Gar	ne	27-70	38.6%	7-21	33.3	3%	15-19	78.9%	recr	IIIICAI F	DUIS. IN	one.						
low	a 103																	
IOW					-													

low	ra 103															
No.	Player	S	Pts	FG	3FG	FT	OR	DR	TR	PF	Α	TO	Blk	Stl	Min	+/-
03	BOHANNON, JORDAN	G	5	2-7	1-5	0-0	1	2	3	1	7	0	0	1	28	24
05	FREDRICK, CJ	G	7	2-6	1-4	2-2	1	1	2	2	6	1	0	0	25	23
10	WIESKAMP, JOE	G	16	5-12	4-6	2-4	2	5	7	0	3	- 1	0	0	23	21
30	MCCAFFERY, CONNOR	G	7	2-2	1-1	2-2	2	4	6	2	5	- 1	1	0	26	25
55	GARZA, LUKA	С	41	14-15	3-3	10-12	1	8	9	4	0	2	3	0	29	18
01	TOUSSAINT, JOE	G	5	2-5	1-1	0-0	0	0	0	1	3	2	0	0	17	4
04	ULIS, AHRON	G	6	1-2	0-1	4-4	0	0	0	1	- 1	0	0	0	10	3
11	PERKINS, TONY	G	0	0-2	0-0	0-0	2	0	2	1	0	0	0	0	6	-3
15	MURRAY, KEEGAN	F	9	3-4	1-1	2-3	0	3	3	2	0	- 1	2	1	16	6
22	MCCAFFERY, PATRICK	F	7	3-7	0-2	1-4	1	2	3	3	2	1	0	2	20	14
	TEAM						0	2	2	0		- 1				
	TOTALS		103	34-62	12-24	23-31	10	27	37	17	27	10	6	4	200	

Shooting By Pe Period	eriod FG	FG%	3FG	3FG%	FT			Peadball Rebounds: 3,0 ast FG: 2nd-01:18	
1st Half	19-30	63%	6-11	55%	14-21	6		Biggest Run: 11-0	
2nd Half	15-32	47%	6-13	46%	9-10	9		argest lead: By 34 at 2nd-01:18	3
Game	34-62	54.8%	12-24	50.0%	23-31	74.:	2%	ecnnical Fours: None.	
Game Notes:				Score	1st	2nd	TOT	Points from	S-
	zelc, Scott Sivil	le, Brian McN	utt	S-U	35	41	76	In the Paint	34
Attendance: 535	•							Off Turns	-

Game Notes:	Score	1st	2nd	TOT	Points from	S-U	ι
Officials: Paul Szelc, Scott Siville, Brian McNutt Attendance: 535	S-U	35	41	76	In the Paint	34	3
Attendance: 535	U-I	58	45	103	Off Turns	9	2
Start Time: 05:04 PM ET					2nd Chance	14	
End Time: 06:59 PM ET Game Duration: 1:55	S-U led for 0:0 Game was tied		or 39:10.		Fast Break	13	-1
Came Datation. 1.00	Times tied: 0		Changes: 0		Bench	22	2

Game 3 - #3 Iowa 99, Western Illinois 58

								vs low								7		
			Dec	ember 0				nal Statis ławkeye		a - Iov	va Ci	ity				7	Ĉ	16
Weste	ern III.	. 58																
	ayer			S	Pts		3FG	FT	OR	DR	TR	PF	Α	TO	Blk	Stl	Min	+
		ANTHONY		G	0	0-4	0-3	0-0	1	2	3	3	1	1	0	0	18	-1
		N, TAMEL		F	12		0-1	0-2	2	4	6	3	2	2	0	0	26	-2
	ROOKE	NS, JUST	IN	G	7	3-9	1-4	0-0	0	0	0	0	1	2	0	0	14	-1
11 JC	ORNHO	N, ROD		F	11	4-12	1-5	2-2	3	7	10	3	2	- 1	- 1	0	32	-3
25 C/	ARIUS,	WILL		F	10	4-11	2-6	0-0	3	2	5	3	2	0	3	3	23	-2
10 BL	JRRELI	L, CAMER	ON	F	6	2-5	1-2	1-3	4	5	9	3	0	2	0	0	21	-1
20 SA	ANDAG	E, COLTO	N	G	2	1-6	0-4	0-1	0	0	0	2	5	- 1	- 1	0	13	
21 JE	ETER IV	ROBERT	Γ	G	0	0-0	0-0	0-0	0	0	0	0	0	0	0	0	5	-1
22 W	ATSON	MARCU	S	G	5	2-12	0-3	1-2	0	4	4	2	4	4	0	2	30	-3
		RAMEAN		F	5	2-7	1-2	0-0	1	1	2	2	0	0	0	1	7	
35 TA	ALTON,	FRIK		G	0	0-1	0-1	0-0	0	0	0	2	0	1	0	0	8	-2
	EAM			_	-				3	2	5	0	-	0	-	-	-	
TC	OTALS				58	24-80	6-31	4-10	17	27	44	23	17	14	5	6	198	
Shooting	By Period	i							Des	idball Re	ehoun.	√e-1∩						
Period	ıe	FG 44 00	FG%	3FG		3FG%	2-4	FT%	Las	t FG: 2n	d-03:5							
1st Hal		11-39	28%	2-16		13%		50%	Big	gest Rur gest lead	1:7-0 d:Bu0	at						
2nd Ha		13-41	32%	4-15		27%	2-6	33%	Tec	hnical F	ouls: N	one.						
Game		24-80	30.0%	6-31	18	9.4%	4-10	40.0%										
	ayer	ON. JORE	NANI .	S G	Pts 0	FG 0-3	3FG 0-2	FT 0-0	OR 0	DR 6	TR 6	PF 0	A 5	TO 2	Blk 0	Stl 0	Min 19	- 1
	REDRIC		<i>J/</i> AIN	G	6	1-2	1-1	3-4	0	1	1	0	4	1	0	0	23	1
		MP. JOE		G	11	2-6	2-4	5-6	1	4	5	2	0	1	0	0	23	2
		ERY. CON	NOD	G	2	1-3	0-2	0-0	1	5	6	2	6	1	0	1	23	1
	ARZA. I		INUR	C		13-21		7-10	3	7	10	2	1	2	2	1	25	2
				F	0	0-0	0-0	0-0		0		0		0			1	_ 4
	AER, M				-				0		0		0		0	0		٠.
		INT, JOE		G F	6	2-5	0-0	2-3	0	1	1	2	2	2	1	1	14	1
	UNGE,				18	8-11	2-4	0-0	2	3	5	3	0	0	1	1	19	2
	LIS, AH			G	2		0-0	2-2	1	0	1	0	2	2	0	0	9	
	ERKINS			G	0	0-0	0-0	0-0	0	1	1	1	0	0	0	0	6	
	SH, AUS			G	2	1-3	0-1	0-0	0	1	1	1	1	0	0	0	3	
		, KEEGAN		F	5	1-4	0-1	3-4	0	6	6	1	1	0	3	0	15	1
	URRAY			F	0	0-1	0-0	0-0	0	2	2	1	0	0	0	0	1	
		ERY, PATI		F	10	3-9	1-4	3-4	1	5	6	2	3	0	0	0	15	2
		LE, JOSH		С	2	1-2	0-0	0-0	2	0	2	0	0	0	0	0	1	
	EAM								2	2	4	0		0	_			
10	OTALS				99	33-70	8-23	25-33	13	44	57	17	25	11	7	4	198	
Shooting Period	By Period	f FG	FG%	3FG	25	G%	FT	FT%		idball Re								
1st Hal	lf	16-36	44%	4-15		7%	12-17	71%		t FG: 2n		3						
2nd Ha		17-34	50%	4-15		0%	13-16	81%	Lan	gest Rur gest lead	d: By 4		nd-00	:33				
Game		33-70	47.1%	8-23	34.		25-33	75.8%		hnical F								
Game No Officials: I	Rob Riley.	Kelly Pfeifer,	Rob Kuenem	ian	Sc		1st 26		OT 58		nts fro e Pain				WIU 28		J-I 46	
Attendand	ce: 543	,,			114	U	20 48		00	Off T					16		19	

WIU led for 0:00. U-I led for 39:11. Game was tied for 0:19. Times tied: 0 Lead Changes: 0

Game 4 - #3 Iowa 93, #16 North Carolina 80

North Carolina vs Iowa

	Decemb			at Carve				owa (City				7		6	
80																
	:	S P	s FC	3FG	FT	OR	DR	TR	PF	A	TO	Blk	Stl	Min	+/-	
Υ	(9 1	9 4-1	0 1-1	0-0	1	8	9	2	2	1	0	2	28	-17	
	(3 1	1 4-1	3 1-4	2-3	2	2	4	1	6	4	0	1	32	-17	
	_		0 4 6	0.5	0.4		0	0		0	0	^		22	40	

No.	Player	S	Pts	FG	3FG	FT	OR	DR	TR	PF	A	TO	Blk	Stl	Min	+/-
01	BLACK, LEAKY	G	9	4-10	1-1	0-0	1	8	9	2	2	1	0	2	28	-17
02	LOVE, CALEB	G	11	4-13	1-4	2-3	2	2	4	- 1	6	4	0	1	32	-17
04	DAVIS, RJ	G	12	4-8	2-5	2-4	0	2	2	1	8	3	0	0	33	-10
05	BACOT, ARMANDO	F	4	2-4	0-0	0-0	3	8	11	5	0	2	1	0	22	-2
15	BROOKS, GARRISON	F	17	7-11	0-0	3-3	4	4	8	4	2	2	0	0	33	-4
03	PLATEK, ANDREW	G	10	3-7	2-3	2-2	0	1	1	0	0	2	0	0	16	-6
11	SHARPE, DAY'RON	F	13	5-6	0-0	3-6	2	4	6	4	- 1	3	0	2	14	-4
13	KESSLER, WALKER	F	2	1-3	0-0	0-2	1	0	1	1	0	0	1	0	6	-5
14	JOHNSON, PUFF	G	2	1-1	0-0	0-0	0	0	0	0	0	0	0	0	4	-1
24	WALTON, KERWIN	G	0	0-2	0-2	0-0	0	2	2	0	3	1	0	2	12	- 1
	TEAM						2	1	3	0		0				
	TOTALS		80	31-65	6-15	12-20	15	32	47	18	22	18	2	7	200	

Shooting By Per Period	riod FG	FG%	3FG	3FG%	FT	FT%	Deadball Rebounds: 3,0 Last FG: 2nd-02:34
1st Half	13-32	41%	2-8	25%	3-4	75%	Biggest Run: 6-0
2nd Half	18-33	55%	4-7	57%	9-16	56%	Largest lead: By 1 at 2nd-09:30 Technical Fouls: None
Game	31-65	47.7%	6-15	40.0%	12-20	60.0%	recrifical Pouls: None.

North Carolina

low	ra 93															
No.	Player	S	Pts	FG	3FG	FT	OR	DR	TR	PF	A	TO	Blk	Stl	Min	+/-
03	BOHANNON, JORDAN	G	24	8-17	7-16	1-2	0	0	0	0	6	4	0	0	31	12
05	FREDRICK, CJ	G	21	8-11	5-7	0-0	0	0	0	1	0	1	0	2	34	3
10	WIESKAMP, JOE	G	19	7-12	5-7	0-0	2	7	9	3	5	3	0	- 1	32	12
30	MCCAFFERY, CONNOR	G	0	0-0	0-0	0-0	0	2	2	4	2	0	0	2	17	5
55	GARZA, LUKA	С	16	6-20	0-1	4-8	7	7	14	4	2	1	4	1	35	9
01	TOUSSAINT, JOE	G	6	2-3	0-1	2-3	0	1	1	2	3	1	0	0	12	13
02	NUNGE, JACK	F	4	2-9	0-5	0-0	2	1	3	3	2	0	0	0	22	3
15	MURRAY, KEEGAN	F	3	1-1	0-0	1-1	1	0	1	0	0	0	1	1	7	9
22	MCCAFFERY, PATRICK	F	0	0-3	0-3	0-0	1	3	4	0	2	0	0	- 1	11	-1
	TEAM						1	3	4	0		1				
	TOTALS		93	34-76	17-40	8-14	14	24	38	17	22	11	5	8	200	

1st Half	15-35	43%	11-22	50%	2-4		50%	Biggest Run: 14-0		
2nd Half	19-41	46%	6-18	33%	6-10	6		Largest lead: By 16 at 1st-12:53 Technical Fouls: None		
Game	34-76	44.7%	17-40	42.5%	8-14	57.	1%	recimical rouls, Notice.		
Game Notes:				Score	1st	2nd	TOT	Points from	UNC	U-I
Officials: Bo Bor Attendance: 583		otto, Courtney	Green	UNC	31	49	80	In the Paint	42	30
Attendance: 563				U-I	43	50	93	Off Turns	9	23
Start Time: 07:35								2nd Chance	14	21
End Time: 09:29										

Game 5 - #3 Iowa 105, Iowa State 77

Iowa St. vs Iowa Game Totals -- Final Statistics December 11, 2020 at Carver-Hawkeye Arena - Iowa City



low	/a St. 7	7																
No.	Player			S	Pts	FG	3FG	FT	OR	DR	TR	PF	Α	TO	Blk	Stl	Min	+/-
05	COLEM	AN-LANDS	, JALEN	G	17	6-9	5-7	0-0	2	4	6	4	1	2	0	0	31	-29
13	JOHNS(ON, JAVAN		F	20	8-16	2-8	2-2	- 1	1	2	3	2	3	0	0	30	-8
33	YOUNG	, SOLOMO	N	F	6	2-5	0-0	2-2	5	1	6	2	0	0	- 1	0	28	-6
45	BOLTON	N, RASIR		G	18	7-13	2-5	2-3	1	4	5	1	5	2	0	3	33	-11
55	DUBAR.	DARLINS	TONE	G	0	0-0	0-0	0-0	0	0	0	0	0	2	0	0	10	-14
01	HARRIS	TYLER		G	8	2-9	2-8	2-2	0	3	3	3	2	0	0	1	28	-21
04	CONDIT	T, GEORG	E	F	0	0-2	0-0	0-1	0	1	- 1	- 1	1	2	0	0	10	-16
10	FOSTER	R. XAVIER		F	8	3-7	2-2	0-0	2	2	4	2	0	- 1	1	0	14	-7
11	BLACKV	BLACKWELL, DUDLEY			0	0-2	0-1	0-0	0	1	- 1	0	0	2	- 1	0	9	-11
21	WALKE	R. JADEN		G	0	0-1	0-1	0-0	0	1	1	1	0	0	0	0	7	-17
	TEAM	, .							3	0	3	0		3				
	TOTALS	3			77	28-64	13-32	8-10	14	18	32	17	11	17	3	4	200	
Shoo	ting By Peri	od FG	FG%	3FG		3FG%	FT	FT%		dball Re								
1st	Half	15-32	47%	5-14		36%	6-8	75%		est Rur								
2nd	Half	13-32	41%	8-18		44%	2-2	100%		est lead			-07:39	9				
Gai	me	28-64	43.8%	13-32	40).6%	8-10	80.0%	recr	IIIICAI FI	DUIS. IN	one.						

low	a 105																	
No.	Player			S	Pts	FG	3FG	FT	OR	DR	TR	PF	Α	TO	Blk	Stl	Min	+/-
03	BOHAN	NON, JOR	DAN	G	3	1-7	1-6	0-0	0	2	2	1	5	1	0	2	27	13
05	FREDR	ICK, CJ		G	9	4-8	1-3	0-0	0	0	0	0	2	0	0	0	26	26
10	WIESKA	AMP, JOE		G	16	6-9	0-1	4-4	0	4	4	0	0	1	0	0	25	11
30	MCCAF	FERY, COI	NNOR	G	7	1-6	0-4	5-6	1	5	6	1	2	0	0	0	24	16
55	GARZA	, LUKA		С	34	13-14	6-7	2-4	3	0	3	3	1	1	0	0	17	28
01	TOUSS	AINT, JOE		G	4	2-5	0-1	0-0	0	0	0	2	7	0	0	0	13	19
02	NUNGE	, JACK		F	17	7-9	1-2	2-2	6	4	10	2	1	3	2	0	19	4
04	ULIS, A	HRON		G	2	0-1	0-1	2-2	0	0	0	0	1	0	0	0	5	3
11	PERKIN	IS, TONY		G	4	1-1	0-0	2-2	1	0	1	1	0	0	0	0	3	2
13	ASH, Al	JSTIN		G	3	1-1	1-1	0-0	0 0 0 0 0 0 0 0 2				3					
15	MURRA	Y, KEEGAI	N	F	0	0-2	0-2	0-0	1	4	5	2	1	0	0	2	17	-1
20	MURRA	Y, KRIS		F	0	0-1	0-0	0-0	0	1	1	0	0	0	0	0	3	2
22	MCCAF	FERY, PAT	RICK	F	6	1-4	1-1	3-4	2	3	5	0	0	1	- 1	2	17	11
23	OGUND	ELE, JOSI	H	С	0	0-0	0-0	0-0	0	1	1	0	0	0	0	0	2	3
	TEAM								0	0	0	0		0				
	TOTALS	3			105	37-68	11-29	20-24	14 24 38 12 20 7 3 6 200									
Shoo	ting By Peri od	iod FG	FG%	3FG	3F	G%	FT	FT%		dball Re FG: 2n								
1st l	Half	18-34	53%	3-15	2	0%	13-14	93%		est Run		,						
2nd	Half	19-34	56%	8-14	5	7%	7-10	70%		est lead			d-00:	26				
_									Technical Fouls: None.									

Shooting By Pe							
Period	FG	FG%	3FG	3FG%	FT		-T%
1st Half	18-34	53%	3-15	20%	13-14	9	3%
2nd Half	19-34	56%	8-14	57%	7-10	7	0%
Game	37-68	54.4%	11-29	37.9%	20-24	83.	3%
Game Notes:				Score	1st	2nd	TO
Officials: Paul S Attendance: 560		inger, Brooks	Wells	ISU	41	36	77
recirculation. 000				111	62	E3	40

Game Notes:	Score	1st	2nd	TOT
Officials: Paul Szelc, Kipp Kissinger, Brooks Wells Attendance: 560	ISU	41	36	77
Pateriodisce. 000	U-I	52	53	105
Start Time: 09:12 PM ET End Time: 11:06 PM ET Game Duration: 1:53	ISU led for 1:0 Game was tied	for 1:08.	or 37:38.	

Points from	ISU	U-I
In the Paint	24	44
Off Turns	13	26
2nd Chance	13	15
Fast Break	9	5

Game 6 - #3 Iowa 106, Northern Illinois 53

Northern III. vs Iowa Game Totals -- Final Statistics December 13, 2020 at Carver-Hawkeye Arena - Iowa City



No	rthern III. 53															
No.	Player	S	Pts	FG	3FG	FT	OR	DR	TR	PF	Α	TO	Blk	Stl	Min	+/-
01	HANKERSON, TRENDON	G	8	3-9	2-7	0-0	2	5	7	3	2	8	0	1	27	-40
12	KUETH, ZOOL	F	7	3-7	0-3	1-1	2	3	5	1	1	2	0	0	24	-30
13	MAKUOI, ADONG	С	14	7-10	0-0	0-0	4	0	4	4	0	0	0	0	26	-33
24	BEANE, DARIUS	G	5	2-11	0-2	1-4	4	2	6	3	1	2	0	1	28	-45
50	CRUMP, ANTHONY	G	10	5-12	0-1	0-2	1	4	5	1	2	2	1	1	34	-34
00	JOHNSON, CHRIS	F	0	0-2	0-0	0-0	1	1	2	0	0	0	0	0	4	-1
02	THORNTON, KALEB	G	6	3-11	0-1	0-0	0	2	2	0	3	2	0	1	29	-39
11	OKANU, CHINEDU KINGSLEY	F	0	0-2	0-0	0-0	3	0	3	3	1	0	0	1	13	-20
20	FILIPPONE, DANIEL	G	0	0-1	0-0	0-0	0	0	0	0	0	0	0	0	1	-1
32	COLE, KEENON	F	3	1-5	0-1	1-2	2	1	3	2	0	- 1	0	0	12	-22
	TEAM						1	1	2	0		1				
	TOTALS		53	24-70	2-15	3-9	20	19	39	17	10	18	1	5	199	

Shooting By Period Period	FG	FG%	3FG	3FG%	FT	FT%	Deadball Rebounds: 2,0 Last FG: 2nd-01:02
1st Half	13-36	36%	0-6	00%	1-2	50%	Biggest Run: 7-0
2nd Half	11-34	32%	2-9	22%	2-7	29%	Largest lead: By 3 at 1st-17:33 Technical Fouls: None.
Game	24-70	34.3%	2-15	13.3%	3-9	33.3%	recimical rouls: None.

ow	a 106															
No.	Player	S	Pts	FG	3FG	FT	OR	DR	TR	PF	Α	TO	Blk	StI	Min	+/
03	BOHANNON, JORDAN	G	6	2-5	2-5	0-0	0	0	0	1	6	0	0	2	17	17
05	FREDRICK, CJ	G	4	2-3	0-0	0-0	0	1	- 1	0	2	0	0	1	18	33
10	WIESKAMP, JOE	G	20	9-13	1-4	1-3	2	2	4	1	0	- 1	0	2	19	25
30	MCCAFFERY, CONNOR	G	5	2-4	1-3	0-2	1	3	4	1	7	1	0	0	20	25
55	GARZA, LUKA	С	23	8-10	2-3	5-7	2	6	8	0	2	0	- 1	0	20	29
00	BAER, MICHAEL	F	0	0-0	0-0	0-0	0	1	1	0	0	0	1	0	1	
01	TOUSSAINT, JOE	G	6	2-4	0-0	2-2	0	2	2	1	2	2	0	0	18	26
02	NUNGE, JACK	F	4	2-6	0-2	0-0	3	5	8	2	2	0	- 1	0	14	29
04	ULIS, AHRON	G	4	2-4	0-1	0-0	0	0	0	0	2	2	0	0	14	8
11	PERKINS, TONY	G	4	2-6	0-1	0-0	4	3	7	0	2	0	0	2	10	8
13	ASH, AUSTIN	G	6	2-3	2-2	0-0	0	0	0	0	0	0	0	1	4	3
15	MURRAY, KEEGAN	F	10	4-5	2-3	0-0	2	3	5	0	2	- 1	3	2	15	17
20	MURRAY, KRIS	F	0	0-0	0-0	0-0	0	0	0	0	0	1	0	1	4	
22	MCCAFFERY, PATRICK	F	14	4-9	2-5	4-4	1	3	4	2	2	0	1	0	21	39
23	OGUNDELE, JOSH	С	0	0-0	0-0	0-0	0	0	0	1	0	0	0	0	4	3
24	HOBBS, NICOLAS	G	0	0-1	0-1	0-0	0	0	0	0	0	0	0	1	1	
	TEAM						0	1	1	0		0				
	TOTALS		106	41-73	12-30	12-18	15	30	45	9	29	8	7	12	199	

Shooting By Pe Period	riod FG	FG%	3FG	3FG%	FT	FT%	Deadball Rebounds: 4,0 Last FG: 2nd-00:25
1st Half	19-34	56%	7-16	44%	6-10	60%	Biggest Run: 15-0
2nd Half	22-39	56%	5-14	36%	6-8	75%	Largest lead: By 53 at 2nd-00:25 Technical Fouls: None.
Game	41-73	56 2%	12-30	40.0%	12-18	66 7%	recrimear routs, Notice.

Game Notes:	Score
Officials: D.J. Carstensen, Donnie Eppley, Steve Honacki	NIU
Attendance: 546	U-I
Start Time: 02:06 PM ET End Time: 04:00 PM ET Game Duration: 1:53	NIU led for 2:02. U- Game was tied for Times fied: 3

Points from	NIU	U-I
In the Paint	34	58
Off Turns	9	20
2nd Chance	20	22
Fast Break	5	30

Game 7 - #1 Gonzaga 99, #3 Iowa 88

Iowa vs Gonzaga Game Totals -- Final Statistics December 19, 2020 at Sanford Pentagon



low	ra 88															
No.	Player	S	Pts	FG	3FG	FT	OR	DR	TR	PF	A	TO	Blk	Stl	Min	+/-
03	BOHANNON, JORDAN	G	2	1-8	0-5	0-0	0	2	2	1	3	4	0	1	24	
05	FREDRICK, CJ	G	8	2-7	1-3	3-3	0	0	0	4	2	1	0	1	23	
10	WIESKAMP, JOE	G	20	8-16	3-8	1-3	3	6	9	2	4	2	0	3	35	
30	MCCAFFERY, CONNOR	G	3	1-2	0-0	1-2	0	3	3	4	2	1	0	1	25	
55	GARZA, LUKA	С	30	13-18	0-2	4-7	1	9	10	3	2	1	3	0	37	
01	TOUSSAINT, JOE	G	14	6-11	0-2	2-4	2	0	2	2	2	3	0	1	18	
02	NUNGE, JACK	F	10	4-10	0-2	2-5	6	2	8	2	1	0	2	0	23	
15	MURRAY, KEEGAN	F	- 1	0-2	0-0	1-2	0	1	1	1	0	0	0	0	5	
22	MCCAFFERY, PATRICK	F	0	0-1	0-0	0-0	0	0	0	1	0	0	0	0	10	
	TEAM						1	1	2	0		0				
	TOTALS		88	35-75	4-22	14-26	13	24	37	20	16	12	- 5	7	200	

Shooting By Pe Period	rica FG	FG%	3FG	3FG%	FT	FT%	Last FG: 2nd-00:39
1st Half	16-35	46%	2-10	20%	3-6	50%	Largest lead: By 4 at Technical Fouls: None
2nd Half	19-40	48%	2-12	17%	11-20	55%	
Game	35-75	46 7%	4-22	18.2%	14-26	53.8%	

Go	nzaga 99															
No.	Player	S	Pts	FG	3FG	FT	OR	DR	TR	PF	A	TO	Blk	Stl	Min	+/-
01	SUGGS, JALEN	G	27	8-17	7-10	4-7	1	6	7	2	4	7	1	3	33	
02	TIMME, DREW	F	15	6-10	0-0	3-4	5	4	9	5	3	4	0	0	25	
11	AYAYI, JOEL	G	11	5-10	0-1	1-2	5	13	18	2	6	2	0	0	38	
22	WATSON, ANTON	F	5	2-4	0-0	1-3	1	2	3	4	- 1	1	1	0	16	
24	KISPERT, COREY	F	13	5-10	3-7	0-0	0	2	2	5	6	1	0	1	25	
00	STRAWTHER, JULIAN	G	0	0-0	0-0	0-0	0	0	0	- 1	0	0	0	0	3	
03	NEMBHARD, ANDREW	G	13	4-10	1-3	4-6	2	3	5	3	3	1	0	3	30	
04	COOK, AARON	G	9	3-5	2-4	1-2	2	1	3	0	2	1	0	1	19	
21	BALLO, OUMAR	С	6	3-3	0-0	0-0	0	1	1	1	0	- 1	0	0	9	
55	HARRIS, DOMINICK	G	0	0-1	0-1	0-0	0	1	1	0	0	0	0	0	2	
	TEAM						0	0	0	0		0				
	TOTALS		99	36-70	13-26	14-24	16	33	49	23	25	18	2	8	200	

Shooting By Pe	riod						Last FG: 2nd-00:51
Period	FG	FG%	3FG	3FG%	FT	FT%	Largest lead: By 20 at
1st Half	19-33	58%	10-16	63%	3-5	60%	Technical Fouls: None
2nd Half	17-37	46%	3-10	30%	11-19	58%	
Game	36-70	51.4%	13-26	50.0%	14-24	58.3%	

Game Notes: Officials: Larry Scirot Attendance:	to, Keith Kimble, Kelly Pfeifer
Start Time: 05:00 PM Neutral Court;	

Score	1st	2nd	TOT	Poin
IOWA	37	51	88	In the
GONZ	51	48	99	Off T
IOWA led for 3		led for 34	:48.	Fast
Game was tied				Beno

Points from	IOWA	GONZ
In the Paint	50	44
Off Turns	17	12
2nd Chance	6	13
Fast Break	11	18
Bench	25	28

Game 8 - #4 Iowa 70, Purdue 55

Purdue vs Iowa Game Totals -- Final Statistics December 22, 2020 at Carver-Hawkeye Arena - Iowa City, Iowa



No.	Player	S	Pts	FG	3FG	FT	OR	DR	TR	PF	Α	то	Blk	Stl	Min	+/-
00	GILLIS, MASON	F	7	3-5	1-2	0-0	1	1	2	3	2	1	0	0	29	-14
02	HUNTER JR., ERIC	G	4	2-10	0-3	0-0	1	1	2	1	5	5	0	1	31	-10
05	NEWMAN, BRANDON	G	11	4-11	3-7	0-0	0	8	8	3	2	1	0	1	25	-7
50	WILLIAMS, TREVION	F	14	7-14	0-1	0-1	5	4	9	3	1	2	3	0	28	-22
55	STEFANOVIC, SASHA	G	8	3-7	2-6	0-0	0	4	4	1	3	3	0	1	30	-15
01	WHEELER, AARON	F	5	2-3	1-2	0-0	0	2	2	1	1	- 1	0	1	11	-1
11	THOMPSON, ISAIAH	G	3	1-2	1-2	0-0	1	3	4	0	1	0	0	1	14	-11
15	EDEY, ZACH	С	3	1-2	0-0	1-2	0	1	1	3	1	1	0	1	11	7
23	IVEY, JADEN	G	0	0-4	0-2	0-0	0	0	0	1	1	0	0	0	12	2
25	MORTON, ETHAN	G	0	0-0	0-0	0-0	0	0	0	0	0	0	0	0	8	-4
	TEAM						1	2	3	0		0				
	TOTALS		55	23-58	8-25	1-3	9	26	35	16	17	14	3	6	199	

Game	23-58	39.7%	8-25	32.0%	1-3	33.3%	Technical Fouls: None.
2nd Half	12-26	46%	4-11	36%	0-1	00%	Largest lead: By 5 at 1st-18:39
1st Half	11-32	34%	4-14	29%	1-2	50%	Biggest Run: 8-0
Shooting By Period Period	FG	FG%	3FG	3FG%	FT	FT%	Deadball Rebounds: 0,0 Last EG: 2nd-03:53

	ra 70	_	_													
No.	Player	S	Pts	FG	3FG	FT	OR	DR	TR	PF	A	TO	Blk	Stl	Min	+/-
03	BOHANNON, JORDAN	G	9	3-8	3-8	0-0	0	2	2	1	2	1	0	1	29	12
05	FREDRICK, CJ	G	6	2-6	2-5	0-2	0	2	2	0	5	0	0	0	33	25
10	WIESKAMP, JOE	G	17	6-13	1-3	4-4	3	6	9	0	1	1	1	2	32	9
30	MCCAFFERY, CONNOR	G	2	1-5	0-4	0-0	1	2	3	3	6	4	0	1	23	6
55	GARZA, LUKA	С	22	7-14	4-8	4-6	2	7	9	3	1	0	2	0	31	11
01	TOUSSAINT, JOE	G	0	0-1	0-0	0-0	0	0	0	1	4	2	0	1	11	3
02	NUNGE, JACK	F	4	1-5	0-4	2-2	3	2	5	1	2	0	1	0	15	13
15	MURRAY, KEEGAN	F	7	3-3	1-1	0-0	0	3	3	1	0	1	0	1	12	-6
22	MCCAFFERY, PATRICK	F	3	1-1	1-1	0-0	0	1	1	0	0	2	0	0	12	2
	TEAM						0	3	3	0		0				
	TOTALS		70	24-56	12-34	10-14	9	28	37	10	21	11	4	6	199	

Game Notes:				Score	1st	2nd	TOT	Points from	PUR
Game	24-56	42.9%	12-34	35.3%	10-14	71.4	1%	mada r dala. None.	
2nd Half	13-29	45%	6-16	38%	1-1	10		gest lead: By 15 at 2nd-00:43 hnical Fouls: None	3
1st Half	11-27	41%	6-18	33%	9-13	6	9% Bigg	gest Run: 10-0	
Shooting By Pen Period	iod FG	FG%	3FG	3FG%	FT	F		adball Rebounds: 1,0 t FG: 2nd-00:43	

Game Notes:	Score	151	ZIIU	101	
Officials: Paul Szelc, D.J. Carstensen, Steve McJunkins	PUR	27	28	55	In
Attendance: 536	U-I	37	33	70	- O
Start Time: 09:07 PM ET End Time: 10:57 PM ET Game Duration: 1:50 Conference Game;	PUR led for 2: Game was tied Times tied: 5	d for 2:43.	for 34:14. Changes: 5		F: B

Points from	PUR	U-I
In the Paint	28	22
Off Turns	14	20
2nd Chance	7	- 7
Fast Break	12	- 11
Bench	11	14





Game 9 - Minnesota 102, #4 Iowa 95

Iowa vs Minnesota Game Totals -- Final Statistics December 25, 2020 at Williams Arena - Minneapolis



low	a 95															
No.	Player	S	Pts	FG	3FG	FT	OR	DR	TR	PF	A	TO	Blk	Stl	Min	+/-
03	BOHANNON, JORDAN	G	7	3-9	1-7	0-0	0	5	5	4	3	0	0	0	28	4
05	FREDRICK, CJ		23	7-12	5-6	4-7	0	2	2	1	2	0	0	0	39	1
10	WIESKAMP, JOE		14	3-13	2-7	6-7	4	5	9	3	2	1	0	2	38	-6
30	MCCAFFERY, CONNOR	G	3	1-2	1-2	0-0	0	2	2	3	6	0	0	1	34	6
55	GARZA, LUKA	С	32	11-27	1-5	9-12	11	6	17	2	1	2	1	2	39	-4
01	TOUSSAINT, JOE	G	7	1-6	0-1	5-8	1	1	2	4	3	0	0	0	17	-13
02	NUNGE, JACK	F	2	1-2	0-1	0-0	1	1	2	2	0	1	0	0	8	-3
11	PERKINS, TONY	G	0	0-0	0-0	0-0	0	0	0	1	0	0	0	0	0	-2
15	MURRAY, KEEGAN	F	2	1-2	0-0	0-0	1	3	4	1	0	2	0	1	8	-9
22	MCCAFFERY, PATRICK	F	5	1-5	0-1	3-4	3	1	4	1	0	1	0	0	13	-9
	TEAM						6	2	8	0		0				
	TOTALS		95	29-78	10-30	27-38	27	28	55	22	17	7	1	6	225	

Camo	20.79	37 2%	10.20	33 3%	27.22	71 19/	
3rd Half	3-10	30%	1-5	20%	5-8	63%	recrinical rollis. Note.
2nd Half	15-34	44%	4-12	33%	16-22	73%	Largest lead: By 8 at 2nd-10:23 Technical Fouls: None.
1st Half	11-34	32%	5-13	38%	6-8	75%	Biggest Run: 10-0
Shooting By Peri Period	od FG	FG%	3FG	3FG%	FT	FT%	Deadball Rebounds: 6,0 Last FG: 3rd-00:19

Min	nesota 102															
No.	Player	S	Pts	FG	3FG	FT	OR	DR	TR	PF	Α	TO	Blk	Stl	Min	+/-
00	ROBBINS, LIAM	С	18	5-10	1-2	7-9	3	2	5	3	0	1	4	0	30	- 5
05	CARR, MARCUS	G	30	9-16	6-13	6-8	0	3	3	2	8	2	0	0	43	5
11	GACH, BOTH	G	7	2-8	1-4	2-2	2	4	6	3	5	2	0	1	31	-7
22	KALSCHEUR, GABE	G	9	2-8	1-7	4-4	2	2	4	5	4	0	0	0	37	7
35	IHNEN, ISAIAH	F	2	1-4	0-3	0-0	2	4	6	2	1	0	0	0	18	-8
04	MASHBURN, JR., JAMAL	G	8	2-10	0-5	4-4	0	2	2	2	3	1	0	0	24	16
23	JOHNSON, BRANDON	F	26	8-10	8-9	2-2	2	7	9	2	1	2	1	0	27	15
24	CURRY, ERIC	F	0	0-0	0-0	0-0	0	0	0	3	0	0	0	2	8	2
32	FREEMAN SAM	C	2	1-1	0-0	0-0	0	0	0	1	0	0	0	0	7	0

102 30-67 17-43 25-29 11 27 38 23 22 8 5 3 225

Shooting By Pe	rind						
Period	FG	FG%	3FG	3FG%	FT	FT%	Deadball Rebounds: 2,0 Last FG: 3rd-00:11
1st Half	14-36	39%	6-19	32%	4-4	100%	Biggest Run: 9-0
2nd Half	10-23	43%	6-17	35%	19-21	90%	Largest lead: By 12 at 1st-03:32 Technical Fouls: None
3rd Half	6-8	75%	5-7	71%	2-4	50%	recnnical Fouls; None.
_		44.00/	4- 44			00.00/	

Game	30-67	44.8%	17-43	39.5%	25-	29	86.2	%			
Game Notes:				Score	1st	2nd	3rd	TOT	Points from	UIA	UMN
Officials: , ,				UIA	33	50	12	95	In the Paint	32	20
Start Time: 08:0	6 PM ET			UMN	38	45	19	102	Off Turns	12	14
End Time: 10:25									2nd Chance	22	7
Game Duration: Conference Gan				UIA led for 20			or 21:20.		Fast Break	5	18
Collielelice Call	10,			Game was tie		25.	_		Bench	16	36

Game 10 - #10 Iowa 87, #19 Northwestern 72



			2000	iber 2:	9, 20	zu at Ca	i vei -i ia	wkeye /	arena	- IOW	City	, low	• • •				_	_
Nο	rthwest	ern 72																
No.	Player			s	Pts	FG	3FG	FT	OR	DR	TR	PF	Α	TO	Blk	Stl	Min	+
00	BUIE, B			G	2	1-8	0-4	0-0	0	6	6	1	8	2	0	1	28	-
01	AUDIGE	, CHASE		G	14	4-9	4-7	2-4	1	1	2	5	2	- 1	0	0	27	-1
10	KOPP, N			F	11	4-7	3-5	0-1	1	1	2	- 1	2	2	0	0	34	
22	NANCE	, PETE		F	21	9-15	3-4	0-0	0	4	4	3	0	1	1	1	29	-
31	BERAN	ROBBIE		F	4	1-6	0-1	2-2	1	3	4	1	- 1	- 1	0	0	20	-
02	GREER	, RYAN		G	3	1-4	0-1	1-1	0	0	0	0	0	- 1	0	0	17	-
03	BERRY,	TY		G	3	1-3	1-3	0-0	0	1	1	3	0	0	0	0	9	-1
11	GAINES	OHTAA,	١Y	G	4	1-2	0-0	2-2	2	5	7	2	1	2	0	- 1	21	-1
15	YOUNG	, RYAN		С	10	4-5	0-0	2-2	3	1	4	1	1	- 1	1	2	14	-1
	TEAM								0	2	2	0		- 1				
	TOTALS	3			72	26-59	11-25	9-12	8	24	32	17	15	12	2	5	199	
Shoo	iting By Perio	od.											_					
Peri	od	FG	FG%		FG	3FG%	FT		170 /	eadball ast FG: 1			0					
	Half	12-24	50%	5-		42%	7-7	100)% Ε	Riggest R	un: 8-0							
2nd	Half	14-35	40%	6-	13	46%	2-5	40	1% 4	argest le echnical	ad: By	6 at 1	St-16:4	48 : (Clo	A.) (8) 2n/	1 00:50	٥.
Gai	me	26-59	44.1%	11-2	25	44.0%	9-12	75.0	%	eumicai	r uuis.	W22 14	MINOL	. (Cia	>> // (2 2110	a - ob.ac	٥,
No.	Player																	
03				S	Pts	FG	3FG	FT	OR	DR	TR	PF	A	TO	Blk	Stl	Min	
		NON, JOF	DAN	G	24	7-11	6-9	4-4	1	4	5	2	5	1	0	0	36	1
05	FREDR	ICK, CJ	DAN	G	24 19	7-11 6-10	6-9 3-6	4-4 4-6	1	4	5	2 0	5 1	1 0	0	0	36 34	1
05 10	FREDR	ICK, CJ AMP, JOE		G G	24 19 10	7-11 6-10 3-8	6-9 3-6 1-3	4-4 4-6 3-4	1 1 0	4 2 5	5 3 5	0	5 1 0	1 0 1	0	0	36 34 26	1
05 10 30	FREDRI WIESKA MCCAF	ICK, CJ AMP, JOE FERY, CO		G G G	24 19 10 1	7-11 6-10 3-8 0-3	6-9 3-6 1-3 0-2	4-4 4-6 3-4 1-2	1 1 0 0	4 2 5 5	5 3 5 5	2 0 1 3	5 1 0 5	1 0 1	0 0 0	0 0 3 0	36 34 26 24	1
05 10 30 55	FREDRI WIESKA MCCAF GARZA	ICK, CJ AMP, JOE FERY, CO , LUKA		G G G C	24 19 10 1 18	7-11 6-10 3-8 0-3 6-14	6-9 3-6 1-3 0-2 0-3	4-4 4-6 3-4 1-2 6-6	1 1 0 0 2	4 2 5 5 4	5 3 5 5 6	2 0 1 3	5 1 0 5	1 0 1 1	0 0 0 0	0 3 0 0	36 34 26 24 34	1
05 10 30 55 01	WIESKA MCCAF GARZA TOUSS	ICK, CJ AMP, JOE FERY, CO , LUKA AINT, JOE		G G G C G	24 19 10 1 18 0	7-11 6-10 3-8 0-3 6-14 0-2	6-9 3-6 1-3 0-2 0-3 0-0	4-4 4-6 3-4 1-2 6-6 0-0	1 1 0 0 2	4 2 5 5 4 0	5 3 5 5 6 0	2 0 1 3 1	5 1 0 5 1	1 0 1 1 1	0 0 0 0 1	0 0 3 0 0	36 34 26 24 34 4	1:
05 10 30 55 01 02	FREDRI WIESKA MCCAF GARZA TOUSS NUNGE	ICK, CJ AMP, JOE FERY, CO , LUKA AINT, JOE , JACK	NNOR	G G G C G F	24 19 10 1 18 0 2	7-11 6-10 3-8 0-3 6-14 0-2 0-2	6-9 3-6 1-3 0-2 0-3 0-0 0-0	4-4 4-6 3-4 1-2 6-6 0-0 2-2	1 1 0 0 2 0 1	4 2 5 5 4 0	5 3 5 5 6 0 2	2 0 1 3 1 1 0	5 1 0 5 1 0 3	1 0 1 1 1 1 0	0 0 0 0 1 0	0 0 3 0 0 1	36 34 26 24 34 4 9	1
05 10 30 55 01 02 15	FREDRI WIESKA MCCAF GARZA TOUSS NUNGE MURRA	ICK, CJ AMP, JOE FERY, CO , LUKA AINT, JOE , JACK Y, KEEGA	NNOR N	GGGGGGFF	24 19 10 1 18 0 2	7-11 6-10 3-8 0-3 6-14 0-2 0-2 4-5	6-9 3-6 1-3 0-2 0-3 0-0 0-0 1-2	4-4 4-6 3-4 1-2 6-6 0-0 2-2 0-1	1 1 0 0 2 0 1	4 2 5 5 4 0 1	5 3 5 5 6 0 2	2 0 1 3 1 1 0 3	5 1 0 5 1 0 3 0	1 0 1 1 1 1 0 1	0 0 0 0 1 0 0	0 0 3 0 0 1 0 2	36 34 26 24 34 4 9	11
05 10 30 55 01 02 15	FREDRI WIESKA MCCAF GARZA TOUSS, NUNGE MURRA MCCAF	ICK, CJ AMP, JOE FERY, CO , LUKA AINT, JOE , JACK	NNOR N	G G G C G F	24 19 10 1 18 0 2	7-11 6-10 3-8 0-3 6-14 0-2 0-2	6-9 3-6 1-3 0-2 0-3 0-0 0-0	4-4 4-6 3-4 1-2 6-6 0-0 2-2	1 1 0 0 2 0 1 0 2	4 2 5 5 4 0 1 2	5 3 5 5 6 0 2 2 4	2 0 1 3 1 1 0 3	5 1 0 5 1 0 3	1 0 1 1 1 1 0 1 2	0 0 0 0 1 0	0 0 3 0 0 1	36 34 26 24 34 4 9	1:
05 10 30 55 01 02 15	FREDRI WIESKA MCCAF GARZA TOUSS, NUNGE MURRA MCCAF TEAM	ICK, CJ AMP, JOE FERY, CO , LUKA AINT, JOE , JACK Y, KEEGA FERY, PAT	NNOR N	GGGGGGFF	24 19 10 1 18 0 2 9 4	7-11 6-10 3-8 0-3 6-14 0-2 0-2 4-5 2-3	6-9 3-6 1-3 0-2 0-3 0-0 0-0 1-2 0-1	4-4 4-6 3-4 1-2 6-6 0-0 2-2 0-1 0-0	1 1 0 0 2 0 1 0 2 3	4 2 5 5 4 0 1 2 2	5 3 5 5 6 0 2 2 4 4	2 0 1 3 1 1 0 3 1 0	5 1 0 5 1 0 3 0 2	1 0 1 1 1 1 0 1 2 0	0 0 0 0 1 0 0 0	0 0 3 0 0 1 0 2	36 34 26 24 34 4 9 21	1 1
05 10 30 55 01 02 15 22	FREDR WIESKA MCCAF GARZA TOUSS, NUNGE MURRA MCCAF TEAM	ICK, CJ MMP, JOE FERY, CO , LUKA AINT, JOE , JACK Y, KEEGA FERY, PAT	NNOR N	GGGGGGFF	24 19 10 1 18 0 2	7-11 6-10 3-8 0-3 6-14 0-2 0-2 4-5 2-3	6-9 3-6 1-3 0-2 0-3 0-0 0-0 1-2	4-4 4-6 3-4 1-2 6-6 0-0 2-2 0-1	1 1 0 0 2 0 1 0 2	4 2 5 5 4 0 1 2	5 3 5 5 6 0 2 2 4	2 0 1 3 1 1 0 3	5 1 0 5 1 0 3 0	1 0 1 1 1 1 0 1 2	0 0 0 0 1 0 0	0 0 3 0 0 1 0 2	36 34 26 24 34 4 9	1 1
05 10 30 55 01 02 15 22	FREDRI WIESKA MCCAF GARZA TOUSSI NUNGE MURRA MCCAF TEAM TOTALS	ICK, CJ AMP, JOE FERY, CO , LUKA AINT, JOE , JACK Y, KEEGA FERY, PAT	NNOR N FRICK FG%	G G G C G F F	24 19 10 1 18 0 2 9 4	7-11 6-10 3-8 0-3 6-14 0-2 0-2 4-5 2-3 28-58	6-9 3-6 1-3 0-2 0-3 0-0 0-0 1-2 0-1	4-4 4-6 3-4 1-2 6-6 0-0 2-2 0-1 0-0	1 1 0 0 2 0 1 0 2 3 10	4 2 5 5 4 0 1 2 2 1 26	5 3 5 5 6 0 2 2 4 4 4 36	2 0 1 3 1 1 0 3 1 0 12	5 1 0 5 1 0 3 0 2	1 0 1 1 1 1 0 1 2 0	0 0 0 0 1 0 0 0	0 0 3 0 0 1 0 2	36 34 26 24 34 4 9 21	1 1
05 10 30 55 01 02 15 22 Shoot	FREDRI WIESKA MCCAF GARZA TOUSS, NUNGE MURRA MCCAF TEAM TOTALS	MCK, CJ AMP, JOE FERY, CO , LUKA AINT, JOE , JACK Y, KEEGA FERY, PAT	NNOR NTRICK FG% 47%	G G G C G F F F	24 19 10 1 18 0 2 9 4 87	7-11 6-10 3-8 0-3 6-14 0-2 0-2 4-5 2-3 28-58 3FG%	6-9 3-6 1-3 0-2 0-3 0-0 0-0 1-2 0-1 11-26	4-4 4-6 3-4 1-2 6-6 0-0 2-2 0-1 0-0 20-25	1 1 0 0 2 0 1 0 2 3 10	4 2 5 5 4 0 1 2 2 1 26	5 3 5 5 6 0 2 2 4 4 4 36 Rebour 2nd-02: bur: 9-0	2 0 1 3 1 1 0 3 1 0 1 1 0	5 1 0 5 1 0 3 0 2	1 0 1 1 1 1 1 0 1 2 0	0 0 0 0 1 0 0 0	0 0 3 0 0 1 0 2	36 34 26 24 34 4 9 21	1 1
05 10 30 55 01 02 15 22 Shoot	FREDRI WIESKA MCCAF GARZA TOUSSI NUNGE MURRA MCCAF TEAM TOTALS	ICK, CJ AMP, JOE FERY, CO , LUKA AINT, JOE , JACK Y, KEEGA FERY, PAT	NNOR NTRICK FG% 47% 50%	G G G C G F F	24 19 10 1 18 0 2 9 4 87 6	7-11 6-10 3-8 0-3 6-14 0-2 0-2 4-5 2-3 28-58 3FG% 43% 42%	6-9 3-6 1-3 0-2 0-3 0-0 0-0 1-2 0-1	4-4 4-6 3-4 1-2 6-6 0-0 2-2 0-1 0-0 20-25	1 1 0 0 0 2 0 1 0 0 2 3 10 E 6 1 1 0	4 2 5 5 4 0 1 2 2 1 26 Deadball ast FG: 18 Riggest Rangest Ran	5 3 5 5 6 0 2 2 4 4 36 Rebour 2nd-02: 2nd-02: 2nd-03: 36 Rebour 2nd-03:	2 0 1 3 1 0 3 1 0 1 0 1 2 1 0 1 1 0 1 1 1 0 1 1 1 0 1 1 1 1	5 1 0 5 1 0 3 0 2 17	1 0 1 1 1 1 1 0 1 2 0	0 0 0 0 1 0 0 0	0 0 3 0 0 1 0 2	36 34 26 24 34 4 9 21	1 1
05 10 30 55 01 02 15 22 Shoot Period	FREDRI WIESKA MCCAF GARZA TOUSS, NUNGE MURRA MCCAF TEAM TOTALS witing By Pericod Half	MCK, CJ AMP, JOE FERY, CO , LUKA AINT, JOE , JACK Y, KEEGA FERY, PAT	NNOR NTRICK FG% 47%	G G G C G F F F	24 19 10 1 18 0 2 9 4 87 6	7-11 6-10 3-8 0-3 6-14 0-2 0-2 4-5 2-3 28-58 3FG%	6-9 3-6 1-3 0-2 0-3 0-0 0-0 1-2 0-1 11-26	4-4 4-6 3-4 1-2 6-6 0-0 2-2 0-1 0-0 20-25	1 1 0 0 0 2 0 1 0 0 2 3 10 E 6 1 1 0	4 2 5 5 4 0 1 2 2 1 26	5 3 5 5 6 0 2 2 4 4 36 Rebour 2nd-02: 2nd-02: 2nd-03: 36 Rebour 2nd-03:	2 0 1 3 1 0 3 1 0 1 0 1 2 1 0 1 1 0 1 1 1 0 1 1 1 0 1 1 1 1	5 1 0 5 1 0 3 0 2 17	1 0 1 1 1 1 1 0 1 2 0	0 0 0 0 1 0 0 0	0 0 3 0 0 1 0 2	36 34 26 24 34 4 9 21	1 1
05 10 30 55 01 02 15 22 Shoot Periot 2nd Gam	FREDRI WIESKA MCCAF GARZA TOUSS, NUNGE MURRA MCCAF TEAM TOTALS Witing By Perko od Half I Half	ICK, CJ MMP, JOE FERY, CO LUKA AINT, JOE , JACK Y, KEEGA FERY, PAT 3 27 17-36 11-22 28-58	NNOR N FRICK 47% 50% 48.3%	G G G C G F F F 6-1 5-1	24 19 10 1 18 0 2 9 4 87 6	7-11 6-10 3-8 0-3 6-14 0-2 0-2 4-5 2-3 28-58 3FG% 43% 42% \$	6-9 3-6 1-3 0-2 0-3 0-0 0-0 1-2 0-1 11-26 FT 5-8 15-17 20-25	4-4 4-6 3-4 1-2 6-6 0-0 2-2 0-1 0-0 20-25 F 63 88 80.0	1 1 0 0 2 0 1 0 2 3 10 10 E 1 1 1 1 1 1 1 1 1 1 1 1 1 1 1 1	4 2 5 5 4 0 1 2 2 1 26 Deadball ast FG:: Siggest Rargest lefechnical	5 3 5 6 0 2 2 4 4 36 Rebour 2nd-02: 2nd-02: 2nd-92: 36 80: Fouls:	2 0 1 3 1 1 0 3 1 0 1 2 1 2 1 1 1 1 0 1 1 1 1 1 1 1 1 1	5 1 0 5 1 0 3 0 2 17	1 0 1 1 1 1 1 0 1 2 0	0 0 0 0 0 1 0 0 0 1 1	0 0 3 0 0 1 0 2 0	36 34 26 24 34 4 9 21 12 199	1 1
05 10 30 55 01 02 15 22 Shoot Period 1st 2nd Gam Office	FREDRI WIESKA MCCAF GARZA TOUSS, NUNGE MURRA MCCAF TEAM TOTALS Witing By Perko od Half I Half	ICK, CJ AMP, JOE FERY, CO, LUKA AINT, JOE , JACK Y, KEEGA FERY, PAT S M FG 17-36 11-22	NNOR N FRICK 47% 50% 48.3%	G G G C G F F F 6-1 5-1	24 19 10 1 18 0 2 9 4 87 6	7-11 6-10 3-8 0-3 6-14 0-2 0-2 4-5 2-3 28-58 3FG% 43% 42% 42.3%	6-9 3-6 1-3 0-2 0-3 0-0 0-0 1-2 0-1 11-26 FT 5-8 15-17 20-25	4-4 4-6 3-4 1-2 6-6 0-0 2-2 0-1 0-0 20-25 F 63 88 80.0	1 1 0 0 0 2 0 1 0 0 2 3 10 10 E 1 1 1 E 1 1 1 1 1 1 1 1 1 1 1 1	4 2 5 5 5 4 0 0 1 2 2 1 26 Deadball ast FG: : Riggest Rargest learnical	5 3 5 6 0 2 2 4 4 36 Rebour 2nd-02: tun: 9-0 std; By Fouls:	2 0 1 3 1 1 0 3 1 1 0 12 12 18 at None.	5 1 0 5 1 0 3 0 2 17	1 0 1 1 1 1 1 0 1 2 0	0 0 0 0 0 1 0 0 0 0 1 1	0 0 3 0 0 1 0 2 0	36 34 26 24 34 4 9 21 12	11

Game 11 - #10 Iowa 77, #14 Rutgers 75

lowa vs Rutgers Game Totals at 00:00 (2nd Period) January 02, 2021 at Rutgers Athletic Center (The RAC) - Piscataway



low	DWA77 lo. Player S Pts FG 3FG FT OR DR TR PF A TO Blk Sti Min +/-																	
No.	Player			S	Pts	FG	3FG	FT	OI	R DR	TR	PF	A	TO	Blk	Stl	Min	+/-
03	BOHANI	NON, JOR	DAN	G	13	5-7	3-5	0-0	_) 4	4	1	4	4	0	2	33	3
05	FREDRI	CK, CJ		G	7	3-9	1-3	0-0	- 0	0 0	0	3	2	0	1	0	25	-6
10	WIESKA	MP, JOE		G	8	2-9	0-4	4-7		1 6	7	3	0	3	0	- 1	25	1
30	MCCAFE	FERY, COI	NOR	G	0	0-0	0-0	0-0	- 0	0 0	0	0	0	1	0	0	3	-2
55	GARZA,	LUKA		С	25	9-11	1-2	6-7	- :	2 2	4	1	1	2	2	0	35	-3
01	TOUSSA	AINT, JOE		G	0	0-2	0-0	0-0	- (0 0	0	0	0	1	0	- 1	7	-1
02	NUNGE,	JACK		F	5	1-3	1-2	2-2		1 6	7	2	- 1	3	3	- 1	19	6
04	ULIS, AF	IRON		G	2	1-2	0-0	0-0	-	1 2	3	0	4	0	0	0	14	8
11	PERKIN		G	1	0-1	0-0	1-2	- (0 0	0	0	0	1	0	0	5	4	
15	MURRA'	Y, KEEGAI	V	F	14	4-8	1-2	5-5		4 5	9	2	1	0	3	3	22	3
22	MCCAFE	ERY, PAT	RICK	F	2	1-4	0-0	0-0	- (3	3	1	0	0	0	0	10	-3
	TEAM								- :	2 1	3	0		0				
	TOTALS				77	26-56	7-18	18-23	1	1 29	40	13	13	15	9	8	200	
Perio	Shooting By Period FG FG% 1st Half 13-29 45%			3FG 5-11		3FG% 45%	FT 4-8	50										
_	2nd Half 13-27 48%			2-7 7-18		29%	14-15	93		Largest lead: By 6 at 1st-02:48 Technical Fouls: None.								
Gar	Game 26-56 46.4%				3	8.9%	18-23	78.3	%									

2nd I	Half	13-27	48%	2-7		29%	14-15	93	1%	Largest le Technical			1-02:	48		
Gam	ne .	26-56	46.4%	7-18	3	8.9%	18-23	78.3	%	reconnear	r ours.	NOHO.				
Rute	gers 75															
No.	Player			S	Pts	FG	3FG	FT	OR	DR.	TR	PF	A	TO	Blk	St
00	BAKER, (GEO .		G	13	6-10	1-4	0-0	0	4	4	1	5	1	2	2
10	MATHIS,	MONTEZ		G	13	5-12	2-4	1-2	3	2	5	3	5	1	1	1

Perio	d FG FG%	3F		3FG%	FT			eadball ast FG: :			U					
Shoo	TOTALS ing By Period		75	31-71	9-23	4-12	16	23	39	21	19	10	8	11	200	
	TEAM						1	2	3	0		0				
22	MCCONNELL, CALEB	G	0	0-5	0-1	0-0	1	1	2	2	1	1	0	0	11	-9
21	REIBER, DEAN	F	0	0-1	0-1	0-0	1	1	2	4	1	0	2	1	10	3
11	DOUCOURE, MAMADOU	F	0	0-1	0-0	0-0	1	0	1	0	0	0	0	0	1	-5
04	MULCAHY, PAUL	G	6	2-5	1-2	1-1	1	2	3	4	0	1	1	0	20	-1
42	YOUNG, JACOB	G	17	7-12	2-3	1-2	1	2	3	2	4	2	0	3	34	-2
24	HARPER JR., RON	G	13	5-15	3-8	0-3	2	4	6	2	2	1	1	2	33	2
15	JOHNSON, MYLES	С	13	6-10	0-0	1-4	5	5	10	3	1	3	1	2	29	1
10	MATHIS, MONTEZ	G	13	5-12	2-4	1-2	3	2	5	3	5	1	1	1	30	-4
00	BAKER, GEO	G	13	6-10	1-4	0-0	0	4	4	1	5	1	2	2	32	5
No.	Player	S	Pts	FG	3FG	FT	OR	DR	TR	PF	A	TO	Blk	Stl	Min	+/-

Period	FG	FG%	3FG	3FG%	FT	FT	% Loos	FG: 2nd-00:35
1st Half	14-39	36%	6-13	46%	1-3	339	6 Bigg	est Run: 7-0
2nd Half	17-32	53%	3-10	30%	3-9	339		jest lead: By 7 at 2nd-09:37
Game	31-71	43.7%	9-23	39.1%	4-12	33.39	6	inical Pobls, Notie.
Game Notes:				Score	1st	2nd	TOT	Points from

Same Notes:	Score	1st	2nd	TOT
Officials: Bo Boroski, Kelly Pfeifer, Steve McJunkins attendance: Not Counted Yet	IOW	35	42	77
illeridance. Not Counted Fet	RUT	35	40	75
start Time: 02:00 PM ET conference Game;	IOW led for 7:5 Game was tied Times tied: 17	for 10:00.		

Points from	IOW	RUT
In the Paint	28	38
Off Turns	12	13
2nd Chance	13	17
Fast Break	18	22
Bench	24	6

Game 12 - #5 Iowa 89, Maryland 67

lowa vs Maryland Game Totals -- Final Statistics January 07, 2021 at XFINITY Center - College Park



low	<i>ı</i> a 89																			
No.	Player			S	Pts	FG	3FG		FT	OF	R DF	₹ Т	R	PF	Α	TO	Blk	Stl	Min	+)
03	BOHANN	ON, JORE	DAN	G	18	6-10	6-9		0-0	0) 4		4	0	2	1	0	0	33	-
05	FREDRIC	K, CJ		G	2	1-3	0-1		0-0	0) 1		1	1	1	0	0	0	18	-5
10	WIESKAN	1P, JOE		G	6	3-6	0-2		0-1	1	3	3 .	4	0	0	0	0	0	17	-11
30	MCCAFFI	ERY, CON	INOR	G	6	2-6	2-4		0-0	0) 5	5 :	5	2	10	0	0	1	26	10
55	GARZA, L	UKA		С	24	9-14	2-4		4-4	3		1 '	7	3	4	4	0	0	34	20
01	TOUSSAI	NT, JOE		G	4	2-6	0-1		0-0	0) 2	2 :	2	- 1	1	2	0	6	15	13
02	NUNGE,	IACK		F	5	2-6	1-2		0-0	1		5	6	2	3	3	0	1	13	14
04	ULIS, AHI	RON		G	0	0-0	0-0		0-0	0) () (0	0	0	0	0	0	2	4
11	PERKINS	, TONY		G	0	0-0	0-0		0-0	0) () (0	0	0	0	0	0	1	- 2
15	MURRAY,	KEEGAN		F	12	6-9	0-1		0-1	0) 5	5 :	5	- 1	0	1	2	1	20	30
20	MURRAY,	KRIS		F	2	1-1	0-0		0-0	0) () (0	0	0	0	0	0	2	4
22	MCCAFFI	ERY, PATE	RICK	F	10	4-6	2-2		0-0	1	2	2 :	3	0	1	0	0	0	19	22
	TEAM									0) () (0	0		0				
	TOTALS				89	36-67	13-2	6	4-6	6	31	3	7	10	22	11	2	9	199	
Shoo Perio	ting By Period	FG	FG%		3FG	3F0	20/. 1	FT	FT	-ev.	Deadb				0					
	Half	18-35	51%		I-11			-4	100		Last Fi									
	Half	18-32	56%		-15			-2	00	19% Largest lead: By 26 at 2nd-06:39										
Gaı	me	36-67	53.7%	13	-26	50.0	% 4	-6	66.7	%	lechni	cal Fou	VS: 1	None.						

Ma	ryland 67															
No.	Player	S	Pts	FG	3FG	FT	OR	DR	TR	PF	Α	TO	Blk	Stl	Min	+/-
02	WIGGINS, AARON	G	17	7-14	2-8	1-2	1	4	5	0	5	2	1	0	29	-21
05	AYALA, ERIC	G	11	4-8	3-7	0-0	0	5	5	0	3	2	0	1	29	-14
13	HART, HAKIM	G	10	4-9	2-6	0-0	0	2	2	0	2	0	0	0	29	-1
24	SCOTT, DONTA	F	13	5-15	1-6	2-4	3	5	8	0	4	2	0	3	25	-12
30	SMITH, GALIN	F	0	0-2	0-0	0-0	0	2	2	1	1	1	0	0	14	4
00	DOCKERY, MARCUS	G	8	3-3	2-2	0-0	0	- 1	1	0	0	0	0	0	8	-7
01	GRAHAM III, JAMES	F	0	0-2	0-2	0-0	0	4	4	0	0	1	0	0	10	1
11	MORSELL, DARRYL	G	3	1-4	1-2	0-0	0	1	1	- 1	1	6	0	0	22	-25
12	MONA, REESE	G	0	0-0	0-0	0-0	0	0	0	- 1	0	1	0	0	3	-10
23	SMART, AQUAN	G	3	1-1	1-1	0-0	0	0	0	4	2	0	0	0	10	-4
25	HAMILTON, JAIRUS	F	2	1-2	0-1	0-0	0	0	0	2	0	0	0	0	15	-17
31	REVAZ, ARNAUD	G	0	0-0	0-0	0-0	0	0	0	0	0	1	0	0	- 1	-2
	TEAM						1	3	4	0		0				
	TOTALS		67	26-60	12-35	3-6	5	27	32	9	18	16	1	4	197	

Game	26-60	43.3%	12-35	34.3%	3-6	50.0%	recrimosi i ouis. NORs.
2nd Half	15-32	47%	8-19	42%	3-6	50%	Largest lead: By 10 at 1st-12:51 Technical Fouls: None.
1st Half	11-28	39%	4-16	25%	0-0	0%	Biggest Run: 9-0
Shooting By Period Period	FG	FG%	3FG	3FG%	FT	FT%	Deadball Rebounds: 1,0 Last FG: 2nd-01:20

Game Notes: Officials: Edwin Young, Donnie Eppley, Paul Szelc
Start Time: 07:00 PM ET Conference Game;

IWA	44	45	89
UMD	26	41	67

Points from	IWA	UMD
In the Paint	44	16
Off Turns	20	5
2nd Chance	8	5
Fast Break	12	7
Bench	33	16





2020-21 Iowa Men's Basketball Combined Team Statistics In Conference games

Page 1/1 as of Jan 08, 2021

Game Records

Record	Overall	Home	Away	Neutral
ALL GAMES	4-1	2-0	2-1	0-0
CONFERENCE	4-1	2-0	2-1	0-0
NON-CONFERENCE	0-0	0-0	0-0	0-0

Scor	e by	Per	iod

l	Team	1st	2nd	ОТ	тот
l	Iowa	194	212	12	418
۱	Opponents	162	190	19	371

Team Box Score

Na	Player				Tota	Total		nt	F-Thi	·ow		Reb	ounds	;								
NO.	Player	GP-GS	MIN	AVG	FG-FGA	FG%	3FG-FGA	3FG%	FT-FTA	FT%	OFF	DEF	TOT	AVG	PF	DQ	Α	то	BLK	STL	PTS	AVG
55	GARZA, Luka	5-5	174:12	34.8	42-80	.525	8-22	.364	29-35	.829	20	23	43	8.6	10	0	8	9	6	2	121	24.2
3	BOHANNON, Jordan	5-5	157:58	31.6	24-45	.533	19-38	.500	4-4	1.000	1	19	20	4.0	8	0	16	8	0	3	71	14.2
5	FREDRICK, CJ	5-5	149:14	29.8	19-40	.475	11-21	.524	8-15	.533	1	7	8	1.6	5	0	11	0	1	0	57	11.4
10	WIESKAMP, Joe	5-5	138:59	27.8	17-49	.347	4-19	.211	17-23	.739	9	25	34	6.8	7	0	3	6	1	8	55	11.0
15	MURRAY, Keegan	5-0	84:39	16.9	18-27	.667	3-6	.500	5-7	.714	5	18	23	4.6	7	0	1	5	5	8	44	8.8
22	MCCAFFERY, Patrick	5-0	68:15	13.7	9-19	.474	3-5	.600	3-4	.750	6	9	15	3.0	3	0	3	5	1	0	24	4.8
2	NUNGE, Jack	5-0	64:55	13.0	5-18	.278	2-9	.222	6-6	1.000	7	15	22	4.4	8	0	9	7	4	2	18	3.6
30	MCCAFFERY, Connor	5-5	108:25	21.7	4-16	.250	3-12	.250	1-2	.500	1	14	15	3.0	11	0	27	6	0	3	12	2.4
1	TOUSSAINT, Joe	5-0	55:04	11.0	3-17	.176	0-2	.000	5-8	.625	1	3	4	8.0	7	0	8	6	0	9	11	2.2
20	MURRAY, Kris	1-0	02:02	2.0	1-1	1.000	0-0	.000	0-0	.000	0	0	0	0.0	0	0	0	0	0	0	2	2.0
4	ULIS, Ahron	2-0	16:22	8.2	1-2	.500	0-0	.000	0-0	.000	1	2	3	1.5	0	0	4	0	0	0	2	1.0
11	PERKINS, Tony	3-0	06:57	2.3	0-1	.000	0-0	.000	1-2	.500	0	0	0	0.0	1	0	0	1	0	0	1	0.3
Tea	im										11	7	18									
Tot	tal	5	1027		143-315	.454	53-134	.396	79-106	.745	63	142	205	41.0	67	0	90	53	18	35	418	83.6
Op	ponents	5	1024		136-315	.432	57-151	.377	42-62	.677	49	127	176	35.2	87	2	91	60	19	29	371	74.2

Team Statistics

	IOWA	OPF
Scoring	418	371
Points per game	83.6	74.2
Scoring margin	+9.4	-
Field goals-att	143-315	136-315
Field goal pct	.454	.432
3 point fg-att	53-134	57-151
3-point FG pct	.396	.377
3-pt FG made per game	10.6	11.4
Free throws-att	79-106	42-62
Free throw pct	.745	.677
F-Throws made per game	15.8	8.4
Rebounds	205	176
Rebounds per game	41.0	35.2
Rebounding margin	+5.8	-
Assists	90	91
Assists per game	18.0	18.2
Turnovers	53	60
Turnovers per game	10.6	12.0
Turnover margin	+1.4	-
Assist/turnover ratio	1.7	1.5
Steals	35	29
Steals per game	7.0	5.8
Blocks	18	19
Blocks per game	3.6	3.8
Winning streak	3	-
Home win streak	2	-
Attendance	1000	0
Home games-Avg/Game	2-500	3-0
Neutral site-Avg/Game	-	0-0

Team Results

Date	Opponent		Score	Att.
12/22/2020	Purdue	W	70-55	536
12/25/2020	at Minnesota	Lot	95-102	0
12/29/2020	Northwestern	w	87-72	464
01/02/2021	at Rutgers	W	77-75	0
01/07/2021	at Maryland	l w	89-67	0





2020-21 Iowa Men's Basketball Combined Team Statistics All games

Page 1/1 as of Jan 08, 2021

Game Records

Record	Overall	Home	Away	Neutral
ALL GAMES	10-2	8-0	2-1	0-1
CONFERENCE	4-1	2-0	2-1	0-0
NON-CONFERENCE	6-1	6-0	0-0	0-1

1	Score by Periods											
l	Team	1st	2nd	ОТ	тот							
l	lowa	527	570	12	1109							
l	Opponents	402	460	19	881							

Team Box Score

ıca	m Box Score																					
Na	Player				Tota	I	3-Poi	nt	F-Thre	w		Rebo	unds	i								
NO.	Player	GP-GS	MIN	AVG	FG-FGA	FG%	3FG-FGA	3FG%	FT-FTA	FT%	OFF	DEF	TOT	AVG	PF	DQ	Α	то	BLK	STL	PTS	AVG
55	GARZA, Luka	12-12	359:54	30.0	120-192	.625	21-43	.488	65-87	.747	44	63	107	8.9	27	0	17	17	22	6	326	27.2
10	WIESKAMP, Joe	12-12	313:24	26.1	56-121	.463	19-51	.373	35-49	.714	21	57	78	6.5	18	0	16	17	2	14	166	13.8
5	FREDRICK, CJ	12-12	319:47	26.6	41-82	.500	23-44	.523	17-25	.680	2	11	13	1.1	12	0	30	4	1	4	122	10.2
3	BOHANNON, Jordan	12-12	329:22	27.4	40-100	.400	32-84	.381	5-6	.833	2	35	37	3.1	13	0	50	20	0	9	117	9.8
2	NUNGE, Jack	10-0	161:36	16.2	28-63	.444	5-24	.208	10-13	.769	26	30	56	5.6	20	0	15	10	10	3	71	7.1
15	MURRAY, Keegan	12-0	179:48	15.0	31-55	.564	8-19	.421	14-19	.737	12	40	52	4.3	15	0	6	7	15	16	84	7.0
22	MCCAFFERY, Patrick	12-0	183:28	15.3	25-62	.403	8-24	.333	19-28	.679	15	25	40	3.3	11	0	13	7	4	5	77	6.4
1	TOUSSAINT, Joe	12-0	162:13	13.5	20-52	.385	2-8	.250	13-20	.650	3	9	12	1.0	19	0	31	19	1	14	55	4.6
30	MCCAFFERY, Connor	12-12	264:24	22.0	12-35	.343	6-24	.250	9-14	.643	6	39	45	3.8	28	0	55	11	1	8	39	3.3
4	ULIS, Ahron	7-0	64:38	9.2	4-9	.444	0-3	.000	13-14	.929	3	3	6	0.9	1	0	11	4	0	0	21	3.0
13	ASH, Austin	4-0	12:41	3.2	4-8	.500	3-5	.600	0-0	.000	0	2	2	0.5	1	0	2	0	0	1	11	2.8
11	PERKINS, Tony	8-0	42:19	5.3	5-14	.357	0-1	.000	3-4	.750	6	4	10	1.3	6	0	4	1	0	3	13	1.6
20	MURRAY, Kris	5-0	17:26	3.5	2-7	.286	0-1	.000	0-0	.000	2	3	5	1.0	2	0	0	2	1	1	4	0.8
23	OGUNDELE, Josh	4-0	10:56	2.7	1-3	.333	0-0	.000	1-2	.500	4	1	5	1.3	2	0	0	0	0	0	3	0.8
0	BAER, Michael	3-0	03:39	1.2	0-0	.000	0-0	.000	0-0	.000	0	1	1	0.3	0	0	0	0	1	0	0	0.0
24	HOBBS, Nicolas	1-0	01:28	1.5	0-1	.000	0-1	.000	0-0	.000	0	0	0	0.0	0	0	0	0	0	1	0	0.0
Tea	am										15	16	31					2				
Tot	tal	12	2427		389-804	.484	127-332	.383	204-281	.726	161	339	500	41.7	175	0	250	121	58	85	1109	92.4
Оp	ponents	12	2424		330-791	.417	110-310	.355	111-171	.649	161	296	457	38.1	237	8	201	176	36	68	881	73.4

Team Statistics

	IOWA	OPP
Scoring	1109	881
Points per game	92.4	73.4
Scoring margin	+19.0	-
Field goals-att	389-804	330-791
Field goal pct	.484	.417
3 point fg-att	127-332	110-310
3-point FG pct	.383	.355
3-pt FG made per game	10.6	9.2
Free throws-att	204-281	111-171
Free throw pct	.726	.649
F-Throws made per game	17.0	9.3
Rebounds	500	457
Rebounds per game	41.7	38.1
Rebounding margin	+3.6	-
Assists	250	201
Assists per game	20.8	16.8
Turnovers	121	176
Turnovers per game	10.1	14.7
Turnover margin	+4.6	-
Assist/turnover ratio	2.1	1.1
Steals	85	68
Steals per game	7.1	5.7
Blocks	58	36
Blocks per game	4.8	3.0
Winning streak	3	-
Home win streak	8	-
Attendance	4302	0
Home games-Avg/Game	8-538	3-0
Neutral site-Avg/Game	-	1-243

Team Results

realli nesults				
Date	Opponent		Score	Att.
11/25/2020	N.C. Central	W	97-67	535
11/27/2020	Southern U.	W	103-76	535
12/03/2020	Western III.	W	99-58	543
12/08/2020	North Carolina	W	93-80	583
12/11/2020	Iowa St.	W	105-77	560
12/13/2020	Northern III.	W	106-53	546
12/19/2020	vs Gonzaga	L	88-99	243
12/22/2020	Purdue	W	70-55	536
12/25/2020	at Minnesota	Lot	95-102	0
12/29/2020	Northwestern	W	87-72	464
01/02/2021	at Rutgers	W	77-75	0
01/07/2021	at Maryland	w	89-67	0

