

12-3 Overall, 6-2 Big Ten

3 FINAL FOURS | 8 BIG TEN CHAMPIONSHIPS | 2 BIG TEN TOURNAMENT TITLES | 26 NCAA TOURNAMENTS

#7 IOWA (12-3, 6-2) at #19 ILLINOIS (10-5, 6-3)

Jan. 29, 2021 // Champaign, Illinois // State Farm Arena // 8 p.m. CT

ΙΟWΔ Ι	HAWKEYES	(Previous Gai	me Starters)

Pos.	No.	Name	Ht.	Wt.	Yr.	Hometown	Statistical Summary		
G	3	Jordan Bohannon	6-1	175	RS-Sr.	Marion, Iowa	9.8 ppg, 3.5 rpg, 4.7 apg		
G	5	CJ Fredrick	6-3	195	RS-So.	Cincinnati, Ohio	9.1 ppg, 1.1 rpg, 2.4 apg		
F	10	Joe Wieskamp	6-6	212	Jr.	Muscatine, Iowa	14.5 ppg, 6.7 rpg, 1.5 apg		
F	30	Connor McCaffery	6-5	205	RS-Jr.	Iowa City, Iowa	3.3 ppg, 3.5 rpg, 4.3 apg		
С	55	Luka Garza	6-11	265	Sr.	Washington, D.C.	26.9 ppg, 8.9 rpg, 1.8 bpg		
Head Coach: Fran McCaffery (Penn, 1979); 11th Season at Iowa (206-146); 23rd Season Overall (457-323)									

GAME #16 STORYLINES

- Iowa has avoided consecutive losses this season; the Hawkeyes' three defeats came on Dec. 19 (No. 1 Gonzaga), Dec. 25 (Minnesota), and Jan. 21 (Indiana).
- lowa is 2-0 in conference one-plays this season. The Hawkeyes beat Purdue (home) and Maryland (away), both by double-digit margins. The Hawkeyes' other one-plays include Nebraska and Penn State at home, and Michigan and Illinois on the road.
- Ten of Iowa's 12 victories this season have come by 15 points or more.
- Friday's game features the Big Ten's top two scoring threats: Iowa senior Luka Garza (26.9 ppg) and Illinois junior Ayo Dosunmu (21.7 ppg).
- Iowa has been ranked in the AP Top 10 the first ten weeks. The last time the Hawkeyes have been ranked in the top 10 ten consecutive weeks was the 1988-89 season.
- Luka Garza became Iowa's all-time scoring leader in Big Ten games after his 33-point effort versus Minnesota (Jan. 10). Garza now has 1,161 points in regular season Big Ten games, surpassing Roy Marble (1,113). Garza has tallied 199 points in eight Big Ten games this season; 496 in 20 games in 2019-20; 243 in 19 contests in 2018-19; and 223 in 18 games in 2017-18.
- Jordan Bohannon (574) is two assists from surpassing Andre Woolridge for second on Iowa's career assists chart. He is 39 assists from Iowa's all-time assists leader (Jeff Horner, 612).
- Freshman forward Keegan Murray is one of 26 players nationally to record at least 100 points, 65 rebounds, 15 blocks, and 15 steals this season. Murray was a staggering +30 in Iowa's win at Maryland on Jan. 7.
- Joe Wieskamp scored 20 points versus No. 16 Minnesota on Jan. 10. His totals against the Gophers helped the junior become the 50th Hawkeye to reach 1,000 career points.
- Iowa is 9-0 this season when Jordan Bohannon makes multiple 3-pointers. Bohannon has made three or more triples in six of Iowa's last eight outings.
- Luka Garza ranks first in the country in points per game (26.9 ppg) and eighth in doubledoubles (7). He has scored 444 points against AP Top 25 teams, the most of any player since the start of the 2019-20 season.
- The Hawkeyes have posted 19 runs of 10-0 or better this season, which includes a 20-0 run in Iowa's at Maryland on Jan. 7 (via @Hlas).
- Luka Garza surpassed Aaron White for second place on Iowa's all-time scoring chart at Rutgers on Jan. 2. Garza is 37 points from point No. 2,000 and 154 points from surpassing Roy Marble to become Iowa's all-time leading scorer.
- Jordan Bohannon has posted a program-best seven double-doubles in points and assists.
- lowa has made more free throws (255) than its opponents have attempted (236).
- Iowa, who has led the Big Ten in scoring each of the last two seasons, ranks second in the country, averaging 90.7 points per game.

2020-21 SCHEDULE/RESULTS

Date	Opponent (TV)	<u>lime</u>
Nov. 25	N.C. Central	W, 97-67
Nov. 27	Southern University	W, 103-76
Dec. 3	Western Illinois	W, 99-58
Dec. 8	#16 North Carolina %	W, 93-80
Dec. 11	Iowa State +	W, 105-77
Dec. 13	Northern Illinois	W, 106-53
Dec. 19	vs. #1 Gonzaga ^	L, 88-99
Dec. 22	Purdue	W, 70-55
Dec. 25	at Minnesota	L, 95-102 (OT)
Dec. 29	#19 Northwestern	W, 87-72
Jan. 2	at #14 Rutgers	W, 77-75
Jan. 7	at Maryland	W, 89-67
Jan. 10	#16 Minnesota	W, 86-71
Jan. 14	Michigan State	postponed
Jan. 17	at Northwestern	W, 96-73
Jan. 21	Indiana	L, 69-81
Jan. 24	Nebraska (BTN)	postponed
Jan. 29	at Illinois (FS1)	8 p.m.
Feb. 4	Ohio State (ESPN)	6 p.m.
Feb. 7	at Indiana (FS1)	11 a.m.
Feb. 10	Rutgers (BTN)	TBD
Feb. 13	at Michigan State (FOX)	TBD
Feb. 18	at Wisconsin (ESPN/2)	TBD
Feb. 21	Penn State (FS1)	TBD
Feb. 28	at Ohio State (CBS)	TBD
March 4	at Michigan (ESPN/2)	TBD
March 7	Wisconsin (FOX)	TBD
March 10-14	at Big Ten Tournament*	

all times listed are central

^ -- played at Sioux Falls, South Dakota

% -- ACC/Big Ten Challenge

+ -- Presented by Iowa Corn

* -- Big Ten Tournament - Chicago

PRONUNCIATION GUIDE

Michael Baer	BEAR
Luka Garza	LOU-kuh
Jack Nunge NONE	-jee (rhymes with bungee)
Josh Ogundele	Oh-GOON-duh-lay
Joe Toussaint	two-SAHNT
Ahron Ulis	YOU-liss
Joe Wieskamp	WEEZ-camp

MULTIMEDIA GAME INFORMATION

TELEVISION

• FS1

MOBILE APPS/ONLINE

FOX SPORTS APP

Kevin Kugler (PxP) Stephen Bardo (analyst)

RADIO


- Hawkeye Radio Network
- XM 83 / Sirius 83

Gary Dolphin (PxP) Bob Hansen (analyst)

LIVE STATISTICS

Sidearm Stats

hawkeyesports.com











INSIDE THE NUMBERS						
	IOWA	ILL				
Scoring Average	90.7	82.9				
Scoring Defense	73.7	68.9				
Scoring Margin	+16.9	+14.0				
FG%	.487	.509				
FG% Defense	.416	.407				
FT%	.731	.690				
3-PT FG%	.384	.397				
3-PT FG% Defense	.348	.336				
Rebound Margin	+5.0	+10.8				
Assists Per Game	20.9	17.3				
Turnovers Per Game	10.1	13.4				
Steals Per Game	6.3	5.3				
Blocks Per Game	4.6	3.1				

MISCELLANEOUS STATS

N I	l - F:	C:	C
วดเมต	le-Figure	Scoring	Games

Player	16-17	17-18	18-19	19-20	20-21	Career
Luka Garza		20	20	30	15	85
Jordan Bohannon	17	22	20	4	6	69
Joe Wieskamp			21	24	12	57
CJ Fredrick				13	5	18
Jack Nunge		7		2	4	13
Connor McCaffery	y		3	6		9
Joe Toussaint				8	1	9
Patrick McCaffery	,				4	4
Keegan Murray					4	4

20-Point Scoring Games...

Player	16-17	17-18	18-19	19-20	20-21	Career
Luka Garza		4	8	25	12	49
Jordan Bohannon	5	8	3	1	2	19
Joe Wieskamp			4	5	3	12
CJ Fredrick				3	2	5

Double-Figure Rebounding Games...

Player	17-18	18-19	19-20	20-21	Career
Luka Garza	5	1	15	7	28
Joe Wieskamp		1	3	1	5
Jack Nunge			1	1	2
Connor McCaffery			1		1

Double-Doubles..

Player	16-17	17-18	18-19	19-20	20-21	Career
Luka Garza		4	1	15	7	27
Jordan Bohannon	3	3			1	7
Joe Wieskamp			1	3	1	5
Jack Nunge				1	1	2

4+ Three-Pointer Games...

10-11	11-19	19-13	19-20	20-21	Career
8	14	7	2	4	35
		6	3	2	11
			1	2	3
			1	2	3
			8 14 7	8 14 7 2	

5+ Assists Games..

Player	16-17	17-18	18-19	19-20	20-21	Career
Jordan Bohannon	20	22	11	1	7	61
Connor McCaffery	y		9	8	7	24
CJ Fredrick				7	2	9
Joe Toussaint				4	1	5
Joe Wieskamp			1	2	1	4

3+ Steals Games...

ı	Player	16-17	17-18	18-19	19-20	20-21	Caree
	Connor McCaffer	У		1	5		6
	Joe Wieskamp				4	2	6
	Jordan Bohannon	ı	3	1			4
	Joe Toussaint				1	2	3
	Jack Nunge		2				2
	Luka Garza		1		1		2
	Keegan Murray					2	2

3+ Blocks Games

Player	17-18	18-19	19-20	20-21	Career
Luka Garza	4	1	8	4	17
Jack Nunge	2			1	3
Keegan Murray				3	3

MARGIN OF VICTORY/DEFEAT												
Points	1	2	3	4	5	6	7	8	9	10+	15+	20+
Wins	0	1	0	0	0	0	0	0	0	1	3	7
Losses	0	0	0	0	0	0	1	0	0	2	0	0

THE SETTING

No. 7 Iowa (12-3, 6-2) will face No. 19 Illinois (10-5, 6-3) on Friday in the only regular season game between the two teams. Tipoff is set for 8 p.m. (CT) at the State Farm Center in Champaign, Illinois.

Both teams have been idle for more than a week due to game postponements due to COVID-19 safety protocols. Illinois last played on Jan. 19 (Penn State), while Iowa last played on Jan. 21 (Indiana).

ON THE AIR

Radio: lowa games are broadcast on the Hawkeye Radio Network. Gary Dolphin handles the play-by-play, along with color commentator Bob Hansen. The network includes more than 40 stations that blanket the state of lowa and include portions of Illinois, Nebraska, Minnesota, Missouri and Wisconsin. The Hawkeye Radio Network coverage includes a 60-minute pregame show.

TV: Friday's game will be televised nationally on FS1. Kevin Kugler and Stephen Bardo will call the action.

SECOND HALF RALLY PROPELS INDIANA OVER HAWKEYES

Indiana rallied from a nine-point second-half deficit to snap Iowa's five-game win streak, 81-69, last Thursday at Carver-Hawkeye Arena in Iowa City.

- The Hoosiers posted a 23-3 scoring run, spanning nearly ten minutes (12:00-2:06), in the second half to comeback and hand lowa its first home setback of the season.
- lowa had two players post double-doubles: Luka Garza (28 points, 12 rebounds) and Joe Wieskamp (16 points, 12 rebounds). Garza registered his team-leading seventh double-double of the season and 27th of his career. Wieskamp recorded his first double-double of the season and fifth of his career.
- lowa shot 51.7 percent from the field in the first half but made just 26.5 percent of its field goal attempts in the second stanza. The Hawkeyes made four 3-pointers in the first half but misfired on its first 10 attempts before making their final attempt from long distance over the final 20 minutes.
- While Iowa struggled shooting the basketball in the second half, the Hoosiers were the opposite, making 60 percent of its attempts, including 66.7 percent from 3-point range.
- Starter CJ Fredrick played only 13 minutes before exiting in the first half and did not return due to a lower leg injury. It marked the second straight game against Indiana that Fredrick sustained a lower leg injury and missed the second half (Feb. 13, 2020).
- The Hawkeyes outrebounded the Hoosiers by 14 (46-32).
- Four Hoosier starters scored in double figures: Tracy Jackson-Davis (23), Rob Phinisee (18), Aljami Durham (14), and Armaan Franklin (11).
- The Hoosiers attempted 35 free throws, an Iowa opponent best this season. Durham made nine of his 10 attempts (.900) from the charity stripe.

2020-21 IOWA HAWKEYES ROSTER

No.	Name	Pos.	Ht.	Wt.	Yr.	Hometown (Last School)
0	Michael Baer	F	6-7	215	Jr.^	Bettendorf, Iowa (Bettendorf)
1	Joe Toussaint	G	6-0	190	So.	Bronx, N.Y. (Cardinal Hayes)
2	Jack Nunge	F	6-11	245	So.^	Newburgh, Ind. (Castle)
3	Jordan Bohannon	G	6-1	175	Sr.^	Marion, Iowa (Linn-Mar)
4	Ahron Ulis	G	6-3	190	Fr.	Chicago, III. (Marion Catholic)
5	CJ Fredrick	G	6-3	195	So.^	Cincinnati, Ohio (Covington Cathlic)
10	Joe Wieskamp	G/F	6-6	212	Jr.	Muscatine, Iowa (Muscatine)
11	Tony Perkins	G	6-4	210	Fr.	Indianapolis, Ind. (Lawrence North)
13	Austin Ash	G	6-3	179	Jr.^	Cedar Rapids, Iowa (Mount Vernon)
15	Keegan Murray	F	6-8	215	Fr.	Cedar Rapids, Iowa (Prairie/DME Academy, FL)
20	Kris Murray	F	6-8	215	Fr.	Cedar Rapids, Iowa (Prairie/DME Academy, FL)
22	Patrick McCaffery	F	6-9	200	Fr.^	Iowa City, Iowa (West)
23	Josh Ogundele	C	6-10	285	Fr.	London, England (Worcester Academy)
24	Nicolas Hobbs	G	6-2	200	Jr.^	Chicago, III. (Fenwick)
30	Connor McCaffery	G/F	6-5	205	Jr.^	Iowa City, Iowa (West)
55	Luka Garza	С	6-11	265	Sr.	Washington, D.C. (Maret)

Head Coach: Fran McCaffery

Assistant Coaches: Kirk Speraw, Sherman Dillard, Billy Taylor



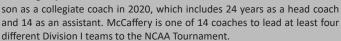


HEAD COACH FRAN McCAFFERY

Fran McCaffery, who is signed through the 2024 season, is in his 1th season as the head basketball coach at the University of Iowa and his 25th year overall as a college head coach. McCaffery has reached the 20-win plateau nine of the last 13 seasons, including four of the last six years.

McCaffery spent five seasons (2005-10) as the head coach at Siena, six years at UNC-Greensboro (1999-2005) and three seasons at Lehigh (1985-88) before joining the Hawkeyes.

McCaffery has over three decades of Division I coaching experience. He concluded his 38th sea-



McCaffery, 61, holds a career mark of 457-323 (.586) and guided his teams to 12 postseason appearances (nine NCAA & four NIT). Iowa likely would have competed in another NCAA Tournament in 2020, if not for the NCAA canceling the postseason due to COVID-19. He is 206-146 (.585) at lowa; the second winningest coach in program history. McCaffery led Iowa to wins in three of the last five NCAA Tournaments (2015, 2016, and 2019).

Since taking over the Iowa program in 2010, Iowa has earned seven postseason tournament berths (4 NCAA, 3 NIT). McCaffery coached Iowa to 25 victories in 2013, equaling the second-most win total in program history. Mc-Caffery has guided five different first team honorees over the last seven years, including the 2020 National and Big Ten Player of the Year, Luka Garza.

McCaffery has posted upper division finishes in seven of the last eight seasons at Iowa and 19 of 24 seasons as a head coach. He has posted 20 wins or more 10 of the last 14 seasons, including six of the last eight years at lowa (2013, 2014, 2015, 2016, 2019, and 2020). Iowa's 163 victories between 2013-19 are the most over an eight-year span at Iowa since 1987-94.

McCaffery and the Hawkeyes boast a 110-29 (.791) home record the last eight seasons, which includes a school-record 18 wins in 2014 and 13 consecutive victories in 2019-20.

McCaffery's five years at Siena were the best in its 70-year history. He led the Saints on an incredible run that ended with three straight Metro Atlantic Athletic Conference championships and NCAA Tournament appearances.

McCaffery's Saints owned a 112-51 (.687) record in his five years with the program. He guided the Saints to four consecutive 20-win seasons. McCaffery's achievements earned the head coach Siena Hall of Fame recognition in 2017.

The 2009 MAAC Coach of the Year and 2010 District I Coach of the Year is the third winningest coach, by percentage, in league history (68-22, .756). He is the only coach to guide a MAAC program to two NCAA Tournament wins. McCaffery led his 2008 and 2009 teams to first round NCAA Tournament victories over Vanderbilt and Ohio State, respectively.

In his final two seasons at Siena, he coached the Saints to back-to-back 27win campaigns and boasted a combined 39-3 (.929) record against MAAC opponents, which included MAAC Tournament contests.

McCaffery began his coaching career as an assistant at Penn (1982-83) and Lehigh (1983-85). After three seasons as head coach at Lehigh, he spent 11 seasons as an assistant at Notre Dame (1988-99).

McCaffery played basketball at Wake Forest his freshman year (1977-78) and then concluded his collegiate playing career at Penn his final three seasons (1979-82).

He earned his B.S. degree in Economics from The Wharton School (Penn) in 1982. McCaffery also earned a Master of Education from Lehigh in 1985.

COACHING HONORS

NABC District I Coach of the Year, 2009-10 MAAC Coach of the Year, 2008-09

HEAD COACHING EXPERIENCE

Lehigh (1985-88):	.49-39 (.557); 8-6 (.571) League
UNC-Greensboro (1999-05)	.90-87 (.508); 49-47 (.510) League
Siena (2005-10)	.112-51 (.687); 68-22 (.756) League
Iowa (2010-present):	.206-146 (.585); 94-97 (.492) League

THE McCAFFERY FILE

Born: May 23, 1959

Hometown: Philadelphia, Pennsylvania

LaSalle, 1977 **High School:**

College: B.S. in Economics, The Wharton School (Penn), 1982

Master of Education, Lehigh, 1985

Family: Wife, Margaret

Sons, Connor, Patrick and Jonathan Francis

Daughter, Marit Katherine

Brother, Jack (sportswriter in Philadelphia area)

Coaching Honors

MAAC Coach of the Year, 2009

NABC District I Coach of the Year, 2009-10

Coaching History (38 years)

1982-83	Assistant Coach, Penn
1983-85	Assistant Coach, Lehigh
1985-88	Head Coach, Lehigh

1988-99 Assistant Coach, Notre Dame 1999-05 Head Coach, UNC-Greensboro

2005-10 Head Coach, Siena

2010-present Head Coach, University of Iowa

Coaching Chart

Overall (25 seasons): 457-323 (.586) At Iowa (11 seasons): 206-146 (.585) At Siena (five seasons): 112-51 (.688) At UNCG (six seasons): 90-87 (.508) At Lehigh (three seasons): 49-40 (.551) NCAA Tournament (nine appearances*): 5-8

NIT (four appearances): 6-4

*McCaffery is the first coach to bring three different programs from one-bid leagues to the NCAA Tournament (conferences that sent just one team the year his program advanced).

McCaffery in Postseason Play

1988	NCAA Tournament Lehigh
1989	NCAA Tournament Notre Dame
1990	NCAA Tournament Notre Dame

1992 NIT - - Notre Dame 1997 NIT - - Notre Dame

2001 NCAA Tournament -- UNC-Greensboro

2002 NIT - - UNC-Greensboro 2008 NCAA Tournament -- Siena 2009 NCAA Tournament -- Siena 2010 NCAA Tournament -- Siena

NIT -- Iowa 2012 2013 NIT -- Iowa

2014 NCAA Tournament -- Iowa 2015 NCAA Tournament -- Iowa 2016 NCAA Tournament -- Iowa

NIT -- Iowa 2017

2019 NCAA Tournament -- Iowa

2020 NCAA Tournament postponed (COVID-19)

Playing Experience

Wake Forest, 1977-78 Penn, 1979-82









Big Ten Standings/Schedule

Team	Big Ten	Pct.	Overall	Pct.
Michigan	8-1	.889	13-1	.929
IOWA	6-2	.750	12-3	.800
Wisconsin	6-3	.667	12-4	.750
Illinois	6-3	.667	10-5	.667
Ohio State	6-4	.600	12-4	.750
Purdue	6-4	.600	11-6	.647
Minnesota	4-5	.444	11-5	.688
Indiana	4-5	.444	9-7	.563
Rutgers	4-6	.400	8-6	.571
Maryland	3-6	.333	9-7	.563
Michigan State	e 2-4	.333	8-4	.667
Northwestern	3-7	.300	6-8	.429
Penn State	2-5	.286	5-6	.455
Nebraska	0-5	.000	4-8	.333

Wednesday, Jan. 27

Ohio State at Penn State, 6 p.m. Wisconsin at Maryland, 8 p.m.

Thursday, Jan. 28

Michigan State at Rutgers, 6 p.m.

Friday, Jan. 29 IOWA at Illinois, 8 p.m.

Saturday, Jan. 30

Indiana at Michigan, postponed Wisconsin at Penn State, 2 p.m. Minnesota at Purdue, 6:30 p.m.

Sunday, Jan. 31

Michigan State at Ohio State, Noon Rutgers at Northwestern, 6:30 p.m.

All times are central

	National !	Ran	kings
AP	Poll	US	A Today Poll
Jan.	. 25	Jar	n. 25
1.	Gonzaga	1.	Gonzaga
2.	Baylor	2.	Baylor
3.	Villanova	3.	Villanova
	Michigan	4.	Michigan
5.	Texas	5.	Texas
6.	Houston	6.	Houston
7.	IOWA	7.	IOWA
8.	Virginia	8.	Virginia
9.	Alabama	9.	Alabama
10.	Texas Tech	10	. Texas Tech
11.	West Virginia	11.	. West Virginia
12.	Missouri	12	. Missouri
13.	Ohio State	13	. Wisconsin
14.	Wisconsin	14	. Creighton
15.	Kansas	15	. Ohio State
16.	Florida State	16	. Florida State
17.	Creighton	17.	. Tennessee
18.	Tennessee	18	. Kansas
19.	Illinois	19	. Virginia Tech
20.	Virginia Tech	20	. Minnesota
21.	Minnesota	21	. UCLA
22.	Saint Louis	22	. Illinois
23.	UCLA	23	. Louisville
24.	Oklahoma	24	. Saint Louis
25.	Louisville	25	. Oregon

2020-21 IOWA CAPTAINS

Iowa captains are Jordan Bohannon, Luka Garza, Connor McCaffery, and Joe Wieskamp.

LUKA GARZA CONTINUES WHERE HE LEFT OFF

- Became Iowa's all-time scoring leader in Big Ten games after his 33-point effort versus Minnesota (Jan. 10). Garza now has 1,161 points in regular season Big Ten games, surpassing Roy Marble (1,113). Garza has tallied 199 points in seven Big Ten games this season; 496 in 20 games in 2019-20; 243 in 19 contests in 2018-19; and 223 in 18 games in 2017-18.
- After passing 10 former players on Iowa's all-time scoring chart this season. Garza needs 154 points to surpass Roy Marble to become lowa's scoring leader.
- Luka Garza is one of just five players from major conferences, since 1992, to average 25+ points and 8+ rebounds (KSU's Michael Beasley, 2008; Texas' Kevin Durant, 2007; UConn's Donyell Marshall, 1994; Purdue's Glenn Robinson, 1994).
- One of only two players in the country (Notre Dame's Nate Laszewski) to shoot at least 60 percent on FGAs and 46 percent on 3FGAs, with at least 20 made 3-pointers; Garza has more than double the field goals made and attempted as Laszewski.
- Luka Garza tallied 18 points against Northwestern (Dec. 29), halting his streak of scoring 20+ points at 18 straight Big Ten games, dating back to last season. His 18-game streak is the longest by any player against a Big Ten team in over three decades.
- Reached the 30-point plateau six times this season. No other player in Division I has more than four such games this season. Garza has topped 30 points 11 career times, second most in program history trailing only John Johnson (13). Garza has topped 20 points 11 times this season and 48 times in his career.
- Shot 70 percent or better from the field in six games in 2020-21, including 80 percent or better in four games (93% vs. Southern; 93% vs. Iowa State; 80% vs. Northern Illinois; 80% at Rutgers).
- Twice has been named Big Ten Player of the Week this season (Nov. 30 and Dec. 14). Garza was named Co-Big Ten Player of the Week after averaging 24.3 points, 8.3 rebounds, and 1.7 blocks in wins over No. 16 North Carolina, Iowa State, and Northern Illinois. Garza was named Big Ten Player of the Week after averaging 33.5 points, 9.5 rebounds, and 3.0 blocks in victories over N.C. Central and Southern.
- Garza scored 44 points at Michigan (Dec. 7, 2019) and 41 points versus Southern University (Nov. 27, 2020). He is one of two players in program history to score 40 points or more in two games in a career (John Johnson, 49 and 46).
- Tallied 102 points in three games; that is the most points by any Division I player over his first three games of a season since Davidson's Stephen Curry had 106 in 2008-09.
- Garza is the only Division I player in the last 25 years to score 100+ points on 75.0 percent shooting over any 3-game span. The last NBA player to accomplish that over a 3-game span was Shaquille O'Neal in January, 1996.
- Torched Southern University for 41 points, nine rebounds, and three blocks. Garza netted 36 first-half points, which is believed to be the most points scored by a Hawkeye in a half in program history. In the first half, Garza made all 12 field-goal attempts and was 10-of-12 from the free throw line.
- His 41 points are the most points scored by a Hawkeye in a single-game in Carver-Hawkeye Arena history (1983), besting 36 scored by Adam Haluska (2006) and Rob Griffin (2000). The arena record is 45 points by Brian Quinnett of Washington State in a neutral site contest contested against Loyola Marymount (1986).
- Finished the Southern University contest with a .933 field goal percentage (14-of-15), including a perfect 1.000 (3-of-3) from 3-point range, which is the best single-game mark by a Big Ten player since 1984 (Minnesota's Tommy Davis, 15-of-16, at Indiana).
- Scored a game-high 32 points and snagged a season-best 17 rebounds at Minnesota.
- Posted a double-double (16 points and 14 rebounds) to go along with a season-high four blocks against No. 16 North Carolina.

ALL-TIME SERIES RECORDS

Illinois holds an 86-76 advantage in the series. The Hawkeyes have won five of the last six over the Illini.

The two teams split last year's two meetings, with each team winning on its home court. The Hawkeyes won in Iowa City (72-65) on Feb. 2, while the Fighting Illini held on in Champaign (78-76) on March 8, 2020. Illinois' victory over Iowa in last season's regular season finale snapped Iowa's five-game win streak over the Illini.

Illinois holds a 63-17 advantage in games played in Champaign. Iowa has won three of the last five meetings at the State Farm Center.





SCOUTING ILLINOIS

- Illinois (7 NET Ranking) enters Friday's contest having won five of its last seven contests. After dropping back-to-back home games to Maryland and Ohio State, the Fighting Illini rebounded with a 79-65 triumph over Penn State.
- Friday will be the sixth time in seven games that Illinois will play a home game, including four straight. The Fighting Illini's last two road games were postponed due to COVID-19 safety protocols (Nebraska, Jan. 13; Michigan State, Jan. 23). Illinois is 7-2 at the State Farm Center this season, winning its first seven, before dropping consecutive contests to Maryland and Ohio State.
- Three starters scored in double figures in its 14-point victory over the Nittany Lions on Jan. 19: Kofi Cockburn (21), Trent Frazier (13), and Ayo Dosunmu (13). The Illini held Penn State to just 1-of-7 (.143) shooting from 3-point range in the second half.
- Illinois is 1-3 in games decided by three points or less this season. The Fighting Illini beat Ohio by two points, and lost by three points to Missouri, Rutgers and Maryland.
- Two Illini average double figures in scoring: Ayo Dosunmu (21.7) and Kofi Cockburn (17.4). Cockburn leads the country in doubledoubles (11), and is first in the Big Ten in rebounding (10.3) and field goal percentage (.701), and is sixth in blocked shots (1.5). Dosunmu's scoring average of 21.7 points per game is second best in the league, while he is fourth in the conference in assists per game (4.9).
- Illinois ranks sixth in the country in rebounding margin (+10.8); 11th in field goal percentage (.509); 14th in 3-point field goal percentage (.397); 19th in scoring offense (82.9); and 23rd in assists per game (17.3);
- Brad Underwood is in his fourth season as head coach at Illinois (57-54, .514). Underwood arrived at Illinois from Oklahoma State, where he led OSU to the 2017 NCAA Tournament. Prior to his one-year at Oklahoma State, he led Stephen F. Austin to the Southland Conference regular season and tournament titles in each of his three seasons.
- Like Iowa where Connor and Patrick McCaffery play for their father (Fran), Illinois senior Tyler Underwood is playing for his father (Brad).

LAST MEETING VERSUS ILLINOIS

Illinois held on for a 78-76 victory over on March 8, in a battle between border rivals at the State Farm Center in Champaign, Illinois.

- Luka Garza poured in a game-best 28 points to lead the Hawkeyes. Garza's game-tying field goal attempt was blocked by Kofi Cockbrun in the final seconds to preseve the win for Illinois.
- Connor McCaffery tied a then-career high with eight assists to go along with 10 points. Freshman Joe Toussaint contributed 14 points.
- lowa was a perfect 15-of-15 (1.000) from the free throw line. The last time the Hawkeyes went a perfect 15-of-15 from the charity stripe was March 27, 2013 at Virginia in the NIT Quarterfinals.
- Connor McCaffery tied a then-career high with eight assists to go along with 10 points.
- Four Illinois starters scored in double figures: Ayo Dosunmu (17), Andres Feliz (14), Kofi Cockburn (12), and Kipper Nichols (10).

VALUING THE BASKETBALL

lowa ranks first in the nation in assist-to-turnover ratio (2.1). The Hawkeyes have two players ranked high nationally in assist-toturnover ratio. CJ Fredrick has a blistering 9.0 ratio (36 assists; 4 turnovers), but does not meet the minimum assists per game requirements to be ranked. Connor McCaffery is third with a 5.9 ratio (65 assists; 11 turnovers), while Jordan Bohannon is 17th with a 3.3 ratio (70 assists; 21 turnovers).

Iowa has teammates who recorded 10-assist/0-turover games in consecutive games. Connor McCaffery and Jordan Bohannon are the first Division I duo from the same team to accomplish the feat in the last 10 years. McCaffery had 10 assists and zero turnovers at Maryland (Jan. 7), while Jordan Bohannon was credited with 14 assists and zero turnovers versus Minnesota (Jan. 10).

FAMILY AFFAIR

Redshirt junior Connor McCaffery and redshirt freshman Patrick McCaffery are one of 16 father/coach and son/player duos in Division I in 2020-21 (Boise State, Connecticut, Detroit Mercy, Illinois, Liberty, Memphis, Michigan State, USC Upstate, Southern, Syracuse, Texas Southern, Utah, Western Illinois, Western Kentucky, and Wright State). Of the 16 schools, the McCaffery's are the only program with a father/coach and two sons on the roster.

	LAST FIVE GAMES STATISTICS																					
No	Player				Tota	I	3-Poi	nt	F-Th	row		Rebo	ounds	5								
IVO.	riayei	GP-GS	MIN	AVG	FG-FGA	FG%	3FG-FGA	3FG%	FT-FTA	FT%	OFF	DEF	TOT	AVG	PF	DQ	Α	то	BLK	STL	PTS	AVG
55	GARZA, Luka	5-5	157:36	31.5	48-79	.608	6-15	.400	25-30	.833	11	27	38	7.6	9	0	13	14	7	1	127	25.4
10	WIESKAMP, Joe	5-5	138:01	27.6	24-44	.545	8-17	.471	10-19	.526	5	28	33	6.6	8	0	7	8	0	3	66	13.2
3	BOHANNON, Jordan	5-5	160:03	32.0	20-41	.488	16-34	.471	5-6	.833	0	24	24	4.8	4	0	26	6	0	2	61	12.2
15	MURRAY, Keegan	5-0	83:54	16.8	16-26	.615	1-5	.200	9-10	.900	10	20	30	6.0	11	0	3	8	8	5	42	8.4
2	NUNGE, Jack	5-0	84:40	16.9	9-22	.409	3-7	.429	9-11	.818	6	23	29	5.8	9	0	7	10	4	2	30	6.0
5	FREDRICK, CJ	5-5	105:05	21.0	9-25	.360	4-12	.333	2-2	1.000	1	4	5	1.0	5	0	9	0	1	1	24	4.8
22	MCCAFFERY, Patrick	5-0	68:44	13.7	8-21	.381	2-3	.667	3-4	.750	3	10	13	2.6	3	0	2	0	2	0	21	4.2
1	TOUSSAINT, Joe	5-0	49:21	9.9	6-16	.375	0-1	.000	6-8	.750	1	6	7	1.4	10	0	7	7	0	9	18	3.6
30	MCCAFFERY, Connor	5-5	101:44	20.3	6-15	.400	4-8	.500	1-3	.333	3	9	12	2.4	14	1	20	1	0	4	17	3.4
11	PERKINS, Tony	4-0	19:05	4.8	2-4	.500	0-0	.000	1-2	.500	0	1	1	0.3	1	0	0	1	0	0	5	1.3
4	ULIS, Ahron	4-0	20:42	5.2	1-2	.500	0-0	.000	2-2	1.000	1	2	3	0.8	2	0	4	0	0	0	4	1.0
20	MURRAY, Kris	4-0	06:34	1.6	1-2	.500	0-1	.000	0-0	.000	0	0	0	0.0	0	0	0	0	0	0	2	0.5
13	ASH, Austin	1-0	02:16	2.3	0-2	.000	0-2	.000	0-0	.000	0	0	0	0.0	0	0	0	0	0	0	0	0.0
0	BAER, Michael	1-0	02:16	2.3	0-0	.000	0-0	.000	0-0	.000	0	0	0	0.0	1	0	0	0	0	0	0	0.0
Tea	am										5	4	9					2				
Tot	al	5	1000		150-299	.502	44-105	.419	73-97	.753	46	158	204	40.8	77	1	98	57	22	27	417	83.4

.338 49-83

1000



135-320 .422

48-142

Opponents

.590 48 118 166 33.2 90

UI ATHLETIC COMMUNICATIONS

S300 Carver-Hawkeye Arena, Iowa City, IA 52242 <u>hawkeyesports.com</u> • <u>hawkeyebasketball.com</u>

MBB CONTACT: MATTHEW WEITZEL

office: 319-335-6590 • cell: 319-430-8176 email: matthew-weitzel@hawkeyesports.com

UI IN THE RANKINGS

NCAA NET5	
KenPom4	
Sagarin3	
BPI	

UI CAREER SCORING

1.	2,116	Roy Marble	1986-89
2.	1,963	Luka Garza	2018-
3.	1,859	Aaron White	2012-15
4.	1,779	Acie Earl	1990-93
5.	1,768	Greg Stokes	1982-85
6.	1,705	B.J. Armstrong	1986-89
7.	1,694	Roy Devyn Marble	2011-14
8.	1,675	Ronnie Lester	1977-80
9.	1,635	Matt Gatens	2009-12
10.	1,611	Jess Settles	1994-97, 99
11.	1,578	Adam Haluska	2005-07
12.	1,561	Dean Oliver	1998-01
13.	1,525	Andre Woolridge	1995-97
14.	1,522	Don Nelson	1960-62
15.	1,516	Greg Brunner	2003-06
16.	1,508	Peter Jok	2014-17
17.	1,502	Jeff Horner	2003-06
18.	1,457	Jordan Bohannon	2016-

BIG TEN CAREER 3-POINT FGM

1.	374	Jon Diebler (OSU)	2008-11
2.	336	Shep Garner (PSU)	2015-18
3.	332	Pete Lisicky (PSU)	1995-98
4.	331	Shawn Respert (MSU)	1992-95
5.	327	Cory Bradford (ILL)	1998-02
6.	323	Jordan Bohannon	2016-

UI CAREER 3-POINT FGM

1.	323	Jordan Bohannon	2016-
2.	262	Jeff Horner	2003-06

UI CAREER ASSISTS

1.	612	Jeff Horner	2003-06
2.	575	Andre Woolridge	1995-97
3.	574	Jordan Bohannon	2016-

UI CAREER BLOCKED SHOTS

1.	365	Acie Earl	1990-93
2.	229	Greg Stokes	1982-85
3.	212	Erek Hansen	2004-06
4.	177	Jarrod Uthoff	2013-16
5.	148	Melsahn Basabe	2011-14
6.	141	Gabriel Olaseni	2011-15
7.	131	Luka Garza	2017-

UI CAREER BIG COACHING WINS

1.	125	Tom Davis	1986-99
2.	95	Fran McCaffery	2010-

UI CAREER COACHING WINS

1.	269	Tom Davis	1986-99
2.	206	Fran McCaffery	2010-

IN THE RANKINGS

- Iowa has been ranked in the AP Top 10 the first ten weeks. The last time the Hawkeyes have been ranked in the top 10 ten consecutive weeks was the 1988-89 season.
- The Hawkeyes were ranked No. 3 in the AP Poll three of the first four weeks of the season. The last time Iowa was ranked as high as third nationally was Jan. 25, 2016.
- lowa's No. 5 preseason ranking is its highest preseason position in 65 years (No. 4 in the 1955-56 preseason poll). This marks the eighth time in program history that lowa is ranked in the AP Preseason Top 10: No. 4 in 1954-55, No. 4 in 1955-56, No. 9 in 1981-82, No. 7 in 1983-84, No. 7 in 1988-89, No. 8 in 1995-96, and No. 9 in 2001-02. lowa last started a season ranked in the AP Poll 15 seasons ago (No. 20 in 2005-06).
- lowa's game against Gonzaga on Dec. 19, was just the second time in program history that Iowa played in a contest pitting No. 1 against No. 3.

FAMILY AFFAIR

Redshirt junior Connor McCaffery and redshirt freshman Patrick McCaffery are one of 16 father/coach and son/player duos in Division I in 2020-21 (Boise State, Connecticut, Detroit Mercy, Illinois, Liberty, Memphis, Michigan State, USC Upstate, Southern, Syracuse, Texas Southern, Utah, Western Illinois, Western Kentucky, and Wright State). Of the 16 schools, the McCaffery's are the only program with a father/coach and two sons on the roster.

3 HAWKEYES GRANTED MEDICAL HARDSHIP WAIVERS

Forwards Jack Nunge and Patrick McCaffery, and guard Jordan Bohannon were each granted medical hardship waivers in 2019-20.

Nunge suffered a season-ending torn anterior cruciate ligament (ACL) of his right knee in November. Bohannon had season-ending hip surgery in December, while McCaffery was dealing with residual health and wellness issues related to his thyroid.

GARZA RETURNS FOR SENIOR SEASON

All-American Luka Garza has been named to every major preseason All-America list, including headlining the AP Preseason All-America Team. Garza, who is the first Iowa men's basketball player named to a preseason AP All-American, was the lone unanimous selection, receiving all 64 votes. Below is a sampling of Garza's preseason recognition:

- Associated Press Unanimous Preseason All-American
- Blue Ribbon First Team Preseason All-American
- CBS Sports First Team Preseason All-American
- USA Today First Team Preseason All-American
- Dick Vitale Preseason Player of the Year
- Big Ten Preseason Player of the Year
- NABC Player of the Year Watch List
- Wooden Award Midesason Top 25 List
- Naismith Trophy Player of the Year Watch List
- Unanimous All-Big Ten Preseason Team
- Kareem Abdul Jabbar Center of the Year Watch List

FREDRICK HAVING SOLID SOPHOMORE CAMPAIGN

Last season, CJ Fredrick missed six full games and two second halves due to different injuries (quad, ankle, stress reaction in foot). After undergoing foot surgery this past July, Fredrick entered the 2020-21 season fully healthy.

Fredrick ranks first on the team in 3-point accuracy (.500, 26-of-52), third in 3-pointers made (26) and has a staggering 9.0 assist-to-turnover ratio. He ranks fourth on the squad

In his redshirt freshman season in 2019-20, Fredrick was one of only three players nationally -- and only player from a major conference dating back to 1993 -- with 65+ assists, 32 or fewer turnovers, and shoot 46%+ from 3-point range.

Fredrick was named to the All-Big Ten Freshman Team, Big Ten Freshman of the Week (Jan. 20, 2020), and earned all-tournament honors at the Las Vegas Invitational.

IOWA HISTORY

Iowa has played 2,851 games since beginning basketball in 1902. Iowa's overall record is 1,680-1,171 (.589). Iowa's 1,680 wins are 38th most among Division I programs. That includes a 1,075-373 (.743) record in home games, a 599-797 (.429) record in contests away from Iowa City, a 792-798 (.498) mark in Big Ten games and a 480-148 (.764) record in Carver-Hawkeye Arena.





JORDAN BOHANNON RETURNS FOR REDSHIRT SENIOR SEASON

Jordan Bohannon had surgery on his left hip last December after playing in 10 games in 2019-20. The native of Marion, Iowa, had the same procedure done on his right hip in May, 2019.

Bohannon averaged 18.5 points, 8.0 assists, 5.5 rebounds and 0.5 turnovers at Maryland and at home against Minnesota to earn Big Ten Co-Player of the Week accolades on Jan. 11. He made 61 percent (11-of-18) of his field goal attempts, including a blistering 62.5 percent from 3-point range (10-of-16) in the two wins.

Bohannon had a ridiculous stat line against the Gophers on Jan. 10: 19 points, 14 assists, 7 rebounds, 0 turnovers. Bohannon is the first Big Ten player to post those numbers in a game since the 2002-03 season. He has recorded a program-best seven career double-doubles in points and assists.

Bohannon enters this week tied with Wisconsin's D'Mitrik Trice for the most games played among active Division I players with 127. He is the only player other than Luka Garza to lead the Hawkeyes in game scoring this season, scoring a team-best 24 points in wins over No. 16 North Carolina and No. 19 Northwestern.

Thirty-nine of Bohannon's 49 made field goals have been 3-pointers. He shot a blistering 63 percent (22-of-35) from behind the arc during Iowa's five-game win streak (Dec. 29-Jan. 17).

Bohannon has made a school-record 323 3-pointers and is 51 triples from tying the all-time Big Ten record (374, Jon Diebler). His 323 triples are the most of any active player from a Power 5 conference and are sixth best in Big Ten history. Bohannon has made three or more 3-pointers in six of Iowa's last eight games, including making a combined 13 in Iowa's three of the last four games. Iowa is 9-0 this season when Bohannon makes multiple 3-pointers.

A third-team All-Big Ten performer in 2019, Bohannon was credited with a team-best 118 assists, becoming just the seventh Hawkeye to register three 100-assist seasons.

Bohannon's 14 assists on Jan. 10 against the Gophers moved him past Mike Gesell and Dean Oliver for third on Iowa career assists list. He is one of seven Hawkeyes to record three 100-assist seasons (Dean Oliver, Jeff Horner, B.J. Armstrong, Andre Woolridge, Mike Gesell, Devyn Marble). Only two Hawkeyes have posted four 100-assist seasons (Horner and Oliver).

QUIET CONFIDENCE

Small forward Keegan Murray is playing with a quiet confidence when his name is called coming off the bench. All-American center Luka Garza has tabbed him "Nicholas Baer 2.0."

Murray is one of 26 players nationally to record at least 100 points, 65 rebounds, 15 blocks, and 15 steals this season.

He ranks fourth on the team in rebounding (4.5), second in blocked shots per game (1.2), and tied for fifth in 3-pointers made (8).

Murray was one of the team's key contributors in Iowa's last three road wins at No. 14 Rutgers, Maryland, and Northwestern. The native of Cedar Rapids, Iowa, scored a personal-best 14 points and led the team in rebounding (9), steals (3), and blocks (3) against the Scarlet Knights. Murray was a staggering +30, totaling 12 points, five rebounds, and a game-best two blocks versus the Terrapins. Murray's plus-minus is the third highest of any Hawkeye this season (Patrick McCaffery +39 and Fredrick +33 vs. Northern Illinois). He totaled eight points, seven rebounds, two rejections, and two assists against the Wildcats.

Although technically a freshman, Murray and his twin brother Kris gained a year of experience following high school graduation playing at DME Academy in Florida in 2019-20 prior to arriving in Iowa City. The Murray twins are legacy Hawkeyes; their father Kenyon played for head coach Tom Davis for four seasons (1993-96).

IOWA IN BIG TEN STATISTICS

	All G	ames	Conf	Only	NCAA			
Category	Stat	Rank	Stat	Rank	Stat	Rank		
Scoring Offense	90.7	1st	83.6	1st	90.7	2nd		
Assists	20.9	1st	19.1	1st	20.9	1st		
Assist/TO Ratio	2.1	1st	1.8	1st	12.1	1st		
3-Pt. FG Per Game	10.1	1st	9.6	1st	10.1	16th		
Scoring Margin	+16.9	1st	+9.1	3rd	+16.9	12th		
3-Pt. Field Goal %	.384	2nd	.395	1st	.384	30th		
Turnover Margin	+3.0	2nd	-0.4	8th	+3.0	50th		
Field Goal %	.487	3rd	.470	3rd	.487	30th		
Steals	6.3	5th	5.6	5th	6.3	193rd		
Rebound Margin	+5.0	5th	+7.6	1st	+5.0	67th		
Blocked Shots	4.6	5th	3.6	6th	4.6	36th		
FG% Defense	.416	6th	.425	4th	.416	105th		
Free Throw %	.731	6th	.747	5th	.731	94th		
Scoring Defense	73.7	12th	74.5	11th	73.7	251st		
3-PT FG Defense	.348	13th	.357	10th	.348	244th		
3-FTTO Deletise	.540	1301	.557	10111	.540	244(11		

		All Ga	ames	NC	AA
Category	Player	Stat	Rank	Stat	Rank
FG%	Luka Garza	.610	3rd	.610	21st
Rebounding	Luka Garza	8.9	3rd	8.9	44th
	Joe Wieskamp	6.7	14th	6.7	224th
Scoring	Luka Garza	26.9	1st	26.9	1st
	Joe Wieskamp	14.5	16th	14.5	292nd
Assists	Jordan Bohannon	4.7	5th	4.7	76th
	Connor McCaffery	4.3	8th	4.3	95th
3-point FG%	Jordan Bohannon	.375	5th	.375	72nd
3-pointers	Jordan Bohannon	2.6	2nd	2.6	77th
FT%	Luka Garza	.755	12th	.755	283rd
Blocked Shots	Luka Garza	1.8	4th	1.8	45th
	Keegan Murray	1.2	11th	1.2	153rd
	Jack Nunge	0.9	19th	0.9	294th
Assist/TO Ratio	Connor McCaffery	5.9	1st	5.2	3rd
	Jordan Bohannon	3.3	2nd	3.3	17th

<u>IOWA'S STATISTICAL COMPARISONS</u>

	All	Big	Home	Away	Iowa	Iowa
	Games	Ten	Games	Games	Wins	Losses
Record	12-3	6-2	9-1	3-2	12-0	0-3
Points	90.7	83.6	91.5	89.0	92.3	84.0
Opp. Pts	73.7	74.5	69.0	83.2	68.7	94.0
FG%	.487	.470	.491	.477	.509	.407
FG Def.	.416	.425	.399	.450	.400	.484
3-PT%	.384	.395	.392	.367	.415	.253
3-pt. Def.	.348	.357	.329	.375	.321	.442
FT%	.731	.747	.748	.697	.750	.671
REB	41.8	41.5	41.8	41.8	40.8	46.0
AST	20.9	19.1	22.3	18.0	22.2	15.7
TO	10.1	10.5	9.8	10.8	10.1	10.3
STL	6.3	5.6	6.3	6.4	6.4	6.0
BLK	4.6	3.6	4.6	4.6	5.0	3.0

EMOTIONAL YEAR FOR NUNGE

It has been a difficult 12 months for forward Jack Nunge. On Nov. 24, 2019, Nunge tore his ACL (right knee) in the fifth game of the 2019-20 season after sitting out the previous season (redshirt). Nearly 12 months to the day later, Nunge's father (Dr. Mark Nunge) passed away unexpectedly at the age of 53 on Nov. 28, 2020.

Nunge did not play in Iowa's first two games against N.C. Central and Southern University as the redshirt sophomore was with family back home in Indiana. Nunge returned to Iowa City on Dec. 1, and played in his first game in over a year, tying a career high with 18 points and snagging five rebounds versus Western Illinois (Dec. 3).

Nunge is Iowa's leading scorer (7.0) and rebounder (5.5) off the bench.





IOWA SIGNS PAYTON SANDFORT

PAYTON SANDFORT // F, 6-7, 210 // Waukee, Iowa (Waukee High School)

- Averaged 19.8 points, 8.7 rebounds, and 4.0 assists as a junior team captain in 2019-20
- Shot at a 45 percent clip from 3-point range each of the last two seasons
- First-team All-State (Iowa Newspaper Writers Association), first-team allconference, State All-Tournament Team, and All Substate Team honoree
- Led Waukee High School to a school-record 23 wins, conference and substate championship, and State tournament runner-up finish last season as
- Member of the Waukee 2018 and 2019 conference and substate championship team that also placed third at the Iowa State tournament both seasons
- Competed on Kingdom Hoops AAU team in 2020, averaging 21 points, nine rebounds, and seven assists
- Starter on the Waukee Golf Team that won the 2020 state and district championship
- Individual runner-up at the district tournament, shooting an even-par 71
- National Honor Society member
- Three-time All-Academic Award (Central Iowa Metro League)
- Powerlife Leader for Lutheran Church of Hope middle school students the

FRAN McCAFFERY ON PAYTON SANDFORT

"We're thrilled to have Payton join our program. I offered a scholarship the very first time I saw him play. He is perfectly suited for our style of play with his size, versatility, competitiveness, 3-point accuracy, ball handling and post-up skill. I believe he is going to have a tremendous career here at the University of Iowa."

HAWKEYE FASTBREAKS

- lowa is 105-24 when scoring 80 points or more, the last 11 seasons. The Hawkeyes are 81-2 when holding opponents to fewer than 61 points, the last 10 years.
- Iowa has made 10+ 3-pointers in 10 of 15 games. The Hawkeyes have four players who have made 24+ triples: Luka Garza, CJ Fredrick, Jordan Bohannon, and Joe Wieskamp.
- Iowa has two of the top four active scorers in the Big Ten: Luka Garza is first with 1,963 points, while Jordan Bohannon is fourth with 1,457 points.
- Iowa has won nine straight games over ranked opponents at home, dating back to last season. That is the longest such streak in program history during the AP Poll Era (since 1948-49).
- Iowa has won 22 of its last 24 games inside Carver-Hawkeye Arena, dating back to last season.
- The Hawkeyes opened their season with 93+ points in each of their first six games for the first time in program history.
- Iowa scorched Northwestern for 96 points in its 23-point win on Jan. 17, which are the most points scored by the Hawkeyes in Evanston in 34 years (103 points on March 5, 1987).
- Iowa has won 22 of its last 24 games inside Carver-Hawkeye Arena, dating back to last season.
- Iowa's 22-point win (89-67) at Maryland on Jan. 7, is the largest margin of victory for either team in the series. The 89 points are the most points Iowa has scored in the 12-game series.
- Iowa's 53-point win over Northern Illinois (106-53) tied the 18th largest margin of victory in program history.
- Iowa beat Northern Illinois by 53 points, tying the 18th largest margin of victory in program history.
- The Hawkeyes have won 70 of its last 75 nonconference home games, dating back to 2012.
- Iowa is one of six teams from last year's final AP Top 25 that returns their leading scorer; the other five teams include Baylor,

- Illinois, Houston, West Virginia, and Wisconsin.
- Iowa's 105 points and 28-point victory on Dec. 11, are the most points scored and the largest margin of victory, respectively, in the 74-game series history with Iowa State.
- lowa returns a large percentage of its production: scoring (81%), rebounding (76%), assists (77%), steals (83%), and blocks (67%). Iowa is one of eight schools from Power 5 conferences to have at least 65 percent of its production return from the previous season.
- The Hawkeyes sank 17 3-pointers against the Tar Heels. The 17 triples were two shy of a school record (19 against Savannah State on Dec. 22, 2018). Additionally, the 17 3-pointers tie for the third most ever against North Carolina.
- Assistant Coach Billy Taylor has been named to the class of 2021 for the Illinois Basketball Coaches Association Hall of Fame.
- Luka Garza scored 20+ points in 19 straight games (Jan. 10-Dec. 3, 2020), including 16 straight against Big Ten opponents, breaking the school's 49-year old record. The 16-game streak against Big Ten opponents is the longest streak since Ohio State's Dennis Hopson accomplished the feat in 1987. Garza scored 20+ points in 19-of-20 Big Ten games in 2019-20.
- Jordan Bohannon joined Bob Hansen, Kevin Boyle, and Mark Gannon as the only Hawkeyes to register four victories over the Cyclones in their career.
- Coach Fran McCaffery has coached a first-team All-Big Ten honoree five of the last seven seasons, the most over a seven-year span since 1956-62. Garza joins Devyn Marble (2014), Aaron White (2015), Jarrod Uthoff (2016), and Peter Jok (2017) as first team selections.
- As a result of Iowa's win over No. 16 North Carolina, the Hawkeyes have won six of their last eight ACC/Big Ten Challenge games and four straight Challenge home games.
- Fran McCaffery has guided Iowa to 20 wins or more in six of the last eight seasons. He has led Iowa to Big Ten upper division finishes seven of the last eight years. Only Michigan State (8) has more first division finishes than Iowa (7) and Wisconsin (7) since the 2013 season.
- The Hawkeyes have won 10 or more Big Ten games five of the last six seasons.
- Iowa has qualified for four NCAA tournaments over the last six completed seasons (2014, 2015, 2016, 2019) and seven postseason tournaments over the last eight completed seasons (4 NCAA; 3 NIT).

RAINING THREES

Three Hawkeyes sank five or more 3-pointers in Iowa's victory over No. 16 North Carolina: Jordan Bohannon (7), CJ Fredrick (5), and Joe Wieskamp (5). It was the first time in UNC history that three opponent players made five or more triples in a game. It is also the only time in the last 25 years that three teammates (on any team) have made 5+ threes apiece in regulation against an AP Top 25 opponent.

5 NEWCOMERS TO JOIN ROSTER IN 2020-21

The Iowa basketball program welcome five freshmen to the 2020-21 roster: Keegan Murray, Kris Murray, Josh Ogundele, Tony Perkins, and Ahron Ulis.

Perkins was one of 13 seniors named to the 2020 Indiana All-Star Team. As a senior, Perkins averaged 18.6 points, 5.6 rebounds, 3.5 assists and 1.8 steals leading Lawrence North to a 25-2 record. He shot 58 percent from the field and 35 percent from 3-point range.

Ulis was the ESCC Player of the Year and named to the AP All-State Class 4A First Team. The three-year starter finished with over 1,500 points, trailing only his brother, Tyler, in the school's record book.



IOWA VS. RANKED TEAMS

Iowa is 4-1 versus ranked teams. The Hawkeyes beat No. 16 North Carolina (93-80) and No. 16 Minnesota (86-71), and No. 19 Northwestern (87-72) in Iowa City. Iowa fell at No. 1 Gonzaga (99-88) in South Dakota, and beat No. 14 Rutgers (77-75) in New Jersey. The road victory over Rutgers was Iowa's first road win over a ranked opponent since March, 2017.

The Hawkeyes have won nine straight home games against AP ranked opponents. That's the longest such streak in program history during the AP Poll era (since 1948-49).

lowa won seven contests against ranked opponents last season, the most by any team nationally and the most by a Hawkeye team in a single-season since 2006 (8).

Below are Iowa's most recent victories over nationally-ranked opponents:

At Home: 86-71 over 16th-ranked Minnesota, 1/10/21

87-72 over 19th-ranked Northwestern, 12/29/20 93-80 over 16th-ranked North Carolina, 12/8/20 77-68 over 16th-ranked Penn State, 2/29/20

On the Road: 77-75 over 14th-ranked Rutgers, 1/2/21

59-57 over 21st-ranked Wisconsin, 3/2/17 83-69 over 24th-ranked Maryland, 2/25/17 76-59 over 4th-ranked Michigan State, 1/14/16

Neutral Court: 72-61 over 12th-ranked Texas Tech, 11/28/19 79-72 over 22nd-ranked Cincinnati, 3/22/19

77-69 over 13th-ranked Oregon, 11/15/18

RECENT GRADUATES PLAYING PROFESSIONAL BASKETBALL

A number of recent lowa basketball graduates are playing professionally: Jarrod Uthoff (NBA Washington Wizards), Devyn Marble (Kazakhstan), Tyler Cook (NBA Denver Nuggets), Adam Woodbury (NBA G League: Grand Rapids Drive), Anthony Clemmons (Bosnia), Gabriel Olaseni (Turkey), Peter Jok (Spain), and Aaron White (Greece).

COOL HAND LUKA

Last season, Luka Garza became the sixth Hawkeye to average 22+ points per game and first in 49 years since Fred Brown averaged 27.6 points per game in 1971. He became the fourth Big Ten player since 1993 to average at least 23 points per game (Glenn Robinson, Shawn Respert, and Carsen Edwards).

Garza finished the 20-game conference schedule averaging 26.2 points per game to become lowa's first scoring leader in Big Ten games only since Adam Haluska (21.3 ppg) in 2007. Garza's 26.2 Big Ten scoring average is the highest by a true center since Minnesota's Tom Kondla (28.3 ppg) in 1967.

Garza tallied 38 points at Indiana (Feb. 13, 2020). The 38 points were two points shy of matching the Assembly Hall single-game record by an opponent. Garza had the two highest single-game point totals in the Big Ten in 2019-20: 44 at Michigan & 38 at Indiana. He amassed 77 points in two games against Michigan, the most points by any Big Ten player versus a single opponent in regular season conference play over the last 20 seasons.

Garza became the fourth Hawkeye over the last four decades to average better than 20 points per game. He totaled 287 field goals and 530 field goal attempts; two field goals from John Johnson's record of 289 in 1970 and five attempts from tying Fred Brown's record of 535 in 1971.

Garza joined Jarrod Uthoff (2015 & 2016) as the only players in program history to total 50+ blocks and 35+ 3-pointers in a season in 2019-20.

Garza is also one of only five Big Ten players since the 2011 season to post multiple 30-point/10-rebounds games in the same season.

Garza scored 25 points or more 13 times in 2019-20 (fifth nationally). He controlled 10 rebounds or more in 14 games. He snagged a career-best 18 boards twice in 2019-20.

LUKA GARZA HAD HISTORIC SEASON

Luka Garza had a historic season in 2019-20, earning National Player of the Year honors by six major news outlets, recognized as the Big Ten and USBWA District VI Player of the Year, Pete Newell Big Man of the Year and Kareem Abdul-Jabbar Center of the Year, as well as being honored as a unanimous consensus first-team All-American.

The six news outlets to name Garza National Player of the Year include: Sporting News, Basketball Times, Stadium, Bleacher Report, FOX, and ESPN. He is the first lowa men's basketball player to earn national player of the year distinction. Garza was also a unanimous consensus first-team All-America selection. He joins former Hawkeyes Murray Wier (1948) and Charles Darling (1952) as the program's only consensus first team All-Americans. Garza is also the first Hawkeye to win the Abdul-Jabbar and Newell national awards.

Garza (740 points and 305 rebounds) is one of three Big Ten players to ever total 740+ points and 300+ rebounds in a single-season (Purdue's Glenn Robinson in 1994 and Purdue's Joe Barry Carroll in 1979). He ranked second nationally with 12 20-point/10-rebound performances, 20-point games (25); third in total field goals made (287) and points per 40 minutes played (29.8), fifth in scoring (23.9), 10th in 30-point games (5), 19th in double-doubles (15), and 34th in rebounding (9.8). Garza averaged 26.7 points, 11.1 rebounds, and 1.7 blocks in 12 games against AP ranked opponents in 2019-20. including recording 11 straight 20-point performances.

Iowa's Male Athlete of the Year, Garza finished the 20-game league schedule averaging 26.2 points per game, becoming the first player to average at least 26 points in Big Ten play since Purdue's Glenn Robinson in 1994 (31.1 ppg). Garza scored a school-record 740 points, breaking the program's 50-year old record.

Garza is the only Big Ten player to register seven 25-point/10rebound performances in the same season in more than 17 years.

LUKA GARZA HONORS (2019-20)

- National POY (Sporting News, Basketball Times, ESPN, Stadium, Bleacher Report, FOX)
- Unanimous Consensus First-Team All-America
- · NABC Pete Newell Big Man of the Year
- · Naismith Kareem Abdul-Jabbar Center of the Year
- Big Ten Men's Basketball Player of the Year
- USBWA District VI Player of the Year
- Naismith, Wooden, Oscar Robertson, and Lute Olson award finalist
- · Iowa Male Athlete of the Year

McCAFFERY CLIMBING WINS CHART

Fran McCaffery and the Iowa Hawkeyes have reached the 20-win plateau six of the last eight seasons. McCaffery joins Lute Olson (6) and Tom Davis (10) as the only Iowa head coaches to win 20 or more games in at least five seasons.

McCaffery has taken Iowa to the NCAA Tournament four times, and likely a fifth time last March if not for the postseason cancellation due to the COVID-19 pandemic. Among Iowa's head basketball coaches, McCaffery ranks third in tournament appearances behind Davis (9) and Olson (5). Davis is Iowa's all-time winningest coach, while McCaffery is second.

20-YEAR ANNIVERSARY

This season is the 20-year anniversary of Iowa's first Big Ten Tournament championship. The Hawkeyes won four games in four days, knocking off Northwestern (72-55), Ohio State (75-66), Penn State (94-74), and Indiana (63-61). Reggie Evans was voted the Most Outstanding Player of the tournament.





			Total		3-Point	3-Pointers		Free throws		Rebounds										
Opponent	Date	GS	MIN	FG-FGA	PCT	3FG-3FGA	PCT	FT-FTA	PCT	OFF	DEF	тот	AVG	PF	Α	T/O	BLK	STL	PTS	AVG
N.C. Central	11/25/2020		03:26	0-1	.000	0-1	.000	0-0	.000	0	1	1	1.0	0	1	0	0	0	0	0.0
Western III.	12/03/2020		03:41	1-3	.333	0-1	.000	0-0	.000	0	1	1	1.0	1	1	0	0	0	2	1.0
Iowa St.	12/11/2020		01:38	1-1	1.000	1-1	1.000	0-0	.000	0	0	0	0.7	0	0	0	0	0	3	1.7
Northern III.	12/13/2020		03:56	2-3	.667	2-2	1.000	0-0	.000	0	0	0	0.5	0	0	0	0	1	6	2.8
at Northwestern	01/17/2021		02:16	0-2	.000	0-2	.000	0-0	.000	0	0	0	0.4	0	0	0	0	0	0	2.2
Totals		0	14:57	4-10	.400	3-7	.429	0-0	.000	0	2	2	0.4	1	2	0	0	1	11	2.2

SEASON: 6 VS. N. ILLINOIS (12/13/20) CAREER: 9 vs. SAVANNAH STATE (12/22/18)

SEASON: 1, 2x, LAST VS. W. ILLINOIS (12/3/20) CAREER: 2, 2x, LAST AT INDIANA (2/13/20)

SEASON: 1, 2x, LAST VS. W. ILLINOIS (12/3/20) CAREER: 2 VS. SAVANNAH STATE (12/22/18)

BLOCKS

SEASON: - - -CAREER: - - -

STEALS

SEASON: 1 VS. N. ILLINOIS (12/13/20) CAREER: 2 AT INDIANA (2/13/20)

SEASON: 4, 2x, LAST VS. N. ILLINOIS (12/13/20) CAREER: 19 VS. SAVANNAH STATE (12/22/18)

FIELD GOALS MADE

SEASON: 2 VS. N. ILLINOIS (12/13/20) CAREER: 3 VS. SAVANNAH STATE (12/22/18)

FIELD GOALS ATTEMPTED

SEASON: 3, 2x, LAST VS. N. ILLINOIS (12/13/20) CAREER: 9 vs. SAVANNAH STATE (12/22/18)

3-POINT FIELD GOALS MADE

SEASON: 2 VS. N. ILLINOIS (12/13/20) CAREER: 3 vs. SAVANNAH STATE (12/22/18)

3-POINT FIELD GOALS ATTEMPTED

SEASON: 2, 2x, LAST AT N'WESTERN (1/17/21) CAREER: 8 VS. SAVANNAH STATE (12/22/18)

FREE THROWS MADE

SEASON: - -

CAREER: 2 VS. NEBRASKA (2/8/20)

FREE THROWS ATTEMPTED

SEASON: - -

CAREER: 2, 2x, LAST AT INDIANA (2/13/20)

- Non-scholarship athlete
- Academic All-Big Ten honoree (2019)

PRODUCTION TRACKER

	Season	Career
Scored 10+ Points:	0	0
Scored 15+ Points:	0	0
Scored 20+ Points:	0	0
Had 5+ Assists:	0	0
Had 3+ Blocks:	0	0
Had 3+ Steals:	0	0
Made 3+ 3-Pointers:	0	1
Led Team in Scoring:	0	0
Led Team in Rebounding:	0	0
Led Team in Assists:	0	0
Led Team in Steals:	0	2
Led Team in Blocks:	0	0
Double-Double:	0	0



DARIED	CAREER STATS															
YEAR	G/GS	FG-A	PCT	3-PT	PCT	FT-A	PCT	REB	AVG	PF-FO	AST	то	BLK	STL	PTS	AVG
Fresh.	9/0	5-18	.278	5-16	.313	0-1	.000	5	0.6	1-0	4	0	0	3	15	1.7
Soph.	8/0	3-12	.250	3-11	.273	3-4	.750	5	0.6	3-0	2	2	0	3	12	1.5
Junior	5/0	4-10	.400	3-7	.429	0-0	.000	2	0.4	1-0	2	0	0	1	11	2.2
TOTALS	22/0	12-40	.300	11-34	.324	3-5	.600	12	0.5	5-0	8	2	0	7	38	1.7



MICHAEL BAER

RS-Junior • Forward • 6-7 • 215 Bettendorf, Iowa • Bettendorf HS



2020-21 GAME-BY-GAME STATS

				Tota	al	3-Pointe	ers	Free th	rows		Rebo	unds								
Opponent	Date	GS	MIN	FG-FGA	PCT	3FG-3FGA	PCT	FT-FTA	PCT	OFF	DEF	тот	AVG	PF	A T	O B	LK S	TL P1	rs /	٩VG
N.C. Central	11/25/2020		01:03	0-0	.000	0-0	.000	0-0	.000	0	0	0	0.0	0	0	0	0	0	0	0.0
Western III.	12/03/2020		01:08	0-0	.000	0-0	.000	0-0	.000	0	0	0	0.0	0	0	0	0	0	0	0.0
Northern III.	12/13/2020		01:28	0-0	.000	0-0	.000	0-0	.000	0	1	1	0.3	0	0	0	1	0	0	0.0
at Northwestern	01/17/2021		02:16	0-0	.000	0-0	.000	0-0	.000	0	0	0	0.3	1	0	0	0	0	0	0.0
Totals		0	05:55	0-0	.000	0-0	.000	0-0	.000	0	1	1	0.3	1	0	0	1	0	0	0.0

POINTS

SEASON: - - -

CAREER: 3, 2x, LAST VS. SAVANNAH ST. (12/22/18)

SEASON: 1 VS. N. ILLINOIS (12/13/20) SEASON: 3 VS. KENNESAW STATE (12/29/19)

ASSISTS

SEASON: - - -CAREER: - - -

SEASON: 1 VS. N. ILLINOIS (12/13/20)

CAREER: - - -

STEALS

SEASON: - - -CAREER: - - -

MINUTES

SEASON: 2 AT N'WESTERN (1/17/21) CAREER: 7 VS. SAVANNAH STATE (12/22/18)

FIELD GOALS MADE

SEASON: - - -

CAREER: 1, 3x, LAST VS. KENNESAW STATE (12/29/19)

FIELD GOALS ATTEMPTED

SEASON: - - -

CAREER: 2 VS. ALABAMA STATE (11/21/18)

3-POINT FIELD GOALS MADE

SEASON: - - -

CAREER: 1 VS. SAVANNAH STATE (12/22/18)

3-POINT FIELD GOALS ATTEMPTED

SEASON: - - -

CAREER: 1 vs. SAVANNAH STATE (12/22/18)

FREE THROWS MADE

CAREER: 1 VS. ALABAMA STATE (11/21/18)

FREE THROWS ATTEMPTED

SEASON: - -

CAREER: 2, 3x, LAST VS. KENNESAW STATE (12/29/19)

- Brother of former Hawkeye and 2017 Big Ten Sixth Man of the Year Nicholas Baer
- Non-scholarship athlete
- Two-time Academic All-Big Ten honoree

PRODUCTION TRACKER

	Season	Caree
Scored 10+ Points:	0	0
Scored 15+ Points:	0	0
Scored 20+ Points:	0	0
Had 5+ Assists:	0	0
Had 3+ Blocks:	0	0
Had 3+ Steals:	0	0
Made 3+ 3-Pointers:	0	0
Led Team in Scoring:	0	0
Led Team in Rebounding:	0	0
Led Team in Assists:	0	0
Led Team in Steals:	0	0
Led Team in Blocks:	0	0
Double-Double:	0	0



CAREER	STATE															
YEAR	G/GS	FG-A	PCT	3-PT	PCT	FT-A	PCT	REB	AVG	PF-FO	AST	то	BLK	STL	PTS	AVG
Fresh.	9/0	2-4	.500	1-1	1.000	1-4	.250	4	0.4	1-0	0	1	0	0	6	0.7
Soph.	4/0	1-2	.500	0-0	.000	0-2	.000	5	1.3	2-0	0	0	0	0	2	0.5
Junior	4/0	0-0	.000	0-0	.000	0-0	.000	1	0.3	1-0	0	0	1	0	0	0.0
TOTALS	17/0	3-6	.500	1-1	1.000	1-6	.167	10	0.6	4-0	0	1	1	0	8	0.5





				Tota	al	3-Point	ers	Free th	nrows		Rebo	unds	5							
Opponent	Date	GS	MIN	FG-FGA	PCT	3FG-3FGA	PCT	FT-FTA	PCT	OFF	DEF	тот	AVG	PF	Α	T/O	BLK	STL	PTS	AVG
N.C. Central	11/25/2020	*	25:30	2-8	.250	2-7	.286	0-0	.000	0	5	5	5.0	1	2	1	0	1	6	6.0
Southern U.	11/27/2020	*	28:02	2-7	.286	1-5	.200	0-0	.000	1	1	2	3.5	1	7	0	0	0	5	5.5
Western III.	12/03/2020	*	19:07	0-3	.000	0-2	.000	0-0	.000	0	6	6	4.3	0	5	2	0	0	0	3.7
North Carolina	12/08/2020	*	31:26	8-17	.471	7-16	.438	1-2	.500	0	0	0	3.3	0	6	4	0	0	24	8.8
Iowa St.	12/11/2020	*	26:43	1-7	.143	1-6	.167	0-0	.000	0	2	2	3.0	1	5	1	0	2	3	7.6
Northern III.	12/13/2020	*	16:38	2-5	.400	2-5	.400	0-0	.000	0	0	0	2.5	1	6	0	0	2	6	7.3
vs Gonzaga	12/19/2020	*	23:58	1-8	.125	0-5	.000	0-0	.000	0	2	2	2.4	1	3	4	0	1	2	6.6
Purdue	12/22/2020	*	28:46	3-8	.375	3-8	.375	0-0	.000	0	2	2	2.4	1	2	1	0	1	9	6.9
at Minnesota	12/25/2020	*	28:06	3-9	.333	1-7	.143	0-0	.000	0	5	5	2.7	4	3	0	0	0	7	6.9
Northwestern	12/29/2020	*	35:40	7-11	.636	6-9	.667	4-4	1.000	1	4	5	2.9	2	5	2	0	0	24	8.6
at Rutgers	01/02/2021	*	32:52	5-7	.714	3-5	.600	0-0	.000	0	4	4	3.0	1	4	4	0	2	13	9.0
at Maryland	01/07/2021	*	32:33	6-10	.600	6-9	.667	0-0	.000	0	4	4	3.1	0	2	1	0	0	18	9.8
Minnesota	01/10/2021	*	35:58	5-8	.625	4-7	.571	5-6	.833	0	7	7	3.4	1	14	0	0	0	19	10.5
at Northwestern	01/17/2021	*	25:12	4-7	.571	3-5	.600	0-0	.000	0	4	4	3.4	1	4	0	0	0	11	10.5
Indiana	01/21/2021	*	33:28	0-9	.000	0-8	.000	0-0	.000	0	5	5	3.5	1	2	1	0	0	0	9.8
Totals		15	423:60	49-124	.395	39-104	.375	10-12	.833	2	51	53	3.5	16	70	21	0	9	147	9.8

SEASON: 24, 2x, LAST VS. N'WESTERN (12/29/20) CAREER: 30 vs. UAB (11/22/17)

SEASON: 7 VS. MINNESOTA (1/10/21) CAREER: 7 VS. MINNESOTA (1/10/21)

ASSISTS

SEASON: 14 VS. MINNESOTA (1/10/21) CAREER: 14 VS. MINNESOTA (1/10/21)

BLOCKS

SEASON: -

CAREER: 1, 2x, LAST AT MINNESOTA (2/8/17)

SEASON: 2, 3x, LAST AT RUTGERS (1/2/21) CAREER: 6 VS. PITTSBURGH (11/27/18)

MINUTES

SEASON: 36, 2x, LAST VS. MINNESOTA (1/10/21) CAREER: 45 AT MINNESOTA (2/8/17)

FIELD GOALS MADE

SEASON: 8 VS. NORTH CAROLINA (12/8/20) CAREER: 9 vs. UAB (11/22/17)

FIELD GOALS ATTEMPTED

SEASON: 17 VS. NORTH CAROLINA (12/8/20) CAREER: 18 AT NOTRE DAME (11/29/16)

3-POINT FIELD GOALS MADE

SEASON: 7 VS. NORTH CAROLINA (12/8/20) CAREER: 8 AT MARYLAND (2/25/17)

3-POINT FIELD GOALS ATTEMPTED

SEASON: 16 vs. North Carolina (12/8/20) CAREER: 16 vs. North Carolina (12/8/20)

FREE THROWS MADE

SEASON: 6 VS. MINNESOTA (1/10/21) CAREER: 10, 2x, LAST VS. NEBRASKA (1/6/19)

FREE THROWS ATTEMPTED

SEASON: 8 VS. MINNESOTA (1/10/21) CAREER: 10, 4x, LAST VS. NEBRASKA (1/7/19)

- Named Co-Big Ten Player of the Week (Jan. 11), averaging 18.5 points, 8.0 assists, 5.5 rebounds, and 0.5 turnovers, while shooting 62.5 percent (10-of-16) in double-digit wins over Maryland and #16 Minnesota
- First Big Ten player since the 2002-03 season with at least 19 points, 14 assists, and seven rebounds in win against #16 Minnesota; 14 assists were two shy of school record and most by a Hawkeye since B.J. Armstrong in 1989; seven career points/assists double-doubles are the most in school history
- Ranks third in career assists (574) at lowa, trailing only Andre Woolridge (575) and Jeff Horner (612), and ranks 18th in Iowa career scoring (1,457)
- Averaged 17 points, 5.8 assists, and 4.8 rebounds during Iowa's five-game win streak (Dec. 29-Jan. 17), shooting 62.8 percent from the floor (27-43), 62.9 percent from 3 (22-35), and 90 percent from the foul line (9-10)
- Iowa is 9-0 this season when Bohannon makes multiple 3-pointers
- Drained 3+ 3-pointers in five of last seven games and six or more 3-pointers three times this season
- Ranks second in 3-point accuracy 44.8 percent (26-of-58) in Big Ten games, draining a conference-best 3.25 3-pointers per game while averaging 12.6 points per game in Big Ten play
- Ranks second in the conference in 3-point field goal attempts (104) and third in 3-point makes (39)
- Ranks second in the Big Ten in 3-pointers made per game (2.6) and fifth in 3-point field goal percentage (.375)
- Ranks second in the Big Ten in assist-to-turnover ratio (3.3), behind teammate Connor McCaffery and fifth in assists per game (4.7)
- 323 made 3-pointers are most in school history, most of any active Power 5 player, and sixth all-time in Big Ten history with Craig Moore; five 3-pointers from moving into the Big Ten's top five
- Eight career games with 10 or more assists is the most in school history
- Tied with Wisconsin's D'Mitrik Trice for most games among active Division I players with 127
- Fifth Hawkeye in program history to total 1,000+ points and 550+ assists
- Underwent two hip surgeries: right hip (May, 2019) and left hip (December, 2020)

PRODUCTION TRACKER

	Season	Caree
Scored 10+ Points:	6	69
Scored 15+ Points:	4	42
Scored 20+ Points:	2	19
Had 5+ Assists:	6	56
Had 3+ Blocks:	0	0
Had 3+ Steals:	0	4
Made 3+ 3-Pointers:	7	55
Led Team in Scoring:	2	23
Led Team in Rebounding:	0	0
Led Team in Assists:	6	75
Led Team in Steals:	2	68
Led Team in Blocks:	0	0
Double-Double:	0	6



YEAR	G/GS	FG-A	PCT	3-PT	PCT	FT-A	PCT	REB	AVG	PF-FO	AST	то	BLK	STL	PTS	AVG
Fresh.	34/28	118-304	.388	89-214	.416	47-55	.855	76	2.2	55-0	175	76	2	29	372	10.9
Soph.	33/33	137-324	.423	96-223	.430	75-83	.904	74	2.2	59-0	178	68	0	22	445	13.5
Junior	35/35	112-294	.381	79-206	.383	102-117	.880	84	2.4	61-0	118	58	0	23	405	11.6
Senior	10/6	25-84	.298	20-61	.328	18-18	1.000	16	1.6	17-0	33	11	0	8	88	8.8
RS-Senior	15/15	49-124	.395	39-104	.375	10-12	.833	53	3.5	16-0	70	21	0	9	147	9.8
TOTALS	127/117	441-1,130	.390	323-808	.400	252-285	.884	303	2.4	208-0	574	234	2	91	1,457	11.5



				Tota	al	3-Point	ers	Free ti	hrows		Rebo	unds	5							
Opponent	Date	GS	MIN	FG-FGA	PCT	3FG-3FGA	PCT	FT-FTA	PCT	OFF	DEF	тот	AVG	PF	Α	T/O I	BLK	STL	PTS	AVG
N.C. Central	11/25/2020	*	21:21	3-5	.600	3-5	.600	1-1	1.000	0	1	1	1.0	0	3	0	0	0	10	10.0
Southern U.	11/27/2020	*	24:48	2-6	.333	1-4	.250	2-2	1.000	1	1	2	1.5	2	6	1	0	0	7	8.5
Western III.	12/03/2020	*	23:00	1-2	.500	1-1	1.000	3-4	.750	0	1	1	1.3	0	4	1	0	0	6	7.7
North Carolina	12/08/2020	*	34:21	8-11	.727	5-7	.714	0-0	.000	0	0	0	1.0	1	0	1	0	2	21	11.0
Iowa St.	12/11/2020	*	26:10	4-8	.500	1-3	.333	0-0	.000	0	0	0	0.8	0	2	0	0	0	9	10.6
Northern III.	12/13/2020	*	17:44	2-3	.667	0-0	.000	0-0	.000	0	1	1	0.8	0	2	0	0	1	4	9.5
vs Gonzaga	12/19/2020	*	23:09	2-7	.286	1-3	.333	3-3	1.000	0	0	0	0.7	4	2	1	0	1	8	9.3
Purdue	12/22/2020	*	33:36	2-6	.333	2-5	.400	0-2	.000	0	2	2	0.9	0	5	0	0	0	6	8.9
at Minnesota	12/25/2020	*	38:43	7-12	.583	5-6	.833	4-7	.571	0	2	2	1.0	1	2	0	0	0	23	10.4
Northwestern	12/29/2020	*	33:48	6-10	.600	3-6	.500	4-6	.667	1	2	3	1.2	0	1	0	0	0	19	11.3
at Rutgers	01/02/2021	*	24:45	3-9	.333	1-3	.333	0-0	.000	0	0	0	1.1	3	2	0	1	0	7	10.9
at Maryland	01/07/2021	*	18:22	1-3	.333	0-1	.000	0-0	.000	0	1	1	1.1	1	1	0	0	0	2	10.2
Minnesota	01/10/2021	*	25:31	1-4	.250	0-1	.000	0-0	.000	0	2	2	1.2	1	2	0	0	1	2	9.5
at Northwestern	01/17/2021	*	23:26	4-7	.571	3-6	.500	2-2	1.000	0	1	1	1.1	0	3	0	0	0	13	9.8
Indiana	01/21/2021	*	13:01	0-2	.000	0-1	.000	0-0	.000	1	0	1	1.1	0	1	0	0	0	0	9.1
Totals		15	381:45	46-95	.484	26-52	.500	19-27	.704	3	14	17	1.1	13	36	4	1	5	137	9.1

POINTS

SEASON: 23 AT MINNESOTA (12/25/20) CAREER: 23 AT MINNESOTA (12/25/20)

REBOLINDS

SEASON: 2 vs. NORTHWESTERN (12/29/20) CAREER: 5 VS. ORAL ROBERTS (11/15/19)

SEASON: 6 VS. SOUTHERN (11/27/20) CAREER: 6 vs. SOUTHERN (11/27/20)

SEASON: 1 AT RUTGERS (1/2/21) CAREER: 1, 6x, LAST AT RUTGERS (1/2/21)

SEASON: 2 VS. NORTH CAROLINA (12/8/20) CAREER: 2, 5x, LAST AT N. CAROLINA (12/3/20)

SEASON: 39 AT MINNESOTA (12/25/20) CAREER: 39 AT MINNESOTA (12/25/20)

FIELD GOALS MADE

SEASON: 8 VS. NORTH CAROLINA (12/8/20) CAREER: 8 vs. North Carolina (12/8/20)

FIELD GOALS ATTEMPTED

SEASON: 12 AT MINNESOTA (12/25/20) CAREER: 12, 2x, LAST AT MINNESOTA (12/25/20)

3-POINT FIELD GOALS MADE

SEASON: 5, 2, LAST AT MINNESOTA (12/25/20) CAREER: 5, 3x, LAST AT MINNEAOTS (12/25/20)

3-POINT FIELD GOALS ATTEMPTED

SEASON: 7 VS. NORTH CAROLINA (12/8/20) CAREER: 8 AT MARYLAND (1/30/20)

FREE THROWS MADE

SEASON: 4, 2x, LAST VS. N'WESTERN (12/29/20) CAREER: 6, 2x, LAST VS. MICHIGAN (1/17/20)

FREE THROWS ATTEMPTED

SEASON: 7 AT MINNESOTA (12/25/20) CAREER: 8 vs. CINCINNATI (12/21/19)

- Did not play the second half of Iowa's last outing versus Indiana (lower leg injury)
- 47 percent career 3-pointer shooter -- 50 percent (26-of-52) this season
- Owns a staggering 9.0 assist-to-turnover ratio (36 assists, four turnovers) in 15 games this season; zero turnovers in last eight games
- 26 3-point field goals made ranks 17th in the Big Ten
- Scored 17 of his 19 points vs. #19 Northwestern in the first half
- Scored career-high 23 points (7-12 FG, 5-6 3FG) vs. Minnesota, tying career-high five 3-pointers for second time
- Voted to the five-player All-Big Ten Freshman Team by the league head coaches last season
- One of only three players nationally -- and only player from a major conference dating back to 1993 -- with 65+ assists, 32 or fewer turnovers, and shoot 46 percent or better from 3-point range last season
- Missed six full games and two second halves due to different injuries last season
- lowa's third-leading scorer (10.2) and ranked sixth among Big Ten freshmen in 2019-20
- Shot a Big Ten-best 46.1 percent (47-of-102) from 3-point range in 2019-20

PRODUCTION TRACKER

	Season	Caree
Scored 10+ Points:	5	18
Scored 15+ Points:	3	10
Scored 20+ Points:	2	5
Had 5+ Assists:	2	8
Had 3+ Blocks:	0	0
Had 3+ Steals:	0	0
Made 3+ 3-Pointers:	5	11
Led Team in Scoring:	0	2
Led Team in Rebounding:	0	0
Led Team in Assists:	0	4
Led Team in Steals:	1	6
Led Team in Blocks:	0	1
Double-Double:	0	0



YEAR	G/GS	FG-A	PCT	3-PT	PCT	FT-A	PCT	REB	AVG	PF-FO	AST	то	BLK	STL	PTS	AVG
Fresh.	25/25	87-180	.483	47-102	.461	35-44	.795	48	1.9	43-0	69	32	5	17	256	10.2
Soph.	15/15	46-95	.484	26-52	.500	19-27	.704	17	1.1	13-0	36	4	1	5	137	9.1
TOTALS	40/40	133-275	.484	73-154	.474	54-71	.761	65	1.6	56-0	105	36	6	22	393	9.8





SEASON: 41 VS. SOUTHERN (11/27/20) CAREER: 44 AT MICHIGAN (12/6/19)

SEASON: 17 AT MINNESOTA (12/25/20) CAREER: 18, 2x, LAST VS. WISCONSIN (1/27/20)

SEASON: 4 AT MARYLAND (1/7/21) CAREER: 4, 2x, LAST AT MARYLAND (1/7/21)

BLOCKS

SEASON: 4 VS. NORTH CAROLINA (12/8/20) CAREER: 5, 2x, LAST VS. CINCINNATI (12/21/19)

SEASON: 2, 2x, LAST AT MINNESOTA (12/25/20) CAREER: 4 vs. PURDUE (3/3/20)

SEASON: 39 AT MINNESOTA (12/25/20) CAREER: 40 AT ILLINOIS (3/8/20)

FIELD GOALS MADE

SEASON: 14 VS. SOUTHERN (11/27/20) CAREER: 17 AT MICHIGAN (12/6/19)

FIELD GOALS ATTEMPTED

SEASON: 27 AT MINNESOTA (12/25/20) CAREER: 32 AT MICHIGAN (12/6/19)

3-POINT FIELD GOALS MADE

SEASON: 6 VS. IOWA STATE (12/11/20) CAREER: 6 VS. IOWA STATE (12/11/20)

3-POINT FIELD GOALS ATTEMPTED

SEASON: 8 VS. PURDUE (12/22/20) CAREER: 9 VS. ILLINOIS (2/2/20)

FREE THROWS MADE

SEASON: 10 vs. SOUTHERN (11/27/20) CAREER: 11 VS. MICHIGAN (1/17/20)

FREE THROWS ATTEMPTED

SEASON: 12, 2x, LAST AT MINNESOTA (12/25/20) CAREER: 14 VS. PENN STATE (1/4/20)

2020-21 GAME-BY-GAME STATS

				Tota				Reb	ound	5										
Opponent	Date	GS	MIN	FG-FGA	PCT	3FG-3FGA	PCT	FT-FTA	PCT	OFF	DEF	TOT	AVG	PF	Α	T/O	BLK	STL	PTS	AVG
N.C. Central	11/25/2020	*	23:30	11-14	.786	0-1	.000	4-4	1.000	7	3	10	10.0	1	1	1	3	2	26	26.0
Southern U.	11/27/2020	*	29:03	14-15	.933	3-3	1.000	10-12	.833	1	8	9	9.5	4	0	2	3	0	41	33.5
Western III.	12/03/2020	*	25:14	13-21	.619	2-4	.500	7-10	.700	3	7	10	9.7	2	1	2	2	1	35	34.0
North Carolina	12/08/2020	*	34:39	6-20	.300	0-1	.000	4-8	.500	7	7	14	10.8	4	2	1	4	1	16	29.5
Iowa St.	12/11/2020	*	16:35	13-14	.929	6-7	.857	2-4	.500	3	0	3	9.2	3	1	1	0	0	34	30.4
Northern III.	12/13/2020	*	19:38	8-10	.800	2-3	.667	5-7	.714	2	6	8	9.0	0	2	0	1	0	23	29.2
vs Gonzaga	12/19/2020	*	37:02	13-18	.722	0-2	.000	4-7	.571	1	9	10	9.1	3	2	1	3	0	30	29.3
Purdue	12/22/2020	*	31:07	7-14	.500	4-8	.500	4-6	.667	2	7	9	9.1	3	1	0	2	0	22	28.4
at Minnesota	12/25/2020	*	38:53	11-27	.407	1-5	.200	9-12	.750	11	6	17	10.0	2	1	2	1	2	32	28.8
Northwestern	12/29/2020	*	34:05	6-14	.429	0-3	.000	6-6	1.000	2	4	6	9.6	1	1	1	1	0	18	27.7
at Rutgers	01/02/2021	*	35:16	9-11	.818	1-2	.500	6-7	.857	2	2	4	9.1	1	1	2	2	0	25	27.5
at Maryland	01/07/2021	*	28:46	9-14	.643	2-4	.500	4-4	1.000	3	4	7	8.9	3	4	4	0	0	24	27.2
Minnesota	01/10/2021	*	34:17	13-20	.650	1-2	.500	6-8	.750	0	5	5	8.6	2	3	2	1	0	33	27.6
at Northwestern	01/17/2021	*	24:27	7-12	.583	1-3	.333	2-2	1.000	0	10	10	8.7	1	2	2	2	0	17	26.9
Indiana	01/21/2021	*	34:50	10-22	.455	1-4	.250	7-9	.778	6	6	12	8.9	2	3	4	2	1	28	26.9
Totals		15	447:23	150-246	.610	24-52	.462	80-106	.755	50	84	134	8.9	32	25	25	27	7	404	26.9

ARE YOU SERIOUS?! *Dick Vitale voice*

- If he averages 12.8 points per game in the remaining Big Ten schedule, he will become lowa's all-time leading scorer during the regular season
- One of only two players in the country (Notre Dame's Nate Laszewski) to shoot at least 60 percent on FGAs and 46 percent on 3FGAs, with at least 20 made 3-pointers; Garza has more than double the field goals made and attempted as Laszewski
- Became Iowa's all-time leading scorer in Big Ten games after 33-point effort against #16 Minnesota; 1,161 points in regular season Big Ten games surpasses Roy Marble's 1,113
- Shooting a career-best 46.2 percent (24-of-52) from behind the 3-point arc this season
- Scored 444 points against AP Top 25 teams, the most of any player since the start of the 2019-20 season
- Since last season, Garza has topped 20 points 14 times in 16 games against AP Top 25 opponents
- Recorded 18 straight Big Ten games with 20+ points (not active) -- the longest streak over three decades
- One of three major conference players in the last 25 years to have two games with at least 30 points on 90 percent shooting
- Garza's 34 points in 17 minutes against Iowa State were the most scored by a Division I player who has played less than 20 minutes over the last 25 seasons
- One of only two players (Doug McDermott, 2011-12) to shoot 60 percent from the field and 60 percent from 3 in his team's first five games of the season
- Only Division I player in the last 25 years to score 100+ points on 75 percent shooting over a three-game span (the last NBA player to put up equivalent numbers was Shaquille O'Neal in January, 1996)
- Garza's 102 points in his first three games are the most by any Division I player over his first three games of a season since Davidson's Stephen Curry had 106 in 2008-09
- Recorded 19 straight games of 20+ points to tie T.J Warren (N.C. State, 2013-14v) for the longest streak by a major conference player over the last 20 seasons
- Netted 20 points or more in 10 consecutive road contests, the longest streak in the Big Ten in the last 25 years

STATISTICAL RANKINGS

- Leads the NCAA with a 43.73 Player Efficiency Rating (PER)
- Leads the country in points per game (26.9) and 30-point games (6); no other player in the country has more than four 30-point games
- Ranks third in the Big Ten and 21st in the country in field goal percentage (.610), while ranking first in the country in field goals made (150) and ninth in field goals attempted (246)
- Ranks third in the conference in offensive rebounds (3.3) and overall rebounding (8.9)
- Tied for second in the conference in double-doubles (7) and tied for eighth nationally
- Ranks seventh in the NCAA in free throw attempts (106) and 11th in free throws made (80)
- Ranks fourth in the conference in blocks per game (1.8)

- Headlines the Wooden Award Mid-Season Top 25 List
- Earned two Big Ten Player of the Week honors in first month of the 2020-21 season (Nov. 30; Dec. 14)
- Fourth Hawkeye in program history and first since 1968 to be named Player of the Year in the Big Ten
- First player in Iowa history to be named National Player of the Year (six national news outlets)
- Voted 2020 USBWA District VI Player of the Year and to its 10-player all-district team
- Winner of the 2020 Kareem Abdul-Jabbar Award Center of the Year and Pete Newell Big Man of the Year
- 2020 Big Ten Player of the Year; Iowa's first honoree for the top conference honor since 1968 (Sam Williams)
- Finalist for the 2020 Wooden Award; Naismith Trophy; Oscar Robertson Trophy; Lute Olson Award
- Named to 2020 Las Vegas Invitational All-Tournament Team

CAREE	R STATS															
YEAR	G/GS	FG-A	PCT	3-PT	PCT	FT-FTA	PCT	REB	AVG	PF-FO	AST	то	BLK	STL	PTS	AVG
Fresh.	33/26	146-262	.557	16-46	.348	92-135	.681	211	6.4	80-2	35	35	32	11	400	12.1
Soph.	32/30	156-294	.531	21-72	.292	86-107	.804	144	4.5	74-1	28	42	17	10	419	13.1
Junior	31/31	287-530	.542	39-109	.358	127-195	.651	305	9.8	78-1	36	57	55	26	740	23.9
Senior	15/15	150-246	.610	24-52	.462	80-106	.755	134	8.9	32-0	25	25	27	7	404	26.9
TOTALS	111/102	739-1.332	.555	100-279	.358	385-543	.709	794	7.2	264-3	124	159	131	54	1.963	17.7



MORE GARZA STATS AND FACTS

BIG TEN'S LEADING SCORER | PLAYER OF THE YEAR & FIRST

STATISTICAL SEASON HIGHLIGHTS


- Recorded NCAA-leading sixth 30-point game of season in win over #16 Minnesota, no other Division I player has more than four such games in 2020-21
- Registered seventh double-double of the year, and second straight, versus Indiana (28 points, 12 rebounds)
- Posted sixth double-double (17 points & 10 rebounds) of the season and 26th of his career in convincing win over Northwestern; scored all 17 points in the first half, playing only 24 total minutes in the rout of the Wildcats
- In final collegiate game near his hometown of Washington, D.C., Garza scored 24 points (9-14 FG, 2-4 3FG, 4-4 FT), including eight straight in the first half, along with seven boards and four assists
- Scored game-high 25 points against #14 Rutgers to pass Aaron White for second on Iowa's all-time scoring list; scored 15 points in the second half without missing a shot (5-5 FG, 5-5 FT)
- Recorded 32 points and season-high 17 rebounds against Minnesota for his fifth double-double of the season and 25th of his career; also extended his streak of 20+ points against Big Ten opponents to 18 straight games -- the longest streak in over three decades
- Sank four triples and scored a game-high 22 points vs. Purdue to become lowa's third all-time leading scorer
- Posted fourth 30-point game of the season against #1 Gonzaga, recording 30 points on 13-of-18 shooting
- Garza's 34 points against Iowa State are the most points scored by a Hawkeye in the Cy-Hawk Series
- Scored 21 straight points, spanning 5:15 in the second half of the lowa State game, including four consecutive 3-pointers on four straight possessions
- Scored 30 or more points in the first half in back-to-back games (Southern, Western Illinois)
- Garza's 41 points against Southern (Nov. 27) are the most points scored by a Hawkeye in a single-game in Carver-Hawkeye Arena and his 36 first-half points (12-12 FG, 10-12 FT) are believed to be the most points scored by a Hawkeye in a half in program history
- Garza's efficient performance (14-15 FG; .933) against Southern was the best single-game field goal percentage by a Big Ten player since 1984 and became the only player in the last decade to score 40 points and shoot 90% with 41-point performance

HISTORICAL MILESTONES

- Has made 100 career 3-pointers
- Scored 1,161 career points in Big Ten regular season games, the most in program history
- Second (1,963) on Iowa's all-time career scoring list, trailing only Roy Marble (2,116)
- Eleven career 30-point games are second most in school history, trailing only John Johnson's 13
- His 27 career double-doubles tie Acie Earl and Ed Horton for fifth most in Hawkeye history
- Only Hawkeye in program history with 1,900+ points and 750+ rebounds
- Fourth Hawkeye in program history and first since Sam Williams in 1968 to win Big Ten MVP honors
- Iowa's single-season scoring record holder; the only Hawkeye to score over 700 points in a single season
- Only player in the country to amass 700+ points, 300+ rebounds, 50+ blocks and 35+ 3-pointers last season; the last three D-I players to do that in a season: Frank Kaminsky (2014-15); Michael Beasley (2007-08); Kevin Durant (2006-07)
- One of two players in Hawkeye history to score 40+ points in two career games (John Johnson, 49 and 46)
- His 740 points are the most points by a junior in lowa single-season history, shattering B.J. Armstrong's previous benchmark of 592 points scored in 34 games during the 1988 season
- His 44 points at Michigan last season were the most in a single-game by an lowa big man, third most in a singlegame in program history, most scored by a Hawkeye in a single-game since guard John Johnson (49) in 1970, and most scored by a visiting player in Crisler Center history

MISCELLANEOUS STATS (2019-20)

- Averaged 26.7 points, 11.1 rebounds, and 1.7 blocks in 12 games against AP Top-25 teams
- Recorded 11 straight 20-point games against AP Top-25 teams -- the longest streak by any player in the country over the last 15 seasons
- Became fourth Big Ten player since 1993 to average 23 points or better (Shawn Respert, Carson Edwards, Glenn
- His scoring average of 26.2 points per game in 20 Big Ten games is the highest by any player since Glenn Robinson in 1994 (31.1 ppg) and highest by a true center since Minnesota's Tom Kondla (28.3 ppg) in 1967
- No player averaged more than 26 points per game in Big Ten play since Purdue's Glenn Robinson in 1994 (31.1 ppg); Garza finished the 20-game schedule averaging 26.2 points per contest



RODUCTION TRACKER

	Season	Career
Scored 10+ Points:	15	85
Scored 15+ Points:	15	70
Scored 20+ Points:	12	49
Had 5+ Assists:	0	0
Had 3+ Blocks:	4	16
Had 3+ Steals:	0	2
Made 3+ 3-Pointers:	3	6
Led Team in Scoring:	12	49
Led Team in Rebounding:	12	54
Led Team in Assists:	0	4
Led Team in Steals:	2	12
Led Team in Blocks:	10	47
Double-Double:	7	27

AP Unanimous Preseason All-American

Blue Ribbon First Team Preseason All-American

CBS Sports First Team Preseason All-American

USA Today First Team Preseason All-American

Dick Vitale Preseason Player of the Year

Big Ten Preseason Player of the Year

Naismith Trophy Player of the Year Watch List

Wooden Award Top 25 Mid-Season Watch List

Unanimous All-Big Ten Preseason Team

Kareem Abdul Jabbar Center of the Year Watch List

Big Ten Player of the Week (Nov. 30; Dec. 14, 2020)

EFFICIENCY	AT ITS FIN	NEST
Notable Player Efficier	ncy Ratings s	ince 2009-10
	PER	Year
Luka Garza	43.73	2020-21
Zion Williamson	40.84	2018-19
Anthony Davis	35.13	2011-12
Frank Kaminsky	34.43	2014-15
Luka Garza	34.36	2019-20
Ethan Happ	31.47	2016-17
Cody Zeller	31.30	2011-12
A.J. Hamons	30.98	2015-16







Seth Davis (1/17/21)

How do you solve a problem like Garzilla? Apparently you don't. He's the nation's leading scoring. He's 6'11", averaging almost 10 boards a game, and he's making 49 percent from 3. That should be against the rules."

Jay Bilas (1/7/20)

"I don't know who can take National Player of the Year away from (Luka Garza). I don't think anybody can. It's going to be Garza and everybody else for that award.

Dan Dakich (1/7/20)

"What he's done off the court to get ready to have those numbers is other-worldly. A lot of kids want to be great, but very kids prepare to be great. Nobody works harder than Luka Garza for crying out loud. I mean nobody.

Gonzaga Head Coach Mark Few (12/19/20)

"He's a handful. He's a wonderful player. He about fouled our whole team out."

Jim Jackson (12/13/20)

"The National Player of the Year conversation starts with Luka Garza. His game is so dynamic. He can beat you inside, outside can get to the free throw line, and he can finish.'

Jess Settles (12/13/20)

"It's almost an impossible task trying to guard Luka Garza. It doesn't matter if there are three defenders trying to put a body on him. He is stronger than everybody else. He works harder than everybody else. He is more skilled than anyone else in the game and that is rare to stay about a center."

North Carolina Head Coach Roy Williams (12/7/20)

"(Luka Garza) is really good. He's the real deal. He has gotten better every year. Luka is expected to be one of the best players in the country, if not the best."

"And you look at the numbers that he's put up and I think it boils down to one thing is he's got probably tons more sweat than a lot of the guys have, and that's something I really have always admired."

Western Illinois Head Coach Rob Jeter (12/3/20)

"You can watch film on Luka all you want, until you have to guard him. I think our guys have a different appreciation for him and how tough he is."

Seth Greenberg (12/4/20)

"Luka Garza is the hardest playing player in all of America. The dude is relentless. He plays every single possession like it is his last of his career.'

Stephen Bardo (12/23/20 & 12/26/20)

"Luka Garza is the best player in the country. He is so good and so efficient. He is one of the best players this conference has seen in quite a while.'









				Tota	al	3-Point	ers	Free th	rows	-	Rebo	unds	5						
Opponent	Date	GS	MIN	FG-FGA	PCT	3FG-3FGA	PCT	FT-FTA	PCT	OFF	DEF	тот	AVG	PF .	ΑТ	/O BL	K STI	. PTS	AVG
Northern III.	12/13/2020		01:28	0-1	.000	0-1	.000	0-0	.000	0	0	0	0.0	0	0	0	0 1	. 0	0.0
Totals		0	01:28	0-1	.000	0-1	.000	0-0	.000	0	0	0	0.0	0	0	0	0 1	0	0.0

POINTS

SEASON: - - -

CAREER: 5 VS. SAVANNAH STATE (12/22/18)

REBOUNDS

SEASON: --

CAREER: 1, 3x, LAST VS. NEBRASKA (2/8/20)

ASSISTS

SEASON: - - -

CAREER: 2 VS. SAVANNAH STATE (12/22/18)

BLOCKS

SEASON: - - -CAREER: - - -

STEALS

SEASON: 1 VS. N. ILLINOIS (12/13/20) CAREER: 1 VS. N. ILLINOIS (12/13/20)

SEASON: - - -

CAREER: 7 VS. SAVANNAH STATE (12/22/18)

FIELD GOALS MADE

SEASON: - - -

CAREER: 2 VS. SAVANNAH STATE (12/22/18)

FIELD GOALS ATTEMPTED

SEASON: 1 vs. N. ILLINOIS (12/13/20) CAREER: 4 VS. NEBRASKA (2/8/20)

3-POINT FIELD GOALS MADE

SEASON: - - -

CAREER: 1, 2x, LAST VS. MICHIGAN (3/15/19)

3-POINT FIELD GOALS ATTEMPTED

SEASON: 1 VS. N. ILLINOIS (12/13/20) CAREER: 2 VS. SAVANNAH STATE (12/22/18)

FREE THROWS MADE

SEASON: - - -CAREER: - - -

FREE THROWS ATTEMPTED

SEASON: - - -CAREER: - - -

Non-scholarship athlete

PRODUCTION TRACKER

	Season	Caree
Scored 10+ Points:	0	0
Scored 15+ Points:	0	0
Scored 20+ Points:	0	0
Had 5+ Assists:	0	0
Had 3+ Blocks:	0	0
Had 3+ Steals:	0	0
Made 3+ 3-Pointers:	0	0
Led Team in Scoring:	0	0
Led Team in Rebounding:	0	0
Led Team in Assists:	0	0
Led Team in Steals:	0	0
Led Team in Blocks:	0	0
Double-Double:	0	0



CAREE	R STATS	j														
YEAR	G/GS	FG-A	PCT	3-PT	PCT	FT-A	PCT	REB	AVG	PF-FO	AST	то	BLK	STL	PTS	AVG
Fresh.	6/0	3-5	.600	2-3	.667	0-0	.000	2	0.3	0-0	3	1	0	0	8	1.3
Soph.	5/0	1-6	.167	0-1	.000	0-0	.000	1	0.2	1-0	0	2	0	0	2	0.4
Junior	1/0	0-1	.000	0-1	.000	0-0	.000	0	0.0	0-0	0	0	0	1	0	0.0
TOTALS	12/0	4-12	.333	2-5	.400	0-0	.000	3	0.3	1-0	3	3	0	1	10	0.8





				Tot	al	3-Point	ers	Free ti	irows		Rebo	unds	;							
Opponent	Date	GS	MIN	FG-FGA	PCT	3FG-3FGA	PCT	FT-FTA	PCT	OFF	DEF	тот	AVG	PF	Α	T/O	BLK	STL	PTS	AVG
N.C. Central	11/25/2020	*	20:29	1-2	.500	1-2	.500	0-0	.000	0	3	3	3.0	3	4	1	0	1	3	3.0
Southern U.	11/27/2020	*	26:27	2-2	1.000	1-1	1.000	2-2	1.000	2	4	6	4.5	2	5	1	1	0	7	5.0
Western III.	12/03/2020	*	23:19	1-3	.333	0-2	.000	0-0	.000	1	5	6	5.0	2	6	1	0	1	2	4.0
North Carolina	12/08/2020	*	16:48	0-0	.000	0-0	.000	0-0	.000	0	2	2	4.3	4	2	0	0	2	0	3.0
Iowa St.	12/11/2020	*	23:30	1-6	.167	0-4	.000	5-6	.833	1	5	6	4.6	1	2	0	0	0	7	3.8
Northern III.	12/13/2020	*	20:28	2-4	.500	1-3	.333	0-2	.000	1	3	4	4.5	1	7	1	0	0	5	4.0
vs Gonzaga	12/19/2020	*	24:57	1-2	.500	0-0	.000	1-2	.500	0	3	3	4.3	4	2	1	0	1	3	3.9
Purdue	12/22/2020	*	23:35	1-5	.200	0-4	.000	0-0	.000	1	2	3	4.1	3	6	4	0	1	2	3.6
at Minnesota	12/25/2020	*	33:44	1-2	.500	1-2	.500	0-0	.000	0	2	2	3.9	3	6	0	0	1	3	3.6
Northwestern	12/29/2020	*	21:57	0-3	.000	0-2	.000	1-2	.500	0	5	5	4.0	3	5	1	0	0	1	3.3
at Rutgers	01/02/2021	*	03:02	0-0	.000	0-0	.000	0-0	.000	0	0	0	3.6	0	0	1	0	0	0	3.0
at Maryland	01/07/2021	*	26:07	2-6	.333	2-4	.500	0-0	.000	0	5	5	3.8	2	10	0	0	1	6	3.3
Minnesota	01/10/2021	*	19:19	1-2	.500	1-1	1.000	0-1	.000	0	1	1	3.5	4	2	0	0	2	3	3.2
at Northwestern	01/17/2021	*	23:13	1-2	.500	0-1	.000	1-2	.500	2	2	4	3.6	3	4	0	0	0	3	3.2
Indiana	01/21/2021	*	30:03	2-5	.400	1-2	.500	0-0	.000	1	1	2	3.5	5	4	0	0	1	5	3.3
Totals		15	336:59	16-44	.364	8-28	.286	10-17	.588	9	43	52	3.5	40	65	11	1	11	50	3.3

POINTS

SEASON: 7, 2x, LAST VS. IOWA ST (12/11/20) CAREER: 19 VS. CONNECTICUT (11/16/18)

SEASON: 6, 2x, LAST VS. W. ILLINOIS (12/3/20) CAREER: 13 vs. MICHIGAN (1/17/20)

SEASON: 10 AT MARYLAND (1/7/21) CAREER: 10 AT MARYLAND (1/7/21)

BLOCKS

SEASON: 1 vs. SOUTHERN (11/27/20) CAREER: 1, 7x, LAST VS. SOUTHERN (11/27/20)

SEASON: 2 VS. NORTH CAROLINA (12/8/20) CAREER: 3, 6x, LAST AT MICH. STATE (2/25/20)

SEASON: 34 AT MINNESOTA (12/25/20) CAREER: 39 AT MINNESOTA (2/16/20)

FIELD GOALS MADE

SEASON: 2, 2x, LAST VS. N. ILLINOIS (12/13/20) CAREER: 5, 2x, LAST VS. SAN DIEGO STATE (11/29/19)

FIELD GOALS ATTEMPTED

SEASON: 6 VS. IOWA STATE (12/11/20) CAREER: 8, 6x, LAST VS. PURDUE (3/3/20)

3-POINT FIELD GOALS MADE

SEASON: 2 AT MARYLAND (1/7/21) CAREER: 3, 2x, LAST VS. ILLINOIS (2/2/20)

3-POINT FIELD GOALS ATTEMPTED

SEASON: 4, 2x, LAST AT MARYLAND (1/7/21) CAREER: 8 VS. PURDUE (3/3/20)

FREE THROWS MADE

SEASON: 5 VS. IOWA STATE (12/11/20) CAREER: 9 vs. CONNECTICUT (11/16/18)

FREE THROWS ATTEMPTED

SEASON: 6 vs. IOWA STATE (12/11/20) CAREER: 11 VS. CONNECTICUT (11/16/18)

- 31 assists and only two turnovers combined over the last seven conference games; 20 assists and zero turnovers combined over the last four games
- Dished out career-high 10 assists (zero turnovers) in win at Maryland -- one of three Hawkeyes (Bohannon 10 vs. Minnesota on Dec. 9, 2019 & Mike Gesell 12 vs. Minnesota on Feb. 14, 2016) since 2010-11 season to record at least 10 assists and no turnovers
- Leads the Big Ten in assist-to-turnover ratio (5.9) and ranks third in the nation
- Ranks eighth in the conference in assists per game (4.3)
- Made at least one 3-pointer in three of lowa's last four contests
- Ankle injury in first half at Rutgers; missed remainder of game but returned to inbounds the ball in final seconds
- Two-sport athlete, playing basketball and baseball
- Led the NCAA in assist-to-turnover ratio (4.6; 124 assists, 27 turnovers) in 2019-20
- Only player in the country last season with more than 120 assists and less than 30 turnovers
- One of 10 representatives from the University of Iowa on the Big Ten Anti-Hate And Anti-Racism Coalition
- Big Ten Distinguished Scholar, First Team Academic All-District (finance major; 3.5 GPA), two-time academic all-conference, and NABC Honors Court honoree

PRODUCTION TRACKER

	Season	Career
Scored 10+ Points:	0	9
Scored 15+ Points:	0	2
Scored 20+ Points:	0	0
Had 5+ Assists:	7	24
Had 3+ Blocks:	0	0
Had 3+ Steals:	0	4
Made 3+ 3-Pointers:	0	2
Led Team in Scoring:	0	0
Led Team in Rebounding:	0	2
Led Team in Assists:	9	39
Led Team in Steals:	3	17
Led Team in Blocks:	0	2
Double-Double:	0	0



YEAR	G/GS	FG-A	PCT	3-PT	PCT	FT-A	PCT	REB	AVG	PF-FO	AST	то	BLK	STL	PTS	AVG
Fresh.	4/0	2-3	.667	1-2	.500	3-4	.750	4	1.0	2-0	7	4	0	2	8	2.0
RS-Fresh.	34/0	35-97	.361	6-29	.207	73-97	.753	49	1.4	61-0	102	43	3	23	149	4.4
Soph.	31/31	55-160	.344	33-97	.340	50-64	.781	124	4.0	80-2	124	27	3	35	193	6.2
RS-Junior	15/15	16-44	.364	8-28	.286	10-17	.588	52	3.5	40-1	65	11	1	11	50	3.3
TOTALS	84/46	108-304	.355	48-156	.308	136-182	.747	229	2.7	183-3	298	85	7	71	400	4.8



22 PATRICK McCAFFERY

RS-Freshman • Forward • 6-9 • 200 Iowa City, Iowa • Iowa City West



2020-21 GAME-BY-G	AME ST	AT5

				Tot	al			Free tl	nrows		Rebo	unds	5							
Opponent	Date	GS	MIN	FG-FGA	PCT	3FG-3FGA	PCT	FT-FTA	PCT	OFF	DEF	тот	AVG	PF	Α	T/O	BLK	STL	PTS	AVG
N.C. Central	11/25/2020		21:07	5-10	.500	1-4	.250	5-8	.625	3	0	3	3.0	0	1	0	1	1	16	16.0
Southern U.	11/27/2020		20:10	3-7	.429	0-2	.000	1-4	.250	1	2	3	3.0	3	2	1	0	1	7	11.5
Western III.	12/03/2020		14:45	3-9	.333	1-4	.250	3-4	.750	1	5	6	4.0	2	3	0	0	0	10	11.0
North Carolina	12/08/2020		10:56	0-3	.000	0-3	.000	0-0	.000	1	3	4	4.0	0	2	0	0	1	0	8.3
Iowa St.	12/11/2020		17:02	1-4	.250	1-1	1.000	3-4	.750	2	3	5	4.2	0	0	1	1	2	6	7.8
Northern III.	12/13/2020		20:52	4-9	.444	2-5	.400	4-4	1.000	1	3	4	4.2	2	2	0	1	0	14	8.8
vs Gonzaga	12/19/2020		10:21	0-1	.000	0-0	.000	0-0	.000	0	0	0	3.6	1	0	0	0	0	0	7.6
Purdue	12/22/2020		12:19	1-1	1.000	1-1	1.000	0-0	.000	0	1	1	3.3	0	0	2	0	0	3	7.0
at Minnesota	12/25/2020		12:49	1-5	.200	0-1	.000	3-4	.750	3	1	4	3.3	1	0	1	0	0	5	6.8
Northwestern	12/29/2020		14:01	2-3	.667	0-1	.000	0-0	.000	2	2	4	3.4	1	2	2	1	0	4	6.5
at Rutgers	01/02/2021		10:05	1-4	.250	0-0	.000	0-0	.000	0	3	3	3.4	1	0	0	0	0	2	6.1
at Maryland	01/07/2021		19:01	4-6	.667	2-2	1.000	0-0	.000	1	2	3	3.3	0	1	0	0	0	10	6.4
Minnesota	01/10/2021		13:59	2-5	.400	0-0	.000	0-0	.000	1	3	4	3.4	1	0	0	0	0	4	6.2
at Northwestern	01/17/2021		13:05	1-2	.500	0-1	.000	3-4	.750	0	1	1	3.2	0	1	0	2	0	5	6.1
Indiana	01/21/2021		12:34	0-4	.000	0-0	.000	0-0	.000	1	1	2	3.1	1	0	0	0	0	0	5.7
Totals		0	223:06	28-73	.384	8-25	.320	22-32	.688	17	30	47	3.1	13	14	7	6	5	86	5.7

POINTS

SEASON: 16 VS. N.C. CENTRAL (11/25/20) CAREER: 16 vs. N.C. CENTRAL (11/25/20)

REBOUNDS

SEASON: 6 vs. W. ILLINOIS (12/3/20) CAREER: 6 VS. W. ILLINOIS (12/3/20)

SEASON: 3 vs. W. ILLINOIS (12/3/20) CAREER: 3 vs. W. ILLINOIS (12/3/20)

SEASON: 2 AT N'WESTERN (1/17/21) CAREER: 2 AT N'WESTERN (1/17/21)

SEASON: 2, 2x, LAST VS. IOWA ST (12/11/20) CAREER: 2, 2x, LAST VS. IOWA ST (12/11/20)

SEASON: 21, 2x, LAST VS. N. ILLINOIS (12/13/20) CAREER: 21, 2x, LAST VS. N. ILLINOIS (12/13/20)

FIELD GOALS MADE

SEASON: 5 vs. N.C. CENTRAL (11/25/20) CAREER: 5 vs. N.C. CENTRAL (11/25/20)

FIELD GOALS ATTEMPTED

SEASON: 10 VS. N.C. CENTRAL (11/25/20) CAREER: 10 VS. N.C. CENTRAL (11/25/20)

3-POINT FIELD GOALS MADE

SEASON: 2, 2x, LAST AT MARYLAND (1/7/21) CAREER: 2, 2x, LAST AT MARYLAND (1/7/21)

3-POINT FIELD GOALS ATTEMPTED

SEASON: 5 VS. N. ILLINOIS (12/13/20) CAREER: 5 vs. N. ILLINOIS (12/13/20)

FREE THROWS MADE

SEASON: 5 vs. N.C. CENTRAL (11/25/20) CAREER: 5 vs. N.C. CENTRAL (11/25/20)

FREE THROWS ATTEMPTED

SEASON: 8 VS. N.C. CENTRAL (11/25/20) CAREER: 8 VS. N.C. CENTRAL (11/25/20)

- Recorded fourth double-digit game of season in 10-point effort at Maryland
- Medical redshirted last season due to residual health and wellness issues related to his thyroid
- Granted retired uniform number #22 by All-American Bill Seaberg (1954-56) in honor of his friend Austin "Flash" Schroeder, who passed away in 2015

PRODUCTION TRACKER

	Season	Caree
Scored 10+ Points:	4	4
Scored 15+ Points:	1	1
Scored 20+ Points:	0	0
Had 5+ Assists:	0	0
Had 3+ Blocks:	0	0
Had 3+ Steals:	0	0
Made 3+ 3-Pointers:	0	0
Led Team in Scoring:	0	0
Led Team in Rebounding:	0	0
Led Team in Assists:	0	0
Led Team in Steals:	2	2
Led Team in Blocks:	2	2
Double-Double:	0	0



YEAR	G/GS	FG-A	PCT	3-PT	PCT	FT-A	PCT	REB	AVG	PF-FO	AST	то	BLK	STL	PTS	AVG
Fresh.	2/0	3-10	.300	0-4	.000	0-0	.000	5	2.5	2-0	1	0	0	1	6	3.0
RS-Fresh.	15/0	28-73	.384	8-25	.320	22-32	.688	47	3.1	13-0	14	7	6	5	86	5.7
TOTALS	17/0	31-83	.373	8-29	.276	22-32	.688	52	3.1	15-0	15	7	6	6	92	5.4





				100	aı	3-Point	ers	Free ti	ırows		керо	una	5							
Opponent	Date	GS	MIN	FG-FGA	PCT	3FG-3FGA	PCT	FT-FTA	PCT	OFF	DEF	тот	AVG	PF	Α	T/O	BLK	STL	PTS	AVG
N.C. Central	11/25/2020		20:33	4-10	.400	2-6	.333	2-2	1.000	3	4	7	7.0	2	1	0	1	0	12	12.0
Southern U.	11/27/2020		15:59	3-4	.750	1-1	1.000	2-3	.667	0	4	4	5.5	2	0	1	2	3	9	10.5
Western III.	12/03/2020		15:02	1-4	.250	0-1	.000	3-4	.750	0	6	6	5.7	1	1	0	3	0	5	8.7
North Carolina	12/08/2020		06:31	1-1	1.000	0-0	.000	1-1	1.000	1	0	1	4.5	0	0	0	1	1	3	7.3
Iowa St.	12/11/2020		17:10	0-2	.000	0-2	.000	0-0	.000	1	4	5	4.6	2	1	0	0	2	0	5.8
Northern III.	12/13/2020		14:53	4-5	.800	2-3	.667	0-0	.000	2	3	5	4.7	0	2	1	3	2	10	6.5
vs Gonzaga	12/19/2020		05:01	0-2	.000	0-0	.000	1-2	.500	0	1	1	4.1	1	0	0	0	0	1	5.7
Purdue	12/22/2020		12:09	3-3	1.000	1-1	1.000	0-0	.000	0	3	3	4.0	1	0	1	0	1	7	5.9
at Minnesota	12/25/2020		08:29	1-2	.500	0-0	.000	0-0	.000	1	3	4	4.0	1	0	2	0	1	2	5.4
Northwestern	12/29/2020		20:53	4-5	.800	1-2	.500	0-1	.000	0	2	2	3.8	3	0	1	0	2	9	5.8
at Rutgers	01/02/2021		22:23	4-8	.500	1-2	.500	5-5	1.000	4	5	9	4.3	2	1	0	3	3	14	6.5
at Maryland	01/07/2021		20:46	6-9	.667	0-1	.000	0-1	.000	0	5	5	4.3	0	0	1	2	1	12	7.0
Minnesota	01/10/2021		10:48	0-1	.000	0-0	.000	0-0	.000	2	2	4	4.3	3	0	3	0	0	0	6.5
at Northwestern	01/17/2021		15:57	4-4	1.000	0-0	.000	0-0	.000	2	5	7	4.5	2	2	3	2	1	8	6.6
Indiana	01/21/2021		14:00	2-4	.500	0-2	.000	4-4	1.000	2	3	5	4.5	4	0	1	1	0	8	6.7
Totals		0	220:33	37-64	.578	8-21	.381	18-23	.783	18	50	68	4.5	24	8	14	18	17	100	6.7

SEASON: 14 AT RUTGERS (1/2/21)

REBOUNDS

SEASON: 9 AT RUTGERS (1/2/21)

SEASON: 2, 2x, LAST AT N'WESTERN (1/17/21)

BLOCKS

SEASON: 3, 3x, LAST AT RUTGERS (1/2/21)

STEALS

SEASON: 3, 2x, LAST AT RUTGERS (1/2/21)

MINUTES

SEASON: 22 AT RUTGERS (1/2/21)

FIELD GOALS MADE

SEASON: 6 AT MARYLAND (1/7/21)

FIELD GOALS ATTEMPTED

SEASON: 10 VS. N.C. CENTRAL (11/25/20)

3-POINT FIFLD GOALS MADE

SEASON: 2, 2x, LAST VS. N. ILLINOIS (12/13/20)

3-POINT FIELD GOALS ATTEMPTED

SEASON: 6 vs. N.C. CENTRAL (11/25/20)

FREE THROWS MADE

SEASON: 5 AT RUTGERS (1/2/21)

FREE THROWS ATTEMPTED

SEASON: 5 AT RUTGERS (1/2/21)

- One of 26 players nationally to record at least 100 points, 65 rebounds, 15 steals, and 15 blocks this season
- Iowa's leading scorer (7.5) off the bench in conference play
- Leads team in steals and ranks 12th in the Big Ten in total steals (17) and 11th in blocks per game (1.2)
- Made all four field goal attempts, while also collecting seven rebounds, two assists, two blocks, and one steal in win at Northwestern
- Posted game-high +30 plus/minus in win at Maryland; third highest of any Hawkeye this season (Patrick McCaffery +39 and Fredrick +33 vs. Northern Illinois)
- Posted personal bests in points (14) and rebounds (9) in win at #14 Rutgers; sank two free clutch free throws with 16 seconds left to give Iowa a 76-75 lead
- Identical twin of teammate Kris Murray

PRODUCTION TRACKER

	Season	Career
Scored 10+ Points:	4	4
Scored 15+ Points:	0	0
Scored 20+ Points:	0	0
Had 5+ Assists:	0	0
Had 3+ Blocks:	3	3
Had 3+ Steals:	2	2
Made 3+ 3-Pointers:	0	0
Led Team in Scoring:	0	0
Led Team in Rebounding:	1	1
Led Team in Assists:	0	0
Led Team in Steals:	3	3
Led Team in Blocks:	5	5
Double-Double:	0	0



YEAR	G/GS	FG-A	PCT	3-PT	PCT	FT-A	PCT	REB	AVG	PF-FO	AST	то	BLK	STL	PTS	AVG
Fresh.	15/0	37-64	.578	8-21	.381	18-23	.783	68	4.5	24-0	8	14	18	17	100	6.7





20 KRIS MURRAY

Freshman • Forward • 6-8 • 215 Cedar Rapids, Iowa • Prairie/DME Academy (FL)



2020-21 GAME-BY-GAME STATS

				Tot	al	3-Pointe	ers	Free th	rows		Rebo	unds	5							
Opponent	Date	GS	MIN	FG-FGA	PCT	3FG-3FGA	PCT	FT-FTA	PCT	OFF	DEF	тот	AVG	PF	Α	T/O	BLK	STL	PTS	AVG
N.C. Central	11/25/2020		05:59	1-4	.250	0-1	.000	0-0	.000	2	0	2	2.0	1	0	1	1	0	2	2.0
Western III.	12/03/2020		01:56	0-1	.000	0-0	.000	0-0	.000	0	2	2	2.0	1	0	0	0	0	0	1.0
Iowa St.	12/11/2020		03:33	0-1	.000	0-0	.000	0-0	.000	0	1	1	1.7	0	0	0	0	0	0	0.7
Northern III.	12/13/2020		03:56	0-0	.000	0-0	.000	0-0	.000	0	0	0	1.3	0	0	1	0	1	0	0.5
at Maryland	01/07/2021		02:02	1-1	1.000	0-0	.000	0-0	.000	0	0	0	1.0	0	0	0	0	0	2	0.8
Minnesota	01/10/2021		00:30	0-0	.000	0-0	.000	0-0	.000	0	0	0	0.8	0	0	0	0	0	0	0.7
at Northwestern	01/17/2021		03:37	0-1	.000	0-1	.000	0-0	.000	0	0	0	0.7	0	0	0	0	0	0	0.6
Totals		0	21:33	2-8	.250	0-2	.000	0-0	.000	2	3	5	0.7	2	0	2	1	1	4	0.6

SEASON: 2, 2x, LAST AT MARYLAND (1/7/21)

REBOUNDS

SEASON: 2, 2x, LAST VS. W. ILLINOIS (12/3/20)

ASSISTS

SEASON: - - -

BLOCKS

SEASON: 1 VS. N.C. CENTRAL (11/25/20)

SEASON: 1 VS. N. ILLINOIS (12/13/20)

MINUTES

SEASON: 6 vs. N.C. CENTRAL (11/25/20)

FIFLD GOALS MADE

SEASON: 1, 2x, LAST AT MARYLAND (1/7/21)

FIELD GOALS ATTEMPTED

SEASON: 4 VS. N.C. CENTRAL (11/25/20)

3-POINT FIELD GOALS MADE

SEASON: - - -

3-POINT FIELD GOALS ATTEMPTED

SEASON: 1, 2x, LAST AT N'WESTERN (1/17/21)

FREE THROWS MADE

SEASON: - - -

FREE THROWS ATTEMPTED

SEASON: - - -

- Played in first career Big Ten game at Maryland, scoring two points
- Made Hawkeye debut against N.C. Central, recording two points, two rebounds, and a block in six minutes
- Identical twin of teammate Keegan Murray
- Son of former Hawkeye Kenyon Murray (1993-96), who named Kris as a tribute to former teammate Chris Street, who died in an auto accident midway through his junior season in 1993

PRODUCTION TRACKER

	Season	Caree
Scored 10+ Points:	0	0
Scored 15+ Points:	0	0
Scored 20+ Points:	0	0
Had 5+ Assists:	0	0
Had 3+ Blocks:	0	0
Had 3+ Steals:	0	0
Made 3+ 3-Pointers:	0	0
Led Team in Scoring:	0	0
Led Team in Rebounding:	0	0
Led Team in Assists:	0	0
Led Team in Steals:	0	0
Led Team in Blocks:	0	0
Double-Double:	0	0



YEAR	G/GS	FG-A	PCT	3-PT	PCT	FT-A	PCT	REB	AVG	PF-FO	AST	то	BLK	STL	PTS	AVG
Fresh.	7/0	2-8	.250	0-2	.000	0-0	.000	5	0.7	2-0	0	2	1	1	4	0.6







2 JACK NUNGE

RS-Sophomore • Forward • 6-11 • 245 Newburgh, Indiana • New Castle HS



2020-21 GAME-BY-GAME STATS

				Tota	al	3-Point	ers	Free t	hrows		Rebo	unds	5							
Opponent	Date	GS	MIN	FG-FGA	PCT	3FG-3FGA	PCT	FT-FTA	PCT	OFF	DEF	тот	AVG	PF	Α	T/O	BLK	STL	PTS	AVG
Western III.	12/03/2020		18:30	8-11	.727	2-4	.500	0-0	.000	2	3	5	5.0	3	0	0	1	1	18	18.0
North Carolina	12/08/2020		22:02	2-9	.222	0-5	.000	0-0	.000	2	1	3	4.0	3	2	0	0	0	4	11.0
Iowa St.	12/11/2020		18:51	7-9	.778	1-2	.500	2-2	1.000	6	4	10	6.0	2	1	3	2	0	17	13.0
Northern III.	12/13/2020		14:06	2-6	.333	0-2	.000	0-0	.000	3	5	8	6.5	2	2	0	1	0	4	10.8
vs Gonzaga	12/19/2020		23:12	4-10	.400	0-2	.000	2-5	.400	6	2	8	6.8	2	1	0	2	0	10	10.6
Purdue	12/22/2020		15:18	1-5	.200	0-4	.000	2-2	1.000	3	2	5	6.5	1	2	0	1	0	4	9.5
at Minnesota	12/25/2020		08:26	1-2	.500	0-1	.000	0-0	.000	1	1	2	5.9	2	0	1	0	0	2	8.4
Northwestern	12/29/2020		08:46	0-2	.000	0-0	.000	2-2	1.000	1	1	2	5.4	0	3	0	0	0	2	7.6
at Rutgers	01/02/2021		19:22	1-3	.333	1-2	.500	2-2	1.000	1	6	7	5.6	2	1	3	3	1	5	7.3
at Maryland	01/07/2021		17:06	2-6	.333	1-2	.500	0-0	.000	1	5	6	5.6	3	3	3	0	1	5	7.1
Minnesota	01/10/2021		16:59	1-4	.250	0-0	.000	1-2	.500	1	9	10	6.0	0	2	1	1	0	3	6.7
at Northwestern	01/17/2021		17:03	3-5	.600	1-2	.500	5-6	.833	0	1	1	5.6	0	0	1	0	0	12	7.2
Indiana	01/21/2021		14:10	2-4	.500	0-1	.000	1-1	1.000	3	2	5	5.5	4	1	2	0	0	5	7.0
Totals		0	213:51	34-76	.447	6-27	.222	17-22	.773	30	42	72	5.5	24	18	14	11	3	91	7.0

SEASON: 18 VS. W. ILLINOIS (12/3/20) CAREER: 18, 2x, LAST VS. W. ILLINOIS (12/3/20)

SEASON: 10, 2x, LAST VS. MINNESOTA (1/10/21) CAREER: 10, 3x, LAST VS. MINNESOTA (1/10/21)

SEASON: 3 AT MARYLAND (1/7/21) CAREER: 4, 2x, LAST VS. SOUTHERN UTAH (12/19/17)

BLOCKS

SEASON: 3 AT RUTGERS (1/2/21) CAREER: 4 VS. SOUTHERN (12/10/17)

STEALS

SEASON: 1, 3x, LAST AT MARYLAND (1/7/21) CAREER: 4 VS. CHICAGO STATE (11/10/17)

SEASON: 23 VS. GONZAGA (12/19/20) CAREER: 28 VS. LOUISIANA (11/20/17)

FIELD GOALS MADE

SEASON: 8 VS. W. ILLINOIS (12/3/20) CAREER: 8 VS. W. ILLINOIS (12/3/20)

FIELD GOALS ATTEMPTED

SEASON: 11 VS. W. ILLINOIS (12/3/20) CAREER: 14 AT IOWA STATE (12/7/17)

3-POINT FIELD GOALS MADE

SEASON: 2 VS. W. ILLINOIS (12/3/20) CAREER: 3 VS. GRAMBLING STATE (11/16/17)

3-POINT FIELD GOALS ATTEMPTED

SEASON: 4, 2x, LAST VS. PURDUE (12/22/20) CAREER: 5, 4x, LAST VS. NORTH FLORIDA (11/21/19)

FREE THROWS MADE

SEASON: 5 AT N'WESTERN (1/17/21) CAREER: 6, 2x, LAST VS. SOUTHERN (12/10/17)

FREE THROWS ATTEMPTED

SEASON: 6 AT N'WESTERN (1/17/21) CAREER: 7 VS. CHICAGO STATE (11/10/17)

- Registered 12 points in win at Northwestern, his highest point total since Dec. 11 against Iowa State (17 points)
- Pulled down 10 boards for second time this season, including seven in the second half, in win over Minnesota
- Iowa's leading scorer (7.0) and rebounder (5.5) off the bench
- Registered second career double-double (17 points, 10 rebounds) in win over Iowa State -- recorded 15 points and 8 rebounds in the first half when Garza was in foul trouble
- Scored 18 points (8-of-11 FG) to tie a career high in 18 minutes of work in his first game of the season
- Missed first two games of season after father unexpectedly passed away on Nov. 21
- Redshirted his true sophomore season, followed by a medical redshirt last year
- Started the first five games last season before suffering season-ending ACL injury (right knee)
- Two-time Academic All-Big Ten honoree

PRODUCTION TRACKER

	Season	Caree
Scored 10+ Points:	4	13
Scored 15+ Points:	2	5
Scored 20+ Points:	0	0
Had 5+ Assists:	0	0
Had 3+ Blocks:	1	1
Had 3+ Steals:	0	2
Made 3+ 3-Pointers:	0	1
Led Team in Scoring:	0	2
Led Team in Rebounding:	2	6
Led Team in Assists:	0	0
Led Team in Steals:	0	7
Led Team in Blocks:	3	12
Double-Double:	0	1



CAREER	STATE															
YEAR	G/GS	FG-A	PCT	3-PT	PCT	FT-A	PCT	REB	AVG	PF-FO	AST	то	BLK	STL	PTS	AVG
Fresh.	33/14	66-149	.443	19-57	.333	37-49	.755	91	2.8	38-0	34	32	25	21	188	5.7
Soph.	5/5	12-33	.364	3-14	.214	3-4	.750	23	4.6	7-0	9	6	0	1	30	6.0
RS-Soph.	13/0	34-76	.447	6-27	.222	17-22	.773	72	5.5	24-0	18	14	11	3	91	7.0
TOTALS	51/20	112-258	.434	28-98	.286	57-75	.760	72	3.6	69-0	61	52	36	25	309	6.1







				Tota	al	3-Pointe	ers	Free th	rows		Rebo	und	5						
Opponent	Date	GS	MIN	FG-FGA	PCT	3FG-3FGA	PCT	FT-FTA	PCT	OFF	DEF	тот	AVG	PF /	T/0	BLK	STL	PTS	AVG
N.C. Central	11/25/2020		03:26	0-1	.000	0-0	.000	1-2	.500	2	0	2	2.0	1 (0	0	0	1	1.0
Western III.	12/03/2020		01:56	1-2	.500	0-0	.000	0-0	.000	2	0	2	2.0	0 (0	0	0	2	1.5
Iowa St.	12/11/2020		01:38	0-0	.000	0-0	.000	0-0	.000	0	1	1	1.7	0 (0	0	0	0	1.0
Northern III.	12/13/2020		03:56	0-0	.000	0-0	.000	0-0	.000	0	0	0	1.3	1 (0	0	0	0	0.8
Totals		0	10:56	1-3	.333	0-0	.000	1-2	.500	4	1	5	1.3	2 (0	0	0	3	0.8

POINTS

SEASON: 2 VS. W. ILLINOIS (12/3/20)

REBOUNDS

SEASON: 2, 2x, LAST VS. W. ILLINOIS (12/3/20)

SEASON: - - -

BLOCKS

SEASON: - - -

STEALS

SEASON: - - -

MINUTES

SEASON: 3 VS. N.C. CENTRAL (11/25/20)

FIELD GOALS MADE

SEASON: 1 vs. W. ILLINOIS (12/3/20)

FIELD GOALS ATTEMPTED

SEASON: 2 VS. W. ILLINOIS (12/3/20)

3-POINT FIELD GOALS MADE

SEASON: - - -

3-POINT FIELD GOALS ATTEMPTED

SEASON: - - -

FREE THROWS MADE

SEASON: 1 VS. N.C. CENTRAL (11/25/20)

FREE THROWS ATTEMPTED

SEASON: 2 VS. N.C. CENTRAL (11/25/20)

- Made Hawkeye debut against N.C. Central
- Second London native to be recruited by Fran McCaffery (Gabe Olaseni, 2012-15)
- Moved to U.S.A. when he was 16 years old

PRODUCTION TRACKER

	Season	Career
Scored 10+ Points:	0	0
Scored 15+ Points:	0	0
Scored 20+ Points:	0	0
Had 5+ Assists:	0	0
Had 3+ Blocks:	0	0
Had 3+ Steals:	0	0
Made 3+ 3-Pointers:	0	0
Led Team in Scoring:	0	0
Led Team in Rebounding:	0	0
Led Team in Assists:	0	0
Led Team in Steals:	0	0
Led Team in Blocks:	0	0
Double-Double:	0	0



YEAR	G/GS	FG-A	PCT	3-PT	PCT	FT-A	PCT	REB	AVG	PF-FO	AST	то	BLK	STL	PTS	AVG
Fresh.	4/0	1-3	.333	0-0	.000	1-2	.500	5	1.3	2-0	0	0	0	0	3	0.8





11 TONY PERKINS

Freshman • Guard • 6-4 • 210 Indianapolis, Indiana • Lawrence North



2020-21 GAME-BY-GAME STATS

				Tot	al	3-Point	ers	Free th	hrows		Rebo	unds	5							
Opponent	Date	GS	MIN	FG-FGA	PCT	3FG-3FGA	PCT	FT-FTA	PCT	OFF	DEF	тот	AVG	PF	Α	T/O	BLK	STL	PTS	AVG
N.C. Central	11/25/2020		09:15	2-5	.400	0-0	.000	0-0	.000	0	0	0	0.0	2	2	0	0	1	4	4.0
Southern U.	11/27/2020		05:35	0-1	.000	0-0	.000	0-0	.000	1	0	1	0.5	1	0	0	0	0	0	2.0
Western III.	12/03/2020		06:39	0-0	.000	0-0	.000	0-0	.000	0	1	1	0.7	1	0	0	0	0	0	1.3
Iowa St.	12/11/2020		03:33	1-1	1.000	0-0	.000	2-2	1.000	1	0	1	0.8	1	0	0	0	0	4	2.0
Northern III.	12/13/2020		10:20	2-6	.333	0-1	.000	0-0	.000	4	3	7	2.0	0	2	0	0	2	4	2.4
at Minnesota	12/25/2020		00:13	0-0	.000	0-0	.000	0-0	.000	0	0	0	1.7	1	0	0	0	0	0	2.0
at Rutgers	01/02/2021		05:28	0-1	.000	0-0	.000	1-2	.500	0	0	0	1.4	0	0	1	0	0	1	1.9
at Maryland	01/07/2021		01:16	0-0	.000	0-0	.000	0-0	.000	0	0	0	1.3	0	0	0	0	0	0	1.6
at Northwestern	01/17/2021		06:04	2-2	1.000	0-0	.000	0-0	.000	0	0	0	1.1	0	0	0	0	0	4	1.9
Indiana	01/21/2021		06:17	0-1	.000	0-0	.000	0-0	.000	0	1	1	1.1	1	0	0	0	0	0	1.7
Totals		0	54:39	7-17	.412	0-1	.000	3-4	.750	6	5	11	1.1	7	4	1	0	3	17	1.7

SEASON: 4, 4x, LAST AT N'WESTERN (1/17/21)

SEASON: 7 VS. N. ILLINOIS (12/13/20)

SEASON: 2, 2x, LAST VS. N. ILLINOIS (12/13/20)

BLOCKS

SEASON: - - -

STEALS

SEASON: 2 VS. N. ILLINOIS (12/13/20)

MINUTES

SEASON: 10 VS. N. ILLINOIS (12/13/20)

FIELD GOALS MADE

SEASON: 2, 3x, LAST AT N'WESTERN (1/17/21)

FIELD GOALS ATTEMPTED

SEASON: 6 VS. N. ILLINOIS (12/13/20)

3-POINT FIELD GOALS MADE

SEASON: - - -

3-POINT FIELD GOALS ATTEMPTED

SEASON: 1 vs. N. ILLINOIS (12/13/20)

FREE THROWS MADE

SEASON: 2 VS. IOWA STATE (12/11/20)

FREE THROWS ATTEMPTED

SEASON: 2, 2x, LAST AT RUTGERS (1/2/21)

- Tallied four points for the fourth time this season in six minutes of action in win at Northwestern
- Played six minutes of action in Iowa's last outing against Indiana
- Recorded personal bests in minutes played (10), field goal attempts (6) rebounds (7), points (4), and steals (2) in win over Northern Illinois
- Made Hawkeye debut against N.C. Central

PRODUCTION TRACKER

	Season	Career
Scored 10+ Points:	0	0
Scored 15+ Points:	0	0
Scored 20+ Points:	0	0
Had 5+ Assists:	0	0
Had 3+ Blocks:	0	0
Had 3+ Steals:	0	0
Made 3+ 3-Pointers:	0	0
Led Team in Scoring:	0	0
Led Team in Rebounding:	0	0
Led Team in Assists:	0	0
Led Team in Steals:	1	1
Led Team in Blocks:	0	0
Double-Double:	0	0



YEAR	G/GS	FG-A	PCT	3-PT	PCT	FT-A	PCT	REB	AVG	PF-FO	AST	TO	BLK	STL	PTS	AVG
Fresh.	10/0	7-17	.412	0-1	.000	3-4	.750	11	1.1	7-0	4	1	0	3	17	1.7





JOE TOUSSAINT

Sophomore • Guard • 6-0 • 190 Bronx, New York • Cardinal Hayes HS



2020-21 GAME-BY-GAME STATS

				Tot	al			Free ti	hrows		Rebo	unds	;							
Opponent	Date	GS	MIN	FG-FGA	PCT	3FG-3FGA	PCT	FT-FTA	PCT	OFF	DEF	тот	AVG	PF	Α	T/O	BLK	STL	PTS	AVG
N.C. Central	11/25/2020		16:27	1-2	.500	1-1	1.000	0-0	.000	0	2	2	2.0	2	3	3	0	3	3	3.0
Southern U.	11/27/2020		16:44	2-5	.400	1-1	1.000	0-0	.000	0	0	0	1.0	1	4	2	0	0	5	4.0
Western III.	12/03/2020		14:14	2-5	.400	0-0	.000	2-3	.667	0	1	1	1.0	2	2	2	1	1	6	4.7
North Carolina	12/08/2020		11:38	2-3	.667	0-1	.000	2-3	.667	0	1	1	1.0	2	3	1	0	0	6	5.0
Iowa St.	12/11/2020		12:55	2-5	.400	0-1	.000	0-0	.000	0	0	0	0.8	2	7	0	0	0	4	4.8
Northern III.	12/13/2020		17:44	2-4	.500	0-0	.000	2-2	1.000	0	2	2	1.0	1	2	2	0	0	6	5.0
vs Gonzaga	12/19/2020		17:27	6-11	.545	0-2	.000	2-4	.500	2	0	2	1.1	2	2	3	0	1	14	6.3
Purdue	12/22/2020		11:14	0-1	.000	0-0	.000	0-0	.000	0	0	0	1.0	1	4	2	0	1	0	5.5
at Minnesota	12/25/2020		17:09	1-6	.167	0-1	.000	5-8	.625	1	1	2	1.1	4	3	0	0	0	7	5.7
Northwestern	12/29/2020		04:20	0-2	.000	0-0	.000	0-0	.000	0	0	0	1.0	1	0	1	0	1	0	5.1
at Rutgers	01/02/2021		07:05	0-2	.000	0-0	.000	0-0	.000	0	0	0	0.9	0	0	1	0	1	0	4.6
at Maryland	01/07/2021		15:16	2-6	.333	0-1	.000	0-0	.000	0	2	2	1.0	1	1	2	0	6	4	4.6
Minnesota	01/10/2021		06:49	1-3	.333	0-0	.000	0-0	.000	0	0	0	0.9	2	2	1	0	0	2	4.4
at Northwestern	01/17/2021		12:32	1-3	.333	0-0	.000	3-4	.750	1	4	5	1.2	3	3	3	0	1	5	4.4
Indiana	01/21/2021		07:39	2-2	1.000	0-0	.000	3-4	.750	0	0	0	1.1	4	1	0	0	1	7	4.6
Totals		0	189:13	24-60	.400	2-8	.250	19-28	.679	4	13	17	1.1	28	37	23	1	16	69	4.6

POINTS

SEASON: 14 VS. GONZAGA (12/19/20) CAREER: 18 VS. PENN STATE (1/4/20)

REBOLINDS

SEASON: 5 AT N'WESTERN (1/17/21) CAREER: 8 VS. CAL POLY (11/24/19)

SEASON: 7 VS. IOWA STATE (12/11/20) CAREER: 8 VS. PENN STATE (2/29/20)

SEASON: 1 vs. W. ILLINOIS (12/3/20) CAREER: 1, 3x, LAST VS. W. ILLINOIS (12/3/20)

STFALS.

SEASON: 6 AT MARYLAND (1/7/21) CAREER: 6 AT MARYLAND (1/7/21)

SEASON: 17, 3x, LAST AT MINNESOTA (12/25/20) CAREER: 34 AT NEBRAKSA (1/7/20)

FIELD GOALS MADE

SEASON: 6 VS. GONZAGA (12/19/20) CAREER: 7 AT NEBRAKSA (1/7/20)

FIELD GOALS ATTEMPTED

SEASON: 11 VS. GONZAGA (12/19/20) CAREER: 18 AT NEBRASKA (1/7/20)

3-POINT FIELD GOALS MADE

SEASON: 1, 2x, LAST VS. SOUTHERN (11/27/20) CAREER: 2, 4x, LAST AT ILLINOIS (3/8/20)

3-POINT FIELD GOALS ATTEMPTED

SEASON: 2 VS. GONZAGA (12/19/20) CAREER: 5 AT NEBRAKSA (1/7/20)

FREE THROWS MADE

SEASON: 5 AT MINNESOTA (12/25/20) CAREER: 9 vs. SAN DIEGO STATE (11/29/19)

FREE THROWS ATTEMPTED

SEASON: 8 AT MINNESOTA (12/25/20) CAREER: 9 VS. SAN DIEGO STATE (11/29/19)

- Totaled seven points, one steal, and an assist in the final 1:46 against Indiana last Thursday
- Snagged a season-high five rebounds, while also totaling five points, three assists, and a steal in win at Northwestern
- Recorded game and career-high six steals at Maryland
- Second on the team in steals (16) and tied for 14th in the conference
- Did not play second half of Northwestern game on Dec. 29 (sprained ankle) and only one minute of the second half of the Rutgers game (poked in the eye) on Jan. 2
- Scored 12 of his season-high 14 points in the first half against #1 Gonzaga
- Dished out a season-best seven assists (one shy of career high) against Iowa State with zero turnovers
- Started the last 20 games at point guard last season as a freshman
- Led lowa in steals (36) and tied for seventh in the Big Ten in steals per game (1.2) a year ago
- His 2.9 assists per game in 2019-20 were second most by Big Ten freshmen

RODUCTION TRACKER

	Season	Career
Scored 10+ Points:	1	8
Scored 15+ Points:	0	1
Scored 20+ Points:	0	0
Had 5+ Assists:	1	5
Had 3+ Blocks:	0	1
Had 3+ Steals:	2	4
Made 3+ 3-Pointers:	0	0
Led Team in Scoring:	0	0
Led Team in Rebounding:	0	0
Led Team in Assists:	1	10
Led Team in Steals:	2	10
Led Team in Blocks:	0	1
Double-Double:	0	0



YEAR	G/GS	FG-A	PCT	3-PT	PCT	FT-A	PCT	REB	AVG	PF-FO	AST	то	BLK	STL	PTS	AVG
Fresh.	31/20	68-180	.378	11-37	.297	54-65	.831	62	2.0	62-1	90	62	2	36	201	6.5
Soph.	15/0	24-60	.400	2-8	.250	19-28	.679	17	1.1	28-0	37	23	1	16	69	4.6
TOTALS	46/20	92-240	.383	13-45	.289	73-93	.785	79	1.7	90-1	127	85	3	52	270	5.9





Freshman • Guard • 6-3 • 190 Chicago, Illinois • Marion Catholic



2020-21 GAME-BY-GAME STATS

	Total			ıl	3-Pointe	ers	Free t	hrows		Rebo	und	5								
Opponent	Date	GS	MIN	FG-FGA	PCT	3FG-3FGA	PCT	FT-FTA	PCT	OFF	DEF	тот	AVG	PF	Α	T/O	BLK	STL	PTS	AVG
N.C. Central	11/25/2020		09:40	0-0	.000	0-0	.000	5-6	.833	1	1	2	2.0	0	1	0	0	0	5	5.0
Southern U.	11/27/2020		10:26	1-2	.500	0-1	.000	4-4	1.000	0	0	0	1.0	1	1	0	0	0	6	5.5
Western III.	12/03/2020		08:49	0-0	.000	0-0	.000	2-2	1.000	1	0	1	1.0	0	2	2	0	0	2	4.3
Iowa St.	12/11/2020		05:34	0-1	.000	0-1	.000	2-2	1.000	0	0	0	0.8	0	1	0	0	0	2	3.8
Northern III.	12/13/2020		13:47	2-4	.500	0-1	.000	0-0	.000	0	0	0	0.6	0	2	2	0	0	4	3.8
at Rutgers	01/02/2021		14:20	1-2	.500	0-0	.000	0-0	.000	1	2	3	1.0	0	4	0	0	0	2	3.5
at Maryland	01/07/2021		02:02	0-0	.000	0-0	.000	0-0	.000	0	0	0	0.9	0	0	0	0	0	0	3.0
at Northwestern	01/17/2021		04:01	0-0	.000	0-0	.000	2-2	1.000	0	0	0	0.8	1	0	0	0	0	2	2.9
Indiana	01/21/2021		00:19	0-0	.000	0-0	.000	0-0	.000	0	0	0	0.7	1	0	0	0	0	0	2.6
Totals		0	68:58	4-9	.444	0-3	.000	15-16	.938	3	3	6	0.7	3	11	4	0	0	23	2.6

POINTS

SEASON: 6 VS. SOUTHERN (11/27/20)

REBOUNDS

SEASON: 3 AT RUTGERS (1/2/21)

ASSISTS

SEASON: 4 AT RUTGERS (1/2/21)

BLOCKS

SEASON: - - -

STEALS

SEASON: - - -

MINUTES

SEASON: 14, 2x, LAST AT RUTGERS (1/2/21)

FIFLD GOALS MADE

SEASON: 2 VS. N. ILLINOIS (12/13/20)

FIELD GOALS ATTEMPTED

SEASON: 4 vs. N. ILLINOIS (12/13/20)

3-POINT FIELD GOALS MADE

SEASON: - - -

3-POINT FIELD GOALS ATTEMPTED

SEASON: 1, 3x, LAST VS. N. ILLINOIS (12/13/20)

FREE THROWS MADE

SEASON: 5 VS. N.C. CENTRAL (11/25/20)

FREE THROWS ATTEMPTED

SEASON: 6 VS. N.C. CENTRAL (11/25/20)

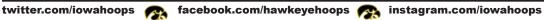
- Played 14 key minutes off the bench in first career Big Ten game at #14 Rutgers, recording two points and a personal-best four assists
- Missed only one free throw (15-of-16, .938)
- Drained five three throws in his collegiate debut against N.C. Central
- Older brother, Tyler, played two seasons at Kentucky (2015-16) and picked 34th overall in the 2016 NBA Draft by the Phoenix Suns

PRODUCTION TRACKER

	Season	Career
Scored 10+ Points:	0	0
Scored 15+ Points:	0	0
Scored 20+ Points:	0	0
Had 5+ Assists:	0	0
Had 3+ Blocks:	0	0
Had 3+ Steals:	0	0
Made 3+ 3-Pointers:	0	0
Led Team in Scoring:	0	0
Led Team in Rebounding:	0	0
Led Team in Assists:	1	1
Led Team in Steals:	0	0
Led Team in Blocks:	0	0
Double-Double:	0	0



YEAR	G/GS	FG-A	PCT	3-PT	PCT	FT-A	PCT	REB	AVG	PF-FO	AST	то	BLK	STL	PTS	AVG
Fresh.	9/0	4-9	.444	0-3	.000	15-16	.938	6	0.7	3-0	11	4	0	0	23	2.6









				Tota	al	3-Point	ers	Free ti	nrows		Rebo	unds	;							
Opponent	Date	GS	MIN	FG-FGA	PCT	3FG-3FGA	PCT	FT-FTA	PCT	OFF	DEF	TOT	AVG	PF	Α	T/O I	BLK	STL	PTS	AVG
N.C. Central	11/25/2020	*	18:14	2-4	.500	0-2	.000	5-6	.833	2	4	6	6.0	3	1	2	1	0	9	9.0
Southern U.	11/27/2020	*	22:46	5-12	.417	4-6	.667	2-4	.500	2	5	7	6.5	0	3	1	0	0	16	12.5
Western III.	12/03/2020	*	22:40	2-6	.333	2-4	.500	5-6	.833	1	4	5	6.0	2	0	1	0	0	11	12.0
North Carolina	12/08/2020	*	31:39	7-12	.583	5-7	.714	0-0	.000	2	7	9	6.8	3	5	3	0	1	19	13.8
Iowa St.	12/11/2020	*	25:08	6-9	.667	0-1	.000	4-4	1.000	0	4	4	6.2	0	0	1	0	0	16	14.2
Northern III.	12/13/2020	*	19:06	9-13	.692	1-4	.250	1-3	.333	2	2	4	5.8	1	0	1	0	2	20	15.2
vs Gonzaga	12/19/2020	*	34:52	8-16	.500	3-8	.375	1-3	.333	3	6	9	6.3	2	4	2	0	3	20	15.9
Purdue	12/22/2020	*	31:56	6-13	.462	1-3	.333	4-4	1.000	3	6	9	6.6	0	1	1	1	2	17	16.0
at Minnesota	12/25/2020	*	38:28	3-13	.231	2-7	.286	6-7	.857	4	5	9	6.9	3	2	1	0	2	14	15.8
Northwestern	12/29/2020	*	26:30	3-8	.375	1-3	.333	3-4	.750	0	5	5	6.7	1	0	1	0	3	10	15.2
at Rutgers	01/02/2021	*	25:22	2-9	.222	0-4	.000	4-7	.571	1	6	7	6.7	3	0	3	0	1	8	14.5
at Maryland	01/07/2021	*	16:43	3-6	.500	0-2	.000	0-1	.000	1	3	4	6.5	0	0	0	0	0	6	13.8
Minnesota	01/10/2021	*	35:50	7-9	.778	3-3	1.000	3-4	.750	0	6	6	6.5	1	2	3	0	0	20	14.3
at Northwestern	01/17/2021	*	26:51	6-10	.600	2-3	.667	2-4	.500	1	3	4	6.3	2	3	0	0	0	16	14.4
Indiana	01/21/2021	*	33:15	6-10	.600	3-5	.600	1-3	.333	2	10	12	6.7	2	2	2	0	2	16	14.5
Totals		15	409:20	75-150	.500	27-62	.435	41-60	.683	24	76	100	6.7	23	23	22	2	16	218	14.5

SEASON: 20, 3x, LAST VS. MINNESOTA (1/10/21) CAREER: 30 VS. NEBRASKA (2/8/20)

SEASON: 12 VS. INDIANA (1/21/21) CAREER: 12 VS. INDIANA (1/21/21)

SEASON: 5 VS. NORTH CAROLINA (12/8/20) CAREER: 5 vs. North Carolina (12/8/20)

BLOCKS

SEASON: 1 vs. N.C. CENTRAL (11/25/20) CAREER: 2, 6x, LAST VS. MINNESOTA (12/9/19)

STFALS

SEASON: 3, 2x, LAST VS. N'WESTERN (12/29/20) CAREER: 5 VS. MICHIGAN (2/1/19)

SEASON: 38 AT MINNESOTA (12/25/20) CAREER: 40 AT NEBRASKA (3/10/19)

FIELD GOALS MADE

SEASON: 9 vs. N. ILLINOIS (12/13/20) CAREER: 10, 2x, LAST VS. NEBRASKA (2/8/20)

FIFLD GOALS ATTEMPTED

SEASON: 16 VS. GONZAGA (12/19/20) CAREER: 23 AT NEBRASKA (1/7/20)

3-POINT FIELD GOALS MADE

SEASON: 5 VS. NORTH CAROLINA (12/8/20) CAREER: 6 vs. ILLINOIS (1/20/19)

3-POINT FIELD GOALS ATTEMPTED

SEASON: 8 VS. GONZAGA (12/19/20) CAREER: 10, 2x, LAST AT NEBRASKA (1/7/20)

FREE THROWS MADE

SEASON: 6 AT MINNESOTA (12/25/20) CAREER: 9 VS. MICHIGAN (1/17/20)

FREE THROWS ATTEMPTED

SEASON: 7, 2x, LAST AT RUTGERS (1/2/21) CAREER: 10 VS. MICHIGAN (1/17/20)

- Became the 50th Hawkeye to score 1,000 career points in win over #16 Minnesota, scoring a season-high 20 points for the third time this season
- Iowa's second leading scorer (14.5) and rebounder (6.7)
- Registered first double-double of the season and fifth of his career in last outing against versus Indiana, netting 16 points and grabbing a career-best 12 rebounds (10 defensive)
- Made a combined eight 3-pointers over the last three games (8-of-11, .727)
- Ranks 13th in the Big Ten in 3-pointers made (27) and 20th in 3-point attempts (62)
- Third on the team in steals (16) and tied for 14th in the conference
- Sank season-high five triples in win over #16 North Carolina
- Named to the Wooden Award Top 50 Watch List
- Two-time Jerry West Award semifinalist, including this season
- One of 10 players voted to the media's Preseason All-Big Ten Team each of the last two seasons
- 2020 Third Team All-Big Ten and USBWA All-District honoree
- Led the Big Ten in free throw accuracy (.856; 95-of-111) in 2019-20

PRODUCTION TRACKER

	Season	Career
Scored 10+ Points:	12	57
Scored 15+ Points:	9	32
Scored 20+ Points:	3	13
Had 5+ Assists:	1	1
Had 3+ Blocks:	0	0
Had 3+ Steals:	2	6
Made 3+ 3-Pointers:	4	22
Led Team in Scoring:	0	10
Led Team in Rebounding:	2	11
Led Team in Assists:	1	7
Led Team in Steals:	5	26
Led Team in Blocks:	0	8
Double-Double:	1	5



	PAREER	STATS															
١	YEAR	G/GS	FG-A	PCT	3-PT	PCT	FT-A	PCT	REB	AVG	PF-FO	AS	то	BLK	STL	PTS	AVG
F	resh.	35/35	125-256	.488	59-139	.424	79-103	.767	172	4.9	65-0	39	38	16	31	388	11.1
5	Soph.	31/31	144-337	.427	52-150	.347	95-111	.856	188	6.1	45-0	49	50	15	32	435	14.0
J	unior	15/15	75-150	.500	27-62	.435	41-60	.683	100	6.7	23-0	23	22	2	16	218	14.5
1	TOTALS	81/81	344-743	.463	138-351	.393	215-274	.785	460	5.7	133-0	111	110	33	79	1,041	12.9







GAME-BY-GAME RESULTS

0	verall:	12-3 Bi	ig Ten: 6-2	Home:	9-1	Away:	3-1	Neutral:	0-1
	Date	Opponent	Result	Attend.	Top Sco	rer		Top Rebounder	
	Nov. 25	N.C. Central	W, 97-67	535	Luka Ga	rza, 26		Luka Garza, 10	
	Nov. 27	Southern	W, 103-76	535	Luka Ga	rza, 41		Luka Garza, 9	
	Dec. 3	Western Illinois	W, 99-58	543	Luka Ga	rza, 35		Luka Garza, 10	
٨	Dec. 8	#16 North Carolin	na W, 93-80	583	Jordan E	Sohannon, 24		Luka Garza, 14	
+	Dec. 11	Iowa State	W, 105-77	560	Luka Ga	rza, 34		Jack Nunge, 10	
	Dec. 13	Northern Illinois	W, 106-53	546	Luka Ga	rza, 23		Luka Garza, 8	
#	Dec. 19	#1 Gonzaga	L, 88-99	243	Luka Ga	rza, 30		Luka Garza, 10	
*	Dec. 22	Purdue	W, 70-55	536	Luka Ga	rza, 22		Garza/Wieskamp, 9	
*	Dec. 25	at Minnesota	L, 95-102 (OT) 0	Luka Ga	rza, 32		Luka Garza, 17	
*	Dec. 29	#19 Northwester	n W, 87-72	464	Jordan E	Sohannon, 24		Luka Garza, 6	
*	Jan. 2	at #14 Rutgers	W, 77-75	0	Luka Ga	rza, 25		Keegan Murray, 9	
*	Jan. 7	at Maryland	W, 89-67	0	Luka Ga	rza, 24		Luka Garza, 7	
*	Jan. 10	#16 Minnesota	W, 86-71	569	Luka Ga	rza, 33		Jack Nunge, 10	
*	Jan. 17	at Northwestern W, 96-73		0	Luka Ga	rza, 17		Luka Garza, 10	
*	Jan. 21	Indiana	L, 69-81	566	Luka Ga	rza, 28		Garza/Wieskamp, 12	

^{^ -} ACC/Big Ten Challenge

^{% -} Big Ten Tournament -- Chicago

Attendance Summary	Games	Totals	Average
Home	10	5,437	543
Away	4	0	0
Neutral	1	243	243
Totals	15	5,680	378





^{+ -} Iowa Corn Cy-Hawk Game

^{# -} Sioux Falls, South Dakota

^{* -} Big Ten Conference Game



GAME-BY-GAME STATISTICS

Team	Score	FG-A	PCT	3-PT. FG	PCT	FT-FTA	PCT	REB	PF	AST	TO	BLK	STL
at Iowa	97	32-66	.485	10-30	.333	23-29	.793	44	16	20	9	7	9
N.C. Central	67	24-57	.421	6-19	.316	13-17	.765	28	24	13	15	2	4
at Iowa	103	34-61	.557	12-24	.500	23-31	.742	36	17	28	10	6	4
Southern	76	27-70	.386	7-21	.333	15-19	.789	42	28	12	16	2	<u>5</u>
at Iowa	99	33-70	.471	8-23	.348	25-33	.758	57	17	25	11	7	4
Western Illinois	58	24-80	.300	6-31	.194	4-10	.400	44	23	17	14	5	<u>6</u> 8
at Iowa	93	34-76	.447	17-40	.425	8-14	.571	38	17	22	11	5	8
#16 North Carolina	80	31-65	.477	6-15	.400	12-20	.600	47	18	22	18	2	7
at Iowa	105	37-68	.544	11-29	.379	20-24	.833	38	12	20	7	3	6
Iowa State	77	28-64	.438	13-32	.406	8-10	.800	32	17	11	17	3	4
at Iowa	106	41-73	.562	12-18	.400	12-18	.667	45	9	29	8	7	12
Iowa State	53	24-70	.343	2-15	.133	3-9	.333	39	17	10	18	1	<u>5</u>
Iowa	88	35-75	.467	4-22	.182	14-26	.538	37	20	16	12	5	7
vs. #1 Gonzaga	99	36-70	.514	13-26	.500	14-24	.583	49	23	25	18	2	8
at Iowa	70	24-56	.429	12-34	.353	10-14	.714	37	10	21	11	4	6
Purdue	55	23-58	.397	8-25	.320	1-3	.333	35	16	17	14	3	6
Iowa	95	29-78	.372	10-30	.300	27-38	.711	55	22	17	7	1	6
at Minnesota (OT)	102	30-67	.448	17-43	.395	25-29	.862	38	22	22	8	5	3
Iowa	87	28-58	.483	11-26	.423	20-25	.800	36	12	17	9	2	6
#19 Northwestern	72	26-59	.441	11-25	.440	9-12	.750	32	17	15	12	2	<u>5</u>
Iowa	77	26-56	.464	7-18	.389	18-23	.783	40	13	13	15	9	8
at #14 Rutgers	75	31-71	.437	9-23	.391	4-12	.333	39	21	19	10	8	11
Iowa	89	36-67	.537	13-26	.500	4-6	.667	37	10	22	11	2	9
at Maryland	67	26-60	.433	12-35	.343	3-6	.500	32	10	18	16	1	4
at Iowa	86	31-56	.554	9-14	.643	15-21	.714	41	15	27	10	2	3
#16 Minnesota	71	25-71	.352	10-34	.294	11-16	.688	36	17	15	7	2	7
Iowa	96	33-58	.579	10-24	.417	20-26	.769	40	14	22	9	6	2
at Northwestern	73	27-65	.415	9-33	.273	10-14	.714	27	22	19	6	2	3
at Iowa	69	24-63	.381	5-23	.217	16-21	.762	46	25	14	12	3	5
Indiana	81	26-53	.491	8-17	.471	21-35	.600	32	20	15	8	4	6







SEASON & CAREER BESTS/THE LAST TIME...

Season Bests

Player	Points	3-Pointers	Rebounds	Assists	Blocks	<u>Steals</u>
Austin Ash	6, N. Illinois	2, N. Illinois	1, twice	1, twice		1, N. Illinois
Michael Baer			1, N. Illinois		1, N. Illinois	
Jordan Bohannon	24, twice	7, North Carolina	7, Minnesota	14, Minnesota		2, three times
CJ Fredrick	23, Minnesota	5, twice	3, Northwestern	6, Southern	1, Rutgers	2, North Carolina
Luka Garza	41, Southern	6, Iowa State	17, Minnesota	4, Maryland	4, North Carolina	2, twice
Nicolas Hobbs						1, N. Illinois
Connor McCaffery	7, Southern	2, Maryland	6, three times	10, Maryland	1, Southern	2, twice
Patrick McCaffery	16, NC Central	2, twice	6, W. Illinois	3, W. Illinois	1, twice	2, three times
Keegan Murray	14, Rutgers	2, twice	9, Rutgers	2, twice	3, three times	3, twice
Kris Murray	2, twice		2, twice		1, NC Central	1, N. Illinois
Jack Nunge	18, W. Illinois	2, W. Illinois	10, twice	3, twice	3, Rutgers	1, four times
Josh Ogundele	2, W. Illinois		2, twice			
Tony Perkins	4, four times		7, N. Illinois	2, twice		2, N. Illinois
Joe Toussaint	14, Gonzaga	1, twice	5, Northwestern	7, Iowa State	1, W. Illinois	6, Maryland
Ahron Ulis	6, Southern		3, Rutgers	4, Rutgers		
Joe Wieskamp	20, three times	5, North Carolina	12, Indiana	5, North Carolina	1, twice	3, twice

Career Bests

Player	Points	3-Pointers	Rebounds	Assists	Blocks	Steals
Austin Ash	9, Savannah St., '18	3, Savannah St., '18	3 2, twice	2, Savannah St., '18		2, Indiana
Michael Baer	3, twice	1, Savannah St., '18	3, Kennesaw St, '19		1, N. Illinois, '20	
Jordan Bohannon	30, UAB, '17	8, Maryland, '17	7, Minnesota, '21	14, Minnesota, '21	1, Nebraska '17	6, Pitt, '18
CJ Fredrick	23, Minnesota, '20	5, three times	5, Oral Roberts, '19	6, Southern, '20	1, six times	2, five times
Luka Garza	44, Michigan, '19	6, Iowa State, '20	18, twice	4, twice	5, twice	4, Purdue, '20
Nicolas Hobbs	5, Savannah St., '18	1, Savannah St., '18	3 1, twice	2, Savannah St., '18		1, N. Illinois, '20
Connor McCaffery	19, UConn, '18	3, twice	13, Michigan, '20	10, Maryland, '21	1, seven times	3, five times
Patrick McCaffery	16, NC Central, '20	2, twice	6, W. Illinois, '20	3, W. Illinois, '20	1, twice	2, three times
Keegan Murray	14, Rutgers, '21	2, twice	9, Rutgers, '21	2, twice	3, three times	3, twice
Kris Murray	2, twice		2, twice		1, NC Central, '20	1, N. Illinois, '20
Jack Nunge	18, twice	3, Grambling St, '17	10, three times	4, twice	4, Southern, '17	4, Chicago St, '17
Josh Ogundele	1, W. Illinois, '20		2, twice			
Tony Perkins	4, four times		7, N. Illinois, '20	2, twice		1, N. Illinois, '20
Joe Toussaint	18, Penn State, '20	2, three times	8, Cal Poly, '19	8, Penn State, '20	1, W. Illinois, '20	6, Maryland, '21
Ahron Ulis	6, Southern, '20		3, Ulis, '21	4, Rutgers, '21		
Joe Wieskamp	30, Nebraska, '20	6, Illinois, '18	12, Indiana	5, North Carolina	2, three times	5, Michigan, '19

The Last Time a Player . . .

Had 30 or more points

Iowa -- 32, Luka Garza vs. Minnesota, 1/10/21 Opponent -- 30, Marcus Carr, Minnesota, 12/25/20

Made at least 90% of his FGA (10 att.)

Iowa -- .928 (13-14), Luka Garza vs. Iowa State, 12/11/20 Opponent -- .900 (9-10), Mike Watkins, Penn State, 2/3/18

Made 100% of his FTA (10 att.)

Iowa -- 1.000 (10-10), Jordan Bohannon vs. Nebraska 1/6/19 Opponent -- 1.000 (12-12), Bonzie Colson, Notre Dame, 11/29/16

Had 15 or more rebounds

Iowa -- 17, Luka Garza at Minnesota, 12/25/20 Opponent --18, Joel Ayayi, Gonzaga, 12/29/20

Had 10 or more assists

Iowa -- 14, Jordan Bohannon vs. Minnesota, 1/10/21 Opponent -- 10, Cam Mack, Nebraska, 1/7/20

Had 5 or more blocks

Iowa -- 5, Luka Garza vs. Cincinnati, 12/21/19 Opponent -- 5, Jalen Smith, Maryland, 1/30/20

Had 5 or more steals

Iowa -- 6, Joe Toussaint at Maryland, 1/7/21 Opponent -- 5, Chris McNeal, Cincinnati, 12/21/19

The Last Time a Team . . .

Scored 100 or more points

Iowa -- 106 vs. Northern Illinois, 12/13/20 Opponent -- 102 by Minnesota, 12/25/20

Scored 40 or fewer points

Iowa -- 40 at Wisconsin, 3/3/10 Opponent -- 39 by UNC Wilmington, 11/8/13

Won an overtime game

Iowa -- 76-70 (OT) at Indiana, 2/22/19 Opponent -- 102-95 (OT) by Minnesota, 12/25/20

Made at least 60% of its FGA (20 att.)

Iowa -- .600 (39-65) vs. Kennesaw State, 12/29/19 Opponent -- .631 (41-65) by Purdue, 2/5/20

Made at least 50% of its 3-pt. FGA (8 att.)

Iowa -- .643 (9-14) vs. Minnesota, 1/10/21 Opponent -- .500 (13-26) by Gonzaga, 12/19/20

Made at least 90% of its FTA (10 att.)

Iowa -- 1.000 (15-15) at Illinois, 3/8/20 Opponent -- .947 (18-19) by San Diego State, 11/29/19







SEASON HIGHS & LOWS/SPECIALITY STATS

CATEGORY			IOWA		OPPONENTS	GAI	ME-BY-GAM	IF SP	FCIA	TY S	TATS
<u>Points</u>	High	106	Northern Illinois	102	Minnesota	GAI		Pts. Off		2nd	Bench
	Low	69	Indiana	53	Northern Illinois			TO's	Paint	Chance	Points
FG Made	High	41	Northern Illinois	36	Gonzaga	<u>Date</u>	Opponent				
	Low	24	Purdue/Indiana	23	Purdue	11/25	N.C. Central	22	38	27	43
FG Att.	High	78	Minnesota	71	Minnesota	11/27	Southern	28	38	6	27
	Low	56	3x, last vs. Minnesota	53	Indiana	12/3	Western Illinois	19	46	16	45
FG%	High	.579	Northwestern	.514	Gonzaga	12/8	#16 N. Carolina	23	30	21	13
	Low	.372	Minnesota	.300	Western Illinois		Iowa State Northern Illinois	26 20	44 58	15 22	36 48
3-FG Made	High	17	North Carolina	17	Minnesota		#1 Gonzaga	20 17	50	6	40 25
	Low	4	Gonzaga	2	Northern Illinois		Purdue	20	22	7	14
3-FG Att.	High	40	North Carolina	43	Minnesota		at Minnesota	12	32	22	16
	Low	14	Minnesota	15	North Carolina/Northern Illinois	12/29	#19 Northwesterr	13	24	13	15
3-FG%	High	.500	Southern/Maryland	.500	Gonzaga	1/2	at #14 Rutgers	12	28	13	24
	Low	.182	Gonzaga	.133	Northern Illinois	1/7	at Maryland	20	44	8	33
<u>FTM</u>	High	27	Minnesota	25	Minnesota	1/10	#16 Minnesota	6	34	3	9
	Low	4	Maryland	1	Purdue	1/17 1/21	at Northwestern	12 12	30	12 17	36
<u>FTA</u>	High	38	Minnesota	35	Indiana	AVG.	Indiana	17.5	36 36.9	13.9	20 26.9
	Low	6	Maryland	3	Purdue	Avd.		17.3	30.3	13.5	20.5
FT% (min. 10)	High	.833	Iowa State	.862	Minnesota						
	Low	.538	Gonzaga	.333	Rutgers						
Off. Reb.	High	27	Minnesota	20	Northern Illinois						
	Low	5	Minnesota	5	Maryland						
Def. Reb.	High	44	Western Illinois	33	Gonzaga						
	Low	24	4x, last vs. Gonzaga	17	N.C. Central						
Total Reb.	High	57	Western Illinois	49	Gonzaga						
	Low	36	Southern/Northwestern	27	Northwestern						
<u>Assists</u>	High	29	Northern Illinois	25	Gonzaga						
	Low	13	Rutgers	10	Northern Illinois						
<u>Steals</u>	High	12	Northern Illinois	11	Rutgers						
	Low	2	Northwestern	3	Minnesota/Northwestern						
<u>Blocks</u>	High	9	Rutgers	8	Rutgers						
	Low	1	Minnesota	1	Northern Illinois/Maryland						
<u>Turnovers</u>	High	15	Rutgers	18	3x, last by Gonzaga						
	Low	7	Iowa State/Minnesota	6	Northwestern						
<u>Fouls</u>	High	25	Indiana	28	Southern						
	Low	9	Northern Illinois	10	Maryland						

IOWA AND OPPONENT INDIVIDUAL HIGH PERFORMANCES

CATEGORY		IOWA		OPPONENTS
<u>Points</u>	41	Luka Garza vs. Southern	30	Marcus Carr (Minnesota)
Field Goals Made	14 (14-15)	Luka Garza vs. Southern	9	3x, last by Trayce Jackson-Davis (Indiana)
Field Goals Attempted	27 (11-27)	Luka Garza at Minnesota	19 (5-19)	Marcus Carr (Minnesota)
Field Goal Percentage (min. 5 made)	.933 (14-15)	Luka Garza vs. Southern	.800 (8-10)	Brandon Johnson (Minnesota)
3-Point Field Goals Made	7 (7-16)	Jordan Bohannon vs. North Carolina	8 (8-10)	Brandon Johnson (Minnesota)
3-Point Field Goals Attempted	16 (7-16)	Jordan Bohannon vs. North Carolina	10	Suggs (Gonzaga)/Johnson (Minnesota)
3-Point Field Goals Pct. (min. 5 made)	.857 (6-7)	Luka Garza vs. Iowa State	.800 (8-10)	Brandon Johnson (Minnesota)
Free Throws Made	10 (10-12)	Luka Garza vs. Southern	9 (9-10)	Aljami Durham (Indiana)
Free Throws Attempted	12	2x, last by Luka Garza at Minnesota	10 (9-10)	Aljami Durham (Indiana)
Free Throw Pct. (min. 7 made)	.833 (10-12)	Luka Garza vs. Southern	.900 (9-10)	Aljami Durham (Indiana)
Offensive Rebounds	11	Luka Garza at Minnesota	5	5x, last by Myles Johnson (Rutgers)
<u>Defensive Rebounds</u>	10	2x, last by Joe Wieskamp vs. Indiana	13	Joel Ayayi (Gonzaga)
<u>Total Rebounds</u>	17	Luka Garza at Minnesota	18	Joel Ayayi (Gonzaga)
<u>Assists</u>	14	Jordan Bohannon vs. Minnesota	8	3x, last by Boo Buie (Northwestern)
<u>Steals</u>	6	Joe Toussaint at Maryland	3	7x, last by Rob Phinisee (Indiana)
<u>Blocks</u>	4	Luka Garza vs. North Carolina	4	Liam Robbins (Minnesota)
<u>Turnovers</u>	4	6x, last by Luka Garza vs. Indiana	8	Trendon Hankerson (Northern Illinois)







2020-21 IOWA RECORD WHEN...

When playing at home: When playing on the road: When playing on a neutral court:	3-1 W	hen leading at the hen trailing at the I hen tied at the half	nalf: 0-2	When wearing When wearing When wearing When wearing	Black: Gold:	8-0 3-1 1-1 0-1
When Iowa scores 100 points or more When Iowa scores 90-99 points: When Iowa scores 80-89 points: When Iowa scores 70-79 points: When Iowa scores under 70 points:	::	3-0 4-1 3-1 2-0 0-1	lowa field goal per lowa 3-point per lowa 3-point per lowa free throw p	ercentage at home: ercentage on road: centage at home: centage on road: percentage at home: percentage on road:	318-647 159-333 107-273 44-120 172-230 83-119	.491 .477 .392 .367 .748 .697
When opponent scores 100 points or When opponent scores 90-99 points: When opponent scores 80-89 points: When opponent scores 70-79 points: When opponent scores 60-69 points: When opponent scores fewer than 60		0-1 0-1 1-1 6-0 2-0 3-0	On Sunday: On Monday: On Tuesday: On Wednesday: On Thursday:	3-0 0-0 3-0 1-0 2-1		
When lowa shoots at least 50% from the When lowa shoots less than 50% from When opponent shoots at least 50% for When opponent shoots less than 50% When lowa has higher FG% than oppowhen opponent has higher FG%: When FG% is equal:	n the field: rom the field: from the field	6-0 6-3 0-1 1: 12-2 10-0 1-3 0-0	On Friday: On Saturday: On BTN: On CBS: On ESPN: On ESPN2: On ESPNU: On BTN Plus:	2-1 1-1 6-1 1-1 1-0 2-0 0-0		
When lowa outrebounds opponent: When opponent has more rebounds: When rebounds are equal:		10-2 2-1 0-0	On FS1 On CBS SN: On NBC SN: truTV:	2-1 0-0 0-0 0-0		
When lowa shoots at least 80% from the When lowa shoots less than 80% from When opponent shoots at least 80% for When opponent shoots less than 80% When lowa shoots more free throws the When opponent shoots more free throws attempts are equal when lowa has higher FT% than opponent has higher FT%: When FT% is equal:	n the line: rom the line: from the line: than opponent ows: :		Fewest Points, Fir Most Points Allow Fewest Points, Second Most Points, Second Fewest Points Allow Fewest Points Allow Largest Halftime A	Half: 58 vs. Southern rst Half: 33 at Minnesowed, First Half: 51 vs. owed, First Half: 26 vs. Northeond Half: 55 vs. Northeond Half: 32 vs. Indiawed, Second Half: 50 vowed, Second Half: 26 Advantage: 24 vs. North Deficit: 14 vs. Gonzag	Gonzaga VIU/Maryland ern Illinois ana vs. Indiana 5 vs. Northeri hern Illinois	
When Iowa shoots at least 50% from 3 When Iowa shoots less than 50% from When opponent shoots at least 50% f When opponent shoots less than 50% When Iowa has a higher 3-point FG% When opponent has a higher 3-point When 3-point FG% is equal:	n 3-point range rom 3-point ra from 3-point than opponen	nge: range:	3-0 9-3 0-1 12-2 9-0 3-3 0-0			
When Iowa has more assists than opp When opponent has more assists: When assists are equal:	onent:		10-0 1-2 1-0			
When Iowa has fewer turnovers than When opponent has fewer turnovers: When turnovers are equal: When Iowa has more steals than oppowhen opponent has more steals: When steals are equal:			9-2 3-1 0-0 6-1 5-2 1-0			







UNDER McCAFFERY... IOWA RECORD WHEN...

When playing at home: 141-43 When playing on the road: 40-70 When playing on a neutral court: 25-31	When leading at the When trailing at the When tied at the hal	half: 28-103	When wearing When wearing When wearing When wearing	Black: 52-89 Gold: 21-11) L
When Iowa scores 100 points or more: When Iowa scores 90-99 points: When Iowa scores 80-89 points: When Iowa scores 70-79 points: When Iowa scores under 70 points:	12-0 38-8 59-16 67-43 30-79	Iowa field goal per Iowa field goal per Iowa 3-point perce Iowa 3-point perce Iowa free throw pe Iowa free throw pe	centage on road: entage at home: entage on road: ercentage at home:	5050-10903 .463 4171-9618 .433 1307-3586 .364 1086-3177 .341 3206-4454 .720 2343-3162 .741	3 1 L O
When opponent scores 100 points or more: When opponent scores 90-99 points: When opponent scores 80-89 points: When opponent scores 70-79 points: When opponent scores 60-69 points:	0-7 3-24 12-40 55-48 68-25	On Sunday: On Monday: On Tuesday: On Wednesday:	39-24 12-6 30-23 20-21		
When opponent scores fewer than 60 points: When Iowa shoots at least 50% from the field: When Iowa shoots less than 50% from the field:	68-2 71-16 135-130	On Thursday: On Friday: On Saturday:	30-32 28-14 43-25		
When opponent shoots at least 50% from the fie When opponent shoots less than 50% from the fie When Iowa has higher FG% than opponent: When opponent has higher FG%: When FG% is equal:		On BTN: On CBS: On ESPN: On ESPN2: On ESPNU: On FS1 On Mediacom:	87-75 3-4 13-17 19-17 17-9 13-8 12-0		
When Iowa outrebounds opponent: When opponent has more rebounds: When rebounds are equal:	151-58 48-79 7-9	On CBS SN: ON NBC SN: truTV:	1-3 2-1 1-0		
When lowa shoots at least 80% from the line: When lowa shoots less than 80% from the line: When opponent shoots at least 80% from the line when opponent shoots less than 80% from the line when lowa shoots more free throws than opport when opponent shoots more free throws: When free throws attempts are equal: When lowa has higher FT% than opponent: When opponent has higher FT%: When FT% is equal:	ine: 169-111	Fewest Points, Firs Most Points Allowed Fewest Points Allow Most Points, Secon Fewest Points, Secon Most Points Allow Fewest Points Allow Largest Halftime Allow	nd Half: 63 at Minne ond Half: 15 vs. Nor ed, Second Half: 61 wed, Second Half: 1	a, '13 rdue, '20 . UNC Wilmington, '1 sota, '18 thern Iowa, '14 at Oregon, '12 6 vs. UNI, '10 kansas-Pine Bluff, '13	
When Iowa shoots at least 50% from 3-point ran When Iowa shoots less than 50% from 3-point ran When opponent shoots at least 50% from 3-poin When opponent shoots less than 50% from 3-poin When Iowa has a higher 3-point FG% than oppose When opponent has a higher 3-point FG%: When 3-point FG% is equal:	inge: 17 it range: 20 int range: 20 nent: 1	30-10 5-137 3-27 4-119 51-44 0-104 0-1			
When lowa has more assists than opponent: When opponent has more assists: When assists are equal:		53-36 45-98 8-11			
When lowa has fewer turnovers than opponent: When opponent has fewer turnovers: When turnovers are equal: When lowa has more steals than opponent: When opponent has more steals: When steals are equal:	1	31-51 61-82 15-13 23-45 64-87 19-13			







IOWA SUPERLATIVES UNDER McCAFFERY

TEAM

Most Points Scored

- 116 -- Savannah State (11/13/16)
- 111 -- SIU Edwardsville (11/26/10)
- 110 -- Savannah State (12/22/18) 109 -- Md. Eastern Shore (11/14/13) 106 -- Northern Illinois (12/13/20) 105 -- Iowa State (12/11/20)
- - 105 -- Alabama State (11/21/18)
 - 105 Central Arkansas (12/19/11)

Fewest Points Allowed

- 36 -- Howard (11/15/12)
- 39 -- UNC Wilmington (11/8/13)
- 39 -- Northern Iowa (12/7/10) 4. 40 -- Louisiana Monroe (11/16/10)
- 5. 41 -- Abilene Christian (11/17/13)

Field Goals Made

- 42 -- Savannah State (11/13/16)
- 42 -- Central Arkansas (12/19/11) 41 -- Northern Illinois (12/13/20)
- 40 -- Coppin State (11/15/15)
- 39 -- Savannah State (12/22/18)
- 39 -- Kennesaw State (12/29/19)

Field Goals Attempted

- 79 -- Oregon (3/18/12) 79 -- Oregon (3/18/12) 78 -- Minnesota (12/25/20) 77 -- Nebraska (1/7/20)

- 77 -- Nebraska (1/5/17)
- 76 -- North Carolina (12/8/20)
- 76 -- Central Arkansas (12/19/11)
- 76 -- South Dakota (12/4/12)

Field Goal Percentage (20 Made) 1. .680 -- Illinois (1/20/19)

- .683 -- Hilliols (1/20/19) .643 -- Maryland (2/8/15) .630 -- Indiana (1/29/12) .627 -- Michigan (2/5/15) .623 -- Abilene Christian (11/17/13)
- .617 -- Arkansas-Pine Bluff (12/22/13)

3-Point Field Goals Made

- 1. 19 -- Savannah State (12/22/18)*
- 18 -- Savannah State (11/13/16)
- 17 -- North Carolina (12/8/20)
- 16 -- Maryland (1/25/17) 16 -- TCU (3/19/17) 15 -- Illinois (1/20/19) 14 -- Omaha (12/3/16)

3-Point Field Goals Attempted

- 43 -- Savannah State (11/13/16) *
- 42 -- Savannah State (12/22/18)
- 40 -- North Carolina (12/8/20)
- 36 -- Iowa State (12/7/17) 35 -- Notre Dame (11/29/16)

- 3-Point FG Percentage (10 Made)
 1. .714 (15-21) Illinois (1/20/19)
 2. .619 (13-21) Northern Illinois (11/17/11)
 3. .615 (16-26) Maryland (2/25/17)
 4. .611 (11-18) Rutgers (1/31/17)
 6. .612 (10-13) Arther (1/31/17)
 6. .613 (10-13) Arther (1/31/17)
 6. .614 (11-18) Rutgers (1/31/17)
 6. .615 (10-13) Arther (1/31/17)
 6. .616 (10-13) Arther (1/31/17)
 6. .617 (10-13) Arther (1/31/17)
 6. .618 (10-13) Arther (1/31/17)
 6. .619 (1/31/17)
 6. .619 (1/31/17)
 6. .619 (1/31/17)
 6. .619 (1/31/17)
 6. .619 (1/31/17)
 6. .619 (1/31/17)
 6. .619 (1/31/17)
 6. .619 (1/31/17)
 6. .619 (1/31/17)
 6. .619 (1/31/17)
 6. .619 (1/31/17)
 6. .619 (1/31/17)
 6. .619 (1/31/17)
 6. .619 (1/31/17)
 6. .619 (1/31/17)
 6. .619 (1/31/17)
 6. .619 (1/31/17)
 6. .619 (1/31/17)
 6. .619 (1/31/17)
 6. .619 (1/31/17)
 6. .619 (1/31/17)
 6. .619 (1/31/17)
 6. .619 (1/31/17)
 6. .619 (1/31/17)
 6. .619 (1/31/17)
 6. .619 (1/31/17)
 6. .619 (1/31/17)
 6. .619 (1/31/17)
 6. .619 (1/31/17)
 6. .619 (1/31/17)
 6. .619 (1/31/17)
 6. .619 (1/31/17)
 6. .619 (1/31/17)
 6. .619 (1/31/17)
 6. .619 (1/31/17)
 6. .619 (1/31/17)
 6. .619 (1/31/17)
 6. .619 (1/31/17)
 6. .619 (1/31/17)
 6. .619 (1/31/17)
 6. .619 (1/31/17)
 6. .619 (1/31/17)
 6. .619 (1/31/17)
 6. .619 (1/31/17)
 6. .619 (1/31/17)
 6. .619 (1/31/17)
 6. .619 (1/31/17)
 6. .619 (1/31/17)
 6. .619 (1/31/17)
 6. .619 (1/31/17)
 6. .619 (1/31/17)
 6. .619 (1/31/17)
 6. .619 (1/31/17)
 6. .619 (1/31/17)
 6

- .588 (10-17) Arkansas-Pine Bluff (12/22/13)
- .588 (10-17) Michigan (2/1/14)

Free Throws Made

- 39 -- Indiana (2/21/17) 38 -- Omaha (11/10/13)
- 34 -- Green Bay (11/11/18) 34 -- Illinois (2/28/18) 33 -- Illinois (1/11/18)

- 6. 32 -- Md. Eastern Shore (11/14/13)

Free Throws Attempted

- 49 -- Omaha (11/10/13)
- 47 -- Indiana (2/21/17)
- 45 -- Green Bay (11/11/18) 43 -- UM Eastern Shore (11/14/13)
- 43 -- Michigan State (1/28/14)
- 41 -- Illinois (2/28/18)

Free Throw Percentage (10 Made)

- 1. 1.000 (15-15) Illinois (3/8/20)
- 1.000 (15-15) Virginia (3/27/13) 1.000 (13-13) Purdue (12/28/16)
- .929 (26-28) North Florida (12/22/14)
- .926 (25-27) Penn State (2/28/15)
- .923 (12-13) Iowa State (12/12/14)
- .917 (11-12) Michigan St (3/15/13)

Most Rebounds

- 1. 57 -- Western Illinois (12/3/20)
- 57 -- Md. Eastern Shore (11/14/13)
- 56 -- UNC Wilmington (11/8/13)
- 56 Brown (12/3/11)
- 56 -- SC State (12/19/12)
- 6. 55 -- Minnesota (12/25/20)

Most Assists

- 1. 34 -- Northern Illinois (12/29/17)
- 33 -- Savannah State (11/13/16)
- 32 -- Central Arkansas (12/19/11)
- 31 -- Coppin State (11/15/15)
- 30 -- Savannah State (12/22/18) 29 -- Northern Illinois (12/13/20)
 - 29 -- Illinois (1/20/19)

- 1. 19 SIU Edwardsville (11/26/10)
- 2. 16 -- UMBC (12/6/14)
- 3. 15 -- Rutgers (1/31/17)
- 4. 14 -- Kennesaw State (12/29/19)
 - 14 -- Maryland (1/19/17)
 - 14 -- Marquette (11/19/15)
 - 14 -- Penn (11/22/13)
 - 14 Idaho St (12/4/10)
- 14 Chicago St (11/11/11)
 - 13 -- Rutgers (2/19/15)
 - 13 IPFW (11/26/11) 13 -- UT-Pan American (11/9/12)

- Most Blocked Shots 1. 14 -- Drake (12/19/15) *
- 2. 13 -- Illinois (3/5/13)
- 13 -- Illinois (2, 3, 25, 12) 12 -- UNC Wilmington (11/8/13) 12 -- Northern Illinois (11/26/14)
- 11 -- Michigan State (12/29/15)
- 10 -- Penn State (2/15/14)
 - 10 -- UT-Pan Amèrican (11/9/12)

Fewest Turnovers

- 1. 3 -- Temple (3/18/16)
- 3 -- Drake (12/19/15)
- 4 -- Michigan (1/17/16) 4 -- Northwestern (2/15/15)
- 5 -- Stetson (12/5/16)
- - 5 -- Davidson (3/20/15) 5 -- Abilene Christian (11/17/13)
 - 5 -- Drake (12/7/13)
 - 5 -- UTEP (11/29/13)
 - 5 -- Purdue (3/2/14) 5 - Boise St (12/22/11)
- * -- denotes school record

INDIVIDUAL

Most Points:

- 1. 44 -- Luka Garza at Michigan (12/6/19)
- 2. 42 -- Peter Jok vs. Memphis (11/26/16)
- 41 -- Luka Garza vs. Southern (11/27/20) 4. 38 -- Luka Garza at Indiana (2/13/20)
- 35 -- Luka Garza vs. Western Illinois (12/3/20)
 - 35 -- Peter Jok vs. Indiana (2/21/17) 34 -- Luka Garza vs. Iowa State (12/11/20)
 - 34 -- Luka Garza vs. Penn State (1/4/20) 34 -- Peter Jok vs. Nebraska (1/5/17)

- Field Goals Made

 1. 17 -- Luka Garza at Michigan (12/6/19)

 2. 14 -- Luka Garza at Indiana (2/13/20)

 14 -- Luka Garza at Indiana (2/13/20)

 4. 13 -- Luka Garza vs. Minnesota (1/10/21)

 13 -- Luka Garza vs. Iowa State (12/11/20)

 13 -- Luka Garza vs. Western Illinois (12/3/20)

 13 -- Luka Garza vs. Penn State (1/4/20)

 7. 12 -- Luka Garza vs. North Florida (11/21/19)

 12 -- Luka Garza vs. Oral Roberts (11/15/19)

 12 -- Luka Garza vs. Oral Roberts (11/15/19)

 12 -- Jarrod Uthoff vs. Iowa State (12/10/15)

 12 -- Matt Gatens vs Wisconsin (2/23/12)

 12 -- Peter Jok vs. Nebraska (1/5/17)

- Field Goals Attempted
 1. 32 -- Luka Garza at Michigan (12/6/19)
 2. 28 -- Luka Garza vs. Penn State (2/29/20)
 3. 27 -- Luka Garza at Minnesota (12/25/20)
 24 -- Devyn Marble vs. Wisconsin (1/5/14)
 24 -- Peter Jok vs. Nebraska (1/5/17)

- 3-Point FG Made
 1. 8 -- Peter Jok vs. Memphis (11/26/16)
 8 -- Jordan Bohannon vs. Maryland (2/25/17)
 3. 7 -- Jordan Bohannon vs. N. Carolina (12/8/20)
 7 -- Jordan Bohannon vs. N'western (2/25/18)
 7 -- Jordan Bohannon vs TCU (3/19/17)
 7 -- Devyn Marble vs Oregon (3/18/12)
 7 -- Matt Gatens vs Wisconsin (2/23/12)
 7 -- Matt Gatens vs Indiana (2/19/12)

- 3-Point Field Goals Attempted
 16 -- Jordan Bohannon vs. N. Carolina (12/8/20)
 15 -- Jordan Bohannon at Notre Dame (12/3/16)
 14 -- Jordan Bohannon at Syracuse (12/3/19)
 14 -- Jordan Bohannon vs. Savannah St. (12/22/18)
 14 -- Jordan Bohannon vs. N'western (2/25/18)
 12 -- Jordan Bohannon at Illinois (1/11/18)
 12 -- Jordan Bohannon vs. Omaha (12/3/16)
- Free Throws Made

- 22 -- Peter Jok vs. Indiana (2/21/17) *
 24 -- Peter Jok vs. Indiana (2/21/17) *
 14 -- Roy Devyn Marble vs. UNI (12/15/12)
 14 -- Aaron White vs. Texas (11/20/14)
 13 -- Tyler Cook vs. UAB (11/22/17)
 13 -- Aaron White vs. Wisconsin (1/19/13)
- Most Rebounds:
- ost Rebounds:

 18 -- Luka Garza vs. Wisconsin (1/27/20)

 18 -- Luka Garza at Nebraska (1/7/20)

 18 -- Adam Woodbury vs. Wisconsin (2/24/16)

 17 -- Luka Garza at Minnesota (12/25/20)

 17 -- Aron White vs. Iowa State (12/13/13)

 16 -- Luka Garza vs. Wisconsin (1/23/18)

 16 -- Gabriel Olaseni at Purdue (1/24/15)

- ost Assists

 13 -- Jordan Bohannon vs. TCU (3/19/17)
 12 -- Mike Gesell vs. Minnesota (2/14/16)
 12 -- Mike Gesell vs. Coppin State (11/15/15)
 11 -- Jordan Bohannon vs. Wisconsin (1/23/18)
 11 -- Jordan Bohannon vs. South Dakota (3/15/17)
 11 -- Mike Gesell vs. Michigan (3/5/16)
 11 -- Devyn Marble vs. Wisconsin (2/22/14)
 11 -- Bryce Cartwright vs. Dayton (3/13/12)
 10 -- Connor McCaffery at Maryland (1/7/21)
 10 -- Jordan Bohannon vs. Minnesota (12/9/19)
 10 -- Jordan Bohannon vs. Minnesota (1/30/18)
 10 -- Jordan Bohannon vs. Ohio State (1/4/18)
 10 -- Jordan Bohannon vs. Indiana (3/9/17)
 10 -- Mike Gesell vs. Nebraska (1/5/16)
 10 -- Mike Gesell vs. Tenn. Tech (12/22/15)

- Most Steals
 1. 7 -- Eric May vs. SIUE (11/26/10)
 2. 6 -- Joe Toussaint at Maryland (1/7/21)
 6 -- Jordan Bohannon vs. Pitt (11/27/18)
 6 -- Roy Devyn Marble vs. Penn (11/22/13)
 6 -- Eric May at Wake Forest (11/30/10)
 6. 5 -- Joe Toussaint vs. Kennesaw St (12/29/19)
 5 -- Nicholas Baer vs. Drake (12/16/17)
 5 -- Isaiah Moss vs. Indiana (3/9/17)
 5 -- Jarryd Cole at Mich St (3/2/11)
 5 -- Matt Gatens vs. Idaho St (12/4/10)
 5 -- Aaron White vs. North Florida (12/22/14)
 5 -- Mike Gesell at Penn State (2/28/15)

- **Most Blocks**
- ost Blocks
 7 -- Melsahn Basabe vs. Iowa St (12/10/10)
 7 -- Gabriel Olaseni vs. Illinois (3/5/13)
 6 -- Nicholas Baer at Nebraska (1/5/17)
 6 -- Jarrod Uthoff vs. Minnesota (2/14/16)
 6 -- Jarrod Uthoff vs. Michigan State (12/29/15)
 6 -- Nicholas Baer vs. Drake (12/19/15)
- 6 -- Melsahn Basabe vs. Ohio St (1/4/11)

Game 1 - #5 Iowa 97, N.C. Central 67

N.C. Central vs Iowa Game Totals – Final Statistics November 25, 2020 at Carver-Hawkeye Arena - Iowa City



N.C	C. Centra	al 67																
No.	Player			S	Pts	FG	3FG	FT	OR	DR	TR	PF	Α	TO	Blk	StI	Min	+/-
00	MOULTR	IE, JAMIR		G	9	3-7	3-6	0-0	1	0	1	1	2	1	1	0	28	-26
05	PALMER	, DEVEN		G	7	3-8	0-5	1-2	1	1	2	4	1	1	0	0	20	-14
12	PERKINS	S, JORDAN	I	G	7	1-4	0-0	5-6	- 1	3	4	3	4	5	0	0	25	-18
24	FENNELI	L, NICOLA	S	G	12	5-10	0-1	2-2	2	5	7	3	1	5	1	1	38	-31
25	KABEYA,	NEHEMIE		F	2	1-2	0-0	0-0	- 1	3	4	5	0	0	0	0	8	4
01	MELVIN,	MIKE		G	3	1-1	0-0	1-3	1	0	1	0	3	2	0	2	15	-12
02	WRIGHT	JUSTIN		G	0	0-3	0-2	0-0	0	3	3	2	- 1	0	0	- 1	9	-5
03	GRAVES	, TY		G	8	2-4	2-3	2-2	0	0	0	0	1	0	0	0	20	-15
21	AYETEY,	KOBBY		F	4	2-3	0-0	0-0	2	1	3	5	0	- 1	0	0	14	-5
22	KEYSER	, C.J.		G	15	6-15	1-2	2-2	0	0	0	1	0	0	0	0	23	-28
	TEAM								2	1	3	0		0				
	TOTALS				67	24-57	6-19	13-17	11	17	28	24	13	15	2	4	200	
Shoo	ting By Perior od	f FG	FG%	3FG	3F	G%	FT	FT%		dball R								
1st	Half	12-30	40%	4-10	4	0%	1-3	33%		est Rui		3						
2nd	Half	12-27	44%	2-9	2	2%	12-14	86%		est lead			-15:0	0				
Gai	me	24-57	42.1%	6-19	31.6	6%	13-17	76.5%	recr	Iriicai F	ouis. IN	one.						

5-28 7-38							79.3%										
5-28	7-38 45	% 6	-17	3	5%	13-17	76%	Larg	est lead inical Fi	7: By 33	3 at 2r	nd-07:	:02				
			-13		1%	10-12	83%	Bigg	est Rur	1: 14-0	-						
FG			BFG		G%	FT	FT%		dball Re								
				97	32-66	10-30	23-29	20	24	44	16	20	9	7	9	200	
								0	0	0	0		0				
, JOSI	, JOSH		С	1	0-1	0-0	1-2	2	0	2	- 1	0	0	0	0	3	1
	Y, PATRICK		F	16	5-10	1-4	5-8	3	0	3	0	1	0	1	1	21	ç
RIS	RIS		F	2	1-4	0-1	0-0	2	0	2	- 1	0	1	1	0	6	-5
EEGA	EEGAN		F	12	4-10	2-6	2-2	3	4	7	2	1	0	1	0	21	29
N			G	0	0-1	0-1	0-0	0	1	1	0	1	0	0	0	3	3
ONY			G	4	2-5	0-0	0-0	0	0	0	2	2	0	0	1	9	2
N			G	5	0-0	0-0	5-6	1	1	2	0	1	0	0	0	10	-3
JOE			Ğ	3	1-2	1-1	0-0	0	2	2	2	3	3	0	3	16	25
IAEL			F	0	0-0	0-0	0-0	0	0	0	0	0	0	0	0	1	2
1, CO (A			C	26	11-14	0-1	4-4	7	3	10	1	1	1	3	2	24	16
JOE	Y, CONNOR		G	3	1-2	1-2	0-0	0	3	3	3	4	4	0	0	20	11
CJ			G	10	3-5 2-4	3-5 0-2	1-1 5-6	0	1	1	0	3	2	0	0	21 18	12
	I, JORDAN		G	6	2-8	2-7	0-0	0	5	5	1	2	1	0	1	26	23
												Α	TO		StI		+,
				s													

2nd Half		45%	6-17	35%	13-17	76	8%	Largest lead: By 33 at 2nd-07:02 Technical Fouls: None		
Game	Game 32-66 48.5%		10-30	33.3%	23-29	79.3	%	reciffical routs. Note.		
Game Notes:				Score	1st	2nd	TO	T Points from	NCC	U
	Officials: Chris Beaver, Steve Honacki, Mil Kashirsky			NCC	29	38	67	In the Paint	32	3
Attendance: 53	5			U-I	44	53	97	Off Turns	4	2
								2nd Chance	9	2
	Start Time: 04:04 PM ET and Time: 05:58 PM ET			NCC led for 8		or 29:56.		Fast Break	2	1
Game Duration				Game was tie Times tied: 2		hanges: 5		Bench	30	4

Game 2 - #5 Iowa 103, Southern 76

Southern U. vs Iowa Game Totals -- Final Statistics November 27, 2020 at Carver-Hawkeye Arena - Iowa City



So	uthern L	J. 76																
No.	Player			S	Pts	FG	3FG	FT	OR	DR	TR	PF	Α	TO	Blk	Stl	Min	+/-
01	SHIVERS	, AHSAN	TE	G	13	5-12	1-5	2-2	0	3	3	1	3	1	0	1	30	-16
05	SADDLE	R, JAYDE	N	G	12	4-10	0-1	4-6	2	3	5	4	5	2	0	0	31	-27
20	LEE, LAN	MARCUS		G	11	4-7	3-4	0-0	2	2	4	3	2	0	0	0	25	-24
35	PARKER			С	8	3-4	0-0	2-2	3	5	8	4	1	2	1	0	19	-13
40	BURNS,	DAMIREE		F	10	3-8	0-0	4-4	2	0	2	4	0	3	1	0	18	-18
00	WILLIAM	S, TERRE	LL	F	0	0-1	0-1	0-0	0	1	1	2	0	1	0	0	4	-3
02		SON, HAI	RRISON	F	8	3-7	1-2	1-2	3	1	4	5	0	3	0	0	15	-6
04	ROLLINS	, ISAIAH		G	0	0-4	0-4	0-0	0	0	0	2	0	2	0	1	5	-7
10	JOHNSO	N, DELOF	₹	G	2	1-1	0-0	0-0	1	0	1	1	0	0	0	0	7	-2
22	ALLEN, A	NDRE		F	0	0-0	0-0	0-0	0	0	0	2	0	- 1	0	0	6	-5
24	TOURE,	ANDRE		F	4	1-4	0-0	2-2	2	2	4	0	1	- 1	0	1	14	0
25	CELE, SA	AMKELO		G	3	1-6	1-2	0-0	0	2	2	0	0	0	0	1	14	-6
30	BROOKS	, BREND	ON	G	5	2-6	1-2	0-1	0	1	- 1	0	0	0	0	1	14	-5
	TEAM								4	3	7	0		0				
	TOTALS				76	27-70	7-21	15-19	19	23	42	28	12	16	2	5	200	
Shoo	iting By Period	FG.	FG%	3FG	3F	G%	FT	FT%		dball R								
1st	Half	13-34	38%	3-11		7%	6-6	100%		r FG: 2r jest Ru		1						
2nd	Half	14-36	39%	4-10	40)%	9-13	69%	Larc	est lea hnical F	d: Bv 0	at -						
Ga	me	27-70	38.6%	7-21	33.3	8%	15-19	78.9%	reci	nnicai F	ouis: N	ione.						
lou	/a 103																	
No.	Player			s	Pts	FG	3FG	FT	OR	DR	TR	PF	Α	то	Blk	Stl	Min	+/-
02	DOLLAND	ON IODI	DANI	-		2.7	1.5	0.0	- 4	2	2	- 4	7			4	20	24

low	ra 103															
No.	Player	S	Pts	FG	3FG	FT	OR	DR	TR	PF	Α	TO	Blk	Stl	Min	+/-
03	BOHANNON, JORDAN	G	5	2-7	1-5	0-0	1	2	3	1	7	0	0	1	28	24
05	FREDRICK, CJ	G	7	2-6	1-4	2-2	1	1	2	2	6	1	0	0	25	23
10	WIESKAMP, JOE	G	16	5-12	4-6	2-4	2	5	7	0	3	- 1	0	0	23	21
30	MCCAFFERY, CONNOR	G	7	2-2	1-1	2-2	2	4	6	2	5	- 1	1	0	26	25
55	GARZA, LUKA	С	41	14-15	3-3	10-12	1	8	9	4	0	2	3	0	29	18
01	TOUSSAINT, JOE	G	5	2-5	1-1	0-0	0	0	0	- 1	3	2	0	0	17	4
04	ULIS, AHRON	G	6	1-2	0-1	4-4	0	0	0	- 1	- 1	0	0	0	10	3
11	PERKINS, TONY	G	0	0-2	0-0	0-0	2	0	2	1	0	0	0	0	6	-3
15	MURRAY, KEEGAN	F	9	3-4	1-1	2-3	0	3	3	2	0	- 1	2	1	16	6
22	MCCAFFERY, PATRICK	F	7	3-7	0-2	1-4	1	2	3	3	2	1	0	2	20	14
	TEAM						0	2	2	0		1				
	TOTALS		103	34-62	12-24	23-31	10	27	37	17	27	10	6	4	200	

Shooting By Per Period	riod FG	FG%	3FG	3FG%	FT	FT%	Deadball Rebounds: 3,0 Last FG: 2nd-01:18
1st Half	19-30	63%	6-11	55%	14-21	67%	Biggest Run: 11-0
2nd Half	15-32	47%	6-13	46%	9-10	90%	Largest lead: By 34 at 2nd-01:1
Game	34-62	54.8%	12-24	50.0%	23-31	74.2%	Technical Fouls: None.

Game Notes:	Score	1st	2nd	TOT	Points from	S-U	U-I
Officials: Paul Szelc, Scott Siville, Brian McNutt Attendance: 535	S-U	35	41	76	In the Paint	34	38
Attendance: 535	U-I	58	45	103	Off Turns	9	28
Start Time: 05:04 PM ET					2nd Chance	14	6
End Time: 06:59 PM ET Game Duration: 1:55	S-U led for 0:0		or 39:10.		Fast Break	13	11
Carle Barason. 1.00	Game was tied: Times tied: 0		Changes: 0		Bench	22	27

Game 3 - #3 Iowa 99, Western Illinois 58



Western III. vs Iowa Game Totals Final Statistics December 03, 2020 at Carver-Hawkeye Arena - Iowa City																	
Western II	l. 58																
No. Player			S	Pts	FG	3FG	FT	OR	DR	TR	PF	Α	TO	Blk	Stl	Min	+
	ANTHONY		G	0	0-4	0-3	0-0	1	2	3	3	1	1	0	0	18	-1
	ON, TAMEL		F	12	6-13	0-1	0-2	2	4	6	3	2	2	0	0	26	-2
03 BROOK	ENS, JUST	IN	G	7	3-9	1-4	0-0	0	0	0	0	1	2	0	0	14	-1
	ON, ROD		F	11	4-12	1-5	2-2	3	7	10	3	2	1	1	0	32	-3
25 CARIUS			F	10	4-11	2-6	0-0	3	2	5	3	2	0	3	3	23	-2
10 BURREL	L, CAMER	ON	F	6	2-5	1-2	1-3	4	5	9	3	0	2	0	0	21	-1
20 SANDAC	GE, COLTO	N	G	2	1-6	0-4	0-1	0	0	0	2	5	- 1	- 1	0	13	
21 JETER I	V, ROBER	Γ	G	0	0-0	0-0	0-0	0	0	0	0	0	0	0	0	5	-1
22 WATSON	N, MARCU	S	G	5	2-12	0-3	1-2	0	4	4	2	4	4	0	2	30	-3
23 HINTON	, RAMEAN		F	5	2-7	1-2	0-0	1	1	2	2	0	0	0	1	7	
35 TALTON TEAM			G	0	0-1	0-1	0-0	0	0	0 5	2	0	1	0	0	8	-2
TOTALS	3			58	24-80	6-31	4-10	17	27	44	23	17	14	5	6	198	
Charties D. Davis																	
Shooting By Perion Period	FG FG	FG%	3FG	3	BFG%	FT	FT%		idball Ri t FG: 2n								
1st Half	11-39	28%	2-16		13%	2-4	50%		est Rui		2						
2nd Half	13-41	32%	4-15		27%	2-6	33%		est lea								
Game	24-80	30.0%	6-31	19	.4%	4-10	40.0%	lec	hnical F	ouls: N	one.						
	NON, JORI	DAN	G	0	0-3	0-2	0-0	0	6	6	0	5	2	0	0	19	1
05 FREDRI			G	6	1-2	1-1	3-4	0	1	1	0	4	1	0	0	23	1
	MP, JOE		G	11	2-6	2-4	5-6	1	4	5	2	0	1	0	0	23	2
	FERY, CON	INOR	G	2	1-3	0-2	0-0	1	5	6	2	6	1	0	1	23	1
55 GARZA,			С	35	13-21	2-4	7-10	3	7	10	2	1	2	2	1	25	2
00 BAER, N			F	0	0-0	0-0	0-0	0	0	0	0	0	0	0	0	1	
	AINT, JOE		G	6	2-5	0-0	2-3	0	1	1	2	2	2	- 1	- 1	14	1
02 NUNGE,			F	18	8-11	2-4	0-0	2	3	5	3	0	0	1	1	19	2
04 ULIS, AF			G	2	0-0	0-0	2-2	1	0	1	0	2	2	0	0	9	
	S, TONY		G	0	0-0	0-0	0-0	0	1	1	1	0	0	0	0	6	
13 ASH, AL			G	2	1-3	0-1	0-0	0	1	1	1	1	0	0	0	3	- 1
	Y, KEEGAN	l	F	5	1-4	0-1	3-4	0	6	6	1	1	0	3	0	15	1
20 MURRA			F	0	0-1	0-0	0-0	0	2	2	1	0	0	0	0	1	
	FERY, PATI		F	10	3-9	1-4	3-4	1	5	6	2	3	0	0	0	15	2
23 OGUND	ELE, JOSH	1	С	2	1-2	0-0	0-0	2	0	2	0	0	0	0	0	1	
TEAM								2	2	4	0		0				
TOTALS	;			99	33-70	8-23	25-33	13	44	57	17	25	11	7	4	198	
Shooting By Perio	od																
Period	FG	FG%	3FG		G%	FT	FT%	Dea Las	idball Ri t FG: 2n	10-00:3	ນ: ວ,0 3						
1st Half	16-36	44%	4-15		7%	12-17	71%	Bigg	gest Rui	7: 16-0							
2nd Half	17-34	50%	4-8		0%	13-16	81%		gest lea hnical F			nd-00	:33				
Game	33-70	47.1%	8-23	34.8	3%	25-33	75.8%										
Game Notes:				Sco	ore	1st	2nd T	ОТ		nts fro				WIU		J-I	
Officials: Rob Rile Attendance: 543	y, Kelly Pfeifer	, Rob Kuenen	an	WIL		26		58		e Pain	ıt			28		46	
Attendance: 543 U-I 48 51 99 Off Turns 16 19																	

Game 4 - #3 Iowa 93, #16 North Carolina 80

North Carolina vs Iowa Game Totals -- Final Statistics December 08, 2020 at Carver-Hawkeye Arena - Iowa City

No.	Player	S	Pts	FG	3FG	FT	OR	DR	TR	PF	A	TO	Blk	Stl	Min	+/-
01	BLACK, LEAKY	G	9	4-10	1-1	0-0	1	8	9	2	2	1	0	2	28	-17
02	LOVE, CALEB	G	11	4-13	1-4	2-3	2	2	4	1	6	4	0	1	32	-17
04	DAVIS, RJ	G	12	4-8	2-5	2-4	0	2	2	1	8	3	0	0	33	-10
05	BACOT, ARMANDO	F	4	2-4	0-0	0-0	3	8	11	5	0	2	1	0	22	-2
15	BROOKS, GARRISON	F	17	7-11	0-0	3-3	4	4	8	4	2	2	0	0	33	-4
03	PLATEK, ANDREW	G	10	3-7	2-3	2-2	0	1	1	0	0	2	0	0	16	-6
11	SHARPE, DAY'RON	F	13	5-6	0-0	3-6	2	4	6	4	1	3	0	2	14	-4
13	KESSLER, WALKER	F	2	1-3	0-0	0-2	1	0	1	1	0	0	1	0	6	-5
14	JOHNSON, PUFF	G	2	1-1	0-0	0-0	0	0	0	0	0	0	0	0	4	-1
24	WALTON, KERWIN	G	0	0-2	0-2	0-0	0	2	2	0	3	1	0	2	12	1
	TEAM						2	1	3	0		0				
	TOTALS		80	31-65	6-15	12-20	15	32	47	18	22	18	2	7	200	

Shooting By Period Period	FG	FG%	3FG	3FG%	FT	FT%	Deadball Rebounds: 3,0 Last FG: 2nd-02:34
1st Half	13-32	41%	2-8	25%	3-4	75%	Biggest Run: 6-0
2nd Half	18-33	55%	4-7	57%	9-16	56%	Largest lead: By 1 at 2nd-09:30 Technical Fouls: None
Game	31-65	47.7%	6-15	40.0%	12-20	60.0%	recrimosi rodis. None.

No.	a 93 Plaver			S	Pts	FG	3FG	FT	OR	DR	TR	PF	Α	то	Blk	Stl	Min	+/
03	BOHANNO	N JORD	AN	G	24	8-17	7-16	1-2	0	0	0	0	6	4	0	0	31	12
05	FREDRICH			G	21	8-11	5-7	0-0	0	0	0	1	0	1	0	2	34	
10	WIESKAM	P, JOE		G	19	7-12	5-7	0-0	2	7	9	3	5	3	0	1	32	12
30	MCCAFFE	RY, CON	NOR	G	0	0-0	0-0	0-0	0	2	2	4	2	0	0	2	17	
55	GARZA, LI	JKÁ		С	16	6-20	0-1	4-8	7	7	14	4	2	- 1	4	1	35	9
01	TOUSSAIN	NT, JOE		G	6	2-3	0-1	2-3	0	1	1	2	3	1	0	0	12	1:
02	NUNGE, J.	ACK		F	4	2-9	0-5	0-0	2	1	3	3	2	0	0	0	22	
15	MURRAY,	KEEGAN		F	3	1-1	0-0	1-1	1	0	- 1	0	0	0	1	1	7	
22	MCCAFFE	RY, PATE	ICK	F	0	0-3	0-3	0-0	1	3	4	0	2	0	0	- 1	11	
	TEAM								1	3	4	0		1				
	TOTALS				93	34-76	17-40	8-14	14	24	38	17	22	11	5	8	200	
Shooti Perio	ing By Period	FG	FG%	31	FG	3FG%	FT	F		eadball			D					
1st F		15-35	43%	11-:		50%				ast FG: laaest F								
	nd Half 19-41 46%				18	33%	6-10			argest le			4.40	.50				

10-41	7070	0-10	0070	0-10	- 00	70 70	chnical Fouls: None		
34-76	44.7%	17-40	42.5%	8-14	57.1	%	ournous r duid. redric.		
			Score	1st	2nd	тот	Points from	UNC	U-I
oski, Larry Scin	otto, Courtney	Green	UNC	31	49	80	In the Paint	42	30
			U-I	43	50	93	Off Turns	9	23
							2nd Chance	14	21
					or 37:52.		Fast Break	24	6
:55			Game was tied Times tied: 1		hanges: 4		Bench	27	13
	34-76	34-76 44.7% DOSKI, Larry Scirotto, Courtney PM ET PM ET	34-76 44.7% 17-40 oski, Larry Scirotto, Courtney Green PM ET PM ET	34-76 44.7% 17-40 42.5% oski, Larry Scirotto, Courtney Green UNC U-I PM ET PM ET UNC 104 for 0:: 6.353 UNc 6 for 0:: 6.36me was tellow	34-76 44.7% 17-40 42.5% 8-14 soski, Larry Scirotto, Courtney Green UIC 31 PM ET UIC 676.951 UI-1616. Base was telled from 958 UI-1616. Base was telled from 958 UI-1616.	34-76 44.7% 17-40 42.5% 8-14 57.1 oski, Larry Scirotto, Courtney Green	34-76 44.7% 17-40 42.5% 8-14 57.1% 7. soski, Larry Scirotho, Courtney Green	34-76 44.7% 17-40 42.5% 8-14 57.1% Technical Fouls: None. pask, Larry Scirotto, Courtney Green Score 1st 2nd TOT Points from UNC 31 49 80 1bit Paint Off Turns UH 43 50 93 0th Paint Off Turns PM ET UNC Led for 0.5ft LU led for 37.52. 2nd Chance Fast Break Fast Break Fast Break	34-76

WIU led for 0:00. U-I led for 39:11. Game was tied for 0:19. Times tied: 0 Lead Changes: 0





Game 5 - #3 Iowa 105, Iowa State 77

Iowa St. vs Iowa Game Totals -- Final Statistics December 11, 2020 at Carver-Hawkeye Arena - Iowa City



low	/a St. 7	7																
No.	Player			S	Pts	FG	3FG	FT	OR	DR	TR	PF	Α	TO	Blk	Stl	Min	+/-
05	COLEM	AN-LANDS	, JALEN	G	17	6-9	5-7	0-0	2	4	6	4	1	2	0	0	31	-29
13	JOHNS(ON, JAVAN		F	20	8-16	2-8	2-2	- 1	1	2	3	2	3	0	0	30	-8
33	YOUNG	, SOLOMO	N	F	6	2-5	0-0	2-2	5	1	6	2	0	0	- 1	0	28	-6
45	BOLTON	N, RASIR		G	18	7-13	2-5	2-3	1	4	5	1	5	2	0	3	33	-11
55	DUBAR.	DARLINS	TONE	G	0	0-0	0-0	0-0	0	0	0	0	0	2	0	0	10	-14
01	HARRIS	TYLER		G	8	2-9	2-8	2-2	0	3	3	3	2	0	0	1	28	-21
04	CONDIT	T, GEORG	E	F	0	0-2	0-0	0-1	0	1	- 1	- 1	1	2	0	0	10	-16
10	FOSTER	R. XAVIER		F	8	3-7	2-2	0-0	2	2	4	2	0	- 1	1	0	14	-7
11	BLACKV	VELL, DUD	DLEY	F	0	0-2	0-1	0-0	0	1	- 1	0	0	2	- 1	0	9	-11
21	WALKE	R. JADEN		G	0	0-1	0-1	0-0	0	1	1	1	0	0	0	0	7	-17
	TEAM	, .							3	0	3	0		3				
	TOTALS	3			77	28-64	13-32	8-10	14	18	32	17	11	17	3	4	200	
Shoo	ting By Peri	od FG	FG%	3FG		3FG%	FT	FT%		dball Re								
1st	Half	5-14		36%	6-8	75%		est Rur										
2nd	Half	13-32	41%	8-18		44%	2-2	100%		est lead			-07:39	9				
Gai	me	28-64	43.8%	13-32	40).6%	8-10	80.0%	recr	IIIICAI FI	DUIS. IN	one.						

low	a 105																	
No.	Player			S	Pts	FG	3FG	FT	OR	DR	TR	PF	Α	TO	Blk	Stl	Min	+/-
03	BOHAN	NON, JOR	DAN	G	3	1-7	1-6	0-0	0	2	2	1	5	1	0	2	27	13
05	FREDR	ICK, CJ		G	9	4-8	1-3	0-0	0	0	0	0	2	0	0	0	26	26
10	WIESKA	AMP, JOE		G	16	6-9	0-1	4-4	0	4	4	0	0	1	0	0	25	11
30	MCCAF	FERY, COI	NNOR	G	7	1-6	0-4	5-6	1	5	6	1	2	0	0	0	24	16
55	GARZA	, LUKA		С	34	13-14	6-7	2-4	3	0	3	3	1	1	0	0	17	28
01	TOUSS	AINT, JOE		G	4	2-5	0-1	0-0	0	0	0	2	7	0	0	0	13	19
02	NUNGE	, JACK		F	17	7-9	1-2	2-2	6	4	10	2	1	3	2	0	19	4
04	ULIS, A	HRON		G	2	0-1	0-1	2-2	0	0	0	0	1	0	0	0	5	3
11	PERKIN	IS, TONY		G	4	1-1	0-0	2-2	1	0	1	1	0	0	0	0	3	2
13	ASH, Al	JSTIN		G	3	1-1	1-1	0-0	0	0	0	0	0	0	0	0	2	3
15	MURRA	Y, KEEGAI	N	F	0	0-2	0-2	0-0	1	4	5	2	1	0	0	2	17	-1
20	MURRA	Y, KRIS		F	0	0-1	0-0	0-0	0	1	1	0	0	0	0	0	3	2
22	MCCAF	FERY, PAT	RICK	F	6	1-4	1-1	3-4	2	3	5	0	0	1	- 1	2	17	11
23	OGUND	ELE, JOSI	H	С	0	0-0	0-0	0-0	0	1	1	0	0	0	0	0	2	3
	TEAM								0	0	0	0		0				
	TOTALS	3			105	37-68	11-29	20-24	14	24	38	12	20	7	3	6	200	
Shoo	ting By Peri od	3FG	3F	G%	FT	FT%		dball Re FG: 2n										
1st l	Half	18-34	53%	3-15	2	0%	13-14	93%		est Run		,						
2nd	Half	19-34	56%	8-14	5	7%	7-10	70%		est lead			d-00:	26				
Technical Fouls: None.																		

Shooting By Pe							
Period	FG	FG%	3FG	3FG%	FT		-T%
1st Half	18-34	53%	3-15	20%	13-14	9	3%
2nd Half	19-34	56%	8-14	57%	7-10	7	0%
Game	37-68	37-68 54.4% 11-29 37.9% 20-24		83.	3%		
Game Notes:				Score	1st	2nd	TO
Officials: Paul S Attendance: 560		inger, Brooks	Wells	ISU	41	36	77
recirculation. 000				111	62	E3	40

Game Notes:	Score	1st	2nd	TOT
Officials: Paul Szelc, Kipp Kissinger, Brooks Wells Attendance: 560	ISU	41	36	77
Pateriodisce. 000	U-I	52	53	105
Start Time: 09:12 PM ET End Time: 11:06 PM ET Game Duration: 1:53	ISU led for 1:0 Game was tied	for 1:08.	or 37:38.	

Points from	ISU	U-I
In the Paint	24	44
Off Turns	13	26
2nd Chance	13	15
Fast Break	9	5

Game 6 - #3 Iowa 106, Northern Illinois 53

Northern III. vs Iowa Game Totals -- Final Statistics December 13, 2020 at Carver-Hawkeye Arena - Iowa City



No	rthern III. 53															
No.	Player	S	Pts	FG	3FG	FT	OR	DR	TR	PF	Α	TO	Blk	Stl	Min	+/-
01	HANKERSON, TRENDON	G	8	3-9	2-7	0-0	2	5	7	3	2	8	0	1	27	-40
12	KUETH, ZOOL	F	7	3-7	0-3	1-1	2	3	5	1	1	2	0	0	24	-30
13	MAKUOI, ADONG	С	14	7-10	0-0	0-0	4	0	4	4	0	0	0	0	26	-33
24	BEANE, DARIUS	G	5	2-11	0-2	1-4	4	2	6	3	1	2	0	1	28	-45
50	CRUMP, ANTHONY	G	10	5-12	0-1	0-2	1	4	5	1	2	2	1	1	34	-34
00	JOHNSON, CHRIS	F	0	0-2	0-0	0-0	1	1	2	0	0	0	0	0	4	-1
02	THORNTON, KALEB	G	6	3-11	0-1	0-0	0	2	2	0	3	2	0	1	29	-39
11	OKANU, CHINEDU KINGSLEY	F	0	0-2	0-0	0-0	3	0	3	3	1	0	0	1	13	-20
20	FILIPPONE, DANIEL	G	0	0-1	0-0	0-0	0	0	0	0	0	0	0	0	1	-1
32	COLE, KEENON	F	3	1-5	0-1	1-2	2	1	3	2	0	- 1	0	0	12	-22
	TEAM						1	1	2	0		1				
	TOTALS		53	24-70	2-15	3-9	20	19	39	17	10	18	1	5	199	

Shooting By Period Period	FG	FG%	3FG	3FG%	FT	FT%	Deadball Rebounds: 2,0 Last FG: 2nd-01:02
1st Half	13-36	36%	0-6	00%	1-2	50%	Biggest Run: 7-0
2nd Half	11-34	32%	2-9	22%	2-7	29%	Largest lead: By 3 at 1st-17:33 Technical Fouls: None.
Game	24-70	34.3%	2-15	13.3%	3-9	33.3%	recimical rouls: None.

ow	a 106															
No.	Player	S	Pts	FG	3FG	FT	OR	DR	TR	PF	Α	TO	Blk	StI	Min	+/
03	BOHANNON, JORDAN	G	6	2-5	2-5	0-0	0	0	0	1	6	0	0	2	17	17
05	FREDRICK, CJ	G	4	2-3	0-0	0-0	0	1	- 1	0	2	0	0	1	18	33
10	WIESKAMP, JOE	G	20	9-13	1-4	1-3	2	2	4	1	0	- 1	0	2	19	25
30	MCCAFFERY, CONNOR	G	5	2-4	1-3	0-2	1	3	4	1	7	1	0	0	20	25
55	GARZA, LUKA	С	23	8-10	2-3	5-7	2	6	8	0	2	0	- 1	0	20	29
00	BAER, MICHAEL	F	0	0-0	0-0	0-0	0	1	1	0	0	0	1	0	1	
01	TOUSSAINT, JOE	G	6	2-4	0-0	2-2	0	2	2	1	2	2	0	0	18	26
02	NUNGE, JACK	F	4	2-6	0-2	0-0	3	5	8	2	2	0	- 1	0	14	29
04	ULIS, AHRON	G	4	2-4	0-1	0-0	0	0	0	0	2	2	0	0	14	8
11	PERKINS, TONY	G	4	2-6	0-1	0-0	4	3	7	0	2	0	0	2	10	8
13	ASH, AUSTIN	G	6	2-3	2-2	0-0	0	0	0	0	0	0	0	1	4	3
15	MURRAY, KEEGAN	F	10	4-5	2-3	0-0	2	3	5	0	2	- 1	3	2	15	17
20	MURRAY, KRIS	F	0	0-0	0-0	0-0	0	0	0	0	0	1	0	1	4	
22	MCCAFFERY, PATRICK	F	14	4-9	2-5	4-4	1	3	4	2	2	0	1	0	21	39
23	OGUNDELE, JOSH	С	0	0-0	0-0	0-0	0	0	0	1	0	0	0	0	4	3
24	HOBBS, NICOLAS	G	0	0-1	0-1	0-0	0	0	0	0	0	0	0	1	1	
	TEAM						0	1	1	0		0				
	TOTALS		106	41-73	12-30	12-18	15	30	45	9	29	8	7	12	199	

Shooting By Pe Period	riod FG	FG%	3FG	3FG%	FT	FT%	Deadball Rebounds: 4,0 Last FG: 2nd-00:25
1st Half	19-34	56%	7-16	44%	6-10	60%	Biggest Run: 15-0
2nd Half	22-39	56%	5-14	36%	6-8	75%	Largest lead: By 53 at 2nd-00:25 Technical Fouls: None.
Game	41-73	56 2%	12-30	40.0%	12-18	66 7%	recrimear routs, Notice.

Game Notes:	Score
Officials: D.J. Carstensen, Donnie Eppley, Steve Honacki	NIU
Attendance: 546	U-I
Start Time: 02:06 PM ET End Time: 04:00 PM ET Game Duration: 1:53	NIU led for 2:02. U- Game was tied for Times fied: 3

Points from	NIU	U-I
In the Paint	34	58
Off Turns	9	20
2nd Chance	20	22
Fast Break	5	30

Game 7 - #1 Gonzaga 99, #3 Iowa 88

Iowa vs Gonzaga Game Totals -- Final Statistics December 19, 2020 at Sanford Pentagon



low	ra 88															
No.	Player	S	Pts	FG	3FG	FT	OR	DR	TR	PF	A	TO	Blk	Stl	Min	+/-
03	BOHANNON, JORDAN	G	2	1-8	0-5	0-0	0	2	2	1	3	4	0	1	24	_
05	FREDRICK, CJ	G	8	2-7	1-3	3-3	0	0	0	4	2	1	0	1	23	
10	WIESKAMP, JOE	G	20	8-16	3-8	1-3	3	6	9	2	4	2	0	3	35	
30	MCCAFFERY, CONNOR	G	3	1-2	0-0	1-2	0	3	3	4	2	1	0	1	25	
55	GARZA, LUKA	С	30	13-18	0-2	4-7	1	9	10	3	2	1	3	0	37	
01	TOUSSAINT, JOE	G	14	6-11	0-2	2-4	2	0	2	2	2	3	0	1	18	
02	NUNGE, JACK	F	10	4-10	0-2	2-5	6	2	8	2	1	0	2	0	23	
15	MURRAY, KEEGAN	F	- 1	0-2	0-0	1-2	0	1	1	1	0	0	0	0	5	
22	MCCAFFERY, PATRICK	F	0	0-1	0-0	0-0	0	0	0	1	0	0	0	0	10	
	TEAM						1	1	2	0		0				
	TOTALS		88	35-75	4-22	14-26	13	24	37	20	16	12	- 5	7	200	

Shooting By Pe Period	rica FG	FG%	3FG	3FG%	FT	FT%	Last FG: 2nd-00:39
1st Half	16-35	46%	2-10	20%	3-6	50%	Largest lead: By 4 at Technical Fouls: None
2nd Half	19-40	48%	2-12	17%	11-20	55%	
Game	35-75	46 7%	4-22	18.2%	14-26	53.8%	

Go	nzaga 99															
No.	Player	S	Pts	FG	3FG	FT	OR	DR	TR	PF	A	TO	Blk	Stl	Min	+/-
01	SUGGS, JALEN	G	27	8-17	7-10	4-7	1	6	7	2	4	7	1	3	33	
02	TIMME, DREW	F	15	6-10	0-0	3-4	5	4	9	5	3	4	0	0	25	
11	AYAYI, JOEL	G	11	5-10	0-1	1-2	5	13	18	2	6	2	0	0	38	
22	WATSON, ANTON	F	5	2-4	0-0	1-3	1	2	3	4	- 1	1	1	0	16	
24	KISPERT, COREY	F	13	5-10	3-7	0-0	0	2	2	5	6	1	0	1	25	
00	STRAWTHER, JULIAN	G	0	0-0	0-0	0-0	0	0	0	- 1	0	0	0	0	3	
03	NEMBHARD, ANDREW	G	13	4-10	1-3	4-6	2	3	5	3	3	1	0	3	30	
04	COOK, AARON	G	9	3-5	2-4	1-2	2	1	3	0	2	1	0	1	19	
21	BALLO, OUMAR	С	6	3-3	0-0	0-0	0	1	1	1	0	- 1	0	0	9	
55	HARRIS, DOMINICK	G	0	0-1	0-1	0-0	0	1	1	0	0	0	0	0	2	
	TEAM						0	0	0	0		0				
	TOTALS		99	36-70	13-26	14-24	16	33	49	23	25	18	2	8	200	

Shooting By Pe	riod						Last FG: 2nd-00:51
Period	FG	FG%	3FG	3FG%	FT	FT%	Largest lead: By 20 at
1st Half	19-33	58%	10-16	63%	3-5	60%	Technical Fouls: None
2nd Half	17-37	46%	3-10	30%	11-19	58%	
Game	36-70	51.4%	13-26	50.0%	14-24	58.3%	

Game Notes: Officials: Larry Scirot Attendance:	to, Keith Kimble, Kelly Pfeifer
Start Time: 05:00 PM Neutral Court;	

Score	1st	2nd	TOT	Poin
IOWA	37	51	88	In the
GONZ	51	48	99	Off T
IOWA led for 3		led for 34	:48.	Fast
Game was tied				Beno

Points from	IOWA	GONZ
In the Paint	50	44
Off Turns	17	12
2nd Chance	6	13
Fast Break	11	18
Bench	25	28

Game 8 - #4 Iowa 70, Purdue 55

Purdue vs Iowa Game Totals -- Final Statistics December 22, 2020 at Carver-Hawkeye Arena - Iowa City, Iowa



No.	Player	S	Pts	FG	3FG	FT	OR	DR	TR	PF	Α	то	Blk	Stl	Min	+/-
00	GILLIS, MASON	F	7	3-5	1-2	0-0	1	1	2	3	2	1	0	0	29	-14
02	HUNTER JR., ERIC	G	4	2-10	0-3	0-0	1	1	2	1	5	5	0	1	31	-10
05	NEWMAN, BRANDON	G	11	4-11	3-7	0-0	0	8	8	3	2	1	0	1	25	-7
50	WILLIAMS, TREVION	F	14	7-14	0-1	0-1	5	4	9	3	1	2	3	0	28	-22
55	STEFANOVIC, SASHA	G	8	3-7	2-6	0-0	0	4	4	1	3	3	0	1	30	-15
01	WHEELER, AARON	F	5	2-3	1-2	0-0	0	2	2	1	1	- 1	0	1	11	-1
11	THOMPSON, ISAIAH	G	3	1-2	1-2	0-0	1	3	4	0	1	0	0	1	14	-11
15	EDEY, ZACH	С	3	1-2	0-0	1-2	0	1	1	3	1	1	0	1	11	7
23	IVEY, JADEN	G	0	0-4	0-2	0-0	0	0	0	1	1	0	0	0	12	2
25	MORTON, ETHAN	G	0	0-0	0-0	0-0	0	0	0	0	0	0	0	0	8	-4
	TEAM						1	2	3	0		0				
	TOTALS		55	23-58	8-25	1-3	9	26	35	16	17	14	3	6	199	

Game	23-58	39.7%	8-25	32.0%	1-3	33.3%	Technical Fouls: None.
2nd Half	12-26	46%	4-11	36%	0-1	00%	Largest lead: By 5 at 1st-18:39
1st Half	11-32	34%	4-14	29%	1-2	50%	Biggest Run: 8-0
Shooting By Period Period	FG	FG%	3FG	3FG%	FT	FT%	Deadball Rebounds: 0,0 Last EG: 2nd-03:53

	ra 70	_	_													
No.	Player	S	Pts	FG	3FG	FT	OR	DR	TR	PF	A	TO	Blk	Stl	Min	+/-
03	BOHANNON, JORDAN	G	9	3-8	3-8	0-0	0	2	2	1	2	1	0	1	29	12
05	FREDRICK, CJ	G	6	2-6	2-5	0-2	0	2	2	0	5	0	0	0	33	25
10	WIESKAMP, JOE	G	17	6-13	1-3	4-4	3	6	9	0	1	1	1	2	32	9
30	MCCAFFERY, CONNOR	G	2	1-5	0-4	0-0	1	2	3	3	6	4	0	1	23	6
55	GARZA, LUKA	С	22	7-14	4-8	4-6	2	7	9	3	1	0	2	0	31	11
01	TOUSSAINT, JOE	G	0	0-1	0-0	0-0	0	0	0	1	4	2	0	1	11	3
02	NUNGE, JACK	F	4	1-5	0-4	2-2	3	2	5	1	2	0	1	0	15	13
15	MURRAY, KEEGAN	F	7	3-3	1-1	0-0	0	3	3	1	0	1	0	1	12	-6
22	MCCAFFERY, PATRICK	F	3	1-1	1-1	0-0	0	1	1	0	0	2	0	0	12	2
	TEAM						0	3	3	0		0				
	TOTALS		70	24-56	12-34	10-14	9	28	37	10	21	11	4	6	199	

Game Notes:				Score	1st	2nd	TOT	Points from	PUR
Game	24-56	42.9%	12-34	35.3%	10-14	71.4	1%	mada r dala. None.	
2nd Half	13-29	45%	6-16	38%	1-1	10		gest lead: By 15 at 2nd-00:43 hnical Fouls: None	3
1st Half	11-27	41%	6-18	33%	9-13	6	9% Bigg	gest Run: 10-0	
Shooting By Pen Period	iod FG	FG%	3FG	3FG%	FT	F		adball Rebounds: 1,0 t FG: 2nd-00:43	

Game Notes:	Score	151	ZIIU	101	
Officials: Paul Szelc, D.J. Carstensen, Steve McJunkins	PUR	27	28	55	In
Attendance: 536	U-I	37	33	70	- O
Start Time: 09:07 PM ET End Time: 10:57 PM ET Game Duration: 1:50 Conference Game;	PUR led for 2: Game was tied Times tied: 5	d for 2:43.	for 34:14. Changes: 5		F: B

Points from	PUR	U-I
In the Paint	28	22
Off Turns	14	20
2nd Chance	7	- 7
Fast Break	12	- 11
Bench	11	14





Game 9 - Minnesota 102, #4 Iowa 95

Iowa vs Minnesota Game Totals -- Final Statistics December 25, 2020 at Williams Arena - Minneapolis



low	a 95															
No.	Player	S	Pts	FG	3FG	FT	OR	DR	TR	PF	A	TO	Blk	Stl	Min	+/-
03	BOHANNON, JORDAN	G	7	3-9	1-7	0-0	0	5	5	4	3	0	0	0	28	4
05	FREDRICK, CJ	G	23	7-12	5-6	4-7	0	2	2	1	2	0	0	0	39	1
10	WIESKAMP, JOE	G	14	3-13	2-7	6-7	4	5	9	3	2	1	0	2	38	-6
30	MCCAFFERY, CONNOR	G	3	1-2	1-2	0-0	0	2	2	3	6	0	0	1	34	6
55	GARZA, LUKA	С	32	11-27	1-5	9-12	11	6	17	2	1	2	1	2	39	-4
01	TOUSSAINT, JOE	G	7	1-6	0-1	5-8	1	1	2	4	3	0	0	0	17	-13
02	NUNGE, JACK	F	2	1-2	0-1	0-0	1	1	2	2	0	1	0	0	8	-3
11	PERKINS, TONY	G	0	0-0	0-0	0-0	0	0	0	1	0	0	0	0	0	-2
15	MURRAY, KEEGAN	F	2	1-2	0-0	0-0	1	3	4	1	0	2	0	1	8	-9
22	MCCAFFERY, PATRICK	F	5	1-5	0-1	3-4	3	1	4	1	0	1	0	0	13	-9
	TEAM						6	2	8	0		0				
	TOTALS		95	29-78	10-30	27-38	27	28	55	22	17	7	1	6	225	

Camo	20.79	37 2%	10.20	33 3%	27.22	71 19/	
3rd Half	3-10	30%	1-5	20%	5-8	63%	recrinical rollis. Note.
2nd Half	15-34	44%	4-12	33%	16-22	73%	Largest lead: By 8 at 2nd-10:23 Technical Fouls: None.
1st Half	11-34	32%	5-13	38%	6-8	75%	Biggest Run: 10-0
Shooting By Peri Period	od FG	FG%	3FG	3FG%	FT	FT%	Deadball Rebounds: 6,0 Last FG: 3rd-00:19

Min	nesota 102															
No.	Player	S	Pts	FG	3FG	FT	OR	DR	TR	PF	Α	TO	Blk	Stl	Min	+/-
00	ROBBINS, LIAM	С	18	5-10	1-2	7-9	3	2	5	3	0	1	4	0	30	- 5
05	CARR, MARCUS	G	30	9-16	6-13	6-8	0	3	3	2	8	2	0	0	43	5
11	GACH, BOTH	G	7	2-8	1-4	2-2	2	4	6	3	5	2	0	1	31	-7
22	KALSCHEUR, GABE	G	9	2-8	1-7	4-4	2	2	4	5	4	0	0	0	37	7
35	IHNEN, ISAIAH	F	2	1-4	0-3	0-0	2	4	6	2	1	0	0	0	18	-8
04	MASHBURN, JR., JAMAL	G	8	2-10	0-5	4-4	0	2	2	2	3	1	0	0	24	16
23	JOHNSON, BRANDON	F	26	8-10	8-9	2-2	2	7	9	2	1	2	1	0	27	15
24	CURRY, ERIC	F	0	0-0	0-0	0-0	0	0	0	3	0	0	0	2	8	2
32	FREEMAN SAM	C	2	1-1	0-0	0-0	0	0	0	1	0	0	0	0	7	0

102 30-67 17-43 25-29 11 27 38 23 22 8 5 3 225

Shooting By Pe	rind						
Period	FG	FG%	3FG	3FG%	FT	FT%	Deadball Rebounds: 2,0 Last FG: 3rd-00:11
1st Half	14-36	39%	6-19	32%	4-4	100%	Biggest Run: 9-0
2nd Half	10-23	43%	6-17	35%	19-21	90%	Largest lead: By 12 at 1st-03:32 Technical Fouls: None
3rd Half	6-8	75%	5-7	71%	2-4	50%	recnnical Fouls; None.
_		44.00/	4- 40			00.00/	

Game	30-67	44.8%	17-43	39.5%	25-	29	86.2	%			
Game Notes:				Score	1st	2nd	3rd	TOT	Points from	UIA	UMN
Officials: , ,				UIA	33	50	12	95	In the Paint	32	20
Start Time: 08:0	6 PM ET			UMN	38	45	19	102	Off Turns	12	14
End Time: 10:25									2nd Chance	22	7
Game Duration: Conference Gan				UIA led for 20			or 21:20.		Fast Break	5	18
Collielelice Call	10,			Game was tie		25.	_		Bench	16	36

Game 10 - #10 Iowa 87, #19 Northwestern 72



			2000	iber 2:	9, 20	zu at Ca	i vei -i ia	wkeye /	arena	- IOW	City	, low	• • •				_	_
Nο	rthwest	ern 72																
No.	Player			s	Pts	FG	3FG	FT	OR	DR	TR	PF	Α	TO	Blk	Stl	Min	+
00	BUIE, B			G	2	1-8	0-4	0-0	0	6	6	1	8	2	0	1	28	-
01	AUDIGE	, CHASE		G	14	4-9	4-7	2-4	1	1	2	5	2	- 1	0	0	27	-1
10	KOPP, N			F	11	4-7	3-5	0-1	1	1	2	- 1	2	2	0	0	34	
22	NANCE	, PETE		F	21	9-15	3-4	0-0	0	4	4	3	0	1	1	1	29	-
31	BERAN	ROBBIE		F	4	1-6	0-1	2-2	1	3	4	1	- 1	- 1	0	0	20	-
02	GREER	, RYAN		G	3	1-4	0-1	1-1	0	0	0	0	0	- 1	0	0	17	-
03	BERRY,	TY		G	3	1-3	1-3	0-0	0	1	1	3	0	0	0	0	9	-1
11	GAINES	OHTAA,	١Y	G	4	1-2	0-0	2-2	2	5	7	2	1	2	0	- 1	21	-1
15	YOUNG	, RYAN		С	10	4-5	0-0	2-2	3	1	4	1	1	- 1	1	2	14	-1
	TEAM								0	2	2	0		- 1				
	TOTALS	3			72	26-59	11-25	9-12	8	24	32	17	15	12	2	5	199	
Shoo	iting By Perio	od.											_					
Peri	od	FG	FG%		FG	3FG%	FT		170 /	eadball ast FG: 1			0					
	Half	12-24	50%	5-		42%	7-7	100)% Ε	Riggest R	un: 8-0							
2nd	Half	14-35	40%	6-	13	46%	2-5	40	1% 4	argest le echnical	ad: By	6 at 1	St-16:4	48 : (Clo	A.) (8) 2n/	1 00:50	٥.
Gai	me	26-59	44.1%	11-2	25	44.0%	9-12	75.0	%	eumicai	r uuis.	W22 14	MINOL	. (Cia	>> // (2 2110	a - ob.ac	٥,
No.	Player																	
03				S	Pts	FG	3FG	FT	OR	DR	TR	PF	A	TO	Blk	Stl	Min	
		NON, JOF	DAN	G	24	7-11	6-9	4-4	1	4	5	2	5	1	0	0	36	1
05	FREDR	ICK, CJ	DAN	G	24 19	7-11 6-10	6-9 3-6	4-4 4-6	1	4	5	2 0	5 1	1 0	0	0	36 34	1
05 10	FREDR	ICK, CJ AMP, JOE		G G	24 19 10	7-11 6-10 3-8	6-9 3-6 1-3	4-4 4-6 3-4	1 1 0	4 2 5	5 3 5	0	5 1 0	1 0 1	0	0	36 34 26	1
05 10 30	FREDRI WIESKA MCCAF	ICK, CJ AMP, JOE FERY, CO		G G G	24 19 10 1	7-11 6-10 3-8 0-3	6-9 3-6 1-3 0-2	4-4 4-6 3-4 1-2	1 1 0 0	4 2 5 5	5 3 5 5	2 0 1 3	5 1 0 5	1 0 1	0 0 0	0 0 3 0	36 34 26 24	1
05 10 30 55	FREDRI WIESKA MCCAF GARZA	ICK, CJ AMP, JOE FERY, CO , LUKA		G G G C	24 19 10 1 18	7-11 6-10 3-8 0-3 6-14	6-9 3-6 1-3 0-2 0-3	4-4 4-6 3-4 1-2 6-6	1 1 0 0 2	4 2 5 5 4	5 3 5 5 6	2 0 1 3	5 1 0 5	1 0 1 1	0 0 0 0	0 3 0 0	36 34 26 24 34	1
05 10 30 55 01	WIESKA MCCAF GARZA TOUSS	ICK, CJ AMP, JOE FERY, CO , LUKA AINT, JOE		G G G C G	24 19 10 1 18 0	7-11 6-10 3-8 0-3 6-14 0-2	6-9 3-6 1-3 0-2 0-3 0-0	4-4 4-6 3-4 1-2 6-6 0-0	1 1 0 0 2	4 2 5 5 4 0	5 3 5 5 6 0	2 0 1 3 1	5 1 0 5 1	1 0 1 1 1	0 0 0 0 1	0 0 3 0 0	36 34 26 24 34 4	1:
05 10 30 55 01 02	FREDRI WIESKA MCCAF GARZA TOUSS NUNGE	ICK, CJ AMP, JOE FERY, CO , LUKA AINT, JOE , JACK	NNOR	G G G C G F	24 19 10 1 18 0 2	7-11 6-10 3-8 0-3 6-14 0-2 0-2	6-9 3-6 1-3 0-2 0-3 0-0 0-0	4-4 4-6 3-4 1-2 6-6 0-0 2-2	1 1 0 0 2 0 1	4 2 5 5 4 0	5 3 5 5 6 0 2	2 0 1 3 1 1 0	5 1 0 5 1 0 3	1 0 1 1 1 1 0	0 0 0 0 1 0	0 0 3 0 0 1	36 34 26 24 34 4 9	1
05 10 30 55 01 02 15	FREDRI WIESKA MCCAF GARZA TOUSS NUNGE MURRA	ICK, CJ AMP, JOE FERY, CO , LUKA AINT, JOE , JACK Y, KEEGA	NNOR N	GGGGGGFF	24 19 10 1 18 0 2	7-11 6-10 3-8 0-3 6-14 0-2 0-2 4-5	6-9 3-6 1-3 0-2 0-3 0-0 0-0 1-2	4-4 4-6 3-4 1-2 6-6 0-0 2-2 0-1	1 1 0 0 2 0 1	4 2 5 5 4 0 1	5 3 5 5 6 0 2	2 0 1 3 1 1 0 3	5 1 0 5 1 0 3 0	1 0 1 1 1 1 0 1	0 0 0 0 1 0 0	0 0 3 0 0 1 0 2	36 34 26 24 34 4 9	11
05 10 30 55 01 02 15	FREDRI WIESKA MCCAF GARZA TOUSS, NUNGE MURRA MCCAF	ICK, CJ AMP, JOE FERY, CO , LUKA AINT, JOE , JACK	NNOR N	G G G C G F	24 19 10 1 18 0 2	7-11 6-10 3-8 0-3 6-14 0-2 0-2	6-9 3-6 1-3 0-2 0-3 0-0 0-0	4-4 4-6 3-4 1-2 6-6 0-0 2-2	1 1 0 0 2 0 1 0 2	4 2 5 5 4 0 1 2	5 3 5 5 6 0 2 2 4	2 0 1 3 1 1 0 3	5 1 0 5 1 0 3	1 0 1 1 1 1 0 1 2	0 0 0 0 1 0	0 0 3 0 0 1	36 34 26 24 34 4 9	1:
05 10 30 55 01 02 15	FREDRI WIESKA MCCAF GARZA TOUSS, NUNGE MURRA MCCAF TEAM	ICK, CJ AMP, JOE FERY, CO , LUKA AINT, JOE , JACK Y, KEEGA FERY, PAT	NNOR N	GGGGGGFF	24 19 10 1 18 0 2 9 4	7-11 6-10 3-8 0-3 6-14 0-2 0-2 4-5 2-3	6-9 3-6 1-3 0-2 0-3 0-0 0-0 1-2 0-1	4-4 4-6 3-4 1-2 6-6 0-0 2-2 0-1 0-0	1 1 0 0 2 0 1 0 2 3	4 2 5 5 4 0 1 2 2	5 3 5 5 6 0 2 2 4 4	2 0 1 3 1 1 0 3 1 0	5 1 0 5 1 0 3 0 2	1 0 1 1 1 1 0 1 2 0	0 0 0 0 1 0 0 0	0 0 3 0 0 1 0 2	36 34 26 24 34 4 9 21	1 1
05 10 30 55 01 02 15 22	FREDR WIESKA MCCAF GARZA TOUSS, NUNGE MURRA MCCAF TEAM	ICK, CJ MMP, JOE FERY, CO , LUKA AINT, JOE , JACK Y, KEEGA FERY, PAT	NNOR N	GGGGGGFF	24 19 10 1 18 0 2	7-11 6-10 3-8 0-3 6-14 0-2 0-2 4-5 2-3	6-9 3-6 1-3 0-2 0-3 0-0 0-0 1-2	4-4 4-6 3-4 1-2 6-6 0-0 2-2 0-1	1 1 0 0 2 0 1 0 2	4 2 5 5 4 0 1 2	5 3 5 5 6 0 2 2 4	2 0 1 3 1 1 0 3	5 1 0 5 1 0 3 0	1 0 1 1 1 1 0 1 2	0 0 0 0 1 0 0	0 0 3 0 0 1 0 2	36 34 26 24 34 4 9	1 1
05 10 30 55 01 02 15 22	FREDRI WIESKA MCCAF GARZA TOUSSI NUNGE MURRA MCCAF TEAM TOTALS	ICK, CJ AMP, JOE FERY, CO , LUKA AINT, JOE , JACK Y, KEEGA FERY, PAT	NNOR N FRICK FG%	G G G C G F F	24 19 10 1 18 0 2 9 4	7-11 6-10 3-8 0-3 6-14 0-2 0-2 4-5 2-3 28-58	6-9 3-6 1-3 0-2 0-3 0-0 0-0 1-2 0-1	4-4 4-6 3-4 1-2 6-6 0-0 2-2 0-1 0-0	1 1 0 0 2 0 1 0 2 3 10	4 2 5 5 4 0 1 2 2 1 26	5 3 5 5 6 0 2 2 4 4 4 36	2 0 1 3 1 1 0 3 1 0 12	5 1 0 5 1 0 3 0 2	1 0 1 1 1 1 0 1 2 0	0 0 0 0 1 0 0 0	0 0 3 0 0 1 0 2	36 34 26 24 34 4 9 21	1 1
05 10 30 55 01 02 15 22 Shoot	FREDRI WIESKA MCCAF GARZA TOUSS, NUNGE MURRA MCCAF TEAM TOTALS	MCK, CJ AMP, JOE FERY, CO , LUKA AINT, JOE , JACK Y, KEEGA FERY, PAT	NNOR NTRICK FG% 47%	G G G C G F F F	24 19 10 1 18 0 2 9 4 87	7-11 6-10 3-8 0-3 6-14 0-2 0-2 4-5 2-3 28-58 3FG%	6-9 3-6 1-3 0-2 0-3 0-0 0-0 1-2 0-1 11-26	4-4 4-6 3-4 1-2 6-6 0-0 2-2 0-1 0-0 20-25	1 1 0 0 2 0 1 0 2 3 10	4 2 5 5 4 0 1 2 2 1 26	5 3 5 5 6 0 2 2 4 4 4 36 Rebour 2nd-02: bur: 9-0	2 0 1 3 1 1 0 3 1 0 1 1 0	5 1 0 5 1 0 3 0 2	1 0 1 1 1 1 1 0 1 2 0	0 0 0 0 1 0 0 0	0 0 3 0 0 1 0 2	36 34 26 24 34 4 9 21	1 1
05 10 30 55 01 02 15 22 Shoot	FREDRI WIESKA MCCAF GARZA TOUSSI NUNGE MURRA MCCAF TEAM TOTALS	ICK, CJ AMP, JOE FERY, CO , LUKA AINT, JOE , JACK Y, KEEGA FERY, PAT	NNOR NTRICK FG% 47% 50%	G G G C G F F	24 19 10 1 18 0 2 9 4 87 6	7-11 6-10 3-8 0-3 6-14 0-2 0-2 4-5 2-3 28-58 3FG% 43% 42%	6-9 3-6 1-3 0-2 0-3 0-0 0-0 1-2 0-1	4-4 4-6 3-4 1-2 6-6 0-0 2-2 0-1 0-0 20-25	1 1 0 0 0 2 0 1 0 0 2 3 10 E 6 1 1 0	4 2 5 5 4 0 1 2 2 1 26 Deadball ast FG: 18 Riggest Rangest lea	5 3 5 5 6 0 2 2 4 4 36 Rebour 2nd-02: 2nd-02: 2nd-03: 36 Rebour 2nd-03:	2 0 1 3 1 0 3 1 0 1 0 1 2 1 0 1 1 1 0 1 1 1 0 1 1 1 1	5 1 0 5 1 0 3 0 2 17	1 0 1 1 1 1 1 0 1 2 0	0 0 0 0 1 0 0 0	0 0 3 0 0 1 0 2	36 34 26 24 34 4 9 21	1 1
05 10 30 55 01 02 15 22 Shoot Period	FREDRI WIESKA MCCAF GARZA TOUSS, NUNGE MURRA MCCAF TEAM TOTALS witing By Pericod Half	MCK, CJ AMP, JOE FERY, CO , LUKA AINT, JOE , JACK Y, KEEGA FERY, PAT	NNOR NTRICK FG% 47%	G G G C G F F F	24 19 10 1 18 0 2 9 4 87 6	7-11 6-10 3-8 0-3 6-14 0-2 0-2 4-5 2-3 28-58 3FG%	6-9 3-6 1-3 0-2 0-3 0-0 0-0 1-2 0-1 11-26	4-4 4-6 3-4 1-2 6-6 0-0 2-2 0-1 0-0 20-25	1 1 0 0 0 2 0 1 0 0 2 3 10 E 6 1 1 0	4 2 5 5 4 0 1 2 2 1 26	5 3 5 5 6 0 2 2 4 4 36 Rebour 2nd-02: 2nd-02: 2nd-03: 36 Rebour 2nd-03:	2 0 1 3 1 0 3 1 0 1 0 1 2 1 0 1 1 1 0 1 1 1 0 1 1 1 1	5 1 0 5 1 0 3 0 2 17	1 0 1 1 1 1 1 0 1 2 0	0 0 0 0 1 0 0 0	0 0 3 0 0 1 0 2	36 34 26 24 34 4 9 21	1 1
05 10 30 55 01 02 15 22 Shoot Periot 2nd Gam	FREDRI WIESKA MCCAF GARZA TOUSS, NUNGE MURRA MCCAF TEAM TOTALS Witing By Perk od Half I Half	ICK, CJ MMP, JOE FERY, CO LUKA AINT, JOE , JACK Y, KEEGA FERY, PAT 3 27 17-36 11-22 28-58	NNOR N FRICK 47% 50% 48.3%	G G G C G F F F 6-1 5-1	24 19 10 1 18 0 2 9 4 87 6	7-11 6-10 3-8 0-3 6-14 0-2 0-2 4-5 2-3 28-58 3FG% 43% 42% \$	6-9 3-6 1-3 0-2 0-3 0-0 0-0 1-2 0-1 11-26 FT 5-8 15-17 20-25	4-4 4-6 3-4 1-2 6-6 0-0 2-2 0-1 0-0 20-25 F 63 88 80.0	1 1 0 0 2 0 1 0 2 3 10 10 E 1 1 1 1 1 1 1 1 1 1 1 1 1 1 1 1	4 2 5 5 4 0 1 2 2 1 26 Deadball ast FG:: Siggest Rargest lefechnical	5 3 5 6 0 2 2 4 4 36 Rebour 2nd-02: 2nd-02: 2nd-92: 36 80: Fouls:	2 0 1 3 1 1 0 3 1 0 1 2 1 2 1 1 1 1 0 1 1 1 1 1 1 1 1 1	5 1 0 5 1 0 3 0 2 17	1 0 1 1 1 1 1 0 1 2 0	0 0 0 0 0 1 0 0 0 1 1	0 0 3 0 0 1 0 2 0	36 34 26 24 34 4 9 21 12 199	1 1
05 10 30 55 01 02 15 22 Shoot Period 1st 2nd Gam Office	FREDRI WIESKA MCCAF GARZA TOUSS, NUNGE MURRA MCCAF TEAM TOTALS Witing By Perk od Half I Half	ICK, CJ AMP, JOE FERY, CO, LUKA AINT, JOE , JACK Y, KEEGA FERY, PAT S M FG 17-36 11-22	NNOR N FRICK 47% 50% 48.3%	G G G C G F F F 6-1 5-1	24 19 10 1 18 0 2 9 4 87 6	7-11 6-10 3-8 0-3 6-14 0-2 0-2 4-5 2-3 28-58 3FG% 43% 42% 42.3%	6-9 3-6 1-3 0-2 0-3 0-0 0-0 1-2 0-1 11-26 FT 5-8 15-17 20-25	4-4 4-6 3-4 1-2 6-6 0-0 2-2 0-1 0-0 20-25 F 63 88 80.0	1 1 0 0 0 2 0 1 0 0 2 3 10 10 E 1 1 1 E 1 1 1 1 1 1 1 1 1 1 1 1	4 2 5 5 5 4 0 0 1 2 2 1 26 Deadball ast FG: : Riggest Rargest learnical	5 3 5 6 0 2 2 4 4 36 Rebour 2nd-02: tun: 9-0 std; By Fouls:	2 0 1 3 1 1 0 3 1 1 0 12 12 18 at None.	5 1 0 5 1 0 3 0 2 17	1 0 1 1 1 1 1 0 1 2 0	0 0 0 0 0 1 0 0 0 0 1 1	0 0 3 0 0 1 0 2 0	36 34 26 24 34 4 9 21 12	11

Game 11 - #10 Iowa 77, #14 Rutgers 75

lowa vs Rutgers Game Totals at 00:00 (2nd Period) January 02, 2021 at Rutgers Athletic Center (The RAC) - Piscataway



low	a 77																	
No.	Player			S	Pts	FG	3FG	FT	OI	R DR	TR	PF	A	TO	Blk	Stl	Min	+/-
03	BOHANI	NON, JOR	DAN	G	13	5-7	3-5	0-0	_) 4	4	1	4	4	0	2	33	3
05	FREDRI	CK, CJ		G	7	3-9	1-3	0-0	- 0	0 0	0	3	2	0	1	0	25	-6
10	WIESKA	MP, JOE		G	8	2-9	0-4	4-7		1 6	7	3	0	3	0	- 1	25	1
30	MCCAFE	FERY, COI	NOR	G	0	0-0	0-0	0-0	- 0	0 0	0	0	0	1	0	0	3	-2
55	GARZA, LUKA			С	25	9-11	1-2	6-7	- :	2 2	4	1	1	2	2	0	35	-3
01	TOUSSAINT, JOE		G	0	0-2	0-0	0-0	- (0 0	0	0	0	1	0	- 1	7	-1	
02	NUNGE,	JACK		F	5	1-3	1-2	2-2		1 6	7	2	- 1	3	3	- 1	19	6
04	ULIS, AF	IRON		G	2	1-2	0-0	0-0	-	1 2	3	0	4	0	0	0	14	8
11	PERKIN	S, TONY		G	1	0-1	0-0	1-2	- (0 0	0	0	0	1	0	0	5	4
15	MURRA'	Y, KEEGAI	V	F	14	4-8	1-2	5-5		4 5	9	2	1	0	3	3	22	3
22	MCCAFE	ERY, PAT	RICK	F	2	1-4	0-0	0-0	- (3	3	1	0	0	0	0	10	-3
	TEAM								- :	2 1	3	0		0				
	TOTALS				77	26-56	7-18	18-23	1	1 29	40	13	13	15	9	8	200	
Perio	Shooting By Period FG FG% 1st Half 13-29 45%					3FG% 45%	FT 4-8	50		Deadball Last FG: Biggest F Largest le	2nd-00: 2un: 10-	48		40				
_		13-27	48%	2-7		29%	14-15	93		Technical			N-02:	+0				
Gar	ne	26-56	46.4%	7-18	3	8.9%	18-23	78.3	%									

2nd I	Half	13-27	48%	2-7		29%	14-15	93	%	Largest le Technical			1-02:	48		
Gam	ne .	26-56	46.4%	7-18	3	8.9%	18-23	78.3	%	reconnear	r ours.	NOHO.				
Rute	gers 75															
No.	Player			S	Pts	FG	3FG	FT	OR	DR.	TR	PF	A	TO	Blk	St
00	BAKER, (GEO .		G	13	6-10	1-4	0-0	0	4	4	1	5	1	2	2
10	MATHIS,	MONTEZ		G	13	5-12	2-4	1-2	3	2	5	3	5	1	1	1

Perio	d FG FG%	3F		3FG%	FT			eadball ast FG: :			U					
Shoo	TOTALS ing By Period		75	31-71	9-23	4-12	16	23	39	21	19	10	8	11	200	
	TEAM						1	2	3	0		0				
22	MCCONNELL, CALEB	G	0	0-5	0-1	0-0	1	1	2	2	1	1	0	0	11	-9
21	REIBER, DEAN	F	0	0-1	0-1	0-0	1	1	2	4	1	0	2	1	10	3
11	DOUCOURE, MAMADOU	F	0	0-1	0-0	0-0	1	0	1	0	0	0	0	0	1	-5
04	MULCAHY, PAUL	G	6	2-5	1-2	1-1	1	2	3	4	0	1	1	0	20	-1
42	YOUNG, JACOB	G	17	7-12	2-3	1-2	1	2	3	2	4	2	0	3	34	-2
24	HARPER JR., RON	G	13	5-15	3-8	0-3	2	4	6	2	2	1	1	2	33	2
15	JOHNSON, MYLES	С	13	6-10	0-0	1-4	5	5	10	3	1	3	1	2	29	1
10	MATHIS, MONTEZ	G	13	5-12	2-4	1-2	3	2	5	3	5	1	1	1	30	-4
00	BAKER, GEO	G	13	6-10	1-4	0-0	0	4	4	1	5	1	2	2	32	5
No.	Player	S	Pts	FG	3FG	FT	OR	DR	TR	PF	A	TO	Blk	Stl	Min	+/-

Period	FG	FG%	3FG	3FG%	FT	FT	% Loos	FG: 2nd-00:35
1st Half	14-39	36%	6-13	46%	1-3	339	6 Bigg	est Run: 7-0
2nd Half	17-32	53%	3-10	30%	3-9	339		jest lead: By 7 at 2nd-09:37
Game	31-71	43.7%	9-23	39.1%	4-12	33.39	6	inical Pobls, Notie.
Game Notes:				Score	1st	2nd	TOT	Points from

Same Notes:	Score	1st	2nd	TOT
Officials: Bo Boroski, Kelly Pfeifer, Steve McJunkins attendance: Not Counted Yet	IOW	35	42	77
illeridance. Not Counted Fet	RUT	35	40	75
start Time: 02:00 PM ET conference Game;	IOW led for 7:5 Game was tied Times tied: 17	for 10:00.		

Points from	IOW	RUT
In the Paint	28	38
Off Turns	12	13
2nd Chance	13	17
Fast Break	18	22
Bench	24	6

Game 12 - #5 Iowa 89, Maryland 67

lowa vs Maryland Game Totals -- Final Statistics January 07, 2021 at XFINITY Center - College Park



low	<i>ı</i> a 89																			
No.	Player			S	Pts	FG	3FG		FT	OF	R DF	₹ Т	R	PF	Α	TO	Blk	Stl	Min	+)
03	BOHANN	ON, JORE	DAN	G	18	6-10	6-9		0-0	0) 4		4	0	2	1	0	0	33	-
05	FREDRIC	K, CJ		G	2	1-3	0-1		0-0	0) 1		1	1	1	0	0	0	18	-5
10	WIESKAN	1P, JOE		G	6	3-6	0-2		0-1	1	3	3 .	4	0	0	0	0	0	17	-11
30	MCCAFFI	ERY, CON	INOR	G	6	2-6	2-4		0-0	0) 5	5 :	5	2	10	0	0	1	26	10
55	GARZA, L	UKA		С	24	9-14	2-4		4-4	3		1 '	7	3	4	4	0	0	34	20
01	TOUSSAI	NT, JOE		G	4	2-6	0-1		0-0	0) 2	2 :	2	- 1	1	2	0	6	15	13
02	NUNGE,	IACK		F	5	2-6	1-2		0-0	1		5	6	2	3	3	0	1	13	14
04	ULIS, AHI	RON		G	0	0-0	0-0		0-0	0) () (0	0	0	0	0	0	2	4
11	PERKINS	, TONY		G	0	0-0	0-0		0-0	0) () (0	0	0	0	0	0	1	- 2
15	MURRAY,	KEEGAN		F	12	6-9	0-1		0-1	0) 5	5 :	5	- 1	0	1	2	1	20	30
20	MURRAY,	KRIS		F	2	1-1	0-0		0-0	0) () (0	0	0	0	0	0	2	4
22	MCCAFFI	ERY, PATE	RICK	F	10	4-6	2-2		0-0	1	2	2 :	3	0	1	0	0	0	19	22
	TEAM									0) () (0	0		0				
	TOTALS				89	36-67	13-2	6	4-6	6	31	3	7	10	22	11	2	9	199	
Shoo Perio	ting By Period	FG	FG%		3FG	3F0	20/. 1	FT	FT	-ev.	Deadb				0					
	Half	18-35	51%		I-11			-4	100		Last Fi									
	Half	18-32	56%		-15			0-2 00% Largest lead: By 26 at 2nd-06:39 Technical Fouls: None.												
Gaı	me	36-67	53.7%	13	-26	50.0	% 4	-6	66.7	%	lechni	cal Fou	VS: 1	None.						

Ma	ryland 67															
No.	Player	S	Pts	FG	3FG	FT	OR	DR	TR	PF	Α	TO	Blk	Stl	Min	+/-
02	WIGGINS, AARON	G	17	7-14	2-8	1-2	1	4	5	0	5	2	1	0	29	-21
05	AYALA, ERIC	G	11	4-8	3-7	0-0	0	5	5	0	3	2	0	1	29	-14
13	HART, HAKIM	G	10	4-9	2-6	0-0	0	2	2	0	2	0	0	0	29	-1
24	SCOTT, DONTA	F	13	5-15	1-6	2-4	3	5	8	0	4	2	0	3	25	-12
30	SMITH, GALIN	F	0	0-2	0-0	0-0	0	2	2	1	1	1	0	0	14	4
00	DOCKERY, MARCUS	G	8	3-3	2-2	0-0	0	- 1	1	0	0	0	0	0	8	-7
01	GRAHAM III, JAMES	F	0	0-2	0-2	0-0	0	4	4	0	0	1	0	0	10	1
11	MORSELL, DARRYL	G	3	1-4	1-2	0-0	0	1	1	- 1	1	6	0	0	22	-25
12	MONA, REESE	G	0	0-0	0-0	0-0	0	0	0	- 1	0	1	0	0	3	-10
23	SMART, AQUAN	G	3	1-1	1-1	0-0	0	0	0	4	2	0	0	0	10	-4
25	HAMILTON, JAIRUS	F	2	1-2	0-1	0-0	0	0	0	2	0	0	0	0	15	-17
31	REVAZ, ARNAUD	G	0	0-0	0-0	0-0	0	0	0	0	0	1	0	0	- 1	-2
	TEAM						1	3	4	0		0				
	TOTALS		67	26-60	12-35	3-6	5	27	32	9	18	16	1	4	197	

Game	26-60	43.3%	12-35	34.3%	3-6	50.0%	recrimosi i ouis. NORs.
2nd Half	15-32	47%	8-19	42%	3-6	50%	Largest lead: By 10 at 1st-12:51 Technical Fouls: None.
1st Half	11-28	39%	4-16	25%	0-0	0%	Biggest Run: 9-0
Shooting By Period Period	FG	FG%	3FG	3FG%	FT	FT%	Deadball Rebounds: 1,0 Last FG: 2nd-01:20

Game Notes: Officials: Edwin Young, Donnie Eppley, Paul Szelc
Start Time: 07:00 PM ET Conference Game;

IWA	44	45	89
UMD	26	41	67

Points from	IWA	UMD
In the Paint	44	16
Off Turns	20	5
2nd Chance	8	5
Fast Break	12	7
Bench	33	16



Game 13 - #5 Iowa 86, #16 Minnesota 71

Minnesota vs Iowa Game Totals -- Final Statistics January 10, 2021 at Carver-Hawkeye Arena - Iowa City



Min	nesota	a 71																
No.	Player			S	Pts	FG	3FG	FT	OR	DR	TR	PF	Α	TO	Blk	Stl	Min	+/-
00	ROBBI	NS, LIAM		С	10	3-10	1-1	3-6	3	3	6	4	1	1	2	0	30	-11
05	CARR,	MARCUS		G	13	5-19	3-11	0-0	2	2	4	4	4	2	0	2	34	-24
11	GACH,	BOTH		G	13	3-7	2-5	5-6	0	6	6	0	3	1	0	1	26	-4
22	KALSC	HEUR, GA	BE	G	7	3-10	1-6	0-0	1	1	2	2	1	1	0	0	30	-12
23	JOHNS	ON, BRAN	IDON	F	12	6-9	0-1	0-0	- 1	7	8	2	1	1	0	2	30	-7
01	WILLIA	MS, TRE'		G	7	2-4	2-3	1-2	- 1	4	5	1	2	1	0	1	14	-2
04	MASHE	BURN, JR.,	JAMAL	G	7	2-8	1-5	2-2	0	0	0	1	2	0	0	0	16	-3
24	CURRY	, ERIC		F	0	0-1	0-0	0-0	2	0	2	2	1	0	0	1	9	-4
35	IHNEN,	ISAIAH		F	2	1-3	0-2	0-0	- 1	0	1	1	0	0	0	0	10	-8
	TEAM								1	1	2	0		0				
	TOTAL	S			71	25-71	10-34	11-16	12	24	36	17	15	7	2	7	198	
1st l		13-36 12-35	FG% 36% 34%	3F: 4-1 6-1	7	3FG% 24% 35%	7-10 4-6	FT 70' 67'	%	Deadball i Last FG: 2 Biggest R Largest le	2nd-02: un: 8-0 ad: By	17 2 at 1s		34				
Gar	ne	25-71	35.2%	10-3	4	29.4%	11-16	68.89	%	Technical	rouls:	nune.						

low	ra 86															
No.	Player	S	Pts	FG	3FG	FT	OR	DR	TR	PF	Α	TO	Blk	Stl	Min	+/-
03	BOHANNON, JORDAN	G	19	5-8	4-7	5-6	0	7	7	1	14	0	0	0	36	21
05	FREDRICK, CJ	G	2	1-4	0-1	0-0	0	2	2	1	2	0	0	1	25	20
10	WIESKAMP, JOE	G	20	7-9	3-3	3-4	0	6	6	1	2	3	0	0	35	15
30	MCCAFFERY, CONNOR	G	3	1-2	1-1	0-1	0	1	1	4	2	0	0	2	19	7
55	GARZA, LUKA	С	33	13-20	1-2	6-8	0	5	5	2	3	2	1	0	34	21
01	TOUSSAINT, JOE	G	2	1-3	0-0	0-0	0	0	0	2	2	1	0	0	7	-3
02	NUNGE, JACK	F	3	1-4	0-0	1-2	1	9	10	0	2	1	1	0	17	7
15	MURRAY, KEEGAN	F	0	0-1	0-0	0-0	2	2	4	3	0	3	0	0	11	-11
20	MURRAY, KRIS	F	0	0-0	0-0	0-0	0	0	0	0	0	0	0	0	1	0
22	MCCAFFERY, PATRICK	F	4	2-5	0-0	0-0	1	3	4	1	0	0	0	0	14	-2
	TEAM						1	- 1	2	0		0				
	TOTALS		86	31-56	9-14	15-21	5	36	41	15	27	10	2	3	198	

Game	31-56	55.4%	9-14	64.3%	15-21	71.4%	/oc////ca	17 0013. 1	10116		
2nd Half	17-24	71%	4-6	67%	9-14	64%	Largest le Technica			2nd-11:	:17
1st Half	14-32	44%	5-8	63%	6-7	86%	Biggest F	Run: 8-0			
Shooting By Period Period	FG	FG%	3FG	3FG%	FT	FT%	Deadball Last FG:			0	

Game Notes: Officials: Larry Scirotto, Courtney Green, Rob Riley Attendance: 569	
--	--

Start Time: 02:33 PM ET End Time: 04:22 PM ET	
Game Duration: 1:49 Conference Game;	

Score	1st	2nd	TOT
MIN	37	34	71
H-I	39	47	86

Points from	MIN	U-I
In the Paint	20	34
Off Turns	12	6
2nd Chance	8	3
Fast Break	8	11

Game 16 - Indiana 81, #4 Iowa 69

Indiana vs Iowa Game Totals -- Final Statistics



			Jar	nuary :			otals F Carver-F				lowa (ity				1	C	6
Ind	iana 81																	
No.	Player			s	Pts	FG	3FG	FT	0				Α	TO	Blk	Stl	Min	+
01		M, ALJAMI		G	14	2-6	1-4	9-10			5 5	2	3	0	0	0	33	1
02		.IN, ARMA	AN	G	11	3-10	2-4	3-4			6 6	4	1	3	0	2	37	-
10	PHINISE	E, ROB		G	18	6-12	4-7	2-4			2 2		3	0	2	3	32	
23	JACKSC	N-DAVIS,	TRAYCE	F	23	9-14	0-0	5-10		4	37	4	- 1	2	1	0	28	
25	THOMP	SON, RAC	E	F	1	0-3	0-0	1-2		2	3 5	4	4	1	0	0	21	
03	LEAL, A	YNOHTN		G	5	2-2	1-1	0-0		1	1 2	1	2	0	0	0	14	
04	LANDER	R, KHRIST	IAN	G	0	0-0	0-0	0-0	- 1)	0 0	0	0	0	0	- 1	4	
21	HUNTER	R, JEROMI	E	F	2	1-3	0-1	0-2	- 1	0	0 0	1	0	2	1	0	21	1
22	GERON	MO, JORI	DAN	F	7	3-3	0-0	1-3	- 1)	1 1	2	1	0	0	0	10	
	TEAM									2	2 4	0		Ó				
	TOTALS	i			81	26-53	8-17	21-35	- 1	9 2	3 32	20	15	8	4	6	199	
Shoo	ting By Perio	d								D	all Rebo							
Perio	od .	FG	FG%	3FG		3FG%	FT		T%		G: 2nd-0		,u					
1st l		11-28	39%	4-11		36%	5-10)%		st Run: 9							
2nd	Half	15-25	60%	4-6		67%	16-25	64	1%	Large. Techn	st lead: B ical Foul:	y 13 at	2nd-0	0:28				
Gar	ne	26-53	49.1%	8-17		47.1%	21-35	60.0	1%									
03		VON, JOR	DAN	G	0	0-9	0-8	0-0			5 5	1 PF	2 2	1	0	0	33	-
			DAN															
05	FREDRI			G	0	0-2	0-1	0-0			0 1	0	1	0	0	0	13	1
10	WIESKA				16	6-10	3-5	1-3		2 1		2	2	2	0	2	33	
30		ERY, COI	NNOR	G	5	2-5	1-2	0-0			1 2		4	0	0	1	30	-
55	GARZA,			С	28	10-22	1-4	7-9			6 12		3	4	2	1	35	-
01		AINT, JOE		G	7	2-2	0-0	3-4			0 0		1	0	0	1	8	
02	NUNGE,			F	5	2-4	0-1	1-1			2 5		1	2	0	0	14	-1:
04	ULIS, AF			G	0	0-0	0-0	0-0			0 0	1	0	0	0	0	0	-
11	PERKIN			G	0	0-1	0-0	0-0			1 1	1	0	0	0	0	6	-3
15		Y, KEEGAI	N	F	8	2-4	0-2	4-4			3 5	4	0	1	1	0	14	-1-
20	MURRA'			F	0	0-0	0-0	0-0			0 0		0	0	0	0	0	-3
22	MCCAF	ERY, PAT	RICK	F	0	0-4	0-0	0-0		1	1 2		0	0	0	0	12	-1)
	TEAM										0 1	0		2				
	TOTALS				69	24-63	5-23	16-21	1	72	9 46	25	14	12	3	5	199	
	ting By Perio	d 50	F0#	250		2500/	FT	-		Deadl	all Rebo	unds: 4	.0					
Perio 1st		FG 15-29	FG% 52%	3FG 4-13		3FG% 31%	3-3	100	T%		G: 2nd-0							
	Half	9-34	26%	1-10		10%	13-18				st Run: 7 st lead: B		nd-12	:00				
Gar		24-63	38.1%	5-23		21.7%	16-21	76.2	Technical Fouls: None									
		00	22.170	- 20		Score				т.	Dainta	Cu a			INIT		U-I	
Game Offici	e Notes: als: Paul Szel	c. Courtney G	reen, Brooks	Wells	-	IND	1st 31	2nd 50	TC 8		Points In the F				34	,	36	
	dance: 566		,		-	HILD	31	50	8	<u></u>	Off Tur				10	_	12	

IND led for 7:40. U-I led for 27:30. Game was tied for 4:42. Times tied: 7 Lead Changes: 5

Game 14 - #5 Iowa 96, Northwestern 73

lowa vs Northwestern Game Totals -- Final Statistics January 17, 2021 at Welsh-Ryan Arena - Evanston



	00															
No.	/a 96 Plaver	s	Pts	FG	3FG	FT	OR	DR	TR	PF	А	то	Blk	StI	Min	+/-
03	BOHANNON, JORDAN	G	11	4-7	3-5	0-0	0	4	4	- 1	4	0	0	0	25	22
				4-7	3-6		0			- 1	3	-			23	
05	FREDRICK, CJ	G	13			2-2		1	1	0		0	0	0		17
10	WIESKAMP, JOE	G	16	6-10	2-3	2-4	1	3	4	2	3	0	0	0	27	27
30	MCCAFFERY, CONNOR	G	3	1-2	0-1	1-2	2	2	4	3	4	0	0	0	23	21
55	GARZA, LUKA	С	17	7-12	1-3	2-2	0	10	10	1	2	2	2	0	24	16
00	BAER, MICHAEL	F	0	0-0	0-0	0-0	0	0	0	1	0	0	0	0	2	-6
01	TOUSSAINT, JOE	G	5	1-3	0-0	3-4	1	4	5	3	3	3	0	- 1	13	7
02	NUNGE, JACK	F	12	3-5	1-2	5-6	0	1	1	0	0	1	0	0	17	15
04	ULIS, AHRON	G	2	0-0	0-0	2-2	0	0	0	1	0	0	0	0	4	-6
11	PERKINS, TONY	G	4	2-2	0-0	0-0	0	0	0	0	0	0	0	0	6	-3
13	ASH, AUSTIN	G	0	0-2	0-2	0-0	0	0	0	0	0	0	0	0	2	-6
15	MURRAY, KEEGAN	F	8	4-4	0-0	0-0	2	5	7	2	2	3	2	1	16	13
20	MURRAY, KRIS	F	0	0-1	0-1	0-0	0	0	0	0	0	0	0	0	3	-6
22	MCCAFFERY, PATRICK	F	5	1-2	0-1	3-4	0	1	1	0	1	0	2	0	13	4
	TEAM						1	2	3	0		0				
	TOTALS		96	33-57	10-24	20-26	7	33	40	14	22	9	6	2	198	

Shooting By Pe Period 1st Half	FG 19-31	FG% 61%	3FG 6-12	3FG% 50%	FT 5-6	FT% 83%	Deadball Rebounds: 2,2 Last FG: 2nd-01:03 Biggest Run: 13-0
2nd Half	14-26	54%	4-12	33%	15-20	75%	Largest lead: By 29 at 2nd-02: Technical Fouls: None
Game	33-57	57 9%	10-24	41 7%	20-26	76 9%	realisted route. realic.

Nor	thwestern 73															
No.	Player	S	Pts	FG	3FG	FT	OR	DR	TR	PF	Α	TO	Blk	StI	Min	+/-
00	BUIE, BOO	G	12	4-11	4-8	0-0	0	2	2	2	1	3	0	0	23	-23
01	AUDIGE, CHASE	G	6	3-7	0-3	0-2	0	1	1	4	0	1	0	- 1	20	-15
10	KOPP, MILLER	F	8	3-8	0-3	2-2	1	0	- 1	2	3	0	0	1	29	-27
22	NANCE, PETE	F	16	7-12	0-2	2-2	3	6	9	4	5	1	1	1	30	-20
31	BERAN, ROBBIE	F	4	2-7	0-5	0-0	0	4	4	3	- 1	0	0	0	15	-11
02	GREER, RYAN	G	10	3-5	3-3	1-2	1	0	1	1	6	0	0	0	17	0
03	BERRY, TY	G	5	2-7	1-6	0-0	0	1	- 1	0	- 1	0	1	0	22	-7
11	GAINES, ANTHONY	G	9	2-5	1-3	4-4	0	6	6	3	1	1	0	0	28	-7
15	YOUNG, RYAN	С	2	1-3	0-0	0-0	0	0	0	2	- 1	0	0	0	12	-11
34	NICHOLSON, MATTHEW	С	1	0-0	0-0	1-2	1	0	1	1	0	0	0	0	2	6
	TEAM						0	1	1	0		0				
	TOTALS		73	27-65	9-33	10-14	6	21	27	22	19	6	2	3	198	

Shooting By Period	od FG	FG%	3FG	3FG%	FT	FT%	Deadball Rebounds: 1,0 Last FG: 2nd-00:48
1st Half	15-33	45%	6-18	33%	1-2	50%	Biggest Run: 9-0
2nd Half	12-32	38%	3-15	20%	9-12	75%	Largest lead: By 2 at 1st-19:14 Technical Fouls: None.
Game	27-65	41.5%	9-33	27.3%	10-14	71.4%	recinicar rouis. Notic.

Officials: Rob Riley, Donnie Eppley, D.J. Carstenser
Start Time: 12:00 PM ET

Score	1st	2nd	TOT
IOW	49	47	96
NWU	37	36	73
IOW led for 36: Game was tied Times tied: 3	for 2:08.	ed for 0:33 Changes: 3	-

Points from	IOW	NWU
In the Paint	30	28
Off Turns	12	9
2nd Chance	12	7
Fast Break	11	11



2020-21 Iowa Men's Basketball Combined Team Statistics In Conference games

Page 1/1 as of Jan 22, 2021

Game Records

Record	Overall	Home	Away	Neutral
ALL GAMES	6-2	3-1	3-1	0-0
CONFERENCE	6-2	3-1	3-1	0-0
NON-CONFERENCE	0-0	0-0	0-0	0-0

core by remous	core	by	Periods
----------------	------	----	---------

Team	1st	2nd	ОТ	тот
Iowa	319	338	12	669
Opponents	267	310	19	596

Team Box Score

N.a	Player				Tota	ı	3-Poi	nt	F-Thr	ow		Reb	ounds	5								
NO.	Player	GP-GS	MIN	AVG	FG-FGA	FG%	3FG-FGA	3FG%	FT-FTA	FT%	OFF	DEF	TOT	AVG	PF	DQ	Α	то	BLK	STL	PTS	AVG
55	GARZA, Luka	8-8	261:41	32.7	72-134	.537	11-31	.355	44-54	.815	26	44	70	8.8	15	0	16	17	11	3	199	24.9
10	WIESKAMP, Joe	8-8	234:55	29.4	36-78	.462	12-30	.400	23-34	.676	12	44	56	7.0	12	0	10	11	1	10	107	13.4
3	BOHANNON, Jordan	8-8	252:36	31.6	33-69	.478	26-58	.448	9-10	.900	1	35	36	4.5	11	0	36	9	0	3	101	12.6
5	FREDRICK, CJ	8-8	211:12	26.4	24-53	.453	14-29	.483	10-17	.588	2	10	12	1.5	6	0	17	0	1	1	72	9.0
15	MURRAY, Keegan	8-0	125:24	15.7	24-36	.667	3-8	.375	9-11	.818	11	28	39	4.9	16	0	3	12	8	9	60	7.5
2	NUNGE, Jack	8-0	117:10	14.6	11-31	.355	3-12	.250	13-15	.867	11	27	38	4.8	12	0	12	11	5	2	38	4.8
22	MCCAFFERY, Patrick	8-0	107:53	13.5	12-30	.400	3-6	.500	6-8	.750	8	14	22	2.8	5	0	4	5	3	0	33	4.1
1	TOUSSAINT, Joe	8-0	82:04	10.3	7-25	.280	0-2	.000	11-16	.688	2	7	9	1.1	16	0	14	10	0	11	25	3.1
30	MCCAFFERY, Connor	8-8	181:00	22.6	8-25	.320	5-16	.313	2-5	.400	4	18	22	2.8	23	1	37	6	0	6	23	2.9
11	PERKINS, Tony	5-0	19:18	3.9	2-4	.500	0-0	.000	1-2	.500	0	1	1	0.2	2	0	0	1	0	0	5	1.0
4	ULIS, Ahron	4-0	20:42	5.2	1-2	.500	0-0	.000	2-2	1.000	1	2	3	0.8	2	0	4	0	0	0	4	1.0
20	MURRAY, Kris	4-0	06:34	1.6	1-2	.500	0-1	.000	0-0	.000	0	0	0	0.0	0	0	0	0	0	0	2	0.5
13	ASH, Austin	1-0	02:16	2.3	0-2	.000	0-2	.000	0-0	.000	0	0	0	0.0	0	0	0	0	0	0	0	0.0
0	BAER, Michael	1-0	02:16	2.3	0-0	.000	0-0	.000	0-0	.000	0	0	0	0.0	1	0	0	0	0	0	0	0.0
Tea	im										14	10	24					2				
Tot	tal	8	1625		231-491	.470	77-195	.395	130-174	.747	92	240	332	41.5	121	1	153	84	29	45	669	83.6
Op	ponents	8	1625		214-504	.425	84-235	.357	84-127	.661	76	195	271	33.9	146	2	140	81	27	45	596	74.5

Team Statistics

	IOWA	OPP
Scoring	669	596
Points per game	83.6	74.5
Scoring margin	+9.1	-
Field goals-att	231-491	214-504
Field goal pct	.470	.425
3 point fg-att	77-195	84-235
3-point FG pct	.395	.357
3-pt FG made per game	9.6	10.5
Free throws-att	130-174	84-127
Free throw pct	.747	.661
F-Throws made per game	16.3	10.5
Rebounds	332	271
Rebounds per game	41.5	33.9
Rebounding margin	+7.6	-
Assists	153	140
Assists per game	19.1	17.5
Turnovers	84	81
Turnovers per game	10.5	10.1
Turnover margin	-0.4	-
Assist/turnover ratio	1.8	1.7
Steals	45	45
Steals per game	5.6	5.6
Blocks	29	27
Blocks per game	3.6	3.4
Winning streak	0	-
Home win streak	0	-
Attendance	2135	0
Home games-Avg/Game	4-534	4-0
Neutral site-Avg/Game	-	0-0

Team Results

Team Results											
Date	Opponent	Score	Att.								
12/22/2020	Purdue	W	70-55	536							
12/25/2020	at Minnesota	Lot	95-102	0							
12/29/2020	Northwestern	W	87-72	464							
01/02/2021	at Rutgers	W	77-75	0							
01/07/2021	at Maryland	W	89-67	0							
01/10/2021	Minnesota	W	86-71	569							
01/17/2021	at Northwestern	W	96-73	0							
01/21/2021	Indiana	L	69-81	566							





2020-21 Iowa Men's Basketball Combined Team Statistics All games

Page 1/1 as of Jan 22, 2021

Game Records

Record	Overall	Home	Away	Neutral
ALL GAMES	12-3	9-1	3-1	0-1
CONFERENCE	6-2	3-1	3-1	0-0
NON-CONFERENCE	6-1	6-0	0-0	0-1

Score by Periods

Team	1st	2nd	ОТ	ТОТ
lowa	652	696	12	1360
Opponents	507	580	19	1106

Team Box Score

·cu	III BOX SCOLE										_			_								
No. Player	Dlavor				Total		3-Point		F-Throw		Rebounds											
IVO.	riayei	GP-GS	MIN	AVG	FG-FGA	FG%	3FG-FGA	3FG%	FT-FTA	FT%	OFF	DEF	TOT	AVG	PF	DQ	Α	то	BLK	STL	PTS	AVG
55	GARZA, Luka	15-15	447:23	29.8	150-246	.610	24-52	.462	80-106	.755	50	84	134	8.9	32	0	25	25	27	7	404	26.9
10	WIESKAMP, Joe	15-15	409:20	27.3	75-150	.500	27-62	.435	41-60	.683	24	76	100	6.7	23	0	23	22	2	16	218	14.5
3	BOHANNON, Jordan	15-15	423:60	28.3	49-124	.395	39-104	.375	10-12	.833	2	51	53	3.5	16	0	70	21	0	9	147	9.8
5	FREDRICK, CJ	15-15	381:45	25.4	46-95	.484	26-52	.500	19-27	.704	3	14	17	1.1	13	0	36	4	1	5	137	9.1
2	NUNGE, Jack	13-0	213:51	16.5	34-76	.447	6-27	.222	17-22	.773	30	42	72	5.5	24	0	18	14	11	3	91	7.0
15	MURRAY, Keegan	15-0	220:33	14.7	37-64	.578	8-21	.381	18-23	.783	18	50	68	4.5	24	0	8	14	18	17	100	6.7
22	MCCAFFERY, Patrick	15-0	223:06	14.9	28-73	.384	8-25	.320	22-32	.688	17	30	47	3.1	13	0	14	7	6	5	86	5.7
1	TOUSSAINT, Joe	15-0	189:13	12.6	24-60	.400	2-8	.250	19-28	.679	4	13	17	1.1	28	0	37	23	1	16	69	4.6
30	MCCAFFERY, Connor	15-15	336:59	22.5	16-44	.364	8-28	.286	10-17	.588	9	43	52	3.5	40	1	65	11	1	11	50	3.3
4	ULIS, Ahron	9-0	68:58	7.7	4-9	.444	0-3	.000	15-16	.938	3	3	6	0.7	3	0	11	4	0	0	23	2.6
13	ASH, Austin	5-0	14:57	3.0	4-10	.400	3-7	.429	0-0	.000	0	2	2	0.4	1	0	2	0	0	1	11	2.2
11	PERKINS, Tony	10-0	54:39	5.5	7-17	.412	0-1	.000	3-4	.750	6	5	11	1.1	7	0	4	1	0	3	17	1.7
23	OGUNDELE, Josh	4-0	10:56	2.7	1-3	.333	0-0	.000	1-2	.500	4	1	5	1.3	2	0	0	0	0	0	3	0.8
20	MURRAY, Kris	8-0	21:58	2.7	2-8	.250	0-2	.000	0-0	.000	2	3	5	0.6	2	0	0	2	1	1	4	0.5
0	BAER, Michael	4-0	05:55	1.5	0-0	.000	0-0	.000	0-0	.000	0	1	1	0.3	1	0	0	0	1	0	0	0.0
24	HOBBS, Nicolas	1-0	01:28	1.5	0-1	.000	0-1	.000	0-0	.000	0	0	0	0.0	0	0	0	0	0	1	0	0.0
Tea	am										18	19	37					4				
Tot	tal	15	3025		477-980	.487	151-393	.384	255-349	.731	190	437	627	41.8	229	1	313	152	69	95	1360	90.7
Op	ponents	15	3025		408-980	.416	137-394	.348	153-236	.648	188	364	552	36.8	296	8	250	197	44	84	1106	73.7

Team Statistics

	IOWA	OPP
Scoring	1360	1106
Points per game	90.7	73.7
Scoring margin	+16.9	-
Field goals-att	477-980	408-980
Field goal pct	.487	.416
3 point fg-att	151-393	137-394
3-point FG pct	.384	.348
3-pt FG made per game	10.1	9.1
Free throws-att	255-349	153-236
Free throw pct	.731	.648
F-Throws made per game	17.0	10.2
Rebounds	627	552
Rebounds per game	41.8	36.8
Rebounding margin	+5.0	-
Assists	313	250
Assists per game	20.9	16.7
Turnovers	152	197
Turnovers per game	10.1	13.1
Turnover margin	+3.0	-
Assist/turnover ratio	2.1	1.3
Steals	95	84
Steals per game	6.3	5.6
Blocks	69	44
Blocks per game	4.6	2.9
Winning streak	0	-
Home win streak	0	-
Attendance	5437	0
Home games-Avg/Game	10-544	4-0
Neutral site-Avg/Game	-	1-243

Team Results

Date	Score	Att.		
	Opponent	1144	-	
11/25/2020	N.C. Central	W	97-67	535
11/27/2020	Southern U.	W	103-76	535
12/03/2020	Western III.	w	99-58	543
12/08/2020	North Carolina	W	93-80	583
12/11/2020	Iowa St.	w	105-77	560
12/13/2020	Northern III.	w	106-53	546
12/19/2020	vs Gonzaga	L	88-99	243
12/22/2020	Purdue	w	70-55	536
12/25/2020	at Minnesota	Lot	95-102	0
12/29/2020	Northwestern	w	87-72	464
01/02/2021	at Rutgers	w	77-75	0
01/07/2021	at Maryland	w	89-67	0
01/10/2021	Minnesota	w	86-71	569
01/17/2021	at Northwestern	W	96-73	0
01/21/2021	Indiana	L	69-81	566

