

3 FINAL FOURS | 8 BIG TEN CHAMPIONSHIPS | 2 BIG TEN TOURNAMENT TITLES | 26 NCAA TOURNAMENTS

#5 IOWA (9-2, 3-1) at MARYLAND (6-5, 1-4)

Jan. 7, 2021 // College Park, Maryland // Xfinity Center // 6:01 p.m. CT

IOWA HAWKEYES

Pos.	No.	Name	Ht.	Wt.	Yr.	Hometown	Statistical Summary			
G	3	Jordan Bohannon	6-1	175	RS-Sr.	Marion, Iowa	9.0 ppg, 3.0 rpg, 4.4 apg			
G	5	CJ Fredrick	6-3	195	RS-So.	Cincinnati, Ohio	10.9 ppg, 1.1 rpg, 2.6 apg			
F	10	Joe Wieskamp	6-6	212	Jr.	Muscatine, Iowa	14.5 ppg, 6.7 rpg, 1.4 apg			
F	30	Connor McCaffery	6-5	205	RS-Jr.	Iowa City, Iowa	3.0 ppg, 3.6 rpg, 4.1 apg			
С	55	Luka Garza	6-11	265	Sr.	Washington, D.C.	27.5 ppg, 9.1 rpg, 2.0 bpg			
Head Coach: Fran McCaffery (Penn. 1979): 11th Season at Jowa (203-145): 23rd Season Overall (454-322)										

GAME #12 STORYLINES

- Thursday's contest will be the only regular season meeting between the two teams.
- All-American center Luka Garza will play his final collegiate game near his hometown of Washington, D.C. The Hawkeye senior played as a prep at nearby Maret.
- Freshman forward Keegan Murray is one of ten players nationally, and the only bench player, to record at least 70 points, 45 rebounds, 10 blocks, and 15 steals this season.
- Joe Wieskamp is 17 points from becoming the 50th Hawkeye to score 1,000 career points.
- Iowa has two of the top four active scorers in the Big Ten: Luka Garza is first with 1,861 points, while Jordan Bohannon is fourth with 1,409 points.
- Iowa is 6-0 this season when Jordan Bohannon makes multiple 3-pointers. Bohannon has made three or more triples in three of lowa's last four outings.
- The Hawkeyes rank first in the country in assiss-to-turnover ratio (2.09); third in assists per game (20.7); fourth in free throws made (200); fifth in scoring offense (92.7); and sixth in 3-pointers made (114). Iowa also leads the Big Ten in rebounding (42.1) and 3-pointers made per contest (10.4).
- Luka Garza surpassed Aaron White for second place on Iowa's all-time scoring chart last Saturday at Rutgers and is 256 points from Iowa's all-time leading scorer Roy Marble. Garza is 139 points from point No. 2,000 and 256 points from surpassing Marble.
- Fran McCaffery is tied Lute Olson for the second most Big Ten wins as an Iowa head
- Luka Garza scored his 1,000th conference point on at Minnesota (Dec. 25). Garza (1,059 points) joins Roy Marble (1,113), Ronnie Lester (1,026), and Greg Stokes (1,009) as the only Hawkeyes to reach the milestone. Garza has tallied 97 points in three Big Ten contests this season; 496 in 20 games in 2019-20; 243 in 19 contests in 2018-19; and 223 in 18 games in 2017-18.
- Iowa, who has led the Big Ten in scoring each of the last two seasons, ranks fifth in the country, averaging 92.7 points per game.
- Luka Garza ranks first in the country in points per game (27.5 ppg) and seventh in double-doubles (5). He has scored 409 points against AP Top 25 teams, the most of any player since the start of the 2019-20 season.
- Jack Nunge (7.3 ppg, 5.6 rpg, 1.1 bpg) and Keegan Murray (6.5 ppg, 4.3 rpg, 1.1 bpg) have been lowa's biggest producers off the bench.
- lowa has made 10+3-pointers in eight of 11 games. The Hawkeyes have four players who have made 19+ triples: Luka Garza, CJ Fredrick, Jordan Bohannon, and Joe Wieskamp.
- Luka Garza (27.5) and Joe Wieskamp (14.5) combined to average 42.0 points, which is 45 percent of Iowa's offensive production through 11 games.
- Iowa has made more free throws (200) than its opponents have attempted (165).

2020-21 SCHEDULE/RESULTS

<u>Date</u>	Opponent (TV)	<u>Time</u>
Nov. 25	N.C. Central	W, 97-67
Nov. 27	Southern University	W, 103-76
Dec. 3	Western Illinois	W, 99-58
Dec. 8	#16 North Carolina %	W, 93-80
Dec. 11	Iowa State +	W, 105-77
Dec. 13	Northern Illinois	W, 106-53
Dec. 19	vs. #1 Gonzaga ^	L, 88-99
Dec. 22	Purdue	W, 70-55
Dec. 25	at Minnesota	L, 95-102 (OT)
Dec. 29	#19 Northwestern	W, 87-72
Jan. 2	at #14 Rutgers	W, 77-75
Jan. 7	at Maryland (ESPN2)	6:01 p.m.
Jan. 10	Minnesota (BTN)	1:30 p.m.
Jan. 14	Michigan State (FS1)	8 p.m.
Jan. 17/18	at Northwestern (BTN)	TBD
Jan. 21	Indiana (FS1)	TBD
Jan. 24	Nebraska (BTN)	1 p.m.
Jan. 29	at Illinois (FS1)	TBD
Feb. 4	Ohio State (ESPN/2)	TBD
Feb. 7	at Indiana (FS1)	TBD
Feb. 10	Rutgers (BTN)	TBD
Feb. 13	at Michigan State (FOX)	TBD
Feb. 18	at Wisconsin (ESPN/2)	TBD
Feb. 21	Penn State (FS1)	TBD
Feb. 28	at Ohio State (CBS)	TBD
March 4	at Michigan (ESPN/2)	TBD
March 7	Wisconsin (FOX)	TBD
March 10-14	at Big Ten Tournament*	

all times listed are central

^ -- played at Sioux Falls, South Dakota

% -- ACC/Big Ten Challenge

+ -- Presented by Iowa Corn

* -- Big Ten Tournament - Chicago

PRONUNCIATION GUIDE

Michael BaerBEAR	
Luka Garza LOU-kuh	
Jack Nunge NONE-jee (rhymes with bungee)	
Josh OgundeleOh-GOON-duh-lay	
Joe Toussainttwo-SAHNT	
Ahron Ulis	
Joe WieskampWEEZ-camp	

MULTIMEDIA GAME INFORMATION

TELEVISION

ESPN2

MOBILE APPS/ONLINE

WATCHESPN APP

Jason Benetti (PxP) Robbie Hummel (analyst)

RADIO


- Hawkeye Radio Network
- XM 84 / Sirius 84

Gary Dolphin (PxP) Bob Hansen (analyst)

LIVE STATISTICS

Statbroadcast

hawkeyesports.com











INSIDE TH	ie num	BERS
	IOWA	UMD
Scoring Average	92.7	72.6
Scoring Defense	74.0	66.6
Scoring Margin	+18.7	+6.0
FG%	.479	.474
FG% Defense	.416	.429
FT%	.727	.683
3-PT FG%	.373	.366
3-PT FG% Defense	.356	.345
Rebound Margin	+3.5	+1.8
Assists Per Game	20.7	13.6
Turnovers Per Game	9.9	10.4
Steals Per Game	6.9	4.9
Blocks Per Game	5.1	3.7

MISCELLANEOUS STATS

Double-Figure Scoring Games								
Player	16-17	17-18	18-19	19-20	20-21	Career		
Luka Garza		20	20	30	11	81		
Jordan Bohannon	17	22	20	4	3	66		
Joe Wieskamp			21	24	9	54		
CJ Fredrick				13	4	17		
Jack Nunge		7		2	3	12		
Connor McCaffery	У		3	6		9		
Joe Toussaint				8	1	9		
Patrick McCaffery	,				3	3		
Keegan Murray					3	3		

20-Point Scoring Games..

Player	16-17	17-18	18-19	19-20	20-21	Career
Luka Garza		4	8	25	9	46
Jordan Bohannon	5	8	3	1	2	19
Joe Wieskamp			4	5	2	11
CJ Fredrick				3	2	5

Double-Figure Rebounding Games...

Player	17-18	18-19	19-20	20-21	Career
Luka Garza	5	1	15	5	26
Joe Wieskamp		1	3		4
Jack Nunge			1	1	2
Connor McCaffery			1		1

Double-Doubles...

Player	16-17	17-18	18-19	19-20	20-21	Career
Luka Garza		4	1	15	5	25
Jordan Bohannon	3	3				6
Joe Wieskamp			1	3		4
Jack Nunge				1	1	2

4+ Three-Pointer Games...

Player	TP-T\	11-18	18-19	19-20	20-21	Career
Jordan Bohannon	8	14	7	2	2	33
Joe Wieskamp			6	3	2	11
Luka Garza				1	2	3
CJ Fredrick				1	2	3

5+ Assists Games...

Player	16-17	17-18	18-19	19-20	20-21	Career
Jordan Bohannon	20	22	11	1	6	60
Connor McCaffery	/		9	8	6	23
CJ Fredrick				7	2	9
Joe Toussaint				4	1	5
Joe Wieskamp			1	2	1	4

3+ Steals Games...

Player	16-17	17-18	18-19	19-20	20-21	Caree
Connor McCaffer	У		1	5		6
Joe Wieskamp				4	2	6
Jordan Bohannon		3	1			4
Jack Nunge		2				2
Luka Garza		1		1		2
Joe Toussaint				1	1	2
Keegan Murray					2	2

3+ Blocks Games

Player	17-18	18-19	19-20	20-21	Career
Luka Garza	4	1	8	4	17
Jack Nunge	2			1	3
Keegan Murray				3	3

MARGIN OF VICTORY/DEFEAT												
Points	1	2	3	4	5	6	7	8	9	10+	15+	20+
Wins	0	1	0	0	0	0	0	0	0	1	2	5
Losses	0	0	0	0	0	0	1	0	0	1	0	0

THE SETTING

No. 5 Iowa (9-2, 3-1) will play at Maryland (6-5, 1-4) on Thursday. Tipoff is scheduled for 6:01 p.m. (CT) at the Xfinity Center in College Park, Maryland.

Radio: Iowa games are broadcast on the Hawkeye Radio Network. Gary Dolphin handles the play-by-play, along with color commentator Bob Hansen. The network includes more than 40 stations that blanket the state of lowa and include portions of Illinois, Nebraska, Minnesota, Missouri and Wisconsin. The Hawkeye Radio Network coverage includes a 60-minute pregame show.

TV: Thursday's game will be televised nationally on ESPN2. Jason Benetti and Robbie Hummel will call the action.

<u>IOWA REGISTERS ROAD WIN AT NO. 14 RUTGERS</u>

No. 10 Iowa handed No. 14 Rutgers its first home loss of the season, 77-75, last Saturday at the Rutgers Athletic Center in Piscataway, New Jersey.

- Saturday's win over No. 14 Rutgers was lowa's first over a ranked opponent on the road since winning at No. 21 Wisconsin on March 2, 2017.
- All-American Luka Garza netted a game-high 25 points surpassing Aaron White for second place on Iowa's all-time scoring chart trailing only Roy Marble.
- lowa improved to 8-2 all-time against Rutgers, including a 4-1 mark in games played in Piscataway, New Jersey. The last two Iowa-Rutgers games in Piscataway have both been decided by two points.
- Iowa was credited with a season-high nine blocks. Jack Nunge and Keegan Murray each rejected a season-high three shots.
- Freshman Keegan Murray posted personal bests in scoring (14) and rebounding (9).
- Iowa finished the game making nine of its last 12 field goals over the last 8:57.
- Connor McCaffery injured his right ankle three minutes into the game and did not return.
- Jordan Bohannon sank three 3-pointers to move past Joe Crispin for eighth place in the Big Ten's career 3-point field goals made list.
- Iowa was an efficient 18-of-23 from the foul line, while Rutgers struggled going 4-of-12.
- Jacob Young netted a team-high 17 points, while the Scarlet Knights' four other starters each scored 13 points. Myles Johnson pulled down a game-high 10 rebounds.

ALL-TIME SERIES RECORDS

Thursday will be the 12th all-time meeting between lowa and Maryland. The Terrapins own a 7-4 advantage in the series. Each team won on its home floor in last season's two meetings.

Maryland owns a 3-1 advantage against Iowa in games played at the Xfinity Center. The Terrapins recorded wins over lowa in 2016 (74-68) and 2018 (91-73), while the Hawkeyes beat Maryland in 2017 (83-69).

2020-21 TOWA HAWKEYE	15 X	(U-5) (1-1)
----------------------	------	-------------

No.	Name	Pos.	Ht.	Wt.	Yr.	Hometown (Last School)
0	Michael Baer	F	6-7	215	Jr.^	Bettendorf, Iowa (Bettendorf)
1	Joe Toussaint	G	6-0	190	So.	Bronx, N.Y. (Cardinal Hayes)
2	Jack Nunge	F	6-11	245	So.^	Newburgh, Ind. (Castle)
3	Jordan Bohannon	G	6-1	175	Sr.^	Marion, Iowa (Linn-Mar)
4	Ahron Ulis	G	6-3	190	Fr.	Chicago, III. (Marion Catholic)
5	CJ Fredrick	G	6-3	195	So.^	Cincinnati, Ohio (Covington Cathlic)
10	Joe Wieskamp	G/F	6-6	212	Jr.	Muscatine, Iowa (Muscatine)
11	Tony Perkins	G	6-4	210	Fr.	Indianapolis, Ind. (Lawrence North)
13	Austin Ash	G	6-3	179	Jr.^	Cedar Rapids, Iowa (Mount Vernon)
15	Keegan Murray	F	6-8	215	Fr.	Cedar Rapids, Iowa (Prairie/DME Academy, FL)
20	Kris Murray	F	6-8	215	Fr.	Cedar Rapids, Iowa (Prairie/DME Academy, FL)
22	Patrick McCaffery	F	6-9	200	Fr.^	Iowa City, Iowa (West)
23	Josh Ogundele	С	6-10	285	Fr.	London, England (Worcester Academy)
24	Nicolas Hobbs	G	6-2	200	Jr.^	Chicago, III. (Fenwick)
30	Connor McCaffery	G/F	6-5	205	Jr.^	Iowa City, Iowa (West)
55	Luka Garza	С	6-11	265	Sr.	Washington, D.C. (Maret)

Head Coach: Fran McCaffery

Assistant Coaches: Kirk Speraw, Sherman Dillard, Billy Taylor



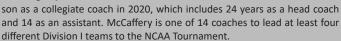


HEAD COACH FRAN McCAFFERY

Fran McCaffery, who is signed through the 2024 season, is in his 1th season as the head basketball coach at the University of Iowa and his 25th year overall as a college head coach. McCaffery has reached the 20-win plateau nine of the last 13 seasons, including four of the last six years.

McCaffery spent five seasons (2005-10) as the head coach at Siena, six years at UNC-Greensboro (1999-2005) and three seasons at Lehigh (1985-88) before joining the Hawkeyes.

McCaffery has over three decades of Division I coaching experience. He concluded his 38th sea-



McCaffery, 61, holds a career mark of 454-322 (.585) and guided his teams to 12 postseason appearances (nine NCAA & four NIT). Iowa likely would have competed in another NCAA Tournament in 2020, if not for the NCAA canceling the postseason due to COVID-19. He is 203-145 (.583) at lowa; the second winningest coach in program history. McCaffery led Iowa to wins in three of the last five NCAA Tournaments (2015, 2016, and 2019).

Since taking over the Iowa program in 2010, Iowa has earned seven postseason tournament berths (4 NCAA, 3 NIT). McCaffery coached Iowa to 25 victories in 2013, equaling the second-most win total in program history. Mc-Caffery has guided five different first team honorees over the last seven years, including the 2020 National and Big Ten Player of the Year, Luka Garza.

McCaffery has posted upper division finishes in seven of the last eight seasons at Iowa and 19 of 24 seasons as a head coach. He has posted 20 wins or more 10 of the last 14 seasons, including six of the last eight years at lowa (2013, 2014, 2015, 2016, 2019, and 2020). Iowa's 163 victories between 2013-19 are the most over an eight-year span at Iowa since 1987-94.

McCaffery and the Hawkeyes boast a 110-29 (.791) home record the last eight seasons, which includes a school-record 18 wins in 2014 and 13 consecutive victories in 2019-20.

McCaffery's five years at Siena were the best in its 70-year history. He led the Saints on an incredible run that ended with three straight Metro Atlantic Athletic Conference championships and NCAA Tournament appearances.

McCaffery's Saints owned a 112-51 (.687) record in his five years with the program. He guided the Saints to four consecutive 20-win seasons. McCaffery's achievements earned the head coach Siena Hall of Fame recognition in 2017.

The 2009 MAAC Coach of the Year and 2010 District I Coach of the Year is the third winningest coach, by percentage, in league history (68-22, .756). He is the only coach to guide a MAAC program to two NCAA Tournament wins. McCaffery led his 2008 and 2009 teams to first round NCAA Tournament victories over Vanderbilt and Ohio State, respectively.

In his final two seasons at Siena, he coached the Saints to back-to-back 27win campaigns and boasted a combined 39-3 (.929) record against MAAC opponents, which included MAAC Tournament contests.

McCaffery began his coaching career as an assistant at Penn (1982-83) and Lehigh (1983-85). After three seasons as head coach at Lehigh, he spent 11 seasons as an assistant at Notre Dame (1988-99).

McCaffery played basketball at Wake Forest his freshman year (1977-78) and then concluded his collegiate playing career at Penn his final three seasons (1979-82).

He earned his B.S. degree in Economics from The Wharton School (Penn) in 1982. McCaffery also earned a Master of Education from Lehigh in 1985.

COACHING HONORS

NABC District I Coach of the Year, 2009-10 MAAC Coach of the Year, 2008-09

HEAD COACHING EXPERIENCE

Lehigh (1985-88):	.49-39 (.557); 8-6 (.571) League
UNC-Greensboro (1999-05)	.90-87 (.508); 49-47 (.510) League
Siena (2005-10)	.112-51 (.687); 68-22 (.756) League
lowa (2010-present):	. 203-145 (.583); 92-96 (.489) League

THE McCAFFERY FILE

Born: May 23, 1959

Hometown: Philadelphia, Pennsylvania

LaSalle, 1977 **High School:**

College: B.S. in Economics, The Wharton School (Penn), 1982

Master of Education, Lehigh, 1985

Family: Wife, Margaret

Sons, Connor, Patrick and Jonathan Francis

Daughter, Marit Katherine

Brother, Jack (sportswriter in Philadelphia area)

Coaching Honors

MAAC Coach of the Year, 2009

NABC District I Coach of the Year, 2009-10

Coaching History (38 years)

1982-83	Assistant Coach, Penn
1983-85	Assistant Coach, Lehigh
1985-88	Head Coach, Lehigh

1988-99 Assistant Coach, Notre Dame 1999-05 Head Coach, UNC-Greensboro

2005-10 Head Coach, Siena

2010-present Head Coach, University of Iowa

Coaching Chart

Overall (25 seasons): 454-322 (.585) At Iowa (11 seasons): 203-145 (.583) At Siena (five seasons): 112-51 (.688) At UNCG (six seasons): 90-87 (.508) At Lehigh (three seasons): 49-40 (.551) NCAA Tournament (nine appearances*): 5-8

NIT (four appearances): 6-4

*McCaffery is the first coach to bring three different programs from one-bid leagues to the NCAA Tournament (conferences that sent just one team the year his program advanced).

McCaffery in Postseason Play

1988	NCAA Tournament Lehigh
1989	NCAA Tournament Notre Dame
1990	NCAA Tournament Notre Dame

1992 NIT - - Notre Dame 1997 NIT - - Notre Dame

2001 NCAA Tournament -- UNC-Greensboro

2002 NIT - - UNC-Greensboro 2008 NCAA Tournament -- Siena 2009 NCAA Tournament -- Siena 2010 NCAA Tournament -- Siena

NIT -- Iowa 2012 2013 NIT -- Iowa

2014 NCAA Tournament -- Iowa 2015 NCAA Tournament -- Iowa 2016 NCAA Tournament -- Iowa

NIT -- Iowa 2017

2019 NCAA Tournament -- Iowa

2020 NCAA Tournament postponed (COVID-19)

Playing Experience

Wake Forest, 1977-78 Penn, 1979-82







Big Ten Standings/Schedule

Team	Big Ten	Pct.	Overall	Pct.
Michigan	4-0	1.000	9-0	1.000
Illinois	4-1	.800	8-3	.727
IOWA	3-1	.750	9-2	.818
Wisconsin	3-1	.750	9-2	.818
Minnesota	3-2	.600	10-2	.833
Rutgers	3-2	.600	7-2	.778
Northwestern	3-2	.600	6-3	.667
Indiana	2-2	.500	7-4	.636
Ohio State	2-3	.400	8-3	.727
Purdue	2-3	.400	7-5	.583
Michigan State	e 1-3	.250	7-3	.700
Maryland	1-4	.200	6-5	.545
Penn State	0-3	.000	3-4	.429
Nebraska	0-4	.000	4-7	.364

Tuesday, Jan. 5

Nebraska at Purdue, 6 p.m. Rutgers at Michigan State, 8 p.m.

Wednesday, Jan. 6

Penn State at Ohio State, 5:30 p.m. Minnesota at Michigan, 7:30 p.m.

Thursday, Jan. 7

IOWA at Maryland, 6 p.m.

Indiana at Wisconsin, 6 p.m. Illinois at Northwestern, 8 p.m.

Friday, Jan. 8

Purdue at Michigan State, 6 p.m.

Saturday, Jan. 9

Ohio State at Rutgers, 11 a.m. Michigan at Penn State, 1:15 p.m.

All times are central

National Rankings						
AP Poll	USA Today Poll					
Jan. 4	Jan. 4					
 Gonzaga 	1. Gonzaga					
2. Baylor	2. Baylor					
3. Villanova	3. Villanova					
4. Texas	4. Texas					
5. IOWA	5. Creighton					
6. Kansas	6. Kansas					
7. Creighton	7. IOWA					
8. Wisconsin	8. Tennessee					
9. Tennessee	9. Michigan					
10. Michigan	10. Wisconsin					
11. Houston	11. Houston					
12. Illinois	12. Illinois					
13. Missouri	13. Missouri					
14. West Virginia	14. Rutgers					
15. Rutgers	15. Oregon					
16. Minnesota	16. West Virginia					
17. Oregon	17. Minnesota					
18. Texas Tech	18. Clemson					
19. Virginia Tech	19. Texas Tech					
Clemson	20. Virginia Tech					
21. Duke	21. Virginia					
22. Virginia	22. Florida State					
23. Saint Louis	23. Saint Louis					
Michigan State	24. Duke					
25. Florida State	25. Louisville					

2020-21 IOWA CAPTAINS

Iowa captains are Jordan Bohannon, Luka Garza, Connor McCaffery, and Joe Wieskamp.

<u>LUKA GARZA CONTINUES WHERE HE LEFT OFF</u>

- Luka Garza has passed ten former players (Dean Oliver, Adam Haluska, Jess Settles, Matt Gatens, Ronnie Lester, Devyn Marble, B.J. Armstrong, Greg Stokes, Acie Earl, and Aaron White) on Iowa's all-time scoring list in only 11 games played so far this year. Only one player in program history has scored more points than Garza (Roy Marble).
- Luka Garza tallied 18 points against Northwestern, halting his streak of scoring 20+ points at 18 straight Big Ten games, dating back to last season. His 18-game streak is the longest by any player against a Big Ten team in over three decades.
- Reached the 30-point plateau five times this season, the most by any player nationally. Garza has topped 30 points ten career times, tying Fred Brown for second most in program history trailing only John Johnson (13).
- Shot 70 percent or better from the field in six games in 2020-21, including 80 percent or better in four games (93% vs. Southern; 93% vs. Iowa State; 80% vs. Northern Illinois; 80% at Rutgers).
- Twice has been named Big Ten Player of the Week this season (Nov. 30 and Dec. 14). Garza was named Co-Big Ten Player of the Week after averaging 24.3 points, 8.3 rebounds, and 1.7 blocks in wins over No. 16 North Carolina, Iowa State, and Northern Illinois. Garza was named Big Ten Player of the Week after averaging 33.5 points, 9.5 rebounds, and 3.0 blocks in victories over N.C. Central and Southern.
- Garza scored 44 points at Michigan (Dec. 7, 2019) and 41 points versus Southern University (Nov. 27, 2020). He is one of two players in program history to score 40 points or more in two games in a career (John Johnson, 49 and 46).
- Tallied 102 points in three games; that is the most points by any Division I player over his first 3 games of a season since Davidson's Stephen Curry had 106 in 2008-09.
- Garza is the only Division I player in the last 25 years to score 100+ points on 75.0 percent shooting over any 3-game span. The last NBA player to accomplish that over a 3-game span was Shaquille O'Neal in January, 1996.
- Torched Southern University for 41 points, nine rebounds, and three blocks. Garza netted 36 first-half points, which is believed to be the most points scored by a Hawkeye in a half in program history. In the first half, Garza made all 12 field-goal attempts and was 10-of-12 from the free throw line.
- · His 41 points are the most points scored by a Hawkeye in a single-game in Carver-Hawkeye Arena history (1983), besting 36 scored by Adam Haluska (2006) and Rob Griffin (2000). The arena record is 45 points by Brian Quinnett of Washington State in a neutral site contest contested against Loyola Marymount (1986).
- Finished the Southern University contest with a .933 field goal percentage (14-of-15), including a perfect 1.000 (3-of-3) from 3-point range, which is the best single-game mark by a Big Ten player since 1984 (Minnesota's Tommy Davis, 15-of-16, at Indiana).
- Recorded his fifth double-double of the season and 25th of his career in lowa's last outing at Minnesota. Garza scored a game-high 32 points and snagged a season-best 17 rebounds.
- Posted a double-double (16 points and 14 rebounds) to go along with a season-high four blocks against No. 16 North Carolina.

IN THE RANKINGS

- The Hawkeyes were ranked No. 3 in the AP Poll three of the first four weeks of the season. The last time lowa was ranked as high as third nationally was Jan. 25, 2016.
- lowa's No. 5 preseason ranking is its highest preseason position in 65 years (No. 4 in the 1955-56 preseason poll). This marks the eighth time in program history that Iowa is ranked in the AP Preseason Top 10: No. 4 in 1954-55, No. 4 in 1955-56, No. 9 in 1981-82, No. 7 in 1983-84, No. 7 in 1988-89, No. 8 in 1995-96, and No. 9 in 2001-02. Iowa last started a season ranked in the AP Poll 15 seasons ago (No. 20 in 2005-06).
- lowa's game against Gonzaga on Dec. 19, was just the second time in program history that Iowa played in a contest pitting No. 1 against No. 3.
- Seven of the 14 Big Ten teams are ranked in this week's AP Top 25, led by No. 5 Iowa. Wisconsin is No. 8, followed by No. 10 Michigan, No. 12 Illinois, No. 15 Rutgers, No. 16 Minnesota, and No. 23 Michigan State.



SCOUTING MARYLAND

- Maryland has won five of its six games at home inside the Xfinity Center. The Terrapins' lone road victory came over nationallyranked Wisconsin (70-64) in Madison last week.
- Maryland dropped a 63-55 decision at Indiana on Monday inside Assembly Hall. The Terrapins led by as many as 10 points early in the second half, but after Indiana missed all nine 3-point attempts in the first half, the Hoosiers made four in the final 20 minutes to rally for the win. Aaron Wiggins netted a career-high 22 points to go along with 10 rebounds. Hakim Hart (10) finished in double-figures for the Terrapins, while Donta Scott added seven points and matched his career high with 12 rebounds.
- Starting guard Darryl Morsell (7.7 ppg; 4.7 rpg) suffered a fractured bone in his face on Dec. 31, against Michigan and is expected to miss 1-2 weeks following surgery. Hakim Hart started in his place in Maryland's last outing at Indiana on Monday.
- Three Terrapins average double figures in scoring: Eric Ayala (14.3), Donta Scott (12.9), and Aaron Wiggins (11.5). Scott also leads the squad in rebounding (7.3) and 3-pointers made (19) and percentage (.576, 19-of-33).
- Maryland ranks fourth in the Big Ten in scoring defense (66.6); fifth in field goal percentage (.474) and rebounds allowed (32.7); 11th in free throw percentage (.683); 13th in rebounding (34.5). Eric Ayala ranks fourth in the league in free throw accuracy (.860).
- Sophomore Donta Scott set an Xfinity Center record on Dec. 31 against Michigan when he connected on all five 3-point attempts. He joined Justin Jackson (2017 at Minnesota) as the only Terps in the Mark Turgeon era to go 5-for-5 from beyond the arc.
- Mark Turgeon is in his tenth season as head coach at Maryland (210-104, .669) and 23rd year overall as a head coach (460-263, .636). Turgeon has led the program to more than 20 wins in five of the last six seasons.
- Iowa assistant coach Sherman Dillard began his coaching career at Maryland, spending six seasons (1979-85) as an assistant coach. Dillard helped coach the Terrapins to four 20-win seasons and five NCAA Tournaments. The 1980, 1984 and 1985 squads reached the Sweet 16, while the 1984 team won the ACC Tournament.

LAST MEETING VERSUS MARYLAND

Anthony Cowan scored a career-high 31 points in an 82-72 triumph by No. 15 Maryland over No. 18 Iowa on Jan. 30, 2020, at the Xfinity Center in College Park, Maryland.

- Despite playing only 25 minutes due to foul trouble, Big Ten leading scorer Luka Garza tallied a team-best 21 points.
- Maryland made and attempted nine more free throws than the visiting Hawkeyes.
- Cowan (31) and Jalen Smith (18) combined for 49 of Maryland's 82 points. Aaron Wiggins (14) and Darryl Morsell (10) also scored in double figures.

FAMILY AFFAIR

Redshirt junior Connor McCaffery and redshirt freshman Patrick McCaffery are one of 16 father/coach and son/player duos in Division I in 2020-21 (Boise State, Connecticut, Detroit Mercy, Illinois, Liberty, Memphis, Michigan State, USC Upstate, Southern, Syracuse, Texas Southern, Utah, Western Illinois, Western Kentucky, and Wright State). Of the 16 schools, the McCaffery's are the only program with a father/coach and two sons on the roster.

GARZA RETURNS FOR SENIOR SEASON

All-American Luka Garza has been named to every major preseason All-America list, including headlining the AP Preseason All-America Team. Garza, who is the first Iowa men's basketball player named to a preseason AP All-American, was the lone unanimous selection, receiving all 64 votes. Below is a sampling of Garza's preseason recognition:

- Associated Press Unanimous Preseason All-American
- Blue Ribbon First Team Preseason All-American
- CBS Sports First Team Preseason All-American
- USA Today First Team Preseason All-American
- Dick Vitale Preseason Player of the Year
- Big Ten Preseason Player of the Year
- NABC Player of the Year Watch List
- Wooden Award Top 50 Watch List
- Naismith Trophy Player of the Year Watch List
- Unanimous All-Big Ten Preseason Team
- · Kareem Abdul Jabbar Center of the Year Watch List

HEALTHY CJ FREDRICK PAYING DIVIDENDS

Last season, CJ Fredrick missed six full games and two second halves due to different injuries (quad, ankle, stress reaction in foot). After undergoing foot surgery this past July, Fredrick entered the 2020-21 season fully healthy.

Fredrick ranks first on the team in 3-point percentage (.535, 23of-43), second in 3-pointers made (23) and leads the conference in assist-to-turnover ratio (7.25). He ranks third on the squad in scoring (10.9).

Fredrick has been fantastic in Iowa's last three outings. He scored 23 points at Minnesota, netted 19 versus Northwestern, and contributed seven points and two assists at Rutgers. The Cincinnati native sank a combined 9-of-15 (.600) from long distance in those three contests.

In his redshirt freshman season in 2019-20, Fredrick was one of only three players nationally -- and only player from a major conference dating back to 1993 -- with 65+ assists, 32 or fewer turnovers, and shoot 46%+ from 3-point range.

Fredrick was named to the All-Big Ten Freshman Team, Big Ten Freshman of the Week (Jan. 20, 2020), and earned all-tournament honors at the Las Vegas Invitational.

WISE BEYOND HIS YEARS

Small forward Keegan Murray is playing with a quiet confidence when his name is called coming off the bench. All-American center Luka Garza has tabbed him "Nicholas Baer 2.0."

Murray is one of ten players nationally, and the only bench player, to record at least 70 points, 45 rebounds, 10 blocks, and 15 steals this season.

He ranks fourth on the team in rebounding (4.3), second in blocked shots per game (1.1), and fifth in 3-pointers made.

Murray was one of the team's key contributors in its road win at No. 14 Rutgers on Jan. 2. The native of Cedar Rapids, Iowa, scored a personal-best 14 points and led the team in rebounding (9), steals (3), and blocked shots (3).

Although technically a freshman, Murray and his twin brother Kris gained a year of experience following high school graduation playing at IMG Academy in Florida in 2019-20 prior to arriving in Iowa City. The Murray twins are legacy Hawkeyes; their father Kenyon played for head coach Tom Davis for four seasons (1993-96).



UI ATHLETIC COMMUNICATIONS

S300 Carver-Hawkeye Arena, Iowa City, IA 52242 <u>hawkeyesports.com</u> • <u>hawkeyebasketball.com</u>

MBB CONTACT: MATTHEW WEITZEL

office: 319-335-6590 • cell: 319-430-8176 email: matthew-weitzel@hawkeyesports.com

UI IN THE RANKINGS

NCAA NET7
KenPom5
Sagarin3
BPI 3

UI CAREER SCORING

1. 2.	2,116 1,861	Roy Marble Luka Garza	1986-89 2018 -
3.	1,859	Aaron White	2012-15
4.	1,779	Acie Earl	1990-93
5.	1,768	Greg Stokes	1982-85
6.	1,705	B.J. Armstrong	1986-89
7.	1,694	Roy Devyn Marble	2011-14
8.	1,675	Ronnie Lester	1977-80
9.	1,635	Matt Gatens	2009-12
10.	1,611	Jess Settles	1994-97, 99
11.	1,578	Adam Haluska	2005-07
12.	1,561	Dean Oliver	1998-01
13.	1,525	Andre Woolridge	1995-97
14.	1,522	Don Nelson	1960-62
15.	1,516	Greg Brunner	2003-06
16.	1,508	Peter Jok	2014-17
17.	1,502	Jeff Horner	2003-06
18.	1,409	Jordan Bohannon	2016-

BIG TEN CAREER 3-POINT FGM

3.	332	Pete Lisicky (PSU)	1995-98
4.	331	Shawn Respert (MSU)	1992-95
5.	327	Cory Bradford (ILL)	1998-02
6.	320	Craig Moore (NW)	2006-09
7.	317	Talor Battle (PSU)	2008-11
8.	310	Jordan Bohannon	2016-

UI CAREER 3-POINT FGM

1.	310	Jordan Bohannon	2016-
2.	262	Jeff Horner	2003-06

UI CAREER ASSISTS

1.	612	Jeff Horner	2003-06
2.	575	Andre Woolridge	1995-97
3.	561	Dean Oliver	1998-01
4.	557	Mike Gesell	2012-16
5.	552	Jordan Bohannon	2016-

UI CAREER BLOCKED SHOTS

1.	365	Acie Earl	1990-93
2.	229	Greg Stokes	1982-85
3.	212	Erek Hansen	2004-06
4.	177	Jarrod Uthoff	2013-16
5.	148	Melsahn Basabe	2011-14
6.	141	Gabriel Olaseni	2011-15
7.	126	Luka Garza	2017-

UI CAREER BIG COACHING WINS

1.	125	Tom Davis	1986-99
2.	92	Lute Olson	1975-83
	92	Fran McCaffery	2010-

UI CAREER COACHING WINS

1.	269	Tom Davis	1986-99
2.	203	Fran McCafferv	2010-

EFFICIENCY AT ITS FINEST: Players to shoot at least 60 percent on FGAs and 48 percent on 3-FGAs (Six qualified players, min. 15 3-FGMs, sorted by FGAs)													
FGM FGA FG% 3FG 3-FGA 3FG%													
Luka Garza (IOWA)	111	178	.624	19	39	.487							
Corey Kispert (Gonzaga)	78	123	.634	31	61	.508							
Alex Barcello (BYU)	67	110	.609	29	46	.630							
Nate Laszewski (Notre Dame)	52	79	.725	23	39	.590							
Donta Scott (Maryland)	48	75	.640	19	32	.594							
Da'Monte Williams (Illinois)	25	39	.641	19	28	.679							

LUKA GARZA HAD HISTORIC SEASON

Luka Garza had a historic season in 2019-20, earning National Player of the Year honors by six major news outlets, recognized as the Big Ten and USBWA District VI Player of the Year, Pete Newell Big Man of the Year and Kareem Abdul-Jabbar Center of the Year, as well as being honored as a unanimous consensus first-team All-American.

The six news outlets to name Garza National Player of the Year include: Sporting News, Basketball Times, Stadium, Bleacher Report, FOX, and ESPN. He is the first Iowa men's basketball player to earn national player of the year distinction. Garza was also a unanimous consensus first-team All-America selection. He joins former Hawkeyes Murray Wier (1948) and Charles Darling (1952) as the program's only consensus first team All-Americans. Garza is also the first Hawkeye to win the Abdul-Jabbar and Newell national awards.

Garza (740 points and 305 rebounds) is one of three Big Ten players to ever total 740+ points and 300+ rebounds in a single-season (Purdue's Glenn Robinson in 1994 and Purdue's Joe Barry Carroll in 1979). He ranked second nationally with 12 20-point/10-rebound performances, 20-point games (25); third in total field goals made (287) and points per 40 minutes played (29.8), fifth in scoring (23.9), 10th in 30-point games (5), 19th in doubledoubles (15), and 34th in rebounding (9.8). Garza averaged 26.7 points, 11.1 rebounds, and 1.7 blocks in 12 games against AP ranked opponents in 2019-20, including recording 11 straight 20-point performances.

Iowa's Male Athlete of the Year, Garza finished the 20-game league schedule averaging 26.2 points per game, becoming the first player to average at least 26 points in Big Ten play since Purdue's Glenn Robinson in 1994 (31.1 ppg). Garza scored a school-record 740 points, breaking the program's 50-year old record previously set by John Johnson in 1970.

Garza is the only Big Ten player to register seven 25-point/10-rebound performances in the same season in more than 17 years.

LUKA GARZA HONORS (2019-20)

- National POY (Sporting News, Basketball Times, ESPN, Stadium, Bleacher Report, FOX)
- Unanimous Consensus First-Team All-America
- NABC Pete Newell Big Man of the Year
- Naismith Kareem Abdul-Jabbar Center of the Year
- Big Ten Men's Basketball Player of the Year
- USBWA District VI Player of the Year
- · Naismith, Wooden, Oscar Robertson, and Lute Olson award finalist
- · Iowa Male Athlete of the Year

JORDAN BOHANNON RETURNS FOR REDSHIRT SENIOR SEASON

Jordan Bohannon had surgery on his left hip last December after playing in 10 games in 2019-20. The native of Marion, Iowa, had the same procedure done on his right hip in May, 2019. He played in 10 games prior to his latest procedure, averaging 8.8 points and 3.3 assists per game.

Bohannon has played the most game among active Division I players with 123. He is the only player other than Luka Garza to lead the Hawkeyes in game scoring this season, scoring a team-best 24 points in wins over No. 16 North Carolina and No. 19 Northwestern.

Bohannon has made a school-record 310 3-pointers and is 64 triples from tying the all-time Big Ten record (374, Jon Diebler). His 310 triples are the most of any active player from a Power 5 conference and rank eighth best in Big Ten history. Bohannon has made three or more 3-pointers in three of lowa's last four games. Iowa is 6-0 this season when Bohannon makes multiple 3-pointers.

A third-team All-Big Ten performer in 2019, Bohannon was credited with a team-best 118 assists, becoming just the seventh Hawkeye to register three 100-assist seasons.

Bohannon, who ranks fifth in Iowa career assists, is one of seven Hawkeyes to post three 100-assist seasons (Dean Oliver, Jeff Horner, B.J. Armstrong, Andre Woolridge, Mike Gesell, Devyn Marble).





HAWKEYE FASTBREAKS

- lowa is 102-24 when scoring 80 points or more, the last 11 seasons. The Hawkeyes are 81-2 when holding opponents to fewer than 61 points, the last 10 years.
- Iowa has won eight straight games over ranked opponents at home, dating back to last season. That is the longest such streak in program history during the AP Poll Era (since 1948-49).
- The Hawkeyes opened their season with 93+ points in each of their first six games for the first time in program history.
- Iowa has won 21 of its last 22 games inside Carver-Hawkeye Arena, dating back to last season.
- Iowa's 53-point win over Northern Illinois (106-53) tied the 18th largest margin of victory in program history.
- Iowa beat Northern Illinois by 53 points, tying the 18th largest margin of victory in program history.
- The Hawkeyes have won 70 of its last 75 nonconference home games, dating back to 2012.
- Iowa is one of six teams from last year's final AP Top 25 that returns their leading scorer; the other five teams include Baylor, Illinois, Houston, West Virginia, and Wisconsin.
- Iowa's 105 points and 28-point victory on Dec. 11, are the most points scored and the largest margin of victory, respectively, in the 74-game series history with Iowa State.
- Iowa returns a large percentage of its production: scoring (81%), rebounding (76%), assists (77%), steals (83%), and blocks (67%). Iowa is one of eight schools from Power 5 conferences to have at least 65 percent of its production return from the previous season.
- The Hawkeyes sank 17 3-pointers against the Tar Heels. The 17 triples were two shy of a school record (19 against Savannah State on Dec. 22, 2018). Additionally, the 17 3-pointers tie for the third most ever against North Carolina.
- Assistant Coach Billy Taylor has been named to the class of 2021 for the Illinois Basketball Coaches Association Hall of Fame.
- Luka Garza scored 20+ points in 19 straight games (Jan. 10-Dec. 3, 2020), including 16 straight against Big Ten opponents, breaking the school's 49-year old record. The 16-game streak against Big Ten opponents is the longest streak since Ohio State's Dennis Hopson accomplished the feat in 1987. Garza scored 20+ points in 19-of-20 Big Ten games in 2019-20.
- Jordan Bohannon joined Bob Hansen, Kevin Boyle, and Mark Gannon as the only Hawkeyes to register four victories over the Cyclones in their career.
- Coach Fran McCaffery has coached a first-team All-Big Ten honoree five of the last seven seasons, the most over a seven-year span since 1956-62. Garza joins Devyn Marble (2014), Aaron White (2015), Jarrod Uthoff (2016), and Peter Jok (2017) as first team selections.
- As a result of Iowa's win over No. 16 North Carolina, the Hawkeyes have won six of their last eight ACC/Big Ten Challenge games and four straight Challenge home games.
- Fran McCaffery has guided Iowa to 20 wins or more in six of the last eight seasons. He has led Iowa to Big Ten upper division finishes seven of the last eight years. Only Michigan State (8) has more first division finishes than Iowa (7) and Wisconsin (7) since the 2013 season.
- If not for the COVID-19 global pandemic, Iowa would have competed in its 27th NCAA Tournament in 2020, including its fifth appearance in seven seasons.
- The Hawkeyes have won 10 or more Big Ten games five of the last six seasons.
- Iowa has qualified for four NCAA tournaments over the last six completed seasons (2014, 2015, 2016, 2019) and seven postseason tournaments over the last eight completed seasons (4 NCAA; 3 NIT).

EMOTIONAL YEAR FOR NUNGE

It has been a difficult 12 months for forward Jack Nunge. On Nov. 24, 2019, Nunge tore his ACL (right knee) in the fifth game of the 2019-20 season after sitting out the previous season (redshirt). Nearly 12 months to the day later, Nunge's father (Dr. Mark Nunge) passed away unexpectedly at the age of 53 on Nov. 28, 2020.

Nunge did not play in Iowa's first two games against N.C. Central and Southern University as the redshirt sophomore was with family back home in Indiana. Nunge returned to Iowa City on Dec. 1, and played in his first game in over a year, tying a career high with 18 points and snagging five rebounds versus Western Illinois (Dec. 3).

Nunge is Iowa's leading scorer (7.3) and rebounder (5.6) off the bench.

RAINING THREES

Three Hawkeyes sank five or more 3-pointers in Iowa's victory over No. 16 North Carolina: Jordan Bohannon (7), CJ Fredrick (5), and Joe Wieskamp (5). It was the first time in UNC history that three opponent players made five or more triples in a game. It is also the only time in the last 25 years that three teammates (on any team) have made 5+ threes apiece in regulation against an AP Top 25 opponent.

5 NEWCOMERS TO JOIN ROSTER IN 2020-21

The Iowa basketball program welcome five freshmen to the 2020-21 roster: Keegan Murray, Kris Murray, Josh Ogundele, Tony Perkins, and Ahron Ulis.

Perkins was one of 13 seniors named to the 2020 Indiana All-Star Team. As a senior, Perkins averaged 18.6 points, 5.6 rebounds, 3.5 assists and 1.8 steals leading Lawrence North to a 25-2 record. He shot 58 percent from the field and 35 percent from 3-point range.

Ulis was the ESCC Player of the Year and named to the AP All-State Class 4A First Team. The three-year starter finished with over 1,500 points, trailing only his brother, Tyler, in the school's record book.

3 HAWKEYES GRANTED MEDICAL HARDSHIP WAIVERS

Forwards Jack Nunge and Patrick McCaffery, and guard Jordan Bohannon were each granted medical hardship waivers in 2019-20.

Nunge suffered a season-ending torn anterior cruciate ligament (ACL) of his right knee in November. Bohannon had season-ending hip surgery in December, while McCaffery was dealing with residual health and wellness issues related to his thyroid.

COOL HAND LUKA

Last season, Luka Garza became the sixth Hawkeye to average 22+ points per game and first in 49 years since Fred Brown averaged 27.6 points per game in 1971. He became the fourth Big Ten player since 1993 to average at least 23 points per game (Glenn Robinson, Shawn Respert, and Carsen Edwards).

Garza finished the 20-game conference schedule averaging 26.2 points per game to become lowa's first scoring leader in Big Ten games only since Adam Haluska (21.3 ppg) in 2007. Garza's 26.2 Big Ten scoring average is the highest by a true center since Minnesota's Tom Kondla (28.3 ppg) in 1967.

Garza tallied 38 points at Indiana (Feb. 13, 2020). The 38 points were two points shy of matching the Assembly Hall single-game record by an opponent. Garza had the two highest single-game point totals in the Big Ten in 2019-20: 44 at Michigan & 38 at Indiana. He amassed 77 points in two games against Michigan, the most points by any Big Ten player versus a single opponent in regular season conference play over the last 20 seasons.

Garza, who is 12th on Iowa's career scoring chart with 1,559 points, is the fourth Hawkeye over the last four decades to aver-







IOWA SIGNS PAYTON SANDFORT

PAYTON SANDFORT // F, 6-7, 210 // Waukee, Iowa (Waukee High School)

- Averaged 19.8 points, 8.7 rebounds, and 4.0 assists as a junior team captain in 2019-20
- Shot at a 45 percent clip from 3-point range each of the last two seasons
- First-team All-State (Iowa Newspaper Writers Association), first-team allconference, State All-Tournament Team, and All Substate Team honoree
- Led Waukee High School to a school-record 23 wins, conference and substate championship, and State tournament runner-up finish last season as
- Member of the Waukee 2018 and 2019 conference and substate championship team that also placed third at the Iowa State tournament both seasons
- Competed on Kingdom Hoops AAU team in 2020, averaging 21 points, nine rebounds, and seven assists
- Starter on the Waukee Golf Team that won the 2020 state and district championship
- Individual runner-up at the district tournament, shooting an even-par 71
- National Honor Society member
- Three-time All-Academic Award (Central Iowa Metro League)
- Powerlife Leader for Lutheran Church of Hope middle school students the

FRAN McCAFFERY ON PAYTON SANDFORT

"We're thrilled to have Payton join our program. I offered a scholarship the very first time I saw him play. He is perfectly suited for our style of play with his size, versatility, competitiveness, 3-point accuracy, ball handling and post-up skill. I believe he is going to have a tremendous career here at the University of Iowa."

age better than 20 points per game. He totaled 287 field goals and 530 field goal attempts; two field goals from John Johnson's record of 289 in 1970 and five attempts from tying Fred Brown's record of 535 in 1971.

He is one of six Hawkeyes in school history with 1,550 points and 650 rebounds and is the only lowa player to post those numbers through his junior season. Garza joined Jarrod Uthoff (2015) & 2016) as the only players in program history to total 50+ blocks and 35+ 3-pointers in a season.

Garza is also one of only five Big Ten players since the 2011 season to post multiple 30-point/10-rebounds games in the same season.

Garza scored 25 points or more 13 times in 2019-20 (fifth nationally). He controlled 10 rebounds or more in 14 games. He snagged a career-best 18 boards twice in 2019-20.

20-YEAR ANNIVERSARY

This season is the 20-year anniversary of Iowa's first Big Ten Tournament championship. The Hawkeyes won four games in four days, knocking off Northwestern (72-55), Ohio State (75-66), Penn State (94-74), and Indiana (63-61). Reggie Evans was voted the Most Outstanding Player of the tournament.

RECENT GRADUATES PLAYING PROFESSIONAL BASKETBALL

A number of recent Iowa basketball graduates are playing professionally: Jarrod Uthoff (NBA Washington Wizards), Devyn Marble (Kazakhstan), Tyler Cook (NBA Denver Nuggets), Adam Woodbury (NBA G League: Grand Rapids Drive), Anthony Clemmons (Bosnia), Gabriel Olaseni (Turkey), Peter Jok (Spain), and Aaron White (Greece).

IOWA VS. RANKED TEAMS

lowa is 3-1 versus ranked teams. The Hawkeyes beat No. 16 North Carolina (93-80) and No. 19 Northwestern (87-72) in Iowa City. Iowa fell at No. 1 Gonzaga (99-88) in South Dakota, and beat No. 14 Rutgers (77-75) in New Jersey. The road victory over Rutgers was Iowa's first road win over a ranked opponent since March, 2017.

The Hawkeyes have won eight straight home games against AP ranked opponents. That's the longest such streak in program history during the AP Poll era (since 1948-49).

lowa won seven contests against ranked opponents last season, the most by any team nationally and the most by a Hawkeye team in a single-season since 2006 (8).

Below are Iowa's most recent victories over nationally-ranked opponents:

At Home: 87-72 over 19th-ranked Northwestern, 12/29/20 93-80 over 16th-ranked North Carolina, 12/8/20

77-68 over 16th-ranked Penn State, 2/29/20

On the Road: 77-75 over 14th-ranked Rutgers, 1/2/21 59-57 over 21st-ranked Wisconsin, 3/2/17

83-69 over 24th-ranked Maryland, 2/25/17 76-59 over 4th-ranked Michigan State, 1/14/16

Neutral Court: 72-61 over 12th-ranked Texas Tech, 11/28/19

79-72 over 22nd-ranked Cincinnati, 3/22/19 77-69 over 13th-ranked Oregon, 11/15/18

McCAFFERY CLIMBING WINS CHART

Fran McCaffery tied Lute Olson (92) for second place on Iowa's conference wins chart as a result of Iowa's win at No. 14 Rutgers last Saturday. Tom Davis is Iowa's all-time winningest coach with 125 Big Ten victories.

McCaffery and the Iowa Hawkeyes have reached the 20-win plateau six of the last eight seasons. McCaffery joins Lute Olson (6) and Tom Davis (10) as the only lowa head coaches to win 20 or more games in at least five seasons.

McCaffery has taken Iowa to the NCAA Tournament four times, and likely a fifth time last March if not for the postseason cancellation due to the COVID-19 pandemic. Among Iowa's head basketball coaches, McCaffery ranks third in tournament appearances behind Davis (9) and Olson (5). Davis is Iowa's all-time winningest coach, while McCaffery is second.

COACHING EXPERIENCE

Fran McCaffery has the most experienced coaching staffs in the country. The Iowa men's basketball staff has 73 years of combined collegiate head coaching experience and more than 125 years of collegiate coaching under their belts.

Iowa is one of two programs nationwide who have four current/ former Division I head coaches on their active coaching staffs (Pitt).

Coach	Years
Fran McCaffery	24 years
Kirk Speraw	20 years
Sherman Dillard	10 years
Billy Taylor	14 years
Al Seibert	5 years

MEN'S BASKETBALL REPRESENTED ON BIG TEN COALITION

In June 2020, the Big Ten Conference formed the Anti-Hate and Anti-Racism Coalition, which includes student-athletes, coaches, athletic directors, chancellors, presidents and other members of the Big Ten family representing all 14 member institutions.

The University of Iowa has 10 representatives on the Coalition, including head coach Fran McCaffery, assistant coach Billy Taylor, and redshirt junior Connor McCaffery.

The Coalition will leverage, support, and complement the extraordinary efforts already taking place across the Big Ten through initiatives on our campuses, as well as through existing conferencewide organizations like the Big Ten Advisory Commission.



						3-Pointers		Free throws		Rebounds									
Opponent	Date	GS	MIN	FG-FGA	PCT	3FG-3FGA	PCT	FT-FTA	PCT	OFF	DEF T	OT AV	G P	FΑ	T/O	BLK	STL I	PTS	AVG
N.C. Central	11/25/2020		03:26	0-1	.000	0-1	.000	0-0	.000	0	1	1 1.	0 (1	0	0	0	0	0.0
Western III.	12/03/2020		03:41	1-3	.333	0-1	.000	0-0	.000	0	1	1 1.	0 1	. 1	0	0	0	2	1.0
Iowa St.	12/11/2020		01:38	1-1	1.000	1-1	1.000	0-0	.000	0	0	0 0.	7 (0 (0	0	0	3	1.7
Northern III.	12/13/2020		03:56	2-3	.667	2-2	1.000	0-0	.000	0	0	0 0.	5 0	0 (0	0	1	6	2.8
Totals		0	12:41	4-8	.500	3-5	.600	0-0	.000	0	2	2 0.	5 1	2	0	0	1	11	2.8

SEASON: 6 VS. N. ILLINOIS (12/13/20) CAREER: 9 VS. SAVANNAH STATE (12/22/18)

SEASON: 1, 2x, LAST VS. W. ILLINOIS (12/3/20) CAREER: 2, 2x, LAST AT INDIANA (2/13/20)

SEASON: 1, 2x, LAST VS. W. ILLINOIS (12/3/20) CAREER: 2 VS. SAVANNAH STATE (12/22/18)

BLOCKS

SEASON: - - -CAREER: - - -

STEALS

SEASON: 1 VS. N. ILLINOIS (12/13/20) CAREER: 2 AT INDIANA (2/13/20)

SEASON: 4, 2x, LAST VS. N. ILLINOIS (12/13/20) CAREER: 19 VS. SAVANNAH STATE (12/22/18)

FIELD GOALS MADE

SEASON: 2 VS. N. ILLINOIS (12/13/20) CAREER: 3 VS. SAVANNAH STATE (12/22/18)

FIELD GOALS ATTEMPTED

SEASON: 3, 2x, LAST VS. N. ILLINOIS (12/13/20) CAREER: 9 vs. SAVANNAH STATE (12/22/18)

3-POINT FIELD GOALS MADE

SEASON: 2 VS. N. ILLINOIS (12/13/20) CAREER: 3 vs. SAVANNAH STATE (12/22/18)

3-POINT FIELD GOALS ATTEMPTED

SEASON: 2 VS. N. ILLINOIS (12/13/20) CAREER: 8 VS. SAVANNAH STATE (12/22/18)

FREE THROWS MADE

SEASON: - -

CAREER: 2 VS. NEBRASKA (2/8/20)

FREE THROWS ATTEMPTED

SEASON: - -

CAREER: 2, 2x, LAST AT INDIANA (2/13/20)

- Non-scholarship athlete
- Academic All-Big Ten honoree (2019)

PRODUCTION TRACKER

	Season	Career
Scored 10+ Points:	0	0
Scored 15+ Points:	0	0
Scored 20+ Points:	0	0
Had 5+ Assists:	0	0
Had 3+ Blocks:	0	0
Had 3+ Steals:	0	0
Made 3+ 3-Pointers:	0	1
Led Team in Scoring:	0	0
Led Team in Rebounding:	0	0
Led Team in Assists:	0	0
Led Team in Steals:	0	2
Led Team in Blocks:	0	0
Double-Double:	0	0



DAREER	CAREER STATS															
YEAR	G/GS	FG-A	PCT	3-PT	PCT	FT-A	PCT	REB	AVG	PF-FO	AST	то	BLK	STL	PTS	AVG
Fresh.	9/0	5-18	.278	5-16	.313	0-1	.000	5	0.6	1-0	4	0	0	3	15	1.7
Soph.	8/0	3-12	.250	3-11	.273	3-4	.750	5	0.6	3-0	2	2	0	3	12	1.5
Junior	4/0	4-8	.500	3-5	.600	0-0	.000	2	0.5	1-0	2	0	0	1	11	2.8
TOTALS	21/0	12-38	.316	11-32	.344	3-5	.600	12	0.6	5-0	8	2	0	7	38	1.8



MICHAEL BAER

RS-Junior • Forward • 6-7 • 215 Bettendorf, Iowa • Bettendorf HS

2020-21 GAME-BY-GAME STATS

	Total		3-Pointers		Free throws		Rebounds			5									
Opponent	Date	GS	MIN	FG-FGA	PCT	3FG-3FGA	PCT	FT-FTA	PCT	OFF	DEF	тот	AVG	PF	Α	T/O	BLK	STL	PTS AVG
N.C. Central	11/25/2020		01:03	0-0	.000	0-0	.000	0-0	.000	0	0	0	0.0	0	0	0	0	0	0.0
Western III.	12/03/2020		01:08	0-0	.000	0-0	.000	0-0	.000	0	0	0	0.0	0	0	0	0	0	0.0
Northern III.	12/13/2020		01:28	0-0	.000	0-0	.000	0-0	.000	0	1	1	0.3	0	0	0	1	0	0.0
Totals		0	03:39	0-0	.000	0-0	.000	0-0	.000	0	1	1	0.3	0	0	0	1	0	0.0

POINTS

SEASON: - - -

CAREER: 3, 2x, LAST VS. SAVANNAH ST. (12/22/18)

SEASON: 1 VS. N. ILLINOIS (12/13/20) SEASON: 3 VS. KENNESAW STATE (12/29/19)

ASSISTS

SEASON: - - -CAREER: - - -

SEASON: 1 VS. N. ILLINOIS (12/13/20)

CAREER: - - -

STEALS

SEASON: - - -CAREER: - - -

MINUTES

SEASON: 1, 3x, LAST VS. N. ILLINOIS (12/13/20) CAREER: 7 VS. SAVANNAH STATE (12/22/18)

FIELD GOALS MADE

SEASON: - - -

CAREER: 1, 3x, LAST VS. KENNESAW STATE (12/29/19)

FIELD GOALS ATTEMPTED

SEASON: - - -

CAREER: 2 VS. ALABAMA STATE (11/21/18)

3-POINT FIELD GOALS MADE

SEASON: - - -

CAREER: 1 VS. SAVANNAH STATE (12/22/18)

3-POINT FIELD GOALS ATTEMPTED

SEASON: - - -

CAREER: 1 vs. SAVANNAH STATE (12/22/18)

FREE THROWS MADE

CAREER: 1 VS. ALABAMA STATE (11/21/18)

FREE THROWS ATTEMPTED

SEASON: - -

CAREER: 2, 3x, LAST VS. KENNESAW STATE (12/29/19)

- Brother of former Hawkeye and 2017 Big Ten Sixth Man of the Year Nicholas Baer
- Non-scholarship athlete
- Two-time Academic All-Big Ten honoree

PRODUCTION TRACKER

	Season	Career
Scored 10+ Points:	0	0
Scored 15+ Points:	0	0
Scored 20+ Points:	0	0
Had 5+ Assists:	0	0
Had 3+ Blocks:	0	0
Had 3+ Steals:	0	0
Made 3+ 3-Pointers:	0	0
Led Team in Scoring:	0	0
Led Team in Rebounding:	0	0
Led Team in Assists:	0	0
Led Team in Steals:	0	0
Led Team in Blocks:	0	0
Double-Double:	0	0



CAREER	CAREER STATS															
YEAR	G/GS	FG-A	PCT	3-PT	PCT	FT-A	PCT	REB	AVG	PF-FO	AST	то	BLK	STL	PTS	AVG
Fresh.	9/0	2-4	.500	1-1	1.000	1-4	.250	4	0.4	1-0	0	1	0	0	6	0.7
Soph.	4/0	1-2	.500	0-0	.000	0-2	.000	5	1.3	2-0	0	0	0	0	2	0.5
Junior	3/0	0-0	.000	0-0	.000	0-0	.000	1	0.0	0-0	0	0	1	0	0	0.0
TOTALS	16/0	3-6	.500	1-1	1.000	1-6	.167	10	0.6	3-0	0	1	1	0	8	0.5





				Tota	al	3-Pointe	ers	Free th	irows		Rebo	und	5							
Opponent	Date	GS	MIN	FG-FGA	PCT	3FG-3FGA	PCT	FT-FTA	PCT	OFF	DEF	тот	AVG	PF	Α	T/O	BLK	STL	PTS	AVG
N.C. Central	11/25/2020	*	25:30	2-8	.250	2-7	.286	0-0	.000	0	5	5	5.0	1	2	1	0	1	6	6.0
Southern U.	11/27/2020	*	28:02	2-7	.286	1-5	.200	0-0	.000	1	1	2	3.5	1	7	0	0	0	5	5.5
Western III.	12/03/2020	*	19:07	0-3	.000	0-2	.000	0-0	.000	0	6	6	4.3	0	5	2	0	0	0	3.7
North Carolina	12/08/2020	*	31:26	8-17	.471	7-16	.438	1-2	.500	0	0	0	3.3	0	6	4	0	0	24	8.8
Iowa St.	12/11/2020	*	26:43	1-7	.143	1-6	.167	0-0	.000	0	2	2	3.0	1	5	1	0	2	3	7.6
Northern III.	12/13/2020	*	16:38	2-5	.400	2-5	.400	0-0	.000	0	0	0	2.5	1	6	0	0	2	6	7.3
vs Gonzaga	12/19/2020	*	23:58	1-8	.125	0-5	.000	0-0	.000	0	2	2	2.4	1	3	4	0	1	2	6.6
Purdue	12/22/2020	*	28:46	3-8	.375	3-8	.375	0-0	.000	0	2	2	2.4	1	2	1	0	1	9	6.9
at Minnesota	12/25/2020	*	28:06	3-9	.333	1-7	.143	0-0	.000	0	5	5	2.7	4	3	0	0	0	7	6.9
Northwestern	12/29/2020	*	35:40	7-11	.636	6-9	.667	4-4	1.000	1	4	5	2.9	2	5	1	0	0	24	8.6
at Rutgers	01/02/2021	*	32:52	5-7	.714	3-5	.600	0-0	.000	0	4	4	3.0	1	4	4	0	2	13	9.0
Totals		11	296:49	34-90	.378	26-75	.347	5-6	.833	2	31	33	3.0	13	48	18	0	9	99	9.0

SEASON: 24, 2x, LAST VS. N'WESTERN (12/29/20) CAREER: 30 vs. UAB (11/22/17)

SEASON: 6 VS. W. ILLINOIS (12/3/20) CAREER: 6, 4x, LAST VS. W. ILLINOIS (12/3/20)

SEASON: 7 vs. SOUTHERN (11/27/20) CAREER: 13 VS. TCU (3/19/17)

SEASON: - - -

CAREER: 1, 2x, LAST AT MINNESOTA (2/8/17)

SEASON: 2, 3x, LAST AT RUTGERS (1/2/21) CAREER: 6 vs. PITTSBURGH (11/27/18)

MINUTES

SEASON: 36 vs. Northwestern (12/29/20) CAREER: 45 AT MINNESOTA (2/8/17)

FIELD GOALS MADE

SEASON: 8 VS. NORTH CAROLINA (12/8/20) CAREER: 9 VS. UAB (11/22/17)

FIELD GOALS ATTEMPTED

SEASON: 17 VS. NORTH CAROLINA (12/8/20) CAREER: 18 AT NOTRE DAME (11/29/16)

3-POINT FIELD GOALS MADE

SEASON: 7 vs. North Carolina (12/8/20) CAREER: 8 AT MARYLAND (2/25/17)

3-POINT FIELD GOALS ATTEMPTED

SEASON: 16 VS. NORTH CAROLINA (12/8/20) CAREER: 16 vs. North Carolina (12/8/20)

FREE THROWS MADE

SEASON: 4 VS. NORTHWESTERN (12/29/20) CAREER: 10, 2x, LAST VS. NEBRASKA (1/6/19)

FREE THROWS ATTEMPTED

SEASON: 4 vs. NORTHWESTERN (12/29/20) CAREER: 10, 4x, LAST VS. NEBRASKA (1/7/19)

- Averaging 13.3 points per game in Big Ten play, shooting 51.4 percent (18-of-35) from the floor and 44.8 percent from long distance (13-of-29)
- Ranks 16th in Iowa career scoring (1,409) and fifth in assists (552)
- Iowa is 6-0 this season when Bohannon makes multiple 3-pointers
- Made three or more 3-pointers in three of lowa's last four outings
- 310 made 3-pointers are most in school history, most of any active Power 5 player, and rank eighth all-time in Big Ten history; eight 3-pointers away from passing Talor Battle for seventh in conference history
- Ranks second in the conference in 3-point field goal attempts (75) and fifth in 3-pointers made (26)
- Ranks sixth in the Big Ten in assist-to-turnover ratio (2.7) and eighth in assists per game (4.4)
- Sank 6-of-9 triples and scored 19 points in the second half against #19 Northwestern to tie season-high 24 points
- His season-high seven triples against #16 North Carolina tied for the second most by an individual in any ACC/ Big Ten Challenge contest and one shy of a career high and part of a trio (Fredrick, Wieskamp) that had three individual players sink five or more 3-pointers for the first time ever against North Carolina and the first time, in regulation, against an AP Top 25 opponent in the last 25 years
- Sank Iowa's 17th 3-pointer in win over #16 North Carolina to help set the record for most 3-pointers made by a team in the 21-year history of the ACC/Big Ten Challenge
- Underwent two hip surgeries: right hip (May, 2019) and left hip (December, 2020)
- Has played the most games among active Division I players with 123
- Fifth Hawkeye in program history to total 1,000+ points and 550+ assists
- Seven career games with 10 or more assists

PRODUCTION TRACKER

	Season	Career
Scored 10+ Points:	3	66
Scored 15+ Points:	2	40
Scored 20+ Points:	2	19
Had 5+ Assists:	5	55
Had 3+ Blocks:	0	0
Had 3+ Steals:	0	4
Made 3+ 3-Pointers:	4	52
Led Team in Scoring:	2	23
Led Team in Rebounding:	0	0
Led Team in Assists:	4	73
Led Team in Steals:	2	68
Led Team in Blocks:	0	0
Double-Double:	0	6



YEAR	G/GS	FG-A	PCT	3-PT	PCT	FT-A	PCT	REB	AVG	PF-FO	AST	то	BLK	STL	PTS	AVG
Fresh.	34/28	118-304	.388	89-214	.416	47-55	.855	76	2.2	55-0	175	76	2	29	372	10.9
Soph.	33/33	137-324	.423	96-223	.430	75-83	.904	74	2.2	59-0	178	68	0	22	445	13.5
Junior	35/35	112-294	.381	79-206	.383	102-117	.880	84	2.4	61-0	118	58	0	23	405	11.6
Senior	10/6	25-84	.298	20-61	.328	18-18	1.000	16	1.6	17-0	33	11	0	8	88	8.8
RS-Senior	11/11	34-90	.378	26-75	.347	5-6	.833	33	3.0	13-0	48	14	0	9	99	9.0
TOTALS	123/113	426-1096	.389	310-779	.398	247-279	.885	283	2.3	205-0	552	227	2	91	1,409	11.5



				Tota	al	3-Point	ers	Free ti	nrows	1	Rebo	unds	5							
Opponent	Date	GS	MIN	FG-FGA	PCT	3FG-3FGA	PCT	FT-FTA	PCT	OFF	DEF	тот	AVG	PF	Α	T/O	BLK	STL	PTS	AVG
N.C. Central	11/25/2020	*	21:21	3-5	.600	3-5	.600	1-1	1.000	0	1	1	1.0	0	3	0	0	0	10	10.0
Southern U.	11/27/2020	*	24:48	2-6	.333	1-4	.250	2-2	1.000	1	1	2	1.5	2	6	1	0	0	7	8.5
Western III.	12/03/2020	*	23:00	1-2	.500	1-1	1.000	3-4	.750	0	1	1	1.3	0	4	1	0	0	6	7.7
North Carolina	12/08/2020	*	34:21	8-11	.727	5-7	.714	0-0	.000	0	0	0	1.0	1	0	1	0	2	21	11.0
Iowa St.	12/11/2020	*	26:10	4-8	.500	1-3	.333	0-0	.000	0	0	0	0.8	0	2	0	0	0	9	10.6
Northern III.	12/13/2020	*	17:44	2-3	.667	0-0	.000	0-0	.000	0	1	1	0.8	0	2	0	0	1	4	9.5
vs Gonzaga	12/19/2020	*	23:09	2-7	.286	1-3	.333	3-3	1.000	0	0	0	0.7	4	2	1	0	1	8	9.3
Purdue	12/22/2020	*	33:36	2-6	.333	2-5	.400	0-2	.000	0	2	2	0.9	0	5	0	0	0	6	8.9
at Minnesota	12/25/2020	*	38:43	7-12	.583	5-6	.833	4-7	.571	0	2	2	1.0	1	2	0	0	0	23	10.4
Northwestern	12/29/2020	*	33:48	6-10	.600	3-6	.500	4-6	.667	1	2	3	1.2	0	1	0	0	0	19	11.3
at Rutgers	01/02/2021	*	24:45	3-9	.333	1-3	.333	0-0	.000	0	0	0	1.1	3	2	0	1	0	7	10.9
Totals		11	301:25	40-79	.506	23-43	.535	17-25	.680	2	10	12	1.1	11	29	4	1	4	120	10.9

POINTS

SEASON: 23 AT MINNESOTA (12/25/20) CAREER: 23 AT MINNESOTA (12/25/20)

REBOLINDS

SEASON: 2 vs. NORTHWESTERN (12/29/20) CAREER: 5 VS. ORAL ROBERTS (11/15/19)

SEASON: 6 vs. SOUTHERN (11/27/20) CAREER: 6 vs. SOUTHERN (11/27/20)

SEASON: 1 AT RUTGERS (1/2/21) CAREER: 1, 6x, LAST AT RUTGERS (1/2/21)

SEASON: 2 VS. NORTH CAROLINA (12/8/20) CAREER: 2, 5x, LAST AT N. CAROLINA (12/3/20)

SEASON: 39 AT MINNESOTA (12/25/20) CAREER: 39 AT MINNESOTA (12/25/20)

FIELD GOALS MADE

SEASON: 8 VS. NORTH CAROLINA (12/8/20) CAREER: 8 vs. North Carolina (12/8/20)

FIELD GOALS ATTEMPTED

SEASON: 12 AT MINNESOTA (12/25/20) CAREER: 12, 2x, LAST AT MINNESOTA (12/25/20)

3-POINT FIELD GOALS MADE

SEASON: 5, 2, LAST AT MINNESOTA (12/25/20) CAREER: 5, 3x, LAST AT MINNEAOTS (12/25/20)

3-POINT FIELD GOALS ATTEMPTED

SEASON: 7 VS. NORTH CAROLINA (12/8/20) CAREER: 8 AT MARYLAND (1/30/20)

FREE THROWS MADE

SEASON: 4, 2x, LAST VS. N'WESTERN (12/29/20) CAREER: 6, 2x, LAST VS. MICHIGAN (1/17/20)

FREE THROWS ATTEMPTED

SEASON: 7 AT MINNESOTA (12/25/20) CAREER: 8 vs. CINCINNATI (12/21/19)

- Iowa's third-leading scorer (10.9)
- 48.3 percent career 3-pointer shooter -- 53.5 percent (23-of-43) this season
- 23 3-point field goals made ranks seventh in the Big Ten and 2.1 made 3-pointers per game ranks ninth best
- Owns a 7.25 assist-to-turnover ratio (29 assists, four turnovers) in 11 games this season
- Scored 17 of his 19 points vs. #19 Northwestern in the first half
- Scored career-high 23 points (7-12 FG, 5-6 3FG) vs. Minnesota, tying career-high five 3-pointers for second time this season
- Part of a trio (Bohannon, Wieskamp) that had three individual players sink five or more triples for the first time ever against North Carolina and the first time, in regulation, against an AP Top 25 opponent in the last 25 years
- Voted to the five-player All-Big Ten Freshman Team by the league head coaches last season
- One of only three players nationally -- and only player from a major conference dating back to 1993 -- with 65+ assists, 32 or fewer turnovers, and shoot 46 percent or better from 3-point range last season
- Missed six full games and two second halves due to different injuries last season
- lowa's third-leading scorer (10.2) and ranked sixth among Big Ten freshmen in 2019-20
- Shot a Big Ten-best 46.1 percent (47-of-102) from 3-point range in 2019-20

PRODUCTION TRACKER

	Season	Career
Scored 10+ Points:	4	17
Scored 15+ Points:	3	10
Scored 20+ Points:	2	5
Had 5+ Assists:	2	8
Had 3+ Blocks:	0	0
Had 3+ Steals:	0	0
Made 3+ 3-Pointers:	4	10
Led Team in Scoring:	0	2
Led Team in Rebounding:	0	0
Led Team in Assists:	0	4
Led Team in Steals:	1	6
Led Team in Blocks:	0	1
Double-Double:	0	0



YEAR	G/GS	FG-A	PCT	3-PT	PCT	FT-A	PCT	REB	AVG	PF-FO	AST	то	BLK	STL	PTS	AVG
Fresh.	25/25	87-180	.483	47-102	.461	35-44	.795	48	1.9	43-0	69	32	5	17	256	10.2
Soph.	11/11	40-79	.506	23-43	.535	17-25	.680	12	1.1	11-0	29	4	1	4	120	10.9
TOTALS	36/36	127-259	.490	70-145	.483	52-69	.754	60	1.7	54-0	98	36	6	21	376	10.4







SEASON: 41 VS. SOUTHERN (11/27/20) CAREER: 44 AT MICHIGAN (12/6/19)

SEASON: 17 AT MINNESOTA (12/25/20) CAREER: 18, 2x, LAST VS. WISCONSIN (1/27/20)

SEASON: 2, 2x, LAST VS. GONZAGA (12/19/20) CAREER: 4 VS. OHIO STATE (2/20/20)

BLOCKS

SEASON: 4 VS. NORTH CAROLINA (12/8/20) CAREER: 5, 2x, LAST VS. CINCINNATI (12/21/19)

SEASON: 2, 2x, LAST AT MINNESOTA (12/25/20) CAREER: 4 vs. PURDUE (3/3/20)

SEASON: 39 AT MINNESOTA (12/25/20) CAREER: 40 AT ILLINOIS (3/8/20)

FIELD GOALS MADE

SEASON: 14 VS. SOUTHERN (11/27/20) CAREER: 17 AT MICHIGAN (12/6/19)

FIELD GOALS ATTEMPTED

SEASON: 27 AT MINNESOTA (12/25/20) CAREER: 32 AT MICHIGAN (12/6/19)

3-POINT FIELD GOALS MADE

SEASON: 6 VS. IOWA STATE (12/11/20) CAREER: 6 VS. IOWA STATE (12/11/20)

3-POINT FIELD GOALS ATTEMPTED

SEASON: 8 VS. PURDUE (12/22/20) CAREER: 9 VS. ILLINOIS (2/2/20)

FREE THROWS MADE

SEASON: 10 vs. SOUTHERN (11/27/20) CAREER: 11 VS. MICHIGAN (1/17/20)

FREE THROWS ATTEMPTED

SEASON: 12, 2x, LAST AT MINNESOTA (12/25/20) CAREER: 14 VS. PENN STATE (1/4/20)

2020-21 GAME-BY-GAME STATS

				Tota	I	3-Point	ers	Free ti	irows		Rebo	ounds	5							
Opponent	Date	GS	MIN	FG-FGA	PCT	3FG-3FGA	PCT	FT-FTA	PCT	OFF	DEF	TOT	AVG	PF	Α	T/O	BLK	STL	PTS	AVG
N.C. Central	11/25/2020	*	23:30	11-14	.786	0-1	.000	4-4	1.000	7	3	10	10.0	1	1	1	3	2	26	26.0
Southern U.	11/27/2020	*	29:03	14-15	.933	3-3	1.000	10-12	.833	1	8	9	9.5	4	0	2	3	0	41	33.5
Western III.	12/03/2020	*	25:14	13-21	.619	2-4	.500	7-10	.700	3	7	10	9.7	2	1	2	2	1	35	34.0
North Carolina	12/08/2020	*	34:39	6-20	.300	0-1	.000	4-8	.500	7	7	14	10.8	4	2	1	4	1	16	29.5
Iowa St.	12/11/2020	*	16:35	13-14	.929	6-7	.857	2-4	.500	3	0	3	9.2	3	1	1	0	0	34	30.4
Northern III.	12/13/2020	*	19:38	8-10	.800	2-3	.667	5-7	.714	2	6	8	9.0	0	2	0	1	0	23	29.2
vs Gonzaga	12/19/2020	*	37:02	13-18	.722	0-2	.000	4-7	.571	1	9	10	9.1	3	2	1	3	0	30	29.3
Purdue	12/22/2020	*	31:07	7-14	.500	4-8	.500	4-6	.667	2	7	9	9.1	3	1	0	2	0	22	28.4
at Minnesota	12/25/2020	*	38:53	11-27	.407	1-5	.200	9-12	.750	11	6	17	10.0	2	1	2	1	2	32	28.8
Northwestern	12/29/2020	*	34:05	6-14	.429	0-3	.000	6-6	1.000	2	4	6	9.6	1	1	1	1	0	18	27.7
at Rutgers	01/02/2021	*	35:16	9-11	.818	1-2	.500	6-7	.857	2	2	4	9.1	1	1	2	2	0	25	27.5
Totals		11	325:03	111-178	.624	19-39	.487	61-83	.735	41	59	100	9.1	24	13	13	22	6	302	27.5

ARE YOU SERIOUS?! *Dick Vitale voice*

- If he averages 16 points per game in the remaining Big Ten schedule, he will become lowa's all-time leading scorer during the regular season
- Recorded 18 straight Big Ten games with 20+ points -- the longest streak over three decades
- Since last season, Garza has topped 20 points 13 times in 15 games against AP Top 25 opponents One of three major conference players in the last 25 years to have two games with at least 30 points on 90
- Garza's 34 points in 17 minutes against Iowa State were the most scored by a Division I player who has played less than 20 minutes over the last 25 seasons
- One of only two players (Doug McDermott, 2011-12) to shoot 60 percent from the field and 60 percent from 3 in his team's first five games of the season
- Only Division I player in the last 25 years to score 100+ points on 75 percent shooting over a three-game span (the last NBA player to put up equivalent numbers was Shaquille O'Neal in January, 1996)
- Garza's 102 points in his first three games are the most by any Division I player over his first three games of a season since Davidson's Stephen Curry had 106 in 2008-09
- Recorded 19 straight games of 20+ points to tie T.J Warren (N.C. State, 2013-14) for the longest streak by a major conference player over the last 20 seasons

STATISTICAL RANKINGS

- Leads the NCAA with a 46.82 Player Efficiency Rating (PER)
- Leads the country in points per game (27.5) and 30-point games (5)
- Ranks third in the Big Ten in field goal percentage (.624), while ranking first in the country in field goals made (111) and fourth in field goals attempted (178)
- Leads the conference in offensive rebounds (3.7) and ranks third in overall rebounding (9.1)
- Tied for second in the conference in double-doubles (5) and tied for sixth nationally
- Ranks third in the NCAA in free throws made (61) and free throw attempts (83)
- Ranks second in the conference in total blocks (22) and third in blocks per game (2.0)
- Tied for 12th in the Big Ten in 3-pointers made (19)

ACCOLADES

- Headlines the Wooden Award Top-50 List
- Earned two Big Ten Player of the Week honors in first month of the 2020-21 season (Nov. 30; Dec. 14)
- Fourth Hawkeye in program history and first since 1968 to be named Player of the Year in the Big Ten
- First player in Iowa history to be named National Player of the Year (six national news outlets)
- Voted 2020 USBWA District VI Player of the Year and to its 10-player all-district team
- Winner of the 2020 Kareem Abdul-Jabbar Award Center of the Year and Pete Newell Big Man of the Year
- 2020 Big Ten Player of the Year; lowa's first honoree for the top conference honor since 1968 (Sam Williams)
- Finalist for the 2020 Wooden Award; Naismith Trophy; Oscar Robertson Trophy; Lute Olson Award
- Named to 2020 Las Vegas Invitational All-Tournament Team

EFFICIENCY AT ITS FINEST: Player (Six qualified players, min. 15 3				n FGAs and	48 percent	on 3-FGAs
	FGM	FGA	FG%	3FG	3-FGA	3FG%
Luka Garza (IOWA)	111	178	.624	19	39	.487
Corey Kispert (Gonzaga)	78	123	.634	31	61	.508
Alex Barcello (BYU)	67	110	.609	29	46	.630
Nate Laszewski (Notre Dame)	52	79	.725	23	39	.590
Donta Scott (Maryland)	48	75	.640	19	32	.594
Da'Monte Williams (Illinois)	25	39	.641	19	28	.679

CAREER	R STATS															
YEAR	G/GS	FG-A	PCT	3-PT	PCT	FT-FTA	PCT	REB	AVG	PF-FO	AST	то	BLK	STL	PTS	AVG
Fresh.	33/26	146-262	.557	16-46	.348	92-135	.681	211	6.4	80-2	35	35	32	11	400	12.1
Soph.	32/30	156-294	.531	21-72	.292	86-107	.804	144	4.5	74-1	28	42	17	10	419	13.1
Junior	31/31	287-530	.542	39-109	.358	127-195	.651	305	9.8	78-1	36	57	55	26	740	23.9
Senior	11/11	111-178	.624	19-39	.487	61-83	.735	100	9.1	24-0	13	13	22	6	302	27.5
TOTALS	107/98	700-1264	.554	95-266	.357	366-520	.704	760	7.1	256-3	112	147	126	53	1,861	17.4



MORE GARZA STATS AND FACTS

BIG TEN'S LEADING SCORER | PLAYER OF THE YEAR & FIRST

STATISTICAL SEASON HIGHLIGHTS

- Scored game-high 25 points against #14 Rutgers to pass Aaron White for second on lowa's all-time scoring list; scored 15 points in the second half without missing a shot (5-5 FG, 5-5 FT)
- Recorded 32 points and season-high 17 rebounds against Minnesota for his fifth double-double of the season and 25th of his career; also extended his streak of 20+ points against Big Ten opponents to 18 straight games -- the longest streak in over three decades
- Sank four triples and scored a game-high 22 points vs. Purdue to become Iowa's third all-time leading scorer
- Posted fourth 30-point game of the season against #1 Gonzaga, recording 30 points on 13-of-18 shooting
- Garza's 34 points against Iowa State are the most points scored by a Hawkeye in the Cy-Hawk Series
- Scored 21 straight points, spanning 5:15 in the second half of the Iowa State game, including four consecutive 3-pointers on four straight possessions
- Posted second double-double (16 points & 14 rebounds) of the season and 23rd of his career in win over #16 North Carolina
- Scored 30 or more points in the first half in back-to-back games (Southern, Western Illinois)
- Garza's 41 points against Southern (Nov. 27) are the most points scored by a Hawkeye in a single-game in Carver-Hawkeye Arena and his 36 first-half points (12-12 FG, 10-12 FT) are believed to be the most points scored by a Hawkeye in a half in program history
- Garza's efficient performance (14-15 FG; .933) against Southern was the best single-game field goal percentage by a Big Ten player since 1984 and became the only player in the last decade to score 40 points and shoot 90% with 41-point performance

HISTORICAL MILESTONES

- Second (1,861) on Iowa's all-time career scoring list, trailing only Roy Marble (2,116)
- His 25 career double-doubles are the seventh most in Hawkeye history
- One of only two Hawkeyes (Aaron White) with 1,800+ points and 750+ rebounds
- One of only four Hawkeyes (Roy Marble, Ronnie Lester, Greg Stokes) to score 1,000+ points in conference
- Fourth Hawkeye in program history and first since Sam Williams in 1968 to win Big Ten MVP honors
- lowa's single-season scoring record holder; the only Hawkeye to score over 700 points in a single season
- Only player in the country to amass 700+ points, 300+ rebounds, 50+ blocks and 35+ 3-pointers last season; the last three D-I players to do that in a season: Frank Kaminsky (2014-15); Michael Beasley (2007-08); Kevin Durant (2006-07)
- One of two players in Hawkeye history to score 40+ points in two career games (John Johnson, 49 and 46)
- His 740 points are the most points by a junior in Iowa single-season history, shattering B.J. Armstrong's previous benchmark of 592 points scored in 34 games during the 1988 season
- His 44 points at Michigan last season were the most in a single-game by an lowa big man, third most in a single-game in program history, most scored by a Hawkeye in a single-game since guard John Johnson (49) in 1970, and most scored by a visiting player in Crisler Center history

MISCELLANEOUS STATS

- Scored 384 points against AP Top 25 teams, the most of any player since the start of the 2019-20 season
- Averaged 26.7 points, 11.1 rebounds, and 1.7 blocks in 12 games against AP Top-25 teams last season
- Recorded 11 straight 20-point games against AP Top-25 teams last season -- the longest streak by any player in the country over the last 15 seasons
- Became fourth Big Ten player since 1993 to average 23 points or better (Shawn Respert, Carson Edwards, Glenn
- His scoring average of 26.2 points per game in 20 Big Ten games last year is the highest by any player since Glenn Robinson in 1994 (31.1 ppg) and highest by a true center since Minnesota's Tom Kondla (28.3 ppg) in 1967
- No player averaged more than 26 points per game in Big Ten play since Purdue's Glenn Robinson in 1994 (31.1 ppg); Garza finished the 20-game schedule averaging 26.2 points per contest



ŀ	R	-	-	П	7	1	5	r	т	1	П	E	1	Ŀ	7	F	7	9
									I۱						и.			1.0

	Season	Career
Scored 10+ Points:	11	81
Scored 15+ Points:	11	66
Scored 20+ Points:	9	46
Had 5+ Assists:	0	0
Had 3+ Blocks:	4	16
Had 3+ Steals:	0	2
Made 3+ 3-Pointers:	3	6
Led Team in Scoring:	9	46
Led Team in Rebounding:	9	51
Led Team in Assists:	0	4
Led Team in Steals:	2	12
Led Team in Blocks:	7	44
Double-Double:	5	25

AP Unanimous Preseason All-American

Blue Ribbon First Team Preseason All-American

CBS Sports First Team Preseason All-American

USA Today First Team Preseason All-American

Dick Vitale Preseason Player of the Year

Big Ten Preseason Player of the Year

Naismith Trophy Player of the Year Watch List

Wooden Award Top 50 Watch List

Unanimous All-Big Ten Preseason Team

Kareem Abdul Jabbar Center of the Year Watch List

Big Ten Player of the Week (Nov. 30; Dec. 14, 2020)







Gonzaga Head Coach Mark Few (12/19/20)

"He's a handful. He's a wonderful player. He about fouled our whole team out."

North Carolina Head Coach Roy Williams (12/7/20)

"(Luka Garza) is really good. He's the real deal. He has gotten better every year. Luka is expected to be one of the best player in the country, if not the best."

"And you look at the numbers that he's put up and I think it boils down to one thing is he's got probably tons more sweat than a lot of the guys have, and that's something I really have always admired."

Western Illinois Head Coach Rob Jeter (12/3/20)

"You can watch film on Luka all you want, until you have to guard him. I think our guys have a different appreciation for him and how tough he is."

Seth Greenberg (12/4/20)

"Luka Garza is the hardest playing player in all of America. The dude is relentless. He plays every single possession like it is his last of his career."

Stephen Bardo (12/23/20 & 12/26/20)

"Luka Garza is the best player in the country. He is so good and so efficient. He is one of the best players this conference has seen in quite a while."

Michigan State Head Coach Tom Izzo (2/24/20)

"Luka Garza has one of the highest basketball IQ's for a big guy that I have ever seen."

Casey Jacobsen (2/20/20)

"The Big Ten is completely loaded with big guys and Luka Garza has separated himself among this group. **He is clearly better inside and out, and is tougher than nails.** I saw him get his face cracked open twice in one game and come back both times & still deliver."

Dave Revsine (2/16/20)

"Luka Garza is phenomenal. As good as he looks on TV, it's that much more impressive in person. He made himself into a great player through hard work and dedication."

Minnesota Head Coach Richard Pitino (2/16/20)

"Luka Garza is terrific, one of the best players in the country."

Nebraska Head Coach Fred Hoiberg (2/8/20)

"Luka Garza is as good a player as there is in the country. He obviously has a skillset; you can't stop him in the paint when he gets an angle. He carves out space as well as anybody I have seen at this level. He is able to step out and knock down the three, but the thing I like most is his intensity, effort, and relentlessness and it is a good lesson for our young players to go out there and play with that type of effort every possession."

Lefty Driesell, Maryland legend and father of Garza's high school coach, via BTN The Journey (2/5/20)

"Right now, he's the best post-up big man in America. He has all kinds of moves: hook shots, up-and-unders, goes underneath the basket, turn-around jumper."

Wisconsin Head Coach Greg Gard (1/27/20)

"His growth and development is similar to what I saw with Frank Kaminsky. Watching last year's film and then seeing him this year up close, he's made a tremendous jump, and he's done a terrific job with his body. He plays with a tremendous motor."

Jon Rothstein (1/27/20)

"America is officially running out of adjectives for Luka Garza. First-Team All-American."

Rutgers Head Coach Steve Pikiell (1/22/20)

"(Luka) can post guys up and play angles. He's relentless. He's a problem for a lot of people. This league is filled with a lot of good guys and he's at the top of the list."

Stephen Bardo (1/22/20)

"Luka Garza does everything, but sell popcorn and posters.

Michigan Head Coach Juwan Howard (1/17/20)

"(Luka) has proven that he is one of the best college basketball players in the country."

Seth Greenberg (12/12/19)

"Luka Garza is a terrific player. He has great foot work, he can step out and shoot the three, and is a very good passer. He has a complete offensive game. He is a relentless worker. Luka is a tough match-up because of his energy, passion, work ethic, and how versatile he is around the basket."

Dan Dakich (12/12/19)

"Luka Garza can do everything. He's as tough a player you are ever going to find. He can shoot it, and plays harder than anybody on the court. He's fun to watch. He's everything you want in a college basketball player."

Robbie Hummel (12/9/19)

"He wears you down. He's so good at getting position. He draws contact and draws fouls as good as anyone in the country. He puts pressure on your defense. He's such a nimble athlete. You love his balance. He gets to where he wants to go and takes contact. He is so impressive."







				Tota	al	3-Point	ers	Free th	rows	-	Rebo	unds	5						
Opponent	Date	GS	MIN	FG-FGA	PCT	3FG-3FGA	PCT	FT-FTA	PCT	OFF	DEF	тот	AVG	PF .	ΑТ	/O BL	K STI	. PTS	AVG
Northern III.	12/13/2020		01:28	0-1	.000	0-1	.000	0-0	.000	0	0	0	0.0	0	0	0	0 1	. 0	0.0
Totals		0	01:28	0-1	.000	0-1	.000	0-0	.000	0	0	0	0.0	0	0	0	0 1	0	0.0

POINTS

SEASON: - - -

CAREER: 5 VS. SAVANNAH STATE (12/22/18)

REBOUNDS

SEASON: --

CAREER: 1, 3x, LAST VS. NEBRASKA (2/8/20)

ASSISTS

SEASON: - - -

CAREER: 2 VS. SAVANNAH STATE (12/22/18)

BLOCKS

SEASON: - - -CAREER: - - -

STEALS

SEASON: 1 VS. N. ILLINOIS (12/13/20) CAREER: 1 VS. N. ILLINOIS (12/13/20)

MINUTES

SEASON: - - -

CAREER: 7 VS. SAVANNAH STATE (12/22/18)

FIELD GOALS MADE

SEASON: - - -

CAREER: 2 VS. SAVANNAH STATE (12/22/18)

FIELD GOALS ATTEMPTED

SEASON: 1 vs. N. ILLINOIS (12/13/20) CAREER: 4 VS. NEBRASKA (2/8/20)

3-POINT FIELD GOALS MADE

SEASON: - - -

CAREER: 1, 2x, LAST VS. MICHIGAN (3/15/19)

3-POINT FIELD GOALS ATTEMPTED

SEASON: 1 VS. N. ILLINOIS (12/13/20) CAREER: 2 VS. SAVANNAH STATE (12/22/18)

FREE THROWS MADE

SEASON: - - -CAREER: - - -

FREE THROWS ATTEMPTED

SEASON: - - -CAREER: - - - Non-scholarship athlete

PRODUCTION TRACKER

	Season	Career
Scored 10+ Points:	0	0
Scored 15+ Points:	0	0
Scored 20+ Points:	0	0
Had 5+ Assists:	0	0
Had 3+ Blocks:	0	0
Had 3+ Steals:	0	0
Made 3+ 3-Pointers:	0	0
Led Team in Scoring:	0	0
Led Team in Rebounding:	0	0
Led Team in Assists:	0	0
Led Team in Steals:	0	0
Led Team in Blocks:	0	0
Double-Double:	0	0



CAREE	R STATS	j														
YEAR	G/GS	FG-A	PCT	3-PT	PCT	FT-A	PCT	REB	AVG	PF-FO	AST	то	BLK	STL	PTS	AVG
Fresh.	6/0	3-5	.600	2-3	.667	0-0	.000	2	0.3	0-0	3	1	0	0	8	1.3
Soph.	5/0	1-6	.167	0-1	.000	0-0	.000	1	0.2	1-0	0	2	0	0	2	0.4
Junior	1/0	0-1	.000	0-1	.000	0-0	.000	0	0.0	0-0	0	0	0	1	0	0.0
TOTALS	12/0	4-12	.333	2-5	.400	0-0	.000	3	0.3	1-0	3	3	0	1	10	0.8





				Tot	al	3-Point	ers	Free t	hrows		Rebo	unds	5							
Opponent	Date	GS	MIN	FG-FGA	PCT	3FG-3FGA	PCT	FT-FTA	PCT	OFF	DEF	тот	AVG	PF	Α	T/O	BLK	STL	PTS	AVG
N.C. Central	11/25/2020	*	20:29	1-2	.500	1-2	.500	0-0	.000	0	3	3	3.0	3	4	1	0	1	3	3.0
Southern U.	11/27/2020	*	26:27	2-2	1.000	1-1	1.000	2-2	1.000	2	4	6	4.5	2	5	1	1	0	7	5.0
Western III.	12/03/2020	*	23:19	1-3	.333	0-2	.000	0-0	.000	1	5	6	5.0	2	6	1	0	1	2	4.0
North Carolina	12/08/2020	*	16:48	0-0	.000	0-0	.000	0-0	.000	0	2	2	4.3	4	2	0	0	2	0	3.0
Iowa St.	12/11/2020	*	23:30	1-6	.167	0-4	.000	5-6	.833	1	5	6	4.6	1	2	0	0	0	7	3.8
Northern III.	12/13/2020	*	20:28	2-4	.500	1-3	.333	0-2	.000	1	3	4	4.5	1	7	1	0	0	5	4.0
vs Gonzaga	12/19/2020	*	24:57	1-2	.500	0-0	.000	1-2	.500	0	3	3	4.3	4	2	1	0	1	3	3.9
Purdue	12/22/2020	*	23:35	1-5	.200	0-4	.000	0-0	.000	1	2	3	4.1	3	6	4	0	1	2	3.6
at Minnesota	12/25/2020	*	33:44	1-2	.500	1-2	.500	0-0	.000	0	2	2	3.9	3	6	0	0	1	3	3.6
Northwestern	12/29/2020	*	23:47	0-3	.000	0-2	.000	1-2	.500	0	5	5	4.0	3	5	1	0	0	1	3.3
at Rutgers	01/02/2021	*	03:02	0-0	.000	0-0	.000	0-0	.000	0	0	0	3.6	0	0	1	0	0	0	3.0
Totals		11	240:07	10-29	.345	4-20	.200	9-14	.643	6	34	40	3.6	26	45	11	1	7	33	3.0

POINTS

SEASON: 7, 2x, LAST VS. IOWA ST (12/11/20) CAREER: 19 VS. CONNECTICUT (11/16/18)

SEASON: 6, 2x, LAST VS. W. ILLINOIS (12/3/20) CAREER: 13 vs. MICHIGAN (1/17/20)

SEASON: 7 VS. N. ILLINOIS (12/13/20) CAREER: 8, 3x, LAST AT ILLINOIS (3/8/20)

SEASON: 1 VS. SOUTHERN (11/27/20) CAREER: 1, 7x, LAST VS. SOUTHERN (11/27/20)

SEASON: 2 VS. NORTH CAROLINA (12/8/20) CAREER: 3, 6x, LAST AT MICH. STATE (2/25/20)

MINUTES

SEASON: 34 AT MINNESOTA (12/25/20) CAREER: 39 AT MINNESOTA (2/16/20)

FIELD GOALS MADE

SEASON: 2, 2x, LAST VS. N. ILLINOIS (12/13/20) CAREER: 5, 2x, LAST VS. SAN DIEGO STATE (11/29/19)

FIELD GOALS ATTEMPTED

SEASON: 6 VS. IOWA STATE (12/11/20) CAREER: 8, 6x, LAST VS. PURDUE (3/3/20)

3-POINT FIELD GOALS MADE

SEASON: 1, 3x, LAST VS. N. ILLINOIS (12/13/20) CAREER: 3, 2x, LAST VS. ILLINOIS (2/2/20)

3-POINT FIELD GOALS ATTEMPTED

SEASON: 4 VS. IOWA ST (12/11/20) CAREER: 8 VS. PURDUE (3/3/20)

FRFF THROWS MADE

SEASON: 5 VS. IOWA STATE (12/11/20) CAREER: 9 vs. CONNECTICUT (11/16/18)

FREE THROWS ATTEMPTED

SEASON: 6 vs. IOWA STATE (12/11/20) CAREER: 11 vs. CONNECTICUT (11/16/18)

- Sustained right ankle injury in first half of Rutgers game; missed remainder of game but substituted back in to inbounds the ball in the final seconds
- Leads the Big Ten in assist-to-turnover ratio and ranks 12th in the nation in assist-to-turnover ratio (4.1)
- Ranks 12th in the conference in assists per game (4.1)
- Dished out season high and game-high seven assists in win over Northern Illinois
- Two-sport athlete, playing basketball and baseball
- Led the NCAA in assist-to-turnover ratio (4.6; 124 assists, 27 turnovers) in 2019-20
- Only player in the country last season with more than 120 assists and less than 30 turnovers
- One of 10 representatives from the University of Iowa on the Big Ten Anti-Hate And Anti-Racism Coalition
- Big Ten Distinguished Scholar, First Team Academic All-District (finance major; 3.5 GPA), two-time academic all-conference, and NABC Honors Court honoree

PRODUCTION TRACKER

	Season	Career
Scored 10+ Points:	0	9
Scored 15+ Points:	0	2
Scored 20+ Points:	0	0
Had 5+ Assists:	6	23
Had 3+ Blocks:	0	0
Had 3+ Steals:	0	4
Made 3+ 3-Pointers:	0	2
Led Team in Scoring:	0	0
Led Team in Rebounding:	0	2
Led Team in Assists:	6	36
Led Team in Steals:	2	16
Led Team in Blocks:	0	2
Double-Double:	0	0



CAREER	STATE															
YEAR	G/GS	FG-A	PCT	3-PT	PCT	FT-A	PCT	REB	AVG	PF-FO	AST	то	BLK	STL	PTS	AVG
Fresh.	4/0	2-3	.667	1-2	.500	3-4	.750	4	1.0	2-0	7	4	0	2	8	2.0
RS-Fresh.	34/0	35-97	.361	6-29	.207	73-97	.753	49	1.4	61-0	102	43	3	23	149	4.4
Soph.	31/31	55-160	.344	33-97	.340	50-64	.781	124	4.0	80-2	124	27	3	35	193	6.2
RS-Junior	11/11	10-29	.345	4-20	.200	9-14	.643	40	3.6	26-0	45	11	1	7	33	3.0

44-148

.297

102-289 .353

217

2.7

169-2

278

4.8

80/42

TOTALS

22 PATRICK McCAFFERY

RS-Freshman • Forward • 6-9 • 200 Iowa City, Iowa • Iowa City West



2020-21 GAME-BY-GAME STATS

				Tot	al	3-Point	ers	Free th	irows	ı	Rebo	unds	5							
Opponent	Date	GS	MIN	FG-FGA	PCT	3FG-3FGA	PCT	FT-FTA	PCT	OFF	DEF	тот	AVG	PF	Α	T/O	BLK	STL	PTS	AVG
N.C. Central	11/25/2020		21:07	5-10	.500	1-4	.250	5-8	.625	3	0	3	3.0	0	1	0	1	1	16	16.0
Southern U.	11/27/2020		20:10	3-7	.429	0-2	.000	1-4	.250	1	2	3	3.0	3	2	1	0	1	7	11.5
Western III.	12/03/2020		14:45	3-9	.333	1-4	.250	3-4	.750	1	5	6	4.0	2	3	0	0	0	10	11.0
North Carolina	12/08/2020		10:56	0-3	.000	0-3	.000	0-0	.000	1	3	4	4.0	0	2	0	0	1	0	8.3
Iowa St.	12/11/2020		17:02	1-4	.250	1-1	1.000	3-4	.750	2	3	5	4.2	0	0	1	1	2	6	7.8
Northern III.	12/13/2020		20:52	4-9	.444	2-5	.400	4-4	1.000	1	3	4	4.2	2	2	0	1	0	14	8.8
vs Gonzaga	12/19/2020		10:21	0-1	.000	0-0	.000	0-0	.000	0	0	0	3.6	1	0	0	0	0	0	7.6
Purdue	12/22/2020		12:19	1-1	1.000	1-1	1.000	0-0	.000	0	1	1	3.3	0	0	2	0	0	3	7.0
at Minnesota	12/25/2020		12:49	1-5	.200	0-1	.000	3-4	.750	3	1	4	3.3	1	0	1	0	0	5	6.8
Northwestern	12/29/2020		12:11	2-3	.667	0-1	.000	0-0	.000	2	2	4	3.4	1	2	2	1	0	4	6.5
at Rutgers	01/02/2021		10:05	1-4	.250	0-0	.000	0-0	.000	0	3	3	3.4	1	0	0	0	0	2	6.1
Totals		0	162:37	21-56	.375	6-22	.273	19-28	.679	14	23	37	3.4	11	12	7	4	5	67	6.1

POINTS

SEASON: 16 VS. N.C. CENTRAL (11/25/20) CAREER: 16 VS. N.C. CENTRAL (11/25/20)

REBOUNDS

SEASON: 6 vs. W. ILLINOIS (12/3/20) CAREER: 6 vs. W. ILLINOIS (12/3/20)

SEASON: 3 vs. W. ILLINOIS (12/3/20) CAREER: 3 vs. W. ILLINOIS (12/3/20)

SEASON: 1, 3x, LAST VS. N. ILLINOIS (12/13/20) CAREER: 1, 3x, LAST VS. N. ILLINOIS (12/13/20)

SEASON: 2, 2x, LAST VS. IOWA ST (12/11/20) CAREER: 2, 2x, LAST VS. IOWA ST (12/11/20)

SEASON: 21, 2x, LAST VS. N. ILLINOIS (12/13/20) CAREER: 21, 2x, LAST VS. N. ILLINOIS (12/13/20)

FIELD GOALS MADE

SEASON: 5 vs. N.C. CENTRAL (11/25/20) CAREER: 5 vs. N.C. CENTRAL (11/25/20)

FIELD GOALS ATTEMPTED

SEASON: 10 VS. N.C. CENTRAL (11/25/20) CAREER: 10 VS. N.C. CENTRAL (11/25/20)

3-POINT FIELD GOALS MADE

SEASON: 2 VS. N. ILLINOIS (12/13/20) CAREER: 2 VS. N. ILLINOIS (12/13/20)

3-POINT FIELD GOALS ATTEMPTED

SEASON: 5 VS. N. ILLINOIS (12/13/20) CAREER: 5 vs. N. ILLINOIS (12/13/20)

FREE THROWS MADE

SEASON: 5 vs. N.C. CENTRAL (11/25/20) CAREER: 5 vs. N.C. CENTRAL (11/25/20)

FREE THROWS ATTEMPTED

SEASON: 8 VS. N.C. CENTRAL (11/25/20) CAREER: 8 vs. N.C. CENTRAL (11/25/20)

- Sank season-best two triples in 14-point game against Northern Illinois
- Led Iowa off the bench in season opener versus N.C. Central with a career-high 16 points
- Medical redshirted last season due to residual health and wellness issues related to his thyroid
- Granted retired uniform number #22 by All-American Bill Seaberg (1954-56) in honor of his friend Austin "Flash" Schroeder, who passed away in 2015

PRODUCTION TRACKER

	Season	Caree
Scored 10+ Points:	3	3
Scored 15+ Points:	1	1
Scored 20+ Points:	0	0
Had 5+ Assists:	0	0
Had 3+ Blocks:	0	0
Had 3+ Steals:	0	0
Made 3+ 3-Pointers:	0	0
Led Team in Scoring:	0	0
Led Team in Rebounding:	0	0
Led Team in Assists:	0	0
Led Team in Steals:	2	2
Led Team in Blocks:	1	1
Double-Double:	0	0



YEAR	G/GS	FG-A	PCT	3-PT	PCT	FT-A	PCT	REB	AVG	PF-FO	AST	то	BLK	STL	PTS	AVG
Fresh.	2/0	3-10	.300	0-4	.000	0-0	.000	5	2.5	2-0	1	0	0	1	6	3.0
RS-Fresh.	11/0	21-56	.375	6-22	.273	19-28	.679	37	3.4	11-0	12	7	4	5	67	6.1
TOTALS	13/0	24-66	.364	6-26	.231	19-28	.679	42	3.2	13-0	13	7	4	6	73	5.6





				Tot	al	3-Point	ers	Free ti	hrows		Rebo	und	5							
Opponent	Date	GS	MIN	FG-FGA	PCT	3FG-3FGA	PCT	FT-FTA	PCT	OFF	DEF	тот	AVG	PF	Α	T/O	BLK	STL	PTS	AVG
N.C. Central	11/25/2020		20:33	4-10	.400	2-6	.333	2-2	1.000	3	4	7	7.0	2	1	0	1	0	12	12.0
Southern U.	11/27/2020		15:59	3-4	.750	1-1	1.000	2-3	.667	0	4	4	5.5	2	0	1	2	3	9	10.5
Western III.	12/03/2020		15:02	1-4	.250	0-1	.000	3-4	.750	0	6	6	5.7	1	1	0	3	0	5	8.7
North Carolina	12/08/2020		06:31	1-1	1.000	0-0	.000	1-1	1.000	1	0	1	4.5	0	0	0	1	1	3	7.3
Iowa St.	12/11/2020		17:10	0-2	.000	0-2	.000	0-0	.000	1	4	5	4.6	2	1	0	0	2	0	5.8
Northern III.	12/13/2020		14:53	4-5	.800	2-3	.667	0-0	.000	2	3	5	4.7	0	2	1	3	2	10	6.5
vs Gonzaga	12/19/2020		05:01	0-2	.000	0-0	.000	1-2	.500	0	1	1	4.1	1	0	0	0	0	1	5.7
Purdue	12/22/2020		12:09	3-3	1.000	1-1	1.000	0-0	.000	0	3	3	4.0	1	0	1	0	1	7	5.9
at Minnesota	12/25/2020		08:29	1-2	.500	0-0	.000	0-0	.000	1	3	4	4.0	1	0	2	0	1	2	5.4
Northwestern	12/29/2020		20:53	4-5	.800	1-2	.500	0-1	.000	0	2	2	3.8	3	0	1	0	2	9	5.8
at Rutgers	01/02/2021		22:23	4-8	.500	1-2	.500	5-5	1.000	4	5	9	4.3	2	1	0	3	3	14	6.5
Totals		0	159:02	25-46	.543	8-18	.444	14-18	.778	12	35	47	4.3	15	6	6	13	15	72	6.5

SEASON: 14 AT RUTGERS (1/2/21)

REBOUNDS

SEASON: 9 AT RUTGERS (1/2/21)

SEASON: 2 VS. N. ILLINOIS (12/13/20)

BLOCKS

SEASON: 3, 3x, LAST AT RUTGERS (1/2/21)

STEALS

SEASON: 3, 2x, LAST AT RUTGERS (1/2/21)

MINUTES

SEASON: 22 AT RUTGERS (1/2/21)

FIELD GOALS MADE

SEASON: 4, 3x, LAST AT RUTGERS (1/2/21)

FIELD GOALS ATTEMPTED

SEASON: 10 VS. N.C. CENTRAL (11/25/20)

3-POINT FIELD GOALS MADE

SEASON: 2, 2x, LAST VS. N. ILLINOIS (12/13/20)

3-POINT FIELD GOALS ATTEMPTED

SEASON: 6 vs. N.C. CENTRAL (11/25/20)

FREE THROWS MADE

SEASON: 5 AT RUTGERS (1/2/21)

FREE THROWS ATTEMPTED

SEASON: 5 AT RUTGERS (1/2/21)

- One of 10 players nationally, and only bench player, to record at least 70 points, 45 rebounds, 15 steals, and 10
- Averaging eight points, 4.5 rebounds, and 16 minutes per game in Big Ten play
- Posted personal bests in points (14) and rebounds (9) in win at #14 Rutgers; sank two free clutch free throws with 16 seconds left to give Iowa a 76-75 lead
- 15 steals leads the team and ranks fourth in the Big Ten
- Ranks ninth in the Big Ten in total blocks (13) and 13th in blocks per game (1.2)
- Identical twin of teammate Kris Murray

PRODUCTION TRACKER

	Season	Career
Scored 10+ Points:	3	3
Scored 15+ Points:	0	0
Scored 20+ Points:	0	0
Had 5+ Assists:	0	0
Had 3+ Blocks:	3	3
Had 3+ Steals:	2	2
Made 3+ 3-Pointers:	0	0
Led Team in Scoring:	0	0
Led Team in Rebounding:	1	1
Led Team in Assists:	0	0
Led Team in Steals:	3	3
Led Team in Blocks:	3	3
Double-Double:	0	0



YEAR	G/GS	FG-A	PCT	3-PT	PCT	FT-A	PCT	REB	AVG	PF-FO	AST	то	BLK	STL	PTS	AVG
Fresh.	11/0	25-46	.543	8-18	.444	14-18	.778	47	4.3	15-0	6	6	13	15	72	6.5





20 KRIS MURRAY

Freshman • Forward • 6-8 • 215 Cedar Rapids, Iowa • Prairie/DME Academy (FL)



2020-21 GAME-BY-GAME STATS

				Tota	al	3-Point	ers	Free th	rows		Rebo	unds	5						
Opponent	Date	GS	MIN	FG-FGA	PCT	3FG-3FGA	PCT	FT-FTA	PCT	OFF	DEF	тот	AVG	PF .	Δ Τ,	O BLK	STL	PTS	AVG
N.C. Central	11/25/2020		05:59	1-4	.250	0-1	.000	0-0	.000	2	0	2	2.0	1	0	1 1	0	2	2.0
Western III.	12/03/2020		01:56	0-1	.000	0-0	.000	0-0	.000	0	2	2	2.0	1	0	0 0	0	0	1.0
Iowa St.	12/11/2020		03:33	0-1	.000	0-0	.000	0-0	.000	0	1	1	1.7	0	0	0 0	0	0	0.7
Northern III.	12/13/2020		03:56	0-0	.000	0-0	.000	0-0	.000	0	0	0	1.3	0	0	1 0	1	0	0.5
Totals		0	15:24	1-6	.167	0-1	.000	0-0	.000	2	3	5	1.3	2	0	2 1	1	2	0.5

SEASON: 2 VS. N.C. CENTRAL (11/25/20)

REBOUNDS

SEASON: 2, 2x, LAST VS. W. ILLINOIS (12/3/20)

ASSISTS

SEASON: - - -

BLOCKS

SEASON: 1 VS. N.C. CENTRAL (11/25/20)

SEASON: 1 VS. N. ILLINOIS (12/13/20)

MINUTES

SEASON: 6 vs. N.C. CENTRAL (11/25/20)

FIELD GOALS MADE

SEASON: 1 vs. N.C. CENTRAL (11/25/20)

FIELD GOALS ATTEMPTED

SEASON: 4 VS. N.C. CENTRAL (11/25/20)

3-POINT FIELD GOALS MADE

SEASON: - - -

3-POINT FIELD GOALS ATTEMPTED

SEASON: 1 vs. N.C. CENTRAL (11/25/20)

FREE THROWS MADE

SEASON: - - -

FREE THROWS ATTEMPTED

SEASON: - - -

- Made Hawkeye debut against N.C. Central, recording two points, two rebounds, and a block in six minutes
- Identical twin of teammate Keegan Murray
- Son of former Hawkeye Kenyon Murray (1993-96), who named Kris as a tribute to former teammate Chris Street, who died in an auto accident midway through his junior season in 1993

PRODUCTION TRACKER

	Season	Caree
Scored 10+ Points:	0	0
Scored 15+ Points:	0	0
Scored 20+ Points:	0	0
Had 5+ Assists:	0	0
Had 3+ Blocks:	0	0
Had 3+ Steals:	0	0
Made 3+ 3-Pointers:	0	0
Led Team in Scoring:	0	0
Led Team in Rebounding:	0	0
Led Team in Assists:	0	0
Led Team in Steals:	0	0
Led Team in Blocks:	0	0
Double-Double:	0	0



YEAR	G/GS	FG-A	PCT	3-PT	PCT	FT-A	PCT	REB	AVG	PF-FO	AST	то	BLK	STL	PTS	AVG
Fresh.	4/0	1-6	.167	0-1	.000	0-0	.000	5	1.3	2-0	0	2	1	1	2	0.5

2 JACK NUNGE

RS-Sophomore • Forward • 6-11 • 245 Newburgh, Indiana • New Castle HS



2020-21 GAME-BY-GAME STATS

				Tota	al	3-Pointe	ers	Free t	hrows		Rebo	unds	6							
Opponent	Date	GS	MIN	FG-FGA	PCT	3FG-3FGA	PCT	FT-FTA	PCT	OFF	DEF	тот	AVG	PF	Α	T/O	BLK	STL	PTS	AVG
Western III.	12/03/2020		18:30	8-11	.727	2-4	.500	0-0	.000	2	3	5	5.0	3	0	0	1	1	18	18.0
North Carolina	12/08/2020		22:02	2-9	.222	0-5	.000	0-0	.000	2	1	3	4.0	3	2	0	0	0	4	11.0
Iowa St.	12/11/2020		18:51	7-9	.778	1-2	.500	2-2	1.000	6	4	10	6.0	2	1	3	2	0	17	13.0
Northern III.	12/13/2020		14:06	2-6	.333	0-2	.000	0-0	.000	3	5	8	6.5	2	2	0	1	0	4	10.8
vs Gonzaga	12/19/2020		23:12	4-10	.400	0-2	.000	2-5	.400	6	2	8	6.8	2	1	0	2	0	10	10.6
Purdue	12/22/2020		15:18	1-5	.200	0-4	.000	2-2	1.000	3	2	5	6.5	1	2	0	1	0	4	9.5
at Minnesota	12/25/2020		08:26	1-2	.500	0-1	.000	0-0	.000	1	1	2	5.9	2	0	1	0	0	2	8.4
Northwestern	12/29/2020		08:46	0-2	.000	0-0	.000	2-2	1.000	1	1	2	5.4	0	3	0	0	0	2	7.6
at Rutgers	01/02/2021		19:22	1-3	.333	1-2	.500	2-2	1.000	1	6	7	5.6	2	1	3	3	1	5	7.3
Totals		0	148:33	26-57	.456	4-22	.182	10-13	.769	25	25	50	5.6	17	12	7	10	2	66	7.3

SEASON: 18 VS. W. ILLINOIS (12/3/20) CAREER: 18, 2x, LAST VS. W. ILLINOIS (12/3/20)

SEASON: 10 VS. IOWA STATE (12/11/20) CAREER: 10, 2x, LAST VS. IOWA ST (12/11/20)

SEASON: 2, 3x, LAST VS. PURDUE (12/22/20) CAREER: 4, 2x, LAST VS. SOUTHERN UTAH (12/19/17)

BLOCKS

SEASON: 3 AT RUTGERS (1/2/21) CAREER: 4 VS. SOUTHERN (12/10/17)

STEALS

SEASON: 1, 2x, LAST AT RUTGERS (1/2/21) CAREER: 4 VS. CHICAGO STATE (11/10/17)

SEASON: 23 VS. GONZAGA (12/19/20) CAREER: 28 VS. LOUISIANA (11/20/17)

FIELD GOALS MADE

SEASON: 8 VS. W. ILLINOIS (12/3/20) CAREER: 8 VS. W. ILLINOIS (12/3/20)

FIELD GOALS ATTEMPTED

SEASON: 11 VS. W. ILLINOIS (12/3/20) CAREER: 14 AT IOWA STATE (12/7/17)

3-POINT FIELD GOALS MADE

SEASON: 2 VS. W. ILLINOIS (12/3/20) CAREER: 3 VS. GRAMBLING STATE (11/16/17)

3-POINT FIELD GOALS ATTEMPTED

SEASON: 4, 2x, LAST VS. PURDUE (12/22/20) CAREER: 5, 4x, LAST VS. NORTH FLORIDA (11/21/19)

FREE THROWS MADE

SEASON: 2, 4x, LAST AT RUTGERS (1/2/21) CAREER: 6, 2x, LAST VS. SOUTHERN (12/10/17)

FREE THROWS ATTEMPTED

SEASON: 5 VS. GONZAGA (12/19/20) CAREER: 7 VS. CHICAGO STATE (11/10/17)

- Iowa's leading scorer (7.3) and rebounder (5.6) off the bench
- Ranks third in the Big Ten in offensive rebounds per game (2.8)
- Registered second career double-double (17 points, 10 rebounds) in win over lowa State -- recorded 15 points and 8 rebounds in the first half when Garza was in foul trouble
- Scored 18 points (8-of-11 FG) to tie a career high in 18 minutes of work in his first game of the season
- Missed first two games of season after father unexpectedly passed away on Nov. 21
- Redshirted his true sophomore season, followed by a medical redshirt last year
- Started the first five games last season before suffering season-ending ACL injury (right knee)
- Two-time Academic All-Big Ten honoree

PRODUCTION TRACKER

	Season	Caree
Scored 10+ Points:	3	12
Scored 15+ Points:	2	5
Scored 20+ Points:	0	0
Had 5+ Assists:	0	0
Had 3+ Blocks:	1	1
Had 3+ Steals:	0	2
Made 3+ 3-Pointers:	0	1
Led Team in Scoring:	0	2
Led Team in Rebounding:	1	5
Led Team in Assists:	0	0
Led Team in Steals:	0	7
Led Team in Blocks:	2	11
Double-Double:	0	1



CAREER	STATE															
YEAR	G/GS	FG-A	PCT	3-PT	PCT	FT-A	PCT	REB	AVG	PF-FO	AST	то	BLK	STL	PTS	AVG
Fresh.	33/14	66-149	.443	19-57	.333	37-49	.755	91	2.8	38-0	34	32	25	21	188	5.7
Soph.	5/5	12-33	.364	3-14	.214	3-4	.750	23	4.6	7-0	9	6	0	1	30	6.0
RS-Soph.	9/0	26-57	.456	4-22	.182	10-13	.769	50	5.6	17-0	12	7	10	2	66	7.3
TOTALS	47/19	104-239	.435	26-93	.280	50-66	.758	164	3.5	62-0	55	45	35	24	284	6.0



				Tota	al	3-Pointe	ers	Free th	rows		Rebo	und	5							
Opponent	Date	GS	MIN	FG-FGA	PCT	3FG-3FGA	PCT	FT-FTA	PCT	OFF	DEF	тот	AVG	PF	Α.	T/O I	BLK	STL	PTS	AVG
N.C. Central	11/25/2020		03:26	0-1	.000	0-0	.000	1-2	.500	2	0	2	2.0	1	0	0	0	0	1	1.0
Western III.	12/03/2020		01:56	1-2	.500	0-0	.000	0-0	.000	2	0	2	2.0	0	0	0	0	0	2	1.5
Iowa St.	12/11/2020		01:38	0-0	.000	0-0	.000	0-0	.000	0	1	1	1.7	0	0	0	0	0	0	1.0
Northern III.	12/13/2020		03:56	0-0	.000	0-0	.000	0-0	.000	0	0	0	1.3	1	0	0	0	0	0	0.8
Totals		0	10:56	1-3	.333	0-0	.000	1-2	.500	4	1	5	1.3	2	0	0	0	0	3	0.8

POINTS

SEASON: 2 VS. W. ILLINOIS (12/3/20)

REBOUNDS

SEASON: 2, 2x, LAST VS. W. ILLINOIS (12/3/20)

SEASON: - - -

BLOCKS

SEASON: - - -

STEALS

SEASON: - - -

MINUTES

SEASON: 3 VS. N.C. CENTRAL (11/25/20)

FIELD GOALS MADE

SEASON: 1 vs. W. ILLINOIS (12/3/20)

FIELD GOALS ATTEMPTED

SEASON: 2 VS. W. ILLINOIS (12/3/20)

3-POINT FIELD GOALS MADE

SEASON: - - -

3-POINT FIELD GOALS ATTEMPTED

SEASON: - - -

FREE THROWS MADE

SEASON: 1 VS. N.C. CENTRAL (11/25/20)

FREE THROWS ATTEMPTED

SEASON: 2 VS. N.C. CENTRAL (11/25/20)

- Made Hawkeye debut against N.C. Central
- Second London native to be recruited by Fran McCaffery (Gabe Olaseni, 2012-15)
- Moved to U.S.A. when he was 16 years old

PRODUCTION TRACKER

	Season	Career
Scored 10+ Points:	0	0
Scored 15+ Points:	0	0
Scored 20+ Points:	0	0
Had 5+ Assists:	0	0
Had 3+ Blocks:	0	0
Had 3+ Steals:	0	0
Made 3+ 3-Pointers:	0	0
Led Team in Scoring:	0	0
Led Team in Rebounding:	0	0
Led Team in Assists:	0	0
Led Team in Steals:	0	0
Led Team in Blocks:	0	0
Double-Double:	0	0



YEAR	G/GS	FG-A	PCT	3-PT	PCT	FT-A	PCT	REB	AVG	PF-FO	AST	то	BLK	STL	PTS	AVG
Fresh.	4/0	1-3	.333	0-0	.000	1-2	.500	5	1.3	2-0	0	0	0	0	3	0.8





11 TONY PERKINS

Freshman • Guard • 6-4 • 210 Indianapolis, Indiana • Lawrence North



2020-21 GAME-BY-GAME STATS

				Tot	al	3-Point	ers	Free tl	nrows		Rebo	und	5							
Opponent	Date	GS	MIN	FG-FGA	PCT	3FG-3FGA	PCT	FT-FTA	PCT	OFF	DEF	тот	AVG	PF	Α	T/O	BLK	STL F	TS	AVG
N.C. Central	11/25/2020		09:15	2-5	.400	0-0	.000	0-0	.000	0	0	0	0.0	2	2	0	0	1	4	4.0
Southern U.	11/27/2020		05:35	0-1	.000	0-0	.000	0-0	.000	1	0	1	0.5	1	0	0	0	0	0	2.0
Western III.	12/03/2020		06:39	0-0	.000	0-0	.000	0-0	.000	0	1	1	0.7	1	0	0	0	0	0	1.3
Iowa St.	12/11/2020		03:33	1-1	1.000	0-0	.000	2-2	1.000	1	0	1	0.8	1	0	0	0	0	4	2.0
Northern III.	12/13/2020		10:20	2-6	.333	0-1	.000	0-0	.000	4	3	7	2.0	0	2	0	0	2	4	2.4
at Minnesota	12/25/2020		00:13	0-0	.000	0-0	.000	0-0	.000	0	0	0	1.7	1	0	0	0	0	0	2.0
at Rutgers	01/02/2021		05:28	0-1	.000	0-0	.000	1-2	.500	0	0	0	1.4	0	0	1	0	0	1	1.9
Totals		0	41:03	5-14	.357	0-1	.000	3-4	.750	6	4	10	1.4	6	4	1	0	3	13	1.9

SEASON: 4, 3x, LAST VS. N. ILLINOIS (12/13/20)

SEASON: 7 VS. N. ILLINOIS (12/13/20)

SEASON: 2, 2x, LAST VS. N. ILLINOIS (12/13/20)

BLOCKS

SEASON: - - -

STEALS

SEASON: 2 VS. N. ILLINOIS (12/13/20)

MINUTES

SEASON: 10 VS. N. ILLINOIS (12/13/20)

FIELD GOALS MADE

SEASON: 2, 2x, LAST VS. N. ILLINOIS (12/13/20)

FIELD GOALS ATTEMPTED

SEASON: 6 VS. N. ILLINOIS (12/13/20)

3-POINT FIELD GOALS MADE

SEASON: - - -

3-POINT FIELD GOALS ATTEMPTED

SEASON: 1 vs. N. ILLINOIS (12/13/20)

FREE THROWS MADE

SEASON: 2 VS. IOWA STATE (12/11/20)

FREE THROWS ATTEMPTED

SEASON: 2, 2x, LAST AT RUTGERS (1/2/21)

- Played five minutes in the first half against #14 Rutgers
- Recorded personal bests in minutes played (10), field goal attempts (6) rebounds (7), points (4), and steals (2) in win over Northern Illinois
- Made Hawkeye debut against N.C. Central

PRODUCTION TRACKER

	Season	Career
Scored 10+ Points:	0	0
Scored 15+ Points:	0	0
Scored 20+ Points:	0	0
Had 5+ Assists:	0	0
Had 3+ Blocks:	0	0
Had 3+ Steals:	0	0
Made 3+ 3-Pointers:	0	0
Led Team in Scoring:	0	0
Led Team in Rebounding:	0	0
Led Team in Assists:	0	0
Led Team in Steals:	1	1
Led Team in Blocks:	0	0
Double-Double:	0	0



YEAR	G/GS	FG-A	PCT	3-PT	PCT	FT-A	PCT	REB	AVG	PF-FO	AST	TO	BLK	STL	PTS	AVG
Fresh.	7/0	5-14	.357	0-1	.000	3-4	.750	10	1.4	6-0	4	1	0	3	13	1.9





JOE TOUSSAINT

Sophomore • Guard • 6-0 • 190 Bronx, New York • Cardinal Hayes HS



2020-21 GAME-BY-GAME STATS

				Tota	al	3-Point	ers	Free ti	nrows		Rebo	und	5							
Opponent	Date	GS	MIN	FG-FGA	PCT	3FG-3FGA	PCT	FT-FTA	PCT	OFF	DEF	тот	AVG	PF	Α	T/O	BLK	STL	PTS	AVG
N.C. Central	11/25/2020		16:27	1-2	.500	1-1	1.000	0-0	.000	0	2	2	2.0	2	3	3	0	3	3	3.0
Southern U.	11/27/2020		16:44	2-5	.400	1-1	1.000	0-0	.000	0	0	0	1.0	1	4	2	0	0	5	4.0
Western III.	12/03/2020		14:14	2-5	.400	0-0	.000	2-3	.667	0	1	1	1.0	2	2	2	1	1	6	4.7
North Carolina	12/08/2020		11:38	2-3	.667	0-1	.000	2-3	.667	0	1	1	1.0	2	3	1	0	0	6	5.0
Iowa St.	12/11/2020		12:55	2-5	.400	0-1	.000	0-0	.000	0	0	0	0.8	2	7	0	0	0	4	4.8
Northern III.	12/13/2020		17:44	2-4	.500	0-0	.000	2-2	1.000	0	2	2	1.0	1	2	2	0	0	6	5.0
vs Gonzaga	12/19/2020		17:27	6-11	.545	0-2	.000	2-4	.500	2	0	2	1.1	2	2	3	0	1	14	6.3
Purdue	12/22/2020		11:14	0-1	.000	0-0	.000	0-0	.000	0	0	0	1.0	1	4	2	0	1	0	5.5
at Minnesota	12/25/2020		17:09	1-6	.167	0-1	.000	5-8	.625	1	1	2	1.1	4	3	0	0	0	7	5.7
Northwestern	12/29/2020		04:20	0-2	.000	0-0	.000	0-0	.000	0	0	0	1.0	1	0	1	0	1	0	5.1
at Rutgers	01/02/2021		07:05	0-2	.000	0-0	.000	0-0	.000	0	0	0	0.9	0	0	1	0	1	0	4.6
Totals		0	146:57	18-46	.391	2-7	.286	13-20	.650	3	7	10	0.9	18	30	17	1	8	51	4.6

POINTS

SEASON: 14 vs. GONZAGA (12/19/20) CAREER: 18 VS. PENN STATE (1/4/20)

REBOLINDS

SEASON: 2, 4x, LAST AT MINNESOTA (12/25/20) CAREER: 8 VS. CAL POLY (11/24/19)

SEASON: 7 VS. IOWA STATE (12/11/20) CAREER: 8 VS. PENN STATE (2/29/20)

SEASON: 1 vs. W. ILLINOIS (12/3/20) CAREER: 1, 3x, LAST VS. W. ILLINOIS (12/3/20)

SEASON: 3 vs. N.C. CENTRAL (11/25/20) CAREER: 5 VS. KENNESAW STATE (12/29/19)

SEASON: 17, 3x, LAST AT MINNESOTA (12/25/20) CAREER: 34 AT NEBRAKSA (1/7/20)

FIELD GOALS MADE

SEASON: 6 VS. GONZAGA (12/19/20) CAREER: 7 AT NEBRAKSA (1/7/20)

FIELD GOALS ATTEMPTED

SEASON: 11 VS. GONZAGA (12/19/20) CAREER: 18 AT NEBRASKA (1/7/20)

3-POINT FIELD GOALS MADE

SEASON: 1, 2x, LAST VS. SOUTHERN (11/27/20) CAREER: 2, 4x, LAST AT ILLINOIS (3/8/20)

3-POINT FIELD GOALS ATTEMPTED

SEASON: 2 VS. GONZAGA (12/19/20) CAREER: 5 AT NEBRAKSA (1/7/20)

FREE THROWS MADE

SEASON: 5 AT MINNESOTA (12/25/20) CAREER: 9 vs. SAN DIEGO STATE (11/29/19)

FREE THROWS ATTEMPTED

Season: 8 at Minnesota (12/25/20) CAREER: 9 VS. SAN DIEGO STATE (11/29/19)

- Did not play in second half of Northwestern game (sprained ankle) and only one minute of the second half of the Rutgers game (poked in the eye)
- Scored 12 of his season-high 14 points in the first half against #1 Gonzaga
- Dished out a season-best seven assists (one shy of career high) against lowa State with zero turnovers
- Recorded three steals for third time of his career in season opener against N.C. Central
- Started the last 20 games at point guard last season as a freshman
- Led Iowa in steals (36) and tied for seventh in the Big Ten in steals per game (1.2) a year ago
- His 2.9 assists per game in 2019-20 were second most by Big Ten freshmen

PRODUCTION TRACKER

	Season	Career
Scored 10+ Points:	1	8
Scored 15+ Points:	0	1
Scored 20+ Points:	0	0
Had 5+ Assists:	1	5
Had 3+ Blocks:	0	1
Had 3+ Steals:	1	3
Made 3+ 3-Pointers:	0	0
Led Team in Scoring:	0	0
Led Team in Rebounding:	0	0
Led Team in Assists:	1	10
Led Team in Steals:	1	9
Led Team in Blocks:	0	1
Double-Double:	0	0



YEAR	G/GS	FG-A	PCT	3-PT	PCT	FT-A	РСТ	REB	AVG	PF-FO	AST	то	BLK	STL	PTS	AVG
Fresh.	31/20	68-180	.378	11-37	.297	54-65	.831	62	2.0	62-1	90	62	2	36	201	6.5
Soph.	11/0	18-46	.391	2-7	.286	13-20	.650	10	0.9	18-0	30	17	1	8	51	4.6
TOTALS	42/20	86-226	.381	13-44	.295	67-85	.788	72	1.7	80-1	120	79	3	44	252	6.0



Freshman • Guard • 6-3 • 190 Chicago, Illinois • Marion Catholic

2020-21 GAME-BY-GAME STATS

	1			Total		3-Pointers		Free throws					5							
Opponent	Date	GS	MIN	FG-FGA	PCT	3FG-3FGA	PCT	FT-FTA	PCT	OFF	DEF	тот	AVG	PF	Α	T/O	BLK	STL	PTS	AVG
N.C. Central	11/25/2020		09:40	0-0	.000	0-0	.000	5-6	.833	1	1	2	2.0	0	1	0	0	0	5	5.0
Southern U.	11/27/2020		10:26	1-2	.500	0-1	.000	4-4	1.000	0	0	0	1.0	1	1	0	0	0	6	5.5
Western III.	12/03/2020		08:49	0-0	.000	0-0	.000	2-2	1.000	1	0	1	1.0	0	2	2	0	0	2	4.3
Iowa St.	12/11/2020		05:34	0-1	.000	0-1	.000	2-2	1.000	0	0	0	0.8	0	1	0	0	0	2	3.8
Northern III.	12/13/2020		13:47	2-4	.500	0-1	.000	0-0	.000	0	0	0	0.6	0	2	2	0	0	4	3.8
at Rutgers	01/02/2021		14:20	1-2	.500	0-0	.000	0-0	.000	1	2	3	1.0	0	4	0	0	0	2	3.5
Totals		0	62:36	4-9	.444	0-3	.000	13-14	.929	3	3	6	1.0	1	11	4	0	0	21	3.5

POINTS

SEASON: 6 VS. SOUTHERN (11/27/20)

REBOUNDS

SEASON: 3 AT RUTGERS (1/2/21)

ASSISTS

SEASON: 4 AT RUTGERS (1/2/21)

BLOCKS

SEASON: - - -

STEALS

SEASON: - - -

MINUTES

SEASON: 14, 2x, LAST AT RUTGERS (1/2/21)

FIFLD GOALS MADE

SEASON: 2 VS. N. ILLINOIS (12/13/20)

FIELD GOALS ATTEMPTED

SEASON: 4 vs. N. ILLINOIS (12/13/20)

3-POINT FIELD GOALS MADE

SEASON: - - -

3-POINT FIELD GOALS ATTEMPTED

SEASON: 1, 3x, LAST VS. N. ILLINOIS (12/13/20)

FREE THROWS MADE

SEASON: 5 VS. N.C. CENTRAL (11/25/20)

FREE THROWS ATTEMPTED

SEASON: 6 VS. N.C. CENTRAL (11/25/20)

- Played 14 key minutes off the bench in first career Big Ten game at #14 Rutgers, recording two points and a personal-best four assists
- Missed only one free throw (13-of-14, .929)
- Drained five three throws in his collegiate debut against N.C. Central
- Older brother, Tyler, played two seasons at Kentucky (2015-16) and picked 34th overall in the 2016 NBA Draft by the Phoenix Suns

PRODUCTION TRACKER

	Season	Career
Scored 10+ Points:	0	0
Scored 15+ Points:	0	0
Scored 20+ Points:	0	0
Had 5+ Assists:	0	0
Had 3+ Blocks:	0	0
Had 3+ Steals:	0	0
Made 3+ 3-Pointers:	0	0
Led Team in Scoring:	0	0
Led Team in Rebounding:	0	0
Led Team in Assists:	1	1
Led Team in Steals:	0	0
Led Team in Blocks:	0	0
Double-Double:	0	0



YEAR	G/GS	FG-A	PCT	3-PT	PCT	FT-A	PCT	REB	AVG	PF-FO	AST	то	BLK	STL	PTS	AVG
Fresh.	6/0	4-9	.444	0-3	.000	13-14	.929	6	1.0	1-0	11	4	0	0	21	3.5







				Tota	al	3-Point	ers	Free ti	irows	ı	Rebo	und	5							
Opponent	Date	GS	MIN	FG-FGA	PCT	3FG-3FGA	PCT	FT-FTA	PCT	OFF	DEF	тот	AVG	PF	Α	T/O	BLK	STL	PTS	AVG
N.C. Central	11/25/2020	*	18:14	2-4	.500	0-2	.000	5-6	.833	2	4	6	6.0	3	1	2	1	0	9	9.0
Southern U.	11/27/2020	*	22:46	5-12	.417	4-6	.667	2-4	.500	2	5	7	6.5	0	3	1	0	0	16	12.5
Western III.	12/03/2020	*	22:40	2-6	.333	2-4	.500	5-6	.833	1	4	5	6.0	2	0	1	0	0	11	12.0
North Carolina	12/08/2020	*	31:39	7-12	.583	5-7	.714	0-0	.000	2	7	9	6.8	3	5	3	0	1	19	13.8
Iowa St.	12/11/2020	*	25:08	6-9	.667	0-1	.000	4-4	1.000	0	4	4	6.2	0	0	1	0	0	16	14.2
Northern III.	12/13/2020	*	19:06	9-13	.692	1-4	.250	1-3	.333	2	2	4	5.8	1	0	1	0	2	20	15.2
vs Gonzaga	12/19/2020	*	34:52	8-16	.500	3-8	.375	1-3	.333	3	6	9	6.3	2	4	2	0	3	20	15.9
Purdue	12/22/2020	*	31:56	6-13	.462	1-3	.333	4-4	1.000	3	6	9	6.6	0	1	1	1	2	17	16.0
at Minnesota	12/25/2020	*	38:28	3-13	.231	2-7	.286	6-7	.857	4	5	9	6.9	3	2	1	0	2	14	15.8
Northwestern	12/29/2020	*	26:30	3-8	.375	1-3	.333	3-4	.750	0	5	5	6.7	1	0	1	0	3	10	15.2
at Rutgers	01/02/2021	*	25:22	2-9	.222	0-4	.000	4-7	.571	1	6	7	6.7	3	0	3	0	1	8	14.5
Totals		11	296:41	53-115	.461	19-49	.388	35-48	.729	20	54	74	6.7	18	16	17	2	14	160	14.5

SEASON: 20, 2x, LAST VS. GONZAGA (12/19/20) CAREER: 30 VS. NEBRASKA (2/8/20)

SEASON: 9, 4x, LAST AT MINNESOTA (12/25/20) CAREER: 11, 2x, LAST VS. MARYLAND (1/10/20)

SEASON: 5 vs. North Carolina (12/8/20) CAREER: 5 vs. North Carolina (12/8/20)

BLOCKS

SEASON: 1 vs. N.C. CENTRAL (11/25/20) CAREER: 2, 6x, LAST VS. MINNESOTA (12/9/19)

STFALS

SEASON: 3, 2x, LAST VS. N'WESTERN (12/29/20) CAREER: 5 VS. MICHIGAN (2/1/19)

SEASON: 38 AT MINNESOTA (12/25/20) CAREER: 40 AT NEBRASKA (3/10/19)

FIELD GOALS MADE

SEASON: 9 vs. N. ILLINOIS (12/13/20) CAREER: 10, 2x, LAST VS. NEBRASKA (2/8/20)

FIFLD GOALS ATTEMPTED

SEASON: 16 VS. GONZAGA (12/19/20) CAREER: 23 AT NEBRASKA (1/7/20)

3-POINT FIELD GOALS MADE

SEASON: 5 VS. NORTH CAROLINA (12/8/20) CAREER: 6 vs. ILLINOIS (1/20/19)

3-POINT FIELD GOALS ATTEMPTED

SEASON: 8 VS. GONZAGA (12/19/20) CAREER: 10, 2x, LAST AT NEBRASKA (1/7/20)

FREE THROWS MADE

SEASON: 6 AT MINNESOTA (12/25/20) CAREER: 9 VS. MICHIGAN (1/17/20)

FREE THROWS ATTEMPTED

SEASON: 7, 2x, LAST AT RUTGERS (1/2/21) CAREER: 10 VS. MICHIGAN (1/17/20)

- 17 points from joining the 1,000-point club
- Nine-game streak of scoring in double digits was snapped at Rutgers
- lowa's second leading scorer (14.5), ranking 14th in the Big Ten, and lowa's second-leading rebounder (6.7)
 - Second on the team in steals (14) to rank seventh in the conference
- Ranks 12th in the conference in 3-point field goals made (19) and 11th in 3-point attempts (49)
- Tied season highs in points (20) and rebounds (9) against #1 Gonzaga
- Sank season-high five triples in win over #16 North Carolina
- Part of a trio (Fredrick, Bohannon) that had three individual players sink five or more 3-pointers for the first time ever against North Carolina and the first time, in regulation, against an AP Top 25 opponent in the last 25 years
- Named to the Wooden Award Top 50 Watch List
- One of 20 shooting guards named to the 2021 Jerry West Award, in which he was a semifinalist last season
- One of 10 players voted to the media's Preseason All-Big Ten Team each of the last two seasons
- 2020 Third Team All-Big Ten and USBWA All-District honoree
- Led the Big Ten in free throw accuracy (.856; 95-of-111) in 2019-20

PRODUCTION TRACKER

	Season	Career
Scored 10+ Points:	9	54
Scored 15+ Points:	6	29
Scored 20+ Points:	2	12
Had 5+ Assists:	1	1
Had 3+ Blocks:	0	0
Had 3+ Steals:	2	6
Made 3+ 3-Pointers:	3	21
Led Team in Scoring:	0	10
Led Team in Rebounding:	1	10
Led Team in Assists:	1	7
Led Team in Steals:	4	25
Led Team in Blocks:	0	8
Double-Double:	0	4



ı	CAREER STATS																
	YEAR	G/GS	FG-A	PCT	3-PT	PCT	FT-A	PCT	REB	AVG	PF-FO	AS	то	BLK	STL	PTS	AVG
	Fresh.	35/35	125-256	.488	59-139	.424	79-103	.767	172	4.9	65-0	39	38	16	31	388	11.1
	Soph.	31/31	144-337	.427	52-150	.347	95-111	.856	188	6.1	45-0	49	50	15	32	435	14.0
	Junior	11/11	53-115	.461	19-49	.388	35-48	.729	74	6.7	18-0	16	17	2	14	160	14.5
	TOTALS	77/77	322-708	.455	130-338	.385	209-262	.798	434	5.6	128-0	104	105	33	77	983	12.8







GAME-BY-GAME RESULTS

(Overall:	9-2	Big Ten:	3-1	Home:	8-0	Away:	1-1	Neutral:	0-1
	Date	Opponent		Result	Attend.	Top Score	r		Top Rebounder	
	Nov. 25	N.C. Central		W, 97-67	535	Luka Garz	a, 26		Luka Garza, 10	
	Nov. 27	Southern		W, 103-76	535	Luka Garz	a, 41		Luka Garza, 9	
	Dec. 3	Western Illin	nois	W, 99-58	543	Luka Garz	a, 35		Luka Garza, 10	
٨	Dec. 8	#16 North C	arolina	W, 93-80	583	Jordan Bo	hannon, 24		Luka Garza, 14	
+	Dec. 11	Iowa State		W, 105-77	560	Luka Garz	a, 34		Jack Nunge, 10	
	Dec. 13	Northern Illi	inois	W, 106-53	546	Luka Garz	a, 23		Luka Garza, 8	
#	Dec. 19	#1 Gonzaga		L, 88-99	243	Luka Garz	a, 30		Luka Garza, 10	
*	Dec. 22	Purdue		W, 70-55	536	Luka Garz	a, 22		Garza/Wieskamp, 9	
*	Dec. 25	at Minnesot	:a	L, 95-102 (OT)	0	Luka Garz	a, 32		Luka Garza, 17	
*	Dec. 29	#19 Northw	estern	W, 87-72	464	Jordan Bo	hannon, 24		Luka Garza, 6	
*	Jan. 2	at #14 Rutge	ers	W, 77-75	0	Luka Garz	a, 25		Keegan Murray, 9	

^{^ -} ACC/Big Ten Challenge

^{% -} Big Ten Tournament -- Chicago

Attendance Summary	Games	Totals	Average
Home	8	4,302	537
Away	0	0	0
Neutral	1	243	243
Totals	11	4,545	413



^{+ -} Iowa Corn Cy-Hawk Game

^{# -} Sioux Falls, South Dakota

^{* -} Big Ten Conference Game



GAME-BY-GAME STATISTICS

Team	Score	FG-A	PCT	3-PT. FG	PCT	FT-FTA	PCT	REB	PF	AST	то	BLK	STL
at Iowa	97	32-66	.485	10-30	.333	23-29	.793	44	16	20	9	7	9
N.C. Central	67	24-57	.421	6-19	.316	13-17	.765	28	24	13	15	2	4
at Iowa	103	34-61	.557	12-24	.500	23-31	.742	36	17	28	10	6	4
Southern	76	27-70	.386	7-21	.333	15-19	.789	42	28	12	16	2	<u>5</u>
at Iowa	99	33-70	.471	8-23	.348	25-33	.758	57	17	25	11		4
Western Illinois	58	24-80	.300	6-31	.194	4-10	.400	44	23	17	14	5	6
at Iowa	93	34-76	.447	17-40	.425	8-14	.571	38	17	22	11	5	8
#16 North Carolina	80	31-65	.477	6-15	.400	12-20	.600	47	18	22	18	2	7
at Iowa	105	37-68	.544	11-29	.379	20-24	.833	38	12	20	7	3	6
Iowa State	77	28-64	.438	13-32	.406	8-10	.800	32	17	11	17	3	4
at Iowa	106	41-73	.562	12-18	.400	12-18	.667	45	9	29	8	7	12
Iowa State	53	24-70	.343	2-15	.133	3-9	.333	39	17	10	18	1	5
lowa	88	35-75	.467	4-11	.182	14-26	.538	37	20	16	12	5	7
vs. #1 Gonzaga	99	36-70	.514	13-26	.500	14-24	.583	49	23	25	18	2	8
at Iowa	70	24-56	.429	12-34	.353	10-14	.714	37	10	21	11	4	6
Purdue	55	23-58	.397	8-25	.320	1-3	.333	35	16	17	14	3	6
lowa	95	29-78	.372	10-30	.300	27-38	.711	55	22	17	7	1	6
at Minnesota (OT)	102	30-67	.448	17-43	.395	25-29	.862	38	22	22	8	5	3
lowa	87	28-58	.483	11-26	.423	20-25	.800	36	12	17	8	2	6
#19 Northwestern	72	26-59	.441	11-25	.440	9-12	.750	32	17	15	12	2	5
lowa	77	26-56	.464	7-18	.389	18-23	.783	40	13	13	15	9	8
at #14 Rutgers	75	31-71	.437	9-23	.391	4-12	.333	39	21	19	10	8	11







SEASON & CAREER BESTS/THE LAST TIME...

Season Bests

Player	Points	3-Pointers	Rebounds	Assists	Blocks	<u>Steals</u>
Austin Ash	6, N. Illinois	2, N. Illinois	1, twice	1, twice		1, N. Illinois
Michael Baer			1, N. Illinois		1, N. Illinois	
Jordan Bohannon	24, twice	7, North Carolina	6, W. Illinois	7, Southern		2, three times
CJ Fredrick	23, Minnesota	5, twice	3, Northwestern	6, Southern	1, Rutgers	2, North Carolina
Luka Garza	41, Southern	6, Iowa State	17, Minnesota	2, three times	4, North Carolina	2, twice
Nicolas Hobbs						1, N. Illinois
Connor McCaffery	7, Southern	1, three times	6, three times	7, N. Illinois	1, Southern	2, North Carolina
Patrick McCaffery	16, NC Central	2, N. Illinois	6, W. Illinois	3, W. Illinois	1, twice	2, twice
Keegan Murray	14, Rutgers	2, twice	9, Rutgers	2, N. Illinois	3, three times	3, twice
Kris Murray	2, NC Central		2, twice		1, NC Central	1, N. Illinois
Jack Nunge	18, W. Illinois	2, W. Illinois	10, Iowa State	3, Northwestern	3, Rutgers	1, three times
Josh Ogundele	2, W. Illinois		2, twice			
Tony Perkins	4, three times		7, N. Illinois	2, twice		2, N. Illinois
Joe Toussaint	14, Gonzaga	1, twice	2, three times	7, Iowa State	1, W. Illinois	3, NC Central
Ahron Ulis	6, Southern		3, Rutgers	4, Rutgers		
Joe Wieskamp	20, twice	5, North Carolina	9, four times	5, North Carolina	1, twice	3, twice

Career Bests

Player	Points	3-Pointers	Rebounds	Assists	Blocks	Steals
Austin Ash	9, Savannah St., '18	3, Savannah St., '18	3 2, twice	2, Savannah St., '18		2, Indiana
Michael Baer	3, twice	1, Savannah St., '18	3, Kennesaw St, '19		1, N. Illinois, '20	
Jordan Bohannon	30, UAB, '17	8, Maryland, '17	6, four times	13, TCU, '17	1, Nebraska '17	6, Pitt, '18
CJ Fredrick	23, Minnesota, '20	5, three times	5, Oral Roberts, '19	6, Southern, '20	1, six times	2, five times
Luka Garza	44, Michigan, '19	6, Iowa State, '20	18, twice	4, Ohio State	5, twice	4, Purdue, '20
Nicolas Hobbs	5, Savannah St., '18	1, Savannah St., '18	3 1, twice	2, Savannah St., '18		1, N. Illinois, '20
Connor McCaffery	19, UConn, '18	3, twice	13, Michigan, '20	8, three times	1, seven times	3, five times
Patrick McCaffery	16, NC Central, '20	2, N. Illinois, '20	6, W. Illinois, '20	3, W. Illinois, '20	1, twice	2, twice
Keegan Murray	14, Rutgers, '21	2, twice	9, Rutgers, '21	2, N. Illinois, '20	3, three times	3, twice
Kris Murray	2, NC Central, '20		2, twice		1, NC Central, '20	1, N. Illinois, '20
Jack Nunge	18, twice	3, Grambling St, '17	10, twice	4, twice	4, Southern, '17	4, Chicago St, '17
Josh Ogundele	1, W. Illinois, '20		2, twice			
Tony Perkins	4, three times		7, N. Illinois, '20	2, twice		1, N. Illinois, '20
Joe Toussaint	18, Penn State, '20	2, three times	8, Cal Poly, '19	8, Penn State, '20	1, W. Illinois, '20	5, Kennesaw St, '19
Ahron Ulis	6, Southern, '20		3, Ulis, '21	4, Rutgers, '21		
Joe Wieskamp	30, Nebraska, '20	6, Illinois, '18	11, twice	5, North Carolina	2, three times	5, Michigan, '19

The Last Time a Player . . .

Had 30 or more points

Iowa -- 32, Luka Garza at Minnesota, 12/25/20 Opponent -- 30, Marcus Carr, Minnesota, 12/25/20

Made at least 90% of his FGA (10 att.)

Iowa -- .928 (13-14), Luka Garza vs. Iowa State, 12/11/20 Opponent -- .900 (9-10), Mike Watkins, Penn State, 2/3/18

Made 100% of his FTA (10 att.)

Iowa -- 1.000 (10-10), Jordan Bohannon vs. Nebraska 1/6/19 Opponent -- 1.000 (12-12), Bonzie Colson, Notre Dame, 11/29/16

Had 15 or more rebounds

Iowa -- 17, Luka Garza at Minnesota, 12/25/20 Opponent --18, Joel Ayayi, Gonzaga, 12/29/20

Had 10 or more assists

Iowa -- 10, Jordan Bohannon vs. Minnesota, 12/9/19 Opponent -- 10, Cam Mack, Nebraska, 1/7/20

Had 5 or more blocks

Iowa -- 5, Luka Garza vs. Cincinnati, 12/21/19 Opponent -- 5, Jalen Smith, Maryland, 1/30/20

Had 5 or more steals

Iowa -- 5, Joe Toussaint vs. Kennesaw State, 12/29/19 Opponent -- 5, Chris McNeal, Cincinnati, 12/21/19

The Last Time a Team . . .

Scored 100 or more points

Iowa -- 106 vs. Northern Illinois, 12/13/20 Opponent -- 102 by Minnesota, 12/25/20

Scored 40 or fewer points

Iowa -- 40 at Wisconsin, 3/3/10 Opponent -- 39 by UNC Wilmington, 11/8/13

Won an overtime game

Iowa -- 76-70 (OT) at Indiana, 2/22/19 Opponent -- 102-95 (OT) by Minnesota, 12/25/20

Made at least 60% of its FGA (20 att.)

Iowa -- .600 (39-65) vs. Kennesaw State, 12/29/19 Opponent -- .631 (41-65) by Purdue, 2/5/20

Made at least 50% of its 3-pt. FGA (8 att.)

lowa -- .500 (12-24) vs. Southern, 11/27/20 Opponent -- .500 (13-26) by Gonzaga, 12/19/20

Made at least 90% of its FTA (10 att.)

Iowa -- 1.000 (15-15) at Illinois, 3/8/20 Opponent -- .947 (18-19) by San Diego State, 11/29/19







SEASON HIGHS & LOWS/SPECIALITY STATS

CATEGORY			IOWA		OPPONENTS	GAM	E-BY-GAM	E SP	ECIA	LTY S	TATS
<u>Points</u>	High	106	Northern Illinois	102	Minnesota			Pts. Off	Pts. in	2nd	Bench
	Low	70	Purdue	53	Northern Illinois			TO's	Paint	Chance	Points
FG Made	High	41	Northern Illinois	36	Gonzaga	Date C)pponent				
	Low	24	Purdue	23	Purdue	11/25 N	I.C. Central	22	38	27	43
FG Att.	High	78	Minnesota	70	4x, last by Gonzaga	11/27 S		28	38	6	27
	Low	56	Purdue/Rutgers	57	N.C. Central		Vestern Illinois	19	46	16	45
FG%	High	.562	Northern Illinois	.514	Gonzaga		16 N. Carolina	23	30	21 15	13
	Low	.372	Minnesota	.300	Western Illinois		owa State Iorthern Illinois	26 20	44 58	22	36 48
3-FG Made	High	17	North Carolina	17	Minnesota		1 Gonzaga	17	50	6	25
	Low	4	Gonzaga	2	Northern Illinois	12/22 P	S	20	22	7	14
3-FG Att.	High	40	North Carolina	43	Minnesota	12/25 a	t Minnesota	12	32	22	16
	Low	18	Rutgers	15	North Carolina/Northern Illinois	12/29 #	19 Northwestern	13	24	13	15
3-FG%	High	.500	Southern	.500	Gonzaga	<u>1/2</u> a	t #14 Rutgers	12	28	13	24
	Low	.182	Gonzaga	.133	Northern Illinois	AVG.		19.3	37.3	15.3	27.8
<u>FTM</u>	High	27	Minnesota	25	Minnesota						
	Low	8	North Carolina	1	Purdue						
<u>FTA</u>	High	38	Minnesota	29	Minnesota						
	Low	14	North Carolina/Purdue	3	Purdue						
FT% (min. 10)	High	.833	Iowa State	.862	Minnesota						
	Low	.538	Gonzaga	.333	Rutgers						
Off. Reb.	High	27	Minnesota	20	Northern Illinois						
	Low	9	Southern/Purdue	8	Northwestern						
Def. Reb.	High	44	Western Illinois	33	Gonzaga						
	Low	24	4x, last vs. Gonzaga	17	N.C. Central						
Total Reb.	High	57	Western Illinois	49	Gonzaga						
	Low	36	Southern/Northwestern	28	N.C. Central						
<u>Assists</u>	High	29	Northern Illinois	25	Gonzaga						
	Low	13	Rutgers	10	Northern Illinois						
<u>Steals</u>	High	12	Northern Illinois	11	Rutgers						
	Low	4	Southern/Western Illinois	3	Minnesota						
<u>Blocks</u>	High	9	Rutgers	8	Rutgers						
	Low	1	Minnesota	1	Northern Illinois						
<u>Turnovers</u>	High	15	Rutgers	18	3x, last by Gonzaga						
	Low	7	Iowa State/Minnesota	8	Minnesota						
<u>Fouls</u>	High	22	Minnesota	28	Southern						
	Low	9	Northern Illinois	16	Purdue						

IOWA AND OPPONENT INDIVIDUAL HIGH PERFORMANCES

CATEGORY		IOWA		OPPONENTS
<u>Points</u>	41	Luka Garza vs. Southern	30	Marcus Carr (Minnesota)
Field Goals Made	14 (14-15)	Luka Garza vs. Southern	9	Carr (Minnesota)/Nance (Northwestern)
Field Goals Attempted	27 (11-27)	Luka Garza at Minnesota	17 (8-17)	Jalen Suggs (Gonzaga)
Field Goal Percentage (min. 5 made)	.933 (14-15)	Luka Garza vs. Southern	.800 (8-10)	Brandon Johnson (Minnesota)
3-Point Field Goals Made	7 (7-16)	Jordan Bohannon vs. North Carolina	8 (8-10)	Brandon Johnson (Minnesota)
3-Point Field Goals Attempted	16 (7-16)	Jordan Bohannon vs. North Carolina	10	Suggs (Gonzaga)/Johnson (Minnesota)
3-Point Field Goals Pct. (min. 5 made)	.857 (6-7)	Luka Garza vs. Iowa State	.800 (8-10)	Brandon Johnson (Minnesota)
Free Throws Made	10 (10-12)	Luka Garza vs. Southern	7 (7-9)	Liam Robbins (Minnesota)
Free Throws Attempted	12	2x, last by Luka Garza at Minnesota	9 (7-9)	Liam Robbins (Minnesota)
Free Throw Pct. (min. 7 made)	.833 (10-12)	Luka Garza vs. Southern	.778 (7-9)	Liam Robbins (Minnesota)
Offensive Rebounds	11	Luka Garza at Minnesota	5	5x, last by Myles Johnson (Rutgers)
Defensive Rebounds	9	Luka Garza vs. Gonzaga	13	Joel Ayayi (Gonzaga)
<u>Total Rebounds</u>	17	Luka Garza at Minnesota	18	Joel Ayayi (Gonzaga)
<u>Assists</u>	7	3x, last by Connor McCaffery vs. N. Illinois	8	3x, last by Boo Buie (Northwestern)
<u>Steals</u>	3	5x, last by Keegan Murray at Rutgers	3	5x last by Jacob Young (Rutgers)
<u>Blocks</u>	4	Luka Garza vs. North Carolina	4	Liam Robbins (Minnesota)
<u>Turnovers</u>	4	4x, last by Jordan Bohannon at Rutgers	8	Trendon Hankerson (Northern Illinois)







2020-21 IOWA RECORD WHEN...

When playing at home: When playing on the road: When playing on a neutral court:	1-1 When t	eading at the I railing at the I ied at the half	nalf:	8-0 0-2 1-0	When wearing When when wearing	Black: Gold:	7-0 1-1 1-0 0-1
When lowa scores 100 points or more When lowa scores 90-99 points: When lowa scores 80-89 points: When lowa scores 70-79 points: When lowa scores under 70 points:	:	3-0 3-1 1-1 2-0 0-0	Iowa field Iowa 3-poi Iowa 3-poi Iowa free	goal percer int percenta int percenta throw perce	ntage at home: ntage on road: age at home: age on road: entage at home: entage on road:	261-529 90-209 93-235 21-70 130-175 59-87	.493 .431 .396 .300 .743 .678
When opponent scores 100 points or When opponent scores 90-99 points: When opponent scores 80-89 points: When opponent scores 70-79 points: When opponent scores 60-69 points:	more:	0-1 0-1 1-0 4-0 1-0	On Sunday On Monda On Tuesda On Wedne	/: ay: iy:	1-0 0-0 3-0 1-0		
When lowa shoots at least 50% from t		3-0 3-0	On Thursd On Friday: On Saturd	ay:	1-0 2-1 1-1		
When lowa shoots less than 50% from When opponent shoots at least 50% f When opponent shoots less than 50% When lowa has higher FG% than oppowhen opponent has higher FG%: When FG% is equal:	n the field: rom the field: ofrom the field:	6-2 0-1 9-1 7-0 1-2 0-0	On BTN: On CBS: On ESPN: On ESPNU: On ESPNU On BTN Pli On FS1 On CBS SN	: : us:	5-1 0-1 1-0 1-0 0-0 0-0 2-0 0-0		
When lowa outrebounds opponent: When opponent has more rebounds: When rebounds are equal:		7-1 2-1 0-0	On NBC SN truTV:	N:	0-0 0-0		
When lowa shoots at least 80% from the When lowa shoots less than 80% from When opponent shoots at least 80% for When opponent shoots less than 80% When lowa shoots more free throws the When opponent shoots more free throws attempts are equal when lowa has higher FT% than opponent has higher FT%: When FT% is equal:	n the line: rom the line: from the line: than opponent: ows:	1-0 8-2 1-1 8-1 8-2 1-0 0-0 7-0 2-2 0-0	Fewest Po Most Poin Fewest Poi Most Poin Fewest Po Most Poin Fewest Po Largest Ha	ints, First H ts Allowed, nts Allowed, ts, Second I ints, Second ts Allowed, ints Allowed lftime Adval	: 58 vs. Southern alf: 33 at Minnesc First Half: 51 vs. 0 First Half: 26 vs. V Half: 55 vs. Northed Half: 33 vs. Purd Second Half: 49 v d, Second Half: 26 ntage: 24 vs. North cit: 14 vs. Gonzag	Gonzaga Vestern Illinois Jue ss. North Carc ovs. Northern Dern Illinois	olina
When lowa shoots at least 50% from 3 When lowa shoots less than 50% from When opponent shoots at least 50% f When opponent shoots less than 50% When lowa has a higher 3-point FG% When opponent has a higher 3-point When 3-point FG% is equal:	n 3-point range: rom 3-point range: ofrom 3-point range than opponent:	::	1-0 8-2 0-1 9-1 6-0 3-2 0-0				
When lowa has more assists than opp When opponent has more assists: When assists are equal:	onent:		7-0 1-1 1-0				
When lowa has fewer turnovers than When opponent has fewer turnovers: When turnovers are equal: When lowa has more steals than oppowhen opponent has more steals: When steals are equal:			8-2 1-0 0-0 5-1 3-1 1-0				







UNDER McCAFFERY... IOWA RECORD WHEN...

When playing on the road: 38-70 V	When leading at tl When trailing at th When tied at the h	ne half: 28-103	When wearing When wearing When wearing When wearing	Black: Gold:	29-42 50-89 21-10 3-3
When lowa scores 100 points or more: When lowa scores 90-99 points: When lowa scores 80-89 points: When lowa scores 70-79 points: When lowa scores under 70 points:	12-0 37-8 57-16 67-43 30-78	lowa field goal per lowa 3-point per lowa 3-point per lowa free throw p	ercentage at home: ercentage on road: centage at home: centage on road: percentage at home: percentage on road:	4995-10784 4102-9494 1293-3549 1063-3127 3175-4412 2319-3130	.463 .432 .364 .340 .719
When opponent scores 100 points or more: When opponent scores 90-99 points:	0-7 3-24	On Sunday:	37-24	2313-3130	.740
When opponent scores 80-89 points:	12-39	On Monday:	12-6		
When opponent scores 70-79 points:	53-48	On Tuesday:	30-23		
When opponent scores 60-69 points:	67-25	On Wednesday:	20-21		
When opponent scores fewer than 60 points:	68-2	On Thursday:	29-31		
when opponent scores lewer than oo points.	06-2	On Friday:	28-14		
When Iowa shoots at least 50% from the field:	68-16	On Saturday:	43-25		
When lowa shoots less than 50% from the field:	135-129	Oli Saturday.	43-23		
When opponent shoots at least 50% from the field		On BTN:	86-75		
When opponent shoots less than 50% from the field		On CBS:	2-4		
When lowa has higher FG% than opponent:	52-25	On ESPN:	13-17		
When opponent has higher FG%:	26-117	On ESPN2:	18-17		
When FG% is equal:	2-2	On ESPNU:	17-9		
When I d/0 is equal.	2 2	On FS1	13-7		
		On Mediacom:	12-0		
When Iowa outrebounds opponent:	148-57	On CBS SN:	1-3		
When opponent has more rebounds:	48-79	ON NBC SN:	2-1		
When rebounds are equal:	7-9	truTV:	1-0		
When lowa shoots at least 80% from the line: When lowa shoots less than 80% from the line: When opponent shoots at least 80% from the line: When opponent shoots less than 80% from the line: When lowa shoots more free throws than opponent when opponent shoots more free throws: When free throws attempts are equal: When lowa has higher FT% than opponent: When opponent has higher FT%: When FT% is equal:	e: 166-110	Fewest Points, Fir Most Points Allow Fewest Points Allow Most Points, Secon Fewest Points, Allow Fewest Points Allow Fewest Halftime	Half: 68 vs. Alabama rst Half: 14 vs. Indians ed, First Half: 61 at Pulpwed, First Half: 12 vs. and Half: 63 at Minne econd Half: 15 vs. Norwed, Second Half: 61 owed, Second Half: 15 vs. Ark Deficit: 31 vs. Purdue	a, '13 rdue, '20 . UNC Wilmingt sota, '18 thern Iowa, '14 at Oregon, '12 6 vs. UNI, '10 cansas-Pine Bluf	
When Iowa shoots at least 50% from 3-point range	:	28-10			
When Iowa shoots less than 50% from 3-point rang		174-136			
When opponent shoots at least 50% from 3-point r	ange:	3-27			
When opponent shoots less than 50% from 3-point	t range:	201-118			
When Iowa has a higher 3-point FG% than oppone	nt:	148-44			
When opponent has a higher 3-point FG%:		50-103			
When 3-point FG% is equal:		0-1			
When lowa has more assists than opponent:		150-36			
When opponent has more assists:		45-97			
When assists are equal:		8-11			
When Iowa has fewer turnovers than opponent:		130-51			
When opponent has fewer turnovers:		59-81			
When turnovers are equal:		15-13			
When lowa has more steals than opponent:		122-45			
When opponent has more steals:		62-86			
When steals are equal:		19-13			







IOWA SUPERLATIVES UNDER McCAFFERY

TEAM

Most Points Scored

- 116 -- Savannah State (11/13/16)
- 111 -- SIU Edwardsville (11/26/10)
- 110 -- Savannah State (12/22/18) 109 -- Md. Eastern Shore (11/14/13) 106 -- Northern Illinois (12/13/20) 105 -- Iowa State (12/11/20)

- 105 -- Alabama State (11/21/18)
 - 105 Central Arkansas (12/19/11)

Fewest Points Allowed

- 36 -- Howard (11/15/12)
- 39 -- UNC Wilmington (11/8/13)
- 39 -- Northern Iowa (12/7/10) 4. 40 -- Louisiana Monroe (11/16/10)
- 5. 41 -- Abilene Christian (11/17/13)

Field Goals Made

- 42 -- Savannah State (11/13/16)
- 42 -- Central Arkansas (12/19/11) 41 -- Northern Illinois (12/13/20)
- 40 -- Coppin State (11/15/15)
- 39 -- Savannah State (12/22/18)
- 39 -- Kennesaw State (12/29/19)

Field Goals Attempted

- 1. 87 -- Savannah State (11/13/16) 2. 79 -- Oregon (3/18/12) 3. 78 -- Minnesota (12/25/20) 4. 77 -- Nebraska (1/7/20)

- 77 -- Nebraska (1/5/17)
- 76 -- North Carolina (12/8/20)
- 76 -- Central Arkansas (12/19/11)
- 76 -- South Dakota (12/4/12)

Field Goal Percentage (20 Made) 1. .680 -- Illinois (1/20/19)

- .683 -- Hilliols (1/20/19) .643 -- Maryland (2/8/15) .630 -- Indiana (1/29/12) .627 -- Michigan (2/5/15) .623 -- Abilene Christian (11/17/13)
- .617 -- Arkansas-Pine Bluff (12/22/13)

3-Point Field Goals Made

- 1. 19 -- Savannah State (12/22/18)*
- 18 -- Savannah State (11/13/16)
- 3. 17 -- North Carolina (12/8/20)
- 16 -- Maryland (2/25/17) 16 -- TCU (3/19/17) 15 -- Illinois (1/20/19) 14 -- Omaha (12/3/16)

3-Point Field Goals Attempted

- 43 -- Savannah State (11/13/16) *
- 42 -- Savannah State (12/22/18)
- 3. 40 -- North Carolina (12/8/20)
- 36 -- Iowa State (12/7/17) 35 -- Notre Dame (11/29/16)

3-Point FG Percentage (10 Made)

- .714 (15-21) Illinois (1/20/19) .619 (13-21) Northern Illinois (11/17/11) .615 (16-26) Maryland (2/25/17) .611 (11-18) Rutgers (1/31/17)

- .588 (10-17) Arkansas-Pine Bluff (12/22/13) .588 (10-17) Michigan (2/1/14)

Free Throws Made

- 39 -- Indiana (2/21/17) 38 -- Omaha (11/10/13)
- 3. 34 -- Green Bay (11/11/18) 34 -- Illinois (2/28/18) 5. 33 -- Illinois (1/11/18)

- 6. 32 -- Md. Eastern Shore (11/14/13)

Free Throws Attempted

- 49 -- Omaha (11/10/13)
- 47 -- Indiana (2/21/17)
- 45 -- Green Bay (11/11/18) 43 -- UM Eastern Shore (11/14/13)
- 43 -- Michigan State (1/28/14)
- 41 -- Illinois (2/28/18)

Free Throw Percentage (10 Made)

- 1. 1.000 (15-15) Illinois (3/8/20)
- 1.000 (15-15) Virginia (3/27/13) 1.000 (13-13) Purdue (12/28/16)
- .929 (26-28) North Florida (12/22/14)
- .926 (25-27) Penn State (2/28/15) .923 (12-13) Iowa State (12/12/14)
- .917 (11-12) Michigan St (3/15/13)

Most Rebounds

- 1. 57 -- Western Illinois (12/3/20)
 - 57 -- Md. Eastern Shore (11/14/13)
- 56 -- UNC Wilmington (11/8/13)
- 56 Brown (12/3/11)
- 56 -- SC State (12/19/12)
- 6. 55 -- Minnesota (12/25/20)

Most Assists

- 1. 34 -- Northern Illinois (12/29/17)
- 33 -- Savannah State (11/13/16)
- 3. 32 -- Central Arkansas (12/19/11)
- 31 -- Coppin State (11/15/15)
- 30 -- Savannah State (12/22/18)
- 29 -- Northern Illinois (12/13/20)
- 29 -- Illinois (1/20/19)

- 1. 19 SIU Edwardsville (11/26/10)
- 2. 16 -- UMBC (12/6/14)
- 3. 15 -- Rutgers (1/31/17)
- 4. 14 -- Kennesaw State (12/29/19)
 - 14 -- Maryland (1/19/17)

 - 14 -- Marquette (11/19/15)
 - 14 -- Penn (11/22/13)
 - 14 Idaho St (12/4/10)
- 14 Chicago St (11/11/11) 13 -- Rutgers (2/19/15)
 - 13 IPFW (11/26/11)
 - 13 -- UT-Pan American (11/9/12)

Most Blocked Shots

- 1. 14 -- Drake (12/19/15) *
- 2. 13 -- Illinois (3/5/13)
- 12 -- UNC Wilmington (11/8/13) 12 -- Northern Illinois (11/26/14)
- 11 -- Michigan State (12/29/15)
- 10 -- Penn State (2/15/14)
- 10 -- UT-Pan Amèrican (11/9/12)

Fewest Turnovers

- 1. 3 -- Temple (3/18/16)
- 3 -- Drake (12/19/15)
- 4 -- Michigan (1/17/16)
- 4 -- Northwestern (2/15/15)
- 5. 5 -- Stetson (12/5/16)
 - 5 -- Davidson (3/20/15) 5 -- Abilene Christian (11/17/13)
 - 5 -- Drake (12/7/13)
 - 5 -- UTEP (11/29/13)
 - 5 -- Purdue (3/2/14) 5 - Boise St (12/22/11)
- * -- denotes school record

INDIVIDUAL

Most Points:

- 1. 44 -- Luka Garza at Michigan (12/6/19)
- 2. 42 -- Peter Jok vs. Memphis (11/26/16)
- 3. 41 -- Luka Garza vs. Southern (11/27/20)
- 4. 38 -- Luka Garza at Indiana (2/13/20)
 - 35 -- Luka Garza vs. Western Illinois (12/3/20) 35 -- Peter Jok vs. Indiana (2/21/17)
- 34 -- Luka Garza vs. Iowa State (12/11/20)
 - 34 -- Luka Garza vs. Penn State (1/4/20) 34 -- Peter Jok vs. Nebraska (1/5/17)

- Field Goals Made
 1. 17 -- Luka Garza at Michigan (12/6/19)
 2. 14 -- Luka Garza at Indiana (2/13/20)
 14 -- Luka Garza at Indiana (2/13/20)
 4. 13 -- Luka Garza vs. Iowa State (12/11/20)
 13 -- Luka Garza vs. Western Illinois (12/3/20)
 13 -- Luka Garza vs. Penn State (1/4/20)
 7. 12 -- Luka Garza at Illinois (3/8/20)
 12 -- Luka Garza at Illinois (3/8/20)
 12 -- Luka Garza vs. North Florida (11/21/19)
 12 -- Luka Garza vs. Oral Roberts (11/15/19)
 12 -- Isaiah Moss at Minnesota (2/11/18)
 12 -- Jarrod Uthoff vs. Iowa State (12/10/15)
 12 -- Matt Gatens vs Wisconsin (2/23/12)
 12 -- Peter Jok vs. Nebraska (1/5/17)

- Field Goals Attempted
 1. 32 -- Luka Garza at Michigan (12/6/19)
 2. 28 -- Luka Garza vs. Penn State (2/29/20)
 3. 27 -- Luka Garza at Minnesota (12/25/20)
 24 -- Devyn Marble vs. Wisconsin (1/5/14)
 24 -- Peter Jok vs. Nebraska (1/5/17)
 6. 23 -- Joe Wieskamp at Nebraska (1/7/20)
 23 -- Devyn Marble vs. Xavier (11/28/13)
 23 -- Devyn Marble vs. Villanova (11/30/13)

- 3-Point FG Made
- Point FG Made
 8 -- Peter Jok vs. Memphis (11/26/16)
 8 -- Jordan Bohannon vs. Maryland (2/25/17)
 7 -- Jordan Bohannon vs. N. Carolina (12/8/20)
 7 -- Jordan Bohannon vs. N'western (2/25/18)
 7 -- Jordan Bohannon vs. Notre Dame (11/29/16)
 7 -- Jordan Bohannon vs TCU (3/19/17)
 7 -- Devyn Marble vs Oregon (3/18/12)
 7 -- Matt Gatens vs Wisconsin (2/23/12)
 7 -- Matt Gatens vs Indiana (2/19/12)

- 3-Point Field Goals Attempted
 1. 16 -- Jordan Bohannon vs. N. Carolina (12/8/20)
 2. 15 -- Jordan Bohannon at Notre Dame (12/3/16)
 3. 14 -- Jordan Bohannon at Syracuse (12/3/19)
 14 -- Jordan Bohannon vs. Savannah St. (12/22/18)
 14 -- Jordan Bohannon vs. N'western (2/25/18)
 6. 12 -- Jordan Bohannon at Illinois (1/11/18)
 12 -- Jordan Bohannon vs. Omaha (12/3/16)

- Free Throws Made
 1. 22 -- Peter Jok vs. Indiana (2/21/17) *
 2. 14 -- Roy Devyn Marble vs. UNI (12/15/12) 14 -- Aaron White vs. Texas (11/20/14)
 4. 13 -- Tyler Cook vs. UAB (11/22/17) 13 -- Aaron White vs. Wisconsin (1/19/13)
- **Most Rebounds:**

- ost Rebounds:

 18 -- Luka Garza vs. Wisconsin (1/27/20)

 18 -- Luka Garza at Nebraska (1/7/20)

 18 -- Adam Woodbury vs. Wisconsin (2/24/16)

 17 -- Luka Garza at Minnesota (12/25/20)

 17 -- Aaron White vs. Iowa State (12/13/13)

 16 -- Luka Garza vs. Wisconsin (1/23/18)

 16 -- Gabriel Olaseni at Purdue (1/24/15)

- lost Assists
 13 -- Jordan Bohannon vs. TCU (3/19/17)
 12 -- Mike Gesell vs. Minnesota (2/14/16)
 12 -- Mike Gesell vs. Coppin State (11/15/15)
 11 -- Jordan Bohannon vs. Wisconsin (1/23/18)
 11 -- Jordan Bohannon vs. South Dakota (3/15/17)
 11 -- Mike Gesell vs. Michigan (3/5/16)
 11 -- Devyn Marble vs. Wisconsin (2/22/14)
 11 -- Bryce Cartwright vs. Dayton (3/13/12)
 10 -- Jordan Bohannon vs. Minnesota (12/9/19)
 10 -- Jordan Bohannon vs. Minnesota (1/30/18)
 10 -- Jordan Bohannon vs. Ohio State (1/4/18)
 10 -- Jordan Bohannon vs. Indiana (3/9/17)
 10 -- Mike Gesell vs. Nebraska (1/5/16) **Most Assists**

- ost Steals
 7 -- Eric May vs. SIUE (11/26/10)
 6 -- Jordan Bohannon vs. Pitt (11/27/18)
 6 -- Roy Devyn Marble vs. Penn (11/22/13)
 6 -- Eric May at Wake Forest (11/30/10)
 5 -- Joe Toussaint vs. Kennesaw St (12/29/19)
 5 -- Nicholas Baer vs. Drake (12/16/17)
 5 -- Isaiah Moss vs. Indiana (3/9/17)
 5 -- Jarryd Cole at Mich St (3/2/11)
 5 -- Matt Gatens vs. Idaho St (12/4/10)
 5 -- Aaron White vs. North Florida (12/22/14)
 5 -- Mike Gesell at Penn State (2/28/15)

- **Most Blocks**
- ost Blocks
 7 -- Melsahn Basabe vs. Iowa St (12/10/10)
 7 -- Gabriel Olaseni vs. Illinois (3/5/13)
 6 -- Nicholas Baer at Nebraska (1/5/17)
 6 -- Jarrod Uthoff vs. Minnesota (2/14/16)
 6 -- Jarrod Uthoff vs. Michigan State (12/29/15)
 6 -- Nicholas Baer vs. Drake (12/19/15)
- 6 -- Melsahn Basabe vs. Ohio St (1/4/11)

Game 1 - #5 Iowa 97, N.C. Central 67

N.C. Central vs Iowa Game Totals – Final Statistics November 25, 2020 at Carver-Hawkeye Arena - Iowa City



	C. Centra	al 67		s	Pts	FG	3FG	FT	OR	DR	TR	PF	А	то	Blk	StI	Min	+/-
No.		RIE. JAMIR		G	Pts 9	3-7	3-6	0-0	1	0	111	1	2 2	10	BIK	Oti O	28	-26
05		. DEVEN		G	7	3-8	0-5	1-2	1	1	2	4	- 1	- 1	0	0	20	-14
12		S. JORDAN		G	7	1-4	0-0	5-6	1	3	4	3	4	5	0	0	25	-18
				-								-		-	0	-		
24		L, NICOLA		G	12			2-2	2	5	7	3	1	5	1	1	38	-31
25		, NEHEMIE		F	2	1-2	0-0	0-0	1	3	4	5	0	0	0	0	8	4
01	MELVIN,	MIKE		G	3	1-1	0-0	1-3	1	0	1	0	3	2	0	2	15	-12
02	WRIGHT	, JUSTIN		G	0	0-3	0-2	0-0	0	3	3	2	- 1	0	0	1	9	-5
03	GRAVES	, TY		G	8	2-4	2-3	2-2	0	0	0	0	- 1	0	0	0	20	-15
21	AYETEY,	KOBBY		F	4	2-3	0-0	0-0	2	1	3	5	0	- 1	0	0	14	-5
22	KEYSER	., C.J.		G	15	6-15	1-2	2-2	0	0	0	1	0	0	0	0	23	-28
	TEAM								2	1	3	0		0				
	TOTALS				67	24-57	7 6-19	13-17	11	17	28	24	13	15	2	4	200	
Shoo	ting By Perio	d FG	FG%	3FG	25	G%	FT	FT%		dball R								
	Half	12-30	40%	4-10		0%	1-3	33%		FG: 2n		3						
	Half	12-30	44%	2-9		2%	12-14	86%		est lea		at 1st	-15:0	0				
_										nical F								
Gai	me	24-57	42.1%	6-19	31.6	6%	13-17	76.5%										

	32-66	48.5%	10-30		3%	23-29	79.3%										
	17-38	45%	6-17		35%	13-17	76%	Larg Tech	est lead Inical F	d: By 33 ouls: N	3 at 2r one	nd-07	02				
	15-28	54%	4-13		31%	10-12	83%	Bigg	est Rui	n: 14-0							
y Period	FG	FG%	3FG		FG%	FT	FT%		dball R								
TALS				97	32-66	10-30	23-29	20	24	44	16	20	9	7	9	200	
M								0	0	0	0		0				_
	LE, JOSI	Н	C	1	0-1	0-0	1-2	2	0	2	1	0	0	0	0	3	
	ERY, PAT		F	16	5-10	1-4	5-8	3	0	3	0	1	0	1	1	21	
RRAY,			F	2	1-4	0-1	0-0	2	0	2	1	0	1	1	0	6	
RRAY,	KEEGA	N	F	12	4-10	2-6	2-2	3	4	7	2	- 1	0	1	0	21	
I, AUS	STIN		G	0	0-1	0-1	0-0	0	1	1	0	- 1	0	0	0	3	
RKINS	. TONY		G	4	2-5	0-0	0-0	0	0	0	2	2	0	0	1	9	
S. AH			G	5	0-0	0-0	5-6	1	1	2	0	1	0	0	0	10	
	NT. JOE		G	3	1-2	1-1	0-0	0	2	2	2	3	3	0	3	16	
	CHAEL		F	0	0-0	0-0	0-0	0	0	0	0	0	0	0	0	1	
RZA, L		ININUR	C	26	11-14	0-1	4-4	7	3	10	1	1	1	3	2	24	
	MP, JOE ERY, CO	NINIOD	G G	9	2-4 1-2	0-2 1-2	5-6 0-0	0	4	6	3	1	4	0	0	20	
DRIC			G		3-5	3-5	1-1	0	1	1	0	3	2	0	0	21 18	
		DAN	-	_	2-8	2-7		-	-	-	1		1	0	1	26	
												Α	TO		StI		
7																	
er	J	ION IOR	NON. JORDAN		S Pts												

Ounic	02-00	40.070	10-00	00.070	20-20	, , ,	J /0			
Game Notes:				Score	1st	2nd	TOT	Points from	NCC	U
Officials: Chris I	Beaver, Steve H	lonacki, Mike		NCC	29	38	67	In the Paint	32	3
Kashirsky Attendance: 535				U-I	44	53	97	Off Turns	4	2
								2nd Chance	9	2
Start Time: 04:0 End Time: 05:58				NCC led for 8		or 29:56.		Fast Break	2	- 1
Game Duration:				Game was tie Times tied: 2		hanges: 5		Bench	30	4

Game 2 - #5 Iowa 103, Southern 76

Southern U. vs Iowa Game Totals -- Final Statistics November 27, 2020 at Carver-Hawkeye Arena - Iowa City



So	uthern L	J. 76																
No.	Player			S	Pts	FG	3FG	FT	OR	DR	TR	PF	Α	TO	Blk	StI	Min	+/-
01	SHIVERS	S, AHSAN	TE	G	13	5-12	1-5	2-2	0	3	3	1	3	1	0	1	30	-16
05	SADDLE	R, JAYDE	N	G	12	4-10	0-1	4-6	2	3	5	4	5	2	0	0	31	-27
20	LEE, LAN	MARCUS		G	11	4-7	3-4	0-0	2	2	4	3	2	0	0	0	25	-24
35	PARKER	, KIRK		С	8	3-4	0-0	2-2	3	5	8	4	- 1	2	1	0	19	-13
40	BURNS,	DAMIREE		F	10	3-8	0-0	4-4	2	0	2	4	0	3	1	0	18	-18
00	WILLIAM	S, TERRE	LL	F	0	0-1	0-1	0-0	0	1	1	2	0	- 1	0	0	4	-3
02	HENDER	SON, HAI	RRISON	F	8	3-7	1-2	1-2	3	1	4	5	0	3	0	0	15	-9
04	ROLLINS	, ISAIAH		G	0	0-4	0-4	0-0	0	0	0	2	0	2	0	1	5	-7
10	JOHNSO	N, DELOF	₹	G	2	1-1	0-0	0-0	1	0	- 1	- 1	0	0	0	0	7	-2
22	ALLEN, A	ANDRE		F	0	0-0	0-0	0-0	0	0	0	2	0	- 1	0	0	6	-5
24	TOURE,	ANDRE		F	4	1-4	0-0	2-2	2	2	4	0	- 1	- 1	0	1	14	0
25	CELE, SA	AMKELO		G	3	1-6	1-2	0-0	0	2	2	0	0	0	0	1	14	-6
30	BROOKS	, BREND	NC	G	5	2-6	1-2	0-1	0	1	- 1	0	0	0	0	1	14	-5
	TEAM								4	3	7	0		0				
	TOTALS				76	27-70	7-21	15-19	19	23	42	28	12	16	2	5	200	
	ting By Perio																	
Peri	od od	FG	FG%	3FG	3F	G%	FT	FT%		dball R								
1st	Half	13-34	38%	3-11	2	7%	6-6	100%	Bigg	est Ru	n: 8-0							
2nd	l Half	14-36	39%	4-10	4	0%	9-13	69%		est lea nnical F								
Ga	me	27-70	38.6%	7-21	33.	3%	15-19	78.9%	ieci	iriical F	uus: N	unë.						

No.	Player	S	Pts	FG	3FG	FT	OR	DR	TR	PF	Α	TO	Blk	Stl	Min	+/-
							UK	DR		FF		10	DIK	Ou		
03	BOHANNON, JORDAN	G	5	2-7	1-5	0-0	1	2	3	1	7	0	0	- 1	28	24
05	FREDRICK, CJ	G	7	2-6	1-4	2-2	1	1	2	2	6	1	0	0	25	23
10	WIESKAMP, JOE	G	16	5-12	4-6	2-4	2	5	7	0	3	- 1	0	0	23	21
30	MCCAFFERY, CONNOR	G	7	2-2	1-1	2-2	2	4	6	2	5	- 1	1	0	26	25
55	GARZA, LUKA	С	41	14-15	3-3	10-12	1	8	9	4	0	2	3	0	29	18
01	TOUSSAINT, JOE	G	5	2-5	1-1	0-0	0	0	0	1	3	2	0	0	17	4
04	ULIS, AHRON	G	6	1-2	0-1	4-4	0	0	0	- 1	1	0	0	0	10	3
11	PERKINS, TONY	G	0	0-2	0-0	0-0	2	0	2	1	0	0	0	0	6	-3
15	MURRAY, KEEGAN	F	9	3-4	1-1	2-3	0	3	3	2	0	- 1	2	1	16	6
22	MCCAFFERY, PATRICK	F	7	3-7	0-2	1-4	1	2	3	3	2	- 1	0	2	20	14
	TEAM						0	2	2	0		1				
	TOTALS		103	34-62	12-24	23-31	10	27	37	17	27	10	6	4	200	

Shooting By Perio Period	d FG	FG%	3FG	3FG%	FT	FT%	Deadball Rebounds: 3,0 Last FG: 2nd-01:18
1st Half	19-30	63%	6-11	55%	14-21	67%	Biggest Run: 11-0
2nd Half	15-32	47%	6-13	46%	9-10	90%	Largest lead: By 34 at 2nd-01:18 Technical Fouls: None
Game	34-62	54.8%	12-24	50.0%	23-31	74.2%	recrinical Pouls. Notile.

Game Notes:	Score	1st	2nd	TOT	Points from	S-U	U-I
Officials: Paul Szelc, Scott Siville, Brian McNutt Attendance: 535	S-U	35	41	76	In the Paint	34	38
Attendance: 535	U-I	58	45	103	Off Turns	9	28
Start Time: 05:04 PM ET					2nd Chance	14	6
End Time: 06:59 PM ET Game Duration: 1:55	S-U led for 0:0		or 39:10.		Fast Break	13	11
Curre Daration. 1.00	Game was tied Times tied: 0		Changes: 0		Bench	22	27

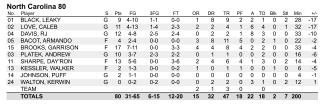
Game 3 - #3 Iowa 99, Western Illinois 58



No. Player	Western III. vs Iowa Game Totals Final Statistics December 03, 2020 at Carver-Hawkeye Arena - Iowa City																		
10. Player	wa	etorn III	58			-,			,				-,					_	
11 JONES, ANTHONY	No.		. 50		S	Pts	FG	3FG	FT	OR	DR	TR	PF	Α	TO	Blk	Stl	Min	+/
33 BROOKENS, JUSTIN	01		ANTHONY																-16
11 JOHNSON, ROD	02	PEARSO	N, TAMELI	L	F	12	6-13	0-1	0-2	2	4	6	3	2	2	0	0	26	-23
15 CARUIS, WILL	03	BROOKE	NS, JUST	IN	G	7	3-9	1-4	0-0	0	0	0	0	- 1	2	0	0	14	-1
10 BURREIL, CAMERON	11	JOHNSO	N. ROD		F	11	4-12	1-5	2-2	3	7	10	3	2	1	1	0	32	-3
20 SANDAGE, COLTON G 2 1-6 0-4 0-1 0 0 0 2 5 1 0 1 0 0 0 0 0 0 0	25						4-11	2-6										23	-2
20 SANDAGE, COLTON G 2 1-6 0-4 0-1 0 0 0 2 5 1 0 1 0 0 0 0 0 0 0	10	BURRELI	CAMER	ON	F	6	2-5	1-2	1-3	4	5	9	3	0	2	0	0	21	-1
21 JETER IV, ROBERT G 0 0 0 0 0 0 0 0 0	20					2	1-6	0-4		0	0	0		5		1	0	13	
22 MATSON, MARCUS	21					0	0-0	0-0	0-0	0	0	0		0	0	0	0	5	-1
33	22																		-3
STALTON_ERIK G	23			_															_
TEAM	35					-								-		-			-2
TOTALS	00		LIMIN		0	0	0-1	0-1	0-0					0		0	0	0	-2
Properties Pro						58	24-80	6-31	4-10	-		_		17	_	5	6	198	
Serior Feb FG FG% 3FG 3F														•••		-	-		
STHAIR 11-39 28% 2-16 13% 2-4 50% 2-4 50% 2-4 50% 2-4 50% 2-4 50% 2-4 50% 2-4 50% 2-4 2-4 50% 2-4 2-4 2-4 2-4 2-4 2-4 2-4 2-4 2-4 2-4	Shoo	ting By Period	1							Dea	adball R	ebound	s: 1.0						
Indicate													2						
Same 24-80 30.0% 6-31 19.4% 4-10 40.0%										Bigg Larg	gest Rui gest lea	1:7-0 d:Rv0	at -						
Now a 99	_																		
10 Player	Gai	me	24-80	30.0%	6-31	19	1.4%	4-10	40.0%										
10 WILESKAMP.JOE	03	BOHANN		DAN	G	0	0-3	0-2	0-0	0	6	6	0	5	2	0	0	19	1
10 MICCAFFERY, CONNOR	05																		1
15 GARZA, LUKA	10															-			2
10 BARE, MICHAEL	30			NOR															1
11 TOUSAINT, JOE	55																		2
12 NUNGE_JACK	00					-				-		-				-	-		
MULIS, AHRON	01																		1
11 PERKINS, TONY	02																		2
13 ASH_AUSTIN	04																		
15 MURRAY, KEEGAN	11																		
20 MURRAY, KRIS	13																		1
22 MCCAFFERY, PATRICK	15														-				- 1
C 2 1-2 0-0 0-0 2 0 2 0 0 0 0 0 0	20																		
TEAM	22																		2
TOTALS 99 33-70 8-23 25-33 13 44 57 17 25 11 7 4 198	23		LE, JOSH		С	2	1-2	0-0	0-0				-	0	-	0	0	1	
Feffor FG F6W 3FG 3FGW FT FTW 2881FG2 3881FG3		TOTALS				99	33-70	8-23	25-33	13	44	57	17	25	11	7	4	198	
Same More Silver Silve	Shoo	ting By Period	i							Don	odball D	nhound	te: E O						
Ind Half 17-34 50% 4-8 50% 13-16 81% Largest leads By 41 at 2nd-00-33 Same 33-70 47.1% 8-23 34.8% 25-33 75.8% Same Motors		riod FG FG% 3FG								Las	t FG: 2n	d-00:3	3						
Same 33-70 47.1% 8-23 34.8% 25-33 75.8%										Bigg	gest Rui	n: 16-0 d: By 4	1 at 2	nd-nn	33				
Same Notes Score 1st 2nd TOT Points from WIU U-l						_				Tec	hnical F	ouls: N	one.	00					
Officials: Rob Riley, Kelly Pfeifer, Rob Kueneman	Gai	116	33-70	47.170	0-23	54.	U /0	20-33	1 3.0 /0										
Attendance: 543 U-I 48 51 99 Off Turns 16 19	Gam	e Notes:	Kalla Mair	D-1- V															
	Atter	ais: Rob Riley, dance: 543	Kelly Pfeifer,	Kop Kuenen	ian		IJ						ıt						
						U-I		48	51 !	99						16		19	

Game 4 - #3 Iowa 93, #16 North Carolina 80

North Carolina vs Iowa Game Totals -- Final Statistics December 08, 2020 at Carver-Hawkeye Arena - Iowa City



Shooting By Period Period	FG	FG%	3FG	3FG%	FT	FT%	Deadball Rebounds: 3,0 Last FG: 2nd-02:34
1st Half	13-32	41%	2-8	25%	3-4	75%	Biggest Run: 6-0
2nd Half	18-33	55%	4-7	57%	9-16	56%	Largest lead: By 1 at 2nd-09:30 Technical Fouls: None
Game	31-65	47.7%	6-15	40.0%	12-20	60.0%	recrimosi rodis. None.

No.	/a 93 Plaver	S	Pts	FG	3FG	FT	OR	DR	TR	PF	Α	то	Blk	Stl	Min	+
03	BOHANNON, JORDAN	Ğ	24	8-17	7-16	1-2	0	0	0	0	6	4	0	0	31	1
05	FREDRICK, CJ	G	21	8-11	5-7	0-0	0	0	0	1	0	1	0	2	34	
10	WIESKAMP, JOE	G	19	7-12	5-7	0-0	2	7	9	3	5	3	0	1	32	1
30	MCCAFFERY, CONNOR	G	0	0-0	0-0	0-0	0	2	2	4	2	0	0	2	17	
55	GARZA, LUKA	С	16	6-20	0-1	4-8	7	7	14	4	2	- 1	4	1	35	
01	TOUSSAINT, JOE	G	6	2-3	0-1	2-3	0	1	1	2	3	1	0	0	12	1
02	NUNGE, JACK	F	4	2-9	0-5	0-0	2	1	3	3	2	0	0	0	22	
15	MURRAY, KEEGAN	F	3	1-1	0-0	1-1	1	0	1	0	0	0	1	1	7	
22	MCCAFFERY, PATRICK	F	0	0-3	0-3	0-0	1	3	4	0	2	0	0	- 1	11	
	TEAM						1	3	4	0		1				
	TOTALS		93	34-76	17-40	8-14	14	24	38	17	22	11	5	8	200	

Period	FG	FG%	3FG	3FG%	FT	F	Т%	Deadball Rebounds: 2,0 Last FG: 2nd-00:58				
1st Half	15-35	43%	11-22	50%	2-4	50	0%	Biggest Run: 14-0				
2nd Half	19-41	46%	6-18	33%	6-10	60	0%	Largest lead: By 16 at 1st-12:53 Technical Fouls: None				
Game 34-76 44.7% 17-40 42.5% 8-14 57.1% Technical Fouls: None.												
Game Notes:				Score	1st	2nd	TO	T Points from	UNC	U-I		
Officials: Bo Borosk Attendance: 583	i, Larry Scire	otto, Courtney	Green	UNC	31	49	80	In the Paint	42	30		
Attendance: 563				U-I	43	50	93	Off Turns	9	23		
Start Time: 07:35 PM								2nd Chance	14	21		
End Time: 09:29 PM Game Duration: 1:53				UNC led for 0:5		or 37:52.		Fast Break	24	6		
Garrie Duraudii: 1:50	,			Game was tied Times tied: 1		hanges: 4		Bench	27	13		

WIU led for 0:00. U-I led for 39:11. Game was tied for 0:19. Times tied: 0 Lead Changes: 0

Start Time: 08:03 PM ET End Time: 09:56 PM ET Game Duration: 1:53

Game 5 - #3 Iowa 105, Iowa State 77

Iowa St. vs Iowa Game Totals -- Final Statistics December 11, 2020 at Carver-Hawkeye Arena - Iowa City



low	/a St. 7	7																
No.	Player			S	Pts	FG	3FG	FT	OR	DR	TR	PF	Α	TO	Blk	Stl	Min	+/-
05	COLEM	AN-LANDS	, JALEN	G	17	6-9	5-7	0-0	2	4	6	4	1	2	0	0	31	-29
13	JOHNS(ON, JAVAN		F	20	8-16	2-8	2-2	- 1	1	2	3	2	3	0	0	30	-8
33	YOUNG	, SOLOMO	N	F	6	2-5	0-0	2-2	5	1	6	2	0	0	- 1	0	28	-6
45	BOLTON	N, RASIR		G	18	7-13	2-5	2-3	1	4	5	1	5	2	0	3	33	-11
55	DUBAR.	DARLINS	TONE	G	0	0-0	0-0	0-0	0	0	0	0	0	2	0	0	10	-14
01	HARRIS	TYLER		G	8	2-9	2-8	2-2	0	3	3	3	2	0	0	1	28	-21
04	CONDITT, GEORGE			F	0	0-2	0-0	0-1	0	1	- 1	- 1	1	2	0	0	10	-16
10	FOSTER, XAVIER			F	8	3-7	2-2	0-0	2	2	4	2	0	- 1	1	0	14	-7
11	BLACKWELL, DUDLEY			F	0	0-2	0-1	0-0	0	1	- 1	0	0	2	- 1	0	9	-11
21	BLACKWELL, DUDLEY WALKER, JADEN		G	0	0-1	0-1	0-0	0	1	1	1	0	0	0	0	7	-17	
	TEAM	, .							3	0	3	0		3				
	TOTALS	3			77	28-64	13-32	8-10	14	18	32	17	11	17	3	4	200	
	thooting By Period			3FG		3FG%	FT	FT%		dball Re								
1st	Half	15-32	47%	5-14		36%	6-8	75%		est Rur								
2nd	nd Half 13-32 41%		8-18		44%	2-2	100%		est lead			-07:39	9					
Gai	me	13-32	40).6%	8-10	80.0%	recr	IIIICAI FI	DUIS. IN	one.								

	TOTALS	3		105	37-68	11-29	20-24	14	24	38	12	20	7	3	6	200		
	TEAM								0	0	0	0		0				
23		ELE, JOSI	+	С	0	0-0	0-0	0-0	0	1	1	0	0	0	0	0	2	3
22	MCCAF	FERY, PAT	RICK	F	6	1-4	1-1	3-4	2	3	5	0	0	1	1	2	17	11
20		Y. KRIS		F	0	0-1	0-0	0-0	0	1	1	0	0	0	0	0	3	2
15	ASH, AUSTIN MURRAY, KEEGAN			F	0	0-2	0-2	0-0	1	4	5	2	1	0	0	2	17	-1
13				G	3	1-1	1-1	0-0	0	0	0	0	0	0	0	0	2	3
11		IS. TONY		G	4	1-1	0-0	2-2	1	0	1	1	0	0	0	0	3	2
04	ULIS. A			G	17	0-1	0-1	2-2	0	0	0	0	1	0	0	0	19	3
01	NUNGE	AINT, JOE		G F	17	2-5 7-9	0-1 1-2	0-0 2-2	6	0	10	2	1	0	0	0	13	19
55	GARZA			С	34	13-14	6-7	2-4	3	0	3	3	7	1	0	0	17	28
30		FERY, COI	NOR	G	7	1-6	0-4	5-6	1	5	6	1	2	0	0	0	24	16
10		AMP, JOE		G	16	6-9	0-1	4-4	0	4	4	0	0	1	0	0	25	11
05	FREDR			G	9	4-8	1-3	0-0	0	0	0	0	2	0	0	0	26	26
03		NON, JOR	DAN	G	3	1-7	1-6	0-0	0	2	2	1	5	1	0	2	27	13
No.	Player			S	Pts	FG	3FG	FT	OR	DR	TR	PF	Α	TO	Blk	Stl	Min	+/-

13-14 7-10

Game Notes: Officials: Paul Szelc, Kipp Kissinger, Bro Attendance: 560	ooks Wells
Start Time: 09:12 PM ET End Time: 11:06 PM ET Game Duration: 1:53	

ance: 560	ISU	41	36	77
	U-I	52	53	105
ime: 09:12 PM ET me: 11:06 PM ET Duration: 1:53	ISU led for 1: Game was tie	d for 1:08.	or 37:38.	

 FG
 FGW
 3FG
 3FGW
 FT
 FTW

 18-34
 53%
 3-15
 20%
 13-14
 93%

 19-34
 56%
 8-14
 57%
 7-10
 70%

 37-68
 54.4%
 11-29
 37.9%
 20-24
 83.3%

Score	1st	2nd	TOT	Points from	ISU	U-I
ISU	41	36	77	In the Paint	24	44
U-I	52	53	105	Off Turns	13	26
				2nd Chance	13	15
SU led for 1:0		or 37:38.		Fast Break	9	5
Same was tied						

Game 6 - #3 Iowa 106, Northern Illinois 53

Northern III. vs Iowa Game Totals -- Final Statistics December 13, 2020 at Carver-Hawkeye Arena - Iowa City



No	Northern III. 53															
No.	Player	S	Pts	FG	3FG	FT	OR	DR	TR	PF	Α	TO	Blk	Stl	Min	+/-
01	HANKERSON, TRENDON	G	8	3-9	2-7	0-0	2	5	7	3	2	8	0	1	27	-40
12	KUETH, ZOOL	F	7	3-7	0-3	1-1	2	3	5	1	1	2	0	0	24	-30
13	MAKUOI, ADONG	С	14	7-10	0-0	0-0	4	0	4	4	0	0	0	0	26	-33
24	BEANE, DARIUS	G	5	2-11	0-2	1-4	4	2	6	3	1	2	0	1	28	-45
50	CRUMP, ANTHONY	G	10	5-12	0-1	0-2	1	4	5	- 1	2	2	1	1	34	-34
00	JOHNSON, CHRIS	F	0	0-2	0-0	0-0	1	1	2	0	0	0	0	0	4	-1
02	THORNTON, KALEB	G	6	3-11	0-1	0-0	0	2	2	0	3	2	0	1	29	-39
11	OKANU, CHINEDU KINGSLEY	F	0	0-2	0-0	0-0	3	0	3	3	1	0	0	1	13	-20
20	FILIPPONE, DANIEL	G	0	0-1	0-0	0-0	0	0	0	0	0	0	0	0	1	-1
32	COLE, KEENON	F	3	1-5	0-1	1-2	2	1	3	2	0	1	0	0	12	-22
	TEAM						1	1	2	0		1				
	TOTALS		53	24-70	2-15	3-9	20	19	39	17	10	18	1	5	199	

Shooting By Period Period	FG	FG%	3FG	3FG%	FT	FT%	Deadball Rebounds: 2,0 Last FG: 2nd-01:02
1st Half	13-36	36%	0-6	00%	1-2	50%	Biggest Run: 7-0
2nd Half	11-34	32%	2-9	22%	2-7	29%	Largest lead: By 3 at 1st-1 Technical Fouls: None.
Game	24-70	34.3%	2-15	13.3%	3-9	33.3%	recinical rouls. None.

106															
ayer	S	Pts	FG	3FG	FT	OR	DR	TR	PF	Α	TO	Blk	Stl	Min	+/-
DHANNON, JORDAN	G	6	2-5	2-5	0-0	0	0	0	1	6	0	0	2	17	17
REDRICK, CJ	G	4	2-3	0-0	0-0	0	1	1	0	2	0	0	1	18	33
IESKAMP, JOE	G	20	9-13	1-4	1-3	2	2	4	- 1	0	- 1	0	2	19	25
CCAFFERY, CONNOR	G	5	2-4	1-3	0-2	1	3	4	1	7	- 1	0	0	20	25
ARZA, LUKA	С	23	8-10	2-3	5-7	2	6	8	0	2	0	- 1	0	20	29
AER, MICHAEL	F	0	0-0	0-0	0-0	0	1	1	0	0	0	1	0	1	1
DUSSAINT, JOE	G	6	2-4	0-0	2-2	0	2	2	1	2	2	0	0	18	26
JNGE, JACK	F	4	2-6	0-2	0-0	3	5	8	2	2	0	- 1	0	14	29
JIS, AHRON	G	4	2-4	0-1	0-0	0	0	0	0	2	2	0	0	14	8
ERKINS, TONY	G	4	2-6	0-1	0-0	4	3	7	0	2	0	0	2	10	8
SH, AUSTIN	G	6	2-3	2-2	0-0	0	0	0	0	0	0	0	1	4	3
URRAY, KEEGAN	F	10	4-5	2-3	0-0	2	3	5	0	2	1	3	2	15	17
URRAY, KRIS	F	0	0-0	0-0	0-0	0	0	0	0	0	- 1	0	1	4	- 1
CCAFFERY, PATRICK	F	14	4-9	2-5	4-4	1	3	4	2	2	0	1	0	21	39
GUNDELE, JOSH	С	0	0-0	0-0	0-0	0	0	0	1	0	0	0	0	4	3
OBBS, NICOLAS	G	0	0-1	0-1	0-0	0	0	0	0	0	0	0	1	1	1
AM						0	1	1	0		0				
DTALS		106	41-73	12-30	12-18	15	30	45	9	29	8	7	12	199	

Game	41-73	56.2%	12-30	40.0%	12-18	66.7%	recrimon r ours. NOTE.
2nd Half	22-39	56%	5-14	36%	6-8	75%	Largest lead: By 53 at 2nd-00:25 Technical Fouls: None.
1st Half	19-34	56%	7-16	44%	6-10	60%	Biggest Run: 15-0
Shooting By Per Period	rlod FG	FG%	3FG	3FG%	FT	FT%	Deadball Rebounds: 4,0 Last FG: 2nd-00:25

ne Notes:	Score	1st	
cials: D.J. Carstensen, Donnie Eppley, Steve	NIU	27	
ndance: 546	U-I	51	
t Time: 02:06 PM ET	NIU led for 2:0	2. U-I led fo	or S

	Points from	NIU	U-I
	In the Paint	34	58
_	Off Turns	9	20
	2nd Chance	20	22
	Fast Break	5	30

Game 7 - #1 Gonzaga 99, #3 Iowa 88

Iowa vs Gonzaga Game Totals -- Final Statistics December 19, 2020 at Sanford Pentagon



	TOTALS		88	35-75	4-22	14-26	13	24	37	20	16	12	- 5	7	200	
	TEAM						1	1	2	0		0				
22	MCCAFFERY, PATRICK	F	0	0-1	0-0	0-0	0	0	0	1	0	0	0	0	10	
15	MURRAY, KEEGAN	F	1	0-2	0-0	1-2	0	1	1	1	0	0	0	0	5	
02	NUNGE, JACK	F	10	4-10	0-2	2-5	6	2	8	2	1	0	2	0	23	
01	TOUSSAINT, JOE	G	14	6-11	0-2	2-4	2	0	2	2	2	3	0	1	18	
55	GARZA, LUKA	С	30	13-18	0-2	4-7	1	9	10	3	2	1	3	0	37	
30	MCCAFFERY, CONNOR	G	3	1-2	0-0	1-2	0	3	3	4	2	1	0	1	25	
10	WIESKAMP, JOE	G	20	8-16	3-8	1-3	3	6	9	2	4	2	0	3	35	
05	FREDRICK, CJ	G	8	2-7	1-3	3-3	0	0	0	4	2	1	0	1	23	
03	BOHANNON, JORDAN	G	2	1-8	0-5	0-0	0	2	2	1	3	4	0	1	24	
No.	Player	S	Pts	FG	3FG	FT	OR	DR	TR	PF	A	TO	Blk	Stl	Min	

Shooting By Pe Period	rica FG	FG%	3FG	3FG%	FT	FT%	Last FG: 2nd-00:39
1st Half	16-35	46%	2-10	20%	3-6	50%	Largest lead: By 4 at Technical Fouls: None
2nd Half	19-40	48%	2-12	17%	11-20	55%	
Game	35-75	46 7%	4-22	18.2%	14-26	53.8%	

Go	nzaga 99															
No.	Player	S	Pts	FG	3FG	FT	OR	DR	TR	PF	A	TO	Blk	Stl	Min	+/-
01	SUGGS, JALEN	G	27	8-17	7-10	4-7	1	6	7	2	4	7	1	3	33	
02	TIMME, DREW	F	15	6-10	0-0	3-4	5	4	9	5	3	4	0	0	25	
11	AYAYI, JOEL	G	11	5-10	0-1	1-2	5	13	18	2	6	2	0	0	38	
22	WATSON, ANTON	F	5	2-4	0-0	1-3	1	2	3	4	- 1	1	1	0	16	
24	KISPERT, COREY	F	13	5-10	3-7	0-0	0	2	2	5	6	- 1	0	- 1	25	
00	STRAWTHER, JULIAN	G	0	0-0	0-0	0-0	0	0	0	1	0	0	0	0	3	
03	NEMBHARD, ANDREW	G	13	4-10	1-3	4-6	2	3	5	3	3	1	0	3	30	
04	COOK, AARON	G	9	3-5	2-4	1-2	2	1	3	0	2	1	0	1	19	
21	BALLO, OUMAR	С	6	3-3	0-0	0-0	0	1	1	1	0	- 1	0	0	9	
55	HARRIS, DOMINICK	G	0	0-1	0-1	0-0	0	1	1	0	0	0	0	0	2	
	TEAM						0	0	0	0		0				
	TOTALS		99	36-70	13-26	14-24	16	33	49	23	25	18	2	8	200	

Shooting By Pe	riod						Last FG: 2nd-00:51
Period	FG	FG%	3FG	3FG%	FT	FT%	Largest lead: By 20 at
1st Half	19-33	58%	10-16	63%	3-5	60%	Technical Fouls: None
2nd Half	17-37	46%	3-10	30%	11-19	58%	
Game	36-70	51.4%	13-26	50.0%	14-24	58.3%	

Game Notes: Officials: Larry Scirotto, Keith Kimble, Kelly Pfeifer Attendance:
Start Time: 05:00 PM Neutral Court;

Score	1st	2nd	TOT	Points
IOWA	37	51	88	In the F
GONZ	51	48	99	Off Tur 2nd Ch
IOWA led for 3		led for 34	:48.	Fast Br
Game was tied				Bench

Points from	IOWA	GONZ
In the Paint	50	44
Off Turns	17	12
2nd Chance	6	13
Fast Break	11	18
Rench	25	28

Game 8 - #4 Iowa 70, Purdue 55

Purdue vs Iowa Game Totals -- Final Statistics December 22, 2020 at Carver-Hawkeye Arena - Iowa City, Iowa



Pur	due 55															
No.	Player	S	Pts	FG	3FG	FT	OR	DR	TR	PF	Α	TO	Blk	Stl	Min	+/-
00	GILLIS, MASON	F	7	3-5	1-2	0-0	1	1	2	3	2	1	0	0	29	-14
02	HUNTER JR., ERIC	G	4	2-10	0-3	0-0	1	1	2	1	5	5	0	1	31	-10
05	NEWMAN, BRANDON	G	11	4-11	3-7	0-0	0	8	8	3	2	1	0	1	25	-7
50	WILLIAMS, TREVION	F	14	7-14	0-1	0-1	5	4	9	3	1	2	3	0	28	-22
55	STEFANOVIC, SASHA	G	8	3-7	2-6	0-0	0	4	4	1	3	3	0	1	30	-15
01	WHEELER, AARON	F	5	2-3	1-2	0-0	0	2	2	1	1	1	0	1	11	-1
11	THOMPSON, ISAIAH	G	3	1-2	1-2	0-0	1	3	4	0	1	0	0	1	14	-11
15	EDEY, ZACH	С	3	1-2	0-0	1-2	0	1	1	3	1	1	0	1	11	7
23	IVEY, JADEN	G	0	0-4	0-2	0-0	0	0	0	1	1	0	0	0	12	2
25	MORTON, ETHAN	G	0	0-0	0-0	0-0	0	0	0	0	0	0	0	0	8	-4
	TEAM						1	2	3	0		0				
	TOTALS		55	23-58	8-25	1-3	9	26	35	16	17	14	3	6	199	

Game	23-58	39.7%	8-25	32.0%	1-3	33.3%	Technical Fouls: None.
2nd Half	12-26	46%	4-11	36%	0-1	00%	Largest lead: By 5 at 1st-18:39
1st Half	11-32	34%	4-14	29%	1-2	50%	Biggest Run: 8-0
Shooting By Period Period	FG	FG%	3FG	3FG%	FT	FT%	Deadball Rebounds: 0,0 Last EG: 2nd-03:53

No.	Player	S	Pts	FG	3FG	FT	OR	DR	TR	PF	A	TO	Blk	StI	Min	+/-
03	BOHANNON, JORDAN	G	9	3-8	3-8	0-0	0	2	2	1	2	1	0	1	29	12
05	FREDRICK, CJ	G	6	2-6	2-5	0-2	0	2	2	0	5	0	0	0	33	25
10	WIESKAMP, JOE	G	17	6-13	1-3	4-4	3	6	9	0	1	1	1	2	32	9
30	MCCAFFERY, CONNOR	G	2	1-5	0-4	0-0	1	2	3	3	6	4	0	1	23	6
55	GARZA, LUKA	С	22	7-14	4-8	4-6	2	7	9	3	- 1	0	2	0	31	11
01	TOUSSAINT, JOE	G	0	0-1	0-0	0-0	0	0	0	1	4	2	0	1	11	3
02	NUNGE, JACK	F	4	1-5	0-4	2-2	3	2	5	1	2	0	1	0	15	13
15	MURRAY, KEEGAN	F	7	3-3	1-1	0-0	0	3	3	1	0	1	0	1	12	-6
22	MCCAFFERY, PATRICK	F	3	1-1	1-1	0-0	0	1	1	0	0	2	0	0	12	2
	TEAM						0	3	3	0		0				
	TOTALS		70	24-56	12-34	10-14	9	28	37	10	21	11	4	6	199	

Shooting By Period Period	f FG	FG%	3FG	3FG%	FT			Peadball Rebounds: 1,0 ast FG: 2nd-00:43	
1st Half	11-27	41%	6-18	33%	9-13	6	9% B	liggest Run: 10-0	
2nd Half	13-29	45%	6-16	38%	1-1	10		argest lead: By 15 at 2nd-00:43 echnical Fouls: None	
Game	24-56	42.9%	12-34	35.3%	10-14	71.	4%	ecrinical Pobls, Notile.	
Game Notes:				Score	1st	2nd	тот	Points from	PUR
Officials: Paul Szelo McJunkins	, D.J. Carst	ensen, Steve		PUR	27	28	55	In the Paint	28





Game 9 - Minnesota 102, #4 Iowa 95

Iowa vs Minnesota Game Totals -- Final Statistics December 25, 2020 at Williams Arena - Minneapolis



IOW	a 95															
No.	Player	S	Pts	FG	3FG	FT	OR	DR	TR	PF	Α	TO	Blk	Stl	Min	+/-
03	BOHANNON, JORDAN	G	7	3-9	1-7	0-0	0	5	5	4	3	0	0	0	28	4
05	FREDRICK, CJ	G	23	7-12	5-6	4-7	0	2	2	1	2	0	0	0	39	- 1
10	WIESKAMP, JOE	G	14	3-13	2-7	6-7	4	5	9	3	2	1	0	2	38	-6
30	MCCAFFERY, CONNOR	G	3	1-2	1-2	0-0	0	2	2	3	6	0	0	1	34	6
55	GARZA, LUKA	С	32	11-27	1-5	9-12	11	6	17	2	1	2	1	2	39	-4
01	TOUSSAINT, JOE	G	7	1-6	0-1	5-8	1	1	2	4	3	0	0	0	17	-13
02	NUNGE, JACK	F	2	1-2	0-1	0-0	1	- 1	2	2	0	1	0	0	8	-3
11	PERKINS, TONY	G	0	0-0	0-0	0-0	0	0	0	1	0	0	0	0	0	-2
15	MURRAY, KEEGAN	F	2	1-2	0-0	0-0	1	3	4	- 1	0	2	0	1	8	-9
22	MCCAFFERY, PATRICK	F	5	1-5	0-1	3-4	3	1	4	1	0	1	0	0	13	-9
	TEAM						6	2	8	0		0				
	TOTALS		95	29-78	10-30	27-38	27	28	55	22	17	7	1	6	225	
Shoo	Shooting By Period															

Game	29-78	37.2%	10-30	33.3%	27-38	71.1%	
3rd Half	3-10	30%	1-5	20%	5-8	63%	recrinical r
2nd Half	15-34	44%	4-12	33%	16-22	73%	Largest lea Technical F
1st Half	11-34	32%	5-13	38%	6-8	75%	Biggest Ru
Period Period	FG	FG%	3FG	3FG%	FT	FT%	Deadball R

Mir	inesota 102															
No.	Player	S	Pts	FG	3FG	FT	OR	DR	TR	PF	Α	TO	Blk	Stl	Min	+/-
00	ROBBINS, LIAM	С	18	5-10	1-2	7-9	3	2	5	3	0	1	4	0	30	- 5
05	CARR, MARCUS	G	30	9-16	6-13	6-8	0	3	3	2	8	2	0	0	43	5

	TOTALS		102	30-67	17-43	25-29	11	27	38	23	22	8	5	3	225	
	TEAM						0	3	3	0		0				
32	FREEMAN, SAM	С	2	1-1	0-0	0-0	0	0	0	1	0	0	0	0	7	0
24	CURRY, ERIC	F	0	0-0	0-0	0-0	0	0	0	3	0	0	0	2	8	2
23	JOHNSON, BRANDON	F	26	8-10	8-9	2-2	2	7	9	2	1	2	1	0	27	15
04	MASHBURN, JR., JAMAL	G	8	2-10	0-5	4-4	0	2	2	2	3	1	0	0	24	16
35	IHNEN, ISAIAH	F	2	1-4	0-3	0-0	2	4	6	2	1	0	0	0	18	-8
22	KALSCHEUR, GABE	G	9	2-8	1-7	4-4	2	2	4	5	4	0	0	0	37	7
11	GACH, BOTH	G	7	2-8	1-4	2-2	2	4	6	3	5	2	0	1	31	-7
05	CARR, MARCUS	G	30	9-16	6-13	6-8	0	3	3	2	8	2	0	0	43	5
00	ROBBINS, LIAM	С	18	5-10	1-2	7-9	3	2	5	3	0	1	4	0	30	5

3rd Half	6-8	75%	5-7	71%	2-4	50%	roomiour roud. Hono.
2nd Half	10-23	43%	6-17	35%	19-21	90%	Largest lead: By 12 at 1st-03:3 Technical Fouls: None.
1st Half	14-36	39%	6-19	32%	4-4	100%	Biggest Run: 9-0
Shooting By Peri Period	FG	FG%	3FG	3FG%	FT	FT%	Deadball Rebounds: 2,0 Last FG: 3rd-00:11

Game Notes:		Score	1st	2nd	3rd	то
Officials: , ,		UIA	33	50	12	95
Start Time: 08:06 End Time: 10:25		UMN	38	45	19	10:
Game Duration: 2 Conference Gam		UIA led for 29 Game was tie	d for 3:	25.		
		Times tied: 8	Le	ad Cha	nges: 5	

Points from	UIA	UMN
In the Paint	32	20
Off Turns	12	14
2nd Chance	22	7
Fast Break	5	18
Bench	16	36

Game 11 - #10 Iowa 77, #14 Rutgers 75

lowa vs Rutgers Game Totals at 00:00 (2nd Period) January 02, 2021 at Rutgers Athletic Center (The RAC) - Piscataway



low	<i>i</i> a 77															
No.	Player	S	Pts	FG	3FG	FT	OR	DR	TR	PF	A	TO	Blk	Stl	Min	+/-
03	BOHANNON, JORDAN	G	13	5-7	3-5	0-0	0	4	4	1	4	4	0	2	33	3
05	FREDRICK, CJ	G	7	3-9	1-3	0-0	0	0	0	3	2	0	1	0	25	-6
10	WIESKAMP, JOE	G	8	2-9	0-4	4-7	1	6	7	3	0	3	0	- 1	25	1
30	MCCAFFERY, CONNOR	G	0	0-0	0-0	0-0	0	0	0	0	0	1	0	0	3	-2
55	GARZA, LUKA	С	25	9-11	1-2	6-7	2	2	4	- 1	1	2	2	0	35	-3
01	TOUSSAINT, JOE	G	0	0-2	0-0	0-0	0	0	0	0	0	1	0	1	7	-1
02	NUNGE, JACK	F	5	1-3	1-2	2-2	1	6	7	2	- 1	3	3	- 1	19	6
04	ULIS, AHRON	G	2	1-2	0-0	0-0	1	2	3	0	4	0	0	0	14	8
11	PERKINS, TONY	G	1	0-1	0-0	1-2	0	0	0	0	0	- 1	0	0	5	4
15	MURRAY, KEEGAN	F	14	4-8	1-2	5-5	4	5	9	2	1	0	3	3	22	3
22	MCCAFFERY, PATRICK	F	2	1-4	0-0	0-0	0	3	3	1	0	0	0	0	10	-3
	TEAM						2	1	3	0		0				
	TOTALS		77	26-56	7-18	18-23	11	29	40	13	13	15	9	8	200	

Game	26-56	46.4%	7-18	38.9%	18-23	78.3%	recrimeat	r ours.	140110.	
2nd Half	13-27	48%	2-7	29%	14-15	93%	Largest le			
1st Half	13-29	45%	5-11	45%	4-8	50%	Biggest F	un: 10-	0	
Shooting By Period Period	FG	FG%	3FG	3FG%	FT	FT%	Deadball Last FG:			.1
TOTALO				11 20-00	1-10	10-20	 	40		10

Rutgers 75 No. Player

	TOTALC		75	24 74	0.22	4 12	16	22	20	21	10	10	0	44	200	
	TEAM						1	2	3	0		0				
22	MCCONNELL, CALEB	G	0	0-5	0-1	0-0	1	1	2	2	1	1	0	0	11	-9
21	REIBER, DEAN	F	0	0-1	0-1	0-0	1	1	2	4	1	0	2	1	10	3
11	DOUCOURE, MAMADOU	F	0	0-1	0-0	0-0	1	0	1	0	0	0	0	0	1	-5
04	MULCAHY, PAUL	G	6	2-5	1-2	1-1	1	2	3	4	0	1	1	0	20	-1
42	YOUNG, JACOB	G	17	7-12	2-3	1-2	1	2	3	2	4	2	0	3	34	-2
24	HARPER JR., RON	G	13	5-15	3-8	0-3	2	4	6	2	2	1	1	2	33	2
15	JOHNSON, MYLES	С	13	6-10	0-0	1-4	5	5	10	3	1	3	1	2	29	1
10	MATHIS, MONTEZ	G	13	5-12	2-4	1-2	3	2	5	3	5	1	1	1	30	-4
00	BAKER, GEO	G	13	6-10	1-4	0-0	0	4	4	1	5	1	2	2	32	5

Shooting By Period Period	FG	FG%	3FG	3FG%	FT	FT%	Deadball Rebounds: 2,0 Last FG: 2nd-00:35
1st Half	14-39	36%	6-13	46%	1-3	33%	Biggest Run: 7-0
2nd Half	17-32	53%	3-10	30%	3-9	33%	Largest lead: By 7 at 2nd-09:3 Technical Fouls: None.
Game	31-71	43 7%	9-23	39 1%	4-12	33 3%	recrinical Pouls, Notice.

Game Notes:
Officials: Bo Boroski, Kelly Pfeifer, Steve McJunkins
Attendance: Not Counted Yet Start Time: 02:00 PM ET Conference Game:

Score	1st	2nd	TOT
IOW	35	42	77
RUT	35	40	75

Points from	IOW	RUT
In the Paint	28	38
Off Turns	12	13
2nd Chance	13	17
Fast Break	18	22
Bench	24	6

Game 10 - #10 Iowa 87, #19 Northwestern 72

Northwestern vs Iowa Game Totals -- Final Statistics December 29, 2020 at Carver-Hawkeye Arena - Iowa City, Iowa



No	rthwestern 72															
No.	Player	S	Pts	FG	3FG	FT	OR	DR	TR	PF	Α	TO	Blk	Stl	Min	+/-
00	BUIE, BOO	G	2	1-8	0-4	0-0	0	6	6	1	8	2	0	1	28	-9
01	AUDIGE, CHASE	G	14	4-9	4-7	2-4	1	1	2	5	2	1	0	0	27	-16
10	KOPP, MILLER	F	11	4-7	3-5	0-1	1	1	2	- 1	2	2	0	0	34	1
22	NANCE, PETE	F	21	9-15	3-4	0-0	0	4	4	3	0	1	1	1	29	-6
31	BERAN, ROBBIE	F	4	1-6	0-1	2-2	1	3	4	1	1	1	0	0	20	-1
02	GREER, RYAN	G	3	1-4	0-1	1-1	0	0	0	0	0	1	0	0	17	-6
03	BERRY, TY	G	3	1-3	1-3	0-0	0	1	1	3	0	0	0	0	9	-11
11	GAINES, ANTHONY	G	4	1-2	0-0	2-2	2	5	7	2	1	2	0	1	21	-16
15	YOUNG, RYAN	С	10	4-5	0-0	2-2	3	1	4	- 1	1	1	1	2	14	-11
	TEAM						0	2	2	0		1				
	TOTALS		72	26-59	11-25	9-12	8	24	32	17	15	12	2	5	199	

Game	26-59	44.1%	11-2	25	44.0%	9-12	75.0%		CUMMOU	r cuio.		,	· (Oilli	,,,,,	g 2.11	- 00.0	,
2nd Half	14-35	40%	6-1	13	46%	2-5	40%	. 2	argest le Technical	Foule:	6 at 1	st-16:	48 : (Clas	·ο Δ\ (a 2nd	- 08:5	
1st Half	12-24	50%	5-1		42%	7-7	100%	Ε	Biggest R	un: 8-0							
Shooting By Pe. Period	FG	FG%	3F		3FG%	FT	FT%	. 1	Deadball ast FG:			0					
TOTAL	_S			72	26-59	11-25	9-12	8	24	32	17	15	12	2	5	199	
TEAM								0	2	2	0		1				
					4-5	0-0	2-2	3								14	

low	a 87															
No.	Player	s	Pts	FG	3FG	FT	OR	DR	TR	PF	Α	TO	Blk	Stl	Min	+/-
03	BOHANNON, JORDAN	G	24	7-11	6-9	4-4	1	4	5	2	5	1	0	0	36	10
05	FREDRICK, CJ	G	19	6-10	3-6	4-6	1	2	3	0	1	0	0	0	34	13
10	WIESKAMP, JOE	G	10	3-8	1-3	3-4	0	5	5	1	0	- 1	0	3	26	-1
30	MCCAFFERY, CONNOR	G	1	0-3	0-2	1-2	0	5	5	3	5	- 1	0	0	24	7
55	GARZA, LUKA	С	18	6-14	0-3	6-6	2	4	6	- 1	1	- 1	1	0	34	17
01	TOUSSAINT, JOE	G	0	0-2	0-0	0-0	0	0	0	1	0	- 1	0	1	4	5
02	NUNGE, JACK	F	2	0-2	0-0	2-2	1	1	2	0	3	0	0	0	9	0
15	MURRAY, KEEGAN	F	9	4-5	1-2	0-1	0	2	2	3	0	- 1	0	2	21	16
22	MCCAFFERY, PATRICK	F	4	2-3	0-1	0-0	2	2	4	- 1	2	2	1	0	12	8
	TEAM						3	1	4	0		0				
	TOTALS		87	28-58	11-26	20-25	10	26	36	12	17	8	2	6	199	

Shooting By Period Period	d FG	FG%	3FG	3FG%	FT	FT%	Deadball Rebounds: 1,0 Last FG: 2nd-02:36
1st Half	17-36	47%	6-14	43%	5-8	63%	Biggest Run: 9-0
2nd Half	11-22	50%	5-12	42%	15-17	88%	Largest lead: By 18 at 2nd-01:3 Technical Fouls: None.
Game	28-58	48.3%	11-26	42.3%	20-25	80.0%	recrinical routs. None.

Garrison Attendance: 464
Start Time: 09:07 PM ET End Time: 11:04 PM ET Game Duration: 1:56 Conference Game;

1st	2nd	TOT
36	36	72
45	42	87
	36 45	

Points from	N-U	U-I
In the Paint	18	24
Off Turns	6	13
2nd Chance	14	13
Fast Break	9	- 11







2020-21 Iowa Men's Basketball Combined Team Statistics In Conference games

Page 1/1 as of Jan 02, 2021

Game Records

Record	Overall	Home	Away	Neutral
ALL GAMES	3-1	2-0	1-1	0-0
CONFERENCE	3-1	2-0	1-1	0-0
NON-CONFERENCE	0-0	0-0	0-0	0-0

Score by Periods

	Team	1st	2nd	ОТ	тот
	Iowa	150	167	12	329
l	Opponents	136	149	19	304

Team Box Score

NI.	Diaman				Tota	ı	3-Poi	int	F-Thr	ow		Rebounds		5								
NO.	Player	GP-GS	MIN	AVG	FG-FGA	FG%	3FG-FGA	3FG%	FT-FTA	FT%	OFF	DEF	TOT	AVG	PF	DQ	Α	то	BLK	STL	PTS	AVG
55	GARZA, Luka	4-4	139:21	34.8	33-66	.500	6-18	.333	25-31	.806	17	19	36	9.0	7	0	4	5	6	2	97	24.3
5	FREDRICK, CJ	4-4	130:52	32.7	18-37	.486	11-20	.550	8-15	.533	1	6	7	1.8	4	0	10	0	1	0	55	13.8
3	BOHANNON, Jordan	4-4	125:25	31.4	18-35	.514	13-29	.448	4-4	1.000	1	15	16	4.0	8	0	14	6	0	3	53	13.3
10	WIESKAMP, Joe	4-4	122:16	30.6	14-43	.326	4-17	.235	17-22	.773	8	22	30	7.5	7	0	3	6	1	8	49	12.3
15	MURRAY, Keegan	4-0	63:53	16.0	12-18	.667	3-5	.600	5-6	.833	5	13	18	4.5	7	0	1	4	3	7	32	8.0
22	MCCAFFERY, Patrick	4-0	47:24	11.9	5-13	.385	1-3	.333	3-4	.750	5	7	12	3.0	3	0	2	5	1	0	14	3.5
2	NUNGE, Jack	4-0	51:52	13.0	3-12	.250	1-7	.143	6-6	1.000	6	10	16	4.0	5	0	6	4	4	1	13	3.3
4	ULIS, Ahron	1-0	14:20	14.3	1-2	.500	0-0	.000	0-0	.000	1	2	3	3.0	0	0	4	0	0	0	2	2.0
1	TOUSSAINT, Joe	4-0	39:48	9.9	1-11	.091	0-1	.000	5-8	.625	1	1	2	0.5	6	0	7	4	0	3	7	1.8
30	MCCAFFERY, Connor	4-4	84:08	21.0	2-10	.200	1-8	.125	1-2	.500	1	9	10	2.5	9	0	17	6	0	2	6	1.5
11	PERKINS, Tony	2-0	05:41	2.8	0-1	.000	0-0	.000	1-2	.500	0	0	0	0.0	1	0	0	1	0	0	1	0.5
Tea	im										11	7	18									
Tot	tal	4	825		107-248	.431	40-108	.370	75-100	.750	57	111	168	42.0	57	0	68	41	16	26	329	82.3
Op	ponents	4	825		110-255	.431	45-116	.388	39-56	.696	44	100	144	36.0	77	2	73	44	18	25	304	76.0

Team Statistics

	IOWA	OPF
Scoring	329	304
Points per game	82.3	76.0
Scoring margin	+6.3	-
Field goals-att	107-248	110-255
Field goal pct	.431	.431
3 point fg-att	40-108	45-116
3-point FG pct	.370	.388
3-pt FG made per game	10.0	11.3
Free throws-att	75-100	39-56
Free throw pct	.750	.696
F-Throws made per game	18.8	9.8
Rebounds	168	144
Rebounds per game	42.0	36.0
Rebounding margin	+6.0	-
Assists	68	73
Assists per game	17.0	18.3
Turnovers	41	44
Turnovers per game	10.3	11.0
Turnover margin	+0.8	-
Assist/turnover ratio	1.7	1.7
Steals	26	25
Steals per game	6.5	6.3
Blocks	16	18
Blocks per game	4.0	4.5
Winning streak	2	-
Home win streak	2	-
Attendance	1000	0
Home games-Avg/Game	2-500	2-0
Neutral site-Avg/Game	-	0-0

Team Results

Opponent		Score	Att.
Purdue	W	70-55	536
at Minnesota	Lot	95-102	0
Northwestern	w	87-72	464
at Rutgers	W	77-75	0
	Purdue at Minnesota Northwestern	Purdue W at Minnesota Lot Northwestern W	Purdue W 70-55 at Minnesota Lot 95-102 Northwestern W 87-72





2020-21 Iowa Men's Basketball Combined Team Statistics All games

Page 1/1 as of Jan 02, 2021

Game Records

Record	Overall	Home	Away	Neutral
ALL GAMES	9-2	8-0	1-1	0-1
CONFERENCE	3-1	2-0	1-1	0-0
NON-CONFERENCE	6-1	6-0	0-0	0-1

Score by Periods

l	Team	1st	2nd	ОТ	тот
l	lowa	483	525	12	1020
١	Opponents	376	419	19	814

Team Box Score

ıea	III BOX SCOLE																					
No	Player Total				3-Poi	3-Point F-Throw			Rebounds													
IVO.	riayei	GP-GS	MIN	AVG	FG-FGA	FG%	3FG-FGA	3FG%	FT-FTA	FT%	OFF	DEF	TOT	AVG	PF	DQ	Α	то	BLK	STL	PTS	AVG
55	GARZA, Luka	11-11	325:03	29.5	111-178	.624	19-39	.487	61-83	.735	41	59	100	9.1	24	0	13	13	22	6	302	27.5
10	WIESKAMP, Joe	11-11	296:41	27.0	53-115	.461	19-49	.388	35-48	.729	20	54	74	6.7	18	0	16	17	2	14	160	14.5
5	FREDRICK, CJ	11-11	301:25	27.4	40-79	.506	23-43	.535	17-25	.680	2	10	12	1.1	11	0	29	4	1	4	120	10.9
3	BOHANNON, Jordan	11-11	296:49	27.0	34-90	.378	26-75	.347	5-6	.833	2	31	33	3.0	13	0	48	18	0	9	99	9.0
2	NUNGE, Jack	9-0	148:33	16.5	26-57	.456	4-22	.182	10-13	.769	25	25	50	5.6	17	0	12	7	10	2	66	7.3
15	MURRAY, Keegan	11-0	159:02	14.5	25-46	.543	8-18	.444	14-18	.778	12	35	47	4.3	15	0	6	6	13	15	72	6.5
22	MCCAFFERY, Patrick	11-0	162:37	14.8	21-56	.375	6-22	.273	19-28	.679	14	23	37	3.4	11	0	12	7	4	5	67	6.1
1	TOUSSAINT, Joe	11-0	146:57	13.4	18-46	.391	2-7	.286	13-20	.650	3	7	10	0.9	18	0	30	17	1	8	51	4.6
4	ULIS, Ahron	6-0	62:36	10.4	4-9	.444	0-3	.000	13-14	.929	3	3	6	1.0	1	0	11	4	0	0	21	3.5
30	MCCAFFERY, Connor	11-11	240:07	21.8	10-29	.345	4-20	.200	9-14	.643	6	34	40	3.6	26	0	45	11	1	7	33	3.0
13	ASH, Austin	4-0	12:41	3.2	4-8	.500	3-5	.600	0-0	.000	0	2	2	0.5	1	0	2	0	0	1	11	2.8
11	PERKINS, Tony	7-0	41:03	5.9	5-14	.357	0-1	.000	3-4	.750	6	4	10	1.4	6	0	4	1	0	3	13	1.9
23	OGUNDELE, Josh	4-0	10:56	2.7	1-3	.333	0-0	.000	1-2	.500	4	1	5	1.3	2	0	0	0	0	0	3	0.8
20	MURRAY, Kris	4-0	15:24	3.8	1-6	.167	0-1	.000	0-0	.000	2	3	5	1.3	2	0	0	2	1	1	2	0.5
0	BAER, Michael	3-0	03:39	1.2	0-0	.000	0-0	.000	0-0	.000	0	1	1	0.3	0	0	0	0	1	0	0	0.0
24	HOBBS, Nicolas	1-0	01:28	1.5	0-1	.000	0-1	.000	0-0	.000	0	0	0	0.0	0	0	0	0	0	1	0	0.0
Tea	ım										15	16	31					2				
Tot	al	11	2225		353-737	.479	114-306	.373	200-275	.727	155	308	463	42.1	165	0	228	109	56	76	1020	92.7
Op	ponents	11	2225		304-731	.416	98-275	.356	108-165	.655	156	269	425	38.6	227	8	183	160	35	64	814	74.0

Team Statistics

	IOWA	OPP
Scoring	1020	814
Points per game	92.7	74.0
Scoring margin	+18.7	-
Field goals-att	353-737	304-731
Field goal pct	.479	.416
3 point fg-att	114-306	98-275
3-point FG pct	.373	.356
3-pt FG made per game	10.4	8.9
Free throws-att	200-275	108-165
Free throw pct	.727	.655
F-Throws made per game	18.2	9.8
Rebounds	463	425
Rebounds per game	42.1	38.6
Rebounding margin	+3.5	-
Assists	228	183
Assists per game	20.7	16.6
Turnovers	109	160
Turnovers per game	9.9	14.5
Turnover margin	+4.6	-
Assist/turnover ratio	2.1	1.1
Steals	76	64
Steals per game	6.9	5.8
Blocks	56	35
Blocks per game	5.1	3.2
Winning streak	2	-
Home win streak	8	-
Attendance	4302	0
Home games-Avg/Game	8-538	2-0
Neutral site-Avg/Game	-	1-243

Team Results

realli Nesults				
Date	Opponent		Score	Att.
11/25/2020	N.C. Central	W	97-67	535
11/27/2020	Southern U.	W	103-76	535
12/03/2020	Western III.	w	99-58	543
12/08/2020	North Carolina	W	93-80	583
12/11/2020	Iowa St.	W	105-77	560
12/13/2020	Northern III.	W	106-53	546
12/19/2020	vs Gonzaga	L	88-99	243
12/22/2020	Purdue	W	70-55	536
12/25/2020	at Minnesota	Lot	95-102	0
12/29/2020	Northwestern	w	87-72	464
01/02/2021	at Rutgers	w	77-75	0

