

17-7 Overall, 11-6 Big Ten

3 FINAL FOURS | 8 BIG TEN CHAMPIONSHIPS | 2 BIG TEN TOURNAMENT TITLES | 26 NCAA TOURNAMENTS

#9 IOWA (17-7, 11-6) at #4 OHIO STATE (18-6, 12-6)

Feb. 28, 2021 // Columbus, Ohio // Value City Center // 3:05 p.m. CT

IOWA	IOWA HAWKEYES (Previous Game Starters)								
Pos.	No.	Name	Ht.	Wt.	Yr.				
_	2	Involue Dahamaan	C 1	175	DC C*				

Pos.	No.	Name	Ht.	wt.	Yr.	Hometown	Statistical Summary
G	3	Jordan Bohannon	6-1	175	RS-Sr.	Marion, Iowa	9.8 ppg, 3.2 rpg, 4.4 apg
G	5	CJ Fredrick	6-3	195	RS-So	Cincinnati, Ohio	8.6 ppg, 1.1 rpg, 2.4 apg
G/F	10	Joe Wieskamp	6-6	212	Jr.	Muscatine, Iowa	15.1 ppg, 6.8 rpg, 1.5 apg
G/F	30	Connor McCaffery	6-5	205	RS-Jr.	Iowa City, Iowa	3.9 ppg, 3.4 rpg, 3.5 apg
С	55	Luka Garza	6-11	265	Sr.	Washington, D.C.	24.3 ppg, 8.3 rpg, 1.5 bpg
11	C	. F	201.44			(244 450) 22 16	0 11 (460 207)

Head Coach: Fran McCaffery (Penn, 1979); 11th Season at Iowa (211-150); 23rd Season Overall (462-327)

GAME #25 STORYLINES

- Luka Garza became the program's all-time leading scorer last Sunday versus Penn State, surpassing the late-great Roy Marble. Garza reached Marble's 32-year old all-time benchmark 15 games faster than Marble (119 games).
- Jordan Bohannon (610) is three assists from becoming Iowa's all-time assists leader (Jeff Horner, 612). Bohannon is one of three players in program history with four 100-assist seasons (Dean Oliver, Jeff Horner).
- Ohio State is ranked No. 4 and Iowa is ranked No. 9 in this week's AP Top 25 Poll. The only previous time these two teams played with both teams ranked in the Top 10 was Feb. 18, 1961 (No. 1 Ohio State edged No. 9 Iowa, 62-61, in Iowa City).
- Forward Jack Nunge suffered a season-ending knee injury Thursday at Michigan.
- Luka Garza was named this week's Naismith Trophy Player of the Week and Big Ten Co-Player of the Week leading the Hawkeyes to victories over No. 21 Wisconsin and Penn State. Garza averaged 26.5 points, 9.5 rebounds, two assists, and one block in the two contests. He totaled 30 points and eight boards against the Badgers, and 23 points and 11 rebounds versus the Nittany Lions.
- lowa has 11 combined Quad 1 (6) and Quad 2 (5) wins this season. Those 11 wins tie Illinois and Michigan for second most among Big Ten teams behind Ohio State (12).
- lowa has won six games against AP Top 25 opponents this season, a total that ties Michigan for most in the country in 2020-21.
- The Hawkeyes have held five of their last six opponents to fewer than 70 points.
- lowa averages 9.7 turnovers per game. The Hawkeyes are on pace to break the school record for turnovers per game in a single season, which is 10.3 set during the 2015-16 season. Iowa ranks first in the country in turnovers per offensive play (11.7%).
- Kareem Abdul Jabbar Award Finalist Luka Garza ranks first in the country in points per game (24.3 ppg) and 14th in double-doubles (10). He has scored 547 points against AP Top 25 teams, the most of any player since the start of the 2019-20 season.
- Jerry West Award Finalist Joe Wieskamp is the first junior in school history with 1,100+ points, 500+ rebounds, 150+ 3-pointers, 100+ assists, and 75+ steals. He has made three or more triples in eight of the last 11 games, shooting 37-of-62 (.597) during that span.
- Luka Garza is one of two Hawkeyes to post two 575-point seasons (B.J. Armstrong). He is the only Hawkeye in school history to amass four 400-point seasons.
- Luka Garza is the first and only student-athlete in Big Ten history to accumulate 2,000 points, 850 rebounds, 125 blocked shots, and 100 3-pointers. He is the only player from a major conference with those numbers dating back to the 1992-93 season.
- Luka Garza reached 2,000 points in 113 games, faster than any other Big Ten player over the last 25 years.
- The Hawkeyes have posted 26 runs of 10-0 or better this season.

2020-21 SCHEDULE/RESULTS

<u>Date</u>	Opponent (TV)	<u>Time</u>
Nov. 25	N.C. Central	W, 97-67
Nov. 27	Southern University	W, 103-76
Dec. 3	Western Illinois	W, 99-58
Dec. 8	#16 North Carolina %	W, 93-80
Dec. 11	Iowa State +	W, 105-77
Dec. 13	Northern Illinois	W, 106-53
Dec. 19	vs. #1 Gonzaga ^	L, 88-99
Dec. 22	Purdue	W, 70-55
Dec. 25	at Minnesota	L, 95-102 (OT)
Dec. 29	#19 Northwestern	W, 87-72
Jan. 2	at #14 Rutgers	W, 77-75
Jan. 7	at Maryland	W, 89-67
Jan. 10	#16 Minnesota	W, 86-71
Jan. 17	at Northwestern	W, 96-73
Jan. 21	Indiana	L, 69-81
Jan. 29	at #19 Illinois	L, 75-80
Feb. 2	Michigan State	W, 84-78
Feb. 4	#7 Ohio State	L, 85-89
Feb. 7	at Indiana	L, 65-67
Feb. 10	#25 Rutgers	W, 79-66
Feb. 13	at Michigan State	W, 88-58
Feb. 18	at #21 Wisconsin	W, 77-62
Feb. 21	Penn State	W, 74-68
Feb. 25	at #3 Michigan	L, 57-79
Feb. 28	at #4 Ohio State (CBS)	3:05 p.m.
March 4	Nebraska (BTN)	8 p.m.
March 7	Wisconsin (FOX)	11:37 a.m.
March 10-14	at Big Ten Tournament*	k

all times listed are central

^ -- played at Sioux Falls, South Dakota

% -- ACC/Big Ten Challenge

+ -- Presented by Iowa Corn

* -- Big Ten Tournament

PRONUNCIATION GUIDE

Michael BaerB	EAR
Luka Garza LOU-	kuh
Jack Nunge NONE-jee (rhymes with bung	gee)
Josh Ogundele Oh-GOON-duh	-lay
Joe Toussainttwo-SAH	TNF
Ahron UlisYOU	-liss
Joe WieskampWEEZ-ca	mp

MULTIMEDIA GAME INFORMATION

TELEVISION

CBS

MOBILE APPS/ONLINE

CBS SPORTS APP

Ian Eagle (PxP) Bill Raftery (analyst)

RADIO


- Hawkeye Radio Network
- XM 195 / Sirius 134

Gary Dolphin (PxP) Bob Hansen (analyst)

LIVE STATISTICS

StatBroadcast

hawkeyesports.com











INSIDE THE NUMBERS										
	IOWA	OSU								
Scoring Average	85.2	78.0								
Scoring Defense	73.0	69.7								
Scoring Margin	+12.1	+8.4								
FG%	.471	.464								
FG% Defense	.412	.423								
FT%	.715	.776								
3-PT FG%	.401	.366								
3-PT FG% Defense	.351	.341								
Rebound Margin	+3.2	+3.5								
Assists Per Game	18.9	13.0								
Turnovers Per Game	9.7	10.4								
Steals Per Game	5.5	4.7								
Blocks Per Game	4.3	3.3								

MISCELLANEOUS STATS

Double-Figure Scoring Games										
Player	16-17	17-18	18-19	19-20	20-21	Career				
Luka Garza		20	20	30	23	93				
Jordan Bohannon	17	22	20	4	10	73				
Joe Wieskamp			21	24	20	65				
CJ Fredrick				13	6	19				
Jack Nunge		7		2	7	16				
Connor McCaffery	У		3	6	2	11				
Joe Toussaint				8	2	10				
Keegan Murray					6	6				
Patrick McCaffery	,				4	4				

20-Point Scoring Games

Player	16-17	17-18	18-19	19-20	20-21	Career
Luka Garza		4	8	25	16	53
Jordan Bohannon	5	8	3	1	2	19
Joe Wieskamp			4	5	5	14
CJ Fredrick				3	2	5

Double-Figure Rebounding Games.

Player	17-18	18-19	19-20	20-21	Career
Luka Garza	5	1	15	10	31
Joe Wieskamp		1	3	4	8
Jack Nunge			1	2	3
Connor McCaffery			1		1
Keegan Murray				1	1

Double-Doubles..

Player	10-11	11-19	19-13	19-20	20-21	Career
Luka Garza		4	1	15	10	30
Joe Wieskamp			1	3	4	8
Jordan Bohannon	3	3			1	7
Jack Nunge				1	2	3

4+ Three-Pointer Games

Player	16-17	17-18	18-19	19-20	20-21	Career
Jordan Bohannon	8	14	7	2	5	36
Joe Wieskamp			6	3	7	16
Luka Garza				1	3	4
CJ Fredrick				1	3	4
Jack Nunge					1	1
Connor McCaffery	/				1	1

5+ Assists Games.

Player	16-17	17-18	18-19	19-20	20-21	Caree
Jordan Bohannon	20	22	11	1	12	66
Connor McCaffery	/		9	8	8	25
CJ Fredrick				7	2	9
Joe Toussaint				4	2	6
Joe Wieskamp			1	2	1	4
Luka Garza					1	1
Jack Nunge					1	1

3+ Steals Games...

Player	16-17	17-18	18-19	19-20	20-21	Caree
Connor McCaffer	/		1	5		6
Joe Wieskamp				4	2	6
Jordan Bohannon		3	1			4
Joe Toussaint				1	2	3
Luka Garza		1		1	1	3
Jack Nunge		2				2
Keegan Murray					2	2

ST DIOCKS Gailles					
Player	17-18	18-19	19-20	20-21	Career
Luka Garza	4	1	8	4	17
Jack Nunge	2			2	4
Keegan Murray				3	3

MARGIN OF VICTORY/DEFEAT												
Points	1	2	3	4	5	6	7	8	9	10+	15+	20+
Wins	0	1	0	0	0	2	0	0	0	2	4	8
Losses	0	1	0	1	0	0	1	0	0	2	0	1

THE SETTING

No. 9 Iowa (17-7, 11-6) will play its second straight road game against a top five opponent on Sunday, traveling to fourth-ranked Ohio State (18-6, 12-6). Tipoff is scheduled for 3:05 p.m. (CT) at Value City Arena in Columbus, Ohio.

ON THE AIR

Radio: Iowa games are broadcast on the Hawkeye Radio Network. Gary Dolphin handles the play-by-play, along with color commentator Bob Hansen. The network includes more than 40 stations that blanket the state of lowa and include portions of Illinois, Nebraska, Minnesota, Missouri and Wisconsin. The Hawkeye Radio Network coverage includes a 60-minute pregame show.

TV: Sunday's contest will be televised nationally on CBS. Ian Eagle and Bill Raftery will call the action.

HAWKEYES FALL AT NO. 3 MICHIGAN

No. 3 Michigan remained perfect at home with a 79-57 triumph over ninth-ranked lowa on Thursday at the Crisler Center in Ann Arbor, Michigan.

- Thursday's loss snapped lowa's four-game win streak.
- The Wolverines led the Hawkeyes by three (32-29) at halftime and outscored the Hawkeyes by 19 in the second half.
- · Luka Garza netted a team-high 16 points and was credited with a season-best three steals. Jordan Bohannon tallied 13 points and Joe Wieskamp had 11.
- Forward Jack Nunge suffered an injury to his right leg in the first half and did not return. Guard Connor McCaffery pulled down a season-best eight rebounds before leaving the game in the second half with a lower leg injury and did not return.
- Franz Wagner (21), Isaiah Livers (16), and Hunter Dickinson (14) combined for 51 of Michigan's 79 points.
- Thursday was the only regular season meeting between lowa and Michigan.

NUNGE SUFFERS SEASON-ENDING INJURY

Redshirt sophomore Jack Nunge suffered a season-ending torn meniscus of his right knee in the first half of Thursday's road game at Michigan.

It is the second time Nunge has suffered a season-ending knee injury the last 16 months. He sustained a torn ACL on the same knee on Nov. 24, 2019, versus Cal Poly.

The 6-foot-11 forward is expected to undergo surgery next week to repair the meniscus and is expected to be sidelined four to six months.

"Jack has been through so much and we all feel for him," said head coach Fran McCaffery. "He was really playing well and making great strides this year. Jack is beloved and respected by his teammates, and everyone in our program will support him during his recovery."

Nunge was the team's leading scorer (7.1) and rebounder (5.3) off the bench.

2020-21 IOWA HAWKEYES ROSTER

No.	Name	Pos.	Ht.	Wt.	Yr.	Hometown (Last School)
0	Michael Baer	F	6-7	215	Jr.^	Bettendorf, Iowa (Bettendorf)
1	Joe Toussaint	G	6-0	190	So.	Bronx, N.Y. (Cardinal Hayes)
2	Jack Nunge	F	6-11	245	So.^	Newburgh, Ind. (Castle)
3	Jordan Bohannon	G	6-1	175	Sr.^	Marion, Iowa (Linn-Mar)
4	Ahron Ulis	G	6-3	190	Fr.	Chicago, III. (Marion Catholic)
5	CJ Fredrick	G	6-3	195	So.^	Cincinnati, Ohio (Covington Cathlic)
10	Joe Wieskamp	G/F	6-6	212	Jr.	Muscatine, Iowa (Muscatine)
11	Tony Perkins	G	6-4	210	Fr.	Indianapolis, Ind. (Lawrence North)
13	Austin Ash	G	6-3	179	Jr.^	Cedar Rapids, Iowa (Mount Vernon)
15	Keegan Murray	F	6-8	215	Fr.	Cedar Rapids, Iowa (Prairie/DME Academy, FL)
20	Kris Murray	F	6-8	215	Fr.	Cedar Rapids, Iowa (Prairie/DME Academy, FL)
22	Patrick McCaffery	F	6-9	200	Fr.^	Iowa City, Iowa (West)
23	Josh Ogundele	C	6-10	285	Fr.	London, England (Worcester Academy)
30	Connor McCaffery	G/F	6-5	205	Jr.^	Iowa City, Iowa (West)
55	Luka Garza	С	6-11	265	Sr.	Washington, D.C. (Maret)

Head Coach: Fran McCaffery

Assistant Coaches: Kirk Speraw, Sherman Dillard, Billy Taylor



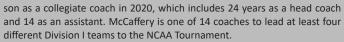


HEAD COACH FRAN McCAFFERY

Fran McCaffery, who is signed through the 2024 season, is in his 11th season as the head basketball coach at the University of Iowa and his 25th year overall as a college head coach. McCaffery has reached the 20-win plateau nine of the last 13 seasons, including four of the last six years.

McCaffery spent five seasons (2005-10) as the head coach at Siena, six years at UNC-Greensboro (1999-2005) and three seasons at Lehigh (1985-88) before joining the Hawkeyes.

McCaffery has over three decades of Division I coaching experience. He concluded his 38th sea-



McCaffery, 61, holds a career mark of 462-327 (.585) and guided his teams to 12 postseason appearances (nine NCAA & four NIT). Iowa likely would have competed in another NCAA Tournament in 2020, if not for the NCAA canceling the postseason due to COVID-19. He is 211-150 (.584) at lowa; the second winningest coach in program history. McCaffery led Iowa to wins in three of the last five NCAA Tournaments (2015, 2016, and 2019).

Since taking over the Iowa program in 2010, Iowa has earned seven postseason tournament berths (4 NCAA, 3 NIT). McCaffery coached Iowa to 25 victories in 2013, equaling the second-most win total in program history. Mc-Caffery has guided five different first team honorees over the last seven years, including the 2020 National and Big Ten Player of the Year, Luka Garza.

McCaffery has posted upper division finishes in seven of the last eight seasons at Iowa and 19 of 24 seasons as a head coach. He has posted 20 wins or more 10 of the last 14 seasons, including six of the last eight years at lowa (2013, 2014, 2015, 2016, 2019, and 2020). Iowa's 163 victories between 2013-19 are the most over an eight-year span at Iowa since 1987-94.

McCaffery and the Hawkeyes boast a 110-29 (.791) home record the last eight seasons, which includes a school-record 18 wins in 2014 and 13 consecutive victories in 2019-20.

McCaffery's five years at Siena were the best in its 70-year history. He led the Saints on an incredible run that ended with three straight Metro Atlantic Athletic Conference championships and NCAA Tournament appearances.

McCaffery's Saints owned a 112-51 (.687) record in his five years with the program. He guided the Saints to four consecutive 20-win seasons. McCaffery's achievements earned the head coach Siena Hall of Fame recognition in 2017.

The 2009 MAAC Coach of the Year and 2010 District I Coach of the Year is the third winningest coach, by percentage, in league history (68-22, .756). He is the only coach to guide a MAAC program to two NCAA Tournament wins. McCaffery led his 2008 and 2009 teams to first round NCAA Tournament victories over Vanderbilt and Ohio State, respectively.

In his final two seasons at Siena, he coached the Saints to back-to-back 27win campaigns and boasted a combined 39-3 (.929) record against MAAC opponents, which included MAAC Tournament contests.

McCaffery began his coaching career as an assistant at Penn (1982-83) and Lehigh (1983-85). After three seasons as head coach at Lehigh, he spent 11 seasons as an assistant at Notre Dame (1988-99).

McCaffery played basketball at Wake Forest his freshman year (1977-78) and then concluded his collegiate playing career at Penn his final three seasons (1979-82).

He earned his B.S. degree in Economics from The Wharton School (Penn) in 1982. McCaffery also earned a Master of Education from Lehigh in 1985.

COACHING HONORS

NABC District I Coach of the Year, 2009-10 MAAC Coach of the Year, 2008-09

HEAD COACHING EXPERIENCE

Lehigh (1985-88):	.49-39 (.557); 8-6 (.571) League
UNC-Greensboro (1999-05)	.90-87 (.508); 49-47 (.510) League
Siena (2005-10)	.112-51 (.687); 68-22 (.756) League
lowa (2010-present):	. 211-150 (.584); 100-102 (.495) League

THE McCAFFERY FILE

Born: May 23, 1959

Hometown: Philadelphia, Pennsylvania

LaSalle, 1977 **High School:**

College: B.S. in Economics, The Wharton School (Penn), 1982

Master of Education, Lehigh, 1985

Family: Wife, Margaret

Sons, Connor, Patrick and Jonathan Francis

Daughter, Marit Katherine

Brother, Jack (sportswriter in Philadelphia area)

Coaching Honors

MAAC Coach of the Year, 2009

NABC District I Coach of the Year, 2009-10

Coaching History (38 years)

1982-83	Assistant Coach, Penn
1983-85	Assistant Coach, Lehigh
1985-88	Head Coach, Lehigh

1988-99 Assistant Coach, Notre Dame 1999-05 Head Coach, UNC-Greensboro

2005-10 Head Coach, Siena

2010-present Head Coach, University of Iowa

Coaching Chart

Overall (25 seasons): 462-327 (.585) At Iowa (11 seasons): 211-150 (.584) At Siena (five seasons): 112-51 (.688) At UNCG (six seasons): 90-87 (.508) At Lehigh (three seasons): 49-40 (.551) NCAA Tournament (nine appearances*): 5-8

NIT (four appearances): 6-4

*McCaffery is the first coach to bring three different programs from one-bid leagues to the NCAA Tournament (conferences that sent just one team the year his program advanced).

McCaffery in Postseason Play

1988	NCAA Tournament Lehigh
1989	NCAA Tournament Notre Dame
1990	NCAA Tournament Notre Dame

1992 NIT - - Notre Dame 1997 NIT - - Notre Dame

2001 NCAA Tournament -- UNC-Greensboro

2002 NIT - - UNC-Greensboro 2008 NCAA Tournament -- Siena 2009 NCAA Tournament -- Siena 2010 NCAA Tournament -- Siena

NIT -- Iowa 2012 2013 NIT -- Iowa

2014 NCAA Tournament -- Iowa 2015 NCAA Tournament -- Iowa 2016 NCAA Tournament -- Iowa

NIT -- Iowa 2017

2019 NCAA Tournament -- Iowa

2020 NCAA Tournament postponed (COVID-19)

Playing Experience

Wake Forest, 1977-78 Penn, 1979-82









Big Ten Standings/Schedule

Team	Big Ten	Pct.	Overall	Pct.
Michigan	12-1	.923	17-1	.944
Illinois	13-4	.778	17-6	.739
Ohio State	12-6	.667	18-6	.750
IOWA	11-6	.647	17-7	.708
Purdue	10-6	.625	15-8	.652
Wisconsin	10-7	.588	16-8	.667
Rutgers	9-9	.500	13-9	.591
Maryland	8-9	.471	14-10	.583
Michigan State	e 7-9	.438	13-9	.591
Indiana	7-9	.438	12-11	.522
Minnesota	6-11	.353	13-11	.556
Penn State	5-11	.313	8-12	.400
Northwestern	4-13	.235	7-14	.333
Nebraska	1-14	.067	5-17	.227

Friday, Feb. 26

Purdue at Penn State, 6 p.m.

Saturday, Feb. 27

Michigan at Indiana, 11 a.m. Illinois at Wisconsin, 1 p.m. Minnesota at Nebraska, 6 p.m.

Sunday, Feb. 28

Michigan State at Maryland, 1 p.m. IOWA at Ohio State, 3 p.m.

Monday, March 1

Rutgers at Nebraska, 6 p.m.

Tuesday, March 2

Illinois at Michigan, 6 p.m. Wisconsin at Purdue, 7 p.m. Indiana at Michigan State, 7 p.m.

All times are central

National Rankings									
AP Poll Feb. 22 1. Gonzaga	USA Today Poll Feb. 22 1. Gonzaga								
 Baylor Michigan Ohio State Illinois 	 Baylor Michigan Illinois Ohio State 								
 Alabama Oklahoma Villanova IOWA West Virginia 	 Villanova Alabama Oklahoma Florida State Houston 								
 Florida State Houston Creighton Texas Virginia 	11. Creighton12. IOWA13. West Virginia14. Virginia15. Virginia Tech								
16. Virginia Tech17. Kansas18. Texas Tech19. USC20. Arkansas	16. Texas 17. Texas Tech 18. USC 19. Kansas 20. Arkansas 21. Oklahoma State								
 Loyola (IL) San Diego State Wisconsin Missouri Tennessee 	22. Loyola (IL) 23. Oregon 24. Wisconsin 25. San Diego State								

2020-21 IOWA CAPTAINS

Iowa captains are Jordan Bohannon, Luka Garza, Connor McCaffery, and Joe Wieskamp.

LUKA GARZA CONTINUES WHERE HE LEFT OFF

- Named the Naismith Trophy National Player of the Week and Big Ten Co-Player of the Week on Monday after averaging 26.5 points, 9.5 rebounds, two assists and one block in wins over No. 21 Wisconsin and Penn State.
- Ranks 18th in Big Ten history with 2,142 career points.
- Broke Iowa's 32-year old all-time scoring record last Sunday versus Penn State.
- Garza's 30-point performance at No. 21 Wisconsin on Feb. 18, was his sixth against an AP Top 25 opponent in his career. Over the last 25 seasons, the only player to have more 30-point games against ranked opponents is Duke's Jay Williams (7).
- One of 10 final candidates for the 2021 Senior CLASS Award.
- Averaging 24.3 points and 8.3 rebounds per game in 2020-21 after averaging 23.9 points and 9.8 rebounds in 2019-20. Garza is seeking to become just the third Big Ten player in the last 50 years to average 23 points and eight rebounds in consecutive seasons, joining Purdue's Glenn Robinson (1992-93 & 1993-94) and Michigan's Henry Wilmore (1970-71 & 1971-72).
- Reached 2,000 points in 113 games, faster than any other Big Ten player over the last 25 years. The only Big Ten player to reach the milestone faster was Wisconsin's Michael Finley, who accomplished the feat in 107 games.
- Iowa's all-time scoring leader in Big Ten regular season games with 1,340 points. Garza has tallied 378 points in 17 Big Ten games this season; 496 in 20 games in 2019-20; 243 in 19 contests in 2018-19; and 223 in 18 games in 2017-18.
- Only Hawkeye in program history with four 400-point seasons and one of just two players in school history with two 575-point seasons (B.J. Armstrong).
- Accounts for nine of the 12 27-point/10-rebound games in the Fran McCaffery era.
- One of five players in the nation to shoot at least 54 percent on FGAs and 44 percent on 3FGAs, with at least 30 made 3-pointers; Garza has attempted more than 100 field goal attempts than the other four players.
- Luka Garza tallied 18 points against Northwestern (Dec. 29), halting his streak of scoring 20+ points at 18 straight Big Ten games, dating back to last season. His 18-game streak is the longest by any player against a Big Ten team in over three decades.
- Reached the 30-point plateau an NCAA-best seven times this season. Garza has topped 30 points 12 career times, second most in program history trailing only John Johnson (13). Garza has topped 22 points an NCAA-best 15 times this season.
- Shot 70 percent or better from the field in six games in 2020-21, including 80 percent or better four times (93% vs. Southern; 93% vs. Iowa State; 80% vs. Northern Illinois; 80% at Rutgers).
- Twice has been named Big Ten Player of the Week this season (Nov. 30 and Dec. 14). Garza averaged 24.3 points, 8.3 rebounds, and 1.7 blocks in wins over No. 16 North Carolina, Iowa State, and Northern Illinois. He averaged 33.5 points, 9.5 rebounds, and 3.0 blocks in victories over N.C. Central and Southern.
- Scored 44 points at Michigan (Dec. 7, 2019) and 41 points versus Southern University (Nov. 27, 2020). He is one of two players in program history to score 40 points or more in two games in a career (John Johnson, 49 and 46).
- Tallied 102 points in three games; that is the most points by any Division I player over his first three games of a season since Davidson's Stephen Curry had 106 in 2008-09.
- Garza is the only Division I player in the last 25 years to score 100+ points on 75 percent shooting over any 3-game span. The last NBA player to accomplish that over a 3-game span was Shaquille O'Neal in January, 1996.
- Torched Southern University for 41 points, nine rebounds, and three blocks. Garza netted 36 first-half points, which is believed to be the most points scored by a Hawkeye in a half in program history. In the first half, Garza made all 12 field-goal attempts and was 10-of-12 from the free throw line.
- · His 41 points are the most points scored by a Hawkeye in a single-game in Carver-Hawkeye Arena history (1983), besting 36 scored by Adam Haluska (2006) and Rob Griffin (2000). The arena record is 45 points by Brian Quinnett of Washington State in a neutral site contest contested against Loyola Marymount (1986).
- Finished the Southern University contest with a .933 field goal percentage (14-of-15), including a perfect 1.000 (3-of-3) from 3-point range, which is the best single-game mark by a Big Ten player since 1984 (Minnesota's Tommy Davis, 15-of-16, at Indiana).





ALL-TIME SERIES RECORDS

Ohio State leads the all-time series, 82-81. The two teams have split the last 10 meetings, dating back to 2014.

Ohio State holds a 50-28 advantage in games played in Columbus. Sunday will be Iowa's first visit to Value City Arena since Feb. 26, 2019. The Buckeyes have won the last three meetings in Columbus, with the last Iowa win coming in 2014. The Hawkeyes were the first opponent to win at the Value City Arena (1999).

SCOUTING OHIO STATE

- Ohio State has lost its last two outings following a seven-game win streak. The two losses came at home to No. 3 Michigan (92-87) and on the road at Michigan State (71-67).
- The Buckeyes are 10-2 at home at Value City Arena. The two setbacks came to Purdue and No. 3 Michigan.
- Michigan State edged the Buckeyes, 71-67, on Thursday in East Lansing. E.J. Liddell netted a team-best 18 points, while Duane Washington Jr. scored 17. Washington Jr., the Big Ten's leading 3-point shooter, was an uncharacteristic 1-of-7 from 3-point range. Both teams shot nearly identical percentages from the floor and 3-point range, but the Spartans made one more field goal and two more free throws than Ohio State.
- The Buckeyes were without starter senior Kyle Young, who missed the game due to concussion protocol.
- Three starters average double digits in scoring: E.J. Liddell (16.0), Duane Washington Jr. (15.6), and Justice Sueing (10.3). Liddell is seventh in the league in field goal percentage (.494), eighth in points per game (16.0), and ninth in rebounding (6.8). C.J. Walker is tops in the NCAA in free throw accuracy (.957, 67-of-70).
- Ohio State has made the second most free throws in the country (415) and attempted the sixth most (535).
- The Buckeyes are 3-4 in games decided by five points or fewer.
- Ohio State's top two 3-point threats are Duane Washington, who leads the Big Ten in 3-pointers made per game (2.8), and Justin Ahrens, who ranks 11th in the league (2.04).
- The Buckeyes rank first in the Big Ten in free throw percentage (.776); third in fewest turnovers per game (10.4); fourth in scoring offense (78.0), field goal percentage (.464) and 3-point field goal accuracy (.366); and fifth in rebounding margin (+3.5).

Chris Holtmann has led Ohio State to the NCAA Tournament his first two seasons (2018, 2019). In his first season at Ohio State, Holtmann was named Big Ten Coach of the Year. Prior to being appointed at Ohio State, Holtmann spent the previous three seasons at Butler.

LAST MEETING VERSUS OHIO STATE

No. 7 Ohio State rallied from an 11-point deficit in the second half to upend No. 8 Iowa, 89-85, on Feb. 4, in Iowa City.

- Each team made 14 3-pointers, dished out 20 assists, collected four steals, and committed six turnovers.
- Jack Nunge tied a personal best with 18 points, bolstered by a career-best four 3-pointers.
- Joe Wieskamp and Jordan Bohannon drained four 3-pointers each. Wieskamp finished with 17 points and 10 rebounds, while Bohannon contributed 18 points and a team-best six assists.
- Luka Garza recorded 16 points, seven rebounds, and dished out a career-high five assists.
- Iowa starting guard CJ Fredrick did not play due to injury (lower leg injury).
- Kyle Young, E.J. Liddell, and Duane Washington Jr. each netted 16 points to pace the Buckeyes. Justice Sueing recorded his fourth career double-double (12 points, 11 rebounds). CJ Walker came off the bench registering a game-best nine assists.
- Ohio State posted its fourth consecutive win over a Top 15 opponent on the road (Rutgers, Illinois, Wisconsin, and Iowa).

BACK-TO-BACK VERSUS TOP 5 TEAMS

Iowa will play back-to-back road games against AP Top 5 teams this week: at No. 3 Michigan (Thursday) and No. 4 Ohio State (Sunday).

The last time the Hawkeyes played back-to-back contests against Top 5 teams was during the 2012-13 season (lost at home to No. 5 Indiana on Dec. 31, 2012 and lost at No. 2 Michigan on Jan. 6, 2013).

The last time an lowa team played consecutive road games against Top 5 teams was during the 1964-65 season (lost at No. 5 Indiana on Jan. 18, 1965 and lost at No. 1 UCLA on Jan. 29, 1965).

LAST FIVE GAMES STATISTICS

No	Player				Tota	I	3-Poi	int	F-Th	row		Rebo	ounds	5								
NO.	Player	GP-GS	MIN	AVG	FG-FGA	FG%	3FG-FGA	3FG%	FT-FTA	FT%	OFF	DEF	TOT	AVG	PF	DQ	Α	то	BLK	STL	PTS	AVG
55	GARZA, Luka	5-5	160:56	32.2	36-85	.424	6-14	.429	21-32	.656	13	28	41	8.2	8	0	10	8	7	5	99	19.8
10	WIESKAMP, Joe	5-5	154:47	31.0	30-56	.536	17-30	.567	9-12	.750	3	38	41	8.2	11	0	10	11	2	6	86	17.2
3	BOHANNON, Jordan	5-5	159:36	31.9	11-35	.314	9-26	.346	12-15	.800	0	9	9	1.8	5	0	21	7	0	3	43	8.6
5	FREDRICK, CJ	4-4	106:26	26.6	13-22	.591	6-10	.600	0-0	.000	2	2	4	1.0	5	0	11	0	1	1	32	8.0
15	MURRAY, Keegan	5-1	102:12	20.4	12-23	.522	5-7	.714	7-11	.636	7	24	31	6.2	11	0	2	2	5	2	36	7.2
2	NUNGE, Jack	5-0	52:06	10.4	11-23	.478	2-7	.286	6-6	1.000	8	13	21	4.2	5	0	7	3	2	1	30	6.0
30	MCCAFFERY, Connor	5-5	106:28	21.3	8-16	.500	5-10	.500	3-5	.600	1	19	20	4.0	11	0	8	7	0	0	24	4.8
22	MCCAFFERY, Patrick	5-0	71:51	14.4	7-17	.412	2-6	.333	1-2	.500	2	10	12	2.4	1	0	5	2	2	3	17	3.4
13	ASH, Austin	1-0	01:48	1.8	1-2	.500	0-0	.000	0-0	.000	0	0	0	0.0	0	0	0	0	0	0	2	2.0
1	TOUSSAINT, Joe	5-0	34:52	7.0	2-7	.286	0-0	.000	1-4	.250	2	2	4	0.8	5	0	6	5	0	0	5	1.0
11	PERKINS, Tony	4-0	20:19	5.1	0-2	.000	0-0	.000	1-2	.500	2	4	6	1.5	3	0	2	1	1	0	1	0.3
20	MURRAY, Kris	3-0	06:06	2.0	0-1	.000	0-1	.000	0-0	.000	0	0	0	0.0	0	0	1	0	0	0	0	0.0
4	ULIS, Ahron	3-0	17:51	6.0	0-3	.000	0-0	.000	0-0	.000	1	2	3	1.0	3	0	0	2	0	0	0	0.0
23	OGUNDELE, Josh	1-0	01:48	1.8	0-1	.000	0-0	.000	0-2	.000	1	1	2	2.0	2	0	0	0	0	0	0	0.0
0	BAER, Michael	1-0	01:48	1.8	0-0	.000	0-0	.000	0-0	.000	0	0	0	0.0	1	0	0	0	0	0	0	0.0
Tea	ım										9	4	13					3				
Tot	:al	5	999		131-293	.447	52-111	.468	61-91	.670	51	156	207	41.4	71	0	83	51	20	21	375	75.0
Ор	ponents	5	1000		126-328	.384	44-133	.331	37-57	.649	58	123	181	36.2	91	1	75	41	14	27	333	66.6



UI ATHLETIC COMMUNICATIONS

S300 Carver-Hawkeye Arena, Iowa City, IA 52242 <u>hawkeyesports.com</u> • <u>hawkeyebasketball.com</u>

MBB CONTACT: MATTHEW WEITZEL

office: 319-335-6590 • cell: 319-430-8176 email: matthew-weitzel@hawkeyesports.com

UI IN THE RANKINGS

NCAA NET6	
KenPom5	
Sagarin4	
BPI5	

UI CAREER SCORING

1.	2,142	Luka Garza	2018-
2.	2,116	Roy Marble	1986-89
3.	1,859	Aaron White	2012-15
4.	1,779	Acie Earl	1990-93
5.	1,768	Greg Stokes	1982-85
10.	1,611	Jess Settles	1994-97, '99
11.	1,578	Adam Haluska	2005-07
12.	1,561	Dean Oliver	1998-01
13.	1,544	Jordan Bohannon	2016 -

UI CAREER REBOUNDING

1.	990	Greg Brunner	2003-06
2.	914	Kevin Kunnert	1971-73
3.	901	Aaron White	2011-15
4.	877	Ed Horton	1986-89
5.	860	Luka Garza	2018-

BIG TEN CAREER 3-POINT FGM

2.	342	Jordan Bohannon	2016-
1.	374	Jon Diebler (OSU)	2008-11

<u>UI CAREER 3-POINT FGM</u>

1.	342	Jordan Bohannon	2016-
2.	262	Jeff Horner	2003-06
3.	239	Matt Gatens	2009-12
4.	226	Chris Kingsbury	1994-96
5.	216	Peter Jok	2014-17
6.	214	Kent McCausland	1996-99
7.	212	Adam Haluska	2005-07
8.	193	Brody Boyd	2001-04
9.	168	Joe Wieskamp	2019-

UI CAREER ASSISTS

1.	612	Jeff Horner	2003-06
2.	610	Jordan Bohannon	2016-

UI CAREER BLOCKED SHOTS

	141	Luka Garza	2017-
6.	141	Gabriel Olaseni	2011-15
5.	148	Melsahn Basabe	2011-14
4.	177	Jarrod Uthoff	2013-16
3.	212	Erek Hansen	2004-06
2.	229	Greg Stokes	1982-85
1.	365	Acie Earl	1990-93

UI CAREER BIG COACHING WINS

1.	. 125	Tom Davis	1986-99
2.	. 100	Fran McCaffery	2010-

UI CAREER COACHING WINS

1.	269	Tom Davis	1986-99
2.	211	Fran McCaffery	2010-

GARZA EARNS 2 WEEKLY AWARDS

Luka Garza was named this week's Naismith Trophy Player of the Week and Big Ten Co-Player of the Week, leading Iowa to victories over No. 21 Wisconsin and Penn State.

Garza averaged 26.5 points, 9.5 rebounds, two assists, and one block in the two contests. He totaled 30 points and eight boards against the Badgers, and 23 points and 11 rebounds versus the Nittany Lions.

The native of Washington, D.C., became lowa's all-time leading scorer in its last outing against Penn State on Sunday. Garza broke the school's 32-year old record held by Roy Marble. Garza's layup with 8:18 remaining in the second half was the record-breaking basket. Garza recorded his 31st career double-double and team-leading 10th of the season, totaling 23 points and 11 rebounds, against the Nittany Lions.

Garza totaled 30 points and eight rebounds against the Badgers last Thursday. He was 11-of-19 (.579) from the field, including a blistering 4-of-6 (.667) from 3-point territory. The 15-point victory (77-62) at Wisconsin is its largest margin of victory in Madison since a 15-point win over the Badgers on Jan. 25, 1988; its 77 points are the most scored by a Hawkeye team at the Kohl Center since a 79-76 win on Feb. 3, 1998.

VALUING THE BASKETBALL

Iowa ranks first in the nation in assist-to-turnover ratio (1.95). The Hawkeyes have two players ranked high nationally in assist-to-turnover ratio. CJ Fredrick has a blistering 12.0 ratio (48 assists; 4 turnovers), but does not meet the minimum assists per game requirements to be ranked. Connor McCaffery is sixth in the country with a 3.7 ratio (85 assists; 23 turnovers), while Jordan Bohannon is 14th with a 3.3 ratio (106 assists; 32 turnovers).

Iowa has teammates who recorded 10-assist/0-turover games in consecutive games. Connor McCaffery and Jordan Bohannon are the first Division I duo from the same team to accomplish the feat in the last 10 years. McCaffery had 10 assists and zero turnovers at Maryland (Jan. 7), while Jordan Bohannon was credited with 14 assists and zero turnovers versus Minnesota (Jan. 10).

NUMBER OF THE WEEK -- 5

Iowa has three 1,000-point scorers on its 2020-21 roster: Luka Garza (2,142), Jordan Bohannon (1,544), and Joe Wieskamp (1,186). It marks the fifth time in program history that three 1,000-point scorers are on the same team: 1987-88 (Roy Marble, B.J. Armstrong, Jeff Moe); 1988-89 (Roy Marble, B.J. Armstrong, Ed Horton); 1995-96 (Jess Settles, Kenyon Murray, Chris Kingsbury); 2004-05 (Jeff Horner, Greg Brunner, Pierre Pierce).

Iowa's 2020-21 trio (4,872 points and counting) is the second highest trio in school history behind the 1988-89 trio of Marble, Armstrong, and Horton (5,193 points).

IOWA HISTORY

Iowa has played 2,860 games since beginning basketball in 1902. Iowa's overall record is 1,685-1,175 (.589). Iowa's 1,685 wins are 38th most among Division I programs. That includes a 1,078-374 (.742) record in home games, a 601-800 (.429) record in contests away from Iowa City, a 797-802 (.498) mark in Big Ten games and a 483-149 (.764) record in Carver-Hawkeye Arena.

IT AIN'T EASY BEING WIESY

Joe Wieskamp was the Big Ten Player of the Week on Feb. 15, after averaging 23.5 points, 8.5 rebounds, two assists, and one steal in a pair of double-digit wins over No. 25 Rutgers (79-66) and Michigan State (88-58). The native of Muscatine, Iowa, shot a combined 59 percent from the field (16-of-27), including a blistering 71 percent from 3-point range (10-of-14) in the two wins.

In Iowa's 13-point triumph over the Scarlet Knights, Wieskamp led all scorers with 26 points and controlled 10 defensive rebounds. Wieskamp made 64 percent of his total field goal attempts (9-of-14), including 5-of-7 from 3-point territory.

Wieskamp eclipsed 20 points for the second consecutive game in Iowa's 30-point victory against Michigan State at the Breslin Center on Feb. 13, netting a game-best 21 points and grabbing seven defensive rebounds. The 30-point win was lowa's largest margin of victory ever in East Lansing and the Spartans' worst home defeat in 46 years. Once again, Wieskamp was dialed in from distance, sinking five of his seven 3-point attempts.

Wieskamp is one of five finalists for the 2021 Jerry West Shooting Guard of the Year Award. He is averaging 17.2 points and 8.5 rebounds over the last five outings. Wieskamp, who ranks ninth in career 3-pointers at lowa, is shooting the basketball at an extremely high level, making 54 percent of his field goal attempts (30-of-56) and a blistering 56





percent from 3-point range (17-of-30) during the winning streak.

Wieskamp has made five 3-pointers in three of the last five games and three or more in eight of the last 12 contests, shooting 38-of-67 (.567) during that span.

Wieskamp ranks second on the team in scoring (15.1 ppg) and rebounding (6.8 rpg). The native of Muscatine, Iowa, ranks fifth in the league in 3-pointers made per game (2.37) and defensive rebounds per game (5.62). He leads all players in 3-point accuracy, making 49 percent of his attempts (42-of-86) in Big Ten play.

Wieskamp has scored in double figures in 20 of Iowa's 24 games this season and 65 career times. He became the 50th player in program history to score 1,000 career points on Jan. 20, 2021.

He is the first Hawkeye junior in school history to amass 1,100+ points, 500+ rebounds, 150+ 3-pointers, 100+ assists, and 75+

He has grabbed seven or more defensive rebounds in seven of the last 10 games.

IN THE RANKINGS

- Iowa was ranked in the AP Top 10 the first 11 weeks. The last time the Hawkeyes were ranked in the Top 10 11 consecutive weeks was the 1986-87 season. Iowa has been ranked inside the Top 15 every week this season, including No. 9 this week.
- The Hawkeyes were ranked No. 3 in the AP Poll three of the first four weeks of the season. The last time Iowa was ranked as high as third nationally was Jan. 25, 2016.
- Iowa's No. 5 preseason ranking is its highest preseason position in 65 years (No. 4 in the 1955-56 preseason poll). This marks the eighth time in program history that Iowa is ranked in the AP Preseason Top 10: No. 4 in 1954-55, No. 4 in 1955-56, No. 9 in 1981-82, No. 7 in 1983-84, No. 7 in 1988-89, No. 8 in 1995-96, and No. 9 in 2001-02. Iowa last started a season ranked in the AP Poll 15 seasons ago (No. 20 in 2005-06).
- Iowa's game against Gonzaga on Dec. 19, was just the second time in program history that Iowa played in a contest pitting No. 1 against No. 3.

IOWA VS. RANKED TEAMS

lowa is 6-4 versus ranked teams this season. The six victories tie Michigan for the most by any team in the country during the

The Hawkeyes have won 10 of its 11 home games against AP ranked foes, with the line loss coming to No. 4 Ohio State on Feb. 4. That loss snapped lowa's nine-game win streak, the longest such streak in program history during the AP Poll era (since 1948-49).

The Hawkeyes have won 18 games over ranked foes over the last three seasons, second most in the nation (Michigan State, 23).

lowa won seven contests against ranked opponents last season, the most by any team nationally and the most by a Hawkeye team in a single-season since 2006 (8).

Below are Iowa's most recent victories over nationally-ranked opponents:

At Home: 79-66 over 25th-ranked Rutgers, 2/10/21

86-71 over 16th-ranked Minnesota, 1/10/21

87-72 over 19th-ranked Northwestern, 12/29/20

93-80 over 16th-ranked North Carolina, 12/8/20 On the Road: 77-62 over 21st-ranked Wisconsin, 2/18/21

77-75 over 14th-ranked Rutgers, 1/2/21

59-57 over 21st-ranked Wisconsin, 3/2/17 83-69 over 24th-ranked Maryland, 2/25/17

Neutral Court: 72-61 over 12th-ranked Texas Tech, 11/28/19 79-72 over 22nd-ranked Cincinnati, 3/22/19

77-69 over 13th-ranked Oregon, 11/15/18

IOWA IN BIG TEN STATISTICS

	All G	ames	Conf	Only	NCAA			
Category	Stat	Rank	Stat	Rank	Stat	Rank		
Scoring Offense	85.2	1st	79.6	1st	85.2	6th		
Assists	18.9	1st	17.3	1st	18.9	2nd		
Assist/TO Ratio	1.95	1st	1.8	1st	1.95	1st		
3-Pt. FG Per Game	10.0	1st	9.8	1st	10.0	13th		
3-Pt. Field Goal %	.401	1st	.414	1st	.401	4th		
Field Goal %	.471	3rd	.456	4th	.471	45th		
Scoring Margin	+12.1	3rd	+6.5	3rd	+12.1	22nd		
FG% Defense	.412	4th	.414	2nd	.412	71st		
Turnover Margin	+1.8	5th	-0.4	7th	+1.8	87th		
Blocked Shots	4.3	5th	3.7	5th	4.3	48th		
Rebound Margin	+3.2	6th	+3.6	4th	+3.2	94th		
Free Throw %	.715	8th	.716	9th	.715	143rd		
Steals	5.5	9th	4.8	11th	5.5	262nd		
Scoring Defense	73.0	11th	73.1	9th	73.0	243rd		
3-PT FG Defense	.351	14th	.357	12th	.351	260th		

		All G	All Games		AA
Category	Player	Stat	Rank	Stat	Rank
FG%	Luka Garza	.548	3rd	.548	42nd
	Joe Wieskamp	.500	6th	.500	87th
Rebounding	Luka Garza	8.3	6th	8.3	66th
	Joe Wieskamp	6.8	8th	6.8	193rd
Scoring	Luka Garza	24.3	1st	24.3	T-1st
	Joe Wieskamp	15.1	13th	15.1	232nd
Assists	Jordan Bohannon	4.4	4th	4.4	76th
	Connor McCaffery	3.5	11th	3.5	193rd
3-pointers	Jordan Bohannon	2.42	3rd	2.43	108th
	Joe Wieskamp	2.38	5th	2.43	127th
Blocked Shots	Luka Garza	1.54	4th	1.54	86th
	Keegan Murray	1.04	13th	1.04	220th
	Jack Nunge	0.86	17th	0.86	287th
Assist/TO Ratio	Connor McCaffery	3.7	1st	3.7	6th
	Jordan Bohannon	3.3	2nd	3.3	14th

JORDAN BOHANNON RETURNS FOR REDSHIRT SENIOR SEASON

Jordan Bohannon had surgery on his left hip last December after playing in 10 games in 2019-20. The native of Marion, Iowa, had the same procedure done on his right hip in May, 2019.

Bohannon averaged 18.5 points, 8.0 assists, 5.5 rebounds and 0.5 turnovers at Maryland and at home against Minnesota to earn Big Ten Co-Player of the Week accolades on Jan. 11. He made 61 percent (11-of-18) of his field goal attempts, including a blistering 62.5 percent from 3-point range (10-of-16) in the two wins.

Bohannon had a ridiculous stat line against the Gophers on Jan. 10: 19 points, 14 assists, 7 rebounds, 0 turnovers. Bohannon is the first Big Ten player to post those numbers in a game since the 2002-03 season. He has recorded a program-best seven career double-doubles in points and assists.

Bohannon is tied with Wisconsin's D'Mitrik Trice for the most games played among active Division I players with 136. Furthermore, his 136 games played tie for fifth most in school history.

Eighty percent of his made field goals have been 3-pointers (58of-72). He is one of four Division I players since the 1992-93 season to amass more than 600 assists and 325 3-pointers.

Bohannon has made a school-record 342 3-pointers, which are the most of any active player from a Power 5 conference and second best in Big Ten history (374, Ohio State's Jon Diebler).

Bohannon is one of only three Hawkeyes to post four 100-assist seasons (Jeff Horner, Dean Oliver).





IOWA SIGNS PAYTON SANDFORT

PAYTON SANDFORT // F, 6-7, 210 // Waukee, Iowa (Waukee High School)

- Averaged 19.8 points, 8.7 rebounds, and 4.0 assists as a junior team captain in 2019-20
- Shot at a 45 percent clip from 3-point range each of the last two seasons
- First-team All-State (Iowa Newspaper Writers Association), first-team allconference, State All-Tournament Team, and All Substate Team honoree
- Led Waukee High School to a school-record 23 wins, conference and substate championship, and State tournament runner-up finish last season as
- Member of the Waukee 2018 and 2019 conference and substate championship team that also placed third at the Iowa State tournament both seasons
- Competed on Kingdom Hoops AAU team in 2020, averaging 21 points, nine rebounds, and seven assists
- Starter on the Waukee Golf Team that won the 2020 state and district championship
- Individual runner-up at the district tournament, shooting an even-par 71
- National Honor Society member
- Three-time All-Academic Award (Central Iowa Metro League)
- Powerlife Leader for Lutheran Church of Hope middle school students the

FRAN McCAFFERY ON PAYTON SANDFORT

"We're thrilled to have Payton join our program. I offered a scholarship the very first time I saw him play. He is perfectly suited for our style of play with his size, versatility, competitiveness, 3-point accuracy, ball handling and post-up skill. I believe he is going to have a tremendous career here at the University of Iowa."

QUIET CONFIDENCE

Small forward Keegan Murray is playing with a quiet confidence when his name is called coming off the bench. All-American center Luka Garza has tabbed him "Nicholas Baer 2.0."

He ranks fourth on the team in rebounding (5.1), second in blocked shots per game (1.04), and sixth in 3-pointers made (14). Murray started four Big Ten games, replacing CJ Fredrick (lower leg injury).

The native of Cedar Rapids, Iowa, scored a personal-best 14 points and led the team in rebounding (9), steals (3), and blocks (3) against the Scarlet Knights. Murray was a staggering +30, totaling 12 points, five rebounds, and a game-best two blocks versus the Terrapins. Murray's plus-minus is the third highest of any Hawkeye this season (Patrick McCaffery +39 and Fredrick +33 vs. Northern Illinois). He totaled eight points, seven rebounds, two rejections, and two assists against the Wildcats.

Although technically a true freshman, Murray and his twin, Kris, gained a year of experience following high school graduation playing at DME Academy in Florida in 2019-20 prior to arriving in Iowa City. The Murray twins are legacy Hawkeyes; their father Kenyon played for head coach Tom Davis for four seasons (1993-96).

DIFFICULT 16 MONTHS FOR NUNGE

It has been a difficult 16 months for forward Jack Nunge. On Nov. 24, 2019, Nunge tore his ACL (right knee) in the fifth game of the 2019-20 season after sitting out the previous season (redshirt).

Nearly 12 months to the day later, Nunge's father (Dr. Mark Nunge) passed away unexpectedly at the age of 53 on Nov. 28, 2020. Nunge did not play in Iowa's first two games of the year as he was with family back home in Indiana.

On Feb. 25, 2021, Nunge suffered a season-ending meniscus tear in the same knee (right) in the first half at Michigan. He is expected to be sidelined four to six months.

Nunge played in 22 games this season, leading the team in scoring (7.1) and rebounding (5.3) off the bench.

IOWA'S STATISTICAL COMPARISONS

	All	Big	Home	Away	Iowa	Iowa
	Games	Ten	Games	Games	Wins	Losses
Record	17-7	11-6	12-2	5-5	17-0	0-7
Points	85.2	79.6	88.4	80.7	88.8	76.3
Opp. Pts	73.0	73.1	70.8	76.2	68.0	85.3
FG%	.471	.456	.481	.456	.500	.406
FG Def.	.412	.414	.404	.423	.391	.465
3-PT%	.401	.414	.397	.406	.429	.331
3-pt. Def.	.351	.357	.337	.369	.325	.418
FT%	.715	.716	.722	.704	.720	.702
REB	40.7	40.1	41.4	49.7	41.3	39.3
AST	18.9	17.3	21.3	15.6	21.2	13.3
TO	9.7	9.7	9.6	9.8	9.9	9.3
STL	5.5	4.8	5.8	5.1	5.7	5.0
BLK	4.3	3.7	4.2	4.4	4.8	3.0

HAWKEYE FASTBREAKS

- Fran McCaffery is one of four coaches to record multiple regular season sweeps of Michigan State during Tom Izzo's tenure (Steve Fisher, John Beilein, and Matt Painter).
- The Hawkeyes have won 10 or more Big Ten games six of the last seven seasons.
- The Hawkeyes rank second in the country in adjusted offensive efficiency (points scored per 100 possessions).
- Iowa, who has led the Big Ten in scoring each of the last two seasons, ranks first in the Big Ten and sixth in the country this season, averaging 85.2 points per game.
- lowa's 41.6 scoring average in the first half ranks fourth nationally, while its 43.1 second half average ranks 11th.
- The Hawkeyes have won 70 of its last 75 nonconference home games, dating back to 2012.
- lowa is 107-25 when scoring 80 points or more, the last 11 seasons. The Hawkeyes are 82-2 when holding opponents to fewer than 61 points, the last 11 years.
- Iowa has two of the top four active scorers in the Big Ten: Luka Garza is first with 2,142 points, while Jordan Bohannon is fourth with 1,544 points.
- The Hawkeyes opened their season with 93+ points in each of their first six games for the first time in program history.
- Iowa's 15-point victory (77-62) is its largest in Madison since a 15-point win over the Badgers in 1988. Iowa's 77 points are the most scored at the Kohl Center since a 79-76 win in 1998.
- Iowa's 88-58 win over Michigan State on Feb. 13, is its largest margin of victory (30 points) ever in East Lansing and the Spartans' worst home defeat in 46 years (1975). Iowa's 88 points are the most scored at Michigan State since 1993 (96-90 OT). The Hawkeyes posted just their second regular season sweep over Michigan State since the 1993-94 season (2015-16). The win was just Iowa's second in its last 23 games in East Lansing (2016).
- Iowa recorded wins at Wisconsin and Michigan State for the first time since 1988.
- Iowa scorched Northwestern for 96 points in its 23-point win on Jan. 17, which are the most points scored by the Hawkeyes in Evanston in 34 years (103 points on March 5, 1987).
- Iowa's 22-point win (89-67) at Maryland on Jan. 7, is the largest margin of victory for either team in the series. The 89 points are the most points Iowa has scored in the 12-game series.
- Iowa's 53-point win over Northern Illinois (106-53) tied the 18th largest margin of victory in program history.
- Iowa beat Northern Illinois by 53 points, tying the 18th largest margin of victory in program history.
- Iowa's 105 points and 28-point victory on Dec. 11, are the most points scored and the largest margin of victory, respectively, in the 74-game series history with Iowa State.





- The Hawkeyes sank 17 3-pointers against the Tar Heels. The 17 triples were two shy of a school record (19 against Savannah State on Dec. 22, 2018). Additionally, the 17 3-pointers tie for the third most ever against North Carolina.
- Assistant Coach Billy Taylor has been named to the class of 2021 for the Illinois Basketball Coaches Association Hall of Fame.
- Luka Garza scored 20+ points in 19 straight games (Jan. 10-Dec. 3, 2020), including 16 straight against Big Ten opponents, breaking the school's 49-year old record. The 16-game streak against Big Ten opponents is the longest streak since Ohio State's Dennis Hopson accomplished the feat in 1987. Garza scored 20+ points in 19-of-20 Big Ten games in 2019-20.
- Jordan Bohannon joined Bob Hansen, Kevin Boyle, and Mark Gannon as the only Hawkeyes to register four victories over the Cyclones in their career.
- Coach Fran McCaffery has coached a first-team All-Big Ten honoree five of the last seven seasons, the most over a seven-year span since 1956-62. Garza joins Devyn Marble (2014), Aaron White (2015), Jarrod Uthoff (2016), and Peter Jok (2017) as first team selections.
- As a result of Iowa's win over No. 16 North Carolina, the Hawkeyes have won six of their last eight ACC/Big Ten Challenge games and four straight Challenge home games.
- Entering the 2020-21 season, Fran McCaffery has guided Iowa to 20 wins or more in six of the last eight seasons. He has led Iowa to Big Ten upper division finishes seven of the last eight years. Only Michigan State (8) has more first division finishes than Iowa (7) and Wisconsin (7) since the 2013 season.
- Iowa has qualified for four NCAA tournaments over the last six completed seasons (2014, 2015, 2016, 2019) and seven postseason tournaments over the last eight completed seasons (4 NCAA; 3 NIT).

3 HAWKEYES GRANTED MEDICAL HARDSHIP WAIVERS

Forwards Jack Nunge and Patrick McCaffery, and guard Jordan Bohannon were each granted medical hardship waivers in 2019-20.

Nunge suffered a season-ending torn anterior cruciate ligament (ACL) of his right knee in November. Bohannon had season-ending hip surgery in December, while McCaffery was dealing with residual health and wellness issues related to his thyroid.

PRECISION ATTACK

Iowa made 52 percent (13-of-25) of its 3-point attempts at Michigan State and 63 percent (12-of-19) at Wisconsin; the last time Iowa sank 52 percent of its 3-point attempts in consecutive games was 2004 against UNC Greensboro and Northern Iowa.

RAINING THREES

Three Hawkeyes sank five or more 3-pointers in Iowa's victory over No. 16 North Carolina: Jordan Bohannon (7), CJ Fredrick (5), and Joe Wieskamp (5). It was the first time in UNC history that three opponent players made five or more triples in a game. It is also the only time in the last 25 years that three teammates (on any team) have made 5+ threes apiece in regulation against an AP Top 25 opponent.

FAMILY AFFAIR

Redshirt junior Connor McCaffery and redshirt freshman Patrick McCaffery are one of 16 father/coach and son/player duos in Division I in 2020-21 (Boise State, Connecticut, Detroit Mercy, Illinois, Liberty, Memphis, Michigan State, USC Upstate, Southern, Syracuse, Texas Southern, Utah, Western Illinois, Western Kentucky, and Wright State). Of the 16 schools, the McCaffery's are the only program with a father/coach and two sons on the roster.

RECENT GRADUATES PLAYING PROFESSIONAL BASKETBALL

A number of recent Iowa basketball graduates are playing professionally: Jarrod Uthoff (NBA G League: Erie BayHawks), Devyn Marble (Kazakhstan), Tyler Cook (NBA Brooklyn Nets), Adam Woodbury (NBA G League: Grand Rapids Drive), Anthony Clemmons (Bosnia), Gabriel Olaseni (Turkey), Ryan Kriener (Belgium), Peter Jok (Spain), and Aaron White (Greece).

GARZA RETURNS FOR SENIOR SEASON

Luka Garza was named to every major preseason All-America list, including headlining the AP Preseason All-America Team. Garza, who is the first lowa men's basketball player named to a preseason AP All-American, was the lone unanimous selection. Below is a sampling of Garza's preseason recognition:

- · Associated Press Unanimous Preseason All-American
- Blue Ribbon First Team Preseason All-American
- CBS Sports First Team Preseason All-American
- USA Today First Team Preseason All-American
- Dick Vitale Preseason Player of the Year
- Big Ten Preseason Player of the Year NABC Player of the Year Watch List
- Wooden Award Late-Season Top 20 List
- Naismith Trophy Player of the Year Mid-Season Watch List
- Unanimous All-Big Ten Preseason Team
- Kareem Abdul Jabbar Center of the Year Finalist
- Senior CLASS Award Finalist
- · Lute Olson Award Mid-Season Watch List

COOL HAND LUKA

Last season, Luka Garza became the sixth Hawkeye to average 22+ points per game and first in 49 years since Fred Brown averaged 27.6 points per game in 1971. He became the fourth Big Ten player since 1993 to average at least 23 points per game (Glenn Robinson, Shawn Respert, and Carsen Edwards).

Garza finished the 20-game conference schedule averaging 26.2 points per game to become lowa's first scoring leader in Big Ten games only since Adam Haluska (21.3 ppg) in 2007. Garza's 26.2 Big Ten scoring average is the highest by a true center since Minnesota's Tom Kondla (28.3 ppg) in 1967.

Garza tallied 38 points at Indiana (Feb. 13, 2020). The 38 points were two points shy of matching the Assembly Hall single-game record by an opponent. Garza had the two highest single-game point totals in the Big Ten in 2019-20: 44 at Michigan & 38 at Indiana. He amassed 77 points in two games against Michigan, the most points by any Big Ten player versus a single opponent in regular season conference play over the last 20 seasons.

Garza became the fourth Hawkeye over the last four decades to average better than 20 points per game. He totaled 287 field goals and 530 field goal attempts; two field goals from John Johnson's record of 289 in 1970 and five attempts from tying Fred Brown's record of 535 in 1971.

Garza joined Jarrod Uthoff (2015 & 2016) as the only players in program history to total 50+ blocks and 35+ 3-pointers in a season in 2019-20.

Garza is also one of only five Big Ten players since the 2011 season to post multiple 30-point/10-rebounds games in the same season.

Garza scored 25 points or more 13 times in 2019-20 (fifth nationally). He snagged a career-best 18 boards twice in 2019-20.





LUKA GARZA HAD HISTORIC SEASON

Luka Garza had a historic season in 2019-20, earning National Player of the Year honors by six major news outlets, recognized as the Big Ten and USBWA District VI Player of the Year, Pete Newell Big Man of the Year and Kareem Abdul-Jabbar Center of the Year, as well as being honored as a unanimous consensus first-team All-American.

The six news outlets to name Garza National Player of the Year include: Sporting News, Basketball Times, Stadium, Bleacher Report, FOX, and ESPN. He is the first lowa men's basketball player to earn national player of the year distinction. Garza was also a unanimous consensus first-team All-America selection. He joins former Hawkeyes Murray Wier (1948) and Charles Darling (1952) as the program's only consensus first team All-Americans. Garza is also the first Hawkeye to win the Abdul-Jabbar and Newell national awards.

Garza (740 points and 305 rebounds) is one of three Big Ten players to ever total 740+ points and 300+ rebounds in a single-season (Purdue's Glenn Robinson in 1994 and Purdue's Joe Barry Carroll in 1979). He ranked second nationally with 12 20-point/10-rebound performances, 20-point games (25); third in total field goals made (287) and points per 40 minutes played (29.8), fifth in scoring (23.9), 10th in 30-point games (5), 19th in double-doubles (15), and 34th in rebounding (9.8). Garza averaged 26.7 points, 11.1 rebounds, and 1.7 blocks in 12 games against AP ranked opponents in 2019-20, including recording 11 straight 20-point performances.

Iowa's Male Athlete of the Year, Garza finished the 20-game league schedule averaging 26.2 points per game, becoming the first player to average at least 26 points in Big Ten play since Purdue's Glenn Robinson in 1994 (31.1 ppg). Garza scored a school-record 740 points, breaking the program's 50-year old record.

Garza is the only Big Ten player to register seven 25-point/10rebound performances in the same season in more than 17 years.

LUKA GARZA HONORS (2019-20)

- National POY (Sporting News, Basketball Times, ESPN, Stadium, Bleacher Report, FOX)
- Unanimous Consensus First-Team All-America
- NABC Pete Newell Big Man of the Year
- · Naismith Kareem Abdul-Jabbar Center of the Year
- Big Ten Men's Basketball Player of the Year
- USBWA District VI Player of the Year
- Naismith, Wooden, Oscar Robertson, and Lute Olson award finalist
- · Iowa Male Athlete of the Year

<u> 20-YEAR ANNIVERSARY</u>

This season is the 20-year anniversary of Iowa's first Big Ten Tournament championship. The Hawkeyes won four games in four days, knocking off Northwestern (72-55), Ohio State (75-66), Penn State (94-74), and Indiana (63-61). Reggie Evans was voted the Most Outstanding Player of the tournament.

McCAFFERY CLIMBING WINS CHART

Fran McCaffery and the Iowa Hawkeyes have reached the 20-win plateau six of the last eight seasons. McCaffery joins Lute Olson (6) and Tom Davis (10) as the only Iowa head coaches to win 20 or more games in at least five seasons.

McCaffery has taken Iowa to the NCAA Tournament four times, and likely a fifth time last March if not for the postseason cancellation due to the COVID-19 pandemic. Among Iowa's head basketball coaches, McCaffery ranks third in tournament appearances behind Davis (9) and Olson (5). Davis is Iowa's all-time winningest coach, while McCaffery is second.

COACHING EXPERIENCE

Fran McCaffery has the most experienced coaching staffs in the country. The Iowa men's basketball staff has 73 years of combined collegiate head coaching experience and more than 125 years of collegiate coaching under their belts.

Iowa is one of two programs nationwide who have four current/ former Division I head coaches on their active coaching staffs (Pitt).

Coach	Years
Fran McCaffery	24 years
Kirk Speraw	20 years
Sherman Dillard	10 years
Billy Taylor	14 years
Al Seibert	5 years

MEN'S BASKETBALL REPRESENTED ON BIG TEN COALITION

In June 2020, the Big Ten Conference formed the Anti-Hate and Anti-Racism Coalition, which includes student-athletes, coaches, athletic directors, chancellors, presidents and other members of the Big Ten family representing all 14 member institutions.

The University of Iowa has 10 representatives on the Coalition, including head coach Fran McCaffery, assistant coach Billy Taylor, and redshirt junior Connor McCaffery.

The Coalition will leverage, support, and complement the extraordinary efforts already taking place across the Big Ten through initiatives on our campuses, as well as through existing conferencewide organizations like the Big Ten Advisory Commission.



2020-21 GAME-BY-GAME STATS

				Total		3-Pointers		Free throws		Rebounds			5							
Opponent	Date	GS	MIN	FG-FGA	PCT	3FG-3FGA	PCT	FT-FTA	PCT	OFF	DEF	тот	AVG	PF	Α	T/O	BLK	STL	PTS	AVG
N.C. Central	11/25/2020		03:26	0-1	.000	0-1	.000	0-0	.000	0	1	1	1.0	0	1	0	0	0	0	0.0
Western III.	12/03/2020		03:41	1-3	.333	0-1	.000	0-0	.000	0	1	1	1.0	1	1	0	0	0	2	1.0
Iowa St.	12/11/2020		01:38	1-1	1.000	1-1	1.000	0-0	.000	0	0	0	0.7	0	0	0	0	0	3	1.7
Northern III.	12/13/2020		03:56	2-3	.667	2-2	1.000	0-0	.000	0	0	0	0.5	0	0	0	0	1	6	2.8
at Northwestern	01/17/2021		02:16	0-2	.000	0-2	.000	0-0	.000	0	0	0	0.4	0	0	0	0	0	0	2.2
at Indiana	02/07/2021		00:02	0-0	.000	0-0	.000	0-0	.000	0	0	0	0.3	0	0	0	0	0	0	1.8
at Michigan St.	02/13/2021		01:48	1-2	.500	0-0	.000	0-0	.000	0	0	0	0.3	0	0	0	0	0	2	1.9
Totals		0	16:47	5-12	.417	3-7	.429	0-0	.000	0	2	2	0.3	1	2	0	0	1	13	1.9

SEASON: 6 VS. N. ILLINOIS (12/13/20) CAREER: 9 vs. SAVANNAH STATE (12/22/18)

SEASON: 1, 2x, LAST VS. W. ILLINOIS (12/3/20) CAREER: 2, 2x, LAST AT INDIANA (2/13/20)

SEASON: 1, 2x, LAST VS. W. ILLINOIS (12/3/20) CAREER: 2 VS. SAVANNAH STATE (12/22/18)

BLOCKS

SEASON: - - -CAREER: - - -

STEALS

SEASON: 1 VS. N. ILLINOIS (12/13/20) CAREER: 2 AT INDIANA (2/13/20)

SEASON: 4, 2x, LAST VS. N. ILLINOIS (12/13/20) CAREER: 19 VS. SAVANNAH STATE (12/22/18)

FIELD GOALS MADE

SEASON: 2 VS. N. ILLINOIS (12/13/20) CAREER: 3 VS. SAVANNAH STATE (12/22/18)

FIELD GOALS ATTEMPTED

SEASON: 3, 2x, LAST VS. N. ILLINOIS (12/13/20) CAREER: 9 vs. SAVANNAH STATE (12/22/18)

3-POINT FIELD GOALS MADE

SEASON: 2 VS. N. ILLINOIS (12/13/20) CAREER: 3 vs. SAVANNAH STATE (12/22/18)

3-POINT FIELD GOALS ATTEMPTED

SEASON: 2, 2x, LAST AT N'WESTERN (1/17/21) CAREER: 8 VS. SAVANNAH STATE (12/22/18)

FREE THROWS MADE

SEASON: - -

CAREER: 2 VS. NEBRASKA (2/8/20)

FREE THROWS ATTEMPTED

SEASON: - -

CAREER: 2, 2x, LAST AT INDIANA (2/13/20)

- Non-scholarship athlete
- Academic All-Big Ten honoree (2019)

RODUCTION TRACKER

	Season	Career
Scored 10+ Points:	0	0
Scored 15+ Points:	0	0
Scored 20+ Points:	0	0
Had 5+ Assists:	0	0
Had 3+ Blocks:	0	0
Had 3+ Steals:	0	0
Made 3+ 3-Pointers:	0	1
Led Team in Scoring:	0	0
Led Team in Rebounding:	0	0
Led Team in Assists:	0	0
Led Team in Steals:	0	2
Led Team in Blocks:	0	0
Double-Double:	0	0



CAREER	R STATS															
YEAR	G/GS	FG-A	PCT	3-PT	PCT	FT-A	PCT	REB	AVG	PF-FO	AST	то	BLK	STL	PTS	AVG
Fresh.	9/0	5-18	.278	5-16	.313	0-1	.000	5	0.6	1-0	4	0	0	3	15	1.7
Soph.	8/0	3-12	.250	3-11	.273	3-4	.750	5	0.6	3-0	2	2	0	3	12	1.5
Junior	7/0	5-12	.417	3-7	.429	0-0	.000	2	0.3	1-0	2	0	0	1	13	1.9
TOTALS	24/0	13-42	.310	11-34	.324	3-5	.600	12	0.5	5-0	8	2	0	7	40	1.7





MICHAEL BAER

RS-Junior • Forward • 6-7 • 215 Bettendorf, Iowa • Bettendorf HS

2020-21 GAME-BY-GAME STATS

				Tota	al	3-Pointe	ers	Free th	rows	1	Rebo	unds	;							
Opponent	Date	GS	MIN	FG-FGA	PCT	3FG-3FGA	PCT	FT-FTA	PCT	OFF	DEF	тот	AVG	PF	Α	T/O	BLK	STL	PTS	AVG
N.C. Central	11/25/2020		01:03	0-0	.000	0-0	.000	0-0	.000	0	0	0	0.0	0	0	0	0	0	0	0.0
Western III.	12/03/2020		01:08	0-0	.000	0-0	.000	0-0	.000	0	0	0	0.0	0	0	0	0	0	0	0.0
Northern III.	12/13/2020		01:28	0-0	.000	0-0	.000	0-0	.000	0	1	1	0.3	0	0	0	1	0	0	0.0
at Northwestern	01/17/2021		02:16	0-0	.000	0-0	.000	0-0	.000	0	0	0	0.3	1	0	0	0	0	0	0.0
at Michigan St.	02/13/2021		01:48	0-0	.000	0-0	.000	0-0	.000	0	0	0	0.2	1	0	0	0	0	0	0.0
Totals		0	07:43	0-0	.000	0-0	.000	0-0	.000	0	1	1	0.2	2	0	0	1	0	0	0.0

POINTS

SEASON: - - -

CAREER: 3, 2x, LAST VS. SAVANNAH ST. (12/22/18)

SEASON: 1 VS. N. ILLINOIS (12/13/20) SEASON: 3 VS. KENNESAW STATE (12/29/19)

ASSISTS

SEASON: - - -CAREER: - - -

SEASON: 1 VS. N. ILLINOIS (12/13/20)

CAREER: - - -

STEALS

SEASON: - - -CAREER: - - -

MINUTES

SEASON: 2, 2x, LAST AT MICH STATE (2/13/21) CAREER: 7 VS. SAVANNAH STATE (12/22/18)

FIELD GOALS MADE

SEASON: - - -

CAREER: 1, 3x, LAST VS. KENNESAW STATE (12/29/19)

FIELD GOALS ATTEMPTED

SEASON: - - -

CAREER: 2 VS. ALABAMA STATE (11/21/18)

3-POINT FIELD GOALS MADE

SEASON: - - -

CAREER: 1 VS. SAVANNAH STATE (12/22/18)

3-POINT FIELD GOALS ATTEMPTED

SEASON: - - -

CAREER: 1 vs. SAVANNAH STATE (12/22/18)

FREE THROWS MADE

CAREER: 1 VS. ALABAMA STATE (11/21/18)

FREE THROWS ATTEMPTED

SEASON: - -

CAREER: 2, 3x, LAST VS. KENNESAW STATE (12/29/19)

- Brother of former Hawkeye and 2017 Big Ten Sixth Man of the Year Nicholas Baer
- Non-scholarship athlete
- Two-time Academic All-Big Ten honoree

RODUCTION TRACKER

		Season	Caree
S	Scored 10+ Points:	0	0
S	Scored 15+ Points:	0	0
S	Scored 20+ Points:	0	0
ŀ	lad 5+ Assists:	0	0
ŀ	lad 3+ Blocks:	0	0
H	lad 3+ Steals:	0	0
Γ	Made 3+ 3-Pointers:	0	0
L	ed Team in Scoring:	0	0
L	ed Team in Rebounding:	0	0
L	ed Team in Assists:	0	0
L	ed Team in Steals:	0	0
L	ed Team in Blocks:	0	0
	Double-Double:	0	0



CAREE	R STATS															
YEAR	G/GS	FG-A	PCT	3-PT	PCT	FT-A	PCT	REB	AVG	PF-FO	AST	то	BLK	STL	PTS	AVG
Fresh.	9/0	2-4	.500	1-1	1.000	1-4	.250	4	0.4	1-0	0	1	0	0	6	0.7
Soph.	4/0	1-2	.500	0-0	.000	0-2	.000	5	1.3	2-0	0	0	0	0	2	0.5
Junior	5/0	0-0	.000	0-0	.000	0-0	.000	1	0.2	2-0	0	0	1	0	0	0.0
TOTALS	18/0	3-6	.500	1-1	1.000	1-6	.167	10	0.6	5-0	0	1	1	0	8	0.4







SEASON: 24, 2x, LAST VS. N'WESTERN (12/29/20) CAREER: 30 vs. UAB (11/22/17)

SEASON: 7, 2x, LAST AT INDIANA (2/7/21) CAREER: 7, 2x, LAST AT INDIANA (2/7/21)

ASSISTS

SEASON: 14 VS. MINNESOTA (1/10/21) CAREER: 14 VS. MINNESOTA (1/10/21)

BLOCKS

SEASON: -

CAREER: 1, 2x, LAST AT MINNESOTA (2/8/17)

SEASON: 2, 3x, LAST AT RUTGERS (1/2/21) CAREER: 6 VS. PITTSBURGH (11/27/18)

MINUTES

SEASON: 36, 3x, LAST VS. OHIO STATE (2/4/21) CAREER: 45 AT MINNESOTA (2/8/17)

FIELD GOALS MADE

SEASON: 8 VS. NORTH CAROLINA (12/8/20) CAREER: 9 VS. UAB (11/22/17)

FIELD GOALS ATTEMPTED

SEASON: 17 VS. NORTH CAROLINA (12/8/20) CAREER: 18 AT NOTRE DAME (11/29/16)

3-POINT FIELD GOALS MADE

SEASON: 7 VS. NORTH CAROLINA (12/8/20) CAREER: 8 AT MARYLAND (2/25/17)

3-POINT FIELD GOALS ATTEMPTED

SEASON: 16 vs. North Carolina (12/8/20) CAREER: 16 vs. North Carolina (12/8/20)

FREE THROWS MADE

SEASON: 6 VS. MINNESOTA (1/10/21) CAREER: 10, 2x, LAST VS. NEBRASKA (1/6/19)

FREE THROWS ATTEMPTED

SEASON: 8 VS. MINNESOTA (1/10/21) CAREER: 10, 4x, LAST VS. NEBRASKA (1/7/19)

2020-21 GAME-BY-GAME STATS

				Tota	al	3-Pointe	ers	Free t	hrows		Rebo	unds	5							
Opponent	Date	GS	MIN	FG-FGA	PCT	3FG-3FGA	PCT	FT-FTA	PCT	OFF	DEF	тот	AVG	PF	Α	T/O	BLK	STL	PTS	AVG
N.C. Central	11/25/2020	*	25:30	2-8	.250	2-7	.286	0-0	.000	0	5	5	5.0	1	2	1	0	1	6	6.0
Southern U.	11/27/2020	*	28:02	2-7	.286	1-5	.200	0-0	.000	1	1	2	3.5	1	7	0	0	0	5	5.5
Western III.	12/03/2020	*	19:07	0-3	.000	0-2	.000	0-0	.000	0	6	6	4.3	0	5	2	0	0	0	3.7
North Carolina	12/08/2020	*	31:26	8-17	.471	7-16	.438	1-2	.500	0	0	0	3.3	0	6	4	0	0	24	8.8
Iowa St.	12/11/2020	*	26:43	1-7	.143	1-6	.167	0-0	.000	0	2	2	3.0	1	5	1	0	2	3	7.6
Northern III.	12/13/2020	*	16:38	2-5	.400	2-5	.400	0-0	.000	0	0	0	2.5	1	6	0	0	2	6	7.3
vs Gonzaga	12/19/2020	*	23:58	1-8	.125	0-5	.000	0-0	.000	0	2	2	2.4	1	3	4	0	1	2	6.6
Purdue	12/22/2020	*	28:46	3-8	.375	3-8	.375	0-0	.000	0	2	2	2.4	1	2	1	0	1	9	6.9
at Minnesota	12/25/2020	*	28:06	3-9	.333	1-7	.143	0-0	.000	0	5	5	2.7	4	3	0	0	0	7	6.9
Northwestern	12/29/2020	*	35:40	7-11	.636	6-9	.667	4-4	1.000	1	4	5	2.9	2	5	2	0	0	24	8.6
at Rutgers	01/02/2021	*	32:52	5-7	.714	3-5	.600	0-0	.000	0	4	4	3.0	1	4	4	0	2	13	9.0
at Maryland	01/07/2021	*	32:33	6-10	.600	6-9	.667	0-0	.000	0	4	4	3.1	0	2	1	0	0	18	9.8
Minnesota	01/10/2021	*	35:58	5-8	.625	4-7	.571	5-6	.833	0	7	7	3.4	1	14	0	0	0	19	10.5
at Northwestern	01/17/2021	*	25:12	4-7	.571	3-5	.600	0-0	.000	0	4	4	3.4	1	4	0	0	0	11	10.5
Indiana	01/21/2021	*	33:28	0-9	.000	0-8	.000	0-0	.000	0	5	5	3.5	1	2	1	0	0	0	9.8
at Illinois	01/29/2021	*	28:16	2-6	.333	2-5	.400	0-0	.000	0	2	2	3.4	0	5	2	0	0	6	9.6
Michigan St.	02/02/2021	*	19:42	2-4	.500	1-3	.333	4-4	1.000	0	3	3	3.4	1	2	0	0	0	9	9.5
Ohio St.	02/04/2021	*	36:28	5-11	.455	4-8	.500	4-4	1.000	0	2	2	3.3	2	6	1	0	1	18	10.0
at Indiana	02/07/2021	*	33:57	3-9	.333	3-7	.429	2-2	1.000	0	7	7	3.5	2	2	1	0	0	11	10.1
Rutgers	02/10/2021	*	32:09	3-6	.500	3-5	.600	3-4	.750	0	1	1	3.4	0	7	4	0	0	12	10.2
at Michigan St.	02/13/2021	*	26:35	1-5	.200	1-5	.200	3-3	1.000	0	0	0	3.2	0	3	0	0	1	6	10.0
at Wisconsin	02/18/2021	*	35:23	1-7	.143	1-4	.250	3-4	.750	0	3	3	3.2	2	5	0	0	1	6	9.8
Penn St.	02/21/2021	*	32:38	2-7	.286	2-6	.333	0-0	.000	0	3	3	3.2	1	6	1	0	1	6	9.6
at Michigan	02/25/2021	*	32:52	4-10	.400	2-6	.333	3-4	.750	0	2	2	3.2	2	0	2	0	0	13	9.8
Totals		24	701:60	72-189	.381	58-153	.379	32-37	.865	2	74	76	3.2	26	106	32	0	13	234	9.8

- One of only three Hawkeyes with four 100-assist seasons (Dean Oliver, Jeff Horner)
- Second Hawkeye in program history to total 1,500+ points and 600+ assists (Jeff Horner)
- Ranks second in Iowa career assists (610), trailing only Jeff Horner (612), and ranks 13th in career scoring (1,544)
- One of four Division I players since the 1992-93 season to amass more than 600 assists and 325 3-pointers
- Seven career points-assists double-doubles, most in school history
- Drained 3+ 3-pointers nine times and six or more three times this season
- Made 27 of last 30 free throw attempts, dating back to the second half of the Minnesota home game (Jan. 10)
- 342 made 3-pointers are most in school history, most of any active Power 5 player, second in Big Ten history
- Tied with Wisconsin's D'Mitrik Trice for most games among active Division I players with 136; tied for fifth most
- Ranks second in the Big Ten in 3-pointers made per game (2.42) and total attempts (153)
- Ranks second in 3-point accuracy (42 percent, 45-of-107) and makes per game (2.6) in Big Ten play
- Second in the Big Ten in assist-to-turnover ratio (3.3) and ranks fourth in assists per game (4.4)
- First Big Ten player since the 2002-03 season with at least 19 points, 14 assists, and seven rebounds in win against #16 Minnesota; 14 assists were two shy of school record and most by a Hawkeye since B.J. Armstrong in 1989; seven career points/assists double-doubles are the most in school history
- Averaged 17 points, 5.8 assists, and 4.8 rebounds during Iowa's five-game win streak (Dec. 29-Jan. 17), shooting 62.8 percent from the floor (27-of-43), 62.9 percent from 3 (22-35), and 90 percent from the foul line (9-of-10)
- Named Co-Big Ten Player of the Week (Jan. 11), averaging 18.5 points, 8.0 assists, 5.5 rebounds, and 0.5 turnovers, while shooting 62.5 percent (10-of-16) in double-digit wins over Maryland and #16 Minnesota
- Eight career games with 10 or more assists is the most in school history
- Underwent two hip surgeries: right hip (May, 2019) and left hip (December, 2020)

PRODUCTION TRACKER

	Season	Career
Scored 10+ Points:	9	72
Scored 15+ Points:	5	43
Scored 20+ Points:	2	19
Had 5+ Assists:	11	61
Had 3+ Blocks:	0	0
Had 3+ Steals:	0	4
Made 3+ 3-Pointers:	10	58
Led Team in Scoring:	3	24
Led Team in Rebounding:	0	0
Led Team in Assists:	12	81
Led Team in Steals:	5	71
Led Team in Blocks:	0	0
Double-Double:	1	7



	7	1	ī	:1	ī	П			5	П	1	Vi	Ŀ
--	---	---	---	----	---	---	--	--	---	---	---	----	---

YEAR	G/GS	FG-A	PCT	3-PT	PCT	FT-A	PCT	REB	AVG	PF-FO	AST	то	BLK	STL	PTS	AVG
Fresh.	34/28	118-304	.388	89-214	.416	47-55	.855	76	2.2	55-0	175	76	2	29	372	10.9
Soph.	33/33	137-324	.423	96-223	.430	75-83	.904	74	2.2	59-0	178	68	0	22	445	13.5
Junior	35/35	112-294	.381	79-206	.383	102-117	.880	84	2.4	61-0	118	58	0	23	405	11.6
Senior	10/6	25-84	.298	20-61	.328	18-18	1.000	16	1.6	17-0	33	11	0	8	88	8.8
RS-Senior	24/24	72-189	.381	58-153	.379	32-37	.865	76	3.2	26-0	106	32	0	13	234	9.8
TOTALS	136/126	464-1,195	.388	342-857	.399	274-310	.884	326	2.4	218-0	610	245	2	95	1,544	11.4

CJ FREDRICK



POINTS

SEASON: 23 AT MINNESOTA (12/25/20) CAREER: 23 AT MINNESOTA (12/25/20)

REBOLINDS

SEASON: 2 vs. NORTHWESTERN (12/29/20) CAREER: 5 VS. ORAL ROBERTS (11/15/19)

SEASON: 6 vs. SOUTHERN (11/27/20) CAREER: 6 vs. SOUTHERN (11/27/20)

SEASON: 1, 2x, LAST AT MICHIGAN (2/25/21) CAREER: 1, 7x, LAST AT MICHIGAN (2/25/21)

SEASON: 2 VS. NORTH CAROLINA (12/8/20) CAREER: 2, 5x, LAST AT N. CAROLINA (12/3/20)

SEASON: 39 AT MINNESOTA (12/25/20) CAREER: 39 AT MINNESOTA (12/25/20)

FIELD GOALS MADE

SEASON: 8 VS. NORTH CAROLINA (12/8/20) CAREER: 8 vs. North Carolina (12/8/20)

FIELD GOALS ATTEMPTED

SEASON: 12 AT MINNESOTA (12/25/20) CAREER: 12, 2x, LAST AT MINNESOTA (12/25/20)

3-POINT FIELD GOALS MADE

SEASON: 5, 2, LAST AT MINNESOTA (12/25/20) CAREER: 5, 3x, LAST AT MINNEAOTS (12/25/20)

3-POINT FIELD GOALS ATTEMPTED

SEASON: 7 VS. NORTH CAROLINA (12/8/20) CAREER: 8 AT MARYLAND (1/30/20)

FREE THROWS MADE

SEASON: 4, 2x, LAST VS. N'WESTERN (12/29/20) CAREER: 6, 2x, LAST VS. MICHIGAN (1/17/20)

FREE THROWS ATTEMPTED

SEASON: 7 AT MINNESOTA (12/25/20) CAREER: 8 vs. CINCINNATI (12/21/19)

2020-21 GAME-BY-GAME STATS

				Tota	al	3-Point	ers	Free ti	irows		Rebo	unds	5							
Opponent	Date	GS	MIN	FG-FGA	PCT	3FG-3FGA	PCT	FT-FTA	PCT	OFF	DEF	тот	AVG	PF	Α	T/O	BLK	STL	PTS	AVG
N.C. Central	11/25/2020	*	21:21	3-5	.600	3-5	.600	1-1	1.000	0	1	1	1.0	0	3	0	0	0	10	10.0
Southern U.	11/27/2020	*	24:48	2-6	.333	1-4	.250	2-2	1.000	1	1	2	1.5	2	6	1	0	0	7	8.5
Western III.	12/03/2020	*	23:00	1-2	.500	1-1	1.000	3-4	.750	0	1	1	1.3	0	4	1	0	0	6	7.7
North Carolina	12/08/2020	*	34:21	8-11	.727	5-7	.714	0-0	.000	0	0	0	1.0	1	0	1	0	2	21	11.0
Iowa St.	12/11/2020	*	26:10	4-8	.500	1-3	.333	0-0	.000	0	0	0	0.8	0	2	0	0	0	9	10.6
Northern III.	12/13/2020	*	17:44	2-3	.667	0-0	.000	0-0	.000	0	1	1	0.8	0	2	0	0	1	4	9.5
vs Gonzaga	12/19/2020	*	23:09	2-7	.286	1-3	.333	3-3	1.000	0	0	0	0.7	4	2	1	0	1	8	9.3
Purdue	12/22/2020	*	33:36	2-6	.333	2-5	.400	0-2	.000	0	2	2	0.9	0	5	0	0	0	6	8.9
at Minnesota	12/25/2020	*	38:43	7-12	.583	5-6	.833	4-7	.571	0	2	2	1.0	1	2	0	0	0	23	10.4
Northwestern	12/29/2020	*	33:48	6-10	.600	3-6	.500	4-6	.667	1	2	3	1.2	0	1	0	0	0	19	11.3
at Rutgers	01/02/2021	*	24:45	3-9	.333	1-3	.333	0-0	.000	0	0	0	1.1	3	2	0	1	0	7	10.9
at Maryland	01/07/2021	*	18:22	1-3	.333	0-1	.000	0-0	.000	0	1	1	1.1	1	1	0	0	0	2	10.2
Minnesota	01/10/2021	*	25:31	1-4	.250	0-1	.000	0-0	.000	0	2	2	1.2	1	2	0	0	1	2	9.5
at Northwestern	01/17/2021	*	23:26	4-7	.571	3-6	.500	2-2	1.000	0	1	1	1.1	0	3	0	0	0	13	9.8
Indiana	01/21/2021	*	13:01	0-2	.000	0-1	.000	0-0	.000	1	0	1	1.1	0	1	0	0	0	0	9.1
Michigan St.	02/02/2021	*	11:34	1-2	.500	0-0	.000	0-0	.000	0	1	1	1.1	2	1	0	0	0	2	8.7
Rutgers	02/10/2021	*	17:06	0-3	.000	0-1	.000	0-0	.000	0	2	2	1.2	3	3	0	0	0	0	8.2
at Wisconsin	02/18/2021	*	30:53	2-4	.500	1-1	1.000	0-0	.000	1	0	1	1.2	0	4	0	0	0	5	8.0
Penn St.	02/21/2021	*	27:38	7-10	.700	4-7	.571	0-0	.000	0	0	0	1.1	1	2	0	0	1	18	8.5
at Michigan	02/25/2021	*	30:48	4-5	.800	1-1	1.000	0-0	.000	1	0	1	1.1	1	2	0	1	0	9	8.6
Totals		20	499:44	60-119	.504	32-62	.516	19-27	.704	5	17	22	1.1	20	48	4	2	6	171	8.6

- Made six of his last nine 3-point attempts (.667) over the last three games
- 48 percent career 3-pointer shooter -- 51.6 percent (32-of-62) this season
- Owns a staggering 12.0 assist-to-turnover ratio (48 assists, four turnovers) in 18 games this season
- Zero turnovers in last 13 games played; last turnover committed on Dec. 19, 2020 against #1 Gonzaga
- Tallied 18 points last Sunday versus Penn State on 7-of-10 shooting, including 4-of-7 from 3-point range, his highest point total since Dec. 29, 2020 (19 versus Northwestern)
- Missed four full games and two second halves of other contests since Jan. 21 due to a lower leg injury
- Scored 17 of his 19 points vs. #19 Northwestern in the first half
- Scored career-high 23 points versus Minnesota, tying career-high five 3-pointers for second time this season
- Voted to the five-player All-Big Ten Freshman Team by the league head coaches last season
- One of only three players nationally -- and only player from a major conference dating back to 1993 -- with 65+ assists, 32 or fewer turnovers, and shoot 46 percent or better from 3-point range last season
- Missed six full games and two second halves due to different injuries last season
- Iowa's third-leading scorer (10.2) and ranked sixth among Big Ten freshmen in 2019-20
- Shot a Big Ten-best 46.1 percent (47-of-102) from 3-point range in 2019-20

PRODUCTION TRACKER

	Season	Career
Scored 10+ Points:	6	19
Scored 15+ Points:	4	11
Scored 20+ Points:	2	5
Had 5+ Assists:	2	8
Had 3+ Blocks:	0	0
Had 3+ Steals:	0	0
Made 3+ 3-Pointers:	6	12
Led Team in Scoring:	0	2
Led Team in Rebounding:	0	0
Led Team in Assists:	1	5
Led Team in Steals:	1	6
Led Team in Blocks:	1	2
Double-Double:	0	0



YEAR	G/GS	FG-A	PCT	3-PT	PCT	FT-A	PCT	REB	AVG	PF-FO	AST	то	BLK	STL	PTS	AVG
Fresh.	25/25	87-180	.483	47-102	.461	35-44	.795	48	1.9	43-0	69	32	5	17	256	10.2
Soph.	20/20	60-119	.504	32-62	.516	19-27	.704	22	1.1	20-0	48	4	2	6	171	8.6
TOTALS	45/45	147-299	.492	79-164	.482	54-71	.761	70	1.6	63-0	117	36	7	23	427	9.5







SEASON: 41 VS. SOUTHERN (11/27/20) CAREER: 44 AT MICHIGAN (12/6/19)

SEASON: 17 AT MINNESOTA (12/25/20) CAREER: 18, 2x, LAST VS. WISCONSIN (1/27/20)

SEASON: 5 VS. OHIO STATE (2/4/21) CAREER: 5 VS. OHIO STATE (2/4/21)

BLOCKS

SEASON: 4 VS. NORTH CAROLINA (12/8/20) CAREER: 5, 2x, LAST VS. CINCINNATI (12/21/19)

SEASON: 3 AT MICHIGAN (2/25/21) CAREER: 4 vs. PURDUE (3/3/20)

SEASON: 39 AT MINNESOTA (12/25/20) CAREER: 40 AT ILLINOIS (3/8/20)

FIELD GOALS MADE

SEASON: 14 VS. SOUTHERN (11/27/20) CAREER: 17 AT MICHIGAN (12/6/19)

FIELD GOALS ATTEMPTED

SEASON: 27 AT MINNESOTA (12/25/20) CAREER: 32 AT MICHIGAN (12/6/19)

3-POINT FIELD GOALS MADE

SEASON: 6 VS. IOWA STATE (12/11/20) CAREER: 6 VS. IOWA STATE (12/11/20)

3-POINT FIELD GOALS ATTEMPTED

SEASON: 8 VS. PURDUE (12/22/20) CAREER: 9 VS. ILLINOIS (2/2/20)

FREE THROWS MADE

SEASON: 10 vs. SOUTHERN (11/27/20) CAREER: 11 VS. MICHIGAN (1/17/20)

FREE THROWS ATTEMPTED

SEASON: 12, 2x, LAST AT MINNESOTA (12/25/20) CAREER: 14 VS. PENN STATE (1/4/20)

2020-21 GAME-BY-GAME STATS

				Tota	ı	3-Point	ers	Free th	rows		Rebo	unds	5							
Opponent	Date	GS	MIN	FG-FGA	PCT	3FG-3FGA	PCT	FT-FTA	PCT	OFF	DEF	тот	AVG	PF	Α	T/O	BLK	STL	PTS	AVG
N.C. Central	11/25/2020	*	23:30	11-14	.786	0-1	.000	4-4	1.000	7	3	10	10.0	1	1	1	3	2	26	26.0
Southern U.	11/27/2020	*	29:03	14-15	.933	3-3	1.000	10-12	.833	1	8	9	9.5	4	0	2	3	0	41	33.5
Western III.	12/03/2020	*	25:14	13-21	.619	2-4	.500	7-10	.700	3	7	10	9.7	2	1	2	2	1	35	34.0
North Carolina	12/08/2020	*	34:39	6-20	.300	0-1	.000	4-8	.500	7	7	14	10.8	4	2	1	4	1	16	29.5
Iowa St.	12/11/2020	*	16:35	13-14	.929	6-7	.857	2-4	.500	3	0	3	9.2	3	1	1	0	0	34	30.4
Northern III.	12/13/2020	*	19:38	8-10	.800	2-3	.667	5-7	.714	2	6	8	9.0	0	2	0	1	0	23	29.2
vs Gonzaga	12/19/2020	*	37:02	13-18	.722	0-2	.000	4-7	.571	1	9	10	9.1	3	2	1	3	0	30	29.3
Purdue	12/22/2020	*	31:07	7-14	.500	4-8	.500	4-6	.667	2	7	9	9.1	3	1	0	2	0	22	28.4
at Minnesota	12/25/2020	*	38:53	11-27	.407	1-5	.200	9-12	.750	11	6	17	10.0	2	1	2	1	2	32	28.8
Northwestern	12/29/2020	*	34:05	6-14	.429	0-3	.000	6-6	1.000	2	4	6	9.6	1	1	1	1	0	18	27.7
at Rutgers	01/02/2021	*	35:16	9-11	.818	1-2	.500	6-7	.857	2	2	4	9.1	1	1	2	2	0	25	27.5
at Maryland	01/07/2021	*	28:46	9-14	.643	2-4	.500	4-4	1.000	3	4	7	8.9	3	4	4	0	0	24	27.2
Minnesota	01/10/2021	*	34:17	13-20	.650	1-2	.500	6-8	.750	0	5	5	8.6	2	3	2	1	0	33	27.6
at Northwestern	01/17/2021	*	24:27	7-12	.583	1-3	.333	2-2	1.000	0	10	10	8.7	1	2	2	2	0	17	26.9
Indiana	01/21/2021	*	34:50	10-22	.455	1-4	.250	7-9	.778	6	6	12	8.9	2	3	4	2	1	28	26.9
at Illinois	01/29/2021	*	27:59	9-18	.500	1-3	.333	0-1	.000	2	2	4	8.6	4	1	0	0	1	19	26.4
Michigan St.	02/02/2021	*	35:24	9-18	.500	1-2	.500	8-14	.571	2	10	12	8.8	3	2	1	2	0	27	26.5
Ohio St.	02/04/2021	*	36:15	6-13	.462	1-3	.333	3-6	.500	2	5	7	8.7	3	5	0	0	0	16	25.9
at Indiana	02/07/2021	*	27:30	6-14	.429	0-0	.000	6-8	.750	0	2	2	8.4	2	0	2	1	0	18	25.5
Rutgers	02/10/2021	*	34:37	8-20	.400	1-4	.250	5-6	.833	4	6	10	8.5	2	2	1	2	1	22	25.3
at Michigan St.	02/13/2021	*	23:13	3-11	.273	0-1	.000	2-7	.286	2	6	8	8.4	3	3	1	2	1	8	24.5
at Wisconsin	02/18/2021	*	36:27	11-19	.579	4-6	.667	4-5	.800	1	7	8	8.4	1	2	1	1	0	30	24.7
Penn St.	02/21/2021	*	33:14	8-16	.500	0-1	.000	7-11	.636	3	8	11	8.5	1	2	3	1	0	23	24.7
at Michigan	02/25/2021	*	33:25	6-19	.316	1-2	.500	3-3	1.000	3	1	4	8.3	1	1	2	1	3	16	24.3
Totals		24	735:26	216-394	.548	33-74	.446	118-167	.707	69	131	200	8.3	52	43	36	37	13	583	24.3

ARE YOU SERIOUS?! *Dick Vitale voice*

- Broke lowa's 32-year old scoring record previously held by Roy Marble in last outing vs. Penn State (Feb. 21)
- Only player in Big Ten history with 2,000 points, 850 rebounds, 125 blocked shots, and 100 3-pointers Averaging 24.3 points and 8.3 rebounds per game in 2020-21 after averaging 23.9 points and 9.8 rebounds in 2019-20. Garza is seeking to become just the third Big Ten player in the last 50 years to average 23 points and eight rebounds in consecutive seasons, joining Purdue's Glenn Robinson (1992-93 & 1993-94) and Michigan's Henry Wilmore (1970-71 & 1971-72)
- One of five players in the country to shoot at least 54 percent on FGAs and 44 percent on 3FGAs, with at least 30 made 3-pointers; Garza has more than 100 field goal attempts than the other four players

- Accounts for nine of the 12 27-point/10-rebound games in the Fran McCaffery era (2010-present)
 Shooting a career-best 44 percent (33-of-74) from behind the 3-point arc this season
 Scored 547 points against AP Top 25 teams, the most of any player since the start of the 2019-20 season
 Since last season, Garza has topped 20 points 16 times in 21 games against AP Top 25 opponents
 Recorded 18 straight Big Ten games with 20+ points (not active) -- the longest streak over three decades
 One of three major conference players in the last 25 years to have two games with at least 30 points on 90
- Garza's 34 points in 17 minutes against Iowa State were the most scored by a Division I player who has played less than 20 minutes over the last 25 seasons
- One of only two players (Doug McDermott, 2011-12) to shoot 60 percent from the field and 60 percent from 3 in his team's first five games of the season
- Only Division I player in the last 25 years to score 100+ points on 75 percent shooting over a three-game span (the last NBA player to put up equivalent numbers was Shaquille O'Neal in January, 1996) Garza's 102 points in his first three games are the most by any Division I player over his first three games of a season since Davidson's Stephen Curry had 106 in 2008-09
- Recorded 19 straight games of 20+ points to tie T.J Warren (N.C. State, 2013-14) for the longest streak by a major conference player over the last 20 seasons
- Netted 20 points or more in 10 consecutive road contests, the longest streak in the Big Ten in the last 25 years

STATISTICAL RANKINGS

- Leads the NCAA in Player Efficiency Rating (37.00), scoring (24.3), 30-point games (7), and 22-point games (16)
- Ranks third in the Big Ten in field goal percentage (.548), while ranking first in the country in field goals made (216) and fourth in field goals attempted (394)
- Sixth in the conference in overall rebounding (8.3) and offensive rebounding (2.88) Second in the conference in double-doubles (10) and tied for 14th nationally Third in the NCAA in free throw attempts (167) and fifth in free throws made (118)

- Fourth in the conference in blocks per game (1.54)

- Naismith Trophy National Player of the Week on Feb. 22 (averaged 26.5 ppg & 9.5 rpg in wins over Wisc & PSU)
- Headlines the 2021 Wooden Award Late-Season Top 20; Lute Olson Award Mid-Season Top 35; Naismith Trophy Midseason Top 30, Senior CLASS Award Finalist; Kareem Abdul-Jabbar Center of the Year Award Finalist lists
- 3x Big Ten Player of the Week honors during the 2020-21 season (Nov. 30; Dec. 14; Feb. 22)
- Fourth Hawkeye in program history and first since 1968 to be named Player of the Year in the Big Ten
- First player in Iowa history to be named National Player of the Year (six national news outlets)
- Voted 2020 USBWA District VI Player of the Year and to its 10-player all-district team
- Winner of the 2020 Kareem Abdul-Jabbar Award Center of the Year and Pete Newell Big Man of the Year 2020 Big Ten Player of the Year; Iowa's first honoree for the top conference honor since 1968 (Sam Williams) Finalist for the 2020 Wooden Award; Naismith Trophy; Oscar Robertson Trophy; Lute Olson Award
- Named to 2020 Las Vegas Invitational All-Tournament Team

CAREE	R STATS															
YEAR	G/GS	FG-A	PCT	3-PT	PCT	FT-FTA	PCT	REB	AVG	PF-FO	AST	то	BLK	STL	PTS	AVG
Fresh.	33/26	146-262	.557	16-46	.348	92-135	.681	211	6.4	80-2	35	35	32	11	400	12.1
Soph.	32/30	156-294	.531	21-72	.292	86-107	.804	144	4.5	74-0	28	42	17	10	419	13.1
Junior	31/31	287-530	.542	39-109	.358	127-195	.651	305	9.8	78-1	36	57	55	26	740	23.9
Senior	24/24	216-394	.548	33-74	.446	118-167	.707	200	8.3	52-0	43	36	37	13	583	24.3
TOTALS	120/111	805-1480	.544	109-301	.362	423-604	.700	860	7.2	284-3	142	170	141	60	2.142	17.9











MORE GARZA STATS AND FACTS

BIG TEN'S LEADING SCORER | PLAYER OF THE YEAR & FIRST TEAM ALL-AMERICA CANDIDAT

HISTORICAL MILESTONES

- Reached 2,000 points in 113 games, faster than any other Big Ten player over the last 25 years
- Ranks 18th in Big Ten history in career scoring (2,126 points)
- lowa's all-time career scoring leader (2,142), surpassing Roy Marble's previous benchmark 15 games faster
- Seeking to become just the third player to be named Big Ten Player of the Year in consecutive years, dating back to the award's inception in 1985 (Michigan State' Mateen Cleaves; Ohio State's Jim Jackson)
- Seeking to became first player to lead Big Ten in scoring in consecutive seasons since OSU's Evan Turner (2009-10)
- Only player in school history with four 400-point seasons and one of two Hawkeyes with two 575-point seasons Only Hawkeye in program history with 2,000+ points and 850+ rebounds
- Fourth Hawkeye in program history and first since Sam Williams in 1968 to win Big Ten MVP honors
- lowa's single-season scoring record holder; the only Hawkeye to score over 700 points in a single season
- Only player in the country to amass 700+ points, 300+ rebounds, 50+ blocks and 35+ 3-pointers last season; the last three D-I players to do that in a season: Frank Kaminsky (2014-15); Michael Beasley (2007-08); Kevin Durant (2006-07) One of two players in Hawkeye history to score 40+ points in two career games (John Johnson, 49 and 46)
- His 740 points are the most points by a junior in Iowa single-season history, shattering B.J. Armstrong's previous benchmark of 592 points scored in 34 games during the 1988 season
- His 44 points at Michigan last season were the most in a single-game by an lowa big man, third most in a singlegame in program history, most scored by a Hawkeye in a single-game since guard John Johnson (49) in 1970, and most scored by a visiting player in Crisler Center history

STATISTICAL SEASON HIGHLIGHTS

- 30-point performance at #21 Wisconsin was his seventh of the season and sixth versus an AP Top 25 opponent in his career; over the last 25 seasons, the only player to have more 30-point games against ranked opponents is Duke's Jay Williams (7).
- Tallied team-leading 10th double-double in win over Penn State (23 points, 11 rebounds)
- Posted ninth double-double in victory over #25 Rutgers (22 points, 10 rebounds)
- Totaled 27 points and 12 rebounds in home win over Michigan State becoming the first Hawkeye to amass at least 27/10 in a win over the Spartans since Acie Earl had 27/16 in a 96-90 (OT) victory on Jan. 28, 1993
- Recorded sixth 30-point game of season in win over #16 Minnesota
- Registered a double-double versus Indiana (28 points, 12 rebounds)
- Posted a double-double (17 points & 10 rebounds) in convincing win over Northwestern; scored all 17 points in the first half, playing only 24 total minutes in the rout of the Wildcats
- In final collegiate game near his hometown of Washington, D.C., Garza scored 24 points (9-14 FG, 2-4 3FG, 4-4 FT), including eight straight in the first half, along with seven boards and four assists
- Scored game-high 25 points against #14 Rutgers to move into second place on lowa's all-time scoring list; scored 15 points in the second half without missing a shot (5-5 FG, 5-5 FT)
- Recorded 32 points and season-high 17 rebounds against Minnesota for his fifth double-double of the season and 25th of his career; also extended his streak of 20+ points against Big Ten opponents to 18 straight games the longest streak in over three decades
- Sank four triples and scored a game-high 22 points vs. Purdue to become lowa's third all-time leading scorer Posted fourth 30-point game of the season against #1 Gonzaga, recording 30 points on 13-of-18 shooting Garza's 34 points against lowa State are the most points scored by a Hawkeye in the Cy-Hawk Series

- Scored 21 straight points, spanning 5:15 in the second half of the Iowa State game, including four consecutive 3-pointers on four straight possessions
- Scored 30 or more points in the first half in back-to-back games (Southern, Western Illinois)
- Garza's 41 points against Southern (Nov. 27) are the most points scored by a Hawkeye in a single-game in Carver-Hawkeye Arena and his 36 first-half points (12-12 FG, 10-12 FT) are believed to be the most points scored by a Hawkeye in a half in program history
- Garza's performance (14-15 FG; .933) versus Southern was the best single-game field goal percentage by a Big Ten player since 1984 and became the only player in the last decade to score 40 points and shoot 90% with 41-point performance

MISCELLANEOUS STATS (2019-20)

- Averaged 26.7 points, 11.1 rebounds, and 1.7 blocks in 12 games against AP Top-25 teams
- Recorded 11 straight 20-point games against AP Top-25 teams -- the longest streak by any player in the country
- Became fourth Big Ten player since 1993 to average 23+ points (Shawn Respert, Carson Edwards, Glenn Robinson)
- His scoring average of 26.2 points per game in 20 Big Ten games is the highest by any player since Glenn Robinson in 1994 (31.1 ppg) and highest by a true center since Minnesota's Tom Kondla (28.3 ppg) in 1967
- No player averaged more than 26 points per game in Big Ten play since Purdue's Glenn Robinson in 1994 (31.1 ppg); Garza finished the 20-game schedule averaging 26.2 points per contest



IOWA CAREER	RANKING	S
Scoring (All Games)	2,142	1st
Scoring (Big Ten) Field Goals	1,340 805	1st 1st
Field Goal Attempts	1,480	1st
40-Point Games 30-Point Games	2 12	T-1st 2nd
Double-Doubles	31	5th
Rebounds Blocked Shots	860 141	5th 7th
Free Throw Attempts	604	7th
Free Throw Makes	423	8th
3-pointers	109	14th

PRODUCTION TRACKER

	Season	Career	•
Scored 10+ Points:	23	93	
Scored 15+ Points:	23	78	
Scored 20+ Points:	16	53	
Had 5+ Assists:	1	1	
Had 3+ Blocks:	4	16	
Had 3+ Steals:	0	2	۱
Made 3+ 3-Pointers:	4	7	
Led Team in Scoring:	17	54	
Led Team in Rebounding:	15	57	
Led Team in Assists:	0	4	
Led Team in Steals:	4	14	
Led Team in Blocks:	15	52	Ľ
Double-Double:	10	31	ľ

AP Unanimous Preseason All-American

Blue Ribbon First Team Preseason All-American

CBS Sports First Team Preseason All-American

JSA Today First Team Preseason All-American

Dick Vitale Preseason Player of the Year

Big Ten Preseason Player of the Year

enior CLASS Award Finalist

laismith Player of the Year Midseason Watch List

Vooden Award Late-Season Top 20

Jnanimous All-Big Ten Preseason Team

ute Olson Award Mid-Season Watch List

Careem Abdul Jabbar Center of the Year Finalist

31G Player of the Week (Nov. 30; Dec. 14; Feb. 22)



Notable Player Efficiency Ratings since 2009-10 PER Year Zion Williamson 40.84 2018-19 Luka Garza 37.00 2020-21 **Anthony Davis** 35.13 2011-12 Frank Kaminsky 34.43 2014-15 Luka Garza 34.36 2019-20 Ethan Happ 31.47 2016-17 Cody Zeller 31.30 2011-12 A.J. Hammons 30.98 2015-16



Jay Bilas (2/7/20)

"We say Wooden Watch... what that really means is that the other candidates for the Wooden Award are going to be there to watch Luka Garza get it. He's going to get the award as long as he stays healthy the rest of the season. I don't think there is any question Luka Garza's the winner. He has put up historic numbers. You would have to go all the way back to Shaquille O'Neal at LSU for numbers and efficiency that Luka Garza's has had this year at lowa."

Seth Davis (1/17/21)

How do you solve a problem like Garzilla? Apparently you don't. He's the nation's leading scoring. He's 6'11", averaging almost 10 boards a game, and he's making 49 percent from 3. That should be against the rules."

Jay Bilas (1/7/20)

"I don't know who can take National Player of the Year away from (Luka Garza). I don't think anybody can. It's going to be Garza and everybody else for that award.

Dan Dakich (1/7/20)

"What he's done off the court to get ready to have those numbers is other-worldly. A lot of kids want to be great, but very kids prepare to be great. **Nobody works harder than Luka Garza for crying out loud. I mean nobody.**"

Gonzaga Head Coach Mark Few (12/19/20)

"He's a handful. He's a wonderful player. He about fouled our whole team out."

Jim Jackson (12/13/20)

"The National Player of the Year conversation **starts with Luka Garza**. His game is so dynamic. He can beat you inside, outside can get to the free throw line, and he can finish."

Jess Settles (12/13/20)

"It's almost an impossible task trying to guard Luka Garza. It doesn't matter if there are three defenders trying to put a body on him. He is stronger than everybody else. He works harder than everybody else. He is more skilled than anyone else in the game and that is rare to stay about a center."

North Carolina Head Coach Roy Williams (12/7/20)

"(Luka Garza) is really good. **He's the real deal.** He has gotten better every year. Luka is expected to be one of the best players in the country, **if not the best.**"

"And you look at the numbers that he's put up and I think it boils down to one thing is he's got probably tons more sweat than a lot of the guys have, and that's something I really have always admired."

Western Illinois Head Coach Rob Jeter (12/3/20)

"You can watch film on Luka all you want, until you have to guard him. I think our guys have a different appreciation for him and how tough he is."







POINTS

SEASON: 16 AT MICHIGAN STATE (2/13/21) CAREER: 19 VS. CONNECTICUT (11/16/18)

SEASON: 8 AT MICHIGAN (2/25/21) CAREER: 13 VS. MICHIGAN (1/17/20)

SEASON: 10 AT MARYLAND (1/7/21) CAREER: 10 AT MARYLAND (1/7/21)

BLOCKS

SEASON: 1 VS. SOUTHERN (11/27/20) CAREER: 1, 7x, LAST VS. SOUTHERN (11/27/20)

SEASON: 2 VS. NORTH CAROLINA (12/8/20) CAREER: 3, 6x, LAST AT MICH. STATE (2/25/20)

SEASON: 34 AT MINNESOTA (12/25/20) CAREER: 39 AT MINNESOTA (2/16/20)

FIELD GOALS MADE

SEASON: 6 AT MICHIGAN STATE (2/13/21) CAREER: 6 AT MICHIGAN STATE (2/13/21)

FIELD GOALS ATTEMPTED

SEASON: 9 AT ILLINOIS (1/29/21) CAREER: 9 AT ILLINOIS (1/29/21)

3-POINT FIELD GOALS MADE

SEASON: 4 AT MICHIGAN STATE (2/13/21) CAREER: 4 AT MICHIGAN STATE (2/13/21)

3-POINT FIELD GOALS ATTEMPTED

SEASON: 6 AT MICHIGAN STATE (2/13/21) CAREER: 8 vs. PURDUE (3/3/20)

FREE THROWS MADE

SEASON: 5 VS. IOWA STATE (12/11/20) CAREER: 9 vs. CONNECTICUT (11/16/18)

FREE THROWS ATTEMPTED

SEASON: 6 vs. IOWA STATE (12/11/20) CAREER: 11 VS. CONNECTICUT (11/16/18)

2020-21 GAME-BY-GAME STATS

				Tot	al	3-Point	ers	Free th	irows	ı	Rebo	unds	5							
Opponent	Date	GS	MIN	FG-FGA	PCT	3FG-3FGA	PCT	FT-FTA	PCT	OFF	DEF	тот	AVG	PF	Α	T/O	BLK S	STL	PTS	AVG
N.C. Central	11/25/2020	*	20:29	1-2	.500	1-2	.500	0-0	.000	0	3	3	3.0	3	4	1	0	1	3	3.0
Southern U.	11/27/2020	*	26:27	2-2	1.000	1-1	1.000	2-2	1.000	2	4	6	4.5	2	5	1	1	0	7	5.0
Western III.	12/03/2020	*	23:19	1-3	.333	0-2	.000	0-0	.000	1	5	6	5.0	2	6	1	0	1	2	4.0
North Carolina	12/08/2020	*	16:48	0-0	.000	0-0	.000	0-0	.000	0	2	2	4.3	4	2	0	0	2	0	3.0
Iowa St.	12/11/2020	*	23:30	1-6	.167	0-4	.000	5-6	.833	1	5	6	4.6	1	2	0	0	0	7	3.8
Northern III.	12/13/2020	*	20:28	2-4	.500	1-3	.333	0-2	.000	1	3	4	4.5	1	7	1	0	0	5	4.0
vs Gonzaga	12/19/2020	*	24:57	1-2	.500	0-0	.000	1-2	.500	0	3	3	4.3	4	2	1	0	1	3	3.9
Purdue	12/22/2020	*	23:35	1-5	.200	0-4	.000	0-0	.000	1	2	3	4.1	3	6	4	0	1	2	3.6
at Minnesota	12/25/2020	*	33:44	1-2	.500	1-2	.500	0-0	.000	0	2	2	3.9	3	6	0	0	1	3	3.6
Northwestern	12/29/2020	*	21:57	0-3	.000	0-2	.000	1-2	.500	0	5	5	4.0	3	5	1	0	0	1	3.3
at Rutgers	01/02/2021	*	03:02	0-0	.000	0-0	.000	0-0	.000	0	0	0	3.6	0	0	1	0	0	0	3.0
at Maryland	01/07/2021	*	26:07	2-6	.333	2-4	.500	0-0	.000	0	5	5	3.8	2	10	0	0	1	6	3.3
Minnesota	01/10/2021	*	19:19	1-2	.500	1-1	1.000	0-1	.000	0	1	1	3.5	4	2	0	0	2	3	3.2
at Northwestern	01/17/2021	*	23:13	1-2	.500	0-1	.000	1-2	.500	2	2	4	3.6	3	4	0	0	0	3	3.2
Indiana	01/21/2021	*	30:03	2-5	.400	1-2	.500	0-0	.000	1	1	2	3.5	5	4	0	0	1	5	3.3
at Illinois	01/29/2021	*	31:60	4-9	.444	2-5	.400	1-1	1.000	1	2	3	3.4	3	5	2	0	1	11	3.8
Michigan St.	02/02/2021	*	18:47	1-7	.143	0-4	.000	0-1	.000	1	1	2	3.4	1	3	2	0	0	2	3.7
Ohio St.	02/04/2021	*	27:25	1-5	.200	1-4	.250	0-1	.000	2	0	2	3.3	2	3	1	0	1	3	3.7
at Indiana	02/07/2021	*	24:12	1-1	1.000	1-1	1.000	0-0	.000	0	2	2	3.2	4	1	0	0	0	3	3.6
Rutgers	02/10/2021	*	12:51	0-1	.000	0-0	.000	0-0	.000	0	1	1	3.1	2	1	1	0	0	0	3.5
at Michigan St.	02/13/2021	*	23:10	6-8	.750	4-6	.667	0-0	.000	0	2	2	3.0	3	2	2	0	0	16	4.0
at Wisconsin	02/18/2021	*	23:29	1-1	1.000	0-0	.000	2-4	.500	0	5	5	3.1	3	2	3	0	0	4	4.0
Penn St.	02/21/2021	*	29:47	1-4	.250	1-3	.333	1-1	1.000	1	3	4	3.2	2	2	1	0	0	4	4.0
at Michigan	02/25/2021	*	17:11	0-2	.000	0-1	.000	0-0	.000	0	8	8	3.4	1	1	0	0	0	0	3.9
Totals		24	545:51	31-82	.378	17-52	.327	14-25	.560	14	67	81	3.4	61	85	23	1	13	93	3.9

- Led the team in rebounding for thie first time this year, grabbing eight boards in only 17 minutes, at #3 Michigan
- Posted a season-high 16 points and made a career-high four 3-pointers in 30-point win at Michigan State
- Leads the Big Ten in assist-to-turnover ratio (3.7) and ranks sixth in the nation
- Ranks 11th in the conference in assists per game (3.5)
- Made at least one 3-pointer in eight of lowa's last 13 contests, including sinking a personal-best four triples in 30-point victory at Michigan State
- Totaled 11 points, five assists, and three rebounds at #19 Illinois
- Career-high 10 assists (zero turnovers) in win at Maryland -- one of three Hawkeyes (Bohannon 10 vs. Minnesota on Dec. 9, 2019 & Mike Gesell 12 vs. Minnesota on Feb. 14, 2016) since 2010-11 season to record at least 10 assists and no turnovers
- Two-sport athlete, playing basketball and baseball (outfielder)
- Led the NCAA in assist-to-turnover ratio (4.6; 124 assists, 27 turnovers) in 2019-20
- One of 10 representatives from the University of Iowa on the Big Ten Anti-Hate And Anti-Racism Coalition
- Big Ten Distinguished Scholar, First Team Academic All-District (finance major; 3.5 GPA), two-time academic all-conference, and NABC Honors Court honoree

PRODUCTION TRACKER

	Season	Career
Scored 10+ Points:	1	10
Scored 15+ Points:	1	3
Scored 20+ Points:	0	0
Had 5+ Assists:	8	25
Had 3+ Blocks:	0	0
Had 3+ Steals:	0	4
Made 3+ 3-Pointers:	1	3
Led Team in Scoring:	0	0
Led Team in Rebounding:	1	3
Led Team in Assists:	10	40
Led Team in Steals:	5	19
Led Team in Blocks:	0	2
Double-Double:	0	0



YEAR	G/GS	FG-A	PCT	3-PT	PCT	FT-A	PCT	REB	AVG	PF-FO	AST	то	BLK	STL	PTS	AVG
Fresh.	4/0	2-3	.667	1-2	.500	3-4	.750	4	1.0	2-0	7	4	0	2	8	2.0
RS-Fresh.	34/0	35-97	.361	6-29	.207	73-97	.753	49	1.4	61-0	102	43	3	23	149	4.4
Soph.	31/31	55-160	.344	33-97	.340	50-64	.781	124	4.0	80-2	124	27	3	35	193	6.2
RS-Junior	24/24	31-82	.378	17-52	.327	14-25	.560	81	3.4	61-1	85	23	1	13	93	3.9
TOTALS	93/55	123-342	.360	57-180	.317	140-190	.737	258	2.8	204-3	318	97	7	73	443	4.8



22 PATRICK McCAFFERY

RS-Freshman • Forward • 6-9 • 200 Iowa City, Iowa • Iowa City West



POINTS

SEASON: 16 VS. N.C. CENTRAL (11/25/20) CAREER: 16 VS. N.C. CENTRAL (11/25/20)

REBOUNDS

SEASON: 6 vs. W. ILLINOIS (12/3/20) CAREER: 6 VS. W. ILLINOIS (12/3/20)

SEASON: 3, 2x, LAST VS. RUTGERS (2/10/21) CAREER: 3, 2x, LAST VS. RUTGERS (2/10/21)

SEASON: 2 AT N'WESTERN (1/17/21) CAREER: 2 AT N'WESTERN (1/17/21)

SEASON: 2, 3x, LAST VS. RUTGERS (2/10/21) CAREER: 2, 3x, LAST VS. RUTGERS (2/10/21)

SEASON: 21, 2x, LAST VS. N. ILLINOIS (12/13/20) CAREER: 21, 2x, LAST VS. N. ILLINOIS (12/13/20)

FIELD GOALS MADE

SEASON: 5 vs. N.C. CENTRAL (11/25/20) CAREER: 5 vs. N.C. CENTRAL (11/25/20)

FIELD GOALS ATTEMPTED

SEASON: 10 VS. N.C. CENTRAL (11/25/20) CAREER: 10 VS. N.C. CENTRAL (11/25/20)

3-POINT FIELD GOALS MADE

SEASON: 2, 2x, LAST AT MARYLAND (1/7/21) CAREER: 2, 2x, LAST AT MARYLAND (1/7/21)

3-POINT FIELD GOALS ATTEMPTED

SEASON: 5 VS. N. ILLINOIS (12/13/20) CAREER: 5 vs. N. ILLINOIS (12/13/20)

FREE THROWS MADE

SEASON: 5 vs. N.C. CENTRAL (11/25/20) CAREER: 5 vs. N.C. CENTRAL (11/25/20)

FREE THROWS ATTEMPTED

SEASON: 8 VS. N.C. CENTRAL (11/25/20) CAREER: 8 VS. N.C. CENTRAL (11/25/20)

2020-21 GAME-BY-GAME STATS

				Tot	al	3-Point	ers	Free th	irows		Rebo	unds	5							
Opponent	Date	GS	MIN	FG-FGA	PCT	3FG-3FGA	PCT	FT-FTA	PCT	OFF	DEF	тот	AVG	PF	Α	T/O	BLK	STL	PTS	AVG
N.C. Central	11/25/2020		21:07	5-10	.500	1-4	.250	5-8	.625	3	0	3	3.0	0	1	0	1	1	16	16.0
Southern U.	11/27/2020		20:10	3-7	.429	0-2	.000	1-4	.250	1	2	3	3.0	3	2	1	0	1	7	11.5
Western III.	12/03/2020		14:45	3-9	.333	1-4	.250	3-4	.750	1	5	6	4.0	2	3	0	0	0	10	11.0
North Carolina	12/08/2020		10:56	0-3	.000	0-3	.000	0-0	.000	1	3	4	4.0	0	2	0	0	1	0	8.3
Iowa St.	12/11/2020		17:02	1-4	.250	1-1	1.000	3-4	.750	2	3	5	4.2	0	0	1	1	2	6	7.8
Northern III.	12/13/2020		20:52	4-9	.444	2-5	.400	4-4	1.000	1	3	4	4.2	2	2	0	1	0	14	8.8
vs Gonzaga	12/19/2020		10:21	0-1	.000	0-0	.000	0-0	.000	0	0	0	3.6	1	0	0	0	0	0	7.6
Purdue	12/22/2020		12:19	1-1	1.000	1-1	1.000	0-0	.000	0	1	1	3.3	0	0	2	0	0	3	7.0
at Minnesota	12/25/2020		12:49	1-5	.200	0-1	.000	3-4	.750	3	1	4	3.3	1	0	1	0	0	5	6.8
Northwestern	12/29/2020		14:01	2-3	.667	0-1	.000	0-0	.000	2	2	4	3.4	1	2	2	1	0	4	6.5
at Rutgers	01/02/2021		10:05	1-4	.250	0-0	.000	0-0	.000	0	3	3	3.4	1	0	0	0	0	2	6.1
at Maryland	01/07/2021		19:01	4-6	.667	2-2	1.000	0-0	.000	1	2	3	3.3	0	1	0	0	0	10	6.4
Minnesota	01/10/2021		13:59	2-5	.400	0-0	.000	0-0	.000	1	3	4	3.4	1	0	0	0	0	4	6.2
at Northwestern	01/17/2021		13:05	1-2	.500	0-1	.000	3-4	.750	0	1	1	3.2	0	1	0	2	0	5	6.1
Indiana	01/21/2021		12:34	0-4	.000	0-0	.000	0-0	.000	1	1	2	3.1	1	0	0	0	0	0	5.7
at Illinois	01/29/2021		13:58	0-3	.000	0-0	.000	0-0	.000	1	1	2	3.1	2	2	0	0	0	0	5.4
Michigan St.	02/02/2021		15:01	2-2	1.000	0-0	.000	0-1	.000	1	3	4	3.1	0	0	0	1	0	4	5.3
Ohio St.	02/04/2021		12:35	4-4	1.000	0-0	.000	0-0	.000	0	1	1	3.0	0	0	1	0	1	8	5.4
at Indiana	02/07/2021		11:25	0-5	.000	0-2	.000	0-0	.000	0	1	1	2.9	2	1	0	0	0	0	5.2
Rutgers	02/10/2021		14:28	2-3	.667	1-2	.500	0-0	.000	0	1	1	2.8	0	3	0	1	2	5	5.2
at Michigan St.	02/13/2021		19:02	3-7	.429	0-1	.000	0-0	.000	1	4	5	2.9	0	1	0	0	1	6	5.2
at Wisconsin	02/18/2021		11:01	1-2	.500	0-1	.000	0-0	.000	0	1	1	2.8	0	0	1	1	0	2	5.0
Penn St.	02/21/2021		13:37	1-1	1.000	1-1	1.000	1-2	.500	0	1	1	2.7	1	1	0	0	0	4	5.0
at Michigan	02/25/2021		13:42	0-4	.000	0-1	.000	0-0	.000	1	3	4	2.8	0	0	1	0	0	0	4.8
Totals		0	347:56	41-104	.394	10-33	.303	23-35	.657	21	46	67	2.8	18	22	10	9	9	115	4.8

- Made nine of 10 field goal attempts in Iowa's last four home games (Michigan St, Ohio St, Rutgers, Penn St)
- Recorded fourth double-digit scoring game of season in 10-point effort at Maryland
- Medical redshirted last season due to residual health and wellness issues related to his thyroid
- Granted retired uniform number #22 by All-American Bill Seaberg (1954-56) in honor of his friend Austin "Flash" Schroeder, who passed away in 2015

RODUCTION TRACKER

	Season	Career
Scored 10+ Points:	4	4
Scored 15+ Points:	1	1
Scored 20+ Points:	0	0
Had 5+ Assists:	0	0
Had 3+ Blocks:	0	0
Had 3+ Steals:	0	0
Made 3+ 3-Pointers:	0	0
Led Team in Scoring:	0	0
Led Team in Rebounding:	0	0
Led Team in Assists:	0	0
Led Team in Steals:	5	5
Led Team in Blocks:	3	3
Double-Double:	0	0



YEAR	G/GS	FG-A	PCT	3-PT	PCT	FT-A	PCT	REB	AVG	PF-FO	AST	то	BLK	STL	PTS	AVG
Fresh.	2/0	3-10	.300	0-4	.000	0-0	.000	5	2.5	2-0	1	0	0	1	6	3.0
RS-Fresh.	24/0	41-104	.394	10-33	.303	23-35	.657	67	2.8	18-0	22	10	9	9	115	4.8
TOTALS	26/0	44-114 .	386	10-37	.270	23-35	.657	72	2.8	20-0	23	10	9	10	121	4.7







SEASON: 14 AT RUTGERS (1/2/21)

REBOUNDS

SEASON: 12 AT WISCONSIN (2/18/21)

SEASON: 2, 2x, LAST AT N'WESTERN (1/17/21)

BLOCKS

SEASON: 3, 3x, LAST AT RUTGERS (1/2/21)

STEALS

SEASON: 3, 2x, LAST AT RUTGERS (1/2/21)

MINUTES

SEASON: 27 vs. RUTGERS (2/10/21)

FIELD GOALS MADE

SEASON: 6 AT MARYLAND (1/7/21)

FIELD GOALS ATTEMPTED

SEASON: 10 VS. N.C. CENTRAL (11/25/20)

3-POINT FIELD GOALS MADE SEASON: 2, 3x, LAST AT MICH STATE (2/13/21)

3-POINT FIELD GOALS ATTEMPTED SEASON: 6 vs. N.C. CENTRAL (11/25/20)

FREE THROWS MADE

SEASON: 5, 2x, LAST AT INDIANA (2/7/21)

FREE THROWS ATTEMPTED

SEASON: 5, 3x, LAST AT WISCONSIN (2/18/21)

2020-21 GAME-BY-GAME STATS

				Tot	al	3-Point	ers	Free ti	irows		Rebo	unds	,							
Opponent	Date	GS	MIN	FG-FGA	PCT	3FG-3FGA	PCT	FT-FTA	PCT	OFF	DEF	TOT	AVG	PF	Α	T/O	BLK	STL	PTS	AVG
N.C. Central	11/25/2020		20:33	4-10	.400	2-6	.333	2-2	1.000	3	4	7	7.0	2	1	0	1	0	12	12.0
Southern U.	11/27/2020		15:59	3-4	.750	1-1	1.000	2-3	.667	0	4	4	5.5	2	0	1	2	3	9	10.5
Western III.	12/03/2020		15:02	1-4	.250	0-1	.000	3-4	.750	0	6	6	5.7	1	1	0	3	0	5	8.7
North Carolina	12/08/2020		06:31	1-1	1.000	0-0	.000	1-1	1.000	1	0	1	4.5	0	0	0	1	1	3	7.3
Iowa St.	12/11/2020		17:10	0-2	.000	0-2	.000	0-0	.000	1	4	5	4.6	2	1	0	0	2	0	5.8
Northern III.	12/13/2020		14:53	4-5	.800	2-3	.667	0-0	.000	2	3	5	4.7	0	2	1	3	2	10	6.5
vs Gonzaga	12/19/2020		05:01	0-2	.000	0-0	.000	1-2	.500	0	1	1	4.1	1	0	0	0	0	1	5.7
Purdue	12/22/2020		12:09	3-3	1.000	1-1	1.000	0-0	.000	0	3	3	4.0	1	0	1	0	1	7	5.9
at Minnesota	12/25/2020		08:29	1-2	.500	0-0	.000	0-0	.000	1	3	4	4.0	1	0	2	0	1	2	5.4
Northwestern	12/29/2020		20:53	4-5	.800	1-2	.500	0-1	.000	0	2	2	3.8	3	0	1	0	2	9	5.8
at Rutgers	01/02/2021		22:23	4-8	.500	1-2	.500	5-5	1.000	4	5	9	4.3	2	1	0	3	3	14	6.5
at Maryland	01/07/2021		20:46	6-9	.667	0-1	.000	0-1	.000	0	5	5	4.3	0	0	1	2	1	12	7.0
Minnesota	01/10/2021		10:48	0-1	.000	0-0	.000	0-0	.000	2	2	4	4.3	3	0	3	0	0	0	6.5
at Northwestern	01/17/2021		15:57	4-4	1.000	0-0	.000	0-0	.000	2	5	7	4.5	2	2	3	2	1	8	6.6
Indiana	01/21/2021		14:00	2-4	.500	0-2	.000	4-4	1.000	2	3	5	4.5	4	0	1	1	0	8	6.7
at Illinois	01/29/2021	*	31:32	4-9	.444	0-3	.000	0-1	.000	3	5	8	4.8	0	1	0	0	0	8	6.8
Michigan St.	02/02/2021		15:10	2-4	.500	0-1	.000	3-3	1.000	4	0	4	4.7	1	0	0	1	0	7	6.8
Ohio St.	02/04/2021	*	20:19	2-8	.250	0-2	.000	1-2	.500	4	2	6	4.8	2	0	0	0	0	5	6.7
at Indiana	02/07/2021	*	16:04	2-3	.667	1-2	.500	5-5	1.000	2	4	6	4.8	5	0	1	1	2	10	6.8
Rutgers	02/10/2021		27:07	3-6	.500	1-2	.500	3-4	.750	4	2	6	4.9	0	1	0	1	1	10	7.0
at Michigan St.	02/13/2021	*	16:05	3-3	1.000	2-2	1.000	0-0	.000	2	1	3	4.8	4	0	0	0	0	8	7.0
at Wisconsin	02/18/2021		22:07	1-5	.200	0-0	.000	3-5	.600	1	11	12	5.1	2	0	1	1	0	5	7.0
Penn St.	02/21/2021		15:57	2-3	.667	1-1	1.000	1-2	.500	0	4	4	5.1	2	1	1	2	1	6	6.9
at Michigan	02/25/2021		20:56	3-6	.500	1-2	.500	0-0	.000	0	6	6	5.1	3	0	0	1	0	7	6.9
Totals		4	405:51	59-111	.532	14-36	.389	34-45	.756	38	85	123	5.1	43	11	17	25	21	166	6.9

- Iowa's leading scorer (7.4) and rebounder (5.5) off the bench in conference play
- Controlled a game and personal-best 12 rebounds off the bench in road win at #21 Wisconsin
- Netted 10 points in two of the last five outings (Indiana, Rutgers)
- Started his first collegiate game at Illinois (Jan. 29) replacing the injured CJ Fredrick; netted eight points and grabbed a team-best eight rebounds
- Second on the team in total steals (21) and ranks 13th in the Big Ten in blocks per game (1.04)
- Made all four field goal attempts, while also collecting seven rebounds, two assists, two blocks, and one steal in win at Northwestern
- Posted game-high +30 plus/minus in win at Maryland; third highest of any Hawkeye this season (Patrick McCaffery +39 and Fredrick +33 vs. Northern Illinois)
- Posted personal bests in points (14) and rebounds (9) in win at #14 Rutgers; sank two free clutch free throws with 16 seconds left to give Iowa a 76-75 lead
- Identical twin of teammate Kris Murray

PRODUCTION TRACKER

	Season	Career
Scored 10+ Points:	5	5
Scored 15+ Points:	0	0
Scored 20+ Points:	0	0
Had 5+ Assists:	0	0
Had 3+ Blocks:	3	3
Had 3+ Steals:	2	2
Made 3+ 3-Pointers:	0	0
Led Team in Scoring:	0	0
Led Team in Rebounding:	3	3
Led Team in Assists:	0	0
Led Team in Steals:	4	4
Led Team in Blocks:	8	8
Double-Double:	0	0



CAREER STA	11

YEAR	G/GS	FG-A	PCT	3-PT	PCT	FT-A	PCT	REB	AVG	PF-FO	AST	то	BLK	STL	PTS	AVG
Fresh.	24/4	59-111	.532	14-36	.389	34-45	.756	123	5.1	43-1	11	17	25	21	166	6.9





20 KRIS MURRAY

Freshman • Forward • 6-8 • 215 Cedar Rapids, Iowa • Prairie/DME Academy (FL)



2020-21 GAME-BY-GAME STATS

				Tot	al	3-Pointe	ers	Free th	rows	-	Rebo	unds	;							
Opponent	Date	GS	MIN	FG-FGA	PCT	3FG-3FGA	PCT	FT-FTA	PCT	OFF	DEF	тот	AVG	PF	Α	T/O	BLK	STL	PTS	AVG
N.C. Central	11/25/2020		05:59	1-4	.250	0-1	.000	0-0	.000	2	0	2	2.0	1	0	1	1	0	2	2.0
Western III.	12/03/2020		01:56	0-1	.000	0-0	.000	0-0	.000	0	2	2	2.0	1	0	0	0	0	0	1.0
Iowa St.	12/11/2020		03:33	0-1	.000	0-0	.000	0-0	.000	0	1	1	1.7	0	0	0	0	0	0	0.7
Northern III.	12/13/2020		03:56	0-0	.000	0-0	.000	0-0	.000	0	0	0	1.3	0	0	1	0	1	0	0.5
at Maryland	01/07/2021		02:02	1-1	1.000	0-0	.000	0-0	.000	0	0	0	1.0	0	0	0	0	0	2	0.8
Minnesota	01/10/2021		00:30	0-0	.000	0-0	.000	0-0	.000	0	0	0	0.8	0	0	0	0	0	0	0.7
at Northwestern	01/17/2021		03:37	0-1	.000	0-1	.000	0-0	.000	0	0	0	0.7	0	0	0	0	0	0	0.6
Indiana	01/21/2021		00:24	0-0	.000	0-0	.000	0-0	.000	0	0	0	0.6	0	0	0	0	0	0	0.5
Rutgers	02/10/2021		00:59	0-0	.000	0-0	.000	0-0	.000	0	0	0	0.6	0	0	0	0	0	0	0.4
at Michigan St.	02/13/2021		03:07	0-1	.000	0-1	.000	0-0	.000	0	0	0	0.5	0	1	0	0	0	0	0.4
at Michigan	02/25/2021		02:00	0-0	.000	0-0	.000	0-0	.000	0	0	0	0.5	0	0	0	0	0	0	0.4
Totals		0	28:04	2-9	.222	0-3	.000	0-0	.000	2	3	5	0.5	2	1	2	1	1	4	0.4

SEASON: 2, 2x, LAST AT MARYLAND (1/7/21)

REBOUNDS

SEASON: 2, 2x, LAST VS. W. ILLINOIS (12/3/20)

SEASON: 1 AT MICHIGAN STATE (2/13/21)

BLOCKS

SEASON: 1 VS. N.C. CENTRAL (11/25/20)

SEASON: 1 VS. N. ILLINOIS (12/13/20)

MINUTES

SEASON: 6 vs. N.C. CENTRAL (11/25/20)

FIFLD GOALS MADE

SEASON: 1, 2x, LAST AT MARYLAND (1/7/21)

FIELD GOALS ATTEMPTED

SEASON: 4 VS. N.C. CENTRAL (11/25/20)

3-POINT FIELD GOALS MADE

SEASON: - - -

3-POINT FIELD GOALS ATTEMPTED

SEASON: 1, 3x, LAST AT MICH STATE (2/13/21)

FREE THROWS MADE

SEASON: - - -

FREE THROWS ATTEMPTED

SEASON: - - -

- Played in first career Big Ten game at Maryland, scoring two points
- Made Hawkeye debut against N.C. Central, recording two points, two rebounds, and a block in six minutes
- Identical twin of teammate Keegan Murray
- Son of former Hawkeye Kenyon Murray (1993-96), who named Kris as a tribute to former teammate Chris Street, who died in an auto accident midway through his junior season in 1993

PRODUCTION TRACKER

	Season	Caree
Scored 10+ Points:	0	0
Scored 15+ Points:	0	0
Scored 20+ Points:	0	0
Had 5+ Assists:	0	0
Had 3+ Blocks:	0	0
Had 3+ Steals:	0	0
Made 3+ 3-Pointers:	0	0
Led Team in Scoring:	0	0
Led Team in Rebounding:	0	0
Led Team in Assists:	0	0
Led Team in Steals:	0	0
Led Team in Blocks:	0	0
Double-Double:	0	0



YEAR	G/GS	FG-A	PCT	3-PT	PCT	FT-A	PCT	REB	AVG	PF-FO	AST	то	BLK	STL	PTS	AVG
Fresh.	11/0	2-9	.222	0-3	.000	0-0	.000	5	0.5	2-0	1	2	1	1	4	0.4







2 *JACK NUNGE*

RS-Sophomore • Forward • 6-11 • 245 Newburgh, Indiana • New Castle HS



SEASON: 18, 3x, LAST AT MICH STATE (2/13/21) CAREER: 18, 4x, LAST AT MICH STATE (2/13/21)

SEASON: 11 AT MICHIGAN STATE (2/13/21) CAREER: 11 AT MICHIGAN STATE (2/13/21)

SEASON: 6 AT MICHIGAN STATE (2/13/21) CAREER: 6 AT MICHIGAN STATE (2/13/21)

BLOCKS

SEASON: 4 AT ILLINOIS (1/29/21) CAREER: 4, 2x, LAST AT ILLINOIS (1/29/21)

STEALS

SEASON: 1, 7x, LAST VS. RUTGERS (2/10/21) CAREER: 4 VS. CHICAGO STATE (11/10/17)

SEASON: 26 AT MICHIGAN STATE (2/13/21) CAREER: 28 VS. LOUISIANA (11/20/17)

FIELD GOALS MADE

SEASON: 8 VS. W. ILLINOIS (12/3/20) CAREER: 8 VS. W. ILLINOIS (12/3/20)

FIELD GOALS ATTEMPTED

SEASON: 12 VS. OHIO STATE (2/4/21) CAREER: 14 AT IOWA STATE (12/7/17)

3-POINT FIELD GOALS MADE

SEASON: 4 VS. OHIO STATE (2/4/21) CAREER: 4 VS. OHIO STATE (2/4/21)

3-POINT FIELD GOALS ATTEMPTED

SEASON: 7 VS. OHIO STATE (2/4/21) CAREER: 7 VS. OHIO STATE (2/4/21)

FREE THROWS MADE

SEASON: 5 AT N'WESTERN (1/17/21) CAREER: 6, 2x, LAST VS. SOUTHERN (12/10/17)

FREE THROWS ATTEMPTED

SEASON: 6 AT N'WESTERN (1/17/21) CAREER: 7 VS. CHICAGO STATE (11/10/17)

2020-21 GAME-BY-GAME STATS

_				Tota	ıl	3-Point	ers	Free t	hrows		Rebo	unds	;							
Opponent	Date	GS	MIN	FG-FGA	PCT	3FG-3FGA	PCT	FT-FTA	PCT	OFF	DEF	тот	AVG	PF	Α	T/O	BLK	STL	PTS	AVG
Western III.	12/03/2020		18:30	8-11	.727	2-4	.500	0-0	.000	2	3	5	5.0	3	0	0	1	1	18	18.0
North Carolina	12/08/2020		22:02	2-9	.222	0-5	.000	0-0	.000	2	1	3	4.0	3	2	0	0	0	4	11.0
Iowa St.	12/11/2020		18:51	7-9	.778	1-2	.500	2-2	1.000	6	4	10	6.0	2	1	3	2	0	17	13.0
Northern III.	12/13/2020		14:06	2-6	.333	0-2	.000	0-0	.000	3	5	8	6.5	2	2	0	1	0	4	10.8
vs Gonzaga	12/19/2020		23:12	4-10	.400	0-2	.000	2-5	.400	6	2	8	6.8	2	1	0	2	0	10	10.6
Purdue	12/22/2020		15:18	1-5	.200	0-4	.000	2-2	1.000	3	2	5	6.5	1	2	0	1	0	4	9.5
at Minnesota	12/25/2020		08:26	1-2	.500	0-1	.000	0-0	.000	1	1	2	5.9	2	0	1	0	0	2	8.4
Northwestern	12/29/2020		08:46	0-2	.000	0-0	.000	2-2	1.000	1	1	2	5.4	0	3	0	0	0	2	7.6
at Rutgers	01/02/2021		19:22	1-3	.333	1-2	.500	2-2	1.000	1	6	7	5.6	2	1	3	3	1	5	7.3
at Maryland	01/07/2021		17:06	2-6	.333	1-2	.500	0-0	.000	1	5	6	5.6	3	3	3	0	1	5	7.1
Minnesota	01/10/2021		16:59	1-4	.250	0-0	.000	1-2	.500	1	9	10	6.0	0	2	1	1	0	3	6.7
at Northwestern	01/17/2021		17:03	3-5	.600	1-2	.500	5-6	.833	0	1	1	5.6	0	0	1	0	0	12	7.2
Indiana	01/21/2021		14:10	2-4	.500	0-1	.000	1-1	1.000	3	2	5	5.5	4	1	2	0	0	5	7.0
at Illinois	01/29/2021		14:10	2-7	.286	0-2	.000	0-0	.000	1	2	3	5.4	3	0	0	4	1	4	6.8
Michigan St.	02/02/2021		22:58	4-5	.800	2-2	1.000	2-3	.667	4	4	8	5.5	2	1	0	0	1	12	7.1
Ohio St.	02/04/2021		23:04	6-12	.500	4-7	.571	2-2	1.000	2	4	6	5.6	0	2	2	0	0	18	7.8
at Indiana	02/07/2021		24:33	0-5	.000	0-2	.000	2-2	1.000	3	4	7	5.6	1	1	1	2	1	2	7.5
Rutgers	02/10/2021		11:16	1-4	.250	0-2	.000	2-2	1.000	3	2	5	5.6	0	0	2	1	1	4	7.3
at Michigan St.	02/13/2021		25:57	7-11	.636	1-2	.500	3-3	1.000	2	9	11	5.9	1	6	0	1	0	18	7.8
at Wisconsin	02/18/2021		06:50	2-3	.667	1-1	1.000	1-1	1.000	2	0	2	5.7	2	0	0	0	0	6	7.8
Penn St.	02/21/2021		06:46	1-4	.250	0-1	.000	0-0	.000	1	2	3	5.6	2	1	1	0	0	2	7.5
at Michigan	02/25/2021		01:17	0-1	.000	0-1	.000	0-0	.000	0	0	0	5.3	0	0	0	0	0	0	7.1
Totals		0	350:42	57-128	.445	14-47	.298	29-35	.829	48	69	117	5.3	35	29	20	19	7	157	7.1

- Suffered a season-ending meniscus tear of his right knee in the first half of Thursday's game at #3 Michigan
- Iowa's leading scorer (7.1) and rebounder (5.3) off the bench
- Scored six crucial points in the second half at #21 Wisconsin when the Badgers were making a run
- Posted career highs in rebounding (11) and assists (6) and tied a personal best with 18 points in win at Michigan St
- Made last 11 free throw attempts going back to last attempt versus Michigan State on Feb. 2
- Equaled a career high with 18 points, bolstered by a personal-best four 3-pointers vs. #7 Ohio State
- Totaled 12 points and eight rebounds in home victory over Michigan State
- Rejected a game and career-high four shots at #19 Illinois
- Pulled down 10 boards, including seven in the second half, in home win over Minnesota
- Registered second career double-double (17 points, 10 rebounds) in win over Iowa State -- recorded 15 points and eight rebounds in the first half
- Missed first two games of season after father unexpectedly passed away on Nov. 21
- Redshirted his true sophomore season, followed by a medical redshirt last year
- Started the first five games last season before suffering season-ending ACL injury (right knee)
- Two-time Academic All-Big Ten honoree

PRODUCTION TRACKER

	Season	Career
Scored 10+ Points:	7	16
Scored 15+ Points:	4	7
Scored 20+ Points:	0	0
Had 5+ Assists:	1	1
Had 3+ Blocks:	2	2
Had 3+ Steals:	0	2
Made 3+ 3-Pointers:	1	2
Led Team in Scoring:	1	3
Led Team in Rebounding:	3	7
Led Team in Assists:	1	1
Led Team in Steals:	2	9
Led Team in Blocks:	5	14
Double-Double:	2	3



CAREER	STATS															
YEAR	G/GS	FG-A	PCT	3-PT	PCT	FT-A	PCT	REB	AVG	PF-FO	AST	то	BLK	STL	PTS	AVG
Fresh.	33/14	66-149	.443	19-57	.333	37-49	.755	91	2.8	38-0	34	32	25	21	188	5.7
Soph.	5/5	12-33	.364	3-14	.214	3-4	.750	23	4.6	7-0	9	6	0	1	30	6.0
RS-Soph.	22/0	57-128	.445	14-47	.298	29-35	.829	117	5.3	35-0	29	20	19	7	157	7.1
TOTALS	60/20	135-310	.435	36-118	.305	69-88	.784	231	3.9	80-0	72	58	44	29	375	6.3

2020-21 GAME-BY-GAME STATS

				Tota	al	3-Pointe	ers	Free th	rows		Rebo	und	5							
Opponent	Date	GS	MIN	FG-FGA	PCT	3FG-3FGA	PCT	FT-FTA	PCT	OFF	DEF	тот	AVG	PF	Α	T/O	BLK	STL	PTS	AVG
N.C. Central	11/25/2020		03:26	0-1	.000	0-0	.000	1-2	.500	2	0	2	2.0	1	0	0	0	0	1	1.0
Western III.	12/03/2020		01:56	1-2	.500	0-0	.000	0-0	.000	2	0	2	2.0	0	0	0	0	0	2	1.5
Iowa St.	12/11/2020		01:38	0-0	.000	0-0	.000	0-0	.000	0	1	1	1.7	0	0	0	0	0	0	1.0
Northern III.	12/13/2020		03:56	0-0	.000	0-0	.000	0-0	.000	0	0	0	1.3	1	0	0	0	0	0	0.8
at Michigan St.	02/13/2021		01:48	0-1	.000	0-0	.000	0-2	.000	1	1	2	1.4	2	0	0	0	0	0	0.6
Totals		0	12:44	1-4	.250	0-0	.000	1-4	.250	5	2	7	1.4	4	0	0	0	0	3	0.6

POINTS

SEASON: 2 VS. W. ILLINOIS (12/3/20)

REBOUNDS

SEASON: 2, 2x, LAST VS. W. ILLINOIS (12/3/20)

SEASON: - - -

BLOCKS

SEASON: - - -

STEALS

SEASON: - - -

MINUTES

SEASON: 3 VS. N.C. CENTRAL (11/25/20)

FIELD GOALS MADE

SEASON: 1 VS. W. ILLINOIS (12/3/20)

FIELD GOALS ATTEMPTED

SEASON: 2 VS. W. ILLINOIS (12/3/20)

3-POINT FIELD GOALS MADE

SEASON: - - -

3-POINT FIELD GOALS ATTEMPTED

SEASON: - - -

FREE THROWS MADE

SEASON: 1 VS. N.C. CENTRAL (11/25/20)

FREE THROWS ATTEMPTED

SEASON: 2, 2x, LAST AT MICH STATE (2/13/21)

- Equaled a personal best with two rebounds in road win at Michigan State
- Made Hawkeye debut against N.C. Central
- Second London native to be recruited by Fran McCaffery (Gabe Olaseni, 2012-15)
- Moved to U.S.A. when he was 16 years old

PRODUCTION TRACKER

	Season	Career
Scored 10+ Points:	0	0
Scored 15+ Points:	0	0
Scored 20+ Points:	0	0
Had 5+ Assists:	0	0
Had 3+ Blocks:	0	0
Had 3+ Steals:	0	0
Made 3+ 3-Pointers:	0	0
Led Team in Scoring:	0	0
Led Team in Rebounding:	0	0
Led Team in Assists:	0	0
Led Team in Steals:	0	0
Led Team in Blocks:	0	0
Double-Double:	0	0



YEAR	G/GS	FG-A	PCT	3-PT	PCT	FT-A	PCT	REB	AVG	PF-FO	AST	то	BLK	STL	PTS	AVG
Fresh.	5/0	1-4	.250	0-0	.000	1-4	.250	7	1.4	4-0	0	0	0	0	3	0.6





11 TONY PERKINS

Freshman • Guard • 6-4 • 210 Indianapolis, Indiana • Lawrence North



SEASON: 4, 5x, LAST VS. MICH. STATE (2/2/21)

SEASON: 7 VS. N. ILLINOIS (12/13/20)

SEASON: 2, 3x, LAST AT ILLINOIS (1/29/21)

BLOCKS

SEASON: 1 AT MICHIGAN STATE (2/13/21)

SEASON: 2 VS. N. ILLINOIS (12/13/20)

MINUTES

SEASON: 15 AT INDIANA (2/7/21)

FIELD GOALS MADE

SEASON: 2, 3x, LAST AT N'WESTERN (1/17/21)

FIELD GOALS ATTEMPTED

SEASON: 6 VS. N. ILLINOIS (12/13/20)

3-POINT FIELD GOALS MADE

SEASON: - - -

3-POINT FIELD GOALS ATTEMPTED

SEASON: 1 vs. N. ILLINOIS (12/13/20)

FREE THROWS MADE

SEASON: 3 AT INDIANA (2/7/21)

FREE THROWS ATTEMPTED

SEASON: 4 AT INDIANA (2/7/21)

2020-21 GAME-BY-GAME STATS

				Tot	al	3-Point	ers	Free th	irows		Rebo	unds	5							
Opponent	Date	GS	MIN	FG-FGA	PCT	3FG-3FGA	PCT	FT-FTA	PCT	OFF	DEF	тот	AVG	PF	Α	T/O	BLK	STL	PTS	AVG
N.C. Central	11/25/2020		09:15	2-5	.400	0-0	.000	0-0	.000	0	0	0	0.0	2	2	0	0	1	4	4.0
Southern U.	11/27/2020		05:35	0-1	.000	0-0	.000	0-0	.000	1	0	1	0.5	1	0	0	0	0	0	2.0
Western III.	12/03/2020		06:39	0-0	.000	0-0	.000	0-0	.000	0	1	1	0.7	1	0	0	0	0	0	1.3
Iowa St.	12/11/2020		03:33	1-1	1.000	0-0	.000	2-2	1.000	1	0	1	0.8	1	0	0	0	0	4	2.0
Northern III.	12/13/2020		10:20	2-6	.333	0-1	.000	0-0	.000	4	3	7	2.0	0	2	0	0	2	4	2.4
at Minnesota	12/25/2020		00:13	0-0	.000	0-0	.000	0-0	.000	0	0	0	1.7	1	0	0	0	0	0	2.0
at Rutgers	01/02/2021		05:28	0-1	.000	0-0	.000	1-2	.500	0	0	0	1.4	0	0	1	0	0	1	1.9
at Maryland	01/07/2021		01:16	0-0	.000	0-0	.000	0-0	.000	0	0	0	1.3	0	0	0	0	0	0	1.6
at Northwestern	01/17/2021		06:04	2-2	1.000	0-0	.000	0-0	.000	0	0	0	1.1	0	0	0	0	0	4	1.9
Indiana	01/21/2021		06:17	0-1	.000	0-0	.000	0-0	.000	0	1	1	1.1	1	0	0	0	0	0	1.7
at Illinois	01/29/2021		06:51	1-2	.500	0-0	.000	0-1	.000	1	2	3	1.3	0	2	0	0	0	2	1.7
Michigan St.	02/02/2021		13:16	2-2	1.000	0-0	.000	0-1	.000	0	1	1	1.3	3	0	0	0	0	4	1.9
Ohio St.	02/04/2021		00:22	0-0	.000	0-0	.000	0-0	.000	0	0	0	1.2	1	0	0	0	0	0	1.8
at Indiana	02/07/2021		14:54	0-0	.000	0-0	.000	3-4	.750	1	1	2	1.2	1	0	1	0	0	3	1.9
Rutgers	02/10/2021		05:54	0-1	.000	0-0	.000	0-0	.000	1	1	2	1.3	2	1	0	0	0	0	1.7
at Michigan St.	02/13/2021		09:46	0-0	.000	0-0	.000	1-2	.500	0	3	3	1.4	1	1	1	1	0	1	1.7
Penn St.	02/21/2021		00:28	0-0	.000	0-0	.000	0-0	.000	0	0	0	1.3	0	0	0	0	0	0	1.6
at Michigan	02/25/2021		04:11	0-1	.000	0-0	.000	0-0	.000	1	0	1	1.3	0	0	0	0	0	0	1.5
Totals		0	110:21	10-23	.435	0-1	.000	7-12	.583	10	13	23	1.3	15	8	3	1	3	27	1.5

- Netted four points for the fifth time in a season-high 13 minutes in Iowa's home win over Michigan State
- Provided a defensive spark playing seven meaningful minutes at #19 Illinois
- Tallied four points in six minutes of action in win at Northwestern
- Recorded personal bests in minutes played (10), field goal attempts (6) rebounds (7), points (4), and steals (2) in win over Northern Illinois

PRODUCTION TRACKER

	Season	Career
Scored 10+ Points:	0	0
Scored 15+ Points:	0	0
Scored 20+ Points:	0	0
Had 5+ Assists:	0	0
Had 3+ Blocks:	0	0
Had 3+ Steals:	0	0
Made 3+ 3-Pointers:	0	0
Led Team in Scoring:	0	0
Led Team in Rebounding:	0	0
Led Team in Assists:	0	0
Led Team in Steals:	1	1
Led Team in Blocks:	0	0
Double-Double:	0	0



YEAR	G/GS	FG-A	PCT	3-PT	PCT	FT-A	PCT	REB	AVG	PF-FO	AST	TO	BLK	STL	PTS	AVG
Fresh.	18/0	10-23	.435	0-1	.000	7-12	.583	23	1.3	15-0	8	3	1	3	27	1.5





JOE TOUSSAINT

Sophomore • Guard • 6-0 • 190 Bronx, New York • Cardinal Hayes HS



POINTS

SEASON: 14 VS. GONZAGA (12/19/20) CAREER: 18 VS. PENN STATE (1/4/20)

REBOLINDS

SEASON: 5 AT N'WESTERN (1/17/21) CAREER: 8 VS. CAL POLY (11/24/19)

SEASON: 7 VS. IOWA STATE (12/11/20) CAREER: 8 VS. PENN STATE (2/29/20)

SEASON: 1 vs. W. ILLINOIS (12/3/20) CAREER: 1, 3x, LAST VS. W. ILLINOIS (12/3/20)

STFALS.

SEASON: 6 AT MARYLAND (1/7/21) CAREER: 6 AT MARYLAND (1/7/21)

SEASON: 20 VS. MICHIGAN STATE (2/2/21) CAREER: 34 AT NEBRASKA (1/7/20)

FIELD GOALS MADE

SEASON: 6 VS. GONZAGA (12/19/20) CAREER: 7 AT NEBRASKA (1/7/20)

FIELD GOALS ATTEMPTED

SEASON: 11 VS. GONZAGA (12/19/20) CAREER: 18 AT NEBRASKA (1/7/20)

3-POINT FIELD GOALS MADE

SEASON: 1, 2x, LAST VS. SOUTHERN (11/27/20) CAREER: 2, 4x, LAST AT ILLINOIS (3/8/20)

3-POINT FIELD GOALS ATTEMPTED

SEASON: 2 VS. GONZAGA (12/19/20) CAREER: 5 AT NEBRASKA (1/7/20)

FREE THROWS MADE

SEASON: 5 AT MINNESOTA (12/25/20) CAREER: 9 vs. SAN DIEGO STATE (11/29/19)

FREE THROWS ATTEMPTED

SEASON: 8 AT MINNESOTA (12/25/20) CAREER: 9 VS. SAN DIEGO STATE (11/29/19)

2020-21 GAME-BY-GAME STATS

				Tot	al	3-Point	ers	Free ti	irows		Rebo	unds	5							
Opponent	Date	GS	MIN	FG-FGA	PCT	3FG-3FGA	PCT	FT-FTA	PCT	OFF	DEF	тот	AVG	PF	Α	T/O	BLK	STL	PTS	AVG
N.C. Central	11/25/2020		16:27	1-2	.500	1-1	1.000	0-0	.000	0	2	2	2.0	2	3	3	0	3	3	3.0
Southern U.	11/27/2020		16:44	2-5	.400	1-1	1.000	0-0	.000	0	0	0	1.0	1	4	2	0	0	5	4.0
Western III.	12/03/2020		14:14	2-5	.400	0-0	.000	2-3	.667	0	1	1	1.0	2	2	2	1	1	6	4.7
North Carolina	12/08/2020		11:38	2-3	.667	0-1	.000	2-3	.667	0	1	1	1.0	2	3	1	0	0	6	5.0
Iowa St.	12/11/2020		12:55	2-5	.400	0-1	.000	0-0	.000	0	0	0	0.8	2	7	0	0	0	4	4.8
Northern III.	12/13/2020		17:44	2-4	.500	0-0	.000	2-2	1.000	0	2	2	1.0	1	2	2	0	0	6	5.0
vs Gonzaga	12/19/2020		17:27	6-11	.545	0-2	.000	2-4	.500	2	0	2	1.1	2	2	3	0	1	14	6.3
Purdue	12/22/2020		11:14	0-1	.000	0-0	.000	0-0	.000	0	0	0	1.0	1	4	2	0	1	0	5.5
at Minnesota	12/25/2020		17:09	1-6	.167	0-1	.000	5-8	.625	1	1	2	1.1	4	3	0	0	0	7	5.7
Northwestern	12/29/2020		04:20	0-2	.000	0-0	.000	0-0	.000	0	0	0	1.0	1	0	1	0	1	0	5.1
at Rutgers	01/02/2021		07:05	0-2	.000	0-0	.000	0-0	.000	0	0	0	0.9	0	0	1	0	1	0	4.6
at Maryland	01/07/2021		15:16	2-6	.333	0-1	.000	0-0	.000	0	2	2	1.0	1	1	2	0	6	4	4.6
Minnesota	01/10/2021		06:49	1-3	.333	0-0	.000	0-0	.000	0	0	0	0.9	2	2	1	0	0	2	4.4
at Northwestern	01/17/2021		12:32	1-3	.333	0-0	.000	3-4	.750	1	4	5	1.2	3	3	3	0	1	5	4.4
Indiana	01/21/2021		07:39	2-2	1.000	0-0	.000	3-4	.750	0	0	0	1.1	4	1	0	0	1	7	4.6
at Illinois	01/29/2021		12:39	3-5	.600	0-0	.000	0-0	.000	1	0	1	1.1	1	0	2	0	1	6	4.7
Michigan St.	02/02/2021		20:44	3-5	.600	0-1	.000	4-6	.667	0	1	1	1.1	3	6	1	0	1	10	5.0
Ohio St.	02/04/2021		06:36	0-1	.000	0-0	.000	0-0	.000	0	1	1	1.1	2	2	1	0	0	0	4.7
at Indiana	02/07/2021		03:52	0-1	.000	0-0	.000	0-0	.000	0	0	0	1.1	0	0	2	0	0	0	4.5
Rutgers	02/10/2021		04:52	0-1	.000	0-0	.000	0-0	.000	0	0	0	1.0	1	1	1	0	0	0	4.3
at Michigan St.	02/13/2021		11:37	1-2	.500	0-0	.000	0-0	.000	0	0	0	1.0	0	4	0	0	0	2	4.1
at Wisconsin	02/18/2021		04:00	1-1	1.000	0-0	.000	0-0	.000	0	0	0	0.9	0	1	1	0	0	2	4.0
Penn St.	02/21/2021		07:22	0-2	.000	0-0	.000	0-2	.000	2	2	4	1.0	1	0	2	0	0	0	3.9
at Michigan	02/25/2021		07:01	0-1	.000	0-0	.000	1-2	.500	0	0	0	1.0	3	0	1	0	0	1	3.8
Totals		0	267:56	32-79	.405	2-9	.222	24-38	.632	7	17	24	1.0	39	51	34	1	18	90	3.8

- Ranks third on the team in steals (18)
- Provided a spark off the bench in home win over Michigan State, totaling 10 points and a game-best six assists
- Totaled seven points, one steal, and an assist in the final 1:46 against Indiana
- Snagged a season-high five rebounds, while also totaling five points, three assists, and a steal in win at Northwestern
- Recorded game and career-high six steals at Maryland
- Did not play second half of Northwestern game on Dec. 29 (sprained ankle) and only one minute of the second half of the Rutgers game (poked in the eye) on Jan. 2
- Scored 12 of his season-high 14 points in the first half against #1 Gonzaga
- Dished out a season-best seven assists (one shy of career high) against Iowa State with zero turnovers
- Started the last 20 games at point guard last season as a freshman
- Led Iowa in steals (36) and tied for seventh in the Big Ten in steals per game (1.2) a year ago
- His 2.9 assists per game in 2019-20 were second most by Big Ten freshmen

RODUCTION TRACKER

	Season	Career
Scored 10+ Points:	2	9
Scored 15+ Points:	0	1
Scored 20+ Points:	0	0
Had 5+ Assists:	2	6
Had 3+ Blocks:	0	1
Had 3+ Steals:	2	4
Made 3+ 3-Pointers:	0	0
Led Team in Scoring:	0	0
Led Team in Rebounding:	0	0
Led Team in Assists:	2	11
Led Team in Steals:	4	12
Led Team in Blocks:	0	1
Double-Double:	0	0



YEAR	G/GS	FG-A	PCT	3-PT	PCT	FT-A	PCT	REB	AVG	PF-FO	AST	то	BLK	STL	PTS	AVG
Fresh.	31/20	68-180	.378	11-37	.297	54-65	.831	62	2.0	62-1	90	62	2	36	201	6.5
Soph.	24/0	32-79	.405	2-9	.222	24-38	.632	24	1.0	39-0	51	34	1	18	90	3.8
TOTALS	55/20	100-259	.386	13-46	.283	78-103	.757	86	1.6	101-1	141	96	3	54	291	5.3



Freshman • Guard • 6-3 • 190 Chicago, Illinois • Marion Catholic



2020-21 GAME-BY-GAME STATS

				Tota	al	3-Point	ers	Free t	hrows		Rebo	und	5							
Opponent	Date	GS	MIN	FG-FGA	PCT	3FG-3FGA	PCT	FT-FTA	PCT	OFF	DEF	тот	AVG	PF	Α	T/O	BLK	STL	PTS	AVG
N.C. Central	11/25/2020		09:40	0-0	.000	0-0	.000	5-6	.833	1	1	2	2.0	0	1	0	0	0	5	5.0
Southern U.	11/27/2020		10:26	1-2	.500	0-1	.000	4-4	1.000	0	0	0	1.0	1	1	0	0	0	6	5.5
Western III.	12/03/2020		08:49	0-0	.000	0-0	.000	2-2	1.000	1	0	1	1.0	0	2	2	0	0	2	4.3
Iowa St.	12/11/2020		05:34	0-1	.000	0-1	.000	2-2	1.000	0	0	0	0.8	0	1	0	0	0	2	3.8
Northern III.	12/13/2020		13:47	2-4	.500	0-1	.000	0-0	.000	0	0	0	0.6	0	2	2	0	0	4	3.8
at Rutgers	01/02/2021		14:20	1-2	.500	0-0	.000	0-0	.000	1	2	3	1.0	0	4	0	0	0	2	3.5
at Maryland	01/07/2021		02:02	0-0	.000	0-0	.000	0-0	.000	0	0	0	0.9	0	0	0	0	0	0	3.0
at Northwestern	01/17/2021		04:01	0-0	.000	0-0	.000	2-2	1.000	0	0	0	0.8	1	0	0	0	0	2	2.9
Indiana	01/21/2021		00:19	0-0	.000	0-0	.000	0-0	.000	0	0	0	0.7	1	0	0	0	0	0	2.6
Michigan St.	02/02/2021		02:57	0-0	.000	0-0	.000	2-2	1.000	1	0	1	0.7	0	1	0	0	0	2	2.5
Ohio St.	02/04/2021		00:22	0-0	.000	0-0	.000	0-0	.000	0	0	0	0.6	0	0	0	0	0	0	2.3
at Indiana	02/07/2021		05:54	0-1	.000	0-0	.000	0-0	.000	0	1	1	0.7	0	0	0	0	0	0	2.1
Rutgers	02/10/2021		03:58	0-1	.000	0-0	.000	0-0	.000	0	0	0	0.6	1	0	0	0	0	0	1.9
at Michigan St.	02/13/2021		07:38	0-1	.000	0-0	.000	0-0	.000	1	2	3	0.8	1	0	0	0	0	0	1.8
at Michigan	02/25/2021		06:15	0-1	.000	0-0	.000	0-0	.000	0	0	0	0.7	1	0	2	0	0	0	1.7
Totals		0	96:02	4-13	.308	0-3	.000	17-18	.944	5	6	11	0.7	6	12	6	0	0	25	1.7

POINTS

SEASON: 6 VS. SOUTHERN (11/27/20)

REBOUNDS

SEASON: 3, 2x, LAST AT MICH STATE (2/13/21)

ASSISTS

SEASON: 4 AT RUTGERS (1/2/21)

BLOCKS

SEASON: - - -

STEALS

SEASON: - - -

MINUTES

SEASON: 14, 2x, LAST AT RUTGERS (1/2/21)

FIFLD GOALS MADE

SEASON: 2 VS. N. ILLINOIS (12/13/20)

FIELD GOALS ATTEMPTED

SEASON: 4 vs. N. ILLINOIS (12/13/20)

3-POINT FIELD GOALS MADE

SEASON: - - -

3-POINT FIELD GOALS ATTEMPTED

SEASON: 1, 3x, LAST VS. N. ILLINOIS (12/13/20)

FREE THROWS MADE

SEASON: 5 VS. N.C. CENTRAL (11/25/20)

FREE THROWS ATTEMPTED

SEASON: 6 VS. N.C. CENTRAL (11/25/20)

- Matched a personal best with three rebounds in 30-point win at Michigan State
- Played 14 key minutes off the bench in first career Big Ten game at #14 Rutgers, recording two points and a personal-best four assists
- Missed only one free throw (17-of-18, .944)
- Drained five three throws in his collegiate debut against N.C. Central
- Older brother, Tyler, played two seasons at Kentucky (2015-16) and picked 34th overall in the 2016 NBA Draft by the Phoenix Suns

PRODUCTION TRACKER

	Season	Career
Scored 10+ Points:	0	0
Scored 15+ Points:	0	0
Scored 20+ Points:	0	0
Had 5+ Assists:	0	0
Had 3+ Blocks:	0	0
Had 3+ Steals:	0	0
Made 3+ 3-Pointers:	0	0
Led Team in Scoring:	0	0
Led Team in Rebounding:	0	0
Led Team in Assists:	1	1
Led Team in Steals:	0	0
Led Team in Blocks:	0	0
Double-Double:	0	0



YEAR	G/GS	FG-A	PCT	3-PT	PCT	FT-A	PCT	REB	AVG	PF-FO	AST	то	BLK	STL	PTS	AVG
Fresh.	15/0	4-13	.308	0-3	.000	17-18	.944	11	0.7	6-0	12	6	0	0	25	1.7









SEASON: 26 vs. RUTGERS (2/10/21) CAREER: 30 VS. NEBRASKA (2/8/20)

SEASON: 12 VS. INDIANA (1/21/21) CAREER: 12 VS. INDIANA (1/21/21)

SEASON: 5 VS. NORTH CAROLINA (12/8/20) CAREER: 5 vs. NORTH CAROLINA (12/8/20)

BLOCKS

SEASON: 1, 5x, LAST AT WISCONSIN (2/18/21) CAREER: 2, 6x, LAST VS. MINNESOTA (12/9/19)

STFALS

SEASON: 3, 2x, LAST VS. N'WESTERN (12/29/20) CAREER: 5 VS. MICHIGAN (2/1/19)

SEASON: 38, 2x, LAST AT INDIANA (2/7/21) CAREER: 40 AT NEBRASKA (3/10/19)

FIELD GOALS MADE

SEASON: 9, 2x, LAST VS. RUTGERS (2/10/21) CAREER: 10, 2x, LAST VS. NEBRASKA (2/8/20)

FIFLD GOALS ATTEMPTED

SEASON: 16 VS. GONZAGA (12/19/20) CAREER: 23 AT NEBRASKA (1/7/20)

3-POINT FIELD GOALS MADE

SEASON: 5, 5x, LAST AT WISCONSIN (2/18/21) CAREER: 6 vs. ILLINOIS (1/20/19)

3-POINT FIELD GOALS ATTEMPTED

SEASON: 8, 2x, LAST VS. OHIO STATE (2/4/21) CAREER: 10, 2x, LAST AT NEBRASKA (1/7/20)

FREE THROWS MADE

SEASON: 6 AT MINNESOTA (12/25/20) CAREER: 9 VS. MICHIGAN (1/17/20)

FREE THROWS ATTEMPTED

SEASON: 7, 2x, LAST AT RUTGERS (1/2/21) CAREER: 10 VS. MICHIGAN (1/17/20)

2020-21 GAME-BY-GAME STATS

				Tota	I	3-Point	ers	Free t	hrows		Rebo	unds	,							
Opponent	Date	GS	MIN	FG-FGA	PCT	3FG-3FGA	PCT	FT-FTA	PCT	OFF	DEF	TOT	AVG	PF	Α	T/O	BLK	STL	PTS	AVG
N.C. Central	11/25/2020	*	18:14	2-4	.500	0-2	.000	5-6	.833	2	4	6	6.0	3	1	2	1	0	9	9.0
Southern U.	11/27/2020	*	22:46	5-12	.417	4-6	.667	2-4	.500	2	5	7	6.5	0	3	1	0	0	16	12.5
Western III.	12/03/2020	*	22:40	2-6	.333	2-4	.500	5-6	.833	1	4	5	6.0	2	0	1	0	0	11	12.0
North Carolina	12/08/2020	*	31:39	7-12	.583	5-7	.714	0-0	.000	2	7	9	6.8	3	5	3	0	1	19	13.8
Iowa St.	12/11/2020	*	25:08	6-9	.667	0-1	.000	4-4	1.000	0	4	4	6.2	0	0	1	0	0	16	14.2
Northern III.	12/13/2020	*	19:06	9-13	.692	1-4	.250	1-3	.333	2	2	4	5.8	1	0	1	0	2	20	15.2
vs Gonzaga	12/19/2020	*	34:52	8-16	.500	3-8	.375	1-3	.333	3	6	9	6.3	2	4	2	0	3	20	15.9
Purdue	12/22/2020	*	31:56	6-13	.462	1-3	.333	4-4	1.000	3	6	9	6.6	0	1	1	1	2	17	16.0
at Minnesota	12/25/2020	*	38:28	3-13	.231	2-7	.286	6-7	.857	4	5	9	6.9	3	2	1	0	2	14	15.8
Northwestern	12/29/2020	*	26:30	3-8	.375	1-3	.333	3-4	.750	0	5	5	6.7	1	0	1	0	3	10	15.2
at Rutgers	01/02/2021	*	25:22	2-9	.222	0-4	.000	4-7	.571	1	6	7	6.7	3	0	3	0	1	8	14.5
at Maryland	01/07/2021	*	16:43	3-6	.500	0-2	.000	0-1	.000	1	3	4	6.5	0	0	0	0	0	6	13.8
Minnesota	01/10/2021	*	35:50	7-9	.778	3-3	1.000	3-4	.750	0	6	6	6.5	1	2	3	0	0	20	14.3
at Northwestern	01/17/2021	*	26:51	6-10	.600	2-3	.667	2-4	.500	1	3	4	6.3	2	3	0	0	0	16	14.4
Indiana	01/21/2021	*	33:15	6-10	.600	3-5	.600	1-3	.333	2	10	12	6.7	2	2	2	0	2	16	14.5
at Illinois	01/29/2021	*	32:35	6-13	.462	5-7	.714	2-2	1.000	1	3	4	6.5	2	1	2	0	0	19	14.8
Michigan St.	02/02/2021	*	24:27	2-7	.286	1-4	.250	0-0	.000	0	1	1	6.2	1	0	0	1	1	5	14.2
Ohio St.	02/04/2021	*	36:34	6-14	.429	4-8	.500	1-2	.500	1	9	10	6.4	1	2	0	0	1	17	14.4
at Indiana	02/07/2021	*	37:37	7-12	.583	3-7	.429	1-1	1.000	0	8	8	6.5	3	0	2	1	2	18	14.6
Rutgers	02/10/2021	*	34:43	9-14	.643	5-7	.714	3-4	.750	0	10	10	6.7	2	1	0	0	1	26	15.2
at Michigan St.	02/13/2021	*	28:26	7-13	.538	5-7	.714	2-2	1.000	0	7	7	6.7	2	3	0	1	1	21	15.4
at Wisconsin	02/18/2021	*	29:50	6-9	.667	5-6	.833	0-0	.000	1	7	8	6.7	3	2	4	1	1	17	15.5
Penn St.	02/21/2021	*	32:33	4-11	.364	1-5	.200	2-4	.500	2	9	11	6.9	4	4	6	0	2	11	15.3
at Michigan	02/25/2021	*	29:15	4-9	.444	1-5	.200	2-2	1.000	0	5	5	6.8	0	0	1	0	1	11	15.1
Totals		24	695:19	126-252	.500	57-118	.483	54-77	.701	29	135	164	6.8	41	36	37	6	26	363	15.1

- Shooting 56.7 percent (17-of-30) from long distance and averaging 17.2 points, 8.2 rebounds, two assists, and a steal over the last five games
- 2021 Jerry West Award finalist; was a Jerry West Award semifinalist a year ago
- First Hawkeye junior in school history with 1,100+ points, 500+ rebounds, 150+ 3-pointers, 100+ assists, 75+ steals
- Ranks ninth in career 3-pointers made (168) and 29th in career scoring (1,186) at Iowa
 - lowa's second leading scorer (15.1) and rebounder (6.8)
- Pulled down 7+ defensive rebounds in seven of Iowa's last 10 contests
- Third in the Big Ten in 3-pointers (57), ninth in attempts (118), and fifth in defensive rebounds (5.62)
- First on the team in steals (26) and first in the Big Ten in 3-point accuracy in Big Ten games only (.488)
- Big Ten Player of the Week (Feb. 15) after averaging 23.5 points, 8.5 rebounds, two assists, one steal
- Made a combined 38 triples over the last 12 games (38-of-67, .567); made five treys in four of last nine games
- Tallied a game-best 21 points, bolstered by 5-of-7 shooting from 3-point range, in road win at Michigan State
- Tallied a game and season-best 26 points in home contest versus Rutgers, while also grabbing 10 defensive rebounds for his third double-double of the season; equaled a season high with five 3-pointers made
- Netted a team-high 19 points, bolstered by 5-of-7 shooting from 3-point range at Illinois; the five triples equaled a season high
- Netted 16 points and grabbed a career-best 12 rebounds (10 defensive) in home game versus Indiana
- Sank season-high five triples in win over #16 North Carolina
- 2020 Third Team All-Big Ten and USBWA All-District honoree

PRODUCTION TRACKER

	Season	Career
Scored 10+ Points:	20	65
Scored 15+ Points:	15	38
Scored 20+ Points:	5	14
Had 5+ Assists:	1	1
Had 3+ Blocks:	0	0
Had 3+ Steals:	2	6
Made 3+ 3-Pointers:	10	28
Led Team in Scoring:	4	14
Led Team in Rebounding:	6	15
Led Team in Assists:	1	7
Led Team in Steals:	11	32
Led Team in Blocks:	1	9
Double-Double:	4	8



CAREER	STATS															
YEAR	G/GS	FG-A	PCT	3-PT	PCT	FT-A	PCT	REB	AVG	PF-FO	AS	то	BLK	STL	PTS	AVG
Fresh.	35/35	125-256	.488	59-139	.424	79-103	.767	172	4.9	65-0	39	38	16	31	388	11.1
Soph.	31/31	144-337	.427	52-150	.347	95-111	.856	188	6.1	45-0	49	50	15	32	435	14.0
Junior	24/24	126-252	.500	57-118	.483	54-77	.701	164	6.8	41-0	36	37	6	26	363	15.1
TOTALS	90/90	395-845	.467	168-407	.413	228-291	.784	524	5.8	151-0	124	125	37	89	1,186	13.2





GAME-BY-GAME RESULTS

(Overall:	17-7 Big Ten:	11-6	Home:	12-2 Away:	5-4	Neutral:	0-1
	Date	Opponent	Result	Attend.	Top Scorer		Top Rebounder	
	Nov. 25	N.C. Central	W, 97-67	535	Luka Garza, 26		Luka Garza, 10	
	Nov. 27	Southern	W, 103-76	535	Luka Garza, 41		Luka Garza, 9	
	Dec. 3	Western Illinois	W, 99-58	543	Luka Garza, 35		Luka Garza, 10	
٨	Dec. 8	#16 North Carolina	W, 93-80	583	Jordan Bohannon, 24		Luka Garza, 14	
+	Dec. 11	Iowa State	W, 105-77	560	Luka Garza, 34		Jack Nunge, 10	
	Dec. 13	Northern Illinois	W, 106-53	546	Luka Garza, 23		Luka Garza, 8	
#	Dec. 19	#1 Gonzaga	L, 88-99	243	Luka Garza, 30		Luka Garza, 10	
*	Dec. 22	Purdue	W, 70-55	536	Luka Garza, 22		Garza/Wieskamp, 9	
*	Dec. 25	at Minnesota	L, 95-102 (OT)	0	Luka Garza, 32		Luka Garza, 17	
*	Dec. 29	#19 Northwestern	W, 87-72	464	Jordan Bohannon, 24		Luka Garza, 6	
*	Jan. 2	at #14 Rutgers	W, 77-75	0	Luka Garza, 25		Keegan Murray, 9	
*	Jan. 7	at Maryland	W, 89-67	0	Luka Garza, 24		Luka Garza, 7	
*	Jan. 10	#16 Minnesota	W, 86-71	569	Luka Garza, 33		Jack Nunge, 10	
*	Jan. 17	at Northwestern	W, 96-73	0	Luka Garza, 17		Luka Garza, 10	
*	Jan. 21	Indiana	L, 69-81	566	Luka Garza, 28		Garza/Wieskamp, 12	
*	Jan. 29	at #19 Illinois	L, 75-80	190	Garza/Wieskamp, 19		Keegan Murray, 8	
*	Feb. 2	Michigan State	W, 84-78	557	Luka Garza, 27		Luka Garza, 12	
*	Feb. 4	#7 Ohio State	L, 85-89	503	Bohannon/Nunge, 18		Joe Wieskamp, 10	
*	Feb. 7	at Indiana	L, 65-67	0	Garza/Wieskamp, 18		Joe Wieskamp, 8	
*	Feb. 10	#25 Rutgers	W, 79-66	560	Joe Wieskamp, 26		Wieskamp/Garza, 10	
*	Feb. 13	at Michigan State	W, 88-58	0	Joe Wieskamp, 21		Jack Nunge, 11	
*	Feb. 18	at #21 Wisconsin	W, 77-62	0	Luka Garza, 30		Keegan Murray, 12	
*	Feb. 21	Penn State	W, 74-68	566	Luka Garza, 23		Wieskamp/Wieskamp,	11
*	Feb. 25	at #3 Michigan	L, 57-79	83	Luka Garza, 16		Connor McCaffery, 8	

^{^ -} ACC/Big Ten Challenge



^{+ -} Iowa Corn Cy-Hawk Game

^{# -} Sioux Falls, South Dakota

^{* -} Big Ten Conference Game

^{% -} Big Ten Tournament -- Indianapolis



GAME-BY-GAME STATISTICS

Team	Score	FG-A	PCT	3-PT. FG	PCT	FT-FTA	PCT	REB	PF	AST	ТО	BLK	STL
at lowa	97	32-66	.485	10-30	.333	23-29	.793	44	16	20	9	7	9
N.C. Central	67	24-57	.421	6-19	.316	13-17	.765	28	24	13	15	2	4
at Iowa	103	34-61	.557	12-24	.500	23-31	.742	36	17	28	10	6	4
Southern	76	27-70	.386	7-21	.333	<u>15-19</u>	.789	42	28	12	16	2	5
at lowa	99	33-70	.471	8-23	.348	25-33	.758	57	17	25	11	7	4
Western Illinois	58	24-80	.300	6-31	.194	4-10	.400	44	23	17	14	<u>5</u>	6
at lowa	93	34-76	.447	17-40	.425	8-14	.571	38	17	22	11	5	8
#16 North Carolina	80	31-65	.477	6-15	.400	12-20	.600	47	18	22	18	2	7
at lowa	105	37-68	.544	11-29	.379	20-24	.833	38	12	20	7	3	6
<u>Iowa State</u>	77	28-64	.438	13-32	.406	8-10	.800	32	17	11	17	3	4
at lowa	106	41-73	.562	12-18	.400	12-18	.667	45	9	29	8	7	12
<u>Iowa State</u>	53	24-70	.343	2-15	.133	3-9	.333	39	17	10	18	1_	<u>5</u>
lowa	88	35-75	.467	4-22	.182	14-26	.538	37	20	16	12	5	7
vs. #1 Gonzaga	99	36-70	.514	13-26	.500	14-24	.583	49	23	25	18	2	8
at Iowa	70	24-56	.429	12-34	.353	10-14	.714	37	10	21	11	4	6
Purdue	55	23-58	.397	8-25	.320	1-3	.333	35	16	17	14	3	6
Iowa	95	29-78	.372	10-30	.300	27-38	.711	55	22	17	7	1	6
at Minnesota (OT)	102	30-67	.448	17-43	.395	25-29	.862	38	22	22	8	5	3
Iowa	87	28-58	.483	11-26	.423	20-25	.800	36	12	17	9	2	6
#19 Northwestern	72	26-59	.441	11-25	.440	9-12	.750	32	17	15	12	2	<u>5</u>
Iowa	77	26-56	.464	7-18	.389	18-23	.783	40	13	13	15	9	8
at #14 Rutgers	75	31-71	.437	9-23	.391	4-12	.333	39	21	19	10	8	11
Iowa	89	36-67	.537	13-26	.500	4-6	.667	37	10	22	11	2	9
at Maryland	67	26-60	.433	12-35	.343	3-6	.500	32	10	18	16	1	4
at Iowa	86	31-56	.554	9-14	.643	15-21	.714	41	15	27	10	2	3
#16 Minnesota	71	25-71	.352	10-34	.294	11-16	.688	36	17	15	7	2	7
Iowa	96	33-58	.579	10-24	.417	20-26	.769	40	14	22	9	6	2
at Northwestern	73	27-65	.415	9-33	.273	10-14	.714	27	22	19	6	2	3
at Iowa	69	24-63	.381	5-23	.217	16-21	.762	46	25	14	12	3	5
Indiana	81	26-53	.491	8-17	.471	21-35	.600	32	20	15	8	4	6
Iowa	75	31-72	.431	10-25	.400	3-6	.500	33	15	17	8	4	4
at #19 Illinois	80	29-58	.500	8-19	.421	14-17	.824	39	14	15	14	1	6
at Iowa	84	28-56	.500	5-17	.294	23-35	.657	38	17	16	5	5	3
Michigan State	78	28-70	.400	12-29	.414	10-15	.667	42	28	16	8	4	3
at Iowa	85	30-68	.477	14-32	.438	11-17	.647	36	13	20	6	0	4
#7 Ohio State	89	31-65	.477	14-32	.438	13-19	.684	43	19	20	6	4	4
Iowa	65	19-51	.373	8-21	.381	19-22	.864	36	21	5	11	5	5
at Indiana	67	23-64	.359	6-23	.261	15-24	.625	44	19	15	9	5	8
at Iowa	79	26-60	.433	11-23	.478	16-20	.800	42	13	20	10	5	6
#25 Rutgers	66	28-64	.438	6-28	.214	4-6	.667	31	20	18	11	4	6
lowa	88	32-65	.492	13-25	.520	11-19	.579	46	18	24	5	5	4
at Michigan State	58	22-62	.355	6-21	.286	8-16	.500	37	19	18	8	2	3
lowa	77	26-51	.510	12-19	.632	13-19	.684	41	13	16	11	4	2
at #21 Wisconsin	62	21-70	.300	13-34	.382	7-12	.583	37	19	13	5	4	3
at Iowa	74	26-58	.448	10-25	.400	12-22	.545	46	16	19	16	3	5
Penn State	68	22-62	.355	11-33	.333	13-17	.765	35	20	13	10	2	10
lowa	57	21-59	.356	6-19	.316	9-11	.818	32	13	4	9	3	4
at #3 Michigan	79	33-70	.471	8-17	.471	5-6	.833	41	13	13	7	2	<u>5</u>
at no michigan	, ,	33 70	. ¬ / ⊥	0 1/	.7/1		.000	-71					







SEASON & CAREER BESTS/THE LAST TIME...

Season Bests

Player	Points	3-Pointers	Rebounds	Assists	Blocks	<u>Steals</u>
Austin Ash	6, N. Illinois	2, N. Illinois	1, twice	1, twice		1, N. Illinois
Michael Baer			1, N. Illinois		1, N. Illinois	
Jordan Bohannon	24, twice	7, North Carolina	7, Indiana	14, Minnesota		2, three times
CJ Fredrick	23, Minnesota	5, twice	3, Northwestern	6, Southern	1, twice	2, North Carolina
Luka Garza	41, Southern	6, Iowa State	17, Minnesota	5, Ohio State	4, North Carolina	3, Michigan
Connor McCaffery	16, Michigan St	4, Michigan St	8, Michigan	10, Maryland	1, Southern	2, twice
Patrick McCaffery	16, NC Central	2, twice	6, W. Illinois	3, twice	2, N'western	2, four times
Keegan Murray	14, Rutgers	2, twice	12, Wisconsin	2, twice	3, three times	3, twice
Kris Murray	2, twice		2, twice	1, Michigan St	1, NC Central	1, N. Illinois
Jack Nunge	18, three times	4, Ohio State	11, Michigan St	6, Michigan St	4, Illinois	1, seven times
Josh Ogundele	2, W. Illinois		2, three times			
Tony Perkins	4, five times		7, N. Illinois	2, three times	1, Michigan St	2, N. Illinois
Joe Toussaint	14, Gonzaga	1, twice	5, Northwestern	7, Iowa State	1, W. Illinois	6, Maryland
Ahron Ulis	6, Southern		3, twice	4, Rutgers		
Joe Wieskamp	26, Rutgers	5, four times	12, Indiana	5, North Carolina	1, five times	3, twice

Career Rests

Player	Points	3-Pointers	Rebounds	Assists	Blocks	Steals
Austin Ash	9, Savannah St., '18	3, Savannah St., '18	3 2, twice	2, Savannah St., '18		2, Indiana
Michael Baer	3, twice	1, Savannah St., '18	3, Kennesaw St, '19		1, N. Illinois, '20	
Jordan Bohannon	30, UAB, '17	8, Maryland, '17	7, twice	14, Minnesota, '21	1, Nebraska '17	6, Pitt, '18
CJ Fredrick	23, Minnesota, '20	5, three times	5, Oral Roberts, '19	6, Southern, '20	1, seven times	2, five times
Luka Garza	44, Michigan, '19	6, Iowa State, '20	18, twice	5, Ohio State, '21	5, twice	4, Purdue, '20
Connor McCaffery	19, UConn, '18	3, twice	13, Michigan, '20	10, Maryland, '21	1, seven times	3, five times
Patrick McCaffery	16, NC Central, '20	2, twice	6, W. Illinois, '20	3, twice	2, N'western, '21	2, four times
Keegan Murray	14, Rutgers, '21	2, twice	12, Wisconsin, '21	2, twice	3, three times	3, twice
Kris Murray	2, twice		2, twice	1, Michigan St, '21	1, NC Central, '20	1, N. Illinois, '20
Jack Nunge	18, four times	4, Ohio State, '21	11, Michigan St, '21	6, Michigan St, '21	4, twice	4, Chicago St, '17
Josh Ogundele	1, W. Illinois, '20		2, three times			
Tony Perkins	4, five times		7, N. Illinois, '20	2, three times	1, Michigan St, '21	1, N. Illinois, '20
Joe Toussaint	18, Penn State, '20	2, three times	8, Cal Poly, '19	8, Penn State, '20	1, W. Illinois, '20	6, Maryland, '21
Ahron Ulis	6, Southern, '20		3, twice	4, Rutgers, '21		
Joe Wieskamp	30, Nebraska, '20	6, Illinois, '18	12, Indiana	5, North Carolina	2, three times	5, Michigan, '19

The Last Time a Player . . .

Had 30 or more points

Iowa -- 30, Luka Garza at Wisconsin, 2/18/21 Opponent -- 30, Marcus Carr, Minnesota, 12/25/20

Made at least 90% of his FGA (10 att.)

Iowa -- .928 (13-14), Luka Garza vs. Iowa State, 12/11/20 Opponent -- .900 (9-10), Mike Watkins, Penn State, 2/3/18

Made 100% of his FTA (10 att.)

Iowa -- 1.000 (10-10), Jordan Bohannon vs. Nebraska 1/6/19 Opponent -- 1.000 (12-12), Bonzie Colson, Notre Dame, 11/29/16

Had 15 or more rebounds

Iowa -- 17, Luka Garza at Minnesota, 12/25/20 Opponent --18, Joel Ayayi, Gonzaga, 12/29/20

Had 10 or more assists

Iowa -- 14, Jordan Bohannon vs. Minnesota, 1/10/21 Opponent -- 10, Cam Mack, Nebraska, 1/7/20

Had 5 or more blocks

Iowa -- 5, Luka Garza vs. Cincinnati, 12/21/19 Opponent -- 5, Jalen Smith, Maryland, 1/30/20

Had 5 or more steals

Iowa -- 6, Joe Toussaint at Maryland, 1/7/21 Opponent -- 5, Chris McNeal, Cincinnati, 12/21/19

The Last Time a Team . . .

Scored 100 or more points

Iowa -- 106 vs. Northern Illinois, 12/13/20 Opponent -- 102 by Minnesota, 12/25/20

Scored 40 or fewer points

Iowa -- 40 at Wisconsin, 3/3/10 Opponent -- 39 by UNC Wilmington, 11/8/13

Won an overtime game

Iowa -- 76-70 (OT) at Indiana, 2/22/19 Opponent -- 102-95 (OT) by Minnesota, 12/25/20

Made at least 60% of its FGA (20 att.)

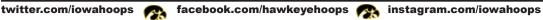
Iowa -- .600 (39-65) vs. Kennesaw State, 12/29/19 Opponent -- .631 (41-65) by Purdue, 2/5/20

Made at least 50% of its 3-pt. FGA (8 att.)

Iowa -- .632 (12-19) at Wisconsin, 2/18/21 Opponent -- .500 (13-26) by Gonzaga, 12/19/20

Made at least 90% of its FTA (10 att.)

Iowa -- 1.000 (15-15) at Illinois, 3/8/20 Opponent -- .947 (18-19) by San Diego State, 11/29/19







SEASON HIGHS & LOWS/SPECIALITY STATS

CATEGORY			IOWA		OPPONENTS	GAI	/IE-BY-GAN	IE SP	ECIA	LTY S	TATS
<u>Points</u>	High	106	Northern Illinois	102	Minnesota	<u> </u>		Pts. Off		2nd	Bench
	Low	57	Michigan	53	Northern Illinois			TO's	Paint	Chance	Points
FG Made	High	41	Northern Illinois	36	Gonzaga	<u>Date</u>	Opponent				
	Low	19	Indiana	21	Wisconsin	11/25	N.C. Central	22	38	27	43
FG Att.	High	78	Minnesota	71	Minnesota	11/27	Southern	28	38	6	27
	Low	51	Indiana/Wisconsin	53	Indiana	12/3	Western Illinois	19	46	16	45
FG%	High	.579	Northwestern	.514	Gonzaga	12/8	#16 N. Carolina	23	30	21	13
	Low	.356	Michigan	.300	Western Illinois/Wisconsin		Iowa State Northern Illinois	26 20	44 58	15 22	36 48
3-FG Made	High	17	North Carolina	17	Minnesota		#1 Gonzaga	20 17	50	6	46 25
	Low	4	Gonzaga	2	Northern Illinois		Purdue	20	22	7	14
3-FG Att.	High	40	North Carolina	43	Minnesota		at Minnesota	12	32	22	16
	Low	14	Minnesota	15	North Carolina/Northern Illinois	12/29	#19 Northwester	n 13	24	13	15
3-FG%	High	.632	Wisconsin	.500	Gonzaga	1/2	at #14 Rutgers	12	28	13	24
	Low	.182	Gonzaga	.133	Northern Illinois	1/7	at Maryland	20	44	8	33
FTM	High	27	Minnesota	25	Minnesota	1/10	#16 Minnesota	6	34	3	9
	Low	3	Illinois	1	Purdue	1/17	at Northwestern	12 12	30	12	36
<u>FTA</u>	High	38	Minnesota	35	Indiana	1/21 1/29	Indiana at #19 Illinois	12	36 40	17 16	20 12
	Low	6	Maryland/Illinois	3	Purdue	2/2	Michigan State	13	42	18	39
FT% (min. 10)	High	.833	Iowa State	.862	Minnesota	2/4	#7 Ohio State	10	30	12	26
	Low	.538	Gonzaga	.333	Rutgers	2/7	at Indiana	5	18	6	5
Off. Reb.	High	27	Minnesota	20	Northern Illinois/Michigan State	2/10	#25 Rutgers	15	22	21	19
	Low	5	Minnesota	5	Maryland	2/13	at Michigan State	13	28	10	29
Def. Reb.	High	44	Western Illinois	33	Gonzaga	2/18	at #21 Wisconsin		26	10	15
	Low	20	Illinois	17	N.C. Central	2/21	Penn State	17	28	15	12
Total Reb.	High	57	Western Illinois	49	Gonzaga	2/25 AVG.	at #3 Michigan	5 15.3	26 33.9	3 13.3	<u>8</u> 23.7
	Low	32	Michigan	27	Northwestern	AVG.		15.5	33.3	15.5	23.7
<u>Assists</u>	High	29	Northern Illinois	25	Gonzaga						
	Low	4	Michigan	10	Northern Illinois						
<u>Steals</u>	High	12	Northern Illinois	11	Rutgers						
	Low	2	Northwestern/Wisconsin	3	5x, last by Wisconsin						
<u>Blocks</u>	High	9	Rutgers	8	Rutgers						
	Low	0	Ohio State	1	3x, last by Illinois						
<u>Turnovers</u>	High	16	Penn State	18	3x, last by Gonzaga						
	Low	5	Michigan St/Michigan St	5	Wisconsin						
<u>Fouls</u>	High	25	Indiana	28	Southern/Michigan State						
	Low	9	Northern Illinois	10	Maryland						

IOWA AND OPPONENT INDIVIDUAL HIGH PERFORMANCES

CATEGORY		IOWA		OPPONENTS
<u>Points</u>	41	Luka Garza vs. Southern	30	Marcus Carr (Minnesota)
Field Goals Made	14 (14-15)	Luka Garza vs. Southern	11 (11-18)	Ayo Dosunmu (Illinois)
Field Goals Attempted	27 (11-27)	Luka Garza at Minnesota	19 (5-19)	Marcus Carr (Minnesota)
Field Goal Percentage (min. 5 made)	.933 (14-15)	Luka Garza vs. Southern	.800 (8-10)	Brandon Johnson (Minnesota)
3-Point Field Goals Made	7 (7-16)	Jordan Bohannon vs. North Carolina	8 (8-10)	Brandon Johnson (Minnesota)
3-Point Field Goals Attempted	16 (7-16)	Jordan Bohannon vs. North Carolina	10	Suggs (Gonzaga)/Johnson (Minnesota)
3-Point Field Goals Pct. (min. 5 made)	.857 (6-7)	Luka Garza vs. Iowa State	.800 (8-10)	Brandon Johnson (Minnesota)
Free Throws Made	10 (10-12)	Luka Garza vs. Southern	9 (9-10)	Aljami Durham (Indiana)
Free Throws Attempted	14	Luka Garza vs. Michigan State	10 (9-10)	Aljami Durham (Indiana)
Free Throw Pct. (min. 7 made)	.833 (10-12)	Luka Garza vs. Southern	.900 (9-10)	Aljami Durham (Indiana)
Offensive Rebounds	11	Luka Garza at Minnesota	6	Micah Potter (Wisconsin)
<u>Defensive Rebounds</u>	11	Keegan Murray at Wisconsin	13	Joel Ayayi (Gonzaga)
<u>Total Rebounds</u>	17	Luka Garza at Minnesota	18	Joel Ayayi (Gonzaga)
<u>Assists</u>	14	Jordan Bohannon vs. Minnesota	9	Walker (Ohio State)/Trice (Wisconsin)
<u>Steals</u>	6	Joe Toussaint at Maryland	3	10x, last by Sessoms/Buttrick (Penn State)
<u>Blocks</u>	4	2x, last by Jack Nunge at Illinois	4	Robbins (Minnesota)/Thompson (Indiana)
Turnovers	6	Joe Wieskamp vs. Penn State	8	Trendon Hankerson (Northern Illinois)





2020-21 IOWA RECORD WHEN...

When playing at home: When playing on the road: When playing on a neutral court:	5-4 When	n leading at the ha n trailing at the ha n tied at the half:		When wearing When wearing When wearing When wearing When wearing	Black: Gold:	11-0 5-4 1-1 0-2
When lowa scores 100 points or mor When lowa scores 90-99 points: When lowa scores 80-89 points: When lowa scores 70-79 points: When lowa scores under 70 points:	e:	4-1		rcentage at home: rcentage on road: entage at home:	428-889 288-631 147-370 93-229 234-324 138-196	.481 .456 .397 .406 .722 .704
When opponent scores 100 points or When opponent scores 90-99 points: When opponent scores 80-89 points: When opponent scores 70-79 points: When opponent scores 60-69 points: When opponent scores fewer than 60		1-3 7-1 5-1	On Sunday: On Monday: On Tuesday: On Wednesday: On Thursday:	4-1 0-0 4-0 2-0 3-3	200 200	
When lowa shoots at least 50% from When lowa shoots less than 50% from When opponent shoots at least 50% When opponent shoots less than 50% When lowa has higher FG% than opp When opponent has higher FG%: When FG% is equal:	the field: n the field: from the field: 6 from the field:	8-0 9-7 0-2 17-5 14-1 2-6 0-0	On Friday: On Saturday: On BTN: On CBS: On ESPN: On ESPN2: On ESPNU:	2-2 2-1 7-1 1-1 2-2 2-0 0-0		
When lowa outrebounds opponent: When opponent has more rebounds: When rebounds are equal:		14-2 3-5 0-0	On BTN Plus: On FS1 On CBS SN: On NBC SN: FOX:	0-0 4-2 0-0 0-0 1-1		
When lowa shoots at least 80% from When lowa shoots less than 80% from When opponent shoots at least 80% When opponent shoots less than 80% When lowa shoots more free throws When opponent shoots more free th When free throws attempts are equal When lowa has higher FT% than oppowhen opponent has higher FT%: When FT% is equal:	m the line: from the line: 6 from the line: than opponent: rows: l:	1-3 16-4 15-3 1-4 1-0	Fewest Points, Firs Most Points Allow Fewest Points Allow Most Points, Secon Fewest Points, Secon Most Points Allow Fewest Points Allow Largest Halftime Allow	Half: 58 vs. Southern at Half: 29 at Michiga ed, First Half: 25 vs. 6 ved, First Half: 25 vs. Find Half: 55 vs. Northernd Half: 50 vs. Mich ed, Second Half: 50 vs. Wed, Second Half: 26 dvantage: 24 vs. Northerndict: 14 vs. Gonzag	Gonzaga Rutgers ern Illinois igan rs. Indiana ovs. Northern nern Illinois	n Illinois
When Iowa shoots at least 50% from When Iowa shoots less than 50% from When opponent shoots at least 50% When opponent shoots less than 50% When Iowa has a higher 3-point FG% When opponent has a higher 3-point When 3-point FG% is equal:	m 3-point range: from 3-point range 6 from 3-point rang than opponent:	e: ge: <u> </u>	5-0 12-7 0-1 17-6 13-1 4-5 0-1			
When lowa has more assists than op When opponent has more assists: When assists are equal:	ponent:	2	14-1 1-4 2-1			
When lowa has fewer turnovers than When opponent has fewer turnovers When turnovers are equal: When lowa has more steals than opp When opponent has more steals: When steals are equal:	:	<u>-</u>	12-3 5-3 0-1 7-1 7-5 3-1			







UNDER McCAFFERY... IOWA RECORD WHEN...

When playing on the road: 43	2-73 Whe	n leading at th n trailing at the n tied at the ha	e half:	174-39 29-106 7-4	When wearing When wearing When wearing When wearing	Black: Gold:	133-42 54-92 21-11 3-4
When Iowa scores 100 points or more: When Iowa scores 90-99 points: When Iowa scores 80-89 points: When Iowa scores 70-79 points: When Iowa scores under 70 points:		12-0 38-8 61-17 70-44 30-81	lowa Iowa Iowa Iowa	field goal perce 3-point perce 3-point perce free throw pe	centage at home: centage on road: ntage at home: ntage on road: rcentage at home: rcentage on road:	5127-11068 4335-9991 1347-3684 1135-3286 3279-4561 2398-3239	.433 .365 .345 .719
When opponent scores 100 points or r When opponent scores 90-99 points: When opponent scores 80-89 points: When opponent scores 70-79 points: When opponent scores 60-69 points: When opponent scores fewer than 60		0-7 3-24 12-42 56-49 71-26 69-2	On Si On M On Ti On W	unday: londay: uesday: /ednesday: hursday:	40-25 12-6 31-23 21-21 31-34	2336 3233	.740
When lowa shoots at least 50% from the When lowa shoots less than 50% from When opponent shoots at least 50% from When opponent shoots less than 50% When lowa has higher FG% than oppowhen opponent has higher FG%:	ne field: the field: om the field: from the field:	73-16 138-134 6-62 63-88 59-26 27-121	On Fi On Sa On B On C On E	riday: aturday: TN: BS:	28-15 44-25 88-75 3-4 14-19 19-17		
When FG% is equal: When Iowa outrebounds opponent: When opponent has more rebounds: When rebounds are equal:		2-2 155-58 49-83 7-9	On F On F On C	OX: BS SN: IBC SN:	17-9 15-9 1-1 1-3 2-1 1-0		
When lowa shoots at least 80% from the When lowa shoots less than 80% from When opponent shoots at least 80% from When opponent shoots less than 80% When lowa shoots more free throws the When opponent shoots more free throws when free throws attempts are equal: When lowa has higher FT% than opponent has higher FT%: When FT% is equal:	the line: om the line: from the line: nan opponent: ows:	53-32 158-116 39-36 174-113 175-65 27-80 8-5 141-64 67-83 3-3	Fewe Most Fewe Most Fewe Large	est Points, First Points Allowed st Points Allow Points, Secon est Points, Seco Points Allowe est Points Allowe est Halftime Ac	alf: 68 vs. Alabama Half: 14 vs. Indiana I, First Half: 61 at Pui red, First Half: 12 vs d Half: 63 at Minne and Half: 15 vs. Nor d, Second Half: 61 ved, Second Half: 1 Ivantage: 37 vs. Ark eficit: 31 vs. Purdue	a, '13 rdue, '20 . UNC Wilmin sota, '18 thern Iowa, ' at Oregon, '1 6 vs. UNI, '10 kansas-Pine Bl	14 2)
When lowa shoots at least 50% from 3 When lowa shoots less than 50% from When opponent shoots at least 50% fr When opponent shoots less than 50% When lowa has a higher 3-point FG% t When opponent has a higher 3-point F When 3-point FG% is equal:	3-point range: om 3-point rang from 3-point ran han opponent:	e:	32-10 178-141 3-28 209-122 155-45 51-106 0-2				
When lowa has more assists than opport When opponent has more assists: When assists are equal:	onent:		157-37 45-100 9-12				
When lowa has fewer turnovers than of When opponent has fewer turnovers: When turnovers are equal: When lowa has more steals than oppowhen opponent has more steals: When steals are equal:			133-52 64-84 15-14 124-45 66-90 21-14				







IOWA SUPERLATIVES UNDER McCAFFERY

TEAM

Most Points Scored

- 116 -- Savannah State (11/13/16)
- 111 -- SIU Edwardsville (11/26/10) 110 -- Savannah State (12/22/18)
- 109 -- Md. Eastern Shore (11/14/13)
- 106 -- Northern Illinois (12/13/20) 105 -- lowa State (12/11/20) 105 -- Alabama State (11/21/18) 105 -- Central Arkansas (12/19/11)

Fewest Points Allowed

- 1. 36 -- Howard (11/15/12) 2. 39 -- UNC Wilmington (11/8/13) 39 -- Northern Iowa (12/7/10) 4. 40 -- Louisiana Monroe (11/16/10) 5. 41 -- Abilene Christian (11/17/13)

Field Goals Made

- 42 -- Savannah State (11/13/16)
- 42 -- Central Arkansas (12/19/11)
 3. 41 -- Northern Illinois (12/13/20)
 4. 40 -- Coppin State (11/15/15)

- 39 -- Savannah State (12/22/18)
- 39 -- Kennesaw State (12/29/19)

Field Goals Attempted

- 87 -- Savannah State (11/13/16) 79 -- Oregon (3/18/12)

- **78 -- Minnesota (12/25/20)** 77 -- Nebraska (1/7/20) 77 -- Nebraska (1/5/17)
- 76 -- North Carolina (12/8/20)
 - 76 -- Central Arkansas (12/19/11) 76 -- South Dakota (12/4/12)

- Field Goal Percentage (20 Made)
 1. .680 -- Illinois (1/20/19)
 2. .643 -- Maryland (2/8/15)
 3. .630 -- Indiana (1/29/12)
 4. .627 -- Michigan (2/5/15)
 5. .623 -- Abilene Christian (11/17/13)
 6. .617 -- Arkansas-Pine Bluff (12/22/13)

3-Point Field Goals Made

- s-roint rield Goals Made
 19 -- Savannah State (12/22/18)*
 18 -- Savannah State (11/13/16)
 17 -- North Carolina (12/8/20)
 16 -- Maryland (2/25/17)

 16 -- TCU (3/19/17)
 15 -- Illinois (1/20/19)

 14 -- Ohio State (2/4/21)

 14 -- Omaha (12/3/16)

3-Point Field Goals Attempted

- 43 -- Savannah State (11/13/16) * 42 -- Savannah State (12/22/18)
- 40 -- North Carolina (12/8/20)
- 4. 36 -- Iowa State (12/7/17)
- 35 -- Notre Dame (11/29/16)

3-Point FG Percentage (10 Made)

- .714 (15-21) Illinois (1/20/19) .632 (12-19) Wisconsin (2/18/21) .619 (13-21) Northern Illinois (11/17/11)
- .615 (16-26) Maryland (2/25/17) .611 (11-18) Rutgers (1/31/17)

Free Throws Made

- 39 -- Indiana (2/21/17) 38 -- Omaha (11/10/13)
- 34 -- Green Bay (11/11/18) 34 -- Illinois (2/28/18) 33 -- Illinois (1/11/18)

- 6. 32 -- Md. Eastern Shore (11/14/13)

Free Throws Attempted

- 1. 49 -- Omaha (11/10/13) 2. 47 -- Indiana (2/21/17) 3. 45 -- Green Bay (11/11/18) 4. 43 -- UM Eastern Shore (11/14/13) 43 -- Michigan State (1/28/14) 6. 41 -- Illinois (2/28/18)

Free Throw Percentage (10 Made)

- 1. 1.000 (15-15) Illinois (3/8/20)
- 1.000 (15-15) Virginia (3/27/13) 1.000 (13-13) Purdue (12/28/16)
- .929 (26-28) North Florida (12/22/14)
- .926 (25-27) Penn State (2/28/15)
- .923 (12-13) Iowa State (12/12/14)
- .917 (11-12) Michigan St (3/15/13)

Most Rebounds

- 1. 57 -- Western Illinois (12/3/20)
- 57 -- Md. Eastern Shore (11/14/13)
- 56 -- UNC Wilmington (11/8/13)
- 56 Brown (12/3/11)
- 56 -- SC State (12/19/12)
- 6. 55 -- Minnesota (12/25/20)

Most Assists

- 1. 34 -- Northern Illinois (12/29/17)
- 33 -- Savannah State (11/13/16)
- 3. 32 -- Central Arkansas (12/19/11)
- 31 -- Coppin State (11/15/15)
- 30 -- Savannah State (12/22/18)
- 29 -- Northern Illinois (12/13/20)
- 29 -- Illinois (1/20/19)

- 1. 19 SIU Edwardsville (11/26/10)
- 2. 16 -- UMBC (12/6/14)
- 3. 15 -- Rutgers (1/31/17)
- 4. 14 -- Kennesaw State (12/29/19)
 - 14 -- Maryland (1/19/17)
 - 14 -- Marquette (11/19/15)
 - 14 -- Penn (11/22/13)
 - 14 Idaho St (12/4/10)
 - 14 Chicago St (11/11/11)
- 13 -- Rutgers (2/19/15)
 - 13 IPFW (11/26/11)
- 13 -- UT-Pan American (11/9/12)

Most Blocked Shots

- 1. 14 -- Drake (12/19/15) *
- 2. 13 -- Illinois (3/5/13)
- 12 -- UNC Wilmington (11/8/13) 12 -- Northern Illinois (11/26/14)
- 11 -- Michigan State (12/29/15)
- 10 -- Penn State (2/15/14) 10 -- UT-Pan Amèrican (11/9/12)

Fewest Turnovers

- 1. 3 -- Temple (3/18/16)
- 3 -- Drake (12/19/15)
- 4 -- Michigan (1/17/16)
- 4 -- Northwestern (2/15/15)
 5 -- Michigan State (2/13/21)
 5 -- Michigan State (2/2/21)
 - - 5 -- Stetson (12/5/16)
 - 5 -- Davidson (3/20/15)
 - 5 -- Abilene Christian (11/17/13)
 - 5 -- Drake (12/7/13)
 - 5 -- UTEP (11/29/13)
 - 5 -- Purdue (3/2/14) 5 – Boise St (12/22/11)
- * -- denotes school record

INDIVIDUAL

Most Points:

- 44 -- Luka Garza at Michigan (12/6/19)
 42 -- Peter Jok vs. Memphis (11/26/16)
- 3. 41 -- Luka Garza vs. Southern (11/27/20)
- 38 -- Luka Garza at Indiana (2/13/20) 35 -- Luka Garza vs. Western Illinois (12/3/20)
 - 35 -- Peter Jok vs. Indiana (2/21/17) 34 -- Luka Garza vs. Iowa State (12/11/20)
- 34 -- Luka Garza vs. Penn State (1/4/20) 34 -- Peter Jok vs. Nebraska (1/5/17)

- Field Goals Made

 1. 17 -- Luka Garza at Michigan (12/6/19)

 2. 14 -- Luka Garza at Indiana (2/13/20)

 14 -- Luka Garza at Indiana (2/13/20)

 4. 13 -- Luka Garza vs. Minnesota (1/10/21)

 13 -- Luka Garza vs. Iowa State (12/11/20)

 13 -- Luka Garza vs. Western Illinois (12/3/20)

 13 -- Luka Garza vs. Penn State (1/4/20)

 7. 12 -- Luka Garza vs. North Florida (11/21/19)

 12 -- Luka Garza vs. Oral Roberts (11/15/19)

 12 -- Luka Garza vs. Oral Roberts (11/15/19)

 12 -- Jarrod Uthoff vs. Iowa State (12/10/15)

 12 -- Matt Gatens vs Wisconsin (2/23/12)

 12 -- Peter Jok vs. Nebraska (1/5/17)

- Field Goals Attempted
 1. 32 -- Luka Garza at Michigan (12/6/19)
 2. 28 -- Luka Garza vs. Penn State (2/29/20)
 3. 27 -- Luka Garza at Minnesota (12/25/20)
 24 -- Devyn Marble vs. Wisconsin (1/5/14)
 24 -- Peter Jok vs. Nebraska (1/5/17)

- 3-Point FG Made
 1. 8 -- Peter Jok vs. Memphis (11/26/16)
 8 -- Jordan Bohannon vs. Maryland (2/25/17)
 3. 7 -- Jordan Bohannon vs. N. Carolina (12/8/20)
 7 -- Jordan Bohannon vs. N'western (2/25/18)
 7 -- Jordan Bohannon vs TCU (3/19/17)
 7 -- Devyn Marble vs Oregon (3/18/12)
 7 -- Matt Gatens vs Wisconsin (2/23/12)
 7 -- Matt Gatens vs Indiana (2/19/12)

- 3-Point Field Goals Attempted
 16 -- Jordan Bohannon vs. N. Carolina (12/8/20)
 15 -- Jordan Bohannon at Notre Dame (12/3/16)
 14 -- Jordan Bohannon at Syracuse (12/3/19)
 14 -- Jordan Bohannon vs. Savannah St. (12/22/18)
 14 -- Jordan Bohannon vs. N'western (2/25/18)
 12 -- Jordan Bohannon at Illinois (1/11/18)
 12 -- Jordan Bohannon vs. Omaha (12/3/16)

- Free Throws Made
- 22 -- Peter Jok vs. Indiana (2/21/17) *
 24 -- Peter Jok vs. Indiana (2/21/17) *
 14 -- Roy Devyn Marble vs. UNI (12/15/12)
 14 -- Aaron White vs. Texas (11/20/14)
 13 -- Tyler Cook vs. UAB (11/22/17)
 13 -- Aaron White vs. Wisconsin (1/19/13)

- Most Rebounds: ost Rebounds:

 18 -- Luka Garza vs. Wisconsin (1/27/20)

 18 -- Luka Garza at Nebraska (1/7/20)

 18 -- Adam Woodbury vs. Wisconsin (2/24/16)

 17 -- Luka Garza at Minnesota (12/25/20)

 17 -- Aron White vs. Iowa State (12/13/13)

 16 -- Luka Garza vs. Wisconsin (1/23/18)

 16 -- Gabriel Olaseni at Purdue (1/24/15)

- ost Assists

 13 -- Jordan Bohannon vs. TCU (3/19/17)

 12 -- Mike Gesell vs. Minnesota (2/14/16)

 12 -- Mike Gesell vs. Coppin State (11/15/15)

 11 -- Jordan Bohannon vs. Wisconsin (1/23/18)

 11 -- Jordan Bohannon vs. South Dakota (3/15/17)

 11 -- Mike Gesell vs. Michigan (3/5/16)

 11 -- Devyn Marble vs. Wisconsin (2/22/14)

 11 -- Bryce Cartwright vs. Dayton (3/13/12)

 10 -- Connor McCaffery at Maryland (1/7/21)

 10 -- Jordan Bohannon vs. Minnesota (12/9/19)

 10 -- Jordan Bohannon vs. Minnesota (1/30/18)

 10 -- Jordan Bohannon vs. Ohio State (1/4/18)

 10 -- Jordan Bohannon vs. Indiana (3/9/17)

 10 -- Mike Gesell vs. Nebraska (1/5/16)

 10 -- Mike Gesell vs. Tenn. Tech (12/22/15)

- Most Steals

 1. 7 -- Eric May vs. SIUE (11/26/10)

 2. 6 -- Joe Toussaint at Maryland (1/7/21)
 6 -- Jordan Bohannon vs. Pitt (11/27/18)
 6 -- Roy Devyn Marble vs. Penn (11/22/13)
 6 -- Eric May at Wake Forest (11/30/10)

 6. 5 -- Joe Toussaint vs. Kennesaw St (12/29/19)
 5 -- Nicholas Baer vs. Drake (12/16/17)
 5 -- Isaiah Moss vs. Indiana (3/9/17)
 5 -- Jarryd Cole at Mich St (3/2/11)
 5 -- Matt Gatens vs. Idaho St (12/4/10)
 5 -- Aaron White vs. North Florida (12/22/14)
 5 -- Mike Gesell at Penn State (2/28/15)

- **Most Blocks**
- ost Blocks
 7 -- Melsahn Basabe vs. Iowa St (12/10/10)
 7 -- Gabriel Olaseni vs. Illinois (3/5/13)
 6 -- Nicholas Baer at Nebraska (1/5/17)
 6 -- Jarrod Uthoff vs. Minnesota (2/14/16)
 6 -- Jarrod Uthoff vs. Michigan State (12/29/15)
 6 -- Nicholas Baer vs. Drake (12/19/15)
 - 6 -- Melsahn Basabe vs. Ohio St (1/4/11)

Game 1 - #5 Iowa 97, N.C. Central 67

N.C. Central vs Iowa Game Totals – Final Statistics November 25, 2020 at Carver-Hawkeye Arena - Iowa City



N.C	C. Centra	al 67																
No.	Player			S	Pts	FG	3FG	FT	OR	DR	TR	PF	Α	TO	Blk	Stl	Min	+/-
00	MOULTR	IE, JAMIR		G	9	3-7	3-6	0-0	1	0	1	1	2	1	1	0	28	-26
05	PALMER	, DEVEN		G	7	3-8	0-5	1-2	1	1	2	4	1	1	0	0	20	-14
12	PERKINS	S, JORDAN	I	G	7	1-4	0-0	5-6	- 1	3	4	3	4	5	0	0	25	-18
24	FENNELI	L, NICOLA	S	G	12	5-10	0-1	2-2	2	5	7	3	1	5	1	1	38	-31
25	KABEYA,	NEHEMIE		F	2	1-2	0-0	0-0	- 1	3	4	5	0	0	0	0	8	4
01	MELVIN,	MIKE		G	3	1-1	0-0	1-3	1	0	1	0	3	2	0	2	15	-12
02	WRIGHT	JUSTIN		G	0	0-3	0-2	0-0	0	3	3	2	- 1	0	0	- 1	9	-5
03	GRAVES	, TY		G	8	2-4	2-3	2-2	0	0	0	0	1	0	0	0	20	-15
21	AYETEY,	KOBBY		F	4	2-3	0-0	0-0	2	1	3	5	0	- 1	0	0	14	-5
22	KEYSER	, C.J.		G	15	6-15	1-2	2-2	0	0	0	1	0	0	0	0	23	-28
	TEAM								2	1	3	0		0				
	TOTALS				67	24-57	6-19	13-17	11	17	28	24	13	15	2	4	200	
Shoo	ting By Perior od	f FG	FG%	3FG	3F	G%	FT	FT%		dball R								
1st	Half	12-30	40%	4-10	4	0%	1-3	33%		est Rui		3						
2nd	Half	12-27	44%	2-9	2	2%	12-14	86%		est lead			-15:0	0				
Gai	me	24-57	42.1%	6-19	31.6	6%	13-17	76.5%	recr	Iriicai F	ouis. IN	one.						

5-28 7-38							79.3%										
5-28	7-38 45	% 6	-17	3	5%	13-17	76%	Larg	est lead inical Fi	7: By 33	3 at 2r	nd-07:	:02				
			-13		1%	10-12	83%	Bigg	est Rur	1: 14-0	-						
FG			BFG		G%	FT	FT%		dball Re								
				97	32-66	10-30	23-29	20	24	44	16	20	9	7	9	200	
								0	0	0	0		0				
, JOSI	, JOSH		С	1	0-1	0-0	1-2	2	0	2	- 1	0	0	0	0	3	1
	Y, PATRICK		F	16	5-10	1-4	5-8	3	0	3	0	1	0	1	1	21	ç
RIS	રાડ		F	2	1-4	0-1	0-0	2	0	2	- 1	0	1	1	0	6	-5
EEGA	EEGAN		F	12	4-10	2-6	2-2	3	4	7	2	1	0	1	0	21	29
N			G	0	0-1	0-1	0-0	0	1	1	0	1	0	0	0	3	3
ONY			G	4	2-5	0-0	0-0	0	0	0	2	2	0	0	1	9	2
N			G	5	0-0	0-0	5-6	1	1	2	0	1	0	0	0	10	-3
JOE			Ğ	3	1-2	1-1	0-0	0	2	2	2	3	3	0	3	16	25
IAEL			F	0	0-0	0-0	0-0	0	0	0	0	0	0	0	0	1	2
1, CO (A			C	26	11-14	0-1	4-4	7	3	10	1	1	1	3	2	24	16
JOE	Y, CONNOR		G	3	1-2	1-2	0-0	0	3	3	3	4	4	0	0	20	11
CJ			G	10	3-5 2-4	3-5 0-2	1-1 5-6	0	1	1	0	3	2	0	0	21 18	12
	I, JORDAN		G	6	2-8	2-7	0-0	0	5	5	1	2	1	0	1	26	23
												Α	TO		StI		+,
				s													

2nd Half	17-38	45%	6-17	35%	13-17	76	8%	Largest lead: By 33 at 2nd-07:02 Technical Fouls: None		
Game	32-66	48.5%	10-30	33.3%	23-29	79.3	%	reciffical routs. Note.		
Game Notes:				Score	1st	2nd	TO	T Points from	NCC	U
Officials: Chris Kashirsky	Beaver, Steve H	onacki, Mike		NCC	29	38	67	In the Paint	32	3
Attendance: 53	5			U-I	44	53	97	Off Turns	4	2
								2nd Chance	9	2
Start Time: 04:0 Fnd Time: 05:5				NCC led for 8		or 29:56.		Fast Break	2	1
Game Duration				Game was tie Times tied: 2		hanges: 5		Bench	30	4

Game 2 - #5 Iowa 103, Southern 76

Southern U. vs Iowa Game Totals -- Final Statistics November 27, 2020 at Carver-Hawkeye Arena - Iowa City



So	uthern L	J. 76																
No.	Player			S	Pts	FG	3FG	FT	OR	DR	TR	PF	Α	TO	Blk	Stl	Min	+/-
01	SHIVERS	, AHSAN	TE	G	13	5-12	1-5	2-2	0	3	3	1	3	1	0	1	30	-16
05	SADDLE	R, JAYDE	N	G	12	4-10	0-1	4-6	2	3	5	4	5	2	0	0	31	-27
20	LEE, LAN	MARCUS		G	11	4-7	3-4	0-0	2	2	4	3	2	0	0	0	25	-24
35	PARKER			С	8	3-4	0-0	2-2	3	5	8	4	1	2	1	0	19	-13
40	BURNS,	DAMIREE		F	10	3-8	0-0	4-4	2	0	2	4	0	3	1	0	18	-18
00	WILLIAM	S, TERRE	LL	F	0	0-1	0-1	0-0	0	1	1	2	0	1	0	0	4	-3
02		SON, HAI	RRISON	F	8	3-7	1-2	1-2	3	1	4	5	0	3	0	0	15	-6
04	ROLLINS	, ISAIAH		G	0	0-4	0-4	0-0	0	0	0	2	0	2	0	1	5	-7
10	JOHNSO	N, DELOF	₹	G	2	1-1	0-0	0-0	1	0	1	1	0	0	0	0	7	-2
22	ALLEN, A	NDRE		F	0	0-0	0-0	0-0	0	0	0	2	0	- 1	0	0	6	-5
24	TOURE,	ANDRE		F	4	1-4	0-0	2-2	2	2	4	0	1	- 1	0	1	14	0
25	CELE, SA	AMKELO		G	3	1-6	1-2	0-0	0	2	2	0	0	0	0	1	14	-6
30	BROOKS	, BREND	ON	G	5	2-6	1-2	0-1	0	1	- 1	0	0	0	0	1	14	-5
	TEAM								4	3	7	0		0				
	TOTALS				76	27-70	7-21	15-19	19	23	42	28	12	16	2	5	200	
Shoo	iting By Period	FG.	FG%	3FG	3F	G%	FT	FT%		dball R								
1st	Half	13-34	38%	3-11		7%	6-6	100%		r FG: 2r jest Ru		1						
2nd	Half	14-36	39%	4-10	40)%	9-13	69%	Larc	est lea hnical F	d: Bv 0	at -						
Ga	me	27-70	38.6%	7-21	33.3	8%	15-19	78.9%	reci	nnicai F	ouis: N	ione.						
lou	/a 103																	
No.	Player			s	Pts	FG	3FG	FT	OR	DR	TR	PF	Α	то	Blk	Stl	Min	+/-
02	DOLLAND	ON IODI	DANI	-		2.7	1.5	0.0	- 4	2	2	- 4	7			4	20	24

low	ra 103															
No.	Player	S	Pts	FG	3FG	FT	OR	DR	TR	PF	Α	TO	Blk	Stl	Min	+/-
03	BOHANNON, JORDAN	G	5	2-7	1-5	0-0	1	2	3	1	7	0	0	1	28	24
05	FREDRICK, CJ	G	7	2-6	1-4	2-2	1	1	2	2	6	1	0	0	25	23
10	WIESKAMP, JOE	G	16	5-12	4-6	2-4	2	5	7	0	3	- 1	0	0	23	21
30	MCCAFFERY, CONNOR	G	7	2-2	1-1	2-2	2	4	6	2	5	- 1	1	0	26	25
55	GARZA, LUKA	С	41	14-15	3-3	10-12	1	8	9	4	0	2	3	0	29	18
01	TOUSSAINT, JOE	G	5	2-5	1-1	0-0	0	0	0	- 1	3	2	0	0	17	4
04	ULIS, AHRON	G	6	1-2	0-1	4-4	0	0	0	- 1	- 1	0	0	0	10	3
11	PERKINS, TONY	G	0	0-2	0-0	0-0	2	0	2	1	0	0	0	0	6	-3
15	MURRAY, KEEGAN	F	9	3-4	1-1	2-3	0	3	3	2	0	- 1	2	1	16	6
22	MCCAFFERY, PATRICK	F	7	3-7	0-2	1-4	1	2	3	3	2	1	0	2	20	14
	TEAM						0	2	2	0		1				
	TOTALS		103	34-62	12-24	23-31	10	27	37	17	27	10	6	4	200	

Shooting By Per Period	riod FG	FG%	3FG	3FG%	FT	FT%	Deadball Rebounds: 3,0 Last FG: 2nd-01:18
1st Half	19-30	63%	6-11	55%	14-21	67%	Biggest Run: 11-0
2nd Half	15-32	47%	6-13	46%	9-10	90%	Largest lead: By 34 at 2nd-01:1
Game	34-62	54.8%	12-24	50.0%	23-31	74.2%	Technical Fouls: None.

Game Notes:	Score	1st	2nd	TOT	Points from	S-U	U-I
Officials: Paul Szelc, Scott Siville, Brian McNutt Attendance: 535	S-U	35	41	76	In the Paint	34	38
Attendance: 535	U-I	58	45	103	Off Turns	9	28
Start Time: 05:04 PM ET					2nd Chance	14	6
End Time: 06:59 PM ET Game Duration: 1:55	S-U led for 0:0		or 39:10.		Fast Break	13	11
Carle Barason. 1.00	Game was tied: Times tied: 0		Changes: 0		Bench	22	27

Game 3 - #3 Iowa 99, Western Illinois 58



		Dec	ember 0	Gan	ne Tota	als Fi	vs lowa nal Statis lawkeye	tics	a - Iov	va Ci	ity				1	Ĉ	k
Western II	l. 58																
No. Player			S	Pts	FG	3FG	FT	OR	DR	TR	PF	Α	TO	Blk	Stl	Min	+
	ANTHONY		G	0	0-4	0-3	0-0	1	2	3	3	1	1	0	0	18	-1
	ON, TAMEL		F	12	6-13	0-1	0-2	2	4	6	3	2	2	0	0	26	-2
03 BROOK	ENS, JUST	IN	G	7	3-9	1-4	0-0	0	0	0	0	1	2	0	0	14	-1
	ON, ROD		F	11	4-12	1-5	2-2	3	7	10	3	2	1	1	0	32	-3
25 CARIUS			F	10	4-11	2-6	0-0	3	2	5	3	2	0	3	3	23	-2
10 BURREL	L, CAMER	ON	F	6	2-5	1-2	1-3	4	5	9	3	0	2	0	0	21	-1
20 SANDAC	GE, COLTO	N	G	2	1-6	0-4	0-1	0	0	0	2	5	- 1	- 1	0	13	
21 JETER I	V, ROBER	Γ	G	0	0-0	0-0	0-0	0	0	0	0	0	0	0	0	5	-1
22 WATSON	N, MARCU	S	G	5	2-12	0-3	1-2	0	4	4	2	4	4	0	2	30	-3
23 HINTON	, RAMEAN		F	5	2-7	1-2	0-0	1	1	2	2	0	0	0	1	7	
35 TALTON TEAM			G	0	0-1	0-1	0-0	0	0	0 5	2	0	1	0	0	8	-2
TOTALS	3			58	24-80	6-31	4-10	17	27	44	23	17	14	5	6	198	
Charties D. Davis																	
Shooting By Perion Period	FG FG	FG%	3FG	3	BFG%	FT	FT%		idball Ri t FG: 2n								
1st Half	11-39	28%	2-16		13%	2-4	50%		est Rui		2						
2nd Half	13-41	32%	4-15		27%	2-6	33%		est lea								
Game	24-80	30.0%	6-31	19	.4%	4-10	40.0%	lec	hnical F	ouls: N	one.						
	NON, JORI	DAN	G	0	0-3	0-2	0-0	0	6	6	0	5	2	0	0	19	1
05 FREDRI			G	6	1-2	1-1	3-4	0	1	1	0	4	1	0	0	23	1
	MP, JOE		G	11	2-6	2-4	5-6	1	4	5	2	0	1	0	0	23	2
	FERY, CON	INOR	G	2	1-3	0-2	0-0	1	5	6	2	6	1	0	1	23	1
55 GARZA,			С	35	13-21	2-4	7-10	3	7	10	2	1	2	2	1	25	2
00 BAER, N			F	0	0-0	0-0	0-0	0	0	0	0	0	0	0	0	1	
	AINT, JOE		G	6	2-5	0-0	2-3	0	1	1	2	2	2	- 1	- 1	14	1
02 NUNGE,			F	18	8-11	2-4	0-0	2	3	5	3	0	0	1	1	19	2
04 ULIS, AF			G	2	0-0	0-0	2-2	1	0	1	0	2	2	0	0	9	
	S, TONY		G	0	0-0	0-0	0-0	0	1	1	1	0	0	0	0	6	
13 ASH, AL			G	2	1-3	0-1	0-0	0	1	1	1	1	0	0	0	3	- 1
	Y, KEEGAN	l	F	5	1-4	0-1	3-4	0	6	6	1	1	0	3	0	15	1
20 MURRA			F	0	0-1	0-0	0-0	0	2	2	1	0	0	0	0	1	
	FERY, PATI		F	10	3-9	1-4	3-4	1	5	6	2	3	0	0	0	15	2
23 OGUND	ELE, JOSH	1	С	2	1-2	0-0	0-0	2	0	2	0	0	0	0	0	1	
TEAM								2	2	4	0		0				
TOTALS	;			99	33-70	8-23	25-33	13	44	57	17	25	11	7	4	198	
Shooting By Perio	od																
Period	FG	FG%	3FG		G%	FT	FT%	Dea Las	idball Ri t FG: 2n	10-00:3	ນ: ວ,0 3						
1st Half	16-36	44%	4-15		7%	12-17	71%	6 Biggest Run: 16-0									
2nd Half	17-34	50%	4-8		0%	13-16	81%		gest lea hnical F			nd-00	:33				
Game	33-70	47.1%	8-23	34.8	3%	25-33	75.8%										
Game Notes:				Sco	ore	1st	2nd T	ОТ		nts fro				WIU		J-I	
Officials: Rob Rile Attendance: 543	y, Kelly Pfeifer	, Rob Kuenen	an	WIL		26		58		e Pain	ıt			28		46	
U-I 48 51 99 Off Turns 16 19																	

Game 4 - #3 Iowa 93, #16 North Carolina 80

North Carolina vs Iowa Game Totals -- Final Statistics December 08, 2020 at Carver-Hawkeye Arena - Iowa City

No.	Player	S	Pts	FG	3FG	FT	OR	DR	TR	PF	A	TO	Blk	Stl	Min	+/-
01	BLACK, LEAKY	G	9	4-10	1-1	0-0	1	8	9	2	2	1	0	2	28	-17
02	LOVE, CALEB	G	11	4-13	1-4	2-3	2	2	4	1	6	4	0	1	32	-17
04	DAVIS, RJ	G	12	4-8	2-5	2-4	0	2	2	1	8	3	0	0	33	-10
05	BACOT, ARMANDO	F	4	2-4	0-0	0-0	3	8	11	5	0	2	1	0	22	-2
15	BROOKS, GARRISON	F	17	7-11	0-0	3-3	4	4	8	4	2	2	0	0	33	-4
03	PLATEK, ANDREW	G	10	3-7	2-3	2-2	0	1	1	0	0	2	0	0	16	-6
11	SHARPE, DAY'RON	F	13	5-6	0-0	3-6	2	4	6	4	1	3	0	2	14	-4
13	KESSLER, WALKER	F	2	1-3	0-0	0-2	1	0	1	1	0	0	1	0	6	-5
14	JOHNSON, PUFF	G	2	1-1	0-0	0-0	0	0	0	0	0	0	0	0	4	-1
24	WALTON, KERWIN	G	0	0-2	0-2	0-0	0	2	2	0	3	1	0	2	12	1
	TEAM						2	1	3	0		0				
	TOTALS		80	31-65	6-15	12-20	15	32	47	18	22	18	2	7	200	

Shooting By Period Period	FG	FG%	3FG	3FG%	FT	FT%	Deadball Rebounds: 3,0 Last FG: 2nd-02:34
1st Half	13-32	41%	2-8	25%	3-4	75%	Biggest Run: 6-0
2nd Half	18-33	55%	4-7	57%	9-16	56%	Largest lead: By 1 at 2nd-09:30 Technical Fouls: None
Game	31-65	47.7%	6-15	40.0%	12-20	60.0%	recrimos rous. None.

No.	a 93 Plaver			S	Pts	FG	3FG	FT	OR	DR	TR	PF	Α	то	Blk	StI	Min	+/
03	BOHANNO	N JORD	AN	G	24	8-17	7-16	1-2	0	0	0	0	6	4	0	0	31	12
05	FREDRICH			G	21	8-11	5-7	0-0	0	0	0	1	0	1	0	2	34	
10	WIESKAM	P, JOE		G	19	7-12	5-7	0-0	2	7	9	3	5	3	0	1	32	12
30	MCCAFFE	RY, CON	NOR	G	0	0-0	0-0	0-0	0	2	2	4	2	0	0	2	17	
55	GARZA, LI	JKÁ		С	16	6-20	0-1	4-8	7	7	14	4	2	- 1	4	1	35	9
01	TOUSSAIN	NT, JOE		G	6	2-3	0-1	2-3	0	1	1	2	3	1	0	0	12	1:
02	NUNGE, J.	ACK		F	4	2-9	0-5	0-0	2	1	3	3	2	0	0	0	22	
15	MURRAY,	KEEGAN		F	3	1-1	0-0	1-1	1	0	- 1	0	0	0	1	1	7	
22	MCCAFFE	RY, PATE	ICK	F	0	0-3	0-3	0-0	1	3	4	0	2	0	0	- 1	11	
	TEAM								1	3	4	0		1				
	TOTALS				93	34-76	17-40	8-14	14	24	38	17	22	11	5	8	200	
Shooti Perio	ing By Period	FG	FG%	31	FG	3FG%	FT	F		eadball			D					
1st F		15-35	43%	11-:		50%				ast FG: laaest F								
	Half	19-41	46%	6-		33%	6-10			argest le			4.40	.50				

10-41	7070	0-10	0070	0-10	- 00	70 70	chnical Fouls: None		
34-76	44.7%	17-40	42.5%	8-14	57.1	%	ournous r duid. redric.		
			Score	1st	2nd	тот	Points from	UNC	U-I
oski, Larry Scin	otto, Courtney	Green	UNC	31	49	80	In the Paint	42	30
			U-I	43	50	93	Off Turns	9	23
							2nd Chance	14	21
					or 37:52.		Fast Break	24	6
Game Duration: 1:53		Game was tied Times tied: 1		hanges: 4		Bench	27	13	
	34-76 oski, Larry Scire PM ET PM ET	34-76 44.7% DOSKI, Larry Scirotto, Courtney PM ET PM ET	34-76 44.7% 17-40 oski, Larry Scirotto, Courtney Green PM ET PM ET	34-76 44.7% 17-40 42.5% oski, Larry Scirotto, Courtney Green UNC U-I PM ET PM ET UNC 104 for 0:: 6.353 UNc 6 for 0:: 6.36me was tellow	34-76 44.7% 17-40 42.5% 8-14 soski, Larry Scirotto, Courtney Green UIC 31 PM ET UIC 676.951 UI-1616. Base was telled from 958 UI-1616. Base was telled from 958 UI-1616.	34-76 44.7% 17-40 42.5% 8-14 57.1 oski, Larry Scirotte, Courtney Green	34-76 44.7% 17-40 42.5% 8-14 57.1% 7. soski, Larry Scirotho, Courtney Green	34-76 44.7% 17-40 42.5% 8-14 57.1% Technical Fouls: None. pask, Larry Scirotto, Courtney Green Score 1st 2nd TOT Points from UNC 31 49 80 1bit Paint Off Turns UH 43 50 93 0th Paint Off Turns PM ET UNC Led for 0.5ft LU led for 37.52. 2nd Chance Fast Break Fast Break Fast Break	34-76

WIU led for 0:00. U-I led for 39:11. Game was tied for 0:19. Times tied: 0 Lead Changes: 0





Game 5 - #3 Iowa 105, Iowa State 77

Iowa St. vs Iowa Game Totals -- Final Statistics December 11, 2020 at Carver-Hawkeye Arena - Iowa City



low	/a St. 7	7																
No.	Player			S	Pts	FG	3FG	FT	OR	DR	TR	PF	Α	TO	Blk	Stl	Min	+/-
05	COLEM	AN-LANDS	, JALEN	G	17	6-9	5-7	0-0	2	4	6	4	1	2	0	0	31	-29
13	JOHNS(ON, JAVAN		F	20	8-16	2-8	2-2	- 1	1	2	3	2	3	0	0	30	-8
33	YOUNG	, SOLOMO	N	F	6	2-5	0-0	2-2	5	1	6	2	0	0	- 1	0	28	-6
45	BOLTON	N, RASIR		G	18	7-13	2-5	2-3	1	4	5	1	5	2	0	3	33	-11
55	DUBAR.	DARLINS	TONE	G	0	0-0	0-0	0-0	0	0	0	0	0	2	0	0	10	-14
01	HARRIS	TYLER		G	8	2-9	2-8	2-2	0	3	3	3	2	0	0	1	28	-21
04	CONDIT	T, GEORG	E	F	0	0-2	0-0	0-1	0	1	- 1	- 1	1	2	0	0	10	-16
10	FOSTER	R. XAVIER		F	8	3-7	2-2	0-0	2	2	4	2	0	- 1	1	0	14	-7
11	BLACKV	VELL, DUD	DLEY	F	0	0-2	0-1	0-0	0	1	- 1	0	0	2	1	0	9	-11
21	WALKE	R. JADEN		G	0	0-1	0-1	0-0	0	1	1	1	0	0	0	0	7	-17
	TEAM	, .							3	0	3	0		3				
	TOTALS	3			77	28-64	13-32	8-10	14	18	32	17	11	17	3	4	200	
Shoo	ting By Peri	od FG	FG%	3FG		3FG%	FT	FT%		dball Re								
1st	Half	15-32	47%	5-14		36%	6-8	75%	% Biggest Run: 9-0									
2nd	Half	13-32	41%	8-18		44%	2-2	100%	19% Largest lead: By 3 at 1st-07:39 Technical Fouls: None									
Gai	me	28-64	43.8%	13-32	40).6%	8-10	80.0%	3% recinical i ouis. None.									

low	a 105																	
No.	Player			S	Pts	FG	3FG	FT	OR	DR	TR	PF	Α	TO	Blk	Stl	Min	+/-
03	BOHAN	NON, JOR	DAN	G	3	1-7	1-6	0-0	0	2	2	1	5	1	0	2	27	13
05	FREDR	ICK, CJ		G	9	4-8	1-3	0-0	0	0	0	0	2	0	0	0	26	26
10	WIESKA	AMP, JOE		G	16	6-9	0-1	4-4	0	4	4	0	0	1	0	0	25	11
30	MCCAF	FERY, COI	NNOR	G	7	1-6	0-4	5-6	1	5	6	1	2	0	0	0	24	16
55	GARZA	, LUKA		С	34	13-14	6-7	2-4	3	0	3	3	1	1	0	0	17	28
01	TOUSS	AINT, JOE		G	4	2-5	0-1	0-0	0	0	0	2	7	0	0	0	13	19
02	NUNGE	, JACK		F	17	7-9	1-2	2-2	6	4	10	2	1	3	2	0	19	4
04	ULIS, A	HRON		G	2	0-1	0-1	2-2	0	0	0	0	1	0	0	0	5	3
11	PERKIN	IS, TONY		G	4	1-1	0-0	2-2	1	0	1	1	0	0	0	0	3	2
13	ASH, Al	JSTIN		G	3	1-1	1-1	0-0	0 0 0 0 0 0 0 0 2					2	3			
15	MURRA	Y, KEEGAI	N	F	0	0-2	0-2	0-0	1	4	5	2	1	0	0	2	17	-1
20	MURRA	Y, KRIS		F	0	0-1	0-0	0-0	0	1	1	0	0	0	0	0	3	2
22	MCCAF	FERY, PAT	RICK	F	6	1-4	1-1	3-4	2	3	5	0	0	1	- 1	2	17	11
23	OGUND	ELE, JOSI	H	С	0	0-0	0-0	0-0	0	1	1	0	0	0	0	0	2	3
	TEAM								0	0	0	0		0				
	TOTALS	3			105	37-68	11-29	20-24	14	24	38	12	20	7	3	6	200	
Shoo	ting By Peri od	iod FG	FG%	3FG	3F	G%	FT	FT%	Deadball Rebounds: 3,0 Last FG: 2nd-00:26									
1st l	Half	18-34	53%	3-15	2	0%	13-14	93%	3% Biggest Run: 12-0									
2nd	Half	19-34	56%	8-14	5	7%	7-10	70%	70% Largest lead: By 30 at 2nd-00:26									
_									Technical Fouls: None.									

Shooting By Pe							
Period	FG	FG%	3FG	3FG%	FT		-T%
1st Half	18-34	53%	3-15	20%	13-14	9	3%
2nd Half	19-34	56%	8-14	57%	7-10	7	0%
Game	37-68	11-29	37.9%	20-24	83.	3%	
Game Notes:			Score	1st	2nd	TO	
Officials: Paul S Attendance: 560		inger, Brooks	ISU	41	36	77	
recirculation. 000				111	62	E3	40

Game Notes:	Score	1st	2nd	TOT
Officials: Paul Szelc, Kipp Kissinger, Brooks Wells Attendance: 560	ISU	41	36	77
Pateriodisce. 000	U-I	52	53	105
Start Time: 09:12 PM ET End Time: 11:06 PM ET Game Duration: 1:53	ISU led for 1:0 Game was tied	for 1:08.	or 37:38.	

Points from	ISU	U-I
In the Paint	24	44
Off Turns	13	26
2nd Chance	13	15
Fast Break	9	5

Game 6 - #3 Iowa 106, Northern Illinois 53

Northern III. vs Iowa Game Totals -- Final Statistics December 13, 2020 at Carver-Hawkeye Arena - Iowa City



No	rthern III. 53															
No.	Player	S	Pts	FG	3FG	FT	OR	DR	TR	PF	Α	TO	Blk	Stl	Min	+/-
01	HANKERSON, TRENDON	G	8	3-9	2-7	0-0	2	5	7	3	2	8	0	1	27	-40
12	KUETH, ZOOL	F	7	3-7	0-3	1-1	2	3	5	1	1	2	0	0	24	-30
13	MAKUOI, ADONG	С	14	7-10	0-0	0-0	4	0	4	4	0	0	0	0	26	-33
24	BEANE, DARIUS	G	5	2-11	0-2	1-4	4	2	6	3	1	2	0	1	28	-45
50	CRUMP, ANTHONY	G	10	5-12	0-1	0-2	1	4	5	1	2	2	1	1	34	-34
00	JOHNSON, CHRIS	F	0	0-2	0-0	0-0	1	1	2	0	0	0	0	0	4	-1
02	THORNTON, KALEB	G	6	3-11	0-1	0-0	0	2	2	0	3	2	0	1	29	-39
11	OKANU, CHINEDU KINGSLEY	F	0	0-2	0-0	0-0	3	0	3	3	1	0	0	1	13	-20
20	FILIPPONE, DANIEL	G	0	0-1	0-0	0-0	0	0	0	0	0	0	0	0	1	-1
32	COLE, KEENON	F	3	1-5	0-1	1-2	2	1	3	2	0	- 1	0	0	12	-22
	TEAM						1	1	2	0		1				
	TOTALS		53	24-70	2-15	3-9	20	19	39	17	10	18	1	5	199	

Shooting By Period Period	FG	FG%	3FG	3FG%	FT	FT%	Deadball Rebounds: 2,0 Last FG: 2nd-01:02
1st Half	13-36	36%	0-6	00%	1-2	50%	Biggest Run: 7-0
2nd Half	11-34	32%	2-9	22%	2-7	29%	Largest lead: By 3 at 1st-17:33 Technical Fouls: None.
Game	24-70	34.3%	2-15	13.3%	3-9	33.3%	recimical rouls: None.

ow	a 106															
No.	Player	S	Pts	FG	3FG	FT	OR	DR	TR	PF	Α	TO	Blk	StI	Min	+/
03	BOHANNON, JORDAN	G	6	2-5	2-5	0-0	0	0	0	1	6	0	0	2	17	17
05	FREDRICK, CJ	G	4	2-3	0-0	0-0	0	1	- 1	0	2	0	0	1	18	33
10	WIESKAMP, JOE	G	20	9-13	1-4	1-3	2	2	4	1	0	- 1	0	2	19	25
30	MCCAFFERY, CONNOR	G	5	2-4	1-3	0-2	1	3	4	1	7	1	0	0	20	25
55	GARZA, LUKA	С	23	8-10	2-3	5-7	2	6	8	0	2	0	- 1	0	20	29
00	BAER, MICHAEL	F	0	0-0	0-0	0-0	0	1	1	0	0	0	1	0	1	
01	TOUSSAINT, JOE	G	6	2-4	0-0	2-2	0	2	2	1	2	2	0	0	18	26
02	NUNGE, JACK	F	4	2-6	0-2	0-0	3	5	8	2	2	0	- 1	0	14	29
04	ULIS, AHRON	G	4	2-4	0-1	0-0	0	0	0	0	2	2	0	0	14	8
11	PERKINS, TONY	G	4	2-6	0-1	0-0	4	3	7	0	2	0	0	2	10	8
13	ASH, AUSTIN	G	6	2-3	2-2	0-0	0	0	0	0	0	0	0	1	4	3
15	MURRAY, KEEGAN	F	10	4-5	2-3	0-0	2	3	5	0	2	- 1	3	2	15	17
20	MURRAY, KRIS	F	0	0-0	0-0	0-0	0	0	0	0	0	1	0	1	4	
22	MCCAFFERY, PATRICK	F	14	4-9	2-5	4-4	1	3	4	2	2	0	1	0	21	39
23	OGUNDELE, JOSH	С	0	0-0	0-0	0-0	0	0	0	1	0	0	0	0	4	3
24	HOBBS, NICOLAS	G	0	0-1	0-1	0-0	0	0	0	0	0	0	0	1	1	
	TEAM						0	1	1	0		0				
	TOTALS		106	41-73	12-30	12-18	15	30	45	9	29	8	7	12	199	

Shooting By Pe Period	riod FG	FG%	3FG	3FG%	FT	FT%	Deadball Rebounds: 4,0 Last FG: 2nd-00:25
1st Half	19-34	56%	7-16	44%	6-10	60%	Biggest Run: 15-0
2nd Half	22-39	56%	5-14	36%	6-8	75%	Largest lead: By 53 at 2nd-00:25 Technical Fouls: None.
Game	41-73	56 2%	12-30	40.0%	12-18	66.7%	recrimear routs, Notie.

Game Notes:	Score
Officials: D.J. Carstensen, Donnie Eppley, Steve Honacki	NIU
Attendance: 546	U-I
Start Time: 02:06 PM ET End Time: 04:00 PM ET Game Duration: 1:53	NIU led for 2:02. U- Game was tied for Times fied: 3

Points from	NIU	U-I
In the Paint	34	58
Off Turns	9	20
2nd Chance	20	22
Fast Break	5	30

Game 7 - #1 Gonzaga 99, #3 Iowa 88

Iowa vs Gonzaga Game Totals -- Final Statistics December 19, 2020 at Sanford Pentagon



low	Iowa 88															
No.	Player	S	Pts	FG	3FG	FT	OR	DR	TR	PF	A	TO	Blk	Stl	Min	+/-
03	BOHANNON, JORDAN	G	2	1-8	0-5	0-0	0	2	2	1	3	4	0	1	24	
05	FREDRICK, CJ	G	8	2-7	1-3	3-3	0	0	0	4	2	1	0	1	23	
10	WIESKAMP, JOE	G	20	8-16	3-8	1-3	3	6	9	2	4	2	0	3	35	
30	MCCAFFERY, CONNOR	G	3	1-2	0-0	1-2	0	3	3	4	2	1	0	1	25	
55	GARZA, LUKA	С	30	13-18	0-2	4-7	1	9	10	3	2	1	3	0	37	
01	TOUSSAINT, JOE	G	14	6-11	0-2	2-4	2	0	2	2	2	3	0	1	18	
02	NUNGE, JACK	F	10	4-10	0-2	2-5	6	2	8	2	1	0	2	0	23	
15	MURRAY, KEEGAN	F	- 1	0-2	0-0	1-2	0	1	1	1	0	0	0	0	5	
22	MCCAFFERY, PATRICK	F	0	0-1	0-0	0-0	0	0	0	1	0	0	0	0	10	
	TEAM						1	1	2	0		0				
	TOTALS		88	35-75	4-22	14-26	13	24	37	20	16	12	- 5	7	200	

Shooting By Pe Period	rica FG	FG%	3FG	3FG%	FT	FT%	Last FG: 2nd-00:39
1st Half	16-35	46%	2-10	20%	3-6	50%	Largest lead: By 4 at Technical Fouls: None
2nd Half	19-40	48%	2-12	17%	11-20	55%	
Game	35-75	46 7%	4-22	18.2%	14-26	53.8%	

Gonzaga 99																
No.	Player	S	Pts	FG	3FG	FT	OR	DR	TR	PF	A	TO	Blk	Stl	Min	+/-
01	SUGGS, JALEN	G	27	8-17	7-10	4-7	1	6	7	2	4	7	1	3	33	
02	TIMME, DREW	F	15	6-10	0-0	3-4	5	4	9	5	3	4	0	0	25	
11	AYAYI, JOEL	G	11	5-10	0-1	1-2	5	13	18	2	6	2	0	0	38	
22	WATSON, ANTON	F	5	2-4	0-0	1-3	1	2	3	4	- 1	1	1	0	16	
24	KISPERT, COREY	F	13	5-10	3-7	0-0	0	2	2	5	6	1	0	1	25	
00	STRAWTHER, JULIAN	G	0	0-0	0-0	0-0	0	0	0	- 1	0	0	0	0	3	
03	NEMBHARD, ANDREW	G	13	4-10	1-3	4-6	2	3	5	3	3	1	0	3	30	
04	COOK, AARON	G	9	3-5	2-4	1-2	2	1	3	0	2	1	0	1	19	
21	BALLO, OUMAR	С	6	3-3	0-0	0-0	0	1	1	1	0	- 1	0	0	9	
55	HARRIS, DOMINICK	G	0	0-1	0-1	0-0	0	1	1	0	0	0	0	0	2	
	TEAM						0	0	0	0		0				
	TOTALS		99	36-70	13-26	14-24	16	33	49	23	25	18	2	8	200	

Shooting By Pe	riod						Last FG: 2nd-00:51
Period	FG	FG%	3FG	3FG%	FT	FT%	Largest lead: By 20 at
1st Half	19-33	58%	10-16	63%	3-5	60%	Technical Fouls: None
2nd Half	17-37	46%	3-10	30%	11-19	58%	
Game	36-70	51.4%	13-26	50.0%	14-24	58.3%	

Game Notes: Officials: Larry Scirot Attendance:	to, Keith Kimble, Kelly Pfeifer
Start Time: 05:00 PM Neutral Court;	

Score	1st	2nd	TOT	Poin
IOWA	37	51	88	In the
GONZ	51	48	99	Off T
IOWA led for 3		led for 34	:48.	Fast
Game was tied				Beno

Points from	IOWA	GONZ
In the Paint	50	44
Off Turns	17	12
2nd Chance	6	13
Fast Break	11	18
Bench	25	28

Game 8 - #4 Iowa 70, Purdue 55

Purdue vs Iowa Game Totals -- Final Statistics December 22, 2020 at Carver-Hawkeye Arena - Iowa City, Iowa



No.	Player	S	Pts	FG	3FG	FT	OR	DR	TR	PF	Α	то	Blk	Stl	Min	+/-
00	GILLIS, MASON	F	7	3-5	1-2	0-0	1	1	2	3	2	1	0	0	29	-14
02	HUNTER JR., ERIC	G	4	2-10	0-3	0-0	1	1	2	1	5	5	0	1	31	-10
05	NEWMAN, BRANDON	G	11	4-11	3-7	0-0	0	8	8	3	2	1	0	1	25	-7
50	WILLIAMS, TREVION	F	14	7-14	0-1	0-1	5	4	9	3	1	2	3	0	28	-22
55	STEFANOVIC, SASHA	G	8	3-7	2-6	0-0	0	4	4	1	3	3	0	1	30	-15
01	WHEELER, AARON	F	5	2-3	1-2	0-0	0	2	2	1	1	- 1	0	1	11	-1
11	THOMPSON, ISAIAH	G	3	1-2	1-2	0-0	1	3	4	0	1	0	0	1	14	-11
15	EDEY, ZACH	С	3	1-2	0-0	1-2	0	1	1	3	1	1	0	1	11	7
23	IVEY, JADEN	G	0	0-4	0-2	0-0	0	0	0	1	1	0	0	0	12	2
25	MORTON, ETHAN	G	0	0-0	0-0	0-0	0	0	0	0	0	0	0	0	8	-4
	TEAM						1	2	3	0		0				
	TOTALS		55	23-58	8-25	1-3	9	26	35	16	17	14	3	6	199	

Game	23-58	39.7%	8-25	32.0%	1-3	33.3%	Technical Fouls: None.
2nd Half	12-26	46%	4-11	36%	0-1	00%	Largest lead: By 5 at 1st-18:39
1st Half	11-32	34%	4-14	29%	1-2	50%	Biggest Run: 8-0
Shooting By Period Period	FG	FG%	3FG	3FG%	FT	FT%	Deadball Rebounds: 0,0 Last EG: 2nd-03:53

	ra 70	_	_													
No.	Player	S	Pts	FG	3FG	FT	OR	DR	TR	PF	A	TO	Blk	Stl	Min	+/-
03	BOHANNON, JORDAN	G	9	3-8	3-8	0-0	0	2	2	1	2	1	0	1	29	12
05	FREDRICK, CJ	G	6	2-6	2-5	0-2	0	2	2	0	5	0	0	0	33	25
10	WIESKAMP, JOE	G	17	6-13	1-3	4-4	3	6	9	0	1	1	1	2	32	9
30	MCCAFFERY, CONNOR	G	2	1-5	0-4	0-0	1	2	3	3	6	4	0	1	23	6
55	GARZA, LUKA	С	22	7-14	4-8	4-6	2	7	9	3	1	0	2	0	31	11
01	TOUSSAINT, JOE	G	0	0-1	0-0	0-0	0	0	0	1	4	2	0	1	11	3
02	NUNGE, JACK	F	4	1-5	0-4	2-2	3	2	5	1	2	0	1	0	15	13
15	MURRAY, KEEGAN	F	7	3-3	1-1	0-0	0	3	3	1	0	1	0	1	12	-6
22	MCCAFFERY, PATRICK	F	3	1-1	1-1	0-0	0	1	1	0	0	2	0	0	12	2
	TEAM						0	3	3	0		0				
	TOTALS		70	24-56	12-34	10-14	9	28	37	10	21	11	4	6	199	

Game Notes:				Score	1st	2nd	TOT	Points from	PUR
Game	24-56	42.9%	12-34	35.3%	10-14	71.4	1%	mada r dala. None.	
2nd Half	13-29	45%	6-16	38%	1-1	10		gest lead: By 15 at 2nd-00:43 hnical Fouls: None	3
1st Half	11-27	41%	6-18	33%	9-13	6	9% Bigg	gest Run: 10-0	
Shooting By Pen Period	iod FG	FG%	3FG	3FG%	FT	F		adball Rebounds: 1,0 t FG: 2nd-00:43	

Game Notes:	Score	151	ZIIU	101	
Officials: Paul Szelc, D.J. Carstensen, Steve McJunkins	PUR	27	28	55	In
Attendance: 536	U-I	37	33	70	- O
Start Time: 09:07 PM ET End Time: 10:57 PM ET Game Duration: 1:50 Conference Game;	PUR led for 2: Game was tied Times tied: 5	d for 2:43.	for 34:14. Changes: 5		F: B

Points from	PUR	U-I
In the Paint	28	22
Off Turns	14	20
2nd Chance	7	- 7
Fast Break	12	- 11
Bench	11	14





Game 9 - Minnesota 102, #4 Iowa 95

Iowa vs Minnesota Game Totals -- Final Statistics December 25, 2020 at Williams Arena - Minneapolis



low	a 95															
No.	Player	S	Pts	FG	3FG	FT	OR	DR	TR	PF	A	TO	Blk	Stl	Min	+/-
03	BOHANNON, JORDAN	G	7	3-9	1-7	0-0	0	5	5	4	3	0	0	0	28	4
05	FREDRICK, CJ	G	23	7-12	5-6	4-7	0	2	2	1	2	0	0	0	39	1
10	WIESKAMP, JOE	G	14	3-13	2-7	6-7	4	5	9	3	2	1	0	2	38	-6
30	MCCAFFERY, CONNOR	G	3	1-2	1-2	0-0	0	2	2	3	6	0	0	1	34	6
55	GARZA, LUKA	С	32	11-27	1-5	9-12	11	6	17	2	1	2	1	2	39	-4
01	TOUSSAINT, JOE	G	7	1-6	0-1	5-8	1	1	2	4	3	0	0	0	17	-13
02	NUNGE, JACK	F	2	1-2	0-1	0-0	1	- 1	2	2	0	1	0	0	8	-3
11	PERKINS, TONY	G	0	0-0	0-0	0-0	0	0	0	1	0	0	0	0	0	-2
15	MURRAY, KEEGAN	F	2	1-2	0-0	0-0	1	3	4	1	0	2	0	1	8	-9
22	MCCAFFERY, PATRICK	F	5	1-5	0-1	3-4	3	1	4	1	0	1	0	0	13	-9
	TEAM						6	2	8	0		0				
	TOTALS		95	29-78	10-30	27-38	27	28	55	22	17	7	1	6	225	

Camo	20.79	37 2%	10.20	33 3%	27.22	71 19/	
3rd Half	3-10	30%	1-5	20%	5-8	63%	recrinical rollis. Note.
2nd Half	15-34	44%	4-12	33%	16-22	73%	Largest lead: By 8 at 2nd-10:23 Technical Fouls: None.
1st Half	11-34	32%	5-13	38%	6-8	75%	Biggest Run: 10-0
Shooting By Peri Period	od FG	FG%	3FG	3FG%	FT	FT%	Deadball Rebounds: 6,0 Last FG: 3rd-00:19

Min	nesota 102															
No.	Player	S	Pts	FG	3FG	FT	OR	DR	TR	PF	Α	TO	Blk	Stl	Min	+/-
00	ROBBINS, LIAM	С	18	5-10	1-2	7-9	3	2	5	3	0	1	4	0	30	- 5
05	CARR, MARCUS	G	30	9-16	6-13	6-8	0	3	3	2	8	2	0	0	43	5
11	GACH, BOTH	G	7	2-8	1-4	2-2	2	4	6	3	5	2	0	1	31	-7
22	KALSCHEUR, GABE	G	9	2-8	1-7	4-4	2	2	4	5	4	0	0	0	37	7
35	IHNEN, ISAIAH	F	2	1-4	0-3	0-0	2	4	6	2	1	0	0	0	18	-8
04	MASHBURN, JR., JAMAL	G	8	2-10	0-5	4-4	0	2	2	2	3	- 1	0	0	24	16
23	JOHNSON, BRANDON	F	26	8-10	8-9	2-2	2	7	9	2	1	2	1	0	27	15
24	CURRY, ERIC	F	0	0-0	0-0	0-0	0	0	0	3	0	0	0	2	8	2
32	FREEMAN SAM	C	2	1-1	0-0	0-0	0	0	0	1	0	0	0	0	7	0

102 30-67 17-43 25-29 11 27 38 23 22 8 5 3 225

Shooting By Pe	rind						
Period	FG	FG%	3FG	3FG%	FT	FT%	Deadball Rebounds: 2,0 Last FG: 3rd-00:11
1st Half	14-36	39%	6-19	32%	4-4	100%	Biggest Run: 9-0
2nd Half	10-23	43%	6-17	35%	19-21	90%	Largest lead: By 12 at 1st-03:32 Technical Fouls: None
3rd Half	6-8	75%	5-7	71%	2-4	50%	recnnical Fouls; None.
_		44.00/	4- 44			00.00/	

Game	30-67	44.8%	17-43	39.5%	25-	29	86.2	%			
Game Notes:				Score	1st	2nd	3rd	TOT	Points from	UIA	UMN
Officials: , ,				UIA	33	50	12	95	In the Paint	32	20
Start Time: 08:0	6 PM ET			UMN	38	45	19	102	Off Turns	12	14
End Time: 10:25									2nd Chance	22	7
Game Duration: Conference Gan				UIA led for 20			or 21:20.		Fast Break	5	18
Collielelice Call	10,			Game was tie		25.	_		Bench	16	36

Game 10 - #10 Iowa 87, #19 Northwestern 72



			2000	iber 2:	9, 20	zu at Ca	i vei -i ia	wkeye /	arena	- IOW	City	, low	• • •				_	_
Nο	rthwest	ern 72																
No.	Player			s	Pts	FG	3FG	FT	OR	DR	TR	PF	Α	TO	Blk	Stl	Min	+
00	BUIE, B			G	2	1-8	0-4	0-0	0	6	6	1	8	2	0	1	28	-
01	AUDIGE	, CHASE		G	14	4-9	4-7	2-4	1	1	2	5	2	- 1	0	0	27	-1
10	KOPP, N			F	11	4-7	3-5	0-1	1	1	2	- 1	2	2	0	0	34	
22	NANCE	, PETE		F	21	9-15	3-4	0-0	0	4	4	3	0	1	1	1	29	-
31	BERAN	ROBBIE		F	4	1-6	0-1	2-2	1	3	4	1	- 1	- 1	0	0	20	-
02	GREER	, RYAN		G	3	1-4	0-1	1-1	0	0	0	0	0	- 1	0	0	17	-
03	BERRY,	TY		G	3	1-3	1-3	0-0	0	1	1	3	0	0	0	0	9	-1
11	GAINES	OHTAA,	١Y	G	4	1-2	0-0	2-2	2	5	7	2	1	2	0	- 1	21	-1
15	YOUNG	, RYAN		С	10	4-5	0-0	2-2	3	1	4	1	1	- 1	1	2	14	-1
	TEAM								0	2	2	0		- 1				
	TOTALS	3			72	26-59	11-25	9-12	8	24	32	17	15	12	2	5	199	
Shoo	iting By Perio	od.											_					
Peri	od	FG	FG%		FG	3FG%	FT		170 /	eadball ast FG: 1			0					
	Half	12-24	50%	5-		42%	7-7	100)% Ε	Riggest R	un: 8-0							
2nd	Half	14-35	40%	6-	13	46%	2-5	40	1% 4	argest le echnical	ad: By	6 at 1	St-16:4	48 : (Clo	A.) (8) 2n/	1 00:50	٥.
Gai	me	26-59	44.1%	11-2	25	44.0%	9-12	75.0	%	eumicai	r uuis.	W22 14	MINOL	. (Cia	>> // (2110	a - ob.ac	٥,
No.	Player																	
03				S	Pts	FG	3FG	FT	OR	DR	TR	PF	A	TO	Blk	Stl	Min	
		NON, JOF	DAN	G	24	7-11	6-9	4-4	1	4	5	2	5	1	0	0	36	1
05	FREDR	ICK, CJ	DAN	G	24 19	7-11 6-10	6-9 3-6	4-4 4-6	1	4	5	2 0	5 1	1 0	0	0	36 34	1
05 10	FREDR	ICK, CJ AMP, JOE		G G	24 19 10	7-11 6-10 3-8	6-9 3-6 1-3	4-4 4-6 3-4	1 1 0	4 2 5	5 3 5	0	5 1 0	1 0 1	0	0	36 34 26	1
05 10 30	FREDRI WIESKA MCCAF	ICK, CJ AMP, JOE FERY, CO		G G G	24 19 10 1	7-11 6-10 3-8 0-3	6-9 3-6 1-3 0-2	4-4 4-6 3-4 1-2	1 1 0 0	4 2 5 5	5 3 5 5	2 0 1 3	5 1 0 5	1 0 1	0 0 0	0 0 3 0	36 34 26 24	1
05 10 30 55	FREDRI WIESKA MCCAF GARZA	ICK, CJ AMP, JOE FERY, CO , LUKA		G G G C	24 19 10 1 18	7-11 6-10 3-8 0-3 6-14	6-9 3-6 1-3 0-2 0-3	4-4 4-6 3-4 1-2 6-6	1 1 0 0 2	4 2 5 5 4	5 3 5 5 6	2 0 1 3	5 1 0 5	1 0 1 1	0 0 0 0	0 3 0 0	36 34 26 24 34	1
05 10 30 55 01	WIESKA MCCAF GARZA TOUSS	ICK, CJ AMP, JOE FERY, CO , LUKA AINT, JOE		G G G C G	24 19 10 1 18 0	7-11 6-10 3-8 0-3 6-14 0-2	6-9 3-6 1-3 0-2 0-3 0-0	4-4 4-6 3-4 1-2 6-6 0-0	1 1 0 0 2	4 2 5 5 4 0	5 3 5 5 6 0	2 0 1 3 1	5 1 0 5 1	1 0 1 1 1	0 0 0 0 1	0 0 3 0 0	36 34 26 24 34 4	1:
05 10 30 55 01 02	FREDRI WIESKA MCCAF GARZA TOUSS NUNGE	ICK, CJ AMP, JOE FERY, CO , LUKA AINT, JOE , JACK	NNOR	G G G C G F	24 19 10 1 18 0 2	7-11 6-10 3-8 0-3 6-14 0-2 0-2	6-9 3-6 1-3 0-2 0-3 0-0 0-0	4-4 4-6 3-4 1-2 6-6 0-0 2-2	1 1 0 0 2 0 1	4 2 5 5 4 0	5 3 5 5 6 0 2	2 0 1 3 1 1 0	5 1 0 5 1 0 3	1 0 1 1 1 1 0	0 0 0 0 1 0	0 0 3 0 0 1	36 34 26 24 34 4 9	1
05 10 30 55 01 02 15	FREDRI WIESKA MCCAF GARZA TOUSS NUNGE MURRA	ICK, CJ AMP, JOE FERY, CO , LUKA AINT, JOE , JACK Y, KEEGA	NNOR N	GGGGGGFF	24 19 10 1 18 0 2	7-11 6-10 3-8 0-3 6-14 0-2 0-2 4-5	6-9 3-6 1-3 0-2 0-3 0-0 0-0 1-2	4-4 4-6 3-4 1-2 6-6 0-0 2-2 0-1	1 1 0 0 2 0 1	4 2 5 5 4 0 1	5 3 5 5 6 0 2	2 0 1 3 1 1 0 3	5 1 0 5 1 0 3 0	1 0 1 1 1 1 0 1	0 0 0 0 1 0 0	0 0 3 0 0 1 0 2	36 34 26 24 34 4 9	11
05 10 30 55 01 02 15	FREDRI WIESKA MCCAF GARZA TOUSS, NUNGE MURRA MCCAF	ICK, CJ AMP, JOE FERY, CO , LUKA AINT, JOE , JACK	NNOR N	G G G C G F	24 19 10 1 18 0 2	7-11 6-10 3-8 0-3 6-14 0-2 0-2	6-9 3-6 1-3 0-2 0-3 0-0 0-0	4-4 4-6 3-4 1-2 6-6 0-0 2-2	1 1 0 0 2 0 1 0 2	4 2 5 5 4 0 1 2	5 3 5 5 6 0 2 2 4	2 0 1 3 1 1 0 3	5 1 0 5 1 0 3	1 0 1 1 1 1 0 1 2	0 0 0 0 1 0	0 0 3 0 0 1	36 34 26 24 34 4 9	1:
05 10 30 55 01 02 15	FREDRI WIESKA MCCAF GARZA TOUSS, NUNGE MURRA MCCAF TEAM	ICK, CJ AMP, JOE FERY, CO , LUKA AINT, JOE , JACK Y, KEEGA FERY, PAT	NNOR N	GGGGGGFF	24 19 10 1 18 0 2 9 4	7-11 6-10 3-8 0-3 6-14 0-2 0-2 4-5 2-3	6-9 3-6 1-3 0-2 0-3 0-0 0-0 1-2 0-1	4-4 4-6 3-4 1-2 6-6 0-0 2-2 0-1 0-0	1 1 0 0 2 0 1 0 2 3	4 2 5 5 4 0 1 2 2	5 3 5 5 6 0 2 2 4 4	2 0 1 3 1 1 0 3 1 0	5 1 0 5 1 0 3 0 2	1 0 1 1 1 1 0 1 2 0	0 0 0 0 1 0 0 0	0 0 3 0 0 1 0 2	36 34 26 24 34 4 9 21	1 1
05 10 30 55 01 02 15 22	FREDR WIESKA MCCAF GARZA TOUSS, NUNGE MURRA MCCAF TEAM	ICK, CJ MMP, JOE FERY, CO , LUKA AINT, JOE , JACK Y, KEEGA FERY, PAT	NNOR N	GGGGGGFF	24 19 10 1 18 0 2	7-11 6-10 3-8 0-3 6-14 0-2 0-2 4-5 2-3	6-9 3-6 1-3 0-2 0-3 0-0 0-0 1-2	4-4 4-6 3-4 1-2 6-6 0-0 2-2 0-1	1 1 0 0 2 0 1 0 2	4 2 5 5 4 0 1 2	5 3 5 5 6 0 2 2 4	2 0 1 3 1 1 0 3	5 1 0 5 1 0 3 0	1 0 1 1 1 1 0 1 2	0 0 0 0 1 0 0	0 0 3 0 0 1 0 2	36 34 26 24 34 4 9	1 1
05 10 30 55 01 02 15 22	FREDRI WIESKA MCCAF GARZA TOUSSI NUNGE MURRA MCCAF TEAM TOTALS	ICK, CJ AMP, JOE FERY, CO , LUKA AINT, JOE , JACK Y, KEEGA FERY, PAT	NNOR N FRICK FG%	G G G C G F F	24 19 10 1 18 0 2 9 4	7-11 6-10 3-8 0-3 6-14 0-2 0-2 4-5 2-3 28-58	6-9 3-6 1-3 0-2 0-3 0-0 0-0 1-2 0-1	4-4 4-6 3-4 1-2 6-6 0-0 2-2 0-1 0-0	1 1 0 0 2 0 1 0 2 3 10	4 2 5 5 4 0 1 2 2 1 26	5 3 5 5 6 0 2 2 4 4 4 36	2 0 1 3 1 1 0 3 1 0 12	5 1 0 5 1 0 3 0 2	1 0 1 1 1 1 0 1 2 0	0 0 0 0 1 0 0 0	0 0 3 0 0 1 0 2	36 34 26 24 34 4 9 21	1 1
05 10 30 55 01 02 15 22 Shoot	FREDRI WIESKA MCCAF GARZA TOUSS, NUNGE MURRA MCCAF TEAM TOTALS	MCK, CJ AMP, JOE FERY, CO , LUKA AINT, JOE , JACK Y, KEEGA FERY, PAT	NNOR NTRICK FG% 47%	G G G C G F F F	24 19 10 1 18 0 2 9 4 87	7-11 6-10 3-8 0-3 6-14 0-2 0-2 4-5 2-3 28-58 3FG%	6-9 3-6 1-3 0-2 0-3 0-0 0-0 1-2 0-1 11-26	4-4 4-6 3-4 1-2 6-6 0-0 2-2 0-1 0-0 20-25	1 1 0 0 2 0 1 0 2 3 10	4 2 5 5 4 0 1 2 2 1 26	5 3 5 5 6 0 2 2 4 4 4 36 Rebour 2nd-02: bur: 9-0	2 0 1 3 1 1 0 3 1 0 1 1 0	5 1 0 5 1 0 3 0 2	1 0 1 1 1 1 1 0 1 2 0	0 0 0 0 1 0 0 0	0 0 3 0 0 1 0 2	36 34 26 24 34 4 9 21	1 1
05 10 30 55 01 02 15 22 Shoot	FREDRI WIESKA MCCAF GARZA TOUSSI NUNGE MURRA MCCAF TEAM TOTALS	ICK, CJ AMP, JOE FERY, CO , LUKA AINT, JOE , JACK Y, KEEGA FERY, PAT	NNOR NTRICK FG% 47% 50%	G G G C G F F	24 19 10 1 18 0 2 9 4 87 6	7-11 6-10 3-8 0-3 6-14 0-2 0-2 4-5 2-3 28-58 3FG% 43% 42%	6-9 3-6 1-3 0-2 0-3 0-0 0-0 1-2 0-1	4-4 4-6 3-4 1-2 6-6 0-0 2-2 0-1 0-0 20-25	1 1 0 0 0 2 0 1 0 0 2 3 10 E 6 1 1 0	4 2 5 5 4 0 1 2 2 1 26 Deadball ast FG: 18 Riggest Rangest lea	5 3 5 5 6 0 2 2 4 4 36 Rebour 2nd-02: 2nd-02: 2nd-03: 36 Rebour 2nd-03:	2 0 1 3 1 0 3 1 0 1 0 1 2 1 0 1 1 0 1 1 0 1 1 0 1 0 1	5 1 0 5 1 0 3 0 2 17	1 0 1 1 1 1 1 0 1 2 0	0 0 0 0 1 0 0 0	0 0 3 0 0 1 0 2	36 34 26 24 34 4 9 21	1 1
05 10 30 55 01 02 15 22 Shoot Period	FREDRI WIESKA MCCAF GARZA TOUSS, NUNGE MURRA MCCAF TEAM TOTALS witing By Pericod Half	MCK, CJ AMP, JOE FERY, CO , LUKA AINT, JOE , JACK Y, KEEGA FERY, PAT	NNOR NTRICK FG% 47%	G G G C G F F F	24 19 10 1 18 0 2 9 4 87 6	7-11 6-10 3-8 0-3 6-14 0-2 0-2 4-5 2-3 28-58 3FG%	6-9 3-6 1-3 0-2 0-3 0-0 0-0 1-2 0-1 11-26	4-4 4-6 3-4 1-2 6-6 0-0 2-2 0-1 0-0 20-25	1 1 0 0 0 2 0 1 0 0 2 3 10 E 6 1 1 0	4 2 5 5 4 0 1 2 2 1 26	5 3 5 5 6 0 2 2 4 4 36 Rebour 2nd-02: 2nd-02: 2nd-03: 36 Rebour 2nd-03:	2 0 1 3 1 0 3 1 0 1 0 1 2 1 0 1 1 0 1 1 0 1 1 0 1 0 1	5 1 0 5 1 0 3 0 2 17	1 0 1 1 1 1 1 0 1 2 0	0 0 0 0 1 0 0 0	0 0 3 0 0 1 0 2	36 34 26 24 34 4 9 21	1 1
05 10 30 55 01 02 15 22 Shoot Periot 2nd Gam	FREDRI WIESKA MCCAF GARZA TOUSS, NUNGE MURRA MCCAF TEAM TOTALS Witing By Perk od Half I Half	ICK, CJ MMP, JOE FERY, CO LUKA AINT, JOE , JACK Y, KEEGA FERY, PAT 3 27 17-36 11-22 28-58	NNOR N FRICK 47% 50% 48.3%	G G G C G F F F 6-1 5-1	24 19 10 1 18 0 2 9 4 87 6	7-11 6-10 3-8 0-3 6-14 0-2 0-2 4-5 2-3 28-58 3FG% 43% 42% \$	6-9 3-6 1-3 0-2 0-3 0-0 0-0 1-2 0-1 11-26 FT 5-8 15-17 20-25	4-4 4-6 3-4 1-2 6-6 0-0 2-2 0-1 0-0 20-25 F 63 88 80.0	1 1 0 0 2 0 1 0 2 3 10 10 E 1 1 1 1 1 1 1 1 1 1 1 1 1 1 1 1	4 2 5 5 4 0 1 2 2 1 26 Deadball ast FG:: Siggest Rargest lefechnical	5 3 5 6 0 2 2 4 4 36 Rebour 2nd-02: 2nd-02: 2nd-92: 36 80: Fouls:	2 0 1 3 1 1 0 3 1 0 1 2 1 2 1 1 1 1 0 1 1 1 1 1 1 1 1 1	5 1 0 5 1 0 3 0 2 17	1 0 1 1 1 1 1 0 1 2 0	0 0 0 0 0 1 0 0 0 1 1	0 0 3 0 0 1 0 2 0	36 34 26 24 34 4 9 21 12 199	1 1
05 10 30 55 01 02 15 22 Shoot Period 1st 2nd Gam Office	FREDRI WIESKA MCCAF GARZA TOUSS, NUNGE MURRA MCCAF TEAM TOTALS Witing By Perk od Half I Half	ICK, CJ AMP, JOE FERY, CO, LUKA AINT, JOE , JACK Y, KEEGA FERY, PAT S M FG 17-36 11-22	NNOR N FRICK 47% 50% 48.3%	G G G C G F F F 6-1 5-1	24 19 10 1 18 0 2 9 4 87 6	7-11 6-10 3-8 0-3 6-14 0-2 0-2 4-5 2-3 28-58 3FG% 43% 42% 42.3%	6-9 3-6 1-3 0-2 0-3 0-0 0-0 1-2 0-1 11-26 FT 5-8 15-17 20-25	4-4 4-6 3-4 1-2 6-6 0-0 2-2 0-1 0-0 20-25 F 63 88 80.0	1 1 0 0 0 2 0 1 0 0 2 3 10 10 E 1 1 1 1 1 1 1 1 1 1 1 1 1 1 1 1	4 2 5 5 5 4 0 0 1 2 2 1 26 Deadball ast FG: : Riggest Rargest learnical	5 3 5 6 0 2 2 4 4 36 Rebour 2nd-02: tun: 9-0 std; By Fouls:	2 0 1 3 1 1 0 3 1 1 0 12 12 18 at None.	5 1 0 5 1 0 3 0 2 17	1 0 1 1 1 1 1 0 1 2 0	0 0 0 0 0 1 0 0 0 0 1 1	0 0 3 0 0 1 0 2 0	36 34 26 24 34 4 9 21 12	11

Game 11 - #10 Iowa 77, #14 Rutgers 75

lowa vs Rutgers Game Totals at 00:00 (2nd Period) January 02, 2021 at Rutgers Athletic Center (The RAC) - Piscataway



low	a 77																	
No.	Player			S	Pts	FG	3FG	FT	OI	R DR	TR	PF	A	TO	Blk	Stl	Min	+/-
03	BOHANI	NON, JOR	DAN	G	13	5-7	3-5	0-0	_) 4	4	1	4	4	0	2	33	3
05	FREDRI	CK, CJ		G	7	3-9	1-3	0-0	- 0	0 0	0	3	2	0	1	0	25	-6
10	WIESKA	MP, JOE		G	8	2-9	0-4	4-7		1 6	7	3	0	3	0	- 1	25	1
30	MCCAFE	FERY, COI	NOR	G	0	0-0	0-0	0-0	- 0	0 0	0	0	0	1	0	0	3	-2
55	GARZA,	LUKA		С	25	9-11	1-2	6-7	- :	2 2	4	1	1	2	2	0	35	-3
01	TOUSSA	AINT, JOE		G	0	0-2	0-0	0-0	- (0 0	0	0	0	1	0	- 1	7	-1
02	NUNGE,	JACK		F	5	1-3	1-2	2-2		1 6	7	2	- 1	3	3	- 1	19	6
04	ULIS, AF	IRON		G	2	1-2	0-0	0-0	-	1 2	3	0	4	0	0	0	14	8
11	PERKIN	S, TONY		G	1	0-1	0-0	1-2	- (0 0	0	0	0	1	0	0	5	4
15	MURRA'	Y, KEEGAI	V	F	14	4-8	1-2	5-5		4 5	9	2	1	0	3	3	22	3
22	MCCAFE	ERY, PAT	RICK	F	2	1-4	0-0	0-0	- (3	3	1	0	0	0	0	10	-3
	TEAM								- :	2 1	3	0		0				
	TOTALS				77	26-56	7-18	18-23	1	1 29	40	13	13	15	9	8	200	
Perio	Half	FG 13-29	FG% 45%	3FG 5-11		3FG% 45%	FT 4-8	50		Deadball Last FG: Biggest F Largest le	2nd-00: 2un: 10-	48		40				
_	Half	13-27	48%	2-7		29%	14-15	93		Technical			N-02:	+0				
Gar	ne	26-56	46.4%	7-18	3	8.9%	18-23	78.3	%									

2nd I	Half	13-27	48%	2-7		29%	14-15	93	%	Largest le Technical			1-02:	48		
Gam	ne .	26-56	46.4%	7-18	3	8.9%	18-23	78.3	%	reconnear	r ours.	NOHO.				
Rute	gers 75															
No.	Player			S	Pts	FG	3FG	FT	OR	DR.	TR	PF	A	TO	Blk	St
00	BAKER, (GEO .		G	13	6-10	1-4	0-0	0	4	4	1	5	1	2	2
10	MATHIS,	MONTEZ		G	13	5-12	2-4	1-2	3	2	5	3	5	1	1	1

Perio	d FG FG%	3F		3FG%	FT			eadball ast FG: :			U					
Shoo	TOTALS ing By Period		75	31-71	9-23	4-12	16	23	39	21	19	10	8	11	200	
	TEAM						1	2	3	0		0				
22	MCCONNELL, CALEB	G	0	0-5	0-1	0-0	1	1	2	2	1	1	0	0	11	-9
21	REIBER, DEAN	F	0	0-1	0-1	0-0	1	1	2	4	1	0	2	1	10	3
11	DOUCOURE, MAMADOU	F	0	0-1	0-0	0-0	1	0	1	0	0	0	0	0	1	-5
04	MULCAHY, PAUL	G	6	2-5	1-2	1-1	1	2	3	4	0	1	1	0	20	-1
42	YOUNG, JACOB	G	17	7-12	2-3	1-2	1	2	3	2	4	2	0	3	34	-2
24	HARPER JR., RON	G	13	5-15	3-8	0-3	2	4	6	2	2	1	1	2	33	2
15	JOHNSON, MYLES	С	13	6-10	0-0	1-4	5	5	10	3	1	3	1	2	29	1
10	MATHIS, MONTEZ	G	13	5-12	2-4	1-2	3	2	5	3	5	1	1	1	30	-4
00	BAKER, GEO	G	13	6-10	1-4	0-0	0	4	4	1	5	1	2	2	32	5
No.	Player	S	Pts	FG	3FG	FT	OR	DR	TR	PF	A	TO	Blk	Stl	Min	+/-

Period	FG	FG%	3FG	3FG%	FT	FT	% Loos	FG: 2nd-00:35
1st Half	14-39	36%	6-13	46%	1-3	339	6 Bigg	est Run: 7-0
2nd Half	17-32	53%	3-10	30%	3-9	339		jest lead: By 7 at 2nd-09:37
Game	31-71	43.7%	9-23	39.1%	4-12	33.39	6	inical Pobls, Notie.
Game Notes:				Score	1st	2nd	TOT	Points from

Same Notes:	Score	1st	2nd	TOT
Officials: Bo Boroski, Kelly Pfeifer, Steve McJunkins attendance: Not Counted Yet	IOW	35	42	77
illeridance. Not Counted Fet	RUT	35	40	75
start Time: 02:00 PM ET conference Game;	IOW led for 7:5 Game was tied Times tied: 17	for 10:00.		

Points from	IOW	RUT
In the Paint	28	38
Off Turns	12	13
2nd Chance	13	17
Fast Break	18	22
Bench	24	6

Game 12 - #5 Iowa 89, Maryland 67

lowa vs Maryland Game Totals -- Final Statistics January 07, 2021 at XFINITY Center - College Park



low	<i>ı</i> a 89																			
No.	Player			S	Pts	FG	3FG		FT	OF	R DF	₹ Т	R	PF	Α	TO	Blk	Stl	Min	+)
03	BOHANN	ON, JORE	DAN	G	18	6-10	6-9		0-0	0) 4		4	0	2	1	0	0	33	-
05	FREDRIC	K, CJ		G	2	1-3	0-1		0-0	0) 1		1	1	1	0	0	0	18	-5
10	WIESKAN	1P, JOE		G	6	3-6	0-2		0-1	1	3	3 .	4	0	0	0	0	0	17	-11
30	MCCAFFI	ERY, CON	INOR	G	6	2-6	2-4		0-0	0) 5	5 :	5	2	10	0	0	1	26	10
55	GARZA, L	UKA		С	24	9-14	2-4		4-4	3		1 '	7	3	4	4	0	0	34	20
01	TOUSSAI	NT, JOE		G	4	2-6	0-1		0-0	0) 2	2 :	2	- 1	1	2	0	6	15	13
02	NUNGE,	IACK		F	5	2-6	1-2		0-0	1		5	6	2	3	3	0	1	13	14
04	ULIS, AHI	RON		G	0	0-0	0-0		0-0	0) () (0	0	0	0	0	0	2	4
11	PERKINS	, TONY		G	0	0-0	0-0		0-0	0) () (0	0	0	0	0	0	1	- 2
15	MURRAY,	KEEGAN		F	12	6-9	0-1		0-1	0) 5	5 :	5	- 1	0	1	2	1	20	30
20	MURRAY,	KRIS		F	2	1-1	0-0		0-0	0) () (0	0	0	0	0	0	2	4
22	MCCAFFI	ERY, PATE	RICK	F	10	4-6	2-2		0-0	1	2	2 :	3	0	1	0	0	0	19	22
	TEAM									0) () (0	0		0				
	TOTALS				89	36-67	13-2	6	4-6	6	31	3	7	10	22	11	2	9	199	
Shoo Perio	ting By Period	FG	FG%		3FG	3F0	20/. 1	FT	FT	-ev.	Deadb				0					
	Half	18-35	51%		I-11			-4	100		Last Fi									
	Half	18-32	56%		-15			-2	00		Larges	t lead:	By:	26 at 2	2nd-0	6:39				
Gaı	me	36-67	53.7%	13	-26	50.0	% 4	-6	66.7	%	lechni	cal Fou	VS: 1	None.						

Ma	ryland 67															
No.	Player	S	Pts	FG	3FG	FT	OR	DR	TR	PF	Α	TO	Blk	Stl	Min	+/-
02	WIGGINS, AARON	G	17	7-14	2-8	1-2	1	4	5	0	5	2	1	0	29	-21
05	AYALA, ERIC	G	11	4-8	3-7	0-0	0	5	5	0	3	2	0	1	29	-14
13	HART, HAKIM	G	10	4-9	2-6	0-0	0	2	2	0	2	0	0	0	29	-1
24	SCOTT, DONTA	F	13	5-15	1-6	2-4	3	5	8	0	4	2	0	3	25	-12
30	SMITH, GALIN	F	0	0-2	0-0	0-0	0	2	2	1	1	1	0	0	14	4
00	DOCKERY, MARCUS	G	8	3-3	2-2	0-0	0	- 1	1	0	0	0	0	0	8	-7
01	GRAHAM III, JAMES	F	0	0-2	0-2	0-0	0	4	4	0	0	1	0	0	10	1
11	MORSELL, DARRYL	G	3	1-4	1-2	0-0	0	1	1	- 1	1	6	0	0	22	-25
12	MONA, REESE	G	0	0-0	0-0	0-0	0	0	0	- 1	0	1	0	0	3	-10
23	SMART, AQUAN	G	3	1-1	1-1	0-0	0	0	0	4	2	0	0	0	10	-4
25	HAMILTON, JAIRUS	F	2	1-2	0-1	0-0	0	0	0	2	0	0	0	0	15	-17
31	REVAZ, ARNAUD	G	0	0-0	0-0	0-0	0	0	0	0	0	1	0	0	- 1	-2
	TEAM						1	3	4	0		0				
	TOTALS		67	26-60	12-35	3-6	5	27	32	9	18	16	1	4	197	

Game	26-60	43.3%	12-35	34.3%	3-6	50.0%	recrimosi i ouis. NORs.
2nd Half	15-32	47%	8-19	42%	3-6	50%	Largest lead: By 10 at 1st-12:51 Technical Fouls: None.
1st Half	11-28	39%	4-16	25%	0-0	0%	Biggest Run: 9-0
Shooting By Period Period	FG	FG%	3FG	3FG%	FT	FT%	Deadball Rebounds: 1,0 Last FG: 2nd-01:20

Game Notes: Officials: Edwin Young, Donnie Eppley, Paul Szelc
Start Time: 07:00 PM ET Conference Game;

IWA	44	45	89
UMD	26	41	67

Points from	IWA	UMD
In the Paint	44	16
Off Turns	20	5
2nd Chance	8	5
Fast Break	12	7
Bench	33	16



Game 13 - #5 Iowa 86, #16 Minnesota 71

Minnesota vs Iowa Game Totals -- Final Statistics January 10, 2021 at Carver-Hawkeye Arena - Iowa City



Mir	nesota 71															
No.	Player	S	Pts	FG	3FG	FT	OR	DR	TR	PF	A	TO	Blk	Stl	Min	+/-
00	ROBBINS, LIAM	С	10	3-10	1-1	3-6	3	3	6	4	1	1	2	0	30	-11
05	CARR, MARCUS	G	13	5-19	3-11	0-0	2	2	4	4	4	2	0	2	34	-24
11	GACH, BOTH	G	13	3-7	2-5	5-6	0	6	6	0	3	1	0	1	26	-4
22	KALSCHEUR, GABE	G	7	3-10	1-6	0-0	1	1	2	2	1	1	0	0	30	-12
23	JOHNSON, BRANDON	F	12	6-9	0-1	0-0	1	7	8	2	- 1	1	0	2	30	-7
01	WILLIAMS, TRE'	G	7	2-4	2-3	1-2	1	4	5	- 1	2	1	0	1	14	-2
04	MASHBURN, JR., JAMAL	G	7	2-8	1-5	2-2	0	0	0	1	2	0	0	0	16	-3
24	CURRY, ERIC	F	0	0-1	0-0	0-0	2	0	2	2	1	0	0	1	9	-4
35	IHNEN, ISAIAH	F	2	1-3	0-2	0-0	1	0	1	- 1	0	0	0	0	10	-8
	TEAM						1	1	2	0		0				
	TOTALS		71	25-71	10-34	11-16	12	24	36	17	15	7	2	7	198	

Game	25-71	35.2%	10-34	29.4%	11-16	68.8%	recrimedi r ours. None.
2nd Half	12-35	34%	6-17	35%	4-6	67%	Largest lead: By 2 at 1st-19:34 Technical Fouls: None.
1st Half	13-36	36%	4-17	24%	7-10	70%	Biggest Run: 8-0
Period	FG	FG%	3FG	3FG%	FT	FT%	Deadball Rebounds: 3,0 Last FG: 2nd-02:17

low	/a 86															
No.	Player	S	Pts	FG	3FG	FT	OR	DR	TR	PF	Α	TO	Blk	Stl	Min	+/-
03	BOHANNON, JORDAN	G	19	5-8	4-7	5-6	0	7	7	1	14	0	0	0	36	21
05	FREDRICK, CJ	G	2	1-4	0-1	0-0	0	2	2	1	2	0	0	1	25	20
10	WIESKAMP, JOE	G	20	7-9	3-3	3-4	0	6	6	1	2	3	0	0	35	15
30	MCCAFFERY, CONNOR	G	3	1-2	1-1	0-1	0	1	1	4	2	0	0	2	19	7
55	GARZA, LUKA	С	33	13-20	1-2	6-8	0	5	5	2	3	2	1	0	34	21
01	TOUSSAINT, JOE	G	2	1-3	0-0	0-0	0	0	0	2	2	1	0	0	7	-3
02	NUNGE, JACK	F	3	1-4	0-0	1-2	1	9	10	0	2	1	1	0	17	7
15	MURRAY, KEEGAN	F	0	0-1	0-0	0-0	2	2	4	3	0	3	0	0	11	-11
20	MURRAY, KRIS	F	0	0-0	0-0	0-0	0	0	0	0	0	0	0	0	1	0
22	MCCAFFERY, PATRICK	F	4	2-5	0-0	0-0	1	3	4	- 1	0	0	0	0	14	-2
	TEAM						1	1	2	0		0				
	TOTALS		86	31-56	9-14	15-21	5	36	41	15	27	10	2	3	198	

Game	31-56	55.4%	9-14	64.3%	15-21	71.4%	recnnical Fouls; None.
2nd Half	17-24	71%	4-6	67%	9-14	64%	Largest lead: By 18 at 2nd-11:1 Technical Fouls: None.
1st Half	14-32	44%	5-8	63%	6-7	86%	Biggest Run: 8-0
Shooting By Period Period	FG FG	FG%	3FG	3FG%	FT	FT%	Deadball Rebounds: 2,0 Last FG: 2nd-00:31

Game Notes: Officials: Larry Scirotto, Courtney Green, Rob Riley Attendance: 569

Start Time: 02:33 PM ET
End Time: 04:22 PM ET
Game Duration: 1:49
Conference Game;

Score	1st	2nd	TOT
MIN	37	34	71
H-I	39	47	86

	Points from	MIN	U-I
	In the Paint	20	34
_	Off Turns	12	6
	2nd Chance	8	3
	Fast Break	8	11

Game 14 - #5 Iowa 96, Northwestern 73

lowa vs Northwestern Game Totals -- Final Statistics January 17, 2021 at Welsh-Ryan Arena - Evanston

			,	,					D. W							
low	ra 96														_	_
No.	Player	S	Pts	FG	3FG	FT	OR	DR	TR	PF	Α	TO	Blk	Stl	Min	+/-
03	BOHANNON, JORDAN	G	11	4-7	3-5	0-0	0	4	4	1	4	0	0	0	25	22
05	FREDRICK, CJ	G	13	4-7	3-6	2-2	0	1	1	0	3	0	0	0	23	17
10	WIESKAMP, JOE	G	16	6-10	2-3	2-4	1	3	4	2	3	0	0	0	27	27
30	MCCAFFERY, CONNOR	G	3	1-2	0-1	1-2	2	2	4	3	4	0	0	0	23	21
55	GARZA, LUKA	С	17	7-12	1-3	2-2	0	10	10	- 1	2	2	2	0	24	16
00	BAER, MICHAEL	F	0	0-0	0-0	0-0	0	0	0	1	0	0	0	0	2	-6
01	TOUSSAINT, JOE	G	5	1-3	0-0	3-4	1	4	5	3	3	3	0	- 1	13	7
02	NUNGE, JACK	F	12	3-5	1-2	5-6	0	1	1	0	0	1	0	0	17	15
04	ULIS, AHRON	G	2	0-0	0-0	2-2	0	0	0	- 1	0	0	0	0	4	-6
11	PERKINS, TONY	G	4	2-2	0-0	0-0	0	0	0	0	0	0	0	0	6	-3
13	ASH, AUSTIN	G	0	0-2	0-2	0-0	0	0	0	0	0	0	0	0	2	-6
15	MURRAY, KEEGAN	F	8	4-4	0-0	0-0	2	5	7	2	2	3	2	1	16	13
20	MURRAY, KRIS	F	0	0-1	0-1	0-0	0	0	0	0	0	0	0	0	3	-6
22	MCCAFFERY, PATRICK	F	5	1-2	0-1	3-4	0	1	1	0	1	0	2	0	13	4
	TEAM						1	2	3	0		0				
	TOTALS		96	33-57	10-24	20-26	7	33	40	14	22	9	6	2	198	

2nd Half	14-26	61% 54%	6-12 4-12	50% 33%	5-6 15-20	83% 75% 76.9%	Biggest Run: 13-0 Largest lead: By 29 at 2nd-02:37 Technical Fouls: None.
Period 1st Half	fG 19-31	FG%	3FG	3FG%	FT	FT%	Deadball Rebounds: 2,2 Last FG: 2nd-01:03

No.	Player	S	Pts	FG	3FG	FT	OR	DR	TR	PF	Α	TO	Blk	Stl	Min	+/-
00	BUIE, BOO	G	12	4-11	4-8	0-0	0	2	2	2	1	3	0	0	23	-23
01	AUDIGE, CHASE	G	6	3-7	0-3	0-2	0	1	1	4	0	1	0	1	20	-15
10	KOPP, MILLER	F	8	3-8	0-3	2-2	1	0	1	2	3	0	0	1	29	-27
22	NANCE, PETE	F	16	7-12	0-2	2-2	3	6	9	4	5	1	1	1	30	-20
31	BERAN, ROBBIE	F	4	2-7	0-5	0-0	0	4	4	3	1	0	0	0	15	-11
02	GREER, RYAN	G	10	3-5	3-3	1-2	1	0	1	1	6	0	0	0	17	0
03	BERRY, TY	G	5	2-7	1-6	0-0	0	1	1	0	1	0	1	0	22	-7
11	GAINES, ANTHONY	G	9	2-5	1-3	4-4	0	6	6	3	1	1	0	0	28	-7
15	YOUNG, RYAN	С	2	1-3	0-0	0-0	0	0	0	2	1	0	0	0	12	-11
34	NICHOLSON, MATTHEW	С	- 1	0-0	0-0	1-2	1	0	1	1	0	0	0	0	2	6
	TEAM						0	1	1	0		0				
	TOTALS		73	27-65	9-33	10-14	6	21	27	22	19	6	2	3	198	

Shooting By Per	riod						Deadball Rebounds: 1.0
Period	FG	FG%	3FG	3FG%	FT	FT%	Last FG: 2nd-00:48
1st Half	15-33	45%	6-18	33%	1-2	50%	Biggest Run: 9-0
2nd Half	12-32	38%	3-15	20%	9-12	75%	Largest lead: By 2 at 1st- Technical Fouls: None.
Game	27-65	41 5%	9-33	27.3%	10-14	71 4%	recrinical Fouls. None.

Game Notes: Officials: Rob Riley, Donnie Eppley, D.J. Carstensen
Start Time: 12:00 PM ET

Score	1st	2nd	TOT
IOW	49	47	96
NWU	37	36	73

IOW led for 36:57. NWU led for 0:32. Game was tied for 2:08. Times tied: 3 Lead Changes: 3

Points from	IOW	NWU
In the Paint	30	28
Off Turns	12	9
2nd Chance	12	7
Fast Break	11	11

Game 15 - Indiana 81, #4 Iowa 69

Indiana vs Iowa Game Totals -- Final Statistics



			Jar	nuary :	21, 2	2021 at	Carver-F	ławkeye	Are	na - Io	wa Ci	ity				7		
Ind	liana 81																	
No.	Player			S	Pts	FG	3FG	FT	OR	DR	TR	PF	Α	TO	Blk	Stl	Min	+
01	DURHAN	I, ALJAM		G	14	2-6	1-4	9-10	0	5	5	2	3	0	0	0	33	1
02	FRANKL	IN, ARMA	AN	G	11	3-10	2-4	3-4	0	6	6	4	1	3	0	2	37	-
10	PHINISE	E, ROB		G	18	6-12	4-7	2-4	0	2	2	2	3	0	2	3	32	
23	JACKSO	N-DAVIS,	TRAYCE	F	23	9-14	0-0	5-10	4	3	7	4	1	2	1	0	28	
25	THOMPS	SON, RAC	E	F	- 1	0-3	0-0	1-2	2	3	5	4	4	1	0	0	21	
03	LEAL, AN	YNOHTN		G	5	2-2	1-1	0-0	- 1	1	2	- 1	2	0	0	0	14	
04	LANDER	, KHRIST	IAN	G	0	0-0	0-0	0-0	0	0	0	0	0	0	0	- 1	4	
21	HUNTER	. JEROM	E	F	2	1-3	0-1	0-2	0	0	0	1	0	2	1	0	21	1)
22	GERONI	MO, JORI	DAN	F	7	3-3	0-0	1-3	0	1	1	2	1	0	0	0	10	
	TEAM								2	2	4	0		0				
	TOTALS				81	26-53	8-17	21-35	9	23	32	20	15	8	4	6	199	
Shoo Perio	ting By Perior	f FG	FG%	3FG		3FG%	FT	FT		Deadball			0					
	Half	11-28	39%	4-11		36%	5-10		- 1	Last FG: : Biggest R								
	Half	15-25	60%	4-6		67%	16-25		16	Largest le	ad: By	13 at :	2nd-0	0:28				
Gai		26-53	49.1%	8-17		17.1%	21-35		_	Technical	Fouls:	None.						
Gai	ille	20-33	49.1%	0-17	•	+7.170	21-35	00.07	0									
low	va 69																	
No.	Player			s	Pts	FG	3FG	FT	OR	DR	TR	PF	Α	TO	Blk	Stl	Min	+,
03		ION, JOR	DAN	G	0	0-9	0-8	0-0	0	5	5	1	2	1	0	0	33	
O.S.	EDEDDIA	CLCI		C	0	0.2	0.1	0.0	- 1	0	- 1	0	- 1	0	0	0	12	4

Ga	ille	20-33	49.176	0-17	•	+7.170	21-35	60.0	70									
lov	va 69																	
No.	Player			s	Pts	FG	3FG	FT	OF	R DR	TR	PF	Α	то	Blk	StI	Min	+)
03	BOHAN	NON, JOR	DAN	G	0	0-9	0-8	0-0	() 5	5	1	2	- 1	0	0	33	-7
05	FREDRI	CK, CJ		G	0	0-2	0-1	0-0	1	0	1	0	- 1	0	0	0	13	11
10	WIESKA	MP, JOE		G	16	6-10	3-5	1-3	- 2	10	12	2	2	2	0	2	33	-6
30	MCCAF	FERY, COI	NNOR	G	5	2-5	1-2	0-0	1	1	2	5	4	0	0	1	30	-2
55	GARZA,	LUKA		С	28	10-22	1-4	7-9	6	6	12	2	3	4	2	-1	35	-8
01	TOUSSA	AINT, JOE		G	- 7	2-2	0-0	3-4	(0 (0	4	- 1	0	0	- 1	8	-4
02	NUNGE	, JACK		F	5	2-4	0-1	1-1	3	3 2	5	4	- 1	2	0	0	14	-12
04	ULIS, Al	HRON		G	0	0-0	0-0	0-0	(0 (0	1	0	0	0	0	0	-1
11	PERKIN	S, TONY		G	0	0-1	0-0	0-0	() 1	1	- 1	0	0	0	0	6	-5
15	MURRA	Y, KEEGAI	N	F	8	2-4	0-2	4-4	2	2 3	5	4	0	- 1	1	0	14	-14
20	MURRA	Y, KRIS		F	0	0-0	0-0	0-0	(0 (0	0	0	0	0	0	0	-2
22	MCCAF	FERY, PAT	RICK	F	0	0-4	0-0	0-0	1	1 1	2	1	0	0	0	0	12	-10
	TEAM								1	0	1	0		2				
	TOTALS	;			69	24-63	5-23	16-21	17	29	46	25	14	12	3	5	199	
Shoo	hooting By Period eriod F		FG%	3FG		3FG%	FT	F	г%	Deadball			0					
	Half	15-29	52%	4-13		31%	3-3	100		Last FG: Biggest F								
2nd Half 9-34 26%			1-10		10%	13-18		1%	Largest le	ead: By	9 at 2r	nd-12	:00					
04.00 20.40/			F 00	_	34 70/	40.04	70.0	0/	Technical Fouls: None.									

znu nan	9-34	20%	1-10	10%	13-10	12	70
Game	24-63	38.1%	5-23	21.7%	16-21	76.2	%
Come Notes				Score	1et	2nd	то

IND	31	50	81
U-I	37	32	69

Points from	IND	U-I
In the Paint	34	36
Off Turns	10	12
2nd Chance	10	17
Fast Break	4	13
Bench	14	20

Game 16 - #19 Illinois 80, #7 Iowa 75

lowa vs Illinois Game Totals at 00:00 (2nd Period) January 30, 2021 at State Farm Center



Shoo	ing By Period	250	250	20/ ET		Te, La	st FG:	2nd-00:	12							
	TOTALS		75	31-72	10-25	3-6	13	20	33	15	17	8	4	4	200	
	TEAM						2	1	3	0		0				
22	MCCAFFERY, PATRICK	F	0	0-3	0-0	0-0	1	1	2	2	2	0	0	0	14	
11	PERKINS, TONY	G	2	1-2	0-0	0-1	1	2	3	0	2	0	0	0	7	
04	ULIS, AHRON	G	0	0-0	0-0	0-0	0	0	0	0	0	0	0	0	0	
02	NUNGE, JACK	F	4	2-7	0-2	0-0	1	2	3	3	0	0	4	1	14	
01	TOUSSAINT, JOE	G	6	3-5	0-0	0-0	1	0	1	- 1	0	2	0	1	13	
55	GARZA, LUKA	С	19	9-18	1-3	0-1	2	2	4	4	1	0	0	1	28	
30	MCCAFFERY, CONNOR	G	11	4-9	2-5	1-1	1	2	3	3	5	2	0	1	32	
15	MURRAY, KEEGAN	F	8	4-9	0-3	0-1	3	5	8	0	- 1	0	0	0	31	
10	WIESKAWP, JUE	G	19	0-13	D-7	2-2			4			- 4	U	U	ు	

Game	31-72	43.1%	10-25	40.0%	3-6	50.0%	
2nd Half	14-34	41%	4-12	33%	2-3	67%	
1st Half	17-38	45%	6-13	46%	1-3	33%	Technical Fouls: None.
Period	FG	FG%	3FG	3FG%	FT	FT%	Last FG: 2nd-00:12 Largest lead: By 6 at

Illinois 80

lowa 75 No. Player 03 BOHANNON, JORDAN

	TOTALS		80	29-58	8-19	14-17	10	29	39	14	15	14	1	6	200	
	TEAM						2	1	3	0		2				
20	WILLIAMS, DA'MONTE	G	0	0-1	0-1	0-0	0	3	3	2	1	2	0	0	12	
15	BEZHANISHVILI, GIORGI	F	3	1-5	0-0	1-2	0	1	1	2	0	2	0	0	13	
13	BOSMANS-VERDONK, BENJAMIN	F	0	0-1	0-0	0-0	0	0	0	0	0	0	0	0	1	
05	CURBELO, ANDRE	G	8	3-4	0-0	2-2	1	3	4	2	8	3	0	1	26	
44	MILLER, ADAM	G	0	0-3	0-3	0-0	0	2	2	3	- 1	0	0	0	17	
21	COCKBURN, KOFI	С	9	2-7	0-0	5-7	4	6	10	2	0	0	- 1	2	27	
11	DOSUNMU, AYO	G	25	11-18	3-3	0-0	1	1	2	- 1	4	2	0	0	36	
03	GRANDISON, JACOB	F	11	4-6	1-3	2-2	2	8	10	0	0	2	0	2	30	
01	FRAZIER, TRENT	G	24	8-13	4-9	4-4	0	4	4	2	1	1	0	1	38	
INO.	Player	- 5	MS	FG	3FG	FI	UR	DR	IR	PF	- A	10	BIK	Sti	IVIII	+/-

^	20 50	E0 00/	0.40	40 40/	44 47	00 40/	
2nd Half	10-26	38%	5-10	50%	12-13	92%	
1st Half	19-32	59%	3-9	33%	2-4	50%	Technical Fouls: None
Period Per	FG FG	FG%	3FG	3FG%	FT	FT%	Last FG: 2nd-02:23 Largest lead: By 7 at

Game Notes: Officials: Larry 8 Attendance:	icirotto, Paul Szelc, DJ Ca	rstensen
Charl Time: 02:0		

ILL	43	37
IOW led for 14 Game was ties		for 19

IOW	ILL
40	34
18	8
16	13
8	18
12	11
	40 18 16 8





Game Totals Final Statistics	
ary 02, 2021 at Carver-Hawkeye Arena - Iowa City	
• • • • • •	

Mic	:higan St. 78															
No.	Player	S	Pts	FG	3FG	FT	OR	DR	TR	PF	Α	TO	Blk	Stl	Min	+/-
00	HENRY, AARON	F	24	10-16	4-5	0-0	5	4	9	4	5	3	1	1	38	-8
01	LANGFORD, JOSHUA	G	15	5-16	3-6	2-4	1	1	2	2	1	0	0	0	32	-1
03	LOYER, FOSTER	G	5	1-8	1-7	2-2	1	1	2	3	3	0	0	0	18	0
20	HAUSER, JOEY	F	10	3-7	2-4	2-3	4	5	9	4	3	2	1	1	24	8
30	BINGHAM JR., MARCUS	F	0	0-2	0-0	0-0	0	4	4	5	0	0	1	0	11	1
02	WATTS, ROCKET	G	8	3-9	2-6	0-0	0	0	0	2	1	0	0	0	22	0
11	HOGGARD, A.J.	G	1	0-1	0-0	1-2	0	1	1	0	1	1	0	0	10	-9
15	KITHIER, THOMAS	F	7	3-3	0-0	1-2	2	0	2	4	1	1	1	0	14	9
22	SISSOKO, MADY	С	0	0-0	0-0	0-0	1	0	1	1	0	0	0	0	3	-3
25	HALL, MALIK	F	0	0-3	0-1	0-0	3	1	4	2	1	1	0	0	13	-14
34	MARBLE, JULIUS	F	8	3-5	0-0	2-2	2	1	3	1	0	0	0	1	15	-13
	TEAM						1	4	5	0		0				
	TOTALS		78	28-70	12-29	10-15	20	22	42	28	16	8	4	3	200	

C	20.70	40.00/	42.20	44 40/	40 4E	CC 70/	recinical rouls, rvoile.
2nd Half	14-37	38%	4-15	27%	3-5	60%	Largest lead: By 11 at 1st-12:2: Technical Fouls: None.
1st Half	14-33	42%	8-14	57%	7-10	70%	Biggest Run: 8-0
Shooting By Pe. Period	riod FG	FG%	3FG	3FG%	FT	FT%	Deadball Rebounds: 2,0 Last FG: 2nd-01:21

low	/a 84															
No.	Player	S	Pts	FG	3FG	FT	OR	DR	TR	PF	Α	TO	Blk	Stl	Min	+/-
03	BOHANNON, JORDAN	G	9	2-4	1-3	4-4	0	3	3	1	2	0	0	0	20	-6
05	FREDRICK, CJ	G	2	1-2	0-0	0-0	0	1	- 1	2	1	0	0	0	12	-7
10	WIESKAMP, JOE	G	5	2-7	1-4	0-0	0	1	- 1	1	0	0	1	1	24	2
30	MCCAFFERY, CONNOR	G	2	1-7	0-4	0-1	1	1	2	1	3	2	0	0	19	-10
55	GARZA, LUKA	С	27	9-18	1-2	8-14	2	10	12	3	2	1	2	0	35	4
01	TOUSSAINT, JOE	G	10	3-5	0-1	4-6	0	1	- 1	3	6	1	0	1	21	12
02	NUNGE, JACK	F	12	4-5	2-2	2-3	4	4	8	2	1	0	0	1	23	15
04	ULIS, AHRON	G	2	0-0	0-0	2-2	1	0	1	0	1	0	0	0	3	6
11	PERKINS, TONY	G	4	2-2	0-0	0-1	0	1	1	3	0	0	0	0	13	6
15	MURRAY, KEEGAN	F	7	2-4	0-1	3-3	4	0	4	1	0	0	1	0	15	-4
22	MCCAFFERY, PATRICK	F	4	2-2	0-0	0-1	1	3	4	0	0	0	1	0	15	12
	TEAM						0	0	0	0		1				
	TOTALS		84	28-56	5-17	23-35	13	25	38	17	16	5	5	3	200	

Game	28-56	50.0%	5-17	29.4%	23-35	65.7%	Technical Fouls: None.
2nd Half	12-25	48%	2-7	29%	10-17	59%	Largest lead: By 9 at 2nd-03:3
1st Half	16-31	52%	3-10	30%	13-18	72%	Biagest Run: 7-0
Shooting By Per Period	iod FG	FG%	3FG	3FG%	FT	FT%	Deadball Rebounds: 5,0 Last FG: 2nd-03:37

Offi	ne No cials: I Junkir	Donnie	Eppley,	Courtn	ey Green,	Steve
		e: 557				

McJunkins Attendance: 557	
Start Time: 07:13 PM ET End Time: 09:21 PM ET Game Duration: 2:07 Conference Game;	!

U-I	48	36
MSU led for 17:2		for 18:52.
Game was tied f		
Times tied: 6	Lead 0	Changes: 3

Points from	MSU	U-I
In the Paint	24	42
Off Turns	2	13
2nd Chance	28	18
Fast Break	2	11
Bench	24	39

Game 18 - #7 Ohio State 89, #7 Iowa

Ohio St. vs Iowa Game Totals -- Final Statistics February 04, 2021 at Carver-Hawkeye Arena - Iowa City



Ohi	io St. 89															
No.	Player	s	Pts	FG	3FG	FT	OR	DR	TR	PF	Α	TO	Blk	StI	Min	+/-
04	WASHINGTON JR., DUANE	G	16	6-15	3-9	1-2	0	3	3	1	2	0	0	0	27	-6
10	AHRENS, JUSTIN	F	9	3-8	3-8	0-0	0	2	2	2	1	1	0	1	19	7
14	SUEING, JUSTICE	F	12	5-9	2-3	0-1	4	7	11	1	5	1	0	1	34	7
25	YOUNG, KYLE	F	16	5-6	2-2	4-4	2	4	6	3	0	0	0	1	32	15
32	LIDDELL, E.J.	F	16	5-12	1-1	5-6	2	5	7	3	3	1	2	0	27	-4
00	JOHNSON JR., MEECHIE	G	6	2-3	2-3	0-0	0	0	0	0	0	1	0	0	10	0
02	JALLOW, MUSA	G	0	0-0	0-0	0-0	0	0	0	0	0	1	- 1	0	2	-6
03	BROWN III, EUGENE	G	3	1-2	1-2	0-0	1	0	1	0	0	0	0	0	4	4
13	WALKER, CJ	G	3	1-5	0-2	1-2	0	4	4	4	9	- 1	0	- 1	25	6
23	KEY, ZED	F	8	3-3	0-0	2-4	2	5	7	4	0	0	1	0	14	7
31	TOWNS, SETH	F	0	0-2	0-2	0-0	0	1	1	1	0	0	0	0	6	-10
	TEAM						0	1	1	0		0				

Shooting By Perio Period	f FG	FG%	3FG	3FG%	FT	FT%	Deadball Rebounds: 3,0 Last FG: 2nd-02:39
1st Half	17-35	49%	6-15	40%	2-2	100%	Biggest Run: 7-0
2nd Half	14-30	47%	8-17	47%	11-17	65%	Largest lead: By 8 at 1st-11:35 Technical Fouls: None.
Game	31-65	47.7%	14-32	43.8%	13-19	68.4%	recrimeal robus. None.

low	a 85															
No.	Player	S	Pts	FG	3FG	FT	OR	DR	TR	PF	Α	TO	Blk	Stl	Min	+/-
03	BOHANNON, JORDAN	G	18	5-11	4-8	4-4	0	2	2	2	6	1	0	1	36	-4
10	WIESKAMP, JOE	G	17	6-14	4-8	1-2	1	9	10	1	2	0	0	1	37	-3
15	MURRAY, KEEGAN	F	5	2-8	0-2	1-2	4	2	6	2	0	0	0	0	20	-5
30	MCCAFFERY, CONNOR	G	3	1-5	1-4	0-1	2	0	2	2	3	1	0	1	27	-6
55	GARZA, LUKA	С	16	6-13	1-3	3-6	2	5	7	3	5	0	0	0	36	-2
01	TOUSSAINT, JOE	G	0	0-1	0-0	0-0	0	1	1	2	2	1	0	0	7	-1
02	NUNGE, JACK	F	18	6-12	4-7	2-2	2	4	6	0	2	2	0	0	23	-1
04	ULIS, AHRON	G	0	0-0	0-0	0-0	0	0	0	0	0	0	0	0	0	0
11	PERKINS, TONY	G	0	0-0	0-0	0-0	0	0	0	1	0	0	0	0	0	0
22	MCCAFFERY, PATRICK	F	8	4-4	0-0	0-0	0	1	1	0	0	1	0	1	13	2
	TEAM						0	- 1	1	0		0				
	TOTALS		85	30-68	14-32	11-17	11	25	36	13	20	6	0	4	200	
	ina Du Daviari															

Game	30-68	44.1%	14-32	43.8%	11-17	64.7%	recrinical Pouls. Notice.
2nd Half	14-34	41%	7-18	39%	5-7	71%	Largest lead: By 11 at 2nd-14:29 Technical Fouls: None.
1st Half	16-34	47%	7-14	50%	6-10	60%	Biggest Run: 10-0
Period	FG	FG%	3FG	3FG%	FT	FT%	Deadball Rebounds: 1,1 Last FG: 2nd-00:37

ne Notes:	Score	1st	2nd
ials: Bo Borowski, Lewis Garrison, Bill Ek	OSU	42	47
idance, 303	U-I	45	40
t Time: 07:01 PM ET Time: 09:00 PM ET ne Duration: 1:59	OSU led for 18 Game was tied		for 18:
ference Game:	Times tied: 5		hangar

2nd	TOT	Points from	OSU	U-I
47	89	In the Paint	32	30
40	85	Off Turns	6	10
		2nd Chance	12	12
or 18:49.		Fast Break	- 1	10
41		Bench	20	26

Game 19 - Indiana 67, #8 Iowa 65

lowa vs Indiana Game Totals -- Final Statistics February 07, 2021 at Simon Skjodt Assembly Hall - Bloomington



low	/a 65															
No.	Player	s	Pts	FG	3FG	FT	OR	DR	TR	PF	Α	TO	Blk	Stl	Min	+/-
03	BOHANNON, JORDAN	G	11	3-9	3-7	2-2	0	7	7	2	2	1	0	0	34	-7
10	WIESKAMP, JOE	G	18	7-12	3-7	1-1	0	8	8	3	0	2	- 1	2	38	-2
15	MURRAY, KEEGAN	F	10	2-3	1-2	5-5	2	4	6	5	0	1	1	2	16	11
30	MCCAFFERY, CONNOR	G	3	1-1	1-1	0-0	0	2	2	4	1	0	0	0	24	23
55	GARZA, LUKA	С	18	6-14	0-0	6-8	0	2	2	2	0	2	1	0	27	10
01	TOUSSAINT, JOE	G	0	0-1	0-0	0-0	0	0	0	0	0	2	0	0	4	-10
02	NUNGE, JACK	F	2	0-5	0-2	2-2	3	4	7	1	1	1	2	1	25	-17
04	ULIS, AHRON	G	0	0-1	0-0	0-0	0	1	1	0	0	0	0	0	6	-10
11	PERKINS, TONY	G	3	0-0	0-0	3-4	1	1	2	1	0	1	0	0	15	-14
22	MCCAFFERY, PATRICK	F	0	0-5	0-2	0-0	0	1	1	2	1	0	0	0	11	-8
	TEAM						0	0	0	1		1				
	TOTALS		65	19-51	8-21	19-22	6	30	36	21	5	11	5	5	200	

Game	19-51	37.3%	8-21	38.1%	19-22	86.4%		0:16;	7 00/3.	#0 IL	· · · · ·	Joacii	1001111	icui,	@ 13t
2nd Half	9-24	38%	2-10	20%	14-16	88%		argest le echnical					Tachni	(leni	ത 1ല
1st Half	10-27	37%	6-11	55%	5-6	83%	E	Biggest F	lun: 14-	0					
Shooting By Period Period	FG	FG%	3FG	3FG%	FT	FT%		eadball							
TOTALS				65 19-51	8-21	19-22	6	30	36	21	5	11	5	3	200

Ind	iana 67															
No.	Player	S	Pts	FG	3FG	FT	OR	DR	TR	PF	Α	TO	Blk	Stl	Min	+/-
01	DURHAM, ALJAMI	G	9	1-8	1-3	6-7	1	1	2	3	1	0	0	1	33	-13
02	FRANKLIN, ARMAAN	G	4	2-10	0-4	0-0	3	3	6	4	5	1	0	0	23	-2
10	PHINISEE, ROB	G	3	1-8	1-4	0-0	0	4	4	2	3	- 1	0	2	22	-5
23	JACKSON-DAVIS, TRAYCE	F	17	7-12	0-0	3-7	3	9	12	2	1	2	1	0	34	-1
25	THOMPSON, RACE	F	15	5-10	0-0	5-7	3	3	6	3	0	- 1	4	1	30	5
03	LEAL, ANTHONY	G	6	2-3	2-3	0-0	1	3	4	0	1	1	0	3	15	7
04	LANDER, KHRISTIAN	G	3	1-6	1-6	0-0	0	0	0	1	3	2	0	- 1	15	13
22	GERONIMO, JORDAN	F	6	3-5	0-1	0-1	0	2	2	3	1	0	0	0	16	0
32	GALLOWAY, TREY	G	4	1-2	1-2	1-2	1	2	3	- 1	0	- 1	0	0	11	6
	TEAM						3	2	5	0		0				
	TOTALS		67	23-64	6-23	15-24	15	29	44	19	15	a	5	R	200	

Game	23-64	35.9%	6-23	26.1%	15-24	62.5%	Technical Fouls: None.
2nd Half	12-30	40%	2-14	14%	8-11	73%	Largest lead: By 4 at 2nd-19:24
1st Half	11-34	32%	4-9	44%	7-13	54%	Biggest Run: 11-0
Shooting By Pen Period	iod FG	FG%	3FG	3FG%	FT	FT%	Deadball Rebounds: 4,0 Last FG: 2nd-00:01

Game Notes: Officials: Paul Szelc, Bo Boroski, Rob Kueneman	
Start Time: 12:08 PM ET End Time: 02:14 PM ET	

IOW	31	34	6
IND	33	34	67
IOW led for 2		d for 4:39.	
Game was tie			
Times tied: 6	I head I	"hannee 8	

Points from	IOW	IND
In the Paint	18	24
Off Turns	5	17
2nd Chance	6	11
Fast Break	14	16
Bench	5	19

Game 20 - #15 Iowa 79, #25 Rutgers 66

Rutgers vs Iowa Game Totals -- Final Statistics February 10, 2021 at Carver-Hawkeye Arena - Iowa City



Rut	Rutgers 66															
No.	Player	s	Pts	FG	3FG	FT	OR	DR	TR	PF	Α	TO	Blk	StI	Min	+/-
00	BAKER, GEO	G	11	5-12	1-6	0-0	0	5	5	1	5	1	1	0	30	-10
04	MULCAHY, PAUL	G	7	3-5	1-2	0-1	2	1	3	1	2	2	1	2	28	-17
15	JOHNSON, MYLES	С	2	1-3	0-0	0-0	1	0	1	3	0	0	1	0	12	-6
22	MCCONNELL, CALEB	G	7	3-11	1-7	0-0	3	4	7	0	4	0	0	1	28	-12
24	HARPER JR., RON	G	9	4-9	0-4	1-1	1	2	3	3	2	2	- 1	0	27	-11
01	PALMQUIST, OSKAR	F	1	0-0	0-0	1-2	1	0	1	0	0	1	0	0	4	5
03	MAG, MAWOT	F	3	1-1	1-1	0-0	0	0	0	0	0	0	0	0	1	0
05	OMORUYI, CLIFFORD	С	8	4-5	0-0	0-0	2	3	5	3	0	0	0	0	22	-1
10	MATHIS, MONTEZ	G	4	1-5	0-2	2-2	0	3	3	4	0	2	0	1	15	-4
11	DOUCOURE, MAMADOU	F	4	2-2	0-0	0-0	0	1	1	1	0	0	0	0	5	-7
21	REIBER, DEAN	F	0	0-0	0-0	0-0	0	0	0	1	0	0	0	0	1	1
42	YOUNG, JACOB	G	10	4-10	2-5	0-0	0	0	0	3	4	1	0	2	25	-3
45	JONES, JADEN	G	0	0-1	0-1	0-0	0	0	0	0	- 1	0	0	0	1	0
	TEAM						1	1	2	0		2				
	TOTALS		66	28-64	6-28	4-6	11	20	31	20	18	11	4	6	200	

Game	28-64	43.8%	6-28	21.4%	4-6	66.7%		
2nd Half	18-35	51%	5-17	29%	0-1	00%	Largest lead: By 3 at 1st-18:13 Technical Fouls: None.	
Ist Half	10-29	34%	1-11	09%	4-5	80%	Biggest Run: 5-0	
Shooting By Period Period	FG	FG%	3FG	3FG%	FT	FT%	Deadball Rebounds: 1,0 Last FG: 2nd-00:37	

No.	Player	s	Pts	FG	3FG	FT	OR	DR	TR	PF	Α	TO	Blk	StI	Min	+/-
03	BOHANNON, JORDAN	G	12	3-6	3-5	3-4	0	1	1	0	- 7	4	0	0	32	13
05	FREDRICK, CJ	G	0	0-3	0-1	0-0	0	2	2	3	3	0	0	0	17	4
10	WIESKAMP, JOE	G	26	9-14	5-7	3-4	0	10	10	2	1	0	0	1	35	7
30	MCCAFFERY, CONNOR	G	0	0-1	0-0	0-0	0	1	1	2	1	1	0	0	13	-4
55	GARZA, LUKA	С	22	8-20	1-4	5-6	4	6	10	2	2	1	2	1	35	18
01	TOUSSAINT, JOE	G	0	0-1	0-0	0-0	0	0	0	1	1	1	0	0	5	4
02	NUNGE, JACK	F	4	1-4	0-2	2-2	3	2	5	0	0	2	1	1	11	- 1
04	ULIS, AHRON	G	0	0-1	0-0	0-0	0	0	0	1	0	0	0	0	4	-4
11	PERKINS, TONY	G	0	0-1	0-0	0-0	1	1	2	2	1	0	0	0	6	-1
15	MURRAY, KEEGAN	F	10	3-6	1-2	3-4	4	2	6	0	1	0	1	1	27	11
20	MURRAY, KRIS	F	0	0-0	0-0	0-0	0	0	0	0	0	0	0	0	- 1	0
22	MCCAFFERY, PATRICK	F	5	2-3	1-2	0-0	0	1	1	0	3	0	1	2	14	16
	TEAM						4	0	4	0		1				
	TOTALC		70	00.00	44 22	16 20	16	26	40	40	20	40	-	^	200	

Shooting By Pe							Deadball Rebounds: 2.0
Period	FG	FG%	3FG	3FG%	FT	FT%	Last FG: 2nd-00:16
1st Half	10-32	31%	4-9	44%	10-12	83%	Biggest Run: 8-0
2nd Half	16-28	57%	7-14	50%	6-8	75%	Largest lead: By 14 at 2nd-01:3- Technical Fouls: None.
Game	26-60	43.3%	11-23	47.8%	16-20	80.0%	recinical robis. Note.

Game Notes:	Score	1
Officials: Larry Scirotto, D.J. Carstensen, Brooks Wells	RUT	- 2
Attendance: 560	U-I	- 3
Start Time: 07:41 PM ET End Time: 09:42 PM ET	RUT led for 2:	
Game Duration: 2:00	Times tied: 3	L

Score	1st	2nd	TOT	Points from	RUT	U-I
RUT	25	41	66	In the Paint	30	22
J-I	34	45	79	Off Turns	9	15
				2nd Chance	14	21
	50. U-I led :	for 33:10.		Fast Break	3	4
ne was tier		"honnos: 1		Bench	30	19





		-								_					_	•
low	/a 88															7.
No.	Player	S	Pts	FG	3FG	FT	OR	DR	TR	PF	Α	TO	Blk	Stl	Min	+/-
03	BOHANNON, JORDAN	G	6	1-5	1-5	3-3	0	0	0	0	4	0	0	1	27	24
10	WIESKAMP, JOE	G	21	7-13	5-7	2-2	0	7	7	2	3	0	1	1	28	25
15	MURRAY, KEEGAN	F	8	3-3	2-2	0-0	2	1	3	4	0	0	0	0	16	12
30	MCCAFFERY, CONNOR	G	16	6-8	4-6	0-0	0	2	2	3	1	2	0	0	23	28
55	GARZA, LUKA	С	8	3-11	0-1	2-7	2	6	8	3	3	1	2	1	23	10
00	BAER, MICHAEL	F	0	0-0	0-0	0-0	0	0	0	1	0	0	0	0	2	0
01	TOUSSAINT, JOE	G	2	1-2	0-0	0-0	0	0	0	0	4	0	0	0	12	6
02	NUNGE, JACK	F	18	7-11	1-2	3-3	2	9	11	1	6	0	1	0	26	27
04	ULIS, AHRON	G	0	0-1	0-0	0-0	1	2	3	- 1	0	0	0	0	7	-1
11	PERKINS, TONY	G	1	0-0	0-0	1-2	0	3	3	1	1	1	1	0	10	5
13	ASH, AUSTIN	G	2	1-2	0-0	0-0	0	0	0	0	0	0	0	0	2	0
20	MURRAY, KRIS	F	0	0-1	0-1	0-0	0	0	0	0	1	0	0	0	3	-2
22	MCCAFFERY, PATRICK	F	6	3-7	0-1	0-0	1	4	5	0	1	0	0	1	19	16
23	OGUNDELE, JOSH	С	0	0-1	0-0	0-2	1	1	2	2	0	0	0	0	2	0
	TEAM						1	1	2	0		1				
	TOTALS		88	32-65	13-25	11-19	10	36	46	18	24	5	5	4	199	

Game	32-65	49.2%	13-25	52.0%	11-19	57.9%	recrinicar routs. Notice.
2nd Half	16-35	46%	5-12	42%	5-10	50%	Largest lead: By 34 at 2nd-05:19 Technical Fouls: None.
1st Half	16-30	53%	8-13	62%	6-9	67%	Biggest Run: 14-0
Shooting By Pen Period	od FG	FG%	3FG	3FG%	FT	FT%	Deadball Rebounds: 5,0 Last FG: 2nd-01:03

Mic	higan St. 58															
No.	Player	s	Pts	FG	3FG	FT	OR	DR	TR	PF	Α	TO	Blk	Stl	Min	+/-
00	HENRY, AARON	F	13	5-11	0-1	3-4	2	2	4	2	2	1	0	0	22	-25
01	LANGFORD, JOSHUA	G	11	4-8	1-3	2-3	0	4	4	3	1	1	0	1	28	-25
03	LOYER, FOSTER	G	0	0-4	0-3	0-0	1	0	1	0	5	0	0	0	20	-21
25	HALL, MALIK	F	1	0-0	0-0	1-2	1	2	3	2	0	- 1	0	1	13	-7
30	BINGHAM JR., MARCUS	F	2	1-4	0-0	0-1	0	2	2	0	0	0	1	0	13	-5
02	WATTS, ROCKET	G	3	1-5	1-3	0-0	0	2	2	0	2	0	0	0	10	-9
10	HOIBERG, JACK	G	1	0-0	0-0	1-2	0	1	1	1	1	0	0	0	3	2
11	HOGGARD, A.J.	G	0	0-4	0-1	0-0	0	0	0	0	5	2	0	1	15	-3
13	IZZO, STEVEN	G	0	0-0	0-0	0-0	0	0	0	0	0	0	0	0	1	0
14	SMITH, DAVIS	G	0	0-0	0-0	0-1	0	0	0	0	0	0	0	0	1	0
15	KITHIER, THOMAS	F	2	1-2	0-0	0-0	2	0	2	2	1	0	0	0	8	-17
20	HAUSER, JOEY	F	9	4-12	1-5	0-1	2	5	7	4	0	1	0	0	24	-23
22	SISSOKO, MADY	С	1	0-1	0-0	1-2	1	2	3	3	0	0	0	0	12	-3
34	MARBLE, JULIUS	F	0	0-1	0-0	0-0	1	2	3	2	0	0	0	0	7	-5
44	BROWN, GABE	F	15	6-10	3-5	0-0	0	2	2	0	1	- 1	1	0	21	-9
	TEAM						1	2	3	0		1				

Game	22-62	35.5%	6-21	28.6%	8-16	50.0%	- 13:38;
2nd Half	11-27	41%	4-10	40%	5-12	42%	Largest lead: By 4 at 1st-19:10 Technical Fouls: #00 HENRY (Admin Technical) @ 2nd
1st Half	11-35	31%	2-11	18%	3-4	75%	Biggest Run: 7-0
Shooting By Period Period	FG	FG%	3FG	3FG%	FT	FT%	Deadball Rebounds: 1,0 Last FG: 2nd-01:53

Game Notes: Officials: Bo Boroski, Courtney Green, Kelly Pfeifer
Start Time: 02:38 PM ET End Time: 04:36 PM ET Game Duration: 1:58 Conference Game;

Score	1st	2nd	тот	Points from	IOW	MSU
IOW	46	42	88	In the Paint	28	26
MSU	27	31	58	Off Turns	13	2
				2nd Chance	10	13
IOW led for 36		d for 2:19	t.	Fast Break	10	12
Game was tied						

Game 22 - #11 Iowa 77, #21 Wisconsin 62

Iowa vs Wisconsin Game Totals at 00:00 (2nd Period) February 18, 2021 at Kohl Center (Ab Nicholas Court) - Madison



No.																		
	Player			S	Pts	FG	3FG	FT	OR	DR	TR	PF	Α	TO	Blk	Stl	Min	+/-
03	BOHANNO		DAN	G	6	1-7	1-4	3-4	0	3	3	2	5	0	0	1	35	8
	FREDRICH			G	5	2-4	1-1	0-0	1	0	1	0	4	0	0	0	31	13
10	WIESKAM			G	17	6-9	5-6	0-0	1	7	8	3	2	4	1	1	30	29
30	MCCAFFE		NNOR	G	4	1-1	0-0	2-4	0	5	5	3	2	3	0	0	23	7
55	GARZA, LI			С	30	11-19	4-6	4-5	1	7	8	1	2	1	1	0	36	17
01	TOUSSAIN			G	2	1-1	0-0	0-0	0	0	0	0	1	1	0	0	4	4
	NUNGE, J.			F	6	2-3	1-1	1-1	2	0	2	2	0	0	0	0	7	C
15	MURRAY,			F	5	1-5	0-0	3-5	1	11	12	2	0	1	1	0	22	3
22	MCCAFFE	RY, PAT	RICK	F	2	1-2	0-1	0-0	0	1	1	0	0	1	1	0	11	-6
	TEAM								1	0	1	0		0				
	TOTALS				77	26-51	12-19	13-19	7	34	41	13	16	11	4	2	198	
2nd	Half	11-22							Biggest Run: 14-0 Largest lead: By 18 at 2nd-01:06 Technical Fouls: None.									
			50%	6-1		75%	13-19		70 T	.argest le 'echnical	Fouls:	18 at 2 None.	na-u	1:06				
-41	ne 2	26-51	51.0%	12-19		63.2%	13-19 13-19	68.4	70 T	argest le echnical	ea: by Fouls:	None.	na-u	1:06				
	consin 6	26-51			9 1	63.2%	13-19	68.4	% 7	echnical	Fouls:	None.	na-u	1:06				
Wis	consin 6	26-51 i2	51.0%	12-1 9	9 Pts	63.2% FG	13-19 3FG	68.4	0R	echnical DR	Fouls:	None.	A	то	Blk	Stl	Min	
Wis No.	consin 6	26-51 62 MITRIK	51.0%	12-19 s G	9 1	FG 3-15	3FG 2-8	68.4 FT 3-4	OR 1	DR 2	TR 3	PF 3	A 9	то 2	Blk 0	Sti 1	37	-16
Wis	consin 6	26-51 62 MITRIK	51.0%	12-1 9	9 Pts	63.2% FG	13-19 3FG	68.4	0R	echnical DR	Fouls:	None.	A	то				-16
Wis No.	consin 6	26-51 2 MITRIK LEEM	51.0%	12-19 s G	Pts 11	FG 3-15	3FG 2-8	68.4 FT 3-4	OR 1	DR 2	TR 3	PF 3	A 9	то 2	0	1	37	-16 -7
Wis No. 00 02	consin 6 Player TRICE, D' FORD, AL	26-51 2 MITRIK LEEM /LER	51.0%	12-1! s G F	Pts 11 6	FG 3-15 2-10	3FG 2-8 2-7	68.4 FT 3-4 0-0	OR 1 2	DR 2	TR 3 5	PF 3	A 9 2	то 2 2	0	1	37 34	-16 -7 -18
Wis No. 00 02 05 34	CONSIN 6 Player TRICE, D' FORD, AL WAHL, TY DAVISON	26-51 MITRIM LEEM /LER I, BRAD	51.0%	12-19 S G F F	Pts 11 6 0	FG 3-15 2-10 0-6	3FG 2-8 2-7 0-2	68.4 FT 3-4 0-0 0-2	OR 1 2 2	DR 2 3 1	TR 3 5 3	PF 3 1 2	9 2 0	TO 2 2 0	0 1 0	1 1 0	37 34 23	-16 -7 -18
Wis No. 00 02 05 34	CONSIN 6 Player TRICE, D' FORD, AL WAHL, TY DAVISON REUVERS	26-51 MITRIK LEEM /LER I, BRAD S, NATE	51.0%	12-19 S G F F G	Pts 11 6 0 15	FG 3-15 2-10 0-6 5-11	3FG 2-8 2-7 0-2 5-8	68.4 FT 3-4 0-0 0-2 0-0	OR 1 2 2 0	DR 2 3 1 2 1	TR 3 5 3 2 1	PF 3 1 2 1	9 2 0	TO 2 2 0 0	0 1 0	1 1 0 0	37 34 23 31 10	-16 -7 -18 -15
Wis No. 00 02 05 34 35	CONSIN 6 Player TRICE, D' FORD, AL WAHL, TY DAVISON	26-51 MITRIK LEEM /LER I, BRAD S, NATE	51.0%	s G F F G F	Pts 11 6 0 15 4	FG 3-15 2-10 0-6 5-11 2-4	3FG 2-8 2-7 0-2 5-8 0-0	68.4 FT 3-4 0-0 0-2 0-0 0-2	OR 1 2 2 0 0	DR 2 3 1 2	TR 3 5 3 2	PF 3 1 2 1 3	9 2 0 0	TO 2 2 0 0 0 0	0 1 0 0 2	1 1 0 0	37 34 23 31	+/ -16 -7 -18 -15 -11 -6
Wis No. 00 02 05	consin 6 Player TRICE, D' FORD, AL WAHL, TY	26-51 2 MITRIK LEEM /LER	51.0%	12-19 S G F F	Pts 11 6 0	FG 3-15 2-10 0-6	3FG 2-8 2-7 0-2	68.4 FT 3-4 0-0 0-2	OR 1 2 2	DR 2 3 1	TR 3 5 3	PF 3 1 2	9 2 0	TO 2 2 0	0 1 0	1 1 0	37 34 23	

O	04 70	20 00/	40 04	00 00/	7 40	F0 0	0/	7001111100	. , , ,,,,,	Trong.					
2nd Half	12-34	35%	8-20	40%	3-6	50		Largest I Technica			st-19:0	5			
1st Half	9-36	25%	5-14	36%	4-6	67		Biggest i	Run: 8-0)					
Shooting By Period Period	FG	FG%	3FG	3FG%	FT	F	Т%	Deadbal			0				
TOTALS	i .		62	21-70	13-34	7-12	17	20	37	18	13	5	4	3 198	
IEAW								- 1	3	U		U			

	Carstensen, Rob Riley, Lewis Garrison lot Counted Yet
Start Time: 07 Conference G	

lows 57

Game 23 - #11 Iowa 74, Penn State 68

Penn St. vs Iowa Game Totals -- Final Statistics February 21, 2021 at Carver-Hawkeye Arena - Iowa City



Dor	ın St. 6	Ω																
No.	Player	0		s	Pts	FG	3FG	FT	OR	DR	TR	PF	Α	то	Blk	Stl	Min	+/-
00	JONES,	MYREON	1	G	11	3-15	2-9	3-4	1	2	3	1	2	0	1	1	31	-11
02	DREAD,	MYLES		G	10	3-7	3-7	1-3	0	3	3	1	2	0	1	1	28	1
05	WHEELI	ER, JAMA	RI	G	8	3-7	2-4	0-0	0	3	3	2	2	2	0	1	32	7
12	BROCK	INGTON,	IZAIAH	G	11	4-10	1-3	2-2	1	6	7	3	0	3	0	1	27	-14
21	HARRA	R, JOHN		F	8	1-3	0-0	6-6	2	4	6	4	0	0	0	0	21	3
01	LUNDY,	SETH		F	3	1-2	1-2	0-0	0	3	3	2	0	1	0	0	14	-13
03	SESSON	MS, SAM		G	6	3-11	0-4	0-0	0	3	3	0	6	2	0	3	26	2
15	BUTTRI	CK, TREN	١T	F	8	3-6	2-4	0-0	2	2	4	3	0	2	0	3	14	-1
30	TSIMBIL	A, ABDO	U	F	3	1-1	0-0	1-2	1	1	2	4	- 1	0	0	0	8	-4
	TEAM								0	1	1	0		0				
	TOTALS	;			68	22-62	11-33	13-17	7	28	35	20	13	10	2	10	200	
Chan	tion Du Dorin	not leave																
Shoot	ting By Perio	rG FG	FG%	3F0	3	3FG%	FT	FT		eadball			D					
	od ´	rg 16-34	FG% 47%	3F0 6-1		3FG% 35%	FT 3-6	FT 50	% L	st FG: 2	2nd-00:	07						
1st i	od ´	FG			7				% La % B	ast FG: 2 iggest R argest le	2nd-00: un: 10- ad: Bv	07 0 7 at 2r		10				
1st i	Half Half	FG 16-34	47%	6-1	7 6	35%	3-6	50	% L	st FG: 2	2nd-00: un: 10- ad: Bv	07 0 7 at 2r		10				
1st I 2nd	Half Half	16-34 6-28	47% 21%	6-1 5-1	7 6	35% 31%	3-6 10-11	50 91	% L	ast FG: 2 iggest R argest le	2nd-00: un: 10- ad: Bv	07 0 7 at 2r		10				
1st I 2nd Gar	Half Half Half ne	16-34 6-28	47% 21%	6-1 5-1	7 6	35% 31%	3-6 10-11	50 91	% L	ast FG: 2 iggest R argest le	2nd-00: un: 10- ad: Bv	07 0 7 at 2r		10				
1st I 2nd Gar	Half Half ne	16-34 6-28	47% 21%	6-1 5-1 11-3	7 6 3	35% 31% 33.3%	3-6 10-11 13-17	50 91 76.5	% B % F %	ast FG: 2 iggest R argest le achnical	2nd-00: lun: 10- ad: By Fouls:	07 0 7 at 2r None.	nd-17		Rik	SH	Min	+/-
Period 1st I 2nd Gar Iow No.	Half Half Half ne ra 74	16-34 6-28 22-62	47% 21% 35.5%	6-1 5-1 11-3	7 6 3	35% 31% 33.3%	3-6 10-11 13-17 3FG	50 91 76.5	% B.	ast FG: 2 iggest R argest le achnical	2nd-00: fun: 10- ad: By Fouls:	07 0 7 at 2r	nd-17	то	Blk 0	Sti 1	Min 33	+/-
Period 1st I 2nd Gar low No. 03	Half Half me ra 74 Player BOHANI	FG 16-34 6-28 22-62 NON, JOR	47% 21% 35.5%	6-1 5-1 11-3 S	7 6 3 Pts 6	35% 31% 33.3% FG 2-7	3-6 10-11 13-17 3FG 2-6	50 91 76.5 FT 0-0	% B,	ast FG: 2 liggest R argest le achnical DR 3	2nd-00: tun: 10- ad: By Fouls: TR 3	07 0 7 at 2r None.	A 6	TO 1	0	Sti 1	33	11
Period 1st I 2nd Gar Iow No.	Half Half me ra 74 Player BOHANI FREDRI	FG 16-34 6-28 22-62 NON, JOR	47% 21% 35.5%	6-1 5-1 11-3	7 6 3	35% 31% 33.3%	3-6 10-11 13-17 3FG	50 91 76.5	% B.	ast FG: 2 iggest R argest le achnical	2nd-00: fun: 10- ad: By Fouls:	07 0 7 at 2r None.	nd-17	то				

	TOTALS		74	26-58	10-25	12-22	11	35	46	16	19	16	3	5	200	
	TEAM						2	3	5	1		1				
22	MCCAFFERY, PATRICK	F	4	1-1	1-1	1-2	0	1	1	1	1	0	0	0	14	-8
15	MURRAY, KEEGAN	F	6	2-3	1-1	1-2	0	4	4	2	1	1	2	1	16	3
11	PERKINS, TONY	G	0	0-0	0-0	0-0	0	0	0	0	0	0	0	0	0	-2
02	NUNGE, JACK	F	2	1-4	0-1	0-0	1	2	3	2	- 1	1	0	0	7	4
01	TOUSSAINT, JOE	G	0	0-2	0-0	0-2	2	2	4	1	0	2	0	0	7	-5
55	GARZA, LUKA	С	23	8-16	0-1	7-11	3	8	11	1	2	3	1	0	33	2
30	MCCAFFERY, CONNOR	G	4	1-4	1-3	1-1	1	3	4	2	2	1	0	0	30	2
10	WIESKAMP, JOE	G	11	4-11	1-5	2-4	2	9	11	4	4	6	0	2	33	9
05	FREDRICK, CJ	G	18	7-10	4-7	0-0	0	0	0	1	2	0	0	1	28	14
03	BOHANNON, JORDAN	G	6	2-7	2-6	0-0	0	3	3	1	6	1	0	1	33	11
No.	Player	S	Pts	FG	3FG	FT	OR	DR	TR	PF	A	TO	Blk	Stl	Min	+/-

Shooting By Period	od FG	FG%	3FG	3FG%	FT	FT%	Deadball Rebounds: 3,0 Last FG: 2nd-00:13
1st Half	13-30	43%	5-11	45%	5-9	56%	Biggest Run: 9-0
2nd Half	13-28	46%	5-14	36%	7-13	54%	Largest lead: By 13 at 1st-13:49 Technical Fouls: #0 TEAM (Coach Technical) @ 1st
Game	26-58	44 8%	10-25	40.0%	12-22	54 5%	00:51:

Game Notes: Officials: Donnie Eppley, Rob Kueneman, Brooks Wells Attendance: 566
Start Time: 05:07 PM FT

0070	7-10	0.	770	Technical Fouls: #0 TEAM (Coach Tochnica	na.
40.0%	12-22	54.	5%	00:51;	Soduli lecillica	17166
Score	1st	2nd	то	T Points from	PSU	U-
PSU	41	27	68	In the Paint	20	28
U-I	36	38	74	Off Turns	13	17
				2nd Chance	8	15
SU led for 9:		эг 23:26.		Fast Break	15	10
Same was tie				Bench	20	12

Game 24 - #3 Michigan 79, #9 Iowa 57

lowa vs Michigan Game Totals -- Final Statistics March 04, 2021 at Crisler Center - Ann Arbor



IUN	ia Ji															
No.	Player	S	Pts	FG	3FG	FT	OR	DR	TR	PF	Α	TO	Blk	StI	Min	+/-
03	BOHANNON, JORDAN	G	13	4-10	2-6	3-4	0	2	2	2	0	2	0	0	33	-9
05	FREDRICK, CJ	G	9	4-5	1-1	0-0	1	0	1	1	2	0	1	0	31	-4
10	WIESKAMP, JOE	G	11	4-9	1-5	2-2	0	5	5	0	0	1	0	1	29	-10
30	MCCAFFERY, CONNOR	G	0	0-2	0-1	0-0	0	8	8	1	1	0	0	0	17	-3
55	GARZA, LUKA	С	16	6-19	1-2	3-3	3	1	4	1	1	2	1	3	33	-9
01	TOUSSAINT, JOE	G	- 1	0-1	0-0	1-2	0	0	0	3	0	1	0	0	7	-11
02	NUNGE, JACK	F	0	0-1	0-1	0-0	0	0	0	0	0	0	0	0	- 1	-3
04	ULIS, AHRON	G	0	0-1	0-0	0-0	0	0	0	1	0	2	0	0	6	-12
11	PERKINS, TONY	G	0	0-1	0-0	0-0	- 1	0	1	0	0	0	0	0	4	-7
15	MURRAY, KEEGAN	F	7	3-6	1-2	0-0	0	6	6	3	0	0	1	0	21	-20
20	MURRAY, KRIS	F	0	0-0	0-0	0-0	0	0	0	0	0	0	0	0	2	-4
22	MCCAFFERY, PATRICK	F	0	0-4	0-1	0-0	1	3	4	0	0	1	0	0	14	-18
	TEAM						1	0	- 1	1		0				
	TOTALS		57	21-59	6-19	9-11	7	25	32	13	4	9	3	4	199	
Perio	ting By Period od FG FG%	3F		3FG%	FT	F	1% / .	eadball)					

2amo	21.50	35.6%	6-10	31.6%	0.11	91 99/	ne na ne na ne
nd Half	9-30	30%	2-9	22%	8-9	89%	Largest lead: By 4 at 1st-14:05 Technical Fouls: #0 TEAM (Coach Technical) @ 2nd -
st Half	12-29	41%	4-10	40%	1-2	50%	Biggest Run: 7-0
rioding by Penda Period	FG	FG%	3FG	3FG%	FT	FT%	Deadball Rebounds: 2,0 Last FG: 2nd-04:11

Mic	higan 79															
No.	Player	s	Pts	FG	3FG	FT	OR	DR	TR	PF	Α	TO	Blk	Stl	Min	+/-
01	DICKINSON, HUNTER	С	14	6-13	0-0	2-2	3	5	8	3	1	0	2	0	23	11
02	LIVERS, ISAIAH	F	16	5-8	4-5	2-2	1	5	6	2	1	2	0	1	36	18
12	SMITH, MIKE	G	6	3-9	0-1	0-0	2	2	4	1	4	2	0	1	32	14
21	WAGNER, FRANZ	G	21	9-12	2-3	1-2	0	2	2	1	4	1	0	1	34	27
55	BROOKS, ELI	G	7	3-11	1-4	0-0	2	6	8	0	3	0	0	1	33	11
03	JACKSON, ZEB	G	0	0-0	0-0	0-0	0	1	1	0	0	0	0	0	1	0
04	WADE, BRANDON	G	0	0-0	0-0	0-0	0	0	0	0	0	0	0	0	1	0
05	WILLIAMS II, TERRANCE	F	0	0-3	0-2	0-0	0	1	1	0	0	0	0	0	6	0
15	BROWN, CHAUNDEE	G	7	3-4	1-1	0-0	0	3	3	2	0	0	0	1	16	20
23	JOHNS JR., BRANDON	F	2	1-5	0-1	0-0	2	1	3	1	0	1	0	0	8	7
25	HOWARD, JACE	G	0	0-0	0-0	0-0	0	0	0	0	0	0	0	0	1	0
44	FAULDS, JARON	F	0	0-0	0-0	0-0	0	0	0	0	0	0	0	0	1	0
51	DAVIS, AUSTIN	F	6	3-5	0-0	0-0	2	1	3	3	0	0	0	0	8	2
	TEAM						0	2	2	0		1				
	TOTALS		79	33-70	8-17	5-6	12	29	41	13	13	7	2	5	200	

Cama	22.70	47 40/	0.47	47 40/	F C	02 20/	recimical rouls. NOIIe.
2nd Half	19-35	54%	5-9	56%	4-4	100%	Largest lead: By 22 at 2nd-01:08 Technical Fouls: None.
1st Half	14-35	40%	3-8	38%	1-2	50%	Biggest Run: 9-0
Shooting By Period Period	FG	FG%	3FG	3FG%	FT	FT%	Deadball Rebounds: 1,2 Last FG: 2nd-01:08

Game Notes: Officials: Larry Scirotto, Rob Riley, Edwin Young Attendance: 83
Start Time: 07:02 PM ET End Time: 09:06 PM ET Game Duration: 2:04 Conference Game:

Score	1st	2nd	TOT
U-I	29	28	57
U-M	32	47	79
U-I led for 7:47. Game was tied Times tied: 6	for 2:43.	or 29:30. Changes: 8	3

Points from	U-I	U-M
In the Paint	26	40
Off Turns	5	12
2nd Chance	3	11
Fast Break	4	4
Bench	8	15





2020-21 Iowa Men's Basketball Combined Team Statistics In Conference games

Page 1/1 as of Feb 26, 2021

Game Records

Record	Overall	Home	Away	Neutral
ALL GAMES	11-6	6-2	5-4	0-0
CONFERENCE	11-6	6-2	5-4	0-0
NON-CONFERENCE	0-0	0-0	0-0	0-0

,	Score by Periods											
ļ	Team	1st	2nd	ОТ	тот							
	Iowa	665	676	12	1353							
	Opponents	580	644	19	1243							

Team Box Score

Na	Player				Total		3-Poi	nt	F-Thr	ow		Rebo	unds									
NO.	riayei	GP-GS	MIN	AVG	FG-FGA	FG%	3FG-FGA	3FG%	FT-FTA	FT%	OFF	DEF	TOT	AVG	PF	DQ	Α	то	BLK	STL	PTS	AVG
55	GARZA, Luka	17-17	549:45	32.3	138-282	.489	20-53	.377	82-115	.713	45	91	136	8.0	35	0	34	28	21	9	378	22.2
10	WIESKAMP, Joe	17-17	520:54	30.6	87-180	.483	42-86	.488	36-51	.706	17	103	120	7.1	30	0	23	26	5	20	252	14.8
3	BOHANNON, Jordan	17-17	530:36	31.2	56-134	.418	45-107	.421	31-35	.886	1	58	59	3.5	21	0	72	20	0	7	188	11.1
5	FREDRICK, CJ	13-13	329:12	25.3	38-77	.494	20-39	.513	10-17	.588	4	13	17	1.3	13	0	29	0	2	2	106	8.2
15	MURRAY, Keegan	17-4	310:42	18.3	46-83	.554	9-23	.391	25-33	.758	31	63	94	5.5	35	1	6	15	15	13	126	7.4
2	NUNGE, Jack	17-0	254:02	14.9	34-83	.410	11-32	.344	25-28	.893	29	54	83	4.9	23	0	23	17	13	6	104	6.1
30	MCCAFFERY, Connor	17-17	389:52	22.9	23-63	.365	14-40	.350	6-13	.462	9	42	51	3.0	44	1	57	18	0	8	66	3.9
22	MCCAFFERY, Patrick	17-0	232:42	13.7	25-61	.410	5-14	.357	7-11	.636	12	30	42	2.5	10	0	12	8	6	4	62	3.6
1	TOUSSAINT, Joe	17-0	160:47	9.5	15-44	.341	0-3	.000	16-26	.615	5	11	16	0.9	27	0	28	21	0	13	46	2.7
11	PERKINS, Tony	13-0	74:59	5.8	5-10	.500	0-0	.000	5-10	.500	4	9	13	1.0	10	0	4	3	1	0	15	1.2
13	ASH, Austin	3-0	04:06	1.4	1-4	.250	0-2	.000	0-0	.000	0	0	0	0.0	0	0	0	0	0	0	2	0.7
4	ULIS, Ahron	10-0	47:46	4.8	1-6	.167	0-0	.000	4-4	1.000	3	5	8	0.8	5	0	5	2	0	0	6	0.6
20	MURRAY, Kris	7-0	12:40	1.8	1-3	.333	0-2	.000	0-0	.000	0	0	0	0.0	0	0	1	0	0	0	2	0.3
23	OGUNDELE, Josh	1-0	01:48	1.8	0-1	.000	0-0	.000	0-2	.000	1	1	2	2.0	2	0	0	0	0	0	0	0.0
0	BAER, Michael	2-0	04:04	2.0	0-0	.000	0-0	.000	0-0	.000	0	0	0	0.0	2	0	0	0	0	0	0	0.0
Tea	im										25	16	41					7				
Tot	al	17	3424		470-1031	.456	166-401	.414	247-345	.716	186	496	682	40.1	257	2	294	165	63	82	1353	79.6
Ор	ponents	17	3425		451-1089	.414	168-471	.357	173-259	.668	190	430	620	36.5	317	4	281	159	55	93	1243	73.1

Team Statistics

	IOWA	OPF
Scoring	1353	1243
Points per game	79.6	73.1
Scoring margin	+6.5	-
Field goals-att	470-1031	451-1089
Field goal pct	.456	.414
3 point fg-att	166-401	168-471
3-point FG pct	.414	.357
3-pt FG made per game	9.8	9.9
Free throws-att	247-345	173-259
Free throw pct	.716	.668
F-Throws made per game	14.5	10.2
Rebounds	682	620
Rebounds per game	40.1	36.5
Rebounding margin	+3.6	-
Assists	294	281
Assists per game	17.3	16.5
Turnovers	165	159
Turnovers per game	9.7	9.4
Turnover margin	-0.4	-
Assist/turnover ratio	1.8	1.8
Steals	82	93
Steals per game	4.8	5.5
Blocks	63	55
Blocks per game	3.7	3.2
Winning streak	0	-
Home win streak	2	-
Attendance	4321	273
Home games-Avg/Game	8-540	9-30
Neutral site-Avg/Game	-	0-0

Team Results

Date	Opponent		Score	Att.
12/22/2020	Purdue	W	70-55	536
12/25/2020	at Minnesota	Lot	95-102	0
12/29/2020	Northwestern	w	87-72	464
01/02/2021	at Rutgers	w	77-75	0
01/07/2021	at Maryland	w	89-67	0
01/10/2021	Minnesota	W	86-71	569
01/17/2021	at Northwestern	w	96-73	0
01/21/2021	Indiana	L	69-81	566
01/29/2021	at Illinois	L	75-80	190
02/02/2021	Michigan St.	w	84-78	557
02/04/2021	Ohio St.	L	85-89	503
02/07/2021	at Indiana	L	65-67	0
02/10/2021	Rutgers	w	79-66	560
02/13/2021	at Michigan St.	W	88-58	0
02/18/2021	at Wisconsin	w	77-62	0
02/21/2021	Penn St.	w	74-68	566
02/25/2021	at Michigan	L	57-79	83





2020-21 Iowa Men's Basketball Combined Team Statistics All games

Page 1/1 as of Feb 26, 2021

Game Records

Record	Overall	Home	Away	Neutral
ALL GAMES	17-7	12-2	5-4	0-1
CONFERENCE	11-6	6-2	5-4	0-0
NON-CONFERENCE	6-1	6-0	0-0	0-1

,	Score by Periods												
	Team	1st	2nd	ОТ	тот								
l	Iowa	998	1034	12	2044								
1		000											

Team Box Score

No.	Player				Total		3-Point		F-Throw		Rebounds											
		GP-GS	MIN	AVG	FG-FGA	FG%	3FG-FGA	3FG%	FT-FTA	FT%	OFF	DEF	TOT	AVG	PF	DQ	Α	то	BLK	STL	PTS	AVG
55	GARZA, Luka	24-24	735:26	30.6	216-394	.548	33-74	.446	118-167	.707	69	131	200	8.3	52	0	43	36	37	13	583	24.3
10	WIESKAMP, Joe	24-24	695:19	29.0	126-252	.500	57-118	.483	54-77	.701	29	135	164	6.8	41	0	36	37	6	26	363	15.1
3	BOHANNON, Jordan	24-24	701:60	29.2	72-189	.381	58-153	.379	32-37	.865	2	74	76	3.2	26	0	106	32	0	13	234	9.8
5	FREDRICK, CJ	20-20	499:44	25.0	60-119	.504	32-62	.516	19-27	.704	5	17	22	1.1	20	0	48	4	2	6	171	8.6
2	NUNGE, Jack	22-0	350:42	15.9	57-128	.445	14-47	.298	29-35	.829	48	69	117	5.3	35	0	29	20	19	7	157	7.1
15	MURRAY, Keegan	24-4	405:51	16.9	59-111	.532	14-36	.389	34-45	.756	38	85	123	5.1	43	1	11	17	25	21	166	6.9
22	MCCAFFERY, Patrick	24-0	347:56	14.5	41-104	.394	10-33	.303	23-35	.657	21	46	67	2.8	18	0	22	10	9	9	115	4.8
30	MCCAFFERY, Connor	24-24	545:51	22.7	31-82	.378	17-52	.327	14-25	.560	14	67	81	3.4	61	1	85	23	1	13	93	3.9
1	TOUSSAINT, Joe	24-0	267:56	11.2	32-79	.405	2-9	.222	24-38	.632	7	17	24	1.0	39	0	51	34	1	18	90	3.8
13	ASH, Austin	7-0	16:47	2.4	5-12	.417	3-7	.429	0-0	.000	0	2	2	0.3	1	0	2	0	0	1	13	1.9
4	ULIS, Ahron	15-0	96:02	6.4	4-13	.308	0-3	.000	17-18	.944	5	6	11	0.7	6	0	12	6	0	0	25	1.7
11	PERKINS, Tony	18-0	110:21	6.1	10-23	.435	0-1	.000	7-12	.583	10	13	23	1.3	15	0	8	3	1	3	27	1.5
23	OGUNDELE, Josh	5-0	12:44	2.5	1-4	.250	0-0	.000	1-4	.250	5	2	7	1.4	4	0	0	0	0	0	3	0.6
20	MURRAY, Kris	11-0	28:04	2.6	2-9	.222	0-3	.000	0-0	.000	2	3	5	0.5	2	0	1	2	1	1	4	0.4
0	BAER, Michael	5-0	07:43	1.5	0-0	.000	0-0	.000	0-0	.000	0	1	1	0.2	2	0	0	0	1	0	0	0.0
24	HOBBS, Nicolas	1-0	01:28	1.5	0-1	.000	0-1	.000	0-0	.000	0	0	0	0.0	0	0	0	0	0	1	0	0.0
Team											29	25	54					9				
Total		24	4824		716-1520	.471	240-599	.401	372-520	.715	284	693	977	40.7	365	2	454	233	103	132	2044	85.2
Op	ponents	24	4825		645-1565	.412	221-630	.351	242-368	.658	302	599	901	37.5	467	10	391	275	72	132	1753	73.0

Team Statistics

·	IOWA	OPP
Scoring	2044	1753
Points per game	85.2	73.0
Scoring margin	+12.1	-
Field goals-att	716-1520	645-1565
Field goal pct	.471	.412
3 point fg-att	240-599	221-630
3-point FG pct	.401	.351
3-pt FG made per game	10.0	9.2
Free throws-att	372-520	242-368
Free throw pct	.715	.658
F-Throws made per game	15.5	10.1
Rebounds	977	901
Rebounds per game	40.7	37.5
Rebounding margin	+3.2	-
Assists	454	391
Assists per game	18.9	16.3
Turnovers	233	275
Turnovers per game	9.7	11.5
Turnover margin	+1.8	-
Assist/turnover ratio	1.9	1.4
Steals	132	132
Steals per game	5.5	5.5
Blocks	103	72
Blocks per game	4.3	3.0
Winning streak	0	-
Home win streak	2	-
Attendance	7623	273
Home games-Avg/Game	14-545	9-30
Neutral site-Avg/Game	-	1-243

Team Results

ream Results				
Date	Opponent		Score	Att.
11/25/2020	N.C. Central	W	97-67	535
11/27/2020	Southern U.	W	103-76	535
12/03/2020	Western III.	l w	99-58	543
12/08/2020	North Carolina	w	93-80	583
12/11/2020	Iowa St.	w	105-77	560
12/13/2020	Northern III.	w	106-53	546
12/19/2020	vs Gonzaga	L	88-99	243
12/22/2020	Purdue	w	70-55	536
12/25/2020	at Minnesota	Lot	95-102	0
12/29/2020	Northwestern	w	87-72	464
01/02/2021	at Rutgers	l w	77-75	0
01/07/2021	at Maryland	w	89-67	0
01/10/2021	Minnesota	l w	86-71	569
01/17/2021	at Northwestern	w	96-73	0
01/21/2021	Indiana	L	69-81	566
01/29/2021	at Illinois	L	75-80	190
02/02/2021	Michigan St.	w	84-78	557
02/04/2021	Ohio St.	L	85-89	503
02/07/2021	at Indiana	L	65-67	0
02/10/2021	Rutgers	w	79-66	560
02/13/2021	at Michigan St.	l w	88-58	0
02/18/2021	at Wisconsin	W	77-62	0
02/21/2021	Penn St.	W	74-68	566
02/25/2021	at Michigan	L	57-79	83

