> IOWA HAWKEYES 17-6 Overall, 11-5 Big Ten

3 FINAL FOURS | 8 BIG TEN CHAMPIONSHIPS | 2 BIG TEN TOURNAMENT TITLES | 26 NCAA TOURNAMENTS

#9 IOWA (17-6, 11-5) at #3 MICHIGAN (16-1, 11-1) Feb. 25, 2021 // Ann Arbor, Michigan // Crisler Center // 6:01 p.m. CT

IOWA HAWKEYES (Previous Game Starters)

Pos.	No.	Name	Ht.	Wt.	Yr.	Hometown	Statistical Summary		
G	3	Jordan Bohannon	6-1	175	RS-Sr.	Marion, Iowa	9.6 ppg, 3.2 rpg, 4.6 apg		
G	5	CJ Fredrick	6-3	195	RS-So	Cincinnati, Ohio	8.5 ppg, 1.1 rpg, 2.4 apg		
G/F	10	Joe Wieskamp	6-6	212	Jr.	Muscatine, Iowa	15.3 ppg, 6.9 rpg, 1.6 apg		
G/F	30	Connor McCaffery	6-5	205	RS-Jr.	Iowa City, Iowa	4.0 ppg, 3.2 rpg, 3.7 apg		
С	55	Luka Garza	6-11	265	Sr.	Washington, D.C.	24.7 ppg, 8.5 rpg, 1.6 bpg		
Head Coach: Fran McCaffery (Penn, 1979): 11th Season at Iowa (211-149): 23rd Season Overall (462-326)									

GAME #24 STORYLINES

- Luka Garza became the program's all-time leading scorer in its last outing versus Penn State, surpassing the late-great Roy Marble. Garza reached Marble's 32-year old all-time benchmark 15 games faster than Marble (119 games).
- Jordan Bohannon (610) is three assists from becoming Iowa's all-time assists leader (Jeff Horner, 612). Bohannon is one of three players in program history with four 100-assist seasons (Dean Oliver, Jeff Horner).
- Michigan is ranked No. 3 and Iowa is ranked No. 9 in this week's AP Top 25 Poll. The last time these two teams played with both teams ranked in the Top 10 was Feb. 9, 1989 (No. 10 Michigan edged No. 8 Iowa, 108-107 in double overtime in Iowa City).
- Luka Garza was named this week's Naismith Trophy Player of the Week and Big Ten Co-Player of the Week leading the Hawkeyes to victories over No. 21 Wisconsin and Penn State. Garza averaged 26.5 points, 9.5 rebounds, two assists, and one block in the two contests. He totaled 30 points and eight boards against the Badgers, and 23 points and 11 rebounds versus the Nittany Lions.
- The Hawkeyes have 10 combined Quad 1 (4) and Quad 2 (6) wins this season.
- Iowa has won an NCAA-best six games against AP Top 25 opponents this season. ٠
- The Hawkeyes have held each of their last five opponents to fewer than 70 points.
- Iowa averages 9.7 turnovers per game. The Hawkeyes are on pace to break the school record for turnovers per game in a single season, which is 10.3 set during the 2015-16 season. Iowa ranks first in the country in turnovers per offensive play (11.6%).
- Luka Garza ranks first in the country in points per game (24.7 ppg) and 13th in doubledoubles (10). He has scored 531 points against AP Top 25 teams, the most of any player since the start of the 2019-20 season.
- Jerry West Award Finalist Joe Wieskamp is the first junior in school history with 1,100+ points, 500+ rebounds, 150+ 3-pointers, 100+ assists, and 75+ steals. He has made three or more triples in eight of the last 11 games, shooting 37-of-62 (.597) during that span.
- Iowa starting guard CJ Fredrick has seen limited action since Iowa's game on Jan. 21 due to a lower leg injury. He has missed four full games and halves of two others.
- Luka Garza is one of 11 Hawkeyes to post two 500-point seasons during their career. He is the only Hawkeye in school history to amass four 400-point seasons.
- Luka Garza is the first and only student-athlete in Big Ten history to accumulate 2,000 points, 850 rebounds, 125 blocked shots, and 100 3-pointers. He is the only player from a major conference with those numbers dating back to the 1992-93 season.
- Luka Garza reached 2,000 points in 113 games, faster than any other Big Ten player over the last 25 years.
- The Hawkeyes have posted 26 runs of 10-0 or better this season, which includes scoring runs of 14-0 and 10-0 in last Thursday's contest at No. 21 Wisconsin.

MULTIMEDIA GAME INFORMATION

MOBILE APPS/ONLINE RADIO WATCHESPN APP Dan Shulman (PxP) Dick Vitale (analyst)

2020-21 SCHEDULE/RESULTS

<u>Date</u>	Opponent (TV)	<u>Time</u>
Nov. 25	N.C. Central	W, 97-67
Nov. 27	Southern University	W, 103-76
Dec. 3	Western Illinois	W, 99-58
Dec. 8	#16 North Carolina %	W, 93-80
Dec. 11	Iowa State +	W, 105-77
Dec. 13	Northern Illinois	W, 106-53
Dec. 19	vs. #1 Gonzaga ^	L, 88-99
Dec. 22	Purdue	W, 70-55
Dec. 25	at Minnesota	L, 95-102 (OT)
Dec. 29	#19 Northwestern	W, 87-72
Jan. 2	at #14 Rutgers	W, 77-75
Jan. 7	at Maryland	W, 89-67
Jan. 10	#16 Minnesota	W, 86-71
Jan. 17	at Northwestern	W, 96-73
Jan. 21	Indiana	L, 69-81
Jan. 29	at #19 Illinois	L, 75-80
Feb. 2	Michigan State	W, 84-78
Feb. 4	#7 Ohio State	L, 85-89
Feb. 7	at Indiana	L, 65-67
Feb. 10	#25 Rutgers	W, 79-66
Feb. 13	at Michigan State	W, 88-58
Feb. 18	at #21 Wisconsin	W, 77-62
Feb. 21	Penn State	W, 74-68
Feb. 25	at #3 Michigan (ESPN)	6:01 p.m.
Feb. 28	at #4 Ohio State (CBS)	3 p.m.
March 4	Nebraska (BTN)	TBD
March 7	Wisconsin (FOX)	11:37 a.m.
March 10-14	at Big Ten Tournament*	¢

all times listed are central

- ^ -- played at Sioux Falls, South Dakota
- % -- ACC/Big Ten Challenge
- + -- Presented by Iowa Corn
- * -- Big Ten Tournament

PRONUNCIATION GUIDE

Michael Baer	BEAR
Luka Garza	LOU-kuh
Jack Nunge NON	E-jee (rhymes with bungee)
Josh Ogundele	Oh-GOON-duh-lay
Joe Toussaint	two-SAHNT
Ahron Ulis	YOU-liss
Joe Wieskamp	WEEZ-camp

LIVE STATISTICS

StatBroadcast

hawkeyesports.com

TELEVISION

ESPN







- Hawkeye Radio Network
- XM 81 / Sirius 81
 - Gary Dolphin (PxP) Bob Hansen (analyst)

INSIDE THE NUMBERS

	IOWA	MICH
Scoring Average	86.4	79.2
Scoring Defense	72.8	66.2
Scoring Margin	+13.6	+13.0
FG%	.476	.502
FG% Defense	.409	.385
FT%	.713	.767
3-PT FG%	.403	.387
3-PT FG% Defense	.347	.331
Rebound Margin	+3.7	+8.2
Assists Per Game	19.6	16.8
Turnovers Per Game	9.7	12.1
Steals Per Game	5.6	4.3
Blocks Per Game	4.3	5.0

MISCELLANEOUS STATS

Double-Figure Scoring Games								
Player	16-17	17-18	18-19	19-20	20-21	Career		
Luka Garza		20	20	30	22	92		
Jordan Bohannon	17	22	20	4	9	72		
Joe Wieskamp			21	24	19	64		
CJ Fredrick				13	6	19		
Jack Nunge		7		2	7	16		
Connor McCaffer	Y		3	6	2	11		
Joe Toussaint				8	2	10		
Keegan Murray					6	6		
Patrick McCaffery					4	4		

20-Point Scoring Game

Player	16-17	17-18	18-19	19-20	20-21	Career
Luka Garza		4	8	25	16	53
Jordan Bohannon	5	8	3	1	2	19
Joe Wieskamp			4	5	5	14
CI Fredrick				3	2	5

Double-Figure Rebounding Games

Player		17-18	18-19	19-20	20-21	Career
Luka Garza		5	1	15	10	31
Joe Wieskamp			1	3	4	8
Jack Nunge				1	2	3
Connor McCaffer	4			1		1
Keegan Murray					1	1
Double-Doubles.						
Player	16-17	17-18	18-19	19-20	20-21	Career
Luka Garza		4	1	15	10	30
Joe Wieskamp			1	3	4	8
Jordan Bohannon	3	3			1	7

4+ Three-Pointer Gam

Jack Nunge

Player	16-17	17-18	18-19	19-20	20-21	Caree
Jordan Bohannon	8	14	7	2	5	36
Joe Wieskamp			6	3	7	16
Luka Garza				1	3	4
CJ Fredrick				1	3	4
Jack Nunge					1	1
Connor McCaffery	v				1	1

3

5+ Assists Games						
Player	16-17	17-18	18-19	19-20	20-21	Career
Jordan Bohannon	20	22	11	1	12	66
Connor McCaffer	Y		9	8	8	25
CJ Fredrick				7	2	9
Joe Toussaint				4	2	6
Joe Wieskamp			1	2	1	4
Luka Garza					1	1
Jack Nunge					1	1
3+ Steals Games.						
Player	16-17	17-18	18-19	19-20	20-21	Career
Connor McCaffer	Y		1	5		6
Joe Wieskamp				4	2	6
Jordan Bohannon		3	1			4
Joe Toussaint				1	2	3
Jack Nunge		2				2
Luka Garza		1		1		2
Keegan Murray					2	2
3+ Blocks Games						

Player	17-18	18-19	19-20	20-21	Caree
Luka Garza	4	1	8	4	17
Jack Nunge	2			2	4
Keegan Murray				3	3

MARGIN OF VICTORY/DEFEAT 1 2 3 5 6 8 9 Points 4 7 10 +15 +20 +0 2 0 Wins 0 1 0 0 0 0 2 4 8 0 1 0 1 0 0 1 0 0 2 0 0 Losses

THE SETTING

No. 11 Iowa (17-6, 11-5) hits the road for a pair of games against AP Top 5 opponents, beginning Thursday against third-ranked and Big Ten-leading Michigan (16-1, 11-1). Tipoff is scheduled for 6:01 p.m. (CT) at the Crisler Center in Ann Arbor, Michigan. Thursday will be the only regular season contest between the two teams.

The Hawkeyes are seeking their first five-game win streak in February since 2015.

ON THE AIR

Radio: Iowa games are broadcast on the Hawkeye Radio Network. Gary Dolphin handles the play-by-play, along with color commentator Bob Hansen. The network includes more than 40 stations that blanket the state of lowa and include portions of Illinois, Nebraska, Minnesota, Missouri and Wisconsin. The Hawkeye Radio Network coverage includes a 60-minute pregame show.

TV: Thursday's game will be televised nationally on ESPN. Dan Shulman and Dick Vitale will call the action.

IOWA UPENDS PENN STATE IN IOWA CITY

No. 11 lowa erased a five-point halftime deficit to rally and win its fourth straight game, 74-68, over Penn State on Sunday in the only regular season meeting between the two teams.

- Luka Garza broke the program's 32-year old all-time scoring record previously held by Roy Marble (2,116 in 134 games) with a second-half layup at the 8:18 mark. Garza reached the benchmark 15 games faster than Marble (119 games). The All-American posted his team-leading 10th double-double of the season and 31st of his career (23 points and 11 rebounds).
- Garza, the nation's leading scorer, has netted 22+ points and NCAA-best 16 times this year. •
- Joe Wieskamp was lowa's second player to register a double-double (11 points and 11 rebounds), his fourth of the season and eighth of his career. Wieskamp was limited to two first-half points, but scored nine straight lowa points to start the second half.
- Nine of Wieskamp's 11 rebounds were defensive; he has grabbed seven or more defensive rebounds in seven of the last nine outings.
- Iowa has held its last five Big Ten opponents to 70 points or fewer.
- CJ Fredrick tallied 18 points on 7-of-10 shooting from the field, including a game-best • 4-of-7 from 3-point range, his highest total since Dec. 29, 2020 (19 versus Northwestern). Fredrick was a game-best +14 in the plus/minus statistic.
- Iowa held Penn State to only two field goals over the final 12:16 of the second half. •
- Iowa recorded its first win of the season when trailing at halftime (1-4).
- Three Nittany Lions scored in double figures: Myreon Jones (11), Izaiah Brockington (11), and Myles Dread (10).
- Iowa improved to 19-4 against Penn State inside Carver-Hawkeye Arena, winning 14 • of the last 15 meetings.

2020-21 IOWA HAWKEYES ROSTER						
No.	Name	Pos.	Ht.	Wt.	Yr.	Hometown (Last School)
0	Michael Baer	F	6-7	215	Jr.^	Bettendorf, Iowa (Bettendorf)
1	Joe Toussaint	G	6-0	190	So.	Bronx, N.Y. (Cardinal Hayes)
2	Jack Nunge	F	6-11	245	So.^	Newburgh, Ind. (Castle)
3	Jordan Bohannon	G	6-1	175	Sr.^	Marion, Iowa (Linn-Mar)
4	Ahron Ulis	G	6-3	190	Fr.	Chicago, III. (Marion Catholic)
5	CJ Fredrick	G	6-3	195	So.^	Cincinnati, Ohio (Covington Cathlic)
10	Joe Wieskamp	G/F	6-6	212	Jr.	Muscatine, Iowa (Muscatine)
11	Tony Perkins	G	6-4	210	Fr.	Indianapolis, Ind. (Lawrence North)
13	Austin Ash	G	6-3	179	Jr.^	Cedar Rapids, Iowa (Mount Vernon)
15	Keegan Murray	F	6-8	215	Fr.	Cedar Rapids, Iowa (Prairie/DME Academy, FL
20	Kris Murray	F	6-8	215	Fr.	Cedar Rapids, Iowa (Prairie/DME Academy, FL
22	Patrick McCaffery	F	6-9	200	Fr.^	Iowa City, Iowa (West)
23	Josh Ogundele	С	6-10	285	Fr.	London, England (Worcester Academy)
30	Connor McCaffery	G/F	6-5	205	Jr.^	Iowa City, Iowa (West)
55	Luka Garza	С	6-11	265	Sr.	Washington, D.C. (Maret)

Head Coach: Fran McCaffery

Assistant Coaches: Kirk Speraw, Sherman Dillard, Billy Taylor



HEAD COACH FRAN McCAFFERY

Fran McCaffery, who is signed through the 2024 season, is in his 11th season as the head basketball coach at the University of Iowa and his 25th year overall as a college head coach. McCaffery has reached the 20-win plateau nine of the last 13 seasons, including four of the last six years.

McCaffery spent five seasons (2005-10) as the head coach at Siena, six years at UNC-Greensboro (1999-2005) and three seasons at Lehigh (1985-88) before joining the Hawkeyes.

McCaffery has over three decades of Division I coaching experience. He concluded his 38th sea-

son as a collegiate coach in 2020, which includes 24 years as a head coach and 14 as an assistant. McCaffery is one of 14 coaches to lead at least four different Division I teams to the NCAA Tournament.

McCaffery, 61, holds a career mark of 462-326 (.586) and guided his teams to 12 postseason appearances (nine NCAA & four NIT). Iowa likely would have competed in another NCAA Tournament in 2020, if not for the NCAA canceling the postseason due to COVID-19. He is 211-149 (.586) at Iowa; the second winningest coach in program history. McCaffery led Iowa to wins in three of the last five NCAA Tournaments (2015, 2016, and 2019).

Since taking over the lowa program in 2010, lowa has earned seven postseason tournament berths (4 NCAA, 3 NIT). McCaffery coached Iowa to 25 victories in 2013, equaling the second-most win total in program history. Mc-Caffery has guided five different first team honorees over the last seven years, including the 2020 National and Big Ten Player of the Year, Luka Garza.

McCaffery has posted upper division finishes in seven of the last eight seasons at Iowa and 19 of 24 seasons as a head coach. He has posted 20 wins or more 10 of the last 14 seasons, including six of the last eight years at Iowa (2013, 2014, 2015, 2016, 2019, and 2020). Iowa's 163 victories between 2013-19 are the most over an eight-year span at Iowa since 1987-94.

McCaffery and the Hawkeyes boast a 110-29 (.791) home record the last eight seasons, which includes a school-record 18 wins in 2014 and 13 consecutive victories in 2019-20.

McCaffery's five years at Siena were the best in its 70-year history. He led the Saints on an incredible run that ended with three straight Metro Atlantic Athletic Conference championships and NCAA Tournament appearances.

McCaffery's Saints owned a 112-51 (.687) record in his five years with the program. He guided the Saints to four consecutive 20-win seasons. McCaffery's achievements earned the head coach Siena Hall of Fame recognition in 2017.

The 2009 MAAC Coach of the Year and 2010 District I Coach of the Year is the third winningest coach, by percentage, in league history (68-22, .756). He is the only coach to guide a MAAC program to two NCAA Tournament wins. McCaffery led his 2008 and 2009 teams to first round NCAA Tournament victories over Vanderbilt and Ohio State, respectively.

In his final two seasons at Siena, he coached the Saints to back-to-back 27win campaigns and boasted a combined 39-3 (.929) record against MAAC opponents, which included MAAC Tournament contests.

McCaffery began his coaching career as an assistant at Penn (1982-83) and Lehigh (1983-85). After three seasons as head coach at Lehigh, he spent 11 seasons as an assistant at Notre Dame (1988-99).

McCaffery played basketball at Wake Forest his freshman year (1977-78) and then concluded his collegiate playing career at Penn his final three seasons (1979-82).

He earned his B.S. degree in Economics from The Wharton School (Penn) in 1982. McCaffery also earned a Master of Education from Lehigh in 1985.

COACHING HONORS

NABC District I Coach of the Year, 2009-10 MAAC Coach of the Year, 2008-09

HEAD COACHING EXPERIENCE

Lehigh (1985-88):	49-39 (.557); 8-6 (.571) League
UNC-Greensboro (1999-05)	90-87 (.508); 49-47 (.510) League
Siena (2005-10)	112-51 (.687); 68-22 (.756) League
Iowa (2010-present):	211-149 (.586); 100-101 (.497) League



THE McCAFFERY FILE

Born:	May 23, 1959
Hometown:	Philadelphia, Pennsylvania
High School:	LaSalle, 1977
College:	B.S. in Economics, The Wharton School (Penn), 1982
	Master of Education, Lehigh, 1985
Family:	Wife, Margaret
	Sons, Connor, Patrick and Jonathan Francis
	Daughter, Marit Katherine
	Brother, Jack (sportswriter in Philadelphia area)

Coaching Honors

MAAC Coach of the Year, 2009 NABC District I Coach of the Year, 2009-10

Coaching History (38 years)

1982-83	Assistant Coach, Penn
1983-85	Assistant Coach, Lehigh
1985-88	Head Coach, Lehigh
1988-99	Assistant Coach, Notre Dame
1999-05	Head Coach, UNC-Greensboro
2005-10	Head Coach, Siena
2010-present	Head Coach, University of Iowa

Coaching Chart

Overall (25 seasons): 462-326 (.586) At Iowa (11 seasons): 211-149 (.586) At Siena (five seasons): 112-51 (.688) At UNCG (six seasons): 90-87 (.508) At Lehigh (three seasons): 49-40 (.551) NCAA Tournament (nine appearances*): 5-8 NIT (four appearances): 6-4

*McCaffery is the first coach to bring three different programs from one-bid leagues to the NCAA Tournament (conferences that sent just one team the year his program advanced).

McCaffery in Postseason Play

1988	NCAA Tournament Lehigh
1989	NCAA Tournament Notre Dame
1990	NCAA Tournament Notre Dame
1992	NIT Notre Dame
1997	NIT Notre Dame
2001	NCAA Tournament UNC-Greensboro
2002	NIT UNC-Greensboro
2008	NCAA Tournament Siena
2009	NCAA Tournament Siena
2010	NCAA Tournament Siena
2012	NIT Iowa
2013	NIT Iowa
2014	NCAA Tournament Iowa
2015	NCAA Tournament Iowa
2016	NCAA Tournament Iowa
2017	NIT Iowa
2019	NCAA Tournament Iowa
2020	NCAA Tournament postponed (COVID-19)

Playing Experience

Wake Forest, 1977-78 Penn, 1979-82



Big Ten Standings/Schedule

Team	Big Ten	Pct.	Overall	Pct.
Michigan	11-1	.917	16-1	.941
Illinois	12-3	.800	16-5	.762
Ohio State	12-5	.706	18-5	.783
IOWA	11-5	.688	17-6	.739
Purdue	10-6	.625	15-8	.652
Wisconsin	10-7	.588	16-8	.667
Rutgers	8-9	.471	12-9	.571
Maryland	8-9	.471	14-10	.583
Indiana	7-8	.467	12-10	.545
Minnesota	6-10	.375	13-10	.565
Michigan State	9 5-9	.357	11-9	.550
Penn State	4-11	.267	7-12	.368
Northwestern	3-13	.188	6-14	.300
Nebraska	1-12	.077	5-15	.250

Tuesday, Feb. 23

Illinois at Michigan State, 6 p.m. Penn State at Nebraska, 7 p.m.

Wednesday, Feb. 24

Indiana at Rutgers, 7 p.m.

Thursday, Feb. 25

IOWA at Michigan, 6 p.m. Nebraska at Illinois, 6 p.m. Ohio State at Michigan State, 8 p.m. Northwestern at Minnesota, 8 p.m.

Friday, Feb. 26

Purdue at Penn State, 6 p.m.

Saturday, Feb. 27

Michigan at Indiana, 11 a.m. Illinois at Wisconsin, 1 p.m. Minnesota at Nebraska, 6 p.m.

All times are central

National Rankings

AP	Poll	USA	Today Poll
Feb	. 22	Feb.	. 22
1.	Gonzaga	1.	Gonzaga
2.	Baylor	2.	Baylor
3.	Michigan	3.	Michigan
4.	Ohio State	4.	Illinois
5.	Illinois	5.	Ohio State
6.	Alabama	6.	Villanova
7.	Oklahoma	7.	Alabama
8.	Villanova	8.	Oklahoma
9.	IOWA	9.	Florida State
10.	West Virginia	10.	Houston
11.	Florida State	11.	Creighton
12.	Houston	12.	IOWA
13.	Creighton	13.	West Virginia
14.	Texas	14.	Virginia
15.	Virginia	15.	Virginia Tech
16.	Virginia Tech	16.	Texas
17.	Kansas	17.	Texas Tech
18.	Texas Tech	18.	USC
19.	USC	19.	Kansas
20.	Arkansas	20.	Arkansas
21.	Loyola (IL)	21.	Oklahoma State
22.	San Diego State	22.	Loyola (IL)
23.	Wisconsin		Oregon
24.	Missouri	24.	Wisconsin
25.	Tennessee	25.	San Diego State

2020-21 IOWA CAPTAINS

Iowa captains are Jordan Bohannon, Luka Garza, Connor McCaffery, and Joe Wieskamp.

<u>LUKA GARZA CONTINUES WHERE HE LEFT OFF</u>

- Named the Naismith Trophy National Player of the Week and Big Ten Co-Player of the Week on Monday after averaging 26.5 points, 9.5 rebounds, two assists and one block in wins over No. 21 Wisconsin and Penn State.
- Ranks 21st in Big Ten history with 2,126 career points.
- Broke Iowa's 32-year old all-time scoring record in the last outing versus Penn State.
- Garza's 30-point performance at No. 21 Wisconsin last Thursday was his sixth against an AP Top 25 opponent in his career. Over the last 25 seasons, the only player to have more 30-point games against ranked opponents is Duke's Jay Williams (7).
- One of 10 final candidates for the 2021 Senior CLASS Award.
- Averaging 24.7 points and 8.5 rebounds per game in 2020-21 after averaging 23.9 points and 9.8 rebounds in 2019-20. Garza is seeking to become just the third Big Ten player in the last 50 years to average 23 points and eight rebounds in consecutive seasons, joining Purdue's Glenn Robinson (1992-93 & 1993-94) and Michigan's Henry Wilmore (1970-71 & 1971-72).
- Reached 2,000 points in 113 games, faster than any other Big Ten player over the last 25 years. The only Big Ten player to reach the milestone faster was Wisconsin's Michael Finley, who accomplished the feat in 107 games.
- Iowa's all-time scoring leader in Big Ten regular season games with 1,324 points. Garza has tallied 362 points in 16 Big Ten games this season; 496 in 20 games in 2019-20; 243 in 19 contests in 2018-19; and 223 in 18 games in 2017-18.
- Only Hawkeye in program history with four 400-point seasons and one of 11 players in school history with two 500-point seasons.
- Accounts for nine of the 12 27-point/10-rebound games in the Fran McCaffery era.
- One of only three players in the nation (Notre Dame's Nate Laszewski, Duke's Matthew Hurt) to shoot at least 56 percent on FGAs and 44 percent on 3FGAs, with at least 30 made 3-pointers; Garza has attempted more than 100 field goal attempts than Hurt and Laszewski.
- Luka Garza tallied 18 points against Northwestern (Dec. 29), halting his streak of scoring 20+ points at 18 straight Big Ten games, dating back to last season. His 18-game streak is the longest by any player against a Big Ten team in over three decades.
- Reached the 30-point plateau an NCAA-best seven times this season. Garza has topped 30 points 12 career times, second most in program history trailing only John Johnson (13). Garza has topped 22 points an NCAA-best 15 times this season.
- Shot 70 percent or better from the field in six games in 2020-21, including 80 percent or better four times (93% vs. Southern; 93% vs. Iowa State; 80% vs. Northern Illinois; 80% at Rutgers).
- Twice has been named Big Ten Player of the Week this season (Nov. 30 and Dec. 14). Garza averaged 24.3 points, 8.3 rebounds, and 1.7 blocks in wins over No. 16 North Carolina, Iowa State, and Northern Illinois. He averaged 33.5 points, 9.5 rebounds, and 3.0 blocks in victories over N.C. Central and Southern.
- Scored 44 points at Michigan (Dec. 7, 2019) and 41 points versus Southern University (Nov. 27, 2020). He is one of two players in program history to score 40 points or more in two games in a career (John Johnson, 49 and 46).
- Tallied 102 points in three games; that is the most points by any Division I player over his first three games of a season since Davidson's Stephen Curry had 106 in 2008-09.
- Garza is the only Division I player in the last 25 years to score 100+ points on 75 percent shooting over any 3-game span. The last NBA player to accomplish that over a 3-game span was Shaquille O'Neal in January, 1996.
- Torched Southern University for 41 points, nine rebounds, and three blocks. Garza netted 36 first-half points, which is believed to be the most points scored by a Hawkeye in a half in program history. In the first half, Garza made all 12 field-goal attempts and was 10-of-12 from the free throw line.
- His 41 points are the most points scored by a Hawkeye in a single-game in Carver-Hawkeye Arena history (1983), besting 36 scored by Adam Haluska (2006) and Rob Griffin (2000). The arena record is 45 points by Brian Quinnett of Washington State in a neutral site contest contested against Loyola Marymount (1986).
- Finished the Southern University contest with a .933 field goal percentage (14-of-15), including a perfect 1.000 (3-of-3) from 3-point range, which is the best single-game mark by a Big Ten player since 1984 (Minnesota's Tommy Davis, 15-of-16, at Indiana).

twitter.com/iowahoops

🖌 facebook.com/hawkeyehoops 👧 instagram.com/iowahoops 👧 h

ALL-TIME SERIES RECORDS

Michigan holds a 96-65 edge in the series. The two teams split last season's two meetings with each team winning on its home floor.

The Wolverines hold a 53-24 advantage in games played in Ann Arbor. The teams have split the last four meetings at the Crisler Center, with Michigan winning the last two. Iowa's 72-54 victory in Ann Arbor in 2015, was Iowa's largest margin of victory at Michigan in 61 years.

SCOUTING MICHIGAN

- Michigan (3 NET Ranking) has won 16 of its 17 games, with the lone setback coming on the road at Minnesota on Jan. 16. The Wolberines are a perfect 11-0 at the Crisler Center.
- Michigan's last three games have each been decided by eight points or less, with the Wolverines winning all three.
- In its last outing at No. 4 Ohio State, Michigan won 92-87 in Columbus, Ohio. The Wolverines shot a blistering 10-of-13 (.769) from 3-point range in the first half, while cooling off over the final 20 minutes (1-of-10, .100). Freshman center Hunter Dickinson tallied a team-best 22 points. Eli Brooks netted 17 points, while Mike Smith contributed 11 points and a game-best seven assists.
- · Michigan ranks first in the Big Ten in field goal percentage defense (.385); second in fewest fouls per game (14.8), blocks (5.0), field goal (.502) and free throw (.767) accuracy, and rebounding margin (+8.2); and third in assist-to-turnover ratio (1.4), 3-point field goal percentage (.387) and scoring offense (79.1).
- Three starters average double figures in scoring: Hunter Dickin-• son (15.0), Isaiah Livers (14.4), and Franz Wagner (12.4). Dickinson ranks ninth in the country in field goal percentage (.639).
- Five Wolverines have made 20+ 3-pointers, led by Isaiah Livers (39).
- Freshman center Hunter Dickinson hails from Alexandria, Virginia, the same area where Iowa center Luka Garza was raised.
- Former Michigan All-American Juwan Howard is in his second season as a collegiate head coach. Howard previously spent the last six years with the Miami Heat. Prior to beginning his coaching career, Howard played 19 years in the NBA, including winning back-to-back NBA championships with Miami in 2012 and 2013. Howard helped lead the Wolverines to Final Four appearances in 1992 and 1993.

LAST MEETING VERSUS MICHIGAN

Trailing by six points with 7:44 remaining, Iowa used a 10-0 run and never relinguished the lead down the stretch in a 90-83 triumph over No. 19 Michigan Friday in Iowa City on Jan. 17, 2020.

- For the first time since Iowa's win over Illinois on Jan. 20, 2019 (Luka Garza, Joe Wieskamp, Isaiah Moss), the Hawkeyes had three players score 20 points or more in the same game. Big Ten leading scorer, Luka Garza, had 33 points (career-high 11 free throws made), while CJ Fredrick tied a personal best with 21 and Joe Wieskamp netted 20.
- In two games against the Wolverines last season, Garza totaled 77 points.
- Iowa was a season-best 27-of-30 (.900) from the foul line, making its first 17 attempts. Michigan was 4-of-5 (.800) from the charity stripe.
- Connor McCaffery did not score, but grabbed a career-high 13 rebounds, to go along with five assists.
- Four Wolverines scored in double figures: Eli Brooks (25); Franz Wagner (18); Jon Teske (14); and David DeJulius (10).

BACK-TO-BACK VERSUS TOP 5 TEAMS

Iowa is scheduled to play back-to-back games against AP Top 5 teams later this week at No. 3 Michigan on Thursday and at No. 4 Ohio State on Sunday.

The last time the Hawkeyes played back-to-back contests against Top 5 teams was during the 2012-13 season (lost at home to No. 5 Indiana on Dec. 31, 2012 and lost at No. 2 Michigan on Jan. 6, 2013).

The last time an Iowa team played consecutive games against Top 5 teams was during the 1964-65 season (lost at No. 5 Indiana on Jan. 18, 1965 and lost at No. 1 UCLA on Jan. 29, 1965).

20-YEAR ANNIVERSARY

This season is the 20-year anniversary of Iowa's first Big Ten Tournament championship. The Hawkeyes won four games in four days, knocking off Northwestern (72-55), Ohio State (75-66), Penn State (94-74), and Indiana (63-61). Reggie Evans was voted the Most Outstanding Player of the tournament.

	1	1																				
No.	Player				Tota		3-Po		F-Th	-			ounds									
	. layer	GP-GS	MIN	AVG	FG-FGA	FG%	3FG-FGA	3FG%	FT-FTA	FT%	OFF	DEF	тот	AVG	PF	DQ	Α	то	BLK	STL	PTS	AVG
55	GARZA, Luka	4-4	127:31	31.9	30-66	.455	5-12	.417	18-29	.621	10	27	37	9.3	7	0	9	6	6	2	83	20.8
10	WIESKAMP, Joe	4-4	125:32	31.4	26-47	.553	16-25	.640	7-10	.700	3	33	36	9.0	11	0	10	10	2	5	75	18.8
5	FREDRICK, CJ	3-3	75:38	25.2	9-17	.529	5-9	.556	0-0	.000	1	2	3	1.0	4	0	9	0	0	1	23	7.7
3	BOHANNON, Jordan	4-4	126:45	31.7	7-25	.280	7-20	.350	9-11	.818	0	7	7	1.8	3	0	21	5	0	3	30	7.5
2	NUNGE, Jack	4-0	50:49	12.7	11-22	.500	2-6	.333	6-6	1.000	8	13	21	5.3	5	0	7	3	2	1	30	7.5
15	MURRAY, Keegan	4-1	81:16	20.3	9-17	.529	4-5	.800	7-11	.636	7	18	25	6.3	8	0	2	2	4	2	29	7.3
30	MCCAFFERY, Connor	4-4	89:17	22.3	8-14	.571	5-9	.556	3-5	.600	1	11	12	3.0	10	0	7	7	0	0	24	6.0
22	MCCAFFERY, Patrick	4-0	58:09	14.5	7-13	.538	2-5	.400	1-2	.500	1	7	8	2.0	1	0	5	1	2	3	17	4.3
13	ASH, Austin	1-0	01:48	1.8	1-2	.500	0-0	.000	0-0	.000	0	0	0	0.0	0	0	0	0	0	0	2	2.0
1	TOUSSAINT, Joe	4-0	27:51	7.0	2-6	.333	0-0	.000	0-2	.000	2	2	4	1.0	2	0	6	4	0	0	4	1.0
11	PERKINS, Tony	3-0	16:08	5.4	0-1	.000	0-0	.000	1-2	.500	1	4	5	1.7	3	0	2	1	1	0	1	0.3
20	MURRAY, Kris	2-0	04:06	2.1	0-1	.000	0-1	.000	0-0	.000	0	0	0	0.0	0	0	1	0	0	0	0	0.0
4	ULIS, Ahron	2-0	11:36	5.8	0-2	.000	0-0	.000	0-0	.000	1	2	3	1.5	2	0	0	0	0	0	0	0.0
23	OGUNDELE, Josh	1-0	01:48	1.8	0-1	.000	0-0	.000	0-2	.000	1	1	2	2.0	2	0	0	0	0	0	0	0.0
0	BAER, Michael	1-0	01:48	1.8	0-0	.000	0-0	.000	0-0	.000	0	0	0	0.0	1	0	0	0	0	0	0	0.0
Теа	am										8	4	12					3				
Tot	tal	4	800		110-234	.470	46-92	.500	52-80	.650	44	131	175	43.8	59	0	79	42	17	17	318	79.5
Op	ponents	4	800		93-258	.360	36-116	.310	32-51	.627	46	94	140	35.0	78	1	62	34	12	22	254	63.5

4-GAME WIN STREAK STATISTICS



UI ATHLETIC COMMUNICATIONS

S300 Carver-Hawkeye Arena, Iowa City, IA 52242 hawkeyesports.com • hawkeyebasketball.com

MBB CONTACT: MATTHEW WEITZEL

office: 319-335-6590 • cell: 319-430-8176 email: matthew-weitzel@hawkeyesports.com Twitter: @BigWeitz

UI IN THE RANKINGS

NCAA NET5
KenPom4
Sagarin4
BPI3

UI CAREER SCORING

1.	2,126	Luka Garza	2018-
2.	2,116	Roy Marble	1986-89
3.	1,859	Aaron White	2012-15
4.	1,779	Acie Earl	1990-93
5.	1,768	Greg Stokes	1982-85
10.	1,611	Jess Settles	1994-97, '99
11.	1,578	Adam Haluska	2005-07
12.	1,561	Dean Oliver	1998-01
13.	1,531	Jordan Bohannon	2016-

UI CAREER REBOUNDING

1.	990	Greg Brunner	2003-06
2	914	Kevin Kunnert	1971-73
3.	901	Aaron White	2011-15
4.	877	Ed Horton	1986-89
5.	857	Michael Payne	1982-85
6.	856	Luka Garza	2018-

BIG TEN CAREER 3-POINT FGM

1.	374	Jon Diebler (OSU)	2008-11
2.	340	Jordan Bohannon	2016-

UI CAREER 3-POINT FGM

1.	340	Jordan Bohannon	2016-
2.	262	Jeff Horner	2003-06
3.	239	Matt Gatens	2009-12
4.	226	Chris Kingsbury	1994-96
5.	216	Peter Jok	2014-17
6.	214	Kent McCausland	1996-99
7.	212	Adam Haluska	2005-07
8.	193	Brody Boyd	2001-04
9.	167	Joe Wieskamp	2019-

UI CAREER ASSISTS

1.	612	Jeff Horner	2003-06
2.	610	Jordan Bohannon	2016-

	JI GAR	EER BLUCKED S	RUTS
1.	365	Acie Earl	1990-93
2.	229	Greg Stokes	1982-85
3.	212	Erek Hansen	2004-06
4.	177	Jarrod Uthoff	2013-16
5.	148	Melsahn Basabe	2011-14
6.	141	Gabriel Olaseni	2011-15
7.	140	Luka Garza	2017-
UI	GAREI	er big coachin	IG WINS
UI 1.	CARE 125	ER BIG COACHIN Tom Davis	I G WINS 1986-99
_			
1. 2.	125 100	Tom Davis	1986-99 2010-
1. 2.	125 100	Tom Davis Fran McCaffery	1986-99 2010-

GARZA EARNS 2 WEEKLY AWARDS

Luka Garza was named this week's Naismith Trophy Player of the Week and Big Ten Co-Player of the Week, leading Iowa to victories over No. 21 Wisconsin and Penn State.

Garza averaged 26.5 points, 9.5 rebounds, two assists, and one block in the two contests. He totaled 30 points and eight boards against the Badgers, and 23 points and 11 rebounds versus the Nittany Lions.

The native of Washington, D.C., became Iowa's all-time leading scorer in its last outing against Penn State on Sunday. Garza broke the school's 32-year old record held by Roy Marble. Garza's layup with 8:18 remaining in the second half was the record-breaking basket. Garza recorded his 31st career double-double and team-leading 10th of the season, totaling 23 points and 11 rebounds, against the Nittany Lions.

Garza totaled 30 points and eight rebounds against the Badgers last Thursday. He was 11-of-19 (.579) from the field, including a blistering 4-of-6 (.667) from 3-point territory. The 15-point victory (77-62) at Wisconsin is its largest margin of victory in Madison since a 15-point win over the Badgers on Jan. 25, 1988; its 77 points are the most scored by a Hawkeye team at the Kohl Center since a 79-76 win on Feb. 3, 1998.

GARZA VERSUS THE WOLVERINES

Luka Garza amassed 77 points in two games against the Wolverines in 2019-20, the most points by any Big Ten player versus a single opponent in regular season conference play over the last 20 seasons.

Garza netted career point No. 1,000 at Michigan last season on Dec. 6, 2020, in the process of amassing a career-high 44 points in Ann Arbor -- the most points scored in a game by an lowa big man, third most in program history, most by an opposing player in Crisler Center history.

Garza's 44 points are the most in a game by a Big Ten player since Purdue's Glenn Robinson scored 44 against Kansas on March 24, 1994. Garza made 17 field goals versus Michigan, tying Bruce King (vs. Michigan on Jan. 31, 1976) for third most in a game in Iowa history. His 32 attempts tie three others (Fred Brown, Murray Wier and Charles Darling) for fourth most in a game in Iowa history.

Garza accumulated 33 points and seven rebounds when the Wolverines played at Iowa on Jan. 17, 2020. Garza made a career-high 11 free throws and was 10-of-18 from the field.

VALUING THE BASKETBALL

Iowa ranks first in the nation in assist-to-turnover ratio (2.01). The Hawkeyes have two players ranked high nationally in assist-to-turnover ratio. CJ Fredrick has a blistering 11.5 ratio (46 assists; 4 turnovers), but does not meet the minimum assists per game requirements to be ranked. Connor McCaffery is seventh in the country with a 3.65 ratio (84 assists; 23 turnovers), while Jordan Bohannon is eighth with a 3.53 ratio (106 assists; 30 turnovers).

lowa has teammates who recorded 10-assist/0-turover games in consecutive games. Connor McCaffery and Jordan Bohannon are the first Division I duo from the same team to accomplish the feat in the last 10 years. McCaffery had 10 assists and zero turnovers at Maryland (Jan. 7), while Jordan Bohannon was credited with 14 assists and zero turnovers versus Minnesota (Jan. 10).

NUMBER OF THE WEEK -- 5

Iowa has three 1,000-point scorers on its 2020-21 roster: Luka Garza (2,126), Jordan Bohannon (1,531), and Joe Wieskamp (1,175). It marks the fifth time in program history that three 1,000-point scorers are on the same team: 1987-88 (Roy Marble, B.J. Armstrong, Jeff Moe); 1988-89 (Roy Marble, B.J. Armstrong, Ed Horton); 1995-96 (Jess Settles, Kenyon Murray, Chris Kingsbury); 2004-05 (Jeff Horner, Greg Brunner, Pierre Pierce).

Iowa's 2020-21 trio (4,832 points and counting) is the second highest trio in school history behind the 1988-89 trio of Marble, Armstrong, and Horton (5,193 points).

IOWA HISTORY

Iowa has played 2,859 games since beginning basketball in 1902. Iowa's overall record is 1,685-1,174 (.589). Iowa's 1,685 wins are 38th most among Division I programs. That includes a 1,078-374 (.742) record in home games, a 601-799 (.429) record in contests away from Iowa City, a 797-801 (.498) mark in Big Ten games and a 483-149 (.764) record in Carver-Hawkeye Arena.

twitter.com/iowahoops

facebook.com/hawkeyehoops 👧 instagram.com/iowahoops



IT AIN'T EASY BEING WIESY

Joe Wieskamp was the Big Ten Player of the Week on Feb. 15, after averaging 23.5 points, 8.5 rebounds, two assists, and one steal in a pair of double-digit wins over No. 25 Rutgers (79-66) and Michigan State (88-58). The native of Muscatine, Iowa, shot a combined 59 percent from the field (16-of-27), including a blistering 71 percent from 3-point range (10-of-14) in the two wins.

In Iowa's 13-point triumph over the Scarlet Knights, Wieskamp led all scorers with 26 points and controlled 10 defensive rebounds. Wieskamp made 64 percent of his total field goal attempts (9-of-14), including 5-of-7 from 3-point territory.

Wieskamp eclipsed 20 points for the second consecutive game in Iowa's 30-point victory against Michigan State at the Breslin Center on Feb. 13, netting a game-best 21 points and grabbing seven defensive rebounds. The 30-point win was Iowa's largest margin of victory ever in East Lansing and the Spartans' worst home defeat in 46 years. Once again, Wieskamp was dialed in from distance, sinking five of his seven 3-point attempts.

Wieskamp is one of five finalists for the 2021 Jerry West Shooting Guard of the Year Award. He is averaging 18.8 points and nine rebounds during Iowa's four-game win streak. Wieskamp, who ranks ninth in career 3-pointers at Iowa, is shooting the basketball at an extremely high level, making 55 percent of his field goal attempts (26-of-47) and a blistering 64 percent from 3-point range (16-of-25) during the winning streak.

Wieskamp has made five 3-pointers in three of the last four games and three or more in eight of the last 11 contests, shooting 37-of-62 (.597) during that span. He went 5-of-6 from long distance last Thursday at No. 21 Wisconsin.

Wieskamp ranks second on the team in scoring (15.3 ppg) and rebounding (6.9 rpg). The native of Muscatine, Iowa, ranks second in the league in 3-pointers made per game (2.43), and fifth in defensive rebounds per game (5.65). He leads all players in 3-point accuracy, making 50.6 percent of his attempts (41-of-81) in Big Ten play.

Wieskamp has scored in double figures in 19 of Iowa's 23 games this season and 64 career times. He became the 50th player in program history to score 1,000 career points on Jan. 20, 2021.

He is the first Hawkeye junior in school history to amass 1,100+ points, 500+ rebounds, 150+ 3-pointers, 100+ assists, and 75+ steals. Wieskamp has led or shared the team lead in scoring in four of the last eight contests.

He has grabbed seven or more defensive rebounds in seven of the last nine outings.

IN THE RANKINGS

- Iowa was ranked in the AP Top 10 the first 11 weeks. The last time the Hawkeyes were ranked in the Top 10 11 consecutive weeks was the 1986-87 season. Iowa has been ranked inside the Top 15 every week this season, including No. 9 this week.
- The Hawkeyes were ranked No. 3 in the AP Poll three of the first four weeks of the season. The last time Iowa was ranked as high as third nationally was Jan. 25, 2016.
- Iowa's No. 5 preseason ranking is its highest preseason position in 65 years (No. 4 in the 1955-56 preseason poll). This marks the eighth time in program history that Iowa is ranked in the AP Preseason Top 10: No. 4 in 1954-55, No. 4 in 1955-56, No. 9 in 1981-82, No. 7 in 1983-84, No. 7 in 1988-89, No. 8 in 1995-96, and No. 9 in 2001-02. Iowa last started a season ranked in the AP Poll 15 seasons ago (No. 20 in 2005-06).
- Iowa's game against Gonzaga on Dec. 19, was just the second time in program history that lowa played in a contest pitting No. 1 against No. 3.

IOWA IN BIG TEN STATISTICS

	All G	ames	Conf	Only	N	CAA
Category	Stat	Rank	Stat	Rank	Stat	Rank
Scoring Offense	86.4	1st	81.0	1st	86.4	4th
Assists	19.6	1st	18.1	1st	19.6	2nd
Assist/TO Ratio	2.0	1st	1.9	1st	2.0	1st
3-Pt. FG Per Game	10.2	1st	10.0	1st	10.2	11th
Scoring Margin	+13.6	1st	+8.3	3rd	+13.6	17th
3-Pt. Field Goal %	.403	1st	.419	1st	.403	3rd
Field Goal %	.476	3rd	.462	4th	.476	35th
FG% Defense	.409	3rd	.410	3rd	.409	60th
Turnover Margin	+1.9	5th	-0.3	7th	+1.9	81st
Blocked Shots	4.3	5th	3.8	5th	4.3	42nd
Rebound Margin	+3.7	6th	+4.4	3rd	+3.7	77th
Steals	5.6	9th	4.9	11th	5.6	254th
Free Throw %	.713	9th	.713	9th	.713	156th
Scoring Defense	72.8	12th	72.8	9th	72.8	237th
3-PT FG Defense	.347	14th	.352	10th	.347	238th

		All G	ames	NC	AA
Category	Player	Stat	Rank	Stat	Rank
FG%	Luka Garza	.560	3rd	.560	39th
	Joe Wieskamp	.502	7th	.502	92nd
Rebounding	Luka Garza	8.5	5th	8.5	56th
	Joe Wieskamp	6.9	8th	6.9	177th
Scoring	Luka Garza	24.7	1st	24.7	1st
	Joe Wieskamp	15.3	11th	15.3	215th
Assists	Jordan Bohannon	4.6	4th	4.6	76th
	Connor McCaffery	3.7	10th	3.7	193rd
3-pointers	Joe Wieskamp	2.43	2nd	2.43	105th
	Jordan Bohannon	2.43	2nd	2.43	105th
Blocked Shots	Luka Garza	1.6	4th	1.6	76th
	Keegan Murray	1.04	14th	1.04	194th
	Jack Nunge	0.9	17th	0.9	263rd
Assist/TO Ratio	Connor McCaffery	3.65	1st	3.65	7th
	Jordan Bohannon	3.53	2nd	3.43	8th

IOWA VS. RANKED TEAMS

Iowa is 6-3 versus ranked teams this season. The six victories are the most by any team in the country during the 2020-21 season.

The Hawkeyes have won 10 of its 11 home games against AP ranked foes, with the line loss coming to No. 4 Ohio State on Feb. 4. That loss snapped lowa's nine-game win streak, the longest such streak in program history during the AP Poll era (since 1948-49).

The Hawkeyes have won 18 games over ranked foes over the last three seasons, second most in the nation (Michigan State, 21).

lowa won seven contests against ranked opponents last season, the most by any team nationally and the most by a Hawkeye team in a single-season since 2006 (8).

Below are Iowa's most recent victories over nationally-ranked opponents:

At Home:	79-66 over 25th-ranked Rutgers, 2/10/21
	86-71 over 16th-ranked Minnesota, 1/10/21
	87-72 over 19th-ranked Northwestern, 12/29/20
	93-80 over 16th-ranked North Carolina, 12/8/20
On the Road:	77-62 over 21st-ranked Wisconsin, 2/18/21
	77-75 over 14th-ranked Rutgers, 1/2/21
	59-57 over 21st-ranked Wisconsin, 3/2/17
	83-69 over 24th-ranked Maryland, 2/25/17
Neutral Court:	72-61 over 12th-ranked Texas Tech, 11/28/19
	79-72 over 22nd-ranked Cincinnati, 3/22/19
	77-69 over 13th-ranked Oregon, 11/15/18



IOWA SIGNS PAYTON SANDFORT

PAYTON SANDFORT // F, 6-7, 210 // Waukee, Iowa (Waukee High School)

- Averaged 19.8 points, 8.7 rebounds, and 4.0 assists as a junior team captain in 2019-20
- Shot at a 45 percent clip from 3-point range each of the last two seasons
 First-team All-State (Iowa Newspaper Writers Association), first-team all-conference, State All-Tournament Team, and All Substate Team honoree
- as a junior
 Led Waukee High School to a school-record 23 wins, conference and sub-
- Led watkee Figh School to a school-fector 25 wills, conference and substate championship, and State tournament runner-up finish last season as a junior
- Member of the Waukee 2018 and 2019 conference and substate championship team that also placed third at the Iowa State tournament both seasons
- Competed on Kingdom Hoops AAU team in 2020, averaging 21 points, nine rebounds, and seven assists
- Starter on the Waukee Golf Team that won the 2020 state and district championship
- Individual runner-up at the district tournament, shooting an even-par 71
- National Honor Society member
- Three-time All-Academic Award (Central Iowa Metro League)
- Powerlife Leader for Lutheran Church of Hope middle school students the last three years

FRAN McCAFFERY ON PAYTON SANDFORT

"We're thrilled to have Payton join our program. I offered a scholarship the very first time I saw him play. He is perfectly suited for our style of play with his size, versatility, competitiveness, 3-point accuracy, ball handling and post-up skill. I believe he is going to have a tremendous career here at the University of Iowa."

JORDAN BOHANNON RETURNS FOR REDSHIRT SENIOR SEASON

Jordan Bohannon had surgery on his left hip last December after playing in 10 games in 2019-20. The native of Marion, Iowa, had the same procedure done on his right hip in May, 2019.

Bohannon averaged 18.5 points, 8.0 assists, 5.5 rebounds and 0.5 turnovers at Maryland and at home against Minnesota to earn Big Ten Co-Player of the Week accolades on Jan. 11. He made 61 percent (11-of-18) of his field goal attempts, including a blistering 62.5 percent from 3-point range (10-of-16) in the two wins.

Bohannon had a ridiculous stat line against the Gophers on Jan. 10: 19 points, 14 assists, 7 rebounds, 0 turnovers. Bohannon is the first Big Ten player to post those numbers in a game since the 2002-03 season. He has recorded a program-best seven career double-doubles in points and assists.

Bohannon is tied with Wisconsin's D'Mitrik Trice for the most games played among active Division I players with 135. Furthermore, his 135 games played are seventh most in school history.

Eighty-two percent of his made field goals have been 3-pointers (56-of-68). He shot a blistering 63 percent (22-of-35) from behind the arc during lowa's five-game win streak (Dec. 29-Jan. 17).

Bohannon has made a school-record 340 3-pointers, which are the most of any active player from a Power 5 conference and second best in Big Ten history (374, Ohio State's Jon Diebler).

Bohannon is one of only three Hawkeyes to post four 100-assist seasons (Jeff Horner, Dean Oliver).

QUIET CONFIDENCE

Small forward Keegan Murray is playing with a quiet confidence when his name is called coming off the bench. All-American center Luka Garza has tabbed him "Nicholas Baer 2.0."

He ranks fourth on the team in rebounding (5.1), second in blocked shots per game (1.04), and seventh in 3-pointers made (13). Murray started four of the last eight contests, replacing the injured CJ Fredrick (lower leg injury).

Murray was one of the team's key contributors in Iowa's three conference road wins at No. 14 Rutgers, Maryland, and Northwestern. The native of Cedar Rapids, Iowa, scored a personal-best 14 points and led the team in rebounding (9), steals (3), and blocks (3) against the Scarlet Knights. Murray was a staggering +30, totaling 12 points, five rebounds, and a game-best two blocks versus the Terrapins. Murray's plus-minus is the third highest of any Hawkeye this season (Patrick McCaffery +39 and Fredrick +33 vs. Northern Illinois). He totaled eight points, seven rebounds, two rejections, and two assists against the Wildcats.

Although technically a true freshman, Murray and his twin, Kris, gained a year of experience following high school graduation playing at DME Academy in Florida in 2019-20 prior to arriving in Iowa City. The Murray twins are legacy Hawkeyes; their father Kenyon played for head coach Tom Davis for four seasons (1993-96).

EMOTIONAL YEAR FOR NUNGE

It was a difficult 12 months for forward Jack Nunge. On Nov. 24, 2019, Nunge tore his ACL (right knee) in the fifth game of the 2019-20 season after sitting out the previous season (redshirt). Nearly 12 months to the day later, Nunge's father (Dr. Mark Nunge) passed away unexpectedly at the age of 53 on Nov. 28, 2020.

Nunge did not play in Iowa's first two games of the year as he was with family back home in Indiana. Nunge returned to Iowa City on Dec. 1, and played in his first game in over a year, tying a career high with 18 points and snagging five rebounds versus Western Illinois.

The native of Newburgh, Indiana, is Iowa's leading scorer (7.5) and rebounder (5.6) off the bench.

He made six crucial points (and-1 and 3-pointer) in the second half when the Badgers were making a run last Thursday night.

Nunge posted career highs in rebounding (11) and assists (6) and tied a personal best with 18 points in Iowa's win at Michigan State.

IOWA'S STATISTICAL COMPARISONS

	All Games	Big Ten	Home Games	Away Games	lowa Wins	lowa Losses
Record	17-6	11-5	12-2	5-4	17-0	0-6
Points	86.4	81.0	88.4	83.3	88.8	79.5
Opp. Pts	72.8	72.8	70.8	75.9	68.0	86.3
FG%	.476	.462	.481	.467	.500	.413
FG Def.	.409	.410	.404	.417	.391	.464
3-PT%	.403	.419	.397	.414	.429	.333
3-pt. Def.	.347	.352	.337	.362	.325	.413
FT%	.713	.713	.722	.697	.720	.692
REB	41.1	40.6	41.4	40.6	41.3	40.5
AST	19.6	18.1	21.3	16.9	21.2	14.8
ТО	9.7	9.8	9.6	9.9	9.9	9.3
STL	5.6	4.9	5.8	5.2	5.7	5.2
BLK	4.3	3.8	4.2	4.6	4.8	3.0

HAWKEYE FASTBREAKS

- Fran McCaffery is one of four coaches to record multiple regular season sweeps of Michigan State during Tom Izzo's tenure (Steve Fisher, John Beilein, and Matt Painter).
- The Hawkeyes have won 10 or more Big Ten games six of the last seven seasons.
- The Hawkeyes rank first in the country in adjusted offensive efficiency (points scored per 100 possessions).
- Iowa, who has led the Big Ten in scoring each of the last two seasons, ranks first in the Big Ten and fourth in the country this season, averaging 86.4 points per game.
- Iowa's 42.1 scoring average in the first half ranks fourth nationally, while its 43.7 second half average ranks seventh.
- The Hawkeyes have won 70 of its last 75 nonconference home games, dating back to 2012.

facebook.com/hawkeyehoops

🔉 instagram.com/iowahoops



- Iowa is 107-25 when scoring 80 points or more, the last 11 seasons. The Hawkeyes are 82-2 when holding opponents to fewer than 61 points, the last 11 years.
- Iowa has two of the top four active scorers in the Big Ten: Luka Garza is first with 2,126 points, while Jordan Bohannon is fourth with 1,531 points.
- The Hawkeyes opened their season with 93+ points in each of their first six games for the first time in program history.
- Iowa's 15-point victory (77-62) is its largest in Madison since a 15-point win over the Badgers in 1988. Iowa's 77 points are the most scored at the Kohl Center since a 79-76 win in 1998.
- Iowa's 88-58 win over Michigan State on Feb. 13, is its largest • margin of victory (30 points) ever in East Lansing and the Spartans' worst home defeat in 46 years (1975). Iowa's 88 points are the most scored at Michigan State since 1993 (96-90 OT). The Hawkeyes posted just their second regular season sweep over Michigan State since the 1993-94 season (2015-16). The win was just Iowa's second in its last 23 games in East Lansing (2016).
- Iowa recorded wins at Wisconsin and Michigan State for the first time since 1988.
- Iowa scorched Northwestern for 96 points in its 23-point win on Jan. 17, which are the most points scored by the Hawkeyes in Evanston in 34 years (103 points on March 5, 1987).
- Iowa's 22-point win (89-67) at Maryland on Jan. 7, is the largest margin of victory for either team in the series. The 89 points are the most points Iowa has scored in the 12-game series.
- Iowa's 53-point win over Northern Illinois (106-53) tied the 18th ٠ largest margin of victory in program history.
- Iowa beat Northern Illinois by 53 points, tying the 18th largest margin of victory in program history.
- lowa's 105 points and 28-point victory on Dec. 11, are the most points scored and the largest margin of victory, respectively, in the 74-game series history with Iowa State.
- The Hawkeyes sank 17 3-pointers against the Tar Heels. The 17 triples were two shy of a school record (19 against Savannah State on Dec. 22, 2018). Additionally, the 17 3-pointers tie for the third most ever against North Carolina.
- Assistant Coach Billy Taylor has been named to the class of 2021 for the Illinois Basketball Coaches Association Hall of Fame.
- Luka Garza scored 20+ points in 19 straight games (Jan. 10-Dec. 3, 2020), including 16 straight against Big Ten opponents, breaking the school's 49-year old record. The 16-game streak against Big Ten opponents is the longest streak since Ohio State's Dennis Hopson accomplished the feat in 1987. Garza scored 20+ points in 19-of-20 Big Ten games in 2019-20.
- Jordan Bohannon joined Bob Hansen, Kevin Boyle, and Mark Gannon as the only Hawkeyes to register four victories over the Cyclones in their career.
- Coach Fran McCaffery has coached a first-team All-Big Ten honoree • five of the last seven seasons, the most over a seven-year span since 1956-62. Garza joins Devyn Marble (2014), Aaron White (2015), Jarrod Uthoff (2016), and Peter Jok (2017) as first team selections.
- As a result of Iowa's win over No. 16 North Carolina, the Hawkeyes have won six of their last eight ACC/Big Ten Challenge games and four straight Challenge home games.
- Entering the 2020-21 season, Fran McCaffery has guided Iowa to 20 wins or more in six of the last eight seasons. He has led Iowa to Big Ten upper division finishes seven of the last eight years. Only Michigan State (8) has more first division finishes than Iowa (7) and Wisconsin (7) since the 2013 season.
- Iowa has qualified for four NCAA tournaments over the last six completed seasons (2014, 2015, 2016, 2019) and seven postseason tournaments over the last eight completed seasons (4 NCAA; 3 NIT).

3 HAWKEYES GRANTED MEDICAL HARDSHIP WAIVERS

Forwards Jack Nunge and Patrick McCaffery, and guard Jordan Bohannon were each granted medical hardship waivers in 2019-20.

Nunge suffered a season-ending torn anterior cruciate ligament (ACL) of his right knee in November. Bohannon had season-ending hip surgery in December, while McCaffery was dealing with residual health and wellness issues related to his thyroid.

PRECISION ATTACK

Iowa made 52 percent (13-of-25) of its 3-point attempts at Michigan State and 63 percent (12-of-19) at Wisconsin; the last time Iowa sank 52 percent of its 3-point attempts in consecutive games was 2004 against UNC Greensboro and Northern Iowa.

RAINING THREES

Three Hawkeyes sank five or more 3-pointers in Iowa's victory over No. 16 North Carolina: Jordan Bohannon (7), CJ Fredrick (5), and Joe Wieskamp (5). It was the first time in UNC history that three opponent players made five or more triples in a game. It is also the only time in the last 25 years that three teammates (on any team) have made 5+ threes apiece in regulation against an AP Top 25 opponent.

FAMILY AFFAIR

Redshirt junior Connor McCaffery and redshirt freshman Patrick McCaffery are one of 16 father/coach and son/player duos in Division I in 2020-21 (Boise State, Connecticut, Detroit Mercy, IIlinois, Liberty, Memphis, Michigan State, USC Upstate, Southern, Syracuse, Texas Southern, Utah, Western Illinois, Western Kentucky, and Wright State). Of the 16 schools, the McCaffery's are the only program with a father/coach and two sons on the roster.

RECENT GRADUATES PLAYING PROFESSIONAL BASKETBALL

A number of recent Iowa basketball graduates are playing professionally: Jarrod Uthoff (NBA G League: Erie BayHawks), Devyn Marble (Kazakhstan), Tyler Cook (NBA Denver Nuggets), Adam Woodbury (NBA G League: Grand Rapids Drive), Anthony Clemmons (Bosnia), Gabriel Olaseni (Turkey), Ryan Kriener (Belgium), Peter Jok (Spain), and Aaron White (Greece).

GARZA RETURNS FOR SENIOR SEASON

Luka Garza was named to every major preseason All-America list, including headlining the AP Preseason All-America Team. Garza, who is the first Iowa men's basketball player named to a preseason AP All-American, was the lone unanimous selection. Below is a sampling of Garza's preseason recognition:

- Associated Press Unanimous Preseason All-American
- Blue Ribbon First Team Preseason All-American
- CBS Sports First Team Preseason All-American
- USA Today First Team Preseason All-American
- Dick Vitale Preseason Player of the Year
- Big Ten Preseason Player of the Year
- NABC Player of the Year Watch List • Wooden Award Late-Season Top 20 List
- Naismith Trophy Player of the Year Mid-Season Watch List
- Unanimous All-Big Ten Preseason Team
- Kareem Abdul Jabbar Center of the Year Finalist
- Senior CLASS Award Finalist
- Lute Olson Award Mid-Season Watch List



COOL HAND LUKA

Last season, Luka Garza became the sixth Hawkeye to average 22+ points per game and first in 49 years since Fred Brown averaged 27.6 points per game in 1971. He became the fourth Big Ten player since 1993 to average at least 23 points per game (Glenn Robinson, Shawn Respert, and Carsen Edwards).

Garza finished the 20-game conference schedule averaging 26.2 points per game to become Iowa's first scoring leader in Big Ten games only since Adam Haluska (21.3 ppg) in 2007. Garza's 26.2 Big Ten scoring average is the highest by a true center since Minnesota's Tom Kondla (28.3 ppg) in 1967.

Garza tallied 38 points at Indiana (Feb. 13, 2020). The 38 points were two points shy of matching the Assembly Hall single-game record by an opponent. Garza had the two highest single-game point totals in the Big Ten in 2019-20: 44 at Michigan & 38 at Indiana. He amassed 77 points in two games against Michigan, the most points by any Big Ten player versus a single opponent in regular season conference play over the last 20 seasons.

Garza became the fourth Hawkeye over the last four decades to average better than 20 points per game. He totaled 287 field goals and 530 field goal attempts; two field goals from John Johnson's record of 289 in 1970 and five attempts from tying Fred Brown's record of 535 in 1971.

Garza joined Jarrod Uthoff (2015 & 2016) as the only players in program history to total 50+ blocks and 35+ 3-pointers in a season in 2019-20.

Garza is also one of only five Big Ten players since the 2011 season to post multiple 30-point/10-rebounds games in the same season.

Garza scored 25 points or more 13 times in 2019-20 (fifth nationally). He snagged a career-best 18 boards twice in 2019-20.

LUKA GARZA HAD HISTORIC SEASON

Luka Garza had a historic season in 2019-20, earning National Player of the Year honors by six major news outlets, recognized as the Big Ten and USBWA District VI Player of the Year, Pete Newell Big Man of the Year and Kareem Abdul-Jabbar Center of the Year, as well as being honored as a unanimous consensus first-team All-American.

The six news outlets to name Garza National Player of the Year include: Sporting News, Basketball Times, Stadium, Bleacher Report, FOX, and ESPN. He is the first Iowa men's basketball player to earn national player of the year distinction. Garza was also a unanimous consensus first-team All-America selection. He joins former Hawkeyes Murray Wier (1948) and Charles Darling (1952) as the program's only consensus first team All-Americans. Garza is also the first Hawkeye to win the Abdul-Jabbar and Newell national awards.

Garza (740 points and 305 rebounds) is one of three Big Ten players to ever total 740+ points and 300+ rebounds in a single-season (Purdue's Glenn Robinson in 1994 and Purdue's Joe Barry Carroll in 1979). He ranked second nationally with 12 20-point/10-rebound performances, 20-point games (25); third in total field goals made (287) and points per 40 minutes played (29.8), fifth in scoring (23.9), 10th in 30-point games (5), 19th in double-doubles (15), and 34th in rebounding (9.8). Garza averaged 26.7 points, 11.1 rebounds, and 1.7 blocks in 12 games against AP ranked opponents in 2019-20, including recording 11 straight 20-point performances.

Iowa's Male Athlete of the Year, Garza finished the 20-game league schedule averaging 26.2 points per game, becoming the first player to average at least 26 points in Big Ten play since Purdue's Glenn Robinson in 1994 (31.1 ppg). Garza scored a school-record 740 points, breaking the program's 50-year old record.

Garza is the only Big Ten player to register seven 25-point/10rebound performances in the same season in more than 17 years.

LUKA GARZA HONORS (2019-20)

- National POY (Sporting News, Basketball Times, ESPN, Stadium, Bleacher Report, FOX)
- Unanimous Consensus First-Team All-America
- NABC Pete Newell Big Man of the Year
- Naismith Kareem Abdul-Jabbar Center of the Year
- Big Ten Men's Basketball Player of the Year
- USBWA District VI Player of the Year
- · Naismith, Wooden, Oscar Robertson, and Lute Olson award finalist
- Iowa Male Athlete of the Year

McCAFFERY CLIMBING WINS CHART

Fran McCaffery and the Iowa Hawkeyes have reached the 20-win plateau six of the last eight seasons. McCaffery joins Lute Olson (6) and Tom Davis (10) as the only Iowa head coaches to win 20 or more games in at least five seasons.

McCaffery has taken Iowa to the NCAA Tournament four times, and likely a fifth time last March if not for the postseason cancellation due to the COVID-19 pandemic. Among Iowa's head basketball coaches, McCaffery ranks third in tournament appearances behind Davis (9) and Olson (5). Davis is Iowa's all-time winningest coach, while McCaffery is second.

COACHING EXPERIENCE

Fran McCaffery has the most experienced coaching staffs in the country. The Iowa men's basketball staff has 73 years of combined collegiate head coaching experience and more than 125 years of collegiate coaching under their belts.

Iowa is one of two programs nationwide who have four current/ former Division I head coaches on their active coaching staffs (Pitt).

Coach	Years
Fran McCaffery	24 years
Kirk Speraw	20 years
Sherman Dillard	10 years
Billy Taylor	14 years
Al Seibert	5 years

MEN'S BASKETBALL REPRESENTED ON BIG TEN COALITION

In June 2020, the Big Ten Conference formed the Anti-Hate and Anti-Racism Coalition, which includes student-athletes, coaches, athletic directors, chancellors, presidents and other members of the Big Ten family representing all 14 member institutions.

The University of Iowa has 10 representatives on the Coalition, including head coach Fran McCaffery, assistant coach Billy Taylor, and redshirt junior Connor McCaffery.

The Coalition will leverage, support, and complement the extraordinary efforts already taking place across the Big Ten through initiatives on our campuses, as well as through existing conferencewide organizations like the Big Ten Advisory Commission.



13 AUSTIN ASH

RS-Junior • Guard • 6-3 • 179 Cedar Rapids, Iowa • Mount Vernon HS



POINTS

SEASON: 6 VS. N. ILLINOIS (12/13/20) CAREER: 9 VS. SAVANNAH STATE (12/22/18)

REBOUNDS

SEASON: 1, 2X, LAST VS. W. ILLINOIS (12/3/20) CAREER: 2, 2X, LAST AT INDIANA (2/13/20)

ASSISTS

SEASON: 1, 2x, LAST VS. W. ILLINOIS (12/3/20) CAREER: 2 VS. SAVANNAH STATE (12/22/18)

BLOCKS

SEASON: - - -CAREER: - - -

STEALS

SEASON: 1 VS. N. ILLINOIS (12/13/20) CAREER: 2 AT INDIANA (2/13/20)

MINUTES

SEASON: 4, 2x, LAST VS. N. ILLINOIS (12/13/20) CAREER: 19 VS. SAVANNAH STATE (12/22/18)

FIELD GOALS MADE SEASON: 2 VS. N. ILLINOIS (12/13/20) CAREER: 3 VS. SAVANNAH STATE (12/22/18)

FIELD GOALS ATTEMPTED SEASON: 3, 2x, LAST VS. N. ILLINOIS (12/13/20) CAREER: 9 VS. SAVANNAH STATE (12/22/18)

3-POINT FIELD GOALS MADE

SEASON: 2 VS. N. ILLINOIS (12/13/20) CAREER: 3 VS. SAVANNAH STATE (12/22/18)

3-POINT FIELD GOALS ATTEMPTED SEASON: 2, 2X, LAST AT N'WESTERN (1/17/21) CAREER: 8 VS. SAVANNAH STATE (12/22/18)

FREE THROWS MADE SEASON: - -CAREER: 2 VS. NEBRASKA (2/8/20)

FREE THROWS ATTEMPTED SEASON: - -

CAREER: 2, 2X, LAST AT INDIANA (2/13/20)

GAREE	K STATS															
YEAR	G/GS	FG-A	РСТ	3-PT	РСТ	FT-A	РСТ	REB	AVG	PF-FO	AST	то	BLK	STL	PTS	AVG
Fresh.	9/0	5-18	.278	5-16	.313	0-1	.000	5	0.6	1-0	4	0	0	3	15	1.7
Soph.	8/0	3-12	.250	3-11	.273	3-4	.750	5	0.6	3-0	2	2	0	3	12	1.5
Junior	7/0	5-12	.417	3-7	.429	0-0	.000	2	0.3	1-0	2	0	0	1	13	1.9
TOTALS	24/0	13-42	.310	11-34	.324	3-5	.600	12	0.5	5-0	8	2	0	7	40	1.7
	-															

2020-21 GAME-BY-GAME STATS

			Tot	al	3-Point	ers	Free th	rows		Rebo	und	5							
Opponent	Date	GS	MIN	FG-FGA	PCT	3FG-3FGA	PCT	FT-FTA	РСТ	OFF	DEF	тот	AVG	PF	A T/	O BL	K ST	L PT	S AVG
N.C. Central	11/25/2020		03:26	0-1	.000	0-1	.000	0-0	.000	0	1	1	1.0	0	1	0	0 0) (0.0
Western III.	12/03/2020		03:41	1-3	.333	0-1	.000	0-0	.000	0	1	1	1.0	1	1	0	0 0) 2	2 1.0
lowa St.	12/11/2020		01:38	1-1	1.000	1-1	1.000	0-0	.000	0	0	0	0.7	0	0	0	0 0) 3	3 1.7
Northern III.	12/13/2020		03:56	2-3	.667	2-2	1.000	0-0	.000	0	0	0	0.5	0	0	0	0 1	. (5 2.8
at Northwestern	01/17/2021		02:16	0-2	.000	0-2	.000	0-0	.000	0	0	0	0.4	0	0	0	0 0) (2.2
at Indiana	02/07/2021		00:02	0-0	.000	0-0	.000	0-0	.000	0	0	0	0.3	0	0	0	0 0) () 1.8
at Michigan St.	02/13/2021		01:48	1-2	.500	0-0	.000	0-0	.000	0	0	0	0.3	0	0	0	0 0) 1	2 1.9
Totals		0	16:47	5-12	.417	3-7	.429	0-0	.000	0	2	2	0.3	1	2	0	0 1	. 13	3 1.9

Non-scholarship athlete

.

Academic All-Big Ten honoree (2019)

PRODUCTION TRACKER

	Season	Career	a descent from the second
Scored 10+ Points:	0	0	A
Scored 15+ Points:	0	0	
Scored 20+ Points:	0	0	-
Had 5+ Assists:	0	0	
Had 3+ Blocks:	0	0	
Had 3+ Steals:	0	0	
Made 3+ 3-Pointers:	0	1	
Led Team in Scoring:	0	0	100
Led Team in Rebounding:	0	0	
Led Team in Assists:	0	0	Constant of the
Led Team in Steals:	0	2	
Led Team in Blocks:	0	0	
Double-Double:	0	0	~



facebook.com/hawkeyehoops 👧 instagram.com/iowahoops



MICHAEL BAER Π

RS-Junior • Forward • 6-7 • 215 Bettendorf, Iowa • Bettendorf HS



POINTS

SEASON: - - -CAREER: 3, 2X, LAST VS. SAVANNAH ST. (12/22/18)

REBOUNDS

SEASON: 1 VS. N. ILLINOIS (12/13/20) SEASON: 3 VS. KENNESAW STATE (12/29/19)

ASSISTS SEASON: - - -CAREER: - - -

BLOCKS SEASON: 1 VS. N. ILLINOIS (12/13/20) CAREER: - - -

STEALS SEASON: - - -CAREER: - - -

MINUTES SEASON: 2, 2X, LAST AT MICH STATE (2/13/21) CAREER: 7 VS. SAVANNAH STATE (12/22/18)

FIELD GOALS MADE SEASON: - - -CAREER: 1, 3X, LAST VS. KENNESAW STATE (12/29/19)

FIELD GOALS ATTEMPTED SEASON: - - -CAREER: 2 VS. ALABAMA STATE (11/21/18)

3-POINT FIELD GOALS MADE SEASON: - - -CAREER: 1 VS. SAVANNAH STATE (12/22/18)

3-POINT FIELD GOALS ATTEMPTED SEASON: - - -CAREER: 1 VS. SAVANNAH STATE (12/22/18)

FREE THROWS MADE SEASON: - -CAREER: 1 VS. ALABAMA STATE (11/21/18)

FREE THROWS ATTEMPTED SEASON: - -

CAREER: 2, 3X, LAST VS. KENNESAW STATE (12/29/19)

LAREE	LAKELK STATS															
YEAR	G/GS	FG-A	РСТ	3-PT	РСТ	FT-A	РСТ	REB	AVG	PF-FO	AST	то	BLK	STL	PTS	AVG
Fresh.	9/0	2-4	.500	1-1	1.000	1-4	.250	4	0.4	1-0	0	1	0	0	6	0.7
Soph.	4/0	1-2	.500	0-0	.000	0-2	.000	5	1.3	2-0	0	0	0	0	2	0.5
Junior	5/0	0-0	.000	0-0	.000	0-0	.000	1	0.2	2-0	0	0	1	0	0	0.0
TOTALS	18/0	3-6	.500	1-1	1.000	1-6	.167	10	0.6	5-0	0	1	1	0	8	0.4

2020-21 GAME-BY-GAME STATS

				Tota	al	3-Pointe	ers	Free throws Rebounds												
Opponent	Date	GS	MIN	FG-FGA	РСТ	3FG-3FGA	РСТ	FT-FTA	РСТ	OFF	DEF	тот	AVG	PF	Α	т/о	BLK	STL	PTS	AVG
N.C. Central	11/25/2020		01:03	0-0	.000	0-0	.000	0-0	.000	0	0	0	0.0	0	0	0	0	0	0	0.0
Western III.	12/03/2020		01:08	0-0	.000	0-0	.000	0-0	.000	0	0	0	0.0	0	0	0	0	0	0	0.0
Northern III.	12/13/2020		01:28	0-0	.000	0-0	.000	0-0	.000	0	1	1	0.3	0	0	0	1	0	0	0.0
at Northwestern	01/17/2021		02:16	0-0	.000	0-0	.000	0-0	.000	0	0	0	0.3	1	0	0	0	0	0	0.0
at Michigan St.	02/13/2021		01:48	0-0	.000	0-0	.000	0-0	.000	0	0	0	0.2	1	0	0	0	0	0	0.0
Totals		0	07:43	0-0	.000	0-0	.000	0-0	.000	0	1	1	0.2	2	0	0	1	0	0	0.0

- Brother of former Hawkeye and 2017 Big Ten Sixth Man of the Year Nicholas Baer ٠
 - Non-scholarship athlete

•

Two-time Academic All-Big Ten honoree .

RODUCTION TRACKER

	Season	Career
Scored 10+ Points:	0	0
Scored 15+ Points:	0	0
Scored 20+ Points:	0	0
Had 5+ Assists:	0	0
Had 3+ Blocks:	0	0
Had 3+ Steals:	0	0
Made 3+ 3-Pointers:	0	0
Led Team in Scoring:	0	0
Led Team in Rebounding:	0	0
Led Team in Assists:	0	0
Led Team in Steals:	0	0
Led Team in Blocks:	0	0
Double-Double:	0	0



twitter.com/iowahoops 👧 facebook.com/hawkeyehoops 👧 instagram.com/iowahoops



JORDAN BOHANNON 7

RS-Senior • Guard • 6-1 • 175 Marion, Iowa • Linn-Mar HS



SEASON: 24, 2x, LAST VS. N'WESTERN (12/29/20) CAREER: 30 VS. UAB (11/22/17) REBOUNDS SEASON: 7, 2x, LAST AT INDIANA (2/7/21) CAREER: 7, 2X, LAST AT INDIANA (2/7/21) ASSISTS SEASON: 14 VS. MINNESOTA (1/10/21) CAREER: 14 VS. MINNESOTA (1/10/21) BLOCKS SEASON: -CAREER: 1, 2X, LAST AT MINNESOTA (2/8/17) STEALS SEASON: 2, 3X, LAST AT RUTGERS (1/2/21) CAREER: 6 VS. PITTSBURGH (11/27/18) MINUTES SEASON: 36, 3x, LAST VS. OHIO STATE (2/4/21) CAREER: 45 AT MINNESOTA (2/8/17) FIELD GOALS MADE SEASON: 8 VS. NORTH CAROLINA (12/8/20) CAREER: 9 VS. UAB (11/22/17) FIELD GOALS ATTEMPTED SEASON: 17 VS. NORTH CAROLINA (12/8/20) CAREER: 18 AT NOTRE DAME (11/29/16) **3-POINT FIELD GOALS MADE** SEASON: 7 VS. NORTH CAROLINA (12/8/20) CAREER: 8 AT MARYLAND (2/25/17) **3-POINT FIELD GOALS ATTEMPTED** SEASON: 16 VS. NORTH CAROLINA (12/8/20) CAREER: 16 VS. NORTH CAROLINA (12/8/20) FREE THROWS MADE SEASON: 6 VS. MINNESOTA (1/10/21) CAREER: 10, 2x, LAST VS. NEBRASKA (1/6/19) FREE THROWS ATTEMPTED SEASON: 8 VS. MINNESOTA (1/10/21) CAREER: 10, 4X, LAST VS. NEBRASKA (1/7/19) CAREER STATS

2020-21 GAME-BY-GAME STATS

				Tota	al	3-Pointe	ers	Free th	irows		Rebo	und	5							
Opponent	Date	GS	MIN	FG-FGA		3FG-3FGA		FT-FTA					AVG	PF	Α	T/O	BLK	STL	PTS	AVG
N.C. Central	11/25/2020	*	25:30	2-8	.250	2-7	.286	0-0	.000	0	5	5	5.0	1	2	1	0	1	6	6.0
Southern U.	11/27/2020	*	28:02	2-7	.286	1-5	.200	0-0	.000	1	1	2	3.5	1	7	0	0	0	5	5.5
Western III.	12/03/2020	*	19:07	0-3	.000	0-2	.000	0-0	.000	0	6	6	4.3	0	5	2	0	0	0	3.7
North Carolina	12/08/2020	*	31:26	8-17	.471	7-16	.438	1-2	.500	0	0	0	3.3	0	6	4	0	0	24	8.8
lowa St.	12/11/2020	*	26:43	1-7	.143	1-6	.167	0-0	.000	0	2	2	3.0	1	5	1	0	2	3	7.6
Northern III.	12/13/2020	*	16:38	2-5	.400	2-5	.400	0-0	.000	0	0	0	2.5	1	6	0	0	2	6	7.3
vs Gonzaga	12/19/2020	*	23:58	1-8	.125	0-5	.000	0-0	.000	0	2	2	2.4	1	3	4	0	1	2	6.6
Purdue	12/22/2020	*	28:46	3-8	.375	3-8	.375	0-0	.000	0	2	2	2.4	1	2	1	0	1	9	6.9
at Minnesota	12/25/2020	*	28:06	3-9	.333	1-7	.143	0-0	.000	0	5	5	2.7	4	3	0	0	0	7	6.9
Northwestern	12/29/2020	*	35:40	7-11	.636	6-9	.667	4-4	1.000	1	4	5	2.9	2	5	2	0	0	24	8.6
at Rutgers	01/02/2021	*	32:52	5-7	.714	3-5	.600	0-0	.000	0	4	4	3.0	1	4	4	0	2	13	9.0
at Maryland	01/07/2021	*	32:33	6-10	.600	6-9	.667	0-0	.000	0	4	4	3.1	0	2	1	0	0	18	9.8
Minnesota	01/10/2021	*	35:58	5-8	.625	4-7	.571	5-6	.833	0	7	7	3.4	1	14	0	0	0	19	10.5
at Northwestern	01/17/2021	*	25:12	4-7	.571	3-5	.600	0-0	.000	0	4	4	3.4	1	4	0	0	0	11	10.5
Indiana	01/21/2021	*	33:28	0-9	.000	0-8	.000	0-0	.000	0	5	5	3.5	1	2	1	0	0	0	9.8
at Illinois	01/29/2021	*	28:16	2-6	.333	2-5	.400	0-0	.000	0	2	2	3.4	0	5	2	0	0	6	9.6
Michigan St.	02/02/2021	*	19:42	2-4	.500	1-3	.333	4-4	1.000	0	3	3	3.4	1	2	0	0	0	9	9.5
Ohio St.	02/04/2021	*	36:28	5-11	.455	4-8	.500	4-4	1.000	0	2	2	3.3	2	6	1	0	1	18	10.0
at Indiana	02/07/2021	*	33:57	3-9	.333	3-7	.429	2-2	1.000	0	7	7	3.5	2	2	1	0	0	11	10.1
Rutgers	02/10/2021	*	32:09	3-6	.500	3-5	.600	3-4	.750	0	1	1	3.4	0	7	4	0	0	12	10.2
at Michigan St.	02/13/2021	*	26:35	1-5	.200	1-5	.200	3-3	1.000	0	0	0	3.2	0	3	0	0	1	6	10.0
at Wisconsin	02/18/2021	*	35:23	1-7	.143	1-4	.250	3-4	.750	0	3	3	3.2	2	5	0	0	1	6	9.8
Penn St.	02/21/2021	*	32:38	2-7	.286	2-6	.333	0-0	.000	0	3	3	3.2	1	6	1	0	1	6	9.6
Totals		23	669:08	68-179	.380	56-147	.381	29-33	.879	2	72	74	3.2	24	106	30	0	13	221	9.6

One of only three Hawkeyes with four 100-assist seasons (Dean Oliver, Jeff Horner)

- Second Hawkeye in program history to total 1,500+ points and 600+ assists (Jeff Horner)
- Ranks second in Iowa career assists (610), trailing only Jeff Horner (612), and ranks 13th in career scoring (1,531) Seven career points-assists double-doubles, most in school history
- Drained 3+ 3-pointers in nine of the last 16 games and six or more 3-pointers three times this season
- Made 24 of last 26 free throw attempts, dating back to the second half of the Minnesota home game (Jan. 10)
- 340 made 3-pointers are most in school history, most of any active Power 5 player, second in Big Ten history
- Tied with Wisconsin's D'Mitrik Trice for most games among active Division I players with 135; seventh most in program history
- Ranks second in the Big Ten in 3-pointers made per game (2.45) and total attempts (147)
- Ranks second in 3-point accuracy (42.6 percent, 43-of-101) and makes per game (2.7) in Big Ten play
- Second in the Big Ten in assist-to-turnover ratio (3.43), behind teammate Connor McCaffery and ranks fourth in assists per game (4.6)
- First Big Ten player since the 2002-03 season with at least 19 points, 14 assists, and seven rebounds in win against #16 Minnesota; 14 assists were two shy of school record and most by a Hawkeye since B.J. Armstrong in 1989; seven career points/assists double-doubles are the most in school history
- Averaged 17 points, 5.8 assists, and 4.8 rebounds during Iowa's five-game win streak (Dec. 29-Jan. 17), shooting 62.8 percent from the floor (27-of-43), 62.9 percent from 3 (22-35), and 90 percent from the foul line (9-of-10)
- Named Co-Big Ten Player of the Week (Jan. 11), averaging 18.5 points, 8.0 assists, 5.5 rebounds, and 0.5 turnovers, while shooting 62.5 percent (10-of-16) in double-digit wins over Maryland and #16 Minnesota
 - Eight career games with 10 or more assists is the most in school history
- Underwent two hip surgeries: right hip (May, 2019) and left hip (December, 2020)

PRODUCTION TRACKER

	Season	Career
Scored 10+ Points:	9	72
Scored 15+ Points:	5	43
Scored 20+ Points:	2	19
Had 5+ Assists:	11	61
Had 3+ Blocks:	0	0
Had 3+ Steals:	0	4
Made 3+ 3-Pointers:	10	58
Led Team in Scoring:	3	24
Led Team in Rebounding:	0	0
Led Team in Assists:	12	81
Led Team in Steals:	5	71
Led Team in Blocks:	0	0
Double-Double:	1	7



100

YEAR	G/GS	FG-A	РСТ	3-PT	РСТ	FT-A	РСТ	REB	AVG	PF-FO	AST	то	BLK	STL	PTS	AVG
Fresh.	34/28	118-304	.388	89-214	.416	47-55	.855	76	2.2	55-0	175	76	2	29	372	10.9
Soph.	33/33	137-324	.423	96-223	.430	75-83	.904	74	2.2	59-0	178	68	0	22	445	13.5
Junior	35/35	112-294	.381	79-206	.383	102-117	.880	84	2.4	61-0	118	58	0	23	405	11.6
Senior	10/6	25-84	.298	20-61	.328	18-18	1.000	16	1.6	17-0	33	11	0	8	88	8.8
RS-Senior	23/23	68-179	.380	56-147	.381	29-33	.879	74	3.2	24-0	106	30	0	13	221	9.6
TOTALS	135/125	460-1185	.388	340-851	.400	271-306	.886	324	2.4	216-0	610	243	2	95	1,531	11.3

CJ FREDRICK 5



POINTS

SEASON: 23 AT MINNESOTA (12/25/20) CAREER: 23 AT MINNESOTA (12/25/20)

REBOUINDS

SEASON: 2 VS. NORTHWESTERN (12/29/20) CAREER: 5 VS. ORAL ROBERTS (11/15/19)

ASSISTS

SEASON: 6 VS. SOUTHERN (11/27/20) CAREER: 6 VS. SOUTHERN (11/27/20)

BLOCKS

SEASON: 1 AT RUTGERS (1/2/21) CAREER: 1, 6X, LAST AT RUTGERS (1/2/21)

STEALS

SEASON: 2 VS. NORTH CAROLINA (12/8/20) CAREER: 2, 5x, LAST AT N. CAROLINA (12/3/20)

MINUTES

SEASON: 39 AT MINNESOTA (12/25/20) CAREER: 39 AT MINNESOTA (12/25/20)

FIELD GOALS MADE

SEASON: 8 VS. NORTH CAROLINA (12/8/20) CAREER: 8 VS. NORTH CAROLINA (12/8/20)

FIELD GOALS ATTEMPTED

SEASON: 12 AT MINNESOTA (12/25/20) CAREER: 12, 2X, LAST AT MINNESOTA (12/25/20)

3-POINT FIELD GOALS MADE

SEASON: 5, 2, LAST AT MINNESOTA (12/25/20) CAREER: 5, 3X, LAST AT MINNEAOTS (12/25/20)

3-POINT FIELD GOALS ATTEMPTED

SEASON: 7 VS. NORTH CAROLINA (12/8/20) CAREER: 8 AT MARYLAND (1/30/20)

FREE THROWS MADE

SEASON: 4, 2x, LAST VS. N'WESTERN (12/29/20) CAREER: 6, 2x, LAST VS. MICHIGAN (1/17/20)

FREE THROWS ATTEMPTED

Season: 7 at Minnesota (12/25/20) CAREER: 8 VS. CINCINNATI (12/21/19)

CAREER STATS

YEAR	G/GS	FG-A	РСТ	3-PT	РСТ	FT-A	РСТ	REB	AVG	PF-FO	AST	то	BLK	STL	PTS	AVG
Fresh.	25/25	87-180	.483	47-102	.461	35-44	.795	48	1.9	43-0	69	32	5	17	256	10.2
Soph.	19/19	56-114	.491	31-61	.508	19-27	.704	21	1.1	19-0	46	4	1	6	162	8.5
TOTALS	44/44	143-294	.486	78-163	.479	54-71	.761	69	1.6	62-0	115	36	6	23	418	9.5

RS-Sophomore • Guard • 6-3 • 195 Cincinnati, Ohio • Covington Catholic

2020-21 GAME-BY-GAME STATS

				Tota	al	3-Point	ers	Free t	hrows	I	Rebo	und	5							
Opponent	Date	GS	MIN	FG-FGA	PCT	3FG-3FGA	PCT	FT-FTA	PCT	OFF	DEF	тот	AVG	PF	Α	T/O	BLK	STL	PTS	AVG
N.C. Central	11/25/2020	*	21:21	3-5	.600	3-5	.600	1-1	1.000	0	1	1	1.0	0	3	0	0	0	10	10.0
Southern U.	11/27/2020	*	24:48	2-6	.333	1-4	.250	2-2	1.000	1	1	2	1.5	2	6	1	0	0	7	8.5
Western III.	12/03/2020	*	23:00	1-2	.500	1-1	1.000	3-4	.750	0	1	1	1.3	0	4	1	0	0	6	7.7
North Carolina	12/08/2020	*	34:21	8-11	.727	5-7	.714	0-0	.000	0	0	0	1.0	1	0	1	0	2	21	11.0
lowa St.	12/11/2020	*	26:10	4-8	.500	1-3	.333	0-0	.000	0	0	0	0.8	0	2	0	0	0	9	10.6
Northern III.	12/13/2020	*	17:44	2-3	.667	0-0	.000	0-0	.000	0	1	1	0.8	0	2	0	0	1	4	9.5
vs Gonzaga	12/19/2020	*	23:09	2-7	.286	1-3	.333	3-3	1.000	0	0	0	0.7	4	2	1	0	1	8	9.3
Purdue	12/22/2020	*	33:36	2-6	.333	2-5	.400	0-2	.000	0	2	2	0.9	0	5	0	0	0	6	8.9
at Minnesota	12/25/2020	*	38:43	7-12	.583	5-6	.833	4-7	.571	0	2	2	1.0	1	2	0	0	0	23	10.4
Northwestern	12/29/2020	*	33:48	6-10	.600	3-6	.500	4-6	.667	1	2	3	1.2	0	1	0	0	0	19	11.3
at Rutgers	01/02/2021	*	24:45	3-9	.333	1-3	.333	0-0	.000	0	0	0	1.1	3	2	0	1	0	7	10.9
at Maryland	01/07/2021	*	18:22	1-3	.333	0-1	.000	0-0	.000	0	1	1	1.1	1	1	0	0	0	2	10.2
Minnesota	01/10/2021	*	25:31	1-4	.250	0-1	.000	0-0	.000	0	2	2	1.2	1	2	0	0	1	2	9.5
at Northwestern	01/17/2021	*	23:26	4-7	.571	3-6	.500	2-2	1.000	0	1	1	1.1	0	3	0	0	0	13	9.8
Indiana	01/21/2021	*	13:01	0-2	.000	0-1	.000	0-0	.000	1	0	1	1.1	0	1	0	0	0	0	9.1
Michigan St.	02/02/2021	*	11:34	1-2	.500	0-0	.000	0-0	.000	0	1	1	1.1	2	1	0	0	0	2	8.7
Rutgers	02/10/2021	*	17:06	0-3	.000	0-1	.000	0-0	.000	0	2	2	1.2	3	3	0	0	0	0	8.2
at Wisconsin	02/18/2021	*	30:53	2-4	.500	1-1	1.000	0-0	.000	1	0	1	1.2	0	4	0	0	0	5	8.0
Penn St.	02/21/2021	*	27:38	7-10	.700	4-7	.571	0-0	.000	0	0	0	1.1	1	2	0	0	1	18	8.5
Totals		19	468:56	56-114	.491	31-61	.508	19-27	.704	4	17	21	1.1	19	46	4	1	6	162	8.5

- Tallied 18 points last Sunday versus Penn State on 7-of-10 shooting, including 4-of-7 from 3-point range, his highest point total since Dec. 29, 2020 (19 versus Northwestern)
- Missed four full games and two second halves of other contests since Jan. 21 due to a lower leg injury
- 48 percent career 3-pointer shooter -- 50.8 percent (31-of-61) this season
- Owns a staggering 11.5 assist-to-turnover ratio (46 assists, four turnovers) in 18 games this season
- Zero turnovers in last 12 games played; last turnover committed on Dec. 19, 2020 against #1 Gonzaga
- Scored 17 of his 19 points vs. #19 Northwestern in the first half
- Scored career-high 23 points (7-12 FG, 5-6 3FG) vs. Minnesota, tying career-high five 3-pointers for second time this season
- Voted to the five-player All-Big Ten Freshman Team by the league head coaches last season
- One of only three players nationally -- and only player from a major conference dating back to 1993 -- with 65+ assists, 32 or fewer turnovers, and shoot 46 percent or better from 3-point range last season
- Missed six full games and two second halves due to different injuries last season
- Iowa's third-leading scorer (10.2) and ranked sixth among Big Ten freshmen in 2019-20
- Shot a Big Ten-best 46.1 percent (47-of-102) from 3-point range in 2019-20

PRODUCTION TRACKER

	Season	Career
Scored 10+ Points:	6	19
Scored 15+ Points:	4	11
Scored 20+ Points:	2	5
Had 5+ Assists:	2	8
Had 3+ Blocks:	0	0
Had 3+ Steals:	0	0
Made 3+ 3-Pointers:	6	12
Led Team in Scoring:	0	2
Led Team in Rebounding:	0	0
Led Team in Assists:	0	4
Led Team in Steals:	1	6
Led Team in Blocks:	0	1
Double-Double:	0	0
Double-Double:	0	0



100

55 LUKA GARZA



POINTS

SEASON: 41 VS. SOUTHERN (11/27/20) CAREER: 44 AT MICHIGAN (12/6/19)

REBOUNDS

SEASON: 17 AT MINNESOTA (12/25/20) CAREER: 18, 2x, LAST VS. WISCONSIN (1/27/20)

ASSISTS

SEASON: 5 VS. OHIO STATE (2/4/21) CAREER: 5 VS. OHIO STATE (2/4/21)

BLOCKS

SEASON: 4 VS. NORTH CAROLINA (12/8/20) CAREER: 5, 2x, LAST VS. CINCINNATI (12/21/19)

STEALS

SEASON: 2, 2x, LAST AT MINNESOTA (12/25/20) CAREER: 4 VS. PURDUE (3/3/20)

MINUTES

Season: 39 at Minnesota (12/25/20) CAREER: 40 AT ILLINOIS (3/8/20)

FIELD GOALS MADE

SEASON: 14 VS. SOUTHERN (11/27/20) CAREER: 17 AT MICHIGAN (12/6/19)

FIELD GOALS ATTEMPTED

Season: 27 at Minnesota (12/25/20) CAREER: 32 AT MICHIGAN (12/6/19)

3-POINT FIELD GOALS MADE

SEASON: 6 VS. IOWA STATE (12/11/20) CAREER: 6 VS. IOWA STATE (12/11/20)

3-POINT FIELD GOALS ATTEMPTED

SEASON: 8 VS. PURDUE (12/22/20) CAREER: 9 VS. ILLINOIS (2/2/20)

FREE THROWS MADE

SEASON: 10 VS. SOUTHERN (11/27/20) CAREER: 11 VS. MICHIGAN (1/17/20)

FREE THROWS ATTEMPTED

SEASON: 12, 2x, LAST AT MINNESOTA (12/25/20) CAREER: 14 VS. PENN STATE (1/4/20)

CAREER STATS

YEAR	G/GS	FG-A	РСТ	3-PT	РСТ	FT-FTA	РСТ	REB	AVG	PF-FO	AST	то	BLK	STL	PTS
Fresh.	33/26	146-262	.557	16-46	.348	92-135	.681	211	6.4	80-2	35	35	32	11	400
Soph.	32/30	156-294	.531	21-72	.292	86-107	.804	144	4.5	74-0	28	42	17	10	419
Junior	31/31	287-530	.542	39-109	.358	127-195	.651	305	9.8	78-1	36	57	55	26	740
Senior	23/23	210-375	.560	32-72	.444	115-164	.701	196	8.5	51-0	42	34	36	10	567
TOTALS	119/110	799-1,461	.547	108-299	.361	420-601	.699	856	7.2	283-3	141	168	140	57	2,126

Senior • Forward • 6-11 • 265 Washington, D.C. • Maret School

2020-21 GAME-BY-GAME STATS

				Tota	I	3-Point	ers	Free th	rows		Rebo	ounds	;							
Opponent	Date	GS	MIN	FG-FGA	РСТ	3FG-3FGA	РСТ	FT-FTA	РСТ	OFF	DEF	тот	AVG	PF	Α	т/о	BLK	STL	PTS	AVG
N.C. Central	11/25/2020	*	23:30	11-14	.786	0-1	.000	4-4	1.000	7	3	10	10.0	1	1	1	3	2	26	26.0
Southern U.	11/27/2020	*	29:03	14-15	.933	3-3	1.000	10-12	.833	1	8	9	9.5	4	0	2	3	0	41	33.5
Western III.	12/03/2020	*	25:14	13-21	.619	2-4	.500	7-10	.700	3	7	10	9.7	2	1	2	2	1	35	34.0
North Carolina	12/08/2020	*	34:39	6-20	.300	0-1	.000	4-8	.500	7	7	14	10.8	4	2	1	4	1	16	29.5
lowa St.	12/11/2020	*	16:35	13-14	.929	6-7	.857	2-4	.500	3	0	3	9.2	3	1	1	0	0	34	30.4
Northern III.	12/13/2020	*	19:38	8-10	.800	2-3	.667	5-7	.714	2	6	8	9.0	0	2	0	1	0	23	29.2
vs Gonzaga	12/19/2020	*	37:02	13-18	.722	0-2	.000	4-7	.571	1	9	10	9.1	3	2	1	3	0	30	29.3
Purdue	12/22/2020	*	31:07	7-14	.500	4-8	.500	4-6	.667	2	7	9	9.1	3	1	0	2	0	22	28.4
at Minnesota	12/25/2020	*	38:53	11-27	.407	1-5	.200	9-12	.750	11	6	17	10.0	2	1	2	1	2	32	28.8
Northwestern	12/29/2020	*	34:05	6-14	.429	0-3	.000	6-6	1.000	2	4	6	9.6	1	1	1	1	0	18	27.7
at Rutgers	01/02/2021	*	35:16	9-11	.818	1-2	.500	6-7	.857	2	2	4	9.1	1	1	2	2	0	25	27.5
at Maryland	01/07/2021	*	28:46	9-14	.643	2-4	.500	4-4	1.000	3	4	7	8.9	3	4	4	0	0	24	27.2
Minnesota	01/10/2021	*	34:17	13-20	.650	1-2	.500	6-8	.750	0	5	5	8.6	2	3	2	1	0	33	27.6
at Northwestern	01/17/2021	*	24:27	7-12	.583	1-3	.333	2-2	1.000	0	10	10	8.7	1	2	2	2	0	17	26.9
Indiana	01/21/2021	*	34:50	10-22	.455	1-4	.250	7-9	.778	6	6	12	8.9	2	3	4	2	1	28	26.9
at Illinois	01/29/2021	*	27:59	9-18	.500	1-3	.333	0-1	.000	2	2	4	8.6	4	1	0	0	1	19	26.4
Michigan St.	02/02/2021	*	35:24	9-18	.500	1-2	.500	8-14	.571	2	10	12	8.8	3	2	1	2	0	27	26.5
Ohio St.	02/04/2021	*	36:15	6-13	.462	1-3	.333	3-6	.500	2	5	7	8.7	3	5	0	0	0	16	25.9
at Indiana	02/07/2021	*	27:30	6-14	.429	0-0	.000	6-8	.750	0	2	2	8.4	2	0	2	1	0	18	25.5
Rutgers	02/10/2021	*	34:37	8-20	.400	1-4	.250	5-6	.833	4	6	10	8.5	2	2	1	2	1	22	25.3
at Michigan St.	02/13/2021	*	23:13	3-11	.273	0-1	.000	2-7	.286	2	6	8	8.4	3	3	1	2	1	8	24.5
at Wisconsin	02/18/2021	*	36:27	11-19	.579	4-6	.667	4-5	.800	1	7	8	8.4	1	2	1	1	0	30	24.7
Penn St.	02/21/2021	*	33:14	8-16	.500	0-1	.000	7-11	.636	3	8	11	8.5	1	2	3	1	0	23	24.7
Totals		23	702:01	210-375	.560	32-72	.444	115-164	.701	66	130	196	8.5	51	42	34	36	10	567	24.7

ARE YOU SERIOUS?! *Dick Vitale voice*

- Broke lowa's 32-year old scoring record previously held by Roy Marble in last outing vs. Penn State (Feb. 21) Only player in Big Ten history with 2,000 points, 850 rebounds, 125 blocked shots, and 100 3-pointers Averaging 24.7 points and 8.4 rebounds per game in 2020-21 after averaging 23.9 points and 9.8 rebounds in 2019-20. Garza is seeking to become just the third Big Ten player in the last 50 years to average 23 points and eight rebounds in consecutive seasons, joining Purdue's Glenn Robinson (1992-93 & 1993-94) and Michigan's Henry Wilmore (1970-71 & 1971-72)
 - One of only three players in the country (Duke's Matthew Hurt, Notre Dame's Nate Laszewski) to shoot at least 56 percent on FGAs and 44 percent on 3FGAs, with at least 30 made 3-pointers; Garza has more than 100 field goal attempts than Hurt and Laszewski
- Accounts for nine of the 12 27-point/10-rebound games in the Fran McCaffery era (2010-present)
- Shooting a career-best 44 percent (32-of-72) from behind the 3-point arc this season
- Scored 531 points against AP Top 25 teams, the most of any player since the start of the 2019-20 season
- Since last season, Garza has topped 20 points 16 times in 20 games against AP Top 25 opponents
- Recorded 18 straight Big Ten games with 20+ points (not active) -- the longest streak over three decades One of three major conference players in the last 25 years to have two games with at least 30 points on 90
- percent shooting Garza's 34 points in 17 minutes against Iowa State were the most scored by a Division I player who has played
- less than 20 minutes over the last 25 seasons One of only two players (Doug McDermott, 2011-12) to shoot 60 percent from the field and 60 percent from 3
- in his team's first five games of the season Only Division I player in the last 25 years to score 100+ points on 75 percent shooting over a three-game span (the last NBA player to put up equivalent numbers was Shaquille O'Neal in January, 1996)
- Garza's 102 points in his first three games are the most by any Division I player over his first three games of a season since Davidson's Stephen Curry had 106 in 2008-09
 - Recorded 19 straight games of 20+ points to tie T.J Warren (N.C. State, 2013-14) for the longest streak by a major conference player over the last 20 seasons
 - Netted 20 points or more in 10 consecutive road contests, the longest streak in the Big Ten in the last 25 years

STATISTICAL RANKINGS

- Leads the NCAA in Player Efficiency Rating (37.76), scoring (24.7), 30-point games (7), and 22-point games (16) Ranks third in the Big Ten in field goal percentage (.560), while ranking first in the country in field goals made (210) and fourth in field goals attempted (375)
- Fifth in the conference in overall rebounding (8.5) and sixth in offensive rebounds (2.87)
 - Second in the conference in double-doubles (10) and tied for 13th nationally
- Third in the NCAA in free throw attempts (164) and seventh in free throws made (115)
- Fourth in the conference in blocks per game (1.6)

ACCOLADES

- Naismith Trophy National Player of the Week on Feb. 22 (averaged 26.5 ppg & 9.5 rpg in wins over Wisc & PSU) Headlines the 2021 Wooden Award Late-Season Top 20; Lute Olson Award Mid-Season Top 35; Naismith Trophy Midseason Top 30, Senior CLASS Award Finalist; Kareem Abdul-Jabbar Center of the Year Award Top 10 lists
 - 3x Big Ten Player of the Week honors during the 2020-21 season (Nov. 30; Dec. 14; Feb. 22)
 - Fourth Hawkeye in program history and first since 1968 to be named Player of the Year in the Big Ten
 - First player in Iowa history to be named National Player of the Year (six national news outlets)
 - Voted 2020 USBWA District VI Player of the Year and to its 10-player all-district team
 - Winner of the 2020 Kareem Abdul-Jabbar Award Center of the Year and Pete Newell Big Man of the Year
 - 2020 Big Ten Player of the Year; Iowa's first honoree for the top conference honor since 1968 (Sam Williams)
- Finalist for the 2020 Wooden Award; Naismith Trophy; Oscar Robertson Trophy; Lute Olson Award
- Named to 2020 Las Vegas Invitational All-Tournament Team



1

AVG 12.1

13.1

23.9

24.7

17.9

MORE GARZA STATS AND FACTS

BIG TEN'S LEADING SCORER | PLAYER OF THE YEAR & FIRST TEAM ALL-AMERICA CANDID **THE BARK**

HISTORICAL MILESTONES

- Reached 2,000 points in 113 games, faster than any other Big Ten player over the last 25 years
- Ranks 21st in Big Ten history in career scoring (2,126 points)
- lowa's all-time career scoring leader (2,126), surpassing Roy Marble's previous benchmark 15 games faster Seeking to become just the third player to be named Big Ten Player of the Year in consecutive years, dating back
- to the award's inception in 1985 (Michigan State' Mateen Cleaves; Ohio State's Jim Jackson)
- Seeking to became first player to lead Big Ten in scoring in consecutive seasons since OSU's Evan Turner (2009-10) Only player in school history with four 400-point seasons and one of 11 Hawkeyes with two 500-point seasons
- Only Hawkeye in program history with 2,000+ points and 850+ rebounds
- Fourth Hawkeye in program history and first since Sam Williams in 1968 to win Big Ten MVP honors
- lowa's single-season scoring record holder; the only Hawkeye to score over 700 points in a single season Only player in the country to amass 700+ points, 300+ rebounds, 50+ blocks and 35+ 3-pointers last season; the last three D-I players to do that in a season: Frank Kaminsky (2014-15); Michael Beasley (2007-08); Kevin Durant (2006-07)
- One of two players in Hawkeye history to score 40+ points in two career games (John Johnson, 49 and 46)
- His 740 points are the most points by a junior in Iowa single-season history, shattering B.J. Armstrong's previous benchmark of 592 points scored in 34 games during the 1988 season
- His 44 points at Michigan last season were the most in a single-game by an Iowa big man, third most in a singlegame in program history, most scored by a Hawkeye in a single-game since guard John Johnson (49) in 1970, and most scored by a visiting player in Crisler Center history

STATISTICAL SEASON HIGHLIGHTS

- 30-point performance at #21 Wisconsin was his seventh of the season and sixth versus an AP Top 25 opponent in his career; over the last 25 seasons, the only player to have more 30-point games against ranked opponents is Duke's Jay Williams (7).
- Tallied team-leading 10th double-double in win over Penn State (23 points, 11 rebounds)
- Posted ninth double-double in victory over #25 Rutgers (22 points, 10 rebounds)
- Totaled 27 points and 12 rebounds in home win over Michigan State becoming the first Hawkeye to amass at least 27/10 in a win over the Spartans since Acie Earl had 27/16 in a 96-90 (OT) victory on Jan. 28, 1993
- Recorded NCAA-leading sixth 30-point game of season in win over #16 Minnesota
- Registered a double-double versus Indiana (28 points, 12 rebounds)
- Posted a double-double (17 points & 10 rebounds) in convincing win over Northwestern; scored all 17 points in the first half, playing only 24 total minutes in the rout of the Wildcats
- In final collegiate game near his hometown of Washington, D.C., Garza scored 24 points (9-14 FG, 2-4 3FG, 4-4 FT), including eight straight in the first half, along with seven boards and four assists
- Scored game-high 25 points against #14 Rutgers to pass Aaron White for second on Iowa's all-time scoring list; scored 15 points in the second half without missing a shot (5-5 FG, 5-5 FT)
- Recorded 32 points and season-high 17 rebounds against Minnesota for his fifth double-double of the season and 25th of his career; also extended his streak of 20+ points against Big Ten opponents to 18 straight games - the longest streak in over three decades
- Sank four triples and scored a game-high 22 points vs. Purdue to become Iowa's third all-time leading scorer Posted fourth 30-point game of the season against #1 Gonzaga, recording 30 points on 13-of-18 shooting Garza's 34 points against Iowa State are the most points scored by a Hawkeye in the Cy-Hawk Series

- Scored 21 straight points, spanning 5:15 in the second half of the Iowa State game, including four consecutive 3-pointers on four straight possessions
- Scored 30 or more points in the first half in back-to-back games (Southern, Western Illinois)
- Garza's 41 points against Southern (Nov. 27) are the most points scored by a Hawkeye in a single-game in Carver-Hawkeye Arena and his 36 first-half points (12-12 FG, 10-12 FT) are believed to be the most points scored by a Hawkeye in a half in program history
- Garza's performance (14-15 FG; .933) versus Southern was the best single-game field goal percentage by a Big Ten player since 1984 and became the only player in the last decade to score 40 points and shoot 90% with 41-point performance

MISCELLANEOUS STATS (2019-20)

Averaged 26.7 points, 11.1 rebounds, and 1.7 blocks in 12 games against AP Top-25 teams

- Recorded 11 straight 20-point games against AP Top-25 teams -- the longest streak by any player in the country over the last 15 seasons
- Became fourth Big Ten player since 1993 to average 23+ points (Shawn Respert, Carson Edwards, Glenn Robinson) His scoring average of 26.2 points per game in 20 Big Ten games is the highest by any player since Glenn Robinson
- in 1994 (31.1 ppg) and highest by a true center since Minnesota's Tom Kondla (28.3 ppg) in 1967
- No player averaged more than 26 points per game in Big Ten play since Purdue's Glenn Robinson in 1994 (31.1 ppg); Garza finished the 20-game schedule averaging 26.2 points per contest

PRODUCTION TRACKER

SeasonScored 10+ Points:22Scored 15+ Points:22Scored 20+ Points:16Had 5+ Assists:1Had 3+ Blocks:4Had 3+ Steals:0Made 3+ 3-Pointers:4Led Team in Scoring:17Led Team in Rebounding:15Led Team in Steals:0Led Team in Steals:4Led Team in Steals:14Louble-Double:10	Career 92 77 53 1 16 2 7 54 57 4 14 51 31	 AP Unanimous Preseason All-American Blue Ribbon First Team Preseason All-American CBS Sports First Team Preseason All-American USA Today First Team Preseason All-American Dick Vitale Preseason Player of the Year Big Ten Preseason Player of the Year Senior CLASS Award Finalist Naismith Player of the Year Midseason Watch List Wooden Award Late-Season Top 20 Unanimous All-Big Ten Preseason Team Lute Olson Award Mid-Season Watch List Kareem Abdul Jabbar Center of the Year Top 10 B1G Player of the Week (Nov. 30; Dec. 14; Feb. 22) 	Notabl Zion N Luka Antho Frank Luka Ethan Cody A.J. H
--	--	--	---



IOWA CAREER RANKINGS

Scoring (All Games)	2,126	1st
Scoring (Big Ten)	1,324	1st
Field Goals	799	1st
Field Goal Attempts	1,461	1st
40-Point Games	2	T-1st
30-Point Games	12	2nd
Double-Doubles	31	5th
Rebounds	856	6th
Blocked Shots	140	7th
Free Throw Attempts	601	7th
Free Throw Makes	420	8th
3-pointers	108	15th

EFFICIENCY AT ITS FINEST

Notable Player Efficier	ncy Ratings s	ince 2009-10
	PER	Year
Zion Williamson	40.84	2018-19
Luka Garza	37.76	2020-21
Anthony Davis	35.13	2011-12
Frank Kaminsky	34.43	2014-15
Luka Garza	34.36	2019-20
Ethan Happ	31.47	2016-17
Cody Zeller	31.30	2011-12
A.J. Hammons	30.98	2015-16





Jay Bilas (2/7/20)

"We say Wooden Watch... what that really means is that the other candidates for the Wooden Award are going to be there to watch Luka Garza get it. He's going to get the award as long as he stays healthy the rest of the season. I don't think there is any question Luka Garza's the winner. He has put up historic numbers. You would have to go all the way back to Shaquille O'Neal at LSU for numbers and efficiency that Luka Garza's has had this year at Iowa."

Seth Davis (1/17/21)

How do you solve a problem like Garzilla? Apparently you don't. He's the nation's leading scoring. He's 6'11", averaging almost 10 boards a game, and he's making 49 percent from 3. That should be against the rules."

Jay Bilas (1/7/20)

"I don't know who can take National Player of the Year away from (Luka Garza). I don't think anybody can. It's going to be Garza and everybody else for that award.

Dan Dakich (1/7/20)

"What he's done off the court to get ready to have those numbers is other-worldly. A lot of kids want to be great, but very kids prepare to be great. **Nobody works harder than Luka Garza for crying out loud. I mean nobody.**"

Gonzaga Head Coach Mark Few (12/19/20)

"He's a handful. He's a wonderful player. He about fouled our whole team out."

Jim Jackson (12/13/20)

"The National Player of the Year conversation **starts with Luka Garza**. His game is so dynamic. He can beat you inside, outside can get to the free throw line, and he can finish."

Jess Settles (12/13/20)

"It's almost an impossible task trying to guard Luka Garza. It doesn't matter if there are three defenders trying to put a body on him. He is stronger than everybody else. He works harder than everybody else. He is more skilled than anyone else in the game and that is rare to stay about a center."

North Carolina Head Coach Roy Williams (12/7/20)

"(Luka Garza) is really good. He's the real deal. He has gotten better every year. Luka is expected to be one of the best players in the country, if not the best."

"And you look at the numbers that he's put up and I think it boils down to one thing is he's got probably tons more sweat than a lot of the guys have, and that's something I really have always admired."

Western Illinois Head Coach Rob Jeter (12/3/20)

"You can watch film on Luka all you want, until you have to guard him. I think **our guys have a different appreciation for him and** how tough he is."



30 CONNOR MCCAFFERY RS-Junior • Guard • 6-5 • 205 Iowa City, Iowa • Iowa West HS



POINTS

SEASON: 16 AT MICHIGAN STATE (2/13/21) CAREER: 19 VS. CONNECTICUT (11/16/18)

REBOUNDS

SEASON: 6, 2X, LAST VS. W. ILLINOIS (12/3/20) CAREER: 13 VS. MICHIGAN (1/17/20)

ASSISTS

SEASON: 10 AT MARYLAND (1/7/21) CAREER: 10 AT MARYLAND (1/7/21)

BLOCKS

SEASON: 1 VS. SOUTHERN (11/27/20) CAREER: 1, 7X, LAST VS. SOUTHERN (11/27/20)

STEALS

SEASON: 2 VS. NORTH CAROLINA (12/8/20) CAREER: 3, 6X, LAST AT MICH. STATE (2/25/20)

MINUTES

SEASON: 34 AT MINNESOTA (12/25/20) CAREER: 39 AT MINNESOTA (2/16/20)

FIELD GOALS MADE

SEASON: 6 AT MICHIGAN STATE (2/13/21) CAREER: 6 AT MICHIGAN STATE (2/13/21)

FIELD GOALS ATTEMPTED

SEASON: 9 AT ILLINOIS (1/29/21) CAREER: 9 AT ILLINOIS (1/29/21)

3-POINT FIELD GOALS MADE

SEASON: 4 AT MICHIGAN STATE (2/13/21) CAREER: 4 AT MICHIGAN STATE (2/13/21)

3-POINT FIELD GOALS ATTEMPTED SEASON: 6 AT MICHIGAN STATE (2/13/21) CAREER: 8 VS. PURDUE (3/3/20)

FREE THROWS MADE SEASON: 5 VS. IOWA STATE (12/11/20) CAREER: 9 VS. CONNECTICUT (11/16/18)

FREE THROWS ATTEMPTED SEASON: 6 VS. IOWA STATE (12/11/20) CAREER: 11 VS. CONNECTICUT (11/16/18)

2020-21 GAME-BY-GAME STATS

				Tot	al	3-Point	ers	Free t	hrows		Rebo	unds	5							
Opponent	Date	GS	MIN	FG-FGA	РСТ	3FG-3FGA	PCT	FT-FTA	PCT	OFF	DEF	тот	AVG	PF	Α	T/O	BLK	STL	PTS	AVG
N.C. Central	11/25/2020	*	20:29	1-2	.500	1-2	.500	0-0	.000	0	3	3	3.0	3	4	1	0	1	3	3.0
Southern U.	11/27/2020	*	26:27	2-2	1.000	1-1	1.000	2-2	1.000	2	4	6	4.5	2	5	1	1	0	7	5.0
Western III.	12/03/2020	*	23:19	1-3	.333	0-2	.000	0-0	.000	1	5	6	5.0	2	6	1	0	1	2	4.0
North Carolina	12/08/2020	*	16:48	0-0	.000	0-0	.000	0-0	.000	0	2	2	4.3	4	2	0	0	2	0	3.0
lowa St.	12/11/2020	*	23:30	1-6	.167	0-4	.000	5-6	.833	1	5	6	4.6	1	2	0	0	0	7	3.8
Northern III.	12/13/2020	*	20:28	2-4	.500	1-3	.333	0-2	.000	1	3	4	4.5	1	7	1	0	0	5	4.0
vs Gonzaga	12/19/2020	*	24:57	1-2	.500	0-0	.000	1-2	.500	0	3	3	4.3	4	2	1	0	1	3	3.9
Purdue	12/22/2020	*	23:35	1-5	.200	0-4	.000	0-0	.000	1	2	3	4.1	3	6	4	0	1	2	3.6
at Minnesota	12/25/2020	*	33:44	1-2	.500	1-2	.500	0-0	.000	0	2	2	3.9	3	6	0	0	1	3	3.6
Northwestern	12/29/2020	*	21:57	0-3	.000	0-2	.000	1-2	.500	0	5	5	4.0	3	5	1	0	0	1	3.3
at Rutgers	01/02/2021	*	03:02	0-0	.000	0-0	.000	0-0	.000	0	0	0	3.6	0	0	1	0	0	0	3.0
at Maryland	01/07/2021	*	26:07	2-6	.333	2-4	.500	0-0	.000	0	5	5	3.8	2	10	0	0	1	6	3.3
Minnesota	01/10/2021	*	19:19	1-2	.500	1-1	1.000	0-1	.000	0	1	1	3.5	4	2	0	0	2	3	3.2
at Northwestern	01/17/2021	*	23:13	1-2	.500	0-1	.000	1-2	.500	2	2	4	3.6	3	4	0	0	0	3	3.2
Indiana	01/21/2021	*	30:03	2-5	.400	1-2	.500	0-0	.000	1	1	2	3.5	5	4	0	0	1	5	3.3
at Illinois	01/29/2021	*	31:60	4-9	.444	2-5	.400	1-1	1.000	1	2	3	3.4	3	5	2	0	1	11	3.8
Michigan St.	02/02/2021	*	18:47	1-7	.143	0-4	.000	0-1	.000	1	1	2	3.4	1	3	2	0	0	2	3.7
Ohio St.	02/04/2021	*	27:25	1-5	.200	1-4	.250	0-1	.000	2	0	2	3.3	2	3	1	0	1	3	3.7
at Indiana	02/07/2021	*	24:12	1-1	1.000	1-1	1.000	0-0	.000	0	2	2	3.2	4	1	0	0	0	3	3.6
Rutgers	02/10/2021	*	12:51	0-1	.000	0-0	.000	0-0	.000	0	1	1	3.1	2	1	1	0	0	0	3.5
at Michigan St.	02/13/2021	*	23:10	6-8	.750	4-6	.667	0-0	.000	0	2	2	3.0	3	2	2	0	0	16	4.0
at Wisconsin	02/18/2021	*	23:29	1-1	1.000	0-0	.000	2-4	.500	0	5	5	3.1	3	2	3	0	0	4	4.0
Penn St.	02/21/2021	*	29:47	1-4	.250	1-3	.333	1-1	1.000	1	3	4	3.2	2	2	1	0	0	4	4.0
Totals		23	528:40	31-80	.388	17-51	.333	14-25	.560	14	59	73	3.2	60	84	23	1	13	93	4.0

- Posted a season-high 16 points and made a career-high four 3-pointers in 30-point win at Michigan State
- Leads the Big Ten in assist-to-turnover ratio (3.65) and ranks seventh in the nation
- Made at least one 3-pointer in eight of Iowa's last 12 contests, including sinking a personal-best four triples in victory at Michigan State
- Totaled 11 points, five assists, and three rebounds at #19 Illinois
- Career-high 10 assists (zero turnovers) in win at Maryland -- one of three Hawkeyes (Bohannon 10 vs. Minnesota on Dec. 9, 2019 & Mike Gesell 12 vs. Minnesota on Feb. 14, 2016) since 2010-11 season to record at least 10 assists and no turnovers
- Ranks 10th in the conference in assists per game (3.7)
- Two-sport athlete, playing basketball and baseball (outfielder)
- Led the NCAA in assist-to-turnover ratio (4.6; 124 assists, 27 turnovers) in 2019-20
- One of 10 representatives from the University of Iowa on the Big Ten Anti-Hate And Anti-Racism Coalition
 - Big Ten Distinguished Scholar, First Team Academic All-District (finance major; 3.5 GPA), two-time academic all-conference, and NABC Honors Court honoree

PRODUCTION TRACKER

	Season	Career	
Scored 10+ Points:	1	10	
Scored 15+ Points:	1	3	AL 1
Scored 20+ Points:	0	0	
Had 5+ Assists:	8	25	SPARTANS
Had 3+ Blocks:	0	0	2
Had 3+ Steals:	0	4	All A
Made 3+ 3-Pointers:	1	3	A A
Led Team in Scoring:	0	0	
Led Team in Rebounding:	0	2	COLUMN TWO IS NOT
Led Team in Assists:	10	40	
Led Team in Steals:	5	19	
Led Team in Blocks:	0	2	
Double-Double:	0	0	and the second second



100

G/GS	FG-A	РСТ	3-PT	РСТ	FT-A	РСТ	REB	AVG	PF-FO	AST	то	BLK	STL	PTS	AVG
4/0	2-3	.667	1-2	.500	3-4	.750	4	1.0	2-0	7	4	0	2	8	2.0
34/0	35-97	.361	6-29	.207	73-97	.753	49	1.4	61-0	102	43	3	23	149	4.4
31/31	55-160	.344	33-97	.340	50-64	.781	124	4.0	80-2	124	27	3	35	193	6.2
23/23	31-80	.388	17-51	.333	14-25	.560	73	3.2	60-1	84	23	1	13	93	4.0
92/54	123-340	.362	57-179	.318	140-190	.737	250	2.7	203-3	317	97	7	73	443	4.8
	G/GS 4/0 34/0 31/31 23/23	G/GSFG-A4/02-334/035-9731/3155-16023/2331-80	G/GSFG-APCT4/02-3.66734/035-97.36131/3155-160.34423/2331-80.388	G/GSFG-APCT3-PT4/02-3.6671-234/035-97.3616-2931/3155-160.34433-9723/2331-80.38817-51	G/GSFG-APCT3-PTPCT4/02-3.6671-2.50034/035-97.3616-29.20731/3155-160.34433-97.34023/2331-80.38817-51.333	G/GSFG-APCT3-PTPCTFT-A4/02-3.6671-2.5003-434/035-97.3616-29.20773-9731/3155-160.34433-97.34050-6423/2331-80.38817-51.33314-25	G/GSFG-APCT3-PTPCTFT-APCT4/02-3.6671-2.5003-4.75034/035-97.3616-29.20773-97.75331/3155-160.34433-97.34050-64.78123/2331-80.38817-51.33314-25.560	G/GSFG-APCT3-PTPCTFT-APCTREB4/02-3.6671-2.5003-4.750434/035-97.3616-29.20773-97.7534931/3155-160.34433-97.34050-64.78112423/2331-80.38817-51.33314-25.56073	G/GSFG-APCT3-PTPCTFT-APCTREBAVG4/02-3.6671-2.5003-4.75041.034/035-97.3616-29.20773-97.753491.431/3155-160.34433-97.34050-64.7811244.023/2331-80.38817-51.33314-25.560733.2	G/GSFG-APCT3-PTPCTFT-APCTREBAVGPF-FO4/02-3.6671-2.5003-4.75041.02-034/035-97.3616-29.20773-97.753491.461-031/3155-160.34433-97.34050-64.7811244.080-223/2331-80.38817-51.33314-25.560733.260-1	G/GSFG-APCT3-PTPCTFT-APCTREBAVGPF-FOAST4/02-3.6671-2.5003-4.75041.02-0734/035-97.3616-29.20773-97.753491.461-010231/3155-160.34433-97.34050-64.7811244.080-212423/2331-80.38817-51.33314-25.560733.260-184	G/GSFG-APCT3-PTPCTFT-APCTREBAVGPF-FOASTTO4/02-3.6671-2.5003-4.75041.02-07434/035-97.3616-29.20773-97.753491.461-01024331/3155-160.34433-97.34050-64.7811244.080-21242723/2331-80.38817-51.33314-25.560733.260-18423	G/GSFG-APCT3-PTPCTFT-APCTREBAVGPF-FOASTTOBLK4/02-3.6671-2.5003-4.75041.02-074034/035-97.3616-29.20773-97.753491.461-010243331/3155-160.34433-97.34050-64.7811244.080-212427323/2331-80.38817-51.33314-25.560733.260-184231	G/GSFG-APCT3-PTPCTFT-APCTREBAVGPF-FOASTTOBLKSTL4/02-3.6671-2.5003-4.75041.02-0740234/035-97.3616-29.20773-97.753491.461-01024332331/3155-160.34433-97.34050-64.7811244.080-21242733523/2331-80.38817-51.33314-25.560733.260-18423113	G/GSFG-APCT3-PTPCTFT-APCTREBAVGPF-FOASTTOBLKSTLPTS4/02-3.6671-2.5003-4.75041.02-07402834/035-97.3616-29.20773-97.753491.461-01024332314931/3155-160.34433-97.34050-64.7811244.080-21242733519323/2331-80.38817-51.33314-25.560733.260-1842311393

CAREER STATS

twitter.com/iowahoops 👧 facebook.com/hawkeyehoops 👧 instagram.com/iowahoops

hawkeyesports.com

22 PATRICK McCAFFERY

RS-Freshman • Forward • 6-9 • 200 Iowa City, Iowa • Iowa City West



POINTS

SEASON: 16 VS. N.C. CENTRAL (11/25/20) CAREER: 16 VS. N.C. CENTRAL (11/25/20)

REBOUNDS

SEASON: 6 VS. W. ILLINOIS (12/3/20) CAREER: 6 VS. W. ILLINOIS (12/3/20)

ASSISTS

т

SEASON: 3, 2x, LAST VS. RUTGERS (2/10/21) CAREER: 3, 2x, LAST VS. RUTGERS (2/10/21)

BLOCKS

SEASON: 2 AT N'WESTERN (1/17/21) CAREER: 2 AT N'WESTERN (1/17/21)

STEALS

SEASON: 2, 3x, LAST VS. RUTGERS (2/10/21) CAREER: 2, 3X, LAST VS. RUTGERS (2/10/21)

MINUTES

SEASON: 21, 2X, LAST VS. N. ILLINOIS (12/13/20) CAREER: 21, 2x, LAST VS. N. ILLINOIS (12/13/20)

FIELD GOALS MADE

SEASON: 5 VS. N.C. CENTRAL (11/25/20) CAREER: 5 VS. N.C. CENTRAL (11/25/20)

FIELD GOALS ATTEMPTED SEASON: 10 VS. N.C. CENTRAL (11/25/20) CAREER: 10 VS. N.C. CENTRAL (11/25/20)

3-POINT FIELD GOALS MADE

SEASON: 2, 2X, LAST AT MARYLAND (1/7/21) CAREER: 2, 2X, LAST AT MARYLAND (1/7/21)

3-POINT FIELD GOALS ATTEMPTED SEASON: 5 VS. N. ILLINOIS (12/13/20) CAREER: 5 VS. N. ILLINOIS (12/13/20)

FREE THROWS MADE SEASON: 5 VS. N.C. CENTRAL (11/25/20) CAREER: 5 VS. N.C. CENTRAL (11/25/20)

FREE THROWS ATTEMPTED SEASON: 8 VS. N.C. CENTRAL (11/25/20)

CAREER: 8 VS. N.C. CENTRAL (11/25/20)

ГАРЕЕР СТАТ

GANLLA	DIAL															
YEAR	G/GS	FG-A	РСТ	3-PT	РСТ	FT-A	РСТ	REB	AVG	PF-FO	AST	то	BLK	STL	PTS	AVG
Fresh.	2/0	3-10	.300	0-4	.000	0-0	.000	5	2.5	2-0	1	0	0	1	6	3.0
RS-Fresh.	23/0	41-100	.410	10-32	.313	23-35	.657	63	2.7	18-0	22	9	9	9	115	5.0
TOTALS	25/0	44-110	.400	10-36	.278	23-35	.657	68	2.7	20-0	23	9	9	10	121	4.8

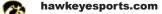
2020-21 GAME-BY-GAME STATS

				Tot	al	3-Point	ers	Free t	nrows		Rebo	und	5							
Opponent	Date	GS	MIN	FG-FGA	PCT	3FG-3FGA	PCT	FT-FTA	PCT	OFF	DEF	тот	AVG	PF	Α	T/O	BLK	STL	PTS	AVG
N.C. Central	11/25/2020		21:07	5-10	.500	1-4	.250	5-8	.625	3	0	3	3.0	0	1	0	1	1	16	16.0
Southern U.	11/27/2020		20:10	3-7	.429	0-2	.000	1-4	.250	1	2	3	3.0	3	2	1	0	1	7	11.5
Western III.	12/03/2020		14:45	3-9	.333	1-4	.250	3-4	.750	1	5	6	4.0	2	3	0	0	0	10	11.0
North Carolina	12/08/2020		10:56	0-3	.000	0-3	.000	0-0	.000	1	3	4	4.0	0	2	0	0	1	0	8.3
lowa St.	12/11/2020		17:02	1-4	.250	1-1	1.000	3-4	.750	2	3	5	4.2	0	0	1	1	2	6	7.8
Northern III.	12/13/2020		20:52	4-9	.444	2-5	.400	4-4	1.000	1	3	4	4.2	2	2	0	1	0	14	8.8
vs Gonzaga	12/19/2020		10:21	0-1	.000	0-0	.000	0-0	.000	0	0	0	3.6	1	0	0	0	0	0	7.6
Purdue	12/22/2020		12:19	1-1	1.000	1-1	1.000	0-0	.000	0	1	1	3.3	0	0	2	0	0	3	7.0
at Minnesota	12/25/2020		12:49	1-5	.200	0-1	.000	3-4	.750	3	1	4	3.3	1	0	1	0	0	5	6.8
Northwestern	12/29/2020		14:01	2-3	.667	0-1	.000	0-0	.000	2	2	4	3.4	1	2	2	1	0	4	6.5
at Rutgers	01/02/2021		10:05	1-4	.250	0-0	.000	0-0	.000	0	3	3	3.4	1	0	0	0	0	2	6.1
at Maryland	01/07/2021		19:01	4-6	.667	2-2	1.000	0-0	.000	1	2	3	3.3	0	1	0	0	0	10	6.4
Minnesota	01/10/2021		13:59	2-5	.400	0-0	.000	0-0	.000	1	3	4	3.4	1	0	0	0	0	4	6.2
at Northwestern	01/17/2021		13:05	1-2	.500	0-1	.000	3-4	.750	0	1	1	3.2	0	1	0	2	0	5	6.1
Indiana	01/21/2021		12:34	0-4	.000	0-0	.000	0-0	.000	1	1	2	3.1	1	0	0	0	0	0	5.7
at Illinois	01/29/2021		13:58	0-3	.000	0-0	.000	0-0	.000	1	1	2	3.1	2	2	0	0	0	0	5.4
Michigan St.	02/02/2021		15:01	2-2	1.000	0-0	.000	0-1	.000	1	3	4	3.1	0	0	0	1	0	4	5.3
Ohio St.	02/04/2021		12:35	4-4	1.000	0-0	.000	0-0	.000	0	1	1	3.0	0	0	1	0	1	8	5.4
at Indiana	02/07/2021		11:25	0-5	.000	0-2	.000	0-0	.000	0	1	1	2.9	2	1	0	0	0	0	5.2
Rutgers	02/10/2021		14:28	2-3	.667	1-2	.500	0-0	.000	0	1	1	2.8	0	3	0	1	2	5	5.2
at Michigan St.	02/13/2021		19:02	3-7	.429	0-1	.000	0-0	.000	1	4	5	2.9	0	1	0	0	1	6	5.2
at Wisconsin	02/18/2021		11:01	1-2	.500	0-1	.000	0-0	.000	0	1	1	2.8	0	0	1	1	0	2	5.0
Penn St.	02/21/2021		13:37	1-1	1.000	1-1	1.000	1-2	.500	0	1	1	2.7	1	1	0	0	0	4	5.0
Totals		0	334:14	41-100	.410	10-32	.313	23-35	.657	20	43	63	2.7	18	22	9	9	9	115	5.0

- Made nine of 10 field goal attempts in Iowa's last four home games (Michigan St, Ohio St, Rutgers, Penn St)
- . Recorded fourth double-digit scoring game of season in 10-point effort at Maryland
- Medical redshirted last season due to residual health and wellness issues related to his thyroid •
- Granted retired uniform number #22 by All-American Bill Seaberg (1954-56) in honor of his friend Austin "Flash" Schroeder, who passed away in 2015

PRODUCTION TRACKER

	Season	Career	
Scored 10+ Points:	4	4	
Scored 15+ Points:	1	1	and the Manager and she will be and
Scored 20+ Points:	0	0	
Had 5+ Assists:	0	0	A start 22 the second of the second
Had 3+ Blocks:	0	0	
Had 3+ Steals:	0	0	
Made 3+ 3-Pointers:	0	0	
Led Team in Scoring:	0	0	
Led Team in Rebounding:	0	0	
Led Team in Assists:	0	0	
Led Team in Steals:	5	5	
Led Team in Blocks:	3	3	
Double-Double:	0	0	



15 KEEGAN MURRAY

Opponent

N.C. Central

Southern U.

Western III

Northern III.

vs Gonzaga

at Minnesota

Northwestern

at Rutgers

at Maryland

Minnesota

at Northwester

lowa St.

Purdue

North Carolina

Freshman • Forward • 6-8 • 215 Cedar Rapids, Iowa • Prairie/DME Academy (FL)

Free throws

1-1 1.000

1-2

Rebounds

4

1

0 3

0 5

2 3 5 4.7

0 2 2 3.8

1

7 7.0 2 1 0 1 0 12 12.0

4 5.5

5 4.6 2

1 4.1

3 4.0

4 4.0 1 0 2 0 1 2 5.4

9 4 3 2 1 0 3 3 14 65

5 4.3

4 4.3

2 0 1 2 3

0 0

0 0 0

3

1 0 1 0 1

1 0 1 4.5 0 0 0 1 1 3 7.3

1

0

0

2 5 7 4.5 2 2 3 2 1 8 6.6

1

3

9 10.5

0

1

7 5.9

5.8

5.7

6.5

2

0 2 1 3 2 10 6.5

3 0 1 0 2 9 5.8

0 0 1 2 1 12 7.0

0

0 0

FG-FGA PCT 3FG-3FGA PCT FT-FTA PCT OFF DEF TOT AVG PF A T/O BLK STL PTS AVG

.667 0 4

750 0 6 6 57 1 1 0 3 0 5 87

.000

.000

.500 0

.000

.000 1 3

.000

.000

.000 2 2

.000



SEASON / CAREER STATS	POINTS SEASON: 14 AT RUTGERS (1/2/21) REBOUNDS SEASON: 12 AT WISCONSIN (2/18/21) ASSISTS SEASON: 2, 2X, LAST AT N'WESTERN (1/17/21) BLOCKS SEASON: 3, 3X, LAST AT RUTGERS (1/2/21) STEALS SEASON: 3, 2X, LAST AT RUTGERS (1/2/21) MINUTES	at Northwestern Indiana at Illinois Michigan St. Ohio St. at Indiana Rutgers at Michigan St. at Wisconsin Penn St. Totals	02/10/2021 02/13/2021 02/18/2021 02/21/2021	* *	15:57 14:00 31:32 15:10 20:19 16:04 27:07 16:05 22:07 15:57 384:54	2-4 4-9 2-4 2-8 2-3 3-6 3-3 1-5 2-3 56-105	,	0-0 0-2 0-3 0-1 0-2 1-2 1-2 2-2 0-0 1-1 13-34		0.0 4.4 0.1 3.3 1-2 5.5 3.4 0.0 3.5 1-2 34-45		0 38	3 5 5 7 7 11 7 11 7 11 7 11 7 11 7 11 7		4 0 1 2 5 0 4 2 2 2 40 1	2	0 0 1 0 1 2 2 2 24 2	1 6	6.7 6.8 6.8 6.7 6.8 7.0 7.0 7.0 7.0 6.9
	SEASON: 27 VS. RUTGERS (2/10/21) FIELD GOALS MADE SEASON: 6 AT MARYLAND (1/7/21) FIELD GOALS ATTEMPTED SEASON: 10 VS. N.C. CENTRAL (11/25/20) 3-POINT FIELD GOALS MADE SEASON: 2, 3X, LAST AT MICH STATE (2/13/21) 3-POINT FIELD GOALS ATTEMPTED SEASON: 6 VS. N.C. CENTRAL (11/25/20)	 Iowa's lea Second or Made all f in win at N Posted gai fery +39 a Posted pe 	points in s first colle team-bes ding score the team four field g Northwest me-high +3 nd Fredric rsonal bes conds left win of tea	tw egi t e r (i in goa err 30 ck + sts cts to imi	o of the iate gar ight rel 7.4) and total s al attern plus/m +33 vs. in poin o give lo mate Kr	e last fiv ne at Il sounds d rebou teals (2 upts, wh inus in Northe ts (14) wwa a 7 ris Muri	ve out linois inder 1) and nile als win at rn Illir and re 5-75 le	ings (Inc (Jan. 29 (5.5) off d ranks 1 so collec t Maryla nois) ebounds	liana, l) repla the be 4th in ting se nd; thi	Rutger acing t ench ir the Bi even r rd hig	rs) he in <u>j</u> n conf g Ten ebour hest c	jured erend in blands, t of any	CJ Fr ce pla ocks p wo as	redricl y per ga ssists, keye t	k; ne me (two his se	tted 1.04) block	eight) ks, and n (Patr	d one ick M	steal cCaf-
	FREE THROWS MADE SEASON: 5, 2x, LAST AT INDIANA (2/7/21)	PRUDUL	IIUN I	R															
		Scored 10+ P	Points:		S	eason 5		Career 5					1						
	FREE THROWS ATTEMPTED SEASON: 5, 3X, LAST AT WISCONSIN (2/18/21)	Scored 10+ P				0		0					1-	2 4	-				
		Scored 20+ P				0		0						60					
		Had 5+ Assis				0		0						1	1				
		Had 3+ Block				3		3				C							
		Had 3+ Steal				2		2				-	-						
		Made 3+ 3-P				0		0 0			-	-	1	-	1				
		Led Team in	0			0					-	-			IE	a			
		Led Team in Led Team in		ng		3 0		3 0					-	T	T				
		Led Team in				4		4					1	- 1	Ľ				
		Led Team in				4 7		4				-		1					
		Double-Doub				0		0											
			Jie.			0		0											
CA	REER STATS																		
YEA			FT-A		РСТ	REB		AVG	PF-F		AST		то	BLI		STL	PTS		VG
Free	sh. 23/4 56-105 .533 13-34	4 .382	34-45		756	117	5	5.1	40-1		11	-	17	24		21	159	6	.9

2020-21 GAME-BY-GAME STATS

GS MIN

20:33 4-10

15:59 3-4

15.02

06:31

17:10

14:53

05:01

12:09

08:29 1-2

20:53

22.23 4-8

20:46

10:48

15:57

Date

11/25/2020

11/27/2020

12/03/2020

12/08/2020

12/11/2020

12/13/2020

12/19/2020

12/22/2020

12/25/2020

12/29/2020

01/02/2021

01/07/2021

01/10/2021

01/17/2021

Total

1-4

1-1

0-2

4-5

0-2

3-3 1.000

4-5

6-9

0-1

4-4

.400

.750

250

1.000

.000

.800

.000

.500

.800

500

.667

.000

1.000

3-Pointers

.333 2-2 1.000 3 4

1.000 2-3

> 000 3-4

.000

.000 0-0

.667 0-0

.000

.000 0-0

.500 0-1

500 5-5 1 000 4 5

.000. 0-1

.000 0-0

.000 0-0

1.000 0-0

2-6

1-1

0-1

0-0

0-2

2-3

0-0

1-1

0-0

1-2

1-2

0-1

0-0

0-0



20 KRIS MURRAY

Freshman • Forward • 6-8 • 215 Cedar Rapids, Iowa • Prairie/DME Academy (FL)



				Tot	al	3-Pointe	ers	Free th	rows		Rebo	und	s							
Opponent	Date	GS	MIN	FG-FGA	РСТ	3FG-3FGA	РСТ	FT-FTA	РСТ	OFF	DEF	тот	AVG	PF	Α	T/O	BLK	STL	PTS	AVG
N.C. Central	11/25/2020		05:59	1-4	.250	0-1	.000	0-0	.000	2	0	2	2.0	1	0	1	1	0	2	2.0
Western III.	12/03/2020		01:56	0-1	.000	0-0	.000	0-0	.000	0	2	2	2.0	1	0	0	0	0	0	1.0
lowa St.	12/11/2020		03:33	0-1	.000	0-0	.000	0-0	.000	0	1	1	1.7	0	0	0	0	0	0	0.7
Northern III.	12/13/2020		03:56	0-0	.000	0-0	.000	0-0	.000	0	0	0	1.3	0	0	1	0	1	0	0.5
at Maryland	01/07/2021		02:02	1-1	1.000	0-0	.000	0-0	.000	0	0	0	1.0	0	0	0	0	0	2	0.8
Minnesota	01/10/2021		00:30	0-0	.000	0-0	.000	0-0	.000	0	0	0	0.8	0	0	0	0	0	0	0.7
at Northwestern	01/17/2021		03:37	0-1	.000	0-1	.000	0-0	.000	0	0	0	0.7	0	0	0	0	0	0	0.6
Indiana	01/21/2021		00:24	0-0	.000	0-0	.000	0-0	.000	0	0	0	0.6	0	0	0	0	0	0	0.5
Rutgers	02/10/2021		00:59	0-0	.000	0-0	.000	0-0	.000	0	0	0	0.6	0	0	0	0	0	0	0.4
at Michigan St.	02/13/2021		03:07	0-1	.000	0-1	.000	0-0	.000	0	0	0	0.5	0	1	0	0	0	0	0.4
Totals		0	26:04	2-9	.222	0-3	.000	0-0	.000	2	3	5	0.5	2	1	2	1	1	4	0.4

SEASON: 2, 2x, LAST AT MARYLAND (1/7/21)

REBOUNDS

SEASON: 2, 2X, LAST VS. W. ILLINOIS (12/3/20) ASSISTS

SEASON: 1 AT MICHIGAN STATE (2/13/21)

BLOCKS SEASON: 1 VS. N.C. CENTRAL (11/25/20)

STEALS SEASON: 1 VS. N. ILLINOIS (12/13/20)

MINUTES SEASON: 6 VS. N.C. CENTRAL (11/25/20)

FIFLD GOALS MADE SEASON: 1, 2X, LAST AT MARYLAND (1/7/21)

FIELD GOALS ATTEMPTED SEASON: 4 VS. N.C. CENTRAL (11/25/20)

3-POINT FIELD GOALS MADE SEASON: - - -

3-POINT FIELD GOALS ATTEMPTED SEASON: 1, 3X, LAST AT MICH STATE (2/13/21)

FREE THROWS MADE SEASON: - - -

FREE THROWS ATTEMPTED SEASON: - - -

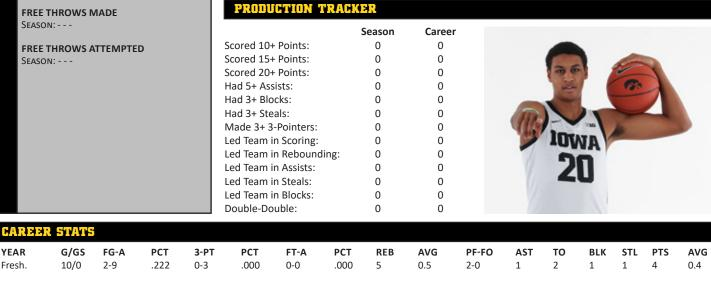
Played in first career Big Ten game at Maryland, scoring two points

Made Hawkeye debut against N.C. Central, recording two points, two rebounds, and a block in six minutes

Identical twin of teammate Keegan Murray

2020-21 GAME-BY-GAME STATS

Son of former Hawkeye Kenyon Murray (1993-96), who named Kris as a tribute to former teammate Chris Street, • who died in an auto accident midway through his junior season in 1993



100

YEAR

Fresh.



100

2 JACK NUNGE



POINTS

SEASON: 18, 3x, LAST AT MICH STATE (2/13/21) CAREER: 18, 4x, LAST AT MICH STATE (2/13/21)

REBOUNDS

SEASON: 11 AT MICHIGAN STATE (2/13/21) CAREER: 11 AT MICHIGAN STATE (2/13/21)

ASSISTS

SEASON: 6 AT MICHIGAN STATE (2/13/21) CAREER: 6 AT MICHIGAN STATE (2/13/21)

BLOCKS

SEASON: 4 AT ILLINOIS (1/29/21) CAREER: 4, 2x, LAST AT ILLINOIS (1/29/21)

STEALS

SEASON: 1, 7x, LAST VS. RUTGERS (2/10/21) CAREER: 4 VS. CHICAGO STATE (11/10/17)

MINUTES

SEASON: 26 AT MICHIGAN STATE (2/13/21) CAREER: 28 VS. LOUISIANA (11/20/17)

FIELD GOALS MADE

SEASON: 8 VS. W. ILLINOIS (12/3/20) CAREER: 8 VS. W. ILLINOIS (12/3/20)

FIELD GOALS ATTEMPTED SEASON: 12 VS. OHIO STATE (2/4/21) CAREER: 14 AT IOWA STATE (12/7/17)

3-POINT FIELD GOALS MADE SEASON: 4 VS. OHIO STATE (2/4/21) CAREER: 4 VS. OHIO STATE (2/4/21)

3-POINT FIELD GOALS ATTEMPTED SEASON: 7 VS. OHIO STATE (2/4/21)

CAREER: 7 VS. OHIO STATE (2/4/21)

FRFF THROWS MADE SEASON: 5 AT N'WESTERN (1/17/21) CAREER: 6, 2x, LAST VS. SOUTHERN (12/10/17)

FREE THROWS ATTEMPTED

SEASON: 6 AT N'WESTERN (1/17/21) CAREER: 7 VS. CHICAGO STATE (11/10/17)

SIAIS															
G/GS	FG-A	РСТ	3-PT	РСТ	FT-A	РСТ	REB	AVG	PF-FO	AST	то	BLK	STL	PTS	AVG
33/14	66-149	.443	19-57	.333	37-49	.755	91	2.8	38-0	34	32	25	21	188	5.7
5/5	12-33	.364	3-14	.214	3-4	.750	23	4.6	7-0	9	6	0	1	30	6.0
21/0	57-127	.449	14-46	.304	29-35	.829	117	5.6	35-0	29	20	19	7	157	7.5
59/20	135-309	.437	36-117	.308	69-88	.784	231	3.9	80-0	72	58	44	29	375	6.4
	G/GS 33/14 5/5 21/0	33/1466-1495/512-3321/057-127	G/GSFG-APCT33/1466-149.4435/512-33.36421/057-127.449	G/GSFG-APCT3-PT33/1466-149.44319-575/512-33.3643-1421/057-127.44914-46	G/GSFG-APCT3-PTPCT33/1466-149.44319-57.3335/512-33.3643-14.21421/057-127.44914-46.304	G/GSFG-APCT3-PTPCTFT-A33/1466-149.44319-57.33337-495/512-33.3643-14.2143-421/057-127.44914-46.30429-35	G/GSFG-APCT3-PTPCTFT-APCT33/1466-149.44319-57.33337-49.7555/512-33.3643-14.2143-4.75021/057-127.44914-46.30429-35.829	G/GSFG-APCT3-PTPCTFT-APCTREB33/1466-149.44319-57.33337-49.755915/512-33.3643-14.2143-4.7502321/057-127.44914-46.30429-35.829117	G/GSFG-APCT3-PTPCTFT-APCTREBAVG33/1466-149.44319-57.33337-49.755912.85/512-33.3643-14.2143-4.750234.621/057-127.44914-46.30429-35.8291175.6	G/GSFG-APCT3-PTPCTFT-APCTREBAVGPF-FO33/1466-149.44319-57.33337-49.755912.838-05/512-33.3643-14.2143-4.750234.67-021/057-127.44914-46.30429-35.8291175.635-0	G/GSFG-APCT3-PTPCTFT-APCTREBAVGPF-FOAST33/1466-149.44319-57.33337-49.755912.838-0345/512-33.3643-14.2143-4.750234.67-0921/057-127.44914-46.30429-35.8291175.635-029	G/GSFG-APCT3-PTPCTFT-APCTREBAVGPF-FOASTTO33/1466-149.44319-57.33337-49.755912.838-034325/512-33.3643-14.2143-4.750234.67-09621/057-127.44914-46.30429-35.8291175.635-02920	G/GSFG-APCT3-PTPCTFT-APCTREBAVGPF-FOASTTOBLK33/1466-149.44319-57.33337-49.755912.838-03432255/512-33.3643-14.2143-4.750234.67-096021/057-127.44914-46.30429-35.8291175.635-0292019	G/GSFG-APCT3-PTPCTFT-APCTREBAVGPF-FOASTTOBLKSTL33/1466-149.44319-57.33337-49.755912.838-0343225215/512-33.3643-14.2143-4.750234.67-0960121/057-127.44914-46.30429-35.8291175.635-02920197	G/GSFG-APCT3-PTPCTFT-APCTREBAVGPF-FOASTTOBLKSTLPTS33/1466-149.44319-57.33337-49.755912.838-0343225211885/512-33.3643-14.2143-4.750234.67-096013021/057-127.44914-46.30429-35.8291175.635-02920197157

RS-Sophomore • Forward • 6-11 • 245 Newburgh, Indiana • New Castle HS

2020-21 GAME-BY-GAME STATS

				Tota	al	3-Point	ers	Free th	irows		Rebo	ounds	;							
Opponent	Date	GS	MIN	FG-FGA	РСТ	3FG-3FGA	РСТ	FT-FTA	РСТ	OFF	DEF	тот	AVG	PF	Α	T/O	BLK	STL	PTS	AVG
Western III.	12/03/2020		18:30	8-11	.727	2-4	.500	0-0	.000	2	3	5	5.0	3	0	0	1	1	18	18.0
North Carolina	12/08/2020		22:02	2-9	.222	0-5	.000	0-0	.000	2	1	3	4.0	3	2	0	0	0	4	11.0
lowa St.	12/11/2020		18:51	7-9	.778	1-2	.500	2-2	1.000	6	4	10	6.0	2	1	3	2	0	17	13.0
Northern III.	12/13/2020		14:06	2-6	.333	0-2	.000	0-0	.000	3	5	8	6.5	2	2	0	1	0	4	10.8
vs Gonzaga	12/19/2020		23:12	4-10	.400	0-2	.000	2-5	.400	6	2	8	6.8	2	1	0	2	0	10	10.6
Purdue	12/22/2020		15:18	1-5	.200	0-4	.000	2-2	1.000	3	2	5	6.5	1	2	0	1	0	4	9.5
at Minnesota	12/25/2020		08:26	1-2	.500	0-1	.000	0-0	.000	1	1	2	5.9	2	0	1	0	0	2	8.4
Northwestern	12/29/2020		08:46	0-2	.000	0-0	.000	2-2	1.000	1	1	2	5.4	0	3	0	0	0	2	7.6
at Rutgers	01/02/2021		19:22	1-3	.333	1-2	.500	2-2	1.000	1	6	7	5.6	2	1	3	3	1	5	7.3
at Maryland	01/07/2021		17:06	2-6	.333	1-2	.500	0-0	.000	1	5	6	5.6	3	3	3	0	1	5	7.1
Minnesota	01/10/2021		16:59	1-4	.250	0-0	.000	1-2	.500	1	9	10	6.0	0	2	1	1	0	3	6.7
at Northwestern	01/17/2021		17:03	3-5	.600	1-2	.500	5-6	.833	0	1	1	5.6	0	0	1	0	0	12	7.2
Indiana	01/21/2021		14:10	2-4	.500	0-1	.000	1-1	1.000	3	2	5	5.5	4	1	2	0	0	5	7.0
at Illinois	01/29/2021		14:10	2-7	.286	0-2	.000	0-0	.000	1	2	3	5.4	3	0	0	4	1	4	6.8
Michigan St.	02/02/2021		22:58	4-5	.800	2-2	1.000	2-3	.667	4	4	8	5.5	2	1	0	0	1	12	7.1
Ohio St.	02/04/2021		23:04	6-12	.500	4-7	.571	2-2	1.000	2	4	6	5.6	0	2	2	0	0	18	7.8
at Indiana	02/07/2021		24:33	0-5	.000	0-2	.000	2-2	1.000	3	4	7	5.6	1	1	1	2	1	2	7.5
Rutgers	02/10/2021		11:16	1-4	.250	0-2	.000	2-2	1.000	3	2	5	5.6	0	0	2	1	1	4	7.3
at Michigan St.	02/13/2021		25:57	7-11	.636	1-2	.500	3-3	1.000	2	9	11	5.9	1	6	0	1	0	18	7.8
at Wisconsin	02/18/2021		06:50	2-3	.667	1-1	1.000	1-1	1.000	2	0	2	5.7	2	0	0	0	0	6	7.8
Penn St.	02/21/2021		06:46	1-4	.250	0-1	.000	0-0	.000	1	2	3	5.6	2	1	1	0	0	2	7.5
Totals		0	349:25	57-127	.449	14-46	.304	29-35	.829	48	69	117	5.6	35	29	20	19	7	157	7.5

- . Iowa's leading scorer (7.5) and rebounder (5.6) off the bench
- Scored six crucial points in the second half at #21 Wisconsin when the Badgers were making a run
- Posted career highs in rebounding (11) and assists (6) and tied a personal best with 18 points in win at Michigan St
- Made last 11 free throw attempts going back to last attempt versus Michigan State on Feb. 2
- Equaled a career high with 18 points, bolstered by a personal-best four 3-pointers vs. #7 Ohio State
- Totaled 12 points and eight rebounds in home victory over Michigan State
- Rejected a game and career-high four shots at #19 Illinois
- Pulled down 10 boards, including seven in the second half, in home win over Minnesota
- Registered second career double-double (17 points, 10 rebounds) in win over Iowa State -- recorded 15 points and eight rebounds in the first half
- Missed first two games of season after father unexpectedly passed away on Nov. 21 .
 - Redshirted his true sophomore season, followed by a medical redshirt last year
 - Started the first five games last season before suffering season-ending ACL injury (right knee)

Two-time Academic All-Big Ten honoree

PRODUCTION TRACKER

	Season	Career
Scored 10+ Points:	7	16
Scored 15+ Points:	4	7
Scored 20+ Points:	0	0
Had 5+ Assists:	1	1
Had 3+ Blocks:	2	2
Had 3+ Steals:	0	2
Made 3+ 3-Pointers:	1	2
Led Team in Scoring:	1	3
Led Team in Rebounding:	3	7
Led Team in Assists:	1	1
Led Team in Steals:	2	9
Led Team in Blocks:	5	14
Double-Double:	2	3



hawkeyesports.com

23 JOSH OGUNDELE

Freshman • Center • 6-10 • 285 London, England • Worcester Academy (Mass.)



SEASON: 2 VS. W. ILLINOIS (12/3/20)

				Tota	al	3-Pointe	ers	Free th	rows	1	Rebo	unds	s							
Opponent	Date	GS	MIN	FG-FGA	РСТ	3FG-3FGA	PCT	FT-FTA	РСТ	OFF	DEF	тот	AVG	PF	Α	T/O B	LK S	TL P	TS AV	'G
N.C. Central	11/25/2020		03:26	0-1	.000	0-0	.000	1-2	.500	2	0	2	2.0	1	0	0	0	0	1 1.	.0
Western III.	12/03/2020		01:56	1-2	.500	0-0	.000	0-0	.000	2	0	2	2.0	0	0	0	0	0	2 1.	.5
lowa St.	12/11/2020		01:38	0-0	.000	0-0	.000	0-0	.000	0	1	1	1.7	0	0	0	0	0	0 1.	.0
Northern III.	12/13/2020		03:56	0-0	.000	0-0	.000	0-0	.000	0	0	0	1.3	1	0	0	0	0	0 0.	.8
at Michigan St.	02/13/2021		01:48	0-1	.000	0-0	.000	0-2	.000	1	1	2	1.4	2	0	0	0	0	0 0.	.6
Totals		0	12:44	1-4	.250	0-0	.000	1-4	.250	5	2	7	1.4	4	0	0	0	0	3 0.	6

Equaled a percena	boot with two	robounds in road	win at Michigan State
Euualeu a persona		repounds in road	win at Michigan State

- .
- Made Hawkeye debut against N.C. Central Second London native to be recruited by Fran McCaffery (Gabe Olaseni, 2012-15) .
- Moved to U.S.A. when he was 16 years old

2020-21 GAME-BY-GAME STATS

3-POINT FIELD GOALS ATTEMPTED SEASON:												
FREE THROWS MADE	PR	DUCTION	TRACK	ER								
Season: 1 vs. N.C. Central (11/25/20)				Season	Career					14		
FREE THROWS ATTEMPTED	Scored	10+ Points:		0	0					100		
SEASON: 2, 2X, LAST AT MICH STATE (2/13/2	21) Scored	15+ Points:		0	0					8		
		20+ Points:		0	0							
	Had 5-	- Assists:		0	0				In	WA		
	Had 3-	- Blocks:		0	0				2	7		
	Had 3+	- Steals:		0	0				~		11-	
	Made	3+ 3-Pointers:	:	0	0			- 6				
	Led Te	am in Scoring	:	0	0					0	2	
	Led Te	am in Reboun	ding:	0	0			0				
	Led Te	am in Assists:		0	0							
	Led Te	am in Steals:		0	0							
	Led Te	am in Blocks:		0	0							
	Double	e-Double:		0	0							
AREER STATS												
AR G/GS FG-A PCT	3-PT PC	T FT-A	РСТ	REB	AVG	PF-FO	AST	то	BLK	STL	PTS	AVG

Fresh.

.250

7

1.4

1-4

4-0

0

0

0



3

0.6

0

SEASON: 2, 2X, LAST VS. W. ILLINOIS (12/3/20) ASSISTS Season: - - -BLOCKS

POINTS

REBOUNDS

SEASON: - - -

STEALS SEASON: - - -

MINUTES SEASON: 3 VS. N.C. CENTRAL (11/25/20)

FIELD GOALS MADE SEASON: 1 VS. W. ILLINOIS (12/3/20)

FIELD GOALS ATTEMPTED SEASON: 2 VS. W. ILLINOIS (12/3/20)

3-POINT FIELD GOALS MADE SEASON: - - -

5/0

1-4

.250

0-0

.000

11 TONY PERKINS

EIC

POINTS SEASON: 4, 5x, LAST VS. MICH. STATE (2/2/21) REBOUNDS SEASON: 7 VS. N. ILLINOIS (12/13/20) ASSISTS SEASON: 2, 3X, LAST AT ILLINOIS (1/29/21) BLOCKS SEASON: 1 AT MICHIGAN STATE (2/13/21) STEALS SEASON: 2 VS. N. ILLINOIS (12/13/20) MINUTES SEASON: 15 AT INDIANA (2/7/21) FIELD GOALS MADE SEASON: 2, 3x, LAST AT N'WESTERN (1/17/21) FIELD GOALS ATTEMPTED SEASON: 6 VS. N. ILLINOIS (12/13/20) • **3-POINT FIELD GOALS MADE** SEASON: - - -**3-POINT FIELD GOALS ATTEMPTED** SEASON: 1 VS. N. ILLINOIS (12/13/20) FREE THROWS MADE Season: 3 at Indiana (2/7/ FREE THROWS ATTEMPTI SEASON: 4 AT INDIANA (2/7)

CAREER STATS YEAR G/GS FG-A Fresh. 17/0 10-22

2020-21 GAME-BY-GAME STATS

				Tot	al	3-Point	ers	Free th	nrows		Rebo	unds	5							
Opponent	Date	GS	MIN	FG-FGA	PCT	3FG-3FGA	PCT	FT-FTA	PCT	OFF	DEF	тот	AVG	PF	Α	T/O	BLK	STL	PTS	AVG
N.C. Central	11/25/2020		09:15	2-5	.400	0-0	.000	0-0	.000	0	0	0	0.0	2	2	0	0	1	4	4.0
Southern U.	11/27/2020		05:35	0-1	.000	0-0	.000	0-0	.000	1	0	1	0.5	1	0	0	0	0	0	2.0
Western III.	12/03/2020		06:39	0-0	.000	0-0	.000	0-0	.000	0	1	1	0.7	1	0	0	0	0	0	1.3
lowa St.	12/11/2020		03:33	1-1	1.000	0-0	.000	2-2	1.000	1	0	1	0.8	1	0	0	0	0	4	2.0
Northern III.	12/13/2020		10:20	2-6	.333	0-1	.000	0-0	.000	4	3	7	2.0	0	2	0	0	2	4	2.4
at Minnesota	12/25/2020		00:13	0-0	.000	0-0	.000	0-0	.000	0	0	0	1.7	1	0	0	0	0	0	2.0
at Rutgers	01/02/2021		05:28	0-1	.000	0-0	.000	1-2	.500	0	0	0	1.4	0	0	1	0	0	1	1.9
at Maryland	01/07/2021		01:16	0-0	.000	0-0	.000	0-0	.000	0	0	0	1.3	0	0	0	0	0	0	1.6
at Northwestern	01/17/2021		06:04	2-2	1.000	0-0	.000	0-0	.000	0	0	0	1.1	0	0	0	0	0	4	1.9
Indiana	01/21/2021		06:17	0-1	.000	0-0	.000	0-0	.000	0	1	1	1.1	1	0	0	0	0	0	1.7
at Illinois	01/29/2021		06:51	1-2	.500	0-0	.000	0-1	.000	1	2	3	1.3	0	2	0	0	0	2	1.7
Michigan St.	02/02/2021		13:16	2-2	1.000	0-0	.000	0-1	.000	0	1	1	1.3	3	0	0	0	0	4	1.9
Ohio St.	02/04/2021		00:22	0-0	.000	0-0	.000	0-0	.000	0	0	0	1.2	1	0	0	0	0	0	1.8
at Indiana	02/07/2021		14:54	0-0	.000	0-0	.000	3-4	.750	1	1	2	1.2	1	0	1	0	0	3	1.9
Rutgers	02/10/2021		05:54	0-1	.000	0-0	.000	0-0	.000	1	1	2	1.3	2	1	0	0	0	0	1.7
at Michigan St.	02/13/2021		09:46	0-0	.000	0-0	.000	1-2	.500	0	3	3	1.4	1	1	1	1	0	1	1.7
Penn St.	02/21/2021		00:28	0-0	.000	0-0	.000	0-0	.000	0	0	0	1.3	0	0	0	0	0	0	1.6
Totals		0	106:10	10-22	.455	0-1	.000	7-12	.583	9	13	22	1.3	15	8	3	1	3	27	1.6

Freshman • Guard • 6-4 • 210

Indianapolis, Indiana • Lawrence North

- Netted four points for the fifth time in a season-high 13 minutes in Iowa's home win over Michigan State
- Provided a defensive spark playing seven meaningful minutes at #19 Illinois
 - Tallied four points in six minutes of action in win at Northwestern
- Recorded personal bests in minutes played (10), field goal attempts (6) rebounds (7), points (4), and steals (2) in win over Northern Illinois

PRODUCTION TRACKER

7/21)					Season	Caree							
							ar an						
ΓED		Scored 10	+ Points:		0	0							
7/21)		Scored 15	+ Points:		0	0			-			L	
		Scored 20	+ Points:		0	0			X		-		
		Had 5+ As	sists:		0	0			10		-		
		Had 3+ Blo	ocks:		0	0			3		9		
		Had 3+ Ste	eals:		0	0			-				
		Made 3+3	B-Pointers:		0	0							
		Led Team	in Scoring:		0	0				1		NO	
		Led Team	in Reboun	ding:	0	0				7 II	JW		
		Led Team	in Assists:		0	0							
		Led Team	in Steals:		1	1				1000			
		Led Team	in Blocks:		0	0				1000			
		Double-Do	ouble:		0	0							
РСТ	3-PT	РСТ	FT-A	РСТ	REB	AVG	PF-FO	AST	то	BLK	STL	PTS	AVG
.455	0-1	.000	7-12	.583	22	1.3	15-0	8	3	1	3	27	1.6



100

JOE TOUSSAINT



POINTS

SEASON: 14 VS. GONZAGA (12/19/20) CAREER: 18 VS. PENN STATE (1/4/20)

REBOUINDS

SEASON: 5 AT N'WESTERN (1/17/21) CAREER: 8 VS. CAL POLY (11/24/19)

ASSISTS

SEASON: 7 VS. IOWA STATE (12/11/20) CAREER: 8 VS. PENN STATE (2/29/20)

BLOCKS

SEASON: 1 VS. W. ILLINOIS (12/3/20) CAREER: 1, 3X, LAST VS. W. ILLINOIS (12/3/20)

STEALS

SEASON: 6 AT MARYLAND (1/7/21) CAREER: 6 AT MARYLAND (1/7/21)

MINUTES

SEASON: 20 VS. MICHIGAN STATE (2/2/21) CAREER: 34 AT NEBRASKA (1/7/20)

FIELD GOALS MADE

SEASON: 6 VS. GONZAGA (12/19/20) CAREER: 7 AT NEBRASKA (1/7/20)

FIELD GOALS ATTEMPTED SEASON: 11 VS. GONZAGA (12/19/20) CAREER: 18 AT NEBRASKA (1/7/20)

3-POINT FIELD GOALS MADE

SEASON: 1, 2x, LAST VS. SOUTHERN (11/27/20) CAREER: 2, 4X, LAST AT ILLINOIS (3/8/20)

3-POINT FIELD GOALS ATTEMPTED SEASON: 2 VS. GONZAGA (12/19/20)

CAREER: 5 AT NEBRASKA (1/7/20)

FREE THROWS MADE SEASON: 5 AT MINNESOTA (12/25/20) CAREER: 9 VS. SAN DIEGO STATE (11/29/19)

FREE THROWS ATTEMPTED SEASON: 8 AT MINNESOTA (12/25/20)

CAREER: 9 VS. SAN DIEGO STATE (11/29/19)

CAREER STATS

YEAR	G/GS	FG-A	РСТ	3-PT	РСТ	FT-A	РСТ	REB	AVG	PF-FO	AST	то	BLK	STL	PTS	AVG
Fresh.	31/20	68-180	.378	11-37	.297	54-65	.831	62	2.0	62-1	90	62	2	36	201	6.5
Soph.	23/0	32-78	.410	2-9	.222	23-36	.639	24	1.0	36-0	51	33	1	18	89	3.9
TOTALS	54/20	100-258	.388	13-46	.283	77-101	.762	86	1.6	98-1	141	95	3	54	290	5.4

2020-21 GAME-BY-GAME STATS

Sophomore • Guard • 6-0 • 190

Bronx, New York • Cardinal Hayes HS

				Tot		3-Point		Free t			Rebo									
Opponent	Date	GS	MIN	FG-FGA	PCT	3FG-3FGA	РСТ	FT-FTA		OFF	DEF	тот	AVG	PF	Α	т/о	BLK	STL	PTS	AVG
N.C. Central	11/25/2020		16:27	1-2	.500	1-1	1.000	0-0	.000	0	2	2	2.0	2	3	3	0	3	3	3.0
Southern U.	11/27/2020		16:44	2-5	.400	1-1	1.000	0-0	.000	0	0	0	1.0	1	4	2	0	0	5	4.0
Western III.	12/03/2020		14:14	2-5	.400	0-0	.000	2-3	.667	0	1	1	1.0	2	2	2	1	1	6	4.7
North Carolina	12/08/2020		11:38	2-3	.667	0-1	.000	2-3	.667	0	1	1	1.0	2	3	1	0	0	6	5.0
lowa St.	12/11/2020		12:55	2-5	.400	0-1	.000	0-0	.000	0	0	0	0.8	2	7	0	0	0	4	4.8
Northern III.	12/13/2020		17:44	2-4	.500	0-0	.000	2-2	1.000	0	2	2	1.0	1	2	2	0	0	6	5.0
vs Gonzaga	12/19/2020		17:27	6-11	.545	0-2	.000	2-4	.500	2	0	2	1.1	2	2	3	0	1	14	6.3
Purdue	12/22/2020		11:14	0-1	.000	0-0	.000	0-0	.000	0	0	0	1.0	1	4	2	0	1	0	5.5
at Minnesota	12/25/2020		17:09	1-6	.167	0-1	.000	5-8	.625	1	1	2	1.1	4	3	0	0	0	7	5.7
Northwestern	12/29/2020		04:20	0-2	.000	0-0	.000	0-0	.000	0	0	0	1.0	1	0	1	0	1	0	5.1
at Rutgers	01/02/2021		07:05	0-2	.000	0-0	.000	0-0	.000	0	0	0	0.9	0	0	1	0	1	0	4.6
at Maryland	01/07/2021		15:16	2-6	.333	0-1	.000	0-0	.000	0	2	2	1.0	1	1	2	0	6	4	4.6
Minnesota	01/10/2021		06:49	1-3	.333	0-0	.000	0-0	.000	0	0	0	0.9	2	2	1	0	0	2	4.4
at Northwestern	01/17/2021		12:32	1-3	.333	0-0	.000	3-4	.750	1	4	5	1.2	3	3	3	0	1	5	4.4
Indiana	01/21/2021		07:39	2-2	1.000	0-0	.000	3-4	.750	0	0	0	1.1	4	1	0	0	1	7	4.6
at Illinois	01/29/2021		12:39	3-5	.600	0-0	.000	0-0	.000	1	0	1	1.1	1	0	2	0	1	6	4.7
Michigan St.	02/02/2021		20:44	3-5	.600	0-1	.000	4-6	.667	0	1	1	1.1	3	6	1	0	1	10	5.0
Ohio St.	02/04/2021		06:36	0-1	.000	0-0	.000	0-0	.000	0	1	1	1.1	2	2	1	0	0	0	4.7
at Indiana	02/07/2021		03:52	0-1	.000	0-0	.000	0-0	.000	0	0	0	1.1	0	0	2	0	0	0	4.5
Rutgers	02/10/2021		04:52	0-1	.000	0-0	.000	0-0	.000	0	0	0	1.0	1	1	1	0	0	0	4.3
at Michigan St.	02/13/2021		11:37	1-2	.500	0-0	.000	0-0	.000	0	0	0	1.0	0	4	0	0	0	2	4.1
at Wisconsin	02/18/2021		04:00	1-1	1.000	0-0	.000	0-0	.000	0	0	0	0.9	0	1	1	0	0	2	4.0
Penn St.	02/21/2021		07:22	0-2	.000	0-0	.000	0-2	.000	2	2	4	1.0	1	0	2	0	0	0	3.9
Totals		0	260:55	32-78	.410	2-9	.222	23-36	.639	7	17	24	1.0	36	51	33	1	18	89	3.9

- Ranks third on the team in steals (18)
- Provided a spark off the bench in home win over Michigan State, totaling 10 points and a game-best six assists
 - Totaled seven points, one steal, and an assist in the final 1:46 against Indiana
- Snagged a season-high five rebounds, while also totaling five points, three assists, and a steal in win at Northwestern
- Recorded game and career-high six steals at Maryland
- Did not play second half of Northwestern game on Dec. 29 (sprained ankle) and only one minute of the second half of the Rutgers game (poked in the eye) on Jan. 2
- Scored 12 of his season-high 14 points in the first half against #1 Gonzaga
- Dished out a season-best seven assists (one shy of career high) against Iowa State with zero turnovers
- Started the last 20 games at point guard last season as a freshman
- Led Iowa in steals (36) and tied for seventh in the Big Ten in steals per game (1.2) a year ago
- His 2.9 assists per game in 2019-20 were second most by Big Ten freshmen

PRODUCTION TRACKER

	Season	Career
Scored 10+ Points:	2	9
Scored 15+ Points:	0	1
Scored 20+ Points:	0	0
Had 5+ Assists:	2	6
Had 3+ Blocks:	0	1
Had 3+ Steals:	2	4
Made 3+ 3-Pointers:	0	0
Led Team in Scoring:	0	0
Led Team in Rebounding:	0	0
Led Team in Assists:	2	11
Led Team in Steals:	4	12
Led Team in Blocks:	0	1
Double-Double:	0	0



100

4 AHRON ULIS

Freshman • Guard • 6-3 • 190 Chicago, Illinois • Marion Catholic

2020-21 GAME-BY-GAME STATS



				Tota	al	3-Pointe	ers	Free t	nrows	F	lebo	ound	5							
Opponent	Date	GS	MIN	FG-FGA	РСТ	3FG-3FGA	РСТ	FT-FTA	РСТ	OFF	DEF	тот	AVG	PF	Α	т/о	BLK	STL	PTS	AVG
N.C. Central	11/25/2020		09:40	0-0	.000	0-0	.000	5-6	.833	1	1	2	2.0	0	1	0	0	0	5	5.0
Southern U.	11/27/2020		10:26	1-2	.500	0-1	.000	4-4	1.000	0	0	0	1.0	1	1	0	0	0	6	5.5
Western III.	12/03/2020		08:49	0-0	.000	0-0	.000	2-2	1.000	1	0	1	1.0	0	2	2	0	0	2	4.3
lowa St.	12/11/2020		05:34	0-1	.000	0-1	.000	2-2	1.000	0	0	0	0.8	0	1	0	0	0	2	3.8
Northern III.	12/13/2020		13:47	2-4	.500	0-1	.000	0-0	.000	0	0	0	0.6	0	2	2	0	0	4	3.8
at Rutgers	01/02/2021		14:20	1-2	.500	0-0	.000	0-0	.000	1	2	3	1.0	0	4	0	0	0	2	3.5
at Maryland	01/07/2021		02:02	0-0	.000	0-0	.000	0-0	.000	0	0	0	0.9	0	0	0	0	0	0	3.0
at Northwestern	01/17/2021		04:01	0-0	.000	0-0	.000	2-2	1.000	0	0	0	0.8	1	0	0	0	0	2	2.9
Indiana	01/21/2021		00:19	0-0	.000	0-0	.000	0-0	.000	0	0	0	0.7	1	0	0	0	0	0	2.6
Michigan St.	02/02/2021		02:57	0-0	.000	0-0	.000	2-2	1.000	1	0	1	0.7	0	1	0	0	0	2	2.5
Ohio St.	02/04/2021		00:22	0-0	.000	0-0	.000	0-0	.000	0	0	0	0.6	0	0	0	0	0	0	2.3
at Indiana	02/07/2021		05:54	0-1	.000	0-0	.000	0-0	.000	0	1	1	0.7	0	0	0	0	0	0	2.1
Rutgers	02/10/2021		03:58	0-1	.000	0-0	.000	0-0	.000	0	0	0	0.6	1	0	0	0	0	0	1.9
at Michigan St.	02/13/2021		07:38	0-1	.000	0-0	.000	0-0	.000	1	2	3	0.8	1	0	0	0	0	0	1.8
Totals		0	89:47	4-12	.333	0-3	.000	17-18	.944	5	6	11	0.8	5	12	4	0	0	25	1.8

SEASON: 6 VS. SOUTHERN (11/27/20) REBOUNDS SEASON: 3, 2x, LAST AT MICH STATE (2/13/21) ASSISTS SEASON: 4 AT RUTGERS (1/2/21)

BLOCKS SEASON: - - -

STEALS SEASON: - - -

MINUTES SEASON: 14, 2x, LAST AT RUTGERS (1/2/21)

FIFLD GOALS MADE SEASON: 2 VS. N. ILLINOIS (12/13/20)

FIELD GOALS ATTEMPTED SEASON: 4 VS. N. ILLINOIS (12/13/20)

3-POINT FIELD GOALS MADE SEASON: - - -

3-POINT FIELD GOALS ATTEMPTED SEASON: 1, 3x, LAST VS. N. ILLINOIS (12/13/20)

FREE THROWS MADE SEASON: 5 VS. N.C. CEN

FREE THROWS ATTEN SEASON: 6 VS. N.C. CEM

Matched a personal best with three rebounds in 30-point win at Michigan State •

- Played 14 key minutes off the bench in first career Big Ten game at #14 Rutgers, recording two points and a personal-best four assists
- Missed only one free throw (17-of-18, .944)
- Drained five three throws in his collegiate debut against N.C. Central
- Older brother, Tyler, played two seasons at Kentucky (2015-16) and picked 34th overall in the 2016 NBA Draft • by the Phoenix Suns

PRODUCTION TRACKER

. Central	(11/25/20)				Season	Career							
TTEMPTE	П		Scored 10-	+ Points:		0	0			7				
CENTRAL			Scored 15-	+ Points:		0	0		61		-			
	(,,	<i>'</i>	Scored 20-	+ Points:		0	0			141				
			Had 5+ As	sists:		0	0			L	15			
			Had 3+ Blo	ocks:		0	0					1		
			Had 3+ Ste	eals:		0	0					1.		
			Made 3+ 3	8-Pointers:		0	0					-		
			Led Team	in Scoring:		0	0				INV	VA L		
			Led Team	in Rebound	ing:	0	0					1 7		
			Led Team	in Assists:		1	1			-	- 4			
			Led Team	in Steals:		0	0				1111			
			Led Team	in Blocks:		0	0							
			Double-Do	ouble:		0	0				1000	X		
FG-A	РСТ	3-PT	РСТ	FT-A	РСТ	REB	AVG	PF-FO	AST	то	BLK	STL	PTS	A٧
4-12	.333	0-3	.000	17-18	.944	11	0.8	5-0	12	4	0	0	25	1.8

100

G/GS

14/0

YEAR

Fresh.



10 JOE WIESKAMP



POINTS

Season: 26 vs. Rutgers (2/10/21) Career: 30 vs. Nebraska (2/8/20)

REBOUNDS

Season: 12 vs. Indiana (1/21/21) Career: 12 vs. Indiana (1/21/21)

ASSISTS

Season: 5 vs. North Carolina (12/8/20) Career: 5 vs. North Carolina (12/8/20)

BLOCKS

Season: 1, 5x, last at Wisconsin (2/18/21) Career: 2, 6x, last vs. Minnesota (12/9/19)

STEALS

Season: 3, 2x, last vs. N'western (12/29/20) Career: 5 vs. Michigan (2/1/19)

MINUTES

Season: 38, 2x, last at Indiana (2/7/21) Career: 40 at Nebraska (3/10/19)

FIELD GOALS MADE

Season: 9, 2x, last vs. Rutgers (2/10/21) Career: 10, 2x, last vs. Nebraska (2/8/20)

FIELD GOALS ATTEMPTED SEASON: 16 VS. GONZAGA (12/19/20)

CAREER: 23 AT NEBRASKA (1/7/20)

3-POINT FIELD GOALS MADE

Season: 5, 5x, last at Wisconsin (2/18/21) Career: 6 vs. Illinois (1/20/19)

3-POINT FIELD GOALS ATTEMPTED

Season: 8, 2x, last vs. Ohio State (2/4/21) Career: 10, 2x, last at Nebraska (1/7/20)

FREE THROWS MADE Season: 6 at Minnesota (12/25/20) Career: 9 vs. Michigan (1/17/20)

FREE THROWS ATTEMPTED SEASON: 7, 2x, LAST AT RUTGERS (1/2/21)

CAREER: 10 VS. MICHIGAN (1/17/20)

100

CAREER STATS

UAALLI	U JIAIJ															
YEAR	G/GS	FG-A	РСТ	3-PT	РСТ	FT-A	РСТ	REB	AVG	PF-FO	AS	то	BLK	STL	PTS	AVG
Fresh.	35/35	125-256	.488	59-139	.424	79-103	.767	172	4.9	65-0	39	38	16	31	388	11.1
Soph.	31/31	144-337	.427	52-150	.347	95-111	.856	188	6.1	45-0	49	50	15	32	435	14.0
Junior	23/23	122-243	.502	56-113	.496	52-75	.693	159	6.9	41-0	36	36	6	25	352	15.3
TOTALS	89/89	391-836	.468	167-402	.415	226-289	.782	519	5.8	151-0	124	124	37	88	1,175	13.2

2020-21 GAME-BY-GAME STATS

				Tota	I	3-Point	ers	Free th	nrows		Rebo	unds								
Opponent	Date	GS	MIN	FG-FGA	PCT	3FG-3FGA	PCT	FT-FTA	PCT	OFF	DEF	тот	AVG	PF	Α	T/O	BLK	STL	PTS	AVG
N.C. Central	11/25/2020	*	18:14	2-4	.500	0-2	.000	5-6	.833	2	4	6	6.0	3	1	2	1	0	9	9.0
Southern U.	11/27/2020	*	22:46	5-12	.417	4-6	.667	2-4	.500	2	5	7	6.5	0	3	1	0	0	16	12.5
Western III.	12/03/2020	*	22:40	2-6	.333	2-4	.500	5-6	.833	1	4	5	6.0	2	0	1	0	0	11	12.0
North Carolina	12/08/2020	*	31:39	7-12	.583	5-7	.714	0-0	.000	2	7	9	6.8	3	5	3	0	1	19	13.8
lowa St.	12/11/2020	*	25:08	6-9	.667	0-1	.000	4-4	1.000	0	4	4	6.2	0	0	1	0	0	16	14.2
Northern III.	12/13/2020	*	19:06	9-13	.692	1-4	.250	1-3	.333	2	2	4	5.8	1	0	1	0	2	20	15.2
vs Gonzaga	12/19/2020	*	34:52	8-16	.500	3-8	.375	1-3	.333	3	6	9	6.3	2	4	2	0	3	20	15.9
Purdue	12/22/2020	*	31:56	6-13	.462	1-3	.333	4-4	1.000	3	6	9	6.6	0	1	1	1	2	17	16.0
at Minnesota	12/25/2020	*	38:28	3-13	.231	2-7	.286	6-7	.857	4	5	9	6.9	3	2	1	0	2	14	15.8
Northwestern	12/29/2020	*	26:30	3-8	.375	1-3	.333	3-4	.750	0	5	5	6.7	1	0	1	0	3	10	15.2
at Rutgers	01/02/2021	*	25:22	2-9	.222	0-4	.000	4-7	.571	1	6	7	6.7	3	0	3	0	1	8	14.5
at Maryland	01/07/2021	*	16:43	3-6	.500	0-2	.000	0-1	.000	1	3	4	6.5	0	0	0	0	0	6	13.8
Minnesota	01/10/2021	*	35:50	7-9	.778	3-3	1.000	3-4	.750	0	6	6	6.5	1	2	3	0	0	20	14.3
at Northwestern	01/17/2021	*	26:51	6-10	.600	2-3	.667	2-4	.500	1	3	4	6.3	2	3	0	0	0	16	14.4
Indiana	01/21/2021	*	33:15	6-10	.600	3-5	.600	1-3	.333	2	10	12	6.7	2	2	2	0	2	16	14.5
at Illinois	01/29/2021	*	32:35	6-13	.462	5-7	.714	2-2	1.000	1	3	4	6.5	2	1	2	0	0	19	14.8
Michigan St.	02/02/2021	*	24:27	2-7	.286	1-4	.250	0-0	.000	0	1	1	6.2	1	0	0	1	1	5	14.2
Ohio St.	02/04/2021	*	36:34	6-14	.429	4-8	.500	1-2	.500	1	9	10	6.4	1	2	0	0	1	17	14.4
at Indiana	02/07/2021	*	37:37	7-12	.583	3-7	.429	1-1	1.000	0	8	8	6.5	3	0	2	1	2	18	14.6
Rutgers	02/10/2021	*	34:43	9-14	.643	5-7	.714	3-4	.750	0	10	10	6.7	2	1	0	0	1	26	15.2
at Michigan St.	02/13/2021	*	28:26	7-13	.538	5-7	.714	2-2	1.000	0	7	7	6.7	2	3	0	1	1	21	15.4
at Wisconsin	02/18/2021	*	29:50	6-9	.667	5-6	.833	0-0	.000	1	7	8	6.7	3	2	4	1	1	17	15.5
Penn St.	02/21/2021	*	32:33	4-11	.364	1-5	.200	2-4	.500	2	9	11	6.9	4	4	6	0	2	11	15.3
Totals		23	666:04	122-243	.502	56-113	.496	52-75	.693	29	130	159	6.9	41	36	36	6	25	352	15.3

Junior • Guard/Forward • 6-6 • 212

Muscatine, Iowa • Muscatine HS

- Shooting a blistering 64 percent (16-of-25) from long distance and averaging 18.8 points, nine rebounds, 2.5 assists, and 1.25 steals during current four-game win streak
- 2021 Jerry West Award finalist; was a Jerry West Award semifinalist a year ago
- First Hawkeye junior in school history with 1,100+ points, 500+ rebounds, 150+ 3-pointers, 100+ assists, 75+ steals
- Ranks ninth in career 3-pointers made (167) and 31st in career scoring (1,175) at Iowa
- Iowa's second leading scorer (15.3) and rebounder (6.9)
- Tied for second in the Big Ten in 3-pointers (56), ninth in attempts (113), and fifth in defensive rebounds (5.65)
- First on the team in steals (25) and first in the Big Ten in 3-point accuracy in Big Ten games only (.506)
- Big Ten Player of the Week (Feb. 15) after averaging 23.5 points, 8.5 rebounds, two assists, one steal
 Made a combined 37 triples over the last 11 games (37-of-62, 597); made five trevs in four of last eight games (37-of-62, 597).
- Made a combined 37 triples over the last 11 games (37-of-62, .597); made five treys in four of last eight games
 Tallied a game-best 21 points, bolstered by 5-of-7 shooting from 3-point range, in road win at Michigan State
- Pulled down 7+ defensive rebounds in seven of Iowa's last nine contests
- Tallied a game and season-best 26 points in home contest versus Rutgers, while also grabbing 10 defensive rebounds for his third double-double of the season; equaled a season high with five 3-pointers made
- Netted a team-high 19 points, bolstered by 5-of-7 shooting from 3-point range at Illinois; the five triples
 equaled a season high
- Netted 16 points and garebbed a career-best 12 rebounds (10 defensive) in home game versus Indiana
- Sank season-high five triples in win over #16 North Carolina
- 2020 Third Team All-Big Ten and USBWA All-District honoree

PRODUCTION TRACKER

	Season	Career
Scored 10+ Points:	19	64
Scored 15+ Points:	15	38
Scored 20+ Points:	5	14
Had 5+ Assists:	1	1
Had 3+ Blocks:	0	0
Had 3+ Steals:	2	6
Made 3+ 3-Pointers:	10	28
Led Team in Scoring:	4	14
Led Team in Rebounding:	6	15
Led Team in Assists:	1	7
Led Team in Steals:	11	32
Led Team in Blocks:	1	9
Double-Double:	4	8



100





GAME-BY-GAME RESULTS

	Overall:	17-6 Big	Ten: 11-5	Home:	ne: 12-2 Away:		5-3	Neutral:	0-1				
	Date	Opponent	Result	Attend.	Top Scor	er		Top Rebounder					
	Nov. 25	N.C. Central	W, 97-67	535	Luka Gar	Luka Garza, 26		Luka Garza, 10					
	Nov. 27	Southern	W, 103-76	535	Luka Gar	za, 41		Luka Garza, 9					
	Dec. 3	Western Illinois	W, 99-58	543	Luka Gar	za, 35		Luka Garza, 10					
^	Dec. 8	#16 North Carolina	W, 93-80	583	Jordan B	ohannon, 24		Luka Garza, 14					
+	Dec. 11	Iowa State	W, 105-77	560	Luka Gar	za, 34		Jack Nunge, 10					
	Dec. 13	Northern Illinois	W, 106-53	546	Luka Gar	za, 23		Luka Garza, 8					
#	Dec. 19	#1 Gonzaga	L, 88-99	243	Luka Gar	za, 30		Luka Garza, 10					
*	Dec. 22	Purdue	W, 70-55	536	Luka Gar	za, 22		Garza/Wieskamp, 9					
*	Dec. 25	at Minnesota	L, 95-102 (OT)	0	Luka Gar	za, 32		Luka Garza, 17					
*	Dec. 29	#19 Northwestern	W, 87-72	464	Jordan B	ohannon, 24		Luka Garza, 6					
*	Jan. 2	at #14 Rutgers	W, 77-75	0	Luka Gar	za, 25		Keegan Murray, 9					
*	Jan. 7	at Maryland	W, 89-67	0	Luka Gar	za, 24		Luka Garza, 7					
*	Jan. 10	#16 Minnesota	W, 86-71	569	Luka Gar	za, 33		Jack Nunge, 10					
*	Jan. 17	at Northwestern	W, 96-73	0	Luka Gar	za, 17		Luka Garza, 10					
*	Jan. 21	Indiana	L, 69-81	566	Luka Gar	za, 28		Garza/Wieskamp, 12					
*	Jan. 29	at #19 Illinois	L, 75-80	190	Garza/W	ieskamp, 19		Keegan Murray, 8					
*	Feb. 2	Michigan State	W, 84-78	557	Luka Gar	za, 27		Luka Garza, 12					
*	Feb. 4	#7 Ohio State	L, 85-89	503	Bohanno	n/Nunge, 18		Joe Wieskamp, 10					
*	Feb. 7	at Indiana	L, 65-67	0	Garza/W	ieskamp, 18		Joe Wieskamp, 8					
*	Feb. 10	#25 Rutgers	W, 79-66	560	Joe Wies	kamp, 26		Wieskamp/Garza, 10					
*	Feb. 13	at Michigan State	W, 88-58	0	Joe Wies	kamp, 21		Jack Nunge, 11					
*	Feb. 18	at #21 Wisconsin	W, 77-62	0	Luka Gar	za, 30		Keegan Murray, 12					
*	Feb. 21	Penn State	W, 74-68	566	Luka Gar	za, 23		Wieskamp/Wieskamp,	11				

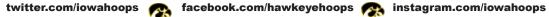
^ - ACC/Big Ten Challenge

+ - Iowa Corn Cy-Hawk Game

- Sioux Falls, South Dakota

* - Big Ten Conference Game

% - Big Ten Tournament -- Indianapolis







😪 🛛 GAME-BY-GAME STATISTICS

at lowa9732-66.48510-30.33323-29.793441620979N.C. Central6724-57.4216-19.31613-17.7652824131524at lowa10334-61.55712-24.50023-31.7423617281064Southern7627-70.3867-21.33315-19.7894228121625at lowa9933-70.4718-23.34825-33.7585717251174Western Illinois5824-80.3006-31.1944-10.4004423171456at lowa9334-76.44717-40.4258-14.5713817221158#16 North Carolina8031-65.4776-15.40012-20.6004718221827at lowa10537-68.54411-29.37920-24.833381220736lowa10641-73.56212-18.40012-18.667459298712lowa10641-73.56212-18.4068-10.8003217111734lowa1064
at lowa10334-61.55712-24.50023-31.7423617281064Southern7627-70.3867-21.33315-19.7894228121625at lowa9933-70.4718-23.34825-33.7585717251174Western Illinois5824-80.3006-31.1944-10.4004423171456at lowa9334-76.44717-40.4258-14.5713817221158#16 North Carolina8031-65.4776-15.40012-20.6004718221827at lowa10537-68.54411-29.37920-24.833381220736lowa State7728-64.43813-32.4068-10.8003217111734at lowa10641-73.56212-18.40012-18.667459298712lowa State5324-70.3432-15.1333-9.3333917101815lowa8835-75.4674-22.18214-26.5383720161257vs. #1 Gonzaga99
Southern7627-70.3867-21.33315-19.7894228121625at lowa9933-70.4718-23.34825-33.7585717251174Western Illinois5824-80.3006-31.1944-10.4004423171456at lowa9334-76.44717-40.4258-14.5713817221158#16 North Carolina8031-65.4776-15.40012-20.6004718221827at lowa10537-68.54411-29.37920-24.833381220736lowa State7728-64.43813-32.4068-10.8003217111734at lowa10641-73.56212-18.40012-18.667459298712lowa State5324-70.3432-15.1333-9.3333917101815lowa8835-75.4674-22.18214-26.5383720161257vs. #1 Gonzaga9936-70.51413-26.50014-24.5834923251828at lowa70<
at lowa9933-70.4718-23.34825-33.7585717251174Western Illinois5824-80.3006-31.1944-10.4004423171456at lowa9334-76.44717-40.4258-14.5713817221158#16 North Carolina8031-65.4776-15.40012-20.6004718221827at lowa10537-68.54411-29.37920-24.833381220736lowa State7728-64.43813-32.4068-10.8003217111734at lowa10641-73.56212-18.40012-18.667459298712lowa State5324-70.3432-15.1333-9.3333917101815lowa8835-75.4674-22.18214-26.5383720161257vs. #1 Gonzaga9936-70.51413-26.50014-24.5834923251828at lowa7024-56.42912-34.35310-14.7143710211146Purdue55 </td
Western Illinois5824-80.3006-31.1944-10.4004423171456at lowa9334-76.44717-40.4258-14.5713817221158#16 North Carolina8031-65.4776-15.40012-20.6004718221827at lowa10537-68.54411-29.37920-24.833381220736lowa State7728-64.43813-32.4068-10.8003217111734at lowa10641-73.56212-18.40012-18.667459298712lowa State5324-70.3432-15.1333-9.3333917101815lowa8835-75.4674-22.18214-26.5383720161257vs. #1 Gonzaga9936-70.51413-26.50014-24.5834923251828at lowa7024-56.42912-34.35310-14.7143710211146Purdue5523-58.3978-25.3201-3.3333516171436
at lowa9334-76.44717-40.4258-14.5713817221158#16 North Carolina8031-65.4776-15.40012-20.6004718221827at lowa10537-68.54411-29.37920-24.833381220736lowa State7728-64.43813-32.4068-10.8003217111734at lowa10641-73.56212-18.40012-18.667459298712lowa State5324-70.3432-15.1333-9.3333917101815lowa8835-75.4674-22.18214-26.5383720161257vs. #1 Gonzaga9936-70.51413-26.50014-24.5834923251828at lowa7024-56.42912-34.35310-14.7143710211146Purdue5523-58.3978-25.3201-3.3333516171436
#16 North Carolina8031-65.4776-15.40012-20.6004718221827at lowa10537-68.54411-29.37920-24.833381220736lowa State7728-64.43813-32.4068-10.8003217111734at lowa10641-73.56212-18.40012-18.667459298712lowa State5324-70.3432-15.1333-9.3333917101815lowa8835-75.4674-22.18214-26.5383720161257vs. #1 Gonzaga9936-70.51413-26.50014-24.5834923251828at lowa7024-56.42912-34.35310-14.7143710211146Purdue5523-58.3978-25.3201-3.3333516171436
at lowa10537-68.54411-29.37920-24.833381220736lowa State7728-64.43813-32.4068-10.8003217111734at lowa10641-73.56212-18.40012-18.667459298712lowa State5324-70.3432-15.1333-9.3333917101815lowa8835-75.4674-22.18214-26.5383720161257vs. #1 Gonzaga9936-70.51413-26.50014-24.5834923251828at lowa7024-56.42912-34.35310-14.7143710211146Purdue5523-58.3978-25.3201-3.3333516171436
Iowa State7728-64.43813-32.4068-10.8003217111734at Iowa10641-73.56212-18.40012-18.667459298712Iowa State5324-70.3432-15.1333-9.3333917101815Iowa8835-75.4674-22.18214-26.5383720161257vs. #1 Gonzaga9936-70.51413-26.50014-24.5834923251828at Iowa7024-56.42912-34.35310-14.7143710211146Purdue5523-58.3978-25.3201-3.3333516171436
at lowa10641-73.56212-18.40012-18.667459298712lowa State5324-70.3432-15.1333-9.3333917101815lowa8835-75.4674-22.18214-26.5383720161257vs. #1 Gonzaga9936-70.51413-26.50014-24.5834923251828at lowa7024-56.42912-34.35310-14.7143710211146Purdue5523-58.3978-25.3201-3.3333516171436
Iowa State5324-70.3432-15.1333-9.3333917101815Iowa8835-75.4674-22.18214-26.5383720161257vs. #1 Gonzaga9936-70.51413-26.50014-24.5834923251828at Iowa7024-56.42912-34.35310-14.7143710211146Purdue5523-58.3978-25.3201-3.3333516171436
Iowa8835-75.4674-22.18214-26.5383720161257vs. #1 Gonzaga9936-70.51413-26.50014-24.5834923251828at Iowa7024-56.42912-34.35310-14.7143710211146Purdue5523-58.3978-25.3201-3.3333516171436
vs. #1 Gonzaga9936-70.51413-26.50014-24.5834923251828at lowa7024-56.42912-34.35310-14.7143710211146Purdue5523-58.3978-25.3201-3.3333516171436
at lowa7024-56.42912-34.35310-14.7143710211146Purdue5523-58.3978-25.3201-3.3333516171436
Purdue 55 23-58 .397 8-25 .320 1-3 .333 35 16 17 14 3 6
10Wa 95 29-78 .372 10-30 .300 27-38 .711 55 22 17 7 1 6
at Minnesota (OT) 102 30-67 .448 17-43 .395 25-29 .862 38 22 22 8 5 3 Iowa 87 28-58 .483 11-26 .423 20-25 .800 36 12 17 9 2 6
Iowa 89 36-67 .537 13-26 .500 4-6 .667 37 10 22 11 2 9 at Maryland 67 26-60 .433 12-35 .343 3-6 .500 32 10 18 16 1 4
at lowa 86 31-56 .554 9-14 .643 15-21 .714 41 15 27 10 2 3
#16 Minnesota 71 25-71 .352 10-34 .294 11-16 .688 36 17 15 7 2 7
lowa 96 33-58 .579 10-24 .417 20-26 .769 40 14 22 9 6 2
<u>at Northwestern 73 27-65 .415 9-33 .273 10-14 .714 27 22 19 6 2 3</u>
at lowa 69 24-63 .381 5-23 .217 16-21 .762 46 25 14 12 3 5
Indiana 81 26-53 .491 8-17 .471 21-35 .600 32 20 15 8 4 6
lowa 75 31-72 .431 10-25 .400 3-6 .500 33 15 17 8 4 4
at #19 Illinois 80 29-58 .500 8-19 .421 14-17 .824 39 14 15 14 1 6
at lowa 84 28-56 .500 5-17 .294 23-35 .657 38 17 16 5 5 3
Michigan State 78 28-70 .400 12-29 .414 10-15 .667 42 28 16 8 4 3
at lowa 85 30-68 .477 14-32 .438 11-17 .647 36 13 20 6 0 4
<u>#7 Ohio State 89 31-65 .477 14-32 .438 13-19 .684 43 19 20 6 4 4</u>
lowa 65 19-51 .373 8-21 .381 19-22 .864 36 21 5 11 5 5
at Indiana 67 23-64 .359 6-23 .261 15-24 .625 44 19 15 9 5 8
at lowa 79 26-60 .433 11-23 .478 16-20 .800 42 13 20 10 5 6
#25 Rutgers 66 28-64 .438 6-28 .214 4-6 .667 31 20 18 11 4 6
lowa 88 32-65 .492 13-25 .520 11-19 .579 46 18 24 5 5 4
at Michigan State 58 22-62 .355 6-21 .286 8-16 .500 37 19 18 8 2 3
lowa 77 26-51 .510 12-19 .632 13-19 .684 41 13 16 11 4 2
at #21 Wisconsin 62 21-70 .300 13-34 .382 7-12 .583 37 19 13 5 4 3
at lowa 74 26-58 .448 10-25 .400 12-22 .545 46 16 19 16 3 5
Penn State 68 22-62 .355 11-33 .333 13-17 .765 35 20 13 10 2 10





SEASON & CAREER BESTS/THE LAST TIME...

Season Bests

Player	Points	3-Pointers	Rebounds	Assists	Blocks	Steals
Austin Ash	6, N. Illinois	2, N. Illinois	1, twice	1, twice		1, N. Illinois
Michael Baer			1, N. Illinois		1, N. Illinois	
Jordan Bohannon	24, twice	7, North Carolina	7, Indiana	14, Minnesota		2, three times
CJ Fredrick	23, Minnesota	5, twice	3, Northwestern	6, Southern	1, Rutgers	2, North Carolina
Luka Garza	41, Southern	6, Iowa State	17, Minnesota	5, Ohio State	4, North Carolina	2, twice
Connor McCaffery	16, Michigan St	4, Michigan St	6, three times	10, Maryland	1, Southern	2, twice
Patrick McCaffery	16, NC Central	2, twice	6, W. Illinois	3, twice	2, N'western	2, four times
Keegan Murray	14, Rutgers	2, twice	12, Wisconsin	2, twice	3, three times	3, twice
Kris Murray	2, twice		2, twice	1, Michigan St	1, NC Central	1, N. Illinois
Jack Nunge	18, three times	4, Ohio State	11, Michigan St	6, Michigan St	4, Illinois	1, seven times
Josh Ogundele	2, W. Illinois		2, three times			
Tony Perkins	4, five times		7, N. Illinois	2, three times	1, Michigan St	2, N. Illinois
Joe Toussaint	14, Gonzaga	1, twice	5, Northwestern	7, Iowa State	1, W. Illinois	6, Maryland
Ahron Ulis	6, Southern		3, twice	4, Rutgers		
Joe Wieskamp	26, Rutgers	5, four times	12, Indiana	5, North Carolina	1, five times	3, twice

Career Bests

Player	Points	3-Pointers	Rebounds	Assists	Blocks	Steals
Austin Ash	9, Savannah St., '18	3, Savannah St., '18	3 2, twice	2, Savannah St., '18		2, Indiana
Michael Baer	3, twice	1, Savannah St., '18	3, Kennesaw St, '19		1, N. Illinois, '20	
Jordan Bohannon	30, UAB, '17	8, Maryland, '17	7, twice	14, Minnesota, '21	1, Nebraska '17	6, Pitt, '18
CJ Fredrick	23, Minnesota, '20	5, three times	5, Oral Roberts, '19	6, Southern, '20	1, six times	2, five times
Luka Garza	44, Michigan, '19	6, Iowa State, '20	18, twice	5, Ohio State, '21	5, twice	4, Purdue, '20
Connor McCaffery	19, UConn, '18	3, twice	13, Michigan, '20	10, Maryland, '21	1, seven times	3, five times
Patrick McCaffery	16, NC Central, '20	2, twice	6, W. Illinois, '20	3, twice	2, N'western, '21	2, four times
Keegan Murray	14, Rutgers, '21	2, twice	12, Wisconsin, '21	2, twice	3, three times	3, twice
Kris Murray	2, twice		2, twice	1, Michigan St, '21	1, NC Central, '20	1, N. Illinois, '20
Jack Nunge	18, four times	4, Ohio State, '21	11, Michigan St, '21	6, Michigan St, '21	4, twice	4, Chicago St, '17
Josh Ogundele	1, W. Illinois, '20		2, three times			
Tony Perkins	4, five times		7, N. Illinois, '20	2, three times	1, Michigan St, '21	1, N. Illinois, '20
Joe Toussaint	18, Penn State, '20	2, three times	8, Cal Poly, '19	8, Penn State, '20	1, W. Illinois, '20	6, Maryland, '21
Ahron Ulis	6, Southern, '20		3, twice	4, Rutgers, '21		
Joe Wieskamp	30, Nebraska, '20	6, Illinois, '18	12, Indiana	5, North Carolina	2, three times	5, Michigan, '19

The Last Time a Player . . . Had 30 or more points

Iowa -- 30, Luka Garza at Wisconsin, 2/18/21 Opponent -- 30, Marcus Carr, Minnesota, 12/25/20

Made at least 90% of his FGA (10 att.) Iowa -- .928 (13-14), Luka Garza vs. Iowa State, 12/11/20 Opponent -- .900 (9-10), Mike Watkins, Penn State, 2/3/18

Made 100% of his FTA (10 att.)

Iowa -- 1.000 (10-10), Jordan Bohannon vs. Nebraska 1/6/19 Opponent -- 1.000 (12-12), Bonzie Colson, Notre Dame, 11/29/16

Had 15 or more rebounds Iowa -- 17, Luka Garza at Minnesota, 12/25/20 Opponent --18, Joel Ayayi, Gonzaga, 12/29/20

Had 10 or more assists

Iowa -- 14, Jordan Bohannon vs. Minnesota, 1/10/21 Opponent -- 10, Cam Mack, Nebraska, 1/7/20

Had 5 or more blocks

Iowa -- 5, Luka Garza vs. Cincinnati, 12/21/19 Opponent -- 5, Jalen Smith, Maryland, 1/30/20

Had 5 or more steals

Iowa -- 6, Joe Toussaint at Maryland, 1/7/21 Opponent -- 5, Chris McNeal, Cincinnati, 12/21/19

twitter.com/iowahoops 👧 facebook.com/hawkeyehoops 👧 instagram.com/iowahoops

The Last Time a Team . . . Scored 100 or more points

Iowa -- 106 vs. Northern Illinois, 12/13/20 Opponent -- 102 by Minnesota, 12/25/20

Scored 40 or fewer points Iowa -- 40 at Wisconsin, 3/3/10 Opponent -- 39 by UNC Wilmington, 11/8/13

Won an overtime game lowa -- 76-70 (OT) at Indiana, 2/22/19 Opponent -- 102-95 (OT) by Minnesota, 12/25/20

Made at least 60% of its FGA (20 att.) Iowa -- .600 (39-65) vs. Kennesaw State, 12/29/19 Opponent -- .631 (41-65) by Purdue, 2/5/20

Made at least 50% of its 3-pt. FGA (8 att.) lowa -- .632 (12-19) at Wisconsin, 2/18/21 Opponent -- .500 (13-26) by Gonzaga, 12/19/20

Made at least 90% of its FTA (10 att.) lowa -- 1.000 (15-15) at Illinois, 3/8/20 Opponent -- .947 (18-19) by San Diego State, 11/29/19



SEASON HIGHS & LOWS/SPECIALITY STATS

CATEGORY			IOWA		OPPONENTS
Points	High	106	Northern Illinois	102	Minnesota
	Low	65	Indiana	53	Northern Illinois
FG Made	High	41	Northern Illinois	36	Gonzaga
	Low	19	Indiana	21	Wisconsin
FG Att.	High	78	Minnesota	71	Minnesota
	Low	51	Indiana/Wisconsin	53	Indiana
<u>FG%</u>	High	.579	Northwestern	.514	Gonzaga
	Low	.372	Minnesota	.300	Western Illinois/Wisconsin
3-FG Made	High	17	North Carolina	17	Minnesota
	Low	4	Gonzaga	2	Northern Illinois
3-FG Att.	High	40	North Carolina	43	Minnesota
	Low	14	Minnesota	15	North Carolina/Northern Illinois
<u>3-FG%</u>	High	.632	Wisconsin	.500	Gonzaga
	Low	.182	Gonzaga	.133	Northern Illinois
<u>FTM</u>	High	27	Minnesota	25	Minnesota
	Low	3	Illinois	1	Purdue
<u>FTA</u>	High	38	Minnesota	35	Indiana
	Low	6	Maryland/Illinois	3	Purdue
<u>FT% (min. 10)</u>	High	.833	Iowa State	.862	Minnesota
	Low	.538	Gonzaga	.333	Rutgers
Off. Reb.	High	27	Minnesota	20	Northern Illinois/Michigan State
	Low	5	Minnesota	5	Maryland
Def. Reb.	High	44	Western Illinois	33	Gonzaga
	Low	20	Illinois	17	N.C. Central
Total Reb.	High	57	Western Illinois	49	Gonzaga
	Low	33	Illinois	27	Northwestern
<u>Assists</u>	High	29	Northern Illinois	25	Gonzaga
	Low	5	Indiana	10	Northern Illinois
<u>Steals</u>	High	12	Northern Illinois	11	Rutgers
	Low	2	Northwestern/Wisconsin	3	5x, last by Wisconsin
Blocks	High	9	Rutgers	8	Rutgers
	Low	0	Ohio State	1	3x, last by Illinois
<u>Turnovers</u>	High	16	Penn State	18	3x, last by Gonzaga
	Low	5	Michigan St/Michigan St	5	Wisconsin
<u>Fouls</u>	High	25	Indiana	28	Southern/Michigan State
	Low	9	Northern Illinois	10	Maryland

GAME-BY-GAME SPECIALTY STATS Pts. Off Pts. in 2nd Bench TO's Paint Chance Points Date Opponent 11/25 N.C. Central 11/27 Southern 12/3 Western Illinois 19 46 16 45 12/8 #16 N. Carolina 30 12/11 Iowa State 44 12/13 Northern Illinois 58 48 20 12/19 #1 Gonzaga 50 12/22 Purdue 20 12/25 at Minnesota 12 32 22 16 12/29 #19 Northwestern 13 1/2 at #14 Rutgers 12 28 13 24 33 at Maryland 20 44 8 1/10 #16 Minnesota 1/17 at Northwestern 1/21 Indiana 12 36 20 1/29 at #19 Illinois 18 40 16 12 Michigan State 39 #7 Ohio State 30 12 26 10 2/7 at Indiana 18 2/10 #25 Rutgers 19 2/13 at Michigan State 13 28 10 29 2/18 at #21 Wisconsin 8 26 10

17

15.7

28

34.2

15

13.7

12

24.4

IOWA AND OPPONENT INDIVIDUAL HIGH PERFORMANCES

CATEGORY

Points	41
Field Goals Made	14 (14-15)
Field Goals Attempted	27 (11-27)
Field Goal Percentage (min. 5 made)	.933 (14-15)
3-Point Field Goals Made	7 (7-16)
3-Point Field Goals Attempted	16 (7-16)
<u>3-Point Field Goals Pct. (min. 5 made)</u>	.857 (6-7)
Free Throws Made	10 (10-12)
Free Throws Attempted	14
Free Throw Pct. (min. 7 made)	.833 (10-12)
Offensive Rebounds	11
Defensive Rebounds	11
Total Rebounds	17
<u>Assists</u>	14
<u>Steals</u>	6
Blocks	4
Turnovers	6

IOWA	
Luka Garza vs. Southern	30
Luka Garza vs. Southern	11 (11-18)
Luka Garza at Minnesota	19 (5-19)
Luka Garza vs. Southern	.800 (8-10)
Jordan Bohannon vs. North Carolina	8 (8-10)
Jordan Bohannon vs. North Carolina	10
Luka Garza vs. Iowa State	.800 (8-10)
Luka Garza vs. Southern	9 (9-10)
Luka Garza vs. Michigan State	10 (9-10)
Luka Garza vs. Southern	.900 (9-10)
Luka Garza at Minnesota	6
Keegan Murray at Wisconsin	13
Luka Garza at Minnesota	18
Jordan Bohannon vs. Minnesota	9
Joe Toussaint at Maryland	3
2x, last by Jack Nunge at Illinois	4
Joe Wieskamp vs. Penn State	8

OPPONENTS

2/21 Penn State

AVG.

30	Marcus Carr (Minnesota)
1 (11-18)	Ayo Dosunmu (Illinois)
19 (5-19)	Marcus Carr (Minnesota)
00 (8-10)	Brandon Johnson (Minnesota)
8 (8-10)	Brandon Johnson (Minnesota)
10	Suggs (Gonzaga)/Johnson (Minnesota)
00 (8-10)	Brandon Johnson (Minnesota)
9 (9-10)	Aljami Durham (Indiana)
10 (9-10)	Aljami Durham (Indiana)
00 (9-10)	Aljami Durham (Indiana)
6	Micah Potter (Wisconsin)
13	Joel Ayayi (Gonzaga)
18	Joel Ayayi (Gonzaga)
9	Walker (Ohio State)/Trice (Wisconsin)
3	10x, last by Sessoms/Buttrick (Penn State)
4	Robbins (Minnesota)/Thompson (Indiana)
8	Trendon Hankerson (Northern Illinois)





2020-21 IOWA RECORD WHEN...

When playing at home: When playing on the road: When playing on a neutral court:	5-3 W	hen leading at the ha hen trailing at the ha hen tied at the half:		When wearing When wearing When wearing When wearing	Black: Gold:	11-0 5-3 1-1 0-2			
When Iowa scores 100 points or mo When Iowa scores 90-99 points: When Iowa scores 80-89 points: When Iowa scores 70-79 points: When Iowa scores under 70 points:	re:	4-1 5-2 5-1 0-2		centage on road: entage at home:	402-831 293-630 137-345 97-235 222-302 141-207	.484 .465 .397 .413 .735 .681			
When opponent scores 100 points of When opponent scores 90-99 points When opponent scores 80-89 points When opponent scores 70-79 points When opponent scores 60-69 points When opponent scores fewer than 6 When lowa shoots at least 50% from	s: 5: 5: 50 points:	0-1 0-1 1-3 7-0 5-1 4-0	On Sunday: On Monday: On Tuesday: On Wednesday: On Thursday: On Friday:	4-1 0-0 4-0 2-0 3-2 2-2	141 207	.001			
When Iowa shoots at least 50% from When opponent shoots at least 50% When opponent shoots at least 50% When opponent shoots less than 50 When Iowa has higher FG% than op When opponent has higher FG%: When FG% is equal:	om the field: from the field: % from the field	9-6 0-2 : 17-4 14-1 2-5 0-0	On Saturday: On BTN: On CBS: On ESPN: On ESPN2: On ESPNU: On BTN Plus: On FS1 On CBS SN:	2-1 7-1 1-1 2-1 2-0 0-0 0-0 4-2 0-0					
When Iowa outrebounds opponent: When opponent has more rebounds When rebounds are equal:			On NBC SN: FOX:	0-0 1-1					
When Iowa shoots at least 80% from When Iowa shoots less than 80% fro When opponent shoots at least 80% When opponent shoots less than 80 When Iowa shoots more free throw When opponent shoots more free t When free throws attempts are equ When Iowa has higher FT% than opp When opponent has higher FT%: When FT% is equal:	om the line: 5 from the line: 1% from the line: s than opponent nrows: al:	15-5 1-2 16-4 : 15-2 1-4 1-0 13-2 4-4	Fewest Points, Firs Most Points Allow Fewest Points Allow Most Points, Seco Fewest Points, Seco Most Points Allow Fewest Points Allow Largest Halftime Ad	Half: 58 vs. Southern t Half: 31 vs. Indiana ed, First Half: 51 vs. v ved, First Half: 25 vs. F nd Half: 55 vs. North ond Half: 32 vs. India ed, Second Half: 50 v wed, Second Half: 20 dvantage: 24 vs. Nort eficit: 14 vs. Gonzag	Gonzaga Rutgers ern Illinois ana vs. Indiana 6 vs. Norther hern Illinois	n Illinois			
When Iowa shoots at least 50% from When Iowa shoots less than 50% from When opponent shoots at least 50% When opponent shoots less than 50 When Iowa has a higher 3-point FGS When opponent has a higher 3-point When 3-point FG% is equal:	om 3-point range 5 from 3-point ra 1% from 3-point 1 % than opponent	nge: range: 1 t: 1	5-0 12-6 0-1 17-5 13-1 4-4 0-1						
When Iowa has more assists than o When opponent has more assists: When assists are equal:	oponent:	1	14-1 1-3 2-1						
When lowa has fewer turnovers tha When opponent has fewer turnover When turnovers are equal: When lowa has more steals than op When opponent has more steals: When steals are equal:	s:		12-3 5-2 0-1 7-1 7-4 3-1						





😪 UNDER McCAFFERY... IOWA RECORD WHEN...

When playing on the road: 42-72 Whe	en leading at the ha en trailing at the hal en tied at the half:		When wearing When wearing When wearing When wearing	Black: Gold:	133-42 54-91 21-11 3-4
When Iowa scores 100 points or more: When Iowa scores 90-99 points: When Iowa scores 80-89 points: When Iowa scores 70-79 points: When Iowa scores under 70 points:	38-8 61-17 70-44 30-80		centage on road: ntage at home: ntage on road: rcentage at home:	5160-11145 4279-9857 1347-3673 1129-3267 3268-4548	2 .434 3 .367 2 .345 3 .718
When an event accurs 100 paints or more		lowa free throw pe	rcentage on road:	2389-3228	.740
When opponent scores 100 points or more: When opponent scores 90-99 points: When opponent scores 80-89 points: When opponent scores 70-79 points: When opponent scores 60-69 points:	12-42 56-48	On Sunday: On Monday: On Tuesday: On Wednesday:	40-25 12-6 31-23 21-21		
When opponent scores fewer than 60 points:		On Thursday:	31-33		
When Iowa shoots at least 50% from the field: When Iowa shoots less than 50% from the field: When opponent shoots at least 50% from the field:	73-16 138-133	On Friday: On Saturday: On BTN:	28-15 44-25 88-75		
When opponent shoots at least 50% from the field: When lowa has higher FG% than opponent: When opponent has higher FG%:	63-87 59-26	On CBS: On ESPN: On ESPN2:	3-4 14-18 19-17		
When FG% is equal:		On ESPNU: On FS1 On FOX:	17-9 15-9 1-1		
When Iowa outrebounds opponent: When opponent has more rebounds: When rebounds are equal:	49-82	On CBS SN: ON NBC SN: truTV:	1-3 2-1 1-0		
When Iowa shoots at least 80% from the line: When Iowa shoots less than 80% from the line: When opponent shoots at least 80% from the line: When opponent shoots less than 80% from the line: When Iowa shoots more free throws than opponent: When opponent shoots more free throws: When free throws attempts are equal: When Iowa has higher FT% than opponent: When opponent has higher FT%: When FT% is equal:	158-116 39-35 174-113 175-64 27-80 8-5 141-64 67-82	Fewest Points, First Most Points Allowed Fewest Points Allow Most Points, Secon Fewest Points, Seco Most Points Allow Fewest Points Allow Largest Halftime Ad	alf: 68 vs. Alabama : Half: 14 vs. Indian d, First Half: 61 at Pu ved, First Half: 12 vs d Half: 63 at Minne ond Half: 15 vs. Nor ed, Second Half: 61 ved, Second Half: 1 dvantage: 37 vs. Ark eficit: 31 vs. Purdue	a, '13 rdue, '20 5. UNC Wilmir esota, '18 rthern Iowa, ' at Oregon, '1 6 vs. UNI, '10 kansas-Pine B	'14 12)
When Iowa shoots at least 50% from 3-point range: When Iowa shoots less than 50% from 3-point range: When opponent shoots at least 50% from 3-point rang When opponent shoots less than 50% from 3-point rang When Iowa has a higher 3-point FG% than opponent: When opponent has a higher 3-point FG%: When 3-point FG% is equal:	178-: ge: 3 nge: 209-: 155 51-:	-28 121 -45			
When lowa has more assists than opponent: When opponent has more assists: When assists are equal:	-	-37 -99 -12			
When Iowa has fewer turnovers than opponent: When opponent has fewer turnovers: When turnovers are equal: When Iowa has more steals than opponent: When opponent has more steals:	15 124 66	-83 -14 -45 -89			
When steals are equal:	21	-14			





IOWA SUPERLATIVES UNDER McCAFFERY

Field Goals Made 1. 17 -- Luka Garza at Michigan (12/6/19) 2. 14 -- Luka Garza vs. Southern (11/27/20) 14 -- Luka Garza vs. Noinesota (1/10/21) 13 -- Luka Garza vs. Iowa State (12/11/20) 13 -- Luka Garza vs. Western Illinois (12/3/20) 13 -- Luka Garza vs. Western Illinois (12/3/20) 13 -- Luka Garza vs. North Florida (11/21/19) 12 -- Luka Garza vs. North Florida (11/21/19) 12 -- Luka Garza vs. Oral Roberts (11/15/19) 12 -- Jarrod Uthoff vs. Iowa State (12/10/15) 12 -- Matt Gatens vs Wisconsin (2/23/12) 12 -- Peter Jok vs. Nebraska (1/5/17)

Field Goals Attempted
32 -- Luka Garza at Michigan (12/6/19)
28 -- Luka Garza vs. Penn State (2/29/20)
27 -- Luka Garza at Minnesota (12/25/20)
24 -- Devyn Marble vs. Wisconsin (1/5/14)
24 -- Peter Jok vs. Nebraska (1/5/17)

3-Point FG Made
8 -- Peter Jok vs. Memphis (11/26/16) 8 -- Jordan Bohannon vs. Maryland (2/25/17)
3. 7 -- Jordan Bohannon vs. N. Carolina (12/8/20) 7 -- Jordan Bohannon vs. N'western (2/25/18) 7 -- Jordan Bohannon vs Notre Dame (11/29/16) 7 -- Devyn Marble vs. Oregon (3/18/12) 7 - Matt Gatens vs Wisconsin (2/23/12) 7 - Matt Gatens vs Indiana (2/19/12)

3-Point Field Goals Attempted
 16 -- Jordan Bohannon vs. N. Carolina (12/8/20)
 15 -- Jordan Bohannon at Notre Dame (12/3/16)
 14 -- Jordan Bohannon vs. Savannah St. (12/2/18)
 14 -- Jordan Bohannon vs. N'western (2/25/18)
 12 -- Jordan Bohannon at Illinois (1/11/18)
 12 -- Jordan Bohannon vs. Omaha (12/3/16)

22 -- Peter Jok vs. Indiana (2/21/17) * 14 -- Roy Devyn Marble vs. UNI (12/15/12) 14 -- Aaron White vs. Texas (11/20/14) 13 -- Tyler Cook vs. UAB (11/22/17) 13 -- Aaron White vs. Wisconsin (1/19/13)

ost Rebounds: 18 -- Luka Garza vs. Wisconsin (1/27/20) 18 -- Luka Garza at Nebraska (1/7/20) 18 -- Adam Woodbury vs. Wisconsin (2/24/16) 17 -- Luka Garza at Minnesota (12/25/20) 17 -- Aaron White vs. Iowa State (12/13/13) 16 -- Luka Garza vs. Wisconsin (1/23/18) 16 -- Gabriel Olaseni at Purdue (1/24/15)

ost Assists 13 -- Jordan Bohannon vs. TCU (3/19/17) 12 -- Mike Gesell vs. Minnesota (2/14/16) 12 -- Mike Gesell vs. Coppin State (11/15/15) 11 -- Jordan Bohannon vs. Wisconsin (1/23/18) 11 -- Mike Gesell vs. Nichigan (3/5/16) 11 -- Devyn Marble vs. Wisconsin (2/22/14) 11 -- Bryce Cartwright vs. Dayton (3/13/12) 10 -- Connor McCaffery at Maryland (1/7/21) 10 -- Jordan Bohannon vs. Minnesota (12/9/19) 10 -- Jordan Bohannon vs. Minnesota (1/30/18) 10 -- Jordan Bohannon vs. Indiana (3/9/17) 10 -- Mike Gesell vs. Nebraska (1/5/16) 10 -- Mike Gesell vs. Tenn. Tech (12/22/15)

 Most Steals

 1. 7 -- Eric May vs. SIUE (11/26/10)

 2. 6 -- Joe Toussaint at Maryland (1/7/21)

 6 -- Jordan Bohannon vs. Pitt (11/27/18)

 6 -- Eric May at Wake Forest (11/30/10)

 6. 5 -- Joe Toussaint vs. Kennesaw St (12/29/19)

 5 -- Nicholas Baer vs. Drake (12/16/17)

 5 -- Jarryd Cole at Mich St (3/2/11)

 5 -- Matt Gatens vs. Idaho St (12/4/10)

 5 -- Mart Gatens vs. Idaho St (12/2/14)

 5 -- Mike Gesell at Penn State (2/28/15)

ost Blocks 7 -- Melsahn Basabe vs. Iowa St (12/10/10) 7 -- Gabriel Olaseni vs. Illinois (3/5/13) 6 -- Nicholas Baer at Nebraska (1/5/17) 6 -- Jarrod Uthoff vs. Minnesota (2/14/16) 6 -- Jarrod Uthoff vs. Michigan State (12/29/15) 6 -- Nicholas Baer vs. Drake (12/19/15) 6 -- Melsaha Baer vs. Drake (12/19/15)

6 -- Melsahn Basabe vs. Ohio St (1/4/11)

hawkeyesports.com

1

Free Throws Made

Most Rebounds:

Most Assists

Most Blocks

3.

2.

4.

4.

6.

1. 2.

4

9

TEAM

Most Points Scored

- 116 -- Savannah State (11/13/16) 1. 111 -- SIU Edwardsville (11/26/10)
- 110 -- Savannah State (12/22/18) 3.
- 4. 109 -- Md. Eastern Shore (11/14/13)
- 5.
- 109 -- Northern Illinois (12/13/20) 106 -- Northern Illinois (12/13/20) 105 -- Iowa State (12/11/20) 105 -- Alabama State (11/21/18) 105 -- Central Arkansas (12/19/11)

Fewest Points Allowed

- 36 -- Howard (11/15/12)
 39 -- UNC Wilmington (11/8/13) 39 -- Northern Iowa (12/7/10)
 40 -- Louisiana Monroe (11/16/10)
 41 -- Abilene Christian (11/17/13)

Field Goals Made

- 42 -- Savannah State (11/13/16) 1.
- 42 -- Central Arkansas (12/19/11) **3.** 41 -- Northern Illinois (12/13/20) 4. 40 -- Coppin State (11/15/15)

- 5. 39 -- Savannah State (12/22/18)
- 39 -- Kennesaw State (12/29/19)

Field Goals Attempted

- 87 -- Savannah State (11/13/16) 79 -- Oregon (3/18/12) 1.
- 2.
- **78 -- Minnesota (12/25/20)** 77 -- Nebraska (1/7/20) 77 -- Nebraska (1/5/17) 3.
- 4.
- 76 -- North Carolina (12/8/20) 6. 76 -- Central Arkansas (12/19/11) 76 -- South Dakota (12/4/12)

- Field Goal Percentage (20 Made)

 1.
 .680 -- Illinois (1/20/19)

 2.
 .643 -- Maryland (2/8/15)

 3.
 .630 -- Indiana (1/29/12)

 4.
 .627 -- Michigan (2/5/15)

 5.
 .623 -- Abilene Christian (11/17/13)

 6.
 .617 -- Arkansas-Pine Bluff (12/22/13)

3-Point Field Goals Made

- s-roint rield Goals Made
 19 -- Savannah State (12/22/18)*
 18 -- Savannah State (11/13/16)
 3. 17 -- North Carolina (12/8/20)
 16 -- Maryland (2/25/17) 16 -- TCU (3/19/17)
 6. 15 -- Illinois (1/20/19)
 7. 14 -- Ohio State (2/4/21) 14 -- Omaha (12/3/16)

- **3-Point Field Goals Attempted**
- 43 -- Savannah State (11/13/16) * 42 -- Savannah State (12/22/18) 1.
- 2
- 3. 40 -- North Carolina (12/8/20)
- 4. 36 -- Iowa State (12/7/17)
- 5. 35 -- Notre Dame (11/29/16)

3-Point FG Percentage (10 Made)

- .714 (15-21) Illinois (1/20/19) .632 (12-19) Wisconsin (2/18/21) .619 (13-21) Northern Illinois (11/17/11) 2. 3.
- 4.
- .615 (16-26) Maryland (2/25/17) .611 (11-18) Rutgers (1/31/17) 5.

- Free Throws Made 1.
- 39 -- Indiana (2/21/17) 38 -- Omaha (11/10/13)
- 34 -- Green Bay (11/11/18) 34 -- Illinois (2/28/18) 33 -- Illinois (1/11/18) 3.
- 5. 6. 32 -- Md. Eastern Shore (11/14/13)

Free Throws Attempted

- Free Inrows Attempted

 1. 49 -- Omaha (11/10/13)

 2. 47 -- Indiana (2/21/17)

 3. 45 -- Green Bay (11/11/18)

 4. 43 -- UM Eastern Shore (11/14/13) 43 -- Michigan State (1/28/14)

 6. 41 -- Illinois (2/28/18)

100

twitter.com/iowahoops

Free Throw Percentage (10 Made)

- 1. 1.000 (15-15) Illinois (3/8/20)
- 1.000 (15-15) Virginia (3/27/13) 1.000 (13-13) Purdue (12/28/16)
- 3.
- .929 (26-28) North Florida (12/22/14) 4.
- 5. .926 (25-27) Penn State (2/28/15)
- 6. .923 (12-13) Iowa State (12/12/14)
- .917 (11-12) Michigan St (3/15/13)

Most Rebounds

- 1. 57 -- Western Illinois (12/3/20)
- 57 -- Md. Eastern Shore (11/14/13) 56 -- UNC Wilmington (11/8/13)

 - 56 Brown (12/3/11) 56 -- SC State (12/19/12)
- 6. 55 -- Minnesota (12/25/20)

Most Assists

- 1. 34 -- Northern Illinois (12/29/17)
- 33 -- Savannah State (11/13/16) 2
- 3. 32 -- Central Arkansas (12/19/11)
- 31 -- Coppin State (11/15/15) 4.
- 5. 30 -- Savannah State (12/22/18)
- 29 -- Northern Illinois (12/13/20) 6. 29 -- Illinois (1/20/19)

Most Steals

- 1. 19 SIU Edwardsville (11/26/10)
- 2. 16 -- UMBC (12/6/14)
- 3. 15 -- Rutgers (1/31/17)
- 4. 14 -- Kennesaw State (12/29/19) 14 -- Maryland (1/19/17)
- 14 -- Marquette (11/19/15)
 - 14 -- Penn (11/22/13)
- 14 Idaho St (12/4/10)
- 14 Chicago St (11/11/11) 9
- 13 -- Rutgers (2/19/15)
- 13 IPFW(11/26/11)

Most Blocked Shots 1. 14 -- Drake (12/19/15) *

Fewest Turnovers

1. 3 -- Temple (3/18/16) 3 -- Drake (12/19/15)

4 -- Michigan (1/17/16)

5 -- Stetson (12/5/16)

5 -- Drake (12/7/13)

5 -- UTEP (11/29/13)

5 -- Purdue (3/2/14)

* -- denotes school record

Most Points:

4.

5.

7.

5 – Boise St (12/22/11)

INDIVIDUAL

44 -- Luka Garza at Michigan (12/6/19)
 42 -- Peter Jok vs. Memphis (11/26/16)

3. 41 -- Luka Garza vs. Southern (11/27/20)

35 -- Luka Garza vs. Western Illinois (12/3/20)

35 -- Peter Jok vs. Indiana (2/21/17) 34 -- Luka Garza vs. Iowa State (12/11/20)

facebook.com/hawkeyehoops 👧 instagram.com/iowahoops

34 -- Luka Garza vs. Penn State (1/4/20) 34 -- Peter Jok vs. Nebraska (1/5/17)

38 -- Luka Garza at Indiana (2/13/20)

5 -- Davidson (3/20/15) 5 -- Abilene Christian (11/17/13)

4 -- Northwestern (2/15/15)
 5 -- Michigan State (2/13/21)
 5 -- Michigan State (2/2/21)

3.

5.

6.

2. 13 -- Illinois (3/5/13)

13 -- UT-Pan American (11/9/12)

12 -- UNC Wilmington (11/8/13) 12 -- Northern Illinois (11/26/14)

11 -- Michigan State (12/29/15)

10 -- UT-Pan American (11/9/12)

10 -- Penn State (2/15/14)

Game 1 - #5 Iowa 97, N.C. Central 67

F

	N.C. Central vs Iowa Game Totals – Final Statistics November 25, 2020 at Carver-Hawkeye Arena - Iowa City													1	B				
N.C	C. Centra	al 67		s	Pts	FG	3EG	FT	OR	DR	TR	PF		то	Blk	Stl	Min	+/-	
00		IE, JAMIR		G	9	3-7	3-6	0-0	1	0	1	1	2	1	1	0	28	-26	
05	PALMER			G	7	3-8	0-5	1-2	1	1	2	4	1	1	0	0	20	-14	
12	PERKINS	, 5. JORDAN		G	7	1-4	0-0	5-6	1	3	4	3	4	5	0	0	25	-18	
24	FENNEL	L. NICOLAS	S	G	12	5-10	0-1	2-2	2	5	7	3	1	5	1	1	38	-31	
25	KABEYA	NEHEMIE		F	2	1-2	0-0	0-0	1	3	4	5	0	0	0	0	8	4	
01	MELVIN,	MIKE		G	3	1-1	0-0	1-3	1	0	1	0	3	2	0	2	15	-12	
02	WRIGHT	JUSTIN		G	0	0-3	0-2	0-0	0	3	3	2	1	0	0	1	9	-5	
03	GRAVES	, TY		G	8	2-4	2-3	2-2	0	0	0	0	1	0	0	0	20	-15	
21	AYETEY,	KOBBY		F	4	2-3	0-0	0-0	2	1	3	5	0	1	0	0	14	-5	
22	KEYSER	, C.J.		G	15	6-15	1-2	2-2	0	0	0	1	0	0	0	0	23	-28	
	TEAM								2	1	3	0		0					
	TOTALS				67	24-57	6-19	13-17	11	17	28	24	13	15	2	4	200		
Shooting By Period Period FG		FG%	FG% 3FG 3FG% FT		FT	FT%	, Deadball Rebounds: 2,0												
1st Half 12-30		40%	4-10		0%	1-3	33%	Bigg	est Rui	1: 5-0	-								
2nd	Half	12-27	44%	2-9	2	2%	12-14	86%		est lea nical F			-15:0	0					
Game 24-57 42		42.1%	6-19	31.6	5%	13-17	76.5%	,00		JUIS. 14	ond.								

Iowa 97 No. Player

101	va 97																	
No.	Player			S	Pts	FG	3FG	FT	OR	DR	TR	PF	Α	TO	Blk	Stl	Min	+/-
03	BOHAN	INON, JOR	RDAN	G	6	2-8	2-7	0-0	0	5	5	1	2	1	0	1	26	23
05	FREDR	RICK, CJ		G	10	3-5	3-5	1-1	0	1	1	0	3	0	0	0	21	12
10	WIESK	AMP, JOE		G	9	2-4	0-2	5-6	2	4	6	3	1	2	1	0	18	19
30		FERY, CO	NNOR	G	3	1-2	1-2	0-0	0	3	3	3	4	1	0	1	20	11
55	GARZA	I, LUKA		С	26	11-14	0-1	4-4	7	3	10	1	1	1	3	2	24	16
00	BAER,	MICHAEL		F	0	0-0	0-0	0-0	0	0	0	0	0	0	0	0	1	2
01		SAINT, JOE		G	3	1-2	1-1	0-0	0	2	2	2	3	3	0	3	16	25
04	ULIS, A	HRON		G	5	0-0	0-0	5-6	1	1	2	0	1	0	0	0	10	3
11		NS, TONY		G	4	2-5	0-0	0-0	0	0	0	2	2	0	0	1	9	2
13	ASH, A			G	0	0-1	0-1	0-0	0	1	1	0	1	0	0	0	3	3
15		AY, KEEGA	N	F	12	4-10	2-6	2-2	3	4	7	2	1	0	1	0	21	29
20		AY, KRIS		F	2	1-4	0-1	0-0	2	0	2	1	0	1	1	0	6	-5
22	MCCAF	FERY, PAT	FRICK	F	16	5-10	1-4	5-8	3	0	3	0	1	0	1	1	21	9
23		DELE, JOS	н	С	1	0-1	0-0	1-2	2	0	2	1	0	0	0	0	3	1
	TEAM								0	0	0	0		0				
	TOTAL	S			97	32-66	10-30	23-29	20	24	44	16	20	9	7	9	200	
~																		
Peri	oting By Per od	FG	FG%	3FG	31	G%	FT	FT%		dball R								
1st	Half	15-28	54%	4-13	3	1%	10-12	83%		est Ru		0						
2nd	I Half	17-38	45%	6-17	3	5%	13-17	76%	Larg	est lea nical F	d: By 3	3 at 21	nd-07	:02				
Ga	me	32-66	48.5%	10-30	33.	3%	23-29	79.3%	1601	inical i	0013. 14	one.						
	e Notes;				Sco	ore	1st	2nd T	от	Poir	nts fro	m			NCC		U-I	
	ials: Chris B hirsky	Beaver, Steve H	onacki, Mike		NC	С	29		67		e Pain	ıt			32		38	
	ndance: 535				U-I		44	53	97		Furns				4		22	
	Time: 04:04					d for 8-1	0 II-I led fo	r 29-56			Chanc				9		27 16	
End	End Time: 05:58 PM ET				NCC led for 8:10. U-I led for 29:56. Game was tied for 1:53.				Fast Break Bench					30		43		
Gam	ie puidbon.	1.04			Times t	Times tied: 2 Lead Changes: 5					Denui				00			

Game 3 - #3 Iowa 99, Western Illinois 58

			Dec	ember 03				nal Stat Iawkeye			- lov	va Ci	ty				1	Ĉ	6
	stern III. Plaver	58		s	Pts	FG	3FG	FT		OR	DR	TR	PF	А	то	Blk	Stl	Min	+
01	JONES, A			G	0	0-4	0-3	0-0		1	2	3	3	1	10	0	0	18	-16
02		N. TAMELL		F	12	6-13	0-3	0-2		2	4	6	3	2	2	0	0	26	-2
02		NS. JUSTI		G	7	3-9	1-4	0-2		2	0	0	0	- 1	2	0	0	14	-1
03 11	JOHNSO		N .	F	11	4-12	1-4	2-2		3	7	10	3	2	2	1	0	32	-3
11 25														2				23	
	CARIUS,			F	10	4-11	2-6	0-0		3	2	5	3		0	3	3		-2
10		, CAMERO		F	6	2-5	1-2	1-3		4	5	9	3	0	2	0	0	21	-1
20		E, COLTON	4	G	2	1-6	0-4	0-1		0	0	0	2	5	1	1	0	13	-
21		, ROBERT		G	0	0-0	0-0	0-0		0	0	0	0	0	0	0	0	5	-1
22	WATSON	, MARCUS		G	5	2-12	0-3	1-2		0	4	4	2	4	4	0	2	30	-3
23	HINTON,	RAMEAN		F	5	2-7	1-2	0-0		1	1	2	2	0	0	0	1	7	-1
35	TALTON, TEAM	ERIK		G	0	0-1	0-1	0-0		0 3	0	0	2	0	1	0	0	8	-2
_	TOTALS				58	24-80	6-31	4-10		17	27	44	23	17	14	5	6	198	
Shoo	ting By Period									Dear	ibali Re	bound	 s:10						
Peric 1st ł		FG 11-39	FG% 28%	3FG 2-16		8FG% 13%	FT 2-4	FT 50%		Last	FG: 2n	d-03:52	2						
	Half	13-41	32%	4-15		27%	2-4	339		Large	est Run est lead	1:7-0 f:Bv 0	at-						
		-							_		nical Fe								
Gar	ne	24-80	30.0%	6-31	19	.4%	4-10	40.0%	6										
03 05 10	BOHANN FREDRIC WIESKAN		AN	G G G	0 6 11	0-3 1-2 2-6	0-2 1-1 2-4	0-0 3-4 5-6		0 0 1	6 1 4	6 1 5	0 0 2	5 4 0	2 1 1	0	0	19 23 23	1 1 2
30	MCCAFF	ERY, CON	NOR	G	2	1-3	0-2	0-0		1	5	6	2	6	1	0	1	23	1
55	GARZA, L	UKA		С	35	13-21	2-4	7-10		3	7	10	2	1	2	2	1	25	2
00	BAER, MI	CHAEL		F	0	0-0	0-0	0-0		0	0	0	0	0	0	0	0	1	
01	TOUSSAI	NT JOF		G	6	2-5	0-0	2-3		0	1	1	2	2	2	1	1	14	- 10
02	NUNGE.			F	18	8-11	2-4	0-0		2	3	5	3	0	0	1	1	19	2
04	ULIS. AH			G	2	0-0	0-0	2-2		1	0	1	0	2	2	0	0	9	
11	PERKINS			G	0	0-0	0-0	0-0		0	1	1	1	0	0	0	0	6	
13	ASH, AUS			G	2	1-3	0-1	0-0		0	1	1	1	1	0	0	0	3	1
15	MURRAY,			F	5	1-4	0-1	3-4		0	6	6	1	1	0	3	0	15	1
20	MURRAY,			F	0	0-1	0-0	0-0		0	2	2	1	0	0	0	0	15	1
20 22		ERY, PATR	ICK	F	10	3-9	1-4	3-4		1	2	6	2	3	0	0	0	15	2
			IUN								5			3			-		
23		LE, JOSH		С	2	1-2	0-0	0-0		2		2	0	U	0	0	0	1	1
_	TEAM					00.70	0.00	05.00		2	2	<u> </u>	0	05	0	-		400	_
	TOTALS				99	33-70	8-23	25-33		13	44	57	17	25	11	7	4	198	
Shoot Peric	ting By Period od	FG	FG%	3FG	3F	G%	FT	FT	6	Dead	lball Re FG: 2n	bound	s: 5,0						
1st ł	Half	16-36	44%	4-15	2	7%	12-17	719	6	Bigge	est Run	: 16-0							
2nd	Half	17-34	50%	4-8	50	0%	13-16	819	6	Large	est lead	f: By 4'		nd-00	:33				
Gar	ne	33-70	47.1%	8-23	34.8	3%	25-33	75.8%		lech.	nical Fo	ouls: N	one.						
Game	e Notes:				Sco		1st	2nd	то			ts froi				WIU		J-1	
Officia Atten	als: Rob Riley, dance: 543	Kelly Pfeifer, I	Rob Kuenem	an	WIL	J	26	32	58			e Pain	t –			28		46	
					U-I		48	51	99		Off T					16		19	
												Chanc				15		16	
	Time: 08:03 PI Time: 09:56 PM). U-I led fo					Break	0			8		26	

Game 2 - #5 Iowa 103, Southern 76

Southern U. vs Iowa Game Totals -- Final Statistics November 27, 2020 at Carver-Hawkeye Arena - Iowa City

B

				· ·							· ·					-	
	ern U. 76		s	Pts	FG	3FG	FT	OR	DR	TR	PF	А	то	Blk	Stl	Min	+/-
	IVERS. AHSAN	NTE	G	13	5-12		2-2	0	3	3	1	3	10	0	1	30	-16
	ADDLER, JAYDI		G	12	4-10	0-1	4-6	2	3	5	4	5	2	0	0	31	-27
	E. LAMARCUS		G	11	4-7	3-4	0-0	2	2	4	3	2	0	0	0	25	-24
	RKER, KIRK		C	8	3-4	0-0	2-2	3	5	8	4	1	2	1	0	19	-13
	JRNS. DAMIRE	F	F	10	3-8	0-0	4-4	2	0	2	4	0	3	1	0	18	-18
	ILLIAMS, TERR		F	0	0-1	0-1	0-0	0	1	1	2	0	1	0	0	4	-3
	ENDERSON, HA		F	8	3-7	1-2	1-2	3	1	4	5	0	3	0	0	15	-9
	OLLINS, ISAIAH		G	0	0-4	0-4	0-0	0	0	0	2	0	2	0	1	5	-7
	HNSON, DELC		G	2	1-1	0-0	0-0	1	0	1	1	0	0	0	0	7	-2
	LEN, ANDRE		F	0	0-0	0-0	0-0	0	0	0	2	0	1	0	0	6	-5
24 TC	URE, ANDRE		F	4	1-4	0-0	2-2	2	2	4	0	1	1	0	1	14	0
25 CE	ELE, SAMKELO		G	3	1-6	1-2	0-0	0	2	2	0	0	0	0	1	14	-6
30 BF	ROOKS, BREND	DON	G	5	2-6	1-2	0-1	0	1	1	0	0	0	0	1	14	-5
TE	AM							4	3	7	0		0				
TC	DTALS			76	27-70) 7-21	15-19	19	23	42	28	12	16	2	5	200	
Shooting I Period	By Period FG	FG%	3FG	25	G%	FT	FT%		dball R								
1st Half		38%	3-11		7%	6-6	100%		FG: 2n		1						
2nd Ha		39%	4-10		0%	9-13	69%	Larg	est lea	d: By 0							
Game		38.6%	7-21	33.3		15-19	78.9%	Tech	nnical F	ouls: N	one.						
Game	21-10	30.078	7-21	33.	J /0	13-13	10.370										
lowa 1	103																
	ayer		S	Pts		3FG	FT	OR	DR	TR	PF		TO	Blk	Stl		+/-
	DHANNON, JOF	RDAN	G	5	2-7	1-5	0-0	1	2	3	1	7	0	0	1	28	24
05 ER			G	7	2-6	1_4	2-2	1	1	2	2	6	1	0	0	25	23

Shooting B Period 1st Half 2nd Hal Game Officials: P Attendance Start Time Game Dur	f llf Paul Szelc e: 535 e: 05:04 Pl : 06:59 PM	FG 19-30 15-32 34-62 c, Scott Sivill	FG% 63% 47% 54.8%		5: 4: 50.(5-0 5-0 U-1 5-0 led	re	FT 14-21 9-10 23-31 23-31 1st 35 58 U-1 led for or 0:49.	41 45 1	Last Bigg Larg	In the Off T 2nd	d-01:18 11-0 By 34 buls: No ts fror Paint urns Chance Break	at 2n one. n	ıd-01:	18	S-U 34 9 14 13 22		J-I 38 6 11 27	
Period 1st Half 2nd Hal Game Officials: P Attendance Start Time End Time:	f llf Paul Szelc e: 535 e: 05:04 Pl : 06:59 PM	FG 19-30 15-32 34-62 c, Scott Sivill	63% 47% 54.8%	6-11 6-13 12-24	5: 4: 50.0 S-0 U-1	5% 6%)% : re	14-21 9-10 23-31 1st 35 58	67% 90% 74.2% 2nd T 41 45 1	Last Bigg Larg Tech OT 76	FG: 2ni est Run est lead nical Fo Poin In the Off T 2nd 0	d-01:18 11-0 By 34 buls: No ts fror Paint urns Chanor	at 2n one. n	ıd-01:	18	34 9 14		88 28 6	
Period 1st Half 2nd Hal Game Officials: P Attendance	f If Paul Szelc e: 535	FG 19-30 15-32 34-62	63% 47% 54.8%	6-11 6-13 12-24	50.0 50.0 Sco S-U	5% 6%)% :	14-21 9-10 23-31 1st 35	67% 90% 74.2% 2nd T 41	Last Bigg Larg Tech OT 76	FG: 2ni est Run est lead nical Fo <u>Poin</u> In the Off T	d-01:18 :: 11-0 I: By 34 buls: No ts fror e Paint urns	at 2n one. n	ıd-01:	18	34 9	1	88	
Period 1st Half 2nd Hal Game Officials: P	f lf tes: Paul Szelc	FG 19-30 15-32 34-62	63% 47% 54.8%	6-11 6-13 12-24	50.0 50.0 Sco S-U	5% 6%)% :	14-21 9-10 23-31 1st 35	67% 90% 74.2% 2nd T 41	Last Bigg Larg Tech OT 76	FG: 2ni est Run est lead nical Fo nical Fo <u>Poin</u> In the	d-01:18 11-0 1: By 34 buls: No ts fror e Paint	at 2n one. n	ıd-01:	18	34	-	38	
Period 1st Half 2nd Hal Game Game Not	f If tes:	FG 19-30 15-32 34-62	63% 47% 54.8%	6-11 6-13 12-24	54 50.0 Sco	5% 6%)% :	14-21 9-10 23-31 1st	67% 90% 74.2% 2nd T	Last Bigg Larg Tech	FG: 2n est Run est leac nical Fo Poin	d-01:18 11-0 1: By 34 buls: No ts fror	at 2n one. n	ıd-01:	18				
Period 1st Half 2nd Hal Game	f lf	FG 19-30 15-32	63% 47%	6-11 6-13	5 4 50.0	5% 6%)% :	14-21 9-10 2 3-31	67% 90% 74.2%	Last Bigg Larg Tech	FG: 2n est Run est leac nical Fo	d-01:18 1: 11-0 1: By 34 buls: No	at 2n one.	id-01:	18				
Period 1st Half 2nd Hal	f If	FG 19-30 15-32	63% 47%	6-11 6-13	5 4	5% 6%	14-21 9-10	67% 90%	Last Bigg Larg	FG: 2n est Run est lead	d-01:18 :: 11-0 /: By 34	at 2n	id-01:	18				
Period 1st Half	f	FG 19-30	63%	6-11	5	5%	14-21	67%	Last Bigg Larg	FG: 2n est Run est lead	d-01:18 :: 11-0 /: By 34	at 2n	id-01:	18				
Period 1st Half	f	FG 19-30	63%	6-11	5	5%	14-21	67%	Last Bigg	FG: 2n est Run	d-01:18 :: 11-0	5						
Period		FG							Dead Last	dball Re EG: 2n	bound	s: 3,0						
					103	34-02	12-24	23-31	10	21	37	17	21	10	0	4	200	
	AM				102	34-62	12-24	23-31	10	27	37	17	27	10	6	4	200	
		ERY, PAT	RICK	F	7	3-7	0-2	1-4	1	2	3	3	2	1	0	2	20	14
		, KEEGAI		F	9	3-4	1-1	2-3	0	3	3	2	0	1	2	1	16	6
		S, TONY		G	0	0-2	0-0	0-0	2	0	2	1	0	0	0	0	6	-3
	IS, AHI			G	6	1-2	0-1	4-4	0	0	0	1	1	0	0	0	10	3
		INT, JOE		G	5	2-5	1-1	0-0	0	0	0	1	3	2	0	0	17	4
	ARZA, L			С	41	14-15	3-3	10-12	1	8	9	4	0	2	3	0	29	18
		ERY, CO	NNOR	G	7	2-2	1-1	2-2	2	4	6	2	5	1	1	0	26	25
		MP, JOE		G	16	5-12	4-6	2-4	2	5	7	0	3	1	0	0	23	21
10 WI				G	7	2-6	1-4	2-2	1	1	2	2	6	1	0	0	25	23
	REDRIC	CK, CJ								2	3			0	0		28	24

Game 4 - #3 Iowa 93, #16 North Carolina 80

			Dec	ember	C	North Same To 2020 at	tals F	inal Sta	tistic	s	wa (lity				1	Ê	K
No	rth Cor	olina 80	Deci	SIIIDEI	,	2020 at	041761-	awke		511 a - 10	Jura C	Jily						
No.	Player	onna ou		s	Pts	FG	3EG	FT	OR	DR	TR	PF	Α	то	Blk	Stl	Min	+
01		. LEAKY		G	9	4-10	1-1	0-0	1	8	9	2	2	1	0	2	28	-1
02	LOVE.			G	11	4-13	1-4	2-3	2	2	4	1	6	4	0	1	32	-1
04	DAVIS.			Ğ	12	4-8	2-5	2-4	0	2	2	1	8	3	0	0	33	-1
05		ARMAND	n	Ē	4	2-4	0-0	0-0	3	8	11	5	Ő	2	1	Ő	22	-
15		S. GARRIS		F	17	7-11	0-0	3-3	4	4	8	4	2	2	ò	0	33	
03		K. ANDREV		G	10	3-7	2-3	2-2	0	1	1	0	0	2	0	0	16	
11		E, DAY'RO		F	13	5-6	0-0	3-6	2	4	6	4	1	3	ŏ	2	14	
13		ER, WALKE		F	2	1-3	0-0	0-2	1	0	1	1	0	0	1	0	6	
14		ON, PUFF		G	2	1-3	0-0	0-2	0	0	0	0	0	0	0	0	4	
24		N. KERWIN		G	2	0-2	0-0	0-0	0	2	2	0	3	1	0	2	12	
24	TEAM	IN, NERVIN		G	0	0-2	0-2	0-0	2	2	2	0	3	0	0	2	12	
	TOTAL	e			80	31-65	6-15	12-20	15	32	47	18	22	18	2	7	200	
		-				01-00	0-10	12-20	10	01	47	10		10	-		200	
Shoo Perie	ting By Pen	iod FG	FG%	3FG		3FG%	FT	F		Deadball			0					
	Half	13-32	41%	2-8		25%	3-4			.ast FG: Blagest F								
	Half	18-33	55%	4-7		57%	9-16			largest le			nd-09	30				
Gai		31-65	47.7%	6-15		10.0%	12-20	60.0		Technical	Fouls:	None.						
Gai	ne	31-05	41.170	0-15	-	10.0%	12-20	00.0	70									
No.	/a 93 Player			s	Pts	FG	3FG	FT	OR	DR	TR	PF	А	то	Blk	Stl	Min	4
03	BOHAN			G	24	8-17	7-16	1-2										
05			DAN						0	0	0	0	6	4	0	0	31	
		ICK, CJ	DAN	G	21	8-11	5-7	0-0	0	0	0	1	0	1	0	2	34	
10	WIESK.	ICK, CJ AMP, JOE		G	21 19	8-11 7-12	5-7 5-7	0-0 0-0	0	0	0	1	0	1	0	2	34 32	1
30	WIESK. MCCAF	NCK, CJ AMP, JOE FERY, COM		G G G	21 19 0	8-11 7-12 0-0	5-7 5-7 0-0	0-0 0-0 0-0	0 2 0	0 7 2	0 9 2	1 3 4	0 5 2	1 3 0	0 0 0	2 1 2	34 32 17	1
30 55	WIESK. MCCAF GARZA	RICK, CJ AMP, JOE FERY, COM , LUKA		G G C	21 19 0 16	8-11 7-12 0-0 6-20	5-7 5-7 0-0 0-1	0-0 0-0 0-0 4-8	0 2 0 7	0 7 2 7	0 9 2 14	1 3 4 4	0 5 2 2	1 3 0 1	0 0 0 4	2 1 2 1	34 32 17 35	1
30 55 01	WIESK MCCAF GARZA TOUSS	RICK, CJ AMP, JOE FERY, CON , LUKA GAINT, JOE		G G G C G	21 19 0 16 6	8-11 7-12 0-0 6-20 2-3	5-7 5-7 0-0 0-1 0-1	0-0 0-0 0-0 4-8 2-3	0 2 0 7 0	0 7 2 7 1	0 9 2 14 1	1 3 4 4 2	0 5 2 2 3	1 3 0 1	0 0 0 4 0	2 1 2 1 0	34 32 17 35 12	1
30 55 01 02	WIESK MCCAP GARZA TOUSS NUNGE	RICK, CJ AMP, JOE FFERY, CON A, LUKA GAINT, JOE E, JACK	NOR	G G C G F	21 19 0 16 6 4	8-11 7-12 0-0 6-20 2-3 2-9	5-7 5-7 0-0 0-1 0-1 0-5	0-0 0-0 4-8 2-3 0-0	0 2 0 7 0 2	0 7 2 7 1	0 9 2 14 1 3	1 3 4 4 2 3	0 5 2 2 3 2	1 3 0 1 1 0	0 0 4 0	2 1 2 1 0 0	34 32 17 35 12 22	1
30 55 01	WIESK MCCAP GARZA TOUSS NUNGE	RICK, CJ AMP, JOE FERY, CON , LUKA GAINT, JOE	NOR	G G G C G	21 19 0 16 6	8-11 7-12 0-0 6-20 2-3	5-7 5-7 0-0 0-1 0-1	0-0 0-0 0-0 4-8 2-3	0 2 0 7 0	0 7 2 7 1	0 9 2 14 1	1 3 4 4 2	0 5 2 2 3	1 3 0 1	0 0 0 4 0	2 1 2 1 0	34 32 17 35 12	1
30 55 01 02 15	WIESK MCCAF GARZA TOUSS NUNGE MURRA MCCAF	RICK, CJ AMP, JOE FFERY, CON A, LUKA GAINT, JOE E, JACK	NOR	G G C G F	21 19 0 16 6 4	8-11 7-12 0-0 6-20 2-3 2-9	5-7 5-7 0-0 0-1 0-1 0-5	0-0 0-0 4-8 2-3 0-0	0 2 0 7 0 2	0 7 2 7 1 1 0 3	0 9 2 14 1 3	1 3 4 4 2 3	0 5 2 2 3 2	1 3 0 1 1 0	0 0 4 0	2 1 2 1 0 0	34 32 17 35 12 22	1
30 55 01 02 15	WIESK MCCAF GARZA TOUSS NUNGE MURRA MCCAF TEAM	RICK, ĊJ AMP, JOE FERY, COI A, LUKA GAINT, JOE E, JACK AY, KEEGAN FFERY, PAT	NOR	G G C G F F	21 19 0 16 6 4 3 0	8-11 7-12 0-0 6-20 2-3 2-9 1-1 0-3	5-7 5-7 0-0 0-1 0-1 0-5 0-0 0-3	0-0 0-0 4-8 2-3 0-0 1-1 0-0	0 2 0 7 0 2 1 1 1	0 7 2 7 1 1 0 3 3	0 9 2 14 1 3 1 4 4	1 3 4 2 3 0 0 0 0	0 5 2 3 2 3 2 0 2	1 3 0 1 1 0 0 0 0	0 0 4 0 0 1 0	2 1 2 1 0 0 1 1	34 32 17 35 12 22 7 11	1
30 55 01 02	WIESK MCCAF GARZA TOUSS NUNGE MURRA MCCAF	RICK, ĊJ AMP, JOE FERY, COI A, LUKA GAINT, JOE E, JACK AY, KEEGAN FFERY, PAT	NOR	G G C G F F	21 19 0 16 6 4 3	8-11 7-12 0-0 6-20 2-3 2-9 1-1	5-7 5-7 0-0 0-1 0-1 0-5 0-0	0-0 0-0 4-8 2-3 0-0 1-1	0 2 0 7 0 2 1	0 7 2 7 1 1 0 3	0 9 2 14 1 3 1 4	1 3 4 4 2 3 0 0	0 5 2 3 2 0	1 3 0 1 1 0 0 0	0 0 4 0 0	2 1 2 1 0 0 1	34 32 17 35 12 22 7	1
30 55 01 02 15 22 Shoo	WIESK MCCAF GARZA TOUSS NUNGE MURRA MCCAF TEAM TOTAL	NCK, CJ AMP, JOE FFERY, CON FFERY, CON GAINT, JOE E, JACK E, JACK FFERY, PAT S	NNOR N RICK	G G G C G F F F	21 19 0 16 6 4 3 0 93	8-11 7-12 0-0 6-20 2-3 2-9 1-1 0-3 34-76	5-7 5-7 0-0 0-1 0-1 0-5 0-0 0-3 17-40	0-0 0-0 4-8 2-3 0-0 1-1 0-0 8-14	0 2 0 7 0 2 1 1 1 1 1	0 7 2 7 1 1 0 3 3 24	0 9 2 14 1 3 1 4 4 4 38	1 3 4 2 3 0 0 0 0 17	0 5 2 2 3 2 0 2 2 2 2 2 2 2 2 2 2 2 2 2 2 2	1 3 0 1 1 0 0 0 0	0 0 4 0 0 1 0	2 1 2 1 0 0 1 1	34 32 17 35 12 22 7 11	1
30 55 01 02 15 22 Shoo Perio	WIESK, MCCAF GARZA TOUSS NUNGE MURRA MCCAF TEAM TOTAL	NCK, CJ AMP, JOE FERY, CON FERY, CON FERY, CON ANNT, JOE E, JACK AY, KEEGAN FFERY, PAT S FG	NNOR N RICK FG%	G G C G F F F	21 19 0 16 6 4 3 0 93	8-11 7-12 0-0 6-20 2-3 2-9 1-1 0-3 34-76 3FG%	5-7 5-7 0-0 0-1 0-1 0-5 0-0 0-3 17-40 FT	0-0 0-0 4-8 2-3 0-0 1-1 0-0 8-14	0 2 0 7 0 2 1 1 1 1 1 1 1 1	0 7 2 7 1 1 0 3 3 3 24	0 9 2 14 1 3 1 4 4 4 38 <i>Rebour</i> 2nd-00:	1 3 4 4 2 3 0 0 0 0 0 17 nds: 2, :58	0 5 2 2 3 2 0 2 2 2 2 2 2 2 2 2 2 2 2 2 2 2	1 3 0 1 1 0 0 0 0	0 0 4 0 0 1 0	2 1 2 1 0 0 1 1	34 32 17 35 12 22 7 11	1
30 55 01 02 15 22 <i>Shoo</i> Perie	WIESK, MCCAF GARZA TOUSS NUNGE MURRA MCCAF TEAM TOTAL	NCK, CJ AMP, JOE FFERY, COH A, LUKA AINT, JOE E, JACK AY, KEEGAN FFERY, PAT S iod FG 15-35	NNOR N RICK <u>FG%</u> 43%	G G C F F F 11-2	21 19 0 16 6 4 3 0 93 93	8-11 7-12 0-0 6-20 2-3 2-9 1-1 0-3 34-76 3FG% 50%	5-7 5-7 0-0 0-1 0-1 0-5 0-0 0-3 17-40 FT 2-4	0-0 0-0 4-8 2-3 0-0 1-1 0-0 8-14	0 2 0 7 0 2 1 1 1 1 1 1 1 1 1 1 1 1 1 1 1 1	0 7 2 7 1 1 0 3 3 3 24 Deadball ast FG: Biggest FG:	0 9 2 14 1 3 1 4 4 4 38 <i>Rebour</i> 2nd-00: 2un: 14-	1 3 4 2 3 0 0 0 0 17 nds: 2, 58 0	0 5 2 3 2 0 2 2 0 2 22 0 2	1 3 0 1 1 0 0 0 1 11	0 0 4 0 0 1 0	2 1 2 1 0 0 1 1	34 32 17 35 12 22 7 11	1
30 55 01 02 15 22 Shoo Perio 1st 2nd	WIESK, MCCAF GARZA TOUSS NUNGE MURRA MCCAF TEAM TOTAL	NCK, CJ AMP, JOE FFERY, COH A, LUKA AINT, JOE E, JACK AY, KEEGAN FFERY, PAT S 15-35 19-41	NOR N RICK <u>FG%</u> 43% 46%	G G C G F F F 11-2 6-1	21 19 0 16 6 4 3 0 93 93 56 22 18	8-11 7-12 0-0 6-20 2-3 2-9 1-1 0-3 34-76 3FG% 50% 33%	5-7 5-7 0-0 0-1 0-5 0-0 0-3 17-40 FT 2-4 6-10	0-0 0-0 4-8 2-3 0-0 1-1 0-0 8-14 F 50 60	0 2 0 7 0 2 1 1 1 1 1 1 1 1 1 1 1 1 1 1 1 1 1 1	0 7 2 7 1 1 0 3 3 3 24	0 9 2 14 1 3 1 4 4 38 <i>Rebourd</i> 2nd-00: 2nd-00: 2nd: 14- 38 2nd: 14- 38	1 3 4 2 3 0 0 0 0 0 17 17 16 at	0 5 2 3 2 0 2 2 0 2 22 0 2	1 3 0 1 1 0 0 0 1 11	0 0 4 0 0 1 0	2 1 2 1 0 0 1 1	34 32 17 35 12 22 7 11	1
30 55 01 02 15 22 <i>Shoo</i> Perie	WIESK, MCCAF GARZA TOUSS NUNGE MURRA MCCAF TEAM TOTAL	NCK, CJ AMP, JOE FFERY, COH A, LUKA AINT, JOE E, JACK AY, KEEGAN FFERY, PAT S iod FG 15-35	NNOR N RICK <u>FG%</u> 43%	G G C F F F 11-2	21 19 0 16 6 4 3 0 93 93 56 22 18	8-11 7-12 0-0 6-20 2-3 2-9 1-1 0-3 34-76 3FG% 50%	5-7 5-7 0-0 0-1 0-1 0-5 0-0 0-3 17-40 FT 2-4	0-0 0-0 4-8 2-3 0-0 1-1 0-0 8-14	0 2 0 7 0 2 1 1 1 1 1 1 1 1 1 1 1 1 1 1 1 1 1 1	0 7 2 7 1 1 0 3 3 3 24 Deadball Last FG: Biggest k	0 9 2 14 1 3 1 4 4 38 <i>Rebourd</i> 2nd-00: 2nd-00: 2nd: 14- 38 2nd: 14- 38	1 3 4 2 3 0 0 0 0 0 17 17 16 at	0 5 2 3 2 0 2 2 0 2 22 0 2	1 3 0 1 1 0 0 0 1 11	0 0 4 0 0 1 0	2 1 2 1 0 0 1 1	34 32 17 35 12 22 7 11	1
30 55 01 02 15 22 Shoo Perio 1st 2nd Gam	WIESK. MCCAF GARZA TOUSS NUNGE MURRA MCCAF TEAM TOTAL: ting By Pen od Half Half Half e Notes;	NCK, ĊJ AMP, JOE FFERY, COI , LUKA AINT, JOE , JACK AY, KEEGAI FFERY, PAT S 15-35 19-41 34-76	NOR RICK 43% 46% 44.7%	G G C F F F 11-2 6-1 17-4	21 19 0 16 6 4 3 0 93 93 56 22 18	8-11 7-12 0-0 6-20 2-3 2-9 1-1 0-3 34-76 3FG% 50% <u>33%</u> 42.5% Score	5-7 5-7 0-0 0-1 0-1 0-5 0-0 0-3 17-40 FT 2-4 6-10 8-14 1st	0-0 0-0 4-8 2-3 0-0 1-1 0-0 8-14 F 50 60 577.1 2nd	0 2 0 7 0 2 1 1 1 1 1 1 1 1 1 1 1 1 1 1 1 1 1 1	0 7 2 7 1 1 0 3 3 24 Deadball ast FG: ast FG:	0 9 2 14 1 3 1 4 4 38 <i>Rebour</i> 2nd-00:	1 3 4 4 2 3 0 0 0 0 0 17 17 17 16 at None.	0 5 2 3 2 0 2 2 0 2 22 0 2	1 3 0 1 1 0 0 0 1 11	0 0 4 0 1 0 5	2 1 2 1 0 0 1 1 1 8	34 32 17 35 12 22 7 11 200	1
30 55 01 02 15 22 Shoo Perid 1st 2nd Gan Offici	WIESK. MCCAF GARZA TOUSS NUNGE MURRA MCCAF TEAM TOTAL: ting By Pen od Half Half Half e Notes;	NCK, CJ AMP, JOE FFERY, COH A, LUKA AINT, JOE E, JACK AY, KEEGAN FFERY, PAT S 15-35 19-41	NOR RICK 43% 46% 44.7%	G G C F F F 11-2 6-1 17-4	21 19 0 16 6 4 3 0 93 93 56 22 18	8-11 7-12 0-0 2-3 2-9 1-1 0-3 34-76 34-76 336% 33% 42.5% Score UNC	5-7 5-7 0-0 0-1 0-5 0-0 0-3 17-40 FT 2-4 6-10 8-14 1st 31	0-0 0-0 4-8 2-3 0-0 1-1 0-0 8-14 8-14 F 50 60 57.1 2nd 49	0 2 0 7 0 2 1 1 1 1 1 1 1 1 1 1 1 1 1 1 1 1 1 1	0 7 2 7 1 1 0 3 3 24 Deadball Last FG: Biggest R Biggest R Fechnical	0 9 2 14 1 3 1 4 4 38 <i>Rebour</i> 2nd-00: 2un: 14- add: 9 2un: 14- add: 9 2un: 14- add: 9 2un: 14- add: 9 2un: 14- 2un: 14- 14- 14- 14- 14- 14- 14- 14- 14- 14-	1 3 4 4 2 3 0 0 0 0 0 0 17 17 17 16 at None. om	0 5 2 3 2 0 2 2 0 2 22 0 2	1 3 0 1 1 0 0 0 1 11	0 0 4 0 1 0 1 0 5	2 1 2 1 0 0 1 1 1 8	34 32 17 35 12 22 7 11 200	1
30 55 01 02 15 22 Shoo Perio 1st 2nd Gam Offici Atten	WIESK. MCCAF GARZA TOUSS NUNGE MURRA MCCAF TEAM TOTAL: ting By Pen dal Half Half Half als: Be Bores dance: \$83	RICK, Ċ.J AMP, JOE FFERY, COL V, LUKA AINT, JOE J, JACK AY, KEEGAN FFERY, PAT S 15-35 19-41 34-76 baski, Larry Scirc	NOR RICK 43% 46% 44.7%	G G C F F F 11-2 6-1 17-4	21 19 0 16 6 4 3 0 93 93 56 22 18	8-11 7-12 0-0 6-20 2-3 2-9 1-1 0-3 34-76 3FG% 50% <u>33%</u> 42.5% Score	5-7 5-7 0-0 0-1 0-1 0-5 0-0 0-3 17-40 FT 2-4 6-10 8-14 1st	0-0 0-0 4-8 2-3 0-0 1-1 0-0 8-14 F 50 60 577.1 2nd	0 2 0 7 0 2 1 1 1 1 1 1 1 1 1 1 1 1 1 1 1 1 1 1	0 7 2 7 1 1 0 3 3 3 24 Deadball Last FG: Byggest k Fachnical	0 9 2 14 1 3 1 4 4 4 38 <i>Rebour</i> 2nd-00: 2nd-0	1 3 4 4 2 3 0 0 0 0 0 0 0 0 0 17 17 nds: 2, 558 0 16 at None.	0 5 2 3 2 0 2 2 0 2 22 0 2	1 3 0 1 1 0 0 0 1 11	0 0 4 0 0 1 0 5 5	2 1 2 1 0 0 1 1 1 8	34 32 17 35 12 22 7 11 200	1
30 55 01 02 15 22 Shoo Perio 1st 2nd Gan Offici Atten Start	WIESK. MCCAF GARZA TOUSS NUNGE MURRA MCCAF TEAM TOTAL ting By Pen- d Half Half me e Notes: als: Be Bers	IICK, Ċ.J AMP, JOE FFERY, COL, I, LUKA JAINT, JOE S, JACK Y, KEEGAT FFERY, PAT S 15-35 19-41 34-76 PM ET	NOR RICK 43% 46% 44.7%	G G C F F F 11-2 6-1 17-4	21 19 0 16 6 4 3 0 93 93 93 6 22 18	8-11 7-12 0-0 2-3 2-9 1-1 0-3 34-76 34-76 336% 33% 42.5% Score UNC	5-7 5-7 0-0 0-1 0-5 0-0 0-3 17-40 FT 2-4 6-10 8-14 1st 31 43	0-0 0-0 4-8 2-3 0-0 1-1 0-0 8-14 8-14 F 50 60 57.1 2nd 49 50	0 2 0 7 0 2 1 1 1 1 1 1 1 1 1 1 1 1 1 1 1 1 1 1	0 7 2 7 1 1 0 3 3 24 Deadball Last FG: Biggest Fi Last FG: Biggest Fi Last FG: Last FG: Deadball Last FG: Deadball	0 9 2 14 1 3 1 4 4 38 <i>Rebour</i> 2nd-00: 2un: 14- add: 9 2un: 14- add: 9 <i>Variational State</i> 2nd-00: 2un: 14- 2un: 14- 14- 14- 14- 14- 14- 14- 14- 14- 14-	1 3 4 4 2 3 0 0 0 0 0 0 0 0 0 0 0 0 0 0 0 0 0 0	0 5 2 3 2 0 2 2 0 2 22 0 2	1 3 0 1 1 0 0 0 1 11	0 0 4 0 1 0 1 0 5	2 1 2 1 0 0 1 1 1 8	34 32 17 35 12 22 7 11 200	1

Game 5 - #3 Iowa 105, Iowa State 77 lowa St. vs lowa

A.

Game 6 - #3 Iowa 106, Northern Illinois 53

			Dec	ember 1				nal Statis lawkeye		a - Iov	va Ci	ty				1	Ĉ	6
lowa	a St. 77	,																
No.	Player			s	Pts	FG	3FG	FT	OR	DR	TR	PF	Α	то	Blk	Stl	Min	+/-
05 (COLEMA	N-LANDS	, JALEN	G	17	6-9	5-7	0-0	2	4	6	4	1	2	0	0	31	-29
13 .	JOHNSC	N, JAVAN		F	20	8-16	2-8	2-2	1	1	2	3	2	3	0	0	30	-8
33 '	YOUNG,	SOLOMO	N	F	6	2-5	0-0	2-2	5	1	6	2	0	0	1	0	28	-6
45 I	BOLTON	, RASIR		G	18	7-13	2-5	2-3	1	4	5	1	5	2	0	3	33	-11
55 I	DUBAR,	DARLINS	TONE	G	0	0-0	0-0	0-0	0	0	0	0	0	2	0	0	10	-14
01	HARRIS,	TYLER		G	8	2-9	2-8	2-2	0	3	3	3	2	0	0	1	28	-21
04 (CONDIT	T, GEORG	ε	F	0	0-2	0-0	0-1	0	1	1	1	1	2	0	0	10	-16
10	FOSTER	, XAVIER		F	8	3-7	2-2	0-0	2	2	4	2	0	1	1	0	14	-7
11 I	BLACKW	ELL, DUE	DLEY	F	0	0-2	0-1	0-0	0	1	1	0	0	2	1	0	9	-11
21 1	WALKER	, JADEN		G	0	0-1	0-1	0-0	0	1	1	1	0	0	0	0	7	-17
	TEAM								3	0	3	0		3				
	TOTALS				77	28-64	13-32	8-10	14	18	32	17	11	17	3	4	200	
Shootir	ng By Perio	d							0.	adball R	abourse	0 0						
Period		FG	FG%	3FG		BFG%	FT 6-8	FT%	Las	st FG: 2n	d-00:0							
1st H		15-32		5-14		36%		75%		gest Rui gest lea		at 1et	07-20					
2nd H	-	13-32	41%	8-18		44%	2-2	100%	Tec	chnical F	ouls: N	one.	-07.5					
Gam	ie	28-64	43.8%	13-32	40	.6%	8-10	80.0%										
05 10 30	FREDRIG	MP, JOE ERY, COI		G G G C	3 9 16 7 34	1-7 4-8 6-9 1-6 13-14	1-6 1-3 0-1 0-4 6-7	0-0 0-0 4-4 5-6 2-4	0 0 1 3	2 0 4 5 0	2 0 4 6 3	1 0 0 1 3	5 2 0 2 1	1 0 1 0	0 0 0 0	2 0 0 0 0	27 26 25 24 17	13 26 11 16 28
01	TOUSSA	INT, JOE		G	4	2-5	0-1	0-0	0	0	0	2	7	0	0	0	13	19
02	NUNGE.	JACK		F	17	7-9	1-2	2-2	6	4	10	2	1	3	2	0	19	4
04 1	ULIS, AH	RON		G	2	0-1	0-1	2-2	0	0	0	0	1	0	0	0	5	3
	PERKINS			G	4	1-1	0-0	2-2	1	0	1	1	0	0	0	0	3	2
13	ASH, AU	STIN		G	3	1-1	1-1	0-0	0	0	0	0	0	0	0	0	2	3
		KEEGA	V	F	0	0-2	0-2	0-0	1	4	5	2	1	0	0	2	17	-1
20 1	MURRAY	KRIS		F	0	0-1	0-0	0-0	0	1	1	0	0	0	0	0	3	2
22	MCCAFF	ERY. PAT	RICK	F	6	1-4	1-1	3-4	2	3	5	0	0	1	1	2	17	11
23	OGUND	ELE, JOSH	4	С	0	0-0	0-0	0-0	0	1	1	0	0	0	0	0	2	3
	TEAM								0	0	0	0		0				
	TOTALS				105	37-68	11-29	20-24	14	24	38	12	20	7	3	6	200	
Period		FG	FG%	3FG		G%	FT	FT%	10	adball Ri st FG: 2n	ebound	ls: 3,0						
1st H		18-34	53%	3-15		0%	13-14	93%	Big	gest Rui	7: 12-0		1.00	~~				
2nd H		19-34	56%	8-14		7%	7-10	70%	Tec	gest lea chnical F			nd-00	26				
Gam	ie	37-68	54.4%	11-29	37.	9%	20-24	83.3%										
Game Official	s: Paul Szel	c, Kipp Kissiı	nger, Brooks \	Vells	Sco	re	1st 41		ТОТ 77		e Pain				1SU 24		J-I 14	
Attenda	ance: 560				U-I		52		105		Furns				13		26	
	ime: 09:12 P				0-1		52	55	100		Chanc	e			13		15	
	me: 11:06 Pl Duration: 1:						U-I led for	37:38.			Break				9		5	
	Dorosoff, 1.4				Game v Times ti	vas tied f		anges: 2		Ben	ch				16		36	

Game 7 - #1 Gonzaga 99, #3 Iowa 88

				De		Game To	/a vs G otals F , 2020 at	inal Sta	itistic							1	Ê	6
	va 88																	
No.	Player			S	Pts	FG	3FG	FT	OR	DR	TR	PF	A	TO	Blk	Sti	Min	+/-
03		INON, JOF	RDAN	G	2	1-8	0-5	0-0	0	2	2	1	3	4	0	1	24	
05	FREDR			G	8	2-7	1-3	3-3	0	0	0	4	2	1	0	1	23	
10	WIESK/	AMP, JOE		G	20	8-16	3-8	1-3	3	6	9	2	4	2	0	3	35	
30	MCCAF	FERY, CC	NNOR	G	3	1-2	0-0	1-2	0	3	3	4	2	1	0	1	25	
55	GARZA	, LUKA		С	30	13-18	0-2	4-7	1	9	10	3	2	1	3	0	37	
01	TOUSS	AINT, JOE		G	14	6-11	0-2	2-4	2	0	2	2	2	3	0	1	18	
02	NUNGE	. JACK		F	10	4-10	0-2	2-5	6	2	8	2	1	0	2	0	23	
15	MURRA	Y, KEEGA	N	F	1	0-2	0-0	1-2	0	1	1	1	0	0	0	0	5	
22		FERY, PA		E	0	0-1	0-0	0-0	Ő.	0	0	1	0	0	0	0	10	
	TEAM								1	1	2	Ó		õ				
	TOTALS	S			88	35-75	4-22	14-26	13	24	37	20	16	12	5	7	200	
Shor	ting By Peri	od																
Peri		FG	FG%	3FG		3FG%	FT		176 /	.ast FG: .argest le								
1st	Half	16-35	46%	2-10		20%	3-6		D% 1	Technica								
2nd	Half	19-40	48%	2-12		17%	11-20	55	5%									
Ga	me	35-75	46.7%	4-22		18.2%	14-26	53.8	3%									
No. 01	nzaga 9			s	Pts 27	FG 8-17	3FG 7-10	FT 4-7	OR 1	DR 6	TR 7	PF 2	A 4	то 7	Blk 1	Stl 3	Min	+/
		, JALEN		G		8-17 6-10	0-0	4-7 3-4		4							33	
02	TIMME,				15				5		9	5	3	4	0	0	25 38	
11	AYAYI,			G	11	5-10	0-1	1-2		13	18	2			0			
22		N, ANTON			5	2-4	0-0	1-3	1	2	3	4	1	1	1	0	16	
24		RT, COREY		F	13	5-10	3-7	0-0	0	2	2	5	6	1	0	1	25	
00		THER, JU		G	0	0-0	0-0	0-0	0	0	0	1	0	0	0	0	3	
03		IARD, AND	DREW	G	13	4-10	1-3	4-6	2	3	5	3	3	1	0	3	30	
04	COOK,			G	9	3-5	2-4	1-2	2	1	3	0	2	1	0	1	19	
21		OUMAR		С	6	3-3	0-0	0-0	0	1	1	1	0	1	0	0	9	
55		s, domini	СК	G	0	0-1	0-1	0-0	0	1	1	0	0	0	0	0	2	
	TEAM								0	0	0	0		0				
	TOTALS	s			99	36-70	13-26	14-24	16	33	49	23	25	18	2	8	200	
Shor	ting By Peri	od																
Peri	od	FG	FG%	3F		3FG%	FT		1%	.ast FG: .argest le								
	Half	19-33	58%	10-1		63%	3-5		J% 1	echnica								
2nd	l Half	17-37	46%	3-1		30%	11-19		3%									
Ga	me	36-70	51.4%	13-2	6	50.0%	14-24	58.3	8%									
Gam	e Notes:				1	Score	1st	2nd	тот		ints fr			IOV		GO		
Offic	ials: Larry Sc Idance:	irotto, Keith F	Cimble, Kelly P	feifer	-	IOWA	37	51	88		the Pai			50		4		
					-	GONZ	51	48	99		f Turns			1		1:		
Start	Time: 05:00	PM								20	d Char	ice		6		1	3	

IOWA led for 3:02. GONZ led for 34:48. Game was tied for 0:0. Times tied: 0 Lead Changes: 0

Northern III. vs Iowa Game Totals -- Final Statistics December 13, 2020 at Carver-Hawkeye Arena - Iowa City 2 Northern III, 53 Physer Panyser HANKERSGN, TRENDON KUETH, ZOOL MAKUOI, ADONG BEANE, DARIUS CRUMP, ANTHONY JOHNSON, CHRIS THORNTON, KALEB OKANU, CHINGDU KINGSLEY FILIPPONE, DANIEL COLE, KEENON TEAM TOTALS OR DR TR PF A TO Bik SH Min +/ 2 5 7 3 2 8 0 1 2 -40 2 3 5 1 2 0 0 0 0 0 2 -43 4 0 4 4 0 0 0 0 2 -33 1 2 0 1 2 2 1 1 34 -34 1 1 2 2 1 1 34 -34 1 1 2 0 0 0 0 1 24 -31 2 0 3 2 0 1 12 -4 -31 3 0 3 3 1 0 0 1 -3 4 0 0 0 0 0 1 -1 S Pts G 8 F 7 C 14 G 5 G 10 F 0 G 6 F 0 G 0 F 3 3FG No. 01 12 13 24 50 00 02 11 20 32 3-9 3-7 7-10 2-11 5-12 0-2 3-11 0-2 0-1 1-5 2-7 0-3 0-0 0-2 0-1 0-0 0-1 0-0 0-0 0-0 1-1 0-0 1-4 0-2 0-0 0-0 0-0 0-0 0-0 0-1 1-2 _ 53 24-70 2-15 3.9 39 17 10 18 1 5 199 TOTALS 20 19 Shooting By Period Period 1st Half Deadball Rebounds: 2,0 Last FG: 2nd-01:02 Biggest Run: 7-0 Largest lead: By 3 at 1st-17:33 Technical Fouls: None. FG FG% 3FG 3FG% FT 13-36 36% 0-6 00% 1-2 11-34 32% 2-9 22% 2-7 24-70 34.3% 2-15 13.3% 3-9 FT% 50% 29% **33.3%** 2nd Half Game lowa 106 DR 0 No. 03 Player BOHANNON, JORDAN BÖHANNON, JORDAN FREDRICK, CJ WIESKAMP, JOE MCCAFFERY, CONNOR GARZA, LUKA BAER, MICHAEL TOUSSAINT, JOE NUINGE, JACK ULIS, AHRON PERKINS, TONY ASH, AUSTIN MURRAY, KRIS MURRAY, KRIS MURRAY, KRIS MCCAFFERY, PATRICK OGUNDELE, JOSH HOBBS, NICOLAS TEAM 2-5 G 05 10 0 1 3 30 55 00 01 02 04 11 13 15 20 22 23 24 6 0 1 5 0 3 0 3 0 3 0 0 0 2 0 TOTALS 106 41-73 12-30 12-18 15 30 45 9 29 8 7 12 199 Shooting By Period Perioding 1 FG FFG 3FG 3FG FT FTK Perioding 1 10-34 56% 7-15 44% 6-10 60% 2nd Haif 22-39 56% 5-14 36% 6-8 75% Game 41-73 56/2% 12-30 40.0% 12-18 66.7% Deadball Rebounds: 4,0 Last FG: 2nd-00:25 Biggest Run: 15-0 Largest Iead: By 53 at 2nd-00:25 Technical Fouls: None. 1st 2nd TOT 27 26 53 51 55 106 Points from In the Paint Off Turns 2nd Chance Fast Break Bench Score NIU U-I Game Notes: Officials: D.J. Carstensen, Donnie Eppley, Steve Honacki Atlendance: 546 NIU U-I 34 58 20 22 30 Start Time: 02:06 PM ET End Time: 04:00 PM ET Game Duration: 1:53 NIU led for 2:02. U-l led for 34:15. Game was tied for 3:30. Times tied: 3 Lead Changes: 3

Game 8 - #4 Iowa 70, Purdue 55

			Decer	nber 23		Game To	otals F arver-Hav	inal Sta	ntistic		a City	, Iow	/a			1	Ê	k
	lue 55										-							
	Player			S	Pts	FG	3FG	FT	OR	DR	TR	PF	A	TO	Blk	Stl	Min	+
	GILLIS, N			F	7	3-5	1-2	0-0	1	1	2	3	2	1	0	0	29	-1
		JR., ERI		G	4	2-10	0-3	0-0	1	1	2	1	5	5	0	1	31	-1
		I, BRAND		G	11	4-11	3-7	0-0	0	8	8	3	2	1	0	1	25	
		S, TREVI		F	14	7-14	0-1	0-1	5	4	9	3	1	2	3	0	28	-2
		DVIC, SA		G	8	3-7	2-6	0-0	0	4	4	1	3	3	0	1	30	-1
		R, AARO		F	5	2-3	1-2	0-0	0	2	2	1	1	1	0	1	11	
11 1	THOMPS	ON, ISAL	AH	G	3	1-2	1-2	0-0	1	3	4	0	1	0	0	1	14	-1
15 E	EDEY, ZA	CH		С	3	1-2	0-0	1-2	0	1	1	3	1	1	0	1	11	
23 I	VEY, JAD	DEN		G	0	0-4	0-2	0-0	0	0	0	1	1	0	0	0	12	
25 I	MORTON	I. ETHAN		G	0	0-0	0-0	0-0	0	0	0	0	0	0	0	0	8	
	TEAM								1	2	3	0		0				
	TOTALS				55	23-58	8-25	1-3	9	26	35	16	17	14	3	6	199	
Shootin Period 1st Ha 2nd H	alf	FG 11-32 12-26	F0 34 46	% 4	BFG -14 -11	3FG 295 365	% 1-2	50	0%	Deadball .ast FG: 1 Biggest R .argest le	2nd-03: /un: 8-0	53		19				
Zna F Gam		23-58	39.7		-11	32.0		33.3	570	Technical			51-10.3	10				
	70 Player			s	Pts	FG	3FG	FT	OR	DR	TR	PF	А	то	Blk	Stl	Min	
	Player	ON, JOR	DAN	G	Pts 9	FG 3-8	3FG 3-8	FT 0-0	OR 0	DR 2	TR 2	PF 1	2	<u>то</u> 1	Bik 0	Stl	Min 29	
No. 1	Player		DAN															1
No. 03 E 05 F	Player BOHANN	K, CJ	DAN	G	9	3-8	3-8	0-0	0	2	2	1	2	1	0	1	29	1
No. 03 E 05 F 10 N	Player BOHANN FREDRIC WIESKAN	K, CJ		G	9	3-8 2-6	3-8 2-5	0-0 0-2	0	2	2 2	1 0	2 5	1 0	0	1 0	29 33	1
No. 1 03 E 05 F 10 V 30 F	Player BOHANN FREDRIC WIESKAN	K, CJ MP, JOE ERY, COI		G G G	9 6 17	3-8 2-6 6-13	3-8 2-5 1-3	0-0 0-2 4-4	0 0 3	2 2 6	2 2 9	1 0 0	2 5 1	1 0 1	0 0 1	1 0 2	29 33 32	1
No. 03 E 05 F 10 V 30 F 55 0	Player BOHANN FREDRIC WIESKAN MCCAFF	CK, CJ MP, JOE ERY, COI LUKA		G G G G	9 6 17 2	3-8 2-6 6-13 1-5	3-8 2-5 1-3 0-4	0-0 0-2 4-4 0-0	0 0 3 1	2 2 6 2	2 2 9 3	1 0 0 3	2 5 1 6	1 0 1 4	0 0 1 0	1 0 2 1	29 33 32 23	1
No. 1 03 E 05 F 10 V 30 F 55 0 01	Player BOHANN FREDRIC WIESKAN MCCAFF GARZA, I TOUSSA	CK, CJ MP, JOE ERY, COI LUKA INT, JOE		G G G C	9 6 17 2 22	3-8 2-6 6-13 1-5 7-14	3-8 2-5 1-3 0-4 4-8	0-0 0-2 4-4 0-0 4-6	0 0 3 1 2	2 2 6 2 7	2 2 9 3 9	1 0 0 3 3	2 5 1 6 1	1 0 1 4 0	0 0 1 0 2	1 0 2 1 0	29 33 32 23 31	1 2
No. 1 03 E 05 F 10 V 30 F 55 0 01 T 02 F	Player BOHANN FREDRIC WIESKAN MCCAFF GARZA, I TOUSSA NUNGE,	CK, CJ MP, JOE ERY, COI LUKA INT, JOE JACK	NNOR	G G G C G	9 6 17 2 22 0	3-8 2-6 6-13 1-5 7-14 0-1	3-8 2-5 1-3 0-4 4-8 0-0	0-0 0-2 4-4 0-0 4-6 0-0	0 0 3 1 2 0	2 6 2 7 0	2 9 3 9 0	1 0 3 3 1	2 5 1 6 1 4	1 0 1 4 0 2	0 0 1 0 2 0	1 0 2 1 0 1	29 33 32 23 31 11	1 2
No. 1 03 E 05 F 10 V 30 F 55 C 01 7 02 F 15 F	Player BOHANN FREDRIC WIESKAH MCCAFF GARZA, I TOUSSA NUNGE, MURRAY	K, CJ MP, JOE ERY, COI LUKA INT, JOE JACK , KEEGAI	NOR	G G G G C G F F	9 6 17 22 22 0 4 7	3-8 2-6 6-13 1-5 7-14 0-1 1-5 3-3	3-8 2-5 1-3 0-4 4-8 0-0 0-4 1-1	0-0 0-2 4-4 0-0 4-6 0-0 2-2 0-0	0 0 3 1 2 0 3 0	2 2 6 2 7 0 2 3	2 9 3 9 0 5 3	1 0 3 3 1 1	2 5 1 6 1 4 2 0	1 0 1 4 0 2 0 1	0 0 1 0 2 0 1 0	1 0 2 1 0 1 0 1 0	29 33 32 23 31 11 15 12	1 2 1 1 1
No. 1 03 E 05 F 10 V 30 T 55 C 01 T 02 T 15 T 22 T	Player BOHANN FREDRIC WIESKAH MCCAFF GARZA, I TOUSSA NUNGE, MURRAY	CK, CJ MP, JOE ERY, COI LUKA INT, JOE JACK	NOR	G G G C G F	9 6 17 2 22 0 4	3-8 2-6 6-13 1-5 7-14 0-1 1-5	3-8 2-5 1-3 0-4 4-8 0-0 0-4	0-0 0-2 4-4 0-0 4-6 0-0 2-2	0 0 3 1 2 0 3	2 6 2 7 0 2	2 9 3 9 0 5	1 0 3 3 1	2 5 1 6 1 4 2	1 0 1 4 0 2 0	0 0 1 0 2 0 1	1 0 2 1 0 1 0	29 33 32 23 31 11 15	1 2 1 1 1
No. 1 03 E 05 F 10 V 30 F 55 C 01 7 02 F 15 F 22 F	Player BOHANN FREDRIC WIESKAH MCCAFF GARZA, I TOUSSA NUNGE, MURRAY MCCAFF	K, CJ MP, JOE ERY, COI LUKA INT, JOE JACK , KEEGAI	NOR	G G G G C G F F	9 6 17 22 22 0 4 7	3-8 2-6 6-13 1-5 7-14 0-1 1-5 3-3	3-8 2-5 1-3 0-4 4-8 0-0 0-4 1-1	0-0 0-2 4-4 0-0 4-6 0-0 2-2 0-0	0 0 3 1 2 0 3 0 0 0	2 2 6 2 7 0 2 3 1	2 9 3 9 0 5 3 1	1 0 3 3 1 1 1 0	2 5 1 6 1 4 2 0	1 0 1 4 0 2 0 1 2	0 0 1 0 2 0 1 0	1 0 2 1 0 1 0 1 0	29 33 32 23 31 11 15 12	1 2 1 1 1
No. 1 03 E 05 F 10 V 30 F 55 C 01 - 02 F 15 F 22 F	Player BOHANN FREDRIC WIESKAN MCCAFF GARZA, I TOUSSA NUNGE, MURRAY MURRAY MCCAFF TEAM	ck, CJ MP, JOE ERY, COI LUKA INT, JOE JACK , KEEGAI ERY, PAT	NOR	G G G G C G F F	9 6 17 2 22 0 4 7 3	3-8 2-6 6-13 1-5 7-14 0-1 1-5 3-3 1-1	3-8 2-5 1-3 0-4 4-8 0-0 0-4 1-1 1-1	0-0 0-2 4-4 0-0 4-6 0-0 2-2 0-0 0-0	0 0 3 1 2 0 3 0 0 0 0 0	2 2 6 2 7 0 2 3 1 3	2 9 3 9 0 5 3 1 3	1 0 3 1 1 1 0 0	2 5 1 6 1 4 2 0 0	1 0 1 4 0 2 0 1 2 0	0 0 1 0 2 0 1 0 0	1 0 2 1 0 1 0 1 0	29 33 32 23 31 11 15 12 12	1 2 1 1 1
No. 1 03 E 05 F 10 V 30 T 55 C 01 55 C 01 7 02 T 15 T 22 T Shootin	Player BOHANN FREDRIC WIESKAM MCCAFF GARZA, I TOUSSA NUNGE, MURRAY MCCAFF TEAM TOTALS g By Period	K, CJ MP, JOE ERY, COI LUKA INT, JOE JACK , KEEGAI ERY, PAT	NNOR N RICK	G G G G C G F F F	9 6 17 2 22 0 4 7 3 70	3-8 2-6 6-13 1-5 7-14 0-1 1-5 3-3 1-1 24-56	3-8 2-5 1-3 0-4 4-8 0-0 0-4 1-1 1-1 1-1 12-34	0-0 0-2 4-4 0-0 4-6 0-0 2-2 0-0 0-0 0-0	0 0 3 1 2 0 3 0 0 0 0 9	2 6 2 7 0 2 3 1 3 28 Deadball	2 9 3 9 0 5 3 1 3 37 <i>Rebour</i>	1 0 3 3 1 1 1 0 0 10 10	2 5 1 6 1 4 2 0 0 0 21	1 0 1 4 0 2 0 1 2 0	0 0 1 0 2 0 1 0 0	1 0 2 1 0 1 0 1 0	29 33 32 23 31 11 15 12 12	1 2 1 1 1
No. 1 03 E 05 F 10 V 30 T 55 C 01 55 C 01 55 C 02 T 15 T 22 T Shootin	Player BOHANN FREDRIC WIESKAN MCCAFF GARZA, I TOUSSA NUNGE, MURRAY MCCAFF TEAM TOTALS g By Period	ck, CJ MP, JOE ERY, COI LUKA INT, JOE JACK , KEEGAI ERY, PAT	NNOR N RICK FG%	G G G G C G F F	9 6 17 22 0 4 7 3 70 6	3-8 2-6 6-13 1-5 7-14 0-1 1-5 3-3 1-1 24-56 3FG%	3-8 2-5 1-3 0-4 4-8 0-0 0-4 1-1 1-1	0-0 0-2 4-4 0-0 4-6 0-0 2-2 0-0 0-0 0-0 10-14	0 0 3 1 2 0 3 0 0 0 0 9 9	2 6 2 7 0 2 3 1 3 28 28 28 28	2 9 3 9 0 5 3 1 3 37 <i>Rebour</i> 2nd-00:	1 0 3 3 1 1 1 0 0 10 10	2 5 1 6 1 4 2 0 0 0 21	1 0 1 4 0 2 0 1 2 0	0 0 1 0 2 0 1 0 0	1 0 2 1 0 1 0 1 0	29 33 32 23 31 11 15 12 12	1 2 1 1
No. 1 03 E 05 F 10 V 30 T 55 C 01 5 55 C 01 7 02 T 15 T 22 F 22 T Shootin Period	Player BOHANN FREDRIC WIESKAI MCCAFF GARZA, I TOUSSA NUNGE, MURCAFF TEAM TOTALS g By Period alf	K, CJ MP, JOE ERY, COI JUKA INT, JOE JACK , KEEGAI ERY, PAT	NNOR N RICK <u>FG%</u> 41%	G G G C F F F F 6-1	9 6 17 22 0 4 7 3 70 6 8	3-8 2-6 6-13 1-5 7-14 0-1 1-5 3-3 1-1 24-56 3FG% 33%	3-8 2-5 1-3 0-4 4-8 0-0 0-4 1-1 1-1 12-34 FT 9-13	0-0 0-2 4-4 0-0 4-6 0-0 2-2 0-0 0-0 10-14 F 65	0 0 3 1 2 0 3 0 0 0 0 9 9 9 7%	2 2 6 2 7 0 2 3 1 3 28 28 28 28 28 28 28 28 28 28 28 28 28	2 9 3 9 0 5 3 1 3 7 8 7 8 7 8 7 8 7 8 7 8 7 8 7 8 7 8 7	1 0 0 3 3 1 1 1 1 0 0 10 10 10	2 5 1 4 2 0 0 21	1 0 1 4 0 2 0 1 2 0 1 2 0 1 1	0 0 1 0 2 0 1 0 0	1 0 2 1 0 1 0 1 0	29 33 32 23 31 11 15 12 12	1 2 1 1
No. 1 03 E 05 F 10 V 30 F 55 0 01 55 02 F 15 F 22 F 10 V 30 F 10 V 10 V 10 V 10 V 10 V 10 V 10 V 10 V	Player BOHANN FREDRIC WIESKAI MCCAFF GARZA, I TOUSSA NUNGE, MURRAY MCCAFF TEAM TOTALS <i>g By Period</i> alf lalf	K, CJ MP, JOE ERY, COI LUKA INT, JOE JACK , KEEGAI ERY, PAT FG 11-27 13-29	NNOR RICK <u>FG%</u> 41% 45%	G G G C F F F F 6-1 6-1	9 6 17 22 22 0 4 7 3 70 6 8 6	3-8 2-6 6-13 1-5 7-14 0-1 1-5 3-3 1-1 24-56 3FG% 33% 38%	3-8 2-5 1-3 0-4 4-8 0-0 0-4 1-1 1-1 12-34 FT 9-13 1-1	0-0 0-2 4-4 0-0 4-6 0-0 2-2 0-0 0-0 10-14 F 65 100	0 0 3 1 2 0 3 0 0 0 0 0 0 9 9 7%	2 2 6 2 7 0 2 3 1 3 3 28 28 Deedball 3 3ggest FG: 3 3ggest FG: 3	2 9 3 9 0 5 3 1 3 7 8 7 8 7 8 7 8 7 8 7 8 7 8 7 8 7 8 7	1 0 0 3 3 1 1 1 1 0 0 10 10 10	2 5 1 4 2 0 0 21	1 0 1 4 0 2 0 1 2 0 1 2 0 1 1	0 0 1 0 2 0 1 0 0	1 0 2 1 0 1 0 1 0	29 33 32 23 31 11 15 12 12	+ 1 2 1 -
No. 1 03 E 05 F 10 V 30 F 55 0 01 55 02 F 15 F 22 F 10 V 30 F 10 V 10 V 10 V 10 V 10 V 10 V 10 V 10 V	Player BOHANN FREDRIC WIESKAI MCCAFF GARZA, I TOUSSA NUNGE, MURRAY MCCAFF TEAM TOTALS <i>g By Period</i> alf lalf	K, CJ MP, JOE ERY, COI JUKA INT, JOE JACK , KEEGAI ERY, PAT	NNOR N RICK <u>FG%</u> 41%	G G G C F F F F 6-1	9 6 17 22 22 0 4 7 3 70 6 8 6	3-8 2-6 6-13 1-5 7-14 0-1 1-5 3-3 1-1 24-56 3FG% 38% 35.3%	3-8 2-5 1-3 0-4 4-8 0-0 0-4 1-1 1-1 1-1 12-34 FT 9-13 1-1 10-14	0-0 0-2 4-4 0-0 2-2 0-0 0-0 10-14 F 65 100 71.4	0 3 1 2 0 3 0 0 0 9 9 7%	2 6 2 7 0 2 3 1 3 2 8 2 8 2 8 3 2 8 3 2 8 3 2 8 3 2 8 3 2 8 3 2 8 3 2 8 3 2 8 3 2 8 3 2 8 3 2 8 3 2 5 3 1 3 3 2 8 3 2 8 3 5 5 5 5 5 5 5 5 5 5 5 5 5 5 5 5 5 5	2 9 3 9 0 5 3 1 3 3 7 <i>Rebour</i> 2nd-000 <i>un</i> : 10- 9 4d: By Fouls:	1 0 3 3 1 1 1 1 0 0 0 0 10 10 15 at 2 None.	2 5 1 4 2 0 0 21	1 0 1 4 0 2 0 1 2 0 1 2 0 1 1	0 0 1 0 2 0 1 0 0 0 4	1 0 2 1 0 1 0 1 0 6	29 33 32 23 31 11 15 12 12 199	1 2 1 1 1
No. 1 03 E 05 F 10 V 30 F 55 C 01 55 C 01 7 02 F 15 F 22 F 22 F 22 F 22 F 300 F 15 F 15 F 22 F 300 F 15 F 22 F 300	Player BOHANN FREDRIC WIESKAM MCCAFF GARZA, I TOUSSA NUNGE, MURRAY MCCAFF TEAM TOTALS g By Period alf talf e e	CK, CJ MP, JOE ERY, COI LUKA INT, JOE JACK , KEEGAI ERY, PAT 11-27 13-29 24-56	NNOR RICK 41% 45% 42.9%	G G G C F F F F 6-1 6-1	9 6 17 22 22 0 4 7 3 70 6 8 6	3-8 2-6 6-13 1-5 7-14 0-1 1-5 3-3 1-1 24-56 3FG% 33% 38% 35.3% Score	3-8 2-5 1-3 0-4 4-8 0-0 0-4 1-1 1-1 1-1 12-34 FT 9-13 1-1 10-14 1st	0-0 0-2 4-4 0-0 4-6 0-0 2-2 0-0 0-0 0-0 10-14 F 65 100 71.4 2nd	0 3 1 2 0 3 0 0 0 9 9 7%	2 2 6 2 7 0 2 3 1 3 3 28 Deadball ast FG: 3 iggest R aster SC: 1 2 8 2 8 2 8 2 8 2 8 2 8 2 8 2 8 2 8 2	2 2 9 3 9 0 5 3 1 3 7 8 8 7 8 7 8 8 9 0 5 3 7 8 7 8 9 0 5 3 3 7 8 7 8 9 9 0 5 3 3 7 8 7 8 9 9 0 5 5 3 7 9 9 0 5 5 3 7 9 9 0 5 5 3 7 9 9 0 5 5 3 7 9 9 0 5 5 3 7 7 7 7 7 7 7 7 7 7 7 7 7 7 7 7 7	1 0 0 3 3 1 1 1 1 1 0 0 10 10 10 15 at 2 None.	2 5 1 6 1 4 2 0 0 0 21	1 0 1 4 0 2 0 1 2 0 1 2 0 1 1	0 0 1 0 2 0 1 0 0 1 0 0 4	1 0 2 1 0 1 0 1 0 6	29 33 32 23 31 11 15 12 12 12 199	1 2 1 1 1
No. I 03 F 05 F 10 V 30 F 55 C 01 Stoodin 15 F 15 F 22 F 22 F 22 F Shootin F 22 F Game N Officialist Game N Officialist	Player BOHANN FREDRIC WIESKAM MCCAFF GARZA, I TOUSSA NUNGE, MURRAY MCCAFF TEAM TOTALS g By Period alf alf e e	K, CJ MP, JOE ERY, COI LUKA INT, JOE JACK , KEEGAI ERY, PAT FG 11-27 13-29	NNOR RICK 41% 45% 42.9%	G G G C F F F F 6-1 6-1	9 6 17 22 22 0 4 7 3 70 6 8 6	3-8 2-6 6-13 1-5 7-14 0-1 1-5 3-3 1-1 24-56 <u>376%</u> 33% 38% 35.3% Score PUR	3-8 2-5 1-3 0-4 4-8 0-0 0-4 1-1 1-1 1-1 12-34 FT 9-13 1-1 10-14 1st 27	0-0 0-2 4-4 0-0 4-6 0-0 2-2 0-0 0-0 10-14 10-14 F 65 100 71.4 2nd 28	0 0 3 1 2 0 3 0 0 0 0 0 9 9 9 7 % 1 7 % 1 7 % 1 7 % 1 7 % 1 7 % 1 7 7 % 1 7 7 7 % 7 7 % 7 7 % 7 7 % 7 7 % 7 %	2 2 6 2 7 0 2 3 1 3 28 28 28 28 28 28 28 28 28 28 28 28 28	2 9 9 0 5 3 1 3 3 7 8 8 8 9 0 5 3 3 1 3 3 7 8 7 8 8 9 0 5 3 3 7 8 7 8 7 8 9 9 0 5 5 3 3 7 8 7 8 9 9 0 5 5 3 3 7 9 9 0 5 5 8 9 9 0 5 5 7 9 9 0 5 5 7 9 9 0 5 5 7 8 9 9 0 5 5 7 9 9 0 5 5 7 9 9 0 5 5 7 9 9 0 5 5 7 7 9 9 0 5 5 7 7 9 9 7 7 7 9 9 0 5 5 7 7 9 9 7 7 7 7 7 7 7 7 7 7 7 7 7 7	1 0 0 3 3 1 1 1 1 1 0 0 10 10 10 15 at 2 None.	2 5 1 6 1 4 2 0 0 0 21	1 0 1 4 0 2 0 1 2 0 1 2 0 1 1	0 0 1 0 2 0 1 0 0 0 4	1 0 2 1 0 1 0 1 0 6	29 33 32 23 31 11 15 12 12 12 199	1 2 1 1 1
No. I 03 F 05 F 10 V 30 F 55 C 01 Stoodin 15 F 15 F 22 F 22 F 22 F Shootin F 22 F Game N Officialist Game N Officialist	Player BOHANN FREDRIC WIESKAM MCCAFF GARZA, I TOUSSA NUNGE, MURRAY MCCAFF TEAM TOTALS g By Period alf talf e e votes: Paul Szelc	CK, CJ MP, JOE ERY, COI LUKA INT, JOE JACK , KEEGAI ERY, PAT 11-27 13-29 24-56	NNOR RICK 41% 45% 42.9%	G G G C F F F F 6-1 6-1	9 6 17 22 22 0 4 7 3 70 6 8 6	3-8 2-6 6-13 1-5 7-14 0-1 1-5 3-3 1-1 24-56 3FG% 33% 38% 35.3% Score	3-8 2-5 1-3 0-4 4-8 0-0 0-4 1-1 1-1 1-1 12-34 FT 9-13 1-1 10-14 1st	0-0 0-2 4-4 0-0 4-6 0-0 2-2 0-0 0-0 0-0 10-14 F 65 100 71.4 2nd	0 3 1 2 0 3 0 0 0 9 9 7%	2 2 6 2 7 0 2 3 1 3 3 28 Deadball ast FG: : Biggest fit Fechnical	2 9 9 0 5 3 1 3 3 7 <i>Reboun</i> 2nd-00: <i>un</i> : 10- <i>ad</i> : By <i>Fouls</i> : <i>ints</i> fr the Pa	1 0 3 3 1 1 1 0 0 0 10 10 15 at : None. om	2 5 1 6 1 4 2 0 0 0 21	1 0 1 4 0 2 0 1 2 0 1 2 0 1 1	0 0 1 0 2 0 1 0 0 0 4 PUR 28 28 14	1 0 2 1 0 1 0 1 0 6	29 33 32 23 31 11 15 12 12 12 199	1 2 1 1
No. I 03 F 05 F 10 V 30 F 55 G 01 S55 02 F 201 F 22 F 22 F 9 F 9 F 01 State 01 T 15 F 22 F 9 F 9 F 001 State 15 F 9 F 9 Game I 001 Game I 001 Game I 001 Game I	Player BOHANN FREDRIC WIESKAM MCCAFF GARZA, I TOUSSA NUNGE, MURRAY MCCAFF TEAM TOTALS g By Period alf alf e e	K, CJ MP, JOE ERY, COJ JUKA INT, JOE JACK , KEEGAI ERY, PAT 11-27 13-29 24-56 , D.J. Carste	NNOR RICK 41% 45% 42.9%	G G G C F F F F 6-1 6-1	9 6 17 2 22 0 4 7 3 70 6 6 6 4	3-8 2-6 6-13 1-5 7-14 0-1 1-5 3-3 1-1 24-56 35FG% 33% 38% 35.3% Score PUR U-I	3-8 2-5 1-3 0-4 4-8 0-0 0-4 1-1 1-1 1-1 12-34 FT 9-13 1-1 10-14 1st 27	0-0 0-2 4-4 0-0 2-2 0-0 0-0 10-14 F 65 100 71.4 28 33	0 0 3 1 2 0 3 0 0 0 0 0 9 9 9 7 % 1 7 % 1 7 % 1 7 % 1 7 % 1 7 % 1 7 7 % 1 7 7 7 % 7 7 % 7 7 % 7 7 % 7 7 % 7 %	2 2 6 2 7 0 2 3 1 3 2 8 2 8 2 8 2 8 2 8 2 8 2 8 2 8 2 8 2	2 9 9 0 5 3 1 3 3 7 8 8 8 9 0 5 3 3 1 3 3 7 8 7 8 8 9 0 5 3 3 7 8 7 8 7 8 9 9 0 5 5 3 3 7 8 7 8 9 9 0 5 5 3 3 7 9 9 0 5 5 8 9 9 0 5 5 7 9 9 0 5 5 7 9 9 0 5 5 7 8 9 9 0 5 5 7 9 9 0 5 5 7 9 9 0 5 5 7 9 9 0 5 5 7 7 9 9 0 5 5 7 7 9 9 7 7 7 9 9 0 5 5 7 7 9 9 7 7 7 7 7 7 7 7 7 7 7 7 7 7	1 0 3 3 1 1 1 1 0 0 10 10 15 at : None.	2 5 1 6 1 4 2 0 0 0 21	1 0 1 4 0 2 0 1 2 0 1 2 0 1 1	0 0 1 0 2 0 1 0 0 0 4	1 0 2 1 0 1 0 1 0 6	29 33 32 23 31 11 15 12 12 12 199	1 2 1 1 1

Start Time: 05:00 PM Neutral Court;

2nd Chanc Fast Break Bench

Game 9 - Minnesota 102, #4 Iowa 95

Game 10 - #10 Iowa 87, #19 Northwestern 72

				Decemt		Same To	avsM otalsI atWilli	Fina	al Sta	tistics	innea	apolis	3					7	Z
	a 95																		
No.	Player			S	Pts	FG	3FG		FT	OR	DR	TR	PF	A	TO	Blk	Sti	Min	+/-
03 05	FREDRI	NON, JOF	RDAN	G	7	3-9 7-12	1-7 5-6		0-0 4-7	0	5 2	5 2	4	3	0	0	0	28 39	4
10	WIESKA			G	14	3-13	2-7		4-7 6-7	4	2 5	2 9	3	2	1	0	2	39	-6
30		ERY. CO		G	3	1-2	1-2		0-0	0	2	2	3	6	0	0	1	34	-0
55	GARZA.		NNOR	C	32	11-27	1-5)-12	11	6	17	2	1	2	1	2	39	-4
01		INT, JOE		G	7	1-6	0-1		5-8	1	1	2	4	3	0	0	0	17	-13
02	NUNGE.			Ē	2	1-2	0-1		0-0	1	1	2	2	Ő	1	ő	ŏ	8	-3
11	PERKIN	S, TONY		G	0	0-0	0-0	(0-0	0	0	0	1	0	0	0	0	0	-2
15	MURRAY	, KEEGA	N	F	2	1-2	0-0	1	0-0	1	3	4	1	0	2	0	1	8	-9
22	MCCAFF	ERY, PAT	TRICK	F	5	1-5	0-1	3	3-4	3	1	4	1	0	1	0	0	13	-9
	TEAM									6	2	8	0		0				
	TOTALS				95	29-78	10-30	2	7-38	27	28	55	22	17	7	1	6	225	
Shoo Perio 1st		d FG 11-34	FG% 32%	3F0 5-13		3FG% 38%	F1 6-8		FT 75	% La % Bk	st FG:	Rebour 3rd-00: 'un: 10-	19 0						
2nd	Half	15-34	44%	4-13	2	33%	16-22	2	73	% La	rgest le	ad: By Fouls:	8 at 2r	1d-10	23				
3rd	Half	3-10	30%	1-3	5	20%	5-8	3	63	% /*	Grincai	rouis.	None.						
Gar	ne	29-78	37.2%	10-30) :	33.3%	27-38	3	71.1	%									
Min No. 00 05 11 22 35 04	IHNEN, I	S, LIAM MARCUS SOTH EUR, GA		S G G F G	Pts 18 30 7 9 2 8	FG 5-10 9-16 2-8 2-8 1-4 2-10	3FG 1-2 6-13 1-4 1-7 0-3 0-5		FT 7-9 6-8 2-2 4-4 0-0 4-4	OR 3 0 2 2 2 2 0	DR 2 3 4 2 4 2 4 2	TR 5 3 6 4 6 2	PF 3 2 3 5 2 2	A 0 8 5 4 1 3	TO 1 2 2 0 0 1	Bik 4 0 0 0 0	Sti 0 1 0 0 0	Min 30 43 31 37 18 24	+/- 5 5 -7 7 -8 16
23		N, BRAN	IDON	F	26	8-10	8-9		2-2	2	7	9	2	1	2	1	0	27	15
24	CURRY,			F	0	0-0	0-0		0-0	0	0	0	3	0	0	0	2	8	2
32	FREEMA	N, SAM		С	2	1-1	0-0		0-0	0	0	0	1	0	0	0	0	7	0
_	TEAM TOTALS				102	30-67	17-43	-	5-29	0	3	38	0	22	0	5	3	225	
Perio 1st 2nd	ting By Perio od Half Half	FG 14-36 10-23	FG% 39% 43%	3F0 6-19 6-1	3) 7	3FG% 32% 35%	F1 4-4 19-21	г 1	FT 100 90	- <u>%</u> De La % Вы % La	adball st FG: 3 gest R rgest le	30 Rebour 3rd-00: 'un: 9-0 ed: By Fouls:	nds: 2,/ 11 12 at 1	0		5	3	225	
3rd		6-8	75%	5-		71%	2-4		50	%									
Gar	ne	30-67	44.8%	17-4:	3 (39.5%	25-29	•	86.2	%									
Game Offici	e Notes: als: , ,				_	Score UIA		2nd 50	3rd 12	<u>тот</u> 95		ints fr the Pa			1	UIA 32	UN 2		
	Time: 08:06 P				-	UMN	38 -	45	19	102		f Turns				12	1.		
End 1 Game	Time: 10:25 Pf Duration: 2:1	8 N ET			Line Line	a led for 20	:16. UMN I	ed fr	or 21-20			d Char st Brea				22 5	7		
	arence Game;				Ga	me was tie nes tied: 8	d for 3:25.		nges: 5			st Brea	in.			16	3		

			Decem	ber 29		North Game To 20 at Ca	tals F	inal Sta	atistics		a City	, Iow	/a			7		
Nor	thweste	ern 72																
No.	Player			S	Pts	FG	3FG	FT	OR	DR	TR	PF	Α	TO	Blk	Stl	Min	+/
00	BUIE, BO	00		G	2	1-8	0-4	0-0	0	6	6	1	8	2	0	1	28	-
01	AUDIGE.	CHASE		G	14	4-9	4-7	2-4	1	1	2	5	2	1	0	0	27	-16
10	KOPP, M	ILLER		F	11	4-7	3-5	0-1	1	1	2	1	2	2	0	0	34	
22	NANCE.	PETE		F	21	9-15	3-4	0-0	0	4	4	3	0	1	1	1	29	-1
31	BERAN,			F	4	1-6	0-1	2-2	1	3	4	1	1	1	0	0	20	
02	GREER.			G	3	1-4	0-1	1-1	Ó	Ő	0	0	Ó	1	Ő	Ő	17	-4
03	BERRY.			G	3	1-3	1-3	0-0	ő	1	1	3	0	0	Ő	0	9	-11
11		ANTHON	IV	G	4	1-2	0-0	2-2	2	5	7	2	1	2	0	1	21	-16
15	YOUNG.		11	c	10	4-5	0-0	2-2	3	1	4	2	1	2	1	2	14	-10
10	TEAM	RTAN		C	10	4-0	0-0	2-2	0	2	2	ó		1		2	14	- 1
	TOTALS				72	26-59	11-25	9-12	8	24	32	17	15	12	2	5	199	
Shoot	ting By Period	d							0	eadball	Rehour	nde: 2	0					
Peric		FG	FG%		FG	3FG%	FT		1% 1	ast FG: 1			0					
1st I		12-24	50%	5-		42%	7-7	100		iggest R	un: 8-0							
2nd	Half	14-35	40%	6-	13	46%	2-5	4(argest le schnical					·· 4) (a 2n	- 08-5	8.
Gar	ne	26-59	44.1%	11-2	25	44.0%	9-12	75.0)%	Johntour	r ouro.			. (oiu:	13/1/0		00.0	ο,
No.	ra 87 Player			s	Pts	FG	3FG	FT	OR	DR	TR	PF	А	то	Bik	Sti	Min	
No. 03 05	Player		DAN	G G G	Pts 24 19 10	FG 7-11 6-10 3-8	3FG 6-9 3-6 1-3	4-4 4-6 3-4	OR 1 1 0	4 2 5	5 3 5	2 0 1	A 5 1 0	TO 1 0 1	Bik 0 0	Stl 0 0 3	Min 36 34 26	10 13 -1
No. 03 05 10 30	Player BOHANN FREDRIG WIESKA	CK, CJ		G G G G	24 19	7-11 6-10	6-9 3-6	4-4 4-6	1 1 0 0	4	5 3	2	5 1	1	0	0 0 3 0	36 34	11 1: -
No. 03 05 10 30	Player BOHANN FREDRIG WIESKA	CK, CJ MP, JOE ERY, COI		G G G G C	24 19 10	7-11 6-10 3-8	6-9 3-6 1-3	4-4 4-6 3-4	1 1 0	4 2 5	5 3 5	2 0 1	5 1 0	1 0 1	0 0 0	0 0 3	36 34 26	10 10 -1
No. 03 05 10 30 55	Player BOHANN FREDRIC WIESKA MCCAFF	CK, CJ MP, JOE ERY, COI LUKA		G G G G	24 19 10 1	7-11 6-10 3-8 0-3	6-9 3-6 1-3 0-2	4-4 4-6 3-4 1-2	1 1 0 0	4 2 5 5	5 3 5 5	2 0 1 3	5 1 0 5	1 0 1	0 0 0	0 0 3 0	36 34 26 24	10 13 -7 17
No. 03 05 10 30 55 01	Player BOHANN FREDRIG WIESKAI MCCAFF GARZA,	CK, CJ MP, JOE ERY, COI LUKA JINT, JOE		G G G G C	24 19 10 1 18	7-11 6-10 3-8 0-3 6-14	6-9 3-6 1-3 0-2 0-3	4-4 4-6 3-4 1-2 6-6	1 1 0 0 2	4 2 5 5 4	5 3 5 5 6	2 0 1 3 1	5 1 0 5 1	1 0 1 1	0 0 0 1	0 0 3 0 0	36 34 26 24 34	10 13 -7 15
No. 03 05 10 30 55 01 02	Player BOHANN FREDRIG WIESKA MCCAFF GARZA, TOUSSA NUNGE,	CK, CJ MP, JOE ERY, COI LUKA JINT, JOE	NNOR	G G G G C G C G	24 19 10 1 18 0	7-11 6-10 3-8 0-3 6-14 0-2	6-9 3-6 1-3 0-2 0-3 0-0	4-4 4-6 3-4 1-2 6-6 0-0	1 1 0 0 2 0	4 2 5 5 4 0	5 3 5 5 6 0	2 0 1 3 1 1	5 1 0 5 1 0	1 0 1 1 1	0 0 0 1 0	0 0 3 0 0 1	36 34 26 24 34 4	10 10
No. 03 05 10 30 55 01 02 15	Player BOHANN FREDRIG WIESKA MCCAFF GARZA, TOUSSA NUNGE, MURRAY	CK, CJ MP, JOE ERY, COI LUKA JINT, JOE JACK	NNOR	G G G C G F	24 19 10 1 18 0 2	7-11 6-10 3-8 0-3 6-14 0-2 0-2	6-9 3-6 1-3 0-2 0-3 0-0 0-0	4-4 4-6 3-4 1-2 6-6 0-0 2-2	1 1 0 2 0 1	4 2 5 5 4 0	5 3 5 6 0 2	2 0 1 3 1 1 0	5 1 0 5 1 0 3	1 0 1 1 1 1 0	0 0 0 1 0 0	0 0 3 0 0 1	36 34 26 24 34 4 9	10 13
No. 03 05 10 30 55 01 02 15	Player BOHANN FREDRIG WIESKA MCCAFF GARZA, TOUSSA NUNGE, MURRAY	CK, CJ MP, JOE ERY, COI LUKA JNT, JOE JACK (, KEEGAI	NNOR	G G G G G F F	24 19 10 1 18 0 2 9	7-11 6-10 3-8 0-3 6-14 0-2 0-2 4-5	6-9 3-6 1-3 0-2 0-3 0-0 0-0 1-2	4-4 4-6 3-4 1-2 6-6 0-0 2-2 0-1	1 1 0 2 0 1 0	4 2 5 5 4 0 1 2	5 3 5 6 0 2 2	2 0 1 3 1 1 0 3	5 1 0 5 1 0 3 0	1 0 1 1 1 1 0 1	0 0 0 1 0 0 0 0	0 0 3 0 0 1 0 2	36 34 26 24 34 4 9 21	10 13
No. 03 05 10 30 55 01 02 15	Player BOHANN FREDRIG WIESKAI MCCAFF GARZA, TOUSSA NUNGE, MURRAI MCCAFF	CK, CJ MP, JOE ERY, COI LUKA JNT, JOE JACK (, KEEGAI	NNOR	G G G G G F F	24 19 10 1 18 0 2 9	7-11 6-10 3-8 0-3 6-14 0-2 0-2 4-5	6-9 3-6 1-3 0-2 0-3 0-0 0-0 1-2	4-4 4-6 3-4 1-2 6-6 0-0 2-2 0-1	1 1 0 2 0 1 0 2	4 2 5 5 4 0 1 2 2	5 3 5 6 0 2 2 4	2 0 1 3 1 1 0 3 1	5 1 0 5 1 0 3 0	1 0 1 1 1 1 0 1 2	0 0 0 1 0 0 0 0	0 0 3 0 0 1 0 2	36 34 26 24 34 4 9 21	10 13
No. 03 05 10 30 55 01 02 15 22	Player BOHANN FREDRIG WIESKAI MCCAFF GARZA, TOUSSA NUNGE, MURRAY MCCAFF TEAM TOTALS	CK, CJ MP, JOE ERY, COI LUKA JINT, JOE JACK (, KEEGAI ERY, PAT	NNOR	G G G G G F F	24 19 10 1 18 0 2 9 4	7-11 6-10 3-8 0-3 6-14 0-2 0-2 4-5 2-3	6-9 3-6 1-3 0-2 0-3 0-0 0-0 1-2 0-1	4-4 4-6 3-4 1-2 6-6 0-0 2-2 0-1 0-0	1 1 0 2 0 1 0 2 3 3 10	4 2 5 4 0 1 2 2 1 26	5 3 5 5 6 0 2 2 4 4 4 36	2 0 1 3 1 1 0 3 1 0 12	5 1 0 5 1 0 3 0 2 17	1 0 1 1 1 1 0 1 2 0	0 0 0 1 0 0 0 1	0 0 3 0 0 1 0 2 0	36 34 26 24 34 4 9 21 12	10 13
No. 03 05 10 30 55 01 02 15 22 Shoot Perio	Player BOHANN FREDRIG WIESKAI MCCAFF GARZA, TOUSSA NUNGE, MURRAN MCCAFF TEAM TOTALS	CK, CJ MP, JOE ERY, COI LUKA INT, JOE JACK (, KEEGAI ERY, PAT	NNOR N RICK FG%	G G G G C G F F F	24 19 10 1 18 0 2 9 4 87 6	7-11 6-10 3-8 0-3 6-14 0-2 0-2 4-5 2-3 28-58 3FG%	6-9 3-6 1-3 0-2 0-3 0-0 0-0 1-2 0-1 11-26 FT	4-4 4-6 3-4 1-2 6-6 0-0 2-2 0-1 0-0 20-25	1 1 0 2 0 1 0 2 3 10	4 2 5 4 0 1 2 2 1 26 eadball	5 3 5 6 0 2 2 4 4 4 36 <i>Rebour</i>	2 0 1 3 1 1 0 3 1 0 12 12	5 1 0 5 1 0 3 0 2 17	1 0 1 1 1 1 0 1 2 0	0 0 0 1 0 0 0 1	0 0 3 0 0 1 0 2 0	36 34 26 24 34 4 9 21 12	10 13
No. 03 05 10 30 55 01 02 15 22 Shoot	Player BOHANN FREDRIG WIESKAI MCCAFF GARZA, TOUSSA NUNGE, MURRAN MCCAFF TEAM TOTALS	CK, CJ MP, JOE ERY, COI LUKA INT, JOE JACK Y, KEEGAI ERY, PAT	NNOR N RICK	G G G G C G F F F	24 19 10 1 18 0 2 9 4 87 6	7-11 6-10 3-8 0-3 6-14 0-2 0-2 4-5 2-3 28-58	6-9 3-6 1-3 0-2 0-3 0-0 0-0 1-2 0-1 11-26	4-4 4-6 3-4 1-2 6-6 0-0 2-2 0-1 0-0 20-25	1 1 0 2 0 1 0 2 3 10 7% L 3% L	4 2 5 4 0 1 2 2 1 26 eadball ast FG; 3 kggest R	5 3 5 5 6 0 2 2 4 4 4 36 Rebour 2nd-02: 2un: 9-0	2 0 1 3 1 0 3 1 0 12 10 5 12	5 1 0 5 1 0 3 0 2 17 0	1 0 1 1 1 1 0 1 2 0 8	0 0 0 1 0 0 0 1	0 0 3 0 0 1 0 2 0	36 34 26 24 34 4 9 21 12	+/ 10 13 -1 77 177 5 0 (16 8
No. 03 05 10 30 55 01 02 15 22 Shoot Perio	Player BOHANN FREDRIG WIESKAI MCCAFF GARZA, TOUSSA NUNGE, MURRAN MCCAFF TEAM TOTALS	CK, CJ MP, JOE ERY, COI LUKA INT, JOE JACK (, KEEGAI ERY, PAT	NNOR N RICK FG%	G G G G C G F F F	24 19 10 1 18 0 2 9 4 87 87	7-11 6-10 3-8 0-3 6-14 0-2 0-2 4-5 2-3 28-58 3FG%	6-9 3-6 1-3 0-2 0-3 0-0 0-0 1-2 0-1 11-26 FT	4-4 4-6 3-4 1-2 6-6 0-0 2-2 0-1 0-0 20-25	1 1 0 2 0 1 0 2 3 10 T% D L B 3% L B 3% L	4 2 5 4 0 1 2 2 1 26 eadball ast FG; 3 iggest R argest le	5 3 5 6 0 2 2 4 4 4 36 Rebour 2nd-02: un: 9-0 un: 9-0 sid: By	2 0 1 3 1 0 3 1 0 12 nds: 1, 36 18 at 1	5 1 0 5 1 0 3 0 2 17 0	1 0 1 1 1 1 0 1 2 0 8	0 0 0 1 0 0 0 1	0 0 3 0 0 1 0 2 0	36 34 26 24 34 4 9 21 12	10 13
No. 03 05 10 30 55 01 02 15 22 Shoot 1st H 2nd	Player BOHANN FREDRIC WIESKAI MCCAFF GARZA, TOUSSA NUNGE, MURRAN MCCAFF TEAM TOTALS	CK, CJ MP, JOE ERY, COI LUKA JINT, JOE JACK (, KEEGAI ERY, PAT FG 17-36	NNOR N RICK <u>FG%</u> 47%	G G G C G F F F F 6-1	24 19 10 1 18 0 2 9 4 87 87 87 87 2	7-11 6-10 3-8 0-3 6-14 0-2 0-2 4-5 2-3 28-58 3FG% 43%	6-9 3-6 1-3 0-2 0-3 0-0 0-0 1-2 0-1 11-26 FT 5-8	4-4 4-6 3-4 1-2 6-6 0-0 2-2 0-1 0-0 20-25	1 1 0 2 0 1 0 2 3 10 10 10 10 10 10 10 10 10 10	4 2 5 4 0 1 2 2 1 26 eadball ast FG; 3 kggest R	5 3 5 6 0 2 2 4 4 4 36 Rebour 2nd-02: un: 9-0 un: 9-0 sid: By	2 0 1 3 1 0 3 1 0 12 nds: 1, 36 18 at 1	5 1 0 5 1 0 3 0 2 17 0	1 0 1 1 1 1 0 1 2 0 8	0 0 0 1 0 0 0 1	0 0 3 0 0 1 0 2 0	36 34 26 24 34 4 9 21 12	10 13
No. 03 05 10 55 01 02 15 22 Shoold 1st H 2nd Gar	Player BOHANN FREDRIC WIESKAI MCCAFF GARZA, TOUSSA NUNGE, MURGE, MURGE, MURCAFF TEAM TOTALS TOTALS Ing By Perioci	CK, CJ MP, JOE ERY, COI LUKA JACK (, KEEGAI ERY, PAT FG 17-36 11-22	NNOR RICK <u>FG%</u> 47% 50%	G G G G C G F F F 6-1 5-1	24 19 10 1 18 0 2 9 4 87 87 87 87 2	7-11 6-10 3-8 0-3 6-14 0-2 0-2 4-5 2-3 28-58 3FG% 43% 42%	6-9 3-6 1-3 0-2 0-3 0-0 0-0 1-2 0-1 11-26 FT 5-8 15-17	4-4 4-6 3-4 1-2 6-6 0-0 2-2 0-1 0-0 20-25	1 1 0 2 0 1 0 2 3 10 10 10 10 10 10 10 10 10 10	4 2 5 4 0 1 2 2 1 26 eadball ast FG: 1 kggest Re argest le schnical	5 3 5 6 0 2 2 4 4 36 Rebour 20nd-02: 20	2 0 1 3 1 1 0 3 1 0 0 3 1 0 0 12 18 at 1 None.	5 1 0 5 1 0 3 0 2 17 0	1 0 1 1 1 1 0 1 2 0 8	0 0 0 1 0 0 0 1	0 0 3 0 0 1 0 2 0 6	36 34 26 24 34 4 9 21 12	10 13
No. 03 05 10 30 55 01 02 15 22 Shoot Period Period Start Came Game Cofficial Coffi	Player BOHANN FREDRIG WIESKAI MCCAFF GARZA, TOUSSA NUNGE, MURRAY MURRAY MCCAFF TEAM TOTALS ing By Perioc dd Half Half Notes: Courtney	CK, CJ MP, JOE ERY, COI LUKA JACK (, KEEGAI ERY, PAT FG 17-36 11-22 28-58	NNOR RICK <u>FG%</u> 47% 50%	G G G G F F F F 6-1 5-1 11-2	24 19 10 1 18 0 2 9 4 87 87 87 87 2	7-11 6-10 3-8 0-3 6-14 0-2 0-2 4-5 2-3 28-58 3FG% 43% 42% 42%	6-9 3-6 1-3 0-2 0-3 0-0 0-0 1-2 0-1 11-26 FT 5-8 15-17 20-25 1st	4-4 4-6 3-4 1-2 6-6 0-0 2-2 0-1 0-0 20-25 20-25 F 63 84 80.0 2nd	1 1 0 2 0 1 0 2 3 10 10 10 10 10 10 10 10 10 10	4 2 5 4 0 1 2 2 1 26 eadball ast FG: 1 iggest R argest ke argest ke	5 3 5 6 0 2 2 4 4 4 36 Rebour 2nd-02: un: 9-0 un: 9-0 wit: By	2 0 1 3 1 1 0 3 1 0 12 12 0 12 18 at 2 None.	5 1 0 5 1 0 3 0 2 17 0	1 0 1 1 1 1 0 1 2 0 8	0 0 0 1 0 0 0 1 2	0 0 3 0 0 1 0 2 0 6	36 34 26 24 34 4 9 21 12 199	10 13
No. 03 05 10 30 55 01 02 15 22 Shoot Perio 1st H 2nd Game Offica	Player BOHANN FREDRIC WIESKAI MCCAFF GARZA, TOUSSA NUNGE, MURRAN MCCAFF TEAM TOTALS Ing By Perior d Half Half Ne Notes: N	CK, CJ MP, JOE ERY, COI LUKA JACK (, KEEGAI ERY, PAT FG 17-36 11-22 28-58	NNOR RICK 47% 50% 48.3%	G G G G F F F F 6-1 5-1 11-2	24 19 10 1 18 0 2 9 4 87 87 87 87 2	7-11 6-10 3-8 0-3 6-14 0-2 0-2 4-5 2-3 28-58 3FG% 43% 42% 42% Score	6-9 3-6 1-3 0-2 0-3 0-0 0-0 1-2 0-1 11-26 FT 5-8 15-17 20-25	4.4 4-6 3-4 1-2 6-6 0-0 2-2 0-1 0-0 20-25 20-25	1 1 0 2 0 1 0 2 3 10 10 10 10 10 10 10 10 10 10	4 2 5 4 0 1 2 2 1 26 eadball ast FG: 3 kgest Re argest le echnical	5 3 5 5 6 0 2 2 2 4 4 4 36 Rebour 2 nd-02: un: 9-0 ad: By Fouls:	2 0 1 3 1 1 0 3 1 0 12 12 0 0 12 18 at 2 None.	5 1 0 5 1 0 3 0 2 17 0	1 0 1 1 1 1 0 1 2 0 8	0 0 0 1 0 0 0 1 2	0 0 3 0 0 1 0 2 0 6	36 34 26 24 4 9 21 12 199	10 13
No. 03 05 10 30 55 01 02 15 22 Shoot 15 22 Shoot 15 15 15 15 15 22 Shoot Garris Garris Garris Garris	Player BOHANN FREDRIG WIESKAI MCCAFF GARZA, TOUSSA MURRAN MURRAN MURRAN MCCAFF TEAM TOUSSA MURRAN MURRAN MCAFF TEAM TOUSSA MURRAN MCAFF TEAM TOUSSA MURRAN MCAFF TEAM TOUSSA MURRAN MCAFF TEAM TOUSSA MURRAN MCAFF TEAM TOUSSA MURRAN MCAFF TEAM TOUSSA MURRAN MCAFF TEAM TOUSSA MURRAN MCAFF TEAM TOUSSA MURRAN MCAFF TEAM TOUSSA MURRAN MCAFF TEAM TOUSSA MURRAN MURRAN MCAFF TEAM TOUSSA MURRAN MCAFF TEAM TOUSSA MURRAN MCAFF TEAM TOUSSA MURRAN MCAFF TEAM TOUSSA MURRAN MCAFF TEAM TOUSSA MURRAN MCAFF TEAM TOUSSA MURRAN MCAFF TEAM TOUSSA MURRAN MCAFF TEAM TOUSSA MURRAN MCAFF TEAM TOUSSA MURRAN MCAFF TEAM TOUSSA MURRAN MCAFF TEAM TOUSSA MURRAN MCAFF TEAM TOUSSA MURRAN MCAFF TEAM TOUSSA MURRAN MCAFF TEAM TOUSSA MURRAN MURRAN MCAFF TEAM TOUSSA MURRAN MCAFF TEAM TOUSSA MURRAN MCAFF TEAM TOUSSA MURRAN MURRAN MCAFF TEAM TOUSSA MURRAN MCAFF TEAM TOUSSA MURRAN MCAFF TEAM TOUSSA MURRAN MCAFF TEAM TOUSSA MURRAN MCAFF TEAM TOUSSA MURRAN MCAFF TEAM TOUSSA MURRAN MCAFF TEAM TOUSSA MURRAN MURRAN MCAFF TEAM TOUSSA MURRAN MCAFF TEAM TOUSSA MURRAN MURAN MURRAN	CK, CJ MP, JOE ERY, COI LUKA INT, JOE JACK (, KEEGAI ERY, PAT FG 17-36 11-22 28-58 Green, Keith	NNOR RICK 47% 50% 48.3%	G G G G F F F F 6-1 5-1 11-2	24 19 10 1 1 8 7 8 7 8 7 8 7 8 7 6 6	7-11 6-10 3-8 0-3 6-14 0-2 0-2 4-5 2-3 28-58 3FG% 42% 42% 42% 5core N-U U-I	6-9 3-6 1-3 0-2 0-3 0-0 0-0 1-2 0-1 11-26 FT 5-8 15-17 20-25 1st 36 45	4-4 4-6 3-4 1-2 6-6 0-0 2-2 0-1 0-0 20-25 20-25 6 3 6 5 8 8 80.0 2nd 3 6 6 1 1 1 1 1 1 1 1 1 1	1 1 0 2 0 1 0 2 3 10 T 5 2 3 10 10 10 10 10 10 10 10 10 10	4 2 5 5 4 0 1 2 2 1 26 eadball ast FG:: argest leastrical endingest Register leastrical	5 3 5 6 0 2 2 4 4 4 36 <i>Rebour</i> 2 2 4 4 4 36 <i>Rebour</i> 2 9 7 9 7 9 7 9 7 9 7 9 7 9 7 9 7 9 7 9	2 0 1 3 1 1 0 3 1 1 0 1 2 0 0 1 2 0 0 1 2 0 0 1 2 0 0 1 1 3 1 0 0 1 1 0 0 1 1 0 0 1 1 0 0 0 1 1 0 0 0 1 1 0 0 0 1 1 0 0 0 0 1 1 0 0 0 0 1 1 0 0 0 0 1 0	5 1 0 5 1 0 3 0 2 17 0	1 0 1 1 1 1 0 1 2 0 8	0 0 0 1 0 0 0 1 0 0 1 2 N-L 1 8	0 0 3 0 0 1 0 2 0 6	36 34 26 24 34 4 9 21 12 12 199	10 13
No. 03 03 05 10 30 55 01 02 15 22 Shoot Shoot 15 22 Shoot Shoot 15 22 Shoot Garria Garria Garria Attention Start Start	Player BOHANN FREDRIC WIESKAI MCCAFF GARZA, TOUSSA NUNGE, MURRAN MCCAFF TEAM TOTALS Ing By Perior d Half Half Ne Notes: N	CK, CJ MP, JOE ERY, COI LUKA INT, JOE JACK (, KEEGAI FG 17-36 11-22 28-58 Green, Keith	NNOR RICK 47% 50% 48.3%	G G G G F F F F 6-1 5-1 11-2	24 19 10 1 18 0 2 9 4 87 6 6	7-11 6-10 3-8 0-3 6-14 0-2 0-2 4-5 2-3 28-58 3FG% 428% 428% 42.3% \$core N-U	6-9 3-6 1-3 0-2 0-3 0-0 0-0 1-2 0-1 11-26 FT 5-8 15-17 20-25 1st 36 45 2. U-I led fc	4-4 4-6 3-4 1-2 6-6 0-0 2-2 0-1 0-0 20-25 20-25 6 3 6 5 8 8 80.0 2nd 3 6 6 1 1 1 1 1 1 1 1 1 1	1 1 0 2 0 1 0 2 3 10 T 5 2 3 10 10 10 10 10 10 10 10 10 10	4 2 5 5 4 0 1 1 2 2 1 26 eadball grayst Ref 3: 1 1 2 6 eadball 1 1 2 1 1 1 1 1 1 1 1 1 1 1 1 1 1 1 1	5 3 5 5 6 0 2 2 4 4 4 36 Rebour 2 2 4 4 36 Rebour 2 2 4 5 5 5 5 6 0 2 2 4 4 4 5 5 5 5 6 0 2 2 2 4 4 4 5 5 5 5 6 7 7 7 8 7 8 7 8 7 8 7 8 7 8 7 8 7 8 7	2 0 1 3 1 1 0 3 1 0 12 nds: 1, 36 18 at 1 None.	5 1 0 5 1 0 3 0 2 17 0	1 0 1 1 1 1 0 1 2 0 8	0 0 0 1 0 0 0 1 1 2 N-L 1 8 6	0 0 3 0 0 1 0 2 0 6	36 34 26 24 34 4 9 21 12 199	1) 1: 1 1 1 1)

Game 11 - #10 Iowa 77, #14 Rutgers 75

			anuarv 02			me Tota		:00 (2nd	d Perio							1	R	2
		J	anuary 02	2, 202	Tat	Rutgers	Athleti	c Cente	er (The	RAC) - Pis	scata	iway	<i>'</i>			- 17	
No.	A 77 Plaver			s	Pts	FG	3FG	FT	OR	DR	TR	PF	Α	то	Blk	Sti	Min	+/-
03		ION. JORE		G	13	5-7	3-5	0-0	0	4	4	1	4	4	0	2	33	3
05	FREDRIC		JAN	G	7	3-9	1-3	0-0	0	- 4	0	3	2	-4	1	0	25	-6
10	WIESKA			G	8	2-9	0-4	4-7	1	6	7	3	2	3	0	1	25	-0
30		ERY, CON	NOD	G	0	0-0	0-4	0-0	0	0	0	0	0	1	0	0	23	-2
55	GARZA.		NOR	C	25	9-11	1-2	6-7	2	2	4	1	1	2	2	0	35	-2
01	TOUSSA			G	0	0-2	0-0	0-0	0	Ő	0	Ó	0	1	0	1	7	-1
02	NUNGE,			F	5	1-3	1-2	2-2	1	6	7	2	1	3	3	1	19	-1
02	ULIS, AH			G	2	1-3	0-0	0-0	1	2	3	2	4	0	0	0	14	8
11	PERKINS			G	2	0-1	0-0	1-2	0	2	0	0	4	1	0	0	5	4
15		, KEEGAN		F	14	4-8	1-2	5-5	4	5	9	2	1	0	3	3	22	3
22				F	2	4-0	0-0	0-0	4	3	3	- 1	0	0	0	0	10	-3
22	TEAM	ERY, PATE	NUN		2	1-4	0-0	0-0	2	1	3	0	U	0	U	U	10	-3
_	TOTALS				77	26-56	7-18	18-23	11	29	40	13	13	15	9	8	200	
	TUTALS				11	20-00	7-18	18-23	11	29	40	13	13	15	9	8	200	
Shoo	tina By Perioc	1							,	Neadhall	D=1							
Perie	odັ	FG	FG%	3FG		3FG%	FT		T% 7	eadbail ast FG: 1			1					
1st		13-29	45%	5-11		45%	4-8			liggest R								
	Half	13-27	48%	2-7		29%	14-15		770 7	argest le echnical			st-02:-	48				
		26-56	46.4%	7-18														
		20-30	40.4%	7-10		38.9%	18-23	78.3	70									
Rut	tgers 75		40.4%	s	Pts	FG	3FG	FT	OR	DR	TR	PF	A	то	Blk	Sti	Min	+/-
Ru1 No.	tgers 75 Player BAKER,	GEO	40.4 %	s G	Pts 13	FG 6-10	3FG	FT 0-0	OR 0	4	4	1	5	1	2	2	32	5
Rut No. 00	tgers 75 Player BAKER, MATHIS,	GEO MONTEZ		s G G	Pts 13 13	FG 6-10 5-12	3FG 1-4 2-4	FT 0-0 1-2	OR 0 3	4	4 5	1	5 5	1	2 1	2	32 30	5 -4
Rut No. 00 10 15	BAKER, MATHIS, JOHNSO	GEO MONTEZ		S G G C	Pts 13 13 13	FG 6-10 5-12 6-10	3FG 1-4 2-4 0-0	FT 0-0 1-2 1-4	OR 0 3 5	4 2 5	4 5 10	1 3 3	5 5 1	1 1 3	2 1 1	2 1 2	32 30 29	5 -4 1
Rut No. 00 10 15 24	BAKER, MATHIS, JOHNSO HARPER	GEO MONTEZ N, MYLES		S G G C G	Pts 13 13 13 13	FG 6-10 5-12 6-10 5-15	3FG 1-4 2-4 0-0 3-8	FT 0-0 1-2 1-4 0-3	OR 0 3 5 2	4 2 5 4	4 5 10 6	1 3 3 2	5 5 1 2	1 1 3 1	2 1 1	2 1 2 2	32 30 29 33	5 -4 1 2
Rut No. 00 10 15 24 42	tgers 75 Player BAKER, MATHIS, JOHNSO HARPER YOUNG,	GEO MONTEZ N, MYLES JR., RON JACOB		S G G C G G	Pts 13 13 13 13 13	FG 6-10 5-12 6-10 5-15 7-12	3FG 1-4 2-4 0-0 3-8 2-3	FT 0-0 1-2 1-4 0-3 1-2	OR 0 3 5 2 1	4 2 5 4 2	4 5 10 6 3	1 3 3 2 2	5 5 1 2 4	1 1 3 1 2	2 1 1 1 0	2 1 2 2 3	32 30 29 33 34	5 -4 1 2 -2
Rut No. 00 10 15 24 42 04	tgers 75 Player BAKER, MATHIS, JOHNSO HARPER YOUNG, MULCAH	GEO MONTEZ N, MYLES JR., RON JACOB IY, PAUL		S G G C G G G G	Pts 13 13 13 13 13 17 6	FG 6-10 5-12 6-10 5-15 7-12 2-5	3FG 1-4 2-4 0-0 3-8 2-3 1-2	FT 0-0 1-2 1-4 0-3 1-2 1-1	OR 0 3 5 2 1 1	4 2 5 4 2 2	4 5 10 6 3 3	1 3 2 2 4	5 5 1 2 4 0	1 3 1 2 1	2 1 1 1 0	2 1 2 2 3 0	32 30 29 33 34 20	5 -4 1 2 -2 -1
Rut No. 00 10 15 24 42 04 11	tgers 75 Player BAKER, MATHIS, JOHNSO HARPER YOUNG, MULCAH DOUCOL	GEO MONTEZ I, MYLES JR., RON JACOB IY, PAUL JRE, MAM		S G G G G G G F	Pts 13 13 13 13 13 17 6 0	FG 6-10 5-12 6-10 5-15 7-12 2-5 0-1	3FG 1-4 2-4 0-0 3-8 2-3 1-2 0-0	FT 0-0 1-2 1-4 0-3 1-2 1-1 0-0	OR 0 3 5 2 1 1 1	4 2 5 4 2 2 0	4 5 10 6 3 3 1	1 3 2 2 4 0	5 5 1 2 4 0 0	1 3 1 2 1 0	2 1 1 0 1 0	2 1 2 3 0 0	32 30 29 33 34 20 1	5 -4 1 -2 -1 -5
Rut No. 10 15 24 42 04 11 21	tgers 75 Player BAKER, MATHIS, JOHNSO HARPER YOUNG, MULCAH DOUCOL REIBER,	GEO MONTEZ N, MYLES JR., RON JACOB IY, PAUL JRE, MAM. DEAN	ADOU	S G G G G G G G F F	Pts 13 13 13 13 13 17 6 0	FG 6-10 5-12 6-10 5-15 7-12 2-5 0-1 0-1	3FG 1-4 2-4 0-0 3-8 2-3 1-2 0-0 0-1	FT 0-0 1-2 1-4 0-3 1-2 1-1 0-0 0-0	OR 0 3 5 2 1 1 1 1	4 2 5 4 2 2 0 1	4 5 10 6 3 3 1 2	1 3 2 2 4 0 4	5 5 1 2 4 0 0	1 3 1 2 1 0 0	2 1 1 0 1 0 2	2 1 2 3 0 0 1	32 30 29 33 34 20 1 10	5 -4 1 -2 -2 -1 -5 3
Rut No. 10 15 24 42 04 11 21	tgers 75 Player BAKER, MATHIS, JOHNSO HARPER YOUNG, MULCAH DOUCOU REIBER, MCCONN	GEO MONTEZ I, MYLES JR., RON JACOB IY, PAUL JRE, MAM	ADOU	S G G G G G G F	Pts 13 13 13 13 13 17 6 0	FG 6-10 5-12 6-10 5-15 7-12 2-5 0-1	3FG 1-4 2-4 0-0 3-8 2-3 1-2 0-0	FT 0-0 1-2 1-4 0-3 1-2 1-1 0-0	OR 0 3 5 2 1 1 1 1 1	4 2 5 4 2 2 0 1	4 5 10 6 3 3 1 2 2	1 3 2 2 4 0 4 2	5 5 1 2 4 0 0	1 3 1 2 1 0 0	2 1 1 0 1 0	2 1 2 3 0 0	32 30 29 33 34 20 1	5 -4 1 -2 -1 -5
Rut No. 10 15 24 42 04 11 21	tgers 75 Player BAKER, MATHIS, JOHNSO HARPER YOUNG, MULCAH DOUCOL REIBER, MCCONI TEAM	GEO MONTEZ N, MYLES JR., RON JACOB IY, PAUL JRE, MAM. DEAN	ADOU	S G G G G G G G F F	Pts 13 13 13 13 13 17 6 0 0	FG 6-10 5-12 6-10 5-15 7-12 2-5 0-1 0-1 0-5	3FG 1-4 2-4 0-0 3-8 2-3 1-2 0-0 0-1 0-1	FT 0-0 1-2 1-4 0-3 1-2 1-1 0-0 0-0 0-0 0-0	OR 0 3 5 2 1 1 1 1 1 1 1	4 2 5 4 2 2 0 1 1 2	4 5 10 6 3 1 2 2 3	1 3 2 2 4 0 4 2 0	5 5 1 2 4 0 0 1	1 3 1 2 1 0 0 1 0	2 1 1 0 1 0 2 0	2 1 2 3 0 0 1 0	32 30 29 33 34 20 1 10 11	5 -4 1 -2 -2 -1 -5 3
Rut No. 10 15 24 42 04 11 21	tgers 75 Player BAKER, MATHIS, JOHNSO HARPER YOUNG, MULCAH DOUCOU REIBER, MCCONN	GEO MONTEZ N, MYLES JR., RON JACOB IY, PAUL JRE, MAM. DEAN	ADOU	S G G G G G G G F F	Pts 13 13 13 13 13 17 6 0	FG 6-10 5-12 6-10 5-15 7-12 2-5 0-1 0-1 0-5	3FG 1-4 2-4 0-0 3-8 2-3 1-2 0-0 0-1	FT 0-0 1-2 1-4 0-3 1-2 1-1 0-0 0-0	OR 0 3 5 2 1 1 1 1 1	4 2 5 4 2 2 0 1	4 5 10 6 3 3 1 2 2	1 3 2 2 4 0 4 2	5 5 1 2 4 0 0	1 3 1 2 1 0 0	2 1 1 0 1 0 2	2 1 2 3 0 0 1	32 30 29 33 34 20 1 10	5 -4 1 -2 -2 -1 -5 3
Rui No. 00 10 15 24 42 04 11 21 22 Shoo	tgers 75 Player BAKER, MATHIS, JOHNSO HARPER YOUNG, MULCAH DOUCOL REIBER, MCCONN TEAM TOTALS	GEO MONTEZ N, MYLES JAC, RON JACOB IY, PAUL IRE, MAM. DEAN VELL, CAL	ADOU EB	S G G G G G G G F F G	Pts 13 13 13 13 13 17 6 0 0 0 75	FG 6-10 5-12 6-10 5-15 7-12 2-5 0-1 0-1 0-1 0-5 31-71	3FG 1-4 2-4 0-0 3-8 2-3 1-2 0-0 0-1 0-1 9-23	FT 0-0 1-2 1-4 0-3 1-2 1-1 0-0 0-0 0-0 0-0 4-12	OR 0 3 5 2 1 1 1 1 1 1 1 1 1 1 1 6	4 2 5 4 2 2 0 1 1 2	4 5 10 6 3 1 2 2 3 39	1 3 2 2 4 0 4 2 0 21	5 5 1 2 4 0 0 1 1 1 19	1 3 1 2 1 0 0 1 0	2 1 1 0 1 0 2 0	2 1 2 3 0 0 1 0	32 30 29 33 34 20 1 10 11	5 -4 1 -2 -2 -1 -5 3
Rui No. 00 10 15 24 42 04 11 21 22 Shoo Perio	tgers 75 Player BAKER, MATHIS, JOHNSO HARPER YOUNG, MULCAH DOUCOU REIBER, MCCONI TEAM TOTALS	GEO MONTEZ SIR., RON JACOB IY, PAUL IYE, MAM. DEAN NELL, CAL	ADOU EB	S G G G G F F G	Pts 13 13 13 13 13 13 17 6 0 0 0 0 75 6	FG 6-10 5-12 6-10 5-15 7-12 2-5 0-1 0-1 0-5 31-71 3FG%	3FG 1-4 2-4 0-0 3-8 2-3 1-2 0-0 0-1 0-1 0-1 9-23	FT 0-0 1-2 1-4 0-3 1-2 1-1 0-0 0-0 0-0 0-0 4-12	OR 0 3 5 2 1 1 1 1 1 1 1 16	4 2 5 4 2 0 1 1 2 23	4 5 10 6 3 1 2 2 3 39 <i>Rebour</i> 2nd-00:	1 3 2 2 4 0 4 2 0 21 7ds: 2, 35	5 5 1 2 4 0 0 1 1 1 19	1 3 1 2 1 0 0 1 0	2 1 1 0 1 0 2 0	2 1 2 3 0 0 1 0	32 30 29 33 34 20 1 10 11	5 -4 1 -2 -2 -1 -5 3
Rui No. 00 10 15 24 42 04 11 21 22 Shoo Peria 1st	tgers 75 Player BAKER, MATHIS, JOHNSO HARPER YOUNG, MULCAH DOUCOU REIBER, MCCONT TEAM TOTALS	GEO MONTEZ N, MYLES JR., RON JACOB Y, PAUL IRE, MAM. DEAN NELL, CAL	ADOU EB <u>FG%</u> 36%	S G G G G F F G 3F 6-1	Pts 13 13 13 13 13 13 17 6 0 0 0 0 75 6 3	FG 6-10 5-12 6-10 5-15 7-12 2-5 0-1 0-1 0-5 31-71 3FG% 46%	3FG 1-4 2-4 0-0 3-8 2-3 1-2 0-0 0-1 0-1 9-23 FT 1-3	FT 0-0 1-2 1-4 0-3 1-2 1-1 0-0 0-0 0-0 0-0 4-12	OR 0 3 5 2 1 1 1 1 1 1 1 1 5 2 2 1 1 1 1 1 1 1	4 2 5 4 2 2 0 1 1 2 23 Weadball sast FG: 3 liggest FG: 3	4 5 10 6 3 1 2 2 3 39 <i>Rebour</i> 2nd-00: 2un; 7-0	1 3 2 2 4 0 4 2 0 21 1/ds: 2, 35	5 5 1 2 4 0 0 1 1 1 19 0	1 1 3 1 2 1 0 0 1 0 1 0 10	2 1 1 0 1 0 2 0	2 1 2 3 0 0 1 0	32 30 29 33 34 20 1 10 11	5 -4 1 -2 -2 -1 -5 3
Rut No. 00 10 15 24 42 04 11 21 22 Shoo Perio 1st 2nd	tgers 75 Player BAKER, I MATHIS, JOHNSO HARPER YOUNG, MULCAH DOUCOU REIBER, MCCON TEAM TOTALS ting By Parloc od Half Half	GEO MONTEZ N, MYLES JR., RON JACOB Y, PAUL JRE, MAM, DEAN NELL, CAL G FG 14-39 17-32	ADOU EB <u>FG%</u> 36% 53%	S G G G G G F F G S F G 3F G 3 F 3 F 3 7 3 7	Pts 13 13 13 13 13 17 6 0 0 0 0 75 6 3 0	FG 6-10 5-12 6-10 5-15 7-12 2-5 0-1 0-1 0-5 31-71 3FG% 46% 30%	3FG 1-4 2-4 0-0 3-8 2-3 1-2 0-0 0-1 0-1 9-23 FT 1-3 3-9	FT 0-0 1-2 1-4 0-3 1-2 1-1 0-0 0-0 0-0 4-12 F 33 33 33	OR 0 3 5 2 1 1 1 1 1 1 1 1 1 1 1 1 1	4 2 5 4 2 0 1 1 2 23	4 5 10 6 3 1 2 2 3 39 Rebour 2nd-00: 3nd-00: 2	1 3 2 2 4 0 4 2 0 21 nds: 2, 35 7 at 2	5 5 1 2 4 0 0 1 1 1 19 0	1 1 3 1 2 1 0 0 1 0 1 0 10	2 1 1 0 1 0 2 0	2 1 2 3 0 0 1 0	32 30 29 33 34 20 1 10 11	5 -4 1 -2 -2 -1 -5 3
Rut <u>No.</u> 00 10 15 24 42 04 11 21 22 <u>Shoo</u> <u>Perio</u> 1st 2nd	tgers 75 Player BAKER, I MATHIS, JOHNSO HARPER YOUNG, MULCAH DOUCOU REIBER, MCCON TEAM TOTALS ting By Parloc od Half Half	GEO MONTEZ N, MYLES JR., RON JACOB Y, PAUL IRE, MAM. DEAN NELL, CAL	ADOU EB <u>FG%</u> 36%	S G G G G F F G 3F 6-1	Pts 13 13 13 13 13 17 6 0 0 0 0 75 6 3 0	FG 6-10 5-12 6-10 5-15 7-12 2-5 0-1 0-1 0-5 31-71 3FG% 46%	3FG 1-4 2-4 0-0 3-8 2-3 1-2 0-0 0-1 0-1 9-23 FT 1-3	FT 0-0 1-2 1-4 0-3 1-2 1-1 0-0 0-0 0-0 0-0 4-12	OR 0 3 5 2 1 1 1 1 1 1 1 1 1 1 1 1 1	4 2 5 4 2 2 0 1 1 2 2 3 st FG: 1 iggest R ast FG: 1 iggest R argest le	4 5 10 6 3 1 2 2 3 39 Rebour 2nd-00: 3nd-00: 2	1 3 2 2 4 0 4 2 0 21 nds: 2, 35 7 at 2	5 5 1 2 4 0 0 1 1 1 19 0	1 1 3 1 2 1 0 0 1 0 1 0 10	2 1 1 0 1 0 2 0	2 1 2 3 0 0 1 0	32 30 29 33 34 20 1 10 11	5 -4 1 -2 -2 -1 -5 3
Rut No. 00 10 15 24 42 04 11 21 22 Shoo Perio 1st 2nd Gam	tgers 75 Player BAKER, MATHIS, JOHNSO HARPER YOUNG, MULCAH DOUCOL REIBER, MCCONF TEAM TOTALS ting By Panious od Half Half me	GEO MONTEZ N, MYLES JR., RON JACOB IY, PAUL JRE, MAM. DEAN VELL, CAL <u>FG</u> 14-39 17-32 31-71	ADOU EB <u>FG%</u> 36% 53% 43.7%	s G G G G G G G G F F G S F F G 3F 7 2 9-2	Pts 13 13 13 13 13 17 6 0 0 0 0 75 6 3 0	FG 6-10 5-12 6-10 5-15 7-12 2-5 0-1 0-1 0-5 31-71 3FG% 46% 30%	3FG 1-4 2-4 0-0 3-8 2-3 1-2 0-0 0-1 0-1 9-23 FT 1-3 3-9	FT 0-0 1-2 1-4 0-3 1-2 1-1 0-0 0-0 0-0 4-12 F 33 33 33	OR 0 3 5 2 1 1 1 1 1 1 1 1 1 1 1 1 1	4 2 5 4 2 2 0 1 1 2 23 Neadball iggest fe argest le echnical	4 5 10 6 3 1 2 2 3 39 Rebour 2nd-00: 3nd-00: 2	1 3 2 2 4 0 4 2 0 0 2 1 21 7 at 21 None.	5 5 1 2 4 0 0 1 1 1 19 0	1 1 3 1 2 1 0 0 1 0 10 337	2 1 1 0 1 0 2 0	2 1 2 3 0 0 1 0	32 30 29 33 34 20 11 10 11 200	5 -4 1 -2 -2 -1 -5 3
Rui No. 00 10 15 24 42 04 11 21 22 Shooo Peria Shooo Gam Gam	tgers 75 Player Player Player Player Player Player Player Player Mathis, JOHNSO HARPER YOUNG, MULCAH DOUCOU REIBER, MCCONI TEAM TOTALS ting By Period d Half Half me Polles Bio Borossi	GEO MONTEZ N, MYLES JAC, RON JACOB JACOB Y, PAUL JRE, MAM. DEAN VELL, CAL <u>FG</u> 14-39 17-32 31-71 d, Kelly Pfelfet	ADOU EB <u>FG%</u> 36% 53% 43.7%	s G G G G G G G G F F G S F F G 3F 7 2 9-2	Pts 13 13 13 13 13 17 6 0 0 0 0 75 6 3 0	FG 6-10 5-12 6-10 5-15 7-12 2-5 0-1 0-1 0-1 0-5 31-71 3FG% 46% 30% 39.1%	3FG 1-4 2-4 0-0 3-8 2-3 1-2 0-0 0-1 0-1 9-23 FT 1-3 3-9 4-12 1st 35	FT 0-0 1-2 1-4 0-3 1-2 1-1 0-0 0-0 0-0 0-0 4-12 F 33 33 33	OR 0 3 3 5 2 1 1 1 1 1 1 1 1 1 1 1 1 1 1 1 1 1 1	4 2 5 4 2 0 1 1 2 2 3 Neadball iggest R argest le echnical Pc In	4 5 10 6 3 1 2 2 3 3 9 8 8 9 8 9 8 9 8 9 8 9 8 9 8 9 8 9	1 3 3 2 2 4 0 4 2 0 2 1 ads: 2, 35 7 at 21 None. om	5 5 1 2 4 0 0 1 1 1 19 0	1 1 3 1 2 1 0 0 1 0 10 337	2 1 1 1 0 2 0 8	2 1 2 2 3 0 0 1 0 1 1 1 1 1 1 3	32 30 29 33 34 20 11 10 11 200	5 -4 1 -2 -2 -1 -5 3
No. 00 10 15 24 42 04 11 21 22 Shoo Perid Shoo Perid Gan Gan	tgers 75 Player BAKER, MATHIS, JOHNSO HARPER YOUNG, MULCAH DOUCOL REIBER, MULCAH DOUCOL REIBER, MULCAH HAIF TEAM TOTALS ting By Period dd Half Half Half Half ME	GEO MONTEZ N, MYLES JA, RON JACOB JACOB JR, RAM JELL, CAL JRE, MAM, DEAN VELL, CAL 4 <u>FG</u> 14-39 17-32 31-71	ADOU EB <u>FG%</u> 36% 53% 43.7%	s G G G G G G G G F F G S F F G 3F 7 2 9-2	Pts 13 13 13 13 13 17 6 0 0 0 0 75 6 3 0	FG 6-10 5-12 6-10 5-15 7-12 2-5 0-1 0-1 0-5 31-71 3FG% 46% 30% 39.1%	3FG 1-4 2-4 0-0 3-8 2-3 1-2 0-0 0-1 0-1 9-23 FT 1-3 3-9 4-12 1st	FT 0-0 1-2 1-4 0-3 1-2 1-1 0-0 0-0 0-0 4-12 4-12 5 33 33 3 3 33 3	OR 0 3 5 2 2 1 1 1 1 1 1 1 1 1 1 1 1 1 1 1 1 1	4 2 5 4 2 0 1 1 2 2 3 Neadball liggest RG: ichnical In Off	4 5 10 6 3 3 1 2 2 3 3 39 <i>Rebour</i> 27 4000 <i>um</i> ; 7-0 <i>um</i> ; 7-0 <i>um</i> ; 7-0 <i>um</i> ; 7-0 <i>the</i> By <i>Fouls</i> ; <i>i</i> the Pauls	1 3 2 2 4 0 4 2 0 2 1 7 35 7 at 2 None. om	5 5 1 2 4 0 0 1 1 1 19 0	1 1 3 1 2 1 0 0 1 0 10 337	2 1 1 0 2 0 8 8	2 1 2 2 3 0 0 1 0 0 1 1 0 1 1 1 1 1	32 30 29 33 34 20 11 10 11 200	5 -4 1 -2 -2 -1 -5 3
Ruf No. 00 10 15 24 42 04 11 21 22 Shoo Perio 1st 2nd Gam Gam O Atten Start	tgers 75 Player Play	GEO MONTEZ N, MYLES JA, RON JACOB JACOB JR, RAM JELL, CAL JRE, MAM, DEAN VELL, CAL 4 <u>FG</u> 14-39 17-32 31-71	ADOU EB <u>FG%</u> 36% 53% 43.7%	s G G G G G G G G F F G S F F G 3F 7 2 9-2	Pts 13 13 13 13 13 13 17 6 0 0 0 75 6 3 0 75 6 3 0 75	FG 6-10 5-12 6-10 5-15 7-12 2-5 0-1 0-1 0-5 31-71 3FG% 46% 30% 39.1% Score IOW RUT	3FG 1-4 2-4 0-0 3-8 2-3 1-2 0-0 0-1 0-1 9-23 FT 1-3 3-9 4-12 1st 35 35	FT 0-0 1-2 1-4 0-3 1-2 1-4 0-3 1-2 1-1 0-0 0-0 0-0 0-0 0-0 4-12 5 6 7 7 7 7 7 7 7 7	OR 0 3 5 2 1 1 1 1 1 1 1 1 1 1 1 1 1 1 1 1 1 1	4 2 5 4 2 0 1 1 2 2 3 Neadball sectorical Period Infi 2 Infi 2 1 1 1 1 2 1 1 1 2 1 1 1 1 1 1 1 1 1	4 5 10 6 3 3 1 2 2 3 3 9 8 8 0 0 0 0 0 0 0 0 0 0 0 0 0 0 0 0 0	1 3 3 2 2 4 0 4 2 0 2 1 ads: 2, 35 7 at 2i None. om int	5 5 1 2 4 0 0 1 1 1 19 0	1 1 3 1 2 1 0 0 1 0 10 337	2 1 1 1 0 1 0 2 0 8 8 10 12 13	2 1 2 2 3 0 0 1 0 1 1 0 11 1 1	32 30 29 33 34 20 11 10 11 200	5 -4 1 -2 -2 -1 -5 3
Rui No. 00 10 15 24 42 04 11 21 22 Shoo Peria Shoo Cam Gam Start	tgers 75 Player BAKER, MATHIS, JOHNSO HARPER YOUNG, MULCAH DOUCOL REIBER, MULCAH DOUCOL REIBER, MULCAH HAIF TEAM TOTALS ting By Period dd Half Half Half Half ME	GEO MONTEZ N, MYLES JA, RON JACOB JACOB JR, RAM JELL, CAL JRE, MAM, DEAN VELL, CAL 4 <u>FG</u> 14-39 17-32 31-71	ADOU EB <u>FG%</u> 36% 53% 43.7%	s G G G G G G G G F F G S F F G 3F 7 2 9-2	Pts 13 13 13 13 13 17 6 0 0 0 75 6 0 0 75 6 0 0 75 6 0 0 75 6 0 0 0 75 6 0 0 0 75 6 75 75 75 75 75 75 75 75 75 75 75 75 75 75 75 75 75 75 75 75 75 75 75 75 75 75 75 75 75 75 75 75 75 75 75 75 75 75 75 75 75 75 75 75 75 75 75 75 75 75 75 75 75 75 75 75 75 75 75 75 75 75 75 75 75 75 75 75 75 75 75 75 75 75 75 75 75 75 75 75 75 75 75 75 75 75 75 75 75 75 75 75 75 75 75 75 75 75 75 75 75 75 75 75 75 75 75 75 75 75 75 75 75 75 75 75 75 75 75 75 75 75 75 75 75 75 75 75 75 75 75 75 75 75 75 75 75 75 75 75 75 75 75 75 75 75 75 75 75 75 75 75 75 75 75 75 75 75 75 75 75 75 75 75 75 75 75 75 75 75 75 75 75 75 75 75 75 75 75 75 75 75 75 75 75 75 75 75 75 75 75 75 75 75 75 75 75 75 75 75 75 75 75 75 75 75 75 75 75 75 75 75 75 75 75 75 75 75 75 75 75 75 75 75 75 75 75 75 75 75 75 75 75 75 75 75 75 75 75 75 75 75 75 75 75 75 75 75 75 75 75 75 75 75 75 75 75 75 75 75 75 75 75 75 75 75 75 75 75 75 75 75 75 75 75 75 75 75 75 75 75 75 75 75 75 75 75 75 75 75 75 75 75 75 75 75 75 75 75 75 75 75 75 75 75 75 75 75 75 75 75 75 75 75 75 75 75 7	FG 6-10 5-12 6-10 5-15 7-12 2-5 0-1 0-1 0-1 0-5 31-71 3FG% 46% 30% 39.1% Score IOW	3FG 1-4 2-4 0-0 3-8 2-3 1-2 0-0 0-1 0-1 9-23 FT 1-3 3-9 4-12 1st 35 35 57. RUT lec	FT 0-0 1-2 1-4 0-3 1-2 1-4 0-3 1-2 1-1 0-0 0-0 0-0 0-0 0-0 4-12 5 6 7 7 7 7 7 7 7 7	OR 0 3 5 2 1 1 1 1 1 1 1 1 1 1 1 1 1 1 1 1 1 1	4 2 5 4 2 2 0 1 1 2 2 3 Neadball if G::: 2 3 Pc Control	4 5 10 6 3 3 1 2 2 3 3 39 <i>Rebour</i> 2 7 0 400 1 1 7 7 0 8 9 8 7 8 9 8 9 8 9 8 9 8 9 8 9 8 9 8 9	1 3 3 2 2 4 0 4 2 0 2 1 ads: 2, 35 7 at 2i None. om int	5 5 1 2 4 0 0 1 1 1 19 0	1 1 3 1 2 1 0 0 1 0 10 337	2 1 1 0 2 0 8 8	2 1 2 2 3 0 0 1 0 0 1 1 0 1 1 1 1 1	32 30 29 33 34 20 1 10 11 200 200	5 -4 1 -2 -2 -1 -5 3

Game 12 - #5 Iowa 89, Maryland 67

		Ja	anua		Game To	va vs M otals F at XFINIT	inal Sta	tistics		Park						N	1
No.	va 89 Plaver		s	Pts	FG	3FG	FT	OR	DR	TR	PF	А	то	Blk	Stl	Min	+/-
03	BOHANNON, JOF	DAN	G	18	6-10	6-9	0-0	0	4	4	0	2	1	0	0	33	7
05	FREDRICK, CJ		Ğ	2	1-3	0-1	0-0	Ő	1	1	1	1	0	Ő	Ő	18	-5
10	WIESKAMP, JOE		Ğ	6	3-6	0-2	0-1	1	3	4	Ó	ò	Ő	Ő	ŏ	17	-11
30	MCCAFFERY, CO	NOR	G	6	2-6	2-4	0-0	0	5	5	2	10	0	0	1	26	10
55	GARZA, LUKA		č	24	9-14	2-4	4-4	3	4	7	3	4	4	0	0	34	20
01	TOUSSAINT, JOE		G	4	2-6	0-1	0-0	Ō	2	2	1	1	2	0	6	15	13
02	NUNGE, JACK		Ē	5	2-6	1-2	0-0	1	5	6	2	3	3	0	1	13	14
04	ULIS, AHRON		G	0	0-0	0-0	0-0	0	0	0	0	0	0	0	0	2	4
11	PERKINS, TONY		G	0	0-0	0-0	0-0	0	0	0	0	0	0	0	0	1	2
15	MURRAY, KEEGA	N	F	12	6-9	0-1	0-1	Ō	5	5	1	0	1	2	1	20	30
20	MURRAY, KRIS		F	2	1-1	0-0	0-0	Ó	Ó	0	0	0	0	0	0	2	4
22	MCCAFFERY, PAT	RICK	F	10	4-6	2-2	0-0	1	2	3	0	1	0	0	0	19	22
	TEAM							0	0	0	0		0				
	TOTALS			89	36-67	13-26	4-6	6	31	37	10	22	11	2	9	199	
Shoc Peri	oting By Period od FG	FG%		3FG	3FC	3% FT	F		eadball			0					
	Half 18-35	51%		4-11	36		100		ast FG: 1 liqqest R	2nd-00:	42						
	Half 18-32	56%		9-15	60			19/ L	argest le	ad: Bv	26 at :	2nd-0	6:39				
	me 36-67	53.7%		-26	50.0		66.7		echnical	Fouls:	None.						
No. 02	Player WIGGINS, AARON	1	G	Pts 17	FG 7-14	3FG 2-8	FT	OR	DR	TR 5	PF	Α	TO	Blk	Stl 0	Min 29	+)
05								1				- 5	- 2				-21
10	AYALA, ERIC		G	11	4-8	3-7	1-2 0-0	1	4	5	0	5	2	1	1	29	
13	AYALA, ERIC HART, HAKIM											5 3 2	2 2 0				-14
			G	11	4-8	3-7	0-0	0	5	5	0	3	2	0	1	29	-14
	HART, HAKIM		G	11 10	4-8 4-9	3-7 2-6	0-0 0-0	0	5	5	0	3	2	0	1	29 29	-14 -12
24	HART, HAKIM SCOTT, DONTA	US	G G F	11 10 13	4-8 4-9 5-15	3-7 2-6 1-6	0-0 0-0 2-4	0 0 3	5 2 5	5 2 8	0 0 0	3 2 4	2 0 2	0 0 0	1 0 3	29 29 25	-14 -1 -12 4
24 30 00	HART, HAKIM SCOTT, DONTA SMITH, GALIN		G G F	11 10 13 0	4-8 4-9 5-15 0-2	3-7 2-6 1-6 0-0	0-0 0-0 2-4 0-0	0 0 3 0	5 2 5 2	5 2 8 2	0 0 0	3 2 4 1	2 0 2 1	0 0 0 0 0	1 0 3 0	29 29 25 14	-14 -1 -12 4 -7
24 30 00	HART, HAKIM SCOTT, DONTA SMITH, GALIN DOCKERY, MARC	ES	G G F F G	11 10 13 0 8	4-8 4-9 5-15 0-2 3-3	3-7 2-6 1-6 0-0 2-2	0-0 0-0 2-4 0-0 0-0	0 0 3 0 0	5 2 5 2 1	5 2 8 2 1	0 0 0 1	3 2 4 1 0	2 0 2 1 0	000000000000000000000000000000000000000	1 0 3 0 0	29 29 25 14 8	-14 -12 -12 -12
24 30 00 01	HART, HAKIM SCOTT, DONTA SMITH, GALIN DOCKERY, MARC GRAHAM III, JAM	ES	G F F G F G G	11 10 13 0 8 0	4-8 4-9 5-15 0-2 3-3 0-2	3-7 2-6 1-6 0-0 2-2 0-2	0-0 0-0 2-4 0-0 0-0 0-0	0 0 3 0 0 0	5 2 5 2 1 4	5 2 8 2 1 4	0 0 1 0	3 2 4 1 0 0	2 0 2 1 0 1	0 0 0 0 0 0	1 0 3 0 0 0	29 29 25 14 8 10	-14 -12 -12 -7 -7 1 -25
24 30 00 01 11 12	HART, HAKIM SCOTT, DONTA SMITH, GALIN DOCKERY, MARC GRAHAM III, JAM MORSELL, DARR	ES	G F F G F G	11 10 13 0 8 0 3	4-8 4-9 5-15 0-2 3-3 0-2 1-4	3-7 2-6 1-6 0-0 2-2 0-2 1-2	0-0 0-0 2-4 0-0 0-0 0-0 0-0 0-0	0 0 3 0 0 0 0	5 2 5 2 1 4 1	5 2 8 2 1 4 1	0 0 1 0 0 1	3 2 4 1 0 0 1	2 0 2 1 0 1 6	000000000000000000000000000000000000000	1 0 3 0 0 0 0	29 29 25 14 8 10 22	-14 -12 -12 -12 -12 -12 -10
24 30 00 01 11 12 23 25	HART, HAKIM SCOTT, DONTA SMITH, GALIN DOCKERY, MARC GRAHAM III, JAM MORSELL, DARR MONA, REESE SMART, AQUAN HAMILTON, JAIRU	ES YL	G G F F G F G G G F	11 10 13 0 8 0 3 0 3 0 3 2	4-8 4-9 5-15 0-2 3-3 0-2 1-4 0-0 1-1 1-2	3-7 2-6 1-6 0-0 2-2 0-2 1-2 0-0 1-1 0-1	0-0 0-0 2-4 0-0 0-0 0-0 0-0 0-0 0-0 0-0 0-0	0 0 3 0 0 0 0 0 0 0 0 0 0	5 2 5 2 1 4 1 0 0 0	5 2 8 2 1 4 1 0 0 0	0 0 1 0 0 1 1 1 4 2	3 2 4 1 0 0 1 0 2 0	2 0 2 1 0 1 6 1 0 0		1 0 3 0 0 0 0 0 0 0 0 0 0 0	29 29 25 14 8 10 22 3 10 15	-14 -12 -12 -12 -7 1 -7 1 -25 -10 -4 -17
24 30 00 01 11 12 23 25	HART, HAKIM SCOTT, DONTA SMITH, GALIN DOCKERY, MARC GRAHAM III, JAM MORSELL, DARR MONA, REESE SMART, AQUAN HAMILTON, JAIRL REVAZ, ARNAUD	ES YL	G G F F G F G G G	11 10 13 0 8 0 3 0 3 0 3	4-8 4-9 5-15 0-2 3-3 0-2 1-4 0-0 1-1	3-7 2-6 1-6 0-0 2-2 0-2 1-2 0-0 1-1	0-0 0-0 2-4 0-0 0-0 0-0 0-0 0-0 0-0 0-0	0 0 3 0 0 0 0 0 0 0 0 0 0 0 0	5 2 5 2 1 4 1 0 0 0 0	5 2 8 2 1 4 1 0 0 0 0	0 0 1 0 1 0 1 1 4 2 0	3 2 4 1 0 0 1 0 2	2 0 2 1 0 1 6 1 0 0 1	0 0 0 0 0 0 0 0 0	1 0 3 0 0 0 0 0 0 0 0 0	29 29 25 14 8 10 22 3 10	-14 -12 -12 -12 -7 1 -7 1 -25 -10 -4 -17
24 30 00 01 11 12 23 25	HART, HAKIM SCOTT, DONTA SMITH, GALIN DOCKERY, MARC GRAHAM III, JAM MORSELL, DARR MONA, REESE SMART, AQUAN HAMILTON, JAIRL REVAZ, ARNAUD TEAM	ES YL	G G F F G F G G G F	11 10 13 0 8 0 3 0 3 2 0	4-8 4-9 5-15 0-2 3-3 0-2 1-4 0-0 1-1 1-2 0-0	3-7 2-6 1-6 0-0 2-2 0-2 1-2 0-0 1-1 0-1 0-0	0-0 0-0 2-4 0-0 0-0 0-0 0-0 0-0 0-0 0-0 0-0 0-0 0	0 0 3 0 0 0 0 0 0 0 0 0 0 0 0 1	5 2 5 2 1 4 1 0 0 0 0 3	5 2 8 2 1 4 1 0 0 0 0 4	0 0 1 0 1 1 1 4 2 0 0	3 2 4 1 0 0 1 0 2 0 0	2 0 2 1 0 1 6 1 0 0 1 0 0		1 0 3 0 0 0 0 0 0 0 0 0 0 0 0	29 29 25 14 8 10 22 3 10 15 1	-14 -12 -12 -12 -7 1 -7 1 -25 -10 -4 -17
24 30 00 01 11 12 23 25 31 Shoc	HART, HAKIM SCOTT, DONTA SMITH, GALIN DOCKERY, MARC GRAHAM III, JAM MORSELL, DARR MONA, REESE SMART, AQUAN HAMILTON, JAIRI REVAZ, ARNAUD TEAM TOTALS	es YL IS	G G F F G F G G G F	11 10 13 0 8 0 3 0 3 2 0 67	4-8 4-9 5-15 0-2 3-3 0-2 1-4 0-0 1-1 1-2 0-0 26-60	3-7 2-6 1-6 0-0 2-2 0-2 1-2 0-0 1-1 0-1 0-0 12-35	0-0 0-0 2-4 0-0 0-0 0-0 0-0 0-0 0-0 0-0 0-0 0-0 0	0 0 3 0 0 0 0 0 0 0 0 0 0 0 0 1 5	5 2 5 2 1 4 1 0 0 0 0	5 2 8 2 1 4 1 0 0 0 0 4 32	0 0 1 0 1 1 4 2 0 0 9	3 2 4 1 0 0 1 0 2 0 0 0 18	2 0 2 1 0 1 6 1 0 0 1		1 0 3 0 0 0 0 0 0 0 0 0 0 0	29 29 25 14 8 10 22 3 10 15	-14 -12 -12 -12 -7 1 -7 1 -25 -10 -4 -17
24 30 00 01 11 12 23 25 31 Shoc Peri	HART, HAKIM SCOTT, DONTA SMITH, GALIN DOCKERY, MARC GRAHAM III, JAM MORSELL, DARR MONA, REESE SMART, AQUAN HAMILTON, JAIR REVAZ, ARNAUD TEAM TEAM TEAM G BY Period od FG	ES YL IS FG%	GGFFGFGGGFG	11 10 13 0 8 0 3 0 3 2 0 67 67 3FG	4-8 4-9 5-15 0-2 3-3 0-2 1-4 0-0 1-1 1-2 0-0 26-60 3F0	3-7 2-6 1-6 0-0 2-2 0-2 1-2 0-0 1-1 0-1 0-0 12-35	0-0 0-0 2-4 0-0 0-0 0-0 0-0 0-0 0-0 0-0 0-0 0-0 0	0 0 0 0 0 0 0 0 0 0 0 0 0 0 0 0 0 0 0	5 2 5 2 1 4 1 0 0 0 0 3 27 Headball ast FG;	5 2 8 2 1 4 1 0 0 0 0 0 4 32 <i>Rebour</i>	0 0 0 1 0 0 1 1 1 4 2 0 0 9 9 9	3 2 4 1 0 0 1 0 2 0 0 0 18	2 0 2 1 0 1 6 1 0 0 1 0 0		1 0 3 0 0 0 0 0 0 0 0 0 0 0 0	29 29 25 14 8 10 22 3 10 15 1	-14 -12 -12 4 -7 1 -25 -10 -4 -17
24 30 00 11 12 23 25 31 Shoc Peri 1st	HART, HAKIM SCOTT, DONTA SMITH, GALIN DOCKERY, MARC GRAHAM III, JAM MORSELL, DARR MONA, REESE SMART, AQUAN HAMILTON, JAIRU REVAZ, ARNAUD TEAM TOTALS Marg By Period od FG Half 11-28	ES YL IS <u>FG%</u> 39%	G G F F G F G G F G	11 10 13 0 8 0 3 0 3 2 0 67 67 3FG 4-16	4-8 4-9 5-15 0-2 3-3 0-2 1-4 0-0 1-1 1-2 0-0 26-60 3FO 25	3-7 2-6 1-6 0-0 2-2 0-2 1-2 0-0 1-1 0-1 0-0 12-35 3% FT % 0-0	0-0 0-0 2-4 0-0 0-0 0-0 0-0 0-0 0-0 0-0 0-0 0-0 0	0 0 3 0 0 0 0 0 0 0 0 0 0 0 0 0 0 0 0 0	5 2 5 2 1 4 1 0 0 0 0 3 27 Readball rG: 2 kiggest RG: 2	5 2 8 2 1 4 1 0 0 0 0 0 4 32 Rebour 2 nd-01: 2 nr.9-0	0 0 0 1 0 0 1 0 0 0 1 1 4 2 0 0 9 9 9 9 9	3 2 4 1 0 0 1 0 2 0 0 0 18 0	2 0 2 1 0 1 6 1 0 0 1 0 0 1 0 16		1 0 3 0 0 0 0 0 0 0 0 0 0 0 0	29 29 25 14 8 10 22 3 10 15 1	-14 -12 -12 4 -7 1 -25 -10 -4 -17
24 30 00 11 12 23 25 31 Shoc Peri 1st 2nd	HART, HAKIM SCOTT, DONTA SMITH, GALIN DOCKERY, MARC GRAHAM III, JAM MORSELL, DARR MONA, REESE SMART, AQUAN HAMILTON, JAIRU REVAZ, ARNA TOTALS TOTALS TOTALS	ES YL IS FG%	G G F F G F G G G F G	11 10 13 0 8 0 3 0 3 2 0 67 67 3FG	4-8 4-9 5-15 0-2 3-3 0-2 1-4 0-0 1-1 1-2 0-0 26-60 3F0	3-7 2-6 1-6 0-0 2-2 0-2 1-2 0-0 1-1 0-1 0-1 0-0 12-35 3% FT % 0-0 % 3-6	0-0 0-0 2-4 0-0 0-0 0-0 0-0 0-0 0-0 0-0 0-0 0-0 0	0 0 3 0 0 0 0 0 0 0 0 0 0 0 0 0 0 0 0 0	5 2 5 2 1 4 1 0 0 0 0 3 27 Headball ast FG;	5 2 8 2 1 4 1 0 0 0 0 4 32 Rebour 2nd-01: un: 9-0 ad; By	0 0 0 1 0 0 1 0 0 0 1 1 4 2 0 0 0 9 9 9 9 9 9 9 9 10011 10011100000000	3 2 4 1 0 0 1 0 2 0 0 0 18 0	2 0 2 1 0 1 6 1 0 0 1 0 0 1 0 16		1 0 3 0 0 0 0 0 0 0 0 0 0 0 0	29 29 25 14 8 10 22 3 10 15 1	-14 -12 -12 -12 -7 1 -7 1 -25 -10 -4 -17
24 30 00 01 11 23 25 31 1st 2nd Ga	HART, HAKIM SMITH, GALIN DOCKERY, MARC GRAHAM III, JAM MORSELL, DARR MONA, RESS SMART, AOUAN HAMILTON, JAIRI REVAZ, ARNAUD TOTALS Wing to Parico of Hait 11-28 Haif 15-32 me 26-60	ES YL IS FG% <u>39%</u> 47% 43.3%	G G F F G G G F G G F G G F I I I I I I	111 10 13 0 8 0 3 0 3 2 0 3 2 0 67 67 67 67 67	4-8 4-9 5-15 0-2 3-3 0-2 1-4 0-0 1-1 1-2 0-0 26-60 3FC 25 42	3-7 2-6 1-6 0-0 2-2 0-2 1-2 0-0 1-1 0-1 0-1 0-0 12-35 3% FT % 0-0 % 3-6	0-0 0-0 2-4 0-0 0-0 0-0 0-0 0-0 0-0 0-0 0-0 0-0 0	0 0 3 0 0 0 0 0 0 0 0 0 0 0 0 0 0 0 0 0	5 2 5 2 1 4 1 0 0 0 0 0 3 27 Headball ast FG: : iggest R argest le echnical	5 2 8 2 1 4 1 0 0 0 0 4 32 Rebour 2nd-01: un: 9-0 ad; By	0 0 0 1 0 0 1 1 0 0 1 1 1 4 2 0 0 0 9 9 9 0 0 9 9 10 at 10 a	3 2 4 1 0 0 1 0 2 0 0 0 18 0	2 0 2 1 0 1 6 1 0 0 1 0 0 1 0 0 1 6 1 6 1 0 0 1 1 8 51		1 0 3 0 0 0 0 0 0 0 0 0 0 0 0	29 29 25 14 8 10 22 3 10 15 1 197	-14 -12 -12 -12 -7 1 -7 1 -25 -10 -4 -17
24 30 00 01 11 23 25 31 1st 2nd Ga	HART, HAKIM SMITH, GALIN SMITH, GALIN DOCKERY, MARC GRAHAM III, JAM MORSELL, DARR MONA, REESE SMART, AQUAN MONA, REESE SMART, AQUAN HAMILTON, JAIR TEAM TOTALS MINING PARA TOTALS MINING TOTALS MINING TOTALS MINING TOTALS MINING TOTALS MINING TOTALS MINING TOTALS	ES YL IS FG% <u>39%</u> 47% 43.3%	G G F F G G G F G G F G G F I I I I I I	111 10 13 0 8 0 3 0 3 2 0 3 2 0 67 67 67 67 67	4-8 4-9 5-15 0-2 3-3 0-2 1-4 0-0 1-1 1-2 0-0 26-60 3FC 255 42 34.3 Score IWA	3-7 2-6 1-6 0-0 2-2 0-2 1-2 0-0 1-1 0-1 0-1 0-0 12-35 3% FT % 0-0 % 3-6 1st 44	0-0 0-0 2-4 0-0 0-0 0-0 0-0 0-0 0-0 0-0 0-0 0-0 0	0 0 3 0 0 0 0 0 0 0 0 0 0 0 0 0 0 0 0 0	5 2 5 2 4 1 0 0 0 0 0 0 0 0 0 0 0 0 0 0 0 0 3 27 Beadball isgress t ke schnical Pool In	5 2 8 2 1 4 1 0 0 0 0 0 0 0 4 32 Rebour 2 32 Rebour 2 32 Rebour 2 32 Rebour 2 32 Rebour 2 32 Rebour 2 32 Rebour 32 Rebour 34 8 8 8 8 8 8 8 8 9 8 9 8 9 8 9 8 8 9 8 8 8 9 8 9 8 9 8 9 8 9 8 9 8 9 8 9 8 9 8 9 8 9 8 9 1 9 9 9 8 9 8	0 0 0 1 0 0 1 1 0 0 1 1 4 2 0 0 9 9 9 0 0 9 9 0 0 9 9 0 0 1 0 1 0 0 1 0 0 0 1 0 0 0 1 0 0 0 1 0 0 0 0 0 0 0 0 0 0 1 0	3 2 4 1 0 0 1 0 2 0 0 0 18 0	2 0 2 1 0 1 6 1 0 0 1 0 0 1 0 0 1 6 1 6 1 6 1	0 0 0 0 0 0 0 0 0 0 0 0 0 0 0 0 0 0 0	1 0 3 0 0 0 0 0 0 0 0 0 0 0 0 0 0 0 0 0	29 29 25 14 8 10 22 3 10 15 1 197	-21 -14 -1 -12 4 -7 1 -25 -10 -4 -17 -2
24 30 00 01 11 12 23 25 31 1st 2nd Ga Offic Starl	HART, HAKIM SCOTT, DONTA SMITH, GALIN DOCKERY, MARC GRAHAM III, JAM MORSELL, DARR MONA, RESS SMART, AOUAN HAMILTON, JAIRI REVAZ, ARNAUD TOTALS Way to Pariot May to Pariot May to Pariot Pariot Martine 15-32 me <u>Case</u> Meter Case Case Meter Case Case Meter Case Case Meter Case	ES YL IS FG% <u>39%</u> 47% 43.3%	G G F F G G G F G G F G G F I I I I I I	111 10 13 0 8 0 3 0 3 2 0 3 2 0 67 67 67 67 67	4-8 4-9 5-15 0-2 3-3 0-2 1-4 0-0 1-1 1-2 0-0 26-60 3FC 25 42 34.3 Score	3-7 2-6 1-6 0-0 2-2 0-2 1-2 0-0 1-1 0-1 0-0 12-35 3% FT 3% FT 3% FT 3% 3-6 % 3-6 % 3-6	0-0 0-0 2-4 0-0 0-0 0-0 0-0 0-0 0-0 0-0 0-0 0-0 0	0 0 0 0 0 0 0 0 0 0 0 0 0 0	5 2 5 2 5 2 1 4 1 0 0 0 0 0 3 7 7 1 1 1 1 1 1 1 1 1 1 1 1 1 1 1 1 1	5 2 8 2 1 4 1 0 0 0 0 0 0 4 32 Rebours 9-0 9-0 9-0 9-0 9-0 9-0 9-0 9-0 9-0 9-0	0 0 0 0 1 0 0 1 1 1 4 2 0 0 0 9 9 9 9 9 0 0 9 9 0 0 0 0 0 1 1 0 0 0 0	3 2 4 1 0 0 1 0 2 0 0 0 18 0	2 0 2 1 0 1 6 1 0 0 1 0 0 1 0 0 1 6 1 6 1 6 1	0 0 0 0 0 0 0 0 0 0 0 0 0 0 0 0 0 0 0	1 0 3 0 0 0 0 0 0 0 0 0 0 0 0 0 0 0 0 0	29 29 25 14 8 10 22 3 10 0 5 1 197	-14 -12 -12 4 -7 1 -25 -10 -4 -17
24 30 00 01 11 12 23 25 31 1st 2nd Ga Offic Starl	HART, HAKIM SKOTT, DONTA SMITH, GALIN DOCKERY, MARC GRAHAM III, JAM MORASELL, DARR MONA, REESE SMART, AQUAN MONA, REESE SMART, AQUAN HAMILTON, JAIR TEAM TOTALS Mag By Portor Total TEAM TOTALS Mag Construction Total TEAM TOTALS Mag Construction Total TEAM Total TeAM Total Total TeAM Total TeAM Total TeAM Total TeAM Total Total TeAM Total TeAM Total TeAM Total Total TeAM Total Total TeAM Total Tot	ES YL IS FG% <u>39%</u> 47% 43.3%	G G F F G G G F G G F G G F I I I I I I	111 10 13 0 8 0 3 2 0 0 3 2 0 0 3 7 6 7 6 7 6 7 6 7 6 7 6 7 6 7 6 7 6 7	4-8 4-9 5-15 0-2 3-3 0-2 1-4 0-0 1-1 1-2 0-0 26-60 3FC 2 26 42 34.3 Score IWA UMD	3-7 2-6 1-6 0-0 2-2 0-2 1-2 0-0 1-1 0-0 12-35 3% FT 3% 0-0 % 3-6 1st 44 26	0-0 0-0 2-4 0-0 0-0 0-0 0-0 0-0 0-0 0-0 0-0 0-0 0	0 0 3 0 0 0 0 0 0 0 0 0 0 0 0 0 0 0 0 0	5 2 5 2 1 1 4 1 0 0 0 3 27 leadball sat FG:: 1 leadball Pointial P	5 2 8 2 1 4 1 0 0 0 0 0 4 32 Rebours 9-0 8 32 Rebours 9-0 8 32 8 9 7 50 15 15 10 10 10 10 10 10 10 10 10 10 10 10 10	0 0 0 0 1 0 0 0 1 1 4 2 0 0 0 9 9 9 0 0 9 9 0 0 0 0 0 1 1 0 0 0 0	3 2 4 1 0 0 1 0 2 0 0 0 18 0	2 0 2 1 0 1 6 1 0 0 1 0 0 1 0 0 1 6 1 6 1 6 1	0 0 0 0 0 0 0 0 0 0 0 0 0 0 0 0 0 0 0	1 0 3 0 0 0 0 0 0 0 0 0 0 0 0 0 0 0 0 0	29 29 25 14 8 10 22 3 10 15 1 197	-14 -12 -12 -12 -7 1 -7 1 -25 -10 -4 -17
24 30 00 01 11 12 23 25 31 Shoc Peri Shoc Gam Office Starl	HART, HAKIM SCOTT, DONTA SMITH, GALIN DOCKERY, MARC GRAHAM III, JAM MORSELL, DARR MONA, RESS SMART, AOUAN HAMILTON, JAIRI REVAZ, ARNAUD TOTALS Way to Pariot May to Pariot May to Pariot Pariot Martin 15-32 me <u>Case</u> Meter Case Case Meter Case Case Case Case Case Case Case Case	ES YL IS FG% <u>39%</u> 47% 43.3%	G G F F G G G F G G F G G F I I I I I I	111 10 13 0 8 0 3 0 3 2 0 0 3 7 0 6 7 4-16 3-19 2-35	4-8 4-9 5-15 0-2 3-3 0-2 1-4 0-0 1-1 1-2 0-0 26-60 3FC 2 26 42 34.3 Score IWA UMD	3-7 2-6 1-6 0-0 2-2 0-2 1-2 0-0 1-1 0-0 1-1 0-0 12-35 3% FT 3% 0-0 % 3-6 % 3-6 % 3-6 % 3-6 % 3-6 % 3-6 15 8:25, UMG 44 26 8:25, UMG 45 115, 8 44 44 26	0-0 0-0 2-4 0-0 0-0 0-0 0-0 0-0 0-0 0-0 0-0 0-0 0	0 0 3 0 0 0 0 0 0 0 0 0 0 0 0 0 0 0 0 0	5 2 5 2 1 4 1 4 1 0 0 0 0 0 3 27 27 27 27 27 27 27 27 27 27 27 27 27	5 2 8 2 1 4 1 0 0 0 0 0 0 4 32 Rebours 9-0 9-0 9-0 9-0 9-0 9-0 9-0 9-0 9-0 9-0	0 0 0 0 1 0 0 0 1 1 4 2 0 0 0 9 9 9 0 0 9 9 0 0 0 0 0 1 1 0 0 0 0	3 2 4 1 0 0 1 0 2 0 0 0 18 0	2 0 2 1 0 1 6 1 0 0 1 0 0 1 0 0 1 6 1 0 0 1 1 6 1 5 1	0 0 0 0 0 0 0 0 0 0 0 0 0 0 0 0 0 0 0	1 0 3 0 0 0 0 0 0 0 0 0 0 0 0 0 0 0 0 0	29 29 25 14 8 10 22 3 10 15 1 197	-1+ -1: -1: -2: -1: -1: -1: -1:

Game 13 - #5 Iowa 86, #16 Minnesota 71

Game 14 - #5 Iowa 96, Northwestern 73

			Jai	nuary 1		Game To	n esota otals F Carver-H	inal Sta	tistic		wa Ci	ity				1	Ê	6
	nesota	171																
No.	Player			C S	Pts 10	FG 3-10	3FG 1-1	FT 3-6	OR	DR	TR	PF 4	A 1	<u>то</u>	Blk	Sti	Min	+/-
00		IS, LIAM		G	10	3-10	3-11	3-6 0-0	3	3	6	4	1	2	2	0	30 34	-11
11				G	13	3-7	2-5	5-6	2	6	4	4	3	2	0	2	26	-24
11 22	GACH,	HEUR, GAI	05	G	13	3-7	2-5	0-0	1	0 1	2	2	3	1	0	0	26	-4
22				F	12	6-9	0-1	0-0		7	2	2		1		2	30	-12
		ON, BRAN	DON						1				1		0			
01		MS, TRE'		G	7	2-4	2-3	1-2	1	4	5	1	2	1	0	1	14	-2
04		URN, JR.,	JAMAL	G	7	2-8	1-5	2-2	0	0	0	1	2	0	0	0	16	-3
24	CURRY			F	0	0-1	0-0	0-0	2	0	2	2	1	0	0	1	9	-4
35	IHNEN,	ISAIAH		F	2	1-3	0-2	0-0	1	0	1	1	0	0	0	0	10	-8
	TEAM								1	1	2	0		0				
	TOTALS	5			71	25-71	10-34	11-16	12	24	36	17	15	7	2	7	198	
Shoot Perio 1st H 2nd	Half	^{od} FG 13-36 12-35	FG% 36% 34%	3FG 4-17 6-17	7	3FG% 24% 35%	FT 7-10 4-6)% 1%	Deadball Last FG: Biggest F Largest le Technicai	2nd-02 Run: 8-0 aad: Bv	:17 2 at 1:		34				
Gan	ne	25-71	35.2%	10-34	4	29.4%	11-16	68.8	%	recrimical	rouis:	None.						
No.	A 86 Player			s	Pts	FG	3FG	FT	OR	DR	TR	PF	А	то	Blk	Sti	Min	+/-
03		NON, JOR	.DAN	G	19	5-8	4-7	5-6	0	7	7	1	14	0	0	0	36	21
05	FREDR			G	2	1-4	0-1	0-0	0	2	2	1	2	0	0	1	25	20
10		AMP, JOE		G	20	7-9	3-3	3-4	0	6	6	1	2	3	0	0	35	15
30		FERY, CO	NNOR	G	3	1-2	1-1	0-1	0		1						19	
55	GARZA			С						1		4	2	0	0	2		7
01		AINT, JOE			33		1-2	6-8	0	5	5	2	3	2	1	0	34	21
				G	2	1-3	0-0	0-0	0	5	5 0	2	3 2	2	1	0	34 7	21 -3
02		, JACK		G	2	1-3 1-4	0-0 0-0	0-0 1-2	0	5 0 9	5 0 10	2 2 0	3 2 2	2 1 1	1 0 1	000000000000000000000000000000000000000	34 7 17	21 -3 7
02 15	MURRA	Y, KEEGA	N	G F F	2 3 0	1-3 1-4 0-1	0-0 0-0 0-0	0-0 1-2 0-0	0 0 1 2	5 0 9 2	5 0 10 4	2 2 0 3	3 2 2 0	2 1 1 3	1 0 1 0	0 0 0	34 7 17 11	21 -3 7 -11
02 15 20	MURRA	Y, KEEGAI Y, KRIS		G F F	2 3 0	1-3 1-4 0-1 0-0	0-0 0-0 0-0 0-0	0-0 1-2 0-0 0-0	0 0 1 2 0	5 0 9 2 0	5 0 10 4 0	2 2 0 3 0	3 2 2 0	2 1 1 3 0	1 0 1 0 0	0 0 0 0	34 7 17 11 1	21 -3 7 -11 0
02 15 20	MURRA MURRA MCCAF	Y, KEEGA		G F F	2 3 0	1-3 1-4 0-1	0-0 0-0 0-0	0-0 1-2 0-0	0 0 1 2 0 1	5 0 9 2 0 3	5 0 10 4 0 4	2 2 0 3 0 1	3 2 2 0	2 1 3 0 0	1 0 1 0	0 0 0	34 7 17 11	21 -3 7 -11
02 15 20	MURRA MURRA MCCAF TEAM	Y, KEEGAI Y, KRIS FERY, PAT		G F F	2 3 0 0 4	1-3 1-4 0-1 0-0 2-5	0-0 0-0 0-0 0-0 0-0	0-0 1-2 0-0 0-0 0-0	0 0 1 2 0 1	5 0 9 2 0 3 1	5 0 10 4 0 4 2	2 2 0 3 0 1	3 2 2 0 0 0	2 1 3 0 0 0	1 0 1 0 0	0 0 0 0	34 7 17 11 1 14	21 -3 7 -11 0
02 15 20	MURRA MURRA MCCAF	Y, KEEGAI Y, KRIS FERY, PAT		G F F	2 3 0 0 4	1-3 1-4 0-1 0-0 2-5	0-0 0-0 0-0 0-0	0-0 1-2 0-0 0-0	0 0 1 2 0 1	5 0 9 2 0 3	5 0 10 4 0 4	2 2 0 3 0 1	3 2 2 0	2 1 3 0 0	1 0 1 0 0	0 0 0 0	34 7 17 11 1	21 -3 7 -11 0
02 15 20 22 Shoot	MURRA MURRA MCCAF TEAM TOTALS	Y, KEEGAI Y, KRIS FERY, PAT	RICK	G F F F	2 3 0 4 86	1-3 1-4 0-1 0-0 2-5 31-56	0-0 0-0 0-0 0-0 0-0 9-14	0-0 1-2 0-0 0-0 0-0 15-21	0 0 1 2 0 1 1 5	5 0 9 2 0 3 1 36 Deadball	5 0 10 4 0 4 2 41 Reboun	2 2 0 3 0 1 0 15 nds: 2,	3 2 0 0 0 2 7	2 1 3 0 0 0	1 0 1 0 0	0 0 0 0	34 7 17 11 1 14	21 -3 7 -11 0
02 15 20 22 Shoot Perio	MURRA MURRA MCCAF TEAM TOTALS	Y, KEEGAI Y, KRIS FERY, PAT S	FG%	G F F F S	2 3 0 4 86	1-3 1-4 0-1 0-0 2-5 31-56 3FG%	0-0 0-0 0-0 0-0 0-0 9-14	0-0 1-2 0-0 0-0 0-0 15-21	0 0 1 2 0 1 1 5	5 0 9 2 0 3 1 36 Deadball Last FG:	5 0 10 4 0 4 2 41 Rebound 2nd-00	2 2 0 3 0 1 0 15 nds: 2,	3 2 0 0 0 2 7	2 1 3 0 0 0	1 0 1 0 0	0 0 0 0	34 7 17 11 1 14	21 -3 7 -11 0
02 15 20 22 Shoot Perio	MURRA MURRA MCCAF TEAM TOTALS	Y, KEEGAI Y, KRIS FERY, PAT 3 2 ^{2d} FG 14-32	FICK FG% 44%	G F F F 5-8	2 3 0 4 86	1-3 1-4 0-1 2-5 31-56 3FG% 63%	0-0 0-0 0-0 0-0 9-14 FT 6-7	0-0 1-2 0-0 0-0 0-0 15-21	0 0 1 2 0 1 1 5 5	5 0 9 2 0 3 1 36 Deadball Last FG: Biggest F	5 0 10 4 0 4 2 41 2 8-00 2nd-00 2nd-00 2nr: 8-0	2 0 3 0 1 0 15 nds: 2,	3 2 0 0 0 0 27	2 1 3 0 0 0 10	1 0 1 0 0	0 0 0 0	34 7 17 11 1 14	21 -3 7 -11 0
02 15 20 22 Shoot Perio 1st H 2nd	MURRA MURRA MCCAF TEAM TOTALS ting By Period Half Half	Y, KEEGAI Y, KRIS FERY, PAT 5 7 ^d FG 14-32 17-24	FRICK FG% 44% 71%	G F F F 3FG 5-8 4-6	2 3 0 4 86	1-3 1-4 0-1 2-5 31-56 3FG% 63% 67%	0-0 0-0 0-0 0-0 9-14 FT 6-7 9-14	0-0 1-2 0-0 0-0 0-0 0-0 15-21	0 0 1 2 0 1 1 1 5 5	5 0 9 2 0 3 1 36 Deadball Last FG:	5 0 10 4 0 4 2 41 <i>Reboun</i> 2nd-00 2nd-00 2nd-80 2nd 2nd 2nd 2nd 2nd-80 2nd 2nd 2nd-80 2nd 2nd 2nd 2nd 2nd 2nd 2n	2 0 3 0 1 0 15 15	3 2 0 0 0 0 27	2 1 3 0 0 0 10	1 0 1 0 0	0 0 0 0	34 7 17 11 1 14	21 -3 7 -11 0
02 15 20 22 Shoot Perio 1st H 2nd Gan	MURRA MURRA MCCAF TEAM TOTALS ting By Period Half Half Half me	Y, KEEGAI Y, KRIS FERY, PAT 3 2 ^{2d} FG 14-32	FICK FG% 44%	G F F F 5-8	2 3 0 4 86	1-3 1-4 0-1 2-5 31-56 <u>3FG%</u> 63% 67% 64.3%	0-0 0-0 0-0 0-0 9-14 FT 6-7 9-14 15-21	0-0 1-2 0-0 0-0 0-0 15-21 15-21	0 0 1 2 0 1 1 5 5 5 %	5 0 9 2 0 3 1 36 Deadball Last FG: Biggest F Biggest F Largest k Technical	5 0 10 4 0 4 2 41 2 41 8-C 2nd-00 Run: 8-C 2nd-00 Run: 8-C 2nd-00 Run: 8-C 2nd-00 Run: 8-C 2nd-00 Run: 8-C	2 0 3 0 1 0 15 18 at : None.	3 2 0 0 0 0 27	2 1 3 0 0 0 10	1 0 1 0 0 0	0 0 0 0 0 3	34 7 17 11 1 14 198	21 -3 7 -11 0
02 15 20 22 Shoot Perio 1st H 2nd Game	MURRA MURRA MCCAF TEAM TOTALS ting By Period Half Half me e Notes:	Y, KEEGAI Y, KRIS FERY, PAT 5 14-32 17-24 31-56	FG% 44% 71% 55.4%	G F F F 5-8 4-6 9-14	2 3 0 4 86	1-3 1-4 0-1 2-5 31-56 3FG% 63% 67% 64.3% Score	0-0 0-0 0-0 0-0 0-0 9-14 FT 6-7 9-14 15-21 1st	0-0 1-2 0-0 0-0 0-0 15-21 15-21 F 80 64 71.4 2nd	0 0 1 2 0 1 1 5 5 5 %	5 0 9 2 0 3 1 36 Deadball Last FG: Biggest k FG: Biggest k Technical	5 0 10 4 0 4 2 41 2 41 8-0 2 ad: By 1 Fouls: 5 5 0 ints fr	2 0 3 0 1 0 15 18 at 1 None.	3 2 0 0 0 0 27	2 1 3 0 0 0 10	1 0 1 0 0 0 2	0 0 0 0 0 3	34 7 17 11 1 14 198	21 -3 7 -11 0
02 15 20 22 Shoot Perio 1st H 2nd Game Officie	MURRA MURRA MCCAF TEAM TOTALS ting By Period Half Half me e Notes:	Y, KEEGAI Y, KRIS FERY, PAT 5 7 ^d FG 14-32 17-24	FG% 44% 71% 55.4%	G F F F 5-8 4-6 9-14	2 3 0 4 86	1-3 1-4 0-1 0-0 2-5 31-56 3FG% 63% 67% 64.3% Score MIN	0-0 0-0 0-0 0-0 0-0 9-14 FT 6-7 9-14 15-21 1st 37	0-0 1-2 0-0 0-0 0-0 15-21 F 86 64 71.4 2nd 34	0 0 1 2 0 1 1 5 5 5 5 % 7 1	5 0 9 2 0 3 1 36 Deadball Last FG: Biggest F Largest k Technical	5 0 10 4 2 41 2nd-00 8-0 8-0 8-0 8-0 8-0 8-0 8-0 8-0 8-0	2 2 0 3 0 1 0 15 15 18 at : None.	3 2 0 0 0 0 27	2 1 3 0 0 0 10	1 0 1 0 0 0 2 MIN 20	0 0 0 0 0 3	34 7 17 11 14 198	21 -3 7 -11 0
02 15 20 22 Shoot Perio 1st H 2nd Game Officie Attend	MURRA MURRA MCCAF TEAM TOTALS ting By Paning Half Half Half ne e Notes: als: Larry Sc dance: 569	Y, KEEGAI Y, KRIS FERY, PAT 5 7 7 7 7 7 7 7 7 7 7 7 7 7 7 7 7 7 7	FG% 44% 71% 55.4%	G F F F 5-8 4-6 9-14	2 3 0 4 86	1-3 1-4 0-1 2-5 31-56 3FG% 63% 67% 64.3% Score	0-0 0-0 0-0 0-0 0-0 9-14 FT 6-7 9-14 15-21 1st	0-0 1-2 0-0 0-0 0-0 15-21 15-21 F 80 64 71.4 2nd	0 0 1 2 0 1 1 5 5 5 %	5 0 9 2 0 3 1 36 Decadball Last FG: Biggest F Largest k Technical	5 0 10 4 2 41 2nd-00 sad: By I Fouls: bints fr the Pa f Turns	2 2 0 3 0 1 0 15 15 18 at : None.	3 2 0 0 0 0 27	2 1 3 0 0 0 10	1 0 1 0 0 0 2 MIN 20 12	0 0 0 0 0 3	34 7 17 11 14 198 U-I <u>34</u> 6	21 -3 7 -11 0
02 15 20 22 Shoot Perio 1st H 2nd Game Game Start	MURRA MURRA MCCAF TEAM TOTALS ting By Period d Half Half Half me	Y, KEEGAI Y, KRIS FERY, PAT 3 14-32 17-24 31-56 irotto, Courtne PM ET MET	FG% 44% 71% 55.4%	G F F F 5-8 4-6 9-14	2 3 0 4 86	1-3 1-4 0-1 0-0 2-5 31-56 3FG% 63% 67% 64.3% Score MIN U-I	0-0 0-0 0-0 0-0 0-0 9-14 FT 6-7 9-14 15-21 15-21 157 39	0-0 1-2 0-0 0-0 0-0 15-21 F 86 64 71.4 2nd 34 47	0 0 1 2 0 1 1 5 5 5 5 % 7 1	5 0 9 2 0 3 1 36 Deeadball Last FG: Biggest k Largest k Technical	5 0 10 4 2 41 2nd-00 8-0 8-0 8-0 8-0 8-0 8-0 8-0 8-0 8-0	2 2 0 3 0 1 1 0 15 15 18 at : None.	3 2 0 0 0 0 27	2 1 3 0 0 0 10	1 0 1 0 0 0 2 MIN 20	0 0 0 0 0 3	34 7 17 11 14 198	21 -3 7 -11 0

Iowa vs Northwestern Game Totals – Final Statistics January 17, 2021 at Welsh-Ryan Arena - Evanston																		
low	/a 96																_	-
No.	Player			S	Pts	FG	3FG	FT	OR	DR	TR	PF	Α	TO	Blk	Stl	Min	+/
03		ION, JOR	DAN	G	11	4-7	3-5	0-0	0	4	4	1	4	0	0	0	25	22
05	FREDRIG	CK, CJ		G	13	4-7	3-6	2-2	0	1	1	0	3	0	0	0	23	17
10	WIESKA	MP, JOE		G	16	6-10	2-3	2-4	1	3	4	2	3	0	0	0	27	2
30	MCCAFF	ERY, CO	NNOR	G	3	1-2	0-1	1-2	2	2	4	3	4	0	0	0	23	2
55	GARZA,	LUKA		С	17	7-12	1-3	2-2	0	10	10	1	2	2	2	0	24	10
00	BAER, M	ICHAEL		F	0	0-0	0-0	0-0	0	0	0	1	0	0	0	0	2	-6
01	TOUSSA	INT. JOE		G	5	1-3	0-0	3-4	1	4	5	3	3	3	0	1	13	
00 BAER, MICHAEL F 0 0-0 0-0 0 0 1 0 0 01 TOUSSAINT, JOE G 5 1-3 0-0 3-4 1 4 5 3 3 0														0	0	17	1	
01 TOUSSAINT, JOE G 5 1-3 0-0 3-4 1 4 5 3 3 3 0														0	0	4	-4	
02 NUNGE, JACK F 12 3-5 1-2 5-6 0 1 1 0 1 0 1 0 1 0 0 1 0 0 1 0 0 1 0 0 1 0 0 1 0														Ő	Ő	6		
13	ASH, AU			G	0	0-2	0-2	0-0	0	0	0	0	ŏ	0	0	ő	2	-
15		KEEGA	N	F	8	4-4	0-2	0-0	2	5	7	2	2	3	2	1	16	1
20	MURRAY		N	F	0	0-1	0-0	0-0	0	0	0	0	0	0	0	0	3	-
20		ERY. PAT	PICK	F	5	1-2	0-1	3-4	0	1	1	0	1	0	2	0	13	-
22	TEAM	ENT, FAI	RICK	F	5	1-2	0-1	3-4	1	2	3	0		0	2	0	15	
_	TOTALS				96	33-57	10-24	20-26	7	33	40	14	22	9	6	-	198	_
Perie Ist	Half	FG 19-31	FG% 61%	3F 6-1	2	3FG% 50%	FT 5-6	83	% L 8	leadball ast FG: : iggest R	2nd-01: 2un: 13-	03 [`] 0						
Perie 1st 2nd	od Half Half	FG 19-31 14-26	61% 54%	6-1 4-1	2 2	50% 33%	5-6 15-20	83 75	% L % L	ast FG: :	2nd-01: /un: 13- xad: By	03 0 29 at 2		2:37				
Perie 1st 2nd	od Half Half	FG 19-31	61%	6-1	2 2	50%	5-6	83 75	% L % L	ast FG: : iggest R argest le	2nd-01: /un: 13- xad: By	03 0 29 at 2		2:37				
Perie 1st 2nd Gai	od Half Half	FG 19-31 14-26 33-57	61% 54%	6-1 4-1	2 2	50% 33%	5-6 15-20	83 75	% L % L	ast FG: : iggest R argest le	2nd-01: /un: 13- xad: By	03 0 29 at 2		2:37				
Perie 1st 2nd Gai Gai No.	nd <u></u> Half Half me rthweste	FG 19-31 14-26 33-57 ern 73	61% 54%	6-1 4-1 10-2 S	2 2 4	50% 33% 41.7% FG	5-6 15-20 20-26 3FG	83 75 76.9	% B % L 7 %	ast FG: : iggest R argest le echnical DR	2nd-01: 2un: 13- ad: By Fouls: TR	03 0 29 at 2 None. PF	2nd-0: A	то	Blk	Sti	Min	
Perie 1st 2nd Gai Gai	nd <u></u> Half Half me rthweste	FG 19-31 14-26 33-57 ern 73	61% 54%	6-1 4-1 10-2 S G	2 2 4 Pts 12	50% 33% 41.7% FG 4-11	5-6 15-20 20-26	83 75 76.9	0R 0	ast FG: : iggest R argest k echnical	2nd-01: 2un: 13- ad: By Fouls: TR 2	03 0 29 at 2 None.	2nd-0:	<u>то</u> 3	Blk 0	0	Min 23	
Perie 1st 2nd Gai Gai No.	nd <u></u> Half Half me rthweste	FG 19-31 14-26 33-57 ern 73	61% 54%	6-1 4-1 10-2 S G G	2 2 4 Pts 12 6	50% 33% 41.7% FG	5-6 15-20 20-26 3FG	83 75 76.9	% B % L 7 %	ast FG: : lggest R argest le echnical DR	2nd-01: 2un: 13- ad: By Fouls: TR	03 0 29 at 2 None. PF 2 4	2nd-0: A 1 0	то 3 1	0		23 20	-2 -1
Perie 1st 2nd Gai No. 00 01 10	nd Half Half me rthweste Player BUIE, BC	FG 19-31 14-26 33-57 ern 73 DO , CHASE	61% 54%	6-1 4-1 10-2 S G G F	2 2 4 Pts 12 6 8	50% 33% 41.7% FG 4-11	5-6 15-20 20-26 3FG 4-8 0-3 0-3	83 75 76.9 FT 0-0 0-2 2-2	0R 0 1	ast FG: : liggest R argest k echnical DR 2 1 0	2nd-01: tun: 13- ad: By Fouls: TR 2 1 1	03 0 29 at 2 None. PF 2 4 2	A 1 3	то 3 1 0	0 0 0	0 1 1	23 20 29	-2 -1 -2
Perie 1st 2nd Gai No. 00 01 10	Half Half me rthweste Player BUIE, BC AUDIGE,	FG 19-31 14-26 33-57 ern 73 DO , CHASE ILLER	61% 54%	6-1 4-1 10-2 S G G F F	2 2 4 Pts 12 6	50% 33% 41.7% FG 4-11 3-7	5-6 15-20 20-26 3FG 4-8 0-3	83 75 76.9 FT 0-0 0-2	0R 0 0	ast FG: iggest R argest k echnical DR 2 1	2nd-01: tun: 13- ad: By Fouls: TR 2 1	03 0 29 at 2 None. PF 2 4	2nd-0: A 1 0	то 3 1	0	0	23 20	-2 -1 -2
Perie 1st 2nd Gai Gai No. 00 01 10 22	Half Half me rthweste Player BUIE, BC AUDIGE, KOPP, M	FG 19-31 14-26 33-57 ern 73 00 , CHASE ILLER PETE	61% 54%	6-1 4-1 10-2 S G G F	2 2 4 Pts 12 6 8	50% 33% 41.7% FG 4-11 3-7 3-8	5-6 15-20 20-26 3FG 4-8 0-3 0-3	83 75 76.9 FT 0-0 0-2 2-2	0R 0 1	ast FG: : liggest R argest k echnical DR 2 1 0	2nd-01: tun: 13- ad: By Fouls: TR 2 1 1	03 0 29 at 2 None. PF 2 4 2	A 1 3	то 3 1 0	0 0 0	0 1 1	23 20 29	-2 -1 -2 -2
Perior 1st 2nd Gai No. 00 01 10 22 31	Half Half me rthweste Player BUIE, BC AUDIGE, KOPP, M NANCE,	FG 19-31 14-26 33-57 ern 73 00 CHASE ILLER PETE ROBBIE	61% 54%	6-1 4-1 10-2 S G G F F	2 2 4 12 6 8 16	50% 33% 41.7% FG 4-11 3-7 3-8 7-12	5-6 15-20 20-26 3FG 4-8 0-3 0-3 0-3 0-2	83 75 76.9 FT 0-0 0-2 2-2 2-2 2-2	0R 0 1 3	ast FG: : liggest R argest k echnical DR DR 2 1 0 6	2nd-01: tun: 13- ad: By Fouls: TR 2 1 1 9	03 0 29 at 2 None. PF 2 4 2 4 2	A 1 3 5	TO 3 1 0	0 0 0	0 1 1 1	23 20 29 30	-2 -1 -2 -2 -1
Perior 1st 2nd Gai No. 00 01 10 22 31 02	Half Half Half me rthweste Player BUIE, BC AUDIGE, KOPP, M NANCE, BERAN, GREER,	FG 19-31 14-26 33-57 ern 73 OO CHASE ILLER PETE ROBBIE RYAN	61% 54%	6-1 4-1 10-2 G G F F F G	2 2 4 12 6 8 16 4	50% 33% 41.7% FG 4-11 3-7 3-8 7-12 2-7	5-6 15-20 20-26 3FG 4-8 0-3 0-3 0-3 0-2 0-5	83 75 76.9 FT 0-0 0-2 2-2 2-2 2-2 2-2 0-0	0R 0 0 0 0 0 0 0 0 0 0 0 0 0 0 0 0 0 0	ast FG: : iggest R argest le echnical DR 2 1 0 6 4	2nd-01: 2un: 13- ad: By Fouls: TR 2 1 1 9 4	03 0 29 at 2 None. PF 2 4 2 4 2 4 3	A 1 0 3 5 1	TO 3 1 0 1 0	0 0 1 0	0 1 1 1 0	23 20 29 30 15	-2 -1 -2 -2 -1
Period 1st 2nd Gai 00 01 10 22 31 02 03	Half Half Half Player BUIE, BC AUDIGE, KOPP, M NANCE, BERAN, BERRY,	FG 19-31 14-26 33-57 ern 73 DO , CHASE ILLER ROBBIE RYAN TY	61% 54% 57.9%	6-1 4-1 10-2 S G G F F F	2 2 4 12 6 8 16 4 10	50% 33% 41.7% 4-11 3-7 3-8 7-12 2-7 3-5	5-6 15-20 20-26 3FG 4-8 0-3 0-3 0-3 0-2 0-5 3-3	83 75 76.9 FT 0-0 0-2 2-2 2-2 2-2 2-2 0-0 1-2	OR 0 0 1 3 0 1	ast FG: : iggest R argest k echnical DR 2 1 0 6 4 0	2nd-01: lun: 13- ad: By Fouls: TR 2 1 9 4 1	03 0 29 at 3 None. PF 2 4 2 4 3 1	A 1 0 3 5 1 6	TO 3 1 0 1 0	0 0 1 0 0	0 1 1 1 0 0	23 20 29 30 15 17	-2 -1 -2 -2 -1
Period 1st 2nd Gau No. 00 01 10 22 31 02 03 11	haif Half Half Player BUIE, BC AUDIGE, KOPP, M NANCE, BERRAN, GREER, BERRY, GAINES,	FG 19-31 14-26 33-57 ern 73 00 , CHASE ILLER PETE ROBBIE RYAN TY ANTHON	61% 54% 57.9%	6-1 4-1 10-2 G G F F F G G	2 2 4 12 6 8 16 4 10 5	50% 33% 41.7% 4-11 3-7 3-8 7-12 2-7 3-5 2-7	5-6 15-20 20-26 3FG 4-8 0-3 0-3 0-2 0-5 3-3 1-6	83 75 76.9 FT 0-0 0-2 2-2 2-2 2-2 0-0 1-2 0-0	OR 0 0 1 3 0 1 0	ast FG: : liggest R argest k echnical DR 2 1 0 6 4 0 1	2nd-01: un: 13- ad: By Fouls: TR 2 1 1 9 4 1 1 1 1	03 0 29 at 3 None. PF 2 4 2 4 2 4 3 1 0	A 1 0 3 5 1 6 1	TO 3 1 0 1 0 0 0	0 0 1 0 0 1	0 1 1 1 0 0 0	23 20 29 30 15 17 22	-2 -1 -2 -2 -1
Period 1st 2nd Gai Moi 00 01 10 22 31 02 03 11 15	Half Half Half Player BUIE, BC AUDIGE, KOPP, M NANCE, BERAN, GREER, BERRY, GAINES, YOUNG, YOUNG,	FG 19-31 14-26 33-57 ern 73 00 , CHASE ILLER ROBBIE RYAN TY ANTHON RYAN	61% 54% 57.9%	6-1 4-1 10-2 G G F F F G G G C	2 2 4 12 6 8 16 4 10 5 9 2	50% 33% 41.7% FG 4-11 3-7 3-8 7-12 2-7 3-5 2-7 2-5 1-3	5-6 15-20 20-26 3FG 4-8 0-3 0-3 0-2 0-5 3-3 1-6 1-3 0-0	83 75 76.9 FT 0-0 0-2 2-2 2-2 2-2 2-2 0-0 1-2 0-0 1-2 0-0 4-4 0-0	0R 0R 0 0 1 3 0 1 0 0 0 0 0 0 0 0 0 0 0 0 0 0	ast FG: : liggest R argest k echnical DR 2 1 0 6 4 0 1 6 0 1 6 0	2nd-01: lun: 13- sad: By Fouls: TR 2 1 1 9 4 1 1 9 4 1 1 6 0	03 0 29 at 2 None. None. PF 2 4 2 4 2 4 3 1 0 3 2	A 1 0 3 5 1 6 1 1 1	TO 3 1 0 1 0 0 0 0 1 0	0 0 1 0 1 0 1 0 0	0 1 1 0 0 0 0 0 0	23 20 29 30 15 17 22 28 12	-2 -1 -2 -1 -1
Period 1st 2nd Gai Moi 00 01 10 22 31 02 03 11 15	Half Half Half me Player BUIE, BC AUDIGE, KOPP, M NANCE, BERAN, GREER, GAINES, YOUNG, NICHOLS TEAM	FG 19-31 14-26 33-57 ern 73 00 , CHASE ILLER PETE ROBBIE RYAN TY ANTHON	61% 54% 57.9%	6-1 4-1 10-2 S G G F F F G G G G	2 2 4 12 6 8 16 4 10 5 9	50% 33% 41.7% 4-11 3-7 3-8 7-12 2-7 3-5 2-7 2-5	5-6 15-20 20-26 3FG 4-8 0-3 0-3 0-2 0-5 3-3 1-6 1-3	83 75 76.9 FT 0-0 0-2 2-2 2-2 2-2 2-2 0-0 1-2 0-0 1-2 0-0 4-4	0R 0 0 0 0 0 1 3 0 0 1 0 0 0 1 0 0 0 0 0 0	ast FG: : iggest R argest k echnical DR 2 1 0 6 4 0 1 6 0 1 6 0 0 1 1 6 0 0	2nd-01: lun: 13- sad: By Fouls: TR 2 1 1 9 4 1 1 9 4 1 1 6 0 1 1	03 0 29 at 2 None. None. PF 2 4 2 4 3 1 0 3 2 1 0	A 1 0 3 5 1 6 1 1 1 0	TO 3 1 0 1 0 0 0 0 0 1 0 0 0 0	0 0 1 0 1 0 0 0 0 0	0 1 1 0 0 0 0	23 20 29 30 15 17 22 28	-2 -1 -2 -1 -1
Period 1st 2nd Gai Moi 00 01 10 22 31 02 03 11 15	Half Half Half me Player BUIE, BC AUDIGE, KOPP, M NANCE, BERAN, GREER, BERRY, GAINES, YOUNG, NICHOLS	FG 19-31 14-26 33-57 ern 73 00 , CHASE ILLER ROBBIE RYAN TY ANTHON RYAN	61% 54% 57.9%	6-1 4-1 10-2 G G F F F G G G C	2 2 4 12 6 8 16 4 10 5 9 2	50% 33% 41.7% FG 4-11 3-7 3-8 7-12 2-7 3-5 2-7 2-5 1-3	5-6 15-20 20-26 3FG 4-8 0-3 0-3 0-2 0-5 3-3 1-6 1-3 0-0	83 75 76.9 FT 0-0 0-2 2-2 2-2 2-2 2-2 0-0 1-2 0-0 1-2 0-0 4-4 0-0	0R 0 0 0 1 3 0 1 0 0 1 0 1 0 0 1	ast FG: iggest R argest k echnical DR 2 1 0 6 4 0 1 6 0 1 6 0 0 0 0	2nd-01: lun: 13- sad: By Fouls: TR 2 1 1 9 4 1 1 9 4 1 1 6 0 1	03 0 29 at 2 None. None. 2 4 2 4 3 1 0 3 2 1	A 1 0 3 5 1 6 1 1 1	TO 3 1 0 1 0 0 0 0 1 0 0 0	0 0 1 0 1 0 1 0 0	0 1 1 0 0 0 0 0 0	23 20 29 30 15 17 22 28 12	++ -2: -2: -2: -1: -1: -1: -1: -1: -1:
Period 1st 2nd Gan No. 00 01 10 22 31 02 03 11 15 34 Shoo	Half Half Half Me Player BUIE, BC AUDIGE, KOPP, M NANCE, BERRY, GREER, BERRY, GREER, BERRY, GRINES, YOUNG, NICHOLS TEAM TOTALS	FG 19-31 14-26 33-57 ern 73 00 , CHASE ILLER PETE ROBBIE RYAN TY ANTHON RYAN SON, MAT	61% 54% 57.9%	6-1 4-1 10-2 G G F F F G G G C C	2 2 4 12 6 8 16 4 10 5 9 2 1 73	50% 33% 41.7% FG 4-11 3-7 3-8 7-12 2-7 3-5 2-7 2-5 1-3 0-0 27-65	5-6 15-20 20-26 4-8 0-3 0-2 0-5 3-3 1-6 1-3 0-0 0-0 9-33	83 76.9 FT 0-0 0-2 2-2 2-2 2-2 0-0 1-2 0-0 4-4 0-0 1-2 10-14	17% B 8% B 7 7 0 0 0 1 3 0 0 1 0 0 0 1 0 0 0 0 1 0 0 0 0 0 0 0 0 0 0 0 0 0	ast FG: : iggest k argest k echnical 2 1 0 6 4 0 1 6 4 0 1 6 4 0 1 6 4 0 1 1 6 2 1 2 1	2nd-01: 13- 700 - 13- 700 - 13- 7000	03 0 29 at 2 None. None. PF 2 4 2 4 3 1 0 3 2 2 1 0 0 22	A 1 0 3 5 1 6 1 1 1 0 19	TO 3 1 0 1 0 0 0 0 0 1 0 0 0 0	0 0 1 0 1 0 0 0 0 0	0 1 1 0 0 0 0 0 0	23 20 29 30 15 17 22 28 12 2	-2 -1 -2 -1 -1
Period 1st 2nd Gai No. 00 01 10 22 31 02 03 11 15 34 Shoo Period	Half Half Half Thuweste Player BUIE, BC AUDIGE, KOPP, M NANCE, BERAN, GAINES, YOUNG, NICHOLS TEAM TOTALS Ung By Period	FG 19-31 14-26 33-57 ern 73 00 , CHASE IILLER PETE ROBBIE RYAN TY ANTHON RYAN SON, MAT	61% 54% 57.9%	6-1 4-1 10-2 G G F F F G G G C C 3FG	2 2 4 12 6 8 16 4 10 5 9 2 1 73	50% 33% 41.7% FG 4-11 3-7 3-8 7-12 2-7 2-5 1-3 0-0 27-65 3FG%	5-6 15-20 20-26 4-8 0-3 0-2 0-5 3-3 1-6 1-3 0-0 0-0 9-33 FT	83 75 76.9 FT 0-0 0-2 2-2 2-2 2-2 0-0 1-2 0-0 1-2 0-0 1-2 10-14 FT	0 0 0 0 0 0 0 0 0 0 0 0 0 0	ast FG:: iggest F argest k echnical DR 2 1 0 6 4 0 1 6 0 1 1 6 0 1 2 1 8 4 0 1 6 4 0 1 1 6 1 1 1 1 1 1 1 1 1 1 1 1 1	2nd-01: 11/2005 Fouls: 70/2005 70/2000 70/2000 70/2000 70/2000 70/2000 70/20000000000	03 0 29 at 2 None. None. None. None. None. 2 4 2 4 3 1 0 3 2 1 0 2 2 2 2 2 2 2 2 2 2 2 2 2 2 2 2 2	A 1 0 3 5 1 6 1 1 1 0 19	TO 3 1 0 1 0 0 0 0 0 1 0 0 0 0	0 0 1 0 1 0 0 0 0 0	0 1 1 0 0 0 0 0 0	23 20 29 30 15 17 22 28 12 2	-2: -1: -2: -2: -1: (-1: -1:
Peria Peria 1st 2nd Gai No. 00 01 10 22 03 11 15 34 Shoo Peria Shoo Peria Shoo	Half Half Half Half Half Player BUIE, BC AUDIGE, KOPP, M NANCE, BERRN, GREER, BERRY, GAINES, YOUNG, NICHOLS TEAM TOTALS	FG 19-31 14-26 14-26 33-57 Frm 73 FF FF FF FF FF FF FF FF FF F	61% 54% 57.9%	6-1 4-1 10-2 5 6 6 6 7 7 7 7 6 7 6 7 6 7 6	2 2 4 12 6 8 16 4 10 5 9 2 1 7 3	50% 33% 41.7% 4-11 3-7 3-8 7-12 2-7 3-5 2-7 2-5 1-3 0-0 27-65 3FG% 33%	5-6 15-20 20-26 4-8 0-3 0-2 0-5 3-3 0-2 0-5 3-3 1-6 1-3 0-0 0-0 9-33 FT 1-2	83 75 76.9 FT 0-0 0-2 2-2 2-2 2-2 0-0 1-2 0-0 1-2 10-14 FT 0-14	0R 0R 0 0 0 0 0 0 0 0 0 0 0 0 0 0 0 0 0	ast FG: iggest F argest k eschnical DR 2 1 0 6 4 0 1 6 0 0 1 21 21 21 21 21 21 21 21 21	2nd-01: tun: 13- tad: By Fouls: TR 2 1 1 9 4 1 1 9 4 1 1 9 4 1 1 6 0 1 1 27 Rebour 20 7 20 20 20 20 20 20 20 20 20 20	03 0 29 at 2 None. None. None. None. PF 2 4 2 4 2 4 3 1 0 3 2 1 0 0 22 2 2 4 8 3 1 0 2 2 1 2 2 2 2 2 2 2 2 2 2 2 2 2 2 2	A 1 0 3 5 1 6 1 1 1 0 19 0	TO 3 1 0 1 0 0 0 0 0 0 6	0 0 1 0 1 0 0 0 0 0	0 1 1 0 0 0 0 0 0	23 20 29 30 15 17 22 28 12 2	-2: -1: -2: -2: -1: (-1: -1:
Period 1st 2nd Gai No. 00 01 10 22 31 02 03 11 15 34 Shoo Period Peri	Half Half Half Half Half Half BUIE, BC AUDIGE, KOPP, M NANCE, BERAN, GREER, BERAN, GAINES, YOUNG, NICHOLS TEAM TOTALS Half Half	FG 19-31 14-26 33-57 ern 73 00 , CHASE IILLER PETE ROBBIE RYAN TY ANTHON RYAN SON, MAT	61% 54% 57.9%	6-1 4-1 10-2 G G F F F G G G C C 3FG	2 2 4 12 6 8 16 4 10 5 9 2 1 7 3	50% 33% 41.7% FG 4-11 3-7 3-8 7-12 2-7 2-5 1-3 0-0 27-65 3FG%	5-6 15-20 20-26 4-8 0-3 0-2 0-5 3-3 1-6 1-3 0-0 0-0 9-33 FT	83 75 76.9 FT 0-0 0-2 2-2 2-2 2-2 0-0 1-2 0-0 1-2 0-0 1-2 10-14 FT	OR OR OR OR OR OR OR OR OR OR	ast FG:: iggest F argest k echnical DR 2 1 0 6 4 0 1 6 0 1 1 6 0 1 2 1 8 4 0 1 6 4 0 1 1 6 1 1 1 1 1 1 1 1 1 1 1 1 1	TR 270-01:1 70	03 0 29 at 2 None. None. PF 2 4 2 4 2 4 3 1 0 3 2 2 1 0 22 2 ads: 11 2 2 2 2 2 2 2 2 2 2 2 2 2 2 2 2 2 2	A 1 0 3 5 1 6 1 1 1 0 19 0	TO 3 1 0 1 0 0 0 0 0 0 6	0 0 1 0 1 0 0 0 0 0	0 1 1 0 0 0 0 0 0	23 20 29 30 15 17 22 28 12 2	-2 -1 -2 -1 -1

Game Notes: Officials: Rob Riley, Donnie Eppley, D.J. Carstensen Start Time: 12:00 PM ET Conference Game;

Score	1st	2nd	TOT	Points from
IOW	49	47	96	In the Paint
NWU	37	36	73	Off Turns
				2nd Chance
OW led for 36:		ed for 0:32	2.	Fast Break
Game was tied				Bench
Times tied: 3	Lead (Changes: 3		Dench

IOW NWU 30 28 12 9 12 7 11 11

			Jar	nuary 2		Same To	diana v otals F Carver-H	inal Sta	tistic		wa Ci	ty				1	Ê	5
	liana 81																	
No.	Player			s	Pts	FG	3FG	FT	OR	DR	TR	PF	Α	TO	Blk	Stl	Min	+/-
01		M, ALJAMI		G	14	2-6	1-4	9-10	0	5	5	2	3	0	0	0	33	16
02		IN, ARMA	AN	G	11	3-10	2-4	3-4	0	6	6	4	1	3	0	2	37	8
10	PHINISE	E, ROB		G	18	6-12	4-7	2-4	0	2	2	2	3	0	2	3	32	5
23	JACKSC	DN-DAVIS,	TRAYCE	F	23	9-14	0-0	5-10	4	3	7	4	1	2	1	0	28	1
25	THOMP	SON, RAC	E	F	1	0-3	0-0	1-2	2	3	5	4	4	1	0	0	21	4
03	LEAL, A	NTHONY		G	5	2-2	1-1	0-0	1	1	2	1	2	0	0	0	14	3
04	LANDEF	R, KHRIST	IAN	G	0	0-0	0-0	0-0	0	0	0	0	0	0	0	1	4	4
21	HUNTER	R, JEROM	E	F	2	1-3	0-1	0-2	0	0	0	1	0	2	1	0	21	16
22	GERON	IMO, JORI	DAN	F	7	3-3	0-0	1-3	0	1	1	2	1	0	0	0	10	3
	TEAM								2	2	4	0		0				
	TOTALS			-	81	26-53	8-17	21-35	9	23	32	20	15	8	4	6	199	
Perie 1st	oting By Perio od Half I Half	rd FG 11-28 15-25	FG% 39% 60%	3FG 4-11 4-6		3FG% 36% 67%	FT 5-10 16-25		1%	Deadball Last FG: Biggest F Largest Io Technica	2nd-00: 2un: 9-0 ead: By	28 13 at 2		0:28				
Gai	me	26-53	49.1%	8-17	1	17.1%	21-35	60.0	%	reenned	i ouio.							
No. 03 05	Player BOHANI FREDRI	NON, JOR	DAN	G	Pts 0	FG 0-9 0-2	3FG 0-8 0-1	FT 0-0 0-0	0R 0	DR 5 0	TR 5	PF 1 0	A 2 1	то 1 0	Blk 0	Stl 0 0	Min 33 13	+/- -7 11
10		MP, JOE		G	16	6-10	3-5	1-3	2	10	12	2	2	2	0	2	33	-6
30		FERY, COL		G	5	2-5	1-2	0-0	1	1	2	5	4	0	0	1	30	-2
55	GARZA.		NINOR	c	28	10-22	1-2	7-9	6	6	12	2	3	4	2	1	35	-2
01		AINT. JOE		G	20	2-2	0-0	3-4	0	0	0	4	1	0	0	1	8	-4
02	NUNGE.			F	5	2-2	0-0	3-4 1-1	3	2	5	4	1	2	0	0	14	-12
02				G	0	0-0	0-0	0-0	0	0	0	4	0	0	0	0	0	-12
	ULIS, AF	S. TONY		G	0	0-0	0-0	0-0	0	1	1	1	0	0	0	0	6	-1
	PERMIN						0-0	4-4		3	5	4			1	0		
11													0	1			14	-14
11 15	MURRA		N	F	8	2-4			2				-					
11 15 20	MURRA	Y, KRIS		F	0	0-0	0-0	0-0	0	0	0	0	0	0	0	0	0	
11 15 20	MURRA' MCCAFI								0	0 1	0 2	1	0	0			0 12	-2 -10
11 15 20	MURRA MCCAFI TEAM	Y, KRIS FERY, PAT		F	0	0-0 0-4	0-0 0-0	0-0 0-0	0 1 1	0 1 0	0 2 1	1	0	0	0	0	12	
11 15 20	MURRA' MCCAFI	Y, KRIS FERY, PAT		F	0	0-0	0-0	0-0	0	0 1	0 2	1		0	0	0		
11 15 20 22 Shoo Perio	MURRA MCCAFI TEAM TOTALS oting By Perio od	Y, KRIS FERY, PAT	RICK	F F 3FG	0 0 69	0-0 0-4 24-63 3FG%	0-0 0-0 5-23 FT	0-0 0-0 16-21	0 1 1 17	0 1 0 29 Deadball	0 2 1 46 <i>Rebour</i>	1 0 25 nds: 4,	0	0	0	0	12	
11 15 20 22 Shoo Perio	MURRA MCCAFI TEAM TOTALS	Y, KRIS FERY, PAT	RICK	F	0 0 69	0-0 0-4 24-63	0-0 0-0 5-23	0-0 0-0 16-21	0 1 1 17 17	0 1 0 29 Deadball Last FG: Biggest F	0 2 1 46 Rebour 2nd-00: 2un: 7-0	1 0 25 25 27	0 14	0 2 12	0	0	12	
11 15 20 22 Shoo Perie 1st	MURRA MCCAFI TEAM TOTALS oting By Perio od	Y, KRIS FERY, PAT	RICK	F F 3FG	0 0 69	0-0 0-4 24-63 3FG%	0-0 0-0 5-23 FT	0-0 0-0 16-21	0 1 1 17 17	0 1 0 29 Deadball Last FG: Biggest F Largest le	0 2 1 46 Rebour 2nd-00: 2un: 7-0 sad: By	1 0 25 25 27 9 at 21	0 14	0 2 12	0	0	12	
11 15 20 22 Shoo Perio 1st 2nd	MURRA' MCCAFI TEAM TOTALS oting By Perio od Half I Half	Y, KRIS FERY, PAT	RICK FG% 52%	F F <u>3FG</u> 4-13	0 0 69	0-0 0-4 24-63 3FG% 31%	0-0 0-0 5-23 FT 3-3	0-0 0-0 16-21 F	0 1 17 17 17	0 1 0 29 Deadball Last FG: Biggest F	0 2 1 46 Rebour 2nd-00: 2un: 7-0 sad: By	1 0 25 25 27 9 at 21	0 14	0 2 12	0	0	12	
11 15 20 22 Shoo 22 Shoo 22 1st 2nd Gam	MURRA MCCAFI TEAM TOTALS od Half I Half me	Y, KRIS FERY, PAT FG 15-29 9-34 24-63	FG% 52% 26% 38.1%	F F 4-13 1-10 5-23	0 0 69	0-0 0-4 24-63 3FG% 31% 10%	0-0 0-0 5-23 FT 3-3 13-18 16-21 1st	0-0 0-0 16-21 F 100 72	0 1 17 17 17	0 1 0 29 Deadball Last FG: Biggest F Largest k Technica	0 2 1 46 Rebour 2nd-00: 2un: 7-0 sad: By Fouls: bints fr	1 0 25 25 9 at 21 None.	0 14	0 2 12	0 0 3	0 0 5	12 199	
11 15 20 22 Shoo Perin 1st 2nd Gan Offici	MURRA' MCCAFI TEAM TOTALS odd Half Half Half Me Half Half Szel Szel Szel Szel Szel Szel Szel Szel	Y, KRIS FERY, PAT ¹⁰ FG 15-29 9-34	FG% 52% 26% 38.1%	F F 4-13 1-10 5-23	0 0 69	0-0 0-4 24-63 31% 10% 21.7% Score IND	0-0 0-0 5-23 FT 3-3 13-18 16-21 1st 31	0-0 0-0 16-21 100 72 76.2 2nd 50	0 1 17 17 17 17 17 17 17 17 17 17 17 17 1	0 1 0 29 Deadball Last FG: Biggest R Largest k Technical	0 2 1 46 Rebour 2nd-00: 2un: 7-0 sad: By Fouls: bints fr the Pai	1 0 25 25 9 at 21 None.	0 14	0 2 12	0 0 3 INE 34	0 0 5	12 199 <u>U-1</u> 36	
11 15 20 22 Shoo Perio 1st 2nd Gam Offici Atter	MURRA MCCAFI TEAM TOTALS od Half Half Half Half Half Half Half Half	Y, KRIS FERY, PAT 15-29 9-34 24-63 Ic, Courtney G	FG% 52% 26% 38.1%	F F 4-13 1-10 5-23	0 0 69	0-0 0-4 24-63 31% 10% 21.7% Score	0-0 0-0 5-23 FT 3-3 13-18 16-21 1st	0-0 0-0 16-21 <u>F</u> 100 72 76.2 2nd	0 1 17 17 17 17 17 17 17 17 17 17 17 17 1	0 1 0 29 Deadball Last FG: Biggest R Largest k Technica Technica	0 2 1 46 Rebour 2nd-00: 2un: 7-0 sad: By Fouls: bints fr the Pail f Turns	1 0 25 25 27 9 at 21 None. 0m nt	0 14	0 2 12	0 0 3 10	0 0 5	12 199 <u>U-I</u> <u>36</u> 12	
11 15 20 22 Shoo 22 1st 2nd Gan Offici Atter Start	MURRA' MCCAFI TEAM TOTALS odd Half Half Half Me Half Half Szel Szel Szel Szel Szel Szel Szel Szel	Y, KRIS FERY, PAT FG 15-29 9-34 24-63 Ic, Courtney G	FG% 52% 26% 38.1%	F F 4-13 1-10 5-23	0 0 69	0-0 0-4 24-63 31% 10% 21.7% Score IND U-I	0-0 0-0 5-23 FT 3-3 13-18 16-21 1st 31	0-0 0-0 16-21 <u>F</u> 100 72 76.2 2nd 50 32	0 1 17 17 17 17 17 17 17 17 17 17 17 17 1	0 1 0 29 Deadball Biggest F Largest k Technicae In 0 2n	0 2 1 46 Rebour 2nd-00: 2un: 7-0 sad: By Fouls: bints fr the Pai	1 0 25 25 27 9 at 21 None. 0 0 nt	0 14	0 2 12	0 0 3 INE 34	0 0 5	12 199 <u>U-1</u> 36	

Game 16 - #19 Illinois 80, #7 Iowa 75

low	ra 75			Ji		me T	otals	at 00:0 1 at S	0 (2nd	l Per									נ	ς
No.	Player			s	Pts	FG		FG	FT	OF		DR	TR	PF	А	то	Blk	Stl	Min	+/-
03		ION. JOR	DAN	Ğ	6	2-6		2-5	0-0	0		2	2	0	5	2	0	0	28	17-
10	WIESKA		0/11	G	19	6-1		5-7	2-2	1		3	4	2	1	2	0	Ő	33	
15		KEEGAN	J	F	8	4-9)-3	0-1	3		5	8	0	1	0	0	0	31	
30		ERY. CON		G	11	4-9		2-5	1-1	1		2	3	3	5	2	0	1	32	
55	GARZA,			č	19	9-1		-3	0-1	2		2	4	4	1	0	ŏ	1	28	
01	TOUSSA			G	6	3-5		0-0	0-0	1		0	1	1	0	2	0	1	13	
02	NUNGE.			F	4	2-7)-2	0-0	1		2	3	3	0	0	4	1	14	
04	ULIS, AH			G	0	0-0)-0	0-0	0		0	0	0	0	0	0	0	0	
11	PERKINS			Ğ	2	1-2)-0	0-1	1		2	3	ő	2	õ	ŏ	0	7	
22		ERY, PAT	RICK	Ē	0	0-3		0-0	0-0	1		1	2	2	2	Ő	Ő	Ő	14	
	TEAM	L	i dont		Ŭ	0.0		, 0	00	2		1	3	0	-	0	0			
	TOTALS				75	31-7	2 10)-25	3-6	13		20	33	15	17	8	4	4	200	
Shool Peric	ting By Perioc	FG	FG%	3	FG		3FG%	FT	F			FG: 2n								
1st I	Half	17-38	45%	6-	13		46%	1-3	33	3%		est leac nical Fo								
2nd	Half	14-34	41%	4-	12		33%	2-3	67	%										
Gar	ne	31-72	43.1%	10-	25	40	0.0%	3-6	50.0	1%										
No. 01 03 11 21 44 05 13 15	Player FRAZIER GRANDIS DOSUNW COCKBU MILLER, CURBELO BOSMAN BEZHANI WILLIAMS TEAM	Son, Jac IU, Ayo RN, Kofi Adam O, Andre IS-Verdc ISHVILI, G	E DNK, BENJ BIORGI	AMIN	S G F G C G G F F G	Pts 24 11 25 9 0 8 0 3 0 80	FG 8-13 4-6 11-18 2-7 0-3 3-4 0-1 1-5 0-1 29-58	3FG 4-9 1-3 3-3 0-0 0-3 0-0 0-0 0-0 0-0 0-1 8-19	4- 2- 0- 5- 0- 2- 0- 1- 0-	4 2 0 7 0 2 0 2 0	OR 0 2 1 4 0 1 0 0 2 10	DR 4 8 1 6 2 3 0 1 3 1 29	TR 4 10 2 10 2 4 0 1 3 3 39	PF 2 0 1 2 3 2 0 2 2 0 2 14	A 1 0 4 0 1 8 0 0 1	TO 1 2 0 0 3 0 2 2 2 14	Bik 0 0 1 0 0 0 0 0	Stil 1 2 0 2 0 1 0 0 0 0 0	Min 38 30 36 27 17 26 1 13 12 200	+/-
	TUTALS					80	29-38	0-15	14-	17	10	29	29	14	15	14	1	0	200	
Shool Perio 1st I 2nd Gar	Half Half	FG 19-32 10-26 29-58	FG% 59% 38% 50.0%	3FG 3-9 5-10 8-19	4	3FG 33° 50°	% % 1	FT 2-4 12-13 4-17	50)% 2%	Large	FG: 2n est leac nical Fo	f: By 7	at						
						Scor		1st	2nd	то		Dola	ts fro	m			IOW		L	
Officia	als: Larry Scin	otto. Paul Sze	elc. DJ Carster	isen	-	IOW		41	34	75			e Pain				40		4	
Atten	dance:				-	ILL		43	37	80		Off T					18		8	
Start	Time: 02:00 AI	м								00			Chanc	e			16		3	
Confe	erence Game;						or 14:03. Is tied for	ILL led f	or 19:28.				Break				8		8	
						nes tier		Lead Ch	anges: 0			Benc	:h				12		1	



Game 17 - #8 Iowa 84, Michigan State 78

Game 18 - #7 Ohio State 89, #7 Iowa 85

			Feb	oruary		Game To	igan Si otals F Carver-I	inal Sta	tistic		wa C	ity				1	Ê	6
Michig		. 78																
	iyer			S	Pts		3FG	FT	OR	DR	TR	PF	A	TO	Blk	Sti	Min	+/-
	ENRY, A			F	24	10-16	4-5	0-0	5	4	9	4	5	3	1	1	38	-8
		RD, JOSH	HUA	G	15	5-16	3-6	2-4	1	1	2	2	1	0	0	0	32	-1
	YER, F			G	5	1-8	1-7	2-2	1	1	2	3	3	0	0	0	18	0
	USER,			F	10	3-7	2-4	2-3	4	5	9	4	3	2	1	1	24	8
		JR., MA	RCUS	F	0	0-2	0-0	0-0	0	4	4	5	0	0	1	0	11	1
	ATTS, R			G	8	3-9	2-6	0-0	0	0	0	2	1	0	0	0	22	0
	OGGARI		•	G	1	0-1	0-0	1-2	0	1	1	0	1	1	0	0	10	-9
		THOMAS	5	F	7	3-3	0-0	1-2	2	0	2	4	1	1	1	0	14	9
	SSOKO,			С	0	0-0	0-0	0-0	1	0	1	1	0	0	0	0	3	-3
	ALL, MA			F	0		0-1	0-0	3	1	4	2	1	1	0	0	13	-14
	ARBLE,	JULIUS		F	8	3-5	0-0	2-2	2	1	3	1	0	0	0	1	15	-13
	AM								1	4	5	0		0				
10	TALS				78	28-70	12-29	10-15	20	22	42	28	16	8	4	3	200	
Shooting E	By Period																	
Period	-	FG	FG%	3FC		3FG%	FT		176 /)eadball .ast FG:	Reboul 2nd-01	nas: 2, :21	U					
1st Half		14-33	42%	8-14		57%	7-10		0% е	Biggest F	Run: 8+0							
2nd Hal	lf	14-37	38%	4-15		27%	3-5		770 T	argest le 'echnicai			Ist-12	:21				
Game		28-70	40.0%	12-29	Э	41.4%	10-15	66.7	'%									
lowa 8 No. Pla	iyer			s	Pts		3FG	FT	OR	DR	TR	PF	А	то	Blk	Stl	Min	+/-
		DN, JOR	DAN	G	9	2-4	1-3	4-4	0	3	3	1	2	0	0	0	20	-6
	REDRICH			G	2	1-2	0-0	0-0	0	1	1	2	1	0	0	0	12	-7
	ESKAM			G	5	2-7	1-4	0-0	0	1	1	1	0	0	1	1	24	2
		RY, CO	NNOR	G	2	1-7	0-4	0-1	1	1	2	1	3	2	0	0	19	-10
	RZA, L			С	27	9-18	1-2	8-14	2	10	12	3	2	1	2	0	35	4
	USSAI			G	10	3-5	0-1	4-6	0	1	1	3	6	1	0	1	21	12
	JNGE, J			F	12	4-5	2-2	2-3	4	4	8	2	1	0	0	1	23	15
	IS, AHF			G	2	0-0	0-0	2-2	1	0	1	0	1	0	0	0	3	6
	RKINS,			G	4	2-2	0-0	0-1	0	1	1	3	0	0	0	0	13	6
		KEEGA		F	7	2-4	0-1	3-3	4	0	4	1	0	0	1	0	15	-4
	CAFFE	RY, PAT	RICK	F	4	2-2	0-0	0-1	1	3 0	4	0	0	0	1	0	15	12
	TALS				84	28-56	5-17	23-35	13	25	38	17	16	5	5	3	200	
10	JIALS				04	20-30	5-17	23-35	13	25	30	17	10	5	5	3	200	
Shooting E	By Period								,	Deadball	Onton	ada. E						
Period	-	FG	FG%	3FG		3FG%	FT	F	176 /	ast FG:			0					
1st Half		16-31	52%	3-10		30%	13-18			Biggest P								
2nd Hal		12-25	48%	2-7		29%	10-17		770 T	argest le ochnical	eaa: By Fouls:	9 at 21 None.	1d-03	31				
Game		28-56	50.0%	5-17		29.4%	23-35	65.7	%									
Game Note	PS:				1	Score	1st	2nd	тот	Po	oints fr	om			MSL	J	U-I	
Officials: D	onnie Epp	ley, Courtn	ey Green, Ste	ve		MSU	43	35	78		the Pa		-	-	24	-	42	
McJunkins Attendance					-	U-I	48	36	84		f Turns				2		13	
Start Time-	07:13 PM	ET									d Cha				28		18	
End Time:	09:21 PM E	ēr 👘			G	SU led for 1 ame was tie	7:27. U-I lec d for 3:40.	I tor 18:52.			ist Brea	эk			2		11	
Game Dura Conference	ation: 2:07 e Game;					mes tied: 6	Lead (Changes: 3		8€	nch				24		39	

							io St. v											Þ.
			Feb	ruary			otals F Carver-ŀ				wa C	ity				1	Ĉ	5
	io St. 89																	
No.	Player			s	Pts	FG	3FG	FT	OR	DR	TR	PF	Α	TO	Blk	Stl	Min	+,
04			R., DUANE	G	16	6-15	3-9	1-2	0	3	3	1	2	0	0	0	27	-6
10	AHRENS			F	9	3-8	3-8	0-0	0	2	2	2	1	1	0	1	19	- 7
14	SUEING,		E	F	12	5-9	2-3	0-1	4	7	11	1	5	1	0	1	34	1
25	YOUNG,			F	16	5-6	2-2	4-4	2	4	6	3	0	0	0	1	32	18
32	LIDDELL			F	16	5-12	1-1	5-6	2	5	7	3	3	1	2	0	27	-4
00	JOHNSO		EECHIE	G	6	2-3	2-3	0-0	0	0	0	0	0	1	0	0	10	(
02	JALLOW			G	0	0-0	0-0	0-0	0	0	0	0	0	1	1	0	2	-6
03	BROWN		INE	G	3	1-2	1-2	0-0	1	0	1	0	0	0	0	0	4	4
13	WALKER			G	3	1-5	0-2	1-2	0	4	4	4	9	1	0	1	25	e
23	KEY, ZED			F	8	3-3	0-0	2-4	2	5	7	4	0	0	1	0	14	- 7
31	TOWNS,	SETH		F	0	0-2	0-2	0-0	0	1	1	1	0	0	0	0	6	-10
	TEAM TOTALS				89	31-65	14-32	13-19	0	1	1 43	0	20	0	4	4	200	
	TOTALS				03	51-05	14-52	13-13		52	43	15	20	0	4	4	200	
Shoo Peric	ting By Perioc	FG	FG%	3F)		3FG%	FT	F		Deadball i			0					
1st		17-35	49%	6-1		40%	2-2	100	L	.ast FG: 1 Biggest R								
	Half	14-30	47%	8-1		47%	11-17		5% L	argest le	ad: Bv	8 at 1:	st-11:3	35				
Gai		31-65	47.7%	14-3		43.8%	13-19	68.4		Technical	Fouls:	None.						
oui	iie -	01.00	41.170	14 0.		40.070	10 10	00.4										
0.4	a 85																	
No.	Plaver			s	Pts	FG	3FG	FT	OR	DR	TR	PF	А	то	Blk	Stl	Min	+/
03	BOHANN	ION JOE	RDAN	Ğ	18	5-11	4-8	4-4	0	2	2	2	6	1	0	1	36	-4
10	WIESKAI			G	17	6-14	4-8	1-2	1	9	10	1	2	0	Ő	1	37	-3
15	MURRAY		N	Ē	5	2-8	0-2	1-2	4	2	6	2	0	ő	Ő	0	20	-5
30	MCCAFF			G	3	1-5	1-4	0-1	2	0	2	2	3	1	Ő	1	27	-6
55	GARZA.			č	16	6-13	1-3	3-6	2	5	7	3	5	0	0	0	36	-2
01	TOUSSA			G	0	0-10	0-0	0-0	0	1	1	2	2	1	0	0	7	-1
02	NUNGE.			F	18	6-12	4-7	2-2	2	4	6	ō	2	2	ŏ	Ő	23	-1
04	ULIS, AH			Ġ	0	0-02	0-0	0-0	0	0	0	Ő	0	0	0	0	0	-
11	PERKINS			G	0	0-0	0-0	0-0	0	0	0	1	0	0	0	0	0	(
22	MCCAFF		TRICK	F	8	4-4	0-0	0-0	0	1	1	0	0	1	0	1	13	2
~~	TEAM	EIG, I A	intion		0	4.4	0-0	0.0	ő	1	1	ő	0	0	0		10	-
	TOTALS				85	30-68	14-32	11-17	11	25	36	13	20	6	0	4	200	
					00	00 00	14 02			20	00		20	v	v	-	200	
Shoo Perio	ting By Period od	FG	FG%	3F	G	3FG%	FT	F		Deadball			1					
1st		16-34	47%	7-1		50%	6-10			.ast FG: 2 Biggest R	nd-00: un: 10-	37 0						
	Half	14-34	41%	7-1		39%	5-7		19/. L	argest le	ad: By	11 at 3	2nd-14	1:29				
-	ne	30-68	44.1%	14-3	2	43.8%	11-17	64.7	%	lechnical	Fouls:	None.						
Gai						Score	1st	2nd	тот	Po	ints fr	om			OSL		U-I	
	Notor:					00010		2110	101				_	-			30	
Gam Offici		ski, Lewis G	arrison, Bill Ek		_	OSU	42	47	80									
Gam Offici		ski, Lewis G	arrison, Bill Ek		_	OSU	42	47	89 85		the Pa Turns				32 6		10	
Gam Offici Atten Start	als: Bo Borow dance: 503 Time: 07:01 Pl	N ET	iarrison, Bill Ek		-	U-I	45	40	89 85	Of								
Gam Offici Atten Start End	als: Bo Borow dance: 503	W ET	iarrison, Bill Ek			U-I	45 8:10. U-I led	40		Off 2n Fa	Turns	nce			6		10	

Game 19 - Indiana 67, #8 Iowa 65

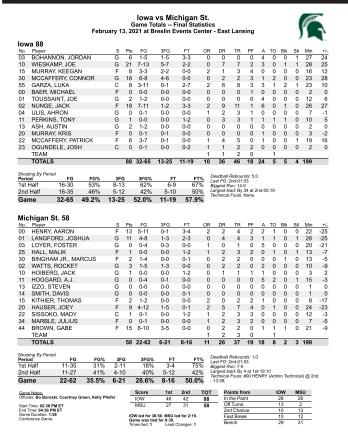
						Same To	wa vs I otals F	inal Sta	atistics								TI	T
			Februar	y 07, 2	2021	at Sime	on Skjod	t Asser	nbly F	iali - E	Bloon	ningt	on				9	
No.	va 65 Player			s	Pts	FG	3FG	FT	OR	DR	TR	PF	А	то	Blk	Sti	Min	+/-
03		NON. JOR	DAN	G	11	3-9	3-7	2-2	0	7	7	2	2	1	0	0	34	7
10		AMP. JOE	DAN	G	18	7-12	3-7	1-1	0	8	8	3	0	2	1	2	38	-2
15		Y, KEEGAN	J	F	10	2-3	1-2	5-5	2	4	6	5	0	1	1	2	16	11
30		FERY, CON		G	3	1-1	1-1	0-0	Ō	2	2	4	1	0	Ö	0	24	23
55	GARZA			č	18	6-14	0-0	6-8	ŏ	2	2	2	0	2	1	õ	27	10
01		AINT. JOE		G	0	0-1	0-0	0-0	ő	0	õ	0	Ő	2	O	Ő	4	-10
02	NUNGE			F	2	0-5	0-2	2-2	3	4	7	1	1	1	2	1	25	-17
04	ULIS, A			G	0	0-1	0-2	0-0	0	1	1	0	0	0	0	0	6	-10
11		IS, TONY		G	3	0-0	0-0	3-4	1	1	2	1	0	1	Ő	0	15	-14
22		FERY, PAT	RICK	F	0	0-5	0-2	0-0	0	1	1	2	1	0	Ő	0	11	-8
	TEAM						• -	• •	ŏ	0	ò	1		1				Ŭ
	TOTALS	S		_	65	19-51	8-21	19-22	6	30	36	21	5	11	5	5	200	
2nd	Half Half	FG 10-27 9-24	FG% 37% 38%	3FG 6-11 2-10)	3FG% 55% 20%	FT 5-6 14-16	83 88	3% в <u>3% L</u> Т	ast FG: iggest F argest le echnical	tun: 14- ad: By	0 13 at 1			Techr	ical) (@ 1st -	
Ga	me	19-51	37.3%	8-21		38.1%	19-22	86.4	10/ 1	0:16:								
	liana 67			•		0.170	13-22	00.4		0.10,								
Ind No.	liana 67 Player			s	Pts	FG	3FG	FT	OR	DR	TR	PF	<u>A</u>	то	Bik	Sti	Min	
Ind _{No.} 01	Player DURHA	M, ALJAMI	ANI	s G	Pts 9	FG 1-8	3FG 1-3	FT 6-7	<u>OR</u>	DR 1	2	3	1	0	0	1	33	-13
Ind No. 01 02	Player DURHA FRANKI	.M, ALJAMI LIN, ARMA	AN	s G G	Pts 9 4	FG 1-8 2-10	3FG 1-3 0-4	FT 6-7 0-0	OR 1 3	DR 1 3	2 6	3	1 5	0	0	1 0	33 23	-13 -2
Ind No. 01 02 10	Player DURHA FRANKI PHINISI	m, aljami Lin, arma Ee, rob		S G G	Pts 9 4 3	FG 1-8 2-10 1-8	3FG 1-3 0-4 1-4	FT 6-7 0-0 0-0	OR 1 3 0	DR 1 3 4	2 6 4	3 4 2	1 5 3	0 1 1	0 0 0	1 0 2	33 23 22	-13 -2 -5
Ind No. 01 02 10 23	Player DURHA FRANKI PHINISI JACKSO	m, aljami Lin, arma Ee, rob DN-davis,	TRAYCE	S G G F	Pts 9 4 3 17	FG 1-8 2-10 1-8 7-12	3FG 1-3 0-4 1-4 0-0	FT 6-7 0-0 0-0 3-7	OR 1 3 0 3	DR 1 3 4 9	2 6 4 12	3 4 2 2	1 5 3 1	0 1 1 2	0 0 0	1 0 2 0	33 23 22 34	-13 -2 -5 -1
Ind No. 01 02 10 23 25	Player DURHA FRANKI PHINISI JACKSO THOMP	M, ALJAMI LIN, ARMA EE, ROB DN-DAVIS, 'SON, RAC	TRAYCE	S G G F F	Pts 9 4 3 17 15	FG 1-8 2-10 1-8 7-12 5-10	3FG 1-3 0-4 1-4 0-0 0-0	FT 6-7 0-0 0-0 3-7 5-7	OR 1 3 0 3 3	DR 1 3 4 9 3	2 6 4 12 6	3 4 2 2 3	1 5 3 1 0	0 1 1 2 1	0 0 0 1 4	1 0 2 0 1	33 23 22 34 30	-13 -2 -5 -1 5
no. 01 02 10 23 25 03	Player DURHA FRANKI PHINISI JACKSO THOMP LEAL, A	M, ALJAMI LIN, ARMA EE, ROB DN-DAVIS, PSON, RAC	TRAYCE E	S G G F F G	Pts 9 4 3 17 15 6	FG 1-8 2-10 1-8 7-12 5-10 2-3	3FG 1-3 0-4 1-4 0-0 0-0 2-3	FT 6-7 0-0 0-0 3-7 5-7 0-0	OR 1 3 0 3 3 1	DR 1 3 4 9 3 3	2 6 4 12 6 4	3 4 2 2 3 0	1 5 3 1 0 1	0 1 1 2 1 1	0 0 1 4 0	1 0 2 0 1 3	33 23 22 34 30 15	-13 -2 -5 -1 5 7
no. 01 02 10 23 25 03 04	Player DURHA FRANKI PHINISI JACKSO THOMP LEAL, A LANDER	M, ALJAMI LIN, ARMA EE, ROB DN-DAVIS, 'SON, RAC NTHONY R, KHRISTI	TRAYCE E AN	S G G F F G G	Pts 9 4 3 17 15 6 3	FG 1-8 2-10 1-8 7-12 5-10 2-3 1-6	3FG 1-3 0-4 1-4 0-0 0-0 2-3 1-6	FT 6-7 0-0 3-7 5-7 0-0 0-0 0-0	OR 1 3 0 3 3 1 0	DR 1 3 4 9 3 3 0	2 6 4 12 6 4 0	3 4 2 3 0 1	1 5 3 1 0 1 3	0 1 1 2 1 1 2	0 0 1 4 0 0	1 0 2 0 1 3 1	33 23 22 34 30 15 15	-13 -2 -5 -1 5 7 13
Ind No. 01 02 10 23 25 03 04 22	Player DURHA FRANKI PHINISI JACKSO THOMP LEAL, A LANDER GERON	M, ALJAMI LIN, ARMA EE, ROB DN-DAVIS, SON, RAC NTHONY R, KHRISTI IIMO, JORE	TRAYCE E AN DAN	S G G F F G	Pts 9 4 3 17 15 6	FG 1-8 2-10 1-8 7-12 5-10 2-3	3FG 1-3 0-4 1-4 0-0 0-0 2-3	FT 6-7 0-0 0-0 3-7 5-7 0-0	OR 1 3 0 3 3 1	DR 1 3 4 9 3 3 0 2	2 6 4 12 6 4 0 2	3 4 2 2 3 0	1 5 3 1 0 1	0 1 1 2 1 1	0 0 1 4 0	1 0 2 0 1 3	33 23 22 34 30 15	5
Ind No. 01 02 10 23 25 03 04 22	Player DURHA FRANKI PHINISI JACKSO THOMP LEAL, A LANDER GERON	M, ALJAMI LIN, ARMA EE, ROB DN-DAVIS, 'SON, RAC NTHONY R, KHRISTI	TRAYCE E AN DAN	S G G F F G G F	Pts 9 4 3 17 15 6 3 6	FG 1-8 2-10 1-8 7-12 5-10 2-3 1-6 3-5	3FG 1-3 0-4 1-4 0-0 0-0 2-3 1-6 0-1	FT 6-7 0-0 0-0 3-7 5-7 0-0 0-0 0-0 0-1	OR 1 3 0 3 3 1 0 0	DR 1 3 4 9 3 3 0	2 6 4 12 6 4 0	3 4 2 3 0 1 3	1 5 3 1 0 1 3 1	0 1 2 1 1 2 0	0 0 1 4 0 0 0	1 0 2 0 1 3 1 0	33 23 22 34 30 15 15 15	-13 -2 -5 -1 5 7 13 0
Ind No. 01 02 10 23 25 03 04 22	Player DURHA FRANKI PHINISI JACKSO THOMP LEAL, A LANDER GERON GALLO	M, ALJAMI LIN, ARMA EE, ROB DN-DAVIS, YSON, RAC NOTHONY R, KHRISTI IIMO, JORE WAY, TREY	TRAYCE E AN DAN	S G G F F G G F	Pts 9 4 3 17 15 6 3 6	FG 1-8 2-10 1-8 7-12 5-10 2-3 1-6 3-5	3FG 1-3 0-4 1-4 0-0 0-0 2-3 1-6 0-1	FT 6-7 0-0 0-0 3-7 5-7 0-0 0-0 0-0 0-1	OR 1 3 0 3 3 1 0 0 1	DR 1 3 4 9 3 3 0 2 2	2 6 4 12 6 4 0 2 3	3 4 2 3 0 1 3 1	1 5 3 1 0 1 3 1	0 1 2 1 1 2 0 1	0 0 1 4 0 0 0	1 0 2 0 1 3 1 0 0	33 23 22 34 30 15 15 15	-13 -2 -5 -1 5 7 13 0
Ind No. 01 02 10 23 03 04 22 32	Player DURHA FRANKI PHINISI JACKSO THOMP LEAL, A LANDEI GERON GALLOV TEAM TOTALS	M, ALJAMI LIN, ARMA EE, ROB DN-DAVIS, SON, RAC NTHONY R, KHRISTI IIMO, JORE WAY, TREY	TRAYCE E AN DAN	S G G F F G G F	Pts 9 4 3 17 15 6 3 6 4	FG 1-8 2-10 1-8 7-12 5-10 2-3 1-6 3-5 1-2	3FG 1-3 0-4 1-4 0-0 0-0 2-3 1-6 0-1 1-2	FT 6-7 0-0 3-7 5-7 0-0 0-0 0-1 1-2	OR 1 3 0 3 3 1 0 0 1 3	DR 1 3 4 9 3 3 0 2 2 2 2	2 6 4 12 6 4 0 2 3 5	3 4 2 3 0 1 3 1 0	1 5 3 1 0 1 3 1 0	0 1 1 2 1 1 2 0 1 0	0 0 1 4 0 0 0 0	1 0 2 0 1 3 1 0 0	33 23 22 34 30 15 15 16 11	-13 -2 -5 -1 5 7 13 0
Ind No. 01 02 10 23 03 04 22 32 Shoc	Player DURHA FRANKI PHINISI JACKSO THOMP LEAL, A LANDEI GERON GALLO TEAM TOTALS	M, ALJAMI LIN, ARMA EE, ROB DN-DAVIS, SON, RAC SON, RAC NTHONY R, KHRISTI IIMO, JORE WAY, TREY	TRAYCE E AN DAN	S G G G F F G G F G G F G	Pts 9 4 3 17 15 6 3 6 4 67	FG 1-8 2-10 1-8 7-12 5-10 2-3 1-6 3-5 1-2 23-64	3FG 1-3 0-4 1-4 0-0 2-3 1-6 0-1 1-2 6-23	FT 6-7 0-0 3-7 5-7 0-0 0-0 0-1 1-2 15-24	OR 1 3 0 3 3 1 0 0 1 3 15 Try	DR 1 3 4 9 3 3 0 2 2 2 2 2 2 2 9	2 6 4 12 6 4 0 2 3 5 44 <i>Rebour</i>	3 4 2 3 0 1 3 1 0 19 mds: 4,	1 5 3 1 0 1 3 1 0 15	0 1 1 2 1 1 2 0 1 0	0 0 1 4 0 0 0 0	1 0 2 0 1 3 1 0 0	33 23 22 34 30 15 15 16 11	-13 -2 -5 -1 5 7 13 0
Ind No. 01 02 10 23 25 03 04 22 32 Shoc Peri	Player DURHA FRANKI PHINISI JACKSC THOMP LEAL, A LANDEI GERON GALLO TEAM TOTALS	M, ALJAMI LIN, ARMA EE, ROB DN-DAVIS, PSON, RAC NTHONY R, KHRISTI IIMO, JORE WAY, TREY S	TRAYCE E AN DAN FG%	S G G F F G F G S F G	Pts 9 4 3 17 15 6 3 6 4 67	FG 1-8 2-10 1-8 7-12 5-10 2-3 1-6 3-5 1-2 23-64 3FG%	3FG 1-3 0-4 1-4 0-0 0-0 2-3 1-6 0-1 1-2 6-23 FT	FT 6-7 0-0 3-7 5-7 0-0 0-0 0-1 1-2 15-24	OR 1 3 0 3 1 0 1 3 1 0 1 3 1 5 1 1 0 0 1 1 1 1 1 1 1 1 1 1 1 1 1	DR 1 3 4 9 3 3 0 2 2 2 2 2 2 2 9 eadball ast FG:	2 6 4 12 6 4 0 2 3 5 44 <i>Rebouw</i> 2nd-00:	3 4 2 3 0 1 3 1 0 19 19	1 5 3 1 0 1 3 1 0 15	0 1 1 2 1 1 2 0 1 0	0 0 1 4 0 0 0 0	1 0 2 0 1 3 1 0 0	33 23 22 34 30 15 15 16 11	-13 -2 -5 -1 5 7 13 0
Ind No. 01 02 10 23 25 03 04 22 32 Shoc Peril 1st	Player DURHA FRANKI PHINISI JACKSC THOMP LEAL, A LANDEI GERON GALLO TEAM TOTALS	M, ALJAMI LIN, ARMA EE, ROB DN-DAVIS, 'SON, RAC NTHONY NTHONY IMO, JORI WAY, TREY B ord FG 11-34	TRAYCE E AN DAN FG% 32%	S G G F F G G F G S F G 4-9	Pts 9 4 3 17 15 6 3 6 4 4 67	FG 1-8 2-10 1-8 7-12 5-10 2-3 1-6 3-5 1-2 23-64 3FG% 44%	3FG 1-3 0-4 1-4 0-0 0-0 2-3 1-6 0-1 1-2 6-23 FT 7-13	FT 6-7 0-0 3-7 5-7 0-0 0-0 0-1 1-2 15-24 F 54	OR 1 3 0 3 3 1 0 0 1 3 1 0 0 1 3 1 0 0 1 3 1 0 0 1 3 1 0 0 1 3 1 0 0 1 1 0 0 1 1 0 0 1 1 0 0 1 1 0 0 0 1 1 0 0 1 0 0 0 1 0 0 0 1 0 0 0 1 0 0 0 0 0 0 0 0 0 0 0 0 0	DR 1 3 4 9 3 3 0 2 2 2 2 29 eadball ast FG: iggest Farmers the arrows the	2 6 4 12 6 4 0 2 3 5 44 <i>Reboun</i> 2nd-00: 2un: 11- 2un: 11- 8un: 11	3 4 2 3 0 1 3 1 0 19 vds: 4, 0 0 4 at 2	1 5 3 1 0 1 3 1 0 15	0 1 1 2 1 1 2 0 1 2 0 1 0 9	0 0 1 4 0 0 0 0	1 0 2 0 1 3 1 0 0	33 23 22 34 30 15 15 16 11	-13 -2 -5 -1 5 7 13 0
Ind No. 01 02 10 23 25 03 04 22 32 Shoc Peri 1st 2nd	Player DURHA FRANKI PHINISI JACKSC THOMP LEAL, A LANDEI GERON GALLO TEAM TOTALS	M, ALJAMI LIN, ARMA EE, ROB DN-DAVIS, 'SON, RAC 'NTHONY R, KHRISTI IMO, JORE WAY, TREY B D f 11-34 12-30	TRAYCE E AN DAN FG% 32% 40%	S G G F F G G F G S F G 3FG 4-9 2-14	Pts 9 4 3 17 15 6 3 6 4 67	FG 1-8 2-10 1-8 7-12 5-10 2-3 1-6 3-5 1-2 23-64 3FG% 44% 14%	3FG 1.3 0-4 1-4 0-0 0-0 2-3 1-6 0-1 1-2 6-23 FT 7-13 8-11	FT 6-7 0-0 0-0 3-7 5-7 0-0 0-1 1-2 15-24 F 5-4 75	OR 1 3 0 3 1 0 1 1 1 5 15 15 15	DR 1 3 4 9 3 0 2 2 2 2 29 eadball iggest F	2 6 4 12 6 4 0 2 3 5 44 <i>Reboun</i> 2nd-00: 2un: 11- 2un: 11- 8un: 11	3 4 2 3 0 1 3 1 0 19 vds: 4, 0 0 4 at 2	1 5 3 1 0 1 3 1 0 15	0 1 1 2 1 1 2 0 1 2 0 1 0 9	0 0 1 4 0 0 0 0	1 0 2 0 1 3 1 0 0	33 23 22 34 30 15 15 16 11	-13 -2 -5 -1 5 7 13 0
Ind No. 01 02 10 23 25 03 04 22 32 Shoc Peri 1st 2nd Ga	Player DURHA FRANKI PHINISI JACKSC THOMP LEAL, A LANDEI GERON GALLO' TEAM TOTALS sting By Penio od Half Half Half	M, ALJAMI LIN, ARMA EE, ROB DN-DAVIS, 'SON, RAC NTHONY NTHONY IMO, JORI WAY, TREY B ord FG 11-34	TRAYCE E AN DAN FG% 32%	S G G F F G G F G S F G 4-9	Pts 9 4 3 17 15 6 3 6 4 67	FG 1-8 2-10 1-8 7-12 5-10 2-3 1-6 3-5 1-2 23-64 3FG% 44% 14% 26.1%	3FG 1-3 0-4 1-4 0-0 0-0 2-3 1-6 0-1 1-2 6-23 FT 7-13 8-11 15-24	FT 6-7 0-0 3-7 5-7 0-0 0-1 1-2 15-24 F 5-7 5-7 62.5	OR 1 3 0 3 3 1 0 0 1 3 15 15 15 15 15 15 15 15 15 15	DR 1 3 4 9 3 3 0 2 2 2 2 2 2 2 2 2 2 2 2 2 2 2 2 2	2 6 4 12 6 4 0 2 3 5 4 4 8 7 8 9 7 9 9 7 9 9 7 9 9 9 9 9 9 9 9 9	3 4 2 3 0 1 3 1 0 19 19 0 4 at 2 None.	1 5 3 1 0 1 3 1 0 15	0 1 1 2 1 1 2 0 1 2 0 1 0 9	0 0 1 4 0 0 0 5	1 0 2 0 1 3 1 0 0 8	33 23 22 34 30 15 15 16 11 200	-13 -2 -5 -1 5 7 13 0
Ind No. 01 02 10 23 25 03 04 22 32 Shoc Peri 1st 2nd Gam	Player DURHA FRANKI PHINISI JACKSC THOMP LEAL, A LANDEI GERON GALLO TEAM TOTALS tring By Period od Half Half Half Half Helf Me	M, ALJAMI LIN, ARMA EE, ROB DN-DAVIS, 'SON, RAC 'NTHONY R, KHRISTI IMO, JORE WAY, TREY B D f 11-34 12-30	TRAYCE E AN DAN F6% 32% 40% 35.9%	s G G G F F G G F F G S F G S F G S F G G C S S C G G S S S C G G S S S S S S	Pts 9 4 3 17 15 6 3 6 4 67	FG 1-8 2-10 1-8 7-12 5-10 2-3 1-6 3-5 1-2 23-64 3FG% 44% 14%	3FG 1.3 0-4 1-4 0-0 0-0 2-3 1-6 0-1 1-2 6-23 FT 7-13 8-11	FT 6-7 0-0 0-0 3-7 5-7 0-0 0-1 1-2 15-24 F 5-4 75	OR 1 3 0 3 3 3 1 0 0 1 3 3 1 0 0 1 3 3 1 1 0 0 1 3 3 3 1 1 0 0 1 3 3 3 1 1 0 0 1 5 1 1 0 0 1 1 1 0 0 0 1 1 1 0 0 0 1 1 1 0 0 0 1 1 1 1 0 0 0 1 1 1 1 0 0 0 1 1 1 1 1 1 1 1 1 1 1 1 1	DR 1 3 4 9 3 3 0 2 2 2 2 2 2 2 2 9 9 8 8 8 7 6 7 9 9 9 9 9 9 9 9 9 9 9 9 9 9 9 9 9	2 6 4 12 6 4 0 2 3 5 44 <i>Reboun</i> 2nd-00: 2un: 11- 2un: 11- 8un: 11	3 4 2 3 0 1 3 1 0 19 19 0 4 at 2: None.	1 5 3 1 0 1 3 1 0 15	0 1 1 2 1 1 2 0 1 2 0 1 0 9	0 0 1 4 0 0 0 0	1 0 2 0 1 3 1 0 0 8	33 23 22 34 30 15 15 16 11	-13 -2 -5 -1 5 7 13 0
Ind No. 01 02 10 23 03 04 22 32 Shoc Peri 1st 2nd Gan Office	Player DURHA FRANKI PHINISI JACKSC THOMP LEAL, A LANDEI GERON GALLO TEAM TOTALS tring By Period od Half Half Half Half Helf Me	M, ALJAMI LIN, ARMA EE, ROB DN-DAVIS, SON, RAC INTHONY R, KHRISTI IIMO, JORI WAY, TREY od <u>FG</u> 11-34 12-30 23-64 %c, Bo Boroski	TRAYCE E AN DAN F6% 32% 40% 35.9%	s G G G F F G G F F G S F G S F G S F G G C S S C G G S S S C G G S S S S S S	Pts 9 4 3 17 15 6 3 6 4 67	FG 1-8 2-10 1-8 7-12 5-10 2-3 1-6 3-5 1-2 23-64 3FG% 44% 14% 26.1% Score	3FG 1-3 0-4 1-4 0-0 2-3 1-6 0-1 1-2 6-23 FT 7-13 8-11 15-24 1st	FT 6-7 0-0 3-7 5-7 0-0 0-1 1-2 15-24 F 5-4 7: 62.5 2nd	OR 1 3 0 3 3 1 0 0 1 3 15 15 15 15 15 15 15 15 15 15	DR 1 3 4 9 3 3 0 2 2 2 2 2 2 2 2 2 2 2 2 2 2 2 2 2	2 6 4 12 6 4 0 2 3 5 4 4 8 2 8 4 4 8 2 8 4 4 8 2 1 7 5 9 4 4 8 9 7 5 9 7 8 9 7 9 8 9 7 9 9 8 9 7 9 9 9 9 9 9	3 4 2 2 3 0 1 3 1 0 1 9 19 19 19 10 19 10 10 10 10 10 10 10 10 10 10 10 10 10	1 5 3 1 0 1 3 1 0 15	0 1 1 2 1 1 2 0 1 2 0 1 0 9	0 0 1 4 0 0 0 5 5	1 0 2 0 1 3 1 0 0 0 8	33 22 34 30 15 15 16 11 200	-13 -2 -5 -1 5 7 13 0
Ind No. 01 02 10 23 25 03 04 22 32 Shoce Period Gan Coffice Start End	Player DURHA FRANK PHINISI JACKSC THOMP LEAL, A LANDEI GERON GALLOO TEAM TOTALS Ming By Penkood Half Half Half Es Paul Sze Es Notes Es Paul Sze Times (22:14 F	M, ALJAMI LIN, ARMA EE, ROB DN-DAVIS, SON, RAC NITHONY R, KHRISTI IIMO, JORE WAY, TREY 3 od <u>FG</u> 11-34 12-30 23-64 Nic, Bo Boroski Met	TRAYCE E AN DAN F6% 32% 40% 35.9%	s G G G F F G G F F G S F G S F G S F G G C S S C G G S S S C G G S S S S S S	Pts 9 4 3 17 15 6 3 3 6 4 67	FG 1-8 2-10 1-8 7-12 5-10 2-3 1-6 3-5 1-2 23-64 3FG% 44% 14% 26.1% Score IOW IND	3FG 1-3 0-4 1-4 0-0 2-3 1-6 0-1 1-2 6-23 FT 7-13 8-11 15-24 151 31 33	FT 6-7 0-0 0-0 3-7 5-7 0-0 0-1 1-2 15-24 F 5-24 7-3 62.5 2nd 34 34	OR 1 3 0 3 3 3 1 0 0 1 5 15 15 15 15 15 15 15 15	DR 1 3 4 9 3 3 0 2 2 2 2 2 2 2 9 2 2 2 2 2 2 2 2 2 2 2 2 2	2 6 4 12 6 4 0 2 3 5 5 4 4 8 8 8 9 7 8 9 8 9 7 8 9 8 9 7 9 8 9 7 9 8 9 7 9 9 7 9 9 9 9	3 4 2 2 3 0 1 3 1 0 19 0 4 4 12 0 0 0 0 0 0 0 0 0 0 0 0 0 0 0 0 0 0	1 5 3 1 0 1 3 1 0 15	0 1 1 2 1 1 2 0 1 2 0 1 0 9	0 0 1 4 0 0 0 5 5 5	1 0 2 0 1 3 1 0 0 0 8	33 22 34 30 15 15 16 11 200	-13 -2 -5 -1 5 7 13 0
Ind No. 01 02 10 23 25 03 04 22 32 Shoc Peri 1st 2nd Gan Gan Gan	Player DURHA FRANKI PHINISI JACKSC THOMP LEAL, A LANDEI GERON GALLOO TEAM TOTALS sting By Period od Half Half Half Half Half Bis Paul Sze Time 12:08	M, ALJAMI LIN, ARMA EE, ROB DN-DAVIS, ISON, RAC NOTHONY R, KHRISTI IIMO, JORI WAY, TREY 5 5 6 7 11-34 12-30 23-64 12-30 23-64 k. Bo Boroski Met T M ET	TRAYCE E AN DAN F6% 32% 40% 35.9%	s G G G F F G G F F G S F G S F G S F G G C S S C G G S S S C G G S S S S S S	Pts 9 4 3 17 15 6 3 3 6 4 67	FG 1-8 2-10 1-8 7-12 5-10 2-3 1-6 3-5 1-2 23-64 3FG% 44% 14% 26.1% Score IOW IND	3FG 1.3 0-4 1.4 0-0 0-0 2-3 1-6 0-1 1-2 6-23 FT 7-13 8-11 15-24 1st 31 33 9:49. IND Interesting the second sec	FT 6-7 0-0 0-0 3-7 5-7 0-0 0-1 1-2 15-24 F 5-24 7-3 62.5 2nd 34 34	OR 1 3 0 3 3 3 1 0 0 1 5 15 15 15 15 15 15 15 15	DR 1 3 4 9 3 3 3 0 2 2 2 9 8 9 8 9 7 2 9 9 9 9 9 9 9 9 9 9 9 9 9 9 9 9 9	2 6 4 12 6 4 0 2 3 5 4 4 8 8 7 4 4 8 8 7 6 00 2 4 4 8 7 7 00 8 7 8 7 8 7 8 9 7 8 9 7 8 9 7 8 9 8 9 8	3 4 2 2 3 0 1 3 1 0 19 0 4 4 12 0 0 0 0 0 0 0 0 0 0 0 0 0 0 0 0 0 0	1 5 3 1 0 1 3 1 0 15	0 1 1 2 1 1 2 0 1 2 0 1 0 9	0 0 1 4 0 0 0 5 5	1 0 2 0 1 3 1 0 0 0 8	33 22 34 30 15 15 16 11 200	-13 -2 -5 -1 5 7 13 0

Game 20 - #15 Iowa 79, #25 Rutgers 66

					,	Ru	tgers v stals F	s low	a								A	Þ.
			Feb	oruary			Carver-F				wa C	ity				1	C	h
Ru No.	tgers 66 Player	5		s	Pts	FG	3FG	FT	OR	DR	TR	PF	A	то	Blk	Stl	Min	+
00	BAKER.	GEO		G	11	5-12	1-6	0-0	0	5	5	1	5	1	1	0	30	-10
00		HY, PAUL		G	7	3-5	1-0	0-0	2	1	3	1	2	2	1	2	28	-1
15		DN. MYLE	e	č	2	1-3	0-0	0-0	1	0	1	3	0	0	1	0	12	-6
22		NELL, CA		G	7	3-11	1-7	0-0	3	4	7	0	4	0	0	1	28	-12
24		R JR., RO		G	9	4-9	0-4	1-1	1	2	3	3	2	2	1	0	27	-1
01		JIST, OSK		F	1	0-0	0-0	1-2	1	Ő	1	0	0	1	o	0	4	- 1
03	MAG, M			F	3	1-1	1-1	0-0	0	0	0	0	0	0	0	0	1	
05		YI. CLIFF	ORD	c	8	4-5	0-0	0-0	2	3	5	3	0	0	0	0	22	-
10		MONTE		Ğ	4	1-5	0-2	2-2	0	3	3	4	Ő	2	ő	1	15	-
11		URE, MAI		F	4	2-2	0-0	0-0	Ő	1	1	1	0	0	Ő	0	5	
21	REIBER			Ē	0	0-0	0-0	0-0	Ő	0	0	1	ŏ	Ő	ő	ő	1	
42	YOUNG			G	10	4-10	2-5	0-0	0	Ő	Ő	3	4	1	0	2	25	-3
45	JONES.			Ğ	0	0-1	0-1	0-0	Ő	Ő	Ő	Ő	1	0	Ő	0	1	Ċ
40	TEAM	UNDER		0	0	V-1	0.1	0.0	1	1	2	ŏ		2	0	0		```
	TOTALS				66	28-64	6-28	4-6	11	20	31	20	18	11	4	6	200	
Shoo Peri	ting By Peric od	d FG	FG		3FG	3FG	% FT	F		eadball			0					
	Half	10-29			-11	09				ast FG: 1 iggest R								
2nd	Half	18-35	519	6 5	-17	29	% 0-1	00	1% La	argest le	ad: By	3 at 1:	st-18:	13				
Ga		28-64	43.8%	6	-28	21.49	6 4-6	66.7		schnical	Fouls:	None.						
IOM No.	/a 79 Player			s	Pts	FG	3FG	FT	OR	DR	TR	PF	A	то	Blk	Stl	Min	+,
03	BOHAN	NON, JOF	RDAN	G	12	3-6	3-5	3-4	0	1	1	0	7	4	0	0	32	13
05	FREDRI			G	0	0-3	0-1	0-0	0	2	2	3	3	0	0	0	17	4
10	WIESKA	MP, JOE		G	26	9-14	5-7	3-4	0	10	10	2	1	0	0	1	35	- 7
30		FERY, CO	NNOR	G	0	0-1	0-0	0-0	0	1	1	2	1	1	0	0	13	-4
55	GARZA,			С	22	8-20	1-4	5-6	4	6	10	2	2	1	2	1	35	- 18
01		AINT, JOE		G	0	0-1	0-0	0-0	0	0	0	1	1	1	0	0	5	4
02	NUNGE			F	4	1-4	0-2	2-2	3	2	5	0	0	2	1	1	11	
04	ULIS, Ał	IRON		G	0	0-1	0-0	0-0	0	0	0	1	0	0	0	0	4	-4
11		S, TONY		G	0	0-1	0-0	0-0	1	1	2	2	1	0	0	0	6	-1
15	MURRA	Y, KEEGA	.N	F	10	3-6	1-2	3-4	4	2	6	0	1	0	1	1	27	11
20	MURRA			F	0	0-0	0-0	0-0	0	0	0	0	0	0	0	0	1	(
22		FERY, PAT	TRICK	F	5	2-3	1-2	0-0	0	1	1	0	3	0	1	2	14	16
	TEAM								4	0	4	0		1				
	TOTALS				79	26-60	11-23	16-20	16	26	42	13	20	10	5	6	200	
	ting By Peric	d FC	FG%	3F	~	3FG%		-	т% р	eadball	Rebour	nds: 2.	0					
Shoo		FG 10-32	FG% 31%	3F 4-		3FG% 44%	FT 10-12		170 L	ast FG: :	2nd-00:	16						
Peri	Half		57%	7-1		50%	6-8		5% L	iggest R argest le	ad: By	14 at :	2nd-0	1:34				
Peri 1st	Half			7-1			16-20		70 7/	echnical	Fouls:	None.						
Peri 1st 2nd	Half	16-28 26-60	43.3%	11-2	Game 26-60 43.3% 11-23 47.8% 16-20 80.0%													
Perio 1st 2nd Ga	Half me		43.3%	11-2	3				TOT	Pr	inte fr	om			RU		11-1	
Perio 1st 2nd Gan Offic	Half me e Notes: als: Larry Sci	26-60	43.3%		3	Score	1st	2nd	<u>тот</u> 66		ints fr the Pa				RU1 30		U-I 22	
Perio 1st 2nd Gan Offici Well	Half me e Notes: als: Larry Sci	26-60			3				66	In	ints fr the Pa f Turns	int						
Perio 1st 2nd Gan Offici Welli Atter	Half me e Notes: ials: Larry Sci s idance: 560	26-60 rotto, D.J. Ca				Score RUT U-I	1st 25 34	2nd 41 45		In Of 2n	the Pa f Turns d Char	int			30 9 14		22 15 21	
Perio 1st 2nd Gan Offici Welli Atter	Half me e Notes: als: Larry Sci	26-60 rotto, D.J. Ca			R	Score RUT U-I	1st 25 34	2nd 41 45	66	In Of 2n Fa	the Pa f Turns	int			30 9		22 15	

Game 21 - #15 Iowa 88, Michigan State 58

Game 22 - #11 Iowa 77, #21 Wisconsin 62 Iowa vs Wisconsin



			Februar	y 18,∶		me Tota at Kohl					rt) - M	adis	on			1	4	1
low	a 77																	
No.	Player			S	Pts	FG	3FG	FT	OR	DR	TR	PF	А	то	Blk	Sti	Min	+/-
03		ION, JOR	DAN	G	6	1-7	1-4	3-4	0	3	3	2	5	0	0	1	35	8
05	FREDRIC			G	5	2-4	1-1	0-0	1	0	1	0	4	0	0	0	31	13
10	WIESKA			G	17	6-9	5-6	0-0	1	7	8	3	2	4	1	1	30	29
30		ERY, COM	NOR	G	4	1-1	0-0	2-4	0	5	5	3	2	3	0	0	23	7
55	GARZA,			С	30	11-19	4-6	4-5	1	7	8	1	2	1	1	0	36	17
01	TOUSSA			G	2	1-1	0-0	0-0	0	0	0	0	1	1	0	0	4	4
02	NUNGE,			F	6	2-3	1-1	1-1	2	0	2	2	0	0	0	0	7	0
15		KEEGAN		F	5	1-5	0-0	3-5	1	11	12	2	0	1	1	0	22	3
22	TEAM	ERY, PAT	RICK	F	2	1-2	0-1	0-0	0	1	1	0	0	1	1	0	11	-6
	TOTALS				77	26-51	12-19	13-19	7	34	41	13	16	11	4	2	198	
						20 01		10 10		•.						-		
Shoot Perio	ing By Perioc d	FG	FG%	3F	G	3FG%	FT	F			Rebour 2nd-01:		0					
1st F	lalf	15-29	52%	6-1	1	55%	0-0	(0% в	iggest I	Run: 14-	0						
2nd	Half	11-22	50%	6-	8	75%	13-19	68			ead: By I Fouls:		2nd-0	1:06				
Gan	ne	26-51	51.0%	12-1	9	63.2%	13-19	68.4	1%	, ann a cu	17 00/3.	None.						
Wis	consin Player	62		s	Pts	FG	3FG	FT	OR	DR	TR	PF	А	то	Blk	Sti	Min	+/-
00		D'MITRIK		G	11	3-15	2-8	3-4	1	2	3	3	9	2	0	1	37	-16
02	FORD, A			F	6	2-10	2-7	0-0	2	3	5	1	2	2	1	1	34	-7
02	WAHL, 1			F	0	0-6	0-2	0-0	2	1	3	2	0	0	0	0	23	-18
		N, BRAD		G	15	5-11	5-8	0-0	0	2	2	1	0	0	0	0	31	-15
35		RS, NATE		F	4	2-4	0-0	0-2	0	1	1	3	0	0	2	0	10	-11
01	DAVIS, .	JONATHA	AN .	G	3	1-9	1-3	0-0	4	5	9	5	1	0	0	1	33	-6
11	POTTER	R, MICAH		С	23	8-15	3-6	4-4	6	5	11	3	1	1	1	0	30	-4
24	DAVIS, J	JORDAN		G	0	0-0	0-0	0-0	0	0	0	0	0	0	0	0	1	2
	TEAM								2	1	3	0		0				
	TOTALS				62	21-70	13-34	7-12	17	20	37	18	13	5	4	3	198	
Shoot	ing By Period							_	n	eadhall	Rebour	ods: 3	n					
Perio 1st h		FG 9-36	FG% 25%	3	FG	3FG% 36%	FT 4-6		176 L	ast FG:	2nd-00:	20	-					
2nd		12-34	25%	-c 8-		40%	3-6				Run: 8-0 lead: Bv		st_19-1	15				
Gan		21-70	30.0%	13-		38.2%	7-12	58.3	J70 T/		I Fouls:							
		2170	00.070				=											
	Notes: Is: D.J. Carst	ensen. Rob R	iley, Lewis G	arrison	-	Score IOW	1st 36	2nd 41	TOT		oints from the Pai				10W 26		4 4	
Attend	lance: Not Co	unted Yet			-	WIS	27	35	77 62		ff Turns				20		0	
	lime: 07:01 Pl	NET							02		nd Char				10		4	
Confe	rence Game;					W led for 38 me was tie		d for 0:47.			ast Brea	ak			9		5	
						me was tie nes tied: 0		hanges: 1			ench				15		6	

Game 23 - #11 Iowa 74, Penn State 68

Pen No.				-		2021 at	Carver-ł	lawkey	e Are	ena - le	owa C	ity				1		5
	Player	8		s	Pts	FG	3FG	FT	OR	DR	TR	PF	A	то	Blk	Stl	Min	+/
00		MYREON		Ğ	11	3-15	2-9	3-4	1	2	3	1	2	0	1	1	31	-11
	DREAD.			G	10	3-15	3-7	1-3	0	3	3	1	2	0	1	1	28	- 11
		ER. JAMA	DI	G	8	3-7	2-4	0-0	0		3	2	2	2	0	1	32	7
		NGTON.		G	11	4-10	1-3	2-2	1	6	7	2	0	2	0	1	27	-14
	HARRAF			F	8	1-3	0-0	6-6	2		6	4	0	0	0	0	21	-14
	LUNDY.			F	3	1-3	1-2	0-0	0		3	2	0	1	0	0	14	-13
				G		3-11	0-4	0-0	0		3	2	6	2	0	3	26	-13
	SESSON			F	6				2			3						
		CK, TREN			8	3-6	2-4	0-0			4		0	2	0	3	14	-1
		A, ABDO	U	F	3	1-1	0-0	1-2	1	1	2	4	1	0	0	0	8	-4
	TEAM								0		1	0		0				
	TOTALS				68	22-62	11-33	13-17	7	28	35	20	13	10	2	10	200	
Perior		FG	FG%	3FG		3FG%	FT		76	Deadbal Last FG.			0					
1st ⊢		16-34	47%	6-17		35%	3-6			Biggest								
2nd I	Half	6-28	21%	5-16		31%	10-11	91	70	Largest Technica			10-17:	10				
Gam	ne	22-62	35.5%	11-33		33.3%	13-17	76.5	%		1 0010.	10110.						
05 10 30	FREDRIG	MP, JOE ERY, CO		00000	6 18 11 4 23	2-7 7-10 4-11 1-4 8-16	2-6 4-7 1-5 1-3 0-1	0-0 0-0 2-4 1-1 7-11	0 2 1 3	0 9 3	3 0 11 4 11	1 4 2 1	6 2 4 2 2	1 0 6 1 3	0 0 0 0	1 1 2 0 0	33 28 33 30 33	11 14 9 2 2
01	TOUSSA	INT. JOE		G	0	0-2	0-0	0-2	2	2	4	1	0	2	0	0	7	-5
02	NUNGE,	JACK		F	2	1-4	0-1	0-0	1	2	3	2	1	1	0	0	7	4
11	PERKIN	S, TONY		G	0	0-0	0-0	0-0	0	0	0	0	0	0	0	0	0	-2
		, KEEGA	N	F	6	2-3	1-1	1-2	0		4	2	1	1	2	1	16	3
		ERY, PA		F	4	1-1	1-1	1-2	0	1	1	1	1	0	0	0	14	-8
	TEAM								2	3	5	1		1				
	TOTALS				74	26-58	10-25	12-22	11	35	46	16	19	16	3	5	200	
Shooti	ing By Perio	d																
Perior	d	FG	FG%	3FG		3FG%	FT		1%	Deadbal Last FG.			U					
1st H		13-30	43%	5-11		45%	5-9		5%	Biggest .	Run: 9-0							
2nd I	Half	13-28	46%	5-14		36%	7-13	54		Largest Technica					Tech	vical) -	2h 1et	
Gam	ne	26-58	44.8%	10-25		40.0%	12-22	54.5	%	00:51;	rouis.	#0 16	num (c	Joach	leciii	ncary (g ist-	
						Score	1st	2nd	TOT	r P	oints fr	om			PSI	j .	U-I	
Game						PSU	41	27	68		the Pa		-	-	20		28	
Game Official	is: Donnie E	ppley, Rob K	ueneman, Bro	oks														
Official Wells	Indies: Is: Donnie Ej Iance: 566	ppley, Rob K	ueneman, Bro	OKS	-	0-1	36	38	74		ff Turns				13		17	
Official Wells Attend	is: Donnie E		ueneman, Bro	oks	-	U-I		38		2	ff Turns nd Char ast Brea	nce			13 8 15			





2020-21 Iowa Men's Basketball Combined Team Statistics In Conference games

Game Records					Score by Periods				
Record	Overall	Home	Away	Neutral	Team	1st	2nd	ОТ	тот
ALL GAMES	11-5	6-2	5-3	0-0	lowa	636	648	12	1296
CONFERENCE	11-5	6-2	5-3	0-0				12	
NON-CONFERENCE	0-0	0-0	0-0	0-0	Opponents	548	597	19	1164

Team Box Score

No	Blaver				Tota	I	3-Poi	nt	F-Thr	ow		Rebo	ounds	;								
NO.	Player	GP-GS	MIN	AVG	FG-FGA	FG%	3FG-FGA	3FG%	FT-FTA	FT%	OFF	DEF	тот	AVG	PF	DQ	Α	то	BLK	STL	PTS	AVG
55	GARZA, Luka	16-16	516:20	32.3	132-263	.502	19-51	.373	79-112	.705	42	90	132	8.3	34	0	33	26	20	6	362	22.6
10	WIESKAMP, Joe	16-16	491:39	30.7	83-171	.485	41-81	.506	34-49	.694	17	98	115	7.2	30	0	23	25	5	19	241	15.1
3	BOHANNON, Jordan	16-16	497:44	31.1	52-124	.419	43-101	.426	28-31	.903	1	56	57	3.6	19	0	72	18	0	7	175	10.9
5	FREDRICK, CJ	12-12	298:24	24.9	34-72	.472	19-38	.500	10-17	.588	3	13	16	1.3	12	0	27	0	1	2	97	8.1
15	MURRAY, Keegan	16-4	289:45	18.1	43-77	.558	8-21	.381	25-33	.758	31	57	88	5.5	32	1	6	15	14	13	119	7.4
2	NUNGE, Jack	16-0	252:45	15.8	34-82	.415	11-31	.355	25-28	.893	29	54	83	5.2	23	0	23	17	13	6	104	6.5
30	MCCAFFERY, Connor	16-16	372:41	23.3	23-61	.377	14-39	.359	6-13	.462	9	34	43	2.7	43	1	56	18	0	8	66	4.1
22	MCCAFFERY, Patrick	16-0	219:00	13.7	25-57	.439	5-13	.385	7-11	.636	11	27	38	2.4	10	0	12	7	6	4	62	3.9
1	TOUSSAINT, Joe	16-0	153:46	9.6	15-43	.349	0-3	.000	15-24	.625	5	11	16	1.0	24	0	28	20	0	13	45	2.8
11	PERKINS, Tony	12-0	70:48	5.9	5-9	.556	0-0	.000	5-10	.500	3	9	12	1.0	10	0	4	3	1	0	15	1.3
13	ASH, Austin	3-0	04:06	1.4	1-4	.250	0-2	.000	0-0	.000	0	0	0	0.0	0	0	0	0	0	0	2	0.7
4	ULIS, Ahron	9-0	41:31	4.6	1-5	.200	0-0	.000	4-4	1.000	3	5	8	0.9	4	0	5	0	0	0	6	0.7
20	MURRAY, Kris	6-0	10:40	1.8	1-3	.333	0-2	.000	0-0	.000	0	0	0	0.0	0	0	1	0	0	0	2	0.3
23	OGUNDELE, Josh	1-0	01:48	1.8	0-1	.000	0-0	.000	0-2	.000	1	1	2	2.0	2	0	0	0	0	0	0	0.0
0	BAER, Michael	2-0	04:04	2.0	0-0	.000	0-0	.000	0-0	.000	0	0	0	0.0	2	0	0	0	0	0	0	0.0
Теа	m										24	16	40					7				
Tot	al	16	3225		449-972	.462	160-382	.419	238-334	.713	179	471	650	40.6	245	2	290	156	60	78	1296	81.0
Op	ponents	16	3225		418-1019	.410	160-454	.352	168-253	.664	178	401	579	36.2	304	4	268	152	53	88	1164	72.8

Team Statistics

	IOWA	OPP
Scoring	1296	1164
Points per game	81.0	72.8
Scoring margin	+8.3	-
Field goals-att	449-972	418-1019
Field goal pct	.462	.410
3 point fg-att	160-382	160-454
3-point FG pct	.419	.352
3-pt FG made per game	10.0	10.0
Free throws-att	238-334	168-253
Free throw pct	.713	.664
F-Throws made per game	14.9	10.5
Rebounds	650	579
Rebounds per game	40.6	36.2
Rebounding margin	+4.4	-
Assists	290	268
Assists per game	18.1	16.8
Turnovers	156	152
Turnovers per game	9.8	9.5
Turnover margin	-0.3	-
Assist/turnover ratio	1.9	1.8
Steals	78	88
Steals per game	4.9	5.5
Blocks	60	53
Blocks per game	3.8	3.3
Winning streak	4	-
Home win streak	2	-
Attendance	4321	190
Home games-Avg/Game	8-540	8-24
Neutral site-Avg/Game	-	0-0

Team Results				
Date	Opponent		Score	Att.
12/22/2020	Purdue	w	70-55	536
12/25/2020	at Minnesota	Lot	95-102	0
12/29/2020	Northwestern	w	87-72	464
01/02/2021	at Rutgers	w	77-75	0
01/07/2021	at Maryland	w	89-67	0
01/10/2021	Minnesota	w	86-71	569
01/17/2021	at Northwestern	w	96-73	0
01/21/2021	Indiana	L	69-81	566
01/29/2021	at Illinois	L	75-80	190
02/02/2021	Michigan St.	w	84-78	557
02/04/2021	Ohio St.	L	85-89	503
02/07/2021	at Indiana	L	65-67	0
02/10/2021	Rutgers	w	79-66	560
02/13/2021	at Michigan St.	w	88-58	0
02/18/2021	at Wisconsin	w	77-62	0
02/21/2021	Penn St.	W	74-68	566





2020-21 Iowa Men's Basketball Combined Team Statistics All games

Game Records				Score by Periods								
Record	Overall	Home	Away	Neutral	Team	1st	2nd	ОТ	тот			
ALL GAMES	17-6	12-2	5-3	0-1		969	1006	12	-			
CONFERENCE	11-5	6-2	5-3	0-0	Iowa			12				
NON-CONFERENCE	6-1	6-0	0-0	0-1	Opponents	788	867	19	1674			

Team Box Score

No	Player				Tota	l	3-Poi	nt	F-Thre	w		Rebo	ounds	6								
NO.	Flayer	GP-GS	MIN	AVG	FG-FGA	FG%	3FG-FGA	3FG%	FT-FTA	FT%	OFF	DEF	тот	AVG	PF	DQ	Α	то	BLK	STL	PTS	AVG
55	GARZA, Luka	23-23	702:01	30.5	210-375	.560	32-72	.444	115-164	.701	66	130	196	8.5	51	0	42	34	36	10	567	24.7
10	WIESKAMP, Joe	23-23	666:04	29.0	122-243	.502	56-113	.496	52-75	.693	29	130	159	6.9	41	0	36	36	6	25	352	15.3
3	BOHANNON, Jordan	23-23	669:08	29.1	68-179	.380	56-147	.381	29-33	.879	2	72	74	3.2	24	0	106	30	0	13	221	9.6
5	FREDRICK, CJ	19-19	468:56	24.7	56-114	.491	31-61	.508	19-27	.704	4	17	21	1.1	19	0	46	4	1	6	162	8.5
2	NUNGE, Jack	21-0	349:25	16.6	57-127	.449	14-46	.304	29-35	.829	48	69	117	5.6	35	0	29	20	19	7	157	7.5
15	MURRAY, Keegan	23-4	384:54	16.7	56-105	.533	13-34	.382	34-45	.756	38	79	117	5.1	40	1	11	17	24	21	159	6.9
22	MCCAFFERY, Patrick	23-0	334:14	14.5	41-100	.410	10-32	.313	23-35	.657	20	43	63	2.7	18	0	22	9	9	9	115	5.0
30	MCCAFFERY, Connor	23-23	528:40	23.0	31-80	.388	17-51	.333	14-25	.560	14	59	73	3.2	60	1	84	23	1	13	93	4.0
1	TOUSSAINT, Joe	23-0	260:55	11.3	32-78	.410	2-9	.222	23-36	.639	7	17	24	1.0	36	0	51	33	1	18	89	3.9
13	ASH, Austin	7-0	16:47	2.4	5-12	.417	3-7	.429	0-0	.000	0	2	2	0.3	1	0	2	0	0	1	13	1.9
4	ULIS, Ahron	14-0	89:47	6.4	4-12	.333	0-3	.000	17-18	.944	5	6	11	0.8	5	0	12	4	0	0	25	1.8
11	PERKINS, Tony	17-0	106:10	6.2	10-22	.455	0-1	.000	7-12	.583	9	13	22	1.3	15	0	8	3	1	3	27	1.6
23	OGUNDELE, Josh	5-0	12:44	2.5	1-4	.250	0-0	.000	1-4	.250	5	2	7	1.4	4	0	0	0	0	0	3	0.6
20	MURRAY, Kris	10-0	26:04	2.6	2-9	.222	0-3	.000	0-0	.000	2	3	5	0.5	2	0	1	2	1	1	4	0.4
0	BAER, Michael	5-0	07:43	1.5	0-0	.000	0-0	.000	0-0	.000	0	1	1	0.2	2	0	0	0	1	0	0	0.0
24	HOBBS, Nicolas	1-0	01:28	1.5	0-1	.000	0-1	.000	0-0	.000	0	0	0	0.0	0	0	0	0	0	1	0	0.0
Теа	am										28	25	53					9				
Tot	tal	23	4625		695-1461	.476	234-580	.403	363-509	.713	277	668	945	41.1	353	2	450	224	100	128	1987	86.4
Op	ponents	23	4625		612-1495	.409	213-613	.347	237-362	.655	290	570	860	37.4	454	10	378	268	70	127	1674	72.8

	IOWA	OPP	Date	Opponent		Score	Att
Scoring	1987	1674	11/25/2020	N.C. Central	W	97-67	535
Points per game	86.4	72.8	11/27/2020	Southern U.	W	103-76	535
Scoring margin	+13.6	-	12/03/2020	Western III.	W	99-58	543
Field goals-att	695-1461	612-1495	12/08/2020	North Carolina	W	93-80	583
Field goal pct	.476	.409	12/11/2020	lowa St.	W	105-77	560
3 point fg-att	234-580	213-613	12/13/2020	Northern III.	W	106-53	546
3-point FG pct	.403	.347	12/19/2020	vs Gonzaga	L	88-99	243
3-pt FG made per game	10.2	9.3	12/22/2020	Purdue	W	70-55	536
Free throws-att	363-509	237-362	12/25/2020	at Minnesota	Lot	95-102	0
Free throw pct	.713	.655	12/29/2020	Northwestern	w	87-72	464
F-Throws made per game	15.8	10.3	01/02/2021	at Rutgers	W	77-75	0
Rebounds	945	860	01/07/2021	at Maryland	W	89-67	0
Rebounds per game	41.1	37.4	01/10/2021	Minnesota	W	86-71	569
Rebounding margin	+3.7	-	01/17/2021	at Northwestern	W	96-73	0
Assists	450	378	01/21/2021	Indiana	L	69-81	566
Assists per game	19.6	16.4	01/29/2021	at Illinois	L	75-80	190
Turnovers	224	268	02/02/2021	Michigan St.	W	84-78	557
Turnovers per game	9.7	11.7	02/04/2021	Ohio St.	L	85-89	503
Turnover margin	+1.9		02/07/2021	at Indiana	L	65-67	0
Assist/turnover ratio	2.0	1.4	02/10/2021	Rutgers	W	79-66	560
Steals	128	127	02/13/2021	at Michigan St.	W	88-58	0
Steals per game	5.6	5.5	02/18/2021	at Wisconsin	W	77-62	0
Blocks	100	70	02/21/2021	Penn St.	W	74-68	566
Blocks per game	4.3	3.0					
Winning streak	4						
Home win streak	2	-					
Attendance	7623	190					
Home games-Avg/Game	14-545	8-24					
Neutral site-Avg/Game		1-243					

