

# 16-6 Overall, 10-5 Big Ten

3 FINAL FOURS | 8 BIG TEN CHAMPIONSHIPS | 2 BIG TEN TOURNAMENT TITLES | 26 NCAA TOURNAMENTS

# PENN STATE (7-11, 4-10) at #11 IOWA (16-6, 10-5) Feb. 21, 2021 // Iowa City, Iowa // Carver-Hawkeye Arena // 4:01 p.m. CT

**IOWA HAWKEYES (Previous Game Starters) Statistical Summary** Pos. No. Name Wt. Yr. Hometown Jordan Bohannon 175 RS-Sr. 9.8 ppg, 3.2 rpg, 4.5 apg G 3 6-1 Marion, Iowa 6-3 5 CJ Fredrick 195 RS-So Cincinnati, Ohio 8.0 ppg, 1.2 rpg, 2.4 apg G G/F 10 Joe Wieskamp 6-6 212 Jr. Muscatine, Iowa 15.5 ppg, 6.7 rpg, 1.4 apg Connor McCaffery G/F 30 6-5 205 RS-Jr. Iowa City, Iowa 4.0 ppg, 3.1 rpg, 3.7 apg

Washington, D.C. 24.7 ppg, 8.4 rpg, 1.4 bpg Head Coach: Fran McCaffery (Penn, 1979); 11th Season at Iowa (210-149); 23rd Season Overall (461-326)

# *GAME #23 STORYLINES*

- Luka Garza is Iowa's all-time scoring leader in Big Ten regular season games with 1,301 points and second in overall scoring; 14 points from surpassing Roy Marble (2,116).
- The Hawkeyes have nine combined Quad 1 (5) and Quad 2 (4) wins this season.
- Iowa has won an NCAA-best six games against AP Top 25 opponents this season.
- The Hawkeyes have held each of their last four opponents to fewer than 70 points.
- Iowa is averaging 9.5 turnovers per game. The Hawkeyes are on pace to break the school record for turnovers per game for a single season, which is 10.3 established during the 2015-16 season. Iowa ranks first in the country this season in turnovers per offensive play (11.3%).
- Joe Wieskamp, this reigning Big Ten Player of the Week, is averaging 21.3 points and 8.3 rebounds during Iowa's three-game win streak. Wieskamp is shooting the basketball at an extremely high level, making 61 percent of his field goal attempts (22-of-36) and a blistering 75 percent from 3-point range (15-of-20) during the winning streak.
- Luka Garza ranks first in the country in points per game (24.7 ppg) and 14th in doubledoubles (9). He has scored 531 points against AP Top 25 teams, the most of any player since the start of the 2019-20 season.
- Joe Wieskamp is the first Hawkeye junior in school history with 1,100+ points, 500+ rebounds, 150+ 3-pointers, 100+ assists, and 75+ steals. He has made three or more triples in eight of the last 10 games, shooting 36-of-57 (.631) during that span.
- lowa starting guard CJ Fredrick has seen limited action since lowa's game on Jan. 21 due to a lower leg injury. He has missed four full games and halves of two others.
- Luka Garza is one of 11 Hawkeyes to post two 500-point seasons during their career. He is the only Hawkeye in school history to amass four 400-point seasons.
- Luka Garza is the first and only student-athlete in Big Ten history to accumulate 2,000 points, 800 rebounds, 125 blocked shots, and 100 3-pointers. He is the only player from a major conference with those numbers dating back to the 1992-93 season.
- Luka Garza reached 2,000 points in 113 games, faster than any other Big Ten player over the last 25 years.
- Jordan Bohannon (604) is nine assists from becoming Iowa's all-time assists leader (Jeff Horner, 612). Bohannon is one of three players in program history with four 100-assist seasons (Dean Oliver, Jeff Horner).
- The Hawkeyes have posted 26 runs of 10-0 or better this season, which includes scoring runs of 14-0 and 10-0 in Thursday's contest at No. 21 Wisconsin.
- Connor McCaffery (3.7) and Jordan Bohannon (3.4) rank first and second, respectively in the Big Ten in assist-to-turnover ratio. McCaffery is eighth nationally, while Bohannon is 13th.
- Iowa, who has led the Big Ten in scoring each of the last two seasons, ranks first in the Big Ten and fourth in the country this season, averaging 87.0 points per game.

# *2020-21 SCHEDULE/RESULTS*

<u>Date</u>	Opponent (TV)	<u>Time</u>
Nov. 25	N.C. Central	W, 97-67
Nov. 27	Southern University	W, 103-76
Dec. 3	Western Illinois	W, 99-58
Dec. 8	#16 North Carolina %	W, 93-80
Dec. 11	Iowa State +	W, 105-77
Dec. 13	Northern Illinois	W, 106-53
Dec. 19	vs. #1 Gonzaga ^	L, 88-99
Dec. 22	Purdue	W, 70-55
Dec. 25	at Minnesota	L, 95-102 (OT)
Dec. 29	#19 Northwestern	W, 87-72
Jan. 2	at #14 Rutgers	W, 77-75
Jan. 7	at Maryland	W, 89-67
Jan. 10	#16 Minnesota	W, 86-71
Jan. 17	at Northwestern	W, 96-73
Jan. 21	Indiana	L, 69-81
Jan. 24	Nebraska	postponed
Jan. 29	at #19 Illinois	L, 75-80
Feb. 2	Michigan State	W, 84-78
Feb. 4	#7 Ohio State	L, 85-89
Feb. 7	at Indiana	L, 65-67
Feb. 10	#25 Rutgers	W, 79-66
Feb. 13	at Michigan State	W, 88-58
Feb. 18	at #21 Wisconsin	W, 77-62
Feb. 21	Penn State (FS1)	4:01 p.m.
Feb. 28	at Ohio State (CBS)	3 p.m.
March 4	at Michigan (ESPN/2)	TBD
March 7	Wisconsin (FOX)	TBD
March 10-14	at Big Ten Tournament	*

all times listed are central

^ -- played at Sioux Falls, South Dakota

% -- ACC/Big Ten Challenge

+ -- Presented by Iowa Corn

\* -- Big Ten Tournament

# PRONUNCIATION GUIDE

Michael Baer	BEAR
Luka Garza	LOU-kuh
Jack Nunge NC	ONE-jee (rhymes with bungee)
Josh Ogundele	Oh-GOON-duh-lay
Joe Toussaint	two-SAHNT
Ahron Ulis	YOU-liss
Joe Wieskamp	WEEZ-camp

# MULTIMEDIA GAME INFORMATION

**TELEVISION** 

FS1

# **MOBILE APPS/ONLINE**

FOX SPORTS APP

Adam Amin (PxP) Nick Bahe (analyst)

## **RADIO**


- Hawkeye Radio Network
- XM 84 / Sirius 84

Gary Dolphin (PxP) Bob Hansen (analyst)

# LIVE STATISTICS

StatBroadcast

hawkeyesports.com











INSIDE TH	E NUMB	ERS
	IOWA	PSU
Scoring Average	87.0	73.0
Scoring Defense	73.0	73.8
Scoring Margin	+14.0	-0.8
FG%	.477	.413
FG% Defense	.412	.468
FT%	.721	.742
3-PT FG%	.404	.344
3-PT FG% Defense	.348	.327
Rebound Margin	+3.4	+1.4
Assists Per Game	19.6	12.8
Turnovers Per Game	9.5	11.6
Steals Per Game	5.6	7.7
Blocks Per Game	4.4	2.5

# MISCELLANEOUS STATS

<b>Double-Figure Sc</b>	oring G	iames.				
Player	16-17	17-18	18-19	19-20	20-21	Career
Luka Garza		20	20	30	21	91
Jordan Bohannon	17	22	20	4	9	72
Joe Wieskamp			21	24	18	63
CJ Fredrick				13	5	18
Jack Nunge		7		2	7	16
Connor McCaffery	/		3	6	2	11
Joe Toussaint				8	2	10
Keegan Murray					6	6
Patrick McCaffery	•				4	4

# 20-Point Scoring Games.

Player	16-17	17-18	18-19	19-20	20-21	Career
Luka Garza		4	8	25	15	52
Jordan Bohannon	5	8	3	1	2	19
Joe Wieskamp			4	5	5	14
CJ Fredrick				3	2	5

### **Double-Figure Rebounding Games.**

Player	17-18	18-19	19-20	20-21	Career
Luka Garza	5	1	15	9	30
Joe Wieskamp		1	3	3	7
Jack Nunge			1	2	3
Connor McCaffery			1		1
Keegan Murray				1	1

### Double-Doubles.

Player	16-17	17-18	18-19	19-20	20-21	Career
Luka Garza		4	1	15	9	29
Jordan Bohannon	3	3			1	7
Joe Wieskamp			1	3	3	7
Jack Nunge				1	2	3

# 4+ Three-Pointer Games

Player	16-17	17-18	18-19	19-20	20-21	Career
Jordan Bohannon	8	14	7	2	5	36
Joe Wieskamp			6	3	7	16
Luka Garza				1	3	4
CJ Fredrick				1	2	3
Jack Nunge					1	1
Connor McCaffery	/				1	1

### 5+ Assists Games.

Player	16-17	17-18	18-19	19-20	20-21	Career
Jordan Bohannon	20	22	11	1	11	65
Connor McCaffery	У		9	8	8	25
CJ Fredrick				7	2	9
Joe Toussaint				4	2	6
Joe Wieskamp			1	2	1	4
Luka Garza					1	1
Jack Nunge					1	1

### 3+ Steals Games...

Player	16-17	17-18	18-19	19-20	20-21	Career
Connor McCaffer	У		1	5		6
Joe Wieskamp				4	2	6
Jordan Bohannon		3	1			4
Joe Toussaint				1	2	3
Jack Nunge		2				2
Luka Garza		1		1		2
Keegan Murray					2	2

3+ Blocks Games					
Player	17-18	18-19	19-20	20-21	Career
Luka Garza	4	1	8	4	17
Jack Nunge	2			2	4
Keegan Murray				3	3

MARGIN OF VICTORY/DEFEAT												
Points	1	2	3	4	5	6	7	8	9	10+	15+	20+
Wins	0	1	0	0	0	1	0	0	0	2	4	8
Losses	0	1	0	1	0	0	1	0	0	2	0	0

### THE SETTING

No. 11 Iowa (16-6, 10-5) returns home to challenge Penn State (7-11, 4-10), presented by Green State Credit Union, on Sunday. Tipoff is set for 4:01 p.m. (CT) on Mediacom Court at Carver-Hawkeye Arena. Sunday will be the only regular season meeting between the two teams. Due to the pandemic, there will be no general admission admittance for this game.

# **ON THE AIR**

Radio: Iowa games are broadcast on the Hawkeye Radio Network. Gary Dolphin handles the play-by-play, along with color commentator Bob Hansen. The network includes more than 40 stations that blanket the state of lowa and include portions of Illinois, Nebraska, Minnesota, Missouri and Wisconsin. The Hawkeye Radio Network coverage includes a 60-minute pregame show.

TV: Sunday's game will be televised nationally on FS1. Adam Amin and Nick Bahe will call the action.

# HAWKEYES WIN AT WISCONSIN ON THURSDAY

No. 11 lowa posted its third consecutive victory on Thursday, going into Madison and knocking off No. 21 Wisconsin, 77-62, at the Kohl Center.

- lowa's 15-point victory is its largest in Madison since a 15-point win over the Badgers on Jan. 25, 1988. Iowa's 77 points are the most scored at the Kohl Center since a 79-76 win on Feb. 3, 1998.
- Iowa with wins at Wisconsin and Michigan State for the first time since 1988.
- Thursday's win was Iowa's NCAA-best sixth against an AP Top 25 opponent this season.
- Luka Garza totaled 30 points and eight rebounds. Garza has netted 20+ 15 times this season and 52 times in his career. Garza made four 3-pointers, marking the third time this season the center made four or more triples. It was Garza's NCAA-best seventh 30-point game and 12th of his career, trailing on John Johnson (13) for the most in school history.
- Garza's 30-point performance was his sixth against an AP Top 25 opponent in his career. Over the last 25 seasons, the only player to have more 30-point games against ranked opponents is Duke's Jay Williams (7).
- Joe Wieskamp netted 17 points, bolstered by draining a team-best five 3-pointers. His plus/minus for the game was a staggering +29. Wieskamp has made five 3-pointers in three consecutive games and three or more for the eighth time in 10 contests.
- Iowa shot a season-best 63.2 percent (12-of-17) from 3-point range.
- True freshman Keegan Murray snagged a game-best 12 rebounds off the bench.
- Thursday's win was Fran McCaffery's 99th regular season Big Ten victory.
- Jordan Bohannon was credited with a team-best five assists increasing his season total to 100. He is one of three Hawkeyes in program history with four 100-assist seasons (Dean Oliver, Jeff Horner).
- Wisconsin was led by Micah Potter (23 points) and Brad Davison (15 points).

# *2020-21 IOWA HAWKEYES ROSTER*

<b>No.</b> 0 1 2 3 4 5	Name Michael Baer Joe Toussaint Jack Nunge Jordan Bohannon Ahron Ulis CJ Fredrick	Pos.  F G G G G	Ht. 6-7 6-0 6-11 6-1 6-3 6-3	Wt. 215 190 245 175 190 195	Yr. Jr.^ So. So.^ Sr.^ Fr. So.^	Hometown (Last School)  Bettendorf, Iowa (Bettendorf)  Bronx, N.Y. (Cardinal Hayes)  Newburgh, Ind. (Castle)  Marion, Iowa (Linn-Mar)  Chicago, Ill. (Marion Catholic)  Cincinnati, Ohio (Covington Cathlic)
10 11	Joe Wieskamp Tony Perkins	G/F G	6-6 6-4	212 210	Jr. Fr.	Muscatine, Iowa (Muscatine) Indianapolis, Ind. (Lawrence North)
13 15	Austin Ash Keegan Murray	G F F	6-3 6-8	179 215	Jr.^ Fr.	Cedar Rapids, Iowa (Mount Vernon) Cedar Rapids, Iowa (Prairie/DME Academy, FL)
20 22 23 30 55	Kris Murray Patrick McCaffery Josh Ogundele Connor McCaffery Luka Garza	F F C G/F C	6-8 6-9 6-10 6-5 6-11	215 200 285 205 265	Fr. Fr.^ Fr. Jr.^ Sr.	Cedar Rapids, Iowa (Prairie/DME Academy, FL) Iowa City, Iowa (West) London, England (Worcester Academy) Iowa City, Iowa (West) Washington, D.C. (Maret)

Head Coach: Fran McCaffery

Assistant Coaches: Kirk Speraw, Sherman Dillard, Billy Taylor



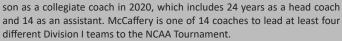


# HEAD COACH FRAN McCAFFERY

Fran McCaffery, who is signed through the 2024 season, is in his 11th season as the head basketball coach at the University of Iowa and his 25th year overall as a college head coach. McCaffery has reached the 20-win plateau nine of the last 13 seasons, including four of the last six years.

McCaffery spent five seasons (2005-10) as the head coach at Siena, six years at UNC-Greensboro (1999-2005) and three seasons at Lehigh (1985-88) before joining the Hawkeyes.

McCaffery has over three decades of Division I coaching experience. He concluded his 38th sea-



McCaffery, 61, holds a career mark of 461-326 (.586) and guided his teams to 12 postseason appearances (nine NCAA & four NIT). Iowa likely would have competed in another NCAA Tournament in 2020, if not for the NCAA canceling the postseason due to COVID-19. He is 210-149 (.585) at lowa; the second winningest coach in program history. McCaffery led Iowa to wins in three of the last five NCAA Tournaments (2015, 2016, and 2019).

Since taking over the Iowa program in 2010, Iowa has earned seven postseason tournament berths (4 NCAA, 3 NIT). McCaffery coached Iowa to 25 victories in 2013, equaling the second-most win total in program history. Mc-Caffery has guided five different first team honorees over the last seven years, including the 2020 National and Big Ten Player of the Year, Luka Garza.

McCaffery has posted upper division finishes in seven of the last eight seasons at Iowa and 19 of 24 seasons as a head coach. He has posted 20 wins or more 10 of the last 14 seasons, including six of the last eight years at lowa (2013, 2014, 2015, 2016, 2019, and 2020). Iowa's 163 victories between 2013-19 are the most over an eight-year span at Iowa since 1987-94.

McCaffery and the Hawkeyes boast a 110-29 (.791) home record the last eight seasons, which includes a school-record 18 wins in 2014 and 13 consecutive victories in 2019-20.

McCaffery's five years at Siena were the best in its 70-year history. He led the Saints on an incredible run that ended with three straight Metro Atlantic Athletic Conference championships and NCAA Tournament appearances.

McCaffery's Saints owned a 112-51 (.687) record in his five years with the program. He guided the Saints to four consecutive 20-win seasons. McCaffery's achievements earned the head coach Siena Hall of Fame recognition in 2017.

The 2009 MAAC Coach of the Year and 2010 District I Coach of the Year is the third winningest coach, by percentage, in league history (68-22, .756). He is the only coach to guide a MAAC program to two NCAA Tournament wins. McCaffery led his 2008 and 2009 teams to first round NCAA Tournament victories over Vanderbilt and Ohio State, respectively.

In his final two seasons at Siena, he coached the Saints to back-to-back 27win campaigns and boasted a combined 39-3 (.929) record against MAAC opponents, which included MAAC Tournament contests.

McCaffery began his coaching career as an assistant at Penn (1982-83) and Lehigh (1983-85). After three seasons as head coach at Lehigh, he spent 11 seasons as an assistant at Notre Dame (1988-99).

McCaffery played basketball at Wake Forest his freshman year (1977-78) and then concluded his collegiate playing career at Penn his final three seasons (1979-82).

He earned his B.S. degree in Economics from The Wharton School (Penn) in 1982. McCaffery also earned a Master of Education from Lehigh in 1985.

### **COACHING HONORS**

NABC District I Coach of the Year, 2009-10 MAAC Coach of the Year, 2008-09

# **HEAD COACHING EXPERIENCE**

Lehigh (1985-88):	49-39 (.557); 8-6 (.571) League
UNC-Greensboro (1999-05)	90-87 (.508); 49-47 (.510) League
Siena (2005-10)	112-51 (.687); 68-22 (.756) League
Iowa (2010-present):	210-149 (.585); 99-101 (.495) League

# THE McCAFFERY FILE

Born: May 23, 1959

Hometown: Philadelphia, Pennsylvania

LaSalle, 1977 **High School:** 

College: B.S. in Economics, The Wharton School (Penn), 1982

Master of Education, Lehigh, 1985

Family: Wife, Margaret

Sons, Connor, Patrick and Jonathan Francis

Daughter, Marit Katherine

Brother, Jack (sportswriter in Philadelphia area)

# **Coaching Honors**

MAAC Coach of the Year, 2009

NABC District I Coach of the Year, 2009-10

# **Coaching History (38 years)**

1982-83	Assistant Coach, Penn
1983-85	Assistant Coach, Lehigh
1985-88	Head Coach, Lehigh

1988-99 Assistant Coach, Notre Dame 1999-05 Head Coach, UNC-Greensboro

2005-10 Head Coach, Siena

2010-present Head Coach, University of Iowa

# **Coaching Chart**

Overall (25 seasons): 461-326 (.586) At Iowa (11 seasons): 210-149 (.585) At Siena (five seasons): 112-51 (.688) At UNCG (six seasons): 90-87 (.508) At Lehigh (three seasons): 49-40 (.551) NCAA Tournament (nine appearances\*): 5-8

NIT (four appearances): 6-4

\*McCaffery is the first coach to bring three different programs from one-bid leagues to the NCAA Tournament (conferences that sent just one team the year his program advanced).

# **McCaffery in Postseason Play**

1988	NCAA Tournament Lehigh
1989	NCAA Tournament Notre Dame
1990	NCAA Tournament Notre Dame

1992 NIT - - Notre Dame 1997 NIT - - Notre Dame

2001 NCAA Tournament -- UNC-Greensboro

2002 NIT - - UNC-Greensboro 2008 NCAA Tournament -- Siena 2009 NCAA Tournament -- Siena 2010 NCAA Tournament -- Siena

NIT -- Iowa 2012 2013 NIT -- Iowa

2014 NCAA Tournament -- Iowa 2015 NCAA Tournament -- Iowa 2016 NCAA Tournament -- Iowa

NIT -- Iowa 2017

2019 NCAA Tournament -- Iowa

2020 NCAA Tournament postponed (COVID-19)

## **Playing Experience**

Wake Forest, 1977-78 Penn, 1979-82









# Big Ten Standings/Schedule

Team	Big Ten	Pct.	Overall	Pct.
Michigan	10-1	.909	15-1	.938
Illinois	11-3	.786	15-5	.750
Ohio State	12-4	.750	18-4	.818
IOWA	10-5	.667	16-6	.727
Purdue	9-6	.600	14-8	.636
Wisconsin	9-7	.563	15-8	.652
Rutgers	8-8	.500	12-8	.600
Indiana	7-7	.500	12-9	.571
Maryland	7-9	.438	13-10	.565
Minnesota	6-9	.400	13-9	.591
Michigan State	e 4-9	.308	10-9	.526
Penn State	4-10	.286	7-11	.389
Northwestern	3-12	.200	6-13	.316
Nebraska	1-11	.083	5-14	.263

### Saturday, Feb. 20

Michigan State at Indiana, 11 a.m. Illinois at Minnesota, 2:30 p.m. Purdue at Nebraska, 5:30 p.m.

### Sunday, Feb. 21

Michigan at Ohio State, noon Maryland at Rutgers, 2 p.m. Penn State at IOWA, 4 p.m.

Wisconsin at Northwestern, 6 p.m.

### Tuesday, Feb. 23

Illinois at Michigan State, 6 p.m. Penn State at Nebraska, TBD

### Wednesday, Feb. 24

Indiana at Rutgers, 7 p.m.

All times are central

	National Rankings							
AP I	Poll	USA	Today Poll					
Feb.	15	Feb.	. 15					
1.	Gonzaga	1.	Gonzaga					
2.	Baylor	2.	Baylor					
3.	Michigan	3.	Michigan					
4.	Ohio State	4.	Ohio State					
5.	Illinois	5.	Illinois					
6.	Houston	6.	Houston					
7.	Virginia	7.	Villanova					
8.	Alabama	8.	Virginia					
9.	Oklahoma	9.	Alabama					
10.	Villanova	10.	Oklahoma					
11.	IOWA	11.	Texas Tech					
12.	Texas	12.	Creighton					
13.	West Virginia	13.	Texas					
14.	Creighton	14.	IOWA					
15.	Texas Tech	15.	West Virginia					
16.	Florida State	16.	Florida State					
17.	USC	17.	Virginia Tech					
18.	Virginia Tech	18.	USC					
19.	Tennessee	19.	Missouri					
20.	Missouri	20.	Tennessee					
21.	Wisconsin	21.	Wisconsin					
22.	Loyola (IL)	22.	Oklahoma State					
23.	Kansas	23.	Loyola (IL)					
24.	Arkansas	24.	Kansas					
25.	San Diego State	25.	Oregon					

## 2020-21 IOWA CAPTAINS

Iowa captains are Jordan Bohannon, Luka Garza, Connor McCaffery, and Joe Wieskamp.

# LUKA GARZA CONTINUES WHERE HE LEFT OFF

- Needs 14 points to surpass Roy Marble to become lowa's scoring leader.
- Garza's 30-point performance at No. 21 Wisconsin on Thursday was his sixth against an AP Top 25 opponent in his career. Over the last 25 seasons, the only player to have more 30-point games against ranked opponents is Duke's Jay Williams (7).
- Candidate for the 2021 Senior CLASS Award
- Averaging 24.7 points and 8.4 rebounds per game in 2020-21 after averaging 23.9 points and 9.8 rebounds in 2019-20. Garza is seeking to become just the third Big Ten player in the last 50 years to average 23 points and eight rebounds in consecutive seasons, joining Purdue's Glenn Robinson (1992-93 & 1993-94) and Michigan's Henry Wilmore (1970-71 & 1971-72).
- Reached 2,000 points in 113 games, faster than any other Big Ten player over the last 25 years. The only Big Ten player to reach the milestone faster was Wisconsin's Michael Finley, who accomplished the feat in 107 games.
- lowa's all-time scoring leader in Big Ten regular season games with 1,301 points. Garza has tallied 339 points in 15 Big Ten games this season; 496 in 20 games in 2019-20; 243 in 19 contests in 2018-19; and 223 in 18 games in 2017-18.
- Only Hawkeye in program history with four 400-point seasons and one of 11 players in school history with two 500-point seasons.
- Accounts for nine of the 12 27-point/10-rebound games in the Fran McCaffery era.
- Luka Garza is one of just five players from major conferences, since 1992, to average 25+ points and 8+ rebounds (KSU's Michael Beasley, 2008; Texas' Kevin Durant, 2007; UConn's Donyell Marshall, 1994; Purdue's Glenn Robinson, 1994).
- One of only three players in the country (Notre Dame's Nate Laszewski, Gonzaga's Corey Kispert) to shoot at least 56 percent on FGAs and 45 percent on 3FGAs, with at least 30 made 3-pointers; Garza has attempted more than 100 field goal attempts than Kispert and Laszewski.
- Luka Garza tallied 18 points against Northwestern (Dec. 29), halting his streak of scoring 20+ points at 18 straight Big Ten games, dating back to last season. His 18-game streak is the longest by any player against a Big Ten team in over three decades.
- Reached the 30-point plateau an NCAA-best seven times this season. Garza has topped 30 points 12 career times, second most in program history trailing only John Johnson (13). Garza has topped 22 points an NCAA-best 15 times this season.
- Shot 70 percent or better from the field in six games in 2020-21, including 80 percent or better in four games (93% vs. Southern; 93% vs. Iowa State; 80% vs. Northern Illinois; 80% at Rutgers).
- Twice has been named Big Ten Player of the Week this season (Nov. 30 and Dec. 14). Garza was named Co-Big Ten Player of the Week after averaging 24.3 points, 8.3 rebounds, and 1.7 blocks in wins over No. 16 North Carolina, Iowa State, and Northern Illinois. Garza was named Big Ten Player of the Week after averaging 33.5 points, 9.5 rebounds, and 3.0 blocks in victories over N.C. Central and Southern.
- Scored 44 points at Michigan (Dec. 7, 2019) and 41 points versus Southern University (Nov. 27, 2020). He is one of two players in program history to score 40 points or more in two games in a career (John Johnson, 49 and 46).
- Tallied 102 points in three games; that is the most points by any Division I player over his first three games of a season since Davidson's Stephen Curry had 106 in 2008-09.
- Garza is the only Division I player in the last 25 years to score 100+ points on 75.0 percent shooting over any 3-game span. The last NBA player to accomplish that over a 3-game span was Shaquille O'Neal in January, 1996.
- Torched Southern University for 41 points, nine rebounds, and three blocks. Garza netted 36 first-half points, which is believed to be the most points scored by a Hawkeye in a half in program history. In the first half, Garza made all 12 field-goal attempts and was 10-of-12 from the free throw line.
- His 41 points are the most points scored by a Hawkeye in a single-game in Carver-Hawkeye Arena history (1983), besting 36 scored by Adam Haluska (2006) and Rob Griffin (2000). The arena record is 45 points by Brian Quinnett of Washington State in a neutral site contest contested against Loyola Marymount (1986).
- Finished the Southern University contest with a .933 field goal percentage (14-of-15), including a perfect 1.000 (3-of-3) from 3-point range, which is the best single-game mark by a Big Ten player since 1984 (Minnesota's Tommy Davis, 15-of-16, at Indiana).





### ALL-TIME SERIES RECORDS

Iowa holds a 31-18 advantage in the series versus Penn State. The Hawkeyes have won 11 of the last 18 meetings.

Penn State and Iowa split last season's two meetings; the Hawkeyes were victorious in Iowa City (77-68) while the Nittany Lions won on a neutral court at The Palestra in Philadelphia (89-86).

lowa holds a commanding 18-4 advantage in games played at Iowa City, with all 22 meetings taking place in Carver-Hawkeye Arena. The Hawkeyes have won 13 of the last 14 meetings in Iowa City.

# **SCOUTING PENN STATE**

- Penn State (40 NET Ranking) has lost four of its last five, including three straight. The Nittany Lions dropped back-to-back games to Michigan State and Nebraska by a combined three points last week.
- Penn State lost its last outing, 82-72, to No. 4 Ohio State on Thursday in University Park. A 15-0 second half run lifted the Buckeyes to victory. Four of the eight Nittany Lions who played reached double figures in scoring, led by Myreon Jones' 18 points. Penn State sank 12 triples and shot 45 percent from the field. However, the Buckeyes shot 56 percent from the field and 80 percent from the free throw line.
- Sunday is the start of a two-game road trip for the Nittany Lions. Penn State will travel to Nebraska following the Iowa contest to face the Cornhuskers in a rescheduled game on Tuesday.
- Three Nittany Lions average double figures in scoring: Myreon Jones (15.1), Izaiah Brockington (13.7), and Seth Lundy (10.9). Jones has missed the last six games due to illness. Penn State has three players who have made 30+ 3-pointers this season: Myreon Jones (42), Myles Dread (31), and Seth Lundy (31).
- Penn State ranks first in the league in forced turnovers (14.3) and offensive rebounding (12.4); and second in 3-pointers per game (8.7) and steals (7.7). John Harrar ranks first in the Big Ten in offensive rebounding (3.7); Jamari Wheeler is second in steals per game (1.7); Myreon Jones is fourth in 3-pointers per game (2.3); while Izaiah Brockington is sixth in free throw accuracy (.814).
- Jim Ferry is Penn State's interim head coach. Ferry was the head coach at Duquesne from 2012-17 before serving as an assistant coach under Pat Chambers the last three seasons.

### LAST MEETING VERSUS PENN STATE

A 14-2 run spanning halves help lift No. 18 Iowa over No. 16 Penn State in a Top 25 Showdown on Feb. 29, 2020, in Iowa City.

- Three Hawkeyes scored in double figures: Luka Garza (25), Joe Wieskamp (13), and CJ Fredrick (10).
- All-American Luka Garza recorded a double-double totaling 25 points and 17 rebounds.
- After shooting 3-of-16 (.188) in the first half, Garza was 8-of-12 (.667) from the field in the second stanza.
- The Hawkeyes were credited with 22 assists on 28 field goals. Joe Toussaint dished out a personal-best eight assists.
- Starting guard CJ Fredrick returned to action scoring 10 points in 32 minutes after missing the previous three and a half games with an injury (ankle).
- Penn State was led by senior Lamar Stevens (20 points and 10 rebounds), freshman Seth Lundy (19 points and two steals), and sophomore Myles Dread (11 points).

### **PRECISION ATTACK**

Iowa made 52 percent (13-of-25) of its 3-point attempts at Michigan State and 63 percent (12-of-19) at Wisconsin; the last time Iowa sank 52 percent of its 3-point attempts in consecutive games was 2004 against UNC Greensboro and Northern Iowa.

### **VALUING THE BASKETBALL**

Iowa ranks first in the nation in assist-to-turnover ratio (2.07). The Hawkeyes have two players ranked high nationally in assist-toturnover ratio. CJ Fredrick has a blistering 11.0 ratio (44 assists; 4 turnovers), but does not meet the minimum assists per game requirements to be ranked. Connor McCaffery is eighth in the country with a 3.73 ratio (82 assists; 22 turnovers), while Jordan Bohannon is 13th with a 3.45 ratio (100 assists; 29 turnovers).

Iowa has teammates who recorded 10-assist/0-turover games in consecutive games. Connor McCaffery and Jordan Bohannon are the first Division I duo from the same team to accomplish the feat in the last 10 years. McCaffery had 10 assists and zero turnovers at Maryland (Jan. 7), while Jordan Bohannon was credited with 14 assists and zero turnovers versus Minnesota (Jan. 10).

# 3-GAME WIN STREAK STATISTICS

No	Player				Tota	al	3-Point		F-Throw Rebounds		Rebounds		S									
NO.	riayei	GP-GS	MIN	AVG	FG-FGA	FG%	3FG-FGA	3FG%	FT-FTA	FT%	OFF	DEF	TOT	AVG	PF	DQ	Α	то	BLK	STL	PTS	AVG
10	WIESKAMP, Joe	3-3	92:59	31.0	22-36	.611	15-20	.750	5-6	.833	1	24	25	8.3	7	0	6	4	2	3	64	21.3
55	GARZA, Luka	3-3	94:17	31.4	22-50	.440	5-11	.455	11-18	.611	7	19	26	8.7	6	0	7	3	5	2	60	20.0
2	NUNGE, Jack	3-0	44:03	14.7	10-18	.556	2-5	.400	6-6	1.000	7	11	18	6.0	3	0	6	2	2	1	28	9.3
3	BOHANNON, Jordan	3-3	94:07	31.4	5-18	.278	5-14	.357	9-11	.818	0	4	4	1.3	2	0	15	4	0	2	24	8.0
15	MURRAY, Keegan	3-1	65:19	21.8	7-14	.500	3-4	.750	6-9	.667	7	14	21	7.0	6	0	1	1	2	1	23	7.7
30	MCCAFFERY, Connor	3-3	59:30	19.8	7-10	.700	4-6	.667	2-4	.500	0	8	8	2.7	8	0	5	6	0	0	20	6.7
22	MCCAFFERY, Patrick	3-0	44:32	14.8	6-12	.500	1-4	.250	0-0	.000	1	6	7	2.3	0	0	4	1	2	3	13	4.3
5	FREDRICK, CJ	2-2	47:59	24.0	2-7	.286	1-2	.500	0-0	.000	1	2	3	1.5	3	0	7	0	0	0	5	2.5
13	ASH, Austin	1-0	01:48	1.8	1-2	.500	0-0	.000	0-0	.000	0	0	0	0.0	0	0	0	0	0	0	2	2.0
1	TOUSSAINT, Joe	3-0	20:29	6.8	2-4	.500	0-0	.000	0-0	.000	0	0	0	0.0	1	0	6	2	0	0	4	1.3
11	PERKINS, Tony	2-0	15:40	7.8	0-1	.000	0-0	.000	1-2	.500	1	4	5	2.5	3	0	2	1	1	0	1	0.5
20	MURRAY, Kris	2-0	04:06	2.1	0-1	.000	0-1	.000	0-0	.000	0	0	0	0.0	0	0	1	0	0	0	0	0.0
4	ULIS, Ahron	2-0	11:36	5.8	0-2	.000	0-0	.000	0-0	.000	1	2	3	1.5	2	0	0	0	0	0	0	0.0
23	OGUNDELE, Josh	1-0	01:48	1.8	0-1	.000	0-0	.000	0-2	.000	1	1	2	2.0	2	0	0	0	0	0	0	0.0
0	BAER, Michael	1-0	01:48	1.8	0-0	.000	0-0	.000	0-0	.000	0	0	0	0.0	1	0	0	0	0	0	0	0.0
Tea	ım										6	1	7					2				
Tot	al	3	600		84-176	.477	36-67	.537	40-58	.690	33	96	129	43.0	44	0	60	26	14	12	244	81.3
Op	ponents	3	600		71-196	.362	25-83	.301	19-34	.559	39	66	105	35.0	58	1	49	24	10	12	186	62.0





# UI ATHLETIC COMMUNICATIONS

S300 Carver-Hawkeye Arena, Iowa City, IA 52242 <u>hawkeyesports.com</u> • <u>hawkeyebasketball.com</u>

### MBB CONTACT: MATTHEW WEITZEL

office: 319-335-6590 • cell: 319-430-8176 email: matthew-weitzel@hawkeyesports.com

# **UI IN THE RANKINGS**

NCAA NET5	
KenPom3	
Sagarin4	
BPI3	

# **UI CAREER SCORING**

1.	2,116	Roy Marble	1986-89
<b>2.</b>	<b>2,103</b>	<b>Luka Garza</b>	<b>2018-</b>
3.	1,859	Aaron White	2012-15
4.	1,779	Acie Earl	1990-93
5.	1,768	Greg Stokes	1982-85
10. 11. 12. 13.	1,611 1,578 1,561 1,525 <b>1,525</b>	Jess Settles Adam Haluska Dean Oliver Andre Woolridge Jordan Bohannon	1994-97, '99 2005-07 1998-01 1995-97 <b>2016</b> -

# **UI CAREER REBOUNDING**

1.	990	Greg Brunner	2003-06
2.	914	Kevin Kunnert	1971-73
3.	901	Aaron White	2011-15
4.	877	Ed Horton	1986-89
5.	857	Michael Payne	1982-85
6.	852	Bruce King	1975-77
7.	845	Luka Garza	2018-

# BIG TEN CAREER 3-POINT FGM

1.	374	Jon Diebler (OSU)	2008-11
2.	338	Jordan Bohannon	2016-

# <u>UI CAREER 3-POINT FGM</u>

1.	338	Jordan Bohannon	2016-
2.	262	Jeff Horner	2003-06
3.	239	Matt Gatens	2009-12
4.	226	Chris Kingsbury	1994-96
5.	216	Peter Jok	2014-17
6.	214	Kent McCausland	1996-99
7.	212	Adam Haluska	2005-07
8.	193	Brody Boyd	2001-04
9.	166	Joe Wieskamp	2019-

# **UI CAREER ASSISTS**

1.	612	Jeff Horner	2003-06
2.	604	Jordan Bohannon	2016-

# **UI CAREER BLOCKED SHOTS**

7.	139	Luka Garza	2017-
6.	141	Gabriel Olaseni	2011-15
5.	148	Melsahn Basabe	2011-14
4.	177	Jarrod Uthoff	2013-16
3.	212	Erek Hansen	2004-06
2.	229	Greg Stokes	1982-85
1.	365	Acie Earl	1990-93

# *UI CAREER BIG COACHING WINS*

1.	125	Tom Davis	1986-99
2.	99	Fran McCaffery	2010-

# **UI CAREER COACHING WINS**

1.	269	Tom Davis	1986-99
2.	210	Fran McCafferv	2010-

# **NUMBER OF THE WEEK -- 5**

Iowa has three 1,000-point scorers on its 2020-21 roster: Luka Garza (2,103), Jordan Bohannon (1,525), and Joe Wieskamp (1,164). It marks the fifth time in program history that three 1,000-point scorers are on the same team: 1987-88 (Roy Marble, B.J. Armstrong, Jeff Moe); 1988-89 (Roy Marble, B.J. Armstrong, Ed Horton); 1995-96 (Jess Settles, Kenyon Murray, Chris Kingsbury); 2004-05 (Jeff Horner, Greg Brunner, Pierre Pierce).

Iowa's 2020-21 trio (4,792 points and counting) is the second highest trio in school history behind the 1988-89 trio of Marble, Armstrong, and Horton (5,193 points).

# **IT AIN'T EASY BEING WIESY**

Joe Wieskamp is the reigning Big Ten Player of the Week after averaging 23.5 points, 8.5 rebounds, two assists, and one steal in a pair of double-digit wins last week over No. 25 Rutgers (79-66) and Michigan State (88-58). The native of Muscatine, Iowa, shot a combined 59 percent from the field (16-of-27), including a blistering 71 percent from 3-point range (10-of-14) in the two wins.

In Iowa's 13-point triumph over the Scarlet Knights, Wieskamp posted his third doubledouble of the season and seventh of his career. He led all scorers with 26 points and controlled 10 defensive rebounds. Wieskamp made 64 percent of his total field goal attempts (9-of-14), including 5-of-7 from 3-point territory.

Wieskamp eclipsed 20 points for the second consecutive game in Iowa's 30-point victory against Michigan State at the Breslin Center on Feb. 13, netting a game-best 21 points and grabbing seven defensive rebounds. The 30-point win was lowa's largest margin of victory ever in East Lansing and the Spartans' worst home defeat in 46 years. Once again, Wieskamp was dialed in from distance, sinking five of his seven 3-point attempts.

Wieskamp is one of 10 semifinalists for the 2021 Jerry West Shooting Guard of the Year Award. He is averaging 21.3 points and 8.3 rebounds during lowa's three-game win streak. Wieskamp, who ranks ninth in career 3-pointers at Iowa, is shooting the basketball at an extremely high level, making 61 percent of his field goal attempts (22-of-36) and a blistering 75 percent from 3-point range (15-of-20) during the winning streak.

Wieskamp has made five 3-pointers in three consecutive games and three or more in eight of the last 10 contests, shooting 36-of-57 (.631) during that span. He went 5-of-6 from long distance in Iowa's last outing at No. 21 Wisconsin.

Wieskamp ranks second on the team in scoring (15.5 ppg) and rebounding (6.7 rpg). The native of Muscatine, Iowa, ranks second in the league in 3-pointers made per game (2.5), and seventh in defensive rebounds per game (5.5). Wieskamp has scored in double figures in 18 of Iowa's 22 games this season and 63 career times. He became the 50th player in program history to score 1,000 career points on Jan. 20, 2021.

He is the first Hawkeye junior in school history to amass 1,100+ points, 500+ rebounds, 150+ 3-pointers, 100+ assists, and 75+ steals. Wieskamp has led or shared the team lead in scoring in four of the last seven contests.

He has grabbed seven or more defensive rebounds in six of the last eight outings.

- Iowa was ranked in the AP Top 10 the first 11 weeks. The last time the Hawkeyes were ranked in the Top 10 11 consecutive weeks was the 1986-87 season. Iowa has been ranked inside the Top 15 every week this season.
- The Hawkeyes were ranked No. 3 in the AP Poll three of the first four weeks of the season. The last time lowa was ranked as high as third nationally was Jan. 25, 2016.
- Iowa's No. 5 preseason ranking is its highest preseason position in 65 years (No. 4 in the 1955-56 preseason poll). This marks the eighth time in program history that lowa is ranked in the AP Preseason Top 10: No. 4 in 1954-55, No. 4 in 1955-56, No. 9 in 1981-82, No. 7 in 1983-84, No. 7 in 1988-89, No. 8 in 1995-96, and No. 9 in 2001-02. Iowa last started a season ranked in the AP Poll 15 seasons ago (No. 20 in 2005-06).
- Iowa's game against Gonzaga on Dec. 19, was just the second time in program history that Iowa played in a contest pitting No. 1 against No. 3.

# **IOWA HISTORY**

Iowa has played 2,858 games since beginning basketball in 1902. Iowa's overall record is 1,684-1,174 (.589). Iowa's 1,684 wins are 38th most among Division I programs. That includes a 1,077-374 (.742) record in home games, a 601-799 (.429) record in contests away from Iowa City, a 796-801 (.498) mark in Big Ten games and a 482-149 (.764) record in Carver-Hawkeye Arena.





### <u>IOWA VS. RANKED TEAMS</u>

lowa is 6-3 versus ranked teams this season. The six victories are the most by any team in the country during the 2020-21 season.

The Hawkeyes have won 10 of its 11 home games against AP ranked foes, with the line loss coming to No. 4 Ohio State on Feb. 4. That loss snapped lowa's nine-game win streak, the longest such streak in program history during the AP Poll era (since 1948-49).

The Hawkeyes have won 18 games over ranked foes over the last three seasons, second most in the nation (Michigan State, 21).

Iowa won seven contests against ranked opponents last season, the most by any team nationally and the most by a Hawkeye team in a single-season since 2006 (8).

Below are Iowa's most recent victories over nationally-ranked opponents:

At Home: 79-66 over 25th-ranked Rutgers, 2/10/21

86-71 over 16th-ranked Minnesota, 1/10/21

87-72 over 19th-ranked Northwestern, 12/29/20 93-80 over 16th-ranked North Carolina, 12/8/20

On the Road: 77-62 over 21st-ranked Wisconsin, 2/18/21

77-75 over 14th-ranked Rutgers, 1/2/21 59-57 over 21st-ranked Wisconsin, 3/2/17 83-69 over 24th-ranked Maryland, 2/25/17

**Neutral Court:** 72-61 over 12th-ranked Texas Tech, 11/28/19

79-72 over 22nd-ranked Cincinnati, 3/22/19 77-69 over 13th-ranked Oregon, 11/15/18

## JORDAN BOHANNON RETURNS FOR REDSHIRT SENIOR SEASON

Jordan Bohannon had surgery on his left hip last December after playing in 10 games in 2019-20. The native of Marion, Iowa, had the same procedure done on his right hip in May, 2019.

Bohannon averaged 18.5 points, 8.0 assists, 5.5 rebounds and 0.5 turnovers at Maryland and at home against Minnesota to earn Big Ten Co-Player of the Week accolades on Jan. 11. He made 61 percent (11-of-18) of his field goal attempts, including a blistering 62.5 percent from 3-point range (10-of-16) in the two wins.

Bohannon had a ridiculous stat line against the Gophers on Jan. 10: 19 points, 14 assists, 7 rebounds, 0 turnovers. Bohannon is the first Big Ten player to post those numbers in a game since the 2002-03 season. He has recorded a program-best seven career double-doubles in points and assists.

Bohannon is tied with Wisconsin's D'Mitrik Trice for the most games played among active Division I players with 134.

Eighty-two percent of his made field goals have been 3-pointers (54-of-66). He shot a blistering 63 percent (22-of-35) from behind the arc during Iowa's five-game win streak (Dec. 29-Jan. 17).

Bohannon has made a school-record 338 3-pointers and is 36 triples from tying the all-time Big Ten record (374, Jon Diebler). His 338 triples are the most of any active player from a Power 5 conference and are second best in Big Ten history.

Bohannon is one of only three Hawkeyes to post four 100-assist seasons (Jeff Horner, Dean Oliver).

### **QUIET CONFIDENCE**

Small forward Keegan Murray is playing with a quiet confidence when his name is called coming off the bench. All-American center Luka Garza has tabbed him "Nicholas Baer 2.0."

He ranks fourth on the team in rebounding (5.1), second in blocked shots per game (1.0), and seventh in 3-pointers made (12). Murray started four of the last seven contests, replacing the injured CJ Fredrick (lower leg injury).

Murray was one of the team's key contributors in Iowa's three conference road wins at No. 14 Rutgers, Maryland, and Northwestern. The native of Cedar Rapids, Iowa, scored a personal-best 14 points and led the team in rebounding (9), steals (3), and blocks (3) against the Scarlet Knights. Murray was a staggering +30, totaling

# **IOWA IN BIG TEN STATISTICS**

	All G	ames	Conf	Only	l NC	CAA
Category	Stat	Rank	Stat	Rank	Stat	Rank
Scoring Offense	87.0	1st	81.5	1st	87.0	4th
Assists	19.6	1st	18.1	1st	19.6	2nd
Assist/TO Ratio	2.1	1st	1.9	1st	2.1	1st
3-Pt. FG Per Game	10.2	1st	10.0	1st	10.2	13th
Scoring Margin	+14.0	1st	+8.4	3rd	+14.0	18th
3-Pt. Field Goal %	.404	1st	.420	1st	.404	3rd
Field Goal %	.477	3rd	.463	4th	.477	33rd
FG% Defense	.412	3rd	.414	5th	.412	76th
Turnover Margin	+2.3	5th	+0.1	6th	+2.3	68th
Blocked Shots	4.4	5th	3.8	4th	4.4	40th
Rebound Margin	+3.4	6th	+4.0	4th	+3.4	87th
Steals	5.6	7th	5.0	10th	5.6	251st
Free Throw %	.721	8th	.724	8th	.721	126th
Scoring Defense	73.0	13th	73.1	9th	73.0	237th
3-PT FG Defense	.348	14th	.354	11th	.348	238th

ı			All G	ames	NCA	λA
ı	Category	Player	Stat	Rank	Stat	Rank
ı	FG%	Luka Garza	.563	3rd	.563	38th
ı		Joe Wieskamp	.509	6th	.509	84th
ı	Rebounding	Luka Garza	8.4	6th	8.4	64th
ı		Joe Wieskamp	6.7	11th	6.7	206th
ı	Scoring	Luka Garza	24.7	1st	24.7	1st
ı		Joe Wieskamp	15.7	9th	15.5	205th
ı	Assists	Jordan Bohannon	4.5	5th	4.6	82nd
ı		Connor McCaffery	3.7	10th	4.2	183rd
ı	3-pointers	Joe Wieskamp	2.5	2nd	2.5	87th
ı		Jordan Bohannon	2.45	3rd	2.45	105th
ı	Blocked Shots	Luka Garza	1.6	4th	1.58	70th
ı		Keegan Murray	1.0	15th	1.05	204th
ı		Jack Nunge	0.95	17th	1.0	241st
ı	Assist/TO Ratio	Connor McCaffery	3.73	1st	3.73	8th
ı		Jordan Bohannon	3.45	2nd	3.45	13th

12 points, five rebounds, and a game-best two blocks versus the Terrapins. Murray's plus-minus is the third highest of any Hawkeye this season (Patrick McCaffery +39 and Fredrick +33 vs. Northern Illinois). He totaled eight points, seven rebounds, two rejections, and two assists against the Wildcats.

Although technically a true freshman, Murray and his twin, Kris, gained a year of experience following high school graduation playing at DME Academy in Florida in 2019-20 prior to arriving in Iowa City. The Murray twins are legacy Hawkeyes; their father Kenyon played for head coach Tom Davis for four seasons (1993-96).

# EMOTIONAL YEAR FOR NUNGE

It was a difficult 12 months for forward Jack Nunge. On Nov. 24, 2019, Nunge tore his ACL (right knee) in the fifth game of the 2019-20 season after sitting out the previous season (redshirt). Nearly 12 months to the day later, Nunge's father (Dr. Mark Nunge) passed away unexpectedly at the age of 53 on Nov. 28, 2020.

Nunge did not play in Iowa's first two games of the year as he was with family back home in Indiana. Nunge returned to Iowa City on Dec. 1, and played in his first game in over a year, tying a career high with 18 points and snagging five rebounds versus Western Illinois.

The native of Newburgh, Indiana, is Iowa's leading scorer (7.8) and rebounder (5.7) off the bench. He has netted double figures in three of Iowa's last six games.

He made six crucial points (and-1 and 3-pointer) in the second half when the Badgers were making a run Thursday night.

Nunge posted career highs in rebounding (11) and assists (6) and tied a personal best with 18 points in Iowa's win at Michigan State.







# IOWA SIGNS PAYTON SANDFORT

### PAYTON SANDFORT // F, 6-7, 210 // Waukee, Iowa (Waukee High School)

- Averaged 19.8 points, 8.7 rebounds, and 4.0 assists as a junior team captain in 2019-20
- Shot at a 45 percent clip from 3-point range each of the last two seasons
- First-team All-State (Iowa Newspaper Writers Association), first-team allconference, State All-Tournament Team, and All Substate Team honoree
- Led Waukee High School to a school-record 23 wins, conference and substate championship, and State tournament runner-up finish last season as
- Member of the Waukee 2018 and 2019 conference and substate championship team that also placed third at the Iowa State tournament both seasons
- Competed on Kingdom Hoops AAU team in 2020, averaging 21 points, nine rebounds, and seven assists
- Starter on the Waukee Golf Team that won the 2020 state and district championship
- Individual runner-up at the district tournament, shooting an even-par 71
- National Honor Society member
- Three-time All-Academic Award (Central Iowa Metro League)
- Powerlife Leader for Lutheran Church of Hope middle school students the

# FRAN McCAFFERY ON PAYTON SANDFORT

"We're thrilled to have Payton join our program. I offered a scholarship the very first time I saw him play. He is perfectly suited for our style of play with his size, versatility, competitiveness, 3-point accuracy, ball handling and post-up skill. I believe he is going to have a tremendous career here at the University of Iowa."

### <u>IOWA'S STATISTICAL COMPARISONS</u>

	All Games	Big Ten	Home Games	Away Games	lowa Wins	lowa Losses
Record	16-6	10-5	11-2	5-4	16-0	0-6
Points	87.0	81.5	89.5	83.3	89.8	79.5
Opp. Pts	73.0	73.1	71.0	75.9	68.0	86.3
FG%	.477	.463	.484	.467	.503	.413
FG Def.	.412	.414	.408	.417	.393	.464
3-PT%	.404	.420	.397	.414	.430	.333
3-pt. Def.	.348	.354	.337	.362	.324	.413
FT%	.721	.724	.735	.697	.731	.692
REB	40.9	40.3	41.1	40.6	41.0	40.5
AST	19.6	18.1	21.5	16.9	21.4	14.8
TO	9.5	9.3	9.2	9.9	9.5	9.3
STL	5.6	4.9	5.8	5.2	5.8	5.2
BLK	4.4	3.8	4.3	4.6	4.9	3.0

# HAWKEYE FASTBREAKS

- Fran McCaffery is one of four coaches to record multiple regular season sweeps of Michigan State during Tom Izzo's tenure (Steve Fisher, John Beilein, and Matt Painter).
- The Hawkeyes rank first in the country in adjusted offensive efficiency (points scored per 100 possessions).
- lowa's 42.4 scoring average in the first half ranks third nationally, while its 44.0 second half average ranks seventh.
- lowa is 107-25 when scoring 80 points or more, the last 11 seasons. The Hawkeyes are 82-2 when holding opponents to fewer than 61 points, the last 11 years.
- Iowa has two of the top four active scorers in the Big Ten: Luka Garza is first with 2,103 points, while Jordan Bohannon is fourth with 1,525 points.
- The Hawkeyes opened their season with 93+ points in each of their first six games for the first time in program history.
- The Hawkeyes have won 70 of its last 75 nonconference home games, dating back to 2012.

- Iowa's 88-58 win over Michigan State on Feb. 13, is its largest margin of victory (30 points) ever in East Lansing and the Spartans' worst home defeat in 46 years (1975). Iowa's 88 points are the most points scored at Michigan State since 1993 (96-90 OT). The Hawkeyes posted just their second regular season sweep over Michigan State since the 1993-94 season (2015-16). The win was just Iowa's second in its last 23 games in East Lansing (2016).
- Iowa scorched Northwestern for 96 points in its 23-point win on Jan. 17, which are the most points scored by the Hawkeyes in Evanston in 34 years (103 points on March 5, 1987).
- Iowa's 22-point win (89-67) at Maryland on Jan. 7, is the largest margin of victory for either team in the series. The 89 points are the most points Iowa has scored in the 12-game series.
- Iowa's 53-point win over Northern Illinois (106-53) tied the 18th largest margin of victory in program history.
- Iowa beat Northern Illinois by 53 points, tying the 18th largest margin of victory in program history.
- Iowa's 105 points and 28-point victory on Dec. 11, are the most points scored and the largest margin of victory, respectively, in the 74-game series history with Iowa State.
- The Hawkeyes sank 17 3-pointers against the Tar Heels. The 17 triples were two shy of a school record (19 against Savannah State on Dec. 22, 2018). Additionally, the 17 3-pointers tie for the third most ever against North Carolina.
- Assistant Coach Billy Taylor has been named to the class of 2021 for the Illinois Basketball Coaches Association Hall of Fame.
- Luka Garza scored 20+ points in 19 straight games (Jan. 10-Dec. 3, 2020), including 16 straight against Big Ten opponents, breaking the school's 49-year old record. The 16-game streak against Big Ten opponents is the longest streak since Ohio State's Dennis Hopson accomplished the feat in 1987. Garza scored 20+ points in 19-of-20 Big Ten games in 2019-20.
- Jordan Bohannon joined Bob Hansen, Kevin Boyle, and Mark Gannon as the only Hawkeyes to register four victories over the Cyclones in their career.
- Coach Fran McCaffery has coached a first-team All-Big Ten honoree five of the last seven seasons, the most over a seven-year span since 1956-62. Garza joins Devyn Marble (2014), Aaron White (2015), Jarrod Uthoff (2016), and Peter Jok (2017) as first team selections.
- As a result of Iowa's win over No. 16 North Carolina, the Hawkeyes have won six of their last eight ACC/Big Ten Challenge games and four straight Challenge home games.
- · Fran McCaffery has guided Iowa to 20 wins or more in six of the last eight seasons. He has led Iowa to Big Ten upper division finishes seven of the last eight years. Only Michigan State (8) has more first division finishes than Iowa (7) and Wisconsin (7) since the 2013 season.
- The Hawkeyes have won 10 or more Big Ten games five of the last six seasons.
- Iowa has qualified for four NCAA tournaments over the last six completed seasons (2014, 2015, 2016, 2019) and seven postseason tournaments over the last eight completed seasons (4 NCAA; 3 NIT).

# 3 HAWKEYES GRANTED MEDICAL HARDSHIP WAIVERS

Forwards Jack Nunge and Patrick McCaffery, and guard Jordan Bohannon were each granted medical hardship waivers in 2019-20.

Nunge suffered a season-ending torn anterior cruciate ligament (ACL) of his right knee in November. Bohannon had season-ending hip surgery in December, while McCaffery was dealing with residual health and wellness issues related to his thyroid.



# **RAINING THREES**

Three Hawkeyes sank five or more 3-pointers in Iowa's victory over No. 16 North Carolina: Jordan Bohannon (7), CJ Fredrick (5), and Joe Wieskamp (5). It was the first time in UNC history that three opponent players made five or more triples in a game. It is also the only time in the last 25 years that three teammates (on any team) have made 5+ threes apiece in regulation against an AP Top 25 opponent.

### **FAMILY AFFAIR**

Redshirt junior Connor McCaffery and redshirt freshman Patrick McCaffery are one of 16 father/coach and son/player duos in Division I in 2020-21 (Boise State, Connecticut, Detroit Mercy, Illinois, Liberty, Memphis, Michigan State, USC Upstate, Southern, Syracuse, Texas Southern, Utah, Western Illinois, Western Kentucky, and Wright State). Of the 16 schools, the McCaffery's are the only program with a father/coach and two sons on the roster.

# RECENT GRADUATES PLAYING PROFESSIONAL BASKETBALL

A number of recent Iowa basketball graduates are playing professionally: Jarrod Uthoff (NBA G League: Erie BayHawks), Devyn Marble (Kazakhstan), Tyler Cook (NBA Denver Nuggets), Adam Woodbury (NBA G League: Grand Rapids Drive), Anthony Clemmons (Bosnia), Gabriel Olaseni (Turkey), Ryan Kriener (Belgium), Peter Jok (Spain), and Aaron White (Greece).

# **GARZA RETURNS FOR SENIOR SEASON**

Luka Garza was named to every major preseason All-America list, including headlining the AP Preseason All-America Team. Garza, who is the first Iowa men's basketball player named to a preseason AP All-American, was the lone unanimous selection. Below is a sampling of Garza's preseason recognition:

- Associated Press Unanimous Preseason All-American
- Blue Ribbon First Team Preseason All-American
- CBS Sports First Team Preseason All-American
- USA Today First Team Preseason All-American
- Dick Vitale Preseason Player of the Year
- Big Ten Preseason Player of the Year
- NABC Player of the Year Watch List
- Wooden Award Midesason Top 25 List
- Naismith Trophy Player of the Year Watch List
- Unanimous All-Big Ten Preseason Team
- Kareem Abdul Jabbar Center of the Year Watch List

Last season, Luka Garza became the sixth Hawkeye to average 22+ points per game and first in 49 years since Fred Brown averaged 27.6 points per game in 1971. He became the fourth Big Ten player since 1993 to average at least 23 points per game (Glenn Robinson, Shawn Respert, and Carsen Edwards).

Garza finished the 20-game conference schedule averaging 26.2 points per game to become lowa's first scoring leader in Big Ten games only since Adam Haluska (21.3 ppg) in 2007. Garza's 26.2 Big Ten scoring average is the highest by a true center since Minnesota's Tom Kondla (28.3 ppg) in 1967.

Garza tallied 38 points at Indiana (Feb. 13, 2020). The 38 points were two points shy of matching the Assembly Hall single-game record by an opponent. Garza had the two highest single-game point totals in the Big Ten in 2019-20: 44 at Michigan & 38 at Indiana. He amassed 77 points in two games against Michigan, the most points by any Big Ten player versus a single opponent in regular season conference play over the last 20 seasons.

Garza became the fourth Hawkeye over the last four decades to average better than 20 points per game. He totaled 287 field goals and 530 field goal attempts; two field goals from John Johnson's

record of 289 in 1970 and five attempts from tying Fred Brown's record of 535 in 1971.

Garza joined Jarrod Uthoff (2015 & 2016) as the only players in program history to total 50+ blocks and 35+ 3-pointers in a season in 2019-20.

Garza is also one of only five Big Ten players since the 2011 season to post multiple 30-point/10-rebounds games in the same season.

Garza scored 25 points or more 13 times in 2019-20 (fifth nationally). He snagged a career-best 18 boards twice in 2019-20.

## LUKA GARZA HAD HISTORIC SEASON

Luka Garza had a historic season in 2019-20, earning National Player of the Year honors by six major news outlets, recognized as the Big Ten and USBWA District VI Player of the Year, Pete Newell Big Man of the Year and Kareem Abdul-Jabbar Center of the Year, as well as being honored as a unanimous consensus first-team All-American.

The six news outlets to name Garza National Player of the Year include: Sporting News, Basketball Times, Stadium, Bleacher Report, FOX, and ESPN. He is the first Iowa men's basketball player to earn national player of the year distinction. Garza was also a unanimous consensus first-team All-America selection. He joins former Hawkeyes Murray Wier (1948) and Charles Darling (1952) as the program's only consensus first team All-Americans. Garza is also the first Hawkeye to win the Abdul-Jabbar and Newell national awards.

Garza (740 points and 305 rebounds) is one of three Big Ten players to ever total 740+ points and 300+ rebounds in a single-season (Purdue's Glenn Robinson in 1994 and Purdue's Joe Barry Carroll in 1979). He ranked second nationally with 12 20-point/10-rebound performances, 20-point games (25); third in total field goals made (287) and points per 40 minutes played (29.8), fifth in scoring (23.9), 10th in 30-point games (5), 19th in double-doubles (15), and 34th in rebounding (9.8). Garza averaged 26.7 points, 11.1 rebounds, and 1.7 blocks in 12 games against AP ranked opponents in 2019-20, including recording 11 straight 20-point performances.

lowa's Male Athlete of the Year, Garza finished the 20-game league schedule averaging 26.2 points per game, becoming the first player to average at least 26 points in Big Ten play since Purdue's Glenn Robinson in 1994 (31.1 ppg). Garza scored a school-record 740 points, breaking the program's 50-year old record.

Garza is the only Big Ten player to register seven 25-point/10rebound performances in the same season in more than 17 years.

### **LUKA GARZA HONORS (2019-20)**

- National POY (Sporting News, Basketball Times, ESPN, Stadium, Bleacher Report, FOX)
- Unanimous Consensus First-Team All-America
- NABC Pete Newell Big Man of the Year
- · Naismith Kareem Abdul-Jabbar Center of the Year
- Big Ten Men's Basketball Player of the Year
- USBWA District VI Player of the Year
- · Naismith, Wooden, Oscar Robertson, and Lute Olson award finalist
- · Iowa Male Athlete of the Year

# McCAFFERY CLIMBING WINS CHART

Fran McCaffery and the Iowa Hawkeyes have reached the 20-win plateau six of the last eight seasons. McCaffery joins Lute Olson (6) and Tom Davis (10) as the only Iowa head coaches to win 20 or more games in at least five seasons.

McCaffery has taken Iowa to the NCAA Tournament four times, and likely a fifth time last March if not for the postseason cancellation due to the COVID-19 pandemic. Among Iowa's head basketball coaches, McCaffery ranks third in tournament appearances behind Davis (9) and Olson (5). Davis is Iowa's all-time winningest coach, while McCaffery is second.



### **20-YEAR ANNIVERSARY**

This season is the 20-year anniversary of Iowa's first Big Ten Tournament championship. The Hawkeyes won four games in four days, knocking off Northwestern (72-55), Ohio State (75-66), Penn State (94-74), and Indiana (63-61). Reggie Evans was voted the Most Outstanding Player of the tournament.

# **COACHING EXPERIENCE**

Fran McCaffery has the most experienced coaching staffs in the country. The Iowa men's basketball staff has 73 years of combined collegiate head coaching experience and more than 125 years of collegiate coaching under their belts.

Iowa is one of two programs nationwide who have four current/ former Division I head coaches on their active coaching staffs (Pitt).

Coach	Years
Fran McCaffery	24 years
Kirk Speraw	20 years
Sherman Dillard	10 years
Billy Taylor	14 years
Al Seibert	5 years

### MEN'S BASKETBALL REPRESENTED ON BIG TEN COALITION

In June 2020, the Big Ten Conference formed the Anti-Hate and Anti-Racism Coalition, which includes student-athletes, coaches, athletic directors, chancellors, presidents and other members of the Big Ten family representing all 14 member institutions.

The University of Iowa has 10 representatives on the Coalition, including head coach Fran McCaffery, assistant coach Billy Taylor, and redshirt junior Connor McCaffery.

The Coalition will leverage, support, and complement the extraordinary efforts already taking place across the Big Ten through initiatives on our campuses, as well as through existing conferencewide organizations like the Big Ten Advisory Commission.







# 2020-21 GAME-BY-GAME STATS

				Tot	al	3-Point	ers	Free th	rows	ı	Rebo	unds	5							
Opponent	Date	GS	MIN	FG-FGA	PCT	3FG-3FGA	PCT	FT-FTA	PCT	OFF	DEF	тот	AVG	PF	Α	T/O	BLK S	STL	PTS	AVG
N.C. Central	11/25/2020		03:26	0-1	.000	0-1	.000	0-0	.000	0	1	1	1.0	0	1	0	0	0	0	0.0
Western III.	12/03/2020		03:41	1-3	.333	0-1	.000	0-0	.000	0	1	1	1.0	1	1	0	0	0	2	1.0
Iowa St.	12/11/2020		01:38	1-1	1.000	1-1	1.000	0-0	.000	0	0	0	0.7	0	0	0	0	0	3	1.7
Northern III.	12/13/2020		03:56	2-3	.667	2-2	1.000	0-0	.000	0	0	0	0.5	0	0	0	0	1	6	2.8
at Northwestern	01/17/2021		02:16	0-2	.000	0-2	.000	0-0	.000	0	0	0	0.4	0	0	0	0	0	0	2.2
at Indiana	02/07/2021		00:02	0-0	.000	0-0	.000	0-0	.000	0	0	0	0.3	0	0	0	0	0	0	1.8
at Michigan St.	02/13/2021		01:48	1-2	.500	0-0	.000	0-0	.000	0	0	0	0.3	0	0	0	0	0	2	1.9
Totals		0	16:47	5-12	.417	3-7	.429	0-0	.000	0	2	2	0.3	1	2	0	0	1	13	1.9

SEASON: 6 VS. N. ILLINOIS (12/13/20) CAREER: 9 vs. SAVANNAH STATE (12/22/18)

SEASON: 1, 2x, LAST VS. W. ILLINOIS (12/3/20) CAREER: 2, 2x, LAST AT INDIANA (2/13/20)

SEASON: 1, 2x, LAST VS. W. ILLINOIS (12/3/20) CAREER: 2 VS. SAVANNAH STATE (12/22/18)

### **BLOCKS**

SEASON: - - -CAREER: - - -

### STEALS

SEASON: 1 VS. N. ILLINOIS (12/13/20) CAREER: 2 AT INDIANA (2/13/20)

SEASON: 4, 2x, LAST VS. N. ILLINOIS (12/13/20) CAREER: 19 VS. SAVANNAH STATE (12/22/18)

### FIELD GOALS MADE

SEASON: 2 VS. N. ILLINOIS (12/13/20) CAREER: 3 VS. SAVANNAH STATE (12/22/18)

# FIELD GOALS ATTEMPTED

SEASON: 3, 2x, LAST VS. N. ILLINOIS (12/13/20) CAREER: 9 VS. SAVANNAH STATE (12/22/18)

## **3-POINT FIELD GOALS MADE**

SEASON: 2 VS. N. ILLINOIS (12/13/20) CAREER: 3 vs. SAVANNAH STATE (12/22/18)

### **3-POINT FIELD GOALS ATTEMPTED**

SEASON: 2, 2x, LAST AT N'WESTERN (1/17/21) CAREER: 8 VS. SAVANNAH STATE (12/22/18)

## FREE THROWS MADE

SEASON: - -

CAREER: 2 VS. NEBRASKA (2/8/20)

# FREE THROWS ATTEMPTED

SEASON: - -

CAREER: 2, 2x, LAST AT INDIANA (2/13/20)

- Non-scholarship athlete
- Academic All-Big Ten honoree (2019)

# PRODUCTION TRACKER

	Season	Career
Scored 10+ Points:	0	0
Scored 15+ Points:	0	0
Scored 20+ Points:	0	0
Had 5+ Assists:	0	0
Had 3+ Blocks:	0	0
Had 3+ Steals:	0	0
Made 3+ 3-Pointers:	0	1
Led Team in Scoring:	0	0
Led Team in Rebounding:	0	0
Led Team in Assists:	0	0
Led Team in Steals:	0	2
Led Team in Blocks:	0	0
Double-Double:	0	0



DAREER	STATE															
YEAR	G/GS	FG-A	PCT	3-PT	PCT	FT-A	PCT	REB	AVG	PF-FO	AST	то	BLK	STL	PTS	AVG
Fresh.	9/0	5-18	.278	5-16	.313	0-1	.000	5	0.6	1-0	4	0	0	3	15	1.7
Soph.	8/0	3-12	.250	3-11	.273	3-4	.750	5	0.6	3-0	2	2	0	3	12	1.5
Junior	7/0	5-12	.417	3-7	.429	0-0	.000	2	0.3	1-0	2	0	0	1	13	1.9
TOTALS	24/0	13-42	.310	11-34	.324	3-5	.600	12	0.5	5-0	8	2	0	7	40	1.7



# MICHAEL BAER

# RS-Junior • Forward • 6-7 • 215 Bettendorf, Iowa • Bettendorf HS

# 2020-21 GAME-BY-GAME STATS

				Tota	al	3-Pointe	ers	Free th	rows	1	Rebounds									
Opponent	Date	GS	MIN	FG-FGA	PCT	3FG-3FGA	PCT	FT-FTA	PCT	OFF	DEF	тот	AVG	PF	Α	T/O	BLK	STL	PTS	AVG
N.C. Central	11/25/2020		01:03	0-0	.000	0-0	.000	0-0	.000	0	0	0	0.0	0	0	0	0	0	0	0.0
Western III.	12/03/2020		01:08	0-0	.000	0-0	.000	0-0	.000	0	0	0	0.0	0	0	0	0	0	0	0.0
Northern III.	12/13/2020		01:28	0-0	.000	0-0	.000	0-0	.000	0	1	1	0.3	0	0	0	1	0	0	0.0
at Northwestern	01/17/2021		02:16	0-0	.000	0-0	.000	0-0	.000	0	0	0	0.3	1	0	0	0	0	0	0.0
at Michigan St.	02/13/2021		01:48	0-0	.000	0-0	.000	0-0	.000	0	0	0	0.2	1	0	0	0	0	0	0.0
Totals		0	07:43	0-0	.000	0-0	.000	0-0	.000	0	1	1	0.2	2	0	0	1	0	0	0.0

# **POINTS**

SEASON: - - -

CAREER: 3, 2x, LAST VS. SAVANNAH ST. (12/22/18)

SEASON: 1 VS. N. ILLINOIS (12/13/20) SEASON: 3 VS. KENNESAW STATE (12/29/19)

### **ASSISTS**

SEASON: - - -CAREER: - - -

SEASON: 1 VS. N. ILLINOIS (12/13/20)

CAREER: - - -

# STEALS

SEASON: - - -CAREER: - - -

## MINUTES

SEASON: 2, 2x, LAST AT MICH STATE (2/13/21) CAREER: 7 VS. SAVANNAH STATE (12/22/18)

# FIELD GOALS MADE

SEASON: - - -

CAREER: 1, 3x, LAST VS. KENNESAW STATE (12/29/19)

### FIELD GOALS ATTEMPTED

SEASON: - - -

CAREER: 2 VS. ALABAMA STATE (11/21/18)

## **3-POINT FIELD GOALS MADE**

SEASON: - - -

CAREER: 1 VS. SAVANNAH STATE (12/22/18)

# **3-POINT FIELD GOALS ATTEMPTED**

SEASON: - - -

CAREER: 1 vs. SAVANNAH STATE (12/22/18)

### FREE THROWS MADE

CAREER: 1 VS. ALABAMA STATE (11/21/18)

# FREE THROWS ATTEMPTED

SEASON: - -

CAREER: 2, 3x, LAST VS. KENNESAW STATE (12/29/19)

- Brother of former Hawkeye and 2017 Big Ten Sixth Man of the Year Nicholas Baer
- Non-scholarship athlete
- Two-time Academic All-Big Ten honoree

# PRODUCTION TRACKER

	Season	Career
Scored 10+ Points:	0	0
Scored 15+ Points:	0	0
Scored 20+ Points:	0	0
Had 5+ Assists:	0	0
Had 3+ Blocks:	0	0
Had 3+ Steals:	0	0
Made 3+ 3-Pointer	s: 0	0
Led Team in Scorin	g: 0	0
Led Team in Rebou	inding: 0	0
Led Team in Assists	s: 0	0
Led Team in Steals	: 0	0
Led Team in Blocks	: 0	0
Double-Double:	0	0



STATE															
G/GS	FG-A	PCT	3-PT	PCT	FT-A	PCT	REB	AVG	PF-FO	AST	то	BLK	STL	PTS	AVG
9/0	2-4	.500	1-1	1.000	1-4	.250	4	0.4	1-0	0	1	0	0	6	0.7
4/0	1-2	.500	0-0	.000	0-2	.000	5	1.3	2-0	0	0	0	0	2	0.5
5/0	0-0	.000	0-0	.000	0-0	.000	1	0.2	2-0	0	0	1	0	0	0.0
18/0	3-6	.500	1-1	1.000	1-6	.167	10	0.6	5-0	0	1	1	0	8	0.4
	<b>G/GS</b> 9/0 4/0 5/0	9/0 2-4 4/0 1-2 5/0 0-0	G/GS         FG-A         PCT           9/0         2-4         .500           4/0         1-2         .500           5/0         0-0         .000	G/GS         FG-A         PCT         3-PT           9/0         2-4         .500         1-1           4/0         1-2         .500         0-0           5/0         0-0         .000         0-0	G/GS         FG-A         PCT         3-PT         PCT           9/0         2-4         .500         1-1         1.000           4/0         1-2         .500         0-0         .000           5/0         0-0         .000         0-0         .000	G/GS         FG-A         PCT         3-PT         PCT         FT-A           9/0         2-4         .500         1-1         1.000         1-4           4/0         1-2         .500         0-0         .000         0-2           5/0         0-0         .000         0-0         .000         0-0	G/GS         FG-A         PCT         3-PT         PCT         FT-A         PCT           9/0         2-4         .500         1-1         1.000         1-4         .250           4/0         1-2         .500         0-0         .000         0-2         .000           5/0         0-0         .000         0-0         .000         0-0         .000	G/GS         FG-A         PCT         3-PT         PCT         FT-A         PCT         REB           9/0         2-4         .500         1-1         1.000         1-4         .250         4           4/0         1-2         .500         0-0         .000         0-2         .000         5           5/0         0-0         .000         0-0         .000         0-0         .000         1	G/GS         FG-A         PCT         3-PT         PCT         FT-A         PCT         REB         AVG           9/0         2-4         .500         1-1         1.000         1-4         .250         4         0.4           4/0         1-2         .500         0-0         .000         0-2         .000         5         1.3           5/0         0-0         .000         0-0         .000         0-0         .000         1         0.2	G/GS         FG-A         PCT         3-PT         PCT         FT-A         PCT         REB         AVG         PF-FO           9/0         2-4         .500         1-1         1.000         1-4         .250         4         0.4         1-0           4/0         1-2         .500         0-0         .000         0-2         .000         5         1.3         2-0           5/0         0-0         .000         0-0         .000         1         0.2         2-0	G/GS         FG-A         PCT         3-PT         PCT         FT-A         PCT         REB         AVG         PF-FO         AST           9/0         2-4         .500         1-1         1.000         1-4         .250         4         0.4         1-0         0           4/0         1-2         .500         0-0         .000         0-2         .000         5         1.3         2-0         0           5/0         0-0         .000         0-0         .000         0-0         1         0.2         2-0         0	G/GS         FG-A         PCT         3-PT         PCT         FT-A         PCT         REB         AVG         PF-FO         AST         TO           9/0         2-4         .500         1-1         1.000         1-4         .250         4         0.4         1-0         0         1           4/0         1-2         .500         0-0         .000         0-2         .000         5         1.3         2-0         0         0           5/0         0-0         .000         0-0         .000         0-0         .000         1         0.2         2-0         0         0	G/GS         FG-A         PCT         3-PT         PCT         FT-A         PCT         REB         AVG         PF-FO         AST         TO         BLK           9/0         2-4         .500         1-1         1.000         1-4         .250         4         0.4         1-0         0         1         0           4/0         1-2         .500         0-0         .000         0-2         .000         5         1.3         2-0         0         0         0           5/0         0-0         .000         0-0         .000         1         0.2         2-0         0         0         1	G/GS         FG-A         PCT         3-PT         PCT         FT-A         PCT         REB         AVG         PF-FO         AST         TO         BLK         STL           9/0         2-4         .500         1-1         1.000         1-4         .250         4         0.4         1-0         0         1         0         0           4/0         1-2         .500         0-0         .000         0-2         .000         5         1.3         2-0         0         0         0         0           5/0         0-0         .000         0-0         .000         1         0.2         2-0         0         0         1         0	G/GS         FG-A         PCT         3-PT         PCT         FT-A         PCT         REB         AVG         PF-FO         AST         TO         BLK         STL         PTS           9/0         2-4         .500         1-1         1.000         1-4         .250         4         0.4         1-0         0         1         0         0         6           4/0         1-2         .500         0-0         .000         0-2         .000         5         1.3         2-0         0         0         0         0         2           5/0         0-0         .000         0-0         .000         1         0.2         2-0         0         0         1         0         0









SEASON: 24, 2x, LAST VS. N'WESTERN (12/29/20) CAREER: 30 vs. UAB (11/22/17)

SEASON: 7, 2x, LAST AT INDIANA (2/7/21) CAREER: 7, 2x, LAST AT INDIANA (2/7/21)

### ASSISTS

SEASON: 14 VS. MINNESOTA (1/10/21) CAREER: 14 VS. MINNESOTA (1/10/21)

### **BLOCKS**

SEASON: -

CAREER: 1, 2x, LAST AT MINNESOTA (2/8/17)

SEASON: 2, 3x, LAST AT RUTGERS (1/2/21) CAREER: 6 VS. PITTSBURGH (11/27/18)

### MINUTES

SEASON: 36, 3x, LAST VS. OHIO STATE (2/4/21) CAREER: 45 AT MINNESOTA (2/8/17)

### FIELD GOALS MADE

SEASON: 8 VS. NORTH CAROLINA (12/8/20) CAREER: 9 VS. UAB (11/22/17)

### FIELD GOALS ATTEMPTED

SEASON: 17 VS. NORTH CAROLINA (12/8/20) CAREER: 18 AT NOTRE DAME (11/29/16)

## 3-POINT FIELD GOALS MADE

SEASON: 7 VS. NORTH CAROLINA (12/8/20) CAREER: 8 AT MARYLAND (2/25/17)

### **3-POINT FIELD GOALS ATTEMPTED**

SEASON: 16 vs. North Carolina (12/8/20) CAREER: 16 vs. North Carolina (12/8/20)

### FREE THROWS MADE

SEASON: 6 VS. MINNESOTA (1/10/21) CAREER: 10, 2x, LAST VS. NEBRASKA (1/6/19)

### FREE THROWS ATTEMPTED

SEASON: 8 VS. MINNESOTA (1/10/21) CAREER: 10, 4x, LAST VS. NEBRASKA (1/7/19)

# 2020-21 GAME-BY-GAME STATS

				Tota	ıl	3-Point	ers	Free t	hrows	ı	Rebo	unds	5							
Opponent	Date	GS	MIN	FG-FGA	PCT	3FG-3FGA	PCT	FT-FTA	PCT	OFF	DEF	тот	AVG	PF	Α	T/O	BLK	STL	PTS	AVG
N.C. Central	11/25/2020	*	25:30	2-8	.250	2-7	.286	0-0	.000	0	5	5	5.0	1	2	1	0	1	6	6.0
Southern U.	11/27/2020	*	28:02	2-7	.286	1-5	.200	0-0	.000	1	1	2	3.5	1	7	0	0	0	5	5.5
Western III.	12/03/2020	*	19:07	0-3	.000	0-2	.000	0-0	.000	0	6	6	4.3	0	5	2	0	0	0	3.7
North Carolina	12/08/2020	*	31:26	8-17	.471	7-16	.438	1-2	.500	0	0	0	3.3	0	6	4	0	0	24	8.8
Iowa St.	12/11/2020	*	26:43	1-7	.143	1-6	.167	0-0	.000	0	2	2	3.0	1	5	1	0	2	3	7.6
Northern III.	12/13/2020	*	16:38	2-5	.400	2-5	.400	0-0	.000	0	0	0	2.5	1	6	0	0	2	6	7.3
vs Gonzaga	12/19/2020	*	23:58	1-8	.125	0-5	.000	0-0	.000	0	2	2	2.4	1	3	4	0	1	2	6.6
Purdue	12/22/2020	*	28:46	3-8	.375	3-8	.375	0-0	.000	0	2	2	2.4	1	2	1	0	1	9	6.9
at Minnesota	12/25/2020	*	28:06	3-9	.333	1-7	.143	0-0	.000	0	5	5	2.7	4	3	0	0	0	7	6.9
Northwestern	12/29/2020	*	35:40	7-11	.636	6-9	.667	4-4	1.000	1	4	5	2.9	2	5	2	0	0	24	8.6
at Rutgers	01/02/2021	*	32:52	5-7	.714	3-5	.600	0-0	.000	0	4	4	3.0	1	4	4	0	2	13	9.0
at Maryland	01/07/2021	*	32:33	6-10	.600	6-9	.667	0-0	.000	0	4	4	3.1	0	2	1	0	0	18	9.8
Minnesota	01/10/2021	*	35:58	5-8	.625	4-7	.571	5-6	.833	0	7	7	3.4	1	14	0	0	0	19	10.5
at Northwestern	01/17/2021	*	25:12	4-7	.571	3-5	.600	0-0	.000	0	4	4	3.4	1	4	0	0	0	11	10.5
Indiana	01/21/2021	*	33:28	0-9	.000	0-8	.000	0-0	.000	0	5	5	3.5	1	2	1	0	0	0	9.8
at Illinois	01/29/2021	*	28:16	2-6	.333	2-5	.400	0-0	.000	0	2	2	3.4	0	5	2	0	0	6	9.6
Michigan St.	02/02/2021	*	19:42	2-4	.500	1-3	.333	4-4	1.000	0	3	3	3.4	1	2	0	0	0	9	9.5
Ohio St.	02/04/2021	*	36:28	5-11	.455	4-8	.500	4-4	1.000	0	2	2	3.3	2	6	1	0	1	18	10.0
at Indiana	02/07/2021	*	33:57	3-9	.333	3-7	.429	2-2	1.000	0	7	7	3.5	2	2	1	0	0	11	10.1
Rutgers	02/10/2021	*	32:09	3-6	.500	3-5	.600	3-4	.750	0	1	1	3.4	0	7	4	0	0	12	10.2
at Michigan St.	02/13/2021	*	26:35	1-5	.200	1-5	.200	3-3	1.000	0	0	0	3.2	0	4	0	0	1	6	10.0
Totals		21	601:07	65-165	.394	53-137	.387	26-29	.897	2	66	68	3.2	21	96	29	0	11	209	10.0

- Ranks second in Iowa career assists (599), trailing only Jeff Horner (612), and ranks 15th in career scoring (1,519)
- Drained 3+ 3-pointers in nine of the last 14 games and six or more 3-pointers three times this season
- Made 21 of last 22 free throw attempts, dating back to the second half of the Minnesota home game (Jan. 10)
- Five assists from becoming just the third Hawkeye with four 100-assist seasons (Dean Oliver, Jeff Horner)
- 337 made 3-pointers are most in school history, most of any active Power 5 player, and ranks second all-time in
- Tied with Wisconsin's D'Mitrik Trice for most games among active Division I players with 133
- Ranks second in the Big Ten in 3-pointers made per game (2.5) and first in 3-point percentage (.387)
- Ranks first in 3-point accuracy 44 percent (40-of-91) in Big Ten games, draining a conference-best 2.86 3-pointers per game while averaging 11.6 points per game in Big Ten play
- Ranks second in the conference in 3-point field goal makes (53) and attempts (137)
- Ranks second in the Big Ten in assist-to-turnover ratio (3.2), behind teammate Connor McCaffery and fifth in assists per game (4.2)
- First Big Ten player since the 2002-03 season with at least 19 points, 14 assists, and seven rebounds in win against #16 Minnesota; 14 assists were two shy of school record and most by a Hawkeye since B.J. Armstrong in 1989; seven career points/assists double-doubles are the most in school history
- Averaged 17 points, 5.8 assists, and 4.8 rebounds during lowa's five-game win streak (Dec. 29-Jan. 17), shooting 62.8 percent from the floor (27-of-43), 62.9 percent from 3 (22-35), and 90 percent from the foul line (9-of-10)
- Named Co-Big Ten Player of the Week (Jan. 11), averaging 18.5 points, 8.0 assists, 5.5 rebounds, and 0.5 turnovers, while shooting 62.5 percent (10-of-16) in double-digit wins over Maryland and #16 Minnesota
- Eight career games with 10 or more assists is the most in school history
- Fifth Hawkeye in program history to total 1,500+ points and 550+ assists

### PRODUCTION TRACKER

	Season	Career
Scored 10+ Points:	9	72
Scored 15+ Points:	5	43
Scored 20+ Points:	2	19
Had 5+ Assists:	9	59
Had 3+ Blocks:	0	0
Had 3+ Steals:	0	4
Made 3+ 3-Pointers:	10	58
Led Team in Scoring:	3	24
Led Team in Rebounding:	0	0
Led Team in Assists:	10	79
Led Team in Steals:	4	70
Led Team in Blocks:	0	0
Double-Double:	0	6



YEAR	G/GS	FG-A	PCT	3-PT	PCT	FT-A	PCT	REB	AVG	PF-FO	AST	то	BLK	STL	PTS	AVG
Fresh.	34/28	118-304	.388	89-214	.416	47-55	.855	76	2.2	55-0	175	76	2	29	372	10.9
Soph.	33/33	137-324	.423	96-223	.430	75-83	.904	74	2.2	59-0	178	68	0	22	445	13.5
Junior	35/35	112-294	.381	79-206	.383	102-117	.880	84	2.4	61-0	118	58	0	23	405	11.6
Senior	10/6	25-84	.298	20-61	.328	18-18	1.000	16	1.6	17-0	33	11	0	8	88	8.8
RS-Senior	21/21	65-165	.394	53-137	.387	26-29	.897	68	3.2	21-0	95	29	0	11	209	10.0
TOTALS	133/123	457-1,171	.390	337-841	.401	268-302	.887	318	2.4	213-0	599	242	2	93	1,519	11.4



# 2020-21 GAME-BY-GAME STATS

				Tota	ıl	3-Point	ers	Free t	irows		Rebo	unds	5							
Opponent	Date	GS	MIN	FG-FGA	PCT	3FG-3FGA	PCT	FT-FTA	PCT	OFF	DEF	тот	AVG	PF	Α	T/O	BLK	STL	PTS	AVG
N.C. Central	11/25/2020	*	21:21	3-5	.600	3-5	.600	1-1	1.000	0	1	1	1.0	0	3	0	0	0	10	10.0
Southern U.	11/27/2020	*	24:48	2-6	.333	1-4	.250	2-2	1.000	1	1	2	1.5	2	6	1	0	0	7	8.5
Western III.	12/03/2020	*	23:00	1-2	.500	1-1	1.000	3-4	.750	0	1	1	1.3	0	4	1	0	0	6	7.7
North Carolina	12/08/2020	*	34:21	8-11	.727	5-7	.714	0-0	.000	0	0	0	1.0	1	0	1	0	2	21	11.0
Iowa St.	12/11/2020	*	26:10	4-8	.500	1-3	.333	0-0	.000	0	0	0	0.8	0	2	0	0	0	9	10.6
Northern III.	12/13/2020	*	17:44	2-3	.667	0-0	.000	0-0	.000	0	1	1	0.8	0	2	0	0	1	4	9.5
vs Gonzaga	12/19/2020	*	23:09	2-7	.286	1-3	.333	3-3	1.000	0	0	0	0.7	4	2	1	0	1	8	9.3
Purdue	12/22/2020	*	33:36	2-6	.333	2-5	.400	0-2	.000	0	2	2	0.9	0	5	0	0	0	6	8.9
at Minnesota	12/25/2020	*	38:43	7-12	.583	5-6	.833	4-7	.571	0	2	2	1.0	1	2	0	0	0	23	10.4
Northwestern	12/29/2020	*	33:48	6-10	.600	3-6	.500	4-6	.667	1	2	3	1.2	0	1	0	0	0	19	11.3
at Rutgers	01/02/2021	*	24:45	3-9	.333	1-3	.333	0-0	.000	0	0	0	1.1	3	2	0	1	0	7	10.9
at Maryland	01/07/2021	*	18:22	1-3	.333	0-1	.000	0-0	.000	0	1	1	1.1	1	1	0	0	0	2	10.2
Minnesota	01/10/2021	*	25:31	1-4	.250	0-1	.000	0-0	.000	0	2	2	1.2	1	2	0	0	1	2	9.5
at Northwestern	01/17/2021	*	23:26	4-7	.571	3-6	.500	2-2	1.000	0	1	1	1.1	0	3	0	0	0	13	9.8
Indiana	01/21/2021	*	13:01	0-2	.000	0-1	.000	0-0	.000	1	0	1	1.1	0	1	0	0	0	0	9.1
Michigan St.	02/02/2021	*	11:34	1-2	.500	0-0	.000	0-0	.000	0	1	1	1.1	2	1	0	0	0	2	8.7
Rutgers	02/10/2021	*	17:06	0-3	.000	0-1	.000	0-0	.000	0	2	2	1.2	3	3	0	0	0	0	8.2
Totals		17	410:25	47-100	.470	26-53	.491	19-27	.704	3	17	20	1.2	18	40	4	1	5	139	8.2

### **POINTS**

SEASON: 23 AT MINNESOTA (12/25/20) CAREER: 23 AT MINNESOTA (12/25/20)

### REBOLINDS

SEASON: 2 vs. NORTHWESTERN (12/29/20) CAREER: 5 VS. ORAL ROBERTS (11/15/19)

SEASON: 6 vs. SOUTHERN (11/27/20) CAREER: 6 vs. SOUTHERN (11/27/20)

SEASON: 1 AT RUTGERS (1/2/21) CAREER: 1, 6x, LAST AT RUTGERS (1/2/21)

SEASON: 2 VS. NORTH CAROLINA (12/8/20) CAREER: 2, 5x, LAST AT N. CAROLINA (12/3/20)

SEASON: 39 AT MINNESOTA (12/25/20) CAREER: 39 AT MINNESOTA (12/25/20)

### FIELD GOALS MADE

SEASON: 8 VS. NORTH CAROLINA (12/8/20) CAREER: 8 vs. North Carolina (12/8/20)

## FIELD GOALS ATTEMPTED

SEASON: 12 AT MINNESOTA (12/25/20) CAREER: 12, 2x, LAST AT MINNESOTA (12/25/20)

## **3-POINT FIELD GOALS MADE**

SEASON: 5, 2, LAST AT MINNESOTA (12/25/20) CAREER: 5, 3x, LAST AT MINNEAOTS (12/25/20)

# 3-POINT FIELD GOALS ATTEMPTED

SEASON: 7 VS. NORTH CAROLINA (12/8/20) CAREER: 8 AT MARYLAND (1/30/20)

## FREE THROWS MADE

SEASON: 4, 2x, LAST VS. N'WESTERN (12/29/20) CAREER: 6, 2x, LAST VS. MICHIGAN (1/17/20)

### FREE THROWS ATTEMPTED

SEASON: 7 AT MINNESOTA (12/25/20) CAREER: 8 vs. CINCINNATI (12/21/19)

- Missed four full games and two second halves of other contests since Jan. 21 due to a lower leg injury
- 47 percent career 3-pointer shooter -- 49 percent (26-of-53) this season
- $Owns \ a \ staggering \ 10.0 \ assist-to-turn over \ ratio \ (40 \ assists, four \ turn overs) \ in \ 17 \ games \ this \ season; zero \ turn overs$ in last 10 games played
- Scored 17 of his 19 points vs. #19 Northwestern in the first half
- Scored career-high 23 points (7-12 FG, 5-6 3FG) vs. Minnesota, tying career-high five 3-pointers for second time this season
- Voted to the five-player All-Big Ten Freshman Team by the league head coaches last season
- One of only three players nationally -- and only player from a major conference dating back to 1993 -- with 65+ assists, 32 or fewer turnovers, and shoot 46 percent or better from 3-point range last season
- Missed six full games and two second halves due to different injuries last season
- lowa's third-leading scorer (10.2) and ranked sixth among Big Ten freshmen in 2019-20
- Shot a Big Ten-best 46.1 percent (47-of-102) from 3-point range in 2019-20

# PRODUCTION TRACKER

	Season	Career
Scored 10+ Points:	5	18
Scored 15+ Points:	3	10
Scored 20+ Points:	2	5
Had 5+ Assists:	2	8
Had 3+ Blocks:	0	0
Had 3+ Steals:	0	0
Made 3+ 3-Pointers:	5	11
Led Team in Scoring:	0	2
Led Team in Rebounding:	0	0
Led Team in Assists:	0	4
Led Team in Steals:	1	6
Led Team in Blocks:	0	1
Double-Double:	0	0



YEAR	G/GS	FG-A	PCT	3-PT	PCT	FT-A	PCT	REB	AVG	PF-FO	AST	то	BLK	STL	PTS	AVG
Fresh.	25/25	87-180	.483	47-102	.461	35-44	.795	48	1.9	43-0	69	32	5	17	256	10.2
Soph.	17/17	47-100	.470	26-53	.491	19-27	.704	20	1.2	18-0	40	4	1	5	139	8.2
TOTALS	42/42	134-280	.479	73-155	.471	54-71	.761	68	1.6	61-0	109	36	6	22	395	9.4





SEASON: 41 VS. SOUTHERN (11/27/20) CAREER: 44 AT MICHIGAN (12/6/19)

SEASON: 17 AT MINNESOTA (12/25/20) CAREER: 18, 2x, LAST VS. WISCONSIN (1/27/20)

SEASON: 5 VS. OHIO STATE (2/4/21) CAREER: 5 VS. OHIO STATE (2/4/21)

### **BLOCKS**

SEASON: 4 VS. NORTH CAROLINA (12/8/20) CAREER: 5, 2x, LAST VS. CINCINNATI (12/21/19)

SEASON: 2, 2x, LAST AT MINNESOTA (12/25/20) CAREER: 4 vs. PURDUE (3/3/20)

SEASON: 39 AT MINNESOTA (12/25/20) CAREER: 40 AT ILLINOIS (3/8/20)

## FIELD GOALS MADE

SEASON: 14 VS. SOUTHERN (11/27/20) CAREER: 17 AT MICHIGAN (12/6/19)

### FIELD GOALS ATTEMPTED

SEASON: 27 AT MINNESOTA (12/25/20) CAREER: 32 AT MICHIGAN (12/6/19)

## 3-POINT FIELD GOALS MADE

SEASON: 6 VS. IOWA STATE (12/11/20) CAREER: 6 VS. IOWA STATE (12/11/20)

### **3-POINT FIELD GOALS ATTEMPTED**

SEASON: 8 VS. PURDUE (12/22/20) CAREER: 9 VS. ILLINOIS (2/2/20)

### FREE THROWS MADE

SEASON: 10 vs. SOUTHERN (11/27/20) CAREER: 11 VS. MICHIGAN (1/17/20)

# FREE THROWS ATTEMPTED

SEASON: 12, 2x, LAST AT MINNESOTA (12/25/20) CAREER: 14 VS. PENN STATE (1/4/20)

# 2020-21 GAME-BY-GAME STATS

				Tota	I	3-Point	ers	Free th	rows		Rebo	ounds	5							
Opponent	Date	GS	MIN	FG-FGA	PCT	3FG-3FGA	PCT	FT-FTA	PCT	OFF	DEF	TOT	AVG	PF	Α	T/O	BLK	STL	PTS	AVG
N.C. Central	11/25/2020	*	23:30	11-14	.786	0-1	.000	4-4	1.000	7	3	10	10.0	1	1	1	3	2	26	26.0
Southern U.	11/27/2020	*	29:03	14-15	.933	3-3	1.000	10-12	.833	1	8	9	9.5	4	0	2	3	0	41	33.5
Western III.	12/03/2020	*	25:14	13-21	.619	2-4	.500	7-10	.700	3	7	10	9.7	2	1	2	2	1	35	34.0
North Carolina	12/08/2020	*	34:39	6-20	.300	0-1	.000	4-8	.500	7	7	14	10.8	4	2	1	4	1	16	29.5
Iowa St.	12/11/2020	*	16:35	13-14	.929	6-7	.857	2-4	.500	3	0	3	9.2	3	1	1	0	0	34	30.4
Northern III.	12/13/2020	*	19:38	8-10	.800	2-3	.667	5-7	.714	2	6	8	9.0	0	2	0	1	0	23	29.2
vs Gonzaga	12/19/2020	*	37:02	13-18	.722	0-2	.000	4-7	.571	1	9	10	9.1	3	2	1	3	0	30	29.3
Purdue	12/22/2020	*	31:07	7-14	.500	4-8	.500	4-6	.667	2	7	9	9.1	3	1	0	2	0	22	28.4
at Minnesota	12/25/2020	*	38:53	11-27	.407	1-5	.200	9-12	.750	11	6	17	10.0	2	1	2	1	2	32	28.8
Northwestern	12/29/2020	*	34:05	6-14	.429	0-3	.000	6-6	1.000	2	4	6	9.6	1	1	1	1	0	18	27.7
at Rutgers	01/02/2021	*	35:16	9-11	.818	1-2	.500	6-7	.857	2	2	4	9.1	1	1	2	2	0	25	27.5
at Maryland	01/07/2021	*	28:46	9-14	.643	2-4	.500	4-4	1.000	3	4	7	8.9	3	4	4	0	0	24	27.2
Minnesota	01/10/2021	*	34:17	13-20	.650	1-2	.500	6-8	.750	0	5	5	8.6	2	3	2	1	0	33	27.6
at Northwestern	01/17/2021	*	24:27	7-12	.583	1-3	.333	2-2	1.000	0	10	10	8.7	1	2	2	2	0	17	26.9
Indiana	01/21/2021	*	34:50	10-22	.455	1-4	.250	7-9	.778	6	6	12	8.9	2	3	4	2	1	28	26.9
at Illinois	01/29/2021	*	27:59	9-18	.500	1-3	.333	0-1	.000	2	2	4	8.6	4	1	0	0	1	19	26.4
Michigan St.	02/02/2021	*	35:24	9-18	.500	1-2	.500	8-14	.571	2	10	12	8.8	3	2	1	2	0	27	26.5
Ohio St.	02/04/2021	*	36:15	6-13	.462	1-3	.333	3-6	.500	2	5	7	8.7	3	5	0	0	0	16	25.9
at Indiana	02/07/2021	*	27:30	6-14	.429	0-0	.000	6-8	.750	0	2	2	8.4	2	0	2	1	0	18	25.5
Rutgers	02/10/2021	*	34:37	8-20	.400	1-4	.250	5-6	.833	4	6	10	8.5	2	2	1	2	1	22	25.3
at Michigan St.	02/13/2021	*	23:13	3-11	.273	0-1	.000	2-7	.286	2	6	8	8.4	3	3	1	2	1	8	24.5
Totals		21	632:20	191-340	.562	28-65	.431	104-148	.703	62	115	177	8.4	49	38	30	34	10	514	24.5

### ARE YOU SERIOUS?! \*Dick Vitale voice\*

- Only player in Big Ten history with 2,000 points, 800 rebounds, 125 blocked shots, and 100 3-pointers made
- Garza accounts for nine of the 12 27-point/10-rebound games in the Fran McCaffery era (2010-present)
- One of only three players in the country (Notre Dame's Nate Laszewski) to shoot at least 56 percent on FGAs and 43 percent on 3FGAs, with at least 25 made 3-pointers
- Became Iowa's all-time leading scorer in Big Ten regular season games after 33-point effort vs. #16 Minnesota
- Shooting a career-best 43.1 percent (28-of-65) from behind the 3-point arc this season
- Scored 501 points against AP Top 25 teams, the most of any player since the start of the 2019-20 season
- Since last season, Garza has topped 20 points 15 times in 19 games against AP Top 25 opponents
- Recorded 18 straight Big Ten games with 20+ points (not active) -- the longest streak over three decades
- One of three major conference players in the last 25 years to have two games with at least 30 points on 90 percent shooting
- Garza's 34 points in 17 minutes against Iowa State were the most scored by a Division I player who has played less than 20 minutes over the last 25 seasons
- One of only two players (Doug McDermott, 2011-12) to shoot 60 percent from the field and 60 percent from 3 in his team's first five games of the season
- Only Division I player in the last 25 years to score 100+ points on 75 percent shooting over a three-game span (the last NBA player to put up equivalent numbers was Shaquille O'Neal in January, 1996)
- Garza's 102 points in his first three games are the most by any Division I player over his first three games of a season since Davidson's Stephen Curry had 106 in 2008-09
- Recorded 19 straight games of 20+ points to tie T.J Warren (N.C. State, 2013-14v) for the longest streak by a major conference player over the last 20 seasons
- Netted 20 points or more in 10 consecutive road contests, the longest streak in the Big Ten in the last 25 years

## STATISTICAL RANKINGS

- Leads the NCAA with a 38.25 Player Efficiency Rating (PER)
- Leads the country in points per game (24.5) and 30-point games (6)
- Ranks third in the Big Ten and 39th in the country in field goal percentage (.562), while ranking first in the country in field goals made (191) and third in field goals attempted (340)
- Ranks sixth in the conference in offensive rebounds (2.95) and overall rebounding (8.4)
- Tied for second in the conference in double-doubles (9) and tied for 14th nationally
- Ranks fourth in the NCAA in free throw attempts (148) and ninth in free throws made (104)
- Ranks fourth in the conference in blocks per game (1.6)

- Headlines the 2021 Wooden Award Late-Season Top 20; Lute Olson Award Mid-Season Top 35; Naismith Trophy Player of the Year Midseason Top 30, and Kareem Abdul-Jabbar Center of the Year Award Top 10 lists
- Earned two Big Ten Player of the Week honors in first month of the 2020-21 season (Nov. 30; Dec. 14)
- Fourth Hawkeye in program history and first since 1968 to be named Player of the Year in the Big Ten
- First player in Iowa history to be named National Player of the Year (six national news outlets)
- Voted 2020 USBWA District VI Player of the Year and to its 10-player all-district team
- Winner of the 2020 Kareem Abdul-Jabbar Award Center of the Year and Pete Newell Big Man of the Year
- 2020 Big Ten Player of the Year; lowa's first honoree for the top conference honor since 1968 (Sam Williams)
- Finalist for the 2020 Wooden Award; Naismith Trophy; Oscar Robertson Trophy; Lute Olson Award
- Named to 2020 Las Vegas Invitational All-Tournament Team

### **CAREER STATS** G/GS FT-FTA AVG YEAR FG-A PCT 3-PT **PCT** PCT REB AVG PF-FO AST TO BLK STL PTS 146-262 348 80-2 400 33/26 .557 16-46 92-135 .681 211 6.4 35 35 32 12.1 Fresh. 11 Soph. 32/30 156-294 .531 21-72 .292 86-107 .804 144 4.5 74-0 28 42 17 10 419 13.1 31/31 287-530 .542 39-109 .358 127-195 .651 305 9.8 78-1 36 57 740 23.9 Junior 55 26 Senior 21/21 191-340 .562 28-65 .431 104-148 .703 177 8.4 49-0 38 30 34 10 514 24.5 117/108 780-1426 104-292 409-585 **TOTALS** .547 .356 .699 837 7.2 281-3 137 164 138 57 2.073 17.7



# MORE GARZA STATS AND FACTS

# BIG TEN'S LEADING SCORER | PLAYER OF THE YEAR & FIRST TEAM ALL-AMERICA CANDIDAT!

### **HISTORICAL MILESTONES**

- Reached 2,000 points in 113 games, faster than any other Big Ten player over the last 25 years
- Ranks seventh in Iowa career rebounding (837) and tied for 15th in 3-pointers made (104)
- Scored 1,271 career points in Big Ten regular season games, the most in program history
- Second (2,073) on Iowa's all-time career scoring list, trailing only Roy Marble (2,116)
- Only player in school history with four 400-point seasons and one of 11 Hawkeyes with two 500-point seasons
- Eleven career 30-point games are second most in school history, trailing only John Johnson's 13
- His 29 career double-doubles are fifth most in Hawkeye history and second most of any active power conference
- Only Hawkeye in program history with 2,000+ points and 800+ rebounds
- Fourth Hawkeye in program history and first since Sam Williams in 1968 to win Big Ten MVP honors
- lowa's single-season scoring record holder; the only Hawkeye to score over 700 points in a single season
- Only player in the country to amass 700+ points, 300+ rebounds, 50+ blocks and 35+ 3-pointers last season; the last three D-I players to do that in a season: Frank Kaminsky (2014-15); Michael Beasley (2007-08); Kevin Durant (2006-07)
- One of two players in Hawkeye history to score 40+ points in two career games (John Johnson, 49 and 46)
- His 740 points are the most points by a junior in Iowa single-season history, shattering B.J. Armstrong's previous benchmark of 592 points scored in 34 games during the 1988 season
- His 44 points at Michigan last season were the most in a single-game by an lowa big man, third most in a singlegame in program history, most scored by a Hawkeye in a single-game since guard John Johnson (49) in 1970, and most scored by a visiting player in Crisler Center history

### STATISTICAL SEASON HIGHLIGHTS

- Posted team-leading ninth double-double in victory over #25 Rutgers (22 points, 10 rebounds)
- Totaled 27 points and 12 rebounds in home win over Michigan State becoming the first Hawkeye to amass at least 27/10 in a win over the Spartans since Acie Earl had 27/16 in a 96-90 (OT) victory on Jan. 28, 1993
- Recorded NCAA-leading sixth 30-point game of season in win over #16 Minnesota
- Registered a double-double versus Indiana (28 points, 12 rebounds)
- Posted a double-double (17 points & 10 rebounds) in convincing win over Northwestern; scored all 17 points in the first half, playing only 24 total minutes in the rout of the Wildcats
- In final collegiate game near his hometown of Washington, D.C., Garza scored 24 points (9-14 FG, 2-4 3FG, 4-4 FT), including eight straight in the first half, along with seven boards and four assists
- Scored game-high 25 points against #14 Rutgers to pass Aaron White for second on Iowa's all-time scoring list; scored 15 points in the second half without missing a shot (5-5 FG, 5-5 FT)
- Recorded 32 points and season-high 17 rebounds against Minnesota for his fifth double-double of the season and 25th of his career; also extended his streak of 20+ points against Big Ten opponents to 18 straight games -- the longest streak in over three decades
- Sank four triples and scored a game-high 22 points vs. Purdue to become Iowa's third all-time leading scorer
- Posted fourth 30-point game of the season against #1 Gonzaga, recording 30 points on 13-of-18 shooting
- Garza's 34 points against Iowa State are the most points scored by a Hawkeye in the Cy-Hawk Series
- Scored 21 straight points, spanning 5:15 in the second half of the Iowa State game, including four consecutive 3-pointers on four straight possessions
- Scored 30 or more points in the first half in back-to-back games (Southern, Western Illinois)
- Garza's 41 points against Southern (Nov. 27) are the most points scored by a Hawkeye in a single-game in Carver-Hawkeye Arena and his 36 first-half points (12-12 FG, 10-12 FT) are believed to be the most points scored by a Hawkeye in a half in program history
- Garza's efficient performance (14-15 FG; .933) against Southern was the best single-game field goal percentage by a Big Ten player since 1984 and became the only player in the last decade to score 40 points and shoot 90% with 41-point performance

# **MISCELLANEOUS STATS (2019-20)**

- Averaged 26.7 points, 11.1 rebounds, and 1.7 blocks in 12 games against AP Top-25 teams
- Recorded 11 straight 20-point games against AP Top-25 teams -- the longest streak by any player in the country over the last 15 seasons
- Became fourth Big Ten player since 1993 to average 23 points or better (Shawn Respert, Carson Edwards, Glenn
- His scoring average of 26.2 points per game in 20 Big Ten games is the highest by any player since Glenn Robinson in 1994 (31.1 ppg) and highest by a true center since Minnesota's Tom Kondla (28.3 ppg) in 1967
- No player averaged more than 26 points per game in Big Ten play since Purdue's Glenn Robinson in 1994 (31.1 ppg); Garza finished the 20-game schedule averaging 26.2 points per contest



# PRODUCTION TRACKER

	Season	Career
Scored 10+ Points:	20	90
Scored 15+ Points:	20	75
Scored 20+ Points:	14	51
Had 5+ Assists:	1	1
Had 3+ Blocks:	4	16
Had 3+ Steals:	0	2
Made 3+ 3-Pointers:	3	6
Led Team in Scoring:	15	52
Led Team in Rebounding:	14	56
Led Team in Assists:	0	4
Led Team in Steals:	4	14
Led Team in Blocks:	13	50
Double-Double:	9	29

AP Unanimous Preseason All-American

Blue Ribbon First Team Preseason All-American

CBS Sports First Team Preseason All-American

USA Today First Team Preseason All-American

Dick Vitale Preseason Player of the Year

Big Ten Preseason Player of the Year

Naismith Player of the Year Midseason Watch List

Wooden Award Late-Season Top 20

Unanimous All-Big Ten Preseason Team

Lute Olson Award Mid-Season Watch List

Kareem Abdul Jabbar Center of the Year Top 10 Big Ten Player of the Week (Nov. 30; Dec. 14, 2020)









## Jay Bilas (2/7/20)

"We say Wooden Watch... what that really means is that the other candidates for the Wooden Award are going to be there to watch Luka Garza get it. He's going to get the award as long as he stays healthy the rest of the season. I don't think there is any question Luka Garza's the winner. He has put up historic numbers. You would have to go all the way back to Shaquille O'Neal at LSU for numbers and efficiency that Luka Garza's has had this year at Iowa."

### Seth Davis (1/17/21)

How do you solve a problem like Garzilla? Apparently you don't. He's the nation's leading scoring. He's 6'11", averaging almost 10 boards a game, and he's making 49 percent from 3. That should be against the rules."

### Jay Bilas (1/7/20)

"I don't know who can take National Player of the Year away from (Luka Garza). I don't think anybody can. It's going to be Garza and everybody else for that award.

# Dan Dakich (1/7/20)

"What he's done off the court to get ready to have those numbers is other-worldly. A lot of kids want to be great, but very kids prepare to be great. Nobody works harder than Luka Garza for crying out loud. I mean nobody."

## Gonzaga Head Coach Mark Few (12/19/20)

"He's a handful. He's a wonderful player. He about fouled our whole team out."

### Jim Jackson (12/13/20)

"The National Player of the Year conversation starts with Luka Garza. His game is so dynamic. He can beat you inside, outside can get to the free throw line, and he can finish."

# Jess Settles (12/13/20)

"It's almost an impossible task trying to guard Luka Garza. It doesn't matter if there are three defenders trying to put a body on him. He is stronger than everybody else. He works harder than everybody else. He is more skilled than anyone else in the game and that is rare to stay about a center."

## North Carolina Head Coach Roy Williams (12/7/20)

"(Luka Garza) is really good. He's the real deal. He has gotten better every year. Luka is expected to be one of the best players in the country, if not the best."

"And you look at the numbers that he's put up and I think it boils down to one thing is he's got probably tons more sweat than a lot of the guys have, and that's something I really have always admired."

### Western Illinois Head Coach Rob Jeter (12/3/20)

"You can watch film on Luka all you want, until you have to guard him. I think our guys have a different appreciation for him and how tough he is."







# **POINTS**

SEASON: 16 AT MICHIGAN STATE (2/13/21) CAREER: 19 VS. CONNECTICUT (11/16/18)

SEASON: 6, 2x, LAST VS. W. ILLINOIS (12/3/20) CAREER: 13 vs. MICHIGAN (1/17/20)

SEASON: 10 AT MARYLAND (1/7/21) CAREER: 10 AT MARYLAND (1/7/21)

### **BLOCKS**

SEASON: 1 VS. SOUTHERN (11/27/20) CAREER: 1, 7x, LAST VS. SOUTHERN (11/27/20)

SEASON: 2 VS. NORTH CAROLINA (12/8/20) CAREER: 3, 6x, LAST AT MICH. STATE (2/25/20)

SEASON: 34 AT MINNESOTA (12/25/20) CAREER: 39 AT MINNESOTA (2/16/20)

# FIELD GOALS MADE

SEASON: 6 AT MICHIGAN STATE (2/13/21) CAREER: 6 AT MICHIGAN STATE (2/13/21)

### FIELD GOALS ATTEMPTED

SEASON: 9 AT ILLINOIS (1/29/21) CAREER: 9 AT ILLINOIS (1/29/21)

# **3-POINT FIELD GOALS MADE**

SEASON: 4 AT MICHIGAN STATE (2/13/21) CAREER: 4 AT MICHIGAN STATE (2/13/21)

### 3-POINT FIELD GOALS ATTEMPTED

SEASON: 6 AT MICHIGAN STATE (2/13/21) CAREER: 8 vs. PURDUE (3/3/20)

# FREE THROWS MADE

SEASON: 5 VS. IOWA STATE (12/11/20) CAREER: 9 vs. CONNECTICUT (11/16/18)

# FREE THROWS ATTEMPTED

SEASON: 6 vs. IOWA STATE (12/11/20) CAREER: 11 VS. CONNECTICUT (11/16/18)

# 2020-21 GAME-BY-GAME STATS

				Tot	al	3-Point	ers	Free th	irows	F	Rebo	unds	5							
Opponent	Date	GS	MIN	FG-FGA	PCT	3FG-3FGA	PCT	FT-FTA	PCT	OFF	DEF	тот	AVG	PF	Α	T/O	BLK	STL	PTS	AVG
N.C. Central	11/25/2020	*	20:29	1-2	.500	1-2	.500	0-0	.000	0	3	3	3.0	3	4	1	0	1	3	3.0
Southern U.	11/27/2020	*	26:27	2-2	1.000	1-1	1.000	2-2	1.000	2	4	6	4.5	2	5	1	1	0	7	5.0
Western III.	12/03/2020	*	23:19	1-3	.333	0-2	.000	0-0	.000	1	5	6	5.0	2	6	1	0	1	2	4.0
North Carolina	12/08/2020	*	16:48	0-0	.000	0-0	.000	0-0	.000	0	2	2	4.3	4	2	0	0	2	0	3.0
Iowa St.	12/11/2020	*	23:30	1-6	.167	0-4	.000	5-6	.833	1	5	6	4.6	1	2	0	0	0	7	3.8
Northern III.	12/13/2020	*	20:28	2-4	.500	1-3	.333	0-2	.000	1	3	4	4.5	1	7	1	0	0	5	4.0
vs Gonzaga	12/19/2020	*	24:57	1-2	.500	0-0	.000	1-2	.500	0	3	3	4.3	4	2	1	0	1	3	3.9
Purdue	12/22/2020	*	23:35	1-5	.200	0-4	.000	0-0	.000	1	2	3	4.1	3	6	4	0	1	2	3.6
at Minnesota	12/25/2020	*	33:44	1-2	.500	1-2	.500	0-0	.000	0	2	2	3.9	3	6	0	0	1	3	3.6
Northwestern	12/29/2020	*	21:57	0-3	.000	0-2	.000	1-2	.500	0	5	5	4.0	3	5	1	0	0	1	3.3
at Rutgers	01/02/2021	*	03:02	0-0	.000	0-0	.000	0-0	.000	0	0	0	3.6	0	0	1	0	0	0	3.0
at Maryland	01/07/2021	*	26:07	2-6	.333	2-4	.500	0-0	.000	0	5	5	3.8	2	10	0	0	1	6	3.3
Minnesota	01/10/2021	*	19:19	1-2	.500	1-1	1.000	0-1	.000	0	1	1	3.5	4	2	0	0	2	3	3.2
at Northwestern	01/17/2021	*	23:13	1-2	.500	0-1	.000	1-2	.500	2	2	4	3.6	3	4	0	0	0	3	3.2
Indiana	01/21/2021	*	30:03	2-5	.400	1-2	.500	0-0	.000	1	1	2	3.5	5	4	0	0	1	5	3.3
at Illinois	01/29/2021	*	31:60	4-9	.444	2-5	.400	1-1	1.000	1	2	3	3.4	3	5	2	0	1	11	3.8
Michigan St.	02/02/2021	*	18:47	1-7	.143	0-4	.000	0-1	.000	1	1	2	3.4	1	3	2	0	0	2	3.7
Ohio St.	02/04/2021	*	27:25	1-5	.200	1-4	.250	0-1	.000	2	0	2	3.3	2	3	1	0	1	3	3.7
at Indiana	02/07/2021	*	24:12	1-1	1.000	1-1	1.000	0-0	.000	0	2	2	3.2	4	1	0	0	0	3	3.6
Rutgers	02/10/2021	*	12:51	0-1	.000	0-0	.000	0-0	.000	0	1	1	3.1	2	1	1	0	0	0	3.5
at Michigan St.	02/13/2021	*	23:10	6-8	.750	4-6	.667	0-0	.000	0	2	2	3.0	3	1	2	0	0	16	4.0
Totals		21	475:24	29-75	.387	16-48	.333	11-20	.550	13	51	64	3.0	55	79	19	1	13	85	4.0

- Posted a season-high 16 points and made a career-high four 3-pointers in 30-point win at Michigan State
- Leads the Big Ten in assist-to-turnover ratio (4.2) and ranks seventh in the nation
- 46 assists and only 10 turnovers combined over the last 13 conference games; 35 assists and eight turnovers combined over the last 10 contests
- Made at least one 3-pointer in seven of lowa's last 10 contests, including sinking a personal-best four triples in Iowa's win at Michigan State
- Totaled 11 points, five assists, and three rebounds at #19 Illinois
- Career-high 10 assists (zero turnovers) in win at Maryland -- one of three Hawkeyes (Bohannon 10 vs. Minnesota on Dec. 9, 2019 & Mike Gesell 12 vs. Minnesota on Feb. 14, 2016) since 2010-11 season to record at least 10 assists and no turnovers
- Ranks ninth in the conference in assists per game (3.8)
- Two-sport athlete, playing basketball and baseball (outfielder)
- Led the NCAA in assist-to-turnover ratio (4.6; 124 assists, 27 turnovers) in 2019-20
- One of 10 representatives from the University of Iowa on the Big Ten Anti-Hate And Anti-Racism Coalition
- Big Ten Distinguished Scholar, First Team Academic All-District (finance major; 3.5 GPA), two-time academic all-conference, and NABC Honors Court honoree

# PRODUCTION TRACKER

	Season	Career
Scored 10+ Points:	1	10
Scored 15+ Points:	1	3
Scored 20+ Points:	0	0
Had 5+ Assists:	8	25
Had 3+ Blocks:	0	0
Had 3+ Steals:	0	4
Made 3+ 3-Pointers:	1	3
Led Team in Scoring:	0	0
Led Team in Rebounding:	0	2
Led Team in Assists:	10	40
Led Team in Steals:	5	19
Led Team in Blocks:	0	2
Double-Double:	0	0



YEAR	G/GS	FG-A	PCT	3-PT	PCT	FT-A	PCT	REB	AVG	PF-FO	AST	то	BLK	STL	PTS	AVG
Fresh.	4/0	2-3	.667	1-2	.500	3-4	.750	4	1.0	2-0	7	4	0	2	8	2.0
RS-Fresh.	34/0	35-97	.361	6-29	.207	73-97	.753	49	1.4	61-0	102	43	3	23	149	4.4
Soph.	31/31	55-160	.344	33-97	.340	50-64	.781	124	4.0	80-2	124	27	3	35	193	6.2
RS-Junior	21/21	29-75	.387	16-48	.333	11-20	.550	64	3.0	55-1	80	19	1	13	85	4.0
TOTALS	90/52	121-335	.361	56-176	.318	137-185	.741	241	2.7	198-3	313	93	7	73	435	4.8



# 22 PATRICK McCAFFERY

RS-Freshman • Forward • 6-9 • 200 Iowa City, Iowa • Iowa City West



## **POINTS**

SEASON: 16 VS. N.C. CENTRAL (11/25/20) CAREER: 16 VS. N.C. CENTRAL (11/25/20)

### **REBOUNDS**

SEASON: 6 vs. W. ILLINOIS (12/3/20) CAREER: 6 VS. W. ILLINOIS (12/3/20)

SEASON: 3, 2x, LAST VS. RUTGERS (2/10/21) CAREER: 3, 2x, LAST VS. RUTGERS (2/10/21)

SEASON: 2 AT N'WESTERN (1/17/21) CAREER: 2 AT N'WESTERN (1/17/21)

SEASON: 2, 3x, LAST VS. RUTGERS (2/10/21) CAREER: 2, 3x, LAST VS. RUTGERS (2/10/21)

SEASON: 21, 2x, LAST VS. N. ILLINOIS (12/13/20) CAREER: 21, 2x, LAST VS. N. ILLINOIS (12/13/20)

### FIELD GOALS MADE

SEASON: 5 vs. N.C. CENTRAL (11/25/20) CAREER: 5 vs. N.C. CENTRAL (11/25/20)

# FIELD GOALS ATTEMPTED

SEASON: 10 VS. N.C. CENTRAL (11/25/20) CAREER: 10 VS. N.C. CENTRAL (11/25/20)

### **3-POINT FIELD GOALS MADE**

SEASON: 2, 2x, LAST AT MARYLAND (1/7/21) CAREER: 2, 2x, LAST AT MARYLAND (1/7/21)

# **3-POINT FIELD GOALS ATTEMPTED**

SEASON: 5 VS. N. ILLINOIS (12/13/20) CAREER: 5 vs. N. ILLINOIS (12/13/20)

## FREE THROWS MADE

SEASON: 5 VS. N.C. CENTRAL (11/25/20) CAREER: 5 vs. N.C. CENTRAL (11/25/20)

# FREE THROWS ATTEMPTED

SEASON: 8 VS. N.C. CENTRAL (11/25/20) CAREER: 8 vs. N.C. CENTRAL (11/25/20)

# 2020-21 GAME-BY-GAME STATS

				Tot	al	3-Point	ers	Free ti	hrows		Rebo	unds	5							
Opponent	Date	GS	MIN	FG-FGA	PCT	3FG-3FGA	PCT	FT-FTA	PCT	OFF	DEF	тот	AVG	PF	Α	T/O I	BLK	STL	PTS	AVG
N.C. Central	11/25/2020		21:07	5-10	.500	1-4	.250	5-8	.625	3	0	3	3.0	0	1	0	1	1	16	16.0
Southern U.	11/27/2020		20:10	3-7	.429	0-2	.000	1-4	.250	1	2	3	3.0	3	2	1	0	1	7	11.5
Western III.	12/03/2020		14:45	3-9	.333	1-4	.250	3-4	.750	1	5	6	4.0	2	3	0	0	0	10	11.0
North Carolina	12/08/2020		10:56	0-3	.000	0-3	.000	0-0	.000	1	3	4	4.0	0	2	0	0	1	0	8.3
Iowa St.	12/11/2020		17:02	1-4	.250	1-1	1.000	3-4	.750	2	3	5	4.2	0	0	1	1	2	6	7.8
Northern III.	12/13/2020		20:52	4-9	.444	2-5	.400	4-4	1.000	1	3	4	4.2	2	2	0	1	0	14	8.8
vs Gonzaga	12/19/2020		10:21	0-1	.000	0-0	.000	0-0	.000	0	0	0	3.6	1	0	0	0	0	0	7.6
Purdue	12/22/2020		12:19	1-1	1.000	1-1	1.000	0-0	.000	0	1	1	3.3	0	0	2	0	0	3	7.0
at Minnesota	12/25/2020		12:49	1-5	.200	0-1	.000	3-4	.750	3	1	4	3.3	1	0	1	0	0	5	6.8
Northwestern	12/29/2020		14:01	2-3	.667	0-1	.000	0-0	.000	2	2	4	3.4	1	2	2	1	0	4	6.5
at Rutgers	01/02/2021		10:05	1-4	.250	0-0	.000	0-0	.000	0	3	3	3.4	1	0	0	0	0	2	6.1
at Maryland	01/07/2021		19:01	4-6	.667	2-2	1.000	0-0	.000	1	2	3	3.3	0	1	0	0	0	10	6.4
Minnesota	01/10/2021		13:59	2-5	.400	0-0	.000	0-0	.000	1	3	4	3.4	1	0	0	0	0	4	6.2
at Northwestern	01/17/2021		13:05	1-2	.500	0-1	.000	3-4	.750	0	1	1	3.2	0	1	0	2	0	5	6.1
Indiana	01/21/2021		12:34	0-4	.000	0-0	.000	0-0	.000	1	1	2	3.1	1	0	0	0	0	0	5.7
at Illinois	01/29/2021		13:58	0-3	.000	0-0	.000	0-0	.000	1	1	2	3.1	2	2	0	0	0	0	5.4
Michigan St.	02/02/2021		15:01	2-2	1.000	0-0	.000	0-1	.000	1	3	4	3.1	0	0	0	1	0	4	5.3
Ohio St.	02/04/2021		12:35	4-4	1.000	0-0	.000	0-0	.000	0	1	1	3.0	0	0	1	0	1	8	5.4
at Indiana	02/07/2021		11:25	0-5	.000	0-2	.000	0-0	.000	0	1	1	2.9	2	1	0	0	0	0	5.2
Rutgers	02/10/2021		14:28	2-3	.667	1-2	.500	0-0	.000	0	1	1	2.8	0	3	0	1	2	5	5.2
at Michigan St.	02/13/2021		19:02	3-7	.429	0-1	.000	0-0	.000	1	4	5	2.9	0	1	0	0	1	6	5.2
Totals		0	309:35	39-97	.402	9-30	.300	22-33	.667	20	41	61	2.9	17	21	8	8	9	109	5.2

- Made eight of nine field goal attempts in Iowa's last three home games (Michigan State, Ohio State, Rutgers)
- Recorded fourth double-digit scoring game of season in 10-point effort at Maryland
- Medical redshirted last season due to residual health and wellness issues related to his thyroid
- Granted retired uniform number #22 by All-American Bill Seaberg (1954-56) in honor of his friend Austin "Flash" Schroeder, who passed away in 2015

# PRODUCTION TRACKER

	Season	Caree
Scored 10+ Points:	4	4
Scored 15+ Points:	1	1
Scored 20+ Points:	0	0
Had 5+ Assists:	0	0
Had 3+ Blocks:	0	0
Had 3+ Steals:	0	0
Made 3+ 3-Pointers:	0	0
Led Team in Scoring:	0	0
Led Team in Rebounding:	0	0
Led Team in Assists:	0	0
Led Team in Steals:	5	5
Led Team in Blocks:	2	2
Double-Double:	0	0



YEAR	G/GS	FG-A	PCT	3-PT	PCT	FT-A	PCT	REB	AVG	PF-FO	AST	то	BLK	STL	PTS	AVG
Fresh.	2/0	3-10	.300	0-4	.000	0-0	.000	5	2.5	2-0	1	0	0	1	6	3.0
RS-Fresh.	21/0	39-97	.402	9-30	.300	22-33	.667	61	2.9	17-0	21	8	8	9	109	5.2
TOTALS	23/0	42-107	.393	9-34	.265	22-33	.667	66	2.9	19-0	22	8	8	10	115	5.0





SEASON: 14 AT RUTGERS (1/2/21)

**REBOUNDS** 

SEASON: 9 AT RUTGERS (1/2/21)

SEASON: 2, 2x, LAST AT N'WESTERN (1/17/21)

BLOCKS

SEASON: 3, 3x, LAST AT RUTGERS (1/2/21)

STEALS

SEASON: 3, 2x, LAST AT RUTGERS (1/2/21)

**MINUTES** 

SEASON: 27 vs. RUTGERS (2/10/21)

FIELD GOALS MADE

SEASON: 6 AT MARYLAND (1/7/21)

FIELD GOALS ATTEMPTED

SEASON: 10 VS. N.C. CENTRAL (11/25/20)

**3-POINT FIELD GOALS MADE** 

SEASON: 2, 3x, LAST AT MICH STATE (2/13/21)

**3-POINT FIELD GOALS ATTEMPTED** SEASON: 6 vs. N.C. CENTRAL (11/25/20)

FREE THROWS MADE

SEASON: 5 AT RUTGERS (1/2/21)

FREE THROWS ATTEMPTED SEASON: 5 AT RUTGERS (1/2/21) 2020-21 GAME-BY-GAME STATS

				Tot	al	3-Point	ers	Free t	hrows		Rebo	unds	5							
Opponent	Date	GS	MIN	FG-FGA	PCT	3FG-3FGA	PCT	FT-FTA	PCT	OFF	DEF	тот	AVG	PF	Α	T/O	BLK	STL	PTS	AVG
N.C. Central	11/25/2020		20:33	4-10	.400	2-6	.333	2-2	1.000	3	4	7	7.0	2	1	0	1	0	12	12.0
Southern U.	11/27/2020		15:59	3-4	.750	1-1	1.000	2-3	.667	0	4	4	5.5	2	0	1	2	3	9	10.5
Western III.	12/03/2020		15:02	1-4	.250	0-1	.000	3-4	.750	0	6	6	5.7	1	1	0	3	0	5	8.7
North Carolina	12/08/2020		06:31	1-1	1.000	0-0	.000	1-1	1.000	1	0	1	4.5	0	0	0	1	1	3	7.3
Iowa St.	12/11/2020		17:10	0-2	.000	0-2	.000	0-0	.000	1	4	5	4.6	2	1	0	0	2	0	5.8
Northern III.	12/13/2020		14:53	4-5	.800	2-3	.667	0-0	.000	2	3	5	4.7	0	2	1	3	2	10	6.5
vs Gonzaga	12/19/2020		05:01	0-2	.000	0-0	.000	1-2	.500	0	1	1	4.1	1	0	0	0	0	1	5.7
Purdue	12/22/2020		12:09	3-3	1.000	1-1	1.000	0-0	.000	0	3	3	4.0	1	0	1	0	1	7	5.9
at Minnesota	12/25/2020		08:29	1-2	.500	0-0	.000	0-0	.000	1	3	4	4.0	1	0	2	0	1	2	5.4
Northwestern	12/29/2020		20:53	4-5	.800	1-2	.500	0-1	.000	0	2	2	3.8	3	0	1	0	2	9	5.8
at Rutgers	01/02/2021		22:23	4-8	.500	1-2	.500	5-5	1.000	4	5	9	4.3	2	1	0	3	3	14	6.5
at Maryland	01/07/2021		20:46	6-9	.667	0-1	.000	0-1	.000	0	5	5	4.3	0	0	1	2	1	12	7.0
Minnesota	01/10/2021		10:48	0-1	.000	0-0	.000	0-0	.000	2	2	4	4.3	3	0	3	0	0	0	6.5
at Northwestern	01/17/2021		15:57	4-4	1.000	0-0	.000	0-0	.000	2	5	7	4.5	2	2	3	2	1	8	6.6
Indiana	01/21/2021		14:00	2-4	.500	0-2	.000	4-4	1.000	2	3	5	4.5	4	0	1	1	0	8	6.7
at Illinois	01/29/2021	*	31:32	4-9	.444	0-3	.000	0-1	.000	3	5	8	4.8	0	1	0	0	0	8	6.8
Michigan St.	02/02/2021		15:10	2-4	.500	0-1	.000	3-3	1.000	4	0	4	4.7	1	0	0	1	0	7	6.8
Ohio St.	02/04/2021	*	20:19	2-8	.250	0-2	.000	1-2	.500	4	2	6	4.8	2	0	0	0	0	5	6.7
at Indiana	02/07/2021	*	16:04	2-3	.667	1-2	.500	5-5	1.000	2	4	6	4.8	5	0	1	1	2	10	6.8
Rutgers	02/10/2021		27:07	3-6	.500	1-2	.500	3-4	.750	4	2	6	4.9	0	1	0	1	1	10	7.0
at Michigan St.	02/13/2021	*	16:05	3-3	1.000	2-2	1.000	0-0	.000	2	1	3	4.8	4	0	0	0	0	8	7.0
Totals		4	346:50	53-97	.546	12-33	.364	30-38	.789	37	64	101	4.8	36	10	15	21	20	148	7.0

- Netted 10 points in two of the last three outings (Indiana, Rutgers)
- Started his first collegiate game at Illinois (Jan. 29) replacing the injured CJ Fredrick; netted eight points and grabbed a team-best eight rebounds
- Iowa's leading scorer (7.7) off the bench in conference play
- Sank 14 of his last 17 free throw attempts (.824) over the last seven contests
- Second on the team in total steals (20) and ranks 14th in the Big Ten in blocks per game (1.0)
- Made all four field goal attempts, while also collecting seven rebounds, two assists, two blocks, and one steal in win at Northwestern
- Posted game-high +30 plus/minus in win at Maryland; third highest of any Hawkeye this season (Patrick McCaffery +39 and Fredrick +33 vs. Northern Illinois)
- Posted personal bests in points (14) and rebounds (9) in win at #14 Rutgers; sank two free clutch free throws with 16 seconds left to give Iowa a 76-75 lead
- Identical twin of teammate Kris Murray

## PRODUCTION TRACKER

	Season	Career
Scored 10+ Points:	5	5
Scored 15+ Points:	0	0
Scored 20+ Points:	0	0
Had 5+ Assists:	0	0
Had 3+ Blocks:	3	3
Had 3+ Steals:	2	2
Made 3+ 3-Pointers:	0	0
Led Team in Scoring:	0	0
Led Team in Rebounding:	2	2
Led Team in Assists:	0	0
Led Team in Steals:	4	4
Led Team in Blocks:	5	5
Double-Double:	0	0



DAREER ST	Mr.

YEAR	G/GS	FG-A	PCT	3-PT	PCT	FT-A	PCT	REB	AVG	PF-FO	AST	то	BLK	STL	PTS	AVG
Fresh.	21/4	53-97	.546	12-33	.364	30-38	.789	101	4.8	36-1	10	15	21	20	148	7.0





# Freshman • Forward • 6-8 • 215 Cedar Rapids, Iowa • Prairie/DME Academy (FL)



# 2020-21 GAME-BY-GAME STATS

				Tot	al	3-Pointe	ers	Free th	rows		Rebo	unds								
Opponent	Date	GS	MIN	FG-FGA	PCT	3FG-3FGA	PCT	FT-FTA	PCT	OFF	DEF	TOT	AVG	PF	Α.	T/O	BLK	STL	PTS	AVG
N.C. Central	11/25/2020		05:59	1-4	.250	0-1	.000	0-0	.000	2	0	2	2.0	1	0	1	1	0	2	2.0
Western III.	12/03/2020		01:56	0-1	.000	0-0	.000	0-0	.000	0	2	2	2.0	1	0	0	0	0	0	1.0
Iowa St.	12/11/2020		03:33	0-1	.000	0-0	.000	0-0	.000	0	1	1	1.7	0	0	0	0	0	0	0.7
Northern III.	12/13/2020		03:56	0-0	.000	0-0	.000	0-0	.000	0	0	0	1.3	0	0	1	0	1	0	0.5
at Maryland	01/07/2021		02:02	1-1	1.000	0-0	.000	0-0	.000	0	0	0	1.0	0	0	0	0	0	2	0.8
Minnesota	01/10/2021		00:30	0-0	.000	0-0	.000	0-0	.000	0	0	0	8.0	0	0	0	0	0	0	0.7
at Northwestern	01/17/2021		03:37	0-1	.000	0-1	.000	0-0	.000	0	0	0	0.7	0	0	0	0	0	0	0.6
Indiana	01/21/2021		00:24	0-0	.000	0-0	.000	0-0	.000	0	0	0	0.6	0	0	0	0	0	0	0.5
Rutgers	02/10/2021		00:59	0-0	.000	0-0	.000	0-0	.000	0	0	0	0.6	0	0	0	0	0	0	0.4
at Michigan St.	02/13/2021		03:07	0-1	.000	0-1	.000	0-0	.000	0	0	0	0.5	0	1	0	0	0	0	0.4
Totals		0	26:04	2-9	.222	0-3	.000	0-0	.000	2	3	5	0.5	2	1	2	1	1	4	0.4

SEASON: 2, 2x, LAST AT MARYLAND (1/7/21)

### REBOUNDS

SEASON: 2, 2x, LAST VS. W. ILLINOIS (12/3/20)

SEASON: 1 AT MICHIGAN STATE (2/13/21)

# **BLOCKS**

SEASON: 1 VS. N.C. CENTRAL (11/25/20)

SEASON: 1 VS. N. ILLINOIS (12/13/20)

### **MINUTES**

SEASON: 6 VS. N.C. CENTRAL (11/25/20)

### FIFLD GOALS MADE

SEASON: 1, 2x, LAST AT MARYLAND (1/7/21)

### **FIELD GOALS ATTEMPTED**

SEASON: 4 VS. N.C. CENTRAL (11/25/20)

# **3-POINT FIELD GOALS MADE**

SEASON: - - -

### **3-POINT FIELD GOALS ATTEMPTED**

SEASON: 1, 3x, LAST AT MICH STATE (2/13/21)

### **FREE THROWS MADE**

SEASON: - - -

# FREE THROWS ATTEMPTED

SEASON: - - -

- Played in first career Big Ten game at Maryland, scoring two points
- Made Hawkeye debut against N.C. Central, recording two points, two rebounds, and a block in six minutes
- Identical twin of teammate Keegan Murray
- Son of former Hawkeye Kenyon Murray (1993-96), who named Kris as a tribute to former teammate Chris Street, who died in an auto accident midway through his junior season in 1993

# PRODUCTION TRACKER

	Season	Caree
Scored 10+ Points:	0	0
Scored 15+ Points:	0	0
Scored 20+ Points:	0	0
Had 5+ Assists:	0	0
Had 3+ Blocks:	0	0
Had 3+ Steals:	0	0
Made 3+ 3-Pointers:	0	0
Led Team in Scoring:	0	0
Led Team in Rebounding:	0	0
Led Team in Assists:	0	0
Led Team in Steals:	0	0
Led Team in Blocks:	0	0
Double-Double:	0	0



YEAR	G/GS	FG-A	PCT	3-PT	PCT	FT-A	PCT	REB	AVG	PF-FO	AST	то	BLK	STL	PTS	AVG
Fresh.	10/0	2-9	.222	0-3	.000	0-0	.000	5	0.5	2-0	1	2	1	1	4	0.4





# 2 *JACK NUNGE*

# RS-Sophomore • Forward • 6-11 • 245 Newburgh, Indiana • New Castle HS



SEASON: 18, 3x, LAST AT MICH STATE (2/13/21) CAREER: 18, 4x, LAST AT MICH STATE (2/13/21)

SEASON: 11 AT MICHIGAN STATE (2/13/21) CAREER: 11 AT MICHIGAN STATE (2/13/21)

SEASON: 6 AT MICHIGAN STATE (2/13/21) CAREER: 6 AT MICHIGAN STATE (2/13/21)

### **BLOCKS**

SEASON: 4 AT ILLINOIS (1/29/21) CAREER: 4, 2x, LAST AT ILLINOIS (1/29/21)

### STEALS

SEASON: 1, 7x, LAST VS. RUTGERS (2/10/21) CAREER: 4 VS. CHICAGO STATE (11/10/17)

SEASON: 26 AT MICHIGAN STATE (2/13/21) CAREER: 28 VS. LOUISIANA (11/20/17)

## FIELD GOALS MADE

SEASON: 8 VS. W. ILLINOIS (12/3/20) CAREER: 8 VS. W. ILLINOIS (12/3/20)

# FIELD GOALS ATTEMPTED

SEASON: 12 VS. OHIO STATE (2/4/21) CAREER: 14 AT IOWA STATE (12/7/17)

## **3-POINT FIELD GOALS MADE**

SEASON: 4 VS. OHIO STATE (2/4/21) CAREER: 4 VS. OHIO STATE (2/4/21)

### **3-POINT FIELD GOALS ATTEMPTED**

SEASON: 7 VS. OHIO STATE (2/4/21) CAREER: 7 VS. OHIO STATE (2/4/21)

### FRFF THROWS MADE

SEASON: 5 AT N'WESTERN (1/17/21) CAREER: 6, 2x, LAST VS. SOUTHERN (12/10/17)

# FREE THROWS ATTEMPTED

SEASON: 6 AT N'WESTERN (1/17/21) CAREER: 7 VS. CHICAGO STATE (11/10/17)

# 2020-21 GAME-BY-GAME STATS

				Tota	al	3-Point	ers	Free t	hrows		Rebo	ounds	5							
Opponent	Date	GS	MIN	FG-FGA	PCT	3FG-3FGA	PCT	FT-FTA	PCT	OFF	DEF	TOT	AVG	PF	Α	T/O	BLK	STL	PTS	AVG
Western III.	12/03/2020		18:30	8-11	.727	2-4	.500	0-0	.000	2	3	5	5.0	3	0	0	1	1	18	18.0
North Carolina	12/08/2020		22:02	2-9	.222	0-5	.000	0-0	.000	2	1	3	4.0	3	2	0	0	0	4	11.0
Iowa St.	12/11/2020		18:51	7-9	.778	1-2	.500	2-2	1.000	6	4	10	6.0	2	1	3	2	0	17	13.0
Northern III.	12/13/2020		14:06	2-6	.333	0-2	.000	0-0	.000	3	5	8	6.5	2	2	0	1	0	4	10.8
vs Gonzaga	12/19/2020		23:12	4-10	.400	0-2	.000	2-5	.400	6	2	8	6.8	2	1	0	2	0	10	10.6
Purdue	12/22/2020		15:18	1-5	.200	0-4	.000	2-2	1.000	3	2	5	6.5	1	2	0	1	0	4	9.5
at Minnesota	12/25/2020		08:26	1-2	.500	0-1	.000	0-0	.000	1	1	2	5.9	2	0	1	0	0	2	8.4
Northwestern	12/29/2020		08:46	0-2	.000	0-0	.000	2-2	1.000	1	1	2	5.4	0	3	0	0	0	2	7.6
at Rutgers	01/02/2021		19:22	1-3	.333	1-2	.500	2-2	1.000	1	6	7	5.6	2	1	3	3	1	5	7.3
at Maryland	01/07/2021		17:06	2-6	.333	1-2	.500	0-0	.000	1	5	6	5.6	3	3	3	0	1	5	7.1
Minnesota	01/10/2021		16:59	1-4	.250	0-0	.000	1-2	.500	1	9	10	6.0	0	2	1	1	0	3	6.7
at Northwestern	01/17/2021		17:03	3-5	.600	1-2	.500	5-6	.833	0	1	1	5.6	0	0	1	0	0	12	7.2
Indiana	01/21/2021		14:10	2-4	.500	0-1	.000	1-1	1.000	3	2	5	5.5	4	1	2	0	0	5	7.0
at Illinois	01/29/2021		14:10	2-7	.286	0-2	.000	0-0	.000	1	2	3	5.4	3	0	0	4	1	4	6.8
Michigan St.	02/02/2021		22:58	4-5	.800	2-2	1.000	2-3	.667	4	4	8	5.5	2	1	0	0	1	12	7.1
Ohio St.	02/04/2021		23:04	6-12	.500	4-7	.571	2-2	1.000	2	4	6	5.6	0	2	2	0	0	18	7.8
at Indiana	02/07/2021		24:33	0-5	.000	0-2	.000	2-2	1.000	3	4	7	5.6	1	1	1	2	1	2	7.5
Rutgers	02/10/2021		11:16	1-4	.250	0-2	.000	2-2	1.000	3	2	5	5.6	0	0	2	1	1	4	7.3
at Michigan St.	02/13/2021		25:57	7-11	.636	1-2	.500	3-3	1.000	2	9	11	5.9	1	6	0	1	0	18	7.8
Totals		0	335:49	54-120	.450	13-44	.295	28-34	.824	45	67	112	5.9	31	28	19	19	7	149	7.8

- Posted career highs in rebounding (11) and assists (6) and tied a personal best with 18 points in 30-point win at Michigan State last Saturday
- Made last 10 free throw attempts going back to last attempt versus Michigan State on Feb. 2
- Equaled a career high with 18 points, bolstered by a personal-best four 3-pointers vs. #7 Ohio State
- Totaled 12 points and eight rebounds in home victory over Michigan State
- Rejected a game and career-high four shots at #19 Illinois
- Pulled down 10 boards, including seven in the second half, in home win over Minnesota
- Iowa's leading scorer (7.8) and rebounder (5.9) off the bench
- Registered second career double-double (17 points, 10 rebounds) in win over Iowa State -- recorded 15 points and 8 rebounds in the first half when Garza was in foul trouble
- Missed first two games of season after father unexpectedly passed away on Nov. 21
- Redshirted his true sophomore season, followed by a medical redshirt last year
- Started the first five games last season before suffering season-ending ACL injury (right knee)
- Two-time Academic All-Big Ten honoree

# PRODUCTION TRACKER

	Season	Career
Scored 10+ Points:	7	16
Scored 15+ Points:	4	7
Scored 20+ Points:	0	0
Had 5+ Assists:	1	1
Had 3+ Blocks:	2	2
Had 3+ Steals:	0	2
Made 3+ 3-Pointers:	1	2
Led Team in Scoring:	1	3
Led Team in Rebounding:	3	7
Led Team in Assists:	1	1
Led Team in Steals:	2	9
Led Team in Blocks:	5	14
Double-Double:	2	3



CAREER	STATS															
YEAR	G/GS	FG-A	PCT	3-PT	PCT	FT-A	PCT	REB	AVG	PF-FO	AST	то	BLK	STL	PTS	AVG
Fresh.	33/14	66-149	.443	19-57	.333	37-49	.755	91	2.8	38-0	34	32	25	21	188	5.7
Soph.	5/5	12-33	.364	3-14	.214	3-4	.750	23	4.6	7-0	9	6	0	1	30	6.0
RS-Soph.	19/0	54-120	.450	13-44	.295	28-34	.824	112	5.9	31-0	28	19	19	7	149	7.8
TOTALS	57/19	132-302	.437	35-115	.304	68-87	.782	226	4.0	76-0	71	57	44	29	367	6.4



# 2020-21 GAME-BY-GAME STATS

				Tota	al	3-Point	ers	Free th	rows	- 1	Rebo	unds	;							
Opponent	Date	GS	MIN	FG-FGA	PCT	3FG-3FGA	PCT	FT-FTA	PCT	OFF	DEF	тот	AVG	PF	Α	T/O	BLK	STL	PTS	AVG
N.C. Central	11/25/2020		03:26	0-1	.000	0-0	.000	1-2	.500	2	0	2	2.0	1	0	0	0	0	1	1.0
Western III.	12/03/2020		01:56	1-2	.500	0-0	.000	0-0	.000	2	0	2	2.0	0	0	0	0	0	2	1.5
lowa St.	12/11/2020		01:38	0-0	.000	0-0	.000	0-0	.000	0	1	1	1.7	0	0	0	0	0	0	1.0
Northern III.	12/13/2020		03:56	0-0	.000	0-0	.000	0-0	.000	0	0	0	1.3	1	0	0	0	0	0	0.8
at Michigan St.	02/13/2021		01:48	0-1	.000	0-0	.000	0-2	.000	1	1	2	1.4	2	0	0	0	0	0	0.6
Totals		0	12:44	1-4	.250	0-0	.000	1-4	.250	5	2	7	1.4	4	0	0	0	0	3	0.6

### **POINTS**

SEASON: 2 VS. W. ILLINOIS (12/3/20)

### **REBOUNDS**

SEASON: 2, 2x, LAST VS. W. ILLINOIS (12/3/20)

SEASON: - - -

### **BLOCKS**

SEASON: - - -

### **STEALS**

SEASON: - - -

### **MINUTES**

SEASON: 3 VS. N.C. CENTRAL (11/25/20)

# FIELD GOALS MADE

SEASON: 1 VS. W. ILLINOIS (12/3/20)

# FIELD GOALS ATTEMPTED

SEASON: 2 VS. W. ILLINOIS (12/3/20)

### 3-POINT FIELD GOALS MADE

SEASON: - - -

# **3-POINT FIELD GOALS ATTEMPTED**

SEASON: - - -

### FREE THROWS MADE

SEASON: 1 VS. N.C. CENTRAL (11/25/20)

### FREE THROWS ATTEMPTED

SEASON: 2, 2x, LAST AT MICH STATE (2/13/21)

- Equaled a personal best with two rebounds in road win at Michigan State
- Made Hawkeye debut against N.C. Central
- Second London native to be recruited by Fran McCaffery (Gabe Olaseni, 2012-15)
- Moved to U.S.A. when he was 16 years old

# PRODUCTION TRACKER

	Season	Career
Scored 10+ Points:	0	0
Scored 15+ Points:	0	0
Scored 20+ Points:	0	0
Had 5+ Assists:	0	0
Had 3+ Blocks:	0	0
Had 3+ Steals:	0	0
Made 3+ 3-Pointers:	0	0
Led Team in Scoring:	0	0
Led Team in Rebounding:	0	0
Led Team in Assists:	0	0
Led Team in Steals:	0	0
Led Team in Blocks:	0	0
Double-Double:	0	0



YEAR	G/GS	FG-A	PCT	3-PT	PCT	FT-A	PCT	REB	AVG	PF-FO	AST	TO	BLK	STL	PTS	AVG
Fresh.	5/0	1-4	.250	0-0	.000	1-4	.250	7	1.4	4-0	0	0	0	0	3	0.6





# 11 TONY PERKINS

# Freshman • Guard • 6-4 • 210 Indianapolis, Indiana • Lawrence North



# 2020-21 GAME-BY-GAME STATS

				Tot	al	3-Point	ers	Free ti	nrows	I	Rebo	unds	6							
Opponent	Date	GS	MIN	FG-FGA	PCT	3FG-3FGA	PCT	FT-FTA	PCT	OFF	DEF	тот	AVG	PF	Α	T/O	BLK	STL	PTS	AVG
N.C. Central	11/25/2020		09:15	2-5	.400	0-0	.000	0-0	.000	0	0	0	0.0	2	2	0	0	1	4	4.0
Southern U.	11/27/2020		05:35	0-1	.000	0-0	.000	0-0	.000	1	0	1	0.5	1	0	0	0	0	0	2.0
Western III.	12/03/2020		06:39	0-0	.000	0-0	.000	0-0	.000	0	1	1	0.7	1	0	0	0	0	0	1.3
Iowa St.	12/11/2020		03:33	1-1	1.000	0-0	.000	2-2	1.000	1	0	1	0.8	1	0	0	0	0	4	2.0
Northern III.	12/13/2020		10:20	2-6	.333	0-1	.000	0-0	.000	4	3	7	2.0	0	2	0	0	2	4	2.4
at Minnesota	12/25/2020		00:13	0-0	.000	0-0	.000	0-0	.000	0	0	0	1.7	1	0	0	0	0	0	2.0
at Rutgers	01/02/2021		05:28	0-1	.000	0-0	.000	1-2	.500	0	0	0	1.4	0	0	1	0	0	1	1.9
at Maryland	01/07/2021		01:16	0-0	.000	0-0	.000	0-0	.000	0	0	0	1.3	0	0	0	0	0	0	1.6
at Northwestern	01/17/2021		06:04	2-2	1.000	0-0	.000	0-0	.000	0	0	0	1.1	0	0	0	0	0	4	1.9
Indiana	01/21/2021		06:17	0-1	.000	0-0	.000	0-0	.000	0	1	1	1.1	1	0	0	0	0	0	1.7
at Illinois	01/29/2021		06:51	1-2	.500	0-0	.000	0-1	.000	1	2	3	1.3	0	2	0	0	0	2	1.7
Michigan St.	02/02/2021		13:16	2-2	1.000	0-0	.000	0-1	.000	0	1	1	1.3	3	0	0	0	0	4	1.9
Ohio St.	02/04/2021		00:22	0-0	.000	0-0	.000	0-0	.000	0	0	0	1.2	1	0	0	0	0	0	1.8
at Indiana	02/07/2021		14:54	0-0	.000	0-0	.000	3-4	.750	1	1	2	1.2	1	0	1	0	0	3	1.9
Rutgers	02/10/2021		05:54	0-1	.000	0-0	.000	0-0	.000	1	1	2	1.3	2	1	0	0	0	0	1.7
at Michigan St.	02/13/2021		09:46	0-0	.000	0-0	.000	1-2	.500	0	3	3	1.4	1	1	1	1	0	1	1.7
Totals		0	105:42	10-22	.455	0-1	.000	7-12	.583	9	13	22	1.4	15	8	3	1	3	27	1.7

SEASON: 4, 5x, LAST VS. MICH. STATE (2/2/21)

SEASON: 7 VS. N. ILLINOIS (12/13/20)

SEASON: 2, 3x, LAST AT ILLINOIS (1/29/21)

### BLOCKS

SEASON: 1 AT MICHIGAN STATE (2/13/21)

SEASON: 2 VS. N. ILLINOIS (12/13/20)

### **MINUTES**

SEASON: 15 AT INDIANA (2/7/21)

# FIELD GOALS MADE

SEASON: 2, 3x, LAST AT N'WESTERN (1/17/21)

# **FIELD GOALS ATTEMPTED**

SEASON: 6 VS. N. ILLINOIS (12/13/20)

## 3-POINT FIELD GOALS MADE

SEASON: - - -

### **3-POINT FIELD GOALS ATTEMPTED**

SEASON: 1 vs. N. ILLINOIS (12/13/20)

# FREE THROWS MADE

SEASON: 3 AT INDIANA (2/7/21)

### FREE THROWS ATTEMPTED

SEASON: 4 AT INDIANA (2/7/21)

- Netted four points for the fifth time in a season-high 13 minutes in Iowa's home win over Michigan State
- Provided a defensive spark playing seven meaningful minutes at #19 Illinois
- Tallied four points in six minutes of action in win at Northwestern
- Recorded personal bests in minutes played (10), field goal attempts (6) rebounds (7), points (4), and steals (2) in win over Northern Illinois

# PRODUCTION TRACKER

	Season	Career
Scored 10+ Points:	0	0
Scored 15+ Points:	0	0
Scored 20+ Points:	0	0
Had 5+ Assists:	0	0
Had 3+ Blocks:	0	0
Had 3+ Steals:	0	0
Made 3+ 3-Pointers:	0	0
Led Team in Scoring:	0	0
Led Team in Rebounding:	0	0
Led Team in Assists:	0	0
Led Team in Steals:	1	1
Led Team in Blocks:	0	0
Double-Double:	0	0



YEAR	G/GS	FG-A	PCT	3-PT	PCT	FT-A	PCT	REB	AVG	PF-FO	AST	то	BLK	STL	PTS	AVG
Fresh.	16/0	10-22	.455	0-1	.000	7-12	.583	22	1.4	15-0	8	3	1	3	27	1.7





# JOE TOUSSAINT

# Sophomore • Guard • 6-0 • 190 Bronx, New York • Cardinal Hayes HS



### **POINTS**

SEASON: 14 VS. GONZAGA (12/19/20) CAREER: 18 VS. PENN STATE (1/4/20)

### REBOLINDS

SEASON: 5 AT N'WESTERN (1/17/21) CAREER: 8 VS. CAL POLY (11/24/19)

SEASON: 7 vs. IOWA STATE (12/11/20) CAREER: 8 VS. PENN STATE (2/29/20)

SEASON: 1 vs. W. ILLINOIS (12/3/20) CAREER: 1, 3x, LAST VS. W. ILLINOIS (12/3/20)

SEASON: 6 AT MARYLAND (1/7/21) CAREER: 6 AT MARYLAND (1/7/21)

SEASON: 20 VS. MICHIGAN STATE (2/2/21) CAREER: 34 AT NEBRASKA (1/7/20)

### FIELD GOALS MADE

SEASON: 6 VS. GONZAGA (12/19/20) CAREER: 7 AT NEBRASKA (1/7/20)

## FIELD GOALS ATTEMPTED

SEASON: 11 VS. GONZAGA (12/19/20) CAREER: 18 AT NEBRASKA (1/7/20)

## **3-POINT FIELD GOALS MADE**

SEASON: 1, 2x, LAST VS. SOUTHERN (11/27/20) CAREER: 2, 4x, LAST AT ILLINOIS (3/8/20)

### 3-POINT FIELD GOALS ATTEMPTED

SEASON: 2 VS. GONZAGA (12/19/20) CAREER: 5 AT NEBRASKA (1/7/20)

## FREE THROWS MADE

SEASON: 5 AT MINNESOTA (12/25/20) CAREER: 9 vs. SAN DIEGO STATE (11/29/19)

### FREE THROWS ATTEMPTED

SEASON: 8 AT MINNESOTA (12/25/20) CAREER: 9 VS. SAN DIEGO STATE (11/29/19)

# 2020-21 GAME-BY-GAME STATS

				Tot	al	3-Point	ers	Free ti	irows		Rebo	unds	;							
Opponent	Date	GS	MIN	FG-FGA	PCT	3FG-3FGA	PCT	FT-FTA	PCT	OFF	DEF	тот	AVG	PF	Α	T/O	BLK	STL	PTS	AVG
N.C. Central	11/25/2020		16:27	1-2	.500	1-1	1.000	0-0	.000	0	2	2	2.0	2	3	3	0	3	3	3.0
Southern U.	11/27/2020		16:44	2-5	.400	1-1	1.000	0-0	.000	0	0	0	1.0	1	4	2	0	0	5	4.0
Western III.	12/03/2020		14:14	2-5	.400	0-0	.000	2-3	.667	0	1	1	1.0	2	2	2	1	1	6	4.7
North Carolina	12/08/2020		11:38	2-3	.667	0-1	.000	2-3	.667	0	1	1	1.0	2	3	1	0	0	6	5.0
Iowa St.	12/11/2020		12:55	2-5	.400	0-1	.000	0-0	.000	0	0	0	0.8	2	7	0	0	0	4	4.8
Northern III.	12/13/2020		17:44	2-4	.500	0-0	.000	2-2	1.000	0	2	2	1.0	1	2	2	0	0	6	5.0
vs Gonzaga	12/19/2020		17:27	6-11	.545	0-2	.000	2-4	.500	2	0	2	1.1	2	2	3	0	1	14	6.3
Purdue	12/22/2020		11:14	0-1	.000	0-0	.000	0-0	.000	0	0	0	1.0	1	4	2	0	1	0	5.5
at Minnesota	12/25/2020		17:09	1-6	.167	0-1	.000	5-8	.625	1	1	2	1.1	4	3	0	0	0	7	5.7
Northwestern	12/29/2020		04:20	0-2	.000	0-0	.000	0-0	.000	0	0	0	1.0	1	0	1	0	1	0	5.1
at Rutgers	01/02/2021		07:05	0-2	.000	0-0	.000	0-0	.000	0	0	0	0.9	0	0	1	0	1	0	4.6
at Maryland	01/07/2021		15:16	2-6	.333	0-1	.000	0-0	.000	0	2	2	1.0	1	1	2	0	6	4	4.6
Minnesota	01/10/2021		06:49	1-3	.333	0-0	.000	0-0	.000	0	0	0	0.9	2	2	1	0	0	2	4.4
at Northwestern	01/17/2021		12:32	1-3	.333	0-0	.000	3-4	.750	1	4	5	1.2	3	3	3	0	1	5	4.4
Indiana	01/21/2021		07:39	2-2	1.000	0-0	.000	3-4	.750	0	0	0	1.1	4	1	0	0	1	7	4.6
at Illinois	01/29/2021		12:39	3-5	.600	0-0	.000	0-0	.000	1	0	1	1.1	1	0	2	0	1	6	4.7
Michigan St.	02/02/2021		20:44	3-5	.600	0-1	.000	4-6	.667	0	1	1	1.1	3	6	1	0	1	10	5.0
Ohio St.	02/04/2021		06:36	0-1	.000	0-0	.000	0-0	.000	0	1	1	1.1	2	2	1	0	0	0	4.7
at Indiana	02/07/2021		03:52	0-1	.000	0-0	.000	0-0	.000	0	0	0	1.1	0	0	2	0	0	0	4.5
Rutgers	02/10/2021		04:52	0-1	.000	0-0	.000	0-0	.000	0	0	0	1.0	1	1	1	0	0	0	4.3
at Michigan St.	02/13/2021		11:37	1-2	.500	0-0	.000	0-0	.000	0	0	0	1.0	0	4	0	0	0	2	4.1
Totals		0	249:33	31-75	.413	2-9	.222	23-34	.676	5	15	20	1.0	35	50	30	1	18	87	4.1

- Ranks third on the team in steals (18)
- Provided a spark off the bench in home win over Michigan State, totaling 10 points and a game-best six assists
- Totaled seven points, one steal, and an assist in the final 1:46 against Indiana
- Snagged a season-high five rebounds, while also totaling five points, three assists, and a steal in win at Northwestern
- Recorded game and career-high six steals at Maryland
- Did not play second half of Northwestern game on Dec. 29 (sprained ankle) and only one minute of the second half of the Rutgers game (poked in the eye) on Jan. 2
- Scored 12 of his season-high 14 points in the first half against #1 Gonzaga
- Dished out a season-best seven assists (one shy of career high) against Iowa State with zero turnovers
- Started the last 20 games at point guard last season as a freshman
- Led Iowa in steals (36) and tied for seventh in the Big Ten in steals per game (1.2) a year ago
- His 2.9 assists per game in 2019-20 were second most by Big Ten freshmen

# RODUCTION TRACKER

	Season	Career
Scored 10+ Points:	2	9
Scored 15+ Points:	0	1
Scored 20+ Points:	0	0
Had 5+ Assists:	2	6
Had 3+ Blocks:	0	1
Had 3+ Steals:	2	4
Made 3+ 3-Pointers:	0	0
Led Team in Scoring:	0	0
Led Team in Rebounding:	0	0
Led Team in Assists:	2	11
Led Team in Steals:	4	12
Led Team in Blocks:	0	1
Double-Double:	0	0



YEAR	G/GS	FG-A	PCT	3-PT	PCT	FT-A	PCT	REB	AVG	PF-FO	AST	то	BLK	STL	PTS	AVG
Fresh.	31/20	68-180	.378	11-37	.297	54-65	.831	62	2.0	62-1	90	62	2	36	201	6.5
Soph.	21/0	31-75	.413	2-9	.222	23-34	.676	20	1.0	35-0	50	30	1	18	87	4.1
TOTALS	52/20	99-255	.388	13-46	.283	77-99	.778	82	1.6	97-1	140	92	3	54	288	5.5







# 2020-21 GAME-BY-GAME STATS

				Tota	al	3-Point	ers	Free t	hrows		Rebo	unds	5							
Opponent	Date	GS	MIN	FG-FGA	PCT	3FG-3FGA	PCT	FT-FTA	PCT	OFF	DEF	тот	AVG	PF	Α	T/O	BLK	STL	PTS	AVG
N.C. Central	11/25/2020		09:40	0-0	.000	0-0	.000	5-6	.833	1	1	2	2.0	0	1	0	0	0	5	5.0
Southern U.	11/27/2020		10:26	1-2	.500	0-1	.000	4-4	1.000	0	0	0	1.0	1	1	0	0	0	6	5.5
Western III.	12/03/2020		08:49	0-0	.000	0-0	.000	2-2	1.000	1	0	1	1.0	0	2	2	0	0	2	4.3
Iowa St.	12/11/2020		05:34	0-1	.000	0-1	.000	2-2	1.000	0	0	0	0.8	0	1	0	0	0	2	3.8
Northern III.	12/13/2020		13:47	2-4	.500	0-1	.000	0-0	.000	0	0	0	0.6	0	2	2	0	0	4	3.8
at Rutgers	01/02/2021		14:20	1-2	.500	0-0	.000	0-0	.000	1	2	3	1.0	0	4	0	0	0	2	3.5
at Maryland	01/07/2021		02:02	0-0	.000	0-0	.000	0-0	.000	0	0	0	0.9	0	0	0	0	0	0	3.0
at Northwestern	01/17/2021		04:01	0-0	.000	0-0	.000	2-2	1.000	0	0	0	0.8	1	0	0	0	0	2	2.9
Indiana	01/21/2021		00:19	0-0	.000	0-0	.000	0-0	.000	0	0	0	0.7	1	0	0	0	0	0	2.6
Michigan St.	02/02/2021		02:57	0-0	.000	0-0	.000	2-2	1.000	1	0	1	0.7	0	1	0	0	0	2	2.5
Ohio St.	02/04/2021		00:22	0-0	.000	0-0	.000	0-0	.000	0	0	0	0.6	0	0	0	0	0	0	2.3
at Indiana	02/07/2021		05:54	0-1	.000	0-0	.000	0-0	.000	0	1	1	0.7	0	0	0	0	0	0	2.1
Rutgers	02/10/2021		03:58	0-1	.000	0-0	.000	0-0	.000	0	0	0	0.6	1	0	0	0	0	0	1.9
at Michigan St.	02/13/2021		07:38	0-1	.000	0-0	.000	0-0	.000	1	2	3	0.8	1	0	0	0	0	0	1.8
Totals		0	89:47	4-12	.333	0-3	.000	17-18	.944	5	6	11	0.8	5	12	4	0	0	25	1.8

# **POINTS**

SEASON: 6 VS. SOUTHERN (11/27/20)

### REBOUNDS

SEASON: 3, 2x, LAST AT MICH STATE (2/13/21)

### **ASSISTS**

SEASON: 4 AT RUTGERS (1/2/21)

### **BLOCKS**

SEASON: - - -

### **STEALS**

SEASON: - - -

# **MINUTES**

SEASON: 14, 2x, LAST AT RUTGERS (1/2/21)

### FIFLD GOALS MADE

SEASON: 2 VS. N. ILLINOIS (12/13/20)

# FIELD GOALS ATTEMPTED

SEASON: 4 vs. N. ILLINOIS (12/13/20)

# **3-POINT FIELD GOALS MADE**

SEASON: - - -

### **3-POINT FIELD GOALS ATTEMPTED**

SEASON: 1, 3x, LAST VS. N. ILLINOIS (12/13/20)

### FREE THROWS MADE

SEASON: 5 VS. N.C. CENTRAL (11/25/20)

# FREE THROWS ATTEMPTED

SEASON: 6 VS. N.C. CENTRAL (11/25/20)

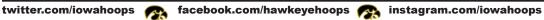
- Matched a personal best with three rebounds in 30-point win at Michigan State
- Played 14 key minutes off the bench in first career Big Ten game at #14 Rutgers, recording two points and a personal-best four assists
- Missed only one free throw (17-of-18, .944)
- Drained five three throws in his collegiate debut against N.C. Central
- Older brother, Tyler, played two seasons at Kentucky (2015-16) and picked 34th overall in the 2016 NBA Draft by the Phoenix Suns

# PRODUCTION TRACKER

	Season	Career
Scored 10+ Points:	0	0
Scored 15+ Points:	0	0
Scored 20+ Points:	0	0
Had 5+ Assists:	0	0
Had 3+ Blocks:	0	0
Had 3+ Steals:	0	0
Made 3+ 3-Pointers:	0	0
Led Team in Scoring:	0	0
Led Team in Rebounding:	0	0
Led Team in Assists:	1	1
Led Team in Steals:	0	0
Led Team in Blocks:	0	0
Double-Double:	0	0



YEAR	G/GS	FG-A	PCT	3-PT	PCT	FT-A	PCT	REB	AVG	PF-FO	AST	то	BLK	STL	PTS	AVG
Fresh.	14/0	4-12	.333	0-3	.000	17-18	.944	11	0.8	5-0	12	4	0	0	25	1.8









SEASON: 26 vs. RUTGERS (2/10/21) CAREER: 30 VS. NEBRASKA (2/8/20)

SEASON: 12 VS. INDIANA (1/21/21) CAREER: 12 VS. INDIANA (1/21/21)

SEASON: 5 vs. North Carolina (12/8/20) CAREER: 5 VS. NORTH CAROLINA (12/8/20)

### BLOCKS

SEASON: 1, 4x, LAST AT INDIANA (2/7/21) CAREER: 2, 6x, LAST VS. MINNESOTA (12/9/19)

### STFALS

SEASON: 3, 2x, LAST VS. N'WESTERN (12/29/20) CAREER: 5 VS. MICHIGAN (2/1/19)

SEASON: 38, 2x, LAST AT INDIANA (2/7/21) CAREER: 40 AT NEBRASKA (3/10/19)

### FIELD GOALS MADE

SEASON: 9, 2x, LAST VS. RUTGERS (2/10/21) CAREER: 10, 2x, LAST VS. NEBRASKA (2/8/20)

### FIFLD GOALS ATTEMPTED

SEASON: 16 VS. GONZAGA (12/19/20) CAREER: 23 AT NEBRASKA (1/7/20)

## **3-POINT FIELD GOALS MADE**

SEASON: 5, 4x, LAST AT MICH STATE (2/13/21) CAREER: 6 vs. ILLINOIS (1/20/19)

### 3-POINT FIELD GOALS ATTEMPTED

SEASON: 8, 2x, LAST VS. OHIO STATE (2/4/21) CAREER: 10, 2x, LAST AT NEBRASKA (1/7/20)

## FREE THROWS MADE

SEASON: 6 AT MINNESOTA (12/25/20) CAREER: 9 VS. MICHIGAN (1/17/20)

### FREE THROWS ATTEMPTED

SEASON: 7, 2x, LAST AT RUTGERS (1/2/21) CAREER: 10 VS. MICHIGAN (1/17/20)

# 2020-21 GAME-BY-GAME STATS

				Tota	I	3-Point	ers	Free t	hrows		Rebo	unds								
Opponent	Date	GS	MIN	FG-FGA	PCT	3FG-3FGA	PCT	FT-FTA	PCT	OFF	DEF	TOT	AVG	PF	Α	T/O I	BLK	STL	PTS	AVG
N.C. Central	11/25/2020	*	18:14	2-4	.500	0-2	.000	5-6	.833	2	4	6	6.0	3	1	2	1	0	9	9.0
Southern U.	11/27/2020	*	22:46	5-12	.417	4-6	.667	2-4	.500	2	5	7	6.5	0	3	1	0	0	16	12.5
Western III.	12/03/2020	*	22:40	2-6	.333	2-4	.500	5-6	.833	1	4	5	6.0	2	0	1	0	0	11	12.0
North Carolina	12/08/2020	*	31:39	7-12	.583	5-7	.714	0-0	.000	2	7	9	6.8	3	5	3	0	1	19	13.8
Iowa St.	12/11/2020	*	25:08	6-9	.667	0-1	.000	4-4	1.000	0	4	4	6.2	0	0	1	0	0	16	14.2
Northern III.	12/13/2020	*	19:06	9-13	.692	1-4	.250	1-3	.333	2	2	4	5.8	1	0	1	0	2	20	15.2
vs Gonzaga	12/19/2020	*	34:52	8-16	.500	3-8	.375	1-3	.333	3	6	9	6.3	2	4	2	0	3	20	15.9
Purdue	12/22/2020	*	31:56	6-13	.462	1-3	.333	4-4	1.000	3	6	9	6.6	0	1	1	1	2	17	16.0
at Minnesota	12/25/2020	*	38:28	3-13	.231	2-7	.286	6-7	.857	4	5	9	6.9	3	2	1	0	2	14	15.8
Northwestern	12/29/2020	*	26:30	3-8	.375	1-3	.333	3-4	.750	0	5	5	6.7	1	0	1	0	3	10	15.2
at Rutgers	01/02/2021	*	25:22	2-9	.222	0-4	.000	4-7	.571	1	6	7	6.7	3	0	3	0	1	8	14.5
at Maryland	01/07/2021	*	16:43	3-6	.500	0-2	.000	0-1	.000	1	3	4	6.5	0	0	0	0	0	6	13.8
Minnesota	01/10/2021	*	35:50	7-9	.778	3-3	1.000	3-4	.750	0	6	6	6.5	1	2	3	0	0	20	14.3
at Northwestern	01/17/2021	*	26:51	6-10	.600	2-3	.667	2-4	.500	1	3	4	6.3	2	3	0	0	0	16	14.4
Indiana	01/21/2021	*	33:15	6-10	.600	3-5	.600	1-3	.333	2	10	12	6.7	2	2	2	0	2	16	14.5
at Illinois	01/29/2021	*	32:35	6-13	.462	5-7	.714	2-2	1.000	1	3	4	6.5	2	1	2	0	0	19	14.8
Michigan St.	02/02/2021	*	24:27	2-7	.286	1-4	.250	0-0	.000	0	1	1	6.2	1	0	0	1	1	5	14.2
Ohio St.	02/04/2021	*	36:34	6-14	.429	4-8	.500	1-2	.500	1	9	10	6.4	1	2	0	0	1	17	14.4
at Indiana	02/07/2021	*	37:37	7-12	.583	3-7	.429	1-1	1.000	0	8	8	6.5	3	0	2	1	2	18	14.6
Rutgers	02/10/2021	*	34:43	9-14	.643	5-7	.714	3-4	.750	0	10	10	6.7	2	1	0	0	1	26	15.2
at Michigan St.	02/13/2021	*	28:26	7-13	.538	5-7	.714	2-2	1.000	0	7	7	6.7	2	3	0	1	1	21	15.4
Totals		21	603:42	112-223	.502	50-102	.490	50-71	.704	26	114	140	6.7	34	30	26	5	22	324	15.4

- Tabbed this week's Big Ten Player of the Week after averaging 23.5 points, 8.5 rebounds, two assists, one steal
- Two-time Jerry West Award semifinalist, including this season
- First Hawkeye junior in school history with 1,100+ points, 500+ rebounds, 150+ 3-pointers, 100+ assists, 75+ steals
- Led or shared team lead in scoring in four of the last six games, including the last three contests
- Made a combined 31 triples over the last nine games (31-of-51, .608); made five treys in three of last six games
  - Tallied a game-best 21 points, bolstered by 5-of-7 shooting from 3-point range, in road win at Michigan State
  - Pulled down 7+ defensive rebounds in five of Iowa's last seven contests
- Tallied a game and season-best 26 points, while also grabbing 10 defensive rebounds for his third double-double of the season; equaled a season high with five 3-pointers made
- Netted a team-high 19 points, bolstered by 5-of-7 shooting from 3-point range at Illinois; the five triples equaled a season high
- Ranked ninth in career 3-pointers made (161) and 33rd in career scoring (1,147) at Iowa
- lowa's second leading scorer (15.4) and rebounder (6.7)
- Ranks third in the Big Ten in 3-pointers (50), eighth in 3-point attempts (102), and eighth in defensive rebounds (5.43)
- First on the team in steals (22)
- Netted 16 points and garebbed a career-best 12 rebounds (10 defensive) in home game versus Indiana
- Sank season-high five triples in win over #16 North Carolina
- 2020 Third Team All-Big Ten and USBWA All-District honoree

### PRODUCTION TRACKER

	Season	Caree
Scored 10+ Points:	17	62
Scored 15+ Points:	14	37
Scored 20+ Points:	5	14
Had 5+ Assists:	1	1
Had 3+ Blocks:	0	0
Had 3+ Steals:	2	6
Made 3+ 3-Pointers:	9	27
Led Team in Scoring:	4	14
Led Team in Rebounding:	5	14
Led Team in Assists:	1	7
Led Team in Steals:	9	30
Led Team in Blocks:	0	8
Double-Double:	3	7



CAREER	STATS															
YEAR	G/GS	FG-A	PCT	3-PT	PCT	FT-A	PCT	REB	AVG	PF-FO	AS	то	BLK	STL	PTS	AVG
Fresh.	35/35	125-256	.488	59-139	.424	79-103	.767	172	4.9	65-0	39	38	16	31	388	11.1
Soph.	31/31	144-337	.427	52-150	.347	95-111	.856	188	6.1	45-0	49	50	15	32	435	14.0
Junior	21/21	112-223	.502	50-102	.490	50-71	.704	140	6.7	34-0	30	26	5	22	324	15.4
TOTALS	87/87	381-816	.467	161-391	.412	224-285	.786	500	5.7	144-0	118	114	36	85	1,147	13.2





# **GAME-BY-GAME RESULTS**

(	Overall:	15-6	Big Ten:	9-5	Home:	11-2	Away:	4-3	Neutral:	0-1
	Date	Opponent		Result	Attend.	Top Score	er		Top Rebounder	
	Nov. 25	N.C. Central		W, 97-67	535	Luka Gar	za, 26		Luka Garza, 10	
	Nov. 27	Southern		W, 103-76	535	Luka Gar	za, 41		Luka Garza, 9	
	Dec. 3	Western Illinois	5	W, 99-58	543	Luka Gar	za, 35		Luka Garza, 10	
٨	Dec. 8	#16 North Caro	lina	W, 93-80	583	Jordan B	ohannon, 24		Luka Garza, 14	
+	Dec. 11	Iowa State		W, 105-77	560	Luka Gar	za, 34		Jack Nunge, 10	
	Dec. 13	Northern Illinoi	is	W, 106-53	546	Luka Gar	za, 23		Luka Garza, 8	
#	Dec. 19	#1 Gonzaga		L, 88-99	243	Luka Gar	za, 30		Luka Garza, 10	
*	Dec. 22	Purdue		W, 70-55	536	Luka Gar	za, 22		Garza/Wieskamp, 9	
*	Dec. 25	at Minnesota		L, 95-102 (OT)	0	Luka Gar	za, 32		Luka Garza, 17	
*	Dec. 29	#19 Northwest	ern	W, 87-72	464	Jordan B	ohannon, 24		Luka Garza, 6	
*	Jan. 2	at #14 Rutgers		W, 77-75	0	Luka Gar	za, 25		Keegan Murray, 9	
*	Jan. 7	at Maryland		W, 89-67	0	Luka Gar	za, 24		Luka Garza, 7	
*	Jan. 10	#16 Minnesota		W, 86-71	569	Luka Gar	za, 33		Jack Nunge, 10	
*	Jan. 17	at Northwester	'n	W, 96-73	0	Luka Gar	za, 17		Luka Garza, 10	
*	Jan. 21	Indiana		L, 69-81	566	Luka Gar	za, 28		Garza/Wieskamp, 12	
*	Jan. 29	at #19 Illinois		L, 75-80	190	Garza/W	ieskamp, 19		Keegan Murray, 8	
*	Feb. 2	Michigan State		W, 84-78	557	Luka Gar	za, 27		Luka Garza, 12	
*	Feb. 4	#7 Ohio State		L, 85-89	503	Bohanno	n/Nunge, 18		Joe Wieskamp, 10	
*	Feb. 7	at Indiana		L, 65-67	0	Garza/W	ieskamp, 18		Joe Wieskamp, 8	
*	Feb. 10	#25 Rutgers		W, 79-66	560	Joe Wies	kamp, 26		Wieskamp/Garza, 10	
*	Feb. 13	at Michigan Sta	ite	W, 88-58	0	Joe Wies	kamp, 21		Jack Nunge, 11	
*	Feb. 18	at #21 Wiscons	in	W, 77-62	0	Luka Gar	za, 30		Keegan Murray, 12	

<sup>^ -</sup> ACC/Big Ten Challenge



<sup>+ -</sup> Iowa Corn Cy-Hawk Game

<sup># -</sup> Sioux Falls, South Dakota

<sup>\* -</sup> Big Ten Conference Game

<sup>% -</sup> Big Ten Tournament -- Indianapolis



# GAME-BY-GAME STATISTICS

Team	Score	FG-A	PCT	3-PT. FG	PCT	FT-FTA	PCT	REB	PF	AST	то	BLK	STL
at Iowa	97	32-66	.485	10-30	.333	23-29	.793	44	16	20	9	7	9
N.C. Central	67	24-57	.421	6-19	.316	13-17	.765	28	24	13	15	2	4
at Iowa	103	34-61	.557	12-24	.500	23-31	.742	36	17	28	10	6	4
Southern	76	27-70	.386	7-21	.333	15-19	.789	42	28	12	16	2	<u>5</u>
at Iowa	99	33-70	.471	8-23	.348	25-33	.758	57	17	25	11	7	4
Western Illinois	58	24-80	.300	6-31	.194	4-10	.400	44	23	17	14	5	6
at Iowa	93	34-76	.447	17-40	.425	8-14	.571	38	17	22	11	5	8
#16 North Carolina	80	31-65	.477	6-15	.400	12-20	.600	47	18	22	18	2	7
at Iowa	105	37-68	.544	11-29	.379	20-24	.833	38	12	20	7	3	6
<u>Iowa State</u>	77	28-64	.438	13-32	.406	8-10	.800	32	17	11	17	3	4
at Iowa	106	41-73	.562	12-18	.400	12-18	.667	45	9	29	8	7	12
<u>Iowa State</u>	53	24-70	.343	2-15	.133	3-9	.333	39	17	10	18	1	<u>5</u>
Iowa	88	35-75	.467	4-22	.182	14-26	.538	37	20	16	12	5	7
vs. #1 Gonzaga	99	36-70	.514	13-26	.500	14-24	.583	49	23	25	18	2	8
at Iowa	70	24-56	.429	12-34	.353	10-14	.714	37	10	21	11	4	6
Purdue	55	23-58	.397	8-25	.320	1-3	.333	35	16	17	14	3	6
Iowa	95	29-78	.372	10-30	.300	27-38	.711	55	22	17	7	1	6
at Minnesota (OT)	102	30-67	.448	17-43	.395	25-29	.862	38	22	22	8	5	3
Iowa	87	28-58	.483	11-26	.423	20-25	.800	36	12	17	9	2	6
#19 Northwestern	72	26-59	.441	11-25	.440	9-12	.750	32	17	15	12	2	<u>5</u>
Iowa	77	26-56	.464	7-18	.389	18-23	.783	40	13	13	15	9	8
at #14 Rutgers	75	31-71	.437	9-23	.391	4-12	.333	39	21	19	10	8	11
Iowa	89	36-67	.537	13-26	.500	4-6	.667	37	10	22	11	2	9
at Maryland	67	26-60	.433	12-35	.343	3-6	.500	32	10	18	16	1	4
at Iowa	86	31-56	.554	9-14	.643	15-21	.714	41	15	27	10	2	3
#16 Minnesota	71	25-71	.352	10-34	.294	11-16	.688	36	17	15	7	2	7
Iowa	96	33-58	.579	10-24	.417	20-26	.769	40	14	22	9	6	2
at Northwestern	73	27-65	.415	9-33	.273	10-14	.714	27	22	19	6	2	3
at Iowa	69	24-63	.381	5-23	.217	16-21	.762	46	25	14	12	3	5
<u>Indiana</u>	81	26-53	.491	8-17	.471	21-35	.600	32	20	15	8	4	6
Iowa	75	31-72	.431	10-25	.400	3-6	.500	33	15	17	8	4	4
at #19 Illinois	80	29-58	.500	8-19	.421	14-17	.824	39	14	15	14	1	6
at Iowa	84	28-56	.500	5-17	.294	23-35	.657	38	17	16	5	5	3
Michigan State	78	28-70	.400	12-29	.414	10-15	.667	42	28	16	8	4	3
at Iowa	85	30-68	.477	14-32	.438	11-17	.647	36	13	20	6	0	4
#7 Ohio State	89	31-65	.477	14-32	.438	13-19	.684	43	19	20	6	4	4
Iowa	65	19-51	.373	8-21	.381	19-22	.864	36	21	5	11	5	5
at Indiana	67	23-64	.359	6-23	.261	15-24	.625	44	19	15	9	5	8
at Iowa	79	26-60	.433	11-23	.478	16-20	.800	42	13	20	10	5	6
#25 Rutgers	66	28-64	.438	6-28	.214	4-6	.667	31	20	18	11	4	6
Iowa	88	32-65	.492	13-25	.520	11-19	.579	46	18	24	5	5	4
at Michigan State	58	22-62	.355	6-21	.286	8-16	.500	37	19	18	8	2	3
Iowa	77	26-51	.510	12-19	.632	13-19	.684	41	13	16	11	4	2
at #21 Wisconsin	62	21-70	.300	13-34	.382	7-12	.583	37	19	13	5	4	3







# SEASON & CAREER BESTS/THE LAST TIME...

# **Season Bests**

<u>Player</u>	Points	3-Pointers	Rebounds	Assists	Blocks	<u>Steals</u>
Austin Ash	6, N. Illinois	2, N. Illinois	1, twice	1, twice		1, N. Illinois
Michael Baer			1, N. Illinois		1, N. Illinois	
Jordan Bohannon	24, twice	7, North Carolina	7, Indiana	14, Minnesota		2, three times
CJ Fredrick	23, Minnesota	5, twice	3, Northwestern	6, Southern	1, Rutgers	2, North Carolina
Luka Garza	41, Southern	6, Iowa State	17, Minnesota	5, Ohio State	4, North Carolina	2, twice
Connor McCaffery	16, Michigan St	4, Michigan St	6, three times	10, Maryland	1, Southern	2, twice
Patrick McCaffery	16, NC Central	2, twice	6, W. Illinois	3, twice	2, N'western	2, four times
Keegan Murray	14, Rutgers	2, twice	12, Wisconsin	2, twice	3, three times	3, twice
Kris Murray	2, twice		2, twice	1, Michigan St	1, NC Central	1, N. Illinois
Jack Nunge	18, three times	4, Ohio State	11, Michigan St	6, Michigan St	4, Illinois	1, seven times
Josh Ogundele	2, W. Illinois		2, three times			
Tony Perkins	4, five times		7, N. Illinois	2, three times	1, Michigan St	2, N. Illinois
Joe Toussaint	14, Gonzaga	1, twice	5, Northwestern	7, Iowa State	1, W. Illinois	6, Maryland
Ahron Ulis	6, Southern		3, twice	4, Rutgers		
Joe Wieskamp	26, Rutgers	5, four times	12, Indiana	5, North Carolina	1, five times	3, twice

# Career Rests

Player	Points	3-Pointers	Rebounds	Assists	Blocks	Steals
Austin Ash	9, Savannah St., '18	3, Savannah St., '18	3 2, twice	2, Savannah St., '18		2, Indiana
Michael Baer	3, twice	1, Savannah St., '18	3, Kennesaw St, '19		1, N. Illinois, '20	
Jordan Bohannon	30, UAB, '17	8, Maryland, '17	7, twice	14, Minnesota, '21	1, Nebraska '17	6, Pitt, '18
CJ Fredrick	23, Minnesota, '20	5, three times	5, Oral Roberts, '19	6, Southern, '20	1, six times	2, five times
Luka Garza	44, Michigan, '19	6, Iowa State, '20	18, twice	5, Ohio State, '21	5, twice	4, Purdue, '20
Connor McCaffery	19, UConn, '18	3, twice	13, Michigan, '20	10, Maryland, '21	1, seven times	3, five times
Patrick McCaffery	16, NC Central, '20	2, twice	6, W. Illinois, '20	3, twice	2, N'western, '21	2, four times
Keegan Murray	14, Rutgers, '21	2, twice	12, Wisconsin, '21	2, twice	3, three times	3, twice
Kris Murray	2, twice		2, twice	1, Michigan St, '21	1, NC Central, '20	1, N. Illinois, '20
Jack Nunge	18, four times	4, Ohio State, '21	11, Michigan St, '21	6, Michigan St, '21	4, twice	4, Chicago St, '17
Josh Ogundele	1, W. Illinois, '20		2, three times			
Tony Perkins	4, five times		7, N. Illinois, '20	2, three times	1, Michigan St, '21	1, N. Illinois, '20
Joe Toussaint	18, Penn State, '20	2, three times	8, Cal Poly, '19	8, Penn State, '20	1, W. Illinois, '20	6, Maryland, '21
Ahron Ulis	6, Southern, '20		3, twice	4, Rutgers, '21		
Joe Wieskamp	30, Nebraska, '20	6, Illinois, '18	12, Indiana	5, North Carolina	2, three times	5, Michigan, '19

# The Last Time a Player . . .

### Had 30 or more points

Iowa -- 30, Luka Garza at Wisconsin, 2/18/21 Opponent -- 30, Marcus Carr, Minnesota, 12/25/20

### Made at least 90% of his FGA (10 att.)

Iowa -- .928 (13-14), Luka Garza vs. Iowa State, 12/11/20 Opponent -- .900 (9-10), Mike Watkins, Penn State, 2/3/18

# Made 100% of his FTA (10 att.)

Iowa -- 1.000 (10-10), Jordan Bohannon vs. Nebraska 1/6/19 Opponent -- 1.000 (12-12), Bonzie Colson, Notre Dame, 11/29/16

### Had 15 or more rebounds

Iowa -- 17, Luka Garza at Minnesota, 12/25/20 Opponent --18, Joel Ayayi, Gonzaga, 12/29/20

### Had 10 or more assists

Iowa -- 14, Jordan Bohannon vs. Minnesota, 1/10/21 Opponent -- 10, Cam Mack, Nebraska, 1/7/20

# Had 5 or more blocks

Iowa -- 5, Luka Garza vs. Cincinnati, 12/21/19 Opponent -- 5, Jalen Smith, Maryland, 1/30/20

# Had 5 or more steals

Iowa -- 6, Joe Toussaint at Maryland, 1/7/21 Opponent -- 5, Chris McNeal, Cincinnati, 12/21/19

# The Last Time a Team . . .

### Scored 100 or more points

Iowa -- 106 vs. Northern Illinois, 12/13/20 Opponent -- 102 by Minnesota, 12/25/20

# Scored 40 or fewer points

Iowa -- 40 at Wisconsin, 3/3/10 Opponent -- 39 by UNC Wilmington, 11/8/13

### Won an overtime game

Iowa -- 76-70 (OT) at Indiana, 2/22/19 Opponent -- 102-95 (OT) by Minnesota, 12/25/20

# Made at least 60% of its FGA (20 att.)

Iowa -- .600 (39-65) vs. Kennesaw State, 12/29/19 Opponent -- .631 (41-65) by Purdue, 2/5/20

# Made at least 50% of its 3-pt. FGA (8 att.)

Iowa -- .632 (12-19) at Wisconsin, 2/18/21 Opponent -- .500 (13-26) by Gonzaga, 12/19/20

# Made at least 90% of its FTA (10 att.)

Iowa -- 1.000 (15-15) at Illinois, 3/8/20 Opponent -- .947 (18-19) by San Diego State, 11/29/19





# SEASON HIGHS & LOWS/SPECIALITY STATS

CATEGORY			IOWA		OPPONENTS	GAN	/IE-BY-GAN	IE SP	ECIA	LTY S	TATS
<u>Points</u>	High	106	Northern Illinois	102	Minnesota	<u>GAII</u>	<u> </u>	Pts. Off		2nd	Bench
	Low	65	Indiana	53	Northern Illinois			TO's	Paint	Chance	Points
FG Made	High	41	Northern Illinois	36	Gonzaga	<u>Date</u>	Opponent				
	Low	19	Indiana	21	Wisconsin	11/25	N.C. Central	22	38	27	43
FG Att.	High	78	Minnesota	71	Minnesota	11/27	Southern	28	38	6	27
	Low	51	Indiana/Wisconsin	53	Indiana		Western Illinois	19	46	16	45
FG%	High	.579	Northwestern	.514	Gonzaga		#16 N. Carolina	23	30	21	13
	Low	.372	Minnesota	.300	Western Illinois/Wisconsin		Iowa State Northern Illinois	26 20	44 58	15 22	36 48
3-FG Made	High	17	North Carolina	17	Minnesota		#1 Gonzaga	17	50	6	25
	Low	4	Gonzaga	2	Northern Illinois		Purdue	20	22	7	14
3-FG Att.	High	40	North Carolina	43	Minnesota		at Minnesota	12	32	22	16
	Low	14	Minnesota	15	North Carolina/Northern Illinois	12/29	#19 Northwester	n 13	24	13	15
3-FG%	High	.632	Wisconsin	.500	Gonzaga	1/2	at #14 Rutgers	12	28	13	24
	Low	.182	Gonzaga	.133	Northern Illinois	1/7	at Maryland	20	44	8	33
FTM	High	27	Minnesota	25	Minnesota		#16 Minnesota	6	34	3	9
	Low	3	Illinois	1	Purdue		at Northwestern	12	30	12	36
<u>FTA</u>	High	38	Minnesota	35	Indiana		Indiana at #19 Illinois	12 18	36 40	17 16	20 12
	Low	6	Maryland/Illinois	3	Purdue	2/2	Michigan State	13	42	18	39
FT% (min. 10)	High	.833	Iowa State	.862	Minnesota		#7 Ohio State	10	30	12	26
	Low	.538	Gonzaga	.333	Rutgers	2/7	at Indiana	5	18	6	5
Off. Reb.	High	27	Minnesota	20	Northern Illinois/Michigan State	2/10	#25 Rutgers	15	22	21	19
	Low	5	Minnesota	5	Maryland	2/13	at Michigan State	13	28	10	29
Def. Reb.	High	44	Western Illinois	33	Gonzaga		at #21 Wisconsin	8	26	10	<u>15</u>
	Low	20	Illinois	17	N.C. Central	AVG.		15.6	34.5	13.7	24.9
Total Reb.	High	57	Western Illinois	49	Gonzaga						
	Low	33	Illinois	27	Northwestern						
<u>Assists</u>	High	29	Northern Illinois	25	Gonzaga						
	Low	5	Indiana	10	Northern Illinois						
<u>Steals</u>	High	12	Northern Illinois	11	Rutgers						
	Low	2	Northwestern/Wisconsin	3	5x, last by Wisconsin						
<u>Blocks</u>	High	9	Rutgers	8	Rutgers						
	Low	0	Ohio State	1	3x, last by Illinois						
<u>Turnovers</u>	High	15	Rutgers	18	3x, last by Gonzaga						
	Low	5	Michigan St/Michigan St	5	Wisconsin						
<u>Fouls</u>	High	25	Indiana	28	Southern/Michigan State						
	Low	9	Northern Illinois	10	Maryland						

# **IOWA AND OPPONENT INDIVIDUAL HIGH PERFORMANCES**

CATEGORY		IOWA		OPPONENTS
<u>Points</u>	41	Luka Garza vs. Southern	30	Marcus Carr (Minnesota)
Field Goals Made	14 (14-15)	Luka Garza vs. Southern	11 (11-18)	Ayo Dosunmu (Illinois)
Field Goals Attempted	27 (11-27)	Luka Garza at Minnesota	19 (5-19)	Marcus Carr (Minnesota)
Field Goal Percentage (min. 5 made)	.933 (14-15)	Luka Garza vs. Southern	.800 (8-10)	Brandon Johnson (Minnesota)
3-Point Field Goals Made	7 (7-16)	Jordan Bohannon vs. North Carolina	8 (8-10)	Brandon Johnson (Minnesota)
3-Point Field Goals Attempted	16 (7-16)	Jordan Bohannon vs. North Carolina	10	Suggs (Gonzaga)/Johnson (Minnesota)
3-Point Field Goals Pct. (min. 5 made)	.857 (6-7)	Luka Garza vs. Iowa State	.800 (8-10)	Brandon Johnson (Minnesota)
Free Throws Made	10 (10-12)	Luka Garza vs. Southern	9 (9-10)	Aljami Durham (Indiana)
Free Throws Attempted	14	Luka Garza vs. Michigan State	10 (9-10)	Aljami Durham (Indiana)
Free Throw Pct. (min. 7 made)	.833 (10-12)	Luka Garza vs. Southern	.900 (9-10)	Aljami Durham (Indiana)
Offensive Rebounds	11	Luka Garza at Minnesota	6	Micah Potter (Wisconsin)
<u>Defensive Rebounds</u>	11	Keegan Murray at Wisconsin	13	Joel Ayayi (Gonzaga)
<u>Total Rebounds</u>	17	Luka Garza at Minnesota	18	Joel Ayayi (Gonzaga)
<u>Assists</u>	14	Jordan Bohannon vs. Minnesota	9	Walker (Ohio State)/Trice (Wisconsin)
<u>Steals</u>	6	Joe Toussaint at Maryland	3	8x, last by Anthony Leal (Indiana)
<u>Blocks</u>	4	2x, last by Jack Nunge at Illinois	4	Robbins (Minnesota)/Thompson (Indiana)
Turnovers	4	6x, last by Luka Garza vs. Indiana	8	Trendon Hankerson (Northern Illinois)





# 2020-21 IOWA RECORD WHEN...

When playing at home: When playing on the road: When playing on a neutral court:	5-3 W	/hen leading at the I /hen trailing at the h /hen tied at the half	nalf: 0-4	When wearing When wearing When wearing When wearing	Black: Gold:	10-0 5-3 1-1 0-2
When lowa scores 100 points or more When lowa scores 90-99 points: When lowa scores 80-89 points: When lowa scores 70-79 points: When lowa scores under 70 points:	e:	3-0 4-1 5-2 4-1 0-2	Iowa field goal per Iowa 3-point per Iowa 3-point per Iowa free throw p		402-831 267-572 137-345 87-210 222-302 129-185	.484 .467 .397 .414 .735
When opponent scores 100 points or When opponent scores 90-99 points: When opponent scores 80-89 points: When opponent scores 70-79 points: When opponent scores 60-69 points: When opponent scores fewer than 60		0-1 0-1 1-3 7-0 4-1 4-0	On Sunday: On Monday: On Tuesday: On Wednesday: On Thursday:	3-1 0-0 4-0 2-0 3-2		
When Iowa shoots at least 50% from When Iowa shoots less than 50% from When opponent shoots at least 50% When opponent shoots less than 50% When Iowa has higher FG% than opp When opponent has higher FG%: When FG% is equal:	m the field: from the field: % from the field		On Friday: On Saturday: On BTN: On CBS: On ESPN: On ESPN2: On ESPNU: On BTN Plus:	2-2 2-1 7-1 1-1 2-1 2-0 0-0 0-0		
When lowa outrebounds opponent: When opponent has more rebounds: When rebounds are equal:		13-2 3-4 0-0	On FS1 On CBS SN: On NBC SN: FOX:	3-2 0-0 0-0 1-1		
When lowa shoots at least 80% from When lowa shoots less than 80% from When opponent shoots at least 80% When opponent shoots less than 80% When lowa shoots more free throws When opponent shoots more free th When free throws attempts are equal When lowa has higher FT% than oppower opponent has higher FT%: When FT% is equal:	m the line: from the line: 6 from the line than opponen rows: l:		Fewest Points, Find Most Points Allow Fewest Points, Second Fewest Points, Second Fewest Points Allow Fewest Points Allow Fewest Points Allow Fewest Halftime Allow Fewest Halftime Allow Fewest Points Allow Fewest Point	Half: 58 vs. Southern rst Half: 31 vs. Indiana wed, First Half: 51 vs. wed, First Half: 25 vs. Fond Half: 55 vs. North econd Half: 32 vs. India wed, Second Half: 50 vowed, Second Half: 26 Advantage: 24 vs. North Deficit: 14 vs. Gonzag	Gonzaga Rutgers ern Illinois ana vs. Indiana 5 vs. Norther hern Illinois	n Illinois
When Iowa shoots at least 50% from When Iowa shoots less than 50% from When opponent shoots at least 50% When opponent shoots less than 50% When Iowa has a higher 3-point FG% When opponent has a higher 3-point When 3-point FG% is equal:	m 3-point rang from 3-point ra 6 from 3-point than opponer	e: ange: range:	5-0 11-6 0-1 16-5 12-1 4-4 0-1			
When Iowa has more assists than op When opponent has more assists: When assists are equal:	ponent:		13-1 1-3 2-1			
When lowa has fewer turnovers than When opponent has fewer turnovers When turnovers are equal: When lowa has more steals than opp When opponent has more steals: When steals are equal:	:		12-3 4-2 0-1 7-1 6-4 3-1			







# UNDER McCAFFERY... IOWA RECORD WHEN...

When playing at home: 143-44 When playing on the road: 42-72 When playing on a neutral court: 25-31	When leading at the h When trailing at the h When tied at the half	nalf: 28-105	When wearing When wearing When wearing When wearing	Black: 5	32-42 54-91 21-11 3-4
When Iowa scores 100 points or more: When Iowa scores 90-99 points: When Iowa scores 80-89 points: When Iowa scores 70-79 points: When Iowa scores under 70 points:	12-0 38-8 61-17 69-44 30-80		centage on road: entage at home:	5134-11087 4279-9857 1337-3648 1129-3267 3256-4526 2389-3228	.463 .434 .366 .345 .719
When opponent scores 100 points or more: When opponent scores 90-99 points: When opponent scores 80-89 points: When opponent scores 70-79 points: When opponent scores 60-69 points: When opponent scores fewer than 60 points:	0-7 3-24 12-42 56-48 70-26 69-2	On Sunday: On Monday: On Tuesday: On Wednesday: On Thursday: On Friday:	39-25 12-6 31-23 21-21 31-33 28-15		
When lowa shoots at least 50% from the field: When lowa shoots less than 50% from the field When opponent shoots at least 50% from the field when opponent shoots less than 50% from the When lowa has higher FG% than opponent: When opponent has higher FG%: When FG% is equal:	ield: 6-62	On Saturday: On BTN: On CBS: On ESPN: On ESPN2: On ESPNU:	44-25 88-75 3-4 14-18 19-17 17-9		
When Iowa outrebounds opponent: When opponent has more rebounds: When rebounds are equal: When Iowa shoots at least 80% from the line:	154-58 49-82 7-9 53-31	·	14-9 1-1 1-3 2-1 1-0 Half: 68 vs. Alabama		
When lowa shoots less than 80% from the line. When opponent shoots at least 80% from the l When opponent shoots less than 80% from the When lowa shoots more free throws than oppowent opponent shoots more free throws: When opponent shoots more free throws: When free throws attempts are equal: When lowa has higher FT% than opponent: When opponent has higher FT%: When FT% is equal:	ine: 39-35 line: 173-113	Most Points Allowe Fewest Points Allow Most Points, Secon Fewest Points, Secon Most Points Allow Fewest Points Allo Largest Halftime A	at Half: 14 vs. Indianald, First Half: 61 at Purwed, First Half: 12 vs. and Half: 63 at Minne wond Half: 15 vs. Norwed, Second Half: 61 wed, Second Half: 1 dvantage: 37 vs. Arkeficit: 31 vs. Purdue	rdue, '20 . UNC Wilmingto sota, '18 thern Iowa, '14 at Oregon, '12 6 vs. UNI, '10 cansas-Pine Bluff	
When lowa shoots at least 50% from 3-point ra When lowa shoots less than 50% from 3-point When opponent shoots at least 50% from 3-po When opponent shoots less than 50% from 3-po When lowa has a higher 3-point FG% than opp When opponent has a higher 3-point FG%: When 3-point FG% is equal:	range: 177 int range: 208 oint range: 208 onent: 15	32-10 7-140 3-28 3-121 54-45 1-105 0-2			
When lowa has more assists than opponent: When opponent has more assists: When assists are equal:		56-37 45-99 9-12			
When lowa has fewer turnovers than opponen When opponent has fewer turnovers: When turnovers are equal: When lowa has more steals than opponent: When opponent has more steals: When steals are equal:	12 12	33-52 53-83 15-14 24-45 55-89 21-14			







# IOWA SUPERLATIVES UNDER McCAFFERY

# **TEAM**

### **Most Points Scored**

- 116 -- Savannah State (11/13/16)
- 111 -- SIU Edwardsville (11/26/10) 110 -- Savannah State (12/22/18)
- 109 -- Md. Eastern Shore (11/14/13)
- 106 -- Northern Illinois (12/13/20) 105 -- lowa State (12/11/20) 105 -- Alabama State (11/21/18) 105 -- Central Arkansas (12/19/11)

### **Fewest Points Allowed**

- 1. 36 -- Howard (11/15/12) 2. 39 -- UNC Wilmington (11/8/13) 39 -- Northern Iowa (12/7/10) 4. 40 -- Louisiana Monroe (11/16/10) 5. 41 -- Abilene Christian (11/17/13)

# Field Goals Made

- 42 -- Savannah State (11/13/16)
- 42 -- Central Arkansas (12/19/11)
  3. 41 -- Northern Illinois (12/13/20)
  4. 40 -- Coppin State (11/15/15)
- 39 -- Savannah State (12/22/18) 39 -- Kennesaw State (12/29/19)
- **Field Goals Attempted**
- 87 -- Savannah State (11/13/16) 79 -- Oregon (3/18/12)

- **78 -- Minnesota (12/25/20)** 77 -- Nebraska (1/7/20) 77 -- Nebraska (1/5/17)
- 76 -- North Carolina (12/8/20)
  - 76 -- Central Arkansas (12/19/11) 76 -- South Dakota (12/4/12)

- Field Goal Percentage (20 Made)
  1. .680 -- Illinois (1/20/19)
  2. .643 -- Maryland (2/8/15)
  3. .630 -- Indiana (1/29/12)
  4. .627 -- Michigan (2/5/15)
  5. .623 -- Abilene Christian (11/17/13)
  6. .617 -- Arkansas-Pine Bluff (12/22/13)

### 3-Point Field Goals Made

- s-roint rield Goals Made
   19 -- Savannah State (12/22/18)\*
   18 -- Savannah State (11/13/16)
   17 -- North Carolina (12/8/20)
   16 -- Maryland (2/25/17)

   16 -- TCU (3/19/17)
   15 -- Illinois (1/20/19)

   14 -- Ohio State (2/4/21)

   14 -- Omaha (12/3/16)

# 3-Point Field Goals Attempted

- 43 -- Savannah State (11/13/16) \* 42 -- Savannah State (12/22/18)
- 40 -- North Carolina (12/8/20)
- 4. 36 -- Iowa State (12/7/17)
- 35 -- Notre Dame (11/29/16)

## 3-Point FG Percentage (10 Made)

- .714 (15-21) Illinois (1/20/19) .632 (12-19) Wisconsin (2/18/21) .619 (13-21) Northern Illinois (11/17/11)
- .615 (16-26) Maryland (2/25/17) .611 (11-18) Rutgers (1/31/17)

## Free Throws Made

- 39 -- Indiana (2/21/17) 38 -- Omaha (11/10/13)
- 34 -- Green Bay (11/11/18) 34 -- Illinois (2/28/18) 33 -- Illinois (1/11/18)

- 6. 32 -- Md. Eastern Shore (11/14/13)

## **Free Throws Attempted**

- 1. 49 -- Omaha (11/10/13) 2. 47 -- Indiana (2/21/17) 3. 45 -- Green Bay (11/11/18) 4. 43 -- UM Eastern Shore (11/14/13) 43 -- Michigan State (1/28/14) 6. 41 -- Illinois (2/28/18)

# Free Throw Percentage (10 Made)

- 1. 1.000 (15-15) Illinois (3/8/20)

- 1.000 (15-15) Virginia (3/27/13) 1.000 (13-13) Purdue (12/28/16) .929 (26-28) North Florida (12/22/14)
- .926 (25-27) Penn State (2/28/15)
- .923 (12-13) Iowa State (12/12/14)
- .917 (11-12) Michigan St (3/15/13)

# **Most Rebounds**

- 1. 57 -- Western Illinois (12/3/20)
- 57 -- Md. Eastern Shore (11/14/13)
- 56 -- UNC Wilmington (11/8/13)
- 56 Brown (12/3/11)
- 56 -- SC State (12/19/12)
- 6. 55 -- Minnesota (12/25/20)

### **Most Assists**

- 1. 34 -- Northern Illinois (12/29/17)
- 33 -- Savannah State (11/13/16)
- 3. 32 -- Central Arkansas (12/19/11)
- 31 -- Coppin State (11/15/15)
- 30 -- Savannah State (12/22/18)
- 29 -- Northern Illinois (12/13/20)
  - 29 -- Illinois (1/20/19)

- 1. 19 SIU Edwardsville (11/26/10)
- 2. 16 -- UMBC (12/6/14)
- 3. 15 -- Rutgers (1/31/17)
- 4. 14 -- Kennesaw State (12/29/19)
  - 14 -- Maryland (1/19/17)
  - 14 -- Marquette (11/19/15)
  - 14 -- Penn (11/22/13)
  - 14 Idaho St (12/4/10)
  - 14 Chicago St (11/11/11)
- 13 -- Rutgers (2/19/15)
- 13 IPFW (11/26/11)
- 13 -- UT-Pan American (11/9/12)

# Most Blocked Shots

- 1. 14 -- Drake (12/19/15) \*
- 2. 13 -- Illinois (3/5/13)
- 12 -- UNC Wilmington (11/8/13) 12 -- Northern Illinois (11/26/14)
- 11 -- Michigan State (12/29/15)
- 10 -- Penn State (2/15/14)
  - 10 -- UT-Pan Amèrican (11/9/12)

# **Fewest Turnovers**

- 1. 3 -- Temple (3/18/16)
- 3 -- Drake (12/19/15)
- 4 -- Michigan (1/17/16)
- 4 -- Nichigan (1/1/16)
   4 -- Northwestern (2/15/15)
   5 -- Michigan State (2/13/21)
   5 -- Michigan State (2/2/21)
- - 5 -- Stetson (12/5/16)
  - 5 -- Davidson (3/20/15)
  - 5 -- Abilene Christian (11/17/13)

  - 5 -- Drake (12/7/13)
  - 5 -- UTEP (11/29/13) 5 -- Purdue (3/2/14)
- 5 Boise St (12/22/11)
- \* -- denotes school record

# INDIVIDUAL

# **Most Points:**

- 44 -- Luka Garza at Michigan (12/6/19)
   42 -- Peter Jok vs. Memphis (11/26/16)
- 3. 41 -- Luka Garza vs. Southern (11/27/20)
- 38 -- Luka Garza at Indiana (2/13/20) 35 -- Luka Garza vs. Western Illinois (12/3/20)
  - 35 -- Peter Jok vs. Indiana (2/21/17) 34 -- Luka Garza vs. Iowa State (12/11/20)
  - 34 -- Luka Garza vs. Penn State (1/4/20) 34 -- Peter Jok vs. Nebraska (1/5/17)

- Field Goals Made

  1. 17 -- Luka Garza at Michigan (12/6/19)

  2. 14 -- Luka Garza at Indiana (2/13/20)

  14 -- Luka Garza at Indiana (2/13/20)

  4. 13 -- Luka Garza vs. Minnesota (1/10/21)

  13 -- Luka Garza vs. Iowa State (12/11/20)

  13 -- Luka Garza vs. Western Illinois (12/3/20)

  13 -- Luka Garza vs. Penn State (1/4/20)

  7. 12 -- Luka Garza vs. North Florida (11/21/19)

  12 -- Luka Garza vs. Oral Roberts (11/15/19)

  12 -- Luka Garza vs. Oral Roberts (11/15/19)

  12 -- Jarrod Uthoff vs. Iowa State (12/10/15)

  12 -- Matt Gatens vs Wisconsin (2/23/12)

  12 -- Peter Jok vs. Nebraska (1/5/17)

- Field Goals Attempted
  1. 32 -- Luka Garza at Michigan (12/6/19)
  2. 28 -- Luka Garza vs. Penn State (2/29/20)
  3. 27 -- Luka Garza at Minnesota (12/25/20)
  24 -- Devyn Marble vs. Wisconsin (1/5/14)
  24 -- Peter Jok vs. Nebraska (1/5/17)
- 3-Point FG Made
  1. 8 -- Peter Jok vs. Memphis (11/26/16)
  8 -- Jordan Bohannon vs. Maryland (2/25/17)
  3. 7 -- Jordan Bohannon vs. N. Carolina (12/8/20)
  7 -- Jordan Bohannon vs. N'western (2/25/18)
  7 -- Jordan Bohannon vs TCU (3/19/17)
  7 -- Devyn Marble vs Oregon (3/18/12)
  7 -- Matt Gatens vs Wisconsin (2/23/12)
  7 -- Matt Gatens vs Indiana (2/19/12)

- 3-Point Field Goals Attempted
  16 -- Jordan Bohannon vs. N. Carolina (12/8/20)
  15 -- Jordan Bohannon at Notre Dame (12/3/16)
  14 -- Jordan Bohannon at Syracuse (12/3/19)
  14 -- Jordan Bohannon vs. Savannah St. (12/22/18)
  14 -- Jordan Bohannon vs. N'western (2/25/18)
  12 -- Jordan Bohannon at Illinois (1/11/18)
  12 -- Jordan Bohannon vs. Omaha (12/3/16)

- Free Throws Made
- 22 -- Peter Jok vs. Indiana (2/21/17) \*
  24 -- Peter Jok vs. Indiana (2/21/17) \*
  14 -- Roy Devyn Marble vs. UNI (12/15/12)
  14 -- Aaron White vs. Texas (11/20/14)
  13 -- Tyler Cook vs. UAB (11/22/17)
  13 -- Aaron White vs. Wisconsin (1/19/13)
- Most Rebounds:
- ost Rebounds:

  18 -- Luka Garza vs. Wisconsin (1/27/20)

  18 -- Luka Garza at Nebraska (1/7/20)

  18 -- Adam Woodbury vs. Wisconsin (2/24/16)

  17 -- Luka Garza at Minnesota (12/25/20)

  17 -- Aron White vs. Iowa State (12/13/13)

  16 -- Luka Garza vs. Wisconsin (1/23/18)

  16 -- Gabriel Olaseni at Purdue (1/24/15)

- ost Assists

  13 -- Jordan Bohannon vs. TCU (3/19/17)

  12 -- Mike Gesell vs. Minnesota (2/14/16)

  12 -- Mike Gesell vs. Coppin State (11/15/15)

  11 -- Jordan Bohannon vs. Wisconsin (1/23/18)

  11 -- Jordan Bohannon vs. South Dakota (3/15/17)

  11 -- Mike Gesell vs. Michigan (3/5/16)

  11 -- Devyn Marble vs. Wisconsin (2/22/14)

  11 -- Bryce Cartwright vs. Dayton (3/13/12)

  10 -- Connor McCaffery at Maryland (1/7/21)

  10 -- Jordan Bohannon vs. Minnesota (12/9/19)

  10 -- Jordan Bohannon vs. Minnesota (1/30/18)

  10 -- Jordan Bohannon vs. Ohio State (1/4/18)

  10 -- Jordan Bohannon vs. Indiana (3/9/17)

  10 -- Mike Gesell vs. Nebraska (1/5/16)

  10 -- Mike Gesell vs. Tenn. Tech (12/22/15)
- Most Steals
  1. 7 -- Eric May vs. SIUE (11/26/10)
  2. 6 -- Joe Toussaint at Maryland (1/7/21)
  6 -- Jordan Bohannon vs. Pitt (11/27/18)
  6 -- Roy Devyn Marble vs. Penn (11/22/13)
  6 -- Eric May at Wake Forest (11/30/10)
  6. 5 -- Joe Toussaint vs. Kennesaw St (12/29/19)
  5 -- Nicholas Baer vs. Drake (12/16/17)
  5 -- Isaiah Moss vs. Indiana (3/9/17)
  5 -- Jarryd Cole at Mich St (3/2/11)
  5 -- Matt Gatens vs. Idaho St (12/4/10)
  5 -- Aaron White vs. North Florida (12/22/14)
  5 -- Mike Gesell at Penn State (2/28/15)
- **Most Blocks** ost Blocks
  7 -- Melsahn Basabe vs. Iowa St (12/10/10)
  7 -- Gabriel Olaseni vs. Illinois (3/5/13)
  6 -- Nicholas Baer at Nebraska (1/5/17)
  6 -- Jarrod Uthoff vs. Minnesota (2/14/16)
  6 -- Jarrod Uthoff vs. Michigan State (12/29/15)
  6 -- Nicholas Baer vs. Drake (12/19/15)
- 6 -- Melsahn Basabe vs. Ohio St (1/4/11)
  - hawkeyesports.com

# Game 1 - #5 Iowa 97, N.C. Central 67

# N.C. Central vs Iowa Game Totals – Final Statistics November 25, 2020 at Carver-Hawkeye Arena - Iowa City



N.C	C. Centra	al 67																
No.	Player			S	Pts	FG	3FG	FT	OR	DR	TR	PF	Α	TO	Blk	StI	Min	+/-
00	MOULTR	IE, JAMIR		G	9	3-7	3-6	0-0	1	0	1	1	2	1	1	0	28	-26
05	PALMER	, DEVEN		G	7	3-8	0-5	1-2	1	1	2	4	1	1	0	0	20	-14
12	PERKINS	S, JORDAN	I	G	7	1-4	0-0	5-6	- 1	3	4	3	4	5	0	0	25	-18
24	FENNEL	L, NICOLA	S	G	12	5-10	0-1	2-2	2	5	7	3	1	5	1	1	38	-31
25	KABEYA	, NEHEMIE		F	2	1-2	0-0	0-0	- 1	3	4	5	0	0	0	0	8	4
01	MELVIN,	MIKE		G	3	1-1	0-0	1-3	1	0	1	0	3	2	0	2	15	-12
02	WRIGHT	JUSTIN		G	0	0-3	0-2	0-0	0	3	3	2	- 1	0	0	- 1	9	-5
03	GRAVES	, TY		G	8	2-4	2-3	2-2	0	0	0	0	1	0	0	0	20	-15
21	AYETEY,	KOBBY		F	4	2-3	0-0	0-0	2	1	3	5	0	- 1	0	0	14	-5
22	KEYSER	, C.J.		G	15	6-15	1-2	2-2	0	0	0	1	0	0	0	0	23	-28
	TEAM								2	1	3	0		0				
	TOTALS				67	24-57	7 6-19	13-17	11	17	28	24	13	15	2	4	200	
Shoo	ting By Perio nd	d FG	FG%	3FG	3F	G%	FT	FT%		dball R								
1st	Half	12-30	40%	4-10	4	0%	1-3	33%		est Rui		3						
2nd	Half	12-27	44%	2-9	2	2%	12-14	86%		est lea			-15:0	0				
Gai	me	24-57	42.1%	6-19	31.6	6%	13-17	76.5%	recr	Iriicai F	ouis. IN	one.						

5-28 7-38							79.3%										
5-28	7-38 45	% 6	-17	3	5%	13-17	76%	Larg	est lead inical Fi	7: By 33	3 at 2r	nd-07:	:02				
			-13		1%	10-12	83%	Bigg	est Rur	1: 14-0	-						
FG			BFG		G%	FT	FT%		dball Re								
				97	32-66	10-30	23-29	20	24	44	16	20	9	7	9	200	
								0	0	0	0		0				
, JOSI	, JOSH		С	1	0-1	0-0	1-2	2	0	2	- 1	0	0	0	0	3	1
	Y, PATRICK		F	16	5-10	1-4	5-8	3	0	3	0	1	0	1	1	21	ç
RIS	રાડ		F	2	1-4	0-1	0-0	2	0	2	- 1	0	1	1	0	6	-5
EEGA	EEGAN		F	12	4-10	2-6	2-2	3	4	7	2	1	0	1	0	21	29
N			G	0	0-1	0-1	0-0	0	1	1	0	1	0	0	0	3	3
ONY			G	4	2-5	0-0	0-0	0	0	0	2	2	0	0	1	9	2
N			G	5	0-0	0-0	5-6	1	1	2	0	1	0	0	0	10	-3
JOE			Ğ	3	1-2	1-1	0-0	0	2	2	2	3	3	0	3	16	25
IAEL			F	0	0-0	0-0	0-0	0	0	0	0	0	0	0	0	1	2
1, CO (A			C	26	11-14	0-1	4-4	7	3	10	1	1	1	3	2	24	16
JOE	Y, CONNOR		G	3	1-2	1-2	0-0	0	3	3	3	4	4	0	0	20	11
CJ			G	10	3-5 2-4	3-5 0-2	1-1 5-6	0	1	1	0	3	2	0	0	21 18	12
	I, JORDAN		G	6	2-8	2-7	0-0	0	5	5	1	2	1	0	1	26	23
												Α	TO		StI		+,
				s													

2nd Half	17-38	45%	6-17	35%	13-17	76	8%	Largest lead: By 33 at 2nd-07:02 Technical Fouls: None		
Game	32-66	48.5%	10-30	33.3%	23-29	79.3	%	reciffical routs. Note.		
Game Notes:				Score	1st	2nd	TO	T Points from	NCC	U
Officials: Chris Kashirsky	Beaver, Steve H	onacki, Mike		NCC	29	38	67	In the Paint	32	3
Attendance: 53	5			U-I	44	53	97	Off Turns	4	2
								2nd Chance	9	2
Start Time: 04:0 Fnd Time: 05:5				NCC led for 8		or 29:56.		Fast Break	2	1
Game Duration				Game was tie Times tied: 2		hanges: 5		Bench	30	4

# **Game 2 - #5 Iowa 103, Southern 76**

# Southern U. vs Iowa Game Totals -- Final Statistics November 27, 2020 at Carver-Hawkeye Arena - Iowa City



So	uthern L	J. 76																
No.	Player			S	Pts	FG	3FG	FT	OR	DR	TR	PF	Α	TO	Blk	Stl	Min	+/-
01	SHIVERS	, AHSAN	TE	G	13	5-12	1-5	2-2	0	3	3	1	3	1	0	1	30	-16
05	SADDLE	R, JAYDE	N	G	12	4-10	0-1	4-6	2	3	5	4	5	2	0	0	31	-27
20	LEE, LAN	MARCUS		G	11	4-7	3-4	0-0	2	2	4	3	2	0	0	0	25	-24
35	PARKER			С	8	3-4	0-0	2-2	3	5	8	4	1	2	1	0	19	-13
40	BURNS,	DAMIREE		F	10	3-8	0-0	4-4	2	0	2	4	0	3	1	0	18	-18
00	WILLIAM	S, TERRE	LL	F	0	0-1	0-1	0-0	0	1	1	2	0	1	0	0	4	-3
02		SON, HAI	RRISON	F	8	3-7	1-2	1-2	3	1	4	5	0	3	0	0	15	-6
04	ROLLINS	, ISAIAH		G	0	0-4	0-4	0-0	0	0	0	2	0	2	0	1	5	-7
10	JOHNSO	N, DELOF	₹	G	2	1-1	0-0	0-0	1	0	1	1	0	0	0	0	7	-2
22	ALLEN, A	NDRE		F	0	0-0	0-0	0-0	0	0	0	2	0	- 1	0	0	6	-5
24	TOURE,	ANDRE		F	4	1-4	0-0	2-2	2	2	4	0	1	- 1	0	1	14	C
25	CELE, SA	AMKELO		G	3	1-6	1-2	0-0	0	2	2	0	0	0	0	1	14	-6
30	BROOKS	, BREND	ON	G	5	2-6	1-2	0-1	0	1	- 1	0	0	0	0	1	14	-5
	TEAM								4	3	7	0		0				
	TOTALS				76	27-70	7-21	15-19	19	23	42	28	12	16	2	5	200	
Shoo	iting By Period	FG.	FG%	3FG	3F(	G%	FT	FT%		dball R								
1st	Half	13-34	38%	3-11		7%	6-6	100%		est Ru		1						
2nd	Half	14-36	39%	4-10	40	)%	9-13	69%	Larc	est lea	d: Bv 0	at -						
Ga	me	27-70	38.6%	7-21	33.3	8%	15-19	78.9%	reci	inicai F	ouis: N	one.						
lou	va 103																	
No.	Player			s	Pts	FG	3FG	FT	OR	DR	TR	PF	Α	то	Blk	Stl	Min	+/-
02	DOLLAND	ON IODI	DANI		. to	2.7	1.5	0.0	4	2	2	- 1			0	4	20	24

low	ra 103															
No.	Player	S	Pts	FG	3FG	FT	OR	DR	TR	PF	Α	TO	Blk	Stl	Min	+/-
03	BOHANNON, JORDAN	G	5	2-7	1-5	0-0	1	2	3	1	7	0	0	1	28	24
05	FREDRICK, CJ	G	7	2-6	1-4	2-2	1	1	2	2	6	1	0	0	25	23
10	WIESKAMP, JOE	G	16	5-12	4-6	2-4	2	5	7	0	3	- 1	0	0	23	21
30	MCCAFFERY, CONNOR	G	7	2-2	1-1	2-2	2	4	6	2	5	- 1	1	0	26	25
55	GARZA, LUKA	С	41	14-15	3-3	10-12	1	8	9	4	0	2	3	0	29	18
01	TOUSSAINT, JOE	G	5	2-5	1-1	0-0	0	0	0	- 1	3	2	0	0	17	4
04	ULIS, AHRON	G	6	1-2	0-1	4-4	0	0	0	- 1	- 1	0	0	0	10	3
11	PERKINS, TONY	G	0	0-2	0-0	0-0	2	0	2	1	0	0	0	0	6	-3
15	MURRAY, KEEGAN	F	9	3-4	1-1	2-3	0	3	3	2	0	- 1	2	1	16	6
22	MCCAFFERY, PATRICK	F	7	3-7	0-2	1-4	1	2	3	3	2	1	0	2	20	14
	TEAM						0	2	2	0		1				
	TOTALS		103	34-62	12-24	23-31	10	27	37	17	27	10	6	4	200	

Shooting By Per Period	riod FG	FG%	3FG	3FG%	FT	FT%	Deadball Rebounds: 3,0 Last FG: 2nd-01:18
1st Half	19-30	63%	6-11	55%	14-21	67%	Biggest Run: 11-0
2nd Half	15-32	47%	6-13	46%	9-10	90%	Largest lead: By 34 at 2nd-01:1
Game	34-62	54.8%	12-24	50.0%	23-31	74.2%	Technical Fouls: None.

Game Notes:	Score	1st	2nd	TOT	Points from	S-U	U-I
Officials: Paul Szelc, Scott Siville, Brian McNutt Attendance: 535	S-U	35	41	76	In the Paint	34	38
Attendance: 535	U-I	58	45	103	Off Turns	9	28
Start Time: 05:04 PM ET					2nd Chance	14	6
End Time: 06:59 PM ET Game Duration: 1:55	S-U led for 0:0		or 39:10.		Fast Break	13	11
Carle Barason. 1.00	Game was tied: Times tied: 0		Changes: 0		Bench	22	27

# Game 3 - #3 Iowa 99, Western Illinois 58



		Dec	ember 0	Gan	ne Tota	als Fi	vs lowa nal Statis lawkeye	tics	a - Iov	va Ci	ity				1	Ĉ	k
Western II	l. 58																
No. Player			S	Pts	FG	3FG	FT	OR	DR	TR	PF	Α	TO	Blk	Stl	Min	+
	ANTHONY		G	0	0-4	0-3	0-0	1	2	3	3	1	1	0	0	18	-1
	ON, TAMEL		F	12	6-13	0-1	0-2	2	4	6	3	2	2	0	0	26	-2
03 BROOK	ENS, JUST	IN	G	7	3-9	1-4	0-0	0	0	0	0	1	2	0	0	14	-1
	ON, ROD		F	11	4-12	1-5	2-2	3	7	10	3	2	1	1	0	32	-3
25 CARIUS			F	10	4-11	2-6	0-0	3	2	5	3	2	0	3	3	23	-2
10 BURREL	L, CAMER	ON	F	6	2-5	1-2	1-3	4	5	9	3	0	2	0	0	21	-1
20 SANDAC	GE, COLTO	N	G	2	1-6	0-4	0-1	0	0	0	2	5	- 1	- 1	0	13	
21 JETER I	V, ROBER	Γ	G	0	0-0	0-0	0-0	0	0	0	0	0	0	0	0	5	-1
22 WATSON	N, MARCU	S	G	5	2-12	0-3	1-2	0	4	4	2	4	4	0	2	30	-3
23 HINTON	, RAMEAN		F	5	2-7	1-2	0-0	1	1	2	2	0	0	0	1	7	
35 TALTON TEAM			G	0	0-1	0-1	0-0	0	0	0 5	2	0	1	0	0	8	-2
TOTALS	3			58	24-80	6-31	4-10	17	27	44	23	17	14	5	6	198	
Charties D. Davis																	
Shooting By Perion Period	FG FG	FG%	3FG	3	BFG%	FT	FT%		idball Ri t FG: 2n								
1st Half	11-39	28%	2-16		13%	2-4	50%		est Rui		2						
2nd Half	13-41	32%	4-15		27%	2-6	33%		est lea								
Game	24-80	30.0%	6-31	19	.4%	4-10	40.0%	lec	hnical F	ouls: N	one.						
	NON, JORI	DAN	G	0	0-3	0-2	0-0	0	6	6	0	5	2	0	0	19	1
05 FREDRI			G	6	1-2	1-1	3-4	0	1	1	0	4	1	0	0	23	1
	MP, JOE		G	11	2-6	2-4	5-6	1	4	5	2	0	1	0	0	23	2
	FERY, CON	INOR	G	2	1-3	0-2	0-0	1	5	6	2	6	1	0	1	23	1
55 GARZA,			С	35	13-21	2-4	7-10	3	7	10	2	1	2	2	1	25	2
00 BAER, N			F	0	0-0	0-0	0-0	0	0	0	0	0	0	0	0	1	
	AINT, JOE		G	6	2-5	0-0	2-3	0	1	1	2	2	2	- 1	- 1	14	1
02 NUNGE,			F	18	8-11	2-4	0-0	2	3	5	3	0	0	1	1	19	2
04 ULIS, AF			G	2	0-0	0-0	2-2	1	0	1	0	2	2	0	0	9	
	S, TONY		G	0	0-0	0-0	0-0	0	1	1	1	0	0	0	0	6	
13 ASH, AL			G	2	1-3	0-1	0-0	0	1	1	1	1	0	0	0	3	- 1
	Y, KEEGAN	l	F	5	1-4	0-1	3-4	0	6	6	1	1	0	3	0	15	- 1
20 MURRA			F	0	0-1	0-0	0-0	0	2	2	1	0	0	0	0	1	
	FERY, PATI		F	10	3-9	1-4	3-4	1	5	6	2	3	0	0	0	15	2
23 OGUND	ELE, JOSH	1	С	2	1-2	0-0	0-0	2	0	2	0	0	0	0	0	1	
TEAM								2	2	4	0		0				
TOTALS	;			99	33-70	8-23	25-33	13	44	57	17	25	11	7	4	198	
Shooting By Perio	od																
Period	FG	FG%	3FG		G%	FT	FT%	Dea Las	idball Ri t FG: 2n	10-00:3	ນ: ວ,0 3						
1st Half	16-36	44%	4-15		7%	12-17	71%	Bigg	gest Rui	7: 16-0							
2nd Half	17-34	50%	4-8		0%	13-16	81%		gest lea hnical F			nd-00	:33				
Game	33-70	47.1%	8-23	34.8	3%	25-33	75.8%										
Game Notes:				Sco	ore	1st	2nd T	ОТ		nts fro				WIU		J-I	
Officials: Rob Rile Attendance: 543	y, Kelly Pfeifer	, Rob Kuenen	an	WIL		26		58		e Pain	ıt			28		46	
				U-I		48	51	99	Off 1	Turns				16		19	

# Game 4 - #3 Iowa 93, #16 North Carolina 80

# North Carolina vs Iowa Game Totals -- Final Statistics December 08, 2020 at Carver-Hawkeye Arena - Iowa City

No.	Player	S	Pts	FG	3FG	FT	OR	DR	TR	PF	A	TO	Blk	Stl	Min	+/-
01	BLACK, LEAKY	G	9	4-10	1-1	0-0	1	8	9	2	2	1	0	2	28	-17
02	LOVE, CALEB	G	11	4-13	1-4	2-3	2	2	4	1	6	4	0	1	32	-17
04	DAVIS, RJ	G	12	4-8	2-5	2-4	0	2	2	1	8	3	0	0	33	-10
05	BACOT, ARMANDO	F	4	2-4	0-0	0-0	3	8	11	5	0	2	1	0	22	-2
15	BROOKS, GARRISON	F	17	7-11	0-0	3-3	4	4	8	4	2	2	0	0	33	-4
03	PLATEK, ANDREW	G	10	3-7	2-3	2-2	0	1	1	0	0	2	0	0	16	-6
11	SHARPE, DAY'RON	F	13	5-6	0-0	3-6	2	4	6	4	1	3	0	2	14	-4
13	KESSLER, WALKER	F	2	1-3	0-0	0-2	1	0	1	1	0	0	1	0	6	-5
14	JOHNSON, PUFF	G	2	1-1	0-0	0-0	0	0	0	0	0	0	0	0	4	-1
24	WALTON, KERWIN	G	0	0-2	0-2	0-0	0	2	2	0	3	1	0	2	12	1
	TEAM						2	1	3	0		0				
	TOTALS		80	31-65	6-15	12-20	15	32	47	18	22	18	2	7	200	

Shooting By Period Period	FG	FG%	3FG	3FG%	FT	FT%	Deadball Rebounds: 3,0 Last FG: 2nd-02:34
1st Half	13-32	41%	2-8	25%	3-4	75%	Biggest Run: 6-0
2nd Half	18-33	55%	4-7	57%	9-16	56%	Largest lead: By 1 at 2nd-09:30 Technical Fouls: None
Game	31-65	47.7%	6-15	40.0%	12-20	60.0%	recrinical rocas. Notice.

No.	a 93 Plaver			S	Pts	FG	3FG	FT	OR	DR	TR	PF	Α	то	Blk	Stl	Min	+/
03	BOHANNO	N JORD	AN	G	24	8-17	7-16	1-2	0	0	0	0	6	4	0	0	31	12
05	FREDRICH			G	21	8-11	5-7	0-0	0	0	0	1	0	1	0	2	34	
10	WIESKAM	P, JOE		G	19	7-12	5-7	0-0	2	7	9	3	5	3	0	1	32	12
30	MCCAFFE	RY, CON	NOR	G	0	0-0	0-0	0-0	0	2	2	4	2	0	0	2	17	
55	GARZA, LI	JKÁ		С	16	6-20	0-1	4-8	7	7	14	4	2	- 1	4	1	35	9
01	TOUSSAIN	NT, JOE		G	6	2-3	0-1	2-3	0	1	1	2	3	1	0	0	12	1:
02	NUNGE, J.	ACK		F	4	2-9	0-5	0-0	2	1	3	3	2	0	0	0	22	
15	MURRAY,	KEEGAN		F	3	1-1	0-0	1-1	1	0	- 1	0	0	0	1	1	7	
22	MCCAFFE	RY, PATE	ICK	F	0	0-3	0-3	0-0	1	3	4	0	2	0	0	- 1	11	
	TEAM								1	3	4	0		1				
	TOTALS				93	34-76	17-40	8-14	14	24	38	17	22	11	5	8	200	
Shooti Perio	ing By Period	FG	FG%	31	FG	3FG%	FT	F		eadball			D					
1st F		15-35	43%	11-:		50%				ast FG: laaest F								
	Half	19-41	46%	6-		33%	6-10			argest le			4.40	.50				

10-41	7070	0-10	0070	0-10	- 00	70 70	chnical Fouls: None		
34-76	44.7%	17-40	42.5%	8-14	57.1	%	ournous r duid. redric.		
			Score	1st	2nd	тот	Points from	UNC	U-I
oski, Larry Scin	otto, Courtney	Green	UNC	31	49	80	In the Paint	42	30
			U-I	43	50	93	Off Turns	9	23
							2nd Chance	14	21
					or 37:52.		Fast Break	24	6
:55			Game was tied Times tied: 1		hanges: 4		Bench	27	13
	34-76	34-76 44.7%  DOSKI, Larry Scirotto, Courtney  PM ET PM ET	34-76 44.7% 17-40  oski, Larry Scirotto, Courtney Green  PM ET  PM ET	34-76 44.7% 17-40 42.5%  oski, Larry Scirotto, Courtney Green  UNC  U-I  PM ET  PM ET  UNC 104 for 0:: 6.353  UNc 6 for 0:: 6.36me was tellow	34-76 44.7% 17-40 42.5% 8-14  soski, Larry Scirotto, Courtney Green UIC 31  PM ET UIC 676.951 UI-1616. Base was telled from 958 UI-1616. Base was telled from 958 UI-1616.	34-76 44.7% 17-40 42.5% 8-14 57.1  oski, Larry Scirotto, Courtney Green	34-76 44.7% 17-40 42.5% 8-14 57.1% 7.  soski, Larry Scirotho, Courtney Green	34-76         44.7%         17-40         42.5%         8-14         57.1%         Technical Fouls: None.           pask, Larry Scirotto, Courtney Green         Score         1st         2nd         TOT         Points from           UNC         31         49         80         1bit Paint         Off Turns           UH         43         50         93         0th Paint         Off Turns           PM ET         UNC Led for 0.5ft LU led for 37.52.         2nd Chance         Fast Break           Fast Break         Fast Break	34-76

WIU led for 0:00. U-I led for 39:11. Game was tied for 0:19. Times tied: 0 Lead Changes: 0





# **Game 5 - #3 Iowa 105, Iowa State 77**

# Iowa St. vs Iowa Game Totals -- Final Statistics December 11, 2020 at Carver-Hawkeye Arena - Iowa City



low	/a St. 7	7																
No.	Player			S	Pts	FG	3FG	FT	OR	DR	TR	PF	Α	TO	Blk	Stl	Min	+/-
05	COLEM	AN-LANDS	, JALEN	G	17	6-9	5-7	0-0	2	4	6	4	1	2	0	0	31	-29
13	JOHNS(	ON, JAVAN		F	20	8-16	2-8	2-2	- 1	1	2	3	2	3	0	0	30	-8
33	YOUNG	, SOLOMO	N	F	6	2-5	0-0	2-2	5	1	6	2	0	0	- 1	0	28	-6
45	BOLTON	N, RASIR		G	18	7-13	2-5	2-3	1	4	5	1	5	2	0	3	33	-11
55	DUBAR.	DARLINS	TONE	G	0	0-0	0-0	0-0	0	0	0	0	0	2	0	0	10	-14
01	HARRIS	TYLER		G	8	2-9	2-8	2-2	0	3	3	3	2	0	0	1	28	-21
04	CONDIT	T, GEORG	E	F	0	0-2	0-0	0-1	0	1	- 1	- 1	1	2	0	0	10	-16
10	FOSTER	R. XAVIER		F	8	3-7	2-2	0-0	2	2	4	2	0	- 1	1	0	14	-7
11	BLACKV	VELL, DUD	DLEY	F	0	0-2	0-1	0-0	0	1	- 1	0	0	2	- 1	0	9	-11
21	WALKE	R. JADEN		G	0	0-1	0-1	0-0	0	1	1	1	0	0	0	0	7	-17
	TEAM	, .							3	0	3	0		3				
	TOTALS	3			77	28-64	13-32	8-10	14	18	32	17	11	17	3	4	200	
Shoo	ting By Peri	od FG	FG%	3FG		3FG%	FT	FT%		dball Re								
1st	Half	15-32	47%	5-14		36%	6-8	75%		est Rur								
2nd	Half	13-32	41%	8-18		44%	2-2	100%		est lead			-07:39	9				
Gai	me	28-64	43.8%	13-32	40	).6%	8-10	80.0%	recr	IIIICAI FI	DUIS. IN	one.						

low	a 105																	
No.	Player			s	Pts	FG	3FG	FT	OR	DR	TR	PF	Α	TO	Blk	Stl	Min	+/-
03	BOHANI	NON, JOR	DAN	G	3	1-7	1-6	0-0	0	2	2	1	5	1	0	2	27	13
05	<b>FREDRI</b>	CK, CJ		G	9	4-8	1-3	0-0	0	0	0	0	2	0	0	0	26	26
10	WIESKA	MP, JOE		G	16	6-9	0-1	4-4	0	4	4	0	0	1	0	0	25	11
30	MCCAFF	ERY, COI	NNOR	G	7	1-6	0-4	5-6	1	5	6	1	2	0	0	0	24	16
55	GARZA,	LUKA		С	34	13-14	6-7	2-4	3	0	3	3	1	1	0	0	17	28
01	TOUSSA	AINT, JOE		G	4	2-5	0-1	0-0	0	0	0	2	7	0	0	0	13	19
02	NUNGE,	JACK		F	17	7-9	1-2	2-2	6	4	10	2	1	3	2	0	19	4
04	ULIS, AF	HRON		G	2	0-1	0-1	2-2	0	0	0	0	1	0	0	0	5	3
11	PERKIN:	S, TONY		G	4	1-1	0-0	2-2	1	0	1	1	0	0	0	0	3	2
13	ASH, AL	ISTIN		G	3	1-1	1-1	0-0	0	0	0	0	0	0	0	0	2	3
15	MURRA'	Y, KEEGAI	N	F	0	0-2	0-2	0-0	1	4	5	2	1	0	0	2	17	-1
20	MURRA'	Y, KRIS		F	0	0-1	0-0	0-0	0	1	1	0	0	0	0	0	3	2
22	MCCAFF	ERY, PAT	RICK	F	6	1-4	1-1	3-4	2	3	5	0	0	1	- 1	2	17	11
23	OGUND	ELE, JOSI	H	С	0	0-0	0-0	0-0	0	1	1	0	0	0	0	0	2	3
	TEAM								0	0	0	0		0				
	TOTALS				105	37-68	11-29	20-24	14	24	38	12	20	7	3	6	200	
Shoot Perio	ing By Perio	d FG	FG%	3FG	3F	G%	FT	FT%		dball Re FG: 2n								
1st I	Half	18-34	53%	3-15	2	0%	13-14	93%		est Run		,						
2nd	Half	19-34	56%	8-14	5	7%	7-10	70%		est lead			d-00:	26				
_									iecn	nicai 🗠	DUIS: N	one.						

Shooting By Pe							
Period	FG	FG%	3FG	3FG%	FT		-T%
1st Half	18-34	53%	3-15	20%	13-14	9	3%
2nd Half	19-34	56%	8-14	57%	7-10	7	0%
Game	37-68	54.4%	11-29	37.9%	20-24	83.	3%
Game Notes:				Score	1st	2nd	TO
Officials: Paul S Attendance: 560		inger, Brooks	Wells	ISU	41	36	77
recirculation. 000				111	62	E3	40

Game Notes:	Score	1st	2nd	TOT
Officials: Paul Szelc, Kipp Kissinger, Brooks Wells Attendance: 560	ISU	41	36	77
Pateriodisce. 000	U-I	52	53	105
Start Time: 09:12 PM ET End Time: 11:06 PM ET Game Duration: 1:53	ISU led for 1:0 Game was tied	for 1:08.	or 37:38.	

Points from	ISU	U-I
In the Paint	24	44
Off Turns	13	26
2nd Chance	13	15
Fast Break	9	5

# Game 6 - #3 Iowa 106, Northern Illinois 53

# Northern III. vs Iowa Game Totals -- Final Statistics December 13, 2020 at Carver-Hawkeye Arena - Iowa City



No	rthern III. 53															
No.	Player	S	Pts	FG	3FG	FT	OR	DR	TR	PF	Α	TO	Blk	Stl	Min	+/-
01	HANKERSON, TRENDON	G	8	3-9	2-7	0-0	2	5	7	3	2	8	0	1	27	-40
12	KUETH, ZOOL	F	7	3-7	0-3	1-1	2	3	5	1	1	2	0	0	24	-30
13	MAKUOI, ADONG	С	14	7-10	0-0	0-0	4	0	4	4	0	0	0	0	26	-33
24	BEANE, DARIUS	G	5	2-11	0-2	1-4	4	2	6	3	1	2	0	1	28	-45
50	CRUMP, ANTHONY	G	10	5-12	0-1	0-2	1	4	5	1	2	2	1	1	34	-34
00	JOHNSON, CHRIS	F	0	0-2	0-0	0-0	1	1	2	0	0	0	0	0	4	-1
02	THORNTON, KALEB	G	6	3-11	0-1	0-0	0	2	2	0	3	2	0	1	29	-39
11	OKANU, CHINEDU KINGSLEY	F	0	0-2	0-0	0-0	3	0	3	3	1	0	0	1	13	-20
20	FILIPPONE, DANIEL	G	0	0-1	0-0	0-0	0	0	0	0	0	0	0	0	1	-1
32	COLE, KEENON	F	3	1-5	0-1	1-2	2	1	3	2	0	- 1	0	0	12	-22
	TEAM						1	1	2	0		1				
	TOTALS		53	24-70	2-15	3-9	20	19	39	17	10	18	1	5	199	

Shooting By Period Period	FG	FG%	3FG	3FG%	FT	FT%	Deadball Rebounds: 2,0 Last FG: 2nd-01:02
1st Half	13-36	36%	0-6	00%	1-2	50%	Biggest Run: 7-0
2nd Half	11-34	32%	2-9	22%	2-7	29%	Largest lead: By 3 at 1st-17:33 Technical Fouls: None.
Game	24-70	34.3%	2-15	13.3%	3-9	33.3%	recillical rouls: None.

ow	ra 106															
No.	Player	S	Pts	FG	3FG	FT	OR	DR	TR	PF	Α	TO	Blk	StI	Min	+/
03	BOHANNON, JORDAN	G	6	2-5	2-5	0-0	0	0	0	1	6	0	0	2	17	17
05	FREDRICK, CJ	G	4	2-3	0-0	0-0	0	1	- 1	0	2	0	0	1	18	33
10	WIESKAMP, JOE	G	20	9-13	1-4	1-3	2	2	4	1	0	- 1	0	2	19	25
30	MCCAFFERY, CONNOR	G	5	2-4	1-3	0-2	1	3	4	1	7	1	0	0	20	25
55	GARZA, LUKA	С	23	8-10	2-3	5-7	2	6	8	0	2	0	- 1	0	20	29
00	BAER, MICHAEL	F	0	0-0	0-0	0-0	0	1	1	0	0	0	1	0	1	
01	TOUSSAINT, JOE	G	6	2-4	0-0	2-2	0	2	2	1	2	2	0	0	18	26
02	NUNGE, JACK	F	4	2-6	0-2	0-0	3	5	8	2	2	0	1	0	14	29
04	ULIS, AHRON	G	4	2-4	0-1	0-0	0	0	0	0	2	2	0	0	14	8
11	PERKINS, TONY	G	4	2-6	0-1	0-0	4	3	7	0	2	0	0	2	10	8
13	ASH, AUSTIN	G	6	2-3	2-2	0-0	0	0	0	0	0	0	0	1	4	3
15	MURRAY, KEEGAN	F	10	4-5	2-3	0-0	2	3	5	0	2	1	3	2	15	17
20	MURRAY, KRIS	F	0	0-0	0-0	0-0	0	0	0	0	0	1	0	1	4	
22	MCCAFFERY, PATRICK	F	14	4-9	2-5	4-4	1	3	4	2	2	0	1	0	21	39
23	OGUNDELE, JOSH	С	0	0-0	0-0	0-0	0	0	0	1	0	0	0	0	4	3
24	HOBBS, NICOLAS	G	0	0-1	0-1	0-0	0	0	0	0	0	0	0	1	1	
	TEAM						0	1	1	0		0				
	TOTALS		106	41-73	12-30	12-18	15	30	45	9	29	8	7	12	199	

Shooting By Pe Period	riod FG	FG%	3FG	3FG%	FT	FT%	Deadball Rebounds: 4,0 Last FG: 2nd-00:25
1st Half	19-34	56%	7-16	44%	6-10	60%	Biggest Run: 15-0
2nd Half	22-39	56%	5-14	36%	6-8	75%	Largest lead: By 53 at 2nd-00:25 Technical Fouls: None.
Game	41-73	56 2%	12-30	40.0%	12-18	66 7%	recrimear routs, Notice.

Game Notes:	Score
Officials: D.J. Carstensen, Donnie Eppley, Steve Honacki	NIU
Attendance: 546	U-I
Start Time: 02:06 PM ET End Time: 04:00 PM ET Game Duration: 1:53	NIU led for 2:02. U- Game was tied for Times tied: 3

Points from	NIU	U-I
In the Paint	34	58
Off Turns	9	20
2nd Chance	20	22
Fast Break	5	30

# Game 7 - #1 Gonzaga 99, #3 Iowa 88

# Iowa vs Gonzaga Game Totals -- Final Statistics December 19, 2020 at Sanford Pentagon



low	ra 88															
No.	Player	S	Pts	FG	3FG	FT	OR	DR	TR	PF	A	TO	Blk	Stl	Min	+/-
03	BOHANNON, JORDAN	G	2	1-8	0-5	0-0	0	2	2	1	3	4	0	1	24	
05	FREDRICK, CJ	G	8	2-7	1-3	3-3	0	0	0	4	2	1	0	1	23	
10	WIESKAMP, JOE	G	20	8-16	3-8	1-3	3	6	9	2	4	2	0	3	35	
30	MCCAFFERY, CONNOR	G	3	1-2	0-0	1-2	0	3	3	4	2	1	0	1	25	
55	GARZA, LUKA	С	30	13-18	0-2	4-7	1	9	10	3	2	1	3	0	37	
01	TOUSSAINT, JOE	G	14	6-11	0-2	2-4	2	0	2	2	2	3	0	1	18	
02	NUNGE, JACK	F	10	4-10	0-2	2-5	6	2	8	2	1	0	2	0	23	
15	MURRAY, KEEGAN	F	- 1	0-2	0-0	1-2	0	1	1	1	0	0	0	0	5	
22	MCCAFFERY, PATRICK	F	0	0-1	0-0	0-0	0	0	0	1	0	0	0	0	10	
	TEAM						1	1	2	0		0				
	TOTALS		88	35-75	4-22	14-26	13	24	37	20	16	12	- 5	7	200	

Shooting By Pe Period	rica FG	FG%	3FG	3FG%	FT	FT%	Last FG: 2nd-00:39
1st Half	16-35	46%	2-10	20%	3-6	50%	Largest lead: By 4 at Technical Fouls: None
2nd Half	19-40	48%	2-12	17%	11-20	55%	
Game	35-75	46 7%	4-22	18.2%	14-26	53.8%	

Go	nzaga 99															
No.	Player	S	Pts	FG	3FG	FT	OR	DR	TR	PF	A	TO	Blk	Stl	Min	+/-
01	SUGGS, JALEN	G	27	8-17	7-10	4-7	1	6	7	2	4	7	1	3	33	
02	TIMME, DREW	F	15	6-10	0-0	3-4	5	4	9	5	3	4	0	0	25	
11	AYAYI, JOEL	G	11	5-10	0-1	1-2	5	13	18	2	6	2	0	0	38	
22	WATSON, ANTON	F	5	2-4	0-0	1-3	1	2	3	4	- 1	1	1	0	16	
24	KISPERT, COREY	F	13	5-10	3-7	0-0	0	2	2	5	6	1	0	1	25	
00	STRAWTHER, JULIAN	G	0	0-0	0-0	0-0	0	0	0	- 1	0	0	0	0	3	
03	NEMBHARD, ANDREW	G	13	4-10	1-3	4-6	2	3	5	3	3	1	0	3	30	
04	COOK, AARON	G	9	3-5	2-4	1-2	2	1	3	0	2	1	0	1	19	
21	BALLO, OUMAR	С	6	3-3	0-0	0-0	0	1	1	1	0	- 1	0	0	9	
55	HARRIS, DOMINICK	G	0	0-1	0-1	0-0	0	1	1	0	0	0	0	0	2	
	TEAM						0	0	0	0		0				
	TOTALS		99	36-70	13-26	14-24	16	33	49	23	25	18	2	8	200	

Shooting By Pe	riod						Last FG: 2nd-00:51
Period	FG	FG%	3FG	3FG%	FT	FT%	Largest lead: By 20 at
1st Half	19-33	58%	10-16	63%	3-5	60%	Technical Fouls: None
2nd Half	17-37	46%	3-10	30%	11-19	58%	
Game	36-70	51.4%	13-26	50.0%	14-24	58.3%	

Game Notes: Officials: Larry S Attendance:	cirotto, Keith Kimble, Kelly Pfeifer
Start Time: 05:00 Neutral Court;	PM

Score	1st	2nd	TOT	Poin
IOWA	37	51	88	In the
GONZ	51	48	99	Off T
IOWA led for 3		led for 34	:48.	Fast
Game was tied				Beno

Points from	IOWA	GONZ
In the Paint	50	44
Off Turns	17	12
2nd Chance	6	13
Fast Break	11	18
Bench	25	28

# Game 8 - #4 Iowa 70, Purdue 55

# Purdue vs Iowa Game Totals -- Final Statistics December 22, 2020 at Carver-Hawkeye Arena - Iowa City, Iowa



No.	Player	S	Pts	FG	3FG	FT	OR	DR	TR	PF	Α	то	Blk	Stl	Min	+/-
00	GILLIS, MASON	F	7	3-5	1-2	0-0	1	1	2	3	2	1	0	0	29	-14
02	HUNTER JR., ERIC	G	4	2-10	0-3	0-0	1	1	2	1	5	5	0	1	31	-10
05	NEWMAN, BRANDON	G	11	4-11	3-7	0-0	0	8	8	3	2	1	0	1	25	-7
50	WILLIAMS, TREVION	F	14	7-14	0-1	0-1	5	4	9	3	1	2	3	0	28	-22
55	STEFANOVIC, SASHA	G	8	3-7	2-6	0-0	0	4	4	1	3	3	0	1	30	-15
01	WHEELER, AARON	F	5	2-3	1-2	0-0	0	2	2	1	1	- 1	0	1	11	-1
11	THOMPSON, ISAIAH	G	3	1-2	1-2	0-0	1	3	4	0	1	0	0	1	14	-11
15	EDEY, ZACH	С	3	1-2	0-0	1-2	0	1	1	3	1	1	0	1	11	7
23	IVEY, JADEN	G	0	0-4	0-2	0-0	0	0	0	1	1	0	0	0	12	2
25	MORTON, ETHAN	G	0	0-0	0-0	0-0	0	0	0	0	0	0	0	0	8	-4
	TEAM						1	2	3	0		0				
	TOTALS		55	23-58	8-25	1-3	9	26	35	16	17	14	3	6	199	

Game	23-58	39.7%	8-25	32.0%	1-3	33.3%	Technical Fouls: None.
2nd Half	12-26	46%	4-11	36%	0-1	00%	Largest lead: By 5 at 1st-18:39
1st Half	11-32	34%	4-14	29%	1-2	50%	Biggest Run: 8-0
Shooting By Period Period	FG	FG%	3FG	3FG%	FT	FT%	Deadball Rebounds: 0,0 Last EG: 2nd-03:53

	ra 70	_	_													
No.	Player	S	Pts	FG	3FG	FT	OR	DR	TR	PF	A	TO	Blk	Stl	Min	+/-
03	BOHANNON, JORDAN	G	9	3-8	3-8	0-0	0	2	2	1	2	1	0	1	29	12
05	FREDRICK, CJ	G	6	2-6	2-5	0-2	0	2	2	0	5	0	0	0	33	25
10	WIESKAMP, JOE	G	17	6-13	1-3	4-4	3	6	9	0	1	1	1	2	32	9
30	MCCAFFERY, CONNOR	G	2	1-5	0-4	0-0	1	2	3	3	6	4	0	1	23	6
55	GARZA, LUKA	С	22	7-14	4-8	4-6	2	7	9	3	1	0	2	0	31	11
01	TOUSSAINT, JOE	G	0	0-1	0-0	0-0	0	0	0	1	4	2	0	1	11	3
02	NUNGE, JACK	F	4	1-5	0-4	2-2	3	2	5	- 1	2	0	1	0	15	13
15	MURRAY, KEEGAN	F	7	3-3	1-1	0-0	0	3	3	1	0	1	0	1	12	-6
22	MCCAFFERY, PATRICK	F	3	1-1	1-1	0-0	0	1	1	0	0	2	0	0	12	2
	TEAM						0	3	3	0		0				
	TOTALS		70	24-56	12-34	10-14	9	28	37	10	21	11	4	6	199	

				Score	1st	2nd	TOT	Points from	PUR
Game	24-56	42.9%	12-34	35.3%	10-14	71.4	1%	mada r dala. Rono.	
2nd Half	13-29	45%	6-16	38%	1-1	100		gest lead: By 15 at 2nd-00:43 hnical Fouls: None	
1st Half	11-27	41%	6-18	33%	9-13	69	9% Bigg	gest Run: 10-0	
Shooting By Period	od FG	FG%	3FG	3FG%	FT	F		adball Rebounds: 1,0 t FG: 2nd-00:43	

Game Notes:	Score	151	ZIIU	101	
Officials: Paul Szelc, D.J. Carstensen, Steve McJunkins	PUR	27	28	55	In
Attendance: 536	U-I	37	33	70	- O
Start Time: 09:07 PM ET End Time: 10:57 PM ET Game Duration: 1:50 Conference Game;	PUR led for 2: Game was tied Times tied: 5	for 2:43.	for 34:14. Changes: 5		F: B

Points from	PUR	U-I
In the Paint	28	22
Off Turns	14	20
2nd Chance	7	- 7
Fast Break	12	- 11
Bench	11	14





# Game 9 - Minnesota 102, #4 Iowa 95

# Iowa vs Minnesota Game Totals -- Final Statistics December 25, 2020 at Williams Arena - Minneapolis



low	a 95															
No.	Player	S	Pts	FG	3FG	FT	OR	DR	TR	PF	A	TO	Blk	Stl	Min	+/-
03	BOHANNON, JORDAN	G	7	3-9	1-7	0-0	0	5	5	4	3	0	0	0	28	4
05	FREDRICK, CJ	G	23	7-12	5-6	4-7	0	2	2	1	2	0	0	0	39	1
10	WIESKAMP, JOE	G	14	3-13	2-7	6-7	4	5	9	3	2	1	0	2	38	-6
30	MCCAFFERY, CONNOR	G	3	1-2	1-2	0-0	0	2	2	3	6	0	0	1	34	6
55	GARZA, LUKA	С	32	11-27	1-5	9-12	11	6	17	2	1	2	1	2	39	-4
01	TOUSSAINT, JOE	G	7	1-6	0-1	5-8	1	1	2	4	3	0	0	0	17	-13
02	NUNGE, JACK	F	2	1-2	0-1	0-0	1	1	2	2	0	1	0	0	8	-3
11	PERKINS, TONY	G	0	0-0	0-0	0-0	0	0	0	1	0	0	0	0	0	-2
15	MURRAY, KEEGAN	F	2	1-2	0-0	0-0	1	3	4	1	0	2	0	1	8	-9
22	MCCAFFERY, PATRICK	F	5	1-5	0-1	3-4	3	1	4	1	0	1	0	0	13	-9
	TEAM						6	2	8	0		0				
	TOTALS		95	29-78	10-30	27-38	27	28	55	22	17	7	1	6	225	

Camo	20.79	37 2%	10.20	33 3%	27.22	71 19/	
3rd Half	3-10	30%	1-5	20%	5-8	63%	recrinical rollis. Note.
2nd Half	15-34	44%	4-12	33%	16-22	73%	Largest lead: By 8 at 2nd-10:23 Technical Fouls: None.
1st Half	11-34	32%	5-13	38%	6-8	75%	Biggest Run: 10-0
Shooting By Peri Period	od FG	FG%	3FG	3FG%	FT	FT%	Deadball Rebounds: 6,0 Last FG: 3rd-00:19

Min	nesota 102															
No.	Player	S	Pts	FG	3FG	FT	OR	DR	TR	PF	Α	TO	Blk	Stl	Min	+/-
00	ROBBINS, LIAM	С	18	5-10	1-2	7-9	3	2	5	3	0	1	4	0	30	- 5
05	CARR, MARCUS	G	30	9-16	6-13	6-8	0	3	3	2	8	2	0	0	43	5
11	GACH, BOTH	G	7	2-8	1-4	2-2	2	4	6	3	5	2	0	1	31	-7
22	KALSCHEUR, GABE	G	9	2-8	1-7	4-4	2	2	4	5	4	0	0	0	37	7
35	IHNEN, ISAIAH	F	2	1-4	0-3	0-0	2	4	6	2	1	0	0	0	18	-8
04	MASHBURN, JR., JAMAL	G	8	2-10	0-5	4-4	0	2	2	2	3	- 1	0	0	24	16
23	JOHNSON, BRANDON	F	26	8-10	8-9	2-2	2	7	9	2	1	2	1	0	27	15
24	CURRY, ERIC	F	0	0-0	0-0	0-0	0	0	0	3	0	0	0	2	8	2
32	FREEMAN SAM	C	2	1-1	0-0	0-0	0	0	0	1	0	0	0	0	7	0

102 30-67 17-43 25-29 11 27 38 23 22 8 5 3 225

Shooting By Pe	rind						
Period	FG	FG%	3FG	3FG%	FT	FT%	Deadball Rebounds: 2,0 Last FG: 3rd-00:11
1st Half	14-36	39%	6-19	32%	4-4	100%	Biggest Run: 9-0
2nd Half	10-23	43%	6-17	35%	19-21	90%	Largest lead: By 12 at 1st-03:32 Technical Fouls: None
3rd Half	6-8	75%	5-7	71%	2-4	50%	recnnical Fouls; None.
_		44.00/	4- 44			00.00/	

Game	30-67	44.8%	17-43	39.5%	25-	29	86.2	%			
Game Notes:				Score	1st	2nd	3rd	TOT	Points from	UIA	UMN
Officials: , ,				UIA	33	50	12	95	In the Paint	32	20
Start Time: 08:0	6 PM ET			UMN	38	45	19	102	Off Turns	12	14
End Time: 10:25									2nd Chance	22	7
Game Duration: Conference Gan				UIA led for 20			or 21:20.		Fast Break	5	18
Collielelice Call	10,			Game was tie		25.	_		Bench	16	36

# Game 10 - #10 Iowa 87, #19 Northwestern 72



			Decem	iber 2:	9, 20	zu at Ca	rver-na	wkeye /	arena	- lowa	City	, IOW	ra				_	-
No	rthwest	ern 72																
No.	Player			s	Pts	FG	3FG	FT	OR	DR	TR	PF	Α	TO	Blk	Stl	Min	+
00	BUIE, B			G	2	1-8	0-4	0-0	0	6	6	1	8	2	0	1	28	-
01	AUDIGE	, CHASE		G	14	4-9	4-7	2-4	1	1	2	5	2	- 1	0	0	27	-1
10	KOPP, N			F	11	4-7	3-5	0-1	1	1	2	- 1	2	2	0	0	34	
22	NANCE	, PETE		F	21	9-15	3-4	0-0	0	4	4	3	0	1	1	1	29	-
31	BERAN	ROBBIE		F	4	1-6	0-1	2-2	1	3	4	- 1	- 1	- 1	0	0	20	-
02	GREER	, RYAN		G	3	1-4	0-1	1-1	0	0	0	0	0	- 1	0	0	17	-
03	BERRY,	TY		G	3	1-3	1-3	0-0	0	1	1	3	0	0	0	0	9	-1
11	GAINES	OHTAA,	۱Y	G	4	1-2	0-0	2-2	2	5	7	2	1	2	0	- 1	21	-1
15	YOUNG	, RYAN		С	10	4-5	0-0	2-2	3	1	4	- 1	1	- 1	1	2	14	-1
	TEAM								0	2	2	0		- 1				
	TOTALS	3			72	26-59	11-25	9-12	8	24	32	17	15	12	2	5	199	
Shoo	iting By Perio	od.											_					
Peri	od	FG	FG%		FG	3FG%	FT		170 /	Deadball .ast FG: 1			U					
	Half	12-24	50%	5-		42%	7-7	100	)% Ε	Biggest R	un: 8-0							
2nd	Half	14-35	40%	6-	13	46%	2-5	40	1% 4	argest le Technical	ad: By	6 at 1:	st-16:4	48 : (Clo	A) (	8) 2n/	1 00:50	٥.
Gai	me	26-59	44.1%	11-2	25	44.0%	9-12	75.0	%	ecrinica:	r ours.	W22 14	MINOL	. (Cia	55 M) (	2110	a - ob.ac	٥,
No.	Player			S	Pts	FG												
03							3FG	FT	OR	DR						Stl	Min	
		NON, JOF	DAN	G	24	7-11	6-9	4-4	1	4	5	2	5	1	Blk 0	0	36	1
05	FREDR	ICK, CJ	DAN	G	24 19	7-11 6-10	6-9 3-6	4-4 4-6	1	4	5	2 0	5	1 0	0	0	36 34	1
05 10	FREDR	ICK, CJ AMP, JOE		G G	24 19 10	7-11 6-10 3-8	6-9 3-6 1-3	4-4 4-6 3-4	1 1 0	4 2 5	5 3 5	0	5 1 0	1 0 1	0	0	36 34 26	1
05 10 30	FREDRI WIESKA MCCAF	ICK, CJ AMP, JOE FERY, CO		G G G	24 19 10 1	7-11 6-10 3-8 0-3	6-9 3-6 1-3 0-2	4-4 4-6 3-4 1-2	1 1 0 0	4 2 5 5	5 3 5 5	2 0 1 3	5 1 0 5	1 0 1	0 0 0	0 0 3 0	36 34 26 24	1
05 10 30 55	FREDRI WIESKA MCCAF GARZA	ICK, CJ AMP, JOE FERY, CO , LUKA		G G G C	24 19 10 1 18	7-11 6-10 3-8 0-3 6-14	6-9 3-6 1-3 0-2 0-3	4-4 4-6 3-4 1-2 6-6	1 1 0 0 2	4 2 5 5 4	5 3 5 5 6	2 0 1 3	5 1 0 5	1 0 1 1	0 0 0 0	0 3 0 0	36 34 26 24 34	1
05 10 30 55 01	WIESKA MCCAF GARZA TOUSS	ICK, CJ AMP, JOE FERY, CO , LUKA AINT, JOE		G G G C G	24 19 10 1 18 0	7-11 6-10 3-8 0-3 6-14 0-2	6-9 3-6 1-3 0-2 0-3 0-0	4-4 4-6 3-4 1-2 6-6 0-0	1 1 0 0 2	4 2 5 5 4 0	5 3 5 5 6 0	2 0 1 3 1	5 1 0 5 1	1 0 1 1 1	0 0 0 0 1	0 0 3 0 0	36 34 26 24 34 4	1:
05 10 30 55 01 02	FREDRI WIESKA MCCAF GARZA TOUSS NUNGE	ICK, CJ AMP, JOE FERY, CO , LUKA AINT, JOE , JACK	NNOR	G G G C G F	24 19 10 1 18 0 2	7-11 6-10 3-8 0-3 6-14 0-2 0-2	6-9 3-6 1-3 0-2 0-3 0-0 0-0	4-4 4-6 3-4 1-2 6-6 0-0 2-2	1 1 0 0 2 0 1	4 2 5 5 4 0	5 3 5 5 6 0 2	2 0 1 3 1 1 0	5 1 0 5 1 0 3	1 0 1 1 1 1 0	0 0 0 0 1 0	0 0 3 0 0 1	36 34 26 24 34 4 9	1
05 10 30 55 01 02 15	FREDRI WIESKA MCCAF GARZA TOUSS NUNGE MURRA	ICK, CJ AMP, JOE FERY, CO , LUKA AINT, JOE , JACK Y, KEEGA	NNOR N	GGGGGGFF	24 19 10 1 18 0 2	7-11 6-10 3-8 0-3 6-14 0-2 0-2 4-5	6-9 3-6 1-3 0-2 0-3 0-0 0-0 1-2	4-4 4-6 3-4 1-2 6-6 0-0 2-2 0-1	1 1 0 0 2 0 1	4 2 5 5 4 0 1 2	5 3 5 5 6 0 2	2 0 1 3 1 1 0 3	5 1 0 5 1 0 3	1 0 1 1 1 1 0 1	0 0 0 0 1 0 0	0 0 3 0 0 1 0 2	36 34 26 24 34 4 9	11
05 10 30 55 01 02 15	FREDRI WIESKA MCCAF GARZA TOUSS, NUNGE MURRA MCCAF	ICK, CJ AMP, JOE FERY, CO , LUKA AINT, JOE , JACK	NNOR N	G G G C G F	24 19 10 1 18 0 2	7-11 6-10 3-8 0-3 6-14 0-2 0-2	6-9 3-6 1-3 0-2 0-3 0-0 0-0	4-4 4-6 3-4 1-2 6-6 0-0 2-2	1 1 0 0 2 0 1 0 2	4 2 5 5 4 0 1 2	5 3 5 5 6 0 2 2	2 0 1 3 1 1 0 3	5 1 0 5 1 0 3	1 0 1 1 1 1 0 1 2	0 0 0 0 1 0	0 0 3 0 0 1	36 34 26 24 34 4 9	10 10 10 10 10 10 10
05 10 30 55 01 02 15	FREDRI WIESKA MCCAF GARZA TOUSSA NUNGE MURRA MCCAF TEAM	ICK, CJ AMP, JOE FERY, CO , LUKA AINT, JOE , JACK Y, KEEGA FERY, PAT	NNOR N	GGGGGGFF	24 19 10 1 18 0 2 9 4	7-11 6-10 3-8 0-3 6-14 0-2 0-2 4-5 2-3	6-9 3-6 1-3 0-2 0-3 0-0 0-0 1-2 0-1	4-4 4-6 3-4 1-2 6-6 0-0 2-2 0-1 0-0	1 1 0 0 2 0 1 0 2 3	4 2 5 5 4 0 1 2 2	5 3 5 5 6 0 2 2 4 4	2 0 1 3 1 1 0 3 1	5 1 0 5 1 0 3 0 2	1 0 1 1 1 1 0 1 2 0	0 0 0 0 1 0 0 0	0 0 3 0 0 1 0 2	36 34 26 24 34 4 9 21	1 1 1
05 10 30 55 01 02 15 22	FREDR WIESKA MCCAF GARZA TOUSS, NUNGE MURRA MCCAF TEAM	ICK, CJ AMP, JOE FERY, CO , LUKA AINT, JOE , JACK Y, KEEGA FERY, PAT	NNOR N	GGGGGGFF	24 19 10 1 18 0 2	7-11 6-10 3-8 0-3 6-14 0-2 0-2 4-5 2-3	6-9 3-6 1-3 0-2 0-3 0-0 0-0 1-2	4-4 4-6 3-4 1-2 6-6 0-0 2-2 0-1	1 1 0 0 2 0 1 0 2	4 2 5 5 4 0 1 2	5 3 5 5 6 0 2 2	2 0 1 3 1 1 0 3	5 1 0 5 1 0 3	1 0 1 1 1 1 0 1 2	0 0 0 0 1 0 0	0 0 3 0 0 1 0 2	36 34 26 24 34 4 9	1 1
05 10 30 55 01 02 15 22	FREDRI WIESKA MCCAF GARZA TOUSSI NUNGE MURRA MCCAF TEAM TOTALS	ICK, CJ AMP, JOE FERY, CO , LUKA AINT, JOE , JACK Y, KEEGA FERY, PAT	NNOR N FRICK FG%	G G G C G F F	24 19 10 1 18 0 2 9 4	7-11 6-10 3-8 0-3 6-14 0-2 0-2 4-5 2-3 28-58	6-9 3-6 1-3 0-2 0-3 0-0 0-0 1-2 0-1	4-4 4-6 3-4 1-2 6-6 0-0 2-2 0-1 0-0	1 1 0 0 2 0 1 0 2 3 10	4 2 5 5 4 0 1 2 2 1 26	5 3 5 5 6 0 2 2 4 4 4	2 0 1 3 1 1 0 3 1 0	5 1 0 5 1 0 3 0 2	1 0 1 1 1 1 0 1 2 0	0 0 0 0 1 0 0 0	0 0 3 0 0 1 0 2	36 34 26 24 34 4 9 21	1 1
05 10 30 55 01 02 15 22 Shoot	FREDRI WIESKA MCCAF GARZA TOUSS, NUNGE MURRA MCCAF TEAM TOTALS	MCK, CJ AMP, JOE FERY, CO , LUKA AINT, JOE , JACK Y, KEEGA FERY, PAT	NNOR NTRICK FG% 47%	G G G C G F F F	24 19 10 1 18 0 2 9 4 <b>87</b>	7-11 6-10 3-8 0-3 6-14 0-2 0-2 4-5 2-3 <b>28-58</b> <b>3FG%</b>	6-9 3-6 1-3 0-2 0-3 0-0 0-0 1-2 0-1 11-26	4-4 4-6 3-4 1-2 6-6 0-0 2-2 0-1 0-0 <b>20-25</b>	1 1 0 0 2 0 1 0 2 3 10	4 2 5 5 4 0 1 2 2 1 26 Deadball ast FG: 1	5 3 5 5 6 0 2 2 4 4 4 36 Rebour 2nd-02: 2un: 9-0	2 0 1 3 1 1 0 3 1 0 1 1 0	5 1 0 5 1 0 3 0 2	1 0 1 1 1 1 1 0 1 2 0	0 0 0 0 1 0 0 0	0 0 3 0 0 1 0 2	36 34 26 24 34 4 9 21	1 1
05 10 30 55 01 02 15 22 Shoot	FREDRI WIESKA MCCAF GARZA TOUSSI NUNGE MURRA MCCAF TEAM TOTALS	ICK, CJ AMP, JOE FERY, CO , LUKA AINT, JOE , JACK Y, KEEGA FERY, PAT	NNOR N FRICK FG%	G G G C G F F	24 19 10 1 18 0 2 9 4 <b>87</b>	7-11 6-10 3-8 0-3 6-14 0-2 0-2 4-5 2-3 28-58	6-9 3-6 1-3 0-2 0-3 0-0 0-0 1-2 0-1	4-4 4-6 3-4 1-2 6-6 0-0 2-2 0-1 0-0	1 1 0 0 0 2 0 1 0 0 2 3 1 1 0 E E E E E E E E E E E E E E E E E	4 2 5 5 4 0 1 2 2 1 <b>26</b> Deadball as FG: 13 Siggest R argest le	5 3 5 5 6 0 2 2 4 4 36 Rebour 2nd-02:0 ard: By	2 0 1 3 1 0 3 1 0 12 12	5 1 0 5 1 0 3 0 2	1 0 1 1 1 1 1 0 1 2 0	0 0 0 0 1 0 0 0	0 0 3 0 0 1 0 2	36 34 26 24 34 4 9 21	1 1
05 10 30 55 01 02 15 22 Shoot Period	FREDRI WIESKA MCCAF GARZA TOUSS, NUNGE MURRA MCCAF TEAM TOTALS witing By Pericod Half	MCK, CJ AMP, JOE FERY, CO , LUKA AINT, JOE , JACK Y, KEEGA FERY, PAT	NNOR NTRICK FG% 47%	G G G C G F F F	24 19 10 1 18 0 2 9 4 <b>87</b> <b>6</b>	7-11 6-10 3-8 0-3 6-14 0-2 0-2 4-5 2-3 <b>28-58</b> <b>3FG%</b>	6-9 3-6 1-3 0-2 0-3 0-0 0-0 1-2 0-1 11-26	4-4 4-6 3-4 1-2 6-6 0-0 2-2 0-1 0-0 <b>20-25</b>	1 1 0 0 0 2 0 1 0 0 2 3 10 E 6 1 1 0	4 2 5 5 4 0 1 2 2 1 26 Deadball ast FG: 1	5 3 5 5 6 0 2 2 4 4 36 Rebour 2nd-02:0 ard: By	2 0 1 3 1 0 3 1 0 12 12	5 1 0 5 1 0 3 0 2	1 0 1 1 1 1 1 0 1 2 0	0 0 0 0 1 0 0 0	0 0 3 0 0 1 0 2	36 34 26 24 34 4 9 21	1 1
05 10 30 55 01 02 15 22 Shoot Periot 2nd Gam	FREDRI WIESKA MCCAF GARZA TOUSS, NUNGE MURRA MCCAF TEAM TOTALS Witing By Perk od Half I Half	ICK, CJ MMP, JOE FERY, CO LUKA AINT, JOE , JACK Y, KEEGA FERY, PAT 3 27 17-36 11-22 28-58	NNOR  N FRICK  47% 50% 48.3%	G G G C G F F F 6-1 5-1	24 19 10 1 18 0 2 9 4 <b>87</b> <b>6</b>	7-11 6-10 3-8 0-3 6-14 0-2 0-2 4-5 2-3 28-58 3FG% 43% 42% \$	6-9 3-6 1-3 0-2 0-3 0-0 0-0 1-2 0-1 11-26 FT 5-8 15-17 20-25	4-4 4-6 3-4 1-2 6-6 0-0 2-2 0-1 0-0 <b>20-25</b> F 63 88 <b>80.0</b>	1 1 0 0 2 0 1 0 2 3 10 10 E 1 1 1 1 1 1 1 1 1 1 1 1 1 1 1 1	4 2 5 5 5 4 0 1 2 2 1 26 Deadball ast FG: 3 argest le fechnical	5 3 5 6 0 2 2 4 4 36 Rebouring-0-02: un: 9-0-04: By Fouls:	2 0 1 3 1 1 0 3 1 0 12 18 at: None.	5 1 0 5 1 0 3 0 2	1 0 1 1 1 1 1 0 1 2 0	0 0 0 0 0 1 0 0 0 1 1	0 0 3 0 0 1 0 2 0	36 34 26 24 34 4 9 21 12 199	11
05 10 30 55 01 02 15 22 Shoot Period 1st 2nd Gam Office	FREDRI WIESKA MCCAF GARZA TOUSS, NUNGE MURRA MCCAF TEAM TOTALS Witing By Perko od Half I Half	ICK, CJ MMP, JOE FERY, CO LUKA AINT, JOE , JACK Y, KEEGA FERY, PAT 3 27 17-36 11-22 28-58	NNOR NTRICK FG% 47% 50%	G G G C G F F F 6-1 5-1	24 19 10 1 18 0 2 9 4 <b>87</b> <b>6</b>	7-11 6-10 3-8 0-3 6-14 0-2 0-2 4-5 2-3 28-58 3FG% 43% 42% 42.3%	6-9 3-6 1-3 0-2 0-3 0-0 0-0 1-2 0-1 11-26 FT 5-8 15-17 20-25	4-4 4-6 3-4 1-2 6-6 0-0 2-2 0-1 0-0 <b>20-25</b> F 63 88 <b>80.0</b>	1 1 0 0 0 2 0 1 0 0 2 3 10 E 2 3 E 2 5 6 6 6 6 6 6 6 6 6 6 6 6 6 6 6 6 6 6	4 2 5 5 5 4 0 0 1 2 2 1 26 Deadball ast FG:: 38ggest Reargest lefectorical	5 3 5 6 0 2 2 4 4 36 Rebour: 9-0 ard: By Fouls:	2 0 1 3 1 1 0 3 1 0 12 18 at: None.	5 1 0 5 1 0 3 0 2	1 0 1 1 1 1 1 0 1 2 0	0 0 0 0 0 1 1 0 0 0 1 1	0 0 3 0 0 1 0 2 0	36 34 26 24 34 4 9 21 12	11

# Game 11 - #10 Iowa 77, #14 Rutgers 75

# lowa vs Rutgers Game Totals at 00:00 (2nd Period) January 02, 2021 at Rutgers Athletic Center (The RAC) - Piscataway



low	owa 77																	
No.	Player			S	Pts	FG	3FG	FT	OI	R DR	TR	PF	A	TO	Blk	Stl	Min	+/-
03	BOHAN	NON, JOR	DAN	G	13	5-7	3-5	0-0	_	) 4	4	1	4	4	0	2	33	3
05	FREDRI	CK, CJ		G	7	3-9	1-3	0-0	- (	0 0	0	3	2	0	1	0	25	-6
10	WIESKA	MP, JOE		G	8	2-9	0-4	4-7		1 6	7	3	0	3	0	- 1	25	1
30	MCCAF	FERY, COI	NNOR	G	0	0-0	0-0	0-0	- 0	0 0	0	0	0	1	0	0	3	-2
55	GARZA,	LUKA		С	25	9-11	1-2	6-7	- :	2 2	4	- 1	- 1	2	2	0	35	-3
01	TOUSS	AINT, JOE		G	0	0-2	0-0	0-0	- (	0 0	0	0	0	1	0	1	7	-1
02	NUNGE	, JACK		F	5	1-3	1-2	2-2		1 6	7	2	- 1	3	3	- 1	19	6
04	ULIS, AI	HRON		G	2	1-2	0-0	0-0		1 2	3	0	4	0	0	0	14	8
11	PERKIN	S, TONY		G	1	0-1	0-0	1-2	- 0	0 0	0	0	0	1	0	0	5	4
15	MURRA	Y, KEEGAI	N	F	14	4-8	1-2	5-5		4 5	9	2	- 1	0	3	3	22	3
22	MCCAF	FERY, PAT	RICK	F	2	1-4	0-0	0-0	- (	3	3	1	0	0	0	0	10	-3
	TEAM								- :	2 1	3	0		0				
	TOTALS	3			77	26-56	7-18	18-23	1	1 29	40	13	13	15	9	8	200	
Shoo Perio		FG% 45%	3FG 5-11		3FG% 45%	FT 4-8	F 50	Γ% 1%	Last FG	ll Rebour	:48	1						
1st Half 13-29 45% 2nd Half 13-27 48%						29%	14-15	93			lead: By		st-02:	48				
Gar		26-56	46.4%	2-7 <b>7-18</b>	3	88.9%	18-23		78.3% Technical Fouls: None.									

2nd I	Half	13-27	48%	2-7		29%	14-15	93	1%	Largest le Technical			1-02:	48		
Gam	ne .	26-56	46.4%	7-18	3	8.9%	18-23	78.3	%	reconnear	r ours.	NOHO.				
Rute	gers 75															
No.	Player			S	Pts	FG	3FG	FT	OR	DR.	TR	PF	A	TO	Blk	St
00	BAKER, (	GEO .		G	13	6-10	1-4	0-0	0	4	4	1	5	1	2	2
10	MATHIS,	MONTEZ		G	13	5-12	2-4	1-2	3	2	5	3	5	1	1	1

Perio	d FG FG%	3F		3FG%	FT			eadball ast FG: :			U					
Shoo	TOTALS ing By Period		75	31-71	9-23	4-12	16	23	39	21	19	10	8	11	200	
	TEAM						1	2	3	0		0				
22	MCCONNELL, CALEB	G	0	0-5	0-1	0-0	1	1	2	2	1	1	0	0	11	-9
21	REIBER, DEAN	F	0	0-1	0-1	0-0	1	1	2	4	1	0	2	1	10	3
11	DOUCOURE, MAMADOU	F	0	0-1	0-0	0-0	1	0	1	0	0	0	0	0	1	-5
04	MULCAHY, PAUL	G	6	2-5	1-2	1-1	1	2	3	4	0	1	1	0	20	-1
42	YOUNG, JACOB	G	17	7-12	2-3	1-2	1	2	3	2	4	2	0	3	34	-2
24	HARPER JR., RON	G	13	5-15	3-8	0-3	2	4	6	2	2	1	1	2	33	2
15	JOHNSON, MYLES	С	13	6-10	0-0	1-4	5	5	10	3	1	3	1	2	29	1
10	MATHIS, MONTEZ	G	13	5-12	2-4	1-2	3	2	5	3	5	1	1	1	30	-4
00	BAKER, GEO	G	13	6-10	1-4	0-0	0	4	4	1	5	1	2	2	32	5
No.	Player	S	Pts	FG	3FG	FT	OR	DR	TR	PF	A	TO	Blk	Stl	Min	+/-

Period	FG	FG%	3FG	3FG%	FT	FT	% 100	FG: 2nd-00:35
1st Half	14-39	36%	6-13	46%	1-3	339	% Bigg	est Run: 7-0
2nd Half	17-32	53%	3-10	30%	3-9	339		jest lead: By 7 at 2nd-09:3 hnical Fouls: None.
Game	31-71	43.7%	9-23	39.1%	4-12	33.35	%	inical Pobls, Note.
Game Notes:				Score	1st	2nd	TOT	Points from

Same Notes:	Score	1st	2nd	TOT
Officials: Bo Boroski, Kelly Pfeifer, Steve McJunkins attendance: Not Counted Yet	IOW	35	42	77
illeridance. Not Counted Fet	RUT	35	40	75
start Time: 02:00 PM ET conference Game;	IOW led for 7:5 Game was tied Times tied: 17	for 10:00.		

Points from	IOW	RUT
In the Paint	28	38
Off Turns	12	13
2nd Chance	13	17
Fast Break	18	22
Bench	24	6

# Game 12 - #5 Iowa 89, Maryland 67

# lowa vs Maryland Game Totals -- Final Statistics January 07, 2021 at XFINITY Center - College Park



low	<i>ı</i> a 89																	
No.	Player			s	Pts	FG	3FG	FT	OR	DR	TR	PF	Α	TO	Blk	Stl	Min	+/
03	BOHANN	ON, JORE	DAN	G	18	6-10	6-9	0-0	0	4	4	0	2	1	0	0	33	-
05	FREDRIC	K, CJ		G	2	1-3	0-1	0-0	0	1	1	- 1	1	0	0	0	18	-5
10	WIESKAN	1P, JOE		G	6	3-6	0-2	0-1	1	3	4	0	0	0	0	0	17	-11
30	MCCAFFI	ERY, CON	INOR	G	6	2-6	2-4	0-0	0	5	5	2	10	0	0	1	26	10
55	GARZA, L	UKA		С	24	9-14	2-4	4-4	3	4	7	3	4	4	0	0	34	20
01	TOUSSAI	NT, JOE		G	4	2-6	0-1	0-0	0	2	2	- 1	1	2	0	6	15	13
02	NUNGE,	IACK		F	5	2-6	1-2	0-0	1	5	6	2	3	3	0	1	13	14
04	ULIS, AHI	RON		G	0	0-0	0-0	0-0	0	0	0	0	0	0	0	0	2	4
11	PERKINS	, TONY		G	0	0-0	0-0	0-0	0	0	0	0	0	0	0	0	- 1	- :
15	MURRAY,	KEEGAN		F	12	6-9	0-1	0-1	0	5	5	- 1	0	1	2	1	20	30
20	MURRAY,	KRIS		F	2	1-1	0-0	0-0	0	0	0	0	0	0	0	0	2	4
22	MCCAFFI	RY, PATE	RICK	F	10	4-6	2-2	0-0	1	2	3	0	1	0	0	0	19	22
	TEAM								0	0	0	0		0				
	TOTALS				89	36-67	13-26	4-6	6	31	37	10	22	11	2	9	199	
Shoo Perio	ting By Period	FG	FG%		3FG	3F0	5% FT	FT		Deadball .			0					
	Half	18-35	51%		I-11		% 4-4	1009		.ast FG: 1 Biaaest R								
	Half	18-32	56%		-15		0% 0-2 00% Largest lead: By 26 at 2nd-06:39 Technical Fouls: None.											
Gaı	me	36-67	53.7%	13	-26	50.0	% 4-6	66.79	6	ecnnical	rouls:	None.						

Ma	ryland 67															
No.	Player	s	Pts	FG	3FG	FT	OR	DR	TR	PF	Α	TO	Blk	Stl	Min	+/-
02	WIGGINS, AARON	G	17	7-14	2-8	1-2	1	4	5	0	5	2	1	0	29	-21
05	AYALA, ERIC	G	11	4-8	3-7	0-0	0	5	5	0	3	2	0	1	29	-14
13	HART, HAKIM	G	10	4-9	2-6	0-0	0	2	2	0	2	0	0	0	29	-1
24	SCOTT, DONTA	F	13	5-15	1-6	2-4	3	5	8	0	4	2	0	3	25	-12
30	SMITH, GALIN	F	0	0-2	0-0	0-0	0	2	2	1	1	1	0	0	14	4
00	DOCKERY, MARCUS	G	8	3-3	2-2	0-0	0	1	1	0	0	0	0	0	8	-7
01	GRAHAM III, JAMES	F	0	0-2	0-2	0-0	0	4	4	0	0	1	0	0	10	1
11	MORSELL, DARRYL	G	3	1-4	1-2	0-0	0	1	1	- 1	1	6	0	0	22	-25
12	MONA, REESE	G	0	0-0	0-0	0-0	0	0	0	- 1	0	1	0	0	3	-10
23	SMART, AQUAN	G	3	1-1	1-1	0-0	0	0	0	4	2	0	0	0	10	-4
25	HAMILTON, JAIRUS	F	2	1-2	0-1	0-0	0	0	0	2	0	0	0	0	15	-17
31	REVAZ, ARNAUD	G	0	0-0	0-0	0-0	0	0	0	0	0	1	0	0	- 1	-2
	TEAM						1	3	4	0		0				
	TOTALS		67	26-60	12-35	3-6	5	27	32	9	18	16	1	4	197	

Game	26-60	43.3%	12-35	34.3%	3-6	50.0%	recrimosi i ouis. NORs.
2nd Half	15-32	47%	8-19	42%	3-6	50%	Largest lead: By 10 at 1st-12:51 Technical Fouls: None.
1st Half	11-28	39%	4-16	25%	0-0	0%	Biggest Run: 9-0
Shooting By Period Period	FG	FG%	3FG	3FG%	FT	FT%	Deadball Rebounds: 1,0 Last FG: 2nd-01:20

Game Notes: Officials: Edwin Young, Donnie Eppley, Paul Szelc
Start Time: 07:00 PM ET Conference Game;

IWA	44	45	89
UMD	26	41	67

Points from	IWA	UMD
In the Paint	44	16
Off Turns	20	5
2nd Chance	8	5
Fast Break	12	7
Bench	33	16



# Game 13 - #5 Iowa 86, #16 Minnesota 71

# Minnesota vs Iowa Game Totals -- Final Statistics January 10, 2021 at Carver-Hawkeye Arena - Iowa City



Mir	nesota 71															
No.	Player	S	Pts	FG	3FG	FT	OR	DR	TR	PF	A	TO	Blk	Stl	Min	+/-
00	ROBBINS, LIAM	С	10	3-10	1-1	3-6	3	3	6	4	1	1	2	0	30	-11
05	CARR, MARCUS	G	13	5-19	3-11	0-0	2	2	4	4	4	2	0	2	34	-24
11	GACH, BOTH	G	13	3-7	2-5	5-6	0	6	6	0	3	1	0	1	26	-4
22	KALSCHEUR, GABE	G	7	3-10	1-6	0-0	1	1	2	2	1	1	0	0	30	-12
23	JOHNSON, BRANDON	F	12	6-9	0-1	0-0	1	7	8	2	- 1	1	0	2	30	-7
01	WILLIAMS, TRE'	G	7	2-4	2-3	1-2	1	4	5	- 1	2	1	0	1	14	-2
04	MASHBURN, JR., JAMAL	G	7	2-8	1-5	2-2	0	0	0	1	2	0	0	0	16	-3
24	CURRY, ERIC	F	0	0-1	0-0	0-0	2	0	2	2	1	0	0	1	9	-4
35	IHNEN, ISAIAH	F	2	1-3	0-2	0-0	1	0	1	- 1	0	0	0	0	10	-8
	TEAM						1	1	2	0		0				
	TOTALS		71	25-71	10-34	11-16	12	24	36	17	15	7	2	7	198	

Game	25-71	35.2%	10-34	29.4%	11-16	68.8%	recrimedi r ours. None.
2nd Half	12-35	34%	6-17	35%	4-6	67%	Largest lead: By 2 at 1st-19:34 Technical Fouls: None.
1st Half	13-36	36%	4-17	24%	7-10	70%	Biggest Run: 8-0
Period	FG	FG%	3FG	3FG%	FT	FT%	Deadball Rebounds: 3,0 Last FG: 2nd-02:17

low	/a 86															
No.	Player	S	Pts	FG	3FG	FT	OR	DR	TR	PF	Α	TO	Blk	Stl	Min	+/-
03	BOHANNON, JORDAN	G	19	5-8	4-7	5-6	0	7	7	1	14	0	0	0	36	21
05	FREDRICK, CJ	G	2	1-4	0-1	0-0	0	2	2	1	2	0	0	1	25	20
10	WIESKAMP, JOE	G	20	7-9	3-3	3-4	0	6	6	1	2	3	0	0	35	15
30	MCCAFFERY, CONNOR	G	3	1-2	1-1	0-1	0	1	1	4	2	0	0	2	19	7
55	GARZA, LUKA	С	33	13-20	1-2	6-8	0	5	5	2	3	2	1	0	34	21
01	TOUSSAINT, JOE	G	2	1-3	0-0	0-0	0	0	0	2	2	1	0	0	7	-3
02	NUNGE, JACK	F	3	1-4	0-0	1-2	1	9	10	0	2	1	1	0	17	7
15	MURRAY, KEEGAN	F	0	0-1	0-0	0-0	2	2	4	3	0	3	0	0	11	-11
20	MURRAY, KRIS	F	0	0-0	0-0	0-0	0	0	0	0	0	0	0	0	1	0
22	MCCAFFERY, PATRICK	F	4	2-5	0-0	0-0	1	3	4	- 1	0	0	0	0	14	-2
	TEAM						1	1	2	0		0				
	TOTALS		86	31-56	9-14	15-21	5	36	41	15	27	10	2	3	198	

Game	31-56	55.4%	9-14	64.3%	15-21	71.4%	Technical Fouls: None.
2nd Half	17-24	71%	4-6	67%	9-14	64%	Largest lead: By 18 at 2nd-11:1
1st Half	14-32	44%	5-8	63%	6-7	86%	Biggest Run: 8-0
Shooting By Perio Period	FG FG	FG%	3FG	3FG%	FT	FT%	Deadball Rebounds: 2,0 Last FG: 2nd-00:31

Game Notes: Officials: Larry Scirotto, Courtney Green, Rob Riley Attendance: 569

Start Time: 02:33 PM ET
End Time: 04:22 PM ET
Game Duration: 1:49
Conference Game;

Score	1st	2nd	TOT
MIN	37	34	71
H-I	39	47	86

	Points from	MIN	U-I
	In the Paint	20	34
_	Off Turns	12	6
	2nd Chance	8	3
	Fast Break	8	11

# Game 14 - #5 Iowa 96, Northwestern 73

# lowa vs Northwestern Game Totals -- Final Statistics January 17, 2021 at Welsh-Ryan Arena - Evanston

			,	,		,									ъ.	
low	ra 96														_	_
No.	Player	S	Pts	FG	3FG	FT	OR	DR	TR	PF	Α	TO	Blk	Stl	Min	+/-
03	BOHANNON, JORDAN	G	11	4-7	3-5	0-0	0	4	4	1	4	0	0	0	25	22
05	FREDRICK, CJ	G	13	4-7	3-6	2-2	0	1	1	0	3	0	0	0	23	17
10	WIESKAMP, JOE	G	16	6-10	2-3	2-4	1	3	4	2	3	0	0	0	27	27
30	MCCAFFERY, CONNOR	G	3	1-2	0-1	1-2	2	2	4	3	4	0	0	0	23	21
55	GARZA, LUKA	С	17	7-12	1-3	2-2	0	10	10	- 1	2	2	2	0	24	16
00	BAER, MICHAEL	F	0	0-0	0-0	0-0	0	0	0	1	0	0	0	0	2	-6
01	TOUSSAINT, JOE	G	5	1-3	0-0	3-4	1	4	5	3	3	3	0	- 1	13	7
02	NUNGE, JACK	F	12	3-5	1-2	5-6	0	1	1	0	0	1	0	0	17	15
04	ULIS, AHRON	G	2	0-0	0-0	2-2	0	0	0	- 1	0	0	0	0	4	-6
11	PERKINS, TONY	G	4	2-2	0-0	0-0	0	0	0	0	0	0	0	0	6	-3
13	ASH, AUSTIN	G	0	0-2	0-2	0-0	0	0	0	0	0	0	0	0	2	-6
15	MURRAY, KEEGAN	F	8	4-4	0-0	0-0	2	5	7	2	2	3	2	1	16	13
20	MURRAY, KRIS	F	0	0-1	0-1	0-0	0	0	0	0	0	0	0	0	3	-6
22	MCCAFFERY, PATRICK	F	5	1-2	0-1	3-4	0	1	1	0	1	0	2	0	13	4
	TEAM						1	2	3	0		0				
	TOTALS		96	33-57	10-24	20-26	7	33	40	14	22	9	6	2	198	

2nd Half	14-26	61% 54%	6-12 4-12	50% 33%	5-6 15-20	75% 76.9%	Biggest Run: 13-0 Largest lead: By 29 at 2nd-02:37 Technical Fouls: None.
Period 1st Half	fG 19-31	FG%	3FG	3FG%	FT	FT%	Deadball Rebounds: 2,2 Last FG: 2nd-01:03

No.	Player	S	Pts	FG	3FG	FT	OR	DR	TR	PF	Α	TO	Blk	Stl	Min	+/-
00	BUIE, BOO	G	12	4-11	4-8	0-0	0	2	2	2	1	3	0	0	23	-23
01	AUDIGE, CHASE	G	6	3-7	0-3	0-2	0	1	1	4	0	1	0	1	20	-15
10	KOPP, MILLER	F	8	3-8	0-3	2-2	1	0	1	2	3	0	0	1	29	-27
22	NANCE, PETE	F	16	7-12	0-2	2-2	3	6	9	4	5	1	1	1	30	-20
31	BERAN, ROBBIE	F	4	2-7	0-5	0-0	0	4	4	3	1	0	0	0	15	-11
02	GREER, RYAN	G	10	3-5	3-3	1-2	1	0	1	1	6	0	0	0	17	0
03	BERRY, TY	G	5	2-7	1-6	0-0	0	1	1	0	1	0	1	0	22	-7
11	GAINES, ANTHONY	G	9	2-5	1-3	4-4	0	6	6	3	1	1	0	0	28	-7
15	YOUNG, RYAN	С	2	1-3	0-0	0-0	0	0	0	2	1	0	0	0	12	-11
34	NICHOLSON, MATTHEW	С	1	0-0	0-0	1-2	1	0	1	1	0	0	0	0	2	6
	TEAM						0	1	1	0		0				
	TOTALS		73	27-65	9-33	10-14	6	21	27	22	19	6	2	3	198	

Shooting By Per	riod						Deadball Rebounds: 1.0
Period	FG	FG%	3FG	3FG%	FT	FT%	Last FG: 2nd-00:48
1st Half	15-33	45%	6-18	33%	1-2	50%	Biggest Run: 9-0
2nd Half	12-32	38%	3-15	20%	9-12	75%	Largest lead: By 2 at 1st- Technical Fouls: None.
Game	27-65	41 5%	9-33	27.3%	10-14	71 4%	recrinical Fouls. None.

Game Notes: Officials: Rob Riley, Donnie Eppley, D.J. Carstensen
Start Time: 12:00 PM ET

Score	1st	2nd	TOT
IOW	49	47	96
NWU	37	36	73

IOW led for 36:57. NWU led for 0:32. Game was tied for 2:08. Times tied: 3 Lead Changes: 3

Points from	IOW	NWU
In the Paint	30	28
Off Turns	12	9
2nd Chance	12	7
Fast Break	11	11

# Game 15 - Indiana 81, #4 Iowa 69

# Indiana vs Iowa Game Totals -- Final Statistics



			Jar	nuary :	21, 2	2021 at	Carver-F	ławkeye	Are	na - lo	wa Ci	ity				7	7		
Ind	liana 81																		
No.	Player			S	Pts	FG	3FG	FT	OR	DR	TR	PF	Α	TO	Blk	Stl	Min	+	
01	DURHAN	И, ALJAM		G	14	2-6	1-4	9-10	0	5	5	2	3	0	0	0	33	1	
02	FRANKL	IN, ARMA	AN	G	11	3-10	2-4	3-4	0	6	6	4	1	3	0	2	37		
10	PHINISE	E, ROB		G	18	6-12	4-7	2-4	0	2	2	2	3	0	2	3	32		
23	JACKSO	N-DAVIS,	TRAYCE	F	23	9-14	0-0	5-10	4	3	7	4	1	2	1	0	28		
25	THOMPS	SON, RAC	E	F	- 1	0-3	0-0	1-2	2	3	5	4	4	1	0	0	21		
03	LEAL, AN	YNOHTN		G	5	2-2	1-1	0-0	- 1	1	2	- 1	2	0	0	0	14		
04	LANDER	, KHRIST	IAN	G	0	0-0	0-0	0-0	0	0	0	0	0	0	0	- 1	4		
21	HUNTER	R. JEROM	E	F	2	1-3	0-1	0-2	0	0	0	1	0	2	1	0	21	1	
22	GERONI	DAN	F	7	3-3	0-0	1-3	0	1	1	2	1	0	0	0	10			
	TEAM								2	2	4	0		0					
	TOTALS				81	26-53	8-17	21-35	9	23	32	20	15	8	4	6	199		
C	tina Bv Perio	_																	
Peri		FG	FG%	3FG		3FG%	FT	FT		Deadball . Last FG: 1			0						
1st	Half	11-28	39%	4-11		36%	5-10	509		Biggest R									
2nd	Half	15-25	60%	4-6		67%	16-25	649		Largest le Technical			2nd-0	0:28					
Gai	me	26-53	49.1%	8-17	-	17.1%	21-35	60.09		recrimicar	rouis:	None.							
lou	va 69																		
No.	Player			s	Pts	FG	3FG	FT	OR	DR	TR	PF	Α	то	Blk	Stl	Min		
03		NON. JOR	DAN	Ğ	. 0	0-9	0-8	0-0	010	5	- 5	1	2	1	0	0	33	-	
06	EDEDDI			G	0	0.2	0.1	0.0	- 1	0	1	0	- 1	0	0	0	12	- 1	

Ga	ille	20-33	49.176	0-17	•	+7.170	21-35	60.0	70									
lov	va 69																	
No.	Player			s	Pts	FG	3FG	FT	OF	R DR	TR	PF	Α	то	Blk	StI	Min	+)
03	BOHAN	NON, JOR	DAN	G	0	0-9	0-8	0-0	(	) 5	5	1	2	- 1	0	0	33	-7
05	FREDRI	CK, CJ		G	0	0-2	0-1	0-0	1	0	1	0	- 1	0	0	0	13	11
10	WIESKA	MP, JOE		G	16	6-10	3-5	1-3	- 2	10	12	2	2	2	0	2	33	-6
30	MCCAF	FERY, COI	NNOR	G	5	2-5	1-2	0-0	1	1	2	5	4	0	0	1	30	-2
55	GARZA,	LUKA		С	28	10-22	1-4	7-9	6	6	12	2	3	4	2	-1	35	-8
01	TOUSSA	AINT, JOE		G	- 7	2-2	0-0	3-4	(	0 (	0	4	- 1	0	0	- 1	8	-4
02	NUNGE	, JACK		F	5	2-4	0-1	1-1	3	3 2	5	4	- 1	2	0	0	14	-12
04	ULIS, Al	HRON		G	0	0-0	0-0	0-0	(	0 (	0	1	0	0	0	0	0	-1
11	PERKIN	S, TONY		G	0	0-1	0-0	0-0	(	) 1	1	- 1	0	0	0	0	6	-5
15	MURRA	Y, KEEGAI	N	F	8	2-4	0-2	4-4	2	2 3	5	4	0	- 1	1	0	14	-14
20	MURRA	Y, KRIS		F	0	0-0	0-0	0-0	(	0 (	0	0	0	0	0	0	0	-2
22	MCCAF	FERY, PAT	RICK	F	0	0-4	0-0	0-0	1	1 1	2	1	0	0	0	0	12	-10
	TEAM								1	0	1	0		2				
	TOTALS	;			69	24-63	5-23	16-21	17	29	46	25	14	12	3	5	199	
Shoo	iting By Perio	id FG	FG%	3FG		3FG%	FT	F	г%	Deadball			0					
			52%	4-13		31%	3-3	100		Last FG: Biggest F								
2nd	Half	9-34	26%	1-10		10%	13-18		1%	Largest le	ead: By	9 at 2r	nd-12	:00				
~-	04.00 20.40/			F 00	_	34 70/	40.04	70.0	0/	Technical Fouls: None.								

znu nan	9-34	20%	1-10	10%	13-10	12	70
Game	24-63	38.1%	5-23	21.7%	16-21	76.2	%
Come Notes				Score	1et	2nd	то

IND	31	50	81
U-I	37	32	69

Points from	IND	U-I
In the Paint	34	36
Off Turns	10	12
2nd Chance	10	17
Fast Break	4	13
Bench	14	20

# Game 16 - #19 Illinois 80, #7 Iowa 75

# lowa vs Illinois Game Totals at 00:00 (2nd Period) January 30, 2021 at State Farm Center



Shoot	noting By Period															
	TOTALS		75	31-72	10-25	3-6	13	20	33	15	17	8	4	4	200	
	TEAM						2	1	3	0		0				
22	MCCAFFERY, PATRICK	F	0	0-3	0-0	0-0	1	1	2	2	2	0	0	0	14	
11	PERKINS, TONY	G	2	1-2	0-0	0-1	1	2	3	0	2	0	0	0	7	
04	ULIS, AHRON	G	0	0-0	0-0	0-0	0	0	0	0	0	0	0	0	0	
02	NUNGE, JACK	F	4	2-7	0-2	0-0	1	2	3	3	0	0	4	1	14	
01	TOUSSAINT, JOE	G	6	3-5	0-0	0-0	1	0	1	- 1	0	2	0	1	13	
55	GARZA, LUKA	С	19	9-18	1-3	0-1	2	2	4	4	1	0	0	1	28	
30	MCCAFFERY, CONNOR	G	11	4-9	2-5	1-1	1	2	3	3	5	2	0	1	32	
15	MURRAY, KEEGAN	F	8	4-9	0-3	0-1	3	5	8	0	- 1	0	0	0	31	
10	WIESKAWP, JUE	G	19	0-13	D-1	2-2		3	4				U	U	აა	

Game	31-72	43.1%	10-25	40.0%	3-6	50.0%	
2nd Half	14-34	41%	4-12	33%	2-3	67%	
1st Half	17-38	45%	6-13	46%	1-3	33%	Technical Fouls: None.
Period	FG	FG%	3FG	3FG%	FT	FT%	Last FG: 2nd-00:12 Largest lead: By 6 at

## Illinois 80

lowa 75 No. Player 03 BOHANNON, JORDAN

	TOTALS		80	29-58	8-19	14-17	10	29	39	14	15	14	1	6	200	
	TEAM						2	1	3	0		2				
20	WILLIAMS, DA'MONTE	G	0	0-1	0-1	0-0	0	3	3	2	- 1	2	0	0	12	
15	BEZHANISHVILI, GIORGI	F	3	1-5	0-0	1-2	0	1	1	2	0	2	0	0	13	
13	BOSMANS-VERDONK, BENJAMIN	F	0	0-1	0-0	0-0	0	0	0	0	0	0	0	0	1	
05	CURBELO, ANDRE	G	8	3-4	0-0	2-2	1	3	4	2	8	3	0	1	26	
44	MILLER, ADAM	G	0	0-3	0-3	0-0	0	2	2	3	- 1	0	0	0	17	
21	COCKBURN, KOFI	С	9	2-7	0-0	5-7	4	6	10	2	0	0	- 1	2	27	
11	DOSUNMU, AYO	G	25	11-18	3-3	0-0	1	1	2	- 1	4	2	0	0	36	
03	GRANDISON, JACOB	F	11	4-6	1-3	2-2	2	8	10	0	0	2	0	2	30	
01	FRAZIER, TRENT	G	24	8-13	4-9	4-4	0	4	4	2	1	1	0	1	38	
NO.	Player	- 5	MS	FG	3FG	FI	UR	DR	IR	PF	- A	10	BIK	Sti	IVIII	+/-

^	20 50	E0 00/	0.40	40 40/	44 47	00 40/	
2nd Half	10-26	38%	5-10	50%	12-13	92%	
1st Half	19-32	59%	3-9	33%	2-4	50%	Technical Fouls: None
Period Per	FG FG	FG%	3FG	3FG%	FT	FT%	Last FG: 2nd-02:23 Largest lead: By 7 at

Game Notes: Officials: Larry 8 Attendance:	Scirotto, Paul Szelc, DJ Carstensen
Ctort Time: 02:0	

ILL	43	37
IOW led for 14 Game was ties		for 19

IOW	ILL
40	34
18	8
16	13
8	18
12	11
	40 18 16 8





Game Totals Final Statistics	
ary 02, 2021 at Carver-Hawkeye Arena - Iowa City	

Mic	chigan St. 78															
No.	Player	S	Pts	FG	3FG	FT	OR	DR	TR	PF	Α	TO	Blk	Stl	Min	+/-
00	HENRY, AARON	F	24	10-16	4-5	0-0	5	4	9	4	5	3	1	1	38	-8
01	LANGFORD, JOSHUA	G	15	5-16	3-6	2-4	1	1	2	2	1	0	0	0	32	-1
03	LOYER, FOSTER	G	5	1-8	1-7	2-2	1	1	2	3	3	0	0	0	18	0
20	HAUSER, JOEY	F	10	3-7	2-4	2-3	4	5	9	4	3	2	1	1	24	8
30	BINGHAM JR., MARCUS	F	0	0-2	0-0	0-0	0	4	4	5	0	0	1	0	11	1
02	WATTS, ROCKET	G	8	3-9	2-6	0-0	0	0	0	2	1	0	0	0	22	0
11	HOGGARD, A.J.	G	1	0-1	0-0	1-2	0	1	1	0	1	1	0	0	10	-9
15	KITHIER, THOMAS	F	7	3-3	0-0	1-2	2	0	2	4	1	1	1	0	14	9
22	SISSOKO, MADY	С	0	0-0	0-0	0-0	1	0	1	1	0	0	0	0	3	-3
25	HALL, MALIK	F	0	0-3	0-1	0-0	3	1	4	2	1	- 1	0	0	13	-14
34	MARBLE, JULIUS	F	8	3-5	0-0	2-2	2	1	3	- 1	0	0	0	1	15	-13
	TEAM						1	4	5	0		0				
	TOTALS		78	28-70	12-29	10-15	20	22	42	28	16	8	4	3	200	

C	20.70	40.00/	42.20	44 40/	40 4E	CC 70/	recinical rouls, rvoile.
2nd Half	14-37	38%	4-15	27%	3-5	60%	Largest lead: By 11 at 1st-12:2: Technical Fouls: None.
1st Half	14-33	42%	8-14	57%	7-10	70%	Biggest Run: 8-0
Shooting By Pe. Period	riod FG	FG%	3FG	3FG%	FT	FT%	Deadball Rebounds: 2,0 Last FG: 2nd-01:21

low	/a 84															
No.	Player	S	Pts	FG	3FG	FT	OR	DR	TR	PF	Α	TO	Blk	Stl	Min	+/-
03	BOHANNON, JORDAN	G	9	2-4	1-3	4-4	0	3	3	1	2	0	0	0	20	-6
05	FREDRICK, CJ	G	2	1-2	0-0	0-0	0	1	- 1	2	1	0	0	0	12	-7
10	WIESKAMP, JOE	G	5	2-7	1-4	0-0	0	1	- 1	1	0	0	1	1	24	2
30	MCCAFFERY, CONNOR	G	2	1-7	0-4	0-1	1	1	2	1	3	2	0	0	19	-10
55	GARZA, LUKA	С	27	9-18	1-2	8-14	2	10	12	3	2	1	2	0	35	4
01	TOUSSAINT, JOE	G	10	3-5	0-1	4-6	0	1	1	3	6	1	0	1	21	12
02	NUNGE, JACK	F	12	4-5	2-2	2-3	4	4	8	2	1	0	0	1	23	15
04	ULIS, AHRON	G	2	0-0	0-0	2-2	1	0	1	0	1	0	0	0	3	6
11	PERKINS, TONY	G	4	2-2	0-0	0-1	0	1	1	3	0	0	0	0	13	6
15	MURRAY, KEEGAN	F	7	2-4	0-1	3-3	4	0	4	1	0	0	1	0	15	-4
22	MCCAFFERY, PATRICK	F	4	2-2	0-0	0-1	1	3	4	0	0	0	- 1	0	15	12
	TEAM						0	0	0	0		1				
	TOTALS		84	28-56	5-17	23-35	13	25	38	17	16	5	5	3	200	

Game	28-56	50.0%	5-17	29.4%	23-35	65.7%	Technical Fouls: None.
2nd Half	12-25	48%	2-7	29%	10-17	59%	Largest lead: By 9 at 2nd-03:3
1st Half	16-31	52%	3-10	30%	13-18	72%	Biagest Run: 7-0
Shooting By Per Period	iod FG	FG%	3FG	3FG%	FT	FT%	Deadball Rebounds: 5,0 Last FG: 2nd-03:37

Offi	me No icials: Junkli	Donnie E	ppley,	Courtne	ey Green,	Steve
		ns ce: 557				

McJunkins Attendance: 557	
Start Time: 07:13 PM ET End Time: 09:21 PM ET Game Duration: 2:07 Conference Game;	9

U-I	48	36
MSU led for 17:2		for 18:52.
Game was tied f		
Times tied: 6	Lead 0	Changes: 3

Points from	MSU	U-I
In the Paint	24	42
Off Turns	2	13
2nd Chance	28	18
Fast Break	2	11
Bench	24	39

# Game 18 - #7 Ohio State 89, #7 Iowa

# Ohio St. vs Iowa Game Totals -- Final Statistics February 04, 2021 at Carver-Hawkeye Arena - Iowa City



Ohi	io St. 89															
No.	Player	s	Pts	FG	3FG	FT	OR	DR	TR	PF	Α	TO	Blk	StI	Min	+/-
04	WASHINGTON JR., DUANE	G	16	6-15	3-9	1-2	0	3	3	1	2	0	0	0	27	-6
10	AHRENS, JUSTIN	F	9	3-8	3-8	0-0	0	2	2	2	1	1	0	1	19	7
14	SUEING, JUSTICE	F	12	5-9	2-3	0-1	4	7	11	1	5	1	0	1	34	7
25	YOUNG, KYLE	F	16	5-6	2-2	4-4	2	4	6	3	0	0	0	1	32	15
32	LIDDELL, E.J.	F	16	5-12	1-1	5-6	2	5	7	3	3	1	2	0	27	-4
00	JOHNSON JR., MEECHIE	G	6	2-3	2-3	0-0	0	0	0	0	0	1	0	0	10	0
02	JALLOW, MUSA	G	0	0-0	0-0	0-0	0	0	0	0	0	1	- 1	0	2	-6
03	BROWN III, EUGENE	G	3	1-2	1-2	0-0	1	0	1	0	0	0	0	0	4	4
13	WALKER, CJ	G	3	1-5	0-2	1-2	0	4	4	4	9	- 1	0	- 1	25	6
23	KEY, ZED	F	8	3-3	0-0	2-4	2	5	7	4	0	0	1	0	14	7
31	TOWNS, SETH	F	0	0-2	0-2	0-0	0	- 1	1	- 1	0	0	0	0	6	-10
	TEAM						0	1	1	0		0				

Shooting By Period Period	f FG	FG%	3FG	3FG%	FT	FT%	Deadball Rebounds: 3,0 Last FG: 2nd-02:39
1st Half	17-35	49%	6-15	40%	2-2	100%	Biggest Run: 7-0
2nd Half	14-30	47%	8-17	47%	11-17	65%	Largest lead: By 8 at 1st-11:35 Technical Fouls: None.
Game	31-65	47.7%	14-32	43.8%	13-19	68.4%	recrimear robis. Notice.

low	a 85															
No.	Player	S	Pts	FG	3FG	FT	OR	DR	TR	PF	Α	TO	Blk	Stl	Min	+/-
03	BOHANNON, JORDAN	G	18	5-11	4-8	4-4	0	2	2	2	6	1	0	1	36	-4
10	WIESKAMP, JOE	G	17	6-14	4-8	1-2	1	9	10	1	2	0	0	1	37	-3
15	MURRAY, KEEGAN	F	5	2-8	0-2	1-2	4	2	6	2	0	0	0	0	20	-5
30	MCCAFFERY, CONNOR	G	3	1-5	1-4	0-1	2	0	2	2	3	1	0	1	27	-6
55	GARZA, LUKA	С	16	6-13	1-3	3-6	2	5	7	3	5	0	0	0	36	-2
01	TOUSSAINT, JOE	G	0	0-1	0-0	0-0	0	1	1	2	2	1	0	0	7	-1
02	NUNGE, JACK	F	18	6-12	4-7	2-2	2	4	6	0	2	2	0	0	23	-1
04	ULIS, AHRON	G	0	0-0	0-0	0-0	0	0	0	0	0	0	0	0	0	0
11	PERKINS, TONY	G	0	0-0	0-0	0-0	0	0	0	1	0	0	0	0	0	0
22	MCCAFFERY, PATRICK	F	8	4-4	0-0	0-0	0	1	1	0	0	1	0	1	13	2
	TEAM						0	- 1	1	0		0				
	TOTALS		85	30-68	14-32	11-17	11	25	36	13	20	6	0	4	200	
	ina Du Daviari															

Game	30-68	44.1%	14-32	43.8%	11-17	64.7%	recrinical Pouls. Notice.
2nd Half	14-34	41%	7-18	39%	5-7	71%	Largest lead: By 11 at 2nd-14:29 Technical Fouls: None.
1st Half	16-34	47%	7-14	50%	6-10	60%	Biggest Run: 10-0
Period	FG	FG%	3FG	3FG%	FT	FT%	Deadball Rebounds: 1,1 Last FG: 2nd-00:37

Game Notes:	Score	1st	2nd	
Officials: Bo Borowski, Lewis Garrison, Bill Ek Attendance: 503	OSU	42	47	
Attenuance, 303	U-I	45	40	
Start Time: 07:01 PM ET End Time: 09:00 PM ET Game Duration: 1:59 Conference Game;	OSU led for 18 Game was tied Times tied: 5	for 3:01.	for 18:49 Changes:	

Points from	OSU	U-I
In the Paint	32	30
Off Turns	6	10
2nd Chance	12	12
Fast Break	1	10
Rench	20	26

# Game 19 - Indiana 67, #8 Iowa 65

# lowa vs Indiana Game Totals -- Final Statistics February 07, 2021 at Simon Skjodt Assembly Hall - Bloomington



low	ra 65															
No.	Player	s	Pts	FG	3FG	FT	OR	DR	TR	PF	Α	TO	Blk	Stl	Min	+/-
03	BOHANNON, JORDAN	G	11	3-9	3-7	2-2	0	7	7	2	2	1	0	0	34	-7
10	WIESKAMP, JOE	G	18	7-12	3-7	1-1	0	8	8	3	0	2	- 1	2	38	-2
15	MURRAY, KEEGAN	F	10	2-3	1-2	5-5	2	4	6	5	0	1	1	2	16	11
30	MCCAFFERY, CONNOR	G	3	1-1	1-1	0-0	0	2	2	4	1	0	0	0	24	23
55	GARZA, LUKA	С	18	6-14	0-0	6-8	0	2	2	2	0	2	1	0	27	10
01	TOUSSAINT, JOE	G	0	0-1	0-0	0-0	0	0	0	0	0	2	0	0	4	-10
02	NUNGE, JACK	F	2	0-5	0-2	2-2	3	4	7	1	1	1	2	1	25	-17
04	ULIS, AHRON	G	0	0-1	0-0	0-0	0	1	1	0	0	0	0	0	6	-10
11	PERKINS, TONY	G	3	0-0	0-0	3-4	1	1	2	1	0	1	0	0	15	-14
22	MCCAFFERY, PATRICK	F	0	0-5	0-2	0-0	0	1	1	2	1	0	0	0	11	-8
	TEAM						0	0	0	1		1				
	TOTALS		65	19-51	8-21	19-22	6	30	36	21	5	11	5	5	200	

Game	19-51	37.3%	8-21	38.1%	19-22	86.4%		0:16;	7 00/3.	#0 IL	-un (c	Joucii	rocani	icui,	@ 1at -
2nd Half	9-24	38%	2-10	20%	14-16	88%		argest le echnical					Tachn	(leni	ത 1ല .
1st Half	10-27	37%	6-11	55%	5-6	83%	E	liggest F	lun: 14-	0					
Shooting By Period Period	FG	FG%	3FG	3FG%	FT	FT%		eadball			1				
IOIALS				55 19-51	8-21	19-22	6	30	36	21	5	11	3	3	200

Ind	iana 67															
No.	Player	S	Pts	FG	3FG	FT	OR	DR	TR	PF	Α	TO	Blk	Stl	Min	+/-
01	DURHAM, ALJAMI	G	9	1-8	1-3	6-7	1	1	2	3	1	0	0	1	33	-13
02	FRANKLIN, ARMAAN	G	4	2-10	0-4	0-0	3	3	6	4	5	1	0	0	23	-2
10	PHINISEE, ROB	G	3	1-8	1-4	0-0	0	4	4	2	3	- 1	0	2	22	-5
23	JACKSON-DAVIS, TRAYCE	F	17	7-12	0-0	3-7	3	9	12	2	1	2	1	0	34	-1
25	THOMPSON, RACE	F	15	5-10	0-0	5-7	3	3	6	3	0	- 1	4	1	30	5
03	LEAL, ANTHONY	G	6	2-3	2-3	0-0	1	3	4	0	1	1	0	3	15	7
04	LANDER, KHRISTIAN	G	3	1-6	1-6	0-0	0	0	0	1	3	2	0	- 1	15	13
22	GERONIMO, JORDAN	F	6	3-5	0-1	0-1	0	2	2	3	1	0	0	0	16	0
32	GALLOWAY, TREY	G	4	1-2	1-2	1-2	1	2	3	- 1	0	- 1	0	0	11	6
	TEAM						3	2	5	0		0				
	TOTALS		67	23-64	6-23	15-24	15	29	44	19	15	a	5	R	200	

Game	23-64	35.9%	6-23	26.1%	15-24	62.5%	Technical Fouls: None.
2nd Half	12-30	40%	2-14	14%	8-11	73%	Largest lead: By 4 at 2nd-19:24
1st Half	11-34	32%	4-9	44%	7-13	54%	Biggest Run: 11-0
Shooting By Pen Period	iod FG	FG%	3FG	3FG%	FT	FT%	Deadball Rebounds: 4,0 Last FG: 2nd-00:01

Game Notes: Officials: Paul Szelc, Bo Boroski, Rob Kueneman	
Start Time: 12:08 PM ET End Time: 02:14 PM ET	

Score	1st	2nd	TOT
IOW	31	34	65
IND	33	34	67

Points from	IOW	IND
In the Paint	18	24
Off Turns	5	17
2nd Chance	6	11
Fast Break	14	16
Bench	5	19

# Game 20 - #15 Iowa 79, #25 Rutgers 66

# Rutgers vs Iowa Game Totals -- Final Statistics February 10, 2021 at Carver-Hawkeye Arena - Iowa City



Rut	gers 66															
No.	Player	s	Pts	FG	3FG	FT	OR	DR	TR	PF	Α	TO	Blk	StI	Min	+/-
00	BAKER, GEO	G	11	5-12	1-6	0-0	0	5	5	1	5	1	1	0	30	-10
04	MULCAHY, PAUL	G	- 7	3-5	1-2	0-1	2	- 1	3	1	2	2	1	2	28	-17
15	JOHNSON, MYLES	С	2	1-3	0-0	0-0	1	0	1	3	0	0	1	0	12	-6
22	MCCONNELL, CALEB	G	7	3-11	1-7	0-0	3	4	7	0	4	0	0	1	28	-12
24	HARPER JR., RON	G	9	4-9	0-4	1-1	1	2	3	3	2	2	- 1	0	27	-11
01	PALMQUIST, OSKAR	F	1	0-0	0-0	1-2	1	0	1	0	0	1	0	0	4	5
03	MAG, MAWOT	F	3	1-1	1-1	0-0	0	0	0	0	0	0	0	0	- 1	0
05	OMORUYI, CLIFFORD	С	8	4-5	0-0	0-0	2	3	5	3	0	0	0	0	22	-1
10	MATHIS, MONTEZ	G	4	1-5	0-2	2-2	0	3	3	4	0	2	0	1	15	-4
11	DOUCOURE, MAMADOU	F	4	2-2	0-0	0-0	0	1	1	1	0	0	0	0	5	-7
21	REIBER, DEAN	F	0	0-0	0-0	0-0	0	0	0	- 1	0	0	0	0	- 1	1
42	YOUNG, JACOB	G	10	4-10	2-5	0-0	0	0	0	3	4	1	0	2	25	-3
45	JONES, JADEN	G	0	0-1	0-1	0-0	0	0	0	0	1	0	0	0	1	0
	TEAM						1	1	2	0		2				
	TOTALS		66	28-64	6-28	4-6	11	20	31	20	18	11	4	6	200	

hooting By Period eriod	FG	FG%	3FG	3FG%	FT	FT%
1st Half	10-29	34%	1-11	09%	4-5	80%
2nd Half	18-35	51%	5-17	29%	0-1	00%
Game	28-64	43.8%	6-28	21.4%	4-6	66.7%

low	ra 79															
No.	Player	S	Pts	FG	3FG	FT	OR	DR	TR	PF	Α	TO	Blk	StI	Min	+/-
03	BOHANNON, JORDAN	G	12	3-6	3-5	3-4	0	1	1	0	7	4	0	0	32	13
05	FREDRICK, CJ	G	0	0-3	0-1	0-0	0	2	2	3	3	0	0	0	17	4
10	WIESKAMP, JOE	G	26	9-14	5-7	3-4	0	10	10	2	1	0	0	1	35	7
30	MCCAFFERY, CONNOR	G	0	0-1	0-0	0-0	0	1	1	2	1	1	0	0	13	-4
55	GARZA, LUKA	С	22	8-20	1-4	5-6	4	6	10	2	2	1	2	1	35	18
01	TOUSSAINT, JOE	G	0	0-1	0-0	0-0	0	0	0	1	1	1	0	0	5	4
02	NUNGE, JACK	F	4	1-4	0-2	2-2	3	2	5	0	0	2	1	1	11	1
04	ULIS, AHRON	G	0	0-1	0-0	0-0	0	0	0	1	0	0	0	0	4	-4
11	PERKINS, TONY	G	0	0-1	0-0	0-0	1	1	2	2	1	0	0	0	6	-1
15	MURRAY, KEEGAN	F	10	3-6	1-2	3-4	4	2	6	0	1	0	1	1	27	11
20	MURRAY, KRIS	F	0	0-0	0-0	0-0	0	0	0	0	0	0	0	0	- 1	0
22	MCCAFFERY, PATRICK	F	5	2-3	1-2	0-0	0	1	1	0	3	0	1	2	14	16
	TEAM						4	0	4	0		1				
	TOTALS		79	26-60	11-23	16-20	16	26	42	13	20	10	5	6	200	

Shooting By Period Period	f FG	FG%	3FG	3FG%	FT	FT%	Deadball Rebounds: 2,0 Last FG: 2nd-00:16
1st Half	10-32	31%	4-9	44%	10-12	83%	Biggest Run: 8-0
2nd Half	16-28	57%	7-14	50%	6-8	75%	Largest lead: By 14 at 2nd-01: Technical Fouls: None.
Game	26-60	43.3%	11-23	47.8%	16-20	80.0%	recinical robis. Note.

Same Notes:	Score
Officials: Larry Scirotto, D.J. Carstensen, Brooks	RUT
Attendance: 560	U-I
Start Time: 07:41 PM ET End Time: 09:42 PM ET Game Duration: 2:00	RUT led for 2:50 Game was tied f Times tied: 3

Score	1st	2nd	тот	Points from	RUT	U-I
RUT	25	41	66	In the Paint	30	22
J-I	34	45	79	Off Turns	9	15
				2nd Chance	14	21
	50. U-I led :	for 33:10.		Fast Break	3	4
ne was tier as tied: 3		Changes: 1		Bench	30	19





# Game 21 - #15 Iowa 88, Michigan State 58

# lowa vs Michigan St. Game Totals -- Final Statistics February 13, 2021 at Breslin Events Center - East Lansing



low	/a 88															٠.
No.	Player	S	Pts	FG	3FG	FT	OR	DR	TR	PF	Α	TO	Blk	Stl	Min	+/-
03	BOHANNON, JORDAN	G	6	1-5	1-5	3-3	0	0	0	0	4	0	0	1	27	24
10	WIESKAMP, JOE	G	21	7-13	5-7	2-2	0	7	7	2	3	0	1	1	28	25
15	MURRAY, KEEGAN	F	8	3-3	2-2	0-0	2	1	3	4	0	0	0	0	16	12
30	MCCAFFERY, CONNOR	G	16	6-8	4-6	0-0	0	2	2	3	1	2	0	0	23	28
55	GARZA, LUKA	С	8	3-11	0-1	2-7	2	6	8	3	3	- 1	2	- 1	23	10
00	BAER, MICHAEL	F	0	0-0	0-0	0-0	0	0	0	- 1	0	0	0	0	2	0
01	TOUSSAINT, JOE	G	2	1-2	0-0	0-0	0	0	0	0	4	0	0	0	12	6
02	NUNGE, JACK	F	18	7-11	1-2	3-3	2	9	11	- 1	6	0	1	0	26	27
04	ULIS, AHRON	G	0	0-1	0-0	0-0	1	2	3	- 1	0	0	0	0	7	-1
11	PERKINS, TONY	G	1	0-0	0-0	1-2	0	3	3	- 1	1	1	1	0	10	5
13	ASH, AUSTIN	G	2	1-2	0-0	0-0	0	0	0	0	0	0	0	0	2	0
20	MURRAY, KRIS	F	0	0-1	0-1	0-0	0	0	0	0	1	0	0	0	3	-2
22	MCCAFFERY, PATRICK	F	6	3-7	0-1	0-0	1	4	5	0	- 1	0	0	1	19	16
23	OGUNDELE, JOSH	С	0	0-1	0-0	0-2	1	1	2	2	0	0	0	0	2	0
	TEAM						1	1	2	0		1				
	TOTALC		00	22 65	42 2E	44 40	40	20	40	40	24	E	E	- 4	400	

Game	32-65	49.2%	13-25	52.0%	11-19	57.9%	recrinical routs, None.
2nd Half	16-35	46%	5-12	42%	5-10	50%	Largest lead: By 34 at 2nd-05:1 Technical Fouls: None.
1st Half	16-30	53%	8-13	62%	6-9	67%	Biggest Run: 14-0
Shooting By Period	rG FG	FG%	3FG	3FG%	FT	FT%	Deadball Rebounds: 5,0 Last FG: 2nd-01:03

Mic	higan St. 58															
No.	Player	s	Pts	FG	3FG	FT	OR	DR	TR	PF	Α	TO	Blk	Stl	Min	+/-
00	HENRY, AARON	F	13	5-11	0-1	3-4	2	2	4	2	2	1	0	0	22	-25
01	LANGFORD, JOSHUA	G	11	4-8	1-3	2-3	0	4	4	3	1	1	0	1	28	-25
03	LOYER, FOSTER	G	0	0-4	0-3	0-0	1	0	1	0	5	0	0	0	20	-21
25	HALL, MALIK	F	- 1	0-0	0-0	1-2	1	2	3	2	0	1	0	1	13	-7
30	BINGHAM JR., MARCUS	F	2	1-4	0-0	0-1	0	2	2	0	0	0	1	0	13	-5
02	WATTS, ROCKET	G	3	1-5	1-3	0-0	0	2	2	0	2	0	0	0	10	-9
10	HOIBERG, JACK	G	1	0-0	0-0	1-2	0	1	1	1	1	0	0	0	3	2
11	HOGGARD, A.J.	G	0	0-4	0-1	0-0	0	0	0	0	5	2	0	1	15	-3
13	IZZO, STEVEN	G	0	0-0	0-0	0-0	0	0	0	0	0	0	0	0	1	0
14	SMITH, DAVIS	G	0	0-0	0-0	0-1	0	0	0	0	0	0	0	0	1	0
15	KITHIER, THOMAS	F	2	1-2	0-0	0-0	2	0	2	2	1	0	0	0	8	-17
20	HAUSER, JOEY	F	9	4-12	1-5	0-1	2	5	7	4	0	1	0	0	24	-23
22	SISSOKO, MADY	С	1	0-1	0-0	1-2	1	2	3	3	0	0	0	0	12	-3
34	MARBLE, JULIUS	F	0	0-1	0-0	0-0	1	2	3	2	0	0	0	0	7	-5
44	BROWN, GABE	F	15	6-10	3-5	0-0	0	2	2	0	1	- 1	1	0	21	-9
	TEAM						1	2	3	0		1				
	TOTALS		58	22-62	6-21	8-16	11	26	37	19	18	8	2	3	199	

2nd Half         11-27         41%         4-10         40%         5-12         42%         Largest lead: By 4 at 1st-19:10           Game         22-62         35.5%         6-21         28.6%         8-16         50.0%         1-3:38:         1-13:38:	
Game 22.62 25.59/ 6.21 29.69/ 9.16 50.09/ 12.29	obnion!\@ 2n
Gaine 22-02 33.3% 0-21 20.0% 0-10 30.0% -13.36,	anical) (g. 20

	Score	1st	2nd	TOT	Points from	IOW	MSI
, Courtney Green, Kelly Pfeifer	IOW	46	42	88	In the Paint	28	26
ET	MSU	27	31	58	Off Turns	13	- 2
ET					2nd Chance	10	13
	IOW led for 36		ed for 2:19	).	Fast Break	10	12
	Game was tied				Rench	29	31

# Game 22 - #11 Iowa 77, #21 Wisconsin 62

# Iowa vs Wisconsin Game Totals at 00:00 (2nd Period) 18, 2021 at Kohl Center (Ab Nicholas Court) - Madison



	a 77 Player			s	Pts	FG	3FG	FT	OR	DR	TR	PF	Α	то	Blk	Stl	Min	
		NON. JOR	DAN	G	6	1-7	1-4	3-4	0	3	3	2	5	0	0	1	35	
05	FREDR	ICK, CJ		G	5	2-4	1-1	0-0	1	0	1	0	4	0	0	0	31	- 1
10	WIESKA	AMP, JOE		G	17	6-9	5-6	0-0	1	7	8	3	2	4	1	1	30	2
30	MCCAF	FERY, CO	NNOR	G	4	1-1	0-0	2-4	0	5	5	3	2	3	0	0	23	
	GARZA			С	30	11-19	4-6	4-5	- 1	7	8	1	2	1	1	0	36	- 1
		AINT, JOE		G	2	1-1	0-0	0-0	0	0	0	0	1	1	0	0	4	
	NUNGE			F	6	2-3	1-1	1-1	2	0	2	2	0	0	0	0	7	
		Y, KEEGA		F	5	1-5	0-0	3-5	1	11	12	2	0	1	1	0	22	
		FERY, PAT	RICK	F	2	1-2	0-1	0-0	0	1	1	0	0	1	1	0	11	
	TEAM								1	0	1	0		0				
	TOTAL	S			77	26-51	12-19	13-19	7	34	41	13	16	11	4	2	198	
Period 1st H	Half	15-29 11-22	FG% 52% 50%	3F 6-1 6-	1 8	3FG% 55% 75%	0-0 13-19	68°	% L % E	eadball ast FG: liggest F argest li	2nd-01: Run: 14- ead: By	25 0 18 at 2		1:06				
Shooti Perior 1st H 2nd I Gan	Half Half	FG 15-29	52%	6-1	1 8	55%	0-0	0'	% E	ast FG: liggest F	2nd-01: Run: 14- ead: By	25 0 18 at 2		1:06				
Period 1st H 2nd I Gan	Half Half	15-29 11-22 <b>26-51</b>	52% 50%	6-1 6-	1 8	55% 75%	0-0 13-19	0' 68'	% E	ast FG: liggest F argest li	2nd-01: Run: 14- ead: By	25 0 18 at 2		1:06				
Perior 1st H 2nd I Gam Wis No.	Half Half me sconsir	15-29 11-22 26-51	52% 50% <b>51.0%</b>	6-1 6- <b>12-1</b> s	1 8 <b>9</b>	55% 75% <b>63.2%</b> FG	0-0 13-19 <b>13-19</b> 3FG	68.4°	% E	ast FG: liggest F argest li echnica DR	2nd-01: Run: 14- ead: By I Fouls: TR	25 0 18 at 2 None.	2nd-01	то	Blk	Sti	Min	
Perior 1st H 2nd I Gam Wis No.	Half Half me sconsir	15-29 11-22 <b>26-51</b>	52% 50% <b>51.0%</b>	6-1 6- <b>12-1</b>	1 8 9	55% 75% <b>63.2%</b>	0-0 13-19 <b>13-19</b>	68.4°	% E % L % L 7	ast FG: liggest F argest li echnica	2nd-01: Run: 14- sad: By I Fouls:	25 0 18 at 2 None.	2nd-0		Blk 0	Sti 1	Min 37	
Perior 1st H 2nd I Gam Wis No.	Half Half me sconsir Player TRICE,	15-29 11-22 26-51	52% 50% <b>51.0%</b>	6-1 6- <b>12-1</b> s	1 8 <b>9</b>	55% 75% <b>63.2%</b> FG	0-0 13-19 <b>13-19</b> 3FG	68.4°	% E % F % T	ast FG: liggest F argest li echnica DR	2nd-01: Run: 14- ead: By I Fouls: TR	25 0 18 at 2 None.	2nd-01	то				-1
Perior 1st H 2nd I Gam Wis No. 00 02	Half Half ne SCONSIR Player TRICE, FORD,	15-29 11-22 26-51 1 62	52% 50% <b>51.0%</b>	6-1 6- <b>12-1</b> S	1 8 9 Pts 11	55% 75% <b>63.2%</b> FG 3-15	0-0 13-19 13-19 3FG 2-8	68.4° 68.4° FT 3-4	% L L L L L L L L L L L L L L L L L L L	ast FG: liggest F argest li echnica DR 2	2nd-01: Run: 14- sad: By I Fouls: TR 3	25 0 18 at 2 None.	A 9	то 2	0	1	37	-1
Period 1st H 2nd I Gam Wis No. 00 02 05	Half Half TE  CONSIT Player TRICE, FORD, WAHL,	15-29 11-22 26-51 1 62 D'MITRIA ALEEM	52% 50% 51.0%	6-1 6- <b>12-1</b> s G	1 8 9 1 Pts 11 6	55% 75% 63.2% FG 3-15 2-10	0-0 13-19 13-19 3FG 2-8 2-7	68.4° 68.4° FT 3-4 0-0	% E E E E E E E E E E E E E E E E E E E	est FG: liggest F ergest li echnica	2nd-01: Run: 14- sed: By I Fouls: TR 3	25 0 18 at 2 None.	A 9 2	то 2 2	0	1	37 34	-1 -1
Period 1st H 2nd I Gam Wis No. 00 02 05 34	Half Half me SCONSIR Player TRICE, FORD, WAHL, DAVISO	15-29 11-22 26-51 1 62 D'MITRIH ALEEM TYLER DN, BRAD	52% 50% 51.0%	6-1 6- <b>12-1</b> s G F	Pts 11 6 0	55% 75% <b>63.2%</b> FG 3-15 2-10 0-6	0-0 13-19 13-19 3FG 2-8 2-7 0-2	68.4° 68.4° FT 3-4 0-0 0-2	% E E E E E E E E E E E E E E E E E E E	est FG: liggest F argest li echnica DR 2 3	2nd-01: Run: 14- ead: By I Fouls: TR 3 5	25 0 18 at 2 None.	A 9 2 0	TO 2 2 0	0 1 0	1 1 0	37 34 23	-1 -1 -1
Period 1st F 2nd I Gam  Wis No. 00 02 05 34 35	Half Half Half TRICE, FORD, WAHL, DAVISO REUVE	15-29 11-22 26-51 1 62 D'MITRIM ALEEM TYLER DN, BRADERS, NATE	52% 50% 51.0%	6-1 6- <b>12-1</b> s G F F	Pts 11 6 0 15	55% 75% <b>63.2%</b> FG 3-15 2-10 0-6 5-11	0-0 13-19 13-19 3FG 2-8 2-7 0-2 5-8	68.4° 68.4° FT 3-4 0-0 0-2 0-0	OR 1 2 2 0	est FG: liggest F argest h echnica	2nd-01: Run: 14- ead: By I Fouls: TR 3 5 3	25 0 18 at 2 None.	A 9 2 0 0	TO 2 2 0 0	0 1 0	1 1 0 0	37 34 23 31	-1 -1 -1 -1
Wis No. 00 05 34 35 01	Half Half Player TRICE, FORD, WAHL, DAVISO REUVE DAVIS,	FG 15-29 11-22 26-51 1 62 D'MITRIM ALEEM TYLER DN, BRADERS, NATH, JONATH,	52% 50% 51.0%	6-1 6- 12-1 s G F G G F	Pts 11 6 0 15 4 3	55% 75% 63.2% FG 3-15 2-10 0-6 5-11 2-4	0-0 13-19 13-19 3FG 2-8 2-7 0-2 5-8 0-0	0° 68.4° FT 3-4 0-0 0-2 0-0 0-2	OR 1 2 2 0 0	ast FG: liggest F argest li echnica	2nd-01: Run: 14- sad: By I Fouls: TR 3 5 3 2	25 0 18 at 2 None.	A 9 2 0 0 0	TO 2 2 0 0 0 0	0 1 0 0 2	1 1 0 0	37 34 23 31 10	-1 -1 -1 -1
Wis No. 00 02 05 34 35 01	Half Half Player TRICE, FORD, WAHL, DAVISO REUVE DAVIS, POTTE	15-29 11-22 26-51 1 62 D'MITRIM ALEEM TYLER DN, BRADERS, NATH JONATH,	52% 50% 51.0%	6-1 6- <b>12-1</b> s G F G F G	Pts 11 6 0 15 4	55% 75% 63.2% FG 3-15 2-10 0-6 5-11 2-4 1-9 8-15	0-0 13-19 13-19 3FG 2-8 2-7 0-2 5-8 0-0 1-3 3-6	0° 68' 68.4' FT 3-4 0-0 0-2 0-0 0-2 0-0	OR 1 2 2 0 0 4 6	DR 2 3 1 2 1 5	2nd-01: Run: 14- sed: By I Fouls: TR 3 5 3 2 1 9	25 0 18 at 2 None. PF 3 1 2 1 3 5 3	A 9 2 0 0 0 1	2 2 0 0 0 0	0 1 0 0 2	1 1 0 0 0	37 34 23 31 10 33	-1 -1 -1 -1
Wis No. 00 02 05 34 35 01	Half Half Player TRICE, FORD, WAHL, DAVISO REUVE DAVIS, POTTE	FG 15-29 11-22 26-51 1 62 D'MITRIM ALEEM TYLER DN, BRADERS, NATH, JONATH,	52% 50% 51.0%	6-1 6- <b>12-1</b> s G F G G F	Pts 11 6 0 15 4 3 23	55% 75% 63.2% FG 3-15 2-10 0-6 5-11 2-4 1-9	0-0 13-19 13-19 3FG 2-8 2-7 0-2 5-8 0-0 1-3	0° 68' 68.4' FT 3-4 0-0 0-2 0-0 0-2 0-0 4-4	OR 1 2 2 0 0 4	DR 2 3 1 2 1 5 5	2nd-01: Run: 14- sad: By I Fouls: TR 3 5 3 2 1 9	25 0 18 at 2 None.	A 9 2 0 0 1 1	2 2 0 0 0	0 1 0 0 2 0 1	1 1 0 0 0 1	37 34 23 31 10 33 30	-1 -1 -1 -1 -1

Period	FG	FG%	3FG	3FG%	FT	F		Last FG: 2nd-00:20		
1st Half	9-36	25%	5-14	36%	4-6	6	7%	Biggest Run: 8-0		
2nd Half	12-34	35%	8-20	40%	3-6	5	0%	Largest lead: By 3 at 1st-19:05 Technical Fouls: None.		
Game	21-70	30.0%	13-34	38.2%	7-12	58.	3%	recinical rouls. Notice.		
Game Notes:				Score	1st	2nd	TOT	Points from	IOW	WIS
Officials: D.J. Car		tiley, Lewis Ga	rrison	IOW	36	41	77	In the Paint	26	14

Shooting By Period

Game Notes:	Score	1st	2nd	TOT	Points from	IOW	WIS
Officials: D.J. Carstensen, Rob Riley, Lewis Garrison Attendance: Not Counted Yet	IOW	36	41	77	In the Paint	26	14
Attendance: Not Counted Yet	WIS	27	35	62	Off Turns	8	10
Start Time: 07:01 PM ET					2nd Chance	10	4
Conference Game;	IOW led for 38		d for 0:47.		Fast Break	9	5
	Game was tied for 0:55. Times tied: 0 Lead Changes: 1						26





# 2020-21 Iowa Men's Basketball Combined Team Statistics In Conference games

Page 1/1 as of Feb 19, 2021

**Game Records** 

Record	Overall	Home	Away	Neutral
ALL GAMES	10-5	5-2	5-3	0-0
CONFERENCE	10-5	5-2	5-3	0-0
NON-CONFERENCE	0-0	0-0	0-0	0-0

Score by Periods

Team	1st	2nd	ОТ	тот
Iowa	600	610	12	1222
Opponents	507	570	19	1096

**Team Box Score** 

Na	Diaver				Tota	ı	3-Poi	nt	F-Thr	ow		Rebo	unds	3								
NO.	Player	GP-GS	MIN	AVG	FG-FGA	FG%	3FG-FGA	3FG%	FT-FTA	FT%	OFF	DEF	TOT	AVG	PF	DQ	Α	то	BLK	STL	PTS	AVG
55	GARZA, Luka	15-15	483:06	32.2	124-247	.502	19-50	.380	72-101	.713	39	82	121	8.1	33	0	31	23	19	6	339	22.6
10	WIESKAMP, Joe	15-15	459:06	30.6	79-160	.494	40-76	.526	32-45	.711	15	89	104	6.9	26	0	19	19	5	17	230	15.3
3	BOHANNON, Jordan	15-15	465:06	31.0	50-117	.427	41-95	.432	28-31	.903	1	53	54	3.6	18	0	66	17	0	6	169	11.3
15	MURRAY, Keegan	15-4	273:48	18.3	41-74	.554	7-20	.350	24-31	.774	31	53	84	5.6	30	1	5	14	12	12	113	7.5
5	FREDRICK, CJ	11-11	270:45	24.6	27-62	.435	15-31	.484	10-17	.588	3	13	16	1.5	11	0	25	0	1	1	79	7.2
2	NUNGE, Jack	15-0	245:59	16.4	33-78	.423	11-30	.367	25-28	.893	28	52	80	5.3	21	0	22	16	13	6	102	6.8
30	MCCAFFERY, Connor	15-15	342:54	22.9	22-57	.386	13-36	.361	5-12	.417	8	31	39	2.6	41	1	54	17	0	8	62	4.1
22	MCCAFFERY, Patrick	15-0	205:23	13.7	24-56	.429	4-12	.333	6-9	.667	11	26	37	2.5	9	0	11	7	6	4	58	3.9
1	TOUSSAINT, Joe	15-0	146:24	9.8	15-41	.366	0-3	.000	15-22	.682	3	9	12	0.8	23	0	28	18	0	13	45	3.0
11	PERKINS, Tony	11-0	70:20	6.4	5-9	.556	0-0	.000	5-10	.500	3	9	12	1.1	10	0	4	3	1	0	15	1.4
13	ASH, Austin	3-0	04:06	1.4	1-4	.250	0-2	.000	0-0	.000	0	0	0	0.0	0	0	0	0	0	0	2	0.7
4	ULIS, Ahron	9-0	41:31	4.6	1-5	.200	0-0	.000	4-4	1.000	3	5	8	0.9	4	0	5	0	0	0	6	0.7
20	MURRAY, Kris	6-0	10:40	1.8	1-3	.333	0-2	.000	0-0	.000	0	0	0	0.0	0	0	1	0	0	0	2	0.3
23	OGUNDELE, Josh	1-0	01:48	1.8	0-1	.000	0-0	.000	0-2	.000	1	1	2	2.0	2	0	0	0	0	0	0	0.0
0	BAER, Michael	2-0	04:04	2.0	0-0	.000	0-0	.000	0-0	.000	0	0	0	0.0	2	0	0	0	0	0	0	0.0
Tea	ım										22	13	35					6				
Tot	al	15	3025		423-914	.463	150-357	.420	226-312	.724	168	436	604	40.3	230	2	271	140	57	73	1222	81.5
Op	ponents	15	3025		396-957	.414	149-421	.354	155-236	.657	171	373	544	36.3	284	4	255	142	51	78	1096	73.1

# **Team Statistics**

	IOWA	OPF
Scoring	1222	1096
Points per game	81.5	73.1
Scoring margin	+8.4	-
Field goals-att	423-914	396-957
Field goal pct	.463	.414
3 point fg-att	150-357	149-421
3-point FG pct	.420	.354
3-pt FG made per game	10.0	9.9
Free throws-att	226-312	155-236
Free throw pct	.724	.657
F-Throws made per game	15.1	10.3
Rebounds	604	544
Rebounds per game	40.3	36.3
Rebounding margin	+4.0	-
Assists	271	255
Assists per game	18.1	17.0
Turnovers	140	142
Turnovers per game	9.3	9.5
Turnover margin	+0.1	-
Assist/turnover ratio	1.9	1.8
Steals	73	78
Steals per game	4.9	5.2
Blocks	57	51
Blocks per game	3.8	3.4
Winning streak	3	-
Home win streak	1	-
Attendance	3755	190
Home games-Avg/Game	7-536	8-24
Neutral site-Avg/Game	-	0-0

# **Team Results**

	1			
Date	Opponent		Score	Att.
12/22/2020	Purdue	W	70-55	536
12/25/2020	at Minnesota	Lot	95-102	0
12/29/2020	Northwestern	w	87-72	464
01/02/2021	at Rutgers	W	77-75	0
01/07/2021	at Maryland	w	89-67	0
01/10/2021	Minnesota	W	86-71	569
01/17/2021	at Northwestern	w	96-73	0
01/21/2021	Indiana	L	69-81	566
01/29/2021	at Illinois	L	75-80	190
02/02/2021	Michigan St.	W	84-78	557
02/04/2021	Ohio St.	L	85-89	503
02/07/2021	at Indiana	L	65-67	0
02/10/2021	Rutgers	w	79-66	560
02/13/2021	at Michigan St.	W	88-58	0
02/18/2021	at Wisconsin	W	77-62	0





# 2020-21 Iowa Men's Basketball Combined Team Statistics All games

Page 1/1 as of Feb 19, 2021

**Game Records** 

Record	Overall	Home	Away	Neutral
ALL GAMES	16-6	11-2	5-3	0-1
CONFERENCE	10-5	5-2	5-3	0-0
NON-CONFERENCE	6-1	6-0	0-0	0-1

core	hv	Pο	rin	de
core	IJУ	гe	110	u

l	Team	1st	2nd	ОТ	тот
l	Iowa	933	968	12	1913
l	Opponents	747	840	19	1606

# **Team Box Score**

N.a	Dlavor				Total		3-Poi	nt	F-Thre	w		Rebo	unds										
NO.	Player	GP-GS	MIN	AVG	FG-FGA	FG%	3FG-FGA	3FG%	FT-FTA	FT%	OFF	DEF	TOT	AVG	PF	DQ	Α	то	BLK	STL	PTS	AVG	
55	GARZA, Luka	22-22	668:47	30.4	202-359	.563	32-71	.451	108-153	.706	63	122	185	8.4	50	0	40	31	35	10	544	24.7	
10	WIESKAMP, Joe	22-22	633:31	28.8	118-232	.509	55-108	.509	50-71	.704	27	121	148	6.7	37	0	32	30	6	23	341	15.5	
3	BOHANNON, Jordan	22-22	636:30	28.9	66-172	.384	54-141	.383	29-33	.879	2	69	71	3.2	23	0	100	29	0	12	215	9.8	
5	FREDRICK, CJ	18-18	441:18	24.5	49-104	.471	27-54	.500	19-27	.704	4	17	21	1.2	18	0	44	4	1	5	144	8.0	
2	NUNGE, Jack	20-0	342:39	17.1	56-123	.455	14-45	.311	29-35	.829	47	67	114	5.7	33	0	28	19	19	7	155	7.8	
15	MURRAY, Keegan	22-4	368:57	16.8	54-102	.529	12-33	.364	33-43	.767	38	75	113	5.1	38	1	10	16	22	20	153	7.0	
22	MCCAFFERY, Patrick	22-0	320:37	14.6	40-99	.404	9-31	.290	22-33	.667	20	42	62	2.8	17	0	21	9	9	9	111	5.0	
1	TOUSSAINT, Joe	22-0	253:33	11.5	32-76	.421	2-9	.222	23-34	.676	5	15	20	0.9	35	0	51	31	1	18	89	4.0	
30	MCCAFFERY, Connor	22-22	498:53	22.7	30-76	.395	16-48	.333	13-24	.542	13	56	69	3.1	58	1	82	22	1	13	89	4.0	
13	ASH, Austin	7-0	16:47	2.4	5-12	.417	3-7	.429	0-0	.000	0	2	2	0.3	1	0	2	0	0	1	13	1.9	
4	ULIS, Ahron	14-0	89:47	6.4	4-12	.333	0-3	.000	17-18	.944	5	6	11	0.8	5	0	12	4	0	0	25	1.8	
11	PERKINS, Tony	16-0	105:42	6.6	10-22	.455	0-1	.000	7-12	.583	9	13	22	1.4	15	0	8	3	1	3	27	1.7	
23	OGUNDELE, Josh	5-0	12:44	2.5	1-4	.250	0-0	.000	1-4	.250	5	2	7	1.4	4	0	0	0	0	0	3	0.6	
20	MURRAY, Kris	10-0	26:04	2.6	2-9	.222	0-3	.000	0-0	.000	2	3	5	0.5	2	0	1	2	1	1	4	0.4	
0	BAER, Michael	5-0	07:43	1.5	0-0	.000	0-0	.000	0-0	.000	0	1	1	0.2	2	0	0	0	1	0	0	0.0	
24	HOBBS, Nicolas	1-0	01:28	1.5	0-1	.000	0-1	.000	0-0	.000	0	0	0	0.0	0	0	0	0	0	1	0	0.0	
Tea	am										26	22	48					8					
Tot	tal	22	4425		669-1403	.477	224-555	.404	351-487	.721	266	633	899	40.9	338	2	431	208	97	123	1913	87.0	
Op	ponents	22	4425		590-1433	.412	202-580	.348	224-345	.649	283	542	825	37.5	434	10	365	258	68	117	1606	73.0	

# **Team Statistics**

	IOWA	OPP
Scoring	1913	1606
Points per game	87.0	73.0
Scoring margin	+14.0	-
Field goals-att	669-1403	590-1433
Field goal pct	.477	.412
3 point fg-att	224-555	202-580
3-point FG pct	.404	.348
3-pt FG made per game	10.2	9.2
Free throws-att	351-487	224-345
Free throw pct	.721	.649
F-Throws made per game	16.0	10.2
Rebounds	899	825
Rebounds per game	40.9	37.5
Rebounding margin	+3.4	-
Assists	431	365
Assists per game	19.6	16.6
Turnovers	208	258
Turnovers per game	9.5	11.7
Turnover margin	+2.3	-
Assist/turnover ratio	2.1	1.4
Steals	123	117
Steals per game	5.6	5.3
Blocks	97	68
Blocks per game	4.4	3.1
Winning streak	3	-
Home win streak	1	-
Attendance	7057	190
Home games-Avg/Game	13-543	8-24
Neutral site-Avg/Game	-	1-243

# **Team Results**

Date	Opponent		Score	Att.
11/25/2020	N.C. Central	W	97-67	535
11/27/2020	Southern U.	w	103-76	535
12/03/2020	Western III.	w	99-58	543
12/08/2020	North Carolina	w	93-80	583
12/11/2020	Iowa St.	w	105-77	560
12/13/2020	Northern III.	w	106-53	546
12/19/2020	vs Gonzaga	L	88-99	243
12/22/2020	Purdue	w	70-55	536
12/25/2020	at Minnesota	Lot	95-102	0
12/29/2020	Northwestern	w	87-72	464
01/02/2021	at Rutgers	w	77-75	0
01/07/2021	at Maryland	w	89-67	0
01/10/2021	Minnesota	w	86-71	569
01/17/2021	at Northwestern	w	96-73	0
01/21/2021	Indiana	L	69-81	566
01/29/2021	at Illinois	L	75-80	190
02/02/2021	Michigan St.	w	84-78	557
02/04/2021	Ohio St.	L	85-89	503
02/07/2021	at Indiana	L	65-67	0
02/10/2021	Rutgers	W	79-66	560
02/13/2021	at Michigan St.	W	88-58	0
02/18/2021	at Wisconsin	w	77-62	0

