S IOWA HAWKEYES 22-8 Overall, 14-6 Big Ten

3 FINAL FOURS | 8 BIG TEN CHAMPIONSHIPS | 2 BIG TEN TOURNAMENT TITLES | 27 NCAA TOURNAMENTS

(7) OREGON (20-6) vs. (2) IOWA (21-8) March 22, 2021 // Indianapolis, Indiana // Bankers Life Fieldhouse // 11:10 a.m. CT

IOWA HAWKEYES

Pos.	No.	Name	Ht.	Wt.	Yr.	Hometown	Statistical Summary
G	3	Jordan Bohannon	6-1	175	RS-Sr.	Marion, Iowa	10.9 ppg, 3.2 rpg, 4.4 apg
G	5	CJ Fredrick	6-3	195	RS-So	Cincinnati, Ohio	7.8 ppg, 1.1 rpg, 2.0 apg
G/F	10	Joe Wieskamp	6-6	212	Jr.	Muscatine, Iowa	14.8 ppg, 6.7 rpg, 1.6 apg
G/F	30	Connor McCaffery	6-5	205	RS-Jr.	Iowa City, Iowa	3.4 ppg, 3.2 rpg, 3.7 apg
С	55	Luka Garza	6-11	265	Sr.	Washington, D.C.	23.7 ppg, 8.7 rpg, 1.7 bpg
Head	Coach	: Fran McCaffery (Penn. 1	979): 11	th Seas	on at low	a (216-151): 23rd Seasor	0 Overall (467-328)

NCAA TOURNAMENT SECOND ROUND STORYLINES

- lowa has won an NCAA Tournament game each of its last four tournament appearances. •
- Junior Joe Wieskamp is the only Division I player in the country with 400+ points, 200+ rebounds, 70+ 3-pointers, and 25+ steals this season
- Iowa earned a No. 2 seed in the 2021 NCAA Tournament, matching its highest seed ۰ ever in NCAA Tournament history (No. 2 seed in the 1987 Tournament).
- The Hawkeyes have won nine of their last 11 games, dating back to Feb. 10. ٠
- The Hawkeyes have held eight of their last 12 opponents to fewer than 70 points.
- True freshman Keegan Murray is one of only four players nationally -- and only bench player -- to amass 200+ points, 35+ blocks, 25+ steals, and 15+ 3-pointers this season.
- The Hawkeyes began the season ranked No. 5 in the AP Poll and finished the regular season ranked fifth, which is the program's highest ranking the first week of March since being ranked fifth on March 5, 1956.
- lowa's 14 conference wins are its highest total in a single season since 1987 (14).
- Iowa won eight games against AP Top 25 opponents this season, tying Kansas and Illinois for second most in the country in 2020-21. The Hawkeyes have won a combined 15 contests against ranked opponents over the last two seasons, the most in the country.
- Iowa won 10 Big Ten games by double digits, the most in a season in five years (10 in 2016).
- Iowa averages 9.4 turnovers per game. The Hawkeyes are on pace to break the school • record for turnovers per game in a single season, which is 10.3 set during the 2015-16 season. Iowa ranks first in the country in turnovers per offensive play (11.4%).
- Luka Garza is a two-time consensus first-team All-American, Sporting News and Basketball Times National Player of the Year, and Big Ten Player of the Year. He ranks first in the NCAA in total points (711), third in points per game (23.7 ppg), and 10th in double-doubles (13). He has scored 613 points against AP Top 25 teams, the most of any player since the start of the 2019-20 season.
- Jerry West Award Finalist Joe Wieskamp is the first junior in school history with 1,250+ points, 550+ rebounds, 175+ 3-pointers, 100+ assists, and 75+ steals. He has made five 3-pointers in six games in 2020-21, the most of any player from a major conference.
- It was announced on March 7, 2021, that Luka Garza's No. 55 will be retired from the University of Iowa following the season.
- Luka Garza became the program's all-time leading scorer versus Penn State (Feb. 21), surpassing the late-great Roy Marble. Garza reached Marble's 32-year old all-time benchmark 15 games faster than Marble (119 games).
- Jordan Bohannon is Iowa's career leader in assists (636), games played (142) and 3-pointers (364).
- Luka Garza is the first and only student-athlete in Big Ten history to accumulate 2,000 points, 900 rebounds, 150 blocked shots, and 100 3-pointers.

MULTIMEDIA GAME INFORMATION

RADIO

- Hawkeye Radio Network • XM 207 / Sirius 137
 - Gary Dolphin (PxP) Bob Hansen (analyst)

2020-21 SCHEDULE/RESULTS

<u>Date</u>	Opponent (TV)	<u>Time</u>
Nov. 25	N.C. Central	W, 97-67
Nov. 27	Southern University	W, 103-76
Dec. 3	Western Illinois	W, 99-58
Dec. 8	#16 North Carolina %	W, 93-80
Dec. 11	Iowa State +	W, 105-77
Dec. 13	Northern Illinois	W, 106-53
Dec. 19	vs. #1 Gonzaga ^	L, 88-99
Dec. 22	Purdue	W, 70-55
Dec. 25	at Minnesota	L, 95-102 (OT)
Dec. 29	#19 Northwestern	W, 87-72
Jan. 2	at #14 Rutgers	W, 77-75
Jan. 7	at Maryland	W, 89-67
Jan. 10	#16 Minnesota	W, 86-71
Jan. 17	at Northwestern	W, 96-73
Jan. 21	Indiana	L, 69-81
Jan. 29	at #19 Illinois	L, 75-80
Feb. 2	Michigan State	W, 84-78
Feb. 4	#7 Ohio State	L, 85-89
Feb. 7	at Indiana	L, 65-67
Feb. 10	#25 Rutgers	W, 79-66
Feb. 13	at Michigan State	W, 88-58
Feb. 18	at #21 Wisconsin	W, 77-62
Feb. 21	Penn State	W, 74-68
Feb. 25	at #3 Michigan	L, 57-79
Feb. 28	at #4 Ohio State	W, 73-57
March 4	Nebraska	W, 102-64
March 7	#25 Wisconsin	W, 77-73
March 12	vs. Wisconsin*	W, 62-57
March 13	vs. #3 Illinois*	L, 71-82
March 20	vs. (15) Grand Canyon@	W, 86-74
March 22	vs. (7) Oregon@ (CBS)	11:10 a.m.

all times listed are central

- ^ -- played at Sioux Falls, South Dakota
- % -- ACC/Big Ten Challenge
- + -- Presented by Iowa Corn
- * -- Big Ten Tournament, Indianapolis
- @ -- NCAA Tournament, Indianapolis

PRONUNCIATION GUIDE

Michael Baer	BEAR
Luka Garza	LOU-kuh
Jack Nunge NONE-jee (rhymes wi	th bungee)
Josh Ogundele Oh-GO	ON-duh-lay
Joe Toussaintt	wo-SAHNT
Ahron Ulis	YOU-liss
Joe Wieskamp V	VEEZ-camp

MOBILE APPS/ONLINE

 CBS SPORTS APP Brian Anderson (PxP) Jim Jackson (analyst) Allie LaForce (sideline)

LIVE STATISTICS StatBroadcast

hawkeyesports.com

TELEVISION

CBS





INSIDE THE NUMBERS

	IOWA	ORE
Scoring Average	83.8	74.4
Scoring Defense	72.0	67.4
Scoring Margin	+11.8	+7.0
FG%	.471	.472
FG% Defense	.415	.435
FT%	.715	.704
3-PT FG%	.388	.379
3-PT FG% Defense	.345	.336
Rebound Margin	+2.8	+1.0
Assists Per Game	19.1	13.4
Turnovers Per Game	9.4	11.4
Steals Per Game	5.5	7.5
Blocks Per Game	4.6	3.6

MISCELLANEOUS STATS

Double-Figure Sc	oring G	Games.				
Player	16-17	17-18	18-19	19-20	20-21	Career
Luka Garza		20	20	30	29	99
Jordan Bohannon	17	22	20	4	15	78
Joe Wieskamp			21	24	26	71
CJ Fredrick				13	6	19
Jack Nunge		7		2	7	16
Connor McCaffer	y		3	6	2	11
Joe Toussaint				8	2	10
Keegan Murray					8	8
Patrick McCaffery	,				5	5

20-Point Scoring Game

Player	16-17	17-18	18-19	19-20	20-21	Career
Luka Garza		4	8	25	21	58
Jordan Bohannon	5	8	3	1	4	21
Joe Wieskamp			4	5	5	14
CLEredrick				3	2	5

Double-Figure Rebounding Games..

Player		17-18	18-19	19-20	20-21	Career
Luka Garza		5	1	15	13	34
Joe Wieskamp			1	3	4	8
Jack Nunge				1	2	3
Connor McCaffer	у			1		1
Keegan Murray					1	1
Double-Doubles.						
Player	16-17	17-18	18-19	19-20	20-21	Career
Luka Garza		4	1	15	13	33
Joe Wieskamp			1	3	4	8
Jordan Bohannor	ı 3	3			1	7

3

2

19-20 20-21 Career

6 6

20

4

8

4+ Three-Pointer Game

Jack Nunge

Player	16-17	17-18	18-19	19-20	20-21	Caree
Jordan Bohannon	8	14	7	2	7	38
Joe Wieskamp			6	3	8	17
Luka Garza				1	4	5
CJ Fredrick				1	3	4
Jack Nunge					1	1
Connor McCaffer	Y				1	1

5+ Assists Games						
Player	16-17	17-18	18-19	19-20	20-21	Caree
Jordan Bohannon	20	22	11	1	15	69
Connor McCaffer	Y		9	8	10	27
CJ Fredrick				7	2	9
Joe Toussaint				4	3	7
Joe Wieskamp			1	2	2	5
Luka Garza					1	1
Jack Nunge					1	1
3+ Steals Games.						
Player	16-17	17-18	18-19	19-20	20-21	Caree
Connor McCaffer	Y		1	5	1	7
Joe Wieskamp				4	2	6
Jordan Bohannon		3	1			4
Joe Toussaint				1	3	4
Luka Garza		1		1	2	4
Jack Nunge		2				2
Keegan Murray					2	2

3+ Blocks Games			
Player	17-18	18-19	1
Luka Garza	4	1	
Keegan Murray			

2

15+ 20+	
5 9	
0 1	
	+ 20+ 9 1

THE SETTING

No. 2 seed Iowa (22-8) will face seventh-seeded Oregon (20-6) on Monday at Bankers Life Fieldhouse in the second round of the West Region of the NCAA Tournament in Indianapolis (11:10 a.m. CT).

ON THE AIR

Radio: lowa games at the NCAA Tournament are broadcast on the Hawkeye Radio Network, Sirius/XM, and Westwood One Sports. Gary Dolphin (play-by-play) and Bob Hansen (analysis) will call the action. The network includes more than 40 stations that blanket the state of Iowa and include portions of Illinois, Nebraska, Minnesota, Missouri and Wisconsin. The Hawkeye Radio Network coverage includes a 60-minute pregame show.

TV: Monday's second round game will be televised nationally on CBS. Brian Anderson, Jim Jackson, and Allie LaForce will call the action.

IOWA CRUISES TO VICTORY OVER GRAND CANYON

Four Hawkeyes scored in double figures in an 86-74 lowa victory over Grand Canyon Saturday evening in Indianapolis in the first round of the NCAA Tournament.

- The 86 points scored by Iowa are the most for the Hawkeyes in an NCAA Tournament game since scoring 98 versus Texas in first round in 1992.
- Luka Garza led all scorers with 24 points, followed by Joe Wieskamp's 16 points, and Jordan Bohannon and Keegan Murray's 13 points.
- lowa improved to 12-0 all-time against current members of the Western Athletic Conference. Saturday was Iowa's first game against Grand Canyon.
- Luka Garza moved into seventh place all-time in Big Ten Conference scoring with 2,270 points, surpassing Michigan State's Steve Smith. Garza has scored 20+ points an NCAAbest 21 times this season.
- Luka Garza made four 3-pointers, netting four of more in a game for the fourth time this year.
- Keegan Murray totaled 13 points, seven rebounds, four blocked shots, three assists • and one steal. No Hawkeye has posted that stat line in any NCAA Tournament game.
- Jordan Bohannon scored 13 points, bolstered by 3-of-5 shooting from 3-point range. He now has 1,638 career points, moving him past Matt Gatens (1,635) for ninth in Iowa career scoring.
- Joe Wieskamp finished the contest with 16 points, eight rebounds and five assists. The only other Hawkeye to post those numbers in an NCAA Tournament game is James Moses versus Texas in the Round of 64 in 1992.
- Iowa's bench of Keegan Murray, Patrick McCaffery, Joe Toussaint, and Tony Perkins were fantastic on Saturday, totaling 26 points, 12 rebounds, and four blocked shots.
- The Hawkeyes made 53.7 percent of their field goal attempts (29-of-54). Iowa improved to 11-0 this season when making at least 50 percent of its field goals.

	2020-21 IOWA HAWKEYES ROSTER							
No.	Name	Pos.	Ht.	Wt.	Yr.	Hometown (Last School)		
0	Michael Baer	F	6-7	215	Jr.^	Bettendorf, Iowa (Bettendorf)		
1	Joe Toussaint	G	6-0	190	So.	Bronx, N.Y. (Cardinal Hayes)		
2	Jack Nunge	F	6-11	245	So.^	Newburgh, Ind. (Castle)		
3	Jordan Bohannon	G	6-1	175	Sr.^	Marion, Iowa (Linn-Mar)		
4	Ahron Ulis	G	6-3	190	Fr.	Chicago, III. (Marion Catholic)		
5	CJ Fredrick	G	6-3	195	So.^	Cincinnati, Ohio (Covington Catholic)		
10	Joe Wieskamp	G/F	6-6	212	Jr.	Muscatine, Iowa (Muscatine)		
11	Tony Perkins	G	6-4	210	Fr.	Indianapolis, Ind. (Lawrence North)		
13	Austin Ash	G	6-3	179	Jr.^	Cedar Rapids, Iowa (Mount Vernon)		
15	Keegan Murray	F	6-8	215	Fr.	Cedar Rapids, Iowa (Prairie/DME Academy, FL)		
20	Kris Murray	F	6-8	215	Fr.	Cedar Rapids, Iowa (Prairie/DME Academy, FL)		
22	Patrick McCaffery	F	6-9	200	Fr.^	Iowa City, Iowa (West)		
23	Josh Ogundele	С	6-10	285	Fr.	London, England (Worcester Academy)		
30	Connor McCaffery	G/F	6-5	205	Jr.^	Iowa City, Iowa (West)		
55	Luka Garza	С	6-11	265	Sr.	Washington, D.C. (Maret)		

Head Coach: Fran McCaffery

Assistant Coaches: Kirk Speraw, Sherman Dillard, Billy Taylor

Jack Nunge



HEAD COACH FRAN McCAFFERY

Fran McCaffery, who recently signed a contract extension through the 2028 season, is in his 11th season as the head basketball coach at the University of Iowa and his 25th year overall as a college head coach. McCaffery has reached the 20-win plateau 10 of the last 14 seasons, including five of the last seven years.



McCaffery spent five seasons (2005-10) as the head coach at Siena, six years at UNC-Greensboro (1999-2005) and three seasons at Lehigh (1985-88) before joining the Hawkeyes.

McCaffery has over three decades of Division I

coaching experience. He is in his 39th season as a collegiate coach in 2020, which includes 25 years as a head coach and 14 as an assistant. McCaffery is one of 14 coaches to lead at least four different Division I teams to the NCAA Tournament.

McCaffery, 61, holds a career mark of 467-328 (.587) and guided his teams to 12 postseason appearances (nine NCAA & four NIT). Iowa likely would have competed in another NCAA Tournament in 2020, if not for the NCAA canceling the postseason due to COVID-19. He is 216-151 (.588) at Iowa; the second winningest coach in program history. McCaffery led Iowa to wins in three of the last five NCAA Tournaments (2015, 2016, and 2019).

Since taking over the Iowa program in 2010, Iowa has earned eight postseason tournament berths (5 NCAA, 3 NIT). McCaffery coached Iowa to 25 victories in 2013, equaling the second-most win total in program history. Mc-Caffery has guided five players to first team honorees six of the last eight years, including the 2020 & 2021 National and Big Ten Player of the Year, Luka Garza.

McCaffery has posted upper division finishes in eight of the last nine seasons at Iowa and 20 of 25 seasons as a head coach. He has posted 20 wins or more 10 of the last 14 seasons, including seven of the last nine years at Iowa (2013, 2014, 2015, 2016, 2019, 2020, and 2021). Iowa's 163 victories between 2013-19 are the most over an eight-year span at Iowa since 1987-94.

McCaffery and the Hawkeyes boast a 124-31 (.800) home record the last nine seasons, which includes a school-record 18 wins in 2014 and 13 consecutive victories in 2019-20.

McCaffery's five years at Siena were the best in its 70-year history. He led the Saints on an incredible run that ended with three straight Metro Atlantic Athletic Conference championships and NCAA Tournament appearances.

McCaffery's Saints owned a 112-51 (.687) record in his five years with the program. He guided the Saints to four consecutive 20-win seasons. McCaffery's achievements earned the head coach Siena Hall of Fame recognition in 2017.

The 2009 MAAC Coach of the Year and 2010 District I Coach of the Year is the third winningest coach, by percentage, in league history (68-22, .756). He is the only coach to guide a MAAC program to two NCAA Tournament wins. McCaffery led his 2008 and 2009 teams to first round NCAA Tournament victories over Vanderbilt and Ohio State, respectively.

In his final two seasons at Siena, he coached the Saints to back-to-back 27win campaigns and boasted a combined 39-3 (.929) record against MAAC opponents, which included MAAC Tournament contests.

McCaffery began his coaching career as an assistant at Penn (1982-83) and Lehigh (1983-85). After three seasons as head coach at Lehigh, he spent 11 seasons as an assistant at Notre Dame (1988-99).

McCaffery played basketball at Wake Forest his freshman year (1977-78) and concluded his playing career at Penn his final three seasons (1979-82).

He earned his B.S. degree in Economics from The Wharton School (Penn) in 1982. McCaffery also earned a Master of Education from Lehigh in 1985.

COACHING HONORS

NABC District I Coach of the Year, 2009-10 MAAC Coach of the Year, 2008-09

HEAD COACHING EXPERIENCE

Lehigh (1985-88):	49-39 (.557); 8-6 (.571) League
UNC-Greensboro (1999-05)	90-87 (.508); 49-47 (.510) League
Siena (2005-10)	112-51 (.687); 68-22 (.756) League
lowa (2010-present):	216-151 (.588); 103-102 (.502) League

THE McCAFFERY FILE

Born:	May 23, 1959
Hometown:	Philadelphia, Pennsylvania
High School:	LaSalle, 1977
College:	B.S. in Economics, The Wharton School (Penn), 1982
	Master of Education, Lehigh, 1985
Family:	Wife, Margaret
	Sons, Connor, Patrick and Jonathan Francis
	Daughter, Marit Katherine
	Brother, Jack (sportswriter in Philadelphia area)

Coaching Honors

MAAC Coach of the Year, 2009 NABC District I Coach of the Year, 2009-10

Coaching History (39 years)

1982-83	Assistant Coach, Penn
1983-85	Assistant Coach, Lehigh
1985-88	Head Coach, Lehigh
1988-99	Assistant Coach, Notre Dame
1999-05	Head Coach, UNC-Greensboro
2005-10	Head Coach, Siena
2010-present	Head Coach, University of Iowa

Coaching Chart

Overall (25 seasons): 467-328 (.587) At Iowa (11 seasons): 216-151 (.588) At Siena (five seasons): 112-51 (.688) At UNCG (six seasons): 90-87 (.508) At Lehigh (three seasons): 49-40 (.551) NCAA Tournament (nine appearances*): 5-8 NIT (four appearances): 6-4

*McCaffery is the first coach to bring three different programs from one-bid leagues to the NCAA Tournament (conferences that sent just one team the year his program advanced).

McCaffery in Postseason Play

1988	NCAA Tournament Lehigh
1989	NCAA Tournament Notre Dame
1990	NCAA Tournament Notre Dame
1992	NIT Notre Dame
1997	NIT Notre Dame
2001	NCAA Tournament UNC-Greensboro
2002	NIT UNC-Greensboro
2008	NCAA Tournament Siena
2009	NCAA Tournament Siena
2010	NCAA Tournament Siena
2012	NIT Iowa
2013	NIT Iowa
2014	NCAA Tournament Iowa
2015	NCAA Tournament Iowa
2016	NCAA Tournament Iowa
2017	NIT Iowa
2019	NCAA Tournament Iowa
2020	NCAA Tournament postponed (COVID-19)
2021	NCAA Tournament Iowa

Playing Experience

Wake Forest, 1977-78 Penn. 1979-82



Big Ten Standings/Schedule

Team	Big Ten	Pct.	Overall	Pct.
Michigan	14-3	.824	21-4	.840
Illinois	16-4	.800	23-6	.793
IOWA	14-6	.700	22-8	.733
Purdue	13-6	.684	18-10	.643
Ohio State	12-8	.600	21-9	.726
Wisconsin	10-10	.500	18-12	.600
Rutgers	10-10	.500	16-11	.593
Maryland	9-11	.450	17-13	.567
Michigan State	e 9-11	.450	15-13	.536
Indiana	7-12	.368	12-15	.444
Penn State	7-12	.368	11-14	.440
Northwestern	6-13	.316	9-15	.375
Minnesota	6-14	.300	14-14	.500
Nebraska	3-16	.158	7-20	.259

Sunday, March 21

(8) Loyola vs. (1) Illinois, 11:10 a.m. (CBS) (1) Baylor vs. (9) Wisconsin, 1:40 p.m. (CBS)

(2) Houston vs. (10) Rutgers, 6:10 p.m. (TBS)

Monday, March 22

(7) Oregon vs. (2) Iowa, 11:10 a.m. (CBS) (8) LSU vs. (1) Michigan, 6:10 p.m. (CBS)

(2) Alabama vs. (10) Maryland, 7:45 p.m. (TNT)

All times are central

National Rankings

AP	Poll	USA Today Poll				
Ma	rch 15	Mai	rch 15			
1.	Gonzaga	1.	Gonzaga			
2.	Illinois	2.	Baylor			
3.	Baylor	3.	Illinois			
4.	Michigan	4.	Michigan			
5.	Alabama	5.	Alabama			
6.	Houston	6.	IOWA			
7.	Ohio State	7.	Houston			
8.	IOWA	8.	Arkansas			
9.	Texas	9.	West Virginia			
10.	Arkansas	10.	Ohio State			
11.	Oklahoma State	11.	Villanova			
12.	Kansas	12.	Kansas			
13.	West Virginia	13.	Florida State			
14.	Florida State	14.	Oklahoma State			
15.	Virginia	15.	Virginia			
16.	San Diego State		Texas			
17.	Loyola (IL)	17.	Creighton			
18.	Villanova	18.	Loyola (IL)			
19.	Creighton	19.	San Diego State			
20.	Purdue		Purdue			
21.	Texas Tech	21.	Virginia Tech			
22.	Colorado	22.	Texas Tech			
23.	BYU	23.	USC			
24.	USC	24.	Oklahoma			
25.	Virginia Tech	25.	Oregon			

2020-21 IOWA CAPTAINS

Iowa captains are Jordan Bohannon, Luka Garza, Connor McCaffery, and Joe Wieskamp.

2021 LUKA GARZA AWARDS/SUPERLATIVES

- Big Ten Men's Basketball Player of the Year
- Sporting News National Player of the Year
- USBWA District VI Player of the Year
- Unanimous First Team All-America (Associated Press, Sporting News)
- Finalist: Wooden Award, Naismith Trophy, Oscar Robertson Trophy, Kareem Abdul-Jabbar Award, Senior CLASS Award, Lute Olson Award Midseason Top 30
- Three-time Big Ten Player of the Week (Nov. 30, Dec. 14, Feb. 22)
- Ranks seventh in Big Ten history with 2,270 career points.
- Only Big Ten player in history with 2,250 points and 900 rebounds.
- Named the Naismith Trophy National Player of the Week on Feb. 22.
- Broke Iowa's 32-year old all-time scoring record on Feb. 21 versus Penn State.
- 30-point performance at No. 21 Wisconsin, was his sixth against an AP Top 25 opponent in his career. Over the last 25 seasons, the only player to have more 30-point games against ranked opponents is Duke's Jay Williams (7).
- Averaging 23.7 points and 8.7 rebounds per game in 2020-21 after averaging 23.9 points and 9.8 rebounds in 2019-20. Garza is seeking to become just the third Big Ten player in the last 50 years to average 23 points and eight rebounds in consecutive seasons, joining Purdue's Glenn Robinson (1992-93 & 1993-94) and Michigan's Henry Wilmore (1970-71 & 1971-72).
- Reached 2,000 points in 113 games, faster than any other Big Ten player over the last 25 years. The only Big Ten player to reach the milestone faster was Wisconsin's Michael Finley, who accomplished the feat in 107 games.
- One of only three players in the nation to shoot at least 52 percent on FGAs and 42 percent on 3FGAs, with at least 40 made 3-pointers; Garza has attempted more than 100 field goal attempts than the other two players (Corey Kispert & Matthew Hurt).
- Iowa's all-time scoring leader in Big Ten regular season games with 1,399 points. Garza tallied 437 points in 20 Big Ten games this season; 496 in 20 games in 2019-20; 243 in 19 contests in 2018-19; and 223 in 18 games in 2017-18.
- Only Hawkeye in program history with two 700-point and four 400-point seasons.
- Accounts for nine of the 12 27-point/10-rebound games in the Fran McCaffery era.
- Tallied 18 points against Northwestern (Dec. 29), halting his streak of scoring 20+ • points at 18 straight Big Ten games, dating back to last season. His 18-game streak is the longest by any player against a Big Ten team in over three decades.
- Reached the 30-point plateau an NCAA-best seven times this season. Garza has topped 30 points 12 career times, second most in program history trailing only John Johnson (13). Garza has topped 20 points an NCAA-best 19 times this season.
- Shot 70 percent or better from the field in six games in 2020-21, including 80 percent or better four times (93% vs. Southern; 93% vs. Iowa State; 80% vs. Northern Illinois; 80% at Rutgers).
- Named Big Ten Player of the Week three times this season (Nov. 30, Dec. 14, Feb. 22). Garza averaged 24.3 points, 8.3 rebounds, and 1.7 blocks in wins over No. 16 North Carolina, Iowa State, and Northern Illinois. He averaged 33.5 points, 9.5 rebounds, and 3.0 blocks in victories over N.C. Central and Southern. Garza averaged 26.5 points, 9.5 rebounds, two assists and one block in wins over No. 21 Wisconsin and Penn State.
- Scored 44 points at Michigan (Dec. 7, 2019) and 41 points versus Southern University (Nov. 27, 2020). He is one of two players in program history to score 40 points or more in two games in a career (John Johnson, 49 and 46).
- Tallied 102 points in three games; that is the most points by any Division I player over his first three games of a season since Davidson's Stephen Curry had 106 in 2008-09.
- Garza is the only Division I player in the last 25 years to score 100+ points on 75 percent shooting over any 3-game span. The last NBA player to accomplish that over a 3-game span was Shaquille O'Neal in January, 1996.
- Torched Southern University for 41 points, nine rebounds, and three blocks. Garza netted 36 first-half points, which is believed to be the most points scored by a Hawkeye in a half in program history. In the first half, Garza made all 12 field-goal attempts and was 10-of-12 from the free throw line.
- His 41 points are the most points scored by a Hawkeye in a single-game in Carver-Hawkeye Arena history (1983), besting 36 scored by Adam Haluska (2006) and Rob Griffin (2000). The arena record is 45 points by Brian Quinnett of Washington State in a neutral site contest contested against Loyola Marymount (1986).
- Finished the Southern University contest with a .933 field goal percentage (14-of-15), including a perfect 1.000 (3-of-3) from 3-point range, which is the best single-game mark by a Big Ten player since 1984 (Minnesota's Tommy Davis, 15-of-16, at Indiana).

twitter.com/iowahoops

199

facebook.com/hawkeyehoops 👧 instagram.com/iowahoops

hawkeyesports.com

ALL-TIME SERIES RECORD

Iowa holds a 6-1 series advantage over Oregon. The teams last met in the 2018 2K Empire Classic at Madison Square Garden, with Iowa taking a 77-69 win. Iowa went on to claim the championship of that event with a 91-72 win over Connecticut.

Iowa and Oregon met in the 2012 NIT, with Oregon winning 108-97 in Eugene. Monday's game will mark the third neutral site game in the series.

GARZA'S #55 TO BE RETIRED

Luka Garza's number 55 will never be worn again by an Iowa men's basketball player. The announcement was made by Henry B. and Patricia B. Tippie Director of Athletics Chair Gary Barta at the conclusion of Iowa's win over No. 25 Wisconsin on March 7.

Garza joins eight other former Hawkeyes to have their number retired: Carl Cain (21), Ronnie Lester (12), Bill Logan (31), Sharm Scheuerman (46), Bill Seaberg (22)*, Bill Schoof (33), Greg Stokes (41), and Chris Street (40). B.J. Armstrong's (10) jersey is also retired.

"Luka Garza epitomizes everything that you want in your program," says Iowa head coach Fran McCaffery. "I can think of no one else that is more deserving of having his number retired than Luka Garza."

GARZA BECOMES TWO-TIME NATIONAL PLAYER OF THE YEAR

Senior Luka Garza was named National Player of the Year and a unanimous first-team All-American by Sporting News.

Garza is the sixth men's basketball player to be named National Player of the Year by Sporting News in consecutive seasons (2020-21) and first since Michael Jordan (1983-84). Other consecutive winners include Bill Walton (1969-70), Bill Bradley (1964-65), Jerry Lucas (1961-62), and Oscar Robertson (1958-60). Kareem Abdul-Jabbar won it twice, in 1967 and 1969, but his reign was interrupted by Elvin Hayes' tremendous 1968 season.

SCOUTING OREGON

- Oregon has posted a 20-6 overall record, including a 14-4 mark in the Pac-12 Conference to earn the regular season conference title. Oregon defeated Arizona State in the first round of the Pac-12 Tournament before falling to Oregon State, 75-64.
- Oregon has won the regular season conference title in four of the last six years.
- Beginning with a win over Washington on Feb. 6, the Ducks have • won 11 of their last 13 games.
- Oregon averages a 1.5 scoring advantage over opponents in the first half this season, and a 5.5 advantage in the second half.
- ٠ Eugene Omoruyi and Chris Duarte each average 16.7 points per game to lead Oregon in scoring. Omoruyi previously played at Rutgers. Five Oregon players average more than 10 points per game.
- Oregon averages just over 74 points per game, while allowing just over 67. Oregon outrebounds opponents by one rebound per game, and shoot 47.2 percent from the field, 37.9 percent from 3-point range and 70.4 percent from the foul line.
- Oregon's Chris Duarte joins Iowa's Joe Wieskamp as a finalist for the Jerry West Award.
- Oregon led the Pac-12 in steals per game (7.6) and 3-point field goals per contest (8.1).

HAWKEYE TRIO APPROACHING MILESTONE

Iowa has three 1,000-point scorers on its 2020-21 roster: Luka Garza (2,270), Jordan Bohannon (1,638), and Joe Wieskamp (1,266). It marks the fifth time in program history that three 1,000-point scorers are on the same team: 1987-88 (Roy Marble, B.J. Armstrong, Jeff Moe); 1988-89 (Roy Marble, B.J. Armstrong, Ed Horton); 1995-96 (Jess Settles, Kenyon Murray, Chris Kingsbury); 2004-05 (Jeff Horner, Greg Brunner, Pierre Pierce).

Iowa's 2020-21 trio (5,174 points and counting) is the second highest trio in school history, just 19 points behind the 1988-89 trio of Marble, Armstrong, and Horton (5,193 points).

	LAST 10 GAMES STATISTICS																					
No	Player				Tota	ıl	3-Poi	nt	F-Thr	ow		Reb	ounds	5								
NO.	Flayer	GP-GS	MIN	AVG	FG-FGA	FG%	3FG-FGA	3FG%	FT-FTA	FT%	OFF	DEF	тот	AVG	PF	DQ	Α	то	BLK	STL	PTS	AVG
55	GARZA, Luka	10-10	330:16	33.0	79-159	.497	13-32	.406	34-51	.667	29	64	93	9.3	21	0	18	17	18	11	205	20.5
10	WIESKAMP, Joe	10-10	297:35	29.8	49-101	.485	25-55	.455	17-27	.630	10	57	67	6.7	16	0	21	14	5	8	140	14.0
3	BOHANNON, Jordan	10-10	309:35	31.0	36-93	.387	28-71	.394	25-28	.893	2	25	27	2.7	13	0	40	14	0	6	125	12.5
15	MURRAY, Keegan	10-1	201:04	20.1	32-63	.508	5-18	.278	9-13	.692	13	43	56	5.6	25	0	6	4	17	5	78	7.8
5	FREDRICK, CJ	9-9	243:02	27.0	25-49	.510	10-21	.476	4-7	.571	2	7	9	1.0	6	0	12	6	3	4	64	7.1
2	NUNGE, Jack	4-0	40:50	10.2	10-19	.526	2-5	.400	4-4	1.000	5	11	16	4.0	5	0	7	1	1	0	26	6.5
22	MCCAFFERY, Patrick	10-0	144:01	14.4	20-41	.488	4-12	.333	5-6	.833	7	18	25	2.5	3	0	7	5	3	2	49	4.9
30	MCCAFFERY, Connor	10-10	239:10	23.9	10-34	.294	6-23	.261	6-9	.667	1	33	34	3.4	28	0	33	11	1	6	32	3.2
1	TOUSSAINT, Joe	10-0	98:03	9.8	10-23	.435	1-2	.500	4-10	.400	4	11	15	1.5	12	0	25	12	0	4	25	2.5
13	ASH, Austin	2-0	04:51	2.4	2-4	.500	0-1	.000	0-0	.000	0	2	2	1.0	0	0	0	0	0	0	4	2.0
20	MURRAY, Kris	3-0	15:06	5.0	1-5	.200	0-3	.000	2-2	1.000	1	1	2	0.7	1	0	1	0	0	0	4	1.3
23	OGUNDELE, Josh	3-0	05:27	1.8	2-3	.667	0-0	.000	0-2	.000	2	1	3	1.0	3	0	0	0	0	0	4	1.3
0	BAER, Michael	2-0	04:51	2.4	1-1	1.000	0-0	.000	0-0	.000	0	1	1	0.5	1	0	0	0	0	1	2	1.0
11	PERKINS, Tony	8-0	39:35	4.9	3-7	.429	0-1	.000	1-5	.200	1	10	11	1.4	3	0	7	1	1	1	7	0.9
4	ULIS, Ahron	3-0	25:28	8.5	1-4	.250	0-0	.000	0-0	.000	1	4	5	1.7	4	0	4	2	0	1	2	0.7
Теа	im										9	10	19					3				
Tot	al	10	1999		281-606	.464	94-244	.385	111-164	.677	87	298	385	38.5	141	0	181	90	49	49	767	76.7
Ор	ponents	10	2000		255-633	.403	81-240	.338	83-116	.716	99	262	361	36.1	165	3	147	99	30	48	674	67.4

UI ATHLETIC COMMUNICATIONS

S300 Carver-Hawkeye Arena, Iowa City, IA 52242 hawkeyesports.com • hawkeyebasketball.com

MBB CONTACT: MATTHEW WEITZEL

office: 319-335-6590 • cell: 319-430-8176 email: matthew-weitzel@hawkeyesports.com Twitter: @BigWeitz

UI IN THE RANKINGS

NCAA NET6
KenPom5
Sagarin5
BPI5

UI CAREER SCORING

1.	2,270	Luka Garza	2018-
2.	2,116	Roy Marble	1986-89
3.	1,859	Aaron White	2012-15
8.	1,675	Ronnie Lester	1977-80
9.	1,638	Jordan Bohannon	2016-
22.	1,315	Tyler Cook	2017-19
23.	1,298	Jarrod Uthoff	2014-16
24.	1,266	Joe Wieskamp	2019-

UI CAREER REBOUNDING

1.	990	Greg Brunner	2003-06
2.	922	Luka Garza	2018-

Bl	G TEN	CAREER 3-POIN	T FGM
1.	374	Jon Diebler (OSU)	2008-11
2.	364	Jordan Bohannon	2016-
	UI CA.	REER 3-POINT I	FGM
1.	364	Jordan Bohannon	2016-
2.	262	Jeff Horner	2003-06
3. 4.	239 226	Matt Gatens Chris Kingsbury	2009-12 1994-96
4. 5.	220	Peter Jok	2014-17
6.	214	Kent McCausland	1996-99
7.	212	Adam Haluska	2005-07
8.	193	Brody Boyd	2001-04
9.	181	Joe Wieskamp	2019-
	UI	CAREER ASSIST	' 5
1.	637	Jordan Bohannon	2016-
2.	612	Jeff Horner	2003-06
	UI CAR.	EER BLOCKED S	HOTS
1.	UI CAR. 365	EER BLOCKED S. Acie Earl	HOTS 1990-93
1. 2.	365 229	Acie Earl Greg Stokes	1990-93 1982-85
1. 2. 3.	365 229 212	Acie Earl Greg Stokes Erek Hansen	1990-93 1982-85 2004-06
1. 2. 3. 4.	365 229 212 177	Acie Earl Greg Stokes Erek Hansen Jarrod Uthoff	1990-93 1982-85 2004-06 2013-16
1. 2. 3.	365 229 212	Acie Earl Greg Stokes Erek Hansen	1990-93 1982-85 2004-06
1. 2. 3. 4.	365 229 212 177	Acie Earl Greg Stokes Erek Hansen Jarrod Uthoff	1990-93 1982-85 2004-06 2013-16
1. 2. 3. 4. 5.	365 229 212 177 154	Acie Earl Greg Stokes Erek Hansen Jarrod Uthoff	1990-93 1982-85 2004-06 2013-16 2017-
1. 2. 3. 4. 5. UI	365 229 212 177 154 CARFE 125	Acie Earl Greg Stokes Erek Hansen Jarrod Uthoff Luka Garza R B16 COACHIN Tom Davis	1990-93 1982-85 2004-06 2013-16 2017- B WINS 1986-99
1. 2. 3. 4. 5.	365 229 212 177 154	Acie Earl Greg Stokes Erek Hansen Jarrod Uthoff Luka Garza	1990-93 1982-85 2004-06 2013-16 2017- G WINS
1. 2. 3. 4. 5. UI 1. 2.	365 229 212 177 154 CAREL 125 103	Acie Earl Greg Stokes Erek Hansen Jarrod Uthoff Luka Garza R B16 COACHIN Tom Davis	1990-93 1982-85 2004-06 2013-16 2017- G WINS 1986-99 2010-
1. 2. 3. 4. 5. UI 1. 2.	365 229 212 177 154 CAREL 125 103	Acie Earl Greg Stokes Erek Hansen Jarrod Uthoff Luka Garza ER B1G COACHIN Tom Davis Fran McCaffery	1990-93 1982-85 2004-06 2013-16 2017- G WINS 1986-99 2010-

5 HAWKEYES GARNER POSTSEASON ALL-BIG TEN RECOGNITION

Five University of Iowa men's basketball players earned postseason recognition by the Big Ten: Luka Garza, Joe Wieskamp, Jordan Bohannon, CJ Fredrick, and Keegan Murray.

Garza was named Player of the Year and a unanimous first team honoree for the second year in a row. Wieskamp was a second-team all-conference honoree, Murray was selected to the five-player All-Freshman Team, while Bohannon and Fredrick earned honorable mention recognition.

Garza becomes the first Hawkeye to earn the prestigious honor twice, since the award was introduced by the Big Ten Conference in 1985, and the third player in the history of the league to win the award in consecutive seasons (Ohio State's Jim Jackson, 1991-92; Michigan State's Mateen Cleaves, 1998-99).

Head coach Fran McCaffery has coached a first-team All-Big Ten honoree in five of the last seven seasons, the most over a seven-year span since 1956-62. Garza (2020 and 2021) joins Devyn Marble (2014), Aaron White (2015), Jarrod Uthoff (2016), and Peter Jok (2017) as first team selections.

Garza averaged 21.9 points per game during the 20-game conference schedule, becoming the third player since 1990 to lead the league in scoring in consecutive seasons (Michigan State's Steve Smith and Evan Turner of Ohio State). He is the first Hawkeye to average 20+ points per game in consecutive seasons (23.9 in 2020 and 23.7 in 2021) since Sam Williams in 1967 (22.6) and 1968 (25.3).

Garza broke the school's 32-year old scoring record held by Roy Marble on Feb. 21, 2021. His 2,270 points rank seventh best in Big Ten history. Garza is tops at Iowa in league scoring (1,399), field goals made (856), field goal attempts (1,574), and 40-point games (2); second in 30-point games (12) and rebounds (922); fourth in double-doubles (34); fifth in blocks (154); sixth in free throw makes (441); and 12th in 3-pointers made (117).

Wieskamp ranks second on the team in points per game (14.8) and rebounds per contest (6.7). The Muscatine, Iowa, native ranks fourth in the Big Ten in 3-pointers made per game (2.33) and seventh in defensive rebounds per game (5.47). He led all players in 3-point accuracy, making 49.5 percent of his attempts (51-of-103) in Big Ten play. Wieskamp, who was a third-team all-conference honoree a year ago, has scored in double figures 26 times this season, including netting 20 points or more five times. He has made a season-high five 3-pointers six times this season, the most by a major conference player in 2020-21.

Bohannon ranks first in the Big Ten in 3-point accuracy (.394), second in assist-to-turnover ratio (3.07) and 3-pointers made per game (2.67), and fourth in assists per game (4.4). He is Iowa's all-time leader in assists (637) and 3-pointers made (364). His 364 triples are second most in Big Ten history. The native of Marion, Iowa, is one of only four Division I players since the 1992-93 season to amass more than 600 assists and 350 3-pointers. Bohannon has played in 142 career games, including 129 starts, which is the most in school history. The redshirt senior has made three or more 3-pointers in 14 games this season, including equaling a career-high eight versus Nebraska on March 4.

Fredrick ranks fourth on the team in scoring (7.8 ppg.) and 3-pointers made (36), shooting at a 48 percent clip (36-of-74) from 3-point range in 2020-21. He owns a 5.2 assist-to-turnover ratio, totaling 52 assists and only 10 turnovers. Fredrick's numbers would have been higher if not for injuries sidelining the redshirt sophomore four full games and the second half of three other contests. Along with being voted honorable mention all-league, Fredrick is the recipient of the Big Ten Sportsmanship Award for Iowa men's basketball.

Murray is the 10th Hawkeye to be voted to the five-player All-Freshman Team since the honor was first introduced in 2003. Murray, a Cedar Rapids, Iowa, native is the eighth rookie to be recognized on the All-Freshman Team under Fran McCaffery and the fifth in five years (Jordan Bohannon and Tyler Cook in 2017; Joe Wieskamp in 2019; CJ Fredrick in 2020).

Murray has played all 30 games, including starting four contests. He was the team's leading scorer (7.8 ppg.) and rebounder (5.5) off the bench in conference play. Murray is second on the team in total steals (25) and ranks ninth overall in the Big Ten in blocked shots per game (1.3). He has netted double figures eight times. Murray is shooting 52 percent (82-of-157) from the field, currently seventh best in a single season by a Hawkeye rookie. He was instrumental in Iowa's victory over No. 25 Wisconsin in the regular season finale, accumulating 13 points, three blocks, and six rebounds. Murray became the first Hawkeye to stuff the stat sheet with the following in an NCAA Tournament: 13 points, seven rebounds, four blocked shots, three assists, and one steal versus Grand Canyon on Saturday.

twitter.com/iowahoops



NUNGE SUFFERS SEASON-ENDING INJURY

Redshirt sophomore Jack Nunge suffered a season-ending torn meniscus of his right knee in the first half of Iowa's road game at No. 3 Michigan on Feb. 25.

It is the second time Nunge has suffered a season-ending knee injury the last 16 months. He sustained a torn ACL on the same knee on Nov. 24, 2019, versus Cal Poly.

The 6-foot-11 forward is expected to undergo surgery this week to repair the meniscus and is expected to be sidelined four to six months.

Nunge was the team's leading scorer (7.1) and rebounder (5.3) off the bench.

VALUING THE BASKETBALL

Iowa ranks first in the nation in assist-to-turnover ratio (2.03). The Hawkeyes have two players ranked high nationally in assistto-turnover ratio. CJ Fredrick has a blistering 5.2 ratio (52 assists; 10 turnovers), but does not meet the minimum assists per game requirements to be ranked. Connor McCaffery is second in the country with a 3.96 ratio (111 assists; 28 turnovers), while Jordan Bohannon is 12th with a 3.07 ratio (132 assists; 43 turnovers).

Iowa has teammates who recorded 10-assist/0-turover games in consecutive games. Connor McCaffery and Jordan Bohannon are the first Division I duo from the same team to accomplish the feat in the last 10 years. McCaffery had 10 assists and zero turnovers at Maryland (Jan. 7), while Jordan Bohannon was credited with 14 assists and zero turnovers versus Minnesota (Jan. 10).

GARZA EARNED 2 WEEKLY AWARDS

Luka Garza was named the Naismith Trophy Player of the Week and Big Ten Co-Player of the Week on Feb. 22, leading Iowa to victories over No. 21 Wisconsin and Penn State.

Garza averaged 26.5 points, 9.5 rebounds, two assists, and one block in the two contests. He totaled 30 points and eight boards against the Badgers, and 23 points and 11 rebounds versus the Nittany Lions. The native of Washington, D.C., became Iowa's alltime leading scorer against Penn State. Garza broke the school's 32-year old record held by Roy Marble. Garza's layup with 8:18 remaining in the second half was the record-breaking basket. Garza recorded a double-double, totaling 23 points and 11 rebounds, against the Nittany Lions.

IT AIN'T EASY BEING WIESY

Joe Wieskamp is the first Hawkeye junior in school history to amass 1,250+ points, 550+ rebounds, 175+ 3-pointers, 100+ assists, and 75+ steals. He is the only Division I player in the country with 400+ points, 200+ rebounds, 70+ 3-pointers, and 25+ steals this season.

Wieskamp collected 16 points, 8 rebounds and five assists versus Grand Canyon, with no turnovers in over 36 minutes.

Wieskamp is one of five finalists for the 2021 Jerry West Shooting Guard of the Year Award. Wieskamp, who ranks ninth in career 3-pointers at Iowa, has made five 3-pointers in four of the last 11 games and six contests overall this season, the most of any player from a major conference. Wieskamp was on his way to having another stellar outing in the regular season finale against No. 25 Wisconsin (12 points, making all five field goal attempts) before leaving the contest 12 minutes into the game with an ankle injury.

Wieskamp ranks second on the team in scoring (14.8 ppg) and rebounding (6.7 rpg). The native of Muscatine, Iowa, ranks fourth in the league in 3-pointers made per game (2.33) and eighth in defensive rebounds per game (5.47). He led all players in 3-point accuracy, making 49.5 percent of his attempts (51-of-103) in Big Ten play.

IOWA IN BIG TEN STATISTICS

	All G	ames	Conf	Only	NC	CAA .
Category	Stat	Rank	Stat	Rank	Stat	Rank
Scoring Offense	83.8	1st	80.3	1st	83.8	6th
Assists	19.1	1st	17.9	1st	19.1	1st
Assist/TO Ratio	2.0	1st	1.9	1st	2.0	1st
3-Pt. FG Per Game	9.8	1st	10.0	1st	9.8	16th
3-Pt. Field Goal %	.388	2nd	.405	1st	.388	13th
Scoring Margin	+11.8	2nd	+8.4	3rd	+11.8	20th
Field Goal %	.471	3rd	.462	4th	.471	43rd
Blocked Shots	4.6	4th	3.9	5th	4.6	36th
Turnover Margin	+2.1	4th	+0.6	5th	+2.1	66th
FG% Defense	.415	5th	.414	5th	.415	71st
Rebound Margin	+2.8	5th	+4.0	4th	+2.8	87th
Steals	5.5	9th	5.1	10th	5.5	255th
Free Throw %	.715	8th	.708	9th	.715	161st
Scoring Defense	72.0	11th	71.9	9th	72.0	220th
3-PT FG Defense	.345	13th	.354	12th	.345	240th

		All G	ames	NC	AA
Category	Player	Stat	Rank	Stat	Rank
FG%	Luka Garza	.547	3rd	.547	41st
	Joe Wieskamp	.495	6th	.495	92nd
Rebounding	Luka Garza	8.7	5th	8.7	48th
	Joe Wieskamp	6.7	9th	6.7	212th
Scoring	Luka Garza	23.7	1st	23.7	3rd
	Joe Wieskamp	14.8	14th	14.8	272nd
Assists	Jordan Bohannon	4.4	4th	4.4	80th
	Connor McCaffery	3.7	10th	3.7	184th
3-pointers	Jordan Bohannon	2.67	2nd	2.67	45th
	Joe Wieskamp	2.33	4th	2.33	128th
Blocked Shots	Luka Garza	1.67	3rd	1.67	56th
	Keegan Murray	1.27	9th	1.27	127th
Assist/TO Ratio	Connor McCaffery	3.96	1st	3.96	2nd
	Jordan Bohannon	3.07	2nd	3.07	12th

The native of Muscatine, Iowa, has scored in double figures in 26 of Iowa's 30 games this season and 71 career times. He became the 50th player in program history to score 1,000 career points on Jan. 20. 2021.

He was the Big Ten Player of the Week on Feb. 15, after averaging 23.5 points, 8.5 rebounds, two assists, and one steal in a pair of double-digit wins over No. 25 Rutgers (79-66) and Michigan State (88-58). Wieskamp shot a combined 59 percent from the field (16-of-27), including a blistering 71 percent from 3-point range (10-of-14) in the two wins.

In Iowa's 13-point triumph over the Scarlet Knights, Wieskamp led all scorers with 26 points and controlled 10 defensive rebounds. Wieskamp made 64 percent of his total field goal attempts (9-of-14), including 5-of-7 from 3-point territory.

Wieskamp eclipsed 20 points for the second consecutive game in Iowa's 30-point victory at Michigan State on Feb. 13, netting a game-best 21 points and grabbing seven defensive rebounds. The 30-point win was Iowa's largest margin of victory ever in East Lansing and the Spartans' worst home defeat in 46 years. Once again, Wieskamp was dialed in from distance, sinking five of his seven 3-point attempts.

IOWA HISTORY

Iowa has played 2,866 games since beginning basketball in 1902. Iowa's overall record is 1,690-1,176 (.590). Iowa's 1,690 wins are 36th most among Division I programs. That includes a 1,080-374 (.743) record in home games, a 604-801 (.430) record in contests away from Iowa City, a 800-802 (.499) mark in Big Ten games and a 485-149 (.765) record in Carver-Hawkeye Arena.

IOWA SIGNS PAYTON SANDFORT

PAYTON SANDFORT // F, 6-7, 210 // Waukee, Iowa (Waukee High School)

- Averaged 19.8 points, 8.7 rebounds, and 4.0 assists as a junior team captain in 2019-20
- Shot at a 45 percent clip from 3-point range each of the last two seasons
- First-team All-State (Iowa Newspaper Writers Association), first-team allconference, State All-Tournament Team, and All Substate Team honoree as a junior
- Led Waukee High School to a 16-2 record and a state title in 2021 as a senior
- Led Waukee to a school-record 23 wins, conference and substate championship, and State tournament runner-up finish in 2020 as a junior
- Member of the Waukee 2018 and 2019 conference and substate championship team that also placed third at the Iowa State tournament both seasons
- Competed on Kingdom Hoops AAU team in 2020, averaging 21 points, nine rebounds, and seven assists
- Starter on the Waukee Golf Team that won the 2020 state and district championship
- Individual runner-up at the district tournament, shooting an even-par 71
- National Honor Society member
- Three-time All-Academic Award (Central Iowa Metro League)
- Powerlife Leader for Lutheran Church of Hope middle school students the last three years

FRAN McCAFFERY ON PAYTON SANDFORT

"We're thrilled to have Payton join our program. I offered a scholarship the very first time I saw him play. He is perfectly suited for our style of play with his size, versatility, competitiveness, 3-point accuracy, ball handling and post-up skill. I believe he is going to have a tremendous career here at the University of Iowa."

HAWKEYE FASTBREAKS

- The Hawkeyes have posted 28 runs of 10-0 or better this season.
- Iowa's Luka Garza (23.7) and Joe Wieskamp (14.8) combine to average 38.5 points per game, the fifth highest scoring duo in the country and second highest from a major conference: Oral Roberts (43.0), South Dakota (40.6), Detroit Mercy (39.6), LSU (39.3).
- Iowa amassed 13 combined Quad 1 (8) and Quad 2 (5) wins.
- Fran McCaffery is one of four coaches to record multiple regular season sweeps of Michigan State during Tom Izzo's tenure (Steve Fisher, John Beilein, and Matt Painter).
- The Hawkeyes have won 10 or more Big Ten games six of the last seven seasons.
- The Hawkeyes rank second in the country in adjusted offensive efficiency (points scored per 100 possessions).
- Iowa, who has led the Big Ten in scoring each of the last two seasons, ranks first in the Big Ten and sixth in the country this season, averaging 83.8 points per game.
- Iowa's 40.9 scoring average in the first half ranks third nationally, while its 42.5 second half average ranks 11th.
- Iowa is 109-25 when scoring 80 points or more, the last 11 seasons. The Hawkeyes are 84-2 when holding opponents to fewer than 61 points, the last 11 years.
- Iowa has two of the top four active scorers in the Big Ten: Luka Garza is first with 2,270 points, while Jordan Bohannon is fourth with 1,638 points.
- Iowa advanced to the semifinals of the Big Ten Tournament for the first time since 2006.
- Luka Garza is the first Hawkeye since Jeff Horner and Greg Brunner in 2006 to be voted to the Big Ten Men's Basketball All-Tournament Team.
- Iowa played back-to-back road games against top-5 opponents (No. 3 Michigan and No. 4 Ohio State) for the first time since the 1964-65 season.
- The Hawkeyes have won 70 of its last 75 nonconference home games, dating back to 2012.

- Iowa earned the No. 3 seed at last week's Big Ten Tournament, its second highest seed in the 23-year history of the tournament (No. 2 seed in 2006).
- The Hawkeyes registered their first win at Ohio State (73-57) since 2014. Iowa held the Buckeyes to their lowest scoring output of the season. The 57 points are the fewest Iowa has allowed versus a top-5 team away from home since a 58-57 win at No. 2 Indiana on Feb. 16, 1983.
- No. 9 Iowa's win at No. 4 Ohio State on Feb. 28, was the program's • first victory on the road with both teams ranked in the AP Top 10 since No. 9 Iowa won at No. 6 North Carolina on Jan. 7, 1989.
- The Hawkeyes' 102-64 win over Nebraska on March 4 was their largest margin of victory (38 points) in a Big Ten game since a 39-point win over Northwestern in 1995. Iowa's 102-64 triumph over the Huskers are the most points scored and largest margin of victory in the series history.
- The Hawkeyes opened their season with 93+ points in each of their first six games for the first time in program history.
- Iowa's 15-point victory (77-62) is its largest in Madison since a 15-point win over the Badgers in 1988. Iowa's 77 points are the most scored at the Kohl Center since a 79-76 win in 1998.
- Iowa swept the Badgers this season, winning all three meetings. ٠
- Iowa's 88-58 win over Michigan State on Feb. 13, is its largest margin of victory (30 points) ever in East Lansing and the Spartans' worst home defeat in 46 years (1975). Iowa's 88 points are the most scored at Michigan State since 1993 (96-90 OT). The Hawkeyes posted just their second regular season sweep over Michigan State since the 1993-94 season (2015-16). The win was just Iowa's second in its last 23 games in East Lansing (2016).
- Iowa recorded wins at Wisconsin and Michigan State for the first time since 1988.
- Iowa scorched Northwestern for 96 points in its 23-point win • on Jan. 17, which are the most points scored by the Hawkeyes in Evanston in 34 years (103 points on March 5, 1987).
- Iowa's 22-point win (89-67) at Maryland on Jan. 7, is the largest margin of victory for either team in the series. The 89 points are the most points Iowa has scored in the 12-game series.
- Iowa's 53-point win over Northern Illinois (106-53) tied the 18th largest margin of victory in program history.
- Iowa beat Northern Illinois by 53 points, tying the 18th largest margin of victory in program history.
- Iowa's 105 points and 28-point victory on Dec. 11, are the most • points scored and the largest margin of victory, respectively, in the 74-game series history with Iowa State.
- The Hawkeyes sank 17 3-pointers against the Tar Heels. The 17 triples were two shy of a school record (19 against Savannah State on Dec. 22, 2018). Additionally, the 17 3-pointers tie for the third most ever against North Carolina.
- Assistant Coach Billy Taylor has been named to the class of 2021 for the Illinois Basketball Coaches Association Hall of Fame.
- Luka Garza scored 20+ points in 19 straight games (Jan. 10-Dec. • 3, 2020), including 16 straight against Big Ten opponents, breaking the school's 49-year old record. The 16-game streak against Big Ten opponents is the longest streak since Ohio State's Dennis Hopson accomplished the feat in 1987. Garza scored 20+ points in 19-of-20 Big Ten games in 2019-20.
- Jordan Bohannon joined Bob Hansen, Kevin Boyle, and Mark Gannon as the only Hawkeyes to register four victories over the Cyclones in their career.
- Coach Fran McCaffery has coached a first-team All-Big Ten honoree six of the last eight seasons, the most over a eight-year span since 1955-62; Devyn Marble (2014), Aaron White (2015), Jarrod Uthoff (2016), and Peter Jok (2017), and Luka Garza (2020 and 2021).

facebook.com/hawkeyehoops

instagram.com/iowahoops



- As a result of Iowa's win over No. 16 North Carolina, the Hawkeyes have won six of their last eight ACC/Big Ten Challenge games and four straight Challenge home games.
- Fran McCaffery has guided Iowa to 20 wins or more in seven of the last nine seasons. He has led Iowa to Big Ten upper division finishes eight of the last nine years. Iowa, Michigan State, and Wisconsin have each recorded a Big Ten-best eight first division finishes since 2013.
- Iowa has qualified for four NCAA tournaments over the last six completed seasons (2014, 2015, 2016, 2019) and seven postseason tournaments over the last eight completed seasons (4 NCAA; 3 NIT).

JORDAN BOHANNON HOLDS 3 IOWA ALL-TIME RECORDS

Jordan Bohannon has been credited with 636 assists, becoming lowa's all-time assists leader on Feb. 28, 2021, in lowa's win over No. 4 Ohio State. He is also the school record holder in 3-pointers (364), which are the second most in Big Ten history (374, Ohio State's Jon Diebler). Bohannon has made five or more triples in a team-best seven games this season. He has made multiple triples in seven of lowa's last eight contests.

Bohannon is tied with Wisconsin's D'Mitrik Trice for the most games played among active Division I players with 142. Furthermore, his 142 games played are the most in school history.

He netted a season-high 26 points, tying a personal best with eight 3-pointers, while posting a staggering +32 in Iowa's triumph over Nebraska (March 4).

Bohannon ranks first in the league in 3-point accuracy (.394) and second in 3-pointers made per game (2.66). He is also second in the conference in assist-to-turnover ratio (3.07) and fourth in assists per contest (4.4).

Eighty percent of his made field goals have been 3-pointers (80-of-100). He is one of three Division I players since the 1992-93 season to amass more than 625 assists and 360 3-pointers.

Bohannon is one of only three Hawkeyes to post four 100-assist seasons (Jeff Horner, Dean Oliver).

IOWA VS. RANKED TEAMS

Iowa is 8-5 versus ranked teams this year. The eight victories tie Illinois and Kansas for second most by any team in the country during the 2020-21 season (Oklahoma State, 9). Additionally, the eight wins are the most by a Hawkeye team since 2006 (8).

The Hawkeyes have won 12 of its last 13 home games against AP ranked foes, with the line loss coming to No. 4 Ohio State on Feb. 4. That loss snapped lowa's nine-game win streak, the longest such streak in program history during the AP Poll era (since 1948-49).

The Hawkeyes have won 15 games over ranked foes the last two seasons, the most in the country, and 20 games over ranked opponents over the last three seasons, second most in the nation (Michigan State).

lowa won seven contests against ranked opponents last season, the most by any team nationally.

Below are Iowa's most recent victories over nationally-ranked opponents:

At Home:	77-73 over 25th-ranked Wisconsin, 3/4/21 79-66 over 25th-ranked Rutgers, 2/10/21 86-71 over 16th-ranked Minnesota, 1/10/21 87-72 over 19th-ranked Northwestern, 12/29/20 93-80 over 16th-ranked North Carolina, 12/8/20
On the Road:	73-57 over 4th-ranked Ohio State, 2/28/21 77-62 over 21st-ranked Wisconsin, 2/18/21 77-75 over 14th-ranked Rutgers, 1/2/21 59-57 over 21st-ranked Wisconsin, 3/2/17
Neutral Court:	72-61 over 12th-ranked Texas Tech, 11/28/19 79-72 over 22nd-ranked Cincinnati, 3/22/19 77-69 over 13th-ranked Oregon, 11/15/18

McCAFFERY CLIMBING WINS CHART

Fran McCaffery and the Iowa Hawkeyes have reached the 20-win plateau seven of the last nine seasons. McCaffery joins Lute Olson (6) and Tom Davis (10) as the only Iowa head coaches to win 20 or more games in at least five seasons.

McCaffery has taken Iowa to the NCAA Tournament five times (likely a sixth time last March if not for the postseason cancellation due to the COVID-19 pandemic). Among Iowa's head basketball coaches, McCaffery ranks second in tournament appearances behind Davis (9). Davis is Iowa's all-time winningest coach, while McCaffery is second.

IN THE RANKINGS

- Iowa was ranked No. 5 in last week's AP Poll, its highest ranking the first week of March since being ranked fifth on March 5, 1956.
- Iowa was ranked in the AP Top 10 the first 11 weeks. The last time the Hawkeyes were ranked in the Top 10 11 consecutive weeks was the 1986-87 season. Iowa has been ranked inside the Top 15 every week this season, including No. 8 this week.
- Iowa started the season ranked fifth nationally and concluded regular season play ranked fifth.
- The Hawkeyes were ranked No. 3 in the AP Poll three of the first four weeks of the season. The last time Iowa was ranked as high as third nationally was Jan. 25, 2016.
- Iowa's No. 5 preseason ranking is its highest preseason position in 65 years (No. 4 in the 1955-56 preseason poll). This marks the eighth time in program history that Iowa is ranked in the AP Preseason Top 10: No. 4 in 1954-55, No. 4 in 1955-56, No. 9 in 1981-82, No. 7 in 1983-84, No. 7 in 1988-89, No. 8 in 1995-96, and No. 9 in 2001-02. Iowa last started a season ranked in the AP Poll 15 seasons ago (No. 20 in 2005-06).
- Iowa's game against Gonzaga on Dec. 19, was just the second time in program history that Iowa played in a contest pitting No. 1 against No. 3.

QUIET CONFIDENCE

Small forward Keegan Murray, who was named to the All-Big Ten Freshman Team, is playing with a quiet confidence when his name is called coming off the bench. All-American center Luka Garza has tabbed him "Nicholas Baer 2.0."

He ranks fourth on the team in rebounding (5.1), second in blocks per game (1.26), and sixth in 3-pointers made (15). Murray started four Big Ten games, replacing CJ Fredrick (lower leg injury).

Murray totaled 13 points, seven rebounds, four blocked shots, three assists and one steal in Iowa's first round win over Grand Canyon. No Hawkeye has posted that stat line in any NCAA Tournament game, and the four blocked shots are a career high.

Murray was instrumental in Iowa's four-point victory over No. 25 Wisconsin in the regular season finale; he accumulated 13 points, three blocked shots, and six rebounds, including three critical offensive rebounds.

The native of Cedar Rapids, Iowa, scored a personal-best 14 points and led the team in rebounding (9), steals (3), and blocks (3) in a win at Rutgers. Murray was a staggering +30, totaling 12 points, five rebounds, and a game-best two blocks in a win at Maryland. Murray's plus-minus is the fourth highest of any Hawkeye this season (Patrick McCaffery +39 and Fredrick +33 vs. Northern Illinois, and Jordan Bohannon +32 vs. Nebraska).

Although technically a true freshman, Murray and his twin, Kris, gained a year of experience following high school graduation playing at DME Academy in Florida in 2019-20 prior to arriving in Iowa City. The Murray twins are legacy Hawkeyes; their father Kenyon played for head coach Tom Davis for four seasons (1993-96).

IOWA'S STATISTICAL COMPARISONS

	All Games	Big Ten	Home Games	Away Games	lowa Wins	lowa Losses
Record	22-8	14-6	14-2	8-6	22-0	0-8
Points	83.8	80.3	88.5	78.5	86.8	75.6
Opp. Pts	72.0	71.9	70.5	73.7	67.3	84.9
FG%	.471	.462	.485	.455	.497	.406
FG Def.	.415	.414	.404	.427	.395	.488
3-PT%	.388	.405	.390	.386	.408	.332
3-pt. Def.	.345	.354	.339	.352	.326	.401
FT%	.715	.708	.717	.711	.714	.710
REB	39.9	39.9	41.3	38.3	40.3	38.8
AST	19.1	17.9	21.3	16.6	20.9	14.0
ТО	9.4	9.4	9.6	9.2	9.3	9.6
STL	5.5	5.1	5.9	5.1	5.7	5.0
BLK	4.6	3.9	4.6	4.6	5.1	3.0

PRECISION ATTACK

Iowa made 52 percent (13-of-25) of its 3-point attempts at Michigan State and 63 percent (12-of-19) at Wisconsin; the last time Iowa sank 52 percent of its 3-point attempts in consecutive games was 2004 against UNC Greensboro and Northern Iowa.

RAINING THREES

Three Hawkeyes sank five or more 3-pointers in Iowa's victory over No. 16 North Carolina: Jordan Bohannon (7), CJ Fredrick (5), and Joe Wieskamp (5). It was the first time in UNC history that three opponent players made five or more triples in a game. It is also the only time in the last 25 years that three teammates (on any team) have made 5+ threes apiece in regulation against an AP Top 25 opponent.

FAMILY AFFAIR

Redshirt junior Connor McCaffery and redshirt freshman Patrick McCaffery are one of 16 father/coach and son/player duos in Division I in 2020-21 (Boise State, Connecticut, Detroit Mercy, Illinois, Liberty, Memphis, Michigan State, USC Upstate, Southern, Syracuse, Texas Southern, Utah, Western Illinois, Western Kentucky, and Wright State). Of the 16 schools, the McCaffery's are the only program with a father/coach and two sons on the roster.

LUKA GARZA HAD HISTORIC SEASON IN 2020

Luka Garza had a historic season in 2019-20, earning National Player of the Year honors by six major news outlets, recognized as the Big Ten and USBWA District VI Player of the Year, Pete Newell Big Man of the Year and Kareem Abdul-Jabbar Center of the Year, as well as being honored as a unanimous consensus first-team All-American.

The six news outlets to name Garza National Player of the Year include: Sporting News, Basketball Times, Stadium, Bleacher Report, FOX, and ESPN. He is the first Iowa men's basketball player to earn national player of the year distinction. Garza was also a unanimous consensus first-team All-America selection. He joins former Hawkeyes Murray Wier (1948) and Charles Darling (1952) as the program's only consensus first team All-Americans. Garza is also the first Hawkeye to win the Abdul-Jabbar and Newell national awards.

Garza (740 points and 305 rebounds) is one of three Big Ten players to ever total 740+ points and 300+ rebounds in a single-season (Purdue's Glenn Robinson in 1994 and Purdue's Joe Barry Carroll in 1979). He ranked second nationally with 12 20-point/10-rebound performances, 20-point games (25); third in total field goals made (287) and points per 40 minutes played (29.8), fifth in scoring (23.9), 10th in 30-point games (5), 19th in double-doubles (15), and 34th in rebounding (9.8). Garza averaged 26.7 points, 11.1 rebounds, and 1.7 blocks in 12 games against AP ranked opponents in 2019-20, including recording 11 straight 20-point performances.

Iowa's Male Athlete of the Year, Garza finished the 20-game league schedule averaging 26.2 points per game, becoming the first player to average at least 26 points in Big Ten play since Purdue's Glenn Robinson in 1994 (31.1 ppg). His scoring average is the highest by a true center since Minnesota's Tom Kondla (28.3 ppg) in 1967.

Garza joined Jarrod Uthoff (2015 & 2016) as the only players in program history to total 50+ blocks and 35+ 3-pointers in a season in 2019-20.

Garza is the only Big Ten player to register seven 25-point/10rebound performances in the same season in more than 17 years.

LUKA GARZA HONORS (2019-20)

- National POY (Sporting News, Basketball Times, ESPN, Stadium, Bleacher Report, FOX)
- Unanimous Consensus First-Team All-America
- NABC Pete Newell Big Man of the Year
- Naismith Kareem Abdul-Jabbar Center of the Year
- Big Ten Men's Basketball Player of the Year
- USBWA District VI Player of the Year
- Naismith, Wooden, Oscar Robertson, and Lute Olson award finalist
- Iowa Male Athlete of the Year

COACHING EXPERIENCE

Fran McCaffery has the most experienced coaching staffs in the country. The Iowa men's basketball staff has 74 years of combined collegiate head coaching experience and more than 125 years of collegiate coaching under their belts.

Iowa is one of two programs nationwide who have four current/ former Division I head coaches on their active coaching staffs (Pitt).

Coach	Years
Fran McCaffery	25 years
Kirk Speraw	_ 20 years
Sherman Dillard	10 years
Billy Taylor	14 years
Al Seibert	5 years

RECENT GRADUATES PLAYING PROFESSIONAL BASKETBALL

A number of recent Iowa basketball graduates are playing professionally: Jarrod Uthoff (NBA G League: Erie BayHawks), Devyn Marble (Kazakhstan), Tyler Cook (NBA Brooklyn Nets), Adam Woodbury (NBA G League: Grand Rapids Drive), Anthony Clemmons (Bosnia), Gabriel Olaseni (Turkey), Ryan Kriener (Belgium), Peter Jok (Spain), and Aaron White (Greece).

MEN'S BASKETBALL REPRESENTED ON BIG TEN COALITION

In June 2020, the Big Ten Conference formed the Anti-Hate and Anti-Racism Coalition, which includes student-athletes, coaches, athletic directors, chancellors, presidents and other members of the Big Ten family representing all 14 member institutions.

The University of Iowa has 10 representatives on the Coalition, including head coach Fran McCaffery, assistant coach Billy Taylor, and redshirt junior Connor McCaffery.

The Coalition will leverage, support, and complement the extraordinary efforts already taking place across the Big Ten through initiatives on our campuses, as well as through existing conferencewide organizations like the Big Ten Advisory Commission.





💫 IOWA'S NCAA TOURNAMENT HISTORY

• 27 NCAA Tournament appearances			1987-88, West Region, Los Angeles, CA (#5 S	eed)	
 31-28 all-time NCAA Tournament rec 	ord		Florida State	W	102-98
		1	UNLV	W	104-86
• 3 Final Four appearanaces (1955, 19			Seattle, WA		
Iowa has advanced to the Sweet 16 e	eight tim	es, with its last	Arizona	L	79-99
Sweet 16 appearance coming in 1999					
• Iowa has advanced to the Elite Eight	four time	es, with its last	1988-89, East Region, Providence, RI (#4 See	d)	
Elite Eight appearance coming in 1987			Rutgers	Ŵ	87-83
			N.C. State	L	96-102
	DECU	UTC			
IOWA NCAA TOURNAMENT	RESU		1990-91, Midwest Region, Minneapolis, MN	(#7 Seed)	-
1954-55, Mideast Region, Evanston, IL		~~ ~~	East Tennessee State	W	76-73
Penn State	W	82-53	Duke	L	70-85
Marquette	W	86-81			
Final Four, Kansas City, MO			1991-92, East Region, Greensboro, NC (#9 Se		
LaSalle	L	73-76	Texas	W	98-92
Colorado	L	54-75	Duke	L	62-75
1955-56, Mideast Region, Iowa City, IA			1992-93, Southeast Region, Nashville, TN (#4	1 Seed)	
Morehead State	W	97-83	Northeast Louisiana	W	82-69
Kentucky	Ŵ	89-77	Wake Forest	L	78-84
Final Four, Evanston, IL				-	10-04
Temple	W	83-76	1995-96, West Region, Tempe, AZ (#6 Seed)		
San Francisco	L	71-83	George Washington	W	81-79
	-	,105	Arizona		81-79 73-87
1969-70, Mideast Region, Columbus, OH			Alizolid	L	12-01
Jacksonville	L	103-104	1996-97, West Region, Salt Lake City, UT (#8	Sood)	
Notre Dame	Ŵ	121-106	Virginia	W	73-60
	••	100	Kentucky	vv L	73-60 69-75
1978-79, Mideast Region, Bloomington, IN	(#4 Seed	I)		-	
Toledo	Ĺ	72-74	1998-99, West Region, Denver, CO (#5 Seed)		
			UAB	W	77-64
1979-80, East Region, Greensboro, NC (#5	Seed)		Arkansas	W	82-72
VCU	W	86-72	Phoenix, AZ		
N.C. State	W	77-64	Connecticut	L	68-78
Philadelphia, PA					
Syracuse	W	88-77	2000-01, East Region, Long Island, NY (#7 Se	ed)	
Georgetown	W	81-80	Creighton	Ŵ	69-56
Final Four, Indianapolis, IN			Kentucky	L	79-92
Louisville	L	72-80	,		
Purdue	L	58-75	2004-05, Austin Region, Indianapolis, IN (#10) seed)	
			Cincinnati	L	64-76
1980-81, Midwest Region, Wichita, KS (#3	Seed)				
Wichita State	L	56-60	2005-06, Atlanta Region, Auburn Hills, MI (#	3 seed)	
			Northwestern State	L	63-64
1981-82, West Region, Pullman, WA (#6 Se	ed)				
Northeast Louisiana	W	70-63	2013-14, Midwest Region, Dayton, OH (#11 s	seed)	
Idaho	L	67-69 (OT)	Tennessee	L	65-78 (
1982-83, Midwest Region, Louisville, KY (#	7 Sacd)		2014 15 South Design Coattle M/A (#7 and	n.	
Utah State	V Seed)	64-59	2014-15, South Region, Seattle, WA (#7 seed	•	02 52
Missouri	W	77-63	Davidson	W	83-52
	vv	//-03	Gonzaga	L	68-87
Kansas City, MO Villanova	L	54-55	2015 16 Couth Design Describer My ("-	الم.	
villanova	L	54-55	2015-16, South Region, Brooklyn, NY (#7 see	•	77 70 /
1984-85, West Region, Salt Lake City, UT (#	(haa2 8		Temple	W	72-70 (
Arkansas	L	54-63	Villanova	L	68-87
	-	5- 05	2018-19, South Region, Columbus, OH (#7 se	had)	
1985-86, Midwest Region, Minneapolis, M	N (#11 Sc	ed)	Cincinnati	•	79-72
N.C. State	L	64-66	Tennessee	W L	79-72 77-83 (
			.emressee	-	
1986-87, West Region, Tucson, AZ (#2 Seed	•		2019-20, NCAA Tournament - canceled due t	o the pan	ndemic
Santa Clara	W	99-76			
	W	84-82	2020-21, West Region, Indianapolis, IN (#2 s	eed)	
					00 74
Texas-El Paso Seattle, WA			Grand Canyon	W	86-74
	W	93-91 81-84	Grand Canyon	W	86-74

102-98 104-86 79-99

87-83 96-102 (2 OT)

79-72 77-83 (OT)

65-78 (OT)

72-70 (OT) 68-87



IOWA NCAA TOURNAMENT RECORDS

<u>Individual</u>		<u>Team</u>
Points	36, Bill Logan vs. Temple, 3/22/56	Points
FG	15, Chad Calabria vs. Notre Dame, 3/14/70	Pts/Half
FGA	31, John Johnson vs. Notre Dame, 3/14/70	FG
3pt. FG	6, Dean Oliver vs. Kentucky, 3/17/01	FGA
	6, B.J. Armstrong vs. Rutgers, 3/17/89	FG%
3pt. FGA	9, Adam Haluska vs. Northwestern St., 3/17/06	3pt. FG
	9, Dean Oliver vs. Kentucky, 3/17/01	3pt. FGA
	9, Kent McCausland vs. Arkansas, 3/13/99	3pt. FG%
	9, B.J. Armstrong vs. Rutgers, 3/17/89	FT
FT	16, B.J. Armstrong, vs. Florida State, 3/18/88	FTA
FTA	20, B.J. Armstrong vs. Florida State, 3/18/88	FT%
Rebounds	18, Bill Schoof vs. Temple, 3/22/56	Rebound
Assists	10, Andre Woolridge vs. Virginia, 3/13/97	Assists
	10, B.J. Armstrong vs. Oklahoma, 3/20/87	Blocks
Blocks	8, Acie Earl vs. Duke, 3/21/92	Steals
Steals	5, Chris Street vs. East Tennessee St., 3/14/91	
	5, Steve Carfino vs. Utah State, 3/17/83	

<u>im</u>	
nts	121 vs. Notre Dame, 3/14/70
/Half	75 vs. Notre Dame, 3/14/70
	52 vs. Notre Dame, 3/14/70
4	100 vs. Morehead State, 3/16/56
%	63.5% vs. Rutgers (33 of 52), 3/17/89
. FG	12 vs. Alabama-Birmingham, 3/11/99
. FGA	23 vs. Alabama-Birmingham, 3/11/99
. FG%	70% vs. East Tennessee St. (7-of-10), 3/14/91
	35 vs. Morehead State, 3/16/56
1	52 vs. Morehead State, 3/16/56
6	95.2% vs. N.C. State (20-of-21), 3/19/89
ounds	60 vs. Morehead State, 3/16/56
ists	25 vs. Virginia Commonwealth, 3/6/80
cks	10 vs. Duke, 3/21/92
als	13 vs. Santa Clara, 3/13/87



Iowa posted the largest margin of victory (31 points) in a 7/10 matchup in NCAA Tournament history with an 83-52 win over Davidson in the Round of 64 on March 20, 2015, in Seattle, Washington.

13 AUSTIN ASH

RS-Junior • Guard • 6-3 • 179 Cedar Rapids, Iowa • Mount Vernon HS



POINTS

SEASON: 6 VS. N. ILLINOIS (12/13/20) CAREER: 9 VS. SAVANNAH STATE (12/22/18)

REBOUNDS

SEASON: 2 VS. NEBRASKA (3/4/21) CAREER: 2, 3X, LAST VS. NEBRASKA (3/4/21)

ASSISTS

SEASON: 1, 2x, LAST VS. W. ILLINOIS (12/3/20) CAREER: 2 VS. SAVANNAH STATE (12/22/18)

BLOCKS

SEASON: - - -CAREER: - - -

STEALS

SEASON: 1 VS. N. ILLINOIS (12/13/20) CAREER: 2 AT INDIANA (2/13/20)

MINUTES

SEASON: 4, 2x, LAST VS. N. ILLINOIS (12/13/20) CAREER: 19 VS. SAVANNAH STATE (12/22/18)

FIELD GOALS MADE SEASON: 2 VS. N. ILLINOIS (12/13/20) CAREER: 3 VS. SAVANNAH STATE (12/22/18)

FIELD GOALS ATTEMPTED SEASON: 3, 2x, LAST VS. N. ILLINOIS (12/13/20) CAREER: 9 VS. SAVANNAH STATE (12/22/18)

3-POINT FIELD GOALS MADE

SEASON: 2 VS. N. ILLINOIS (12/13/20) CAREER: 3 VS. SAVANNAH STATE (12/22/18)

3-POINT FIELD GOALS ATTEMPTED SEASON: 2, 2X, LAST AT N'WESTERN (1/17/21) CAREER: 8 VS. SAVANNAH STATE (12/22/18)

FREE THROWS MADE SEASON: - -CAREER: 2 VS. NEBRASKA (2/8/20)

FREE THROWS ATTEMPTED SEASON: - -

CAREER: 2, 2X, LAST AT INDIANA (2/13/20)

AST	то	BLK			
		DLK	STL	PTS	AVG
4	0	0	3	15	1.7
2	2	0	3	12	1.5
2	0	0	1	15	1.9
8	2	0	7	42	1.7
	4 2 2 8	4 0 2 2 2 0 8 2	2 2 0 2 0 0	2 2 0 3 2 0 0 1	2 2 0 3 12 2 0 0 1 15

2020-21 GAME-BY-GAME STATS

				Tot	al	3-Pointers		Free th	rows	s Rebounds			5							
Opponent	Date	GS	MIN	FG-FGA	PCT	3FG-3FGA	PCT	FT-FTA	РСТ	OFF	DEF	тот	AVG	PF	Α.	т/о	BLK S	TLI	PTS	AVG
N.C. Central	11/25/2020		03:26	0-1	.000	0-1	.000	0-0	.000	0	1	1	1.0	0	1	0	0	0	0	0.0
Western III.	12/03/2020		03:41	1-3	.333	0-1	.000	0-0	.000	0	1	1	1.0	1	1	0	0	0	2	1.0
lowa St.	12/11/2020		01:38	1-1	1.000	1-1	1.000	0-0	.000	0	0	0	0.7	0	0	0	0	0	3	1.7
Northern III.	12/13/2020		03:56	2-3	.667	2-2	1.000	0-0	.000	0	0	0	0.5	0	0	0	0	1	6	2.8
at Northwestern	01/17/2021		02:16	0-2	.000	0-2	.000	0-0	.000	0	0	0	0.4	0	0	0	0	0	0	2.2
at Indiana	02/07/2021		00:02	0-0	.000	0-0	.000	0-0	.000	0	0	0	0.3	0	0	0	0	0	0	1.8
at Michigan St.	02/13/2021		01:48	1-2	.500	0-0	.000	0-0	.000	0	0	0	0.3	0	0	0	0	0	2	1.9
Nebraska	03/04/2021		03:03	1-2	.500	0-1	.000	0-0	.000	0	2	2	0.5	0	0	0	0	0	2	1.9
Totals		0	19:50	6-14	.429	3-8	.375	0-0	.000	0	4	4	0.5	1	2	0	0	1	15	1.9

Non-scholarship athlete

.

Academic All-Big Ten honoree (2019)

PRODUCTION TRACKER

	Season	Career	
	Jeason	Career	
Scored 10+ Points:	0	0	
Scored 15+ Points:	0	0	
Scored 20+ Points:	0	0	
Had 5+ Assists:	0	0	
Had 3+ Blocks:	0	0	
Had 3+ Steals:	0	0	
Made 3+ 3-Pointers:	0	1	
Led Team in Scoring:	0	0	100
Led Team in Rebounding:	0	0	
Led Team in Assists:	0	0	and the second
Led Team in Steals:	0	2	
Led Team in Blocks:	0	0	
Double-Double:	0	0	



facebook.com/hawkeyehoops 👧 instagram.com/iowahoops



MICHAEL BAER Π

RS-Junior • Forward • 6-7 • 215 Bettendorf, Iowa • Bettendorf HS



POINTS

SEASON: 2 VS. NEBRASKA (3/4/21) CAREER: 3, 2X, LAST VS. SAVANNAH ST. (12/22/18)

REBOUNDS

SEASON: 1, 2X, LAST VS. NEBRASKA (3/4/21) SEASON: 3 VS. KENNESAW STATE (12/29/19)

ASSISTS SEASON: - - -CAREER: - - -

BLOCKS SEASON: 1 VS. N. ILLINOIS (12/13/20) CAREER: - - -

STEALS SEASON: 1 VS. NEBRASKA (3/4/21) CAREER: 1 VS. NEBRASKA (3/4/21)

MINUTES SEASON: 3 VS. NEBRASKA (3/4/21) CAREER: 7 VS. SAVANNAH STATE (12/22/18)

FIELD GOALS MADE Season: 1 vs. Nebraska (3/4/21) CAREER: 1, 4X, LAST VS. NEBRASKA (3/4/21)

FIELD GOALS ATTEMPTED SEASON: 1 VS. NEBRASKA (3/4/21) CAREER: 2 VS. ALABAMA STATE (11/21/18)

3-POINT FIELD GOALS MADE SEASON: - - -CAREER: 1 VS. SAVANNAH STATE (12/22/18)

3-POINT FIELD GOALS ATTEMPTED SEASON: - - -CAREER: 1 VS. SAVANNAH STATE (12/22/18)

FREE THROWS MADE Season: - -CAREER: 1 VS. ALABAMA STATE (11/21/18)

FREE THROWS ATTEMPTED SEASON: - -

CAREER: 2, 3X, LAST VS. KENNESAW STATE (12/29/19)

|--|

				Tot	al	3-Pointers		Free throws Rel		Rebounds									
Opponent	Date	GS	MIN	FG-FGA	PCT	3FG-3FGA	PCT	FT-FTA	РСТ	OFF	DEF	тот	AVG	PF	A T/) BL	(STI	. PTS	6 AVG
N.C. Central	11/25/2020		01:03	0-0	.000	0-0	.000	0-0	.000	0	0	0	0.0	0	0 () () 0	0	0.0
Western III.	12/03/2020		01:08	0-0	.000	0-0	.000	0-0	.000	0	0	0	0.0	0	0 () () 0	0	0.0
Northern III.	12/13/2020		01:28	0-0	.000	0-0	.000	0-0	.000	0	1	1	0.3	0	0 0) 1	. 0	0	0.0
at Northwestern	01/17/2021		02:16	0-0	.000	0-0	.000	0-0	.000	0	0	0	0.3	1	0 0) () 0	0	0.0
at Michigan St.	02/13/2021		01:48	0-0	.000	0-0	.000	0-0	.000	0	0	0	0.2	1	0 0) () 0	0	0.0
Nebraska	03/04/2021		03:03	1-1	1.000	0-0	.000	0-0	.000	0	1	1	0.3	0	0 0) () 1	2	0.3
Totals		0	10:46	1-1	1.000	0-0	.000	0-0	.000	0	2	2	0.3	2	0 0) 1	. 1	2	0.3

- Brother of former Hawkeye and 2017 Big Ten Sixth Man of the Year Nicholas Baer .
 - Non-scholarship athlete
- Two-time Academic All-Big Ten honoree

RODUCTION TRACKER

	Season	Career
Scored 10+ Points:	0	0
Scored 15+ Points:	0	0
Scored 20+ Points:	0	0
Had 5+ Assists:	0	0
Had 3+ Blocks:	0	0
Had 3+ Steals:	0	0
Made 3+ 3-Pointers:	0	0
Led Team in Scoring:	0	0
Led Team in Rebounding:	0	0
Led Team in Assists:	0	0
Led Team in Steals:	0	0
Led Team in Blocks:	0	0
Double-Double:	0	0



CAREER	CAREER STATS															
YEAR	G/GS	FG-A	РСТ	3-PT	РСТ	FT-A	РСТ	REB	AVG	PF-FO	AST	то	BLK	STL	PTS	AVG
Fresh.	9/0	2-4	.500	1-1	1.000	1-4	.250	4	0.4	1-0	0	1	0	0	6	0.7
Soph.	4/0	1-2	.500	0-0	.000	0-2	.000	5	1.3	2-0	0	0	0	0	2	0.5
Junior	6/0	1-1	1.000	0-0	.000	0-0	.000	2	0.3	2-0	0	0	1	1	2	0.3
TOTALS	19/0	4-7	.571	1-1	1.000	1-6	.167	11	0.6	5-0	0	1	1	1	10	0.5

hawkeyesports.com

JORDAN BOHANNON 7

RS-Senior • Guard • 6-1 • 175 Marion, Iowa • Linn-Mar HS



SEASON: 26 VS. NEBRASKA (3/4/21) CAREER: 30 VS. UAB (11/22/17) REBOUNDS SEASON: 7, 2x, LAST AT INDIANA (2/7/21) CAREER: 7, 2X, LAST AT INDIANA (2/7/21) ASSISTS SEASON: 14 VS. MINNESOTA (1/10/21) CAREER: 14 VS. MINNESOTA (1/10/21) BLOCKS SEASON: -CAREER: 1, 2x, LAST AT MINNESOTA (2/8/17) STEALS Season: 2, 3x, last at Rutgers (1/2/21) CAREER: 6 VS. PITTSBURGH (11/27/18) MINUTES SEASON: 38 VS. ILLINOIS (3/13/21) CAREER: 45 AT MINNESOTA (2/8/17) FIELD GOALS MADE Season: 8, 2x, last vs. Nebraska (3/4/21) CAREER: 9 VS. UAB (11/22/17) FIELD GOALS ATTEMPTED SEASON: 17 VS. NORTH CAROLINA (12/8/20) CAREER: 18 AT NOTRE DAME (11/29/16) **3-POINT FIELD GOALS MADE** SEASON: 8 VS. NEBRASKA (3/4/21) CAREER: 8, 2X, LAST VS. NEBRASKA (3/4/21) **3-POINT FIELD GOALS ATTEMPTED** SEASON: 16 VS. NORTH CAROLINA (12/8/20) CAREER: 16 VS. NORTH CAROLINA (12/8/20) FREE THROWS MADE SEASON: 6 VS. MINNESOTA (1/10/21) CAREER: 10, 2x, LAST VS. NEBRASKA (1/6/19) FREE THROWS ATTEMPTED SEASON: 8 VS. MINNESOTA (1/10/21) CAREER: 10, 4X, LAST VS. NEBRASKA (1/7/19)

CAREER STATS

YEAR	G/GS	FG-A	РСТ	3-PT	РСТ	FT-A	РСТ	REB	AVG	PF-FO	AST	то	BLK	STL	PTS	AVG
Fresh.	34/28	118-304	.388	89-214	.416	47-55	.855	76	2.2	55-0	175	76	2	29	372	10.9
Soph.	33/33	137-324	.423	96-223	.430	75-83	.904	74	2.2	59-0	178	68	0	22	445	13.5
Junior	35/35	112-294	.381	79-206	.383	102-117	.880	84	2.4	61-0	118	58	0	23	405	11.6
Senior	10/6	25-84	.298	20-61	.328	18-18	1.000	16	1.6	17-0	33	11	0	8	88	8.8
RS-Senio	r 30/30	100-253	.395	80-203	.394	48-54	.889	95	3.2	34-0	132	43	0	16	328	10.9
TOTALS	142/132	492-1,259	.391	364-907	.401	290-327	.887	345	2.4	226-0	636	256	2	98	1,638	11.5

2020-21 GAME-BY-GAME STATS

				Tota	I	3-Pointe	ers	Free th	irows	F	٩ebo	unds	5							
Opponent	Date	GS	MIN	FG-FGA	PCT	3FG-3FGA	РСТ	FT-FTA	PCT	OFF	DEF	тот	AVG	PF	Α	T/O	BLK	STL	PTS	AVG
N.C. Central	11/25/2020	*	25:30	2-8	.250	2-7	.286	0-0	.000	0	5	5	5.0	1	2	1	0	1	6	6.0
Southern U.	11/27/2020	*	28:02	2-7	.286	1-5	.200	0-0	.000	1	1	2	3.5	1	7	0	0	0	5	5.5
Western III.	12/03/2020	*	19:07	0-3	.000	0-2	.000	0-0	.000	0	6	6	4.3	0	5	2	0	0	0	3.7
North Carolina	12/08/2020	*	31:26	8-17	.471	7-16	.438	1-2	.500	0	0	0	3.3	0	6	4	0	0	24	8.8
Iowa St.	12/11/2020	*	26:43	1-7	.143	1-6	.167	0-0	.000	0	2	2	3.0	1	5	1	0	2	3	7.6
Northern III.	12/13/2020	*	16:38	2-5	.400	2-5	.400	0-0	.000	0	0	0	2.5	1	6	0	0	2	6	7.3
vs Gonzaga	12/19/2020	*	23:58	1-8	.125	0-5	.000	0-0	.000	0	2	2	2.4	1	3	4	0	1	2	6.6
Purdue	12/22/2020	*	28:46	3-8	.375	3-8	.375	0-0	.000	0	2	2	2.4	1	2	1	0	1	9	6.9
at Minnesota	12/25/2020	*	28:06	3-9	.333	1-7	.143	0-0	.000	0	5	5	2.7	4	3	0	0	0	7	6.9
Northwestern	12/29/2020	*	35:40	7-11	.636	6-9	.667	4-4	1.000	1	4	5	2.9	2	5	2	0	0	24	8.6
at Rutgers	01/02/2021	*	32:52	5-7	.714	3-5	.600	0-0	.000	0	4	4	3.0	1	4	4	0	2	13	9.0
at Maryland	01/07/2021	*	32:33	6-10	.600	6-9	.667	0-0	.000	0	4	4	3.1	0	2	1	0	0	18	9.8
Minnesota	01/10/2021	*	35:58	5-8	.625	4-7	.571	5-6	.833	0	7	7	3.4	1	14	0	0	0	19	10.5
at Northwestern	01/17/2021	*	25:12	4-7	.571	3-5	.600	0-0	.000	0	4	4	3.4	1	4	0	0	0	11	10.5
Indiana	01/21/2021	*	33:28	0-9	.000	0-8	.000	0-0	.000	0	5	5	3.5	1	2	1	0	0	0	9.8
at Illinois	01/29/2021	*	28:16	2-6	.333	2-5	.400	0-0	.000	0	2	2	3.4	0	5	2	0	0	6	9.6
Michigan St.	02/02/2021	*	19:42	2-4	.500	1-3	.333	4-4	1.000	0	3	3	3.4	1	2	0	0	0	9	9.5
Ohio St.	02/04/2021	*	36:28	5-11	.455	4-8	.500	4-4	1.000	0	2	2	3.3	2	6	1	0	1	18	10.0
at Indiana	02/07/2021	*	33:57	3-9	.333	3-7	.429	2-2	1.000	0	7	7	3.5	2	2	1	0	0	11	10.1
Rutgers	02/10/2021	*	32:09	3-6	.500	3-5	.600	3-4	.750	0	1	1	3.4	0	7	4	0	0	12	10.2
at Michigan St.	02/13/2021	*	26:35	1-5	.200	1-5	.200	3-3	1.000	0	0	0	3.2	0	3	0	0	1	6	10.0
at Wisconsin	02/18/2021	*	35:23	1-7	.143	1-4	.250	3-4	.750	0	3	3	3.2	2	5	0	0	1	6	9.8
Penn St.	02/21/2021	*	32:38	2-7	.286	2-6	.333	0-0	.000	0	3	3	3.2	1	6	1	0	1	6	9.6
at Michigan	02/25/2021	*	32:52	4-10	.400	2-6	.333	3-4	.750	0	2	2	3.2	2	0	2	0	0	13	9.8
at Ohio St.	02/28/2021	*	26:24	3-8	.375	2-5	.400	0-0	.000	0	4	4	3.2	1	5	1	0	0	8	9.7
Nebraska	03/04/2021	*	25:01	8-13	.615	8-12	.667	2-2	1.000	0	2	2	3.2	0	2	1	0	1	26	10.3
Wisconsin	03/07/2021	*	33:31	4-12	.333	3-9	.333	5-5	1.000	1	5	6	3.3	2	8	3	0	0	16	10.5
vs Wisconsin	03/12/2021	*	30:15	3-9	.333	1-6	.167	4-4	1.000	0	1	1	3.2	2	3	2	0	1	11	10.5
vs Illinois	03/13/2021	*	37:46	6-15	.400	5-13	.385	3-4	.750	0	2	2	3.1	2	6	2	0	1	20	10.9
vs Grand Canyon	03/20/2021	*	29:10	4-7	.571	3-5	.600	2-2	1.000	1	3	4	3.2	1	2	2	0	0	13	10.9
Totals		30	884:06	100-253	.395	80-203	.394	48-54	.889	4	91	95	3.2	34	132	43	0	16	328	10.9

Honorable mention All-Big Ten by league coaches and media Game-best eight assists & 16 second-half points in home win over #25 Wisconsin, including 5-5 FT's in final 1:08 Netted season-high 26 points, tying a career high with eight 3-pointers, while posting a +32 in win over Nebraska Broke Iowa's career assists record (636) at #4 Ohio State on Feb. 28; ranks ninth in career scoring (1,638)

- Tied with Wisconsin's D'Mitrik Trice for most games nationally with 142; ranks first in program history Ranks first in the Big Ten in 3-point accuracy (.394) and second in the Big Ten in 3-pointers made per game (2.67) Second in the Big Ten in assist-to-turnover ratio (3.07) and ranks fourth in assists per game (4.4) Combined for 31 points, nine assists & six treys in two B1G Tournament games (Wisconsin, Illinois)
- One of only three Hawkeyes with four 100-assist seasons (Dean Oliver, Jeff Horner)
- Second Hawkeye in program history to total 1,500+ points and 600+ assists (Jeff Horner)
- Made multiple 3-pointers in seven of Iowa's last eight contests One of three Division I players since the 1992-93 season to amass more than 625 assists and 350 3-pointers
- Seven career points-assists double-doubles, most in school history Drained 3+ 3-pointers 14 times and five or more five times this season
- Made 43 of last 47 free throw attempts, dating back to the second half of the Minnesota home game (Jan. 10) 364 made 3-pointers are most in school history, most of any active Power 5 player, second in Big Ten history
- First Big Ten player since the 2002-03 season with at least 19 points, 14 assists, and seven rebounds in win against
- #16 Minnesota; 14 assists were two shy of school record and most by a Hawkeye since B.J. Armstrong in 1989 Named Co-Big Ten Player of the Week (Jan. 11), averaging 18.5 points, 8.0 assists, 5.5 rebounds, and 0.5 turn-overs, while shooting 62.5 percent (10-of-16) in double-digit wins over Maryland and #16 Minnesota
 - Eight career games with 10 or more assists is the most in school history
- Underwent two hip surgeries: right hip (May, 2019) and left hip (December, 2020)

PRODUCTION TRACKER

	Season	Career
Scored 10+ Points:	15	78
Scored 15+ Points:	8	46
Scored 20+ Points:	4	21
Had 5+ Assists:	14	64
Had 3+ Blocks:	0	0
Had 3+ Steals:	0	4
Made 3+ 3-Pointers:	14	62
Led Team in Scoring:	4	25
Led Team in Rebounding:	0	0
Led Team in Assists:	14	83
Led Team in Steals:	5	71
Led Team in Blocks:	0	0
Double-Double:	1	7



hawkeyesports.com

CJ FREDRICK 5



POINTS

SEASON: 23 AT MINNESOTA (12/25/20) CAREER: 23 AT MINNESOTA (12/25/20)

REBOUINDS

SEASON: 2 VS. NORTHWESTERN (12/29/20) CAREER: 5 VS. ORAL ROBERTS (11/15/19)

ASSISTS

SEASON: 6 VS. SOUTHERN (11/27/20) CAREER: 6 VS. SOUTHERN (11/27/20)

BLOCKS

SEASON: 1, 4x, LAST VS. GCU (3/20/21) CAREER: 1, 8x, LAST VS. WISCONSIN (3/7/21)

STEALS

SEASON: 2 VS. NORTH CAROLINA (12/8/20) CAREER: 2, 5x, LAST AT N. CAROLINA (12/3/20)

MINUTES

SEASON: 39 AT MINNESOTA (12/25/20) CAREER: 39 AT MINNESOTA (12/25/20)

FIELD GOALS MADE

SEASON: 8 VS. NORTH CAROLINA (12/8/20) CAREER: 8 VS. NORTH CAROLINA (12/8/20)

FIELD GOALS ATTEMPTED

SEASON: 12 AT MINNESOTA (12/25/20) CAREER: 12, 2X, LAST AT MINNESOTA (12/25/20)

3-POINT FIELD GOALS MADE

SEASON: 5, 2, LAST AT MINNESOTA (12/25/20) CAREER: 5, 3X, LAST AT MINNEAOTS (12/25/20)

3-POINT FIELD GOALS ATTEMPTED

SEASON: 7 VS. NORTH CAROLINA (12/8/20) CAREER: 8 AT MARYLAND (1/30/20)

FREE THROWS MADE

SEASON: 4, 2x, LAST VS. N'WESTERN (12/29/20) CAREER: 6, 2x, LAST VS. MICHIGAN (1/17/20)

FREE THROWS ATTEMPTED

Season: 7 at Minnesota (12/25/20) CAREER: 8 VS. CINCINNATI (12/21/19)

CAREER STATS

YEAR	G/GS	FG-A	РСТ	3-PT	РСТ	FT-A	РСТ	REB	AVG	PF-FO	AST	то	BLK	STL	PTS	AVG
Fresh.	25/25	87-180	.483	47-102	.461	35-44	.795	48	1.9	43-0	69	32	5	17	256	10.2
Soph.	26/26	72-149	.483	36-74	.486	23-34	.676	29	1.1	24-0	52	10	4	9	203	7.8
TOTALS	51/51	159-329	.483	83-176	.472	58-78	.744	77	1.5	67-0	121	42	9	26	459	9.0

RS-Sophomore • Guard • 6-3 • 195 Cincinnati, Ohio • Covington Catholic

2020-21 GAME-BY-GAME STATS

				Tota		3-Point		Free t			Rebo					-				
Opponent	Date	GS	MIN	FG-FGA	-	3FG-3FGA	-	FT-FTA				-	AVG					-	PTS	
N.C. Central	11/25/2020	*	21:21	3-5	.600	3-5	.600	1-1	1.000	0	1	1	1.0	0	3	0	0	0		10.0
Southern U.	11/27/2020	*	24:48	2-6	.333	1-4	.250	2-2	1.000	1	1	2	1.5	2	6	1	0	0	7	8.5
Western III.	12/03/2020	*	23:00	1-2	.500	1-1	1.000	3-4	.750	0	1	1	1.3	0	4	1	0	0	6	7.7
North Carolina	12/08/2020	*	34:21	8-11	.727	5-7	.714	0-0	.000	0	0	0	1.0	1	0	1	0	2	21	11.0
lowa St.	12/11/2020	*	26:10	4-8	.500	1-3	.333	0-0	.000	0	0	0	0.8	0	2	0	0	0	9	10.6
Northern III.	12/13/2020	*	17:44	2-3	.667	0-0	.000	0-0	.000	0	1	1	0.8	0	2	0	0	1	4	9.5
vs Gonzaga	12/19/2020	*	23:09	2-7	.286	1-3	.333	3-3	1.000	0	0	0	0.7	4	2	1	0	1	8	9.3
Purdue	12/22/2020	*	33:36	2-6	.333	2-5	.400	0-2	.000	0	2	2	0.9	0	5	0	0	0	6	8.9
at Minnesota	12/25/2020	*	38:43	7-12	.583	5-6	.833	4-7	.571	0	2	2	1.0	1	2	0	0	0	23	10.4
Northwestern	12/29/2020	*	33:48	6-10	.600	3-6	.500	4-6	.667	1	2	3	1.2	0	1	0	0	0	19	11.3
at Rutgers	01/02/2021	*	24:45	3-9	.333	1-3	.333	0-0	.000	0	0	0	1.1	3	2	0	1	0	7	10.9
at Maryland	01/07/2021	*	18:22	1-3	.333	0-1	.000	0-0	.000	0	1	1	1.1	1	1	0	0	0	2	10.2
Minnesota	01/10/2021	*	25:31	1-4	.250	0-1	.000	0-0	.000	0	2	2	1.2	1	2	0	0	1	2	9.5
at Northwestern	01/17/2021	*	23:26	4-7	.571	3-6	.500	2-2	1.000	0	1	1	1.1	0	3	0	0	0	13	9.8
Indiana	01/21/2021	*	13:01	0-2	.000	0-1	.000	0-0	.000	1	0	1	1.1	0	1	0	0	0	0	9.1
Michigan St.	02/02/2021	*	11:34	1-2	.500	0-0	.000	0-0	.000	0	1	1	1.1	2	1	0	0	0	2	8.7
Rutgers	02/10/2021	*	17:06	0-3	.000	0-1	.000	0-0	.000	0	2	2	1.2	3	3	0	0	0	0	8.2
at Wisconsin	02/18/2021	*	30:53	2-4	.500	1-1	1.000	0-0	.000	1	0	1	1.2	0	4	0	0	0	5	8.0
Penn St.	02/21/2021	*	27:38	7-10	.700	4-7	.571	0-0	.000	0	0	0	1.1	1	2	0	0	1	18	8.5
at Michigan	02/25/2021	*	30:48	4-5	.800	1-1	1.000	0-0	.000	1	0	1	1.1	1	2	0	1	0	9	8.6
at Ohio St.	02/28/2021	*	29:16	2-6	.333	1-3	.333	0-0	.000	0	2	2	1.1	0	0	1	0	0	5	8.4
Nebraska	03/04/2021	*	08:34	1-2	.500	1-2	.500	0-0	.000	0	0	0	1.1	1	0	0	0	1	3	8.1
Wisconsin	03/07/2021	*	29:46	2-5	.400	1-3	.333	1-2	.500	0	0	0	1.0	0	0	1	1	1	6	8.0
vs Wisconsin	03/12/2021	*	31:30	3-7	.429	1-3	.333	0-0	.000	0	2	2	1.1	2	2	2	0	1	7	8.0
vs Illinois	03/13/2021	*	22:38	2-5	.400	0-0	.000	0-0	.000	0	1	1	1.1	0	1	1	0	0	4	7.8
vs Grand Canyon	03/20/2021	*	31:59	2-5	.400	0-1	.000	3-5	.600	0	2	2	1.1	1	1	1	1	0	7	7.8
Totals		26	653:27	72-149	.483	36-74	.486	23-34	.676	5	24	29	1.1	24	52	10	4	9	203	7.8

- Honorable mention All-Big Ten by vote of league media
- Big Ten Conference Sportsmanship Award honoree
- Missed the second half of Iowa's win over Nebraska (lower right leg injury) on March 4
- 47 percent career 3-pointer shooter -- 49 percent (36-of-74) this season
- Owns a 5.2 assist-to-turnover ratio (52 assists, 10 turnovers) in 26 games played this season
- Committed only six turnovers since Dec. 22, 2020 (19 games played)
- Tallied 18 points versus Penn State on 7-of-10 shooting, including 4-of-7 from 3-point range
- Missed four full games and three second halves of other contests since Jan. 21, due to a lower leg injury
- Scored 17 of his 19 points vs. #19 Northwestern in the first half
- Scored career-high 23 points versus Minnesota, tying career-high five 3-pointers for second time this season
- Voted to the five-player All-Big Ten Freshman Team by the league head coaches last season
- One of only three players nationally -- and only player from a major conference dating back to 1993 -- with 65+ assists, 32 or fewer turnovers, and shoot 46 percent or better from 3-point range last season
- Missed six full games and two second halves due to different injuries last season
- Iowa's third-leading scorer (10.2) and ranked sixth among Big Ten freshmen in 2019-20
 - Shot a Big Ten-best 46.1 percent (47-of-102) from 3-point range in 2019-20

PRODUCTION TRACKER

		Season	Career	
)	Scored 10+ Points:	6	19	
ó I	Scored 15+ Points:	4	11	
<i>.</i>	Scored 20+ Points:	2	5	
	Had 5+ Assists:	2	8	
	Had 3+ Blocks:	0	0	
	Had 3+ Steals:	0	0	
	Made 3+ 3-Pointers:	6	12	
	Led Team in Scoring:	0	2	
$\frac{1}{2}$	Led Team in Rebounding:	0	0	
<i>'</i>	Led Team in Assists:	1	5	
	Led Team in Steals:	2	7	POWERING
	Led Team in Blocks:	1	2	
	Double-Double:	0	0	
DT			11/0	



LUKA GARZA



POINTS

SEASON: 41 VS. SOUTHERN (11/27/20) CAREER: 44 AT MICHIGAN (12/6/19)

REBOUNDS

SEASON: 17 AT MINNESOTA (12/25/20) CAREER: 18, 2x, LAST VS. WISCONSIN (1/27/20)

ASSISTS

SEASON: 5 VS. OHIO STATE (2/4/21) CAREER: 5 VS. OHIO STATE (2/4/21)

BLOCKS

SEASON: 4, 3x, LAST VS. WISCONSIN (3/12/21) CAREER: 5, 2x, LAST VS. CINCINNATI (12/21/19)

STEALS

SEASON: 3, 2X, LAST VS. ILLINOIS (3/13/21) CAREER: 4 VS. PURDUE (3/3/20)

MINUTES

Season: 39 at Minnesota (12/25/20) CAREER: 40 AT ILLINOIS (3/8/20)

FIELD GOALS MADE

SEASON: 14 VS. SOUTHERN (11/27/20) CAREER: 17 AT MICHIGAN (12/6/19)

FIELD GOALS ATTEMPTED

SEASON: 27 AT MINNESOTA (12/25/20) CAREER: 32 AT MICHIGAN (12/6/19)

3-POINT FIELD GOALS MADE

SEASON: 6 VS. IOWA STATE (12/11/20) CAREER: 6 VS. IOWA STATE (12/11/20)

3-POINT FIELD GOALS ATTEMPTED

SEASON: 8 VS. PURDUE (12/22/20) CAREER: 9 VS. ILLINOIS (2/2/20)

FREE THROWS MADE

SEASON: 10 VS. SOUTHERN (11/27/20) CAREER: 11 VS. MICHIGAN (1/17/20)

FREE THROWS ATTEMPTED

SEASON: 12, 2X, LAST AT MINNESOTA (12/25/20) CAREER: 14 VS. PENN STATE (1/4/20)

CAREER STATS

YEAR	G/GS	FG-A	РСТ	3-PT	РСТ	FT-FTA	РСТ	REB	AVG	PF-FO	AST	то	BLK	STL	PTS
Fresh.	33/26	146-262	.557	16-46	.348	92-135	.681	211	6.4	80-2	35	35	32	11	400
Soph.	32/30	156-294	.531	21-72	.292	86-107	.804	144	4.5	74-0	28	42	17	10	419
Junior	31/31	287-530	.542	39-109	.358	127-195	.651	305	9.8	78-1	36	57	55	26	740
Senior	30/30	267-488	.547	41-96	.427	136-192	.708	262	8.7	67-0	53	46	50	20	711
TOTALS	126/117	856-1,574	.544	117-323	.362	441-629	.701	922	7.3	299-3	152	180	154	67	2,270

Senior • Forward • 6-11 • 265 Washington, D.C. • Maret School

2020-21 GAME-BY-GAME STATS

				Tota	1	3-Point	ers	Free th	rows		Rebo	ounds	5							
Opponent	Date	GS	MIN	FG-FGA	РСТ	3FG-3FGA	РСТ	FT-FTA	PCT	OFF	DEF	тот	AVG	PF	Α	т/о	BLK	STL	PTS	AVG
N.C. Central	11/25/2020	*	23:30	11-14	.786	0-1	.000	4-4	1.000	7	3	10	10.0	1	1	1	3	2	26	26.0
Southern U.	11/27/2020	*	29:03	14-15	.933	3-3	1.000	10-12	.833	1	8	9	9.5	4	0	2	3	0	41	33.5
Western III.	12/03/2020	*	25:14	13-21	.619	2-4	.500	7-10	.700	3	7	10	9.7	2	1	2	2	1	35	34.0
North Carolina	12/08/2020	*	34:39	6-20	.300	0-1	.000	4-8	.500	7	7	14	10.8	4	2	1	4	1	16	29.5
lowa St.	12/11/2020	*	16:35	13-14	.929	6-7	.857	2-4	.500	3	0	3	9.2	3	1	1	0	0	34	30.4
Northern III.	12/13/2020	*	19:38	8-10	.800	2-3	.667	5-7	.714	2	6	8	9.0	0	2	0	1	0	23	29.2
vs Gonzaga	12/19/2020	*	37:02	13-18	.722	0-2	.000	4-7	.571	1	9	10	9.1	3	2	1	3	0	30	29.3
Purdue	12/22/2020	*	31:07	7-14	.500	4-8	.500	4-6	.667	2	7	9	9.1	3	1	0	2	0	22	28.4
at Minnesota	12/25/2020	*	38:53	11-27	.407	1-5	.200	9-12	.750	11	6	17	10.0	2	1	2	1	2	32	28.8
Northwestern	12/29/2020	*	34:05	6-14	.429	0-3	.000	6-6	1.000	2	4	6	9.6	1	1	1	1	0	18	27.7
at Rutgers	01/02/2021	*	35:16	9-11	.818	1-2	.500	6-7	.857	2	2	4	9.1	1	1	2	2	0	25	27.5
at Maryland	01/07/2021	*	28:46	9-14	.643	2-4	.500	4-4	1.000	3	4	7	8.9	3	4	4	0	0	24	27.2
Minnesota	01/10/2021	*	34:17	13-20	.650	1-2	.500	6-8	.750	0	5	5	8.6	2	3	2	1	0	33	27.6
at Northwestern	01/17/2021	*	24:27	7-12	.583	1-3	.333	2-2	1.000	0	10	10	8.7	1	2	2	2	0	17	26.9
Indiana	01/21/2021	*	34:50	10-22	.455	1-4	.250	7-9	.778	6	6	12	8.9	2	3	4	2	1	28	26.9
at Illinois	01/29/2021	*	27:59	9-18	.500	1-3	.333	0-1	.000	2	2	4	8.6	4	1	0	0	1	19	26.4
Michigan St.	02/02/2021	*	35:24	9-18	.500	1-2	.500	8-14	.571	2	10	12	8.8	3	2	1	2	0	27	26.5
Ohio St.	02/04/2021	*	36:15	6-13	.462	1-3	.333	3-6	.500	2	5	7	8.7	3	5	0	0	0	16	25.9
at Indiana	02/07/2021	*	27:30	6-14	.429	0-0	.000	6-8	.750	0	2	2	8.4	2	0	2	1	0	18	25.5
Rutgers	02/10/2021	*	34:37	8-20	.400	1-4	.250	5-6	.833	4	6	10	8.5	2	2	1	2	1	22	25.3
at Michigan St.	02/13/2021	*	23:13	3-11	.273	0-1	.000	2-7	.286	2	6	8	8.4	3	3	1	2	1	8	24.5
at Wisconsin	02/18/2021	*	36:27	11-19	.579	4-6	.667	4-5	.800	1	7	8	8.4	1	2	1	1	0	30	24.7
Penn St.	02/21/2021	*	33:14	8-16	.500	0-1	.000	7-11	.636	3	8	11	8.5	1	2	3	1	0	23	24.7
at Michigan	02/25/2021	*	33:25	6-19	.316	1-2	.500	3-3	1.000	3	1	4	8.3	1	1	2	1	3	16	24.3
at Ohio St.	02/28/2021	*	37:56	10-16	.625	2-3	.667	2-3	.667	3	8	11	8.4	3	1	1	0	0	24	24.3
Nebraska	03/04/2021	*	24:06	5-8	.625	1-3	.333	3-4	.750	2	6	8	8.4	0	1	2	4	0	14	23.9
Wisconsin	03/07/2021	*	36:47	9-18	.500	1-6	.167	2-3	.667	4	12	16	8.7	3	2	2	3	1	21	23.8
vs Wisconsin	03/12/2021	*	37:44	10-15	.667	0-2	.000	4-5	.800	4	5	9	8.7	2	3	0	4	1	24	23.8
vs Illinois	03/13/2021	*	34:52	8-21	.381	0-3	.000	5-6	.833	3	9	12	8.8	4	2	3	1	3	21	23.7
vs Grand Canyon	03/20/2021	*	32:33	9-16	.563	4-5	.800	2-4	.500	4	2	6	8.7	3	1	2	1	2	24	23.7
Totals		30	939:23	267-488	.547	41-96	.427	136-192	.708	89	173	262	8.7	67	53	46	50	20	711	23.7

ARE YOU SERIOUS?! *Dick Vitale voice*

- <u>Provide Schrous /1 * Dick vitate voice</u> One of nine players in lowa basketball history to have number retired (announced March 7) Broke lowa's 32-year old scoring record previously held by Roy Marble vs. Penn State (Feb. 21) Averaging 23.7 points & 8.7 rebounds per game in 2021 after averaging 23.9 points & 9.8 rebounds in 2020; will become third Big Ten player in the last 50 years to average 23 points & eight rebounds in consecutive seasons, joining Purdue's Glenn Robinson (1992-93 & 1993-94) and Michigan's Henry Wilmore (1970-71 & 1971-72) One of each three players in the courter to shoet at locat 54 percent and 42 percent and 42 percent and 42 percent and 42 percent and 43 percent an

- joining Purdue's Glenn Robinson (1992-93 & 1993-94) and Michigan's Henry Wilmore (1970-71 & 1971-72) One of only three players in the country to shoot at least 54 percent on FGAs and 42 percent on 3FGAs, with at least 40 made 3-pointers; Garza has more than 100 field goal attempts than the other two players Accounts for nine of the 12 27-point/10-rebound games in the Fran McCaffery era (2010-present) Shooting a career-best 42.7 percent (41-of-96) from behind the 3-point arc this season Scored 613 points against AP Top 25 teams, the most of any player since the start of the 2019-20 season Since last season, Garza has topped 20 points 19 times in 24 games against AP Top 25 opponents lowa's career rebounding leader with 922 boards Recorded 18 straight Big Ten games with 20+ points (not active) -- the longest streak over three decades One of three major conference players in the last 25 years to have two games with 30+ points on 90% shooting His 34 points in 17 minutes against lowa State were the most scored by a Division I player who has played less than 20 minutes over the last 25 seasons One of only two players (Doug McDermott, 2011-12) to shoot 60 percent from the field and 60 percent from 3
- than 20 minutes over the last 25 seasons One of only two players (Doug McDermott, 2011-12) to shoot 60 percent from the field and 60 percent from 3 in his team's first five games of the season Only Division I player in the last 25 years to score 100+ points on 75 percent shooting over a three-game span (the last NBA player to put up equivalent numbers was Shaquille O'Neal in January, 1996) Garza's 102 points in his first three games are the most by any Division I player over his first three games of a season since Davidson's Stephen Curry had 106 in 2008-09 Recorded 19 straight games of 20+ points to tie T.J Warren (N.C. State, 2013-14) for the longest streak by a major conference player over the last 20 seasons Netted 20 points or more in 10 consecutive road contests the longest streak in the Big Ten in the last 25 years

- Netted 20 points or more in 10 consecutive road contests, the longest streak in the Big Ten in the last 25 years

- STATISTICAL RANKINGS
 Leads the NCAA in Player Efficiency Rating (35.84), total points (711), 30-point games (7), 20-point games (21), and FG made (267); ranks third in the country in points per game (23.7)
 Fifth in the conference in overall rebounding (8.7) and offensive rebounding (2.97)
 Third in the conference in blocks per game (1.7), and second in double-doubles (13) and tied for 10th nationally
 Ninth in the NCAA in free throws made (136) and sixth in attempts (192)

ACCOLADES

- 2X Sporting News and Basketball Times National Player of the Year 2X consensus first-team All-American

- 2X big Ten Player of the Year and unanimous first-team All-Big Ten (2020-21) 2X Big Ten Player of the Year and unanimous first-team All-Big Ten (2020-21) 2X USBWA District VI Player of the Year and all-district honoree (NABC & USBWA) First Hawkeye since Jeff Horner & Greg Brunner in 2006 to be named to the Big Ten All-Tournament Team (2021) Naismith Trophy National Player of the Week on Feb. 22 (averaged 26.5 ppg & 9.5 rpg in wins over Wisc & PSU) 2X finalist for the Wooden Award; Lute Olson Award; Naismith Trophy, and Kareem Abdul-Jabbar Award Einalist for the 2011 Senier (2025)

- 2X finalist for the Wooden Award, Little Ofson Award, Naishith Hophy, and Kareen Abdul aboar Award Finalist for the 2021 Senior CLASS Award 3X Big Ten Player of the Week honors during the 2020-21 season (Nov. 30; Dec. 14; Feb. 22) First Iowa men's basketball player to win Big Ten Player of the Year twice First player in Iowa history to be voted a National Player of the Year Winner of the 2020 Kareem Abdul-Jabbar Award Center of the Year and Pete Newell Big Man of the Year

		_
twitter.com/iowahoops	1	fac



cebook.com/hawkeyehoops 👧 instagram.com/iowahoops



AVG

12.1 13.1

23.9

23.7 18.0

MORE GARZA STATS AND FACTS

FVOTEGARZ BIG TEN'S LEADING SCORER | PLAYER OF THE YEAR & FIRST TEAM ALL-AMERICA CANDIDAT

HISTORICAL MILESTONES

- Reached 2,000 points in 113 games, faster than any other Big Ten player over the last 25 years
- Ranks seventh in Big Ten history in career scoring (2,270 points)
- Only player in Big Ten history with 2,250+ points and 900+ rebounds lowa's all-time career scoring leader (2,270), surpassing Roy Marble's previous benchmark 15 games faster Third player to lead the Big Ten in scoring in consecutive seasons since 1990 (MSU's Steve Smith; OSU's Evan Turner)
- Third player to be named Big Ten Player of the Year in consecutive years, dating back to the award's inception in 1985 (Michigan State' Mateen Cleaves; Ohio State's Jim Jackson)
- Only player in school history with four 400-point seasons and two 700-point seasons
- First Hawkeye ever to win multiple Big Ten Player of the Year honors
- lowa's single-season scoring record holder; the only Hawkeye to score over 700 points in a single season (twice)
- Only player in the country to amass 700+ points, 300+ rebounds, 50+ blocks and 35+ 3-pointers last season; the last three D-l players to do that in a season: Frank Kaminsky (2014-15); Michael Beasley (2007-08); Kevin Durant (2006-07) One of two players in Hawkeye history to score 40+ points in two career games (John Johnson, 49 and 46) His 740 points in 2019-20 are the most points by a junior in Iowa single-season history, shattering B.J. Armstrong's previous benchmark of 592 points scored in 34 games during the 1988 season
- His 44 points at Michigan last season were the most in a single-game by an lowa big man, third most in a singlegame in program history, most scored by a Hawkeye in a single-game since guard John Johnson (49) in 1970, and most scored by a visiting player in Crisler Center history

- STATISTICAL SEASON HIGHLIGHTS
 Posted game bests in scoring (24), steals (2), and 3-pointers made (4) in win over Grand Canyon Saturday night
 Posted 13th double-double (21 points, 12 rebounds) and tied a season high with three steals versus #3 Illinois at B1G Tournament
- 12th double-double of the season with 21 points & 16 rebounds (and 3 blocks) in home win over #25 Wisconsin
- Tied a season high with four blocked shots in win over Nebraska
- 30-point performance at #21 Wisconsin was his seventh of the season and sixth versus an AP Top 25 opponent in his career; over the last 25 seasons, the only player to have more 30-point games against ranked opponents is Duke's Jay Williams (7).
- Registered 11th double-double, totaling game bests in scoring (24) & rebounding (11) at #4 Ohio State Tallied 10th double-double in win over Penn State (23 points, 11 rebounds)
- Posted ninth double-double in victory over #25 Rutgers (22 points, 10 rebounds) Totaled 27 points and 12 rebounds in home win over Michigan State becoming the first Hawkeye to amass at least 27/10 in a win over the Spartans since Acie Earl had 27/16 in a 96-90 (OT) victory on Jan. 28, 1993

- Recorded sixth 30-point game of season in win over #16 Minnesota Registered a double-double versus Indiana (28 points, 12 rebounds) Posted a double-double (17 points & 10 rebounds) in convincing win over Northwestern; scored all 17 points in the first half, playing only 24 total minutes in the rout of the Wildcats
- In final collegiate game near his hometown of Washington, D.C., Garza scored 24 points (9-14 FG, 2-4 3FG, 4-4 FT), including eight straight in the first half, along with seven boards and four assists
- Scored game-high 25 points against #14 Rutgers to move into second place on Iowa's all-time scoring list; scored 15 points in the second half without missing a shot (5-5 FG, 5-5 FT)
- Recorded 32 points and season-high 17 rebounds against Minnesota, extending his streak of 20+ points against Big Ten opponents to 18 straight games -- the longest streak in over three decades Sank four triples and scored a game-high 22 points vs. Purdue to become lowa's third all-time leading scorer Posted fourth 30-point game of the season against #1 Gonzaga, recording 30 points on 13-of-18 shooting Garza's 34 points against lowa State are the most points scored by a Hawkeye in the Cy-Hawk Series

- Scored 21 straight points, spanning 5:15 in the second half of the Iowa State game, including four consecutive 3-pointers on four straight possessions
- Scored 30 or more points in the first half in back-to-back games (Southern, Western Illinois)
- 41 points against Southern are the most points scored by a Hawkeye in a single-game in Carver-Hawkeye Arena and his 36 first-half points (12-12 FG, 10-12 FT) are believed to be the most ever scored by a Hawkeye in a half Garza's performance (14-15 FG; .933) versus Southern was the best single-game field goal percentage by a B1G
- player since 1984 and is the only player in the last decade to score 40 points and shoot 90% with 41-point effort

MISCELLANEOUS STATS (2019-20)

- Averaged 26.7 points, 11.1 rebounds, and 1.7 blocks in 12 games against AP Top-25 teams
- Recorded 11 straight 20-point games against AP Top-25 teams -- the longest streak by any player in the country over the last 15 seasons
- Became fourth Big Ten player since 1993 to average 23+ points (Shawn Respert, Carson Edwards, Glenn Robinson) His scoring average of 26.2 points per game in 20 Big Ten games is the highest by any player since Glenn Robinson in 1994 (31.1 ppg) and highest by a true center since Minnesota's Tom Kondla (28.3 ppg) in 1967
- No player averaged more than 26 points per game in Big Ten play since Purdue's Glenn Robinson in 1994 (31.1 ppg); Garza finished the 20-game schedule averaging 26.2 points per contest

PRODUCTION TRACKER

Scored 10+ Points: Scored 15+ Points: Scored 20+ Points: Had 5+ Assists: Had 3+ Blocks: Had 3+ Steals: Made 3+ 3-Pointers: Led Team in Scoring: Led Team in Rebounding: Led Team in Assists: Led Team in Steals: Led Team in Blocks: Double-Double:	Season 29 28 21 1 6 2 5 22 20 0 7 19 13	Career 99 83 58 1 18 4 8 59 62 4 17 56 34	 2X Sporting News & Basketball Times NPOY 2X Big Ten Player of the Year (2020-21) 2X unanimous first-team All-American 2X Big Ten unanimous first-team honoree (2020-21) 2X AP Big Ten Player of the Year (2020-21) 2X USBWA District VI Player of the Year 2X NABC & USBWA First Team All-District 2021 Big Ten All-Tournament Team 2021 Senior CLASS Award Finalist 2021 Naismith Player of the Year Finalist 2021 Lute Olson Award Mid-Season Watch List 2021 Kareem Abdul Jabbar Center of the Year Finalist 3X Big Ten Player of the Week (11/30; 12/14; 2/22) 	EFFIC Notable Player Zion William Luka Garza Anthony Da Frank Kamir Luka Garza Ethan Happ Cody Zeller A.J. Hammo
---	--	--	--	---



IOWA CAREER RANKINGS

Scoring (All Games)	2,270	1st
Scoring (Big Ten)	1,399	1st
Field Goals	856	1st
Field Goal Attempts	1,574	1st
40-Point Games	2	T-1st
Rebounds	922	2nd
30-Point Games	12	2nd
Double-Doubles	34	4th
Blocked Shots	154	5th
Free Throw Attempts	629	6th
Free Throw Makes	441	6th
3-pointers	117	12th

CIENCY AT ITS FINEST

cy Ratings s	ince 2009-10
PER	Year
40.84	2018-19
35.84	2020-21
35.13	2011-12
34.43	2014-15
34.36	2019-20
31.47	2016-17
31.30	2011-12
30.98	2015-16
	PER 40.84 35.84 35.13 34.43 34.36 31.47 31.30





Jay Bilas (2/7/20)

"We say Wooden Watch... what that really means is that the other candidates for the Wooden Award are going to be there to watch Luka Garza get it. He's going to get the award as long as he stays healthy the rest of the season. I don't think there is any question Luka Garza's the winner. He has put up historic numbers. You would have to go all the way back to Shaquille O'Neal at LSU for numbers and efficiency that Luka Garza's has had this year at Iowa."

Seth Davis (1/17/21)

How do you solve a problem like Garzilla? Apparently you don't. He's the nation's leading scoring. He's 6'11", averaging almost 10 boards a game, and he's making 49 percent from 3. That should be against the rules."

Jay Bilas (1/7/20)

"I don't know who can take National Player of the Year away from (Luka Garza). I don't think anybody can. It's going to be Garza and everybody else for that award.

Dan Dakich (1/7/20)

"What he's done off the court to get ready to have those numbers is other-worldly. A lot of kids want to be great, but very kids prepare to be great. **Nobody works harder than Luka Garza for crying out loud. I mean nobody.**"

Gonzaga Head Coach Mark Few (12/19/20)

"He's a handful. He's a wonderful player. He about fouled our whole team out."

Jim Jackson (12/13/20)

"The National Player of the Year conversation **starts with Luka Garza**. His game is so dynamic. He can beat you inside, outside can get to the free throw line, and he can finish."

Jess Settles (12/13/20)

"It's almost an impossible task trying to guard Luka Garza. It doesn't matter if there are three defenders trying to put a body on him. He is stronger than everybody else. He works harder than everybody else. He is more skilled than anyone else in the game and that is rare to stay about a center."

North Carolina Head Coach Roy Williams (12/7/20)

"(Luka Garza) is really good. He's the real deal. He has gotten better every year. Luka is expected to be one of the best players in the country, if not the best."

"And you look at the numbers that he's put up and I think it boils down to one thing is he's got probably tons more sweat than a lot of the guys have, and that's something I really have always admired."

Western Illinois Head Coach Rob Jeter (12/3/20)

"You can watch film on Luka all you want, until you have to guard him. I think **our guys have a different appreciation for him and** how tough he is."



30 CONNOR MCCAFFERY RS-Junior • Guard • 6-5 • 205 Iowa City, Iowa • Iowa West HS



POINTS

SEASON: 16 AT MICHIGAN STATE (2/13/21) CAREER: 19 VS. CONNECTICUT (11/16/18)

REBOUNDS

SEASON: 8 AT MICHIGAN (2/25/21) CAREER: 13 VS. MICHIGAN (1/17/20)

ASSISTS

SEASON: 10 AT MARYLAND (1/7/21) CAREER: 10 AT MARYLAND (1/7/21)

BLOCKS

SEASON: 1, 2X, LAST VS. ILLINOIS (3/13/21) CAREER: 1, 8X, LAST VS. ILLINOIS (3/13/21)

STEALS

SEASON: 3 VS. WISCONSIN (3/12/21) CAREER: 3, 7x, LAST VS. WISCONSIN (3/12/21)

MINUTES

SEASON: 34 AT MINNESOTA (12/25/20) CAREER: 39 AT MINNESOTA (2/16/20)

FIELD GOALS MADE

SEASON: 6 AT MICHIGAN STATE (2/13/21) CAREER: 6 AT MICHIGAN STATE (2/13/21)

FIELD GOALS ATTEMPTED SEASON: 9 AT ILLINOIS (1/29/21) CAREER: 9 AT ILLINOIS (1/29/21)

3-POINT FIELD GOALS MADE

SEASON: 4 AT MICHIGAN STATE (2/13/21) CAREER: 4 AT MICHIGAN STATE (2/13/21)

3-POINT FIELD GOALS ATTEMPTED SEASON: 7 VS. NEBRASKA (3/4/21)

CAREER: 8 VS. PURDUE (3/3/20)

FREE THROWS MADE SEASON: 5 VS. IOWA STATE (12/11/20) CAREER: 9 VS. CONNECTICUT (11/16/18)

FREE THROWS ATTEMPTED SEASON: 6 VS. IOWA STATE (12/11/20) CAREER: 11 VS. CONNECTICUT (11/16/18)

2020-21 GAME-BY-GAME STATS

				Tot	Total 3-Pointers		ers	Free throws Rebounds				5								
Opponent	Date	GS	MIN	FG-FGA	РСТ	3FG-3FGA	РСТ	FT-FTA	PCT	OFF	DEF	тот	AVG	PF	Α	T/O	BLK	STL	PTS	AVG
N.C. Central	11/25/2020	*	20:29	1-2	.500	1-2	.500	0-0	.000	0	3	3	3.0	3	4	1	0	1	3	3.0
Southern U.	11/27/2020	*	26:27	2-2	1.000	1-1	1.000	2-2	1.000	2	4	6	4.5	2	5	1	1	0	7	5.0
Western III.	12/03/2020	*	23:19	1-3	.333	0-2	.000	0-0	.000	1	5	6	5.0	2	6	1	0	1	2	4.0
North Carolina	12/08/2020	*	16:48	0-0	.000	0-0	.000	0-0	.000	0	2	2	4.3	4	2	0	0	2	0	3.0
lowa St.	12/11/2020	*	23:30	1-6	.167	0-4	.000	5-6	.833	1	5	6	4.6	1	2	0	0	0	7	3.8
Northern III.	12/13/2020	*	20:28	2-4	.500	1-3	.333	0-2	.000	1	3	4	4.5	1	7	1	0	0	5	4.0
vs Gonzaga	12/19/2020	*	24:57	1-2	.500	0-0	.000	1-2	.500	0	3	3	4.3	4	2	1	0	1	3	3.9
Purdue	12/22/2020	*	23:35	1-5	.200	0-4	.000	0-0	.000	1	2	3	4.1	3	6	4	0	1	2	3.6
at Minnesota	12/25/2020	*	33:44	1-2	.500	1-2	.500	0-0	.000	0	2	2	3.9	3	6	0	0	1	3	3.6
Northwestern	12/29/2020	*	21:57	0-3	.000	0-2	.000	1-2	.500	0	5	5	4.0	3	5	1	0	0	1	3.3
at Rutgers	01/02/2021	*	03:02	0-0	.000	0-0	.000	0-0	.000	0	0	0	3.6	0	0	1	0	0	0	3.0
at Maryland	01/07/2021	*	26:07	2-6	.333	2-4	.500	0-0	.000	0	5	5	3.8	2	10	0	0	1	6	3.3
Minnesota	01/10/2021	*	19:19	1-2	.500	1-1	1.000	0-1	.000	0	1	1	3.5	4	2	0	0	2	3	3.2
at Northwestern	01/17/2021	*	23:13	1-2	.500	0-1	.000	1-2	.500	2	2	4	3.6	3	4	0	0	0	3	3.2
Indiana	01/21/2021	*	30:03	2-5	.400	1-2	.500	0-0	.000	1	1	2	3.5	5	4	0	0	1	5	3.3
at Illinois	01/29/2021	*	31:60	4-9	.444	2-5	.400	1-1	1.000	1	2	3	3.4	3	5	2	0	1	11	3.8
Michigan St.	02/02/2021	*	18:47	1-7	.143	0-4	.000	0-1	.000	1	1	2	3.4	1	3	2	0	0	2	3.7
Ohio St.	02/04/2021	*	27:25	1-5	.200	1-4	.250	0-1	.000	2	0	2	3.3	2	3	1	0	1	3	3.7
at Indiana	02/07/2021	*	24:12	1-1	1.000	1-1	1.000	0-0	.000	0	2	2	3.2	4	1	0	0	0	3	3.6
Rutgers	02/10/2021	*	12:51	0-1	.000	0-0	.000	0-0	.000	0	1	1	3.1	2	1	1	0	0	0	3.5
at Michigan St.	02/13/2021	*	23:10	6-8	.750	4-6	.667	0-0	.000	0	2	2	3.0	3	2	2	0	0	16	4.0
at Wisconsin	02/18/2021	*	23:29	1-1	1.000	0-0	.000	2-4	.500	0	5	5	3.1	3	2	3	0	0	4	4.0
Penn St.	02/21/2021	*	29:47	1-4	.250	1-3	.333	1-1	1.000	1	3	4	3.2	2	2	1	0	0	4	4.0
at Michigan	02/25/2021	*	17:11	0-2	.000	0-1	.000	0-0	.000	0	8	8	3.4	1	1	0	0	0	0	3.9
at Ohio St.	02/28/2021	*	23:00	1-4	.250	0-1	.000	0-0	.000	0	1	1	3.3	4	5	1	0	0	2	3.8
Nebraska	03/04/2021	*	24:11	1-8	.125	1-7	.143	0-0	.000	0	2	2	3.2	1	8	1	0	2	3	3.8
Wisconsin	03/07/2021	*	30:59	0-2	.000	0-1	.000	1-2	.500	0	3	3	3.2	3	3	0	0	0	1	3.7
vs Wisconsin	03/12/2021	*	27:35	0-3	.000	0-3	.000	0-0	.000	0	4	4	3.3	3	6	1	0	3	0	3.5
vs Illinois	03/13/2021	*	26:46	0-0	.000	0-0	.000	2-2	1.000	0	5	5	3.3	4	3	2	1	0	2	3.5
vs Grand Canyon	03/20/2021	*	13:02	0-2	.000	0-1	.000	0-0	.000	0	0	0	3.2	4	1	0	0	1	0	3.4
Totals		30	691:24	33-101	.327	18-65	.277	17-29	.586	14	82	96	3.2	80	111	28	2	19	101	3.4

Ranks second in the nation in assist-to-turnover ratio (3.96) and ranks 10th in the league in assists per game (3.7)

- Tied a career best with three steals in win over Wisconsin in the B1G Tournament
- Dished out a game-best eight assists and attempted a season-high seven 3-point field goals in win over Nebraska
- Led the team in rebounding for thie first time this year, grabbing eight boards in only 17 minutes, at #3 Michigan
- Posted a season-high 16 points and made a career-high four 3-pointers in 30-point win at Michigan State
 - Totaled 11 points, five assists, and three rebounds at #19 Illinois
 - Career-high 10 assists (zero turnovers) in win at Maryland -- one of three Hawkeyes (Bohannon 10 vs. Minnesota on Dec. 9, 2019 & Mike Gesell 12 vs. Minnesota on Feb. 14, 2016) since 2010-11 season to record at least 10 assists and no turnovers
 - Two-sport athlete, playing basketball and baseball (outfielder)
 - Led the NCAA in assist-to-turnover ratio (4.6; 124 assists, 27 turnovers) in 2019-20
 - One of 10 representatives from the University of Iowa on the Big Ten Anti-Hate And Anti-Racism Coalition
 - Big Ten Distinguished Scholar, First Team Academic All-District (finance major; 3.5 GPA), two-time academic all-conference, and NABC Honors Court honoree

PRODUCTION TRACKER

	Season	Career	
Scored 10+ Points:	1	10	
Scored 15+ Points:	1	3	$\gamma \gg$
Scored 20+ Points:	0	0	Ea-
Had 5+ Assists:	11	28	
Had 3+ Blocks:	0	0	
Had 3+ Steals:	1	5	-100
Made 3+ 3-Pointers:	1	3	
Led Team in Scoring:	0	0	1.0
Led Team in Rebounding:	1	3	Statement in case of
Led Team in Assists:	12	42	-
Led Team in Steals:	6	20	-27
Led Team in Blocks:	1	3	100
Double-Double:	0	0	-



100

JIAID															
G/GS	FG-A	РСТ	3-PT	РСТ	FT-A	РСТ	REB	AVG	PF-FO	AST	то	BLK	STL	PTS	AVG
4/0	2-3	.667	1-2	.500	3-4	.750	4	1.0	2-0	7	4	0	2	8	2.0
34/0	35-97	.361	6-29	.207	73-97	.753	49	1.4	61-0	102	43	3	23	149	4.4
31/31	55-160	.344	33-97	.340	50-64	.781	124	4.0	80-2	124	27	3	35	193	6.2
29/29	33-99	.333	18-64	.281	17-29	.586	96	3.3	76-1	110	28	2	18	101	3.5
98/60	125-359	.348	58-192	.302	143-194	.737	273	2.8	219-3	343	102	8	78	451	4.6
	G/GS 4/0 34/0 31/31 29/29	G/GSFG-A4/02-334/035-9731/3155-16029/2933-99	G/GSFG-APCT4/02-3.66734/035-97.36131/3155-160.34429/2933-99.333	G/GSFG-APCT3-PT4/02-3.6671-234/035-97.3616-2931/3155-160.34433-9729/2933-99.33318-64	G/GSFG-APCT3-PTPCT4/02-3.6671-2.50034/035-97.3616-29.20731/3155-160.34433-97.34029/2933-99.33318-64.281	G/GSFG-APCT3-PTPCTFT-A4/02-3.6671-2.5003-434/035-97.3616-29.20773-9731/3155-160.34433-97.34050-6429/2933-99.33318-64.28117-29	G/GSFG-APCT3-PTPCTFT-APCT4/02-3.6671-2.5003-4.75034/035-97.3616-29.20773-97.75331/3155-160.34433-97.34050-64.78129/2933-99.33318-64.28117-29.586	G/GSFG-APCT3-PTPCTFT-APCTREB4/02-3.6671-2.5003-4.750434/035-97.3616-29.20773-97.7534931/3155-160.34433-97.34050-64.78112429/2933-99.33318-64.28117-29.58696	G/GSFG-APCT3-PTPCTFT-APCTREBAVG4/02-3.6671-2.5003-4.75041.034/035-97.3616-29.20773-97.753491.431/3155-160.34433-97.34050-64.7811244.029/2933-99.33318-64.28117-29.586963.3	G/GSFG-APCT3-PTPCTFT-APCTREBAVGPF-FO4/02-3.6671-2.5003-4.75041.02-034/035-97.3616-29.20773-97.753491.461-031/3155-160.34433-97.34050-64.7811244.080-229/2933-99.33318-64.28117-29.586963.376-1	G/GSFG-APCT3-PTPCTFT-APCTREBAVGPF-FOAST4/02-3.6671-2.5003-4.75041.02-0734/035-97.3616-29.20773-97.753491.461-010231/3155-160.34433-97.34050-64.7811244.080-212429/2933-99.33318-64.28117-29.586963.376-1110	G/GSFG-APCT3-PTPCTFT-APCTREBAVGPF-FOASTTO4/02-3.6671-2.5003-4.75041.02-07434/035-97.3616-29.20773-97.753491.461-01024331/3155-160.34433-97.34050-64.7811244.080-21242729/2933-99.33318-64.28117-29.586963.376-111028	G/GSFG-APCT3-PTPCTFT-APCTREBAVGPF-FOASTTOBLK4/02-3.6671-2.5003-4.75041.02-074034/035-97.3616-29.20773-97.753491.461-010243331/3155-160.34433-97.34050-64.7811244.080-212427329/2933-99.33318-64.28117-29.586963.376-1110282	G/GSFG-APCT3-PTPCTFT-APCTREBAVGPF-FOASTTOBLKSTL4/02-3.6671-2.5003-4.75041.02-0740234/035-97.3616-29.20773-97.753491.461-01024332331/3155-160.34433-97.34050-64.7811244.080-21242733529/2933-99.33318-64.28117-29.586963.376-111028218	G/GSFG-APCT3-PTPCTFT-APCTREBAVGPF-FOASTTOBLKSTLPTS4/02-3.6671-2.5003-4.75041.02-07402834/035-97.3616-29.20773-97.753491.461-01024332314931/3155-160.34433-97.34050-64.7811244.080-21242733519329/2933-99.33318-64.28117-29.586963.376-111028218101

CAREER STATS

hawkeyesports.com

22 PATRICK McCAFFERY

Opponent

N.C. Centra

Southern U.

Western III

Northern III.

vs Gonzaga

at Minnesota

Northwestern

at Rutgers

at Maryland

at Northwester

Minnesota

Indiana

at Illinois

Ohio St.

Rutgers

Penn St.

at Indiana

at Michigan St.

at Wisconsin

at Michigan

at Ohio St.

Nebraska

Visconsin

vs Illinois

Totals

vs Wisconsin

vs Grand Canyor

Michigan St

lowa St

Purdue

North Carolina

RS-Freshman • Forward • 6-9 • 200 Iowa City, Iowa • Iowa City West

> 625 3 0

> .250 1 2

.750

.000

.750 2 3 5 4.2 0 0 1 1 2 6 7.8

.000 0 0

.000 0 1 1 3.3 0 0 2

.750

.000

.000

.000

.000

.750

000

.000

.000 1 3 4 3.1 0

.000

.000

.000

.000

.000

.500 0 1 1 2.7 1

.000

.000

.000 0

.000. 2 2

000

1.000

1 5

3

0 3 3

1

0 1

1

0 1

2

1 2

0 1

1 1

0 1

4

5 6 2.8

0 1 1 2.8

1 2.7 0 1 1 0 0

4 2.8 0

1 2.7

.317 27-39 .692 26 55 81 2.7 20 27 13 11 10 152 5.1

1 3

1 4 3.3 1 0 1 0 0

3 4 3.4 1 0 0 0 0

1 2 31

2 2 4 3.4

Rebounds

PCT FT-FTA PCT OFF DEF TOT AVG PF A T/O BLK STL PTS AVG

3 30 0 1 0 1 1 16 16 0

6 4.0 2 3 0

0 3.6

3.4

3 3.3

1 3.2 0

2 3.1 2

0 1 1 3.0 0 0 1

1 2.9

1 2.8 0 3 0

5 2.9 0

3 3.0 3

2 1

4 4.0 0 2 0 0 1

1 2 2

1

0 0

2 0 0 0

0

1

1 0 0

1

1 3 4 2.8 0 0 1 0 0 4.8

0 1

0 0 2 0 2 5.1

0 2 2.7 0 0 0 0 0 6 5.1

1 0 0 4

2

0

0 1 0 4

0

0 0 0

1 0 0 0 0 0 7.6

1 0 0 0 0

1

2

0 0 1

1

1

0 1 0 0 0

0 1

0 0

1 0

2 0 5 6.1

0 0 0

0

1

0 1

1 2

0

0 2 5.0

1 4

0 0

0 0 7 11.5

10 11.0

0 8.3

14 8.8

3 7.0

4 6.5

10 6.4

5

6.8

6.1

6.2

57

5.3

5.2

5.2

5.0

4.8

5.2

5.0

19 5.3

0 5.4

8 5.4

0

5 5.2

6

4

Free throws

1-4

0-0

0-0

0-0

.000 2-2

3-Pointers

250 5-8

.000

.250 3-4

.000 0-0

1.000 3-4

.400 4-4 1.000 1 3 4 4.2 2 2 0 1 0

.000 0-0

1.000 0-0

.000 3-4

.000

.000 0-0

.000 0-0

.000 3-4

000 0-0

.000 0-0

.000 0-1

.000 0-0

.000

.500 0-0

.000 0-0

.000 0-0

1.000 1-2

.000 0-0

.000 2-2 1.000 0 0 0 2.7 0 2 0 0

.500 0-0

.000 0-0

.000

.000 0-0

1.000 0-0

PCT 3FG-3FGA

1-4

0-2

1-4

0-3

1-1

2-5

0-0

1-1

0-1

0-1

0-0

2-2

0-0

0-1

0-0

0-0

0-0

0-0

0-2

1-2

0-1

0-1

1-1

0-1

0-1

3-6

0-1

0-0

0-0

0-0

13-41

Total

500

.429

.333

.000

.250

.444

.000

.200

.667

.250

.667

.400

.500

000

.000

.000

.667

.429

.500

.000

.250

.615

.333

.500

.667

.427

FG-FGA

5-10

3-9

0-1

2-3

1-4

4-4 1.000

1-2

1-3

1-2



POINTS

Season: 19 vs 1) CAREER: 19 VS 1)

REBOUNDS

(3/4/21)SEASON: 6, 2X CAREER: 6, 2X (3/4/21)

ASSISTS

SEASON: 3, 2x, LAST VS. RUTGERS (2/10/21) CAREER: 3, 2X, LAST VS. RUTGERS (2/10/21)

BLOCKS

SEASON: 2, 2x, LAST VS. WISCONSIN (3/12/21) CAREER: 2, 2X, LAST VS. WISCONSIN (3/12/21)

STEALS

SEASON: 2, 3X, LAST VS. RUTGERS (2/10/21) CAREER: 2, 3X, LAST VS. RUTGERS (2/10/21)

MINUTES

SEASON: 21, 2X, LAST VS. N. ILLINOIS (12/13/20) CAREER: 21, 2x, LAST VS. N. ILLINOIS (12/13/20)

FIELD GOALS MADE

SEASON: 8 VS. NEBRASKA (3/4/21) CAREER: 8 VS. NEBRASKA (3/4/21)

FIELD GOALS ATTEMPTED SEASON: 13 VS. NEBRASKA (3/4/21) CAREER: 13 VS. NEBRASKA (3/4/21)

3-POINT FIELD GOALS MADE SEASON: 3 VS. NEBRASKA (3/4/21) CAREER: 3 VS. NEBRASKA (3/4/21)

3-POINT FIELD GOALS ATTEMPTED SEASON: 6 VS. NEBRASKA (3/4/21)

CAREER: 6 VS. NEBRASKA (3/4/21)

FREE THROWS MADE SEASON: 5 VS. N.C. CENTRAL (11/25/20) CAREER: 5 VS. N.C. CENTRAL (11/25/20)

FREE THROWS ATTEMPTED SEASON: 8 VS. N.C. CENTRAL (11/25/20)

CAREER: 8 VS. N.C. CENTRAL (11/25/20)

GARGER	SIAIS															
YEAR	G/GS	FG-A	РСТ	3-PT	РСТ	FT-A	РСТ	REB	AVG	PF-FO	AST	то	BLK	STL	PTS	AVG
Fresh.	2/0	3-10	.300	0-4	.000	0-0	.000	5	2.5	2-0	1	0	0	1	6	3.0
RS-Fresh.	30/0	56-131	.427	13-41	.317	27-39	.692	81	2.7	20-0	27	13	11	10	152	5.1
TOTALS	32/0	59-141	.418	13-45	.289	27-39	.692	86	2.7	22-0	28	13	11	11	158	4.9



100

Scored two points or more in 10 of the last 11 games, including six straight

2020-21 GAME-BY-GAME STATS

GS MIN

21.07

20:10 3-7

14:45

10:56 0-3

17:02 1-4

20:52 4-9

10:21

12:19 1-1 1.000

12:49 1-5

14:01

10:05

19:01 4-6

13:59 2-5

13:05 1-2

12.34 0-4

13:58 0-3

15:01 2-2 1.000

12:35

11:25 0-5

14:28 2-3

19:02 3-7

11:01

13:37 1-1 1.000

13:42 0-4

12:51 1-4

19:42 8-13

15:01

12:31

11:04 2-2 1.000

15:30 2-3

0 434:35 56-131

Date

11/25/2020

11/27/2020

12/03/2020

12/08/2020

12/11/2020

12/13/2020

12/19/2020

12/22/2020

12/25/2020

12/29/2020

01/02/2021

01/07/2021

01/10/2021

01/17/2021

01/21/2021

01/29/2021

02/02/2021

02/04/2021

02/07/2021

02/10/2021

02/13/2021

02/18/2021

02/21/2021

02/25/2021

02/28/2021

03/04/2021

03/07/2021

03/12/2021

03/13/2021

03/20/2021

- Netted six points and snagged two rebounds in first career NCAA Tournament game of his career versus GCU
- Equaled a personal best with two rejections in win over Wisconsin in the B1G Tournament
- Made 18 of 26 field goal attempts (.692) in Iowa's last six home games (Michigan State, Ohio State, Rutgers, Penn State, Nebraska, Wisconsin)
- Posted career bests in scoring (19), 3-pointers made (3) and attempted (6), rebounds (6), field goals made (8) and attempted (13) in victory over Nebraska
- Recorded fourth double-digit scoring game of season in 10-point effort at Maryland
- Medical redshirted last season due to residual health and wellness issues related to his thyroid
- Granted retired uniform number #22 by All-American Bill Seaberg (1954-56) in honor of his friend Austin "Flash" Schroeder, who passed away in 2015

RODUCTION TRACKER

	Season	Career	2200
Scored 10+ Points:	5	5	S. Martines
Scored 15+ Points:	2	2	1. I.
Scored 20+ Points:	0	0	1. C. A.
Had 5+ Assists:	0	0	100
Had 3+ Blocks:	0	0	0-
Had 3+ Steals:	0	0	1
Made 3+ 3-Pointers:	1	1	1.
Led Team in Scoring:	0	0	-
Led Team in Rebounding:	0	0	
Led Team in Assists:	0	0	1
Led Team in Steals:	5	5	
Led Team in Blocks:	3	3	1
Double-Double:	0	0	



. Nebraska (3/4/2 . Nebraska (3/4/2
last vs. Nebraska last vs. nebraska

15 KEEGAN MURRAY

Freshman • Forward • 6-8 • 215 Cedar Rapids, Iowa • Prairie/DME Academy (FL)



126						Tot		3-Poin		Free t			ounds				
		Opponent		<u> </u>		FG-FGA		3FG-3FG/		FT-FTA			TOT AVO				
A DESCRIPTION OF THE OWNER OWNER OF THE OWNER OWNER OF THE OWNER		N.C. Central Southern U.	11/25/2020 11/27/2020		20:33 L5:59	4-10 3-4	.400	2-6 1-1	.333	2-2 2-3	1.000	3 4 0 4				1 0 2 3	12 1 9 1
A Frank B		Western III.	12/03/2020		15:02	1-4	.250	0-1	.000	3-4	.750	0 6			1 1	3 0	5
trease the		North Carolina	12/08/2020		06:31	1-1	1.000	0-0	.000	1-1	1.000	1 0			1 1	1 1	3
		Iowa St.	12/11/2020		L7:10	0-2	.000	0-2	.000	0-0	.000	1 4			: :	0 2	0
		Northern III.	12/13/2020		L4:53	4-5	.800	2-3	.667	0-0	.000	2 3			1 1	3 2	10
		vs Gonzaga Purdue	12/19/2020 12/22/2020)5:01 L2:09	0-2 3-3	.000	0-0 1-1	.000	1-2 0-0	.500	0 1				0 0 0 1	1 7
		at Minnesota	12/25/2020		08:29	1-2	.500	0-0	.000	0-0	.000	1 3	1		1 1	0 1	2
		Northwestern	12/29/2020		20:53	4-5	.800	1-2	.500	0-1	.000	0 2				0 2	9
	Contraction of the	at Rutgers	01/02/2021		22:23	4-8	.500	1-2	.500	5-5	1.000	4 5	9 4.3	3 2 1	0 3	33	14
		at Maryland	01/07/2021		20:46	6-9	.667	0-1	.000	0-1	.000	0 5			1 2	21	12
	G	Minnesota	01/10/2021		L0:48	0-1	.000	0-0	.000	0-0	.000	2 2				0 0	0
IOW	and the second	at Northwestern	01/17/2021		15:57	4-4 2-4	1.000	0-0 0-2	.000	0-0 4-4	.000	2 5			1 1	2 1	8 8
		Indiana at Illinois	01/21/2021 01/29/2021		L4:00 31:32	2-4 4-9	.500 .444	0-2	.000	4-4 0-1	1.000	2 3 3 5				1 0 0 0	8 8
		Michigan St.	02/02/2021		L5:10	2-4	.500	0-5	.000	3-3	1.000	4 0	1 1		1 1	1 0	7
		Ohio St.	02/04/2021		20:19	2-8	.250	0-2	.000	1-2	.500	4 2				0 0	5
		at Indiana	02/07/2021		L6:04	2-3	.667	1-2	.500	5-5	1.000	2 4	1 1		1 1	1 2	10
NTS		Rutgers	02/10/2021	2	27:07	3-6	.500	1-2	.500	3-4	.750	4 2	6 4.9	0 1	0 1	1 1	10
SON: 14 AT RUTGERS (1/2/	21)	at Michigan St.	02/13/2021	* 1	L6:05	3-3	1.000	2-2	1.000	0-0	.000	2 1	. 3 4.8	3 4 0	0 0	0 0	8
(, ,	'	at Wisconsin	02/18/2021		22:07	1-5	.200	0-0	.000	3-5	.600	1 11			1 1	1 0	5
OUNDS		Penn St.	02/21/2021		L5:57	2-3	.667	1-1	1.000	1-2	.500	0 4	1 1 1			2 1	6
	9/21)	at Michigan	02/25/2021		20:56	3-6	.500	1-2	.500	0-0	.000	0 6			1 1	1 0	7
on: 12 at Wisconsin (2/1	0/21)	at Ohio St.	02/28/2021		21:39	4-8	.500	0-2	.000	0-0	.000	1 4				1 2	8
CTC		Nebraska Wisconsin	03/04/2021		17:49 26:53	3-7 5-6	.429 .833	0-3 0-0	.000	2-2 3-4	1.000	1 3 3 3	1 1		1 1	2 1 3 0	8 13
STS		vs Wisconsin	03/07/2021		15:23	3-9	.833	0-0	.000	3-4 0-0	.750	3 3				3 0	6
SON: 3 VS. GCU (3/20/21)		vs Illinois	03/12/2021		L9:20	2-5	.400	0-2	.000	0-0	.000	0 4	1 1		1 1	0 0	4
		vs Grand Canyon			24:55	6-11	.545	1-5	.200	0-0	.000	2 5				4 1	
CKS		Totals				82-157		15-49	-	39-51	-		154 5.1				
SON: 4 VS. GCU (3/20/21)																	
		 Named to 															
ALS			ly four play			ally	and or	nly bend	ch play	er t	o amas	ss 200+	- points,	35+ blc	cks, 2	:5+ st	eals, a
ON: 3, 2X, LAST AT RUTGERS	(1/2/21)		nters this s											_			
SON. 5, 2X, LAST AT NOTGERS	(1/2/21)	Totaled 13															ecom
			awkeye ev											ament	contes	st	
IUTES	(24)		ding score												07)		
SON: 27 VS. RUTGERS (2/10	/21)		n the team													с т.	
			a personal-														
LD GOALS MADE		Amassed Two kow as															
son: 6, 2x, last vs. GCU (3	3/20/21)	 Two key of and two fit 	ree throws							VEIDO	iugers,	incluu	ilig all ai	10-1 (11)	ee-ho	nn pi	dy (Z.
		 Shot 50 per 							a lact fi	vo roc	ular o	aacon	rontacte	includ	ing at	#1 0	hio St
LD GOALS ATTEMPTED		(4-of-8, .5		Cuci	nom	i the in			. 1050 11	vere	Sului S	cusonic	concests	, includ	ing ut	n+ 0	1110 51
SON: 11 VS. GCU (3/20/21	1)	 Controlled 		nd pe	ersona	al-best	12 re	bounds	off the	- ben	ch in ro	oad wir	n at #21	Wiscon	isin		
		 Started hi 														tht po	oints a
OINT FIELD GOALS MAD	E		team-bes					(50.11 25	,					,,,,,,,,,,,,,,,,,,,,,,,,,,,,,,,,,,,,,,,	eu e.B	, pe	
		 Posted ga 					win at	Marvla	nd: thi	rd hig	hact a	f anv H	awkeve	this sea	ason (F	Patric	k Mc
STINE 7 BY LACT AT MICH S			nd Fredric								nesi o	,	anneye				
SON: 2, 3X, LAST AT MICH S	TATE (2/13/21)							ois)		101116	nesco					h fre	o thre
				LSIII	point				,	0		Rutgers	s: sank t	wo free	e ciuic		
OINT FIELD GOALS ATTE	MPTED	 Posted per 				s (14)	and re	bounds	,	0		Rutger	s; sank t	wo free	e ciuto	, in the	eun
OINT FIELD GOALS ATTE	MPTED	 Posted per 	econds left	to giv	ve lov	s (14) va a 76	and re 5-75 le	bounds	,	0		Rutgers	s; sank t	wo free			e unt
DINT FIELD GOALS ATTE son: 6 vs. N.C. Central (1	MPTED	 Posted pe with 16 se Identical t 	econds left win of tea	to giv mma	ve lov te Kris	s (14) wa a 76 s Murr	and re 5-75 le	bounds	,	0		Rutgers	s; sank t	wo free			e une
DINT FIELD GOALS ATTE SON: 6 VS. N.C. CENTRAL (1 E THROWS MADE	MPTED 11/25/20)	Posted pe with 16 se	econds left win of tea	to giv mma	ve lov te Kris	s (14) wa a 76 s Murr	and re 5-75 le	bounds	,	0		Rutgers	s; sank t	wo free			
D INT FIELD GOALS ATTE ON: 6 vs. N.C. Central (1 E THROWS MADE	MPTED 11/25/20)	 Posted pe with 16 se Identical t 	econds left win of tea	to giv mma	ve lov te Kris	s (14) wa a 76 s Murr	and re 5-75 le ay	ebounds ead	s (9) in	0		Rutgers	s; sank t	wo free			e tritt
INT FIELD GOALS ATTE DN: 6 VS. N.C. CENTRAL (1 THROWS MADE	MPTED 11/25/20)	 Posted pewith 16 set Identical t 	econds left win of tea TION T	to giv mma	ve lov te Kris	s (14) wa a 76 s Murr	and re 5-75 le ay	ebounds ead Career	s (9) in	0		Rutgers	s; sank t	wo free			
INT FIELD GOALS ATTE DN: 6 VS. N.C. CENTRAL (1 THROWS MADE DN: 5, 2x, LAST AT INDIAN	MPTED 11/25/20) A (2/7/21)	 Posted pe with 16 se Identical t 	econds left win of tea TION T	to giv mma	ve lov te Kris	s (14) wa a 76 s Murr	and re 5-75 le ay	ebounds ead	s (9) in	0		Rutger	s; sank t	wo free			
INT FIELD GOALS ATTE DN: 6 VS. N.C. CENTRAL (1 THROWS MADE DN: 5, 2x, LAST AT INDIAN THROWS ATTEMPTED	MPTED 11/25/20) A (2/7/21)	 Posted pewith 16 set Identical t 	econds left win of tea TION T Points:	to giv mma	ve lov te Kris	s (14) wa a 76 s Murr	and re 5-75 le ay	ebounds ead Career	s (9) in	0		Rutger	s; sank t	wo free			
INT FIELD GOALS ATTE DN: 6 VS. N.C. CENTRAL (1 THROWS MADE DN: 5, 2X, LAST AT INDIAN THROWS ATTEMPTED	MPTED 11/25/20) A (2/7/21)	Posted pe with 16 se Identical t Cored 10+ F Scored 10+ F	econds left win of tea TION T Points: Points:	to giv mma	ve lov te Kris	s (14) wa a 76 s Murr R ason 7 0	and re 5-75 le ay	Career 7 0	s (9) in	0		Rutgers	s; sank t	wo free			eun
INT FIELD GOALS ATTE DN: 6 VS. N.C. CENTRAL (1 THROWS MADE DN: 5, 2x, LAST AT INDIAN THROWS ATTEMPTED	MPTED 11/25/20) A (2/7/21)	Posted pe with 16 se Identical t Cored 10+ F Scored 10+ F Scored 15+ F Scored 20+ F	econds left win of tea THON T Points: Points: Points:	to giv mma	ve lov te Kris	s (14) wa a 76 s Murr : ason 7 0 0	and re 5-75 le ay	Career 7 0 0	s (9) in	0		Rutgers	s; sank t	wo free			eund
INT FIELD GOALS ATTE DN: 6 VS. N.C. CENTRAL (1 THROWS MADE DN: 5, 2X, LAST AT INDIAN THROWS ATTEMPTED	MPTED 11/25/20) A (2/7/21)	Posted pe with 16 se Identical t Scored 10+ F Scored 10+ F Scored 15+ F Scored 20+ F Had 5+ Assis	econds left win of tea TION T Points: Points: Points: ts:	to giv mma	ve lov te Kris	s (14) wa a 76 s Murr : ason 7 0 0 0	and re 5-75 le ay	Career 7 0 0 0	s (9) in	0		Rutgers	s; sank t	wo free			
INT FIELD GOALS ATTE DN: 6 VS. N.C. CENTRAL (1 THROWS MADE DN: 5, 2x, LAST AT INDIAN THROWS ATTEMPTED	MPTED 11/25/20) A (2/7/21)	Posted pe with 16 se Identical t Cored 10+ F Scored 10+ F Scored 15+ F Scored 20+ F	econds left win of tea TION T Points: Points: Points: ts:	to giv mma	ve lov te Kris	s (14) wa a 76 s Murr : ason 7 0 0	and re 5-75 le ay	Career 7 0 0	s (9) in	0			s; sank t	wo free			
INT FIELD GOALS ATTE DN: 6 VS. N.C. CENTRAL (1 THROWS MADE DN: 5, 2X, LAST AT INDIAN	MPTED 11/25/20) A (2/7/21)	Posted pe with 16 se Identical t Scored 10+ F Scored 10+ F Scored 15+ F Scored 20+ F Had 5+ Assis	conds left win of tea TION T Points: Points: Points: ts: ts:	to giv mma	ve lov te Kris	s (14) wa a 76 s Murr : ason 7 0 0 0 0 6	and re 5-75 le ay	Career 7 0 0 0 6	s (9) in	0		Rutgers	s; sank t	wo free			
INT FIELD GOALS ATTE DN: 6 VS. N.C. CENTRAL (1 THROWS MADE DN: 5, 2X, LAST AT INDIAN	MPTED 11/25/20) A (2/7/21)	Posted pe with 16 se Identical t Scored 10+ F Scored 15+ F Scored 20+ F Had 5+ Assis Had 3+ Block Had 3+ Steal	conds left win of tea TION T Points: Points: Points: ts: ts: ts: ts: s:	to giv mma	ve lov te Kris	s (14) wa a 76 s Murr ason 7 0 0 0 0 6 2	and re 5-75 le ay	Career 7 0 0 0 6 2	s (9) in	0			s; sank t	wo free			
INT FIELD GOALS ATTE DN: 6 VS. N.C. CENTRAL (1 THROWS MADE DN: 5, 2X, LAST AT INDIAN	MPTED 11/25/20) A (2/7/21)	Posted pe with 16 se Identical t Scored 10+ F Scored 15+ F Scored 20+ F Had 5+ Assis Had 3+ Block Had 3+ Steal Made 3+ 3-P	conds left win of tea TION T Points: Points: Points: ts: ts: ts: ts: s: pointers:	to giv mma	ve lov te Kris	s (14) wa a 76 s Murr ason 7 0 0 0 0 6 2 0	and re 5-75 le ay	Career 7 0 0 0 6 2 0	s (9) in	0			s; sank t	wo free			
INT FIELD GOALS ATTE DN: 6 VS. N.C. CENTRAL (1 THROWS MADE DN: 5, 2x, LAST AT INDIAN THROWS ATTEMPTED	MPTED 11/25/20) A (2/7/21)	Posted pe with 16 se Identical t Scored 10+ F Scored 10+ F Scored 15+ F Scored 20+ F Had 5+ Assis Had 3+ Block Had 3+ Steal Made 3+ 3-P Led Team in	Points: Points: Points: Points: Points: ts: ts: ts: s: s: pointers: Scoring:	to giv mmat	ve lov te Kris	s (14) wa a 76 s Murr ason 7 0 0 0 0 6 2 0 0 0 0	and re 5-75 le ay	20000000000000000000000000000000000000	s (9) in	0			s; sank t	wo free			
INT FIELD GOALS ATTE DN: 6 VS. N.C. CENTRAL (1 THROWS MADE DN: 5, 2X, LAST AT INDIAN	MPTED 11/25/20) A (2/7/21)	Posted pe with 16 se Identical t Scored 10+ F Scored 15+ F Scored 20+ F Had 5+ Assis Had 3+ Block Had 3+ Steal Made 3+ 3-P	Points: Points: Points: Points: Points: ts: ts: ts: s: s: pointers: Scoring:	to giv mmat RAP	ve lov te Kris	s (14) wa a 76 s Murr ason 7 0 0 0 0 6 2 0	and re 5-75 le ay	Career 7 0 0 0 6 2 0	s (9) in	0			s; sank t	wo free			
NINT FIELD GOALS ATTE ON: 6 VS. N.C. CENTRAL (1 THROWS MADE ON: 5, 2X, LAST AT INDIAN	MPTED 11/25/20) A (2/7/21)	Posted pe with 16 se Identical t Identical t Scored 10+ F Scored 15+ F Scored 20+ F Had 5+ Assis Had 3+ Block Had 3+ Steal Made 3+ 3-P Led Team in	econds left win of tea TION T Points: Points: Points: ts: ts: ts: s: s: ointers: Scoring: Reboundi	to giv mmat RAP	ve lov te Kris	s (14) wa a 76 s Murr ason 7 0 0 0 0 6 2 0 0 0 0	and re 5-75 le ay	20000000000000000000000000000000000000	s (9) in	0			s; sank t	wo free			
NINT FIELD GOALS ATTE ON: 6 VS. N.C. CENTRAL (1 THROWS MADE ON: 5, 2X, LAST AT INDIAN	MPTED 11/25/20) A (2/7/21)	 Posted pe with 16 se Identical t Identical t Scored 10+ F Scored 15+ F Scored 20+ F Had 5+ Assis Had 3+ Block Had 3+ Steal Made 3+ 3-P Led Team in Led Team in Led Team in 	econds left win of tea TION T Points: Points: Points: ts: ts: ts: s: s: ointers: Scoring: Reboundi Assists:	to giv mmat RAP	ve lov te Kris	s (14) wa a 76 s Murr R ason 7 0 0 0 6 2 0 0 6 2 0 0 3 0	and re 5-75 le ay	Career 7 0 0 0 6 2 0 0 3 0 3	s (9) in	0			s; sank t	wo free			
DINT FIELD GOALS ATTE ON: 6 VS. N.C. CENTRAL (1 E THROWS MADE ON: 5, 2X, LAST AT INDIAN E THROWS ATTEMPTED	MPTED 11/25/20) A (2/7/21)	Posted pe with 16 se Identical t Cored 10+ F Scored 10+ F Scored 15+ F Scored 20+ F Had 5+ Assis Had 3+ Block Had 3+ Steal Made 3+ 3-P Led Team in Led Team in Led Team in	econds left win of tea TION T Points: Points: Points: ts: s: s: s: s: s: s: sinters: Scoring: Reboundi Assists: Steals:	to giv mmat RAP	ve lov te Kris Color Se	s (14) wa a 76 s Murr R ason 7 0 0 0 0 6 2 0 0 6 2 0 0 3 0 5	and re 5-75 le ay	Career 7 0 0 0 6 2 0 0 3 0 5	s (9) in	0			s; sank t	wo free			
DINT FIELD GOALS ATTE NON: 6 VS. N.C. CENTRAL (1	MPTED 11/25/20) A (2/7/21)	 Posted pe with 16 se Identical t Identical t Scored 10+ F Scored 15+ F Scored 20+ F Had 5+ Assis Had 3+ Block Had 3+ Steal Made 3+ 3-P Led Team in 	econds left win of tea TION T Points: Points: Points: ts: s: s: ointers: Scoring: Reboundi Assists: Steals: Blocks:	to giv mmat RAP	ve lov te Kris Color Se	s (14) wa a 76 s Murr cason 7 0 0 0 0 6 2 0 0 6 2 0 0 3 0 5 11	and re 5-75 le ay	Career 7 0 0 0 6 2 0 0 3 0 5 11	s (9) in	0			s; sank t	wo free			
DINT FIELD GOALS ATTE ON: 6 VS. N.C. CENTRAL (1 E THROWS MADE ON: 5, 2X, LAST AT INDIAN E THROWS ATTEMPTED	MPTED 11/25/20) A (2/7/21)	Posted pe with 16 se Identical t Cored 10+ F Scored 10+ F Scored 15+ F Scored 20+ F Had 5+ Assis Had 3+ Block Had 3+ Steal Made 3+ 3-P Led Team in Led Team in Led Team in	econds left win of tea TION T Points: Points: Points: ts: s: s: ointers: Scoring: Reboundi Assists: Steals: Blocks:	to giv mmat RAP	ve lov te Kris Color Se	s (14) wa a 76 s Murr R ason 7 0 0 0 0 6 2 0 0 6 2 0 0 3 0 5	and re 5-75 le ay	Career 7 0 0 0 6 2 0 0 3 0 5	s (9) in	0			s; sank t	wo free			
DINT FIELD GOALS ATTE ON: 6 VS. N.C. CENTRAL (1 E THROWS MADE ON: 5, 2X, LAST AT INDIAN E THROWS ATTEMPTED	MPTED 11/25/20) A (2/7/21)	 Posted pe with 16 se Identical t Identical t Scored 10+ F Scored 15+ F Scored 20+ F Had 5+ Assis Had 3+ Block Had 3+ Steal Made 3+ 3-P Led Team in 	econds left win of tea TION T Points: Points: Points: ts: s: s: ointers: Scoring: Reboundi Assists: Steals: Blocks:	to giv mmat RAP	ve lov te Kris Color Se	s (14) wa a 76 s Murr cason 7 0 0 0 0 6 2 0 0 6 2 0 0 3 0 5 11	and re 5-75 le ay	Career 7 0 0 0 6 2 0 0 3 0 5 11	s (9) in	0			s; sank t	wo free			
NINT FIELD GOALS ATTE ON: 6 VS. N.C. CENTRAL (1 THROWS MADE ON: 5, 2X, LAST AT INDIAN	MPTED 11/25/20) A (2/7/21)	 Posted pe with 16 se Identical t Identical t Scored 10+ F Scored 15+ F Scored 20+ F Had 5+ Assis Had 3+ Block Had 3+ Steal Made 3+ 3-P Led Team in 	econds left win of tea TION T Points: Points: Points: ts: s: s: ointers: Scoring: Reboundi Assists: Steals: Blocks:	to giv mmat RAP	ve lov te Kris Color Se	s (14) wa a 76 s Murr cason 7 0 0 0 0 6 2 0 0 6 2 0 0 3 0 5 11	and re 5-75 le ay	Career 7 0 0 0 6 2 0 0 3 0 5 11	s (9) in	0			s; sank t	wo free			
NT FIELD GOALS ATTE IN: 6 VS. N.C. CENTRAL (1 THROWS MADE IN: 5, 2X, LAST AT INDIAN THROWS ATTEMPTED IN: 5, 3X, LAST AT WISCON	MPTED 11/25/20) AA (2/7/21) NSIN (2/18/21)	 Posted pewith 16 se Identical t Identical t Identical t Identical t Scored 10+ F Scored 15+ F Scored 20+ F Had 5+ Assis Had 3+ Block Had 3+ Steal Made 3+ 3-P Led Team in Double-Doul 	econds left win of tea T(0)N T Points: Points: Points: ts: s: oointers: Scoring: Reboundi Assists: Steals: Blocks: ole:	to giv	ve lov te Krit	s (14) wa a 76 s Murr R ason 7 0 0 0 6 2 0 0 0 6 2 0 0 0 5 5 111 0	and re 5-75 le ay	Career 7 0 0 0 6 2 0 0 3 0 5 11 0	5 (9) in	win a	rt #14	J/87/)		NA S			
INT FIELD GOALS ATTE DN: 6 VS. N.C. CENTRAL (1 THROWS MADE DN: 5, 2x, LAST AT INDIAN THROWS ATTEMPTED DN: 5, 3x, LAST AT WISCON	MPTED 11/25/20) A (2/7/21)	 Posted pewith 16 se Identical t Identical t Identical t Identical t Scored 10+ F Scored 15+ F Scored 20+ F Had 5+ Assis Had 3+ Block Had 3+ Steal Made 3+ 3-P Led Team in Led Team in Led Team in Led Team in Double-Double 	econds left win of tea TION T Points: Points: Points: ts: s: ointers: Scoring: Reboundi Assists: Steals: Blocks:	to giv mmat RAP	re lov te Kris Se	s (14) wa a 76 s Murr cason 7 0 0 0 0 6 2 0 0 6 2 0 0 3 0 5 11	and re 5-75 le ay	Career 7 0 0 0 6 2 0 0 3 0 5 11	s (9) in	win a				MAS S	TL F	PTS 218	AV 7.3

2020-21 GAME-BY-GAME STATS

CAREER YEAR Fresh.



20 KRIS MURRAY

Freshman • Forward • 6-8 • 215 Cedar Rapids, Iowa • Prairie/DME Academy (FL)



				Tot	al	3-Pointers		Free t	hrows	I	Rebo	unds	5							
Opponent	Date	GS	MIN	FG-FGA	PCT	3FG-3FGA	PCT	FT-FTA	PCT	OFF	DEF	тот	AVG	PF	Α	т/о	BLK S	STL	PTS	AVG
N.C. Central	11/25/2020		05:59	1-4	.250	0-1	.000	0-0	.000	2	0	2	2.0	1	0	1	1	0	2	2.0
Western III.	12/03/2020		01:56	0-1	.000	0-0	.000	0-0	.000	0	2	2	2.0	1	0	0	0	0	0	1.0
lowa St.	12/11/2020		03:33	0-1	.000	0-0	.000	0-0	.000	0	1	1	1.7	0	0	0	0	0	0	0.7
Northern III.	12/13/2020		03:56	0-0	.000	0-0	.000	0-0	.000	0	0	0	1.3	0	0	1	0	1	0	0.5
at Maryland	01/07/2021		02:02	1-1	1.000	0-0	.000	0-0	.000	0	0	0	1.0	0	0	0	0	0	2	0.8
Minnesota	01/10/2021		00:30	0-0	.000	0-0	.000	0-0	.000	0	0	0	0.8	0	0	0	0	0	0	0.7
at Northwestern	01/17/2021		03:37	0-1	.000	0-1	.000	0-0	.000	0	0	0	0.7	0	0	0	0	0	0	0.6
Indiana	01/21/2021		00:24	0-0	.000	0-0	.000	0-0	.000	0	0	0	0.6	0	0	0	0	0	0	0.5
Rutgers	02/10/2021		00:59	0-0	.000	0-0	.000	0-0	.000	0	0	0	0.6	0	0	0	0	0	0	0.4
at Michigan St.	02/13/2021		03:07	0-1	.000	0-1	.000	0-0	.000	0	0	0	0.5	0	1	0	0	0	0	0.4
at Michigan	02/25/2021		02:00	0-0	.000	0-0	.000	0-0	.000	0	0	0	0.5	0	0	0	0	0	0	0.4
Nebraska	03/04/2021		09:59	1-4	.250	0-2	.000	2-2	1.000	1	1	2	0.6	1	0	0	0	0	4	0.7
Totals		0	38:03	3-13	.231	0-5	.000	2-2	1.000	3	4	7	0.6	3	1	2	1	1	8	0.7

4	P
	S

eason: 4 vs. Nebraska (3/4/21)

REBOUNDS

SEASON: 2, 3X, LAST VS. NEBRASKA (3/4/21) ASSISTS

SEASON: 1 AT MICHIGAN STATE (2/13/21)

BLOCKS SEASON: 1 VS. N.C. CENTRAL (11/25/20)

STEALS SEASON: 1 VS. N. ILLINOIS (12/13/20)

MINUTES SEASON: 10 VS. NEBRASKA (3/4/21)

FIFLD GOALS MADE SEASON: 1, 3X, LAST VS. NEBRASKA (3/4/21)

FIELD GOALS ATTEMPTED SEASON: 4, 2X, LAST VS. NEBRASKA (3/4/21)

3-POINT FIELD GOALS MADE SEASON: - - -

3-POINT FIELD GOALS ATTEMPTED SEASON: 2 VS. NEBRASKA (3/4/21)

FREE THROWS MADE SEASON: 2 VS. N

FREE THROWS SEASON: 2 VS.

Scored a season-best four points in a season-high 10 minutes of action in victory over Nebraska .


- Played in first career Big Ten game at Maryland, scoring two points •
- Made Hawkeye debut against N.C. Central, recording two points, two rebounds, and a block in six minutes
- . Identical twin of teammate Keegan Murray

2020-21 GAME-BY-GAME STATS

Son of former Hawkeye Kenyon Murray (1993-96), who named Kris as a tribute to former teammate Chris Street, who died in an auto accident midway through his junior season in 1993

PRODUCTION TRACKER

: 2 vs. Nee	BRASKA (3/4	4/21)					Season	Career						9	
HROWS A	TTEMPTE	D		Scored 10+	Points:		0	0							
: 2 vs. Nee	BRASKA (3/4	4/21)		Scored 15+	Points:		0	0					1-	-	
				Scored 20+	Points:		0	0			30	- S	v	-	
				Had 5+ Ass	sists:		0	0			100		133	-	
				Had 3+ Blo	ocks:		0	0		-	-		-		
				Had 3+ Ste	als:		0	0		T		1	-		
				Made 3+ 3	-Pointers:		0	0		113	F	1200	he -		
				Led Team i	n Scoring:		0	0		1	101	JA V		1.1	
				Led Team i	n Rebound	ling:	0	0		-//	-	-			
				Led Team i	n Assists:		0	0			-				
				Led Team i	n Steals:		0	0			-	•			
				Led Team i	n Blocks:		0	0							
				Double-Do	uble:		0	0							
STATS															
G/GS	FG-A	РСТ	3-PT	РСТ	FT-A	РСТ	REB	AVG	PF-FO	AST	то	BLK	STL	PTS	AVG
12/0	3-13	.231	0-5	.000	2-2	1.000	7	0.6	3-0	1	2	1	1	8	0.7



CAREER STA

YEAR Fresh.



2 JACK NUNGE



POINTS

SEASON: 18, 3x, LAST AT MICH STATE (2/13/21) CAREER: 18, 4x, LAST AT MICH STATE (2/13/21)

REBOUNDS

SEASON: 11 AT MICHIGAN STATE (2/13/21) CAREER: 11 AT MICHIGAN STATE (2/13/21)

ASSISTS

SEASON: 6 AT MICHIGAN STATE (2/13/21) CAREER: 6 AT MICHIGAN STATE (2/13/21)

BLOCKS

SEASON: 4 AT ILLINOIS (1/29/21) CAREER: 4, 2x, LAST AT ILLINOIS (1/29/21)

STEALS

SEASON: 1, 7x, LAST VS. RUTGERS (2/10/21) CAREER: 4 VS. CHICAGO STATE (11/10/17)

MINUTES

SEASON: 26 AT MICHIGAN STATE (2/13/21) CAREER: 28 VS. LOUISIANA (11/20/17)

FIELD GOALS MADE

SEASON: 8 VS. W. ILLINOIS (12/3/20) CAREER: 8 VS. W. ILLINOIS (12/3/20)

FIELD GOALS ATTEMPTED SEASON: 12 VS. OHIO STATE (2/4/21) CAREER: 14 AT IOWA STATE (12/7/17)

3-POINT FIELD GOALS MADE SEASON: 4 VS. OHIO STATE (2/4/21) CAREER: 4 VS. OHIO STATE (2/4/21)

3-POINT FIELD GOALS ATTEMPTED

SEASON: 7 VS. OHIO STATE (2/4/21) CAREER: 7 VS. OHIO STATE (2/4/21)

FRFF THROWS MADE SEASON: 5 AT N'WESTERN (1/17/21) CAREER: 6, 2x, LAST VS. SOUTHERN (12/10/17)

FREE THROWS ATTEMPTED

SEASON: 6 AT N'WESTERN (1/17/21) CAREER: 7 VS. CHICAGO STATE (11/10/17)

SIAIS															
G/GS	FG-A	РСТ	3-PT	РСТ	FT-A	РСТ	REB	AVG	PF-FO	AST	то	BLK	STL	PTS	AVG
33/14	66-149	.443	19-57	.333	37-49	.755	91	2.8	38-0	34	32	25	21	188	5.7
5/5	12-33	.364	3-14	.214	3-4	.750	23	4.6	7-0	9	6	0	1	30	6.0
22/0	57-128	.445	14-47	.298	29-35	.829	117	5.3	35-0	29	20	19	7	157	7.1
60/20	135-310	.435	36-118	.305	69-88	.784	231	3.9	80-0	72	58	44	29	375	6.3
	G/GS 33/14 5/5 22/0	G/GSFG-A33/1466-1495/512-3322/057-128	G/GSFG-APCT33/1466-149.4435/512-33.36422/057-128.445	G/GSFG-APCT3-PT33/1466-149.44319-575/512-33.3643-1422/057-128.44514-47	G/GSFG-APCT3-PTPCT33/1466-149.44319-57.3335/512-33.3643-14.21422/057-128.44514-47.298	G/GSFG-APCT3-PTPCTFT-A33/1466-149.44319-57.33337-495/512-33.3643-14.2143-422/057-128.44514-47.29829-35	G/GSFG-APCT3-PTPCTFT-APCT33/1466-149.44319-57.33337-49.7555/512-33.3643-14.2143-4.75022/057-128.44514-47.29829-35.829	G/GSFG-APCT3-PTPCTFT-APCTREB33/1466-149.44319-57.33337-49.755915/512-33.3643-14.2143-4.7502322/057-128.44514-47.29829-35.829117	G/GSFG-APCT3-PTPCTFT-APCTREBAVG33/1466-149.44319-57.33337-49.755912.85/512-33.3643-14.2143-4.750234.622/057-128.44514-47.29829-35.8291175.3	G/GSFG-APCT3-PTPCTFT-APCTREBAVGPF-FO33/1466-149.44319-57.33337-49.755912.838-05/512-33.3643-14.2143-4.750234.67-022/057-128.44514-47.29829-35.8291175.335-0	G/GSFG-APCT3-PTPCTFT-APCTREBAVGPF-FOAST33/1466-149.44319-57.33337-49.755912.838-0345/512-33.3643-14.2143-4.750234.67-0922/057-128.44514-47.29829-35.8291175.335-029	G/GSFG-APCT3-PTPCTFT-APCTREBAVGPF-FOASTTO33/1466-149.44319-57.33337-49.755912.838-034325/512-33.3643-14.2143-4.750234.67-09622/057-128.44514-47.29829-35.8291175.335-02920	G/GSFG-APCT3-PTPCTFT-APCTREBAVGPF-FOASTTOBLK33/1466-149.44319-57.33337-49.755912.838-03432255/512-33.3643-14.2143-4.750234.67-096022/057-128.44514-47.29829-35.8291175.335-0292019	G/GSFG-APCT3-PTPCTFT-APCTREBAVGPF-FOASTTOBLKSTL33/1466-149.44319-57.33337-49.755912.838-0343225215/512-33.3643-14.2143-4.750234.67-0960122/057-128.44514-47.29829-35.8291175.335-02920197	G/GSFG-APCT3-PTPCTFT-APCTREBAVGPF-FOASTTOBLKSTLPTS33/1466-149.44319-57.33337-49.755912.838-0343225211885/512-33.3643-14.2143-4.750234.67-096013022/057-128.44514-47.29829-35.8291175.335-02920197157

RS-Sophomore • Forward • 6-11 • 245 Newburgh, Indiana • New Castle HS

2020-21 GAME-BY-GAME STATS

				Tota	l	3-Point	ers	Free th	nrows		Rebo	ounds	5							
Opponent	Date	GS	MIN	FG-FGA	РСТ	3FG-3FGA	РСТ	FT-FTA	PCT	OFF	DEF	тот	AVG	PF	Α	T/O	BLK	STL	PTS	AVG
Western III.	12/03/2020		18:30	8-11	.727	2-4	.500	0-0	.000	2	3	5	5.0	3	0	0	1	1	18	18.0
North Carolina	12/08/2020		22:02	2-9	.222	0-5	.000	0-0	.000	2	1	3	4.0	3	2	0	0	0	4	11.0
lowa St.	12/11/2020		18:51	7-9	.778	1-2	.500	2-2	1.000	6	4	10	6.0	2	1	3	2	0	17	13.0
Northern III.	12/13/2020		14:06	2-6	.333	0-2	.000	0-0	.000	3	5	8	6.5	2	2	0	1	0	4	10.8
vs Gonzaga	12/19/2020		23:12	4-10	.400	0-2	.000	2-5	.400	6	2	8	6.8	2	1	0	2	0	10	10.6
Purdue	12/22/2020		15:18	1-5	.200	0-4	.000	2-2	1.000	3	2	5	6.5	1	2	0	1	0	4	9.5
at Minnesota	12/25/2020		08:26	1-2	.500	0-1	.000	0-0	.000	1	1	2	5.9	2	0	1	0	0	2	8.4
Northwestern	12/29/2020		08:46	0-2	.000	0-0	.000	2-2	1.000	1	1	2	5.4	0	3	0	0	0	2	7.6
at Rutgers	01/02/2021		19:22	1-3	.333	1-2	.500	2-2	1.000	1	6	7	5.6	2	1	3	3	1	5	7.3
at Maryland	01/07/2021		17:06	2-6	.333	1-2	.500	0-0	.000	1	5	6	5.6	3	3	3	0	1	5	7.1
Minnesota	01/10/2021		16:59	1-4	.250	0-0	.000	1-2	.500	1	9	10	6.0	0	2	1	1	0	3	6.7
at Northwestern	01/17/2021		17:03	3-5	.600	1-2	.500	5-6	.833	0	1	1	5.6	0	0	1	0	0	12	7.2
Indiana	01/21/2021		14:10	2-4	.500	0-1	.000	1-1	1.000	3	2	5	5.5	4	1	2	0	0	5	7.0
at Illinois	01/29/2021		14:10	2-7	.286	0-2	.000	0-0	.000	1	2	3	5.4	3	0	0	4	1	4	6.8
Michigan St.	02/02/2021		22:58	4-5	.800	2-2	1.000	2-3	.667	4	4	8	5.5	2	1	0	0	1	12	7.1
Ohio St.	02/04/2021		23:04	6-12	.500	4-7	.571	2-2	1.000	2	4	6	5.6	0	2	2	0	0	18	7.8
at Indiana	02/07/2021		24:33	0-5	.000	0-2	.000	2-2	1.000	3	4	7	5.6	1	1	1	2	1	2	7.5
Rutgers	02/10/2021		11:16	1-4	.250	0-2	.000	2-2	1.000	3	2	5	5.6	0	0	2	1	1	4	7.3
at Michigan St.	02/13/2021		25:57	7-11	.636	1-2	.500	3-3	1.000	2	9	11	5.9	1	6	0	1	0	18	7.8
at Wisconsin	02/18/2021		06:50	2-3	.667	1-1	1.000	1-1	1.000	2	0	2	5.7	2	0	0	0	0	6	7.8
Penn St.	02/21/2021		06:46	1-4	.250	0-1	.000	0-0	.000	1	2	3	5.6	2	1	1	0	0	2	7.5
at Michigan	02/25/2021		01:17	0-1	.000	0-1	.000	0-0	.000	0	0	0	5.3	0	0	0	0	0	0	7.1
Totals		0	350:42	57-128	.445	14-47	.298	29-35	.829	48	69	117	5.3	35	29	20	19	7	157	7.1

- Suffered a season-ending meniscus tear of his right knee in the first half at #3 Michigan on Feb. 25
- Iowa's leading scorer (7.1) and rebounder (5.3) off the bench, in all games
- Scored six crucial points in the second half at #21 Wisconsin when the Badgers were making a run
- Posted career highs in rebounding (11) and assists (6) and tied a personal best with 18 points in win at Michigan St .
- Made last 11 free throw attempts going back to last attempt versus Michigan State on Feb. 2
- Equaled a career high with 18 points, bolstered by a personal-best four 3-pointers vs. #7 Ohio State
- Totaled 12 points and eight rebounds in home victory over Michigan State Rejected a game and career-high four shots at #19 Illinois
- Pulled down 10 boards, including seven in the second half, in home win over Minnesota
- Registered second career double-double (17 points, 10 rebounds) in win over Iowa State -- recorded 15 points and eight rebounds in the first half
- Missed first two games of season after father unexpectedly passed away on Nov. 21
- Redshirted his true sophomore season, followed by a medical redshirt last year •
- Started the first five games last season before suffering season-ending ACL injury (right knee)

Two-time Academic All-Big Ten honoree

PRODUCTION TRACKER

	Season	Career
Scored 10+ Points:	7	16
Scored 15+ Points:	4	7
Scored 20+ Points:	0	0
Had 5+ Assists:	1	1
Had 3+ Blocks:	2	2
Had 3+ Steals:	0	2
Made 3+ 3-Pointers:	1	2
Led Team in Scoring:	1	3
Led Team in Rebounding:	3	7
Led Team in Assists:	1	1
Led Team in Steals:	2	9
Led Team in Blocks:	5	14
Double-Double:	2	3



.

twitter.com/iowahoops 👧 facebook.com/hawkeyehoops 👧 instagram.com/iowahoops

hawkeyesports.com

23 JOSH OGUNDELE

Freshman • Center • 6-10 • 285 London, England • Worcester Academy (Mass.)



V / FAREER

FREE THROWS ATTEMPTED SEASON: 2, 2X, LAST AT MICH STATE (2/13/21)Scored 10+ Points:00Scored 15+ Points:00Scored 20+ Points:00Had 5+ Assists:00Had 3+ Blocks:00Had 3+ Steals:00Made 3+ 3-Pointers:00Led Team in Rebounding:00Led Team in Steals:00Led Team in Steals:00	LOWH			
SEASON: 2, 2x, LAST VS. W. ILLINOIS (12/3/20) ASSISTS SEASON: BLOCKS SEASON: MINUTES SEASON: MINUTES SEASON: 2, 2x, LAST VS. NEBRASKA (3/4/21) FIELD GOALS ATTEMPTED SEASON: 2, 2x, LAST VS. NEBRASKA (3/4/21) FIELD GOALS ATTEMPTED SEASON: FREE THROWS MADE SEASON: FREE THROWS MADE SEASON: 2, 2x, LAST AT MICH STATE (2/13/21) FREE THROWS ATTEMPTED SEASON: 2, 2x, LAST AT MICH STATE (2/13/21) FREE THROWS ATTEMPTED SEASON: 2, 2x, LAST AT MICH STATE (2/13/21) FREE THROWS ATTEMPTED SEASON: 2, 2x, LAST AT MICH STATE (2/13/21) ASPOINT FIELD GOALS ATTEMPTED SEASON: 2, 2x, LAST AT MICH STATE (2/13/21) FREE THROWS ATTEMPTED SEASON: 2, 2x, LAST AT MICH STATE (2/13/21) FREE THROWS ATTEMPTED SEASON: 2, 2x, LAST AT MICH STATE (2/13/21) FREE THROWS ATTEMPTED SEASON: 2, 2x, LAST AT MICH STATE (2/13/21) FREE THROWS ATTEMPTED SEASON: 2, 2x, LAST AT MICH STATE (2/13/21) FREE THROWS ATTEMPTED SEASON: 2, 2x, LAST AT MICH STATE (2/13/21) FREE THROWS ATTEMPTED SEASON: 2, 2x, LAST AT MICH STATE (2/13/21) FREE THROWS ATTEMPTED SEASON: 2, 2x, LAST AT MICH STATE (2/13/21) FREE THROWS ATTEMPTED SEASON: 2, 2x, LAST AT MICH STATE (2/13/21) FREE THROWS ATTEMPTED SEASON: 2, 2x, LAST AT MICH STATE (2/13/21) FREE THROWS ATTEMPTED SEASON: 2, 2x, LAST AT MICH STATE (2/13/21) FREE THROWS ATTEMPTED SEASON: 2, 2x, LAST AT MICH STATE (2/13/21) FREE THROWS ATTEMPTED SEASON: 2, 2x, LAST AT MICH STATE (2/13/21) FREE THROWS ATTEMPTED SEASON: 2, 2x, LAST AT MICH STATE (2/13/21) FREE THROWS ATTEMPTED SEASON: 2, 2x, LAST AT MICH STATE (2/13/21) FREE THROWS ATTEMPTED SEASON: 2, 2x, LAST AT MICH STATE (2/13/21) FREE THROWS ATTEMPTED SEASON: 2, 2x, LAST AT MICH STATE (2/13/21) FREE THROWS ATTEMPTED SEASON: 2, 2x, LAST AT MICH STATE (2/13/21) FREE THROWS ATTEMPTED SEASON: 2, 2x, LAST AT MICH STATE (2/13/21) FREE THROWS ATTEMPTED SEASON: 2, 2x, LAST AT MICH STATE (2/13/21) FREE THROWS ATTEMPTED SEASON: 2, 2x, LAST AT MICH STATE (2/13/21) FREE THROWS ATTEMPTED SEASON: 2, 2x, LAST AT MICH STATE (2/13/21) FREE THROWS ATTEMPTED SEASON: 2, 2x, LAST AT				
SEASON: BLOCKS SEASON: STEALS SEASON: 3, 2x, LAST VS. NEBRASKA (3/4/21) FIELD GOALS MADE SEASON: BLOCKS SEASON: 2, 2x, LAST VS. NEBRASKA (3/4/21) FIELD GOALS MADE SEASON: B-POINT FIELD GOALS MADE SEASON: B-POINT FIELD GOALS ATTEMPTED SEASON: FREE THROWS MADE SEASON: 1 VS. N.C. CENTRAL (11/25/20) FREE THROWS MADE SEASON: 2, 2x, LAST AT MICH STATE (2/13/21)				
SEASON: STEALS SEASON: MINUTES SEASON: 3, 2x, LAST VS. NEBRASKA (3/4/21) FIELD GOALS MADE SEASON: 2 VS. NEBRASKA (3/4/21) FIELD GOALS ATTEMPTED SEASON: B-POINT FIELD GOALS MADE SEASON: B-POINT FIELD GOALS ATTEMPTED SEASON: B-POINT FIELD GOALS ATTEMPTED SEASON: FREE THROWS MADE SEASON: FREE THROWS MADE SEASON: 2, 2x, LAST AT MICH STATE (2/13/21) FREE THROWS ATTEMPTED SEASON: 2, 2x, LAST AT MICH STATE (2/13/21) FREE THROWS ATTEMPTED SEASON: 2, 2x, LAST AT MICH STATE (2/13/21) FREE THROWS ATTEMPTED SEASON: 2, 2x, LAST AT MICH STATE (2/13/21) FREE THROWS ATTEMPTED SEASON: 2, 2x, LAST AT MICH STATE (2/13/21) Made 34 - Spointers: 0 Made 34 - Spointers:				
SEASON: MINUTES SEASON: 3, 2x, LAST VS. NEBRASKA (3/4/21) FIELD GOALS MADE SEASON: 2 VS. NEBRASKA (3/4/21) FIELD GOALS ATTEMPTED SEASON: 2, 2x, LAST VS. NEBRASKA (3/4/21) S-POINT FIELD GOALS MADE SEASON: B-POINT FIELD GOALS ATTEMPTED SEASON: B-POINT FIELD GOALS ATTEMPTED SEASON: FREE THROWS MADE SEASON: 1 VS. N.C. CENTRAL (11/25/20) FREE THROWS ATTEMPTED SEASON: 2, 2x, LAST AT MICH STATE (2/13/21) Season: 2, 2x, LAST AT MICH STATE (2/13/21) FREE THROWS ATTEMPTED SEASON: 2, 2x, LAST AT MICH STATE (2/13/21) FREE THROWS ATTEMPTED Season: 2, 2x, LAST AT MICH STATE (2/13/21) Great 10+ Points: 0 Season: 2, 2x, LAST AT MICH STATE (2/13/21) Made 3+ 3-Pointers: 0 Season: 2, 2x, LAST AT MICH STATE (2/13/21)				
SEASON: 3, 2X, LAST VS. NEBRASKA (3/4/21) FIELD GOALS MADE SEASON: 2 VS. NEBRASKA (3/4/21) FIELD GOALS ATTEMPTED SEASON: 2, 2X, LAST VS. NEBRASKA (3/4/21) 3-POINT FIELD GOALS MADE SEASON: 3-POINT FIELD GOALS ATTEMPTED SEASON: FREE THROWS MADE SEASON: 1 VS. N.C. CENTRAL (11/25/20) FREE THROWS ATTEMPTED SEASON: 2, 2X, LAST AT MICH STATE (2/13/21) SEASON: 2, 2X, LAST AT MICH STATE (2/13/21)				
SEASON: 2 vs. NEBRASKA (3/4/21) FIELD GOALS ATTEMPTED SEASON: 2, 2x, LAST vs. NEBRASKA (3/4/21) 3-POINT FIELD GOALS MADE SEASON: 3-POINT FIELD GOALS ATTEMPTED SEASON: FREE THROWS MADE SEASON: 1 vs. N.C. CENTRAL (11/25/20) FREE THROWS ATTEMPTED SEASON: 2, 2x, LAST AT MICH STATE (2/13/21) SEASON: 2, 2x, LAST AT MICH STATE (2/13/21)				
SEASON: 2, 2X, LAST VS. NEBRASKA (3/4/21) 3-POINT FIELD GOALS MADE SEASON: 3-POINT FIELD GOALS ATTEMPTED SEASON: 1 VS. N.C. CENTRAL (11/25/20) FREE THROWS MADE SEASON: 2, 2X, LAST AT MICH STATE (2/13/21) FREE THROWS ATTEMPTED SEASON: 2, 2X, LAST AT MICH STATE (2/13/21) FREE THROWS ATTEMPTED SEASON: 2, 2X, LAST AT MICH STATE (2/13/21) Made 3+ 3-Pointers: 0 0 Had 3+ Steals: 0 0 0 Led Team in Rebounding: 0 0 0 Led Team in Steals: 0				
SPOINT FIELD GOALS MADE SEASON: 3-POINT FIELD GOALS ATTEMPTED SEASON: FREE THROWS MADE SEASON: 1 VS. N.C. CENTRAL (11/25/20) FREE THROWS ATTEMPTED SEASON: 2, 2X, LAST AT MICH STATE (2/13/21) SEASON: 2, 2X, LAST AT MICH STATE (2/13/21) Correct 10+ Points: 0 <th></th> <th></th> <th></th> <th></th>				
 Second London native to be recruited by Fran M Moved to U.S.A. when he was 16 years old PRODUCTION TRACKER Season: 1 vs. N.C. CENTRAL (11/25/20) FREE THROWS ATTEMPTED SEASON: 2, 2X, LAST AT MICH STATE (2/13/21) Season: 2, 2X, LAST AT MICH STATE		 Equaled a personal best v 	with two rebou	unds in ro
SEASON: 1 VS. N.C. CENTRAL (11/25/20)Season: 1 VS. N.C. CENTRAL (11/25/20)Season: 2, 2x, LAST AT MICH STATE (2/13/21)SEASON: 2, 2x, LAST AT MICH STATE (2/13/21)<		Second London native to	be recruited b	y Fran M
FREE THROWS ATTEMPTED SEASON: 2, 2X, LAST AT MICH STATE (2/13/21)Scored 10+ Points:00Scored 15+ Points:00Scored 20+ Points:00Had 5+ Assists:00Had 3+ Blocks:00Had 3+ Steals:00Made 3+ 3-Pointers:00Led Team in Rebounding:00Led Team in Assists:00Led Team in Steals:00		PRODUCTION TRAC	KER	
FREE THROWS AT TEMPTEDScored 15+ Points:0SEASON: 2, 2X, LAST AT MICH STATE (2/13/21)Scored 15+ Points:00Scored 20+ Points:00Had 5+ Assists:00Had 3+ Blocks:00Had 3+ Steals:00Made 3+ 3-Pointers:00Led Team in Rebounding:00Led Team in Assists:00Led Team in Steals:00	SEASON: 1 VS. N.C. CENTRAL (11/25/20)		Season	Care
SEASON: 2, 2X, LAST AT MICH STATE (2/13/21)Scored 15+ Points:00Scored 20+ Points:00Had 5+ Assists:00Had 3+ Blocks:00Had 3+ Steals:00Made 3+ 3-Pointers:00Led Team in Rebounding:00Led Team in Assists:00Led Team in Steals:00	FREE THROWS ATTEMPTED	Scored 10+ Points:	0	0
Had 5+ Assists:00Had 3+ Blocks:00Had 3+ Steals:00Made 3+ 3-Pointers:00Led Team in Scoring:00Led Team in Rebounding:00Led Team in Assists:00Led Team in Steals:00			0	0
Had 3+ Blocks:00Had 3+ Steals:00Had 3+ Steals:00Made 3+ 3-Pointers:00Led Team in Scoring:00Led Team in Rebounding:00Led Team in Assists:00Led Team in Steals:00				
Had 3+ Steals:00Made 3+ 3-Pointers:00Led Team in Scoring:00Led Team in Rebounding:00Led Team in Assists:00Led Team in Steals:00			÷	-
Made 3+ 3-Pointers:00Led Team in Scoring:00Led Team in Rebounding:00Led Team in Assists:00Led Team in Steals:00				
Led Team in Scoring:00Led Team in Rebounding:00Led Team in Assists:00Led Team in Steals:00			•	-
Led Team in Rebounding:00Led Team in Assists:00Led Team in Steals:00			•	
Led Team in Assists:00Led Team in Steals:00				
		•		
Led Team in Blocks: 0 0		Led Team in Steals:	0	0
		Led Team in Blocks:	0	0
Double-Double: 0 0		Double-Double:	0	0

	_
twitter.com/iowahoops	

G/GS

7/0

CAREER STATS

YEAR

Fresh.

2020-21 GAME-BY-GAME STATS

				Tot	al	3-Pointers		Free th	rows	I	Rebo	und	5							
Opponent	Date	GS	MIN	FG-FGA	PCT	3FG-3FGA	РСТ	FT-FTA	РСТ	OFF	DEF	тот	AVG	PF	Α	T/O	BLK S	TL	PTS	AVG
N.C. Central	11/25/2020		03:26	0-1	.000	0-0	.000	1-2	.500	2	0	2	2.0	1	0	0	0	0	1	1.0
Western III.	12/03/2020		01:56	1-2	.500	0-0	.000	0-0	.000	2	0	2	2.0	0	0	0	0	0	2	1.5
lowa St.	12/11/2020		01:38	0-0	.000	0-0	.000	0-0	.000	0	1	1	1.7	0	0	0	0	0	0	1.0
Northern III.	12/13/2020		03:56	0-0	.000	0-0	.000	0-0	.000	0	0	0	1.3	1	0	0	0	0	0	0.8
at Michigan St.	02/13/2021		01:48	0-1	.000	0-0	.000	0-2	.000	1	1	2	1.4	2	0	0	0	0	0	0.6
Nebraska	03/04/2021		03:03	2-2	1.000	0-0	.000	0-0	.000	1	0	1	1.3	0	0	0	0	0	4	1.2
vs Illinois	03/13/2021		00:36	0-0	.000	0-0	.000	0-0	.000	0	0	0	1.1	1	0	0	0	0	0	1.0
Totals		0	16:23	3-6	.500	0-0	.000	1-4	.250	6	2	8	1.1	5	0	0	0	0	7	1.0

•	Netted a season-best for	our points on 2-of-2	shooting from the	field in victory	over Nebraska

- road win at Michigan State
- McCaffery (Gabe Olaseni, 2012-15)

WADE										
C. Central (11/25/20)		Season	Career				*	1		
ATTEMPTED	Scored 10+ Points:	0	0					1.18		
ST AT MICH STATE (2/13/21)	Scored 15+ Points:	0	0				-	2		
	Scored 20+ Points:	0	0							
	Had 5+ Assists:	0	0				10			
	Had 3+ Blocks:	0	0				7 7	7		
	Had 3+ Steals:	0	0				<.	,		
	Made 3+ 3-Pointers:	0	0			- 6		* Č	~	
	Led Team in Scoring:	0	0					6		
	Led Team in Rebounding:	0	0			0				
	Led Team in Assists:	0	0							
	Led Team in Steals:	0	0							
	Led Team in Blocks:	0	0							
	Double-Double:	0	0							
-										
FG-A PCT 3-PT	PCT FT-A PC	T REB	AVG	PF-FO	AST	то	BLK	STL	PTS	AVG
3-6 .500 0-0	.000 1-4 .25	0 8	1.1	5-0	0	0	0	0	7	1.0



11 TONY PERKINS

POINTS SEASON: 4, 6X, LAST VS. ILLINOIS (3/13/21) REBOUNDS SEASON: 7 VS. N. ILLINOIS (12/13/20) ASSISTS SEASON: 3 VS. NEBRASKA (3/4/21) BLOCKS SEASON: 1 AT MICHIGAN STATE (2/13/21) STEALS SEASON: 2 VS. N. ILLINOIS (12/13/20) MINUTES SEASON: 15 AT INDIANA (2/7/21) FIELD GOALS MADE SEASON: 2, 3X, LAST AT N'WESTERN (1/17/21) FIELD GOALS ATTEMPTED Tallied a season-high four points six times, including Iowa's game versus #3 Illinois at the B1G Tournament SEASON: 6 VS. N. ILLINOIS (12/13/20) Credited with a personal-best three assists in victory over Nebraska **3-POINT FIELD GOALS MADE** . Netted four points in home win over Michigan State SEASON: - - -Provided a defensive spark playing seven meaningful minutes at #19 Illinois Tallied four points in six minutes of action in win at Northwestern **3-POINT FIELD GOALS ATTEMPTED** Recorded personal bests in minutes played (10), field goal attempts (6) rebounds (7), points (4), and steals (2) SEASON: 1, 2X, LAST VS. NEBRASKA (3/4/21) in win over Northern Illinois **PRODUCTION TRACKER** FREE THROWS MADE SEASON: 3 AT INDIANA (2/7/21) Season Career FREE THROWS ATTEMPTED Scored 10+ Points: 0 0 SEASON: 4 AT INDIANA (2/7/21) Scored 15+ Points: 0 0 Scored 20+ Points: 0 0 Had 5+ Assists: 0 0 Had 3+ Blocks: 0 0 Had 3+ Steals: 0 0 Made 3+ 3-Pointers: 0 0 Led Team in Scoring: 0 0 Led Team in Rebounding: 0 0 Led Team in Assists: 0 0 Led Team in Steals: 1 1 Led Team in Blocks: 0 0 Double-Double: 0 0 CAREER STATS YEAR G/GS FG-A РСТ 3-PT РСТ FT-A РСТ REB AVG PF-FO AST Fresh. 23/0 13-29 .448 0-2 .000 7-15 .467 30 1.3 17-0 14

2020-21 GAME-BY-GAME STATS

				Tot	al	3-Point	ers	Free t	nrows	I	Rebo	unds	5							
Opponent	Date	GS	MIN	FG-FGA	PCT	3FG-3FGA	РСТ	FT-FTA	PCT	OFF	DEF	тот	AVG	PF	Α	T/O	BLK	STL	PTS	AVG
N.C. Central	11/25/2020		09:15	2-5	.400	0-0	.000	0-0	.000	0	0	0	0.0	2	2	0	0	1	4	4.0
Southern U.	11/27/2020		05:35	0-1	.000	0-0	.000	0-0	.000	1	0	1	0.5	1	0	0	0	0	0	2.0
Western III.	12/03/2020		06:39	0-0	.000	0-0	.000	0-0	.000	0	1	1	0.7	1	0	0	0	0	0	1.3
lowa St.	12/11/2020		03:33	1-1	1.000	0-0	.000	2-2	1.000	1	0	1	0.8	1	0	0	0	0	4	2.0
Northern III.	12/13/2020		10:20	2-6	.333	0-1	.000	0-0	.000	4	3	7	2.0	0	2	0	0	2	4	2.4
at Minnesota	12/25/2020		00:13	0-0	.000	0-0	.000	0-0	.000	0	0	0	1.7	1	0	0	0	0	0	2.0
at Rutgers	01/02/2021		05:28	0-1	.000	0-0	.000	1-2	.500	0	0	0	1.4	0	0	1	0	0	1	1.9
at Maryland	01/07/2021		01:16	0-0	.000	0-0	.000	0-0	.000	0	0	0	1.3	0	0	0	0	0	0	1.6
at Northwestern	01/17/2021		06:04	2-2	1.000	0-0	.000	0-0	.000	0	0	0	1.1	0	0	0	0	0	4	1.9
Indiana	01/21/2021		06:17	0-1	.000	0-0	.000	0-0	.000	0	1	1	1.1	1	0	0	0	0	0	1.7
at Illinois	01/29/2021		06:51	1-2	.500	0-0	.000	0-1	.000	1	2	3	1.3	0	2	0	0	0	2	1.7
Michigan St.	02/02/2021		13:16	2-2	1.000	0-0	.000	0-1	.000	0	1	1	1.3	3	0	0	0	0	4	1.9
Ohio St.	02/04/2021		00:22	0-0	.000	0-0	.000	0-0	.000	0	0	0	1.2	1	0	0	0	0	0	1.8
at Indiana	02/07/2021		14:54	0-0	.000	0-0	.000	3-4	.750	1	1	2	1.2	1	0	1	0	0	3	1.9
Rutgers	02/10/2021		05:54	0-1	.000	0-0	.000	0-0	.000	1	1	2	1.3	2	1	0	0	0	0	1.7
at Michigan St.	02/13/2021		09:46	0-0	.000	0-0	.000	1-2	.500	0	3	3	1.4	1	1	1	1	0	1	1.7
Penn St.	02/21/2021		00:28	0-0	.000	0-0	.000	0-0	.000	0	0	0	1.3	0	0	0	0	0	0	1.6
at Michigan	02/25/2021		04:11	0-1	.000	0-0	.000	0-0	.000	1	0	1	1.3	0	0	0	0	0	0	1.5
Nebraska	03/04/2021		10:54	0-1	.000	0-1	.000	0-2	.000	0	3	3	1.4	0	3	0	0	1	0	1.4
Wisconsin	03/07/2021		03:23	0-0	.000	0-0	.000	0-0	.000	0	1	1	1.4	0	0	0	0	0	0	1.4
vs Wisconsin	03/12/2021		00:33	0-0	.000	0-0	.000	0-0	.000	0	0	0	1.3	0	0	0	0	0	0	1.3
vs Illinois	03/13/2021		04:36	2-4	.500	0-0	.000	0-0	.000	0	1	1	1.3	2	1	0	0	0	4	1.4
vs Grand Canyon	03/20/2021		05:43	1-1	1.000	0-0	.000	0-1	.000	0	2	2	1.3	0	2	0	0	0	2	1.4
Totals		0	135:30	13-29	.448	0-2	.000	7-15	.467	10	20	30	1.3	17	14	3	1	4	33	1.4

Freshman • Guard • 6-4 • 210

Indianapolis, Indiana • Lawrence North

twitter.com/iowahoops



BLK

1

STL

4

то

3

PTS

33

AVG

1.4

JOE TOUSSAINT



POINTS

SEASON: 14 VS. GONZAGA (12/19/20) CAREER: 18 VS. PENN STATE (1/4/20)

REBOUINDS

SEASON: 5 AT N'WESTERN (1/17/21) CAREER: 8 VS. CAL POLY (11/24/19)

ASSISTS

SEASON: 7, 2X, LAST AT OHIO STATE (2/28/21) CAREER: 8 VS. PENN STATE (2/29/20)

BLOCKS

SEASON: 1 VS. W. ILLINOIS (12/3/20) CAREER: 1, 3X, LAST VS. W. ILLINOIS (12/3/20)

STEALS

SEASON: 6 AT MARYLAND (1/7/21) CAREER: 6 AT MARYLAND (1/7/21)

MINUTES

SEASON: 20 VS. MICHIGAN STATE (2/2/21) CAREER: 34 AT NEBRASKA (1/7/20)

FIELD GOALS MADE

SEASON: 6 VS. GONZAGA (12/19/20) CAREER: 7 AT NEBRASKA (1/7/20)

FIELD GOALS ATTEMPTED SEASON: 11 VS. GONZAGA (12/19/20) CAREER: 18 AT NEBRASKA (1/7/20)

3-POINT FIELD GOALS MADE

SEASON: 1, 3X, LAST VS. GCU (3/20/21) CAREER: 2, 4X, LAST AT ILLINOIS (3/8/20)

3-POINT FIELD GOALS ATTEMPTED

SEASON: 2 VS. GONZAGA (12/19/20) CAREER: 5 AT NEBRASKA (1/7/20)

FREE THROWS MADE SEASON: 5 AT MINNESOTA (12/25/20) CAREER: 9 VS. SAN DIEGO STATE (11/29/19)

FREE THROWS ATTEMPTED SEASON: 8 AT MINNESOTA (12/25/20)

CAREER: 9 VS. SAN DIEGO STATE (11/29/19)

CAREER STATS

YEAR	G/GS	FG-A	РСТ	3-PT	РСТ	FT-A	РСТ	REB	AVG	PF-FO	AST	то	BLK	STL	PTS	AVG
Fresh.	31/20	68-180	.378	11-37	.297	54-65	.831	62	2.0	62-1	90	62	2	36	201	6.5
Soph.	30/0	40-96	.417	3-11	.273	27-44	.614	35	1.2	47-0	71	42	1	22	110	3.7
TOTALS	61/20	108-276	.391	14-48	.292	81-109	.743	97	1.6	109-1	161	104	3	58	311	5.1

2020-21 GAME-BY-GAME STATS

Sophomore • Guard • 6-0 • 190

Bronx, New York • Cardinal Hayes HS

				Tot	- 1	3-Point		Free t			Rebo		_							
0	Data	GS	MIN	FG-FGA		3-Point 3FG-3FGA		FT-FTA		OFF				DE	Α	T /O		CTI	PTS	AVC
Opponent	Date	65								-										
N.C. Central	11/25/2020		16:27	1-2	.500	1-1	1.000	0-0	.000	0	2	2	2.0	2	3	3	0	3	3	3.0
Southern U.	11/27/2020		16:44	2-5	.400	1-1	1.000	0-0	.000	0	0	0	1.0	1	4	2	0	0	5	4.0
Western III.	12/03/2020		14:14	2-5	.400	0-0	.000	2-3	.667	0	1	1	1.0	2	2	2	1	1	6	4.7
North Carolina	12/08/2020		11:38	2-3	.667	0-1	.000	2-3	.667	0	1	1		2	3	1	0	0	6	5.0
lowa St.	12/11/2020		12:55	2-5	.400	0-1	.000	0-0	.000	0	0	0	0.8	2	7	0	0	0	4	4.8
Northern III.	12/13/2020		17:44	2-4	.500	0-0	.000	2-2	1.000	0	2	2	1.0	1	2	2	0	0	6	5.0
vs Gonzaga	12/19/2020		17:27	6-11	.545	0-2	.000	2-4	.500	2	0	2	1.1	2	2	3	0	1	14	6.3
Purdue	12/22/2020		11:14	0-1	.000	0-0	.000	0-0	.000	0	0	0	1.0	1	4	2	0	1	0	5.5
at Minnesota	12/25/2020		17:09	1-6	.167	0-1	.000	5-8	.625	1	1	2	1.1	4	3	0	0	0	7	5.7
Northwestern	12/29/2020		04:20	0-2	.000	0-0	.000	0-0	.000	0	0	0	1.0	1	0	1	0	1	0	5.1
at Rutgers	01/02/2021		07:05	0-2	.000	0-0	.000	0-0	.000	0	0	0	0.9	0	0	1	0	1	0	4.6
at Maryland	01/07/2021		15:16	2-6	.333	0-1	.000	0-0	.000	0	2	2	1.0	1	1	2	0	6	4	4.6
Minnesota	01/10/2021		06:49	1-3	.333	0-0	.000	0-0	.000	0	0	0	0.9	2	2	1	0	0	2	4.4
at Northwestern	01/17/2021		12:32	1-3	.333	0-0	.000	3-4	.750	1	4	5	1.2	3	3	3	0	1	5	4.4
Indiana	01/21/2021		07:39	2-2	1.000	0-0	.000	3-4	.750	0	0	0	1.1	4	1	0	0	1	7	4.6
at Illinois	01/29/2021		12:39	3-5	.600	0-0	.000	0-0	.000	1	0	1	1.1	1	0	2	0	1	6	4.7
Michigan St.	02/02/2021		20:44	3-5	.600	0-1	.000	4-6	.667	0	1	1	1.1	3	6	1	0	1	10	5.0
Ohio St.	02/04/2021		06:36	0-1	.000	0-0	.000	0-0	.000	0	1	1	1.1	2	2	1	0	0	0	4.7
at Indiana	02/07/2021		03:52	0-1	.000	0-0	.000	0-0	.000	0	0	0	1.1	0	0	2	0	0	0	4.5
Rutgers	02/10/2021		04:52	0-1	.000	0-0	.000	0-0	.000	0	0	0	1.0	1	1	1	0	0	0	4.3
at Michigan St.	02/13/2021		11:37	1-2	.500	0-0	.000	0-0	.000	0	0	0	1.0	0	4	0	0	0	2	4.1
at Wisconsin	02/18/2021		04:00	1-1	1.000	0-0	.000	0-0	.000	0	0	0	0.9	0	1	1	0	0	2	4.0
Penn St.	02/21/2021		07:22	0-2	.000	0-0	.000	0-2	.000	2	2	4	1.0	1	0	2	0	0	0	3.9
at Michigan	02/25/2021		07:01	0-1	.000	0-0	.000	1-2	.500	0	0	0	1.0	3	0	1	0	0	1	3.8
at Ohio St.	02/28/2021		13:36	1-3	.333	0-0	.000	1-2	.500	1	1	2	1.0	1	7	1	0	1	3	3.7
Nebraska	03/04/2021		16:19	2-2	1.000	0-0	.000	0-0	.000	0	4	4	1.2	2	4	1	0	3	4	3.7
Wisconsin	03/07/2021		11:56	2-4	.500	0-1	.000	2-4	.500	0	0	0	1.1	2	2	1	0	0	6	3.8
vs Wisconsin	03/12/2021		09:49	1-6	.167	0-0	.000	0-0	.000	1	2	3	1.2	2	3	2	0	0	2	3.8
vs Illinois	03/13/2021		05:33	0-0	.000	0-0	.000	0-0	.000	0	1	1	1.2	0	2	2	0	0	0	3.6
vs Grand Canyon	03/20/2021		10:50	2-2	1.000	1-1	1.000	0-0	.000	0	1	1	1.2	1	2	1	0	0	5	3.7
Totals	00/20/2021	0	335:59	40-96	.417	3-11	.273	27-44	.614	9	26	35	1.2	47	71		1	•	110	3.7
TULAIS		0	222:28	40-90	.41/	5-11	.275	27-44	.014	9	20	22	1.2	4/	/1	42	<u> </u>	22	110	5.7

Ranks third on the team in steals (22)

- Credited with multiple assists in six straight games, including Saturday's victory over Grand Canyon
- Totaled a game-best three steals to go along with four points, four rebounds, and four assists in win over Nebraska Tied a season best with a game-high seven assists in road win at #4 Ohio State .
- Provided a spark off the bench in home win over Michigan State, totaling 10 points and a game-best six assists
- Totaled seven points, one steal, and an assist in the final 1:46 against Indiana Snagged a season-high five rebounds, while also totaling five points, three assists, and a steal in win at Northwestern
- Recorded game and career-high six steals at Maryland
- Did not play second half of Northwestern game on Dec. 29 (sprained ankle) and only one minute of the second half of the Rutgers game (poked in the eye) on Jan. 2
- Scored 12 of his season-high 14 points in the first half against #1 Gonzaga
- Dished out a season-best seven assists (one shy of career high) against Iowa State with zero turnovers
- Started the last 20 games at point guard last season as a freshman
- Led lowa in steals (36) and tied for seventh in the Big Ten in steals per game (1.2) a year ago
 - His 2.9 assists per game in 2019-20 were second most by Big Ten freshmen

RODUCTION TRACKER

	Season	Career	
Scored 10+ Points:	2	9	
Scored 15+ Points:	0	1	A CONTRACTOR
Scored 20+ Points:	0	0	and the second second
Had 5+ Assists:	3	7	Interest of the second
Had 3+ Blocks:	0	1	A A A A A A A A A A A A A A A A A A A
Had 3+ Steals:	3	5	
Made 3+ 3-Pointers:	0	0	And
Led Team in Scoring:	0	0	RIDRIT
Led Team in Rebounding:	0	0	
Led Team in Assists:	3	12	
Led Team in Steals:	5	13	
Led Team in Blocks:	0	1	
Double-Double:	0	0	The second secon



4 AHRON ULIS

Freshman • Guard • 6-3 • 190 Chicago, Illinois • Marion Catholic

2020-21 GAME-BY-GAME STATS



				Tota		3-Pointe	ers	Free th	nrows		Rebo	unds	5							
Opponent	Date	GS	MIN	FG-FGA	PCT	3FG-3FGA	PCT	FT-FTA	PCT	OFF	DEF	тот	AVG	PF	Α	T/O	BLK	STL	PTS	AVG
N.C. Central	11/25/2020		09:40	0-0	.000	0-0	.000	5-6	.833	1	1	2	2.0	0	1	0	0	0	5	5.0
Southern U.	11/27/2020		10:26	1-2	.500	0-1	.000	4-4	1.000	0	0	0	1.0	1	1	0	0	0	6	5.5
Western III.	12/03/2020		08:49	0-0	.000	0-0	.000	2-2	1.000	1	0	1	1.0	0	2	2	0	0	2	4.3
lowa St.	12/11/2020		05:34	0-1	.000	0-1	.000	2-2	1.000	0	0	0	0.8	0	1	0	0	0	2	3.8
Northern III.	12/13/2020		13:47	2-4	.500	0-1	.000	0-0	.000	0	0	0	0.6	0	2	2	0	0	4	3.8
at Rutgers	01/02/2021		14:20	1-2	.500	0-0	.000	0-0	.000	1	2	3	1.0	0	4	0	0	0	2	3.5
at Maryland	01/07/2021		02:02	0-0	.000	0-0	.000	0-0	.000	0	0	0	0.9	0	0	0	0	0	0	3.0
at Northwestern	01/17/2021		04:01	0-0	.000	0-0	.000	2-2	1.000	0	0	0	0.8	1	0	0	0	0	2	2.9
Indiana	01/21/2021		00:19	0-0	.000	0-0	.000	0-0	.000	0	0	0	0.7	1	0	0	0	0	0	2.6
Michigan St.	02/02/2021		02:57	0-0	.000	0-0	.000	2-2	1.000	1	0	1	0.7	0	1	0	0	0	2	2.5
Ohio St.	02/04/2021		00:22	0-0	.000	0-0	.000	0-0	.000	0	0	0	0.6	0	0	0	0	0	0	2.3
at Indiana	02/07/2021		05:54	0-1	.000	0-0	.000	0-0	.000	0	1	1	0.7	0	0	0	0	0	0	2.1
Rutgers	02/10/2021		03:58	0-1	.000	0-0	.000	0-0	.000	0	0	0	0.6	1	0	0	0	0	0	1.9
at Michigan St.	02/13/2021		07:38	0-1	.000	0-0	.000	0-0	.000	1	2	3	0.8	1	0	0	0	0	0	1.8
at Michigan	02/25/2021		06:15	0-1	.000	0-0	.000	0-0	.000	0	0	0	0.7	1	0	2	0	0	0	1.7
Nebraska	03/04/2021		11:35	1-2	.500	0-0	.000	0-0	.000	0	2	2	0.8	2	4	0	0	1	2	1.7
Totals		0	107:37	5-15	.333	0-3	.000	17-18	.944	5	8	13	0.8	8	16	6	0	1	27	1.7

POINTS

SEASON: 6 VS. SOUTHERN (11/27/20)

REBOUNDS SEASON: 3, 2x, LAST AT MICH STATE (2/13/21)

ASSISTS SEASON: 4, 2X, LAST VS. NEBRASKA (3/4/21)

BLOCKS SEASON: - - -

STEALS SEASON: 1 VS. NEBRASKA (3/4/21)

MINUTES SEASON: 14, 2x, LAST AT RUTGERS (1/2/21)

FIFLD GOALS MADE SEASON: 2 VS. N. ILLINOIS (12/13/20)

FIELD GOALS ATTEMPTED SEASON: 4 VS. N. ILLINOIS (12/13/20)

3-POINT FIELD GOALS MADE SEASON: - - -

3-POINT FIELD GOALS ATTEMPTED SEASON: 1, 3x, LAST VS. N. ILLINOIS (12/13/20)

FREE THROWS MADE SEASON: 5 VS. N.C. CENTRAI

FREE THROWS ATTEMPTI SEASON: 6 VS. N.C. CENTRAL

Matched a personal best with three rebounds in 30-point win at Michigan State

- Played 14 key minutes off the bench in first career Big Ten game at #14 Rutgers, recording two points and a personal-best four assists
- Missed only one free throw (17-of-18, .944)
- Drained five three throws in his collegiate debut against N.C. Central
- Older brother, Tyler, played two seasons at Kentucky (2015-16) and picked 34th overall in the 2016 NBA Draft • by the Phoenix Suns

PRODUCTION TRACKER

•

al (11/25/2	20)				Season	Career							
TED		Scored 10-	+ Points:		0	0			T				
AL (11/25/2	20)	Scored 15-	+ Points:		0	0		61		-			
	,	Scored 20-	+ Points:		0	0			141				
		Had 5+ As	sists:		0	0			L				
		Had 3+ Blo	ocks:		0	0			5		2		
		Had 3+ Ste	eals:		0	0					1.		
		Made 3+ 3	-Pointers:		0	0					-		
		Led Team	in Scoring:		0	0				INV	TA L		
		Led Team	in Rebound	ing:	0	0					7		
		Led Team	in Assists:		1	1			-	- 4			
		Led Team	in Steals:		0	0				1111			
		Led Team	in Blocks:		0	0							
		Double-Do	ouble:		0	0					X		
РСТ	3-PT	РСТ	FT-A	РСТ	REB	AVG	PF-FO	AST	то	BLK	STL	PTS	AVG
.333	0-3	.000	17-18	.944	13	0.8	8-0	16	6	0	1	27	1.7

G/GS

16/0

FG-A

5-15

100

YEAR

Fresh.



10 JOE WIESKAMP



POINTS SEASON: 26 VS. RUTGERS (2/10/21) CAREER: 30 VS. NEBRASKA (2/8/20)

REBOUNDS

SEASON: 12 VS. INDIANA (1/21/21) CAREER: 12 VS. INDIANA (1/21/21)

ASSISTS

SEASON: 5, 2x, LAST VS. GCU (3/20/21) CAREER: 5, 2X, LAST VS. GCU (3/20/21)

BLOCKS

SEASON: 1, 9X, LAST VS. WISCONSIN (3/12/21) CAREER: 2, 6X, LAST VS. MINNESOTA (12/9/19)

STEALS

SEASON: 3, 2x, LAST VS. N'WESTERN (12/29/20) CAREER: 5 VS. MICHIGAN (2/1/19)

MINUTES

SEASON: 38, 2x, LAST AT INDIANA (2/7/21) CAREER: 40 AT NEBRASKA (3/10/19)

FIELD GOALS MADE

SEASON: 9, 2X, LAST VS. RUTGERS (2/10/21) CAREER: 10, 2X, LAST VS. NEBRASKA (2/8/20)

FIFLD GOALS ATTEMPTED

SEASON: 16 VS. GONZAGA (12/19/20) CAREER: 23 AT NEBRASKA (1/7/20)

3-POINT FIELD GOALS MADE

SEASON: 5, 6X, LAST AT OHIO STATE (2/28/21) CAREER: 6 VS. ILLINOIS (1/20/19)

3-POINT FIELD GOALS ATTEMPTED

SEASON: 9 AT OHIO STATE (2/28/21) CAREER: 10, 2X, LAST AT NEBRASKA (1/7/20)

FREE THROWS MADE SEASON: 9 VS. GRAND CANYON (3/20/21) CAREER: 9, 2X, LAST VS. GCU (3/20/21)

FREE THROWS ATTEMPTED SEASON: 10 VS. GRAND CANYON (3/20/21) CAREER: 10, 2X, LAST VS. GCU (3/20/21)

LAREE	K STATS)														
YEAR	G/GS	FG-A	РСТ	3-PT	РСТ	FT-A	РСТ	REB	AVG	PF-FO	AS	то	BLK	STL	PTS	AVG
Fresh.	35/35	125-256	.488	59-139	.424	79-103	.767	172	4.9	65-0	39	38	16	31	388	11.1
Soph.	31/31	144-337	.427	52-150	.347	95-111	.856	188	6.1	45-0	49	50	15	32	435	14.0
Junior	30/30	154-311	.495	70-150	.467	65-96	.677	200	6.7	48-0	48	40	9	29	443	14.8
TOTALS	96/96	423-904	.468	181-439	.412	239-310	.771	560	5.8	158-0	136	128	40	92	1,266	13.2

2020-21 GAME-BY-GAME STATS

				Tota	ıl	3-Point	ers	Free t	hrows		Rebo	ounds	;							
Opponent	Date	GS	MIN	FG-FGA	РСТ	3FG-3FGA	РСТ	FT-FTA	РСТ	OFF	DEF	тот	AVG	PF	Α	T/O	BLK	STL	PTS	AVG
N.C. Central	11/25/2020	*	18:14	2-4	.500	0-2	.000	5-6	.833	2	4	6	6.0	3	1	2	1	0	9	9.0
Southern U.	11/27/2020	*	22:46	5-12	.417	4-6	.667	2-4	.500	2	5	7	6.5	0	3	1	0	0	16	12.5
Western III.	12/03/2020	*	22:40	2-6	.333	2-4	.500	5-6	.833	1	4	5	6.0	2	0	1	0	0	11	12.0
North Carolina	12/08/2020	*	31:39	7-12	.583	5-7	.714	0-0	.000	2	7	9	6.8	3	5	3	0	1	19	13.8
lowa St.	12/11/2020	*	25:08	6-9	.667	0-1	.000	4-4	1.000	0	4	4	6.2	0	0	1	0	0	16	14.2
Northern III.	12/13/2020	*	19:06	9-13	.692	1-4	.250	1-3	.333	2	2	4	5.8	1	0	1	0	2	20	15.2
vs Gonzaga	12/19/2020	*	34:52	8-16	.500	3-8	.375	1-3	.333	3	6	9	6.3	2	4	2	0	3	20	15.9
Purdue	12/22/2020	*	31:56	6-13	.462	1-3	.333	4-4	1.000	3	6	9	6.6	0	1	1	1	2	17	16.0
at Minnesota	12/25/2020	*	38:28	3-13	.231	2-7	.286	6-7	.857	4	5	9	6.9	3	2	1	0	2	14	15.8
Northwestern	12/29/2020	*	26:30	3-8	.375	1-3	.333	3-4	.750	0	5	5	6.7	1	0	1	0	3	10	15.2
at Rutgers	01/02/2021	*	25:22	2-9	.222	0-4	.000	4-7	.571	1	6	7	6.7	3	0	3	0	1	8	14.5
at Maryland	01/07/2021	*	16:43	3-6	.500	0-2	.000	0-1	.000	1	3	4	6.5	0	0	0	0	0	6	13.8
Minnesota	01/10/2021	*	35:50	7-9	.778	3-3	1.000	3-4	.750	0	6	6	6.5	1	2	3	0	0	20	14.3
at Northwestern	01/17/2021	*	26:51	6-10	.600	2-3	.667	2-4	.500	1	3	4	6.3	2	3	0	0	0	16	14.4
Indiana	01/21/2021	*	33:15	6-10	.600	3-5	.600	1-3	.333	2	10	12	6.7	2	2	2	0	2	16	14.5
at Illinois	01/29/2021	*	32:35	6-13	.462	5-7	.714	2-2	1.000	1	3	4	6.5	2	1	2	0	0	19	14.8
Michigan St.	02/02/2021	*	24:27	2-7	.286	1-4	.250	0-0	.000	0	1	1	6.2	1	0	0	1	1	5	14.2
Ohio St.	02/04/2021	*	36:34	6-14	.429	4-8	.500	1-2	.500	1	9	10	6.4	1	2	0	0	1	17	14.4
at Indiana	02/07/2021	*	37:37	7-12	.583	3-7	.429	1-1	1.000	0	8	8	6.5	3	0	2	1	2	18	14.6
Rutgers	02/10/2021	*	34:43	9-14	.643	5-7	.714	3-4	.750	0	10	10	6.7	2	1	0	0	1	26	15.2
at Michigan St.	02/13/2021	*	28:26	7-13	.538	5-7	.714	2-2	1.000	0	7	7	6.7	2	3	0	1	1	21	15.4
at Wisconsin	02/18/2021	*	29:50	6-9	.667	5-6	.833	0-0	.000	1	7	8	6.7	3	2	4	1	1	17	15.5
Penn St.	02/21/2021	*	32:33	4-11	.364	1-5	.200	2-4	.500	2	9	11	6.9	4	4	6	0	2	11	15.3
at Michigan	02/25/2021	*	29:15	4-9	.444	1-5	.200	2-2	1.000	0	5	5	6.8	0	0	1	0	1	11	15.1
at Ohio St.	02/28/2021	*	35:18	7-13	.538	5-9	.556	0-2	.000	0	6	6	6.8	1	2	0	0	1	19	15.3
Nebraska	03/04/2021	*	22:41	4-9	.444	2-6	.333	1-4	.250	2	5	7	6.8	1	2	1	1	1	11	15.1
Wisconsin	03/07/2021	*	11:44	5-5	1.000	2-2	1.000	0-0	.000	0	1	1	6.6	0	1	1	0	0	12	15.0
vs Wisconsin	03/12/2021	*	34:41	5-13	.385	0-4	.000	0-1	.000	2	5	7	6.6	2	1	1	1	0	10	14.8
vs Illinois	03/13/2021	*	36:49	4-12	.333	3-7	.429	1-2	.500	3	4	7	6.6	2	1	0	1	1	12	14.7
vs Grand Canyon	03/20/2021	*	36:18	3-7	.429	1-4	.250	9-10	.900	0	8	8	6.7	1	5	0	0	0	16	14.8
Totals		30	872:50	154-311	.495	70-150	.467	65-96	.677	36	164	200	6.7	48	48	40	9	29	443	14.8

Junior • Guard/Forward • 6-6 • 212

Muscatine, Iowa • Muscatine HS

Second-team All-Big Ten by vote of league coaches and media

- Two-time USBWA All-District VI honoree (2020, 2021)
- Only player in the country with 400+ points, 200+ rebounds, 70+ 3-pointers, and 25+ steals this season
- Totaled 16 points, tying a career high in assists (5), and free throws made (9) and attempted (10), in win over GCU lowa's second leading scorer (14.8) and rebounder (6.7) Made five 3-pointers six times in 2020-21, the most of any player from a major conference

- Made a combined 51 triples over the last 19 games (2.7 per game) Combined for 22 points, 14 rebounds in two B1G Tournament games (Wisconsin, Illinois)
- 2021 Jerry West Award finalist; was a Jerry West Award semifinalist a year ago First Hawkeye junior in school history with 1,250+ points, 550+ rebounds, 175+ 3-pointers, 100+ assists, 75+ steals Recorded 12 points (5-5 FG's and 2-2 3-pt FG's) in 11:44 before injury in home win over #25 Wisconsin Totaled 19 points, bolstered by five 3-pointers made, and six rebounds in road win at #4 Ohio State Ranks ninth in career 3-pointers made (181) and 24th in career scoring (1,266) at Iowa

- Pulled down 7+ defensive rebounds in eight of Iowa's last 16 contests
- Third in the Big Ten in 3-pointers (70), ninth in attempts (146), and seventh in defensive rebounds (5.47)

- First on the team in steals (29) and first in the Big Ten in 3-point accuracy, in Big Ten games only (.495) Big Ten Player of the Week (Feb. 15) after averaging 23.5 points, 8.5 rebounds, two assists, one steal Tallied a game-best 21 points, bolstered by 5-of-7 shooting from 3-point range, in road win at Michigan State Tallied a game and season-best 26 points in home contest versus Rutgers, while also grabbing 10 defensive rebounds for his third double-double of the season; equaled a season high with five 3-pointers made
- Team-high 19 points (5-of-7 3-pointers) at Illinois; the five triples equaled a season high
- Netted 16 points and grabbed a career-best 12 rebounds (10 defensive) in home game versus Indiana Sank season-high five triples in win over #16 North Carolina

PRODUCTION TRACKER

	Season	Career	
Scored 10+ Points:	26	71	
Scored 15+ Points:	17	40	
Scored 20+ Points:	5	14	
Had 5+ Assists:	2	2	
Had 3+ Blocks:	0	0	
Had 3+ Steals:	2	6	
Made 3+ 3-Pointers:	12	30	
Led Team in Scoring:	4	14	
Led Team in Rebounding:	7	16	- PAR A SA - A
Led Team in Assists:	2	8	
Led Team in Steals:	11	32	
Led Team in Blocks:	2	10	
Double-Double:	4	8	

facebook.com/hawkeyehoops 👧 instagram.com/iowahoops

hawkeyesports.com



GAME-BY-GAME RESULTS

Overall:	22-8 Big Ten:	14-6	Home:	14-2 Away:	6-4	Neutral: 2-2
Date	Opponent	Result	Attend.	Top Scorer		Top Rebounder
Nov. 25	N.C. Central	W, 97-67	535	Luka Garza, 26		Luka Garza, 10
Nov. 27	Southern	W, 103-76	535	Luka Garza, 41		Luka Garza, 9
Dec. 3	Western Illinois	W, 99-58	543	Luka Garza, 35		Luka Garza, 10
^ Dec. 8	#16 North Carolina	W, 93-80	583	Jordan Bohannon, 24		Luka Garza, 14
+ Dec. 11	Iowa State	W, 105-77	560	Luka Garza, 34		Jack Nunge, 10
Dec. 13	Northern Illinois	W, 106-53	546	Luka Garza, 23		Luka Garza, 8
# Dec. 19	#1 Gonzaga	L, 88-99	243	Luka Garza, 30		Luka Garza, 10
* Dec. 22	Purdue	W, 70-55	536	Luka Garza, 22		Garza/Wieskamp, 9
* Dec. 25	at Minnesota	L, 95-102 (OT)	0	Luka Garza, 32		Luka Garza, 17
* Dec. 29	#19 Northwestern	W, 87-72	464	Jordan Bohannon, 24		Luka Garza, 6
* Jan. 2	at #14 Rutgers	W, 77-75	0	Luka Garza, 25		Keegan Murray, 9
* Jan. 7	at Maryland	W, 89-67	0	Luka Garza, 24		Luka Garza, 7
* Jan. 10	#16 Minnesota	W, 86-71	569	Luka Garza, 33		Jack Nunge, 10
* Jan. 17	at Northwestern	W, 96-73	0	Luka Garza, 17		Luka Garza, 10
* Jan. 21	Indiana	L, 69-81	566	Luka Garza, 28		Garza/Wieskamp, 12
* Jan. 29	at #19 Illinois	L, 75-80	190	Garza/Wieskamp, 19		Keegan Murray, 8
* Feb. 2	Michigan State	W, 84-78	557	Luka Garza, 27		Luka Garza, 12
* Feb. 4	#7 Ohio State	L, 85-89	503	Bohannon/Nunge, 18		Joe Wieskamp, 10
* Feb. 7	at Indiana	L, 65-67	0	Garza/Wieskamp, 18		Joe Wieskamp, 8
* Feb. 10	#25 Rutgers	W, 79-66	560	Joe Wieskamp, 26		Wieskamp/Garza, 10
* Feb. 13	at Michigan State	W, 88-58	0	Joe Wieskamp, 21		Jack Nunge, 11
* Feb. 18	at #21 Wisconsin	W, 77-62	0	Luka Garza, 30		Keegan Murray, 12
* Feb. 21	Penn State	W, 74-68	566	Luka Garza, 23		Wieskamp/Wieskamp, 11
* Feb. 25	at #3 Michigan	L, 57-79	83	Luka Garza, 16		Connor McCaffery, 8
* Feb. 28	at #4 Ohio State	W, 73-57	0	Luka Garza, 24		Luka Garza, 11
* March 4	Nebraska	W, 102-64	549	Jordan Bohannon, 26		Luka Garza, 8
* March 7	#25 Wisconsin	W, 77-73	582	Luka Garza, 21		Luka Garza, 16
% March 1	2 vs. Wisconsin	W, 62-57	7,735	Luka Garza, 24		Luka Garza, 9
% March 1	3 vs. #3 Illinois	L, 71-82	8,000	Luka Garza, 21		Luka Garza, 12
& March 2	0 vs. Grand Canyon	W, 86-74	986	Luka Garza, 24		Joe Wieskamp, 8

- ^ ACC/Big Ten Challenge
- + Iowa Corn Cy-Hawk Game
- # Sioux Falls, South Dakota
- * Big Ten Conference Game
- % Big Ten Tournament -- Indianapolis

& - NCAA Tournament - Indianapolis





😪 🛛 GAME-BY-GAME STATISTICS

Team	Score	FG-A	РСТ	3-PT. FG	РСТ	FT-FTA	РСТ	REB	PF	AST	то	BLK	STL
at lowa	97	32-66	.485	10-30	.333	23-29	.793	44	16	20	9	7	9
N.C. Central	67	24-57	.421	6-19	.316	13-17	.765	28	24	13	15	2	4
at lowa	103	34-61	.557	12-24	.500	23-31	.742	36	17	28	10	6	4
<u>Southern</u>	76	27-70	.386	7-21	.333	15-19	.789	42	28	12	16	2	5
at lowa	99	33-70	.471	8-23	.348	25-33	.758	57	17	25	11	7	4
Western Illinois	58	24-80	.300	6-31	.194	4-10	.400	44	23	17	14	5	6
at lowa	93	34-76	.447	17-40	.425	8-14	.571	38	17	22	11	5	8
<u>#16 North Carolina</u>	80	31-65	.477	6-15	.400	12-20	.600	47	18	22	18	2	7
at Iowa	105	37-68	.544	11-29	.379	20-24	.833	38	12	20	7	3	6
Iowa State	77	28-64	.438	13-32	.406	8-10	.800	32	17	11	17	3	4
at lowa	106	41-73	.562	12-18	.400	12-18	.667	45	9	29	8	7	12
lowa State	53	24-70	.343	2-15	.133	3-9	.333	39	17	10	18	1	5
Iowa	88	35-75	.467	4-22	.182	14-26	.538	37	20	16	12	5	7
<u>vs. #1 Gonzaga</u>	99	36-70	.514	13-26	.500	14-24	.583	49	23	25	18	2	8
at lowa	70	24-56	.429	12-34	.353	10-14	.714	37	10	21	11	4	6
Purdue	55	23-58	.397	8-25	.320	1-3	.333	35	16	17	14	3	6
lowa	95	29-78	.372	10-30	.300	27-38	.711	55	22	17	7	1	6
<u>at Minnesota (OT)</u>	102	30-67	.448	17-43	.395	25-29	.862	38	22	22	8	5	3
lowa	87	28-58	.483	11-26	.423	20-25	.800	36	12	17	9	2	6
#19 Northwestern	72	26-59	.441	11-25	.440	9-12	.750	32	17	15	12	2	5
Iowa	77	26-56	.464	7-18	.389	18-23	.783	40	13	13	15	9	8
at #14 Rutgers	75	31-71	.437	9-23	.391	4-12	.333	39	21	19	10	8	11
Iowa	89	36-67	.537	13-26	.500	4-6	.667	37	10	22	11	2	9
at Maryland	67	26-60	.433	12-35	.343	3-6	.500	32	10	18	16	1	4
at Iowa	86	31-56	.554	9-14	.643	15-21	.714	41	15	27	10	2	3
<u>#16 Minnesota</u>	71	25-71	.352	10-34	.294	11-16	.688	36	17	15	7	2	7
lowa	96	33-58	.579	10-24	.417	20-26	.769	40	14	22	9	6	2
at Northwestern	73	27-65	.415	9-33	.273	10-14	.714	27	22	19	6	2	3
at lowa	69	24-63	.381	5-23	.217	16-21	.762	46	25	14	12	3	5
Indiana	81	26-53	.491	8-17	.471	21-35	.600	32	20	15	8	4	6
lowa	75	31-72	.431	10-25	.400	3-6	.500	33	15	17	8	4	4
at #19 Illinois	80	29-58	.500	8-19	.421	14-17	.824	39	14	15	14	1	6
at lowa	84	28-56	.500	5-17	.294	23-35	.657	38	17	16	5	5	3
Michigan State	78	28-70	.400	12-29	.414	10-15	.667	42	28	16	8	4	3
at Iowa	85	30-68	.477	14-32	.438	11-17	.647	36	13	20	6	0	4
<u>#7 Ohio State</u>	89	31-65	.477	14-32	.438	13-19	.684	43	19	20	6	4	4
lowa	65	19-51	.373	8-21	.381	19-22	.864	36	21	5	11	5	5
<u>at Indiana</u>	67	23-64	.359	6-23	.261	15-24	.625	44	19	15	9	5	8
at lowa	79	26-60	.433	11-23	.478	16-20	.800	42	13	20	10	5	6
#25 Rutgers	66	28-64	.438	6-28	.214	4-6	.667	31	20	18	11	4	6
lowa	88	32-65	.492	13-25	.520	11-19	.579	46	18	24	5	5	4
at Michigan State	58	22-62	.355	6-21	.286	8-16	.500	37	19	18	8	2	3
lowa	77	26-51	.510	12-19	.632	13-19	.684	41	13	16	11	4	2
at #21 Wisconsin	62	21-70	.300	13-34	.382	7-12	.583	37	19	13	5	4	3
at lowa	74	26-58	.448	10-25	.400	12-22	.545	46	16	19	16	3	5
Penn State	68	22-62	.355	11-33	.333	13-17	.765	35	20	13	10	2	10
lowa	57	21-59	.356	6-19	.316	9-11	.818	32	13	4	9	3	4
at #3 Michigan	79	33-70	.471	8-17	.471	5-6	.833	41	13	13	7	2	5
lowa	73	29-62	.468	10-24	.417	5-9	.556	34	13	22	5	1	2
at #4 Ohio State	57	23-51	.451	5-17	.294	6-10	.600	31	13	8	13	2	3
at lowa	102	38-74	.514	16-43	.372	10-16	.625	45	10	25	8	7	12
Nebraska	64	22-65	.338	12-36	.333	8-10	.800	38	11	14	20	2	3
at Iowa	77	28-55	.509	7-23	.304	14-20	.700	36	12	17	10	7	2
#25 Wisconsin	73	28-60	.467	9-24	.375	8-8	1.000	28	21	16	7	2	7
lowa	62	26-64	.406	2-20	.100	8-10	.800	37	15	18	8	10	6
vs. Wisconsin	57	22-57	.386	7-17	.412	6-6	1.000	35	15	11	14	4	3
lowa	71	26-64	.406	8-24	.333	11-14	.786	35	18	19	12	3	5
vs. #3 Illinois	82	32-66	.485	3-15	.200	15-20	.750	42	14	22	8	6	7
lowa	86	29-54	.537	10-22	.455	18-24	.750	33	15	17	6	6	4
vs. Grand Canyon	74	30-70	.429	7-26	.269	7-11	.636	37	20	19	7	4	4





SEASON & CAREER BESTS/THE LAST TIME...

Season Bests

Player	Points	3-Pointers	Rebounds	Assists	Blocks	Steals
Austin Ash	6, N. Illinois	2, N. Illinois	2, Nebraska	1, twice		1, N. Illinois
Michael Baer	2, Nebraska		1, N. Illinois		1, N. Illinois	1, Nebraska
Jordan Bohannon	26, Nebraska	8, Nebraska	7, Indiana	14, Minnesota		2, three times
CJ Fredrick	23, Minnesota	5, twice	3, Northwestern	6, Southern	1, four times	2, North Carolina
Luka Garza	41, Southern	6, Iowa State	17, Minnesota	5, Ohio State	4, three times	3, twice
Connor McCaffery	16, Michigan St	4, Michigan St	8, Michigan	10, Maryland	1, Southern	3, Wisconsin
Patrick McCaffery	19, Nebraska	3, Nebraska	6, twice	3, twice	2, twice	2, four times
Keegan Murray	14, Rutgers	2, twice	12, Wisconsin	2, twice	4, GCU	3, twice
Kris Murray	4, Nebraska		2, three times	1, Michigan St	1, NC Central	1, N. Illinois
Jack Nunge	18, three times	4, Ohio State	11, Michigan St	6, Michigan St	4, Illinois	1, seven times
Josh Ogundele	4, Nebraska		2, three times			
Tony Perkins	4, six times		7, N. Illinois	3, Nebraska	1, Michigan St	2, N. Illinois
Joe Toussaint	14, Gonzaga	1, three times	5, Northwestern	7, twice	1, W. Illinois	6, Maryland
Ahron Ulis	6, Southern		3, twice	4, twice		1, Nebraska
Joe Wieskamp	26, Rutgers	5, four times	12, Indiana	5, twice	1, eight times	3, twice

Career Bests

Player	Points	3-Pointers	Rebounds	Assists	Blocks	Steals
Austin Ash	9, Savannah St., '18	3, Savannah St., '18	3 2, three times	2, Savannah St., '18		2, Indiana
Michael Baer	3, twice	1, Savannah St., '18	3, Kennesaw St, '19		1, N. Illinois, '20	1, Nebraska, '21
Jordan Bohannon	30, UAB, '17	8, twice	7, twice	14, Minnesota, '21	1, Nebraska '17	6, Pitt, '18
CJ Fredrick	23, Minnesota, '20	5, three times	5, Oral Roberts, '19	6, Southern, '20	1, nine times	2, five times
Luka Garza	44, Michigan, '19	6, Iowa State, '20	18, twice	5, Ohio State, '21	5, twice	4, Purdue, '20
Connor McCaffery	19, UConn, '18	3, twice	13, Michigan, '20	10, Maryland, '21	1, seven times	3, six times
Patrick McCaffery	19, Nebraska, '21	3, Nebraska, 21	6, twice	3, twice	2, twice	2, four times
Keegan Murray	14, Rutgers, '21	2, twice	12, Wisconsin, '21	2, twice	4, GCU, '21	3, twice
Kris Murray	4, Nebraska, '21		2, three times	1, Michigan St, '21	1, NC Central, '20	1, N. Illinois, '20
Jack Nunge	18, four times	4, Ohio State, '21	11, Michigan St, '21	6, Michigan St, '21	4, twice	4, Chicago St, '17
Josh Ogundele	4, Nebraska, '21		2, three times			
Tony Perkins	4, six times		7, N. Illinois, '20	3, Nebraska, '21	1, Michigan St, '21	1, N. Illinois, '20
Joe Toussaint	18, Penn State, '20	2, three times	8, Cal Poly, '19	8, Penn State, '20	1, W. Illinois, '20	6, Maryland, '21
Ahron Ulis	6, Southern, '20		3, twice	4, twice		1, Nebraska, 21
Joe Wieskamp	30, Nebraska, '20	6, Illinois, '18	12, Indiana	5, twice	2, three times	5, Michigan, '19

The Last Time a Player . . .

Had 30 or more points Iowa -- 30, Luka Garza at Wisconsin, 2/18/21 Opponent -- 30, Marcus Carr, Minnesota, 12/25/20

Made at least 90% of his FGA (10 att.) Iowa -- .928 (13-14), Luka Garza vs. Iowa State, 12/11/20 Opponent -- .900 (9-10), Mike Watkins, Penn State, 2/3/18

Made 100% of his FTA (10 att.)

Iowa -- 1.000 (10-10), Jordan Bohannon vs. Nebraska 1/6/19 Opponent -- 1.000 (12-12), Bonzie Colson, Notre Dame, 11/29/16

Had 15 or more rebounds Iowa -- 16, Luka Garza vs. Wisconsin, 3/7/21

Opponent --18, Joel Ayayi, Gonzaga, 12/29/20

Had 10 or more assists

Iowa -- 14, Jordan Bohannon vs. Minnesota, 1/10/21 Opponent -- 10, Cam Mack, Nebraska, 1/7/20

Had 5 or more blocks

Iowa -- 5, Luka Garza vs. Cincinnati, 12/21/19 Opponent -- 5, Jalen Smith, Maryland, 1/30/20

Had 5 or more steals

Iowa -- 6, Joe Toussaint at Maryland, 1/7/21 Opponent -- 5, Chris McNeal, Cincinnati, 12/21/19

twitter.com/iowahoops 👧 facebook.com/hawkeyehoops 👧 instagram.com/iowahoops

The Last Time a Team

Scored 100 or more points Iowa -- 102 vs. Nebraska, 3/4/21 Opponent -- 102 by Minnesota, 12/25/20

Scored 40 or fewer points Iowa -- 40 at Wisconsin, 3/3/10 Opponent -- 39 by UNC Wilmington, 11/8/13

Won an overtime game lowa -- 76-70 (OT) at Indiana, 2/22/19 Opponent -- 102-95 (OT) by Minnesota, 12/25/20

Made at least 60% of its FGA (20 att.) Iowa -- .600 (39-65) vs. Kennesaw State, 12/29/19 Opponent -- .631 (41-65) by Purdue, 2/5/20

Made at least 50% of its 3-pt. FGA (8 att.) lowa -- .632 (12-19) at Wisconsin, 2/18/21 Opponent -- .500 (13-26) by Gonzaga, 12/19/20

Made at least 90% of its FTA (10 att.) lowa -- 1.000 (15-15) at Illinois, 3/8/20 Opponent -- .947 (18-19) by San Diego State, 11/29/19





TEOODY

SEASON HIGHS & LOWS/SPECIALITY STATS

CATEGORY			IOWA		OPPONENTS
Points Points	High	106	Northern Illinois	102	Minnesota
	Low	57	Michigan	53	Northern Illinois
FG Made	High	41	Northern Illinois	36	Gonzaga
	Low	19	Indiana	21	Wisconsin
FG Att.	High	78	Minnesota	71	Minnesota
	Low	51	Indiana/Wisconsin	51	Ohio State
<u>FG%</u>	High	.579	Northwestern	.514	Gonzaga
	Low	.356	Michigan	.300	Western Illinois/Wisconsin
3-FG Made	High	17	North Carolina	17	Minnesota
	Low	2	Wisconsin	2	Northern Illinois
<u>3-FG Att.</u>	High	43	Nebraska	43	Minnesota
	Low	14	Minnesota	15	3x, last by Illinois
<u>3-FG%</u>	High	.632	Wisconsin	.500	Gonzaga
	Low	.100	Wisconsin	.133	Northern Illinois
FTM	High	27	Minnesota	25	Minnesota
	Low	3	Illinois	1	Purdue
<u>FTA</u>	High	38	Minnesota	35	Indiana
	Low	6	Maryland/Illinois	3	Purdue
<u>FT% (min. 10)</u>	High	.833	Iowa State	.862	Minnesota
	Low	.538	Gonzaga	.333	Rutgers
Off. Reb.	High	27	Minnesota	20	Northern Illinois/Michigan State
	Low	5	Minnesota	2	Ohio State
Def. Reb.	High	44	Western Illinois	33	Gonzaga/Illinois
	Low	20	Illinois	17	N.C. Central
Total Reb.	High	57	Western Illinois	49	Gonzaga
	Low	32	Michigan	27	Northwestern
<u>Assists</u>	High	29	Northern Illinois	25	Gonzaga
	Low	4	Michigan	8	Ohio State
<u>Steals</u>	High	12	Northern Illinois/Nebraska	11	Rutgers
	Low	2	3x, last vs. Wisconsin	3	7x, last by Nebraska
<u>Blocks</u>	High	10	Wisconsin	8	Rutgers
	Low	0	Ohio State	1	3x, last by Illinois
Turnovers	High	16	Penn State	20	Nebraska
	Low	5	3x, last at Ohio State	5	Wisconsin
<u>Fouls</u>	High	25	Indiana	28	Southern/Michigan State
	Low	9	Northern Illinois	10	Maryland

1014/4

GAME-BY-GAME SPECIALTY STATS Pts. Off Pts. in 2nd Bench TO's Paint Chance Points Date Opponent 11/25 N.C. Central 11/27 Southern 12/3 Western Illinois 19 46 16 45 12/8 #16 N. Carolina 30 12/11 Iowa State 44 15 12/13 Northern Illinois 58 48 20 12/19 #1 Gonzaga 50 12/22 Purdue 12/25 at Minnesota 32 22 16 12/29 #19 Northwestern 13 13

12

20

18

10

11

14.4

28

44

36

40

30

18

28

26

26

38

38

24

33.9

13

8

16

10

10

8

8

8

12.3

24

33

20

12

39

26

19

29

15

21

10

26

23.3

1/2 at #14 Rutgers

1/10 #16 Minnesota 1/17 at Northwestern 1/21 Indiana

1/29

2/7

2/10

AVG.

at Maryland

at #19 Illinois

Michigan State

#7 Ohio State

2/13 at Michigan State 13

at #4 Ohio State Nebraska #25 Wisconsin

at Indiana

#25 Rutgers

2/18 at #21 Wisconsin

2/21 Penn State 2/25 at #3 Michigan

3/12 vs. Wisconsin

3/13 vs. #3 Illinois

3/20 vs. Grand Canyon

IOWA AND OPPONENT INDIVIDUAL HIGH PERFORMANCES

CATEGORY

Points	41
Field Goals Made	14 (14-15)
Field Goals Attempted	27 (11-27)
Field Goal Percentage (min. 5 made)	.933 (14-15)
3-Point Field Goals Made	8 (8-12)
3-Point Field Goals Attempted	16 (7-16)
<u>3-Point Field Goals Pct. (min. 5 made)</u>	.857 (6-7)
Free Throws Made	10 (10-12)
Free Throws Attempted	14
Free Throw Pct. (min. 7 made)	.900 (9-10)
Offensive Rebounds	11
Defensive Rebounds	12
<u>Total Rebounds</u>	17
Assists	14
<u>Steals</u>	6
<u>Blocks</u>	4
<u>Turnovers</u>	6

ION	Α
Luka	Garza
Luka	Garza

Luka Garza vs. Southern	
Luka Garza vs. Southern	
Luka Garza at Minnesota	19 (5
Luka Garza vs. Southern	.800 (8
Jordan Bohannon vs. Nebraska	8 (8
Jordan Bohannon vs. North Carolina	
Luka Garza vs. Iowa State	.800 (8
Luka Garza vs. Southern	9 (9
Luka Garza vs. Michigan State	10 (9
Joe Wieskamp vs. GCU	.900 (9
Luka Garza at Minnesota	
Luka Garza vs. Wisconsin	
Luka Garza at Minnesota	
Jordan Bohannon vs. Minnesota	
Joe Toussaint at Maryland	
4x, last by Keegan Murray vs. GCU	
Joe Wieskamp vs. Penn State	

30	Marcus Carr (Minnesota)
11	Dosunmu/Cockburn (Illinois)
19 (5-19)	Marcus Carr (Minnesota)
800 (8-10)	Brandon Johnson (Minnesota)
8 (8-10)	Brandon Johnson (Minnesota)
10	Suggs (Gonzaga)/Johnson (Minnesota)
800 (8-10)	Brandon Johnson (Minnesota)
9 (9-10)	Aljami Durham (Indiana)
10 (9-10)	Aljami Durham (Indiana)
900 (9-10)	Aljami Durham (Indiana)
6	2x, last by Gabe McGlothan (Grand Canyon)
13	Joel Ayayi (Gonzaga)
18	Joel Ayayi (Gonzaga)
9	3x, last by Ayo Dosunmu (Illinois)
4	Jonathan Davis (Wisconsin)
4	Robbins (Minnesota)/Thompson (Indiana)

OPPONENTS

8 Trendon Hankerson (Northern Illinois)





2020-21 IOWA RECORD WHEN...

When playing at home	14.2	When los	ding at the h	alf. 1	0.2	M/hon wooring	W/bito	12.0
When playing at home: When playing on the road:	14-2 6-4		ading at the h ailing at the ha		.9-2 2-6	When wearing When wearing		13-0 5-5
When playing on a neutral court:	2-2		d at the half:		1-0	When wearing		3-1
		When de			10	When wearing		1-2
						-	-	
When Iowa scores 100 points or mor	e:		4-0			ntage at home:	494-1,018	.485
When Iowa scores 90-99 points:			4-1 C 2			ntage on road:	398-875	.455
When Iowa scores 80-89 points:			6-2 7 2			age at home:	170-436	.390
When Iowa scores 70-79 points: When Iowa scores under 70 points:			7-2 1-3			age on road: entage at home:	123-319 258-360	.386 .717
when lowa scores under 70 points.			1-2			entage on road:	180-253	.717
When opponent scores 100 points or	more.		0-1	iowa nee	throw perc	entage on road.	100-200	./11
When opponent scores 90-99 points			0-1	On Sunda	v:	6-1		
When opponent scores 80-89 points			1-4	On Mond		0-0		
When opponent scores 70-79 points			9-1	On Tuesda		4-0		
When opponent scores 60-69 points	:		6-1	On Wedn	esday:	2-0		
When opponent scores fewer than 6	0 points:		6-0	On Thurso		4-3		
				On Friday		3-2		
When Iowa shoots at least 50% from			11-0	On Saturd	ay:	3-2		
When Iowa shoots less than 50% from			11-8			0.4		
When opponent shoots at least 50%			0-2	On BTN:		9-1		
When opponent shoots less than 509		ela:	22-6	On CBS:		2-2		
When Iowa has higher FG% than opp When opponent has higher FG%:	ionent:		19-1 2-7	On ESPN: On ESPN2		2-2 2-0		
When FG% is equal:			0-0	On ESPNL		0-0		
When I G/013 Equal.			0-0	On BTN P		0-0		
				On FS1		4-2		
				On CBS SN	۷:	0-0		
When Iowa outrebounds opponent:			18-2	On NBC S		0-0		
When opponent has more rebounds	:		4-6	FOX:		2-1		
When rebounds are equal:			0-0	TBS:		1-0		
When Iowa shoots at least 80% from	the line.		3-2	Most Poin	ts First Half	f: 58 vs. Southern		
When Iowa shoots less than 80% from			19-6			alf: 29 at Michig		
When opponent shoots at least 80%		e:	4-3			First Half: 51 vs.		
When opponent shoots less than 809			18-5			, First Half: 25 vs.	-	
When Iowa shoots more free throws			19-3			, Half: 55 vs. Nortł	•	
When opponent shoots more free th	rows:		2-5	Fewest Pc	ints, Secon	d Half: 28 at Mic	higan	
When free throws attempts are equa			1-0			Second Half: 50		
When Iowa has higher FT% than opp	onent:		14-3			d, Second Half: 2		
When opponent has higher FT%:			8-5			ntage: 24 vs. Nor		
When FT% is equal:			0-0	Largest Ha	alftime Defi	cit: 14 vs. Gonza	ga	
When Iowa shoots at least 50% from	3-point rang	ge:		5-0				
When Iowa shoots less than 50% from	m 3-point ra	nge:		17-8				
When opponent shoots at least 50%	from 3-poin	t range:		0-1				
When opponent shoots less than 509				22-7				
When Iowa has a higher 3-point FG%		ent:		16-2				
When opponent has a higher 3-point	: FG%:			6-5				
When 3-point FG% is equal:				0-1				
When Iowa has more assists than op	ponent:			18-1				
When opponent has more assists:				2-5				
When assists are equal:				2-1				
When Iowa has fewer turnovers than	opponent:			16-3				
When opponent has fewer turnovers				6-4				
When turnovers are equal:				0-1				
When Iowa has more steals than opp	onent:			10-1				
When opponent has more steals:				8-6				
When steals are equal:				4-1				





😪 UNDER McCAFFERY... IOWA RECORD WHEN...

When playing on the road: 43-73 Whe	en leading at the half en trailing at the half: en tied at the half:		When wearing When wearing When wearing When wearing	Black: Gold:	135-42 54-93 23-11 4-4
When Iowa scores 100 points or more: When Iowa scores 90-99 points: When Iowa scores 80-89 points: When Iowa scores 70-79 points: When Iowa scores under 70 points:	38-8 Io 62-17 Io 72-45 Io 31-81 Io	wa field goal perce wa field goal perce wa 3-point percent wa 3-point percent wa free throw perc	ntage on road: age at home: age on road: centage at home:	5193-11197 4445-10235 1370-3750 1165-3376 3303-4597	.434 .365 .345 .718
When opponent scores 100 points or more: When opponent scores 90-99 points: When opponent scores 80-89 points: When opponent scores 70-79 points:	0-7 3-24 O 12-43 O	wa free throw perc n Sunday: n Monday: n Tuesday:	42-25 12-6 31-23	2440-3296	.740
When opponent scores 60-69 points: When opponent scores fewer than 60 points: When Iowa shoots at least 50% from the field:	72-26 O 71-2 O 0 76-16 O	n Wednesday: n Thursday: n Friday: n Saturday:	21-21 32-34 29-15 45-25		
When Iowa shoots less than 50% from the field: When opponent shoots at least 50% from the field: When opponent shoots less than 50% from the field: When Iowa has higher FG% than opponent: When opponent has higher FG%: When FG% is equal:	68-89 O 64-26 O 27-122 O	n BTN: n CBS: n ESPN: n ESPN2: n ESPNU:	90-75 4-5 14-19 19-17 17-9		
When lowa outrebounds opponent: When opponent has more rebounds: When rebounds are equal:	0 0 159-58 50-84 0	n FS1 n FOX: n CBS SN: N NBC SN: uTV:	15-9 2-1 1-3 2-1 1-0		
When lowa shoots at least 80% from the line: When lowa shoots less than 80% from the line: When opponent shoots at least 80% from the line: When opponent shoots less than 80% from the line: When lowa shoots more free throws than opponent: When opponent shoots more free throws: When free throws attempts are equal: When lowa has higher FT% than opponent: When opponent has higher FT%: When FT% is equal:	54-32 M 162-117 Fe 42-36 M 176-114 Fe 179-65 M 28-81 Fe 8-5 M 142-65 Fe 71-83 La	lost Points, First Hal ewest Points, First Hal lost Points Allowed, I ewest Points Allowe lost Points, Second ewest Points, Second lost Points Allowed ewest Points Allowed argest Halftime Adv argest Halftime Defi	f: 68 vs. Alabama łalf: 14 vs. Indiana First Half: 61 at Pur d, First Half: 12 vs Half: 63 at Minne d Half: 15 vs. Nor , Second Half: 61 ed, Second Half: 1 antage: 37 vs. Ark	a, '13 'due, '20 . UNC Wilmin sota, '18 thern Iowa, ' at Oregon, '1 6 vs. UNI, '10 :ansas-Pine Bl	14 2
When lowa shoots at least 50% from 3-point range: When lowa shoots less than 50% from 3-point range: When opponent shoots at least 50% from 3-point rang When opponent shoots less than 50% from 3-point rang When lowa has a higher 3-point FG% than opponent: When opponent has a higher 3-point FG%: When 3-point FG% is equal:	nge: 214-12 158-4 53-10	42 28 23 46			
When Iowa has more assists than opponent: When opponent has more assists: When assists are equal:	161-3 46-10 9-1)1			
When Iowa has fewer turnovers than opponent: When opponent has fewer turnovers: When turnovers are equal: When Iowa has more steals than opponent: When opponent has more steals: When steals are equal:	137-5 65-8 15-1 127-4 67-5 22-1	85 14 15 91			





IOWA SUPERLATIVES UNDER McCAFFERY

Field Goals Made 1. 17 -- Luka Garza at Michigan (12/6/19) 2. 14 -- Luka Garza vs. Southern (11/27/20) 14 -- Luka Garza vs. Noinesota (1/10/21) 13 -- Luka Garza vs. Iowa State (12/11/20) 13 -- Luka Garza vs. Western Illinois (12/3/20) 13 -- Luka Garza vs. Western Illinois (12/3/20) 13 -- Luka Garza vs. North Florida (11/21/19) 12 -- Luka Garza vs. North Florida (11/21/19) 12 -- Luka Garza vs. Oral Roberts (11/15/19) 12 -- Jarrod Uthoff vs. Iowa State (12/10/15) 12 -- Matt Gatens vs Wisconsin (2/23/12) 12 -- Peter Jok vs. Nebraska (1/5/17)

Field Goals Attempted
32 -- Luka Garza at Michigan (12/6/19)
28 -- Luka Garza vs. Penn State (2/29/20)
27 -- Luka Garza at Minnesota (12/25/20)
24 -- Devyn Marble vs. Wisconsin (1/5/14)
24 -- Peter Jok vs. Nebraska (1/5/17)

Point FG Made 8 -- Jordan Bohannon vs. Nebraska (3/4/21) 8 -- Peter Jok vs. Memphis (11/26/16) 8 -- Jordan Bohannon vs. Maryland (2/25/17) 7 -- Jordan Bohannon vs. N. Carolina (12/8/20) 7 -- Jordan Bohannon vs. N. Western (2/25/18) 7 -- Jordan Bohannon vs Notre Dame (11/29/16) 7 -- Jordan Bohannon vs TCU (3/19/17) 7 - Devyn Marble vs Oregon (3/18/12) 7 -- Matt Gatens vs Wisconsin (2/23/12) 7 -- Matt Gatens vs Indiana (2/19/12)

3-Point Field Goals Attempted 1. 16 -- Jordan Bohannon vs. N. Carolina (12/8/20)

Jordan Bohannon vs. N. Carolina (12/8/20)
 Jordan Bohannon at Notre Dame (12/3/16)
 Jordan Bohannon at Syracuse (12/3/19)
 Jordan Bohannon vs. Savannah St. (12/22/18)
 Jordan Bohannon vs. N'western (2/25/18)
 Jordan Bohannon vs. Nebraska (3/4/21)
 Jordan Bohannon at Illinois (1/11/18)
 Jordan Bohannon vs. Omaha (12/3/16)

Free Throws Made 1. 22 -- Peter Jok vs. Indiana (2/21/17) * 2. 14 -- Roy Devyn Marble vs. UNI (12/15/12) 14 -- Aaron White vs. Texas (11/20/14) 4. 13 -- Tyler Cook vs. UAB (11/22/17) 13 -- Aaron White vs. Wisconsin (1/19/13)

ost Rebounds: 18 -- Luka Garza vs. Wisconsin (1/27/20) 18 -- Luka Garza at Nebraska (1/7/20) 18 -- Adam Woodbury vs. Wisconsin (2/24/16) 17 -- Aaron White vs. Iowa State (12/25/20) 17 -- Aaron White vs. Iowa State (12/13/13) 16 -- Luka Garza vs. Wisconsin (1/23/18) 16 -- Gabriel Olaseni at Purdue (1/24/15)

ost Assists 13 -- Jordan Bohannon vs. TCU (3/19/17) 12 -- Mike Gesell vs. Minnesota (2/14/16) 12 -- Mike Gesell vs. Coppin State (11/15/15) 11 -- Jordan Bohannon vs. Wisconsin (1/23/18) 11 -- Dirdan Bohannon vs. South Dakota (3/15/17) 11 -- Mike Gesell vs. Michigan (3/5/16) 11 -- Devyn Marble vs. Wisconsin (2/22/14) 11 -- Bryce Cartwright vs. Dayton (3/13/12) 10 -- Connor McCaffery at Maryland (1/7/21) 10 -- Jordan Bohannon vs. Minnesota (12/9/19) 10 -- Jordan Bohannon vs. Ohio State (1/4/18) 10 -- Jordan Bohannon vs. Indiana (3/9/17) 10 -- Mike Gesell vs. Nebraska (1/5/16) 10 -- Mike Gesell vs. Tenn. Tech (12/22/15)

ost Steals 7 -- Eric May vs. SIUE (11/26/10) 6 -- Joe Toussaint at Maryland (1/7/21) 6 -- Jordan Bohannon vs. Pitt (11/27/18) 6 -- Roy Devyn Marble vs. Penn (11/22/13) 6 -- Eric May at Wake Forest (11/30/10) 5 -- Joe Toussaint vs. Kennesaw St (12/29/19) 5 -- Nicholas Baer vs. Drake (12/16/17) 5 -- Isaiah Moss vs. Indiana (3/9/17) 5 -- Isaiah Moss vs. Indiana (3/9/17) 5 -- Matt Gatens vs. Idaho St (12/4/10) 5 -- Aaron White vs. North Florida (12/22/14) 5 -- Mike Gesell at Penn State (2/28/15)

bot Blocks
7 -- Melsahn Basabe vs. Iowa St (12/10/10)
7 -- Gabriel Olaseni vs. Illinois (3/5/13)
6 -- Nicholas Baer at Nebraska (1/5/17)
6 -- Jarrod Uthoff vs. Minnesota (2/14/16)
6 -- Jarrod Uthoff vs. Michigan State (12/29/15)
6 -- Nicholas Baer vs. Drake (12/19/15)
6 -- Melsahn Basabe vs. Ohio St (1/4/11)

hawkeyesports.com

3-Point FG Made

Most Rebounds:

Most Assists

Most Steals

Most Blocks

2.

6.

4.

6.

2.

4.

9.

6

3.

TEAM

Most Points Scored

- 116 -- Savannah State (11/13/16) 111 -- SIU Edwardsville (11/26/10)
- 110 -- Savannah State (12/22/18) 3.
- 4. 109 -- Md. Eastern Shore (11/14/13)
- 5. 106 -- Northern Illinois (12/13/20)
- 105 -- Iowa State (12/11/20) 105 -- Alabama State (11/21/18) 105 – Central Arkansas (12/19/11)

Fewest Points Allowed

- 36 -- Howard (11/15/12) 1.
- 39 -- UNC Wilmington (11/8/13) 39 -- Northern Iowa (12/7/10) 40 -- Louisiana Monroe (11/16/10) 2.
- 5. 41 -- Abilene Christian (11/17/13)

Field Goals Made

- 42 -- Savannah State (11/13/16) 1.
- 42 -- Central Arkansas (12/19/11) **3.** 41 -- Northern Illinois (12/19/11) 4. 40 -- Coppin State (11/15/15)
- 39 -- Savannah State (12/22/18) 39 -- Kennesaw State (12/29/19) 5.

Field Goals Attempted

- Field Goals Attempted 1. 87 -- Savannah State (11/13/16) 2. 79 -- Oregon (3/18/12) 3. 78 -- Minnesota (12/25/20) 4. 77 -- Nebraska (1/7/20) 77 -- Nebraska (1/5/17) 6. 76 -- North Carolina (12/8/20) 76 -- Korth Carolina (12/19/11) 76 -- Korth Carolina (12/19/11) 77 -- Korth Carolina (12/19/11) 78 -- Korth Carolina (12/19/11) 79 -- Korth Carolina (12/19/11) 70 -- Korth Carolina (12/19/11) 71 -- Korth Carolina (12/19/11) 72 -- Korth Carolina (12/19/11) 73 -- Korth Carolina (12/11) 74 -- Korth Carolina (12/11) 75 -- Korth Carolina (12/11) 75 -- Korth Carolina (12/11) 76 -- Korth Carolina (12/11) 77 -- Korth Carolina (12/11) 77 -- Korth Carolina (12/11) 78 -- Korth Carolina (12/11) 78 -- Korth Carolina (12/11) 79 -- Korth Carolina (12/11) 70 -- Korth Carolina (12/11) 70 -- Korth Carolina (12/11) 71 -- Korth Carolina (12/11) 72 -- Korth Carolina (12/11) 73 -- Korth Carolina (12/11) 74 -- Korth Carolina (12/11) 75 -- Korth Carol
- 76 -- Central Arkansas (12/19/11) 76 -- South Dakota (12/4/12)

- Field Goal Percentage (20 Made)

 1.
 .680 -- Illinois (1/20/19)

 2.
 .643 -- Maryland (2/8/15)

 3.
 .630 -- Indiana (1/29/12)

 4.
 .627 -- Michigan (2/5/15)

 5.
 .623 -- Abilene Christian (11/17/13)

 6.
 .617 -- Arkansas-Pine Bluff (12/22/13)

3-Point Field Goals Made

- 3-Point Field Goals Made
 19 -- Savannah State (12/22/18)*
 18 -- Savannah State (11/13/16)
 3. 17 -- North Carolina (12/8/20)
 4. 16 -- Nebraska (3/4/21)
 16 -- Maryland (2/25/17)
 16 -- TCU (3/19/17)
 7. 15 -- Illinois (1/20/19)
 8. 14 -- Ohio State (2/4/21)
 14 -- Omaha (12/3/16)

3-Point Field Goals Attempted

- **43 -- Nebraska (3/4/21)** 43 -- Savannah State (11/13/16) * 42 -- Savannah State (12/22/18) 1.
- 3.
- **40 -- North Carolina (12/8/20)** 36 -- Iowa State (12/7/17) 4. 5.
- 35 -- Notre Dame (11/29/16) 6.

3-Point FG Percentage (10 Made)

- 1. .714 (15-21) Illinois (1/20/19) 2. .632 (12-19) Wisconsin (2/18/21)
- .619 (13-21) Northern Illinois (11/17/11) .615 (16-26) Maryland (2/25/17) 3.
- 4.
- 5. .611 (11-18) Rutgers (1/31/17)

Free Throws Made

- 39 -- Indiana (2/21/17) 38 -- Omaha (11/10/13) 2.
- 3.
- 34 -- Green Bay (11/11/18) 34 -- Illinois (2/28/18) 33 -- Illinois (1/11/18)
- 5.
- 32 -- Md. Eastern Shore (11/14/13) 6.

Free Throws Attempted

- 49 -- Omaha (11/10/13) 47 -- Indiana (2/21/17)
- 2.
- 45 -- Green Bay (11/11/18) 3.
- 43 -- UM Eastern Shore (11/14/13) 4.
- 43 -- Michigan State (1/28/14) 41 -- Illinois (2/28/18) 6.

twitter.com/iowahoops

Free Throw Percentage (10 Made)

- 1. 1.000 (15-15) Illinois (3/8/20)
- 1.000 (15-15) Virginia (3/27/13) 1.000 (13-13) Purdue (12/28/16)
- 3.
- .929 (26-28) North Florida (12/22/14) 4.
- 5. .926 (25-27) Penn State (2/28/15)
- 6. .923 (12-13) Iowa State (12/12/14)
- .917 (11-12) Michigan St (3/15/13)

Most Rebounds

- 1. 57 -- Western Illinois (12/3/20)
- 57 -- Md. Eastern Shore (11/14/13) 3.
 - 56 -- UNC Wilmington (11/8/13)
 - 56 Brown (12/3/11) 56 -- SC State (12/19/12)
- 6. 55 -- Minnesota (12/25/20)

Most Assists

- 1. 34 -- Northern Illinois (12/29/17)
- 33 -- Savannah State (11/13/16) 2
- 3. 32 -- Central Arkansas (12/19/11)
- 31 -- Coppin State (11/15/15) 4.
- 5. 30 -- Savannah State (12/22/18)
- 29 -- Northern Illinois (12/13/20) 6. 29 -- Illinois (1/20/19)

Most Steals

- 1. 19 SIU Edwardsville (11/26/10)
- 2. 16 -- UMBC (12/6/14)
- 3. 15 -- Rutgers (1/31/17)
- 4. 14 -- Kennesaw State (12/29/19) 14 -- Maryland (1/19/17)

13 -- UT-Pan American (11/9/12)

12 -- UNC Wilmington (11/8/13)
 12 -- Northern Illinois (11/26/14)

10 -- Penn State (2/15/14)

11 -- Michigan State (12/29/15)

10 -- UT-Pan American (11/9/12)

- 14 -- Marquette (11/19/15)
 - 14 -- Penn (11/22/13)
- 14 Idaho St (12/4/10)
- 14 Chicago St (11/11/11) 9
- 13 -- Rutgers (2/19/15) 13 - IPFW(11/26/11)

Most Blocked Shots 1. 14 -- Drake (12/19/15) *

Fewest Turnovers

1. 3 -- Temple (3/18/16)

3 -- Drake (12/19/15) 4 -- Michigan (1/17/16)

4 -- Northwestern (2/15/15)
 5 -- Ohio State (2/28/21)

5 -- Stetson (12/5/16)

5 -- Drake (12/7/13)

5 -- UTEP (11/29/13) 5 -- Purdue (3/2/14)

* -- denotes school record

Most Points:

4

5.

7.

5 - Boise St (12/22/11)

INDIVIDUAL

1. 44 -- Luka Garza at Michigan (12/6/19)

2. 42 -- Peter Jok vs. Memphis (11/26/16)

3. 41 -- Luka Garza vs. Southern (11/27/20) 38 -- Luka Garza at Indiana (2/13/20)

35 -- Luka Garza vs. Western Illinois (12/3/20) 35 -- Peter Jok vs. Indiana (2/21/17)

34 -- Luka Garza vs. Iowa State (12/11/20)

facebook.com/hawkeyehoops 👧 instagram.com/iowahoops

34 -- Luka Garza vs. Penn State (1/4/20)

34 -- Peter Jok vs. Nebraska (1/5/17)

5 -- Davidson (3/20/15) 5 -- Abilene Christian (11/17/13)

5 -- Michigan State (2/13/21)

5 -- Michigan State (2/2/21)

5.

6.

2. 13 -- Illinois (3/5/13)

Game 1 - #5 Iowa 97, N.C. Central 67

6%

			Nov	ember 2	Gan	ne Tot	als Fir	vs lowa nal Statist awkeye	tics	a - Iov	va Ci	ity				1	Ê	2
N.C	C. Centra	al 67		s	Pts	FG	3EG	FT	OR	DR	TR	PF		то	Blk	Stl	Min	+/-
00		IE, JAMIR		G	9	3-7	3-6	0-0	1	0	1	1	2	1	1	0	28	-26
05	PALMER			G	7	3-8	0-5	1-2	1	1	2	4	1	1	0	0	20	-14
12	PERKINS	, 5. JORDAN		G	7	1-4	0-0	5-6	1	3	4	3	4	5	0	0	25	-18
24	FENNEL	L. NICOLAS	S	G	12	5-10	0-1	2-2	2	5	7	3	1	5	1	1	38	-31
25	KABEYA	NEHEMIE		F	2	1-2	0-0	0-0	1	3	4	5	0	0	0	0	8	4
01	MELVIN,	MIKE		G	3	1-1	0-0	1-3	1	0	1	0	3	2	0	2	15	-12
02	WRIGHT	JUSTIN		G	0	0-3	0-2	0-0	0	3	3	2	1	0	0	1	9	-5
03	GRAVES	, TY		G	8	2-4	2-3	2-2	0	0	0	0	1	0	0	0	20	-15
21	AYETEY,	KOBBY		F	4	2-3	0-0	0-0	2	1	3	5	0	1	0	0	14	-5
22	KEYSER	, C.J.		G	15	6-15	1-2	2-2	0	0	0	1	0	0	0	0	23	-28
	TEAM								2	1	3	0		0				
	TOTALS				67	24-57	6-19	13-17	11	17	28	24	13	15	2	4	200	
Shoc Peri	ting By Perio od	d FG	FG%	3FG	3F	G%	FT	FT%		dball R								
1st	Half	12-30	40%	4-10		0%	1-3	33%	Bigg	est Rui	1: 5-0	-						
2nd	Half	12-27	44%	2-9	2	2%	12-14	86%		est lea nical F			-15:0	0				
Ga	me	24-57	42.1%	6-19	31.6	5%	13-17	76.5%	,00		JUIS. 14	ond.						

lowa 97
 No.
 Player
 S
 Pts
 FG
 3FG
 FT
 OR
 DR
 TR
 PF
 A
 TO
 Bik
 Still Min
 +/

 03
 BOHANNON JORDAN
 G
 6
 2-8
 2-7
 0-0
 0
 5
 5
 1
 2
 1
 0
 1
 26
 23

Peri 1st 2nc Gar Offic Kasl Atter Start End	Half Half me Notes: clais: Chris Beav hirsky ndance: 535 t Time: 04:04 PM Time: 05:58 PM Time: 05:58 PM	A ET	45% 48.5%		33. 33. Sco NC U-I NCC le	ore C	10-12 13-17 23-29 1st 29 44 0. U-l led fo	83% 76% 79.3% 2nd T 38 0 53 9	Larg Tech	est Rur est lead nical Fi Poir In th Off 1 2nd	n: 14-0 d: By 33 puls: No e Pain Turns Chanc Break	3 at 2r one. n	nd-07:0	12	NCC 32 4 9 2 30		U-I 38 22 27 16 43	
Peri 1st 2nc Ga Ga Offic Kasl Atter	d Half IME Cals: Chris Beav hirsky ndance: 535	17-38 32-66 ver, Steve H	45% 48.5%	6-17 10-30	3 33. Scc NC U-1	3% 3%	10-12 13-17 23-29 1st 29 44	83% 76% 79.3% 2nd T 38 0 53 9	Bigg Larg Tech OT 67	est Rur est lead nical Fi Poir In th Off 1 2nd	n: 14-0 d: By 33 buls: No ts from e Pain Turns Chanc	3 at 2r one. n	nd-07:0	12	32 4 9	1	38 22 27	
Peri 1st 2nc Gar Offic Kas	d Half me Notes: clais: Chris Beav hirsky	17-38 32-66	45% 48.5%	6-17	33. Scc NC	3% ore	10-12 13-17 23-29 1st 29	83% 76% 79.3% 2nd T 38	Bigg Larg Tech OT 67	est Rur est lead nical Fi <u>Poir</u> In th	n: 14-0 d: By 33 puls: No ts from e Pain	3 at 2r one. n	nd-07:0	12	32	:	38	
Peri 1st 2nc Gar Offic	Half me Notes: cials: Chris Beav	17-38 32-66	45% 48.5%	6-17	33. Sco	3% ore	10-12 13-17 23-29 1st	83% 76% 79.3% 2nd T	Bigg Larg Tech	est Rur est lead nical Fi	1: 14-0 d: By 3: puls: N	3 at 2r one. n	nd-07:0	12				
Peri 1st 2nc Gar	d Half me	17-38 32-66	45% 48.5%	6-17	3 33.	5% 3%	10-12 13-17 23-29	83% 76% 79.3%	Bigg Larg Tech	est Rur est lead nical Fi	1: 14-0 7: By 3: puls: N	3 at 2r one.	nd-07:0	12	NCC	l	н	
Peri 1st 2nc	d Half	17-38	45%	6-17	3	5%	10-12 13-17	83% 76%	Bigg Larg Tech	est Rur est lead	1: 14-0 1: By 3:	3 at 2r	nd-07:0	12				
Peri 1st			45%	6-17	3	5%	10-12 13-17	83% 76%	Bigg Larg Tech	est Rur est lead	1: 14-0 1: By 3:	3 at 2r	nd-07:0	12				
Peri 1st							10-12	83%	Bigg	est Rur	1: 14-0							
Peri			54%						Last	FG: 2n								
Shoo		FG	FG%	3FG		G%	FT	FT%	Dea	dball Re								
	TOTALS				97	32-66	10-30	23-29	20	24	44	16	20	9	7	9	200	
	TEAM	,							0	0	0	0		0				
23	OGUNDE			C	1	0-1	0-0	1-2	2	0	2	1	0	0	0	0	3	1
22	MCCAFFE		RICK	F	16	5-10	1-4	5-8	3	0	3	0	1	0	1	1	21	9
20	MURRAY,			F	2	1-4	0-1	0-0	2	0	2	1	0	1	1	0	6	-5
15	MURRAY.		N	F	12	4-10	2-6	2-2	3	4	7	2	1	0	1	0	21	29
13	ASH, AUS			G	0	0-1	0-0	0-0	0	1	1	0	2	0	0	0	3	3
11	PERKINS.			G	5 4	2-5	0-0	0-0	0	0	2	2	2	0	0	1	9	3
01 04	TOUSSAII ULIS, AHF			G	3	1-2 0-0	1-1	0-0 5-6	0	2	2	2	3	3	0	3	16 10	25
00	BAER, MI			F	0	0-0	0-0	0-0	0	0	0	0	0	0	0	0	1	2
55	GARZA, L			C	26	11-14		4-4	7	3	10	1	1	1	3	2	24	16
30	MCCAFFE		NNOR	G	3	1-2	1-2	0-0	0	3	3	3	4	1	0	1	20	11
	WIESKAM			G	9	2-4	0-2	5-6	2	4	6	3	1	2	1	0	18	19
				G	10	3-5	3-5	1-1	0	1	1	0	3	0	0	0	21	12
05 10	FREDRIC	K CL								5								

Game 3 - #3 Iowa 99, Western Illinois 58

			Dec	ember 0	Gam	ne Tota	als Fi	vs low nal Stati ławkeye	stic		lowa	City					1	Ĉ	6
	stern III. Plaver	58		s	Pts	FG	3FG	FT	0		R 1	'R P	-	A	то	Blk	Stl	Min	+/
01		ANTHONY		G	0	0-4	0-3	0-0			2		3	1	10	0	0	18	-16
02		N, TAMELI		F	12	6-13	0-3	0-2			4		3	2	2	0	0	26	-23
02		NS. JUSTI		G	7	3-9	1-4	0-2		-	0)	1	2	0	0	14	-16
11	JOHNSO			F	11	4-12	1-4	2-2					3	2	1	1	0	32	-35
25	CARIUS,			F	10	4-12	2-6	0-0			2		3	2	0	3	3	23	-2!
10		L. CAMER		F	6	2-5	1-2	1-3			5		3	0	2	0	0	21	-1
20		E. COLTO		G	2	2-5	0-4	0-1			0		2	5	2	1	0	13	-1
21 22		, ROBERT		G	0	0-0	0-0	0-0			0 4		2	0	0	0	0	5 30	-10
		, MARCUS	>			2-12		1-2											
23		RAMEAN		F	5	2-7	1-2	0-0			1		2	0	0	0	1	7	-6
35	TALTON, TEAM	ERIK		G	0	0-1	0-1	0-0			0 2		2	0	1 0	0	0	8	-20
	TOTALS				58	24-80	6-31	4-10	1	72	7 4	4 2	31	17	14	5	6	198	
Shoo Perio	ting By Period	FG	FG%	3FG		FG%	FT	FT%	Ľ	Deadba	ll Rebo	unds: 1	,0						
	Half	11-39	28%	2-16		13%	2-4	50%		ast FG	: 2nd-0 Run: 7	3:52							
	Half	13-41	32%	4-15		27%	2-6	33%		argest.	lead: B	v 0 at -							
Gai			30.0%	6-31		.4%	4-10	40.0%	- 7	echnic.	al Foul:	: None							
Gai	me	24-80	30.0%	0-31	19	.4%	4-10	40.0%	•										
)3)5	FREDRIC		DAN	G	0 6	0-3 1-2	0-2 1-1	0-0 3-4		0	6 1	6 (1 ()	5 4	2 1	0	0	19 23	19
10	WIESKAN			G	11	2-6	2-4	5-6			4		2	0	1	0	0	23	20
30		ERY, CON	NOR	G	2	1-3	0-2	0-0			5		2	6	1	0	1	23	15
55	GARZA, I			С	35	13-21	2-4	7-10		-			2	1	2	2	1	25	29
00	BAER, M			F	0	0-0	0-0	0-0		-	0	0 (-	0	0	0	0	1	4
01	TOUSSA			G	6	2-5	0-0	2-3			1		2	2	2	1	1	14	16
02	NUNGE,			F	18	8-11	2-4	0-0		-	3	-	3	0	0	1	1	19	21
04	ULIS, AH			G	2	0-0	0-0	2-2			0)	2	2	0	0	9	4
11	PERKINS			G	0	0-0	0-0	0-0			1	1		0	0	0	0	6	e
13	ASH, AUS			G	2	1-3	0-1	0-0			1		1	1	0	0	0	3	11
15		, KEEGAN		F	5	1-4	0-1	3-4			6	6		1	0	3	0	15	13
20	MURRAY			F	0	0-1	0-0	0-0			2		1	0	0	0	0	1	5
22		ERY, PATE	RICK	F	10	3-9	1-4	3-4			5		2	3	0	0	0	15	21
23		LE, JOSH		С	2	1-2	0-0	0-0			0)	0	0	0	0	1	5
	TEAM										2)		0				
	TOTALS				99	33-70	8-23	25-33	1	34	4 5	7 1	7 2	25	11	7	4	198	
Shoo	ting By Period	1)oodho	ll Rebo	unde: 5	0						
Perio	od Half	FG 16-36	FG% 44%	3FG 4-15		G% 7%	FT 12-17	FT% 71%	<u>L</u>	ast FG	: 2nd-0	0:33	-						
											Run: 1 lead: B		2nd	.00-	22				
2nd Gai	Half	17-34 33-70	50%	4-8 8-23	50 34.8	0% 8%	13-16 25-33	81%	7	echnic	al Foul:	: None		50.					
		00-70	-1.170	5-25	Sco		20-33 1st				laint-	from				WIU		J-1	
Offici	e Notes: als: Rob Riley,	Kelly Pfeifer,	Rob Kuenem	an	WIL		1st 26	2nd 32	58		Points n the F					28		J-I 16	
Atten	ndance: 543	,,			U-I	,	20 48	32 51	50 99		Off Turr					16		9	
Start	Time: 08:03 PI				0-1		40	51	35		2nd Ch					15		16	
							. U-I led fo			_				-				_	
End 1	Time: 09:56 PN e Duration: 1:5					vas tied t		r 39:11.		F	ast Br	вак				8	- 1	26	

Game 2 - #5 Iowa 103, Southern 76

Southern U. vs Iowa Game Totals -- Final Statistics November 27, 2020 at Carver-Hawkeye Arena - Iowa City

Pr)

					,			,				.,					-	
	thern U. 7	76																
	Player			S	Pts	FG	3FG	FT	OR	DR	TR	PF	Α	то	Blk	Stl	Min	+/
	SHIVERS, A			G	13	5-12	1-5	2-2	0	3	3	1	3	1	0	1	30	-16
	SADDLER,		N	G	12	4-10	0-1	4-6	2	3	5	4	5	2	0	0	31	-27
	LEE, LAMAF			G	11	4-7	3-4	0-0	2	2	4	3	2	0	0	0	25	-24
	PARKER, KI			С	8	3-4	0-0	2-2	3	5	8	4	1	2	1	0	19	-13
	BURNS, DA			F	10	3-8	0-0	4-4	2	0	2	4	0	3	1	0	18	-1
	WILLIAMS, '			F	0	0-1	0-1	0-0	0	1	1	2	0	1	0	0	4	-
	HENDERSC		RRISON	F	8	3-7	1-2	1-2	3	1	4	5	0	3	0	0	15	-
	ROLLINS, IS			G	0	0-4	0-4	0-0	0	0	0	2	0	2	0	1	5	-
	JOHNSON,		२	G	2	1-1	0-0	0-0	1	0	1	1	0	0	0	0	7	-
	ALLEN, AND			F	0	0-0	0-0	0-0	0	0	0	2	0	1	0	0	6	-
	TOURE, AN			F	4	1-4	0-0	2-2	2	2	4	0	1	1	0	1	14	
25	CELE, SAMI	KELO		G	3	1-6	1-2	0-0	0	2	2	0	0	0	0	1	14	-
	BROOKS, B	REND	ON	G	5	2-6	1-2	0-1	0	1	1	0	0	0	0	1	14	-
	TEAM								4	3	7	0		0				
	TOTALS				76	27-70	7-21	15-19	19	23	42	28	12	16	2	5	200	
Shootii Perioo	ng By Period	FG	FG%	3FG	25	G%	FT	FT%		dball Re								
1st H		3-34	38%	3-11		7%	6-6	100%		FG: 2n est Rur								
2nd H	Half 1	4-36	39%	4-10	4(0%	9-13	69%	Larg	est lead	1: By 0							
Gam	ne 2	7-70	38.6%	7-21	33.3	3% 1	5-19	78.9%	leci	nical F	ouls: N	one.						
	a 103 Plaver				Pts							PF		-				
	Player BOHANNON		DAN	G	Pts 5	FG 2-7	3FG 1-5	FT 0-0	OR 1	DR 2	TR 3	PF 1	A 7	то 0	Blk	Stl 1	Min 28	+
	FREDRICK.		DAN	G	5	2-7	1-5	2-2	1	2	2	2	6	1	0	0	28	2
	WIESKAMP.			G	16	2-0 5-12	4-6	2-2	2	5	2	2	3	1	0	0	23	2
			INCO	G	7	2-2	4-0	2-4	2					1		0	23	2
	MCCAFFER		NOR	G	41	2-2		2-2	2	4	6	2	5	2	1	0	26	2
	GARZA, LUI						3-3			-	-				-	-		
	TOUSSAINT			G	5	2-5	1-1	0-0	0	0	0	1	3	2	0	0	17	
	ULIS, AHRC			G	6	1-2	0-1	4-4	0	0	0	1	1	0	0	0	10	
	PERKINS, T			G	0	0-2	0-0	0-0	2	0	2	1	0	0	0	0	6	-
	MURRAY, K			F	9	3-4	1-1	2-3	0	3	3	2	0	1	2	1	16	
	MCCAFFER	Y, PAT	RICK	F	7	3-7	0-2	1-4	1	2	3	3	2	1	0	2	20	1
	TEAM								0	2	2	0		1				
	TOTALS				103	34-62	12-24	23-31	10	27	37	17	27	10	6	4	200	_

IEAM								0	-2	- 2	0		1			
TOTALS	S			103 34-62	12-24	23-3	1	10	27	37	17	27	10	6	4	200
Shooting By Peri Period	FG	FG%	3FG	3FG%	FT		T%	Last	iball Re FG: 2n	d-01:18						
1st Half 2nd Half	19-30 15-32	63% 47%	6-11 6-13	55% 46%	14-21 9-10	67 90			est Run est lead		at 2r	nd-01:	18			
Game	34-62	54.8%	12-24		23-31	74.2		Tech	nical Fo	ouls: N	one.					
Game Notes:				Score	1st	2nd	то	т	Poin	ts from	n			S-U	U	-1
Officials: Paul Sze	elc, Scott Sivill	le, Brian McNu	utt	S-U	35	41	70	3	In the	e Pain	t			34	3	8
Attendance: 535				U-I	58	45	10	3	Off T	urns				9	2	8
Start Time: 05:04								-	2nd (Chanc	e			14		6
End Time: 06:59 F Game Duration: 1				S-U led for 0:00		39:10.			Fast	Break				13	1	1
Game Duration. 1	.00			Game was tied 1 Times tied: 0		anges: 0			Bend	:h				22	2	7

Game 4 - #3 Iowa 93, #16 North Carolina 80

						North Game To										4	4	₽
			Dece	ember	08,	2020 at	Carver-	Hawkey	/e Ai	rena - I	owa (City				1	0	5
		olina 80		_	_													
No. 01	Player BLACK.	LEAKY		G	Pts 9	FG 4-10	3FG 1-1	FT 0-0	0F	<u>t DR</u>	TR 9	PF 2	2	<u>то</u> 1	Blk	Stl 2	Min 28	+
02	LOVE, 0			G	11	4-10	1-4	2-3	2		4	1	6	4	0	1	32	-1
02	DAVIS.			G	12	4-13	2-5	2-3	0		2	1	8	4	0	0	33	-1
			-	F	4			2-4 0-0						2	1		22	-1
05		ARMANDO				2-4	0-0		3		11	5	0			0		
15		S, GARRIS		F	17	7-11	0-0	3-3	4		8	4	2	2	0	0	33	-
03		, ANDREW		G	10	3-7	2-3	2-2	0		1	0	0	2	0	0	16	-
11		E, DAY'RO		F	13	5-6	0-0	3-6	2		6	4	1	3	0	2	14	-
13		R, WALKE	R	F	2	1-3	0-0	0-2	1	0	1	1	0	0	1	0	6	-
14		ON, PUFF		G	2	1-1	0-0	0-0	0		0	0	0	0	0	0	4	-
24		N, KERWIN		G	0	0-2	0-2	0-0	0		2	0	3	1	0	2	12	
	TEAM								2		3	0		0				
	TOTALS	5			80	31-65	6-15	12-20	15	32	47	18	22	18	2	7	200	
Shoot	ting By Peri	d								Deadbal	Pohou	ndo: 2	0					
Perio	od i	FG	FG%	3FG		3FG%	FT		1%	Last FG:			U					
1st H		13-32	41%	2-8		25%	3-4		5%	Biggest I	Run: 6-0							
2nd	Half	18-33	55%	4-7		57%	9-16	56	5%	Largest I Technics	ead: By	1 at 2 None	nd-09	:30				
Gan	ne	31-65	47.7%	6-15		40.0%	12-20	60.0	1%	Teerniee	r ouro.	none.						
IOW No.	Player			s	Pts	FG	3FG	FT	OF		TR	PF	А	то	Blk	Stl	Min	
03	BOHAN	NON, JORI	DAN	G	24	8-17	7-16	1-2	0	0	0	0	6	4	0	0	31	1
05	FREDR	ICK, CJ		G	21	8-11	5-7	0-0	0	0	0	1	0	1	0	2	34	
10	WIESK/	MP, JOE		G	19	7-12	5-7	0-0	2	7	9	3	5	3	0	1	32	1
30	MCCAF	FERY, CON	INOR	G	0	0-0	0-0	0-0	0	2	2	4	2	0	0	2	17	
55	GARZA	LUKA		С	16	6-20	0-1	4-8	7	7	14	4	2	1	4	1	35	
01	TOUSS.	AINT, JOE		G	6	2-3	0-1	2-3	0	1	1	2	3	1	0	0	12	1
02	NUNGE			Ē	4	2-9	0-5	0-0	2	1	3	3	2	0	0	0	22	
15		Y, KEEGAN	J	F	3	1-1	0-0	1-1	1		1	Ő	0	ŏ	1	1	7	
22		FERY, PAT		F	0	0-3	0-3	0-0	1	3	4	ő	2	ő	0	1	11	
	TEAM				0	00			1	3	4	ŏ	-	1	0			
	TOTALS	3			93	34-76	17-40	8-14	14	24	38	17	22	11	5	8	200	
	ting By Peri od	FG	FG%	31	G	3FG%	FT	F		Deadball Last FG:			0					
Shoot Perio		15-35	43%	11-3	22	50%	2-4		0%	Biggest I	Run: 14-	0						
Shoot Perio 1st H	Half						0.40	00		Largest I			1st-12	:53				
Perio		19-41	46%	6-	18	33%	6-10	00	1/0		LEoulo:							
Perio 1st H	Half		46% 44.7%	6- 17-4		33% 42.5%	8-10	57.1	//0	Technics	l Fouls:							
Perio 1st H 2nd Game	Half ne	19-41 34-76	44.7%	17-4					//0		l Fouls:	None.			UNC	;	U-I	
Perio 1st H 2nd Gane Officia	Half ne Notes: als: Bo Boro	19-41	44.7%	17-4		42.5%	8-14	57.1	%	r <u>p</u>		None.			UNC 42	;	U-I 30	
Perio 1st H 2nd Gane Officia Attence	Half ne Notes: als: Bo Boro dance: 583	19-41 34-76 ski, Larry Scirc	44.7%	17-4		42.5% Score	8-14 1st	57.1 2nd	<u>%</u> то		oints fr the Pa ff Turns	om int			42 9	:	30 23	
Perio 1st H 2nd Game Officia Attend Start	Half ne Notes: als: Bo Boro	19-41 34-76 ski, Larry Scirc	44.7%	17-4	10	42.5% Score UNC	8-14 1st 31 43	57.1 2nd 49 50	7/0 % TO 80		oints fr the Pa	om int			42	;	30	



Game 5 - #3 Iowa 105, Iowa State 77 lowa St. vs lowa

Game 6 - #3 Iowa 106, Northern Illinois 53

			_			ne Tota		al Statis								1	6	Z
			Dec	ember 1	1, 202	20 at C	arver-H	awkeye	Aren	a - Iov	va Ci	ty				'		
low No.	Player			s	Pts	FG	3FG	FT	OR	DR	TR	PF	А	то	Blk	Stl	Min	+/
05		N-LANDS		G	17	6-9	5-7	0-0	2	4	6	4	1	2	0	0	31	-29
13		N, JAVAN		F	20	8-16	2-8	2-2	1	1	2	3	2	3	0	0	30	-23
33		SOLOMO		F	6	2-5	0-0	2-2	5	1	6	2	0	0	1	0	28	-6
45	BOLTON			G	18	7-13	2-5	2-3	1	4	5	1	5	2	0	3	33	-11
55		DARLINS	TONE	G	0	0-0	0-0	0-0	0	0	0	0	0	2	0	0	10	-14
21	HARRIS.		TONL	G	8	2-9	2-8	2-2	0	3	3	3	2	0	0	1	28	-21
04		T. GEORG	E	F	0	0-2	0-0	0-1	0	1	1	1	1	2	0	0	10	-16
10	FOSTER			F	8	3-7	2-2	0-0	2	2	4	2	0	1	1	0	14	-1
11		ELL. DUE		F	0	0-2	0-1	0-0	0	1	1	0	0	2	1	0	9	-11
21	WALKER			G	0	0-1	0-1	0-0	0	1	1	1	0	0	0	0	7	-17
21	TEAM	, JADEN		9	0	0-1	0-1	0-0	3	0	3	0	0	3	0	0	'	-17
	TOTALS				77	28-64	13-32	8-10	14	18	32	17	11	17	3	4	200	
	TOTALO					20-04	10-02	0-10	14	10	52					-	200	
Shoo Perio	ting By Perio	d FG	FG%	3FG		3FG%	FT	FT%	Dea	adball Re	ebound	s: 0,0						
	Half	15-32	47%	5-14		36%	6-8	75%		t FG: 2n oest Rur		5						
	Half	13-32	41%	8-18		44%	2-2	100%		gest lead		at 1st-	-07:3	9				
Gai		28-64	43.8%	13-32		0.6%	8-10	80.0%	Tec	hnical F	ouls: N	one.						
Jai	ne	20-04	43.0%	13-32	40	1.0%	0-10	00.0%										
No.	Player BOHANN	ION. JOR		G	Pts 3	FG 1-7	3FG 1-6	FT 0-0	OR 0	DR 2	TR 2	PF 1	A 5	<u>то</u> 1	Blk	Stl 2	Min 27	+/
			DAN	G	3	4-8			-	-			2		-	_		
05 10	FREDRIG			G	9	4-0 6-9	1-3 0-1	0-0	0	0	0	0	2	0	0	0	26 25	26
30		ERY. COL		G	7	1-6	0-4	5-6	1	5	6	1	2	0	0	0	24	16
55	GARZA.		NINOR	C	34		6-7	2-4	3	0	3	3	- 1	1	0	0	17	28
01	TOUSSA			G	4	2-5	0-1	0-0	0	0	0	2	7	0	0	0	13	19
02	NUNGE.			F	17	7-9	1-2	2-2	6	4	10	2	1	3	2	0	19	4
02	ULIS, AH			G	2	0-1	0-1	2-2	0	0	0	0	1	0	0	0	5	3
11	PERKINS			G	4	1-1	0-0	2-2	1	0	1	1	0	0	0	0	3	2
13	ASH. AU			G	3	1-1	1-1	0-0	0	0	0	0	0	0	0	0	2	3
15		KEEGA	N	F	0	0-2	0-2	0-0	1	4	5	2	1	0	0	2	17	-1
20	MURRAY			F	0	0-1	0-0	0-0	0	1	1	0	0	0	0	0	3	2
22		ERY. PAT	RICK	F	6	1-4	1-1	3-4	2	3	5	0	0	1	1	2	17	11
23		ELE. JOSH		Ċ	0	0-0	0-0	0-0	0	1	1	0	0	0	0	0	2	3
	TEAM			0	0	00	00	00	Ő	0	0	Ő		0	0		-	
	TOTALS				105	37-68	11-29	20-24	14	24	38	12	20	7	3	6	200	
Shoo	ting By Perio	d																
Perio	od .	FG	FG%	3FG		G%	FT	FT%	Las	adball Re t FG: 2n	d-00:26	s: 3,0 S						
	Half	18-34	53%	3-15		0%	13-14	93%	Big	gest Rur gest lead	7:12-0			.00				
-	Half	19-34	56%	8-14		7%	7-10	70%		hnical F			10-00	20				
Gai	ne	37-68	54.4%	11-29	37.	9% 2	20-24	83.3%										
	e Notes: als: Paul Szek	c Kinn Kissis	nger, Brooks V	Volle	Sco		1st		от		nts from				ISU		J-I	
	dance: 560	o, rapp russii	ngel, blooks v		ISU	1	41 52		77		e Pain furns	L .			24 13		14 26	
Atten					U-I													
Atten	Time: 09:12 P	MET			0-1		52	53 1	105			0					15	
Atten Start End	Time: 09:12 P Time: 11:06 PI e Duration: 1:5	NET			ISU led	for 1:08. was tied f	U-I led for		105	2nd	Chanc Break	ė			13		15 5	

			Decer	nber		North ame Tot 2020 at 0		nal Sta	tisti		lowa (City				1	Ê	5
Noi No.	thern I	II. 53		s	Pts	FG	3FG	FT	OF	R DF	R TR	PF	А	то	Blk	Sti	Min	+)
01		RSON, TRE		G	8	3-9	2-7	0-0				3	2	8	0	1	27	-4(
12	KUETH,		NDON	F	7	3-7	0-3	1-1	2			1	1	2	0	Ö	24	-40
13		L ADONG		Ċ	14	7-10	0-0	0-0	4			4	0	2	0	0	24	-3
				G														
24		DARIUS			5	2-11	0-2	1-4	4			3	1	2	0	1	28	-4
50		ANTHONY		G	10	5-12	0-1	0-2				1	2	2	1	1	34	-34
00		ON, CHRIS		F	0	0-2	0-0	0-0				0	0	0	0	0	4	- 1
02		TON, KALE		G	6	3-11	0-1	0-0	(2 2	0	3	2	0	1	29	-39
11	OKANU	CHINEDU	KINGSLEY	F	0	0-2	0-0	0-0	3	3 () 3	3	1	0	0	1	13	-20
20	FILIPPC	NE, DANIE	L	G	0	0-1	0-0	0-0	() () ()	0	0	0	0	0	1	
32	COLE, M	EENON		F	3	1-5	0-1	1-2	2	2 '	1 3	2	0	1	0	0	12	-22
	TEAM									· ·	1 2	0		1				
	TOTALS	1			53	24-70	2-15	3-9	20) 19		17	10	18	1	5	199	
Shool	ling By Perid	d								Deadh	all Rebou	nde: 2	0					
Peric		FG	FG%		G	3FG%			76	Last FC	3: 2nd-01	:02						
1st I		13-36	36%		-6	00%				Bigges	t Run: 7-0 t lead: By	2 -1 1	+ 17-	22				
	Half	11-34	32%		-9	22%				Technic	al Fouls:	None.	51-17:	33				
Gar	ne	24-70	34.3%	2-1	15	13.3%	3-9	33.3	%									
10 30 55 00 01 02 04 11 13 15 20	MCCAF GARZA, BAER, M TOUSS, NUNGE ULIS, AI PERKIN ASH, AU MURRA	AICHAEL AINT, JOE , JACK HRON S, TONY JSTIN Y, KEEGAN Y, KRIS		GGCFGFGGGFF	20 5 23 0 6 4 4 4 4 6 10 0	9-13 2-4 8-10 0-0 2-4 2-6 2-4 2-6 2-3 4-5 0-0	1-4 1-3 2-3 0-0 0-2 0-1 0-1 2-2 2-3 0-0	1-3 0-2 5-7 0-0 2-2 0-0 0-0 0-0 0-0 0-0 0-0	2 1 2 0 0 3 0 4 0 2 2 0 0	1 3 2 6 0 1 0 2 8 5 0 0 2 3 0 0	3 4 5 8 1 2 5 8 0 0 3 7 0 0 3 5 0 0	1 0 0 1 2 0 0 0 0 0 0	0 7 2 0 2 2 2 2 2 0 2 0 2 0 2 0 2 0	1 0 2 0 2 0 1 1	0 1 1 0 1 0 0 0 3 0	2 0 0 0 0 0 0 2 1 2 1	19 20 1 18 14 14 10 4 15 4	2 2 2 2 2 2 2
22	MCCAF	FERY, PATE	RICK	F	14	4-9	2-5	4-4	1	1 3		2	2	0	1	0	21	39
23		ELE, JOSH		С	0	0-0	0-0	0-0	0			1	0	0	0	0	4	;
24		NICOLAS		G	0	0-1	0-1	0-0	C			0	0	0	0	1	1	
	TEAM								0			0		0				
	TOTALS	;			106	41-73	12-30	12-18	15	5 30) 45	9	29	8	7	12	199	
Peric 1st I 2nd	Half Half	FG 19-34 22-39	FG% 56% 56%	3FG 7-16 5-14	3 	3FG% 44% 36%	FT 6-10 6-8	60 75	1%	Last FC Bigges Larges	all Rebou 5: 2nd-00 t Run: 15 t lead: By cal Fouls:	:25 -0 53 at		0:25				
Gar	ne	41-73	56.2% ⁻	2-30		0.0%	12-18	66.7										
	Notes:					Score	1st	2nd	TO.		Points fr				NI		U-I	
Hona	ns. D.J. Care cki	tensen, Donnie	Eppley, Steve			NIU	27	26	53		In the Pa				34		58	
	dance: 546					U-I	51	55	106		Off Turns				9		20	
Atten																		
Start	Time: 02:06 Time: 04:00 P	MET			MILL	led for 2:0	2 11 1 lad fo	- 24-15			2nd Cha Fast Bre				20		22 30	

Game 7 - #1 Gonzaga 99, #3 Iowa 88

				De		Game To	/a vs G otals Fi , 2020 at	inal Sta	tistics								Ê	6
Iow	a 88 Plaver			s	Pts	FG	3FG		OR	DR	TR	PF		то	Blk	Stl		
03		NON, JOR	DAN	G	2	1-8	0-5	FT 0-0	0	2	2	1	A 3	то 4	0	1	Min 24	+/-
05	FREDRI		DAN	G	8	2-7	1-3	3-3	0	0	0	4	2	4	0	1	24	
10	WIESKA			G	20	8-16	3-8	1-3	3	6	9	2	4	2	0	3	35	
30		ERY, COL		G	3	1-2	0-0	1-2	0	3	3	4	2	1	0	1	25	
55	GARZA.			c	30	13-18	0-2	4-7	1	9	10	3	2	1	3	Ö	37	
01		AINT. JOE		Ğ	14	6-11	0-2	2-4	2	0	2	2	2	3	0	1	18	
02	NUNGE			F	10	4-10	0-2	2-4	6	2	2	2	- 1	0	2	0	23	
15		Y. KEEGAN		F	10	0-2	0-2	1-2	0	1	1	1	0	0	0	0	23	
22		ERY, PAT		F	0	0-2	0-0	0-0	0	0	0	1	0	0	0	0	10	
22	TEAM	ERI, FAI	RICK	г	0	0-1	0-0	0-0	1	1	2	0	0	0	U	0	10	
	TOTALS				88	35-75	4-22	14-26	13	24	37	20	16	12	5	7	200	
	TOTALS				00	33-75	4-22	14-20	13	24	31	20	10	12	5	'	200	
Shoo Perie	ting By Peric	d FG	FG%	3FG		3FG%	FT	F		st FG:								
1st		16-35	46%	2-10		20%	3-6			argest le achnical								
	Half	19-40	48%	2-12		17%	11-20		5%	rennica	1 00/3.	NOTIO.						
Gai		35-75	46.7%	4-22		18.2%	14-26	53.8										
	nzaga 9	9																
No.	Player			s G	Pts 27	FG 8-17	3FG 7-10	FT 4-7	OR 1	DR	TR 7	PF 2	A 4	<u>то</u> 7	Blk 1	Stl	Min 33	+/-
No. 01	Player SUGGS	JALEN		S G F	Pts 27 15	FG 8-17 6-10	3FG 7-10 0-0		OR 1 5	DR 6 4	TR 7 9	PF 2 5				Sti 3 0	Min 33 25	+/
No. 01 02	Player SUGGS, TIMME,	JALEN DREW		G	27	8-17	7-10	4-7	1	6	7	2	4	7	1	3	33	+/
No. 01 02 11	Player SUGGS TIMME, AYAYI, J	JALEN DREW OEL		G	27 15	8-17 6-10	7-10 0-0	4-7 3-4	1 5	6 4	7 9	2 5	4	7	1	3 0	33 25	+/
No. 01 02 11 22	Player SUGGS TIMME, AYAYI, J WATSOI	JALEN DREW		G F G	27 15 11	8-17 6-10 5-10	7-10 0-0 0-1	4-7 3-4 1-2	1 5 5	6 4 13	7 9 18	2 5 2	4 3 6	7 4 2	1 0 0	3 0 0	33 25 38	*/
No. 01 02 11 22 24	Player SUGGS TIMME, AYAYI, J WATSOI KISPER	, JALEN DREW OEL N, ANTON T, COREY	IAN	G F G F	27 15 11 5	8-17 6-10 5-10 2-4	7-10 0-0 0-1 0-0	4-7 3-4 1-2 1-3	1 5 5 1	6 4 13 2	7 9 18 3	2 5 2 4	4 3 6 1	7 4 2 1	1 0 0 1	3 0 0 0	33 25 38 16 25	*/
No. 01 02 11 22 24 00	Player SUGGS TIMME, AYAYI, J WATSOI KISPER STRAW	, JALEN DREW OEL N, ANTON		G F G F	27 15 11 5 13	8-17 6-10 5-10 2-4 5-10	7-10 0-0 0-1 0-0 3-7	4-7 3-4 1-2 1-3 0-0	1 5 5 1 0	6 4 13 2 2	7 9 18 3 2	2 5 2 4 5	4 3 6 1 6	7 4 2 1	1 0 0 1 0	3 0 0 0	33 25 38 16	+/
No. 01 02 11 22 24 00 03	Player SUGGS TIMME, AYAYI, J WATSOI KISPER STRAW	, JALEN DREW OEL N, ANTON T, COREY THER, JUL ARD, AND		G F G F G	27 15 11 5 13 0	8-17 6-10 5-10 2-4 5-10 0-0	7-10 0-0 0-1 0-0 3-7 0-0	4-7 3-4 1-2 1-3 0-0 0-0	1 5 5 1 0	6 4 13 2 2 0	7 9 18 3 2 0	2 5 2 4 5 1	4 3 6 1 6 0	7 4 2 1 1 0	1 0 1 0	3 0 0 0 1	33 25 38 16 25 3	*/
No. 01 02 11 22 24 00 03 03 04	Player SUGGS TIMME, AYAYI, J WATSOI KISPER STRAW NEMBH	, JALEN DREW OEL N, ANTON T, COREY THER, JUL ARD, AND		G F G F F G G	27 15 11 5 13 0 13	8-17 6-10 5-10 2-4 5-10 0-0 4-10	7-10 0-0 0-1 0-0 3-7 0-0 1-3	4-7 3-4 1-2 1-3 0-0 0-0 4-6	1 5 1 0 2	6 4 13 2 2 0 3	7 9 18 3 2 0 5	2 5 2 4 5 1 3	4 3 6 1 6 0 3	7 4 2 1 1 0	1 0 1 0 0 0	3 0 0 1 0 3	33 25 38 16 25 3 30	*/
No. 01 02 11 22 24 00 03 03 04 21	Player SUGGS TIMME, AYAYI, J WATSON KISPER STRAW NEMBH, COOK, A BALLO,	, JALEN DREW OEL N, ANTON T, COREY THER, JUL ARD, AND AARON OUMAR	REW	G F G F F G G G	27 15 11 5 13 0 13 9	8-17 6-10 5-10 2-4 5-10 0-0 4-10 3-5	7-10 0-0 0-1 0-0 3-7 0-0 1-3 2-4	4-7 3-4 1-2 1-3 0-0 0-0 4-6 1-2	1 5 1 0 2 2	6 4 13 2 2 0 3 1	7 9 18 3 2 0 5 3	2 5 2 4 5 1 3 0	4 3 6 1 6 0 3 2	7 4 2 1 1 0 1	1 0 1 0 0 0 0	3 0 0 1 0 3 1	33 25 38 16 25 3 30 19	*/
No. 01 02 11 22 24 00 03 03 04 21	Player SUGGS TIMME, AYAYI, J WATSON KISPER STRAW NEMBH, COOK, A BALLO,	, JALEN DREW OEL N, ANTON T, COREY THER, JUL ARD, AND	REW	G F G F F G G G C	27 15 11 5 13 0 13 9 6	8-17 6-10 5-10 2-4 5-10 0-0 4-10 3-5 3-3	7-10 0-0 0-1 0-0 3-7 0-0 1-3 2-4 0-0	4-7 3-4 1-2 1-3 0-0 0-0 4-6 1-2 0-0	1 5 5 1 0 2 2 0	6 4 13 2 2 0 3 1 1	7 9 18 3 2 0 5 3 1	2 5 2 4 5 1 3 0 1	4 3 6 1 6 0 3 2 0	7 4 2 1 1 0 1 1 1	1 0 1 0 0 0 0 0 0	3 0 0 1 0 3 1 0	33 25 38 16 25 3 30 19 9	+/-
No. 01 02 11 22 24 00 03 03 04 21	Player SUGGS TIMME, AYAYI, J WATSOI KISPER STRAW NEMBH COOK, A BALLO, HARRIS	, JALEN DREW OEL N, ANTON T, COREY THER, JUL ARD, AND ARO, NO OUMAR , DOMINIC	REW	G F G F F G G G C	27 15 11 5 13 0 13 9 6	8-17 6-10 5-10 2-4 5-10 0-0 4-10 3-5 3-3	7-10 0-0 0-1 0-0 3-7 0-0 1-3 2-4 0-0	4-7 3-4 1-2 1-3 0-0 0-0 4-6 1-2 0-0	1 5 5 1 0 0 2 2 0 0 0	6 4 13 2 2 0 3 1 1 1	7 9 18 3 2 0 5 3 1 1	2 5 2 4 5 1 3 0 1 0	4 3 6 1 6 0 3 2 0	7 4 2 1 1 0 1 1 1 0	1 0 1 0 0 0 0 0 0	3 0 0 1 0 3 1 0	33 25 38 16 25 3 30 19 9	+/-
No. 01 02 11 22 24 00 03 04 21 55	Player SUGGS, TIMME, AYAYI, J WATSOI KISPER STRAW NEMBH, COOK, / BALLO, HARRIS TEAM TOTALS	, JALEN DREW OEL N, ANTON T, COREY THER, JUL ARD, AND ARON OUMAR , DOMINIC	REW	G F G F F G G G C	27 15 11 5 13 0 13 9 6 0	8-17 6-10 5-10 2-4 5-10 0-0 4-10 3-5 3-3 0-1	7-10 0-0 0-1 0-0 3-7 0-0 1-3 2-4 0-0 0-1	4-7 3-4 1-2 1-3 0-0 0-0 4-6 1-2 0-0 0-0	1 5 5 1 0 2 2 0 0 0 0 0 16	6 4 13 2 2 0 3 1 1 1 1 0 33	7 9 18 3 2 0 5 3 1 1 0 49	2 5 2 4 5 1 3 0 1 0 0 23	4 3 6 1 6 0 3 2 0 0	7 4 2 1 1 0 1 1 1 0 0 0	1 0 1 0 0 0 0 0 0	3 0 0 1 0 3 1 0 0	33 25 38 16 25 3 30 19 9 2	+/
No. 01 02 11 22 24 00 03 04 21 55 Shoo	Player SUGGS, TIMME, AYAYI, J WATSOI KISPER STRAW NEMBH, COOK, J BALLO, HARRIS TEAM TOTALS	JALEN DREW OEL N, ANTON T, COREY THER, JUL ARD, AND AARON OUMAR , DOMINIC	REW CK FG%	G F F G G C G	27 15 11 5 13 0 13 9 6 0 99	8-17 6-10 5-10 2-4 5-10 0-0 4-10 3-5 3-3 0-1 36-70 3FG%	7-10 0-0 0-1 0-0 3-7 0-0 1-3 2-4 0-0 0-1 13-26 FT	4-7 3-4 1-2 1-3 0-0 0-0 4-6 1-2 0-0 0-0 14-24	1 5 5 1 0 2 2 0 0 0 0 16	6 4 13 2 2 0 3 1 1 1 0 33 ast FG ::	7 9 18 3 2 0 5 3 1 1 0 49 2nd-00:	2 5 2 4 5 1 3 0 1 0 0 23 51	4 3 6 1 6 0 3 2 0 0	7 4 2 1 1 0 1 1 1 0 0 0	1 0 1 0 0 0 0 0 0	3 0 0 1 0 3 1 0 0	33 25 38 16 25 3 30 19 9 2	*/-
No. 01 02 11 22 24 00 03 04 21 55 \$hoo Perio	Player SUGGS, TIMME, AYAYI, J WATSOU KISPER STRAW NEMBH, COOK, J BALLO, HARRIS TEAM TOTALS ting By Perico dd	JALEN DREW OEL N, ANTON T, COREY THER, JUL AARO, AND AARO, AND AARON OUMAR , DOMINIC	REW CK <u>FG%</u> 58%	G F F G G C G 3F0 10-11	27 15 11 5 13 0 13 9 6 0 9 9 9 9 9 9 9 9 9 9 9 5 6	8-17 6-10 5-10 2-4 5-10 0-0 4-10 3-5 3-3 0-1 36-70 3FG% 63%	7-10 0-0 0-1 0-0 3-7 0-0 1-3 2-4 0-0 0-1 13-26 FT 3-5	4-7 3-4 1-2 1-3 0-0 0-0 4-6 1-2 0-0 0-0 14-24 F 60	1 5 5 1 0 2 2 0 0 0 16	6 4 13 2 2 0 3 1 1 1 1 0 33	7 9 18 3 2 0 5 3 1 1 0 49 2nd-00: ad: By	2 5 2 4 5 1 3 0 1 0 0 2 3 51 20 at	4 3 6 1 6 0 3 2 0 0	7 4 2 1 1 0 1 1 1 0 0 0	1 0 1 0 0 0 0 0 0	3 0 0 1 0 3 1 0 0	33 25 38 16 25 3 30 19 9 2	*/-
No. 01 02 11 22 24 00 03 04 21 55 \$hoo Perio	Player SUGGS. TIMME, AYAYI, J WATSOL KISPER STRAW NEMBH. COOK, J BALLO, HARRIS TEAM TOTALS	JALEN DREW OEL N, ANTON T, COREY THER, JUL ARD, AND AARON OUMAR , DOMINIC FG 19-33 17-37	REW CK <u>FG%</u> 58% 46%	G F F G G C G G 3F(10-1) 3-1)	27 15 11 5 13 0 13 9 6 0 99 99 6 0	8-17 6-10 5-10 2-4 5-10 0-0 4-10 3-5 3-3 0-1 36-70 3FG% 63% 30%	7-10 0-0 0-1 0-0 3-7 0-0 1-3 2-4 0-0 0-1 13-26 FT 3-5 11-19	4-7 3-4 1-2 1-3 0-0 0-0 4-6 1-2 0-0 0-0 14-24 F 60 58	1 5 5 1 0 2 2 0 0 0 0 16	6 4 13 2 2 0 3 1 1 1 1 0 33 ast FG:: ingest le	7 9 18 3 2 0 5 3 1 1 0 49 2nd-00: ad: By	2 5 2 4 5 1 3 0 1 0 0 2 3 51 20 at	4 3 6 1 6 0 3 2 0 0	7 4 2 1 1 0 1 1 1 0 0 0	1 0 1 0 0 0 0 0 0	3 0 0 1 0 3 1 0 0	33 25 38 16 25 3 30 19 9 2	*/-
No. 01 02 11 22 24 00 03 04 21 55 \$ \$ \$ \$ \$ \$ \$ \$ \$ \$ \$ \$ \$ \$ \$ \$ \$ \$	Player SUGGS. TIMME, AYAYI, J WATSOI KISPER STRAW NEMBH. COOK, J BALLO, HARRIS TEAM TOTALS Ing By Perio od	JALEN DREW OEL N, ANTON T, COREY THER, JUL AARO, AND AARO, AND AARON OUMAR , DOMINIC	REW CK <u>FG%</u> 58%	G F F G G C G 3F0 10-11	27 15 11 5 13 0 13 9 6 0 99 99 6 0	8-17 6-10 5-10 2-4 5-10 0-0 4-10 3-5 3-3 0-1 36-70 3FG% 63%	7-10 0-0 0-1 0-0 3-7 0-0 1-3 2-4 0-0 0-1 13-26 FT 3-5	4-7 3-4 1-2 1-3 0-0 0-0 4-6 1-2 0-0 0-0 14-24 F 60	1 5 5 1 0 2 2 0 0 0 0 16	6 4 13 2 2 0 3 1 1 1 1 0 33 ast FG:: ingest le	7 9 18 3 2 0 5 3 1 1 0 49 2nd-00: ad: By	2 5 2 4 5 1 3 0 1 0 0 2 3 51 20 at	4 3 6 1 6 0 3 2 0 0	7 4 2 1 1 0 1 1 1 0 0 0	1 0 1 0 0 0 0 0 0	3 0 0 1 0 3 1 0 0	33 25 38 16 25 3 30 19 9 2	+/-
No. 01 02 11 22 24 00 03 04 21 55 Shoo Perio 1st 2nd Gam	Player SUGGS. TIMME, AYAYI, J WATSOI KISPER STRAW NEMBH, COOK, J BALLO, HARRIS TEAM TOTALS ting By Period d Half Half Ne	JALEN DREW OEL V, ANTON T, COREY THER, JUL ARD, AND AARON OUMAR , DOMINIC d <u>F6</u> 19-33 17-37 36-70	REW CK 58% 46% 51.4%	G F F G G G C C G 3F(10-11 3-11 3-11 13-2(27 15 11 5 13 0 13 9 6 0 99 99 6 0	8-17 6-10 5-10 2-4 5-10 0-0 4-10 3-5 3-3 0-1 36-70 36-70 3FG% 63% 30% 50.0% Score	7-10 0-0 0-1 0-0 3-7 0-0 1-3 2-4 0-0 0-1 13-26 FT 3-5 11-19 14-24 1st	4-7 3-4 1-2 1-3 0-0 0-0 4-6 1-2 0-0 0-0 14-24 F 60 58 58.3 2nd	1 5 5 1 0 2 2 0 0 0 0 16	6 4 13 2 2 0 3 1 1 1 1 0 33 ast FG:: irrgest lo schnical	7 9 18 3 2 0 5 3 1 1 0 9 9 2nd-00: 2nd-00: 2nd-00: 5 9 9 Fouls:	2 5 2 4 5 1 3 0 1 0 0 2 3 51 20 at None.	4 3 6 1 6 0 3 2 0 0	7 4 2 1 1 1 1 1 1 1 1 1 0 0 18	1 0 0 0 0 0 0 0 0 0 0 0 0 0 0 0 0 0 0 0	3 0 0 1 0 3 1 0 0 8 8 60	33 25 38 16 25 3 30 19 9 2 200 NZ	+/-
No. 01 02 11 22 24 00 03 04 21 55 Shoo Perid 55 Shoo Perid Can Gam	Player SUGGS. TIMME, AYAYI, J WATSOI KISPER STRAW NEMBH. COOK, J BALLO, HARRIS TEAM TOTALS TOTALS TeAM TOTALS Notes: Notes:	JALEN DREW OEL N, ANTON T, COREY THER, JUL ARD, AND AARON OUMAR , DOMINIC FG 19-33 17-37	REW CK 58% 46% 51.4%	G F F G G G C C G 3F(10-11 3-11 3-11 13-2(27 15 11 5 13 0 13 9 6 0 99 99 6 0	8-17 6-10 5-10 2-4 5-10 0-0 4-10 3-5 3-3 0-1 36-70 36-70 36-70 36-70 50.0% Score IOWA	7-10 0-0 0-1 0-0 3-7 0-0 1-3 2-4 0-0 0-1 13-26 FT 3-5 11-19 14-24 14-24 15 37	4-7 3-4 1-2 1-3 0-0 0-0 4-6 1-2 0-0 0-0 14-24 F 60 58 3 2nd 51	1 5 5 1 0 2 2 0 0 0 0 16 16 7 3% 17 5 5 1 0 0 0 0 0 0 0 16 7 7 3%	6 4 13 2 2 0 3 1 1 1 1 0 33 33 33 35 35 35 45 5 1 1 1 1 1 1 1 1 1 1	7 9 18 3 2 0 5 3 1 1 0 49 2nd-00: space By Fouls:	2 5 2 4 5 1 3 0 1 0 0 2 3 51 20 at None.	4 3 6 1 6 0 3 2 0 0	7 4 2 1 1 1 1 1 1 1 1 1 0 0 1 8 18	1 0 0 0 0 0 0 0 0 0 0 0 0 0 0 0 0 0 0 0	3 0 0 1 0 3 1 0 0 8 8 8 60 4	33 25 38 16 25 3 30 19 9 2 200 NZ 4	+/-
No. 01 02 11 22 24 00 03 04 21 55 55 Shoo 9 erid 55 Shoo 9 erid 6 an 0 Gan 0 Gan 0 Atten 7	Player SUGGS. TIMME, AYAYI, J WATSOI KISPER STRAW NEMBH. COOK, J BALLO, HARRIS TEAM TOTALS TEAM TOTALS TEAM TOTALS TEAM TOTALS Note: Network States Team Totals Team Totals Team Totals Team Totals	JALEN DREW OEL N, ANTON T. COREY THER, JUL ARD, AND AARON OUMAR , DOMINIC G 19-33 17-37 36-70 rotto, Keith Ki	REW CK 58% 46% 51.4%	G F F G G G C C G 3F(10-11 3-11 3-11 13-2(27 15 11 5 13 0 13 9 6 0 99 99 6 0	8-17 6-10 5-10 2-4 5-10 0-0 4-10 3-5 3-3 0-1 36-70 36-70 3FG% 63% 30% 50.0% Score	7-10 0-0 0-1 0-0 3-7 0-0 1-3 2-4 0-0 0-1 13-26 FT 3-5 11-19 14-24 1st	4-7 3-4 1-2 1-3 0-0 0-0 4-6 1-2 0-0 0-0 14-24 F 60 58 58.3 2nd	1 5 5 1 0 2 2 0 0 0 16 16	6 4 13 2 2 0 3 3 1 1 1 1 0 33 33 33 35 45 5 6 1 1 1 1 1 1 1 1 1 1	7 9 18 3 2 0 5 3 1 1 0 49 2nd-00: sad: By Fouls:	2 5 2 4 5 1 3 0 1 0 0 23 51 20 at None.	4 3 6 1 6 0 3 2 0 0	7 4 2 1 1 0 1 1 1 1 0 0 1 8 18	1 0 0 0 0 0 0 0 0 0 0 0 0 0 0 0 0 0 0 0	3 0 0 1 0 3 1 0 0 8 60 4 1	33 25 38 16 25 3 30 19 9 2 200 NZ 4 2	*/-
No. 01 02 11 22 24 00 03 04 21 55 55 Shoo 9 erid 55 Shoo 9 erid 55 Shoo 9 erid 55 Shoo 9 erid 55 Shoo 9 erid 13 55 Shoo 9 8 8 8 8 8 8 8 8 8 8 8 8 8 8 8 8 8 8	Player SUGGS. TIMME, AYAYI, J WATSOI KISPER STRAW NEMBH. COOK, J BALLO, HARRIS TEAM TOTALS TOTALS TeAM TOTALS Notes: Notes:	JALEN DREW OEL N, ANTON T. COREY THER, JUL ARD, AND AARON OUMAR , DOMINIC G 19-33 17-37 36-70 rotto, Keith Ki	REW CK 58% 46% 51.4%	G F F G G G C C G 3F(10-11 3-11 3-11 13-2(27 15 11 5 13 0 13 9 6 0 99 99 6 6 0 6	8-17 6-10 5-10 2-4 5-10 0-0 4-10 3-3 3-3 0-1 36-70 36-70 36-70 36-70 36-70 36-70 36-70 36-70 36-70 36-70 36-70 36-70 36-70 36-70 36-70 36-70 36-70 36-70 36-70 36-70 36-70 36-70 36-70 36-70 36-70 36-70 36-70 36-70 36-70 36-70 36-70 36-70 36-70 36-70 36-70 36-70 36-70 36-70 36-70 36-70 36-70 36-70 36-70 36-70 36-70 36-70 36-70 36-70 36-70 36-70 36-70 36-70 36-70 36-70 36-70 36-70 36-70 36-70 36-70 36-70 36-70 36-70 36-70 36-70 36-70 37-8 30-1 36-70 37-8 30-1 37-8 30-1 37-8 30-1 36-70 36-70 36-70 37-8 30-1 36-70 36-70 36-70 36-70 36-70 36-70 36-70 36-70 36-70 36-70 37-8 30 30 30 30 30 30 30 30 30 30 30 30 30 30 30 30 30 30 30 30 30 30 30 30 30 30 30 30 30 30 30 30 30 30 30 30 30 30 30 30 30 30 30 30 30 30 30 30 30 30 30 30 30 30 30 30 30 30 30 30 30 30 30 30 30 30 30 30 30 30 30 30 30 30 30 30 30 30 30 30 30 30 30 30 30 30 30 30 30 30 30 30 30 30 30 30 30 30 30 30 30 30 30 30 30 30 30 30 30 30 30 30 30 30 30 30 30 30 30 30 30 30 30 30 30 30 30 30 30 30 30 30 30 30 30 30 30 30 30 30 30 30 30 30 30 30 30 30 30 30 30 30 30 30 30 30 30 30 30 30 30 30 30 30 30 30 30 30 30 30 30 30 30 30 30 30 30 30 30 30 30 30 30 30 30 30 30 30 30 30 30 30 30 30 30 30 30 30 30	7-10 0-0 0-1 0-0 3-7 0-0 1-3 2-4 0-0 0-1 13-26 FT 3-5 11-19 14-24 14-24 15 37	4-7 3-4 1-2 1-3 0-0 0-0 4-6 1-2 0-0 0-0 14-24 F 60 58 3 2nd 51 48	1 5 5 1 0 0 2 2 2 0 0 0 0 16 16 7 7 7 7 7 7 7 7 7 7 7 7 7 7 7 7 7	6 4 13 2 2 0 3 1 1 1 1 0 33 ast FG: : Pro- 0 0 0 0 0 1 1 1 0 0 0 0 0 0 0 0 0 0 0 0 0	7 9 18 3 2 0 5 3 1 1 0 49 2nd-00: space By Fouls:	2 5 2 4 5 1 3 0 1 0 0 2 3 5 1 20 at None.	4 3 6 1 6 0 3 2 0 0	7 4 2 1 1 1 1 1 1 1 1 1 0 0 1 8 18	1 0 0 0 0 0 0 0 0 0 0 0 0 0 0 0 0 0 0 0	3 0 0 1 0 3 1 0 0 8 8 8 60 4	33 25 38 16 25 3 30 19 9 2 2 200 NZ 4 4 2 3	*/

Game 8 - #4 Iowa 70, Purdue 55

			Decemi	oer 22		Pur Same Tot 20 at Car		inal Sta	atistic		a City	, Iow	/a			1	Ê	6
	due 55																	
No.	Player			S	Pts	FG	3FG	FT	OR		TR	PF	A	TO	Blk	Stl	Min	+/-
00	GILLIS, I			F	7	3-5	1-2	0-0	1	1	2	3	2	1	0	0	29	-14
02		R JR., ERIO		G	4	2-10	0-3	0-0	1	1	2	1	5	5	0	1	31	-10
05		N, BRAND		G	11	4-11	3-7	0-0	0	8	8	3	2	1	0	1	25	-7
50	WILLIAN	IS, TREVIO	NC	F	14	7-14	0-1	0-1	5	4	9	3	1	2	3	0	28	-22
55		OVIC, SAS		G	8	3-7	2-6	0-0	0		4	1	3	3	0	1	30	-15
01	WHEELE	ER, AAROI	N	F	5	2-3	1-2	0-0	0	2	2	1	1	1	0	1	11	-1
11	THOMPS	SON, ISAIA	λH	G	3	1-2	1-2	0-0	1	3	4	0	1	0	0	1	14	-11
15	EDEY, Z	ACH		С	3	1-2	0-0	1-2	0	1	1	3	1	1	0	1	11	7
23	IVEY, JA	DEN		G	0	0-4	0-2	0-0	0	0	0	1	1	0	0	0	12	2
25	MORTO	N. ETHAN		G	0	0-0	0-0	0-0	0	0	0	0	0	0	0	0	8	-4
	TEAM	.,							1	2	3	0		0				
	TOTALS				55	23-58	8-25	1-3	9	26	35	16	17	14	3	6	199	
Shoo	ing By Perio	d																
Peric	d d	FG	FG%	3	FG	3FG%	FT	F	Т%	Deadball Last FG: 1	Rebour	ids: 0,	0					
1st I	lalf	11-32	34%	4-	14	29%	1-2	5		Biggest R								
2nd	Half	12-26	46%	4-	11	36%	0-1	0	1%	Largest le	ad: By	5 at 1:	st-18:	39				
Gar	ne	23-58	39.7%	8-	25	32.0%	1-3	33.3	3%	Technical	Fouls:	None.						
low	a 70 Player			s	Pts	FG	3FG	FT	OR	DR	TR	PF	А	то	Blk	Stl	Min	+/-
03		NON, JORI		G	9	3-8	3-8	0-0	0	2	2	1	2	1	0	1	29	12
05	FREDRI			G	6	2-6	2-5	0-2	Ő		2	0	5	0	0	0	33	25
10	WIESKA			G	17	6-13	1-3	4-4	3		9	ŏ	1	1	1	2	32	9
30		ERY, CON	INOR	G	2	1-5	0-4	0-0	1	2	3	3	6	4	0	1	23	6
55	GARZA.		NOR	c	22	7-14	4-8	4-6	2	7	9	3	1	-4	2	0	31	11
01				G	0	0-1	0-0	0-0	0		0	1	4	2	0	1	11	3
		INT, JOE		F										2				
02	NUNGE,				4	1-5	0-4	2-2	3		5	1	2		1	0	15	13
15		, KEEGAN		F	7	3-3	1-1	0-0	0		3	1	0	1	0	1	12	-6
22	TEAM	ERY, PAT	RICK	F	3	1-1	1-1	0-0	0		1	0	0	2 0	0	0	12	2
	TOTALS				70	24-56	12-34	10-14	9	28	37	10	21	11	4	6	199	
					10	14-30	12-04	10-14		10	57	10			-		155	
Shool	ing By Perio d	d FG	FG%	3F0	3	3FG%	FT	F	Т%	Deadball Last FG: :	Rebour	ids: 1,	0					
1st I	lalf	11-27	41%	6-1	3	33%	9-13			Last PG: . Biggest R								
2nd	Half	13-29	45%	6-16	3	38%	1-1	10	1%	Largest le	ad: By	15 at :	2nd-0	0:43				
Gar	ne	24-56	42.9%	12-34		35.3%	10-14	71.4	1%	Technical	Fouls:	None.						
Game	Notes: ils: Paul Szel	c, D.J. Carster	isen, Steve			Score PUR	1st 27	2nd 28	TOT 55		ints fro				PUR 28		U-I 22	
Unica					-	U-I	37	33	70	- Of	f Turns				14		20	
McJu	Jance: 536																	
McJu Atten	iance: 536										d Char				7		7	
McJu Atten	tance: 536 Time: 09:07 P Ime: 10:57 PI				PL	IR led for 2:5	 i6. U-I led f	or 34:14.		Fa	d Char st Brea nch				7 12 11		7 11 14	

Game 9 - Minnesota 102, #4 Iowa 95

Game 10 - #10 Iowa 87, #19 Northwestern 72

			C	Decemt		lowa Same To 5, 2020	otals -	- Fin		tistics	innea	apolis	3					7	<u>X</u>
	a 95																		
No.	Player		DAN .	S	Pts	FG	3FG		FT	OR	DR	TR	PF	A	TO	Blk	Sti	Min	+/-
03 05	FREDRI	NON, JOF	RDAN	G	7	3-9 7-12	1-7 5-6		0-0 4-7	0	5 2	5	4	3	0	0	0	28 39	4
10	WIESKA			G	14	3-13	2-7		4-7 6-7	4	2 5	2	3	2	1	0	2	39	-6
30		ERY. CO	NNOR	G	3	1-2	1-2		0-0	0	2	2	3	6	0	0	1	34	-0
55	GARZA.		NNOR	C	32	11-27	1-5		9-12	11	6	17	2	1	2	1	2	39	-4
01		INT, JOE		G	7	1-6	0-1		5-8	1	1	2	4	3	0	Ó	0	17	-13
02	NUNGE.			Ē	2	1-2	0-1		0-0	1	1	2	2	Ő	1	Ő	ŏ	8	-3
11	PERKIN	S, TONY		G	0	0-0	0-0		0-0	0	0	0	1	0	0	0	0	0	-2
15	MURRAY	, KEEGA	N	F	2	1-2	0-0		0-0	1	3	4	1	0	2	0	1	8	-9
22	MCCAFF	ERY, PAT	TRICK	F	5	1-5	0-1		3-4	3	1	4	1	0	1	0	0	13	-9
	TEAM									6	2	8	0		0				
	TOTALS				95	29-78	10-30	02	27-38	27	28	55	22	17	7	1	6	225	
Peric 1st I 2nd	-lalf Half	FG 11-34 15-34	FG% 32% 44%	3F0 5-13 4-13	3 2	3FG% 38% 33%	6 16-1		FT 75 73	% La % Bk % La	st FG: gest R raest le	Rebour 3rd-00: tun: 10- ad: By Fouls:	19 0 8 at 2r		:23				
3rd I	Half	3-10	30%	1-	5	20%	5	5-8	63	% "	on mour	r ouro.	None.						
Gar	ne	29-78	37.2%	10-30) :	33.3%	27-3	38	71.1	%									
No. 00 05 11 22 35 04 23 24	IHNEN, I MASHBU JOHNSC CURRY,	S, LIAM IARCUS BOTH IEUR, GA SAIAH JRN, JR., DN, BRAN ERIC	JAMAL	S C G G G F G F F F	Pts 18 30 7 9 2 8 26 0	FG 9-16 2-8 2-8 1-4 2-10 8-10 0-0	3FG 1-2 6-1: 1-4 1-7 0-3 0-5 8-9 0-0	3	FT 7-9 6-8 2-2 4-4 0-0 4-4 2-2 0-0	OR 3 0 2 2 2 2 0 2 0 2	DR 2 3 4 2 4 2 7 0	TR 5 3 6 4 6 2 9 0	PF 3 2 3 5 2 2 2 2 3	A 0 8 5 4 1 3 1 0	TO 1 2 2 0 0 1 2 0	Blk 4 0 0 0 0 0 1 0	Sti 0 1 0 0 0 0 0 2	Min 30 43 31 37 18 24 27 8	*/- 5 -7 -7 -8 16 15 2
32	FREEMA	N, SAM		С	2	1-1	0-0		0-0	0	0	0	1	0	0	0	0	7	0
	TEAM							-		0	3	3	0		0				
	TOTALS				102	30-67	17-4	3 2	25-29	11	27	38	23	22	8	5	3	225	
Shoot Perio 1st I 2nd 3rd I	Half Half	FG 14-36 10-23 6-8	FG% 39% 43% 75%	3F0 6-11 6-1 5-1	9 7	3FG% 32% 35% 71%	4 19-:	FT -4 21 2-4	FT 100 90 50	% La % Big % La	st FG: 1 7gest R rgest le	Rebour 3rd-00: 2un: 9-0 xad: By Fouls:	11 12 at 1		:32				
Gar	ne	30-67	44.8%	17-4:	3 :	39.5%	25-2	29	86.2	%									
Game	Notes:					Score	1st	2nd	3rd	тот		oints fr				JIA	UN		
					-	UIA	33	50 45	12	95 102		the Pa f Turns	mt			32 12	2		
End T	Time: 08:06 P Time: 10:25 Pf	M ET				OWIN	38	45	19	102		d Char	nce			22	7		
	Duration: 2:1 rence Game:	8			UL	A led for 20 me was tie	:16. UM	N led f	lor 21:20.		Fa	ist Brea		_		5	1		
50/110						nes tied: 8			anges: 5		Be	ench				16	3	3 -	

		Decem	ıber 29		North Game To 20 at Ca	tals F	inal Sta	atistics		a City	, Iov	/a			7		
Northwe	stern 72																
No. Player			S	Pts	FG	3FG	FT	OR	DR	TR	PF	Α	TO	Blk	Stl	Min	+/
00 BUIE,			G	2	1-8	0-4	0-0	0	6	6	1	8	2	0	1	28	-9
	GE, CHASE		G	14	4-9	4-7	2-4	1	1	2	5	2	1	0	0	27	-16
	MILLER		F	11	4-7	3-5	0-1	1	1	2	1	2	2	0	0	34	1
22 NANC	E, PETE		F	21	9-15	3-4	0-0	0	4	4	3	0	1	1	1	29	-6
31 BERA	N, ROBBIE		F	4	1-6	0-1	2-2	1	3	4	1	1	1	0	0	20	-1
02 GREE	R, RYAN		G	3	1-4	0-1	1-1	0	0	0	0	0	1	0	0	17	-6
03 BERR	Y, TY		G	3	1-3	1-3	0-0	0	1	1	3	0	0	0	0	9	-11
11 GAINE	S. ANTHON	١Y	G	4	1-2	0-0	2-2	2	5	7	2	1	2	0	1	21	-16
	G. RYAN		č	10	4-5	0-0	2-2	3	1	4	1	1	1	1	2	14	-11
TEAM			-					ō	2	2	Ó		1		_		
TOTA				72	26-59	11-25	9-12	8	24	32	17	15	12	2	5	199	
					20-55	11-23	3-12	v			.,	10		-		155	
Shooting By Pe Period	FG	FG%	2	FG	3FG%	FT			eadball			0					
1st Half	12-24	50%	5-		42%	7-7	100		st FG:								
2nd Half	14-35	40%	6-		46%	2-5			iggest Fi argest le	ad: Bv	6 at 1	st-16:4	48				
Game	26-59	44.1%	11-2		44.0%	9-12	75.0	770 Te	chnical	Fouls:	#22 N	ANCE	(Clar	ο Δ) (3 200	- 08:5	B:
													. (0.0		3 210		
lowa 87 No. Player		DAN	s	Pts 24	FG 7-11	3FG	FT 4-4	OR 1	DR 4	TR	PF 2	A	то	Bik	Stl	Min	+/
Iowa 87 No. Player 03 BOHA	NNON, JOR	DAN	G	24	7-11	6-9	4-4	1	4	5	2	A 5	то 1	Bik 0	Stl 0	Min 36	*/
Iowa 87 No. Player 03 BOHA 05 FRED	RICK, CJ	DAN	G	24 19	7-11 6-10	6-9 3-6	4-4 4-6	1 1	4	5 3	2	A 5 1	то 1 0	Bik 0 0	Sti 0	Min 36 34	*/ 10 13
Iowa 87 No. Player 03 BOHA 05 FRED 10 WIESI	RICK, CJ KAMP, JOE		G G G	24 19 10	7-11 6-10 3-8	6-9 3-6 1-3	4-4 4-6 3-4	1 1 0	4 2 5	5 3 5	2 0 1	A 5 1 0	то 1 0	Bik 0 0	Sti 0 3	Min 36 34 26	+/ 10 13 -1
Iowa 87 No. Player 03 BOHA 05 FRED 10 WIESI 30 MCCA	RICK, CJ KAMP, JOE FFERY, CO		G G G	24 19 10 1	7-11 6-10 3-8 0-3	6-9 3-6 1-3 0-2	4-4 4-6 3-4 1-2	1 1 0 0	4 2 5 5	5 3 5 5	2 0 1 3	A 5 1 0 5	TO 1 0 1	Blk 0 0 0	Sti 0 0 3 0	Min 36 34 26 24	+/ 10 13 -1 7
No. Player 03 BOHA 05 FRED 10 WIES 30 MCCA 55 GARZ	RICK, CJ KAMP, JOE FFERY, CO A, LUKA		6 6 6 6 0 0 0	24 19 10 1 18	7-11 6-10 3-8 0-3 6-14	6-9 3-6 1-3 0-2 0-3	4-4 4-6 3-4 1-2 6-6	1 1 0 0 2	4 2 5 5 4	5 3 5 5 6	2 0 1 3 1	A 5 1 0 5	TO 1 0 1 1 1	Bik 0 0 0 0	Sti 0 3 0 0	Min 36 34 26 24 34	+/ 10 13 -1 7 17
No. Player 03 BOHA 05 FRED 10 WIESI 30 MCCA 55 GARZ 01 TOUS	RICK, CJ KAMP, JOE FFERY, CO A, LUKA SAINT, JOE		6 6 6 6 6 6	24 19 10 1 18 0	7-11 6-10 3-8 0-3 6-14 0-2	6-9 3-6 1-3 0-2 0-3 0-0	4-4 4-6 3-4 1-2 6-6 0-0	1 0 0 2 0	4 2 5 5 4 0	5 3 5 6 0	2 0 1 3 1 1	A 5 1 0 5 1 0	TO 1 0 1 1 1 1	Blk 0 0 0 0 1	Sti 0 3 0 0	Min 36 34 26 24 34 4	+/ 10 13 -1 7 17 5
lowa 87 No. Player 03 BOHA 05 FRED 10 WIESI 30 MCCA 55 GARZ 01 TOUS 02 NUNC	RICK, CJ KAMP, JOE FFERY, CO A, LUKA SAINT, JOE E, JACK	NNOR	G G G C G F	24 19 10 1 18 0 2	7-11 6-10 3-8 0-3 6-14 0-2 0-2	6-9 3-6 1-3 0-2 0-3 0-0 0-0	4-4 4-6 3-4 1-2 6-6 0-0 2-2	1 1 0 2 0 1	4 2 5 5 4 0	5 3 5 6 0 2	2 0 1 3 1 1 0	A 5 1 0 5 1 0 3	TO 1 1 1 1 1 1 0	Blk 0 0 0 1 0 0	Stil 0 3 0 0 1	Min 36 34 26 24 34 4 9	+/ 10 13 -1 7 17 5 0
No. Player 03 BOHA 05 FRED 10 WIES 30 MCCA 55 GARZ 01 TOUS 02 NUNG 15 MURF	RICK, CJ KAMP, JOE FFERY, CO A, LUKA SAINT, JOE E, JACK AY, KEEGA	NNOR	G G G G G F F	24 19 10 1 18 0 2 9	7-11 6-10 3-8 0-3 6-14 0-2 0-2 4-5	6-9 3-6 1-3 0-2 0-3 0-0 0-0 1-2	4-4 4-6 3-4 1-2 6-6 0-0 2-2 0-1	1 0 2 0 1 0	4 2 5 5 4 0 1 2	5 3 5 6 0 2 2	2 0 1 3 1 1 0 3	A 5 1 0 5 1 0 3 0	TO 1 1 1 1 1 1 0 1	Blk 0 0 0 1 0 0 0 0	Stil 0 3 0 1 0 2	Min 36 34 26 24 34 4 9 21	+/ 10 13 -1 7 17 5 0 16
owa 87 No. Player 03 BOHA 05 FRED 10 WIESI 30 MCCA 55 GAR2 01 TOUS 02 NUNG 15 MURF 22 MCCA	RICK, CJ KAMP, JOE FFERY, CO A, LUKA SAINT, JOE E, JACK RAY, KEEGA FFERY, PAT	NNOR	G G G C G F	24 19 10 1 18 0 2	7-11 6-10 3-8 0-3 6-14 0-2 0-2	6-9 3-6 1-3 0-2 0-3 0-0 0-0	4-4 4-6 3-4 1-2 6-6 0-0 2-2	1 0 2 0 1 0 2	4 2 5 5 4 0 1 2 2	5 3 5 6 0 2	2 0 1 3 1 1 0 3 1	A 5 1 0 5 1 0 3	TO 1 1 1 1 1 1 0	Blk 0 0 0 1 0 0	Stil 0 3 0 0 1	Min 36 34 26 24 34 4 9	+/ 10 13 -1 7 17 5
No. Player 03 BOHA 05 FRED 10 WIES 30 MCCA 55 GARZ 01 TOUS 02 NUNG 15 MURF	RICK, CJ (AMP, JOE (FFERY, CO) A, LUKA SAINT, JOE E, JACK (AY, KEEGA) (FFERY, PAT	NNOR	G G G G G F F	24 19 10 1 18 0 2 9	7-11 6-10 3-8 0-3 6-14 0-2 0-2 4-5	6-9 3-6 1-3 0-2 0-3 0-0 0-0 1-2	4-4 4-6 3-4 1-2 6-6 0-0 2-2 0-1	1 0 2 0 1 0	4 2 5 5 4 0 1 2	5 3 5 6 0 2 2 4	2 0 1 3 1 1 0 3	A 5 1 0 5 1 0 3 0	TO 1 1 1 1 1 1 0 1 2	Blk 0 0 0 1 0 0 0 0	Stil 0 3 0 1 0 2	Min 36 34 26 24 34 4 9 21	+/ 10 13 -1 7 17 5 0 16
Iowa 87 No. Player 03 BOHA 05 FRED 10 WIESI 30 MCCA 55 GARZ 01 TOUS 02 NUNG 15 MURF 22 MCCA TEAM TOTA	RICK, CJ KAMP, JOE FFERY, CO A, LUKA SAINT, JOE E, JACK KAY, KEEGA FFERY, PAT	NNOR	G G G G G F F	24 19 10 1 18 0 2 9 4	7-11 6-10 3-8 0-3 6-14 0-2 0-2 4-5 2-3	6-9 3-6 1-3 0-2 0-3 0-0 0-0 1-2 0-1	4-4 4-6 3-4 1-2 6-6 0-0 2-2 0-1 0-0	1 0 2 0 1 0 2 3 3 10	4 2 5 5 4 0 1 2 2 1 26	5 3 5 6 0 2 2 4 4 4 36	2 0 1 3 1 1 0 3 1 0 12	A 5 1 0 5 1 0 3 0 2 17	TO 1 1 1 1 1 1 1 0 1 2 0	Bik 0 0 0 1 0 0 0 0 1	Stil 0 0 3 0 0 0 1 0 2 0	Min 36 34 26 24 34 4 9 21 12	+/ 10 13 -1 7 17 5 0 16
Iowa 87 No. Player 03 BOHA 05 FRED 10 WIESI 30 MCCA 55 GARZ 01 TOUS 02 NUNG 15 MURE 22 MCCA TEAM	RICK, CJ KAMP, JOE FFERY, CO A, LUKA SAINT, JOE E, JACK KAY, KEEGA FFERY, PAT	NNOR	G G G G G F F	24 19 10 1 18 0 2 9 4 87	7-11 6-10 3-8 0-3 6-14 0-2 0-2 4-5 2-3	6-9 3-6 1-3 0-2 0-3 0-0 0-0 1-2 0-1	4-4 4-6 3-4 1-2 6-6 0-0 2-2 0-1 0-0 20-25	1 1 0 2 0 1 0 2 3 10	4 2 5 4 0 1 2 2 1 26 eadball	5 5 6 0 2 2 4 4 36 <i>Rebour</i>	2 0 1 3 1 1 0 3 1 0 12 12 12	A 5 1 0 5 1 0 3 0 2 17	TO 1 1 1 1 1 1 1 0 1 2 0	Bik 0 0 0 1 0 0 0 0 1	Stil 0 0 3 0 0 0 1 0 2 0	Min 36 34 26 24 34 4 9 21 12	+/ 10 13 -1 7 17 5 0 16
Iowa 87 No. Player 03 BOHA 05 FRED 10 WIESI 30 MCCA 55 GARZ 01 TOUS 02 NUNG 15 MURE 12 MCCA TEAM TOTA	RICK, CJ KAMP, JOE IFFERY, CO A, LUKA SAINT, JOE E, JACK KAY, KEEGA IFFERY, PAT LS wood	NNOR N TRICK	G G G C G F F F	24 19 10 1 18 0 2 9 4 87 6	7-11 6-10 3-8 0-3 6-14 0-2 0-2 4-5 2-3 28-58	6-9 3-6 1-3 0-2 0-3 0-0 0-0 1-2 0-1 11-26	4-4 4-6 3-4 1-2 6-6 0-0 2-2 0-1 0-0 20-25	1 1 0 2 0 1 0 2 3 10 T% D 4 3 8 4 5 6 6 7 1 1 1 1 1 1 1 1 1 1 1 1 1	4 2 5 4 0 1 2 2 1 26 eadball ist FG; ggest FG;	5 3 5 6 0 2 2 4 4 4 36 <i>Rebour</i> 2nd-02: hun: 9-0	2 0 1 3 1 1 0 3 1 0 12 12 10s: 1, 36	A 5 1 0 5 1 0 3 0 2 17 0	TO 1 1 1 1 1 1 1 2 0 8	Bik 0 0 0 1 0 0 0 0 1	Stil 0 0 3 0 0 0 1 0 2 0	Min 36 34 26 24 34 4 9 21 12	+/ 10 13 -1 7 17 5 0 16
Iowa 87 No. Player 03 BOHA 05 FRED 10 WIES 30 MCC/ 55 GARZ 01 TOUS 02 NUNG 15 MURF 22 MCC/ TEAM TOTA Shooting By Pi	RICK, CJ KAMP, JOE FFERY, CO A, LUKA SAINT, JOE E, JACK KAY, KEEGA FFERY, PAT LS FG	NNOR N TRICK FG%	G G G C G F F F	24 19 10 1 18 0 2 9 4 87 87	7-11 6-10 3-8 0-3 6-14 0-2 0-2 4-5 2-3 28-58 3FG%	6-9 3-6 1-3 0-2 0-3 0-0 0-0 1-2 0-1 11-26 FT	4-4 4-6 3-4 1-2 6-6 0-0 2-2 0-1 0-0 20-25	1 1 0 2 0 1 0 2 3 10 T% Base B	4 2 5 4 0 1 2 2 1 26 eadball nst FG: iggest h wrgest k	5 3 5 6 0 2 2 4 4 4 36 <i>Rebour</i> 2nd-02: tun: 9-0 2 tun: 9-0 8 wd: By	2 0 1 3 1 1 0 3 1 0 0 12 12 0 0 12 18 at	A 5 1 0 5 1 0 3 0 2 17 0 2 2 0 2 2 0	TO 1 1 1 1 1 1 1 2 0 8	Bik 0 0 0 1 0 0 0 0 1	Stil 0 0 3 0 0 0 1 0 2 0	Min 36 34 26 24 34 4 9 21 12	+/ 10 13 -1 7 17 5 0 16
No. Player No. Player 33 BOHA 55 FRED 10 WIESI 30 MCC/ 55 GARZ 11 TOUS 55 GARZ 10 TOUS 55 GARZ 10 TOUS 55 GARZ 10 TOUS 55 GARZ 10 TOUS 56 GARZ	RICK, CJ KAMP, JOE IFFERY, CO SAINT, JOE E, JACK KAY, KEEGA IFFERY, PAT LS Priod FG 17-36	NNOR RICK FG% 47%	G G G C G F F F 6-1	24 19 10 1 18 0 2 9 4 87 87 87 87 2	7-11 6-10 3-8 0-3 6-14 0-2 0-2 4-5 2-3 28-58 3FG% 43%	6-9 3-6 1-3 0-2 0-3 0-0 0-0 1-2 0-1 11-26 FT 5-8	4-4 4-6 3-4 1-2 6-6 0-0 2-2 0-1 0-0 20-25	1 1 0 2 0 1 0 2 3 10 T [%] L 3 [%] L 3 [%] L 3 [%] L	4 2 5 4 0 1 2 2 1 26 eadball ist FG; ggest FG;	5 3 5 6 0 2 2 4 4 4 36 <i>Rebour</i> 2nd-02: tun: 9-0 2 tun: 9-0 8 wd: By	2 0 1 3 1 1 0 3 1 0 0 12 12 0 0 12 18 at	A 5 1 0 5 1 0 3 0 2 17 0 2 2 0 2 2 0	TO 1 1 1 1 1 1 1 2 0 8	Bik 0 0 0 1 0 0 0 0 1	Stil 0 0 3 0 0 0 1 0 2 0	Min 36 34 26 24 34 4 9 21 12	+/ 10 13 -1 7 17 5 0 16
Iowa 87 No. Player No. Nun	RICK, CJ (AMP, JOE FFERY, CO A, LUKA SAINT, JOE E, JACK KAY, KEEGA KAY, KEEGA KAY, KEEGA FFERY, PAT F6 17-36 11-22 28-58	NNOR RICK 47% 50% 48.3%	G G G C G F F F F -1 5-1 11-2	24 19 10 1 18 0 2 9 4 87 87 87 87 2	7-11 6-10 3-8 0-3 6-14 0-2 0-2 4-5 2-3 28-58 3FG% 43% 42%	6-9 3-6 1-3 0-2 0-3 0-0 0-0 1-2 0-1 11-26 FT 5-8 15-17	4-4 4-6 3-4 1-2 6-6 0-0 2-2 0-1 0-0 20-25	1 1 0 2 0 1 0 2 3 10 T [%] L 3 [%] L 3 [%] L 3 [%] L	4 2 5 4 0 1 2 2 1 26 eadball st FG; sggest K schnical	5 3 5 6 0 2 2 4 4 4 36 <i>Rebour</i> 2nd-02: tun: 9-0 2 tun: 9-0 8 wd: By	2 0 1 3 1 1 0 3 1 0 0 3 1 0 0 12 18 at None.	A 5 1 0 5 1 0 3 0 2 17 0 2 2 0 2 2 0	TO 1 1 1 1 1 1 1 2 0 8	Bik 0 0 0 1 0 0 0 0 1	Stil 0 0 3 0 0 1 0 2 0 6	Min 36 34 26 24 34 4 9 21 12	+/ 10 13 -1 7 17 5 0 16
In the second se	RICK, CJ (AMP, JOE IFFERY, CO A, LUKA SAINT, JOE IE, JACK XAY, KEEGA IFFERY, PAT LS Viod FG 17-36 11-22	NNOR RICK 47% 50% 48.3%	G G G C G F F F F -1 5-1 11-2	24 19 10 1 18 0 2 9 4 87 87 87 87 2	7-11 6-10 3-8 0-3 6-14 0-2 0-2 4-5 2-3 28-58 3FG% 43% 42% 42.3%	6-9 3-6 1-3 0-2 0-3 0-0 0-0 1-2 0-1 11-26 FT 5-8 15-17 20-25	4-4 4-6 3-4 1-2 6-6 0-0 2-2 0-1 0-0 20-25 F 63 88 80.0	1 1 0 2 0 1 0 2 3 10 T [%] D La 3% La 3% La 4 3% La 4 3% La 4 3% La 4 4 4 4 4 5 7 7 7 7 8 1 1 1 1 1 1 1 1 1 1 1 1 1	4 2 5 4 0 1 2 2 1 26 eadball sst FG: ggest fe regest le schnical	5 3 5 6 0 2 2 4 4 4 36 <i>Rebour</i> 2nd-02-0 <i>tur</i> : 9-0 <i>strad</i> : 9 <i>Fouls</i> : <i>Fouls</i> :	2 0 1 3 1 1 0 3 1 0 12 12 0 12 18 at None. om int	A 5 1 0 5 1 0 3 0 2 17 0 2 2 0 2 2 0	TO 1 1 1 1 1 1 1 2 0 8	Blk 0 0 0 0 1 0 0 0 1 2 N-L 18	Stil 0 0 3 0 0 1 0 2 0 6	Min 36 34 26 24 4 9 21 12 199	+/ 10 13 -1 7 17 5 0 16
Iowa 87 No. Player No. Nun	RICK, CJ (AAMP, JOE, IFFERY, CO A, LUKA SAINT, JOE E, JACK (AV, KEEGA IAV, KEEGA 17-36 17-36 12-22 28-58 rey Green, Keith	NNOR RICK 47% 50% 48.3%	G G G C G F F F F -1 5-1 11-2	24 19 10 1 18 0 2 9 4 87 87 87 87 2	7-11 6-10 3-8 0-3 6-14 0-2 0-2 4-5 2-3 28-58 3FG% 43% 42% 42% Score	6-9 3-6 1-3 0-2 0-3 0-0 0-0 1-2 0-1 11-26 FT 5-8 15-17 20-25 1st	4-4 4-6 3-4 1-2 6-6 0-0 2-2 0-1 0-0 20-25 20-25 F 63 88 80.0 2nd	1 1 0 2 0 1 0 2 3 10 10 10 10 10 10 10 10 10 10	4 2 5 5 4 0 1 2 2 1 26 eaddball strFG; ; ggest F rrgest k cchnical	5 3 5 5 6 0 2 2 4 4 3 6 Rebour 2nd-02- tum: 9-0 wad: By Fouls: inter fir the Paint Tums	2 0 1 3 1 0 3 1 0 0 12 12 0 0 5 1 8 0 12 0 0 12 0 0 0 12 0 0 0 1 0 0 0 0 1 0 0 0 0	A 5 1 0 5 1 0 3 0 2 17 0 2 2 0 2 2 0	TO 1 1 1 1 1 1 1 2 0 8	Bik 0 0 0 0 1 0 0 0 1 2 N-I 2 N-I 8 6	Stil 0 0 3 0 0 1 0 2 0 6	Min 36 34 26 24 34 4 9 21 12 199 U -I <u>24</u> 13	+/ 10 13 -1 7 17 5 0 16
No. Player No. Player OS BOHA STRED 10 WIESS 30 MCC/ 55 GARZ 10 WIESS 30 MCC/ 55 GARZ 10 WIESS 30 MCC/ TOTA 55 MURR TOTA Shooting By P Period 1st Half Game Game Notes Officials: Court Gartiso. 44	RICK, ĊJ (AAMP, JOE, FFEERY, COA A, LUKA SAINT, JOE E, JACK E, JACK AY, KEEGA AY, KEEGA FFERY, PAT 17-36 11-22 28-58 hey Green, Keith	NNOR RICK 47% 50% 48.3%	G G G C G F F F F -1 5-1 11-2	24 19 10 1 1 8 7 8 7 8 7 8 7 8 7 6 6	7-11 6-10 3-8 0-3 6-14 0-2 0-2 4-5 2-3 28-58 3FG% 42% 42% 42% 5core N-U U-I	6-9 3-6 1-3 0-2 0-3 0-0 0-0 1-2 0-1 11-26 FT 5-8 15-17 20-25 1st 36 45	4-4 4-6 3-4 1-2 6-6 0-0 2-2 0-1 0-0 20-25 20-25 F 63 88 80.0 2nd 36 42	1 1 0 2 1 0 2 3 10 T ^M D _L 3 8 8 3% L 7 72	4 2 5 5 4 0 1 1 2 2 1 26 eadball great FG:: great k columical Pic	5 3 5 5 6 0 2 2 2 4 4 4 36 Rebour 2nd-02- 2nd-02- 36 Sum 9-0 Nad: By Fouls: 5 6 0 2 2 2 4 4 4 4 5 5 6 0 2 2 2 4 4 4 5 5 6 0 2 2 2 4 4 4 5 5 6 6 6 7 7 7 7 8 8 8 8 8 8 8 8 8 8 8 8 8	2 0 1 3 1 0 3 1 0 0 12 12 0 0 12 13 6 18 at None.	A 5 1 0 5 1 0 3 0 2 17 0 2 2 0 2 2 0	TO 1 1 1 1 1 1 1 2 0 8	Bik 0 0 0 1 0 0 1 0 0 1 2 N-L 1 8 6 14	Stil 0 0 3 0 0 1 0 2 0 6	Min 36 34 26 34 4 9 21 12 199 199 U-I 13 13	+/ 10 13 -1 7 17 5 0 16
owa 87 No. Player 33 BOHA 55 FRED 10 WIESI 30 MCC/55 50 MCC/7 11 TOUS 20 NUNG 12 NUNR 22 NUNR TTAM TOTA Shocting By P entod 15 Half 2nd Half Game Michael Count	RICK, CJ (AMP, JOE FFERY, CO A, LUKA SAINT, JOE SAINT, JOE S	NNOR RICK 47% 50% 48.3%	G G G C G F F F F -1 5-1 11-2	24 19 10 1 18 0 2 9 4 87 6 6	7-11 6-10 3-8 0-3 6-14 0-2 0-2 4-5 2-3 28-58 3FG% 428 42% 42.3% \$core N-U	6-9 3-6 1-3 0-2 0-3 0-0 1-2 0-1 11-26 FT 5-8 15-17 20-25 1st 36 45 22. U-I led fc	4-4 4-6 3-4 1-2 6-6 0-0 2-2 0-1 0-0 20-25 20-25 F 63 88 80.0 2nd 36 42	1 1 0 2 1 0 2 3 10 T ^M D _L 3 8 8 3% L 7 72	4 2 5 5 4 0 1 1 2 2 1 2 6 eadball ggest Fi ggest K rogest k cohnical	5 3 5 5 6 0 2 2 4 4 3 6 Rebour 2nd-02- tum: 9-0 wad: By Fouls: inter fir the Paint Tums	2 0 1 3 1 0 3 1 0 0 12 12 0 0 12 13 6 18 at None.	A 5 1 0 5 1 0 3 0 2 17 0 2 2 0 2 2 0	TO 1 1 1 1 1 1 1 2 0 8	Bik 0 0 0 0 1 0 0 0 1 2 N-I 2 N-I 8 6	Stil 0 0 3 0 0 1 0 2 0 6	Min 36 34 26 24 34 4 9 21 12 199 U -I <u>24</u> 13	+/ 10 13 -1 7 17 5 0 16

Game 11 - #10 Iowa 77, #14 Rutgers 75

						me Tota		00 (2nc	I Peri		Dia			_		1	R	2
	- 77	Ja	anuary 02	2, 202	i at	Ruigers	Autieti	c cente	r (The	RAC) - Pis	scata	iway	r		4	5	
No.	Plaver			s	Pts	FG	3FG	FT	OR	DR	TR	PF	А	то	Blk	Sti	Min	+/-
03		ON, JORD	AN	G	13	5-7	3-5	0-0	0	4	4	1	4	4	0	2	33	3
05	FREDRIC			G	7	3-9	1-3	0-0	0	Ó	0	3	2	0	1	0	25	-6
10	WIESKAM			G	8	2-9	0-4	4-7	1	6	7	3	0	3	0	1	25	1
30	MCCAFF	ERY, CON	NOR	G	0	0-0	0-0	0-0	0	0	0	0	0	1	0	0	3	-2
55	GARZA, I	LUKA		С	25	9-11	1-2	6-7	2	2	4	1	1	2	2	0	35	-3
01	TOUSSA			G	0	0-2	0-0	0-0	0	0	0	0	0	1	0	1	7	-1
02	NUNGE.			Ē	5	1-3	1-2	2-2	1	6	7	2	1	3	3	1	19	6
04	ULIS, AH			G	2	1-2	0-0	0-0	1	2	3	0	4	0	0	0	14	8
11	PERKINS			Ğ	1	0-1	0-0	1-2	0	0	Ő	Ő	0	1	ŏ	Ő	5	4
15		KEEGAN		F	14	4-8	1-2	5-5	4	5	9	2	1	0	3	3	22	3
22		ERY. PATR	NCK	Ē	2	1-4	0-0	0-0	0	3	3	1	0	Ő	ŏ	ŏ	10	-3
22	TEAM	ENI, I AII	lon		2	1-4	0-0	0-0	2	1	3	ò	0	ő	0	0	10	-0
	TOTALS				77	26-56	7-18	18-23	11	29	40	13	13	15	9	8	200	
						20.00	1-10	10-20		20	40	10	10	10		v	200	
Shoot Peric	ting By Period od	FG	FG%	3FG		3FG%	FT	F		eadball ast FG: 1			1					
1st I	Half	13-29	45%	5-11		45%	4-8			liggest R	2na+00: ////: 10-	40 0						
2nd	Half	13-27	48%	2-7		29%	14-15	93	10% L	argest le	ad: By	6 at 1s	it-02:4	18				
Gar		26-56	46.4%	7-18		38.9%	18-23	78.3		echnical	Fouls:	None.						
_																		
No.	gers 75 Player			s	Pts	FG	3FG	FT	OR	DR	TR	PF	A	то	Blk	Stl	Min	+/-
No. 00	Player BAKER, 0			G	13	6-10	1-4	0-0	0	4	4	1	5	1	2	2	32	5
No. 00 10	Player BAKER, 0 MATHIS,	MONTEZ		G	13 13	6-10 5-12	1-4 2-4	0-0 1-2	0	4	4 5	1 3	5 5	1	2 1	2	32 30	5 -4
No. 00 10 15	Player BAKER, C MATHIS, JOHNSO	MONTEZ N, MYLES		G G C	13 13 13	6-10 5-12 6-10	1-4 2-4 0-0	0-0 1-2 1-4	0 3 5	4 2 5	4 5 10	1 3 3	5 5 1	1 1 3	2 1 1	2 1 2	32 30 29	5 -4 1
No. 00 10 15 24	Player BAKER, C MATHIS, JOHNSO HARPER	MONTEZ N, MYLES JR., RON		G G C G	13 13 13 13	6-10 5-12 6-10 5-15	1-4 2-4 0-0 3-8	0-0 1-2 1-4 0-3	0 3 5 2	4 2 5 4	4 5 10 6	1 3 3 2	5 5 1 2	1 1 3 1	2 1 1	2 1 2 2	32 30 29 33	5 -4 1 2
No. 00 10 15 24 42	Player BAKER, 0 MATHIS, JOHNSO HARPER YOUNG,	MONTEZ N, MYLES JR., RON JACOB		G G C G G	13 13 13 13 13	6-10 5-12 6-10 5-15 7-12	1-4 2-4 0-0 3-8 2-3	0-0 1-2 1-4 0-3 1-2	0 3 5 2 1	4 2 5 4 2	4 5 10 6 3	1 3 3 2 2	5 5 1 2 4	1 1 3 1 2	2 1 1 1 0	2 1 2 2 3	32 30 29 33 34	5 -4 1 2 -2
No. 00 10 15 24 42	Player BAKER, C MATHIS, JOHNSO HARPER	MONTEZ N, MYLES JR., RON JACOB		G G C G G G G G	13 13 13 13	6-10 5-12 6-10 5-15	1-4 2-4 0-0 3-8	0-0 1-2 1-4 0-3	0 3 5 2	4 2 5 4	4 5 10 6	1 3 3 2	5 5 1 2	1 1 3 1	2 1 1	2 1 2 2	32 30 29 33	5 -4 1 2 -2 -1
No. 00 10 15 24 42 04	Player BAKER, 0 MATHIS, JOHNSO HARPER YOUNG, MULCAH	MONTEZ N, MYLES JR., RON JACOB	ADOU	G G C G G	13 13 13 13 13	6-10 5-12 6-10 5-15 7-12	1-4 2-4 0-0 3-8 2-3	0-0 1-2 1-4 0-3 1-2	0 3 5 2 1	4 2 5 4 2	4 5 10 6 3	1 3 3 2 2	5 5 1 2 4	1 1 3 1 2	2 1 1 1 0	2 1 2 2 3	32 30 29 33 34	5 -4 1 2 -2
No. 00 10 15 24 42 04 11	Player BAKER, 0 MATHIS, JOHNSO HARPER YOUNG, MULCAH	MONTEZ N, MYLES JR., RON JACOB Y, PAUL JRE, MAM/	ADOU	G G C G G G G G	13 13 13 13 17 6	6-10 5-12 6-10 5-15 7-12 2-5	1-4 2-4 0-0 3-8 2-3 1-2	0-0 1-2 1-4 0-3 1-2 1-1	0 3 5 2 1 1	4 2 5 4 2 2	4 5 10 6 3 3	1 3 2 2 4	5 5 1 2 4 0	1 3 1 2 1	2 1 1 1 0 1	2 1 2 2 3 0	32 30 29 33 34 20	5 -4 1 2 -2 -1
No. 00 10 15 24 42 04 11 21	Player BAKER, C MATHIS, JOHNSO HARPER YOUNG, MULCAH DOUCOL REIBER,	MONTEZ N, MYLES JR., RON JACOB Y, PAUL JRE, MAM/		G G C G G G F	13 13 13 13 13 17 6 0	6-10 5-12 6-10 5-15 7-12 2-5 0-1	1-4 2-4 0-0 3-8 2-3 1-2 0-0	0-0 1-2 1-4 0-3 1-2 1-1 0-0	0 3 5 2 1 1	4 2 5 4 2 2 0	4 5 10 6 3 3 1	1 3 2 2 4 0	5 5 1 2 4 0 0	1 3 1 2 1 0	2 1 1 0 1 0	2 1 2 3 0 0	32 30 29 33 34 20 1	5 -4 1 2 -2 -1 -5
No. 00 10 15 24 42 04 11 21	Player BAKER, C MATHIS, JOHNSO HARPER YOUNG, MULCAH DOUCOL REIBER,	MONTEZ N, MYLES JR., RON JACOB Y, PAUL JRE, MAM/ DEAN		GGCGGGFF	13 13 13 13 13 17 6 0	6-10 5-12 6-10 5-15 7-12 2-5 0-1 0-1	1-4 2-4 0-0 3-8 2-3 1-2 0-0 0-1	0-0 1-2 1-4 0-3 1-2 1-1 0-0 0-0	0 3 5 2 1 1 1 1 1 1 1	4 2 5 4 2 2 0 1	4 5 10 6 3 3 1 2	1 3 2 2 4 0 4	5 5 1 2 4 0 0 1	1 3 1 2 1 0 0	2 1 1 0 1 0 2	2 1 2 3 0 0 1	32 30 29 33 34 20 1 10	5 -4 1 -2 -2 -1 -5 3
No. 00 10 15 24 42 04 11 21	Player BAKER, C MATHIS, JOHNSO HARPER YOUNG, MULCAH DOUCOL REIBER, MCCONN	MONTEZ N, MYLES JR., RON JACOB Y, PAUL JRE, MAM/ DEAN		GGCGGGFF	13 13 13 13 13 17 6 0	6-10 5-12 6-10 5-15 7-12 2-5 0-1 0-1	1-4 2-4 0-0 3-8 2-3 1-2 0-0 0-1	0-0 1-2 1-4 0-3 1-2 1-1 0-0 0-0	0 3 5 2 1 1 1 1 1	4 2 5 4 2 2 0 1	4 5 10 6 3 3 1 2 2	1 3 2 2 4 0 4 2	5 5 1 2 4 0 0 1	1 3 1 2 1 0 0	2 1 1 0 1 0 2	2 1 2 3 0 0 1	32 30 29 33 34 20 1 10	5 -4 1 -2 -2 -1 -5 3
No. 00 10 15 24 42 04 11 21 22 Shoot	Player BAKER, (MATHIS, JOHNSO HARPER YOUNG, MULCAH DOUCOL REIBER, MCCONN TEAM TOTALS	MONTEZ N, MYLES JR., RON JACOB Y, PAUL JRE, MAM/ DEAN IELL, CALI	EB	G G C G G G F F G	13 13 13 13 17 6 0 0 0 0 75	6-10 5-12 6-10 5-15 7-12 2-5 0-1 0-1 0-5 31-71	1-4 2-4 0-0 3-8 2-3 1-2 0-0 0-1 0-1 9-23	0-0 1-2 1-4 0-3 1-2 1-1 0-0 0-0 0-0 0-0 4-12	0 3 5 2 1 1 1 1 1 1 1 16	4 2 5 4 2 2 0 1 1 2 23	4 5 10 6 3 1 2 2 3 39	1 3 2 2 4 0 4 2 0 21	5 5 1 2 4 0 0 1 1 1 19	1 3 1 2 1 0 0 1 0	2 1 1 0 1 0 2 0	2 1 2 3 0 0 1 0	32 30 29 33 34 20 1 10 11	5 -4 1 -2 -1 -5 3
No. 00 10 15 24 42 04 11 21 22 Shoot Perio	Player BAKER, C MATHIS, JOHNSO HARPER YOUNG, MULCAH DOUCOL REIBER, MCCONN TEAM TOTALS	MONTEZ N, MYLES JR., RON JACOB Y, PAUL JRE, MAMA DEAN IELL, CALI	EB FG%	G G G G F F G	13 13 13 13 17 6 0 0 0 75 6	6-10 5-12 6-10 5-15 7-12 2-5 0-1 0-1 0-5 31-71 3FG%	1-4 2-4 0-0 3-8 2-3 1-2 0-0 0-1 0-1 9-23 FT	0-0 1-2 1-4 0-3 1-2 1-1 0-0 0-0 0-0 0-0 4-12	0 3 5 2 1 1 1 1 1 1 16	4 2 5 4 2 2 0 1 1 2	4 5 10 6 3 1 2 2 3 39 <i>Rebour</i>	1 3 2 2 4 0 4 2 0 21 mds: 2,	5 5 1 2 4 0 0 1 1 1 19	1 3 1 2 1 0 0 1 0	2 1 1 0 1 0 2 0	2 1 2 3 0 0 1 0	32 30 29 33 34 20 1 10 11	5 -4 1 -2 -1 -5 3
No. 00 10 15 24 42 04 11 21 22 Shoot Peric	Player BAKER, C MATHIS, C JOHNSO HARPER YOUNG, MULCAH DOUCOL REIBER, MCCONN TEAM TOTALS	MONTEZ N, MYLES JR., RON JACOB Y, PAUL JRE, MAM/ DEAN IELL, CALI <u>FG</u> 14-39	EB <u>FG%</u> 36%	G G G F F G 3F 6-1	13 13 13 17 6 0 0 0 75 6 3	6-10 5-12 6-10 5-15 7-12 2-5 0-1 0-1 0-5 31-71 3FG%	1-4 2-4 0-0 3-8 2-3 1-2 0-0 0-1 0-1 9-23 FT 1-3	0-0 1-2 1-4 0-3 1-2 1-1 0-0 0-0 0-0 4-12 F	0 3 5 2 1 1 1 1 1 1 1 16	4 2 5 4 2 2 0 1 1 2 23 Weadball sast FG: 3 liggest RG: 3	4 5 10 6 3 1 2 2 3 39 <i>Rebour</i> 2nd-00: 2un; 7-0	1 3 2 2 4 0 4 2 0 21 nds: 2,7	5 5 1 2 4 0 0 1 1 1 19	1 1 3 1 2 1 0 0 1 0 1 0 10	2 1 1 0 1 0 2 0	2 1 2 3 0 0 1 0	32 30 29 33 34 20 1 10 11	5 -4 1 -2 -1 -5 3
No. 00 10 15 24 42 04 11 21 22 Shoot Peric	Player BAKER, C MATHIS, C JOHNSO HARPER YOUNG, MULCAH DOUCOL REIBER, MCCONN TEAM TOTALS	MONTEZ N, MYLES JR., RON JACOB Y, PAUL JRE, MAMA DEAN IELL, CALI	EB FG% 36% 53%	G G G F F G 3F 6-1 3-1	13 13 13 13 17 6 0 0 0 0 0 75 G 3 0	6-10 5-12 6-10 5-15 7-12 2-5 0-1 0-1 0-5 31-71 3FG%	1-4 2-4 0-0 3-8 2-3 1-2 0-0 0-1 0-1 0-1 9-23 FT 1-3 3-9	0-0 1-2 1-4 0-3 1-2 1-1 0-0 0-0 0-0 4-12 F 33 33	0 3 5 2 1 1 1 1 1 1 1 1 1 5 5 2 1 1 1 1 1 1	4 2 5 4 2 2 0 1 1 2 2 3 Neadball Siggest R argest le	4 5 10 6 3 1 2 2 3 39 <i>Rebour</i> 2nd-00: 3nd-00: 2nd-00:	1 3 2 2 4 0 4 2 0 21 nds: 2, 35 7 at 2r	5 5 1 2 4 0 0 1 1 1 19	1 1 3 1 2 1 0 0 1 0 1 0 10	2 1 1 0 1 0 2 0	2 1 2 3 0 0 1 0	32 30 29 33 34 20 1 10 11	5 -4 1 -2 -1 -5 3
No. 00 10 15 24 42 04 11 21 22 Shoot Perio	Player BAKER, C MATHIS, JOHNSO HARPER YOUNG, MULCAH DOUCOL REIBER, MCCONN TEAM TOTALS Ing By Period Bd Half Half	MONTEZ N, MYLES JR., RON JACOB Y, PAUL JRE, MAM/ DEAN IELL, CALI <u>FG</u> 14-39	EB <u>FG%</u> 36%	G G G F F G 3F 6-1	13 13 13 13 17 6 0 0 0 0 0 75 G 3 0	6-10 5-12 6-10 5-15 7-12 2-5 0-1 0-1 0-5 31-71 3FG%	1-4 2-4 0-0 3-8 2-3 1-2 0-0 0-1 0-1 9-23 FT 1-3	0-0 1-2 1-4 0-3 1-2 1-1 0-0 0-0 0-0 4-12 F	0 3 5 2 1 1 1 1 1 1 1 1 1 5 5 2 1 1 1 1 1 1	4 2 5 4 2 2 0 1 1 2 23 Weadball sast FG: 3 liggest RG: 3	4 5 10 6 3 1 2 2 3 39 <i>Rebour</i> 2nd-00: 3nd-00: 2nd-00:	1 3 2 2 4 0 4 2 0 21 nds: 2, 35 7 at 2r	5 5 1 2 4 0 0 1 1 1 19	1 1 3 1 2 1 0 0 1 0 1 0 10	2 1 1 0 1 0 2 0	2 1 2 3 0 0 1 0	32 30 29 33 34 20 1 10 11	5 -4 1 -2 -1 -5 3
No. 00 10 15 24 42 04 11 21 22 Shoot Peric Shoot Peric Game	Player BAKER, C MATHIS, JOHNSO HARPER YOUNG, MULCAH MULCAH DOUCOL REIBER, MCCONN TEAM TOTALS ting By Period Half Half Half Netes:	MONTEZ N, MYLES JR., RON JACOB Y, PAUL IRE, MAMJ DEAN IELL, CALI FG 14-39 17-32 31-71	EB <u>FG%</u> 36% 53% 43.7%	G G G F F G 3-1 3-1 9-2	13 13 13 13 17 6 0 0 0 0 0 75 G 3 0	6-10 5-12 6-10 5-15 7-12 2-5 0-1 0-1 0-5 31-71 3FG% 46% 30%	1-4 2-4 0-0 3-8 2-3 1-2 0-0 0-1 0-1 0-1 9-23 FT 1-3 3-9	0-0 1-2 1-4 0-3 1-2 1-1 0-0 0-0 0-0 4-12 F 33 33	0 3 5 2 1 1 1 1 1 1 1 1 1 5 5 2 1 1 1 1 1 1	4 2 5 4 2 2 0 1 1 2 23 Neadball iggest fe argest le echnical	4 5 10 6 3 1 2 2 3 39 <i>Rebour</i> 2nd-00: 3nd-00: 2nd-00:	1 3 2 2 4 0 4 2 0 21 ads: 2, 35 7 at 2r None.	5 5 1 2 4 0 0 1 1 1 19	1 3 1 2 1 0 0 1 0 10 10	2 1 1 0 1 0 2 0	2 1 2 3 0 0 1 0 1 1 0 11	32 30 29 33 34 20 1 10 11 200	5 -4 1 -2 -2 -1 -5 3
No. 00 10 15 24 42 04 11 21 22 Shoot Period Shoot Game Official	Player BAKER, C MATHIS, JOHNSO HARPER YOUNG, MULCAH DOUCOU REIBER, MULCAH DOUCOU REIBER, MULCAH TOTALS TOTALS TOTALS Ing By Period od Half Half Notes: 18: 86 Boroski State Boroski	MONTEZ N, MYLES JR., RON JACOB Y, PAUL IRE, MAM/ DEAN IELL, CALI <u>FG</u> 14-39 17-32 31-71 i, Kelly Pfeifer	EB <u>FG%</u> 36% 53% 43.7%	G G G F F G 3-1 3-1 9-2	13 13 13 13 17 6 0 0 0 0 0 75 G 3 0	6-10 5-12 6-10 5-15 7-12 2-5 0-1 0-1 0-5 31-71 3FG% 46% 30% 39.1%	1-4 2-4 0-0 3-8 2-3 1-2 0-0 0-1 0-1 9-23 FT 1-3 3-9 4-12	0-0 1-2 1-4 0-3 1-2 1-1 0-0 0-0 0-0 0-0 4-12 F 33 33 33 .3	0 3 5 2 1 1 1 1 1 1 1 1 16 3%	4 2 5 4 2 0 1 1 2 2 3 Neadball iggest R iggest R	4 5 10 6 3 1 2 2 3 3 7 9 8 8 9 8 9 8 9 8 9 8 9 8 9 8 9 8 9 8	1 3 2 2 4 0 4 2 0 2 1 xds: 2, 35 7 at 2r None, om	5 5 1 2 4 0 0 1 1 1 19	1 3 1 2 1 0 0 1 0 10 10	2 1 1 0 2 0 8 8	2 1 2 3 0 0 1 0 1 1 0 11	32 30 29 33 34 20 11 10 11 200	5 -4 1 -2 -2 -1 -5 3
No. 00 10 15 24 42 04 11 21 22 Shoot Peric Partic Game Official Attennion	Player BAKER, C MATHIS, JOHNSO HARPER YOUNG, MULCAH DOUCOL REIBER, MCCONN TEAM TOTALS Ing By Period dd Half Half Half half half half	MONTEZ N, MYLES JR., RON JACOB Y, PAUL IRE, MAM/ DEAN VELL, CALI 14-39 17-32 31-71 4, Kelly Pfeiffer anted Yet	EB <u>FG%</u> 36% 53% 43.7%	G G G F F G 3-1 3-1 9-2	13 13 13 13 17 6 0 0 0 0 0 75 G 3 0	6-10 5-12 6-10 5-15 7-12 2-5 0-1 0-1 0-5 31-71 3FG% 46% 30% 39.1% Score	1-4 2-4 0-0 3-8 2-3 1-2 0-0 0-1 0-1 0-1 9-23 FT 1-3 3-9 4-12 1st	0-0 1-2 1-4 0-3 1-2 1-1 0-0 0-0 0-0 0-0 4-12 5 6 7 7 7 7 7 7 7 7	0 3 5 2 1 1 1 1 1 1 1 1 1 1 5 2 1 1 1 1 1 1	4 2 5 4 2 0 1 1 2 2 3 Neadball iggest fe argest fe chnical I I Of	4 5 10 6 3 3 1 2 2 3 3 7 8 8 8 9 8 8 9 8 9 8 9 8 9 8 9 8 9 8 9	1 3 2 2 4 0 4 2 0 21 ads: 2, 35 7 at 2r None. om	5 5 1 2 4 0 0 1 1 1 19	1 3 1 2 1 0 0 1 0 10 10	2 1 1 0 2 0 8 8 0 8	2 1 2 2 3 0 0 1 0 0 1 1 0 1 1 1 1 1	32 30 29 33 34 20 11 10 11 200	5 -4 1 -2 -2 -1 -5 3
No. 00 10 15 24 42 04 11 21 22 Shoot Peric Start	Player BAKER, C MATHIS, JOHNSO HARPER YOUNG, MULCAH DOUCOL REIBER, MCCONN TEAM TOTALS MCONN TOTALS MCONN TEAM TOTALS MCONN TEAM TOTALS MCONN TEAM TOTALS MCONN TEAM TOTALS MCONN TEAM TOTALS MCONN TEAM TOTALS MCONN TEAM TOTALS MCONN TEAM TOTALS MCONN TEAM TOTALS MCONN TEAM TOTALS MCONN TACAN TAC	MONTEZ N, MYLES JR., RON JACOB Y, PAUL IRE, MAM/ DEAN VELL, CALI 14-39 17-32 31-71 4, Kelly Pfeiffer anted Yet	EB <u>FG%</u> 36% 53% 43.7%	G G G F F G 3-1 3-1 9-2	13 13 13 13 17 6 0 0 0 75 6 75 6 75 3 0 3	6-10 5-12 6-10 5-15 7-12 2-5 0-1 0-1 0-5 31-71 3FG% 39.1% Score IOW RUT	1-4 2-4 0-0 3-8 2-3 1-2 0-0 0-1 0-1 0-1 9-23 9-23 FT 1-3 3-9 4-12 1st 35 35	0-0 1-2 1-4 0-3 1-2 1-1 0-0 0-0 0-0 4-12 5 6 7 7 7 7 7 7 7 7	0 3 5 2 1 1 1 1 1 1 1 1 1 1 5 2 1 1 1 1 1 1	4 2 5 4 2 0 1 1 2 2 3 Neadball sectorical Period Infi 2 Infi 2 1 1 1 1 2 1 1 1 2 1 1 1 1 1 1 1 1 1	4 5 10 6 3 3 1 2 2 3 3 9 8 8 0 0 0 0 0 0 0 0 0 0 0 0 0 0 0 0 0	1 3 3 2 2 4 0 4 2 0 2 1 adds: 2,7 ad	5 5 1 2 4 0 0 1 1 1 19	1 3 1 2 1 0 0 1 0 10 10	2 1 1 0 2 0 8 8 0 8 0 8 0 0 8	2 1 2 2 3 0 0 1 0 1 0 1 1 1 1 1	32 30 29 33 34 20 1 1 10 11 200	5 -4 1 -2 -2 -1 -5 3
No. 00 10 15 24 42 04 11 21 22 Shoot Period Game Officia Attento Start	Player BAKER, C MATHIS, JOHNSO HARPER YOUNG, MULCAH DOUCOL REIBER, MCCONN TEAM TOTALS Ing By Period dd Half Half Half half half half	MONTEZ N, MYLES JR., RON JACOB Y, PAUL IRE, MAM/ DEAN VELL, CALI 14-39 17-32 31-71 4, Kelly Pfeiffer anted Yet	EB <u>FG%</u> 36% 53% 43.7%	G G G F F G 3-1 3-1 9-2	13 13 13 13 17 6 0 0 0 0 75 6 3 0 3 	6-10 5-12 6-10 5-15 7-12 2-5 0-1 0-1 0-5 31-71 3FG% 46% 30% 39.1% Score IOW	1-4 2-4 0-0 3-8 2-3 1-2 0-0 0-1 0-1 9-23 9-23 9-23 1 -3 3-9 4-12 1 -3 3-9 4-12 1 -5 1 -5	0-0 1-2 1-4 0-3 1-2 1-1 0-0 0-0 0-0 4-12 5 6 7 7 7 7 7 7 7 7	0 3 5 2 1 1 1 1 1 1 1 1 1 1 1 1 1	4 2 5 4 2 2 0 1 1 2 2 3 Neadball if G::: 2 3 Pc Control	4 5 10 6 3 3 1 2 2 3 3 7 8 8 8 9 8 8 9 8 9 8 9 8 9 8 9 8 9 8 9	1 3 3 2 2 4 0 4 2 0 2 1 adds: 2,7 ad	5 5 1 2 4 0 0 1 1 1 19	1 3 1 2 1 0 0 1 0 10 10	2 1 1 0 2 0 8 8 0 8	2 1 2 2 3 0 0 1 0 0 1 1 0 1 1 1 1 1	32 30 29 33 34 20 1 10 11 200 200	5 -4 1 -2 -2 -1 -5 3

Game 12 - #5 Iowa 89, Maryland 67

lov	/a 89		Jan	uai		Same Te	va vs M otals F at XFINIT	inal Sta	atistic		Park						N	1
No.	Player			s	Pts	FG	3FG	FT	OR	DR	TR	PF	А	то	Blk	Stl	Min	+/
03		ION, JORD	AN	G	18	6-10	6-9	0-0	0	4	4	0	2	1	0	0	33	7
05	FREDRIC	CK, CJ		G	2	1-3	0-1	0-0	0	1	1	1	1	0	0	0	18	-5
10	WIESKAI	MP, JOE		G	6	3-6	0-2	0-1	1	3	4	0	0	0	0	0	17	-11
30		ERY, CONN	IOR	G	6	2-6	2-4	0-0	0	5	5	2	10	0	0	1	26	10
55	GARZA.	LUKÁ		С	24	9-14	2-4	4-4	3	4	7	3	4	4	0	0	34	20
01	TOUSSA			G	4	2-6	0-1	0-0	0	2	2	1	1	2	0	6	15	1;
02	NUNGE.			F	5	2-6	1-2	0-0	1	5	6	2	3	3	0	1	13	1.
04	ULIS, AH			G	0	0-0	0-0	0-0	0	0	0	0	0	0	0	0	2	
11	PERKINS			G	ŏ	0-0	0-0	0-0	ŏ	Ő	ŏ	Ő	Ő	Ő	ŏ	ŏ	1	
15		KEEGAN		F	12	6-9	0-1	0-1	Ő	5	5	1	0	1	2	1	20	3
20	MURRAY			F	2	1-1	0-0	0-0	ő	Ő	ő	0	ő	0	õ	Ö	2	Ĭ.
22		ERY, PATR	ICK	F	10	4-6	2-2	0-0	1	2	3	0	1	0	0	0	19	2
22	TEAM	ENI, FAIN	ion	T.	10	4=0	2=2	0-0	0	0	0	0		0	0	0	15	4
	TOTALS				89	36-67	13-26	4-6	6	31	37	10	22	11	2	9	199	
	TOTALO				00	00 01	10 20	40	v	0.	0,				-	•	100	
Shoc	ting By Period	1 50	501		3FG	3FC			C	Deadball	Rebour	nds: 0.	0					
Peri 1 ct	Half	FG 18-35	FG% 51%		4-11	36			<u>1%</u> L 0% B	ast FG:	2nd-00:	42						
	Half	18-32	56%		9-15	60				Riggest R argest le	un: 20- ad: By	0 26 at 3	2nd-0	6:39				
									7 7	echnical	Fouls:	None.						
Ga	me	36-67	53.7%	13	-26	50.0	% 4-6	66.7	%									
	ryland 6																	
	Player	S. AARON		G	Pts 17	FG 7-14	3FG 2-8	FT 1-2	OR 1	DR 4	TR 5	PF 0	A 5	то 2	Blk 1	Sti 0	Min 29	
No. 02 05	WIGGINS	S, AARON									TR 5 5		A 5 3	то 2 2				-2
02		RIC		G	17	7-14	2-8	1-2	1	4	5	0	5	2	1	0	29	-2 -1
02 05	WIGGINS AYALA, E HART, H/	AKIM		G G	17 11	7-14 4-8	2-8 3-7	1-2 0-0	1	4 5 2	5 5 2	0	5 3	2 2 0	1	0 1 0	29 29	-2 -1-
02 05 13 24	WIGGINS AYALA, E HART, HA SCOTT, I	RIC AKIM DONTA		G G G	17 11 10	7-14 4-8 4-9	2-8 3-7 2-6	1-2 0-0 0-0	1 0 0	4 5	5 5 2 8	0 0 0	5 3 2	2	1 0 0	0	29 29 29	-2 -1 -1
02 05 13 24 30	WIGGINS AYALA, E HART, H/ SCOTT, I SMITH, C	ERIC AKIM DONTA GALIN	3	G G G F F	17 11 10 13 0	7-14 4-8 4-9 5-15 0-2	2-8 3-7 2-6 1-6 0-0	1-2 0-0 0-0 2-4 0-0	1 0 0 3 0	4 5 2 5 2	5 5 2 8 2	0 0 0 0	5 3 2 4 1	2 2 0 2 1	1 0 0 0	0 1 0 3 0	29 29 29 25 14	-2 -1 -1
02 05 13 24 30 00	WIGGINS AYALA, E HART, HA SCOTT, I SMITH, C DOCKER	ERIC AKIM DONTA GALIN RY, MARCU:		G G G F	17 11 10 13	7-14 4-8 4-9 5-15	2-8 3-7 2-6 1-6 0-0 2-2	1-2 0-0 0-0 2-4	1 0 0 3	4 5 2 5	5 5 2 8	0 0 0 0 0	5 3 2 4	2 2 0 2	1 0 0	0 1 0 3	29 29 29 25	-2 -1 -1
02 05 13 24 30 00 01	WIGGINS AYALA, E HART, HA SCOTT, I SMITH, O DOCKER GRAHAM	ERIC AKIM DONTA GALIN RY, MARCUS 11 III, JAMES	;	G G G F F G F	17 11 10 13 0 8 0	7-14 4-8 4-9 5-15 0-2 3-3 0-2	2-8 3-7 2-6 1-6 0-0 2-2 0-2	1-2 0-0 2-4 0-0 0-0 0-0	1 0 3 0 0 0	4 5 2 5 2 1 4	5 2 8 2 1 4	0 0 0 1 0 0	5 3 2 4 1 0 0	2 2 0 2 1 0 1	1 0 0 0 0 0	0 1 0 3 0 0 0	29 29 29 25 14 8 10	-2 -1 -1 -1
02 05 13 24 30 00 01 11	WIGGINS AYALA, E HART, H/ SCOTT, I SMITH, C DOCKER GRAHAM MORSEL	ERIC AKIM DONTA BALIN RY, MARCUS 11 III, JAMES LL, DARRYL	;	GGGFFGFG	17 11 10 13 0 8 0 3	7-14 4-8 4-9 5-15 0-2 3-3 0-2 1-4	2-8 3-7 2-6 1-6 0-0 2-2 0-2 1-2	1-2 0-0 2-4 0-0 0-0 0-0 0-0 0-0	1 0 3 0 0 0 0 0	4 5 2 5 2 1 4	5 2 8 2 1 4	0 0 0 1 0 0 1 0 0	5 3 2 4 1 0 0	2 2 0 2 1 0 1 6	1 0 0 0 0 0 0 0	0 1 0 3 0 0 0 0 0	29 29 25 14 8 10 22	-2 -1 -1 -1
02 05 13 24 30 00 01 11 12	WIGGINS AYALA, E HART, H/ SCOTT, I SMITH, C DOCKER GRAHAM MORSEL MONA, F	ERIC AKIM DONTA BALIN RY, MARCUS IIII, JAMES L, DARRYL REESE	;	GGGFFGFGG	17 11 10 13 0 8 0 3 0	7-14 4-8 4-9 5-15 0-2 3-3 0-2 1-4 0-0	2-8 3-7 2-6 1-6 0-0 2-2 0-2 1-2 0-0	1-2 0-0 2-4 0-0 0-0 0-0 0-0 0-0 0-0	1 0 3 0 0 0 0 0	4 5 2 5 2 1 4 1 0	5 5 2 8 2 1 4 1 0	0 0 0 1 0 0 1 0 0 1 1	5 3 2 4 1 0 0 1	2 2 0 2 1 0 1 6	1 0 0 0 0 0 0 0 0	0 1 0 3 0 0 0 0 0 0	29 29 25 14 8 10 22 3	-2 -1 -1 -1 -2 -2
02 05 13 24 30 00 01 11 12 23	WIGGINS AYALA, E HART, HA SCOTT, I SMITH, C DOCKER GRAHAM MORSEL MONA, F SMART, A	ERIC AKIM DONTA GALIN RY, MARCUS MIII, JAMES L, DARRYL REESE AQUAN	;	GGGFFGFGGG	17 11 10 13 0 8 0 3 0 3 0 3	7-14 4-8 4-9 5-15 0-2 3-3 0-2 1-4 0-0 1-1	2-8 3-7 2-6 1-6 0-0 2-2 0-2 1-2 0-0 1-1	1-2 0-0 2-4 0-0 0-0 0-0 0-0 0-0 0-0 0-0 0-0	1 0 3 0 0 0 0 0 0 0 0	4 5 2 5 2 1 4 1 0 0	5 5 2 8 2 1 4 1 0 0	0 0 0 1 0 0 1 1 4	5 3 2 4 1 0 0 1 0 2	2 2 0 2 1 0 1 6 1 0	1 0 0 0 0 0 0 0 0 0 0	0 1 0 3 0 0 0 0 0 0 0 0	29 29 25 14 8 10 22 3 10	-2 -1 -1 -1 -2 -1
02 05 13 24 30 00 01 11 12 23 25	WIGGINS AYALA, E HART, HA SCOTT, I SMITH, C DOCKER GRAHAM MORSEL MONA, F SMART, A HAMILTC	RIC AKIM DONTA GALIN RY, MARCUS MIII, JAMES LL, DARRYL REESE AQUAN DN, JAIRUS	;	GGGFFGFGGGF	17 11 10 13 0 8 0 3 0 3 2	7-14 4-8 4-9 5-15 0-2 3-3 0-2 1-4 0-0 1-1 1-2	2-8 3-7 2-6 1-6 0-0 2-2 0-2 1-2 0-0 1-1 0-1	1-2 0-0 2-4 0-0 0-0 0-0 0-0 0-0 0-0 0-0 0-0	1 0 3 0 0 0 0 0 0 0 0 0	4 5 2 5 2 1 4 1 0 0 0	5 5 2 8 2 1 4 1 0 0 0	0 0 0 1 0 0 1 1 1 4 2	5 3 2 4 1 0 0 1 0 2 0	2 2 0 2 1 0 1 6 1 0 0	1 0 0 0 0 0 0 0 0 0 0 0 0	0 1 0 3 0 0 0 0 0 0 0 0 0 0	29 29 25 14 8 10 22 3 10 15	-2 -1 -1 -2 -1 -1 -1
02 05 13 24 30 00 01 11 12 23 25	WIGGINS AYALA, E HART, H/ SCOTT, I SMITH, C DOCKER GRAHAM MORSEL MONA, F SMART, J HAMILTC REVAZ, J	RIC AKIM DONTA GALIN RY, MARCUS MIII, JAMES LL, DARRYL REESE AQUAN DN, JAIRUS	;	GGGFFGFGGG	17 11 10 13 0 8 0 3 0 3 0 3	7-14 4-8 4-9 5-15 0-2 3-3 0-2 1-4 0-0 1-1	2-8 3-7 2-6 1-6 0-0 2-2 0-2 1-2 0-0 1-1	1-2 0-0 2-4 0-0 0-0 0-0 0-0 0-0 0-0 0-0 0-0	1 0 3 0 0 0 0 0 0 0 0 0 0 0	4 5 2 5 2 1 4 1 0 0 0 0	5 5 2 8 2 1 4 1 0 0 0 0	0 0 0 1 0 0 1 1 1 4 2 0	5 3 2 4 1 0 0 1 0 2	2 2 0 2 1 0 1 6 1 0 0 1	1 0 0 0 0 0 0 0 0 0 0	0 1 0 3 0 0 0 0 0 0 0 0	29 29 25 14 8 10 22 3 10	-2 -1 -1 -2 -1 -1 -1
02 05 13 24 30 00 01 11 12 23 25	WIGGINS AYALA, E HART, H/ SCOTT, I SMITH, C DOCKER GRAHAM MORSEL SMART, / HAMILTC REVAZ, / TEAM	RIC AKIM DONTA GALIN RY, MARCUS MIII, JAMES LL, DARRYL REESE AQUAN DN, JAIRUS	;	GGGFFGFGGGF	17 11 10 13 0 8 0 3 0 3 2	7-14 4-8 4-9 5-15 0-2 3-3 0-2 1-4 0-0 1-1 1-2 0-0	2-8 3-7 2-6 1-6 0-0 2-2 0-2 1-2 0-0 1-1 0-1	1-2 0-0 2-4 0-0 0-0 0-0 0-0 0-0 0-0 0-0 0-0	1 0 3 0 0 0 0 0 0 0 0 0	4 5 2 5 2 1 4 1 0 0 0	5 5 2 8 2 1 4 1 0 0 0	0 0 0 1 0 0 1 1 1 4 2	5 3 2 4 1 0 0 1 0 2 0	2 2 0 2 1 0 1 6 1 0 0	1 0 0 0 0 0 0 0 0 0 0 0 0	0 1 0 3 0 0 0 0 0 0 0 0 0 0	29 29 25 14 8 10 22 3 10 15 1	-2 -1 -1 -1 -2 -1 -1
02 05 13 24 30 00 01 11 12 23 25	WIGGINS AYALA, E HART, H/ SCOTT, I SMITH, C DOCKER GRAHAM MORSEL MONA, F SMART, J HAMILTC REVAZ, J	RIC AKIM DONTA GALIN RY, MARCUS MIII, JAMES LL, DARRYL REESE AQUAN DN, JAIRUS	;	GGGFFGFGGGF	17 11 10 13 0 8 0 3 0 3 2 0	7-14 4-8 4-9 5-15 0-2 3-3 0-2 1-4 0-0 1-1 1-2	2-8 3-7 2-6 1-6 0-0 2-2 0-2 1-2 0-0 1-1 0-1 0-0	1-2 0-0 2-4 0-0 0-0 0-0 0-0 0-0 0-0 0-0 0-0 0-0 0	1 0 3 0 0 0 0 0 0 0 0 0 1	4 5 2 5 2 1 4 1 0 0 0 0 3	5 5 2 8 2 1 4 1 0 0 0 0 4	0 0 0 1 0 0 1 1 4 2 0 0	5 3 4 1 0 0 1 0 2 0 0	2 2 0 2 1 0 1 6 1 0 0 1 0	1 0 0 0 0 0 0 0 0 0 0 0 0	0 1 0 0 0 0 0 0 0 0 0 0 0	29 29 25 14 8 10 22 3 10 15	-2 -1 -1 -1 -2 -1 -1
02 05 13 24 30 00 01 11 12 23 25 31 5hoc	WIGGINS AYALA, E HART, H SCOTT, I SMITH, C DOCKEF GRAHAM MORSEL MONA, F SMART, J HAMILTO REVAZ, J TEAM TOTALS	RIC AKIM DONTA GALIN Y, MARCUS III, JAMES L, DARRYL REESE AQUAN DN, JAIRUS ARNAUD	• -	GGGFFGFGGGFG	17 11 10 13 0 8 0 3 0 3 2 0 67	7-14 4-8 4-9 5-15 0-2 3-3 0-2 1-4 0-0 1-1 1-2 0-0 26-60	2-8 3-7 2-6 1-6 0-0 2-2 0-2 1-2 0-0 1-1 0-1 0-0 12-35	1-2 0-0 2-4 0-0 0-0 0-0 0-0 0-0 0-0 0-0 0-0 0-0 0	1 0 3 0 0 0 0 0 0 0 0 0 0 0 1 5	4 5 2 5 2 1 4 1 0 0 0 0 3 27 Deedball	5 2 8 2 1 4 1 0 0 0 0 4 32 <i>Rebour</i>	0 0 0 0 1 1 0 0 0 1 1 4 2 0 0 9 9	5 3 2 4 1 0 0 1 0 2 0 0 0 18	2 2 0 2 1 0 1 6 1 0 0 1 0	1 0 0 0 0 0 0 0 0 0 0 0 0	0 1 0 0 0 0 0 0 0 0 0 0 0	29 29 25 14 8 10 22 3 10 15 1	-2 -1 -1 -1 -2 -1 -1
02 05 13 24 30 00 01 11 12 23 25 31 Shoc Peri	WIGGINS AYALA, E HART, H/ SCOTT, I SCOTT, I SCOTT, I SCOTT, I DOCKER GRAHAM MORA, F SMART, / HAMILTC REVAZ, / TEAM TOTALS ting By Periocod	FRIC AKIM DONTA SALIN RY, MARCUS MIII, JAMES MIII, JAMES MIII, JAMES MIII, JAMES ARNAUD DN, JAIRUS ARNAUD	- - FG%	GGGFFGFGGGFG	17 11 10 13 0 8 0 3 0 3 2 0 0 67 3FG	7-14 4-8 4-9 5-15 0-2 3-3 0-2 1-4 0-0 1-1 1-2 0-0 26-60 3F0	2-8 3-7 2-6 1-6 0-0 2-2 0-2 1-2 0-0 1-1 0-1 0-0 12-35 3% FT	1-2 0-0 2-4 0-0 0-0 0-0 0-0 0-0 0-0 0-0 0-0 0-0 0	1 0 3 0 0 0 0 0 0 0 0 0 0 0 0 1 5	4 5 2 5 2 1 4 1 0 0 0 0 0 3 27 Deedball	5 5 2 8 2 1 4 1 0 0 0 0 4 32 <i>Rebour</i> 2nd-01	0 0 0 0 1 0 0 1 1 0 0 0 1 1 4 2 0 0 9 9 9	5 3 2 4 1 0 0 1 0 2 0 0 0 18	2 2 0 2 1 0 1 6 1 0 0 1 0	1 0 0 0 0 0 0 0 0 0 0 0 0	0 1 0 0 0 0 0 0 0 0 0 0 0	29 29 25 14 8 10 22 3 10 15 1	+ -2 -1- -1: -1: -1: -1: -1: -1:
02 05 13 24 30 00 01 11 12 23 25 31 \$hoc Peri 1st	WIGGINS AYALA, E HART, H/ SCOTT, I, SMITH, C DOCKEF GRAHAM MORSEL MONA, F SMART, / HAMILTC REVAZ, / TEAM TOTALS ting By Perioc ad	FRIC AKIM DONTA SALIN RY, MARCU: MARCU: L, DARRYL L, DARRYL REESE AQUAN DN, JAIRUS ARNAUD FG 11-28	FG% 39%	G G G F F G F G G G F G	17 11 10 13 0 8 0 3 0 3 2 0 0 67 67 3FG I -16	7-14 4-8 4-9 5-15 0-2 3-3 0-2 1-4 0-0 1-1 1-2 0-0 26-60 3FC 25	2-8 3-7 2-6 1-6 0-0 2-2 0-2 1-2 0-0 1-1 0-1 0-0 12-35 3% FT % 0-0	1-2 0-0 2-4 0-0 0-0 0-0 0-0 0-0 0-0 0-0 0-0 0-0 0	1 0 3 0 0 0 0 0 0 0 0 0 0 0 0 1 5 5	4 5 2 5 2 1 4 1 0 0 0 0 3 27 Deedball	5 5 2 8 2 1 4 1 0 0 0 0 0 4 32 Rebour 2nd-01: 2nd-01: 2nd-01:	0 0 0 0 1 0 0 1 1 0 0 0 1 1 4 2 0 0 0 9 9 9	5 3 2 4 1 0 0 1 0 2 0 0 0 18 0	2 0 2 1 0 1 6 1 0 0 1 0 1 0 1 6 16	1 0 0 0 0 0 0 0 0 0 0 0 0	0 1 0 0 0 0 0 0 0 0 0 0 0	29 29 25 14 8 10 22 3 10 15 1	-2 -1 -1 -1 -2 -1 -1
02 05 13 24 30 00 01 11 12 23 25 31 Shoc Peri 1st 2nd	WIGGINS AYALA, E HART, H/ SCOTT, I, SMITH, C DOCKER GRAHAM MORSEL MONA, F SMART, / HAMILTC REVA2, A TEAM TOTALS ting By Perioc od Half Half	RIC AKIM DONTA JALIN JALIN Y, MARCUS IIII, JAMES L, DARRYL KEESE AQUAN DN, JAIRUS ARNAUD F FG 11-28 15-32	FG% 39% 47%	G G G F F G F G G G F G	17 11 10 13 0 8 0 3 0 3 2 0 3 2 0 5 67 67 3FG 3FG 3FG 3-19	7-14 4-8 4-9 5-15 0-2 3-3 0-2 1-4 0-0 1-1 1-2 0-0 26-60 3FC 25 42	2-8 3-7 2-6 1-6 0-0 2-2 0-2 1-2 0-0 1-1 0-1 0-0 12-35 3% FT % 0-0 % 3-6	1-2 0-0 2-4 0-0 0-0 0-0 0-0 0-0 0-0 0-0 0-0 0-0 0	1 0 3 0 0 0 0 0 0 0 0 0 0 0 0 0 0 0 0 0	4 5 2 5 2 1 4 1 0 0 0 0 3 27 Deadball ast FG:: %	5 5 2 8 2 1 4 1 0 0 0 0 0 4 32 Rebour 2nd-01:	0 0 0 0 1 0 0 1 0 0 1 1 1 4 2 0 0 9 9 9 0 0 10 at :	5 3 2 4 1 0 0 1 0 2 0 0 0 18 0	2 0 2 1 0 1 6 1 0 0 1 0 1 0 1 6 16	1 0 0 0 0 0 0 0 0 0 0 0 0	0 1 0 0 0 0 0 0 0 0 0 0 0	29 29 25 14 8 10 22 3 10 15 1	-2 -1 -1 -1 -2 -1 -1
02 05 13 24 30 00 01 11 12 23 25 31 Shoc Peri 1st 2nd	WIGGINS AYALA, E HART, H/ SCOTT, I, SMITH, C DOCKER GRAHAM MORSEL MONA, F SMART, / HAMILTC REVA2, A TEAM TOTALS ting By Perioc od Half Half	FRIC AKIM DONTA SALIN RY, MARCU: MARCU: L, DARRYL L, DARRYL REESE AQUAN DN, JAIRUS ARNAUD FG 11-28	FG% 39%	G G G F F G F G G G F G	17 11 10 13 0 8 0 3 0 3 2 0 0 67 67 3FG I -16	7-14 4-8 4-9 5-15 0-2 3-3 0-2 1-4 0-0 1-1 1-2 0-0 26-60 3FC 25 42 34.3	2-8 3-7 2-6 1-6 0-0 2-2 0-2 1-2 0-0 1-1 0-1 0-1 0-0 12-35 3% FT % 0-0 % 3-6 % 3-6	1-2 0-0 2-4 0-0 0-0 0-0 0-0 0-0 0-0 0-0 0-0 0-0 0	1 0 3 0 0 0 0 0 0 0 0 0 0 0 0 0 0 0 0 0	4 5 2 5 2 1 4 1 0 0 0 0 0 0 0 3 7 7 27 27 20 27 20 27 20 27 20 20 20 20 20 20 20 20 20 20 20 20 20	5 5 2 8 2 1 4 1 0 0 0 0 0 0 4 32 <i>Rebour</i> 2nd-01. <i>y</i> 5 0 4 32 <i>Rebour</i> 2nd-01. <i>y</i> 5 <i>y</i> 6 <i>y</i> 7 1 4 5 <i>y</i> 7 1 4 1 5 <i>y</i> 7 1 4 <i>y</i> 7 1 5 <i>y</i> 7 1 1 1 1 1 1 1 1 1 1 1 1 1 1 1 1 1 1	0 0 0 0 1 0 0 0 1 1 4 2 0 0 9 9 9 0 0 1 0 1 1 0 0 0 1 0 0 0 0 0	5 3 2 4 1 0 0 1 0 2 0 0 0 18 0	2 2 0 2 1 0 1 6 1 0 0 1 0 0 1 0 0 1 6 1 6 1 0 0 1 1 0 0 1 1 0 0 1 1 0 0 1 1 0 0 1 1 0 0 0 1 1 1 0 0 0 1 1 1 1 0 0 0 1 1 1 0 0 0 1 1 1 0 0 1 1 1 0 0 0 1 1 0 0 0 1 1 0 0 0 1 1 0 0 0 1 1 0 0 0 1 1 0 0 0 1 1 0 0 0 0 1 1 0	1 0 0 0 0 0 0 0 0 0 0 0 0 0 0 0 1	0 1 3 0 0 0 0 0 0 0 0 0 0 0 0 0 4	29 29 25 14 8 10 22 3 10 15 1 197	-2 -1 -1 -1 -2 -1 -1
02 05 13 24 30 00 11 12 23 25 31 Shoc Peri 1st 2nd Ga	WIGGINS AYALA, E HART, H-H SCOTT, [SMITH, C DOCKEF GRAHAM MONA, F SMART, , TEAM TOTALS ting By Perico od Half Half me e Notes:	RIC AKIM OONTA SALIN YY, MARCUS HIII, JAMERY LL, DARRYL KESE AQUAN NJ, JAIRUS ARNAUD 7 6 11-28 15-32 26-60	FG% 39% 47% 43.3%	GGGFFGFGGFG	17 11 10 13 0 8 0 3 0 3 2 0 3 2 0 5 67 67 3FG 3FG 3FG 3-19	7-14 4-8 4-9 5-15 0-2 3-3 0-2 1-4 0-0 1-1 1-2 0-0 26-60 3FC 25 42 34.3 Score	2-8 3-7 2-6 1-6 0-0 2-2 0-2 1-2 0-0 1-1 0-1 0-0 12-35 3% FT % 0-0 % 3-6 % 3-6 1st	1-2 0-0 2-4 0-0 0-0 0-0 0-0 0-0 0-0 0-0 0-0 0-0 0	1 0 0 0 0 0 0 0 0 0 0 0 0 0 0 0 0 0 0 0	4 5 2 5 1 4 1 0 0 0 0 3 27 Peadball argest k argest k echnical	5 5 2 8 2 1 4 1 0 0 0 0 0 4 32 <i>Rebour</i> 2nd-01: <i>Lim:</i> 9-0 2nd-01: <i>Lim:</i> 9-0 2nd-01: <i>Lim:</i> 9-0 2nd-01 2	0 0 0 0 1 0 0 1 0 0 0 1 1 4 2 0 0 0 9 9 0 0 5 9 0 0 0 0 0 0 0 0 0 0 0	5 3 2 4 1 0 0 1 0 2 0 0 0 18 0	2 2 0 2 1 0 1 6 1 0 0 1 0 1 0 1 6 1 6 1 6	1 0 0 0 0 0 0 0 0 0 0 0 0 0 0 0 0 0 0 0	0 1 0 3 0 0 0 0 0 0 0 0 0 0 4	29 29 25 14 8 10 22 3 10 15 1 197	-2 -1 -1 -1 -2 -1 -1
02 05 13 24 30 00 01 11 12 23 25 31 Shoc Peri 1st 2nd Ga Gam	WIGGINS AYALA, E HART, H-H SCOTT, [SMITH, C DOCKEF GRAHAM MONA, F SMART, J HAMILTC REVA2, J TEAM TOTALS TOTALS Half Half Me e Notes: a Notes:	RIC AKIM OONTA SALIN IN, JARCUS III, JAMES L, DARRYL REESE AQUAN N, JAIRUS ARNAUD 7 FG 11-28 15-32 26-60	FG% 39% 47% 43.3%	GGGFFGFGGFG	17 11 10 13 0 8 0 3 0 3 2 0 3 2 0 5 67 67 3FG 3FG 3FG 3-19	7-14 4-8 4-9 5-15 0-2 3-3 0-2 1-4 0-0 1-1 1-2 0-0 26-60 3FC 25 42 34.3 Score IWA	2-8 3-7 2-6 1-6 0-0 2-2 0-2 1-2 0-0 1-1 0-1 0-1 0-0 12-35 3% FT 3% 0-0 3% 5-6 % 3-6 1st 44	1-2 0-0 2-4 0-0 0-0 0-0 0-0 0-0 0-0 0-0 0-0 0-0 0	1 0 0 0 0 0 0 0 0 0 0 0 0 0 0 0 0 0 0 0	4 5 2 5 2 1 1 4 1 0 0 0 0 3 27 Deadball sat FG: echnical Performer	5 5 2 8 2 1 4 1 1 0 0 0 0 4 32 Rebour 2 8 9 0 0 4 32 Rebour 2 9 0 9 0 0 0 0 0 0 0 0 0 0 0 0 0 0 0 0	0 0 0 0 1 0 0 1 0 0 0 1 1 4 2 0 0 0 9 9 0 0 5 9 0 0 0 0 0 0 0 0 0 0 0	5 3 2 4 1 0 0 1 0 2 0 0 0 18 0	2 2 0 2 1 0 1 6 1 0 0 1 0 1 0 0 1 6 1 6 1 5 1	1 0 0 0 0 0 0 0 0 0 0 0 0 0 0 0 0 0 0 0	0 1 3 0 0 0 0 0 0 0 0 0 0 0 0 0 0 0 0 0	29 29 25 14 8 10 22 3 10 15 1 197	-2 -1 -1 -2 -1 -1 -1
02 05 13 24 30 00 01 11 12 23 31 25 31 Shoc Peri 31 Shoc Starl Offic Starl	WIGGINS AYALA, E HART, H- SOTT, I SMITH, C DOCKEF GRAHAM MONA, F SMART, , TEAM TOTALS TOTALS TOTALS MOIN, A HAII HaIf HaIf HaIf HaIf HaIf HaIf TotalS MICHANG A HAIF HAIF TOTALS	RIC AKIM OONTA SALIN IN, JARCUS III, JAMES L, DARRYL REESE AQUAN N, JAIRUS ARNAUD 7 FG 11-28 15-32 26-60	FG% 39% 47% 43.3%	GGGFFGFGGFG	17 11 10 13 0 8 0 3 0 3 2 0 3 2 0 5 67 67 3FG 3FG 3FG 3-19	7-14 4-8 4-9 5-15 0-2 3-3 0-2 1-4 0-0 1-1 1-2 0-0 26-60 3FC 25 42 34.3 Score	2-8 3-7 2-6 1-6 0-0 2-2 0-2 1-2 0-0 1-1 0-1 0-0 12-35 3% FT % 0-0 % 3-6 % 3-6 1st	1-2 0-0 2-4 0-0 0-0 0-0 0-0 0-0 0-0 0-0 0-0 0-0 0	1 0 0 0 0 0 0 0 0 0 0 0 0 0 0 0 0 0 0 0	4 5 2 5 2 1 4 1 0 0 0 0 3 27 Deadball FG:	5 5 2 8 2 1 4 1 4 1 0 0 0 0 0 0 0 0 0 0 0 0 0 0 0	0 0 0 0 1 0 0 1 1 4 2 0 0 9 9 9 0 0 9 9 0 0 9 9 0 0 0 0 0 0	5 3 2 4 1 0 0 1 0 2 0 0 0 18 0	2 2 0 2 1 0 1 6 1 0 0 1 0 1 0 0 1 6 1 6 1 5 1	1 0 0 0 0 0 0 0 0 0 0 0 0 0 0 0 0 0 0 0	0 1 3 0 0 0 0 0 0 0 0 0 0 0 0 0 0 0 0 0	29 29 25 14 8 10 22 3 10 15 1 197	-2 -1 -1 -2 -1 -1 -1
02 05 13 24 30 00 01 11 12 23 25 31 25 31 5hoc Peri 1st 2nd Gam Office Start	WIGGINS AYALA, E HART, H-H SCOTT, [SMITH, C DOCKEF GRAHAM MONA, F SMART, J HAMILTC REVA2, J TEAM TOTALS TOTALS Half Half Me e Notes: a Notes:	RIC AKIM OONTA SALIN IN, JARCUS III, JAMES L, DARRYL REESE AQUAN N, JAIRUS ARNAUD 7 FG 11-28 15-32 26-60	FG% 39% 47% 43.3%	GGGFFGFGGFG	17 11 10 13 0 8 0 3 2 0 3 5 67 67 67 67 67 67 67 67 67 67	7-14 4-8 4-9 5-15 0-2 3-3 0-2 1-4 0-0 1-1 1-2 0-0 26-60 3FC 25 42 34.3 Score IWA UMD	2-8 3-7 2-6 1-6 0-0 2-2 0-2 1-2 0-0 1-1 0-1 0-1 0-0 12-35 3% FT 3% 0-0 % 3-6 % 3-6 1st 44	1-2 0-0 2-4 0-0 0-0 0-0 0-0 0-0 0-0 0-0 0-0 0-0 0	1 0 0 0 0 0 0 0 0 0 0 0 0 0 0 0 0 0 0 0	4 5 2 5 2 1 4 1 0 0 0 0 3 27 27 20 20 27 20 27 20 27 27 20 27 27 20 20 27 27 27 20 20 27 27 20 20 20 20 20 20 20 20 20 20 20 20 20	5 5 2 8 2 1 4 1 1 0 0 0 0 4 32 Rebour 2 8 7 6 0 1 32 8 7 8 9 0 9 0 9 0 0 0 0 0 1 8 8 8 9 9 9 9 9 9 9 9 9 9 9 9 9 9 9 9	0 0 0 0 1 0 0 1 1 4 2 0 0 9 9 9 9 9 9 0 0 5 1 0 1 1 1 4 2 0 0 9 9 9 0 0 0 0 1 1 0 0 0 0 0 0 0 0 0	5 3 2 4 1 0 0 1 0 2 0 0 0 18 0	2 2 0 2 1 0 1 6 1 0 0 1 0 1 0 0 1 6 1 6 1 5 1	1 0 0 0 0 0 0 0 0 0 0 0 0 0 0 0 0 0 0 0	0 1 3 0 0 0 0 0 0 0 0 0 0 0 0 0 0 0 0 0	29 29 25 14 8 10 22 3 10 15 1 197	-2 -1 -1 -2 -1 -1 -1

Game 13 - #5 Iowa 86, #16 Minnesota 71

Game 14 - #5 Iowa 96, Northwestern 73

Minnesota vs Iowa Game Totas - Final Statistics Image: Statistics January 10, 2021 at Carver-Hawkeye Arena - Iowa City Image: Statistics Minnesota 71 No. Pts FG 3FG FT OR DR TR PF A TO Bik Sti Min */- 00 ROBBINS, LIAM C 10 3-10 1-1 3-6 4 4 4 2 2 00 ROBBINS, LIAM C 10 3-10 11 3-6 4 2 <td 2"2"2"2"2"2"2"2"2"2"2"2"2"2"2"2"2"2<="" colspan="2" th=""><th></th><th>1</th><th>Ê</th><th>6</th></td>															<th></th> <th>1</th> <th>Ê</th> <th>6</th>			1	Ê	6
		171																		
11				G	13	3-7	2-5	5-6	2	6	4	4	3	2	0	2	26	-24		
11 22	GACH,	HEUR, GAI	05	G	13	3-7	2-5	0-0	1	0 1	2	2	3	1	0	0	26	-4		
22				F	12	6-9	0-1	0-0		7	2	2		1		2	30	-12		
		ON, BRAN	DON						1				1		0					
01		MS, TRE'		G	7	2-4	2-3	1-2	1	4	5	1	2	1	0	1	14	-2		
04		URN, JR.,	JAMAL	G	7	2-8	1-5	2-2	0	0	0	1	2	0	0	0	16	-3		
24	CURRY			F	0	0-1	0-0	0-0	2	0	2	2	1	0	0	1	9	-4		
35	IHNEN,	ISAIAH		F	2	1-3	0-2	0-0	1	0	1	1	0	0	0	0	10	-8		
	TEAM								1	1	2	0		0						
	TOTALS	5			71	25-71	10-34	11-16	12	24	36	17	15	7	2	7	198			
Shoot Perio 1st H 2nd	Half	^{od} FG 13-36 12-35	FG% 36% 34%	3FG 4-17 6-17	7	3FG% 24% 35%	FT 7-10 4-6)% 1%	Deadball Last FG: Biggest F Largest le Technicai	2nd-02 Run: 8-0 aad: Bv	:17 2 at 1:		34						
Gan	ne	25-71	35.2%	10-34	4	29.4%	11-16	68.8	%	recrimical	rouis:	None.								
No.	A 86 Player			s	Pts	FG	3FG	FT	OR	DR	TR	PF	А	то	Blk	Sti	Min	+/-		
03		NON, JOR	.DAN	G	19	5-8	4-7	5-6	0	7	7	1	14	0	0	0	36	21		
05	FREDR			G	2	1-4	0-1	0-0	0	2	2	1	2	0	0	1	25	20		
10		AMP, JOE		G	20	7-9	3-3	3-4	0	6	6	1	2	3	0	0	35	15		
30		FERY, CO	NNOR	G	3	1-2	1-1	0-1	0		1						19			
55	GARZA			С						1		4	2	0	0	2		7		
01		AINT, JOE			33		1-2	6-8	0	5	5	2	3	2	1	0	34	21		
				G	2	1-3	0-0	0-0	0	5	5 0	2	3 2	2	1	0	34 7	21 -3		
02		, JACK		G	2	1-3 1-4	0-0 0-0	0-0 1-2	0	5 0 9	5 0 10	2 2 0	3 2 2	2 1 1	1 0 1	000000000000000000000000000000000000000	34 7 17	21 -3 7		
02 15	MURRA	Y, KEEGA	N	G F F	2 3 0	1-3 1-4 0-1	0-0 0-0 0-0	0-0 1-2 0-0	0 0 1 2	5 0 9 2	5 0 10 4	2 2 0 3	3 2 2 0	2 1 1 3	1 0 1 0	0 0 0	34 7 17 11	21 -3 7 -11		
02 15 20	MURRA	Y, KEEGAI Y, KRIS		G F F	2 3 0	1-3 1-4 0-1 0-0	0-0 0-0 0-0 0-0	0-0 1-2 0-0 0-0	0 0 1 2 0	5 0 9 2 0	5 0 10 4 0	2 2 0 3 0	3 2 2 0	2 1 1 3 0	1 0 1 0 0	0 0 0 0	34 7 17 11 1	21 -3 7 -11 0		
02 15 20	MURRA MURRA MCCAF	Y, KEEGA		G F F	2 3 0	1-3 1-4 0-1	0-0 0-0 0-0	0-0 1-2 0-0	0 0 1 2 0 1	5 0 9 2 0 3	5 0 10 4 0 4	2 2 0 3 0 1	3 2 2 0	2 1 3 0 0	1 0 1 0	0 0 0	34 7 17 11	21 -3 7 -11		
02 15 20	MURRA MURRA MCCAF TEAM	Y, KEEGAI Y, KRIS FERY, PAT		G F F	2 3 0 0 4	1-3 1-4 0-1 0-0 2-5	0-0 0-0 0-0 0-0 0-0	0-0 1-2 0-0 0-0 0-0	0 0 1 2 0 1	5 0 9 2 0 3 1	5 0 10 4 0 4 2	2 2 0 3 0 1	3 2 2 0 0 0	2 1 3 0 0 0	1 0 1 0 0	0 0 0 0	34 7 17 11 1 14	21 -3 7 -11 0		
02 15 20	MURRA MURRA MCCAF	Y, KEEGAI Y, KRIS FERY, PAT		G F F	2 3 0 0 4	1-3 1-4 0-1 0-0 2-5	0-0 0-0 0-0 0-0	0-0 1-2 0-0 0-0	0 0 1 2 0 1	5 0 9 2 0 3	5 0 10 4 0 4	2 2 0 3 0 1	3 2 2 0	2 1 3 0 0	1 0 1 0 0	0 0 0 0	34 7 17 11 1	21 -3 7 -11 0		
02 15 20 22 Shoot	MURRA MURRA MCCAF TEAM TOTALS	Y, KEEGAI Y, KRIS FERY, PAT	RICK	G F F F	2 3 0 4 86	1-3 1-4 0-1 0-0 2-5 31-56	0-0 0-0 0-0 0-0 0-0 9-14	0-0 1-2 0-0 0-0 0-0 15-21	0 0 1 2 0 1 1 5	5 0 9 2 0 3 1 36 Deadball	5 0 10 4 0 4 2 41 Reboun	2 2 0 3 0 1 0 15 nds: 2,	3 2 0 0 0 2 7	2 1 3 0 0 0	1 0 1 0 0	0 0 0 0	34 7 17 11 1 14	21 -3 7 -11 0		
02 15 20 22 Shoot Perio	MURRA MURRA MCCAF TEAM TOTALS	Y, KEEGAI Y, KRIS FERY, PAT S	FICK	G F F F S	2 3 0 4 86	1-3 1-4 0-1 0-0 2-5 31-56 3FG%	0-0 0-0 0-0 0-0 0-0 9-14	0-0 1-2 0-0 0-0 0-0 15-21	0 0 1 2 0 1 1 5	5 0 9 2 0 3 1 36 Deadball Last FG:	5 0 10 4 0 4 2 41 Rebound 2nd-00	2 2 0 3 0 1 0 15 nds: 2,	3 2 0 0 0 2 7	2 1 3 0 0 0	1 0 1 0 0	0 0 0 0	34 7 17 11 1 14	21 -3 7 -11 0		
02 15 20 22 Shoot Perio	MURRA MURRA MCCAF TEAM TOTALS	Y, KEEGAI Y, KRIS FERY, PAT 3 2 ^{2d} FG 14-32	FRICK FG% 44%	G F F F 5-8	2 3 0 4 86	1-3 1-4 0-1 2-5 31-56 3FG% 63%	0-0 0-0 0-0 0-0 9-14 FT 6-7	0-0 1-2 0-0 0-0 0-0 15-21	0 0 1 2 0 1 1 5 5	5 0 9 2 0 3 1 36 Deadball Last FG: Biggest F	5 0 10 4 0 4 2 41 2 8-00 2nd-00 2nd-00 2nr: 8-0	2 0 3 0 1 0 15 nds: 2,	3 2 0 0 0 0 27	2 1 3 0 0 0 10	1 0 1 0 0	0 0 0 0	34 7 17 11 1 14	21 -3 7 -11 0		
02 15 20 22 Shoot Perio 1st H 2nd	MURRA MURRA MCCAF TEAM TOTALS ting By Period Half Half	Y, KEEGAI Y, KRIS FERY, PAT 5 7 ^d FG 14-32 17-24	FRICK FG% 44% 71%	G F F F 3FG 5-8 4-6	2 3 0 4 86	1-3 1-4 0-1 2-5 31-56 3FG% 63% 67%	0-0 0-0 0-0 0-0 9-14 FT 6-7 9-14	0-0 1-2 0-0 0-0 0-0 0-0 15-21	0 0 1 2 0 1 1 1 5 5	5 0 9 2 0 3 1 36 Deadball Last FG:	5 0 10 4 0 4 2 41 <i>Reboun</i> 2nd-00 2nd-00 2nd-80 2nd 2nd 2nd 2nd 2nd-80 2nd 2nd 2nd-80 2nd 2nd 2nd 2nd 2nd 2nd 2n	2 0 3 0 1 0 15 15	3 2 0 0 0 0 27	2 1 3 0 0 0 10	1 0 1 0 0	0 0 0 0	34 7 17 11 1 14	21 -3 7 -11 0		
02 15 20 22 Shoot Perio 1st H 2nd Gan	MURRA MURRA MCCAF TEAM TOTALS ting By Period Half Half Half me	Y, KEEGAI Y, KRIS FERY, PAT 3 2 ^{2d} FG 14-32	FRICK FG% 44%	G F F F 5-8	2 3 0 4 86	1-3 1-4 0-1 2-5 31-56 <u>3FG%</u> 63% 67% 64.3%	0-0 0-0 0-0 0-0 9-14 FT 6-7 9-14 15-21	0-0 1-2 0-0 0-0 0-0 15-21 15-21	0 0 1 2 0 1 1 5 5 5 %	5 0 9 2 0 3 1 36 Deadball Last FG: Biggest F Biggest F Largest k Technical	5 0 10 4 0 4 2 41 2 41 8-C 2nd-00 Run: 8-C 2nd-00 Run: 8-C 2nd-00 Run: 8-C 2nd-00 Run: 8-C 2nd-00 Run: 8-C	2 0 3 0 1 0 15 18 at : None.	3 2 0 0 0 0 27	2 1 3 0 0 0 10	1 0 1 0 0 0	0 0 0 0 0 3	34 7 17 11 1 14 198	21 -3 7 -11 0		
02 15 20 22 Shoot Perio 1st H 2nd Game	MURRA MURRA MCCAF TEAM TOTALS ting By Period Half Half me e Notes:	Y, KEEGAI Y, KRIS FERY, PAT 5 14-32 17-24 31-56	FG% 44% 71% 55.4%	G F F F 5-8 4-6 9-14	2 3 0 4 86	1-3 1-4 0-1 2-5 31-56 3FG% 63% 67% 64.3% Score	0-0 0-0 0-0 0-0 0-0 9-14 FT 6-7 9-14 15-21 1st	0-0 1-2 0-0 0-0 0-0 15-21 15-21 F 80 64 71.4 2nd	0 0 1 2 0 1 1 5 5 5 %	5 0 9 2 0 3 1 36 Deadball Last FG: Biggest k FG: Biggest k Technical	5 0 10 4 0 4 2 41 2 41 8-0 2 ad: By 1 Fouls: 5 5 0 ints fr	2 0 3 0 1 0 15 18 at 1 None.	3 2 0 0 0 0 27	2 1 3 0 0 0 10	1 0 1 0 0 0 2	0 0 0 0 0 3	34 7 17 11 1 14 198	21 -3 7 -11 0		
02 15 20 22 Shoot Perio 1st H 2nd Game Officie	MURRA MURRA MCCAF TEAM TOTALS ting By Period Half Half me e Notes:	Y, KEEGAI Y, KRIS FERY, PAT 5 7 ^d FG 14-32 17-24	FG% 44% 71% 55.4%	G F F F 5-8 4-6 9-14	2 3 0 4 86	1-3 1-4 0-1 0-0 2-5 31-56 3FG% 63% 67% 64.3% Score MIN	0-0 0-0 0-0 0-0 0-0 9-14 FT 6-7 9-14 15-21 1st 37	0-0 1-2 0-0 0-0 0-0 15-21 F 86 64 71.4 2nd 34	0 0 1 2 0 1 1 5 5 5 5 % 7 1 71	5 0 9 2 0 3 1 36 Deadball Last FG: Biggest F Largest k Technical	5 0 10 4 2 41 2nd-00 8-0 8-0 8-0 8-0 8-0 8-0 8-0 8-0 8-0	2 2 0 3 0 1 0 15 15 18 at : None.	3 2 0 0 0 0 27	2 1 3 0 0 0 10	1 0 1 0 0 0 2 MIN 20	0 0 0 0 0 3	34 7 17 11 1 14 198	21 -3 7 -11 0		
02 15 20 22 Shoot Perio 1st H 2nd Game Officie Attend	MURRA MURRA MCCAF TEAM TOTALS ting By Paning Half Half Half ne e Notes: als: Larry Sc dance: 569	Y, KEEGAI Y, KRIS FERY, PAT 5 7 7 7 7 7 7 7 7 7 7 7 7 7 7 7 7 7 7	FG% 44% 71% 55.4%	G F F F 5-8 4-6 9-14	2 3 0 4 86	1-3 1-4 0-1 2-5 31-56 3FG% 63% 67% 64.3% Score	0-0 0-0 0-0 0-0 0-0 9-14 FT 6-7 9-14 15-21 1st	0-0 1-2 0-0 0-0 0-0 15-21 15-21 F 80 64 71.4 2nd	0 0 1 2 0 1 1 5 5 5 %	5 0 9 2 0 3 1 36 Decadball Last FG: Biggest F Largest k Technical	5 0 10 4 2 41 2nd-00 sad: By I Fouls: bints fr the Pa f Turns	2 2 0 3 0 1 0 15 15 18 at : None.	3 2 0 0 0 0 27	2 1 3 0 0 0 10	1 0 1 0 0 0 2 MIN 20 12	0 0 0 0 0 3	34 7 17 11 14 198 U-I <u>34</u> 6	21 -3 7 -11 0		
02 15 20 22 Shoot Perio 1st H 2nd Game Game Start	MURRA MURRA MCCAF TEAM TOTALS ting By Period d Half Half Half me	Y, KEEGAI Y, KRIS FERY, PAT 3 14-32 17-24 31-56 irotto, Courtne PM ET MET	FG% 44% 71% 55.4%	G F F F 5-8 4-6 9-14	2 3 0 4 86	1-3 1-4 0-1 0-0 2-5 31-56 3FG% 63% 67% 64.3% Score MIN U-I	0-0 0-0 0-0 0-0 0-0 9-14 FT 6-7 9-14 15-21 15-21 157 39	0-0 1-2 0-0 0-0 0-0 15-21 F 86 64 71.4 2nd 34 47	0 0 1 2 0 1 1 5 5 5 5 % 7 1 71	5 0 9 2 0 3 1 36 Deeadball Last FG: Biggest k Largest k Technical	5 0 10 4 2 41 2nd-00 8-0 8-0 8-0 8-0 8-0 8-0 8-0 8-0 8-0	2 2 0 3 0 1 1 0 15 15 18 at : None.	3 2 0 0 0 0 27	2 1 3 0 0 0 10	1 0 1 0 0 0 2 MIN 20	0 0 0 0 0 3	34 7 17 11 1 14 198	21 -3 7 -11 0		

				Januar		Same To	vs Nor otals F at Welsh	inal Sta	tisti	cs	nston	I						
low	a 96 Plaver			0	Die	FG	3FG	FT	0	R DR	то	PF		то	Blk	Stl	Mie	Ξ.
03		INON, JOR	DAN	G	Pts 11	4-7	3-5	0-0	OF (TR 4	1	A 4	0	0	0	Min 25	2
05	FREDR		DAN	G	13	4-7	3-6	2-2	0		1	0	3	0	0	0	23	1
10		AMP. JOE		G	16	6-10	2-3	2-2	1		4	2	3	0	0	0	23	2
30		FERY, CO	NNOD	G	3	1-2	0-1	1-2	2		4	3	4	0	0	0	23	2
55			NNOR	C	17	7-12	1-3		4				2	2	2	0	23	
	GARZA			F	0	0-0	0-0	2-2 0-0	0		10	1	2	0	2	0	24	1
00		MICHAEL									0							
01		AINT, JOE		G	5	1-3	0-0	3-4	1		5	3	3	3	0	1	13	
02	NUNGE			F	12	3-5	1-2	5-6	(1	0	0	1	0	0	17	1
04	ULIS, A			G	2	0-0	0-0	2-2	(0	1	0	0	0	0	4	-
11		NS, TONY		G	4	2-2	0-0	0-0	0		0	0	0	0	0	0	6	-
13	ASH, A			G	0	0-2	0-2	0-0	(0	0	0	0	0	0	2	-1
15		AY, KEEGA	N	F	8	4-4	0-0	0-0	2		7	2	2	3	2	1	16	1
20	MURRA	AY, KRIS		F	0	0-1	0-1	0-0	(0	0	0	0	0	0	3	-
22		FERY, PAT	RICK	F	5	1-2	0-1	3-4	(1	0	1	0	2	0	13	
	TEAM								1	2	3	0		0				
	TOTALS	S			96	33-57	10-24	20-26	7	33	40	14	22	9	6	2	198	
2nd	Half Half	19-31 14-26	61% 54%	4-1		50% 33%	15-20	83 75	%	Biggest F Largest le Technica	ad: By	29 at:	2nd-0	2:37				
Gar	ne	33-57	57.9%	10-2	4	41.7%	20-26	76.9	%									
	thwee	tern 73																
No.	Player	lenn 75		s	Pts	FG	3FG	FT	OF		TR	PF	А	то	Blk	Stl	Min	+
00	BUIE, B	100		Ğ	12	4-11	4-8	0-0	(2	2	1	3	0	0	23	-2
01		E. CHASE		G	6	3-7	0-3	0-2	Ċ		1	4	0	1	Ő	1	20	-1
10	KOPP. I			F	8	3-8	0-3	2-2	1		1	2	3	Ó	ő	1	29	-2
22	NANCE			F	16	7-12	0-2	2-2	3		9	4	5	1	1	1	30	-2
22 31		, FETE		F	4	2-7	0-2	0-0	0		4	3	1	0	0	0	15	-2
	GREER			G	10	3-5	3-3	1-2	1		1	1	6	0	0	0	17	
02 03				G	10	3-5 2-7	3-3	0-0	0		1	0	1	0	1	0	22	
	BERRY		.IV	G	9	2-7	1-6	4-4	0		6	3	1	1	0		22	-
11		5, ANTHON	NT													0		
15	YOUNG		TTUTION	С	2	1-3	0-0	0-0	0		0	2	1	0	0	0	12	-1
34		LSON, MA	TIMEW	С	1	0-0	0-0	1-2	1		1	1	0	0	0	0	2	1
	TEAM								(1	0		0				
	TOTAL	S			73	27-65	9-33	10-14	6	21	27	22	19	6	2	3	198	
Shool Peric	ing By Peri id	od FG	FG%	3FG		3FG%	FT	FT	%	Deadball			0					
1st I		15-33	45%	6-18		33%	1-2	50		Last FG: Biggest P								
	Half	12-32	38%	3-15		20%	9-12	75		Largest le	ad: By	2 at 1:	st-19:	14				
		07.05	44 50(0 10		2070	2 12		70	Technica	Eoute	None						

Game 27-65 41.5% 9-33 27.3% 10-14 71.4%
 Game
 27-65
 41.57e
 9-50
 21.57e
 15 r r r

 Game Notest Globals, Rode Riley, Downie Eppley, D.J. Carstensen Start Time: 12:00 PM ET Conference Game,
 Score
 1st
 2nd
 TOT In the Plaint

 Start Time: 12:00 PM ET Conference Game,
 NWU
 37
 36
 73
 Off Lims, 2nd Chance

 WWU
 37
 36
 73
 Off Lims, 2nd Chance
 2nd Chance

 WWU
 37
 36
 73
 Off Lims, 2nd Chance
 Fast Binely, Bench

NWU 28 9 7 11

Game 15 - Indiana 81, #4 Iowa 69

			Jar	nuary :		Game To	diana v otals F Carver-H	inal Sta	atistics		wa C	ty				1	Ê	È.
	na 81																	
	layer			s	Pts	FG	3FG	FT	OR	DR	TR	PF	Α	TO	Blk	Stl	Min	+/-
		, ALJAMI		G	14	2-6	1-4	9-10	0	5	5	2	3	0	0	0	33	16
		N, ARMA	AN	G	11	3-10	2-4	3-4	0	6	6	4	1	3	0	2	37	8
	HINISEE			G	18	6-12	4-7	2-4	0	2	2	2	3	0	2	3	32	5
			TRAYCE	F	23	9-14	0-0	5-10	4	3	7	4	1	2	1	0	28	1
		ON, RAC	E	F	1	0-3	0-0	1-2	2	3	5	4	4	1	0	0	21	4
	EAL, AN			G	5	2-2	1-1	0-0	1	1	2	1	2	0	0	0	14	3
		KHRISTI		G	0	0-0	0-0	0-0	0	0	0	0	0	0	0	1	4	4
		JEROM		F	2	1-3	0-1	0-2	0	0	0	1	0	2	1	0	21	16
		10, JORI	JAN	F	7	3-3	0-0	1-3	0	1	1	2	1	0	0	0	10	3
	EAM								2	2	4	0		0				
T	OTALS				81	26-53	8-17	21-35	9	23	32	20	15	8	4	6	199	
st Ha		FG 11-28	FG% 39%	3FG 4-11		3FG% 36%	гт 5-10	50	1% L 0% B	leadball ast FG: liggest F	2nd-00 2un: 9-0	28						
2nd Ha	alf	15-25	60%	4-6		67%	16-25	64		argest le echnica			2nd-0	J:28				
Game	•	26-53	49.1%	8-17		47.1%	21-35	60.0	1%									
		ON, JOR	DAN	G	0	0-9	0-8	0-0	0	5	5	1	2	1	0	0	33	-7
05 F	REDRIC	K, CJ		G	0	0-2	0-1	0-0	1	0	1	0	1	0	0	0	13	11
	VIESKAN			G	16	6-10	3-5	1-3	2	10	12	2	2	2	0	2	33	-6
		ERY, COM	NOR	G	5	2-5	1-2	0-0	1	1	2	5	4	0	0	1	30	-2
	GARZA, L			С	28	10-22	1-4	7-9	6	6	12	2	3	4	2	1	35	-8
	OUSSAI			G	- 7	2-2	0-0	3-4	0	0	0	4	1	0	0	1	8	-4
	IUNGE, 、			F	5	2-4	0-1	1-1	3	2	5	4	1	2	0	0	14	-12
04 U	ILIS, AHI	RON		G	0	0-0	0-0	0-0	0	0	0	1	0	0	0	0	0	-1
	ERKINS			G	0	0-1	0-0	0-0	0	1	1	1	0	0	0	0	6	-5
		KEEGAN	4	F	8	2-4	0-2	4-4	2	3	5	4	0	1	1	0	14	-14
	IURRAY,			F	0	0-0	0-0	0-0	0	0	0	0	0	0	0	0	0	-2
	ICCAFFI EAM	ERY, PAT	RICK	F	0	0-4	0-0	0-0	1	1	2	1	0	0	0	0	12	-10
T	OTALS				69	24-63	5-23	16-21	17	29	46	25	14	12	3	5	199	
	Bv Period)eadball								
		FG	FG%	3FG		3FG%	FT		1% L	ast FG:	2nd-00	27						
Period		15-29	52%	4-13		31%	3-3	100		liggest F argest le			u. 10	00				
Period Ist Ha		9-34 24-63	26%	1-10		10%	13-18		70 7	argest ie echnicai	Fouls:	None.	N-12	00				
Period 1st Ha 2nd Ha			38.1%	5-23		21.7%	16-21	76.2										
Period 1st Ha 2nd Ha		24-03																
Period 1st Ha 2nd Ha Game Game No Officials:) otes: Paul Szelc,		ireen, Brooks	Wells		Score	1st 31	2nd	TOT 81		the Pa				<u>IND</u> 34		36	
Period 1st Ha 2nd Ha Game Game No Officials:) otes: Paul Szelc,		reen, Brooks	Wells	1	IND	31	50	81	In	the Pa f Turns	int			34 10		36	
Period 1st Ha 2nd Ha 2nd Ha Came Game No Officials: Attendan Start Tim	otes: Paul Szelc, ice: 566 ie: 09:02 PM	Courtney G	reen, Brooks	Wells	1	IND U-I	31 37	50 32			the Pa	int			34		36	
st Ha nd Ha Game Same No Officials: Wendan Start Time) Paul Szelc, Ice: 566	Courtney G	reen, Brooks	Wells	- IN C	IND U-I	31 37 40. U-I led fo	50 32	81	- In 01 2n Fa	the Pa f Turns	int ice			34 10		36 12	

Game 16 - #19 Illinois 80, #7 Iowa 75

				J		me T	otals	at 00:0 1 at S	00 (2nd	d Pe									2	ς
	a 75																			
No.	Player			S	Pts	FG		FG	FT	0			TR	PF	A	TO	Blk	Stl	Min	+/-
03	BOHANN		DAN	G	6	2-6		2-5	0-0		0	2	2	0	5	2	0	0	28	
10	WIESKAN			G	19	6-1		5-7	2-2		1	3	4	2	1	2	0	0	33	
15	MURRAY,			F	8	4-9)-3	0-1		3	5	8	0	1	0	0	0	31	
30	MCCAFF		NOR	G	11	4-9		2-5	1-1		1	2	3	3	5	2	0	1	32	
55	GARZA, L			С	19	9-1		-3	0-1		2	2	4	4	1	0	0	1	28	
01	TOUSSAI			G	6	3-5		0-0	0-0		1	0	1	1	0	2	0	1	13	
02	NUNGE,			F	4	2-7)-2	0-0		1	2	3	3	0	0	4	1	14	
04	ULIS, AH			G	0	0-0		0-0	0-0		0	0	0	0	0	0	0	0	0	
11	PERKINS			G	2	1-2)-0	0-1		1	2	3	0	2	0	0	0	7	
22	MCCAFF	ERY, PAT	RICK	F	0	0-3	. ()-0	0-0		1	1	2	2	2	0	0	0	14	
	TEAM				_						2	1	3	0		0				
	TOTALS				75	31-7	2 10)-25	3-6	1	3	20	33	15	17	8	4	4	200	
Shool	ting By Period																			
Peric	bd	FG	FG%		3FG		3FG%	FT		Т%		FG: 2n est lead								
1st I		17-38	45%		-13		46%	1-3		3%	Tech	nical F	ouls: N	one.						
2nd	Half	14-34	41%	4	-12		33%	2-3	6	7%										
Gar	ne	31-72	43.1%	10-	-25	40	.0%	3-6	50.0)%										
	ois 80																			
No.	Player				s	Pts	FG	3FG	F	т	OR	DR	TR	PF	- A	то	Blk	Sti	Min	+/-
01	FRAZIER,	TRENT			G	24	8-13	4-9			0	4	4	2		1	0	1	38	- 1/-
03	GRANDIS		O P		F	11	4-6	1-3			2	8	10	0		2	0	2	30	
11	DOSUNM		00		G	25	11-18	3-3			1	1	2	1		2	0	0	36	
21	COCKBU				C	- 25	2-7	0-0			4	6	10	2		0	1	2	27	
44	MILLER, A				G	0	0-3	0-0			- 4	2	2	3		0	0	0	17	
05	CURBELC		-		G	8	3-4	0-0			1	3	4	2		3		1	26	
13			- DNK, BENJ,	ΔΑΙΝΙ	F	0	0-1	0-0			0	0	0	0		0		0	1	
15	BEZHANIS			NIN	F	3	1-5	0-0			0	1	1	2		2	0	0	13	
	WILLIAMS				G	0	0-1	0-0	0-		0	3	3	2		2	0	0	12	
20	TEAM	, DA NO			G	0	0-1	0-1	0-	0	2	1	3	0		2	0	0	12	
	TOTALS					80	29-58	8-19) 14-	17	10	29	39	14		14	1	6	200	
	TOTALS					00	20-00	0-13	, 14-		10	20	33		15			•	200	
Shool	ting By Period										1	FG: 2n	4 02-2							
Peric		FG	FG%	3FG		3FG		FT		<u>T%</u>		est lead								
1st I		19-32	59%	3-9		339		2-4		0%	Tech	nical F	ouls: N	one.						
2nd		10-26	38%	5-10		509	-	2-13		2%										
Gar	ne	29-58	50.0%	8-19	4	12.1	61	4-17	82.4	1%										
	notes:				1.1	Score		1st	2nd	тс	T	Doin	its fro	m			IOW		LL	
Officia	als: Larry Sciro	tto, Paul Sze	elc, DJ Carsten	sen	-	IOW		41	34	7			e Pain		_		40		34	
Atten	dance:				-	ILL		43	37	8		Off T					18		8	
	Time: 02:00 AN									-	-		Chanc				16		13	
Confe	erence Game;						or 14:03 s tied fo	ILL led 1	or 19:28.				Break				8		18	
						nes tier			hanges: 0			Bend	ch				12		11	



Game 17 - #8 Iowa 84, Michigan State 78

Game 18 - #7 Ohio State 89, #7 Iowa 85

			Feb	oruary		Game To	igan Si otals F Carver-I	inal Sta	tistic		wa C	ity				1	Ê	6
Michig		. 78																
	iyer			S	Pts		3FG	FT	OR	DR	TR	PF	A	TO	Blk	Sti	Min	+/-
	ENRY, A			F	24	10-16	4-5	0-0	5	4	9	4	5	3	1	1	38	-8
		RD, JOSH	HUA	G	15	5-16	3-6	2-4	1	1	2	2	1	0	0	0	32	-1
	YER, F			G	5	1-8	1-7	2-2	1	1	2	3	3	0	0	0	18	0
	USER,			F	10	3-7	2-4	2-3	4	5	9	4	3	2	1	1	24	8
		JR., MA	RCUS	F	0	0-2	0-0	0-0	0	4	4	5	0	0	1	0	11	1
	ATTS, R			G	8	3-9	2-6	0-0	0	0	0	2	1	0	0	0	22	0
	OGGARI		•	G	1	0-1	0-0	1-2	0	1	1	0	1	1	0	0	10	-9
		THOMAS	5	F	7	3-3	0-0	1-2	2	0	2	4	1	1	1	0	14	9
	SSOKO,			С	0	0-0	0-0	0-0	1	0	1	1	0	0	0	0	3	-3
	ALL, MA			F	0		0-1	0-0	3	1	4	2	1	1	0	0	13	-14
	ARBLE,	JULIUS		F	8	3-5	0-0	2-2	2	1	3	1	0	0	0	1	15	-13
	AM								1	4	5	0		0				
10	TALS				78	28-70	12-29	10-15	20	22	42	28	16	8	4	3	200	
Shooting E	By Period																	
Period	-	FG	FG%	3FC		3FG%	FT		176 /)eadball .ast FG:	Reboul 2nd-01	nas: 2, :21	U					
1st Half		14-33	42%	8-14		57%	7-10		0% е	Biggest F	Run: 8+0							
2nd Hal	lf	14-37	38%	4-15		27%	3-5		770 T	argest le 'echnicai			Ist-12	:21				
Game		28-70	40.0%	12-29	Э	41.4%	10-15	66.7	'%									
lowa 8 No. Pla	iyer			s	Pts		3FG	FT	OR	DR	TR	PF	А	то	Blk	Stl	Min	+/-
		DN, JOR	DAN	G	9	2-4	1-3	4-4	0	3	3	1	2	0	0	0	20	-6
	REDRICH			G	2	1-2	0-0	0-0	0	1	1	2	1	0	0	0	12	-7
	ESKAM			G	5	2-7	1-4	0-0	0	1	1	1	0	0	1	1	24	2
		RY, CO	NNOR	G	2	1-7	0-4	0-1	1	1	2	1	3	2	0	0	19	-10
	RZA, L			С	27	9-18	1-2	8-14	2	10	12	3	2	1	2	0	35	4
	USSAI			G	10	3-5	0-1	4-6	0	1	1	3	6	1	0	1	21	12
	JNGE, J			F	12	4-5	2-2	2-3	4	4	8	2	1	0	0	1	23	15
	IS, AHF			G	2	0-0	0-0	2-2	1	0	1	0	1	0	0	0	3	6
	RKINS,			G	4	2-2	0-0	0-1	0	1	1	3	0	0	0	0	13	6
		KEEGA		F	7	2-4	0-1	3-3	4	0	4	1	0	0	1	0	15	-4
	CAFFE	RY, PAT	RICK	F	4	2-2	0-0	0-1	1	3 0	4	0	0	0	1	0	15	12
	TALS				84	28-56	5-17	23-35	13	25	38	17	16	5	5	3	200	
10	JIALS				04	20-30	5-17	23-35	13	25	30	17	10	5	5	3	200	
Shooting E	By Period								,	Deadball	Oshau	ada. E						
Period	-	FG	FG%	3FG		3FG%	FT	F	176 /	ast FG:			0					
1st Half		16-31	52%	3-10		30%	13-18			Biggest P								
2nd Hal		12-25	48%	2-7		29%	10-17		770 T	argest le ochnical	eaa: By Fouls:	9 at 21 None.	1d-03	31				
Game		28-56	50.0%	5-17		29.4%	23-35	65.7	%									
Game Note	PS:				1	Score	1st	2nd	тот	Po	oints fr	om			MSL	J	U-I	
Officials: D	onnie Epp	ley, Courtn	ey Green, Ste	ve		MSU	43	35	78		the Pa		-	-	24	-	42	
McJunkins Attendance					-	U-I	48	36	84		f Turns				2		13	
Start Time-	07:13 PM	ET									d Cha				28		18	
End Time:	09:21 PM E	ēr 👘			G	SU led for 1 ame was tie	7:27. U-I lec d for 3:40.	I tor 18:52.			ist Brea	эk			2		11	
Game Dura Conference	ation: 2:07 e Game;					mes tied: 6	Lead (Changes: 3		8€	ench				24		39	

							io St.											Þ.
			Feb	ruary			otals F Carver-ł				wa C	ity				1	Ĉ	6
	o St. 89																	
No.	Player			S	Pts		3FG	FT	OR	DR	TR	PF	A	TO	Blk	Stl	Min	+/-
04	WASHING			G	16	6-15	3-9	1-2	0	3	3	1	2	0	0	0	27	-6
10	AHRENS,			F	9	3-8	3-8	0-0	0	2	2	2	1	1	0	1	19	7
14	SUEING,		-	F	12	5-9	2-3	0-1	4	7	11	1	5	1	0	1	34	7
25	YOUNG, I			F	16	5-6	2-2	4-4	2	4	6	3	0	0	0	1	32	15
32	LIDDELL,			F	16	5-12	1-1	5-6	2	5	7	3	3	1	2	0	27	-4
00	JOHNSON		EECHIE	G	6	2-3	2-3	0-0	0	0	0	0	0	1	0	0	10	C
02	JALLOW,			G	0	0-0	0-0	0-0	0	0	0	0	0	1	1	0	2	-6
03	BROWN I		NE.	G	3	1-2	1-2	0-0	1	0	1	0	0	0	0	0	4	4
13	WALKER,			G	3	1-5	0-2	1-2	0	4	4	4	9	1	0	1	25	6
23	KEY, ZED			F	8	3-3	0-0	2-4	2	5	7	4	0	0	1	0	14	7
31	TOWNS, S	SETH		F	0	0-2	0-2	0-0	0	1	1	1	0	0	0	0	6	-10
	TEAM TOTALS				89	31-65	14-32	13-19	0	1	1 43	0	20	0	4	4	200	
					00	01-00	14-52	10-10			40	10	10	•	-	-	200	
Shoot Perio	ing By Period d	FG	FG%	3F	G	3FG%	FT	F		Deadball			0					
1st F		17-35	49%	6-1		40%	2-2	100	L	.ast FG: 1 Biggest R								
2nd	Half	14-30	47%	8-1	7	47%	11-17	65	5% L	argest le	ed: Bv	8 at 1:	st-11:3	35				
Gan	ne	31-65	47.7%	14-3	2	43.8%	13-19	68.4	1%	echnical	Fouls:	None.						
No.	a 85 Player BOHANN			S G	Pts 18	FG 5-11	3FG 4-8	FT 4-4	OR 0	DR 2	TR 2	PF 2	A 6	то 1	Bik	Stl	Min 36	+/
03 10			DAN		17				1							1		-4
10	WIESKAN			G	- 17	6-14 2-8	4-8 0-2	1-2	4	9	10	1	2	0	0	0	37 20	-3
30	MURRAY, MCCAFFE			G	3	2-0 1-5	1-4	0-1	2	0	2	2	3	1	0	1	20	-5 -6
30 55			NNOR	C	16	6-13	1-4	3-6	2	5	7	2	5		0	0	36	-0
01	GARZA, L			G	0	0-13	0-0	0-0	0	1	1	2	2	0	0	0	7	-1
02	TOUSSAI			F					2			2		2	0			
02 04	NUNGE,			G	18	6-12 0-0	4-7 0-0	2-2 0-0	2	4	6 0	0	2	0	0	0	23	-1 0
04 11	ULIS, AHE PERKINS			G	0	0-0	0-0	0-0	0	0	0	1	0	0	0	0	0	0
22	MCCAFFE		DICK	F	8	4-4	0-0	0-0	0	1	1	0	0	1	0	1	13	2
22	TEAM	ERT, PAI	RICK	г	0	4-4	0-0	0-0	0	1	1	0	0	0	0		15	2
	TOTALS				85	30-68	14-32	11-17	11	25	36	13	20	6	0	4	200	
	TOTALS				05	30-00	14-52	11-17		25	50	13	20	v	U	-	200	
Shoot Perio	ing By Period	FG	FG%	3F	a	3FG%	FT	F)eadball i			1					
1st F		16-34	47%	7-1		50%	6-10		L L	ast FG: 2 Siggest R								
2nd	Half	14-34	41%	7-1	8	39%	5-7	7'	19/ L	argest le	ad: By	11 at 2	2nd-14	1:29				
Gan	ne	30-68	44.1%	14-3	2	43.8%	11-17	64.7	%	echnical	Fouls:	None.						
Game	Notes:					Score	1st	2nd	тот	Po	ints fr	om			osu		U-I	
Officia	ils: Bo Borows	ki, Lewis G	arrison, Bill Ek		-	OSU	42	47	89		he Pa		-	-	32	-	30	
	dance: 503				-	0-1	45	40	85	Of	Turns				6		10	
	Time: 07:01 PM Ime: 09:00 PM										d Char				12		12	
	me: 09:00 PM						8:10. U-I led	for 18:49.		Fa	st Brea	ak			1		10	
	rence Game:				G	ame was tie	d for 3:01				nch				20		26	

Game 19 - Indiana 67, #8 Iowa 65

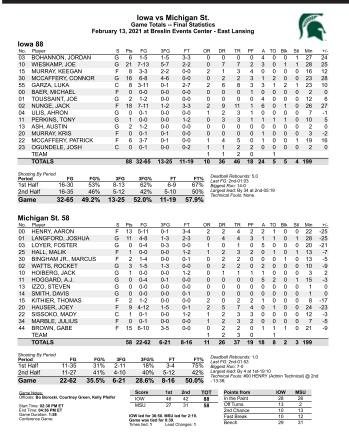
			Februar	v 07. 2		Same To	va vs I otals F	inal Sta	tistic		Bloom	ninat	on				U	J
lov	va 65		rebruur	y 01, 1		at onin	on onjeu	1 40001				g.	011				7	Γ.
No.	Player			s	Pts	FG	3FG	FT	OR	DR	TR	PF	А	то	Blk	Stl	Min	+/-
03	BOHAN	NON, JOR	DAN	G	11	3-9	3-7	2-2	0	7	7	2	2	1	0	0	34	7
10	WIESKA	MP, JOE		G	18	7-12	3-7	1-1	0	8	8	3	0	2	1	2	38	-2
15	MURRA	Y, KEEGAN	N	F	10	2-3	1-2	5-5	2	4	6	5	0	1	1	2	16	11
30	MCCAF	FERY, COM	NOR	G	3	1-1	1-1	0-0	0	2	2	4	1	0	0	0	24	23
55	GARZA,	LUKA		С	18	6-14	0-0	6-8	0	2	2	2	0	2	1	0	27	10
01	TOUSS	AINT, JOE		G	0	0-1	0-0	0-0	0	0	0	0	0	2	0	0	4	-10
02	NUNGE	JACK		F	2	0-5	0-2	2-2	3	4	7	1	1	1	2	1	25	-17
04	ULIS, AF	HRON		G	0	0-1	0-0	0-0	0	1	1	0	0	0	0	0	6	-10
11	PERKIN	S, TONY		G	3	0-0	0-0	3-4	1	1	2	1	0	1	0	0	15	-14
22	MCCAF	FERY, PAT	RICK	F	0	0-5	0-2	0-0	0	1	1	2	1	0	0	0	11	-8
	TEAM								0	0	0	1		1				
	TOTALS	3			65	19-51	8-21	19-22	6	30	36	21	5	11	5	5	200	
Peri	oting By Peric od Half	nd FG 10-27	FG% 37%	3FG		3FG% 55%	FT 5-6		176 L	eadball est FG:	2nd-00:	27	1					
	Half	9-24	38%	2-10		20%	14-16			iggest R araest le			1st-13	:09				
		19-51	37.3%	8-21						echnical	Fouls:	#0 TE.	AM (C	Coach	Techn	ical) (@ 1st -	
		13-31	37.370	0-21		38.1%	19-22	86.4	% 1	D:16;								
Ind	liana 67			s	Pts	FG	3FG	FT	OR	DR	TR	PF	<u>A</u>	TO	Bik	Sti	Min	
Ind No. 01	liana 67 Player DURHAI	M, ALJAMI		s G	Pts 9	FG 1-8	3FG 1-3	FT 6-7	<u>OR</u>	DR 1	2	3	1	0	0	1	33	-13
Ind No. 01 02	liana 67 Player DURHAI FRANKL	M, ALJAMI		s G G	Pts 9 4	FG 1-8 2-10	3FG 1-3 0-4	FT 6-7 0-0	OR 1 3	DR 1 3	2 6	3	1 5	0	0	1 0	33 23	-13 -2
Ind No. 01 02 10	Player DURHAI FRANKL PHINISE	M, ALJAMI LIN, ARMA EE, ROB	AN	S G G G	Pts 9 4 3	FG 1-8 2-10 1-8	3FG 1-3 0-4 1-4	FT 6-7 0-0 0-0	OR 1 3 0	DR 1 3 4	2 6 4	3 4 2	1 5 3	0 1 1	0 0 0	1 0 2	33 23 22	-13 -2 -5
Ind No. 01 02 10 23	liana 67 Player DURHAI FRANKL PHINISE JACKSC	M, ALJAMI IN, ARMA EE, ROB DN-DAVIS,	AN	S G G F	Pts 9 4 3 17	FG 1-8 2-10 1-8 7-12	3FG 1-3 0-4 1-4 0-0	FT 6-7 0-0 0-0 3-7	OR 1 3 0 3	DR 1 3 4 9	2 6 4 12	3 4 2 2	1 5 3 1	0 1 1 2	0 0 0	1 0 2 0	33 23 22 34	-13 -2 -5 -1
Ind No. 01 02 10 23 25	liana 67 Player DURHAI FRANKL PHINISE JACKSC THOMP	M, ALJAMI LIN, ARMA EE, ROB DN-DAVIS, SON, RAC	AN	S G G F F	Pts 9 4 3 17 15	FG 1-8 2-10 1-8 7-12 5-10	3FG 1-3 0-4 1-4 0-0 0-0	FT 6-7 0-0 0-0 3-7 5-7	OR 1 3 0 3 3	DR 1 3 4 9 3	2 6 4 12 6	3 4 2 2 3	1 5 3 1 0	0 1 1 2 1	0 0 1 4	1 0 2 0 1	33 23 22 34 30	-13 -2 -5 -1 5
Ind No. 01 02 10 23 25 03	Player DURHAI FRANKL PHINISE JACKSC THOMP LEAL, A	M, ALJAMI LIN, ARMA EE, ROB DN-DAVIS, SON, RAC NTHONY	AN TRAYCE E	S G G F F G	Pts 9 4 3 17 15 6	FG 1-8 2-10 1-8 7-12 5-10 2-3	3FG 1-3 0-4 1-4 0-0 0-0 2-3	FT 6-7 0-0 0-0 3-7 5-7 0-0	OR 1 3 0 3 3 1	DR 1 3 4 9 3 3	2 6 4 12 6 4	3 4 2 2 3 0	1 5 3 1 0 1	0 1 1 2 1 1	0 0 1 4 0	1 0 2 0 1 3	33 23 22 34 30 15	-13 -2 -5 -1 5 7
Ind No. 01 02 10 23 25 03 04	liana 67 Player DURHAI FRANKL PHINISE JACKSC THOMP LEAL, A LANDEF	M, ALJAMI LIN, ARMA EE, ROB DN-DAVIS, SON, RAC NTHONY R, KHRISTI	AN TRAYCE E	S G G F F G G	Pts 9 4 3 17 15 6 3	FG 1-8 2-10 1-8 7-12 5-10 2-3 1-6	3FG 1-3 0-4 1-4 0-0 0-0 2-3 1-6	FT 6-7 0-0 3-7 5-7 0-0 0-0	OR 1 3 0 3 3 1 0	DR 1 3 4 9 3 3 0	2 6 4 12 6 4 0	3 4 2 3 0 1	1 5 3 1 0 1 3	0 1 1 2 1 1 2	0 0 1 4 0 0	1 0 2 0 1 3 1	33 23 22 34 30 15 15	-1 5 7 13
Ind No. 01 02 10 23 25 03 04 22	liana 67 Player DURHAI FRANKL PHINISE JACKSC THOMP LEAL, A LANDEF GERON	M, ALJAMI LIN, ARMA EE, ROB DN-DAVIS, SON, RAC NTHONY R, KHRISTI IMO, JORE	AN TRAYCE E IAN DAN	S G G F F G G F	Pts 9 4 3 17 15 6 3 6	FG 1-8 2-10 1-8 7-12 5-10 2-3 1-6 3-5	3FG 1-3 0-4 1-4 0-0 0-0 2-3 1-6 0-1	FT 6-7 0-0 0-0 3-7 5-7 0-0 0-0 0-0 0-1	OR 1 3 0 3 3 1 0 0	DR 1 3 4 9 3 3 0 2	2 6 4 12 6 4 0 2	3 4 2 3 0 1 3	1 5 3 1 0 1 3 1	0 1 2 1 1 2 0	0 0 1 4 0 0 0	1 0 2 0 1 3 1 0	33 23 22 34 30 15 15 15	-13 -2 -5 -1 5 7 13 0
Ind No. 01 02 10 23 25 03 04 22	liana 67 Player DURHAI FRANKL PHINISE JACKSC THOMP LEAL, A LANDEF GERON GALLOV	M, ALJAMI LIN, ARMA EE, ROB DN-DAVIS, SON, RAC NTHONY R, KHRISTI	AN TRAYCE E IAN DAN	S G G F F G G	Pts 9 4 3 17 15 6 3	FG 1-8 2-10 1-8 7-12 5-10 2-3 1-6	3FG 1-3 0-4 1-4 0-0 0-0 2-3 1-6	FT 6-7 0-0 3-7 5-7 0-0 0-0	OR 1 3 0 3 3 1 0 0 1	DR 1 3 4 9 3 3 0 2 2	2 6 4 12 6 4 0 2 3	3 4 2 3 0 1 3 1	1 5 3 1 0 1 3	0 1 2 1 1 2 0 1	0 0 1 4 0 0	1 0 2 0 1 3 1	33 23 22 34 30 15 15	-13 -2 -5 -1 5 7 13
Ind No. 01 02 10 23 25 03 04 22	liana 67 Player DURHAI FRANKL PHINISE JACKSC THOMP LEAL, A LANDEF GERON GALLOV TEAM	M, ALJAMI LIN, ARMA EE, ROB DN-DAVIS, SON, RAC NTHONY NTHONY IMO, JORE WAY, TREY	AN TRAYCE E IAN DAN	S G G F F G G F	Pts 9 4 3 17 15 6 3 6 4	FG 1-8 2-10 1-8 7-12 5-10 2-3 1-6 3-5 1-2	3FG 1-3 0-4 1-4 0-0 0-0 2-3 1-6 0-1 1-2	FT 6-7 0-0 3-7 5-7 0-0 0-0 0-1 1-2	OR 1 3 0 3 3 1 0 0 0 1 3	DR 1 3 4 9 3 3 0 2 2 2 2	2 6 4 12 6 4 0 2 3 5	3 4 2 3 0 1 3 1 0	1 5 3 1 0 1 3 1 0	0 1 1 2 1 1 2 0 1 0	0 0 1 4 0 0 0 0	1 0 2 0 1 3 1 0 0	33 23 22 34 30 15 15 16 11	-13 -2 -5 -1 5 7 13 0
Ind No. 01 02 10 23 25 03 04 22	liana 67 Player DURHAI FRANKL PHINISE JACKSC THOMP LEAL, A LANDEF GERON GALLOV	M, ALJAMI LIN, ARMA EE, ROB DN-DAVIS, SON, RAC NTHONY NTHONY IMO, JORE WAY, TREY	AN TRAYCE E IAN DAN	S G G F F G G F	Pts 9 4 3 17 15 6 3 6	FG 1-8 2-10 1-8 7-12 5-10 2-3 1-6 3-5 1-2	3FG 1-3 0-4 1-4 0-0 0-0 2-3 1-6 0-1	FT 6-7 0-0 0-0 3-7 5-7 0-0 0-0 0-0 0-1	OR 1 3 0 3 3 1 0 0 1	DR 1 3 4 9 3 3 0 2 2	2 6 4 12 6 4 0 2 3	3 4 2 3 0 1 3 1	1 5 3 1 0 1 3 1	0 1 2 1 1 2 0 1	0 0 1 4 0 0 0	1 0 2 0 1 3 1 0 0	33 23 22 34 30 15 15 15	-13 -2 -5 -1 5 7 13 0
No. 01 02 10 23 25 03 04 22 32 Shoc	liana 67 Player DURHAI FRANKL PHINISE JACKSC THOMP LEAL, A LANDEF GERON GALLOV TEAM TOTALS	M, ALJAMI IN, ARMA EE, ROB DN-DAVIS, SON, RAC NTHONY R, KHRISTI IMO, JORE WAY, TREY	AN TRAYCE E IAN DAN	S G G G F F G G F G G F G	Pts 9 4 3 17 15 6 3 6 4 67	FG 1-8 2-10 1-8 7-12 5-10 2-3 1-6 3-5 1-2 23-64	3FG 1-3 0-4 1-4 0-0 0-0 2-3 1-6 0-1 1-2 6-23	FT 6-7 0-0 0-0 3-7 5-7 0-0 0-0 0-1 1-2 15-24	OR 1 3 0 3 3 1 0 0 1 3 5	DR 1 3 4 9 3 3 0 2 2 2 2 2 2 9	2 6 4 12 6 4 0 2 3 5 44	3 4 2 3 0 1 3 1 0 19	1 5 3 1 0 1 3 1 0 15	0 1 1 2 1 1 2 0 1 0	0 0 1 4 0 0 0 0	1 0 2 0 1 3 1 0 0	33 23 22 34 30 15 15 16 11	-13 -2 -5 -1 5 7 13 0
Ind No. 01 02 10 23 25 03 04 22 32 Shoc Peri	liana 67 Player DURHAI FRANKL PHINISE JACKSC THOMP LEAL, A LANDEF GERON GALLOV TEAM TOTALS sting By Pericod	M, ALJAMI IN, ARMA EE, ROB DN-DAVIS, SON, RAC NTHONY X, KHRISTI IMO, JORE WAY, TREY	AN TRAYCE E JAN DAN	S G G F F G G F G S F G	Pts 9 4 3 17 15 6 3 6 4 67	FG 1-8 2-10 1-8 7-12 5-10 2-3 1-6 3-5 1-2 23-64 3FG%	3FG 1-3 0-4 1-4 0-0 0-0 2-3 1-6 0-1 1-2 6-23 FT	ET 6-7 0-0 3-7 5-7 0-0 0-0 0-1 1-2 15-24	OR 1 3 0 3 3 1 0 0 1 3 15 1%	DR 1 3 4 9 3 3 0 2 2 2 2 2 2 2 9 eadball ast FG:	2 6 4 12 6 4 0 2 3 5 4 4 8 4 8 7 8 4 4	3 4 2 3 0 1 3 1 0 19 19	1 5 3 1 0 1 3 1 0 15	0 1 1 2 1 1 2 0 1 0	0 0 1 4 0 0 0 0	1 0 2 0 1 3 1 0 0	33 23 22 34 30 15 15 16 11	-13 -2 -5 -1 5 7 13 0
Ind No. 01 02 10 23 25 03 04 22 32 Shoc Peril 1st	liana 67 Player DURHAI FRANKL PHINISE JACKSC THOMP LEAL, A LANDEF GERON GALLOV TEAM TOTALS wing By Perico ed	M, ALJAMI IIN, ARMA EE, ROB NN-DAVIS, SON, RAC SON, RAC NTHONY R, KHRISTI IMO, JORE WAY, TREY S 11-34	AN TRAYCE E IAN DAN F6% 32%	S G G F F G G F G 3FG 4-9	Pts 9 4 3 17 15 6 3 6 4 4 67	FG 1-8 2-10 1-8 7-12 5-10 2-3 1-6 3-5 1-2 23-64 3FG% 44%	3FG 1.3 0-4 1.4 0-0 0-0 2-3 1-6 0-1 1-2 6-23 FT 7-13	FT 6-7 0-0 3-7 5-7 0-0 0-0 0-1 1-2 15-24 F 54	OR 1 3 0 3 3 1 0 0 1 3 15 T%	DR 1 3 4 9 3 3 0 2 2 2 2 2 2 2 2 9 8 8 8 7 6 7 5 7 8 7 8 7 8 7 8 7 8 7 8 7 8 7 8 7 8	2 6 4 12 6 4 0 2 3 5 44 Rebour 2nd-00: 11-1	3 4 2 3 0 1 3 1 0 19 nds: 4, 01	1 5 3 1 0 1 3 1 0 15	0 1 2 1 2 1 2 0 1 0 9	0 0 1 4 0 0 0 0	1 0 2 0 1 3 1 0 0	33 23 22 34 30 15 15 16 11	-13 -2 -5 -1 5 7 13 0
Ind No. 01 02 10 23 25 03 04 22 32 Shoc Peril 1st 2nd	liana 67 Player DURHAI FRANKI PHINISE JACKSC THOMP LEAL, A LANDEF GERON GALLOV TEAM TOTALS sking By Pericod Half Half	M, ALJAMI IIN, ARMA EE, ROB JN-DAVIS, SON, RAC NTHONY R, KHRISTI IMO, JORE WAY, TREY	AN TRAYCE E IAN DAN FG% 32% 40%	S G G F F G F G S S G 2-14	Pts 9 4 3 17 15 6 3 6 4 67	FG 1-8 2-10 1-8 7-12 5-10 2-3 1-6 3-5 1-2 23-64 3FG% 44% 14%	3FG 1.3 0-4 1-4 0-0 0-0 2-3 1-6 0-1 1-2 6-23 FT 7-13 8-11	FT 6-7 0-0 0-0 3-7 5-7 0-0 0-1 1-2 15-24 F 5-4 75	OR 1 3 0 3 3 1 0 0 1 3 15 15 15 15	DR 1 3 4 9 3 3 0 2 2 2 2 2 2 2 9 eadball ast FG:	2 6 4 12 6 4 0 2 3 5 44 Rebour 2nd-00: lun: 11-1 lun: 11-1 lun: 11-1 lun: 11-1	3 4 2 3 0 1 3 1 0 19 vds: 4, 0 4 at 2	1 5 3 1 0 1 3 1 0 15	0 1 2 1 2 1 2 0 1 0 9	0 0 1 4 0 0 0 0	1 0 2 0 1 3 1 0 0	33 23 22 34 30 15 15 16 11	-13 -2 -5 -1 5 7 13 0
Ind No. 01 02 10 23 25 03 04 22 32 Shoc Peril 1st 2nd	liana 67 Player DURHAI FRANKL PHINISE JACKSC THOMP LEAL, A LANDEF GERON GALLOV TEAM TOTALS wing By Perico ed	M, ALJAMI IIN, ARMA EE, ROB NN-DAVIS, SON, RAC SON, RAC NTHONY R, KHRISTI IMO, JORE WAY, TREY S 11-34	AN TRAYCE E IAN DAN F6% 32%	S G G F F G G F G 3FG 4-9	Pts 9 4 3 17 15 6 3 6 4 67	FG 1-8 2-10 1-8 7-12 5-10 2-3 1-6 3-5 1-2 23-64 3FG% 44%	3FG 1.3 0-4 1.4 0-0 0-0 2-3 1-6 0-1 1-2 6-23 FT 7-13	FT 6-7 0-0 3-7 5-7 0-0 0-0 0-1 1-2 15-24 F 54	OR 1 3 0 3 3 1 0 0 1 3 15 15 15 15	DR 1 3 4 9 3 3 0 2 2 2 2 29 veadball ast FG: : iggest fic argest fic	2 6 4 12 6 4 0 2 3 5 44 Rebour 2nd-00: lun: 11-1 lun: 11-1 lun: 11-1 lun: 11-1	3 4 2 3 0 1 3 1 0 19 vds: 4, 0 4 at 2	1 5 3 1 0 1 3 1 0 15	0 1 2 1 2 1 2 0 1 0 9	0 0 1 4 0 0 0 0	1 0 2 0 1 3 1 0 0	33 23 22 34 30 15 15 16 11	-13 -2 -5 -1 5 7 13 0
Ind No. 01 02 10 23 25 03 04 22 32 Shoc Peri 1st 2nd Ga	liana 67 Piayer DURHAI FRANKL PHINISE JACKSC THOMP. LEAL, A LANDEF GERON GALLOV TEAM TOTALS sting By Perico od Half Half me thomes	M, ALJAMI IIN, ARMA EE, ROB DN-DAVIS, SON, RAC NTHONY R, KHRISTI IMO, JORR WAY, TREY FG 11-34 12-30 23-64	AN TRAYCE E IAN DAN F6% 32% 40% 35.9%	S G G F F G G F G S F G S 2-14 6-23	Pts 9 4 3 17 15 6 3 6 4 67	FG 1-8 2-10 1-8 7-12 5-10 2-3 1-6 3-5 1-2 23-64 3FG% 44% 14% 26.1% Score	3FG 1-3 0-4 1-4 0-0 2-3 1-6 0-1 1-2 6-23 FT 7-13 8-11 15-24 1st	FT 6-7 0-0 3-7 5-7 0-0 0-1 1-2 15-24 F 5-5 5-5 7 5-5 7 5-5 7 5-5 7 5-7 0-1 1-2 15-24 210 210 210 210 210 210 210 210 210 210	OR 1 3 0 3 3 3 1 0 0 0 1 3 3 1 15 15 15 15 15 15 15 15 15	DR 1 3 4 9 3 3 0 2 2 2 2 2 2 2 2 2 2 2 2 2 2 2 2 2	2 6 4 12 6 4 0 2 3 5 44 Rebour 2nd-00: tun: 11-1 2nd-00: tun: 11-1 sad: By Fouls:	3 4 2 3 0 1 3 1 0 19 19 0 4 at 2: None.	1 5 3 1 0 1 3 1 0 15	0 1 2 1 2 1 2 0 1 0 9	0 0 1 4 0 0 0 0 5	1 0 2 0 1 3 1 0 0 8	33 23 22 34 30 15 15 16 11 200	-13 -2 -5 -1 5 7 13 0
Ind No. 01 02 10 23 03 04 22 32 Shoc Peri 1st 2nd Gan Office	liana 67 Player DURHAI FRANKL PHINISE JACKSC THOMP- LEAL, A LANDEF GERON GALLOV TEAM TOTALS ding By Perico od Half Half me Polysis Paulosi Paulos	M, ALJAMI IN, ARMA EE, ROB DN-DAVIS, SON, RAC NTHONY X, KHRISTI IMO, JORI WAY, TREY 5 5 7 7 8 7 7 8 7 7 8 7 7 8 7 7 8 7 8 7	AN TRAYCE E IAN DAN F6% 32% 40% 35.9%	S G G F F G G F G S F G S 2-14 6-23	Pts 9 4 3 17 15 6 3 6 4 67	FG 1-8 2-10 1-8 7-12 5-10 2-3 1-6 3-5 1-2 23-64 3FG% 44% 14% 26.1% Score IOW	3FG 1-3 0-4 1-4 0-0 2-3 1-6 0-1 1-2 6-23 FT 7-13 8-11 15-24 151 31	FT 6-7 0-0 3-7 5-7 0-0 0-1 1-2 15-24 F 5-5 7 3 62.5 2nd 34	OR 1 3 0 3 3 3 1 0 0 1 3 1 5 15 15 15 15 15 15 15 15	DR 1 3 4 9 3 3 0 2 2 2 2 9 eadbaili iggest R argest le echnical Pcc In Pcc In In In In In In In In In In	2 6 4 12 6 4 0 2 3 5 7 4 4 8 8 8 9 0 7 2 4 4 8 8 9 9 7 9 9 7 9 9 7 9 9 7 9 9 9 9 9 9	3 4 2 2 3 0 1 3 1 0 1 9 19 19 19 10 19 10 10 10 10 10 10 10 10 10 10 10 10 10	1 5 3 1 0 1 3 1 0 15	0 1 2 1 2 1 2 0 1 0 9	0 0 1 4 0 0 0 0 5	1 0 2 0 1 3 1 0 0 0 8	33 22 34 30 15 15 16 11 200	-13 -2 -5 -1 5 7 13 0
Ind No. 01 02 10 23 25 03 04 22 32 Shoc Peri 1st 2nd Ga Start	liana 67 Piayer DURHAI FRANKL PHINISE JACKSC THOMP- LEAL, A LANDEF GERON GALLOV TEAM TOTALS tring By Peric od Half Half Half Half Half Italis: Paul Szet Time 12:08 Paul Szet Paul Szet Time 12:08 Paul Szet Paul Szet Time 12:08 Paul Szet Paul Szet Time 12:08 Paul Szet Paul Szet Paul Szet	M, ALJAMI IIN, ARMA EE, ROB NN-DAVIS, SON, RAC NN-DAVIS, KHRISTI IMO, JORI WAY, TREY 5 5 5 5 6 7 6 7 7 7 7 7 7 7 7 7 7	AN TRAYCE E IAN DAN F6% 32% 40% 35.9%	S G G F F G G F G S F G S 2-14 6-23	Pts 9 4 3 17 15 6 3 6 4 67	FG 1-8 2-10 1-8 7-12 5-10 2-3 1-6 3-5 1-2 23-64 3FG% 44% 14% 26.1% Score	3FG 1-3 0-4 1-4 0-0 2-3 1-6 0-1 1-2 6-23 FT 7-13 8-11 15-24 1st	FT 6-7 0-0 3-7 5-7 0-0 0-1 1-2 15-24 F 5-5 5-5 7 5-5 7 5-5 7 5-5 7 5-7 0-1 1-2 15-24 210 210 210 210 210 210 210 210 210 210	OR 1 3 0 3 3 3 1 0 0 0 1 3 3 1 15 15 15 15 15 15 15 15 15	DR 1 3 4 9 3 3 0 2 2 29 veadbail iggest R argest k schnical Pc C n of	2 6 4 12 6 4 0 2 3 5 4 4 8 8 6 4 4 7 8 8 9 8 9 8 9 8 9 8 9 8 9 8 9 8 9 8 9	3 4 2 2 3 0 1 3 1 0 1 9 19 19 19 19 10 19 10 10 10 10 10 10 10 10 10 10 10 10 10	1 5 3 1 0 1 3 1 0 15	0 1 2 1 2 1 2 0 1 0 9	0 0 1 4 0 0 0 0 5 5	1 0 2 0 1 3 1 0 0 0 8	33 22 34 30 15 15 16 11 200	-13 -2 -5 -1 5 7 13 0
Ind No. 01 02 10 23 03 04 22 32 Shoc Peril Shoc Start End Gam Gam	liana 67 Player DURHAI FRANKL PHINISE JACKSC THOMP- LEAL, A LANDEF GERON GALLOV TEAM TOTALS ding By Perico od Half Half me Polysis Paulosi Paulos	M, ALJAMI IIN, ARMA EE, ROB NN-DAVIS, SON, RAC NN-DAVIS, SON, RAC NHONY R, KHRISTI IMO, JORI WAY, TREY 5 5 5 7 11-34 12-30 23-64 12-30 23-64 ic, Bo Borocki M ET M ET M ET M ET	AN TRAYCE E IAN DAN F6% 32% 40% 35.9%	S G G F F G G F G S F G S 2-14 6-23	Pts 9 4 3 17 15 6 3 6 6 4 67	FG 1-8 2-10 1-8 7-12 5-10 2-3 1-6 3-5 1-2 23-64 3FG% 44% 14% 26.1% Score IND W led for 2	3FG 1-3 0-4 1-4 0-0 2-3 1-6 0-1 1-2 6-23 FT 7-13 8-11 15-24 151 31	FT 6-7 0-0 0-0 3-7 5-7 0-0 0-1 1-2 15-24 F 5-7 5-7 62.5 2nd 34 34	OR 1 3 0 3 3 3 1 0 0 1 3 1 5 15 15 15 15 15 15 15 15	DR 1 3 4 9 3 3 0 2 2 2 2 2 2 2 2 2 2 2 2 2	2 6 4 12 6 4 0 2 3 5 7 4 4 8 8 8 9 0 7 2 4 4 8 8 9 9 7 9 9 7 9 9 7 9 9 7 9 9 9 9 9 9	3 4 2 2 3 0 1 3 1 0 19 0 4 4 12 0 0 0 0 0 0 0 0 0 0 0 0 0 0 0 0 0 0	1 5 3 1 0 1 3 1 0 15	0 1 2 1 2 1 2 0 1 0 9	0 0 1 4 0 0 0 0 5	1 0 2 0 1 3 1 0 0 0 8	33 22 34 30 15 15 16 11 200	-13 -2 -5 -1 5 7 13 0

Game 20 - #15 Iowa 79, #25 Rutgers 66

			Feb	ruary		Game To	tgers v otals F Carver-H		tistic		wa C	ity				1	Ê	K
Ru No.	tgers 6	6		s	Pts	FG	3FG	FT	OR	DR	TR	PF	А	то	Blk	Stl	Min	+
00	BAKER.	GEO		G	11	5-12	1-6	0-0	0	5	5	1	5	1	1	0	30	-10
04		HY. PAUL		G	7	3-5	1-2	0-1	2	1	3	1	2	2	1	2	28	-1
15		ON. MYLE	9	č	2	1-3	0-0	0-0	1	0	1	3	0	0	1	0	12	-4
22		INELL, CA		G	7	3-11	1-7	0-0	3	4	7	0	4	0	0	1	28	-1
24		R JR., ROI		G	9	4-9	0-4	1-1	1	2	3	3	2	2	1	0	27	-1
01		UIST, OSK		F	1	0-0	0-0	1-2	1	0	1	0	0	1	0	0	4	- 1
03	MAG, M		An	F	3	1-1	1-1	0-0	0	0	0	0	0	0	0	0	4	
05		JYI, CLIFF		c	8	4-5	0-0	0-0	2	3	5	3	0	0	0	0	22	-
10		, MONTEZ		Ğ	4	1-5	0-2	2-2	0	3	3	4	0	2	0	1	15	
11		URE, MAN		F	4	2-2	0-2	0-0	0	1	1	1	0	0	0	0	5	-
21	REIBER		MADOO	F	4	0-0	0-0	0-0	0	0	0	1	0	0	0	0	1	
42		, JACOB		G	10	4-10	2-5	0-0	0	0	0	3	4	1	0	2	25	
42	JONES.			G	0	0-1	0-1	0-0	0	0	0	0	1	0	0	0	2.5	-
45	TEAM	JADEN		G	0	0-1	0-1	0-0	1	1	2	0		2	0	0		
	TOTALS				66	28-64	6-28	4-6	11	20	31	20	18	11	4	6	200	
		-				20 04	0 20	40		20	01	20			-	Ũ	200	
Shoc Peri	iting By Perid od	×/ FG	FG%	. :	3FG	3FG	% FT	F	т% [leadball	Rebour	nds: 1,	0					
	Half	10-29	34%	5 1	-11	09	% 4-5	80		ast FG: 1 liggest R	2na+00: Run: 5+0	37						
2nd	Half	18-35	51%	5	-17	29	% 0-1	00	1% L	argest le	ad: By	3 at 1s	st-18:	13				
Ga	me	28-64	43.8%	6.	-28	21.4	% 4-6	66.7	'%	echnical	Fouls:	None.						
	va 79																	
	Player			s	Pts	FG	3FG	FT	OR	DR	TR	PF	A	то	Blk	Stl	Min	
03	BOHAN	NON, JOR	DAN	G	12	3-6	3-5	3-4	0	1	1	0	7	4	0	0	32	13
03 05	BOHAN	ICK, CJ	DAN	G	12 0	3-6 0-3	3-5 0-1	3-4 0-0	0	1	1	0	7 3	4	0	0	32 17	13
03 05 10	BOHAN FREDR WIESKA	ICK, CJ MP, JOE		G G G	12 0 26	3-6 0-3 9-14	3-5 0-1 5-7	3-4 0-0 3-4	0	1 2 10	1 2 10	0 3 2	7 3 1	4 0 0	0 0 0	0 0 1	32 17 35	1:
03 05 10 30	BOHAN FREDR WIESKA MCCAF	ICK, CJ AMP, JOE FERY, COI		G G G	12 0 26 0	3-6 0-3 9-14 0-1	3-5 0-1 5-7 0-0	3-4 0-0 3-4 0-0	0 0 0	1 2 10 1	1 2 10 1	0 3 2 2	7 3 1	4 0 0	0 0 0	0 0 1 0	32 17 35 13	1:
03 05 10 30 55	BOHAN FREDR WIESKA MCCAF GARZA	ICK, CJ AMP, JOE FERY, COI , LUKA		G G G C	12 0 26 0 22	3-6 0-3 9-14 0-1 8-20	3-5 0-1 5-7 0-0 1-4	3-4 0-0 3-4 0-0 5-6	0 0 0 4	1 2 10 1 6	1 2 10 1 10	0 3 2 2 2	7 3 1 1 2	4 0 1 1	0 0 0 2	0 0 1 0 1	32 17 35 13 35	1:
03 05 10 30 55 01	BOHAN FREDR WIESKA MCCAF GARZA TOUSS	ICK, CJ AMP, JOE FERY, COI , LUKA AINT, JOE		G G G G C G	12 0 26 0 22 0	3-6 0-3 9-14 0-1 8-20 0-1	3-5 0-1 5-7 0-0 1-4 0-0	3-4 0-0 3-4 0-0 5-6 0-0	0 0 0 4 0	1 2 10 1 6 0	1 2 10 1 10 0	0 3 2 2 2 2 1	7 3 1 1 2 1	4 0 1 1	0 0 0 2 0	0 0 1 0 1 0	32 17 35 13 35 5	1: 1:
03 05 10 30 55 01 02	BOHAN FREDR WIESKA MCCAF GARZA TOUSS NUNGE	ICK, CJ AMP, JOE FERY, COI , LUKA AINT, JOE , JACK		G G G G G F	12 0 26 0 22 0 4	3-6 0-3 9-14 0-1 8-20 0-1 1-4	3-5 0-1 5-7 0-0 1-4 0-0 0-2	3-4 0-0 3-4 0-0 5-6 0-0 2-2	0 0 0 4 0 3	1 2 10 1 6 0 2	1 2 10 1 10 0 5	0 3 2 2 2 1 0	7 3 1 1 2 1 0	4 0 1 1 1 2	0 0 0 2 0 1	0 1 0 1 0	32 17 35 13 35 5 11	1: -4 18
03 05 10 30 55 01 02 04	BOHAN FREDR WIESKA MCCAF GARZA TOUSS NUNGE ULIS, A	ICK, CJ AMP, JOE FERY, COI , LUKA AINT, JOE , JACK HRON		G G G G G F G	12 0 26 0 22 0 4 0	3-6 0-3 9-14 0-1 8-20 0-1 1-4 0-1	3-5 0-1 5-7 0-0 1-4 0-0 0-2 0-0	3-4 0-0 3-4 0-0 5-6 0-0 2-2 0-0	0 0 0 4 0 3 0	1 2 10 1 6 0 2 0	1 2 10 1 10 0 5 0	0 3 2 2 2 1 0 1	7 3 1 1 2 1 0 0	4 0 1 1 1 2 0	0 0 0 2 0 1 0	0 1 0 1 0 1 0	32 17 35 13 35 5 11 4	1: 1:
03 05 10 30 55 01 02 04 11	BOHAN FREDR WIESKA MCCAF GARZA TOUSS NUNGE ULIS, A PERKIN	ICK, CJ AMP, JOE FERY, COI , LUKA AINT, JOE , JACK HRON IS, TONY	NNOR	G G G G G F G G	12 0 26 0 22 0 4 0 0	3-6 0-3 9-14 0-1 8-20 0-1 1-4 0-1 0-1	3-5 0-1 5-7 0-0 1-4 0-0 0-2 0-0 0-0	3-4 0-0 3-4 0-0 5-6 0-0 2-2 0-0 0-0 0-0	0 0 0 4 0 3 0 1	1 2 10 1 6 0 2 0 1	1 2 10 1 10 0 5 0 2	0 3 2 2 2 1 0 1 2	7 3 1 2 1 0 0 1	4 0 1 1 1 2 0 0	0 0 0 2 0 1 0 0	0 1 0 1 0 1 0 0	32 17 35 13 35 5 11 4 6	1:
03 05 10 30 55 01 02 04 11 15	BOHAN FREDR WIESKA MCCAF GARZA TOUSS NUNGE ULIS, A PERKIN MURRA	ICK, CJ AMP, JOE FERY, COI , LUKA AINT, JOE , JACK HRON IS, TONY Y, KEEGAI	NNOR	G G G G C G F G G F	12 0 26 0 22 0 4 0 0 10	3-6 0-3 9-14 0-1 8-20 0-1 1-4 0-1 0-1 3-6	3-5 0-1 5-7 0-0 1-4 0-0 0-2 0-0 0-0 0-0 1-2	3-4 0-0 3-4 0-0 5-6 0-0 2-2 0-0 0-0 0-0 3-4	0 0 0 4 0 3 0 1 4	1 2 10 1 6 0 2 0 1 2	1 2 10 1 10 0 5 0 2 6	0 3 2 2 2 2 1 0 1 2 0	7 3 1 2 1 0 0 1	4 0 1 1 2 0 0 0	0 0 0 2 0 1 0 0 1	0 1 0 1 0 1 0 0 1 0 0	32 17 35 13 35 5 11 4 6 27	1:
03 05 10 30 55 01 02 04 11 15 20	BOHAN FREDR WIESKA MCCAF GARZA TOUSS NUNGE ULIS, A PERKIN MURRA	ICK, CJ AMP, JOE FERY, COI , LUKA AINT, JOE , JACK HRON IS, TONY Y, KEEGAI Y, KRIS	NNOR N	G G G G C G F G G F F	12 0 26 0 22 0 4 0 0 0 10 0	3-6 0-3 9-14 0-1 8-20 0-1 1-4 0-1 0-1 3-6 0-0	3-5 0-1 5-7 0-0 1-4 0-0 0-2 0-0 0-0 0-0 1-2 0-0	3-4 0-0 3-4 0-0 5-6 0-0 2-2 0-0 0-0 3-4 0-0	0 0 0 4 0 3 0 1 4 0	1 2 10 1 6 0 2 0 1 2 0	1 2 10 1 10 5 0 2 6 0	0 3 2 2 2 1 0 1 2 0 0	7 3 1 2 1 0 0 1 1 0	4 0 1 1 2 0 0 0 0 0	0 0 0 2 0 1 0 0	0 1 0 1 0 1 0 0 1 0 0	32 17 35 13 35 5 11 4 6 27 1	1:
03 05 10 30 55 01 02 04 11 15 20	BOHAN FREDR WIESKA MCCAF GARZA TOUSS NUNGE ULIS, A PERKIN MURRA MURRA	ICK, CJ AMP, JOE FERY, COI , LUKA AINT, JOE , JACK HRON IS, TONY Y, KEEGAI	NNOR N	G G G G C G F G G F	12 0 26 0 22 0 4 0 0 10	3-6 0-3 9-14 0-1 8-20 0-1 1-4 0-1 0-1 3-6	3-5 0-1 5-7 0-0 1-4 0-0 0-2 0-0 0-0 0-0 1-2	3-4 0-0 3-4 0-0 5-6 0-0 2-2 0-0 0-0 0-0 3-4	0 0 0 4 0 3 0 1 4 0 0	1 2 10 1 6 0 2 0 1 2 0 1 2 0	1 2 10 1 10 5 0 2 6 0 1	0 3 2 2 2 1 0 1 2 0 0 0 0	7 3 1 2 1 0 0 1	4 0 1 1 2 0 0 0 0 0 0 0	0 0 0 2 0 1 0 0 1	0 1 0 1 0 1 0 0 1 0 0	32 17 35 13 35 5 11 4 6 27	10 -4 18 -4 -4 -4 -4 -4 -4 -4 -4 -4 -4 -4 -4 -4
03 05 10 30 55 01 02 04 11 15 20	BOHAN FREDR WIESKA MCCAF GARZA TOUSS NUNGE ULIS, A PERKIN MURRA MURRA MURRA	ICK, ĆJ AMP, JOE FERY, COI , LUKA AINT, JOE , JACK HRON IS, TONY Y, KEEGAI Y, KRIS FERY, PAT	NNOR N	G G G G C G F G G F F	12 0 26 0 22 0 4 0 10 0 5	3-6 0-3 9-14 0-1 8-20 0-1 1-4 0-1 0-1 3-6 0-0 2-3	3-5 0-1 5-7 0-0 1-4 0-0 0-2 0-0 0-0 1-2 0-0 1-2 0-0 1-2	3-4 0-0 3-4 0-0 5-6 0-0 2-2 0-0 0-0 3-4 0-0 0-0	0 0 4 0 3 0 1 4 0 0 4	1 2 10 1 6 0 2 0 1 2 0 1 2 0 1 0	1 2 10 1 10 5 0 2 6 0 1 4	0 3 2 2 2 1 0 1 2 0 0 0 0 0 0	7 3 1 2 1 0 0 1 1 0 3	4 0 1 1 2 0 0 0 0 0 0 1	0 0 2 0 1 0 1 0 1 0	0 1 0 1 0 1 0 1 0 1 0 2	32 17 35 13 35 5 11 4 6 27 1 14	10 -4 18 -4 -4 -4 -4 -4 -4 -4 -4 -4 -4 -4 -4 -4
03 05 10 30 55 01 02 04 11 15 20	BOHAN FREDR WIESKA MCCAF GARZA TOUSS NUNGE ULIS, A PERKIN MURRA MURRA	ICK, ĆJ AMP, JOE FERY, COI , LUKA AINT, JOE , JACK HRON IS, TONY Y, KEEGAI Y, KRIS FERY, PAT	NNOR N	G G G G C G F G G F F	12 0 26 0 22 0 4 0 0 0 10 0	3-6 0-3 9-14 0-1 8-20 0-1 1-4 0-1 0-1 3-6 0-0	3-5 0-1 5-7 0-0 1-4 0-0 0-2 0-0 0-0 0-0 1-2 0-0	3-4 0-0 3-4 0-0 5-6 0-0 2-2 0-0 0-0 3-4 0-0	0 0 0 4 0 3 0 1 4 0 0	1 2 10 1 6 0 2 0 1 2 0 1 2 0	1 2 10 1 10 5 0 2 6 0 1	0 3 2 2 2 1 0 1 2 0 0 0 0	7 3 1 2 1 0 0 1 1 0	4 0 1 1 2 0 0 0 0 0 0 0	0 0 2 0 1 0 0 1 0 0 1 0	0 1 0 1 0 1 0 0 1 0 0	32 17 35 13 35 5 11 4 6 27 1	10 -4 18 -4 -4 -4 -4 -4 -4 -4 -4 -4 -4 -4 -4 -4
30 55 01 02 04 11 15 20 22 Shoc	BOHAN FREDR WIESK/ MCCAF GARZA TOUSS, NUNGE ULIS, A PERKIN MURRA MURRA MURRA MURRA MURRA MURRA	ICK, CJ AMP, JOE FERY, COI , LUKA AINT, JOE , JACK HRON IS, TONY Y, KEEGAI FERY, PAT	NNOR N TRICK	G G G G G F G G F F F	12 0 26 0 22 0 4 0 10 0 5 79	3-6 0-3 9-14 0-1 8-20 0-1 1-4 0-1 0-1 3-6 0-0 2-3 26-60	3-5 0-1 5-7 0-0 1-4 0-0 0-2 0-0 0-0 1-2 0-0 1-2 11-23	3-4 0-0 3-4 0-0 5-6 0-0 2-2 0-0 0-0 3-4 0-0 0-0 16-20	0 0 0 4 0 3 0 1 4 0 0 4 0 4 16	1 2 10 1 6 0 2 0 1 2 0 1 2 0 1 0 2 6 Neadball	1 2 10 1 0 5 0 2 6 0 1 4 42 <i>Rebour</i>	0 3 2 2 2 2 2 1 0 1 2 0 0 0 0 0 0 0 1 3 1 3 1 3	7 3 1 1 2 1 0 0 1 1 1 0 3 20	4 0 1 1 2 0 0 0 0 0 0 1	0 0 2 0 1 0 1 0 1 0	0 1 0 1 0 1 0 1 0 1 0 2	32 17 35 13 35 5 11 4 6 27 1 14	++/ 13 2 7
03 05 10 30 55 01 02 04 11 15 20 22 Shoc Peri	BOHAN FREDR WIESK/ MCCAF GARZA TOUSS, NUNGE ULIS, A PERKIN MURRA MURRA MURRA MURRA MURRA MURRA MURRA MURRA	ICK, CJ AMP, JOE FERY, COI LUKA AINT, JOE JACK HRON IS, TONY Y, KEEGAI Y, KRIS FERY, PAT 5 5	NNOR N RICK	G G G C G F G G F F F 3F	12 0 26 0 22 0 4 0 0 10 0 5 79 6	3-6 0-3 9-14 0-1 8-20 0-1 1-4 0-1 0-1 0-1 3-6 0-0 2-3 26-60 3FG%	3-5 0-1 5-7 0-0 1-4 0-0 0-2 0-0 0-0 1-2 0-0 1-2 11-23	3-4 0-0 3-4 0-0 5-6 0-0 2-2 0-0 0-0 3-4 0-0 0-0 16-20	0 0 4 0 3 0 1 4 0 4 16	1 2 10 1 6 0 2 0 1 2 0 1 2 0 1 2 0 1 2 6 Xeadball	1 2 10 1 0 5 0 2 6 0 1 4 42 <i>Rebourl</i> 2nd-00;	0 3 2 2 2 2 2 1 0 1 2 0 0 0 0 0 0 0 0 1 3 1 3 1 3	7 3 1 1 2 1 0 0 1 1 1 0 3 20	4 0 1 1 2 0 0 0 0 0 0 1	0 0 2 0 1 0 1 0 1 0	0 1 0 1 0 1 0 1 0 1 0 2	32 17 35 13 35 5 11 4 6 27 1 14	13 2 -4 18 18 -4 -1 -1 11
03 05 10 30 55 01 02 04 11 15 20 22 Shoc Peri 1st	BOHAN FREDR WIESK/ MCCAF GARZA TOUSS, NUNGE ULIS, A PERKIN MURRA MURRA MURRA MURRA MURRA MURRA MURRA MURRA MURRA MURRA MURRA MURRA MURRA MURRA MURRA MURRA MURRA	ICK, CJ MMP, JOE FERY, COI, LUKA AINT, JOE , JACK HRON IS, TONY Y, KEEGAI Y, KRIS FERY, PAT FG 10-32	NNOR N RICK <u>FG%</u> 31%	G G G C G F G G F F F 4	12 0 26 0 22 0 4 0 0 10 0 5 79 6 9	3-6 0-3 9-14 0-1 8-20 0-1 1-4 0-1 1-4 0-1 3-6 0-0 2-3 26-60 3FG% 44%	3-5 0-1 5-7 0-0 1-4 0-0 0-2 0-0 1-2 0-0 1-2 0-0 1-2 11-23 FT 10-12	3-4 0-0 3-4 0-0 5-6 0-0 2-2 0-0 0-0 0-0 3-4 0-0 0-0 0-0 16-20	0 0 0 4 0 3 0 1 4 0 0 1 4 0 0 4 1 6 1 6 1 6 1 6 7 6 7 7 6 7 7 7 7 7 7 7 7 7 7 7 7 7	1 2 10 1 6 0 2 0 1 2 0 1 2 0 1 0 26 Weadball iliggest R argest le	1 2 10 1 0 5 0 2 6 0 2 6 0 1 4 4 4 2 8-0 0 2 8-0 2 8-0 2 8-0 2 8-0 2 8-0 2 8-0 2 8-0 2 8-0 1 8-0 1 9 1 9 1 9 1 9 1 9 1 9 1 9 1 9 1 9 1	0 3 2 2 2 2 1 0 1 2 0 0 0 0 0 0 0 0 0 1 3 1 4 1 3	7 3 1 1 2 1 0 0 1 1 0 3 20 0 2nd-0	4 0 1 1 1 2 0 0 0 0 0 0 0 1 1 0	0 0 2 0 1 0 1 0 1 0	0 1 0 1 0 1 0 1 0 1 0 2	32 17 35 13 35 5 11 4 6 27 1 14	10 -4 18 -4 -4 -4 -4 -4 -4 -4 -4 -4 -4 -4 -4 -4
03 05 10 30 55 01 02 04 11 15 20 22 Shoc Peri 1st 2nd	BOHAN FREDR WIESK/ MCCAF GARZA TOUSS, NUNGE ULIS, A. PERKIN MURRA MURRA MURRA MCCAF TEAM TOTALS ding By Period	ICK, CJ AMP, JOE FERY, COI LUKA AINT, JOE JACK HRON IS, TONY Y, KEEGAI Y, KRIS FERY, PAT 5 5	NNOR N RICK	G G G C G F G G F F F 3F	12 0 26 0 22 0 4 0 0 0 10 0 5 79 6 6 9 4	3-6 0-3 9-14 0-1 8-20 0-1 1-4 0-1 0-1 0-1 3-6 0-0 2-3 26-60 3FG%	3-5 0-1 5-7 0-0 1-4 0-0 0-2 0-0 0-0 1-2 0-0 1-2 11-23	3-4 0-0 3-4 0-0 5-6 0-0 2-2 0-0 0-0 0-0 3-4 0-0 0-0 0-0 16-20	0 0 0 4 0 3 0 1 4 0 4 0 4 16	1 2 10 1 6 0 2 0 1 2 0 1 2 0 1 0 2 6 weadball stFG: 3 liggest FG:	1 2 10 1 0 5 0 2 6 0 2 6 0 1 4 4 4 2 8-0 0 2 8-0 2 8-0 2 8-0 2 8-0 2 8-0 2 8-0 2 8-0 2 8-0 1 8-0 1 1 1 1 1 1 1 1 1 1 1 1 1 1 1 1 1 1 1	0 3 2 2 2 2 1 0 1 2 0 0 0 0 0 0 0 0 0 1 3 1 4 1 3	7 3 1 1 2 1 0 0 1 1 0 3 20 0 2nd-0	4 0 1 1 1 2 0 0 0 0 0 0 0 1 1 0	0 0 2 0 1 0 1 0 1 0	0 1 0 1 0 1 0 1 0 1 0 2	32 17 35 13 35 5 11 4 6 27 1 14	10 -4 18 -4 -4 -4 -4 -4 -4 -4 -4 -4 -4 -4 -4 -4
03 05 10 30 55 01 02 04 11 15 20 22 Shoc Peri 1st 2nd Ga	BOHAN FREDR WIESK/ MCCAF GARZA TOUSS. NUNGE ULIS, A PERKIN MURRA MURRA MURRA MURRA MURCAF TEAM TOTALS dig 8 Penkod Half Half	ICK, ĆJ MMP, JOE FERY, COI, LUKA AINT, JOE I, JACK HRON S, TONY Y, KEEGAI Y, KRIS FERY, PAT 10-32 16-28	NNOR N RICK <u>FG%</u> 31% 57%	G G G G G F G G F F F F 7-1	12 0 26 0 22 0 4 0 0 0 10 0 5 79 6 6 9 4	3-6 0-3 9-14 8-20 0-1 1-4 0-1 3-6 0-0 2-3 26-60 3FG% 44% 50% 47.8%	3-5 0-1 5-7 0-0 1-4 0-0 0-2 0-0 1-2 0-0 1-2 11-23 FT 10-12 6-8 16-20	3-4 0-0 3-4 0-0 5-6 0-0 2-2 0-0 0-0 3-4 0-0 0-0 0-0 16-20 F 83 75 80.0	0 0 0 4 0 3 0 1 4 0 0 4 16 16	1 2 10 1 6 0 2 0 1 2 0 1 2 0 1 2 0 1 2 0 1 2 0 1 2 0 1 2 0 1 2 0 1 2 0 1 2 0 0 1 2 0 0 1 2 0 0 1 2 0 0 2 0 0 1 2 0 0 0 1 2 0 0 0 2 0 0 0 1 2 0 0 0 0	1 2 10 1 10 0 5 5 0 2 6 0 0 1 4 4 2 7 d-00 1 4 4 2 7 d-00 5 5 7 5 8 6 7 8 7 8 7 8 7 8 7 8 7 8 7 8 7 8 7 8	0 3 2 2 2 2 1 0 1 2 0 0 0 0 0 0 0 0 0 0 1 3 14 at 2 None.	7 3 1 1 2 1 0 0 1 1 0 3 20 0 2nd-0	4 0 1 1 1 2 0 0 0 0 0 0 0 1 1 0	0 0 2 0 1 0 0 1 0 1 0 1 5	0 1 0 1 0 1 0 1 0 2 6	32 17 35 13 35 5 11 4 6 7 7 1 14 200	10 -4 18 -4 -4 -4 -4 -4 -4 -4 -4 -4 -4 -4 -4 -4
03 05 10 30 55 01 02 04 11 15 20 22 Shoc Peril 1st 2nd Gam	BOHAN FREDR WIESK/ MCCAF GARZA TOUSS, NUNGE ULIS, AI PERKIN MURRA MURRA MURRA MURRA MURRA MURRA MURRA MURRA MURRA MURRA MURA MU	ICK, ĆJ MP, JOE FERY, COI, LUKA AINT, JOE , JACK HRON IS, TONY Y, KEEGAI Y, KEIS FERY, PAT 6 10-32 16-28 26-60	NNOR N RICK <u>FG%</u> 31% 57%	G G G G G G G G G F F F F 7-1 11-2	12 0 26 0 22 0 4 0 0 0 10 0 5 79 6 6 9 4	3-6 0-3 9-14 0-1 8-20 0-1 1-4 0-1 0-1 0-1 3-6 0-0 2-3 26-60 3FG% 44% 50% 44% 50% 8core	3-5 0-1 5-7 0-0 1-4 0-0 0-2 0-0 1-2 0-0 1-2 11-23 11-23 FT 10-12 6-8 16-20 1st	3-4 0-0 3-4 0-0 2-2 0-0 0-0 3-4 0-0 0-0 3-4 0-0 0-0 16-20 F 83 83 75 80.0	0 0 0 4 3 3 0 1 1 4 0 0 4 4 0 0 4 4 16 7 8% <i>L</i> <i>E</i> 5% <i>L</i> <i>E</i> 5% <i>L</i> <i>L</i> 5% <i>L</i> 7 7 7 7 7 7 7 7 7 7 7 7 7 7 7 7 7 7 7	1 2 10 1 6 0 2 0 1 2 0 1 2 0 1 0 2 6 2 6 2 6 2 6 2 6 2 6 2 6 2 7 7 7 7 7	1 2 10 1 1 0 0 5 0 2 6 0 1 4 4 4 42 Rebour 42 Rebour 42 Rebour 5 5 9 7 8 7 8 7 8 7 8 7 8 7 8 7 8 7 8 7 8 7	0 3 2 2 2 2 1 0 1 2 0 0 0 0 0 0 0 0 0 0 1 3 mds: 2, 16 mds: 2, 16 mds: 2, 10 0 0 0 0 0 0 0 0 0 0 0 0 0 0 0 0 0 0	7 3 1 1 2 1 0 0 1 1 0 3 20 0 2nd-0	4 0 1 1 1 2 0 0 0 0 0 0 0 1 1 0	0 0 2 0 1 0 1 0 1 0	0 1 0 1 0 1 0 1 0 2 6	32 17 35 13 35 5 11 4 6 27 1 14	10 -4 18 -4 -4 -4 -4 -4 -4 -4 -4 -4 -4 -4 -4 -4
03 05 10 30 55 01 02 04 11 15 20 22 Shoce Peri 1st 2nd Gam Gam Well	BOHAN FREDR WIESK/ MCCAF GARZA TOUSS, NUNGE ULIS, AI PERKIN MURRA MURRA MURRA MURRA MURRA MURRA MURRA MURRA MURRA MURA MU	ICK, ĆJ MP, JOE FERY, COI, LUKA AINT, JOE , JACK HRON IS, TONY Y, KEEGAI Y, KEIS FERY, PAT 6 10-32 16-28 26-60	NNOR N RICK 31% 57% 43.3%	G G G G G G G G G F F F F 7-1 11-2	12 0 26 0 22 0 4 0 0 0 10 0 5 79 6 6 9 4	3-6 0-3 9-14 8-20 0-1 1-4 0-1 3-6 0-0 2-3 26-60 3FG% 44% 50% 47.8%	3-5 0-1 5-7 0-0 1-4 0-0 0-2 0-0 1-2 0-0 1-2 11-23 FT 10-12 6-8 16-20	3-4 0-0 3-4 0-0 5-6 0-0 2-2 0-0 0-0 3-4 0-0 0-0 0-0 16-20 F 83 75 80.0	0 0 0 4 0 3 0 1 4 0 0 4 16 16	1 2 10 1 6 0 2 0 1 2 0 1 2 0 1 2 0 1 2 0 1 2 0 2 6 2 6 2 6 2 6 2 6 2 1 2 0 1 2 0 1 2 0 1 2 0 1 2 0 1 2 0 1 2 0 1 2 0 1 1 2 1 2	1 2 10 1 10 0 5 5 0 2 6 0 0 1 4 4 2 7 d-00 1 4 4 2 7 d-00 5 5 7 5 8 6 7 8 7 8 7 8 7 8 7 8 7 8 7 8 7 8 7 8	0 3 2 2 2 2 1 0 1 2 0 0 0 0 0 0 0 0 0 0 1 3 1 8 10 1 1 2 0 0 0 0 0 0 0 0 0 0 0 0 0 0 0	7 3 1 1 2 1 0 0 1 1 0 3 20 0 2nd-0	4 0 1 1 1 2 0 0 0 0 0 0 0 1 1 0	0 0 2 0 1 0 0 1 0 1 0 1 5	0 1 0 1 0 1 0 1 0 2 6	32 17 35 13 35 5 11 4 6 27 1 4 4 6 27 1 14 200	10 -4 18 -4 -4 -4 -4 -4 -4 -4 -4 -4 -4 -4 -4 -4
03 05 10 30 55 01 02 04 11 15 20 22 Shoc 22 Shoc Ga Ga Ga Ga	BOHAN FREDR WIESK/ MCCAF GARZA TOUSS, NUNGE ULIS, AI PERKIN MURRA MURRA MURRA MURRA MURRA MURRA MURRA MURRA MURRA MURRA MURA MU	ICK, ĆJ MJP, JOE FERY, COL, LUKA AINT, JOE , JACK HRON S, TONY Y, KEEGA Y, KEG 10-32 16-28 26-60 irotto, D.J. Cal	NNOR N RICK 31% 57% 43.3%	G G G G G G G G G F F F F 7-1 11-2	12 0 26 0 22 0 4 0 0 0 5 79 6 6 9 4 3	3-6 0-3 9-14 0-1 8-20 0-1 1-4 0-1 1-4 0-1 3-6 0-0 2-3 26-60 3FG% 44% 50% 47.8% Score RUT U-I	3-5 0-1 5-7 0-0 1-4 0-0 0-2 0-0 0-0 1-2 0-0 1-2 0-0 1-2 11-23 FT 10-12 6-8 16-20 1st 25	3-4 0-0 3-4 0-0 5-6 0-0 2-2 0-0 0-0 3-4 0-0 0-0 0-0 16-20 F 833 75 80.0 2nd 41	0 0 0 4 0 3 3 0 1 4 4 0 0 4 4 16 7 7 7 7 7 7 7 7 7 7 7 7 7 7	1 2 10 1 6 0 2 0 1 2 0 1 2 0 1 2 0 1 2 0 1 2 0 2 6 Peadball grapst le peadball fr	1 2 10 1 10 0 5 0 2 6 0 1 4 4 4 4 2 7 0-00: tur: 8-0 9-00: tur: 8-0 9-00: tur: 8-0 9-00: tur: 8-0 9-00: tur: 8-0 9-00: tur: 8-00: tur: 8-00: tu	0 3 2 2 2 1 0 1 2 0 0 0 0 0 0 0 0 1 3 mds: 2, 16 14 at 2 0 0 0 0 0 0 0 0 0 0 0 0 0 0 0 0 0 0 0	7 3 1 1 2 1 0 0 1 1 0 3 20 0 2nd-0	4 0 1 1 1 2 0 0 0 0 0 0 0 1 1 0	0 0 0 2 0 1 0 0 1 0 1 5 5	0 1 0 1 0 1 0 1 0 2 6	32 17 35 13 35 5 5 11 4 6 27 1 14 200	1:

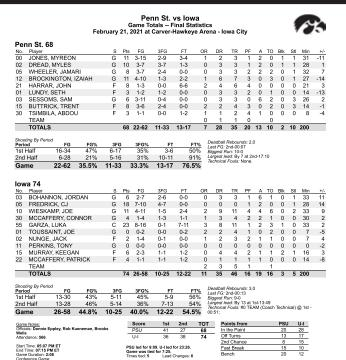
Game 21 - #15 Iowa 88, Michigan State 58

Game 22 - #11 Iowa 77, #21 Wisconsin 62 Iowa vs Wisconsin



				y 18 , :							,		011					
low	/a 77																	
No.	Player			s	Pts	FG	3FG	FT	OR	DR	TR	PF	А	то	Blk	Stl	Min	+/
03	BOHA	NNON, JOR	DAN .	G	6	1-7	1-4	3-4	0	3	3	2	5	0	0	1	35	8
05		RICK, CJ		G	5	2-4	1-1	0-0	1	0	1	0	4	0	0	0	31	13
10		AMP, JOE		G	17	6-9	5-6	0-0	1	7	8	3	2	4	1	1	30	29
30		FFERY, COI	NNOR	G	4	1-1	0-0	2-4	0	5	5	3	2	3	0	0	23	7
55		A, LUKA		С	30	11-19	4-6	4-5	1	7	8	1	2	1	1	0	36	17
01		SAINT, JOE		G	2	1-1	0-0	0-0	0	0	0	0	1	1	0	0	4	4
02		E, JACK		F	6	2-3	1-1	1-1	2	0	2	2	0	0	0	0	7	C
15		AY, KEEGAI		F	5	1-5	0-0	3-5	1	11	12	2	0	1	1	0	22	3
22		FFERY, PAT	RICK	F	2	1-2	0-1	0-0	0	1	1	0	0	1	1	0	11	-6
	TEAM	•				00 54	10.10	10.10	1	0 34	1 41	0	10	0	-	_	100	
	TOTAL	.5			77	26-51	12-19	13-19	'	34	41	13	16	11	4	2	198	
Shoo Perio	ting By Pe.	riod FG	FG%	3F	G	3FG%	FT	F			Rebour		0					
	Half	15-29	52%	6-1		55%	0-0		01		2nd-01: Run: 14-							
2nd	Half	11-22	50%	6-	8	75%	13-19	68	19%	argest I	ead: By	18 at 2	2nd-0	1:06				
Gai	me	26-51	51.0%	12-1	9	63.2%	13-19	68.4	%	lecnnica	d Fouls:	None.						
No. DO	Player	. D'MITRIK	(G	Pts 11	FG 3-15	3FG 2-8	5-4	OR 1	DR 2	<u>TR</u> 3	PF 3	A 9	то 2	Blk	Stl 1	Min 37	+/
02		. ALEEM	`	F	6	2-10	2-0	0-0	2	3	5	1	2	2	1	1	34	- 10
				F	-					1			2			0		
05		, TYLER			0	0-6	0-2	0-2	2		3	2		0	0		23	-18
34		ON, BRAD		G	15	5-11	5-8	0-0	0	2	2	1	0	0	0	0	31	-15
35	REUV	ERS. NATE		F	4	2-4				1	1	3	0	0	2	0	10	-11
01		LINO, 14741 L	-			2-4	0-0	0-2	0			-						
01	DAVIS	, JONATHA		G	3	1-9	1-3	0-2 0-0	4	5	9	5	1	0	0	1	33	-6
		- 7	AN						-				1 1	0	0	1 0	33 30	
11	POTT	, JONATHA	AN I	G	3	1-9	1-3	0-0	4	5	9	5		-	-			-4
11	POTT	, JONATHA ER, MICAH , JORDAN	AN I	G	3 23	1-9 8-15	1-3 3-6	0-0 4-4	4	5 5	9 11	5 3	1	1	1	0	30	-4
11	POTT DAVIS	, JONATHA ER, MICAH , JORDAN	AN I	G	3 23 0	1-9 8-15	1-3 3-6	0-0 4-4	4 6 0	5 5 0	9 11 0	5 3 0	1	1 0	1	0	30	-4
11 24	POTT DAVIS TEAM	, JONATHA ER, MICAH , JORDAN	AN I	G	3 23 0	1-9 8-15 0-0 21-70	1-3 3-6 0-0	0-0 4-4 0-0 7-12	4 6 0 2 17	5 5 0 1 20	9 11 0 3 37	5 3 0 0 18	1 0 13	1 0 0	1	0	30 1	-4
11 24 Shoo	POTT DAVIS TEAM TOTA	, JONATHA ER, MICAH , JORDAN LS ^{riod} FG	AN I FG%	G C G	3 23 0 62 FG	1-9 8-15 0-0 21-70 3FG%	1-3 3-6 0-0 13-34 FT	0-0 4-4 0-0 7-12	4 6 0 2 17	5 5 0 1 20 Deadbail	9 11 0 3	5 3 0 0 18	1 0 13	1 0 0	1	0	30 1	-4
11 24 Shoo Perio	POTT DAVIS TEAM TOTA ting By Pe- od Half	, JONATHA ER, MICAH , JORDAN LS riod FG 9-36	AN 1 <u>FG%</u> 25%	G C G 3 5-	3 23 0 62 FG	1-9 8-15 0-0 21-70 <u>3FG%</u> 36%	1-3 3-6 0-0 13-34 FT 4-6	0-0 4-4 0-0 7-12	4 6 0 2 17	5 5 0 1 20 Deadball ast FG: Biggest I	9 11 0 3 37 / Rebour 2nd-00: Run: 8-0	5 3 0 0 18 ads: 3,	1 0 13	1 0 0 5	1	0	30 1	-4
11 24 Shoo Perio 1st 2nd	POTT DAVIS TEAM TOTA ting By Pe- od Half Half	, JONATHA ER, MICAH , JORDAN LS ^{niod} FG 9-36 12-34	AN 1 <u>FG%</u> 25% 35%	G C G 3 5- 8-	3 23 0 62 FG 14 20	1-9 8-15 0-0 21-70 3FG% 36% 40%	1-3 3-6 0-0 13-34 FT 4-6 3-6	0-0 4-4 0-0 7-12 F 67 50	4 6 0 2 17 17	5 5 0 1 20 Deadball ast FG: Biggest I argest I	9 11 0 3 37 <i>Rebour</i> 2nd-00:	5 3 0 0 18 18	1 0 13	1 0 0 5	1	0	30 1	-4
11 24 Shoo Perio 1st 2nd	POTT DAVIS TEAM TOTA ting By Pe- od Half Half	, JONATHA ER, MICAH , JORDAN LS riod FG 9-36	AN 1 <u>FG%</u> 25%	G C G 3 5-	3 23 0 62 FG 14 20	1-9 8-15 0-0 21-70 <u>3FG%</u> 36%	1-3 3-6 0-0 13-34 FT 4-6	0-0 4-4 0-0 7-12	4 6 0 2 17 17	5 5 0 1 20 Deadball ast FG: Biggest I argest I	9 11 0 3 37 / Rebour 2nd-00: Run: 8-0 lead: By	5 3 0 0 18 18	1 0 13	1 0 0 5	1	0	30 1	-4
11 24 Shoo Perio 1st 2nd Gam	POTTI DAVIS TEAM TOTAI ting By Pe od Half Half Half e Notes:	5, JONATHA ER, MICAH 5, JORDAN LS 9-36 12-34 21-70	AN 1 25% 35% 30.0%	G C G 3 5- 8- 13-	3 23 0 62 FG 14 20	1-9 8-15 0-0 21-70 <u>3FG%</u> <u>36%</u> 40% <u>38.2%</u> Score	1-3 3-6 0-0 13-34 FT 4-6 3-6 7-12 1st	0-0 4-4 0-0 7-12 7-12 67 50 58.3 2nd	4 6 0 2 17 17 17 17 17 17 17	5 5 0 1 20 Deadball ast FG: Biggest I argest I Fechnica	9 11 0 3 37 7 7 7 7 7 7 7 7 7 7 7 7 7 7 7 7	5 3 0 18 18 18 3 at 1s None.	1 0 13	1 0 0 5	1 0 4	0 0 3	30 1 198	-4
11 24 Shoo Perio 1st 2nd Gan Gam	POTTI DAVIS TEAM TOTAI ting By Pe- od Half Half Half e Notes: e Notes:	, JONATHA ER, MICAH , JORDAN LS ^{niod} FG 9-36 12-34	AN 1 25% 35% 30.0%	G C G 3 5- 8- 13-	3 23 0 62 FG 14 20	1-9 8-15 0-0 21-70 <u>3FG%</u> 36% 40% 38.2% <u>Score</u> IOW	1-3 3-6 0-0 13-34 FT 4-6 3-6 7-12 1st 36	0-0 4-4 0-0 7-12 7-12 7-12 7-12 50 58.3 2nd 41	4 6 0 2 17 17 17 17 17 17 17 17 17 17	5 5 0 1 20 Deadball ast FG: argest I argest I rechnica	9 11 0 3 37 / Rebour 2 and-00: Run: 8-0 lead: By If Fouls: oints fm the Pai	5 3 0 18 18 18 3 at 1s None.	1 0 13	1 0 0 5	1 0 4 1 26	0 0 3 3	30 1 198	-4
11 24 Shoo Perio 1st 2nd Gan Offici Atten	POTTI DAVIS TEAM TOTAI ting By Pe. od Half Half Half e Notes: lais: D.J. Ca ddance: Not	R, JONATHA ER, MICAH S, JORDAN LS riod FG 9-36 12-34 21-70 rstensen, Rob F Counted Yet	AN 1 25% 35% 30.0%	G C G 3 5- 8- 13-	3 23 0 62 FG 14 20	1-9 8-15 0-0 21-70 <u>3FG%</u> <u>36%</u> 40% <u>38.2%</u> Score	1-3 3-6 0-0 13-34 FT 4-6 3-6 7-12 1st	0-0 4-4 0-0 7-12 7-12 67 50 58.3 2nd	4 6 0 2 17 17 17 17 17 17 17	5 5 0 1 20 Deadball ast FG: Biggest I argest I Fechnica	9 11 0 3 37 7 7 7 7 8 0 8 0 8 0 8 0 8 0 8 0 8 0 8	5 3 0 18 ads: 3, 20 3 at 18 None. om nt	1 0 13	1 0 0 5	1 0 4 <u>10</u> 26 8	0 0 3 3	30 1 198	-4
11 24 Shoo Perio 1st 2nd Gam Offici Atten Start	POTTI DAVIS TEAM TOTAI ting By Pe- od Half Half Half e Notes: e Notes:	IS, JONATHA ER, MICAH IS, JORDAN LS IS 9-36 12-34 21-70 IF Counted Yes IS PALET	AN 1 25% 35% 30.0%	G C G 3 5- 8- 13-	3 23 0 62 FG 14 20 34	1-9 8-15 0-0 21-70 <u>3FG%</u> 36% 40% 38.2% <u>Score</u> IOW	1-3 3-6 0-0 13-34 FT 4-6 3-6 7-12 1st 36 27 ::00. WIS let	0-0 4-4 0-0 7-12 7-12 7-12 7-12 7-12 7-12 7-12 7-12 7-12 7-12 7-12 7-12	4 6 0 2 17 17 17 17 17 17 17 17 17 17	5 5 0 1 20 Deadball ast FG: Biggest I argest I rechnica	9 11 0 3 37 / Rebour 2 and-00: Run: 8-0 lead: By If Fouls: oints fm the Pai	5 3 0 0 18 Note: 3, 20 3 at 11 None. om nt	1 0 13	1 0 0 5	1 0 4 1 26	0 0 3 3 W	30 1 198	-6 -4 2

Game 23 - #11 Iowa 74, Penn State 68



lowa vs Michigan Game Totals -- Final Statistics March 04, 2021 at Crisler Center - Ann Arbor 124

Game 24 - #3 Michigan 79, #9 Iowa 57

low	/a 57																	
No.	Player			S	Pts	FG	3FG	FT	OR	t DR	TR	PF	Α	TO	Blk	Stl	Min	+,
03	BOHANN	ION, JORE	DAN	G	13	4-10	2-6	3-4	0	2	2	2	0	2	0	0	33	-0
05	FREDRIC	CK, CJ		G	9	4-5	1-1	0-0	1	0	1	1	2	0	1	0	31	-4
10	WIESKAM	MP, JOE		G	11	4-9	1-5	2-2	0	5	5	0	0	1	0	1	29	-10
30	MCCAFF	ERY, CON	INOR	G	0	0-2	0-1	0-0	0	8	8	1	1	0	0	0	17	-3
55	GARZA, I	LUKA		С	16	6-19	1-2	3-3	- 3	1	4	1	1	2	1	3	33	-5
01	TOUSSA	INT, JOE		G	1	0-1	0-0	1-2	0	0	0	3	0	1	0	0	7	-1
02	NUNGE,	JACK		F	0	0-1	0-1	0-0	0	0	0	0	0	0	0	0	1	-)
04	ULIS, AH	RON		G	0	0-1	0-0	0-0	0	0	0	1	0	2	0	0	6	-1
11	PERKINS	6, TONY		G	0	0-1	0-0	0-0	1	0	1	0	0	0	0	0	4	
15	MURRAY	, KEEGAN		F	7	3-6	1-2	0-0	0	6	6	3	0	0	1	0	21	-2
20	MURRAY	KRIS		F	0	0-0	0-0	0-0	0	0	0	0	0	0	0	0	2	
22	MCCAFF	ERY, PATF	RICK	F	0	0-4	0-1	0-0	1	3	4	0	0	1	0	0	14	-18
	TEAM								1	0	1	1		0				
	TOTALS				57	21-59	6-19	9-11	7	25	32	13	4	9	3	4	199	
Perio 1st	ting By Period od Half Half	FG 12-29 9-30	FG% 41% 30%	3F 4-1 2·	0	3FG% 40% 22%	FT 1-2 8-9	FT 50' 89'	<u>%</u> %	Deadball Last FG: 2 Biggest R Largest le	2nd-04: un: 7-0 ad: By	11 4 at 1s	:t-14:					
	me	21-59	35.6%	6-1		31.6%	9-11	81.8		Technical 06:22;	Fouls:	#0 TE/	AM (C	Coach	Techr	iical) i	@ 2nd ·	

MIC	nigan /s	1																
No.	Player			s	Pts	FG	3FG	FT	OR	DR	TR	PF	А	то	Blk	Stl	Min	+/-
01	DICKINS	ON, HUNTE	R	С	14	6-13	0-0	2-2	3	5	8	3	1	0	2	0	23	11
02	LIVERS, I			F	16	5-8	4-5	2-2	1	5	6	2	1	2	0	1	36	18
12	SMITH, N	IIKE		G	6	3-9	0-1	0-0	2	2	4	1	4	2	0	1	32	14
21	WAGNER	, FRANZ		G	21	9-12	2-3	1-2	0	2	2	1	4	1	0	1	34	27
55	BROOKS	, ELI		G	- 7	3-11	1-4	0-0	2	6	8	0	3	0	0	1	33	11
03	JACKSON	N, ZEB		G	0	0-0	0-0	0-0	0	1	1	0	0	0	0	0	1	0
04	WADE, B	RANDON		G	0	0-0	0-0	0-0	0	0	0	0	0	0	0	0	1	0
05	WILLIAMS	S II, TERR/	ANCE	F	0	0-3	0-2	0-0	0	1	1	0	0	0	0	0	6	0
15	BROWN,	CHAUNDE	E	G	7	3-4	1-1	0-0	0	3	3	2	0	0	0	1	16	20
23	JOHNS JI	R., BRAND	ON	F	2	1-5	0-1	0-0	2	1	3	1	0	1	0	0	8	7
25	HOWARE	, JACE		G	0	0-0	0-0	0-0	0	0	0	0	0	0	0	0	1	0
44	FAULDS,	JARON		F	0	0-0	0-0	0-0	0	0	0	0	0	0	0	0	1	0
51	DAVIS, A	JSTIN		F	6	3-5	0-0	0-0	2	1	3	3	0	0	0	0	8	2
	TEAM								0	2	2	0		1				
	TOTALS				79	33-70	8-17	5-6	12	29	41	13	13	7	2	5	200	
Perio 1st	Half	FG 14-35	FG% 40%		FG 3-8	3FG 38	% 1-2	50	0% L	ast FG: Biggest i	/ Rebour 2nd-01: Run: 9-0 'ead: By	08		-08				
	Half	19-35	54%	_	5-9	56			0 /0]		l Fouls:		chiq=0	1.00				
Gai	ne	33-70	47.1%	8-	17	47.19	% 5-6	83.3	3%									
	e Notes:				1	Score	1st	2nd	тот	P	oints fr	om			U-I	U	M	
	als: Larry Scirc dance: 83	tto, Rob Riley,	Edwin Young			U-I	29	28	57		the Pa				26	4		
						U-M	32	47	79		ff Turns				5		2	
End "	Time: 07:02 PN Time: 09:06 PM	ET			114	led for 7:4	7. U-M led f	or 20-30			nd Char ast Brea				3	1	1	
Gam	e Duration: 2:04 arence Game:				Ga	me was tie	d for 2:43.				ast Brea ench	115			4		5	
Contra	erence came;				Tir	nes tied: 6	Lead 0	Changes: 8		0	Choll				5		-	

twitter.com/iowahoops 👧 facebook.com/hawkeyehoops 👧 hawkeyebasketball.com 👧 hawkeyesports.com



Game 25 - #9 Iowa 73, #4 Ohio State 57

Iowa vs Ohio St. Game Totals -- Final Statistics February 28, 2021 at Value City Arena IDSTATE lowa 73 S Pts FG G 8 3-8 G 5 2-6 G 19 7-13 G 2 1-4 то Min 26 Blk 0 No. Player 03 BOHANNON, JORDAN 2-5 0-0 FREDRICK, CJ 05 1-3 0-0 19 7-13 2 1-4 24 10-16 10 WIESKAMP JOE 5-9 0-2 30 MCCAFFERY, CONNOR 0-1 0-0 55 GARZA, LUKA С 2-3 2-3 G 3 1-3 F 8 4-8 F 4 1-4 01 15 TOUSSAINT, JOE 0-0 1-2 0-0 15 MURRAY, KEEGAN 22 MCCAFFERY, PATRICK 0-2 0-1 2-2 TEAM 2 0 Δ TOTALS 73 29-62 10-24 5-9 28 34 13 19 5 1 5 199 _ 6 Shooting By Per Period 1st Half 2nd Half Game Last FG: 2nd-01:03 Largest lead: By 16 at Technical Fouls: None FG% 52% 42% 46.8% 3FG% FT 36% 5-9 50% 0-0 41.7% 5-9 FT% 56% 0% 55.6% 3FG 5-14 5-10 **10-24** FG 16-31 13-31 29-62 TR PF A 3 0 2 1 3 4 1 2 5 5 2 1 NO St. 57 Puyor WASHINGTON JR., DUANE WASHINGTON JR., DUANE WASHINGTON JR., DUANE YOUNG, KYLE LIOPELL, E., MEECHIE JOHNSON JR., MESA BROWN III, EUGENE AHRENS, JUSTIN KEY, ZED TOWNS, SETH TEAM TOTALS Ohio St. 57 A TO Bik Stil Min. 2 4 0 0 29 4 4 0 1 20 1 0 0 20 1 1 0 1 0 25 1 2 0 0 31 0 0 0 0 31 0 0 0 0 1 0 0 0 0 1 0 0 0 1 1 0 0 0 1 1 0 0 0 1 1 0 0 0 1 1 0 1 0 1 2 DR +/-1-5 0-1 2-4 1-1 0-1 0-1 0-0 0-0 1-2 04 13 14 25 32 00 02 03 10 23 31 0-0 2-2 0-0 1-4 1-2 0-0 0-0 0-0 0-0 2-2 1 2 0 0 2 0 0-0 3 0 _ TOTALS 57 23-51 5-17 6-10 2 29 13 8 13 2 3 199 31 Shooting By Period Period 1st Half Last FG: 2nd-04:27 Largest lead: By 2 at Technical Fouls; None FG 12-31 11-20 FG% 3FG 39% 2-10 55% 3-7 45.1% 5-17 3FG% FT FT% 20% 2-3 67% 43% 4-7 57% 29.4% 6-10 60.0% 2nd Half Game 23-51 Score 1st 2nd TOT Points from In the Paint Off Turns Game Notes: Officials: Bo Boroski, Courtney Green, Kelly Pfeifer Start Time: 09:00 PM Conference Game; OSU 28 29 57 IOW led for 38:07. OSU led for 0:30. Game was tied for 0:0. Times tied: 0 Lead Changes: 0

Game 26 - #5 Iowa 102, Nebraska 64

Nebraska vs lowa

a.

0.821 1.308

		Mar	ch 04			tals Fi rver-Ha				a Cit	y				1	Ĉ	K
Nel	braska 64																
No.	Plaver		s	Pts	FG	3FG	FT	OR	DR	TR	PF	Α	то	Blk	Stl	Min	
02	MCGOWENS, TR	EY	G	3	1-7	1-4	0-0	0	2	2	2	0	5	1	1	25	-2
10	WEBSTER, KOBI		G	17	6-12	5-8	0-0	0	2	2	0	1	1	0	0	29	-3
11	MAYEN, LAT		F	14	5-12	4-8	0-0	2	11	13	2	1	1	0	0	27	-1
13	WALKER, DERRI	СК	F	0	0-1	0-0	0-2	0	2	2	2	0	2	0	0	12	
34	THORBJARNARS	SON, THORIR	G	2	1-8	0-4	0-0	1	4	5	0	5	2	0	1	27	-3
03	WOOD, ELIJAH		G	0	0-1	0-0	0-0	0	0	0	0	0	0	0	0	3	
04	STEVENSON, SH	AMIEL	F	4	1-3	0-1	2-2	0	1	1	1	0	1	0	0	15	-1
14	LAKES, TREVOR		F	6	1-6	1-6	3-3	0	0	0	0	1	1	0	0	11	
21	PIATKOWSKI, JA	CE	G	0	0-0	0-0	0-0	0	0	0	0	0	1	0	0	3	
24	OUEDRAOGO, Y	VAN	F	0	0-2	0-0	0-0	0	0	0	0	0	1	0	1	11	-'
35	ANDRE, EDUARI	00	F	4	2-2	0-0	0-0	3	0	3	2	2	0	0	0	15	-1
44	PORTER, BRET		F	0	0-0	0-0	0-0	0	0	0	0	1	0	0	0	1	
45	BANTON, DALAN	10	G	14	5-11	1-5	3-3	2	6	8	2	3	5	1	0	21	-1
	TEAM							0	2	2	0		0				
	TOTALS			64	22-65	12-36	8-10	8	30	38	11	14	20	2	3	198	
Shoo Peri	ting By Period od FG	FG%	3F	6	3FG%	FT	FT		adball i)					
	Half 10-31	32%	4-1		25%	2-2	100	- Lo	st FG: 2 ggest R		55						
	Half 12-34	35%	8-2		40%	6-8	75	% La	rgest le	ad: By		t-17:0)2				
Ga			12-3		33.3%	8-10	80.0		chnical	Fouls:	None.						
Jai	116 22-03	33.070	12-5	•	33.370	0-10	00.0	/0									
low	/a 102																
No.	Player		S	Pts	FG	3FG	FT	OR	DR	TR	PF	Α	TO	Blk	Stl	Min	- 1
03	BOHANNON, JOI	RDAN	G	26	8-13	8-12	2-2	0	2	2	0	2	1	0	1	25	3
05	FREDRICK, CJ		G	3	1-2	1-2	0-0	0	0	0	1	0	0	0	1	9	
10	WIESKAMP, JOE		G	11	4-9	2-6	1-4	2	5	7	1	2	1	1	1	23	2
30	MCCAFFERY, CO	NNOR	G	3	1-8	1-7	0-0	0	2	2	1	8	1	0	2	24	2
55	GARZA, LUKA		С	14	5-8	1-3	3-4	2	6	8	0	1	2	4	0	24	2
00	BAER, MICHAEL		F	2	1-1	0-0	0-0	0	1	1	0	0	0	0	1	3	
01	TOUSSAINT, JOE		G	4	2-2	0-0	0-0	0	4	4	2	4	1	0	3	16	
04	ULIS, AHRON		G	2	1-2	0-0	0-0	0	2	2	2	4	0	0	1	11	
11	PERKINS, TONY		G	0	0-1	0-1	0-2	0	3	3	0	3	0	0	1	11	1
13	ASH, AUSTIN		G	2	1-2	0-1	0-0	0	2	2	0	0	0	0	0	3	

No. 1 03 1 05 1 10 1 30 1 55 0 00 1 11 1 55 0 04 0 11 1 13 4 15 1 20 1 22 1 23 0 ASH, AUSTIN MURRAY, KEEGAN MURRAY, KRIS MCCAFFERY, PATRICK OGUNDELE, JOSH TEAM TOTALS G 2 F 8 F 4 F 19 C 4 1-2 3-7 1-4 8-13 2-2 0-1 0-3 0-2 3-6 0-0 0-0 2-2 2-2 0-0 0-0 0 2 0 0 0 0 1 0 0 3 18 10 20 3 1 0 1 0 3 1 5 0 4 2 6 1 1 1 1 0 1 0 0 0 102 38-74 16-43 10-16 25 7 12 198 Shooting By Period Period 1st Half Deadball Rebounds: 3,0 Last FG: 2nd-00:39 Biggest Run: 11-0 Largest Iead: By 39 at 2nd-01:28 Technical Fouls: None. FG 18-36 3FG 9-24 7-19 3FG% 38% FG% FT 3-6 FT% 50% 2nd Half Game 53% 37% 7-10 70% 37.2% 38-74 16-43 10-16 Points In the Paint Off Turns 2nd Chance Fast Break Bench Per Poss NEB U-I 2nd 38 54 TOT 64 102 U-I Game Notes: Officials: Larry Scirotto, Donnie Eppley, Steve 1st 26 48 Start Time: 09:01 PM ET Conference Game;

NEB led for 0:00. U-I led for 36:45. Game was tied for 2:54. Times tied: 1 Lead Changes: 0

Game 27 - #5 Iowa 77, #25 Wisconsin 73

Wisconsin vs Iowa Game Totals -- Final Statistics March 07, 2021 at Carver-Hawkeye Arena - Iowa City



	Sconsin Player	15		s	Pts	FG	3FG	FT	00	DR	TO	DE		то	DII.	04		+.
No. 00		D'MITRIK		G	Pts 8	3-8	3FG	1-1	OR 0	3	TR 3	PF 5	A 3	то 2	Blk	Sti	Min 26	1
					-				-		-	-	-	-	-	-		
02	FORD, A			F	5	2-7	1-4	0-0	0	4	4	0	1	0	0	0	22	
05	WAHL, T			F	6	3-5	0-1	0-0	1	3	4	5	2	0	0	1	27	-
34	DAVISO	N, BRAD		G	14	5-10	2-4	2-2	0	5	5	4	4	2	0	2	37	
35	REUVER	RS, NATE		F	4	2-5	0-2	0-0	0	2	2	1	1	0	1	0	14	
01	DAVIS, J	ONATHAI	N	G	11	3-7	1-1	4-4	1	1	2	2	3	2	0	4	31	
11	POTTER	. MICAH		С	23	9-12	4-6	1-1	0	1	1	3	2	0	1	0	26	
12		SON, TRE	VOR	G	2	1-6	0-3	0-0	0	2	2	1	0	0	0	0	17	-2
	TEAM	,		-					4	1	5	0		1	-			
	TOTALS				73	28-60	9-24	8-8	6	22	28	21	16	7	2	7	200	
Shoc Peri	ting By Period od	FG	FG%	3F	G	3FG%	FT	F		leadball ast FG:			0					
1st	Half	12-30	40%	2-1	1	18%	0-0	C)% e	iggest F	Run: 7-0							
2nd	Half	16-30	53%	7-1	3	54%	8-8	100)% L	argest k echnica	ead: By	4 at 2i	nd+02:	26				
Ga	me	28-60	46.7%	9-2	4	37.5%	8-8	100.0	0/	00000000	1 0010.	110110.						
		20-00	40.7 /0	3-2		01.070	0-0	100.0	/0									
		20-00	40.7 /0	3-2		57.570	0-0	100.0	/0									
lov	va 77	20-00	40.7 /8	3-2	•	01.070	0-0	100.0	70									
No.	va 77 Player			s	Pts	FG	3FG	FT	OR	DR	TR	PF	А	то	Blk	Stl	Min	
No. 03	va 77 Player BOHANN	ON, JORD		s G	Pts	FG 4-12	3FG 3-9	FT 5-5	OR 1	5	6	2	8	3	0	0	34	
No. 03 05	va 77 Player BOHANN FREDRIC	ON, JORD		S G G	Pts 16 6	FG 4-12 2-5	3FG 3-9 1-3	FT 5-5 1-2	OR 1 0	5 0	6 0	2	8 0	3 1	0	0	34 30	
No. 03 05 10	Va 77 Player BOHANN FREDRIC WIESKAM	ON, JORD XK, CJ MP, JOE	AN	S G G G	Pts 16 6 12	FG 4-12 2-5 5-5	3FG 3-9 1-3 2-2	FT 5-5 1-2 0-0	OR 1 0 0	5 0 1	6 0 1	2 0 0	8 0 1	3 1 1	0 1 0	0 1 0	34 30 12	
No. 03 05 10 30	Va 77 Player BOHANN FREDRIC WIESKAN MCCAFF	ON, JORD XK, CJ MP, JOE ERY, CON	AN	s G G G	Pts 16 6 12 1	FG 4-12 2-5 5-5 0-2	3FG 3-9 1-3 2-2 0-1	FT 5-5 1-2 0-0 1-2	OR 1 0 0	5 0 1 3	6 0 1 3	2 0 0 3	8 0 1 3	3 1 1 0	0 1 0 0	0 1 0 0	34 30 12 31	
No. 03 05 10 30 55	Player BOHANN FREDRIC WIESKAN MCCAFF GARZA, I	ON, JORD XK, CJ MP, JOE ERY, CONI LUKA	AN	S G G G G C	Pts 16 6 12 1 21	FG 4-12 2-5 5-5 0-2 9-18	3FG 3-9 1-3 2-2 0-1 1-6	FT 5-5 1-2 0-0 1-2 2-3	OR 1 0 0 0 4	5 0 1 3 12	6 0 1 3 16	2 0 0 3 3	8 0 1 3 2	3 1 1 0 2	0 1 0 0 3	0 1 0 0	34 30 12 31 37	
No. 03 05 10 30 55 01	Player BOHANN FREDRIC WIESKAM MCCAFF GARZA, I TOUSSAI	ON, JORD XK, CJ MP, JOE ERY, CONI LUKA INT, JOE	AN	S G G G C G	Pts 16 6 12 1 21 6	FG 4-12 2-5 5-5 0-2 9-18 2-4	3FG 3-9 1-3 2-2 0-1 1-6 0-1	FT 5-5 1-2 0-0 1-2 2-3 2-4	OR 1 0 0 0 4 0	5 0 1 3 12 0	6 0 1 3 16 0	2 0 3 3 2	8 0 1 3 2 2	3 1 1 0 2 1	0 1 0 3 0	0 1 0 1 1 0	34 30 12 31 37 12	
No. 03 05 10 30 55 01 11	Player BOHANN FREDRIC WIESKAM MCCAFF GARZA, I TOUSSAI PERKINS	ON, JORD XK, CJ MP, JOE ERY, CONI LUKA INT, JOE S, TONY	AN	S G G G C G G G G G G G	Pts 16 6 12 1 21 6 0	FG 4-12 2-5 5-5 0-2 9-18 2-4 0-0	3FG 3-9 1-3 2-2 0-1 1-6 0-1 0-0	FT 5-5 1-2 0-0 1-2 2-3 2-4 0-0	OR 1 0 0 0 4 0 0	5 0 1 3 12 0 1	6 0 1 3 16 0 1	2 0 3 3 2 0	8 0 1 3 2 2 0	3 1 1 0 2 1 0	0 1 0 3 0 0	0 1 0 1 1 0 0	34 30 12 31 37 12 3	
No. 03 05 10 30 55 01 11 15	Player BOHANN FREDRIC WIESKAM MCCAFF GARZA, I TOUSSAI PERKINS MURRAY	ON, JORD XK, CJ MP, JOE ERY, CONI LUKA INT, JOE S, TONY , KEEGAN	NOR	S G G G G G G G G F	Pts 16 6 12 1 21 6 0 13	FG 4-12 2-5 5-5 0-2 9-18 2-4 0-0 5-6	3FG 3-9 1-3 2-2 0-1 1-6 0-1 0-0 0-0	FT 5-5 1-2 0-0 1-2 2-3 2-4 0-0 3-4	OR 1 0 0 0 4 0 0 3	5 0 1 3 12 0 1 3	6 0 1 3 16 0 1 6	2 0 3 3 2 0 2	8 0 1 3 2 2 0 0	3 1 1 2 1 0 0	0 1 0 3 0 0 3 3	0 1 0 1 0 0 0 0	34 30 12 31 37 12 3 27	
No. 03 05 10 30 55 01 11 15	Player BOHANN FREDRIC WIESKAM MCCAFF GARZA, LI TOUSSAL PERKINS MURRAY MCCAFF	ON, JORD XK, CJ MP, JOE ERY, CONI LUKA INT, JOE S, TONY	NOR	S G G G C G G G G G G G	Pts 16 6 12 1 21 6 0	FG 4-12 2-5 5-5 0-2 9-18 2-4 0-0	3FG 3-9 1-3 2-2 0-1 1-6 0-1 0-0	FT 5-5 1-2 0-0 1-2 2-3 2-4 0-0	OR 1 0 0 0 4 0 0 3 0	5 0 1 3 12 0 1 3 1	6 0 1 3 16 0 1 6 1	2 0 3 3 2 0 2 0	8 0 1 3 2 2 0	3 1 0 2 1 0 0 1	0 1 0 3 0 0	0 1 0 1 1 0 0	34 30 12 31 37 12 3	
No. 03 05 10 30 55 01 11 15 22	Player BOHANN FREDRIC WIESKAM MCCAFF GARZA, I TOUSSAI PERKINS MURRAY	ON, JORD XK, CJ MP, JOE ERY, CONI LUKA INT, JOE S, TONY , KEEGAN	NOR	S G G G G G G G G F	Pts 16 6 12 1 21 6 0 13 2	FG 4-12 2-5 5-5 0-2 9-18 2-4 0-0 5-6	3FG 3-9 1-3 2-2 0-1 1-6 0-1 0-0 0-0	FT 5-5 1-2 0-0 1-2 2-3 2-4 0-0 3-4	OR 1 0 0 0 4 0 0 3	5 0 1 3 12 0 1 3	6 0 1 3 16 0 1 6	2 0 3 3 2 0 2	8 0 1 3 2 2 0 0	3 1 1 2 1 0 0	0 1 0 3 0 0 3 3	0 1 0 1 0 0 0 0 0	34 30 12 31 37 12 3 27	
No. 03 05 10 30 55 01 11 15 22	Va 77 Player BOHANN FREDRIC WIESKAM MCCAFF GARZA, I TOUSSAI PERKINS MURRAY MCCAFF TEAM TOTALS	ON, JORD XK, CJ MP, JOE ERY, CONI LUKA INT, JOE S, TONY , KEEGAN ERY, PATR	NOR	S G G G G G G G G F	Pts 16 6 12 1 21 6 0 13 2	FG 4-12 2-5 5-5 0-2 9-18 2-4 0-0 5-6 1-3	3FG 3-9 1-3 2-2 0-1 1-6 0-1 0-0 0-0 0-0 0-1	FT 5-5 1-2 0-0 1-2 2-3 2-4 0-0 3-4 0-0	OR 1 0 0 4 0 0 3 0 2	5 0 1 3 12 0 1 3 1 0	6 0 1 3 16 0 1 6 1 2	2 0 3 3 2 0 2 0 0	8 0 1 3 2 2 0 0 1	3 1 0 2 1 0 0 1 1	0 1 0 3 0 0 3 0 0	0 1 0 1 0 0 0 0 0	34 30 12 31 37 12 3 27 15	
No. 03 05 10 30 55 01 11 15 22 Shoc	Va 77 Player BOHANN FREDRIC WIESKAM MCCAFFI GARZA, IL TOUSSAI PERKINS MURRAY, MCCAFFI TEAM TOTALS adding By Period	ON, JORD SK, CJ MP, JOE ERY, CONI LUKA INT, JOE S, TONY , KEEGAN ERY, PATR	AN NOR RICK	S G G G G G G G G F F	Pts 16 6 12 1 21 6 0 13 2 77	FG 4-12 2-5 5-5 0-2 9-18 2-4 0-0 5-6 1-3 28-55	3FG 3-9 1-3 2-2 0-1 1-6 0-1 0-0 0-0 0-1 7-23	FT 5-5 1-2 0-0 1-2 2-3 2-4 0-0 3-4 0-0 3-4 0-0	OR 1 0 0 4 0 3 0 2 10	5 0 1 3 12 0 1 3 1 0 26	6 0 1 3 16 0 1 6 1 2 36 <i>Reboul</i>	2 0 3 3 2 0 2 0 0 0 12 nds: 1,	8 0 1 3 2 2 0 0 1 1 17	3 1 0 2 1 0 0 1 1	0 1 0 3 0 0 3 0 0	0 1 0 1 0 0 0 0 0	34 30 12 31 37 12 3 27 15	
No. 03 05 10 30 55 01 11 15 22 Shoc Peri	Va 77 Player BOHANN FREDRIC WIESKAM MCCAFFI GARZA, IL TOUSSAI PERKINS MURRAY, MCCAFFI TEAM TOTALS adding By Period	ON, JORD XK, CJ MP, JOE ERY, CONI LUKA INT, JOE S, TONY , KEEGAN ERY, PATR	NOR	S G G G G G G G G F	Pts 16 6 12 1 21 6 0 13 2 77	FG 4-12 2-5 5-5 0-2 9-18 2-4 0-0 5-6 1-3	3FG 3-9 1-3 2-2 0-1 1-6 0-1 0-0 0-0 0-0 0-1	FT 5-5 1-2 0-0 1-2 2-3 2-4 0-0 3-4 0-0 3-4 0-0 14-20	OR 1 0 0 4 0 0 3 0 2 10 15 15 15 15 15 15 15 15 15 15	5 0 1 3 12 0 1 3 1 0 26	6 0 1 3 16 0 1 6 1 2 36 <i>Rebout</i> 2nd-02	2 0 3 3 2 0 2 0 0 2 0 0 0 12 12 nds: 1,::16	8 0 1 3 2 2 0 0 1 1 17	3 1 0 2 1 0 0 1 1	0 1 0 3 0 0 3 0 0	0 1 0 1 0 0 0 0 0	34 30 12 31 37 12 3 27 15	

Period	FG	FG%	3FG	3FG%	FT	1		adball Rebounds: 1,0 st EG: 2nd-02:16		
1st Half	14-29	48%	4-13	31%	3-4	7		gest Run: 10-0		
2nd Half	14-26	54%	3-10	30%	11-16	6		gest lead: By 12 at 2nd- thnical Fouls: None.	17:50	
Game	28-55	50.9%	7-23	30.4%	14-20	70.	0%	nnical Fouls: None.		
Game Notes:				Score	1st	2nd	тот	Points	WIS	U-I
Officials: Bo Bor Green	roski, D.J. Carst	ensen, Courtr	ey	WIS	26	47	73	In the Paint	32	38
Attendance: 582	,			U-I	35	42	77	Off Turns	9	3
								2nd Chance	7	8
Start Time: 12:3 End Time: 02:42				WIS led for 5		or 27:40.		Fast Break	4	5
Game Duration:				Game was tie Times tied: 9		hanges:	10	Bench	36	21
Conference Gan	ne;			rinca dec. o		a na ngwa.		Per Poss	1.106 31/66	1.222

Game 28 - #5 Iowa 62, Wisconsin 57

																	_	
						Same To	tals I	n vs lov Final Stat	istic								-	2
			Mar	ch 12	2, 20	21 at Lu	cas Oil	Stadium	- Ine	dianap	olis,	IN					B	
Wis	consin	57																
No.	Player			s	Pts	FG	3FG	FT	OR	DR	TR	PF	Α	TO	Blk	Stl	Min	+/-
00	TRICE, D	MITRIK		G	19	8-17	3-7	0-0	0	2	2	2	2	2	0	0	38	-3
02	FORD, A	LEEM		F	5	2-4	1-2	0-0	2	6	8	1	0	3	1	0	28	1
05	WAHL, T	YLER		F	2	1-3	0-0	0-0	1	4	5	2	2	3	1	2	25	-8
34	DAVISON	N, BRAD		G	10	3-7	2-5	2-2	0	3	3	4	3	0	0	0	34	-2
35	REUVER	S, NATE		F	2	1-2	0-0	0-0	1	0	1	2	0	1	0	0	13	-3
01	DAVIS, J	ONATHA	N	G	2	1-4	0-0	0-0	0	5	5	1	3	2	1	1	23	-2
11	POTTER	. MICAH		С	17	6-17	1-3	4-4	4	4	8	3	0	1	1	0	27	-2
12	ANDERS	ON, TRE	VOR	G	0	0-3	0-0	0-0	0	1	1	0	1	0	0	0	12	-6
	TEAM								1	1	2	0		2				
	TOTALS				57	22-57	7-17	6-6	9	26	35	15	11	14	4	3	200	
Shoot Peric	ing By Period d	FG	FG%	3F	G	3FG%	FT	FT		Deadball			0					
1st I		14-31	45%	4-	9	44%	0-0	0		Last FG: Biggest F								
2nd	Half	8-26	31%	3-	8	38%	6-6	100		Largest k Technica				41				
Gar	ne	22-57	38.6%	7-1	7	41.2%	6-6	100.09	%	төсттса	Pouls.	NOTE.						

lowa 62

Player	S	Pts	FG	3FG	FT	OR	DR	TR	PF	Α	то	Blk	Stl	Min	+/-
BOHANNON, JORDAN	G	11	3-9	1-6	4-4	0	1	1	2	3	2	0	1	30	4
FREDRICK, CJ	G	7	3-7	1-3	0-0	0	2	2	2	2	2	0	1	32	6
WIESKAMP, JOE	G	10	5-13	0-4	0-1	2	5	7	2	1	1	1	0	35	0
MCCAFFERY, CONNOR	G	0	0-3	0-3	0-0	0	4	4	3	6	1	0	3	28	4
GARZA, LUKA	С	24	10-15	0-2	4-5	4	5	9	2	3	0	4	1	38	4
TOUSSAINT, JOE	G	2	1-6	0-0	0-0	1	2	3	2	3	2	0	0	10	1
PERKINS, TONY	G	0	0-0	0-0	0-0	0	0	0	0	0	0	0	0	1	0
MURRAY, KEEGAN	F	6	3-9	0-2	0-0	3	2	5	2	0	0	3	0	15	1
MCCAFFERY, PATRICK	F	2	1-2	0-0	0-0	2	2	4	0	0	0	2	0	13	5
TEAM						0	2	2	0		0				
TOTALS		62	26-64	2-20	8-10	12	25	37	15	18	8	10	6	200	
	Player BOHANNON, JORDAN FREDRICK, CJ WIESKAMP, JOE MCCAFFERY, CONNOR GARZA, LUKA TOUSSAINT, JOE PERKINS, TONY MURRAY, KEEGAN MUCRAFFERY, PATRICK TEAM	Player S BOHANNON, JORDAN G FREDRICK, CJ G WIESKAMP, JOE G MCGAFFERY, CONNOR G GARZA, LUKA C TOUSSAINT, JOE G PERKINS, TONY G MURRAY, KEEGAN F MCCAFFERY, PATRICK F TEAM	Pisyer S Pis BOHANNON, JORDAN G 11 FREDRICK, CJ G 11 FREDRICK, CJ G 10 MCGAFFERY, CONNOR G 00 MCGAFFERY, CONNOR G 02 TOUSSAINT, JOE G 2 MURRAY, KEEGAN F 6 MURRAY, KEEGAN F 6 MCCAFFERY, PATRICK F 2 TEAM ************************************	Payser S Pts FG BOHANNON, JORDAN G 11 3-9 FREDRICK, CJ G 7 3-7 WIESKAMP, JOE G 10 5-13 MCCAFFERY, CONNOR G 0 0-3 GARZA, LUKA C 24 10-15 TOUSSAINT, JOE G 2 1-6 PERKINS, TONY G 0 0-3 MURRAY, KEEGAN F 6 3-9 MCCAFFERY, PATRICK F 2 1-2 TEAM TEAM F 2 1-2	Pisser S Pis FG 3FG BOHANNON, JORDAN G 11 3-9 1-6 FREDRICK, CJ G 7 3-7 1-3 MIESKAMP, IOE G 10 1-3 0-4 MCGAFFERY, CONNOR G 0 0-3 0-3 GARZA, LUKA C 24 10-15 0-2 TUJSSAINT, JOE G 2 1-6 0-0 PERKINS, TONY G 0 0-3 0-3 MURRAY, KEEGAN F 2 1-6 0-0 PERKINS, TONY G 0 0-0 0-2 MURRAY, KEEGAN F 6 3-9 0-2 MCCAFFERY, PATRICK F 2 1-2 0-0 TEAM TEAM F 2 1-2 0-0	Payer S Pis FG 3FG FT BOHANNON, JORDAN G 11 3.9 1.6 4.4 FREDRICK, CJ G 7 3.7 1.3 0.0 WIESKAMP, JOE G 10 3.1 0.4 0.1 MCGAFFERY, CONNOR G 0 0.3 0.3 0.0 GARZA, LUKA C 2 1.6 0.0 0.0 FULSSAINT, JOE G 2 1.6 0.0 0.0 PERKINS, TONY G 0 0.40 0.0 0.0 MURRAY, KEEGAN F 6 9 0.2 0.0 MURRAY, KEEGAN F 2 1.2 0.0 0.0 TEAM TEAM F 2 1.2 0.0 0.0	Pisser S. Piss FG 3FG FT OR BOHANNON, JORDAN G 11 3-9 1-6 4-4 0 FREDRICK, CJ G 7 3-7 1-3 0-0 0 VIESKAMP, IOE G 0 0-3 0-3 0-4 0 MCGAFFERY, CONNOR G 0 0-3 0-3 0-0 0 GARZA, LUKA C 24 10-15 0-2 4-5 4 TOUSSAINT, JOE G 2 1-6 0-0 0-0 1 PERKINS, TONY G 0 0-0 0-0 0-0 1 MURRAY, KEEGAN F 6 9-0 0-2 0-0 3 MCCAFFERY, PATRICK F 2 1-2 0-0 0-2 2	Pisser S. Piss FG 3FG FT OR DR BOHANNON, JORDAN G 11 3.9 1-6 4.4 0 1 FREDRICK, CJ G 7 3-7 1-3 0-0 0 2 WIESKAMP, IOE G 0 0-3 0-3 0-0 0 4 GARZA, LUKA C 24 10-15 0-2 4-5 10USSAINT, JOE G 2 1-6 0-0 0-0 1 2 PERKINS, TONY G 0 0-0 0-0 0-0 0 0 MURRAY, KEEGAN F 6 39 0-2 0-0 3 2 2 MURRAY, KEEGAN F 2 1-2 0-0 0 0 2	$\begin{tabular}{ c c c c c c c c c c c c c c c c c c c$	$ \begin{array}{c c c c c c c c c c c c c c c c c c c $	$ \begin{array}{c c c c c c c c c c c c c c c c c c c $	Pisser S Pis FG SFG FG FT OR TR PF A TO BOHANNOV, ORDAN G 11 3.9 16 4.4 0 1 2.3 2 2 2 PREDRICK, CJ G 7 3.7 1.3 0.0 0 2 2 2 2 2 2 WIESKAMP, JOE G 10 5.13 0.4 0.1 2 3 2 3 2 3 2 3 1 MCARFEEY, CONNOR G 0 0.3 0.4 0.4 4 3 6 1 GARZA, LUKA C 2 14 15 9 2 3 2 3 2 3 2 3 2 3 2 3 2 3 2 3 2 3 2 3 2 3 2 3 2 3 2 3 2 3 2 3	Pisser S Pis FG 3F G FG FT OR TR PF A TO Bit BOHANNON, JORDAN G 11 39 16 4.4 0 1 2 1 1 1 3 3 0.0 0 2 2 2 2 0	Pisyer S PIG FG 3FG FI OR TR PR A TO BR DB BOHANNON, JORDAN G 11 39 1-6 4.4 0 1 2 2 0 1 FREDRICK, CJ G 7 3-7 1-3 0-0 0 2 2 2 2 0 1 MIESKAMP, OE G 0 0-3 0-4 0-1 2 5 2 2 2 0 1 1 0 0 2 2 2 0 1 1 0 0 2 2 2 0 1 1 0	Pisyer S Pis FG 3FG FF OR R PR A TO Bit SH Min BOHANNON, JORDAN G 11 3.9 1.6 4.4 0 1 2 3.2 0.1 3.0 FREDRICK, CJ G 7 3.7 1.3 0.0 0 2 2 2 0 1 3.9 VIESKAMP, JOE G 10 5.1 0.4 0.1 2 5 2 1 1 0.3 MCGAFFERY, CONNOR G 0 0.3 0.4 0.0 4 4 3 6 1 0.3 28 GARZA, LUKA C 24 10.15 0.2 4.5 4 5 9 2 3 0

Shooting By Pe Period 1st Half 2nd Half Game all Rebounds: 2,0 7: 2nd-01:31 Run: 7-0 lead: By 7 at 1st-10:48 al Fouls: None. Deadball Rebo Last FG: 2nd-0 Biggest Run: 7 Largest lead: E Technical Foul FG 11-28 15-36 26-64 FG% 3FG 39% 0-10 42% 2-10 40.6% 2-20 3FG% 00% 20% 10.0% FT 4-5 4-5 **8-10** FT% 80% 80% 80.0% Score WIS IOW Game Notes: Officials: D.J. Carste 1st 2nd 25 тот Points In the Pair Off Turns WIS IOW en, Rob Riley, Lewis Garriso 57 62 26 Start Time: 09:25 PM ET End Time: 11:23 PM ET Game Duration: 1:57 Neutral Court; WIS led for 17:57. IOW led for 17:56. Game was tied for 4:07. Times tied: 5 Lead Changes: 9 Fast Brea Benc Per P 10



Game 29 - #3 Illinois 82, #5 Iowa 71

Game 30 - #8 Iowa 86, Grand Canyon 74

		Ма	rch 13		ame		Fin	inois al Statis adium -			lis, IM	N					B	
lowa 7											-					~		
No. Pla 03 BO			G	Pts 20	FG 6-15	3F		FT 3-4	OR 0	DR 2	7R 2	PF 2	A 6	<u>то</u> 2	Blk	Stl 1	Min 38	+/-
	DHANNON, JOF	KDAN																
	REDRICK, CJ		G	4	2-5	0-0		0-0	0	1	1	0	1	1	0	0	23	2
	ESKAMP, JOE		G	12 2	4-12			1-2	3	4		2	1	0	1	1	37	-10
	CCAFFERY, CC	NNOR			0-0	0-1		2-2 5-6	0	5	5	4	3	2	1	0	27	-4
	ARZA, LUKA		С	21	8-21				3		12	4	2	3	1	3	35	-12
	USSAINT, JOE		G	0	0-0	0-0		0-0	0	1	1	0	2	2	0	0	6	-3
	RKINS, TONY		G	4	2-4	0-0		0-0	0	1	1	2	1	0	0	0	5	0
	JRRAY, KEEGA		F	4	2-5	0-		0-0	0	4	4	2	1	1	0	0	19	-7
	CCAFFERY, PA		F	4	2-2	0-0		0-0	0	1	1	1	2	1	0	0	11	-10
	GUNDELE, JOS	н	С	0	0-0	0-0	0	0-0	0	0	0	1	0	0	0	0	1	1
	AM								0	1	1	0		0				
то	TALS			71	26-6	4 8-2	24 1	1-14	6	29	35	18	19	12	3	5	200	
Shootina B	Rv Period																	
Period	FG	FG%	3FG		3FG%		FT	FT%	1 10	eadball R ist FG: 2r	ebouna id-03:4	fs: 2,0 2						
1st Half		48%	6-13		46%		1-3	33%	Bi	ggest Ru	n: 8-0							
2nd Half	f 11-33	33%	2-11		18%	6 10)-11	91%	Le	argest lea Ichnical F	d: By 3	at 1st-	-15:22					
	26-64	40.6%	8-24	3	33.3%	6 11	-14	78.6%		crimical r	ouls: N	one.						
Illinois No. Play	s 82 yer	40.6%	8-24	s G	33.3% Pts 9	FG 3-10	-14 3FG	78.6%	0		TR	PF	<u>A</u>	<u>то</u> 0	Blk 2	<u>Sti</u>	Min 31	+/-
Illinois No. Play 01 FR/	s 82 _{yer} AZIER, TRENT		8-24	s G	Pts	FG	3FG	FT	0	<u>r dr</u> 0 1	<u>TR</u> 1	PF 1		0	2	1	31	0
Illinois No. Play 01 FRJ 03 GR	s 82 _{yer} AZIER, TRENT ANDISON, JAC		8-24	S G F	Pts 9 4	FG 3-10 2-4	3FG 1-5 0-2	FT 2-2 0-0	0	<u>r dr</u> 0 1 0 1	<u>TR</u> 1	PF	5 1	0	2 0	1	31 21	0 20
Illinois No. Play 01 FRJ 03 GR 11 DO	s 82 _{yer} AZIER, TRENT ANDISON, JAC DSUNMU, AYO	СОВ	8-24	S G F G	Pts 9 4 18	FG 3-10	3FG 1-5	FT 2-2	0	<u>r dr</u> 0 1	TR 1 1 7	PF 1 0	5	0 1 5	2	1	31	0 20 9
Illinois <u>No. Play</u> 01 FR 03 GR 11 DO 21 CO	s 82 _{yer} Azier, trent Andison, Jac Sunmu, Ayo Ockburn, kop	СОВ	8-24	S G F G C	Pts 9 4 18 26	FG 3-10 2-4 7-16 11-17	3FG 1-5 0-2 0-1 0-0	FT 2-2 0-0 4-5 4-7	0	<u>R DR</u> 0 1 0 1 0 7 4 4	TR 1 1 7 8	PF 1 0 1 4	5 1 9 1	0 1 5 0	2 0 0	1 2 0	31 21 39 24	0 20 9 24
Illinois <u>No. Play</u> 01 FR 03 GR 11 DO 21 CO 44 MIL	AZIER, TRENT AZIER, TRENT SUNMU, AYO CKBURN, KOF LLER, ADAM	COB	8-24	S G F G C G	Pts 9 4 18 26 8	FG 3-10 2-4 7-16 11-17 2-7	3FG 1-5 0-2 0-1 0-0 2-6	FT 2-2 0-0 4-5 4-7 2-2	0	R DR 0 1 0 1 0 7 4 4 0 2	TR 1 1 7 8 2	PF 1 0 1 4 0	5 1 9 1 2	0 1 5 0	2 0 0 1 0	1 2 0 0	31 21 39 24 21	0 20 9 24 15
No. Play 01 FRJ 03 GR 11 DO 21 CO 44 MIL 05 CU	s 82 AZIER, TRENT ANDISON, JAG DSUNMU, AYO DCKBURN, KOF LLER, ADAM IRBELO, ANDR	COB 11 E		S G F G C G G	Pts 9 4 18 26 8 12	FG 3-10 2-4 7-16 11-17 2-7 6-8	3FG 1-5 0-2 0-1 0-0 2-6 0-1	FT 2-2 0-0 4-5 4-7 2-2 0-0	0	R DR 0 1 0 1 0 7 4 4 0 2 0 7	TR 1 1 7 8 2 7	PF 1 0 1 4 0 2	5 1 9 1 2 3	0 1 5 0 0 0	2 0 1 0	1 2 0 0 0 3	31 21 39 24 21 29	0 20 9 24 15 7
No. Play 01 FRJ 03 GR 11 DO 21 CO 44 MIL 05 CU 13 BO	s 82 AZIER, TRENT ANDISON, JAC SSUMMU, AYO OCKBURN, KOF LLER, ADAM IRBELO, ANDR SMANS-VERD	COB TI E ONK, BENJ		S G F G C G G F	Pts 9 4 18 26 8 12 0	FG 3-10 2-4 7-16 11-17 2-7 6-8 0-0	3FG 1-5 0-2 0-1 0-0 2-6 0-1 0-0	FT 2-2 0-0 4-5 4-7 2-2 0-0 0-0	0	R DR 0 1 0 7 4 4 0 2 0 7 0 0	TR 1 7 8 2 7 0	PF 1 0 1 4 0 2 0	5 1 9 1 2 3 0	0 1 5 0 0 0 0	2 0 1 0 1 0	1 2 0 0 0 3 0	31 21 39 24 21 29 3	0 20 9 24 15 7 -1
No. Play 01 FR 03 GR 11 DO 21 CO 44 MIL 05 CU 13 BO 15 BE	s 82 AZIER, TRENT RANDISON, JAG SSUNMU, AYO DCKBURN, KOF LLER, ADAM IRBELO, ANDR ISMANS-VERD ZHANISHVILI,	COB II E ONK, BEN, GIORGI		SGFGCGGFF	Pts 9 4 18 26 8 12 0 3	FG 3-10 2-4 7-16 11-17 2-7 6-8 0-0 1-3	3FG 1-5 0-2 0-1 0-0 2-6 0-1 0-0 0-0	FT 2-2 0-0 4-5 4-7 2-2 0-0 0-0 0-0 1-2	0	R DR 0 1 0 1 0 7 4 4 0 2 0 7 0 0 2 2	TR 1 1 7 8 2 7 0 4	PF 1 0 1 4 0 2 0 4	5 1 9 1 2 3 0 0	0 1 5 0 0 0 0 1	2 0 1 0 1 0 0	1 2 0 0 0 3 0 1	31 21 39 24 21 29 3 13	0 20 9 24 15 7 -1 -12
Illinois No. Play 01 FRJ 03 GR 11 DO 21 CO 44 MIL 05 CU 13 BO 15 BE; 20 WIL	s 82 AZIER, TRENT AXIDISON, JAC SSUNMU, AYO SCKBURN, KOF LLER, ADAM IRBELO, ANDR SMANS-VERD ZHANISHVILI, LLIAMS, DA'MC	COB II E ONK, BEN, GIORGI		S G F G C G G F	Pts 9 4 18 26 8 12 0	FG 3-10 2-4 7-16 11-17 2-7 6-8 0-0	3FG 1-5 0-2 0-1 0-0 2-6 0-1 0-0	FT 2-2 0-0 4-5 4-7 2-2 0-0 0-0	0	R DR 0 1 0 7 4 4 0 2 0 7 0 0 2 2 2 7	TR 1 7 8 2 7 0 4 9	PF 1 0 1 4 0 2 0 4 2	5 1 9 1 2 3 0	0 1 5 0 0 0 0 1 1	2 0 1 0 1 0	1 2 0 0 0 3 0	31 21 39 24 21 29 3	0 20 9 24 15 7 -1
01 FR 03 GR 11 DO 21 CO 44 MIL 05 CU 13 BO 15 BE 20 WIL TE	5 82 AZIER, TRENT AXIDISON, JAC DSUNMU, AYO DCKBURN, KOP LLER, ADAM IRBELO, ANDR SMANS-VERD ZHANISHVILI, LLIAMS, DA'MC AM	COB II E ONK, BEN, GIORGI		SGFGCGGFF	Pts 9 4 18 26 8 12 0 3 2	FG 3-10 2-4 7-16 11-17 2-7 6-8 0-0 1-3 0-1	3FG 1-5 0-2 0-1 0-0 2-6 0-1 0-0 0-0	FT 2-2 0-0 4-5 4-7 2-2 0-0 0-0 0-0 1-2	0	R DR 0 1 0 1 0 7 4 4 0 2 0 7 0 0 2 2	TR 1 1 7 8 2 7 0 4	PF 1 0 1 4 0 2 0 4	5 1 9 1 2 3 0 0	0 1 5 0 0 0 0 1	2 0 1 0 1 0 0	1 2 0 0 3 0 1 0	31 21 39 24 21 29 3 13	0 20 9 24 15 7 -1 -12
No. Play 01 FR. 03 GR 11 DO 21 CO 44 MIL 05 CU 13 BO 15 BE: 20 WIL TE/	s 82 AZIER, TRENT AXIDISON, JAC SUNMU, AYO DICKBURN, KOF ULER, ADAM IRBELO, ANDR IRBELO, ANDR SMANS-VERD ZHANISHVILI, LLIAMS, DA'MC AM TALS	COB II E ONK, BEN, GIORGI		SGFGCGGFF	Pts 9 4 18 26 8 12 0 3 2	FG 3-10 2-4 7-16 11-17 2-7 6-8 0-0 1-3 0-1 32-66	3FG 1-5 0-2 0-1 0-0 2-6 0-1 0-0 0-0 0-0 0-0	FT 2-2 0-0 4-5 4-7 2-2 0-0 0-0 0-0 1-2 2-2	0	R DR 0 1 0 7 4 4 0 2 0 7 0 2 2 7 1 2 9 33 eadball R	TR 1 1 7 8 2 7 0 4 9 3 4 9 3 42	PF 1 0 1 4 0 2 0 4 2 0 4 4 2 0 1 4 4 2 0	5 1 9 1 2 3 0 0 1	0 1 5 0 0 0 0 1 1 0	2 0 1 0 1 0 2	1 2 0 0 3 0 1 0	31 21 39 24 21 29 3 13 20	0 20 9 24 15 7 -1 -12
Illinois No. Play 01 FR. 03 GR 11 DO 21 CO 21 CO 13 BO 15 BEJ 20 WIL TE/ TO Shooting B Period	s 82 yer AZIER, TRENT tANDISON, JAG DSUNMU, AYO DSUNMU, AYO DSUNMU, AYO DSUNMU, AYO DSUNMU, AYO MANS-VERD ZHANISHVILI, LLIAMS, DA'MC AM TALS Sy Period FG	COB E ONK, BEN, GIORGI DNTE F6% 49%	JAMIN	SGFGCGGFF	Pts 9 4 18 26 8 12 0 3 2 82 82 82 3FG9 22%	FG 3-10 2-4 7-16 11-17 2-7 6-8 0-0 1-3 0-1 32-66 4 6 7	3FG 1-5 0-2 0-1 0-0 2-6 0-1 0-0 0-0 0-0 0-0 3-15	FT 2-2 0-0 4-5 4-7 2-2 0-0 0-0 1-2 2-2 15-20 15-20 FT% 64%	0 0	R DR 0 1 0 1 0 7 0 2 0 7 0 0 2 2 7 2 9 33 eadball R: eadball R: st FG: 2r 9	TR 1 1 7 8 2 7 0 4 9 3 3 4 2 9 3 3 42 ebourna id-01:5/i: 9-0	PF 1 0 1 4 0 2 0 0 4 2 0 0 14 14	5 1 9 1 2 3 0 0 1 22	0 1 5 0 0 0 0 0 1 1 1 0 8	2 0 1 0 1 0 2	1 2 0 0 3 0 1 0	31 21 39 24 21 29 3 13 20	0 20 9 24 15 7 -1 -12
Illinois No. Play 01 FR. 03 GR 11 DO 21 CO 44 MIL 05 CU 13 BO 15 BE: 20 WIL TEV TO Shooting B Period 1st Half Scooling Contents	s 82 AZIER, TRENT AANDISON, JAC SUNMU, AYO OCKBURN, KOF LLER, ADAM SMANS-VERD ZHANISHVILI, LLIAMS, DA'MC AM TALS 39 Period FG 18-37	COB II E ONK, BEN, GIORGI INTE F6%	JAMIN 3FG	SGFGCGGFF	Pts 9 4 18 26 8 12 0 3 2 82 82	FG 3-10 2-4 7-16 11-17 2-7 6-8 0-0 1-3 0-1 32-66 4 6 7	3FG 1-5 0-2 0-1 0-0 2-6 0-1 0-0 0-0 0-0 0-0 3-15	FT 2-2 0-0 4-5 4-7 2-2 0-0 0-0 1-2 2-2 2-2 15-20	0 0	R DR 0 1 0 7 4 4 0 2 0 7 0 0 2 2 9 33 eadball R FG: 2r ggest Rungest	TR 1 1 7 8 2 2 7 7 0 4 9 3 3 42 42 8 bound d-01:5 7 :9-0 1 :9-9 1 :9-1 :9-	PF 1 0 1 4 0 2 0 4 2 0 4 2 0 14 14 14 14 14 14 14	5 1 9 1 2 3 0 0 1 22	0 1 5 0 0 0 0 0 1 1 1 0 8	2 0 1 0 1 0 2	1 2 0 0 3 0 1 0	31 21 39 24 21 29 3 13 20	0 20 9 24 15 7 -1 -12
Illinois No. Play 01 FR. 03 GR 11 DO 021 CO 44 MIL 05 CU 13 BO 15 BE; 20 WIL TE: TO Shooting B Period 1st Half 2nd Half	s 82 AZIER, TRENT AANDISON, JAC SUNMU, AYO OCKBURN, KOF LLER, ADAM SMANS-VERD ZHANISHVILI, LLIAMS, DA'MC AM TALS 39 Period FG 18-37	COB E ONK, BEN, GIORGI DNTE F6% 49%	JAMIN <u>3FG</u> 2-9	SGFGCGGFFG	Pts 9 4 18 26 8 12 0 3 2 82 82 82 3FG9 22%	FG 3-10 2-4 7-16 11-17 2-7 6-8 0-0 1-3 0-1 32-66 6 6 7 6 7 6 7 6 7 6 7 6 7 7 6 7 7 7 7 7 7 7 7 7 7 7 7 7	3FG 1-5 0-2 0-1 0-0 2-6 0-1 0-0 0-0 0-0 0-0 3-15 FT 7-11	FT 2-2 0-0 4-5 4-7 2-2 0-0 0-0 1-2 2-2 15-20 15-20 FT% 64%	D LE BE	R DR 0 1 0 1 0 7 0 2 0 7 0 0 2 2 7 2 9 33 eadball R: rest FG: 2r 9gest Ru	TR 1 1 7 8 2 2 7 7 0 4 9 3 3 42 42 8 bound d-01:5 7 :9-0 1 :9-9 1 :9-1 :9-	PF 1 0 1 4 0 2 0 4 2 0 4 2 0 14 14 14 14 14 14 14	5 1 9 1 2 3 0 0 1 22	0 1 5 0 0 0 0 0 1 1 1 0 8	2 0 1 0 1 0 2	1 2 0 0 3 0 1 0	31 21 39 24 21 29 3 13 20	0 20 9 24 15 7 -1 -12
Illinois No. Play 01 FR. 03 GR 11 DO 021 CO 44 MIL 05 CU 13 BO 15 BE: 20 WIL TO TO Shooding B Period 1st Half 2nd Halt Game Comparison	s 82 yer AZIER, TRENT AZUER, TRENT AZUER, TRENT SUNMU, AYO SUNMU, AYO S	COB II E ONK, BEN. GIORGI INTE FG% 49% 48%	JAMIN <u>3FG</u> 2-9 1-6	S G F G C G G F F G C G G F F G C G G F S C S C S S F G C G S S S S S S S S S S S S S S S S S	Pts 9 4 18 26 8 12 0 3 2 2 8 2 2 9 22% 17% 20.0%	FG 3-10 2-4 7-16 11-17 2-7 6-8 0-0 1-3 0-1 32-66 6 7 6 7 6 15 6 15	3FG 1-5 0-2 0-1 0-0 2-6 0-1 0-0 0-0 0-0 0-0 3-15 FT FT 8-9 -20	FT 2-2 0-0 4-5 4-7 2-2 0-0 1-2 2-2 15-20 FT% 64% 89% 75.0%	Di Lie Le Te	R DR 0 1 0 1 0 7 4 4 0 2 0 7 0 0 2 2 7 1 2 2 9 33 eadball R Russt FG: 2r start FG: 2r ggest Rungest loas wrigest loas kchnical F	TR 1 1 7 8 8 2 7 0 4 9 9 3 4 2 9 9 3 4 2 4 2 8 9 9 3 4 2 8 9 9 3 4 2 0 4 4 2 9 9 3 3 4 2 8 8 8 8 8 8 8 9 9 3 8 8 8 8 8 8 9 8 9 8	PF 1 0 1 4 0 2 0 4 2 0 4 2 0 14 14 14 14 14 14 14	5 1 9 1 2 3 0 0 1 22	0 1 5 0 0 0 0 1 1 0 8 8	2 0 1 0 1 0 2 6	1 2 0 0 0 3 0 1 0 7	31 21 39 24 21 29 3 13 20 200	0 20 9 24 15 7 -1 -12
Illinois No. Play 01 FR. 03 GR 11 DO 021 CO 44 MIL 05 CU 13 BO 15 BE; 20 WIL TEV TO Shooting B Period 1st Half 2nd Half Game Nets: B Same Nets: B	s 82 yer AZIER, TRENT AZIER, TRENT ANDISON, JAKONSON, JAKONSON	COB T E ONK, BEN. GIORGI DNTE FG% 49% 48% 48.5%	JAMIN 3FG 2-9 1-6 3-15	S G F G C G G F F G C G G F F G C G G F S C S C S S F G C G S S S S S S S S S S S S S S S S S	Pts 9 4 18 26 8 12 0 3 2 2 8 2 2% 17% 20.0% Score	FG 3-10 2-4 7-16 11-17 2-7 6-8 0-0 1-3 0-1 32-66 6 7 6 7 6 7 6 7 6 7 6 7 7 6 7 7 7 7	3FG 1-5 0-2 0-1 0-0 2-6 0-1 0-0 0-0 0-0 0-0 0-0 3-15 FT 7-11 8-9 -20 1st	FT 2-2 0-0 4-5 4-7 2-2 0-0 0-0 1-2 2-2 15-20 FT% 64% 89% 75.0% 2nd		R DR 0 1 0 1 0 7 4 4 0 7 4 4 0 7 0 0 2 2 9 33 ead/ball R Rggest Rung schnical F Point	TR 1 1 7 8 2 7 0 4 9 3 42 9 3 42 ebourned id-01:50 1:50 1:50 1:50 1:50 1:50 1:50 1:50	PF 1 0 1 4 0 2 0 4 2 0 4 4 2 0 1 4 4 2 0 1 4 4 2 0 4 4 2 0 4 4 2 0 4 4 2 0 4 4 2 0 4 4 0 2 0 4 4 0 1 4 0 1 4 0 1 4 0 1 4 0 1 4 1 1 1 1	5 1 9 1 2 3 0 0 1 22	0 1 5 0 0 0 0 1 1 0 8 8 26	2 0 1 0 1 0 2 6	1 2 0 0 3 0 1 0 7	31 21 39 24 21 29 3 13 20 200	0 20 9 24 15 7 -1 -12
Illinois No. Play 01 FR. 03 GR 11 DO 21 CO 44 MIL 05 CU 13 BO 15 BE 20 WIL TEC TO Shooting B Period 1st Half Came Game Note Game Note	s 82 yer AZIER, TRENT AZIER, TRENT ANDISON, JAKONSON, JAKONSON	COB T E ONK, BEN. GIORGI DNTE FG% 49% 48% 48.5%	JAMIN 3FG 2-9 1-6 3-15	S G F G C G G F F G C G G F F G C G G F G C G G F G C G G F G C G G F G C G G F G C G G F G G G G	Pts 9 4 18 26 8 12 0 3 2 2 2 2 2 2 2 2 2 2 2 2 2 2 2 2 2	FG 3-10 2-4 7-16 11-17 2-7 6-8 0-0 1-3 0-1 32-66 4 6 7 6 15 15 15 15 15 15 15 15 15 15	3FG 1-5 0-2 0-1 0-0 2-6 0-1 0-0 0-0 0-0 0-0 0-0 3-15 FT 7-11 8-9 -20 1st 37	FT 2-2 0-0 4-5 4-7 2-2 0-0 1-2 2-2 15-20 FT% 64% 89% 89% 75.0% 2nd 34	0 0 0 0 0 0 0 0 0 0 0 0 0 0 0 0 0 0 0	R DR 0 1 0 7 4 4 0 2 0 7 4 4 0 2 2 7 1 2 9 33 eadball R gegest Ru gggest Ru gggest Ru Point in th	TR 1 1 7 8 8 2 7 0 4 9 9 3 4 2 9 9 3 4 2 4 2 8 9 9 3 4 2 8 9 9 3 4 2 0 4 4 2 9 9 3 3 4 2 8 8 8 8 8 8 8 9 9 3 8 8 8 8 8 8 9 8 9 8	PF 1 0 1 4 0 2 0 4 2 0 4 4 2 0 1 4 4 2 0 1 4 4 2 0 4 4 2 0 4 4 2 0 4 4 2 0 4 4 2 0 4 4 0 2 0 4 4 0 1 4 0 1 4 0 1 4 0 1 4 0 1 4 1 1 1 1	5 1 9 1 2 3 0 0 1 22	0 1 5 0 0 0 0 1 1 0 8 8	2 0 1 0 2 6 6 W 4	1 2 0 0 0 3 0 1 0 7	31 21 39 24 21 29 3 13 20 200	0 20 9 24 15 7 -1 -12
Illinois No. Play 01 FR 03 GR 11 DO 21 CO 44 MIL 05 CU 13 BO 15 BE: 20 WIL TE: 20 WIL TE: 20 WIL TE: 5hooting B Period Game Note Game Note StartTime:	s 82 yer AZIER, TRENT AZIER, TRENT AZIER, TRENT ANDISON, JAAN VERUEN, KOCKBURN, KOCKBURN, KOCKBURN, KOCKBURN, KOCKBURN, KOCKBURN, KOCKBURN, KOCKBURN, SCHORT By Penol F 18-37 f 14-29 32-66 Storoski, Rob Riling Storoski, Rob Riling	COB T E ONK, BEN. GIORGI DNTE FG% 49% 48% 48.5%	JAMIN 3FG 2-9 1-6 3-15	S G F G C G G F F G C G G F F G C G G F G C G G F G C G G F G C G G F G C G G F G C G G F G G G G	Pts 9 4 18 26 8 12 0 3 2 2 8 2 2% 17% 20.0% Score	FG 3-10 2-4 7-16 11-17 2-7 6-8 0-0 1-3 0-1 32-66 4 6 7 6 15 15 15 15 15 15 15 15 15 15	3FG 1-5 0-2 0-1 0-0 2-6 0-1 0-0 0-0 0-0 0-0 0-0 3-15 FT 7-11 8-9 -20 1st 37	FT 2-2 0-0 4-5 4-7 2-2 0-0 1-2 2-2 15-20 FT% 64% 89% 89% 75.0% 2nd 34		R DR 0 1 0 1 0 7 4 4 0 2 0 7 0 0 0 2 2 7 9 33 eastbf/s: 2:rgset leastball R rgsets leastball R represent leastball R represent leastball R - - -	TR 1 1 7 8 2 7 0 4 9 3 42 42 42 42 42 42 42 42 42 42	PF 1 0 1 4 0 2 0 4 2 0 4 4 2 0 14 4 2 0 14 4 8: 1,0 0 4 4 4 2 0 1 4 4 2 0 1 1 4 2 0 1 4 1 2 0 1 4 1 2 0 1 1 1 1 4 1 2 0 1 1 1 1 1 1 1 1 1 1 1 1 1 1 1 1 1	5 1 9 1 2 3 0 0 1 22	0 1 5 0 0 0 0 0 1 1 1 0 8 226	2 0 1 0 2 6 6	1 2 0 0 3 0 1 0 7 7	31 21 39 24 21 29 3 13 20 200	0 20 9 24 15 7 -1 -12
Illinois No. Play 01 FR. 03 GR 11 DO 21 CO 21 CO 21 CO 23 BO 24 MIL 05 CU 13 BO 20 WIL TE/ TO Shooting B Period 1st Half Game Start Ims: End Time:	5 82 yer AZIER, TRENT AZIER, TRENT ANDISON, JAK SUNMU, AYO CKBURN, KOC KORUEN, KOC KORUEN, KOC KOR SMANS-VERD ZHANISHVILL LILIAMS, DA'MC MA TALS isoperation i	COB T E ONK, BEN. GIORGI DNTE FG% 49% 48% 48.5%	JAMIN 3FG 2-9 1-6 3-15		Pts 9 4 18 26 8 12 0 3 2 2 82 82 82 82 17% 20.0% 5 core IOW ILL	FG 3-10 2-4 7-16 11-17 2-7 6-8 0-0 1-3 0-1 32-66 6 7 6 6 7 6 6 7 6 8 15 7 7 8 8 15 7 7 8 8 15 15 15 15 15 15 15 15 15 15	3FG 1-5 0-2 0-1 0-0 2-6 0-1 0-0 0-0 0-0 0-0 3-15 FT 7-11 8 -9 -20 1st 1: 37 45 L led for	FT 2-2 0-0 4-5 4-7 2-2 0-0 0-0 1-2 2-2 15-20 FT% 64% 89% 75.0% 2nd 1 34 37	0 0 0 0 0 0 0 0 0 0 0 0 0 0 0 0 0 0 0	R DR 0 1 0 1 0 7 0 2 0 7 0 2 2 2 2 7 1 2 2 7 1 2 9 33 pactball R generative Point - Inttro - - - - - - - - - -	TR 1 1 7 8 2 7 0 4 9 3 42 8 8 9 0 4 9 3 42 8 8 9 1 4 9 3 42 8 8 9 1 1 1 1 1 1 1 1 1 1 1 1 1	PF 1 0 1 4 0 2 0 4 2 0 0 14 14 14 14 14 0 0 14 14 12 0 0 14 12 0 14 12 0 14 12 12 12 12 12 12 12 12 12 12 12 12 12	5 1 9 1 2 3 0 0 1 22	0 1 5 0 0 0 0 1 1 0 0 0 0 1 1 0 8 8 226 10 2 2 6 5 5 5 5 5 5 5 5 5 5 5 5 5	2 0 1 0 2 6 6 W 4 4 3 7 7	1 2 0 0 3 0 1 0 7 7	31 21 39 24 21 29 3 13 20 200	0 20 9 24 15 7 -1 -12
Illinois No. Play 01 FR 03 GR 11 DO 21 CO 44 MIL 05 CU 13 BO 13 BO 15 BE 20 WIL TE TO Shooting B Period Game Negations Start Ine; Start	5 82 ZZIER, TRENT ZAZIER, TRENT AZIER, TRENT KANDISON, JAK CKORURN, KOCK CKORURN, KOCK TRELO, ANDR SMARDS-VERD ZHANISHVILL LLLIAND David TALS TASS	COB T E ONK, BEN. GIORGI DNTE FG% 49% 48% 48.5%	JAMIN 3FG 2-9 1-6 3-15		Pts 9 4 18 26 8 12 0 3 2 2 82 82 82 82 17% 20.0% 5 core IOW ILL	FG 3-10 2-4 7-16 11-17 2-7 6-8 0-0 1-3 0-1 32-66 4 6 7 6 15 6 15 6 7 6 15 15 15 16 10 10 11-17 10 11-17 10 10 10 10 10 10 10 10 10 10	3FG 1-5 0-2 0-1 0-0 2-6 0-1 0-0 0-0 0-0 0-0 3-15 FT 7-11 8 -9 -20 1st 1: 37 45 L led for	FT 2-2 0-0 4-5 4-7 2-2 0-0 0-0 1-2 2-2 15-20 FT% 64% 89% 75.0% 210 75.0% 231 34 37 36:53.	0 0 0 0 0 0 0 0 0 0 0 0 0 0 0 0 0 0 0	R DR 0 1 0 1 0 7 0 0 2 2 2 2 2 2 2 2 9 33 eadball R gest Fig. 2 In th Off Off Off Fas Ben	TR 1 1 7 8 2 7 0 4 9 9 3 42 7 0 4 9 9 3 42 7 0 4 9 9 3 42 7 0 4 9 9 3 42 7 0 4 9 9 3 4 2 7 7 8 8 8 8 8 8 1 1 1 1 1 1 1 1 1 1 1 1 1	PF 1 0 1 4 0 2 0 4 2 0 0 14 14 14 14 14 0 0 14 14 12 0 0 14 12 0 14 12 0 14 12 12 12 12 12 12 12 12 12 12 12 12 12	5 1 9 1 2 3 0 0 1 22	0 1 5 0 0 0 1 1 0 8 8 26	2 0 0 1 0 0 2 6 6 %	1 2 0 0 0 3 0 1 0 7 7	31 21 39 24 21 29 3 13 20 200	0 20 9 24 15 7 -1 -12

			Mare	h 20 4		ame To at India					liance	olic						
15	Grand	l Canyon		11 20, 2	2021	at mula	na Fann	lers CO	iiseui	n - me	lana	Jons						
No.	Plaver	i canyon	/4	s	Pts	FG	3FG	FT	OR	DR	TR	PF	А	то	Blk	Stl	Min	+/-
03	DIXON.	MIKEY		Ğ	3	1-7	1-5	0-0	0	1	1	3	1	0	0	0	25	-18
n4		R, OSCAR		F	8	3-7	2-6	0-0	Ő	3	3	4	5	1	3	1	25	-11
10		SHER JR., J	IOVAN	G	15	6-16	3-9	0-0	1	2	3	3	7	2	0	1	38	-12
25		ALESSANI		č	13	5-11	0-3	3-5	3	2	5	4	2	1	0	0	33	-12
33		ARD, ASB.		č	18	8-11	0-0	2-3	3	3	6	2	1	2	ŏ	õ	27	-10
10		-MOORE, S		Ğ	4	2-3	0-1	0-0	Ő	1	1	1	2	0	Ő	1	18	2
01	ZDOR.			Ē	0	0-0	0-0	0-0	ō	0	0	0	ō	Ő	Ő	0	0	0
12		IAN, CHAN	ICE	G	0	0-4	0-1	0-0	0	2	2	1	1	0	0	1	13	3
11		RASHAD	102	Ğ	Ő	0-1	0-0	0-0	Ő	ō	0	0	0	Ő	Ő	0	0	Č
21	LLOYD.			Ğ	0	0-0	0-0	0-0	0	0	0	Ő	0	0	0	0	Ő	Ċ
22		JAYDEN		Ğ	ŏ	0-0	0-0	0-0	ŏ	ŏ	ŏ	ŏ	ŏ	Ő	ŏ	Ő	ŏ	Ċ
24		, BRYCE		F	0	0-0	0-0	0-0	1	0	1	Ő	0	0	0	0	0	(
30		THAN, GAE	DE	F	13	5-9	1-1	2-3	6	1	7	2	0	0	1	0	19	-2
50	TEAM	ATTIAN, GAL		F	15	3-9	101	2=3	4	4	8	0	0	1		0	15	-4
	TOTALS	\$			74	30-70	7-26	7-11	18	19	37	20	19	7	4	4	200	
	TOTAL	,			14	0010	1 20		10	10	0,	20	10		-	-	200	
hoo eri	ting By Perid	od FG	FG%	3F		3FG%	FT	-		Deadball			0					
	Half	12-30	40%	3-1		23%	4-7			last FG:		34						
nd	Half	18-40	45%	4-1	3				5% 1	argest k	Run: 6-0 had: By	0 at -						
Bai	Half me	18-40 30-70	45% 42.9%	4- 7-2		31% 26.9%	3-4 7-11		5%		ad: By	0 at -						
3a 2)	me Iowa 86	30-70		7-2	26	31%	3-4	75	5% 5%	Largest k Technica	ad: By Fouls:	0 at -	А	то	Blk	Sti	Min	+/
Gai 2)	me Iowa 86 Player	30-70 6	42.9%			31% 26.9%	3-4 7-11	75 63.6	5%	argest k	ad: By	0 at - None.	<u>A</u>	<u>T0</u>	Bik	Sti 0	Min 29	
3a 2) 10.	me Iowa 86 Player BOHAN	30-70 6 NON, JORE	42.9%	7-2 s G	Pts 13	31% 26.9% FG 4-7	3-4 7-11 3FG 3-5	75 63.6 FT 2-2	5% 5% OR 1	DR 3	read: By Fouls: TR 4	0 at - None. PF 1	2	2	0	0	29	Ş
3 2) No. D3 D5	me lowa 86 Player BOHAN FREDR	30-70 6 NON, JORE ICK, CJ	42.9%	7-2 s	26 Pts	31% 26.9%	3-4 7-11 3FG	75 63.6	5% 5% OR	argest k Technica DR	rouls: TR	0 at - None. PF						9 12
Ga 2) No. 03 05 10	me lowa 86 Player BOHAN FREDR WIESKA	30-70 6 NON, JORE ICK, CJ AMP, JOE	42.9%	7-2 S G G G	Pts 13 7 16	31% 26.9% FG 4-7 2-5 3-7	3-4 7-11 3FG 3-5 0-1 1-4	FT 2-2 3-5 9-10	5% 5% 0R 1 0 0	DR DR 3 2 8	TR 4 8	0 at - None. PF 1 1	2 1 5	2 1 0	0 1 0	0	29 32 36	9 12 11
3 2) 10 10 30	me Iowa 86 Player BOHAN FREDR WIESKA MCCAF	30-70 6 NON, JORE ICK, CJ AMP, JOE FERY, CON	42.9%	7-2 S G G G G	Pts 13 7 16 0	31% 26.9% FG 4-7 2-5 3-7 0-2	3-4 7-11 3FG 3-5 0-1 1-4 0-1	FT 2-2 3-5 9-10 0-0	0R 0R 1 0 0	DR DR 3 2 8 0	TR 4 2 8 0	0 at - None. PF 1 1 1 4	2 1 5 1	2 1 0 0	0 1 0 0	0 0 0 1	29 32 36 13	9 12 11 14
3 a 2) 10 55	me Iowa 86 Player BOHAN FREDR WIESKA MCCAF GARZA	30-70 6 NON, JORE ICK, CJ AMP, JOE FERY, CON , LUKA	42.9%	7-2 S G G G C	Pts 13 7 16 0 24	31% 26.9% FG 4-7 2-5 3-7 0-2 9-16	3-4 7-11 3FG 3-5 0-1 1-4 0-1 4-5	FT 2-2 3-5 9-10 0-0 2-4	0R 0R 1 0 0 4	DR DR 3 2 8 0 2	TR 4 2 8 0 6	0 at - None. PF 1 1 1 4 3	2 1 5 1	2 1 0 2	0 1 0 0	0 0 1 2	29 32 36 13 33	9 12 11 14
2) No. 03 05 10 30 55 01	Me Iowa 86 Player BOHAN FREDR WIESKA MCCAF GARZA TOUSS	30-70 6 NON, JORE ICK, CJ MP, JOE FERY, CON , LUKA AINT, JOE	42.9%	7-2 S G G G C G G	Pts 13 7 16 0 24 5	31% 26.9% FG 4-7 2-5 3-7 0-2 9-16 2-2	3-4 7-11 3FG 3-5 0-1 1-4 0-1 4-5 1-1	FT 2-2 3-5 9-10 0-0 2-4 0-0	OR 0 0 0 0 4 0	DR DR 3 2 8 0 2 1	TR 4 2 8 0 6 1	0 at - None. PF 1 1 1 4 3 1	2 1 5 1 1 2	2 1 0 2 1	0 1 0 0 1 0	0 0 1 2 0	29 32 36 13 33 11	9 12 11 14 14
3 an 2) 33 35 10 30 55 01 11	Me Iowa 86 Player BOHAN FREDR WIESKA MCCAF GARZA TOUSS PERKIN	30-70 6 NON, JORE ICK, CJ AMP, JOE FERY, CON FERY, CON , LUKA AINT, JOE IS, TONY	42.9% DAN INOR	7-2 S G G G G G G G G G G	Pts 13 7 16 0 24 5 2	31% 26.9% 4-7 2-5 3-7 0-2 9-16 2-2 1-1	3-4 7-11 3FG 3-5 0-1 1-4 0-1 4-5 1-1 0-0	75 63.6 FT 2-2 3-5 9-10 0-0 2-4 0-0 0-1	0R 0R 0 0 0 4 0 0	DR DR 3 2 8 0 2 1 2	TR Fouls: Fouls: 7 4 2 8 0 6 1 2	0 at - None. PF 1 1 1 4 3 1 0	2 1 5 1 1 2 2	2 1 0 2 1 0	0 1 0 1 1 0 0	0 0 1 2 0	29 32 36 13 33 11 6	9 12 11 14 5 3 5
3 2) 33 55 55 55 51 11 11	Me Player BOHAN FREDR WIESKA MCCAF GARZA TOUSS PERKIN MURRA	30-70 6 NON, JORE ICK, CJ AMP, JOE FERY, CON FERY, CON LUKA AINT, JOE IS, TONY Y, KEEGAN	42.9% DAN INOR	7-2 S G G G C G G F	Pts 13 7 16 0 24 5 2 13	31% 26.9% FG 4-7 2-5 3-7 0-2 9-16 2-2 1-1 6-11	3-4 7-11 3FG 3-5 0-1 1-4 0-1 4-5 1-1 0-0 1-5	FT 2-2 3-5 9-10 0-0 2-4 0-0 0-1 0-0	OR 0 0 0 0 4 0 2	DR DR 3 2 8 0 2 1 2 5	TR Fouls: TR 4 2 8 0 6 1 2 7	0 at - None. PF 1 1 1 4 3 1 0 4	2 1 5 1 1 2 2 3	2 1 0 2 1 0 0 0	0 1 0 1 1 0 1 0 4	0 0 1 2 0 0	29 32 36 13 33 11 6 25	9 12 14 14 5 5 5
3 a 2) 3 3 3 3 3 3 3 3	Me Player BOHAN FREDR WIESKA MCCAF GARZA TOUSS PERKIN MURRA MCCAF	30-70 6 NON, JORE ICK, CJ AMP, JOE FERY, CON FERY, CON , LUKA AINT, JOE IS, TONY	42.9% DAN INOR	7-2 S G G G G G G G G G G	Pts 13 7 16 0 24 5 2	31% 26.9% 4-7 2-5 3-7 0-2 9-16 2-2 1-1	3-4 7-11 3FG 3-5 0-1 1-4 0-1 4-5 1-1 0-0	75 63.6 FT 2-2 3-5 9-10 0-0 2-4 0-0 0-1	OR 0 0 0 0 4 0 2 2	DR DR 3 2 8 0 2 1 2 5 0	TR Fouls: TR 4 2 8 0 6 1 2 7 2	0 at - None. PF 1 1 1 1 4 3 1 0 4 0 4 0	2 1 5 1 1 2 2	2 1 0 2 1 0 0 0 0 0	0 1 0 1 1 0 0	0 0 1 2 0	29 32 36 13 33 11 6	9 12 14 14 5 5 5
Ga	Me Player BOHAN FREDR WIESKA MCCAF GARZA TOUSS PERKIN MURRA	30-70 6 NON, JORE ICK, CJ AMP, JOE FERY, CON , LUKA AINT, JOE IS, TONY Y, KEEGAN FERY, PATH	42.9% DAN INOR	7-2 S G G G C G G F	Pts 13 7 16 0 24 5 2 13	31% 26.9% FG 4-7 2-5 3-7 0-2 9-16 2-2 1-1 6-11	3-4 7-11 3FG 3-5 0-1 1-4 0-1 4-5 1-1 0-0 1-5	FT 2-2 3-5 9-10 0-0 2-4 0-0 0-1 0-0	OR 0 0 0 0 4 0 2	DR DR 3 2 8 0 2 1 2 5	TR Fouls: TR 4 2 8 0 6 1 2 7	0 at - None. PF 1 1 1 4 3 1 0 4	2 1 5 1 1 2 2 3	2 1 0 2 1 0 0 0	0 1 0 1 1 0 1 0 4	0 0 1 2 0 0	29 32 36 13 33 11 6 25	+/ 9 12 11 14 5 3 5 5 5 2
Gai No. 03 05 10 30 55 01 11 15 22	me Iowa 86 Player BOHAN FREDR WIESK/ MCCAF GARZA TOUSS, PERKIN MURRA MCCAF TEAM TOTALS	30-70 6 NON, JORE ICK, CJ AMP, JOE FERY, CON IS, TONY Y, KEEGAN FERY, PATF	42.9% DAN INOR	7-2 S G G G C G G F	Pts 13 7 16 0 24 5 2 13 6	31% 26.9% 4-7 2-5 3-7 0-2 9-16 2-2 1-1 6-11 2-3	3-4 7-11 3FG 3-5 0-1 1-4 0-1 4-5 1-1 0-0 1-5 0-0	FT 2-2 3-5 9-10 0-0 2-4 0-0 0-1 0-0 2-2	OR 0 0 0 0 4 0 2 2 0	DR 3 2 8 0 2 1 2 5 0 1	TR Fouls: 7 4 2 8 0 6 1 2 7 2 1	0 at - None. PF 1 1 1 4 3 1 0 4 0 0 0	2 1 5 1 2 2 3 0	2 1 0 2 1 0 0 0 0 0 0	0 1 0 1 0 1 0 4 0	0 0 1 2 0 0 1 0	29 32 36 13 33 11 6 25 16	9 12 11 14 5 3 5 -3
3 ai 2) 3 0 3 0 5 5 1 1 1 5 2 2	Me Iowa 86 Player BOHAN FREDR WIESK/ MCCAF GARZA TOUSS. PERKIN MURRA MCCAF TEAM TOTALS stang By Paris	30-70 6 NON, JORE ICK, CJ AMP, JOE FERY, CON IS, TONY Y, KEEGAN FERY, PATF	42.9% DAN INOR	7-2 S G G G C G G F	Pts 13 7 16 0 24 5 2 13 6 86	31% 26.9% 4-7 2-5 3-7 0-2 9-16 2-2 1-1 6-11 2-3	3-4 7-11 3FG 3-5 0-1 1-4 0-1 4-5 1-1 0-0 1-5 0-0	FT 2-2 3-5 9-10 0-0 2-4 0-0 0-1 0-0 2-2 18-24	OR 1 0 0 0 0 0 0 0 0 0 0 0 0 0	DR DR 3 2 8 0 2 1 2 5 0 1 2 5 0 1 2 4 Deedball	TR 4 2 8 0 6 1 2 7 2 1 33 Rebou	0 at - None. PF 1 1 1 1 4 3 1 0 4 0 0 0 15	2 1 5 1 2 2 3 0 17	2 1 0 2 1 0 0 0 0 0 0	0 1 0 1 0 1 0 4 0	0 0 1 2 0 0 1 0	29 32 36 13 33 11 6 25 16	9 12 11 14 5 3 5 -3
3 ai 2) 3 0 5 5 1 0 5 5 1 1 1 5 2 2 Shoot Period	Me Iowa 86 Player BOHAN FREDR WIESK/ MCCAF GARZA TOUSS. PERKIN MURRA MCCAF TEAM TOTALS stang By Paris	30-70 5 NON, JORE ICK, CJ AMP, JOE FERY, CON , LUKA AINT, JOE IS, TONY Y, KEEGAN FERY, PATF 5 od	42.9% DAN INOR I RICK	7-2 S G G G G G G G F F	Pts 13 7 16 0 24 5 2 13 6 86 6	31% 26.9% FG 4-7 2-5 3-7 0-2 9-16 2-2 1-1 6-11 2-3 29-54	3-4 7-11 3FG 3-5 0-1 1-4 0-1 4-5 1-1 0-0 1-5 0-0 10-22	75 63.6 FT 2-2 3-5 9-10 0-0 2-4 0-0 0-1 0-0 2-2 18-24 F	OR 0 0 0 0 0 0 0 0 0 0 0 0 0	DR DR 3 2 8 0 2 1 2 5 0 1 2 2 5 0 1 2 4 Deadball Last FG:	TR Fouls: TR 4 2 8 0 6 1 2 7 2 1 3 3 8 8 0 6 7 2 1 3 8 8 0 6 7 2 1 3 8 8 0 6 7 2 1 2 7 2 1 3 8 8 7 0 1 8 1 8 1 8 1 8 1 8 1 8 1 8 1 8 1 8 1	0 at - None. PF 1 1 1 1 1 4 3 1 0 4 0 0 0 15 mds: 3, 18	2 1 5 1 2 2 3 0 17	2 1 0 2 1 0 0 0 0 0 0	0 1 0 1 0 1 0 4 0	0 0 1 2 0 0 1 0	29 32 36 13 33 11 6 25 16	9 12 11 14 5 3 5 -3
3 2) 3 3 5 1 1 1 1 1 1 1 1	me Iowa 8(Player BOHAN FREDR WIESK/ MCCAF GARZA TOUSS, PERKIN MURRA MCCAF TEAM TOTALS sting By Perkod	30-70 6 NON, JORE ICK, CJ MMP, JOE FERY, CON , LUKA AINT, JOE IS, TONY Y, KEEGAN FERY, PATF 6 0 7 6 7 6 7 6 7 7 7 7 7 7 7 7 7 7 7 7 7	42.9% DAN INOR I RICK FG%	7-2 G G G G G G G F F	Pts 13 7 16 0 24 5 2 13 6 86 6 3	31% 26.9% FG 4-7 2-5 3-7 0-2 9-16 2-2 1-1 6-11 2-3 29-54 3FG%	3-4 7-11 3FG 3-5 0-1 1-4 0-1 4-5 1-1 0-0 1-5 0-0 10-22 FT	FT 2-2 3-5 9-10 0-0 2-4 0-0 0-1 0-0 2-2 18-24 18-24	OR OR OR 0 0 0 0 0 0 0 0 0 0 0 0 0	DR DR 3 2 8 0 2 1 2 5 0 1 2 4 2 5 0 1 2 4 2 5 0 1 2 4 2 5 0 1 2 4 2 5 0 1 2 2 5 0 1 2 2 5 0 1 2 2 5 0 2 1 2 2 5 5 0 1 2 1 2 1 2 1 2 1 2 1 2 1 2 1 2 1 2 1	TR Fouls: TR 4 2 8 0 6 1 2 2 7 2 1 33 8 8 8 0 6 1 2 7 7 2 1 33 8 8 8 0 6 6 1 2 7 7 2 2 1 8 8 8 8 8 8 8 8 8 8 8 8 8 8 8 8 8	0 at - None. PF 1 1 1 1 4 3 1 0 4 0 0 0 15 - 	2 1 5 1 1 2 2 3 0 17	2 1 0 2 1 0 0 0 0 6	0 1 0 1 0 1 0 4 0	0 0 1 2 0 0 1 0	29 32 36 13 33 11 6 25 16	9 12 11 14 5 3 5 -3
Gai 2) 30 30 30 30 30 30 30 30 30 30	me Iowa 8(Player BOHAN FREDR WIESK/ MCCAF GARZA TOUSS, PERKIN MURRA MCCAF TEAM TOTALS sol Half	30-70 6 NON, JORE ICK, CJ AMP, JOE FERY, COE FERY, COE 16, 29 13-25	42.9% DAN INOR RICK <u>FG%</u> 55%	7-2 G G G G G G G F F F -1	Pts 13 7 16 0 24 5 2 13 6 86 86 3 9	31% 26.9% FG 4-7 2-5 3-7 0-2 9-16 2-2 1-1 6-11 2-3 29-54 3FG% 46%	3-4 7-11 3FG 3-5 0-1 1-4 0-1 4-5 1-1 0-0 1-5 0-0 10-22 FT 4-7	FT 2-2 3-5 9-10 0-0 2-4 0-0 0-1 0-0 2-2 18-24 18-24	OR 0 0 0 0 0 0 0 0 0 0 0 0 0	DR DR 3 2 8 0 2 1 2 5 0 1 24 Deadball Last FG: Biggest h	TR Fouls: TR 4 2 8 0 6 1 2 2 7 2 1 33 8 8 8 0 6 1 2 7 7 2 1 33 8 8 8 0 6 6 1 2 7 7 2 2 1 8 8 8 8 8 8 8 8 8 8 8 8 8 8 8 8 8	0 at - None. PF 1 1 1 1 4 3 1 0 4 0 0 0 15 - 	2 1 5 1 1 2 2 3 0 17	2 1 0 2 1 0 0 0 0 6	0 1 0 1 0 1 0 4 0	0 0 1 2 0 0 1 0	29 32 36 13 33 11 6 25 16	9 12 11 14 5 3 5 -3
2) 30 30 30 30 30 30 30 30 30 30	me Player BOHAN FREDR WIESK/ MCCAF GARZA TOUSS, PERKIN MURRA MCCAF TEAM TOTALS string By Perko od	30-70 6 NON, JORE ICK, CJ AMP, JOE FERY, COE FERY, COE 16, 29 13-25	42.9%	7-2 S G G G G C C G G F F F -1 4-1 4-1	Pts 13 7 16 0 24 5 2 13 6 86 86 3 9	31% 26.9% FG 4-7 2-5 3-7 0-2 9-16 2-2 1-1 2-3 29-54 6-11 2-3 29-54 3FG% 46% 44%	3-4 7-11 3FG 3-5 0-1 1-4 0-1 4-5 1-1 0-0 1-5 0-0 10-22 FT 4-7 14-17 18-24	FT 2-2 3-5 9-10 0-0 2-4 0-0 0-1 0-0 2-2 18-24 F 55 82 75.0	OR 0 0 0 0 0 0 0 0 0 0 0 0 0	Largest II Technica DR 3 2 8 8 0 2 1 2 5 0 1 2 5 0 1 2 4 2 5 0 1 2 4 2 5 5 0 1 2 4 2 5 5 0 1 2 5 5 0 1 1 2 5 5 0 1 2 1 5 5 5 1 1 5 5 5 5 1 5 1 5 5 5 5 5	TR Fouls: Fouls: 7 8 0 6 1 2 8 0 6 1 2 7 7 2 1 3 3 8 Reboux 2 nd-02 2 1 3 3 8 Fouls:	0 at - None. PF 1 1 1 1 4 3 1 0 4 0 0 0 15 - 	2 1 5 1 1 2 2 3 0 17	2 1 0 2 1 0 0 0 0 0 6	0 1 0 1 0 1 0 4 0 6	0 0 1 2 0 0 1 0 4	29 32 36 13 33 11 6 25 16 200	9 12 11 14 5 3 5 -3
2) No. 03 05 10 30 55 01 11 15 22 Shoot Shoot Sam Sam Sam	me lowa 86 Piayer BOHANN FREDR WIESK/ WICRAF GARZA TOUSS, PERKIN MURRA MURA	30-70 5 NON, JORE ICK, CJ MP, JOE FERY, CON, LUKA AINT, JOE IS, TONY Y, KEEGAN FERY, PATH 5 29-54	42.9% DAN INOR RICK <u>F6%</u> 55% 52% 53.7%	7-2 G G G G G G G G G G F F F 4-1 10-2	Pts 13 7 16 0 24 5 2 13 6 86 86 3 9	31% 26.9% 4-7 2-5 3-7 0-2 9-16 2-2 1-1 6-11 2-3 29-54 3FG% 46% 44% 44% 5.5%	3-4 7-11 3FG 3-5 0-1 1-4 -5 1-1 4-5 1-1 0-0 1-5 0-0 10-22 FT 4-7 14-17 18-24 1st	FT 2-2 3-5 9-10 0-0 2-4 0-0 0-1 0-0 2-2 18-24 18-24 F 55 82 75.0 2nd	OR 0 0 0 0 0 0 0 0 0 0 0 0 0	Largest II Technica DR 3 2 8 0 2 2 8 0 2 2 8 0 2 2 5 0 0 2 2 5 0 0 2 2 5 0 0 2 2 5 0 0 2 2 5 0 0 2 2 5 0 0 2 2 5 5 0 0 2 2 5 5 0 0 2 2 5 5 1 2 2 2 8 8 0 0 2 2 5 5 5 1 2 2 2 8 8 0 0 2 2 5 5 5 1 2 2 5 5 5 1 2 2 2 8 8 0 0 2 2 5 5 5 1 2 2 5 5 5 1 2 2 5 5 5 1 2 2 5 5 5 1 2 2 5 5 5 1 2 2 5 5 5 1 2 2 5 5 5 5	TR Fouls: TR 4 2 8 0 6 1 2 7 7 2 1 3 3 8 Rebouus: TR 7 2 1 3 3 8 Rebouus: S 7 5 2 1 5 3 8 8 5 9 5 7 8 9 5 8 9 5 8 9 5 9 9 8 9 9 9 9 9 9 9 9	0 at- None. PF 1 1 1 1 1 4 3 1 0 4 0 0 0 15 None.	2 1 5 1 1 2 2 3 0 17	2 1 0 2 1 0 0 0 0 0 6	0 1 0 1 0 1 0 0 4 0 6	0 0 1 2 0 0 1 0 4	29 32 36 13 33 11 6 25 16 200	9 12 11 14 5 3 5 -3
3am 3am 3am 3am 3am 3am 3am	me lowa 86 Piayer BOHANN FREDR WIESK/ WICRAF GARZA TOUSS, PERKIN MURRA MURA	30-70 6 NON, JORE ICK, CJ AMP, JOE FERY, COE FERY, COE 16, 29 13-25	42.9% DAN INOR RICK <u>F6%</u> 55% 52% 53.7%	7-2 G G G G G G G G G G F F F 4-1 10-2	Pts 13 7 16 0 24 5 2 13 6 86 86 3 9	31% 26.9% 4-7 2-5 3-7 0-2 9-16 2-2 1-1 6-11 2-3 29-54 3FG% 46% 44% 44% 45.5% Score GCU	3-4 7-11 3-5 0-1 1-4 0-1 4-5 1-1 0-0 1-5 0-0 10-22 FT 4-7 14-17 18-24 1st 31	75 63.6 FT 2-2 3-5 9-10 0-0 2-4 0-0 0-1 0-0 2-2 18-24 F 57 82 75.0 2nd 43	OR OR 1 0 0 0 0 0 0 0 0 0 0 0 0 0	Largest II DR Cechnica DR 3 2 8 0 2 2 8 0 2 5 0 1 2 2 5 0 1 2 5 0 1 2 5 0 1 2 5 0 1 2 5 0 1 2 5 0 1 2 5 0 1 2 5 0 1 2 5 0 1 2 5 0 1 2 5 0 1 2 1 2 5 0 1 2 2 1 2 2 1 2 2 2 1 2 2 2 2 2 2 1 2 2 2 1 2 2 2 2 2 2 2 1 2 2 2 2 2 2 2 2 2 2 2 2 2	TR Fouls: TR 4 2 8 0 6 1 2 7 7 2 1 3 3 8 Rebouu 2 7 7 2 1 3 3 8 Rebouu 2 8 7 7 2 1 3 3 8 Rebouu 2 8 7 7 2 1 1 8 8 8 9 6 9 1 8 9 1 8 1 8 1 8 1 8 1 9 1 9 1 9 1 9	0 at None. PF 1 1 1 1 4 3 1 0 4 0 0 0 15 	2 1 5 1 1 2 2 3 0 17	2 1 0 2 1 0 0 0 0 0 6	0 1 0 1 0 1 0 4 0 6 6 6	0 0 1 2 0 0 1 0 4	29 32 36 13 33 11 6 25 16 200	9 12 11 14 5 3 5 -3
3 an 2) 3 0 3 0 5 5 1 0 3 0 5 5 1 0 3 0 5 5 1 0 3 0 5 5 1 0 1 1 1 5 2 2 4 000 6 1 5 1 1 0 1 5 1 0 1 1 1 5 1 2 1 5 1 0 1 1 1 5 1 2 1 5 1 0 1 1 1 5 1 5 1 1 1 5 1 5 1 1 1 1 1 5 1 5 1 5 1 1 1 1 1 5 1 5 1 1 1 1 1 5 1 5 1 5 1 5 1 1 1 5 1 5	me Player BOHAN FREDR WIESK/ MCCAF GARZA TOUSS, PERKIN MURRA MCCAF TEAM TOTALS with alf Half Half Half Bals: James B dance: 988 Image States Image States Bals: Sames B dance: 988 Bals: Sames B Bals: Sames B dance: 988 Bals: Sames B Bals: Sames B Ba	30-70 NON, JORE ICK, CJ MMP, JOE FERY, CON LUKA AINT, JOE IS, TONY Y, KEEGAN FERY, PATF 3 od <u>FG</u> 16-29 13-25 29-54 treeding, Kelly F PM ET	42.9% DAN INOR RICK <u>F6%</u> 55% 52% 53.7%	7-2 G G G G G G G G G G F F F 4-1 10-2	Pts 13 7 16 0 24 5 2 13 6 86 86 3 9	31% 26.9% 4-7 2-5 3-7 0-2 9-16 2-2 1-1 6-11 2-3 29-54 3FG% 46% 44% 44% 5.5%	3-4 7-11 3FG 3-5 0-1 1-4 -5 1-1 4-5 1-1 0-0 1-5 0-0 10-22 FT 4-7 14-17 18-24 1st	FT 2-2 3-5 9-10 0-0 2-4 0-0 0-1 0-0 2-2 18-24 18-24 F 55 82 75.0 2nd	OR 0 0 0 0 0 0 0 0 0 0 0 0 0	Largest II Technica DR 3 2 8 0 2 2 8 0 2 1 2 2 5 0 0 1 2 2 5 0 0 1 2 2 5 0 0 1 2 2 5 0 0 1 2 2 8 0 0 2 1 2 8 7 0 2 1 2 8 8 0 0 2 2 8 8 0 0 2 1 2 8 8 0 0 2 1 2 8 8 0 0 2 1 2 8 1 1 2 9 1 1 1 2 9 1 1 1 1 1 1 1 2 1 1 1 1	TR Fouls: 4 2 8 0 6 1 2 7 2 2 1 3 3 8 8 6 0 6 1 2 7 2 2 1 3 3 8 8 0 6 1 2 7 7 2 2 1 3 3 8 8 0 6 1 2 7 7 2 2 1 5 0 8 1 8 1 8 1 8 1 8 1 8 1 8 1 8 1 8 1 8	0 at- None. PFF 1 1 1 4 3 1 1 4 3 1 0 0 0 15 19 at 2 None.	2 1 5 1 1 2 2 3 0 17	2 1 0 2 1 0 0 0 0 0 6	0 1 0 1 0 1 0 0 4 0 6	0 0 1 2 0 0 1 0 4	29 32 36 13 33 11 6 25 16 200	9 12 14 14 5 5 5
2) 30 30 30 30 30 30 30 30 30 30	me Player BOHAN FREDR WIESK/ MCCAF GARZA TOUSS. PERKIN MURRA MCCAF TEAM TOTALS sking By Perkon Half Half Half Mance: 986	30-70 6 NON, JORE ICK, CJ MMP, JOE FERY, COD I, LUKA AINT, JOE IS, TONY X, KEEGAN FERY, PATF 3 ²⁰¹ 16-29 13-25 29-54 Hreeding, Kelly F PARET	42.9% DAN INOR RICK <u>F6%</u> 55% 52% 53.7%	7-2 G G G G G G G G G G F F F 4-1 10-2	Pts 13 7 16 0 24 5 2 13 6 86 86 86 9 2 - 6 6 6 6 6 6 7 7 16 0 0 24 5 2 2 1 3 6 8 8 8 8 8 8 8 8 8 8 8 8 8	31% 26.9% 4-7 2-5 3-7 0-2 9-16 2-2 1-1 6-11 2-3 29-54 3FG% 46% 44% 44% 45.5% Score GCU	3-4 7-11 3-FG 3-5 0-1 1-4 0-1 1-4 0-1 1-5 0-0 10-22 FT 4-7 14-17 18-24 1st 31 2 200 KW led	75 63.6 FT 2-2 3-5 9-10 0-0 2-4 0-0 0-1 0-0 2-2 18-24 18-24 18-24 75.0 218-24 18-24 18-24 4 3 4 4	OR 0 0 0 0 0 0 0 0 0 0 0 0 0	Largest It Technica 3 3 2 8 8 0 2 2 8 8 0 2 2 8 0 2 2 1 2 2 4 2 2 1 2 2 5 0 0 2 1 2 2 4 2 2 4 2 2 5 0 0 2 2 1 2 2 8 8 0 2 2 8 8 9 0 2 2 8 8 9 0 2 8 9 9 2 8 9 9 2 8 8 9 0 2 2 8 9 9 9 8 8 9 2 9 8 9 9 9 9 8 9 9 9 8 9 9 8 9 9 9 9	TR Fouls: TR 4 2 8 0 6 1 2 7 7 2 1 3 3 8 Rebouu 2 7 7 2 1 3 3 8 Rebouu 2 8 7 7 2 1 3 3 8 Rebouu 2 8 7 7 2 1 1 8 8 8 9 6 9 1 8 9 1 8 1 8 1 8 1 8 1 9 1 9 1 9 1 9	0 at None. PF 1 1 1 1 1 4 3 1 0 4 0 0 0 15 5 8 	2 1 5 1 1 2 2 3 0 17	2 1 0 2 1 0 0 0 0 0 6	0 1 0 0 1 0 0 4 0 6 6 6 6	0 0 1 2 0 0 1 0 4	29 32 36 13 33 11 6 25 16 200	9 12 14 14 5 5 5





2020-21 Iowa Men's Basketball Combined Team Statistics In Conference games

Game Records	Score by Periods								
Record	Overall	Home	Away	Neutral	Team	1st	2nd	от	тот
ALL GAMES	14-6	8-2	6-4	0-0		790	803	12	1605
CONFERENCE	14-6	8-2	6-4	0-0	lowa			12	
NON-CONFERENCE	0-0	0-0	0-0	0-0	Opponents	660	758	19	1437

Team Box Score

No	Player				Tota	I	3-Poi	nt	F-Thr	ow		Rebo	ounds	5								
NO.	Flayer	GP-GS	MIN	AVG	FG-FGA	FG%	3FG-FGA	3FG%	FT-FTA	FT%	OFF	DEF	тот	AVG	PF	DQ	Α	то	BLK	STL	PTS	AVG
55	GARZA, Luka	20-20	648:33	32.4	162-324	.500	24-65	.369	89-125	.712	54	117	171	8.6	41	0	38	33	28	10	437	21.9
10	WIESKAMP, Joe	20-20	590:37	29.5	103-207	.498	51-103	.495	37-57	.649	19	115	134	6.7	32	0	28	28	6	22	294	14.7
3	BOHANNON, Jordan	20-20	615:32	30.8	71-167	.425	58-133	.436	38-42	.905	2	69	71	3.6	24	0	87	25	0	8	238	11.9
15	MURRAY, Keegan	20-4	377:03	18.9	58-104	.558	9-28	.321	30-39	.769	36	73	109	5.5	41	1	7	16	21	16	155	7.8
5	FREDRICK, CJ	16-16	396:48	24.8	43-90	.478	23-47	.489	11-19	.579	4	15	19	1.2	14	0	29	2	3	4	120	7.5
2	NUNGE, Jack	17-0	254:02	14.9	34-83	.410	11-32	.344	25-28	.893	29	54	83	4.9	23	0	23	17	13	6	104	6.1
22	MCCAFFERY, Patrick	20-0	280:17	14.0	35-81	.432	8-22	.364	9-13	.692	13	36	49	2.5	11	0	15	10	6	5	87	4.4
30	MCCAFFERY, Connor	20-20	468:02	23.4	25-77	.325	15-49	.306	7-15	.467	9	48	57	2.9	52	1	73	20	0	10	72	3.6
1	TOUSSAINT, Joe	20-0	202:38	10.1	20-53	.377	0-4	.000	19-32	.594	6	16	22	1.1	32	0	41	24	0	17	59	3.0
23	OGUNDELE, Josh	2-0	04:51	2.4	2-3	.667	0-0	.000	0-2	.000	2	1	3	1.5	2	0	0	0	0	0	4	2.0
11	PERKINS, Tony	15-0	89:16	6.0	5-11	.455	0-1	.000	5-12	.417	4	13	17	1.1	10	0	7	3	1	1	15	1.0
13	ASH, Austin	4-0	07:09	1.8	2-6	.333	0-3	.000	0-0	.000	0	2	2	0.5	0	0	0	0	0	0	4	1.0
20	MURRAY, Kris	8-0	22:39	2.8	2-7	.286	0-4	.000	2-2	1.000	1	1	2	0.3	1	0	1	0	0	0	6	0.8
4	ULIS, Ahron	11-0	59:21	5.4	2-8	.250	0-0	.000	4-4	1.000	3	7	10	0.9	7	0	9	2	0	1	8	0.7
0	BAER, Michael	3-0	07:07	2.4	1-1	1.000	0-0	.000	0-0	.000	0	1	1	0.3	2	0	0	0	0	1	2	0.7
Теа	m										29	18	47					8				
Tot	al	20	4024		565-1222	.462	199-491	.405	276-390	.708	211	586	797	39.9	292	2	358	188	78	101	1605	80.3
Ор	ponents	20	4025		524-1265	.414	194-548	.354	195-287	.679	206	511	717	35.9	362	6	319	199	61	106	1437	71.9

Team Statistics

	IOWA	OPP
Scoring	1605	1437
Points per game	80.3	71.9
Scoring margin	+8.4	-
Field goals-att	565-1222	524-1265
Field goal pct	.462	.414
3 point fg-att	199-491	194-548
3-point FG pct	.405	.354
3-pt FG made per game	10.0	9.7
Free throws-att	276-390	195-287
Free throw pct	.708	.679
F-Throws made per game	13.8	9.8
Rebounds	797	717
Rebounds per game	39.9	35.9
Rebounding margin	+4.0	-
Assists	358	319
Assists per game	17.9	16.0
Turnovers	188	199
Turnovers per game	9.4	10.0
Turnover margin	+0.6	-
Assist/turnover ratio	1.9	1.6
Steals	101	106
Steals per game	5.1	5.3
Blocks	78	61
Blocks per game	3.9	3.1
Winning streak	3	-
Home win streak	4	-
Attendance	5452	273
Home games-Avg/Game	10-545	10-27
Neutral site-Avg/Game	-	0-0

Date	Opponent		Score	Att.
12/22/2020	Purdue	W	70-55	536
12/25/2020	at Minnesota	Lot	95-102	0
12/29/2020	Northwestern	w	87-72	464
01/02/2021	at Rutgers	W	77-75	0
01/07/2021	at Maryland	W	89-67	0
01/10/2021	Minnesota	W	86-71	569
01/17/2021	at Northwestern	W	96-73	0
01/21/2021	Indiana	L	69-81	566
01/29/2021	at Illinois	L	75-80	190
02/02/2021	Michigan St.	w	84-78	557
02/04/2021	Ohio St.	L	85-89	503
02/07/2021	at Indiana	L	65-67	0
02/10/2021	Rutgers	w	79-66	560
02/13/2021	at Michigan St.	W	88-58	0
02/18/2021	at Wisconsin	w	77-62	0
02/21/2021	Penn St.	W	74-68	566
02/25/2021	at Michigan	L	57-79	83
02/28/2021	at Ohio St.	W	73-57	0
03/04/2021	Nebraska	W	102-64	549
03/07/2021	Wisconsin	W	77-73	582





2020-21 Iowa Men's Basketball Combined Team Statistics All games

			Score by Periods					
Overall	Home	Away	Neutral	Team	1st	2nd	ОТ	тот
22-8	14-2	6-4	2-2		-		10	2515
14-6	8-2	6-4	0-0		-	-		
8-2	6-0	0-0	2-2	Opponents	1008	1133	19	2160
	22-8 14-6	22-8 14-2 14-6 8-2	22-8 14-2 6-4 14-6 8-2 6-4	22-8 14-2 6-4 2-2 14-6 8-2 6-4 0-0	Overall Home Away Neutral 22·8 14·2 6·4 2·2 14·6 8·2 6·4 0·0	Overall Home Away Neutral 22·8 14-2 6-4 2-2 14-6 8-2 6-4 0-0	Overall Home Away Neutral 22-8 14-2 6-4 2-2 14-6 8-2 6-4 0-0 Owaparts 1000 11228 1275	Overall Home Away Neutral 22-8 14-2 6-4 2-2 14-6 8-2 6-4 0-0 Owaporta 1228 1275 12

	-				Tota	1	3-Poi	nt	F-Thr	ow		Reb	ounds									
NO.	Player	GP-GS	MIN	AVG	FG-FGA	FG%	3FG-FGA	3FG%	FT-FTA	FT%	OFF	DEF	тот	AVG	PF	DQ	Α	то	BLK	STL	PTS	AVG
55	GARZA, Luka	30-30	939:23	31.3	267-488	.547	41-96	.427	136-192	.708	89	173	262	8.7	67	0	53	46	50	20	711	23.7
10	WIESKAMP, Joe	30-30	872:50	29.1	154-311	.495	70-150	.467	65-96	.677	36	164	200	6.7	48	0	48	40	9	29	443	14.8
3	BOHANNON, Jordan	30-30	884:06	29.5	100-253	.395	80-203	.394	48-54	.889	4	91	95	3.2	34	0	132	43	0	16	328	10.9
5	FREDRICK, CJ	26-26	653:27	25.1	72-149	.483	36-74	.486	23-34	.676	5	24	29	1.1	24	0	52	10	4	9	203	7.8
15	MURRAY, Keegan	30-4	531:49	17.7	82-157	.522	15-49	.306	39-51	.765	48	106	154	5.1	57	1	16	19	38	25	218	7.3
2	NUNGE, Jack	22-0	350:42	15.9	57-128	.445	14-47	.298	29-35	.829	48	69	117	5.3	35	0	29	20	19	7	157	7.1
22	MCCAFFERY, Patrick	30-0	434:35	14.5	56-131	.427	13-41	.317	27-39	.692	26	55	81	2.7	20	0	27	13	11	10	152	5.1
1	TOUSSAINT, Joe	30-0	335:59	11.2	40-96	.417	3-11	.273	27-44	.614	9	26	35	1.2	47	0	71	42	1	22	110	3.7
30	MCCAFFERY, Connor	30-30	691:24	23.0	33-101	.327	18-65	.277	17-29	.586	14	82	96	3.2	80	1	111	28	2	19	101	3.4
13	ASH, Austin	8-0	19:50	2.5	6-14	.429	3-8	.375	0-0	.000	0	4	4	0.5	1	0	2	0	0	1	15	1.9
4	ULIS, Ahron	16-0	107:37	6.7	5-15	.333	0-3	.000	17-18	.944	5	8	13	0.8	8	0	16	6	0	1	27	1.7
11	PERKINS, Tony	23-0	135:30	5.9	13-29	.448	0-2	.000	7-15	.467	10	20	30	1.3	17	0	14	3	1	4	33	1.4
23	OGUNDELE, Josh	7-0	16:23	2.3	3-6	.500	0-0	.000	1-4	.250	6	2	8	1.1	5	0	0	0	0	0	7	1.0
20	MURRAY, Kris	12-0	38:03	3.2	3-13	.231	0-5	.000	2-2	1.000	3	4	7	0.6	3	0	1	2	1	1	8	0.7
0	BAER, Michael	6-0	10:46	1.8	1-1	1.000	0-0	.000	0-0	.000	0	2	2	0.3	2	0	0	0	1	1	2	0.3
24	HOBBS, Nicolas	1-0	01:28	1.5	0-1	.000	0-1	.000	0-0	.000	0	0	0	0.0	0	0	0	0	0	1	0	0.0
Tea	im										33	31	64					10				
Tot	al	30	6024		892-1893	.471	293-755	.388	438-613	.715	336	861	1197	39.9	448	2	572	282	137	166	2515	83.8
Op	ponents	30	6025		802-1934	.415	264-765	.345	292-433	.674	354	758	1112	37.1	561	12	481	344	92	159	2160	72.0

	IOWA	OPP	Date	Opponent	Score	Att	
Scoring	2515	2160	11/25/2020	N.C. Central	W	97-67	535
-	83.8	72.0	11/25/2020	Southern U.	W	103-76	535
Points per game		72.0		Western III.	W		
Scoring margin	+11.8	-	12/03/2020			99-58	543
Field goals-att	892-1893	802-1934	12/08/2020	North Carolina Iowa St.	W	93-80	583
Field goal pct	.471	.415	12/11/2020		W	105-77	560
3 point fg-att	293-755	264-765	12/13/2020	Northern III.	W	106-53	546
3-point FG pct	.388	.345	12/19/2020	vs Gonzaga	L	88-99	243
3-pt FG made per game	9.8	8.8	12/22/2020	Purdue	W	70-55	536
Free throws-att	438-613	292-433	12/25/2020	at Minnesota	Lot	95-102	0
Free throw pct	.715	.674	12/29/2020	Northwestern	W	87-72	464
F-Throws made per game	14.6	9.7	01/02/2021	at Rutgers	W	77-75	0
Rebounds	1197	1112	01/07/2021	at Maryland	W	89-67	0
Rebounds per game	39.9	37.1	01/10/2021	Minnesota	W	86-71	569
Rebounding margin	+2.8	-	01/17/2021	at Northwestern	W	96-73	0
Assists	572	481	01/21/2021	Indiana	L	69-81	566
Assists per game	19.1	16.0	01/29/2021	at Illinois	L	75-80	190
Turnovers	282	344	02/02/2021	Michigan St.	w	84-78	557
Turnovers per game	9.4	11.5	02/04/2021	Ohio St.	L	85-89	503
Turnover margin	+2.1	11.5	02/07/2021	at Indiana	L	65-67	0
Assist/turnover ratio	2.0	1.4	02/10/2021	Rutgers	w	79-66	560
,.			02/13/2021	at Michigan St.	w	88-58	0
Steals	166	159	02/18/2021	at Wisconsin	W	77-62	0
Steals per game	5.5	5.3	02/21/2021	Penn St.	w	74-68	566
Blocks	137	92	02/25/2021	at Michigan	L	57-79	83
Blocks per game	4.6	3.1	02/28/2021	at Ohio St.	w	73-57	0
Winning streak	1	-	03/04/2021	Nebraska	w	102-64	549
Home win streak	4	-	03/07/2021	Wisconsin	W	77-73	582
Attendance	8754	273	03/12/2021	vs Wisconsin	W	62-57	7735
Home games-Avg/Game	16-547	10-27	03/13/2021	vs Illinois	L	71-82	8000
Neutral site-Avg/Game	-	4-4241	03/20/2021	vs Grand Canyon	W	86-74	986

