> IOWA HAWKEYES 20-7 Overall, 14-6 Big Ten

3 FINAL FOURS | 8 BIG TEN CHAMPIONSHIPS | 2 BIG TEN TOURNAMENT TITLES | 26 NCAA TOURNAMENTS

TBD vs. #5 IOWA (20-7, 14-6) March 12, 2021 // Indianapolis, Indfiana // Lucas Oil Stadium // 8 p.m. CT

IOWA HAWKEYES (Previous Game Starters)

Pos.	No.	Name	Ht.	Wt.	Yr.	Hometown	Statistical Summary		
G	3	Jordan Bohannon	6-1	175	RS-Sr.	Marion, Iowa	10.5 ppg, 3.3 rpg, 4.5 apg		
G	5	CJ Fredrick	6-3	195	RS-So	Cincinnati, Ohio	8.0 ppg, 1.0 rpg, 2.1 apg		
G/F	10	Joe Wieskamp	6-6	212	Jr.	Muscatine, Iowa	15.0 ppg, 6.6 rpg, 1.5 apg		
G/F	30	Connor McCaffery	6-5	205	RS-Jr.	Iowa City, Iowa	3.7 ppg, 3.2 rpg, 3.7 apg		
С	55	Luka Garza	6-11	265	Sr.	Washington, D.C.	23.8 ppg, 8.7 rpg, 1.6 bpg		
Head Coach: Fran McCaffery (Penn, 1979); 11th Season at Iowa (214-150); 23rd Season Overall (465-327)									

BIG TEN TOURNAMENT QUARTERFINALS STORYLINES

- Iowa earned the No. 3 seed at this week's Big Ten Tournament, its second highest seed in the 23-year history of the tournament (No. 2 seed in 2006).
- The Hawkeyes have won seven of their last eight games, dating back to Feb. 10.
- Iowa has 12 combined Quad 1 (7) and Quad 2 (5) wins this season. •
- The Hawkeyes have held seven of their last nine opponents to fewer than 70 points.
- The Hawkeyes began the season ranked No. 5 in the AP Poll and finished the regular season ranked fifth, which is the program's highest ranking the first week of March since being ranked fifth on March 5, 1956.
- lowa's 14 conference wins are its highest total in a single season since 1987 (14).
- Iowa has won eight games against AP Top 25 opponents this season, the most in the ٠ country in 2020-21. The Hawkeyes have won a combined 15 contests against ranked opponents over the last two seasons, the most in the country.
- lowa won 10 Big Ten games by double digits, the most in a season in five years (10 in 2016).
- Iowa averages 9.5 turnovers per game. The Hawkeyes are on pace to break the school • record for turnovers per game in a single season, which is 10.3 set during the 2015-16 season. Iowa ranks first in the country in turnovers per offensive play (11.4%).
- Luka Garza was named National Player of the Year and a unanimous first-team All-• American by Sporting News on Tuesday. Garza ranks first in the NCAA in total points (642), third in points per game (23.8 ppg), and 15th in double-doubles (12). He has scored 592 points against AP Top 25 teams, the most of any player since the start of the 2019-20 season.
- Jerry West Award Finalist Joe Wieskamp is the first junior in school history with 1,200+ points, 500+ rebounds, 170+ 3-pointers, 100+ assists, and 75+ steals. He has made five 3-pointers in six games in 2020-21, the most of any player from a major conference.
- It was announced on March 7, 2021, that Luka Garza's No. 55 will be retired from the University of Iowa following the season.
- Luka Garza was named Big Ten Player of the Year and first team all-conference. Joe Wieskamp is a second-team honoree, while Keegan Murray was named to the All-Big Ten Freshman Team. Jordan Bohannon and CJ Fredrick were honorable mention All-Big Ten.
- Luka Garza became the program's all-time leading scorer versus Penn State (Feb. 21), surpassing the late-great Roy Marble. Garza reached Marble's 32-year old all-time benchmark 15 games faster than Marble (119 games).
- Jordan Bohannon (625) became Iowa's all-time assists leader, surpassing Jeff Horner (612), in Iowa's win at No. 4 Ohio State on Feb. 28.
- Forward Jack Nunge suffered a season-ending knee injury at No. 3 Michigan on Feb. 25.
- Luka Garza is the first and only student-athlete in Big Ten history to accumulate 2,000
- points, 850 rebounds, 125 blocked shots, and 100 3-pointers.

MULTIMEDIA GAME INFORMATION

RADIO

- Hawkeye Radio Network • XM 84 / Sirius 84
 - Gary Dolphin (PxP) Bob Hansen (analyst)

2020-21 SCHEDULE/RESULTS

Date	Opponent (TV)	Time
Nov. 25	N.C. Central	W, 97-67
Nov. 27	Southern University	W, 103-76
Dec. 3	Western Illinois	W, 99-58
Dec. 8	#16 North Carolina %	W, 93-80
Dec. 11	Iowa State +	W, 105-77
Dec. 13	Northern Illinois	W, 106-53
Dec. 19	vs. #1 Gonzaga ^	L, 88-99
Dec. 22	Purdue	W, 70-55
Dec. 25	at Minnesota	L, 95-102 (OT)
Dec. 29	#19 Northwestern	W, 87-72
an. 2	at #14 Rutgers	W, 77-75
an. 7	at Maryland	W, 89-67
an. 10	#16 Minnesota	W, 86-71
an. 17	at Northwestern	W, 96-73
an. 21	Indiana	L, 69-81
an. 29	at #19 Illinois	L, 75-80
eb. 2	Michigan State	W, 84-78
eb. 4	#7 Ohio State	L, 85-89
eb. 7	at Indiana	L, 65-67
eb. 10	#25 Rutgers	W, 79-66
eb. 13	at Michigan State	W, 88-58
eb. 18	at #21 Wisconsin	W, 77-62
eb. 21	Penn State	W, 74-68
eb. 25	at #3 Michigan	L, 57-79
eb. 28	at #4 Ohio State	W, 73-57
March 4	Nebraska	W, 102-64
March 7	#25 Wisconsin	W, 77-73
March 12	vs. TBD* (BTN)	8 p.m.

all times listed are central

- ^ -- played at Sioux Falls, South Dakota
- % -- ACC/Big Ten Challenge
- + -- Presented by Iowa Corn
- * -- Big Ten Tournament

PRONUNCIATION GUIDE

Michael Baer	BEAR
Luka Garza	LOU-kuh
Jack Nunge NONE-	jee (rhymes with bungee)
Josh Ogundele	Oh-GOON-duh-lay
Joe Toussaint	two-SAHNT
Ahron Ulis	YOU-liss
Joe Wieskamp	WEEZ-camp

LIVE STATISTICS

StatBroadcast

TELEVISION

BIG TEN NETWORK

MOBILE APPS/ONLINE FOX SPORTS APP

Kevin Kugler (PxP) Stephen Bardo (analyst) Andy Katz (sideline)





hawkeyesports.com

INSIDE THE NUMBERS

	IOWA	OPP
Scoring Average	85.0	72.1
Scoring Defense	72.1	85.0
Scoring Margin	+12.9	-12.9
FG%	.474	.412
FG% Defense	.412	.474
FT%	.710	.667
3-PT FG%	.396	.349
3-PT FG% Defense	.349	.396
Rebound Margin	+3.5	-3.5
Assists Per Game	19.2	15.9
Turnovers Per Game	9.5	11.7
Steals Per Game	5.6	5.4
Blocks Per Game	4.4	2.9

MISCELLANEOUS STATS

Double-Figure Scoring Games							
Player	16-17	17-18	18-19	19-20	20-21	Career	
Luka Garza		20	20	30	26	96	
Jordan Bohannor	17	22	20	4	12	75	
Joe Wieskamp			21	24	23	68	
CJ Fredrick				13	6	19	
Jack Nunge		7		2	7	16	
Connor McCaffer	y		3	6	2	11	
Joe Toussaint				8	2	10	
Keegan Murray					7	7	
Patrick McCaffery	1				5	5	

20-Point Scoring Game

Player	16-17	17-18	18-19	19-20	20-21	Career	
Luka Garza		4	8	25	18	55	
Jordan Bohannon	5	8	3	1	3	20	
Joe Wieskamp			4	5	5	14	
CJ Fredrick				3	2	5	

Double-Figure Rebounding Games

Player	17-18	18-19	19-20	20-21	Career
Luka Garza	5	1	15	12	33
Joe Wieskamp		1	3	4	8
Jack Nunge			1	2	3
Connor McCaffery			1		1
Keegan Murray				1	1

Double-Doubles..

Player	16-17	17-18	18-19	19-20	20-21	Career
Luka Garza		4	1	15	12	32
Joe Wieskamp			1	3	4	8
Jordan Bohannon	3	3			1	7
Jack Nungo				1	2	2

4+ Three-Pointer Games

Player	16-17	17-18	18-19	19-20	20-21	Caree
Jordan Bohannon	8	14	7	2	6	37
Joe Wieskamp			6	3	8	17
Luka Garza				1	3	4
CJ Fredrick				1	3	4
Jack Nunge					1	1

1

Connor McCaffery

5+ Assists Games	·					
Player	16-17	17-18	18-19	19-20	20-21	Career
Jordan Bohannon	20	22	11	1	14	68
Connor McCaffer	у		9	8	9	26
CJ Fredrick				7	2	9
Joe Toussaint				4	3	7
Joe Wieskamp			1	2	1	4
Luka Garza					1	1
Jack Nunge					1	1
3+ Steals Games.						
Player	16-17	17-18	18-19	19-20	20-21	Career
Connor McCaffer	у		1	5		6
Joe Wieskamp				4	2	6
Jordan Bohannon	1	3	1			4
Joe Toussaint				1	3	4
Luka Garza		1		1	1	3
Jack Nunge		2				2
Keegan Murray					2	2
3+ Blocks Games						
Player		17-18	18-19	19-20	20-21	Career
Luka Garza		4	1	8	6	19
Jack Nunge		2			2	4
Keegan Murray					4	4

MARGIN OF VICTORY/DEFEAT 1 2 3 5 6 8 9 Points Δ 7 10 +15 +20 +0 Wins 0 1 0 1 2 0 0 0 2 5 9 0 1 0 0 0 0 0 2 0 Losses 1 1 1

THE SETTING

No. 3 seed Iowa (20-7, 14-6) will play either No. 6 seed Wisconsin, No. 11 seed Penn State, or No. 14 seed Nebraska in the Big Ten Tournament Quarterfinals on Friday at Lucas Oil Stadium in Indianapolis. Tipoff is scheduled for approximately 8 p.m. (CT).

ON THE AIR

Radio: Iowa games are broadcast on the Hawkeye Radio Network. Gary Dolphin handles the play-by-play, along with color commentator Bob Hansen. The network includes more than 40 stations that blanket the state of Iowa and include portions of Illinois, Nebraska, Minnesota, Missouri and Wisconsin. The Hawkeye Radio Network coverage includes a 60-minute pregame show.

TV: Friday's tournament game will be televised nationally on the Big Ten Network. Kevin Kugler, Stephen Bardo, and Andy Katz will call the action. Friday's contest will be broadcast in 4K (available to customers with cable/satellite 4K package and equipment).

HAWKEYES EDGE BADGERS ON SENIOR DAY

No. 5 Iowa outscored 25th-ranked Wisconsin, 7-2, over the final 50 seconds to win on Senior Day on Sunday in Iowa City to complete the regular season sweep over the Badgers.

- The Hawkeyes held the Badgers without a field goal over the final 2:25.
- Sunday was Iowa's NCAA-best eighth victory over an AP Top 25 opponent this season.
- Sunday was the final home game for Iowa seniors Austin Ash, Michael Baer, Jordan Bohannon, and Luka Garza.
- Luka Garza amassed 21 points, 16 rebounds, and three blocks. The All-American posted his team-leading 12th double-double of the season and 33rd of his career.
- Jordan Bohannon dished out a game-best eight assists and scored all 16 of his points in the second half.
- Sunday was Iowa's 20th overall win of the season. The Hawkeyes reached 20 wins for the seventh time in the nine years.
- Iowa finished the 20-game Big Ten schedule in third place, marking the eighth time in the last nine seasons that Iowa finished in the upper division of the conference.
- The Badgers were led by redshirt senior Micah Potter, who netted a game-best 23 points, bolstered by 4-of-6 shooting from 3-point range. Brad Davison contributed 14 points, while Jonathan Davis had 11 points and a game-best four steals.

IOWA HISTORY

Iowa has played 2,863 games since beginning basketball in 1902. Iowa's overall record is 1,688-1,175 (.589). Iowa's 1,688 wins are 36th most among Division I programs. That includes a 1,080-374 (.743) record in home games, a 602-800 (.429) record in contests away from Iowa City, a 800-802 (.499) mark in Big Ten games and a 485-149 (.765) record in Carver-Hawkeye Arena.

2020-21 IOWA HAWKEYES ROSTER							
No.	Name	Pos.	Ht.	Wt.	Yr.	Hometown (Last School)	
0	Michael Baer	F	6-7	215	Jr.^	Bettendorf, Iowa (Bettendorf)	
1	Joe Toussaint	G	6-0	190	So.	Bronx, N.Y. (Cardinal Hayes)	
2	Jack Nunge	F	6-11	245	So.^	Newburgh, Ind. (Castle)	
3	Jordan Bohannon	G	6-1	175	Sr.^	Marion, Iowa (Linn-Mar)	
4	Ahron Ulis	G	6-3	190	Fr.	Chicago, III. (Marion Catholic)	
5	CJ Fredrick	G	6-3	195	So.^	Cincinnati, Ohio (Covington Catholic)	
10	Joe Wieskamp	G/F	6-6	212	Jr.	Muscatine, Iowa (Muscatine)	
11	Tony Perkins	G	6-4	210	Fr.	Indianapolis, Ind. (Lawrence North)	
13	Austin Ash	G	6-3	179	Jr.^	Cedar Rapids, Iowa (Mount Vernon)	
15	Keegan Murray	F	6-8	215	Fr.	Cedar Rapids, Iowa (Prairie/DME Academy, FL	
20	Kris Murray	F	6-8	215	Fr.	Cedar Rapids, Iowa (Prairie/DME Academy, FL	
22	Patrick McCaffery	F	6-9	200	Fr.^	Iowa City, Iowa (West)	
23	Josh Ogundele	С	6-10	285	Fr.	London, England (Worcester Academy)	
30	Connor McCaffery	G/F	6-5	205	Jr.^	Iowa City, Iowa (West)	
55	Luka Garza	С	6-11	265	Sr.	Washington, D.C. (Maret)	

Head Coach: Fran McCaffery

Assistant Coaches: Kirk Speraw, Sherman Dillard, Billy Taylor



HEAD COACH FRAN McCAFFERY

Fran McCaffery, who is signed through the 2024 season, is in his 11th season as the head basketball coach at the University of Iowa and his 25th year overall as a college head coach. McCaffery has reached the 20-win plateau 10 of the last 14 seasons, including five of the last seven years.

McCaffery spent five seasons (2005-10) as the head coach at Siena, six years at UNC-Greensboro (1999-2005) and three seasons at Lehigh (1985-88) before joining the Hawkeyes.

McCaffery has over three decades of Division I coaching experience. He concluded his 38th sea-

son as a collegiate coach in 2020, which includes 24 years as a head coach and 14 as an assistant. McCaffery is one of 14 coaches to lead at least four different Division I teams to the NCAA Tournament.

McCaffery, 61, holds a career mark of 465-327 (.587) and guided his teams to 12 postseason appearances (nine NCAA & four NIT). Iowa likely would have competed in another NCAA Tournament in 2020, if not for the NCAA canceling the postseason due to COVID-19. He is 214-150 (.588) at Iowa; the second winningest coach in program history. McCaffery led Iowa to wins in three of the last five NCAA Tournaments (2015, 2016, and 2019).

Since taking over the lowa program in 2010, lowa has earned seven postseason tournament berths (4 NCAA, 3 NIT). McCaffery coached Iowa to 25 victories in 2013, equaling the second-most win total in program history. Mc-Caffery has guided five players to first team honorees six of the last eight years, including the 2020 & 2021 National and Big Ten Player of the Year, Luka Garza.

McCaffery has posted upper division finishes in eight of the last nine seasons at Iowa and 20 of 25 seasons as a head coach. He has posted 20 wins or more 10 of the last 14 seasons, including seven of the last nine years at Iowa (2013, 2014, 2015, 2016, 2019, 2020, and 2021). Iowa's 163 victories between 2013-19 are the most over an eight-year span at Iowa since 1987-94.

McCaffery and the Hawkeyes boast a 124-31 (.800) home record the last nine seasons, which includes a school-record 18 wins in 2014 and 13 consecutive victories in 2019-20.

McCaffery's five years at Siena were the best in its 70-year history. He led the Saints on an incredible run that ended with three straight Metro Atlantic Athletic Conference championships and NCAA Tournament appearances.

McCaffery's Saints owned a 112-51 (.687) record in his five years with the program. He guided the Saints to four consecutive 20-win seasons. McCaffery's achievements earned the head coach Siena Hall of Fame recognition in 2017.

The 2009 MAAC Coach of the Year and 2010 District I Coach of the Year is the third winningest coach, by percentage, in league history (68-22, .756). He is the only coach to guide a MAAC program to two NCAA Tournament wins. McCaffery led his 2008 and 2009 teams to first round NCAA Tournament victories over Vanderbilt and Ohio State, respectively.

In his final two seasons at Siena, he coached the Saints to back-to-back 27win campaigns and boasted a combined 39-3 (.929) record against MAAC opponents, which included MAAC Tournament contests.

McCaffery began his coaching career as an assistant at Penn (1982-83) and Lehigh (1983-85). After three seasons as head coach at Lehigh, he spent 11 seasons as an assistant at Notre Dame (1988-99).

McCaffery played basketball at Wake Forest his freshman year (1977-78) and then concluded his collegiate playing career at Penn his final three seasons (1979-82).

He earned his B.S. degree in Economics from The Wharton School (Penn) in 1982. McCaffery also earned a Master of Education from Lehigh in 1985.

COACHING HONORS

NABC District I Coach of the Year, 2009-10 MAAC Coach of the Year, 2008-09

HEAD COACHING EXPERIENCE

Lehigh (1985-88):	49-39 (.557); 8-6 (.571) League
UNC-Greensboro (1999-05)	90-87 (.508); 49-47 (.510) League
Siena (2005-10)	. 112-51 (.687); 68-22 (.756) League
lowa (2010-present):	. 214-150 (.588); 103-102 (.502) League



THE McCAFFERY FILE

Born:	May 23, 1959
Hometown:	Philadelphia, Pennsylvania
High School:	LaSalle, 1977
College:	B.S. in Economics, The Wharton School (Penn), 1982
	Master of Education, Lehigh, 1985
Family:	Wife, Margaret
	Sons, Connor, Patrick and Jonathan Francis
	Daughter, Marit Katherine
	Brother, Jack (sportswriter in Philadelphia area)
College:	B.S. in Economics, The Wharton School (Penn), 1982 Master of Education, Lehigh, 1985 Wife, Margaret Sons, Connor, Patrick and Jonathan Francis Daughter, Marit Katherine

Coaching Honors

MAAC Coach of the Year, 2009 NABC District I Coach of the Year, 2009-10

Coaching History (38 years)

1982-83	Assistant Coach, Penn
1983-85	Assistant Coach, Lehigh
1985-88	Head Coach, Lehigh
1988-99	Assistant Coach, Notre Dame
1999-05	Head Coach, UNC-Greensboro
2005-10	Head Coach, Siena
2010-present	Head Coach, University of Iowa

Coaching Chart

Overall (25 seasons): 465-327 (.587) At Iowa (11 seasons): 214-150 (.588) At Siena (five seasons): 112-51 (.688) At UNCG (six seasons): 90-87 (.508) At Lehigh (three seasons): 49-40 (.551) NCAA Tournament (nine appearances*): 5-8 NIT (four appearances): 6-4

*McCaffery is the first coach to bring three different programs from one-bid leagues to the NCAA Tournament (conferences that sent just one team the year his program advanced).

McCaffery in Postseason Play

1988	NCAA Tournament Lehigh
1989	NCAA Tournament Notre Dame
1990	NCAA Tournament Notre Dame
1992	NIT Notre Dame
1997	NIT Notre Dame
2001	NCAA Tournament UNC-Greensboro
2002	NIT UNC-Greensboro
2008	NCAA Tournament Siena
2009	NCAA Tournament Siena
2010	NCAA Tournament Siena
2012	NIT Iowa
2013	NIT Iowa
2014	NCAA Tournament Iowa
2015	NCAA Tournament Iowa
2016	NCAA Tournament Iowa
2017	NIT Iowa
2019	NCAA Tournament Iowa
2020	NCAA Tournament postponed (COVID-19)

Playing Experience

Wake Forest, 1977-78 Penn, 1979-82



Big Ten Standings/Schedule

Team	Big Ten	Pct.	Overall	Pct.
Michigan	14-3	.824	19-3	.864
Illinois	16-4	.800	20-6	.769
IOWA	14-6	.700	20-7	.741
Purdue	13-6	.684	18-8	.692
Ohio State	12-8	.600	18-8	.692
Wisconsin	10-10	.500	16-11	.593
Rutgers	10-10	.500	14-10	.583
Maryland	9-11	.450	15-12	.556
Michigan State	e 9-11	.450	15-11	.577
Indiana	7-12	.368	12-14	.462
Penn State	7-12	.368	10-13	.435
Northwestern	6-13	.316	9-14	.391
Minnesota	6-14	.300	13-14	.481
Nebraska	3-16	.158	7-19	.269

Wednesday, March 10

(12) Northwestern vs. (13) Minnesota, 5:30 p.m. (11) Penn State vs. (14) Nebraska, 8 p.m.

Tuesday, March 11

(8) Maryland vs. (9) Michigan State, 10:30 a.m.

- (5) Ohio State vs. TBD, 1 p.m.
- (7) Rutgers vs. (10) Indiana, 5:30 p.m.
- (6) Wisconsin vs. TBD, 8 p.m.

Friday, March 12

(1) Michigan vs. TBD, 10:30 p.m.

- (4) Purdue vs. TBD, 1 p.m.
- (2) Illinois vs. TBD, 5:30 p.m.
- (3) Iowa vs. TBD, 8 p.m.

All times are central

National Rankings

AP I	Poll	USA	Today Poll
Mai	rch 8	Mai	rch 8
1.	Gonzaga	1.	Gonzaga
2.	Baylor	2.	Baylor
3.	Illinois	3.	Illinois
4.	Michigan	4.	Michigan
5.	IOWA	5.	Alabama
6.	Alabama	6.	IOWA
7.	Houston	7.	Houston
8.	Arkansas	8.	Arkansas
9.	Ohio State	9.	West Virginia
10.	West Virginia	10.	Ohio State
11.	Kansas	11.	Villanova
12.	Oklahoma State	12.	Kansas
13.	Texas	13.	Florida State
14.	Villanova	14.	Oklahoma Stat
15.	Florida State	15.	Virginia
16.	Virginia	16.	Texas
17.	Creighton		Creighton
18.	Loyola (IL)	18.	Loyola (IL)
19.	San Diego State	19.	San Diego Stat
20.	Texas Tech		Purdue
	Purdue	21.	Virginia Tech
22.	Virginia Tech	22.	Texas Tech
23.	Colorado	23.	USC
24.	USC	24.	Oklahoma

25. Oregon

2020-21 IOWA CAPTAINS

Iowa captains are Jordan Bohannon, Luka Garza, Connor McCaffery, and Joe Wieskamp.

LUKA GARZA CONTINUES WHERE HE LEFT OFF

- 2021 Sporting News National Player of the Year Big Ten Player of the Year. •
- Ranks 13th in Big Ten history with 2,201 career points.
- Named the Naismith Trophy National Player of the Week and Big Ten Co-Player of the Week on Feb. 22.
- Broke Iowa's 32-year old all-time scoring record on Feb. 21 versus Penn State.
- Garza's 30-point performance at No. 21 Wisconsin on Feb. 18, was his sixth against an AP Top 25 opponent in his career. Over the last 25 seasons, the only player to have more 30-point games against ranked opponents is Duke's Jay Williams (7).
- Finalist for the 2021 Senior CLASS Award and Kareem Abdul-Jabbar Award.
- Averaging 23.8 points and 8.7 rebounds per game in 2020-21 after averaging 23.9 points and 9.8 rebounds in 2019-20. Garza is seeking to become just the third Big Ten player in the last 50 years to average 23 points and eight rebounds in consecutive seasons, joining Purdue's Glenn Robinson (1992-93 & 1993-94) and Michigan's Henry Wilmore (1970-71 & 1971-72).
- Reached 2,000 points in 113 games, faster than any other Big Ten player over the last 25 years. The only Big Ten player to reach the milestone faster was Wisconsin's Michael Finley, who accomplished the feat in 107 games.
- One of five players in the nation to shoot at least 55 percent on FGAs and 43 percent on 3FGAs, with at least 35 made 3-pointers; Garza has attempted more than 100 field goal attempts than the other four players.
- Iowa's all-time scoring leader in Big Ten regular season games with 1,399 points. Garza has tallied 437 points in 20 Big Ten games this season; 496 in 20 games in 2019-20; 243 in 19 contests in 2018-19; and 223 in 18 games in 2017-18.
- Only Hawkeye in program history with two 600-point and four 400-point seasons. •
- Accounts for nine of the 12 27-point/10-rebound games in the Fran McCaffery era.
- Luka Garza tallied 18 points against Northwestern (Dec. 29), halting his streak of scoring 20+ points at 18 straight Big Ten games, dating back to last season. His 18-game streak is the longest by any player against a Big Ten team in over three decades.
- Reached the 30-point plateau an NCAA-best seven times this season. Garza has topped 30 points 12 career times, second most in program history trailing only John Johnson (13). Garza has topped 22 points an NCAA-best 17 times this season.
- Shot 70 percent or better from the field in six games in 2020-21, including 80 percent or better four times (93% vs. Southern; 93% vs. Iowa State; 80% vs. Northern Illinois; 80% at Rutgers).
- Named Big Ten Player of the Week three times this season (Nov. 30, Dec. 14, Feb. 22). Garza averaged 24.3 points, 8.3 rebounds, and 1.7 blocks in wins over No. 16 North Carolina, Iowa State, and Northern Illinois. He averaged 33.5 points, 9.5 rebounds, and 3.0 blocks in victories over N.C. Central and Southern. Garza averaged 26.5 points, 9.5 rebounds, two assists and one block in wins over No. 21 Wisconsin and Penn State.
- Scored 44 points at Michigan (Dec. 7, 2019) and 41 points versus Southern University (Nov. 27, 2020). He is one of two players in program history to score 40 points or more in two games in a career (John Johnson, 49 and 46).
- Tallied 102 points in three games; that is the most points by any Division I player over his first three games of a season since Davidson's Stephen Curry had 106 in 2008-09.
- Garza is the only Division I player in the last 25 years to score 100+ points on 75 percent shooting over any 3-game span. The last NBA player to accomplish that over a 3-game span was Shaquille O'Neal in January, 1996.
- Torched Southern University for 41 points, nine rebounds, and three blocks. Garza netted 36 first-half points, which is believed to be the most points scored by a Hawkeye in a half in program history. In the first half, Garza made all 12 field-goal attempts and was 10-of-12 from the free throw line.
- His 41 points are the most points scored by a Hawkeye in a single-game in Carver-Hawkeye Arena history (1983), besting 36 scored by Adam Haluska (2006) and Rob Griffin (2000). The arena record is 45 points by Brian Quinnett of Washington State in a neutral site contest contested against Loyola Marymount (1986).
- Finished the Southern University contest with a .933 field goal percentage (14-of-15), including a perfect 1.000 (3-of-3) from 3-point range, which is the best single-game mark by a Big Ten player since 1984 (Minnesota's Tommy Davis, 15-of-16, at Indiana).

twitter.com/iowahoops

25. Oklahoma

facebook.com/hawkeyehoops 👧 instagram.com/iowahoops

IOWA IN THE BIG TEN TOURNAMENT

Iowa has posted a 17-20 record in Big Ten Tournament games. The Hawkeyes earned tournament titles in 2001 and 2006 and lost in the title game in 2002. Only Michigan State (32), Illinois (28), Ohio State (26), Wisconsin (25), and Michigan (24) have more wins and a higher winning percentage than the Hawkeyes. Michigan State has won six tournament titles, Ohio State has won four, Wisconsin has won three, while Iowa, Illinois, Michigan have two tournament titles (Ohio State was forced to vacate its 2002 title).

Iowa has played 10 different teams in the event, having met each team except Nebraska, Rutgers, and Maryland at least once (Rutgers and Maryland played in their first Big Ten Tournament in 2015). Iowa (2001 as a No. 6 seed) and Michigan (2017 as a No. 8 seed) are the only teams to claim the tournament title by winning four games in four days.

Iowa has been eliminated by the tournament champion five times, including Michigan in the 1998 guarterfinals and 2018 first round, Michigan State in the 2000 quarterfinals and 2012 quarterfinals, and Ohio State in the 2002 title game.

The 2020 Big Ten Tournament was canceled after Wednesday's opening round games due to the COVID-19 global pandemic.

The followir	ng is lowa	a's record vs. each	team:
Illinois	3-1	Northwestern	2-1
Indiana	2-1	Ohio State	2-2
Maryland	0-0	Michigan	0-7
Michigan State	2-4	Nebraska	0-0
Minnesota	2-0	Penn State	1-1
Purdue	2-1	Rutgers	0-0

IOWA BY SEEDING

This year marks the first time Iowa has garnered the No. 3 seed in the Big Ten Tournament. The No. 3 seed is its second best seed in the 23-year history of the event (No. 2 seed in 2006).

The following is Iowa's record in the event, by seeding:

#2	3-0	#8	1-2
#4	0-2	#9	3-3
#5	0-5	#10	0-2
#6	6-3	#12	1-1
#7	3-3		

GARZA'S #55 TO BE RETIRED

Luka Garza's number 55 will never be worn again by an Iowa men's basketball player. The announcement was made by Henry B. and Patricia B. Tippie Director of Athletics Chair Gary Barta at the conclusion of Iowa's win over No. 25 Wisconsin on March 7.

Garza joins eight other former Hawkeyes to have their number retired: Carl Cain (21), Ronnie Lester (12), Bill Logan (31), Sharm Scheuerman (46), Bill Seaberg (22)*, Bill Schoof (33), Greg Stokes (41), and Chris Street (40). B.J. Armstrong's (10) jersey is also retired.

"Luka Garza epitomizes everything that you want in your program," says Iowa head coach Fran McCaffery. "I can think of no one else that is more deserving of having his number retired than Luka Garza. "His recognition is a reflection of his daily approach every day. You don't accomplish what he has without preparing every day to be great and preparing every day to help your team win."

GARZA BECOMES TWO-TIME NATIONAL PLAYER OF THE YEAR

Senior Luka Garza was named National Player of the Year and a unanimous first-team All-American by Sporting News on Tuesday.

Garza is the sixth men's basketball player to be named National Player of the Year by Sporting News in consecutive seasons (2020-21) and first since Michael Jordan (1983-84). Other consecutive winners include Bill Walton (1969-70), Bill Bradley (1964-65), Jerry Lucas (1961-62), and Oscar Robertson (1958-60). Kareem Abdul-Jabbar won it twice, in 1967 and 1969, but his reign was interrupted by Elvin Hayes' tremendous 1968 season.

NUMBER OF THE WEEK -- 5

Iowa has three 1,000-point scorers on its 2020-21 roster: Luka Garza (2,201), Jordan Bohannon (1,594), and Joe Wieskamp (1,228). It marks the fifth time in program history that three 1,000-point scorers are on the same team: 1987-88 (Roy Marble, B.J. Armstrong, Jeff Moe); 1988-89 (Roy Marble, B.J. Armstrong, Ed Horton); 1995-96 (Jess Settles, Kenyon Murray, Chris Kingsbury); 2004-05 (Jeff Horner, Greg Brunner, Pierre Pierce).

Iowa's 2020-21 trio (5,023 points and counting) is the second highest trio in school history behind the 1988-89 trio of Marble, Armstrong, and Horton (5,193 points).

LAST EIGHT GAMES STATISTICS

					T - 4 -		2.0-1		E The			Dala		_								
No.	Player			:	Tota		3-Po		F-Th	,			ounds					:				
		GP-GS	MIN	AVG	FG-FGA	FG%	3FG-FGA	3FG%	FT-FTA	FT%	OFF	DEF	тот	AVG	PF	DQ	Α	то	BLK	STL	PTS	AVG
55	GARZA, Luka	8-8	259:44	32.5	60-127	.472	10-26	.385	28-42	.667	22	54	76	9.5	14	0	14	13	14	6	158	19.8
10	WIESKAMP, Joe	8-8	224:30	28.1	46-83	.554	26-47	.553	10-18	.556	5	50	55	6.9	13	0	15	13	3	8	128	16.0
3	BOHANNON, Jordan	8-8	244:32	30.6	26-68	.382	22-52	.423	19-22	.864	1	20	21	2.6	8	0	36	12	0	4	93	11.6
15	MURRAY, Keegan	8-1	168:33	21.1	24-44	.545	5-12	.417	12-17	.706	12	34	46	5.8	17	0	3	3	11	5	65	8.1
5	FREDRICK, CJ	7-7	174:02	24.9	18-35	.514	9-18	.500	1-2	.500	2	4	6	0.9	6	0	11	2	2	3	46	6.6
2	NUNGE, Jack	5-0	52:06	10.4	11-23	.478	2-7	.286	6-6	1.000	8	13	21	4.2	5	0	7	3	2	1	30	6.0
22	MCCAFFERY, Patrick	8-0	119:25	14.9	17-37	.459	5-14	.357	3-4	.750	3	16	19	2.4	2	0	8	4	2	4	42	5.3
30	MCCAFFERY, Connor	8-8	184:38	23.1	10-30	.333	6-19	.316	4-7	.571	1	25	26	3.3	19	0	24	9	0	2	30	3.8
1	TOUSSAINT, Joe	8-0	76:43	9.6	7-16	.438	0-1	.000	4-10	.400	3	7	10	1.3	10	0	19	8	0	4	18	2.3
13	ASH, Austin	2-0	04:51	2.4	2-4	.500	0-1	.000	0-0	.000	0	2	2	1.0	0	0	0	0	0	0	4	2.0
23	OGUNDELE, Josh	2-0	04:51	2.4	2-3	.667	0-0	.000	0-2	.000	2	1	3	1.5	2	0	0	0	0	0	4	2.0
20	MURRAY, Kris	4-0	16:05	4.0	1-5	.200	0-3	.000	2-2	1.000	1	1	2	0.5	1	0	1	0	0	0	4	1.0
0	BAER, Michael	2-0	04:51	2.4	1-1	1.000	0-0	.000	0-0	.000	0	1	1	0.5	1	0	0	0	0	1	2	1.0
4	ULIS, Ahron	4-0	29:26	7.4	1-5	.200	0-0	.000	0-0	.000	1	4	5	1.3	5	0	4	2	0	1	2	0.5
11	PERKINS, Tony	6-0	34:36	5.8	0-3	.000	0-1	.000	1-4	.250	2	8	10	1.7	3	0	5	1	1	1	1	0.2
Теа	im										13	6	19					4				
Tot	al	8	1599		226-484	.467	85-201	.423	90-136	.662	76	246	322	40.3	106	0	147	74	35	40	627	78.4
Op	ponents	8	1600		199-504	.395	70-210	.333	59-85	.694	74	204	278	34.8	136	3	113	81	20	40	527	65.9

UI ATHLETIC COMMUNICATIONS

S300 Carver-Hawkeye Arena, Iowa City, IA 52242 hawkeyesports.com • hawkeyebasketball.com

MBB CONTACT: MATTHEW WEITZEL

office: 319-335-6590 • cell: 319-430-8176 email: matthew-weitzel@hawkeyesports.com Twitter: @BigWeitz

UI IN THE RANKINGS

NCAA NET5
KenPom4
Sagarin
BPI4

UI CAREER SCORING

1.	2,201	Luka Garza	2018-
2.	2,116	Roy Marble	1986-89
3.	1,859	Aaron White	2012-15
4.	1,779	Acie Earl	1990-93
5.	1,768	Greg Stokes	1982-85
8.	1,675	Ronnie Lester	1977-80
9.	1,635	Matt Gatens	2009-12
10.	1,611	Jess Settles	1994-97, '99
11.	1,594	Jordan Bohannon	2016-

UI CAREER REBOUNDING

1	000	Cree Druge or	2002.00
1.	990	Greg Brunner	2003-06
2.	914	Kevin Kunnert	1971-73
3.	901	Aaron White	2011-15
4.	895	Luka Garza	2018-

Bl	G TEN	CAREER 3-POIN	IT FGM
1. 2.	374 355	Jon Diebler (OSU) Jordan Bohannon	2008-11 2016-
	UI CA	REER 3-POINT I	FGM
1. 2. 3. 4. 5. 6. 7. 8. 9.	355 262 239 226 216 214 212 193 177	Jordan Bohannon Jeff Horner Matt Gatens Chris Kingsbury Peter Jok Kent McCausland Adam Haluska Brody Boyd Joe Wieskamp	2016- 2003-06 2009-12 1994-96 2014-17 1996-99 2005-07 2001-04 2019-
	UI	CAREER ASSIST	'S
1. 2.	625 612	Jordan Bohannon Jeff Horner	2016- 2003-06
i	JI CAR	EER BLOCKED S	HOTS
1. 2. 3. 4. 5.	365 229 212 177 148 148	Acie Earl Greg Stokes Erek Hansen Jarrod Uthoff Melsahn Basabe Luka Garza	1990-93 1982-85 2004-06 2013-16 2011-14 2017-
UI	CAREI	ER B1G COACHIN	G WINS
1. 2.	125 103	Tom Davis Fran McCaffery	1986-99 2010 -
	UI CAR	EER COACHING	WINS
1.	269	Tom Davis	1986-99

2. 214 Fran McCaffery

2010-

5 HAWKEYES GARNER POSTSEASON ALL-BIG TEN RECOGNITION

Five University of Iowa men's basketball players earned postseason recognition by the Big Ten: Luka Garza, Joe Wieskamp, Jordan Bohannon, CJ Fredrick, and Keegan Murray.

Garza was named Player of the Year and a unanimous first team honoree for the second year in a row. Wieskamp was a second-team all-conference honoree, Murray was selected to the five-player All-Freshman Team, while Bohannon and Fredrick earned honorable mention recognition.

Garza becomes the first Hawkeye to earn the prestigious honor twice, since the award was introduced by the Big Ten Conference in 1985, and the third player in the history of the league to win the award in consecutive seasons (Ohio State's Jim Jackson, 1991-92; Michigan State's Mateen Cleaves, 1998-99).

Head coach Fran McCaffery has coached a first-team All-Big Ten honoree in five of the last seven seasons, the most over a seven-year span since 1956-62. Garza (2020 and 2021) joins Devyn Marble (2014), Aaron White (2015), Jarrod Uthoff (2016), and Peter Jok (2017) as first team selections.

Garza averaged 21.9 points per game during the 20-game conference schedule, becoming the third player since 1990 to lead the league in scoring in consecutive seasons (Michigan State's Steve Smith and Evan Turner of Ohio State). He is the first Hawkeye to average 20+ points per game in consecutive seasons (23.9 in 2020 and 23.8) since Sam Williams in 1967 (22.6) and 1968 (25.3).

Garza broke the school's 32-year old scoring record held by Roy Marble on Feb. 21, 2021. His 2,201 points rank 13th best in Big Ten history. Garza is tops at Iowa in league scoring (1,399), field goals made (829), field goal attempts (1,522), and 40-point games (2); second in 30-point games (12); fourth in double-doubles (33); fifth in rebounds (895); fifth in blocks (148); eighth in free throw makes (430); and 13th in 3-pointers made (113).

Wieskamp ranks second on the team in points per game (15.0) and rebounds per contest (6.6). The Muscatine, Iowa, native ranks third in the Big Ten in 3-pointers made per game (2.44) and eighth in defensive rebounds per game (5.44). He leads all players in 3-point accuracy, making 49.5 percent of his attempts (51-of-103) in Big Ten play. Wieskamp, who was a third-team all-conference honoree a year ago, has scored in double figures 23 times this season, including netting 20 points or more five times. He has made a season-high five 3-pointers six times this season, the most by a major conference player in 2020-21.

Bohannon ranks first in the Big Ten in 3-point accuracy (.397), second in assist-to-turnover ratio (3.27) and 3-pointers made per game (2.63), and fourth in assists per game (4.5). He is Iowa's all-time leader in assists (625) and 3-pointers made (355). His 355 triples are second most in Big Ten history. The native of Marion, Iowa, is one of only four Division I players since the 1992-93 season to amass more than 600 assists and 350 3-pointers. Bohannon has played in 139 career games, including 129 starts, which ranks second most in school history (Aaron White, 140). The redshirt senior has made three or more 3-pointers in 12 games this season, including equaling a career-high eight versus Nebraska on March 4.

Fredrick ranks fourth on the team in scoring (10.5 ppg.) and 3-pointers made (35), shooting at a 50 percent clip (35-of-70) from 3-point range in 2020-21. He owns a staggering 8.0 assist-to-turnover ratio, totaling 48 assists and only six turnovers. The Cincinnati native has committed only two turnovers since Dec. 22, 2020 (16 games played). Fredrick's numbers would have been higher if not for injuries sidelining the redshirt sophomore four full games and the second half of three other contests. Along with being voted honorable mention all-league, Fredrick is the recipient of the Big Ten Sportsmanship Award for Iowa men's basketball.

Murray is the 10th Hawkeye to be voted to the five-player All-Freshman Team since the honor was first introduced in 2003. Murray, a Cedar Rapids, Iowa, native is the eighth rookie to be recognized on the All-Freshman Team under Fran McCaffery and the fifth in five years (Jordan Bohannon and Tyler Cook in 2017; Joe Wieskamp in 2019; CJ Fredrick in 2020).

Murray has played all 27 games, including starting four contests. He is team team's leading scorer (7.8 ppg.) and rebounder (5.5) off the bench in conference play. Murray is second on the team in total steals (24) and ranks 11th overall in the Big Ten in blocked shots per game (1.1). He has netted double figures six times, including three of the last nine outings. Murray is shooting 53.8 percent (71-of-132) from the field, currently seventh best in a single season by a Hawkeye rookie. He was instrumental in Iowa's victory over No. 25 Wisconsin in the regular season finale, accumulating 13 points, three blocks, and six rebounds, including two critical offensive rebounds down the stretch.

twitter.com/iowahoops

NUNGE SUFFERS SEASON-ENDING INJURY

Redshirt sophomore Jack Nunge suffered a season-ending torn meniscus of his right knee in the first half of Iowa's road game at No. 3 Michigan on Feb. 25.

It is the second time Nunge has suffered a season-ending knee injury the last 16 months. He sustained a torn ACL on the same knee on Nov. 24, 2019, versus Cal Poly.

The 6-foot-11 forward is expected to undergo surgery this week to repair the meniscus and is expected to be sidelined four to six months.

Nunge was the team's leading scorer (7.1) and rebounder (5.3) off the bench.

VALUING THE BASKETBALL

Iowa ranks first in the nation in assist-to-turnover ratio (2.02). The Hawkeyes have two players ranked high nationally in assist-toturnover ratio. CJ Fredrick has a blistering 8.0 ratio (48 assists; 6 turnovers), but does not meet the minimum assists per game requirements to be ranked. Connor McCaffery is first in the country with a 4.04 ratio (101 assists; 25 turnovers), while Jordan Bohannon is eighth with a 3.27 ratio (121 assists; 37 turnovers).

Iowa has teammates who recorded 10-assist/0-turover games in consecutive games. Connor McCaffery and Jordan Bohannon are the first Division I duo from the same team to accomplish the feat in the last 10 years. McCaffery had 10 assists and zero turnovers at Maryland (Jan. 7), while Jordan Bohannon was credited with 14 assists and zero turnovers versus Minnesota (Jan. 10).

GARZA EARNED 2 WEEKLY AWARDS

Luka Garza was named the Naismith Trophy Player of the Week and Big Ten Co-Player of the Week on Feb. 22, leading Iowa to victories over No. 21 Wisconsin and Penn State.

Garza averaged 26.5 points, 9.5 rebounds, two assists, and one block in the two contests. He totaled 30 points and eight boards against the Badgers, and 23 points and 11 rebounds versus the Nittany Lions. The native of Washington, D.C., became Iowa's alltime leading scorer against Penn State. Garza broke the school's 32-year old record held by Roy Marble. Garza's layup with 8:18 remaining in the second half was the record-breaking basket. Garza recorded a double-double, totaling 23 points and 11 rebounds, against the Nittany Lions.

IT AIN'T EASY BEING WIESY

Joe Wieskamp is the first Hawkeye junior in school history to amass 1,200+ points, 500+ rebounds, 175+ 3-pointers, 100+ assists, and 75+ steals.

Wieskamp is one of five finalists for the 2021 Jerry West Shooting Guard of the Year Award. He is averaging 16 points and 6.9 rebounds over the last eight outings. Wieskamp, who ranks ninth in career 3-pointers at Iowa, is shooting the basketball at an extremely high level as of late, making 56 percent (47-of-84) over the last 15 contests. He has made five 3-pointers in four of the last eight games and six contests overall this season, the most of any player from a major conference. Wieskamp was on his way to having another stellar outing in the regular season finale against No. 25 Wisconsin (12 points, making all five field goal attempts) before leaving the contest 12 minutes into the contest with a lower right leg injury.

Wieskamp ranks second on the team in scoring (15 ppg) and rebounding (6.6 rpg). The native of Muscatine, Iowa, ranks third in the league in 3-pointers made per game (2.44) and eighth in defensive rebounds per game (5.44). He leads all players in 3-point accuracy, making 49.5 percent of his attempts (51-of-103) in Big Ten play.

IOWA IN BIG TEN STATISTICS

	All Ga	ames	Conf	Only	NC	CAA
Category	Stat	Rank	Stat	Rank	Stat	Rank
Scoring Offense	85.0	1st	80.3	1st	85.0	3rd
Assists	19.2	1st	17.9	1st	19.2	1st
Assist/TO Ratio	2.0	1st	1.9	1st	2.0	1st
3-Pt. FG Per Game	10.1	1st	10.0	1st	10.1	13th
3-Pt. Field Goal %	.396	1st	.405	1st	.396	4th
Scoring Margin	+12.9	1st	+8.4	3rd	+12.9	15th
Field Goal %	.474	.474 3rd .462 4th		4th	.474	38th
FG% Defense	.412	5th	.414	5th	.412	65th
Turnover Margin	+2.2	4th	+0.6	5th	+2.2	63rd
Rebound Margin	+3.5	4th	+4.0	4th	+3.5	74th
Blocked Shots	4.4	5th	3.9	5th	4.4	41st
Steals	5.6	9th	5.1	10th	5.6	255th
Free Throw %	.710	9th	.708	9th	.710	172nd
Scoring Defense	72.1	11th	71.9	9th	72.1	225th
3-PT FG Defense	.349	13th	.354	12th	.349	253rd

		All G	ames	NC	AA
Category	Player	Stat	Rank	Stat	Rank
FG%	Luka Garza	.550	3rd	.550	42nd
	Joe Wieskamp	.509	6th	.509	80th
Rebounding	Luka Garza	8.7	4th	8.7	47th
	Joe Wieskamp	6.6	10th	6.6	222nd
Scoring	Luka Garza	23.8	1st	23.8	3rd
	Joe Wieskamp	15.0	13th	15.0	246th
Assists	Jordan Bohannon	4.5	4th	4.5	76th
	Connor McCaffery	3.7	10th	3.7	186th
3-pointers	Jordan Bohannon	2.63	2nd	2.63	53rd
	Joe Wieskamp	2.44	3rd	2.44	103rd
Blocked Shots	Luka Garza	1.63	3rd	1.63	65th
	Keegan Murray	1.15	11th	1.15	158th
	Jack Nunge	0.86	16th	0.86	273rd
Assist/TO Ratio	Connor McCaffery	4:04	1st	4:04	1st
	Jordan Bohannon	3.27	2nd	3.27	8th

The native of Muscatine, Iowa, has scored in double figures in 23 of Iowa's 27 games this season and 68 career times. He became the 50th player in program history to score 1,000 career points on Jan. 20, 2021.


He was the Big Ten Player of the Week on Feb. 15, after averaging 23.5 points, 8.5 rebounds, two assists, and one steal in a pair of double-digit wins over No. 25 Rutgers (79-66) and Michigan State (88-58). Wieskamp shot a combined 59 percent from the field (16-of-27), including a blistering 71 percent from 3-point range (10-of-14) in the two wins.

In Iowa's 13-point triumph over the Scarlet Knights, Wieskamp led all scorers with 26 points and controlled 10 defensive rebounds. Wieskamp made 64 percent of his total field goal attempts (9-of-14), including 5-of-7 from 3-point territory.

Wieskamp eclipsed 20 points for the second consecutive game in Iowa's 30-point victory at Michigan State on Feb. 13, netting a game-best 21 points and grabbing seven defensive rebounds. The 30-point win was Iowa's largest margin of victory ever in East Lansing and the Spartans' worst home defeat in 46 years. Once again, Wieskamp was dialed in from distance, sinking five of his seven 3-point attempts.

20-YEAR ANNIVERSARY

This season is the 20-year anniversary of Iowa's first Big Ten Tournament championship. The Hawkeyes won four games in four days, knocking off Northwestern (72-55), Ohio State (75-66), Penn State (94-74), and Indiana (63-61). Reggie Evans was voted the Most Outstanding Player of the tournament.



IOWA SIGNS PAYTON SANDFORT

PAYTON SANDFORT // F, 6-7, 210 // Waukee, Iowa (Waukee High School)

- Averaged 19.8 points, 8.7 rebounds, and 4.0 assists as a junior team captain in 2019-20
- Shot at a 45 percent clip from 3-point range each of the last two seasons First-team All-State (Iowa Newspaper Writers Association), first-team all-
- conference, State All-Tournament Team, and All Substate Team honoree as a junior Led Waukee High School to a school-record 23 wins, conference and sub-
- state championship, and State tournament runner-up finish last season as a junior
- Member of the Waukee 2018 and 2019 conference and substate championship team that also placed third at the Iowa State tournament both seasons
- Competed on Kingdom Hoops AAU team in 2020, averaging 21 points, nine rebounds, and seven assists
- Starter on the Waukee Golf Team that won the 2020 state and district championship
- Individual runner-up at the district tournament, shooting an even-par 71
- National Honor Society member
- Three-time All-Academic Award (Central Iowa Metro League)
- Powerlife Leader for Lutheran Church of Hope middle school students the last three years

FRAN McCAFFERY ON PAYTON SANDFORT

"We're thrilled to have Payton join our program. I offered a scholarship the very first time I saw him play. He is perfectly suited for our style of play with his size, versatility, competitiveness, 3-point accuracy, ball handling and post-up skill. I believe he is going to have a tremendous career here at the University of Iowa."

JORDAN BOHANNON HOLDS 2 IOWA ALL-TIME RECORDS

Jordan Bohannon (625) became Iowa's all-time assists leader, surpassing Jeff Horner (612), in Iowa's win over No. 4 Ohio State on Feb. 28. He is also the school record holder in 3-pointers (355), which are the second most in Big Ten history (374, Ohio State's Jon Diebler). Bohannon has made multiple triples in each of Iowa's last five games.

Bohannon is tied with Wisconsin's D'Mitrik Trice for the most games played among active Division I players with 139. Furthermore, his 139 games played are second most in school history (Aaron White, 140).

He netted a season-high 26 points, tying a personal best with eight 3-pointers, while posting a staggering +32 in Iowa's triumph over Nebraska (March 4).

Bohannon ranks first in the league in 3-point accuracy (.397) and second in 3-pointers made per game (2.63). He is also second in the conference in assist-to-turnover ratio (3.27) and fourth in assists per contest (4.5).

Eighty-two percent of his made field goals have been 3-pointers (71-of-87). He is one of four Division I players since the 1992-93 season to amass more than 600 assists and 350 3-pointers.

Bohannon is one of only three Hawkeyes to post four 100-assist seasons (Jeff Horner, Dean Oliver).

RECENT GRADUATES PLAYING PROFESSIONAL BASKETBALL

A number of recent Iowa basketball graduates are playing professionally: Jarrod Uthoff (NBA G League: Erie BayHawks), Devyn Marble (Kazakhstan), Tyler Cook (NBA Brooklyn Nets), Adam Woodbury (NBA G League: Grand Rapids Drive), Anthony Clemmons (Bosnia), Gabriel Olaseni (Turkey), Ryan Kriener (Belgium), Peter Jok (Spain), and Aaron White (Greece).

IOWA VS. RANKED TEAMS

Iowa is 8-4 versus ranked teams this year. The eight victories are the most by any team in the country during the 2020-21 season.

The Hawkeyes have won 12 of its last 13 home games against AP ranked foes, with the line loss coming to No. 4 Ohio State on Feb. 4. That loss snapped lowa's nine-game win streak, the longest such streak in program history during the AP Poll era (since 1948-49).

The Hawkeyes have won 15 games over ranked foes the last two seasons, the most in the country, and 20 games over ranked opponents over the last three seasons, second most in the nation (Michigan State).

lowa won seven contests against ranked opponents last season, the most by any team nationally and the most by a Hawkeye team in a single-season since 2006 (8).

Below are Iowa's most recent victories over nationally-ranked opponents:

At Home:	77-73 over 25th-ranked Wisconsin, 3/4/21 79-66 over 25th-ranked Rutgers, 2/10/21 86-71 over 16th-ranked Minnesota, 1/10/21 87-72 over 19th-ranked Northwestern, 12/29/20 93-80 over 16th-ranked North Carolina, 12/8/20
On the Road:	73-57 over 4th-ranked Ohio State, 2/28/21 77-62 over 21st-ranked Wisconsin, 2/18/21 77-75 over 14th-ranked Rutgers, 1/2/21 59-57 over 21st-ranked Wisconsin, 3/2/17
Neutral Court:	72-61 over 12th-ranked Texas Tech, 11/28/19 79-72 over 22nd-ranked Cincinnati, 3/22/19 77-69 over 13th-ranked Oregon, 11/15/18

McCAFFERY CLIMBING WINS CHART

Fran McCaffery and the Iowa Hawkeyes have reached the 20-win plateau seven of the last nine seasons. McCaffery joins Lute Olson (6) and Tom Davis (10) as the only Iowa head coaches to win 20 or more games in at least five seasons.

McCaffery has taken Iowa to the NCAA Tournament four times, and likely a fifth time last March if not for the postseason cancellation due to the COVID-19 pandemic. Among Iowa's head basketball coaches, McCaffery ranks third in tournament appearances behind Davis (9) and Olson (5). Davis is Iowa's all-time winningest coach, while McCaffery is second.

IN THE RANKINGS

- Iowa is ranked No. 5 in this week's AP Poll, its highest ranking the • first week of March since being ranked fifth on March 5, 1956.
- Iowa was ranked in the AP Top 10 the first 11 weeks. The last time the Hawkeyes were ranked in the Top 10 11 consecutive weeks was the 1986-87 season. Iowa has been ranked inside the Top 15 every week this season, including No. 5 this week.
- Iowa started the season ranked fifth nationally and concluded regular season play ranked fifth.
- The Hawkeyes were ranked No. 3 in the AP Poll three of the first four weeks of the season. The last time Iowa was ranked as high as third nationally was Jan. 25, 2016.
- Iowa's No. 5 preseason ranking is its highest preseason position in 65 years (No. 4 in the 1955-56 preseason poll). This marks the eighth time in program history that Iowa is ranked in the AP Preseason Top 10: No. 4 in 1954-55, No. 4 in 1955-56, No. 9 in 1981-82, No. 7 in 1983-84, No. 7 in 1988-89, No. 8 in 1995-96, and No. 9 in 2001-02. Iowa last started a season ranked in the AP Poll 15 seasons ago (No. 20 in 2005-06).
- lowa's game against Gonzaga on Dec. 19, was just the second time in program history that lowa played in a contest pitting No. 1 against No. 3.



QUIET CONFIDENCE

Small forward Keegan Murray, who was named to the All-Big Ten Freshman Team, is playing with a quiet confidence when his name is called coming off the bench. All-American center Luka Garza has tabbed him "Nicholas Baer 2.0."

He ranks fourth on the team in rebounding (5.1), second in blocked shots per game (1.15), and sixth in 3-pointers made (14). Murray started four Big Ten games, replacing CJ Fredrick (lower leg injury).

Murray was instrumental in Iowa's four-point victory over No. 25 Wisconsin in the regular season finale; he accumulated 13 points, three blocked shots, and six rebounds, including three critical offensive rebounds.

The native of Cedar Rapids, Iowa, scored a personal-best 14 points and led the team in rebounding (9), steals (3), and blocks (3) against the Scarlet Knights. Murray was a staggering +30, totaling 12 points, five rebounds, and a game-best two blocks versus the Terrapins. Murray's plus-minus is the fourth highest of any Hawkeye this season (Patrick McCaffery +39 and Fredrick +33 vs. Northern Illinois, and Jordan Bohannon +32 vs. Nebraska).

Although technically a true freshman, Murray and his twin, Kris, gained a year of experience following high school graduation playing at DME Academy in Florida in 2019-20 prior to arriving in Iowa City. The Murray twins are legacy Hawkeyes; their father Kenyon played for head coach Tom Davis for four seasons (1993-96).

IOWA'S STATISTICAL COMPARISONS

	All Games	Big Ten	Home Games	Away Games	lowa Wins	lowa Losses
Record	20-7	14-6	14-2	6-5	20-0	0-7
Points	85.0	80.3	88.5	80.0	88.1	76.3
Opp. Pts	72.1	71.9	70.5	74.5	67.5	85.3
FG%	.474	.462	.485	.457	.500	.406
FG Def.	.412	.414	.404	.425	.394	.465
3-PT%	.396	.405	.390	.407	.418	.331
3-pt. Def.	.349	.354	.339	.364	.326	.418
FT%	.710	.708	.717	.698	.712	.702
REB	40.4	39.9	41.3	39.2	40.9	39.3
AST	19.2	17.9	21.3	16.2	21.3	13.3
ТО	9.5	9.4	9.6	9.4	9.6	9.3
STL	5.6	5.1	5.9	5.1	5.8	5.0
BLK	4.4	3.9	4.6	4.1	4.9	3.0

HAWKEYE FASTBREAKS

- The Hawkeyes have posted 28 runs of 10-0 or better this season.
- Fran McCaffery is one of four coaches to record multiple regular season sweeps of Michigan State during Tom Izzo's tenure (Steve Fisher, John Beilein, and Matt Painter).
- The Hawkeyes have won 10 or more Big Ten games six of the last seven seasons.
- The Hawkeyes rank second in the country in adjusted offensive efficiency (points scored per 100 possessions).
- Iowa, who has led the Big Ten in scoring each of the last two seasons, ranks first in the Big Ten and third in the country this season, averaging 85 points per game.
- lowa's 41.6 scoring average in the first half ranks third nationally, while its 43.0 second half average ranks ninth.
- Iowa is 108-25 when scoring 80 points or more, the last 11 seasons. The Hawkeyes are 83-2 when holding opponents to fewer than 61 points, the last 11 years.
- Iowa has two of the top four active scorers in the Big Ten: Luka Garza is first with 2,201 points, while Jordan Bohannon is fourth with 1,594 points.
- Iowa played back-to-back road games against top-5 opponents (No. 3 Michigan and No. 4 Ohio State) for the first time since the 1964-65 season.

- The Hawkeyes registered their first win at Ohio State (73-57) since 2014. Iowa held the Buckeyes to their lowest scoring output of the season. The 57 points are the fewest Iowa has allowed versus a top-5 team away from home since a 58-57 win at No. 2 Indiana on Feb. 16, 1983.
- No. 9 Iowa's win at No. 4 Ohio State on Feb. 28, was the program's first victory on the road with both teams ranked in the AP Top 10 since No. 9 Iowa won at No. 6 North Carolina on Jan. 7, 1989.
- The Hawkeyes' 102-64 win over Nebraska on March 4 was their largest margin of victory (38 points) in a Big Ten game since a 39-point win over Northwestern in 1995. Iowa's 102-64 triumph over the Huskers are the most points scored and largest margin of victory in the series history.
- The Hawkeyes have won 70 of its last 75 nonconference home games, dating back to 2012.
- The Hawkeyes opened their season with 93+ points in each of their first six games for the first time in program history.
- Iowa's 15-point victory (77-62) is its largest in Madison since a 15-point win over the Badgers in 1988. Iowa's 77 points are the most scored at the Kohl Center since a 79-76 win in 1998.
- Iowa's 88-58 win over Michigan State on Feb. 13, is its largest margin of victory (30 points) ever in East Lansing and the Spartans' worst home defeat in 46 years (1975). Iowa's 88 points are the most scored at Michigan State since 1993 (96-90 OT). The Hawkeyes posted just their second regular season sweep over Michigan State since the 1993-94 season (2015-16). The win was just Iowa's second in its last 23 games in East Lansing (2016).
- Iowa recorded wins at Wisconsin and Michigan State for the first time since 1988.
- Iowa scorched Northwestern for 96 points in its 23-point win on Jan. 17, which are the most points scored by the Hawkeyes in Evanston in 34 years (103 points on March 5, 1987).
- Iowa's 22-point win (89-67) at Maryland on Jan. 7, is the largest margin of victory for either team in the series. The 89 points are the most points Iowa has scored in the 12-game series.
- Iowa's 53-point win over Northern Illinois (106-53) tied the 18th largest margin of victory in program history.
- Iowa beat Northern Illinois by 53 points, tying the 18th largest margin of victory in program history.
- Iowa's 105 points and 28-point victory on Dec. 11, are the most points scored and the largest margin of victory, respectively, in the 74-game series history with Iowa State.
- The Hawkeyes sank 17 3-pointers against the Tar Heels. The 17 triples were two shy of a school record (19 against Savannah State on Dec. 22, 2018). Additionally, the 17 3-pointers tie for the third most ever against North Carolina.
- Assistant Coach Billy Taylor has been named to the class of 2021 for the Illinois Basketball Coaches Association Hall of Fame.
- Luka Garza scored 20+ points in 19 straight games (Jan. 10-Dec. 3, 2020), including 16 straight against Big Ten opponents, breaking the school's 49-year old record. The 16-game streak against Big Ten opponents is the longest streak since Ohio State's Dennis Hopson accomplished the feat in 1987. Garza scored 20+ points in 19-of-20 Big Ten games in 2019-20.
- Jordan Bohannon joined Bob Hansen, Kevin Boyle, and Mark Gannon as the only Hawkeyes to register four victories over the Cyclones in their career.
- Coach Fran McCaffery has coached a first-team All-Big Ten honoree six of the last eight seasons, the most over a eight-year span since 1955-62; Devyn Marble (2014), Aaron White (2015), Jarrod Uthoff (2016), and Peter Jok (2017), and Luka Garza (2020 and 2021).

facebook.com/hawkeyehoops

instagram.com/iowahoops



- As a result of Iowa's win over No. 16 North Carolina, the Hawkeyes have won six of their last eight ACC/Big Ten Challenge games and four straight Challenge home games.
- Fran McCaffery has guided Iowa to 20 wins or more in seven of the last nine seasons. He has led Iowa to Big Ten upper division finishes eight of the last nine years. Iowa, Michigan State, and Wisconsin have each recorded a Big Ten-best eight first division finishes since 2013.
- Iowa has qualified for four NCAA tournaments over the last six • completed seasons (2014, 2015, 2016, 2019) and seven postseason tournaments over the last eight completed seasons (4 NCAA; 3 NIT).

PRECISION ATTACK

Iowa made 52 percent (13-of-25) of its 3-point attempts at Michigan State and 63 percent (12-of-19) at Wisconsin; the last time Iowa sank 52 percent of its 3-point attempts in consecutive games was 2004 against UNC Greensboro and Northern Iowa.

RAINING THREES

Three Hawkeyes sank five or more 3-pointers in Iowa's victory over No. 16 North Carolina: Jordan Bohannon (7), CJ Fredrick (5), and Joe Wieskamp (5). It was the first time in UNC history that three opponent players made five or more triples in a game. It is also the only time in the last 25 years that three teammates (on any team) have made 5+ threes apiece in regulation against an AP Top 25 opponent.

FAMILY AFFAIR

Redshirt junior Connor McCaffery and redshirt freshman Patrick McCaffery are one of 16 father/coach and son/player duos in Division I in 2020-21 (Boise State, Connecticut, Detroit Mercy, Illinois, Liberty, Memphis, Michigan State, USC Upstate, Southern, Syracuse, Texas Southern, Utah, Western Illinois, Western Kentucky, and Wright State). Of the 16 schools, the McCaffery's are the only program with a father/coach and two sons on the roster.

COOL HAND LUKA

Last season, Luka Garza became the sixth Hawkeye to average 22+ points per game and first in 49 years since Fred Brown averaged 27.6 points per game in 1971. He became the fourth Big Ten player since 1993 to average at least 23 points per game (Glenn Robinson, Shawn Respert, and Carsen Edwards).

Garza finished the 20-game conference schedule averaging 26.2 points per game to become Iowa's first scoring leader in Big Ten games only since Adam Haluska (21.3 ppg) in 2007. Garza's 26.2 Big Ten scoring average is the highest by a true center since Minnesota's Tom Kondla (28.3 ppg) in 1967.

Garza tallied 38 points at Indiana (Feb. 13, 2020). The 38 points were two points shy of matching the Assembly Hall single-game record by an opponent. Garza had the two highest single-game point totals in the Big Ten in 2019-20: 44 at Michigan & 38 at Indiana. He amassed 77 points in two games against Michigan, the most points by any Big Ten player versus a single opponent in regular season conference play over the last 20 seasons.

Garza became the fourth Hawkeye over the last four decades to average better than 20 points per game.

Garza joined Jarrod Uthoff (2015 & 2016) as the only players in program history to total 50+ blocks and 35+ 3-pointers in a season in 2019-20.

Garza is also one of only five Big Ten players since the 2011 season to post multiple 30-point/10-rebounds games in the same season.

Garza scored 25 points or more 13 times in 2019-20 (fifth nationally). He snagged a career-best 18 boards twice in 2019-20.

LUKA GARZA HAD HISTORIC SEASON IN 2020

Luka Garza had a historic season in 2019-20, earning National Player of the Year honors by six major news outlets, recognized as the Big Ten and USBWA District VI Player of the Year, Pete Newell Big Man of the Year and Kareem Abdul-Jabbar Center of the Year, as well as being honored as a unanimous consensus first-team All-American.

The six news outlets to name Garza National Player of the Year include: Sporting News, Basketball Times, Stadium, Bleacher Report, FOX, and ESPN. He is the first Iowa men's basketball player to earn national player of the year distinction. Garza was also a unanimous consensus first-team All-America selection. He joins former Hawkeyes Murray Wier (1948) and Charles Darling (1952) as the program's only consensus first team All-Americans. Garza is also the first Hawkeye to win the Abdul-Jabbar and Newell national awards.

Garza (740 points and 305 rebounds) is one of three Big Ten players to ever total 740+ points and 300+ rebounds in a single-season (Purdue's Glenn Robinson in 1994 and Purdue's Joe Barry Carroll in 1979). He ranked second nationally with 12 20-point/10-rebound performances, 20-point games (25); third in total field goals made (287) and points per 40 minutes played (29.8), fifth in scoring (23.9), 10th in 30-point games (5), 19th in double-doubles (15), and 34th in rebounding (9.8). Garza averaged 26.7 points, 11.1 rebounds, and 1.7 blocks in 12 games against AP ranked opponents in 2019-20, including recording 11 straight 20-point performances.

Iowa's Male Athlete of the Year, Garza finished the 20-game league schedule averaging 26.2 points per game, becoming the first player to average at least 26 points in Big Ten play since Purdue's Glenn Robinson in 1994 (31.1 ppg). Garza scored a school-record 740 points, breaking the program's 50-year old record.

Garza is the only Big Ten player to register seven 25-point/10rebound performances in the same season in more than 17 years.

LUKA GARZA HONORS (2019-20)

- National POY (Sporting News, Basketball Times, ESPN, Stadium, Bleacher Report, FOX)
- Unanimous Consensus First-Team All-America
- NABC Pete Newell Big Man of the Year
- Naismith Kareem Abdul-Jabbar Center of the Year
- Big Ten Men's Basketball Player of the Year
- USBWA District VI Player of the Year
- Naismith, Wooden, Oscar Robertson, and Lute Olson award finalist
- Iowa Male Athlete of the Year

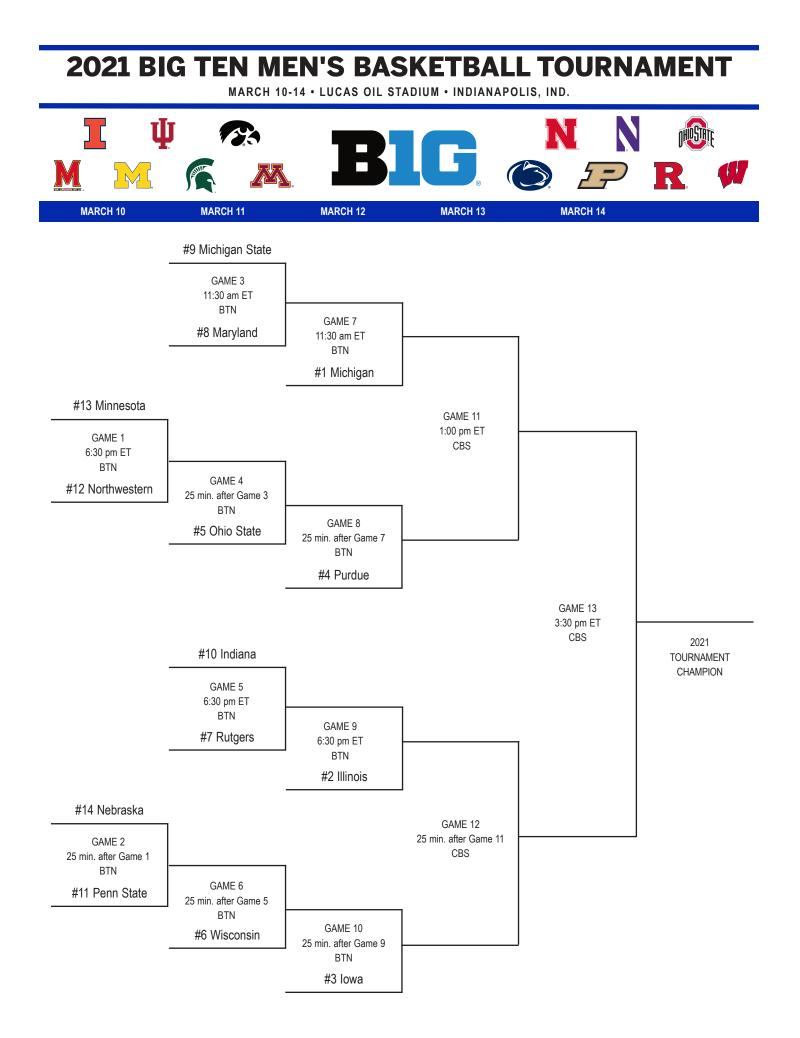
COACHING EXPERIENCE

Fran McCaffery has the most experienced coaching staffs in the country. The Iowa men's basketball staff has 73 years of combined collegiate head coaching experience and more than 125 years of collegiate coaching under their belts.

Iowa is one of two programs nationwide who have four current/ former Division I head coaches on their active coaching staffs (Pitt).

Coach	Years
Fran McCaffery	24 years
Kirk Speraw	20 years
Sherman Dillard	_ 10 years
Billy Taylor	_ 14 years
Al Seibert	5 years





13 AUSTIN ASH

RS-Junior • Guard • 6-3 • 179 Cedar Rapids, Iowa • Mount Vernon HS



POINTS

SEASON: 6 VS. N. ILLINOIS (12/13/20) CAREER: 9 VS. SAVANNAH STATE (12/22/18)

REBOUNDS

SEASON: 2 VS. NEBRASKA (3/4/21) CAREER: 2, 3X, LAST VS. NEBRASKA (3/4/21)

ASSISTS

SEASON: 1, 2x, LAST VS. W. ILLINOIS (12/3/20) CAREER: 2 VS. SAVANNAH STATE (12/22/18)

BLOCKS

SEASON: - - -CAREER: - - -

STEALS

SEASON: 1 VS. N. ILLINOIS (12/13/20) CAREER: 2 AT INDIANA (2/13/20)

MINUTES

SEASON: 4, 2x, LAST VS. N. ILLINOIS (12/13/20) CAREER: 19 VS. SAVANNAH STATE (12/22/18)

FIELD GOALS MADE SEASON: 2 VS. N. ILLINOIS (12/13/20) CAREER: 3 VS. SAVANNAH STATE (12/22/18)

FIELD GOALS ATTEMPTED SEASON: 3, 2x, LAST VS. N. ILLINOIS (12/13/20) CAREER: 9 VS. SAVANNAH STATE (12/22/18)

3-POINT FIELD GOALS MADE

SEASON: 2 VS. N. ILLINOIS (12/13/20) CAREER: 3 VS. SAVANNAH STATE (12/22/18)

3-POINT FIELD GOALS ATTEMPTED SEASON: 2, 2X, LAST AT N'WESTERN (1/17/21) CAREER: 8 VS. SAVANNAH STATE (12/22/18)

FREE THROWS MADE SEASON: - -CAREER: 2 VS. NEBRASKA (2/8/20)

FREE THROWS ATTEMPTED SEASON: - -

CAREER: 2, 2X, LAST AT INDIANA (2/13/20)

AST	то	BLK			
		DLK	STL	PTS	AVG
4	0	0	3	15	1.7
2	2	0	3	12	1.5
2	0	0	1	15	1.9
8	2	0	7	42	1.7
	4 2 2 8	4 0 2 2 2 0 8 2	2 2 0 2 0 0	2 2 0 3 2 0 0 1	2 2 0 3 12 2 0 0 1 15

2020-21 GAME-BY-GAME STATS

				Tot	al	3-Point	ers	Free throws		F	Rebo	und	5							
Opponent	Date	GS	MIN	FG-FGA	PCT	3FG-3FGA	PCT	FT-FTA	РСТ	OFF	DEF	тот	AVG	PF	Α.	т/о	BLK S	TLI	PTS	AVG
N.C. Central	11/25/2020		03:26	0-1	.000	0-1	.000	0-0	.000	0	1	1	1.0	0	1	0	0	0	0	0.0
Western III.	12/03/2020		03:41	1-3	.333	0-1	.000	0-0	.000	0	1	1	1.0	1	1	0	0	0	2	1.0
lowa St.	12/11/2020		01:38	1-1	1.000	1-1	1.000	0-0	.000	0	0	0	0.7	0	0	0	0	0	3	1.7
Northern III.	12/13/2020		03:56	2-3	.667	2-2	1.000	0-0	.000	0	0	0	0.5	0	0	0	0	1	6	2.8
at Northwestern	01/17/2021		02:16	0-2	.000	0-2	.000	0-0	.000	0	0	0	0.4	0	0	0	0	0	0	2.2
at Indiana	02/07/2021		00:02	0-0	.000	0-0	.000	0-0	.000	0	0	0	0.3	0	0	0	0	0	0	1.8
at Michigan St.	02/13/2021		01:48	1-2	.500	0-0	.000	0-0	.000	0	0	0	0.3	0	0	0	0	0	2	1.9
Nebraska	03/04/2021		03:03	1-2	.500	0-1	.000	0-0	.000	0	2	2	0.5	0	0	0	0	0	2	1.9
Totals		0	19:50	6-14	.429	3-8	.375	0-0	.000	0	4	4	0.5	1	2	0	0	1	15	1.9

Non-scholarship athlete

.

Academic All-Big Ten honoree (2019)

PRODUCTION TRACKER

	Season	Career	
	Jeason	Career	
Scored 10+ Points:	0	0	
Scored 15+ Points:	0	0	1
Scored 20+ Points:	0	0	
Had 5+ Assists:	0	0	
Had 3+ Blocks:	0	0	
Had 3+ Steals:	0	0	
Made 3+ 3-Pointers:	0	1	
Led Team in Scoring:	0	0	100
Led Team in Rebounding:	0	0	
Led Team in Assists:	0	0	the set
Led Team in Steals:	0	2	
Led Team in Blocks:	0	0	
Double-Double:	0	0	





MICHAEL BAER Π

RS-Junior • Forward • 6-7 • 215 Bettendorf, Iowa • Bettendorf HS



POINTS

SEASON: 2 VS. NEBRASKA (3/4/21) CAREER: 3, 2X, LAST VS. SAVANNAH ST. (12/22/18)

REBOUNDS

SEASON: 1, 2X, LAST VS. NEBRASKA (3/4/21) SEASON: 3 VS. KENNESAW STATE (12/29/19)

ASSISTS SEASON: - - -CAREER: - - -

BLOCKS SEASON: 1 VS. N. ILLINOIS (12/13/20) CAREER: - - -

STEALS SEASON: 1 VS. NEBRASKA (3/4/21) CAREER: 1 VS. NEBRASKA (3/4/21)

MINUTES SEASON: 3 VS. NEBRASKA (3/4/21) CAREER: 7 VS. SAVANNAH STATE (12/22/18)

FIELD GOALS MADE Season: 1 vs. Nebraska (3/4/21) CAREER: 1, 4X, LAST VS. NEBRASKA (3/4/21)

FIELD GOALS ATTEMPTED SEASON: 1 VS. NEBRASKA (3/4/21) CAREER: 2 VS. ALABAMA STATE (11/21/18)

3-POINT FIELD GOALS MADE SEASON: - - -CAREER: 1 VS. SAVANNAH STATE (12/22/18)

3-POINT FIELD GOALS ATTEMPTED SEASON: - - -CAREER: 1 VS. SAVANNAH STATE (12/22/18)

FREE THROWS MADE Season: - -CAREER: 1 VS. ALABAMA STATE (11/21/18)

FREE THROWS ATTEMPTED SEASON: - -CAREER: 2, 3X, LAST VS. KENNESAW STATE (12/29/19)

CAREER	l STATS															
YEAR	G/GS	FG-A	РСТ	3-PT	РСТ	FT-A	РСТ	REB	AVG	PF-FO	AST	то	BLK	STL	PTS	AVG
Fresh.	9/0	2-4	.500	1-1	1.000	1-4	.250	4	0.4	1-0	0	1	0	0	6	0.7
Soph.	4/0	1-2	.500	0-0	.000	0-2	.000	5	1.3	2-0	0	0	0	0	2	0.5
Junior	6/0	1-1	1.000	0-0	.000	0-0	.000	2	0.3	2-0	0	0	1	1	2	0.3
TOTALS	19/0	4-7	.571	1-1	1.000	1-6	.167	11	0.6	5-0	0	1	1	1	10	0.5

2020-21 GAME-BY-GAME STATS

				Tot	al	3-Point	3-Pointers		rs Free throws		s Rebounds									
Opponent	Date	GS	MIN	FG-FGA	PCT	3FG-3FGA	РСТ	FT-FTA	РСТ	OFF	DEF	тот	AVG	PF	A	т/о	BLK	STL	PTS	AVG
N.C. Central	11/25/2020		01:03	0-0	.000	0-0	.000	0-0	.000	0	0	0	0.0	0	0	0	0	0	0	0.0
Western III.	12/03/2020		01:08	0-0	.000	0-0	.000	0-0	.000	0	0	0	0.0	0	0	0	0	0	0	0.0
Northern III.	12/13/2020		01:28	0-0	.000	0-0	.000	0-0	.000	0	1	1	0.3	0	0	0	1	0	0	0.0
at Northwestern	01/17/2021		02:16	0-0	.000	0-0	.000	0-0	.000	0	0	0	0.3	1	0	0	0	0	0	0.0
at Michigan St.	02/13/2021		01:48	0-0	.000	0-0	.000	0-0	.000	0	0	0	0.2	1	0	0	0	0	0	0.0
Nebraska	03/04/2021		03:03	1-1	1.000	0-0	.000	0-0	.000	0	1	1	0.3	0	0	0	0	1	2	0.3
Totals		0	10:46	1-1	1.000	0-0	.000	0-0	.000	0	2	2	0.3	2	0	0	1	1	2	0.3

Brother of former Hawkeye and 2017 Big Ten Sixth Man of the Year Nicholas Baer .

- Non-scholarship athlete
- Two-time Academic All-Big Ten honoree

RODUCTION TRACKER

	Season	Career
Scored 10+ Points:	0	0
Scored 15+ Points:	0	0
Scored 20+ Points:	0	0
Had 5+ Assists:	0	0
Had 3+ Blocks:	0	0
Had 3+ Steals:	0	0
Made 3+ 3-Pointers:	0	0
Led Team in Scoring:	0	0
Led Team in Rebounding:	0	0
Led Team in Assists:	0	0
Led Team in Steals:	0	0
Led Team in Blocks:	0	0
Double-Double:	0	0



n facebook.com/hawkeyehoops 👧 instagram.com/iowahoops



JORDAN BOHANNON 3

RS-Senior • Guard • 6-1 • 175 Marion, Iowa • Linn-Mar HS



POINTS SEASON: 26 VS. NEBRASKA (3/4/21) CAREER: 30 VS. UAB (11/22/17) REBOUNDS SEASON: 7, 2x, LAST AT INDIANA (2/7/21) CAREER: 7, 2X, LAST AT INDIANA (2/7/21) ASSISTS SEASON: 14 VS. MINNESOTA (1/10/21) CAREER: 14 VS. MINNESOTA (1/10/21) BLOCKS SEASON: -CAREER: 1, 2X, LAST AT MINNESOTA (2/8/17) STEALS SEASON: 2, 3X, LAST AT RUTGERS (1/2/21) . CAREER: 6 VS. PITTSBURGH (11/27/18) MINUTES SEASON: 36, 3x, LAST VS. OHIO STATE (2/4/21) CAREER: 45 AT MINNESOTA (2/8/17) FIELD GOALS MADE SEASON: 8, 2x, LAST VS. NEBRASKA (3/4/21) CAREER: 9 VS. UAB (11/22/17) FIELD GOALS ATTEMPTED SEASON: 17 VS. NORTH CAROLINA (12/8/20) CAREER: 18 AT NOTRE DAME (11/29/16) **3-POINT FIELD GOALS MADE** SEASON: 8 VS. NEBRASKA (3/4/21) CAREER: 8, 2X, LAST VS. NEBRASKA (3/4/21) **3-POINT FIELD GOALS ATTEMPTED** SEASON: 16 VS. NORTH CAROLINA (12/8/20) CAREER: 16 VS. NORTH CAROLINA (12/8/20) FREE THROWS MADE SEASON: 6 VS. MINNESOTA (1/10/21) CAREER: 10, 2x, LAST VS. NEBRASKA (1/6/19) FREE THROWS ATTEMPTED SEASON: 8 VS. MINNESOTA (1/10/21) CAREER: 10, 4X, LAST VS. NEBRASKA (1/7/19)

CAREER STATS

YEAR	G/GS	FG-A	РСТ	3-PT	РСТ	FT-A	РСТ	REB	AVG	PF-FO	AST	то	BLK	STL	PTS	AVG
Fresh.	34/28	118-304	.388	89-214	.416	47-55	.855	76	2.2	55-0	175	76	2	29	372	10.9
Soph.	33/33	137-324	.423	96-223	.430	75-83	.904	74	2.2	59-0	178	68	0	22	445	13.5
Junior	35/35	112-294	.381	79-206	.383	102-117	.880	84	2.4	61-0	118	58	0	23	405	11.6
Senior	10/6	25-84	.298	20-61	.328	18-18	1.000	16	1.6	17-0	33	11	0	8	88	8.8
RS-Senior	27/27	87-222	.392	71-179	.397	39-44	.896	88	3.3	29-0	121	37	0	14	284	10.5
TOTALS	139/129	479-1,228	.390	355-883	.402	281-317	.886	338	2.4	221-0	625	250	2	96	1,594	11.5

twitter.com/iowahoops	hoops
-----------------------	-------

100



2020-21 GAME-BY-GAME STATS

				Tota	al	3-Pointe	ers	Free th	irows		Rebo	und	5							
Opponent	Date	GS	MIN	FG-FGA	РСТ	3FG-3FGA	РСТ	FT-FTA	PCT	OFF	DEF	тот	AVG	PF	Α	T/O	BLK	STL	PTS	AVG
N.C. Central	11/25/2020	*	25:30	2-8	.250	2-7	.286	0-0	.000	0	5	5	5.0	1	2	1	0	1	6	6.0
Southern U.	11/27/2020	*	28:02	2-7	.286	1-5	.200	0-0	.000	1	1	2	3.5	1	7	0	0	0	5	5.5
	12/03/2020	*	19:07	0-3	.000	0-2	.000	0-0	.000	0	6	6	4.3	0	5	2	0	0	0	3.7
	12/08/2020	*	31:26	8-17	.471	7-16	.438	1-2	.500	0	0	0	3.3	0	6	4	0	0	24	8.8
	12/11/2020	*	26:43	1-7	.143	1-6	.167	0-0	.000	0	2	2	3.0	1	5	1	0	2	3	7.6
	12/13/2020	*	16:38	2-5	.400	2-5	.400	0-0	.000	0	0	0	2.5	1	6	0	0	2	6	7.3
	12/19/2020	*	23:58	1-8	.125	0-5	.000	0-0	.000	0	2	2	2.4	1	3	4	0	1	2	6.6
urdue 12/22/2020 * 28:46 3-8 .375 3-8 .375 0-0 .000 0 2 2 2 2.4 1 2 1 0 1 9 6.9																				
	12/25/2020	*	28:06	3-9	.333	1-7	.143	0-0	.000	0	5	5	2.7	4	3	0	0	0	7	6.9
	12/29/2020	*	35:40	7-11	.636	6-9	.667	4-4	1.000	1	4	5	2.9	2	5	2	0	0	24	8.6
	01/02/2021	*	32:52	5-7	.714	3-5	.600	0-0	.000	0	4	4	3.0	1	4	4	0	2	13	9.0
	01/07/2021	*	32:33	6-10	.600	6-9	.667	0-0	.000	0	4	4	3.1	0	2	1	0	0	18	9.8
	01/10/2021	*	35:58	5-8	.625	4-7	.571	5-6	.833	0	7	7	3.4	1	14	0	0	0	19	10.5
	01/17/2021	*	25:12	4-7	.571	3-5	.600	0-0	.000	0	4	4	3.4	1	4	0	0	0	11	10.5
	01/21/2021	*	33:28	0-9	.000	0-8	.000	0-0	.000	0	5	5	3.5	1	2	1	0	0	0	9.8
	01/29/2021	*	28:16	2-6	.333	2-5	.400	0-0	.000	0	2	2	3.4	0	5	2	0	0	6	9.6
	02/02/2021	*	19:42	2-4	.500	1-3	.333	4-4	1.000	0	3	3	3.4	1	2	0	0	0	9	9.5
5	02/04/2021	*	36:28	5-11	.455	4-8	.500	4-4	1.000	0	2	2	3.3	2	6	1	0	1	18	10.0
	02/07/2021																			
	02/10/2021	*	32:09	3-6	.500	3-5	.600	3-4	.750	0	1	1	3.4	0	7	4	0	0	12	10.2
5	02/13/2021	*	26:35	1-5	.200	1-5	.200	3-3	1.000	0	0	0	3.2	0	3	0	0	1	6	10.0
	02/18/2021	*	35:23	1-7	.143	1-4	.250	3-4	.750	0	3	3	3.2	2	5	0	0	1	6	9.8
	02/21/2021	*	32:38	2-7	.286	2-6	.333	0-0	.000	0	3	3	3.2	1	6	1	0	1	6	9.6
	02/25/2021	*	32:52	4-10	.400	2-6	.333	3-4	.750	0	2	2	3.2	2	0	2	0	0	13	9.8
5	02/28/2021	*	26:24	3-8	.375	2-5	.400	0-0	.000	0	4	4	3.2	1	5	1	0	0	8	9.7
	03/04/2021	*	25:01	8-13	.615	8-12	.667	2-2	1.000	0	2	2	3.2	0	2	1	0	1	26	10.3
Wisconsin	03/07/2021	*	33:31	4-12	.333	3-9	.333	5-5	1.000	1	5	6	3.3	2	8	3	0	0	16	10.5
Totals		27		87-222		71-179	.397	39-44	.886	3	85	88		29	121	37	0	14	284	10.5
 Honorable Game-bes Netted sea 		sist 26	s & 16 s points,	second- tying a	half care	points in l er high wi	hom ith ei	e win d	ointe	ers, v	vhil	e po	stin	g a	+32	in w	in o	ver	Neb	

- Second Hawkeye in program history to total 1,500+ points and 600+ assists (Jeff Horner)
- Made multiple 3-pointers in each of Iowa's last five contests
- One of four Division I players since the 1992-93 season to amass more than 600 assists and 350 3-pointers
- Seven career points-assists double-doubles, most in school history
- Drained 3+ 3-pointers 12 times and six or more four times this season
- Made 34 of last 37 free throw attempts, dating back to the second half of the Minnesota home game (Jan. 10)
- 355 made 3-pointers are most in school history, most of any active Power 5 player, second in Big Ten history First Big Ten player since the 2002-03 season with at least 19 points, 14 assists, and seven rebounds in win against
- #16 Minnesota; 14 assists were two shy of school record and most by a Hawkeye since B.J. Armstrong in 1989 Named Co-Big Ten Player of the Week (Jan. 11), averaging 18.5 points, 8.0 assists, 5.5 rebounds, and 0.5 turnovers, while shooting 62.5 percent (10-of-16) in double-digit wins over Maryland and #16 Minnesota
 - Eight career games with 10 or more assists is the most in school history
- Underwent two hip surgeries: right hip (May, 2019) and left hip (December, 2020)

PRODUCTION TRACKER

	Season	Career
Scored 10+ Points:	11	74
Scored 15+ Points:	7	45
Scored 20+ Points:	3	20
Had 5+ Assists:	13	63
Had 3+ Blocks:	0	0
Had 3+ Steals:	0	4
Made 3+ 3-Pointers:	12	60
Led Team in Scoring:	4	25
Led Team in Rebounding:	0	0
Led Team in Assists:	13	82
Led Team in Steals:	5	71
Led Team in Blocks:	0	0
Double-Double:	1	7



CJ FREDRICK 5



POINTS

SEASON: 23 AT MINNESOTA (12/25/20) CAREER: 23 AT MINNESOTA (12/25/20)

REBOUINDS

SEASON: 2 VS. NORTHWESTERN (12/29/20) CAREER: 5 VS. ORAL ROBERTS (11/15/19)

ASSISTS

SEASON: 6 VS. SOUTHERN (11/27/20) CAREER: 6 VS. SOUTHERN (11/27/20)

BLOCKS

SEASON: 1, 3X, LAST VS. WISCONSIN (3/7/21) CAREER: 1, 8x, LAST VS. WISCONSIN (3/7/21)

STEALS

SEASON: 2 VS. NORTH CAROLINA (12/8/20) CAREER: 2, 5x, LAST AT N. CAROLINA (12/3/20)

MINUTES

SEASON: 39 AT MINNESOTA (12/25/20) CAREER: 39 AT MINNESOTA (12/25/20)

FIELD GOALS MADE

SEASON: 8 VS. NORTH CAROLINA (12/8/20) CAREER: 8 VS. NORTH CAROLINA (12/8/20)

FIELD GOALS ATTEMPTED

SEASON: 12 AT MINNESOTA (12/25/20) CAREER: 12, 2X, LAST AT MINNESOTA (12/25/20)

3-POINT FIELD GOALS MADE

SEASON: 5, 2, LAST AT MINNESOTA (12/25/20) CAREER: 5, 3X, LAST AT MINNEAOTS (12/25/20)

3-POINT FIELD GOALS ATTEMPTED

SEASON: 7 VS. NORTH CAROLINA (12/8/20) CAREER: 8 AT MARYLAND (1/30/20)

FREE THROWS MADE

SEASON: 4, 2x, LAST VS. N'WESTERN (12/29/20) CAREER: 6, 2x, LAST VS. MICHIGAN (1/17/20)

FREE THROWS ATTEMPTED

Season: 7 at Minnesota (12/25/20) CAREER: 8 VS. CINCINNATI (12/21/19)

CAREER STATS

YEAR	G/GS	FG-A	РСТ	3-PT	РСТ	FT-A	РСТ	REB	AVG	PF-FO	AST	то	BLK	STL	PTS	AVG
Fresh.	25/25	87-180	.483	47-102	.461	35-44	.795	48	1.9	43-0	69	32	5	17	256	10.2
Soph.	23/23	65-132	.492	35-70	.500	20-29	.690	24	1.0	21-0	48	6	3	8	185	8.0
TOTALS	48/48	152-312	.487	82-172	.477	55-73	.753	72	1.5	64-0	117	38	8	25	441	9.2

RS-Sophomore • Guard • 6-3 • 195 Cincinnati, Ohio • Covington Catholic

2020-21 GAME-BY-GAME STATS

				Tota	al	3-Point	ers	Free t	hrows	F	Rebo	unds	5							
Opponent	Date	GS	MIN	FG-FGA	PCT	3FG-3FGA	РСТ	FT-FTA	PCT	OFF	DEF	тот	AVG	PF	Α	T/O	BLK	STL	PTS	AVC
N.C. Central	11/25/2020	*	21:21	3-5	.600	3-5	.600	1-1	1.000	0	1	1	1.0	0	3	0	0	0	10	10.0
Southern U.	11/27/2020	*	24:48	2-6	.333	1-4	.250	2-2	1.000	1	1	2	1.5	2	6	1	0	0	7	8.5
Western III.	12/03/2020	*	23:00	1-2	.500	1-1	1.000	3-4	.750	0	1	1	1.3	0	4	1	0	0	6	7.7
North Carolina	12/08/2020	*	34:21	8-11	.727	5-7	.714	0-0	.000	0	0	0	1.0	1	0	1	0	2	21	11.0
lowa St.	12/11/2020	*	26:10	4-8	.500	1-3	.333	0-0	.000	0	0	0	0.8	0	2	0	0	0	9	10.6
Northern III.	12/13/2020	*	17:44	2-3	.667	0-0	.000	0-0	.000	0	1	1	0.8	0	2	0	0	1	4	9.5
vs Gonzaga	12/19/2020	*	23:09	2-7	.286	1-3	.333	3-3	1.000	0	0	0	0.7	4	2	1	0	1	8	9.3
Purdue	12/22/2020	*	33:36	2-6	.333	2-5	.400	0-2	.000	0	2	2	0.9	0	5	0	0	0	6	8.9
at Minnesota	12/25/2020	*	38:43	7-12	.583	5-6	.833	4-7	.571	0	2	2	1.0	1	2	0	0	0	23	10.4
Northwestern	12/29/2020	*	33:48	6-10	.600	3-6	.500	4-6	.667	1	2	3	1.2	0	1	0	0	0	19	11.3
at Rutgers	01/02/2021	*	24:45	3-9	.333	1-3	.333	0-0	.000	0	0	0	1.1	3	2	0	1	0	7	10.9
at Maryland	01/07/2021	*	18:22	1-3	.333	0-1	.000	0-0	.000	0	1	1	1.1	1	1	0	0	0	2	10.2
Minnesota	01/10/2021	*	25:31	1-4	.250	0-1	.000	0-0	.000	0	2	2	1.2	1	2	0	0	1	2	9.5
at Northwestern	01/17/2021	*	23:26	4-7	.571	3-6	.500	2-2	1.000	0	1	1	1.1	0	3	0	0	0	13	9.8
Indiana	01/21/2021	*	13:01	0-2	.000	0-1	.000	0-0	.000	1	0	1	1.1	0	1	0	0	0	0	9.1
Michigan St.	02/02/2021	*	11:34	1-2	.500	0-0	.000	0-0	.000	0	1	1	1.1	2	1	0	0	0	2	8.7
Rutgers	02/10/2021	*	17:06	0-3	.000	0-1	.000	0-0	.000	0	2	2	1.2	3	3	0	0	0	0	8.2
at Wisconsin	02/18/2021	*	30:53	2-4	.500	1-1	1.000	0-0	.000	1	0	1	1.2	0	4	0	0	0	5	8.0
Penn St.	02/21/2021	*	27:38	7-10	.700	4-7	.571	0-0	.000	0	0	0	1.1	1	2	0	0	1	18	8.5
at Michigan	02/25/2021	*	30:48	4-5	.800	1-1	1.000	0-0	.000	1	0	1	1.1	1	2	0	1	0	9	8.6
at Ohio St.	02/28/2021	*	29:16	2-6	.333	1-3	.333	0-0	.000	0	2	2	1.1	0	0	1	0	0	5	8.4
Nebraska	03/04/2021	*	08:34	1-2	.500	1-2	.500	0-0	.000	0	0	0	1.1	1	0	0	0	1	3	8.1
Wisconsin	03/07/2021	*	29:46	2-5	.400	1-3	.333	1-2	.500	0	0	0	1.0	0	0	1	1	1	6	8.0
Totals		23	567:20	65-132	.492	35-70	.500	20-29	.690	5	19	24	1.0	21	48	6	3	8	185	8.0

- Honorable mention All-Big Ten by vote of league media
- Big Ten Conference Sportsmanship Award honoree
- Missed the second half of Iowa's win over Nebraska (lower right leg injury) on March 4
- . Made nine of his last 17 3-point attempts (.529) over the last six games
- 48 percent career 3-pointer shooter -- 50 percent (35-of-70) this season
- Owns a staggering 8.0 assist-to-turnover ratio (48 assists, six turnovers) in 23 games played this season
- Committed only two turnovers since Dec. 22, 2020 (16 games played)
- Tallied 18 points versus Penn State on 7-of-10 shooting, including 4-of-7 from 3-point range
- Missed four full games and three second halves of other contests since Jan. 21, due to a lower leg injury
- Scored 17 of his 19 points vs. #19 Northwestern in the first half
- Scored career-high 23 points versus Minnesota, tying career-high five 3-pointers for second time this season
- Voted to the five-player All-Big Ten Freshman Team by the league head coaches last season
- One of only three players nationally -- and only player from a major conference dating back to 1993 -- with 65+ assists, 32 or fewer turnovers, and shoot 46 percent or better from 3-point range last season
- Missed six full games and two second halves due to different injuries last season
- Iowa's third-leading scorer (10.2) and ranked sixth among Big Ten freshmen in 2019-20
- Shot a Big Ten-best 46.1 percent (47-of-102) from 3-point range in 2019-20

PRODUCTION TRACKER

Scored 10+ Points:619Scored 15+ Points:411Scored 20+ Points:2Had 5+ Assists:2Had 3+ Blocks:0Made 3+ 3-Pointers:6Led Team in Scoring:0Led Team in Rebounding:0Led Team in Steals:2Led Team in Steals:2Led Team in Steals:2Double-Double:0		Season	Career	
Scored 20+ Points:25Had 5+ Assists:28Had 3+ Blocks:00Had 3+ Steals:00Made 3+ 3-Pointers:612Led Team in Scoring:02Led Team in Rebounding:00Led Team in Steals:15Led Team in Steals:27Led Team in Blocks:12	Scored 10+ Points:	6	19	
Had 5+ Assists:28Had 3+ Blocks:00Had 3+ Steals:00Made 3+ 3-Pointers:612Led Team in Scoring:02Led Team in Rebounding:00Led Team in Steals:15Led Team in Steals:27Led Team in Blocks:12	Scored 15+ Points:	4	11	
Had 3+ Blocks:00Had 3+ Steals:00Made 3+ 3-Pointers:612Led Team in Scoring:02Led Team in Rebounding:00Led Team in Assists:15Led Team in Steals:27Led Team in Blocks:12	Scored 20+ Points:	2	5	
Had 3+ Steals:00Made 3+ 3-Pointers:612Led Team in Scoring:02Led Team in Rebounding:00Led Team in Assists:15Led Team in Steals:27Led Team in Blocks:12	Had 5+ Assists:	2	8	
Made 3+ 3-Pointers:612Led Team in Scoring:02Led Team in Rebounding:00Led Team in Assists:15Led Team in Steals:27Led Team in Blocks:12	Had 3+ Blocks:	0	0	
Led Team in Scoring:02Led Team in Rebounding:00Led Team in Assists:15Led Team in Steals:27Led Team in Blocks:12	Had 3+ Steals:	0	0	
Led Team in Rebounding:00Led Team in Assists:15Led Team in Steals:27Led Team in Blocks:12	Made 3+ 3-Pointers:	6	12	
Led Team in Assists: 1 5 Led Team in Steals: 2 7 Led Team in Blocks: 1 2	Led Team in Scoring:	0	2	
Led Team in Steals: 2 7 Led Team in Blocks: 1 2	Led Team in Rebounding:	0	0	
Led Team in Blocks: 1 2	Led Team in Assists:	1	5	
	Led Team in Steals:	2	7	
Double-Double: 0 0	Led Team in Blocks:	1	2	
	Double-Double:	0	0	



LUKA GARZA



POINTS

SEASON: 41 VS. SOUTHERN (11/27/20) CAREER: 44 AT MICHIGAN (12/6/19)

REBOUNDS

SEASON: 17 AT MINNESOTA (12/25/20) CAREER: 18, 2X, LAST VS. WISCONSIN (1/27/20)

ASSISTS

SEASON: 5 VS. OHIO STATE (2/4/21) CAREER: 5 VS. OHIO STATE (2/4/21)

BLOCKS

SEASON: 4, 2x, LAST VS. NEBRASKA (3/4/21) CAREER: 5, 2x, LAST VS. CINCINNATI (12/21/19)

STEALS

SEASON: 3 AT MICHIGAN (2/25/21) CAREER: 4 VS. PURDUE (3/3/20)

MINUTES

Season: 39 at Minnesota (12/25/20) CAREER: 40 AT ILLINOIS (3/8/20)

FIELD GOALS MADE

SEASON: 14 VS. SOUTHERN (11/27/20) CAREER: 17 AT MICHIGAN (12/6/19)

FIELD GOALS ATTEMPTED

Season: 27 at Minnesota (12/25/20) CAREER: 32 AT MICHIGAN (12/6/19)

3-POINT FIELD GOALS MADE

SEASON: 6 VS. IOWA STATE (12/11/20) CAREER: 6 VS. IOWA STATE (12/11/20)

3-POINT FIELD GOALS ATTEMPTED

SEASON: 8 VS. PURDUE (12/22/20) CAREER: 9 VS. ILLINOIS (2/2/20)

FREE THROWS MADE

SEASON: 10 VS. SOUTHERN (11/27/20) CAREER: 11 VS. MICHIGAN (1/17/20)

FREE THROWS ATTEMPTED

SEASON: 12, 2X, LAST AT MINNESOTA (12/25/20) CAREER: 14 VS. PENN STATE (1/4/20)

OTALS	123/114	829-1,522	.545	113-313	.361	430
enior	27/27	240-436	.550	37-86	.430	125
inior	31/31	287-530	.542	39-109	.358	127

Senior • Forward • 6-11 • 265 Washington, D.C. • Maret School

2020-21 GAME-BY-GAME STATS

				Tota	1	3-Point	ers	Free th	rows		Rebo	ounds	;							
Opponent	Date	GS	MIN	FG-FGA	РСТ	3FG-3FGA	РСТ	FT-FTA	РСТ	OFF	DEF	тот	AVG	PF	Α	т/о	BLK	STL	PTS	AVG
N.C. Central	11/25/2020	*	23:30	11-14	.786	0-1	.000	4-4	1.000	7	3	10	10.0	1	1	1	3	2	26	26.0
Southern U.	11/27/2020	*	29:03	14-15	.933	3-3	1.000	10-12	.833	1	8	9	9.5	4	0	2	3	0	41	33.5
Western III.	12/03/2020	*	25:14	13-21	.619	2-4	.500	7-10	.700	3	7	10	9.7	2	1	2	2	1	35	34.0
North Carolina	12/08/2020	*	34:39	6-20	.300	0-1	.000	4-8	.500	7	7	14	10.8	4	2	1	4	1	16	29.5
lowa St.	12/11/2020	*	16:35	13-14	.929	6-7	.857	2-4	.500	3	0	3	9.2	3	1	1	0	0	34	30.4
Northern III.	12/13/2020	*	19:38	8-10	.800	2-3	.667	5-7	.714	2	6	8	9.0	0	2	0	1	0	23	29.2
vs Gonzaga	12/19/2020	*	37:02	13-18	.722	0-2	.000	4-7	.571	1	9	10	9.1	3	2	1	3	0	30	29.3
Purdue	12/22/2020	*	31:07	7-14	.500	4-8	.500	4-6	.667	2	7	9	9.1	3	1	0	2	0	22	28.4
at Minnesota	12/25/2020	*	38:53	11-27	.407	1-5	.200	9-12	.750	11	6	17	10.0	2	1	2	1	2	32	28.8
Northwestern	12/29/2020	*	34:05	6-14	.429	0-3	.000	6-6	1.000	2	4	6	9.6	1	1	1	1	0	18	27.7
at Rutgers	01/02/2021	*	35:16	9-11	.818	1-2	.500	6-7	.857	2	2	4	9.1	1	1	2	2	0	25	27.5
at Maryland	01/07/2021	*	28:46	9-14	.643	2-4	.500	4-4	1.000	3	4	7	8.9	3	4	4	0	0	24	27.2
Minnesota	01/10/2021	*	34:17	13-20	.650	1-2	.500	6-8	.750	0	5	5	8.6	2	3	2	1	0	33	27.6
at Northwestern	01/17/2021	*	24:27	7-12	.583	1-3	.333	2-2	1.000	0	10	10	8.7	1	2	2	2	0	17	26.9
Indiana	01/21/2021	*	34:50	10-22	.455	1-4	.250	7-9	.778	6	6	12	8.9	2	3	4	2	1	28	26.9
at Illinois	01/29/2021	*	27:59	9-18	.500	1-3	.333	0-1	.000	2	2	4	8.6	4	1	0	0	1	19	26.4
Michigan St.	02/02/2021	*	35:24	9-18	.500	1-2	.500	8-14	.571	2	10	12	8.8	3	2	1	2	0	27	26.5
Ohio St.	02/04/2021	*	36:15	6-13	.462	1-3	.333	3-6	.500	2	5	7	8.7	3	5	0	0	0	16	25.9
at Indiana	02/07/2021	*	27:30	6-14	.429	0-0	.000	6-8	.750	0	2	2	8.4	2	0	2	1	0	18	25.5
Rutgers	02/10/2021	*	34:37	8-20	.400	1-4	.250	5-6	.833	4	6	10	8.5	2	2	1	2	1	22	25.3
at Michigan St.	02/13/2021	*	23:13	3-11	.273	0-1	.000	2-7	.286	2	6	8	8.4	3	3	1	2	1	8	24.5
at Wisconsin	02/18/2021	*	36:27	11-19	.579	4-6	.667	4-5	.800	1	7	8	8.4	1	2	1	1	0	30	24.7
Penn St.	02/21/2021	*	33:14	8-16	.500	0-1	.000	7-11	.636	3	8	11	8.5	1	2	3	1	0	23	24.7
at Michigan	02/25/2021	*	33:25	6-19	.316	1-2	.500	3-3	1.000	3	1	4	8.3	1	1	2	1	3	16	24.3
at Ohio St.	02/28/2021	*	37:56	10-16	.625	2-3	.667	2-3	.667	3	8	11	8.4	3	1	1	0	0	24	24.3
Nebraska	03/04/2021	*	24:06	5-8	.625	1-3	.333	3-4	.750	2	6	8	8.4	0	1	2	4	0	14	23.9
Wisconsin	03/07/2021	*	36:47	9-18	.500	1-6	.167	2-3	.667	4	12	16	8.7	3	2	2	3	1	21	23.8
Totals		27	834:15	240-436	.550	37-86	.430	125-177	.706	78	157	235	8.7	58	47	41	44	14	642	23.8

ARE YOU SERIOUS?! *Dick Vitale voice*

- One of nine players in Iowa basketball history to have number retired (announced March 7)
- Broke lowa's 32-year old scoring record previously held by Roy Marble vs. Penn State (Feb. 21) Only player in Big Ten history with 2,000 points, 850 rebounds, 125 blocked shots, and 100 3-pointers Averaging 23.8 points & 8.7 rebounds per game in 2021 after averaging 23.9 points & 9.8 rebounds in 2020; seeking to become third Big Ten player in the last 50 years to average 23 points & eight rebounds in consecutive seasons, joining Purdue's Glenn Robinson (1992-93 & 1993-94) and Michigan's Henry Wilmore (1970-71 & 1971-72) One of five players in the country to shoot at least 54 percent on FGAs and 43 percent on 3FGAs, with at least 15 mede 2 periodecution of the players in the seasons of the players of the players in the seasons of the players of th
- 35 made 3-pointers; Garza has more than 100 field goal attempts than the other four players
- Accounts for nine of the 12 27-point/10-rebound games in the Fran McCaffery era (2010-present)
- Shooting a career-best 43 percent (37-of-86) from behind the 3-point arc this season Scored 592 points against AP Top 25 teams, the most of any player since the start of the 2019-20 season Since last season, Garza has topped 20 points 18 times in 23 games against AP Top 25 opponents Recorded 18 straight Big Ten games with 20+ points (not active) -- the longest streak over three decades
- One of three major conference players in the last 25 years to have two games with 30+ points on 90% shooting His 34 points in 17 minutes against Iowa State were the most scored by a Division I player who has played less than 20 minutes over the last 25 seasons
- One of only two players (Doug McDermott, 2011-12) to shoot 60 percent from the field and 60 percent from 3 in his team's first five games of the season
- Only Division I player in the last 25 years to score 100+ points on 75 percent shooting over a three-game span (the last NBA player to put up equivalent numbers was Shaquille O'Neal in January, 1996) Garza's 102 points in his first three games are the most by any Division I player over his first three games of a season since Davidson's Stephen Curry had 106 in 2008-09
- Recorded 19 straight games of 20+ points to tie T.J Warren (N.C. State, 2013-14) for the longest streak by a major conference player over the last 20 seasons
- Netted 20 points or more in 10 consecutive road contests, the longest streak in the Big Ten in the last 25 years

STATISTICAL RANKINGS

- Leads the NCAA in Player Efficiency Rating (36.17), total points (642), 30-point games (7), 22-point games (17), and FG made (240); ranks third in the country in points per game (23.8) Fourth in the conference in overall rebounding (8.7) and tied for fifth in offensive rebounding (2.9) Second in the conference in double-doubles (12) and tied for 13th nationally

- Seventh in the NCAA in free throw attempts (177) and eighth in free throws made (125)
- Third in the conference in blocks per game (1.6)

ACCOLADES

- 2X Sporting News National Player of the Year and first-team All-American (2020-21)
 - 2X Big Ten Player of the Year and unanimous first-team All-Big Ten (2020-21) 2X Associated Press Big Ten Player of the year and unanimous All-Big Ten (2020-21)

 - Naismith Trophy National Player of the Week on Feb. 22 (averaged 26.5 ppg & 9.5 rpg in wins over Wisc & PSU) 2X finalist for the Wooden Award; Lute Olson Award; Naismith Trophy, and Kareem Abdul-Jabbar Award
- Finalist for the 2021 Senior CLASS Award
- 3x Big Ten Player of the Week honors during the 2020-21 season (Nov. 30; Dec. 14; Feb. 22)
- First lowa men's basketball player to win Big Ten Player of the Year twice, and first since Sam Williams in 1968 First player in Iowa history to be named National Player of the Year (six national news outlets in 2020) Voted 2020 USBWA District VI Player of the Year and to its 10-player all-district team
- Winner of the 2020 Kareem Abdul-Jabbar Award Center of the Year and Pete Newell Big Man of the Year

CAREER	R STATS															
YEAR	G/GS	FG-A	РСТ	3-PT	РСТ	FT-FTA	РСТ	REB	AVG	PF-FO	AST	то	BLK	STL	PTS	AVG
Fresh.	33/26	146-262	.557	16-46	.348	92-135	.681	211	6.4	80-2	35	35	32	11	400	12.1
Soph.	32/30	156-294	.531	21-72	.292	86-107	.804	144	4.5	74-0	28	42	17	10	419	13.1
Junior	31/31	287-530	.542	39-109	.358	127-195	.651	305	9.8	78-1	36	57	55	26	740	23.9
Senior	27/27	240-436	.550	37-86	.430	125-177	.706	235	8.7	58-0	47	41	44	14	642	23.8
TOTALS	123/114	829-1,522	.545	113-313	.361	430-614	.700	895	7.3	290-3	146	175	148	61	2,201	17.9

facebook.com/hawkeyehoops 👧 instagram.com/iowahoops



MORE GARZA STATS AND FACTS

BIG TEN'S LEADING SCORER | PLAYER OF THE YEAR & FIRST TEAM ALL-AMERICA CANDIDAT VUTEGARZ

HISTORICAL MILESTONES

- Reached 2,000 points in 113 games, faster than any other Big Ten player over the last 25 years
- Ranks 13th in Big Ten history in career scoring (2,201 points)
- Iowa's all-time career scoring leader (2,201), surpassing Roy Marble's previous benchmark 15 games faster
- Third player to lead the Big Ten in scoring in consecutive seasons since 1990 (MSU's Steve Smith; OSU's Evan Turner) Third player to be named Big Ten Player of the Year in consecutive years, dating back to the award's inception
- in 1985 (Michigan State' Mateen Cleaves; Ohio State's Jim Jackson)
- Only player in school history with four 400-point seasons and two 600-point seasons Only Hawkeye in program history with 2,000+ points and 850+ rebounds
- Fourth Hawkeye in program history and first since Sam Williams in 1968 to win Big Ten MVP honors
- lowa's single-season scoring record holder; the only Hawkeye to score over 700 points in a single season Only player in the country to amass 700+ points, 300+ rebounds, 50+ blocks and 35+ 3-pointers last season; the last three D-I players to do that in a season: Frank Kaminsky (2014-15); Michael Beasley (2007-08); Kevin Durant (2006-07)
- One of two players in Hawkeye history to score 40+ points in two career games (John Johnson, 49 and 46) His 740 points are the most points by a junior in Iowa single-season history, shattering B.J. Armstrong's previous
- benchmark of 592 points scored in 34 games during the 1988 season
- His 44 points at Michigan last season were the most in a single-game by an lowa big man, third most in a singlegame in program history, most scored by a Hawkeye in a single-game since guard John Johnson (49) in 1970, and most scored by a visiting player in Crisler Center history

STATISTICAL SEASON HIGHLIGHTS

- 12th double-double of the season with 21 points & 16 rebounds (and 3 blocks) in home win over #25 Wisconsin Tied a season high with four blocked shots in win over Nebraska
- 30-point performance at #21 Wisconsin was his seventh of the season and sixth versus an AP Top 25 opponent in his career; over the last 25 seasons, the only player to have more 30-point games against ranked opponents is Duke's Jay Williams (7).
- Registered 11th double-double, totaling game bests in scoring (24) & rebounding (11) at #4 Ohio State
- Tallied 10th double-double in win over Penn State (23 points, 11 rebounds)
- Posted ninth double-double in victory over #25 Rutgers (22 points, 10 rebounds)
- Totaled 27 points and 12 rebounds in home win over Michigan State becoming the first Hawkeye to amass at least 27/10 in a win over the Spartans since Acie Earl had 27/16 in a 96-90 (OT) victory on Jan. 28, 1993 Recorded sixth 30-point game of season in win over #16 Minnesota
- Registered a double-double versus Indiana (28 points, 12 rebounds)
- Posted a double-double (17 points & 10 rebounds) in convincing win over Northwestern; scored all 17 points in the first half, playing only 24 total minutes in the rout of the Wildcats In final collegiate game near his hometown of Washington, D.C., Garza scored 24 points (9-14 FG, 2-4 3FG, 4-4
- FT), including eight straight in the first half, along with seven boards and four assists Scored game-high 25 points against #14 Rutgers to move into second place on Iowa's all-time scoring list; scored 15 points in the second half without missing a shot (5-5 FG, 5-5 FT)
- Recorded 32 points and season-high 17 rebounds against Minnesota, extending his streak of 20+ points against Big Ten opponents to 18 straight games -- the longest streak in over three decades
- Sank four triples and scored a game-high 22 points vs. Purdue to become Iowa's third all-time leading scorer Posted fourth 30-point game of the season against #1 Gonzaga, recording 30 points on 13-of-18 shooting
- Garza's 34 points against Iowa State are the most points scored by a Hawkeye in the Cy-Hawk Series
- Scored 21 straight points, spanning 5:15 in the second half of the lowa State game, including four consecutive 3-pointers on four straight possessions
- Scored 30 or more points in the first half in back-to-back games (Southern, Western Illinois)
- 41 points against Southern are the most points scored by a Hawkeye in a single-game in Carver-Hawkeye Arena and his 36 first-half points (12-12 FG, 10-12 FT) are believed to be the most ever scored by a Hawkeye in a half Garza's performance (14-15 FG; .933) versus Southern was the best single-game field goal percentage by a B1G
- player since 1984 and is the only player in the last decade to score 40 points and shoot 90% with 41-point effort

MISCELLANEOUS STATS (2019-20)

- Averaged 26.7 points, 11.1 rebounds, and 1.7 blocks in 12 games against AP Top-25 teams
- Recorded 11 straight 20-point games against AP Top-25 teams -- the longest streak by any player in the country over the last 15 seasons
- Became fourth Big Ten player since 1993 to average 23+ points (Shawn Respert, Carson Edwards, Glenn Robinson) His scoring average of 26.2 points per game in 20 Big Ten games is the highest by any player since Glenn Robinson
- in 1994 (31.1 ppg) and highest by a true center since Minnesota's Tom Kondla (28.3 ppg) in 1967 No player averaged more than 26 points per game in Big Ten play since Purdue's Glenn Robinson in 1994 (31.1
- ppg); Garza finished the 20-game schedule averaging 26.2 points per contest

PRODUCTION TRACKER

Points: Points: Points: ds: ds: scs: scoring: Rebounding: Assists: Steals: Blocks: ble:
--

IOWA CAREER RANKINGS

Scoring (All Games)	2,201	1st
Scoring (Big Ten)	1,399	1st
Field Goals	829	1st
Field Goal Attempts	1,522	1st
40-Point Games	2	T-1st
30-Point Games	12	2nd
Double-Doubles	33	4th
Rebounds	895	4th
Blocked Shots	148	T-5th
Free Throw Attempts	614	7th
Free Throw Makes	430	8th
3-pointers	113	13th

EFFICIENCY AT ITS FINEST

Notable Player Efficien	icy Ratings s	ince 2009-10
	PER	Year
Zion Williamson	40.84	2018-19
Luka Garza	36.17	2020-21
Anthony Davis	35.13	2011-12
Frank Kaminsky	34.43	2014-15
Luka Garza	34.36	2019-20
Ethan Happ	31.47	2016-17
Cody Zeller	31.30	2011-12
A.J. Hammons	30.98	2015-16





Jay Bilas (2/7/20)

"We say Wooden Watch... what that really means is that the other candidates for the Wooden Award are going to be there to watch Luka Garza get it. He's going to get the award as long as he stays healthy the rest of the season. I don't think there is any question Luka Garza's the winner. He has put up historic numbers. You would have to go all the way back to Shaquille O'Neal at LSU for numbers and efficiency that Luka Garza's has had this year at Iowa."

Seth Davis (1/17/21)

How do you solve a problem like Garzilla? Apparently you don't. He's the nation's leading scoring. He's 6'11", averaging almost 10 boards a game, and he's making 49 percent from 3. That should be against the rules."

Jay Bilas (1/7/20)

"I don't know who can take National Player of the Year away from (Luka Garza). I don't think anybody can. It's going to be Garza and everybody else for that award.

Dan Dakich (1/7/20)

"What he's done off the court to get ready to have those numbers is other-worldly. A lot of kids want to be great, but very kids prepare to be great. **Nobody works harder than Luka Garza for crying out loud. I mean nobody.**"

Gonzaga Head Coach Mark Few (12/19/20)

"He's a handful. He's a wonderful player. He about fouled our whole team out."

Jim Jackson (12/13/20)

"The National Player of the Year conversation **starts with Luka Garza**. His game is so dynamic. He can beat you inside, outside can get to the free throw line, and he can finish."

Jess Settles (12/13/20)

"It's almost an impossible task trying to guard Luka Garza. It doesn't matter if there are three defenders trying to put a body on him. He is stronger than everybody else. He works harder than everybody else. He is more skilled than anyone else in the game and that is rare to stay about a center."

North Carolina Head Coach Roy Williams (12/7/20)

"(Luka Garza) is really good. He's the real deal. He has gotten better every year. Luka is expected to be one of the best players in the country, if not the best."

"And you look at the numbers that he's put up and I think it boils down to one thing is he's got probably tons more sweat than a lot of the guys have, and that's something I really have always admired."

Western Illinois Head Coach Rob Jeter (12/3/20)

"You can watch film on Luka all you want, until you have to guard him. I think **our guys have a different appreciation for him and** how tough he is."



30 CONNOR MCCAFFERY RS-Junior • Guard • 6-5 • 205 Iowa City, Iowa • Iowa West HS



POINTS

SEASON: 16 AT MICHIGAN STATE (2/13/21) CAREER: 19 VS. CONNECTICUT (11/16/18)

REBOUNDS

SEASON: 8 AT MICHIGAN (2/25/21) CAREER: 13 VS. MICHIGAN (1/17/20)

ASSISTS

SEASON: 10 AT MARYLAND (1/7/21) CAREER: 10 AT MARYLAND (1/7/21)

BLOCKS

SEASON: 1 VS. SOUTHERN (11/27/20) CAREER: 1, 7X, LAST VS. SOUTHERN (11/27/20)

STEALS

SEASON: 2, 3X, LAST VS. NEBRASKA (3/4/21) CAREER: 3, 6X, LAST AT MICH. STATE (2/25/20)

MINUTES

SEASON: 34 AT MINNESOTA (12/25/20) CAREER: 39 AT MINNESOTA (2/16/20)

FIELD GOALS MADE

SEASON: 6 AT MICHIGAN STATE (2/13/21) CAREER: 6 AT MICHIGAN STATE (2/13/21)

FIELD GOALS ATTEMPTED

SEASON: 9 AT ILLINOIS (1/29/21) CAREER: 9 AT ILLINOIS (1/29/21)

3-POINT FIELD GOALS MADE

SEASON: 4 AT MICHIGAN STATE (2/13/21) CAREER: 4 AT MICHIGAN STATE (2/13/21)

3-POINT FIELD GOALS ATTEMPTED SEASON: 7 VS. NEBRASKA (3/4/21)

CAREER: 8 VS. PURDUE (3/3/20)

FREE THROWS MADE SEASON: 5 VS. IOWA STATE (12/11/20) CAREER: 9 VS. CONNECTICUT (11/16/18)

FREE THROWS ATTEMPTED SEASON: 6 VS. IOWA STATE (12/11/20) CAREER: 11 VS. CONNECTICUT (11/16/18)

2020-21 GAME-BY-GAME STATS

				Tot	al	3-Point	ers	Free t	hrows	1	Rebo	unds	5						_	
Opponent	Date	GS	MIN	FG-FGA	PCT	3FG-3FGA	PCT	FT-FTA	PCT	OFF	DEF	тот	AVG	PF	Α	T/O	BLK	STL	PTS	AVG
N.C. Central	11/25/2020	*	20:29	1-2	.500	1-2	.500	0-0	.000	0	3	3	3.0	3	4	1	0	1	3	3.0
Southern U.	11/27/2020	*	26:27	2-2	1.000	1-1	1.000	2-2	1.000	2	4	6	4.5	2	5	1	1	0	7	5.0
Western III.	12/03/2020	*	23:19	1-3	.333	0-2	.000	0-0	.000	1	5	6	5.0	2	6	1	0	1	2	4.0
North Carolina	12/08/2020	*	16:48	0-0	.000	0-0	.000	0-0	.000	0	2	2	4.3	4	2	0	0	2	0	3.0
lowa St.	12/11/2020	*	23:30	1-6	.167	0-4	.000	5-6	.833	1	5	6	4.6	1	2	0	0	0	7	3.8
Northern III.	12/13/2020	*	20:28	2-4	.500	1-3	.333	0-2	.000	1	3	4	4.5	1	7	1	0	0	5	4.0
vs Gonzaga	12/19/2020	*	24:57	1-2	.500	0-0	.000	1-2	.500	0	3	3	4.3	4	2	1	0	1	3	3.9
Purdue	12/22/2020	*	23:35	1-5	.200	0-4	.000	0-0	.000	1	2	3	4.1	3	6	4	0	1	2	3.6
at Minnesota	12/25/2020	*	33:44	1-2	.500	1-2	.500	0-0	.000	0	2	2	3.9	3	6	0	0	1	3	3.6
Northwestern	12/29/2020	*	21:57	0-3	.000	0-2	.000	1-2	.500	0	5	5	4.0	3	5	1	0	0	1	3.3
at Rutgers	01/02/2021	*	03:02	0-0	.000	0-0	.000	0-0	.000	0	0	0	3.6	0	0	1	0	0	0	3.0
at Maryland	01/07/2021	*	26:07	2-6	.333	2-4	.500	0-0	.000	0	5	5	3.8	2	10	0	0	1	6	3.3
Minnesota	01/10/2021	*	19:19	1-2	.500	1-1	1.000	0-1	.000	0	1	1	3.5	4	2	0	0	2	3	3.2
at Northwestern	01/17/2021	*	23:13	1-2	.500	0-1	.000	1-2	.500	2	2	4	3.6	3	4	0	0	0	3	3.2
Indiana	01/21/2021	*	30:03	2-5	.400	1-2	.500	0-0	.000	1	1	2	3.5	5	4	0	0	1	5	3.3
at Illinois	01/29/2021	*	31:60	4-9	.444	2-5	.400	1-1	1.000	1	2	3	3.4	3	5	2	0	1	11	3.8
Michigan St.	02/02/2021	*	18:47	1-7	.143	0-4	.000	0-1	.000	1	1	2	3.4	1	3	2	0	0	2	3.7
Ohio St.	02/04/2021	*	27:25	1-5	.200	1-4	.250	0-1	.000	2	0	2	3.3	2	3	1	0	1	3	3.7
at Indiana	02/07/2021	*	24:12	1-1	1.000	1-1	1.000	0-0	.000	0	2	2	3.2	4	1	0	0	0	3	3.6
Rutgers	02/10/2021	*	12:51	0-1	.000	0-0	.000	0-0	.000	0	1	1	3.1	2	1	1	0	0	0	3.5
at Michigan St.	02/13/2021	*	23:10	6-8	.750	4-6	.667	0-0	.000	0	2	2	3.0	3	2	2	0	0	16	4.0
at Wisconsin	02/18/2021	*	23:29	1-1	1.000	0-0	.000	2-4	.500	0	5	5	3.1	3	2	3	0	0	4	4.0
Penn St.	02/21/2021	*	29:47	1-4	.250	1-3	.333	1-1	1.000	1	3	4	3.2	2	2	1	0	0	4	4.0
at Michigan	02/25/2021	*	17:11	0-2	.000	0-1	.000	0-0	.000	0	8	8	3.4	1	1	0	0	0	0	3.9
at Ohio St.	02/28/2021	*	23:00	1-4	.250	0-1	.000	0-0	.000	0	1	1	3.3	4	5	1	0	0	2	3.8
Nebraska	03/04/2021	*	24:11	1-8	.125	1-7	.143	0-0	.000	0	2	2	3.2	1	8	1	0	2	3	3.8
Wisconsin	03/07/2021	*	30:59	0-2	.000	0-1	.000	1-2	.500	0	3	3	3.2	3	3	0	0	0	1	3.7
Totals		27	624:01	33-96	.344	18-61	.295	15-27	.556	14	73	87	3.2	69	101	25	1	15	99	3.7

Leads the nation in assist-to-turnover ratio (4.04) and ranks 10th in the conference in assists per game (3.7)

Dished out a game-best eight assists and attempted a season-high seven 3-point field goals in win over Nebraska

- Led the team in rebounding for thie first time this year, grabbing eight boards in only 17 minutes, at #3 Michigan
- Posted a season-high 16 points and made a career-high four 3-pointers in 30-point win at Michigan State
- Made at least one 3-pointer in nine of Iowa's last 16 contests, including sinking a personal-best four triples in 30-point victory at Michigan State
- Totaled 11 points, five assists, and three rebounds at #19 Illinois
- Career-high 10 assists (zero turnovers) in win at Maryland -- one of three Hawkeyes (Bohannon 10 vs. Minnesota on Dec. 9, 2019 & Mike Gesell 12 vs. Minnesota on Feb. 14, 2016) since 2010-11 season to record at least 10 assists and no turnovers
- Two-sport athlete, playing basketball and baseball (outfielder)
- Led the NCAA in assist-to-turnover ratio (4.6; 124 assists, 27 turnovers) in 2019-20
- One of 10 representatives from the University of Iowa on the Big Ten Anti-Hate And Anti-Racism Coalition
- Big Ten Distinguished Scholar, First Team Academic All-District (finance major; 3.5 GPA), two-time academic all-conference, and NABC Honors Court honoree

PRODUCTION TRACKER

	Season	Career
Scored 10+ Points:	1	10
Scored 15+ Points:	1	3
Scored 20+ Points:	0	0
Had 5+ Assists:	10	27
Had 3+ Blocks:	0	0
Had 3+ Steals:	0	4
Made 3+ 3-Pointers:	1	3
Led Team in Scoring:	0	0
Led Team in Rebounding:	1	3
Led Team in Assists:	11	41
Led Team in Steals:	5	19
Led Team in Blocks:	0	2
Double-Double:	0	0



100

CARLEN																
YEAR	G/GS	FG-A	РСТ	3-PT	РСТ	FT-A	РСТ	REB	AVG	PF-FO	AST	то	BLK	STL	PTS	AVG
Fresh.	4/0	2-3	.667	1-2	.500	3-4	.750	4	1.0	2-0	7	4	0	2	8	2.0
RS-Fresh.	34/0	35-97	.361	6-29	.207	73-97	.753	49	1.4	61-0	102	43	3	23	149	4.4
Soph.	31/31	55-160	.344	33-97	.340	50-64	.781	124	4.0	80-2	124	27	3	35	193	6.2
RS -Junior	27-27	33-96	.344	18-61	.295	15-27	.556	87	3.2	69-1	101	25	1	15	99	3.7
TOTALS	96-58	125-356	.351	58-189	.307	141-192	.734	264	2.8	212-3	334	99	7	75	449	4.7
TOTALS	96-58	125-356	.351	58-189	.307	141-192	./34	264	2.8	212-3	334	99	/	75	449	

CADEED STATE

hawkeyesports.com

22 PATRICK McCAFFERY

RS-Freshman • Forward • 6-9 • 200 Iowa City, Iowa • Iowa City West



POINTS

SEASON: 19 VS. NEBRASKA (3/4/21) CAREER: 19 VS. NEBRASKA (3/4/21)

REBOUNDS

SEASON: 6, 2x, LAST VS. NEBRASKA (3/4/21) CAREER: 6, 2X, LAST VS. NEBRASKA (3/4/21)

ASSISTS

SEASON: 3, 2x, LAST VS. RUTGERS (2/10/21) CAREER: 3, 2x, LAST VS. RUTGERS (2/10/21)

BLOCKS

SEASON: 2 AT N'WESTERN (1/17/21) CAREER: 2 AT N'WESTERN (1/17/21)

STEALS

SEASON: 2, 3x, LAST VS. RUTGERS (2/10/21) CAREER: 2, 3X, LAST VS. RUTGERS (2/10/21)

MINUTES

SEASON: 21, 2X, LAST VS. N. ILLINOIS (12/13/20) CAREER: 21, 2x, LAST VS. N. ILLINOIS (12/13/20)

FIELD GOALS MADE

SEASON: 8 VS. NEBRASKA (3/4/21) CAREER: 8 VS. NEBRASKA (3/4/21)

FIELD GOALS ATTEMPTED SEASON: 13 VS. NEBRASKA (3/4/21) CAREER: 13 VS. NEBRASKA (3/4/21)

3-POINT FIELD GOALS MADE SEASON: 3 VS. NEBRASKA (3/4/21) CAREER: 3 VS. NEBRASKA (3/4/21)

3-POINT FIELD GOALS ATTEMPTED SEASON: 6 VS. NEBRASKA (3/4/21)

CAREER: 6 VS. NEBRASKA (3/4/21)

FREE THROWS MADE SEASON: 5 VS. N.C. CENTRAL (11/25/20) CAREER: 5 VS. N.C. CENTRAL (11/25/20)

FREE THROWS ATTEMPTED SEASON: 8 VS. N.C. CENTRAL (11/25/20)

CAREER: 8 VS. N.C. CENTRAL (11/25/20)

PADEED STAT

UAALLA	JIAI															
YEAR	G/GS	FG-A	РСТ	3-PT	РСТ	FT-A	РСТ	REB	AVG	PF-FO	AST	то	BLK	STL	PTS	AVG
Fresh.	2/0	3-10	.300	0-4	.000	0-0	.000	5	2.5	2-0	1	0	0	1	6	3.0
RS-Fresh.	27-0	51-124	.411	13-41	.317	25-37	.676	74	2.7	19-0	25	12	9	10	140	5.2
TOTALS	29-0	54-134	.403	13-45	.289	25-37	.676	79	2.7	21-0	26	12	9	11	146	5.0

2020-21 GAME-BY-GAME STATS

				Tot	al	3-Point	ers	Free t	hrows		Rebo	und	5							
Opponent	Date	GS	MIN	FG-FGA	PCT	3FG-3FGA	PCT	FT-FTA	PCT	OFF	DEF	тот	AVG	PF	Α	T/O	BLK	STL	PTS	AVG
N.C. Central	11/25/2020		21:07	5-10	.500	1-4	.250	5-8	.625	3	0	3	3.0	0	1	0	1	1	16	16.0
Southern U.	11/27/2020		20:10	3-7	.429	0-2	.000	1-4	.250	1	2	3	3.0	3	2	1	0	1	7	11.5
Western III.	12/03/2020		14:45	3-9	.333	1-4	.250	3-4	.750	1	5	6	4.0	2	3	0	0	0	10	11.0
North Carolina	12/08/2020		10:56	0-3	.000	0-3	.000	0-0	.000	1	3	4	4.0	0	2	0	0	1	0	8.3
lowa St.	12/11/2020		17:02	1-4	.250	1-1	1.000	3-4	.750	2	3	5	4.2	0	0	1	1	2	6	7.8
Northern III.	12/13/2020		20:52	4-9	.444	2-5	.400	4-4	1.000	1	3	4	4.2	2	2	0	1	0	14	8.8
vs Gonzaga	12/19/2020		10:21	0-1	.000	0-0	.000	0-0	.000	0	0	0	3.6	1	0	0	0	0	0	7.6
Purdue	12/22/2020		12:19	1-1	1.000	1-1	1.000	0-0	.000	0	1	1	3.3	0	0	2	0	0	3	7.0
at Minnesota	12/25/2020		12:49	1-5	.200	0-1	.000	3-4	.750	3	1	4	3.3	1	0	1	0	0	5	6.8
Northwestern	12/29/2020		14:01	2-3	.667	0-1	.000	0-0	.000	2	2	4	3.4	1	2	2	1	0	4	6.5
at Rutgers	01/02/2021		10:05	1-4	.250	0-0	.000	0-0	.000	0	3	3	3.4	1	0	0	0	0	2	6.1
at Maryland	01/07/2021		19:01	4-6	.667	2-2	1.000	0-0	.000	1	2	3	3.3	0	1	0	0	0	10	6.4
Minnesota	01/10/2021		13:59	2-5	.400	0-0	.000	0-0	.000	1	3	4	3.4	1	0	0	0	0	4	6.2
at Northwestern	01/17/2021		13:05	1-2	.500	0-1	.000	3-4	.750	0	1	1	3.2	0	1	0	2	0	5	6.1
Indiana	01/21/2021		12:34	0-4	.000	0-0	.000	0-0	.000	1	1	2	3.1	1	0	0	0	0	0	5.7
at Illinois	01/29/2021		13:58	0-3	.000	0-0	.000	0-0	.000	1	1	2	3.1	2	2	0	0	0	0	5.4
Michigan St.	02/02/2021		15:01	2-2	1.000	0-0	.000	0-1	.000	1	3	4	3.1	0	0	0	1	0	4	5.3
Ohio St.	02/04/2021		12:35	4-4	1.000	0-0	.000	0-0	.000	0	1	1	3.0	0	0	1	0	1	8	5.4
at Indiana	02/07/2021		11:25	0-5	.000	0-2	.000	0-0	.000	0	1	1	2.9	2	1	0	0	0	0	5.2
Rutgers	02/10/2021		14:28	2-3	.667	1-2	.500	0-0	.000	0	1	1	2.8	0	3	0	1	2	5	5.2
at Michigan St.	02/13/2021		19:02	3-7	.429	0-1	.000	0-0	.000	1	4	5	2.9	0	1	0	0	1	6	5.2
at Wisconsin	02/18/2021		11:01	1-2	.500	0-1	.000	0-0	.000	0	1	1	2.8	0	0	1	1	0	2	5.0
Penn St.	02/21/2021		13:37	1-1	1.000	1-1	1.000	1-2	.500	0	1	1	2.7	1	1	0	0	0	4	5.0
at Michigan	02/25/2021		13:42	0-4	.000	0-1	.000	0-0	.000	1	3	4	2.8	0	0	1	0	0	0	4.8
at Ohio St.	02/28/2021		12:51	1-4	.250	0-1	.000	2-2	1.000	0	0	0	2.7	0	2	0	0	1	4	4.8
Nebraska	03/04/2021		19:42	8-13	.615	3-6	.500	0-0	.000	1	5	6	2.8	1	0	1	0	0	19	5.3
Wisconsin	03/07/2021		15:01	1-3	.333	0-1	.000	0-0	.000	0	1	1	2.7	0	1	1	0	0	2	5.2
Totals		0	395:30	51-124	.411	13-41	.317	25-37	.676	22	52	74	2.7	19	25	12	9	10	140	5.2

- Made 18 of 26 field goal attempts (.692) in Iowa's last six home games (Michigan State, Ohio State, Rutgers, Penn State, Nebraska, Wisconsin)
- Posted career bests in scoring (19), 3-pointers made (3) and attempted (6), rebounds (6), field goals made (8) and attempted (13) in victory over Nebraska
- Recorded fourth double-digit scoring game of season in 10-point effort at Maryland
- Medical redshirted last season due to residual health and wellness issues related to his thyroid
- Granted retired uniform number #22 by All-American Bill Seaberg (1954-56) in honor of his friend Austin "Flash" Schroeder, who passed away in 2015

RODUCTION TRACKER

	Season	Career	
Scored 10+ Points:	5	5	
Scored 15+ Points:	2	2	Charles the Carlos
Scored 20+ Points:	0	0	
Had 5+ Assists:	0	0	22 H 41 41 22
Had 3+ Blocks:	0	0	
Had 3+ Steals:	0	0	1 6 11 5
Made 3+ 3-Pointers:	1	1	
Led Team in Scoring:	0	0	
Led Team in Rebounding:	0	0	
Led Team in Assists:	0	0	
Led Team in Steals:	5	5	
Led Team in Blocks:	3	3	7
Double-Double:	0	0	



KEEGAN MURRAY 15

Opponent

N.C. Central

Southern U.

Western III

Northern III.

vs Gonzaga

at Minnesota

Northwestern

at Rutgers

Minnesota

at Maryland

lowa St.

Purdue

North Carolina

Freshman • Forward • 6-8 • 215 Cedar Rapids, Iowa • Prairie/DME Academy (FL)

Free throws

1-1 1.000

0-1

Rebounds

2 3 5 4.7

0 4

0 3

7 7.0 2 1 0 1 0 12 12.0

4 5.5

1 4.1

3 4.0

4 4.0 0 2 2 3.8 1

1

1 0 3 0 5 8.7

 1
 0
 1
 4.5
 0
 0
 0
 1
 1
 3
 7.3

 1
 4
 5
 4.6
 2
 1
 0
 0
 2
 0
 5.8

0 0

2 1 0

 4
 5
 6
 4.3
 2
 1
 0
 5
 5.4
 1.4

 0
 5
 5
 4.3
 0
 0
 1
 2
 1
 12
 7.0

 2
 2
 4
 4.3
 3
 0
 3
 0
 0
 0
 0

2 0 1 2 3

1 0 1 0 1

0 2 1 3 2 10 6.5

0 0 1

 1
 0
 2
 0
 1
 2
 5.4

 3
 0
 1
 0
 2
 9
 5.8

3 3 14 6.5

9 10.5

5.7

7 5.9

FG-FGA PCT 3FG-3FGA PCT FT-FTA PCT OFF DEF TOT AVG PF A T/O BLK STL PTS AVG

.667

750 0 6 6 5.7

.000

.000

.500 0 1

.000

.000 1 3

.000

.000

.000



V.	and the second second		10		Minnesota	01/10/2021		10:48	0-1	.000	0-0	.000	0-0	.000	2	2	4 4.	3 3	03	0	0	0 6.5
1000					at Northwester			15:57	4-4	1.000	0-0	.000	0-0	.000	2	5	7 4.			1 1	1	8 6.6
		W			Indiana	01/21/2021	ىد	14:00	2-4	.500	0-2	.000	4-4	1.000	2	3	5 4.		0 1			8 6.7
					at Illinois Michigan St.	01/29/2021 02/02/2021	*	31:32 15:10	4-9 2-4	.444 .500	0-3 0-1	.000	0-1 3-3	.000 1.000	3 4	5 0	8 4. 4 4.		1 1	1 1		8 6.8 7 6.8
	A REAL PROPERTY AND ADDRESS			1000	Ohio St.	02/02/2021	*	20:19		.250	0-1	.000	1-2	.500	4	2	6 4.			÷ ÷		5 6.7
					at Indiana	02/07/2021		16:04	2-3	.667	1-2	.500	5-5	1.000	2	4	6 4.		1	1 1		LO 6.8
10	POINTS				Rutgers	02/10/2021		27:07	3-6	.500	1-2	.500	3-4	.750	4	2	6 4.					LO 7.0
H	SEASON: 14 AT F	RUTGERS (1/2	/21)		at Michigan St.	02/13/2021	*	16:05	3-3	1.000	2-2	1.000	0-0	.000	2	1	3 4.		1 1	1		8 7.0
					at Wisconsin	02/18/2021		22:07	1-5	.200	0-0	.000	3-5	.600	1	11 :	12 5.	1 2	0 1	1	0	5 7.0
	REBOUNDS				Penn St.	02/21/2021		15:57	2-3	.667	1-1	1.000	1-2	.500	0	4	4 5.	_	1 1		1	6 6.9
47	Season: 12 at V	VISCONSIN (2/	(18/21)		at Michigan	02/25/2021		20:56		.500	1-2	.500	0-0	.000	0	6	6 5.			1 1	0	7 6.9
			,,		at Ohio St.	02/28/2021		21:39	4-8	.500	0-2	.000	0-0	.000	1	4	5 5.					8 7.0
<u> </u>	ASSISTS				Nebraska Wisconsin	03/04/2021 03/07/2021		17:49 26:53	3-7 5-6	.429 .833	0-3 0-0	.000	2-2 3-4	1.000 .750	1 3	3	4 5. 6 5.		1 1			8 7.0 L3 7.2
~	SEASON: 2, 2X, L	AST AT N'WES	TEDN (1/1	7/21)	Totals	03/07/2021	4		71-132		14-41		39-51									5 7.2
	JLASON, 2, 2A, L	AST AT IN WES		//21/	Totals		-	472122	/1 102	.550			55 51		45	55 1.			12 10	51		
	BLOCKS																					
	BLOCKS			7/21)	- Noused A					- h												
	Season: 3, 4x, l	AST VS. WISC	CONSIN (3/	//21)		o Big Ten C																
						ading score											-					
1	STEALS	_	1.1-1-1-1		 Second of 	on the team	ו in	total s	teals (2	4) and	d ranks 1	L1th in	the B	ig Ten	in bl	ocks	per g	game	e (1.1)			
	Season: 3, 2x, la	ST AT RUTGER	s (1/2/21)		 Amassec 	l 13 points	(5-	6 FG's,	3-4 FT's	s), six	rebound	ls, and	three	block	s in ŀ	nome	e win	over	r #25 \	Nisco	nsin	
1					Two key	offensive re	bo	unds in	final 2:	16 in	home via	ctory o	ver Ba	dgers	, inclu	uding	g an a	nd-1	three	-poin	t play	(2:16)
5	MINUTES				-	free throw								0			-					
	Season: 27 vs. F	Rutgers (2/1	0/21)			percent or						e last fi	ve gai	mes i	nclud	ling a	at #4	Ohic	State	(4-of	-8 5	00)
					-	ed a game a							-			-					0, .5	,
	FIELD GOALS N	ADE																		1		
	SEASON: 6 AT M	aryland (1/7	7/21)			0 or more							•									
						nis first coll	-	-			(Jan. 29) repla	icing t	the inj	ured	CJF	redri	ick; r	netted	eight	poir	nts and
	FIELD GOALS A	TTEMPTED			0	a team-bes		0														
	Season: 10 vs.	N.C. CENTRA	L (11/25/2	.0)	 Made all 	four field	goa	al attem	npts, wl	nile al	so colleo	cting se	even r	ebour	nds, t	wo a	ssist	s, tw	o bloc	ks, ar	id on	e steal
			(1 -1	- /	in win at	Northwest	err	า														
	3-POINT FIELD	GOALS MA	DE		 Posted g 	ame-high +	30	plus/m	inus in	win a	t Maryla	nd; thi	rd hig	hest o	fany	' Haw	/keye	e this	seaso	n (Pat	rick I	McCaf-
	SEASON: 2, 3X, L			3/21)	fery +39	and Fredrig	:k +	⊦33 vs.	Northe	rn Illir	nois)		-		-		-					
				-,,	 Posted p 	ersonal be	sts	in poin	ts (14)	and r	, ebounds	s (9) in	win a	t #14	Rute	ers: s	sank	two	free c	lutch	free	throws
	3-POINT FIELD	GOALS ATT	FMPTFD			seconds left						,0,				,						
	SEASON: 6 VS. N))		twin of tea		-			cuu											
	5LASON: 0 VS. N	C. CLIVINAL	(11/20/20	·/						ay												
	FREE THROWS	MADE			PRODU	CTION T	R	ACKE	R													
	SEASON: 5, 2X, L		NA (2/7/21	1)																		
	5LASON. 5, 2A, L		NA (2/ / / 2.	±,				S	eason		Career						-					
	FREE THROWS	ATTEMPTE	n		Scored 10+	Points:			6		6					1	-	-				
				0/21)					0		0					- 2	~	-				
	Season: 5, 3x, l	AST AT WISCO		0/21)	Scored 15+											2	-	-				
					Scored 20+				0		0						6					
					Had 5+ Assi	sts:			0		0						-	٠.				
					Had 3+ Bloo	cks:			4		4				-			4				
					Had 3+ Stea	als:			2		2				~	-						
					Made 3+ 3-				0		0				-	-	1		110			
														-	A.	1						
					Led Team in	0			0		0			-					ilian			
					Led Team ir		Ing	:	3		3					-	1	1				
					Led Team ir	n Assists:			0		0						2	11				
					Led Team ir	Steals:			5		5			-		-						
					Led Team ir				10		10				1		1					
					Double-Dou				0		0									-		
					Double-DOU				0		0											
C A	DEED CRAM		_			_																
LA	REER STAT																					
YEA	R G/GS	FG-A	РСТ	3-PT	РСТ	FT-A	F	РСТ	REB	A	AVG	PF-F	0	AST	٦	то	В	LK	STL	РТ	s	AVG
Free	sh. 27/4	71-132	.538	14-41	.341	39-51		765	138	5	5.1	49-1		12	-	18	3	1	24	19	5	7.2

2020-21 GAME-BY-GAME STATS

GS MIN

20:33 4-10

15:59 3-4

15.02

06:31

17:10

14:53

05:01

12:09

08:29 1-2

20:53

22.23 4-8

20:46

10:48 0-1

Date

11/25/2020

11/27/2020

12/03/2020

12/08/2020

12/11/2020

12/13/2020

12/19/2020

12/22/2020

12/25/2020

12/29/2020

01/02/2021

01/07/2021

01/10/2021

Total

1-4

1-1 1.000

0-2

4-5

0-2

3-3

4-5

6-9

.400

.750

250

.000

.800

.000

1.000

.500

.800

500

.667

.000

3-Pointers

.333 2-2 1.000 3 4

1.000 2-3

> 000 3-4

.000

.000 0-0

.667 0-0

.000 1-2

1.000 0-0

.000 0-0

.500 0-1

500 5-5 1 000 4 5 9 4.3

.000.

.000. 0-0

2-6

1-1

0-1

0-0

0-2

2-3

0-0

1-1

0-0

1-2

1-2

0-1

0-0



20 KRIS MURRAY

Freshman • Forward • 6-8 • 215 Cedar Rapids, Iowa • Prairie/DME Academy (FL)



				Tot	al	3-Pointe	ers	Free t	hrows	I	Rebo	unds	5							
Opponent	Date	GS	MIN	FG-FGA	PCT	3FG-3FGA	РСТ	FT-FTA	PCT	OFF	DEF	тот	AVG	PF	Α	т/о	BLK S	STL	PTS	AVG
N.C. Central	11/25/2020		05:59	1-4	.250	0-1	.000	0-0	.000	2	0	2	2.0	1	0	1	1	0	2	2.0
Western III.	12/03/2020		01:56	0-1	.000	0-0	.000	0-0	.000	0	2	2	2.0	1	0	0	0	0	0	1.0
lowa St.	12/11/2020		03:33	0-1	.000	0-0	.000	0-0	.000	0	1	1	1.7	0	0	0	0	0	0	0.7
Northern III.	12/13/2020		03:56	0-0	.000	0-0	.000	0-0	.000	0	0	0	1.3	0	0	1	0	1	0	0.5
at Maryland	01/07/2021		02:02	1-1	1.000	0-0	.000	0-0	.000	0	0	0	1.0	0	0	0	0	0	2	0.8
Minnesota	01/10/2021		00:30	0-0	.000	0-0	.000	0-0	.000	0	0	0	0.8	0	0	0	0	0	0	0.7
at Northwestern	01/17/2021		03:37	0-1	.000	0-1	.000	0-0	.000	0	0	0	0.7	0	0	0	0	0	0	0.6
Indiana	01/21/2021		00:24	0-0	.000	0-0	.000	0-0	.000	0	0	0	0.6	0	0	0	0	0	0	0.5
Rutgers	02/10/2021		00:59	0-0	.000	0-0	.000	0-0	.000	0	0	0	0.6	0	0	0	0	0	0	0.4
at Michigan St.	02/13/2021		03:07	0-1	.000	0-1	.000	0-0	.000	0	0	0	0.5	0	1	0	0	0	0	0.4
at Michigan	02/25/2021		02:00	0-0	.000	0-0	.000	0-0	.000	0	0	0	0.5	0	0	0	0	0	0	0.4
Nebraska	03/04/2021		09:59	1-4	.250	0-2	.000	2-2	1.000	1	1	2	0.6	1	0	0	0	0	4	0.7
Totals		0	38:03	3-13	.231	0-5	.000	2-2	1.000	3	4	7	0.6	3	1	2	1	1	8	0.7

4	P
	S

eason: 4 vs. Nebraska (3/4/21)

REBOUNDS

SEASON: 2, 3X, LAST VS. NEBRASKA (3/4/21) ASSISTS

SEASON: 1 AT MICHIGAN STATE (2/13/21)

BLOCKS SEASON: 1 VS. N.C. CENTRAL (11/25/20)

STEALS SEASON: 1 VS. N. ILLINOIS (12/13/20)

MINUTES SEASON: 10 VS. NEBRASKA (3/4/21)

FIFLD GOALS MADE SEASON: 1, 3X, LAST VS. NEBRASKA (3/4/21)

FIELD GOALS ATTEMPTED SEASON: 4, 2X, LAST VS. NEBRASKA (3/4/21)

3-POINT FIELD GOALS MADE SEASON: - - -

3-POINT FIELD GOALS ATTEMPTED SEASON: 2 VS. NEBRASKA (3/4/21)

FREE THROWS MADE SEASON: 2 VS.

FREE THROW SEASON: 2 VS.

Scored a season-best four points in a season-high 10 minutes of action in victory over Nebraska .

- Played in first career Big Ten game at Maryland, scoring two points •
- Made Hawkeye debut against N.C. Central, recording two points, two rebounds, and a block in six minutes
- . Identical twin of teammate Keegan Murray

2020-21 GAME-BY-GAME STATS

Son of former Hawkeye Kenyon Murray (1993-96), who named Kris as a tribute to former teammate Chris Street, who died in an auto accident midway through his junior season in 1993

PRODUCTION TRACKER

HROWS A	BRASKA (3/4) TTEMPTED BRASKA (3/4)		9	Scored 10+ Scored 15+ Scored 20+	Points:		Season 0 0 0	Career 0 0 0			50		6		
				Had 5+ Assi			0	0			1×		130		
			H	Had 3+ Bloo	cks:		0	0			-		-		
			H	Had 3+ Stea	als:		0	0		150		1	-		
			1	Vade 3+ 3-	Pointers:		0	0		418		210	he .		
			ι	_ed Team ir	n Scoring:		0	0			IUV	NA V			
			ι	_ed Team ir	n Reboundir	ng:	0	0		- //	-	-			
			ι	ed Team ir	n Assists:		0	0							
			L L	ed Team ir	n Steals:		0	0		171		•			
			ι	ed Team ir	n Blocks:		0	0							
			. (Double-Dou	uble:		0	0		100					
STATS															
G/GS	FG-A	PCT 3	-PT	РСТ	FT-A	РСТ	REB	AVG	PF-FO	AST	то	BLK	STL	PTS	AVG
12/0	3-13	.231 0	-5	.000	2-2	1.000	7	0.6	3-0	1	2	1	1	8	0.7



twitter.com/iowahoops

CAREER ST

YEAR

Fresh.



2 JACK NUNGE



POINTS

SEASON: 18, 3x, LAST AT MICH STATE (2/13/21) CAREER: 18, 4x, LAST AT MICH STATE (2/13/21)

REBOUNDS

SEASON: 11 AT MICHIGAN STATE (2/13/21) CAREER: 11 AT MICHIGAN STATE (2/13/21)

ASSISTS

SEASON: 6 AT MICHIGAN STATE (2/13/21) CAREER: 6 AT MICHIGAN STATE (2/13/21)

BLOCKS

SEASON: 4 AT ILLINOIS (1/29/21) CAREER: 4, 2x, LAST AT ILLINOIS (1/29/21)

STEALS

SEASON: 1, 7x, LAST VS. RUTGERS (2/10/21) CAREER: 4 VS. CHICAGO STATE (11/10/17)

MINUTES

SEASON: 26 AT MICHIGAN STATE (2/13/21) CAREER: 28 VS. LOUISIANA (11/20/17)

FIELD GOALS MADE

SEASON: 8 VS. W. ILLINOIS (12/3/20) CAREER: 8 VS. W. ILLINOIS (12/3/20)

FIELD GOALS ATTEMPTED SEASON: 12 VS. OHIO STATE (2/4/21) CAREER: 14 AT IOWA STATE (12/7/17)

3-POINT FIELD GOALS MADE SEASON: 4 VS. OHIO STATE (2/4/21) CAREER: 4 VS. OHIO STATE (2/4/21)

3-POINT FIELD GOALS ATTEMPTED SEASON: 7 VS. OHIO STATE (2/4/21)

CAREER: 7 VS. OHIO STATE (2/4/21)

FRFF THROWS MADE SEASON: 5 AT N'WESTERN (1/17/21) CAREER: 6, 2x, LAST VS. SOUTHERN (12/10/17)

FREE THROWS ATTEMPTED

SEASON: 6 AT N'WESTERN (1/17/21) CAREER: 7 VS. CHICAGO STATE (11/10/17)

SIAIS															
G/GS	FG-A	РСТ	3-PT	РСТ	FT-A	РСТ	REB	AVG	PF-FO	AST	то	BLK	STL	PTS	AVG
33/14	66-149	.443	19-57	.333	37-49	.755	91	2.8	38-0	34	32	25	21	188	5.7
5/5	12-33	.364	3-14	.214	3-4	.750	23	4.6	7-0	9	6	0	1	30	6.0
22/0	57-128	.445	14-47	.298	29-35	.829	117	5.3	35-0	29	20	19	7	157	7.1
60/20	135-310	.435	36-118	.305	69-88	.784	231	3.9	80-0	72	58	44	29	375	6.3
	G/GS 33/14 5/5 22/0	G/GSFG-A33/1466-1495/512-3322/057-128	G/GSFG-APCT33/1466-149.4435/512-33.36422/057-128.445	G/GSFG-APCT3-PT33/1466-149.44319-575/512-33.3643-1422/057-128.44514-47	G/GSFG-APCT3-PTPCT33/1466-149.44319-57.3335/512-33.3643-14.21422/057-128.44514-47.298	G/GSFG-APCT3-PTPCTFT-A33/1466-149.44319-57.33337-495/512-33.3643-14.2143-422/057-128.44514-47.29829-35	G/GSFG-APCT3-PTPCTFT-APCT33/1466-149.44319-57.33337-49.7555/512-33.3643-14.2143-4.75022/057-128.44514-47.29829-35.829	G/GSFG-APCT3-PTPCTFT-APCTREB33/1466-149.44319-57.33337-49.755915/512-33.3643-14.2143-4.7502322/057-128.44514-47.29829-35.829117	G/GSFG-APCT3-PTPCTFT-APCTREBAVG33/1466-149.44319-57.33337-49.755912.85/512-33.3643-14.2143-4.750234.622/057-128.44514-47.29829-35.8291175.3	G/GSFG-APCT3-PTPCTFT-APCTREBAVGPF-FO33/1466-149.44319-57.33337-49.755912.838-05/512-33.3643-14.2143-4.750234.67-022/057-128.44514-47.29829-35.8291175.335-0	G/GSFG-APCT3-PTPCTFT-APCTREBAVGPF-FOAST33/1466-149.44319-57.33337-49.755912.838-0345/512-33.3643-14.2143-4.750234.67-0922/057-128.44514-47.29829-35.8291175.335-029	G/GSFG-APCT3-PTPCTFT-APCTREBAVGPF-FOASTTO33/1466-149.44319-57.33337-49.755912.838-034325/512-33.3643-14.2143-4.750234.67-09622/057-128.44514-47.29829-35.8291175.335-02920	G/GSFG-APCT3-PTPCTFT-APCTREBAVGPF-FOASTTOBLK33/1466-149.44319-57.33337-49.755912.838-03432255/512-33.3643-14.2143-4.750234.67-096022/057-128.44514-47.29829-35.8291175.335-0292019	G/GSFG-APCT3-PTPCTFT-APCTREBAVGPF-FOASTTOBLKSTL33/1466-149.44319-57.33337-49.755912.838-0343225215/512-33.3643-14.2143-4.750234.67-0960122/057-128.44514-47.29829-35.8291175.335-02920197	G/GSFG-APCT3-PTPCTFT-APCTREBAVGPF-FOASTTOBLKSTLPTS33/1466-149.44319-57.33337-49.755912.838-0343225211885/512-33.3643-14.2143-4.750234.67-096013022/057-128.44514-47.29829-35.8291175.335-02920197157

RS-Sophomore • Forward • 6-11 • 245 Newburgh, Indiana • New Castle HS

2020-21 GAME-BY-GAME STATS

				Tota	al	3-Point	ers	Free th	irows		Rebo	ound	5							
Opponent	Date	GS	MIN	FG-FGA	PCT	3FG-3FGA	РСТ	FT-FTA	PCT	OFF	DEF	тот	AVG	PF	Α	T/O	BLK	STL	PTS	AVG
Western III.	12/03/2020		18:30	8-11	.727	2-4	.500	0-0	.000	2	3	5	5.0	3	0	0	1	1	18	18.0
North Carolina	12/08/2020		22:02	2-9	.222	0-5	.000	0-0	.000	2	1	3	4.0	3	2	0	0	0	4	11.0
lowa St.	12/11/2020		18:51	7-9	.778	1-2	.500	2-2	1.000	6	4	10	6.0	2	1	3	2	0	17	13.0
Northern III.	12/13/2020		14:06	2-6	.333	0-2	.000	0-0	.000	3	5	8	6.5	2	2	0	1	0	4	10.8
vs Gonzaga	12/19/2020		23:12	4-10	.400	0-2	.000	2-5	.400	6	2	8	6.8	2	1	0	2	0	10	10.6
Purdue	12/22/2020		15:18	1-5	.200	0-4	.000	2-2	1.000	3	2	5	6.5	1	2	0	1	0	4	9.5
at Minnesota	12/25/2020		08:26	1-2	.500	0-1	.000	0-0	.000	1	1	2	5.9	2	0	1	0	0	2	8.4
Northwestern	12/29/2020		08:46	0-2	.000	0-0	.000	2-2	1.000	1	1	2	5.4	0	3	0	0	0	2	7.6
at Rutgers	01/02/2021		19:22	1-3	.333	1-2	.500	2-2	1.000	1	6	7	5.6	2	1	3	3	1	5	7.3
at Maryland	01/07/2021		17:06	2-6	.333	1-2	.500	0-0	.000	1	5	6	5.6	3	3	3	0	1	5	7.1
Minnesota	01/10/2021		16:59	1-4	.250	0-0	.000	1-2	.500	1	9	10	6.0	0	2	1	1	0	3	6.7
at Northwestern	01/17/2021		17:03	3-5	.600	1-2	.500	5-6	.833	0	1	1	5.6	0	0	1	0	0	12	7.2
Indiana	01/21/2021		14:10	2-4	.500	0-1	.000	1-1	1.000	3	2	5	5.5	4	1	2	0	0	5	7.0
at Illinois	01/29/2021		14:10	2-7	.286	0-2	.000	0-0	.000	1	2	3	5.4	3	0	0	4	1	4	6.8
Michigan St.	02/02/2021		22:58	4-5	.800	2-2	1.000	2-3	.667	4	4	8	5.5	2	1	0	0	1	12	7.1
Ohio St.	02/04/2021		23:04	6-12	.500	4-7	.571	2-2	1.000	2	4	6	5.6	0	2	2	0	0	18	7.8
at Indiana	02/07/2021		24:33	0-5	.000	0-2	.000	2-2	1.000	3	4	7	5.6	1	1	1	2	1	2	7.5
Rutgers	02/10/2021		11:16	1-4	.250	0-2	.000	2-2	1.000	3	2	5	5.6	0	0	2	1	1	4	7.3
at Michigan St.	02/13/2021		25:57	7-11	.636	1-2	.500	3-3	1.000	2	9	11	5.9	1	6	0	1	0	18	7.8
at Wisconsin	02/18/2021		06:50	2-3	.667	1-1	1.000	1-1	1.000	2	0	2	5.7	2	0	0	0	0	6	7.8
Penn St.	02/21/2021		06:46	1-4	.250	0-1	.000	0-0	.000	1	2	3	5.6	2	1	1	0	0	2	7.5
at Michigan	02/25/2021		01:17	0-1	.000	0-1	.000	0-0	.000	0	0	0	5.3	0	0	0	0	0	0	7.1
Totals		0	350:42	57-128	.445	14-47	.298	29-35	.829	48	69	117	5.3	35	29	20	19	7	157	7.1

- Suffered a season-ending meniscus tear of his right knee in the first half at #3 Michigan on Feb. 25
- Iowa's leading scorer (7.1) and rebounder (5.3) off the bench, in all games
- Scored six crucial points in the second half at #21 Wisconsin when the Badgers were making a run
- Posted career highs in rebounding (11) and assists (6) and tied a personal best with 18 points in win at Michigan St .
- Made last 11 free throw attempts going back to last attempt versus Michigan State on Feb. 2
- Equaled a career high with 18 points, bolstered by a personal-best four 3-pointers vs. #7 Ohio State
 - Totaled 12 points and eight rebounds in home victory over Michigan State
- Rejected a game and career-high four shots at #19 Illinois
- Pulled down 10 boards, including seven in the second half, in home win over Minnesota
- Registered second career double-double (17 points, 10 rebounds) in win over Iowa State -- recorded 15 points and eight rebounds in the first half
- Missed first two games of season after father unexpectedly passed away on Nov. 21 •
 - Redshirted his true sophomore season, followed by a medical redshirt last year
- Started the first five games last season before suffering season-ending ACL injury (right knee)

Two-time Academic All-Big Ten honoree

PRODUCTION TRACKER

.

	Season	Career
Scored 10+ Points:	7	16
Scored 15+ Points:	4	7
Scored 20+ Points:	0	0
Had 5+ Assists:	1	1
Had 3+ Blocks:	2	2
Had 3+ Steals:	0	2
Made 3+ 3-Pointers:	1	2
Led Team in Scoring:	1	3
Led Team in Rebounding:	3	7
Led Team in Assists:	1	1
Led Team in Steals:	2	9
Led Team in Blocks:	5	14
Double-Double:	2	3



twitter.com/iowahoops 👧 facebook.com/hawkeyehoops 👧 instagram.com/iowahoops

hawkeyesports.com

23 JOSH OGUNDELE

Freshman • Center • 6-10 • 285 London, England • Worcester Academy (Mass.)



	IOWA			
IATS	POINTS Season: 4 vs. Nebraska (3/4/21)			
R STA	REBOUNDS Season: 2, 2x, last vs. W. Illinois (12/3/20)			
GAREER	ASSISTS SEASON:			
Image: 1	BLOCKS SEASON:			
SEASON /	STEALS SEASON:			
7	MINUTES Season: 3, 2x, last vs. Nebraska (3/4/21)			
	FIELD GOALS MADE Season: 2 vs. Nebraska (3/4/21)			
	FIELD GOALS ATTEMPTED SEASON: 2, 2x, LAST VS. NEBRASKA (3/4/21)			
	3-POINT FIELD GOALS MADE SEASON:	 Netted a season-best four Equaled a personal best v Made Hawkeye debut aga 	with two rebou	unds
	3-POINT FIELD GOALS ATTEMPTED SEASON:	 Second London native to Moved to U.S.A. when he 	be recruited b	oy Fra
	FREE THROWS MADE	PRODUCTION TRAC	KER	
	Season: 1 vs. N.C. Central (11/25/20)		Season	C
	FREE THROWS ATTEMPTED	Scored 10+ Points:	0	
	SEASON: 2, 2x, LAST AT MICH STATE (2/13/21)	Scored 15+ Points: Scored 20+ Points:	0 0	
		Had 5+ Assists:	0	
		Had 3+ Blocks:	0	
		Had 3+ Steals:	0	
		Made 3+ 3-Pointers:	0	
		Led Team in Scoring:	0	
		Led Team in Rebounding:	0	
		Led Team in Assists: Led Team in Steals:	0 0	
		Led Team in Steals: Led Team in Blocks:	0	
		Double-Double:	0	

2020-21 GAME-BY-GAME	

				Tota	al	3-Pointe	ers	Free th	rows	I	Rebo	und	5							
Opponent	Date	GS	MIN	FG-FGA	PCT	3FG-3FGA	PCT	FT-FTA	РСТ	OFF	DEF	тот	AVG	PF	A	r/o	BLK S	TL I	PTS	AVG
N.C. Central	11/25/2020		03:26	0-1	.000	0-0	.000	1-2	.500	2	0	2	2.0	1	0	0	0	0	1	1.0
Western III.	12/03/2020		01:56	1-2	.500	0-0	.000	0-0	.000	2	0	2	2.0	0	0	0	0	0	2	1.5
lowa St.	12/11/2020		01:38	0-0	.000	0-0	.000	0-0	.000	0	1	1	1.7	0	0	0	0	0	0	1.0
Northern III.	12/13/2020		03:56	0-0	.000	0-0	.000	0-0	.000	0	0	0	1.3	1	0	0	0	0	0	0.8
at Michigan St.	02/13/2021		01:48	0-1	.000	0-0	.000	0-2	.000	1	1	2	1.4	2	0	0	0	0	0	0.6
Nebraska	03/04/2021		03:03	2-2	1.000	0-0	.000	0-0	.000	1	0	1	1.3	0	0	0	0	0	4	1.2
Totals		0	15:47	3-6	.500	0-0	.000	1-4	.250	6	2	8	1.3	4	0	0	0	0	7	1.2

- nds in road win at Michigan State
- ral
- Fran McCaffery (Gabe Olaseni, 2012-15)

	HROWS A	. Central (: ttempted t at Mich S)		Scored 10+ Scored 15+ Scored 20+ Had 5+ Assi Had 3+ Blou Had 3+ Stea Made 3+ 3- Led Team ir Led Team ir Led Team ir Led Team ir Led Team ir	Points: Points: ists: cks: als: Pointers: Scoring: Rebound Assists: Steals: Blocks:	ling:	Season 0 0 0 0 0 0 0 0 0 0 0 0 0 0 0 0 0 0	Career 0 0 0 0 0 0 0 0 0 0 0 0 0 0 0 0 0				Ling.				
					Double-Do	uble:		0	0								
ER	STATS																
	G/GS 6/0	FG-A 3-6	PCT .500	3-PT 0-0	PCT .000	FT-A 1-4	РСТ .250	REB 8	AVG 1.3	PF-FO 4-0	AST 0	то 0	BLK O	STL 0	PTS 7	AVG 1.2	

CARE YEAR Fresh.



f-2 shooting from the field in victory over Nebraska

11 **TONY PERKINS**

E1G

ñ	POINTS	st vs. Mich	STATE (2/2	2/21)	Nebraska Wisconsin	03/04/2021 03/07/2021	03	:54 0-1 :23 0-0	.000 .000	0-1 0-0	.000 .000	0-2 0-0
SEASON / CAREER STATS	SEASON: 4, 5X, LAS REBOUNDS SEASON: 7 VS. N. I ASSISTS SEASON: 3 VS. NEB BLOCKS SEASON: 1 AT MIC STEALS SEASON: 2 VS. N. II MINUTES SEASON: 15 AT INE FIELD GOALS M/ SEASON: 2, 3X, LAS FIELD GOALS AT SEASON: 6 VS. N. I 3-POINT FIELD G	llinois (12 Raska (3/4 Higan Stat Linois (12, Diana (2/7, Ade It at N'wes TEMPTED Illinois (12	2/13/20) /21) /E (2/13/21) /13/20) /21) TERN (1/17 2/13/20)	L)	 Credited Netted for 	with a pers	o 124 sonal-b	est three ifth time	.417	0-2 in victo ason-hig	.000 ry ove gh 13 r	7-14 r Neb
	SEASON: 3-POINT FIELD G	OALS ATT	EMPTED	(24)	Tallied foRecorded	a defensive ur points ir I personal l	n six mi bests in	nutes of a minutes	ction ir	n win at	North	west
	SEASON: 1, 2X, LA		raska (3/4/	/21)	in win ov PRODUC							
		ADE		/21)		TION T		ŒR		Career		
	FREE THROWS N	1ADE ANA (2/7/2	21)	/21)		TION T				Career 0		
	FREE THROWS N Season: 3 at Indi	IADE ANA (2/7/2 ITTEMPTE	21) D	/21)	PRODUC	TION T Points:		CER Season				
	FREE THROWS N SEASON: 3 AT INDI FREE THROWS A	IADE ANA (2/7/2 ITTEMPTE	21) D	/21)	Scored 10+ Scored 15+ Scored 20+	Points: Points: Points: Points:		Season 0 0 0		0 0 0		
	FREE THROWS N SEASON: 3 AT INDI FREE THROWS A	IADE ANA (2/7/2 ITTEMPTE	21) D	(21)	Scored 10+ Scored 15+ Scored 20+ Had 5+ Assis	Points: Points: Points: Points: sts:		Season 0 0 0 0 0		0 0 0 0		
	FREE THROWS N SEASON: 3 AT INDI FREE THROWS A	IADE ANA (2/7/2 ITTEMPTE	21) D	(21)	Scored 10+ Scored 15+ Scored 20+ Had 5+ Assis Had 3+ Bloc	TION T Points: Points: Points: sts: ks:		Season 0 0 0 0 0 0		0 0 0 0		
	FREE THROWS N SEASON: 3 AT INDI FREE THROWS A	IADE ANA (2/7/2 ITTEMPTE	21) D	(21)	Scored 10+ Scored 15+ Scored 20+ Had 5+ Assis Had 3+ Bloc Had 3+ Stea	TION T Points: Points: Points: sts: ks: Is:		Season 0 0 0 0 0 0 0 0		0 0 0 0 0		
	FREE THROWS N SEASON: 3 AT INDI FREE THROWS A	IADE ANA (2/7/2 ITTEMPTE	21) D	(21)	Scored 10+ Scored 15+ Scored 20+ Had 5+ Assis Had 3+ Bloc Had 3+ Stea Made 3+ 3-I	Points: Points: Points: Points: sts: ks: ls: Pointers:		Season 0 0 0 0 0 0 0 0 0 0 0		0 0 0 0		
	FREE THROWS N SEASON: 3 AT INDI FREE THROWS A	IADE ANA (2/7/2 ITTEMPTE	21) D	(21)	Scored 10+ Scored 15+ Scored 20+ Had 5+ Assis Had 3+ Bloc Had 3+ Stea	Points: Points: Points: sts: ks: ls: Pointers: Scoring:	'RACI	Season 0 0 0 0 0 0 0 0		0 0 0 0 0 0 0		
	FREE THROWS N SEASON: 3 AT INDI FREE THROWS A	IADE ANA (2/7/2 ITTEMPTE	21) D	(21)	Scored 10+ Scored 15+ Scored 20+ Had 5+ Assis Had 3+ Bloc Had 3+ Stea Made 3+ 3-I Led Team in	Points: Points: Points: sts: ks: ls: Pointers: Scoring: Reboundi	'RACI	Season 0 0 0 0 0 0 0 0 0 0 0 0 0 0		0 0 0 0 0 0 0		
	FREE THROWS N SEASON: 3 AT INDI FREE THROWS A	IADE ANA (2/7/2 ITTEMPTE	21) D	(21)	Scored 10+ Scored 15+ Scored 20+ Had 5+ Assis Had 3+ Bloc Had 3+ Stea Made 3+ 3-I Led Team in Led Team in Led Team in Led Team in	Points: Points: Points: sts: ks: ls: Pointers: Scoring: Reboundi Assists: Steals:	'RACI	Season 0 0 0 0 0 0 0 0 0 0 0 0 0 0 0 0 0 1		0 0 0 0 0 0 0 0 0 0 0 0 0 1		
	FREE THROWS N SEASON: 3 AT INDI FREE THROWS A	IADE ANA (2/7/2 ITTEMPTE	21) D	(21)	Scored 10+ Scored 15+ Scored 20+ Had 5+ Assis Had 3+ Bloc Had 3+ Stea Made 3+ 3-1 Led Team in Led Team in Led Team in Led Team in Led Team in	Points: Points: Points: sts: ks: ls: Pointers: Scoring: Reboundi Assists: Steals: Blocks:	'RACI	Season 0 0 0 0 0 0 0 0 0 0 0 0 0 0 0 0 0 0 0		0 0 0 0 0 0 0 0 0 0 0 0 0 1 0		
	FREE THROWS N SEASON: 3 AT INDI FREE THROWS A	IADE ANA (2/7/2 ITTEMPTE	21) D	(21)	Scored 10+ Scored 15+ Scored 20+ Had 5+ Assis Had 3+ Bloc Had 3+ Stea Made 3+ 3-I Led Team in Led Team in Led Team in Led Team in	Points: Points: Points: sts: ks: ls: Pointers: Scoring: Reboundi Assists: Steals: Blocks:	'RACI	Season 0 0 0 0 0 0 0 0 0 0 0 0 0 0 0 0 0 1		0 0 0 0 0 0 0 0 0 0 0 0 0 1		
CA	FREE THROWS N SEASON: 3 AT INDI FREE THROWS A	1ADE ANA (2/7/2 ITTEMPTE ANA (2/7/2	21) D	(21)	Scored 10+ Scored 15+ Scored 20+ Had 5+ Assis Had 3+ Bloc Had 3+ Stea Made 3+ 3-1 Led Team in Led Team in Led Team in Led Team in Led Team in	Points: Points: Points: sts: ks: ls: Pointers: Scoring: Reboundi Assists: Steals: Blocks:	'RACI	Season 0 0 0 0 0 0 0 0 0 0 0 0 0 0 0 0 0 0 0		0 0 0 0 0 0 0 0 0 0 0 0 0 1 0		

2020-21 GAME-BY-GAME STATS

Freshman • Guard • 6-4 • 210

Indianapolis, Indiana • Lawrence North

				Tot	al	3-Point	ers	Free th	nrows	F	۱ebo	und	5							
Opponent	Date	GS	MIN	FG-FGA	PCT	3FG-3FGA	РСТ	FT-FTA	РСТ	OFF	DEF	тот	AVG	PF	Α	T/O	BLK	STL	PTS	AVG
N.C. Central	11/25/2020		09:15	2-5	.400	0-0	.000	0-0	.000	0	0	0	0.0	2	2	0	0	1	4	4.0
Southern U.	11/27/2020		05:35	0-1	.000	0-0	.000	0-0	.000	1	0	1	0.5	1	0	0	0	0	0	2.0
Western III.	12/03/2020		06:39	0-0	.000	0-0	.000	0-0	.000	0	1	1	0.7	1	0	0	0	0	0	1.3
lowa St.	12/11/2020		03:33	1-1	1.000	0-0	.000	2-2	1.000	1	0	1	0.8	1	0	0	0	0	4	2.0
Northern III.	12/13/2020		10:20	2-6	.333	0-1	.000	0-0	.000	4	3	7	2.0	0	2	0	0	2	4	2.4
at Minnesota	12/25/2020		00:13	0-0	.000	0-0	.000	0-0	.000	0	0	0	1.7	1	0	0	0	0	0	2.0
at Rutgers	01/02/2021		05:28	0-1	.000	0-0	.000	1-2	.500	0	0	0	1.4	0	0	1	0	0	1	1.9
at Maryland	01/07/2021		01:16	0-0	.000	0-0	.000	0-0	.000	0	0	0	1.3	0	0	0	0	0	0	1.6
at Northwestern	01/17/2021		06:04	2-2	1.000	0-0	.000	0-0	.000	0	0	0	1.1	0	0	0	0	0	4	1.9
Indiana	01/21/2021		06:17	0-1	.000	0-0	.000	0-0	.000	0	1	1	1.1	1	0	0	0	0	0	1.7
at Illinois	01/29/2021		06:51	1-2	.500	0-0	.000	0-1	.000	1	2	3	1.3	0	2	0	0	0	2	1.7
Michigan St.	02/02/2021		13:16	2-2	1.000	0-0	.000	0-1	.000	0	1	1	1.3	3	0	0	0	0	4	1.9
Ohio St.	02/04/2021		00:22	0-0	.000	0-0	.000	0-0	.000	0	0	0	1.2	1	0	0	0	0	0	1.8
at Indiana	02/07/2021		14:54	0-0	.000	0-0	.000	3-4	.750	1	1	2	1.2	1	0	1	0	0	3	1.9
Rutgers	02/10/2021		05:54	0-1	.000	0-0	.000	0-0	.000	1	1	2	1.3	2	1	0	0	0	0	1.7
at Michigan St.	02/13/2021		09:46	0-0	.000	0-0	.000	1-2	.500	0	3	3	1.4	1	1	1	1	0	1	1.7
Penn St.	02/21/2021		00:28	0-0	.000	0-0	.000	0-0	.000	0	0	0	1.3	0	0	0	0	0	0	1.6
at Michigan	02/25/2021		04:11	0-1	.000	0-0	.000	0-0	.000	1	0	1	1.3	0	0	0	0	0	0	1.5
Nebraska	03/04/2021		10:54	0-1	.000	0-1	.000	0-2	.000	0	3	3	1.4	0	3	0	0	1	0	1.4
Wisconsin	03/07/2021		03:23	0-0	.000	0-0	.000	0-0	.000	0	1	1	1.4	0	0	0	0	0	0	1.4
Totals		0	124:38	10-24	.417	0-2	.000	7-14	.500	10	17	27	1.4	15	11	3	1	4	27	1.4

- braska
- ites in home win over Michigan State
- s at #19 Illinois
 - stern
 - tempts (6) rebounds (7), points (4), and steals (2)

3 at Ind	iana (2/7/2	21)					Season	Career								
ROWS A	TTEMPTE	D		Scored 10	+ Points:		0	0								
4 at Ind	IANA (2/7/2	21)		Scored 15	+ Points:		0	0			-		and the second			
				Scored 20	+ Points:		0	0			1			P		
				Had 5+ As	sists:		0	0			10		and the			
				Had 3+ Blo	ocks:		0	0			3		9	·		
				Had 3+ Ste	eals:		0	0			-					
				Made 3+3	3-Pointers:		0	0								
				Led Team	in Scoring:		0	0				1-		10		
				Led Team	in Reboun	ding:	0	0					JW			
				Led Team	in Assists:		0	0								
				Led Team	in Steals:		1	1				1000				
				Led Team	in Blocks:		0	0				1000				
				Double-Do	ouble:		0	0				1	112	AN 1		
TATS																1
G/GS	FG-A	PCT	3-PT	РСТ	FT-A	РСТ	REB	AVG	PF-FO	AST	то	BLK	STL	PTS	AVG	•
20/0	10-24	.417	0-2	.000	7-14	.500	27	1.4	15-0	11	3	1	4	27	1.4	



JOE TOUSSAINT



POINTS

SEASON: 14 VS. GONZAGA (12/19/20) CAREER: 18 VS. PENN STATE (1/4/20)

REBOUINDS

SEASON: 5 AT N'WESTERN (1/17/21) CAREER: 8 VS. CAL POLY (11/24/19)

ASSISTS

SEASON: 7, 2x, LAST AT OHIO STATE (2/28/21) CAREER: 8 VS. PENN STATE (2/29/20)

BLOCKS

SEASON: 1 VS. W. ILLINOIS (12/3/20) CAREER: 1, 3X, LAST VS. W. ILLINOIS (12/3/20)

STEALS

SEASON: 6 AT MARYLAND (1/7/21) CAREER: 6 AT MARYLAND (1/7/21)

MINUTES

SEASON: 20 VS. MICHIGAN STATE (2/2/21) CAREER: 34 AT NEBRASKA (1/7/20)

FIELD GOALS MADE

SEASON: 6 VS. GONZAGA (12/19/20) CAREER: 7 AT NEBRASKA (1/7/20)

FIELD GOALS ATTEMPTED SEASON: 11 VS. GONZAGA (12/19/20)

CAREER: 18 AT NEBRASKA (1/7/20)

3-POINT FIELD GOALS MADE

SEASON: 1, 2x, LAST VS. SOUTHERN (11/27/20) CAREER: 2, 4X, LAST AT ILLINOIS (3/8/20)

3-POINT FIELD GOALS ATTEMPTED SEASON: 2 VS. GONZAGA (12/19/20)

CAREER: 5 AT NEBRASKA (1/7/20)

FREE THROWS MADE SEASON: 5 AT MINNESOTA (12/25/20) CAREER: 9 VS. SAN DIEGO STATE (11/29/19)

FREE THROWS ATTEMPTED SEASON: 8 AT MINNESOTA (12/25/20) CAREER: 9 VS. SAN DIEGO STATE (11/29/19)

CAREER STATS

YEAR	G/GS	FG-A	РСТ	3-PT	РСТ	FT-A	РСТ	REB	AVG	PF-FO	AST	то	BLK	STL	PTS	AVG
Fresh.	31/20	68-180	.378	11-37	.297	54-65	.831	62	2.0	62-1	90	62	2	36	201	6.5
	- / -												2			
Soph.	27-0	37-88	.420	2-10	.200	27-44	.614	30	1.1	44-0	64	37	1	22	103	3.8
TOTALS	58-20	105-268	.392	13-47	.277	81-109	.743	92	1.6	106-1	154	99	3	58	304	5.2

2020-21 GAME-BY-GAME STATS

Sophomore • Guard • 6-0 • 190

Bronx, New York • Cardinal Hayes HS

													-							
				Tot		3-Point		Free t			Rebo									
Opponent		GS		FG-FGA	-	3FG-3FGA	-	FT-FTA		OFF			-					_	PTS	
N.C. Central	11/25/2020		16:27	1-2	.500	1-1	1.000	0-0	.000	0	2	2	2.0	2	3	3	0	3	3	3.0
Southern U.	11/27/2020		16:44	2-5	.400	1-1	1.000	0-0	.000	0	0	0	1.0	1	4	2	0	0	5	4.0
Western III.	12/03/2020		14:14	2-5	.400	0-0	.000	2-3	.667	0	1	1	1.0	2	2	2	1	1	6	4.7
North Carolina	12/08/2020		11:38	2-3	.667	0-1	.000	2-3	.667	0	1	1	1.0	2	3	1	0	0	6	5.0
Iowa St.	12/11/2020		12:55	2-5	.400	0-1	.000	0-0	.000	0	0	0	0.8	2	7	0	0	0	4	4.8
Northern III.	12/13/2020		17:44	2-4	.500	0-0	.000	2-2	1.000	0	2	2	1.0	1	2	2	0	0	6	5.0
vs Gonzaga	12/19/2020		17:27	6-11	.545	0-2	.000	2-4	.500	2	0	2	1.1	2	2	3	0	1	14	6.3
Purdue	12/22/2020		11:14	0-1	.000	0-0	.000	0-0	.000	0	0	0	1.0	1	4	2	0	1	0	5.5
at Minnesota	12/25/2020		17:09	1-6	.167	0-1	.000	5-8	.625	1	1	2	1.1	4	3	0	0	0	7	5.7
Northwestern	12/29/2020		04:20	0-2	.000	0-0	.000	0-0	.000	0	0	0	1.0	1	0	1	0	1	0	5.1
at Rutgers	01/02/2021		07:05	0-2	.000	0-0	.000	0-0	.000	0	0	0	0.9	0	0	1	0	1	0	4.6
at Maryland	01/07/2021		15:16	2-6	.333	0-1	.000	0-0	.000	0	2	2	1.0	1	1	2	0	6	4	4.6
Minnesota	01/10/2021		06:49	1-3	.333	0-0	.000	0-0	.000	0	0	0	0.9	2	2	1	0	0	2	4.4
at Northwestern	01/17/2021		12:32	1-3	.333	0-0	.000	3-4	.750	1	4	5	1.2	3	3	3	0	1	5	4.4
Indiana	01/21/2021		07:39	2-2	1.000	0-0	.000	3-4	.750	0	0	0	1.1	4	1	0	0	1	7	4.6
at Illinois	01/29/2021		12:39	3-5	.600	0-0	.000	0-0	.000	1	0	1	1.1	1	0	2	0	1	6	4.7
Michigan St.	02/02/2021		20:44	3-5	.600	0-1	.000	4-6	.667	0	1	1	1.1	3	6	1	0	1	10	5.0
Ohio St.	02/04/2021		06:36	0-1	.000	0-0	.000	0-0	.000	0	1	1	1.1	2	2	1	0	0	0	4.7
at Indiana	02/07/2021		03:52	0-1	.000	0-0	.000	0-0	.000	0	0	0	1.1	0	0	2	0	0	0	4.5
Rutgers	02/10/2021		04:52	0-1	.000	0-0	.000	0-0	.000	0	0	0	1.0	1	1	1	0	0	0	4.3
at Michigan St.	02/13/2021		11:37	1-2	.500	0-0	.000	0-0	.000	0	0	0	1.0	0	4	0	0	0	2	4.1
at Wisconsin	02/18/2021		04:00	1-1	1.000	0-0	.000	0-0	.000	0	0	0	0.9	0	1	1	0	0	2	4.0
Penn St.	02/21/2021		07:22	0-2	.000	0-0	.000	0-2	.000	2	2	4	1.0	1	0	2	0	0	0	3.9
at Michigan	02/25/2021		07:01	0-1	.000	0-0	.000	1-2	.500	0	0	0	1.0	3	0	1	0	0	1	3.8
at Ohio St.	02/28/2021		13:36	1-3	.333	0-0	.000	1-2	.500	1	1	2	1.0	1	7	1	0	1	3	3.7
Nebraska	03/04/2021		16:19	2-2	1.000	0-0	.000	0-0	.000	0	4	4	1.2	2	4	1	0	3	4	3.7
Wisconsin	03/07/2021		11:56	2-4	.500	0-1	.000	2-4	.500	0	0	0	1.1	2	2	1	0	0	6	3.8
Totals		0	309:47	37-88	.420	2-10	.200	27-44	.614	8	22	30	1.1	44	64	37	1	22	103	3.8

- Ranks third on the team in steals (22)
- Totaled a game-best three steals to go along with four points, four rebounds, and four assists in win over Nebraska
- Tied a season best with a game-high seven assists in road win at #4 Ohio State •
- Provided a spark off the bench in home win over Michigan State, totaling 10 points and a game-best six assists
 - Totaled seven points, one steal, and an assist in the final 1:46 against Indiana
- Snagged a season-high five rebounds, while also totaling five points, three assists, and a steal in win at Northwestern Recorded game and career-high six steals at Maryland
- Did not play second half of Northwestern game on Dec. 29 (sprained ankle) and only one minute of the second half of the Rutgers game (poked in the eye) on Jan. 2
- Scored 12 of his season-high 14 points in the first half against #1 Gonzaga
- Dished out a season-best seven assists (one shy of career high) against Iowa State with zero turnovers
- Started the last 20 games at point guard last season as a freshman
- Led lowa in steals (36) and tied for seventh in the Big Ten in steals per game (1.2) a year ago
- His 2.9 assists per game in 2019-20 were second most by Big Ten freshmen

RODUCTION TRACKER

	Season	Career
Scored 10+ Points:	2	9
Scored 15+ Points:	0	1
Scored 20+ Points:	0	0
Had 5+ Assists:	3	7
Had 3+ Blocks:	0	1
Had 3+ Steals:	3	5
Made 3+ 3-Pointers:	0	0
Led Team in Scoring:	0	0
Led Team in Rebounding:	0	0
Led Team in Assists:	3	12
Led Team in Steals:	5	13
Led Team in Blocks:	0	1
Double-Double:	0	0

4 AHRON ULIS

Freshman • Guard • 6-3 • 190 Chicago, Illinois • Marion Catholic

2020-21 GAME-BY-GAME STATS



				Tota	al	3-Pointe	ers	Free th	nrows		Rebo	und	5							
Opponent	Date	GS	MIN	FG-FGA	PCT	3FG-3FGA	PCT	FT-FTA	PCT	OFF	DEF	тот	AVG	PF	Α	T/O	BLK	STL F	ידs	AVG
N.C. Central	11/25/2020		09:40	0-0	.000	0-0	.000	5-6	.833	1	1	2	2.0	0	1	0	0	0	5	5.0
Southern U.	11/27/2020		10:26	1-2	.500	0-1	.000	4-4	1.000	0	0	0	1.0	1	1	0	0	0	6	5.5
Western III.	12/03/2020		08:49	0-0	.000	0-0	.000	2-2	1.000	1	0	1	1.0	0	2	2	0	0	2	4.3
lowa St.	12/11/2020		05:34	0-1	.000	0-1	.000	2-2	1.000	0	0	0	0.8	0	1	0	0	0	2	3.8
Northern III.	12/13/2020		13:47	2-4	.500	0-1	.000	0-0	.000	0	0	0	0.6	0	2	2	0	0	4	3.8
at Rutgers	01/02/2021		14:20	1-2	.500	0-0	.000	0-0	.000	1	2	3	1.0	0	4	0	0	0	2	3.5
at Maryland	01/07/2021		02:02	0-0	.000	0-0	.000	0-0	.000	0	0	0	0.9	0	0	0	0	0	0	3.0
at Northwestern	01/17/2021		04:01	0-0	.000	0-0	.000	2-2	1.000	0	0	0	0.8	1	0	0	0	0	2	2.9
Indiana	01/21/2021		00:19	0-0	.000	0-0	.000	0-0	.000	0	0	0	0.7	1	0	0	0	0	0	2.6
Michigan St.	02/02/2021		02:57	0-0	.000	0-0	.000	2-2	1.000	1	0	1	0.7	0	1	0	0	0	2	2.5
Ohio St.	02/04/2021		00:22	0-0	.000	0-0	.000	0-0	.000	0	0	0	0.6	0	0	0	0	0	0	2.3
at Indiana	02/07/2021		05:54	0-1	.000	0-0	.000	0-0	.000	0	1	1	0.7	0	0	0	0	0	0	2.1
Rutgers	02/10/2021		03:58	0-1	.000	0-0	.000	0-0	.000	0	0	0	0.6	1	0	0	0	0	0	1.9
at Michigan St.	02/13/2021		07:38	0-1	.000	0-0	.000	0-0	.000	1	2	3	0.8	1	0	0	0	0	0	1.8
at Michigan	02/25/2021		06:15	0-1	.000	0-0	.000	0-0	.000	0	0	0	0.7	1	0	2	0	0	0	1.7
Nebraska	03/04/2021		11:35	1-2	.500	0-0	.000	0-0	.000	0	2	2	0.8	2	4	0	0	1	2	1.7
Totals		0	107:37	5-15	.333	0-3	.000	17-18	.944	5	8	13	0.8	8	16	6	0	1	27	1.7

POINTS

SEASON: 6 VS. SOUTHERN (11/27/20)

REBOUNDS SEASON: 3, 2x, LAST AT MICH STATE (2/13/21) ASSISTS

SEASON: 4, 2X, LAST VS. NEBRASKA (3/4/21)

BLOCKS SEASON: - - -

STEALS SEASON: 1 VS. NEBRASKA (3/4/21)

MINUTES SEASON: 14, 2x, LAST AT RUTGERS (1/2/21)

FIFLD GOALS MADE SEASON: 2 VS. N. ILLINOIS (12/13/20)

FIELD GOALS ATTEMPTED SEASON: 4 VS. N. ILLINOIS (12/13/20)

3-POINT FIELD GOALS MADE SEASON: - - -

3-POINT FIELD GOALS ATTEMPTED SEASON: 1, 3X, LAST VS. N. ILLINOIS (12/13/20)

FRFF THROWS MADE SEASON: 5 VS. N.C. CEM

FREE THROWS ATTEN SEASON: 6 VS. N.C. CER

Matched a personal best with three rebounds in 30-point win at Michigan State

- Played 14 key minutes off the bench in first career Big Ten game at #14 Rutgers, recording two points and a personal-best four assists
- Missed only one free throw (17-of-18, .944)
- Drained five three throws in his collegiate debut against N.C. Central
- Older brother, Tyler, played two seasons at Kentucky (2015-16) and picked 34th overall in the 2016 NBA Draft • by the Phoenix Suns

PRODUCTION TRACKER

•

ENTRAL	(11/25/20)					<u> </u>	•						
	, ,					Season	Career			-			
темрте	D		Scored 10-	+ Points:		0	0		6	1			
CENTRAL	(11/25/20))	Scored 15-	+ Points:		0	0		1	1.1.	-		
			Scored 20-	+ Points:		0	0			141	14		
			Had 5+ As	sists:		0	0			L	1.6		
			Had 3+ Blo	ocks:		0	0			P		2	
			Had 3+ Ste	eals:		0	0						
			Made 3+ 3	B-Pointers:		0	0					-	
			Led Team	in Scoring:		0	0				TOV	ITA L	
			Led Team in Rebounding: Led Team in Assists:			0	0					1 1	
						1	1		4				
			Led Team	in Steals:		0	0				1111		
			Led Team	in Blocks:		0	0						
			Double-Do	ouble:		0	0					X	
FG-A	РСТ	3-PT	РСТ	FT-A	РСТ	REB	AVG	PF-FO	AST	то	BLK	STL	PTS
5-15	.333	0-3	.000	17-18	.944	13	0.8	8-0	16	6	0	1	27

100

G/GS

16/0

YEAR

Fresh.



10 JOE WIESKAMP



SEASON: 26 VS. RUTGERS (2/10/21) CAREER: 30 VS. NEBRASKA (2/8/20)

REBOUNDS SEASON: 12 VS. INDIANA (1/21/21) CAREER: 12 VS. INDIANA (1/21/21) ASSISTS SEASON: 5 VS. NORTH CAROLINA (12/8/20) CAREER: 5 VS. NORTH CAROLINA (12/8/20) BLOCKS SEASON: 1, 7X, LAST VS. NEBRASKA (3/4/21) CAREER: 2, 6X, LAST VS. MINNESOTA (12/9/19) STEALS SEASON: 3, 2x, LAST VS. N'WESTERN (12/29/20) CAREER: 5 VS. MICHIGAN (2/1/19)

•

.

MINUTES

SEASON: 38, 2x, LAST AT INDIANA (2/7/21) CAREER: 40 AT NEBRASKA (3/10/19)

FIELD GOALS MADE

SEASON: 9, 2x, LAST VS. RUTGERS (2/10/21) CAREER: 10, 2X, LAST VS. NEBRASKA (2/8/20)

FIFLD GOALS ATTEMPTED SEASON: 16 VS. GONZAGA (12/19/20) CAREER: 23 AT NEBRASKA (1/7/20)

3-POINT FIELD GOALS MADE

SEASON: 5, 6X, LAST AT OHIO STATE (2/28/21) CAREER: 6 VS. ILLINOIS (1/20/19)

3-POINT FIELD GOALS ATTEMPTED SEASON: 9 AT OHIO STATE (2/28/21) CAREER: 10, 2X, LAST AT NEBRASKA (1/7/20)

FREE THROWS MADE SEASON: 6 AT MINNESOTA (12/25/20) CAREER: 9 VS. MICHIGAN (1/17/20)

FREE THROWS ATTEMPTED SEASON: 7, 2x, LAST AT RUTGERS (1/2/21) CAREER: 10 VS. MICHIGAN (1/17/20)

YEAR	G/GS	FG-A	РСТ	3-PT	РСТ	FT-A	РСТ	REB	AVG	PF-FO	AS	то	BLK	STL	PTS	AVG
Fresh.	35/35	125-256	.488	59-139	.424	79-103	.767	172	4.9	65-0	39	38	16	31	388	11.1
Soph.	31/31	144-337	.427	52-150	.347	95-111	.856	188	6.1	45-0	49	50	15	32	435	14.0
lunior	27-27	142-279	.509	66-135	.489	55-83	.663	178	6.6	43-0	41	39	7	28	405	15.0
TOTALS	93-93	411-872	.471	177-424	.417	229-297	.771	538	5.8	153-0	129	127	38	91	1228	13.2
lunior	27-27	142-279	.509	66-135	.489	55-83	.663	178	6.6	43-0	41	39		7	7 28	7 28 405

2020-21 GAME-BY-GAME STATS

				Tota	1	3-Point	ers	Free th	hrows		Rebo	unds	;							
Opponent	Date	GS	MIN	FG-FGA	РСТ	3FG-3FGA	РСТ	FT-FTA	РСТ	OFF	DEF	тот	AVG	PF	Α	T/O	BLK	STL	PTS	AVG
N.C. Central	11/25/2020	*	18:14	2-4	.500	0-2	.000	5-6	.833	2	4	6	6.0	3	1	2	1	0	9	9.0
Southern U.	11/27/2020	*	22:46	5-12	.417	4-6	.667	2-4	.500	2	5	7	6.5	0	3	1	0	0	16	12.5
Western III.	12/03/2020	*	22:40	2-6	.333	2-4	.500	5-6	.833	1	4	5	6.0	2	0	1	0	0	11	12.0
North Carolina	12/08/2020	*	31:39	7-12	.583	5-7	.714	0-0	.000	2	7	9	6.8	3	5	3	0	1	19	13.8
lowa St.	12/11/2020	*	25:08	6-9	.667	0-1	.000	4-4	1.000	0	4	4	6.2	0	0	1	0	0	16	14.2
Northern III.	12/13/2020	*	19:06	9-13	.692	1-4	.250	1-3	.333	2	2	4	5.8	1	0	1	0	2	20	15.2
vs Gonzaga	12/19/2020	*	34:52	8-16	.500	3-8	.375	1-3	.333	3	6	9	6.3	2	4	2	0	3	20	15.9
Purdue	12/22/2020	*	31:56	6-13	.462	1-3	.333	4-4	1.000	3	6	9	6.6	0	1	1	1	2	17	16.0
at Minnesota	12/25/2020	*	38:28	3-13	.231	2-7	.286	6-7	.857	4	5	9	6.9	3	2	1	0	2	14	15.8
Northwestern	12/29/2020	*	26:30	3-8	.375	1-3	.333	3-4	.750	0	5	5	6.7	1	0	1	0	3	10	15.2
at Rutgers	01/02/2021	*	25:22	2-9	.222	0-4	.000	4-7	.571	1	6	7	6.7	3	0	3	0	1	8	14.5
at Maryland	01/07/2021	*	16:43	3-6	.500	0-2	.000	0-1	.000	1	3	4	6.5	0	0	0	0	0	6	13.8
Minnesota	01/10/2021	*	35:50	7-9	.778	3-3	1.000	3-4	.750	0	6	6	6.5	1	2	3	0	0	20	14.3
at Northwestern	01/17/2021	*	26:51	6-10	.600	2-3	.667	2-4	.500	1	3	4	6.3	2	3	0	0	0	16	14.4
Indiana	01/21/2021	*	33:15	6-10	.600	3-5	.600	1-3	.333	2	10	12	6.7	2	2	2	0	2	16	14.5
at Illinois	01/29/2021	*	32:35	6-13	.462	5-7	.714	2-2	1.000	1	3	4	6.5	2	1	2	0	0	19	14.8
Michigan St.	02/02/2021	*	24:27	2-7	.286	1-4	.250	0-0	.000	0	1	1	6.2	1	0	0	1	1	5	14.2
Ohio St.	02/04/2021	*	36:34	6-14	.429	4-8	.500	1-2	.500	1	9	10	6.4	1	2	0	0	1	17	14.4
at Indiana	02/07/2021	*	37:37	7-12	.583	3-7	.429	1-1	1.000	0	8	8	6.5	3	0	2	1	2	18	14.6
Rutgers	02/10/2021	*	34:43	9-14	.643	5-7	.714	3-4	.750	0	10	10	6.7	2	1	0	0	1	26	15.2
at Michigan St.	02/13/2021	*	28:26	7-13	.538	5-7	.714	2-2	1.000	0	7	7	6.7	2	3	0	1	1	21	15.4
at Wisconsin	02/18/2021	*	29:50	6-9	.667	5-6	.833	0-0	.000	1	7	8	6.7	3	2	4	1	1	17	15.5
Penn St.	02/21/2021	*	32:33	4-11	.364	1-5	.200	2-4	.500	2	9	11	6.9	4	4	6	0	2	11	15.3
at Michigan	02/25/2021	*	29:15	4-9	.444	1-5	.200	2-2	1.000	0	5	5	6.8	0	0	1	0	1	11	15.1
at Ohio St.	02/28/2021	*	35:18	7-13	.538	5-9	.556	0-2	.000	0	6	6	6.8	1	2	0	0	1	19	15.3
Nebraska	03/04/2021	*	22:41	4-9	.444	2-6	.333	1-4	.250	2	5	7	6.8	1	2	1	1	1	11	15.1
Wisconsin	03/07/2021	*	11:44	5-5	1.000	2-2	1.000	0-0	.000	0	1	1	6.6	0	1	1	0	0	12	15.0
Totals		27	765:02	142-279	.509	66-135	.489	55-83	.663	31	147	178	6.6	43	41	39	7	28	405	15.0

Junior • Guard/Forward • 6-6 • 212

Muscatine, Iowa • Muscatine HS

- Second-team All-Big Ten by vote of league coaches and media
- . Iowa's second leading scorer (15.0) and rebounder (6.6)
 - Made five 3-pointers six times in 2020-21, the most of any player from a major conference
- Made a combined 47 triples over the last 16 games (2.9 per game)
- Shooting 55% (26-of-47) from long distance and averaging 16 points & 6.9 rebounds over the last eight games 2021 Jerry West Award finalist; was a Jerry West Award semifinalist a year ago
- .
- First Hawkeye junior in school history with 1,200+ points, 500+ rebounds, 175+ 3-pointers, 100+ assists, 75+ steals
 - Recorded 12 points (5-5 FG's and 2-2 3-pt FG's) in 11:44 before injury in home win over #25 Wisconsin
 - Totaled 19 points, bolstered by five 3-pointers made, and six rebounds in road win at #4 Ohio State Ranks ninth in career 3-pointers made (177) and 26th in career scoring (1,228) at Iowa
- Pulled down 7+ defensive rebounds in seven of Iowa's last 13 contests
- Third in the Big Ten in 3-pointers (66), seventh in attempts (135), and fifth in defensive rebounds (5.44)
- First on the team in steals (28) and first in the Big Ten in 3-point accuracy in Big Ten games only (.495)
- Big Ten Player of the Week (Feb. 15) after averaging 23.5 points, 8.5 rebounds, two assists, one steal
- Tallied a game-best 21 points, bolstered by 5-of-7 shooting from 3-point range, in road win at Michigan State
- Tallied a game and season-best 26 points in home contest versus Rutgers, while also grabbing 10 defensive rebounds for his third double-double of the season; equaled a season high with five 3-pointers made
- Team-high 19 points (5-of-7 3-pointers) at Illinois; the five triples equaled a season high
- Netted 16 points and grabbed a career-best 12 rebounds (10 defensive) in home game versus Indiana
- Sank season-high five triples in win over #16 North Carolina
- 2020 Third Team All-Big Ten and USBWA All-District honoree

PRODUCTION TRACKER

	Season	Career
Scored 10+ Points:	23	68
Scored 15+ Points:	16	39
Scored 20+ Points:	5	14
Had 5+ Assists:	1	1
Had 3+ Blocks:	0	0
Had 3+ Steals:	2	6
Made 3+ 3-Pointers:	11	29
Led Team in Scoring:	4	14
Led Team in Rebounding:	6	15
Led Team in Assists:	1	7
Led Team in Steals:	11	32
Led Team in Blocks:	1	9
Double-Double:	4	8







GAME-BY-GAME RESULTS

	Overall:	20-7 Big Ten:	14-6	Home:	14-2 Away:	6-4	Neutral: 0-	-1
	Date	Opponent	Result	Attend.	Top Scorer		Top Rebounder	
	Nov. 25	N.C. Central	W, 97-67	535	Luka Garza, 26		Luka Garza, 10	
	Nov. 27	Southern	W, 103-76	535	Luka Garza, 41		Luka Garza, 9	
	Dec. 3	Western Illinois	W, 99-58	543	Luka Garza, 35		Luka Garza, 10	
۸	Dec. 8	#16 North Carolina	W, 93-80	583	Jordan Bohannon, 24		Luka Garza, 14	
+	Dec. 11	Iowa State	W, 105-77	560	Luka Garza, 34		Jack Nunge, 10	
	Dec. 13	Northern Illinois	W, 106-53	546	Luka Garza, 23		Luka Garza, 8	
#	Dec. 19	#1 Gonzaga	L, 88-99	243	Luka Garza, 30		Luka Garza, 10	
*	Dec. 22	Purdue	W, 70-55	536	Luka Garza, 22		Garza/Wieskamp, 9	
*	Dec. 25	at Minnesota	L, 95-102 (OT)	0	Luka Garza, 32		Luka Garza, 17	
*	Dec. 29	#19 Northwestern	W, 87-72	464	Jordan Bohannon, 24		Luka Garza, 6	
*	Jan. 2	at #14 Rutgers	W, 77-75	0	Luka Garza, 25		Keegan Murray, 9	
*	Jan. 7	at Maryland	W, 89-67	0	Luka Garza, 24		Luka Garza, 7	
*	Jan. 10	#16 Minnesota	W, 86-71	569	Luka Garza, 33		Jack Nunge, 10	
*	Jan. 17	at Northwestern	W, 96-73	0	Luka Garza, 17		Luka Garza, 10	
*	Jan. 21	Indiana	L, 69-81	566	Luka Garza, 28		Garza/Wieskamp, 12	
*	Jan. 29	at #19 Illinois	L, 75-80	190	Garza/Wieskamp, 19		Keegan Murray, 8	
*	Feb. 2	Michigan State	W, 84-78	557	Luka Garza, 27		Luka Garza, 12	
*	Feb. 4	#7 Ohio State	L, 85-89	503	Bohannon/Nunge, 18		Joe Wieskamp, 10	
*	Feb. 7	at Indiana	L, 65-67	0	Garza/Wieskamp, 18		Joe Wieskamp, 8	
*	Feb. 10	#25 Rutgers	W, 79-66	560	Joe Wieskamp, 26		Wieskamp/Garza, 10	
*	Feb. 13	at Michigan State	W, 88-58	0	Joe Wieskamp, 21		Jack Nunge, 11	
*	Feb. 18	at #21 Wisconsin	W, 77-62	0	Luka Garza, 30		Keegan Murray, 12	
*	Feb. 21	Penn State	W, 74-68	566	Luka Garza, 23		Wieskamp/Wieskamp, 11	
*	Feb. 25	at #3 Michigan	L, 57-79	83	Luka Garza, 16		Connor McCaffery, 8	
*	Feb. 28	at #4 Ohio State	W, 73-57	0	Luka Garza, 24		Luka Garza, 11	
*	March 4	Nebraska	W, 102-64	549	Jordan Bohannon, 26		Luka Garza, 8	
*	March 7	#25 Wisconsin	W, 77-73	582	Luka Garza, 21		Luka Garza, 16	

^ - ACC/Big Ten Challenge

+ - Iowa Corn Cy-Hawk Game

- Sioux Falls, South Dakota

* - Big Ten Conference Game

% - Big Ten Tournament -- Indianapolis





😪 🛛 GAME-BY-GAME STATISTICS

Team	Score	FG-A	РСТ	3-PT. FG	РСТ	FT-FTA	РСТ	REB	PF	AST	то	BLK	STL
at Iowa	97	32-66	.485	10-30	.333	23-29	.793	44	16	20	9	7	9
N.C. Central	67	24-57	.421	6-19	.316	13-17	.765	28	24	13	15	2	4
at Iowa	103	34-61	.557	12-24	.500	23-31	.742	36	17	28	10	6	4
Southern	76	27-70	.386	7-21	.333	15-19	.789	42	28	12	16	2	5
at Iowa	99	33-70	.471	8-23	.348	25-33	.758	57	17	25	11	7	4
Western Illinois	58	24-80	.300	6-31	.194	4-10	.400	44	23	17	14	5	6
at Iowa	93	34-76	.447	17-40	.425	8-14	.571	38	17	22	11	5	8
<u>#16 North Carolina</u>	80	31-65	.477	6-15	.400	12-20	.600	47	18	22	18	2	7
at Iowa	105	37-68	.544	11-29	.379	20-24	.833	38	12	20	7	3	6
lowa State	77	28-64	.438	13-32	.406	8-10	.800	32	17	11	17	3	4
at Iowa	106	41-73	.562	12-18	.400	12-18	.667	45	9	29	8	7	12
lowa State	53	24-70	.343	2-15	.133	3-9	.333	39	17	10	18	1	5
Iowa	88	35-75	.467	4-22	.182	14-26	.538	37	20	16	12	5	7
<u>vs. #1 Gonzaga</u>	99	36-70	.514	13-26	.500	14-24	.583	49	23	25	18	2	8
at Iowa	70	24-56	.429	12-34	.353	10-14	.714	37	10	21	11	4	6
Purdue	55	23-58	.397	8-25	.320	1-3	.333	35	16	17	14	3	6
Iowa	95	29-78	.372	10-30	.300	27-38	.711	55	22	17	7	1	6
<u>at Minnesota (OT)</u>	102	30-67	.448	17-43	.395	25-29	.862	38	22	22	8	5	3
lowa	87	28-58	.483	11-26	.423	20-25	.800	36	12	17	9	2	6
#19 Northwestern	72	26-59	.441	11-25	.440	9-12	.750	32	17	15	12	2	5
lowa	77	26-56	.464	7-18	.389	18-23	.783	40	13	13	15	9	8
at #14 Rutgers	75	31-71	.437	9-23	.391	4-12	.333	39	21	19	10	8	11
lowa	89	36-67	.537	13-26	.500	4-6	.667	37	10	22	11	2	9
at Maryland	67	26-60	.433	12-35	.343	3-6	.500	32	10	18	16	1	4
at Iowa	86	31-56	.554	9-14	.643	15-21	.714	41	15	27	10	2	3
#16 Minnesota	71	25-71	.352	10-34	.294	11-16	.688	36	17	15	7	2	7
lowa	96	33-58	.579	10-24	.417	20-26	.769	40	14	22	9	6	2
at Northwestern	73	27-65	.415	9-33	.273	10-14	.714	27	22	19	6	2	3
at Iowa	69	24-63	.381	5-23	.217	16-21	.762	46	25	14	12	3	5
Indiana	81	26-53	.491	8-17	.471	21-35	.600	32	20	15	8	4	6
lowa	75	31-72	.431	10-25	.400	3-6	.500	33	15	17	8	4	4
at #19 Illinois	80	29-58	.500	8-19	.421	14-17	.824	39	14	15	14	1	6
at Iowa	84	28-56	.500	5-17	.294	23-35	.657	38	17	16	5	5	3
Michigan State	78	28-70	.400	12-29	.414	10-15	.667	42	28	16	8	4	3
at Iowa	85	30-68	.477	14-32	.438	11-17	.647	36	13	20	6	0	4
#7 Ohio State	89	31-65	.477	14-32	.438	13-19	.684	43	19	20	6	4	4
lowa	65	19-51	.373	8-21	.381	19-22	.864	36	21	5	11	5	5
at Indiana	67	23-64	.359	6-23	.261	15-24	.625	44	19	15	9	5	8
at Iowa	79	26-60	.433	11-23	.478	16-20	.800	42	13	20	10	5	6
#25 Rutgers	66	28-64	.438	6-28	.214	4-6	.667	31	20	18	11	4	6
lowa	88	32-65	.492	13-25	.520	11-19	.579	46	18	24	5	5	4
at Michigan State	58	22-62	.355	6-21	.286	8-16	.500	37	19	18	8	2	3
lowa	77	26-51	.510	12-19	.632	13-19	.684	41	13	16	11	4	2
at #21 Wisconsin	62	21-70	.300	13-34	.382	7-12	.583	37	19	13	5	4	3
at lowa	74	26-58	.448	10-25	.400	12-22	.545	46	16	19	16	3	5
Penn State	68	22-62	.355	11-33	.333	13-17	.765	35	20	13	10	2	10
lowa	57	21-59	.356	6-19	.316	9-11	.818	32	13	4	9	3	4
at #3 Michigan	79	33-70	.471	8-17	.471	5-6	.833	41	13	13	7	2	5
lowa	73	29-62	.468	10-24	.417	5-9	.556	34	13	22	5	1	2
at #4 Ohio State	57	23-51	.451	5-17	.294	6-10	.600	31	13	8	13	2	3
at lowa	102	38-74	.514	16-43	.372	10-16	.625	45	10	25	8	7	12
Nebraska	64	22-65	.338	12-36	.333	8-10	.800	38	10	14	20	2	3
at lowa	<u> </u>	28-55	.509	7-23	.304	14-20	.700	36	12	17	10	7	2
#25 Wisconsin	73	28-55	.309	9-24	.304	8-8	1.000	28	21	16	7	2	2
TLJ WISCUISII	15	20-00	.407	5-24	.575	0-0	1.000	20	21	10	/	2	/





SEASON & CAREER BESTS/THE LAST TIME...

Season Bests

Player	Points	3-Pointers	Rebounds	Assists	Blocks	Steals
Austin Ash	6, N. Illinois	2, N. Illinois	2, Nebraska	1, twice		1, N. Illinois
Michael Baer	2, Nebraska		1, N. Illinois		1, N. Illinois	1, Nebraska
Jordan Bohannon	26, Nebraska	8, Nebraska	7, Indiana	14, Minnesota		2, three times
CJ Fredrick	23, Minnesota	5, twice	3, Northwestern	6, Southern	1, three times	2, North Carolina
Luka Garza	41, Southern	6, Iowa State	17, Minnesota	5, Ohio State	4, twice	3, Michigan
Connor McCaffery	16, Michigan St	4, Michigan St	8, Michigan	10, Maryland	1, Southern	2, three times
Patrick McCaffery	19, Nebraska	3, Nebraska	6, twice	3, twice	2, N'western	2, four times
Keegan Murray	14, Rutgers	2, twice	12, Wisconsin	2, twice	3, four times	3, twice
Kris Murray	4, Nebraska		2, three times	1, Michigan St	1, NC Central	1, N. Illinois
Jack Nunge	18, three times	4, Ohio State	11, Michigan St	6, Michigan St	4, Illinois	1, seven times
Josh Ogundele	4, Nebraska		2, three times			
Tony Perkins	4, five times		7, N. Illinois	3, Nebraska	1, Michigan St	2, N. Illinois
Joe Toussaint	14, Gonzaga	1, twice	5, Northwestern	7, twice	1, W. Illinois	6, Maryland
Ahron Ulis	6, Southern		3, twice	4, twice		1, Nebraska
Joe Wieskamp	26, Rutgers	5, four times	12, Indiana	5, North Carolina	1, seven times	3, twice

Career Bests

Player	Points	3-Pointers	Rebounds	Assists	Blocks	Steals
Austin Ash	9, Savannah St., '18	3, Savannah St., '18	2, three times	2, Savannah St., '18		2, Indiana
Michael Baer	3, twice	1, Savannah St., '18	3, Kennesaw St, '19		1, N. Illinois, '20	1, Nebraska, '21
Jordan Bohannon	30, UAB, '17	8, twice	7, twice	14, Minnesota, '21	1, Nebraska '17	6, Pitt, '18
CJ Fredrick	23, Minnesota, '20	5, three times	5, Oral Roberts, '19	6, Southern, '20	1, eight times	2, five times
Luka Garza	44, Michigan, '19	6, Iowa State, '20	18, twice	5, Ohio State, '21	5, twice	4, Purdue, '20
Connor McCaffery	19, UConn, '18	3, twice	13, Michigan, '20	10, Maryland, '21	1, seven times	3, five times
Patrick McCaffery	19, Nebraska, '21	3, Nebraska, 21	6, twice	3, twice	2, N'western, '21	2, four times
Keegan Murray	14, Rutgers, '21	2, twice	12, Wisconsin, '21	2, twice	3, four times	3, twice
Kris Murray	4, Nebraska, '21		2, three times	1, Michigan St, '21	1, NC Central, '20	1, N. Illinois, '20
Jack Nunge	18, four times	4, Ohio State, '21	11, Michigan St, '21	6, Michigan St, '21	4, twice	4, Chicago St, '17
Josh Ogundele	4, Nebraska, '21		2, three times			
Tony Perkins	4, five times		7, N. Illinois, '20	3, Nebraska, '21	1, Michigan St, '21	1, N. Illinois, '20
Joe Toussaint	18, Penn State, '20	2, three times	8, Cal Poly, '19	8, Penn State, '20	1, W. Illinois, '20	6, Maryland, '21
Ahron Ulis	6, Southern, '20		3, twice	4, twice		1, Nebraska, 21
Joe Wieskamp	30, Nebraska, '20	6, Illinois, '18	12, Indiana	5, North Carolina	2, three times	5, Michigan, '19

The Last Time a Player . . . Had 30 or more points

Iowa -- 30, Luka Garza at Wisconsin, 2/18/21 Opponent -- 30, Marcus Carr, Minnesota, 12/25/20

Made at least 90% of his FGA (10 att.) Iowa -- .928 (13-14), Luka Garza vs. Iowa State, 12/11/20 Opponent -- .900 (9-10), Mike Watkins, Penn State, 2/3/18

Made 100% of his FTA (10 att.)

Iowa -- 1.000 (10-10), Jordan Bohannon vs. Nebraska 1/6/19 Opponent -- 1.000 (12-12), Bonzie Colson, Notre Dame, 11/29/16

Had 15 or more rebounds

Iowa -- 16, Luka Garza vs. Wisconsin, 3/7/21 Opponent --18, Joel Ayayi, Gonzaga, 12/29/20

Had 10 or more assists

Iowa -- 14, Jordan Bohannon vs. Minnesota, 1/10/21 Opponent -- 10, Cam Mack, Nebraska, 1/7/20

Had 5 or more blocks

Iowa -- 5, Luka Garza vs. Cincinnati, 12/21/19 Opponent -- 5, Jalen Smith, Maryland, 1/30/20

Had 5 or more steals

Iowa -- 6, Joe Toussaint at Maryland, 1/7/21 Opponent -- 5, Chris McNeal, Cincinnati, 12/21/19

twitter.com/iowahoops 👧 facebook.com/hawkeyehoops 👧 instagram.com/iowahoops

The Last Time a Team

Scored 100 or more points Iowa -- 102 vs. Nebraska, 3/4/21 Opponent -- 102 by Minnesota, 12/25/20

Scored 40 or fewer points Iowa -- 40 at Wisconsin, 3/3/10 Opponent -- 39 by UNC Wilmington, 11/8/13

Won an overtime game lowa -- 76-70 (OT) at Indiana, 2/22/19 Opponent -- 102-95 (OT) by Minnesota, 12/25/20

Made at least 60% of its FGA (20 att.) Iowa -- .600 (39-65) vs. Kennesaw State, 12/29/19 Opponent -- .631 (41-65) by Purdue, 2/5/20

Made at least 50% of its 3-pt. FGA (8 att.) lowa -- .632 (12-19) at Wisconsin, 2/18/21 Opponent -- .500 (13-26) by Gonzaga, 12/19/20

Made at least 90% of its FTA (10 att.) lowa -- 1.000 (15-15) at Illinois, 3/8/20 Opponent -- .947 (18-19) by San Diego State, 11/29/19





SEASON HIGHS & LOWS/SPECIALITY STATS

CATEGORY			IOWA		OPPONENTS
<u>Points</u>	High	106	Northern Illinois	102	Minnesota
	Low	57	Michigan	53	Northern Illinois
FG Made	High	41	Northern Illinois	36	Gonzaga
	Low	19	Indiana	21	Wisconsin
FG Att.	High	78	Minnesota	71	Minnesota
	Low	51	Indiana/Wisconsin	51	Ohio State
<u>FG%</u>	High	.579	Northwestern	.514	Gonzaga
	Low	.356	Michigan	.300	Western Illinois/Wisconsin
3-FG Made	High	17	North Carolina	17	Minnesota
	Low	4	Gonzaga	2	Northern Illinois
<u>3-FG Att.</u>	High	43	Nebraska	43	Minnesota
	Low	14	Minnesota	15	North Carolina/Northern Illinois
<u>3-FG%</u>	High	.632	Wisconsin	.500	Gonzaga
	Low	.182	Gonzaga	.133	Northern Illinois
FTM	High	27	Minnesota	25	Minnesota
	Low	3	Illinois	1	Purdue
<u>FTA</u>	High	38	Minnesota	35	Indiana
	Low	6	Maryland/Illinois	3	Purdue
<u>FT% (min. 10)</u>	High	.833	Iowa State	.862	Minnesota
	Low	.538	Gonzaga	.333	Rutgers
Off. Reb.	High	27	Minnesota	20	Northern Illinois/Michigan State
	Low	5	Minnesota	2	Ohio State
Def. Reb.	High	44	Western Illinois	33	Gonzaga
	Low	20	Illinois	17	N.C. Central
Total Reb.	High	57	Western Illinois	49	Gonzaga
	Low	32	Michigan	27	Northwestern
<u>Assists</u>	High	29	Northern Illinois	25	Gonzaga
	Low	4	Michigan	8	Ohio State
Steals	High	12	Northern Illinois/Nebraska	11	Rutgers
	Low	2	3x, last vs. Wisconsin	3	7x, last by Nebraska
<u>Blocks</u>	High	9	Rutgers	8	Rutgers
	Low	0	Ohio State	1	3x, last by Illinois
Turnovers	High	16	Penn State	20	Nebraska
	Low	5	3x, last at Ohio State	5	Wisconsin
<u>Fouls</u>	High	25	Indiana	28	Southern/Michigan State
	Low	9	Northern Illinois	10	Maryland

GAME-BY-GAME SPECIALTY STATS Pts. Off Pts. in 2nd Bench TO's Paint Chance Points Date Opponent 11/25 N.C. Central 11/27 Southern 12/3 Western Illinois 19 46 16 45 12/8 #16 N. Carolina 30 12/11 Iowa State 44 15 12/13 Northern Illinois 58 48 20 12/19 #1 Gonzaga 50 12/22 Purdue 20 12/25 at Minnesota 32 22 16 12/29 #19 Northwestern 13 1/2 at #14 Rutgers 12 28 13 24 33 at Maryland 20 44 8 1/10 #16 Minnesota 1/17 at Northwestern 1/21 Indiana 36 20 1/29 at #19 Illinois 18 40 16 12 Michigan State 39 2/4 #7 Ohio State 30 26 10 at Indiana 18 2/10 #25 Rutgers 19 2/13 at Michigan State 13 28 10 29 2/18 at #21 Wisconsin 8 26 10 15 2/21 Penn State 2/25 at #3 Michigan 26 2/28 at #4 Ohio State 3/4 Nebraska 3/7 #25 Wisconsin 38 21 AVG. 15.1 34.2 12.8 24.1

IOWA AND OPPONENT INDIVIDUAL HIGH PERFORMANCES

CATEGORY

Points	41
Field Goals Made	14 (14-15)
Field Goals Attempted	27 (11-27)
Field Goal Percentage (min. 5 made)	.933 (14-15)
3-Point Field Goals Made	8 (8-12)
3-Point Field Goals Attempted	16 (7-16)
<u>3-Point Field Goals Pct. (min. 5 made)</u>	.857 (6-7)
Free Throws Made	10 (10-12)
Free Throws Attempted	14
Free Throw Pct. (min. 7 made)	.833 (10-12)
Offensive Rebounds	11
Defensive Rebounds	12
Total Rebounds	17
Assists	14
<u>Steals</u>	6
Blocks	4
Turnovers	6

IOWA

Luka Garza vs. Southern	
Luka Garza vs. Southern	11 (11-
Luka Garza at Minnesota	19 (5-
Luka Garza vs. Southern	.800 (8-
Jordan Bohannon vs. Nebraska	8 (8-
Jordan Bohannon vs. North Carolina	
Luka Garza vs. Iowa State	.800 (8-
Luka Garza vs. Southern	9 (9-
Luka Garza vs. Michigan State	10 (9-
Luka Garza vs. Southern	.900 (9-
Luka Garza at Minnesota	
Luka Garza vs. Wisconsin	
Luka Garza at Minnesota	
Jordan Bohannon vs. Minnesota	
Joe Toussaint at Maryland	
3x, last by Luka Garza vs. Nebraska	
Joe Wieskamp vs. Penn State	

OPPONENTS

30	Marcus Carr (Minnesota)
1 (11-18)	Ayo Dosunmu (Illinois)
19 (5-19)	Marcus Carr (Minnesota)
800 (8-10)	Brandon Johnson (Minnesota)
8 (8-10)	Brandon Johnson (Minnesota)
10	Suggs (Gonzaga)/Johnson (Minnesota)
800 (8-10)	Brandon Johnson (Minnesota)
9 (9-10)	Aljami Durham (Indiana)
10 (9-10)	Aljami Durham (Indiana)
000 (9-10)	Aljami Durham (Indiana)
6	Micah Potter (Wisconsin)
13	Joel Ayayi (Gonzaga)
18	Joel Ayayi (Gonzaga)
9	Walker (Ohio State)/Trice (Wisconsin)
4	Jonathan Davis (Wisconsin)
4	Robbins (Minnesota)/Thompson (Indiana)
8	Trendon Hankerson (Northern Illinois)





2020-21 IOWA RECORD WHEN...

When playing at home: When playing on the road: When playing on a neutral court:	6-4 Wh	nen leading at the h nen trailing at the ha nen tied at the half:		When wearing When wearing When wearing When wearing	Black: Gold:	12-0 5-4 2-1 1-2
When Iowa scores 100 points or mo When Iowa scores 90-99 points: When Iowa scores 80-89 points: When Iowa scores 70-79 points: When Iowa scores under 70 points:	ire:	4-0 4-1 5-2 7-1 0-3		rcentage on road: entage at home:	494-1,018 317-693 170-436 103-253 258-360 143-205	.485 .457 .390 .407 .717 .698
When opponent scores 100 points of When opponent scores 90-99 point When opponent scores 80-89 point When opponent scores 70-79 point When opponent scores 60-69 point When opponent scores fewer than	s: s: s: s:	0-1 0-1 1-3 8-1 6-1 5-0	On Sunday: On Monday: On Tuesday: On Wednesday: On Thursday: On Friday:	6-1 0-0 4-0 2-0 4-3 2-2	110 200	
When Iowa shoots at least 50% fror When Iowa shoots less than 50% fro When opponent shoots at least 50% When opponent shoots less than 50 When Iowa has higher FG% than op When opponent has higher FG%: When FG% is equal:	om the field: 6 from the field: 0% from the field:	10-0 10-7 0-2 20-5 17-1 2-6 0-0	On Saturday: On BTN: On CBS: On ESPN: On ESPN2: On ESPNU: On BTN Plus: On FS1 On CBS SN:	2-1 8-1 2-2 2-0 0-0 0-0 4-2 0-0		
When lowa outrebounds opponent When opponent has more rebound When rebounds are equal:		17-2 3-5 0-0	On NBC SN: FOX:	0-0 2-1		
When Iowa shoots at least 80% from When Iowa shoots less than 80% from When opponent shoots at least 80% When opponent shoots less than 80 When Iowa shoots more free throw When opponent shoots more free t When free throws attempts are equ When Iowa has higher FT% than op When opponent has higher FT%: When FT% is equal:	om the line: 6 from the line: 9% from the line: s than opponent: hrows: al:	2-2 18-5 3-3 17-4 17-3 2-4 1-0 13-2 7-5 0-0	Fewest Points, Firs Most Points Allow Fewest Points Allow Most Points, Seco Fewest Points, Sec Most Points Allow Fewest Points Allow Largest Halftime A	Half: 58 vs. Southern st Half: 29 at Michig ed, First Half: 51 vs. ved, First Half: 25 vs. nd Half: 55 vs. North cond Half: 28 at Mic ed, Second Half: 20 wed, Second Half: 20 dvantage: 24 vs. Nor peficit: 14 vs. Gonza	an Gonzaga Rutgers hern Illinois higan vs. Indiana 26 vs. Norther thern Illinois	n Illinois
When Iowa shoots at least 50% from When Iowa shoots less than 50% from When opponent shoots at least 50% When opponent shoots less than 50 When Iowa has a higher 3-point FGS When opponent has a higher 3-point When 3-point FG% is equal:	om 3-point range: 6 from 3-point rar 9% from 3-point ra % than opponent	nge: ange:	5-0 15-7 0-1 20-6 15-1 5-5 0-1			
When lowa has more assists than o When opponent has more assists: When assists are equal:	oponent:		17-1 1-4 2-1			
When lowa has fewer turnovers tha When opponent has fewer turnover When turnovers are equal: When lowa has more steals than op When opponent has more steals: When steals are equal:	rs:		14-3 6-3 0-1 9-1 8-5 3-1			





ጽ UNDER McCAFFERY... IOWA RECORD WHEN...

When playing on the road: 43-73 Whe	en leading at the h en trailing at the h en tied at the half:	alf: 29-106	When wearing When wearing When wearing When wearing	Black: Gold:	134-42 54-92 22-11 4-4
When Iowa scores 100 points or more: When Iowa scores 90-99 points: When Iowa scores 80-89 points: When Iowa scores 70-79 points: When Iowa scores under 70 points:	13-0 38-8 61-17 72-44 30-81	Iowa field goal pero Iowa field goal pero Iowa 3-point perce Iowa 3-point perce Iowa free throw pe	centage on road: ntage at home: ntage on road: rcentage at home:	5193-11197 4364-10053 1370-3750 1145-3310 3303-4597	.434 .365 .346 .718
When opponent scores 100 points or more: When opponent scores 90-99 points: When opponent scores 80-89 points: When opponent scores 70-79 points: When opponent scores 60-69 points:	0-7 3-24 12-42 57-49 72-26	Iowa free throw pe On Sunday: On Monday: On Tuesday: On Wednesday:	42-25 12-6 31-23 21-21	2403-3248	.740
When opponent scores fewer than 60 points: When Iowa shoots at least 50% from the field: When Iowa shoots less than 50% from the field: When opponent shoots at least 50% from the field:	70-2 75-16 139-134 6-62	On Thursday: On Friday: On Saturday: On BTN:	32-34 28-15 44-25 89-75		
When opponent shoots less than 50% from the field: When Iowa has higher FG% than opponent: When opponent has higher FG%: When FG% is equal:	66-88 62-26 27-121 2-2	On CBS: On ESPN: On ESPN2: On ESPNU: On FS1 On FOX:	4-4 14-19 19-17 17-9 15-9 2-1		
When lowa outrebounds opponent: When opponent has more rebounds: When rebounds are equal:	158-58 49-83 7-9	On CBS SN: ON NBC SN: truTV:	1-3 2-1 1-0	State (40	
When Iowa shoots at least 80% from the line: When Iowa shoots less than 80% from the line: When opponent shoots at least 80% from the line: When opponent shoots less than 80% from the line: When Iowa shoots more free throws than opponent: When opponent shoots more free throws: When free throws attempts are equal: When lowa has higher FT% than opponent: When opponent has higher FT%: When FT% is equal:	53-32 161-116 41-36 175-113 177-65 28-80 8-5 141-64 70-83 3-3	Most Points, First H Fewest Points, First Most Points Allowed Fewest Points Allow Most Points, Secon Fewest Points, Secon Most Points Allow Fewest Points Allow Largest Halftime Ad Largest Halftime De	Half: 14 vs. Indiana d, First Half: 61 at Pur yed, First Half: 12 vs d Half: 63 at Minne ond Half: 15 vs. Nor ed, Second Half: 61 ved, Second Half: 1 dvantage: 37 vs. Ark	a, '13 rdue, '20 . UNC Wilmin sota, '18 thern Iowa, ' at Oregon, '1 6 vs. UNI, '10 cansas-Pine Bl	14 2
When Iowa shoots at least 50% from 3-point range: When Iowa shoots less than 50% from 3-point range: When opponent shoots at least 50% from 3-point rang When opponent shoots less than 50% from 3-point rar When Iowa has a higher 3-point FG% than opponent: When opponent has a higher 3-point FG%: When 3-point FG% is equal:	181 ye: nge: 212 15	2-10 -141 3-28 -122 -7-45 -106 0-2			
When Iowa has more assists than opponent: When opponent has more assists: When assists are equal:	45	0-37 -100 9-12			
When Iowa has fewer turnovers than opponent: When opponent has fewer turnovers: When turnovers are equal: When Iowa has more steals than opponent: When opponent has more steals: When steals are equal:	6 1 12 6	5-52 5-84 5-14 6-45 7-90 11-14			





IOWA SUPERLATIVES UNDER McCAFFERY

Field Goals Made 1. 17 -- Luka Garza at Michigan (12/6/19) 2. 14 -- Luka Garza vs. Southern (11/27/20) 14 -- Luka Garza vs. Noinesota (1/10/21) 13 -- Luka Garza vs. Iowa State (12/11/20) 13 -- Luka Garza vs. Western Illinois (12/3/20) 13 -- Luka Garza vs. Western Illinois (12/3/20) 13 -- Luka Garza vs. North Florida (11/21/19) 12 -- Luka Garza vs. North Florida (11/21/19) 12 -- Luka Garza vs. Oral Roberts (11/15/19) 12 -- Jarrod Uthoff vs. Iowa State (12/10/15) 12 -- Matt Gatens vs Wisconsin (2/23/12) 12 -- Peter Jok vs. Nebraska (1/5/17)

Field Goals Attempted
32 -- Luka Garza at Michigan (12/6/19)
28 -- Luka Garza vs. Penn State (2/29/20)
27 -- Luka Garza at Minnesota (12/25/20)
24 -- Devyn Marble vs. Wisconsin (1/5/14)
24 -- Peter Jok vs. Nebraska (1/5/17)

Point FG Made 8 -- Jordan Bohannon vs. Nebraska (3/4/21) 8 -- Peter Jok vs. Memphis (11/26/16) 8 -- Jordan Bohannon vs. Maryland (2/25/17) 7 -- Jordan Bohannon vs. N. Carolina (12/8/20) 7 -- Jordan Bohannon vs. N. Western (2/25/18) 7 -- Jordan Bohannon vs Notre Dame (11/29/16) 7 -- Jordan Bohannon vs TCU (3/19/17) 7 - Devyn Marble vs Oregon (3/18/12) 7 -- Matt Gatens vs Wisconsin (2/23/12) 7 -- Matt Gatens vs Indiana (2/19/12)

3-Point Field Goals Attempted 1. 16 -- Jordan Bohannon vs. N. Carolina (12/8/20)

Jordan Bohannon vs. N. Carolina (12/8/20)
 Jordan Bohannon at Notre Dame (12/3/16)
 Jordan Bohannon at Syracuse (12/3/19)
 Jordan Bohannon vs. Savannah St. (12/22/18)
 Jordan Bohannon vs. N'western (2/25/18)
 Jordan Bohannon vs. Nebraska (3/4/21)
 Jordan Bohannon at Illinois (1/11/18)
 Jordan Bohannon vs. Omaha (12/3/16)

Free Throws Made 1. 22 -- Peter Jok vs. Indiana (2/21/17) * 2. 14 -- Roy Devyn Marble vs. UNI (12/15/12) 14 -- Aaron White vs. Texas (11/20/14) 4. 13 -- Tyler Cook vs. UAB (11/22/17) 13 -- Aaron White vs. Wisconsin (1/19/13)

ost Rebounds: 18 -- Luka Garza vs. Wisconsin (1/27/20) 18 -- Luka Garza at Nebraska (1/7/20) 18 -- Adam Woodbury vs. Wisconsin (2/24/16) 17 -- Aaron White vs. Iowa State (12/25/20) 17 -- Aaron White vs. Iowa State (12/13/13) 16 -- Luka Garza vs. Wisconsin (1/23/18) 16 -- Gabriel Olaseni at Purdue (1/24/15)

ost Assists 13 -- Jordan Bohannon vs. TCU (3/19/17) 12 -- Mike Gesell vs. Minnesota (2/14/16) 12 -- Mike Gesell vs. Coppin State (11/15/15) 11 -- Jordan Bohannon vs. Wisconsin (1/23/18) 11 -- Dirdan Bohannon vs. South Dakota (3/15/17) 11 -- Mike Gesell vs. Michigan (3/5/16) 11 -- Devyn Marble vs. Wisconsin (2/22/14) 11 -- Bryce Cartwright vs. Dayton (3/13/12) 10 -- Connor McCaffery at Maryland (1/7/21) 10 -- Jordan Bohannon vs. Minnesota (12/9/19) 10 -- Jordan Bohannon vs. Ohio State (1/4/18) 10 -- Jordan Bohannon vs. Indiana (3/9/17) 10 -- Mike Gesell vs. Nebraska (1/5/16) 10 -- Mike Gesell vs. Tenn. Tech (12/22/15)

ost Steals 7 -- Eric May vs. SIUE (11/26/10) 6 -- Joe Toussaint at Maryland (1/7/21) 6 -- Jordan Bohannon vs. Pitt (11/27/18) 6 -- Roy Devyn Marble vs. Penn (11/22/13) 6 -- Eric May at Wake Forest (11/30/10) 5 -- Joe Toussaint vs. Kennesaw St (12/29/19) 5 -- Nicholas Baer vs. Drake (12/16/17) 5 -- Isaiah Moss vs. Indiana (3/9/17) 5 -- Isaiah Moss vs. Indiana (3/9/17) 5 -- Matt Gatens vs. Idaho St (12/4/10) 5 -- Aaron White vs. North Florida (12/22/14) 5 -- Mike Gesell at Penn State (2/28/15)

bot Blocks
7 -- Melsahn Basabe vs. Iowa St (12/10/10)
7 -- Gabriel Olaseni vs. Illinois (3/5/13)
6 -- Nicholas Baer at Nebraska (1/5/17)
6 -- Jarrod Uthoff vs. Minnesota (2/14/16)
6 -- Jarrod Uthoff vs. Michigan State (12/29/15)
6 -- Nicholas Baer vs. Drake (12/19/15)
6 -- Melsahn Basabe vs. Ohio St (1/4/11)

hawkeyesports.com

3-Point FG Made

Most Rebounds:

Most Assists

Most Steals

Most Blocks

2.

6.

4.

6.

2.

4.

9.

6

3.

TEAM

Most Points Scored

- 116 -- Savannah State (11/13/16) 111 -- SIU Edwardsville (11/26/10)
- 110 -- Savannah State (12/22/18) 3.
- 4. 109 -- Md. Eastern Shore (11/14/13)
- 5. 106 -- Northern Illinois (12/13/20)
- 105 -- Iowa State (12/11/20) 105 -- Alabama State (11/21/18) 105 – Central Arkansas (12/19/11)

Fewest Points Allowed

- 36 -- Howard (11/15/12) 1.
- 2.
- 39 -- UNC Wilmington (11/8/13) 39 -- Northern Iowa (12/7/10) 40 -- Louisiana Monroe (11/16/10)
- 5. 41 -- Abilene Christian (11/17/13)

Field Goals Made

- 42 -- Savannah State (11/13/16) 1.
- 42 -- Central Arkansas (12/19/11) **3.** 41 -- Northern Illinois (12/19/11) 4. 40 -- Coppin State (11/15/15)

- 5.
- 39 -- Savannah State (12/22/18) 39 -- Kennesaw State (12/29/19)

Field Goals Attempted

- Field Goals Attempted 1. 87 -- Savannah State (11/13/16) 2. 79 -- Oregon (3/18/12) 3. 78 -- Minnesota (12/25/20) 4. 77 -- Nebraska (1/7/20) 77 -- Nebraska (1/5/17) 6. 76 -- North Carolina (12/8/20) 76 -- Korth Carolina (12/19/11) 76 -- Korth Carolina (12/19/11) 77 -- Korth Carolina (12/19/11) 78 -- Korth Carolina (12/19/11) 79 -- Korth Carolina (12/19/11) 70 -- Korth Carolina (12/19/11) 71 -- Korth Carolina (12/19/11) 72 -- Korth Carolina (12/19/11) 73 -- Korth Carolina (12/11) 74 -- Korth Carolina (12/11) 75 -- Korth Carolina (12/11) 75 -- Korth Carolina (12/11) 76 -- Korth Carolina (12/11) 77 -- Korth Carolina (12/11) 77 -- Korth Carolina (12/11) 78 -- Korth Carolina (12/11) 78 -- Korth Carolina (12/11) 79 -- Korth Carolina (12/11) 70 -- Korth Carolina (12/11) 70 -- Korth Carolina (12/11) 71 -- Korth Carolina (12/11) 72 -- Korth Carolina (12/11) 73 -- Korth Carolina (12/11) 74 -- Korth Carolina (12/11) 75 -- Korth Carol 76 -- Central Arkansas (12/19/11) 76 -- South Dakota (12/4/12)

- Field Goal Percentage (20 Made)

 1.
 .680 -- Illinois (1/20/19)

 2.
 .643 -- Maryland (2/8/15)

 3.
 .630 -- Indiana (1/29/12)

 4.
 .627 -- Michigan (2/5/15)

 5.
 .623 -- Abilene Christian (11/17/13)

 6.
 .617 -- Arkansas-Pine Bluff (12/22/13)

3-Point Field Goals Made

- 3-Point Field Goals Made
 19 -- Savannah State (12/22/18)*
 18 -- Savannah State (11/13/16)
 3. 17 -- North Carolina (12/8/20)
 4. 16 -- Nebraska (3/4/21)
 16 -- Maryland (2/25/17)
 16 -- TCU (3/19/17)
 7. 15 -- Illinois (1/20/19)
 8. 14 -- Ohio State (2/4/21)
 14 -- Omaha (12/3/16)

3-Point Field Goals Attempted

- **43 -- Nebraska (3/4/21)** 43 -- Savannah State (11/13/16) * 42 -- Savannah State (12/22/18) 1.
- 3. 4.
- **40 -- North Carolina (12/8/20)** 36 -- Iowa State (12/7/17) 5.
- 35 -- Notre Dame (11/29/16) 6.

3-Point FG Percentage (10 Made)

- 1. .714 (15-21) Illinois (1/20/19) 2. .632 (12-19) Wisconsin (2/18/21)
- .619 (13-21) Northern Illinois (11/17/11) .615 (16-26) Maryland (2/25/17) 3.
- 4.
- 5. .611 (11-18) Rutgers (1/31/17)

Free Throws Made

- 39 -- Indiana (2/21/17) 38 -- Omaha (11/10/13) 2.
- 3.
- 34 -- Green Bay (11/11/18) 34 -- Illinois (2/28/18) 33 -- Illinois (1/11/18)
- 5.
- 32 -- Md. Eastern Shore (11/14/13) 6.

Free Throws Attempted

- 49 -- Omaha (11/10/13) 47 -- Indiana (2/21/17)
- 2.
- 45 -- Green Bay (11/11/18) 3.
- 43 -- UM Eastern Shore (11/14/13) 4.
- 43 -- Michigan State (1/28/14) 41 -- Illinois (2/28/18)

twitter.com/iowahoops

6.

Free Throw Percentage (10 Made)

- 1. 1.000 (15-15) Illinois (3/8/20)
- 1.000 (15-15) Virginia (3/27/13) 1.000 (13-13) Purdue (12/28/16)
- 3.
- .929 (26-28) North Florida (12/22/14) 4.
- 5. .926 (25-27) Penn State (2/28/15)
- 6. .923 (12-13) Iowa State (12/12/14)
- .917 (11-12) Michigan St (3/15/13)

Most Rebounds

- 1. 57 -- Western Illinois (12/3/20)
- 57 -- Md. Eastern Shore (11/14/13) 3.
 - 56 -- UNC Wilmington (11/8/13)
 - 56 Brown (12/3/11) 56 -- SC State (12/19/12)
- 6. 55 -- Minnesota (12/25/20)

Most Assists

- 1. 34 -- Northern Illinois (12/29/17)
- 33 -- Savannah State (11/13/16) 2
- 3. 32 -- Central Arkansas (12/19/11)
- 31 -- Coppin State (11/15/15) 4.
- 5. 30 -- Savannah State (12/22/18)
- 29 -- Northern Illinois (12/13/20) 6. 29 -- Illinois (1/20/19)

Most Steals

- 1. 19 SIU Edwardsville (11/26/10)
- 2. 16 -- UMBC (12/6/14)
- 3. 15 -- Rutgers (1/31/17)
- 4. 14 -- Kennesaw State (12/29/19) 14 -- Maryland (1/19/17)

13 -- UT-Pan American (11/9/12)

12 -- UNC Wilmington (11/8/13)
 12 -- Northern Illinois (11/26/14)

10 -- Penn State (2/15/14)

11 -- Michigan State (12/29/15)

10 -- UT-Pan American (11/9/12)

- 14 -- Marquette (11/19/15)
 - 14 -- Penn (11/22/13)
- 14 Idaho St (12/4/10)
- 14 Chicago St (11/11/11) 9
- 13 -- Rutgers (2/19/15) 13 - IPFW(11/26/11)

Most Blocked Shots 1. 14 -- Drake (12/19/15) *

Fewest Turnovers

1. 3 -- Temple (3/18/16)

3 -- Drake (12/19/15) 4 -- Michigan (1/17/16)

4 -- Northwestern (2/15/15)
 5 -- Ohio State (2/28/21)

5 -- Stetson (12/5/16)

5 -- Drake (12/7/13)

5 -- UTEP (11/29/13) 5 -- Purdue (3/2/14)

* -- denotes school record

Most Points:

4

5.

7.

5 - Boise St (12/22/11)

INDIVIDUAL

1. 44 -- Luka Garza at Michigan (12/6/19)

2. 42 -- Peter Jok vs. Memphis (11/26/16)

3. 41 -- Luka Garza vs. Southern (11/27/20) 38 -- Luka Garza at Indiana (2/13/20)

35 -- Luka Garza vs. Western Illinois (12/3/20) 35 -- Peter Jok vs. Indiana (2/21/17)

34 -- Luka Garza vs. Iowa State (12/11/20)

facebook.com/hawkeyehoops 👧 instagram.com/iowahoops

34 -- Luka Garza vs. Penn State (1/4/20)

34 -- Peter Jok vs. Nebraska (1/5/17)

5 -- Davidson (3/20/15) 5 -- Abilene Christian (11/17/13)

5 -- Michigan State (2/13/21)

5 -- Michigan State (2/2/21)

5.

6.

2. 13 -- Illinois (3/5/13)

Game 1 - #5 Iowa 97, N.C. Central 67

F

			Nov	ember 2	Gan	ne Tot	als Fir	vs lowa nal Statist awkeye	tics	a - Iov	va Ci	ity				1	Ê	2
N.C	C. Centra	al 67		s	Pts	FG	3EG	FT	OR	DR	TR	PF		то	Blk	Stl	Min	+/-
00		IE, JAMIR		G	9	3-7	3-6	0-0	1	0	1	1	2	1	1	0	28	-26
05	PALMER			G	7	3-8	0-5	1-2	1	1	2	4	1	1	0	0	20	-14
12	PERKINS	, 5. JORDAN		G	7	1-4	0-0	5-6	1	3	4	3	4	5	0	0	25	-18
24	FENNEL	L. NICOLAS	S	G	12	5-10	0-1	2-2	2	5	7	3	1	5	1	1	38	-31
25	KABEYA	NEHEMIE		F	2	1-2	0-0	0-0	1	3	4	5	0	0	0	0	8	4
01	MELVIN,	MIKE		G	3	1-1	0-0	1-3	1	0	1	0	3	2	0	2	15	-12
02	WRIGHT	JUSTIN		G	0	0-3	0-2	0-0	0	3	3	2	1	0	0	1	9	-5
03	GRAVES	, TY		G	8	2-4	2-3	2-2	0	0	0	0	1	0	0	0	20	-15
21	AYETEY,	KOBBY		F	4	2-3	0-0	0-0	2	1	3	5	0	1	0	0	14	-5
22	KEYSER	, C.J.		G	15	6-15	1-2	2-2	0	0	0	1	0	0	0	0	23	-28
	TEAM								2	1	3	0		0				
	TOTALS				67	24-57	6-19	13-17	11	17	28	24	13	15	2	4	200	
Shoc Peri	ting By Perio od	d FG	FG%	3FG	3F	G%	FT	FT%		dball R								
1st	Half	12-30	40%	4-10		0%	1-3	33%	Bigg	est Rui	1: 5-0	-						
2nd	Half	12-27	44%	2-9	2	2%	12-14	86%		est lea nical F			-15:0	0				
Ga	me	24-57	42.1%	6-19	31.6	5%	13-17	76.5%	,00		JUIS. 14	ond.						

Iowa 97 No. Player

101	va 97																	
No.	Player			S	Pts	FG	3FG	FT	OR	DR	TR	PF	Α	TO	Blk	Stl	Min	+/-
03	BOHAN	INON, JOR	RDAN	G	6	2-8	2-7	0-0	0	5	5	1	2	1	0	1	26	23
05	FREDR	RICK, CJ		G	10	3-5	3-5	1-1	0	1	1	0	3	0	0	0	21	12
10	WIESK	AMP, JOE		G	9	2-4	0-2	5-6	2	4	6	3	1	2	1	0	18	19
30		FERY, CO	NNOR	G	3	1-2	1-2	0-0	0	3	3	3	4	1	0	1	20	11
55	GARZA	I, LUKA		С	26	11-14	0-1	4-4	7	3	10	1	1	1	3	2	24	16
00	BAER,	MICHAEL		F	0	0-0	0-0	0-0	0	0	0	0	0	0	0	0	1	2
01		SAINT, JOE		G	3	1-2	1-1	0-0	0	2	2	2	3	3	0	3	16	25
04	ULIS, A	HRON		G	5	0-0	0-0	5-6	1	1	2	0	1	0	0	0	10	3
11		NS, TONY		G	4	2-5	0-0	0-0	0	0	0	2	2	0	0	1	9	2
13	ASH, A			G	0	0-1	0-1	0-0	0	1	1	0	1	0	0	0	3	3
15		AY, KEEGA	N	F	12	4-10	2-6	2-2	3	4	7	2	1	0	1	0	21	29
20		AY, KRIS		F	2	1-4	0-1	0-0	2	0	2	1	0	1	1	0	6	-5
22	MCCAF	FERY, PAT	FRICK	F	16	5-10	1-4	5-8	3	0	3	0	1	0	1	1	21	9
23		DELE, JOS	н	С	1	0-1	0-0	1-2	2	0	2	1	0	0	0	0	3	1
	TEAM								0	0	0	0		0				
	TOTAL	S			97	32-66	10-30	23-29	20	24	44	16	20	9	7	9	200	
~																		
Peri	oting By Per od	FG	FG%	3FG	31	G%	FT	FT%		dball R								
1st	Half	15-28	54%	4-13	3	1%	10-12	83%		est Ru		0						
2nd	I Half	17-38	45%	6-17	3	5%	13-17	76%	Larg	est lea nical F	d: By 3	3 at 21	nd-07	:02				
Ga	me	32-66	48.5%	10-30	33.	3%	23-29	79.3%	1601	inical i	0013. 14	one.						
	e Notes;				Sco	ore	1st	2nd T	от	Poir	nts fro	m			NCC		U-I	
	ials: Chris B hirsky	Beaver, Steve H	onacki, Mike		NC	С	29		67		e Pain	ıt			32		38	
	ndance: 535				U-I		44	53	97		Furns				4		22	
	Time: 04:04					d for 8-1	0. U-I led fo	r 29-56			Chance Break				9		27 16	
End	Time: 05:58 e Duration:	PM ET			Game	was tied	for 1:53.			Fast Ben					30		43	
Gam	ie puidbon.	1.04			Times t	ied: 2	Lead Ch	anges: 5		Delle					00			

Game 3 - #3 Iowa 99, Western Illinois 58

			Dec	ember 03				nal Stat Iawkeye			- lov	va Ci	ty				1	Ĉ	6
	stern III. Plaver	58		s	Pts	FG	3FG	FT		OR	DR	TR	PF	А	то	Blk	Stl	Min	+
01	JONES, A			G	0	0-4	0-3	0-0		1	2	3	3	1	10	0	0	18	-16
02		N. TAMELL		F	12	6-13	0-3	0-2		2	4	6	3	2	2	0	0	26	-2
02		NS. JUSTI		G	7	3-9	1-4	0-2		2	0	0	0	- 1	2	0	0	14	-1
03 11	JOHNSO		N .	F	11	4-12	1-4	2-2		3	7	10	3	2	2	1	0	32	-3
11 25														2				23	
	CARIUS,			F	10	4-11	2-6	0-0		3	2	5	3		0	3	3		-2
10		, CAMERO		F	6	2-5	1-2	1-3		4	5	9	3	0	2	0	0	21	-1
20		E, COLTON	4	G	2	1-6	0-4	0-1		0	0	0	2	5	1	1	0	13	-
21		, ROBERT		G	0	0-0	0-0	0-0		0	0	0	0	0	0	0	0	5	-1
22	WATSON	, MARCUS		G	5	2-12	0-3	1-2		0	4	4	2	4	4	0	2	30	-3
23	HINTON,	RAMEAN		F	5	2-7	1-2	0-0		1	1	2	2	0	0	0	1	7	-1
35	TALTON, TEAM	ERIK		G	0	0-1	0-1	0-0		0 3	0	0	2	0	1	0	0	8	-2
_	TOTALS				58	24-80	6-31	4-10		17	27	44	23	17	14	5	6	198	
Shoo	ting By Period									Dear	ibali Re	bound	 s:10						
Peric 1st ł		FG 11-39	FG% 28%	3FG 2-16		8FG% 13%	FT 2-4	FT 50%		Last	FG: 2n	d-03:52	2						
	Half	13-41	32%	4-15		27%	2-4	339		Large	est Run est lead	1:7-0 f:Bv 0	at-						
		-							_		nical Fe								
Gar	ne	24-80	30.0%	6-31	19	.4%	4-10	40.0%	6										
03 05 10	BOHANN FREDRIC WIESKAN		AN	G G G	0 6 11	0-3 1-2 2-6	0-2 1-1 2-4	0-0 3-4 5-6		0 0 1	6 1 4	6 1 5	0 0 2	5 4 0	2 1 1	0	0	19 23 23	1 1 2
30	MCCAFF	ERY, CON	NOR	G	2	1-3	0-2	0-0		1	5	6	2	6	1	0	1	23	1
55	GARZA, L	UKA		С	35	13-21	2-4	7-10		3	7	10	2	1	2	2	1	25	2
00	BAER, MI	CHAEL		F	0	0-0	0-0	0-0		0	0	0	0	0	0	0	0	1	
01	TOUSSAI	NT JOF		G	6	2-5	0-0	2-3		0	1	1	2	2	2	1	1	14	- 10
02	NUNGE.			F	18	8-11	2-4	0-0		2	3	5	3	0	0	1	1	19	2
04	ULIS. AH			G	2	0-0	0-0	2-2		1	0	1	0	2	2	0	0	9	
11	PERKINS			G	0	0-0	0-0	0-0		0	1	1	1	0	0	0	0	6	
13	ASH, AUS			G	2	1-3	0-1	0-0		0	1	1	1	1	0	0	0	3	1
15	MURRAY,			F	5	1-4	0-1	3-4		0	6	6	1	1	0	3	0	15	1
20	MURRAY,			F	0	0-1	0-0	0-0		0	2	2	1	0	0	0	0	15	1
20 22		ERY, PATR	ICK	F	10	3-9	1-4	3-4		1	2	6	2	3	0	0	0	15	2
			IUN								5			3			-		
23		LE, JOSH		С	2	1-2	0-0	0-0		2		2	0	U	0	0	0	1	1
_	TEAM					00.70	0.00	05.00		2	2	<u> </u>	0	05	0	-		400	_
	TOTALS				99	33-70	8-23	25-33		13	44	57	17	25	11	7	4	198	
Shoot Peric	ting By Period od	FG	FG%	3FG	3F	G%	FT	FT	6	Dead	lball Re FG: 2n	bound	s: 5,0						
1st ł	Half	16-36	44%	4-15	2	7%	12-17	719	6	Bigge	est Run	: 16-0							
2nd	Half	17-34	50%	4-8	50	0%	13-16	819	6	Large	est lead	f: By 4'		nd-00	:33				
Gar	ne	33-70	47.1%	8-23	34.8	3%	25-33	75.8%		lech.	nical Fo	ouls: N	one.						
Game	e Notes:				Sco		1st	2nd	то			ts froi				WIU		J-1	
Officia Atten	als: Rob Riley, dance: 543	Kelly Pfeifer, I	Rob Kuenem	an	WIL	J	26	32	58			e Pain	t –			28		46	
					U-I		48	51	99		Off T					16		19	
												Chanc				15		16	
	Time: 08:03 PI Time: 09:56 PM). U-I led fo					Break	0			8		26	

Game 2 - #5 Iowa 103, Southern 76

Southern U. vs Iowa Game Totals -- Final Statistics November 27, 2020 at Carver-Hawkeye Arena - Iowa City

B

				· ·							· ·					-	
	ern U. 76		s	Pts	FG	3FG	FT	OR	DR	TR	PF	А	то	Blk	Stl	Min	+/-
	IVERS. AHSAN	NTE	G	13	5-12		2-2	0	3	3	1	3	10	0	1	30	-16
	ADDLER, JAYDI		G	12	4-10	0-1	4-6	2	3	5	4	5	2	0	0	31	-27
	E. LAMARCUS		G	11	4-7	3-4	0-0	2	2	4	3	2	0	0	0	25	-24
	RKER, KIRK		C	8	3-4	0-0	2-2	3	5	8	4	1	2	1	0	19	-13
	JRNS. DAMIRE	F	F	10	3-8	0-0	4-4	2	0	2	4	0	3	1	0	18	-18
	ILLIAMS, TERR		F	0	0-1	0-1	0-0	0	1	1	2	0	1	0	0	4	-3
	ENDERSON, HA		F	8	3-7	1-2	1-2	3	1	4	5	0	3	0	0	15	-9
	OLLINS, ISAIAH		G	0	0-4	0-4	0-0	0	0	0	2	0	2	0	1	5	-7
	HNSON, DELC		G	2	1-1	0-0	0-0	1	0	1	1	0	0	0	0	7	-2
	LEN, ANDRE		F	0	0-0	0-0	0-0	0	0	0	2	0	1	0	0	6	-5
24 TC	URE, ANDRE		F	4	1-4	0-0	2-2	2	2	4	0	1	1	0	1	14	0
25 CE	ELE, SAMKELO		G	3	1-6	1-2	0-0	0	2	2	0	0	0	0	1	14	-6
30 BF	ROOKS, BREND	DON	G	5	2-6	1-2	0-1	0	1	1	0	0	0	0	1	14	-5
TE	AM							4	3	7	0		0				
TC	DTALS			76	27-70) 7-21	15-19	19	23	42	28	12	16	2	5	200	
Shooting I Period	By Period FG	FG%	3FG	25	G%	FT	FT%		dball R								
1st Half		38%	3-11		7%	6-6	100%		FG: 2n		1						
2nd Ha		39%	4-10		0%	9-13	69%	Larg	est lea	d: By 0							
Game		38.6%	7-21	33.3		15-19	78.9%	Tech	nnical F	ouls: N	one.						
Game	21-10	30.078	7-21	33.	J /0	13-13	10.370										
lowa 1	103																
	ayer		S	Pts		3FG	FT	OR	DR	TR	PF		TO	Blk	Stl		+/-
	DHANNON, JOF	RDAN	G	5	2-7	1-5	0-0	1	2	3	1	7	0	0	1	28	24
05 ER			G	7	2-6	1_4	2-2	1	1	2	2	6	1	0	0	25	23

Shooting B Period 1st Half 2nd Hal Game Officials: P Attendance Start Time Game Dur	f llf Paul Szelc e: 535 e: 05:04 Pl : 06:59 PM	FG 19-30 15-32 34-62 c, Scott Sivill	FG% 63% 47% 54.8%		5: 4: 50.(5-0 5-0 U-1 5-0 led	re	FT 14-21 9-10 23-31 23-31 1st 35 58 U-1 led for or 0:49.	41 45 1	Last Bigg Larg	In the Off T 2nd	d-01:18 11-0 By 34 buls: No ts fror Paint urns Chance Break	at 2n one. n	ıd-01:	18	S-U 34 9 14 13 22		J-I 38 6 11 27	
Period 1st Half 2nd Hal Game Officials: P Attendance Start Time End Time:	f llf Paul Szelc e: 535 e: 05:04 Pl : 06:59 PM	FG 19-30 15-32 34-62 c, Scott Sivill	63% 47% 54.8%	6-11 6-13 12-24	5: 4: 50.0 S-0 U-1	5% 6%)% : re	14-21 9-10 23-31 1st 35 58	67% 90% 74.2% 2nd T 41 45 1	Last Bigg Larg Tech OT 76	FG: 2ni est Run est lead nical Fo Poin In the Off T 2nd 0	d-01:18 11-0 By 34 buls: No ts fror Paint urns Chanor	at 2n one. n	ıd-01:	18	34 9 14		88 28 6	
Period 1st Half 2nd Hal Game Officials: P Attendance	f If Paul Szelc e: 535	FG 19-30 15-32 34-62	63% 47% 54.8%	6-11 6-13 12-24	50.0 50.0 Sco S-U	5% 6%)% :	14-21 9-10 23-31 1st 35	67% 90% 74.2% 2nd T 41	Last Bigg Larg Tech OT 76	FG: 2ni est Run est lead nical Fo <u>Poin</u> In the Off T	d-01:18 :: 11-0 I: By 34 buls: No ts fror e Paint urns	at 2n one. n	ıd-01:	18	34 9	1	88	
Period 1st Half 2nd Hal Game Officials: P	f lf tes: Paul Szelc	FG 19-30 15-32 34-62	63% 47% 54.8%	6-11 6-13 12-24	50.0 50.0 Sco S-U	5% 6%)% :	14-21 9-10 23-31 1st 35	67% 90% 74.2% 2nd T 41	Last Bigg Larg Tech OT 76	FG: 2ni est Run est lead nical Fo nical Fo <u>Poin</u> In the	d-01:18 11-0 1: By 34 buls: No ts fror e Paint	at 2n one. n	ıd-01:	18	34	-	38	
Period 1st Half 2nd Hal Game Game Not	f If tes:	FG 19-30 15-32 34-62	63% 47% 54.8%	6-11 6-13 12-24	54 50.0 Sco	5% 6%)% :	14-21 9-10 23-31 1st	67% 90% 74.2% 2nd T	Last Bigg Larg Tech	FG: 2n est Run est leac nical Fo Poin	d-01:18 11-0 1: By 34 buls: No ts fror	at 2n one. n	ıd-01:	18				
Period 1st Half 2nd Hal Game	f lf	FG 19-30 15-32	63% 47%	6-11 6-13	5 4 50.0	5% 6%)% :	14-21 9-10 2 3-31	67% 90% 74.2%	Last Bigg Larg Tech	FG: 2n est Run est leac nical Fo	d-01:18 11-0 1: By 34 buls: No	at 2n one.	id-01:	18				
Period 1st Half 2nd Hal	f If	FG 19-30 15-32	63% 47%	6-11 6-13	5 4	5% 6%	14-21 9-10	67% 90%	Last Bigg Larg	FG: 2n est Run est lead	d-01:18 :: 11-0 /: By 34	at 2n	id-01:	18				
Period 1st Half	f	FG 19-30	63%	6-11	5	5%	14-21	67%	Last Bigg Larg	FG: 2n est Run est lead	d-01:18 :: 11-0 /: By 34	at 2n	id-01:	18				
Period 1st Half	f	FG 19-30	63%	6-11	5	5%	14-21	67%	Last Bigg	FG: 2n est Run	d-01:18 :: 11-0	5						
Period		FG							Dead Last	dball Re EG: 2n	bound	s: 3,0						
					103	34-02	12-24	23-31	10	21	37	17	21	10	0	4	200	
	AM				102	34-62	12-24	23-31	10	27	37	17	27	10	6	4	200	
		ERY, PAT	RICK	F	7	3-7	0-2	1-4	1	2	3	3	2	1	0	2	20	14
		, KEEGAI		F	9	3-4	1-1	2-3	0	3	3	2	0	1	2	1	16	6
		S, TONY		G	0	0-2	0-0	0-0	2	0	2	1	0	0	0	0	6	-3
	IS, AHI			G	6	1-2	0-1	4-4	0	0	0	1	1	0	0	0	10	3
		INT, JOE		G	5	2-5	1-1	0-0	0	0	0	1	3	2	0	0	17	4
	ARZA, L			С	41	14-15	3-3	10-12	1	8	9	4	0	2	3	0	29	18
		ERY, CO	NNOR	G	7	2-2	1-1	2-2	2	4	6	2	5	1	1	0	26	25
		MP, JOE		G	16	5-12	4-6	2-4	2	5	7	0	3	1	0	0	23	21
10 WI				G	7	2-6	1-4	2-2	1	1	2	2	6	1	0	0	25	23
	REDRIC	CK, CJ								2	3			0	0		28	24

Game 4 - #3 Iowa 93, #16 North Carolina 80

			Dec	ember	C	North Same To 2020 at	tals F	inal Sta	tistic	s	wa (lity				1	Ê	K
No	rth Cor	olina 80	Deci	SIIIDEI	,	2020 at	041761-	awke		511 a - 10	Jura C	Jily						
No.	Player	onna ou		s	Pts	FG	3EG	FT	OR	DR	TR	PF	Α	то	Blk	Stl	Min	+
01		. LEAKY		G	9	4-10	1-1	0-0	1	8	9	2	2	1	0	2	28	-1
02	LOVE.			G	11	4-13	1-4	2-3	2	2	4	1	6	4	0	1	32	-1
04	DAVIS.			Ğ	12	4-8	2-5	2-4	0	2	2	1	8	3	0	0	33	-1
05		ARMAND	n	Ē	4	2-4	0-0	0-0	3	8	11	5	Ő	2	1	Ő	22	-
15		S. GARRIS		F	17	7-11	0-0	3-3	4	4	8	4	2	2	ò	0	33	
03		K. ANDREV		G	10	3-7	2-3	2-2	0	1	1	0	0	2	0	0	16	
11		E, DAY'RO		F	13	5-6	0-0	3-6	2	4	6	4	1	3	ŏ	2	14	
13		ER, WALKE		F	2	1-3	0-0	0-2	1	0	1	1	0	0	1	0	6	
14		ON, PUFF	.1.	G	2	1-3	0-0	0-2	0	0	0	0	0	0	0	0	4	
24		N. KERWIN		G	2	0-2	0-0	0-0	0	2	2	0	3	1	0	2	12	
24	TEAM	IN, NERVIN		G	0	0-2	0-2	0-0	2	2	2	0	3	0	0	2	12	
	TOTAL	e			80	31-65	6-15	12-20	15	32	47	18	22	18	2	7	200	
		-				01-00	0-10	12-20	10	01	47	10		10	-		200	
Shoo Perie	ting By Pen	iod FG	FG%	3FG		3FG%	FT	F		Deadball			0					
	Half	13-32	41%	2-8		25%	3-4			.ast FG: Blagest F								
	Half	18-33	55%	4-7		57%	9-16			largest le			nd-09	30				
Gai		31-65	47.7%	6-15		10.0%	12-20	60.0		Technical	Fouls:	None.						
Gai	ne	31-05	41.170	0-15	-	10.0%	12-20	00.0	70									
No.	/a 93 Player			s	Pts	FG	3FG	FT	OR	DR	TR	PF	А	то	Blk	Stl	Min	4
03	BOHAN			G	24	8-17	7-16	1-2										
05			DAN						0	0	0	0	6	4	0	0	31	
		ICK, CJ	DAN	G	21	8-11	5-7	0-0	0	0	0	1	0	1	0	2	34	
10	WIESK.	ICK, CJ AMP, JOE		G	21 19	8-11 7-12	5-7 5-7	0-0 0-0	0	0	0	1	0	1	0	2	34 32	1
30	WIESK. MCCAF	NCK, CJ AMP, JOE FERY, COM		G G G	21 19 0	8-11 7-12 0-0	5-7 5-7 0-0	0-0 0-0 0-0	0 2 0	0 7 2	0 9 2	1 3 4	0 5 2	1 3 0	0 0 0	2 1 2	34 32 17	1
30 55	WIESK. MCCAF GARZA	RICK, CJ AMP, JOE FERY, COM , LUKA		G G C	21 19 0 16	8-11 7-12 0-0 6-20	5-7 5-7 0-0 0-1	0-0 0-0 0-0 4-8	0 2 0 7	0 7 2 7	0 9 2 14	1 3 4 4	0 5 2 2	1 3 0 1	0 0 0 4	2 1 2 1	34 32 17 35	1
30 55 01	WIESK MCCAF GARZA TOUSS	RICK, CJ AMP, JOE FERY, CON , LUKA GAINT, JOE		G G G C G	21 19 0 16 6	8-11 7-12 0-0 6-20 2-3	5-7 5-7 0-0 0-1 0-1	0-0 0-0 0-0 4-8 2-3	0 2 0 7 0	0 7 2 7 1	0 9 2 14 1	1 3 4 4 2	0 5 2 2 3	1 3 0 1	0 0 0 4 0	2 1 2 1 0	34 32 17 35 12	1
30 55 01 02	WIESK MCCAP GARZA TOUSS NUNGE	RICK, CJ AMP, JOE FFERY, CON A, LUKA GAINT, JOE E, JACK	NOR	G G C G F	21 19 0 16 6 4	8-11 7-12 0-0 6-20 2-3 2-9	5-7 5-7 0-0 0-1 0-1 0-5	0-0 0-0 4-8 2-3 0-0	0 2 0 7 0 2	0 7 2 7 1	0 9 2 14 1 3	1 3 4 4 2 3	0 5 2 2 3 2	1 3 0 1 1 0	0 0 4 0	2 1 2 1 0 0	34 32 17 35 12 22	1
30 55 01	WIESK MCCAP GARZA TOUSS NUNGE	RICK, CJ AMP, JOE FERY, CON , LUKA GAINT, JOE	NOR	G G G C G	21 19 0 16 6	8-11 7-12 0-0 6-20 2-3	5-7 5-7 0-0 0-1 0-1	0-0 0-0 0-0 4-8 2-3	0 2 0 7 0	0 7 2 7 1	0 9 2 14 1	1 3 4 4 2	0 5 2 2 3	1 3 0 1	0 0 0 4 0	2 1 2 1 0	34 32 17 35 12	1
30 55 01 02 15	WIESK MCCAF GARZA TOUSS NUNGE MURRA MCCAF	RICK, CJ AMP, JOE FFERY, CON A, LUKA GAINT, JOE E, JACK	NOR	G G C G F	21 19 0 16 6 4	8-11 7-12 0-0 6-20 2-3 2-9	5-7 5-7 0-0 0-1 0-1 0-5	0-0 0-0 4-8 2-3 0-0	0 2 0 7 0 2	0 7 2 7 1 1 0 3	0 9 2 14 1 3	1 3 4 4 2 3	0 5 2 2 3 2	1 3 0 1 1 0	0 0 4 0	2 1 2 1 0 0	34 32 17 35 12 22	1
30 55 01 02 15	WIESK MCCAF GARZA TOUSS NUNGE MURRA MCCAF TEAM	RICK, ĊJ AMP, JOE FERY, COI A, LUKA GAINT, JOE E, JACK AY, KEEGAN FFERY, PAT	NOR	G G C G F F	21 19 0 16 6 4 3 0	8-11 7-12 0-0 6-20 2-3 2-9 1-1 0-3	5-7 5-7 0-0 0-1 0-1 0-5 0-0 0-3	0-0 0-0 4-8 2-3 0-0 1-1 0-0	0 2 0 7 0 2 1 1 1	0 7 2 7 1 1 0 3 3	0 9 2 14 1 3 1 4 4	1 3 4 2 3 0 0 0 0	0 5 2 3 2 3 2 0 2	1 3 0 1 1 0 0 0 0	0 0 4 0 0 1 0	2 1 2 1 0 0 1 1	34 32 17 35 12 22 7 11	1
30 55 01 02	WIESK MCCAF GARZA TOUSS NUNGE MURRA MCCAF	RICK, ĊJ AMP, JOE FERY, COI A, LUKA GAINT, JOE E, JACK AY, KEEGAN FFERY, PAT	NOR	G G C G F F	21 19 0 16 6 4 3	8-11 7-12 0-0 6-20 2-3 2-9 1-1	5-7 5-7 0-0 0-1 0-1 0-5 0-0	0-0 0-0 4-8 2-3 0-0 1-1	0 2 0 7 0 2 1	0 7 2 7 1 1 0 3	0 9 2 14 1 3 1 4	1 3 4 4 2 3 0 0	0 5 2 3 2 0	1 3 0 1 1 0 0 0	0 0 4 0 0	2 1 2 1 0 0 1	34 32 17 35 12 22 7	1
30 55 01 02 15 22 Shoo	WIESK MCCAF GARZA TOUSS NUNGE MURRA MCCAF TEAM TOTAL	NCK, CJ AMP, JOE FFERY, CON FFERY, CON ANNT, JOE E, JACK E, JACK FFERY, PAT S	NNOR N RICK	G G G C G F F F	21 19 0 16 6 4 3 0 93	8-11 7-12 0-0 6-20 2-3 2-9 1-1 0-3 34-76	5-7 5-7 0-0 0-1 0-1 0-5 0-0 0-3 17-40	0-0 0-0 4-8 2-3 0-0 1-1 0-0 8-14	0 2 0 7 0 2 1 1 1 1 1	0 7 2 7 1 1 0 3 3 24	0 9 2 14 1 3 1 4 4 4 38	1 3 4 2 3 0 0 0 0 17	0 5 2 2 3 2 0 2 2 2 2 2 2 2 2 2 2 2 2 2 2 2	1 3 0 1 1 0 0 0 0	0 0 4 0 0 1 0	2 1 2 1 0 0 1 1	34 32 17 35 12 22 7 11	1
30 55 01 02 15 22 Shoo Perio	WIESK, MCCAF GARZA TOUSS NUNGE MURRA MCCAF TEAM TOTAL	NCK, CJ AMP, JOE FERY, CON FERY, CON FERY, CON ANNT, JOE E, JACK AY, KEEGAN FFERY, PAT S FG	NNOR N RICK FG%	G G C G F F F	21 19 0 16 6 4 3 0 93	8-11 7-12 0-0 6-20 2-3 2-9 1-1 0-3 34-76 3FG%	5-7 5-7 0-0 0-1 0-1 0-5 0-0 0-3 17-40 FT	0-0 0-0 4-8 2-3 0-0 1-1 0-0 8-14	0 2 0 7 0 2 1 1 1 1 1 1 1 1	0 7 2 7 1 1 0 3 3 3 24	0 9 2 14 1 3 1 4 4 4 38 <i>Rebour</i> 2nd-00:	1 3 4 4 2 3 0 0 0 0 0 17 nds: 2, :58	0 5 2 2 3 2 0 2 2 2 2 2 2 2 2 2 2 2 2 2 2 2	1 3 0 1 1 0 0 0 0	0 0 4 0 0 1 0	2 1 2 1 0 0 1 1	34 32 17 35 12 22 7 11	1
30 55 01 02 15 22 <i>Shoo</i> Perie	WIESK, MCCAF GARZA TOUSS NUNGE MURRA MCCAF TEAM TOTAL	NCK, CJ AMP, JOE FFERY, COH A, LUKA AINT, JOE E, JACK AY, KEEGAN FFERY, PAT S iod FG 15-35	NNOR N RICK <u>FG%</u> 43%	G G C F F F 11-2	21 19 0 16 6 4 3 0 93 93	8-11 7-12 0-0 6-20 2-3 2-9 1-1 0-3 34-76 3FG% 50%	5-7 5-7 0-0 0-1 0-1 0-5 0-0 0-3 17-40 FT 2-4	0-0 0-0 4-8 2-3 0-0 1-1 0-0 8-14	0 2 0 7 0 2 1 1 1 1 1 1 1 1 1 1 1 1 1 1 1 1	0 7 2 7 1 1 0 3 3 3 24 Deadball ast FG: Biggest FG:	0 9 2 14 1 3 1 4 4 4 38 <i>Rebour</i> 2nd-00: 2un: 14-	1 3 4 2 3 0 0 0 0 17 17	0 5 2 3 2 0 2 2 0 2 22 0 2	1 3 0 1 1 0 0 0 1 11	0 0 4 0 0 1 0	2 1 2 1 0 0 1 1	34 32 17 35 12 22 7 11	1
30 55 01 02 15 22 Shoo Perio 1st 2nd	WIESK, MCCAF GARZA TOUSS NUNGE MURRA MCCAF TEAM TOTAL	NCK, CJ AMP, JOE FFERY, COH A, LUKA AINT, JOE E, JACK AY, KEEGAN FFERY, PAT S 15-35 19-41	NOR N RICK <u>FG%</u> 43% 46%	G G C G F F F 11-2 6-1	21 19 0 16 6 4 3 0 93 93 56 22 18	8-11 7-12 0-0 6-20 2-3 2-9 1-1 0-3 34-76 3FG% 50% 33%	5-7 5-7 0-0 0-1 0-5 0-0 0-3 17-40 FT 2-4 6-10	0-0 0-0 4-8 2-3 0-0 1-1 0-0 8-14 F 50 60	0 2 0 7 0 2 1 1 1 1 1 1 1 1 1 1 1 1 1 1 1 1 1 1	0 7 2 7 1 1 0 3 3 3 24	0 9 2 14 1 3 1 4 4 38 <i>Rebourd</i> 2nd-00: 2nd-00: 2nd: 14- 38 2nd: 14- 38	1 3 4 2 3 0 0 0 0 0 17 17 16 at	0 5 2 3 2 0 2 2 0 2 22 0 2	1 3 0 1 1 0 0 0 1 11	0 0 4 0 0 1 0	2 1 2 1 0 0 1 1	34 32 17 35 12 22 7 11	1
30 55 01 02 15 22 <i>Shoo</i> Perie	WIESK, MCCAF GARZA TOUSS NUNGE MURRA MCCAF TEAM TOTAL	NCK, CJ AMP, JOE FFERY, COH A, LUKA AINT, JOE E, JACK AY, KEEGAN FFERY, PAT S iod FG 15-35	NNOR N RICK <u>FG%</u> 43%	G G C F F F 11-2	21 19 0 16 6 4 3 0 93 93 56 22 18	8-11 7-12 0-0 6-20 2-3 2-9 1-1 0-3 34-76 3FG% 50%	5-7 5-7 0-0 0-1 0-1 0-5 0-0 0-3 17-40 FT 2-4	0-0 0-0 4-8 2-3 0-0 1-1 0-0 8-14	0 2 0 7 0 2 1 1 1 1 1 1 1 1 1 1 1 1 1 1 1 1 1 1	0 7 2 7 1 1 0 3 3 3 24 Deadball Last FG: Biggest k	0 9 2 14 1 3 1 4 4 38 <i>Rebourd</i> 2nd-00: 2nd-00: 2nd: 14- 38 2nd: 14- 38	1 3 4 2 3 0 0 0 0 0 17 17 16 at	0 5 2 3 2 0 2 2 0 2 22 0 2	1 3 0 1 1 0 0 0 1 11	0 0 4 0 0 1 0	2 1 2 1 0 0 1 1	34 32 17 35 12 22 7 11	1
30 55 01 02 15 22 Shoo Perio 1st 2nd Gam	WIESK. MCCAF GARZA TOUSS NUNGE MURRA MCCAF TEAM TOTAL: ting By Pen od Half Half Half e Notes;	NCK, ĊJ AMP, JOE FFERY, COI , LUKA AINT, JOE , JACK AY, KEEGAI FFERY, PAT S 15-35 19-41 34-76	NOR RICK 43% 46% 44.7%	G G C F F F 11-2 6-1 17-4	21 19 0 16 6 4 3 0 93 93 56 22 18	8-11 7-12 0-0 6-20 2-3 2-9 1-1 0-3 34-76 3FG% 50% <u>33%</u> 42.5% Score	5-7 5-7 0-0 0-1 0-1 0-5 0-0 0-3 17-40 FT 2-4 6-10 8-14 1st	0-0 0-0 4-8 2-3 0-0 1-1 0-0 8-14 F 50 60 577.1 2nd	0 2 0 7 0 2 1 1 1 1 1 1 1 1 1 1 1 1 1 1 1 1 1 1	0 7 2 7 1 1 0 3 3 24 Deadball ast FG: ast FG:	0 9 2 14 1 3 1 4 4 38 <i>Rebour</i> 2nd-00:	1 3 4 4 2 3 0 0 0 0 0 17 17 17 16 at None.	0 5 2 3 2 0 2 2 0 2 22 0 2	1 3 0 1 1 0 0 0 1 11	0 0 4 0 1 0 5	2 1 2 1 0 0 1 1 1 8	34 32 17 35 12 22 7 11 200	1
30 55 01 02 15 22 Shoo Perid 1st 2nd Gan Offici	WIESK. MCCAF GARZA TOUSS NUNGE MURRA MCCAF TEAM TOTAL: ting By Pen od Half Half Half e Notes;	NCK, CJ AMP, JOE FFERY, COH A, LUKA AINT, JOE E, JACK AY, KEEGAN FFERY, PAT S 15-35 19-41	NOR RICK 43% 46% 44.7%	G G C F F F 11-2 6-1 17-4	21 19 0 16 6 4 3 0 93 93 56 22 18	8-11 7-12 0-0 2-3 2-9 1-1 0-3 34-76 34-76 336% 33% 42.5% Score UNC	5-7 5-7 0-0 0-1 0-5 0-0 0-3 17-40 FT 2-4 6-10 8-14 1st 31	0-0 0-0 4-8 2-3 0-0 1-1 0-0 8-14 8-14 F 50 60 57.1 2nd 49	0 2 0 7 0 2 1 1 1 1 1 1 1 1 1 1 1 1 1 1 1 1 1 1	0 7 2 7 1 1 0 3 3 24 Deadball Last FG: Biggest R Biggest R Fechnical	0 9 2 14 1 3 1 4 4 38 <i>Rebour</i> 2nd-00: 2un: 14- add: 9 2un: 14- add: 9 <i>Variational State</i> 2nd-00: 2un: 14- 2un: 14- 14- 14- 14- 14- 14- 14- 14- 14- 14-	1 3 4 4 2 3 0 0 0 0 0 0 17 17 17 16 at None. om	0 5 2 3 2 0 2 2 0 2 22 0 2	1 3 0 1 1 0 0 0 1 11	0 0 4 0 1 0 1 0 5	2 1 2 1 0 0 1 1 1 8	34 32 17 35 12 22 7 11 200	1
30 55 01 02 15 22 Shoo Perio 1st 2nd Gam Offici Atten	WIESK. MCCAF GARZA TOUSS NUNGE MURRA MCCAF TEAM TOTAL: ting By Pen dal Half Half Half als: Be Bores dance: 583	RICK, Ċ.J AMP, JOE FFERY, COL V, LUKA AINT, JOE J, JACK AY, KEEGAN FFERY, PAT S 15-35 19-41 34-76 baski, Larry Scirc	NOR RICK 43% 46% 44.7%	G G C F F F 11-2 6-1 17-4	21 19 0 16 6 4 3 0 93 93 56 22 18	8-11 7-12 0-0 6-20 2-3 2-9 1-1 0-3 34-76 3FG% 50% <u>33%</u> 42.5% Score	5-7 5-7 0-0 0-1 0-1 0-5 0-0 0-3 17-40 FT 2-4 6-10 8-14 1st	0-0 0-0 4-8 2-3 0-0 1-1 0-0 8-14 F 50 60 577.1 2nd	0 2 0 7 0 2 1 1 1 1 1 1 1 1 1 1 1 1 1 1 1 1 1 1	0 7 2 7 1 1 0 3 3 3 24 Deadball Last FG: Byggest k Fachnical	0 9 2 14 1 3 1 4 4 4 38 <i>Rebour</i> 2nd-00: 2nd-0	1 3 4 4 2 3 0 0 0 0 0 0 0 0 0 17 17 nds: 2, 558 0 16 at None.	0 5 2 3 2 0 2 2 0 2 22 0 2	1 3 0 1 1 0 0 0 1 11	0 0 4 0 0 1 0 5 5	2 1 2 1 0 0 1 1 1 8	34 32 17 35 12 22 7 11 200	1
30 55 01 02 15 22 Shoo Perio 1st 2nd Gan Offici Atten Start	WIESK. MCCAF GARZA TOUSS NUNGE MURRA MCCAF TEAM TOTAL ting By Pen- d Half Half me e Notes: als: Be Bers	IICK, Ċ.J AMP, JOE FFERY, COL, I, LUKA AINT, JOE S, JACK Y, KEEGAT FFRY, PAT S 15-35 19-41 34-76 PM ET	NOR RICK 43% 46% 44.7%	G G C F F F 11-2 6-1 17-4	21 19 0 16 6 4 3 0 93 93 93 6 22 18	8-11 7-12 0-0 2-3 2-9 1-1 0-3 34-76 34-76 336% 33% 42.5% Score UNC	5-7 5-7 0-0 0-1 0-5 0-0 0-3 17-40 FT 2-4 6-10 8-14 1st 31 43	0-0 0-0 4-8 2-3 0-0 1-1 0-0 8-14 8-14 F 50 60 57.1 2nd 49 50	0 2 0 7 0 2 1 1 1 1 1 1 1 1 1 1 1 1 1 1 1 1 1 1	0 7 2 7 1 1 0 3 3 24 Deadball Last FG: Biggest Fi Last FG: Biggest Fi Last FG: Last FG: Deadball Last FG: Deadball	0 9 2 14 1 3 1 4 4 38 <i>Rebour</i> 2nd-00: 2un: 14- add: 9 2un: 14- add: 9 <i>Variational State</i> 2nd-00: 2un: 14- 2un: 14- 14- 14- 14- 14- 14- 14- 14- 14- 14-	1 3 4 4 2 3 0 0 0 0 0 0 0 0 0 0 0 0 0 0 0 0 0 0	0 5 2 3 2 0 2 2 0 2 22 0 2	1 3 0 1 1 0 0 0 1 11	0 0 4 0 1 0 1 0 5	2 1 2 1 0 0 1 1 1 8	34 32 17 35 12 22 7 11 200	1

Game 5 - #3 Iowa 105, Iowa State 77 lowa St. vs lowa

Game 6 - #3 Iowa 106, Northern Illinois 53

Iow a St. 77 No. Player OF TO COLSPAN-LANDS, JALE G TO COLSPAN-LANDS, JALE COLSPAN-LANDS, JALE COLSPAN-LANDS, JALE COLSPAN-LANDS, JALE CO	a St. vs Iowa als Final Stat Carver-Hawkey	ne Totals -	Gam	ember 11	Dec				
OF COLEMAN-LANDS, JALEN G 17 6.9 5.7 0.0 2 4 6 4 1 0								va St. 77	
13 JOHNSON, JAVAN F 20 8.16 2.8 2.2 1 1 2 3 0 0 0 33 YOUNG, SOLOMON F 6 2.5 0 2.4 0									
33 YOUNG, SOLOMON F 6 2.5 0.0 2.2 5 1 6 2 0 1 0 1 0 1 0 1 0 1 0 1 0 1 0 1 0 1 0 1 0 1 0 1 0 1 0 1 0 1 0 1 0 1 0 1 1 1 1 0 1 1 1 0 0 0 1 1 1 0 0 0 1 1 1 1 0 0 0 0 1 1 1 0 0 0 0 1 1 1 0 0 0 0					JALEN				
45 BOLTON, RASIR G 18 7.13 2.5 2.3 1 4 5 1 1 1 1 1 1 1 1 1 1 1 1 1 1 0 0 0 1 <td></td> <td></td> <td></td> <td></td> <td></td> <td></td> <td></td> <td></td>									
55 DUBAR, DARLINSTONE G 0 1 1 1 1 1 1 1 1 1 1 1 1 1 1 1 1 0 0 1 1 1 0									
01 HARRIS, TYLER C 8 2.9 2.8 2.2 0 3 3 2 0 0 1 2 0 0 1 2 0 0 0 0 0 1 1 1 2 0 0 0 1 1 1 2 0 0 0 1									
04 CONDIT, GEORGE F 0 0.2 0.0 0.1 1					JNE				
10 FOSTER, XAVIER F 8 3.7 2.2 0.0 2 2 4 2 0 1 1 0 0 1 1 0 1 0 1 1 0 0 0 1 1 0 0 0 0 0 0 0 1 1 0									
11 BLACKWELL, DUDLEY F 0 0.2 0.1 0.0 0 1 1 0 0.2 1 0.0 0 1 1 0 0.2 1 0.0 0									
21 WALKER, JADEN G 0 0 1 1 1 0					FY				
TEAM 3 0 <th col<="" td=""><td></td><td></td><td></td><td></td><td></td><td></td><td></td><td></td></th>	<td></td> <td></td> <td></td> <td></td> <td></td> <td></td> <td></td> <td></td>								
Should be an analysis FG FG FF FTX Deschart Rebundt: 0.0 Last 62 200:00.0 Last 62 200:0 0.0 0.0 200:0 200:0 Last 62 200:0 0.0 Last 62 200:0 0.0 0.0 200:0 200:0 200:0 Last 62 200:0 0.0 Last 62 200:0 0.0 Last 62 200:0 0.0 0.0 200:0 200:0 0.0 0.0 0.0 0.0 0.0 0.0 0.0 0.0 0.0			-	-					
Period FG FG FG FT FT FT End of a stream of	13-32 8-10	28-64 13	77					TOTALS	
Period FG FW FT FT FT End of the construction of the construc									
Tat Half 15: 2 47% 5: 14 30% 6: 8 70% Last PC mode 00 Last PC mode 00 Cand Half 13: 32 41% 8: 18 44% 2: 2 100% Last PC mode 00 Game 26: 64 43.8% 13: 32 40.6% 8: 10 80.0% Last PC mode 00 Iowa 105 3 1: 7 1: 6 0: 0 0 2 1: 5 1: 0 0 </td <td>ET ET</td> <td>250%</td> <td>,</td> <td>250</td> <td>EC%</td> <td>EG</td> <td>EG</td> <td>oting By Period</td>	ET ET	250%	,	250	EC%	EG	EG	oting By Period	
2nd Haif 13-32 41% 8-18 44% 2-2 100% Largest readed by 3 at 1st-07-39 reconsel for the det by 3 at 1st-07-39 r									
Game 28-64 43.8% 13-32 40.6% 8-10 80.0% Identical Fourier None. Iowa 105 No. Player S Pis FG 3FG FT OR TR PF A TO Bit Min 03 BOHANNON, JORDAN G 1.7 1.6 0.0 0 2 1 5 1 0.2 22 05 FREDRICK, CJ G 9 4.8 1.3 0.0 0									
Iowa 105 Normal Problem 105 Normal Player S Pts FG 3FG FT OR DR TR PF A TO Bik SI Multicity 03 BOHANNON, JORDAN G 3 1.7 1.6 0.0 0 2 2 1 5 1 0.2 2 1 0 <								-	
No. Payser S P1s FG 3FG TT OR DR TR PF A TO Bik St Model St P1s FG 3FG TT OR DR TR PF A TO D 2 2 5 1 0 2 2 5 1 0 2 2 5 1 0 2 2 5 1 0 2 2 5 1 0 2 2 5 1 0 2 2 5 1 0 0 2 2 1 0 0 0 2 2 1 0	0-10 00.0	1.0 /8 0-	40	13-32	40.0 /0	-04	20-04	ille	
03 BOHANNON, JORDAN G 3 1.7 1.6 0.0 0 2 2 1 5 1 0 2 1 0 1 0 2 1 0	3FG FT	FG	Pts	s					
$ \begin{array}{c c c c c c c c c c c c c c c c c c c $	1-6 0-0	1-7			٩N	JORD.	ON, JOF		
30 MCCAFERY, CONNOR G 7 1.6 0.4 5.6 1 5 6 1 2 0	1-3 0-0	4-8	9	G		J	K, CJ	FREDRIC	
$ \begin{array}{c c c c c c c c c c c c c c c c c c c $		6-9	16			OE	/IP, JOE	WIESKAM	
Di TOUISSAINT.JOE G 4 2.5 0.1 0.0 0 0 2 7 0 0 1 2 1 0 0 0 2 7 0 0 1 0 0 0 2 7 0 0 1 1 0 0 0 0 1 1 0 0 0 0 1 1 0 0 0 0 1 1 0 0 0 0 0 1 1 1 0		1-6	7		IOR	CON	ERY, CO	MCCAFFE	
V2 NUNGE, JACK F 17 7.9 12 2.2 6 4 10 2 1 0 1 3 2 0 10 0 10 2 0 0 1 3 2 0 10 0 1 10 2 0 0 1 10 0 0 0 0 0 0 0 0 0 1 10 0 0 1 10 0 0 10 0									
Dia ULIS, AHRON G 2 0 <									
11 PERKINS, TONY G 4 1 0 0 1 1 0									
13 ASH, AUSTIN G 3 1 1 1 0 <t< td=""><td></td><td></td><td></td><td></td><td></td><td></td><td></td><td></td></t<>									
15 MURRAY, KEEGAN F 0 2 0.2 0.2 0.2 1 4 5 2 1 0						NY			
20 MURRAY KRIS F 0 <t< td=""><td></td><td></td><td>-</td><td></td><td></td><td></td><td></td><td></td></t<>			-						
22 MCCAFERY, PATRICK F 6 1.4 1.1 3.4 2 3 5 0 0 1 2 17 23 OGUNDELE, JOSH C 0 0 0 0 0 1 1 2 17 1 2 17 1 2 17 1 2 17 1 2 17 1 2 17 1 2 1 1 1 0 </td <td></td> <td></td> <td></td> <td></td> <td></td> <td></td> <td></td> <td></td>									
Shocking By Period TOTALS FG FG% 3FG 3FG% FT FT% Deadball Deadball Rebounds: 3.0 Last FG: Shock 00: 0 Deadball Deadball Rebounds: 3.0 Last FG: Shock 00: 0 Deadball Deadball Deadball Deadball<		÷ .	-		CK				
TEAM 0 0 0 0 0 0 0 TOTALS 105 37-68 11-29 20-24 14 24 38 12 20 7 3 6 200 Shorting By Period Period FG FG% 3FG 3FG% FT FT FT Provide and Provide					on				
Shooting By Period Period FG FGW, Solution SFG 3FGW, Solution FT FTW, Signet Aur. Deschalf Rebunds: 3.0 Last FG: 20x0+0.26 Still Half 18-34 55% 3-15 2.0% 13-14 93% Deschalf Rebunds: 3.0 Last FG: 20x0+0.26 Cand Half 19-34 56% 8-14 57% 7-10 70% Last FG: 20x+0.26 Game 37-68 54.4% 11-29 37.9% 20-24 83.3% Februard Folds: None. Deschalf Rebunds: None. Deschalf Rebunds: None. Carges Hale: 5% of a 2nd-0.028 Game Moss: Game Moss: Score 1st 2nd 1d 36 77 Nethalf Rebunds: Score 1st 2st 1d 36 77 U-I 52 53 106 Off Tume 113 26 2d 2d <td< td=""><td>00 00</td><td>00</td><td>0</td><td>0</td><td></td><td>00011</td><td></td><td></td></td<>	00 00	00	0	0		00011			
Period FG FG FG FT FT FT Constraint Constant Constant Constra	8 11-29 20-24	37-68 1	105					TOTALS	
Series Start Solution	FT FT	FG%	3F	3FG	FG%	FG	FG		
2nd Half 19-34 56% 8-14 57% 7-10 70% Largest need by 30 at 2n-00-028 Game 37-68 54.4% 11-29 37.9% 20-24 83.3% Embraid Fourts and the ord by 30 at 2n-00-028 Game Notes: Game Notes: Score 1st 2nd Table Points from ISU U-I Anneance: 801 State: Score 1st 2nd ToT Points from ISU U-I Stat Time: 01:29 PM ET Stal Mer 1:50; U1 leg for 37.38. Stal Mer 1:50; U1 leg for 37.38. Points from 13 26									
Game Notes: Grame Notes: Notificities: Feel Vision Part For Notes: Wells Alternation: 560 Score 1st 2nd TOT ISU 41 36 77 U-I 52 53 105 Points from ISU U-I In the Paint 24 44 Of Turns 13 26 2nd Chance 13 15 Start Time: 69:12 PM ET For Time: 11:06 PM ET ISU defor 1:88, U-I lied for 37:38. ISU defor 1:38: 0.1 lied for 37:38.				8-14				Half	
Site Tisty 41 36 77 11 11e Paint 24 44 Atendance: 80 Atendance: 80 77 11 11e Paint 24 44 U-I 52 53 1065 Off Turns 13 26 Start Time: 01:26 PM ET 150 Led for 1:56. Using 61:27 PM ET 151 Led for 1:56. Using 61:27 PM ET 131 Led for 1:56. Using 61:27 PM ET 132 Led for 1:56. Using 61:26 PM ET 132 Led for 1:56. Using 61:27 PM ET 134 Led for 1:56. Using 61:27 PM ET 134 Led for 1:56. Using 61:27 PM ET 135 Led for 1:56. Using 61:27 PM ET 13	20-24 83.3	9% 20-	37.9	11-29	54.4%	68	37-68	me	
IDJ IT IDJ					- December 14	Mississ	Mar. Mar.		
Start Time: 09:12 PM ET 2nd Chance 13 15 End Time: 11:06 PM ET ISU led for 1:08. U-l led for 37:38. Fast Break 9 5				ens	r, brooks V	russing	, rupp Kissi	iais: Paul Szelc, idance: 560	
End Time: 11:06 PM ET ISU led for 1:08. U-I led for 37:38. Fast Break 9 5	52 53	5	U-I				AFT	Time: 09-12 PM	
							ET	Time: 11:06 PM	
Game Duration: 1:53 Game was tied for 1:08. Times tied: 1 Lead Changes: 2 Bench 16 36	for 1:08.	was tied for 1:					5	e Duration: 1:53	

Game 7 - #1 Gonzaga 99, #3 Iowa 88

				De		Game To	va vs G otals F , 2020 at	inal Sta	tistic							1	Ĉ	6
	a 88										_				_			
No. 03	Player	INON, JOF	DAN	G	Pts 2	FG 1-8	3FG 0-5	FT 0-0	OR 0	DR 2	TR 2	PF 1	3	то 4	Blk	Stl 1	Min 24	+/-
05		ICK, CJ	UAN	G	- 2	2-7	1-3	3-3	0	0	0	4	2	1	0	1	24	
10		AMP. JOE		G	20	8-16	3-8	1-3	3	6	9	2	4	2	0	3	35	
30		FERY, CO	NNOR	G	3	1-2	0-0	1-2	0	3	3	4	2	1	0	1	25	
55	GARZA			č	30	13-18	0-2	4-7	1	9	10	3	2	1	3	Ó	37	
01		AINT. JOE		Ğ	14	6-11	0-2	2-4	2	Ő	2	2	2	3	Ő	1	18	
02	NUNGE			Ē	10	4-10	0-2	2-5	6	2	8	2	1	ō	2	0	23	
15		Y, KEEGA	N	F	1	0-2	0-0	1-2	0	1	1	1	0	0	0	0	5	
22	MCCAF	FERY, PAT	RICK	F	0	0-1	0-0	0-0	0	0	0	1	0	0	0	0	10	
	TEAM								1	1	2	0		0				
	TOTAL	S			88	35-75	4-22	14-26	13	24	37	20	16	12	5	7	200	
Shoot Perio 1st H 2nd	Half	^{iod} FG 16-35 19-40	FG% 46% 48%	3FG 2-10 2-12		3FG% 20% 17%	FT 3-6 11-20	50	176 1	.ast FG: 1 .argest le Technical	ad: By	4 at						
Gan		35-75	46.7%	4-22		18.2%	14-26	53.8										
Gor No. 01 02 11 22 24 00 03 04 21 55	TIMME AYAYI, WATSC KISPEF STRAW NEMBH COOK, BALLO	S, JALEN , DREW JOEL DN, ANTON RT, COREY /THER, JU /ARD, ANE AARON , OUMAR	LIAN DREW	S G F G F F G G G C G G C G	Pts 27 15 11 5 13 0 13 9 6 0	FG 8-17 6-10 5-10 2-4 5-10 0-0 4-10 3-5 3-3 2-1	3FG 7-10 0-0 0-1 0-0 3-7 0-0 1-3 2-4 0-0 0-1	FT 4-7 3-4 1-2 1-3 0-0 0-0 4-6 1-2 0-0 0-0	OR 1 5 5 1 0 0 2 2 0 0 0	DR 6 4 13 2 2 0 3 1 1 1	TR 9 18 3 2 0 5 3 1 1	PF 2 5 2 4 5 1 3 0 1 0	A 3 6 1 6 0 3 2 0 0	TO 7 4 2 1 1 1 0 1 1 1 1 0	Bik 1 0 1 0 0 0 0 0 0 0 0 0 0 0 0 0	Sti 3 0 0 1 0 3 1 0 0	Min 33 25 38 16 25 3 30 19 9	*/-
55	TEAM	S, DOMINIO	JN	6	0	0-1	0-1	0-0	0	0	0	0	0	0	U	0	2	
_	TOTAL	s			99	36-70	13-26	14-24	16	33	49	23	25	18	2	8	200	
Shoot Perio 1st H 2nd Gan	ing By Pen d Half Half		FG% 58% 46%	3F0 10-16 3-10	3 3	3FG% 63% 30% 50.0%	FT 3-5 11-19 14-24	F 60	<u>r%</u> 1%	.ast FG: 1 .argest le lechnical	2nd-00: ad: By	51 20 at		10	-	Ū	200	
Jan		00-70	01.4/0	13-20		00.078	14-24	50.5	70									
Officia Attend Start *		cirotto, Keith K PM	imble, Kelly P	leifer		Score IOWA GONZ WA led for	1st 37 51 3:02. GONZ	2nd 51 48 led for 34:	TOT 88 99 48.	Off 2n Fa	the Pai f Turns d Char st Brea	nt		100 50 11 6	7	GOI 44 12 13 13	4 2 3 3	
					Ťir	nes tied: 0	Lead C	hanges: 0		Be	nch			2	2	28	5	

			Dec	embei		ame To	tals Fi Carver-I	inal Sta	tistic		owa C	ity				1	Ê	k
	rthern I	II. 53																
	Player			5			3FG	FT	OR		TR	PF	A	TO	Blk	Stl	Min	+
01		RSON, TRE	NDON	G	8	3-9	2-7	0-0	2	5	7	3	2	8	0	1	27	-4
12	KUETH,			F		3-7	0-3	1-1	2	3	5	1	1	2	0	0	24	-3
13		, ADONG		C	14		0-0	0-0	4	0	4	4	0	0	0	0	26	-3
24	BEANE,			G	5		0-2	1-4	4	2	6	3	1	2	0	1	28	-4
50		ANTHONY		G			0-1	0-2	1	4	5	1	2	2	1	1	34	-3
00		ON, CHRIS		F			0-0	0-0	1	1	2	0	0	0	0	0	4	
02		TON, KALE		G			0-1	0-0	0	2	2	0	3	2	0	1	29	-3
11		CHINEDU					0-0	0-0	3	0	3	3	1	0	0	1	13	-2
20		NE, DANIE	L	G			0-0	0-0	0	0	0	0	0	0	0	0	1	
32	COLE, K	EENON		F	3	1-5	0-1	1-2	2	1	3	2	0	1	0	0	12	-2
	TOTALS				53	24-70	2-15	3-9	20	19	39	17	10	18	1	5	199	
Shoo Perio 1st		^{1d} FG 13-36	FG% 36%		FG)-6	3FG			176 (Deadball .ast FG: Biggest F	2nd-01:	02	,0					
2nd	Half	11-34	32%	6 3	2-9	22%	6 2-7	29	1%	argest le	ad: By	3 at 1	st-17:	33				
Gar	me	24-70	34.3%		15	13.3%	6 3-9	33.3		Technical	Fouls:	None.						
			•• /															
No. 03 05 10 30	FREDRI	NON, JORI CK, CJ MP, JOE FERY, CON		S G G G G	Pts 6 4 20 5	FG 2-5 2-3 9-13 2-4	3FG 2-5 0-0 1-4 1-3	FT 0-0 0-0 1-3 0-2	0R 0 0 2 1	0 1 2 3	TR 0 1 4 4	1 0 1	A 6 2 0 7	TO 0 1	Blk 0 0 0	2 1 2 0	Min 17 18 19 20	1 3 2 2
55	GARZA.		INOR	c	23	8-10	2-3	5-7	2	6	- 4	0	2	0	1	0	20	2
00		AICHAEL		F	23	0-0	0-0	0-0	2	1	1	0	0	0	1	0	20	4
01		AINT, JOE		G	6	2-4	0-0	2-2	0	2	2	1	2	2	0	0	18	2
02	NUNGE			F	4	2-4	0-0	0-0	3	5	8	2	2	0	1	0	14	2
02	ULIS, AF			G	4	2-0	0-2	0-0	0	0	0	2	2	2	0	0	14	4
11				G	4	2-4	0-1	0-0	4	3	7	0	2	0	0	2	10	
		S, TONY																
13	ASH, AL			G	6	2-3	2-2	0-0	0	0	0	0	0	0	0	1	4	
15		Y, KEEGAN	1		10	4-5	2-3	0-0	2	3		0		1	3	2	15	1
20	MURRA			F	0	0-0	0-0	0-0	0	0	0	0	0	1	0	1	4	
22 23		FERY, PATI			14	4-9	2-5	4-4	1	3	4	2	2	0	1	0	21	3
		ELE, JOSH		C	0	0-0	0-0	0-0	0	0	0	1	0	0	0	0	4	
24	TEAM	NICOLAS		G	0	0-1	0-1	0-0	0	0	0	0	0	0	0	1	1	
	TOTALS	;			106	41-73	12-30	12-18	15	30	45	9	29	8	7	12	199	
Shoo	ting By Peric	d																
Perio	bc	FG	FG%	3F		3FG%	FT	F	170 /	Deadball .ast FG:	Rebour 2nd-00:	1ds: 4, 25	,0					
1st		19-34	56%	7-1		44%	6-10		1% 1	Biggest F	an: 15-	0						
-	Half	22-39	56%	5-1		36%	6-8		.70	argest le lechnicai				0:25				
Gai	me	41-73	56.2%	12-3	0 4	0.0%	12-18	66.7	%									
	e Notes:	tencen De'	Englass Ctor			Score	1st	2nd	TOT		oints fr				NI		UI	
unia	acki	tensen, Donnie	e Eppley, Ster	/e		NIU	27	26	53		the Pai				34		58	
Hona	dance: 546					U-I	51	55	106		f Turns				9		20	
	dance: 546																	
Atten	Time: 02:06 F Time: 04:00 P				N	I led for ?-!	2. U-I led fo	r 34:15.			d Char ist Brea				20		22 30	

Northern III. vs Iowa Game Totals -- Final Statistics

Game 8 - #4 Iowa 70, Purdue 55

			Decemb	oer 22		ame To		inal Sta	ntistic		ı City	, Iow	'a			1	Ê	k
	rdue 55																	
No.	Player			F	Pts	FG 3-5	3FG	FT 0-0	OR	DR	TR	PF	A	TO	Blk	Stl	Min	
00	GILLIS,				7		1-2		1	1	2	3	2	1	0	0	29	
02		R JR., ERIC		G	4	2-10	0-3	0-0	1	1	2	1	5	5	0	1	31	-1
05		N, BRAND		G	11	4-11	3-7	0-0	0	8	8	3	2	1	0	1	25	
50		MS, TREVIO		F	14	7-14	0-1	0-1	5	4	9	3	1	2	3	0	28	-
55		IOVIC, SAS		G	8	3-7	2-6	0-0	0	4	4	1	3	3	0	1	30	-
01	WHEEL	ER, AARON	4	F	5	2-3	1-2	0-0	0	2	2	1	1	1	0	1	11	
11	THOMP	SON, ISAIA	ΛH	G	3	1-2	1-2	0-0	1	3	4	0	1	0	0	1	14	-
15	EDEY, Z	ACH		С	3	1-2	0-0	1-2	0	1	1	3	1	1	0	1	11	
23	IVEY, JA	DEN		G	0	0-4	0-2	0-0	0	0	0	1	1	0	0	0	12	
25	MORTO	N. ETHAN		G	0	0-0	0-0	0-0	0	0	0	0	0	0	0	0	8	
	TEAM								1	2	3	0		0				
	TOTALS	3			55	23-58	8-25	1-3	9	26	35	16	17	14	3	6	199	
Shoo	ting By Perid	d								Deadball								
Peri	od	FG	FG%		FG	3FG%			1% 7	.ast FG: 1			v					
	Half	11-32	34%		14	29%			0% е	Biggest R	un: 8-0							
2nd	Half	12-26	46%	4-	11	36%	6 0-1	00		.argest le lechnical			st-18:	39				
Ga	me	23-58	39.7%	8-	25	32.0%	6 1-3	33.3	3%	ecnnicar	rouis:	NUNE.						
No. 03	Player	NON, JORI		s	Pts 9	FG 3-8	3FG 3-8	FT 0-0	OR 0	DR 2	TR 2	PF 1	A 2	то 1	Bik	Stl 1	Min 29	_
05	FREDRI		JAN	G	6	2-6	2-5	0-2	0	2	2	0	5	0	0	0	33	
10		MP, JOE		G	17	6-13	1-3	4-4	3	6	9	0	1	1	1	2	32	
				G		1-5	0-4	4-4 0-0						4		2	23	
30		FERY, CON	INOR		2				1	2	3	3	6		0			
55	GARZA			С	22	7-14	4-8	4-6	2	7	9	3	1	0	2	0	31	
		AINT, JOE		G	0	0-1	0-0	0-0				1	4	2	0		11	
	NUNGE	JACK							0							1		
02				F	4	1-5	0-4	2-2	3	2	5	1	2	0	1	0	15	
02 15	MURRA	Y, KEEGAN		F	7	3-3	1-1	2-2 0-0	3	2	5 3	1	2 0	0	1	0	15 12	
02 15	MURRA MCCAF							2-2	3 0 0	2 3 1	5 3 1	1 1 0	2	0 1 2	1	0	15	
02 15	MURRA MCCAF TEAM	Y, KEEGAN FERY, PATI		F	7	3-3 1-1	1-1 1-1	2-2 0-0 0-0	3 0 0 0	2 3 1 3	5 3 1 3	1 1 0 0	2 0 0	0 1 2 0	1 0 0	0 1 0	15 12 12	
02 15	MURRA MCCAF	Y, KEEGAN FERY, PATI		F	7	3-3	1-1	2-2 0-0	3 0 0	2 3 1	5 3 1	1 1 0	2 0	0 1 2	1	0	15 12	
02 15 22 Shoo	MURRA MCCAF TEAM TOTALS	Y, KEEGAN FERY, PATI	RICK	F	7 3 70	3-3 1-1 24-56	1-1 1-1 12-34	2-2 0-0 0-0 10-14	3 0 0 9 9	2 3 1 3 28 Deadball	5 3 1 3 37 Rebour	1 1 0 0 10 nds: 1,	2 0 0 21	0 1 2 0	1 0 0	0 1 0	15 12 12	
02 15 22 Shoo	MURRA MCCAF TEAM TOTALS	Y, KEEGAN FERY, PATI		F	7 3 70 3	3-3 1-1	1-1 1-1	2-2 0-0 0-0 10-14	3 0 0 9 9	2 3 1 3 28 Deadball .ast FG: :	5 3 1 3 37 Rebour	1 0 0 10 Hds: 1,	2 0 0 21	0 1 2 0	1 0 0	0 1 0	15 12 12	
02 15 22 Shoo Perio	MURRA MCCAF TEAM TOTALS Ming By Pericod Half	Y, KEEGAN FERY, PATI od FG 11-27	FG% 41%	F	7 3 70 3	3-3 1-1 24-56 3FG% 33%	1-1 1-1 12-34 FT	2-2 0-0 0-0 10-14	3 0 0 0 9 9 <u>7%</u> <i>L</i> 0 9%	2 3 1 3 28 Deadball .ast FG:: Biggest R .argest le	5 3 1 3 37 Rebour 2nd-00: un: 10-i ad: By	1 0 0 10 10 10 15 at 1	2 0 0 21	0 1 2 0 11	1 0 0	0 1 0	15 12 12	
Perio 1st	MURRA MCCAF TEAM TOTALS Ming By Period Half	Y, KEEGAN FERY, PATI	RICK	F F 3F0	7 3 70 3 3 3 3 3 3	3-3 1-1 24-56 3FG%	1-1 1-1 12-34 <u>FT</u> 9-13	2-2 0-0 0-0 10-14	3 0 0 9 9 <u>7%</u> <i>L</i> <i>L</i> <i>L</i> <i>L</i> <i>L</i> <i>L</i> <i>L</i> <i>L</i> <i>L</i> <i>L</i>	2 3 1 3 28 Deadball .ast FG: 3 Biggest R	5 3 1 3 37 Rebour 2nd-00: un: 10-i ad: By	1 0 0 10 10 10 15 at 1	2 0 0 21	0 1 2 0 11	1 0 0	0 1 0	15 12 12	
02 15 22 Shoo Perio 1st 2nd Ga	MURRA MCCAF TEAM TOTALS Ming By Period od Half Half Half me	Y, KEEGAN FERY, PATI 5 11-27 13-29	FG% 41% 45%	F F 3F(6-1) 6-1)	7 3 70 3 3 3 3 3 3	3-3 1-1 24-56 3FG% 33% 38% 35.3%	1-1 1-1 12-34 FT 9-13 1-1 10-14	2-2 0-0 0-0 10-14 F 65 100 71.4	3 0 0 0 9 9 9 9 8 1 1 1 1 1 1 1 1 1 1 1 1 1 1 1	2 3 1 3 28 Deadball .ast FG: 3 Biggest R .argest le Fechnical	5 3 1 3 37 Rebour 2nd-00: un: 10-i ad: By Fouls:	1 0 0 10 15 at 3 None.	2 0 0 21	0 1 2 0 11	1 0 0 4	0 1 0 6	15 12 12 12	
02 15 22 Shoo Periot 1st 2nd Gan Office	MURRA MCCAF TEAM TOTALS Ming By Perico od Half Half Half me e Notes: iais: Paul Sze	Y, KEEGAN FERY, PATI 5 11-27 13-29	FG% 41% 45% 42.9%	F F 3F(6-1) 6-1)	7 3 70 3 3 3 3 3 3	3-3 1-1 24-56 3FG% 33% 38% 35.3% Score	1-1 1-1 12-34 FT 9-13 1-1 10-14 1st	2-2 0-0 0-0 10-14 F 65 100 71.4 2nd	3 0 0 9 9 <u>7%</u> 2%	2 3 1 3 28 Deadball ast FG: 3 Biggest R argest lo Fechnical	5 3 1 3 37 37 Rebour 2nd-00: un: 10-i ad: By Fouls: ints fn	1 0 0 10 15 at : None.	2 0 0 21	0 1 2 0 11	1 0 0 4	0 1 0 6	15 12 12 199	
02 15 22 Shoo Perio 1st 2nd Gam Gam	MURRA MCCAF TEAM TOTALS Ming By Perio od Half Half Half Me e Notes: iais: Paul Sze unkins	Y, KEEGAN FERY, PATI 5 00 FG 11-27 13-29 24-56	FG% 41% 45% 42.9%	F F 3F(6-1) 6-1)	7 3 70 3 3 3 3 3 3	3-3 1-1 24-56 3FG% 33% 38% 35.3%	1-1 1-1 12-34 FT 9-13 1-1 10-14	2-2 0-0 0-0 10-14 F 65 100 71.4 28	3 0 0 9 9 <u>9</u> % <i>E</i> <i>L</i> 0 <i>L</i> 1 9% <i>E</i> 1 9% <i>E</i> 1 1 7%	2 3 1 3 28 Deadball 3 3 3 3 3 3 3 3 3 3 3 5 5 5 5 5 3 3 3 5	5 3 1 3 37 Rebour 2nd-00: un: 10-i ad: By Fouls:	1 0 0 10 15 at : None.	2 0 0 21	0 1 2 0 11	1 0 0 4	0 1 0 6	15 12 12 12	
02 15 22 Shoo Perid 1st 2nd Gam Officia Atter	MURRA MCCAF TEAM TOTALS Ming By Period od Half Half Half me e Notes: iais: Paul Sze unkins idance: 536	Y, KEEGAN FERY, PATI 0 11-27 13-29 24-56 Ic, D.J. Carsten	FG% 41% 45% 42.9%	F F 3F(6-1) 6-1)	7 3 70 3 3 3 3 3 3	3-3 1-1 24-56 3FG% 38% 35.3% Score PUR	1-1 1-1 12-34 FT 9-13 1-1 10-14 1st 27	2-2 0-0 0-0 10-14 F 65 100 71.4 2nd	3 0 0 9 9 <u>7%</u> 2%	2 3 1 3 28 Deadball ast FG: 3 3 3 28 Deadball ast FG: 3 3 3 28 Deadball ast FG: 3 3 28 Deadball ast FG: 1 0 1 0 1 0 1 1 3 2 8 Deadball ast FG: 1 0 1 1 1 3 2 8 Deadball ast FG: 1 1 1 1 1 1 1 1 1 1 1 1 1 1 1 1 1 1 1	5 3 1 3 37 Rebour 2nd-00: un: 10-i ad: By Fouls: ints fn the Pai	1 0 0 10 15 at 3 None.	2 0 0 21	0 1 2 0 11	1 0 0 4 PUR 28	0 1 0 6	15 12 12 199	
02 15 22 Shoo Period 1st 2nd Gam Offici McJu Atter Start	MURRA MCCAF TEAM TOTALS Ming By Perio od Half Half Half Me e Notes: iais: Paul Sze unkins	Y, KEEGAN FERY, PATI 5 11-27 11-27 13-29 24-56 Ic, D.J. Carster PM ET	FG% 41% 45% 42.9%	F F 3F(6-1) 6-1)	7 3 70 3 3 3 3 3 3 	3-3 1-1 24-56 3FG% 38% 35.3% Score PUR	1-1 1-1 12-34 FT 9-13 1-1 10-14 1st 27 37 55. U-1 led fr	2-2 0-0 0-0 10-14 F 65 100 71.4 28 33	3 0 0 9 9 <u>9</u> % <i>E</i> <i>L</i> 0 <i>L</i> 1 9% <i>E</i> 1 9% <i>E</i> 1 1 7%	2 3 1 3 28 Deadball ast FG: 1 Siggest R argest le rechnical Performance In Off 2n	5 3 1 3 37 Rebour 2nd-00: un: 10-i ad: By Fouls: ints fn the Pai	1 1 0 0 10 10 15 at 2 None. pm nt 	2 0 0 21	0 1 2 0 11	1 0 0 4 28 14	0 1 0 6	15 12 12 199	

Game 9 - Minnesota 102, #4 Iowa 95

Game 10 - #10 Iowa 87, #19 Northwestern 72

				Decemt		Same To	avsM otalsI atWilli	Fina	al Sta	tistics	innea	apolis	3					7	Z
	a 95																		
No.	Player			S	Pts	FG	3FG		FT	OR	DR	TR	PF	A	TO	Blk	Sti	Min	+/-
03 05	FREDRI	NON, JOF	RDAN	G	7	3-9 7-12	1-7 5-6		0-0 4-7	0	5 2	5 2	4	3	0	0	0	28 39	4
10	WIESKA			G	14	3-13	2-7		4-7 6-7	4	2 5	2 9	3	2	1	0	2	39	-6
30		ERY. CO	NNOR	G	3	1-2	1-2		0-0	0	2	2	3	6	0	0	1	34	-0
55	GARZA.		NNOR	C	32	11-27	1-5)-12	11	6	17	2	1	2	1	2	39	-4
01		INT, JOE		G	7	1-6	0-1		5-8	1	1	2	4	3	0	0	0	17	-13
02	NUNGE.			Ē	2	1-2	0-1		0-0	1	1	2	2	Ő	1	ő	ŏ	8	-3
11	PERKIN	S, TONY		G	0	0-0	0-0	(0-0	0	0	0	1	0	0	0	0	0	-2
15	MURRAY	, KEEGA	N	F	2	1-2	0-0	1	0-0	1	3	4	1	0	2	0	1	8	-9
22	MCCAFF	ERY, PAT	TRICK	F	5	1-5	0-1	3	3-4	3	1	4	1	0	1	0	0	13	-9
	TEAM									6	2	8	0		0				
	TOTALS				95	29-78	10-30	2	7-38	27	28	55	22	17	7	1	6	225	
Shoo Perio 1st		d FG 11-34	FG% 32%	3F0 5-13		3FG% 38%	F1 6-8		FT 75	% La % Bk	st FG:	Rebour 3rd-00: 'un: 10-	19 0						
2nd	Half	15-34	44%	4-13	2	33%	16-22	2	73	% La	rgest le	ad: By Fouls:	8 at 2r	1d-10	23				
3rd	Half	3-10	30%	1-3	5	20%	5-8	3	63	% /*	Grincar	rouis.	None.						
Gar	ne	29-78	37.2%	10-30) :	33.3%	27-38	3	71.1	%									
Min No. 00 05 11 22 35 04	IHNEN, I	S, LIAM MARCUS SOTH IEUR, GA		S G G F G	Pts 18 30 7 9 2 8	FG 5-10 9-16 2-8 2-8 1-4 2-10	3FG 1-2 6-13 1-4 1-7 0-3 0-5		FT 7-9 6-8 2-2 4-4 0-0 4-4	OR 3 0 2 2 2 2 0	DR 2 3 4 2 4 2 4 2	TR 5 3 6 4 6 2	PF 3 2 3 5 2 2	A 0 8 5 4 1 3	TO 1 2 2 0 0 1	Blk 4 0 0 0 0	Sti 0 1 0 0 0	Min 30 43 31 37 18 24	+/- 5 5 -7 7 -8 16
23		N, BRAN	IDON	F	26	8-10	8-9		2-2	2	7	9	2	1	2	1	0	27	15
24	CURRY,			F	0	0-0	0-0		0-0	0	0	0	3	0	0	0	2	8	2
32	FREEMA	N, SAM		С	2	1-1	0-0		0-0	0	0	0	1	0	0	0	0	7	0
_	TEAM TOTALS				102	30-67	17-43	-	5-29	0	3	38	0	22	0	5	3	225	
Perio 1st 2nd	ting By Perio od Half Half	FG 14-36 10-23	FG% 39% 43%	3F0 6-19 6-1	3) 7	3FG% 32% 35%	F1 4-4 19-21	г 1	FT 100 90	- <u>%</u> De La % Вы % La	adball st FG: 3 gest R rgest le	30 Rebour 3rd-00: 'un: 9-0 ed: By Fouls:	nds: 2,/ 11 12 at 1	0		5	3	225	
3rd		6-8	75%	5-		71%	2-4		50	%									
Gar	ne	30-67	44.8%	17-4:	3 (39.5%	25-29	•	86.2	%									
Game Offici	e Notes: als: , ,				_	Score UIA		2nd 50	3rd 12	<u>тот</u> 95		ints fr the Pa			1	UIA 32	UN 2		
	Time: 08:06 P				-	UMN	38 -	45	19	102		f Turns				12	1.		
End 1 Game	Time: 10:25 Pf Duration: 2:1	8 N ET			Line Line	a led for 20	:16. UMN I	ed fr	or 21-20			d Char st Brea				22 5	7		
	arence Game;				Ga	me was tie nes tied: 8	d for 3:25.		nges: 5			st Brea	in.			16	3		

			Decem	ber 29		North Game To 20 at Ca	tals F	inal Sta	atistics		a City	, Iow	/a			7		
Nor	thweste	ern 72																
No.	Player			S	Pts	FG	3FG	FT	OR	DR	TR	PF	Α	TO	Blk	Stl	Min	+/
00	BUIE, BO	00		G	2	1-8	0-4	0-0	0	6	6	1	8	2	0	1	28	-
01	AUDIGE.	CHASE		G	14	4-9	4-7	2-4	1	1	2	5	2	1	0	0	27	-16
10	KOPP, M	ILLER		F	11	4-7	3-5	0-1	1	1	2	1	2	2	0	0	34	
22	NANCE.	PETE		F	21	9-15	3-4	0-0	0	4	4	3	0	1	1	1	29	-1
31	BERAN,			F	4	1-6	0-1	2-2	1	3	4	1	1	1	0	0	20	
02	GREER.			G	3	1-4	0-1	1-1	Ó	Ő	0	0	Ó	1	Ő	Ő	17	-4
03	BERRY.			G	3	1-3	1-3	0-0	ő	1	1	3	0	0	Ő	0	9	-11
11		ANTHON	IV	G	4	1-2	0-0	2-2	2	5	7	2	1	2	0	1	21	-16
15	YOUNG.		11	c	10	4-5	0-0	2-2	3	1	4	2	1	2	1	2	14	-10
10	TEAM	RTAN		C	10	4-0	0-0	2-2	0	2	2	0		1		2	14	- 1
	TOTALS				72	26-59	11-25	9-12	8	24	32	17	15	12	2	5	199	
Shoot	ting By Period	d							0	eadball	Rehour	nde: 2	0					
Peric		FG	FG%		FG	3FG%	FT		1% 1	ast FG: 1			0					
1st I		12-24	50%	5-		42%	7-7	100		iggest R	un: 8-0							
2nd	Half	14-35	40%	6-	13	46%	2-5	4(argest le schnical					·· 4) (a 2n	- 08-5	8.
Gar	ne	26-59	44.1%	11-2	25	44.0%	9-12	75.0)%	Johntour	r ouro.			. (oiu:	13/1/0		00.0	ο,
No.	ra 87 Player			s	Pts	FG	3FG	FT	OR	DR	TR	PF	А	то	Bik	Sti	Min	
No. 03 05	Player		DAN	G G G	Pts 24 19 10	FG 7-11 6-10 3-8	3FG 6-9 3-6 1-3	4-4 4-6 3-4	OR 1 1 0	4 2 5	5 3 5	2 0 1	A 5 1 0	TO 1 0 1	Bik 0 0	Stl 0 0 3	Min 36 34 26	10 13 -1
No. 03 05 10 30	Player BOHANN FREDRIG WIESKA	CK, CJ		G G G G	24 19	7-11 6-10	6-9 3-6	4-4 4-6	1 1 0 0	4	5 3	2	5 1	1	0	0 0 3 0	36 34	11 1: -
No. 03 05 10 30	Player BOHANN FREDRIG WIESKA	CK, CJ MP, JOE ERY, COI		G G G G C	24 19 10	7-11 6-10 3-8	6-9 3-6 1-3	4-4 4-6 3-4	1 1 0	4 2 5	5 3 5	2 0 1	5 1 0	1 0 1	0 0 0	0 0 3	36 34 26	10 10 -1
No. 03 05 10 30 55	Player BOHANN FREDRIC WIESKA MCCAFF	CK, CJ MP, JOE ERY, COI LUKA		G G G G	24 19 10 1	7-11 6-10 3-8 0-3	6-9 3-6 1-3 0-2	4-4 4-6 3-4 1-2	1 1 0 0	4 2 5 5	5 3 5 5	2 0 1 3	5 1 0 5	1 0 1	0 0 0	0 0 3 0	36 34 26 24	10 13 -7 17
No. 03 05 10 30 55 01	Player BOHANN FREDRIG WIESKAI MCCAFF GARZA,	CK, CJ MP, JOE ERY, COI LUKA JINT, JOE		G G G G C	24 19 10 1 18	7-11 6-10 3-8 0-3 6-14	6-9 3-6 1-3 0-2 0-3	4-4 4-6 3-4 1-2 6-6	1 1 0 0 2	4 2 5 5 4	5 3 5 5 6	2 0 1 3 1	5 1 0 5 1	1 0 1 1	0 0 0 1	0 0 3 0 0	36 34 26 24 34	10 13 -7 15
No. 03 05 10 30 55 01 02	Player BOHANN FREDRIG WIESKA MCCAFF GARZA, TOUSSA NUNGE,	CK, CJ MP, JOE ERY, COI LUKA JINT, JOE	NNOR	G G G G C G C G	24 19 10 1 18 0	7-11 6-10 3-8 0-3 6-14 0-2	6-9 3-6 1-3 0-2 0-3 0-0	4-4 4-6 3-4 1-2 6-6 0-0	1 1 0 0 2 0	4 2 5 5 4 0	5 3 5 5 6 0	2 0 1 3 1 1	5 1 0 5 1 0	1 0 1 1 1	0 0 0 1 0	0 0 3 0 0 1	36 34 26 24 34 4	10 10
No. 03 05 10 30 55 01 02 15	Player BOHANN FREDRIG WIESKA MCCAFF GARZA, TOUSSA NUNGE, MURRAY	CK, CJ MP, JOE ERY, COI LUKA JINT, JOE JACK	NNOR	G G G C G F	24 19 10 1 18 0 2	7-11 6-10 3-8 0-3 6-14 0-2 0-2	6-9 3-6 1-3 0-2 0-3 0-0 0-0	4-4 4-6 3-4 1-2 6-6 0-0 2-2	1 1 0 2 0 1	4 2 5 5 4 0	5 3 5 6 0 2	2 0 1 3 1 1 0	5 1 0 5 1 0 3	1 0 1 1 1 1 0	0 0 0 1 0 0	0 0 3 0 0 1	36 34 26 24 34 4 9	10 13
No. 03 05 10 30 55 01 02 15	Player BOHANN FREDRIG WIESKA MCCAFF GARZA, TOUSSA NUNGE, MURRAY	CK, CJ MP, JOE ERY, COI LUKA JNT, JOE JACK (, KEEGAI	NNOR	G G G G G F F	24 19 10 1 18 0 2 9	7-11 6-10 3-8 0-3 6-14 0-2 0-2 4-5	6-9 3-6 1-3 0-2 0-3 0-0 0-0 1-2	4-4 4-6 3-4 1-2 6-6 0-0 2-2 0-1	1 1 0 2 0 1 0	4 2 5 5 4 0 1 2	5 3 5 6 0 2 2	2 0 1 3 1 1 0 3	5 1 0 5 1 0 3 0	1 0 1 1 1 1 0 1	0 0 0 1 0 0 0 0	0 0 3 0 0 1 0 2	36 34 26 24 34 4 9 21	10 13
No. 03 05 10 30 55 01 02 15	Player BOHANN FREDRIG WIESKAI MCCAFF GARZA, TOUSSA NUNGE, MURRAI MCCAFF	CK, CJ MP, JOE ERY, COI LUKA JNT, JOE JACK (, KEEGAI	NNOR	G G G G G F F	24 19 10 1 18 0 2 9	7-11 6-10 3-8 0-3 6-14 0-2 0-2 4-5	6-9 3-6 1-3 0-2 0-3 0-0 0-0 1-2	4-4 4-6 3-4 1-2 6-6 0-0 2-2 0-1	1 1 0 2 0 1 0 2	4 2 5 5 4 0 1 2 2	5 3 5 6 0 2 2 4	2 0 1 3 1 1 0 3 1	5 1 0 5 1 0 3 0	1 0 1 1 1 1 0 1 2	0 0 0 1 0 0 0 0	0 0 3 0 0 1 0 2	36 34 26 24 34 4 9 21	10 13
No. 03 05 10 30 55 01 02 15 22	Player BOHANN FREDRIG WIESKAI MCCAFF GARZA, TOUSSA NUNGE, MURRAY MCCAFF TEAM TOTALS	CK, CJ MP, JOE ERY, COI LUKA JINT, JOE JACK (, KEEGAI ERY, PAT	NNOR	G G G G G F F	24 19 10 1 18 0 2 9 4	7-11 6-10 3-8 0-3 6-14 0-2 0-2 4-5 2-3	6-9 3-6 1-3 0-2 0-3 0-0 0-0 1-2 0-1	4-4 4-6 3-4 1-2 6-6 0-0 2-2 0-1 0-0	1 1 0 2 0 1 0 2 3 3 10	4 2 5 4 0 1 2 2 1 26	5 3 5 5 6 0 2 2 4 4 4 36	2 0 1 3 1 1 0 3 1 0 12	5 1 0 5 1 0 3 0 2 17	1 0 1 1 1 1 0 1 2 0	0 0 0 1 0 0 0 1	0 0 3 0 0 1 0 2 0	36 34 26 24 34 4 9 21 12	10 13
No. 03 05 10 30 55 01 02 15 22 Shoot Perio	Player BOHANN FREDRIG WIESKAI MCCAFF GARZA, TOUSSA NUNGE, MURRAN MCCAFF TEAM TOTALS	CK, CJ MP, JOE ERY, COI LUKA INT, JOE JACK (, KEEGAI ERY, PAT	NNOR N RICK FG%	G G G G C G F F F	24 19 10 1 18 0 2 9 4 87 6	7-11 6-10 3-8 0-3 6-14 0-2 0-2 4-5 2-3 28-58 3FG%	6-9 3-6 1-3 0-2 0-3 0-0 0-0 1-2 0-1 11-26 FT	4-4 4-6 3-4 1-2 6-6 0-0 2-2 0-1 0-0 20-25	1 1 0 2 0 1 0 2 3 10	4 2 5 4 0 1 2 2 1 26 eadball	5 3 5 6 0 2 2 4 4 4 36 <i>Rebour</i>	2 0 1 3 1 1 0 3 1 0 12 12	5 1 0 5 1 0 3 0 2 17	1 0 1 1 1 1 0 1 2 0	0 0 0 1 0 0 0 1	0 0 3 0 0 1 0 2 0	36 34 26 24 34 4 9 21 12	10 13
No. 03 05 10 30 55 01 02 15 22 Shoot	Player BOHANN FREDRIG WIESKAI MCCAFF GARZA, TOUSSA NUNGE, MURRAN MCCAFF TEAM TOTALS	CK, CJ MP, JOE ERY, COI LUKA INT, JOE JACK Y, KEEGAI ERY, PAT	NNOR N RICK	G G G G C G F F F	24 19 10 1 18 0 2 9 4 87 6	7-11 6-10 3-8 0-3 6-14 0-2 0-2 4-5 2-3 28-58	6-9 3-6 1-3 0-2 0-3 0-0 0-0 1-2 0-1 11-26	4-4 4-6 3-4 1-2 6-6 0-0 2-2 0-1 0-0 20-25	1 1 0 2 0 1 0 2 3 10 7% L 3% L	4 2 5 4 0 1 2 2 1 26 eadball ast FG; 3 kggest R	5 3 5 5 6 0 2 2 4 4 4 36 Rebour 2nd-02: 2un: 9-0	2 0 1 3 1 0 3 1 0 12 10 5 12	5 1 0 5 1 0 3 0 2 17 0	1 0 1 1 1 1 0 1 2 0 8	0 0 0 1 0 0 0 1	0 0 3 0 0 1 0 2 0	36 34 26 24 34 4 9 21 12	+/ 10 13 -1 77 177 5 0 (16 8
No. 03 05 10 30 55 01 02 15 22 Shoot Perio	Player BOHANN FREDRIG WIESKAI MCCAFF GARZA, TOUSSA NUNGE, MURRAN MCCAFF TEAM TOTALS	CK, CJ MP, JOE ERY, COI LUKA INT, JOE JACK (, KEEGAI ERY, PAT	NNOR N RICK FG%	G G G C G F F F	24 19 10 1 18 0 2 9 4 87 87	7-11 6-10 3-8 0-3 6-14 0-2 0-2 4-5 2-3 28-58 3FG%	6-9 3-6 1-3 0-2 0-3 0-0 0-0 1-2 0-1 11-26 FT	4-4 4-6 3-4 1-2 6-6 0-0 2-2 0-1 0-0 20-25	1 1 0 2 0 1 0 2 3 10 T% D L B 3% L B 3% L	4 2 5 4 0 1 2 2 1 26 eadball ast FG; 3 iggest R argest le	5 3 5 6 0 2 2 4 4 4 36 Rebour 2nd-02: un: 9-0 un: 9-0 sid: By	2 0 1 3 1 0 3 1 0 12 nds: 1, 36 18 at 1	5 1 0 5 1 0 3 0 2 17 0	1 0 1 1 1 1 0 1 2 0 8	0 0 0 1 0 0 0 1	0 0 3 0 0 1 0 2 0	36 34 26 24 34 4 9 21 12	10 13
No. 03 05 10 30 55 01 02 15 22 Shoot 1st H 2nd	Player BOHANN FREDRIC WIESKAI MCCAFF GARZA, TOUSSA NUNGE, MURRAN MCCAFF TEAM TOTALS	CK, CJ MP, JOE ERY, COI LUKA JINT, JOE JACK (, KEEGAI ERY, PAT FG 17-36	NNOR N RICK <u>FG%</u> 47%	G G G C G F F F F 6-1	24 19 10 1 18 0 2 9 4 87 87 87 87 2	7-11 6-10 3-8 0-3 6-14 0-2 0-2 4-5 2-3 28-58 3FG% 43%	6-9 3-6 1-3 0-2 0-3 0-0 0-0 1-2 0-1 11-26 FT 5-8	4-4 4-6 3-4 1-2 6-6 0-0 2-2 0-1 0-0 20-25	1 1 0 2 0 1 0 2 3 10 10 10 10 10 10 10 10 10 10	4 2 5 4 0 1 2 2 1 26 eadball ast FG; 3 kggest R	5 3 5 6 0 2 2 4 4 4 36 Rebour 2nd-02: un: 9-0 un: 9-0 sid: By	2 0 1 3 1 0 3 1 0 12 nds: 1, 36 18 at 1	5 1 0 5 1 0 3 0 2 17 0	1 0 1 1 1 1 0 1 2 0 8	0 0 0 1 0 0 0 1	0 0 3 0 0 1 0 2 0	36 34 26 24 34 4 9 21 12	10 13
No. 03 05 10 55 01 02 15 22 Shoold 1st H 2nd Gar	Player BOHANN FREDRIC WIESKAI MCCAFF GARZA, TOUSSA NUNGE, MURRAN MCCAFF TEAM TOTALS TOTALS Ing By Perioci	CK, CJ MP, JOE ERY, COI LUKA JACK (, KEEGAI ERY, PAT FG 17-36 11-22	NNOR RICK <u>FG%</u> 47% 50%	G G G G C G F F F 6-1 5-1	24 19 10 1 18 0 2 9 4 87 87 87 87 2	7-11 6-10 3-8 0-3 6-14 0-2 0-2 4-5 2-3 28-58 3FG% 43% 42%	6-9 3-6 1-3 0-2 0-3 0-0 0-0 1-2 0-1 11-26 FT 5-8 15-17	4-4 4-6 3-4 1-2 6-6 0-0 2-2 0-1 0-0 20-25	1 1 0 2 0 1 0 2 3 10 10 10 10 10 10 10 10 10 10	4 2 5 4 0 1 2 2 1 26 eadball ast FG: 1 kggest Re argest le schnical	5 3 5 6 0 2 2 4 4 36 Rebour 20nd-02: 20	2 0 1 3 1 1 0 3 1 0 0 3 1 0 0 12 18 at 1 None.	5 1 0 5 1 0 3 0 2 17 0	1 0 1 1 1 1 0 1 2 0 8	0 0 0 1 0 0 0 1	0 0 3 0 0 1 0 2 0 6	36 34 26 24 34 4 9 21 12	10 13
No. 03 05 10 30 55 01 02 15 22 Shoot Period Period Start Came Game Cofficial Coffi	Player BOHANN FREDRIG WIESKAI MCCAFF GARZA, TOUSSA NUNGE, MURRAY MURRAY MCCAFF TEAM TOTALS ing By Perioc dd Half Half Notes: Courtney	CK, CJ MP, JOE ERY, COI LUKA JACK (, KEEGAI ERY, PAT FG 17-36 11-22 28-58	NNOR RICK <u>FG%</u> 47% 50%	G G G G F F F F 6-1 5-1 11-2	24 19 10 1 18 0 2 9 4 87 87 87 87 2	7-11 6-10 3-8 0-3 6-14 0-2 0-2 4-5 2-3 28-58 3FG% 43% 42% 42%	6-9 3-6 1-3 0-2 0-3 0-0 0-0 1-2 0-1 11-26 FT 5-8 15-17 20-25 1st	4-4 4-6 3-4 1-2 6-6 0-0 2-2 0-1 0-0 20-25 20-25 F 63 84 80.0 2nd	1 1 0 2 0 1 0 2 3 10 10 10 10 10 10 10 10 10 10	4 2 5 4 0 1 2 2 1 26 eadball ast FG: 1 iggest R argest ke argest ke	5 3 5 6 0 2 2 4 4 4 36 Rebour 2nd-02: un: 9-0 un: 9-0 sid: By	2 0 1 3 1 1 0 3 1 0 12 12 0 12 18 at 2 None.	5 1 0 5 1 0 3 0 2 17 0	1 0 1 1 1 1 0 1 2 0 8	0 0 0 1 0 0 0 1 2	0 0 3 0 0 1 0 2 0 6	36 34 26 24 34 4 9 21 12 199	10 13
No. 03 05 10 30 55 01 02 15 22 Shoot Perio 1st H 2nd Game Offica	Player BOHANN FREDRIC WIESKAI MCCAFF GARZA, TOUSSA NUNGE, MURRAN MCCAFF TEAM TOTALS Ing By Perior d Half Half Ne Notes: N	CK, CJ MP, JOE ERY, COI LUKA JACK (, KEEGAI ERY, PAT FG 17-36 11-22 28-58	NNOR RICK 47% 50% 48.3%	G G G G F F F F 6-1 5-1 11-2	24 19 10 1 18 0 2 9 4 87 87 87 87 2	7-11 6-10 3-8 0-3 6-14 0-2 0-2 4-5 2-3 28-58 3FG% 43% 42% 42% Score	6-9 3-6 1-3 0-2 0-3 0-0 0-0 1-2 0-1 11-26 FT 5-8 15-17 20-25	4.4 4-6 3-4 1-2 6-6 0-0 2-2 0-1 0-0 20-25 20-25	1 1 0 2 0 1 0 2 3 10 10 10 10 10 10 10 10 10 10	4 2 5 4 0 1 2 2 1 26 eadball ast FG: 3 kgest Re argest le echnical	5 3 5 5 6 0 2 2 2 4 4 4 36 Rebour 2 nd-02: un: 9-0 ad: By Fouls:	2 0 1 3 1 1 0 3 1 0 12 12 0 0 12 18 at 2 None.	5 1 0 5 1 0 3 0 2 17 0	1 0 1 1 1 1 0 1 2 0 8	0 0 0 1 0 0 0 1 2	0 0 3 0 0 1 0 2 0 6	36 34 26 24 4 9 21 12 199	10 13
No. 03 05 10 30 55 01 02 15 22 Shoot 15 22 Shoot 15 15 15 15 15 22 Shoot Garris Garris Garris Garris	Player BOHANN FREDRIG WIESKAI MCCAFF GARZA, TOUSSA MURRAN MURRAN MURRAN MCCAFF TEAM TOUSSA MURRAN MURRAN MCAFF TEAM TOUSSA MURRAN MCAFF TEAM TOUSSA NUNGE, MURRAN MCAFF TEAM TOUSSA MURRAN MCAFF TEAM TOUSSA MURRAN MCAFF TEAM TOUSSA MURRAN MCAFF TEAM TOUSSA MURRAN MCAFF TEAM TOUSSA MURRAN MCAFF TEAM TOUSSA MURRAN MCAFF TEAM TOUSSA MURRAN MURRAN MCAFF TEAM TOUSSA MURRAN MURRAN MCAFF TEAM TOUSSA MURRAN MCAFF TEAM TOUSSA MURRAN MUR	CK, CJ MP, JOE ERY, COI LUKA INT, JOE JACK (, KEEGAI ERY, PAT FG 17-36 11-22 28-58 Green, Keith	NNOR RICK 47% 50% 48.3%	G G G G F F F F 6-1 5-1 11-2	24 19 10 1 1 8 7 8 7 8 7 8 7 8 7 6 6	7-11 6-10 3-8 0-3 6-14 0-2 0-2 4-5 2-3 28-58 3FG% 42% 42% 42% 5core N-U U-I	6-9 3-6 1-3 0-2 0-3 0-0 0-0 1-2 0-1 11-26 FT 5-8 15-17 20-25 1st 36 45	4-4 4-6 3-4 1-2 6-6 0-0 2-2 0-1 0-0 20-25 20-25 6 3 6 5 8 8 80.0 2nd 3 6 6 1 1 1 1 1 1 1 1 1 1	1 1 0 2 0 1 0 2 3 10 T 5 2 3 10 10 10 10 10 10 10 10 10 10	4 2 5 5 4 0 1 2 2 1 26 eadball ast FG:: argest leastrical endingest Regrest leastrical	5 3 5 5 6 0 2 2 4 4 4 36 Rebour 2 2 4 4 4 36 S 5 5 5 5 5 6 0 2 2 4 4 4 5 5 5 5 5 5 5 5 5 5 5 5 5 5 5	2 0 1 3 1 1 0 3 1 1 0 1 2 0 0 1 2 0 0 1 2 0 0 1 2 0 0 1 1 3 1 0 0 1 1 0 0 1 1 0 0 1 1 0 0 0 1 1 0 0 0 1 1 0 0 0 1 1 0 0 0 0 1 1 0 0 0 0 1 1 0 0 0 0 1 0	5 1 0 5 1 0 3 0 2 17 0	1 0 1 1 1 1 0 1 2 0 8	0 0 0 1 0 0 0 1 0 0 1 2 N-L 1 8	0 0 3 0 0 1 0 2 0 6	36 34 26 24 34 4 9 21 12 12 199	10 13
No. 03 03 05 10 30 55 01 02 15 22 Shoot Shoot 15 22 Shoot Shoot 15 22 Shoot Garria Garria Garria Attention Start Start	Player BOHANN FREDRIC WIESKAI MCCAFF GARZA, TOUSSA NUNGE, MURRAN MCCAFF TEAM TOTALS Ing By Perior d Half Half Ne Notes: N	CK, CJ MP, JOE ERY, COI LUKA INT, JOE JACK (, KEEGAI FG 17-36 11-22 28-58 Green, Keith	NNOR RICK 47% 50% 48.3%	G G G G F F F F 6-1 5-1 11-2	24 19 10 1 18 0 2 9 4 87 6 6	7-11 6-10 3-8 0-3 6-14 0-2 0-2 4-5 2-3 28-58 3FG% 428% 428% 42.3% \$core N-U	6-9 3-6 1-3 0-2 0-3 0-0 0-0 1-2 0-1 11-26 FT 5-8 15-17 20-25 1st 36 45 2. U-I led fc	4-4 4-6 3-4 1-2 6-6 0-0 2-2 0-1 0-0 20-25 20-25 6 3 6 5 8 8 80.0 2nd 3 6 6 1 1 1 1 1 1 1 1 1 1	1 1 0 2 0 1 0 2 3 10 T 5 2 3 10 10 10 10 10 10 10 10 10 10	4 2 5 5 4 0 1 1 2 2 1 26 eadball grayst Ref 3: 1 1 2 6 eadball 1 1 2 1 1 1 1 1 1 1 1 1 1 1 1 1 1 1 1	5 3 5 5 6 0 2 2 4 4 4 36 Rebour 2 2 4 4 36 Rebour 2 2 4 5 5 5 5 6 0 2 2 4 4 4 5 5 5 5 6 0 2 2 2 4 4 4 5 5 5 5 6 7 7 7 8 7 8 7 8 7 8 7 8 7 8 7 8 7 8 7	2 0 1 3 1 1 0 3 1 0 12 nds: 1, 36 18 at 1 None.	5 1 0 5 1 0 3 0 2 17 0	1 0 1 1 1 1 0 1 2 0 8	0 0 0 1 0 0 0 1 1 2 N-L 1 8 6	0 0 3 0 0 1 0 2 0 6	36 34 26 24 34 4 9 21 12 199	1) 1: 1 1 1 1)

Game 11 - #10 Iowa 77, #14 Rutgers 75

		Ŀ	anuary 02	2. 202		me Tota		:00 (2nd	d Peri		:) - Pi	scata	away			1	R	R
low	a 77			,							,			•		1		
No.	Player			s	Pts	FG	3FG	FT	OR	DR	TR	PF	Α	то	Blk	Stl	Min	+/-
03	BOHANN	ION, JORE	DAN	G	13	5-7	3-5	0-0	0	4	4	1	4	4	0	2	33	3
05	FREDRIG	CK, CJ		G	7	3-9	1-3	0-0	0	0	0	3	2	0	1	0	25	-6
10	WIESKA	MP, JOE		G	8	2-9	0-4	4-7	1	6	7	3	0	3	0	1	25	1
30	MCCAFF	ERY, CON	NOR	G	0	0-0	0-0	0-0	0	0	0	0	0	1	0	0	3	-2
55	GARZA.	LUKA		С	25	9-11	1-2	6-7	2	2	4	1	1	2	2	0	35	-3
01	TOUSSA	INT, JOE		G	0	0-2	0-0	0-0	0	0	0	0	0	1	0	1	7	-1
02	NUNGE,	JACK		F	5	1-3	1-2	2-2	1	6	7	2	1	3	3	1	19	6
04	ULIS, AH	RON		G	2	1-2	0-0	0-0	1	2	3	0	4	0	0	0	14	8
11	PERKINS			G	1	0-1	0-0	1-2	0	0	0	0	0	1	0	0	5	4
15		KEEGAN		Ē	14	4-8	1-2	5-5	4	5	9	2	1	0	3	3	22	3
22		ERY, PATE		E	2	1-4	0-0	0-0	0	3	3	1	0	0	0	0	10	-3
	TEAM	,							2	1	3	ó		ō				
	TOTALS				77	26-56	7-18	18-23	11	29	40	13	13	15	9	8	200	
Peric 1st H	Half	FG 13-29	FG% 45%	3FG 5-11		3FG% 45%	FT 4-8	50	2%	Deadball ast FG: Biggest F	2nd-00 Run: 10-	48 0		40				
2nd	Half	13-27	48%	2-7		29%	14-15		570	Largest I Technica			st-uz:	40				
Gar	ne	26-56	46.4%	7-18		38.9%	18-23	78.3	3%									
Rut No.	BAKER.			s	Pts 13	FG 6-10	3FG	FT 0-0	OR 0	DR 4	TR 4	PF 1	A	то 1	Blk 2	Sti	Min 32	+/-
10		MONTEZ		G	13	5-12	2-4	1-2	3	2	5	3	5	1	1	1	30	-4
15		N, MYLES		č	13	6-10	0-0	1-4	5	5	10	3	1	3	1	2	29	1
24		JR., RON		Ğ	13	5-15	3-8	0-3	2	4	6	2	2	1	1	2	33	2
42	YOUNG.			G	17	7-12	2-3	1-2	1	2	3	2	4	2	0	3	34	-2
04	MULCAH			G	6	2-5	1-2	1-1	1	2	3	4	0	1	1	0	20	-1
11		JRE, MAM		F	0	0-1	0-0	0-0	1	0	1	0	0	0	0	0	1	-5
21	REIBER.		AD00	F	0	0-1	0-0	0-0	1	1	2	4	1	0	2	1	10	-5
21		NELL, CAL	ED	G	0	0-1	0-1	0-0	1	1	2	4	1	1	2	0	11	-9
22	TEAM	VELL, CAL	LD	G	0	0-0	0-1	0-0	1	2	2	0		0	U	U	- 0	-9
	TOTALS	_			75	31-71	9-23	4-12	16	23	39	21	19	10	8	11	200	
	TUTALS				75	31-/1	9-23	4-12	16	23	39	21	19	10	8	-11	200	
Shoot Peric	ting By Perio	FG	FG%	3F	c	3FG%	FT			Deadball			0					
1st F		14-39	36%	6-1		46%	1-3		201	ast FG:								
	Half	17-32	53%	3-1		30%	3-9			Biggest I Largest I			nd-09	:37				
					-				J 70 .	Technica								
Gar	ne	31-71	43.7%	9-2	3	39.1%	4-12	33.3	5%									
Game	Notes:					Score	1st	2nd	тот		oints fr				IOW		UT	
Officia	als: Bo Borosi dance: Not Co	ki, Kelly Pfeifer unted Yet	r, Steve McJu	nkins		IOW	35	42	77		the Pa				28		8	
						RUT	35	40	75		ff Turns				12		3	
Start Confe	Time: 02:00 P srence Game;	MET			10	W led for 7:	7 DUT los	for 22:00			nd Char				13		7	
					G	ame was tied	i for 10:00.				ast Brea ench	ак			18 24		3	
					Ti	mes tied: 17	Lead	Changes: '	19	D	and				24			

Game 12 - #5 Iowa 89, Maryland 67

		Ja	anua		Game To	va vs M otals F at XFINIT	inal Sta	tistics		Park						N	1
No.	va 89 Plaver		s	Pts	FG	3FG	FT	OR	DR	TR	PF	А	то	Blk	Stl	Min	+/-
03	BOHANNON, JOF	DAN	G	18	6-10	6-9	0-0	0	4	4	0	2	1	0	0	33	7
05	FREDRICK, CJ		Ğ	2	1-3	0-1	0-0	Ő	1	1	1	1	0	Ő	Ő	18	-5
10	WIESKAMP, JOE		Ğ	6	3-6	0-2	0-1	1	3	4	Ó	ò	Ő	Ő	ŏ	17	-11
30	MCCAFFERY, CO	NOR	G	6	2-6	2-4	0-0	0	5	5	2	10	0	0	1	26	10
55	GARZA, LUKA		č	24	9-14	2-4	4-4	3	4	7	3	4	4	0	0	34	20
01	TOUSSAINT, JOE		G	4	2-6	0-1	0-0	Ō	2	2	1	1	2	0	6	15	13
02	NUNGE, JACK		Ē	5	2-6	1-2	0-0	1	5	6	2	3	3	0	1	13	14
04	ULIS, AHRON		G	0	0-0	0-0	0-0	0	0	0	0	0	0	0	0	2	4
11	PERKINS, TONY		G	0	0-0	0-0	0-0	0	0	0	0	0	0	0	0	1	2
15	MURRAY, KEEGA	N	F	12	6-9	0-1	0-1	Ō	5	5	1	0	1	2	1	20	30
20	MURRAY, KRIS		F	2	1-1	0-0	0-0	Ó	Ó	0	0	0	0	0	0	2	4
22	MCCAFFERY, PAT	RICK	F	10	4-6	2-2	0-0	1	2	3	0	1	0	0	0	19	22
	TEAM							0	0	0	0		0				
	TOTALS			89	36-67	13-26	4-6	6	31	37	10	22	11	2	9	199	
Shoc Peri	oting By Period od FG	FG%		3FG	3FC	3% FT	F		eadball			0					
	Half 18-35	51%		4-11	36		100		ast FG: 1 liqqest R	2nd-00:	42						
	Half 18-32	56%		9-15	60			19/ L	argest le	ad: Bv	26 at :	2nd-0	6:39				
	me 36-67	53.7%		-26	50.0		66.7		echnical	Fouls:	None.						
No. 02	Player WIGGINS, AARON	1	G	Pts 17	FG 7-14	3FG 2-8	FT	OR	DR	TR 5	PF	Α	TO	Blk	Stl 0	Min 29	+)
05								1				- 5	- 2				-21
10	AYALA, ERIC		G	11	4-8	3-7	1-2 0-0	1	4	5	0	5	2	1	1	29	
13	AYALA, ERIC HART, HAKIM											5 3 2	2 2 0				-14
			G	11	4-8	3-7	0-0	0	5	5	0	3	2	0	1	29	-14
	HART, HAKIM		G	11 10	4-8 4-9	3-7 2-6	0-0 0-0	0	5	5	0	3	2	0	1	29 29	-14
24	HART, HAKIM SCOTT, DONTA	US	G G F	11 10 13	4-8 4-9 5-15	3-7 2-6 1-6	0-0 0-0 2-4	0 0 3	5 2 5	5 2 8	0 0 0	3 2 4	2 0 2	0 0 0	1 0 3	29 29 25	-14 -1 -12 4
24 30 00	HART, HAKIM SCOTT, DONTA SMITH, GALIN		G G F	11 10 13 0	4-8 4-9 5-15 0-2	3-7 2-6 1-6 0-0	0-0 0-0 2-4 0-0	0 0 3 0	5 2 5 2	5 2 8 2	0 0 0	3 2 4 1	2 0 2 1	0 0 0 0 0	1 0 3 0	29 29 25 14	-14 -1 -12 4 -7
24 30 00	HART, HAKIM SCOTT, DONTA SMITH, GALIN DOCKERY, MARC	ES	G G F F G	11 10 13 0 8	4-8 4-9 5-15 0-2 3-3	3-7 2-6 1-6 0-0 2-2	0-0 0-0 2-4 0-0 0-0	0 0 3 0 0	5 2 5 2 1	5 2 8 2 1	0 0 0 1	3 2 4 1 0	2 0 2 1 0	0 0 0 0	1 0 3 0 0	29 29 25 14 8	-14 -12 -12 -12
24 30 00 01	HART, HAKIM SCOTT, DONTA SMITH, GALIN DOCKERY, MARC GRAHAM III, JAM	ES	G F F G F G G	11 10 13 0 8 0	4-8 4-9 5-15 0-2 3-3 0-2	3-7 2-6 1-6 0-0 2-2 0-2	0-0 0-0 2-4 0-0 0-0 0-0	0 0 3 0 0 0	5 2 5 2 1 4	5 2 8 2 1 4	0 0 1 0	3 2 4 1 0 0	2 0 2 1 0 1	000000000000000000000000000000000000000	1 0 3 0 0 0	29 29 25 14 8 10	-14 -12 -12 -7 -7 1 -25
24 30 00 01 11 12	HART, HAKIM SCOTT, DONTA SMITH, GALIN DOCKERY, MARC GRAHAM III, JAM MORSELL, DARR	ES	G F F G F G	11 10 13 0 8 0 3	4-8 4-9 5-15 0-2 3-3 0-2 1-4	3-7 2-6 1-6 0-0 2-2 0-2 1-2	0-0 0-0 2-4 0-0 0-0 0-0 0-0 0-0	0 0 3 0 0 0 0	5 2 5 2 1 4 1	5 2 8 2 1 4 1	0 0 1 0 0 1	3 2 4 1 0 0 1	2 0 2 1 0 1 6	000000000000000000000000000000000000000	1 0 3 0 0 0 0	29 29 25 14 8 10 22	-14 -12 -12 -12 -12 -12 -10
24 30 00 01 11 12 23 25	HART, HAKIM SCOTT, DONTA SMITH, GALIN DOCKERY, MARC GRAHAM III, JAM MORSELL, DARR MONA, REESE SMART, AQUAN HAMILTON, JAIRU	ES YL	G G F F G F G G G F	11 10 13 0 8 0 3 0 3 0 3 2	4-8 4-9 5-15 0-2 3-3 0-2 1-4 0-0 1-1 1-2	3-7 2-6 1-6 0-0 2-2 0-2 1-2 0-0 1-1 0-1	0-0 0-0 2-4 0-0 0-0 0-0 0-0 0-0 0-0 0-0 0-0	0 0 3 0 0 0 0 0 0 0 0 0 0	5 2 5 2 1 4 1 0 0 0	5 2 8 2 1 4 1 0 0 0	0 0 1 0 0 1 1 1 4 2	3 2 4 1 0 0 1 0 2 0	2 0 2 1 0 1 6 1 0 0		1 0 3 0 0 0 0 0 0 0 0 0 0 0	29 29 25 14 8 10 22 3 10 15	-14 -12 -12 -12 -7 1 -7 1 -25 -10 -4 -17
24 30 00 01 11 12 23 25	HART, HAKIM SCOTT, DONTA SMITH, GALIN DOCKERY, MARC GRAHAM III, JAM MORSELL, DARR MONA, REESE SMART, AQUAN HAMILTON, JAIRL REVAZ, ARNAUD	ES YL	G G F F G F G G G	11 10 13 0 8 0 3 0 3 0 3	4-8 4-9 5-15 0-2 3-3 0-2 1-4 0-0 1-1	3-7 2-6 1-6 0-0 2-2 0-2 1-2 0-0 1-1	0-0 0-0 2-4 0-0 0-0 0-0 0-0 0-0 0-0 0-0	0 0 3 0 0 0 0 0 0 0 0 0 0 0 0	5 2 5 2 1 4 1 0 0 0 0	5 2 8 2 1 4 1 0 0 0 0	0 0 1 0 1 0 1 1 4 2 0	3 2 4 1 0 0 1 0 2	2 0 2 1 0 1 6 1 0 0 1	0 0 0 0 0 0 0 0 0	1 0 3 0 0 0 0 0 0 0 0 0	29 29 25 14 8 10 22 3 10	-14 -12 -12 -12 -7 1 -7 1 -25 -10 -4 -17
24 30 00 01 11 12 23 25	HART, HAKIM SCOTT, DONTA SMITH, GALIN DOCKERY, MARC GRAHAM III, JAM MORSELL, DARR MONA, REESE SMART, AQUAN HAMILTON, JAIRL REVAZ, ARNAUD TEAM	ES YL	G G F F G F G G G F	11 10 13 0 8 0 3 0 3 2 0	4-8 4-9 5-15 0-2 3-3 0-2 1-4 0-0 1-1 1-2 0-0	3-7 2-6 1-6 0-0 2-2 0-2 1-2 0-0 1-1 0-1 0-0	0-0 0-0 2-4 0-0 0-0 0-0 0-0 0-0 0-0 0-0 0-0 0-0 0	0 0 3 0 0 0 0 0 0 0 0 0 0 0 0 1	5 2 5 2 1 4 1 0 0 0 0 3	5 2 8 2 1 4 1 0 0 0 0 4	0 0 1 0 1 1 1 4 2 0 0	3 2 4 1 0 0 1 0 2 0 0	2 0 2 1 0 1 6 1 0 0 1 0 0		1 0 3 0 0 0 0 0 0 0 0 0 0 0 0	29 29 25 14 8 10 22 3 10 15 1	-14 -12 -12 -12 -7 1 -7 1 -25 -10 -4 -17
24 30 00 01 11 12 23 25 31 Shoc	HART, HAKIM SCOTT, DONTA SMITH, GALIN DOCKERY, MARC GRAHAM III, JAM MORSELL, DARR MONA, REESE SMART, AQUAN HAMILTON, JAIRI REVAZ, ARNAUD TEAM TOTALS	es YL IS	G G F F G F G G G F	11 10 13 0 8 0 3 0 3 2 0 67	4-8 4-9 5-15 0-2 3-3 0-2 1-4 0-0 1-1 1-2 0-0 26-60	3-7 2-6 1-6 0-0 2-2 0-2 1-2 0-0 1-1 0-1 0-0 12-35	0-0 0-0 2-4 0-0 0-0 0-0 0-0 0-0 0-0 0-0 0-0 0-0 0	0 0 3 0 0 0 0 0 0 0 0 0 0 0 0 1 5	5 2 5 2 1 4 1 0 0 0 0	5 2 8 2 1 4 1 0 0 0 0 4 32	0 0 1 0 1 1 4 2 0 0 9	3 2 4 1 0 0 1 0 2 0 0 0 18	2 0 2 1 0 1 6 1 0 0 1		1 0 3 0 0 0 0 0 0 0 0 0 0 0	29 29 25 14 8 10 22 3 10 15	-14 -12 -12 -12 -7 1 -7 1 -25 -10 -4 -17
24 30 00 01 11 12 23 25 31 Shoc Peri	HART, HAKIM SCOTT, DONTA SMITH, GALIN DOCKERY, MARC GRAHAM III, JAM MORSELL, DARR MONA, REESE SMART, AQUAN HAMILTON, JAIR REVAZ, ARNAUD TEAM TEAM TEAM G BY Period od FG	ES YL IS FG%	GGFFGFGGGFG	11 10 13 0 8 0 3 0 3 2 0 67 67 3FG	4-8 4-9 5-15 0-2 3-3 0-2 1-4 0-0 1-1 1-2 0-0 26-60 3F0	3-7 2-6 1-6 0-0 2-2 0-2 1-2 0-0 1-1 0-1 0-0 12-35	0-0 0-0 2-4 0-0 0-0 0-0 0-0 0-0 0-0 0-0 0-0 0-0 0	0 0 0 0 0 0 0 0 0 0 0 0 0 0 0 0 0 0 0	5 2 5 2 1 4 1 0 0 0 0 3 27 Headball ast FG;	5 2 8 2 1 4 1 0 0 0 0 0 4 32 <i>Rebour</i>	0 0 0 1 0 0 1 1 1 4 2 0 0 9 9 9	3 2 4 1 0 0 1 0 2 0 0 0 18	2 0 2 1 0 1 6 1 0 0 1 0 0		1 0 3 0 0 0 0 0 0 0 0 0 0 0 0	29 29 25 14 8 10 22 3 10 15 1	-14 -12 -12 4 -7 1 -25 -10 -4 -17
24 30 00 11 12 23 25 31 Shoc Peri 1st	HART, HAKIM SCOTT, DONTA SMITH, GALIN DOCKERY, MARC GRAHAM III, JAM MORSELL, DARR MONA, REESE SMART, AQUAN HAMILTON, JAIRU REVAZ, ARNAUD TEAM TOTALS Marg By Period od FG Half 11-28	ES YL IS <u>FG%</u> 39%	G G F F G F G G F G	11 10 13 0 8 0 3 0 3 2 0 67 67 3FG 4-16	4-8 4-9 5-15 0-2 3-3 0-2 1-4 0-0 1-1 1-2 0-0 26-60 3FO 25	3-7 2-6 1-6 0-0 2-2 0-2 1-2 0-0 1-1 0-1 0-0 12-35 3% FT % 0-0	0-0 0-0 2-4 0-0 0-0 0-0 0-0 0-0 0-0 0-0 0-0 0-0 0	0 0 3 0 0 0 0 0 0 0 0 0 0 0 0 0 0 0 0 0	5 2 5 2 1 4 1 0 0 0 0 3 27 Readball rG: 2 kiggest RG: 2	5 2 8 2 1 4 1 0 0 0 0 0 4 32 Rebour 2 nd-01: 2 nr.9-0	0 0 0 1 0 0 1 0 0 0 1 1 4 2 0 0 9 9 9 9 9	3 2 4 1 0 0 1 0 2 0 0 0 18 0	2 0 2 1 0 1 6 1 0 0 1 0 0 1 0 16		1 0 3 0 0 0 0 0 0 0 0 0 0 0 0	29 29 25 14 8 10 22 3 10 15 1	-14 -12 -12 4 -7 1 -25 -10 -4 -17
24 30 00 11 12 23 25 31 Shoc Peri 1st 2nd	HART, HAKIM SCOTT, DONTA SMITH, GALIN DOCKERY, MARC GRAHAM III, JAM MORSELL, DARR MONA, REESE SMART, AQUAN HAMILTON, JAIRU REVAZ, ARNA TOTALS TOTALS TOTALS	ES YL IS FG%	G G F F G F G G G F G	11 10 13 0 8 0 3 0 3 2 0 67 67 3FG	4-8 4-9 5-15 0-2 3-3 0-2 1-4 0-0 1-1 1-2 0-0 26-60 3F0	3-7 2-6 1-6 0-0 2-2 0-2 1-2 0-0 1-1 0-1 0-1 0-0 12-35 3% FT % 0-0 % 3-6	0-0 0-0 2-4 0-0 0-0 0-0 0-0 0-0 0-0 0-0 0-0 0-0 0	0 0 3 0 0 0 0 0 0 0 0 0 0 0 0 0 0 0 0 0	5 2 5 2 1 4 1 0 0 0 0 3 27 Headball ast FG;	5 2 8 2 1 4 1 0 0 0 0 4 32 Rebour 2nd-01: un: 9-0 ad; By	0 0 0 1 0 0 1 0 0 0 1 1 4 2 0 0 0 9 9 9 9 9 9 9 9 10011 10011100000000	3 2 4 1 0 0 1 0 2 0 0 0 18 0	2 0 2 1 0 1 6 1 0 0 1 0 0 1 0 16		1 0 3 0 0 0 0 0 0 0 0 0 0 0 0	29 29 25 14 8 10 22 3 10 15 1	-14 -12 -12 -12 -7 1 -7 1 -25 -10 -4 -17
24 30 00 01 11 23 25 31 1st 2nd Ga	HART, HAKIM SOUTL, DONTA SMITH, GALIN DOCKERY, MARC GRAHAM III, JAM MORSELL, DARR MONA, RESS SMART, AOUAN HAMILTON, JAIRI REVAZ, ARNAUD TOTALS Wing to Parico of Half 15-32 me 26-60	ES YL IS FG% <u>39%</u> 47% 43.3%	G G F F G G G F G G F G G F I I I I I I	111 100 133 00 33 00 37 67 67 67 67 67 67 67 67 67 6	4-8 4-9 5-15 0-2 3-3 0-2 1-4 0-0 1-1 1-2 0-0 26-60 3FC 25 42	3-7 2-6 1-6 0-0 2-2 0-2 1-2 0-0 1-1 0-1 0-1 0-0 12-35 3% FT % 0-0 % 3-6	0-0 0-0 2-4 0-0 0-0 0-0 0-0 0-0 0-0 0-0 0-0 0-0 0	0 0 3 0 0 0 0 0 0 0 0 0 0 0 0 0 0 0 0 0	5 2 5 2 1 4 1 0 0 0 0 0 3 27 Headball ast FG: : iggest R argest le echnical	5 2 8 2 1 4 1 0 0 0 0 4 32 Rebour 2nd-01: un: 9-0 ad; By	0 0 0 1 0 0 1 1 0 0 1 1 1 4 2 0 0 0 9 9 9 0 0 9 9 10 at 10 a	3 2 4 1 0 0 1 0 2 0 0 0 18 0	2 0 2 1 0 1 6 1 0 0 1 0 0 1 0 0 1 6 1 6 1 0 0 1 1 8 51		1 0 3 0 0 0 0 0 0 0 0 0 0 0 0	29 29 25 14 8 10 22 3 10 15 1 197	-14 -12 -12 -12 -7 1 -7 1 -25 -10 -4 -17
24 30 00 01 11 23 25 31 1st 2nd Ga	HART, HAKIM SMITH, GALIN SMITH, GALIN DOCKERY, MARC GRAHAM III, JAM MORSELL, DARR MONA, REESE SMART, AQUAN MONA, REESE SMART, AQUAN HAMILTON, JAIR TEAM TOTALS MINING PARA TOTALS MINING PARA TOTALS MINING PARA TOTALS MINING PARA TOTALS MINING PARA TOTALS MINING PARA TOTALS MINING PARA TOTALS	ES YL IS FG% <u>39%</u> 47% 43.3%	G G F F G G G F G G F G G F I I I I I I	111 100 133 00 33 00 37 67 67 67 67 67 67 67 67 67 6	4-8 4-9 5-15 0-2 3-3 0-2 1-4 0-0 1-1 1-2 0-0 26-60 3FC 255 42 34.3 Score IWA	3-7 2-6 1-6 0-0 2-2 0-2 1-2 0-0 1-1 0-1 0-1 0-0 12-35 3% FT % 0-0 % 3-6 1st 44	0-0 0-0 2-4 0-0 0-0 0-0 0-0 0-0 0-0 0-0 0-0 0-0 0	0 0 3 0 0 0 0 0 0 0 0 0 0 0 0 0 0 0 0 0	5 2 5 2 4 1 0 0 0 0 0 0 0 0 0 0 0 0 0 0 0 0 3 27	5 2 8 2 1 4 1 0 0 0 0 0 0 0 4 32 Rebour 2 8 7 0 0 0 0 0 0 0 0 0 0 0 0 0 0 0 0 0 0	0 0 0 1 0 0 1 1 0 0 1 1 4 2 0 0 9 9 9 0 0 9 9 0 0 9 9 0 0 1 0 1 0 0 1 0 0 0 1 0 0 0 1 0 0 0 1 0 0 0 0 0 0 0 0 0 0 1 0	3 2 4 1 0 0 1 0 2 0 0 0 18 0	2 0 2 1 0 1 6 1 0 0 1 0 0 1 0 0 1 6 1 6 1 6 1	0 0 0 0 0 0 0 0 0 0 0 0 0 0 0 0 0 0 0	1 0 3 0 0 0 0 0 0 0 0 0 0 0 0 0 0 0 0 0	29 29 25 14 8 10 22 3 10 15 1 197	-21 -14 -1 -12 4 -7 1 -25 -10 -4 -17 -2
24 30 00 01 11 12 23 25 31 1st 2nd Ga Offic Starl	HART, HAKIM SCOTT, DONTA SMITH, GALIN DOCKERY, MARC GRAHAM III, JAM MORSELL, DARR MONA, RESS SMART, AOUAN HAMILTON, JAIRI REVAZ, ARNAUD TOTALS Way to Pariot May to Pariot May to Pariot Pariot Martin 15-32 me <u>Case</u> Meter Case Case Meter Case Case Case Case Case Case Case Case	ES YL IS FG% <u>39%</u> 47% 43.3%	G G F F G G G F G G F G G F I I I I I I	111 100 133 00 33 00 37 67 67 67 67 67 67 67 67 67 6	4-8 4-9 5-15 0-2 3-3 0-2 1-4 0-0 1-1 1-2 0-0 26-60 3FC 25 42 34.3 Score	3-7 2-6 1-6 0-0 2-2 0-2 1-2 0-0 1-1 0-1 0-0 12-35 3% FT 3% FT 3% FT 3% 3-6 % 3-6 % 3-6	0-0 0-0 2-4 0-0 0-0 0-0 0-0 0-0 0-0 0-0 0-0 0-0 0	0 0 0 0 0 0 0 0 0 0 0 0 0 0	5 2 5 2 5 2 1 4 1 0 0 0 0 0 3 7 7 1 1 1 1 1 1 1 1 1 1 1 1 1 1 1 1 1	5 2 8 2 1 4 1 0 0 0 0 0 0 4 32 Rebours 9-0 9-0 9-0 9-0 9-0 9-0 9-0 9-0 9-0 9-0	0 0 0 0 1 0 0 1 1 1 4 2 0 0 0 9 9 9 9 9 0 0 9 9 0 0 0 0 0 1 1 0 0 0 0	3 2 4 1 0 0 1 0 2 0 0 0 18 0	2 0 2 1 0 1 6 1 0 0 1 0 0 1 0 0 1 6 1 6 1 6 1	0 0 0 0 0 0 0 0 0 0 0 0 0 0 0 0 0 0 0	1 0 3 0 0 0 0 0 0 0 0 0 0 0 0 0 0 0 0 0	29 29 25 14 8 10 22 3 10 0 5 1 197	-14 -12 -12 4 -7 1 -25 -10 -4 -17
24 30 00 01 11 12 23 25 31 1st 2nd Ga Offic Starl	HART, HAKIM SKOTT, DONTA SMITH, GALIN DOCKERY, MARC GRAHAM III, JAM MORASELL, DARR MONA, REESE SMART, AQUAN MONA, REESE SMART, AQUAN HAMILTON, JAIR TEAM TOTALS Mag By Portor Total TEAM TOTALS Mag Construction Total TEAM TOTALS Mag Construction Total TEAM Total TeAM Total Total TeAM Total TeAM Total TeAM Total TeAM Total Total TeAM Total TeAM Total TeAM Total Total TeAM Total Total TeAM Total Tot	ES YL IS FG% <u>39%</u> 47% 43.3%	G G F F G G G F G G F G G F I I I I I I	111 10 13 0 8 0 3 2 0 0 3 7 67 67 67 67 67 67 67 67 67 67 67 67 6	4-8 4-9 5-15 0-2 3-3 0-2 1-4 0-0 1-1 1-2 0-0 26-60 3FC 2 26 42 34.3 Score IWA UMD	3-7 2-6 1-6 0-0 2-2 0-2 1-2 0-0 1-1 0-0 12-35 3% FT 3% 0-0 % 3-6 1st 44 26	0-0 0-0 2-4 0-0 0-0 0-0 0-0 0-0 0-0 0-0 0-0 0-0 0	0 0 3 0 0 0 0 0 0 0 0 0 0 0 0 0 0 0 0 0	5 2 5 2 1 1 4 1 0 0 0 3 27 leadball sat FG:: 1 leadball Pointial P	5 2 8 2 1 4 1 0 0 0 0 0 4 32 Rebours 9-0 8 32 Rebours 9-0 8 32 8 9 7 50 15 10 10 10 10 10 10 10 10 10 10 10 10 10	0 0 0 0 1 0 0 0 1 1 4 2 0 0 0 9 9 9 0 0 9 9 0 0 0 0 0 1 1 0 0 0 0	3 2 4 1 0 0 1 0 2 0 0 0 18 0	2 0 2 1 0 1 6 1 0 0 1 0 0 1 0 0 1 6 1 6 1 6 1	0 0 0 0 0 0 0 0 0 0 0 0 0 0 0 0 0 0 0	1 0 3 0 0 0 0 0 0 0 0 0 0 0 0 0 0 0 0 0	29 29 25 14 8 10 22 3 10 15 1 197	-14 -12 -12 -12 -7 1 -7 1 -25 -10 -4 -17
24 30 00 01 11 12 23 25 31 Shoc Peri Shoc Gam Office Starl	HART, HAKIM SCOTT, DONTA SMITH, GALIN DOCKERY, MARC GRAHAM III, JAM MORSELL, DARR MONA, RESS SMART, AOUAN HAMILTON, JAIRI REVAZ, ARNAUD TOTALS Way to Pariot May to Pariot May to Pariot Pariot Martin 15-32 me <u>Case</u> Meter Case Case Meter Case Case Case Case Case Case Case Case	ES YL IS FG% <u>39%</u> 47% 43.3%	G G F F G G G F G G F G G F I I I I I I	111 10 13 0 8 0 3 0 3 2 0 0 3 2 0 0 3 7 6 7 4 16 3 -19 2 -35	4-8 4-9 5-15 0-2 3-3 0-2 1-4 0-0 1-1 1-2 0-0 26-60 3FC 2 26 42 34.3 Score IWA UMD	3-7 2-6 1-6 0-0 2-2 0-2 1-2 0-0 1-1 0-0 1-1 0-0 12-35 3% FT 3% 0-0 % 3-6 % 3-6 % 3-6 % 3-6 % 3-6 % 3-6 % 3-6 % 3-6 % 3-6 % 3-6 14 26 % 3-6 14 12-35 % 3-6 %	0-0 0-0 2-4 0-0 0-0 0-0 0-0 0-0 0-0 0-0 0-0 0-0 0	0 0 3 0 0 0 0 0 0 0 0 0 0 0 0 0 0 0 0 0	5 2 5 2 1 4 1 4 1 0 0 0 0 0 3 27 27 27 27 27 27 27 27 27 27 27 27 27	5 2 8 2 1 4 1 0 0 0 0 0 0 4 32 Rebours 9-0 9-0 9-0 9-0 9-0 9-0 9-0 9-0 9-0 9-0	0 0 0 0 1 0 0 0 1 1 4 2 0 0 0 9 9 9 0 0 9 9 0 0 0 0 0 1 1 0 0 0 0	3 2 4 1 0 0 1 0 2 0 0 0 18 0	2 0 2 1 0 1 6 1 0 0 1 0 0 1 0 0 1 6 1 0 0 1 1 6 1 5 1	0 0 0 0 0 0 0 0 0 0 0 0 0 0 0 0 0 0 0	1 0 3 0 0 0 0 0 0 0 0 0 0 0 0 0 0 0 0 0	29 29 25 14 8 10 22 3 10 15 1 197	-1+ -1: -1: -2: -1: -1: -1: -1:

Game 13 - #5 Iowa 86, #16 Minnesota 71

Game 14 - #5 Iowa 96, Northwestern 73

			Jai	nuary 1		Game To	n esota otals F Carver-H	inal Sta	tistic		wa Ci	ity				1	Ê	6
	nesota	171																
No.	Player			C S	Pts 10	FG 3-10	3FG 1-1	FT 3-6	OR	DR	TR	PF 4	A 1	<u>то</u>	Blk	Sti	Min	+/-
00		IS, LIAM		G	10	3-10	3-11	3-6 0-0	3	3	6	4	1	2	2	0	30 34	-11
11				G	13	3-7	2-5	5-6	2	6	4	4	3	2	0	2	26	-24
11 22	GACH,	HEUR, GAI	05	G	13	3-7	2-5	0-0	1	0 1	2	2	3	1	0	0	26	-4
22				F	12	6-9	0-1	0-0		7	2	2		1		2	30	-12
		ON, BRAN	DON						1				1		0			
01		MS, TRE'		G	7	2-4	2-3	1-2	1	4	5	1	2	1	0	1	14	-2
04		URN, JR.,	JAMAL	G	7	2-8	1-5	2-2	0	0	0	1	2	0	0	0	16	-3
24	CURRY			F	0	0-1	0-0	0-0	2	0	2	2	1	0	0	1	9	-4
35	IHNEN,	ISAIAH		F	2	1-3	0-2	0-0	1	0	1	1	0	0	0	0	10	-8
	TEAM								1	1	2	0		0				
	TOTALS	5			71	25-71	10-34	11-16	12	24	36	17	15	7	2	7	198	
Shoot Perio 1st H 2nd	Half	rg 13-36 12-35	FG% 36% 34%	3FG 4-17 6-17	7	3FG% 24% 35%	FT 7-10 4-6)% 1%	Deadball Last FG: Biggest F Largest le Technicai	2nd-02 Run: 8-0 aad: Bv	:17 2 at 1:		34				
Gan	ne	25-71	35.2%	10-34	4	29.4%	11-16	68.8	%	recrimical	rouis:	None.						
No.	A 86 Player			s	Pts	FG	3FG	FT	OR	DR	TR	PF	А	то	Blk	Sti	Min	+/-
03		NON, JOR	.DAN	G	19	5-8	4-7	5-6	0	7	7	1	14	0	0	0	36	21
05	FREDR			G	2	1-4	0-1	0-0	0	2	2	1	2	0	0	1	25	20
10		AMP, JOE		G	20	7-9	3-3	3-4	0	6	6	1	2	3	0	0	35	15
30		FERY, CO	NNOR	G	3	1-2	1-1	0-1	0		1						19	
55	GARZA			С						1		4	2	0	0	2		7
01		AINT, JOE			33		1-2	6-8	0	5	5	2	3	2	1	0	34	21
				G	2	1-3	0-0	0-0	0	5	5 0	2	3 2	2	1	0	34 7	21 -3
02		, JACK		G	2	1-3 1-4	0-0 0-0	0-0 1-2	0	5 0 9	5 0 10	2 2 0	3 2 2	2 1 1	1 0 1	000000000000000000000000000000000000000	34 7 17	21 -3 7
02 15	MURRA	Y, KEEGA	N	G F F	2 3 0	1-3 1-4 0-1	0-0 0-0 0-0	0-0 1-2 0-0	0 0 1 2	5 0 9 2	5 0 10 4	2 2 0 3	3 2 2 0	2 1 1 3	1 0 1 0	0 0 0	34 7 17 11	21 -3 7 -11
02 15 20	MURRA	Y, KEEGAI Y, KRIS		G F F	2 3 0	1-3 1-4 0-1 0-0	0-0 0-0 0-0 0-0	0-0 1-2 0-0 0-0	0 0 1 2 0	5 0 9 2 0	5 0 10 4 0	2 2 0 3 0	3 2 2 0	2 1 1 3 0	1 0 1 0 0	0 0 0 0	34 7 17 11 1	21 -3 7 -11 0
02 15 20	MURRA MURRA MCCAF	Y, KEEGA		G F F	2 3 0	1-3 1-4 0-1	0-0 0-0 0-0	0-0 1-2 0-0	0 0 1 2 0 1	5 0 9 2 0 3	5 0 10 4 0 4	2 2 0 3 0 1	3 2 2 0	2 1 3 0 0	1 0 1 0	0 0 0	34 7 17 11	21 -3 7 -11
02 15 20	MURRA MURRA MCCAF TEAM	Y, KEEGAI Y, KRIS FERY, PAT		G F F	2 3 0 0 4	1-3 1-4 0-1 0-0 2-5	0-0 0-0 0-0 0-0 0-0	0-0 1-2 0-0 0-0 0-0	0 0 1 2 0 1	5 0 9 2 0 3 1	5 0 10 4 0 4 2	2 2 0 3 0 1	3 2 2 0 0 0	2 1 3 0 0 0	1 0 1 0 0	0 0 0 0	34 7 17 11 1 14	21 -3 7 -11 0
02 15 20	MURRA MURRA MCCAF	Y, KEEGAI Y, KRIS FERY, PAT		G F F	2 3 0 0 4	1-3 1-4 0-1 0-0 2-5	0-0 0-0 0-0 0-0	0-0 1-2 0-0 0-0	0 0 1 2 0 1	5 0 9 2 0 3	5 0 10 4 0 4	2 2 0 3 0 1	3 2 2 0	2 1 3 0 0	1 0 1 0 0	0 0 0 0	34 7 17 11 1	21 -3 7 -11 0
02 15 20 22 Shoot	MURRA MURRA MCCAF TEAM TOTALS	Y, KEEGAI Y, KRIS FERY, PAT	RICK	G F F F	2 3 0 4 86	1-3 1-4 0-1 0-0 2-5 31-56	0-0 0-0 0-0 0-0 0-0 9-14	0-0 1-2 0-0 0-0 0-0 15-21	0 0 1 2 0 1 1 5	5 0 9 2 0 3 1 36 Deadball	5 0 10 4 0 4 2 41 Reboun	2 2 0 3 0 1 0 15 nds: 2,	3 2 0 0 0 2 7	2 1 3 0 0 0	1 0 1 0 0	0 0 0 0	34 7 17 11 1 14	21 -3 7 -11 0
02 15 20 22 Shoot Perio	MURRA MURRA MCCAF TEAM TOTALS	Y, KEEGAI Y, KRIS FERY, PAT 5 7 7 7 7 7 8	FICK	G F F F S	2 3 0 4 86	1-3 1-4 0-1 0-0 2-5 31-56 3FG%	0-0 0-0 0-0 0-0 0-0 9-14	0-0 1-2 0-0 0-0 0-0 15-21	0 0 1 2 0 1 1 5	5 0 9 2 0 3 1 36 Deadball Last FG:	5 0 10 4 0 4 2 41 Rebound 2nd-00	2 2 0 3 0 1 0 15 nds: 2,	3 2 0 0 0 2 7	2 1 3 0 0 0	1 0 1 0 0	0 0 0 0	34 7 17 11 1 14	21 -3 7 -11 0
02 15 20 22 Shoot Perio	MURRA MURRA MCCAF TEAM TOTALS	Y, KEEGAI Y, KRIS FERY, PAT 3 2 ^{2d} FG 14-32	FICK FG% 44%	G F F F 5-8	2 3 0 4 86	1-3 1-4 0-1 2-5 31-56 3FG% 63%	0-0 0-0 0-0 0-0 9-14 FT 6-7	0-0 1-2 0-0 0-0 0-0 15-21	0 0 1 2 0 1 1 5 5	5 0 9 2 0 3 1 36 Deadball Last FG: Biggest F	5 0 10 4 0 4 2 41 2 8-00 2nd-00 2nd-00 2nr: 8-0	2 0 3 0 1 0 15 nds: 2,	3 2 0 0 0 0 27	2 1 3 0 0 0 10	1 0 1 0 0	0 0 0 0	34 7 17 11 1 14	21 -3 7 -11 0
02 15 20 22 Shoot Perio 1st H 2nd	MURRA MURRA MCCAF TEAM TOTALS ting By Period Half Half	Y, KEEGAI Y, KRIS FERY, PAT 5 7 ^d FG 14-32 17-24	FRICK FG% 44% 71%	G F F F 3FG 5-8 4-6	2 3 0 4 86	1-3 1-4 0-1 2-5 31-56 3FG% 63% 67%	0-0 0-0 0-0 0-0 9-14 FT 6-7 9-14	0-0 1-2 0-0 0-0 0-0 0-0 15-21	0 0 1 2 0 1 1 1 5 5	5 0 9 2 0 3 1 36 Deadball Last FG:	5 0 10 4 0 4 2 41 <i>Reboun</i> 2nd-00 2nd-00 2nd-80 2nd 2nd 2nd 2nd 2nd-80 2nd 2nd 2nd-80 2nd 2nd 2nd 2nd 2nd 2nd 2n	2 0 3 0 1 0 15 15	3 2 0 0 0 0 27	2 1 3 0 0 0 10	1 0 1 0 0	0 0 0 0	34 7 17 11 1 14	21 -3 7 -11 0
02 15 20 22 Shoot Perio 1st H 2nd Gan	MURRA MURRA MCCAF TEAM TOTALS ting By Period Half Half Half me	Y, KEEGAI Y, KRIS FERY, PAT 3 2 ^{2d} FG 14-32	FICK FG% 44%	G F F F 5-8	2 3 0 4 86	1-3 1-4 0-1 2-5 31-56 <u>3FG%</u> 63% 67% 64.3%	0-0 0-0 0-0 0-0 9-14 FT 6-7 9-14 15-21	0-0 1-2 0-0 0-0 0-0 15-21 15-21	0 0 1 2 0 1 1 5 5 5 %	5 0 9 2 0 3 1 36 Deadball Last FG: Biggest F Biggest F Largest k Technical	5 0 10 4 0 4 2 41 2 41 8-C 2nd-00 Run: 8-C 2nd-00 Run: 8-C 2nd-00 Run: 8-C 2nd-00 Run: 8-C 2nd-00 Run: 8-C	2 0 3 0 1 0 15 18 at : None.	3 2 0 0 0 0 27	2 1 3 0 0 0 10	1 0 1 0 0 0	0 0 0 0 0 3	34 7 17 11 1 14 198	21 -3 7 -11 0
02 15 20 22 Shoot Perio 1st H 2nd Game	MURRA MURRA MCCAF TEAM TOTALS ting By Period Half Half me e Notes:	Y, KEEGAI Y, KRIS FERY, PAT 5 14-32 17-24 31-56	FG% 44% 71% 55.4%	G F F F 5-8 4-6 9-14	2 3 0 4 86	1-3 1-4 0-1 2-5 31-56 3FG% 63% 67% 64.3% Score	0-0 0-0 0-0 0-0 0-0 9-14 FT 6-7 9-14 15-21 1st	0-0 1-2 0-0 0-0 0-0 15-21 15-21 F 80 64 71.4 2nd	0 0 1 2 0 1 1 5 5 5 %	5 0 9 2 0 3 1 36 Deadball Last FG: Biggest k FG: Biggest k Technical	5 0 10 4 0 4 2 41 2 41 8-0 2 ad: By I Fouls: bints fr	2 0 3 0 1 0 15 18 at 1 None.	3 2 0 0 0 0 27	2 1 3 0 0 0 10	1 0 1 0 0 0 2	0 0 0 0 0 3	34 7 17 11 1 14 198	21 -3 7 -11 0
02 15 20 22 Shoot Perio 1st H 2nd Game Officie	MURRA MURRA MCCAF TEAM TOTALS ting By Period Half Half me e Notes:	Y, KEEGAI Y, KRIS FERY, PAT 5 7 ^d FG 14-32 17-24	FG% 44% 71% 55.4%	G F F F 5-8 4-6 9-14	2 3 0 4 86	1-3 1-4 0-1 0-0 2-5 31-56 3FG% 63% 67% 64.3% Score MIN	0-0 0-0 0-0 0-0 0-0 9-14 FT 6-7 9-14 15-21 1st 37	0-0 1-2 0-0 0-0 0-0 15-21 F 86 64 71.4 2nd 34	0 0 1 2 0 1 1 5 5 5 5 % 7 1	5 0 9 2 0 3 1 36 Deadball Last FG: Biggest F Largest k Technical	5 0 10 4 2 41 2nd-00 8-0 8-0 8-0 8-0 8-0 8-0 8-0 8-0 8-0	2 2 0 3 0 1 0 15 15 18 at : None.	3 2 0 0 0 0 27	2 1 3 0 0 0 10	1 0 1 0 0 0 2 MIN 20	0 0 0 0 0 3	34 7 17 11 14 198	21 -3 7 -11 0
02 15 20 22 Shoot Perio 1st H 2nd Game Officie Attend	MURRA MURRA MCCAF TEAM TOTALS ting By Paning Half Half Half ne e Notes: als: Larry Sc dance: 569	Y, KEEGAI Y, KRIS FERY, PAT 5 7 7 7 7 7 7 7 7 7 7 7 7 7 7 7 7 7 7	FG% 44% 71% 55.4%	G F F F 5-8 4-6 9-14	2 3 0 4 86	1-3 1-4 0-1 2-5 31-56 3FG% 63% 67% 64.3% Score	0-0 0-0 0-0 0-0 0-0 9-14 FT 6-7 9-14 15-21 1st	0-0 1-2 0-0 0-0 0-0 15-21 15-21 F 80 64 71.4 2nd	0 0 1 2 0 1 1 5 5 5 %	5 0 9 2 0 3 1 36 Decadball Last FG: Biggest F Largest k Technical	5 0 10 4 2 41 2nd-00 sad: By I Fouls: bints fr the Pa f Turns	2 2 0 3 0 1 0 15 15 18 at : None.	3 2 0 0 0 0 27	2 1 3 0 0 0 10	1 0 1 0 0 0 2 MIN 20 12	0 0 0 0 0 3	34 7 17 11 14 198 U-I <u>34</u> 6	21 -3 7 -11 0
02 15 20 22 Shoot Perio 1st H 2nd Game Game Start	MURRA MURRA MCCAF TEAM TOTALS ting By Period d Half Half Half me	Y, KEEGAI Y, KRIS FERY, PAT 3 14-32 17-24 31-56 irotto, Courtne PM ET MET	FG% 44% 71% 55.4%	G F F F 5-8 4-6 9-14	2 3 0 4 86	1-3 1-4 0-1 0-0 2-5 31-56 3FG% 63% 67% 64.3% Score MIN U-I	0-0 0-0 0-0 0-0 0-0 9-14 FT 6-7 9-14 15-21 15-21 157 39	0-0 1-2 0-0 0-0 0-0 15-21 F 86 64 71.4 2nd 34 47	0 0 1 2 0 1 1 5 5 5 5 % 7 1	5 0 9 2 0 3 1 36 Deeadball Last FG: Biggest k Largest k Technical	5 0 10 4 2 41 2nd-00 8-0 8-0 8-0 8-0 8-0 8-0 8-0 8-0 8-0	2 2 0 3 0 1 1 0 15 15 18 at : None.	3 2 0 0 0 0 27	2 1 3 0 0 0 10	1 0 1 0 0 0 2 MIN 20	0 0 0 0 0 3	34 7 17 11 14 198	21 -3 7 -11 0

			lanuar	y 17	, 2021 a	at Welsh	Ryan A	rena	- Evan	ston						Δ.	
lov	va 96 Plaver		s	Pts	FG	3FG	FT	OR	DR	TR	PF	А	то	Blk	Stl	Min	Ξ.
03	BOHANNON, JO	RDAN	Ğ	11	4-7	3-5	0-0	0	4	4	1	4	0	0	0	25	2
05	FREDRICK, CJ		G	13	4-7	3-6	2-2	0	1	1	0	3	0	0	0	23	1
10	WIESKAMP, JOE		G	16	6-10	2-3	2-4	1	3	4	2	3	0	0	0	27	2
30	MCCAFFERY, CO	ONNOR	G	3	1-2	0-1	1-2	2	2	4	3	4	0	0	0	23	2
55	GARZA, LUKA		С	17	7-12	1-3	2-2	0	10	10	1	2	2	2	0	24	1
00	BAER, MICHAEL		F	0	0-0	0-0	0-0	0	0	0	1	0	0	0	0	2	
01	TOUSSAINT, JO	E	G	5	1-3	0-0	3-4	1	4	5	3	3	3	0	1	13	
02	NUNGE, JACK		F	12	3-5	1-2	5-6	0	1	1	0	0	1	0	0	17	1
04	ULIS, AHRON		G	2	0-0	0-0	2-2	0	0	0	1	0	0	0	0	4	
11	PERKINS, TONY		G	4	2-2	0-0	0-0	0	0	0	0	0	0	0	0	6	
13	ASH, AUSTIN		G	0	0-2	0-2	0-0	0	0	0	0	0	0	0	0	2	
15	MURRAY, KEEG.	AN	F	8	4-4	0-0	0-0	2	5	7	2	2	3	2	1	16	1
20	MURRAY, KRIS		F	0	0-1	0-1	0-0	0	0	0	0	0	0	0	0	3	
22	MCCAFFERY, PA	ATRICK	F	5	1-2	0-1	3-4	0	1	1	0	1	0	2	0	13	
	TEAM							1	2	3	0		0				
	TOTALS			96	33-57	10-24	20-26	7	33	40	14	22	9	6	2	198	
Peri	oting By Period od FG	FG%	3F	з	3FG%	FT	FI		eadball . ast FG: 1			2					
1st	Half 19-31	61%	6-1	2	50%	5-6	83	% в	liggest R	un: 13-	0						
2nd	I Half 14-26	54%	4-1	2	33%	15-20	75		argest le echnical			2nd-0;	2:37				
Ga	me 33-57	57.9%	10-2	4 ·	41.7%	20-26	76.9	%	ecrinical	i ouis.	NOTIO.						
No	rthwestern 73																
	Player		S	Pts	FG	3FG	FT	OR	DR	TR	PF	А	то	Blk	Stl	Min	
	BUIE, BOO		G	12	4-11				2	2	2	1	3	0	0	23	
00						4-8	0-0	0									μ,
00 01	AUDIGE, CHASE		G	6	3-7	0-3	0-2	0	1	1	4	0	1	0	1	20	- 1
00 01 10	KOPP, MILLER		G	6 8	3-7 3-8	0-3 0-3	0-2 2-2	0	1 0	1	4	3	0	0	1	29	
00 01 10 22			G F F	6 8 16	3-7 3-8 7-12	0-3 0-3 0-2	0-2 2-2 2-2	0 1 3	1	1 9	4 2 4	3	0	0		29 30	1.44
00 01 10 22 31	KOPP, MILLER NANCE, PETE BERAN, ROBBIE		G F F	6 8 16 4	3-7 3-8 7-12 2-7	0-3 0-3 0-2 0-5	0-2 2-2 2-2 0-0	0 1 3 0	1 0 6 4	1 9 4	4 2 4 3	3 5 1	0 1 0	0 1 0	1 1 0	29 30 15	1.4.4.1.2
00 01 10 22 31 02	KOPP, MILLER NANCE, PETE BERAN, ROBBIE GREER, RYAN		G F F G	6 8 16 4 10	3-7 3-8 7-12 2-7 3-5	0-3 0-3 0-2 0-5 3-3	0-2 2-2 2-2 0-0 1-2	0 1 3 0 1	1 0 6 4 0	1 9 4 1	4 2 4 3 1	3 5 1 6	0 1 0 0	0 1 0 0	1 1 0 0	29 30 15 17	1. 1. 1. 1.
00 01 10 22 31 02 03	KOPP, MILLER NANCE, PETE BERAN, ROBBIE GREER, RYAN BERRY, TY		G F F F G G	6 8 16 4 10 5	3-7 3-8 7-12 2-7 3-5 2-7	0-3 0-3 0-2 0-5 3-3 1-6	0-2 2-2 2-2 0-0 1-2 0-0	0 1 3 0 1 0	1 0 6 4 0	1 9 4 1	4 2 4 3 1 0	3 5 1 6 1	0 1 0 0	0 1 0 0	1 1 0 0	29 30 15 17 22	1.4.4.1
00 01 10 22 31 02 03 11	KOPP, MILLER NANCE, PETE BERAN, ROBBIE GREER, RYAN		G F F F G G G	6 8 16 4 10 5 9	3-7 3-8 7-12 2-7 3-5 2-7 2-5	0-3 0-3 0-2 0-5 3-3 1-6 1-3	0-2 2-2 2-2 0-0 1-2 0-0 4-4	0 1 3 0 1 0 0	1 0 6 4 0 1 6	1 9 4 1 1 6	4 2 4 3 1 0 3	3 5 1 6 1	0 1 0 0 0	0 1 0 0 1 0	1 1 0 0 0	29 30 15 17 22 28	1. 12. 12. 1
00 01 10 22 31 02 03 11 15	KOPP, MILLER NANCE, PETE BERAN, ROBBIE GREER, RYAN BERRY, TY		G F F F G G G C	6 8 16 4 10 5 9 2	3-7 3-8 7-12 2-7 3-5 2-7 2-5 1-3	0-3 0-3 0-2 0-5 3-3 1-6 1-3 0-0	0-2 2-2 2-2 0-0 1-2 0-0 4-4 0-0	0 1 3 0 1 0 0 0	1 0 4 0 1 6 0	1 9 4 1 1 6 0	4 2 4 3 1 0 3 2	3 5 1 6 1 1	0 1 0 0 0 1	0 1 0 0 1 0 0	1 1 0 0 0 0 0	29 30 15 17 22 28 12	1.44
00 01 10 22 31 02 03 11 15	KOPP, MILLER NANCE, PETE BERAN, ROBBIE GREER, RYAN BERRY, TY GAINES, ANTHO	DNY	G F F F G G G	6 8 16 4 10 5 9	3-7 3-8 7-12 2-7 3-5 2-7 2-5	0-3 0-3 0-2 0-5 3-3 1-6 1-3	0-2 2-2 2-2 0-0 1-2 0-0 4-4	0 1 3 0 1 0 0	1 0 6 4 0 1 6	1 9 4 1 1 6	4 2 4 3 1 0 3	3 5 1 6 1	0 1 0 0 0	0 1 0 0 1 0	1 1 0 0 0	29 30 15 17 22 28	1. 12. 12. 1
00 01 10 22 31 02 03 11 15	KOPP, MILLER NANCE, PETE BERAN, ROBBIE GREER, RYAN BERRY, TY GAINES, ANTHO YOUNG, RYAN NICHOLSON, M/ TEAM	DNY	G F F F G G G C	6 8 16 4 10 5 9 2	3-7 3-8 7-12 2-7 3-5 2-7 2-5 1-3	0-3 0-3 0-2 0-5 3-3 1-6 1-3 0-0	0-2 2-2 2-2 0-0 1-2 0-0 4-4 0-0	0 1 3 0 1 0 0 0	1 0 4 0 1 6 0	1 9 4 1 1 6 0	4 2 4 3 1 0 3 2	3 5 1 6 1 1	0 1 0 0 0 1	0 1 0 0 1 0 0	1 1 0 0 0 0 0	29 30 15 17 22 28 12	1. 12. 12. 1
No. 00 01 10 22 31 02 03 11 15 34	KOPP, MILLER NANCE, PETE BERAN, ROBBIE GREER, RYAN BERRY, TY GAINES, ANTHO YOUNG, RYAN NICHOLSON, M/	DNY	G F F F G G G C	6 8 16 4 10 5 9 2	3-7 3-8 7-12 2-7 3-5 2-7 2-5 1-3	0-3 0-3 0-2 0-5 3-3 1-6 1-3 0-0	0-2 2-2 2-2 0-0 1-2 0-0 4-4 0-0	0 1 3 0 1 0 0 0 0	1 0 4 0 1 6 0 0	1 9 4 1 1 6 0	4 2 4 3 1 0 3 2 1	3 5 1 6 1 1	0 1 0 0 1 0 1 0	0 1 0 0 1 0 0	1 1 0 0 0 0 0	29 30 15 17 22 28 12	
00 01 10 22 31 02 03 11 15 34	KOPP, MILLER NANCE, PETE BERAN, ROBBIE GREER, RYAN BERRY, TY GAINES, ANTHO YOUNG, RYAN NICHOLSON, M/ TEAM TOTALS	DNY	G F F F G G G C	6 8 16 4 10 5 9 2 1	3-7 3-8 7-12 2-7 3-5 2-7 2-5 1-3 0-0	0-3 0-3 0-2 0-5 3-3 1-6 1-3 0-0 0-0	0-2 2-2 2-2 0-0 1-2 0-0 4-4 0-0 1-2	0 1 3 0 1 0 0 0 0 1 0	1 6 4 0 1 6 0 0 1	1 9 4 1 1 6 0 1	4 2 4 3 1 0 3 2 1 0	3 5 1 6 1 1 1 0	0 1 0 0 1 0 0 0 0	0 1 0 1 0 0 0 0	1 1 0 0 0 0 0	29 30 15 17 22 28 12 2	
00 01 10 22 31 02 03 11 15 34 Shoc	KOPP, MILLER NANCE, PETE BERAN, ROBBIE GREER, RYAN BERRY, TY GAINES, ANTHO YOUNG, RYAN NICHOLSON, MA TEAM TOTALS	DNY ATTHEW	G F F F G G G C C	6 8 16 4 10 5 9 2 1 73	3-7 3-8 7-12 2-7 3-5 2-7 2-5 1-3 0-0 27-65	0-3 0-3 0-2 0-5 3-3 1-6 1-3 0-0 0-0 9-33	0-2 2-2 2-2 0-0 1-2 0-0 4-4 0-0 1-2 10-14	0 1 3 0 1 0 0 0 1 0 0 0 1 0 0 6	1 0 6 4 0 1 6 0 0 1 21	1 9 4 1 1 6 0 1 1 27 Rebour	4 2 4 3 1 0 3 2 1 0 22 22 mds: 1,	3 5 1 6 1 1 1 0 19	0 1 0 0 1 0 0 0 0	0 1 0 1 0 0 0 0	1 1 0 0 0 0 0	29 30 15 17 22 28 12 2	
00 01 10 22 31 02 03 11 15 34 Shoc Peri	KOPP, MILLER NANCE, PETE BERAN, ROBBIE GREER, RYAN BERRY, TY GAINES, ANTHO YOUNG, RYAN NICHOLSON, MA TEAM TOTALS	E ONY ATTHEW FG%	G F F F G G G C	6 8 16 4 10 5 9 2 1 73	3-7 3-8 7-12 2-7 3-5 2-7 2-5 1-3 0-0	0-3 0-3 0-2 0-5 3-3 1-6 1-3 0-0 0-0	0-2 2-2 2-2 0-0 1-2 0-0 4-4 0-0 1-2 10-14	0 1 3 0 1 0 0 0 1 0 0 0 1 0 0 6	1 0 4 0 1 6 0 0 1 21	1 9 4 1 1 6 0 1 1 1 27 Rebour	4 2 4 3 1 0 3 2 1 0 22 1 0 22 1 0 22 1 0 22 1 0 2 1 0 3 2 1 0 2 1 1 0 3 2 1 1 0 3 2 1 1 0 3 2 1 1 0 1 1 0 1 1 1 0 1 1 1 0 1 1 1 0 1 1 1 1 0 1 1 1 1 0 1	3 5 1 6 1 1 1 0 19	0 1 0 0 1 0 0 0 0	0 1 0 1 0 0 0 0	1 1 0 0 0 0 0	29 30 15 17 22 28 12 2	1. 2. 3. 1

2nd Half	12-32	38%	3-15	20%	9-12	7	5% Lar	gest lead: By 2 at 1st-19:14 hnical Fouls: None.		
Game	27-65	41.5%	9-33	27.3%	10-14	71.	4%	rinicar Pouls, None.		
Game Notes:				Score	1st	2nd	тот	Points from	IOW	NWU
Officials: Rob Ril	ey, Donnie Epp	ley, D.J. Carst	ensen	IOW	49	47	96	In the Paint	30	28
Start Time: 12:00	PM ET			NWU	37	36	73	Off Turns	12	9
Conference Gam	6;							2nd Chance	12	7
				IOW led for 3		d for 0:3	2.	Fast Break	11	11
				Game was tie Times tied: 3		hanges: S		Bench	36	27

Game 15 - Indiana 81, #4 Iowa 69

			Jar	nuary :		Game To	diana v otals F Carver-H	inal Sta	atistic		wa Ci	ty				1	Ê	6
	iana 81																	
No.	Player			s	Pts	FG	3FG	FT	OR	DR	TR	PF	A	TO	Blk	Stl	Min	+/-
01		M, ALJAMI		G	14	2-6	1-4	9-10	0	5	5	2	3	0	0	0	33	16
02		IN, ARMA	AN	G	11	3-10	2-4	3-4	0	6	6	4	1	3	0	2	37	8
10	PHINISE			G	18	6-12	4-7	2-4	0	2	2	2	3	0	2	3	32	5
23		DN-DAVIS,		F	23	9-14	0-0	5-10	4	3	7	4	1	2	1	0	28	1
25		SON, RAC	E	F	1	0-3	0-0	1-2	2	3	5	4	4	1	0	0	21	4
03		NTHONY		G	5	2-2	1-1	0-0	1	1	2	1	2	0	0	0	14	3
04		R, KHRIST		G	0	0-0	0-0	0-0	0	0	0	0	0	0	0	1	4	4
21		R, JEROM		F	2	1-3	0-1	0-2	0	0	0	1	0	2	1	0	21	16
22		IMO, JORI	DAN	F	7	3-3	0-0	1-3	0	1	1	2	1	0	0	0	10	3
	TEAM								2	2	4	0		0				
	TOTALS	;			81	26-53	8-17	21-35	9	23	32	20	15	8	4	6	199	
Shool Peric	ting By Peric	id FG	FG%	3EG		3FG%	FT	F	т% ;	Deadball	Reboui	nds: 3,	0					
1st I	Half	11-28	39%	4-11		36%	5-10			.ast FG: Blagest F								
2nd	Half	15-25	60%	4-6		67%	16-25	64	1% 1	argest le	ad: By	13 at 2		0:28				
Gar		26-53	49.1%	8-17	-	47.1%	21-35	60.0		Technica	Fouls:	None.						
10W No. 03	Player	NON. JOR	DAN	s G	Pts	FG 0-9	3FG 0-8	FT 0-0	OR 0	DR 5	TR 5	PF 1	A 2	то 1	Blk	StI	Min 33	+/-
05	FREDRI		DAN	G	0	0-9	0-8	0-0	1	0	5	0	1	0	0	0	13	-/
10		MP, JOE		G	16	6-10	3-5	1-3	2	10	12	2	2	2	0	2	33	-6
30		FERY, COL		G	5	2-5	1-2	0-0	1	10	2	5	4	0	0	1	30	-0
55	GARZA.		NINOR	c	28	10-22	1-2	7-9	6	6	12	2	- 4	4	2	1	35	-2
01		AINT. JOE		G	20	2-2	0-0	3-4	0	0	0	4	1	0	0	1	8	-4
02	NUNGE			F	5	2-2	0-1	1-1	3	2	5	4	1	2	0	0	14	-12
02	ULIS, AF			G	0	0-0	0-0	0-0	0	0	0	1	0	0	0	0	0	-12
11				G	0	0-0	0-0	0-0	0	1	1	1	0	0	0	0	6	-1
15		S, TONY Y. KEEGAI		F	8	2-4	0-0	4-4	2	3	5	4	0	1	1	0	14	-14
20			N	F	0	0-0	0-2	0-0	2	0	0	4	0	0	0	0	0	-14
20	MURRA		DIOK	F	0	0-0	0-0	0-0	1	1	2	1	0	0	0	0	12	-2
22	TEAM	FERY, PAT	RICK	F	0	0-4	0-0	0-0	1	0	2	0	0	2	0	0	12	-10
	TOTALS				69	24-63	5-23	16-21	17	29	46	25	14	12	3	5	199	
	TOTALS				- 09	24-03	5-23	10-21	17	29	40	25	14	12	3	5	199	
Shool	ting By Peric	d								Deadball	Rehow	ode-A	n					
Peric		FG	FG%	3FG		3FG%	FT		170 1	.ast FG:	2nd-00:	27	-					
1st I		15-29	52%	4-13		31%	3-3	100		Biggest P .argest le			nd 12	-00				
	Half	9-34	26%	1-10	_	10%	13-18		- 70	.argest ie Technicai			nd-12	.00				
Gar	ne	24-63	38.1%	5-23		21.7%	16-21	76.2	2%									
	a Notes:	ic Courtney G	ireen, Brooks	Wells	1	Score	1st	2nd	тот		oints fr the Pa				INE 34		U-I 36	
		e, counting a			_	IND	31	50	81		tne Pa f Turns				34		12	
Officia	dance: 566																	
Officia Atten	dance: 566	MFT				U-I	37	32	69									
Officia Atten Start End 1	dance: 566 Time: 09:02 F Time: 11:09 P a Duration: 2:	MET			IN		40. U-I led fo		69	2n	d Char ist Brea	108			10)	17	

Game 16 - #19 Illinois 80, #7 Iowa 75

				J		me T	otals	at 00:0 21 at S)0 (2n	d Pe									נ	ζ
low	a 75																			
No.	Player			S	Pts	FG		BFG	FT			DR	TR	PF		то	Blk	Stl	Min	+/-
03	BOHANN		DAN	G	6	2-6		2-5	0-0		0	2	2	0	5	2	0	0	28	
10	WIESKAN			G	19	6-1		5-7	2-2		1	3	4	2	1	2	0	0	33	
15	MURRAY,			F	8	4-9		0-3	0-1		3	5	8	0	1	0	0	0	31	
30	MCCAFFE		INOR	G	11	4-9		2-5	1-1		1	2	3	3	5	2	0	1	32	
55	GARZA, L			С	19	9-1		1-3	0-1		2	2	4	4	1	0	0	1	28	
01	TOUSSAI			G	6	3-5		0-0	0-0		1	0	1	1	0	2	0	1	13	
02	NUNGE, J			F	4	2-7)-2	0-0		1	2	3	3	0	0	4	1	14	
04	ULIS, AHF			G	0	0-0		0-0	0-0		0	0	0	0	0	0	0	0	0	
11	PERKINS			G	2	1-2		0-0	0-1		1	2	3	0	2	0	0	0	7	
22	MCCAFFE	ERY, PATI	RICK	F	0	0-3	6 (0-0	0-0		1	1	2	2	2	0	0	0	14	
	TEAM										2	1	3	0		0				
	TOTALS				75	31-7	2 10)-25	3-6	1	3 3	20	33	15	17	8	4	4	200	
Shoot Perio 1st H 2nd	Half	FG 17-38 14-34	FG% 45% 41%	6-	• FG •13		3FG% 46% 33%	FT 1-3 2-3	3	FT% 3%	Larg	FG: 2n est leac nical Fi	f: By 6	at						
Gan		31-72	43.1%	10-			0.0%	3-6	50.											
Illin	ois 80																			
No.	Player				S	Pts	FG	3FG		Ŧ	OR	DR	TR	PF	A	TO	Blk	Stl		+/-
	FRAZIER,				G	24	8-13	4-9		-4	0	4	4	2	1	1	0	1	38	
	GRANDIS		ОВ		F	11	4-6	1-3		-2	2	8	10	0	0	2	0	2	30	
	DOSUNM				G	25	11-18	3-3		-0	1	1	2	1	4	2	0	0	36	
	COCKBUR				С	9	2-7	0-0		-7	4	6	10	2	0	0	1	2	27	
	MILLER, A				G	0	0-3	0-3		-0	0	2	2	3	1	0	0	0	17	
	CURBELC				G	8	3-4	0-0		-2	1	3	4	2	8	3	0	1	26	
	BOSMANS			AMIN	F	0	0-1	0-0		-0	0	0	0	0	0	0	0	0	1	
	BEZHANIS				F	3	1-5	0-0		-2	0	1	1	2	0	2	0	0	13	
	WILLIAMS	, DA'MOI	NIE		G	0	0-1	0-1	0	-0	0	3	3	2	1	2	0	0	12	
	TEAM										2	1	3	0		2		_		
	TOTALS					80	29-58	8-19	9 14	-17	10	29	39	14	15	14	1	6	200	
Shoot Perio	ing By Period	FG	FG%	3FG		3FG	%	FT	,	FT%		FG: 2n								
1st H		19-32	59%	3-9		339		2-4		0%	Larg Tech	est lead nical Fi	т: By 7 huls: N	at one.						
2nd	Half	10-26	38%	5-10		509	γ.	12-13	9	2%										
Gan	ne	29-58	50.0%	8-19	4	12.1	6 1	4-17	82.	4%										
	Notes:					Scon	Ð	1st	2nd	т	т	Poin	ts fro	m			IOW	1	LL	
Officia	ils: Larry Sciro	tto, Paul Sze	Ic, DJ Carsten	nsen	-	IOW		41	34	7	5		e Pain	t			40		34	
						ILL		43	37	8	0	Off T					18		8	
	Time: 02:00 AM rence Game;				10	Winds	or 14:02	. ILL led f	or 10:28				Chanc				16 8		13	
					Ga	nme wa	s tied fo	r 0:0.				Bend	Break				12		18	
					Tir	nes tiec	3: 0	Lead Ch	hanges: 0	J		Loon (~ · ·							



Game 17 - #8 Iowa 84, Michigan State 78

Game 18 - #7 Ohio State 89, #7 Iowa 85

			Feb	oruary		Game To	igan Si otals F Carver-I	inal Sta	tistic		wa C	ity				1	Ê	6
Michig		. 78																
	iyer			S	Pts		3FG	FT	OR	DR	TR	PF	A	TO	Blk	Sti	Min	+/-
	ENRY, A			F	24	10-16	4-5	0-0	5	4	9	4	5	3	1	1	38	-8
		RD, JOSH	HUA	G	15	5-16	3-6	2-4	1	1	2	2	1	0	0	0	32	-1
	YER, F			G	5	1-8	1-7	2-2	1	1	2	3	3	0	0	0	18	0
	USER,			F	10	3-7	2-4	2-3	4	5	9	4	3	2	1	1	24	8
		JR., MA	RCUS	F	0	0-2	0-0	0-0	0	4	4	5	0	0	1	0	11	1
	ATTS, R			G	8	3-9	2-6	0-0	0	0	0	2	1	0	0	0	22	0
	OGGARI		•	G	1	0-1	0-0	1-2	0	1	1	0	1	1	0	0	10	-9
		THOMAS	5	F	7	3-3	0-0	1-2	2	0	2	4	1	1	1	0	14	9
	SSOKO,			С	0	0-0	0-0	0-0	1	0	1	1	0	0	0	0	3	-3
	ALL, MA			F	0		0-1	0-0	3	1	4	2	1	1	0	0	13	-14
	ARBLE,	JULIUS		F	8	3-5	0-0	2-2	2	1	3	1	0	0	0	1	15	-13
	AM								1	4	5	0		0				
10	TALS				78	28-70	12-29	10-15	20	22	42	28	16	8	4	3	200	
Shooting E	By Period																	
Period	-	FG	FG%	3FC		3FG%	FT		176 /)eadball .ast FG:	Reboul 2nd-01	nas: 2, :21	U					
1st Half		14-33	42%	8-14		57%	7-10		0% е	Biggest F	Run: 8+0							
2nd Hal	lf	14-37	38%	4-15		27%	3-5		770 T	argest le 'echnicai			Ist-12	:21				
Game		28-70	40.0%	12-29	Э	41.4%	10-15	66.7	'%									
lowa 8 No. Pla	iyer			s	Pts		3FG	FT	OR	DR	TR	PF	А	то	Blk	Stl	Min	+/-
		DN, JOR	DAN	G	9	2-4	1-3	4-4	0	3	3	1	2	0	0	0	20	-6
	REDRICH			G	2	1-2	0-0	0-0	0	1	1	2	1	0	0	0	12	-7
	ESKAM			G	5	2-7	1-4	0-0	0	1	1	1	0	0	1	1	24	2
		RY, CO	NNOR	G	2	1-7	0-4	0-1	1	1	2	1	3	2	0	0	19	-10
	RZA, L			С	27	9-18	1-2	8-14	2	10	12	3	2	1	2	0	35	4
	USSAI			G	10	3-5	0-1	4-6	0	1	1	3	6	1	0	1	21	12
	JNGE, J			F	12	4-5	2-2	2-3	4	4	8	2	1	0	0	1	23	15
	IS, AHF			G	2	0-0	0-0	2-2	1	0	1	0	1	0	0	0	3	6
	RKINS,			G	4	2-2	0-0	0-1	0	1	1	3	0	0	0	0	13	6
		KEEGA		F	7	2-4	0-1	3-3	4	0	4	1	0	0	1	0	15	-4
	CAFFE	RY, PAT	RICK	F	4	2-2	0-0	0-1	1	3 0	4	0	0	0	1	0	15	12
	TALS				84	28-56	5-17	23-35	13	25	38	17	16	5	5	3	200	
10	JIALS				04	20-30	5-17	23-35	13	25	30	17	10	5	5	3	200	
Shooting E	By Period								,	Deadball	Onton	ada. E						
Period	-	FG	FG%	3FG		3FG%	FT	F	176 /	ast FG:			0					
1st Half		16-31	52%	3-10		30%	13-18			Biggest P								
2nd Hal		12-25	48%	2-7		29%	10-17		770 T	argest le ochnical	eaa: By Fouls:	9 at 21 None.	1d-03	31				
Game		28-56	50.0%	5-17		29.4%	23-35	65.7	%									
Game Note	PS:				1	Score	1st	2nd	тот	Po	oints fr	om			MSL	J	U-I	
Officials: D	onnie Epp	ley, Courtn	ey Green, Ste	ve		MSU	43	35	78		the Pa		-	-	24	-	42	
McJunkins Attendance					-	U-I	48	36	84		f Turns				2		13	
Start Time-	07:13 PM	ET									d Cha				28		18	
End Time:	09:21 PM E	ēr 👘			G	SU led for 1 ame was tie	7:27. U-I lec d for 3:40.	I tor 18:52.			ist Brea	эk			2		11	
Game Dura Conference	ation: 2:07 e Game;					mes tied: 6	Lead (Changes: 3		8€	nch				24		39	

							io St. v											Þ.
			Feb	ruary			otals F Carver-ł				wa C	ity				1	Ĉ	7
	io St. 89																	
No.	Player			s	Pts	FG	3FG	FT	OR	DR	TR	PF	Α	TO	Blk	Stl	Min	+,
04			R., DUANE	G	16	6-15	3-9	1-2	0	3	3	1	2	0	0	0	27	-6
10	AHRENS			F	9	3-8	3-8	0-0	0	2	2	2	1	1	0	1	19	- 7
14	SUEING,		E	F	12	5-9	2-3	0-1	4	7	11	1	5	1	0	1	34	1
25	YOUNG,			F	16	5-6	2-2	4-4	2	4	6	3	0	0	0	1	32	18
32	LIDDELL			F	16	5-12	1-1	5-6	2	5	7	3	3	1	2	0	27	-4
00	JOHNSO		EECHIE	G	6	2-3	2-3	0-0	0	0	0	0	0	1	0	0	10	(
02	JALLOW			G	0	0-0	0-0	0-0	0	0	0	0	0	1	1	0	2	-6
03	BROWN		INE	G	3	1-2	1-2	0-0	1	0	1	0	0	0	0	0	4	4
13	WALKER			G	3	1-5	0-2	1-2	0	4	4	4	9	1	0	1	25	e
23	KEY, ZED			F	8	3-3	0-0	2-4	2	5	7	4	0	0	1	0	14	- 7
31	TOWNS,	SETH		F	0	0-2	0-2	0-0	0	1	1	1	0	0	0	0	6	-10
	TEAM TOTALS				89	31-65	14-32	13-19	0	1	1 43	0	20	0	4	4	200	
	TOTALS				03	51-05	14-52	13-13		52	43	15	20	0	4	4	200	
Shoo Peric	ting By Perioc	FG	FG%	3F)		3FG%	FT	F		Deadball i			0					
1st		17-35	49%	6-1		40%	2-2	100	L	.ast FG: 1 Biggest R								
	Half	14-30	47%	8-1		47%	11-17		5% L	argest le	ad: Bv	8 at 1:	st-11:3	35				
Gai		31-65	47.7%	14-3		43.8%	13-19	68.4		Technical	Fouls:	None.						
oui	iie -	01.00	41.170	14 0.		40.070	10 10	00.4										
0.4	a 85																	
No.	Plaver			s	Pts	FG	3FG	FT	OR	DR	TR	PF	А	то	Blk	Stl	Min	+/
03	BOHANN	ION JOE	RDAN	Ğ	18	5-11	4-8	4-4	0	2	2	2	6	1	0	1	36	-4
10	WIESKAI			G	17	6-14	4-8	1-2	1	9	10	1	2	0	Ő	1	37	-3
15	MURRAY		N	Ē	5	2-8	0-2	1-2	4	2	6	2	0	ő	Ő	0	20	-5
30	MCCAFF			G	3	1-5	1-4	0-1	2	0	2	2	3	1	Ő	1	27	-6
55	GARZA.			č	16	6-13	1-3	3-6	2	5	7	3	5	0	0	0	36	-2
01	TOUSSA			G	0	0-10	0-0	0-0	0	1	1	2	2	1	0	0	7	-1
02	NUNGE.			F	18	6-12	4-7	2-2	2	4	6	ō	2	2	ŏ	Ő	23	-1
04	ULIS, AH			Ġ	0	0-02	0-0	0-0	0	0	0	Ő	0	0	0	0	0	-
11	PERKINS			G	0	0-0	0-0	0-0	0	0	0	1	0	0	0	0	0	(
22	MCCAFF		TRICK	F	8	4-4	0-0	0-0	0	1	1	0	0	1	0	1	13	2
~~	TEAM	EIG, I A	intion		0	4.4	0-0	0.0	ő	1	1	Ő	0	0	0		10	-
	TOTALS				85	30-68	14-32	11-17	11	25	36	13	20	6	0	4	200	
					00	00 00	14 02			20	00		20	v	v	-	200	
Shoo Perio	ting By Period od	FG	FG%	3F	G	3FG%	FT	F		Deadball			1					
1st		16-34	47%	7-1		50%	6-10			.ast FG: 2 Biggest R	nd-00: un: 10-	37 0						
	Half	14-34	41%	7-1		39%	5-7		19/. L	argest le	ad: By	11 at 3	2nd-14	1:29				
-	ne	30-68	44.1%	14-3	2	43.8%	11-17	64.7	%	lechnical	Fouls:	None.						
Gai						Score	1st	2nd	тот	Po	ints fr	om			OSL		U-I	
	Notor:					00010		2110	101				_	-			30	
Gam Offici		ski, Lewis G	arrison, Bill Ek		_	OSU	42	47	80									
Gam Offici		ski, Lewis G	arrison, Bill Ek		_	OSU	42	47	89 85		the Pa Turns				32 6		10	
Gam Offici Atten Start	als: Bo Borow dance: 503 Time: 07:01 Pl	N ET	iarrison, Bill Ek		-	U-I	45	40	89 85	Of								
Gam Offici Atten Start End	als: Bo Borow dance: 503	W ET	iarrison, Bill Ek			U-I	45 8:10. U-I led	40		Off 2n Fa	Turns	nce			6		10	

Game 19 - Indiana 67, #8 Iowa 65

						Same To	wa vs I otals F	inal Sta	atistics								TI	T
			Februar	y 07, 2	2021	at Sime	on Skjod	t Asser	nbly F	iali - E	Bloon	ningt	on				9	
No.	va 65 Player			s	Pts	FG	3FG	FT	OR	DR	TR	PF	А	то	Blk	Sti	Min	+/-
03		NON. JOR	DAN	G	11	3-9	3-7	2-2	0	7	7	2	2	1	0	0	34	7
10		AMP. JOE	DAN	G	18	7-12	3-7	1-1	0	8	8	3	0	2	1	2	38	-2
15		Y, KEEGAN	J	F	10	2-3	1-2	5-5	2	4	6	5	0	1	1	2	16	11
30		FERY, CON		G	3	1-1	1-1	0-0	Ō	2	2	4	1	0	Ö	0	24	23
55	GARZA			č	18	6-14	0-0	6-8	ŏ	2	2	2	Ö	2	1	õ	27	10
01		AINT. JOE		G	0	0-1	0-0	0-0	ő	0	õ	0	Ő	2	O	Ő	4	-10
02	NUNGE			F	2	0-5	0-2	2-2	3	4	7	1	1	1	2	1	25	-17
04	ULIS, A			G	0	0-1	0-2	0-0	0	1	1	0	0	0	0	0	6	-10
11		IS, TONY		G	3	0-0	0-0	3-4	1	1	2	1	0	1	Ő	0	15	-14
22		FERY, PAT	RICK	F	0	0-5	0-2	0-0	0	1	1	2	1	0	Ő	0	11	-8
	TEAM						• -	• •	ŏ	0	ò	1		1				Ŭ
	TOTALS	S		_	65	19-51	8-21	19-22	6	30	36	21	5	11	5	5	200	
2nd	Half Half	FG 10-27 9-24	FG% 37% 38%	3FG 6-11 2-10)	3FG% 55% 20%	FT 5-6 14-16	83 88	3% в <u>3% L</u> Т	ast FG: iggest F argest le echnical	tun: 14- ad: By	0 13 at 1			Techr	ical) (@ 1st -	
Ga	me	19-51	37.3%	8-21		38.1%	19-22	86.4	10/ 1	0:16:								
	liana 67			•		0.170	13-22	00.4		0.10,								
Ind No.	liana 67 Player			s	Pts	FG	3FG	FT	OR	DR	TR	PF	<u>A</u>	то	Bik	Sti	Min	
Ind _{No.} 01	Player DURHA	M, ALJAMI	ANI	s G	Pts 9	FG 1-8	3FG 1-3	FT 6-7	<u>OR</u>	DR 1	2	3	1	0	0	1	33	-13
Ind No. 01 02	Player DURHA FRANKI	.M, ALJAMI LIN, ARMA	AN	s G G	Pts 9 4	FG 1-8 2-10	3FG 1-3 0-4	FT 6-7 0-0	OR 1 3	DR 1 3	2 6	3	1 5	0	0	1 0	33 23	-13 -2
Ind No. 01 02 10	Player DURHA FRANKI PHINISI	m, aljami Lin, arma Ee, rob		S G G	Pts 9 4 3	FG 1-8 2-10 1-8	3FG 1-3 0-4 1-4	FT 6-7 0-0 0-0	OR 1 3 0	DR 1 3 4	2 6 4	3 4 2	1 5 3	0 1 1	0 0 0	1 0 2	33 23 22	-13 -2 -5
Ind No. 01 02 10 23	Player DURHA FRANKI PHINISI JACKSO	m, aljami Lin, arma Ee, rob DN-davis,	TRAYCE	S G G F	Pts 9 4 3 17	FG 1-8 2-10 1-8 7-12	3FG 1-3 0-4 1-4 0-0	FT 6-7 0-0 0-0 3-7	OR 1 3 0 3	DR 1 3 4 9	2 6 4 12	3 4 2 2	1 5 3 1	0 1 1 2	0 0 0	1 0 2 0	33 23 22 34	-13 -2 -5 -1
Ind No. 01 02 10 23 25	Player DURHA FRANKI PHINISI JACKSO THOMP	M, ALJAMI LIN, ARMA EE, ROB DN-DAVIS, 'SON, RAC	TRAYCE	S G G F F	Pts 9 4 3 17 15	FG 1-8 2-10 1-8 7-12 5-10	3FG 1-3 0-4 1-4 0-0 0-0	FT 6-7 0-0 0-0 3-7 5-7	OR 1 3 0 3 3	DR 1 3 4 9 3	2 6 4 12 6	3 4 2 2 3	1 5 3 1 0	0 1 1 2 1	0 0 0 1 4	1 0 2 0 1	33 23 22 34 30	-13 -2 -5 -1 5
no. 01 02 10 23 25 03	Player DURHA FRANKI PHINISI JACKSO THOMP LEAL, A	M, ALJAMI LIN, ARMA EE, ROB DN-DAVIS, PSON, RAC	TRAYCE E	S G G F F G	Pts 9 4 3 17 15 6	FG 1-8 2-10 1-8 7-12 5-10 2-3	3FG 1-3 0-4 1-4 0-0 0-0 2-3	FT 6-7 0-0 0-0 3-7 5-7 0-0	OR 1 3 0 3 3 1	DR 1 3 4 9 3 3	2 6 4 12 6 4	3 4 2 2 3 0	1 5 3 1 0 1	0 1 1 2 1 1	0 0 1 4 0	1 0 2 0 1 3	33 23 22 34 30 15	-13 -2 -5 -1 5 7
no. 01 02 10 23 25 03 04	Player DURHA FRANKI PHINISI JACKSO THOMP LEAL, A LANDER	M, ALJAMI LIN, ARMA EE, ROB DN-DAVIS, 'SON, RAC NTHONY R, KHRISTI	TRAYCE E AN	S G G F F G G	Pts 9 4 3 17 15 6 3	FG 1-8 2-10 1-8 7-12 5-10 2-3 1-6	3FG 1-3 0-4 1-4 0-0 0-0 2-3 1-6	FT 6-7 0-0 3-7 5-7 0-0 0-0 0-0	OR 1 3 0 3 3 1 0	DR 1 3 4 9 3 3 0	2 6 4 12 6 4 0	3 4 2 3 0 1	1 5 3 1 0 1 3	0 1 1 2 1 1 2	0 0 1 4 0 0	1 0 2 0 1 3 1	33 23 22 34 30 15 15	-13 -2 -5 -1 5 7 13
Ind No. 01 02 10 23 25 03 04 22	Player DURHA FRANKI PHINISI JACKSO THOMP LEAL, A LANDER GERON	M, ALJAMI LIN, ARMA EE, ROB DN-DAVIS, SON, RAC NTHONY R, KHRISTI IIMO, JORE	TRAYCE E AN DAN	S G G F F G	Pts 9 4 3 17 15 6	FG 1-8 2-10 1-8 7-12 5-10 2-3	3FG 1-3 0-4 1-4 0-0 0-0 2-3	FT 6-7 0-0 0-0 3-7 5-7 0-0	OR 1 3 0 3 3 1	DR 1 3 4 9 3 3 0 2	2 6 4 12 6 4 0 2	3 4 2 2 3 0	1 5 3 1 0 1	0 1 1 2 1 1	0 0 1 4 0	1 0 2 0 1 3	33 23 22 34 30 15	5
Ind No. 01 02 10 23 25 03 04 22	Player DURHA FRANKI PHINISI JACKSO THOMP LEAL, A LANDER GERON	M, ALJAMI LIN, ARMA EE, ROB DN-DAVIS, 'SON, RAC NTHONY R, KHRISTI	TRAYCE E AN DAN	S G G F F G G F	Pts 9 4 3 17 15 6 3 6	FG 1-8 2-10 1-8 7-12 5-10 2-3 1-6 3-5	3FG 1-3 0-4 1-4 0-0 0-0 2-3 1-6 0-1	FT 6-7 0-0 0-0 3-7 5-7 0-0 0-0 0-0 0-1	OR 1 3 0 3 3 1 0 0	DR 1 3 4 9 3 3 0	2 6 4 12 6 4 0	3 4 2 3 0 1 3	1 5 3 1 0 1 3 1	0 1 2 1 1 2 0	0 0 1 4 0 0 0	1 0 2 0 1 3 1 0	33 23 22 34 30 15 15 15	-13 -2 -5 -1 5 7 13 0
Ind No. 01 02 10 23 25 03 04 22	Player DURHA FRANKI PHINISI JACKSO THOMP LEAL, A LANDER GERON GALLO	M, ALJAMI LIN, ARMA EE, ROB DN-DAVIS, YSON, RAC NOTHONY R, KHRISTI IIMO, JORE WAY, TREY	TRAYCE E AN DAN	S G G F F G G F	Pts 9 4 3 17 15 6 3 6	FG 1-8 2-10 1-8 7-12 5-10 2-3 1-6 3-5	3FG 1-3 0-4 1-4 0-0 0-0 2-3 1-6 0-1	FT 6-7 0-0 0-0 3-7 5-7 0-0 0-0 0-0 0-1	OR 1 3 0 3 3 1 0 0 1	DR 1 3 4 9 3 3 0 2 2	2 6 4 12 6 4 0 2 3	3 4 2 3 0 1 3 1	1 5 3 1 0 1 3 1	0 1 2 1 1 2 0 1	0 0 1 4 0 0 0	1 0 2 0 1 3 1 0 0	33 23 22 34 30 15 15 15	-13 -2 -5 -1 5 7 13 0
Ind No. 01 02 10 23 03 04 22 32	Player DURHA FRANKI PHINISI JACKSO THOMP LEAL, A LANDEI GERON GALLOV TEAM TOTALS	M, ALJAMI LIN, ARMA EE, ROB DN-DAVIS, SON, RAC NTHONY R, KHRISTI IIMO, JORE WAY, TREY	TRAYCE E AN DAN	S G G F F G G F	Pts 9 4 3 17 15 6 3 6 4	FG 1-8 2-10 1-8 7-12 5-10 2-3 1-6 3-5 1-2	3FG 1-3 0-4 1-4 0-0 0-0 2-3 1-6 0-1 1-2	FT 6-7 0-0 3-7 5-7 0-0 0-0 0-1 1-2	OR 1 3 0 3 3 1 0 0 1 3	DR 1 3 4 9 3 3 0 2 2 2 2	2 6 4 12 6 4 0 2 3 5	3 4 2 3 0 1 3 1 0	1 5 3 1 0 1 3 1 0	0 1 1 2 1 1 2 0 1 0	0 0 1 4 0 0 0 0	1 0 2 0 1 3 1 0 0	33 23 22 34 30 15 15 16 11	-13 -2 -5 -1 5 7 13 0
Ind No. 01 02 10 23 03 04 22 32 Shoc	Player DURHA FRANKI PHINISI JACKSO THOMP LEAL, A LANDEI GERON GALLO TEAM TOTALS	M, ALJAMI LIN, ARMA EE, ROB DN-DAVIS, SON, RAC NTHONY R, KHRISTI IIMO, JORE WAY, TREY	TRAYCE E AN DAN	S G G G F F G G F G G F G	Pts 9 4 3 17 15 6 3 6 4 67	FG 1-8 2-10 1-8 7-12 5-10 2-3 1-6 3-5 1-2 23-64	3FG 1-3 0-4 1-4 0-0 2-3 1-6 0-1 1-2 6-23	FT 6-7 0-0 3-7 5-7 0-0 0-0 0-1 1-2 15-24	OR 1 3 0 3 3 1 0 0 1 3 15 Try	DR 1 3 4 9 3 3 0 2 2 2 2 2 2 2 9	2 6 4 12 6 4 0 2 3 5 44 <i>Rebour</i>	3 4 2 3 0 1 3 1 0 19 mds: 4,	1 5 3 1 0 1 3 1 0 15	0 1 1 2 1 1 2 0 1 0	0 0 1 4 0 0 0 0	1 0 2 0 1 3 1 0 0	33 23 22 34 30 15 15 16 11	-13 -2 -5 -1 5 7 13 0
Ind No. 01 02 10 23 25 03 04 22 32 Shoc Peri	Player DURHA FRANKI PHINISI JACKSC THOMP LEAL, A LANDEI GERON GALLO TEAM TOTALS	M, ALJAMI LIN, ARMA EE, ROB DN-DAVIS, PSON, RAC NTHONY R, KHRISTI IIMO, JORE WAY, TREY S	TRAYCE E AN DAN FG%	S G G F F G F G S F G	Pts 9 4 3 17 15 6 3 6 4 67	FG 1-8 2-10 1-8 7-12 5-10 2-3 1-6 3-5 1-2 23-64 3FG%	3FG 1-3 0-4 1-4 0-0 0-0 2-3 1-6 0-1 1-2 6-23 FT	FT 6-7 0-0 3-7 5-7 0-0 0-0 0-1 1-2 15-24	OR 1 3 0 3 1 0 1 3 1 0 1 3 1 5 1 1 0 0 1 1 1 1 1 1 1 1 1 1 1 1 1	DR 1 3 4 9 3 3 0 2 2 2 2 2 2 2 9 eadball ast FG:	2 6 4 12 6 4 0 2 3 5 44 <i>Rebouw</i> 2nd-00:	3 4 2 3 0 1 3 1 0 19 19	1 5 3 1 0 1 3 1 0 15	0 1 1 2 1 1 2 0 1 0	0 0 1 4 0 0 0 0	1 0 2 0 1 3 1 0 0	33 23 22 34 30 15 15 16 11	-13 -2 -5 -1 5 7 13 0
Ind No. 01 02 10 23 25 03 04 22 32 Shoc Peril 1st	Player DURHA FRANKI PHINISI JACKSC THOMP LEAL, A LANDEI GERON GALLO TEAM TOTALS	M, ALJAMI LIN, ARMA EE, ROB DN-DAVIS, 'SON, RAC NTHONY NTHONY IMO, JORI WAY, TREY B ord FG 11-34	TRAYCE E AN DAN FG% 32%	S G G F F G G F G S F G 4-9	Pts 9 4 3 17 15 6 3 6 4 4 67	FG 1-8 2-10 1-8 7-12 5-10 2-3 1-6 3-5 1-2 23-64 3FG% 44%	3FG 1-3 0-4 1-4 0-0 0-0 2-3 1-6 0-1 1-2 6-23 FT 7-13	FT 6-7 0-0 3-7 5-7 0-0 0-0 0-1 1-2 15-24 F 54	OR 1 3 0 3 3 1 0 0 1 3 1 0 0 1 3 1 0 0 1 3 1 0 0 1 3 1 0 0 1 3 1 0 0 1 1 0 0 1 1 0 0 1 1 0 0 1 1 0 0 0 1 1 0 0 0 1 0 0 0 1 0 0 0 1 0 0 0 1 0 0 0 0 0 0 0 0 0 0 0 0 0	DR 1 3 4 9 3 3 0 2 2 2 2 29 eadball ast FG: iggest Farmers the arrows the	2 6 4 12 6 4 0 2 3 5 44 <i>Rebouu</i> 2nd-00: 2un: 11- 2un: 11- 8 wad: By	3 4 2 3 0 1 3 1 0 19 vds: 4, 0 0 4 at 2	1 5 3 1 0 1 3 1 0 15	0 1 1 2 1 1 2 0 1 2 0 1 0 9	0 0 1 4 0 0 0 0	1 0 2 0 1 3 1 0 0	33 23 22 34 30 15 15 16 11	-13 -2 -5 -1 5 7 13 0
Ind No. 01 02 10 23 25 03 04 22 32 Shoc Peri 1st 2nd	Player DURHA FRANKI PHINISI JACKSC THOMP LEAL, A LANDEI GERON GALLO TEAM TOTALS	M, ALJAMI LIN, ARMA EE, ROB DN-DAVIS, 'SON, RAC 'NTHONY R, KHRISTI IMO, JORE WAY, TREY B D f 11-34 12-30	TRAYCE E AN DAN FG% 32% 40%	S G G F F G G F G S F G 3FG 4-9 2-14	Pts 9 4 3 17 15 6 3 6 4 67	FG 1-8 2-10 1-8 7-12 5-10 2-3 1-6 3-5 1-2 23-64 3FG% 44% 14%	3FG 1.3 0-4 1-4 0-0 0-0 2-3 1-6 0-1 1-2 6-23 FT 7-13 8-11	FT 6-7 0-0 0-0 3-7 5-7 0-0 0-1 1-2 15-24 F 5-4 75	OR 1 3 0 3 1 0 1 1 1 5 15 15 15	DR 1 3 4 9 3 0 2 2 2 2 29 eadball iggest F	2 6 4 12 6 4 0 2 3 5 44 <i>Rebouu</i> 2nd-00: 2un: 11- 2un: 11- 8 wad: By	3 4 2 3 0 1 3 1 0 19 vds: 4, 0 0 4 at 2	1 5 3 1 0 1 3 1 0 15	0 1 1 2 1 1 2 0 1 2 0 1 0 9	0 0 1 4 0 0 0 0	1 0 2 0 1 3 1 0 0	33 23 22 34 30 15 15 16 11	-13 -2 -5 -1 5 7 13 0
Ind No. 01 02 10 23 25 03 04 22 32 Shoc Peri 1st 2nd Ga	Player DURHA FRANKI PHINISI JACKSC THOMP LEAL, A LANDEI GERON GALLO' TEAM TOTALS sting By Penio od Half Half Half	M, ALJAMI LIN, ARMA EE, ROB DN-DAVIS, 'SON, RAC NTHONY NTHONY IMO, JORI WAY, TREY B ord FG 11-34	TRAYCE E AN DAN FG% 32%	S G G F F G G F G S F G 4-9	Pts 9 4 3 17 15 6 3 6 4 67	FG 1-8 2-10 1-8 7-12 5-10 2-3 1-6 3-5 1-2 23-64 3FG% 44% 14% 26.1%	3FG 1-3 0-4 1-4 0-0 0-0 2-3 1-6 0-1 1-2 6-23 FT 7-13 8-11 15-24	FT 6-7 0-0 3-7 5-7 0-0 0-1 1-2 15-24 F 5-7 5-7 62.5	OR 1 3 0 3 3 1 0 0 1 3 15 15 15 15 15 15 15 15 15 15	DR 1 3 4 9 3 3 0 2 2 2 2 2 2 2 2 2 2 2 2 2 2 2 2 2	2 6 4 12 6 4 0 2 3 5 4 4 8 7 8 9 7 8 9 7 9 9 7 9 9 7 9 9 9 9 9 9	3 4 2 3 0 1 3 1 0 19 19 0 4 at 2 None.	1 5 3 1 0 1 3 1 0 15	0 1 1 2 1 1 2 0 1 2 0 1 0 9	0 0 1 4 0 0 0 5	1 0 2 0 1 3 1 0 0 8	33 23 22 34 30 15 15 16 11 200	-13 -2 -5 -1 5 7 13 0
Ind No. 01 02 10 23 25 03 04 22 32 Shoc Peri 1st 2nd Gam	Player DURHA FRANKI PHINISI JACKSC THOMP LEAL, A LANDEI GERON GALLO TEAM TOTALS tring By Period od Half Half Half Half Hels:	M, ALJAMI LIN, ARMA EE, ROB DN-DAVIS, 'SON, RAC 'NTHONY R, KHRISTI IMO, JORE WAY, TREY B D f 11-34 12-30	TRAYCE E AN DAN F6% 32% 40% 35.9%	s G G G F F G G F F G S F G S F G S F G G C S S C G G S S S C G G S S S S S S	Pts 9 4 3 17 15 6 3 6 4 67	FG 1-8 2-10 1-8 7-12 5-10 2-3 1-6 3-5 1-2 23-64 3FG% 44% 14%	3FG 1.3 0-4 1-4 0-0 0-0 2-3 1-6 0-1 1-2 6-23 FT 7-13 8-11	FT 6-7 0-0 0-0 3-7 5-7 0-0 0-1 1-2 15-24 F 5-4 75	OR 1 3 0 3 3 3 1 0 0 1 3 3 1 0 0 1 3 3 1 1 0 0 1 3 3 3 1 1 0 0 1 3 3 3 1 1 0 0 1 5 1 1 0 0 1 1 1 0 0 0 1 1 1 0 0 0 1 1 1 0 0 0 1 1 1 1 0 0 0 1 1 1 1 0 0 0 1 1 1 1 1 1 1 1 1 1 1 1 1	DR 1 3 4 9 3 3 0 2 2 2 2 2 2 2 2 9 9 8 8 8 7 6 7 9 9 9 9 9 9 9 9 9 9 9 9 9 9 9 9 9	2 6 4 12 6 4 0 2 3 5 44 <i>Rebouu</i> 2nd-00: 2un: 11- 2un: 11- 8 wad: By	3 4 2 3 0 1 3 1 0 19 19 0 4 at 2: None.	1 5 3 1 0 1 3 1 0 15	0 1 1 2 1 1 2 0 1 2 0 1 0 9	0 0 1 4 0 0 0 0	1 0 2 0 1 3 1 0 0 8	33 23 22 34 30 15 15 16 11	-13 -2 -5 -1 5 7 13 0
Ind No. 01 02 10 23 03 04 22 32 Shoc Peri 1st 2nd Gan Office	Player DURHA FRANKI PHINISI JACKSC THOMP LEAL, A LANDEI GERON GALLO TEAM TOTALS tring By Period od Half Half Half Half Helf Me	M, ALJAMI LIN, ARMA EE, ROB DN-DAVIS, SON, RAC INTHONY R, KHRISTI IIMO, JORI WAY, TREY od <u>FG</u> 11-34 12-30 23-64 %c, Bo Boroski	TRAYCE E AN DAN F6% 32% 40% 35.9%	s G G G F F G G F F G S F G S F G S F G G C S S C G G S S S C G G S S S S S S	Pts 9 4 3 17 15 6 3 6 4 67	FG 1-8 2-10 1-8 7-12 5-10 2-3 1-6 3-5 1-2 23-64 3FG% 44% 14% 26.1% Score	3FG 1-3 0-4 1-4 0-0 2-3 1-6 0-1 1-2 6-23 FT 7-13 8-11 15-24 1st	FT 6-7 0-0 3-7 5-7 0-0 0-1 1-2 15-24 F 5-4 7: 62.5 2nd	OR 1 3 0 3 3 1 0 0 1 3 15 15 15 15 15 15 15 15 15 15	DR 1 3 4 9 3 3 0 2 2 2 2 2 2 2 2 2 2 2 2 2 2 2 2 2	2 6 4 12 6 4 0 2 3 5 4 4 8 2 8 4 4 8 2 8 4 4 8 2 8 4 5 5 4 4 8 2 7 5 8 4 5 5 5 5 5 7 6 8 9 7 8 9 7 8 9 7 8 9 7 8 9 7 8 9 7 8 9 7 8 9 7 8 9 7 8 9 7 9 7	3 4 2 2 3 0 1 3 1 0 1 9 19 19 19 10 19 10 10 10 10 10 10 10 10 10 10 10 10 10	1 5 3 1 0 1 3 1 0 15	0 1 1 2 1 1 2 0 1 2 0 1 0 9	0 0 1 4 0 0 0 5 5	1 0 2 0 1 3 1 0 0 0 8	33 22 34 30 15 15 16 11 200	-13 -2 -5 -1 5 7 13 0
Ind No. 01 02 10 23 25 03 04 22 32 Shoce Period Gan Coffice Start End	Player DURHA FRANK PHINISI JACKSC THOMP LEAL, A LANDEI GERON GALLOO TEAM TOTALS Ming By Penkood Half Half Half Es Paul Sze Es Notes Es Paul Sze Times (22:14 F	M, ALJAMI LIN, ARMA EE, ROB DN-DAVIS, SON, RAC NITHONY R, KHRISTI IIMO, JORE WAY, TREY 3 od <u>FG</u> 11-34 12-30 23-64 Nic, Bo Boroski Met	TRAYCE E AN DAN F6% 32% 40% 35.9%	s G G G F F G G F F G S F G S F G S F G G C S S C G G S S S C G G S S S S S S	Pts 9 4 3 17 15 6 3 3 6 4 67	FG 1-8 2-10 1-8 7-12 5-10 2-3 1-6 3-5 1-2 23-64 3FG% 44% 14% 26.1% Score IOW IND	3FG 1-3 0-4 1-4 0-0 2-3 1-6 0-1 1-2 6-23 FT 7-13 8-11 15-24 151 15-24 151 31 33	FT 6-7 0-0 0-0 3-7 5-7 0-0 0-1 1-2 15-24 F 5-24 7-3 62.5 2nd 34 34	OR 1 3 0 3 3 3 1 0 0 1 5 15 15 15 15 15 15 15 15	DR 1 3 4 9 3 3 0 2 2 2 2 2 2 2 9 2 2 2 2 2 2 2 2 2 2 2 2 2	2 6 4 12 6 4 0 2 3 5 5 4 4 8 8 9 7 8 9 8 9 7 9 8 9 7 9 8 9 7 9 9 8 9 9 7 9 9 9 9	3 4 2 2 3 0 1 3 1 0 19 0 4 4 12 0 0 0 0 0 0 0 0 0 0 0 0 0 0 0 0 0 0	1 5 3 1 0 1 3 1 0 15	0 1 1 2 1 1 2 0 1 2 0 1 0 9	0 0 1 4 0 0 0 5 5 5	1 0 2 0 1 3 1 0 0 0 8	33 22 34 30 15 15 16 11 200	-13 -2 -5 -1 5 7 13 0
Ind No. 01 02 10 23 25 03 04 22 32 Shoc Peri 1st 2nd Gan Gan Gan	Player DURHA FRANKI PHINISI JACKSC THOMP LEAL, A LANDEI GERON GALLOO TEAM TOTALS sting By Period od Half Half Half Half Half Bis Paul Sze Time 12:08	M, ALJAMI LIN, ARMA EE, ROB DN-DAVIS, ISON, RAC NOTHONY R, KHRISTI IIMO, JORI WAY, TREY 5 5 6 7 11-34 12-30 23-64 12-30 23-64 k. Bo Boroski Me T 100 100 100 100 100 100 100 100 100 10	TRAYCE E AN DAN F6% 32% 40% 35.9%	s G G G F F G G F F G S F G S F G S F G G C S S C G G S S S C G G S S S S S S	Pts 9 4 3 17 15 6 3 3 6 4 67	FG 1-8 2-10 1-8 7-12 5-10 2-3 1-6 3-5 1-2 23-64 3FG% 44% 14% 26.1% Score IOW IND	3FG 1.3 0-4 1.4 0-0 0-0 2-3 1-6 0-1 1-2 6-23 FT 7-13 8-11 15-24 1st 31 33 9:49. IND Interesting the second sec	FT 6-7 0-0 0-0 3-7 5-7 0-0 0-1 1-2 15-24 F 5-24 7-3 62.5 2nd 34 34	OR 1 3 0 3 3 3 1 0 0 1 5 15 15 15 15 15 15 15 15	DR 1 3 4 9 3 3 3 0 2 2 2 9 8 9 8 9 7 2 9 9 9 9 9 9 9 9 9 9 9 9 9 9 9 9 9	2 6 4 12 6 4 0 2 3 5 4 4 8 7 7 4 0 0 2 4 4 8 7 5 4 4 8 7 7 8 9 7 7 8 9 7 7 8 9 7 8 9 7 8 9 7 8 9 7 8 9 8 9	3 4 2 2 3 0 1 3 1 0 19 0 4 4 12 0 0 0 0 0 0 0 0 0 0 0 0 0 0 0 0 0 0	1 5 3 1 0 1 3 1 0 15	0 1 1 2 1 1 2 0 1 2 0 1 0 9	0 0 1 4 0 0 0 5 5	1 0 2 0 1 3 1 0 0 0 8	33 22 34 30 15 15 16 11 200	-13 -2 -5 -1 5 7 13 0

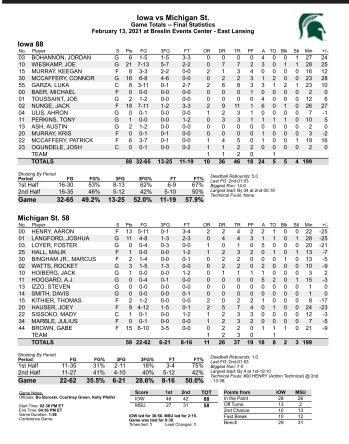
Game 20 - #15 Iowa 79, #25 Rutgers 66

					,	Ru	tgers v stals F	s low	a								A	Þ.
			Feb	oruary			Carver-F				wa C	ity				1	C	h
Ru No.	tgers 66 Player	5		s	Pts	FG	3FG	FT	OR	DR	TR	PF	A	то	Blk	Stl	Min	+
00	BAKER.	GEO		G	11	5-12	1-6	0-0	0	5	5	1	5	1	1	0	30	-10
00		HY, PAUL		G	7	3-5	1-0	0-0	2	1	3	1	2	2	1	2	28	-1
15		DN. MYLE	e	č	2	1-3	0-0	0-0	1	0	1	3	0	0	1	0	12	-6
22		NELL, CA		G	7	3-11	1-7	0-0	3	4	7	0	4	0	0	1	28	-12
24		R JR., RO		G	9	4-9	0-4	1-1	1	2	3	3	2	2	1	0	27	-1
01		JIST, OSK		F	1	0-0	0-0	1-2	1	Ő	1	0	0	1	o	0	4	- 1
03	MAG, M			F	3	1-1	1-1	0-0	0	0	0	0	0	0	0	0	1	
05		YI. CLIFF	ORD	c	8	4-5	0-0	0-0	2	3	5	3	0	0	0	0	22	-
10		MONTE		Ğ	4	1-5	0-2	2-2	0	3	3	4	Ő	2	ő	1	15	-
11		URE, MAI		F	4	2-2	0-0	0-0	Ő	1	1	1	0	0	Ő	0	5	
21	REIBER			Ē	0	0-0	0-0	0-0	Ő	0	0	1	ŏ	Ő	ő	ő	1	
42	YOUNG			G	10	4-10	2-5	0-0	0	Ő	Ő	3	4	1	0	2	25	-3
45	JONES.			Ğ	0	0-1	0-1	0-0	Ő	Ő	Ő	Ő	1	0	Ő	0	1	Ċ
40	TEAM	UNDER		0	0	V-1	0.1	0.0	1	1	2	ŏ		2	0	0		```
	TOTALS				66	28-64	6-28	4-6	11	20	31	20	18	11	4	6	200	
Shoo Peri	ting By Peric od	d FG	FG		3FG	3FG	% FT	F		eadball			0					
	Half	10-29			-11	09				ast FG: 1 iggest R								
2nd	Half	18-35	519	6 5	-17	29	% 0-1	00	1% La	argest le	ad: By	3 at 1:	st-18:	13				
Ga		28-64	43.8%	6	-28	21.49	6 4-6	66.7		schnical	Fouls:	None.						
IOM No.	/a 79 Player			s	Pts	FG	3FG	FT	OR	DR	TR	PF	A	то	Blk	Stl	Min	+,
03	BOHAN	NON, JOF	RDAN	G	12	3-6	3-5	3-4	0	1	1	0	7	4	0	0	32	13
05	FREDRI			G	0	0-3	0-1	0-0	0	2	2	3	3	0	0	0	17	4
10	WIESKA	MP, JOE		G	26	9-14	5-7	3-4	0	10	10	2	1	0	0	1	35	- 7
30		FERY, CO	NNOR	G	0	0-1	0-0	0-0	0	1	1	2	1	1	0	0	13	-4
55	GARZA,			С	22	8-20	1-4	5-6	4	6	10	2	2	1	2	1	35	- 18
01		AINT, JOE		G	0	0-1	0-0	0-0	0	0	0	1	1	1	0	0	5	4
02	NUNGE			F	4	1-4	0-2	2-2	3	2	5	0	0	2	1	1	11	
04	ULIS, Ał	IRON		G	0	0-1	0-0	0-0	0	0	0	1	0	0	0	0	4	-4
11		S, TONY		G	0	0-1	0-0	0-0	1	1	2	2	1	0	0	0	6	-1
15	MURRA	Y, KEEGA	.N	F	10	3-6	1-2	3-4	4	2	6	0	1	0	1	1	27	11
20	MURRA			F	0	0-0	0-0	0-0	0	0	0	0	0	0	0	0	1	(
22		FERY, PAT	TRICK	F	5	2-3	1-2	0-0	0	1	1	0	3	0	1	2	14	16
	TEAM								4	0	4	0		1				
	TOTALS				79	26-60	11-23	16-20	16	26	42	13	20	10	5	6	200	
	ting By Peric	d FC	FG%	3F	~	3FG%		-	т% р	eadball	Rebour	nds: 2.	0					
Shoo		FG 10-32	FG% 31%	3F 4-		3FG% 44%	FT 10-12		170 L	ast FG: :	2nd-00:	16						
Peri	Half		57%	7-1		50%	6-8		5% L	iggest R argest le	ad: By	14 at :	2nd-0	1:34				
Peri 1st	Half			7-1		47.8%	16-20	80.0	70 7/	echnical	Fouls:	None.						
Peri 1st 2nd	Half	16-28 26-60	43.3%	11-2	3	41.0%												
Perio 1st 2nd Ga	Half me		43.3%	11-2	3				TOT	Pr	inte fr	om			RU		11-1	
Perio 1st 2nd Gan Offic	Half me e Notes: als: Larry Sci	26-60	43.3%		3	Score	1st	2nd	<u>тот</u> 66		ints fr the Pa				RU1 30		U-I 22	
Perio 1st 2nd Gan Offici Well	Half me e Notes: als: Larry Sci	26-60			3				66	In	ints fr the Pa f Turns	int						
Perio 1st 2nd Gan Offici Welli Atter	Half me e Notes: ials: Larry Sci s idance: 560	26-60 rotto, D.J. Ca				Score RUT U-I	1st 25 34	2nd 41 45		In Of 2n	the Pa f Turns d Char	int			30 9 14		22 15 21	
Perio 1st 2nd Gan Offici Welli Atter	Half me e Notes: als: Larry Sci	26-60 rotto, D.J. Ca			R	Score RUT U-I	1st 25 34	2nd 41 45	66	In Of 2n Fa	the Pa f Turns	int			30 9		22 15	

Game 21 - #15 Iowa 88, Michigan State 58

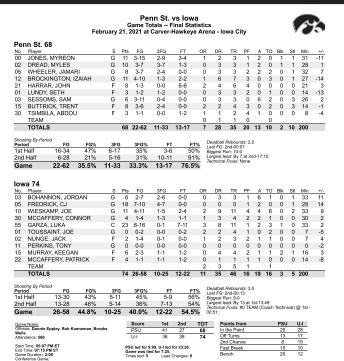
Game 22 - #11 Iowa 77, #21 Wisconsin 62 lowa vs Wisconsin

400



			Februar	y 18, 2		me Tota at Kohl					rt) - M	adis	on				4	'
low	a 77																	
No.	Player			S	Pts	FG	3FG	FT	OR	DR	TR	PF	Α	TO	Blk	Stl	Min	+/
03		ION, JOR	DAN	G	6	1-7	1-4	3-4	0	3	3	2	5	0	0	1	35	8
05	FREDRI			G	5	2-4	1-1	0-0	1	0	1	0	4	0	0	0	31	13
10 30	WIESKA			G	17	6-9 1-1	5-6 0-0	0-0 2-4	1	7	8	3	2	4	1	1	30 23	29
30 55	GARZA.	ERY, CO	NNUR	G	30	11-19	4-6	4-5	1	7	5 8	3	2	3	1	0	23	17
55 01		INT. JOE		G	2	1-19	4-6	4-5	0	0	0	0	1	1	0	0	30	4
02	NUNGE.			F	6	2-3	1-1	1-1	2	0	2	2	0	0	0	0	7	(
15		, KEEGAI	N	F	5	1-5	0-0	3-5	1	11	12	2	0	1	1	0	22	3
22		ERY, PAT		F	2	1-2	0-1	0-0	0	1	1	õ	ŏ	1	1	ŏ	11	-6
	TEAM				_				1	0	1	Ó		Ó				
	TOTALS				77	26-51	12-19	13-19	7	34	41	13	16	11	4	2	198	
Shoo	ting By Perio	d								Deadball								
Peric		FG	FG%	3F(3FG%	FT 0-0		70	Last FG:	2nd-01:	25	0					
1st I	Half	15-29 11-22	52% 50%	6-1 6-i		55% 75%	13-19	68		Biggest I Largest I	Run: 14- load: By	0 18 at 1	O-bo	1-06				
				-					70	Technica			cina o	1.00				
Gar	ne	26-51	51.0%	12-19	9	63.2%	13-19	68.4	%									
No. 00	Player TRICE,	D'MITRIK	<	G	Pts 11	FG 3-15	3FG 2-8	FT 3-4	0R 1	DR 2	1R 3	PF 3	А 9	то 2	Blk 0	Stl 1	Min 37	-16
02	FORD, /			F	6	2-10	2-7	0-0	2	3	5	1	2	2	1	1	34	-7
05	WAHL, '			F	0	0-6	0-2	0-2	2	1	3	2	0	0	0	0	23	-18
34		N, BRAD		G	15	5-11	5-8	0-0	0	2	2	1	0	0	0	0	31	-15
35		RS, NATE		F	4	2-4	0-0	0-2	0	1	1	3	0	0	2	0	10	-11
01	DAVIS,	JONATHA	۹N	G	3	1-9	1-3	0-0	4	5	9	5	1	0	0	1	33	-6
11	POTTER	R, MICAH		С	23	8-15	3-6	4-4	6	5	11	3	1	1	1	0	30	-4
24	DAVIS,	JORDAN		G	0	0-0	0-0	0-0	0	0	0	0	0	0	0	0	1	2
	TEAM								2	1	3	0		0				
	TOTALS	3			62	21-70	13-34	7-12	17	20	37	18	13	5	4	3	198	
Shoo	ting By Perio	d								Deadball	Rehow	wer 3	0					
Perio		FG 9-36	FG% 25%	3F 5-1	FG	3FG% 36%	FT 4-6	F 67	76	Last FG:	2nd-00:	20	°					
1st I	Half	9-36	25%	-c 8-2		40%	4-6 3-6	50		Biggest I Largest I			:t-19-1	15				
Gar		21-70	30.0%	13-3	-	38.2%	7-12	58.3	70	Technica								
		2170	00.070	10 0			=											
	Notes: als: D.J. Carst	lensen, Rob F	tiley, Lewis Ga	arrison	-	Score IOW	1st 36	2nd 41	TOT 77		oints fr the Pa		_	_	10W 26		/ IS	
	dance: Not Co		,,		-	WIS	27	35	62		ff Turns				8		0	
	Time: 07:01 P	MET							52		nd Char				10		4	
Confe	erence Game;					W led for 38 me was tie		d for 0:47.			ast Brea	ak			9		5	
											ench				15		26	

Game 23 - #11 Iowa 74, Penn State 68



Game 24 - #3 Michigan 79, #9 Iowa 57

						lowa	a vs M	ichia								5		
									an									
				Mar		Game To 4, 2021 a					or					d	Y	21
	va 57					50					-	85						
No. D3		NON, JORD	AN	G	Pts 13	FG 4-10	3FG 2-6	FT 3-4	OR 0	DR 2	TR 2	PF 2	A 0	то 2	Blk	Sti	Min 33	
05	FREDRI		////	G	9	4-5	1-1	0-0	1	0	1	1	2	0	1	0	31	
10		MP, JOE		G	11	4-9	1-5	2-2	0	5	5	0	0	1	0	1	29	-1
30		FERY, CON	NOR	G	0	0-2	0-1	0-0	0	8	8	1	1	Ó	0	Ó	17	-
55	GARZA.		NON	c	16	6-19	1-2	3-3	3	1	4	1	1	2	1	3	33	
01		AINT, JOE		G	1	0-1	0-0	1-2	0	0	0	3	0	1	0	0	7	- 1
02	NUNGE			F	0	0-1	0-1	0-0	0	Ő	Ő	Ő	ŏ	0	õ	0	1	
04	ULIS, A			G	Ő	0-1	0-0	0-0	0	Ő	Ő	1	Ő	2	Ő	Ő	6	-1
11		S, TONY		Ğ	Ő	0-1	0-0	0-0	1	Ő	1	0	Ő	0	ŏ	Ő	4	
15		Y, KEEGAN		F	7	3-6	1-2	0-0	0	6	6	3	Ő	Ő	1	Ő	21	-2
20	MURRA			F	0	0-0	0-0	0-0	Ő	ō	Ő	ō	õ	0	0	Ő	2	
22		FERY, PATR	ICK	F	0	0-4	0-1	0-0	1	3	4	0	0	1	0	0	14	-1
	TEAM								1	0	1	1		0				
	TOTALS	3			57	21-59	6-19	9-11	7	25	32	13	4	9	3	4	199	
Shoc	oting By Perio	od							0	oadball	Rehow	nde 2	0					
Peri		FG 12-29	FG% 41%	3F 4-1		3FG% 40%	FT 1-2		176 L	ast FG:	2nd-04:	11	·					
	Half	9-30	30%	4-1		22%				iggest F argest le	lun: 7-0							
2nd	d Half						8-9		70 T	echnical	Fouls:	4 at 1s #0 TE	st-14:0 AM (C)5 Ioach	Techn	ical) i	@ 2nd -	
2nd Ga Mic	me chigan 7	21-59	35.6%	6-1	9	31.6%	9-11	81.8	1% 0	echnicai 6:22;	Fouls:	#0 TE.	AM (C	oach				
2nd Ga Mic	me chigan 7 Player	21-59	35.6%	6-1 s C					70 T	echnical	TR	4 at 1s #0 TE PF 3	at-14:0 AM (C A	05 ioach <u>TO</u> 0	Blk 2	ical) i Stl	@ 2nd - <u>Min</u> 23	
2nd Ga Mic No.	me chigan 7 Player	21-59 79 50N, HUNTI	35.6%	6-1 s C F	9 Pts 14 16	31.6%	9-11 3FG	81.8 FT	OR 3	DR 5 5	Fouls: TR	#0 TE	AM (C	TO 0 2	Blk 2 0	Stl	Min 23 36	1
2nd Ga No. 01 02 12	me chigan 7 Player DICKINS	21-59 79 50N, HUNTI , ISAIAH	35.6%	6-1 s C F G	9 Pts 14 16 6	FG 6-13	9-11 3FG 0-0 4-5 0-1	FT 2-2 2-2 0-0	OR 3 1 2	DR 5 22	TR 8 6 4	#0 TE	AM (0 	TO TO 2 2	Blk 2 0	Sti 0 1	Min 23 36 32	1
2nd Ga Mic No. 01 02 12 21	me Player DICKINS LIVERS SMITH, WAGNE	21-59 79 50N, HUNTI , ISAIAH MIKE R, FRANZ	35.6%	6-1 s C F G G	9 Pts 14 16 6 21	FG 6-13 5-8 3-9 9-12	9-11 3FG 0-0 4-5 0-1 2-3	81.8 FT 2-2 2-2 0-0 1-2	OR 0 3 1 2 0	DR 5 2 2 2	TR 8 6 4 2	#0 TE PF 3 2 1 1	AM (C A 1 1 4 4	TO 0 2 2 1	Blk 2 0 0	Sti 0 1 1	Min 23 36 32 34	1 1 1 2
2nd Ga Vic No. 01 02 12 21 55	me chigan ^{Player} DICKINS LIVERS SMITH,	21-59 79 50N, HUNTI , ISAIAH MIKE R, FRANZ	35.6%	6-1 S C F G G G	9 Pts 14 16 6 21 7	FG 6-13 5-8 3-9 9-12 3-11	9-11 3FG 0-0 4-5 0-1 2-3 1-4	81.8 FT 2-2 2-2 0-0 1-2 0-0	OR 3 1 2 0 2	DR 5 2 2 6	TR 8 6 4 2 8	#0 TE PF 3 2 1 1 0	AM (0 A 1 4 4 3	TO 0 2 2 1 0	Blk 2 0 0 0	Stl 0 1 1 1	Min 23 36 32 34 33	1 1 1 2 1
2nd Ga Mic No. 01 02 12 21 55 03	me Player DICKINS LIVERS SMITH, WAGNE BROOK JACKSO	21-59 50N, HUNTI , ISAIAH MIKE R, FRANZ S, ELI DN, ZEB	35.6%	6-1 s C F G G G G	9 Pts 14 16 6 21 7 0	FG 6-13 5-8 3-9 9-12 3-11 0-0	9-11 3FG 0-0 4-5 0-1 2-3 1-4 0-0	81.8 FT 2-2 2-2 0-0 1-2 0-0 0-0 0-0	OR 3 1 2 0 2 0	DR 5 2 2 6 1	TR 8 6 4 2 8 1	#0 TE PF 3 2 1 1 0 0	AM (0 A 1 4 4 3 0	TO 0 2 2 1 0 0	Blk 2 0 0 0 0 0	Stl 0 1 1 1 1 0	Min 23 36 32 34 33 1	1 1 1 2 1
2nd Ga Mic No. 01 02 12 21 55 03 04	me Player DICKINS LIVERS SMITH, WAGNE BROOK JACKSC WADE,	21-59 79 300, HUNTI , ISAIAH MIKE R, FRANZ S, ELI S, ELI BRANDON	35.6% ER	S C F G G G G G G	9 Pts 14 16 6 21 7 0 0	FG 6-13 5-8 3-9 9-12 3-11 0-0 0-0	9-11 3FG 0-0 4-5 0-1 2-3 1-4 0-0 0-0	81.8 FT 2-2 2-2 0-0 1-2 0-0 0-0 0-0 0-0	OR 0 0 0 0 0 0 0 0 0 0 0	DR 5 5 2 2 6 1 0	TR 8 6 4 2 8 1 0	#0 TE PF 3 2 1 1 0 0 0	AM (0 A 1 1 4 3 0 0	TO 0 2 2 1 0 0 0 0	Blk 2 0 0 0 0 0 0 0	Sti 0 1 1 1 1 0 0	Min 23 36 32 34 33 1 1	1 1 1 2 1
2nd Ga Mic No. D1 D2 12 21 55 03 04 05	me Player DICKINS LIVERS SMITH, WAGNE BROOK JACKSC WADE, WILLIAM	21-59 79 SON, HUNTI , ISAIAH MIKE R, FRANZ S, ELI DN, ZEB BRANDON MS II, TERRJ	35.6% ER	S C F G G G G G F	9 Pts 14 16 6 21 7 0 0 0 0	FG 6-13 5-8 3-9 9-12 3-11 0-0 0-0 0-3	9-11 3FG 0-0 4-5 0-1 2-3 1-4 0-0 0-0 0-0 0-2	B1.8 FT 2-2 2-2 0-0 1-2 0-0 0-0 0-0 0-0 0-0	OR 0 0 0 0 0 0 0 0 0 0 0 0 0	bchnicai 6:22; DR 5 5 2 2 6 1 0 1	TR 8 6 4 2 8 1 0 1	PF 3 2 1 1 0 0 0	AM (0 A 1 1 4 3 0 0 0	TO 0 2 2 1 0 0 0 0	Blk 2 0 0 0 0 0 0 0 0	Sti 0 1 1 1 1 0 0 0	Min 23 36 32 34 33 1 1 6	1 1 1 1 2 1
2nd Ga No. D1 D2 12 21 55 D3 D4 D5 15	me Player DICKINS LIVERS SMITH, WAGNE BROOK JACKSC WADE, WILLIAM BROWN	21-59 79 SON, HUNTI , ISAIAH MIKE R, FRANZ S, ELI SN, ZEB BRANDON MS II, TERR, I, CHAUNDE	35.6% ER ANCE	S C F G G G G G F G G G G F G	9 Pts 14 16 6 21 7 0 0 0 7	FG 6-13 5-8 3-9 9-12 3-11 0-0 0-0 0-0 0-3 3-4	9-11 3FG 0-0 4-5 0-1 2-3 1-4 0-0 0-0 0-0 0-2 1-1	81.8 FT 2-2 2-2 0-0 1-2 0-0 0-0 0-0 0-0 0-0 0-0 0-0	OR 0 3 1 2 0 2 0 0 0 0 0 0 0 0	bchnicai 6:22; DR 5 5 2 2 6 1 0 1 3	TR 8 6 4 2 8 1 0 1 3	PF 3 2 1 1 0 0 0 2	AM (0 A 1 1 4 3 0 0 0 0	TO 0 2 2 1 0 0 0 0 0 0 0	Blk 2 0 0 0 0 0 0 0 0 0 0	Sti 1 1 1 0 0 0	Min 23 36 32 34 33 1 1 6 16	11
2nd Ga Mic No. 01 02 12 21 55 03 04 05 15 23	me Player DICKINS LIVERS SMITH, WAGNE BROOK JACKSC WADE, WILLIAM BROWN JOHNS	21-59 79 SON, HUNTI , ISAIAH MIKE R, FRANZ S, ELI DN, ZEB BRANDON AS II, TERR, JR., BRAND	35.6% ER ANCE	S C F G G G G G F G F G F G F G F G F G F	9 Pts 14 16 6 21 7 0 0 0 7 2	FG 6-13 5-8 3-9 9-12 3-11 0-0 0-0 0-3 3-4 1-5	9-11 3FG 0-0 4-5 0-1 2-3 1-4 0-0 0-0 0-2 1-1 0-1	B1.8 FT 2-2 2-2 0-0 1-2 0-0 0-0 0-0 0-0 0-0 0-0 0-0 0-0	OR 0 0 0 0 0 0 0 0 0 0 0 0 0 0 0 0 0 0 0	DR 5 5 2 2 6 1 0 1 3 1	TR 8 6 4 2 8 1 0 1 3 3	#0 TE PF 3 2 1 1 0 0 0 0 2 1	AM (C A 1 1 4 4 3 0 0 0 0 0 0 0	TO 0 2 2 1 0 0 0 0 0 0 1	Blk 2 0 0 0 0 0 0 0 0 0 0 0 0	Stil 0 1 1 1 1 1 0 0 0 0 1 0	Min 23 36 32 34 33 1 1 6 16 8	1 1 1 2 1
2nd Ga Mic No. 01 02 12 21 55 03 04 05 15 23 25	me chigan 7 Player DICKINS LIVERS SMITH, WAGNE BROOK JACKSC WADE, WILLIAM BROWN JOHNS HOWAF	21-59 300, HUNTI , ISAIAH MIKE R, FRANZ S, ELI DN, ZEB BRANDON AS II, TERR, I, CHAUNDE IJ, RAND IJ, BRAND	35.6% ER ANCE	SCFGGGGFGFG	9 Pts 14 16 6 21 7 0 0 0 7 2 0	FG 6-13 5-8 3-9 9-12 3-11 0-0 0-0 0-3 3-4 1-5 0-0	9-11 3FG 0-0 4-5 0-1 2-3 1-4 0-0 0-0 0-2 1-1 0-1 0-0	FT 2-2 2-2 0-0 1-2 0-0 0-0 0-0 0-0 0-0 0-0 0-0 0-0 0-0 0	OR 3 1 2 0 0 0 0 0 0 0 0 0 0 0 0 0	DR 5 5 2 2 6 1 0 1 3 1 0	TR 8 6 4 2 8 1 0 1 3 3 0	PF 3 2 1 1 0 0 0 2 1 0	AM (C AM (C A 1 1 4 4 4 3 0 0 0 0 0 0 0 0 0 0 0	TO 0 2 2 1 0 0 0 0 0 0 0 0 0 0 0 0 0	Blk 2 0 0 0 0 0 0 0 0 0 0 0 0 0 0	Stil 0 1 1 1 1 1 0 0 0 0 1 0 0 0	Min 23 36 32 34 33 1 1 6 16 8 1	1 1 1 1 2 1
2nd Ga No. D1 D2 12 21 55 03 04 05 15 23 25 44	me chigan 7 Player DICKINS LIVERS SMITH, WAGNE BROOK JACKSC WADE, WILLIAM BROWN JOHNS HOWAR FAULDS	21-59 500, HUNTI , ISAIAH MIKE S, ELI DN, ZEB BRANDON MS II, TERR. I, CHAUNDE JR., BRAND D, JACE 3, JARON	35.6% ER ANCE	SCFGGGGFGFGF	9 Pts 14 16 6 21 7 0 0 0 7 2 0 0 0 0 0	FG 6-13 5-8 3-9 9-12 3-11 0-0 0-0 0-3 3-4 1-5 0-0 0-0 0-0	9-11 3FG 0-0 4-5 0-1 2-3 1-4 0-0 0-0 0-2 1-1 0-1 0-1 0-0 0-0	81.8 FT 2-2 2-2 0-0 1-2 0-0 0-0 0-0 0-0 0-0 0-0 0-0 0-0 0-0 0	OR 0 0 0 0 0 0 0 0 0 0 0 0 0	DR 5 5 2 2 6 1 0 1 3 1 0 0 0	TR 8 6 4 2 8 1 0 1 3 3 0 0	PF 3 2 1 1 0 0 0 2 1 0 0 0	AM (C AM (C A 1 1 1 4 4 3 0 0 0 0 0 0 0 0 0 0 0 0 0	TO 0 2 2 1 0 0 0 0 0 0 0 0 0 0 0 0 0 0 0 0	Blk 2 0 0 0 0 0 0 0 0 0 0 0 0 0 0 0	Stil 0 1 1 1 1 1 1 0 0 0 0 0 0 0 0 0	Min 23 36 32 34 33 1 1 6 16 8 1 1	1 1 1 1 2 1
2nd Ga No. D1 D2 12 21 55 03 04 05 15 23 25 44	me Player DICKINS LIVERS SMITH, WAGNE BROOK JACKSC WADE, WALLIAM BROWN JOHNS HOWAR HOWAR FAULDS DAVIS,	21-59 500, HUNTI , ISAIAH MIKE S, ELI DN, ZEB BRANDON MS II, TERR. I, CHAUNDE JR., BRAND D, JACE 3, JARON	35.6% ER ANCE	SCFGGGGFGFG	9 Pts 14 16 6 21 7 0 0 0 7 2 0	FG 6-13 5-8 3-9 9-12 3-11 0-0 0-0 0-3 3-4 1-5 0-0	9-11 3FG 0-0 4-5 0-1 2-3 1-4 0-0 0-0 0-2 1-1 0-1 0-0	FT 2-2 2-2 0-0 1-2 0-0 0-0 0-0 0-0 0-0 0-0 0-0 0-0 0-0 0	OR OR 3 1 2 0 2 0 0 0 0 0 0 0 0 0 0 0 0 0	bichnicai 5:22; DR 5 5 2 2 6 1 0 1 3 1 0 0 1 1 0 1 1	TR 8 6 4 2 8 1 0 1 3 3 0 0 3	PF 3 2 1 1 0 0 0 2 1 0 0 3	AM (C AM (C A 1 1 4 4 4 3 0 0 0 0 0 0 0 0 0 0 0	TO 0 2 2 1 0 0 0 0 0 0 0 0 0 0 0 0 0 0 0 0	Blk 2 0 0 0 0 0 0 0 0 0 0 0 0 0 0	Stil 0 1 1 1 1 1 0 0 0 0 1 0 0 0	Min 23 36 32 34 33 1 1 6 16 8 1	1 1 1 1 2 1
2nd Ga No. D1 D2 12 21 55 03 04 05 15 23 25 44	me chigan 7 Player DICKINS LIVERS SMITH, WAGNE BROOK JACKSC WADE, WILLIAM BROWN JOHNS HOWAR FAULDS	21-59 79 SON, HUNTI ISAIAH MIKE R, FRANZ S, ELI N, ZEB BRANDON AS II, TERR, , CHAUNDE J, CHAUNDE J, ACE E, JARON AUSTIN	35.6% ER ANCE	SCFGGGGFGFGF	9 Pts 14 16 6 21 7 0 0 0 7 2 0 0 0 0 0	FG 6-13 5-8 3-9 9-12 3-11 0-0 0-0 0-3 3-4 1-5 0-0 0-0 0-0	9-11 3FG 0-0 4-5 0-1 2-3 1-4 0-0 0-0 0-2 1-1 0-1 0-1 0-0 0-0	81.8 FT 2-2 2-2 0-0 1-2 0-0 0-0 0-0 0-0 0-0 0-0 0-0 0-0 0-0 0	OR 0 0 0 0 0 0 0 0 0 0 0 0 0	DR 5 5 2 2 6 1 0 1 3 1 0 0 0	TR 8 6 4 2 8 1 0 1 3 3 0 0	PF 3 2 1 1 0 0 0 2 1 0 0 0	AM (C AM (C A 1 1 1 4 4 3 0 0 0 0 0 0 0 0 0 0 0 0 0 0	TO 0 2 2 1 0 0 0 0 0 0 0 0 0 0 0 0 0 0 0 0	Blk 2 0 0 0 0 0 0 0 0 0 0 0 0 0 0 0	Stil 0 1 1 1 1 1 1 0 0 0 0 0 0 0 0 0	Min 23 36 32 34 33 1 1 6 16 8 1 1	1 1 1 1 2 1
2nd Ga No. D1 D2 12 21 25 03 04 05 15 23 25 44 51	me Player DicKins LIVERS SMITH, WAGNE BROWK JACKSC WALLIAN BROWN JOHNS HOWAR FAULDS DAVIS, TEAM TOTALS	21-59 79 SON, HUNTI , ISAIAH MIKE R, FRANZ S, ELI DN, ZEB BRANDON JR., BRANC JR., BRANC J., JACO J. JACC S, JARON AUSTIN S	35.6% ER ANCE	SCFGGGGFGFGF	9 Pts 14 16 6 21 7 0 0 0 7 2 0 0 0 6 6 1 1 1 1 1 1 1 1 1 1 1 1 1	FG 6-13 5-8 3-9 9-12 3-11 0-0 0-3 3-4 1-5 0-0 0-0 3-5	9-11 3FG 0-0 4-5 0-1 2-3 1-4 0-0 0-0 0-2 1-1 0-1 0-1 0-0 0-0 0-0 0-0 0-0	81.8 FT 2-2 2-2 0-0 1-2 0-0 0-0 0-0 0-0 0-0 0-0 0-0 0-0 0-0 0	OR 3 1 2 0 2 0 0 0 0 0 0 0 0 0 0 0 0 0 0 0 0	DR 5522 226 100 1 3 100 0 1 2 29	TR 8 6 4 2 8 1 0 1 3 3 0 0 3 2 4 1	#0 TE PF 3 2 1 1 0 0 0 0 2 1 0 0 3 0 1 3 0 1 1 0 0 0 1 1 0 0 0 0 1 1 0 0 0 0 1 1 0 0 0 0 0 1 1 0 0 0 0 0 0 0 0 0 0 0 0 0	AM (0 AM (0 1 1 1 4 3 0 0 0 0 0 0 0 0 0 1 3	TO 0 2 2 1 0 0 0 0 0 0 0 0 0 0 1 0 0 0 1	Blk 2 0 0 0 0 0 0 0 0 0 0 0 0 0 0 0 0 0	Stil 0 1 1 1 1 0 0 0 0 0 0 0 0 0	Min 23 36 32 34 33 1 1 6 16 8 1 1 8	1 1 1 1 2 1
2nd Ga Mic No. 01 02 12 12 12 12 03 04 05 15 23 25 44 51 Sheet Peri	me Player DICKINS LIVERS SMITH, WAGNE BROOK JACKSC WADE, WADE, WADE, HOWAR FAULDS DAVIS, TEAM TOTALS Soling By Period	21-59 79 SON, HUNTI , ISAIAH MIKE R, FRANZ S, ELI DN, ZEB BRANDON N, ZEB BRANDON N, ZEB BRANDON JR., BRANC J., JACE S, JARON AUSTIN 5 5 5 5 6 6 6 6 6 6 6 6 6 6 6 6 6	35.6% ER ANCE EE ION F6%	6-1 SCFGGGGGFGFGFF	9 Pts 14 16 6 21 7 0 0 0 0 0 0 0 0 7 2 0 0 0 7 7 9 8FG	FG 6-13 5-8 3-9 9-12 3-11 0-0 0-3 3-4 1-5 0-0 0-0 3-5 33-70 3FG ⁵	9-11 3FG 0-0 4-5 0-1 2-3 1-4 0-0 0-0 0-2 1-1 0-1 0-1 0-0 0-0 0-0 0-0 8-17 % FT	81.8 FT 2-2 2-2 0-0 1-2 0-0 0-0 0-0 0-0 0-0 0-0 0-0 0	OR 3 1 2 0 0 0 0 0 0 0 0 0 0 0 0 0 0 0 0 0 0	DR B:22; DR 5 5 2 2 6 1 0 1 3 1 0 0 1 2 29 Weadball	TR 8 6 4 2 8 1 0 1 3 3 0 0 3 2 41 <i>Rebourn</i> 2nd-01	#0 TE PF 3 2 1 1 0 0 0 0 0 2 1 0 0 0 0 2 1 0 0 0 0 0 0 0 0 0 0 0 0 0	AM (0 AM (0 1 1 1 4 3 0 0 0 0 0 0 0 0 0 1 3	TO 0 2 2 1 0 0 0 0 0 0 0 0 0 0 1 0 0 0 1	Blk 2 0 0 0 0 0 0 0 0 0 0 0 0 0 0 0 0 0	Stil 0 1 1 1 1 0 0 0 0 0 0 0 0 0	Min 23 36 32 34 33 1 1 6 16 8 1 1 8	1 1 1 1 2 1
2nd Ga Mic. 01 02 12 21 55 03 04 05 15 23 25 44 51 shoc Peri 1st	me Player DicKins LiVERS SMITH, WAGNE BROOK JACKSC WADE, WILLAN BROWN JOHNS HOWAR FAULDS DAVIS, TEAM TOTALS Soling By Penciod	21-59 79 SON, HUNTI, ISAIAH MIKE R, FRANZ S, ELI IN, ZEB BRANDON 45 II, TERR, I, CHAUNDE J, JACE J, JARON 405TIN	35.6% ER ANCE EE JOON FG% 40%	6-1 S C F G G G G G G F G F G F F F F	9 Pts 14 16 6 21 7 0 0 0 0 0 7 2 0 0 6 79 8FG	FG 6-13 5-8 3-9 9-12 3-11 0-0 0-0 0-0 0-0 3-4 1-5 0-0 0-0 3-5 33-70	9-11 3FG 0-0 4-5 0-1 2-3 1-4 0-0 0-0 0-0 0-0 0-0 0-0 8-17 6 FT 6 1-2	81.8 FT 2-2 2-2 0-0 1-2 0-0 0-0 0-0 0-0 0-0 0-0 0-0 0	OR 3 1 2 0 0 0 0 0 0 0 0 0 0 0 0 0	DR 5 5 2 6 1 0 1 0 1 2 6 1 0 1 2 9 weadball weadball 0 1 2 9	TR 8 6 4 2 8 1 0 1 3 3 0 0 3 2 2 4 1 8 8 6 4 2 8 1 0 0 3 3 2 2 4 1 8 8 8 8 6 4 2 8 8 1 0 0 1 3 8 6 8 8 8 8 8 8 8 8 8 8 8 8 8 8 8 8 8	#0 TE PF 3 2 1 1 0 0 0 0 2 1 0 0 0 3 0 1 3 0 1 1 0 0 0 0 0 1 0 0 0 0 0 0 0 0 0 0 0 0 0	AM (C AM (C A 1 1 4 4 3 0 0 0 0 0 0 0 0 0 0 0 0 0 0 0 0 0	TO 0 2 2 1 0 0 0 0 0 0 0 0 1 0 0 0 1 7	Blk 2 0 0 0 0 0 0 0 0 0 0 0 0 0 0 0 0 0	Stil 0 1 1 1 1 0 0 0 0 0 0 0 0 0	Min 23 36 32 34 33 1 1 6 16 8 1 1 8	1 1 1 2 1
2nd Ga Vic No. D1 D2 12 21 25 03 04 05 15 23 25 44 51 3hori 1st 2nd	me Player Player DICKINS LIVERS SMITH, WAGNE BROWK JACKSG WADE, I WILLIAN BROWK JOHNS HOWAR FAULDS DAVIS, TEAM TOTALS cliver Half J Half	21-59 79 SON, HUNTI, ISAIAH MIKE R, FRANZ S, ELI DN, ZEB BRANDON BRANDON BRANDON JR, BRANC D, JACE S, JARON AUSTIN 5 76 14-35 19-35	35.6% ER ANCE EE JOON PG% 40% 54%	SCFGGGGFGFGFF	9 Pts 14 16 6 21 7 0 0 0 0 0 7 2 0 0 0 7 7 9 8 FG 3-8 5-9	31.6% FG 6-13 5-8 3-9 9-12 3-11 0-0 0-0 3-11 0-0 0-0 0-3 3-4 1-5 0-0 0-0 3-5 33-70 33-70	9-11 3FG 0-0 4-5 0-1 2-3 1-4 0-0 0-0 0-0 0-0 0-0 0-0 0-0 8-17 6 FT 6 FT 6 4-4	81.8 FT 2-2 2-2 0-0 1-2 2-2 0-0 0-0 0-0 0-0 0-0 0-0 0	OR 3 1 2 0 0 0 0 0 0 0 0 0 0 0 0 0	DR B:22; DR 5 5 2 2 6 1 0 1 3 1 0 0 1 2 29 Weadball	TR 8 8 6 4 2 8 1 0 1 3 3 0 0 3 2 2 41 Rebouus: 2nd-011: 1un: 9-00 2 1un: 9-000 3 2 2 41	#0 TE PF 3 2 1 1 0 0 0 0 0 0 2 1 0 0 0 0 0 1 3 0 0 0 0 0 0 0 0 0 0 0 0 0	AM (C AM (C A 1 1 4 4 3 0 0 0 0 0 0 0 0 0 0 0 0 0 0 0 0 0	TO 0 2 2 1 0 0 0 0 0 0 0 0 1 0 0 0 1 7	Blk 2 0 0 0 0 0 0 0 0 0 0 0 0 0 0 0 0 0	Stil 0 1 1 1 1 0 0 0 0 0 0 0 0 0	Min 23 36 32 34 33 1 1 6 16 8 1 1 8	1 1 1 1 2 1
2nd Ga Vic No. D1 D2 12 21 25 03 04 05 15 23 25 44 51 3hori 1st 2nd	me Player DicKins LiVERS SMITH, WAGNE BROOK JACKSC WADE, WILLAN BROWN JOHNS HOWAR FAULDS DAVIS, TEAM TOTALS Soling By Penciod	21-59 79 SON, HUNTI, ISAIAH MIKE R, FRANZ S, ELI IN, ZEB BRANDON 45 II, TERR, I, CHAUNDE J, JACE J, JARON 405TIN	35.6% ER ANCE EE JOON FG% 40%	SCFGGGGFGFGFF	9 Pts 14 16 6 21 7 0 0 0 0 0 7 2 0 0 6 79 8FG	St.6% FG 6-13 5-8 3-9 3-11 0-0 0-3 3-4 1-5 0-0 0-3 3-5 33-70 3F63 389 569 47.1%	9-11 3FG 0-0 4-5 0-1 2-3 1-4 0-0 0-2 1-1 0-1 0-0 0-0 0-0 0-0 8-17 6 FT 6 1-2 6 4-4 6 5-6	81.8 FT 2-2 2-2 0-0 0-0 0-0 0-0 0-0 0-0 0-0 0-0	OR 3 1 2 0 0 0 0 0 0 0 0 0 0 0 0 0	bechnicaa B:22; DR 5 5 5 2 2 2 6 1 0 1 3 1 0 0 1 2 2 9 Veadball sat FG: jiggest R sargest k sargest k	TR 8 6 4 2 8 1 0 1 3 3 0 0 1 3 2 2 41 Rebours 2nd-01:	#0 TE PF 3 2 1 1 0 0 0 0 2 1 0 0 0 3 0 0 13 adds: 1, None.	AM (C AM (C A 1 1 4 4 3 0 0 0 0 0 0 0 0 0 0 0 0 0 0 0 0 0	TO 0 2 2 1 0 0 0 0 0 0 0 0 1 0 0 0 1 7	Blk 2 0 0 0 0 0 0 0 0 0 0 0 0 0 0 0 0 0 0	Stil 0 1 1 1 1 1 0 0 0 0 0 0 0 5	Min 23 36 32 34 33 1 1 6 16 8 1 1 8 200	1 1 1 1 2 1
2nd Ga Mic. No. 01 02 12 21 25 55 03 04 05 15 23 25 44 51 Shoc Peri 1st 2nd Ga	me player DicKINS LIVERS SMITH, WAGNE BROOK JACKSC WADE, WILLIAN BROWN JOHNS HOWAF FAULDS DAVIS, TEAM TOTALS Distance Half Half Half me Palove Player Player DicKINS Half Half Me Palove Player Half Half Me Palove Player Half Half Me Palove Player Half Half Me Palove Player Half Half Me Palove Player Half Half Me Palove Player Half Half Me Palove Player	21-59 79 SON, HUNTÍ ISAIAH MIKE R, FRANZ S, ELI NN, ZEB BRANDON JR., BRAND JR., BRANDJR, BRAND	35.6% ER ANCE EE JON F6% 40% 54% 47.1%	SCFGGGGFGFGFF	9 Pts 14 16 6 21 7 0 0 0 0 0 7 2 0 0 0 7 7 9 8 FG 3-8 5-9	FG 6-13 5-8 3-9 9-12 3-11 0-0 0-3 3-4 1-5 0-0 3-3 4-15 0-0 3-5 33-70 3F65 369 569 47.19 Score	9-11 3FG 0-0 4-5 0-1 2-3 1-4 0-0 0-0 0-1 0-2 1-1 0-0 0-1 0-1 0-1 0-1	81.8 FT 2-2 2-2 2-2 2-2 0-0 0-0 0-0 0-0 0-0 0-0	OR 3 1 2 0 0 0 0 0 0 2 0 0 0 0 2 0 0 0 2 0 0 0 0 2 0 0 0 0 2 0 0 0 0 0 0 0 0 0 0 0 0 0	bechnicaa Bi22; DR 5 5 2 2 6 1 0 1 3 1 0 0 1 2 9 Veadball ast FG: 2 2 9 Veadball 1 2 9 Veadball 2 1 1 1 1 1 1 1 1 1 1 1 1 1	TR 8 6 4 2 8 1 3 0 3 0 3 0 3 0 3 0 3 0 3 0 3 0 3 0 3 0 3 0 3 0 0 3 0 0 3 0 0 0 3 0 0 0 0 0 0 0 0 0 0 0 0 0 0	#0 TE PF 3 2 1 1 0 0 0 0 2 1 0 0 0 3 0 13 rds: 1, None. om	AM (C AM (C A 1 1 4 4 3 0 0 0 0 0 0 0 0 0 0 0 0 0 0 0 0 0	TO 0 2 2 1 0 0 0 0 0 0 0 0 1 0 0 0 1 7	Blk 2 0 0 0 0 0 0 0 0 0 0 0 0 0 0 0 0 0 0 0	Stil 0 1 1 1 1 1 0 0 0 0 0 0 0 5	Min 23 36 32 34 33 1 1 6 16 8 1 1 8 200	1 1 1 1 2 1
2nd Ga Mic No. 01 02 12 21 55 03 04 05 15 23 25 44 51 51 Shoc Ga Ga Ga	me player DicKINS LIVERS SMITH, WAGNE BROOK JACKSC WADE, WILLIAN BROWN JOHNS HOWAF FAULDS DAVIS, TEAM TOTALS Distance Half Half Half me Palove Player Player DicKINS Half Half Me Palove Player Half Half Me Palove Player Half Half Me Palove Player Half Half Me Palove Player Half Half Me Palove Player Half Half Me Palove Player Half Half Me Palove Player	21-59 79 SON, HUNTI, ISAIAH MIKE R, FRANZ S, ELI DN, ZEB BRANDON BRANDON BRANDON JR, BRANC D, JACE S, JARON AUSTIN 5 76 14-35 19-35	35.6% ER ANCE EE JON F6% 40% 54% 47.1%	SCFGGGGFGFGFF	9 Pts 14 16 6 21 7 0 0 0 0 0 7 2 0 0 0 7 7 9 8 FG 3-8 5-9	FG 6-13 5-8 3-9 9-12 3-11 0-0 0-3 3-4 1-5 0-0 3-34 1-5 0-0 3-5 33-70 3F65 389 569 47.1% Score U-1	9-11 3FG 0-0 4-5 0-1 2-3 1-4 0-0 0-2 1-1 0-0 0-2 1-1 0-0 0-1 0-1 0-0 0-1 0-2 1-3 1-4 1-5 1-6 1-6	81.8 FT 2-2 2-2 2-2 0-0 1-2 0-0 0-0 0-0 0-0 0-0 0-0 0-0 0	OR 3 3 1 2 0 0 0 0 0 0 0 0 0 0 0 0 0	echnicaa Bi22; DR 5 5 5 2 2 6 1 0 1 2 29 Veadball ast FG: 29 Veadball PC Iniciaa	TR 8 6 4 2 8 1 3 0 1 3 0 3 0 3 0 0 3 0 0 3 0 0 3 0 0 3 0 0 3 0	#0 TE PF 3 2 1 1 0 0 0 0 2 1 0 0 0 0 0 2 1 3 0 0 0 0 0 0 0 0 0 0 0 0 0	AM (C AM (C A 1 1 4 4 3 0 0 0 0 0 0 0 0 0 0 0 0 0 0 0 0 0	TO 0 2 2 1 0 0 0 0 0 0 0 0 1 0 0 0 1 7	Bik 2 0 0 0 0 0 0 0 0 0 0 0 0 0 0 0 0 0 0	Stil 0 1 1 1 1 1 0 0 0 0 0 0 0 5	Min 23 36 32 34 33 1 1 6 16 8 1 1 8 200	1 1 1 1 2 1
2nd Ga Mic 01 02 12 21 55 03 04 05 15 23 25 44 51 Shex Peri Ga Gan Gan Gan Gan Gan Gan	me player DicKins LiVERS SMITH, WAGNE BROOK JACKSC WADE, WADE, WADE, WADE, WADE, WADE, WADE, WADE, WADE, WADE, WADE, WADE, WADE, WADE, MARKSC WADE,	21-59 79 SON, HUNTI I, ISAIAH MIKE R, FRANZ S, ELI NN, ZEB BRANDON JR, BRAND JR, BRANDJR, BR	35.6% ER ANCE EE JON F6% 40% 54% 47.1%	SCFGGGGFGFGFF	9 Pts 14 16 6 21 7 0 0 0 0 0 7 2 0 0 0 7 7 9 8 FG 3-8 5-9	FG 6-13 5-8 3-9 9-12 3-11 0-0 0-3 3-4 1-5 0-0 3-3 4-15 0-0 3-5 33-70 3F65 369 569 47.19 Score	9-11 3FG 0-0 4-5 0-1 2-3 1-4 0-0 0-0 0-1 0-2 1-1 0-0 0-1 0-1 0-1 0-1	81.8 FT 2-2 2-2 2-2 2-2 0-0 0-0 0-0 0-0 0-0 0-0	OR 3 1 2 0 0 0 0 0 0 2 0 0 0 0 2 0 0 0 2 0 0 0 0 2 0 0 0 0 2 0 0 0 0 0 0 0 0 0 0 0 0 0	DR 5:22; 5 5 2 6 1 3 1 0 1 3 1 0 1 2 29 exactball iggest F argest it control in the cont	TR 8 6 4 2 8 1 0 1 3 0 3 0 3 2 41 Rebound Provis: Fouls:	#0 TE PF 3 2 1 1 0 0 0 0 2 1 0 0 0 0 2 2 1 3 0 0 0 0 2 3 0 0 0 0 2 2 1 1 0 0 0 0 0 0 0 0 0 0 0 0 0 0	AM (C AM (C A 1 1 4 4 3 0 0 0 0 0 0 0 0 0 0 0 0 0 0 0 0 0	TO 0 2 2 1 0 0 0 0 0 0 0 0 1 0 0 0 1 7	Bik 2 0 0 0 0 0 0 0 0 0 0 0 0 0 0 0 0 0 0	Stil 0 1 1 1 1 1 1 1 1 1 1 1 1 1 0 0 0 0 0	Min 23 36 32 34 33 1 1 6 16 8 11 8 200	1 1 1 1 2 1
2nd Ga No. 01 02 12 25 03 04 05 15 23 25 44 51 Sheeri 1st 2nd Ga Ga Ga Start Start Start Start Start	me Player DICKINS LIVERS SMITH, WAGNE BROOK WADE, JACKSC WADE, JACKSC WADE, JACKSC WADE, HOWAR FAULDS DAVIS, TEAM TOTALS Davis, HOWAR FAULDS DAVIS, TEAM TOTALS DAVIS, HOMAR Half Half me Panotes: Tary Scottery Scottery Panotes: Panot	21-59 79 SON, HUNTI, ISAIAH MIKE R, FRANZ S, ELI N, ZEB BRANDO RANDO RAN	35.6% ER ANCE EE JON F6% 40% 54% 47.1%	SCFGGGGFGFGFF	9 Pts 14 16 6 21 7 0 0 0 0 0 0 0 0 0 0 0 0 0	FG 6-13 5-8 3-9 9-12 3-11 0-0 0-3 3-4 1-5 0-0 3-34 1-5 0-0 3-5 33-70 3F65 389 569 47.1% Score U-1	9-11 3FG 0-0 4-5 0-1 2-3 1-4 0-0 0-0 0-0 0-0 0-0 0-1 1-1 0-1 0-0 0-0 0-0 0-0 0-0 0-0 0-0 8 FT 6 15 4-4 5-6 1st 22 32 2. V-M led f	81.8 FT 2-2 2-2 2-2 0-0 1-2 0-0 0-0 0-0 0-0 0-0 0-0 0-0 0	OR 3 3 1 2 0 0 0 0 0 0 0 0 0 0 0 0 0	bchnicas B:22; DR 5 5 2 6 1 0 1 3 1 0 1 2 29 veadball veadball ast FG: ast argest k original 0 0 1 2 0 0 0 0 0 1 2 29	TR 8 6 4 2 8 1 3 0 1 3 0 3 0 3 0 0 3 0 0 3 0 0 3 0 0 3 0 0 3 0	#0 TE PF 3 2 1 1 0 0 0 0 0 0 0 0 0 0 0 0 0	AM (C AM (C A 1 1 4 4 3 0 0 0 0 0 0 0 0 0 0 0 0 0 0 0 0 0	TO 0 2 2 1 0 0 0 0 0 0 0 0 1 0 0 0 1 7	Bik 2 0 0 0 0 0 0 0 0 0 0 0 0 0 0 0 0 0 0	Stil 0 1 1 1 1 1 1 1 1 1 1 1 1 1 0 0 0 0 0	Min 23 36 32 34 33 1 1 6 6 16 8 1 1 8 200	1 1 1 1 2 1



Game 25 - #9 Iowa 73, #4 Ohio State 57

Game 26 - #5 Iowa 102, Nebraska 64

Nebraska vs Iowa Game Totals -- Final Statistics March 04, 2021 at Carver-Hawkeye Arena - Iowa City

				I		low Same To uary 28,		inal Sta	atistics							D	HIDS	۳.
low	ra 73 Plaver			s	Pts	FG	3FG	FT	OR	DR	TR	PF	А	то	Blk	Sti	Min	+/-
03		ION, JOF	ΠΔΝ	G	8	3-8	2-5	0-0	0	4	4	1	5	1	0	0	26	
05	FREDRIG			G	5	2-6	1-3	0-0	Ő	2	2	0	0	1	0	0	29	
10	WIESKA			G	19	7-13	5-9	0-2	0	6	6	1	2	0	0	1	35	
30				G	2	1-4	0-1	0-2	0	1	1	4	2	1	0	0	23	
		ERY, CO	NNOR	-	_				-						-	-	23	
55	GARZA,			С		10-16	2-3	2-3	3	8	11	3	1	1	0	0		
01	TOUSSA			G	3	1-3	0-0	1-2	1	1	2	1	7	1	0	1	14	
15		r, keega		F	8	4-8	0-2	0-0	1	4	5	3	0	0	1	2	21	
22	MCCAFF	ERY, PAT	RICK	F	4	1-4	0-1	2-2	0	0	0	0	2	0	0	1	13	
	TEAM								1	2	3	0		0				
	TOTALS				73	29-62	10-24	5-9	6	28	34	13	19	5	1	5	199	
Peric 1st I 2nd Gar	Half Half	FG 16-31 13-31 29-62	FG% 52% 42% 46.8%	5	3FG -14 -10 -24	3FG 369 509 41.79	% 5-9 % 0-0	56	- <u>1%</u> 6% л 0%	ast FG: argest l achnica	ad: By	16 at						
Ohi	io St. 57	20-02	40.070			41.17		00.0										
Ohi No. 04 13	Player	GTON JR.,		S G G	Pts 7 10	FG 3-10 5-9	3FG 1-5 0-1	FT 0-0 0-0	<u>OR</u> 1	DR 2 0	TR 3 1	PF 0 3	A 2 4	<u>то</u> 4 4	Bik 0	Stl 0 1	Min 29 27	+/-
No. 04 13 14	Player WASHING WALKER SUEING,	GTON JR., CJ JUSTICE		S G F	Pts 7 10 12	FG 3-10 5-9 4-8	3FG 1-5 0-1 2-4	FT 0-0 0-0 2-2	OR 1 1 0	2 0 1	3 1 1	0 3 2	2 4 0	4 4 1	0 0 0	0 1 0	29 27 20	+/-
No. 04 13 14 25	Player WASHING WALKER SUEING, YOUNG,	GTON JR., , CJ JUSTICE KYLE		S G F F	Pts 7 10 12 3	FG 3-10 5-9 4-8 1-4	3FG 1-5 0-1 2-4 1-1	FT 0-0 0-0 2-2 0-0	OR 1 1 0 0	2 0 1 5	3 1 1 5	0 3 2 2	2 4 0 1	4 4 1 0	0 0 0	0 1 0 0	29 27 20 25	+/-
No. 04 13 14 25 32	Player WASHING WALKER SUEING, YOUNG, LIDDELL,	GTON JR., , CJ JUSTICE KYLE E.J.	DUANE	S G F F F	Pts 7 10 12 3 15	FG 3-10 5-9 4-8 1-4 7-11	3FG 1-5 0-1 2-4 1-1 0-1	FT 0-0 0-0 2-2 0-0 1-4	OR 1 1 0 0	2 0 1 5 3	3 1 1 5 3	0 3 2 2 1	2 4 0 1	4 4 1 0 2	0 0 1 0	0 1 0 0	29 27 20 25 31	+/-
No. 04 13 14 25 32 00	Player WASHING WALKER SUEING, YOUNG, LIDDELL, JOHNSO	GTON JR., , CJ JUSTICE KYLE E.J. N JR., ME	DUANE	S G F F G	Pts 7 10 12 3 15 1	FG 3-10 5-9 4-8 1-4 7-11 0-1	3FG 1-5 0-1 2-4 1-1 0-1 0-1	FT 0-0 0-0 2-2 0-0 1-4 1-2	OR 1 1 0 0 0	2 0 1 5 3 2	3 1 1 5 3 2	0 3 2 2 1 1	2 4 0 1 1 0	4 4 1 0 2 0	0 0 1 0	0 1 0 0 0 0	29 27 20 25 31 6	+/-
No. 04 13 14 25 32 00 02	Player WASHING WALKER SUEING, YOUNG, LIDDELL, JOHNSO JALLOW,	GTON JR., , CJ JUSTICE KYLE E.J. N JR., MEI MUSA	DUANE	S G G F F F G G	Pts 7 10 12 3 15 1 4	FG 3-10 5-9 4-8 1-4 7-11 0-1 2-3	3FG 1-5 0-1 2-4 1-1 0-1 0-1 0-0	FT 0-0 0-0 2-2 0-0 1-4 1-2 0-0	OR 1 1 0 0 0 0 0	2 0 1 5 3 2 5	3 1 5 3 2 5	0 3 2 2 1 1 2	2 4 0 1 1 0 0	4 4 1 0 2 0 0	0 0 1 0 0 1	0 1 0 0 0 0	29 27 20 25 31 6 17	+/.
No. 04 13 14 25 32 00 02 03	Player WASHING WALKER SUEING, YOUNG, LIDDELL, JOHNSO JALLOW, BROWN	GTON JR., , CJ JUSTICE KYLE E.J. N JR., MEI MUSA III, EUGEN	DUANE	S G F F G	Pts 7 10 12 3 15 1 4 0	FG 3-10 5-9 4-8 1-4 7-11 0-1 2-3 0-0	3FG 1-5 0-1 2-4 1-1 0-1 0-1 0-0 0-0	FT 0-0 0-0 2-2 0-0 1-4 1-2 0-0 0-0	OR 1 1 0 0 0 0 0 0 0 0 0	2 0 1 5 3 2 5 1	3 1 5 3 2 5 1	0 3 2 1 1 2 0	2 4 0 1 1 0 0 0	4 4 1 0 2 0 0 0	0 0 1 0 0 1 0	0 1 0 0 0 0 0 0	29 27 20 25 31 6 17 5	+/-
No. 04 13	Player WASHING WALKER SUEING, YOUNG, LIDDELL, JOHNSO JALLOW,	GTON JR., , CJ JUSTICE KYLE E.J. N JR., MEI MUSA III, EUGEN , JUSTIN	DUANE	S G G F F F G G G F F F G G G	Pts 7 10 12 3 15 1 4	FG 3-10 5-9 4-8 1-4 7-11 0-1 2-3	3FG 1-5 0-1 2-4 1-1 0-1 0-1 0-0	FT 0-0 0-0 2-2 0-0 1-4 1-2 0-0	OR 1 1 0 0 0 0 0	2 0 1 5 3 2 5	3 1 5 3 2 5	0 3 2 2 1 1 2	2 4 0 1 1 0 0	4 4 1 0 2 0 0	0 0 1 0 0 1	0 1 0 0 0 0	29 27 20 25 31 6 17	+/-
No. 04 13 14 25 32 00 02 03 10 23	Player WASHING WALKER SUEING, YOUNG, JOHNSO JALLOW, BROWN I AHRENS KEY, ZED TOWNS, TEAM	GTON JR., CJ JUSTICE KYLE E.J. N JR., MEI MUSA III, EUGEN , JUSTIN	DUANE	SGFFFGGGF	Pts 7 10 12 3 15 1 4 0 3 0 2	FG 3-10 5-9 4-8 1-4 7-11 0-1 2-3 0-0 1-2 0-1 0-2	3FG 1-5 0-1 2-4 1-1 0-1 0-1 0-0 0-0 1-2 0-0 0-2	FT 0-0 2-2 0-0 1-4 1-2 0-0 0-0 0-0 0-0 0-0 2-2	OR 1 1 0 0 0 0 0 0 0 0 0 0 0 0 0 0 0 0	2 0 1 5 3 2 5 1 2 3 2 3 2 3	3 1 5 3 2 5 1 2 3 2 3 2 3	0 3 2 1 1 2 0 0 2 0 0 2 0 0	2 4 0 1 1 0 0 0 0 0 0 0	4 1 0 2 0 0 0 0 0 1 1	0 0 1 0 1 0 0 0 0 0	0 1 0 0 0 0 0 1 0 1	29 27 20 25 31 6 17 5 18 12 9	+/-
No. 04 13 14 25 32 00 02 03 10 23	Player WASHING WALKER SUEING, YOUNG, LIDDELL, JOHNSO JALLOW, BROWN AHRENS KEY, ZED TOWNS,	GTON JR., CJ JUSTICE KYLE E.J. N JR., MEI MUSA III, EUGEN , JUSTIN	DUANE	S G G F F F G G G F F	Pts 7 10 12 3 15 1 4 0 3 0	FG 3-10 5-9 4-8 1-4 7-11 0-1 2-3 0-0 1-2 0-1	3FG 1-5 0-1 2-4 1-1 0-1 0-1 0-1 0-1 0-0 0-0 1-2 0-0	FT 0-0 0-0 2-2 0-0 1-4 1-2 0-0 0-0 0-0 0-0 0-0	OR 1 1 0 0 0 0 0 0 0 0 0 0 0 0 0	2 0 1 5 3 2 5 1 2 3 2 3 2	3 1 5 3 2 5 1 2 3 2 3 2	0 3 2 1 1 2 0 0 2 0	2 4 0 1 1 0 0 0 0 0 0	4 4 1 2 0 0 0 0 0 0 1	0 0 1 0 0 1 0 0 0 0 0	0 1 0 0 0 0 0 1 0	29 27 20 25 31 6 17 5 18 12	+/-
No. 04 13 14 25 32 00 02 03 10 23 31	Player WASHING WALKER SUEING, YOUNG, LIDDELL, JOHNSO JALLOW, BROWN AHRENS KEY, ZED TOWNS, TEAM TOTALS	GTON JR., CJ JUSTICE KYLE E.J. N JR., MEI MUSA III, EUGEN JUSTIN SETH	DUANE	S G G F F F G G G F F	Pts 7 10 12 3 15 1 4 0 3 0 2	FG 3-10 5-9 4-8 1-4 7-11 0-1 2-3 0-0 1-2 0-1 0-2	3FG 1-5 0-1 2-4 1-1 0-1 0-1 0-0 0-0 1-2 0-0 0-2	FT 0-0 2-2 0-0 1-4 1-2 0-0 0-0 0-0 0-0 0-0 2-2	OR 1 1 0 0 0 0 0 0 0 0 0 0 0 0 0 0 0 0 0	2 0 1 5 3 2 5 1 2 3 2 3 2 3 2 9	3 1 5 3 2 5 1 2 3 2 3 3 3 1	0 3 2 1 1 2 0 0 2 0 0 2 0 0 1 3	2 4 0 1 1 0 0 0 0 0 0 0	4 1 0 2 0 0 0 0 0 1 1	0 0 1 0 1 0 0 0 0 0	0 1 0 0 0 0 0 1 0 1	29 27 20 25 31 6 17 5 18 12 9	+/-
No. 04 13 14 25 32 00 02 03 10 23 31 Shool Peric	Player WASHINC WALKER SUEING, YOUNG, LIDDELL, JOHNSO JALLOW, BROWNI AHRENS KEY, ZEE TOWNS, TEAM TOTALS ting By Period	GTON JR., CJ JUSTICE KYLE E.J. N JR., MEI MUSA II, EUGEN JUSTIN SETH	DUANE ECHIE IE FG%	S G G F F F G G G F F F S F F F	Pts 7 10 12 3 15 1 4 0 3 0 2 57 6	FG 3-10 5-9 4-8 1-4 7-11 0-1 2-3 0-0 1-2 0-1 0-2 23-51 3FG%	3FG 1-5 0-1 2-4 1-1 0-1 0-1 0-1 0-0 1-2 0-0 0-2 5-17 FT	FT 0-0 0-0 2-2 0-0 1-4 1-2 0-0 0-0 0-0 0-0 0-0 2-2 6-10	OR 1 1 0 0 0 0 0 0 0 0 0 0 0 0 0	2 0 1 5 3 2 5 1 2 3 2 3 2 9 8st FG:	3 1 5 3 2 5 1 2 3 2 3 3 31 2 2 3	0 3 2 2 1 1 2 0 0 2 0 0 2 0 0 1 3	2 4 0 1 1 0 0 0 0 0 0 0	4 1 0 2 0 0 0 0 0 1 1	0 0 1 0 1 0 0 0 0 0	0 1 0 0 0 0 0 1 0 1	29 27 20 25 31 6 17 5 18 12 9	+/-
No. 04 13 14 25 32 00 02 03 10 23 31 Shool Peric	Player WASHING WALKER SUEING, YOUNG, LIDDELL, JOHNSO JOHNSO JALLOW, BROWN I AHRENS KEY, ZEE TOWNS, TEAM TOTALS Ing By Period Malf	GTON JR., CJ JUSTICE KYLE E.J. N JR., MEI MUSA II, EUGEN JUSTIN SETH FG 12-31	DUANE ECHIE IE F6% 39%	S G G F F G G G F F F S F F Z-1	Pts 7 10 12 3 15 1 4 0 3 0 2 57 57	FG 3-10 5-9 4-8 1-4 7-11 0-1 2-3 0-0 1-2 0-1 0-2 23-51 3FG% 20%	3FG 1-5 0-1 2-4 1-1 0-1 0-1 0-0 0-0 1-2 0-0 0-2 5-17 FT 2-3	FT 0-0 0-0 2-2 0-0 1-4 1-2 0-0 0-0 0-0 0-0 0-0 2-2 6-10 F 6	OR 1 1 0 0 0 0 0 0 0 0 0 0 0 0 0	2 0 1 5 3 2 5 1 2 3 2 3 2 3 2 9	3 1 5 3 2 5 1 2 3 2 3 3 31 2 2 31	0 3 2 1 1 2 0 0 2 0 0 0 13	2 4 0 1 1 0 0 0 0 0 0 0	4 1 0 2 0 0 0 0 0 1 1	0 0 1 0 1 0 0 0 0 0	0 1 0 0 0 0 0 1 0 1	29 27 20 25 31 6 17 5 18 12 9	+/-
No. 04 13 14 25 32 00 02 03 10 23 31 Shool Peric 1st I 2nd	Playar WASHING WALKER SUEING, YOUNG, LIDDELL, JOHNSO JOHNSO JALLOW, BROWN I AHRENS KEY, ZED TOWNS, TEAM TOTALS ting By Period od Half Half	GTON JR., CJ JUSTICE KYLE E.J. N JR., MEI MUSA III, EUGEN JUSTIN SETH FG 12-31 11-20	DUANE ECHIE IE <u>FG%</u> 39% 55%	S G G F F G G G F F F G G F F F 3 F 7 3 7	Pts 7 10 12 3 15 1 4 0 3 0 2 57 6 0 -7	FG 3-10 5-9 4-8 1-4 7-11 0-1 2-3 0-0 1-2 0-1 0-2 23-51 3FG% 20% 43%	3FG 1-5 0-1 2-4 1-1 0-1 0-0 0-0 0-0 0-2 5-17 FT 2-3 4-7	FT 0-0 0-0 2-2 0-0 1-4 1-2 0-0 0-0 0-0 0-0 0-0 2-2 6-10 F 6 5	OR 1 1 0 0 0 0 0 0 0 0 0 0 0 0 0	2 0 1 5 3 2 5 1 2 3 2 3 2 9 29 ast FG: argest <i>k</i>	3 1 5 3 2 5 1 2 3 2 3 3 31 2 2 31	0 3 2 1 1 2 0 0 2 0 0 0 13	2 4 0 1 1 0 0 0 0 0 0 0	4 1 0 2 0 0 0 0 0 1 1	0 0 1 0 1 0 0 0 0 0	0 1 0 0 0 0 0 1 0 1	29 27 20 25 31 6 17 5 18 12 9	+/-
No. 04 13 14 25 32 00 02 03 10 23 31 Shooi Peric 1st I 2nd	Playar WASHING WALKER SUEING, YOUNG, LIDDELL, JOHNSO JOHNSO JALLOW, BROWN I AHRENS KEY, ZED TOWNS, TEAM TOTALS ting By Period od Half Half	GTON JR., CJ JUSTICE KYLE E.J. N JR., MEI MUSA II, EUGEN JUSTIN SETH FG 12-31	DUANE ECHIE IE F6% 39%	S G G F F G G G F F F S F F Z-1	Pts 7 10 12 3 15 1 4 0 3 0 2 57 6 0 -7	FG 3-10 5-9 4-8 1-4 7-11 0-1 2-3 0-0 1-2 0-1 0-2 23-51 3FG% 20%	3FG 1-5 0-1 2-4 1-1 0-1 0-1 0-0 0-0 1-2 0-0 0-2 5-17 FT 2-3	FT 0-0 0-0 2-2 0-0 1-4 1-2 0-0 0-0 0-0 0-0 0-0 2-2 6-10 F 6	OR 1 1 0 0 0 0 0 0 0 0 0 0 0 0 0	2 0 1 5 3 2 5 1 2 3 2 3 2 9 29 ast FG: argest <i>k</i>	3 1 5 3 2 5 1 2 3 2 3 3 31 2 2 31	0 3 2 1 1 2 0 0 2 0 0 0 13	2 4 0 1 1 0 0 0 0 0 0 0	4 1 0 2 0 0 0 0 0 1 1	0 0 1 0 1 0 0 0 0 0	0 1 0 0 0 0 0 1 0 1	29 27 20 25 31 6 17 5 18 12 9	+/-
No. 04 13 14 25 32 00 02 03 10 23 31 Shool Peric Shool Feri Shool Gare Game	Playar WASHING WALKER SUEING, YOUNG, LIDDELL, JOHNSO JOHNSO JALLOW, BROWN I AHRENS KEY, ZED TOWNS, TEAM TOTALS ting By Period od Half Half	GTON JR., CJ JUSTICE KYLE E.J. N JR., MEI MUSA MUSA MUSA JUSTIN SETH <u>FG</u> 12-31 11-20 23-51	DUANE ECHIE IE <u>FG%</u> 39% 55% 45.1%	s G G F F F G G G F F F F S F F S F 5-1	Pts 7 10 12 3 15 1 4 0 3 0 2 57 6 0 -7	FG 3-10 5-9 4-8 1-4 7-11 2-3 0-1 1-2 0-1 1-2 0-1 0-2 23-51 3FG% 20% 43% 29.4% Score	3FG 1-5 0-1 2-4 1-1 0-1 0-1 0-0 0-0 0-2 5-17 FT 2-3 4-7 6-10 1st	FT 0-0 0-0 2-2 0-0 1-4 1-2 0-0 0-0 0-0 0-0 0-0 2-2 6-10 F 6: 5: 60.0 2nd	OR 1 1 1 0 0 0 0 0 0 0 0 0 0 0 0 0	2 0 1 5 3 2 5 1 2 3 2 3 2 9 9 9 9 9 9 9 9 9 9 9 9 9 9 9	3 1 1 5 3 2 5 5 1 2 3 3 2 3 3 1 2 1 2 3 3 1 2 2 3 7 5 1 2 5 5 5 7 2 5 5 7 2 5 5 7 2 5 5 7 2 5 5 7 2 5 5 7 2 5 5 7 7 9 2 5 5 7 9 2 5 5 7 9 2 5 5 7 9 2 5 5 7 9 7 9 7 9 7 9 7 9 7 9 7 9 7 9 7 9	0 3 2 2 1 1 2 0 0 0 2 0 0 0 2 3 3 3 2 2 3 3 3 3 3 3	2 4 0 1 1 0 0 0 0 0 0 0	4 4 0 2 0 0 0 0 0 0 1 1 1 13	0 0 1 0 0 0 0 0 0 0 2	0 1 0 0 0 0 0 1 0 1 3	29 27 20 25 31 6 17 5 18 12 9 9 199	+/-
No. 04 13 14 25 32 00 02 03 10 23 31 Shool Peric Gams Official	Player WASHINC WALKER SUEING, YOUNG, LIDDELL, JOHNSO JALLOW, BROWNI AHRENS KEY, ZEC TOWNSS, TEAM TOTALS Was Poried do Half Half Half Notes: me Bo Borosking By Poried	CJ STON JR., CJ JUSTICE KYLE E.J. N JR., MEI MUSA MUSA II, EUGEN JUSTIN SETH F6 12-31 11-20 23-51 i, Curtney G	DUANE ECHIE IE <u>FG%</u> 39% 55% 45.1%	s G G F F F G G G F F F F S F F S F 5-1	Pts 7 10 12 3 15 1 4 0 3 0 2 57 6 0 -7	FG 3-10 5-9 4-8 1-4 7-11 0-1 2-3 0-0 1-2 0-1 0-2 23-51 3FG% 20% 43% 29.4% Score Iow	3FG 1-5 0-1 2-4 1-1 0-1 0-0 0-0 0-0 0-2 5-17 FT 2-3 4-7 6-10	FT 0-0 0-0 2-2 0-0 1-4 1-2 0-0 0-0 0-0 0-0 0-0 2-2 6-10 F 60 51 60.0	OR 1 1 0 0 0 0 0 0 0 0 0 0 0 0 0	2 0 1 5 3 2 5 1 2 5 1 2 3 2 9 8st FG: 2 9 8st FG: 1 2 9 9 8st FG: 1 9 9 9 9 9 9 9 9 9 9 9 9 9 9 9 9 9 9	3 1 1 5 3 2 5 1 2 3 2 3 3 2 3 3 1 2 2 4 5 5 7 2 3 3 2 3 3 1 2 7 5 5 7 2 3 3 2 3 7 3 1 2 5 5 5 7 2 5 5 7 7 9 7 9 7 9 7 9 7 9 7 9 7 9 7 9 7	0 3 2 2 1 1 2 0 0 0 2 0 0 0 2 2 at None.	2 4 0 1 1 0 0 0 0 0 0 0	4 4 0 2 0 0 0 0 0 0 1 1 1 13	0 0 1 0 0 1 0 0 0 0 0 0 0 2	0 1 0 0 0 0 0 0 1 1 3	29 27 20 25 31 6 17 5 18 12 9 9 199	+/-
No. 04 13 14 25 32 00 02 03 10 23 31 Shool Period Gam Official Start	Player WASHINC WALKER SUEING, YOUNG, LIDDELL, JOHNSO JALLOW, BROWNI AHRENS KEY, ZED TOWNS, TEAM TOWNS, TEAM TOWNS, TEAM TOWNS, BROWNI AHRENS Half Half Te Player	CJ STON JR., CJ JUSTICE KYLE E.J. N JR., MEI MUSA MUSA II, EUGEN JUSTIN SETH F6 12-31 11-20 23-51 i, Curtney G	DUANE ECHIE IE <u>FG%</u> 39% 55% 45.1%	s G G F F F G G G F F F F S F F S F 5-1	Pts 7 10 12 3 15 1 4 0 2 57 57 6 0 -7 7	FG 3-10 5-9 4-8 1-4 7-11 2-3 0-1 1-2 0-1 1-2 0-1 0-2 23-51 3FG% 20% 43% 29.4% Score	3FG 1-5 0-1 2-4 1-1 0-1 0-1 0-0 1-2 0-0 0-2 5-17 FT 2-3 4-7 6-10 1st 42 28	FT 0-0 0-0 2-2 0-0 1-4 1-2 0-0 0-0 0-0 0-0 2-2 6-10 6-10 57 60.0 22 20 31 29	OR 1 1 1 0 0 0 0 0 0 0 0 0 0 0 0 0	2 0 1 5 3 2 5 1 2 5 1 2 5 1 2 5 1 2 5 1 2 5 1 2 5 1 2 5 1 2 5 5 1 2 5 5 1 2 9 set FG: 6 9 set FG: 6 9 1 9 1 1 2 9 1 1 1 2 9 1 1 1 2 9 1 1 1 2 1 2	3 1 1 5 3 2 5 1 2 5 1 2 3 3 3 1 2 3 3 1 2 2 3 3 1 2 2 3 3 1 2 2 5 5 5 7 2 5 5 7 2 5 5 7 2 5 5 7 2 2 5 5 7 2 2 5 5 7 1 2 2 5 5 5 7 1 2 5 5 5 7 1 2 5 5 5 7 1 2 5 5 7 1 2 5 5 7 1 2 5 5 7 1 2 5 5 7 1 2 5 5 7 1 2 5 5 7 1 2 5 5 7 1 2 5 5 7 1 2 5 5 7 1 2 5 5 7 1 2 5 5 7 1 2 5 5 7 1 2 5 5 7 1 2 5 5 7 1 2 5 5 7 1 2 5 5 7 1 2 5 5 7 1 2 5 5 7 1 2 5 5 5 7 1 2 5 5 5 1 2 5 5 5 5 7 1 2 5 5 5 7 1 2 5 5 5 7 1 2 5 5 5 5 5 5 5 5 5 5 5 5 5 5 5 5 5 5	0 3 2 2 1 1 2 0 0 0 2 0 0 0 2 0 0 0 0 2 2 0 0 0 0	2 4 0 1 1 0 0 0 0 0 0 0	4 4 0 2 0 0 0 0 0 0 1 1 1 13	0 0 1 0 0 0 0 0 0 0 0 2 0 0 0 0 0 0 0 0	0 1 0 0 0 0 0 0 1 1 3 3	29 27 20 25 31 6 17 5 18 12 9 199 199	+/-

No.	braska Plaver	04		s	Pt	FG	3FG	FT	(DR	DR	TR	PF	Α	то	Blk	Stl	Min	+
02		WENS, TRE	-v	Ğ	3		1-4	0-0		0	2	2	2	0	5	1	1	25	-2
10		ER, KOBE		G	17		5-8	0-0		0	2	2	0	1	1	0	0	29	-3
11	MAYEN			Ē	14		4-8	0-0		2	11	13	2	1	1	Ő	Ő	27	-1
13		R. DERRIC	ĸ	F	C		0-0	0-2		0	2	2	2	0	2	0	0	12	
34			ON, THORI		2		0-4	0-0		1	4	5	0	5	2	Ő	1	27	-3
03		ELIJAH		G	C		0-0	0-0		0	0	0	0	0	0	0	0	3	-
04		NSON, SHA	AMIEL	F	4		0-1	2-2		0	1	1	1	ŏ	1	ŏ	0	15	-1
14		TREVOR	uvitee	Ē	6		1-6	3-3		õ	Ó	Ó	Ó	1	1	Ő	Ő	11	
21		WSKI, JAC	CF.	G	0		0-0	0-0		0	0	0	0	0	1	0	ő	3	
24		AOGO, YV		F	C		0-0	0-0		0	0	Ő	0	0	1	0	1	11	-1
35		EDUARD		Ē	4		0-0	0-0		3	Ő	3	2	2	0	Ő	0	15	-1
44		R, BRET	č	Ē	C		0-0	0-0		Ő	Ő	Ő	0	1	Ő	Ő	Ő	1	
45		N, DALANO	`	Ġ	14		1-5	3-3		2	6	8	2	3	5	1	Ő	21	-1
-10	TEAM	14, 07 127 114	2	0		0.11		00		ō	2	2	ō	Ŭ	ő		Ŭ	2.	
	TOTAL	s			64	22-65	12-36	8-10		8	30	38	11	14	20	2	3	198	
Shoo Perio	iting By Peri od	od FG	FG%	3F	G	3FG%	FT	F	т%	De	adball i st FG: 2	Rebour	ids: 1,	0					
1st		10-31	32%	4-1	6	25%	2-2	100			st FG: a igest R		55						
2nd	Half	12-34	35%	8-2	0	40%	6-8	75	5%		gest le			st-17:0	02				
Gai	me	22-65	33.8%	12-3	6	33.3%	8-10	80.0	%	Tec	chnical	rouis:	None.						
			:DAN					2-2		0			0	2			1		3
No. 03	Player BOHAN	INON, JOR	DAN	G	Pts 26	FG 8-13	8-12	FT 2-2		0 0	DR 2	TR 2	0	A 2	1	0	Stl 1	Min 25	3
05		ICK, CJ		G	3	1-2	1-2				0	0			0	0		9	
10		AMP, JOE		G	11	4-9	2-6	1-4		2	5	7	1	2	1	1	1	23	2
30		FERY, CO	NNOR	G	3	1-8	1-7	0-0		0	2	2	1	8	1	0	2	24	2
55	GARZA			С	14	5-8	1-3	3-4		2	6	8	0	1	2	4	0	24	2
00		MICHAEL		F	2	1-1	0-0	0-0		0	1	1	0	0	0	0	1	3	
01		AINT, JOE		G	4	2-2	0-0	0-0		0	4	4	2	4	1	0	3	16	
04	ULIS, A			G	2	1-2	0-0	0-0		0	2	2	2	4	0	0	1	11	
11		NS, TONY		G	0	0-1	0-1	0-2		0	3	3	0	3	0	0	1	11	1
13	ASH, A			G	2	1-2	0-1	0-0		0	2	2	0	0	0	0	0	3	
15		AY, KEEGA	N	F	8	3-7	0-3	2-2		1	3	4	1	1	1	2	1	18	1
20		AY, KRIS		F	4	1-4	0-2	2-2		1	1	2	1	0	0	0	0	10	
22		FERY, PAT		F	19	8-13	3-6	0-0		1	5	6	1	0	1	0	0	20	1
23	OGUNE	DELE, JOSI	н	С	4	2-2	0-0	0-0		1 1	0	1	0	0	0	0	0	3	
	TOTAL	s			102	38-74	16-43	10-16		9	36	45	10	25	8	7	12	198	
										•									
Shoo Perio	iting By Per. od	FG	FG%	3FC		3FG%	FT	F	т%		adball i			0					
	Half	18-36	50%	9-24		38%	3-6		0%	Bio	st FG: 2 Igest R	ana-00: un: 11-i	39)						
	Half	20-38	53%	7-19		37%	7-10	70	1%	Lai	rgest le	ad: Bv	39 at :	2nd-0	1:28				
2nd	me	38-74	51.4%	16-43	1 3	37.2%	10-16	62.5	%	Teo	chnical	Fouls:	None.						
2nd Gai						Score	1st	2nd	тс	т	Po	ints				IEB	u		
Gai												ints the Pai	-						
Gan Gam	e Notes: ials: Larry Se	sirotto, Donnie	Eppley, Steve				26												
Gan Gam	<u>e Notes:</u> ials: Larry Se unkins	sirotto, Donnie	Eppley, Steve			NEB U-I	26 48	38 54	6			Turns	IR			18 5	4		
Gam Offici McJu Start	ials: Larry Si unkins : Time: 09:01	PM ET	Eppley, Steve		-	U-I	48	54	6 10		Of					5 2	2	5	
Gan Offici McJu Start	ials: Larry Si unkins	PM ET	Eppley, Steve		NE	U-I	48 00. U-l led f	54			Off 2n Fa	Turns	ice			5	2	5 4	

Game 27 - #5 Iowa 77, #25 Wisconsin 73

Wisconsin vs Iowa Game Totals -- Final Statistics March 07, 2021 at Carver-Hawkeye Arena - Iowa City



NO.	sconsin Player	73		s	Pts	FG	3FG	FT	OR	DR	TR	PF	А	то	Blk	Stl	Min	+/
00		D'MITRIK		Ğ	8	3-8	1-3	1-1	0	3	3	5	3	2	0	0	26	12
02	FORD, /			F	5	2-7	1-4	0-0	0	4	4	0	1	0	0	0	22	-1
05	WAHL.			Ē	6	3-5	0-1	0-0	1	3	4	5	2	0	0	1	27	-{
05 34		N, BRAD		G	14	5-10	2-4	2-2	0	5	5	4	4	2	0	2	37	-0
35		RS. NATE		F	4	2-5	0-2	2-2 0-0	0	2	2	4	4	2	1	2	14	-3
							1-1	4-4	1	2	_			2		-		
01		JONATHA	un .	G	11	3-7					2	2	3	_	0	4	31	
11		R, MICAH		С	23	9-12	4-6	1-1	0	1	1	3	2	0	1	0	26	
12		SON, TRE	=VOR	G	2	1-6	0-3	0-0	0	2	2	1	0	0	0	0	17	-20
	TEAM								4	1	5	0		1				
	TOTALS	6			73	28-60	9-24	8-8	6	22	28	21	16	7	2	7	200	
Shool	ting By Perio	d							0	adhal	l Rebou	nde: 0	0					
Perio 1st I		FG 12-30	FG% 40%	3F 2-1		3FG% 18%	FT 0-0		1% La	st FG:	2nd-02	26	,0					
	Half	16-30	53%	7-1		54%	8-8				Run: 7-0 lead: By		nd-02:	26				
Gar		28-60	46.7%	9-2		37.5%	8-8	100.0	070 Te		I Fouls:							
oui	ne	20-00	40.1 /0	J-2	-	01.070	0-0	100.0	, 10									
No.	Player			s	Pts	FG	3FG	FT	OR	DR	TR	PF	А	то	Blk	Stl	Min	+/
03		ION, JOR	DAN	G	16	4-12	3-9	5-5	1	5	6	2	8	3	0	0	34	ç
05 10	FREDRIG			G	6 12	2-5 5-5	1-3	1-2 0-0	0	0	0	0	0	1	1	1	30 12	1
30	WIESKA	ERY, CON		G	12	0-2	0-1	1-2	0	3	3	3	3	0	0	0	31	-
55	GARZA,			c	21	9-18	1-6	2-3	4	12	16	3	2	2	3	1	37	- 8
01		INT, JOE		G	6	2-4	0-1	2-4	0	0	0	2	2	1	ŏ	0	12	-6
11	PERKIN			G	0	0-0	0-0	0-0	0	1	1	0	0	0	0	0	3	2
15	MURRAY	, KEEGAN	1	F	13	5-6	0-0	3-4	3	3	6	2	0	0	3	0	27	7
22		ERY, PAT	RICK	F	2	1-3	0-1	0-0	0	1	1	0	1	1	0	0	15	1
	TEAM								2	0	2	0		1				
	TOTALS				77	28-55	7-23	14-20	10	26	36	12	17	10	7	2	200	
Shool Peric	ting By Perio	FG	FG%	3FG		3FG%	FT		T% De	adbal	l Rebou	nds: 1,	0					
1st I		14-29	48%	4-13		31%	3-4				2nd-02 Run: 10-							
	Half	14-26	54%	3-10		30%	11-16		0% La	vgest l	lead: By	12 at 3	2nd-1	7:50				
Gar	ne	28-55	50.9%	7-23	: :	30.4%	14-20	70.0		chnica	I Fouls:	None.						
Game	a Notes:					Score	1st	2nd	тот	Р	oints			,	VIS	U	-1	
Officia Greek	als: Bo Boros n	ki, D.J. Carste	nsen, Courtn	вy	- 2	WIS	26	47	73	În	the Pa				32 9	31	3	
Atten	dance: 582					U-I	35	42	77		nd Char				7	3		
	Time: 12:32 P					IS led for 5:		or 27:40.			ast Brea				4	5		
	a Duration: 2:0					ame was tied mes tied: 9		hanges: 1	0		ench				36 .106	2		
	erence Game;										er Poss							





2020-21 Iowa Men's Basketball Combined Team Statistics In Conference games

Game Records					Score by Periods				
Record	Overall	Home	Away	Neutral	Team	1st	2nd	от	тот
ALL GAMES	14-6	8-2	6-4	0-0		790	803	12	1605
CONFERENCE	14-6	8-2	6-4	0-0	lowa			12	
NON-CONFERENCE	0-0	0-0	0-0	0-0	Opponents	660	758	19	1437

Team Box Score

No	Player				Tota	I	3-Poi	nt	F-Thr	ow		Rebo	ounds	5								
NO.	Flayer	GP-GS	MIN	AVG	FG-FGA	FG%	3FG-FGA	3FG%	FT-FTA	FT%	OFF	DEF	тот	AVG	PF	DQ	Α	то	BLK	STL	PTS	AVG
55	GARZA, Luka	20-20	648:33	32.4	162-324	.500	24-65	.369	89-125	.712	54	117	171	8.6	41	0	38	33	28	10	437	21.9
10	WIESKAMP, Joe	20-20	590:37	29.5	103-207	.498	51-103	.495	37-57	.649	19	115	134	6.7	32	0	28	28	6	22	294	14.7
3	BOHANNON, Jordan	20-20	615:32	30.8	71-167	.425	58-133	.436	38-42	.905	2	69	71	3.6	24	0	87	25	0	8	238	11.9
15	MURRAY, Keegan	20-4	377:03	18.9	58-104	.558	9-28	.321	30-39	.769	36	73	109	5.5	41	1	7	16	21	16	155	7.8
5	FREDRICK, CJ	16-16	396:48	24.8	43-90	.478	23-47	.489	11-19	.579	4	15	19	1.2	14	0	29	2	3	4	120	7.5
2	NUNGE, Jack	17-0	254:02	14.9	34-83	.410	11-32	.344	25-28	.893	29	54	83	4.9	23	0	23	17	13	6	104	6.1
22	MCCAFFERY, Patrick	20-0	280:17	14.0	35-81	.432	8-22	.364	9-13	.692	13	36	49	2.5	11	0	15	10	6	5	87	4.4
30	MCCAFFERY, Connor	20-20	468:02	23.4	25-77	.325	15-49	.306	7-15	.467	9	48	57	2.9	52	1	73	20	0	10	72	3.6
1	TOUSSAINT, Joe	20-0	202:38	10.1	20-53	.377	0-4	.000	19-32	.594	6	16	22	1.1	32	0	41	24	0	17	59	3.0
23	OGUNDELE, Josh	2-0	04:51	2.4	2-3	.667	0-0	.000	0-2	.000	2	1	3	1.5	2	0	0	0	0	0	4	2.0
11	PERKINS, Tony	15-0	89:16	6.0	5-11	.455	0-1	.000	5-12	.417	4	13	17	1.1	10	0	7	3	1	1	15	1.0
13	ASH, Austin	4-0	07:09	1.8	2-6	.333	0-3	.000	0-0	.000	0	2	2	0.5	0	0	0	0	0	0	4	1.0
20	MURRAY, Kris	8-0	22:39	2.8	2-7	.286	0-4	.000	2-2	1.000	1	1	2	0.3	1	0	1	0	0	0	6	0.8
4	ULIS, Ahron	11-0	59:21	5.4	2-8	.250	0-0	.000	4-4	1.000	3	7	10	0.9	7	0	9	2	0	1	8	0.7
0	BAER, Michael	3-0	07:07	2.4	1-1	1.000	0-0	.000	0-0	.000	0	1	1	0.3	2	0	0	0	0	1	2	0.7
Теа	m										29	18	47					8				
Tot	al	20	4024		565-1222	.462	199-491	.405	276-390	.708	211	586	797	39.9	292	2	358	188	78	101	1605	80.3
Ор	ponents	20	4025		524-1265	.414	194-548	.354	195-287	.679	206	511	717	35.9	362	6	319	199	61	106	1437	71.9

Team Statistics

	IOWA	OPP
Scoring	1605	1437
Points per game	80.3	71.9
Scoring margin	+8.4	-
Field goals-att	565-1222	524-1265
Field goal pct	.462	.414
3 point fg-att	199-491	194-548
3-point FG pct	.405	.354
3-pt FG made per game	10.0	9.7
Free throws-att	276-390	195-287
Free throw pct	.708	.679
F-Throws made per game	13.8	9.8
Rebounds	797	717
Rebounds per game	39.9	35.9
Rebounding margin	+4.0	-
Assists	358	319
Assists per game	17.9	16.0
Turnovers	188	199
Turnovers per game	9.4	10.0
Turnover margin	+0.6	-
Assist/turnover ratio	1.9	1.6
Steals	101	106
Steals per game	5.1	5.3
Blocks	78	61
Blocks per game	3.9	3.1
Winning streak	3	-
Home win streak	4	-
Attendance	5452	273
Home games-Avg/Game	10-545	10-27
Neutral site-Avg/Game	-	0-0

Date	Opponent		Score	Att.
12/22/2020	Purdue	W	70-55	536
12/25/2020	at Minnesota	Lot	95-102	0
12/29/2020	Northwestern	w	87-72	464
01/02/2021	at Rutgers	W	77-75	0
01/07/2021	at Maryland	W	89-67	0
01/10/2021	Minnesota	W	86-71	569
01/17/2021	at Northwestern	W	96-73	0
01/21/2021	Indiana	L	69-81	566
01/29/2021	at Illinois	L	75-80	190
02/02/2021	Michigan St.	W	84-78	557
02/04/2021	Ohio St.	L	85-89	503
02/07/2021	at Indiana	L	65-67	0
02/10/2021	Rutgers	w	79-66	560
02/13/2021	at Michigan St.	W	88-58	0
02/18/2021	at Wisconsin	W	77-62	0
02/21/2021	Penn St.	W	74-68	566
02/25/2021	at Michigan	L	57-79	83
02/28/2021	at Ohio St.	W	73-57	0
03/04/2021	Nebraska	W	102-64	549
03/07/2021	Wisconsin	W	77-73	582





2020-21 Iowa Men's Basketball Combined Team Statistics All games

Game Records					Score by Periods				
Record	Overall	Home	Away	Neutral	Team	1st	2nd	ОТ	тот
ALL GAMES	20-7	14-2	6-4	0-1		1123	1161	12	2296
CONFERENCE	14-6	8-2	6-4	0-0	Iowa	-		12	
NON-CONFERENCE	6-1	6-0	0-0	0-1	Opponents	900	1028	19	1947

No.	Player				Total		3-Point		F-Throw		Rebounds											
		GP-GS	MIN	AVG	FG-FGA	FG%	3FG-FGA	3FG%	FT-FTA	FT%	OFF	DEF	тот	AVG	PF	DQ	Α	то	BLK	STL	PTS	AVG
55	GARZA, Luka	27-27	834:15	30.9	240-436	.550	37-86	.430	125-177	.706	78	157	235	8.7	58	0	47	41	44	14	642	23.8
10	WIESKAMP, Joe	27-27	765:02	28.3	142-279	.509	66-135	.489	55-83	.663	31	147	178	6.6	43	0	41	39	7	28	405	15.0
3	BOHANNON, Jordan	27-27	786:56	29.1	87-222	.392	71-179	.397	39-44	.886	3	85	88	3.3	29	0	121	37	0	14	284	10.5
5	FREDRICK, CJ	23-23	567:20	24.7	65-132	.492	35-70	.500	20-29	.690	5	19	24	1.0	21	0	48	6	3	8	185	8.0
15	MURRAY, Keegan	27-4	472:12	17.5	71-132	.538	14-41	.341	39-51	.765	43	95	138	5.1	49	1	12	18	31	24	195	7.2
2	NUNGE, Jack	22-0	350:42	15.9	57-128	.445	14-47	.298	29-35	.829	48	69	117	5.3	35	0	29	20	19	7	157	7.1
22	MCCAFFERY, Patrick	27-0	395:30	14.6	51-124	.411	13-41	.317	25-37	.676	22	52	74	2.7	19	0	25	12	9	10	140	5.2
1	TOUSSAINT, Joe	27-0	309:47	11.5	37-88	.420	2-10	.200	27-44	.614	8	22	30	1.1	44	0	64	37	1	22	103	3.8
30	MCCAFFERY, Connor	27-27	624:01	23.1	33-96	.344	18-61	.295	15-27	.556	14	73	87	3.2	69	1	101	25	1	15	99	3.7
13	ASH, Austin	8-0	19:50	2.5	6-14	.429	3-8	.375	0-0	.000	0	4	4	0.5	1	0	2	0	0	1	15	1.9
4	ULIS, Ahron	16-0	107:37	6.7	5-15	.333	0-3	.000	17-18	.944	5	8	13	0.8	8	0	16	6	0	1	27	1.7
11	PERKINS, Tony	20-0	124:38	6.2	10-24	.417	0-2	.000	7-14	.500	10	17	27	1.4	15	0	11	3	1	4	27	1.4
23	OGUNDELE, Josh	6-0	15:47	2.6	3-6	.500	0-0	.000	1-4	.250	6	2	8	1.3	4	0	0	0	0	0	7	1.2
20	MURRAY, Kris	12-0	38:03	3.2	3-13	.231	0-5	.000	2-2	1.000	3	4	7	0.6	3	0	1	2	1	1	8	0.7
0	BAER, Michael	6-0	10:46	1.8	1-1	1.000	0-0	.000	0-0	.000	0	2	2	0.3	2	0	0	0	1	1	2	0.3
24	HOBBS, Nicolas	1-0	01:28	1.5	0-1	.000	0-1	.000	0-0	.000	0	0	0	0.0	0	0	0	0	0	1	0	0.0
Tea	im										33	27	60					10				
Total		27	5424		811-1711	.474	273-689	.396	401-565	.710	309	783	1092	40.4	400	2	518	256	118	151	2296	85.0
Op	ponents	27	5425		718-1741	.412	247-707	.349	264-396	.667	318	680	998	37.0	512	12	429	315	78	145	1947	72.1

	IOWA	OPP	Date	Opponent	Score	e Att		
Scoring	2296	1947	11/25/2020	N.C. Central	W	97-67	535	
Points per game	85.0	72.1	11/27/2020	Southern U.	W	103-76	535	
Scoring margin	+12.9	-	12/03/2020	Western III.	W	99-58	543	
Field goals-att	811-1711	718-1741	12/08/2020	North Carolina	W	93-80	583	
Field goal pct	.474	.412	12/11/2020	Iowa St.	w	105-77	560	
3 point fg-att	273-689	247-707	12/13/2020	Northern III.	w	106-53	546	
3-point FG pct	.396	.349	12/19/2020	vs Gonzaga	L	88-99	243	
3-pt FG made per game	10.1	9.1	12/22/2020	Purdue	w	70-55	536	
Free throws-att	401-565	264-396	12/25/2020	at Minnesota	Lot	95-102	0	
Free throw pct	.710	.667	12/29/2020	Northwestern	w	87-72	464	
F-Throws made per game	14.9	9.8	01/02/2021	at Rutgers	w	77-75	0	
Rebounds	1092	998	01/07/2021	at Maryland	w	89-67	0	
Rebounds per game	40.4	37.0	01/10/2021	Minnesota	w	86-71	569	
Rebounding margin	+3.5	-	01/17/2021	at Northwestern	w	96-73	0	
Assists	518	429	01/21/2021	Indiana	L	69-81	566	
Assists per game	19.2	15.9	01/29/2021	at Illinois	L	75-80	190	
Turnovers	256	315	02/02/2021	Michigan St.	W	84-78	557	
Turnovers per game	9.5	11.7	02/04/2021	Ohio St.	L	85-89	503	
Turnover margin	+2.2		02/07/2021	at Indiana	L	65-67	0	
Assist/turnover ratio	2.0	1.4	02/10/2021	Rutgers	W	79-66	560	
Steals	151	145	02/13/2021	at Michigan St.	W	88-58	0	
Steals per game	5.6	5.4	02/18/2021	at Wisconsin	W	77-62	0	
Blocks	118	78	02/21/2021	Penn St.	W	74-68	566	
Blocks per game	4.4	2.9	02/25/2021	at Michigan	L	57-79	83	
Winning streak	4.4	2.9	02/28/2021	at Ohio St.	W	73-57	0	
Home win streak	3	-	03/04/2021	Nebraska	W	102-64	549	
		-	03/07/2021	Wisconsin	W	77-73	582	
Attendance	8754	273						
Home games-Avg/Game	16-547	10-27						
Neutral site-Avg/Game	-	1-243						

