@HawkeyeFootball vs. Colorado State



	(3-0, 1-0)	
9/4	#17 Indiana*	W, 34-6
9/11	at #9 Iowa State	W, 27-17
9/18	Kent State	W, 30-7
9/25	Colorado State	2:35 p.m./FS1
10/1	at Maryland*	7 p.m./FS1
10/9	Penn State*	TBD
10/16	Purdue*	2:30 p.m./TBD
10/30	at Wisconsin*	11 a.m./TBD
11/6	at Northwestern*	TBD
11/13	Minnesota*	TBD
11/20	Illinois*	TBD
11/26	at Nebraska*	12:30 p.m./BTN
* Big	Ten Conference Gam	е

COLORADO STATE RAMS (1-2, 0-0)

9/3	South Dakota State	L, 23-42
9/11	Vanderbilt	L, 21-24
9/18	at Toledo	W, 22-6
9/25	at #5 Iowa	2:35 p.m./FS1
10/9	San Jose State*	TBD/Fox Sports
10/16	at New Mexico*	TBD
10/22	at Utah State*	TBD
10/30	Boise State*	TBD
11/6	at Wyoming*	TBD
11/13	Air Force*	TBD
11/20	at Hawaii*	TBD
11/27	Nevada*	TBD
* Mo	untain West Conferen	ce Game

2021 BIG TEN STANDINGS

WEST DIVISION

Team	Big Ten	Pct.	Overall	Pct
IOWA	1-0	1.000	3-0	1.000
Illinois	1-1	.500	1-3	.250
Purdue	0-0	.000	2-1	.667
Nebraska	0-1	.000	2-2	.500
Minnesota	0-1	.000	2-1	.667
Wisconsin	0-1	.000	1-1	.500
Northwester	n 0-1	.000	1-2	.333

EAST DIVISION Team Big Ten Pct. Overall Pct. Michigan State 1-0 1.000 3-0 1.000				
<u>Team</u>	<u>Big Ten</u>	Pct.	<u>Overall</u>	Pct.
Michigan Sta	te 1-0	1.000	3-0	1.000
Penn State	1-0	1.000	3-0	1.000
Maryland	1-0	.000	3-0	1.000
Ohio State	1-0	1.000	2-1	.667
Michigan	0-0	.000	3-0	1.000
Rutgers	0-0	.000	3-0	1.000
Indiana	0-1	.000	1-2	.333



IOWA HAWKEYES

Record: 3-0, 1-0 AP Ranking: 5 Coaches Ranking: 6 Head Coach: Kirk Ferentz Alma Mater: Connecticut Overall Record: 183-127 (26th yr) Record at Iowa: 171-106 (23rd yr)



RAMS Record: 1-2, 0-0 AP Ranking: NR Coaches Ranking: NR Head Coach: Steve Addazio Alma Mater: Central Connecticut Overall Record: 59-60 (11th yr) Record at School: 2-5 (2nd yr)

COLORADO STATE

Date: Saturday, Sept. 25, 2021 Location: Iowa City, Iowa Stadium: Kinnick Stadium (69,250) Surface: Field Turf Kickoff: 2:35 p.m. (CT) Series: First meeting

R

THE SETTING

TV: FS1 Tim Brando, play-by-play Spencer Tillman, analyst Radio: Hawkeye Radio Network / KRUI Gary Dolphin, play-by-play Ed Podolak, color analyst Rob Brooks, sideline reporter Live Audio: <u>hawkeyesports.com</u> (Hawkeye All-Access) Live Stats: <u>hawkeyesports.com</u>

Twitter: @ThelowaHawkeyes / @IowaFBLive Satellite Radio: Sirius Channel 132; XM Channel 195

The Hawkeyes are ranked No. 5 in the AP poll, their highest ranking since Nov. 29, 2015 (#4). Iowa has two wins over ranked opponents (vs. #17 Indiana, 34-6; at #9 Iowa State, 27-17) this season and has won five straight against ranked opponents overall. Only Alabama (8) has more consecutive wins over ranked opponents. Iowa has won its last nine games. The Hawkeyes have outscored their last nine opponents, 305-113, averaging 33.9 points per game offensively and allowing 12.6 ppg during the

COLORADO STATE at IOWA

305-113, averaging 33.9 points per game offensively and allowing 12.6 ppg during the winning streak. Iowa has scored at least 25 points in each win. It is the first time in school history Iowa has scored 25 points or more in nine straight games.

lowa has not won 10 straight since opening the 2015 season with 12 straight wins. Iowa reached the Big Ten Championship game and accepted an invitation to the Rose Bowl game in 2016.

lowa has won 14 straight non-conference games, including 11 regular season nonconference victories and three bowl wins. The win streak ranks second in the country to Minnesota (21). Iowa's last non-conference loss was at the 2017 Outback Bowl (Florida, 30-3).

lowa has played 25 straight games without surrendering 25 points, the longest streak in the nation among Power 5 teams. The Hawkeyes lead the Big Ten in scoring defense (10.0) and takeaways (8), and rank No. 2 in rushing defense (81.3).

lowa leads the Big ten and ties for No. 2 in the country with six interceptions. Iowa has 70 interception since 2017, more than any other team in the country. Iowa has turned eight turnovers into 44 points in 2021. The Hawkeyes' defense has scored 20 points (3 TDs and 1 safety). Iowa and Georgia are the only teams in the country with a defensive

lowa has turned eight turnovers into 44 points in 2021, including three defensive scores. DB Riley Moss leads the country with two interceptions returned for touchdowns (30, 55), both in Week 1. LB Jack Campbell scoop and scored on a fumble recovery Week 2 at Iowa State. Iowa's defense has also created a safety.



QB Spencer Petras has led lowa to nine consecutive wins. Petras is 141-240 (58.8) with 1,548 passing yards (172.0 ypg) during lowa's nine-game winning streak. He has thrown 10 touchdowns and two interceptions over the last nine games.



Petras is 9-2 as Iowa's starting quarterback. His .818 winning percentage is second all-time among Iowa quarterbacks with at least 10 starts. Brad Banks is No. 1 (11-2, .846). Petras's 31.4 points per game (2020-21) is the highest average by a Hawkeye starting quarterback since Banks (36.6, 2002).

RB Tyler Goodson has 11 rushing touchdowns in the last nine games. He is averaging 105.8 yards per game (5.4 per carry) during lowa's nine-game winning streak. He rushed 22 times for a career-high 153 yards and a career-high three touchdowns Week 3 against Kent State.



Page 2



RB

7 SPENCER PETRAS | JR | 6-5 | 233 San Rafael, California (Marin Catholic)

- 11 career starts/16 career games played
- 31.4 ppg in 11 starts, most by QB since Banks in '02 (36.5)
- 141-240-1,548 during 9-game win streak (10 TD, 2 INT) • 2021 Johnny Unitas Golden Arm Watch List
- Honorable mention All-Big Ten in 2020

15 TYLER GOODSON | JR | 5-10 | 199

- Suwanee, Georgia (North Gwinnett)
- 14 career starts/24 career games played
- Career-high 153 yards and 3 TDs Week 3 vs. Kent St.
 - 11 TDs and 105.8 ypg during 9-game winning streak
 - · Team-high 5 TDs, tied for second in B1G
- · Doak Walker and Maxwell Award preseason watch list



38 MONTE POTTEBAUM | JR | 6-1 | 246 Larchwood, Iowa (West Lyon)

- 4 career starts/23 career games played
- Moved to FB from LB in '19 fall camp
- 4 career rushing attempts (8 yards
- 5 career receptions (41 yards)
- Redshirted in '18 as a walk-on

78 MASON RICHMAN | R-FR | 6-6 | 296

- Leawood, Kansas (Blue Valley)
- 3 career starts/6 career games played
- Starting LT Week 1-3
- 1 of 8 true freshmen to see action in 2020
- Redshirted in 2020, saw action in three games · Sport and recreation major



C

RT

LT

73 CODY INCE | SO | 6-4 | 282

Luck, Wisconsin (Unity) • 9 career starts/21 career games played

- Starting LG Weeks 1-3
- Honorable mention All-Big Ten in 2020
- First career starts Weeks 3-8 in 2020
- Appeared in 11 games in 2019

65 TYLER LINDERBAUM | JR | 6-3 | 290

- Solon, Iowa (Solon)
- 24 career starts/25 career games played
- · Preseason first-team All-American by five publications
- 24 straight starts at center



- 2020 Rimington Award finalist • 2020 First-team All-Big Ten

63 JUSTIN BRITT | SO | 6-4 | 302

Indianapolis, Indiana (Warren Central) • 3 career starts/11 career games played

- Starting RG Weeks 1-3
- Redshirted in 2019, saw action in four games
- 1 of 8 true freshmen to see action in 2019
- Art major 56 NICK DEJONG | SO | 6-6 | 292
 - Pella, Iowa (Pella)
 - 3 career starts/11 career games played
 - Starting RT Weeks 1-3
 - Redshirted in 2019, saw action in one game
 - 1 of 8 true freshmen to see action in 2019
 - · Joined team as a walk-on in 2019







84 SAM LAPORTA | JR | 6-4 | 249 Highland, Illinois (Highland) • 8 career starts/23 career games played TE · Mackey Award preseason watch list • Career-high 7 receptions Week 3 (65 yards)

RB



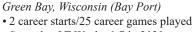
6 KEAGAN JOHNSON | FR | 6-1 | 197 Bellevue, Nebraska (Bellevue West)

- 0 career starts/3 career games played
- Enrolled in 2021 spring semester
- Named first-team Super State as a high school senior
- Totaled 1,337 all-purpose yards w/17 TDs in 2020
- · Father, Clester, played football at Nebraska









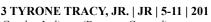
79 JACK PLUMB | JR | 6-7 | 296

- Started at LT Weeks 6-7 in 2020
- 1 of 12 true freshmen to see action in 2018
- Redshirted in 2018, saw action in one game
- · Elementary Education major

10 CALEB SHUDAK | SR | 5-8 | 178

Council Bluffs, Iowa (Lewis Central)

- 25 career games played
- Career-long 51-yard FG at Iowa State Week 2
- 15 kickoffs, 14 touchbacks
- Joined team as a walk-on in 2016 (redshirted)
- Four-time Academic All-Big Ten



- Camby, Indiana (Decatur Central)
- 15 career starts/28 career games played
- 9 receptions, 70 yards in 2021
- 14 receptions, 154 yards, 1 TD in 2020
- 2021 Player Council Communications major

89 NICO RAGAINI | JR | 6-0 | 191

- East Haven, Conn. (Notre Dame/Avon Old Farms Prep)
- 7 career starts/27 career games played
- 7 receptions, 75 yards in 2021
- 46 receptions led team in '19
- Enrolled in 2018 spring and participated in spring practice

• Leads B1G averaging 25.2 yards per KO return

• Preseason first-team All-Big Ten return specialist

• Career-high 83 receiving yards Week 1 (5 receptions)

• Preseason third-team All-Big Ten in 2020

• 6 career starts/34 career games played

• 693 career rushing yards on 158 attempts • 21 career kickoff returns (19 in 2017)

• Redshirted in 2019, appeared in four games

Plainfield, Illinois (Oswego East)

• 2021 Player Council

21 IVORY KELLY-MARTIN | SR | 5-10 | 200

• First career TD reception Week 2 (26 yards)

• 7 punt returns lead B1G, 11.6 avg. ranks fourth in B1G

· Sport and recreation management major

16 CHARLIE JONES | SR | 6-0 | 188

Deerfield, Illinois (Deerfield) • 3 career starts/11 career games played

DE

DT

DT

LB

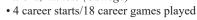
LB

92 JOHN WAGGONER | JR | 6-5 | 266

- Des Moines, Iowa (Dowling)
- 3 career starts/17 career games played
- First career starts Week 1-3 • 13 career tackles, 2.0 career sacks
- 2020 Big Ten Distinguished Scholar
- HS teammate of Jack Koerner

99 NOAH SHANNON | JR | 6-0 | 289

Aurora, Illinois (Oswego)



- 6 tackles, 2 QBH in 2021
- 18 career tackles, 1 forced fumble, 1 fumble recovery
- Saw action in all 8 games in 2020, started vs. NEB
- Enterprise Leadership major

85 LOGAN LEE | SO | 6-5 | 277 Orion, Illinois (Orion) • 3 career starts/5 career game played

- First career start Week 1, career high three tackles
- Started Weeks 1-3 at DT
- 2021 Dean's List
- 2-time high school state wrestling champion (220, 285)



97 ZACH VANVALKENBURG | SR | 6-4 | 267 Zeeland, Michigan (Zeeland West)

- 11 career starts/22 career games played
- 4 tackles, 1.5 sacks Week 3 vs. Kent State
- · Lott IMPACT Trophy preseason watch list
- · Lombardi preseason watch list
- Preseason first-team All-Big Ten in 2021

44 SETH BENSON | JR | 6-0 | 229 Sioux Falls, South Dakota (Washington)

• 10 career starts/26 career games played

- Team-high 10 tackles Week 1
- First career interception Week 2 • Ranks second on team with 20 tackles

• 2021 Player Council

31 JACK CAMPBELL | JR | 6-5 | 243

- Cedar Falls, Iowa (Cedar Falls) • 4 career starts/18 career games played
- Fumble return 6 yards for TD vs. Iowa State
- Career-high 11 tackles Week 3, team-high 25 in '21
- 8.3 tackles per game ranks sevneth in B1G
- Preseason third-team All-Big Ten in 2021

• 15 career starts/19 career games played

• Honorable mention All-Big Ten in 2020

• Started all 8 games in '20 (2 SS, 6 CASH)

4 DANE BELTON | JR | 6-1 | 205

• First career interception Week 1

Tampa, Florida (Jesuit)

• 2021 Player Council





- 5 JESTIN JACOBS | SO | 6-4 | 236 Englewood, Ohio (Northmont) • 2 career starts/7 career games played
- Career-high four tackles in Week 1 and Week 2
- Forced fumble at Iowa State (6yd TD return by IA)
- Appeared in four games in 2020 with 1 start (Week 1)
- Redshirted in 2019, did not see action

DB



- 30 career starts/40 career games played
- 2 INT vs. Iowa State (5 career INTs)

Belleville, Michigan (Belleville)

• 7 tackles, 2 breakups in 2021 • Started Weeks 2-3, 5-7 at SS in 2020

Des Moines, Iowa (Dowling)

• Third on team with 17 tackles

• 2021 Player Council

- 2021 Player Council
 - Preseason second-team All-Big Ten in 2021

26 KAEVON MERRIWEATHER | SO | 6-0 | 211

• Honorable mention All-Big Ten in 2020

• 7 career starts/22 career games played

• Wuerffel Trophy preseason watch list • Started Week 1 and Week 3 at SS

• 22 career starts/36 career games played

• Preseason second-team All-Big Ten

• Second-team All-Big Ten in 2020







33 RILEY MOSS | SR | 6-1 | 194 Ankeny, Iowa (Centennial)

- 18 career starts/33 career games played
- B1G and Walter Camp Defensive POW Week 1
- Two pick-sixes Week 1 (30, 55 yards)
- 8 career INTs (3 TDs)
 - 2020 honorable mention All-Big Ten

13 JOE EVANS | JR | 6-2 | 248

- Ames, Iowa (Ames)
 - 0 career starts/19 career games played
 - Team-high 3 sacks, 3 QBH in 2021
 - Career-high 5 tackles and 2 sacks Week 3 vs. Kent State
 - 1 sack, 1 PBU, 1 QBH at Iowa State
 - Moved from LB to DE during '19 spring practice

94 YAHYA BLACK | R-FR | 6-5 | 287

Marshall, Minnesota (Marshall)

- 0 career starts/7 career games played
- 1 of 8 true freshmen to see action in 2020 (redshirted)
- 1 tackle Week 2 at Iowa State
- Recorded 3 tackles in four games in 2020
- Three-year letterwinner in high school basketball

45 DEONTAE CRAIG | R-FR | 6-3 | 263

- Ft. Wayne, Indiana (Culver Academies)
- 0 career starts/3 career games played
- 5 tackles, 1.5 tackles for loss in 2021
- Redshirted in 2020, did not see action
- High school record holder for career tackles and sacks
- Four-year basketball letterwinner in high school

9 TORY TAYLOR | SO | 6-4 | 231

Melbourne, Australia (Haileybury College HS)

- Ray Guy Award preseason watch list in 2021
- 49.7 yards per punt, eighth in NCAA and third in B1G
- B1G Co-Special Teams POW following Week 2 at IAST
- Preseason first-team All-America in 2021
- Big Ten Punter of the Year in 2020











DT

ΠE

P

DB

GENERAL INFORMATION

Location: Iowa City, Iowa Founded: 1847 Enrollment: 30,448 President: Barbara Wilson Director of Athletics: Gary Barta Conference: Big Ten (West Division) Nickname: Hawkeyes Mascot: Herky Colors: Black and Gold (PMS 116) First Year of Football: 1889 All-Time Record: 669-562-39 All-Time Bowl Record: 17-15-1 National Champions: 1921, '22 '56, '58, '60

STADIUM INFORMATION

Stadium: Kinnick Stadium Field: Duke Slater Field Opened: 1929 Capacity: 69,250 Playing Surface: Field Turf All-Time Record: 300-188-15

IOWA COACHES GAME DAY LOCATIONS

OFFENSE

Brian Ferentz (field)	
Ken O'Keefe (field)	
Ladell Betts (field)	
Kelton Copeland (booth)	
George Barnett (field)	

DEFENSE

Phil Parker (field)
Kelvin Bell (field)
Jay Niemann (booth)
Seth Wallace (field)

Def. Coord./DBs Defensive Line Asst. Defensive Line Asst. Def. Coord./LBs

ST Coordinator

Off. Coord./TE's

Quarterbacks

Running Backs

Wide Receivers

Offensive Line

SPECIAL TEAMS

LeVar Woods (field)

UI ATHLETIC COMMUNICATIONS

Office: (319) 335-9411

Director (Contact): Steve Roe

E-Mail: steven-roe@uiowa.edu Associate (Secondary Contact): Matt Weitzel E-Mail: matthew-weitzel@uiowa.edu

Associate: Chris Brewer

E-Mail: ... christopher-brewer@uiowa.edu Associate: James Allan

E-Mail: james-allan@uiowa.edu Administrative Assistant: Rhonda Wetjen E-Mail:rhonda-wetjen@uiowa.edu

Mailing Address:

S300 Carver-Hawkeye Arena Iowa City, IA 52242-1020

ABOUT THE NINE-GAME WIN STREAK

Iowa finished the 2020 season with six straight Big Ten wins and opened the 2021 season with consecutive wins against No. 17 Indiana, 34-6, No. 9 Iowa State, 27-17, and Kent State, 30-7. Iowa has outscored its last nine opponents, 305-113, averaging 33.9 points per game offensively and allowing 12.6 ppg during the winning streak.

lowa has scored at least 25 points in every game during its winning streak. It is the first time in school history lowa has scored 25 points or more in nine straight games.

lowa has won seven straight Big Ten games for the fifth time in the last 30 years. lowa won eight straight conference games in 2015 and 2008, and seven straight in 2004 and 1991.

PETRAS CONTINUES TO WIN

QB Spencer Petras has led Iowa to nine consecutive wins. Petras is 141-240 (58.8) with 1,548 passing yards (172.0 ypg) during Iowa's nine-game winning streak. He has thrown 10 touchdowns and two interceptions over the last nine games.

Petras is 9-2 as lowa's starting quarterback. His .818 winning percentage is second all-time among lowa quarterbacks with at least 10 starts. Brad Banks is No. 1 (11-2, .846). Petras's 31.4 points per game (2020-21) is the highest average by a Hawkeye starting quarterback since Banks (36.6, 2002).

The Hawkeyes averaged 31.8 points per game in 2020, Petras's first as starting quarterback. It marked Iowa's highest point per game total since 2002 (36.5). Iowa won its final six games in 2020, outscoring its opponents 214-83.

GOING THE OTHER WAY

lowa ties for No. 2 in the country and leads the Big Ten with six interceptions. The Hawkeyes had three interceptions Week 1 against Indiana, including a pair of interceptions returned for a touchdown by DB Riley Moss. LB/SS Dane Belton also recorded his first career interception. Iowa answered its Week 1 performance with three interceptions Week 2. Matt Hankins recorded a pair of thefts and Seth Benson registered his first career interception.

lowa has turned eight turnovers into 44 points in 2021. The Hawkeyes' defense has scored 20 points (3 TDs and 1 safety). Iowa and Georgia are the only teams in the country with a defensive score in each game this season.

lowa has 70 interceptions since 2017, the most by any team in the country. Iowa has had at least one interception return for a touchdown in each of the last 14 seasons and 19 of the last 21. The Hawkeyes ranked third in the Big Ten with 11 interceptions in 2020.

GOODSON LEADS GROUND GAME

RB Tyler Goodson leads Iowa's rushing attack with 307 yards on 62 attempts. He rushed 22 times for a career-high 153 yards and a career-high three touchdowns Week 3 against Kent State. It was the third-multi-touchdown game of his career. The 100-yard rushing game was the sixth of his career, his first this season. Against Kent State, Goodson became the fifth Iowa player (sixth instance as Akrum Wadley did it twice) in the Ferentz era to rush for 150-plus yards and 3-plus touchdowns in a game (LeShun Daniels 2015, Shonn Greene 2008, Akrum Wadley 2015, 2017, Mark Weisman 2012).

Goodson has 11 rushing touchdowns in the last nine games. He is averaging 105.8 yards per game (5.4 per carry) during Iowa's nine-game winning streak.

His five touchdowns in 2021 tie for second in the Big Ten, and his third touchdown rush against Kent State pushed him over 100 career points scored (104).

Goodson led the Hawkeyes and ranked third in the Big Ten with 762 rushing yards in 2020. Goodson had seven rushing touchdowns, tied for fourth in the Big Ten. He was named first-team All-Big Ten by coaches, media and Associated Press in 2020.

Goodson led Iowa in rushing attempts (143) and rushing yards (762). He tied for the team lead with seven rushing touchdowns (15, 3, 9, 7, 1, 10, 80). He has 1,707 career rushing yards (22nd all-time). He needs three yards to match Ed Podalak for No. 21 all-time (1,710).

In Iowa's 23-19 win against No. 7 Minnesota in 2019, Goodson became the first true freshman to start at running back under Ferentz since 2012 (Greg Garmon). He was also the first true freshman to lead the team in single-season rushing in 2019 (638 yards).



@HawkeyeFootball vs. Colorado State

Page 5

HEAD COACH KIRK FERENTZ

Kirk Ferentz (pronounced FAIR-rintz, rhymes with parents) is in his 23rd season as Moon Family Head Football Coach at Iowa. He is the dean of NCAA Division I football coaches and is Iowa's all-time winningest coach, surpassing Hayden Fry in 2019. His contract runs through the 2025 season.

- Named Big Ten Coach of the Year four times in his career (2002, 2004, 2009, 2015). Only Michigan's Bo Schembechler (6) has more conference coach of the year awards.
- Guided lowa to Big Ten titles in 2002 and 2004, and the Big Ten West Division title in 2015.
- Named Woody Hayes, Eddie Robinson, and Bobby Dodd Coach of the Year in 2015. Was a finalist for the Maxwell Football Club, Paul "Bear" Bryant Coach of the Year award.
- Ferentz is fourth all-time with 171 overall wins as a member of the Big Ten. He has 104 Big Ten wins, which ranks fourth all-time.
- Named the 2002 Associated Press and Walter Camp National Coach of the Year and AFCA Regional Coach of the Year.
- Iowa has made two BCS bowl appearances, including a 24-14 win in the 2010 FedEx Orange Bowl, and one CFP Bowl (2016).
- Iowa has played in 11 January bowl games with five January bowl victories (2004 Outback Bowl, 2005 Capital One Bowl, 2009 Outback Bowl, 2010 FedEx Orange Bowl, 2019 Outback Bowl).
- Iowa has posted a 162-85 (.656) overall mark and a 100-63 (.613) Big Ten record since 2001. Ferentz has placed in the top one-half of the conference 14 times, including Big Ten titles in 2002 and 2004, a second-place finish in 2009, and a West Division title in 2015.
- At lowa, Ferentz holds an overall record of 171-106 (.617) and a 104-77 (.574) mark in Big Ten games. He is lowa's all-time winningest football coach with 171 wins. In 26 seasons as a college head coach, he holds a career mark of 183-127 (.590).
- The only Division I head coach to coach three sons at the same college. Brian, an assistant coach since 2012 and Iowa's offensive coordinator, was a Hawkeye letterman from 2003-05. James was a three-year starter on the Hawkeye offensive line before graduating in May, 2013. Steven was a senior offensive lineman in 2016.

FERENTZ COACHING RECORD AT IOWA (23rd year)

YEAR	OVERALL	(PCT)	BIG TEN	(PCT)	BOWL
2021	3-0	1.000	1-0	1.000	
2020	6-2	.750	6-2	.750	Music City
2019	10-3	.769	6-3	.667	Holiday
2018	9-4	.692	5-4	.556	Outback
2017	8-5	.615	4-5	.444	Pinstripe
2016	8-5	.615	6-3	.667	Outback
2015	12-2	.857	8-0	1.000	Rose
2014	7-6	.538	4-4	.500	TaxSlayer
2013	8-5	.615	5-3	.625	Outback
2012	4-8	.333	2-6	.250	
2011	7-6	.538	4-4	.500	Insight
2010	8-5	.615	4-4	.500	Insight
2009	11-2	.846	6-2	.750	Orange
2008	9-4	.692	5-3	.625	Outback
2007	6-6	.500	4-4	.500	
2006	6-7	.462	2-6	.250	Alamo
2005	7-5	.583	5-3	.625	Outback
2004	10-2	.833	7-1	.875	Capital One
2003	10-3	.769	5-3	.625	Outback
2002	11-2	.846	8-0	1.000	Orange
2001	7-5	.583	4-4	.500	Alamo
2000	3-9	.250	3-5	.375	
1999	1-10	.091	0-8	.000	
Overall	171-106	.617	104-77	.574	



FERENTZ AMONG BIG TEN'S BEST

Moon Family Head Football Coach Kirk Ferentz has 104 Big Ten wins as Iowa's head coach, the fourth most of any coach in Big Ten Conference history. The Hawkeyes defeated Penn State, 41-21, on Nov. 21, 2020, to earn Ferentz's 100th conference win.

Ferentz's 171 wins in all games coached as a member of the Big Ten Conference rank fourth all-time in league history. He is one of five coaches in Big Ten Conference history to win at least 150 games as a member of the Big Ten Conference. The top five include Woody Hayes (202), Amos Alonzo Stagg (199), Bo Schembechler (194), Ferentz (171) and Joe Paterno (162).

Ferentz (171-106) became Iowa's all-time winningest coach on Sept. 1, 2018. The Hawkeyes defeated Northern Illinois, 33-7. It was Ferentz's 144th win as Iowa's head coach, one more than his predecessor, Hayden Fry (143-89-6). Fry coached Iowa for 20 years (1979-98). Ferentz is in his 23rd season in 2021.

Both Ferentz (171, 104) and Fry (143, 96) rank in the top five in overall wins and Big Ten wins. Only Iowa and Michigan have two coaches ranked in the top 10 of both win categories (Bo Schembechler 194, 143; and Lloyd Carr 122, 81).

lowa is the only school in the country to have just two head football coaches since 1979.

FERENTZ TOPS IN LONGEVITY

Kirk Ferentz is in his 23rd season as Iowa's head football coach in 2021. He is the longest tenured active head coach in college football. Ferentz was named Iowa head coach on Dec. 2, 1998. Gary Patterson of TCU is No. 2 in coaching tenure. Patterson's first year with the Horned Frogs was 2001. Among Big Ten coaches, only Pat Fitzgerald (2006) has been at his current school for 10 seasons or more. Iowa is the only school to have just two head football coaches since 1979.

Defensive coordinator Phil Parker is in his 23rd season on lowa's staff, his 10th as defensive coordinator. He is the longest tenured defensive coordinator in FBS.

Quarterbacks coach Ken O'Keefe was on Ferentz's original coaching staff before he left for the NFL following the 2011 season. He returned to Iowa in 2017 to coach Iowa's quarterbacks.

Ferentz is the only Division I coach to coach three sons. Brian Ferentz, a former Hawkeye letterman and captain (2003-05), is in his 10th season on Iowa's coaching staff. James Ferentz was a three-year starter on the Hawkeye offensive line and a team captain before graduating in 2013. Steven was an offensive lineman and letterwinner in 2015 and 2016.



OVERALL WINS
(all games played as member of B1G)

	Coach, Team	Wins	Seasons	Years
1.	Woody Hayes, OSU	205	28	1951-78
2.	Amos Alonzo Stagg, CHI	199	37	1896-32
3.	Bo Schembechler, MICH	194	21	1969-89
4.	Kirk Ferentz, IOWA	171	22	1999-pr.
5.	Joe Paterno, PSU	162	19	1993-11
6.	Hayden Fry, IOWA	143	20	1979-98
7.	Henry Williams, MINN	136	22	1900-21
8.	Robert Zuppke, ILL	131	29	1913-41
9.	Lloyd Carr, MICH	122	13	1995-07
10.	Barry Alvarez, WIS	119	18	1990-05

BIG TEN CONFERENCE WINS

	Coach, Team	Wins	Seasons	Years
1.	Woody Hayes, OSU	153	28	1951-78
2.	Bo Schembechler, MICH	143	21	1969-89
3.	Amos Alonzo Stagg, CHI	115	37	1896-32
4.	Kirk Ferentz, IOWA	104	22	1999-pr.
5.	Hayden Fry, IOWA	96	20	1979-98
6.	Joe Paterno, PSU	95	19	1993-11
7.	Lloyd Carr, MICH	81	13	1995-07
8.	Robert Zuppke, ILL	76	29	1913-41
9.	Duffy Daugherty, MSU	72	19	1954-72
10.	John Cooper	70	13	1988-00

HAWKEYES UNDER FERENTZ

Overall 171-106	5
vs. ranked teams32-46	5
vs. unranked teams138-60)
vs. Big Ten teams 104-78	3
vs. Big Ten teams (home)58-30)
vs. Big Ten teams (away)46-47	7
vs. Big Ten teams (neutral)0-1	L
When rushing for 150 yards or more 107-18	3
When rushing for 200 yards or more69-6	
When passing for 250 yards or more47-26	5
When passing for 300 yards or more16-8	3
When Iowa player rushes for 100 yards96-25	5
When opponent has 100-yard rusher23-48	3
When opponent has 300-yard passer18-13	3
When scoring 30 points or more95-9)
When scoring 20 points or more133-44	ļ
When opponent scores 25 points or more19-62	2
When holding opponent to 10 pts or less68-2	2
When Iowa scores first130-36	5
When Iowa leads at halftime139-28	3
When Iowa trails at halftime24-76	5
When game is tied at halftime9-5	5
When Iowa leads after 3 quarters145-19)
When Iowa trails after 3 quarters17-81	L
When game is tied after 3 quarters9-6	5
Games decided by 11 points or more102-35	5
Games decided by 10 points or less54-56	5
Games decided by 7 points or less44-54	ł
Games decided by 3 points or less21-34	ļ
When Iowa has a positive turnover margin 105-24	ļ
When opponent has a positive turnover margin23-55	5
When the turnover margin is equal	ł
When returning a punt/kickoff for a score13-6	5
Overtime games7-5	5
When temperature is 50 degrees or above112-77	7
When temperature is below 50 degrees56-26	5
When temperature is over 90 degrees5-4	ŧ
When raining:15-9)

COACH TO CURE MD IS BACK IN THE GAME

Every September, football fans expect to see college coaches wearing an iconic bright green logo on their sleeves, raising awareness for Duchenne Muscular Dystrophy. With college football roaring back this year after a Covid-disrupted 2020, Coach to Cure MD, presented by Werner Ladder, is also back in full swing.

This week the Iowa and Colorado State coaching staffs will be wearing special arm patches in honor of the AFCA's Coach to Cure MD program. The goal of CTCMD is to raise awareness and funding for Duchenne muscular dystrophy while demonstrating coaches' commitment to the betterment of young men and the core academic research missions of their universities. Help tackle Duchenne by texting CURE to 501501.

THAT'S NOT A PUNT, THIS IS A PUNT

Melbourne, Australia, native Tory Taylor ranks eighth in the country and third in the Big Ten averaging 49.7 yards per punt. Taylor has nine punts of 50 or more yards, including a career-long 69-yard punt at Iowa State in Week 2. Iowa's Week 2 punting average of 51.1 ranks No. 3 all-time in the Ferentz era and its Week 1 punting average of 49.5 ranks No. 7 in the Ferentz era.

Taylor was Big Ten Co-Special Teams Player of the Week following Iowa's win at Iowa State. He averaged 51.1 yards on eight punts. Five of his punts were downed inside the 20, while Iowa State had just one punt return.

In 2020, Taylor was named Eddleman-Fields Big Ten Punter of the Year and first-team All-Big Ten by the coaches, media and Associated Press. He ranked third in the Big Ten and 19th in the country averaging 44.1 yards per punt. The freshman downed 18 of his 40 punts inside the 20. Only six of Taylor's 32 punts were returned (31 yards). Iowa ranked fifth nationally and No. 1 in the Big Ten in net punting (42.9).

Taylor is on the Ray Guy Award Preseason Watch List and is a preseason first-team All-America honoree by The Athletic. He was one of 10 semifinalists for the Ray Guy Award and was named a first-team Freshman All-American by the FWAA in 2020.

THE SERIES

Saturday's game marks the first all-time meeting between Iowa and Colorado State. The Hawkeyes are 9-1-1 all-time against the Mountain West Conference. Colorado State head coach Steve Addazio was the head coach at Boston College when the Hawkeyes defeated Boston College, 27-20, at the 2017 Pinstripe Bowl in Bronx, New York.

CELEBRATING #300

The Hawkeyes' 30-7 win against Kent State on Sept. 18 was their 300th win at Kinnick Stadium since the stadium opened in 1929. The first game played at Kinnick Stadium was Oct. 5, 1929, a 46-0 Hawkeye win against Monmouth. Iowa's 100th win at Kinnick was a 31-19 victory over Arizona on Oct. 4, 1969. The 200th win at Kinnick Stadium was a 44-19 victory against Miami, Ohio, on Sept. 8, 2001. Iowa became the seventh Big Ten school to celebrate at least 300 wins in its home stadium.

HAWKEYE HISTORY

Iowa has played 1,272 games since beginning football in 1889. Iowa's overall record is 669-562-39 (.542). That includes a 416-223-16 (.647) record in home games, a 252-339-23 (.428) record in games away from Iowa City, a 342-383-25 (.473) mark in Big Ten games and a 300-188-15 (.610) record in Kinnick Stadium.



IOWA CAREER RUSHING YARDS							
	Name Att-Yards Years						
1.	Sedrick Shaw	836-4,156	1993-96				
2.	Ladell Betts	831-3,686	1998-01				
3.	Albert Young	660-3,173	2004-07				
4.	Tavian Banks	505-2,977	1994-97				
===		============	=======				
13.	Dennis Mosley	458-2,133	1976-79				
14.	Jordan Canzeri	390-2,073	2011-15				
15.	Marcus Coker	395-2,006	2010-11				
16	Levi Mitchell	425-1,927	1969-71				
17.	LeShun Daniels	408-1,888	2013-16				
18.	Adam Robinson	384-1,775	2009-10				
19.	Nick Bell	311-1,748	1988-90				
20.	Mekhi Sargent	354-1,740	2018-20				
21.	Ed Podalak	407-1,710	1966-68				
22.	Tyler Goodson	339-1,707	2019-Pres				

NCAA INTERCEPTION LEADERS SINCE 2017

	Name	Ints	TDs
1.	IOWA	70	10
2.	Alabama	67	11
3.	App State	66	7
4.	Florida Atlantic	64	1
5.	Clemson	61	7
	Lousiana Tech	61	15
	Oregon	61	8
	LSU	61	5
9.	Georgia Southern	60	7
10.	Boston College	59	6

MOSS EARNS WEEKLY CONFERENCE AND NATIONAL HONORS

DB Riley Moss was named Walter Camp FBS National Defensive Player of the Week and Big Ten Conference Defensive Player of the Week following No. 18 Iowa's 34-6 win over No. 17 Indiana on Sept. 4.

Moss became just the third player in school history to return two interceptions for touchdowns in a single game. He had a 30-yard interception return to give Iowa a 14-0 advantage in the opening minutes of the game. Moss collected his second touchdown in the final minutes of the second quarter, returning the theft 55 yards for the score. Moss added one solo tackle and two pass break-ups against the Hoosiers as the Hawkeye defense allowed just 233 yards total offense.

Moss has eight career interceptions for 239 yards, including three touchdown returns. The eight thefts tie for 19th in program history, while his 239 return yards rank second among lowa's career leaders (Tyler Sash, 392 yards). The three touchdowns tie Desmond King and Tom Knight for the most in school history.

Moss is the sixth Hawkeye to earn the Walter Camp national award, which is in its 18th year of being presented on a weekly basis to one offensive and one defensive player. Previous Hawkeye honorees include linebacker Chad Greenway (2004), linebacker Mike Klinkenborg (2006), linebacker Josey Jewell (2017), defensive back Josh Jackson (2017) and quarterback Nate Stanley (2018).

The weekly conference honor is the second of his career. He was named Big Ten Freshman of the Week in 2018 following a pair of interceptions at Minnesota.

TAYLOR NAMED B1G CO-SPECIAL TEAMS PLAYER OF THE WEEK

P Tory Taylor was named Big Ten Co-Special Teams Player of the Week following No. 10 Iowa's 27-17 win at No. 9 Iowa State on Sept. 11 in the Iowa Corn Cy-Hawk Series. He was also named to Ray's 8 list following Iowa's Week 2 win.

Taylor earned the Big Ten honors after playing a key role in Iowa's 27-17 win at Iowa State. He averaged 51.1 yards on eight punts, with a long of 69 yards. Five of his punts were downing inside the 20, while Iowa State had just one punt return.

The Big Ten Player of the Week honor is a career first for Taylor. He was named to the Ray Guy Award preseason Watch List in July after being named a semifinalist for the award in 2020. Taylor was the Eddleman-Fields Big Ten Conference Punter of the Year in 2020 while earning first-team All-Big Ten honors. He was named first-team Freshman All-America by the FWAA and second-team All-America by The Athletic.

TROPHY COLLECTION

The Hawkeyes are 23-4 in their last 27 trophy games (includes bowl games) and 20-4 in their last 24 rivalry trophy games (Iowa State, Minnesota, Nebraska, Wisconsin). Iowa is undefeated in its last three bowl appearances. Iowa defeated Boston College, 27-20, at the 2017 Pinstripe Bowl; No. 18 Mississippi State, 27-22, at the 2019 Outback Bowl; and No. 22 USC, 49-24, at the 2019 Holiday Bowl. Iowa's 2020 Music City Bowl game was canceled.

lowa has four rivalry games on it schedule in 2021. The Hawkeyes defeated No. 9 lowa State, 27-17, to win the lowa Corn Cy-Hawk Series on Sept. 11.

lowa defends the Heartland Trophy Oct. 30 at Wisconsin, Floyd of Rosedale Nov. 13 against Minnesota at Kinnick Stadium, and the Heroes Trophy Nov. 26 at Nebraska. Iowa has won six straight against The Cyclones, Gophers and Huskers.

Trophy	Opponent	Date	Result	Streak
Cy-Hawk	at Iowa State	9/11	W, 27-17	lowa-6
Floyd of Rosedale	at Minnesota	11/13		lowa-6
Heroes	vs. Nebraska	11/26		lowa-6
Heartland	at Wisconsin	10/30		lowa-1



HAWKEYE FOOTBALL BY THE NUMBERS

- 171 Ferentz's career wins as Iowa's Iowa's all-time winningest football coach
- 100 Ferentz became the 12th coach to win 100 games at a Big Ten school (at MSU, 19-16 20T, 10/13/12)
- 79 NFL Draft picks under Kirk Ferentz62 Calvin Jones' retired number, one
- of two in school history 55 Hawkeyes who have played
- in the Super Bowl
- **33** Bowl games (17-15-1)
- **30** All-America honors under Ferentz
- 29 Players have combined to earn Academic All-America honors
- 27 Consensus All-Americans (12 under Kirk Ferentz)
- 26 Times finished a season ranked
- 24 Heisman Trophy winner (1939) Nile Kinnick's retired number
- 20 First or second round NFL draft picks under Kirk Ferentz
- 17 CFB Hall of Famers
- 17 Bowl Wins
- 12 School record 12 wins in 2015
- **11** Big Ten Championships
- 10 Former players recognized on Kinnick Stadium Wall of Honor
- 9 Players under Ferentz who have won national awards
- 9 Bowl wins under Kirk Ferentz
- 5 National Championships (1921, 1922, 1956, 1958, 1960)
- 5 Five times finished the year ranked in top 10 over the past 14 seasons
- 5 Former Hawkeyes in Pro Football Hall of Fame
- 4 Kirk Ferentz has been named B1G Coach of the Year
- 3 Three times won 11 games or more under Kirk Ferentz (2002, 2009, 2015)

ON THE AVERAGE					
DOWN	PLAYS	YARDS	AVG.		
First Down	83	343	4.1		
Second Down	69	336	4.9		
Third Down	43	207	4.8		
Fourth Down	4	8	2.0		
101	WA BY QI	JARTERS	;		
QUARTER	IOWA	OP	PONENTS		
First	23		13		
Second	38		7		
Third	17		3		
Fourth	13		7		
OT	0		0		
POINTS OFF TURNOVERS					
	T/O Gaine	d Pi	ts Scored		
lowa	8		44		

IN THE RANKINGS

The Hawkeyes are ranked No. 5 in the AP poll, their highest ranking since Nov. 29, 2015 (#4). Iowa opened the season with two wins over ranked opponents (vs. #17 Indiana, 34-6; at #9 Iowa State, 27-17). Iowa, Oregon and Penn State are the only teams in the country with two wins over ranked opponents.

Iowa opened the 2021 season ranked 18th in the AP Poll. It marked the third straight season Iowa was ranked in the AP top 25 preseason poll and its highest preseason appearance since being ranked 17th in 2016.

Iowa's first two opponents were ranked in the AP Top 25 (No. 17 Indiana, No. 9 Iowa State). It marked the fourth time in program history the Hawkeyes have opened a season against consecutive opponents ranked in the AP Top 25 (1960, 1973, 1974). The Hawkeyes started 2-0 in 1960, 1-1 in 1974 and 0-2 in 1973.

Iowa has won five straight games against ranked opponents dating back to 2019. The last time Iowa won five straight against ranked opponents was a six-game stretch in 1960.

Iowa has been ranked in the AP Top 25 at least once in each of the last seven seasons, the third-longest streak in school history. Iowa finished the 2020 season ranked 15th in the coaches poll and 16th in the AP poll. It marked the 26th time in program history that Iowa finished the season ranked in the top 25. Iowa has finished ranked 15th or better in the AP poll six times in 22 completed seasons under head coach Kirk Ferentz.

These are Iowa's most recent wins versus nationally-ranked opponents:

Home:	34-6 over #17 Indiana 9/4/21
	28-7 over #25 Wisconsin 12/12/20
	23-19 over #7 Minnesota, 11/16/19
Road:	27-17 over #9 Iowa State, 9/11/21
	40-10 over #20 Northwestern, 10/17/15
	10-6 over #18 Wisconsin, 10/3/15
Neutral:	49-24 over #22 USC, Holiday Bowl, 12/27/19
	27-22 over #18 Mississippi State, Outback Bowl, 1/1/19
	27-24 over #12 Missouri, Insight Bowl, 12/28/10

BIG TEN BOWL GAMES SINCE 2001

The Hawkeyes have been bowl eligible 19 times in the last 20 seasons. Iowa accepted an invitation to the 2020 Music City Bowl, but the game was canceled due to the COVID-19 pandemic.

Iowa head coach Kirk Ferentz is one bowl win shy of tying Joe Paterno (10) for most bowl wins as a member of the Big Ten Conference. Ferentz has a 9-8 bowl record and has led Iowa to three straight bowl wins, tying its longest such streak in program history. Ferentz's nine bowl wins tie Barry Alvarez for second in Big Ten history.

Seventeen coaches have won 10 or more bowl games in their career. Among active coaches, only Nick Saban (16), Mack Brown (14), Gary Patterson (11), Kyle Whittingham (11), Mike Gundy (10) and Dabo Swinney (10) have more bowl wins than Ferentz.

Since the 2001 season, only Ohio State (11) and Wisconsin (10) have more bowl wins (including FCS Playoffs and the BCS championship game), than Iowa. Iowa is 17-15-1 alltime in bowl games. The following are the records for Big Ten teams in bowl games since 2001:

Team	Record	Pct.	Team	Record	Pct.
Ohio State	11-9	.550	Nebraska	6-8	.429
IOWA	9-8	.529	Maryland	5-5	.500
Wisconsin	10-9	.526	Northwestern	5-7	.417
Penn State	8-8	.500	Purdue	4-6	.400
Michigan State	7-7	.500	Michigan	4-12	.250
Minnesota	7-7	.500	Illinois	2-4	.333
Rutgers	6-3	.667	Indiana	0-4	.000



NATIONAL RANKINGS

AP I	Poll	Coa	ches Poll
Sep	t. 19	Sep	t. 19
1.	Alabama	1.	Alabama
2.	Georgia	2.	Georgia
	Oregon		Oklahoma
	Oklahoma	4.	Oregon
5.	IOWA	5.	Texas A&M
6.	Penn State	6.	IOWA
7.	Texas A&M	7.	Clemson
8.	Cincinnati	8.	Penn State
9.	Clemson	9.	Cincinnati
10.	Ohio State	10.	Notre Dame
11.	Florida	11.	Florida
12.	Notre Dame	12.	Ohio State
13.	Ole Miss	13.	Ole Miss
14.	Iowa State	14.	Iowa State
15.	BYU	15.	Wisconsin
16.	Arkansas	16.	BYU
17.	Coastal Carolina	17.	Coastal Carolina
18.	Wisconsin	18.	Arkansas
19.	Michigan	19.	Michigan
20.	Michigan State	20.	North Carolina
21.	North Carolina	21.	Michigan State
22.	Fresno State	22.	Oklahoma State
23.	Auburn	23.	Auburn
24.	UCLA	24.	UCLA
25.	Kansas State	25.	Fresno State

HAWKEYES IN THE POLLS

Date	AP	СР	S16	CFP
Pre.	18	18	RV	
9/7	10	12	13	
9/12	5	7	6	
9/19	5	6	5	

FRIDAY NIGHT LIGHTS

Iowa plays two Friday games in 2021. The Hawkeyes visit Maryland on Oct. 1 and Nebraska on Nov. 26. Iowa is 8-3 all-time in games played on Friday.

Iowa and Nebraska meet on Black Friday, the day after Thanksgiving, for the 11th consecutive season. The schools have played on Black Friday every year since Nebraska joined the Big Ten Conference in 2011. Iowa is 7-3 in the previous 10 Black Friday meetings, including winners of six straight.

BIG TEN PERFECTION

University of Iowa head coach Kirk Ferentz has twice navigated the Big Ten regular season schedule with an undefeated record. The Hawkeyes were 8-0 in 2002 and shared the Big Ten championship with Ohio State. The Hawkeyes were 8-0 in 2015, winning the Big Ten West Division title.

Since 1954, when the conference schedule expanded to seven games, only six Big Ten coaches, including Ferentz, have multiple undefeated Big Ten seasons.

<u>Coach (School)</u>	Record	Year
Duffy Daugherty (MSU)	7-0	1965
Duffy Daugherty (MSU)	7-0	1966
Kirk Ferentz (Iowa)	8-0	2002
Kirk Ferentz (Iowa)	8-0	2015
Woody Hayes (OSU)	7-0	1954
Woody Hayes (OSU)	7-0	1957
Woody Hayes (OSU)	7-0	1968
Woody Hayes (OSU)	7-0	1970
Woody Hayes (OSU)	8-0	1975
Urban Meyer (OSU)	8-0	2012
Urban Meyer (OSU)	8-0	2013
Urban Meyer (OSU)	8-0	2014
Bo Schembechler (Michigan)	8-0	1971
Bo Schembechler (Michigan)	8-0	1980
Bo Schembechler (Michigan)	8-0	1989
Jim Tressel (OSU)	8-0	2002
Jim Tressel (OSU)	8-0	2006

IOWA IN OVERTIME

lowa holds a 7-5 record in overtime games. Iowa won its first overtime contest, defeating Penn State 26-23 on Nov. 4, 2000, in State College, Pa. The Hawkeyes are 3-4 in single overtime, 3-0 in double overtime and 1-1 in triple overtime. Iowa is 2-2 in overtime in Kinnick Stadium and 5-3 in overtime road games. Following are Iowa's overtime games:

Date	Result	OT's	Opponent
11/4/00	W, 26-23	Double	at Penn State
9/28/02	W, 42-35	Single	at Penn State
10/22/05	L, 20-23	Single	vs. Michigan
9/09/06	W, 20-13	Triple	at Syracuse
10/27/07	W, 34-27	Double	vs. Michigan St.
11/14/09	L, 24-27	Single	at Ohio State
9/10/11	L, 41-44	Triple	at Iowa State
10/13/12	W, 19-16	Double	at Michigan St.
10/26/13	W, 17-10	Single	vs. Northwestern
11/28/14	L, 34-37	Single	vs. Nebraska
9/9/17	W, 44-41	Single	at Iowa State
10/21/17	L, 10-17	Single	at Northwestern

CAREER 300/100-YARD PERFORMANCES | 2021 HAWKEYES

RB TYLER GC DATE 11/29/19 11/7/20 11/13/20 11/27/20 12/12/20 9/18/21	DODSON (6) OPPONENT at Nebraska Michigan State at Minnesota Nebraska Wisconsin Kent State	ATT 13 14 20 30 11 22	YDS 116 113 142 111 106 153	TDs 1 2 0 1 3	LONG 55 71 45 13 80 46	
WR TYRONE DATE 11/9/19	TRACY (1) OPPONENT at Wisconsin	REC 5	YDS 130	TDs 1	LONG 75	



2021 STATISTICAL COMPARISON

	IOWA	COLO ST
Scoring Average	30.3	22.0
Scoring Defense	10.0	24.0
Rushing Yards	143.7	180.0
Passing Yards	154.3	228.7
Total Offense	298.0	408.7
Rushing Defense	81.0	122.3
Passing Defense	197.7	244.0
Total Defense	278.7	366.3
Punt Return Average	9.9	12.3
KO Return Average	25.2	23.0
Turnover Margin	+5	-2

PRONUNCIATION GUIDE

Head Coach Kirk Ferentz Assistant Coach Brian Ferentz 96 Lucas Amaya	FAIR-ints
Assistant Coach Brian Ferentz	FAIR-ints
96 Lucas Amaya	Ah-MAY-ah
94 Yahya Black	WHY-yay
1 Aaron Blom	BLOMB
14 Brody Brecht	BRECK-t
15 Dallas Craddieth	CRAD-ith
45 Deontae Craig	dee-AUHN-tae
15 Dallas Craddieth 45 Deontae Craig 74 David Davidkov	DAVID-cough
17 Brenden Deasfernandes	dee-EZ-fur-nan-dez
3 Cooper DeJean	DEE-jean
56 Nick DeJong	dee-YOUNG
67 Gennings Dunker	Jennings
44 Luke Elkin	L-kin
69 Tyler Endres	AUN-drez
52 Asher Fahey	FAY-hee
52 Asher Fahey 90 Ryan Gersonde	gir-SAUN-day
41 Jaden Harrell	HAIR-uhl
27 Jermari Harris	
20 Deavin Hilson	DEV-in
48 Ethan Hurkett	HERK-it
28 Jack Koerner	KERN-ir
28 Jack Koerner 86 Tommy Kujawa	KOO-yah-vuh
5 Joey Labas	LAY-bus
5 Joey Labas 85 Luke Lachey	luh-SHAY
49 Andrew Lentsch	LENT-sch
59 Griffin Liddle	little
42 Denin Limouris	luh-MORE-us
48 Max Llewellyn	lou-WELL-un
13 Henry Marchese	mar-CASE
14 Quavon Matthews	QWAY-vohn
26 Kaevon Merriweather	KAY-vohn
80 Josiah Miamen	me-AUH-mun
53 Michael Myslinski	miss-LIN-ski
8 Alex Padilla 40 Turner Pallissard	PAL-is-ard
82 Johnny Pascuzzi	pa-SKEW-zee
7 Spencer Petras	PEE-tris
7 Spencer Petras 38 Monte Pottebaum	POT-uh-bomb
89 Nico Ragaini	ruh-GAIN-ee
64 Kyler Schott	SHOT
64 Kyler Schott 48 Bryce Schulte	SHUL-tee
30 Quinn Schulte	SHUL-tee
43 Karson Sharar	SHIRE
40 Josef Smith	
84 Austin Spiewak	SPEE-wack
25 Kelby Telander	
42 Zach Twedt	tweet
18 Diante Vines	dee-AUHN-tae
17 Wyatt Wegener	WEG-uh-nur
86 Jameson Witte	WHIT-ee
87 Elijah Yelverton	

IOWA PLAYER COUNCIL GROUP

The University of Iowa football program's 2021 Player Council includes 16 studentathlete -- six seniors and 10 juniors.

The purpose of the group is to assist in formulating policies and being involved in team decision-making throughout the year. Players were selected following coaching staff and player input.

The 2021 group consists of seniors Matt Hankins, Ivory Kelly-Martin, Jack Koerner, Kyler Schott, Caleb Shudak and Zach VanValkenburg, and juniors Dane Belton, Seth Benson, Jack Campbell, Joe Evans, Tyler Goodson, Sam LaPorta, Tyler Linderbaum, Kaevon Merriweather, Spencer Petras, and Tyrone Tracy, Jr.

BACK ON CAMPUS

Four former players are on the University of Iowa football staff in 2021. Brian Ferentz, a three-year letterman from 2003-05, is in his 10th year on staff, his fifth as offensive coordinator.

LeVar Woods, a three-year letterman from 1998-2000, is in his 14th year on the Iowa staff. Woods was named special teams coordinator in 2017. He coached tight ends from 2015-17 and linebackers from 2012-14. He rejoined the program as an administrative assistant in 2008.

Kelvin Bell joined the Iowa program as a defensive lineman in 2000, but had his career cut short due to injury. He returned to the program as a graduate assistant and served as director of on-campus recruiting from 2012-13. He was named recruiting coordinator and defensive assistant coach in February, 2016, and was named defensive line coach in 2019.

Ladell Betts joined the Iowa coaching staff as running backs coach in 2021. Betts is the second leading rushing in Iowa football history, rushing for 3,686 yards from 1998-2001. He is the only running back in school history to lead the team in rushing four straight years.

Former Hawkeyes Jason Manson and Sam Brincks lead Iowa's player development unit. Manson, the Hawkeyes' director of player development, was a two-year letterman as a quarterback and wide receiver in 2005 and 2006. Brincks is the assistant director of player development and a 2018 Iowa graduate. He played defensive tackle for the Hawkeyes from 2015-2018.

HAWKEYE LEGACIES

Iowa has five players on its 2021 roster whose father played for the Hawkeyes: LB Eric Epenesa (Epenesa, 1997), DE Joe Evans (Spence, 1989), DB Thomas Hartlieb (Jim, 1989-92), WR Henry Marchese (John, 1985), and LS Liam Reardon (Bill).

Epenesa is one of two players whose brothers played at Iowa: Eric (A.J. 2017-19) and FB Johnny Plewa (Macon in 2013-15).

Iowa has one set of the brothers on the team: TE Bryce Schulte and DB Quinn Schulte. RB Max White is the great, great grandson of Max Hawkins, a member of University of Iowa's famed 'Ironmen'' team in 1939 that included Iowa Heisman Trophy winner Nile

of Iowa's famed 'Ironmen'' team in 1939 that included Iowa Heisman Trophy winner Nile Kinnick.

LS Austin Spiewak is the grandson of Gary Grouwinkel, who played for Iowa in the 1957 and 1959 Rose Bowl games.

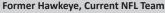
HAWK TALK WITH KIRK FERENTZ

Head Coach Kirk Ferentz is featured on "Hawk Talk with Kirk Ferentz" each week during the regular season. The radio call-in show is hosted by Gary Dolphin, the play-by-play voice of the Iowa Hawkeyes. The show airs live each Wednesday at 6:30 p.m. from VUE Rooftop at the Hilton Garden Inn in Iowa City. There is no show during the Hawkeyes' bye week (Wednesday, Oct. 20).



HAWKEYES IN THE NFL

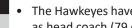
Iowa football players have a long tradition of being well prepared for professional football following their college playing careers. Since 2010, 46 Hawkeyes have been selected in the NFL Draft. Today, 39 Hawkeyes are on NFL rosters (as of Sept. 12).



C.J. Beathard, Jacksonville Jaguars Austin Blythe, Kansas City Chiefs Ike Boettger, Buffalo Bills Bryan Bulaga, Los Angeles Chargers James Daniels, Chicago Bears Mike Daniels, Cincinnati Bengals Carl Davis, New Englad Patriots A.J. Epenesa, Buffalo Bills Noah Fant, Denver Broncos Chauncey Golston, Dallas Cowboys Jack Heflin, Green Bay Packers Parker Hesse. Atlanta Falcons Anthony Hitchens, Kansas City Chiefs T.J. Hockenson, Detroit Lions Amani Hooker, Tennessee Titans Micah Hyde, Buffalo Bills Alaric "AJ" Jackson, Los Angeles Rams Josh Jackson, New York Giants Josey Jewell, Denver Broncos Jaleel Johnson, Houston Texans Desmond King, Houston Texans Christian Kirksey, Houston Texans George Kittle, San Francisco 49ers Casey Kreiter, New York Giants Anthony Nelson, Tampa Bay Buccaneers Matt Nelson, Detroit Lions Ben Niemann, Kansas City Chiefs Nick Niemann, Los Angeles Chargers Daviyon Nixon, Carolina Panthers Michael Ojemudia, Denver Broncos Riley Reiff, Cinncinatti Bengals Mekhi Sargent, Tennessee Titans Brandon Scherff, Washington Football Team Brandon Smith, Dallas Cowboys Ihmir Smith-Marsette, Minnesota Vikings Geno Stone, Baltimore Ravens Barrington Wade, Denver Broncos Kristian Welch, Baltimore Ravens Tristan Wirfs, Tampa Bay Buccaneers

CAPTAINS BY WEEK

IND: Hankins, Koerner, Linderbaum, Petras **ISU:** Hankins, Koerner, Linderbaum, Petras KSU: Hankins, Kelly-Martin, Koerner, Linderbaum, Petras CSU: MARY: PSU: PUR: WIS: NU: MINN: ILL: NEB:



- **IOWA FOOTBALL AND THE NFL**
- The Hawkeyes have had 199 former players in the NFL since 1999, Kirk Ferentz's first year as head coach (79 draft picks/120 free agents).
- At lowa football is tied for sixth in the nation with 34 active players on NFL rosters to start the 2021 season.
- At Iowa and Florida lead all schools with five offensive tackles currently active in the NFL.
- At Iowa is tied with Miami, Florida, Notre Dame, Penn State and Stanford with the most tight ends active in the NFL (4).
- At least one Iowa Hawkeye has been selected in every NFL Draft since 1978 (44 consecutive vears).
- TE T.J. Hockenson (eighth overall, Detroit) and TE Noah Fant (20th overall, Denver) became the first tight ends from the same school to be drafted in the first round of a single NFL Draft (2019).
- OL Brandon Scherff (Washington) was named first-team All-Pro in 2020. TE T.J. Hockenson was named to the 2020 Pro Bowl.
- OL Brandon Scherff (Washington) and TE George Kittle (San Francisco) were named to the 2020 Pro Bowl.
- TE George Kittle (San Francisco) was a first-team All-Pro in 2019. OL Marshal Yanda (Baltimore) was named second-team All-Pro that same season.
- DB Desmond King (Los Angeles Chargers), LS Casey Kreiter (Denver), TE George Kittle (San • Francisco), and OL Marshal Yanda (Baltimore) were named All-Pro in 2018.
- Over the past 20 years, 163-of-188 (87 percent) of Iowa's senior starters have been drafted in the NFL or signed NFL free agent contracts.
- Over the past 14 years, Iowa has had 53 NFL Draft picks, the third most in the Big Ten --Ohio State (83), Michigan (63), Wisconsin (52).
- Iowa has had seven first round picks in the last 11 NFL drafts -- OL Bryan Bulaga, 2010; DE Adrian Clayborn, 2011; OL Riley Reiff, 2012; OL Brandon Scherff, 2015, TE T.J. Hockenson, TE Noah Fant, 2019; OL Tristan Wirfs, 2020.
- Iowa had six players drafted in the 2012 NFL Draft, which tied for the most in the Big Ten and tied for fourth in the country.
- Former Hawkeye Marshal Yanda (Baltimore OL) was an eight-time Pro-Bowler (2011-16, • 2018, 2019) and was named NFL All-Pro in 2011, 2012, 2014, 2015, 2016, 2018, 2019. He retired following the 2019 season.
- In NFL 2011 regular season statistics, former Hawkeye linebackers Chad Greenway (Min-• nesota) and Pat Angerer (Indianapolis) finished third and fourth, respectively, in tackles. Greenway was named to the Pro Bowl in 2012 and 2013.
- Three former Hawkeyes were involved in the 2012 Super Bowl. DB Tyler Sash played for the Super Bowl champion New York Giants, while LB Jeff Tarpinian was on the injured reserve roster of the New England Patriots. Former Iowa center Brian Ferentz, now is his 10th year on staff and fifth as Iowa's offensive coordinator, was New England's tight ends coach.
- · Former Iowa DB Sean Considine and OL Marshal Yanda won Super Bowl rings with the 2012 Baltimore Ravens in the 2013 Super Bowl.
- Former Iowa LB James Morris (injured reserve) earned a Super Bowl ring with the New England Patriots in 2015. Former TE Tony Moeaki played for the Seattle Seahawks in the same game.
- Former center James Ferentz was a member of the 2016 Super Bowl champion Denver Broncos.
- Former DT Jonathan Babineaux played for the Atlanta Falcons in Super Bowl LI. Former DE Adrian Clayborn and former DB Charles Godfrey were on the Atlanta injured reserve roster.
- Former OL Cole Croston was on the New England Patriots roster in Super Bowl LII. Former C James Ferentz and WR Riley McCarron were on the Patriots practice squad.
- Former DL Adrian Clayborn (active), OL James Ferentz, WR Riley McCarron (injured reserve), and OL Cole Croston (practice squad) earned Super Bowl rings as members of the New England Patriots in Super Bowl LIII.





2021 IOWA STATISTICS

CATEGORY	INDIVIDUAL	STAT	BIG TEN	NCAA
Kickoff Return Avrg.	Charlie Jones	25.2	1	16
Total Interceptions	Matt Hankins/Riley Moss	2	1	9
Combined Kick Return Yds.	Charlie Jones	182	2	12
Fumbles Recovered	Jack Campbell	1	2	16
Interceptions Per Game	Matt Hankins/Riley Moss	0.7	2	9
Rushing TDs	Tyler Goodson	5	2	9
Punting Avrg.	Tory Taylor	49.7	3	7
Scoring Avrg.	Tyler Goodson	10	3 3	23
Total Points Scored	Tyler Goodson	30	3	22
Total Touchdowns	Tyler Goodson	5	3	15
Field Goals Per Game	Caleb Shudak	1.33	4	28
Punt Return Avrg.	Charlie Jones	11.6	4	19
Sacks Per Game	Joe Evans/Lukas Van Nes	s 1	4	22
Field Goal Percentage	Caleb Shudak	0.8	5	38
Rushing Yards	Tyler Goodson	307	5 5 5	21
Total Tackles Per Game	Jack Campbell	8.3	5	49
Rushing Yards Per Game	Tyler Goodson	102.3	6	23
Passes Defended Per Game		1.3	7	25
Completions Per Game	Spencer Petras	16.33	8	69
Forced Fumbles Per Game	Jack Campbell	0.33	9	48
Passing Yards	Spencer Petras	460	9	90
Points Responsible For	Tyler Goodson	30	9	84
Points Resp. For Per Game		10	9	83
Rush Yards Per Carry	Tyler Goodson	4.95	9	77
All Purpose Per Game	Tyler Goodson	111.33	10	61
Completion Percentage	Spencer Petras	0.583	10	85
Passing Yards Per Game	Spencer Petras	153.3	10	90
Passing Efficiency	Spencer Petras	112.2	11	97
Passing Yards per Comp.		9.39	11	99
Yards per Pass Attempt	Spencer Petras	5.48	11	102
Receiving Yards	Sam LaPorta	169	12	119
Total Offense Per Game	Spencer Petras	147.3	12	104
Receiving Yards Per Game	Sam LaPorta	56.3	13	122
Receptions Per Game	Sam LaPorta	4.3	14	103
Yards per Reception	Sam LaPorta	13	19	196

CATEGORY (TEAM)	STAT	BIG TEN	NCAA
Defensive TDs	3	1	1
Kickoff Return Defense	0	1	1
Passes Had Intercepted	0	1	1
Passes Intercepted	6	1	3
Red Zone Offense Pct.	1.000	1	1
Scoring Defense Avrg.	10	1	4
Turnovers Gained	8	1	5
Rushing Defense Avrg.	81	2	19
Turnover Margin	1.67	2 3 3 3 4	7
Fewest Penalties Per Game		3	22
Team Sacks	3.33	3	22
Team Tackles for Loss	6.3	3	55
3rd Down Conversion Pct Def			16
Fewest Penalties	15	4	23
Fewest Penalty YPG	47.67	4	37
Kickoff Returns	25.25	4	25
Team Passing Efficiency Def.		4	13
Total Defense	278.7	4	22
Fewest Penalty Yards	143	5	39
Fumbles Recovered	2	5 5 6 6 6 6 7	38
Net Punting	43.47	6	18
Punt Return Defense Avrg.		6	46
Red Zone Defense	0.833	6	70
Time of Possession	31:59	6	28
First Downs Defense	49	/	39
Passing Yards Allowed	197.7	7 7	53 52
Punt Returns	9.88	7	
Turnovers Lost Sacks Allowed	3 2	/	39 63
		8 8	63
Scoring Offense Avrg. 4th Down Conversion Pct. Def	30.3	8 9	106
Tackles for Loss Allowed		9	106
4th Down Conversion Pct.		10	99 67
Rushing Offense	0.5 143.7	10	83
Completion Percentage		10	83 94
3rd Down Conversion Pc		11	94 87
Fumbles Lost	3	12	100
Passing Yards per Comp.	9.26	12	100
Team Passing Efficiency	9.26	12	121
First Downs Offense	50	12	110
Passing Offense	50 154.3	13	111
Total Offense	298	13	114
iotal Offense	250	13	110

- Former LB Anthony Hitchens and LB Ben Niemann played for the Super Bowl champion Kansas City Chiefs in 2020. Former QB C.J. Beathard, TE George Kittle, and OL Ross Reynolds were on the NFC Champion San Francisco 49ers.
- Former OL Tristan Wirfs was the starting right tackle as a rookie for the 2021 Super Bowl champion Tampa Bay Buccaneers. Former DL Anthony Nelson was a reserve defensive end for the Bucs.
 Former LB Ben Niemann and LB Anthony Hitchens were on the AFC Champion Kansas City Chiefs.
- Entering the 2021 season, every lowa senior starting tight end (16) under Kirk Ferentz has been drafted in the NFL or signed by an NFL team. The NFL has employed 18 lowa tight ends since 1999 (11 drafted/7 free agents).
- All 11 members of Iowa's starting defensive unit in 2008 were either drafted or signed to NFL free agent contracts following the draft.

IOWA PROGRAM NOTES

- The Hawkeyes earned bowl eligibility in 19 of the last 20 seasons. Iowa is 9-8 in bowl games since 2001. Only Ohio State (11) and Wisconsin (10) have more bowl wins among Big Ten teams since 2001. The Hawkeyes are 17-15-1 in 33 bowl games. Iowa has won five January bowl games under Ferentz.
- Iowa is the only school to have two head football coaches since 1979. Hayden Fry took over prior to the 1979 season and coached through the 1998 season, posting a record of 143-89-6. Current coach Kirk Ferentz (164-106) replaced Fry and is in his 23rd season in 2021. Ferentz also served as Iowa's offensive line coach from 1981-89 under Fry.
- Iowa played in the Big Ten title game for the first time in program history on Dec. 5, 2015. Iowa earned Big Ten Conference championships in 2002 and 2004 and placed second in 2009. Iowa (8-0, 2002; 8-0, 2015) is one of three Big Ten teams to post a perfect mark in conference play since 1998 (BCS era), joining Michigan State (1) and Ohio State (5).
- Iowa has ranked in the top 10 in the final Associated Press and CNN/USA Today coaches polls five times since 2002, including a ranking of seventh in both polls at the conclusion of the 2009 season. Iowa ranked eighth in 2002, 2003 and 2004. The Hawkeyes finished 2015 ranked ninth in the AP poll and 10th in the USA Today Coaches Poll. In the Big Ten, only Ohio State has more top 10 finishes since 2002.
- Since 1936 when the first AP poll was released, Iowa has appeared in the poll 343 times, the fifth highest total in the Big Ten (Ohio State, Michigan, Wisconsin, and MSU). Iowa has been the top-ranked team in the country 11 times.
- Iowa set a school record with 12 wins in 2015. The Hawkeyes won 11 games in 2002 (11-2), and 2009 (11-2). In 2009, Iowa started 9-0 and won 10 regular season games for just the fourth time in school history.



2021 HONORS

Kirk Ferentz

Dodd Trophy Preseason Watch List

Seth Benson

Preseason third-team All-Big Ten by Phil Steele

Jack Campbell

Preseason third-team All-Big Ten by Athlon Sports

Tyler Goodson

Named to CFPA National Performer of the Year Preseason Watch List Named to Doak Walker Award Preseason Watch List Named to Maxwell Award Preseason Watch List Preseason fourth-team All-America by Phil Steele Preseason fourth-team All-America by Athlon Sports Preseason first-team All-Big Ten by Athlon Sports Preseason first-team All-Big Ten by Phil Steele

Matt Hankins

Preseason second-team All-Big Ten by Athlon Sports

Cody Ince

Preseason second-team All-Big Ten by Athlon Sports Preseason second-team All-Big Ten by Phil Steele

Charlie Jones

Preseason first-team All-Big Ten by Athlon Sports Preseason first-team All-Big Ten by Phil Steele

Jack Koerner

Preseason second-team All-Big Ten by Athlon Sports Preseason second-team All-Big Ten by Phil Steele

Sam LaPorta

Named to Mackey Award Preseason Watch List Preseason third-team All-Big Ten by Athlon Sports Preseason third-team All-Big Ten by Phil Steele

Tyler Linderbaum

Named to Lombardi Award Preseason Watch List Named to Rimington Trophy Preseason Watch List Named to Outland Trophy Preseason Watch List Big Ten Conference Preseason Honor List Preseason first-team All-America by Associated Press Preseason first-team All-America by the Athletic Preseason first-team All-America by Sporting News Preseason first-team All-America by Phil Steele Preseason first-team All-America by Athlon Sports Preseason first-team All-Big Ten by Athlon Sports Preseason first-team All-Big Ten by Phil Steele

Kaevon Merriweather

Named to Wuerffel Trophy Preseason Watch List

Riley Moss

Preseason second-team All-Big Ten by Phil Steele Preseason third-team All-Big Ten by Athlon Sports Named Walter Camp FBS national Defensive Player of the Week (Sept. 4) Named Big Ten Defensive Player of the Week (Sept. 4)

Spencer Petras

Named to Johnny Unitas Golden Arm Award Watch List

- Iowa won 10 or more games in three consecutive years (2002-04) for the first time in school history.
- Kirk Ferentz has been named Big Ten Coach of the Year four times (2002, 2004, 2009, 2015) and was named National Coach of the Year in 2002 and 2015. Only Michigan's Bo Schembechler (6) has more conference coach of the year honors. Iowa's Hayden Fry and Penn State's Joe Paterno both won the award three times.
- Iowa has had 10 individual national award winners under head coach Kirk Ferentz. They include Brad Banks (2002 Davey O'Brien, Top Quarterback; 2002 Associated Press National Player of the Year); Dallas Clark (2002 Mackey, Top Tight End); Nate Kaeding (2002 Groza, Top Kicker); Robert Gallery (2003 Outland, Top Lineman); Shonn Greene (2008 Doak Walker, Top Running Back); Brandon Scherff (2014 Outland, Top Lineman), Desmond King (2015 Jim Thorpe), Josey Jewell (2017 Lott IMPACT), T.J. Hockenson (2018, Mackey, Top Tight End).
- Iowa's offensive line earned the Joe Moore Award in 2016, an honor bestowed upon the top offensive line unit in the country.
- Iowa's football record in the 2000 decade was 80-45 (.640), a record that ranks as the best decade in Iowa football history, based on total wins. Iowa posted a record of 77-40-4 (.652) during the 1980's and the Hawkeyes were 62-53-2 (.538) in the 1990's. Iowa was 81-49 (.623) from 2010-19.
- Iowa had 47 wins from 2015-19, the most of any five-year period in school history.



2021 HONORS

Kyler Schott

Named to Lombardi Award Preseason Watch List

Tory Taylor

Big Ten Co-Special Teams Player of the Week, Sept. 13 Ray Guy Award Ray's 8 Week 2 honoree Named to Ray Guy Award Preseason Watch List Preseason first-team All-America by the Athletic Preseason first-team All-Big Ten by Athlon Sports Preseason first-team All-Big Ten by Phil Steele

Zach Van Valkenburg

Named to Lombardi Award Preseason Watch List Lott IMPACT Trophy preseason Watch List Preseason first-team All-Big Ten by Phil Steele Preseason second-team All-Big Ten by Athlon Sports

FIND THE NFL-ER

The Hawkeyes have had NFL talent on their offensive line in each of Kirk Ferentz's 22 seasons. Eighteen Iowa offensive linemen have been selected in the NFL Draft, including five in the first round. Former Hawkeye linemen under Ferentz have combined for 13 Pro Bowl appearances. Below is a list of players, by year, that played on the Hawkeyes' offensive line prior to joining the NFL.

Year Player	NFL Service	2009 Bryan Bulaga	2010-pr.
1999 Bruce Nels		2009 Kyle Calloway	2010
1999 Eric Steinba		2009 Adam Gettis	2012-19
2000 Sam Aiello	2004	2009 Riley Reiff	2012-pr.
2000 Robert Gal		2009 J. Vandervelde	2011-16
2000 Bruce Nels		2010 James Ferentz	2014-pr.
2000 David Porte		2010 Adam Gettis	2012-19
2000 Eric Steinba		2010 Riley Reiff	2012-pr.
2001 Robert Gal		2010 J. Vandervelde	2011-16
2001 Bruce Nels		2010 Markus Zusevics	2012-13
2001 David Porte		2011 James Ferentz	2014-pr.
2001 Eric Steinba		2011 Adam Gettis	2012-19
2002 Robert Gal		2011 Riley Reiff	2012-pr.
2002 Bruce Nels		2011 Brandon Scherff	2015-pr.
2002 David Porte		2011 Matt Tobin	2013-18
2002 Eric Steinba		2011 Markus Zusevics	2012-13
2003 Sam Aiello	2004	2012 Connor Boffeli	2014-15
2003 Brian Ferer	ntz 2007	2012 James Ferentz	2014-pr.
2003 Robert Gal	lery 2004-11	2012 Austin Blythe	2016-pr.
2003 Mike Jones		2012 Andrew Donnal	2015-20
2003 Pete McMa	ahon 2005-06	2012 Brandon Scherff	2015-pr.
2003 Eric Rothw	ell 2004	2012 Matt Tobin	2013-18
2004 Mike Elgin	2007-08	2013 Austin Blythe	2016-pr.
2004 Brian Ferer	ntz 2007	2013 Connor Boffeli	2014-15
2004 Mike Jones	2007-08	2013 Brandon Scherff	2015-pr.
2004 Pete McMa	ahon 2005-06	2014 Austin Blythe	2016-pr.
2005 Mike Elgin	2007-08	2014 Andrew Donnal	2015-20
2005 Brian Ferer	ntz 2007	2014 Brandon Scherff	2015-pr.
2005 Mike Jones	2007-08	2015 Austin Blythe	2016-pr.
2005 Seth Olsen	2009-12	2015 Cole Croston	2017-19
2005 Marshal Ya	nda 2007-19	2015 James Daniels	2018-pr.
2006 Mike Elgin	2007-08	2016 Cole Croston	2017-19
2006 Mike Jones	2007-08	2016 James Daniels	2018-pr.
2006 Seth Olsen	2009-12	2017 James Daniels	2018-pr.
2006 Marshal Ya	nda 2007-19	2017 Ike Boettger	2018-pr.
2007 Bryan Bula	-	2017 Tristan Wirfs	2020-pr.
2007 Kyle Callow	/ay 2010	2018 Keegan Render	2019-20
2007 Seth Olsen	2009-12	2018 Ross Reynolds	2019-pr.
2007 J. Vanderve		2018 Tristan Wirfs	2020-pr.
2008 Rob Brugge		2019 Alaric Jackson	2021-pr.
2008 Bryan Bula		2019 Tristan Wirfs	2020-pr.
2008 Kyle Callow		2020 Cole Banwart	2021-pr.
2008 Seth Olsen	2009-12	2020 Alaric Jackson	2021-pr.
2008 J. Vanderv	elde 2011-16		
		I	

			Overall	Conference		
Date	Opponent	Score	Record	Record	Time	Attend
Sept. 4	* #18 Indiana	W, 34-6	1-0	1-0	3:14	68,166
Sept. 11	% at #9/10 Iowa State	W, 27-17	2-0	1-0	3:25	61,500
Sept. 18	Kent State	W, 30-7	3-0	1-0	3:04	61,932
Sept. 25	Colorado State					
Oct. 1	* at Maryland					
Oct. 9	* Penn State					
Oct. 16	* Purdue					
Oct. 30	* at Wisconsin					
Nov. 6	* at Northwestern					
Nov. 13	* Minnesota					
Nov. 20	* Illinois					
Nov. 26	* at Nebraska					

& Iowa Corn Cy-Hawk Series contest | * Big Ten Conference game

ALL PURPOSE YARDS

Player	g	rush	rcv	pr	kr	ir	total	avg/g
Tyler Goodson	3	307	27	0	0	0	334	111.3
Charlie Jones	3	-1	38	81	101	0	219	73.0
Sam LaPorta	3	0	169	0	0	0	169	56.3
Ivory Kelly-Martin	3	91	13	0	0	0	104	34.7
Riley Moss	3	0	0	0	0	85	85	28.3
Tyrone Tracy Jr.	3	14	70	0	0	0	84	28.0
Nico Ragaini	3	0	75	0	0	0	75	25.0
Matt Hankins	3	0	0	0	0	41	41	13.7
Gavin Williams	3	20	14	0	0	0	34	11.3
Luke Lachey	3	0	32	0	0	0	32	10.7
Jackson Ritter	3	0	17	0	0	0	17	5.7
Leshon Williams	1	13	0	0	0	0	13	13.0
Monte Pottebaum	3	8	2	0	0	0	10	3.3
Seth Benson	3	0	0	0	0	6	6	2.0
Arland Bruce IV	3	0	6	0	0	0	6	2.0
Alex Padilla	2	-2	0	0	0	0	-2	-1.0
Spencer Petras	3	-18	0	0	0	0	-18	-6.0
Team	3	-1	0	-2	0	0	-3	-1.0
Total	3	431	463	79	101	132	1206	402.0
Opponents	3	243	587	18	0	0	848	282.7





Team Statistics

	IOWA	OPP
Scoring	91	30
Points per game	30.3	10.0
Points Off Turnovers	44	0
First Downs	50	49
Rushing	19	19
Passing	27	25
Penalty	4	5
Rushing Yardage	431	243
Yards gained rushing	506	316
Yards lost rushing	75	73
Rushing attempts	113	99
Average per rush	3.8	2.5
Average per game	143.7	81.0
TDs Rushing	6	1
Passing Yardage	463	593
Comp-Att-Int	50-86-0	54-99-6
Average per pass	5.4	6.0
Average per catch	9.3	11.0
Average per game	154.3	197.7
TDs Passing	2	2
Total offense	894	836
Total plays	199	198
Average per play	4.5	4.2
Average per game	298.0	278.7
Kick returns: #-Yards	4-101	0-0
Punt returns: #-Yards	8-79	5-18
Int returns: #-Yards	6-132	0-0
Kick return average	25.3	0.0
Punt return average	9.9	3.6
Int return average	22.0	0.0
Fumbles-Lost	4-3	2-2
Penalties-Yards	15-143	17-139
Average per game	47.7	46.3
Punts-Yards	19-944	22-858
Average per punt	49.7	39.0
Net punt average	43.5	35.2
Kickoffs-Yards	17-1105	10-524
Average per kick	65.0	52.4
Net kick average	40.5	34.0
Time of possession / game	31:59	27:56
3rd-down conversion	16/43	12/43
3rd-down pct	37%	28%
4rd-down conversion	2/4	3/4





2021-22 Iowa Football Overall Team Statistics All games

	IOWA	OPP
4rd-down pct	50%	75%
Sacks by-Yards	10-55	6-46
Misc Yards	0	0
Touchdowns scored	11	3
Field goals - attempts	4-5	3-4
On-Side kicks	0-0	0-0
Red-zone scores	(7-7) 100%	(5-6) 83%
Red-zone touchdowns	(4-7) 57%	(2-6) 33%
PAT-attempts	(11-11) 100%	(3-3) 100%
Attendance	130098	61500
Games / Avg per game	2/65049	1/61500
Neutral site games	-	0/0

Score by Periods

Team	1st	2nd	3rd	4th	ОТ	тот
lowa	23	38	17	13	0	91
Opponents	13	7	3	7	0	30





2021-22 Iowa Football Individual Statistics All games

Rushing

Player	gp	att	gain	loss	net	avg	td	lg	avg/g
Tyler Goodson	3	62	330	23	307	5.0	5	56	102.3
Ivory Kelly-Martin	3	22	92	1	91	4.1	0	22	30.3
Gavin Williams	3	5	20	0	20	4.0	0	6	6.7
Tyrone Tracy Jr.	3	2	14	0	14	7.0	0	7	4.7
Leshon Williams	1	4	14	1	13	3.3	0	8	13.0
Monte Pottebaum	3	2	8	0	8	4.0	0	5	2.7
Charlie Jones	3	1	0	1	-1	-1.0	0	0	-0.3
Alex Padilla	2	1	0	2	-2	-2.0	0	0	-1.0
Spencer Petras	3	13	28	46	-18	-1.4	1	9	-6.0
Team	3	1	0	1	-1	-1.0	0	0	-0.3
Total	3	113	506	75	431	3.8	6	56	143.7
Opponents	3	99	316	73	243	2.5	1	16	81.0

Punt Returns

Player	no.	yds	avg	td	lg
Charlie Jones	7	81	11.6	0	24
Total	8	79	9.9	0	24
Opponents	5	18	3.6	0	11

Interceptions

Player	no.	yds	avg	td	lg
Matt Hankins	2	41	20.5	0	41
Riley Moss	2	85	42.5	2	55
Seth Benson	1	6	6.0	0	6
Dane Belton	1	0	0.0	0	0
Total	6	132	22.0	2	55
Opponents	0	0	0.0	0	0

Passing

Player	gp	effic	comp-att-int	pct	yds	td	lg	avg/g
Spencer Petras	3	112.2	49-84-0	58.3	460	2	48	153.3
Alex Padilla	2	0.0	0-1-0	0.0	0	0	0	0.0
Tory Taylor	3	125.2	1-1-0	100.0	3	0	3	1.0
Total	3	111.0	50-86-0	58.1	463	2	48	154.3
Opponents	3	99.4	54-99-6	54.5	593	2	49	197.7

Kick Returns

	1				
Player	no.	yds	avg	td	lg
Charlie Jones	4	101	25.3	0	33
Total	4	101	25.3	0	33
Opponents	0	0	0.0	0	0

Receiving

Receiving							
Player	gp	no.	yds	avg	td	lg	avg/g
Sam LaPorta	3	13	169	13.0	1	24	56.3
Tyrone Tracy Jr.	3	9	70	7.8	0	14	23.3
Nico Ragaini	3	7	75	10.7	0	48	25.0
Tyler Goodson	3	6	27	4.5	0	11	9.0
Charlie Jones	3	3	38	12.7	1	26	12.7
Gavin Williams	3	3	14	4.7	0	11	4.7
Ivory Kelly-Martin	3	2	13	6.5	0	11	4.3
Monte Pottebaum	3	2	2	1.0	0	2	0.7
Jackson Ritter	3	2	17	8.5	0	9	5.7
Luke Lachey	3	2	32	16.0	0	17	10.7
Arland Bruce IV	3	1	6	6.0	0	6	2.0
Total	3	50	463	9.3	2	48	154.3
Opponents	3	53	587	11.1	2	49	195.7

Fumble Returns

Player	no.	yds	avg	td	lg
Total	0	0	0.0	1	0
Opponents	0	0	0.0	0	0





2021-22 Iowa Football **Individual Statistics** All games

Scoring

Scoring										Total Offense
				PAT	•					Player
Player	td	fg	kick	rush	rcv	pass	dxp	saf	pts	Spencer Petras
Tyler Goodson	5	-	-	-	-	-	-	-	30	Tyler Goodson
Caleb Shudak	-	4-5	11-11	-	-	-	-	-	23	Ivory Kelly-Mar
Riley Moss	2	-	-	-	-	-	-	-	12	Gavin Williams
Charlie Jones	1	-	-	-	-	-	-	-	6	Tyrone Tracy Jr
Spencer Petras	1	-	-	-	-	-	-	-	6	Leshon William
Jack Campbell	1	-	-	-	-	-	-	-	6	Monte Pottebau
Sam LaPorta	1	-	-	-	-	-	-	-	6	Tory Taylor
Total	11	4-5	11-11	0	0	0	0	1	91	Charlie Jones
Opponents	3	3-4	3-3	0	0	0	0	0	30	Alex Padilla

Player	g	plays	rush	pass	total	avg/g
Spencer Petras	3	97	-18	460	442	147.3
Tyler Goodson	3	62	307	0	307	102.3
Ivory Kelly-Martin	3	22	91	0	91	30.3
Gavin Williams	3	5	20	0	20	6.7
Tyrone Tracy Jr.	3	2	14	0	14	4.7
Leshon Williams	1	4	13	0	13	13.0
Monte Pottebaum	3	2	8	0	8	2.7
Tory Taylor	3	1	0	3	3	1.0
Charlie Jones	3	1	-1	0	-1	-0.3
Alex Padilla	2	2	-2	0	-2	-1.0
¹ Team	3	0	-1	0	-1	-0.3
Total	3	199	431	463	894	298.0
Opponents	3	198	243	593	836	278.7

Field Goals Diavor

Player	fg	pct.	01-19	20-29	30-39	40-49	50-99	lg	blk
Caleb Shudak	4-5	80.0	0-0	1-1	1-1	1-1	1-2	51	0
Opponents	3-4	75.0	0-0	1-1	1-1	1-2	0-0	41	0

Punting

Player	no.	yds	avg	lg	tb	fc	i20	50+	blk
Tory Taylor	19	944	49.7	69	5	3	8	9	0
Total	19	944	49.7	69	5	3	8	9	0
Opponents	22	858	39.0	58	1	2	3	4	0

FG Sequence

Team Name	lowa	Opponents
Indiana	(41),(35)	(36),(41)
lowa St.	50,(51),(22)	(23),45

Kickoffs

Player	no.	yds	avg	tb	ob	retn	net	ydln
Caleb Shudak	15	975	65.0	14	0			
Total	17	1105	65.0	16	0	1	40.5	24
Opponents	10	524	52.4	1	2	5	34	31

Numbers in (parentheses) indicate field goal was made





2021-22 Iowa Football Overall Defense Statistics All games

Team Defense

				Та	ckles		Sacks	Pass	defen	se	Fumbl	es	blkd	
##	Player	gp	ua	а	tot	tfl/yds	no-yds	int-yds	brup	qbh	fr-yds	ff	kick	saf
31	Jack Campbell	3	12	13	25	1.5-8	1-6				1-0	1		
44	Seth Benson	3	13	7	20			1-6		1				
28	Jack Koerner	3	13	4	17	1-1			2	•				
5	Jestin Jacobs	3	10	6	16	0.5-1			1	•		1	•	
33	Riley Moss	3	14	1	15	1-2		2-85	2	•	1-0			
4	Dane Belton	3	8	3	11	1.5-2		1-0		•				
97	Zach VanValkenburg	3	6	5	11	1.5-13	1.5-13			3				•
91	Lukas Van Ness	3	2	6	8	3.5-24	3-22		1	1				
85	Logan Lee	3	2	5	7	1-2				•				
26	Kaevon Merriweather	3	5	2	7				2	•				
92	John Waggoner	3	4	3	7	2.5-4	1-1		2	1				
13	Joe Evans	3	5	2	7	3-9	3-9		1	3				
99	Noah Shannon	3	4	2	6					2				•
45	Deontae Craig	3	2	3	5	0.5-4	0.5-4			•				
8	Matt Hankins	2	4	1	5			2-41	1	•				
22	Terry Roberts	3	4	1	5				1	•			•	
49	Ethan Hurkett	2	2	2	4	0.5-1				1				
94	Yahya Black	2	1	1	2				1					
7	Reggie Bracy	1	•	2	2									
50	Louie Stec	2	2		2	1-3				•				
34	Jay Higgins	2		2	2					•				
23	Xavior Williams	1	•	1	1					•			•	
29	Sebastian Castro	1	1		1					•				
27	Jermari Harris	1		1	1					•			•	
88	Isaiah Bruce	1	1		1							•		
	Totals	3	115	74	189	19-74	10-55	6-132	14	12	2-0	2	0	1
	Opponents	3	118	92	210	21-75	6-46	0-0	6	6	3-0	4	0	0



2021-22 Iowa Football Red-Zone Results All games



Iowa Inside Opponent Red-Zone

				Times Times Total Rush Pass			FGs Failed to score inside RZ						RZ			
Date	Opponent		Score	In RZ	Scored	Pts	TDs	TDs	TDs	Made	FGA	Down	Int	Fumb	Half	Game
09/04/2021	Indiana	W	34-6	3	3	13	1	1	0	2	2	0	0	0	0	0
09/11/2021	at Iowa St.	W	27-17	2	2	10	1	1	0	1	1	0	0	0	0	0
09/18/2021	Kent St.	W	30-7	2	2	14	2	1	1	0	0	0	0	0	0	0
	Totals 7 of	7 (10	0.0%)	7	7	37	4	3	1	3	3	0	0	0	0	0

Opponents Inside Iowa Red-Zone

	Times	Times	Total		Rush	Pass	FGs	Fa	ailed t	o sc	ore in	side	RZ			
Date	Opponent		Score	In RZ	Scored	Pts	TDs	TDs	TDs	Made	FGA	Down	Int I	Fumb	Half	Game
09/04/2021	Indiana	W	34-6	2	2	6	0	0	0	2	2	0	0	0	0	0
09/11/2021	lowa St.	W	27-17	3	3	17	2	1	1	1	1	0	0	0	0	0
09/18/2021	Kent St.	W	30-7	1	0	0	0	0	0	0	0	0	0	1	0	0
	Totals 5 of	6 (8	33.3%)	6	5	23	2	1	1	3	3	0	0	1	0	0





Team Results

	Date	Opponent		Score	Att.	
*	09/04/2021	Indiana	W	34-6	68166	

Rushing

Player	gp	att	gain	loss	net	avg	td	lg	avg/g
Tyler Goodson	1	19	109	10	99	5.2	1	56	99.0
Ivory Kelly-Martin	1	8	44	0	44	5.5	0	22	44.0
Tyrone Tracy Jr.	1	2	14	0	14	7.0	0	7	14.0
Gavin Williams	1	1	3	0	3	3.0	0	3	3.0
Alex Padilla	1	1	0	2	-2	-2.0	0	0	-2.0
Total	1	36	185	27	158	4.4	2	56	158.0
Opponents	1	31	90	13	77	2.5	0	14	77.0

Passing

Player	gp	effic	comp-att-int	pct	yds	td	lg	avg/g
Spencer Petras	1	93.3	13-27-0	48.1	145	0	24	145.0
Alex Padilla	1	0.0	0-1-0	0.0	0	0	0	0.0
Total	1	89.9	13-28-0	46.4	145	0	24	145.0
Opponents	1	64.0	14-33-3	42.4	156	0	33	156.0

Receiving

Player	gp	no.	yds	avg	td	lg	avg/g
Sam LaPorta	1	5	83	16.6	0	24	83.0
Tyler Goodson	1	2	9	4.5	0	11	9.0
Nico Ragaini	1	2	21	10.5	0	11	21.0
Tyrone Tracy Jr.	1	2	15	7.5	0	9	15.0
Charlie Jones	1	1	2	2.0	0	2	2.0
Luke Lachey	1	1	15	15.0	0	15	15.0
Total	1	13	145	11.2	0	24	145.0
Opponents	1	14	156	11.1	0	33	156.0

Game Records

Record	Overall Hom		Away	Neutral
ALL GAMES	1-0	1-0	0-0	0-0
CONFERENCE	1-0	1-0	0-0	0-0
NON-CONFERENCE	0-0	0-0	0-0	0-0

Team Statistics

	IOWA	OPP
First Downs	18	11
Rushing	6	5
Passing	10	5
Penalty	2	1
Rushing Yardage	158	77
Rushing attempts	36	31
Average per rush	4.4	2.5
Average per game	158.0	77.0
TDs Rushing	2	0
Passing Yardage	145	156
Comp-Att-Int	13-28-0	14-33-3
Average per pass	5.2	4.7
Average per catch	11.2	11.1
Average per game	145.0	156.0
TDs Passing	0	0
Total offense	303	233
Average per play	4.7	3.6
Average per game	303.0	233.0
Kick returns: #-Yards	2-57	0-0
Punt returns: #-Yards	3-28	12
Int returns: #-Yards	3-85	0-0
Fumbles-Lost	2-2	0-0
Penalties-Yards	2-20	7-67
Punts-Avg	6-49.5	8-42.6
Time of possession / game	27:56	32:04
3rd-down conversion	4/12	6/18
4rd-down conversion	1/1	1/1

Interceptions

Player	no.	yds	avg	td	lg
Riley Moss	2	85	42.5	2	55
Dane Belton	1	0	0.0	0	0
Total	3	85	28.3	2	55
Opponents	0	0	0.0	0	0





2021-22 Iowa Football Combined Team Statistics In Conference games

Field 0	Field Goals												
Playe r	fg	pct.	01-1 9	20-2 9	30-3 9	40-4 9	50-9 9	lg	blk				
Cale b Shud ak	2-2	100. 0	0-0	0-0	1-1	1-1	0-0	41	0				
Opp one nts	2-2	100. 0	0-0	0-0	1-1	1-1	0-0	41	0				

Punting
Disvor

Player	no.	yds	avg	lg	tb	fc	i20	50+	blk
Tory Taylor	6	297	49.5	59	3	1	1	3	0
Total	6	297	49.5	59	3	1	1	3	0
Opponents	8	341	42.6	58	1	0	1	2	0

Punt Returns

Player	no.	yds	avg	td	lg
Charlie Jones	3	28	9.3	0	18
Total	3	28	9.3	0	18
Opponents	1	-2	-2.0	0	0

Scoring

				PAT					
Player	td	fg	kick	rush	rcv	pass	dxp	saf	pts
Riley Moss	2	-	-	-	-	-	-	-	12
Caleb Shudak	-	2-2	4-4	-	-	-	-	-	10
Tyler Goodson	1	-	-	-	-	-	-	-	6
Spencer Petras	1	-	-	-	-	-	-	-	6
Total	4	2-2	4-4	0	0	0	0	0	34
Opponents	0	2-2	0-0	0	0	0	0	0	6

Score by Periods

Team	1st	2nd	3rd	4th	ОТ	тот
lowa	14	17	0	3	0	34
Opponents	3	0	3	0	0	6

Kick Returns					
Player	no.	yds	avg	td	lg
Charlie Jones	2	57	28.5	0	33
Total	2	57	28.5	0	33
Opponents	0	0	0.0	0	0

All Purpose

Player	g	rush	rcv	pr	kr	ir	total	avg/g
Tyler Goodson	1	99	9	0	0	0	108	108.0
Charlie Jones	1	0	2	28	57	0	87	87.0
Riley Moss	1	0	0	0	0	85	85	85.0
Sam LaPorta	1	0	83	0	0	0	83	83.0
Ivory Kelly-Martin	1	44	0	0	0	0	44	44.0
Tyrone Tracy Jr.	1	14	15	0	0	0	29	29.0
Nico Ragaini	1	0	21	0	0	0	21	21.0
Luke Lachey	1	0	15	0	0	0	15	15.0
Gavin Williams	1	3	0	0	0	0	3	3.0
Alex Padilla	1	-2	0	0	0	0	-2	-2.0
Total	1	158	145	28	57	85	473	473.0
Opponents	1	77	156	-2	0	0	231	231.0

Total Offense

Player	g	plays	rush	pass	total	avg/g
Spencer Petras	1	32	0	145	145	145.0
Tyler Goodson	1	19	99	0	99	99.0
Ivory Kelly-Martin	1	8	44	0	44	44.0
Tyrone Tracy Jr.	1	2	14	0	14	14.0
Gavin Williams	1	1	3	0	3	3.0
Alex Padilla	1	2	-2	0	-2	-2.0
Total	1	64	158	145	303	303.0
Opponents	1	64	77	156	233	233.0

Team Defense

			Tackles			Sacks	Pass defense			Fumbl	blkd			
##	Player	gp	ua	а	tot	tfl/yds	no-yds	int-yds	brup	qbh	fr-yds	ff	kick	saf
44	Seth Benson	1	6	4	10									
31	Jack Campbell	1	3	3	6						•			





2021-22 Iowa Football Combined Team Statistics In Conference games

				Та	ckles	;	Sacks	Pass	defens	se	Fumble	es	blk	d
##	Player	gp	ua	а	tot	tfl/yds	no-yds	int-yds	brup	qbh	fr-yds	ff	kick	saf
28	Jack Koerner	1	3	2	5				2					
5	Jestin Jacobs	1	3	1	4	0.5-1								
92	John Waggoner	1	2	2	4	1.5-3				1				
4	Dane Belton	1	2	2	4	1.5-2		1-0						
99	Noah Shannon	1	3	1	4					1				
85	Logan Lee	1		3	3									
49	Ethan Hurkett	1	1	2	3	0.5-1				1				
45	Deontae Craig	1	1	1	2									
7	Reggie Bracy	1		2	2									
26	Kaevon Merriweather	1	1		1				1					
33	Riley Moss	1	1		1			2-85	2					
22	Terry Roberts	1	1		1									
97	Zach VanValkenburg	1	1		1					2				
13	Joe Evans	1	1		1					1				
8	Matt Hankins	1		1	1									
27	Jermari Harris	1		1	1									
29	Sebastian Castro	1	1		1									
34	Jay Higgins	1		1	1									
91	Lukas Van Ness	1	1		1	1-6	1-6							
	Totals	1	31	26	57	5-13	1-6	3-85	5	6	0-0	0	0	0
	Opponents	1	40	20	60	6-27	2-15	0-0	3	1	2-0	2	0	0



@HawkeyeFootball vs. Colorado State

Game-By-Game Statistics

 Score
 Score
 Downs
 Att-Net
 Yards
 Com-Att-Int
 Offense
 Avg
 Lost
 Yds

Game	Score	Downs	Att-Net	Yards	ComAttInt	Offense	Avg.	Lost	Yds.
Indiana	6	11	31-77	156	14-33-3	156	8-42.6	0-0	7-67
at Iowa	34	18	36-158	145	13-28-0	145	6-49.5	2-2	2-20
Iowa	27	11	39-67	108	11-21-0	106	8-51.1	0-0	5-50
at Iowa State	17	21	27-87	252	24-43-3	339	7-42.3	1-1	4-25
Kent State	7	17	41-79	185	16-23-0	264	7-31.6	1-1	6-47
lowa	30	21	38-206	212	26-37-0	418	5-47.6	2-1	<u>8-73</u>



<u>IOWA FOOTBAl</u>

33 Bowl Games 11 Big Ten Championships 29 Consensus All-America Honors 17 CFB Hall of Fame Inductees

Individual

Points **Rushing Attempts** Yards Rushing Pass Attempts Pass Completions Yards Passing Receptions Yards Receiving Yards Total Offense All-Purpose Yards Yards Punt Returns Yards Kickoff Returns Field Goals Made **Extra Points** Interceptions Tackles Sacks TFI's

Team Offense (Iowa highs)

Points Rushing Attempts Net Yards Rushing Pass Attempts Pass Completions Yards Passing Yards Total Offense Total Plays First Downs

Team Defense (Opponents lows)

Points Rushing Attempts Net Yards Rushing Pass Attempts Pass Completions Yards Passing Yards Total Offense Total Plays First Downs

Longest Plays

Run Reception Field Goal Interception Return Fumble Return Punt Return Kickoff Return Scoring drive Non-scoring drive

18, Tyler Goodson vs. Kent State, 9/18/21 22, Tyler Goodson vs. Kent State, 9/18/21 153, Tyler Goodson vs. Kent State, 9/18/21 36 (25 completions), Spencer Petras vs. Kent State, 9/18/21 25 (36 att.), Spencer Petras vs. Kent State, 9/18/21 209 (25-of-36), Spencer Petras vs. Kent State, 9/18/21 7, Sam LaPorta vs. Kent State, 9/18/21 83, Sam LaPorta vs. Indiana, 9/4/21 214, Spencer Petras vs. Kent State, 9/18/21 162, Tyler Goodson vs. Kent State, 9/18/21 53, Charlie Jones at Iowa State, 9/11/21 57, Charlies Jones vs. Indiana, 9/4/21 2, Caleb Shudak, 2X, last at Iowa State, 9/11/21 4, Caleb Shudak, 2X, last vs. Kent State, 9/18/21 2, 2X, Riley Moss vs. Indiana, 9/4/21 | Matt Hankins at Iowa State, 9/11/21 11, Jack Campbell vs. Kent State, 9/18/21 2.0, Lukas Van Ness vs. Kent State, 9/18/21 2.5, Lukas Van Ness vs. Kent State, 9/18/21

34 vs. Indiana, 9/4/21 39 at Iowa State, 9/11/21 206 vs. Kent State, 9/18/21 37 (26 comp.) vs. Kent State, 9/18/21 26 (37 att.) vs. Kent State, 9/18/21 212 (26-of-37) vs. Kent State, 9/18/21 418 vs. Kent State, 9/18/21 75 vs. Kent State, 9/18/21 21 vs. Kent State, 9/18/21

6 vs. Indiana, 9/4/21 27 at Iowa State, 9/11/21 77 vs. Indiana, 9/4/21 23 (16 comp.) vs. Kent State, 9/18/21 14 (33 att.) vs. Indiana, 9/4/21 156 (14-of-33) vs. Indiana, 9/4/21 233 vs. Indiana, 9/4/21 64, 2X, last vs. Kent State, 9/18/21 11 vs. Indiana, 9/4/21

56 (TD)	Tyler Goodson vs. Indiana, 9/4/21
48	Nico Ragaini vs. Kent State, 9/18/21
51	Caleb Shudak at Iowa State, 9/11/21
55 (TD)	Riley Moss vs. Indiana, 9/4/21
6 (TD)	Jack Campbell at Iowa State, 9/11/21
24	Charlie Jones at Iowa State, 9/11/21
33	Charlie Jones vs. Indiana, 9/4/21
95 (20 plays, 8:38)	vs. Kent State, 9/18/21
53 (9 plays, 4:02)	vs. Kent State, 9/18/21





A kickoff was returned for a TD by Iowa Ihmir Smith-Marsette (98 yards), vs. USC, 12/27/19 by an opponent Will Likely (100 yards), Maryland, 10/31/15	LARGEST MARGINS	
A punt was returned for a TD by Iowa Charlie Jones (returned 54 yards on PR), vs. Michigan State, 11/7/20 by Iowa Paki O'Meara (returned 42 yards after block), vs. Eastern Illinois, 9/4/10 by an opponent Christian McCaffrey (63 yards), Stanford, 1/1/16 by an opponent Tremaine McCollum (returned six yards after block), Florida, 1/2/06	Iowa Victories Opponent, Year Score	Mar.
Two punts were returned for a TD by Iowa Kevonte Martin-Manley (83 and 63 yards), vs. Western Michigan, 9/21/13	Iowa Teachers, 1914 95-0 Coe, 1908 92-0 Iowa Weelovan, 1890 91.0	95 92
A punt was blocked by Iowa A.J. Epenesa at Illinois, 11/17/18 by an opponent Jauan Wesley vs. Northern Illinois, 9/1/18	lowa Wesleyan, 1890	91 88 76 72
A punt was blocked and returned for a TD by Iowa Ben Niemann vs. Northwestern, 11/1/14 by an opponent Ryan Lewis (block), Pat Amara, Jr., return (TD) vs. Pittsburgh, 9/19/15	Northwestern, 1913 78-6 Grinnell, 1904 69-0	72 69
A field goal was blocked by Iowa Jack Koerner at Minnesota, 11/13/20 by an opponent Rickey Neal vs. Northern Iowa, 9/15/18	Iowa Teachers, 1900	68 66 64
An interception was returned for a TD by Iowa Riley Moss (30 yards, 55 yards) vs. Indiana, 9/4/21 by an opponent Chauncey Gardner, Jr., (58 yards), vs. Florida, 1/2/17	at Illinois, 2018	63 63 62
Two interceptions were returned for a TD by Iowa (individual) Riley Moss (30 yards, 55 yards) vs. Indiana, 9/4/21 by Iowa (team) Josey Jewell (34 yards), Bo Bower (88 yards) vs. North Texas, 9/26/15	UTEP, 1986	62 61 61
A fumble was returned for a TD by lowa Jack Campbell (6 yards) at lowa State, 9/11/21 by an opponent Blake Dueitt (35 yards) vs. Ball State, 9/6/14	Knox, 1922	61 60 60
A blocked PAT attempt was returned for a score by Iowa D.J. Johnson (99 yards), at Penn State, 9/28/02 by an opponent Jason Simmons (85 yards), at Ohio State, 11/2/91	North Dakota St., 1947 59-0 Illinois, 1985	59 59 58
A safety was scored by Iowa Snap over QB head into end zone, Lukas Van Ness/Zach VanValkenberg sack, vs. Kent State, 9/18/21 by an opponent Shareef Miller TFL on Akrum Wadley rush vs. Penn State, 9/23/17	Illinois, 1899	58 58 57
A player rushed for over 200 yards by Iowa Akrum Wadley (26-204), at Northwestern, 10/17/15 by an opponent Jonathan Taylor (31-250), at Wisconsin, 11/9/19	Western Michigan, 2013 59-3 Ball State, 2005 56-0 Coe, 1893 56-0	56 56 56
Iowa had two 100 yard receivers T.J.Hockenson (4-107-2), Noah Fant (4-101-1), at Indiana, 10/13/18	Purdue, 1922 56-0 Utah State, 1957	56 56
A player passed for over 300 yards by Iowa Nate Stanley (308), vs. Illinois, 11/23/19 by an opponent Tanner Morgan (368), Minnesota, 11/16/19	Minnesota, 2008	55 55 54
A player scored four TDs by lowa Akrum Wadley (4 rush), at Northwestern, 10/17/15 by an opponent Darnell Autry (3 rush, 1 rec.), Northwestern, 11/9/96	Northern Illinois, 1986 57-3 Cincinnati, 1990	54 53 53
A team rushed for over 400 yards by Iowa vs. Tulsa (408 yards), 9/13/97 by an opponent Indiana (433 yards), 9/30/00	Northwestern, 2002	52 51 51
A team passed for over 400 yards by Iowa vs. Indiana (426 yards), 10/23/99 by an opponent Purdue (458 yards), 10/15/16	Northern Illinois, 1991 58-7 Iowa Defeats	51
A team gained over 600 yards of total offense by Iowa vs. Middle Tennessee (644 yards), 9/28/19 by an opponent Wisconsin (604 yards), 11/13/99	Opponent, year Score Michigan, 1902 0-107	Mar. 107
A team scored over 50 points by Iowa at Illinois (63 points), 11/17/18 by an opponent at Minnesota (51 points), 11/8/14	Illinois, 19020-80 Minnesota, 19030-75 Minnesota, 19160-67	80 75 67
A team was held under 75 yards rushing by lowa vs. Wisconsin, 33-56 yards, 12/12/20 by an opponent at lowa State, 39-67, 9/11/21	Ohio State, 1950 21-83 Denver A.C., 1893 0-58 Nebraska, 1980 0-57	62 58 57

A team was held under 100 yards passing . . . by lowa - - Rutgers (47 yards), 9/7/19 by an opponent - - Nebraska (99 yards), 11/29/19

A team was held at/under 200 yards of total offense . . . by lowa - - Rutgers (125 yards), 9/7/19 by an opponent - - at lowa State (173 yards), 9/11/21

lowa scored 3 or more non-offensive touchdowns . . . by lowa - - vs. Western Michigan (2 punts, 2 interceptions), 9/21/13

Iowa recovered an onside kick . . . by Iowa - - first quarter vs. Illinois, 10/7/17



Michigan, 1971 7-63 Michigan, 1970 0-55 USC, 1976...... 0-55

Kansas, 1895 0-54

Minnesota, 1936..... 0-52 Notre Dame, 1967 6-56

Illinois, 1973...... 0-50

52 50

50



OFFENSE

Opponent Indiana at Iowa State Kent State Colorado State at Maryland Penn State Purdue at Wisconsin at Northwestern Minnesota Illinois at Nebraska	WR Tracy, Jr. Tracy, Jr. Tracy, Jr.	TE/WR LaPorta Ritter LaPorta	LT Richman Richman Richman	LG Ince Ince Ince	C Linderbaum Linderbaum	RG Britt Britt Britt	RT DeJong DeJong DeJong	QB Petras Petras Petras	RB Goodson Goodson Goodson	FB/TE/WR Ragaini Pottebaum Ragaini	WR/TE Jones Jones Jones
Consec. Starts Career Starts	5 15	1 9	3 3	9 9	24 24	3 3	3 3	11 11	3 14	1 6	3 3
DEFENSE											
Opponent Indiana at Iowa State Kent State Colorado State at Maryland Penn State Purdue at Wisconsin at Northwestern Minnesota Illinois at Nebraska	RE VanValkenburg VanValkenburg	Lee	DT Shannon Shannon Shannon	LE Waggoner Waggoner	Benson	MLB Campbell Campbell Campbell	LEO/CASH Belton Jacobs Belton	CB Moss Moss Moss	CB Hankins Hankins Hankins	SS Merriweather Belton Merriweather	FS/LB Koerner Koerner
Consec. Starts Career Starts	11 11	3 3	3 4	3 3	10 10	3 4	12 15	11 17	19 30	1 8	15 22

Offense Car Quarterback	Spencer Petras (11)	Offensive Line	Justin Britt (3) Nick DeJong (3) Cody Ince (9) Tyler Linderbaum (24)	Linebacker	Dane Belton (11) Seth Benson (10) Jack Campbell (4) Jestin Jacobs (2)
Wide Receiver	Charlie Jones (3) Jackson Ritter (1) Tyrone Tracy, Jr. (15) Nico Ragaini (6)		Jack Plumb (2) Mason Richman (3) Kyler Schott (9)	Defensive Back	Dane Belton (4) Matt Hankins (30) Jack Koerner (22)
Running Back	Tyler Goodson (14) Ivory Kelly-Martin (6)	Defense Ca	reer Starts		Kaevon Merriweather (8) Riley Moss (17)
Fullback	Monte Pottebaum (4)	Defensive End	Zach VanValkenburg (11) John Waggoner (3)		
Tight End	Sam LaPorta (9)	Defensive Line	Logan Lee (3) Noah Shannon (4)		



@HawkeyeFootball vs. Colorado State



Opponent	Plays	Yards	т.о.р.	Result	Qtr.	Play
Indiana (4)	4	67	1:19	TD	1	Goodson, 56-yd. run
	8	48	3:24	TD	2	Petras, 9-yd. run
	8	21	1:12	FG	2	Shudak, 41-yarder
	11	40	5:55	FG	4	Shudak, 35-yarder
<u>Iowa Avg. Drive</u>	7.8	44.0	<u>3:18</u>			
at lowa State (4)	8	49	3:50	TD	2	Goodson, 4-yd. run
	10	71	4:34	TD	2	Jones, 26-yard pass from Petras
	4	8	1:27	FG	3	Shudak, 51-yarder
	6	18	2:52	FG	4	Shudak, 22-yarder
<u>Iowa Avg. Drive</u>	7.0	36.5	<u>3:31</u>			
Kent State (4)	3	55	1:29	TD	1	Goodson, 46-yd. run
	20	95	8:38	TD	2	LaPorta, 5-yard pass from Petras
	11	80	6:05	TD	3	Goodson, 35-yd. run
	4	64	1:30	TD	4	Goodson, 2-yd. run
lowa Avg. Drive	9.5	73.5	<u>4:26</u>			
Season Avg. (12)	8.1	51.3	3:31			
LONGEST DRIVE	S			0 / 4 0 / 0 4		

Plays: 20 (95 yards, 8:38) vs. Kent State, 9/18/21 **Yards:** 95 (20 plays, 8:38) vs. Kent State, 9/18/21 **Time of Possession:** 8:38 (20 plays, 95 yards) vs. Kent State, 9/18/21 DRIVE ANALYSIS

Distance	lov	va	Орро	onent
Length	TD	FG	TD	FG
(minus)				
0-9	0	1	0	0
10-19	0	1	0	0
20-29	0	1	0	0
30-39	0	0	0	0
40-49	2	1	0	1
50-59	1	0	0	1
60-69	2	0	0	1
70-79	1	0	2	0
80-89	1	0	1	0
90-99	1	0	0	0

GAME OPENING DRIVES

		lowa		0	ppone	ent
Game	Pts	Plys	Yds	Pts	Plys	Yds
Indiana	7	4	67	0	3	4
at Iowa St.	0	3	7	0	3	1
Kent St.	0	6	17	0	3	8
Colorado St	t.					
at Marylan	d					
Penn St.						
Purdue						
at Wisconsi	in					
Minnesota						
Illinois						
at Nebraska	а					

SECOND HALF OPENING DRIVES

		lowa		Op	pone	nt
Game	Pts	Plys	Yds	Pts	Plys	Yds
Indiana	0	3	6	3	12	52
at Iowa St.	0	3	-4	0	8	23
Kent St.	0	3	5	0	7	40
Colorado S	t.					
at Marylan	d					
Penn St.						
Purdue						
at Wiscons	in					
Minnesota						
Illinois						
at Nebraska	а					

															3rd Do	wn and																
low	A															OPPON	ENTS	;														
Yards	;	U	ISU	KENT	CSU	MD	PSU	PUR	WIS	5 N	W MINN	ILL	NEB	Total		Yards	IU	ISU	KEN	T (CSU	MD	PSU	PUF	R W	IS N	W	MINN	ILL	NEB	Total	
1-3	2	2-2	2-6	3-5										7-13		1-3	6-7	1-1	2-4												9-12	
4-6	1	-3	1-3	2-4										4-10		4-6	0-4	1-3	1-2												2-9	
7-9	C)-3	0-2	2-3										2-8		7-9	0-2	1-6	0-2												1-10	
10-14	l 1	-3	0-3	1-3										2-9		10-14	0-3	0-1	0-3												0-7	
15+	C)-1	1-1	0-1										1-3		15+	0-2	0-1	0-2												0-5	
TOTA	LS 4	-12	4-15	8-16										16-43		TOTALS	6-18	3-12	2 3-1	3											12-43	





<u>Yards</u>	Туре	Player(s)	Opponent	D	Y LENGTH			BY PLAY	TVDE	
56	Run	Tyler Goodson	Indiana	D				DI PLAI		
55	Interception	Riley Moss	Indiana	Yards	No.	TD		Туре	No.	TD
48	Pass	Spencer Petras to Nico Ragaini	Kent State	20-29	8	1		Rushing	4	3
46	Run	Tyler Goodson	Kent State	30-39	3	2		Passing	4	1
41	Interception	Matt Hankins	at Iowa State	40-49	3	1		Punt Returns	1	0
35	Run	Tyler Goodson	Kent State	50-59	2	2		Kick Returns	4	0
33	Kick Return	Charlie Jones	Indiana	60-69	0	0		Int. Returns	3	2
30	Interception	Riley Moss	Indiana	70-79	0	0		Fumble Returns		0
26	Pass	Charlie Jones	at Iowa State	80-89	0	0		Other	0	0
25	Kick Return	Charlie Jones	Kent State	90+	0	0			-	
24	Kick Return	Charlie Jones	at Iowa State	TOTAL	16	6		TOTAL	16	6
24	Punt Return	Charlie Jones	at Iowa State							
24	Kick Return	Charlie Jones	Indiana		LO	NGEST P	LAY	S OF 2020		
24	Pass	Spencer Petras to Sam LaPorta	Indiana	RUSHING						
22	Run	Ivory Kelly-Martin	Indiana		ioodson vs.	Indiana. 9/	/4/21	1		
21	Pass	Sam LaPorta	at Iowa State							

RUSHING TOUCHDOWN

56, Tyler Goodson vs. Indiana, 9/4/21

RECEIVING 48, Nico Ragaini vs. Kent State, 9/18/21

RECEIVING TOUCHDOWN 26, Charlie Jones at Iowa State, 9/11/21

PUNT RETURN 24, Charlie Jones at Iowa State, 9/11/21

KICK RETURN 33, Charlie Jones vs. Indiana, 9/4/21

INTERCEPTION RETURN 55, Riley Moss vs. Indiana, 9/4/21

FUMBLE RETURN 6, Jack Campbell at Iowa State, 9/11/21

PUNT 69, Tory Taylor at Iowa State, 9/11/21

FIELD GOAL 51, Caleb Shudak at Iowa State, 9/11/21

GAME-BY-GAME LONGEST PLAYS

IOWA

- Yds Opponent
- 56 Indiana
- 41 at Iowa State
- 48 Kent State

Player(s) Tyler Goodson, rush (TD) Matt Hankins, interception return Nico Ragaini, reception

OPPONENT Yds Opponen

YdsOpponent33Indiana49at Iowa State48Kent State

Player(s) Ty Fryfogle, reception Darren Wilson, reception Keshunn Abram, reception



@HawkeyeFootball vs. Colorado State



33 Bowl Games 11 Big Ten Championships 29 Consensus All-America Honors 17 CFB Hall of Fame Inductees

IOWA BIG PL				Dession				Constal Ta		
_	Rushir	-		Passing				Special Tea		
OPPONENT	20-29	30-39	40+	20-29	30-39	40-49	50+	FG BLK	ΧΡΤ Βικ	PUNT BLK
ndiana	1	0	1	1	0	0	0	0	0	0
at Iowa State	0	0	0	2	0	0	0	0	0	0
Kent State Colorado State at Maryland Penn State Purdue at Wisconsin at Northwestern Minnesota Illinois at Nebraska	0	1	1	0	0	1	0	0	0	0
TOTALS	1	1	2	3	0	1	0	0	0	0

OPPONENT BIG PLAYS

	Rushiı	ng		Passing				Special Tea	ams	
OPPONENT	20-29	30-39	40+	20-29	30-39	40-49	50+	FG BLK	ΧΡΤ ΒΙΚ	PUNT BLK
Indiana	0	0	0	1	2	0	0	0	0	0
at Iowa State	0	0	0	1	0	1	0	0	0	0
Kent State Colorado State at Maryland Penn State Purdue at Wisconsin at Northwestern Minnesota Illinois at Nebraska	0	0	0	1	0	2	0	0	0	0
TOTALS	0	0	0	3	2	3	0	0	0	0

TURNOVERS	FORC	ED							
	lowa					Ор	ponent		
OPPONENT	FUM	INT	Тот	PTS OFF	MARGIN	Fum	INT	Тот	PTS OFF
Indiana	0	3	3	17	+1	2	0	2	0
at Iowa State	1	3	4	20	+4	0	0	0	0
Kent State	1	0	1	7		1	0	1	0
Colorado State									
at Maryland									
Penn State									
Purdue									
at Wisconsin									
at Northwestern									
Minnesota									
Illinois									
at Nebraska									
TOTALS	2	6	8	44	+5	3	0	3	0



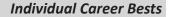


IOWA FOOTBA

33 Bowl Games 11 Big Ten Championships 29 Consensus All-America Honors 17 CFB Hall of Fame Inductees

		IOWA	A DRIVE CH	ARTS				OPPONE	ENT DRIVE	CHART	TS S
INDIA											
QTR.	START	Тіме	PLAYS-YDS	ТОР	RESULT	QTR.	START	Тіме	PLAYS-YDS	ТОР	RESULT
1st	IA 33	14:54	4-67	1:19	TOUCHDOWN	1st	IU 25	13:35	3-4	0:50	Interception
	IA 17	10:00	3-4	1:48	Punt		IU 25	12:45	6-25	2:45	Punt
	IA 24	4:24	5-15	2:18	Punt		IU 32	8:12	9-49	3:44	FIELD GOAL
	IU 48	0:18	8-48	3:24	TOUCHDOWN		IU 15	2:06	3-(-3)	1:48	Punt
	IA 26	8:16	5-20	1:46	Punt	2nd	IU 25	11:54	7-20	3:38	Punt
	IA 26	3:00	3-26	1:10	Fumble		IU 20	6:30	6-16	3:30	Punt
	IU 44	1:12	8-21	1:12	FIELD GOAL		IU 48	1:50	1-0	0:09	Interception
	IA 35	8:39	3-6	1:00	Punt		IU 25	1:41	2-9	0:29	Interception
	IA 26	5:49	9-31	4:02	Punt	3rd	IU 25	15:00	12-52	6:21	FIELD GOAL
	IA 43	0:47	11-40	5:55	FIELD GOAL		IU 20	7:39	3-6	1:50	Punt
	IA 31	8:50	4-46	2:19	Fumble		IU 20	1:47	3-5	1:00	Punt
	IA 20	2:58	3-1	1:33	Punt	4th	IU 25	9:52	3-4	1:02	Punt
							IU 23	6:31	6-20	3:33	Punt
							IU 29	1:25	2-1	1:25	Half
lowe	C										
IOWA		T		TOD	Deerme	IOWA		T		TOD	Deevee
QTR.	START	TIME	PLAYS-YDS	TOP	RESULT	QTR.	START	TIME	PLAYS-YDS	TOP	RESULT
1st	IA 27	15:00	3-7	1:29	Punt	1st	ISU 8	13:31	3-1	1:00	Punt
	IA 39	12:31	3-5	1:14	Punt		ISU 6	11:17	5-14	2:48	Punt
	ISU 41	8:29	5-9	2:22	Missed FG		ISU 32	6:07	11-63	5:28	FIELD GOAL
. .	IA 25	0:39	6-19	3:28	Punt	2nd	ISU 10	12:11	1-0	0:08	Interception
2nd	ISU 49	12:03	8-49	3:50	TOUCHDOWN		ISU 25	8:13	6-19	2:38	Punt
	IA 29	5:35	10-71	4:34	TOUCHDOWN		ISU 25	1:01	5-75	0:54	TOUCHDOWN
3rd	IA 10	12:07	3-(-4)	1:42	Punt	3rd	ISU 25	15:00	8-23	2:53	Punt
	ISU 43	8:12	5-2	2:56	Punt		ISU 25	10:25	3-(-12)	2:13	Punt
	ISU 25	4:23	4-(-8)	1:27	FIELD GOAL		ISU 6	5:16	1-0	0:08	Fumble
	ISU 22	0:45	6-18	2:52	FIELD GOAL		ISU 25	5:08	2-1	0:45	Interception
4th	IA 25	11:25	3-4	1:33	Punt		ISU 25	2:56	6-29	2:11	Interception
	IA 34	8:19	3-1	1:52	Punt	4th	ISU 25	12:53	3-4	1:28	Punt
	IA 49	3:26	3-6	1:40	Punt		ISU 24	9:52	3-2	1:33	Punt
	IA 28	0:31	1-(-1)	0:31	Half		ISU 17	6:27	7-83	3:00	TOUCHDOWN
							ISU 20	1:46	8-52	1:15	Missed FG
KENT S						KENT S					
QTR.	START	TIME	PLAYS-YDS	TOP	RESULT	QTR.	START	TIME	PLAYS-YDS	TOP	RESULT
1st	IA 26	15:00	6-17	3:09	Punt	1st	KSU 25	11:51	3-8	1:29	Punt
	IA 38	10:22	3-(-6)	0:57	Punt		KSU 8	9:25	3-(-8)	1:22	SAFETY
	IA 45	8:03	3-55	1:29	TOUCHDOWN		KSU 25	6:34	5-75	1:34	TOUCHDOWN
	IA 25	5:00	9-53	4:02	Fumble		KSU 22	0:58	6-5	2:20	Punt
2nd	IA 41	13:38	5-15	2:11	Punt	2nd	KSU 20	11:27	7-46	2:30	Punt
	IA 5	8:57	20-95	8:38	TOUCHDOWN		KSU 25	0:19	2-5	0:00	HALF
3rd	IA 35	13:05	3-5	1:31	Punt	3rd	KSU 25	15:00	7-40	1:55	Downs
	IA 20	6:37	11-80	6:05	TOUCHDOWN		KSU 24	11:34	15-75	4:57	Fumble
4th	KSU 43	14:12	4-4	2:47	Downs		KSU 16	0:23	3-(-3)	1:11	Punt
	IA 10	9:37	3-8	2:05	Punt	4th	KSU 39	11:25	4-1	1:48	Punt
	IA 36	5:37	4-64	1:30	TOUCHDOWN		KSU 25	7:32	5-5	1:55	Punt
	IA 40	2:18	4-8	1:58	Downs		KSU 25	4:07	3-6	1:49	Punt
							IA 48	0:20	1-5	0:00	Half

120





PASSING

Alex Padilla (So.) Att: 2 vs. Michigan State (11/7/20) Comp: 1 vs. Michigan State (11/7/20) Yards: 12 vs. Michigan State (11/7/20) Long: 12 vs. Michigan State (11/7/20)

Spencer Petras (Jr.)

Att: 50 vs. Northwestern (10/31/20) Comp: 26 vs. Northwestern (10/31/20) Yards: 265 at Purdue (10/24/20) Long: 53 vs. Wisconsin (12/12/20) TD: 3 at Illinois (12/5/20)

Tory Taylor (So.)

Att: 1 vs. Kent State (9/18/21) Comp: 1 vs. Kent State (9/18/21) Yards: 3 vs. Kent State (9/18/21) Long: 3 vs. Kent State (9/18/21)

RUSHING

Max Cooper (Sr.)

Att: 1 at Indiana (10/13/18) Yards: 9 at Indiana (10/13/18) Long: 9 at Indiana (10/13/18)

Tyler Goodson (Jr.)

Att: 30 vs. Nebraska (11/27/20) Yards: 153 vs. Kent State (9/18/21) Long: 80 vs. Wisconsin (12/12/20) TD: 3 vs. Kent State (9/18/21)

Charlie Jones (Sr.)

Att: 2 vs. Michigan State (11/7/20) Yards: 38 vs. Michigan State (11/7/20) Long: 27 vs. Michigan State (11/7/20)

Ivory Kelly-Martin (Sr.)

Att: 24 vs. Maryland (10/20/18) Yards: 98 vs. Maryland (10/20/18) Long: 57 at Nebraska (11/24/17) TD: 2 vs. North Texas (9/16/17)

Alex Padilla (So.)

Att: 2 vs. Michigan State (11/7/20) Yards: 7 vs. Michigan State (11/7/20) Long: 6 vs. Michigan State (11/7/20)

Turner Pallissard (Jr.) Att: 1 vs. MTSU (9/28/19)

Spencer Petras (Jr.) Att: 7, 2X, last at Iowa State (9/11/21) Yards: 15 vs. Indiana (9/4/21)

Long: 10 vs. Northwestern (10/31/20) TD: 1, 4X, vs. Indiana (9/4/21)

Monte Pottebaum (Jr.) Att: 1, 2X, last vs. Northwestern (10/31/20)

Nico Ragaini (Jr.)

Att: 1, 2X, last at Minnesota (11/13/20) Yards: 2 vs. Miami, Ohio (8/31/19) Long: 2 vs. Miami, Ohio (8/31/19) TD: 1 at Minnesota (11/13/20)

Tyrone Tracy, Jr. (Jr.)

Att: 2 vs. Indiana, 9/4/21 Yards: 23 vs. USC, 12/27/19 Long: 23 vs. USC, 12/27/19 TD: 1 vs. USC, 12/27/19

Gavin Williams (RS Fr.)

Att: 8 vs. Michigan State (11/7/20) Yards: 28 vs. Michigan State (11/7/20) Long: 7 vs. Michigan State (11/7/20)

Leshon Williams (RS Fr.)

Att: 4 vs. Kent State (9/18/21) Yards: 13 vs. Kent State (9/18/21) Long: 8 vs. Kent State (9/18/21)

RECEIVING

Arland Bruce VI (Fr.) Catches: 1 vs. Kent State (9/18/21) Yards: 6 vs. Kent State (9/18/21) Long: 6 vs. Kent State (9/18/21)

Max Cooper (Sr.)

Catches: 1, 4X, last at Wisconsin (11/9/19) Yards: 7 vs. UNI (9/15/18) Long: 7 vs. UNI (9/15/18)

Tyler Goodson (Jr.)

Catches: 5, 2X, last at Purdue (10/24/20) Yards: 62 at Michigan (10/5/19) Long: 40 at Purdue (10/24/20)

Charlie Jones (Sr.)

Catches: 2 at Iowa State (9/11/21) Yards: 36 at Iowa State (9/11/21) TD: 1 at Iowa State (9/11/21) Long: 26 at Iowa State (9/11/21)

Ivory Kelly-Martin (Sr.)

Catches: 3 vs. Northwestern (11/10/18) Yards: 40 at Minnesota (10/6/18) TD: 1 vs. Illinois (10/7/17) Long: 25, 2X, last vs. Rutgers (9/7/19)

Alec Kritta (So.)

Catches: 1 vs. Michigan State (11/7/20) Yards: 12 vs. Michigan State (11/7/20) Long: 12 vs. Michigan State (11/7/20)

Luke Lachey (RS Fr.) Catches: 1, 2X, last at Iowa State (9/11/21) Yards: 17 at Iowa State (9/11/21) Long: 17 at Iowa State (9/11/21)

Sam LaPorta (Jr.)

Catches: 7 vs. Kent State (9/18/21) Yards: 83 vs. Indiana (9/4/21)1 Long: 41 at Northwestern (10/26/19) TD: 1, 2X, last vs. Kent State (9/18/21)

Monte Pottebaum (Jr.)

Catches: 2 vs. Kent State (9/18/21) Yards: 20 at Illinois (12/5/20) Long: 20 at Illinois (12/5/20)

Nico Ragaini (Jr.)

Catches: 7 vs. Penn State (10/12/19) Yards: 61 at Purdue (10/24/20)Long: 48 vs. Kent State (9/18/21) TD: 1, 2X, last vs. Minnesota (11/16/19)

Jackson Ritter (So.) Catches: 1, 2X, last vs. Kent State (9/18/21) Yards: 9 at Iowa State (9/11/21) Long: 9 at Iowa State (9/11/21)

Tyrone Tracy, Jr. (Jr.) Catches: 6, 2X, last vs. Illinois (11/23/19) Yards: 130 at Wisconsin (11/9/19) TD: 1, 4X, last vs. Nebraska (11/27/20) Long: 75 at Wisconsin (11/9/19)

Gavin Williams (RS Fr.)

Catches: 3 vs. Kent State (9/18/21) Yards: 14 vs. Kent State (9/18/21) Long: 11 vs. Kent State (9/18/21)

DEFENSE

Dane Belton (Jr.)

Tackles: 6, 2X, last vs. Wisconsin (12/12/20) Solo: 5 vs. USC, 12/27/19 Asst: 3, 3X, last vs. Michigan State (11/7/20) Sack: 1 at Penn State (11/21/20) INT: 1 vs. Indiana (9/4/21) TFL: 1.5 vs. Indiana (9/4/21) PB: 2 at Minnesota (11/13/20) FF: 1 at Penn State (11/21/20)

Seth Benson (Jr.)

Tackles: 13 vs. Northwestern (10/31/20) Solo: 10 vs. Northwestern (10/31/20) Asst: 4, 2X, last vs. Indiana (9/4/21) Sack: 1, 2X, last vs. Wisconsin (12/12/20) INT: 1 at Iowa State (9/11/21) TFL: 1.5 vs. Wisconsin (12/12/20) QH: 2 vs. Northwestern (10/31/20)

Yahya Black (RS Fr.)

Tackles: 2 at Minnesota (11/13/20) Solo: 1, 2X, last vs. Kent State (9/18/21) Asst: 1, 3X, last at Iowa State (9/11/21) TFL: 0.5 at Penn State (11/21/20) PB: 1 vs. Kent State (9/18/21)

Reggie Bracy (So.) Tackles: 2, 3X, last vs. Indiana (9/4/21) Solo: 2 at Minnesota (11/13/20) Asst: 2 vs. Indiana (9/4/21) PB: 1 at Minnesota (11/13/20)

Isaiah Bruce (RS Fr.)

Tackles: 1 vs. Kent State (9/18/21) Solo: 1 vs. Kent State (9/18/21)

Jack Campbell (Jr.)

Tackles: 11 vs. Kent State (9/18/21) Solo: 6, 2X, last at lowa State (9/11/21) Asst: 8 vs. Kent State (9/18/21) Sacks: 1 at Penn State (11/21/20) FFL 2.0 vs. Nebraska (11/27/20) FF: 1, 2X, last vs. Kent State (9/18/21) FR: 1 at Iowa State (9/11/21) TD: 1 at Iowa State (9/11/21) INT: 1 vs. Wisconsin (12/12/20) PB: 3 vs. Wisconsin (12/12/20)







Sebastian Castro (So.) Tackles: 1 vs. Indiana (9/4/21) Solo: 1 vs. Indiana (9/4/21)

Max Cooper (Sr.)

Tackles: 1 vs. UNI (9/15/18) Solo: 1 vs. UNI (9/15/18)

Deontae Craig (RS Fr.)

Tackles: 2, 2X, last vs. Kent State (9/18/21) Solo: 1, 2X, last vs. Kent State (9/18/21) Asst.: 1, 3X, last vs. Kent State (9/18/21) Sacks: 0.5 at Iowa State (9/11/21) TFL: 0.5 at Iowa State (9/11/21)

Joe Evans (Jr.) Tackles: 5 vs. Kent State (9/18/21) Solo: 3 vs. Kent State (9/18/21) Asst: 2, 2X, last vs. Kent State (9/18/21) Sacks: 2 vs. Kent State (9/18/21) TFL: 2.0 vs. Kent State (9/18/21) QH: 3 vs. Michigan State (11/7/20) PB: 1, 2X, last at Iowa State (9/11/21)

Kyler Fisher (So.)

Tackles: 1, 2X, last vs. Wisconsin (12/12/20) Solo: 1, 2X, last vs. Wisconsin (12/12/20)

Matt Hankins (Sr.) Tackles: 11 vs. Purdue (10/19/19) Solo: 8 vs. Purdue (10/19/19) Asst: 4 vs. Boston College (12/27/17) TFL: 1 at Nebraska (11/29/19) PB: 3 vs. Illinois (11/23/19) INT: 2 at Iowa State (9/11/21) QH: 1 at Nebraska (11/29/19)

Jermari Harris (So.) Tackles: 2 vs. MTSU (9/28/19) Solo: 2 vs. MTSU (9/28/19) Asst: 1 vs. Indiana (9/4/21)

Jay Higgins (So.)

Tackles: 2 at Minnesota (11/13/20) Solo: 2 at Minnesota (11/13/20) Asst: 1, 2X, last vs. Kent State (9/18/21)

Ethan Hurkett (RS Fr.)

Tackles: 3 vs. Indiana (9/4/21) Solo: 1, 2X, last vs. Kent State (9/18/21) Asst: 2 vs. Indiana (9/4/21) TFL: 0.5 vs. Indiana (9/4/21) QH: 1 vs. Indiana (9/4/21)

Jestin Jacobs (So.)

Tackles: 8 vs. Kent State (9/18/21) Solo: 4 at Iowa State (9/11/21) Asst: 5 vs. Kent State (9/18/21) TFL: 0.5 vs. Indiana (9/4/21) FF: 1 at Iowa State (9/11/21) PB: 1 at Iowa State (9/11/21)

Ivory Kelly-Martin (Sr.)

Tackles: 2 at Penn State (11/21/20) Solo: 1, 5X, last at Penn State (11/21/20) Asst: 1, 4X, last vs. Nebraska (11/27/20)

Logan Klemp (Jr.)

Tackles: 1 vs. Nebraska (11/27/20) Solo: 1 vs. Nebraska (11/27/20)

Jack Koerner (Sr.)

Tackles: 13, 2X, last at Purdue (10/24/20) Solo: 9 at Purdue (10/24/20) Asst: 9 vs. Penn State (10/12/19) INT: 1, 4X, last at Minnesota (11/13/20) FF: 1 at Michigan (10/5/19) TFL: 1, 3X, last vs. Kent State (9/18/21) FR: 1, 2X, last vs. Illinois (11/23/19) PB: 2, 2X, last vs. Indiana (9/4/21) QH: 1 at Illinois (12/5/20) Block: 1 at Minnesota (11/13/20)

Sam LaPorta (Jr.)

Tackles: 1 vs. Nebraska (11/27/20) Solo: 1 vs. Nebraska (11/27/20)

Logan Lee (So.)

Tackles: 3, 2X, last vs. Kent State (9/18/21) Solo: 1, 2X, last vs. Kent State (9/18/21) Asst: 3 vs. Indiana (9/4/21) TFL: 1 at Iowa State (9/11/21)

Tyler Linderbaum (Jr.)

Tackles: 1, 3X, last at Penn State (11/21/20) Solo: 1, 3X, last at Penn State (11/21/20)

Henry Marchese (Sr.)

Tackles: 1, 2X, last at Nebraska (11/29/19) Asst: 1, 2X, last at Nebraska (11/29/19)

Kaevon Merriweather (Jr.)

Tackles: 5, 2X, last vs. Northwestern (10/31/20) Solo: 3 at Minnesota (11/13/20) Asst: 3, 2X, last vs. Northwestern (10/31/20) PB: 1, 4X, last at Iowa State (9/11/21)

Riley Moss (Sr.)

Tackles: 9 vs. Northwestern (10/31/20) Solo: 7, 2X, last at Iowa State (9/11/21) Asst: 3 at Illinois (12/5/20) TFL: 1, 2X, last vs. Kent State (9/18/21) INT: 2, 2X, last vs. Indiana (9/4/21) PB: 2, 2X, last vs. Indiana (9/4/21) INT TD: 2 vs. Indiana (9/4/21) FR: 1 vs. Kent State (9/18/21)

Monte Pottebaum (Jr.)

Tackles: 1 at Illinois (12/5/20) Solo: 1 at Illinois (12/5/20)

Terry Roberts (Jr.)

Tackles: 5 at Minnesota (11/13/20) Solo: 4 at Minnesota (11/13/20) Asst: 2, 3X, last vs. Michigan State (11/7/20) FR: 1, 2X, last vs. Nebraska (11/27/20) PB: 1 vs. Kent State (9/18/21)

Quinn Schulte (So.)

Tackles: 2 at Minnesota (11/13/20) Solo: 2 at Minnesota (11/13/20)

Noah Shannon (Jr.)

Tackles: 4 vs. Indiana (9/4/21) Solo: 3 vs. Indiana (9/4/21) Asst: 2, 2X, last vs. Northwestern (10/31/20) Sack: 0.5 at Purdue (10/24/20) TFL: 0.5 at Purdue (10/24/20) FF: 1 vs. Rutgers (9/7/19) FR: 1 vs. Rutgers (9/7/19) PB: 1 at Penn State (11/21/20) QH: 1, 2X, last at Iowa State (9/11/21)

Caleb Shudak (Sr.)

Tackles: 1, 2X, last vs. Minnesota (11/16/19) Solo: 1, 2X, last vs. Minnesota (11/16/19)

Austin Spiewak (Sr.) Tackles: 1 at Illinois (12/5/20) Solo: 1 at Illinois (12/5/20)

Louie Stec (So.)

Tackles: 1, 2X, last vs. Kent State (9/18/21) Solo: 1, 2X, last vs. Kent State (9/18/21) TFL: 1 at Iowa State (9/11/21)

Mike Timm (Jr.)

Tackles: 3 vs. Michigan State (11/7/20) Solo: 2 vs. Michigan State (11/7/20) Asst: 1 vs. Michigan State (11/7/20)

Tyrone Tracy, Jr. (Jr.) Tacklles: 1 at Michigan (10/5/19) Solo: 1 at Michigan (10/5/19)

Lukas Van Ness (RS Fr.)

Tackles: 7 vs. Kent State (9/18/21) Solo: 1, 2X, last vs. Kent State (9/18/21) Asst: 6 vs. Kent State (9/18/21) Sack: 2.0 vs. Kent State (9/18/21) TFL: 2.5 vs. Kent State (9/18/21) PB: 1 at Iowa State (9/11/21) QH: 1 at Iowa State (9/11/21)

Zach VanValkenburg (Sr.)

Tackles: 7 vs. Northwestern (10/31/20) Solo: 5 at Iowa State (9/11/21) Asst: 5 vs. Northwestern (10/31/20) Sack: 3.0 at Minnesota (11/13/20) TFL: 3.0 at Minnesota (11/13/20) FF: 1 vs. Northwestern (10/31/20) FR: 2 at Penn State (11/21/20) QH: 2 vs. Indiana (9/4/21)

John Waggoner (Jr.)

Tackles: 4 vs. Indiana (9/4/21) Solo: 2, 2X, last vs. Kent State (9/18/21) Asst: 2 vs. Indiana (9/4/21) TFL: 1.5 vs. Indiana (9/4/21) Sack: 1, 2X, last vs. Kent State (9/18/21) QH: 1, 2X, last vs. Indiana (9/4/21) PB: 2 at Iowa State (9/11/21)

Xavier Williams (Sr.)

Tackles: 1 vs. Kent State (9/18/21) Asst: 1 vs. Kent State (9/18/21)





PUNT RETURNS

Max Cooper (Sr.) Returns: 2 vs. USC, 12/27/19 Yards: 16 vs. Illinois (11/23/19) Long: 16 vs. Illinois (11/23/19)

Charlie Jones (Sr.)

Returns: 5 vs. Michigan State (11/7/20) Yards: 105 vs. Michigan State (11/7/20) Long: 54 vs. Michigan State (11/7/20) TD: 1 vs. Michigan State (11/7/20)

Nico Ragaini (Jr.) Returns: 4 at Michigan (10/5/19) Yards: 54 at Michigan (10/5/19) Long: 17 at Michigan (10/5/19)

KICKOFF RETURNS

Charlie Jones (Sr.)

Returns: 2, 2X, last at Iowa State (9/11/21) Yards: 57 vs. Indiana (9/4/21) Long: 33 vs. Indiana (9/4/21)

Ivory Kelly-Martin (Sr.)

Returns: 3, 3X, last at Wisconsin (11/11/17) Yards: 67 vs. Penn State (9/23/17) Long: 35 at Michigan State (9/30/17)

Sam LaPorta (Jr.) Returns: 1, 2X, last vs. Nebraska (11/27/20)

Monte Pottebaum (Jr.) Returns: 1 at Nebraska (11/29/19) Yards: 10 at Nebraska (11/29/19) Long: 10 at Nebraska (11/29/19)

SPECIALISTS

Ryan Gersonde (Sr.)

Punts: 5, 2X, last vs. Minnesota (10/28/17) Yards: 263 at Northwestern (10/21/17) Avg.: 52.6 at Northwestern (10/21/17) Long: 61 at Northwestern (10/21/17)

Caleb Shudak (Sr.)

PATs: 4, 2X, last vs. Kent State (9/18/21) PAT Attempts: 4 vs. Indiana (9/4/21) FG: 2, 2X, last vs. Iowa State (9/11/21) FGA: 3 at Iowa State (9/11/21) Long: 51 at Iowa State (9/11/21)

Tory Taylor (So.)

Punts: 8, 2X, last at Iowa State (9/11/21) Yards: 409 at Iowa State (9/11/21) Avg. 51.1 at Iowa State (9/11/21) Long: 69 at Iowa State (9/11/21)



Superlatives Under Coach Ferentz

33 Bowl Games 11 Big Ten Championships 29 Consensus All-America Honors 17 CFB Hall of Fame Inductees

A FNN

......

	STPOINTS				
1.	63 at Illinois				
2.	62 vs. North Texas				
	62 vs. Northwestern	1	1-	9-	02
4.	59 vs. Western Michigan				
	59 vs. Northwestern	. 11	-1	0-	01
6.	57 vs. Akron	8	-3	1-	02
7.	56 at Nebraska	. 11	-2	4-	17
	56 vs. Ball State		9-	3-	05
	56 vs. Buffalo		9-	6-	03
FEW	EST POINTS ALLOWED				
1.	0 at Northwestern	. 10	1-2	6-	19
	0 vs. Rutgers		9-	7-	19
	0 at Illinois	. 11	-1	7-	-18
	0 vs. Maryland	. 10	-2	0-	-18
	0 at Illinois	. 11	-1	9-	-16
	0 vs. Ball State	9	-2	6-	-10
	0 vs. Minnesota	. 11	-2	1-	-09
	0 at Minnesota	. 11	-2	2-	-08
	0 vs. Florida International		9-	6-	30
	0 vs. Syracuse		9-	8-	07
	0 vs. Ball State		9-	3-	·05
	0 vs. Kent State		9-	1-	01
	0 vs. Northern Illinois	9	-1	8-	.99
MO	ST FIRST DOWNS				
1.	30 vs. Middle Tennessee	9	-2	8-	19
	30 vs. Kent State		9-	1-	01
3.	29 at Iowa State		9-	9-	17
	29 vs. Indiana	g	-3	0-	00
	29 vs. Indiana	.10	-2	3-	90
6.	28 vs. North Texas	c	-1	- 6-	17
0.	28 at Purdue	. 1	1-	ğ.	13
	28 vs. Louisiana-Monroe	c	-2	4-	11
	28 vs. Ball State				
	28 at Indiana				
	28 vs. Minnesota				
	28 vs. Buffalo		9-	6-	.07
	20 101 241410		-	Č	
FFW	FST FIRST DOWNS ALLOWED				
	/EST FIRST DOWNS ALLOWED		9-	7-	19
FEW 1.	5 vs. Rutgers		9- 9-	7- 8-	-19
1.	5 vs. Rutgers 5 vs. Syracuse		9-	8-	07
	5 vs. Rutgers 5 vs. Syracuse 6 vs. Eastern Illinois		9- 9-	8- 4-	07 10
1.	5 vs. Rutgers 5 vs. Syracuse 6 vs. Eastern Illinois 6 at Minnesota	. 11	9- 9- -2	8- 4- 2-	07 10
1. 3.	5 vs. Rutgers 5 vs. Syracuse 6 vs. Eastern Illinois 6 at Minnesota 6 vs. Penn State	. 11	9- 9- -2 -2	8- 4- 2- 3-	07 10 08
1. 3. 6.	5 vs. Rutgers 5 vs. Syracuse 6 vs. Eastern Illinois 6 at Minnesota 6 vs. Penn State 7 vs. Maryland	. 11	9- 9- -2 -2 -2	8- 2- 3- 0-	07 10 08 04
1. 3.	5 vs. Rutgers 5 vs. Syracuse 6 vs. Eastern Illinois 6 at Minnesota 6 vs. Penn State 7 vs. Maryland 8 vs. Ball State	. 11	9- 9- -2 -2 -2	8- 2- 3- 0-	07 10 08 04 18
1. 3. 6. 7.	5 vs. Rutgers 5 vs. Syracuse 6 vs. Eastern Illinois 6 at Minnesota 6 vs. Penn State 7 vs. Maryland 8 vs. Ball State 8 vs. Arizona	. 11	9- -2 -2 -2 -2	8- 2- 3- 0- 6- 9-	07 10 08 04 18
1. 3. 6.	5 vs. Rutgers 5 vs. Syracuse	. 11	9- -2 -2 -2 -2 -2 -2	8- 4- 2- 3- 0- 6- 9- 7-	07 10 08 04 18 10 10 14
1. 3. 6. 7.	5 vs. Rutgers 5 vs. Syracuse	.11	9- -2 -2 -2 -2 -2 -2 -2	8- 4- 2- 3- 0- 6- 9- 7- 1-	07 10 08 04 18 10 09 14
1. 3. 6. 7.	5 vs. Rutgers 5 vs. Syracuse	.11 .10 .10 	9- -2 -2 -2 -2 -2 -2 -1 -2 -2 -2 -2	8- 4- 2- 3- 0- 6- 9- 7- 1- 5-	07 10 08 04 18 10 09 14
1. 3. 6. 7.	5 vs. Rutgers 5 vs. Syracuse	.11 .10 .10 	9- -2 -2 -2 -2 -2 -2 -1 -2 -2 -2 -2	8- 4- 2- 3- 0- 6- 9- 7- 1- 5-	07 10 08 04 18 10 09 14
1. 3. 6. 7. 9.	5 vs. Rutgers 5 vs. Syracuse	. 11 . 10 . 10 . 10 	9- -2 -2 -2 -2 -2 -2 -2 -2 -2 -2 -2 -2 -2	8- 4- 3- 0- 9- 7- 1- 5- 5-	07 10 08 04 18 10 09 14 13 10 03
1. 3. 6. 7. 9.	5 vs. Rutgers 5 vs. Syracuse	. 11 . 10 . 10 . 10 	9- -2 -2 -2 -2 -2 -2 -2 -2 -2 -2 -2 -2 -2	8- 4- 3- 0- 9- 7- 1- 5- 5-	07 10 08 04 18 10 09 14 13 10 03
 1. 3. 6. 7. 9. 	5 vs. Rutgers 5 vs. Syracuse	. 11 . 10 . 10 . 9 . 9 . 9 . 9 . 9 . 9 . 9 . 9 . 9 . 9	9- -2 -2 -2 -2 -2 -2 -2 -2 -2 -2 -2 -2 -2	8-4-2-3-0-6-9-7-1-5-4-	07 10 08 04 18 10 09 14 13 10 09
 1. 3. 6. 7. 9. MO: 1.	5 vs. Rutgers 5 vs. Syracuse		9- -2 -2 -2 -2 -2 -2 -2 -2 -2 -2 -2 -2 -2	8- 4- 2- 3- 6- 9- 7- 1- 5- 4- 4- 4-	07 10 08 10 12 10 14 13 10 03
 1. 3. 6. 7. 9. 	5 vs. Rutgers 5 vs. Syracuse	. 11	9- -2 -2 -2 -2 -2 -2 -2 -2 -2 -2 -2 -2 -2	8-4-2-3-0-6-9-7-1-5- 4-4-6-	07 10 08 10 12 10 13 10 03 13 04 13
 1. 3. 6. 7. 9. MO² 1. 3. 	5 vs. Rutgers	.11	9- -2 -2 -2 -2 -2 -2 -2 -2 -2 -2 -2 -2 -2	8-4-2-3-06-9-7-1-5- 4-4-6-0-	07 10 08 10 12 10 12 10 13 10 13 10 13 10 13 10 11 10 11 10 11 10 11 10 10 10 10 10
 1. 3. 6. 7. 9. MO: 1.	5 vs. Rutgers 5 vs. Syracuse	.11 .10 .10 9 9 9 9 9	9- -2 -2 -2 -2 -2 -2 -2 -2 -2 -2 -2 -2 -2	8-4-2-3-06-9-7-1-5- 4-6-0-1-	07 10 08 04 12 09 14 13 09 14 13 09 14 13 09 14 13 00 13 04 17 01 13
1. 3. 6. 7. 9. 9. 1. 3. 5.	5 vs. Rutgers	.11 .10 .10 	9- -2 -2 -2 -2 -2 -2 -2 -2 -2 -2 -2 -2 -2	84230697155 446017	$ \begin{array}{c} 07\\ -10\\ 04\\ -10\\ -13\\ -10\\ -13\\ -13\\ -13\\ -13\\ -13\\ -13\\ -13\\ -13$
1. 3. 6. 7. 9. 9. MO 1. 3. 5. 7.	5 vs. Rutgers	.11	9- -2 -2 -2 -2 -2 -2 -2 -2 -2 -	8-4-2-30-6-97-1-55 4-4-6-01-7-6-	$ \begin{array}{c} 07 \\ 10 \\ 04 \\ 10 \\$
1. 3. 6. 7. 9. 9. MO 1. 3. 5. 7. 8.	5 vs. Rutgers	.11	9- -2 -2 -2 -2 -2 -2 -2 -2 -2 -2 -2 -2 -2	84230697155 44601765	$ \begin{array}{c} 07\\ 10\\ 04\\ 10\\ 04\\ 10\\ 04\\ 10\\ 04\\ 10\\ 04\\ 10\\ 01\\ 13\\ 02\\ 14\\ 02\\ 14\\ 02\\ 14\\ 02\\ 14\\ 02\\ 01\\ 02\\ 02\\ 02\\ 02\\ 02\\ 02\\ 02\\ 02\\ 02\\ 02$
1. 3. 6. 7. 9. 9. MO 1. 3. 5. 7.	5 vs. Rutgers		9- -2 -2 -2 -2 -2 -2 -2 -2 -2 -2 -2 -2 -2	8-42-30-69-71-55 4-60-1-76-55	07 100 04 100 11000 11000 11000 110000 110000 110000 1100000 110000000000
1. 3. 6. 7. 9. 9. 1. 3. 5. 7. 8. 9.	5 vs. Rutgers	.111 .100 .100 9 	9- -2 -2 -2 -2 -2 -2 -2 -2 -2 -2 -2 -2 -2	8-4-23-06-97-155 4-46-01-76-55-7-	07 100 04 100 11000 11000 11000 110000 110000 110000 1100000 110000000000
1. 3. 6. 7. 9. 9. MO 1. 3. 5. 7. 8.	5 vs. Rutgers	.111 .100 .100 .100 9 	9- -2 -2 -2 -2 -2 -2 -2 -2 -2 -2 -2 -2 -2	8-4-2-3-0-6-9-7-1-5-5-4-4-6-0-1-7-6-5-5-7-0-	07 100 04 100 11000 11000 11000 11000 11000 11000 11000 11000 11000 11000 11000 11000 11000
1. 3. 6. 7. 9. 9. 1. 3. 5. 7. 8. 9.	5 vs. Rutgers	.111 .100 .100 .100 9 	9- -2 -2 -2 -2 -2 -2 -2 -2 -2 -2 -2 -2 -2	8-4-2-3-0-6-9-7-1-5-5-4-4-6-0-1-7-6-5-5-7-0-	07 100 04 100 11000 11000 11000 11000 11000 11000 11000 11000 11000 11000 11000 11000 11000
1. 3. 6. 7. 9. MO 1. 3. 5. 7. 8. 9. 11.	5 vs. Rutgers	.111 .100 .100 .100 9 	9- -2 -2 -2 -2 -2 -2 -2 -2 -2 -2 -2 -2 -2	8-4-2-3-0-6-9-7-1-5-5-4-4-6-0-1-7-6-5-5-7-0-	07 100 04 100 11000 11000 11000 11000 11000 11000 11000 11000 11000 11000 11000 11000 11000
1. 3. 6. 7. 9. MO 1. 3. 5. 7. 8. 9. 11.	5 vs. Rutgers	.111 .10 .10 9 9 9 9 9 	9- -22 -22 -22 -22 -22 -22 -22 -22 -22 -	8-4-2-3-0-6-9-7-1-5-5-4-4-6-0-1-7-6-5-5-7-0-9-6-	07 108 044 109 110 014 109 110 014 109 110 014 109 110 100 100 100 100 100 100 100
1. 3. 6. 7. 9. 9. MO 1. 3. 5. 7. 8. 9. 11.	5 vs. Rutgers	.111 .10 .10 9 9 9 9 9 	9- -22 -22 -22 -22 -22 -22 -22 -22 -22 -	8-4-2-3-0-6-9-7-1-5-5-4-4-6-0-1-7-6-5-5-7-0-9-6-	07 108 044 109 110 014 109 110 014 109 110 014 109 110 100 100 100 100 100 100 100
1. 3. 6. 7. 9. 9. MO 1. 3. 5. 7. 8. 9. 11.	5 vs. Rutgers	.11 .10 .10 9 9 9 9 9 	9- -22 -22 -22 -22 -22 -22 -22 -22 -22 -	8-4-2-3-0-6-9-7-1-5-5 4-4-6-0-1-7-6-5-5-7-0-9-6-7-7-	$\begin{array}{c} 07\\ 10\\ 04\\ 10\\ 04\\ 10\\ 04\\ 10\\ 04\\ 10\\ 10\\ 10\\ 10\\ 10\\ 10\\ 10\\ 10\\ 10\\ 10$
1. 3. 6. 7. 9. 9. 1. 3. 5. 7. 8. 9. 11. 11.	5 vs. Rutgers		9- -22 -22 -22 -22 -22 -22 -22 -22 -22 -	8-4-2-3-0-6-9-7-1-5-5 4-4-6-0-1-7-6-5-5-7-0-9 6-7-7-9-	$\begin{array}{c} 07\\ 10\\ 04\\ 10\\ 04\\ 10\\ 04\\ 10\\ 10\\ 10\\ 10\\ 10\\ 10\\ 10\\ 10\\ 10\\ 10$
1. 3. 6. 7. 9. 9. 1. 3. 5. 7. 8. 9. 11. 11.	5 vs. Rutgers		9- -22 -22 -22 -22 -22 -22 -22 -22 -22 -	8-4-2-3-0-6-9-7-1-5-5 4-4-6-0-1-7-6-5-5-7-0-9 6-7-7-9-	$\begin{array}{c} 07\\ 10\\ 04\\ 10\\ 04\\ 10\\ 04\\ 10\\ 10\\ 10\\ 10\\ 10\\ 10\\ 10\\ 10\\ 10\\ 10$
1. 3. 6. 7. 9. 9. MO 1. 3. 5. 7. 8. 9. 11. FEW 1. 3.	5 vs. Rutgers	.11 .10 .10 .10 9 9 9 9 9	9- -2 -2 -2 -2 -2 -2 -2 -2 -2 -2 -2 -2 -2	8-4-2-3-0-6-9-7-1-5-5- 4-4-6-0-1-7-6-5-5-7-0-9-6-7-7-9-4-	07 108 109 100
1. 3. 6. 7. 9. 9. MO 1. 3. 5. 7. 8. 9. 11. FEW 1. 3.	5 vs. Rutgers	.11 .10 .10 .10 9 9 9 9 9	9- -2-2-2-1-2 -2-2-2-1-2 -1-2-2-1-2 -1-1-2-2-1-2 -1-1-2-2-1-2 -1-1-2-2-1-2 -1-1-2-2-1-2 -1-1-2-2-1-2 -1-2-2-1-2-1	8-4-2-3-06-9-7-1-5-5 4-4-6-0-1-7-6-5-5-7-0-9 6-7-7-9-4-4-1-	077080480094109411091110911091109110911091109110
1. 3. 6. 7. 9. 9. 1. 3. 5. 7. 8. 9. 11. 11. 3. 5.	5 vs. Rutgers	.11 .10 .10 .10 9 9 9 9 9	9- -2-2-2-1-2 -2-2-2-1-2 -1-2-2-1-2 -1-1-2-2-1-2 -1-1-2-2-1-2 -1-1-2-2-1-2 -1-1-2-2-1-2 -1-1-2-2-1-2 -1-2-2-1-2-1	8-4-2-3-06-9-7-1-5-5 4-4-6-0-1-7-6-5-5-7-0-9 6-7-7-9-4-4-1-	077080480094109411091110911091109110911091109110
1. 3. 6. 7. 9. 9. 1. 3. 5. 7. 8. 9. 11. 11. 3. 5.	5 vs. Rutgers		9 - 2 - 2 - 2 - 2 - 2 - 2 - 2 - 2 - 2 -	8-4-2-3-0-6-9-7-1-5-5 4-4-6-0-1-7-6-5-5-7-0-9 6-7-7-9-4-1-0-	077100 08009 0448 10009 14413 1009 14413 11009 14413 11009 11413 113002 144100 11313 113002 149119 11902 11905 110
1. 3. 6. 7. 9. 9. 1. 3. 5. 7. 8. 9. 11. 11. 3. 5.	5 vs. Rutgers		9	8-4-2-3-06-9-7-1-5-5 4-4-6-0-1-7-6-5-5-7-0-9 6-7-7-9-4-1-0-6	077100 0800 0900 11000 0000 110000 11000 110000 110000 110000 110000 110000 110000 110000 110000 110000 110000 110000 110000 110000 110000 110000 110000 110000 110000 1100000 1100000 11000000

MOST RUSHING YARDS 376 vs. Akron8-31-02 1. 2. 365 at Purdue......10-15-16 365 vs. Minnesota......11-16-02 351 vs. Middle Tennessee9-28-19 5. 318 at Purdue.....11-9-13 313 at Nebraska 11-24-17 6. 7. 304 at Illinois.....11-15-14 8. 301 vs. Illinois......10-1-05 9 300 vs. Utah State9-21-02 10. 298 vs. Missouri State9-7-13

FEWEST RUSHING YARDS ALLOWED

4

1.	-13 vs. Kent State	9-4-04
2.	6 vs. Northern Iowa	9-15-18
3.	7 at Minnesota	11-22-08
4.	10 vs. Montana	9-2-06
5.	14 vs. Miami (Ohio)	9-7-02
6.	19 vs. Iowa State	9-8-18
	19 vs. Wisconsin	
8.	22 vs. USC	12-27-19

MOST PASSES ATTEMPTED

1	61 vs. Indiana	10-23-99
2.	56 at Maryland	
3.	55 vs. Ball State	9-6-14
	55 vs. Florida	1-1-06
5.	50 at Penn State	10-27-18
6.	51 vs. Northwestern	
	51 vs. Minnesota	11-20-99
8.	48 vs. Pittsburgh	9-17-11
9.	47 vs. Michigan State	11-12-11
10.	46 vs. Michigan State	
	46 vs. Purdue	11-6-04

MOST PASSES COMPLETED

1.	36 vs. Indiana	9-30-99
2.	35 vs. Ball State	9-6-14
3.	32 at Maryland	
	32 vs. Florida	1-1-06
5.	31 vs. Northern Iowa	8-30-14
	31 vs. Pittsburgh	9-17-11
7.	30 vs. Indiana	9-30-00
8.	29 vs. Ohio State	
9.	28 vs. Minnesota	11-20-99

FEWEST PASSES ATT., OPPONENT

1.	9 by Georgia Tech	1-5-10
2.	10 by Northwestern	
3.	13 by Nebraska	9-23-00
	13 by Iowa State	9-11-99
5.	14 by Wisconsin	
	14 by Minnesota	11-8-14
	14 by Northwestern	
	14 by Nebraska	
9.	15 by Nebraska	9-4-99
10.	16 by Maryland	
	16 by Northern Illinois	
	16 by Wisconsin	
	,	

FEWEST PASSES COMP., OPPONENT

1.	2 by Georgia Tech	1-5-10
2.	6 by Maryland	
	6 by Northern Illinois	9-1-12
	6 by Iowa State	9-11-99
5.	7 by LSU	
	7 by Indiana	
	7 by Northwestern	
	7 by Syracuse	
	7 by Buffalo	
10.	8 by Nebraska	
	8 by Ball State	9-26-10
12.	9 by Minnesota	
	9 by Northwestern	
	9 by Maine	
	9 by Penn State	
	9 by Minnesota	

MOST PASSING YARDS 426 vs Indiana

6.

426 vs. Indiana	
399 vs. Pittsburgh	9-17-11
380 vs. Indiana	9-30-00
377 vs. Minnesota	
364 at Minnesota	
357 vs. Purdue	
	399 vs. Pittsburgh 380 vs. Indiana 377 vs. Minnesota 364 at Minnesota

FEWEST PASSING YARDS ALLOWED

1.	12 vs. Georgia Tech	1-5-10
2.	47 vs. Rutgers	
	47 vs. Maryland	
4.	54 vs. Northern Illinois	9-1-12
5.	56 vs. Ball State	9-26-10
6.	58 vs. Buffalo	9-6-03
7.	63 vs. Nebraska	
8.	72 at Purdue	9-27-14
9.	73 vs. Minnesota	
10.	74 vs. Maryland	
11.	75 vs. Northwestern	11-1-14
12.	79 vs. Syracuse	9-8-07
13.	82 at Illinois	11-17-18

MOST TOTAL OFFENSE

1.	644 vs. Middle Tennessee	9-28-19
2.	613 vs. Minnesota	11-19-05
3.	602 vs. Northwestern	11-10-01
4.	593 vs. Akron	8-31-02
5.	587 at Illinois	11-14-14
6.	562 vs. Ball State	9-26-10
7.	552 vs. Indiana	10-23-99
8.	546 at Minnesota	11-18-06
9.	545 vs. Northern Iowa	9-15-18

FEWEST TOTAL YARDS ALLOWED

1.	103 vs. Syracuse	
2.	110 vs. Kent State	
3.	112 vs. Ball State	
4.	115 vs. Maryland	
5.	125 vs. Rutgers	9-7-19
6.	134 at Minnesota	
7.	144 vs. Montana	
	144 vs. Ball State	9-3-05

PUNTING AVERAGE (MIN. OF 4)

1.	53.0 at Northwestern	
2.	51.5 vs. Western Michigan	9-9-00
3.	51.1 at Iowa State	9-11-21
4.	51.0 vs. Arizona	9-19-09
5.	50.2 vs. Penn State	
6.	50.0 vs. Wisconsin	11-13-99
7.	49.5 vs. Indiana	9-4-21
8.	49.2 vs. LSU	1-1-05
9.	49.0 vs. Northwestern	
	49.0 vs. Miami (Ohio)	9-7-02
	()	

MOST TIME OF POSSESION

41:53 vs. Kent State	9-4-04
40:55 vs. Maryland	
40:45 vs. North Texas	9-16-17
38:42 vs. Northern Illinois	9-1-12
38:27 vs. Michigan	10-26-02
38:18 vs. Missouri State	9-7-13
38:07 at Indiana	10-11-08
38:03 at Iowa State	9-14-13
37:56 vs. Arizona	9-19-09
37:38 vs. Rutgers	9-7-19
37:37 at Minnesota	11-22-08
37:36 vs. Nebraska	11-28-14
	40:55 vs. Maryland 40:45 vs. North Texas

Bold denotes 2021

IOWA FOOTBALL POST GAME NOTES & GAME SUMMARY



#17 INDIANA (0-1, 0-1) vs. #18 IOWA (1-0, 1-0)

			SATURE	DAY, SEPT	. 4 2021 DU	KE SLATER FIELD AT KINNICK STADIUM
	1	2	3	4	FINAL	
#17 INDIANA	3	0	3	0	6	TEN
#18 IOWA	14	17	0	3	34	

ATTENDANCE: 68,166 TEMPERATURE: 72 DEGREES TIME OF GAME: 3:14

IOWA NOTES

lowa extended its winning streak to seven games. Iowa has outscored its last seven opponents, 248-89, averaging 35.4 points per game of-fensively and allowing 12.7 ppg during the winning streak.

The 34 points scored are the most in a Big Ten opener since scoring 42 at Penn State in 2002.

INDIVIDUAL NOTES

QB Spencer Petras is 91-158 (59.5) with 1,233 passing yards (176.1 ypg) during lowa's seven-game winning streak. He has thrown eight touchdowns and two interceptions over the last seven games.

DB Riley Moss returned an interception 30 yards for a touchdown in the first quarter. Moss returned an interception 55 yards for a touchdown in the second quarter. The interceptions were No. 7 and 8 of his career. He has three career pick-sixes. Iowa has had at least one interception return for a touchdown in each of the last 14 seasons and 19 of the last 21.

DB Dane Belton recorded his first career interception.

QB Spencer Petras rushed for a touchdown in the second quarter. It was his fourth career rushing touchdown and the longest rushing touchdown of his career (9 yards).

Iowa had three offensive linemen make their first career start: LT Mason Richman, RG Justin Britt and RT Nick DeJong. Iowa DL John Waggoner and DL Logan Lee also made their first career starts. WR Charlie Jones made his first career start.

TE Sam LaPorta had a career-high 83 receiving yards.

Noah Shannon (4), John Waggoner (4), Jestin Jacobs (3), Logan Lee (3) and Ethan Hurkett (3) recorded career highs in tackles.

MISCELLANEOUS

Iowa has played 23 straight games without surrendering 25 points, the longest streak in the nation among Power 5 teams.

Iowa has won seven straight Big Ten games for the fifth time in the last 30 years. Iowa won eight straight conference games in 2015 and 2008, and seven straight in 2004 and 1991).

lowa has scored at least 25 points in each of its wins during its winning streak. It is the second time in school history lowa has scored 25 points or more in seven straight wins (2015, seven games).

Iowa and Indiana met as AP ranked opponents for the second time ever and the first time since 1991, when No. 10 Iowa defeated No. 25 Indiana, 38-21, at Kinnick Stadium.

SCORING SUMMARY

First Quarter

- IA -- Tyler Goodson, 56-yard rush (Shudak)
- IA -- Riley Moss, 30-yard INT (Shudak)
- IND -- Charles Campbell, 45-yard field goal

Second Quarter

- IA -- Spencer Petras, 9-yard rush (Shudak)
- IA -- Riley Moss, 55-yard INT (Shudak)
- IA -- Caleb Shudak, 41-yard field goal

Third Quarter

IND -- Charles Campbell, 41-yard field goal

Fouth Quarter

IA -- Caleb Shudak, 35-yard field goal

TEAM STATS

ĺ	INDIANA	TEAM STATS	IOWA
	11	First Downs	18
	31-77	Rushes-Yards	36-158
	156	Passing Yards	145
	14-44-3	Com-Att-Int	13-28
	64-233	Total Offense	64-303
	8-42.6	Punts-Avg.	6-49.5
	0-0	Fumbles-Lost	2-2
	7-67	Penalties-Yards	2-20
	32:04	Possession Time	27:56
	8-42.6 0-0 7-67	Punts-Avg. Fumbles-Lost Penalties-Yards	6-49.5 2-2 2-20

INDIVIDUAL LEADERS

RUSHING:

IND: Carr 19-57; Childers 1-14 IOWA: Goodson 19-99 1 TD; Kelly-Martin 8-44

PASSING:

IND: Penix 14-31-156 0 TD, 3 INT IOWA: Petras 13-27-145, 0 TD, 0 INT

RECEIVING:

IND: Fryfogle 5-84, Hendershot 3-26 IOWA: LaPorta 5-83, Ragaini 2-21, Tracy 2-15

TACKLES:

IND: Anderson 7, Kramer 7, Layne 6 IOWA: Benson 10, Campbell 6, Koerner 5



IOWA FOOTBALL POST GAME NOTES & GAME SUMMARY



#10 IOWA (2-0) at #9 IOWA STATE (1-1)
SATURDAY. SEPT. 11 2021 JACK TRICE STADIUM

				SATUR	DAY, SEPT. 1	11 2
	1	2	3	4	FINAL	
#10 IOWA	0	14	10	3	27	
#9 IOWA STATE	3	7	0	7	17	

ATTENDANCE: 61,500 TEMPERATURE: 92 DEGREES TIME OF GAME: 3:25

IOWA NOTES

lowa has won its last eight games. The Hawkeyes have outscored their last eight opponents, 275-106, averaging 34.3 points per game offensively and allowing 13.3 ppg during the winning streak. Iowa has scored at least 25 points in each win.

QB Spencer Petras has led Iowa to eight consecutive wins. Petras is 116-204 with 1,339 passing yards during Iowa's eight-game winning streak. He has thrown nine touchdowns and two interceptions over the last seven games.

WR Charlie Jones set career highs in receptions (2) and yards (36). His 26-yard touchdown reception in the second quarter was a career first.

DB Matt Hankins had two interceptions, the fourth and fifth of his career.

P Tory Taylor's 69-yard punt in the third quarter was a career long.

LB Jack Campbell returned a fumble six yards for his first career touchdown. The last time Iowa returned a fumble for a touchdown was 2018 (A.J. Epenesa at Illinois). The fumble was caused by Jestin Jacobs, the first of his career. Campbell matched his career high with eight touchdowns.

LB Seth Benson's third-quarter interception was the first of his career.

K Caleb Shudak's 51-yard field goal in the third quarter was a career long.

Iowa had four takeaways today and zero turnovers. The last time Iowa turned the ball over against Iowa State was in 2015 (352 plays). Iowa has scored 37 points on seven turnovers this season.

lowa has won five straight games against ranked opponents dating back to 2019. The last time lowa won five straight against ranked opponents was a six-game stretch in 1960.

Today was Iowa's highest ranked road win since defeating #5 Penn State, 21-10, in 2009.

Iowa has won 13 straight non-conference games, including 10 regular season non-conference victories and three bowl wins. Iowa's last non-conference loss was at the 2017 Outback Bowl.

The Hawkeyes are 23-4 in their last 27 trophy games (includes bowl games) and 20-4 in their last 23 rivalry trophy games (Iowa State, Minnesota, Nebraska, Wisconsin). Iowa has won six straight against Iowa State, and five straight in Ames.

Iowa has won six straight in the series and five straight in Ames.

SCORING SUMMARY

First Quarter

ISU -- Connor Assalley, 23-yard field goal

Second Quarter

- IA -- Tylter Goodson, 4-yard rush (Shudak kick)
- IA -- Charlie Jones, 26-yard pass from Petras (Shudak)
- ISU -- Breece Hall, 4-yard rush (Mevis kick)

Third Quarter

- IA -- Jack Campbell, 6-yard fumble return (Shudak kick)
- IA -- Caleb Shudack, 51-yard field goal

Fouth Quarter

- IA -- Caleb Shudack, 22-yard field goal
- ISU -- Tarique Milton, 13-yard pass from Dekkers (Assalley kick)

	TEAM STATS	
IOWA	TEAM STATS	IOWA STATE
11	First Downs	21
39-67	Rushes-Yards	27-87
106	Passing Yards	252
11-21-0	Com-Att-Int	24-43-3
60-173	Total Offense	70-339
8-51.1	Punts-Avg.	7-42.3
0-0	Fumbles-Lost	1-1
5-50	Penalties-Yards	4-25
31:38	Possession Time	28:22

INDIVIDUAL LEADERS

RUSHING:

IOWA: Goodson 21-55 1 TD; Kelly-Martin 8-28 IOWA STATE: Hall 16-69 1 TD; Brock 3-15

PASSING:

IOWA: Petras 11--21-106, 1 TD, 0 INT IOWA STATE: Penix 13-27-138 0 TD, 3 INT; Dekkers 11-16-114, 1 TD

RECEIVING:

IOWA: Jones 2-36 1TD; Tracy 2-12, Goodson 2-9 IOWA STATE: Kolar 4-34; Hall 4-24; Sanders 3-41

TACKLES:

IOWA: Campbell 8, Moss 8, VanValkenburg 6 IOWA STATE: Hummel 8, Rose 7, Petersen 7



IOWA FOOTBALL POST GAME NOTES & GAME SUMMARY

MA FOOTBALL

KENT STATE (1-2) at #5 IOWA (3-0)

				SATUI	RDAY, SEPT. 18, 2
	1	2	3	4	FINAL
KENT STATE	7	0	0	0	73
#5 IOWA	9	7	7	7	0

ATTENDANCE: 61,932 TEMPERATURE: 82 DEGREES TIME OF GAME: 3:04

IOWA NOTES

Iowa (3-0) defeated Kent State (1-2), 30-7, on Saturday at Kinnick Stadium.

lowa has won its last nine games. The Hawkeyes have outscored their last eight opponents, 305-113, averaging 33.9 points per game offensively and allowing 12.6 ppg during the winning streak. Iowa has scored at least 25 points in each win.

QB Spencer Petras has led Iowa to nine consecutive wins. He was 25-36 for 209 yards passing today. The 25 completions are one shy of matching a career-high. Petras is 141-240 with 1,548 passing yards during Iowa's nine-game winning streak. He has thrown 10 touch-downs and two interceptions over the last nine games.

RB Tyler Goodson rushed 22 times for a career-high 153 yards and a career-high three touchdowns, the third-multi-touchdown game of his career. The last Hawkeye to rush for three touchdowns in a single game was Akrum Wadley in 2017 vs. Nebraska. Goodson recorded his sixth career 100-yard rushing yard game, his first this season.

RB Tyler Goodson has 11 rushing touchdowns in the last nine games. Goodson is averaging 105.8 yards per game (5.4 per carry) during lowa's nine-game winning streak.

TE Sam LaPorta had a team and career-high seven receptions. La-Porta's second-quarter touchdown was the second touchdown of his career.

DB Riley Moss's fumble recovery in the endzone was the first fumble recovery of his career.

lowa's defense registered seven sacks against Kent State, its high total since registering seven sacks against Northwestern in 2000. Lukas Van Ness recorded a career high in sacks (2) and tackles (7). DE Joe Evans recorded career highs in sacks (2) and tackles (5).

LB Jack Campbell had a game and career-high 11 tackles. Campbell added half a sack and forced a fumble at the goal line that was recovered by DB Riley Moss.

MISCELLANEOUS

The Hawkeyes won their 300th game at Kinnick Stadium since the stadium opened in 1929. The first game played at Kinnick Stadium was Oct. 5, 1929, a 46-0 Hawkeye win against Monmouth. Iowa's 100th win at Kinnick was a 31-19 victory over Arizona on Oct. 4, 1969. The 200th win at Kinnick Stadium was a 44-19 victory against Miami, Ohio, on Sept. 8, 2001. Iowa is seventh Big Ten school to celebrate at least 300 wins in its home stadium.

Iowa's first-quarter safety was the first safety for the Hawkeyes since 2018 (at Penn State).

SCORING SUMMARY

First Quarter

IA -- Safety, Iowa

021 -- KINNICK STADIUM

IA -- Tyler Goodson, 46-yard rush (Shudak kick) KSU -- K. Abram 23-yard pass from D. Crum (Glass kick)

Second Quarter

IA -- Sam LaPorta 5-yard pass from Petras (Shudak kick)

Third Quarter

IA -- Tyler Goodson, 35-yard rush (Shudak kick)

Fouth Quarter

IA -- Tyler Goodson, 2-yard rush (Shudak kick)

	TEAM STATS	
KENT STATE	TEAM STATS	IOWA
17	First Downs	21
41-79	Rushes-Yards	38-206
185	Passing Yards	212
16-23-0	Com-Att-Int	26-37-0
64-264	Total Offense	75-418
7-31.6	Punts-Avg.	5-47.6
1-1	Fumbles-Lost	2-1
6-47	Penalties-Yards	8-73
23:22	Possession Time	36:22

INDIVIDUAL LEADERS

RUSHING:

KENT STATE: Marquez Cooper 10-38; Bryan Bradford 8-28 IOWA: Tyler Goodson 22-153; Ivory Kelly-Martin 1-19

PASSING:

KENT STATE: Dustin Crum 16-23-185, 1 TD, 0 INT IOWA: Spencer Petras 25-36-209, 1 TD, 0 INT

RECEIVING:

KENT STATE: Keshunn Abram, 6-138, 1 TD; Nykeim Johnson 5-28 IOWA: Sam LaPorta 7-65 1 TD; Tyrone Tracy, Jr 5-43

TACKLES:

KENT STATE: Adin Huntington 7, Dean Clark 5, Keith Sherald 5 IOWA: Campbell 11, Jacobs 8, Jack Koerner 7, Lukas Van Ness 7





IOWA FOOTBALL

2021 Numerical Roster

No	•	NameI	Pos	I N
0		Diante Vines		25
1		Aaron Blom		26
1		Nolan Donald		27
	*			27
2		Ryan Gersonde		
2 2 3		Deuce Hogan		28
	ماد ماد	Cooper DeJean		29
3	**	Tyrone Tracy, Jr		29
4	**	Dane Belton ^		30
4		Leshon Williams	RB	31
5	*	Jestin Jacobs	LB	32
5		Joey Labas	QB	32
6		Keagan Johnson	WR	33
7	*	Reggie Bracy ^	DB	34
7	*	Spencer Petras		34
8'	****	Matt Hankins		35
8	*	Alex Padilla		36
9	*	Tory Taylor ^		37
10		Arland Bruce, IV		38
10	**	Caleb Shudak		39
11		AJ Lawson		39
12		Quavon Matthews		40
12		Jaxon Rexroth		40
13	**			40
-	***	Joe Evans		
13		Henry Marchese		42
14	ب	Brody Brecht		42
15	*	Dallas Craddieth		43
15	**	Tyler Goodson ^	RB	44
16		Jamison Heinz		45
16	*	Charlie Jones		45
17		Brenden Deasfernandes	DB	46
17		Max White	RB	47
18	*	Austin Spiewak	LS	48
18		Alec Wick		48
19		Gaven Cooke		49
19	**	Max Cooper		49
20		Deavin Hilson		50
21		Thomas Hartlieb		51
21	***	Ivory Kelly-Martin		52
22	**	Terry Roberts		53
22		Xavior Williams		54
23 25				
20		Kelby Telander	LD	55

No.	NamePos.
25	Gavin WilliamsRB
26 **	Kaevon MerriweatherDB
27	Jermari HarrisDB
27	Jack JohnsonWR
28 ***	Jack KoernerDB
29	Sebastian CastroDB
29	Jackson RitterWR
29 30	Quinn SchulteDB
30 31 **	
32	Jack Campbell ^LB
32 32	Eli Miller LB
32 33 ***	Johnny PlewaFB
33 34	Riley Moss ^DB
34 34 *	Zach BrandRB
34 35	Jay Higgins ^LB
36 *	Justice Sullivan LB
30 37 *	Mike TimmLB
38 **	Kyler FisherDB Monte PottebaumFB
30 39	
39 39	Luke ElkinLS
	Eric Epenesa LB
40 * 40	Turner PallissardFB
40 41	Josef Smith LB Jaden Harrell LB
41	Denin Limouris TE/FB
42 42	
42 43	Zach TwedtLB Karson ShararLB
43 44 **	
44 45	Seth BensonLB
45 45	Deontae CraigDL
45	Nick PhelpsP
40 47	Logan KlempLB
47 48	Wyatt WegenerLB
40 48 *	Max LlewellynDL
40 49	Bryce SchulteTE Ethan HurkettDL
49 49	
49 50	Andrew LentschTE
	Louie StecDT
51 52	Jeremiah PittmanDL
52 53	Asher FaheyOL
53 54	Michael MyslinskiOL
54 55	Matt Fagan OL
00	Luke EmpenOL

No		Name Pos	
No	*		
56		Nick DeJongO	
57		Clayton ThurmO	L
58		Taylor FoxO	L
59		Griffin Liddle D	L
63	*	Justin BrittO	L
64	**	Kyler SchottO	L
65	**	Tyler LinderbaumO	
66		Jeremy ChaplinO	
67		Gennings DunkerO	
69		Tyler EndresO	
70		Beau StephensO	
73	**		
74		Cody InceO	
		David DavidkovO	
75		Josh VolkO	
76		Tyler ElsburyO	
77		Connor ColbyO	
78		Mason RichmanO	
79	**	Jack PlumbO	
80		Josiah MiamenT	
80		Brennan SweeneyD	
81		Desmond HutsonW	R
82		Johnny PascuzziT	
83		Jameson Witte D	
84	**	Sam LaPorta ^T	Е
85		Luke LacheyT	Е
85		Logan Lee D	
86		Jeff BowieD	
86		Tommy KujawaT	
87		Elijah YelvertonT	
88		Isaiah Bruce D	
88		Jackson FrericksT	
89	**	Nico RagainiW	
91		Lukas Van NessD	
92	**	John WaggonerD	
94		Yahya BlackD	
95			
95 96		Logan JonesD	
		Lucas Amaya	
97	**	Liam ReardonL	
97	• •	Zach VanValkenburgD	
98	ىلەر ب ە	Chris Reames D	
99	**	Noah Shannon D	L

* - - indicates letters won

Game #4 v	s. Col	orado State				@HawkeyeFootball Game Notes
	1	IOW	7 A	F		DTBALL
33 Bowl G	ames	11 Big Ten Champi	ionships	29 Conse	nsus All-A	Americans 17 CFB Hall of Fame Inductees
<u>Offense</u>						
PosNo.		Name	Ht.	Wt.	Yr.	Hometown (Previous School)
WR3	**	Tyrone Tracy, Jr.	5-11	201	Jr.	Indianapolis, Ind. (Decatur Central)
6 TE 84	**	Keagan Johnson ^ Sam LaPorta ^	6-1 6-4	197 249	Fr. Jr.	Bellevue, Neb. (Bellevue West) Highland, III. (Highland)
85		Luke Lachey	6-6	249	۶۲. #Fr.	Columbus, Ohio (Grandview)
LT 78		Mason Richman	6-6	296	#Fr.	Leawood, Kan. (Blue Valley)
79	**	Jack Plumb	6-7	296	Jr.	Green Bay, Wis. (Bay Port)
LG 73	**	Cody Ince	6-4	282	Jr.	Luck, Wis. (Unity)
76		Tyler Elsbury	6-5	301	#Fr.	Byron, Ill. (Byron)
C 65	**	Tyler Linderbaum	6-3	290	Jr.	Solon, Iowa (Solon)
54 RG 63	*	Matt Fagan	6-5	287	Jr.	Council Bluffs, Iowa (St. Albert)
KG 63 64	**	Justin Britt Kyler Schott	6-4 6-2	302 294	So. Sr.	Indianapolis, Ind. (Warren Central)
RT 56	*	Nick DeJong	6-6	294	So.	Coggon, Iowa (North Linn) Pella, Iowa (Pella)
77		Connor Colby ^	6-6	292	50. Fr.	Cedar Rapids, Iowa (Kennedy)
WR 89	**	Nico Ragaini	6-0	191	Jr.	East Haven, Conn. (Notre Dame/Avon Old Farms Prep)
16	*	Charlie Jones	6-0	188	Sr.	Deerfield, Ill. (Deerfield/Buffalo)
QB7	*	Spencer Petras	6-5	233	Jr.	San Rafael, Calif. (Marin Catholic)
8	*	Alex Padilla	6-1	197	So.	Greenwood Village, Co. (Cherry Creek)
RB 15	**	Tyler Goodson ^	5-10	199	Jr.	Suwanee, Ga. (North Gwinnett)
21	***	Ivory Kelly-Martin	5-10	200	Sr.	Plainfield, Ill. (Oswego East)
FB 38	**	Monte Pottebaum	6-1	246	Jr.	Larchwood, Iowa (West Lyon)
40 PK 10	**	Turner Pallissard	6-0	245	Jr.	Frankfort, III. (Lincoln-Way East)
PK 10 1		Caleb Shudak Aaron Blom	5-8 5-11	178 190	Sr. #Fr.	Council Bluffs, Iowa (Lewis Central) Oskaloosa, Iowa (Oskaloosa)
Defense						
PosNo.		Name	Ht.	Wt.	Yr.	Hometown (Previous School)
LE 92	**	John Waggoner	6-5	266	Jr.	Des Moines, Iowa (Dowling)
13	**	Joe Evans	6-2	248	Jr.	Ames, Iowa (Ames)
LT 99	**	Noah Shannon	6-0	289	Jr.	Aurora, III. (Oswego)
91 RT 85		Lukas Van Ness Logan Lee	6-5 6-5	264 277	#Fr. So.	Barrington, III. (Barrington) Orion, III. (Orion)
94		Yahya Black	6-5	287	30. #Fr.	Marshall, Minn. (Marshall)
RE 97	**	Zach VanValkenburg	6-4	267	Sr.	Zeeland, Mich. (Zeeland West)
45		Deontae Craig	6-3	263	#Fr.	Ft. Wayne, Ind. (Culver Academies)
Cash/Leo4	**	Dane Belton ^	6-1	205	Jr.	Tampa Fla. (Jesuit)
5	*	Jestin Jacobs	6-4	236	So.	Englewood, Ohio (Northmont)
MLB 31	**	Jack Campbell ^	6-5	243	Jr.	Cedar Falls, Iowa (Cedar Falls)
34	*	Jay Higgins ^	6-2	227	So.	Indianapolis, Ind. (Brebeuf Jesuit Prep)
WLB 44	**	Seth Benson	6-0	229	Jr.	Sioux Falls, S.D. (Washington)
37 LC8	****	Kyler Fisher	5-11	225	So.	Farnhamville, Iowa (SE Valley)
LC 8 22	**	Matt Hankins Terry Roberts	6-0 5-10	185 180	Sr. Jr.	Lewisville, Texas (Marcus) Erie, Pa. (Cathedral Prep)
SS	**	Kaevon Merriweather	6-0	211	Jr. Jr.	Belleville, Mich. (Belleville)
29		Sebastian Castro	5-11	204	So.	Oak Lawn, Ill. (Richards)
FS 28	***	Jack Koerner	6-0	204	Sr.	Des Moines, Iowa (Dowling)
30		Quinn Schulte	6-1	201	So.	Cedar Rapids, Iowa (Xavier)
RC 33	***	Riley Moss ^	6-1	194	Sr.	Ankeny, Iowa (Centennial)
27		Jermari Harris	6-1	185	So.	Chicago, III. (Montini Catholic)
PT9	*	Tory Taylor ^ Ryan Gersonde	6-4 6-4	231 197	So. Sr	Melbourne, Australia (Haileybury College)
2		Ryan Gersonde	0-4	197	31	Milwaukee, Wis. (Marquette)
<u>Specialists</u>						
PR 16	*	Charlie Jones	6-0	188	Sr.	Deerfield, III. (Deerfield/Buffalo)
19	**	Max Cooper	6-0	191	Sr.	Waukesha, Wis. (Catholic Memorial)
KOR 16	*	Charlie Jones	6-0	188	Sr.	Deerfield, Ill. (Deerfield/Buffalo)
21	***	Ivory Kelly-Martin	5-10	200	Sr.	Plainfield, III. (Oswego East)
Snaps 18	*	Austin Spiewak	6-1	237	Sr.	Rolling Meadows, Ill. (Fremd)
39 Holder 2	*	Luke Elkin Ryan Gersonde	6-1 6-4	200 197	Fr. Sr	Neenah, Wis. (Neenah) Milwaukee, Wis. (Marquette)
9	*	Tory Taylor ^	6-4 6-4	231	So.	Melbourne, Australia (Haileybury College)
5			0 4	231	50.	menourne, nastrana (nancybary conege)

^ - - Redshirt year still available

- - Indicates redshirt freshman