@HawkeyeFootball vs. Purdue

IOWA HAWKEYES

	(6-0, 3-0)	
9/4	#17 Indiana*	W, 34-6
9/11	at #9 Iowa State	W, 27-17
9/18	Kent State	W, 30-7
9/25	Colorado State	W, 24-14
10/1	at Maryland*	W, 51-14
10/9	#4 Penn State*	W, 23-20
10/16	Purdue*	2:30 p.m./ABC
10/30	at Wisconsin*	11 a.m./TBD
11/6	at Northwestern*	TBD
11/13	Minnesota*	TBD
11/20	Illinois*	TBD
11/26	at Nebraska*	12:30 p.m./BTN
* Big	Ten Conference Game	2

PURDUE BOILERMAKERS $(3-2\ 1-1)$

9/4	Oregon State	W, 30-21
9/11	at Connecticut	W, 49-0
9/18	at #10 Notre Dame	L, 13-27
9/25	Illinois*	W, 13-9
10/2	Minnesota*	L, 13-20
10/16	at #2 IOWA*	2:30 p.m./ABC
10/23	Wisconsin*	2 p.m./BTN
10/30	at Nebraska*	TBD
11/6	Michigan State*	TBD
11/13	at Ohio State*	TBD
11/20	at Northwestern*	TBD
11/27	Indiana*	TBD
* Big	Ten Conference Game	

2021 BIG TEN STANDINGS

WEST DIVISION

<u>Team</u>	Big Ten	Pct.	Overall	Pct
IOWA	3-0	1.000	6-0	1.000
Minnesota	1-1	.500	3-2	.600
Purdue	1-1	.500	3-2	.600
Wisconsin	1-2	.333	2-3	.400
Nebraska	1-3	.250	3-4	.429
Illinois	1-3	.250	2-5	.286
Northwester	n 0-2	.000	2-3	.400

EAST DIVISION

<u>Team</u>	<u>Big Ten</u>	Pct.	<u>Overall</u>	Pct.
Michigan	3-0	1.000	6-0	1.000
Michigan Stat	e 3-0	1.000	6-0	1.000
Ohio State	3-0	1.000	5-1	.833
Penn State	2-1	.667	5-1	.833
Maryland	1-2	.333	4-2	.667
Indiana	0-2	.000	2-3	.400
Rutgers	0-3	.000	3-3	.500



Record: 6-0. 3-0 AP Ranking: 2 **Coaches Ranking:** 2 Head Coach: Kirk Ferentz Alma Mater: Connecticut Overall Record: 186-127 (26th yr) Record at Iowa: 174-106 (23rd yr)

IVIA FOOTBALL

PURDUE at IOWA

THE SETTING



BOILERMAKERS Record: 3-2, 1-1 AP Ranking: NR Coaches Ranking: NR Head Coach: Jeff Brohm Alma Mater: Louisville Overall Record: 52-37 (8th yr) Record at School: 22-27 (5th yr)

PURDUE

Date: Saturday, Oct. 16, 2021 Location: Iowa City, Iowa Stadium: Duke Slater Field at Kinnick Stadium (69,250) Surface: Field Turf Kickoff: 2:30 p.m. (CT) Series: Iowa trails, 39-49-3 TV: ABC Dave Pasch, play-by-play Dusty Dvoracek, analyst Tom Luginbill, reporter

Radio: Hawkeye Radio Network / KRUI Gary Dolphin, play-by-play Ed Podolak, color analyst Rob Brooks, sideline reporter

Live Audio: hawkeyesports.com (Hawkeye All-Access) Live Stats: hawkeyesports.com

Twitter: @ThelowaHawkeyes / @IowaFBLive

Satellite Radio: Sirius Channel 134; XM Channel 195



The Hawkeyes are ranked No. 2 in the AP and Coaches polls, their highest ranking since Nov. 26, 1985 (#2). The Hawkeyes received one first place vote in the Coaches Poll.

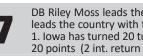
Iowa has three wins over ranked opponents (vs. #17 Indiana, 34-6; at #9 Iowa State, 27-17; vs. #4 Penn State, 23-20) and has won six straight against ranked opponents overall. Only Alabama (9) has more consecutive wins over ranked opponents. Iowa, Georgia and Alabama are the only teams with three wins this season against ranked opponents.

lowa has won 12 consecutive games. The Hawkeyes have outscored their last 12 opponents, 403-161, averaging 33.6 points per game offensively and allowing 13.4 ppg during the winning streak. The 12-game winning streak ranks fourth all-time in school history (20, 1920-23; 14, 1899-00; 13, 2008-09).

Iowa has won nine straight games against Big Ten opponents (2020-21) for the second time in program history (2001-02 (10). Iowa has won 12 straight overall for the first time since opening the 2015 season with 12 straight wins. Iowa reached the 2015 Big Ten Championship game and accepted an invitation to the 2016 Rose Bowl game.

Iowa leads the Big Ten and ranks fourth in the country in scoring defense (13.0). Iowa's total defense (274.2) ranks second in the Big Ten and ninth in the country.

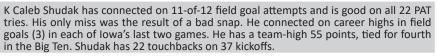
lowa leads the country in interceptions (16), takeaways (20) and turnover margin (+15). The Hawkeyes have 80 interception since 2017, more than any team in the country. Nine different Hawkeyes have at least one interception this season.



DB Riley Moss leads the Big Ten and ties for the national lead with four interceptions. He leads the country with two interceptions returned for touchdowns (30, 55), both in Week 1. Iowa has turned 20 turnovers into 78 points in 2021. The Hawkeyes' defense has scored 20 points (2 int. return TDs, one fumble return TD and 1 safety).



QB Spencer Petras has led Iowa to 12 consecutive wins. Petras is 194-324 with 2,226 passing yards during Iowa's 12-game winning streak. He has thrown 17 touchdowns and four interceptions over the last 12 games. His .857 winning percentage as starting quarterback is the best in program history. His 2,732 career passing yards rank 17th.



LB Jack Campbell ranks fourth in the Big Ten with 55 tackles. He had a career-high 18 tackles in Iowa's Week 4 win against Colorado State, earning B1G Defensive Player of the Week honors.



Page 2

@HawkeyeFootball vs. Purdue



RB

- 7 SPENCER PETRAS | JR | 6-5 | 233 San Rafael, California (Marin Catholic) • 14 career starts/19 career games played
- 12-2 record (.857) as starting QB, best in school history
- 31.6 ppg in 14 starts, most by QB since Banks in '02 (36.5)
- 194-324-2,226 during 12-game win streak (17 TD, 4 INT)
- 2021 Johnny Unitas Golden Arm Watch List



- 17 career starts/27 career games played
- Career-high 153 yards and 3 TDs Week 3 vs. Kent St.
- 11 rush TDs and 96.9 ypg during 12-game win streak
- Leading rusher (518 yds), 3rd leading receiver (162 yds)
- Doak Walker and Maxwell Award preseason watch lists



38 MONTE POTTEBAUM | JR | 6-1 | 246

Larchwood, Iowa (West Lyon)

- 4 career starts/26 career games played
- Moved to FB from LB in '19 fall camp
- 9 career rushing attempts (35 yards, 1 TD)
 6 career receptions (45 yards)
- Redshirted in '18 as a walk-on
- Redshirted in '18 as a walk-on

78 MASON RICHMAN | R-FR | 6-6 | 296

- Leawood, Kansas (Blue Valley) • 6 career starts/9 career games played
- Starting LT Week 1-6
- 1 of 8 true freshmen to see action in 2020
- Redshirted in 2020, saw action in three games
- Sport and recreation major

Coggon. Iowa (North Linn)

64 KYLER SCHOTT | JR | 6-2 | 294

• 11 career starts/18 career games played

RG

RG

RT

LT

Started Weeks 5-6 at RG Missed first two games of 2021 due to injury Appeared in one game (3 snaps) in 2018 Redshirted in 2017 after joining team as a wa

• Redshirted in 2017 after joining team as a walk-on



65 TYLER LINDERBAUM | JR | 6-3 | 290

- Solon, Iowa (Solon)
- 27 career starts/28 career games played
- Preseason first-team All-American by five publications
 2020 Rimington Award finalist
- 2020 Rimington Award finalist
- 2020 First-team All-Big Ten
- 27 straight starts at center

77 CONNOR COLBY | FR | 6-6 | 298

- Cedar Rapids, Iowa (Kennedy)
- 3 career starts/6 career games played
- Starting RG Week 4-6, first career starts
- Sixth true freshman OL to start in Ferentz era
- Enrolled in 2021 spring semester
- Sports and recreational management major



- 6 career starts/14 career games played
- Starting RT Weeks 1-6
- Redshirted in 2019, saw action in one game
- 1 of 8 true freshmen to see action in 2019
- Joined team as a walk-on in 2019





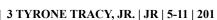






WR

K



- Camby, Indiana (Decatur Central)
- 16 career starts/31 career games played
- 12 receptions, 83 yards in 2021; 1 rushing TD
- 14 receptions, 154 yards, 1 TD in 2020
- 2021 Player Council
- Communications major

89 NICO RAGAINI | JR | 6-0 | 191

- East Haven, Conn. (Notre Dame/Avon Old Farms Prep)
- 9 career starts/30 career games played
- 15 receptions, 205 yards in 2021
- Career-high 73 yards in Week 6 (1 TD)
- 46 receptions led team in '19
 - Enrolled in 2018 spring and participated in spring practice

16 CHARLIE JONES | SR | 6-0 | 188

- Deerfield, Illinois (Deerfield)
- 6 career starts/14 career games played
- Fourth in B1G, averaging 24.9 yards per KO return
- 15 punt returns lead B1G, 12.0 avg. ranks third in B1G
- First career TD reception Week 2 (26 yards)
- Preseason first-team All-Big Ten return specialist

84 SAM LAPORTA | JR | 6-4 | 249

- Highland, Illinois (Highland)
- 11 career starts/26 career games played
- Mackey Award preseason watch list
- Team leader in receptions (23), rec. yards (271), rec. TD (2)
 - Career-high 7 receptions Week 3 (65 yards)
 - Career-high 83 receiving yards Week 1 (5 receptions)

21 IVORY KELLY-MARTIN | SR | 5-10 | 200

Plainfield, Illinois (Oswego East)

- 6 career starts/37 career games played
- 2021 Player Council
- 770 career rushing yards on 173 attempts
- 21 career kickoff returns (19 in 2017)
- Redshirted in 2019, appeared in four games

6 KEAGAN JOHNSON | FR | 6-1 | 197

- Bellevue, Nebraska (Bellevue West)
- 2 career starts/6 career games played
- First career reception was 43-yard TD in Week 4
- Started Weeks 4, 6, 6th true fresh WR to start in Ferentz era
- Enrolled in 2021 spring semester
- Father, Clester, played football at Nebraska

10 CALEB SHUDAK | SR | 5-8 | 178

• 11-12 on FG attempts, only miss was a bad snap

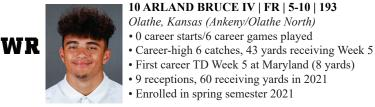
• Career-long 51-yard FG at Iowa State Week 2

• Joined team as a walk-on in 2016 (redshirted)

Council Bluffs, Iowa (Lewis Central)

• 28 career games played

• 37 kickoffs, 22 touchbacks



92 JOHN WAGGONER | JR | 6-5 | 266

- Des Moines, Iowa (Dowling)
- 6 career starts/20 career games played
- First career starts Week 1-6
- 12 tackles, 2.0 sacks in 2021
- 3.5 TFL, third on the team
- 2020 Big Ten Distinguished Scholar

99 NOAH SHANNON | JR | 6-0 | 289

Aurora, Illinois (Oswego)

- 7 career starts/21 career games played
- 14 tackles, 2 QBH in 2021
- 26 career tackles, 1 forced fumble, 1 fumble recovery
- Saw action in all 8 games in 2020, started vs. NEB
- Enterprise Leadership major 85 LOGAN LEE | SO | 6-5 | 277

Orion, Illinois (Orion)

• Started Weeks 1-6 at DT

• 2021 Dean's List



DE

DT





97 ZACH VANVALKENBURG | SR | 6-4 | 267 Zeeland, Michigan (Zeeland West)

• 6 career starts/8 career games played

• Career-high seven tackles Week 6

• 20 tackles, 2.5 TFL, 1 sack in 2021

- 14 career starts/25 career games played
- 22 tackles, 1.5 sacks in 2021
- Team high 5.0 TFL and 5.0 QBH
- · Lott IMPACT Trophy preseason watch list
- · Lombardi preseason watch list



LB

44 SETH BENSON | JR | 6-0 | 229

Sioux Falls, South Dakota (Washington)

- 13 career starts/29 career games played
- 38 tackles ranks second on the team
- First career interception Week 2
- 2021 Player Council
- Honorable mention All-Big Ten in 2020



Cedar Falls, Iowa (Cedar Falls)

- 7 career starts/21 career games played • Career-high 18 tackles Week 4 (B1G POW)
- 55 tackles ranks fourth in B1G
- Team-high 4 pass breakups and 2 FR (1 TD)

4 DANE BELTON | JR | 6-1 | 205

• First career interception Week 1

• 18 career starts/22 career games played

• Honorable mention All-Big Ten in 2020

• Started all 8 games in '20 (2 SS, 6 CASH)

Tampa, Florida (Jesuit)

• 2021 Player Council

• Fumble return 6 yards for TD vs. Iowa State





5 JESTIN JACOBS | SO | 6-4 | 236 Englewood, Ohio (Northmont)

- 4 career starts/10 career games played
- Career-high eight tackles Week 4
- 31 tackles ranks fourth on the team
- Forced fumble at Iowa State (6yd TD return by IA)
- First career INT Week 6 vs. Penn State

DB

SS

FS

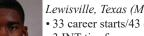
DB

DE

DT

ΠE

P



- 8 MATT HANKINS | SR | 6-0 | 185 Lewisville, Texas (Marcus)
- 33 career starts/43 career games played
- 3 INT ties for second in the Big Ten (6 career INTs)
- 5 tackles, 1 INT vs. Penn State (Co-B1G Def. POW)
- 2 INT vs. Iowa State
- 2021 Player Council

26 KAEVON MERRIWEATHER | SO | 6-0 | 211

- Belleville, Michigan (Belleville)
- 8 career starts/25 career games played
- Wuerffel Trophy preseason watch list
- Started Week 1, 3 and 5 at SS
- 14 tackles, 3 breakups, 1 interception in 2021
- Started Weeks 2-3, 5-7 at SS in 2020

28 JACK KOERNER | JR | 6-0 | 204

- Des Moines, Iowa (Dowling)
 - 25 career starts/39 career games played
- 2021 Player Council
- Third on team with 32 tackles
- Preseason second-team All-Big Ten
- Second-team All-Big Ten in 2020

33 RILEY MOSS | SR | 6-1 | 194

- Ankeny, Iowa (Centennial) • 21 career starts/36 career games played
- NCAA and B1G leading four interceptions
- Two pick-sixes Week 1 (30, 55 yards)
- 10 career INTs (3 TDs)
 - 2020 honorable mention All-Big Ten

13 JOE EVANS | JR | 6-2 | 248 Ames, Iowa (Ames)

- 0 career starts/22 career games played
- 3 sacks, 4 QBH in 2021
- Career-high 5 tackles and 2 sacks Week 3 vs. Kent State
- 15 tackles, 3.0 TFL
- Moved from LB to DE during '19 spring practice

94 YAHYA BLACK | R-FR | 6-5 | 287

Marshall, Minnesota (Marshall)

- 0 career starts/10 career games played
- 9 tackles, 2 QBH, 1 forced fumble in 2021
- Recorded 3 tackles in four games in 2020
- 1 of 8 true freshmen to see action in 2020 (redshirted)
- Three-year letterwinner in high school basketball

45 DEONTAE CRAIG | R-FR | 6-3 | 263

- Ft. Wayne, Indiana (Culver Academies)
- 0 career starts/6 career games played
- 7 tackles, 1.5 tackles for loss in 2021
- Redshirted in 2020, did not see action
- High school record holder for career tackles and sacks
- Four-year basketball letterwinner in high school

• B1G Co-Special Teams POW following Week 2 at IAST

9 TORY TAYLOR | SO | 6-4 | 231

Melbourne, Australia (Haileybury College HS)

• Ray Guy Award preseason watch list in 2021 • 46.6 yards per punt, fifth in B1G, 40 punts lead the B1G

• Preseason first-team All-America in 2021

• Big Ten Punter of the Year in 2020

GENERAL INFORMATION

Location: Iowa City, Iowa Founded: 1847 Enrollment: 31,206 President: Barbara Wilson Director of Athletics: Gary Barta Conference: Big Ten (West Division) Nickname: Hawkeyes Mascot: Herky Colors: Black and Gold (PMS 116) First Year of Football: 1889 All-Time Record: 672-562-39 All-Time Bowl Record: 17-15-1 National Champions: 1921, '22 '56, '58, '60

STADIUM INFORMATION

Stadium: Kinnick Stadium Field: Duke Slater Field Opened: 1929 Capacity: 69,250 Playing Surface: Field Turf All-Time Record: 302-188-15

IOWA COACHES GAME DAY LOCATIONS

OFFENSE

Brian Ferentz (field)		
Ken O'Keefe (field)		
Ladell Betts (field)		
Kelton Copeland (booth)		
George Barnett (field)		

DEFENSE

Phil Parker (field) Kelvin Bell (field) Jay Niemann (booth) Seth Wallace (field) Def. Coord./DBs Defensive Line Asst. Defensive Line Asst. Def. Coord./LBs

ST Coordinator

Off. Coord./TE's

Quarterbacks

Running Backs

Wide Receivers Offensive Line

SPECIAL TEAMS

LeVar Woods (field)

UI ATHLETIC COMMUNICATIONS

Office: (319) 335-9411

Director (Contact): Steve Roe

E-Mail: steven-roe@uiowa.edu Associate (Secondary Contact): Matt Weitzel E-Mail: matthew-weitzel@uiowa.edu

Associate: Chris Brewer

E-Mail: ... christopher-brewer@uiowa.edu Associate: James Allan

E-Mail:james-allan@uiowa.edu Administrative Assistant: Rhonda Wetjen E-Mail:rhonda-wetjen@uiowa.edu

Mailing Address:

S300 Carver-Hawkeye Arena Iowa City, IA 52242-1020

ABOUT THE 12-GAME WIN STREAK

lowa finished the 2020 season with six straight wins and opened the 2021 season with six consecutive wins. The Hawkeyes have outscored their last 12 opponents, 403-161, averaging 33.6 points per game offensively and allowing 13.4 ppg during the winning streak.

lowa has won 12 straight for the first time since opening the 2015 season with 12 straight wins. lowa reached the Big Ten Championship game that season and accepted an invitation to the 2016 Rose Bowl game. The 12-game winning streak ranks fourth all-time in school history (20, 1920-23; 14, 1899-00; 13, 2008-09).

lowa has won nine straight games against Big Ten opponents (2020-21) for the second time in program history. Iowa won 10 straight from 2001-02.

HAWKEYES BATTING 6-FOR-6

Iowa opened the season with six straight wins for the third time in the Kirk Ferentz era. Iowa started 9-0 in 2009 and 12-0 in 2015.

PETRAS CONTINUES TO WIN

QB Spencer Petras has led Iowa to 12 consecutive wins. Petras is 194-324 with 2,226 passing yards during Iowa's 12-game winning streak. He has thrown 17 touchdowns and four interceptions over the last 12 games.

Petras improved to 12-2 as Iowa's starting quarterback, the best winning percentage by a starting quarterback in program history. Petras' 31.6 points per game (2020-21) is the highest average by a Hawkeye starting quarterback since Brad Banks (36.6, 2002).

Petras matched his career-high with three touchdown passes and set a career-high with two rushing touchdowns Week 5 at Maryland. He became the first lowa quarterback with multiple passing touchdowns and multiple rushing touchdowns in a game since Banks at Minnesota in 2002.

The Hawkeyes averaged 31.8 points per game in 2020, Petras' first year as starting quarterback. It marked Iowa's highest point per game total since 2002 (36.5). Iowa won its final six games in 2020, outscoring its opponents 214-83.

GOING THE OTHER WAY

lowa leads the country with 16 interceptions. The school record for interceptions in a season is 23 (1986, 1987, 2008). The Hawkeyes have 80 interceptions since 2017, more than any team in the country. Nine Hawkeyes have at least one interception this season. DB Riley Moss has four interceptions, a Big Ten best and tied for No. 1 in the country. Moss has two interceptions returned for a touchdown, both in Week 1.

lowa has 10 interceptions in its last two games, which ties Miami (2001) for second most over a two-game span over the lat 25 years. Mississippi State had 11 in 2002.

Six different Hawkeyes intercepted a pass in Iowa's 51-14 win at Maryland, tying a school record for most players with an interception in a single game (vs. Wisconsin in 1982). The six interceptions are the most in a game since Iowa had a school-record seven interceptions vs. Wisconsin in 1982.

lowa has turned 20 turnovers into 78 points in 2021. The Hawkeyes' defense has scored 20 points (3 TDs and 1 safety).

lowa has had at least one interception return for a touchdown in each of the last 14 seasons and 19 of the last 21. The Hawkeyes ranked third in the Big Ten with 11 interceptions in eight games in 2020.

HAWKEYE HISTORY

Iowa has played 1,275 games since beginning football in 1889. Iowa's overall record is 672-562-39 (.542). That includes a 418-223-16 (.647) record in home games, a 253-339-23 (.428) record in games away from Iowa City, a 344-383-25 (.473) mark in Big Ten games and a 302-188-15 (.610) record in Kinnick Stadium.



@HawkeyeFootball vs. Purdue

HEAD COACH KIRK FERENTZ

Kirk Ferentz (pronounced FAIR-rintz, rhymes with parents) is in his 23rd season as Moon Family Head Football Coach at Iowa. He is the dean of NCAA Division I football coaches and is Iowa's all-time winningest coach, surpassing Hayden Fry in 2019. His contract runs through the 2025 season.

- Named Big Ten Coach of the Year four times in his career (2002, 2004, 2009, 2015). Only Michigan's Bo Schembechler (6) has more conference coach of the year awards.
- Guided lowa to Big Ten titles in 2002 and 2004, and the Big Ten West Division title in 2015.
- Named Woody Hayes, Eddie Robinson, and Bobby Dodd Coach of the Year in 2015. Was a finalist for the Maxwell Football Club, Paul "Bear" Bryant Coach of the Year award.
- Ferentz is fourth all-time with 174 overall wins as a member of the Big Ten. He has 106 Big Ten wins, which ranks fourth all-time.
- Named the 2002 Associated Press and Walter Camp National Coach of the Year and AFCA Regional Coach of the Year.
- Iowa has made two BCS bowl appearances, including a 24-14 win in the 2010 FedEx Orange Bowl, and one CFP Bowl (2016).
- Iowa has played in 11 January bowl games with five January bowl victories (2004 Outback Bowl, 2005 Capital One Bowl, 2009 Outback Bowl, 2010 FedEx Orange Bowl, 2019 Outback Bowl).
- Iowa has posted a 165-85 (.660) overall mark and a 102-63 (.618) Big Ten record since 2001. Ferentz has placed in the top one-half of the conference 14 times, including Big Ten titles in 2002 and 2004, a second-place finish in 2009, and a West Division title in 2015.
- At lowa, Ferentz holds an overall record of 174-106 (.621) and a 106-77 (.579) mark in Big Ten games. He is lowa's all-time winningest football coach with 174 wins. In 26 seasons as a college head coach, he holds a career mark of 186-127 (.594).
- The only Division I head coach to coach three sons at the same college. Brian, an assistant coach since 2012 and Iowa's offensive coordinator, was a Hawkeye letterman from 2003-05. James was a three-year starter on the Hawkeye offensive line before graduating in May, 2013. Steven was a senior offensive lineman in 2016.

FERENTZ COACHING RECORD AT IOWA (23rd year)

YEAR	OVERALL	(PCT)	BIG TEN	(PCT)	BOWL
2021	6-0	1.000	3-0	1.000	
2020	6-2	.750	6-2	.750	Music City
2019	10-3	.769	6-3	.667	Holiday
2018	9-4	.692	5-4	.556	Outback
2017	8-5	.615	4-5	.444	Pinstripe
2016	8-5	.615	6-3	.667	Outback
2015	12-2	.857	8-0	1.000	Rose
2014	7-6	.538	4-4	.500	TaxSlayer
2013	8-5	.615	5-3	.625	Outback
2012	4-8	.333	2-6	.250	
2011	7-6	.538	4-4	.500	Insight
2010	8-5	.615	4-4	.500	Insight
2009	11-2	.846	6-2	.750	Orange
2008	9-4	.692	5-3	.625	Outback
2007	6-6	.500	4-4	.500	
2006	6-7	.462	2-6	.250	Alamo
2005	7-5	.583	5-3	.625	Outback
2004	10-2	.833	7-1	.875	Capital One
2003	10-3	.769	5-3	.625	Outback
2002	11-2	.846	8-0	1.000	Orange
2001	7-5	.583	4-4	.500	Alamo
2000	3-9	.250	3-5	.375	
<u>1999</u>	1-10	.091	0-8	.000	
Overall	174-106	.621	106-77	.579	

FERENTZ AMONG BIG TEN'S BEST

Moon Family Head Football Coach Kirk Ferentz has 106 Big Ten wins as Iowa's head coach, the fourth most of any coach in Big Ten Conference history. The Hawkeyes defeated Penn State, 41-21, on Nov. 21, 2020, to earn Ferentz's 100th conference win.

Ferentz's 174 wins in all games coached as a member of the Big Ten Conference rank fourth all-time in league history. He is one of five coaches in Big Ten Conference history to win at least 150 games as a member of the Big Ten Conference. The top five include Woody Hayes (202), Amos Alonzo Stagg (199), Bo Schembechler (194), Ferentz (174) and Joe Paterno (162).

Ferentz (174-106) became Iowa's all-time winningest coach on Sept. 1, 2018. The Hawkeyes defeated Northern Illinois, 33-7. It was Ferentz's 144th win as Iowa's head coach, one more than his predecessor, Hayden Fry (143-89-6). Fry coached Iowa for 20 years (1979-98). Ferentz is in his 23rd season in 2021.

Both Ferentz (174, 106) and Fry (143, 96) rank in the top 10 in overall wins and Big Ten wins. Only lowa and Michigan have two coaches ranked in the top 10 of both win categories (Bo Schembechler 194, 143; and Lloyd Carr 122, 81).

Iowa is the only school in the country to have just two head football coaches since 1979.

FERENTZ TOPS IN LONGEVITY

Kirk Ferentz is in his 23rd season as Iowa's head football coach in 2021. He is the longest tenured active head coach in college football. Ferentz was named Iowa head coach on Dec. 2, 1998. Gary Patterson of TCU is No. 2 in coaching tenure. Patterson's first year with the Horned Frogs was 2001. Among Big Ten coaches, only Pat Fitzgerald (2006) has been at his current school for 10 seasons or more. Iowa is the only school to have just two head football coaches since 1979.

Defensive coordinator Phil Parker is in his 23rd season on lowa's staff, his 10th as defensive coordinator. He is the longest tenured defensive coordinator in FBS.

Quarterbacks coach Ken O'Keefe was on Ferentz's original coaching staff before he left for the NFL following the 2011 season. He returned to Iowa in 2017 to coach Iowa's quarterbacks.

Ferentz is the only Division I coach to coach three sons. Brian Ferentz, a former Hawkeye letterman and captain (2003-05), is in his 10th season on Iowa's coaching staff. James Ferentz was a three-year starter on the Hawkeye offensive line and a team captain before graduating in 2013. Steven was an offensive lineman and letterwinner in 2015 and 2016.

HAWKEYES ON HOMECOMING

lowa owns a 60-43-5 (.579) record in 108 Homecoming games. Iowa has won eight of its last 10 Homecoming games.

lowa is 20-5 on Homecoming since 1995, and 16-4 since 2000, including winning seven in a row from 2000-06. The Hawkeyes are 16-5 in Homecoming contests under Kirk Ferentz.

There was no Homecoming contest in 2020 due to the COVID-19 pandemic.





OVERALL WINS (all games played as member of B1G)

	Coach, Team	Wins	Seasons	Years
1.	Woody Hayes, OSU	205	28	1951-78
2.	Amos Alonzo Stagg, CHI	199	37	1896-32
3.	Bo Schembechler, MICH	194	21	1969-89
4.	Kirk Ferentz, IOWA	174	22	1999-pr.
5.	Joe Paterno, PSU	162	19	1993-11
6.	Hayden Fry, IOWA	143	20	1979-98
7.	Henry Williams, MINN	136	22	1900-21
8.	Robert Zuppke, ILL	131	29	1913-41
9.	Lloyd Carr, MICH	122	13	1995-07
10.	Barry Alvarez, WIS	119	18	1990-05

BIG TEN CONFERENCE WINS

	Coach, Team	Wins	Seasons	Years
1.	Woody Hayes, OSU	153	28	1951-78
2.	Bo Schembechler, MICH	143	21	1969-89
3.	Amos Alonzo Stagg, CHI	115	37	1896-32
4.	Kirk Ferentz, IOWA	106	22	1999-pr.
5.	Hayden Fry, IOWA	96	20	1979-98
6.	Joe Paterno, PSU	95	19	1993-11
7.	Lloyd Carr, MICH	81	13	1995-07
8.	Robert Zuppke, ILL	76	29	1913-41
9.	Duffy Daugherty, MSU	72	19	1954-72
10.	John Cooper	70	13	1988-00

HAWKEYES UNDER FERENTZ

Overall 174-106 vs. ranked teams 33-46 vs. unranked teams 140-60 vs. Big Ten teams 106-78 vs. Big Ten teams (home) 59-30
vs. Big Ten teams (away)47-47 vs. Big Ten teams (neutral)0-1 When rushing for 150 yards or more107-18 When rushing for 200 yards or more69-6
When passing for 250 yards or more48-26 When passing for 300 yards or more16-8 When Iowa player rushes for 100 yards96-25
When opponent has 100-yard rusher23-48 When opponent has 300-yard passer18-13 When scoring 30 points or more
When opponent scores 25 points or more19-62 When holding opponent to 10 pts or less68-2 When Iowa scores first133-36
When Iowa leads at halftime140-28 When Iowa trails at halftime
When Iowa leads after 3 quarters
Games decided by 10 points or less
When opponent has a positive turnover margin23-55 When the turnover margin is equal40-24 When returning a punt/kickoff for a score13-6 Overtime games
When temperature is over 90 degrees5-4 When raining:15-9

IN THE RANKINGS

The Hawkeyes are ranked No. 2 in the AP and Coaches polls, their highest ranking since Nov. 26, 1985 (#2). Iowa spent five weeks ranked No. 1 in 1985.

Iowa has three wins this season over ranked opponents (vs. #17 Indiana, 34-6; at #9 Iowa State, 27-17; vs. #4 Penn State, 23-20) and has won six straight against ranked opponents overall. Only Alabama (9) has more consecutive wins over ranked opponents. Iowa, Georgia and Alabama are the only teams with three wins this season against ranked opponents.

The Hawkeyes' six straight wins against ranked opponents dates back to 2019. The last time lowa won six straight against ranked opponents was a six-game stretch in 1960.

Iowa opened the 2021 season ranked 18th in the AP Poll. It marked the third straight season Iowa was ranked in the AP top 25 preseason poll and its highest preseason appearance since being ranked 17th in 2016.

Iowa's first two opponents were ranked in the AP Top 25 (No. 17 Indiana, No. 9 Iowa State). It marked the fourth time in program history the Hawkeyes have opened a season against consecutive opponents ranked in the AP Top 25 (1960, 1973, 1974). The Hawkeyes started 2-0 in 1960, 1-1 in 1974 and 0-2 in 1973.

lowa has been ranked in the AP Top 25 at least once in each of the last seven seasons, the third-longest streak in school history. Iowa finished the 2020 season ranked 15th in the coaches poll and 16th in the AP poll. It marked the 26th time in program history that Iowa finished the season ranked in the top 25. Iowa has finished ranked 15th or better in the AP poll six times in 22 completed seasons under head coach Kirk Ferentz.

These are Iowa's most recent wins versus nationally-ranked opponents:

Home:	23-20 over #4 Penn State 10/9/21
	34-6 over #17 Indiana 9/4/21
	28-7 over #25 Wisconsin 12/12/20
Road:	27-17 over #9 Iowa State, 9/11/21
	40-10 over #20 Northwestern, 10/17/15
	10-6 over #18 Wisconsin, 10/3/15
Neutral:	49-24 over #22 USC, Holiday Bowl, 12/27/19
	27-22 over #18 Mississippi State, Outback Bowl, 1/1/19
	27-24 over #12 Missouri, Insight Bowl, 12/28/10

THAT'S NOT A PUNT ... THAT'S A PUNT

Melbourne, Australia, native Tory Taylor ranks fifth in the Big Ten averaging 46.6 yards per punt. Taylor has 12 punts of 50 or more yards, including a career-long 69-yard punt at Iowa State in Week 2. Twenty of his punts have been downed inside the 20 this season. Iowa's Week 2 punting average of 51.1 ranks No. 3 all-time in the Ferentz era and its Week 1 punting average of 49.5 ranks No. 7 in the Ferentz era.

Iowa has owned the field position battle in all six games. The Hawkeyes averaged 20plus yards better in field position three times (+20 vs. Penn State; +22 at Maryland; +22 at Iowa State

Taylor was Big Ten Co-Special Teams Player of the Week following Iowa's win at Iowa State. He averaged 51.1 yards on eight punts. Five of his punts were downed inside the 20, while Iowa State had just one punt return.

In Iowa's 23-20 win over No. 4 Penn State, Taylor punted nine times, dropping six inside the 20, five inside the 10 and three punts inside the five.

In 2020, Taylor was named Eddleman-Fields Big Ten Punter of the Year and first-team All-Big Ten by the coaches, media and Associated Press. He ranked third in the Big Ten and 19th in the country averaging 44.1 yards per punt. The freshman downed 18 of his 40 punts inside the 20. Only six of Taylor's 32 punts were returned (31 yards). Iowa ranked fifth nationally and No. 1 in the Big Ten in net punting (42.9).

Taylor is on the Ray Guy Award Preseason Watch List and is a preseason first-team All-America honoree by The Athletic. He was one of 10 semifinalists for the Ray Guy Award and was named a first-team Freshman All-American by the FWAA in 2020.



IOWA CAREER RUSHING YARDS					
	Name	Att-Yards	Years		
1.	Sedrick Shaw	836-4,156	1993-96		
2.	Ladell Betts	831-3,686	1998-01		
3.	Albert Young	660-3,173	2004-07		
4.	Tavian Banks	505-2,977	1994-97		
===		==========			
8.	Tony Stewart	532-2,562	1987-90		
9.	Owen Gill	489-2556	1981-84		
10.	Ronnie Harmon	443-2,271	1982-85		
11.	Shonn Greene	376-2,228	2005-06, 08		
12.	Eddie Phillips	465-2,177	1980-83		
13.	Dennis Mosley	458-2,133	1976-79		
14.	Jordan Canzeri	390-2,073	2011-15		
15.	Marcus Coker	395-2,006	2010-11		
16	Levi Mitchell	425-1,927	1969-71		
17.	Tyler Goodson	401-1,918	2019-Pres		

NCAA INTERCEPTION LEADERS SINCE 2017

	5INCL 2017				
	Name	<u>Ints</u>	<u>TDs</u>		
1.	IOWA	80	10		
2.	App State	69	7		
	Alabama	69	11		
4.	Oregon	66	9		
5.	Florida Atlantic	65	1		
6.	Clemson	64	7		
7.	Troy	63	8		
8.	LSU	62	5		
9.	Lousiana Tech	61	15		
	Boston College	61	6		

IOWA CAREER PASSING YARDS

	Name	Yards	Years
1.	Chuck Long	10,461	1981-85
	0	,	
2.	Nate Stanley	8,302	2016-19
3.	Drew Tate	8,292	2003-06
4.	Ricky Stanzi	7,377	2007-10
5.	Chuck Hartlieb	6,934	1986-88
6.	Matt Rodgers	6,725	1988-91
7.	Matt Sherman	6,399	1994-97
8.	James Vandenberg	5,786	2009-12
9.	C.J. Beathard	5,562	2013-16
10.	Jake Rudock	4,819	2012-14
11.	Kyle McCann	4,349	1998-01
12.	Gary Snook	3,738	1963-65
13.	Brad Banks	3,155	2001-02
14.	Larry Lawrence	2,987	1968-69
15.	Jake Christensen	2,950	2006-08
16.	Paul Burmeister	2,943	1990-93
17.	Spencer Petras	2,732	2020-pr.

GOODSON LEADS GROUND GAME

RB Tyler Goodson leads Iowa's rushing attack with 518 yards on 124 attempts. His five rushing touchdowns rank seventh in the Big Ten.

He rushed 22 times for a career-high 153 yards and a career-high three touchdowns Week 3 against Kent State. It was the third-multi-touchdown game of his career. The 100-yard rushing game was the sixth of his career. Against Kent State, Goodson became the fifth Iowa player (sixth instance as Akrum Wadley did it twice) in the Ferentz era to rush for 150-plus yards and 3-plus touchdowns in a game (LeShun Daniels 2015, Shonn Greene 2008, Akrum Wadley 2015, 2017, Mark Weisman 2012). His third touchdown rush against Kent State pushed him over 100 career points scored (104). He now has 110 points.

Goodson has 11 rushing touchdowns in the last 12 games. He is averaging 96.9 yards per game (4.9 per carry) during Iowa's 12-game winning streak. He had his first career receiving touchdown Week 5 at Maryland, a career-long 67-yard reception.

Goodson led the Hawkeyes and ranked third in the Big Ten with 762 rushing yards in 2020. Goodson had seven rushing touchdowns, tied for fourth in the Big Ten. He was named first-team All-Big Ten by coaches, media and Associated Press in 2020.

Goodson led Iowa in rushing attempts (143) and rushing yards (762) in 2020. He tied for the team lead with seven rushing touchdowns (15, 3, 9, 7, 1, 10, 80). He has 1,918 career rushing yards (17th all-time). He is 82 yards shy of becoming the 16th player in program history to rush for 2,000 yards in a career.

In Iowa's 23-19 win against No. 7 Minnesota in 2019, Goodson became the first true freshman to start at running back under Ferentz since 2012 (Greg Garmon). He was also the first true freshman to lead the team in single-season rushing in 2019 (638 yards).

FRESH LEGS

Two true freshmen made their first career starts Week 4 against Colorado State. OL Connor Colby started at RG. WR Keagan Johnson started at wide receiver. Colby was the first true freshman offensive lineman to start since Tristan Wirfs in 2017. Johnson was the first true freshman wide receiver to start since Ihmir Smith-Marsette in 2017.

CELEBRATING #300

The Hawkeyes' 30-7 win against Kent State on Sept. 18 was their 300th win at Kinnick Stadium since the stadium opened in 1929. The first game played at Kinnick Stadium was Oct. 5, 1929, a 46-0 Hawkeye win against Monmouth. Iowa's 100th win at Kinnick was a 31-19 victory over Arizona on Oct. 4, 1969. The 200th win at Kinnick Stadium was a 44-19 victory against Miami, Ohio, on Sept. 8, 2001. Iowa became the seventh Big Ten school to celebrate at least 300 wins in its home stadium.

TROPHY COLLECTION

The Hawkeyes are 23-4 in their last 27 trophy games (includes bowl games) and 20-4 in their last 24 rivalry trophy games (Iowa State, Minnesota, Nebraska, Wisconsin). Iowa is undefeated in its last three bowl appearances. Iowa defeated Boston College, 27-20, at the 2017 Pinstripe Bowl; No. 18 Mississippi State, 27-22, at the 2019 Outback Bowl; and No. 22 USC, 49-24, at the 2019 Holiday Bowl. Iowa's 2020 Music City Bowl game was canceled.

Iowa has four rivalry games on it schedule in 2021. The Hawkeyes defeated No. 9 Iowa State, 27-17, to win the Iowa Corn Cy-Hawk Series on Sept. 11.

Iowa defends the Heartland Trophy Oct. 30 at Wisconsin, Floyd of Rosedale Nov. 13 against Minnesota at Kinnick Stadium, and the Heroes Trophy Nov. 26 at Nebraska. Iowa has won six straight against The Cyclones, Gophers and Huskers.

Trophy	Opponent	Date	Result	Streak
Cy-Hawk	at Iowa State	9/11	W, 27-17	lowa-6
Floyd of Rosedale	vs. Minnesota	11/13		lowa-6
Heroes	vs. Nebraska	11/26		lowa-6
Heartland	at Wisconsin	10/30		lowa-1



HAWKEYE FOOTBALL BY THE NUMBERS

- 174 Ferentz's career wins as Iowa's Iowa's all-time winningest football coach
- 100 Ferentz became the 12th coach to win 100 games at a Big Ten school (at MSU, 19-16 20T, 10/13/12)
- 79 NFL Draft picks under Kirk Ferentz
- 62 Calvin Jones' retired number, one of two in school history
- 55 Hawkeyes who have played
- in the Super Bowl
- **33** Bowl games (17-15-1)
- 30 All-America honors under Ferentz29 Players have combined to earn
- Academic All-America honors 27 Consensus All-Americans
- (12 under Kirk Ferentz)
- 26 Times finished a season ranked24 Heisman Trophy winner (1939)
- Nile Kinnick's retired number
- 20 First or second round NFL draft picks under Kirk Ferentz
- 17 CFB Hall of Famers
- 17 Bowl Wins
- **12** School record 12 wins in 2015
- 11 Big Ten Championships
- 10 Former players recognized on Kinnick Stadium Wall of Honor
- 9 Players under Ferentz who have won national awards
- 9 Bowl wins under Kirk Ferentz
- 5 National Championships (1921, 1922, 1956, 1958, 1960)
- 5 Five times finished the year ranked in top 10 over the past 14 seasons
- 5 Former Hawkeyes in Pro Football Hall of Fame
- 4 Kirk Ferentz has been named B1G Coach of the Year
- 3 Three times won 11 games or more under Kirk Ferentz (2002, 2009, 2015)

ON THE AVERAGE

DOWN	PLAYS	YARDS	AVG.		
First Down	176	696	3.9		
Second Down	141	759	5.4		
Third Down	88	441	5.0		
Fourth Down	5	9	1.8		
IOWA BY QUARTERS					
QUARTER	IOWA	OPF	ONENTS		
First	29		34		
Second	83		24		
Third	44		13		
Fourth	33		7		
OT	0		0		
POINTS OFF TURNOVERS					
	T/O Gaine	ed Pt	s Scored		
lowa	20		78		

5

MOSS EARNS WEEKLY CONFERENCE AND NATIONAL HONORS

DB Riley Moss was named Walter Camp FBS National Defensive Player of the Week and Big Ten Conference Defensive Player of the Week following No. 18 Iowa's 34-6 win over No. 17 Indiana on Sept. 4.

Moss became just the third player in school history to return two interceptions for touchdowns in a single game. He had a 30-yard interception return to give Iowa a 14-0 advantage in the opening minutes of the game. Moss collected his second touchdown in the final minutes of the second quarter, returning the theft 55 yards for the score. Moss added one solo tackle and two pass break-ups against the Hoosiers as the Hawkeye defense allowed just 233 yards total offense.

Moss has 10 career interceptions for 239 yards, including three touchdown returns. The 10 thefts tie for 11th in program history, while his 239 return yards rank second among Iowa's career leaders (Tyler Sash, 392 yards). The three touchdowns tie Desmond King and Tom Knight for the most in school history.

Moss is the sixth Hawkeye to earn the Walter Camp national award, which is in its 18th year of being presented on a weekly basis to one offensive and one defensive player. Previous Hawkeye honorees include linebacker Chad Greenway (2004), linebacker Mike Klinkenborg (2006), linebacker Josey Jewell (2017), defensive back Josh Jackson (2017) and quarterback Nate Stanley (2018). The weekly conference honor is the second of his career. He was named Big Ten Freshman of the Week in 2018 following a pair of interceptions at Minnesota.

TAYLOR NAMED B1G CO-SPECIAL TEAMS PLAYER OF THE WEEK

P Tory Taylor was named Big Ten Co-Special Teams Player of the Week following No. 10 Iowa's 27-17 win at No. 9 Iowa State on Sept. 11 in the Iowa Corn Cy-Hawk Series. He was also named to the Ray Guy Award's Ray's 8 list following Iowa's Week 2 and Week 6 victories. Taylor earned the Big Ten honors after playing a key role in Iowa's 27-17 win at Iowa State. He averaged 51.1 yards on eight punts, with a long of 69 yards. Five of his punts were downing inside the 20, while Iowa State had just one punt return.

The Big Ten Player of the Week honor is a career first for Taylor. He was named to the Ray Guy Award preseason Watch List in July after being named a semifinalist for the award in 2020. Taylor was the Eddleman-Fields Big Ten Conference Punter of the Year in 2020 while earning first-team All-Big Ten honors. He was named first-team Freshman All-America by the FWAA and second-team All-America by The Athletic.

TRUE FRESHMEN STARTERS SINCE 1999

Since 1999, Kirk Ferentz's first year as Iowa head coach, 30 true freshmen have started for the Hawkeyes.

2021 Connor Colby, OL (1 game) 2021 Keagan Johnson, WR (1 game)	2012 Greg Garmon, RB (1 game) 2011 Jordan Canzeri, RB (1 game)
2019 Tyler Goodson, RB (2 games) 2019 Dane Belton, DB (1 game) 2019 Jack Campbell, LB (1 game)	2010 Marcus Coker, RB (2 games) 2010 James Morris, LB (4 games)
2019 Sam LaPorta, TE (1 game)	2009 Brandon Wegher, RB (2 games)
2018 Riley Moss, CB (6 games) 2018 Julius Brents, CB (5 games)	2007 Bryan Bulaga, LG (5 games)
	2006 Dominique Douglas, WR (11 games)
2017 Matt Hankins, FS (2 games)	2006 A.J. Edds, LB (1 game)
2017 Ihmir Smith-Marsette, WR (3 games)	
2017 Tristan Wirfs, OL (7 RT, 1 LT)	2003 Mike Jones, LG (7 games) 2003 Champ Davis, FB (1 game)
2016 Manny Rugamba, CB (3 games)	
	2000 Benny Sapp, CB (8 games)
2015 Jerminic Smith, WR (2 games)	2000 Bob Sanders, SS (4 games)
2015 James Daniels, LG (2 games)	2000 Jonathan Babineaux, FB (3 games)
2013 Matt VandeBerg, WR (2 games) 2013 Desmond King, CB (12 games)	1999 Fred Barr, LB (6 games)



Opponents

14

NATIONAL RANKINGS

AP Poll	aches Poll				
Oct. 10	Oct	. 10			
1. Georgia	1.				
2. IOWA	2.				
Cincinnati		Oklahoma			
4. Oklahoma		Cincinnati			
5. Alabama	-	Alabama			
6. Ohio State	6.	Ohio State			
7. Penn State	7.	Michigan			
8. Michigan	8.	Penn State			
9. Oregon	9.	Michigan State			
10. Michigan Sta	ate 10.	Oregon			
11. Kentucky	11.	Kentucky			
12. Oklahoma S	tate 12.	Oklahoma State			
13. Ole Miss	13.	Notre Dame			
14. Notre Dame	14.	Ole Miss			
15. Coastal Caro	lina 15.	Coastal Carolina			
16. Wake Forest	16.	Wake Forest			
17. Arkansas	17.	Florida			
18. Arizona Stat	e 18.	Texas A&M			
19. BYU	19.	Arkansas			
20. Florida	20.	BYU			
21. Texas A&M	21.	NC State			
22. NC State	22.	Arizona State			
23. SMU	23.	SMU			
24. San Diego St	ate 24.	San Diego State			
25. Texas	25.	Clemson			

HAWKEYES IN THE POLLS

Date	AP	СР	S16	CFP
Pre.	18	18	RV	
9/7	10	12	13	
9/12	5	7	6	
9/19	5	6	5	
9/26	5	5	4	
10/3	3	3	3	
10/10	2	2	2	

IOWA IN OVERTIME

lowa holds a 7-5 record in overtime games. Iowa won its first overtime contest, defeating Penn State 26-23 on Nov. 4, 2000, in State College, Pa. The Hawkeyes are 3-4 in single overtime, 3-0 in double overtime and 1-1 in triple overtime. Iowa is 2-2 in overtime in Kinnick Stadium and 5-3 in overtime road games. Following are Iowa's overtime games:

Date	Result	OT's	Opponent
11/4/00	W, 26-23	Double	at Penn State
9/28/02	W. 42-35	Single	at Penn State
10/22/05	L, 20-23	Single	vs. Michigan
9/09/06	W, 20-13	Triple	at Syracuse
10/27/07	W, 34-27	Double	vs. Michigan St.
11/14/09	L, 24-27	Single	at Ohio State
9/10/11	L, 41-44	Triple	at Iowa State
10/13/12	W, 19-16	Double	at Michigan St.
10/26/13	W, 17-10	Single	vs. Northwestern
11/28/14	L, 34-37	Single	vs. Nebraska
9/9/17	W, 44-41	Single	at Iowa State
10/21/17	L, 10-17	Single	at Northwestern

CAMPBELL NAMED B1G DEFENSIVE PLAYER OF THE WEEK

LB Jack Campbell was named Big Ten Defensive Player of the Week following No. 5 Iowa's 24-14 win over Colorado State on Sept. 25. He was also named the Bronko Nagurski national Defensive Player of the Week.

Campbell led Iowa's defensive effort in the 24-14 win over Colorado State as the Hawkeyes rallied from a 14-7 halftime deficit. Campbell recovered a Colorado State fumble at the sixyard line in the third quarter, which led to Iowa scoring on the next play to tie the contest, 14-14.

Campbell recorded a career-high 18 tackles against Colorado State. He had seven solo tackles and 11 assists and added three pass break-ups to go with his second fumble recovery of the season (touchdown at Iowa State).

The Big Ten weekly honor is the first of Campbell's career.

HANKINS NAMED B1G DEFENSIVE PLAYER OF THE WEEK

DB Matt Hankins was named Big Ten Co-Defensive Player of the Week following No. 3 Iowa's 23-20 win over No. 4 Penn State on Oct. 9.

Hankins was credited with five tackles in Iowa's win over Penn State, including three solo stops and two assists, along with Iowa's fourth and final interception of the day. Hankins was credited with a solo tackle on a Penn State fourth-and-three attempt with 3:39 remaining, stopping a PSU drive that reached the Iowa 45-yardline.

Hankins then stopped Penn State's next possession with an interception on fourth down, his third of the season. Hankins had two interceptions earlier this season in Iowa's 27-17 win at No. 9 Iowa State.

The Big Ten weekly honor is the first of Hankins' career.

NONCONFERENCE, NO PROBLEM

lowa has won 15 straight non-conference games, including 12 regular season nonconference victories and three bowl wins. The nonconference win streak is the longest in the country. Iowa's last nonconference loss was at the 2017 Outback Bowl (Florida, 30-3).

IOWA PLAYER COUNCIL GROUP

The University of Iowa football program's 2021 Player Council includes 16 student-athlete -- six seniors and 10 juniors.

The purpose of the group is to assist in formulating policies and being involved in team decision-making throughout the year. Players were selected following coaching staff and player input.

The 2021 group consists of seniors Matt Hankins, Ivory Kelly-Martin, Jack Koerner, Kyler Schott, Caleb Shudak and Zach VanValkenburg, and juniors Dane Belton, Seth Benson, Jack Campbell, Joe Evans, Tyler Goodson, Sam LaPorta, Tyler Linderbaum, Kaevon Merriweather, Spencer Petras, and Tyrone Tracy, Jr.

DATE	OPPONENT	ATT	YDS	TDs	LONG
1/29/19	at Nebraska	13	116	1	55
1/7/20	Michigan State	14	113	2	71
1/13/20	at Minnesota	20	142	2	45
1/27/20	Nebraska	30	111	0	13
12/12/20	Wisconsin	11	106	1	80
)/18/21	Kent State	22	153	3	46
NR TYRONE	TRACY (1)				



3-24

13-45

0-24

23-48

L

L

L

L

2021 STATISTICAL COMPARISON

	IOWA	PURDUE
Scoring Average	31.5	23.6
Scoring Defense	13.0	15.4
Rushing Yards	123.3	89.4
Passing Yards	194.2	325.4
Total Offense	317.5	414.8
Rushing Defense	90.3	124.4
Passing Defense	183.7	175.2
Total Defense	274.0	299.6
Punt Return Average	10.7	6.6
KO Return Average	24.9	13.8
Turnover Margin	+15	-5

	10/21/10	vv	24-0	11/05/75	L	23-40
	10/21/21	W	13-6	11/02/74	L	14-38
PRONUNCIATION GUIDE	*10/28/22	W	56-0	11/15/75	L	18-19
Head Coach Kirk Ferentz FAIR-ints	*10/13/23	W	7-0	*11/13/76	L	0-21
Assistant Coach Brian Ferentz FAIR-ints	11/16/29	L	0-7	10/22/77	L	21-34
96 Lucas Amaya Ah-MAY-ah						7-34
94 Yahya Black WHY-yay	*10/18/30	L	0-20	*10/28/78	L	
1 Aaron Blom BLOMB 14 Brody Brecht BRECK-t	11/14/31	L	0-22	*11/03/79	L	14-20
14 Brody BrechtBRECK-t	*11/12/32	L	0-18	11/08/80	L	13-58
15 Dallas Craddieth CRAD-ith 45 Deontae Craig dee-AUHN-tae 74 David Davidkov DAVID-cough	11/18/33	W	14-6	*11/07/81	W	33-7
74 David Davidkov	*11/10/34	L	6-13	11/06/82	L	7-16
17 Brenden Deasfernandesdee-EZ-fur-nan-dez	11/16/35	L	6-12	*10/15/83	W	31-14
3 Cooper DeJean DEE-jean	*11/14/36	L	0-13	10/13/84	W	40-3
56 Nick DeJongdee-YOUNG	11/16/37	L	0-13	11/16/85	W	27-24
67 Gennings Dunker Jennings	*10/29/38	T	0-0	*11/15/86	Ŵ	42-14
44 Luke Elkin L-kin						
44 Luke Elkin L-kin 69 Tyler Endres AUN-drez 52 Asher Fahey FAY-hee	11/04/39	W	4-0	*10/24/87	W	38-14
52 Asher Fahey FAY-hee	*11/02/40	L	6-21	10/22/88	W	31-7
90 Ryan Gersonde gir-SAUN-day	10/25/41	L	6-7	11/18/89	W	24-0
41 Jaden Harrell HAIR-uhl 27 Jermari Harris jir-MAR-ee	*10/31/42	W	13-7	*11/17/90	W	38-9
27 Jerman Harris Jir-MAR-ee	10/23/43	L	7-28	10/25/91	W	31-21
20 Deavin Hilson DEV-in 48 Ethan Hurkett HERK-it	*10/21/44	L	7-26	*10/24/92	L	16-27
28 Jack Koerner KERN-ir	10/13/45			*10/30/93	W	26-17
28 Jack Koerner KERN-ir 86 Tommy Kujawa KOO-yah-vuh		L	0-40			
5 Joey Labas LAY-bus	*9/28/46	W	16-0	10/29/94	Т	21-21
85 Luke Lachey luh-SHAY	11/01/47	L	0-21	*11/01/97	W	35-17
5 Joey Labas LAY-bus 85 Luke Lachey luh-SHAY 49 Andrew Lentsch LENT-sch	*10/16/48	L	13-20	10/31/98	L	14-36
59 Griffin Liddlelittle 42 Denin Limourisluh-MORE-us	10/01/49	W	21-7	10/6/01	L	14-23
42 Denin Limouris luh-MORE-us	*10/21/50	W	33-21	*10/5/02	W	31-28
48 Max Llewellyn lou-WELL-un	10/06/51	L	30-34	11/8/03	L	14-27
13 Henry Marchese mar-CASE 14 Quavon Matthews QWAY-vohn	10/11/52	L	14-41	*11/6/04	Ŵ	23-21
26 Kaevon MerriweatherKAY-vohn						
80 Josiah Miamen me-AUH-mun	11/07/53	W	26-0	10/8/05	W	34-17
53 Michael Myslinskimiss-LIN-ski	11/6/54	W	25-14	*10/7/06	W	47-17
8 Alex Padilla puh-DEE-ah	*10/15/55	Т	20-20	10/20/07	L	6-31
8 Alex Padillapuh-DEE-ah 40 Turner Pallissard PAL-is-ard	10/27/56	W	21-20	*11/15/08	W	22-17
82 Johnny Pascuzzipa-SKEW-zee	10/24/59	L	7-14	11/19/11	W	31-21
7 Spencer Petras PEE-tris	*10/22/60	Ŵ	21-14	*11/10/12	L	24-27
38 Monte Pottebaum POT-uh-bomb	10/28/61	L	0-9	11/9/13	W	38-14
89 Nico Ragaini ruh-GAIN-ee						
64 Kyler SchottSHOT 48 Bryce SchulteSHUL-tee	*10/27/62	L	3-26	9/27/14	W	24-10
48 Bryce SchulteSHUL-tee	10/26/63	L	0-14	*11/21/15	W	40-20
30 Quinn SchulteSHUL-tee 43 Karson ShararSHIRE	*10/24/64	L	14-19	10/15/16	W	49-35
40 Josef SmithJOSEPH	*10/09/65	L	14-17	*11/18/17	L	15-24
84 Austin SpiewakSPEE-wack	10/08/66	L	0-35	11/3/18	L	36-38
25 Kelby Telander TEA-land-ir	*10/28/67	L	22-41	*10/19/19	Ŵ	26-20
42 Zach Twedt tweet			15-44			
18 Diante Vines dee-AUHN-tae	10/26/68	L		10/24/20	L	20-24
17 Wyatt Wegener WEG-uh-nur	10/18/69	L	31-35			
86 Jameson Witte WHIT-ee	* at Iowa Ci	ty				
87 Elijah YelvertonYELL-vir-ton						

THE SERIES

*10/22/10

11/11/11

11/06/15

*10/21/16

W

W

L

W

16-0

11-0

13-19

24-6

Purdue holds a 49-39-3 advantage in the series that began with a 16-0 lowa win in 1910. Purdue has won three of the last four, but Iowa has won 10 of the last 15, including Purdue's most recent trip to Iowa City in 2019, which was also on Homecoming. The Hawkeyes are 22-20-2 all-time in games played in Iowa City.

Iowa and the Boilermakers battled to a 21-21 tie at West Lafayette in 1994. That game marks the last tie game for Iowa before the college football tie-breaker system was put in place. Here are the series results:

*10/17/70

10/02/71

*10/07/72

*11/03/73



HAWKEYES IN THE NFL

Iowa football players have a long tradition of being well prepared for professional football following their college playing careers. Since 2010, 46 Hawkeyes have been selected in the NFL Draft. Today, 39 Hawkeyes are on NFL rosters (as of Oct. 3).



Cole Banwart, New York Giants C.J. Beathard, Jacksonville Jaguars Shaun Beyer, Denver Broncos Austin Blythe, Kansas City Chiefs Ike Boettger, Buffalo Bills Bryan Bulaga, Los Angeles Chargers James Daniels, Chicago Bears Mike Daniels, Cincinnati Bengals Carl Davis, New Englad Patriots A.J. Epenesa, Buffalo Bills Noah Fant, Denver Broncos Chauncey Golston, Dallas Cowboys Jack Heflin, Green Bay Packers Parker Hesse. Atlanta Falcons Anthony Hitchens, Kansas City Chiefs T.J. Hockenson, Detroit Lions Amani Hooker, Tennessee Titans Micah Hyde, Buffalo Bills Alaric "AJ" Jackson, Los Angeles Rams Josh Jackson, New York Giants Josey Jewell, Denver Broncos Jaleel Johnson, Houston Texans Desmond King, Houston Texans Christian Kirksey, Houston Texans George Kittle, San Francisco 49ers Casey Kreiter, New York Giants Anthony Nelson, Tampa Bay Buccaneers Matt Nelson, Detroit Lions Ben Niemann, Kansas City Chiefs Nick Niemann, Los Angeles Chargers Daviyon Nixon, Carolina Panthers Michael Ojemudia, Denver Broncos Riley Reiff, Cinncinatti Bengals Mekhi Sargent, Tennessee Titans Brandon Scherff, Washington Football Team Brandon Smith, Dallas Cowboys Ihmir Smith-Marsette, Minnesota Vikings Geno Stone. Baltimore Ravens Barrington Wade, Denver Broncos Kristian Welch, Baltimore Ravens Tristan Wirfs, Tampa Bay Buccaneers

CAPTAINS BY WEEK

IND: Hankins, Koerner, Linderbaum, Petras ISU: Hankins, Koerner, Linderbaum, Petras KSU: Hankins, Kelly-Martin, Koerner, Linderbaum, Petras CSU: Hankins, Koerner, Linderbaum, Petras UMD: Campbell, Hankins, Koerner, Linderbaum PSU: Hankins, Koerner, Linderbaum, Petras PUR: WIS: NU: MINN: ILL:

IOWA FOOTBALL AND THE NFL

- The Hawkeyes have had 199 former players in the NFL since 1999, Kirk Ferentz's first year as head coach (79 draft picks/120 free agents).
- Iowa football is tied for sixth in the nation with 34 active players on NFL rosters to start the 2021 season.
- Iowa and Florida lead all schools with five offensive tackles currently active in the NFL.
- Iowa is tied with Miami, Florida, Notre Dame, Penn State and Stanford with the most tight ends active in the NFL (4).
- At least one Iowa Hawkeye has been selected in every NFL Draft since 1978 (44 consecutive years).
- TE T.J. Hockenson (eighth overall, Detroit) and TE Noah Fant (20th overall, Denver) became the first tight ends from the same school to be drafted in the first round of a single NFL Draft (2019).
- OL Brandon Scherff (Washington) was named first-team All-Pro in 2020. TE T.J. Hockenson was named to the 2020 Pro Bowl.
- OL Brandon Scherff (Washington) and TE George Kittle (San Francisco) were named to the 2020 Pro Bowl.
- TE George Kittle (San Francisco) was a first-team All-Pro in 2019. OL Marshal Yanda (Baltimore) was named second-team All-Pro that same season.
- DB Desmond King (Los Angeles Chargers), LS Casey Kreiter (Denver), TE George Kittle (San Francisco), and OL Marshal Yanda (Baltimore) were named All-Pro in 2018.
- Over the past 20 years, 163-of-188 (87 percent) of Iowa's senior starters have been drafted in the NFL or signed NFL free agent contracts.
- Over the past 14 years, Iowa has had 53 NFL Draft picks, the third most in the Big Ten -- Ohio State (83), Michigan (63), Wisconsin (52).
- Iowa has had seven first round picks in the last 11 NFL drafts -- OL Bryan Bulaga, 2010; DE Adrian Clayborn, 2011; OL Riley Reiff, 2012; OL Brandon Scherff, 2015, TE T.J. Hockenson, TE Noah Fant, 2019; OL Tristan Wirfs, 2020.
- Iowa had six players drafted in the 2012 NFL Draft, which tied for the most in the Big Ten and tied for fourth in the country.
- Former Hawkeye Marshal Yanda (Baltimore OL) was an eight-time Pro-Bowler (2011-16, 2018, 2019) and was named NFL All-Pro in 2011, 2012, 2014, 2015, 2016, 2018, 2019. He retired following the 2019 season.
- In NFL 2011 regular season statistics, former Hawkeye linebackers Chad Greenway (Minnesota) and Pat Angerer (Indianapolis) finished third and fourth, respectively, in tackles. Greenway was named to the Pro Bowl in 2012 and 2013.
- Three former Hawkeyes were involved in the 2012 Super Bowl. DB Tyler Sash played for the Super Bowl champion New York Giants, while LB Jeff Tarpinian was on the injured reserve roster of the New England Patriots. Former Iowa center Brian Ferentz, now is his 10th year on staff and fifth as Iowa's offensive coordinator, was New England's tight ends coach.
- Former Iowa DB Sean Considine and OL Marshal Yanda won Super Bowl rings with the 2012 Baltimore Ravens in the 2013 Super Bowl.
- Former Iowa LB James Morris (injured reserve) earned a Super Bowl ring with the New England Patriots in 2015. Former TE Tony Moeaki played for the Seattle Seahawks in the same game.
- Former center James Ferentz was a member of the 2016 Super Bowl champion Denver Broncos.
- Former DT Jonathan Babineaux played for the Atlanta Falcons in Super Bowl LI. Former DE Adrian Clayborn and former DB Charles Godfrey were on the Atlanta injured reserve roster.
- Former OL Cole Croston was on the New England Patriots roster in Super Bowl LII. Former C James Ferentz and WR Riley McCarron were on the Patriots practice squad.
- Former DL Adrian Clayborn (active), OL James Ferentz, WR Riley McCarron (injured reserve), and OL Cole Croston (practice squad) earned Super Bowl rings as members of the New England Patriots in Super Bowl LIII.
- Former LB Anthony Hitchens and LB Ben Niemann played for the Super Bowl champion



NFB:



20	021 IOWA STATIS	STICS		
CATEGORY Combined Kick Return Yds.	INDIVIDUAL Charlie Jones	<u>STAT</u> 406	BIG TEN 1	<u>NCAA</u> 5
Interceptions Per Game	Riley Moss	0.7	1	4
Total Interceptions	Riley Moss	4	1	1
Field Goals Per Game	Caleb Shudak	1.83	2	7
Fumbles Recovered	Jack Campbell	2	2	3
Field Goal Pct.	Caleb Shudak	0.917	3	17
Total Tackles Per Game Kickoff Return Avg.	Jack Campbell Charlie Jones	9.2 24.9	3 4	22 22
Passes Defended Per Game		1.2	4	30
Punt Return Avg.	Charlie Jones	10.7	4	15
Scoring Per Game	Caleb Shudak	9.2	4	27
Passing TDs	Spencer Petras	9	5	41
Punting Avg.	Tory Taylor	46.6 518	5 5	13 29
Rushing Yards Per Game Total Points Scored	Tyler Goodson Caleb Shudak	518	5 5	29 19
Passing Yards	Spencer Petras	1,138	6	64
Points Responsible For	Spencer Petras	72	6	41
Points Resp. For Per Gm.	Spencer Petras	12	6	44
Completions Per Game	Spencer Petras	17	7	60
Passing Yards Per Game	Spencer Petras	189.7	7	73
Rushing TDs Rushing Yards Per Game	Tyler Goodson Tyler Goodson	5 86.3	7 7	50 40
Passing Efficiency	Spencer Petras	132.9	8	72
Total Touchdowns	Tyler Goodson	6	8	53
All Purpose YPG	Tyler Goodson	113.33	9	46
Completion Percentage	Spencer Petras	0.607	9	66
Passing Yards per Comp.	Spencer Petras	11.16	9	84
Sacks Total Offense	Lukas Van Ness Spencer Petras	0.67 179.7	9 9	52 90
Yards per Pass Attempt	Spencer Petras	6.77	10	86
Rush Yards Per Carry	Tyler Goodson	4.18	11	109
Receptions Per Game	Sam LaPorta	3.8	14	145
Receiving TDs	Charlie Jones/Sam LaPorta	2	15	135
Yards per Reception	Nico Ragaini	13.67	16 19	175
Receiving Yards Receiving Yards Per Game	Sam LaPorta Sam LaPorta	271 45.2	20	167 199
Receiving larast er Garrie	Same	43.2	20	100
	CTAT			
CATEGORY (TEAM)	STAT	BIG TEN	1	NCAA
Interceptions Thrown	2	1	1	11
Interceptions Thrown Passes Intercepted			1	
Interceptions Thrown	2 16	1 1	1	11 1 4 3
Interceptions Thrown Passes Intercepted Scoring Defense Avg. Team Passing Efficiency Def. Turnover Margin Avg.	2 16 13 89.65 2.5	1 1 1 1	<u>.</u>	11 1 4 3 1
Interceptions Thrown Passes Intercepted Scoring Defense Avg. Team Passing Efficiency Def. Turnover Margin Avg. Turnovers Gained	2 16 13 89.65 2.5 20	1 1 1 1 1 1	<u>ı</u>	11 1 4 3 1
Interceptions Thrown Passes Intercepted Scoring Defense Avg. Team Passing Efficiency Def. Turnover Margin Avg. Turnovers Gained Winning Percentage	2 16 13 89.65 2.5 20 1.000	1 1 1 1 1 1	<u>.</u>	11 1 4 3 1 1 1
Interceptions Thrown Passes Intercepted Scoring Defense Avg. Team Passing Efficiency Def. Turnover Margin Avg. Turnovers Gained Winning Percentage Defensive TDs	2 16 13 89.65 2.5 20 1.000 3	1 1 1 1 1 1 2	<u>.</u>	11 1 4 3 1 1 2
Interceptions Thrown Passes Intercepted Scoring Defense Avg. Team Passing Efficiency Def. Turnover Margin Avg. Turnovers Gained Winning Percentage	2 16 13 89.65 2.5 20 1.000	1 1 1 1 1 2 2 2	1	11 1 4 3 1 1 1
Interceptions Thrown Passes Intercepted Scoring Defense Avg. Team Passing Efficiency Def. Turnover Margin Avg. Turnovers Gained Winning Percentage Defensive TDs Kickoff Return Avg.	2 16 13 89.65 2.5 20 1.000 3 24.89	1 1 1 1 1 2 2	1	11 4 3 1 1 2 29
Interceptions Thrown Passes Intercepted Scoring Defense Avg. Team Passing Efficiency Def. Turnover Margin Avg. Turnovers Gained Winning Percentage Defensive TDs Kickoff Return Avg. Punt Return Defense Total Defense Turnovers Lost	2 16 13 89.65 2.5 20 1.000 3 24.89 2.92 274 5	1 1 1 1 2 2 2 2 2	1	11 1 4 3 1 1 2 29 17 8 17
Interceptions Thrown Passes Intercepted Scoring Defense Avg. Team Passing Efficiency Def. Turnover Margin Avg. Turnovers Gained Winning Percentage Defensive TDs Kickoff Return Avg. Punt Return Defense Total Defense Turnovers Lost 4th Down Conversion Pct Def.	2 16 13 89.65 2.5 20 1.000 3 24.89 2.92 274 5 0.333	1 1 1 1 1 2 2 2 2 3	<u>.</u>	11 1 4 3 1 1 1 2 29 17 8 17 18
Interceptions Thrown Passes Intercepted Scoring Defense Avg. Team Passing Efficiency Def. Turnover Margin Avg. Turnovers Gained Winning Percentage Defensive TDs Kickoff Return Avg. Punt Return Defense Total Defense Turnovers Lost 4th Down Conversion Pct Def. Passing Yards Allowed	2 16 13 89.65 2.5 20 1.000 3 24.89 2.92 274 5 0.333 183.7	1 1 1 1 1 1 2 2 2 2 3 3	<u>.</u>	11 1 4 3 1 1 1 2 29 29 17 8 17 18 22
Interceptions Thrown Passes Intercepted Scoring Defense Avg. Team Passing Efficiency Def. Turnover Margin Avg. Turnovers Gained Winning Percentage Defensive TDs Kickoff Return Avg. Punt Return Defense Total Defense Turnovers Lost 4th Down Conversion Pct Def. Passing Yards Allowed Rushing Defense	2 16 13 89.65 2.5 20 1.000 3 24.89 2.92 274 5 0.333 183.7 90.3	1 11111 1222 2333 3	<u>.</u>	11 1 4 3 1 1 1 29 29 17 8 17 18 22 11
Interceptions Thrown Passes Intercepted Scoring Defense Avg. Team Passing Efficiency Def. Turnover Margin Avg. Turnovers Gained Winning Percentage Defensive TDs Kickoff Return Avg. Punt Return Defense Total Defense Turnovers Lost 4th Down Conversion Pct Def. Passing Yards Allowed	2 16 13 89.65 2.5 20 1.000 3 24.89 2.92 274 5 0.333 183.7	1 1 1 1 1 1 2 2 2 2 3 3	<u>.</u>	11 1 4 3 1 1 1 2 29 29 17 8 17 18 22
Interceptions Thrown Passes Intercepted Scoring Defense Avg. Team Passing Efficiency Def. Turnover Margin Avg. Turnovers Gained Winning Percentage Defensive TDs Kickoff Return Avg. Punt Return Defense Total Defense Turnovers Lost 4th Down Conversion Pct Def. Passing Yards Allowed Rushing Defense Time of Possession	2 16 13 89.65 2.5 20 1.000 3 24.89 2.92 274 5 0.333 183.7 90.3 33:15 93 44.67	1 1 1 1 1 2 2 2 2 3 3 3 4 5	1	11 1 4 3 1 1 1 2 29 29 17 8 17 18 222 11 10
Interceptions Thrown Passes Intercepted Scoring Defense Avg. Team Passing Efficiency Def. Turnover Margin Avg. Turnovers Gained Winning Percentage Defensive TDs Kickoff Return Avg. Punt Return Defense Total Defense Turnovers Lost 4th Down Conversion Pct Def. Passing Yards Allowed Rushing Defense Time of Possession First Downs Defense Fewest Penalty Vds. Per Game Scoring Offense Avg.	2 16 13 89.65 2.5 20 1.000 3 24.89 2.92 274 5 0.333 183.7 90.3 33:15 93 44.67 31.5	1 1 1 1 1 2 2 2 2 3 3 3 4 5 5	1	11 4 3 1 1 2 299 17 8 17 18 22 29 17 18 22 11 10 22 9 49
Interceptions Thrown Passes Intercepted Scoring Defense Avg. Team Passing Efficiency Def. Turnover Margin Avg. Turnovers Gained Winning Percentage Defensive TDs Kickoff Return Avg. Punt Return Defense Total Defense Turnovers Lost 4th Down Conversion Pct Def. Passing Yards Allowed Rushing Defense Time of Possession First Downs Defense Fewest Penalty Yds. Per Game Scoring Offense Avg. 3rd Down Conv. Pct. Def.	2 16 13 89.65 2.5 20 1.000 3 24.89 2.92 274 5 0.333 183.7 90.3 33:15 93 44.67 31.5 0.34	1 1 1 1 1 2 2 2 2 2 3 3 3 4 5 5 6	1	11 4 3 1 1 1 2 29 29 17 8 17 18 22 17 17 8 17 17 8 22 9 29 29 29 29 29 32
Interceptions Thrown Passes Intercepted Scoring Defense Avg. Team Passing Efficiency Def. Turnover Margin Avg. Turnovers Gained Winning Percentage Defensive TDs Kickoff Return Avg. Punt Return Defense Total Defense Turnovers Lost 4th Down Conversion Pct Def. Passing Yards Allowed Rushing Defense Time of Possession First Downs Defense Fewest Penalty Yds. Per Game Scoring Offense Avg. 3rd Down Conv. Pct. Def.	2 16 13 89.65 2.5 20 1.000 3 24.89 2.92 274 5 0.333 183.7 90.3 33:15 93 44.67 31.5 0.34 5	1 1 1 1 1 1 2 2 2 2 2 3 3 3 4 5 5 6 6	1	11 1 4 3 1 1 29 17 18 22 11 10 22 29 49 322 22
Interceptions Thrown Passes Intercepted Scoring Defense Avg. Team Passing Efficiency Def. Turnover Margin Avg. Turnover Margin Avg. Turnovers Gained Winning Percentage Defensive TDs Kickoff Return Avg. Punt Return Defense Total Defense Turnovers Lost 4th Down Conversion Pct Def. Passing Yards Allowed Rushing Defense Time of Possession First Downs Defense Fewest Penalty Yds. Per Game Scoring Offense Avg. 3rd Down Conv. Pct. Def. Fewest Penalties Per Game Fumbles Recovered	$\begin{array}{c} 2 \\ 16 \\ 13 \\ 89.65 \\ 2.5 \\ 20 \\ 1.000 \\ 3 \\ 24.89 \\ 2.92 \\ 274 \\ 5 \\ 0.333 \\ 183.7 \\ 90.3 \\ 33:15 \\ 93 \\ 44.67 \\ 31.5 \\ 0.34 \\ 5 \\ 4 \end{array}$	1 1 1 1 1 1 1 2 2 2 2 2 3 3 3 4 5 5 6 6 6 6	1	11 1 4 3 1 1 1 29 17 18 22 11 10 229 49 32 229 39
Interceptions Thrown Passes Intercepted Scoring Defense Avg. Team Passing Efficiency Def. Turnover Margin Avg. Turnovers Gained Winning Percentage Defensive TDs Kickoff Return Avg. Punt Return Defense Total Defense Turnovers Lost 4th Down Conversion Pct Def. Passing Yards Allowed Rushing Defense Time of Possession First Downs Defense Fewest Penalty Yds. Per Game Scoring Offense Avg. 3rd Down Conv. Pct. Def.	2 16 13 89.65 2.5 20 1.000 3 24.89 2.92 274 5 0.333 183.7 90.3 33:15 93 44.67 31.5 0.34 5	1 1 1 1 1 1 2 2 2 2 2 3 3 3 4 5 5 6 6	1	11 1 4 3 1 1 29 17 18 22 11 10 22 29 49 322 22
Interceptions Thrown Passes Intercepted Scoring Defense Avg. Team Passing Efficiency Def. Turnover Margin Avg. Turnovers Gained Winning Percentage Defensive TDs Kickoff Return Avg. Punt Return Defense Turnovers Lost 4th Down Conversion Pct Def. Passing Yards Allowed Rushing Defense Time of Possession First Downs Defense Fewest Penalty Vds. Per Game Scoring Offense Avg. 3rd Down Conv. Pct. Def. Fewest Penalties Per Game Fumbles Recovered Punt Return Avg.	2 16 13 89.65 2.5 20 1.000 3 24.89 2.92 274 5 0.333 183.7 90.3 33:15 93 44.67 31.5 0.34 5 4 10	1 1 1 1 1 1 2 2 2 2 3 3 3 4 5 5 6 6 6 6 6 6 6	<u>.</u>	11 1 4 3 1 1 1 1 2 29 17 18 17 18 22 11 10 222 29 49 32 22 39 43
Interceptions Thrown Passes Intercepted Scoring Defense Avg. Team Passing Efficiency Def. Turnover Margin Avg. Turnovers Gained Winning Percentage Defensive TDs Kickoff Return Avg. Punt Return Defense Total Defense Turnovers Lost 4th Down Conversion Pct Def. Passing Yards Allowed Rushing Defense Time of Possession First Downs Defense Fewest Penalty Yds. Per Game Scoring Offense Avg. 3rd Down Conv. Pct. Def. Fewest Penalties Per Game Fumbles Recovered Punt Return Avg. Red Zone Offense Pct. Team Sacks Per Game Fewest Penalties	$\begin{array}{c} 2 \\ 16 \\ 13 \\ 89.65 \\ 2.5 \\ 20 \\ 1.000 \\ 3 \\ 24.89 \\ 2.92 \\ 274 \\ 5 \\ 0.333 \\ 183.7 \\ 90.3 \\ 33:15 \\ 93 \\ 44.67 \\ 31.5 \\ 0.34 \\ 5 \\ 4 \\ 10 \\ 0.826 \\ 2.33 \\ 30 \end{array}$	1 1 1 1 1 1 2 2 2 2 2 3 3 3 3 4 5 5 6 6 6 6 6 6 7	<u>.</u>	11 1 4 3 1 1 2 29 17 18 22 11 10 22 29 49 32 22 29 49 32 39 43 30 30
Interceptions Thrown Passes Intercepted Scoring Defense Avg. Team Passing Efficiency Def. Turnover Margin Avg. Turnovers Gained Winning Percentage Defensive TDs Kickoff Return Avg. Punt Return Defense Total Defense Turnovers Lost 4th Down Conversion Pct Def. Passing Yards Allowed Rushing Defense Time of Possession First Downs Defense Fewest Penalty Yds. Per Game Scoring Offense Avg. 3rd Down Conv. Pct. Def. Fewest Penalties Per Game Fumbles Recovered Punt Return Avg. Red Zone Offense Pct. Team Sacks Per Game Fewest Penalties	2 16 13 89.65 2.5 20 1.000 3 24.89 2.92 274 5 0.333 183.7 90.3 33:15 93 44.67 31.5 0.34 5 4 10 0.826 2.33 30 268	1 1 1 1 1 1 2 2 2 2 2 3 3 3 4 5 5 6 6 6 6 6 7 7	1	11 1 4 3 1 1 1 1 2 2 9 17 18 17 18 17 18 22 11 10 229 49 32 229 49 32 229 49 32 29 49 32 29 49 32 29 49 32 29 49 32 29 49 32 29 49 32 29 49 32 29 49 32 29 49 40 32 29 40 32 29 40 32 29 40 32 29 40 32 29 40 32 29 40 32 29 40 32 29 40 32 29 40 32 29 40 32 29 40 32 29 40 32 29 40 32 29 40 32 32 32 32 32 32 32 32 32 32
Interceptions Thrown Passes Intercepted Scoring Defense Avg. Team Passing Efficiency Def. Turnover Margin Avg. Turnovers Gained Winning Percentage Defensive TDs Kickoff Return Avg. Punt Return Defense Total Defense Turnovers Lost 4th Down Conversion Pct Def. Passing Yards Allowed Rushing Defense Time of Possession First Downs Defense Fewest Penalty Vds. Per Game Scoring Offense Avg. 3rd Down Conv. Pct. Def. Fewest Penalties Per Game Fumbles Recovered Punt Return Avg. Red Zone Offense Pct. Team Sacks Per Game Fewest Penalties Fewest Penalties Fewest Penalties Fewest Penalty Yards Fumbles Lost	2 16 13 89.65 2.5 20 1.000 3 24.89 2.92 274 5 0.333 183.7 90.3 33:15 93 44.67 31.5 0.34 5 4 10 0.826 2.33 30 268 3	1 1 1 1 1 1 2 2 2 2 2 3 3 3 3 4 5 5 6 6 6 6 6 6 7 7 7	1	11 1 4 3 1 1 1 2 29 17 18 22 29 11 10 22 29 32 22 29 39 32 22 39 32 53 30 40 40 40 40 40 40 40 40 40 4
Interceptions Thrown Passes Intercepted Scoring Defense Avg. Team Passing Efficiency Def. Turnover Margin Avg. Turnovers Gained Winning Percentage Defensive TDs Kickoff Return Avg. Punt Return Defense Total Defense Turnovers Lost 4th Down Conversion Pct Def. Passing Yards Allowed Rushing Defense Time of Possession First Downs Defense Fewest Penalty Vds. Per Game Scoring Offense Avg. 3rd Down Conv. Pct. Def. Fewest Penalties Per Game Fumbles Recovered Punt Return Avg. Red Zone Offense Pct. Team Sacks Per Game Fewest Penalties Fewest Penalties Fewest Penalties Fewest Penalties Fewest Penalty Yards Fumbles Lost Net Punting Avg.	2 16 13 89.65 2.5 20 1.000 3 24.89 2.92 274 5 0.333 183.7 90.3 33:15 93 44.67 31.5 0.34 5 4 10 0.826 2.33 30 268 3 42.2	1 1 1 1 1 1 2 2 2 2 2 3 3 3 3 4 5 5 6 6 6 6 6 6 7 7 7 8	1	11 1 4 3 1 1 1 2 29 17 18 22 29 49 32 22 39 42 30 40 40 48 28 28 28 29 29 29 29 29 29 29 29 29 29
Interceptions Thrown Passes Intercepted Scoring Defense Avg. Team Passing Efficiency Def. Turnover Margin Avg. Turnovers Gained Winning Percentage Defensive TDs Kickoff Return Avg. Punt Return Defense Total Defense Turnovers Lost 4th Down Conversion Pct Def. Passing Yards Allowed Rushing Defense Time of Possession First Downs Defense Fewest Penalty Yds. Per Game Scoring Offense Avg. 3rd Down Conv. Pct. Def. Fewest Penalty St. Per Game Fumbles Recovered Punt Return Avg. Red Zone Offense Pct. Team Sacks Per Game Fewest Penalties Fewest Penalties Fewest Penalties Fewest Penalties Fewest Penalties Fewest Penalty Yards Fumbles Lost Net Punting Avg. Kickoff Return Defense Avg.	2 16 13 89.65 2.5 20 1.000 3 24.89 2.92 274 5 0.333 183.7 90.3 33:15 93 44.67 31.5 0.34 5 4 10 0.826 2.33 30 268 3 42.2	1 1 1 1 1 1 2 2 2 2 2 3 3 3 3 4 5 5 6 6 6 6 6 6 7 7 7	1	11 1 4 3 1 1 1 2 29 17 18 22 29 11 10 22 29 32 22 29 39 32 22 39 32 53 30 40 40 40 40 40 40 40 40 40 4
Interceptions Thrown Passes Intercepted Scoring Defense Avg. Team Passing Efficiency Def. Turnover Margin Avg. Turnovers Gained Winning Percentage Defensive TDs Kickoff Return Avg. Punt Return Defense Total Defense Turnovers Lost 4th Down Conversion Pct Def. Passing Yards Allowed Rushing Defense Time of Possession First Downs Defense Fewest Penalty Vds. Per Game Scoring Offense Avg. 3rd Down Conv. Pct. Def. Fewest Penalties Per Game Fumbles Recovered Punt Return Avg. Red Zone Offense Pct. Team Sacks Per Game Fewest Penalties Fewest Penalties Fewest Penalties Fewest Penalties Fewest Penalty Yards Fumbles Lost Net Punting Avg.	2 16 13 89.65 2.5 20 1.000 3 24.89 2.92 274 5 0.333 183.7 90.3 33:15 93 44.67 31.5 0.34 5 4 10 0.826 2.33 30 268 3 42.2 19.88 194.2	1 1 1 1 1 1 2 2 2 2 2 3 3 3 4 5 5 6 6 6 6 6 6 7 7 7 8 9	1	$\begin{array}{c} 11\\ 1\\ 4\\ 3\\ 1\\ 1\\ 1\\ 29\\ 177\\ 18\\ 222\\ 111\\ 100\\ 222\\ 29\\ 49\\ 322\\ 229\\ 39\\ 43\\ 822\\ 39\\ 43\\ 822\\ 39\\ 43\\ 82\\ 53\\ 54\\ 54\\ 54\\ 54\\ 54\\ 54\\ 54\\ 54\\ 54\\ 54$
Interceptions Thrown Passes Intercepted Scoring Defense Avg. Team Passing Efficiency Def. Turnover Margin Avg. Turnovers Gained Winning Percentage Defensive TDs Kickoff Return Avg. Punt Return Defense Total Defense Turnovers Lost 4th Down Conversion Pct Def. Passing Yards Allowed Rushing Defense Time of Possession First Downs Defense Fewest Penalty Vds. Per Game Scoring Offense Avg. 3rd Down Conv. Pct. Def. Fewest Penalties Per Game Fumbles Recovered Punt Return Avg. Red Zone Offense Pct. Team Sacks Per Game Fewest Penalties Fewest Penalties Fewest Penalties Fewest Penalty Sats Fewest Penalty Sats Femaltes Lost Net Punting Avg. Kickoff Return Defense Avg. Passing Offense Avg. Feam Tack. for Loss Per Gm. Completion Percentage	2 16 13 89.65 2.5 20 1.000 3 24.89 2.92 274 5 0.333 183.7 90.3 33:15 93 44.67 31.5 0.34 5 4 10 0.826 2.33 30 268 3 42.2 19.88 194.2 5.3 0.59	1 1 1 1 1 1 1 2 2 2 2 2 2 2 3 3 3 4 5 5 6 6 6 6 6 6 6 7 7 7 8 9 9 9 10	1	11 1 4 3 1 1 1 2 2 9 17 18 22 29 17 18 22 29 49 32 22 39 42 30 40 40 40 40 40 40 40 40 40 4
Interceptions Thrown Passes Intercepted Scoring Defense Avg. Team Passing Efficiency Def. Turnover Margin Avg. Turnovers Gained Winning Percentage Defensive TDs Kickoff Return Avg. Punt Return Defense Total Defense Turnovers Lost 4th Down Conversion Pct Def. Passing Yards Allowed Rushing Defense Time of Possession First Downs Defense Fewest Penalty Yds. Per Game Scoring Offense Avg. 3rd Down Conv. Pct. Def. Fewest Penalty St. Per Game Fumbles Recovered Punt Return Avg. Red Zone Offense Pct. Team Sacks Per Game Fewest Penalties Fewest Penalties Fewest Penalties Fewest Penalties Fewest Penalties Fewest Penalties Fewest Penalty Yards Fumbles Lost Net Punting Avg. Kickoff Return Defense Avg. Passing Offense Avg. Passing Offense Avg. Passing Yards per Comp.	$\begin{array}{c} 2\\ 16\\ 13\\ 89.65\\ 2.5\\ 20\\ 1.000\\ 3\\ 24.89\\ 2.92\\ 274\\ 5\\ 5\\ 0.333\\ 183.7\\ 90.3\\ 33:15\\ 93\\ 44.67\\ 31.5\\ 0.34\\ 5\\ 4\\ 10\\ 0.826\\ 2.33\\ 30\\ 268\\ 3\\ 42.2\\ 19.88\\ 194.2\\ 5.3\\ 0.59\\ 11.1\\ \end{array}$	1 1 1 1 1 1 1 2 2 2 2 2 2 2 3 3 3 4 5 5 6 6 6 6 6 6 6 7 7 7 8 9 9 9 0 10	1	$\begin{array}{c} 11\\ 1\\ 4\\ 4\\ 3\\ 1\\ 1\\ 1\\ 2\\ 29\\ 17\\ 8\\ 12\\ 29\\ 49\\ 32\\ 29\\ 49\\ 32\\ 29\\ 49\\ 32\\ 29\\ 49\\ 32\\ 39\\ 43\\ 82\\ 53\\ 30\\ 40\\ 48\\ 54\\ 100\\ 84\\ 85\\ 99\end{array}$
Interceptions Thrown Passes Intercepted Scoring Defense Avg. Team Passing Efficiency Def. Turnover Margin Avg. Turnover Sained Winning Percentage Defensive TDs Kickoff Return Avg. Punt Return Defense Total Defense Turnovers Lost 4th Down Conversion Pct Def. Passing Yards Allowed Rushing Defense Time of Possession First Downs Defense Fewest Penalty Yds. Per Game Scoring Offense Avg. 3rd Down Conv. Pct. Def. Fewest Penalties Per Game Fumbles Recovered Punt Return Avg. Red Zone Offense Pct. Team Sacks Per Game Fewest Penalties Fewest Penalties Fewest Penalties Fewest Penalty Yards Fumbles Lost Net Punting Avg. Kickoff Return Defense Avg. Team Tack. for Loss Per Gm. Completion Percentage Passing Yards per Comp. Team Passing Efficiency	$\begin{array}{c} 2\\ 16\\ 13\\ 89.65\\ 2.5\\ 20\\ 1.000\\ 3\\ 24.89\\ 2.92\\ 274\\ 5\\ 5\\ 0.333\\ 183.7\\ 90.3\\ 33:15\\ 93\\ 44.67\\ 31.5\\ 0.34\\ 5\\ 4\\ 10\\ 0.826\\ 2.33\\ 30\\ 268\\ 3\\ 42.2\\ 19.88\\ 194.2\\ 5.3\\ 0.59\\ 11.1\\ 128.4 \end{array}$	$\begin{smallmatrix} 1 \\ 1 \\ 1 \\ 1 \\ 1 \\ 1 \\ 1 \\ 2 \\ 2 \\ 2 \\$	1	11 1 4 4 1 1 1 2 29 17 18 22 17 18 22 11 10 229 49 32 229 49 32 29 49 32 29 49 32 29 49 32 29 49 32 29 49 39 40 40 40 40 40 40 40 40 40 40
Interceptions Thrown Passes Intercepted Scoring Defense Avg. Team Passing Efficiency Def. Turnover Margin Avg. Turnovers Gained Winning Percentage Defensive TDs Kickoff Return Avg. Punt Return Defense Total Defense Turnovers Lost 4th Down Conversion Pct Def. Passing Yards Allowed Rushing Defense Time of Possession First Downs Defense Fewest Penalty Vds. Per Game Scoring Offense Avg. 3rd Down Conv. Pct. Def. Fewest Penalties Per Game Fumbles Recovered Punt Return Avg. Red Zone Offense Pct. Team Sacks Per Game Fewest Penalties Fewest Penalties Fewest Penalty Yards Fumbles Lost Net Punting Avg. Kickoff Return Defense Avg. Passing Offense Avg. Passing Offense Avg. Team Tack. for Loss Per Gm. Completion Percentage Passing Yards per Comp. Team Passing Efficiency Brd Down Conversion Pct.	$\begin{array}{c} 2\\ 16\\ 13\\ 89.65\\ 2.5\\ 20\\ 1.000\\ 3\\ 24.89\\ 2.92\\ 274\\ 5\\ 0.333\\ 183.7\\ 90.3\\ 33:15\\ 93\\ 44.67\\ 31.5\\ 93\\ 44.67\\ 31.5\\ 0.34\\ 5\\ 4\\ 10\\ 0.826\\ 2.33\\ 30\\ 268\\ 3\\ 42.2\\ 19.88\\ 194.2\\ 5.3\\ 0.59\\ 11.1\\ 128.4\\ 0.36\\ \end{array}$	$\begin{matrix} 1 \\ 1 \\ 1 \\ 1 \\ 1 \\ 1 \\ 2 \\ 2 \\ 2 \\ 2 \\$	1	$\begin{array}{c} 11\\ 1\\ 4\\ 4\\ 3\\ 1\\ 1\\ 1\\ 2\\ 29\\ 17\\ 8\\ 17\\ 18\\ 22\\ 29\\ 43\\ 22\\ 29\\ 43\\ 22\\ 29\\ 43\\ 22\\ 29\\ 43\\ 30\\ 48\\ 28\\ 53\\ 30\\ 40\\ 48\\ 28\\ 54\\ 100\\ 48\\ 85\\ 99\\ 91\\ 89\\ 89\\ 91\\ 89\\ 89\\ 91\\ 89\\ 89\\ 91\\ 89\\ 89\\ 91\\ 89\\ 89\\ 89\\ 89\\ 89\\ 89\\ 89\\ 89\\ 89\\ 89$
Interceptions Thrown Passes Intercepted Scoring Defense Avg. Team Passing Efficiency Def. Turnover Margin Avg. Turnover Sained Winning Percentage Defensive TDs Kickoff Return Avg. Punt Return Defense Total Defense Turnovers Lost 4th Down Conversion Pct Def. Passing Yards Allowed Rushing Defense Time of Possession First Downs Defense Fewest Penalty Yds. Per Game Scoring Offense Avg. 3rd Down Conv. Pct. Def. Fewest Penalties Per Game Fumbles Recovered Punt Return Avg. Red Zone Offense Pct. Team Sacks Per Game Fewest Penalties Fewest Penalties Fewest Penalties Fewest Penalty Yards Fumbles Lost Net Punting Avg. Kickoff Return Defense Avg. Team Tack. for Loss Per Gm. Completion Percentage Passing Yards per Comp. Team Passing Efficiency	$\begin{array}{c} 2\\ 16\\ 13\\ 89.65\\ 2.5\\ 20\\ 1.000\\ 3\\ 24.89\\ 2.92\\ 274\\ 5\\ 0.333\\ 183.7\\ 90.3\\ 33:15\\ 93\\ 44.67\\ 31.5\\ 93\\ 44.67\\ 31.5\\ 0.34\\ 5\\ 4\\ 10\\ 0.826\\ 2.33\\ 30\\ 268\\ 3\\ 42.2\\ 19.88\\ 194.2\\ 5.3\\ 0.59\\ 11.1\\ 128.4\\ 0.36\\ \end{array}$	$\begin{smallmatrix} 1 \\ 1 \\ 1 \\ 1 \\ 1 \\ 1 \\ 1 \\ 2 \\ 2 \\ 2 \\$	1	11 1 4 4 1 1 1 2 29 17 18 22 17 18 22 11 10 229 49 32 229 49 32 29 49 32 29 49 32 29 49 32 29 49 32 29 49 39 40 40 40 40 40 40 40 40 40 40

Kansas City Chiefs in 2020. Former QB C.J. Beathard, TE George Kittle, and OL Ross Reynolds were on the NFC Champion San Francisco 49ers.

- Former OL Tristan Wirfs was the starting right tackle as a rookie for the 2021 Super Bowl champion Tampa Bay Buccaneers. Former DL Anthony Nelson was a reserve defensive end for the Bucs. Former LB Ben Niemann and LB Anthony Hitchens were on the AFC Champion Kansas City Chiefs.
- Entering the 2021 season, every lowa senior starting tight end (16) under Kirk Ferentz has been drafted in the NFL or signed by an NFL team. The NFL has employed 18 Iowa tight ends since 1999 (11 drafted/7 free agents).
- All 11 members of Iowa's starting defensive unit in 2008 were either drafted or signed to NFL free agent contracts following the draft.

BIG TEN BOWL GAMES SINCE 2001

The Hawkeyes have been bowl eligible 20 times in the last 21 seasons. Iowa accepted an invitation to the 2020 Music City Bowl, but the game was canceled due to the COVID-19 pandemic.

Iowa head coach Kirk Ferentz is one bowl win shy of tying Joe Paterno (10) for most bowl wins as a member of the Big Ten Conference. Ferentz has a 9-8 bowl record and has led Iowa to three straight bowl wins, tying its longest such streak in program history. Ferentz's nine bowl wins tie Barry Alvarez for second in Big Ten history.

Seventeen coaches have won 10 or more bowl games in their career. Among active coaches, only Nick Saban (16), Mack Brown (14), Gary Patterson (11), Kyle Whittingham (11), Mike Gundy (10) and Dabo Swinney (10) have more bowl wins than Ferentz.

Since the 2001 season, only Ohio State (11) and Wisconsin (10) have more bowl wins (including FCS Playoffs and the BCS championship game), than Iowa. Iowa is 17-15-1 all-time in bowl games.

FRIDAY NIGHT LIGHTS

Iowa defeated Maryland on Oct. 1 in its first of two Friday games in 2021. In addition to the Hawkeyes trip to College Park, Maryland, Iowa faces Nebraska on Friday, Nov. 26 (12:30 p.m., BTN). Iowa has won eight straight games played on a Friday.

Iowa and Nebraska meet on Black Friday, the day after Thanksgiving, for the 11th consecutive season. The schools have played on Black Friday every year since Nebraska joined the Big Ten Conference in 2011. Iowa is 7-3 in the previous 10 Black Friday meetings, including winners of six straight.



Rushing Offense Avg.

Total Offense Avg.

Red Zone Defense Pct.

Tackles for Loss Allowed 8

Sacks Allowed Per Game 2.33

123.3

0.929

317.5

11

12

13

14

14

77 99

115

121

120

2021 HONORS

Kirk Ferentz

Dodd Trophy Preseason Watch List

Seth Benson

Preseason third-team All-Big Ten by Phil Steele

Jack Campbell

Big Ten Defensive Player of the Week (Sept. 27) Preseason third-team All-Big Ten by Athlon Sports

Tyler Goodson

Named to CFPA National Performer of the Year Preseason Watch List Named to Doak Walker Award Preseason Watch List Named to Maxwell Award Preseason Watch List Preseason fourth-team All-America by Phil Steele Preseason fourth-team All-America by Athlon Sports Preseason first-team All-Big Ten by Athlon Sports Preseason first-team All-Big Ten by Phil Steele

Matt Hankins

Big Ten Defensive Player of the Week (Oct. 11) Preseason second-team All-Big Ten by Athlon Sports

Cody Ince

Preseason second-team All-Big Ten by Athlon Sports Preseason second-team All-Big Ten by Phil Steele

Charlie Jones

Preseason first-team All-Big Ten by Athlon Sports Preseason first-team All-Big Ten by Phil Steele

Jack Koerner

Preseason second-team All-Big Ten by Athlon Sports Preseason second-team All-Big Ten by Phil Steele

Sam LaPorta

Named to Mackey Award Preseason Watch List Preseason third-team All-Big Ten by Athlon Sports Preseason third-team All-Big Ten by Phil Steele

Tyler Linderbaum

Named to Lombardi Award Preseason Watch List Named to Rimington Trophy Preseason Watch List Named to Outland Trophy Preseason Watch List Big Ten Conference Preseason Honor List Preseason first-team All-America by Associated Press Preseason first-team All-America by the Athletic Preseason first-team All-America by Sporting News Preseason first-team All-America by Phil Steele Preseason first-team All-America by Athlon Sports Preseason first-team All-Big Ten by Athlon Sports Preseason first-team All-Big Ten by Phil Steele

Kaevon Merriweather

Named to Wuerffel Trophy Preseason Watch List

Riley Moss

Preseason second-team All-Big Ten by Phil Steele Preseason third-team All-Big Ten by Athlon Sports Named Walter Camp FBS national Defensive Player of the Week (Sept. 4) Named Big Ten Defensive Player of the Week (Sept. 4)

BIG TEN PERFECTION

University of Iowa head coach Kirk Ferentz has twice navigated the Big Ten regular season schedule with an undefeated record. The Hawkeyes were 8-0 in 2002 and shared the Big Ten championship with Ohio State. The Hawkeyes were 8-0 in 2015, winning the Big Ten West Division title.

Since 1954, when the conference schedule expanded to seven games, only six Big Ten coaches, including Ferentz, have multiple undefeated Big Ten seasons.

Coach (School) Duffy Daugherty (MSU) 7-0 Duffy Daugherty (MSU) 7-0	Record 1965 1966	Year
Kirk Ferentz (Iowa)	8-0	2002
Kirk Ferentz (Iowa)	8-0	2015
Woody Hayes (OSU)	7-0	1954
Woody Hayes (OSU)	7-0	1957
Woody Hayes (OSU)	7-0	1968
Woody Hayes (OSU)	7-0	1970
Woody Hayes (OSU)	8-0	1975
Urban Meyer (OSU)	8-0	2012
Urban Meyer (OSU)	8-0	2013
Urban Meyer (OSU)	8-0	2014
Bo Schembechler (Michigan)	8-0	1971
Bo Schembechler (Michigan)	8-0	1980
Bo Schembechler (Michigan)	8-0	1989
Jim Tressel (OSU)	8-0	2002
Jim Tressel (OSU)	8-0	2006

BACK ON CAMPUS

Four former players are on the University of Iowa football staff in 2021. Brian Ferentz, a three-year letterman from 2003-05, is in his 10th year on staff, his fifth as offensive coordinator.

LeVar Woods, a three-year letterman from 1998-2000, is in his 14th year on the Iowa staff. Woods was named special teams coordinator in 2017. He coached tight ends from 2015-17 and linebackers from 2012-14. He rejoined the program as an administrative assistant in 2008.

Kelvin Bell joined the lowa program as a defensive lineman in 2000, but had his career cut short due to injury. He returned to the program as a graduate assistant and served as director of on-campus recruiting from 2012-13. He was named recruiting coordinator and defensive assistant coach in February, 2016, and was named defensive line coach in 2019.

Ladell Betts joined the Iowa coaching staff as running backs coach in 2021. Betts is the second leading rushing in Iowa football history, rushing for 3,686 yards from 1998-2001. He is the only running back in school history to lead the team in rushing four straight years.

Former Hawkeyes Jason Manson and Sam Brincks lead Iowa's player development unit. Manson, the Hawkeyes' director of player development, was a two-year letterman as a quarterback and wide receiver in 2005 and 2006. Brincks is the assistant director of player development and a 2018 Iowa graduate. He played defensive tackle for the Hawkeyes from 2015-2018.



2021 HONORS

Spencer Petras

Davey O'Brien Award Great 8 Named to Johnny Unitas Golden Arm Award Watch List

Kyler Schott

Named to Lombardi Award Preseason Watch List

Tory Taylor

Big Ten Co-Special Teams Player of the Week, Sept. 13 Ray Guy Award Ray's 8 Week 2 honoree Named to Ray Guy Award Preseason Watch List Preseason first-team All-America by the Athletic Preseason first-team All-Big Ten by Athlon Sports Preseason first-team All-Big Ten by Phil Steele

Zach Van Valkenburg

Named to Lombardi Award Preseason Watch List Lott IMPACT Trophy preseason Watch List Preseason first-team All-Big Ten by Phil Steele Preseason second-team All-Big Ten by Athlon Sports

FIND THE NFL-ER

The Hawkeyes have had NFL talent on their offensive line in each of Kirk Ferentz's 22 seasons. Eighteen Iowa offensive linemen have been selected in the NFL Draft, including five in the first round. Former Hawkeye linemen under Ferentz have combined for 13 Pro Bowl appearances. Below is a list of players, by year, that played on the Hawkeyes' offensive line prior to joining the NFL.

Year	Player I	NFL Service	200
1999	Bruce Nelson	2003-05	200
1999	Eric Steinbach	2003-11	200
2000	Sam Aiello	2004	200
2000	Robert Gallery	2004-11	200
2000	Bruce Nelson	2003-05	201
2000	David Porter	2003-04	201
2000	Eric Steinbach	2003-11	201
2001	Robert Gallery	2004-11	201
2001	Bruce Nelson	2003-05	201
2001	David Porter	2003-04	201
2001	Eric Steinbach	2003-11	201
2002	Robert Gallery	2004-11	201
2002	Bruce Nelson	2003-05	201
2002	David Porter	2003-04	201
2002	Eric Steinbach	2003-11	201
2003	Sam Aiello	2004	201
2003	Brian Ferentz	2007	201
2003	Robert Gallery	2004-11	201
2003	Mike Jones	2007-08	201
2003	Pete McMahon	2005-06	201
2003	Eric Rothwell	2004	201
2004	Mike Elgin	2007-08	201
2004	Brian Ferentz	2007	201
2004	Mike Jones	2007-08	201
2004	Pete McMahon	2005-06	201
2005	Mike Elgin	2007-08	201
2005	Brian Ferentz	2007	201
2005	Mike Jones	2007-08	201
2005	Seth Olsen	2009-12	201
2005	Marshal Yanda	2007-19	201
2006	Mike Elgin	2007-08	201
2006	Mike Jones	2007-08	201
2006	Seth Olsen	2009-12	201
2006	Marshal Yanda	2007-19	201
2007	Bryan Bulaga	2010-pr.	201
2007	Kyle Calloway	2010	201
2007	Seth Olsen	2009-12	201
2007	J. Vandervelde	2011-16	201
2008	Rob Bruggeman	า 2009-11	201
2008	Bryan Bulaga	2010-pr.	201
2008	Kyle Calloway	2010	202
2008	Seth Olsen	2009-12	202
2008	J. Vandervelde	2011-16	
			I

2009	Bryan Bulaga	2010-pr.
2009	Kyle Calloway	2010
2009	Adam Gettis	2012-19
2009	Riley Reiff	2012-pr.
2009	J. Vandervelde	2011-16
2010	James Ferentz	2014-pr.
2010	Adam Gettis	2012-19
2010	Riley Reiff	2012-pr.
2010	J. Vandervelde	2011-16
2010	Markus Zusevics	2012-13
2011	James Ferentz	2014-pr.
2011	Adam Gettis	2012-19
2011	Riley Reiff	2012-pr.
2011	Brandon Scherff	2015-pr.
2011	Matt Tobin	2013-18
2011	Markus Zusevics	2012-13
	Connor Boffeli	2014-15
2012	James Ferentz	2014-pr.
2012	Austin Blythe	2016-pr.
2012	Andrew Donnal	2015-20
2012	Brandon Scherff	2015-pr.
2012	Matt Tobin	2013-18
2013	Austin Blythe	2016-pr.
2013	Connor Boffeli	2014-15
2013	Brandon Scherff	2015-pr.
2014	Austin Blythe	2016-pr.
2014	Andrew Donnal	2015-20
2014	Brandon Scherff	2015-pr.
	Austin Blythe	2016-pr.
2015	Cole Croston	2017-19
2015	James Daniels	2018-pr.
	Cole Croston	2017-19
	James Daniels	2018-pr.
	James Daniels	2018-pr.
	Ike Boettger	2018-pr.
	Tristan Wirfs	2020-pr.
	Keegan Render	2019-20
	Ross Reynolds	2019-pr.
	Tristan Wirfs	2020-pr.
	Alaric Jackson	2021-pr.
	Tristan Wirfs	2020-pr.
	Cole Banwart	2021-pr.
2020	Alaric Jackson	2021-pr.

IOWA PROGRAM NOTES

- The Hawkeyes earned bowl eligibility in 20 of the last 21 seasons. Iowa is 9-8 in bowl games since 2001. Only Ohio State (11) and Wisconsin (10) have more bowl wins among Big Ten teams since 2001. The Hawkeyes are 17-15-1 in 33 bowl games. Iowa has won five January bowl games under Ferentz.
- Iowa is the only school to have two head football coaches since 1979. Hayden Fry took over prior to the 1979 season and coached through the 1998 season, posting a record of 143-89-6. Current coach Kirk Ferentz (173-106) replaced Fry and is in his 23rd season in 2021. Ferentz also served as Iowa's offensive line coach from 1981-89 under Fry.
- Iowa played in the Big Ten title game for the first time in program history on Dec. 5, 2015. Iowa earned Big Ten Conference championships in 2002 and 2004 and placed second in 2009. Iowa (8-0, 2002; 8-0, 2015) is one of three Big Ten teams to post a perfect mark in conference play since 1998 (BCS era), joining Michigan State (1) and Ohio State (5).
- Iowa has ranked in the top 10 in the final Associated Press and CNN/USA Today coaches polls five times since 2002, including a ranking of seventh in both polls at the conclusion of the 2009 season. Iowa ranked eighth in 2002, 2003 and 2004. The Hawkeyes finished 2015 ranked ninth in the AP poll and 10th in the USA Today Coaches Poll. In the Big Ten, only Ohio State has more top 10 finishes since 2002.
- Since 1936 when the first AP poll was released, Iowa has appeared in the poll 346 times, the fifth highest total in the Big Ten (Ohio State, Michigan, Wisconsin, and MSU). Iowa has been the top-ranked team in the country 11 times.
- Iowa set a school record with 12 wins in 2015. The Hawkeyes won 11 games in 2002 (11-2), and 2009 (11-2). In 2009, Iowa started 9-0 and won 10 regular season games for just the fourth time in school history.
- lowa won 10 or more games in three consecutive years (2002-04) for the first time in school history.
- Kirk Ferentz has been named Big Ten Coach of the Year four times (2002, 2004, 2009, 2015) and was named National Coach of the Year in 2002 and 2015. Only Michigan's Bo Schembechler (6) has more conference coach of the year honors. Iowa's Hayden Fry and Penn State's Joe Paterno both won the award three times.
- Iowa has had 10 individual national award winners under head coach Kirk Ferentz. They include Brad Banks (2002 Davey O'Brien, Top Quarterback; 2002 Associated Press National Player of the Year); Dallas Clark (2002 Mackey, Top Tight End); Nate Kaeding (2002 Groza, Top Kicker); Robert Gallery (2003 Outland, Top Lineman); Shonn Greene (2008 Doak Walker, Top Running Back); Brandon Scherff (2014 Outland, Top Lineman), Desmond King (2015 Jim Thorpe), Josey Jewell (2017 Lott IMPACT), T.J. Hockenson (2018, Mackey, Top Tight End).
- Iowa's offensive line earned the Joe Moore Award in 2016, an honor bestowed upon the top offensive line unit in the country.

- Iowa's football record in the 2000 decade was 80-45 (.640), a record that ranks as the best decade in Iowa football history, based on total wins. Iowa posted a record of 77-40-4 (.652) during the 1980's and the Hawkeyes were 62-53-2 (.538) in the 1990's. Iowa was 81-49 (.623) from 2010-19.
- Iowa had 47 wins from 2015-19, the most of any five-year period in school history.

HAWKEYE LEGACIES

Iowa has five players on its 2021 roster whose father played for the Hawkeyes: LB Eric Epenesa (Epenesa, 1997), DE Joe Evans (Spence, 1989), DB Thomas Hartlieb (Jim, 1989-92), WR Henry Marchese (John, 1985), and LS Liam Reardon (Bill).

Epenesa is one of two players whose brothers played at Iowa: Eric (A.J. 2017-19) and FB Johnny Plewa (Macon in 2013-15).

Iowa has one set of the brothers on the team: TE Bryce Schulte and DB Quinn Schulte.

RB Max White is the great, great grandson of Max Hawkins, a member of University of Iowa's famed 'Ironmen" team in 1939 that included Iowa Heisman Trophy winner Nile Kinnick.

LS Austin Spiewak is the grandson of Gary Grouwinkel, who played for Iowa in the 1957 and 1959 Rose Bowl games.

HAWK TALK WITH KIRK FERENTZ

Head Coach Kirk Ferentz is featured on "Hawk Talk with Kirk Ferentz" each week during the regular season. The radio call-in show is hosted by Gary Dolphin, the play-by-play voice of the Iowa Hawkeyes. The show airs live each Wednesday at 6:30 p.m. from VUE Rooftop at the Hilton Garden Inn in Iowa City. There is no show during the Hawkeyes' bye week (Wednesday, Oct. 20).





			Overall	Conference		
Date	Opponent	Score	Record	Record	Time	Attend
Sept. 4	* #18 Indiana	W, 34-6	1-0	1-0	3:14	68,166
Sept. 11	% at #9/10 Iowa State	W, 27-17	2-0	1-0	3:25	61,500
Sept. 18	Kent State	W, 30-7	3-0	1-0	3:04	61,932
Sept. 25	Colorado State	W, 24-14	4-0	1-0	3:13	65,456
Oct. 1	* at Maryland	W, 51-14	5-0	2-0	3:37	45,527
Oct. 9	* #4 Penn State	W, 23-20	6-0	3-0	3:39	69,250
Oct. 16	* Purdue					
Oct. 30	* at Wisconsin					
Nov. 6	* at Northwestern					
Nov. 13	* Minnesota					
Nov. 20	* Illinois					
Nov. 26	* at Nebraska					

& Iowa Corn Cy-Hawk Series contest | * Big Ten Conference game

ALL PURPOSE YARDS

All	Purpose
-----	---------

Player	g	rush	rcv	pr	kr	ir	total	avg/g
Tyler Goodson	6	518	162	0	0	0	680	113.3
Charlie Jones	6	0	104	182	224	0	510	85.0
Sam LaPorta	6	0	271	0	0	0	271	45.2
Nico Ragaini	6	0	205	0	0	0	205	34.2
Ivory Kelly-Martin	6	168	25	0	0	0	193	32.2
Keagan Johnson	6	0	137	0	0	0	137	22.8
Tyrone Tracy Jr.	6	27	83	0	0	0	110	18.3
Riley Moss	6	0	0	0	0	85	85	14.2
Arland Bruce IV	6	13	60	0	0	0	73	12.2
Luke Lachey	6	0	57	0	0	0	57	9.5
Quinn Schulte	2	0	0	0	0	42	42	21.0
Monte Pottebaum	6	35	6	0	0	0	41	6.8
Matt Hankins	6	0	0	0	0	41	41	6.8
Gavin Williams	5	25	14	0	0	0	39	7.8
Leshon Williams	2	27	0	0	0	0	27	13.5
Josiah Miamen	2	0	22	0	0	0	22	11.0
Jack Koerner	6	0	0	0	0	18	18	3.0
Jackson Ritter	4	0	17	0	0	0	17	4.3
Seth Benson	6	0	0	0	0	6	6	1.0
Max Cooper	2	0	2	0	0	0	2	1.0
Alex Padilla	3	-2	0	0	0	0	-2	-0.7
Spencer Petras	6	-60	0	0	0	0	-60	-10.0
Team	6	-11	0	-2	0	0	-13	-2.2
Total	6	740	1165	180	224	192	2501	416.8
Opponents	6	542	1096	35	159	60	1892	315.3





Team Statistics

	IOWA	OPP
Scoring	189	78
Points per game	31.5	13.0
Points Off Turnovers	68	14
First Downs	104	93
Rushing	39	35
Passing	54	51
Penalty	11	7
Rushing Yardage	740	542
Yards gained rushing	934	674
Yards lost rushing	194	132
Rushing attempts	232	197
Average per rush	3.2	2.8
Average per game	123.3	90.3
TDs Rushing	10	4
Passing Yardage	1165	1102
Comp-Att-Int	105-178-2	113-212-16
Average per pass	6.5	5.2
Average per catch	11.1	9.8
Average per game	194.2	183.7
TDs Passing	9	5
Total offense	1905	1644
Total plays	410	409
Average per play	4.6	4.0
Average per game	317.5	274.0
Kick returns: #-Yards	9-224	8-159
Punt returns: #-Yards	18-180	12-35
Int returns: #-Yards	16-192	2-60
Kick return average	24.9	19.9
Punt return average	10.0	2.9
Int return average	12.0	30.0
Fumbles-Lost	6-3	6-4
Penalties-Yards	30-268	44-334
Average per game	44.7	55.7
Punts-Yards	40-1863	39-1682
Average per punt	46.6	43.1
Net punt average	42.2	38.1
Kickoffs-Yards	39-2419	21-1225
Average per kick	62.0	58.3
Net kick average	39.2	36.1
Time of possession / game	33:15	26:41
3rd-down conversion	32/88	31/91
3rd-down pct	36%	34%
4rd-down conversion	2/5	4/12





2021-22 Iowa Football Overall Team Statistics All games

	IOWA	OPP
4rd-down pct	40%	33%
Sacks by-Yards	14-81	14-103
Misc Yards	0	0
Touchdowns scored	22	9
Field goals - attempts	11-12	5-6
On-Side kicks	0-0	0-0
Red-zone scores	(19-23) 83%	(13-14) 93%
Red-zone touchdowns	(11-23) 48%	(8-14) 57%
PAT-attempts	(22-22) 100%	(9-9) 100%
Attendance	264804	107027
Games / Avg per game	4/66201	2/53514
Neutral site games	-	0/0

Score by Periods

Team	1st	2nd	3rd	4th	ОТ	тот
lowa	29	83	44	33	0	189
Opponents	34	24	13	7	0	78





2021-22 Iowa Football Individual Statistics All games

Rushing

Player	gp	att	gain	loss	net	avg	td	lg	avg/g
Tyler Goodson	6	124	573	55	518	4.2	5	56	86.3
Ivory Kelly-Martin	6	37	170	2	168	4.5	0	27	28.0
Monte Pottebaum	6	7	35	0	35	5.0	1	10	5.8
Tyrone Tracy Jr.	6	5	27	0	27	5.4	1	7	4.5
Leshon Williams	2	11	28	1	27	2.5	0	8	13.5
Gavin Williams	5	8	27	2	25	3.1	0	6	5.0
Arland Bruce IV	6	1	13	0	13	13.0	0	13	2.2
Alex Padilla	3	1	0	2	-2	-2.0	0	0	-0.7
Spencer Petras	6	29	47	107	-60	-2.1	3	9	-10.0
Team	6	5	0	11	-11	-2.2	0	0	-1.8
Total	6	232	934	194	740	3.2	10	56	123.3
Opponents	6	197	674	132	542	2.8	4	22	90.3

effic comp-att-int

102-168-2

105-178-2

1-8-0

1-1-0 100.0

1-1-0 100.0

pct

60.7

12.5

89.7 113-212-16 53.3 1102 5 49 183.7

yds td lg avg/g

189.7

7.3

2.0

0.5

1138 9 67

2 0 2

59.0 1165 9 67 194.2

22 0 22

3 0 3

gp

6

3

1

6

6

6

132.9

35.6

116.8

125.2

128.4

Punt Returns

Player	no.	yds	avg	td	lg
Charlie Jones	17	182	10.7	0	38
Total	18	180	10.0	0	38
Opponents	12	35	2.9	0	11

Interceptions

Player	no.	yds	avg	td	lg
Riley Moss	4	85	21.3	2	55
Matt Hankins	3	41	13.7	0	41
Jack Koerner	2	18	9.0	0	18
Dane Belton	2	0	0.0	0	0
Jestin Jacobs	1	0	0.0	0	0
Seth Benson	1	6	6.0	0	6
Kaevon Merriweather	1	0	0.0	0	0
Terry Roberts	1	0	0.0	0	0
Quinn Schulte	1	42	42.0	0	42
Total	16	192	12.0	2	55
Opponents	2	60	30.0	0	62

Kick Returns

Player	no.	yds	avg	td	lg
Charlie Jones	9	224	24.9	0	38
Total	9	224	24.9	0	38
Opponents	8	159	19.9	0	32

Receiving

Passing Player

Spencer Petras

Alex Padilla

Tory Taylor

Opponents

Total

Deuce Hogan

Player	gp	no.	yds	avg	td	lg	avg/g
Sam LaPorta	6	23	271	11.8	2	27	45.2
Nico Ragaini	6	15	205	13.7	1	48	34.2
Tyler Goodson	6	14	162	11.6	1	67	27.0
Tyrone Tracy Jr.	6	12	83	6.9	1	14	13.8
Charlie Jones	6	10	104	10.4	2	31	17.3
Arland Bruce IV	6	9	60	6.7	1	12	10.0
Ivory Kelly-Martin	6	4	25	6.3	0	11	4.2
Luke Lachey	6	4	57	14.3	0	17	9.5
Keagan Johnson	6	4	137	34.3	1	49	22.8
Monte Pottebaum	6	3	6	2.0	0	4	1.0
Gavin Williams	5	3	14	4.7	0	11	2.8
Jackson Ritter	4	2	17	8.5	0	9	4.3
Josiah Miamen	2	1	22	22.0	0	22	11.0
Max Cooper	2	1	2	2.0	0	2	1.0
Total	6	105	1165	11.1	9	67	194.2
Opponents	6	112	1096	9.8	5	49	182.7

Fumble Returns

Player	no.	yds	avg	td	lg
Total	0	0	0.0	1	0
Opponents	0	0	0.0	0	0





2021-22 Iowa Football Individual Statistics All games

Scoring

				PAT	-				
Player	td	fg	kick	rush	rcv	pass	dxp	saf	pts
Caleb Shudak	-	11-12	22-22	-	-	-	-	-	55
Tyler Goodson	6	-	-	-	-	-	-	-	36
Spencer Petras	3	-	-	-	-	-	-	-	18
Charlie Jones	2	-	-	-	-	-	-	-	12
Riley Moss	2	-	-	-	-	-	-	-	12
Tyrone Tracy Jr.	2	-	-	-	-	-	-	-	12
Sam LaPorta	2	-	-	-	-	-	-	-	12
Monte Pottebaum	1	-	-	-	-	-	-	-	6
Nico Ragaini	1	-	-	-	-	-	-	-	6
Jack Campbell	1	-	-	-	-	-	-	-	6
Keagan Johnson	1	-	-	-	-	-	-	-	6
Arland Bruce IV	1	-	-	-	-	-	-	-	6
Total	22	11-12	22-22	0	0	0	0	1	189
Opponents	9	5-6	9-9	0	0	0	0	0	78

Total Offense						
Player	g	plays	rush	pass	total	avg/g
Spencer Petras	6	197	-60	1138	1078	179.7
Tyler Goodson	6	124	518	0	518	86.3
Ivory Kelly-Martin	6	37	168	0	168	28.0
Monte Pottebaum	6	7	35	0	35	5.8
Tyrone Tracy Jr.	6	5	27	0	27	4.5
Leshon Williams	2	11	27	0	27	13.5
Gavin Williams	5	8	25	0	25	5.0
Alex Padilla	3	9	-2	22	20	6.7
Arland Bruce IV	6	1	13	0	13	2.2
Tory Taylor	6	1	0	3	3	0.5
Deuce Hogan	1	1	0	2	2	2.0
Team	6	0	-11	0	-11	-1.8
Total	6	410	740	1165	1905	317.5
Opponents	6	409	542	1102	1644	274.0

Player	no.	yds	avg	lg	tb	fc	i20	50+	blk
Tory Taylor	40	1863	46.6	69	7	9	20	12	0
Total	40	1863	46.6	69	7	9	20	12	0
Opponents	39	1682	43.1	59	2	4	9	12	0

Field Goals

Player	fg	pct.	01-19	20-29	30-39	40-49	50-99	lg	blk
Caleb Shudak	11-12	91.7	0-0	1-1	5-5	4-4	1-2	51	0
Opponents	5-6	83.3	0-0	1-1	2-2	2-3	0-0	44	0

FG Sequence

Team Name	lowa	Opponents
Indiana	(41),(35)	(36),(41)
lowa St.	50,(51),(22)	(23),45
Maryland	(41),(38),(32)	
Penn St.	(34)	
Colorado St.	(45)	

Kickoffs

Punting

Player	no.	yds	avg	tb	ob	retn	net	ydln
Caleb Shudak	37	2289	61.9	22	1			
Total	39	2419	62.0	24	1	8	39.2	25
Opponents	21	1225	58.3	7	3	9	36.1	28

Numbers in (parentheses) indicate field goal was made





2021-22 Iowa Football Overall Defense Statistics All games

Team Defense

	i I			Та	ckles		Sacks	Pass defense			Fumbl	blkd	
##	Player	gp	ua	а	tot	tfl/yds	no-yds	int-yds	brup	qbh	fr-yds	ff	kick sa
31	Jack Campbell	6	26	29	55	1.5-8	1-6		4	1	2-0	1	
44	Seth Benson	6	21	17	38	1.5-3		1-6		4			
28	Jack Koerner	6	25	7	32	1-1		2-18	2			•	
5	Jestin Jacobs	6	18	13	31	0.5-1		1-0	1	1		1	
33	Riley Moss	6	21	2	23	2-3		4-85	3		1-0		
97	Zach VanValkenburg	6	10	12	22	5-26	1.5-13			5			
4	Dane Belton	6	14	7	21	3-5		2-0	2	2		•	
85	Logan Lee	6	7	13	20	2.5-10	1-7					•	
8	Matt Hankins	5	13	7	20	1-1		3-41	1			•	
13	Joe Evans	6	8	7	15	3-9	3-9		1	4			
26	Kaevon Merriweather	5	11	3	14			1-0	3			•	
99	Noah Shannon	5	5	9	14					2			
91	Lukas Van Ness	6	4	9	13	4.5-29	4-27		1	1		•	
92	John Waggoner	5	6	6	12	3.5-7	2-4		3	1			
22	Terry Roberts	6	8	1	9			1-0	2			•	
94	Yahya Black	4	4	5	9				2			1	
45	Deontae Craig	4	3	4	7	1.5-15	1.5-15						
34	Jay Higgins	4	3	2	5						1-0		
27	Jermari Harris	2	3	1	4				1				
49	Ethan Hurkett	2	2	2	4	0.5-1				1			
29	Sebastian Castro	2	3	1	4							•	
23	Xavior Williams	2	2	1	3	•		•		•	•	•	
37	Kyler Fisher	3	2	1	3							•	
50	Louie Stec	3	2	1	3	1-3						•	
7	Reggie Bracy	1		2	2							•	
25	Gavin Williams	1	1		1							•	
13	Henry Marchese	1		1	1	•							
6	Keagan Johnson	1	1	•	1	•		•		•	•		
39	Luke Elkin	1	1		1							•	
30	Quinn Schulte	1	1		1	•		1-42			•		
21	Ivory Kelly-Martin	1	1	•	1	•				•		•	
88	Isaiah Bruce	1	1		1								
10	Arland Bruce IV	1		1	1								
15	Tyler Goodson	1	1		1								
98	Chris Reames	1								1			
	Totals	6	228	164	392	32-122	14-81	16-192	26	23	4-0	3	0 1
	Opponents	6	260	142	402	48-171	14-103	2-60	12	14	3-0	5	0 0





Iowa Inside Opponent Red-Zone

				Times	Times	Total		Rush	Pass	FGs	Failed to score inside F					RZ
Date	Opponent		Score	In RZ	Scored	Pts	TDs	TDs	TDs	Made	FGA	Down	Int	Fumb	Half	Game
09/04/2021	Indiana	W	34-6	3	3	13	1	1	0	2	2	0	0	0	0	0
09/11/2021	at Iowa St.	W	27-17	2	2	10	1	1	0	1	1	0	0	0	0	0
09/18/2021	Kent St.	W	30-7	2	2	14	2	1	1	0	0	0	0	0	0	0
09/25/2021	Colorado St.	W	24-14	4	2	10	1	1	0	1	1	0	1	0	0	0
10/01/2021	at Maryland	W	51-14	8	7	41	5	3	2	2	2	1	0	0	0	0
10/09/2021	Penn St.	W	23-20	4	3	13	1	0	1	2	2	0	0	0	0	1
	Totals 19 of 23 (82.6%)			23	19	101	11	7	4	8	8	1	1	0	0	1

Opponents Inside Iowa Red-Zone

					Times	Total		Rush	Pass	FGs	Failed to score inside I					RZ
Date	Opponent		Score	In RZ	Scored	Pts	TDs	TDs	TDs	Made	FGA D	own	Int Fu	ımb	Half	Game
09/04/2021	Indiana	W	34-6	2	2	6	0	0	0	2	2	0	0	0	0	0
09/11/2021	lowa St.	W	27-17	3	3	17	2	1	1	1	1	0	0	0	0	0
09/18/2021	Kent St.	W	30-7	1	0	0	0	0	0	0	0	0	0	1	0	0
09/25/2021	Colorado St.	W	24-14	2	2	14	2	1	1	0	0	0	0	0	0	0
10/01/2021	Maryland	W	51-14	2	2	14	2	0	2	0	0	0	0	0	0	0
10/09/2021	Penn St.	W	23-20	4	4	20	2	2	0	2	2	0	0	0	0	0
	Totals 13 of	14 (9	92.9%)	14	13	71	8	4	4	5	5	0	0	1	0	0





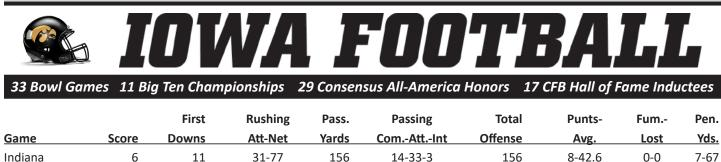
Team Defense

			Tackles			Sacks	Pass defense			Fumbl	es			
##	Player	gp	ua	а	tot	tfl/yds	no-yds	int-yds	brup	qbh	fr-yds	ff	kick	saf
31	Jack Campbell	3	10	8	18				1	1				
44	Seth Benson	3	10	7	17					2				
28	Jack Koerner	3	9	5	14			2-18	2					
5	Jestin Jacobs	3	7	4	11	0.5-1		1-0					•	
85	Logan Lee	3	3	8	11	0.5-1								
4	Dane Belton	3	5	5	10	2-4		2-0	1	2				
99	Noah Shannon	2	3	5	8					1				
8	Matt Hankins	3	5	3	8			1-0						
26	Kaevon Merriweather	3	7	1	8			1-0	2					
33	Riley Moss	3	7		7	1-1		4-85	2					
97	Zach VanValkenburg	3	3	4	7	1-5				3				
13	Joe Evans	3	4	2	6					2				
92	John Waggoner	2	2	4	6	1.5-3				1				
29	Sebastian Castro	2	3	1	4									
45	Deontae Craig	2	2	2	4	1-11	1-11							
22	Terry Roberts	3	4		4	•		1-0	1	•				
27	Jermari Harris	2	3	1	4				1					
91	Lukas Van Ness	3	1	2	3	1-6	1-6							
94	Yahya Black	1	1	2	3	•				•				
34	Jay Higgins	2	2	1	3						1-0			
49	Ethan Hurkett	1	1	2	3	0.5-1				1				
23	Xavior Williams	1	2		2									
37	Kyler Fisher	2	1	1	2	•								
7	Reggie Bracy	1	•	2	2	•								
6	Keagan Johnson	1	1		1	•				•			•	
39	Luke Elkin	1	1		1	•								
50	Louie Stec	1	•	1	1	•								
25	Gavin Williams	1	1		1	•				•				
10	Arland Bruce IV	1		1	1									
30	Quinn Schulte	1	1		1			1-42						
	Totals	3	99	72	171	9-33	2-17	13-145	10	13	1-0	0	0	0
	Opponents	3	141	58	199	25-91	7-51	12	8	7	2-0	3	0	0



@HawkeyeFootball vs. Purdue

Game-By-Game Statistics



Indiana	6	11	31-77	156	14-33-3	156	8-42.6	0-0	7-67
at Iowa	34	18	36-158	145	13-28-0	145	6-49.5	2-2	2-20
Iowa	27	11	39-67	108	11-21-0	106	8-51.1	0-0	5-50
at Iowa State	17	21	27-87	252	24-43-3	339	7-42.3	1-1	4-25
Kent State	7	17	41-79	185	16-23-0	264	7-31.6	1-1	6-47
lowa	30	21	38-206	212	26-37-0	418	5-47.6	2-1	8-73
Colorado State	14	12	48-95	155	16-30-0	250	7-51.1	2-1	7-54
lowa	24	12	32-54	224	15-23-1	278	8-43.5	1-0	2-20
lowa	51	24	42-145	283	23-38-0	428	4-43.2	1-0	9-63
Maryland	14	14	17-97	174	21-37-6	271	5-42.8	1-1	10-82
Penn State	20	18	33-107	180	22-46-4	287	5-50.4	1-0	10-59
lowa	23	18	45-110	195	17-31-1	305	9-44.2	0-0	4-42



IOWA FOOTBA

33 Bowl Games 11 Big Ten Championships 29 Consensus All-America Honors 17 CFB Hall of Fame Inductees

Individual

Points **Rushing Attempts** Yards Rushing Pass Attempts Pass Completions Yards Passing Receptions Yards Receiving Yards Total Offense All-Purpose Yards Yards Punt Returns Yards Kickoff Returns Field Goals Made **Extra Points** Interceptions Tackles Sacks TFI's

Team Offense (Iowa highs)

Points Rushing Attempts Net Yards Rushing Pass Attempts Pass Completions Yards Passing Yards Total Offense Total Plays First Downs

Team Defense (Opponents lows)

Points Rushing Attempts Net Yards Rushing Pass Attempts Pass Completions Yards Passing Yards Total Offense Total Plays First Downs

Longest Plays

Run Reception Field Goal Interception Return Fumble Return Punt Return Kickoff Return Scoring drive Non-scoring drive

18, Tyler Goodson vs. Kent State, 9/18/21 25, Tyler Goodson vs. Penn State, 10/9/21 153, Tyler Goodson vs. Kent State, 9/18/21 36 (25 completions), Spencer Petras vs. Kent State, 9/18/21 25 (36 att.), Spencer Petras vs. Kent State, 9/18/21 259 (21-of-30), Spencer Petras at Maryland, 10/1/21 7, Sam LaPorta vs. Kent State, 9/18/21 92, Keagan Johnson vs. Colorado State, 9/25/21 244, Spencer Petras at Maryland, 10/1/21 162, Tyler Goodson vs. Kent State, 9/18/21 66, Charlie Jones vs. Colorado State, 9/25/21 57, Charlies Jones vs. Indiana, 9/4/21 3, 2X, last Caleb Shudak vs. Penn State, 10/9/21 6, Caleb Shudak at Maryland, 10/1/21 2, 2X, Riley Moss vs. Indiana, 9/4/21 | Matt Hankins at Iowa State, 9/11/21 18, Jack Campbell vs. Colorado State, 9/25/21 2.0, Lukas Van Ness vs. Kent State, 9/18/21 2.5, 2X, last Zach VanValkenberg vs. Colorado State, 9/25/21

51 at Maryland, 10/1/21 45 vs. Penn State, 10/9/21 206 vs. Kent State, 9/18/21 38 (23 comp.) at Maryland, 10/1/21 26 (37 att.) vs. Kent State, 9/18/21 283 (23-of-38) at Maryland, 10/1/21 428 at Maryland, 10/1/21 80 at Maryland, 10/1/21

6 vs. Indiana, 9/4/21 17 at Maryland, 10/1/21 77 vs. Indiana, 9/4/21 23 (16 comp.) vs. Kent State, 9/18/21 14 (33 att.) vs. Indiana, 9/4/21 155 (16-of-30) vs. Colorado State, 9/25/21 233 vs. Indiana, 9/4/21 54 at Maryland, 10/1/21 11 vs. Indiana, 9/4/21

56 (TD)	Tyler Goodson vs. Indiana, 9/4/21
58 (TD)	Tyler Goodson at Maryland, 10/1/21
51	Caleb Shudak at Iowa State, 9/11/21
55 (TD)	Riley Moss vs. Indiana, 9/4/21
6 (TD)	Jack Campbell at Iowa State, 9/11/21
38	Charlie Jones vs. Colorado State, 9/25/21
38	Charlie Jones at Maryland, 10/1/21
95 (20 plays, 8:38)	vs. Kent State, 9/18/21
59 (5 plays, 2:16)	vs. Colorado State, 9/25/21





A kickoff was returned for a TD by Iowa Ihmir Smith-Marsette (98 yards), vs. USC, 12/27/19 by an opponent Will Likely (100 yards), Maryland, 10/31/15	LARGEST MARGINS	
A punt was returned for a TD by Iowa Charlie Jones (returned 54 yards on PR), vs. Michigan State, 11/7/20 by Iowa Paki O'Meara (returned 42 yards after block), vs. Eastern Illinois, 9/4/10 by an opponent Christian McCaffrey (63 yards), Stanford, 1/1/16 by an opponent Tremaine McCollum (returned six yards after block), Florida, 1/2/06	Iowa Victories	14-14
bý an opponent Tremaine McCollum (returneď six yards after block), Florida, 1/2/06	Opponent, Year Score Iowa Teachers, 1914	Mar.
Two punts were returned for a TD	Coe, 1908 92-0	95 92
by Iowa Kevonte Martin-Manley (83 and 63 yards), vs. Western Michigan, 9/21/13	lowa Wesleyan, 1890	91
A punt was blocked	Cornell, 1904 88-0	88
by Iowa A.J. Epenesa at Illinois, 11/17/18 by an opponent Jauan Wesley vs. Northern Illinois, 9/1/18	Cornell, 1913	76
by an opponent Jauan Wesley vs. Northern Illinois, 9/1/18	Des Moines, 1905	72
A punt was blocked and returned for a TD	Northwestern, 1913	72
by lowa Ben Niemann vs. Northwestern, 11/1/14	Grinnell, 1904 69-0	69
by an opponent Ryan Lewis (block), Pat Amara, Jr., return (TD) vs. Pittsburgh, 9/19/15	Iowa Teachers, 1900	68
A field goal was blocked	Northern Iowa, 1997	66
by Iowa Jack Koerner at Minnesota, 11/13/20 by an opponent Rickey Neal vs. Northern Iowa, 9/15/18	Northwestern, 1981	64
	at Illinois, 2018	63
An interception was returned for a TD	Cornell, 1920 63-0	63
by Iowa Riley Moss (30 yards, 55 yards) vs. Indiana, 9/4/21 by an opponent Chauncey Gardner, Jr., (58 yards), vs. Florida, 1/2/17	Indiana, 1997 62-0	62
	UTEP, 1986 69-7	62
Two interceptions were returned for a TD by lowa (individual) Riley Moss (30 yards, 55 yards) vs. Indiana, 9/4/21	Grinnell, 1900 63-2	61
by Iowa (team) Josey Jewell (34 yards), Bo Bower (88 yards) vs. North Texas, 9/26/15	Washington (Mo.), 1902 61-0	61
A fumble was seturned for a TD	Knox, 1922 61-0	61
A fumble was returned for a TD by Iowa Jack Campbell (6 yards) at Iowa State, 9/11/21	Cornell, 1894 60-0	60
by Iowa Jack Campbell (6 yards) at Iowa State, 9/11/21 by an opponent Blake Dueitt (35 yards) vs. Ball State, 9/6/14	Indiana, 1913 60-0	60
A blocked PAT attempt was returned for a score	North Dakota St., 1947 59-0	59
by Iowa D.J. Johnson (99 yards), at Penn State, 9/28/02	Illinois, 1985 59-0	59
by an opponent Jason Simmon's (85 yards), at Ohio State, 11/2/91	Cornell, 1891	58
A safety was scored	Illinois, 1899	58
by Iowa Snap over QB head into end zone, Lukas Van Ness/Zach VanValkenberg sack, vs. Kent State, 9/18/21 by an opponent Shareef Miller TFL on Akrum Wadley rush vs. Penn State, 9/23/17	Drake, 1985 58-0	58
by an opponent Shareet Miller TFL on Akrum Wadley rush vs. Penn State, 9/23/17	Upper Iowa, 1900 57-0	57
A player rushed for over 200 yards	Western Michigan, 2013 59-3	56
by Iowa Akrum Wadley (26-204), at Northwestern, 10/17/15 by an opponent Jonathan Taylor (31-250), at Wisconsin, 11/9/19	Ball State, 2005	56
	Coe, 1893	56
Iowa had two 100 yard receivers T.J.Hockenson (4-107-2), Noah Fant (4-101-1), at Indiana, 10/13/18	Purdue, 1922 56-0 Utah State, 1957	56 56
I.J.HOCKENSON (4-107-2), NOAN FART (4-101-1), AT INDIANA, 10713/18		56
A player passed for over 300 yards by Iowa Nate Stanley (308), vs. Illinois, 11/23/19	Minnesota, 2008 55-0 Ripon, 1928 61-6	55
by Iowa Nate Stanley (308), vs. Illinois, 11/23/19 by an opponent Tanner Morgan (368), Minnesota, 11/16/19	lowa State, 1985 57-3	55
	Northern Illinois, 1986 57-3	54
A player scored four TDs	Cincinnati, 1990 63-10	53
by Iowa Akrum Wadley (4 rush), at Northwestern, 10/17/15 by an opponent Darnell Autry (3 rush, 1 rec.), Northwestern, 11/9/96	Kansas State, 1959 53-0	53
	Northwestern, 2002	52
A team rushed for over 400 yards by Iowa ys. Tulsa (408 yards). 9/13/97	Kent State, 2001	51
by Iowa vs. Tulsa (408 yards), 9/13/97 by an opponent Indiana (433 yards), 9/30/00	Minnesota, 1983 61-10	51
	Northern Illinois, 1991 58-7	51
A team passed for over 400 yards by lowa vs. Indiana (426 yards), 10/23/99 by an opponent Purdue (458 yards), 10/15/16	Iowa Defeats	
A team gained over 600 yards of total offense		
by Iowa ⁻ vs. Middle Tennessee (644 yards), 9/28/19 by an opponent Wisconsin (604 yards), 11/13/99	Opponent, year Score Michigan, 1902 0-107	Mar. 107
A team scored over 50 points	Illinois, 1902 0-80	80
A team scored over 50 points by Iowa at Maryland (51 points), 10/1/21 by an opponent at Minnesota (51 points), 11/8/14	Minnesota, 1903 0-75	75
	Minnesota, 19160-67	67
A team was held under 75 yards rushing	Ohio State, 1950 21-83	62
by Iowa vs. Wisconsin, 33-56 yards, 12/12/20	Denver A.C., 1893	58

A team was held under 75 yards rushing . . . by lowa - - vs. Wisconsin, 33-56 yards, 12/12/20 by an opponent - - vs. Colorado State, 32-54 yards, 9/25/21

A team was held under 100 yards passing . . . by lowa - - Rutgers (47 yards), 9/7/19 by an opponent - - Nebraska (99 yards), 11/29/19

A team was held at/under 200 yards of total offense . . . by lowa - - Rutgers (125 yards), 9/7/19 by an opponent - - at lowa State (173 yards), 9/11/21

Iowa scored 3 or more non-offensive touchdowns . . . by Iowa - - vs. Western Michigan (2 punts, 2 interceptions), 9/21/13

Iowa recovered an onside kick ... by Iowa - - first quarter vs. Illinois, 10/7/17



Denver A.C., 1893 0-58

Nebraska, 1980 0-57

Michigan, 1971 7-63

Michigan, 1970 0-55 USC, 1976..... 0-55

Kansas, 1895 0-54

Minnesota, 1936...... 0-52 Notre Dame, 1967...... 6-56

Illinois, 1973......0-50

58 57 56

55 55 54

52 50

50

🔍 IOWA FOOTBALL

33 Bowl Games 11 Big Ten Championships 29 Consensus All-America Honors 17 CFB Hall of Fame Inductees

OFFENSE

Opponent Indiana at Iowa State Kent State Colorado State at Maryland Penn State Purdue at Wisconsin at Northwestern Minnesota Illinois at Nebraska	WR Tracy, Jr. Tracy, Jr. Johnson Tracy, Jr. Johnson	TE/WR LaPorta Ritter LaPorta LaPorta LaPorta	LT Richman Richman Richman Richman Richman	LG Ince Ince Ince Schott Colby	C Linderbaum Linderbaum Linderbaum Linderbaum Linderbaum	RG Britt Britt Colby Colby Schott	RT DeJong DeJong DeJong DeJong DeJong	QB Petras Petras Petras Petras Petras	RB Goodson Goodson Goodson Goodson Goodson	FB/TE/WR Ragaini Pottebaum Ragaini Lachey Pottebaum Ragaini	WR/TE Jones Jones Jones Ragaini Jones
Consec. Starts Career Starts	1 2	4 12	6 6	3 3	27 27	1 11	6 6	14 14	6 17	2 8	1 5
DEFENSE	Dr	DT	57		14/1 D			CD.	67		55 /1 0
Opponent Indiana at Iowa State Kent State Colorado State at Maryland Penn State Purdue at Wisconsin at Northwestern Minnesota Illinois at Nebraska	RE VanValkenburg VanValkenburg VanValkenburg VanValkenburg VanValkenburg	Lee Lee Lee Lee	DT Shannon Shannon Shannon Shannon Shannon	LE Waggoner Waggoner Waggoner Waggoner	Benson Benson Benson Benson	MLB Campbell Campbell Campbell Campbell Campbell	LEO/CASH Belton Jacobs Belton Jacobs Belton Jacobs	CB Moss Moss Moss Moss Moss	CB Hankins Hankins Hankins Hankins Hankins	SS Merriweather Belton Merriweather Belton Belton	FS/LB Koerner Koerner Koerner Koerner
Consec. Starts Career Starts	14 14	6 6	6 7	6 6	13 13	6 7	1 4	14 20	22 33	15 18	18 25

Offense Cal Quarterback Wide Receiver	reer Starts Spencer Petras (14) Keagan Johnson (2)	Offensive Line	Justin Britt (3) Connor Colby (3) Nick DeJong (6) Cody Ince (10)	Linebacker	Dane Belton (12) Seth Benson (13) Jack Campbell (7) Jestin Jacobs (4)
White necesses	Charlie Jones (5) Jackson Ritter (1) Tyrone Tracy, Jr. (16) Nico Ragaini (8)		Tyler Linderbaum (27) Jack Plumb (2) Mason Richman (6) Kyler Schott (11)	Defensive Back	Dane Belton (6) Matt Hankins (33) Jack Koerner (25) Kaevon Merriweather (9)
Running Back	Tyler Goodson (17) Ivory Kelly-Martin (6)	Defense Ca	reer Starts		Riley Moss (20)
Fullback	Monte Pottebaum (5)	Defensive End	Zach VanValkenburg (14) John Waggoner (6)		
Tight End	Luke Lachey (1) Sam LaPorta (12)	Defensive Line	Logan Lee (6) Noah Shannon (7)		



@HawkeyeFootball vs. Purdue



33 Bowl Games	11 Big	Ten Cham	pionships	; 29 (Consensus	All-Ameri	ica Honors	17 CFE	B Hall of	f Fame	Inductees

Opponent	Plays	Yards	т.о.р.	Result	Qtr.	Play
Indiana (4)	4	67	1:19	TD	1	Goodson, 56-yd. run
	8	48	3:24	TD	2	Petras, 9-yd. run
	8	21	1:12	FG	2	Shudak, 41-yarder
	11	40	5:55	FG	4	Shudak, 35-yarder
<u>Iowa Avg. Drive</u>	7.8	44.0	<u>3:18</u>			
at Iowa State (4)	8	49	3:50	TD	2	Goodson, 4-yd. run
	10	71	4:34	TD	2	Jones, 26-yard pass from Petras
	4	8	1:27	FG	3	Shudak, 51-yarder
	6	18	2:52	FG	4	Shudak, 22-yarder
<u>Iowa Avg. Drive</u>	7.0	36.5	<u>3:31</u>			
Kent State (4)	3	55	1:29	TD	1	Goodson, 46-yd. run
	20	95	8:38	TD	2	LaPorta, 5-yard pass from Petras
	11	80	6:05	TD	3	Goodson, 35-yd. run
	4	64	1:30	TD	4	Goodson, 2-yd. run
<u>Iowa Avg. Drive</u>	9.5	73.5	<u>4:26</u>			
Colorado State (4) 5	87	1:53	TD	2	Johnson, 43-yard pass from Petras
· ·	1	6	0:07	TD	3	Tracy, Jr., 6-yd. run
	3	41	0:52	TD	3	LaPorta, 27-yard pass from Petras
	7	21	2:16	FG	4	Shudak, 45-yarder
lowa Avg. Drive	4.0	38.8	1:07			
Maryland (9)	7	27	2:00	FG	1	Shudak, 41-yarder
- / (- /	8	59	3:34	TD	2	Petras, 1-yd. run
	2	10	0:43	TD	2	Bruce VI, 8-yard pass from Petras
	6	26	2:57	TD	2	Petras, 1-yd. run
	8	45	4:37	TD	2	Pottebaum, 2-yd. run
	9	46	3:50	FG	2	Shudak, 38-yarder
	4	65	2:11	TD	3	Goodson, 67-yard pass from Petras
	7	29	2:34	FG	3	Shudak, 32-yarder
	11	82	6:39	TD	4	Tracy, Jr., 7-yard pass from Petras
Louis Aug Drive	6.0	40.2	2.01			

DRIVE ANALYSIS

Distance	lov	va	Орро	onent
Length	TD	FG	TD	FG
(minus)				
0-9	1	2	0	0
10-19	1	1	0	0
20-29	1	4	1	0
30-39	0	1	2	0
40-49	5	3	0	2
50-59	2	0	0	1
60-69	3	0	1	2
70-79	2	0	4	0
80-89	3	0	1	0
90-99	1	0	0	0

GAME OPENING DRIVES

		lowa		Opponent							
Game	Pts	Plys	Yds	Pts	Plys	Yds					
Indiana	7	4	67	0	3	4					
at Iowa St.	0	3	7	0	3	1					
Kent St.	0	6	17	0	3	8					
Colorado St.	0	6	17	0	3	9					
at Maryland	0	5	15	0	4	14					
Penn St.	0	7	26	0	1	0					
Purdue											
at Wisconsi	n										
Minnesota											
Illinois											
at Nebraska	3										

SECOND HALF OPENING DRIVES

		Iowa		Op	Opponent								
Game	Pts	Plys	Yds	Pts	Plys	Yds							
Indiana	0	3	6	3	12	52							
at Iowa St.	0	3	-4	0	8	23							
Kent St.	0	3	5	0	7	40							
Colorado St.	0	4	29	0	3	6							
at Maryland	7	4	65	0	3	(-5)							
Penn St.	0	6	15	0	3	5							
Purdue													
at Wisconsi	n												
Minnesota													
Illinois													
at Nebraska	3												

3rd Down and																											
IOWA Yards	IU	ISU	KENT	CSU	MD	PSU	PUR	WIS	NW MINN	ILL	NEB	Total	OPPON Yards	ENTS IU		KENT	CSU	MD	PSU	PUR	WIS	NW	MINN	ILL	NEB	Total	
1-3	2-2	2-6	3-5	1-2	2-2	5-8						15-25	1-3	6-7	1-1	2-4	1-4	1-3	2-2							13-21	
4-6	1-3	1-3	2-4	1-3	0-1	0-1						5-15	4-6	0-4	1-3	1-2	5-7	0-2	1-5							8-23	
7-9	0-3	0-2	2-3	0-1	3-5	2-4						7-18	7-9	0-2	1-6	0-2	3-6	2-2	2-5							8-23	
10-14	1-3	0-3	1-3	2-5	0-3	0-6						4-23	10-14	0-3	0-1	0-3	2-5	0-1	0-1							2-14	
15+	0-1	1-1	0-1	0-2	0-2	0-0						1-7	15+	0-2	0-1	0-2	0-1	0-1	0-3							0-10	
TOTALS	4-12	4-15	8-16	3-13	5-13	7-19						31-88	TOTALS	6-18	3-12	3-13	11-23	3-9	5-16							31-91	



lowa Avg. Drive 6.9 40.3 3:01

youtube.com/gohawkstv

@HawkeyeFootball vs. Purdue



Penn State (5)	4	-8	1:26	FG	1	Shudak, 34-yarder
	11	75	5:23	TD	2	Jones, 9-yard pass from Petras
	10	45	5:04	FG	3	Shudak, 48-yarder
	6	32	2:27	FG	4	Shudak, 36-yarder
	1	44	0:29	TD	4	Ragaini, 44-yard pass from Petras

Season Avg. (30) 6.9 44.1 3:24

lowa Avg. Drive 6.4 37.6 3:21

LONGEST DRIVES

Plays: 20 (95 yards, 8:38) vs. Kent State, 9/18/21 Yards: 95 (20 plays, 8:38) vs. Kent State, 9/18/21 Time of Possession: 8:38 (20 plays, 95 yards) vs. Kent State, 9/18/21





33 Bowl Games 11 Big Ten Championships 29 Consensus All-America Honors 17 CFB Hall of Fame Inductees

Yards	Туре	Player(s)	Opponent						
67	Pass	Spencer Petras to Tyler Goodson	at Maryland	B1	LENGTH			BY PLAY	
56	Run	Tyler Goodson	Indiana	Yards	No.	TD		Туре	No.
55	Interception	Riley Moss	Indiana	20-29	17	2		Rushing	7
49	Pass	Spencer Petras to Keagan Johnson	Colorado State	30-39	7	2		Passing	15
48	Pass	Spencer Petras to Nico Ragaini	Kent State	40-49	8	3		Punt Returns	2
46	Run	Tyler Goodson	Kent State	50-59	2	2		Kick Returns	7
44	Pass	Spencer Petras to Nico Ragaini	Penn State	60-69 70-79	1 0	1		Int. Returns	4
43	Pass	Spencer Petras to Keagan Johnson	Colorado State	70-79 80-89	0	0		Fumble Returns	0
42	Pass	Spencer Petras to Keagan Johnson	Penn State	90+ 90+	0	0		Other	0
42	Interception	Quinn Schulte	at Maryland	TOTAL	35	10		TOTAL	35
41	Interception	Matt Hankins	at Iowa State	TOTAL	55	10		IUIAL	33
38	Kick Return	Charlie Jones	at Maryland						
38	Punt Return	Charlie Jones	Colorado State		LON	GEST PL	_AY	S OF 2021	
35	Run	Tyler Goodson	Kent State	RUSHING					
34	Pass	Spencer Petras to Nico Ragaini	Colorado State	56, Tyler Goodson vs. Indiana, 9/4/21					
33	Kick Return	Charlie Jones	Indiana						
31	Pass	Spencer Petras to Charlie Jones	at Maryland		RUSHING TOUCHDOWN				
30	Interception	Riley Moss	Indiana	56, Tyler Goodson vs. Indiana, 9/4/21					
27	Run	Ivory Kelly-Martin	at Maryland	RECEIVING					
27	Pass	Spencer Petras to Sam LaPorta	Colorado State	67, Tyler Goodson at Maryland, 10/1/21					
27	Run	Tyler Goodson	Colorado State				-,-,	,	
26	Pass	Charlie Jones	at Iowa State	RECEIVING	TOUCHDOW	/N			
25	Kick Return	Charlie Jones	Kent State	67, Tyler G	oodson at Ma	aryland, 1	.0/1	/21	
24	Kick Return	Charlie Jones	Colorado State						
24	Kick Return	Charlie Jones	at Iowa State	PUNT RETU		1 61		0/05/04	
24	Punt Return	Charlie Jones	at Iowa State	38, Charlie	Jones vs. Col	orado Sta	ite, !	9/25/21	
24	Kick Return	Charlie Jones	Indiana	KICK RETU	RN				
24	Pass	Spencer Petras to Sam LaPorta	Indiana		Jones at Mai	vland, 10)/1/:	21	
22	Pass	Spencer Petras to Nico Ragaini	Penn State	00, 01141110		<i>y</i> .aa <i>y</i> 20	, _, .		
22	Pass	Spencer Petras to Josiah Miamen	at Maryland	INTERCEPT	ION RETURN	I			
22	Pass	Spencer Petras to Tyler Goodson	Colorado State	55, Riley N	loss vs. Indiar	na, 9/4/21	1		
22	Run	Ivory Kelly-Martin	Indiana						
21	Kick Return	Charlie Jones	Colorado State	FUMBLE R			14.4		
21	Pass	Sam LaPorta	at Iowa State	6, Jack Can	npbell at Iowa	a State, 9/	/11/	21	
20	Run	Tyler Goodson	Penn State	PUNT					

PUNT 69, Tory Taylor at Iowa State, 9/11/21

FIELD GOAL

51, Caleb Shudak at Iowa State, 9/11/21

IOWA

- Yds Opponent
- 56 Indiana
- 41 at Iowa State 48 Kent State
- 49 Colorado State
- 67 at Maryland
- Penn State 44

GAME-BY-GAME LONGEST PLAYS

Player(s)

Tyler Goodson, rush (TD)

Nico Ragaini, reception

Keagan Johnson, reception

Nico Ragaini, reception (TD)

Tyler Goodson, reception (TD)

Matt Hankins, interception return

OPPONENT

30

- Yds Opponent 33 Indiana 49 at Iowa State 48
- Kent State 62 Colorado State 38 at Maryland
 - Penn State

Player(s) Ty Fryfogle, reception Darren Wilson, reception Keshunn Abram, reception Robert Floyd, interception return Corey Dyches, reception KeAndre Lambert-Smith, reception



@HawkeyeFootball vs. Purdue



IOWA BIG PL	AYS										
Rushing				Passing				Special Teams			
OPPONENT	20-29	30-39	40+	20-29	30-39	40-49	50+	FG BLK	ΧΡΤ ΒΙΚ	PUNT BLK	
Indiana	1	0	1	1	0	0	0	0	0	0	
at Iowa State	0	0	0	2	0	0	0	0	0	0	
Kent State	0	1	1	0	0	1	0	0	0	0	
Colorado State	1	0	0	2	1	2	0	0	0	0	
at Maryland	1	0	0	1	1	0	1	0	0	0	
Penn State Purdue at Wisconsin at Northwestern Minnesota Illinois at Nebraska	1	0	0	1	0	2	0	0	0	0	
TOTALS	4	1	2	7	2	5	1	0	0	0	

OPPONENT BIG PLAYS

	Rushi	ng		Passing				Special Tean	ns	
OPPONENT	20-29	30-39	40+	20-29	30-39	40-49	50+	FG BLK	ΧΡΤ ΒΙΚ	PUNT BLK
Indiana	0	0	0	1	2	0	0	0	0	0
at Iowa State	0	0	0	1	0	1	0	0	0	0
Kent State	0	0	0	1	0	2	0	0	0	0
Colorado State	0	0	0	0	1	0	0	0	0	0
at Maryland	0	0	0	2	1	0	0	0	0	0
Penn State Purdue at Wisconsin at Northwestern Minnesota Illinois at Nebraska	1	0	0	0	1	0	0	0	0	0
TOTALS	1	0	0	5	5	3	0	0	0	0

TURNOVERS FORCED

	Iowa					Ор	ponent		
OPPONENT	FUM	INT	Тот	PTS OFF	MARGIN	FUM	INT	Тот	PTS OFF
Indiana	0	3	3	17	+1	2	0	2	0
at Iowa State	1	3	4	20	+4	0	0	0	0
Kent State	1	0	1	7		1	0	1	0
Colorado State	1	0	1	7		0	1	1	7
at Maryland	1	6	7	17	+7	0	0	0	0
Penn State	0	4	4	3	+3	0	1	1	7
Purdue									
at Wisconsin									
at Northwestern									
Minnesota									
Illinois									
at Nebraska									
TOTALS	4	16	20	71	+15	3	2	5	14



a footba

33 Bowl Games 11 Big Ten Championships 29 Consensus All-America Honors 17 CFB Hall of Fame Inductees

								00001		0110.00	-
		IOWA	A DRIVE CH	ARTS				OPPONE	ENT DRIVE	CHAR	IS
INDIA	NA					INDIA	A				
QTR.	START	TIME	PLAYS-YDS	TOP	RESULT	QTR.	START	TIME	PLAYS-YDS	TOP	RESULT
1st	IA 33	14:54	4-67	1:19	TOUCHDOWN	1st	IU 25	13:35	3-4	0:50	Interception
	IA 17 IA 24	10:00	3-4 5-15	1:48	Punt		IU 25	12:45	6-25 9-49	2:45	Punt
	IA 24 IU 48	4:24 0:18	5-15 8-48	2:18 3:24	Punt TOUCHDOWN		IU 32 IU 15	8:12 2:06	9-49 3-(-3)	3:44 1:48	FIELD GOAL Punt
2nd	IA 26	0.18 8:16	8-48 5-20	5.24 1:46	Punt	2nd	IU 15 IU 25	2.06 11:54	5-(-5) 7-20	3:38	Punt
2110	IA 20	3:00	3-26	1:40	Fumble	2110	IU 20	6:30	6-16	3:30	Punt
	IU 44	1:12	8-21	1:12	FIELD GOAL		IU 48	1:50	1-0	0:09	Interception
3rd	IA 35	8:39	3-6	1:00	Punt		IU 25	1:41	2-9	0:29	Interception
	IA 26	5:49	9-31	4:02	Punt	3rd	IU 25	15:00	12-52	6:21	FIELD GOAL
	IA 43	0:47	11-40	5:55	FIELD GOAL		IU 20	7:39	3-6	1:50	Punt
4th	IA 31	8:50	4-46	2:19	Fumble		IU 20	1:47	3-5	1:00	Punt
	IA 20	2:58	3-1	1:33	Punt	4th	IU 25	9:52	3-4	1:02	Punt
							IU 23	6:31	6-20	3:33	Punt
							IU 29	1:25	2-1	1:25	Half
Iowa	STATE					Iowa	STATE				
QTR.	START	Тіме	PLAYS-YDS	TOP	RESULT	QTR.	START	TIME	PLAYS-YDS	TOP	RESULT
1st	IA 27	15:00	3-7	1:29	Punt	1st	ISU 8	13:31	3-1	1:00	Punt
	IA 39	12:31	3-5	1:14	Punt		ISU 6	11:17	5-14	2:48	Punt
	ISU 41	8:29	5-9	2:22	Missed FG		ISU 32	6:07	11-63	5:28	FIELD GOAL
	IA 25	0:39	6-19	3:28	Punt	2nd	ISU 10	12:11	1-0	0:08	Interception
2nd	ISU 49	12:03	8-49	3:50	TOUCHDOWN		ISU 25	8:13	6-19	2:38	Punt
2	IA 29	5:35	10-71	4:34	TOUCHDOWN	2	ISU 25	1:01	5-75	0:54	TOUCHDOWN
3rd	IA 10 ISU 43	12:07 8:12	3-(-4) 5-2	1:42 2:56	Punt Punt	3rd	ISU 25 ISU 25	15:00 10:25	8-23 3-(-12)	2:53 2:13	Punt Punt
	ISU 25	4:23	4-(-8)	1:27	FIELD GOAL		ISU 23	5:16	1-0	0:08	Fumble
	ISU 22	0:45	6-18	2:52	FIELD GOAL		ISU 25	5:08	2-1	0:45	Interception
4th	IA 25	11:25	3-4	1:33	Punt		ISU 25	2:56	6-29	2:11	Interception
	IA 34	8:19	3-1	1:52	Punt	4th	ISU 25	12:53	3-4	1:28	Punt
	IA 49	3:26	3-6	1:40	Punt		ISU 24	9:52	3-2	1:33	Punt
	IA 28	0:31	1-(-1)	0:31	Half		ISU 17	6:27	7-83	3:00	TOUCHDOWN
							ISU 20	1:46	8-52	1:15	Missed FG
KENT S	STATE					KENT	STATE				
QTR.	START	Тіме	PLAYS-YDS	ТОР	RESULT	QTR.	START	Тіме	PLAYS-YDS	ТОР	RESULT
1st	IA 26	15:00	6-17	3:09	Punt	1st	KSU 25	11:51	3-8	1:29	Punt
	IA 38	10:22	3-(-6)	0:57	Punt		KSU 8	9:25	3-(-8)	1:22	SAFETY
	IA 45	8:03	3-55	1:29	TOUCHDOWN		KSU 25	6:34	5-75 [°]	1:34	TOUCHDOWN
	IA 25	5:00	9-53	4:02	Fumble		KSU 22	0:58	6-5	2:20	Punt
2nd	IA 41	13:38	5-15	2:11	Punt	2nd	KSU 20	11:27	7-46	2:30	Punt
	IA 5	8:57	20-95	8:38	TOUCHDOWN		KSU 25	0:19	2-5	0:00	HALF
3rd	IA 35	13:05	3-5	1:31	Punt	3rd	KSU 25 KSU 24	15:00	7-40	1:55	Downs Fumble
4th	IA 20 KSU 43	6:37 14:12	11-80 4-4	6:05 2:47	TOUCHDOWN Downs		KSU 24 KSU 16	11:34 0:23	15-75 3-(-3)	4:57 1:11	Punt
401	IA 10	9:37	3-8	2:05	Punt	4th	KSU 39	11:25	4-1	1:48	Punt
	IA 36	5:37	4-64	1:30	TOUCHDOWN		KSU 25	7:32	5-5	1:55	Punt
	IA 40	2:18	4-8	1:58	Downs		KSU 25	4:07	3-6	1:49	Punt
							IA 48	0:20	1-5	0:00	Half
	RADO STAT		D	-	D		ADO STAT		D		B
QTR.	START		PLAYS-YDS	TOP	RESULT	QTR.	START		PLAYS-YDS	TOP	RESULT
1st	CSU 32 CSU 26	14:54 9:45	3-9 10-43	1:22 3:40	Punt Downs	1st	IA 20 IA 31	13:32 6:05	6-17 4-12	3:47 1:32	Punt Punt
	CSU 20	4:33	9-31	3:55	Punt		IA 31 IA 13	0:38	5-87	1:52	TOUCHDOWN
2nd	CSU 25	13:45	6-21	3:34	Punt	2nd	IA 13 IA 7	10:11	3-6	2:14	Punt
2.1.0	IA 35	7:57	9-35	4:02	TOUCHDOWN	2	IA 27	3:48	5-59	2:16	Interception
	IA 23	1:32	4-23	1:08	TOUCHDOWN		IA 25	0:15	1-(-2)	0:00	
3rd	CSU 15	12:21	3-6	1:09	Punt	3rd	IA 25	15:00	4-29	2:39	Punt
	CSU 19	9:28	3-(-13)	1:04	Fumble		IA 40	11:12	3-(-5)	1:44	Punt
	CSU 20	8:12	3-2	1:19	Punt		CSU 6	8:24	1-6	0:07	TOUCHDOWN
	IA 50	6:01	4-8	1:20	Downs		CSU 41	6:53	3-41	0:52	TOUCHDOWN
4+1-	CSU 1	2:3	6-19	2:48	Punt	4+1	IA 42	4:41	3-7	2:05	Punt
4th	CSU 25 CSU 24	12:32	6-13 8-34	2:44 2:39	Punt	4th	CSU 48 IA 7	14:48	7-21 6-11	2:16 4:01	FIELD GOAL
	CSU 24 CSU 20	5:47 1:17	8-34 4-(-10)	0:23	Downs Downs	•	IA 7 IA 42	9:48 3:08	3-(-3)	1:51	Punt Punt
	CJU 20	1.1/	- (10)	0.25	DOWING		CSU 10	0:54	2-2	0:00	
									-		





A FOOTB

33 Bowl Games 11 Big Ten Championships 29 Consensus All-America Honors 17 CFB Hall of Fame Inductees

		IOWA	DRIVE CH	ARTS				OPPON	ENT DRIVE	CHART	rs
MARYL	AND					MARY	LAND				
QTR.	START	TIME	PLAYS-YDS	TOP	RESULT	QTR.	START	TIME	PLAYS-YDS	TOP	RESULT
1st	IA 31	13:37	5-15	2:25	Punt	1st	MD 25	15:00	4-14	1:23	Punt
	MD 50	9:16	7-27	2:00	FIELD GOAL		MD 19	11:12	5-16	1:56	Interception
	IA 41	3:31	8-59	3:34	TOUCHDOWN		MD 31	7:09	8-69	3:32	TOUCHDOWN
2nd	MD 10	14:47	2-10	0:43	TOUCHDOWN	2nd	MD 25	14:04	1-0	0:14	Interception
	MD 26	13:50	6-26	2:57	TOUCHDOWN		MD 17	10:49	2-11	0:26	Interception
	MD 45	10:23	8-45	4:37	TOUCHDOWN		MD 36	5:39	3-(-2)	1:20	Punt
	IA 34	4:19	9-46	3:50	FIELD GOAL		MD 18	0:24	3-19	0:24	Interception
3rd	IA 35	15:00	4-65	2:11	TOUCHDOWN	3rd	MD 25	12:49	3-(-5)	1:40	Punt
	MD 43	11:09	7-29	2:34	FIELD GOAL		MD 25	8:35	8-75	2:34	TOUCHDOWN
	IA 18	5:57	11-82	6:39	TOUCHDOWN	4th	MD 25	14:18	4-15	1:00	Interception
4th	IA 40	13:18	3-3	0:58	Punt		MD 13	12:20	5-16	2:10	Punt
	IA 24	10:10	3-0	0:25	Punt		MD 28	9:45	5-19	2:16	Punt
	IA 4	7:29	6-28	3:33	Punt		MD 32	3:56	1-0	0:14	Interception
	MD 14	3:42	4-0	2:24	Downs		MD 14	1:18	2-7	1:18	Half
PENN S	TATE					PENN	STATE				
QTR.	START	TIME	PLAYS-YDS	ТОР	RESULT	QTR.	START	TIME	PLAYS-YDS	TOP	RESULT
1st	IA 25	15:00	7-26	2:21	Punt	1st	PSU 2	12:39	1-0	0:05	Interception
	PSU 8	12:34	4-(-8)	1:26	FIELD GOAL		PSU 25	11:08	9-75	2:31	TOUCHDOWN
	IA 25	8:37	3-(-3)	1:37	Punt		PSU 29	7:00	6-28	1:27	Interception
	IA 20	5:33	2-4	0:49	Interception		IA 39	4:44	4-39	1:23	TOUCHDOWN
	IA 25	3:21	6-30	2:25	Punt		PSU 20	0:56	14-66	3:25	FIELD GOAL
2nd	IA 25	12:31	11-75	5:23	TOUCHDOWN	2nd	PSU 25	7:08	3-(-16)	1:22	Punt
	IA 36	5:46	6-22	3:35	Punt		PSU 3	2:11	2-5	0:40	Interception
	IA 45	1:31	3-8	0:54	Punt		PSU 12	0:37	3-(-8)	0:37	Half
3rd	IA 7	13:55	6-15	3:56	Punt	3rd	PSU 25	15:00	3-5	1:05	Punt
	IA 25	6:40	10-45	5:04	FIELD GOAL		PSU 32	9:59	11-42	3:19	FIELD GOAL
	IA 15	0:08	7-31	3:10	Punt		PSU 25	1:36	3-5	1:28	Punt
4th	PSU 50	10:35	6-32	2:27	FIELD GOAL	4th	PSU 1	11:58	3-3	1:23	Punt
	PSU 44	6:35	1-44	0:09	TOUCHDOWN		PSU 25	8:08	3-(-19)	1:33	Punt
	IA 45	3:39	3-3	1:01	Punt		PSU 25	6:25	8-30	2:47	Downs
	PSU 40	2:13	3-(-7)	1:34	Punt		PSU 8	2:38	4-0	0:25	Interception
	PSU 11	0:02	1-(-2)	0:02	Half		PSU 8	0:39	4-3	0:37	Downs





PASSING

Duece Hogan (RS Fr.) Att: 1 at Maryland (10/1/21) Comp: 1 at Maryland (10/1/21)

Yards: 2 at Maryland (10/1/21)Long: 2 at Maryland (10/1/21)

Alex Padilla (So.)

Att: 7 at Maryland (10/1/21) Comp: 1, 2X, last at Maryland (10/1/21) Yards: 22 at Maryland (10/1/21) Long: 22 at Maryland (10/1/21)

Spencer Petras (Jr.)

Att: 50 vs. Northwestern (10/31/20) Comp: 26 vs. Northwestern (10/31/20) Yards: 265 at Purdue (10/24/20) Long: 67 at Maryland (10/1/21) TD: 3, 2X, last at Maryland (10/1/21)

Tory Taylor (So.)

Att: 1 vs. Kent State (9/18/21) Comp: 1 vs. Kent State (9/18/21) Yards: 3 vs. Kent State (9/18/21) Long: 3 vs. Kent State (9/18/21)

RUSHING

Arland Bruce VI (Fr.) Att: 1 vs. Colorado State (9/25/21) Yards: 13 vs. Colorado State (9/25/21) Long: 13 vs. Colorado State (9/25/21)

Max Cooper (Sr.)

Att: 1 at Indiana (10/13/18) Yards: 9 at Indiana (10/13/18) Long: 9 at Indiana (10/13/18)

Tyler Goodson (Jr.)

Att: 30 vs. Nebraska (11/27/20) Yards: 153 vs. Kent State (9/18/21) Long: 80 vs. Wisconsin (12/12/20) TD: 3 vs. Kent State (9/18/21)

Charlie Jones (Sr.) Att: 2, 2X, last vs. Penn State (10/9/21) Yards: 38 vs. Michigan State (11/7/20) Long: 27 vs. Michigan State (11/7/20)

Ivory Kelly-Martin (Sr.)

Att: 24 vs. Maryland (10/20/18) Yards: 98 vs. Maryland (10/20/18) Long: 57 at Nebraska (11/24/17) TD: 2 vs. North Texas (9/16/17)

Alex Padilla (So.)

Att: 2 vs. Michigan State (11/7/20) Yards: 7 vs. Michigan State (11/7/20) Long: 6 vs. Michigan State (11/7/20)

Turner Pallissard (Jr.) Att: 1 vs. MTSU (9/28/19)

Spencer Petras (Jr.)

Att: 8 vs. Penn State (10/9/21) Yards: 15 vs. Indiana (9/4/21) Long: 10 vs. Northwestern (10/31/20) TD: 2 at Maryland (10/1/21)

Monte Pottebaum (Jr.)

Att: 3 at Maryland (10/1/21) Yards: 15 at Maryland (10/1/21) Long: 10 at Maryland (10/1/21) TD: 1 at Maryland (10/1/21)

Nico Ragaini (Jr.)

Att: 1, 2X, last at Minnesota (11/13/20) Yards: 2 vs. Miami, Ohio (8/31/19) Long: 2 vs. Miami, Ohio (8/31/19) TD: 1 at Minnesota (11/13/20)

Tyrone Tracy, Jr. (Jr.) Att: 2, 2X, last vs. Colorado State (9/25/21) Yards: 23 vs. USC, 12/27/19 Long: 23 vs. USC, 12/27/19 TD: 1, 2X, last vs. Colorado State (9/25/21)

Gavin Williams (RS Fr.) Att: 8 vs. Michigan State (11/7/20) Yards: 28 vs. Michigan State (11/7/20) Long: 7 vs. Michigan State (11/7/20)

Leshon Williams (RS Fr.) Att: 7 at Maryland (10/1/21) Yards: 14 at Maryland (10/1/21) Long: 8 vs. Kent State (9/18/21)

RECEIVING

Arland Bruce VI (Fr.)

Catches: 6 at Maryland (10/1/21) Yards: 43 at Maryland (10/1/21) Long: 12 at Maryland (10/1/21) TD: 1 at Maryland (10/1/21)

Max Cooper (Sr.)

Catches: 1, 5X, last at Maryland (10/1/21) Yards: 7 vs. UNI (9/15/18) Long: 7 vs. UNI (9/15/18)

Tyler Goodson (Jr.)

Catches: 5, 2X, last at Purdue (10/24/20) Yards: 85 at Maryland (10/1/21) Long: 67 at Maryland (10/1/21) TD: 1 at Maryland (10/1/21)

Keagan Johnson (Fr.) Catches: 2, 2X, last vs. Penn State (10/9/21) Yards: 92 vs. Colorado State (9/25/21) Long: 49 vs. Colorado State (9/25/21) TD: 1 vs. Colorado State (9/25/21)

Charlie Jones (Sr.)

Catches: 3, 2X, last vs. Penn State (10/9/21) Yards: 44 at Maryland (10/1/21) Long: 31 at Maryland (10/1/21) TD: 1, 2X, last vs. Penn State (10/9/21)

Ivory Kelly-Martin (Sr.)

Catches: 3 vs. Northwestern (11/10/18) Yards: 40 at Minnesota (10/6/18) TD: 1 vs. Illinois (10/7/17) Long: 25, 2X, last vs. Rutgers (9/7/19)

Alec Kritta (So.)

Catches: 1 vs. Michigan State (11/7/20) Yards: 12 vs. Michigan State (11/7/20) Long: 12 vs. Michigan State (11/7/20)

Luke Lachey (RS Fr.)

Catches: 2 vs. Penn State (10/9/21) Yards: 25 vs. Penn State (10/9/21) Long: 17 at Iowa State (9/11/21)

Sam LaPorta (Jr.)

Catches: 7 vs. Kent State (9/18/21) Yards: 83 vs. Indiana (9/4/21)1 Long: 41 at Northwestern (10/26/19) TD: 1, 3X, last vs. Colorado State (9/25/21)

Josiah Miamen (RS Fr.)

Catches: 1 at Maryland (10/1/21) Yards: 22 at Maryland (10/1/21) Long: 22 at Maryland (10/1/21)

Monte Pottebaum (Jr.)

Catches: 2 vs. Kent State (9/18/21) Yards: 20 at Illinois (12/5/20) Long: 20 at Illinois (12/5/20)

Nico Ragaini (Jr.)

Catches: 7 vs. Penn State (10/12/19) Yards: 73 vs. Penn State (10/9/21) Long: 48 vs. Kent State (9/18/21) TD: 1, 3X, last vs. Penn State (10/9/21)

Jackson Ritter (So.) Catches: 1, 2X, last vs. Kent State (9/18/21) Yards: 9 at Iowa State (9/11/21) Long: 9 at Iowa State (9/11/21)

Tyrone Tracy, Jr. (Jr.) Catches: 6, 2X, last vs. Illinois (11/23/19) Yards: 130 at Wisconsin (11/9/19) TD: 1, 5X, last at Maryland (10/1/21) Long: 75 at Wisconsin (11/9/19)

Gavin Williams (RS Fr.)

Catches: 3 vs. Kent State (9/18/21) Yards: 14 vs. Kent State (9/18/21) Long: 11 vs. Kent State (9/18/21)

DEFENSE

Dane Belton (Jr.)

Tackles: 6, 2X, last vs. Wisconsin (12/12/20) Solo: 5 vs. USC, 12/27/19 Asst: 3, 4X, last vs. Penn State (10/9/21) Sack: 1 at Penn State (11/21/20) INT: 1, 2X, last at Maryland (10/1/21) TFL: 1.5 vs. Indiana (9/4/21) PB: 2 at Minnesota (11/13/20) FF: 1 at Penn State (11/21/20) QH: 2 vs. Penn State (10/9/21)

Seth Benson (Jr.)

Tackles: 13 vs. Northwestern (10/31/20) Solo: 10 vs. Northwestern (10/31/20) Asst: 8 vs. Colorado State (9/25/21) Sack: 1, 2X, last vs. Wisconsin (12/12/20) INT: 1 at Iowa State (9/11/21) TFL: 1.5, 2X, last vs. Colorado State (9/25/21) QH: 2, 2X, last vs. Penn State (10/9/21)





Yahya Black (RS Fr.)

Tackles: 4 vs. Colorado State (9/25/21) Solo: 2 vs. Colorado State (9/25/21) Asst: 2, 2X, last vs. Penn State (10/9/21) TFL: 0.5 at Penn State (11/21/20) FF: 1 vs. Colorado State (9/25/21) PB: 1, 2X, last vs. Colorado State (9/25/21)

Reggie Bracy (So.) Tackles: 2, 3X, last vs. Indiana (9/4/21) Solo: 2 at Minnesota (11/13/20) Asst: 2 vs. Indiana (9/4/21) PB: 1 at Minnesota (11/13/20)

Arland Bruce IV (Fr.)

Tackles: 1 vs. Penn State (10/9/21) Asst: 1 vs. Penn State (10/9/21)

Isaiah Bruce (RS Fr.)

Tackles: 1 vs. Kent State (9/18/21) Solo: 1 vs. Kent State (9/18/21)

Jack Campbell (Jr.)

Tackles: 18 vs. Colorado State (9/25/21) Solo: 7, 2X, last vs. Penn State (1)/21) Asst: 11 vs. Colorado State (9/25/21) Sacks: 1 at Penn State (11/21/20) TFL: 2.0 vs. Nebraska (11/27/20) FF: 1, 2X, last vs. Kent State (9/18/21) FR: 1, 2X, last vs. Colorado State (9/25/21) TD: 1 at Iowa State (9/11/21) INT: 1 vs. Wisconsin (12/12/20) QH: 1 vs. Penn State (10/9/21) PB: 3 vs. Wisconsin (12/12/20)

Sebastian Castro (So.)

Tackles: 3 at Maryland (10/1/21) Solo: 2 at Maryland (10/1/21) Asst: 1 at Maryland (10/1/21) FF: 1 at Maryland (10/1/21)

Max Cooper (Sr.) Tackles: 1 vs. UNI (9/15/18) Solo: 1 vs. UNI (9/15/18)

Deontae Craig (RS Fr.) Tackles: 2, 3X, last vs. Penn State (10/9/21) Solo: 1, 3X, last vs. Penn State (10/9/21) Asst.: 1, 4X, last vs. Penn State (10/9/21) Sacks: 1 vs. Penn State (10/9/21) TFL: 1 vs. Penn State (10/9/21)

Luke Elkin (Fr.)

Tackles: 1 at Maryland (10/1/21) Solo: 1 at Maryland (10/1/21)

Joe Evans (Jr.)

Tackles: 5 vs. Kent State (9/18/21) Solo: 3 vs. Kent State (9/18/21) Asst: 3 vs. Colorado State (9/25/21) Sacks: 2 vs. Kent State (9/18/21) TFL: 2.0 vs. Kent State (9/18/21) QH: 3 vs. Michigan State (11/7/20) PB: 1, 2X, last at Iowa State (9/11/21)

Kyler Fisher (So.)

Tackles: 1, 5X, last vs. Penn State (10/9/21) Solo: 1, 4X, last at Maryland (10/1/21) Asst: 1 vs. Penn State (10/9/21)

Tyler Goodson (Jr.)

Tackles: 1 vs. Colorado State (9/25/21) Solo: 1 vs. Colorado State (9/25/21)

Matt Hankins (Sr.)

Tackles: 11 vs. Purdue (10/19/19) Solo: 8 vs. Purdue (10/19/19) Asst: 4, 2X, last vs. Colorado State (9/25/21) TFL: 1, 2X, last vs. Colorado State (9/25/21) PB: 3 vs. Illinois (11/23/19) INT: 2 at Iowa State (9/11/21) QH: 1 at Nebraska (11/29/19)

Jermari Harris (So.)

Tackles: 3 at Maryland (10/1/21) Solo: 3 at Maryland (10/1/21) Asst: 1 vs. Indiana (9/4/21) PB: 1 at Maryland (10/1/21)

Jay Higgins (So.)

Tackles: 2, 2X, last at Maryland (10/1/21) Solo: 2, 2X, last at Maryland (10/1/21) Asst: 1, 2X, last vs. Kent State (9/18/21) FR: 1 at Maryland (10/1/21)

Ethan Hurkett (RS Fr.)

Tackles: 3 vs. Indiana (9/4/21) Solo: 1, 2X, last vs. Kent State (9/18/21) Asst: 2 vs. Indiana (9/4/21) TFL: 0.5 vs. Indiana (9/4/21) QH: 1 vs. Indiana (9/4/21)

Jestin Jacobs (So.)

Tackles: 8, 2X, last vs. Colorado State (9/25/21) Solo: 4, 2X, last vs. Colorado State (9/25/21) Asst: 5 vs. Kent State (9/18/21) TFL: 0.5 vs. Indiana (9/4/21) INT: 1 vs. Penn State (10/9/21) FF: 1 at Iowa State (9/11/21) PB: 1 at Iowa State (9/11/21)

Keagan Johnson (Fr.)

Tackles: 1 vs. Penn State (10/9/21) Solo: 1 vs. Penn State (10/9/21)

Ivory Kelly-Martin (Sr.)

Tackles: 2 at Penn State (11/21/20) Solo: 1, 6X, last vs. Colorado State (9/25/21) Asst: 1, 4X, last vs. Nebraska (11/27/20)

Logan Klemp (Jr.)

Tackles: 1 vs. Nebraska (11/27/20) Solo: 1 vs. Nebraska (11/27/20)

Jack Koerner (Sr.)

Tackles: 13, 2X, last at Purdue (10/24/20) Solo: 9 at Purdue (10/24/20) Asst: 9 vs. Penn State (10/12/19) INT: 1, 6X, last vs. Penn State (10/9/21) FF: 1 at Michigan (10/5/19) TFL: 1, 3X, last vs. Kent State (9/18/21) FR: 1, 2X, last vs. Illinois (11/23/19) PB: 2, 2X, last vs. Indiana (9/4/21) QH: 1 at Illinois (12/5/20) Block: 1 at Minnesota (11/13/20)

Sam LaPorta (Jr.)

Tackles: 1 vs. Nebraska (11/27/20) Solo: 1 vs. Nebraska (11/27/20)

Logan Lee (So.)

Tackles: 7 vs. Penn State (10/9/21) Solo: 3 vs. Penn State (10/9/21) Asst: 4 vs. Penn State (10/9/21) TFL: 1, 2X, last vs. Colorado State (9/25/21) Sack: 1 vs. Colorado State (9/25/21)

Tyler Linderbaum (Jr.)

Tackles: 1, 3X, last at Penn State (11/21/20) Solo: 1, 3X, last at Penn State (11/21/20)

Henry Marchese (Sr.)

Tackles: 1, 3X, last vs. Colorado State (9/25/21) Asst: 1, 3X, last vs. Colorado State (9/25/21)

Kaevon Merriweather (Jr.) Tackles: 5, 2X, last vs. Northwestern (10/31/20) Solo: 4 at Maryland (10/1/21) Asst: 3, 2X, last vs. Northwestern (10/31/20) INT: 1 at Maryland (10/1/21) PB: 1, 4X, last at Iowa State (9/11/21)

Riley Moss (Sr.)

Tackles: 9 vs. Northwestern (10/31/20) Solo: 7, 2X, last at Iowa State (9/11/21) Asst: 3 at Illinois (12/5/20) TFL: 1, 3X, last at Maryland (10/1/21) INT: 2, 2X, last vs. Indiana (9/4/21) PB: 2, 2X, last vs. Indiana (9/4/21) INT TD: 2 vs. Indiana (9/4/21) FR: 1 vs. Kent State (9/18/21)

Monte Pottebaum (Jr.)

Tackles: 1 at Illinois (12/5/20) Solo: 1 at Illinois (12/5/20)

Chris Reames (RS Fr.) QH: 1 vs. Colorado State (9/25/21)

Terry Roberts (Jr.)

Tackles: 5 at Minnesota (11/13/20) Solo: 4 at Minnesota (11/13/20) Asst: 2, 3X, last vs. Michigan State (11/7/20) INT: 1 at Maryland (10/1/21) FR: 1, 2X, last vs. Nebraska (11/27/20) PB: 1, 2X, last vs. Penn State (10/9/21)

Quinn Schulte (So.)

Tackles: 2 at Minnesota (11/13/20) Solo: 2 at Minnesota (11/13/20) INT: 1 at Maryland (10/1/21)

Noah Shannon (Jr.)

Tackles: 4, 3X, last vs. Penn State (10/9/21) Solo: 3 vs. Indiana (9/4/21) Asst: 4 vs. Penn State (10/9/21) Sack: 0.5 at Purdue (10/24/20) TFL: 0.5 at Purdue (10/24/20) FF: 1 vs. Rutgers (9/7/19) FR: 1 vs. Rutgers (9/7/19) PB: 1 at Penn State (11/21/20) QH: 1, 2X, last at Iowa State (9/11/21)

Caleb Shudak (Sr.)

Tackles: 1, 2X, last vs. Minnesota (11/16/19) Solo: 1, 2X, last vs. Minnesota (11/16/19)





Austin Spiewak (Sr.) Tackles: 1 at Illinois (12/5/20) Solo: 1 at Illinois (12/5/20)

Louie Stec (So.)

Tackles: 1, 3X, last at Maryland (10/1/21) Solo: 1, 2X, last vs. Kent State (9/18/21) Asst: 1 at Maryland (10/1/21) TFL: 1 at Iowa State (9/11/21)

Mike Timm (Jr.)

Tackles: 3 vs. Michigan State (11/7/20) Solo: 2 vs. Michigan State (11/7/20) Asst: 1 vs. Michigan State (11/7/20)

Tyrone Tracy, Jr. (Jr.) Tacklles: 1 at Michigan (10/5/19) Solo: 1 at Michigan (10/5/19)

Lukas Van Ness (RS Fr.)

Tackles: 7 vs. Kent State (9/18/21) Solo: 2 vs. Colorado State (9/25/21) Asst: 6 vs. Kent State (9/18/21) Sack: 2.0 vs. Kent State (9/18/21) TFL: 2.5 vs. Kent State (9/18/21) PB: 1 at Iowa State (9/11/21) QH: 1 at Iowa State (9/11/21)

Zach VanValkenburg (Sr.)

Tackles: 7 vs. Northwestern (10/31/20) Solo: 5 at Iowa State (9/11/21) Asst: 5 vs. Northwestern (10/31/20) Sack: 3.0 at Minnesota (11/13/20) TFL: 3.0 at Minnesota (11/13/20) FF: 1 vs. Northwestern (10/31/20) FR: 2 at Penn State (11/21/20) QH: 2 vs. Indiana (9/4/21)

John Waggoner (Jr.)

Tackles: 4 vs. Indiana (9/4/21) Solo: 2, 3X, last vs. Colorado State (9/25/21) Asst: 2, 2X, last vs. Penn State (10/9/21) TFL: 1.5 vs. Indiana (9/4/21) Sack: 1, 3X, last vs. Colorado State (9/25/21) QH: 1, 2X, last vs. Indiana (9/4/21) PB: 2 at Iowa State (9/11/21)

Gavin Williams (RS Fr.)

Tackles: 1 at Maryland (10/1/21) Solo: 1 at Maryland (10/1/21)

Xavier Williams (Sr.) Tackles: 2 at Maryland (10/1/21)

Asst: 2 at Maryland (10/1/21)

PUNT RETURNS

Max Cooper (Sr.)

Returns: 2 vs. USC, 12/27/19 Yards: 16 vs. Illinois (11/23/19) Long: 16 vs. Illinois (11/23/19)

Charlie Jones (Sr.)

Returns: 5 vs. Michigan State (11/7/20) Yards: 105 vs. Michigan State (11/7/20) Long: 54 vs. Michigan State (11/7/20) TD: 1 vs. Michigan State (11/7/20)

Nico Ragaini (Jr.)

Returns: 4 at Michigan (10/5/19) Yards: 54 at Michigan (10/5/19) Long: 17 at Michigan (10/5/19)

KICKOFF RETURNS

Charlie Jones (Sr.)

Returns: 2, 4X, last at Maryland (10/1/21) Yards: 57 vs. Indiana (9/4/21) Long: 38 at Maryland (10/1/21)

Ivory Kelly-Martin (Sr.)

Returns: 3, 3X, last at Wisconsin (11/11/17) Yards: 67 vs. Penn State (9/23/17 Long: 35 at Michigan State (9/30/17)

Sam LaPorta (Jr.) Returns: 1, 2X, last vs. Nebraska (11/27/20)

Monte Pottebaum (Jr.)

Returns: 1 at Nebraska (11/29/19) Yards: 10 at Nebraska (11/29/19) Long: 10 at Nebraska (11/29/19)

SPECIALISTS

Ryan Gersonde (Sr.)

Punts: 5, 2X, last vs. Minnesota (10/28/17) Yards: 263 at Northwestern (10/21/17) Avg.: 52.6 at Northwestern (10/21/17) Long: 61 at Northwestern (10/21/17)

Caleb Shudak (Sr.)

PATs: 6 at Maryland (10/1/21) PAT Attempts: 6 at Maryland (10/1/21) FG: 3, 2X, last vs. Penn State (10/9/21) FGA: 3, 3X, last vs. Penn State (10/9/21) Long: 51 at Iowa State (9/11/21)

Tory Taylor (So.)

Punts: 9 vs. Penn State (10/9/21) Yards: 409 at Iowa State (9/11/21) Avg. 51.1 at Iowa State (9/11/21) Long: 69 at Iowa State (9/11/21)



WA FOOT

33 Bowl Games 11 Big Ten Championships 29 Consensus All-America Honors 17 CFB Hall of Fame Inductees

MOST POINTS

1.	63 at Illinois	11-17-18
2.	62 vs. North Texas	
۷.	62 vs. Northwestern	
4.	59 vs. Western Michigan	
4.	59 vs. Northwestern	
6.	57 vs. Akron	
0. 7.	56 at Nebraska	
7.	56 vs. Ball State	
	56 vs. Buffalo	
	50 VS. BUIIdIO	9-0-03
EE\A	EST POINTS ALLOWED	
1.	0 at Northwestern	10-26-19
1.	0 vs. Rutgers	
	0 at Illinois	
	0 vs. Maryland	
	0 at Illinois	
	0 vs. Ball State	
	0 vs. Minnesota	
	0 at Minnesota	
	0 vs. Florida International	
	0 vs. Syracuse	
	0 vs. Ball State	
	0 vs. Kent State	
	0 vs. Northern Illinois	
MO	ST FIRST DOWNS	
1.	30 vs. Middle Tennessee	9-28-19
	30 vs. Kent State	9-1-01
3.	29 at Iowa State	9-9-17
	29 vs. Indiana	9-30-00
	29 vs. Indiana	10-23-99
6.	28 vs. North Texas	9-16-17
	28 at Purdue	11-9-13
	28 vs. Louisiana-Monroe	9-24-11
	28 vs. Ball State	
	28 at Indiana	
	28 vs. Minnesota	
	28 vs. Buffalo	9-6-03
FFW		
	EST FIRST DOWNS ALLOWED	0 7 40
1.	5 vs. Rutgers	
1.	5 vs. Rutgers 5 vs. Syracuse	9-8-07
	5 vs. Rutgers 5 vs. Syracuse 6 vs. Eastern Illinois	9-8-07 9-4-10
1.	5 vs. Rutgers 5 vs. Syracuse 6 vs. Eastern Illinois 6 at Minnesota	9-8-07 9-4-10 11-22-08
1. 3.	5 vs. Rutgers 5 vs. Syracuse	9-8-07 9-4-10 11-22-08 10-23-04
1. 3. 6.	5 vs. Rutgers 5 vs. Syracuse 6 vs. Eastern Illinois 6 at Minnesota 6 vs. Penn State 7 vs. Maryland	9-8-07 9-4-10 11-22-08 10-23-04 10-20-18
1. 3.	5 vs. Rutgers 5 vs. Syracuse 6 vs. Eastern Illinois 6 at Minnesota 6 vs. Penn State 7 vs. Maryland 8 vs. Ball State	9-8-07 9-4-10 11-22-08 10-23-04 10-20-18 9-26-10
1. 3. 6. 7.	5 vs. Rutgers 5 vs. Syracuse 6 vs. Eastern Illinois 6 at Minnesota 6 vs. Penn State 7 vs. Maryland 8 vs. Ball State 8 vs. Arizona	9-8-07 9-4-10 11-22-08 10-23-04 10-20-18 9-26-10 9-19-09
1. 3. 6.	5 vs. Rutgers 5 vs. Syracuse	9-8-07 9-4-10 11-22-08 10-23-04 10-20-18 9-26-10 9-19-09 9-27-14
1. 3. 6. 7.	5 vs. Rutgers 5 vs. Syracuse	9-8-07 9-4-10 11-22-08 10-23-04 10-20-18 9-26-10 9-19-09 9-27-14 9-21-13
1. 3. 6. 7.	5 vs. Rutgers 5 vs. Syracuse 6 vs. Eastern Illinois 6 at Minnesota 6 vs. Penn State 7 vs. Maryland 8 vs. Ball State 8 vs. Arizona 9 at Purdue 9 vs. Western Michigan 9 vs. Georgia Tech	9-8-07 9-4-10 11-22-08 10-23-04 10-20-18 9-26-10 9-19-09 9-27-14 9-21-13 1-5-10
1. 3. 6. 7.	5 vs. Rutgers 5 vs. Syracuse	9-8-07 9-4-10 11-22-08 10-23-04 10-20-18 9-26-10 9-19-09 9-27-14 9-21-13 1-5-10
1. 3. 6. 7. 9.	5 vs. Rutgers 5 vs. Syracuse	9-8-07 9-4-10 11-22-08 10-23-04 10-20-18 9-26-10 9-19-09 9-27-14 9-21-13 1-5-10
1. 3. 6. 7. 9.	5 vs. Rutgers 5 vs. Syracuse 6 vs. Eastern Illinois 6 at Minnesota 6 vs. Penn State 7 vs. Maryland 8 vs. Ball State 8 vs. Arizona 9 at Purdue 9 vs. Western Michigan 9 vs. Georgia Tech	9-8-07 9-4-10 11-22-08 10-23-04 0-20-18 9-26-10 9-19-09 9-27-14 9-21-13 1-5-10 10-25-03
1. 3. 6. 7. 9. MO S	5 vs. Rutgers	9-8-07 9-4-10 10-22-08 0-23-04 10-20-18 9-26-10 9-27-14 9-21-13 9-21-13 1-5-10 10-25-03
 1. 3. 6. 7. 9. 	5 vs. Rutgers 5 vs. Syracuse 6 vs. Eastern Illinois 6 at Minnesota 6 vs. Penn State 7 vs. Maryland 8 vs. Arizona 9 at Purdue 9 vs. Western Michigan 9 vs. Georgia Tech 9 vs. Penn State 5 T RUSHING ATTEMPTS 60 at Iowa State 60 vs. Kent State 59 vs. North Texas	9-8-07 9-4-10 10-22-08 10-20-18 9-26-10 9-27-14 9-27-14 9-21-13 10-25-03 9-14-13 9-4-04 9-16-17
1. 3. 6. 7. 9. MO S	5 vs. Rutgers 5 vs. Syracuse	9-8-07 9-4-10 11-22-08 10-23-04 10-23-04 9-26-10 9-27-14 9-27-14 9-21-13 1-5-10 10-25-03 9-14-13 9-4-04 9-16-17 11-10-01
1. 3. 6. 7. 9. MO S	5 vs. Rutgers 5 vs. Syracuse	9-8-07 9-4-10 11-22-08 10-23-04 10-23-04 9-26-10 9-27-14 9-27-14 9-21-13 1-5-10 10-25-03 9-14-13 9-4-04 9-16-17 11-10-01
 1. 3. 6. 7. 9. MOS 1. 3. 	5 vs. Rutgers 5 vs. Syracuse 6 vs. Eastern Illinois 6 at Minnesota 6 vs. Penn State 7 vs. Maryland 8 vs. Arizona 9 at Purdue 9 vs. Western Michigan 9 vs. Georgia Tech 9 vs. Penn State 5 T RUSHING ATTEMPTS 60 at Iowa State 60 vs. Kent State 59 vs. North Texas	9-8-07 9-4-10 11-22-08 10-23-04 10-23-04 9-26-10 9-26-10 9-21-13 9-21-13 9-21-13 9-14-13 9-4-04 9-16-17 9-21-13
 1. 3. 6. 7. 9. MOS 1. 3. 	5 vs. Rutgers 5 vs. Syracuse 6 vs. Eastern Illinois 6 at Minnesota 6 vs. Penn State 7 vs. Maryland 8 vs. Ball State 9 at Purdue 9 at Purdue 9 vs. Western Michigan 9 vs. Georgia Tech 9 vs. Penn State 5 TRUSHING ATTEMPTS 60 at Iowa State 60 vs. Kent State 59 vs. North Texas 59 vs. North Texas 59 vs. Western Michigan	9-8-07 9-4-10 10-22-04 10-23-04 10-20-18 9-26-10 9-27-14 9-27-14 9-27-13 9-14-13 9-14-13 9-14-13 9-16-17 11-10-01 9-21-13 9-7.13
1. 3. 6. 7. 9. 9. MO 9. 1. 3. 5.	5 vs. Rutgers	9-8-07 9-4-10 11-22-08 9-22-04 9-226-10 9-226-10 9-27-14 9-21-13 10-25-03 9-14-13 9-4-04 9-16-17 11-10-01 9-7-13 11-16-02
1. 3. 6. 7. 9. MOS 1. 3. 5. 7.	5 vs. Rutgers 5 vs. Syracuse 6 vs. Eastern Illinois 6 at Minnesota 6 vs. Penn State 7 vs. Maryland 8 vs. Ball State 9 at Purdue 9 at Purdue 9 vs. Western Michigan 9 vs. Georgia Tech 9 vs. Georgia Tech 9 vs. Penn State 5 TRUSHING ATTEMPTS 60 at Iowa State 60 at Iowa State 59 vs. North Texas 59 vs. North Texas 59 vs. North Texas 59 vs. North Western 58 vs. Western Michigan 58 vs. Western Michigan 58 vs. Missouri State 55 at Illinois 53 at Purdue	9-8-07 9-4-10 11-22-08 10-23-04 10-23-04 9-26-10 9-21-13 9-21-13 9-21-13 9-14-13 9-4-04 9-16-17 9-21-13 9-7-13 11-16-02 11-15-14 10-15-16
1. 3. 6. 7. 9. MO 9. 1. 3. 5. 7. 8. 9.	5 vs. Rutgers	9-8-07 9-4-10 10-22-04 10-22-04 9-26-10 9-19-09 9-27-14 9-21-13 1-5-10 10-25-03 9-14-13 9-4-04 9-16-17 11-10-01 9-21-13 9-7-13 11-16-02 11-15-16 11-17-01
1. 3. 6. 7. 9. 9. MO 1. 3. 5. 7. 8.	5 vs. Rutgers 5 vs. Syracuse 6 vs. Eastern Illinois 6 at Minnesota 6 vs. Penn State 7 vs. Maryland 8 vs. Arizona 9 at Purdue 9 vs. Western Michigan 9 vs. Western Michigan 9 vs. Georgia Tech 9 vs. Georgia Tech 9 vs. Penn State ST RUSHING ATTEMPTS 60 at Iowa State 60 vs. Kent State 59 vs. North Texas 59 vs. North Texas 59 vs. Mostern Michigan 58 vs. Missouri State 58 vs. Missouri State 53 at Illinois 53 vs. Minnesota 53 vs. Maryland	9-8-07 9-4-10 11-22-08 9-26-10 9-26-10 9-27-14 9-21-13 9-21-13 9-21-13 9-14-13 9-4-04 9-16-17 11-10-01 9-7-13 11-16-02 11-15-14 10-15-16 11-17-01 10-20-18
1. 3. 6. 7. 9. MO 9. 1. 3. 5. 7. 8. 9.	5 vs. Rutgers	9-8-07 9-4-10 11-22-08 9-26-10 9-26-10 9-27-14 9-21-13 9-21-13 9-21-13 9-14-13 9-4-04 9-16-17 11-10-01 9-7-13 11-16-02 11-15-14 10-15-16 11-17-01 10-20-18
1. 3. 6. 7. 9. MO 9. 1. 3. 5. 7. 8. 9. 11.	5 vs. Rutgers 5 vs. Syracuse	9-8-07 9-4-10 11-22-08 9-26-10 9-26-10 9-27-14 9-21-13 9-21-13 9-21-13 9-14-13 9-4-04 9-16-17 11-10-01 9-7-13 11-16-02 11-15-14 10-15-16 11-17-01 10-20-18
1. 3. 6. 7. 9. MO 1. 3. 5. 7. 8. 9. 11. FEW	5 vs. Rutgers	9-8-07 9-4-10 10-22-04 10-22-04 10-20-18 9-26-10 9-19-09 9-27-14 9-21-13 9-21-13 9-4-04 9-16-17 11-10-01 9-7-13 11-16-02 11-15-16 11-15-16 11-17-01 0-20-18 11-9-13
1. 3. 6. 7. 9. MO 9. 1. 3. 5. 7. 8. 9. 11.	5 vs. Rutgers	9-8-07 9-4-10 11-22-08 9-24-10 9-26-10 9-26-10 9-27-14 9-21-13 9-21-13 9-4-04 9-4-04 9-4-617 9-4-04 9-16-17 9-14-13 9-4-04 9-16-17 9-15-16 9-11-121
1. 3. 6. 7. 9. MO 1. 3. 5. 7. 8. 9. 11. FEW	5 vs. Rutgers	9-8-07 9-4-10 11-22-08 9-26-10 9-26-10 9-26-10 9-27-14 9-21-13 9-21-13 9-14-13 9-4-04 9-16-17 10-15-16 11-15-14 0-20-18 10-20-18 11-9-13 9-16-17
1. 3. 6. 7. 9. MO 1. 3. 5. 7. 8. 9. 11. FEW	5 vs. Rutgers	9-8-07 9-4-10 11-22-08 10-23-04 10-23-04 9-26-10 9-19-09 9-27-14 9-21-13 9-21-13 9-14-13 9-16-17 11-10-01 9-21-13 9-7-13 11-16-02 11-15-16 11-15-16 11-9-13 9-16-17 9-16-17 9-16-17 9-16-17 9-7-02
1. 3. 6. 7. 9. MOS 1. 3. 5. 7. 8. 9. 11. FEW 1.	5 vs. Rutgers	9-8-07 9-4-10 10-22-04 10-22-04 10-22-04 9-26-10 9-21-13 9-21-13 9-21-13 9-4-04 9-16-17 9-21-13 9-7-13 11-16-02 11-15-14 10-15-16 11-9-13 9-16-17 9-16-17 9-7-02 12-27-19
1. 3. 6. 7. 9. MOS 1. 3. 5. 7. 8. 9. 11. FEW 1.	5 vs. Rutgers	9-8-07 9-4-10 11-22-08 9-26-10 9-26-10 9-27-14 9-21-13 9-21-13 9-21-13 9-14-13 9-14-13 9-14-13 9-14-13 9-14-13 9-14-13 9-14-13 9-14-13 9-14-13 9-14-13 9-14-13 9-14-13 9-14-13 9-14-13 9-14-13 9-11-17 9-702 9-119-19
1. 3. 6. 7. 9. MOS 1. 3. 5. 7. 8. 9. 11. FEW 1. 4.	5 vs. Rutgers	9-8-07 9-4-10 11-22-08 9-26-10 9-26-10 9-27-14 9-21-13 9-21-13 9-21-13 9-14-13 9-4-04 9-16-17 9-21-13
1. 3. 6. 7. 9. MOS 1. 3. 5. 7. 8. 9. 11. FEW 1. 4.	5 vs. Rutgers	9-8-07 9-4-10 11-22-08 10-23-04 10-23-04 9-26-10 9-26-10 9-27-14 9-21-13 9-21-13 9-14-13 9-14-13 9-16-17 11-10-01 9-21-13 9-7-13 11-16-02 11-15-16 11-17-01 10-20-18 11-9-13 9-16-17 9-16-17 9-16-17 9-16-17 9-7-02 9-7-02 9-14-19 9-405
1. 3. 6. 7. 9. MO 1. 3. 5. 7. 8. 9. 11. FEW 1. 4. 6.	5 vs. Rutgers	9-8-07 9-4-10 11-22-08 10-23-04 10-23-04 10-20-18 9-26-10 9-21-13 9-21-13 9-21-13 9-4-04 9-14-13 9-4-04 9-16-17 9-21-13 9-7-13 11-10-01 9-7-13 11-15-14 10-15-16 11-17-01 9-13 9-16-17 9-7-02 9-7-02 9-7-02 9-7-02 9-7-02 9-7-03
1. 3. 6. 7. 9. MO 1. 3. 5. 7. 8. 9. 11. FEW 1. 4. 6.	5 vs. Rutgers	9-8-07 9-4-10 11-22-08 9-26-10 9-26-10 9-27-14 9-21-13 9-21-13 9-21-13 9-14-13 9-4-04 9-16-17 9-14-13 9-4-04 9-16-17 9-16-17 9-7-13 10-25-03 9-11-15-16 9-11-15-16 11-15-16 11-9-13 9-16-17 9-16-17 9-16-17 9-16-17 9-10-19-19 9-21-13 9-4.05 9-21-13 9-21-13 9-4.05 9-21-13 9-21-13 9-10-10
1. 3. 6. 7. 9. MO 1. 3. 5. 7. 8. 9. 11. FEW 1. 4. 6.	5 vs. Rutgers	9-8-07 9-4-10 1-22-08 10-23-04 9-26-10 9-27-14 9-21-13 9-21-13 9-21-13 9-14-13 9-4-04 9-16-17 9-21-13 9-21-13 9-7-13 11-16-02 11-15-14 10-15-16 11-17-01 9-21-13 9-16-17 9-16-17 9-7-02 10-21-19 9-14-19 9-14-19 9-405 9-14-19 9-405 9-20-20

MOS	ST RUSHING YARDS	
1.	376 vs. Akron	8-31-02
2.	365 at Purdue	10-15-16
	365 vs. Minnesota	11-16-02
4.	351 vs. Middle Tennessee	9-28-19
5.	318 at Purdue	11-9-13
6.	313 at Nebraska	11-24-17
7.	304 at Illinois	11-15-14
8.	301 vs. Illinois	
9.	300 vs. Utah State	9-21-02
10.	298 vs. Missouri State	9-7-13

FEWEST RUSHING YARDS ALLOWED

1.	-13 vs. Kent State	9-4-04
2.	6 vs. Northern Iowa	9-15-18
3.	7 at Minnesota	
4.	10 vs. Montana	9-2-06
5.	14 vs. Miami (Ohio)	9-7-02
6.	19 vs. Iowa State	
	19 vs. Wisconsin	
8.	22 vs. USC	12-27-19

MOST PASSES ATTEMPTED

1	61 vs. Indiana	
2.	56 at Maryland	
3.	55 vs. Ball State	
	55 vs. Florida	1-1-06
5.	50 at Penn State	
6.	51 vs. Northwestern	
	51 vs. Minnesota	
8.	48 vs. Pittsburgh	9-17-11
9.	47 vs. Michigan State	11-12-11
10.	46 vs. Michigan State	
	46 vs. Purdue	11-6-04

MOST PASSES COMPLETED

1.	36 vs. Indiana	9-30-99
2.	35 vs. Ball State	
3.	32 at Maryland	
	32 vs. Florida	1-1-06
5.	31 vs. Northern Iowa	8-30-14
	31 vs. Pittsburgh	9-17-11
7.	30 vs. Indiana	9-30-00
8.	29 vs. Ohio State	10-30-99
9.	28 vs. Minnesota	11-20-99

FEWEST PASSES ATT., OPPONENT 1

1.	9 by Georgia Tech	1-5-10
2.	10 by Northwestern	10-27-12
3.	13 by Nebraska	9-23-00
	13 by Iowa State	9-11-99
5.	14 by Wisconsin	11-22-14
	14 by Minnesota	11-8-14
	14 by Northwestern	10-26-13
	14 by Nebraska	11-23-12
9.	15 by Nebraska	9-4-99
10.	16 by Maryland	
	16 by Northern Illinois	9-1-12
	16 by Wisconsin	11-13-99

FEWEST PASSES COMP., OPPONENT

1.	2 by Georgia Tech	1-5-10
2.	6 by Maryland	10-20-18
	6 by Northern Illinois	9-1-12
	6 by Iowa State	9-11-99
5.	7 by LSU	1-1-14
	7 by Indiana	
	7 by Northwestern	10-27-12
	7 by Syracuse	9-8-07
	7 by Buffalo	9-6-03
10.	8 by Nebraska	
	8 by Ball State	
12.	9 by Minnesota	10-28-17
	9 by Northwestern	11-1-14
	9 by Maine	8-30-08
	9 by Penn State	11-13-04
	9 by Minnesota	

MOS	MOST PASSING YARDS						
1.	426 vs. Indiana	10-23-99					
2.	399 vs. Pittsburgh	9-17-11					
3.	380 vs. Indiana	9-30-00					
4.	377 vs. Minnesota	11-19-05					
5.	364 at Minnesota	11-18-06					
6.	357 vs. Purdue	10-8-05					

FEWEST PASSING YARDS ALLOWED

1.	12 vs. Georgia Tech	1-5-10
2.	47 vs. Rutgers	9-7-19
	47 vs. Maryland	10-20-18
4.	54 vs. Northern Illinois	9-1-12
5.	56 vs. Ball State	9-26-10
6.	58 vs. Buffalo	9-6-03
7.	63 vs. Nebraska	11-23-12
8.	72 at Purdue	9-27-14
9.	73 vs. Minnesota	11-20-04
10.	74 vs. Maryland	10-31-15
11.	75 vs. Northwestern	11-1-14
12.	79 vs. Syracuse	
13.	82 at Illinois	11-17-18

MOST TOTAL OFFENSE

1.	644 vs. Middle Tennessee	9-28-19
2.	613 vs. Minnesota	
3.	602 vs. Northwestern	
4.	593 vs. Akron	
5.	587 at Illinois	
6.	562 vs. Ball State	
7.	552 vs. Indiana	
8.	546 at Minnesota	
9.	545 vs. Northern Iowa	9-15-18

FEWEST TOTAL YARDS ALLOWED

1.	103 vs. Syracuse	
2.	110 vs. Kent State	9-4-04
3.	112 vs. Ball State	9-26-10
4.	115 vs. Maryland	
5.	125 vs. Rutgers	9-7-19
6.	134 at Minnesota	
7.	144 vs. Montana	9-2-06
	144 vs. Ball State	9-3-05

PUNTING AVERAGE (MIN. OF 4)

1.	53.0 at Northwestern	10-21-17
2.	51.5 vs. Western Michigan	9-9-00
3.	51.1 at Iowa State	9-11-21
4.	51.0 vs. Arizona	9-19-09
5.	50.2 vs. Penn State	11-4-00
6.	50.0 vs. Wisconsin	11-13-99
7.	49.5 vs. Indiana	9-4-21
8.	49.2 vs. LSU	1-1-05
9.	49.0 vs. Northwestern	10-31-20
	49.0 vs. Miami (Ohio)	9-7-02

MOST TIME OF POSSESION

1.	41:53 vs. Kent State	9-4-04
2.	40:55 vs. Maryland	
3.	40:45 vs. North Texas	9-16-17
4.	39:00 at Maryland	
5.	38:42 vs. Northern Illinois	9-1-12
6.	38:27 vs. Michigan	
7.	38:18 vs. Missouri State	9-7-13
8.	38:07 at Indiana	
9.	38:03 at Iowa State	9-14-13
10.	37:56 vs. Arizona	9-19-09
11.	37:38 vs. Rutgers	9-7-19
12.	37:37 at Minnesota	11-22-08
13.	37:36 vs. Nebraska	11-28-14

Bold denotes 2021



#17 INDIANA (0-1, 0-1) vs. #18 IOWA (1-0, 1-0)

			SATURE	DAY, SEPT	. 4 2021 DU	KE SLATER FIELD AT KINNICK STADIUM
	1	2	3	4	FINAL	
#17 INDIANA	3	0	3	0	6	TEN
#18 IOWA	14	17	0	3	34	

ATTENDANCE: 68,166 TEMPERATURE: 72 DEGREES TIME OF GAME: 3:14

IOWA NOTES

lowa extended its winning streak to seven games. Iowa has outscored its last seven opponents, 248-89, averaging 35.4 points per game of-fensively and allowing 12.7 ppg during the winning streak.

The 34 points scored are the most in a Big Ten opener since scoring 42 at Penn State in 2002.

INDIVIDUAL NOTES

QB Spencer Petras is 91-158 (59.5) with 1,233 passing yards (176.1 ypg) during lowa's seven-game winning streak. He has thrown eight touchdowns and two interceptions over the last seven games.

DB Riley Moss returned an interception 30 yards for a touchdown in the first quarter. Moss returned an interception 55 yards for a touchdown in the second quarter. The interceptions were No. 7 and 8 of his career. He has three career pick-sixes. Iowa has had at least one interception return for a touchdown in each of the last 14 seasons and 19 of the last 21.

DB Dane Belton recorded his first career interception.

QB Spencer Petras rushed for a touchdown in the second quarter. It was his fourth career rushing touchdown and the longest rushing touchdown of his career (9 yards).

Iowa had three offensive linemen make their first career start: LT Mason Richman, RG Justin Britt and RT Nick DeJong. Iowa DL John Waggoner and DL Logan Lee also made their first career starts. WR Charlie Jones made his first career start.

TE Sam LaPorta had a career-high 83 receiving yards.

Noah Shannon (4), John Waggoner (4), Jestin Jacobs (3), Logan Lee (3) and Ethan Hurkett (3) recorded career highs in tackles.

MISCELLANEOUS

Iowa has played 23 straight games without surrendering 25 points, the longest streak in the nation among Power 5 teams.

Iowa has won seven straight Big Ten games for the fifth time in the last 30 years. Iowa won eight straight conference games in 2015 and 2008, and seven straight in 2004 and 1991).

lowa has scored at least 25 points in each of its wins during its winning streak. It is the second time in school history lowa has scored 25 points or more in seven straight wins (2015, seven games).

Iowa and Indiana met as AP ranked opponents for the second time ever and the first time since 1991, when No. 10 Iowa defeated No. 25 Indiana, 38-21, at Kinnick Stadium.

SCORING SUMMARY

First Quarter

- IA -- Tyler Goodson, 56-yard rush (Shudak)
- IA -- Riley Moss, 30-yard INT (Shudak)
- IND -- Charles Campbell, 45-yard field goal

Second Quarter

- IA -- Spencer Petras, 9-yard rush (Shudak)
- IA -- Riley Moss, 55-yard INT (Shudak)
- IA -- Caleb Shudak, 41-yard field goal

Third Quarter

IND -- Charles Campbell, 41-yard field goal

Fouth Quarter

IA -- Caleb Shudak, 35-yard field goal

TEAM STATS

IOWA
18
36-158
145
13-28
64-303
6-49.5
2-2
2-20
27:56
6-49.5 2-2 2-20

INDIVIDUAL LEADERS

RUSHING:

IND: Carr 19-57; Childers 1-14 IOWA: Goodson 19-99 1 TD; Kelly-Martin 8-44

PASSING:

IND: Penix 14-31-156 0 TD, 3 INT IOWA: Petras 13-27-145, 0 TD, 0 INT

RECEIVING:

IND: Fryfogle 5-84, Hendershot 3-26 IOWA: LaPorta 5-83, Ragaini 2-21, Tracy 2-15

TACKLES:

IND: Anderson 7, Kramer 7, Layne 6 IOWA: Benson 10, Campbell 6, Koerner 5





#10 IOWA (2-0) at #9 IOWA STATE (1-1)
SATURDAY. SEPT. 11 2021 JACK TRICE STADIUM

				SATUR	DAY, SEPT. 1	11 2
	1	2	3	4	FINAL	
#10 IOWA	0	14	10	3	27	
#9 IOWA STATE	3	7	0	7	17	

ATTENDANCE: 61,500 TEMPERATURE: 92 DEGREES TIME OF GAME: 3:25

IOWA NOTES

lowa has won its last eight games. The Hawkeyes have outscored their last eight opponents, 275-106, averaging 34.3 points per game offensively and allowing 13.3 ppg during the winning streak. Iowa has scored at least 25 points in each win.

QB Spencer Petras has led Iowa to eight consecutive wins. Petras is 116-204 with 1,339 passing yards during Iowa's eight-game winning streak. He has thrown nine touchdowns and two interceptions over the last seven games.

WR Charlie Jones set career highs in receptions (2) and yards (36). His 26-yard touchdown reception in the second quarter was a career first.

DB Matt Hankins had two interceptions, the fourth and fifth of his career.

P Tory Taylor's 69-yard punt in the third quarter was a career long.

LB Jack Campbell returned a fumble six yards for his first career touchdown. The last time Iowa returned a fumble for a touchdown was 2018 (A.J. Epenesa at Illinois). The fumble was caused by Jestin Jacobs, the first of his career. Campbell matched his career high with eight touchdowns.

LB Seth Benson's third-quarter interception was the first of his career.

K Caleb Shudak's 51-yard field goal in the third quarter was a career long.

Iowa had four takeaways today and zero turnovers. The last time Iowa turned the ball over against Iowa State was in 2015 (352 plays). Iowa has scored 37 points on seven turnovers this season.

lowa has won five straight games against ranked opponents dating back to 2019. The last time lowa won five straight against ranked opponents was a six-game stretch in 1960.

Today was Iowa's highest ranked road win since defeating #5 Penn State, 21-10, in 2009.

Iowa has won 13 straight non-conference games, including 10 regular season non-conference victories and three bowl wins. Iowa's last non-conference loss was at the 2017 Outback Bowl.

The Hawkeyes are 23-4 in their last 27 trophy games (includes bowl games) and 20-4 in their last 23 rivalry trophy games (Iowa State, Minnesota, Nebraska, Wisconsin). Iowa has won six straight against Iowa State, and five straight in Ames.

Iowa has won six straight in the series and five straight in Ames.

SCORING SUMMARY

First Quarter

ISU -- Connor Assalley, 23-yard field goal

Second Quarter

- IA -- Tylter Goodson, 4-yard rush (Shudak kick)
- IA -- Charlie Jones, 26-yard pass from Petras (Shudak)
- ISU -- Breece Hall, 4-yard rush (Mevis kick)

Third Quarter

- IA -- Jack Campbell, 6-yard fumble return (Shudak kick)
- IA -- Caleb Shudack, 51-yard field goal

Fouth Quarter

- IA -- Caleb Shudack, 22-yard field goal
- ISU -- Tarique Milton, 13-yard pass from Dekkers (Assalley kick)

	TEAM STATS	
IOWA	TEAM STATS	IOWA STATE
11	First Downs	21
39-67	Rushes-Yards	27-87
106	Passing Yards	252
11-21-0	Com-Att-Int	24-43-3
60-173	Total Offense	70-339
8-51.1	Punts-Avg.	7-42.3
0-0	Fumbles-Lost	1-1
5-50	Penalties-Yards	4-25
31:38	Possession Time	28:22

INDIVIDUAL LEADERS

RUSHING:

IOWA: Goodson 21-55 1 TD; Kelly-Martin 8-28 IOWA STATE: Hall 16-69 1 TD; Brock 3-15

PASSING:

IOWA: Petras 11--21-106, 1 TD, 0 INT IOWA STATE: Penix 13-27-138 0 TD, 3 INT; Dekkers 11-16-114, 1 TD

RECEIVING:

IOWA: Jones 2-36 1TD; Tracy 2-12, Goodson 2-9 IOWA STATE: Kolar 4-34; Hall 4-24; Sanders 3-41

TACKLES:

IOWA: Campbell 8, Moss 8, VanValkenburg 6 IOWA STATE: Hummel 8, Rose 7, Petersen 7



EXALUMATOOTBALL

KENT STATE (1-2) at #5 IOWA (3-0)

I			SATURDAY, SEPT. 18, 2021 KINNICK STADI					
I		1	2	3	4	FINAL		
I	KENT STATE	7	0	0	0	7		
I	#5 IOWA	9	7	7	7	30		

ATTENDANCE: 61,932 TEMPERATURE: 82 DEGREES TIME OF GAME: 3:04

IOWA NOTES

Iowa (3-0) defeated Kent State (1-2), 30-7, on Saturday at Kinnick Stadium.

lowa has won its last nine games. The Hawkeyes have outscored their last eight opponents, 305-113, averaging 33.9 points per game offensively and allowing 12.6 ppg during the winning streak. Iowa has scored at least 25 points in each win.

QB Spencer Petras has led Iowa to nine consecutive wins. He was 25-36 for 209 yards passing today. The 25 completions are one shy of matching a career-high. Petras is 141-240 with 1,548 passing yards during Iowa's nine-game winning streak. He has thrown 10 touch-downs and two interceptions over the last nine games.

RB Tyler Goodson rushed 22 times for a career-high 153 yards and a career-high three touchdowns, the third-multi-touchdown game of his career. The last Hawkeye to rush for three touchdowns in a single game was Akrum Wadley in 2017 vs. Nebraska. Goodson recorded his sixth career 100-yard rushing yard game, his first this season.

RB Tyler Goodson has 11 rushing touchdowns in the last nine games. Goodson is averaging 105.8 yards per game (5.4 per carry) during lowa's nine-game winning streak.

TE Sam LaPorta had a team and career-high seven receptions. La-Porta's second-quarter touchdown was the second touchdown of his career.

DB Riley Moss's fumble recovery in the endzone was the first fumble recovery of his career.

lowa's defense registered seven sacks against Kent State, its high total since registering seven sacks against Northwestern in 2000. Lukas Van Ness recorded a career high in sacks (2) and tackles (7). DE Joe Evans recorded career highs in sacks (2) and tackles (5).

LB Jack Campbell had a game and career-high 11 tackles. Campbell added half a sack and forced a fumble at the goal line that was recovered by DB Riley Moss.

MISCELLANEOUS

The Hawkeyes won their 300th game at Kinnick Stadium since the stadium opened in 1929. The first game played at Kinnick Stadium was Oct. 5, 1929, a 46-0 Hawkeye win against Monmouth. Iowa's 100th win at Kinnick was a 31-19 victory over Arizona on Oct. 4, 1969. The 200th win at Kinnick Stadium was a 44-19 victory against Miami, Ohio, on Sept. 8, 2001. Iowa is seventh Big Ten school to celebrate at least 300 wins in its home stadium.

Iowa's first-quarter safety was the first safety for the Hawkeyes since 2018 (at Penn State).

SCORING SUMMARY

First Quarter

- IA -- Safety, Iowa
- IA -- Tyler Goodson, 46-yard rush (Shudak kick) KSU -- K. Abram 23-yard pass from D. Crum (Glass kick)

Second Quarter

IA -- Sam LaPorta 5-yard pass from Petras (Shudak kick)

Third Quarter

IA -- Tyler Goodson, 35-yard rush (Shudak kick)

Fouth Quarter

IA -- Tyler Goodson, 2-yard rush (Shudak kick)

	TEAM STATS	
KENT STATE	TEAM STATS	IOWA
17	First Downs	21
41-79	Rushes-Yards	38-206
185	Passing Yards	212
16-23-0	Com-Att-Int	26-37-0
64-264	Total Offense	75-418
7-31.6	Punts-Avg.	5-47.6
1-1	Fumbles-Lost	2-1
6-47	Penalties-Yards	8-73
23:22	Possession Time	36:22

INDIVIDUAL LEADERS

RUSHING:

KENT STATE: Marquez Cooper 10-38; Bryan Bradford 8-28 IOWA: Tyler Goodson 22-153; Ivory Kelly-Martin 1-19

PASSING:

KENT STATE: Dustin Crum 16-23-185, 1 TD, 0 INT IOWA: Spencer Petras 25-36-209, 1 TD, 0 INT

RECEIVING:

KENT STATE: Keshunn Abram, 6-138, 1 TD; Nykeim Johnson 5-28 IOWA: Sam LaPorta 7-65 1 TD; Tyrone Tracy, Jr 5-43

TACKLES:

KENT STATE: Adin Huntington 7, Dean Clark 5, Keith Sherald 5 IOWA: Campbell 11, Jacobs 8, Jack Koerner 7, Lukas Van Ness 7



MA FOOTBALL

		COLORADO STATE (1-3) at #5 IOWA (4-0)						
L					SATU	RDAY, SEPT.	25, 2021 KINNICK STADIUM	
Т		1	2	3	4	FINAL	ATTENDANCE: 65,456	
Т	COLORADO STATE	0	14	0	0	14	TEMPERATURE: 71 DEGREES	
Т	#5 IOWA	0	7	14	3	24	TIME OF GAME: 3:13	

IOWA NOTES

lowa has won its last 10 games. The Hawkeyes have outscored their last 10 opponents, 329-127, averaging 32.9 points per game offensively and allowing 12.7 ppg during the winning streak.

INDIVIDUAL NOTES

QB Spencer Petras has led Iowa to 10 consecutive wins. He was 15-23 for 224 yards passing today. Petras is 156-263 with 1,772 passing yards during Iowa's 10-game winning streak. He has thrown 12 touch-downs and three interceptions over the last 10 games.

LB Jack Campbell had a career-high 18 tackles, the most by a Hawkeye since Anthony Hitchens had 19 tackles against Iowa State in 2012. It is his second straight week setting a career high in tackles. He had 11 against Kent State in Week 3. Campbell added two pass breakups and recovered a fumble that led to Iowa's game-tying touchdown.

Yahya Black (4), Noah Shannon (4) and Jestin Jacobs (8) tied their career highs in tackles. Logan Lee had a career-best five tackles.

WR Tyrone Tracy's rushing touchdown in the third quarter was the second rushing touchdown of his career (vs. USC at 2019 Holiday Bowl).

Two true freshmen made their first career starts today. OL Connor Colby started at RG. WR Keagan Johnson started at wide receiver. Colby is the first true freshman offensive lineman to start since Tristan Wirfs in 2017. Johnson is the first true freshman wide receiver to start since Ihmir Smith-Marsette in 2017.

WR Keagan Johnson's first career reception was a 43-yard touchdown from QB Spencer Petras. Johnson finished the game with two receptions for 92 yards and a touchdown.

Since 1999, Kirk Ferentz's first year as Iowa head coach, 30 true freshmen have started for the Hawkeyes.

lowa outscored Colorado State, 14-0, in the third quarter and has outscored its four opponents, 31-3, this season in the third quarter.

lowa scored a touchdown off of one takeaway today and has scored 51 points on nine takeaways this season.

lowa has won 15 straight nonconference games, including 12 regular season non-conference victories and three bowl wins. Iowa's last non-conference loss was at the 2017 Outback Bowl. The 15-game nonconference win streak is the longest in the nation.

Iowa has played 26 straight games without surrendering 25 points, the longest streak in the nation among Power 5 teams.

SCORING SUMMARY

First Quarter

IA -- Keagan Johnson, 43-yard pass from Petras (Shudak kick)

Second Quarter

CSU -- Todd Centeio, 10-yard touchdown rush (Camper kick) CSU -- Gary Williams, 3-yard pass from Centeio (Camper kick)

Third Quarter

IA -- Tyrone Tracy, 6-yard rush (Shudak kick) IA -- Sam LaPorta, 27-yard pass from Petras (Shudak kick)

Fouth Quarter

IA -- Caleb Shudak, 45-yard field goal

	TEAM STATS	
COLORADO STATE	TEAM STATS	IOWA
12	First Downs	12
48-95	Rushes-Yards	32-54
155	Passing Yards	224
16-30-0	Com-Att-Int	15-23-1
78-250	Total Offense	55-278
7-51.1	Punts-Avg.	8-43.5
2-1	Fumbles-Lost	1-0
7-54	Penalties-Yards	2-20
31:18	Possession Time	28:40

INDIVIDUAL LEADERS

RUSHING:

COLORADO STATE: Vivens 17-45; Centeio 17-19 IOWA: Goodson 18-57; Bruce 1-13; Tracy 2-10 1 TD

PASSING:

COLORADO STATE: Todd Centeio 16-30-155, 1 TD, 0 INT IOWA: Spencer Petras 15-23-224, 2 TD, 1 INT

RECEIVING:

COLORADO STATE: Trey McBride 6-59; E.J. Scott 2-51 IOWA: S. LaPorta 4-45 1 TD; T. Goodson 4-34; K. Johnson 2-92 1 TD

TACKLES:

COLORADO STATE: Patchan 7, D. Jackson 6, Howell 6 IOWA: Campbell 18, Benson 11, Jacobs 8, Hankins 8



#5 IOWA (5-0, 2-0) at MARYLAND (4-1, 1-1)

				FRID	AY, OCT. 1, 2021 MARYLAND STADIUM
	1	2	3	4	FINAL
#5 IOWA	3	31	10	7	51
MARYLAND	7	0	7	0	14

ATTENDANCE: 45,527 TEMPERATURE: 60 DEGREES TIME OF GAME: 3:37

IOWA NOTES

lowa has won 11 consecutive games. The Hawkeyes have outscored their last 11 opponents, 380-141, averaging 34.5 points per game offensively and allowing 12.8 ppg during the winning streak. Iowa has won 11 straight for the first time since opening the 2015 season with 12 straight wins. Iowa reached the Big Ten Championship game and accepted an invitation to the 2016 Rose Bowl game.

INDIVIDUAL NOTES

QB Spencer Petras improved to 11-2 as Iowa's starting quarterback, matching the best winning percentage by a starting quarterback in program history (Brad Banks, 11-2, .846).

QB Spencer Petras has led Iowa to 11 consecutive wins. He was 21-30 for 259 yards passing Friday. He matched his career-high with three touchdown passes and set a career-high with two touchdown rushes. Petras is 177-293 with 2,031 passing yards during Iowa's 11-game winning streak. He has thrown 15 touchdowns and three interceptions over the last 11 games.

QB Spencer Petras had two 1-yard touchdown rushes in the second quarter. He has three rushing touchdowns this season, five in his career (1, 3, 9, 1, 1). Friday was his first career multi-touchdown game. Petras is the first Iowa quarterback with multiple passing touchdowns and multiple rushing touchdowns in a single same game since Brad Banks in 2002 at Minnesota.

QB Spencer Petras connected with RB Tyler Goodson for a 67-yard touchdown in the third quarter. It was a career-long pass for Petras and a career-long reception for Goodson.

lowa scored 31 points in the second quarter, the most points scored in a single quarter since scoring 37 in the first quarter against Akron on Aug. 31, 2002. The 31 points scored in a Big Ten game are the most by a Hawkeye team since putting up 35 points on Illinois in the first quarter in 1985.

Six different Hawkeyes intercepted a pass Friday, tying a school record for most players with an interception in a single game (vs. Wisconsin in 1982). The six interceptions are the most in a game since Iowa had a school-record seven interceptions vs. Wisconsin in 1982. Iowa leads the Big Ten with 12 interceptions. Iowa has 76 interception since 2017, more than any team in the country.

Iowa had seven takeaways, its most in a single game single game since 1987 against Northwestern (8). The Hawkeye defense has scored 20 points this season (3 TDs and 1 safety).

lowa scored points following its first four takeaways, turning the four takeaways into 24 points. The Hawkeyes have scored 75 points on 16 takeaways this season.

SCORING SUMMARY

First Quarter

- IA -- Caleb Shudak, 41-yard field goal
- MD -- C. Okonkwo 9-yard pass from Tagovailoa (Petrino kick)

Second Quarter

- IA -- Spencer Petras, 1-yard rush (Shudak kick)
- IA -- Arland Bruce, 8-yard pass from Petras (Shudak kick)
- IA -- Spencer Petras, 1-yard rush (Shudak kick)
- IA -- Monte Pottebaum, 2-yard rush (Shudak kick)
- IA -- Caleb Shudak, 38-yard field goal

Third Quarter

- IA -- Tyler Goodson, 67-yard pass from Petras (Shudak kick)
- IA -- Caleb Shudak, 32-yard field goal
- MD -- R. Jarrett, 7-yard pass from Tagovailoa (Petrino kick)

Fouth Quarter

IA -- Tyron Tracy, 7-yard pass from Petras (Shudak kick)

	TEAM STATS	
IOWA	TEAM STATS	MARYLAND
24	First Downs	14
42-145	Rushes-Yards	17-97
283	Passing Yards	174
23-38-0	Com-Att-Int	21-37-6
80-428	Total Offense	54-271
4-43.2	Punts-Avg.	5-42.8
1-0	Fumbles-Lost	1-1
9-63	Penalties-Yards	10-82
39:00	Possession Time	21:00

INDIVIDUAL LEADERS

RUSHING:

IOWA: Goodson 19-66; Kelly-Martin 8-62; Pettebaum 3-15 1TD MARYLAND: Tagovailoa 4-24; McDonald 5-23

PASSING:

IOWA: Spencer Petras 21-30-250, 3 TD, 0 INT MARYLAND: Tagovailoa 16-29-157, 2 TD, 5 INT

RECEIVING:

IOWA: Bruce IV 6-29, 1 TD; LaPorta 5-49; Jones 3-44 MARYLAND: Demus 4-61; Jarrett 4-11, 1 TD; Okonkwo 3-23, 1 TD

TACKLES:

IOWA: Moss 5; Jacobs 4; Merriweather 4; Campbell 3 MARYLAND: Mosley 6; Finau 5; Rose 5



SALL

#3 PENN STATE (5-1, 2-1) at #4 IOWA (6-0, 3-0) SATURDAY, OCT. 9, 2021 --KINNICK STADIUM

				SAIL	JRDAI, UCI.	9, 2021
	1	2	3	4	FINAL	
#4 PENN STATE	14	3	3	0	20	
#3 IOWA	3	7	3	10	23	

ATTENDANCE: 69,250 TEMPERATURE: 82 DEGREES TIME OF GAME: 3:39

IOWA NOTES

Iowa has won 12 consecutive games. The Hawkeyes have outscored their last 12 opponents, 403-161, averaging 33.6 points per game offensively and allowing 13.4 ppg during the winning streak. Iowa has won 12 straight for the first time since opening the 2015 season with 12 straight wins. Iowa reached the Big Ten Championship game and accepted an invitation to the 2016 Rose Bowl game.

lowa has won nine straight games against Big Ten opponents (2020-21) for the second time in program history (2001-02 (10).

QB Spencer Petras improved to 12-2 as Iowa's starting quarterback. He has the best winning percentage by a starting quarterback in program history (.857). QB Spencer Petras has led Iowa to 12 consecutive wins. He was 17-31 for 195 yards passing Saturday. Petras is 194-324 with 2,226 passing yards during Iowa's 12-game winning streak. He has thrown 17 touchdowns and four interceptions over the last 12 games.

LB/SS Jestin Jacobs's first-quarter interception was the first of his career. He is the ninth Hawkeye this season to record an interception.

FS Jack Koerner's first-quarter interception was his second in as many weeks, the sixth of his career.

DB Riley Moss had an interception in the second quarter, his fourth of the season. Moss has 10 career interceptions for 239 yards, including three touchdown returns. The 10 thefts tie for 11th in program history.

DB Matt Hankins fourth-quarter interception was his third of the season, sixth of his career.

WR Nico Ragaini's fourth-quarter touchdown (44 yards) was his first of the season and third of his career. Ragaini's team-high 73 yards receiving are a career best.

DT Logan Lee had a career-high seven tackles.

Iowa leads the country with 16 interceptions. The Hawkeyes have 79 interception since 2017, more than any team in the country.

The Hawkeyes have scored 78 points on 20 takeaways this season.

lowa has won six straight games against ranked opponents dating back to 2019. The last time lowa won six straight against ranked opponents was a six-game stretch in 1960.

lowa had four interceptions Saturday, extending its streak of consecutive games with an interception to six. Iowa has had at least three interceptions in a game four times this season.

SCORING SUMMARY

First Quarter

IA -- Caleb Shudak, 34-yard field goal

- PSU -- Noah Cain, 20-yard rush (Stout kick)
- PSU -- Sean Clifford, 4-yard touchdown rush (Stout kick)

Second Quarter

- PSU -- Jordan Stout, 32-yard field goal
- IA -- Charlie Jones, 9-yard pass from Petras (Shudak kick)

Third Quarter

PSU -- Jordan Stout, 44-yard field goal IA -- Caleb Shudak, 48-yard field goal

Fouth Quarter

- IA -- Caleb Shudak, 35-yard field goal
- IA -- Nico Ragaini, 44-yard pass from Petras (Shudak kick)

	TEAM STATS	
PENN STATE	TEAM STATS	IOWA
18	First Downs	18
33-107	Rushes-Yards	45-110
180	Passing Yards	195
22-46-4	Com-Att-Int	17-31-1
79-287	Total Offense	76-305
5-50.4	Punts-Avg.	9-44.2
1-0	Fumbles-Lost	0-0
10-59	Penalties-Yards	4-42
24:07	Possession Time	35:53

INDIVIDUAL LEADERS

RUSHING:

PSU: Clifford 3-36; Lee 10-30; Roberson 10-27 IOWA: Goodson 25-88; Kelly-Martin 5-15; Jones 2-14

PASSING:

PSU: Clifford 15-25-146, 0 TD, 2 INT; Roberson 7-21-34, 0 TD, 2 INT IOWA: Spencer Petras 17-31-195 2 TD, 1 INT

RECEIVING:

PSU: Dotson 8-48; Lambert-Smith 5-61; Washinton 3-26 IOWA: Ragaini 7-73, 1 TD; Jones 3-13 1 TD; Johnson 2-45

TACKLES:

PSU: Brooks 14; Brisker 9; Ebiketie 9 IOWA: Campbell 9; Koerner 7; Lee 7





IOWA FOOTBALL

2021 Numerical Roster

No).	Name	Pos.
0		Diante Vines	
1		Aaron Blom	
1		Nolan Donald	
	*	Ryan Gersonde	
2			
2		Deuce Hogan	
っ い	**	Cooper DeJean	
2 2 3 3 4	**	Tyrone Tracy, Jr Dane Belton ^	٧٧٨
4			
	*	Leshon Williams	
5		Jestin Jacobs	
5		Joey Labas	
6	*	Keagan Johnson	
7	*	Reggie Bracy ^	
7	 ****	Spencer Petras	
0	*	Matt Hankins	
8		Alex Padilla	
9	*	Tory Taylor ^	
10	ب ب	Arland Bruce, IV	
10	**	Caleb Shudak	
11		AJ Lawson	
12		Jaxon Rexroth	
13	**	Joe Evans	
13	***	Henry Marchese	
14		Brody Brecht	
15	*	Dallas Craddieth	
15	**	Tyler Goodson ^	
16		Jamison Heinz	
16	*	Charlie Jones	
17		Brenden Deasfernandes.	DB
17		Max White	
18	*	Austin Spiewak	LS
18		Alec Wick	WR
19		Gaven Cooke	DB
19	**	Max Cooper	WR
20		Deavin Hilson	RB
21		Thomas Hartlieb	
21	***	Ivory Kelly-Martin	
22	**	Terry Roberts	
23		Xavior Williams	
25		Kelby Telander	
25		Gavin Williams	RB

No.	NamePos.
26 **	Kaevon MerriweatherDB
27	Jermari HarrisDB
27	Jack JohnsonWR
28 ***	Jack KoernerDB
29	Sebastian CastroDB
29	Jackson RitterWR
30	Quinn SchulteDB
31 **	Jack Campbell ^LB
32	Eli MillerLB
32	Johnny PlewaFB
33 ***	Riley Moss ^DB
34	Zach BrandRB
34 *	Jay Higgins ^LB
35	Justice Sullivan LB
36 *	Mike TimmLB
37 *	Kyler FisherDB
38 **	Monte PottebaumFB
39	Luke ElkinLS
39	Eric EpenesaLB
40 *	•
40	Josef Smith LB
41	Jaden HarrellLB
42	Denin Limouris TE/FB
42	Zach TwedtLB
43	Karson Sharar LB
44 **	Seth BensonLB
45	Deontae Craig DL
45	Nick PhelpsP
46	Logan KlempLB
47	Wyatt WegenerLB
48	Max LlewellynDL
48 *	Bryce SchulteTE
49	Ethan HurkettDL
49	Andrew LentschTE
50	Louie StecDT
51	Jeremiah PittmanDL
52	Asher FaheyOL
53	Michael MyslinskiOL
54	Matt Fagan OL
55	Luke EmpenOL
56 *	Nick DeJongOL
	-

No	•	Name Pos.
57		Clayton ThurmOL
58		Taylor FoxOL
59		Griffin Liddle DL
63	*	Justin BrittOL
64	**	Kyler SchottOL
65	**	Tyler LinderbaumOL
66		Jeremy ChaplinOL
67		Gennings Dunker OL
69		Tyler Endres OL
70		Beau StephensOL
73	**	Cody InceOL
74		David DavidkovOL
75		Josh VolkOL
76		Tyler ElsburyOL
77		Connor ColbyOL
78		Mason RichmanOL
79	**	Jack PlumbOL
80		Josiah Miamen TE
80		Brennan SweeneyDE
81		Desmond HutsonWR
82		Johnny Pascuzzi TE
83		Jameson Witte DL
84	**	Sam LaPorta ^TE
85		Luke LacheyTE
85		Logan Lee DL
86		Jeff BowieDL
86		Tommy KujawaTE
87		Elijah YelvertonTE
88		Isaiah Bruce DL
88		Jackson FrericksTE
89	**	Nico RagainiWR
91		Lukas Van NessDL
92	**	John WaggonerDL
94		Yahya Black DL
95		Logan JonesDL
96		Lucas AmayaK
97	-اد ماد	Liam ReardonLS
97	**	Zach VanValkenburgDL
98		Chris Reames DL
99	**	Noah Shannon DL

* - - indicates letters won

33 Bowl Games Offense Pos. No. Na WR 3 ** Tyr 6 Kee Te 84 ** Sait LT 78 Ma 79 ** Jac LG 64 ** Kyl 73 ** Co C 65 ** Tyl 54 Ma RG 77 Co 63 Jus RT 56 Nic 76 Tyl WR 89 ** Nic 16 * QB 7 * Spe 8 Ale RB 15 * Tyl 21 *** Vo FB 38 * Ma 40 Tu Aa Defense Pos No Na 1 Aa LE 92 ** Jof 1 Lu RT 85 Log <th>TMTA</th> <th></th> <th></th> <th></th> <th></th>	TMTA				
Offense No. Na 0 os. No. Na 0 Ke 85 Lul T 78 Ma 79 *3 Jac G G	IU W	4	F		JTBALL
Pos. No. Na WR 3 ** Tyr 6 Ke FE 84 ** 85 Lul T 78 Ma 79 ** Jac 6 Ke Ke 79 ** Ma 79 ** Jac 6 64 * 79 ** Jac 6 ** Kyl 73 ** Co 63 * Jus 8 * Ma 76 Tyl WR 89 ** 8 * Ale 8 * Ale 8 * Ale 78 * Vit 94 * Yit 95 Log Yit 96 * Yit 78 99 * 8 * Ale 97 * Zae 91 <th>11 Big Ten Champie</th> <th>onships</th> <th>29 Conse</th> <th>nsus All-A</th> <th>Mericans 17 CFB Hall of Fame Inductees</th>	11 Big Ten Champie	onships	29 Conse	nsus All-A	Mericans 17 CFB Hall of Fame Inductees
Pos. No. Na MR 3 ** Tyr 6 Ke 85 Lul T 78 Ma 79 ** Jac 79 ** Jac 6 ** Kyl 79 ** Jac 79 ** Jac 6 ** Kyl 73 *Co 65 63 * Jus 76 Tyl Ma 86 . 76 76 Tyl No 63 87 . . . 88 . 16 * 76 Tyl . . 89 ** . . 88 . . . 88 . . . 88 . . . 90 . . . 91 . . . 92 . . .					
WR 3 ** Tyr 6 Kei 76 Kei 79 ** 2.6 .64 ** 73 ** Co 54 ** Yr 73 ** Co 54 ** Kr 73 ** Co 54 ** Kr 73 ** Co 54 ** Kr 73 ** Co 63 * Jus 86 ** Tyr WR 89 ** 68 * Tyr WR 89 ** 94 * Sp 21 *** Wo 94 ** No 95 Lul ** 96 * No 1 Aa De 97 ** Za 97 ** Za 97 ** Za 94<	lame	Ht.	Wt.	Yr.	Hometown (Previous School)
6 Kei 85 Lul T 78 Ma 79 ** Jac 73 ** Co 64 ** Kyl 73 ** Co 63 * Jus RG 77 Co 63 * Jus RG 77 Co 63 * Jus RG 76 Tyl WR 89 ** RB 15 * 21 * No PK 10 ** Ca 10 ** Ca 11 Aa Defense 20 * Pos No Na Cash/Leo 4 * D	yrone Tracy, Jr.	5-11	201	Jr.	Indianapolis, Ind. (Decatur Central)
E	eagan Johnson ^	6-1	197	Fr.	Bellevue, Neb. (Bellevue West)
85 Lui T 78 Ma 79 ** Jac G 64 ** Kyl 73 ** Co 54 Ma 54 Ma G	am LaPorta ^	6-4	249	Jr.	Highland, Ill. (Highland)
T	uke Lachey	6-6	248	#Fr.	Columbus, Ohio (Grandview)
$\begin{array}{cccccccccccccccccccccccccccccccccccc$	lason Richman	6-6	296	#Fr.	Leawood, Kan. (Blue Valley)
73 ** Co 65 ** Tyl 54 Ma G	ack Plumb	6-7	296	Jr.	Green Bay, Wis. (Bay Port)
73 ** Co 54 Ma 54 Ma G	yler Schott	6-2	294	Sr.	Coggon, Iowa (North Linn)
54 Ma G	ody Ince	6-4	282	Jr.	Luck, Wis. (Unity)
G	yler Linderbaum	6-3	290	Jr.	Solon, Iowa (Solon)
63 * Jus T	, Aatt Fagan	6-5	287	Jr.	Council Bluffs, Iowa (St. Albert)
T	connor Colby ^	6-6	298	Fr.	Cedar Rapids, Iowa (Kennedy)
76 Tyl 16 * 16 * 16 * 16 * 16 * 16 * 16 * 16 * 8 * 8 * 8 * 8 * 8 * 8 * 8 * 8 * 8 * 8 * 8 * 8 * 8 * 8 * 9 * 10 ** 11 Aa Defense S 05 No 91 Lul T	ustin Britt	6-4	302	So.	Indianapolis, Ind. (Warren Central)
76 Tyl 16 * 16 * 16 * 16 * 16 * 16 * 16 * 16 * 8 * 8 * 8 * 8 * 8 * 8 * 8 * 8 * 8 * 8 * 8 * 8 * 8 * 8 * 9 * 10 ** 11 Aa Defense S 05 No 91 Lul T	lick DeJong	6-6	292	So.	Pella, Iowa (Pella)
VR	yler Elsbury	6-5	301	#Fr.	Byron, Ill. (Byron)
$\begin{array}{cccccccccccccccccccccccccccccccccccc$	lico Ragaini	6-0	191	Jr.	East Haven, Conn. (Notre Dame/Avon Old Farms Pr
8 * Aie B 15 ** Tyl 21 *** Ivc B 38 ** Mc 40 * Tur K 40 * Tur K 10 ** Ca 1 Aa 1 Aa Aa Defense 0 ** Joh 0s 13 ** Joe T 92 ** Joh 13 ** Joe Yal E 92 ** Joh T 99 * No 91 Lul Lul Tur T 97 * Za 97 * Jac Yal E 97 * Za Gash/Leo 4 ** Da 31 ** Jac Jac YLB 44 ** Set 32 Xa Sa Za S 26 **	harlie Jones	6-0	188	Sr.	Deerfield, Ill. (Deerfield/Buffalo)
B 15 ** Tvi B 21 *** Ivo B 38 ** Mo 40 * Tui K 10 ** Cai 1 Aa Aa Defense 0 * Tui Ma 1 Aa Defense 92 ** Jot 1 Aa 92 ** Jot 13 ** Joe 13 ** T 99 ** No 91 Lul T	pencer Petras	6-5	233	Jr.	San Rafael, Calif. (Marin Catholic)
$\begin{array}{cccccccccccccccccccccccccccccccccccc$	lex Padilla	6-1	197	So.	Greenwood Village, Co. (Cherry Creek)
B	yler Goodson ^	5-10	199	Jr.	Suwanee, Ga. (North Gwinnett)
B	, ory Kelly-Martin	5-10	200	Sr.	Plainfield, III. (Oswego East)
40 ** $6a$ 1 $8a$ 1 $8a$ 1 $8a$ $6a$ $9a$ 13 $8a$ $2a$ $4b$ $2a$ $8a$ 31 $8a$	Nonte Pottebaum	6-1	246	Jr.	Larchwood, Iowa (West Lyon)
1 Aa 1 Aa 0s. No. Na E	urner Pallissard	6-0	245	Jr.	Frankfort, Ill. (Lincoln-Way East)
1 Aa Defense No. Na 0sNo. 13 ** 13 ** Joe 1	aleb Shudak	5-8	178	Sr.	Council Bluffs, Iowa (Lewis Central)
Pos. No. Na E	aron Blom	5-11	190	#Fr.	Oskaloosa, Iowa (Oskaloosa)
Pos. No. Na E					
Pos. No. Na .E. 92 ** Joh 13 ** Joe 13 ** Joe T. 99 ** No 91 Lul RT 99 ** 91 Lul RT 85 Log 94 Yal RE 97 ** 45 De Cash/Leo 4 ** 5 Jes MLB 31 ** 34 * Jay VLB 44 ** 37 * Kyl C 28 *** 35 26 * 30 Qu Qu 36 22 * 27 Jer Tor 2 * Ryi Specialists * Ch 39 * Ma GOR </td <td></td> <td></td> <td></td> <td></td> <td></td>					
E	lame	Ht.	Wt.	Yr.	Hometown (Previous School)
13 ** Joe T 99 ** No 91 Lul RT 85 Log 94 Yal RE 97 ** 2a 45 De Cash/Leo 4 ** Ats Jac Jac Ats Jac Jac Ats Se Se Ats Se Jac Ats Se Se Ats Se Jac Ats Se Jac Ats Se Jac Ats Se Jac Ats Se<	ohn Waggoner	6-5	266	Jr.	Des Moines, Iowa (Dowling)
T	pe Evans	6-2	248	Jr.	Ames, Iowa (Ames)
91 Lul RT	Ioah Shannon	6-0	289	Jr.	Aurora, III. (Oswego)
RT	ukas Van Ness	6-5	264	#Fr.	Barrington, III. (Barrington)
94 Yai 45 De 45 De Cash/Leo4 ** 5 Jes ALB 31 ** 34 Jay VLB 44 * 37 Kyl C8 **** 37 Kyl C8 **** 37 Kyl S26 ** 23 Xai S	ogan Lee	6-5	277	So.	Orion, Ill. (Orion)
RE 97 ** Zau 45 De Cash/Leo 4 ** Da 5 * Jes ALB 31 ** Jau 34 * Jay VLB 44 ** Sei 37 * Kyl C 8 **** Ma 23 Xai Sai Sai SS 26 ** Kai 23 Xai Sai Sai SS 26 ** Kai 23 Xai Sai Sai SS 26 ** Kai 29 Sei Sai Sai SC 28 *** Jao Qu 22 ** Ter 2 * Ryi Sai Specialists ** Ma Sai GP 16 * Ch	ahya Black	6-5	287	#Fr.	Marshall, Minn. (Marshall)
45 De Cash/Leo4 ** Da 5 * Jes ALB 31 ** Jac 34 * Jay VLB 44 ** Set 37 * Kyl C	ach VanValkenburg	6-4	267	Sr.	Zeeland, Mich. (Zeeland West)
Sash/Leo4 ** Da 5 * Jes ALB 31 ** Jac 34 * Jay VLB 44 ** Set 37 * Kyl C	eontae Craig	6-3	263	#Fr.	Ft. Wayne, Ind. (Culver Academies)
5 * Jes ALB 31 ** Jac 34 * Jay VLB 44 ** Set 37 * Kyl C	ane Belton ^	6-1	205	Jr.	Tampa Fla. (Jesuit)
ALB 31 ** Jack 34 * Jack VLB 44 ** Set 37 * Kyl C 8 **** Mathematical Mathmatical Mathematical Mat	estin Jacobs	6-4	236	So.	Englewood, Ohio (Northmont)
34 * Jay WLB 44 ** Set 37 * Kyl C 8 **** Ma 23 Xar S 26 * Kar 29 Set Set Jac 30 Qu Qu Cu C 22 ** Tor 20 2 * Ryr 30 Qu Qu Cu C 22 ** Tor 2 * Ryr Sepeciallists R 16 * Ch 19 ** Ma OR 16 *	ack Campbell ^	6-5	243	Jr.	Cedar Falls, Iowa (Cedar Falls)
VLB	ay Higgins ^	6-2	227	So.	Indianapolis, Ind. (Brebeuf Jesuit Prep)
37 * Kyl C	eth Benson	6-0	229	Jr.	Sioux Falls, S.D. (Washington)
C	yler Fisher	5-11	225	So.	Farnhamville, Iowa (SE Valley)
23 Xavestimation 26 ** Kavestimation 29 Sel 20 Sel 30 Questimation 21 *** Jac 30 Questimation Questimation Commentation 22 ** Ten 27 Jen Jen Ton 2 * Rya Rya Specialists R * Ch 19 ** Mate OR * 06 16 * Ch	Natt Hankins	6-0	185	Sr.	Lewisville, Texas (Marcus)
S	avior Williams	5-11	192	Sr.	Burlington, Iowa (Notre Dame/Northern Iowa)
29 Sel S	aevon Merriweather	6-0	211	Jr.	Belleville, Mich. (Belleville)
S28 *** Jac 30 Qu C22 ** Ter 27 Jer T9 * Tor 2 * Rys Specialists R16 * Ch 19 ** Ma OR16 * Ch	ebastian Castro	5-11	204	So.	Oak Lawn, Ill. (Richards)
30 Qu C22 ** Ter 27 Jer T9 * Tor 2 * Rys Specialists R	ack Koerner	6-0	204	Sr.	Des Moines, Iowa (Dowling)
C22 ** Ter 27 Jer T9 * Tor 2 * Rys Specialists R	uinn Schulte	6-1	201	So.	Cedar Rapids, Iowa (Xavier)
27 Jer T9 * Toi 2 * Rya Specialists R	erry Roberts	5-10	180	Jr.	Erie, Pa. (Cathedral Prep)
T9 * Toi 2 * Ryi Specialists R16 * Ch 19 ** Ma OR16 * Ch	ermari Harris	6-1	185	So.	Chicago, Ill. (Montini Catholic)
2 * Ry; p <u>ecialists</u> R16 * Ch 19 ** Ma OR	ory Taylor ^	6-4	231	So.	Melbourne, Australia (Haileybury College)
Ř 16 * Ch 19 ** Ma OR 16 * Ch	yan Gersonde	6-4	197	Sr.	Milwaukee, Wis. (Marquette)
Ř 16 * Ch 19 ** Ma OR 16 * Ch	,				, , , , , , , , , , , , , , , , , , ,
Ř 16 * Ch 19 ** Ma OR 16 * Ch					
19 ** Ma OR16 * Ch	harlie Jones	6-0	188	Sr.	Deerfield, III. (Deerfield/Buffalo)
OR 16 * Ch	/lax Cooper	6-0	191	Sr.	Waukesha, Wis. (Catholic Memorial)
	harlie Jones	6-0	188	Sr.	Deerfield, Ill. (Deerfield/Buffalo)
	ory Kelly-Martin	5-10	200	Sr.	Plainfield, Ill. (Oswego East)
naps 39 Lul	uke Elkin	6-1	200	Fr.	Neenah, Wis. (Neenah)
	ustin Spiewak	6-1	237	Sr.	Rolling Meadows, Ill. (Fremd)
	yan Gersonde	6-4	197	Sr	Milwaukee, Wis. (Marquette)
	ory Taylor ^	6-4	231	So.	Melbourne, Australia (Haileybury College)
					,