@HawkeyeFootball vs. Penn State

IOWA HAWKEYES

	(5-0, 2-0)	
9/4	#17 Indiana*	W, 34-6
9/11	at #9 Iowa State	W, 27-17
9/18	Kent State	W, 30-7
9/25	Colorado State	W, 24-14
10/1	at Maryland*	W, 51-14
10/9	#4 Penn State*	3:05 p.m./FOX
10/16	Purdue*	2:30 p.m./ABC
10/30	at Wisconsin*	11 a.m./TBD
11/6	at Northwestern*	TBD
11/13	Minnesota*	TBD
11/20	Illinois*	TBD
11/26	at Nebraska*	12:30 p.m./BTN
* Big	Ten Conference Game	2

PENN STATE NITTANY LIONS (5-0, 2-0)

9/4	at #12 Wisconsin*	W, 16-10
9/11	Ball State	W, 44-13
9/18	#22 Auburn	W, 28-20
9/25	Villanova	W, 38-17
10/2	Indiana*	W, 24-0
10/9	at #3 IOWA*	3:05 p.m./FOX
10/23	Illinois*	11 a.m./TBD
10/30	at Ohio State*	TBD
11/6	at Maryland*	TBD
11/13	Michigan*	TBD
11/20	Rutgers*	TBD
11/27	at Michigan State*	TBD
* Big	Ten Conference Game	

2021 BIG TEN STANDINGS

WEST DIVISION

Team	<u>Big Ten</u>	Pct.	Overall	Pct		
IOWA	2-0	1.000	5-0	1.000		
Minnesota	1-1	.500	3-2	.600		
Purdue	1-1	.500	3-2	.600		
Nebraska	1-2	.333	3-3	.500		
Illinois	1-2	.333	2-4	.333		
Northwesterr	n 0-2	.000	2-3	.400		
Wisconsin	0-2	.000	1-3	.250		
EAST DIVISION						

Team	<u>Big Ten</u>	Pct.	Overall	Pct.
Michigan	2-0	1.000	5-0	1.000
Michigan Sta	te 2-0	1.000	5-0	1.000
Penn State	2-0	1.000	5-0	1.000
Ohio State	2-0	1.000	4-1	.800
Maryland	1-1	.500	4-1	.800
Rutgers	0-2	.000	3-2	.600
Indiana	0-2	.000	2-3	.400



PENN STATE at IOWA

WA FOOTBALL

IOWA HAWKEYES Record: 5-0. 2-0

AP Ranking: 3 Coaches Ranking: 3 Head Coach: Kirk Ferentz Alma Mater: Connecticut Overall Record: 185-127 (26th yr) Record at Iowa: 173-106 (23rd yr)



NITTANY LIONS Record: 5-0, 2-0 AP Ranking: 4 Coaches Ranking: 4 Head Coach: James Franklin Alma Mater: East Stroudsburg Overall Record: 89-43 (11th yr) Record at School: 65-28 (8th yr)

PENN STATE

THE SETTING Date: Saturday, Oct. 9, 2021 Location: Iowa City, Iowa Stadium: Kinnick Stadium (69,250) Surface: Field Turf Kickoff: 3:05 p.m. (CT) Series: Iowa trails, 13-17 TV: FOX (FOX Sports App) Gus Johnson, play-by-play Joel Klatt, analyst Jenny Taft, reporter Radio: Hawkeye Radio Network / KRUI Gary Dolphin, play-by-play Ed Podolak, color analyst Rob Brooks, sideline reporter Live Audio: hawkeyesports.com (Hawkeye All-Access) Live Stats: hawkeyesports.com

Twitter: @ThelowaHawkeyes / @IowaFBLive

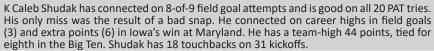
Satellite Radio: Sirius Channel 111; XM Channel 195

1	The Hawkeyes are ranked No. 3 in the AP and Coaches polls, their highest ranking since Nov. 22, 2015 (#3). Iowa has two wins over ranked opponents (vs. #17 Indiana, 34-6; at #9 Iowa State, 27-17) this season and has won five straight against ranked opponents overall. Only Alabama (9) has more consecutive wins over ranked opponents.
2	lowa and Penn State are meeting for the sixth time as ranked opponents, the third time in the last four years. The top five matchup is the sixth top-five matchup in Iowa football history, and the first at Kinnick Stadium since No. 1 Iowa defeated No. 2 Michigan, 12-10, in 1985.
	lowa has won its last 11 games. The Hawkeyes have outscored their last 11 opponents, 380-141, averaging 34.5 points per game offensively and allowing 12.8 ppg during the winning streak.
4	lowa has won eight straight games against Big Ten opponents (2020-21) for the fourth time in program history. Iowa won 10 straight from 2001-02, eight straight from 2008-09 and eight straight in 2015.
5	lowa has won 11 straight for the first time since opening the 2015 season with 12 straight wins. Iowa reached the Big Ten Championship game that season and accepted an invitation to the 2016 Rose Bowl game.

lowa leads the country with 12 INTs. The Hawkeyes have 76 INTs since 2017, more than any team in the country. Six different Hawkeyes intercepted a pass in Iowa's 51-14 win at Maryland, tying a school record for most players with an interception in a single game (vs. Wisconsin, 1982).

DB Riley Moss leads the Big Ten with three interceptions and leads the country with two interceptions returned for touchdowns (30, 55), both in Week 1. Iowa has turned 16 turnovers into 75 points in 2021. The Hawkeyes' defense has scored 20 points (2 int. return TDs, one fumble return TD and 1 safety).

QB Spencer Petras has led lowa to 11 consecutive wins. Petras is 177-293 with 2,031 passing yards during lowa's 11-game winning streak. He has thrown 15 TDs and three INTs over the last 11 games. Petras is 11-2 as lowa's starting QB, matching the best winning percentage by a starting QB in program history (Brad Banks, 11-2, .846).



LB Jack Campbell ranks fourth in the Big Ten with 46 tackles. He had a career-high 18 tackles in Iowa's Week 4 win against Colorado State, earning B1G Defensive Player of the Week honors.



Page 2

@HawkeyeFootball vs. Penn State



RB

7 SPENCER PETRAS | JR | 6-5 | 233 San Rafael, California (Marin Catholic) • 13 career starts/18 career games played

- 32.3 ppg in 13 starts, most by QB since Banks in '02 (36.5)
- 177-293-2,031 during 11-game win streak (15 TD, 3 INT)
- 2021 Johnny Unitas Golden Arm Watch List
- Honorable mention All-Big Ten in 2020

15 TYLER GOODSON | JR | 5-10 | 199

- Suwanee, Georgia (North Gwinnett)
- 16 career starts/26 career games played
- Career-high 153 yards and 3 TDs Week 3 vs. Kent St.
 - 11 rush TDs and 97.7 ypg during 11-game win streak • Team-high 6 TDs, ties for 6th in B1G
 - · Doak Walker and Maxwell Award preseason watch list



38 MONTE POTTEBAUM | JR | 6-1 | 246

- Larchwood, Iowa (West Lyon)
- 4 career starts/25 career games played
- Moved to FB from LB in '19 fall camp
- 8 career rushing attempts (27 yards, 1 TD)
- 6 career receptions (45 yards)
- Redshirted in '18 as a walk-on

78 MASON RICHMAN | R-FR | 6-6 | 296

- Leawood, Kansas (Blue Valley) • 5 career starts/8 career games played
- Starting LT Week 1-5
- 1 of 8 true freshmen to see action in 2020 • Redshirted in 2020, saw action in three games
- · Sport and recreation major



RG

RT

LT

64 KYLER SCHOTT | JR | 6-2 | 294 Coggon, Iowa (North Linn)

- 10 career starts/17 career games played
- Started Week 5, first start of the season
- Missed first two games of 2021 due to injury
- Appeared in one game (3 snaps) in 2018
- Redshirted in 2017 after joining team as a walk-on



65 TYLER LINDERBAUM | JR | 6-3 | 290

- Solon, Iowa (Solon)
- 26 career starts/27 career games played · Preseason first-team All-American by five publications
- 2020 Rimington Award finalist
- 2020 First-team All-Big Ten
- · 26 straight starts at center

77 CONNOR COLBY | FR | 6-6 | 298

- Cedar Rapids, Iowa (Kennedy)
- 2 career starts/5 career games played
- Starting RG Week 4-5, first career starts
- Sixth true freshman OL to start in Ferentz era • Enrolled in 2021 spring semester
- · Sports and recreational management major
- 56 NICK DEJONG | SO | 6-6 | 292
- Pella, Iowa (Pella) • 5 career starts/13 career games played
- Starting RT Weeks 1-5
- Redshirted in 2019, saw action in one game • 1 of 8 true freshmen to see action in 2019
- · Joined team as a walk-on in 2019











WR

WR

K





- 16 career starts/30 career games played
- 11 receptions, 79 yards in 2021; 1 rushing TD
- 14 receptions, 154 yards, 1 TD in 2020
- 2021 Player Council
 - Communications major

89 NICO RAGAINI | JR | 6-0 | 191

- East Haven, Conn. (Notre Dame/Avon Old Farms Prep)
- 8 career starts/29 career games played
- 11 receptions, 132 yards in 2021
- 46 receptions led team in '19
- Enrolled in 2018 spring and participated in spring practice
- · Sport and recreation management major

16 CHARLIE JONES | SR | 6-0 | 188

- Deerfield, Illinois (Deerfield)
- 5 career starts/13 career games played
- Fourth in B1G, averaging 24.9 yards per KO return
- 15 punt returns lead B1G, 12.0 avg. ranks third in B1G
- First career TD reception Week 2 (26 yards)
- Preseason first-team All-Big Ten return specialist

84 SAM LAPORTA | JR | 6-4 | 249

Highland, Illinois (Highland)

- 10 career starts/25 career games played
- · Mackey Award preseason watch list
- Team leader in receptions (22), rec. yards (263), rec. TD (2)
 - Career-high 7 receptions Week 3 (65 yards)
 - Career-high 83 receiving yards Week 1 (5 receptions)

21 IVORY KELLY-MARTIN | SR | 5-10 | 200

Plainfield, Illinois (Oswego East)

- 6 career starts/36 career games played
- 2021 Player Council
- 755 career rushing yards on 168 attempts
- 21 career kickoff returns (19 in 2017)
- Redshirted in 2019, appeared in four games

6 KEAGAN JOHNSON | FR | 6-1 | 197

- Bellevue, Nebraska (Bellevue West)
- 1 career start/5 career games played

• Enrolled in 2021 spring semester

• First career reception was 43-yard TD in Week 4 • Started Week 4, 6th true fresh WR to start in Ferentz era

• Career-high 6 catches, 43 yards receiving Week 5

• First career TD Week 5 at Maryland (8 yards)

• Career-long 51-yard FG at Iowa State Week 2

• Joined team as a walk-on in 2016 (redshirted)

• 8-9 on FG attempts, only miss was a bad snap

• Father, Clester, played football at Nebraska

10 ARLAND BRUCE IV | FR | 5-10 | 193

Olathe, Kansas (Ankeny/Olathe North)

• 0 career starts/5 career games played

• 7 receptions, 49 receiving yards in 2021

10 CALEB SHUDAK | SR | 5-8 | 178

Council Bluffs, Iowa (Lewis Central)

• Enrolled in Spring 2021

• 27 career games played

• 31 kickoffs, 18 touchbacks

92 JOHN WAGGONER | JR | 6-5 | 266

- Des Moines, Iowa (Dowling)
- 5 career starts/19 career games played
- First career starts Week 1-5
- 10 tackles, 2.0 sacks in 2021
- 16 career tackles, 3.0 career sacks
- 2020 Big Ten Distinguished Scholar

99 NOAH SHANNON | JR | 6-0 | 289

Aurora, Illinois (Oswego)

- 6 career starts/20 career games played
- 10 tackles, 2 QBH in 2021
- 22 career tackles, 1 forced fumble, 1 fumble recovery
- Saw action in all 8 games in 2020, started vs. NEB
- Enterprise Leadership major



DE

DT

85 LOGAN LEE | SO | 6-5 | 277 Orion, Illinois (Orion)

- 5 career starts/7 career games played
- Career-high five tackles Week 4
- Started Weeks 1-5 at DT
- 2021 Dean's List
- 2-time high school state wrestling champion (220, 285)



97 ZACH VANVALKENBURG | SR | 6-4 | 267

- Zeeland, Michigan (Zeeland West)
- 13 career starts/24 career games played
- 17 tackles, 1.5 sacks in 2021
- Team high 5.0 TFL and 4.0 QBH
- Lott IMPACT Trophy preseason watch list
- · Lombardi preseason watch list

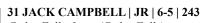


LB

44 SETH BENSON | JR | 6-0 | 229

Sioux Falls, South Dakota (Washington)

- 12 career starts/28 career games played
- 33 tackles ranks second on the team
- First career interception Week 2
- 2021 Player Council
- Honorable mention All-Big Ten in 2020



- Cedar Falls, Iowa (Cedar Falls)
- 6 career starts/20 career games played
- Career-high 18 tackles Week 4 (B1G POW)
- 46 tackles ranks fourth in B1G
- Team-high 4 pass breakups
- Fumble return 6 yards for TD vs. Iowa State

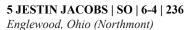


LB

LR 55



- 2021 Player Council
- First career interception Week 1
- Honorable mention All-Big Ten in 2020
- Started all 8 games in '20 (2 SS, 6 CASH)



- 3 career starts/9 career games played
- Career-high eight tackles Week 4
- 28 tackles ranks third on the team
- Forced fumble at Iowa State (6yd TD return by IA)
- Appeared in four games in 2020 with 1 start (Week 1)



8 MATT HANKINS | SR | 6-0 | 185

- Lewisville, Texas (Marcus) • 32 career starts/42 career games played
- 2 INT vs. Iowa State (5 career INTs)
- 2021 Player Council
 - Preseason second-team All-Big Ten in 2021
- Honorable mention All-Big Ten in 2020

28 JACK KOERNER | JR | 6-0 | 204

• 24 career starts/38 career games played

Des Moines, Iowa (Dowling)



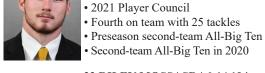


DB

DE

ΠE

P



33 RILEY MOSS | SR | 6-1 | 194 Ankeny, Iowa (Centennial)

- 20 career starts/35 career games played
- B1G leading three interceptions
- Two pick-sixes Week 1 (30, 55 yards)
- 9 career INTs (3 TDs)
 - 2020 honorable mention All-Big Ten

13 JOE EVANS | JR | 6-2 | 248

- Ames, Iowa (Ames)
 - 0 career starts/21 career games played
 - 3 sacks, 3 QBH in 2021
 - Career-high 5 tackles and 2 sacks Week 3 vs. Kent State
 - 11 tackles, 3.0 TFL
 - Moved from LB to DE during '19 spring practice



94 YAHYA BLACK | R-FR | 6-5 | 287

Marshall, Minnesota (Marshall)

- 0 career starts/9 career games played
- 1 of 8 true freshmen to see action in 2020 (redshirted)
- 6 tackles, 2 OBH, 1 forced fumble in 2021
- Recorded 3 tackles in four games in 2020
- Three-year letterwinner in high school basketball

45 DEONTAE CRAIG | R-FR | 6-3 | 263

- Ft. Wayne, Indiana (Culver Academies)
- 0 career starts/5 career games played
- 5 tackles, 0.5 tackles for loss in 2021

9 TORY TAYLOR | SO | 6-4 | 231

- Redshirted in 2020, did not see action
- High school record holder for career tackles and sacks
- Four-year basketball letterwinner in high school

• 47.3 yards per punt, fifth in B1G, 31 punts rank 2nd in B1G

• B1G Co-Special Teams POW following Week 2 at IAST

Melbourne, Australia (Haileybury College HS)

• Ray Guy Award preseason watch list in 2021

• Preseason first-team All-America in 2021

• Big Ten Punter of the Year in 2020

GENERAL INFORMATION

Location: Iowa City, Iowa Founded: 1847 Enrollment: 30,448 President: Barbara Wilson Director of Athletics: Gary Barta **Conference:** Big Ten (West Division) Nickname: Hawkeyes Mascot: Herky Colors: Black and Gold (PMS 116) First Year of Football: 1889 All-Time Record: 671-562-39 All-Time Bowl Record: 17-15-1 National Champions: 1921, '22 '56, '58, '60

STADIUM INFORMATION

Stadium: Kinnick Stadium Field: Duke Slater Field **Opened:** 1929 Capacity: 69,250 Playing Surface: Field Turf All-Time Record: 301-188-15

IOWA COACHES GAME DAY LOCATIONS

Asst. Def. Coord./LBs

ST Coordinator

OFFENSE

Brian Ferentz (field)	Off. Coord./TE's
Ken O'Keefe (field)	Quarterbacks
Ladell Betts (field)	Running Backs
Kelton Copeland (booth)	Wide Receivers
George Barnett (field)	Offensive Line
DEFENSE	
Phil Parker (field)	Def. Coord./DBs
Kelvin Bell (field)	Defensive Line
Jay Niemann (booth)	Asst. Defensive Line

SPECIAL TEAMS

LeVar Woods (field)

Seth Wallace (field)

UI ATHLETIC COMMUNICATIONS

Office: (319) 335-9411

Director (Contact): Steve Roe

E-Mail: steven-roe@uiowa.edu Associate (Secondary Contact): Matt Weitzel

E-Mail: matthew-weitzel@uiowa.edu Associate: Chris Brewer

E-Mail: ... christopher-brewer@uiowa.edu Associate: James Allan

E-Mail: james-allan@uiowa.edu Administrative Assistant: Rhonda Wetjen

E-Mail:rhonda-wetjen@uiowa.edu

Mailing Address: S300 Carver-Hawkeye Arena lowa City, IA 52242-1020

ABOUT THE 11-GAME WIN STREAK

lowa finished the 2020 season with six straight wins and opened the 2021 season with five consecutive wins. The Hawkeyes have outscored their last 11 opponents, 380-141, averaging 34.5 points per game offensively and allowing 12.8 ppg during the winning streak. lowa has won 11 straight for the first time since opening the 2015 season with 12 straight wins. Iowa reached the Big Ten Championship game that season and accepted an invitation to the 2016 Rose Bowl game.

Iowa has won eight straight games against Big Ten opponents (2020-21) for the fourth time in program history. Iowa won 10 straight from 2001-02, eight straight from 2008-09 and eight straight in 2015.

HAWKEYES BATTING 5-FOR-5

lowa opened the season with five straight wins for the third time in the Kirk Ferentz era. Iowa started 9-0 in 2009 and 12-0 in 2015.

IN THE RANKINGS

The Hawkeyes are ranked No. 3 in the AP and Coaches polls, their highest ranking since Nov. 22, 2015 (#3). Iowa opened the season with two wins over ranked opponents (vs. #17 Indiana, 34-6; at #9 Iowa State, 27-17).

Iowa has won five straight games against ranked opponents dating back to 2019. The last time lowa won five straight against ranked opponents was a six-game stretch in 1960.

lowa opened the 2021 season ranked 18th in the AP Poll. It marked the third straight season lowa was ranked in the AP top 25 preseason poll and its highest preseason appearance since being ranked 17th in 2016.

Iowa's first two opponents were ranked in the AP Top 25 (No. 17 Indiana, No. 9 Iowa State). It marked the fourth time in program history the Hawkeyes have opened a season against consecutive opponents ranked in the AP Top 25 (1960, 1973, 1974). The Hawkeyes started 2-0 in 1960, 1-1 in 1974 and 0-2 in 1973.

Iowa has been ranked in the AP Top 25 at least once in each of the last seven seasons, the third-longest streak in school history. Iowa finished the 2020 season ranked 15th in the coaches poll and 16th in the AP poll. It marked the 26th time in program history that Iowa finished the season ranked in the top 25. Iowa has finished ranked 15th or better in the AP poll six times in 22 completed seasons under head coach Kirk Ferentz.

These are Iowa's most recent wins versus nationally-ranked opponents:

Home:	34-6 over #17 Indiana 9/4/21
	28-7 over #25 Wisconsin 12/12/20
	23-19 over #7 Minnesota, 11/16/19
Road:	27-17 over #9 Iowa State, 9/11/21
	40-10 over #20 Northwestern, 10/17/15
	10-6 over #18 Wisconsin, 10/3/15
Neutral:	49-24 over #22 USC, Holiday Bowl, 12/27/19
	27-22 over #18 Mississippi State, Outback Bowl, 1/1/19
	27-24 over #12 Missouri, Insight Bowl, 12/28/10



@HawkeyeFootball vs. Penn State

HEAD COACH KIRK FERENTZ

Kirk Ferentz (pronounced FAIR-rintz, rhymes with parents) is in his 23rd season as Moon Family Head Football Coach at Iowa. He is the dean of NCAA Division I football coaches and is Iowa's all-time winningest coach, surpassing Hayden Fry in 2019. His contract runs through the 2025 season.

- Named Big Ten Coach of the Year four times in his career (2002, 2004, 2009, 2015). Only Michigan's Bo Schembechler (6) has more conference coach of the year awards.
- Guided lowa to Big Ten titles in 2002 and 2004, and the Big Ten West Division title in 2015.
- Named Woody Hayes, Eddie Robinson, and Bobby Dodd Coach of the Year in 2015. Was a finalist for the Maxwell Football Club, Paul "Bear" Bryant Coach of the Year award.
- Ferentz is fourth all-time with 173 overall wins as a member of the Big Ten. He has 105 Big Ten wins, which ranks fourth all-time.
- Named the 2002 Associated Press and Walter Camp National Coach of the Year and AFCA Regional Coach of the Year.
- Iowa has made two BCS bowl appearances, including a 24-14 win in the 2010 FedEx Orange Bowl, and one CFP Bowl (2016).
- Iowa has played in 11 January bowl games with five January bowl victories (2004 Outback Bowl, 2005 Capital One Bowl, 2009 Outback Bowl, 2010 FedEx Orange Bowl, 2019 Outback Bowl).
- Iowa has posted a 164-85 (.658) overall mark and a 101-63 (.616) Big Ten record since 2001. Ferentz has placed in the top one-half of the conference 14 times, including Big Ten titles in 2002 and 2004, a second-place finish in 2009, and a West Division title in 2015.
- At Iowa, Ferentz holds an overall record of 173-106 (.620) and a 105-77 (.577) mark in Big Ten games. He is Iowa's all-time winningest football coach with 173 wins. In 26 seasons as a college head coach, he holds a career mark of 185-127 (.593).
- The only Division I head coach to coach three sons at the same college. Brian, an assistant coach since 2012 and Iowa's offensive coordinator, was a Hawkeye letterman from 2003-05. James was a three-year starter on the Hawkeye offensive line before graduating in May, 2013. Steven was a senior offensive lineman in 2016.

FERENTZ COACHING RECORD AT IOWA (23rd year)

YEAR	OVERALL	(PCT)	BIG TEN	(PCT)	BOWL
2021	5-0	1.000	2-0	1.000	
2020	6-2	.750	6-2	.750	Music City
2019	10-3	.769	6-3	.667	Holiday
2018	9-4	.692	5-4	.556	Outback
2017	8-5	.615	4-5	.444	Pinstripe
2016	8-5	.615	6-3	.667	Outback
2015	12-2	.857	8-0	1.000	Rose
2014	7-6	.538	4-4	.500	TaxSlayer
2013	8-5	.615	5-3	.625	Outback
2012	4-8	.333	2-6	.250	
2011	7-6	.538	4-4	.500	Insight
2010	8-5	.615	4-4	.500	Insight
2009	11-2	.846	6-2	.750	Orange
2008	9-4	.692	5-3	.625	Outback
2007	6-6	.500	4-4	.500	
2006	6-7	.462	2-6	.250	Alamo
2005	7-5	.583	5-3	.625	Outback
2004	10-2	.833	7-1	.875	Capital One
2003	10-3	.769	5-3	.625	Outback
2002	11-2	.846	8-0	1.000	Orange
2001	7-5	.583	4-4	.500	Alamo
2000	3-9	.250	3-5	.375	
<u>1999</u>	1-10	.091	0-8	.000	
Overall	173-106	.620	105-77	.577	

FERENTZ AMONG BIG TEN'S BEST

Moon Family Head Football Coach Kirk Ferentz has 105 Big Ten wins as Iowa's head coach, the fourth most of any coach in Big Ten Conference history. The Hawkeyes defeated Penn State, 41-21, on Nov. 21, 2020, to earn Ferentz's 100th conference win.

Ferentz's 173 wins in all games coached as a member of the Big Ten Conference rank fourth all-time in league history. He is one of five coaches in Big Ten Conference history to win at least 150 games as a member of the Big Ten Conference. The top five include Woody Hayes (202), Amos Alonzo Stagg (199), Bo Schembechler (194), Ferentz (173) and Joe Paterno (162).

Ferentz (173-106) became Iowa's all-time winningest coach on Sept. 1, 2018. The Hawkeyes defeated Northern Illinois, 33-7. It was Ferentz's 144th win as Iowa's head coach, one more than his predecessor, Hayden Fry (143-89-6). Fry coached Iowa for 20 years (1979-98). Ferentz is in his 23rd season in 2021.

Both Ferentz (173, 104) and Fry (143, 96) rank in the top five in overall wins and Big Ten wins. Only lowa and Michigan have two coaches ranked in the top 10 of both win categories (Bo Schembechler 194, 143; and Lloyd Carr 122, 81).

Iowa is the only school in the country to have just two head football coaches since 1979.

FERENTZ TOPS IN LONGEVITY

Kirk Ferentz is in his 23rd season as Iowa's head football coach in 2021. He is the longest tenured active head coach in college football. Ferentz was named Iowa head coach on Dec. 2, 1998. Gary Patterson of TCU is No. 2 in coaching tenure. Patterson's first year with the Horned Frogs was 2001. Among Big Ten coaches, only Pat Fitzgerald (2006) has been at his current school for 10 seasons or more. Iowa is the only school to have just two head football coaches since 1979.

Defensive coordinator Phil Parker is in his 23rd season on lowa's staff, his 10th as defensive coordinator. He is the longest tenured defensive coordinator in FBS.

Quarterbacks coach Ken O'Keefe was on Ferentz's original coaching staff before he left for the NFL following the 2011 season. He returned to Iowa in 2017 to coach Iowa's quarterbacks.

Ferentz is the only Division I coach to coach three sons. Brian Ferentz, a former Hawkeye letterman and captain (2003-05), is in his 10th season on Iowa's coaching staff. James Ferentz was a three-year starter on the Hawkeye offensive line and a team captain before graduating in 2013. Steven was an offensive lineman and letterwinner in 2015 and 2016.

HAWKEYE HISTORY

lowa has played 1,274 games since beginning football in 1889. lowa's overall record is 671-562-39 (.543). That includes a 417-223-16 (.648) record in home games, a 254-339-23 (.431) record in games away from lowa City, a 343-383-25 (.473) mark in Big Ten games and a 301-188-15 (.610) record in Kinnick Stadium.





	OVERALL	WINS	
(all games	played as	member	of B1G)

	Coach, Team	Wins	Seasons	Years
1.	Woody Hayes, OSU	205	28	1951-78
2.	Amos Alonzo Stagg, CHI	199	37	1896-32
3.	Bo Schembechler, MICH	194	21	1969-89
4.	Kirk Ferentz, IOWA	173	22	1999-pr.
5.	Joe Paterno, PSU	162	19	1993-11
6.	Hayden Fry, IOWA	143	20	1979-98
7.	Henry Williams, MINN	136	22	1900-21
8.	Robert Zuppke, ILL	131	29	1913-41
9.	Lloyd Carr, MICH	122	13	1995-07
10.	Barry Alvarez, WIS	119	18	1990-05

BIG TEN CONFERENCE WINS

	Coach, Team	Wins	Seasons	Years
1.	Woody Hayes, OSU	153	28	1951-78
2.	Bo Schembechler, MICH	143	21	1969-89
3.	Amos Alonzo Stagg, CHI	115	37	1896-32
4.	Kirk Ferentz, IOWA	105	22	1999-pr.
5.	Hayden Fry, IOWA	96	20	1979-98
6.	Joe Paterno, PSU	95	19	1993-11
7.	Lloyd Carr, MICH	81	13	1995-07
8.	Robert Zuppke, ILL	76	29	1913-41
9.	Duffy Daugherty, MSU	72	19	1954-72
10.	John Cooper	70	13	1988-00

HAWKEYES UNDER FERENTZ

Overall 1	73-106
vs. ranked teams	32-46
vs. unranked teams	.140-60
vs. Big Ten teams	105-78
vs. Big Ten teams (home)	58-30
vs. Big Ten teams (away)	47-47
vs. Big Ten teams (neutral)	0-1
When rushing for 150 yards or more	107-18
When rushing for 200 yards or more	69-6
When passing for 250 yards or more	48-26
When passing for 300 yards or more	16-8
When Iowa player rushes for 100 yards	96-25
When opponent has 100-yard rusher	23-48
When opponent has 300-yard passer	18-13
When scoring 30 points or more	96-9
When scoring 20 points or more	.135-44
When opponent scores 25 points or more	19-62
When holding opponent to 10 pts or less	68-2
When Iowa scores first	.132-36
When Iowa leads at halftime	.140-28
When Iowa trails at halftime	25-76
When game is tied at halftime	9-5
When Iowa leads after 3 quarters	.147-19
When Iowa trails after 3 quarters	17-81
When game is tied after 3 quarters	9-6
Games decided by 11 points or more	.103-35
Games decided by 10 points or less	55-56
Games decided by 7 points or less	44-54
Games decided by 3 points or less	21-34
When Iowa has a positive turnover margin	.106-24
When opponent has a positive turnover margin	23-55
When the turnover margin is equal	40-24
When returning a punt/kickoff for a score	13-6
Overtime games	7-5
When temperature is 50 degrees or above.	.114-77
When temperature is below 50 degrees	56-26
When temperature is over 90 degrees	5-4
When raining:	15-9

TOP FIVE MATCHUP

IONAVA DENINI CTATE

No. 3 Iowa and No. 4 Penn State are meeting for the sixth time as ranked opponents, the third time in the last four years. The top five matchup is the sixth top-five matchup in Iowa football history, and the first at Kinnick Stadium since No. 1 Iowa defeated No. 2 Michigan, 12-10, in 1985.

Saturday is the first regular season Big Ten Conference game featuring two top five teams that did not include Ohio State since No. 4 Michigan won at No. 2 Penn State in 1997.

IOWA vs. PENN STATE					
DATE	IOWA RANK	PSU RANK	RESULT	SITE	
9/15/1984	#5 Iowa	#12 Penn State	L, 17-20	home	
10/21/1995	#18 Iowa	#19 Penn State	L, 27-41	home	
10/2/2010	#17 Iowa	#22 Penn State	W, 24-3	home	
10/27/2018	#19 Iowa	#17 Penn State	L, 24-30	away	
10/12/2019	#17 Iowa	#10 Penn State	L, 12-17	home	
TOP 5 MATCHUR	'S				
DATE	IOWA RANK	OPPONENT	RESULT	SITE	
12/5/2015	#4 IOWA	#5 Michigan State	L, 13-16	INDY	
12/5/2015 10/19/1985	#4 IOWA #1 IOWA	#5 Michigan State #2 Michigan	L, 13-16 W, 12-10	INDY home	
		0	,		
10/19/1985	#1 IOWA	#2 Michigan	W, 12-10	home	
10/19/1985 11/12/1960	#1 IOWA #5 IOWA	#2 Michigan #3 Ohio State	W, 12-10 W, 35-12	home home	

PETRAS CONTINUES TO WIN

QB Spencer Petras has led lowa to 11 consecutive wins. Petras is 177-293 with 2,031 passing yards during lowa's 11-game winning streak. He has thrown 15 touchdowns and three interceptions over the last 11 games.

Petras improved to 11-2 as Iowa's starting quarterback, matching the best winning percentage by a starting quarterback in program history (Brad Banks, 11-2, .846). Petras' 32.3 points per game (2020-21) is the highest average by a Hawkeye starting quarterback since Banks (36.6, 2002).

Petras matched his career high with three touchdown passes and set a career high with two rushing touchdowns Week 5 at Maryland. He became the first lowa quarterback with multiple passing touchdowns and multiple rushing touchdowns in a single same game since Banks at Minnesota in 2002.

The Hawkeyes averaged 31.8 points per game in 2020, Petras' first year as starting quarterback. It marked Iowa's highest point per game total since 2002 (36.5). Iowa won its final six games in 2020, outscoring its opponents 214-83.

GOING THE OTHER WAY

lowa leads the country and 12 interceptions. The Hawkeyes have 76 interception since 2017, more than any team in the country.

Six different Hawkeyes intercepted a pass in Iowa's 51-14 win at Maryland, tying a school record for most players with an interception in a single game (vs. Wisconsin in 1982). The six interceptions are the most in a game since Iowa had a school-record seven interceptions vs. Wisconsin in 1982.

lowa has turned 16 turnovers into 75 points in 2021. The Hawkeyes' defense has scored 20 points (3 TDs and 1 safety).

lowa has 76 interceptions since 2017, the most by any team in the country. Iowa has had at least one interception return for a touchdown in each of the last 14 seasons and 19 of the last 21. The Hawkeyes ranked third in the Big Ten with 11 interceptions in 2020.



IOWA CAREER RUSHING YARDS						
	Name	Att-Yards	Years			
1.	Sedrick Shaw	836-4,156	1993-96			
2.	Ladell Betts	831-3,686	1998-01			
3.	Albert Young	660-3,173	2004-07			
4.	Tavian Banks	505-2,977	1994-97			
===						
9.	Owen Gill	489-2556	1981-84			
10.	Ronnie Harmon	443-2,271	1982-85			
11.	Shonn Greene	376-2,228	2005-06,08			
12.	Eddie Phillips	465-2,177	1980-83			
13.	Dennis Mosley	458-2,133	1976-79			
14.	Jordan Canzeri	390-2,073	2011-15			
15.	Marcus Coker	395-2,006	2010-11			
16	Levi Mitchell	425-1,927	1969-71			
17.	LeShun Daniels	408-1,888	2013-16			
18. Tyler Goodson 376-1,830 2019-Pres						

NCAA INTERCEPTION LEADERS SINCE 2017

511102 2017					
	Name	<u>Ints</u>	<u>TDs</u>		
1.	IOWA	76	10		
2.	App State	69	7		
3.	Alabama	68	11		
4.	Oregon	66	9		
5.	Florida Atlantic	65	1		
6.	Clemson	64	7		
7.	LSU	62	5		
8.	Lousiana Tech	61	15		
	Boston College	61	6		
10.	Troy	60	8		
	Georgia Southern	60	6		

THAT'S NOT A PUNT... THAT'S A PUNT

Melbourne, Australia, native Tory Taylor ranks fifth in the Big Ten averaging 47.3 yards per punt. Taylor has 11 punts of 50 or more yards, including a career-long 69-yard punt at Iowa State in Week 2. Iowa's Week 2 punting average of 51.1 ranks No. 3 all-time in the Ferentz era and its Week 1 punting average of 49.5 ranks No. 7 in the Ferentz era.

Taylor was Big Ten Co-Special Teams Player of the Week following Iowa's win at Iowa State. He averaged 51.1 yards on eight punts. Five of his punts were downed inside the 20, while Iowa State had just one punt return.

In 2020, Taylor was named Eddleman-Fields Big Ten Punter of the Year and first-team All-Big Ten by the coaches, media and Associated Press. He ranked third in the Big Ten and 19th in the country averaging 44.1 yards per punt. The freshman downed 18 of his 40 punts inside the 20. Only six of Taylor's 32 punts were returned (31 yards). Iowa ranked fifth nationally and No. 1 in the Big Ten in net punting (42.9).

Taylor is on the Ray Guy Award Preseason Watch List and is a preseason first-team All-America honoree by The Athletic. He was one of 10 semifinalists for the Ray Guy Award and was named a first-team Freshman All-American by the FWAA in 2020.

GOODSON LEADS GROUND GAME

RB Tyler Goodson leads Iowa's rushing attack with 430 yards on 99 attempts. He rushed 22 times for a career-high 153 yards and a career-high three touchdowns Week 3 against Kent State. It was the third-multi-touchdown game of his career. The 100-yard rushing game was the sixth of his career. Against Kent State, Goodson became the fifth Iowa player (sixth instance as Akrum Wadley did it twice) in the Ferentz era to rush for 150-plus yards and 3-plus touchdowns in a game (LeShun Daniels 2015, Shonn Greene 2008, Akrum Wadley 2015, 2017, Mark Weisman 2012).

Goodson has 11 rushing touchdowns in the last 11 games. He is averaging 99.7 yards per game (5.0 per carry) during Iowa's 11-game winning streak. He had his first career receiving touchdown Week 5 at Maryland, a career-long 67-yard reception.

His five touchdowns in 2021 tie for second in the Big Ten, and his third touchdown rush against Kent State pushed him over 100 career points scored (104). He now has 110 points.

Goodson led the Hawkeyes and ranked third in the Big Ten with 762 rushing yards in 2020. Goodson had seven rushing touchdowns, tied for fourth in the Big Ten. He was named first-team All-Big Ten by coaches, media and Associated Press in 2020.

Goodson led Iowa in rushing attempts (143) and rushing yards (762) in 2020. He tied for the team lead with seven rushing touchdowns (15, 3, 9, 7, 1, 10, 80). He has 1,830 career rushing yards (18th all-time). He is 170 yards shy of becoming the 16th player in program history to rush for 2,000 yards in a career.

In Iowa's 23-19 win against No. 7 Minnesota in 2019, Goodson became the first true freshman to start at running back under Ferentz since 2012 (Greg Garmon). He was also the first true freshman to lead the team in single-season rushing in 2019 (638 yards).

FRESH LEGS

Two true freshmen made their first career starts Week 4 against Colorado State. OL Connor Colby started at RG. WR Keagan Johnson started at wide receiver. Colby was the first true freshman offensive lineman to start since Tristan Wirfs in 2017. Johnson was the first true freshman wide receiver to start since Ihmir Smith-Marsette in 2017.

CELEBRATING #300

The Hawkeyes' 30-7 win against Kent State on Sept. 18 was their 300th win at Kinnick Stadium since the stadium opened in 1929. The first game played at Kinnick Stadium was Oct. 5, 1929, a 46-0 Hawkeye win against Monmouth. Iowa's 100th win at Kinnick was a 31-19 victory over Arizona on Oct. 4, 1969. The 200th win at Kinnick Stadium was a 44-19 victory against Miami, Ohio, on Sept. 8, 2001. Iowa became the seventh Big Ten school to celebrate at least 300 wins in its home stadium.



HAWKEYE FOOTBALL BY THE NUMBERS

- 173 Ferentz's career wins as Iowa's Iowa's all-time winningest football coach
- 100 Ferentz became the 12th coach to win 100 games at a Big Ten school (at MSU, 19-16 20T, 10/13/12)
- 79 NFL Draft picks under Kirk Ferentz
- 62 Calvin Jones' retired number, one of two in school history
- 55 Hawkeyes who have played in the Super Bowl
- **33** Bowl games (17-15-1)
- **30** All-America honors under Ferentz
- 29 Players have combined to earn Academic All-America honors
- 27 Consensus All-Americans (12 under Kirk Ferentz)
- **26** Times finished a season ranked
- 24 Heisman Trophy winner (1939) Nile Kinnick's retired number
- 20 First or second round NFL
- draft picks under Kirk Ferentz
- **17** CFB Hall of Famers
- 17 Bowl Wins
- **12** School record 12 wins in 2015
- Big Ten Championships
 Former players recognized on Kinnick
- Stadium Wall of Honor9Players under Ferentz who
- have won national awards
- 9 Bowl wins under Kirk Ferentz
- 5 National Championships (1921, 1922, 1956, 1958, 1960)
- 5 Five times finished the year ranked
- in top 10 over the past 14 seasons 5 Former Hawkeyes in Pro Football Hall of Fame
- 4 Kirk Ferentz has been named B1G Coach of the Year
- 3 Three times won 11 games or more under Kirk Ferentz (2002, 2009, 2015)

ON THE AVERAGE					
DOWN	PLAYS	YARDS	AVG.		
First Down	144	547	3.8		
Second Down	116	640	5.5		
Third Down	69	404	5.8		
Fourth Down	5	9	1.8		
IOWA BY QUARTERS					
QUARTER	IOWA	OP	PONENTS		
First	26		20		
Second	76		21		
Third	41		10		
Fourth	23		7		
OT	0		0		
POINTS OFF TURNOVERS					
	T/O Gaine	d Pi	ts Scored		
Iowa	16		75		
Opponents	4		7		

MOSS EARNS WEEKLY CONFERENCE AND NATIONAL HONORS

DB Riley Moss was named Walter Camp FBS National Defensive Player of the Week and Big Ten Conference Defensive Player of the Week following No. 18 Iowa's 34-6 win over No. 17 Indiana on Sept. 4.

Moss became just the third player in school history to return two interceptions for touchdowns in a single game. He had a 30-yard interception return to give Iowa a 14-0 advantage in the opening minutes of the game. Moss collected his second touchdown in the final minutes of the second quarter, returning the theft 55 yards for the score. Moss added one solo tackle and two pass break-ups against the Hoosiers as the Hawkeye defense allowed just 233 yards total offense.

Moss has nine career interceptions for 239 yards, including three touchdown returns. The nine thefts tie for 15th in program history, while his 239 return yards rank second among lowa's career leaders (Tyler Sash, 392 yards). The three touchdowns tie Desmond King and Tom Knight for the most in school history.

Moss is the sixth Hawkeye to earn the Walter Camp national award, which is in its 18th year of being presented on a weekly basis to one offensive and one defensive player. Previous Hawkeye honorees include linebacker Chad Greenway (2004), linebacker Mike Klinkenborg (2006), linebacker Josey Jewell (2017), defensive back Josh Jackson (2017) and quarterback Nate Stanley (2018).

The weekly conference honor is the second of his career. He was named Big Ten Freshman of the Week in 2018 following a pair of interceptions at Minnesota.

TAYLOR NAMED B1G CO-SPECIAL TEAMS PLAYER OF THE WEEK

P Tory Taylor was named Big Ten Co-Special Teams Player of the Week following No. 10 Iowa's 27-17 win at No. 9 Iowa State on Sept. 11 in the Iowa Corn Cy-Hawk Series. He was also named to the Ray Guy Award's Ray's 8 list following Iowa's Week 2 win.

Taylor earned the Big Ten honors after playing a key role in Iowa's 27-17 win at Iowa State. He averaged 51.1 yards on eight punts, with a long of 69 yards. Five of his punts were downing inside the 20, while Iowa State had just one punt return.

The Big Ten Player of the Week honor is a career first for Taylor. He was named to the Ray Guy Award preseason Watch List in July after being named a semifinalist for the award in 2020. Taylor was the Eddleman-Fields Big Ten Conference Punter of the Year in 2020 while earning first-team All-Big Ten honors. He was named first-team Freshman All-America by the FWAA and second-team All-America by The Athletic.

CAMPBELL NAMED B1G DEFENSIVE PLAYER OF THE WEEK

Jack Campbell was named Big Ten Defensive Player of the Week following No. 5 Iowa's 24-14 win over Colorado State on Sept. 25. He was also named the Bronko Nagurski national Defensive Player of the Week.

Campbell led Iowa's defensive effort in the 24-14 win over Colorado State as the Hawkeyes rallied from a 14-7 halftime deficit. Campbell recovered a Colorado State fumble at the six-yard line in the third quarter, which led to Iowa scoring on the next play to tie the contest, 14-14.

Campbell recorded a career-high 18 tackles against Colorado State. He had seven solo tackles and 11 assists and added three pass break-ups to go with his second fumble recovery of the season (touchdown at Iowa State).

The Big Ten weekly honor is the first of Campbell's career.



NATIONAL RANKINGS

AP Poll			Coa	ches Poll
Oct. 3			Dct.	3
1.	Alabama	1	L.	Alabama
2.	Georgia	2	2.	Georgia
3.	IOWA	3	3.	IOWA
4.	Penn State	2	ŧ.	Penn State
5.	Cincinnati	5	5.	Oklahoma
6.	Oklahoma			Cincinnati
7.	Ohio State	7	7.	Ohio State
8.	Oregon	8	3.	Michigan
9.	Michigan	9	Э.	Oregon
10.	BYU	1	LO.	BYU
11.	Michigan State	1	1.	Michigan State
12.	Oklahoma State	1	L2.	Oklahoma State
13.	Arkansas	1	13.	Notre Dame
14.	Notre Dame	1	.4.	Kentucky
15.	Coastal Carolina	1	15.	Coastal Carolina
16.	Kentucky	1	16.	Arkansas
17.	Ole Miss	1	L 7 .	Ole Miss
18.	Auburn	1	18.	Florida
19.	Wake Forest	1	19.	Auburn
20.	Florida	2	20.	Wake Forest
21.	Texas	2	21.	Clemson
22.	Arizona State	2	22.	NC State
23.	NC State	2	23.	Texas
24.	SMU	2	24.	SMU
25.	San Diego State	2	25.	Arizona State

HAWKEYES IN THE POLLS

Date	AP	СР	S16	CFP
Pre.	18	18	RV	
9/7	10	12	13	
9/12	5	7	6	
9/19	5	6	5	
9/26	5	5	4	
10/3	3	3	3	

THE SERIES

Saturday will be the 31st meeting between Iowa and Penn State. Iowa defeated Penn State, 41-21, at Happy Valley in the last meeting. It was Iowa's largest margin of victory in the series. The Nittany Lions won five straight prior to last year's meeting. The Nittany Lions hold a 17-13 advantage in the series. Penn State leads the series, 11-10, since 1993 when the Nittany Lions joined the Big Ten Conference. Iowa is 5-10 all-time in games played against Penn State in Iowa City.

* - - at Iowa City

IOWA PLAYER COUNCIL GROUP

The University of Iowa football program's 2021 Player Council includes 16 student-athlete -- six seniors and 10 juniors.

The purpose of the group is to assist in formulating policies and being involved in team decision-making throughout the year. Players were selected following coaching staff and player input.

The 2021 group consists of seniors Matt Hankins, Ivory Kelly-Martin, Jack Koerner, Kyler Schott, Caleb Shudak and Zach VanValkenburg, and juniors Dane Belton, Seth Benson, Jack Campbell, Joe Evans, Tyler Goodson, Sam LaPorta, Tyler Linderbaum, Kaevon Merriweather, Spencer Petras, and Tyrone Tracy, Jr.

IOWA IN OVERTIME

lowa holds a 7-5 record in overtime games. Iowa won its first overtime contest, defeating Penn State 26-23 on Nov. 4, 2000, in State College, Pa. The Hawkeyes are 3-4 in single overtime, 3-0 in double overtime and 1-1 in triple overtime. Iowa is 2-2 in overtime in Kinnick Stadium and 5-3 in overtime road games. Following are Iowa's overtime games:

Date 11/4/00 9/28/02 10/22/05 9/09/06 10/27/07 11/14/09	Result W, 26-23 W, 42-35 L, 20-23 W, 20-13 W, 20-13 U, 34-27 L, 24-27	OT's Double Single Single Triple Double Single	Opponent at Penn State at Penn State vs. Michigan at Syracuse vs. Michigan St. at Ohio State
9/10/11	L, 41-44	Triple	at lowa State
10/13/12	W, 19-16	Double	at Michigan St.
10/26/13	W, 17-10	Single	vs. Northwestern
11/28/14	L, 34-37	Single	vs. Nebraska
9/9/17	W, 44-41	Single	at lowa State
10/21/17	L, 10-17	Single	at Northwestern

CAREER 300/100-YARD PERFORMANCES | 2021 HAWKEYES

RB TYLER GO	DODSON (6)				
DATE	OPPONENT	ATT	YDS	TDs	LONG
11/29/19	at Nebraska	13	116	1	55
11/7/20	Michigan State	14	113	2	71
11/13/20	at Minnesota	20	142	2	45
11/27/20	Nebraska	30	111	0	13
12/12/20	Wisconsin	11	106	1	80
9/18/21	Kent State	22	153	3	46
WR TYRONE	TRACY (1)				
DATE	OPPONENT	REC	YDS	TDs	LONG
11/9/19	at Wisconsin	5	130	1	75



2021 STATISTICAL COMPARISON

	IOWA	PENN ST
Scoring Average	33.2	30.0
Scoring Defense	11.6	12.0
Rushing Yards	126.0	132.6
Passing Yards	194.0	286.0
Total Offense	320.0	418.6
Rushing Defense	87.0	111.6
Passing Defense	184.4	202.6
Total Defense	271.4	314.2
Punt Return Average	11.1	7.2
KO Return Average	24.9	18.5
Turnover Margin	+12	+6

PRONUNCIATION GUIDE

Head Coach Kirk Ferentz Assistant Coach Brian Ferentz_ 96 Lucas Amaya	FAIR-ints
Assistant Coach Brian Ferentz	FAIR-ints
96 Lucas Amaya	Ah-MAY-ah
94 Yahya Black	WHY-yay
1 Aaron Blom	BLOMB
14 Brody Brecht	BRECK-t
15 Dallas Craddieth	 CRAD-ith
45 Deontae Craig	dee-AUHN-tae
15 Dallas Craddieth 45 Deontae Craig 74 David Davidkov	DAVID-cough
17 Brenden Deasfernandes	dee-EZ-fur-nan-dez
3 Cooper DeJean	DEE-jean
56 Nick DeJong	dee-YOUNG
56 Nick DeJong 67 Gennings Dunker	Jennings
44 Luke Elkin	L-kin
69 Tyler Endres	AUN-drez
52 Asher Fahey	FAY-hee
90 Ryan Gersonde	gir-SAUN-day
41 Jaden Harrell	HAIR-uhl
27 Jermari Harris	jir-MAR-ee
20 Deavin Hilson	DEV-in
48 Ethan Hurkett	HERK-it
28 Jack Koerner	KFRN-ir
86 Tommy Kujawa	KOO-vah-vuh
5 Joey Labas 85 Luke Lachey	
85 Luke Lachev	lub-SHAY
49 Andrew Lentsch	LENT-sch
59 Griffin Liddle	little
42 Denin Limouris	lub-MORF-us
48 Max Llewellyn	
13 Henry Marchese	mar-CASE
13 Henry Marchese 14 Quavon Matthews	OWAY-vohn
26 Kaevon Merriweather	KAY-vohn
80 Josiah Miamen	me-AUH-mun
53 Michael Myslinski	miss_I IN-ski
8 Alex Padilla	
40 Turner Pallissard	PAL-is-ard
82 Johnny Pascuzzi	na-SKEW-zee
7 Spencer Petras	pu skew zee
38 Monte Pottebaum	POT-uh-homh
89 Nico Ragaini	ruh-GAIN-ee
64 Kyler Schott	
48 Bryce Schulte	
30 Quinn Schulte	SHULL-too
A3 Karson Sharar	
43 Karson Sharar 40 Josef Smith	
84 Austin Spiewak	
25 Kolby Tolondor	JFLL-Wack
25 Kelby Telander 42 Zach Twedt	TEA-land-in
12 Dianto Vinos	
18 Diante Vines	
17 Wyatt Wegener 86 Jameson Witte	WEG-un-nur WHIT-ee
87 Elijah Yelverton	YELL-vir-ton

TROPHY COLLECTION

The Hawkeyes are 23-4 in their last 27 trophy games (includes bowl games) and 20-4 in their last 24 rivalry trophy games (Iowa State, Minnesota, Nebraska, Wisconsin). Iowa is undefeated in its last three bowl appearances. Iowa defeated Boston College, 27-20, at the 2017 Pinstripe Bowl; No. 18 Mississippi State, 27-22, at the 2019 Outback Bowl; and No. 22 USC, 49-24, at the 2019 Holiday Bowl. Iowa's 2020 Music City Bowl game was canceled.

Iowa has four rivalry games on it schedule in 2021. The Hawkeyes defeated No. 9 Iowa State, 27-17, to win the Iowa Corn Cy-Hawk Series on Sept. 11.

lowa defends the Heartland Trophy Oct. 30 at Wisconsin, Floyd of Rosedale Nov. 13 against Minnesota at Kinnick Stadium, and the Heroes Trophy Nov. 26 at Nebraska. Iowa has won six straight against The Cyclones, Gophers and Huskers.

Trophy	Opponent	Date	Result	Streak
Cy-Hawk	at Iowa State	9/11	W, 27-17	lowa-6
Floyd of Rosedale	at Minnesota	11/13		lowa-6
Heroes	vs. Nebraska	11/26		lowa-6
Heartland	at Wisconsin	10/30		lowa-1

FRIDAY NIGHT LIGHTS

Iowa defeated Maryland on Oct. 1 in its first of two Friday games in 2021. In addition to the Hawkeyes trip to College Park, Maryland, Iowa faces Nebraska on Friday, Nov. 26 (12:30 p.m., BTN). Iowa has won eight straight games played on a Friday.

lowa and Nebraska meet on Black Friday, the day after Thanksgiving, for the 11th consecutive season. The schools have played on Black Friday every year since Nebraska joined the Big Ten Conference in 2011. Iowa is 7-3 in the previous 10 Black Friday meetings, including winners of six straight.

NONCONFERENCE, NO PROBLEM

lowa has won 15 straight non-conference games, including 12 regular season nonconference victories and three bowl wins. The nonconference win streak is the longest in the country. Iowa's last nonconference loss was at the 2017 Outback Bowl (Florida, 30-3).

TRUE FRESHMEN STARTERS SINCE 1999

Since 1999, Kirk Ferentz's first year as Iowa head coach, 30 true freshmen have started for the Hawkeyes.

2021 Connor Colby, OL (1 game) 2021 Keagan Johnson, WR (1 game)	2012 Greg Garmon, RB (1 game) 2011 Jordan Canzeri, RB (1 game)
2019 Tyler Goodson, RB (2 games)	2010 Marcus Coker, RB (2 games)
2019 Dane Belton, DB (1 game) 2019 Jack Campbell, LB (1 game)	2010 James Morris, LB (4 games)
2019 Sam LaPorta, TE (1 game)	2009 Brandon Wegher, RB (2 games)
2018 Riley Moss, CB (6 games)	2007 Bryan Bulaga, LG (5 games)
2018 Julius Brents, CB (5 games)	
	2006 Dominique Douglas, WR (11 games)
2017 Matt Hankins, FS (2 games)	2006 A.J. Edds, LB (1 game)
2017 Ihmir Smith-Marsette, WR (3 games)	
2017 Tristan Wirfs, OL (7 RT, 1 LT)	2003 Mike Jones, LG (7 games)
	2003 Champ Davis, FB (1 game)
2016 Manny Rugamba, CB (3 games)	
	2000 Benny Sapp, CB (8 games)
2015 Jerminic Smith, WR (2 games)	2000 Bob Sanders, SS (4 games)
2015 James Daniels, LG (2 games)	2000 Jonathan Babineaux, FB (3 games)
2013 Matt VandeBerg, WR (2 games) 2013 Desmond King, CB (12 games)	1999 Fred Barr, LB (6 games)



HAWKEYES IN THE NFL

Iowa football players have a long tradition of being well prepared for professional football following their college playing careers. Since 2010, 46 Hawkeyes have been selected in the NFL Draft. Today, 39 Hawkeyes are on NFL rosters (as of Oct. 3).



Former Hawkeye, Current NFL Team

Cole Banwart, New York Giants C.J. Beathard, Jacksonville Jaguars Shaun Beyer, Denver Broncos Austin Blythe, Kansas City Chiefs Ike Boettger, Buffalo Bills Bryan Bulaga, Los Angeles Chargers James Daniels, Chicago Bears Mike Daniels, Cincinnati Bengals Carl Davis, New Englad Patriots A.J. Epenesa, Buffalo Bills Noah Fant, Denver Broncos Chauncey Golston, Dallas Cowboys Jack Heflin, Green Bay Packers Parker Hesse, Atlanta Falcons Anthony Hitchens, Kansas City Chiefs T.J. Hockenson, Detroit Lions Amani Hooker, Tennessee Titans Micah Hyde, Buffalo Bills Alaric "AJ" Jackson, Los Angeles Rams Josh Jackson, New York Giants Josey Jewell, Denver Broncos Jaleel Johnson, Houston Texans Desmond King, Houston Texans Christian Kirksey, Houston Texans George Kittle, San Francisco 49ers Casey Kreiter, New York Giants Anthony Nelson, Tampa Bay Buccaneers Matt Nelson, Detroit Lions Ben Niemann, Kansas City Chiefs Nick Niemann, Los Angeles Chargers Daviyon Nixon, Carolina Panthers Michael Ojemudia, Denver Broncos Riley Reiff, Cinncinatti Bengals Mekhi Sargent, Tennessee Titans Brandon Scherff, Washington Football Team Brandon Smith, Dallas Cowboys Ihmir Smith-Marsette, Minnesota Vikings Geno Stone. Baltimore Ravens Barrington Wade, Denver Broncos Kristian Welch, Baltimore Ravens Tristan Wirfs, Tampa Bay Buccaneers

CAPTAINS BY WEEK

IND: Hankins, Koerner, Linderbaum, Petras ISU: Hankins, Koerner, Linderbaum, Petras KSU: Hankins, Kelly-Martin, Koerner, Linderbaum, Petras CSU: Hankins, Koerner, Linderbaum, Petras UMD: Campbell, Hankins, Koerner, Linderbaum PSU: PUR: WIS: NU: MINN: ILL:

IOWA FOOTBALL AND THE NFL

- The Hawkeyes have had 199 former players in the NFL since 1999, Kirk Ferentz's first year as head coach (79 draft picks/120 free agents).
- Iowa football is tied for sixth in the nation with 34 active players on NFL rosters to start the 2021 season.
- Iowa and Florida lead all schools with five offensive tackles currently active in the NFL.
- Iowa is tied with Miami, Florida, Notre Dame, Penn State and Stanford with the most tight ends active in the NFL (4).
- At least one Iowa Hawkeye has been selected in every NFL Draft since 1978 (44 consecutive years).
- TE T.J. Hockenson (eighth overall, Detroit) and TE Noah Fant (20th overall, Denver) became the first tight ends from the same school to be drafted in the first round of a single NFL Draft (2019).
- OL Brandon Scherff (Washington) was named first-team All-Pro in 2020. TE T.J. Hockenson was named to the 2020 Pro Bowl.
- OL Brandon Scherff (Washington) and TE George Kittle (San Francisco) were named to the 2020 Pro Bowl.
- TE George Kittle (San Francisco) was a first-team All-Pro in 2019. OL Marshal Yanda (Baltimore) was named second-team All-Pro that same season.
- DB Desmond King (Los Angeles Chargers), LS Casey Kreiter (Denver), TE George Kittle (San Francisco), and OL Marshal Yanda (Baltimore) were named All-Pro in 2018.
- Over the past 20 years, 163-of-188 (87 percent) of Iowa's senior starters have been drafted in the NFL or signed NFL free agent contracts.
- Over the past 14 years, Iowa has had 53 NFL Draft picks, the third most in the Big Ten -- Ohio State (83), Michigan (63), Wisconsin (52).
- Iowa has had seven first round picks in the last 11 NFL drafts -- OL Bryan Bulaga, 2010; DE Adrian Clayborn, 2011; OL Riley Reiff, 2012; OL Brandon Scherff, 2015, TE T.J. Hockenson, TE Noah Fant, 2019; OL Tristan Wirfs, 2020.
- Iowa had six players drafted in the 2012 NFL Draft, which tied for the most in the Big Ten and tied for fourth in the country.
- Former Hawkeye Marshal Yanda (Baltimore OL) was an eight-time Pro-Bowler (2011-16, 2018, 2019) and was named NFL All-Pro in 2011, 2012, 2014, 2015, 2016, 2018, 2019. He retired following the 2019 season.
- In NFL 2011 regular season statistics, former Hawkeye linebackers Chad Greenway (Minnesota) and Pat Angerer (Indianapolis) finished third and fourth, respectively, in tackles. Greenway was named to the Pro Bowl in 2012 and 2013.
- Three former Hawkeyes were involved in the 2012 Super Bowl. DB Tyler Sash played for the Super Bowl champion New York Giants, while LB Jeff Tarpinian was on the injured reserve roster of the New England Patriots. Former Iowa center Brian Ferentz, now is his 10th year on staff and fifth as Iowa's offensive coordinator, was New England's tight ends coach.
- Former Iowa DB Sean Considine and OL Marshal Yanda won Super Bowl rings with the 2012 Baltimore Ravens in the 2013 Super Bowl.
- Former Iowa LB James Morris (injured reserve) earned a Super Bowl ring with the New England Patriots in 2015. Former TE Tony Moeaki played for the Seattle Seahawks in the same game.
- Former center James Ferentz was a member of the 2016 Super Bowl champion Denver Broncos.
- Former DT Jonathan Babineaux played for the Atlanta Falcons in Super Bowl LI. Former DE Adrian Clayborn and former DB Charles Godfrey were on the Atlanta injured reserve roster.
- Former OL Cole Croston was on the New England Patriots roster in Super Bowl LII. Former C James Ferentz and WR Riley McCarron were on the Patriots practice squad.
- Former DL Adrian Clayborn (active), OL James Ferentz, WR Riley McCarron (injured reserve), and OL Cole Croston (practice squad) earned Super Bowl rings as members of the New England Patriots in Super Bowl LIII.
- Former LB Anthony Hitchens and LB Ben Niemann played for the Super Bowl champion

NFB:

20	021 IOWA	STATISTICS		
CATEGORY	INDIVIDUAL	STAT	BIG TEN	NCAA
Combined Kick Return Yards	Charlie Jones	404	1	1
Fumbles Recovered	Jack Campbell	2	1	2
Interceptions Per Game	Riley Moss	0.6	1	7
Total Interceptions	Riley Moss	3	1	4
Field Goals Per Game	Caleb Shudak	1.6	2	15
Field Goal Percentage	Caleb Shudak	0.889	3	23
Punt Return Avg.	Charlie Jones	12	3	13
Total Tackles Per Game	Jack Campbell	9.2	3	22
Kickoff Return Avg.	Charlie Jones	24.9	4	27
Passes Defended Per Game	'	1.2 7	5	24 49
Passing TDs	Spencer Petras		5 5	
Punting Avg.	Tory Taylor	47.3 943	5	13
Passing Yards	Spencer Petras			63
Points Responsible For	Spencer Petras	60 12	6 6	40 42
Points Resp. For Per Game	Spencer Petras Tyler Goodson	430	6	42 35
Rushing Yards	· · · ·	450 86	6	43
Rushing Yards Per Game Sacks Per Game	Tyler Goodson Lukas Van Ness	0.8	6	43 30
Total Touchdowns	Tyler Goodson	6	6	33
Completions Per Game	Spencer Petras	17	7	61
Passing Yards Per Game	Spencer Petras	188.6	7	72
Rushing TDs	Tyler Goodson	5	7	40
Scoring Avg.	Caleb Shudak	8.8	7	39
Total Points Scored	Caleb Shudak	44	7	32
All Purpose Per Game	Tyler Goodson	115.2	8	45
Passing Efficiency	Spencer Petras	135.3	8	68
Completion Percentage	Spencer Petras	0.62	9	61
Passing Yards per Comp.	Spencer Petras	11.09	9	84
Total Offense Per Game	Spencer Petras	178.6	9	92
Yards per Pass Attempt	Spencer Petras	6.88	10	86
Rush Yards Per Carry	Tyler Goodson	4.34	11	101
Receptions Per Game	Sam LaPorta	4.4	12	98
Receiving TDs	Sam LaPorta	2	15	103
Receiving Yards Per Game	Sam LaPorta	52.6	15	147
Receiving Yards	Sam LaPorta	263	16	131
-				
CATEGORY (TEAM)	STAT	BIG TEN	N	NCAA
Interceptions Thrown	1	1		6
Passes Intercepted	12	1		1
Scoring Defense Avg.	11.6	1		2
Team Passing Efficiency Def.	96.96	1		6
Turnover Margin Avg.	2.4	1		1
Turnovers Gained	16	1		1
Winning Percentage	1.000	1		1
Defensive TDs	3	2		2
Kickoff Returns Avg.	24.9	2		28
Total Defense Avg.	271.4	2		7
First Downs Defense	75	3		17

Interceptions Thrown	1	1	6
Passes Intercepted	12	1	1
Scoring Defense Avg.	11.6	1	2
Team Passing Efficiency Def.	96.96	1	6
Turnover Margin Avg.	2.4	1	1
Turnovers Gained	16	1	1
Winning Percentage	1.000	1	1
Defensive TDs	3	2	2
Kickoff Returns Avg.	24.9	2	28
Total Defense Avg.	271.4	2	7
First Downs Defense	75	3	17
Passing Yards Allowed Avg.	184.4	3	27
Punt Return Defense Avg.	3.1	3	27
Rushing Defense Avg.	87	3	11
Fumbles Recovered	4	2 3 3 3 3 4	29
Scoring Offense Avg.	33.2	4	44
Time of Possession Avg.	32:43	4	17
Turnovers Lost	4		22
4th Down Conv. Pct Def.	0.44	5	52
Team Sacks Per Game	2.6	5	40
Punt Returns Avg.	11.12	6	33
Red Zone Offense Pct.	0.84	6	71
Team Tackles for Loss	6	4 5 6 6 6 7	62
Fewest Penalties	26	7	31
Fewest Penalties Per Game	5.2	7	29
Fewest Penalty Yards	226	7	37
Fewest Penalty Yrds Per Gm.	45.2	7	34
Net Punting Avg.	42.29	7	24
3rd Down Conv. Pct. Def.	0.35	8	44
Fumbles Lost	3	8 8	62
Kickoff Return Defense Avg.	19.9	9	53
Passing Offense Avg.	194	9	96
Sacks Allowed Avg.	2.2	9	76
Completion Percentage	0.60	10	83
Passing Yards per Comp.	11.0	10	99
Team Passing Efficiency	129.65	10	89
3rd Down Conversion Pct.	0.36	12	88
Rushing Offense Avg.	126	12	98
4th Down Conversion Pct.	0.4	13	102
First Downs Offense	86	13	106
Red Zone Defense Pct.	0.9	13	102
Tackles for Loss Allowed Avg.		13	110
Total Offense Avg.	320	14	118
Ŭ			

Kansas City Chiefs in 2020. Former QB C.J. Beathard, TE George Kittle, and OL Ross Reynolds were on the NFC Champion San Francisco 49ers.

- Former OL Tristan Wirfs was the starting right tackle as a rookie for the 2021 Super Bowl champion Tampa Bay Buccaneers. Former DL Anthony Nelson was a reserve defensive end for the Bucs. Former LB Ben Niemann and LB Anthony Hitchens were on the AFC Champion Kansas City Chiefs.
- Entering the 2021 season, every lowa senior starting tight end (16) under Kirk Ferentz has been drafted in the NFL or signed by an NFL team. The NFL has employed 18 Iowa tight ends since 1999 (11 drafted/7 free agents).
- All 11 members of Iowa's starting defensive unit in 2008 were either drafted or signed to NFL free agent contracts following the draft.

BIG TEN PERFECTION

University of Iowa head coach Kirk Ferentz has twice navigated the Big Ten regular season schedule with an undefeated record. The Hawkeyes were 8-0 in 2002 and shared the Big Ten championship with Ohio State. The Hawkeyes were 8-0 in 2015, winning the Big Ten West Division title.

Since 1954, when the conference schedule expanded to seven games, only six Big Ten coaches, including Ferentz, have multiple undefeated Big Ten seasons.

Coach (School)	Record	Year
Duffy Daugherty (MSU)	7-0	1965
Duffy Daugherty (MSU)	7-0	1966
Kirk Ferentz (Iowa)	8-0	2002
Kirk Ferentz (Iowa)	8-0	2015
Woody Hayes (OSU)	7-0	1954
Woody Hayes (OSU)	7-0	1957
Woody Hayes (OSU)	7-0	1968
Woody Hayes (OSU)	7-0	1970
Woody Hayes (OSU)	8-0	1975
Urban Meyer (OSU)	8-0	2012
Urban Meyer (OSU)	8-0	2013
Urban Meyer (OSU) Bo Schembechler (Michigan)	8-0 8-0	2013 2014 1971
Bo Schembechler (Michigan)	8-0	1980
Bo Schembechler (Michigan)	8-0	1989
Jim Tressel (OSU)	8-0	2002
Jim Tressel (OSU)	8-0	2006

IOWA PROGRAM NOTES

- The Hawkeyes earned bowl eligibility in 19 of the last 20 seasons. Iowa is 9-8 in bowl games since 2001. Only Ohio State (11) and Wisconsin (10) have more bowl wins among Big Ten teams since 2001. The Hawkeyes are 17-15-1 in 33 bowl games. Iowa has won five January bowl games under Ferentz.
- Iowa is the only school to have two head football coaches since 1979. Hayden Fry took over prior to the 1979 season and coached through the 1998 season, posting a record of 143-89-6. Current coach Kirk Ferentz (173-106) replaced Fry and is in his 23rd season in 2021. Ferentz also served as Iowa's offensive line coach from 1981-89 under Frv.



2021 HONORS

Kirk Ferentz

Dodd Trophy Preseason Watch List

Seth Benson

Preseason third-team All-Big Ten by Phil Steele

Jack Campbell

Named Big Ten Defensive Player of the Week (Sept. 27) Preseason third-team All-Big Ten by Athlon Sports

Tyler Goodson

Named to CFPA National Performer of the Year Preseason Watch List Named to Doak Walker Award Preseason Watch List Named to Maxwell Award Preseason Watch List Preseason fourth-team All-America by Phil Steele Preseason fourth-team All-America by Athlon Sports Preseason first-team All-Big Ten by Athlon Sports Preseason first-team All-Big Ten by Phil Steele

Matt Hankins

Preseason second-team All-Big Ten by Athlon Sports

Cody Ince

Preseason second-team All-Big Ten by Athlon Sports Preseason second-team All-Big Ten by Phil Steele

Charlie Jones

Preseason first-team All-Big Ten by Athlon Sports Preseason first-team All-Big Ten by Phil Steele

Jack Koerner

Preseason second-team All-Big Ten by Athlon Sports Preseason second-team All-Big Ten by Phil Steele

Sam LaPorta

Named to Mackey Award Preseason Watch List Preseason third-team All-Big Ten by Athlon Sports Preseason third-team All-Big Ten by Phil Steele

Tyler Linderbaum

Named to Lombardi Award Preseason Watch List Named to Rimington Trophy Preseason Watch List Named to Outland Trophy Preseason Watch List **Big Ten Conference Preseason Honor List** Preseason first-team All-America by Associated Press Preseason first-team All-America by the Athletic Preseason first-team All-America by Sporting News Preseason first-team All-America by Phil Steele Preseason first-team All-America by Athlon Sports Preseason first-team All-Big Ten by Athlon Sports Preseason first-team All-Big Ten by Phil Steele

Kaevon Merriweather

Named to Wuerffel Trophy Preseason Watch List

Riley Moss

Preseason second-team All-Big Ten by Phil Steele Preseason third-team All-Big Ten by Athlon Sports Named Walter Camp FBS national Defensive Player of the Week (Sept. 4) Named Big Ten Defensive Player of the Week (Sept. 4)

Spencer Petras

Davey O'Brien Award Great 8 Named to Johnny Unitas Golden Arm Award Watch List

- Iowa played in the Big Ten title game for the first time in program history on Dec. 5, 2015. Iowa earned Big Ten Conference championships in 2002 and 2004 and placed second in 2009. Iowa (8-0, 2002; 8-0, 2015) is one of three Big Ten teams to post a perfect mark in conference play since 1998 (BCS era), joining Michigan State (1) and Ohio State (5).
- Iowa has ranked in the top 10 in the final Associated Press and CNN/USA Today coaches polls five times since 2002, including a ranking of seventh in both polls at the conclusion of the 2009 season. Iowa ranked eighth in 2002, 2003 and 2004. The Hawkeyes finished 2015 ranked ninth in the AP poll and 10th in the USA Today Coaches Poll. In the Big Ten, only Ohio State has more top 10 finishes since 2002.
- Since 1936 when the first AP poll was released, Iowa has appeared in the poll 345 times, the fifth highest total in the Big Ten (Ohio State, Michigan, Wisconsin, and MSU). Iowa has been the topranked team in the country 11 times.
- Iowa set a school record with 12 wins in 2015. The Hawkeyes won 11 games in 2002 (11-2), and 2009 (11-2). In 2009, Iowa started 9-0 and won 10 regular season games for just the fourth time in school history.
- Iowa won 10 or more games in three consecutive years (2002-04) for the first time in school history.
- Kirk Ferentz has been named Big Ten Coach of the Year four times (2002, 2004, 2009, 2015) and was named National Coach of the Year in 2002 and 2015. Only Michigan's Bo Schembechler (6) has more conference coach of the year honors. Iowa's Hayden Fry and Penn State's Joe Paterno both won the award three times.
- Iowa has had 10 individual national award winners under head coach Kirk Ferentz. They include Brad Banks (2002 Davey O'Brien, Top Quarterback; 2002 Associated Press National Player of the Year); Dallas Clark (2002 Mackey, Top Tight End); Nate Kaeding (2002 Groza, Top Kicker); Robert Gallery (2003 Outland, Top Lineman); Shonn Greene (2008 Doak Walker, Top Running Back); Brandon Scherff (2014 Outland, Top Lineman), Desmond King (2015 Jim Thorpe), Josey Jewell (2017 Lott IMPACT), T.J. Hockenson (2018, Mackey, Top Tight End).
- Iowa's offensive line earned the Joe Moore Award in 2016, an honor bestowed upon the top offensive line unit in the country.
- Iowa's football record in the 2000 decade was 80-45 (.640), a record that ranks as the best decade in Iowa football history, based on total wins. Iowa posted a record of 77-40-4 (.652) during the 1980's and the Hawkeyes were 62-53-2 (.538) in the 1990's. Iowa was 81-49 (.623) from 2010-19.
- Iowa had 47 wins from 2015-19, the most of any five-year period in school history.



2021 HONORS

Kyler Schott

Named to Lombardi Award Preseason Watch List

Tory Taylor

Big Ten Co-Special Teams Player of the Week, Sept. 13 Ray Guy Award Ray's 8 Week 2 honoree Named to Ray Guy Award Preseason Watch List Preseason first-team All-America by the Athletic Preseason first-team All-Big Ten by Athlon Sports Preseason first-team All-Big Ten by Phil Steele

Zach Van Valkenburg

Named to Lombardi Award Preseason Watch List Lott IMPACT Trophy preseason Watch List Preseason first-team All-Big Ten by Phil Steele Preseason second-team All-Big Ten by Athlon Sports

FIND THE NFL-ER

The Hawkeyes have had NFL talent on their offensive line in each of Kirk Ferentz's 22 seasons. Eighteen Iowa offensive linemen have been selected in the NFL Draft, including five in the first round. Former Hawkeye linemen under Ferentz have combined for 13 Pro Bowl appearances. Below is a list of players, by year, that played on the Hawkeyes' offensive line prior to joining the NFL.

Year	Player NF	L Service	2009 Bryaı
	Bruce Nelson	2003-05	2009 Kyle
1999	Eric Steinbach	2003-11	2009 Adan
	Sam Aiello	2004	2009 Riley
2000	Robert Gallery	2004-11	2009 J. Vai
2000	Bruce Nelson	2003-05	2010 Jame
2000	David Porter	2003-04	2010 Adan
2000	Eric Steinbach	2003-11	2010 Riley
2001	Robert Gallery	2004-11	2010 J. Vai
2001	Bruce Nelson	2003-05	2010 Mark
2001	David Porter	2003-04	2011 Jame
	Eric Steinbach	2003-11	2011 Adan
2002	Robert Gallery	2004-11	2011 Riley
2002	Bruce Nelson	2003-05	2011 Bran
2002	David Porter	2003-04	2011 Matt
2002	Eric Steinbach	2003-11	2011 Mark
2003	Sam Aiello	2004	2012 Conn
2003	Brian Ferentz	2007	2012 Jame
2003	Robert Gallery	2004-11	2012 Austi
	Mike Jones	2007-08	2012 Andr
2003	Pete McMahon	2005-06	2012 Bran
	Eric Rothwell	2004	2012 Matt
2004	Mike Elgin	2007-08	2013 Austi
2004	Brian Ferentz	2007	2013 Conn
	Mike Jones	2007-08	2013 Bran
	Pete McMahon	2005-06	2014 Austi
2005	Mike Elgin	2007-08	2014 Andr
	Brian Ferentz	2007	2014 Bran
	Mike Jones	2007-08	2015 Austi
	Seth Olsen	2009-12	2015 Cole
	Marshal Yanda	2007-19	2015 Jame
	Mike Elgin	2007-08	2016 Cole
	Mike Jones	2007-08	2016 Jame
	Seth Olsen	2009-12	2017 Jame
	Marshal Yanda	2007-19	2017 Ike B
	Bryan Bulaga	2010-pr.	2017 Trista
	Kyle Calloway	2010	2018 Keeg
	Seth Olsen	2009-12	2018 Ross
	J. Vandervelde	2011-16	2018 Trista
	Rob Bruggeman	2009-11	2019 Alari
	Bryan Bulaga	2010-pr.	2019 Trista
	Kyle Calloway	2010	2020 Cole
	Seth Olsen	2009-12	2020 Alari
2008	J. Vandervelde	2011-16	

	2010
2009 Bryan Bulaga	2010-pr.
2009 Kyle Calloway	2010
2009 Adam Gettis	2012-19
2009 Riley Reiff	2012-pr.
2009 J. Vandervelde	2011-16
2010 James Ferentz	2014-pr.
2010 Adam Gettis	2012-19
2010 Riley Reiff	2012-pr.
2010 J. Vandervelde	2011-16
2010 Markus Zusevics	2012-13
2011 James Ferentz	2014-pr.
2011 Adam Gettis	2012-19
2011 Riley Reiff	2012-pr.
2011 Brandon Scherff	2015-pr.
2011 Matt Tobin	2013-18
2011 Markus Zusevics	2012-13
2012 Connor Boffeli	2014-15
2012 James Ferentz	2014-pr.
2012 Austin Blythe	2016-pr.
2012 Andrew Donnal	2015-20
2012 Brandon Scherff	2015-pr.
2012 Matt Tobin	2013-18
2013 Austin Blythe	2016-pr.
2013 Connor Boffeli	2014-15
2013 Brandon Scherff	2015-pr.
2014 Austin Blythe	2016-pr.
2014 Andrew Donnal	2015-20
2014 Brandon Scherff	2015-pr.
2015 Austin Blythe	2016-pr.
2015 Cole Croston	2017-19
2015 James Daniels	2018-pr.
2016 Cole Croston	2017-19
2016 James Daniels	2018-pr.
2017 James Daniels	2018-pr.
2017 Ike Boettger	2018-pr.
2017 Tristan Wirfs	2020-pr.
2018 Keegan Render	2019-20
2018 Ross Reynolds	2019-pr.
2018 Tristan Wirfs	2020-pr.
2019 Alaric Jackson	2021-pr.
2019 Tristan Wirfs	2020-pr.
2020 Cole Banwart	2021-pr.
2020 Alaric Jackson	2021-pr.

@HawkeyeFootball vs. #4 Penn State

33 Bowl Games 11 Big Ten Championships 29 Consensus All-America Honors 17 CFB Hall of Fame Inductees

			Overall	Conference		
Date	Opponent	Score	Record	Record	Time	Attend
Sept. 4	* #18 Indiana	W, 34-6	1-0	1-0	3:14	68,166
Sept. 11	% at #9/10 Iowa State	W, 27-17	2-0	1-0	3:25	61,500
Sept. 18	Kent State	W, 30-7	3-0	1-0	3:04	61,932
Sept. 25	Colorado State	W, 24-14	4-0	1-0	3:13	65,456
Oct. 1	* at Maryland	W, 51-14	5-0	2-0	3:37	45,527
Oct. 9	* #4 Penn State					
Oct. 16	* Purdue					
Oct. 30	* at Wisconsin					
Nov. 6	* at Northwestern					
Nov. 13	* Minnesota					
Nov. 20	* Illinois					

& Iowa Corn Cy-Hawk Series contest | * Big Ten Conference game

* at Nebraska

ALL PURPOSE YARDS

All Purpose

Nov. 26

Player	g	rush	rcv	pr	kr	ir	total	avg/g
Tyler Goodson	5	430	146	0	0	0	576	115.2
Charlie Jones	5	-14	91	180	224	0	481	96.2
Sam LaPorta	5	0	263	0	0	0	263	52.6
Ivory Kelly-Martin	5	153	25	0	0	0	178	35.6
Nico Ragaini	5	0	132	0	0	0	132	26.4
Tyrone Tracy Jr.	5	24	79	0	0	0	103	20.6
Keagan Johnson	5	0	92	0	0	0	92	18.4
Riley Moss	5	0	0	0	0	85	85	17.0
Arland Bruce IV	5	13	49	0	0	0	62	12.4
Quinn Schulte	2	0	0	0	0	42	42	21.0
Matt Hankins	5	0	0	0	0	41	41	8.2
Gavin Williams	5	25	14	0	0	0	39	7.8
Monte Pottebaum	5	27	6	0	0	0	33	6.6
Luke Lachey	5	0	32	0	0	0	32	6.4
Leshon Williams	2	27	0	0	0	0	27	13.5
Josiah Miamen	2	0	22	0	0	0	22	11.0
Jack Koerner	5	0	0	0	0	18	18	3.6
Jackson Ritter	4	0	17	0	0	0	17	4.3
Seth Benson	5	0	0	0	0	6	6	1.2
Max Cooper	2	0	2	0	0	0	2	1.0
Alex Padilla	3	-2	0	0	0	0	-2	-0.7
Spencer Petras	5	-50	0	0	0	0	-50	-10.0
Team	5	-3	0	-2	0	0	-5	-1.0
Total	5	630	970	178	224	192	2194	438.8
Opponents	5	435	916	34	159	62	1606	321.2





Team Statistics

	IOWA	OPF
Scoring	166	58
Points per game	33.2	11.6
Points Off Turnovers	68	7
First Downs	86	75
Rushing	31	29
Passing	45	40
Penalty	10	6
Rushing Yardage	630	435
Yards gained rushing	778	547
Yards lost rushing	148	112
Rushing attempts	187	164
Average per rush	3.4	2.7
Average per game	126.0	87.0
TDs Rushing	10	2
Passing Yardage	970	922
Comp-Att-Int	88-147-1	91-166-12
Average per pass	6.6	5.6
Average per catch	11.0	10.1
Average per game	194.0	184.4
TDs Passing	7	5
Total offense	1600	1357
Total plays	334	330
Average per play	4.8	4.1
Average per game	320.0	271.4
Kick returns: #-Yards	9-224	8-159
Punt returns: #-Yards	16-178	11-34
Int returns: #-Yards	12-192	1-62
Kick return average	24.9	19.9
Punt return average	11.1	3.1
Int return average	16.0	62.0
Fumbles-Lost	6-3	5-4
Penalties-Yards	26-226	34-275
Average per game	45.2	55.0
Punts-Yards	31-1465	34-1430
Average per punt	47.3	42.1
Net punt average	42.3	36.1
Kickoffs-Yards	33-2036	16-900
Average per kick	61.7	56.3
Net kick average	39.1	34.9
Time of possession / game	32:43	27:13
3rd-down conversion	25/69	26/75
3rd-down pct	36%	35%
4rd-down conversion	2/5	4/9





2021-22 Iowa Football Overall Team Statistics All games

	IOWA	OPP
4rd-down pct	40%	44%
Sacks by-Yards	13-70	11-84
Misc Yards	0	0
Touchdowns scored	20	7
Field goals - attempts	8-9	3-4
On-Side kicks	0-0	0-0
Red-zone scores	(16-19) 84%	(9-10) 90%
Red-zone touchdowns	(10-19) 53%	(6-10) 60%
PAT-attempts	(20-20) 100%	(7-7) 100%
Attendance	195554	107027
Games / Avg per game	3/65185	2/53514
Neutral site games	-	0/0

Score by Periods

Team	1st	2nd	3rd	4th	ОТ	тот
lowa	26	76	41	23	0	166
Opponents	20	21	10	7	0	58





2021-22 Iowa Football Individual Statistics All games

Rushing

Player	gp	att	gain	loss	net	avg	td	lg	avg/g
Tyler Goodson	5	99	470	40	430	4.3	5	56	86.0
Ivory Kelly-Martin	5	32	155	2	153	4.8	0	27	30.6
Monte Pottebaum	5	6	27	0	27	4.5	1	10	5.4
Leshon Williams	2	11	28	1	27	2.5	0	8	13.5
Gavin Williams	5	8	27	2	25	3.1	0	6	5.0
Tyrone Tracy Jr.	5	4	24	0	24	6.0	1	7	4.8
Arland Bruce IV	5	1	13	0	13	13.0	0	13	2.6
Alex Padilla	3	1	0	2	-2	-2.0	0	0	-0.7
Charlie Jones	5	2	0	14	-14	-7.0	0	0	-2.8
Spencer Petras	5	21	34	84	-50	-2.4	3	9	-10.0
Team	5	2	0	3	-3	-1.5	0	0	-0.6
Total	5	187	778	148	630	3.4	10	56	126.0
Opponents	5	164	547	112	435	2.7	2	16	87.0

effic comp-att-int

85-137-1

1-8-0

1-1-0

88-147-1

91-166-12

1-1-0 100.0

62.0

12.5

100.0

59.9

gp

5

3

1

5

5

5

135.3

35.6

116.8

125.2

129.6

97.0

Punt Returns

Player	no.	yds	avg	td	lg
Charlie Jones	15	180	12.0	0	38
Total	16	178	11.1	0	38
Opponents	11	34	3.1	0	11

Interceptions

•					
Player	no.	yds	avg	td	lg
Riley Moss	3	85	28.3	2	55
Matt Hankins	2	41	20.5	0	41
Dane Belton	2	0	0.0	0	0
Jack Koerner	1	18	18.0	0	18
Seth Benson	1	6	6.0	0	6
Kaevon Merriweather	1	0	0.0	0	0
Terry Roberts	1	0	0.0	0	0
Quinn Schulte	1	42	42.0	0	42
Total	12	192	16.0	2	55
Opponents	1	62	62.0	0	62

188.6 7.3 **Kick Returns**

pct yds td lg avg/g

22 0 22

2 0 2

3 0 3

54.8 922 5 49 184.4

67

970 7 67 194.0

2.0

0.6

943 7

Rick Recuiring	•				
Player	no.	yds	avg	td	lg
Charlie Jones	9	224	24.9	0	38
Total	9	224	24.9	0	38
Opponents	8	159	19.9	0	32

Receiving

Passing Player

Spencer Petras

Alex Padilla

Tory Taylor

Opponents

Total

Deuce Hogan

Player	gp	no.	yds	avg	td	lg	avg/g
Sam LaPorta	5	22	263	12.0	2	27	52.6
Tyler Goodson	5	12	146	12.2	1	67	29.2
Nico Ragaini	5	11	132	12.0	0	48	26.4
Tyrone Tracy Jr.	5	11	79	7.2	1	14	15.8
Charlie Jones	5	7	91	13.0	1	31	18.2
Arland Bruce IV	5	7	49	7.0	1	12	9.8
Ivory Kelly-Martin	5	4	25	6.3	0	11	5.0
Monte Pottebaum	5	3	6	2.0	0	4	1.2
Gavin Williams	5	3	14	4.7	0	11	2.8
Jackson Ritter	4	2	17	8.5	0	9	4.3
Luke Lachey	5	2	32	16.0	0	17	6.4
Keagan Johnson	5	2	92	46.0	1	49	18.4
Josiah Miamen	2	1	22	22.0	0	22	11.0
Max Cooper	2	1	2	2.0	0	2	1.0
Total	5	88	970	11.0	7	67	194.0
Opponents	5	90	916	10.2	5	49	183.2

Fumble Returns

Player	no.	yds	avg	td	lg
Total	0	0	0.0	1	0
Opponents	0	0	0.0	0	0





2021-22 Iowa Football **Individual Statistics** All games

Scoring											Total Offense								
					PA	т					Player		g	plays	rush	pass	tota	al a	vg/g
Player		td	fg	kick	rusł	n rcv	pass	dxp	saf	pts	Spencer Petra	S	5	158	-50	943	893	1	78.6
Caleb Shudak		-	8-9	20-2	0 -	-	-	-	-	44	Tyler Goodson	1	5	99	430	0	430	8	6.0
Tyler Goodson	1	6	-			-	-	-	-	36	Ivory Kelly-Ma	rtin	5	32	153	0	153	3	0.6
Spencer Petra	s	3	-			-	-	-	-	18	Monte Potteba	um	5	6	27	0	27	5	.4
Riley Moss		2	-			-	-	-	-	12	Leshon Willian	ns	2	11	27	0	27	1	3.5
Tyrone Tracy J	r.	2	-			-	-	-	-	12	Gavin Williams	5	5	8	25	0	25	5	.0
Sam LaPorta		2	-			-	-	-	-	12	Tyrone Tracy J	r.	5	4	24	0	24	4	.8
Charlie Jones		1	-			-	-	-	-	6	Alex Padilla		3	9	-2	22	20	6	.7
Monte Potteba	aum	1	-			-	-	-	-	6	Arland Bruce I	V	5	1	13	0	13	2	.6
Jack Campbell		1	-			-	-	-	-	6	Tory Taylor		5	1	0	3	3	0	.6
Keagan Johnso	on	1	-			-	-	-	-	6	Deuce Hogan 1 Charlie Jones 5			1	0	2	2	2	.0
Arland Bruce I	V	1	-			-	-	-	-	6	Charlie Jones			2	-14	0	-14	-2	2.8
Total		20	8-9	20-2	0 0	0	0	0	1	166	Team		5	0	-3	0	-3	-0).6
Opponents		7	3-4	7-7	0	0	0	0	0	58	Total		5	334	630	970	160	03	20.0
											Opponents		5	330	435	922	135	72	71.4
Field Goals	£		L 01	10.20	20 20	20	10 10	E0.00		a hlle	Punting								
Player	fg		_		-29 30					g blk		no.					ia : 70		+ blk
Caleb Shudak		88.	_			-3	3-3	1-2	5			-	yd			· · · · ·			
Opponents	3-4	75.	0 0	•0 1	1 1	-1	1-2	0-0	4	10	, ,		146					_	0
FG Sequence													146						-
Team Name			lowa				Onr	onen	tc		Opponents	34	143	80 42	.1 59	92	2 7	9	0
Indiana			-	• ,(35)),(41)			Kickoffs								
lowa St.				,(33) 51),(2:	2)),45			Player	no.	yc	ls av	/a th	obr	etn	net	vdIn
Maryland				,(38),((2)	,,+5			Caleb Shudak	-	190			3 1			,
Colorado St.			(45)	,,,,,,,,,,,,,,,,,,,,,,,,,,,,,,,,,,,,,,,	521						Total	33) 1	8	39.1	25
Colorado St.			(- -)								. Juli	33	20	301	., 20				23

Numbers in (parentheses) indicate field goal was made

Í.	Player	no.	yds	avg	tb	ob	retn	net	ydln
	Caleb Shudak	31	1906	61.5	18	1			
	Total	33	2036	61.7	20	1	8	39.1	25
_	Opponents	16	900	56.3	2	3	9	34.9	30

NCAR LIVESTATS



2021-22 Iowa Football Overall Defense Statistics All games

Team Defense

				Та	ckles		Sacks	Pass (defens	se 🛛	Fumble	es	blko	d
##	Player	gp	ua	a	tot	tfl/yds	no-yds	int-yds	brup	qbh	fr-yds	ff	kick	saf
31	Jack Campbell	5	19	27	46	1.5-8	1-6		4		2-0	1		
44	Seth Benson	5	18	15	33	1.5-3		1-6		2				
5	Jestin Jacobs	5	16	12	28	0.5-1			1	1		1		
28	Jack Koerner	5	21	4	25	1-1		1-18	2	•				
33	Riley Moss	5	20	2	22	2-3		3-85	3		1-0			
97	Zach VanValkenburg	5	9	8	17	5-26	1.5-13			4				
4	Dane Belton	5	12	4	16	2.5-3		2-0	2				•	
8	Matt Hankins	4	10	5	15	1-1		2-41	1					
85	Logan Lee	5	4	9	13	2-9	1-7		•					
91	Lukas Van Ness	5	4	8	12	4.5-29	4-27		1	1				
13	Joe Evans	5	6	5	11	3-9	3-9		1	3				
26	Kaevon Merriweather	4	9	2	11	•		1-0	2	•				
99	Noah Shannon	4	5	5	10				•	2				
92	John Waggoner	4	6	4	10	3.5-7	2-4		3	1				
22	Terry Roberts	5	8	1	9			1-0	1	•				
94	Yahya Black	3	3	3	6				2	•		1		
34	Jay Higgins	4	3	2	5					•	1-0			
45	Deontae Craig	3	2	3	5	0.5-4	0.5-4	•	•	•				
49	Ethan Hurkett	2	2	2	4	0.5-1				1		•	•	
29	Sebastian Castro	2	3	1	4					•				
27	Jermari Harris	2	3	1	4				1					
50	Louie Stec	3	2	1	3	1-3			•	•	•	•		
23	Xavior Williams	2	2	1	3					•				
37	Kyler Fisher	2	2	•	2					•				
7	Reggie Bracy	1	•	2	2				•	•		•	•	
21	Ivory Kelly-Martin	1	1		1	•				•				
88	Isaiah Bruce	1	1	•	1					•		•		
15	Tyler Goodson	1	1	•	1				•	•		•	•	
25	Gavin Williams	1	1		1	•				•				
13	Henry Marchese	1		1	1	•			•	•		•		
39	Luke Elkin	1	1		1	•		•					•	
30	Quinn Schulte	1	1		1			1-42						
98	Chris Reames	1								1				
	Totals	5	195	128	323	30-108	13-70	12-192	24	16	4-0	3	0	1
	Opponents	5	213	124	337	37-133	11-84	1-62	9	8	3-0	5	0	0





Iowa Inside Opponent Red-Zone

				Times	Times	Total		Rush	Pass	FGs	Fa	ailed t	o so	ore in	side	RZ
Date	Opponent		Score	In RZ	Scored	Pts	TDs	TDs	TDs	Made	FGA	Down	Int	Fumb	Half	Game
09/04/2021	Indiana	W	34-6	3	3	13	1	1	0	2	2	0	0	0	0	0
09/11/2021	at lowa St.	W	27-17	2	2	10	1	1	0	1	1	0	0	0	0	0
09/18/2021	Kent St.	W	30-7	2	2	14	2	1	1	0	0	0	0	0	0	0
09/25/2021	Colorado St.	W	24-14	4	2	10	1	1	0	1	1	0	1	0	0	0
10/01/2021	at Maryland	W	51-14	8	7	41	5	3	2	2	2	1	0	0	0	0
	Totals 16 of 2	19 (8	34.2%)	19	16	88	10	7	3	6	6	1	1	0	0	0

Opponents Inside Iowa Red-Zone

				Times	Times	Total		Rush	Pass	FGs	F	ailed t	o sc	ore in	side	RZ
Date	Opponent		Score	In RZ	Scored	Pts	TDs	TDs	TDs	Made	FGA	Down	Int	Fumb	Half	Game
09/04/2021	Indiana	W	34-6	2	2	6	0	0	0	2	2	0	0	0	0	0
09/11/2021	lowa St.	W	27-17	3	3	17	2	1	1	1	1	0	0	0	0	0
09/18/2021	Kent St.	W	30-7	1	0	0	0	0	0	0	0	0	0	1	0	0
09/25/2021	Colorado St.	W	24-14	2	2	14	2	1	1	0	0	0	0	0	0	0
10/01/2021	Maryland	W	51-14	2	2	14	2	0	2	0	0	0	0	0	0	0
	Totals 9 of 1	.0 (9	0.0%)	10	9	51	6	2	4	3	3	0	0	1	0	0





Team Defense

	## Player g			Ta	ackles		Sacks	Pass	defens	se	Fumbl	es	blk	d
##	Player	gp	ua	а	tot	tfl/yds	no-yds	int-yds	brup	qbh	fr-yds	ff	kick	saf
44	Seth Benson	2	7	5	12									
31	Jack Campbell	2	3	6	9				1					
5	Jestin Jacobs	2	5	3	8	0.5-1						•		
28	Jack Koerner	2	5	2	7			1-18	2				•	
33	Riley Moss	2	6		6	1-1		3-85	2					
26	Kaevon Merriweather	2	5	•	5			1-0	1					
4	Dane Belton	2	3	2	5	1.5-2		2-0	1					
29	Sebastian Castro	2	3	1	4									
85	Logan Lee	2		4	4									
22	Terry Roberts	2	4	•	4			1-0	•					
92	John Waggoner	1	2	2	4	1.5-3				1				
27	Jermari Harris	2	3	1	4				1	•		•		
99	Noah Shannon	1	3	1	4					1				
8	Matt Hankins	2	2	1	3									
34	Jay Higgins	2	2	1	3					•	1-0			
49	Ethan Hurkett	1	1	2	3	0.5-1				1				
97	Zach VanValkenburg	2	2		2	1-5				2				
45	Deontae Craig	1	1	1	2					•				
23	Xavior Williams	1	2		2	•							•	
7	Reggie Bracy	1		2	2									
13	Joe Evans	2	2		2					1				
91	Lukas Van Ness	2	1	1	2	1-6	1-6							
50	Louie Stec	1		1	1									
25	Gavin Williams	1	1		1					•		•		
39	Luke Elkin	1	1		1									
30	Quinn Schulte	1	1		1			1-42						
37	Kyler Fisher	1	1		1									
	Totals	2	66	36	102	7-19	1-6	9-145	8	6	1-0	0	0	0
	Opponents	2	94	40	134	14-53	4-32	0-0	5	1	2-0	3	0	0



@HawkeyeFootball vs. #4 Penn State

Game-By-Game Statistics

33 Bowl Games 11 Big Ten Championships 29 Consensus All-America Honors 17 CFB Hall of Fame Inductees

		First	Rushing	Pass.	Passing	Total	Punts-	Fum	Pen.
Game	Score	Downs	Att-Net	Yards	ComAttInt	Offense	Avg.	Lost	Yds.
Indiana	6	11	31-77	156	14-33-3	156	8-42.6	0-0	7-67
at Iowa	34	18	36-158	145	13-28-0	145	6-49.5	2-2	2-20
Iowa	27	11	39-67	108	11-21-0	106	8-51.1	0-0	5-50
at Iowa State	17	21	27-87	252	24-43-3	339	7-42.3	1-1	4-25
Kent State	7	17	41-79	185	16-23-0	264	7-31.6	1-1	6-47
lowa	30	21	38-206	212	26-37-0	418	5-47.6	2-1	8-73
Colorado State	14	12	48-95	155	16-30-0	250	7-51.1	2-1	7-54
lowa	24	12	32-54	224	15-23-1	278	8-43.5	1-0	2-20
Iowa	51	24	42-145	283	23-38-0	428	4-43.2	1-0	9-63
Maryland	14	14	17-97	174	21-37-6	271	5-42.8	1-1	10-82





γα γαστβ

Individual

Points **Rushing Attempts** Yards Rushing Pass Attempts Pass Completions Yards Passing Receptions Yards Receiving Yards Total Offense All-Purpose Yards Yards Punt Returns Yards Kickoff Returns Field Goals Made **Extra Points** Interceptions Tackles Sacks TFI's

Team Offense (Iowa highs)

Points Rushing Attempts Net Yards Rushing Pass Attempts Pass Completions Yards Passing Yards Total Offense Total Plays First Downs

Team Defense (Opponents lows)

Points Rushing Attempts Net Yards Rushing Pass Attempts Pass Completions Yards Passing Yards Total Offense Total Plays First Downs

Longest Plays

Run Reception Field Goal Interception Return Fumble Return Punt Return Kickoff Return Scoring drive Non-scoring drive

18, Tyler Goodson vs. Kent State, 9/18/21 22, Tyler Goodson vs. Kent State, 9/18/21 153, Tyler Goodson vs. Kent State, 9/18/21 36 (25 completions), Spencer Petras vs. Kent State, 9/18/21 25 (36 att.), Spencer Petras vs. Kent State, 9/18/21 259 (21-of-30), Spencer Petras at Maryland, 10/1/21 7, Sam LaPorta vs. Kent State, 9/18/21 92, Keagan Johnson vs. Colorado State, 9/25/21 244, Spencer Petras at Maryland, 10/1/21 162, Tyler Goodson vs. Kent State, 9/18/21 66, Charlie Jones vs. Colorado State, 9/25/21 57, Charlies Jones vs. Indiana, 9/4/21 3, Caleb Shudak at Maryland, 10/1/21 6, Caleb Shudak at Maryland, 10/1/21 2, 2X, Riley Moss vs. Indiana, 9/4/21 | Matt Hankins at Iowa State, 9/11/21 18, Jack Campbell vs. Colorado State, 9/25/21 2.0, Lukas Van Ness vs. Kent State, 9/18/21 2.5, 2X, last Zach VanValkenberg vs. Colorado State, 9/25/21

51 at Maryland, 10/1/21 42 at Maryland, 10/1/21 206 vs. Kent State, 9/18/21 38 (23 comp.) at Maryland, 10/1/21 26 (37 att.) vs. Kent State, 9/18/21 283 (23-of-38) at Maryland, 10/1/21 428 at Maryland, 10/1/21 80 at Maryland, 10/1/21

6 vs. Indiana, 9/4/21 17 at Maryland, 10/1/21 77 vs. Indiana, 9/4/21 23 (16 comp.) vs. Kent State, 9/18/21 14 (33 att.) vs. Indiana, 9/4/21 155 (16-of-30) vs. Colorado State, 9/25/21 233 vs. Indiana, 9/4/21 54 at Maryland, 10/1/21 11 vs. Indiana, 9/4/21

56 (TD)	Tyler Goodson vs. Indiana, 9/4/21
58 (TD)	Tyler Goodson at Maryland, 10/1/21
51	Caleb Shudak at Iowa State, 9/11/21
55 (TD)	Riley Moss vs. Indiana, 9/4/21
6 (TD)	Jack Campbell at Iowa State, 9/11/21
38	Charlie Jones vs. Colorado State, 9/25/21
38	Charlie Jones at Maryland, 10/1/21
95 (20 plays, 8:38)	vs. Kent State, 9/18/21
59 (5 plays, 2:16)	vs. Colorado State, 9/25/21





		,
A kickoff was returned for a TD by lowa Ihmir Smith-Marsette (98 yards), vs. USC, 12/27/19 by an opponent Will Likely (100 yards), Maryland, 10/31/15	LARGEST MARGINS	
A punt was returned for a TD by Iowa Charlie Jones (returned 54 yards on PR), vs. Michigan State, 11/7/20 by Iowa Paki O'Meara (returned 42 yards after block), vs. Eastern Illinois, 9/4/10 by an opponent Christian McCaffrey (63 yards), Stanford, 1/1/16 by an opponent Tremaine McCollum (returned six yards after block), Florida, 1/2/06	Iowa Victories Opponent, Year Score	Mar.
Two purts were returned for a TD by lowa Kevonte Martin-Manley (83 and 63 yards), vs. Western Michigan, 9/21/13	lowa Teachers, 1914 95-0 Coe, 1908 92-0	95 92
A punt was blocked by lowa A.J. Epenesa at Illinois, 11/17/18 by an opponent Jauan Wesley vs. Northern Illinois, 9/1/18	lowa Wesleyan, 1890	91 88 76
A punt was blocked and returned for a TD by lowa Ben Niemann vs. Northwestern, 11/1/14	Des Moines, 1905 72-0 Northwestern, 1913	72 72
by an opponent Ryan Lewis (block), Pat Amara, Jr., return (TD) vs. Pittsburgh, 9/19/15 A field goal was blocked	Grinnell, 1904	69 68 66
by Iowa Jack Koerner at Minnesota, 11/13/20 by an opponent Rickey Neal vs. Northern Iowa, 9/15/18	Northwestern, 1981 64-0 at Illinois, 2018 63-0	64 63
An interception was returned for a TD by Iowa Riley Moss (30 yards, 55 yards) vs. Indiana, 9/4/21 by an opponent Chauncey Gardner, Jr., (58 yards), vs. Florida, 1/2/17	Cornell, 1920	63 62 62
Two interceptions were returned for a TD by Iowa (individual) Riley Moss (30 yards, 55 yards) vs. Indiana, 9/4/21 by Iowa (team) Josey Jewell (34 yards), Bo Bower (88 yards) vs. North Texas, 9/26/15	Grinnell, 1900	61 61
A fumble was returned for a TD by Iowa Jack Campbell (6 yards) at Iowa State, 9/11/21 by an opponent Blake Dueitt (35 yards) vs. Ball State, 9/6/14	Knox, 1922	61 60 60
A blocked PAT attempt was returned for a score by lowa D.J. Johnson (99 yards), at Penn State, 9/28/02 by an opponent Jason Simmons (85 yards), at Ohio State, 11/2/91	North Dakota St., 1947 59-0 Illinois, 1985 59-0 Cornell, 1891 64-6	59 59 58
A safety was scored by Iowa Snap over QB head into end zone, Lukas Van Ness/Zach VanValkenberg sack, vs. Kent State, 9/18/21 by an opponent Shareef Miller TFL on Akrum Wadley rush vs. Penn State, 9/23/17	Illinois, 1899	58 58 57
A player rushed for over 200 yards by lowa Akrum Wadley (26-204), at Northwestern, 10/17/15 by an opponent Jonathan Taylor (31-250), at Wisconsin, 11/9/19	Western Michigan, 2013 59-3 Ball State, 2005	56 56 56
Iowa had two 100 yard receivers T.J.Hockenson (4-107-2), Noah Fant (4-101-1), at Indiana, 10/13/18	Purdue, 192256-0 Utah State, 195770-14	56 56
A player passed for over 300 yards by lowa Nate Stanley (308), vs. Illinois, 11/23/19 by an opponent Tanner Morgan (368), Minnesota, 11/16/19	Minnesota, 2008	55 55 54
A player scored four TDs by Iowa Akrum Wadley (4 rush), at Northwestern, 10/17/15 by an opponent Darnell Autry (3 rush, 1 rec.), Northwestern, 11/9/96	Northern Illinois, 1986	54 53 53
A team rushed for over 400 yards by lowa vs. Tulsa (408 yards), 9/13/97 by an opponent Indiana (433 yards), 9/30/00	Northwestern, 2002	52 51 51
A team passed for over 400 yards by lowa - vs. Indiana (426 yards), 10/23/99 by an opponent Purdue (458 yards), 10/15/16	Northern Illinois, 1991	51
A team gained over 600 yards of total offense by Iowa - vs. Middle Tennessee (644 yards), 9/28/19 by an opponent - Wisconsin (604 yards), 11/13/99	Opponent, year Score	Mar.
A team scored over 50 points by Jowa at Maryland (51 points), 10/1/21	Michigan, 1902 0-107 Illinois, 1902 0-80 Minnesota, 1903 0-75	107 80 75
by an opponent at Minnesota (51 points), 11/8/14 A team was held under 75 yards rushing by Iowa ys. Wisconsin, 33-56 yards, 12/12/20	Minnesota, 1916	67 62 58

A team was held under 75 yards rushing . . . by lowa - - vs. Wisconsin, 33-56 yards, 12/12/20 by an opponent - - vs. Colorado State, 32-54 yards, 9/25/21

A team was held under 100 yards passing . . . by lowa - - Rutgers (47 yards), 9/7/19 by an opponent - - Nebraska (99 yards), 11/29/19

A team was held at/under 200 yards of total offense . . . by lowa - - Rutgers (125 yards), 9/7/19 by an opponent - - at lowa State (173 yards), 9/11/21

lowa scored 3 or more non-offensive touchdowns . . . by lowa - - vs. Western Michigan (2 punts, 2 interceptions), 9/21/13

Iowa recovered an onside kick . . . by Iowa - - first quarter vs. Illinois, 10/7/17



Denver A.C., 1893 0-58

Nebraska, 1980 0-57

Kansas, 1895 0-54

Minnesota, 1936...... 0-52 Notre Dame, 1967...... 6-56

Illinois, 1973......0-50

58

52 50

50

🛳 IOWA FOOTBALL

33 Bowl Games 11 Big Ten Championships 29 Consensus All-America Honors 17 CFB Hall of Fame Inductees

OFFENSE

Opponent Indiana at Iowa State Kent State Colorado State at Maryland Penn State Purdue at Wisconsin at Northwestern Minnesota Illinois at Nebraska	WR Tracy, Jr. Tracy, Jr. Tracy, Jr. Johnson Tracy, Jr.	TE/WR LaPorta Ritter LaPorta LaPorta LaPorta	LT Richman Richman Richman Richman	LG Ince Ince Ince Colby	C Linderbaum Linderbaum Linderbaum Linderbaum	RG Britt Britt Colby Britt	RT DeJong DeJong DeJong DeJong	QB Petras Petras Petras Petras Petras	RB Goodson Goodson Goodson Goodson	FB/TE/WR Ragaini Pottebaum Ragaini Lachey Pottebaum	WR/TE Jones Jones Jones Ragaini
Consec. Starts Career Starts	1 16	3 11	5 5	2 2	26 26	1 4	5 5	13 13	5 16	1 5	1 7
DEFENSE											
Opponent Indiana at Iowa State Kent State Colorado State at Maryland Penn State Purdue at Wisconsin at Northwestern Minnesota Illinois at Nebraska	RE VanValkenburg VanValkenburg VanValkenburg VanValkenburg	Lee Lee Lee	DT Shannon Shannon Shannon Shannon	LE Waggoner Waggoner Waggoner Waggoner	Benson Benson Benson	MLB Campbell Campbell Campbell Campbell Campbell	LEO/CASH Belton Jacobs Belton Jacobs Belton	CB Moss Moss Moss Moss	CB Hankins Hankins Hankins Hankins	SS Merriweather Belton Merriweather Belton Merriweather	FS/LB Koerner Koerner Koerner Koerner
Consec. Starts Career Starts	13 13	5 5	5 6	5 5	12 12	5 6	14 17	13 19	21 32	1 9	17 24

Offense Car Quarterback	reer Starts Spencer Petras (13)	Offensive Line	Justin Britt (4) Connor Colby (2) Nick DeJong (5)	Linebacker	Dane Belton (12) Seth Benson (12) Jack Campbell (6)
Wide Receiver	Keagan Johnson (1) Charlie Jones (4) Jackson Ritter (1) Tyrone Tracy, Jr. (16) Nico Ragaini (7)	Charlie Jones (4)Tyler Linderbaum (26)Jackson Ritter (1)Jack Plumb (2)Tyrone Tracy, Jr. (16)Mason Richman (5)Nico Ragaini (7)Kyler Schott (9)		Defensive Back	Jestin Jacobs (3) Dane Belton (5) Matt Hankins (32) Jack Koerner (24) Kaevon Merriweather (9)
Running Back	Tyler Goodson (16) Ivory Kelly-Martin (6)	Defense Ca	reer Starts		Riley Moss (19)
Fullback	Monte Pottebaum (5)	Defensive End	Zach VanValkenburg (13) John Waggoner (5)		
Tight End	Luke Lachey (1) Sam LaPorta (11)	Defensive Line	Logan Lee (5) Noah Shannon (6)		



@HawkeyeFootball vs. #4 Penn State



Opponent	Plays	Yards	т.о.р.	Result	Qtr.	Play	
Indiana (4)	4	67	1:19	TD	1	Goodson, 56-yd. run	Dista
	8	48	3:24	TD	2	Petras, 9-yd. run	Leng
	8	21	1:12	FG	2	Shudak, 41-yarder	(min 0-9
	11	40	5:55	FG	4	Shudak, 35-yarder	10-9
						, ,	20-2
<u>Iowa Avg. Drive</u>	7.8	44.0	<u>3:18</u>				30-3
							40-4
at Iowa State (4)	8	49	3:50	TD	2	Goodson, 4-yd. run	50-5
	10	71	4:34	TD	2	Jones, 26-yard pass from Petras	60-6 70-7
	4	8	1:27	FG	3	Shudak, 51-yarder	80-8
	6	18	2:52	FG	4	Shudak, 22-yarder	90-9
<u>lowa Avg. Drive</u>	7.0	36.5	<u>3:31</u>				
Kent State (4)	3	55	1:29	TD	1	Goodson, 46-yd. run	Game
	20	95	8:38	TD	2	LaPorta, 5-yard pass from Petras	India
	11	80	6:05	TD	3	Goodson, 35-yd. run	at lov
	4	64	1:30	TD	4	Goodson, 2-yd. run	Kent
						· ·	Colora at Ma
<u>lowa Avg. Drive</u>	9.5	73.5	<u>4:26</u>				Penn
Colorado State (4) 5	87	1:53	TD	2	Johnson, 43-yard pass from Petras	Purdu at Wi
	, J 1	6	0:07	TD	3	Tracy, Jr., 6-yd. run	Minn
	3	41	0:52	TD	3	LaPorta, 27-yard pass from Petras	Illinoi
	7	21	2:16	FG	4	Shudak, 45-yarder	at Ne
	/	21	2.10	10	4	Shudak, 45-yaluel	
<u>Iowa Avg. Drive</u>	4.0	38.8	1:07				_
	_			50			SEC
Maryland (9)	7	27	2:00	FG	1	Shudak, 41-yarder	
	8	59	3:34	TD	2	Petras, 1-yd. run	Game
	2	10	0:43	TD	2	Bruce VI, 8-yard pass from Petras	India
	6	26	2:57	TD	2	Petras, 1-yd. run	at lov Kent
	8	45	4:37	TD	2	Pottebaum, 2-yd. run	Colora
	9	46	3:50	FG	2	Shudak, 38-yarder	at Ma
	4	65	2:11	TD	3	Goodson, 67-yard pass from Petras	Penn
	7	29	2:34	FG	3	Shudak, 32-yarder	Purdu
	11	82	6:39	TD	4	Tracy, Jr., 7-yard pass from Petras	at Wi Minn
<u>Iowa Avg. Drive</u>	6.9	40.3	<u>3:01</u>				Illinoi at Ne
() () ()	7.0	45.4	2.24				

DRIVE ANALYSIS

Distance	lov	va	Орро	nent						
Length	TD	FG	TD	FG						
(minus)										
0-9	1	1	0	0						
10-19	1	1	0	0						
20-29	1	4	1	0						
30-39	0	0	1	0						
40-49	4	2	0	1						
50-59	2	0	0	1						
60-69	3	0	1	1						
70-79	1	0	3	0						
80-89	3	0	1	0						
90-99	1	0	0	0						
GAME OPENING DRIVES										

		lowa		C	Opponent							
Game	Pts	Plys	Yds	Pts	Plys	Yds						
Indiana	7	4	67	0	3	4						
at lowa St.	0	3	7	0	3	1						
Kent St.	0	6	17	0	3	8						
Colorado St.	0	6	17	0	3	9						
at Maryland	0	5	15	0	4	14						
Penn St.												
Purdue												
at Wisconsi	n											
Minnesota												
Illinois												
at Nebraska	3											

SECOND HALF OPENING DRIVES

		Iowa		Op	pone	ent
Game	Pts	Plys	Yds	Pts	Plys	Yds
Indiana	0	3	6	3	12	52
at Iowa St.	0	3	-4	0	8	23
Kent St.	0	3	5	0	7	40
Colorado St.	0	4	29	0	3	6
at Maryland	7	4	65	0	3	(-5)
Penn St.						
Purdue						
at Wisconsi	n					
Minnesota						
Illinois						
at Nebraska	9					

LONGEST DRIVES

Season Avg. (25) 7.0 45.4

Plays: 20 (95 yards, 8:38) vs. Kent State, 9/18/21 Yards: 95 (20 plays, 8:38) vs. Kent State, 9/18/21 Time of Possession: 8:38 (20 plays, 95 yards) vs. Kent State, 9/18/21

3:24

	3rd Down and																														
IOWA Yards	IU	ISU	KENT	CSU	MD	PSU	PU	IR	wis	NW MINN	1 11	L NE.	B Tota		OPPON Yards	IENT IU		UI	KENT	CSU	MD	PSU	PUR	w	IS	NW	MIN	N IL	.L	NEB	Total
1-3	2-2	2-6	3-5	1-2	2-2								10-1	7	1-3	6-7	1-	1	2-4	1-4	1-3										11-19
4-6	1-3	1-3	2-4	1-3	0-1								5-14		4-6	0-4	1-	3	1-2	5-7	0-2										7-18
7-9	0-3	0-2	2-3	0-1	3-5								5-14		7-9	0-2	1-	6	0-2	3-6	2-2										6-18
10-14	1-3	0-3	1-3	2-5	0-3								4-17		10-14	0-3	0-	1	0-3	2-5	0-1										2-13
15+	0-1	1-1	0-1	0-2	0-2								1-7		15+	0-2	0-	1	0-2	0-1	0-1										0-7
TOTALS	4-12	4-15	8-16	3-13	5-13								24-6	9	TOTALS	6-18	3 3-1	12	3-13	11-23	3-9										26-75



33 Bowl Games 11 Big Ten Championships 29 Consensus All-America Honors 17 CFB Hall of Fame Inductees

a footb

Yards	Туре	Player(s)	Opponent	D				BV DI AV	туре	
67	Pass	Spencer Petras to Tyler Goodson	at Maryland	В	Y LENGTH			BY PLAY	IYPE	
56	Run	Tyler Goodson	Indiana	Yards	No.	TD		Туре	No.	
55	Interception	Riley Moss	Indiana	20-29	15	2		Rushing	6	
49	Pass	Spencer Petras to Keagan Johnson	Colorado State	30-39	7	2		Passing	12	
48	Pass	Spencer Petras to Nico Ragaini	Kent State	40-49	6	2		Punt Returns	2	
46	Run	Tyler Goodson	Kent State	50-59	2	2		Kick Returns	7	
43	Pass	Spencer Petras to Keagan Johnson	Colorado State	60-69	1	1		Int. Returns	4	
42	Interception	Quinn Schulte	at Maryland	70-79 80-89	0	0		Fumble Returns	0	
41	Interception	Matt Hankins	at Iowa State	80-89 90+	0 0	0		Other	0	
38	Kick Return	Charlie Jones	at Maryland	TOTAL	31	9		TOTAL	31	
38	Punt Return	Charlie Jones	Colorado State	IOIAL	31	5		IOIAL	31	
35	Run	Tyler Goodson	Kent State							
34	Pass	Spencer Petras to Nico Ragaini	Colorado State		LOI	NGEST PL	AYS	5 OF 2021		
33	Kick Return	Charlie Jones	Indiana	RUSHING						
31	Pass	Spencer Petras to Charlie Jones	at Maryland	56, Tyler G						
30	Interception	Riley Moss	Indiana							
27	Run	Ivory Kelly-Martin	at Maryland		TOUCHDOW					
27	Pass	Spencer Petras to Sam LaPorta	Colorado State	56, Tyler G	ioodson vs. I	Indiana, 9/4	1/21			
27	Run	Tyler Goodson	Colorado State	RECEIVING	-					
26	Pass	Charlie Jones	at Iowa State		a ioodson at N	Aarvland 1	0/1/	/21		
25	Kick Return	Charlie Jones	Kent State	or, tylet d	10003011 01 1	naryiana, 1	0, 1,	21		
24	Kick Return	Charlie Jones	Colorado State	RECEIVING	G TOUCHDO	WN				
24	Kick Return	Charlie Jones	at Iowa State	67, Tyler G	ioodson at N	/aryland, 10	0/1/	/21		
24	Punt Return	Charlie Jones	at Iowa State							
24	Kick Return	Charlie Jones	Indiana	PUNT RET						
24	Pass	Spencer Petras to Sam LaPorta	Indiana	38, Charlie	Jones vs. C	olorado Sta	te, 9	9/25/21		
22	Pass	Spencer Petras to Josiah Miamen	at Maryland	KICK RETU	DN					
22	Pass	Spencer Petras to Tyler Goodson	Colorado State		Jones at Ma	aryland 10	/1/2	1		
22	Run	Ivory Kelly-Martin	Indiana	So, chame	sones at IVI	aryiana, 10	, 1, 2	-		
21	Kick Return	Charlie Jones	Colorado State	INTERCEP	TION RETUR	N				
21	Pass	Sam LaPorta	at Iowa State	a State 55, Riley Moss vs. Indiana, 9/4/21						

IOWA

Yds Opponent

- 56 Indiana
- 41 at Iowa State48 Kent State
- 49 Colorado State
- 67 at Maryland

Player(s) Tyler Goodson, rush (TD) Matt Hankins, interception return Nico Ragaini, reception Keagan Johnson, reception Tyler Goodson, reception (TD)

GAME-BY-GAME LONGEST PLAYS

38

OPPONENT

- YdsOpponent33Indiana
- 49 at Iowa State48 Kent State62 Colorado State

FUMBLE RETURN

PUNT

FIELD GOAL

6, Jack Campbell at Iowa State, 9/11/21

69, Tory Taylor at Iowa State, 9/11/21

51, Caleb Shudak at Iowa State, 9/11/21

Colorado State at Maryland Player(s) Ty Fryfogle, reception Darren Wilson, reception Keshunn Abram, reception Robert Floyd, interception return Corey Dyches, reception



@HawkeyeFootball vs. #4 Penn State



IOWA BIG PL	AYS									
	Rushir	ng		Passing				Special Tear	ms	
OPPONENT	20-29	30-39	40+	20-29	30-39	40-49	50+	FG BLK	ΧΡΤ Βικ	PUNT BLK
Indiana	1	0	1	1	0	0	0	0	0	0
at Iowa State	0	0	0	2	0	0	0	0	0	0
Kent State	0	1	1	0	0	1	0	0	0	0
Colorado State	1	0	0	2	1	2	0	0	0	0
at Maryland	1	0	0	1	1	0	1	0	0	0
Penn State										
Purdue										
at Wisconsin										
at Northwestern										
Minnesota										
Illinois										
at Nebraska										
TOTALS	3	1	2	6	2	3	1	0	0	0

OPPONENT BIG PLAYS

	Rushi	ng		Passing				Special Tean	ns	
OPPONENT	20-29	30-39	40+	20-29	30-39	40-49	50+	FG BLK	ΧΡΤ Βικ	PUNT BLK
Indiana	0	0	0	1	2	0	0	0	0	0
at Iowa State	0	0	0	1	0	1	0	0	0	0
Kent State	0	0	0	1	0	2	0	0	0	0
Colorado State	0	0	0	0	1	0	0	0	0	0
at Maryland Penn State Purdue at Wisconsin at Northwestern Minnesota Illinois at Nebraska	0	0	0	2	1	0	0	0	0	0
TOTALS	0	0	0	5	4	3	0	0	0	0

TURNOVERS FORCED

	lowa					Ор	ponent		
OPPONENT	FUM	INT	Тот	PTS OFF	MARGIN	FUM	INT	Тот	PTS OFF
Indiana	0	3	3	17	+1	2	0	2	0
at Iowa State	1	3	4	20	+4	0	0	0	0
Kent State	1	0	1	7		1	0	1	0
Colorado State	1	0	1	7		0	1	1	7
at Maryland	1	6	7	17	+7	0	0	0	0
Penn State									
Purdue									
at Wisconsin									
at Northwestern									
Minnesota									
Illinois									
at Nebraska									
TOTALS	4	12	16	68	+12	3	1	4	7





A FOOTBA

33 Bowl Games 11 Big Ten Championships 29 Consensus All-America Honors 17 CFB Hall of Fame Inductees

_											
		IOWA	A DRIVE CH	ARTS				OPPONE	ENT DRIVE	CHAR1	ſS
INDIA	A						NA				
QTR.	START	ΤΙΜΕ	PLAYS-YDS	ТОР	RESULT	QTR.	START	Тіме	PLAYS-YDS	ТОР	RESULT
1st	IA 33	14:54	4-67	1:19	TOUCHDOWN	1st	IU 25	13:35	3-4	0:50	Interception
	IA 17	10:00	3-4	1:48	Punt		IU 25	12:45	6-25	2:45	Punt
	IA 24 IU 48	4:24 0:18	5-15 8-48	2:18 3:24	Punt TOUCHDOWN		IU 32 IU 15	8:12 2:06	9-49	3:44 1:48	FIELD GOAL Punt
2nd	IO 48 IA 26	0.18 8:16	8-48 5-20	5.24 1:46	Punt	2nd	IU 15 IU 25	2.06 11:54	3-(-3) 7-20	3:38	Punt
Znu	IA 20	3:00	3-26	1:10	Fumble	2110	IU 20	6:30	6-16	3:30	Punt
	IU 44	1:12	8-21	1:12	FIELD GOAL		IU 48	1:50	1-0	0:09	Interception
3rd	IA 35	8:39	3-6	1:00	Punt		IU 25	1:41	2-9	0:29	Interception
	IA 26	5:49	9-31	4:02	Punt	3rd	IU 25	15:00	12-52	6:21	FIELD GOAL
	IA 43	0:47	11-40	5:55	FIELD GOAL		IU 20	7:39	3-6	1:50	Punt
4th	IA 31	8:50	4-46	2:19	Fumble		IU 20	1:47	3-5	1:00	Punt
	IA 20	2:58	3-1	1:33	Punt	4th	IU 25	9:52	3-4	1:02	Punt
							IU 23 IU 29	6:31 1:25	6-20 2-1	3:33 1:25	Punt Half
								1120		1120	
IOWA		-	D		B	IOWA			D		D
QTR. 1st	START IA 27	Тіме 15:00	PLAYS-YDS 3-7	TOP 1:29	Result Punt	QTR. 1st	Start ISU 8	Тіме 13:31	PLAYS-YDS 3-1	TOP 1:00	Result Punt
151	IA 27 IA 39	12:31	3-5	1:14	Punt	150	ISU 8	15.51	5-14	2:48	Punt
	ISU 41	8:29	5-9	2:22	Missed FG		ISU 32	6:07	11-63	5:28	FIELD GOAL
	IA 25	0:39	6-19	3:28	Punt	2nd	ISU 10	12:11	1-0	0:08	Interception
2nd	ISU 49	12:03	8-49	3:50	TOUCHDOWN		ISU 25	8:13	6-19	2:38	Punt
	IA 29	5:35	10-71	4:34	TOUCHDOWN		ISU 25	1:01	5-75	0:54	TOUCHDOWN
3rd	IA 10	12:07	3-(-4)	1:42	Punt	3rd	ISU 25	15:00	8-23	2:53	Punt
	ISU 43	8:12	5-2	2:56	Punt		ISU 25	10:25	3-(-12)	2:13	Punt
	ISU 25 ISU 22	4:23 0:45	4-(-8) 6-18	1:27 2:52	FIELD GOAL FIELD GOAL		ISU 6 ISU 25	5:16 5:08	1-0 2-1	0:08 0:45	Fumble Interception
4th	IA 25	11:25	3-4	1:33	Punt		ISU 25	2:56	6-29	2:11	Interception
	IA 34	8:19	3-1	1:52	Punt	4th	ISU 25	12:53	3-4	1:28	Punt
	IA 49	3:26	3-6	1:40	Punt	-	ISU 24	9:52	3-2	1:33	Punt
	IA 28	0:31	1-(-1)	0:31	Half		ISU 17	6:27	7-83	3:00	TOUCHDOWN
							ISU 20	1:46	8-52	1:15	Missed FG
KENT S	STATE					KENT S	STATE				
QTR.	START	Тіме	PLAYS-YDS	ТОР	RESULT	QTR.	START	Тіме	PLAYS-YDS	TOP	RESULT
1st	IA 26	15:00	6-17	3:09	Punt	1st	KSU 25	11:51	3-8	1:29	Punt
	IA 38	10:22	3-(-6)	0:57	Punt		KSU 8	9:25	3-(-8)	1:22	SAFETY
	IA 45	8:03	3-55	1:29	TOUCHDOWN		KSU 25	6:34	5-75	1:34	TOUCHDOWN
2	IA 25	5:00	9-53	4:02	Fumble	2	KSU 22	0:58	6-5	2:20	Punt
2nd	IA 41 IA 5	13:38 8:57	5-15 20-95	2:11 8:38	Punt TOUCHDOWN	2nd	KSU 20 KSU 25	11:27 0:19	7-46 2-5	2:30 0:00	Punt HALF
3rd	IA 35	8.57 13:05	20-95 3-5	o.so 1:31	Punt	3rd	KSU 25 KSU 25	15:00	2-5 7-40	1:55	Downs
510	IA 20	6:37	11-80	6:05	TOUCHDOWN	510	KSU 24	11:34	15-75	4:57	Fumble
4th	KSU 43	14:12	4-4	2:47	Downs		KSU 16	0:23	3-(-3)	1:11	Punt
	IA 10	9:37	3-8	2:05	Punt	4th	KSU 39	11:25	4-1	1:48	Punt
	IA 36	5:37	4-64	1:30	TOUCHDOWN		KSU 25	7:32	5-5	1:55	Punt
	IA 40	2:18	4-8	1:58	Downs		KSU 25 IA 48	4:07 0:20	3-6 1-5	1:49 0:00	Punt Half
							IA 40	0.20	1-5	0.00	Hall
	ADO STATI				_		ADO STAT				_
QTR.	START	TIME	PLAYS-YDS	TOP	RESULT	QTR.	START	TIME	PLAYS-YDS	TOP	RESULT
1st	CSU 32 CSU 26	14:54 9:45	3-9 10-43	1:22 3:40	Punt Downs	1st	IA 20 IA 31	13:32 6:05	6-17 4-12	3:47 1:32	Punt Punt
	CSU 10	4:33	9-31	3:55	Punt		IA 31 IA 13	0:38	5-87	1:52	TOUCHDOWN
2nd	CSU 25	13:45	6-21	3:34	Punt	2nd	IA T	10:11	3-6	2:14	Punt
	IA 35	7:57	9-35	4:02	TOUCHDOWN		IA 27	3:48	5-59	2:16	Interception
	IA 23	1:32	4-23	1:08	TOUCHDOWN		IA 25	0:15	1-(-2)	0:00	'
3rd	CSU 15	12:21	3-6	1:09	Punt	3rd	IA 25	15:00	4-29	2:39	Punt
	CSU 19	9:28	3-(-13)	1:04	Fumble		IA 40	11:12	3-(-5)	1:44	Punt
	CSU 20	8:12	3-2	1:19	Punt		CSU 6	8:24	1-6	0:07	TOUCHDOWN
	IA 50	6:01	4-8	1:20	Downs		CSU 41	6:53	3-41	0:52	TOUCHDOWN
4th	CSU 1 CSU 25	2:3 12:32	6-19 6-13	2:48 2:44	Punt Punt	4th	IA 42 CSU 48	4:41 14:48	3-7 7-21	2:05 2:16	Punt FIELD GOAL
	CSU 23	5:47	8-34	2:39	Downs		IA 7	9:48	6-11	4:01	Punt
	CSU 20	1:17	4-(-10)	0:23	Downs		IA 42	3:08	3-(-3)	1:51	Punt
							CSU 10	0:54	2-2	0:00	



@HawkeyeFootball vs. #4 Penn State



FOOTB

33 Bowl Games 11 Big Ten Championships 29 Consensus All-America Honors 17 CFB Hall of Fame Inductees

Drive Charts

IOWA DRIVE CHARTS						
MARYLAND						
QTR.	START	TIME	PLAYS-YDS	TOP	RESULT	
1st	IA 31	13:37	5-15	2:25	Punt	
	MD 50	9:16	7-27	2:00	FIELD GOAL	
	IA 41	3:31	8-59	3:34	TOUCHDOWN	
2nd	MD 10	14:47	2-10	0:43	TOUCHDOWN	
	MD 26	13:50	6-26	2:57	TOUCHDOWN	
	MD 45	10:23	8-45	4:37	TOUCHDOWN	
	IA 34	4:19	9-46	3:50	FIELD GOAL	
3rd	IA 35	15:00	4-65	2:11	TOUCHDOWN	
	MD 43	11:09	7-29	2:34	FIELD GOAL	
	IA 18	5:57	11-82	6:39	TOUCHDOWN	
4th	IA 40	13:18	3-3	0:58	Punt	
	IA 24	10:10	3-0	0:25	Punt	
	IA 4	7:29	6-28	3:33	Punt	
	MD 14	3:42	4-0	2:24	Downs	

MARY	LAND				
QTR.	START	TIME	PLAYS-YDS	TOP	RESULT
1st	MD 25	15:00	4-14	1:23	Punt
	MD 19	11:12	5-16	1:56	Interception
	MD 31	7:09	8-69	3:32	TOUCHDOWN
2nd	MD 25	14:04	1-0	0:14	Interception
	MD 17	10:49	2-11	0:26	Interception
	MD 36	5:39	3-(-2)	1:20	Punt
	MD 18	0:24	3-19	0:24	Interception
3rd	MD 25	12:49	3-(-5)	1:40	Punt
	MD 25	8:35	8-75	2:34	TOUCHDOWN
4th	MD 25	14:18	4-15	1:00	Interception
	MD 13	12:20	5-16	2:10	Punt
	MD 28	9:45	5-19	2:16	Punt
	MD 32	3:56	1-0	0:14	Interception
	MD 14	1:18	2-7	1:18	Half

OPPONENT DRIVE CHARTS



PASSING

Duece Hogan (RS Fr.) Att: 1 at Maryland (10/1/21) Comp: 1 at Maryland (10/1/21) Yards: 2 at Maryland (10/1/21)Long: 2 at Maryland (10/1/21)

Alex Padilla (So.) Att: 7 at Maryland (10/1/21)

Comp: 1, 2X, last at Maryland (10/1/21) Yards: 22 at Maryland (10/1/21) Long: 22 at Maryland (10/1/21)

Spencer Petras (Jr.)

Att: 50 vs. Northwestern (10/31/20) Comp: 26 vs. Northwestern (10/31/20) Yards: 265 at Purdue (10/24/20) Long: 67 at Maryland (10/1/21) TD: 3, 2X, last at Maryland (10/1/21)

Tory Taylor (So.)

Att: 1 vs. Kent State (9/18/21) Comp: 1 vs. Kent State (9/18/21) Yards: 3 vs. Kent State (9/18/21) Long: 3 vs. Kent State (9/18/21)

RUSHING

Arland Bruce VI (Fr.) Att: 1 vs. Colorado State (9/25/21) Yards: 13 vs. Colorado State (9/25/21) Long: 13 vs. Colorado State (9/25/21)

Max Cooper (Sr.)

Att: 1 at Indiana (10/13/18) Yards: 9 at Indiana (10/13/18) Long: 9 at Indiana (10/13/18)

Tyler Goodson (Jr.)

Att: 30 vs. Nebraska (11/27/20) Yards: 153 vs. Kent State (9/18/21) Long: 80 vs. Wisconsin (12/12/20) TD: 3 vs. Kent State (9/18/21)

Charlie Jones (Sr.)

Att: 2 vs. Michigan State (11/7/20) Yards: 38 vs. Michigan State (11/7/20) Long: 27 vs. Michigan State (11/7/20)

Ivory Kelly-Martin (Sr.)

Att: 24 vs. Maryland (10/20/18) Yards: 98 vs. Maryland (10/20/18) Long: 57 at Nebraska (11/24/17) TD: 2 vs. North Texas (9/16/17)

Alex Padilla (So.)

Att: 2 vs. Michigan State (11/7/20) Yards: 7 vs. Michigan State (11/7/20) Long: 6 vs. Michigan State (11/7/20)

Turner Pallissard (Jr.) Att: 1 vs. MTSU (9/28/19)

Spencer Petras (Jr.)

Att: 7, 2X, last at Iowa State (9/11/21) Yards: 15 vs. Indiana (9/4/21) Long: 10 vs. Northwestern (10/31/20) TD: 2 at Maryland (10/1/21)

Monte Pottebaum (Jr.)

Att: 3 at Maryland (10/1/21) Yards: 15 at Maryland (10/1/21) Long: 10 at Maryland (10/1/21) TD: 1 at Maryland (10/1/21)

Nico Ragaini (Jr.)

Att: 1, 2X, last at Minnesota (11/13/20) Yards: 2 vs. Miami, Ohio (8/31/19) Long: 2 vs. Miami, Ohio (8/31/19) TD: 1 at Minnesota (11/13/20)

Tyrone Tracy, Jr. (Jr.) Att: 2, 2X, last vs. Colorado State (9/25/21) Yards: 23 vs. USC, 12/27/19 Long: 23 vs. USC, 12/27/19 TD: 1, 2X, last vs. Colorado State (9/25/21)

Gavin Williams (RS Fr.) Att: 8 vs. Michigan State (11/7/20) Yards: 28 vs. Michigan State (11/7/20) Long: 7 vs. Michigan State (11/7/20)

Leshon Williams (RS Fr.) Att: 7 at Maryland (10/1/21) Yards: 14 at Maryland (10/1/21) Long: 8 vs. Kent State (9/18/21)

RECEIVING

Arland Bruce VI (Fr.)

Catches: 6 at Maryland (10/1/21) Yards: 43 at Maryland (10/1/21) Long: 12 at Maryland (10/1/21) TD: 1 at Maryland (10/1/21)

Max Cooper (Sr.)

Catches: 1, 5X, last at Maryland (10/1/21) Yards: 7 vs. UNI (9/15/18) Long: 7 vs. UNI (9/15/18)

Tyler Goodson (Jr.)

Catches: 5, 2X, last at Purdue (10/24/20) Yards: 85 at Maryland (10/1/21) Long: 67 at Maryland (10/1/21) TD: 1 at Maryland (10/1/21)

Keagan Johnson (Fr.) Catches: 2 vs. Colorado State (9/25/21) Yards: 92 vs. Colorado State (9/25/21) Long: 49 vs. Colorado State (9/25/21) TD: 1 vs. Colorado State (9/25/21)

Charlie Jones (Sr.)

Catches: 3 at Maryland (10/1/21) Yards: 44 at Maryland (10/1/21) Long: 31 at Maryland (10/1/21) TD: 1 at Iowa State (9/11/21)

Ivory Kelly-Martin (Sr.)

Catches: 3 vs. Northwestern (11/10/18) Yards: 40 at Minnesota (10/6/18) TD: 1 vs. Illinois (10/7/17) Long: 25, 2X, last vs. Rutgers (9/7/19)

Alec Kritta (So.)

Catches: 1 vs. Michigan State (11/7/20) Yards: 12 vs. Michigan State (11/7/20) Long: 12 vs. Michigan State (11/7/20)

Luke Lachey (RS Fr.)

Catches: 1, 2X, last at Iowa State (9/11/21) Yards: 17 at Iowa State (9/11/21) Long: 17 at Iowa State (9/11/21)

Sam LaPorta (Jr.)

Catches: 7 vs. Kent State (9/18/21) Yards: 83 vs. Indiana (9/4/21)1 Long: 41 at Northwestern (10/26/19) TD: 1, 3X, last vs. Colorado State (9/25/21)

Josiah Miamen (RS Fr.)

Catches: 1 at Maryland (10/1/21) Yards: 22 at Maryland (10/1/21) Long: 22 at Maryland (10/1/21)

Monte Pottebaum (Jr.)

Catches: 2 vs. Kent State (9/18/21) Yards: 20 at Illinois (12/5/20) Long: 20 at Illinois (12/5/20)

Nico Ragaini (Jr.)

Catches: 7 vs. Penn State (10/12/19) Yards: 61 at Purdue (10/24/20) Long: 48 vs. Kent State (9/18/21) TD: 1, 2X, last vs. Minnesota (11/16/19)

Jackson Ritter (So.) Catches: 1, 2X, last vs. Kent State (9/18/21) Yards: 9 at Iowa State (9/11/21) Long: 9 at Iowa State (9/11/21)

Tyrone Tracy, Jr. (Jr.) Catches: 6, 2X, last vs. Illinois (11/23/19) Yards: 130 at Wisconsin (11/9/19) TD: 1, 5X, last at Maryland (10/1/21) Long: 75 at Wisconsin (11/9/19)

Gavin Williams (RS Fr.)

Catches: 3 vs. Kent State (9/18/21) Yards: 14 vs. Kent State (9/18/21) Long: 11 vs. Kent State (9/18/21)

DEFENSE

Dane Belton (Jr.)

Tackles: 6, 2X, last vs. Wisconsin (12/12/20) Solo: 5 vs. USC, 12/27/19 Asst: 3, 3X, last vs. Michigan State (11/7/20) Sack: 1 at Penn State (11/21/20) INT: 1, 2X, last at Maryland (10/1/21) TFL: 1.5 vs. Indiana (9/4/21) PB: 2 at Minnesota (11/13/20) FF: 1 at Penn State (11/21/20)

Seth Benson (Jr.)

Tackles: 13 vs. Northwestern (10/31/20) Solo: 10 vs. Northwestern (10/31/20) Asst: 8 vs. Colorado State (9/25/21) Sack: 1, 2X, last vs. Wisconsin (12/12/20) INT: 1 at Iowa State (9/11/21) TFL: 1.5, 2X, last vs. Colorado State (9/25/21) QH: 2 vs. Northwestern (10/31/20)

Yahya Black (RS Fr.)

Tackles: 4 vs. Colorado State (9/25/21) Solo: 2 vs. Colorado State (9/25/21) Asst: 2 vs. Colorado State (9/25/21) TFL: 0.5 at Penn State (11/21/20) FF: 1 vs. Colorado State (9/25/21) PB: 1, 2X, last vs. Colorado State (9/25/21)





Reggie Bracy (So.) Tackles: 2, 3X, last vs. Indiana (9/4/21) Solo: 2 at Minnesota (11/13/20) Asst: 2 vs. Indiana (9/4/21) PB: 1 at Minnesota (11/13/20)

Isaiah Bruce (RS Fr.)

Tackles: 1 vs. Kent State (9/18/21) Solo: 1 vs. Kent State (9/18/21)

Jack Campbell (Jr.)

Tackles: 18 vs. Colorado State (9/25/21) Solo: 7 vs. Colorado State (9/25/21) Asst: 11 vs. Colorado State (9/25/21) Sacks: 1 at Penn State (11/21/20) TFL: 2.0 vs. Nebraska (11/27/20) FF: 1, 2X, last vs. Kent State (9/18/21) FR: 1, 2X, last vs. Colorado State (9/25/21) TD: 1 at Iowa State (9/11/21) INT: 1 vs. Wisconsin (12/12/20) PB: 3 vs. Wisconsin (12/12/20)

Sebastian Castro (So.)

Tackles: 3 at Maryland (10/1/21) Solo: 2 at Maryland (10/1/21) Asst: 1 at Maryland (10/1/21) FF: 1 at Maryland (10/1/21)

Max Cooper (Sr.)

Tackles: 1 vs. UNI (9/15/18) Solo: 1 vs. UNI (9/15/18)

Deontae Craig (RS Fr.)

Tackles: 2, 2X, last vs. Kent State (9/18/21) Solo: 1, 2X, last vs. Kent State (9/18/21) Asst.: 1, 3X, last vs. Kent State (9/18/21) Sacks: 0.5 at Iowa State (9/11/21) TFL: 0.5 at Iowa State (9/11/21)

Luke Elkin (Fr.)

Tackles: 1 at Maryland (10/1/21) Solo: 1 at Maryland (10/1/21)

Joe Evans (Jr.)

Tackles: 5 vs. Kent State (9/18/21) Solo: 3 vs. Kent State (9/18/21) Asst: 3 vs. Colorado State (9/25/21) Sacks: 2 vs. Kent State (9/18/21) TFL: 2.0 vs. Kent State (9/18/21) QH: 3 vs. Michigan State (11/7/20) PB: 1, 2X, last at Iowa State (9/11/21)

Kyler Fisher (So.)

Tackles: 1, 4X, last at Maryland (10/1/21) Solo: 1, 4X, last at Maryland (10/1/21)

Tyler Goodson (Jr.)

Tackles: 1 vs. Colorado State (9/25/21) Solo: 1 vs. Colorado State (9/25/21)

Matt Hankins (Sr.) Tackles: 11 vs. Purdue (10/19/19) Solo: 8 vs. Purdue (10/19/19) Asst: 4, 2X, last vs. Colorado State (9/25/21) TFL: 1, 2X, last vs. Colorado State (9/25/21) PB: 3 vs. Illinois (11/23/19) INT: 2 at Iowa State (9/11/21) QH: 1 at Nebraska (11/29/19)

Jermari Harris (So.)

Tackles: 3 at Maryland (10/1/21) Solo: 3 at Maryland (10/1/21) Asst: 1 vs. Indiana (9/4/21) PB: 1 at Maryland (10/1/21)

Jay Higgins (So.)

Tackles: 2, 2X, last at Maryland (10/1/21) Solo: 2, 2X, last at Maryland (10/1/21) Asst: 1, 2X, last vs. Kent State (9/18/21) FR: 1 at Maryland (10/1/21)

Ethan Hurkett (RS Fr.)

Tackles: 3 vs. Indiana (9/4/21) Solo: 1, 2X, last vs. Kent State (9/18/21) Asst: 2 vs. Indiana (9/4/21) TFL: 0.5 vs. Indiana (9/4/21) QH: 1 vs. Indiana (9/4/21)

Jestin Jacobs (So.)

Tackles: 8, 2X, last vs. Colorado State (9/25/21) Solo: 4, 2X, last vs. Colorado State (9/25/21) Asst: 5 vs. Kent State (9/18/21) TFL: 0.5 vs. Indiana (9/4/21) FF: 1 at Iowa State (9/11/21) PB: 1 at Iowa State (9/11/21)

Ivory Kelly-Martin (Sr.) Tackles: 2 at Penn State (11/21/20) Solo: 1, 6X, last vs. Colorado State (9/25/21) Asst: 1, 4X, last vs. Nebraska (11/27/20)

Logan Klemp (Jr.)

Tackles: 1 vs. Nebraska (11/27/20) Solo: 1 vs. Nebraska (11/27/20)

Jack Koerner (Sr.)

Tackles: 13, 2X, last at Purdue (10/24/20) Solo: 9 at Purdue (10/24/20) Asst: 9 vs. Penn State (10/12/19) INT: 1, 5X, last at Maryland (10/1/21) FF: 1 at Michigan (10/5/19) TFL: 1, 3X, last vs. Kent State (9/18/21) FR: 1, 2X, last vs. Illinois (11/23/19) PB: 2, 2X, last vs. Indiana (9/4/21) QH: 1 at Illinois (12/5/20) Block: 1 at Minnesota (11/13/20)

Sam LaPorta (Jr.)

Tackles: 1 vs. Nebraska (11/27/20) Solo: 1 vs. Nebraska (11/27/20)

Logan Lee (So.)

Tackles: 5 vs. Colorado State (9/25/21) Solo: 2 vs. Colorado State (9/25/21) Asst: 3, 2X, last vs. Colorado State (9/25/21) TFL: 1, 2X, last vs. Colorado State (9/25/21) Sack: 1 vs. Colorado State (9/25/21)

Tyler Linderbaum (Jr.)

Tackles: 1, 3X, last at Penn State (11/21/20) Solo: 1, 3X, last at Penn State (11/21/20)

Henry Marchese (Sr.) Tackles: 1, 3X, last vs. Colorado State (9/25/21) Asst: 1, 3X, last vs. Colorado State (9/25/21)

Kaevon Merriweather (Jr.)

Tackles: 5, 2X, last vs. Northwestern (10/31/20) Solo: 4 at Maryland (10/1/21) Asst: 3, 2X, last vs. Northwestern (10/31/20) INT: 1 at Maryland (10/1/21) PB: 1, 4X, last at Iowa State (9/11/21)

Riley Moss (Sr.)

Tackles: 9 vs. Northwestern (10/31/20) Solo: 7, 2X, last at Iowa State (9/11/21) Asst: 3 at Illinois (12/5/20) TFL: 1, 3X, last at Maryland (10/1/21) INT: 2, 2X, last vs. Indiana (9/4/21) PB: 2, 2X, last vs. Indiana (9/4/21) INT TD: 2 vs. Indiana (9/4/21) FR: 1 vs. Kent State (9/18/21)

Monte Pottebaum (Jr.)

Tackles: 1 at Illinois (12/5/20) Solo: 1 at Illinois (12/5/20)

Chris Reames (RS Fr.)

QH: 1 vs. Colorado State (9/25/21)

Terry Roberts (Jr.)

Tackles: 5 at Minnesota (11/13/20) Solo: 4 at Minnesota (11/13/20) Asst: 2, 3X, last vs. Michigan State (11/7/20) INT: 1 at Maryland (10/1/21) FR: 1, 2X, last vs. Nebraska (11/27/20) PB: 1 vs. Kent State (9/18/21)

Quinn Schulte (So.)

Tackles: 2 at Minnesota (11/13/20) Solo: 2 at Minnesota (11/13/20) INT: 1 at Maryland (10/1/21)

Noah Shannon (Jr.)

Tackles: 4, 2X, last vs. Colorado State (9/25/21) Solo: 3 vs. Indiana (9/4/21) Asst: 3 vs. Colorado State (9/25/21) Sack: 0.5 at Purdue (10/24/20) TFL: 0.5 at Purdue (10/24/20) FF: 1 vs. Rutgers (9/7/19) FR: 1 vs. Rutgers (9/7/19) PB: 1 at Penn State (11/21/20) QH: 1, 2X, last at Iowa State (9/11/21)

Caleb Shudak (Sr.) Tackles: 1, 2X, last vs. Minnesota (11/16/19) Solo: 1, 2X, last vs. Minnesota (11/16/19)

Austin Spiewak (Sr.) Tackles: 1 at Illinois (12/5/20) Solo: 1 at Illinois (12/5/20)

Louie Stec (So.)

Tackles: 1, 3X, last at Maryland (10/1/21) Solo: 1, 2X, last vs. Kent State (9/18/21) Asst: 1 at Maryland (10/1/21) TFL: 1 at Iowa State (9/11/21)

Mike Timm (Jr.)

Tackles: 3 vs. Michigan State (11/7/20) Solo: 2 vs. Michigan State (11/7/20) Asst: 1 vs. Michigan State (11/7/20)





Tyrone Tracy, Jr. (Jr.) Tacklles: 1 at Michigan (10/5/19) Solo: 1 at Michigan (10/5/19)

Lukas Van Ness (RS Fr.)

Tackles: 7 vs. Kent State (9/18/21) Solo: 2 vs. Colorado State (9/25/21) Asst: 6 vs. Kent State (9/18/21) Sack: 2.0 vs. Kent State (9/18/21) TFL: 2.5 vs. Kent State (9/18/21) PB: 1 at Iowa State (9/11/21) QH: 1 at Iowa State (9/11/21)

Zach VanValkenburg (Sr.)

Tackles: 7 vs. Northwestern (10/31/20) Solo: 5 at Iowa State (9/11/21) Asst: 5 vs. Northwestern (10/31/20) Sack: 3.0 at Minnesota (11/13/20) TFL: 3.0 at Minnesota (11/13/20) FF: 1 vs. Northwestern (10/31/20) FR: 2 at Penn State (11/21/20) QH: 2 vs. Indiana (9/4/21)

John Waggoner (Jr.)

Tackles: 4 vs. Indiana (9/4/21) Solo: 2, 3X, last vs. Colorado State (9/25/21) Asst: 2 vs. Indiana (9/4/21) TFL: 1.5 vs. Indiana (9/4/21) Sack: 1, 3X, last vs. Colorado State (9/25/21) QH: 1, 2X, last vs. Indiana (9/4/21) PB: 2 at Iowa State (9/11/21)

Gavin Williams (RS Fr.)

Tackles: 1 at Maryland (10/1/21) Solo: 1 at Maryland (10/1/21)

Xavier Williams (Sr.)

Tackles: 2 at Maryland (10/1/21) Asst: 2 at Maryland (10/1/21)

PUNT RETURNS

Max Cooper (Sr.)

Returns: 2 vs. USC, 12/27/19 Yards: 16 vs. Illinois (11/23/19) Long: 16 vs. Illinois (11/23/19)

Charlie Jones (Sr.)

Returns: 5 vs. Michigan State (11/7/20) Yards: 105 vs. Michigan State (11/7/20) Long: 54 vs. Michigan State (11/7/20) TD: 1 vs. Michigan State (11/7/20)

Nico Ragaini (Jr.)

Returns: 4 at Michigan (10/5/19) Yards: 54 at Michigan (10/5/19) Long: 17 at Michigan (10/5/19)

KICKOFF RETURNS

Charlie Jones (Sr.)

Returns: 2, 4X, last at Maryland (10/1/21) Yards: 57 vs. Indiana (9/4/21) Long: 38 at Maryland (10/1/21)

Ivory Kelly-Martin (Sr.)

Returns: 3, 3X, last at Wisconsin (11/11/17) Yards: 67 vs. Penn State (9/23/17 Long: 35 at Michigan State (9/30/17)

Sam LaPorta (Jr.) Returns: 1, 2X, last vs. Nebraska (11/27/20)

Monte Pottebaum (Jr.)

Returns: 1 at Nebraska (11/29/19) Yards: 10 at Nebraska (11/29/19) Long: 10 at Nebraska (11/29/19)

SPECIALISTS

Ryan Gersonde (Sr.)

Punts: 5, 2X, last vs. Minnesota (10/28/17) Yards: 263 at Northwestern (10/21/17) Avg.: 52.6 at Northwestern (10/21/17) Long: 61 at Northwestern (10/21/17)

Caleb Shudak (Sr.) PATs: 6 at Maryland (10/1/21) PAT Attempts: 6 at Maryland (10/1/21) FG: 3 at Maryland (10/1/21) FGA: 3, 2X, last at Maryland (10/1/21) Long: 51 at Iowa State (9/11/21)

Tory Taylor (So.) Punts: 8, 3X, last vs. Colorado State (9/25/21) Yards: 409 at Iowa State (9/11/21) Avg. 51.1 at Iowa State (9/11/21) Long: 69 at Iowa State (9/11/21)



@HawkeyeFootball vs. #4 Penn State

Superlatives Under Coach Ferentz

33 Bowl Games 11 Big Ten Championships 29 Consensus All-America Honors 17 CFB Hall of Fame Inductees

A FOOT

	ST POINTS	11 17 10
1. 2.	63 at Illinois 62 vs. North Texas	
۷.	62 vs. Northwestern	
4.	59 vs. Western Michigan	9-21-13
	59 vs. Northwestern	.11-10-01
6.	57 vs. Akron	
7.	56 at Nebraska	
	56 vs. Ball State 56 vs. Buffalo	
	50 vs. Bullalo	9-0-05
FEW	EST POINTS ALLOWED	
1.	0 at Northwestern	
	0 vs. Rutgers	
	0 at Illinois	
	0 vs. Maryland 0 at Illinois	
	0 vs. Ball State	
	0 vs. Minnesota	
	0 at Minnesota	.11-22-08
	0 vs. Florida International	
	0 vs. Syracuse	
	0 vs. Ball State 0 vs. Kent State	
	0 vs. Northern Illinois	
	ST FIRST DOWNS	
1.	30 vs. Middle Tennessee 30 vs. Kent State	
3.	29 at Iowa State	
5.	29 vs. Indiana	
	29 vs. Indiana	
6.	28 vs. North Texas	
	28 at Purdue	
	28 vs. Louisiana-Monroe	
	28 vs. Ball State 28 at Indiana	
	28 vs. Minnesota	
	28 vs. Buffalo	
FEW 1.	EST FIRST DOWNS ALLOWED 5 vs. Rutgers	0710
1.	5 vs. Syracuse	9-8-07
3.	6 vs. Eastern Illinois	9-4-10
	6 at Minnesota	
_	6 vs. Penn State	
6. 7.	7 vs. Maryland	
7.	8 vs. Ball State 8 vs. Arizona	
9.	9 at Purdue	
5.		9-27-14
	9 vs. Western Michigan	9-27-14 9-21-13
	9 vs. Western Michigan 9 vs. Georgia Tech	9-21-13 1-5-10
	9 vs. Western Michigan 9 vs. Georgia Tech 9 vs. Penn State	9-21-13 1-5-10
MO	9 vs. Georgia Tech 9 vs. Penn State	9-21-13 1-5-10
MO : 1.	9 vs. Georgia Tech 9 vs. Penn State ST RUSHING ATTEMPTS 60 at Iowa State	9-21-13 1-5-10 .10-25-03
1.	9 vs. Georgia Tech 9 vs. Penn State ST RUSHING ATTEMPTS 60 at Iowa State 60 vs. Kent State	9-21-13 1-5-10 .10-25-03 9-14-13 9-4-04
	9 vs. Georgia Tech 9 vs. Penn State	9-21-13 1-5-10 .10-25-03 9-14-13 9-4-04 9-16-17
1. 3.	9 vs. Georgia Tech 9 vs. Penn State	9-21-13 1-5-10 .10-25-03 9-14-13 9-4-04 9-16-17 .11-10-01
1.	9 vs. Georgia Tech 9 vs. Penn State	9-21-13 1-5-10 .10-25-03 9-14-13 9-4-04 9-16-17 .11-10-01 9-21-13
1. 3.	9 vs. Georgia Tech 9 vs. Penn State	9-21-13 1-5-10 .10-25-03 9-14-13 9-4-04 9-16-17 .11-10-01 9-21-13 9-7-13 .11-16-02
1. 3. 5. 7. 8.	9 vs. Georgia Tech 9 vs. Penn State	9-21-13 1-5-10 .10-25-03 9-14-13 9-4-04 9-16-17 .11-10-01 9-21-13 9-7-13 .11-16-02 .11-15-14
1. 3. 5. 7.	9 vs. Georgia Tech 9 vs. Penn State	9-21-13 1-5-10 .10-25-03 9-14-13 9-4-04 9-4-04 9-21-13 9-7-13 .11-10-01 9-7-13 .11-16-02 .11-15-14 .10-15-16
1. 3. 5. 7. 8. 9.	9 vs. Georgia Tech 9 vs. Penn State	9-21-13 1-5-10 .10-25-03 9-14-13 9-4-04 9-16-17 .11-10-01 9-21-13 9-7-13 .11-16-02 .11-15-14 .10-15-16 .11-17-01
1. 3. 5. 7. 8.	9 vs. Georgia Tech 9 vs. Penn State	9-21-13 1-5-10 .10-25-03 9-14-13 9-4-04 9-16-17 .11-10-01 9-21-13 9-7-13 11-16-02 .11-15-14 .10-15-16 .11-17-01 .10-20-18
1. 3. 5. 7. 8. 9. 11.	9 vs. Georgia Tech 9 vs. Penn State	9-21-13 1-5-10 .10-25-03 9-14-13 9-4-04 9-16-17 .11-10-01 9-21-13 9-7-13 11-16-02 .11-15-14 .10-15-16 .11-17-01 .10-20-18
1. 3. 5. 7. 8. 9. 11. FEW	9 vs. Georgia Tech 9 vs. Penn State	9-21-13 1-5-10 .10-25-03 9-14-13 9-4-04 9-16-17 .11-10-01 9-21-13 9-7-13 .11-16-02 .11-15-14 .10-15-16 .11-17-01 .10-20-18 11-9-13
1. 3. 5. 7. 8. 9. 11.	9 vs. Georgia Tech 9 vs. Penn State	9-21-13 1-5-10 .10-25-03 9-14-13 9-4-04 9-16-17 .11-10-01 9-21-13 9-7-13 .11-16-02 .11-15-14 .10-15-16 .11-17-01 .10-20-18 11-9-13
1. 3. 5. 7. 8. 9. 11. FEW	9 vs. Georgia Tech 9 vs. Penn State 60 at Iowa State 60 at Iowa State 60 vs. Kent State 59 vs. North Texas 59 vs. North Western 58 vs. Western Michigan 58 vs. Wissouri State 55 at Illinois 53 at Purdue 53 at Purdue 52 vs. Minnesota 52 vs. Maryland 52 at Purdue EST RUSHING ATT., OPPONENT 17 by Maryland 17 by North Texas.	9-21-13 1-5-10 .10-25-03 9-14-13 9-4-04 9-16-17 .11-10-01 9-21-13 9-7-13 .11-16-02 .11-15-14 .10-15-16 .11-17-01 .10-20-18 11-9-13 19-15-17
1. 3. 5. 7. 8. 9. 11. FEW	9 vs. Georgia Tech 9 vs. Penn State	9-21-13 1-5-10 .10-25-03 9-14-13 9-4-04 9-16-17 .11-10-01 9-21-13 9-7-13 .11-16-02 .11-15-14 .10-15-16 .11-17-01 .10-20-18 11-9-13 9-16-17 9-7-02
1. 3. 5. 7. 8. 9. 11. FEW 1.	9 vs. Georgia Tech 9 vs. Penn State	9-21-13 1-5-10 .10-25-03 9-14-13 9-4-04 9-16-17 .11-10-01 9-21-13 9-7-13 9-7-13 .11-16-02 .11-15-14 .10-15-16 .11-17-01 .10-20-18 19-13 9-16 -17 9-16-17 9-702 .12-27-19 .10-19-19
1. 3. 5. 7. 8. 9. 11. FEW 1.	9 vs. Georgia Tech 9 vs. Penn State	9-21-13 1-5-10 .10-25-03 9-14-13 9-4-04 9-16-17 .11-10-01 9-21-13 9-7-13 .11-16-02 .11-15-14 .10-15-16 .11-17-01 .10-20-18 11-9-13 9-16-17 9-7-02 .12-27-19 .10-19-19 9-14-19
1. 3. 5. 7. 8. 9. 11. FEW 1.	9 vs. Georgia Tech 9 vs. Penn State	9-21-13 1-5-10 .10-25-03 9-14-13 9-4-04 9-16-17 .11-10-01 9-21-13 9-7-13 .11-16-02 .11-15-14 .10-15-16 .11-17-01 .10-20-18 19-13 9-16-17 9-16-17 9-7-02 .12-27-19 .10-19-19 9-4-05
1. 3. 5. 7. 8. 9. 11. FEW 1.	9 vs. Georgia Tech 9 vs. Penn State	9-21-13 1-5-10 .10-25-03 9-14-13 9-4-04 9-16-17 .11-10-01 9-21-13 9-7-13 .11-16-02 .11-15-14 .10-15-16 .11-17-01 .10-20-18 10-20-18 11-9-13 9-41-17 9-7-02 .12-27-19 .10-19-19 9-4-05 9-4-05
1. 3. 5. 7. 8. 9. 11. FEW 1.	9 vs. Georgia Tech 9 vs. Penn State	9-21-13 1-5-10 .10-25-03 9-14-13 9-4-04 9-16-17 .11-10-01 9-21-13 9-7-13 .11-16-02 .11-15-14 .10-15-16 .11-17-01 .10-20-18 11-9-13 9-7-02 .12-27-19 .10-19-19 9-14-19 9-4-05 9-21-13 .10-30-102
1. 3. 5. 7. 8. 9. 11. FEW 1.	9 vs. Georgia Tech 9 vs. Penn State	9-21-13 1-5-10 .10-25-03 9-14-13 9-4-04 9-16-17 .11-10-01 9-21-13 9-7-13 .11-16-02 .11-15-14 .10-15-16 .11-17-01 .10-20-18 11-9-13 9-16-17 9-7-02 .12-27-19 .10-19-19 9-4-05 9-21-13 .10-30-10 .10-26-02 9-21-02

MOST RUSHING YARDS 376 vs. Akron8-31-02 1. 365 at Purdue......10-15-16 2. 365 vs. Minnesota.....11-16-02 4 351 vs. Middle Tennessee9-28-19 5. 6. 304 at Illinois......11-15-14 7. 8. 300 vs. Utah State9-21-02 9.

FEWEST RUSHING YARDS ALLOWED

1.	-13 vs. Kent State	9-4-04
2.	6 vs. Northern Iowa	9-15-18
3.	7 at Minnesota	11-22-08
4.	10 vs. Montana	9-2-06
5.	14 vs. Miami (Ohio)	9-7-02
6.	19 vs. Iowa State	9-8-18
	19 vs. Wisconsin	
8.	22 vs. USC	

MOST PASSES ATTEMPTED

1	61 vs. Indiana	10-23-99
2.	56 at Maryland	10-18-14
3.	55 vs. Ball State	9-6-14
	55 vs. Florida	1-1-06
5.	50 at Penn State	10-27-18
6.	51 vs. Northwestern	10-31-20
	51 vs. Minnesota	11-20-99
8.	48 vs. Pittsburgh	9-17-11
9.	47 vs. Michigan State	11-12-11
10.	46 vs. Michigan State	
	46 vs. Purdue	11-6-04

MOST PASSES COMPLETED

1.	36 vs. Indiana	9-30-99
2.	35 vs. Ball State	9-6-14
3.	32 at Maryland	
	32 vs. Florida	1-1-06
5.	31 vs. Northern Iowa	8-30-14
	31 vs. Pittsburgh	9-17-11
7.	30 vs. Indiana	9-30-00
8.	29 vs. Ohio State	
9.	28 vs. Minnesota	11-20-99

FEWEST PASSES ATT., OPPONENT

1.	9 by Georgia Tech	
2.	10 by Northwestern	10-27-12
3.	13 by Nebraska	9-23-00
	13 by Iowa State	9-11-99
5.	14 by Wisconsin	11-22-14
	14 by Minnesota	11-8-14
	14 by Northwestern	10-26-13
	14 by Nebraska	11-23-12
9.	15 by Nebraska	9-4-99
10.	16 by Maryland	10-20-18
	16 by Northern Illinois	9-1-12
	16 by Wisconsin	11-13-99

FEWEST PASSES COMP., OPPONENT

1.	2 by Georgia Tech	1-5-10
2.	6 by Maryland	10-20-18
	6 by Northern Illinois	9-1-12
	6 by Iowa State	9-11-99
5.	7 by LSU	
	7 by Indiana	
	7 by Northwestern	
	7 by Syracuse	
	7 by Buffalo	
10.	8 by Nebraska	
	8 by Ball State	
12.	9 by Minnesota	
	9 by Northwestern	
	9 by Maine	
	9 by Penn State	
	9 by Minnesota	

T PASSING YARDS	
426 vs. Indiana	
399 vs. Pittsburgh	
380 vs. Indiana	
377 vs. Minnesota	
364 at Minnesota	
357 vs. Purdue	
	426 vs. Indiana 399 vs. Pittsburgh 380 vs. Indiana

FEWEST PASSING YARDS ALLOWED

1.	12 vs. Georgia Tech	1-5-10
2.	47 vs. Rutgers	9-7-19
	47 vs. Maryland	
4.	54 vs. Northern Illinois	
5.	56 vs. Ball State	9-26-10
6.	58 vs. Buffalo	
7.	63 vs. Nebraska	
8.	72 at Purdue	9-27-14
9.	73 vs. Minnesota	11-20-04
10.	74 vs. Maryland	10-31-15
11.	75 vs. Northwestern	
12	79 vs. Syracuse	9-8-07
13.	82 at Illinois	

MOST TOTAL OFFENSE

1.	644 vs. Middle Tennessee	9-28-19
2.	613 vs. Minnesota	
3.	602 vs. Northwestern	
4.	593 vs. Akron	
5.	587 at Illinois	
6.	562 vs. Ball State	
7.	552 vs. Indiana	
8.	546 at Minnesota	
9.	545 vs. Northern Iowa	9-15-18

FEWEST TOTAL YARDS ALLOWED

1.	103 vs. Syracuse	
2.	110 vs. Kent State	
3.	112 vs. Ball State	9-26-10
4.	115 vs. Maryland	
5.	125 vs. Rutgers	9-7-19
6.	134 at Minnesota	
7.	144 vs. Montana	9-2-06
	144 vs. Ball State	9-3-05

PUNTING AVERAGE (MIN. OF 4)

1.	53.0 at Northwestern	10-21-17
2.	51.5 vs. Western Michigan	9-9-00
3.	51.1 at Iowa State	9-11-21
4.	51.0 vs. Arizona	9-19-09
5.	50.2 vs. Penn State	11-4-00
6.	50.0 vs. Wisconsin	11-13-99
7.	49.5 vs. Indiana	9-4-21
8.	49.2 vs. LSU	1-1-05
9.	49.0 vs. Northwestern	10-31-20
	49.0 vs. Miami (Ohio)	9-7-02

MOST TIME OF POSSESION

1.	41:53 vs. Kent State	9-4-04
2.	40:55 vs. Maryland	10-20-18
3.	40:45 vs. North Texas	9-16-17
4.	39:00 at Maryland	
5.	38:42 vs. Northern Illinois	9-1-12
6.	38:27 vs. Michigan	10-26-02
7.	38:18 vs. Missouri State	9-7-13
8.	38:07 at Indiana	10-11-08
9.	38:03 at Iowa State	9-14-13
10.	37:56 vs. Arizona	9-19-09
11.	37:38 vs. Rutgers	9-7-19
12.	37:37 at Minnesota	11-22-08
13.	37:36 vs. Nebraska	11-28-14

Bold denotes 2021



#17 INDIANA (0-1, 0-1) vs. #18 IOWA (1-0, 1-0)

			SATURE	DAY, SEPT	. 4 2021 DL	IKE SLATER FIELD AT KINNICK STADIUM
	1	2	3	4	FINAL	
#17 INDIANA	3	0	3	0	6	TEN
#18 IOWA	14	17	0	3	34	

ATTENDANCE: 68,166 TEMPERATURE: 72 DEGREES TIME OF GAME: 3:14

IOWA NOTES

lowa extended its winning streak to seven games. Iowa has outscored its last seven opponents, 248-89, averaging 35.4 points per game of-fensively and allowing 12.7 ppg during the winning streak.

The 34 points scored are the most in a Big Ten opener since scoring 42 at Penn State in 2002.

INDIVIDUAL NOTES

QB Spencer Petras is 91-158 (59.5) with 1,233 passing yards (176.1 ypg) during lowa's seven-game winning streak. He has thrown eight touchdowns and two interceptions over the last seven games.

DB Riley Moss returned an interception 30 yards for a touchdown in the first quarter. Moss returned an interception 55 yards for a touchdown in the second quarter. The interceptions were No. 7 and 8 of his career. He has three career pick-sixes. Iowa has had at least one interception return for a touchdown in each of the last 14 seasons and 19 of the last 21.

DB Dane Belton recorded his first career interception.

QB Spencer Petras rushed for a touchdown in the second quarter. It was his fourth career rushing touchdown and the longest rushing touchdown of his career (9 yards).

Iowa had three offensive linemen make their first career start: LT Mason Richman, RG Justin Britt and RT Nick DeJong. Iowa DL John Waggoner and DL Logan Lee also made their first career starts. WR Charlie Jones made his first career start.

TE Sam LaPorta had a career-high 83 receiving yards.

Noah Shannon (4), John Waggoner (4), Jestin Jacobs (3), Logan Lee (3) and Ethan Hurkett (3) recorded career highs in tackles.

MISCELLANEOUS

Iowa has played 23 straight games without surrendering 25 points, the longest streak in the nation among Power 5 teams.

Iowa has won seven straight Big Ten games for the fifth time in the last 30 years. Iowa won eight straight conference games in 2015 and 2008, and seven straight in 2004 and 1991).

lowa has scored at least 25 points in each of its wins during its winning streak. It is the second time in school history lowa has scored 25 points or more in seven straight wins (2015, seven games).

Iowa and Indiana met as AP ranked opponents for the second time ever and the first time since 1991, when No. 10 Iowa defeated No. 25 Indiana, 38-21, at Kinnick Stadium.

SCORING SUMMARY

First Quarter

- IA -- Tyler Goodson, 56-yard rush (Shudak)
- IA -- Riley Moss, 30-yard INT (Shudak)
- IND -- Charles Campbell, 45-yard field goal

Second Quarter

- IA -- Spencer Petras, 9-yard rush (Shudak)
- IA -- Riley Moss, 55-yard INT (Shudak)
- IA -- Caleb Shudak, 41-yard field goal

Third Quarter

IND -- Charles Campbell, 41-yard field goal

Fouth Quarter

IA -- Caleb Shudak, 35-yard field goal

TEAM STATS

s iowa
s 18
ds 36-158
ds 145
t 13-28
64-303 Ge
. 6-49.5
st 2-2
rds 2-20
me 27:56

INDIVIDUAL LEADERS

RUSHING:

IND: Carr 19-57; Childers 1-14 IOWA: Goodson 19-99 1 TD; Kelly-Martin 8-44

PASSING:

IND: Penix 14-31-156 0 TD, 3 INT IOWA: Petras 13-27-145, 0 TD, 0 INT

RECEIVING:

IND: Fryfogle 5-84, Hendershot 3-26 IOWA: LaPorta 5-83, Ragaini 2-21, Tracy 2-15

TACKLES:

IND: Anderson 7, Kramer 7, Layne 6 IOWA: Benson 10, Campbell 6, Koerner 5





#10 IOWA (2-0) at #9 IOWA STATE (1-1)
SATURDAY. SEPT. 11 2021 JACK TRICE STADIUM

			SATUR	DAY, SEPT. 1	11 2	
	1	2	3	4	FINAL	
#10 IOWA	0	14	10	3	27	
#9 IOWA STATE	3	7	0	7	17	

ATTENDANCE: 61,500 TEMPERATURE: 92 DEGREES TIME OF GAME: 3:25

IOWA NOTES

lowa has won its last eight games. The Hawkeyes have outscored their last eight opponents, 275-106, averaging 34.3 points per game offensively and allowing 13.3 ppg during the winning streak. Iowa has scored at least 25 points in each win.

QB Spencer Petras has led Iowa to eight consecutive wins. Petras is 116-204 with 1,339 passing yards during Iowa's eight-game winning streak. He has thrown nine touchdowns and two interceptions over the last seven games.

WR Charlie Jones set career highs in receptions (2) and yards (36). His 26-yard touchdown reception in the second quarter was a career first.

DB Matt Hankins had two interceptions, the fourth and fifth of his career.

P Tory Taylor's 69-yard punt in the third quarter was a career long.

LB Jack Campbell returned a fumble six yards for his first career touchdown. The last time Iowa returned a fumble for a touchdown was 2018 (A.J. Epenesa at Illinois). The fumble was caused by Jestin Jacobs, the first of his career. Campbell matched his career high with eight touchdowns.

LB Seth Benson's third-quarter interception was the first of his career.

K Caleb Shudak's 51-yard field goal in the third quarter was a career long.

Iowa had four takeaways today and zero turnovers. The last time Iowa turned the ball over against Iowa State was in 2015 (352 plays). Iowa has scored 37 points on seven turnovers this season.

lowa has won five straight games against ranked opponents dating back to 2019. The last time lowa won five straight against ranked opponents was a six-game stretch in 1960.

Today was Iowa's highest ranked road win since defeating #5 Penn State, 21-10, in 2009.

Iowa has won 13 straight non-conference games, including 10 regular season non-conference victories and three bowl wins. Iowa's last non-conference loss was at the 2017 Outback Bowl.

The Hawkeyes are 23-4 in their last 27 trophy games (includes bowl games) and 20-4 in their last 23 rivalry trophy games (Iowa State, Minnesota, Nebraska, Wisconsin). Iowa has won six straight against Iowa State, and five straight in Ames.

Iowa has won six straight in the series and five straight in Ames.

SCORING SUMMARY

First Quarter

ISU -- Connor Assalley, 23-yard field goal

Second Quarter

- IA -- Tylter Goodson, 4-yard rush (Shudak kick)
- IA -- Charlie Jones, 26-yard pass from Petras (Shudak)
- ISU -- Breece Hall, 4-yard rush (Mevis kick)

Third Quarter

- IA -- Jack Campbell, 6-yard fumble return (Shudak kick)
- IA -- Caleb Shudack, 51-yard field goal

Fouth Quarter

- IA -- Caleb Shudack, 22-yard field goal
- ISU -- Tarique Milton, 13-yard pass from Dekkers (Assalley kick)

	TEAM STATS	
IOWA	TEAM STATS	IOWA STATE
11	First Downs	21
39-67	Rushes-Yards	27-87
106	Passing Yards	252
11-21-0	Com-Att-Int	24-43-3
60-173	Total Offense	70-339
8-51.1	Punts-Avg.	7-42.3
0-0	Fumbles-Lost	1-1
5-50	Penalties-Yards	4-25
31:38	Possession Time	28:22

INDIVIDUAL LEADERS

RUSHING:

IOWA: Goodson 21-55 1 TD; Kelly-Martin 8-28 IOWA STATE: Hall 16-69 1 TD; Brock 3-15

PASSING:

IOWA: Petras 11--21-106, 1 TD, 0 INT IOWA STATE: Penix 13-27-138 0 TD, 3 INT; Dekkers 11-16-114, 1 TD

RECEIVING:

IOWA: Jones 2-36 1TD; Tracy 2-12, Goodson 2-9 IOWA STATE: Kolar 4-34; Hall 4-24; Sanders 3-41

TACKLES:

IOWA: Campbell 8, Moss 8, VanValkenburg 6 IOWA STATE: Hummel 8, Rose 7, Petersen 7



EXALUMATOOTBALL

KENT STATE (1-2) at #5 IOWA (3-0)

I					SATU	RDAY, SEPT. 1	18, 2021 KINNICK STADIUM
I		1	2	3	4	FINAL	
I	KENT STATE	7	0	0	0	7	
I	#5 IOWA	9	7	7	7	30	

ATTENDANCE: 61,932 TEMPERATURE: 82 DEGREES TIME OF GAME: 3:04

IOWA NOTES

Iowa (3-0) defeated Kent State (1-2), 30-7, on Saturday at Kinnick Stadium.

lowa has won its last nine games. The Hawkeyes have outscored their last eight opponents, 305-113, averaging 33.9 points per game offensively and allowing 12.6 ppg during the winning streak. Iowa has scored at least 25 points in each win.

QB Spencer Petras has led Iowa to nine consecutive wins. He was 25-36 for 209 yards passing today. The 25 completions are one shy of matching a career-high. Petras is 141-240 with 1,548 passing yards during Iowa's nine-game winning streak. He has thrown 10 touch-downs and two interceptions over the last nine games.

RB Tyler Goodson rushed 22 times for a career-high 153 yards and a career-high three touchdowns, the third-multi-touchdown game of his career. The last Hawkeye to rush for three touchdowns in a single game was Akrum Wadley in 2017 vs. Nebraska. Goodson recorded his sixth career 100-yard rushing yard game, his first this season.

RB Tyler Goodson has 11 rushing touchdowns in the last nine games. Goodson is averaging 105.8 yards per game (5.4 per carry) during lowa's nine-game winning streak.

TE Sam LaPorta had a team and career-high seven receptions. La-Porta's second-quarter touchdown was the second touchdown of his career.

DB Riley Moss's fumble recovery in the endzone was the first fumble recovery of his career.

lowa's defense registered seven sacks against Kent State, its high total since registering seven sacks against Northwestern in 2000. Lukas Van Ness recorded a career high in sacks (2) and tackles (7). DE Joe Evans recorded career highs in sacks (2) and tackles (5).

LB Jack Campbell had a game and career-high 11 tackles. Campbell added half a sack and forced a fumble at the goal line that was recovered by DB Riley Moss.

MISCELLANEOUS

The Hawkeyes won their 300th game at Kinnick Stadium since the stadium opened in 1929. The first game played at Kinnick Stadium was Oct. 5, 1929, a 46-0 Hawkeye win against Monmouth. Iowa's 100th win at Kinnick was a 31-19 victory over Arizona on Oct. 4, 1969. The 200th win at Kinnick Stadium was a 44-19 victory against Miami, Ohio, on Sept. 8, 2001. Iowa is seventh Big Ten school to celebrate at least 300 wins in its home stadium.

Iowa's first-quarter safety was the first safety for the Hawkeyes since 2018 (at Penn State).

SCORING SUMMARY

First Quarter

- IA -- Safety, Iowa
- IA -- Tyler Goodson, 46-yard rush (Shudak kick) KSU -- K. Abram 23-yard pass from D. Crum (Glass kick)

Second Quarter

IA -- Sam LaPorta 5-yard pass from Petras (Shudak kick)

Third Quarter

IA -- Tyler Goodson, 35-yard rush (Shudak kick)

Fouth Quarter

IA -- Tyler Goodson, 2-yard rush (Shudak kick)

KENT STATE	TEAM STATS	IOWA
17	First Downs	21
41-79	Rushes-Yards	38-206
185	Passing Yards	212
16-23-0	Com-Att-Int	26-37-0
64-264	Total Offense	75-418
7-31.6	Punts-Avg.	5-47.6
1-1	Fumbles-Lost	2-1
6-47	Penalties-Yards	8-73
23:22	Possession Time	36:22

INDIVIDUAL LEADERS

RUSHING:

KENT STATE: Marquez Cooper 10-38; Bryan Bradford 8-28 IOWA: Tyler Goodson 22-153; Ivory Kelly-Martin 1-19

PASSING:

KENT STATE: Dustin Crum 16-23-185, 1 TD, 0 INT IOWA: Spencer Petras 25-36-209, 1 TD, 0 INT

RECEIVING:

KENT STATE: Keshunn Abram, 6-138, 1 TD; Nykeim Johnson 5-28 IOWA: Sam LaPorta 7-65 1 TD; Tyrone Tracy, Jr 5-43

TACKLES:

KENT STATE: Adin Huntington 7, Dean Clark 5, Keith Sherald 5 IOWA: Campbell 11, Jacobs 8, Jack Koerner 7, Lukas Van Ness 7



MA FOOTBALL

			COLO	ORADO	STATE (1	-3) at #5 IOWA (4-0)
				SATU	RDAY, SEPT.	25, 2021 KINNICK STADIUM
	1	2	3	4	FINAL	ATTENDANCE: 65,456
COLORADO STATE	0	14	0	0	14	TEMPERATURE: 71 DEGREES
#5 IOWA	0	7	14	3	24	TIME OF GAME: 3:13
				1 2 3 COLORADO STATE 0 14 0	1 2 3 4 COLORADO STATE 0 14 0 0	1 2 3 4 FINAL COLORADO STATE 0 14 0 0 14

IOWA NOTES

lowa has won its last 10 games. The Hawkeyes have outscored their last 10 opponents, 329-127, averaging 32.9 points per game offensively and allowing 12.7 ppg during the winning streak.

INDIVIDUAL NOTES

QB Spencer Petras has led Iowa to 10 consecutive wins. He was 15-23 for 224 yards passing today. Petras is 156-263 with 1,772 passing yards during Iowa's 10-game winning streak. He has thrown 12 touch-downs and three interceptions over the last 10 games.

LB Jack Campbell had a career-high 18 tackles, the most by a Hawkeye since Anthony Hitchens had 19 tackles against Iowa State in 2012. It is his second straight week setting a career high in tackles. He had 11 against Kent State in Week 3. Campbell added two pass breakups and recovered a fumble that led to Iowa's game-tying touchdown.

Yahya Black (4), Noah Shannon (4) and Jestin Jacobs (8) tied their career highs in tackles. Logan Lee had a career-best five tackles.

WR Tyrone Tracy's rushing touchdown in the third quarter was the second rushing touchdown of his career (vs. USC at 2019 Holiday Bowl).

Two true freshmen made their first career starts today. OL Connor Colby started at RG. WR Keagan Johnson started at wide receiver. Colby is the first true freshman offensive lineman to start since Tristan Wirfs in 2017. Johnson is the first true freshman wide receiver to start since Ihmir Smith-Marsette in 2017.

WR Keagan Johnson's first career reception was a 43-yard touchdown from QB Spencer Petras. Johnson finished the game with two receptions for 92 yards and a touchdown.

Since 1999, Kirk Ferentz's first year as Iowa head coach, 30 true freshmen have started for the Hawkeyes.

lowa outscored Colorado State, 14-0, in the third quarter and has outscored its four opponents, 31-3, this season in the third quarter.

lowa scored a touchdown off of one takeaway today and has scored 51 points on nine takeaways this season.

Iowa has won 15 straight nonconference games, including 12 regular season non-conference victories and three bowl wins. Iowa's last non-conference loss was at the 2017 Outback Bowl. The 15-game nonconference win streak is the longest in the nation.

Iowa has played 26 straight games without surrendering 25 points, the longest streak in the nation among Power 5 teams.

SCORING SUMMARY

First Quarter

IA -- Keagan Johnson, 43-yard pass from Petras (Shudak kick)

Second Quarter

CSU -- Todd Centeio, 10-yard touchdown rush (Camper kick) CSU -- Gary Williams, 3-yard pass from Centeio (Camper kick)

Third Quarter

IA -- Tyrone Tracy, 6-yard rush (Shudak kick) IA -- Sam LaPorta, 27-yard pass from Petras (Shudak kick)

Fouth Quarter

IA -- Caleb Shudak, 45-yard field goal

	TEAM STATS	
COLORADO STATE	TEAM STATS	IOWA
12	First Downs	12
48-95	Rushes-Yards	32-54
155	Passing Yards	224
16-30-0	Com-Att-Int	15-23-1
78-250	Total Offense	55-278
7-51.1	Punts-Avg.	8-43.5
2-1	Fumbles-Lost	1-0
7-54	Penalties-Yards	2-20
31:18	Possession Time	28:40

INDIVIDUAL LEADERS

RUSHING:

COLORADO STATE: Vivens 17-45; Centeio 17-19 IOWA: Goodson 18-57; Bruce 1-13; Tracy 2-10 1 TD

PASSING:

COLORADO STATE: Todd Centeio 16-30-155, 1 TD, 0 INT IOWA: Spencer Petras 15-23-224, 2 TD, 1 INT

RECEIVING:

COLORADO STATE: Trey McBride 6-59; E.J. Scott 2-51 IOWA: S. LaPorta 4-45 1 TD; T. Goodson 4-34; K. Johnson 2-92 1 TD

TACKLES:

COLORADO STATE: Patchan 7, D. Jackson 6, Howell 6 IOWA: Campbell 18, Benson 11, Jacobs 8, Hankins 8

MA FOOTBALL

#5 IOWA (5-0, 2-0) at MARYLAND (4-1, 1-1)

				SATUR	DAY, OCT. 1,	2021 MARYLAND STADIUM
	1	2	3	4	FINAL	
#5 IOWA	3	31	10	7	51	
MARYLAND	7	0	7	0	14	

ATTENDANCE: 45,527 TEMPERATURE: 60 DEGREES TIME OF GAME: 3:37

IOWA NOTES

lowa has won 11 consecutive games. The Hawkeyes have outscored their last 11 opponents, 380-141, averaging 34.5 points per game offensively and allowing 12.8 ppg during the winning streak. Iowa has won 11 straight for the first time since opening the 2015 season with 12 straight wins. Iowa reached the Big Ten Championship game and accepted an invitation to the 2016 Rose Bowl game.

INDIVIDUAL NOTES

QB Spencer Petras improved to 11-2 as Iowa's starting quarterback, matching the best winning percentage by a starting quarterback in program history (Brad Banks, 11-2, .846).

QB Spencer Petras has led Iowa to 11 consecutive wins. He was 21-30 for 259 yards passing Friday. He matched his career-high with three touchdown passes and set a career-high with two touchdown rushes. Petras is 177-293 with 2,031 passing yards during Iowa's 11-game winning streak. He has thrown 15 touchdowns and three interceptions over the last 11 games.

QB Spencer Petras had two 1-yard touchdown rushes in the second quarter. He has three rushing touchdowns this season, five in his career (1, 3, 9, 1, 1). Friday was his first career multi-touchdown game. Petras is the first Iowa quarterback with multiple passing touchdowns and multiple rushing touchdowns in a single same game since Brad Banks in 2002 at Minnesota.

QB Spencer Petras connected with RB Tyler Goodson for a 67-yard touchdown in the third quarter. It was a career-long pass for Petras and a career-long reception for Goodson.

lowa scored 31 points in the second quarter, the most points scored in a single quarter since scoring 37 in the first quarter against Akron on Aug. 31, 2002. The 31 points scored in a Big Ten game are the most by a Hawkeye team since putting up 35 points on Illinois in the first quarter in 1985.

Six different Hawkeyes intercepted a pass Friday, tying a school record for most players with an interception in a single game (vs. Wisconsin in 1982). The six interceptions are the most in a game since Iowa had a school-record seven interceptions vs. Wisconsin in 1982. Iowa leads the Big Ten with 12 interceptions. Iowa has 76 interception since 2017, more than any team in the country.

Iowa had seven takeaways, its most in a single game single game since 1987 against Northwestern (8). The Hawkeye defense has scored 20 points this season (3 TDs and 1 safety).

Iowa scored points following its first four takeaways, turning the four takeaways into 24 points. The Hawkeyes have scored 75 points on 16 takeaways this season.

SCORING SUMMARY

First Quarter

IA -- Caleb Shudak, 41-yard field goal

MD -- C. Okonkwo 9-yard pass from Tagovailoa (Petrino kick)

Second Quarter

- IA -- Spencer Petras, 1-yard rush (Shudak kick)
- IA -- Arland Bruce, 8-yard pass from Petras (Shudak kick)
- IA -- Spencer Petras, 1-yard rush (Shudak kick)
- IA -- Monte Pottebaum, 2-yard rush (Shudak kick)
- IA -- Caleb Shudak, 38-yard field goal

Third Quarter

- IA -- Tyler Goodson, 67-yard pass from Petras (Shudak kick)
- IA -- Caleb Shudak, 32-yard field goal
- MD -- R. Jarrett, 7-yard pass from Tagovailoa (Petrino kick)

Fouth Quarter

IA -- Tyron Tracy, 7-yard pass from Petras (Shudak kick)

	TEAM STATS	
IOWA	TEAM STATS	MARYLAND
24	First Downs	14
42-145	Rushes-Yards	17-97
283	Passing Yards	174
23-38-0	Com-Att-Int	21-37-6
80-428	Total Offense	54-271
4-43.2	Punts-Avg.	5-42.8
1-0	Fumbles-Lost	1-1
9-63	Penalties-Yards	10-82
39:00	Possession Time	21:00

INDIVIDUAL LEADERS

RUSHING:

IOWA: Goodson 19-66; Kelly-Martin 8-62; Pettebaum 3-15 1TD MARYLAND: Tagovailoa 4-24; McDonald 5-23

PASSING:

IOWA: Spencer Petras 21-30-250, 3 TD, 0 INT MARYLAND: Tagovailoa 16-29-157, 2 TD, 5 INT

RECEIVING:

IOWA: Bruce IV 6-29, 1 TD; LaPorta 5-49; Jones 3-44 MARYLAND: Demus 4-61; Jarrett 4-11, 1 TD; Okonkwo 3-23, 1 TD

TACKLES:

IOWA: Moss 5; Jacobs 4; Merriweather 4; Campbell 3 MARYLAND: Mosley 6; Finau 5; Rose 5





IOWA FOOTBALL

2021 Numerical Roster

No).	Name	Pos.
0		Diante Vines	
1		Aaron Blom	
1		Nolan Donald	
	*	Ryan Gersonde	
2		Deuce Hogan	
2 2 3 3 4		Cooper DeJean	
2	**		
1	**	Tyrone Tracy, Jr Dane Belton ^	
4		Leshon Williams	
4 5	*		
		Jestin Jacobs	
5		Joey Labas	
6	*	Keagan Johnson	
7 7	*	Reggie Bracy ^	
-	****	Spencer Petras	
0	*	Matt Hankins	
8	*	Alex Padilla	
9		Tory Taylor ^	
10	**	Arland Bruce, IV	
10	~ ~	Caleb Shudak	
11		AJ Lawson	
12	باد باد	Jaxon Rexroth	
13	**	Joe Evans	
13	***	Henry Marchese	
14		Brody Brecht	
15	*	Dallas Craddieth	
15	**	Tyler Goodson ^	
16		Jamison Heinz	
16	*	Charlie Jones	
17		Brenden Deasfernandes.	DB
17		Max White	
18	*	Austin Spiewak	LS
18		Alec Wick	WR
19		Gaven Cooke	DB
19	**	Max Cooper	WR
20		Deavin Hilson	RB
21		Thomas Hartlieb	
21	***	Ivory Kelly-Martin	
22	**	Terry Roberts	
23		Xavior Williams	
25		Kelby Telander	
25		Gavin Williams	RB

No.	NamePos.
26 **	Kaevon MerriweatherDB
27	Jermari HarrisDB
27	Jack JohnsonWR
28 ***	Jack KoernerDB
29	Sebastian CastroDB
29	Jackson RitterWR
30	Quinn SchulteDB
31 **	Jack Campbell ^LB
32	Eli MillerLB
32	Johnny PlewaFB
33 ***	Riley Moss ^DB
34	Zach BrandRB
34 *	Jay Higgins ^LB
35	Justice Sullivan LB
36 *	Mike TimmLB
37 *	Kyler FisherDB
38 **	Monte PottebaumFB
39	Luke ElkinLS
39	Eric EpenesaLB
40 *	•
40	Josef Smith LB
41	Jaden HarrellLB
42	Denin Limouris TE/FB
42	Zach TwedtLB
43	Karson Sharar LB
44 **	Seth BensonLB
45	Deontae Craig DL
45	Nick PhelpsP
46	Logan KlempLB
47	Wyatt WegenerLB
48	Max LlewellynDL
48 *	Bryce SchulteTE
49	Ethan HurkettDL
49	Andrew LentschTE
50	Louie StecDT
51	Jeremiah PittmanDL
52	Asher FaheyOL
53	Michael MyslinskiOL
54	Matt Fagan OL
55	Luke EmpenOL
56 *	Nick DeJongOL
	-

No)_	NamePos.
57		Clayton ThurmOL
58		Taylor FoxOL
59	-	Griffin Liddle DL
63	*	Justin BrittOL
64	**	Kyler SchottOL
65	**	Tyler LinderbaumOL
66		Jeremy ChaplinOL
67		Gennings DunkerOL
69		Tyler EndresOL
70	**	Beau StephensOL
73	* *	Cody InceOL
74		David DavidkovOL
75		Josh VolkOL
76		Tyler ElsburyOL
77		Connor ColbyOL
78	ماد ماد	Mason RichmanOL
79	**	Jack PlumbOL
80		Josiah Miamen TE
80		Brennan SweeneyDE
81		Desmond HutsonWR
82		Johnny Pascuzzi TE
83		Jameson Witte DL
84	**	Sam LaPorta ^TE
85		Luke LacheyTE
85		Logan Lee DL
86		Jeff BowieDL
86		Tommy KujawaTE
87		Elijah YelvertonTE
88		Isaiah Bruce DL
88		Jackson FrericksTE
89	**	Nico RagainiWR
91		Lukas Van Ness DL
92	**	John WaggonerDL
94		Yahya Black DL
95		Logan JonesDL
96		Lucas Amaya K
97		Liam ReardonLS
97	**	Zach VanValkenburg DL
98		Chris Reames DL
99	**	Noah Shannon DL

* - - indicates letters won

Game #6 v	s. Pen	n State				@HawkeyeFootball Game No
	1	IOW	A	F		JTBALL
33 Bowl G	ames	11 Big Ten Champi	onships	29 Conse	nsus All-A	mericans 17 CFB Hall of Fame Inducted
)ffense						
osNo.		Name	Ht.	Wt.	Yr.	Hometown (Previous School)
/R 3	**	Tyrone Tracy, Jr.	5-11	201	Jr.	Indianapolis, Ind. (Decatur Central)
6		Keagan Johnson ^	6-1	197	Fr.	Bellevue, Neb. (Bellevue West)
	**	Sam LaPorta ^	6-4	249	Jr.	Highland, Ill. (Highland)
85		Luke Lachey	6-6	248	#Fr.	Columbus, Ohio (Grandview)
		Mason Richman	6-6	296	#Fr.	Leawood, Kan. (Blue Valley)
79	**	Jack Plumb	6-7	296	Jr.	Green Bay, Wis. (Bay Port)
i 64	**	Kyler Schott	6-2	294	Sr.	Coggon, Iowa (North Linn)
73		Cody Ince	6-4	282	Jr.	Luck, Wis. (Unity)
	**	Tyler Linderbaum	6-3	290	Jr.	Solon, Iowa (Solon)
54		Matt Fagan	6-5	287	Jr.	Council Bluffs, Iowa (St. Albert)
i77	ملد	Connor Colby ^	6-6	298	Fr.	Cedar Rapids, Iowa (Kennedy)
63		Justin Britt	6-4	302	So.	Indianapolis, Ind. (Warren Central)
	*	Nick DeJong	6-6	292	So.	Pella, Iowa (Pella)
76		Tyler Elsbury	6-5	301	#Fr.	Byron, Ill. (Byron)
R 89	**	Nico Ragaini	6-0	191	Jr.	East Haven, Conn. (Notre Dame/Avon Old Farms P
16	*	Charlie Jones	6-0	188	Sr.	Deerfield, Ill. (Deerfield/Buffalo)
16 37	*	Spencer Petras	6-5	233	Jr.	San Rafael, Calif. (Marin Catholic)
رر و	*	Alex Padilla	6-1	197	So.	Greenwood Village, Co. (Cherry Creek)
	**	Tyler Goodson ^	5-10	199	Jr.	Suwanee, Ga. (North Gwinnett)
21		Ivory Kelly-Martin	5-10	200	Sr.	Plainfield, Ill. (Oswego East)
38		Monte Pottebaum	6-1	246	Jr.	Larchwood, Iowa (West Lyon)
40		Turner Pallissard	6-0	245	Jr.	Frankfort, III. (Lincoln-Way East)
10	**	Caleb Shudak	5-8	178	Sr.	Council Bluffs, Iowa (Lewis Central)
1		Aaron Blom	5-11	190	#Fr.	Oskaloosa, Iowa (Oskaloosa)
<u>efense</u>						
osNo.		Name	Ht.	Wt.	Yr.	Hometown (Previous School)
	**	John Waggoner	6-5	266	Jr.	Des Moines, Iowa (Dowling)
	**	Joe Evans	6-2	248	Jr.	Ames, Iowa (Ames)
		Noah Shannon	6-0	289	Jr.	Aurora, III. (Oswego)
91		Lukas Van Ness	6-5	264	#Fr.	Barrington, Ill. (Barrington)
85		Logan Lee	6-5	277	So.	Orion, Ill. (Orion)
94		Yahya Black	6-5	287	#Fr.	Marshall, Minn. (Marshall)
	**	Zach VanValkenburg	6-4	267	Sr.	Zeeland, Mich. (Zeeland West)
45		Deontae Craig	6-3	263	#Fr.	Ft. Wayne, Ind. (Culver Academies)
sh/Leo 4	**	Dane Belton [^]	6-1	205	Jr.	Tampa Fla. (Jesuit)
5		Jestin Jacobs	6-4	236	So.	Englewood, Ohio (Northmont)
				243	Jr.	Cedar Falls, Iowa (Cedar Falls)
R 31	**	lack Campbell ^	6-5		51.	
		Jack Campbell ^	6-5 6-2			
34	*	Jay Higgins ^	6-2	227	So.	Indianapolis, Ind. (Brebeuf Jesuit Prep)
34 LB 44	*	Jay Higgins ^ Seth Benson	6-2 6-0	227 229	So. Jr.	Indianapolis, Ind. (Brebeuf Jesuit Prep) Sioux Falls, S.D. (Washington)
34 LB 44 37	* ** *	Jay Higgins ^ Seth Benson Kyler Fisher	6-2 6-0 5-11	227 229 225	So. Jr. So.	Indianapolis, Ind. (Brebeuf Jesuit Prep) Sioux Falls, S.D. (Washington) Farnhamville, Iowa (SE Valley)
34 LB 44 37 8	* ** * ***	Jay Higgins ^ Seth Benson Kyler Fisher Matt Hankins	6-2 6-0 5-11 6-0	227 229 225 185	So. Jr. So. Sr.	Indianapolis, Ind. (Brebeuf Jesuit Prep) Sioux Falls, S.D. (Washington) Farnhamville, Iowa (SE Valley) Lewisville, Texas (Marcus)
34 LB 44 37 8 22	* ** **** **	Jay Higgins ^ Seth Benson Kyler Fisher	6-2 6-0 5-11	227 229 225	So. Jr. So.	Indianapolis, Ind. (Brebeuf Jesuit Prep) Sioux Falls, S.D. (Washington) Farnhamville, Iowa (SE Valley)
34 LB 44 37 8 22	* ** **** **	Jay Higgins ^ Seth Benson Kyler Fisher Matt Hankins	6-2 6-0 5-11 6-0	227 229 225 185	So. Jr. So. Sr. Jr.	Indianapolis, Ind. (Brebeuf Jesuit Prep) Sioux Falls, S.D. (Washington) Farnhamville, Iowa (SE Valley) Lewisville, Texas (Marcus)
34 LB 44 37 8 22	* ** **** ** **	Jay Higgins ^ Seth Benson Kyler Fisher Matt Hankins Terry Roberts Kaevon Merriweather	6-2 6-0 5-11 6-0 5-10 6-0	227 229 225 185 180 211	So. Jr. So. Sr. Jr. Jr.	Indianapolis, Ind. (Brebeuf Jesuit Prep) Sioux Falls, S.D. (Washington) Farnhamville, Iowa (SE Valley) Lewisville, Texas (Marcus) Erie, Pa. (Cathedral Prep) Belleville, Mich. (Belleville)
34 LB 44 37 8 22 26 29	* ** **** ** **	Jay Higgins ^ Seth Benson Kyler Fisher Matt Hankins Terry Roberts Kaevon Merriweather Sebastian Castro	6-2 6-0 5-11 6-0 5-10 6-0 5-11	227 229 225 185 180 211 204	So. Jr. So. Sr. Jr. Jr. So.	Indianapolis, Ind. (Brebeuf Jesuit Prep) Sioux Falls, S.D. (Washington) Farnhamville, Iowa (SE Valley) Lewisville, Texas (Marcus) Erie, Pa. (Cathedral Prep) Belleville, Mich. (Belleville) Oak Lawn, Ill. (Richards)
34 LB 44 37 8 22 26 29 28	* ** **** ** **	Jay Higgins ^ Seth Benson Kyler Fisher Matt Hankins Terry Roberts Kaevon Merriweather Sebastian Castro Jack Koerner	6-2 6-0 5-11 6-0 5-10 6-0 5-11 6-0	227 229 225 185 180 211 204 204	So. Jr. So. Sr. Jr. Jr. So. Sr.	Indianapolis, Ind. (Brebeuf Jesuit Prep) Sioux Falls, S.D. (Washington) Farnhamville, Iowa (SE Valley) Lewisville, Texas (Marcus) Erie, Pa. (Cathedral Prep) Belleville, Mich. (Belleville) Oak Lawn, Ill. (Richards) Des Moines, Iowa (Dowling)
34 LB 44 37 8 22 26 29 28 30	* ** *** ** **	Jay Higgins ^ Seth Benson Kyler Fisher Matt Hankins Terry Roberts Kaevon Merriweather Sebastian Castro Jack Koerner Quinn Schulte	6-2 6-0 5-11 6-0 5-10 6-0 5-11 6-0 6-1	227 229 225 185 180 211 204 204 204 201	So. Jr. So. Sr. Jr. Jr. So. Sr. So.	Indianapolis, Ind. (Brebeuf Jesuit Prep) Sioux Falls, S.D. (Washington) Farnhamville, Iowa (SE Valley) Lewisville, Texas (Marcus) Erie, Pa. (Cathedral Prep) Belleville, Mich. (Belleville) Oak Lawn, Ill. (Richards) Des Moines, Iowa (Dowling) Cedar Rapids, Iowa (Xavier)
34 .B	* ** **** ** *** ***	Jay Higgins ^ Seth Benson Kyler Fisher Matt Hankins Terry Roberts Kaevon Merriweather Sebastian Castro Jack Koerner Quinn Schulte Riley Moss ^	6-2 6-0 5-11 6-0 5-10 6-0 5-11 6-0 6-1 6-1	227 229 225 185 180 211 204 204 204 201 194	So. Jr. So. Sr. Jr. Jr. So. Sr. So. Sr.	Indianapolis, Ind. (Brebeuf Jesuit Prep) Sioux Falls, S.D. (Washington) Farnhamville, Iowa (SE Valley) Lewisville, Texas (Marcus) Erie, Pa. (Cathedral Prep) Belleville, Mich. (Belleville) Oak Lawn, Ill. (Richards) Des Moines, Iowa (Dowling) Cedar Rapids, Iowa (Xavier) Ankeny, Iowa (Centennial)
34 LB	* ** **** ** *** ***	Jay Higgins ^ Seth Benson Kyler Fisher Matt Hankins Terry Roberts Kaevon Merriweather Sebastian Castro Jack Koerner Quinn Schulte Riley Moss ^ Jermari Harris	6-2 6-0 5-11 6-0 5-10 6-0 5-11 6-0 6-1 6-1 6-1	227 229 225 185 180 211 204 204 204 201 194 185	So. Jr. So. Sr. Jr. Jr. So. Sr. So. So.	Indianapolis, Ind. (Brebeuf Jesuit Prep) Sioux Falls, S.D. (Washington) Farnhamville, Iowa (SE Valley) Lewisville, Texas (Marcus) Erie, Pa. (Cathedral Prep) Belleville, Mich. (Belleville) Oak Lawn, Ill. (Richards) Des Moines, Iowa (Dowling) Cedar Rapids, Iowa (Xavier) Ankeny, Iowa (Centennial) Chicago, Ill. (Montini Catholic)
34 LB	* ** *** ** *** *** ***	Jay Higgins ^ Seth Benson Kyler Fisher Matt Hankins Terry Roberts Kaevon Merriweather Sebastian Castro Jack Koerner Quinn Schulte Riley Moss ^	6-2 6-0 5-11 6-0 5-10 6-0 5-11 6-0 6-1 6-1	227 229 225 185 180 211 204 204 204 201 194	So. Jr. So. Sr. Jr. Jr. So. Sr. So. Sr.	Indianapolis, Ind. (Brebeuf Jesuit Prep) Sioux Falls, S.D. (Washington) Farnhamville, Iowa (SE Valley) Lewisville, Texas (Marcus) Erie, Pa. (Cathedral Prep) Belleville, Mich. (Belleville) Oak Lawn, Ill. (Richards) Des Moines, Iowa (Dowling) Cedar Rapids, Iowa (Xavier) Ankeny, Iowa (Centennial)
34 LB	* ** *** ** *** *** ***	Jay Higgins ^ Seth Benson Kyler Fisher Matt Hankins Terry Roberts Kaevon Merriweather Sebastian Castro Jack Koerner Quinn Schulte Riley Moss ^ Jermari Harris Tory Taylor ^	$\begin{array}{c} 6-2 \\ 6-0 \\ 5-11 \\ 6-0 \\ 5-10 \\ 6-0 \\ 5-11 \\ 6-0 \\ 6-1 \\ 6-1 \\ 6-1 \\ 6-1 \\ 6-1 \\ 6-4 \end{array}$	227 229 225 185 180 211 204 204 204 201 194 185 231	So. Jr. So. Sr. Jr. Jr. So. Sr. So. So. So.	Indianapolis, Ind. (Brebeuf Jesuit Prep) Sioux Falls, S.D. (Washington) Farnhamville, Iowa (SE Valley) Lewisville, Texas (Marcus) Erie, Pa. (Cathedral Prep) Belleville, Mich. (Belleville) Oak Lawn, Ill. (Richards) Des Moines, Iowa (Dowling) Cedar Rapids, Iowa (Xavier) Ankeny, Iowa (Centennial) Chicago, Ill. (Montini Catholic) Melbourne, Australia (Haileybury College)
34 LB	* ** ** ** ** ** ** ** ** ** ** ** ** *	Jay Higgins ^ Seth Benson Kyler Fisher Matt Hankins Terry Roberts Kaevon Merriweather Sebastian Castro Jack Koerner Quinn Schulte Riley Moss ^ Jermari Harris Tory Taylor ^ Ryan Gersonde		227 229 225 185 180 211 204 204 204 201 194 185 231 197	So. Jr. So. Sr. Jr. So. Sr. So. Sr. So. Sr. So. Sr.	Indianapolis, Ind. (Brebeuf Jesuit Prep) Sioux Falls, S.D. (Washington) Farnhamville, Iowa (SE Valley) Lewisville, Texas (Marcus) Erie, Pa. (Cathedral Prep) Belleville, Mich. (Belleville) Oak Lawn, Ill. (Richards) Des Moines, Iowa (Dowling) Cedar Rapids, Iowa (Xavier) Ankeny, Iowa (Centennial) Chicago, Ill. (Montini Catholic) Melbourne, Australia (Haileybury College) Milwaukee, Wis. (Marquette)
LB	* ** ** ** ** ** ** ** ** ** ** **	Jay Higgins ^ Seth Benson Kyler Fisher Matt Hankins Terry Roberts Kaevon Merriweather Sebastian Castro Jack Koerner Quinn Schulte Riley Moss ^ Jermari Harris Tory Taylor ^	$\begin{array}{c} 6-2 \\ 6-0 \\ 5-11 \\ 6-0 \\ 5-10 \\ 6-0 \\ 5-11 \\ 6-0 \\ 6-1 \\ 6-1 \\ 6-1 \\ 6-1 \\ 6-1 \\ 6-4 \end{array}$	227 229 225 185 180 211 204 204 204 201 194 185 231	So. Jr. So. Sr. Jr. Jr. So. Sr. So. So. So.	Indianapolis, Ind. (Brebeuf Jesuit Prep) Sioux Falls, S.D. (Washington) Farnhamville, Iowa (SE Valley) Lewisville, Texas (Marcus) Erie, Pa. (Cathedral Prep) Belleville, Mich. (Belleville) Oak Lawn, Ill. (Richards) Des Moines, Iowa (Dowling) Cedar Rapids, Iowa (Xavier) Ankeny, Iowa (Centennial) Chicago, Ill. (Montini Catholic) Melbourne, Australia (Haileybury College)
34 LB	* ** ** ** ** ** ** ** ** ** ** ** **	Jay Higgins ^ Seth Benson Kyler Fisher Matt Hankins Terry Roberts Kaevon Merriweather Sebastian Castro Jack Koerner Quinn Schulte Riley Moss ^ Jermari Harris Tory Taylor ^ Ryan Gersonde		227 229 225 185 180 211 204 204 204 201 194 185 231 197	So. Jr. So. Sr. Jr. So. Sr. So. Sr. So. Sr. So. Sr.	Indianapolis, Ind. (Brebeuf Jesuit Prep) Sioux Falls, S.D. (Washington) Farnhamville, Iowa (SE Valley) Lewisville, Texas (Marcus) Erie, Pa. (Cathedral Prep) Belleville, Mich. (Belleville) Oak Lawn, Ill. (Richards) Des Moines, Iowa (Dowling) Cedar Rapids, Iowa (Xavier) Ankeny, Iowa (Centennial) Chicago, Ill. (Montini Catholic) Melbourne, Australia (Haileybury College) Milwaukee, Wis. (Marquette)
34 LB	* ** *** ** ** ** ** ** ** ** ** **	Jay Higgins ^ Seth Benson Kyler Fisher Matt Hankins Terry Roberts Kaevon Merriweather Sebastian Castro Jack Koerner Quinn Schulte Riley Moss ^ Jermari Harris Tory Taylor ^ Ryan Gersonde	6-2 6-0 5-11 6-0 5-10 6-0 5-11 6-1 6-1 6-1 6-1 6-4 6-4 6-4	227 229 225 185 180 211 204 204 204 201 194 185 231 197 188 191	So. Jr. So. Sr. Jr. So. Sr. So. Sr. So. Sr. Sr.	Indianapolis, Ind. (Brebeuf Jesuit Prep) Sioux Falls, S.D. (Washington) Farnhamville, Iowa (SE Valley) Lewisville, Texas (Marcus) Erie, Pa. (Cathedral Prep) Belleville, Mich. (Belleville) Oak Lawn, Ill. (Richards) Des Moines, Iowa (Dowling) Cedar Rapids, Iowa (Xavier) Ankeny, Iowa (Centennial) Chicago, Ill. (Montini Catholic) Melbourne, Australia (Haileybury College) Milwaukee, Wis. (Marquette) Deerfield, Ill. (Deerfield/Buffalo)
34 LB	* ** ** ** ** ** ** ** ** ** ** ** ** *	Jay Higgins ^ Seth Benson Kyler Fisher Matt Hankins Terry Roberts Kaevon Merriweather Sebastian Castro Jack Koerner Quinn Schulte Riley Moss ^ Jermari Harris Tory Taylor ^ Ryan Gersonde Charlie Jones Max Cooper Charlie Jones	$\begin{array}{c} 6-2\\ 6-0\\ 5-11\\ 6-0\\ 5-10\\ 6-0\\ 5-11\\ 6-0\\ 6-1\\ 6-1\\ 6-1\\ 6-4\\ 6-4\\ 6-4\\ 6-4\\ \end{array}$	227 229 225 185 180 211 204 204 204 201 194 185 231 197 188 191 188	So. Jr. So. Jr. Jr. So. Sr. So. Sr. So. Sr. Sr. Sr. Sr. Sr.	Indianapolis, Ind. (Brebeuf Jesuit Prep) Sioux Falls, S.D. (Washington) Farnhamville, Iowa (SE Valley) Lewisville, Texas (Marcus) Erie, Pa. (Cathedral Prep) Belleville, Mich. (Belleville) Oak Lawn, III. (Richards) Des Moines, Iowa (Dowling) Cedar Rapids, Iowa (Dowling) Cedar Rapids, Iowa (Xavier) Ankeny, Iowa (Centennial) Chicago, III. (Montini Catholic) Melbourne, Australia (Haileybury College) Milwaukee, Wis. (Marquette) Deerfield, III. (Deerfield/Buffalo) Waukesha, Wis. (Catholic Memorial) Deerfield, III. (Deerfield/Buffalo)
34 LB	* *** *** *** *** *** *** *** *** ***	Jay Higgins ^ Seth Benson Kyler Fisher Matt Hankins Terry Roberts Kaevon Merriweather Sebastian Castro Jack Koerner Quinn Schulte Riley Moss ^ Jermari Harris Tory Taylor ^ Ryan Gersonde Charlie Jones Max Cooper Charlie Jones Ivory Kelly-Martin	$\begin{array}{c} 6-2\\ 6-0\\ 5-11\\ 6-0\\ 5-10\\ 6-0\\ 5-11\\ 6-0\\ 6-1\\ 6-1\\ 6-1\\ 6-1\\ 6-4\\ 6-4\\ 6-4\\ 6-4\\ 6-0\\ 6-0\\ 5-10\\ \end{array}$	227 229 225 185 180 211 204 204 201 194 185 231 197 188 191 188 200	So. Jr. So. Sr. Jr. So. Sr. So. Sr. So. Sr. Sr. Sr. Sr. Sr. Sr. Sr.	Indianapolis, Ind. (Brebeuf Jesuit Prep) Sioux Falls, S.D. (Washington) Farnhamville, Iowa (SE Valley) Lewisville, Texas (Marcus) Erie, Pa. (Cathedral Prep) Belleville, Mich. (Belleville) Oak Lawn, III. (Richards) Des Moines, Iowa (Dowling) Cedar Rapids, Iowa (Xavier) Ankeny, Iowa (Centennial) Chicago, III. (Montini Catholic) Melbourne, Australia (Haileybury College) Milwaukee, Wis. (Marquette) Deerfield, III. (Deerfield/Buffalo) Waukesha, Wis. (Catholic Memorial) Deerfield, III. (Deerfield/Buffalo) Plainfield, III. (Oswego East)
34 LB	* * * * * * * * * * * * * * * * * * *	Jay Higgins ^ Seth Benson Kyler Fisher Matt Hankins Terry Roberts Kaevon Merriweather Sebastian Castro Jack Koerner Quinn Schulte Riley Moss ^ Jermari Harris Tory Taylor ^ Ryan Gersonde Charlie Jones Max Cooper Charlie Jones Ivory Kelly-Martin Luke Elkin		227 229 225 185 180 211 204 204 201 194 185 231 197 188 191 188 191 188 200 200	So. Jr. So. Sr. Jr. So. Sr. So. Sr. So. Sr. Sr. Sr. Sr. Sr. Fr.	Indianapolis, Ind. (Brebeuf Jesuit Prep) Sioux Falls, S.D. (Washington) Farnhamville, Iowa (SE Valley) Lewisville, Texas (Marcus) Erie, Pa. (Cathedral Prep) Belleville, Mich. (Belleville) Oak Lawn, Ill. (Richards) Des Moines, Iowa (Dowling) Cedar Rapids, Iowa (Xavier) Ankeny, Iowa (Centennial) Chicago, Ill. (Montini Catholic) Melbourne, Australia (Haileybury College) Milwaukee, Wis. (Marquette) Deerfield, Ill. (Deerfield/Buffalo) Waukesha, Wis. (Catholic Memorial) Deerfield, Ill. (Deerfield/Buffalo) Plainfield, Ill. (Oswego East) Neenah, Wis. (Neenah)
34 LB	* *** *** *** *** *** *** *** *** ***	Jay Higgins ^ Seth Benson Kyler Fisher Matt Hankins Terry Roberts Kaevon Merriweather Sebastian Castro Jack Koerner Quinn Schulte Riley Moss ^ Jermari Harris Tory Taylor ^ Ryan Gersonde Charlie Jones Max Cooper Charlie Jones Ivory Kelly-Martin Luke Elkin Austin Spiewak	$\begin{array}{c} 6-2\\ 6-0\\ 5-11\\ 6-0\\ 5-10\\ 6-0\\ 5-11\\ 6-1\\ 6-1\\ 6-1\\ 6-4\\ 6-4\\ 6-4\\ \end{array}$	227 229 225 185 180 211 204 204 201 194 185 231 197 188 191 188 200 200 200 237	So. Jr. So. Sr. Jr. So. Sr. So. Sr. So. Sr. Sr. Sr. Sr. Sr. Sr. Sr. Sr. Sr.	Indianapolis, Ind. (Brebeuf Jesuit Prep) Sioux Falls, S.D. (Washington) Farnhamville, Iowa (SE Valley) Lewisville, Texas (Marcus) Erie, Pa. (Cathedral Prep) Belleville, Mich. (Belleville) Oak Lawn, Ill. (Richards) Des Moines, Iowa (Dowling) Cedar Rapids, Iowa (Xavier) Ankeny, Iowa (Centennial) Chicago, Ill. (Montini Catholic) Melbourne, Australia (Haileybury College) Milwaukee, Wis. (Marquette) Deerfield, Ill. (Deerfield/Buffalo) Waukesha, Wis. (Catholic Memorial) Deerfield, Ill. (Deerfield/Buffalo) Plainfield, Ill. (Oswego East) Neenah, Wis. (Neenah) Rolling Meadows, Ill. (Fremd)
34 LB	* *** *** *** *** *** *** *** *** ***	Jay Higgins ^ Seth Benson Kyler Fisher Matt Hankins Terry Roberts Kaevon Merriweather Sebastian Castro Jack Koerner Quinn Schulte Riley Moss ^ Jermari Harris Tory Taylor ^ Ryan Gersonde Charlie Jones Max Cooper Charlie Jones Ivory Kelly-Martin Luke Elkin		227 229 225 185 180 211 204 204 201 194 185 231 197 188 191 188 191 188 200 200	So. Jr. So. Sr. Jr. So. Sr. So. Sr. So. Sr. Sr. Sr. Sr. Sr. Fr.	Indianapolis, Ind. (Brebeuf Jesuit Prep) Sioux Falls, S.D. (Washington) Farnhamville, Iowa (SE Valley) Lewisville, Texas (Marcus) Erie, Pa. (Cathedral Prep) Belleville, Mich. (Belleville) Oak Lawn, Ill. (Richards) Des Moines, Iowa (Dowling) Cedar Rapids, Iowa (Xavier) Ankeny, Iowa (Centennial) Chicago, Ill. (Montini Catholic) Melbourne, Australia (Haileybury College) Milwaukee, Wis. (Marquette) Deerfield, Ill. (Deerfield/Buffalo) Waukesha, Wis. (Catholic Memorial) Deerfield, Ill. (Deerfield/Buffalo) Plainfield, Ill. (Oswego East) Neenah, Wis. (Neenah)

Pon -

* - - Letters won

^ - - Redshirt year still available

- - Indicates redshirt freshman