

25-9 Overall, 12-8 Big Ten

3 FINAL FOURS | 8 BIG TEN CHAMPIONSHIPS | 2 BIG TEN TOURNAMENT TITLES | 27 NCAA TOURNAMENTS

#24 IOWA (25-9, 12-8) vs. #9 PURDUE (27-6, 14-6)

March 13, 2022 // Indianapolis, Indiana // Gainbridge Fieldhouse // 2:30 p.m. (CT)

IOWA	A HAW	KEYES (Previous (Game Starters)
D	81-	Mariana	114

Pos.	No.	Name	Ht.	Wt.	Yr.	Hometown	Statistical Summary
G	11	Tony Perkins	6-4	205	So.	Indianapolis, Ind.	7.4 ppg, 2.4 rpg, 1.6 apg
G	3	Jordan Bohannon	6-1	175	RS-Sr.	Marion, Iowa	11.2 ppg, 1.3 rpg, 1.8 apg
F	22	Patrick McCaffery	6-9	200	So.^	Iowa City, Iowa	10.4 ppg, 3.6 rpg, 1.6 apg
F	15	Keegan Murray	6-8	225	So.	Cedar Rapids, Iowa	23.7 ppg, 8.6 rpg, 2.0 bpg
F	0	Filip Rebraca	6-9	230	Sr.	Sombor, Serbia	5.9 ppg, 5.6 rpg, 0.6 bpg
11	C l-	. F	0701.41	141- C		- 1244 4C41 244 C	

Head Coach: Fran McCaffery (Penn, 1979); 12th Season at Iowa (241-161); 24th Season Overall (492-338)

BIG TEN TOURNAMENT CHAMPIONSHIP STORYLINES

- The Hawkeyes advance to the Big Ten Tournament Championship game for the fourth time and first time since 2006 (2001, 2002, 2006, 2022).
- lowa won its 25th game, matching its highest win total over the last 15 years (15 in 2013).
- lowa has won multiple games at the Big Ten Tournament for the first time since 2006.
- Keegan Murray became Iowa's single-season scoring leader with 782 points after back-to-back-to-back 25+ point efforts versus Northwestern, Rutgers, and Indiana at the Big Ten Tournament. After going 117 years without a player scoring 700 points in a single season, the Hawkeyes have had a player score over 700 points in each of the last three seasons: Luka Garza scored 740 in 2020 and 747 in 2021.
- lowa posted its ninth upper division Big Ten finish in the last 10 seasons. Furthermore, the Hawkeyes have finished fifth place or better in the Big Ten regular season standings six of the last eight years.
- The Hawkeyes have won seven of their last eight games away from home (Maryland; Ohio State; Nebraska; Michigan; Northwestern; Rutgers; Indiana).
- The Hawkeyes have won 11 of their last 13 games -- winning 10 of the 11 by double figures -- dating back to Feb. 6.
- All-American Keegan Murray is the only player nationally to average 23+ points, 8+ rebounds, and 2+ blocks this season and one of three players from a major conference with those averages over the last decade.
- lowa has posted eight 20-win seasons under Coach McCaffery, including four straight.
- Twenty-one of Iowa's 25 wins have come by 10+ points, including 12 by 20 points or more.
- Iowa is 11-2 since shifting Jordan Bohannon from off guard to point guard. Bohannon became just the third Hawkeye to score 2,000 points versus Rutgers (March 11).
- The Hawkeyes are tops in the country in assist-to-turnover ratio (1.74); third in fewest turnovers per game (9.2); and seventh in turnover margin (4.5).
- Iowa ranks No. 14 in the NCAA NET. The Hawkeyes have three Quad 1 and eight Quad 2 wins on their resume. Five of lowa's nine losses are by a five-point margin or less, all in conference play.
- Keegan Murray is fourth in the country in points per game (23.7); 32nd in field goal percentage (.560); 43rd in blocks per contest (2.0); and 50th in double-doubles (9). Murray is a Sporting News First Team All-American, six-time Big Ten Player of the Week honoree and is on the Wooden Award National Ballot, Naismith Trophy Semifinalist, Lute Olson National Player of the Year Watch List, and Karl Malone Award Finalist.
- Iowa leads the Big Ten and is fourth nationally in scoring offense (84.0). The Hawkeyes have led the Big Ten in scoring four of the last eight seasons, including the last three.
- Fran McCaffery has coached a first-team All-Big Ten honoree seven of the last nine years. He has guided lowa to 20+ wins eight of the last 10 seasons.

MULTIMEDIA GAME INFORMATION

TELEVISION

• CBS (CBS SPORTS APP) Jim Nantz (PxP) Bill Raftery (analyst) Grant Hill (analyst)

RADIO

- Hawkeye Radio Network
- XM 84 | SXM App 84 Gary Dolphin (PxP) Bob Hansen (analyst)

LIVE STATISTICS

StatBroadcast

hawkeyesports.com

2021-22 SCHEDULE/RESULTS

<u>[</u>	<u>Date</u>	Opponent (TV)	<u>Time</u>
١	Nov. 9	Longwood	W, 106-73
١	Nov. 12	Kansas City	W, 89-57
١	Nov. 16	N.C. Central	W, 86-69
١	Nov. 18	Alabama State	W, 108-82
١	Nov. 22	Western Michigan	W, 109-61
١	Nov. 26	Portland State	W, 85-51
١	Nov. 29	at Virginia %	W, 75-74
	Dec. 3	at #2 Purdue	L, 70-77
	Dec. 6	Illinois	L, 83-87
	Dec. 9	at #17 Iowa State +	L, 53-73
	Dec. 18	vs. Utah State ^	W, 94-75
	Dec. 21	Southeastern Louisiana	W, 93-62
	Dec. 29	Western Illinois	W, 92-71
J	an. 3	Maryland	W, 80-75
J	an. 6	at #23 Wisconsin	L, 78-87
J	an. 13	Indiana	W, 83-74
J	an. 16	at Minnesota	W, 81-71
J	an. 19	at Rutgers	L, 46-48
J	an. 22	Penn State	W, 68-51
J	an. 27	#6 Purdue	L, 73-83
J	an. 31	at Penn State	L, 86-90 (2 OT)
F	eb. 6	Minnesota	W, 71-57
F	eb. 10	at Maryland	W, 110-87
F	eb. 13	Nebraska	W, 98-75
F	eb. 17	Michigan	L, 79-84
F	eb. 19	at #18 Ohio State	W, 75-62
F	eb. 22	Michigan State	W, 86-60
F	eb. 25	at Nebraska	W, 88-78
F	eb. 28	Northwestern	W, 82-61
ľ	March 3	at Michigan	W, 82-71
-	March 6	at #20 Illinois	L, 72-74
ľ	March 10	vs. Northwestern *	W, 112-76
	March 11	vs. Rutgers *	W, 84-74
P	March 12	vs. Indiana *	W, 80-77
r	March 13	vs. #9 Purdue* (CBS)	2:30 p.m.

all times listed are central

^ -- played at Sioux Falls, South Dakota

% -- Big Ten/ACC Men's Basketball Challenge

+ -- Iowa Corn Cy-Hawk Series

* -- Big Ten Tournament - Indianapolis

PRONUNCIATION GUIDE

Luc Laketa	LUKE Luh-KET-uh
Josh Ogundele	Oh-GOON-duh-lay
Filip Rebraca	Reh-BRAH-chuh
Kirk Speraw	SPEAR-awe
Joe Toussaint	two-SAHNT
Ahron Ulis	YOU-liss

UI IN THE RANKINGS

NCAA NET14	4
KenPom1	3
Sagarin14	4
BPI14	4





INSIDE TH	E NUMB	ERS
	IOWA	PUR
Scoring Average	84.0	80.2
Scoring Defense	71.4	68.6
Scoring Margin	+12.6	+11.6
FG%	.465	.495
FG% Defense	.438	.427
FT%	.752	.704
3-PT FG%	.371	.395
3-PT FG% Defense	.332	.336
Rebound Margin	+1.9	+9.2
Assists Per Game	16.1	16.7
Turnovers Per Game	9.3	11.5
Steals Per Game	7.2	4.6
Blocks Per Game	4.4	3.5

MISCELLEANOUS STATS

Double-Figure Scoring Games Player 16-18 18-19 19-20 20-21 21-22 Career							
Player	16-Ĭ8	18-19	19-20	20-21	21-22	Career	
Jordan Bohannon	39	20	4	15	22	100	
		9	26	25	5	65	
Keegan Murray Patrick McCaffery				8	32	40	
Patrick McCaffery				6	20	26	
Kris Murray					16	16	
Connor McCaffery		3	6	2	3	14	
Joe Toussaint '			8	2	2	12	
Tony Perkins					9	9	
Payton Sandfort Ahron Ulis					6	6	
Ahron Ulis					2	2	

20-Point Scoring Games							
Player	16-18	18-19	19-20	20-21	21-22	Career	
					25	25	
Jordan Bohannon	13	3	1	4	2	23	
Kris Murray					2	2	
Payton Sandfort					1	1	
Tony Perkins					1	1	

Player 16-18 18-19 19-20 20-21 21-22 Career							
Player	16-18	18-19	19-20	20-21	21-22	Career	
Filip Rebraca		3	14	5	3	25	
Keegan Murray				1	9	10	
Connor McCaffer	/		1			1	
Kris Murray					1	1	
Tony Perkins						1	

Double-Doubles						
Player	16-18	18-19	19-20	20-21	21-22	Career
Filip Rebraca		1	12	5	1	19
Keegan Murray					9	9
Jordan Bohannon	6			1		7
Joe Toussaint					1	1
Kris Murray					1	1
Tony Perkins					1	1

4+ Three-Pointer Games							
Player		18-19	19-20	20-21	21-22	Career	
Jordan Bohannon		7	2	7	9	47	
Connor McCaffery				1	2	3	
Keegan Murray					3	3	
Payton Sandfort					2	2	

5+ Assists Games						
			19-20	20-21	21-22	Career
Jordan Bohannon	42	11	1	15	1	70
Connor McCaffery	/	9	8	10	2	29
Joe Toussaint			4	3	7	14
Ahron Ulis					5	5
Tony Perkins					4	4

3+ Steals Games.						
Player	16-18	18-19	19-20	20-21	21-22	Career
Joe Toussaint			1	3	8	12
Connor McCaffer	y	1	5	1	2	9
Keegan Murray				2	6	8
Jordan Bohannor	1 3	1			2	6
Tony Perkins					3	3
Ahron Ulis					1	1
Patrick McCaffery	/				1	1
Kris Murray					1	1

3+ Blocks Games									
Player	16-18	18-19	19-20	20-21	21-22	Career			
Keegan Murray				6	9	15			
Riley Mulvey					1	1			

UI CAREER BIG COACHING WINS

1.	125	Tom Davis	1986-99
2.	115	Fran McCaffery	2010-

UI CAREER COACHING WINS

1.	269	Tom Davis	1986-99
2.	241	Fran McCaffery	2010-

UI ATHLETIC COMMUNICATIONS

S300 Carver-Hawkeye Arena, Iowa City, IA 52242 <u>hawkeyesports.com</u> • <u>hawkeyebasketball.com</u>

MBB CONTACT: MATTHEW WEITZEL

office: 319-335-6590 • cell: 319-430-8176 email: matthew-weitzel@hawkeyesports.com Twitter: @BigWeitz

MARGIN OF VICTORY/DEFEAT												
Points	1	2	3	4	5	6	7	8	9	10+	15+	20+
Wins	1	0	1	0	1	0	0	0	1	6	3	12
Losses	0	2	0	2	1	0	1	0	1	1	0	1

THE SETTING

No. 5 seed and 24th-ranked lowa (25-9, 12-8) will challenge ninth-ranked and No. 3 seed Purdue (27-6, 14-6) in the Big Ten Tournament Championship on Sunday at Gainbridge Fieldhouse in Indianapolis. Tipoff is scheduled for 2:30 p.m. (CT).

ON THE AIR

Radio: Iowa games are broadcast on the Hawkeye Radio Network. Gary Dolphin handles the play-by-play, along with color commentator Bob Hansen. The network includes more than 40 stations that blanket the state of lowa and include portions of Illinois, Nebraska, Minnesota, Missouri, and Wisconsin. The Hawkeye Radio Network coverage includes a 60-minute pregame show.

TV: Sunday's championship game will be televised nationally on CBS. Jim Nantz, Bill Raftery, Grant Hill, and Tracy Wolfson will call the action.

IOWA ADVANCES TO BIG TEN TOURNAMENT CHAMPIONSHIP WITH WIN OVER INDIANA

lowa overcame a nine-point deficit with five minutes remaining capped by a Jordan Bohannon 3-pointer with 1.1 seconds left to lift lowa to an 80-77 win over Indiana on Saturday.

- Iowa rallied by double-digit first-half deficits each of the last two games (10, Rutgers and 12, Indiana).
- Jordan Bohannon drained a game-winning 3-pointer with 1.1 seconds remaining to lift lowa to victory. The sixth-year senior netted all 12 of his points via the 3-point shot, making three of his four triples over the final 2:30 of the second half. Bohannon now has 452 career 3-pointers, fourth most in NCAA history and second most by a player from a major conference in NCAA history (457 by Duke's J.J. Reddick).
- lowa. who sept the Hoosiers this season, trailed by six points (71-65) and outscored the Hoosiers 15-6 over the final 3:27 of the second half.
- The Hawkeyes sank four of their 14 3-pointers over the final 2:30 of the second half.
- lowa made nine of its final 11 field goal attempts and both free throw attempts over the final 6:30.
- All-American Keegan Murray tallied a game-best 32 points, bolstered by shooting a blistering 8-of-10 from 3-point range, and pulled down a team-best nine rebounds. The school's single-season scoring leader is the only Hawkeye underclassman (freshman or sophomore) with five 30+ performances in a single season. Murray has posted 25 points or more an NCAA-best 16 times this year. He has posted 20 points or more 13 of the last 14 games, dating back to Jan. 31.
- Keegan Murray has scored 84 combined points in three tournament games and is nine points from breaking the record for points in a single Big Ten Tournament (92 by Ohio State's Duane Washington Jr. in 2021).
- lowa made 10-of-12 (.833) from the free throw line. The Hawkeyes missed only four free throws over their last two games (35-of-37, .946).
- Iowa improved to 3-4 as the No. 5 seed in Big Ten Tournament games.

2021-22 IOWA HAWKEYES ROSTER

No.	Name	Pos.	Ht.	Wt.	Yr.	Hometown (Last School)
0	Filip Rebraca	F	6-9	230	Sr.	Sombor, Serbia (Univeristy of North Dakota)
2	Joe Toussaint	G	6-0	190	Jr.	Bronx, N.Y. (Cardinal Hayes)
3	Jordan Bohannon	G	6-1	175	Sr.^	Marion, Iowa (Linn-Mar)
4	Ahron Ulis	G	6-3	195	So.	Chicago, Ill. (Marion Catholic)
11	Tony Perkins	G	6-4	205	So.	Indianapolis, Ind. (Lawrence North)
13	Austin Ash	G	6-3	180	Sr.^	Cedar Rapids, Iowa (Mount Vernon)
14	Carter Kingsbury	G	6-4	225	Fr.	Ponca, Neb. (Brewster Academy)
15	Keegan Murray	F	6-8	225	So.	Cedar Rapids, Iowa (Prairie/DME Academy)
20	Payton Sandfort	F	6-7	215	Fr.	Waukee, Iowa (Waukee)
22	Patrick McCaffery	F	6-9	200	So.^	Iowa City, Iowa (West)
23	Josh Ogundele	С	6-11	265	So.	London, England (Worcester Academy)
24	Kris Murray	F	6-8	225	So.	Cedar Rapids, Iowa (Prairie/DME Academy)
25	Luc Laketa	G	6-5	180	Fr.	Concord, Mich. (Winchendon School)
30	Connor McCaffery	G/F	6-5	220	Sr.^	Iowa City, Iowa (West)
44	Riley Mulvey	С	6-11	245	Fr.	Rotterdam, N.Y. (St. Thomas More)

Head Coach: Fran McCaffery

Assistant Coaches: Kirk Speraw, Sherman Dillard, Billy Taylor



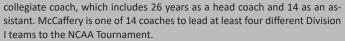


HEAD COACH FRAN McCAFFERY

Fran McCaffery, who is signed through the 2028 season, is in his 12th season as the head basketball coach at the University of Iowa and his 26th year overall as a college head coach. McCaffery has reached the 20-win plateau 11 of the last 15 seasons, including four straight.

McCaffery spent five seasons (2005-10) as the head coach at Siena, six years at UNC-Greensboro (1999-2005) and three seasons at Lehigh (1985-88) before joining the Hawkeyes.

McCaffery has nearly four decades of Division I coaching experience. He is in his 40th season as a



McCaffery, 61, holds a career mark of 492-338 (.593) and guided his teams to 14 postseason appearances (10 NCAA & four NIT). Iowa likely would have competed in another NCAA Tournament in 2020, if not for the NCAA canceling the postseason due to COVID-19. He is 241-161 (.599) at Iowa; the second winningest coach in program history. McCaffery led Iowa to wins in four of the last six NCAA Tournaments (2015, 2016, 2019, and 2021).

Since taking over the lowa program in 2010, lowa has earned eight postseason tournament berths (5 NCAA, 3 NIT). McCaffery coached Iowa to 25 victories in 2013, equaling the second-most win total in program history. McCaffery has guided five players to first team All-Big Ten status six of the last eight years, including the 2020 & 2021 National and Big Ten Player of the Year, Luka Garza.

McCaffery has posted upper division finishes in nine of the last 10 seasons at Iowa and 21 of 26 seasons as a head coach. He has posted 20 wins or more 11 of the last 15 seasons, including eight of the last 10 years at Iowa (2013, 2014, 2015, 2016, 2019, 2020, 2021, and 2022). Iowa's 205 victories between 2013-21 are the most over a 10-year span at lowa since 1987-96 (207).

McCaffery and the Hawkeyes boast a 153-40 (.793) home record the last 11 seasons, which includes a school-record 18 wins in 2014 and 13 consecutive victories in 2019-20. Iowa has won 14+ games in Carver-Hawkeye Arena each of the last four seasons (2019, 2020, 2021, and 2022).

McCaffery's five years at Siena were the best in its 70-year history. He led the Saints on an incredible run that ended with three straight Metro Atlantic Athletic Conference championships and NCAA Tournament appearances.

McCaffery's Saints owned a 112-51 (.687) record in his five years with the program. He guided the Saints to four consecutive 20-win seasons. McCaffery's achievements earned the head coach Siena Hall of Fame recognition in 2017.

The 2009 MAAC Coach of the Year and 2010 District I Coach of the Year is the third winningest coach, by percentage, in league history (68-22, .756). He is the only coach to guide a MAAC program to two NCAA Tournament wins. McCaffery led his 2008 and 2009 teams to first round NCAA Tournament victories over Vanderbilt and Ohio State, respectively.

In his final two seasons at Siena, he coached the Saints to back-to-back 27win campaigns and boasted a combined 39-3 (.929) record against MAAC opponents, which included MAAC Tournament contests.

McCaffery began his coaching career as an assistant at Penn (1982-83) and Lehigh (1983-85). After three seasons as head coach at Lehigh, he spent 11 seasons as an assistant at Notre Dame (1988-99).

McCaffery played basketball at Wake Forest his freshman year (1977-78) and concluded his playing career at Penn his final three seasons (1979-82).

He earned his B.S. degree in Economics from The Wharton School (Penn) in 1982. McCaffery also earned a Master of Education from Lehigh in 1985.

COACHING HONORS

NABC District I Coach of the Year, 2009-10 MAAC Coach of the Year, 2008-09

HEAD COACHING EXPERIENCE

Lehigh (1985-88):	49-39 (.557); 8-6 (.571) League
UNC-Greensboro (1999-05)	90-87 (.508); 49-47 (.510) League
Siena (2005-10)	112-51 (.687); 68-22 (.756) League
Iowa (2010-present):	241-161 (.599); 115-110 (.511) League



Born: May 23, 1959

Hometown: Philadelphia, Pennsylvania

High School: LaSalle, 1977

College: B.S. in Economics, The Wharton School (Penn), 1982

Master of Education, Lehigh, 1985

Family: Wife, Margaret

Sons, Connor, Patrick and Jonathan Francis

Daughter, Marit Katherine

Brother, Jack (sportswriter in Philadelphia area)

Coaching Honors

MAAC Coach of the Year, 2009

NABC District I Coach of the Year, 2009-10

Coaching History (39 years)

1983	Assistant Coach, Penn
1984-85	Assistant Coach, Lehigh
1985-88	Head Coach, Lehigh

1988-99 Assistant Coach, Notre Dame 1999-05 Head Coach, UNC-Greensboro

2005-10 Head Coach, Siena

2010-present Head Coach, University of Iowa

Coaching Chart

Overall (26 seasons): 492-338 (.593) At Iowa (12 seasons): 241-161 (.599) At Siena (five seasons): 112-51 (.688) At UNCG (six seasons): 90-87 (.508) At Lehigh (three seasons): 49-40 (.551) NCAA Tournament (10 appearances*): 6-9

NIT (four appearances): 6-4

*McCaffery is the first coach to bring three different programs from one-bid leagues to the NCAA Tournament (conferences that sent just one team the year his program advanced).

McCaffery in Postseason Play

1988	NCAA Tournament Lehigh
1989	NCAA Tournament Notre Dame
1990	NCAA Tournament Notre Dame

1992 NIT - - Notre Dame 1997 NIT - - Notre Dame

2001 NCAA Tournament -- UNC-Greensboro

2002 NIT - - UNC-Greensboro 2008 NCAA Tournament -- Siena 2009 NCAA Tournament -- Siena NCAA Tournament -- Siena 2010

2012 NIT -- Iowa 2013 NIT -- Iowa

2014 NCAA Tournament -- Iowa 2015 NCAA Tournament -- Iowa 2016 NCAA Tournament -- Iowa

2017 NIT -- Iowa

2019 NCAA Tournament -- Iowa

2020 NCAA Tournament postponed (COVID-19)

2021 NCAA Tournament -- Iowa

Playing Experience

Wake Forest, 1977-78 Penn, 1979-82









Big Ten Standings/Schedule

Team	Big Ten	Pct.	Overall	Pct.
Illinois	15-5	.750	22-9	.710
Wisconsin	15-5	.750	24-7	.774
Purdue	14-6	.700	27-6	.818
Rutgers	12-8	.600	18-13	.581
IOWA	12-8	.600	25-9	.735
Ohio State	12-8	.600	19-11	.633
Michigan Stat	e 11-9	.550	22-12	.647
Michigan	11-9	.550	17-14	.548
Indiana	9-11	.450	20-13	.606
Maryland	7-13	.350	15-17	.469
Penn State	7-13	.350	14-17	.452
Northwestern	7-13	.350	15-16	.484
Nebraska	4-16	.200	10-22	.328
Minnesota	4-16	.200	13-17	.433

BIG TEN CHAMPIONSHIP Sunday, March 13

(5) Iowa vs. (3) Purdue, 2:30 p.m.

All times are central

National Rankings						
AP I	Poll	USA	Today Poll			
Mai	rch 6	Mai	rch 6			
1.	Gonzaga	1.	Gonzaga			
2.	Arizona	2.	Arizona			
3.	Baylor	3.	Baylor			
4.	Auburn	4.	Auburn			
5.	Kentucky	5.	Kentucky			
6.	Kansas	6.	Kansas			
7.	Duke	7.	Duke			
8.	Villanova	8.	Villanova			
9.	Purdue	9.	Purdue			
	Tennessee	10.	Providence			
11.	Providence	11.	Tennessee			
12.	Wisconsin	12.	Wisconsin			
13.	UCLA	13.	UCLA			
14.	Texas Tech	14.	Texas Tech			
15.	Arkansas	15.	Illinois			
16.	Illinois	16.	Arkansas			
17.	Saint Mary's	17.	Saint Mary's			
18.	Houston	18.	Houston			
19.	Murray State	19.	Murray State			
20.	Connecticut	20.	Connecticut			
21.	USC	21.	USC			
22.	Texas	22.	Texas			
23.	Colorado State	23.	IOWA			
24.	IOWA	24.	Colorado Stat			

2021-22 IOWA CAPTAINS

Iowa captains are Jordan Bohannon and Connor McCaffery.

IOWA ADVANCES TO BIG TEN TOURNAMENT SEMIFINALS WITH WIN OVER RUTGERS

Iowa advanced to the Big Ten Tournament semifinals for the second consecutive season after an 84-74 triumph over Rutgers Friday afternoon in Indianapolis.

- Iowa has won four of the last five meetings against Rutgers.
- Iowa advanced to the Big Ten Semifinals for the sixth time and second straight season.
- Jordan Bohannon became just the third Hawkeye to score 2,000 points. Bohannon entered the game needing eight points to reach the milestone and the sixth-year senior tallied 16 points to increase his career total to 2,008. Bohannon has scored in double figures 99 times in his career.
- Bohannon made a team-best three triples.
- All-American Keegan Murray became the school's single-season scoring leader, surpassing Luka Garza's benchmark of 747 established last season. Murray posted game bests in scoring (26) and rebounding (8).
- lowa made its first 22 free throw attempts, finishing the contest sinking 25-of-27 (.926). The 92.6 percentage is a new school Big Ten Tournament record.
- Tony Perkins registered 16 points, marking the fourth time in six games the sophomore has reached double figures.
- The Hawkeyes improved to 20-0 this season when outrebounding their opponents.
- Iowa outscored the Scarlet Knights 20-4 (+16) in fastbreak points.
- Friday was the first time Iowa competed against Rutgers in a Big Ten Tournament game.

HAWKEYES CRUISE TO VICTORY OVER NORTHWESTERN AT BIG TEN TOURNAMENT

All 14 players scored in a 112-76 convincing victory over Northwestern in the Big Ten Tournament second round contested on Thursday at Gainbridge Fieldhouse in Indianapolis.

- Iowa recorded its eighth straight victory over Northwestern.
- The Hawkeyes drained 11 of its Big Ten Tournament single-game record 19 3-pointers in the first half. Ten different Hawkeyes made at least one 3-pointer against the Wildcats.
- Iowa broke four Big Ten Tournament single game records: total points (112); 3-pointers made (19); field goals made (43); and margin of victory (36).
- Iowa broke/tied eight team records in a Big Ten Tournament game: total points (112); points in a half (64); field goals (43); 3-pointers made (19); 3-point attempts (29); field goal percentage (.614); 3-point field goal percentage (.655); and assists (25).
- lowa's 25 assists are its most against a Big Ten opponent and second highest total this season (28 versus Alabama State).
- lowa, the Big Ten's top scoring offense, scored a season-best 112 points today, eclipsing the century mark for the fifth time this season.
- Jordan Bohannon sank a game-best five triples, one shy of the school record in a Big Ten Tournament game (6 by Bohannon in 2017 and Jeff Horner in 2006). Bohannon now has 445 career 3-pointers, the second most by a player from a major conference in NCAA history (457 by Duke's J.J. Reddick).
- All-American Keegan Murray became just the third Hawkeye -- and first underclassman -- to surpass 700 points in a single-season (724). Murray led all scorers with 26 points and grabbed eight rebounds in only 21 minutes. He has totaled 25 points or more 14 times this year, the most of any player from a major conference.
- Keegan Murray made 11 field goals to tie Dean Oliver's single-game Iowa Big Ten Tournament record set in 2000.
- Iowa won its first game as a No. 5 seed in a Big Ten Tournament game (1-4).
- Iowa tallied 64 first-half points, the most the Hawkeyes scored in a half (first or second) this season and most in a half against a Big Ten opponent since 2010. The 64 first-half points are the most by a Hawkeye team in a half in a Big Ten Tournament game (61 vs. Illinois in 2018).
- The Hawkeyes improved to 19-0 this season when outrebounding their opponents and 12-0 when shooting 50 percent or better from the field.
- The Hawkeyes had scoring runs 13-0 and 11-0 in the second half, marking their 25th and 26th scoring run of 10-0 or more this season.
- Iowa led by 33 at halftime today (64-31) is its largest halftime advantage this season, besting a 29-point halftime cushion versus Western Michigan on Nov. 22, 2021.
- The Hawkeyes improved to 3-1 against Northwestern in Big Ten Tournament games.
- Iowa played a Big Ten Quarterfinals game for the second straight season.



25. Ohio State



25. North Carolina

MURRAY REACHES 1,000 CAREER POINTS

Sophomore Keegan Murray raised his career scoring total to 1,006 points on Saturday. He is just the fifth Hawkeye to reach over 1,000 career points in their first two seasons, joining Sam Williams, John Johnson, Fred Brown and Reggie Evans. Murray is the 51st Hawkeye with 1,000 career points.

RECORD BREAKERS

In Thursday's win over Northwestern, the Hawkeyes broke four Big Ten Tournament records: total points (112); 3-pointers made (19); field goals made (43); and margin of victory (36). Iowa also broke/tied eight team records in a Big Ten Tournament game in the victory over the Wildcats: total points (112); points in a half (64); field goals (43); 3-pointers made (19); 3-point attempts (29); field goal percentage (.614); 3-point field goal percentage (.655); and assists (25).

Iowa broke another school Big Ten Tournament game record on Friday against Rutgers, sinking 92.6 percent (25-of-27) from the

The Hawkeyes have made 40 3-pointers in three tournament games, setting a new single Big Ten Tournament record, besting Ohio State's 35 established in 2021.

Keegan Murray has scored 84 combined points in three tournament games and is nine points from breaking the record for points in a single Big Ten Tournament (92 by Ohio State's Duane Washington Jr. in 2021).

ALL-TIME SERIES RECORDS

Purdue holds a 94-77 advantage in the series. The Boilermakers have won six of the last seven in the series. The Boilermakers won both regular season meetings this season.

Sunday will be the first time Iowa and Purdue will have met in a Big Ten Tournament game since 2007.

Iowa is 2-1 against the Boilermakers in Big Ten Tournament games. The Hawkeyes beat Purdue in the first round in 2002 (87-72) and 2005 (71-52), while the Boilermakers beat Iowa in the second round in 2007 (74-55).

MURRAY IN ELITE COMPANY

Sophomore Keegan Murray has 782 points, 66 blocked shots and 63 3-pointers this season. Murray joins Kevin Durant (2006-07) as the only two underclassmen over the last 30 years with 700+ points, 50+ blocks, and 50+ 3-pointers in a single season.

MURRAY NAMED PLAYER OF THE WEEK

Sophomore Keegan Murray has been named Big Ten Player of the Week each of the last two weeks and a program-best six times this season.

Murray averaged 21.5 points and 8.2 rebounds in wins over Michigan State and at Nebraska two weeks ago.

Last week, Murray averaged a double-double in three games, averaging 23.7 points and 12 rebounds. The All-American also averaged three blocks, 2.7 3-pointers, and 2.3 assists. He shot 53 percent (8-of-15) from 3-point range and 77 percent (17-of-22) from the foul line.

NUMBER OF THE WEEK -- 3

Iowa is seeking to become the first school to have a men's basketball player lead the Big Ten in scoring three straight seasons since Purdue from 1968-70.

Iowa's Luka Garza led the conference in scoring average in 2020 (26.2 ppg) and 2021 (21.9 ppg). Keegan Murray leads the league this season, averaging 23.7 points per game in all games. Mur-

IOWA IN BIG TEN STATISTICS

	All G	ames	Conf	Only	NCAA	
Category	Stat	Rank	Stat	Rank	Stat	Rank
Turnover Margin	+4.5	1st	+4.9	1st	+4.5	7th
Steals	7.3	1st	7.3	1st	7.3	94th
Assist/TO Ratio	1.74	1st	1.6	1st	1.74	1st
Scoring Offense	84.2	1st	79.6	1st	84.2	4th
Scoring Margin	+12.9	1st	+6.9	1st	+12.9	10th
Assists	16.0	2nd	14.5	5th	16.0	22nd
Free Throw %	.751	3rd	.706	11th	.751	59th
3-Pt. FG Per Game	9.2	2nd	8.8	T1st	9.2	31st
Blocked Shots	4.5	4th	4.3	4th	4.5	50th
Field Goal %	.465	4th	.444	8th	.465	49th
3-Pt. Field Goal %	.368	4th	.358	6th	.368	40th
3-PT FG Defense	.333	6th	.350	8th	.333	175th
Rebound Margin	+2.1	8th	-1.8	10th	+2.1	121st
FG% Defense	.437	10th	.446	8th	.437	199th
Scoring Defense	71.3	13th	72.7	11th	71.3	238th

		All Ga	ames	NCA	AA
Category	Player	Stat	Rank	Stat	Rank
FG%	Keegan Murray	.560	5th	.560	32nd
Rebounding	Keegan Murray	8.6	3rd	8.6	43rd
Scoring	Keegan Murray	23.7	1st	23.7	4th
Steals	Joe Toussaint	1.36	6th	1.36	273rd
Assists	Joe Toussaint	3.4	13th	3.4	248th
FT Percentage	Keegan Murray	.735	13th	.735	296th
3-pointers	Jordan Bohannon	2.55	4th	2.55	81st
Blocked Shots	Keegan Murray	2.0	4th	2.0	43rd
	Kris Murray	0.97	9th	0.97	216th
Assist/TO Ratio	Joe Toussaint	2.36	5th	2.36	43rd
FT Made	Keegan Murray	133	6th	131	59th
Double-Doubles	Keegan Murray	9	3rd	9	46th

ray finished the 20-game league schedule as the Big Ten's leading scorer, averaging 22.8 points per contest.

Purdue legend Rick Mount led the Big Ten in scoring in 1968 (29.7 ppg), 1969 (35.2 ppg), and 1970 (39.4 ppg).

KEEGAN MURRAY ONE OF THE NATION'S BEST

Keegan Murray has been selected to the Wooden Award National Ballot (semifinalist), Naismith Trophy Semifinalist, Lute Olson National Player of the Year Award Midseason List, Karl Malone Power Forward of the Year Award Finalist, Sporting News First Team All-America, Big Ten Player of the Week six times this season (Nov. 22; Dec. 20; Jan. 3; Feb. 14; Feb. 28; March 7), and the Naismith Trophy Player of the Week (Feb. 14).

Iowa has had a player named a Wooden Award National Semifinalist three straight years and four of the last seven. Former Hawkeye Luka Garza earnef the 2021 John R. Wooden Award and was a finalist in 2020, while Jarrod Uthoff was a semifinalist in 2016. Garza was also the recipient of the 2021 Lute Olson Award.

Murray joins Ohio State's Evan Turner (7 in 2009-10) and Purdue's Caleb Swanigan (6 in 2016-17) as the only players since the Big Ten weekly award was introduced prior to the 1981-82 season to earn six or more weekly honors in a single season.

Murray, who is the program's first sophomore to be voted to the All-Big Ten First Team since Ronnie Lester in 1978, became Iowa's single-season scoring leader with 782 points after backto-back-to-back 25+ points against Northwestern, Rutgers, and Indiana at the Big Ten Tournament the last three days.

Murray has totaled 25 points or more an NCAA-best 16 times this year. He is also the only Hawkeye underclassman (freshman or sophomore) with five 30+ performances in a single season.





IOWA SIGNS 2 PREP STANDOUTS

JOSH DIX // G, 6-5, 190 // Council Bluffs, Iowa (Council Bluffs High School)

- Three-year team captain
- Two-time first-team all-conference selection and City Player of the Year
- Third team all-state as a sophomore and first-team all-state as a junior
- Shot 50 percent or better from the field his first three seasons of prep
- Averaged a team-best 19.4 points, 7.2 rebounds, 4.3 assists as a junior
- Shot at 54 percent from the field, 38 percent from 3-point range, and 73 percent from the foul line as a junior
- Surpassed 1,000 career points last season
- Averaged 17.5 points, 5.1 rebounds as a sophomore and 10.2 points per contest as a freshman
- Three-time academic all-conference honoree

FRAN McCAFFERY ON JOSH DIX

"Josh is incredibly versatile. He can play multiple positions. He has a great frame. Josh is good with the ball in his hands finding people and getting to the rim. He's physical defensively and is an excellent rebounder for his position. Josh is a winning player. We are really excited about him."

DASONTE BOWEN // G, 6-3, 165 // Boston, Massachusetts (Brewster Academy)

- Ranked No. 91 in the ESPN Top 100 for the Class of 2022
- Averaged 15.2 points, 3.6 rebounds, 2.6 assists, and 1.4 steals while shooting 52.7 percent from the field, 47.4 percent from 3-point range, and 90 percent from the foul line this past summer playing EYBL
- Netted 37 points and seven assists in a game as a sophomore at Worcester Academy
- All-NEPSAC first team honoree as a sophomore
- Played with Hawkeye sophomore Josh Ogundele at Worcester Academy

FRAN McCAFFRY ON DASONTE BOWEN

"Dasonte is creative and fearless on the basketball court. He has incredible vision and makes plays. Dasonte can step back and hit the three, but he is constantly attacking the defense. He can rebound and score a variety of ways. He is an incredibly unselfish player. We are excited to welcome him to the Hawkeye family."

Murray averaged 7.2 points per game last year and is averaging 23.7 this season (+16.5). The last Big Ten player to increase his scoring by 16 points per game from one season to the next was Illinois' Rick Schmidt, who went from 3.8 ppg in 1972-73 to 21.4 ppg in 1973-74 (+17.6).

Murray, who has posted a team-leading nine double-doubles this season, combined for 65 points in two games against Maryland. He amassed 35 points and eight rebounds on Jan. 3 and tallied 30 points on 12-of-14 shooting from the field and 4-of-7 from the foul line and grabbed seven rebounds at Maryland on Feb. 10.

Murray poured in a game and career-best 37 points, six rebounds, and a game bests in steals (3) and blocks (2) against Nebraska on Feb. 13. The 37 points are believed to be the third most by any men's basketball player in Carver-Hawkeye Arena's 39-year history (45 by Brian Quinnett of Washington State in 1986; 41 by Iowa's Luka Garza in 2020).

Murray is the first Hawkeye to score 30+ points in back-to-back Big Ten games since Matt Gatens 10 years ago in 2012 (30 vs. Indiana and 33 vs. Wisconsin).

Murray exploded for a then career-best 35 points versus Utah State. He scored 18 straight Iowa points spanning 6:08 in the first half. Murray was six points from the Sanford Pentagon record.

Murray had a historic stat line against N.C. Central, registering 27 points, 21 rebounds, and four blocks. He became the fourth Hawkeye over the last five decades, and first since 1977, to score 20+ points and grab 20+ rebounds.

Murray posted game bests in points (29), rebounds (10), and blocks (3), while also dishing out three assists in Iowa's win over Western Illinois. He shot a blistering 65 percent from the field, making 13-of-20 attempts.

IOWA IN THE BIG TEN TOURNAMENT

Iowa has posted a 21-21 record in Big Ten Tournament games. The Hawkeyes earned tournament titles in 2001 and 2006 and lost in the title game in 2002. Only Michigan State (32), Illinois (31), Ohio State (29), Wisconsin (25), and Michigan (25) have more wins and a higher winning percentage than the Hawkeyes. Michigan State has won six tournament titles, Ohio State has won four, Wisconsin and Illinois have won three, while Iowa and Michigan have two tournament titles (Ohio State was forced to vacate its 2002 title).

Iowa has played 11 different teams in the event, having met each team except Nebraska and Maryland at least once (Rutgers and Maryland played in their first Big Ten Tournament in 2015). Iowa (2001 as a No. 6 seed) and Michigan (2017 as a No. 8 seed) are the only teams to claim the tournament title by winning four games in four days.

Iowa has been eliminated by the tournament champion six times, including Michigan in the 1998 quarterfinals and 2018 first round, Michigan State in the 2000 quarterfinals and 2012 quarterfinals, Ohio State in the 2002 title game, and Illinois in the 2021 semifinals.

The 2020 Big Ten Tournament was canceled after Wednesday's opening round games due to the COVID-19 global pandemic.

The following is Iowa's record vs. each team:

Illinois	3-2	Ohio State	2-2
Indiana	3-1	Michigan	0-7
Maryland	0-0	Nebraska	0-0
Michigan State	2-4	Penn State	1-1
Minnesota	2-0	Rutgers	1-0
Purdue	2-1	Wisconsin	2-2
Northwestern	3-1		

<u>IOWA BY SEEDING</u>

This year marks the fifth time Iowa has garnered the No. 5 seed in the Big Ten Tournament. The No. 5 seed is its fourth best seed in the 24-year history of the event (No. 2 seed in 2006).

The following is Iowa's record in the event, by seeding:

#2	3-0	# /	5-3
#3	1-1	#8	1-2
#4	0-2	#9	3-3
#5	3-4	#10	0-2
#6	6-3	#12	1-1

<u>IOWA'S STATISTICAL COMPARISONS</u>

	All Games	Big Ten	Home Games	Away Games	lowa Wins	lowa Losses
Record	25-9	12-8	15-3	10-6	25-0	0-9
Points	84.0	79.6	87.3	80.4	88.7	71.1
Opp. Pts	71.4	72.7	68.6	74.6	69.0	78.1
FG%	.465	.444	.468	.462	.493	.389
FG Def.	.438	.446	.417	.462	.433	.452
3-PT%	.371	.358	.363	.380	.398	.290
3-pt. Def.	.332	.350	.317	.352	.328	.342
FT%	.752	.706	.791	.703	.775	.690
REB	37.4	36.3	39.5	35.1	39.0	33.1
AST	16.1	14.5	16.7	15.4	17.1	13.4
TO	9.3	8.8	9.1	9.4	9.4	9.0
STL	7.2	7.3	8.3	6.0	7.6	6.3
BLK	4.4	4.3	4.7	4.1	4.5	4.1



IOWA HISTORY

lowa has played 2,906 games since beginning basketball in 1902. lowa's overall record is 1,717-1,189 (.591). Iowa's 1,717 wins are 36th most among Division I programs. That includes a 1,097-377 (.744) record in home games, a 620-812 (.433) record in contests away from Iowa City, an 814-813 (.501) mark in Big Ten games and a 501-151 (.768) record in Carver-Hawkeye Arena.

3 HAWKEYES GARNER POSTSEASON ALL-BIG TEN RECOGNITION

Keegan Murray is a unanimous first team selection by both the media and coaches, marking the third straight season a Hawkeye has been a unanimous first team selection (Luka Garza in 2020 and 2021). Murray was also tabbed a unanimous first-team all-conference honoree by the Associated Press. Jordan Bohannon earned honorable mention recognition, while Patrick McCaffery is the recipient of Iowa's Big Ten Men's Basketball Sportsmanship Award.

Head coach Fran McCaffery has coached a first-team All-Big Ten honoree in seven of the last nine seasons, the most over a nineyear span since 1944-52. Murray joins Devyn Marble (2014), Aaron White (2015), Jarrod Uthoff (2016), Peter Jok (2017), and Garza (2020 and 2021) as first team selections.

Murray (6-foot-8, 225 pounds) ranks first in the country in Player Efficiency Rating (38.5); fourth in points per game (23.7); 29th in field goal percentage (.560); 39th in blocks per contest (2.0); and 46th in double-doubles (9). His 23.7 points per game average is tops among players from a major conference.

Bohannon has earned postseason conference recognition for a fifth time, earning third team accolades as a junior, honorable mention honors three times, and voted to the All-Freshman Team in 2017. He ranks second on the team in points per game (11.2) and assists (1.76), and first in 3-pointers per game (2.59).

McCaffery ranks third on the team in points per game (10.4), and fourth in rebounds (3.6) and blocks (0.4) per contest. The Iowa City native has been playing his best basketball the past month. He has netted double figures in scoring 10 of the last 16 games played.

TWICE AS NICE

Sophomores Keegan and Kris Murray rank first and fourth, respectively, in team scoring. Keegan averages 23.7 points, while Kris averages 10 points. Keegan also ranks first on the squad in rebounds per

game (8.6), blocks per game (2.0), three-point field goal percentage (.406, 63-155), and free throws made (133), while Kris ranks second on the squad in blocks per contest (0.96), 3-point accuracy (.404, 42-of-104), and third in rebounds (4.3).

Keegan is a phenomenal finisher around the rim, hitting 62.5 percent on 2-point tries and he leads the team in 3-point accuracy (.406, 63-155).

Kris is averaging 10 points and 4.3 rebounds in 18 minute per game, while ranking fourth on the team with 26 steals. He is averaging 22.1 points and 9.7 rebounds per 40 minutes played this year.

JORDAN BOHANNON HOLDS 5 IOWA RECORDS

Jordan Bohannon, competing in his sixth season, is the program's career leader in four statistical categories: assists (699), 3-pointers made (452), games played (177), and free throw percentage (.887, 368-415). He sank a school and Xfinity Center record 10 3-pointers at Maryland on Feb. 10, 2022. The 10 triples were one shy of tying the Big Ten record. His 452 triples are the most in Big Ten history and 190 more than any other Hawkeye. He is one assist from reaching 700 assists for his career.

He has made 88 treys this season, second most in the Big Ten.

Bohannon (177) is the NCAA all-time leader in career games played. He is fourth in the NCAA with 452 career 3-point field goals made. The 452 triples are the second most by a player from a major conference (457 by Duke's J.J. Reddick). He ranks third in career scoring at Iowa (2,020) and sixth in field goals made (600).

Bohannon, an honorable mention all-conference honoree in 2021 and 2022, is the only Division I player over the last 25 years to make 75+ 3-pointers in five seasons.

Bohannon ranked first in the league in 3-point accuracy (.394) and second in 3-pointers made per game (2.58) in 2021. He was second in the conference in assist-to-turnover ratio (3.07) and fourth in assists per contest (4.4).

He is the only Division I player to amass more than 675 assists and 450 3-pointers.

Bohannon is one of only three Hawkeyes to post four 100-assist seasons (Jeff Horner, Dean Oliver). He has accumulated seven points-assists double-doubles, the most in school history. Bohannon registered a school-record eight games with 10 or more assists.

LAST 13 GAMES STATISTICS (11-2)

Na	Player				Tota	I	3-Poir	nt	F-Thr	ow		Rebo	ounds	;								
NO.	Player	GP-GS	MIN	AVG	FG-FGA	FG%	3FG-3FGA	3FG%	FT-FTA	FT%	OFF	DEF	TOT	AVG	PF	DQ	Α	то	BLK	STL	PTS	AVG
15	MURRAY, Keegan	13-13	433:23	33.3	126-220	.573	31-61	.508	53-77	.688	35	82	117	9.0	24	0	25	12	25	14	336	25.8
3	BOHANNON, Jordan	13-13	366:15	28.2	48-107	.449	43-95	.453	33-37	.892	3	18	21	1.6	16	0	28	17	0	11	172	13.2
24	MURRAY, Kris	13-0	238:02	18.3	45-92	.489	16-39	.410	14-23	.609	14	38	52	4.0	36	1	11	10	10	9	120	9.2
22	MCCAFFERY, Patrick	11-11	243:20	22.1	40-93	.430	7-28	.250	14-21	.667	11	31	42	3.8	7	0	15	10	6	4	101	9.2
11	PERKINS, Tony	13-13	265:05	20.4	43-89	.483	9-18	.500	15-22	.682	15	29	44	3.4	17	0	31	12	1	11	110	8.5
20	SANDFORT, Payton	12-0	131:54	11.0	23-51	.451	12-30	.400	4-4	1.000	10	27	37	3.1	11	0	7	8	1	0	62	5.2
0	REBRACA, Filip	13-13	280:32	21.6	27-58	.466	0-1	.000	13-16	.813	28	37	65	5.0	28	0	13	14	8	4	67	5.2
30	MCCAFFERY, Connor	12-2	227:46	19.0	15-30	.500	14-28	.500	4-5	.800	7	19	26	2.2	22	0	26	5	0	3	48	4.0
13	ASH, Austin	6-0	26:47	4.5	6-13	.462	5-10	.500	4-6	.667	0	5	5	0.8	1	0	5	2	0	0	21	3.5
2	TOUSSAINT, Joe	13-0	183:46	14.1	14-40	.350	2-15	.133	7-8	.875	3	11	14	1.1	20	0	32	13	0	13	37	2.8
4	ULIS, Ahron	12-0	143:55	12.0	12-33	.364	1-4	.250	7-12	.583	5	18	23	1.9	10	0	15	10	0	6	32	2.7
23	OGUNDELE, Josh	6-0	29:33	4.9	4-8	.500	0-0	.000	0-2	.000	4	5	9	1.5	6	0	0	5	0	1	8	1.3
25	LAKETA, Luc	5-0	11:30	2.3	1-2	.500	1-2	.500	0-0	.000	0	1	1	0.2	1	0	0	2	0	1	3	0.6
44	MULVEY, Riley	5-0	18:12	3.6	1-3	.333	0-1	.000	0-0	.000	0	0	0	0.0	1	0	0	0	3	0	2	0.4
Tea	m										22	20	42					8				
Tot	al	13	2600		405-839	.483	141-332	.425	168-233	.721	157	341	498	38.3	200	1	208	128	54	77	1119	86.1
Ор	ponents	13	2600		355-800	.444	95-276	.344	133-183	.727	133	302	435	33.5	209	3	198	149	53	72	938	72.2



McCAFFERY CLIMBING WINS CHART

Fran McCaffery and the Hawkeyes have reached 20 wins eight of the last 10 seasons. McCaffery and Tom Davis (10) are the only lowa coaches to win 20 or more games in at least eight seasons.

Iowa won its 25th game of the season yesterday versus Indiana, matching the most victories in the Fran McCaffery era (2013).

Among Iowa's head basketball coaches, McCaffery ranks second in tournament appearances behind Davis (9). Davis is Iowa's all-time winningest coach, while McCaffery is second.

HAWKEYE FASTBREAKS

- Iowa has been a top five seed in the last three Big Ten Tournaments (2020, 2021, 2022).
- The Hawkeyes are a perfect 20-0 this season when outrebounding their opponents and 12-0 when lowa shoots 50 percent or better from the field.
- Iowa has won 10 or more Big Ten games seven of the last eight seasons.
- Iowa scored 700 points over an eight game stretch from Feb. 10 to March 3 (87.5 ppg). That is the most points by any team in an eight-game span of Big Ten play since 1995, when the Hawkeyes themselves had 709 in eight games from Feb. 9 to March 8.
- The Hawkeyes have had scoring runs of 10-0 or more a combined 26 times in 34 games.
- Sophomore Keegan Murray has totaled 25 points or more an NCAA-best 16 times this season. Murray is also the only Hawkeye underclassman (freshman or sophomore) with five 30+ performances in a single season.
- The Hawkeyes notched at least one victory over Michigan, Michigan State, Ohio State, and Indiana for the first time in the same season since 2006.
- lowa is 130-28 when scoring 80 points or more, the last 12 seasons. The Hawkeyes are 91-3 when holding opponents to fewer than 61 points, the last 12 years.
- Jordan Bohannon (123) and Connor McCaffery (104) rank second and fifth, respectively, in most career wins among active Big Ten
- lowa went 7-1 during the month of February, its most wins in February since winning all eight February contests in 1981.
- The Hawkeyes posted three regular season sweeps over Big Ten opponents this season. Iowa has swept Maryland, Minnesota and Nebraska. Iowa has notched single-play wins over Indiana, Michigan State, Northwestern, and Ohio State.
- Keegan Murray leads the squad in 3-point accuracy, making 40.6 percent (63-of-155) of his attempts, while his brother Kris is second (.404, 42-of-104). Keegan ranked third on the squad in 3-point percentage before Iowa's last game versus Indiana, but his 8-of-10 accuracy against the Hoosiers vaulted him to first.
- lowa has been making the most of its trips to the foul line. The Hawkeyes are shooting 75.1 percent from the foul line, which ranks fifth in the Big Ten and 73rd nationally. Iowa's 488 free throw makes are tops in the Big Ten and 33rd most in the NCAA. Iowa made its first 22 free throw attempts in the tournament win over Rutgers and ended the game 25-27, setting an Iowa tournament record for accuracy.
- Iowa's Keegan Murray (7 games this season) and Luka Garza (19 in a row) are the only two Big Ten men's basketball players to have scored 20+ points in seven straight games over the last decade.
- Jordan Bohannon (30) and Keegan Murray (30) became the first Hawkeye duo to score 30+ points in the same game (at Maryland) since Bruce King (36) and Scott Thompson (30) at Michigan on Jan. 31, 1976.

- The Hawkeyes boasted a 15-3 record in home games this season. lowa has won 14+ home contests each of the last four years.
- Keegan Murray and Kansas State's Michael Beasley (2007-08) are the only two players from a major conference to score 24+ points in each of their first five games of the season over the last 15 years. He is one of three Big Ten players since the 2002-03 season with six consecutive 20-point games to start the season.
- Iowa posted school single-game records in 3-pointers made (20) and attempted (44) against Alabama State on Nov. 18, besting the previous records of 19-of-43 against Savannah State on Dec. 22, 2018. Iowa's 20 3-pointers made equals the Carver-Hawkeye Arena record (20 by Purdue on Jan. 20, 2018).
- The Hawkeyes topped the century mark in three of their first five games (Longwood, Alabama State, Western Michigan). The last time an Iowa team scored 100+ points in three of its first five games was the start of the 1997-98 season.
- Iowa is the only Division I program with two sets of brothers on the 2021-22 roster, with one being identical twins. Connor and Patrick McCaffery are two years apart, while Keegan and Kris Murray are identical twins. The Murray twins are one of five twins on Division I rosters this season (Arizona State, San Diego State, SIUE, and Wisconsin).
- Iowa has won three straight games over Michigan State, dating back to 2021; that is the longest win streak over the Spartans since 2006. The Hawkeyes have defeated the Spartans by a combined 56 points in its last two victories -- 88-58 on Feb. 13, 2021, in East Lansing and 86-60 on Feb. 22, 2022. The 26-point victory is the largest margin in Iowa City since 1996 (83-47).
- Virginia has allowed 75+ points at home only six times under head coach Tony Bennett. Iowa has accounted for two of those six (75 in 2021 and 75 in 2013).
- At Virginia and versus Illinois, the Hawkeyes committed a seasonlow four turnovers, tying the third fewest total in a single-game in the Fran McCaffery era. The four turnovers against the Cavaliers are the fourth lowest in any Big Ten/ACC Challenge game.
- The Hawkeyes have won seven of their last nine, including four straight, Big Ten/ACC Challenge games.
- Iowa has won an NCAA Tournament game each of its last four tournament appearances.
- Iowa has qualified for five NCAA tournaments over the last seven completed seasons (2014-16, 2019, 2021) and eight postseason tournaments over the last nine completed seasons (5 NCAA; 3 NIT).
- Florida State has won an NCAA-record 13 straight overtime games, dating back to January, 2018. The last team to beat the Seminoles in overtime was Iowa (78-75) on Dec. 2, 2015, in Iowa City. That game featured 21 lead changes.

STEALING THE ROCK

Iowa ranks first in the Big Ten and 81st nationally in steals per game (7.2). The last time a Hawkeye team led the conference in steals was during the 2016-17 season (8.1 per game). The Hawkeyes recorded 10 steals in regular season wins over Northwestern and Michigan.

PATRICK McCAFFERY PLAYING HIS BEST BASKETBALL

Redshirt sophomore Patrick McCaffery, who is Iowa Men's Basketball's Big Ten Sportsmanship Award honoree, has been playing his best basketball the past month. McCaffery has netted double figures in scoring 10 of the last 16 games played. He did not play in Iowa's home win over Northwestern due to a hip injury but returned to play just over 18 minutes in the win at Michigan.





McCaffery scored a season-high 18 points and tied a career high with seven rebounds in Iowa's win over Minnesota Feb. 6. McCaffery has made at least one 3-pointer in nine of the last 16 games, including sinking three in both games against Penn State.

He added 13 points and five rebounds in a home loss to Michigan. He added seven points and five rebounds in Iowa's win at No. 18 Ohio State and five points and six rebounds in a win over Michigan State. He netted 10 points at Nebraska (Feb. 25). He also sat out Iowa's game at Illinois due to his hip injury and a non-Covid illness. He returned to the starting line-up and scored 10 points in the B1G tournament win over Northwestern and scored 16 points in the semifinal victory over Indiana.

VALUING THE BASKETBALL

The Hawkeyes are tops in the country in assist-to-turnover ratio (1.76); second in fewest turnovers per game (9.3); and fourth in turnover margin (4.3).

Connor McCaffery has continued his mastery of limiting turnovers in 2021-22 with 61 assists and only 12 turnovers (one per 45.1 minutes played), boasting a robust 4.9 assist-to-turnover ratio. Joe Toussaint's 2.48 ratio is third best in the league and 29th nationally.

Iowa ranked first in the nation in assist-to-turnover ratio (2.02) last season. The Hawkeyes had two players ranked high nationally in assist-to-turnover ratio. Connor McCaffery was fourth in the country with a 3.73 ratio (112 assists; 30 turnovers), while Jordan Bohannon was 13th with a 3.07 ratio (135 assists; 44 turnovers).

IOWA VS. RANKED TEAMS

Iowa is 1-5 against ranked opponents this season. The Hawkeyes beat No. 18 Ohio State in Columbus (75-62) and lost four of the five on the road at No. 2 Purdue (77-70), No. 17 Iowa State (73-53), No. 23 Wisconsin (87-78), and No. 20 Illinois (74-72).

The Hawkeyes won 15 games over ranked foes the previous two seasons, the most in the country.

Below are Iowa's most recent victories over nationally-ranked opponents:

At Home: 77-73 over 25th-ranked Wisconsin, 3/4/21

79-66 over 25th-ranked Rutgers, 2/10/21 86-71 over 16th-ranked Minnesota, 1/10/21

87-72 over 19th-ranked Northwestern, 12/29/20 93-80 over 16th-ranked North Carolina, 12/8/20

75-62 over 18th-ranked Ohio State, 2/19/22 On the Road:

73-57 over 4th-ranked Ohio State, 2/28/21 77-62 over 21st-ranked Wisconsin, 2/18/21 77-75 over 14th-ranked Rutgers, 1/2/21

59-57 over 21st-ranked Wisconsin, 3/2/17 72-61 over 12th-ranked Texas Tech, 11/28/19 79-72 over 22nd-ranked Cincinnati, 3/22/19 **Neutral Court:**

77-69 over 13th-ranked Oregon, 11/15/18

SPOTLIGHTING KEEGAN MURRAY'S DOMINATING EFFORT

Keegan Murray posted 27 points, 21 rebounds, four blocks, and two assists in Iowa's win over North Carolina Central on Nov. 16. He accomplished something that has not been done in over four decades by a Hawkeye.

Murray is the first Hawkeye to total 25+ points and 20+ rebounds in a game since Bruce King in 1977. King had 31 points and 21 rebounds vs. Ohio State in 1977.

Murray is one four players over the last five decades to post a 20-20 game: Kevin Kunnert (24-23) vs. Illinois in 1972; Fred Haberecht (29-20) vs. Wisconsin in 1975; Bruce King (42-20) vs. Pittsburgh in 1976; Bruce King (31-21) vs. Ohio State in 1977.

The last Big Ten player to have a 20-20 performance was Purdue's Trevion Williams at Michigan on Jan. 9, 2020 (36-20).

Murray is the first Hawkeye since Greg Brunner in 2006 to grab 20+ rebounds in a game; Brunner had 23 against Minnesota on Jan. 18, 2006. Murray is the first major conference player with 27+ points, 21+ rebounds, and 4+ blocks since Kansas State's Michael Beasley versus Sacramento State on Nov. 9, 2007.

SPOTLIGHTING JORDAN BOHANNON'S RECORD PERFORMANCE

Jordan Bohannon added another school record to his collegiate resume on Feb. 10, 2022, at Maryland.

Bohannon drained a school-record 10 3-pointers, surpassing the school's 28-year record previously set twice by Chris Kingsbury (9) in 1994. His 16 3-point attempts tied a personal high (16 versus North Carolina in 2020).

The 10 triples are an Xfinity Center record and ties for second most by a Big Ten player ever. Bohannon's previous high was eight 3-pointers (at Maryland in 2017 and vs Nebraska in 2021).

Bohannon finished the contest with 30 points in 30 minutes, tying his career high (versus UAB on Nov. 22, 2017).

GUARD COMBINATION CONTRIBUTES

In addition to senior Jordan Bohannon scoring in double figures in 11 of the last 12 games, Iowa's guard combination of Tony Perkins, Joe Toussaint and Ahron Ulis played well during Iowa's recent fivegame winning streak.

That trio contributed 15 points, nine rebounds and three assists against Ohio State, with just two turnovers in a combined 49 minutes of action.

Against Michigan State the trio added 12 points, seven rebounds, nine assists and just two turnovers in a combined 52 min-

Perkins had a career-best 20 points in the win at Nebraska, hitting 8-10 field goal attempts, and matching his career-best five rebounds. He also was credited with a personal-best five steals in Iowa's win over Northwestern. In the win at Michigan the group added 13 points, five rebounds, three assists and four steals.

Perkins continued his balanced play in the loss at Illinois, collecting his first career double-double with 17 points and 12 rebounds, along with five assists and a steal, with just one turnover in 34 minutes of action. He added 16 points and three assists in the tournament win over Rutgers and eight points and five assists in the semifinal win over Indiana.

KEEGAN MURRAY TABBED PRESEASON ALL-BIG TEN

Sophomore forward Keegan Murray was named to the 2021-22 All-Big Ten Team.

The Cedar Rapids, Iowa, native was one of only five players nationally -- and only bench player -- to amass 200 points, 35 blocks, 25 steals, and 15 3-pointers. He was the team's leading scorer (7.8) and rebounder (5.5) off the bench in conference play. Murray led Iowa in blocks 12 times and steals five times. The 6-foot-8 forward was second on the team in steals (26) and ranked 11th in the Big Ten in blocked shots per game (1.26). His 39 blocks tie for fourth most by a freshman in program history.

Murray totaled 13 points, seven rebounds, four blocks, three assists, and a steal in Iowa's first-round NCAA victory over Grand Canyon to become the first Hawkeye ever to stuff the stat sheet with those numbers in an NCAA Tournament contest.



LUKA GARZA'S NO. 55 FORMALLY RETIRED

The University of Iowa Athletics Department formally retired twotime National Player of the Year Luka Garza's No. 55 on Feb. 22.

Iowa also retired the jerseys of former Hawkeye greats Charles "Chuck" Darling, Roy Marble and Murray Wier.

Additionally, all other retired numbers and jerseys for the Iowa men's and women's basketball programs are now hanging from the Carver-Hawkeye Arena rafters.

Garza swept all major postseason men's basketball awards in 2021 (Wooden, Naismith, Associated Press, Oscar Robertson, NABC, Lute Olson, Sporting News) to become the program's first consensus National Player of the Year. Garza is Iowa's only twotime unanimous consensus first-team All-American and only recipient in program history of the Big Ten Jesse Owens Male Athlete of the Year.

He was named national player of the year by six national outlets in 2020, as well being a two-time honoree of the Kareem Abdul-Jabbar Center of the Year and Pete Newell Big Man of the Year.

RECENT GRADUATES PLAYING PROFESSIONAL BASKETBALL

A number of recent lowa basketball graduates are playing professionally: Joe Wieskamp (NBA San Antonio Spurs), Luka Garza (NBA Detroit Pistons), Jarrod Uthoff (Japan), Devyn Marble (Israel), Tyler Cook (NBA Chicago Bulls), Anthony Clemmons (Italy), Gabriel Olaseni (Turkey), Ryan Kriener (Matsuyama), Bakari Evelyn (Germany), Peter Jok (France), Melsahn Basabe (Puerto Rico), and Aaron White (Serbia).

MARGARET McCAFFERY RECEIVES DISTINGUISHED AWARD

Margaret McCaffery, wife of head coach Fran McCaffery, received the American Cancer Society's distinguished St. George Award during last Sunday's game versus Nebraska in Iowa City.

The St. George Award is one of the highest volunteer honors of the American Cancer Society and is presented to outstanding volunteers nationwide who have made significant contributions to the American Cancer Society's strategic goals.

Margaret has served on the ACS National Board of Directors since 2018. Margaret, along with Fran, have been a champion for the Coaches vs. Cancer program and have raised significant funds to support American Cancer Society efforts, including more than \$4.5 million the past 20 years. In addition to their work with the American Cancer Society and Coaches vs. Cancer, the McCaffery's helped spearhead the launch of the new Adolescent and Young Adult (AYA) Cancer Program in Iowa City. The American Cancer Society awarded the McCafferys with the Fighting Spirit Award in 2015.

First conceived in 1949, the St. George National Award has been presented to more than 1,400 Society volunteers nationwide.

COACHING EXPERIENCE

Fran McCaffery has the most experienced coaching staffs in the country. The Iowa men's basketball staff has 75 years of combined collegiate head coaching experience and more than 125 years of collegiate coaching under their belts.

Coach	Years
Fran McCaffery	26 years
Kirk Speraw	20 years
Sherman Dillard	10 years
Billy Taylor	14 years
Al Seibert	5 years

HAWKEYE HOOPS HUDDLE

Prior to Sunday's Big Ten Championship Game, there will be a Hawkeye Hoops Huddle at Tin Roof (36 South Pennsylvania Street, Indianapolis) from 12:30-2:30 p.m. (ET). Tin Roof is located approximately one block from Gainbridge Fieldhouse.



AME 35: IOWA AT BIG TEN TOURNAMENT CHAMPIONSHIP



AUSTIN ASH

#13 • Guard 6-3 • 180 • RS-Senior Cedar Rapids, Iowa **Mount Vernon HS**

SEASUN H	IGHS
POINTS	
FGM	3 vs. Portland State (11/26/21)
FGA	5, 3x, last vs. Northwestern (2/28/22)
3-PT FGM	2, 2x, last at Maryland (2/10/22)
3-PT FGA	5 vs. Alabama State (11/18/21)
FTM	3, 2x, last vs. Kansas City (11/12/21)
FTA	4, 2x, last vs. Kansas City (11/12/21)
REB	3 vs. Michigan State (2/22/22)
AST	3 vs. Northwestern (3/10/22)
STL	
BLK	
MIN	

				Tot	Total 3-Poin		ers	Free ti	hrows	Rebounds										
Opponent	Date	GS	MIN	FG-FGA	PCT	3FG-3FGA	PCT	FT-FTA	PCT	OFF	DEF	тот	AVG	ΡF	Α	то	BLK	STL	PTS	AVG
Longwood	11/09/2021		13:08	0-3	.000	0-3	.000	3-4	.750	0	0	0	0.0	2	2	1	0	0	3	3.0
Kansas City	11/12/2021		05:28	1-2	.500	0-1	.000	3-4	.750	0	0	0	0.0	1	1	2	0	0	5	4.0
N.C. Central	11/16/2021		00:50	0-0	.000	0-0	.000	0-0	.000	0	0	0	0.0	0	0	0	0	0	0	2.7
Alabama St.	11/18/2021		08:03	1-5	.200	1-5	.200	0-0	.000	0	0	0	0.0	1	1	0	0	0	3	2.8
Western Mich.	11/22/2021		07:59	2-5	.400	0-1	.000	0-0	.000	1	0	1	0.2	0	2	1	0	0	4	3.0
Portland St.	11/26/2021		05:18	3-3	1.000	2-2	1.000	0-0	.000	1	1	2	0.5	0	0	0	0	0	8	3.8
vs Utah St.	12/18/2021		02:24	0-2	.000	0-2	.000	0-0	.000	0	0	0	0.4	0	0	0	0	0	0	3.3
Southeastern La.	12/21/2021		04:39	2-4	.500	0-2	.000	0-0	.000	1	1	2	0.6	0	0	0	0	0	4	3.4
Western III.	12/29/2021		02:48	1-1	1.000	0-0	.000	0-0	.000	0	0	0	0.6	0	0	0	0	0	2	3.2
at Wisconsin	01/06/2022		01:02	1-1	1.000	0-0	.000	0-0	.000	0	0	0	0.5	0	0	0	0	0	2	3.1
at Rutgers	01/19/2022		00:02	0-0	.000	0-0	.000	0-0	.000	0	0	0	0.5	0	0	0	0	0	0	2.8
at Penn St.	01/31/2022		00:01	0-0	.000	0-0	.000	0-0	.000	0	0	0	0.4	0	0	0	0	0	0	2.6
at Maryland	02/10/2022		07:23	2-3	.667	2-3	.667	0-0	.000	0	0	0	0.4	0	0	0	0	0	6	2.8
Nebraska	02/13/2022		03:25	1-1	1.000	1-1	1.000	0-0	.000	0	0	0	0.4	0	1	0	0	0	3	2.9
Michigan	02/17/2022		00:05	0-0	.000	0-0	.000	0-0	.000	0	0	0	0.3	1	0	0	0	0	0	2.7
Michigan St.	02/22/2022		03:35	1-3	.333	0-2	.000	2-2	1.000	0	3	3	0.5	0	0	0	0	0	4	2.8
Northwestern	02/28/2022		05:55	1-5	.200	1-3	.333	0-1	.000	0	0	0	0.5	0	1	1	0	0	3	2.8
vs Northwestern	03/10/2022		06:24	1-1	1.000	1-1	1.000	2-3	.667	0	2	2	0.6	0	3	1	0	0	5	2.9
Totals		0	78:29	17-39	.436	8-26	.308	10-14	.714	3	7	10	0.6	5	11	6	0	0	52	2.9

CAREER	HIGHS
POINTS	9 vs. Savannah St (12/22/18)
FGM	3, 2x, last vs. Portland State (11/26/21)
FGA	
3-PT FGM	3 vs. Savannah St (12/22/18)
3-PT FGA	8 vs. Savannah St (12/22/18)
FTM	
FTA	4, 2x, last vs. Kansas City (11/12/21)
REB	3 vs. Michigan State (2/22/22)
AST	3 vs. Northwestern (3/10/22)
STL	2 AT INDIANA (2/13/20)
BLK	
MIN	19 vs. Savannah St (12/22/18)

)	CARE	ER ST	'ATIS'	rics													
)	YEAR	G/GS	FG-A	PCT	3-PT	PCT	FT-A	PCT	REB	AVG	PF-FO	AST	то	BLK	STL	PTS	AVG
)	Fresh.	9/0	5-18	.278	5-16	.313	0-1	.000	5	0.6	1-0	4	0	0	3	15	1.7
)	Soph.	8/0	3-12	.250	3-11	.273	3-4	.750	5	0.6	3-0	2	2	0	3	12	1.5
)	Junior	9/0	6-15	.400	3-89	.333	0-0	.000	4	0.4	1-0	2	0	0	1	15	1.7
	Senior	18/0	17-39	.436	8-26	.308	10-14	.714	10	0.6	5-0	11	6	0	0	52	2.9
)	TOTALS	44/0	31-84	.369	19-62	.306	13-19	.684	24	0.5	10-0	19	8	0	7	94	2.1



JORDAN BOHANNON

#3 • Guard 6-1 • 175 • Sixth Year Marion, Iowa Linn-Mar HS

SEASON HIGHS	
POINTS	30 AT MARYLAND (2/10/22)
FGM	10 AT MARYLAND (2/10/22)
FGA	16 AT MARYLAND (2/10/22)
3-PT FGM	10 AT MARYLAND (2/10/22)
3-PT FGA	16 AT MARYLAND (2/10/22)
FTM	7, 2x, last vs. Rutgers (3/11/22)
FTA	8, 2x, ,LAST VS. RUTGERS (3/11/22)
REB	4 AT NEBRASKA (2/25/22)
AST	5, 2x, last at Maryland (2/10/22)
STL	3, 2x, last at Minnesota (1/16/22)
BLK	
MIN	36 vs. Minnesota (2/6/22)

				Tota	I	3-Point	ers	Free ti	irows	ı	Rebo	unds	5							
Opponent	Date	GS	MIN	FG-FGA	PCT	3FG-3FGA	PCT	FT-FTA	PCT	OFF	DEF	тот	AVG	PF	Α	то	BLK	STL	PTS	AVG
Longwood	11/09/2021	*	17:02	6-8	.750	6-8	.750	0-0	.000	0	0	0	0.0	1	1	0	0	1	18	18.0
Kansas City	11/12/2021	*	24:12	4-8	.500	3-5	.600	2-2	1.000	0	2	2	1.0	2	1	0	0	0	13	15.5
N.C. Central	11/16/2021	*	24:41	1-10	.100	1-9	.111	4-4	1.000	0	2	2	1.3	0	1	0	0	0	7	12.7
Alabama St.	11/18/2021	*	21:47	4-8	.500	4-8	.500	0-0	.000	0	1	1	1.3	1	0	0	0	1	12	12.5
Western Mich.	11/22/2021	*	19:14	2-7	.286	1-5	.200	0-0	.000	0	0	0	1.0	1	3	1	0	3	5	11.0
Portland St.	11/26/2021	*	24:36	1-4	.250	0-3	.000	3-3	1.000	0	0	0	0.8	0	1	0	0	1	5	10.0
at Virginia	11/29/2021	*	30:42	7-12	.583	6-9	.667	0-0	.000	0	1	1	0.9	3	2	0	0	0	20	11.4
at Purdue	12/03/2021	*	22:16	2-5	.400	0-2	.000	0-0	.000	0	1	1	0.9	2	1	1	0	0	4	10.5
Illinois	12/06/2021	*	16:41	2-5	.400	0-1	.000	0-0	.000	0	0	0	0.8	2	1	1	0	0	4	9.8
at Iowa St.	12/09/2021	*	31:02	4-12	.333	3-8	.375	6-6	1.000	1	1	2	0.9	2	0	2	0	0	17	10.5
vs Utah St.	12/18/2021	*	21:37	4-7	.571	2-5	.400	1-1	1.000	0	1	1	0.9	3	2	1	0	1	11	10.5
Southeastern La.	12/21/2021	*	22:49	4-8	.500	4-8	.500	1-2	.500	0	2	2	1.0	0	3	0	0	0	13	10.8
Western III.	12/29/2021	*	24:25	3-9	.333	1-6	.167	6-6	1.000	0	1	1	1.0	2	3	1	0	0	13	10.9
Maryland	01/03/2022	*	27:28	1-5	.200	1-4	.250	5-6	.833	0	1	1	1.0	2	1	0	0	0	8	10.7
at Wisconsin	01/06/2022	*	29:10	3-6	.500	3-6	.500	3-6	.500	0	1	1	1.0	2	3	0	0	0	12	10.8
Indiana	01/13/2022	*	28:42	2-11	.182	1-7	.143	6-7	.857	0	0	0	0.9	1	1	0	0	1	11	10.8
at Minnesota	01/16/2022	*	30:08	3-11	.273	2-8	.250	4-4	1.000	1	2	3	1.1	2	2	1	0	3	12	10.9
at Rutgers	01/19/2022	*	27:33	2-11	.182	2-10	.200	0-0	.000	0	1	1	1.1	2	0	1	0	0	6	10.6
Penn St.	01/22/2022	*	32:48	3-8	.375	3-7	.429	2-2	1.000	0	2	2	1.1	1	0	1	0	1	11	10.6
Purdue	01/27/2022	*	29:38	2-6	.333	2-6	.333	0-0	.000	0	2	2	1.2	1	1	3	0	1	6	10.4
at Penn St.	01/31/2022	*	34:30	0-7	.000	0-4	.000	2-2	1.000	0	0	0	1.1	0	5	0	0	0	2	10.0
Minnesota	02/06/2022	*	35:43	2-7	.286	2-7	.286	0-0	.000	0	2	2	1.1	2	1	0	0	1	6	9.8
at Maryland	02/10/2022	*	30:52	10-16	.625	10-16	.625	0-0	.000	0	3	3	1.2	1	5	0	0	2	30	10.7
Nebraska	02/13/2022	*	24:15	3-7	.429	2-5	.400	2-2	1.000	0	3	3	1.3	0	3	1	0	1	10	10.7
Michigan	02/17/2022	*	30:04	2-5	.400	2-5	.400	5-5	1.000	0	0	0	1.2	1	0	2	0	0	11	10.7
at Ohio St.	02/19/2022	*	30:00	3-9	.333	2-7	.286	2-3	.667	1	0	1	1.2	2	1	0	0	1	10	10.7
Michigan St.	02/22/2022	*	23:20	3-7	.429	3-7	.429	2-2	1.000	0	2	2	1.3	0	2	0	0	1	11	10.7
at Nebraska	02/25/2022	*	32:32	2-7	.286	1-5	.200	7-8	.875	1	3	4	1.4	0	4	3	0	1	12	10.7
Northwestern	02/28/2022	*	27:46	5-14	.357	4-11	.364	4-5	.800	1	1	2	1.4	2	4	1	0	1	18	11.0
at Michigan	03/03/2022	*	33:02	5-8	.625	5-7	.714	4-4	1.000	0	0	0	1.3	1	1	3	0	1	19	11.2
at Illinois	03/06/2022	*	13:33	0-2	.000	0-2	.000	0-0	.000	0	0	0	1.3	3	0	0	0	0	0	10.9
vs Northwestern	03/10/2022	*	24:29	6-9	.667	5-8	.625	0-0	.000	0	0	0	1.3	1	3	2	0	1	17	11.1
vs Rutgers	03/11/2022	*	31:14	3-6	.500	3-6	.500	7-8	.875	0	1	1	1.2	2	1	4	0	1	16	11.2
vs Indiana	03/12/2022	*	29:24	4-10	.400	4-9	.444	0-0	.000	0	3	3	1.3	1	3	1	0	0	12	11.2
Totals		34	907:16	108-275	.393	88-224	.393	78-88	.886	5	39	44	1.3	46	60	30	0	24	382	11.2

CAREER HIGH	KS .
POINTS	30, 2x, last at Maryland (2/10/22)
FGM	10, 3x, last at Maryland (2/10/22)
FGA	18 AT NOTRE DAME (11/29/16)
3-PT FGM	10 AT MARYLAND (2/10/22)
3-PT FGA	16, 2x, last at Maryland (2/10/22)
FTM	10, 2x, last vs. Nebraska (1/6/19)
FTA	10, 4x, last vs. Nebraska (1/7/19)
REB	7, 2x, last at Indiana (2/7/21)
AST	14 vs. Minnesota (1/10/21)
STL	6 vs. Pittsburgh (11/27/18)
BLK	1, 2x, last at Minnesota (2/8/17)

CAR	eer st	VATUST	(CS													
YEAR	G/GS	FG-A	PCT	3-PT	PCT	FT-A	PCT	REB	AVG	PF-FO	AST	то	BLK	STL	PTS	AVG
Fresh.	34/28	118-304	.388	89-214	.416	47-55	.855	76	2.2	55-0	175	76	2	29	372	10.9
Soph.	33/33	137-324	.423	96-223	.430	75-83	.904	74	2.2	59-0	178	68	0	22	445	13.5
Junior	35/35	112-294	.381	79-206	.383	102-117	.880	84	2.4	61-0	118	58	0	23	405	11.6
Senior	10/6	25-84	.298	20-61	.328	18-18	1.000	16	1.6	17-0	33	11	0	8	88	8.8
RS-Sen.	31/31	100-257	.389	80-205	.390	48-54	.889	96	3.1	35-0	135	44	0	16	328	10.6
Sixth Yr.	34/34	108-275	.393	88-224	.393	78-88	.886	44	1.3	46-0	60	30	0	24	382	11.2
TOTALS	177/167	7 600-1538	.390	452-113	3 .399	368-415	.887	390	2.2	273-0	699	287	2	122	2,020	11.4



35: IOWA AT BIG TEN TOURNAMENT CHAMPIONSHIP



LUC LAKETA

#**25** • Guard 6-5 • 180 • Freshman Concord, Michigan **Hanover Horton HS**

SEASON HIGHS
POINTS 3, 3x, LAST VS. NORTHWESTERN (3/10/22)
FGM 1, 3x, last vs. Northwestern (3/10/22)
FGA 1, 6x, last vs. Northwestern (3/10/22)
3-PT FGM 1, 3x, last vs. Northwestern (3/10/22)
3-PT FGA 1, 5x, last vs. Northwestern (3/10/22)
FTM
FTA
REB 1, 2x, last vs. Northwestern (3/10/22)
AST1 vs. SE Louisiana (12/21/21)
STL
BLK

MIN...... 6 vs. Western Michigan (11/22/21)

				Tot	al	3-Point	ers	Free th	rows	1	Rebo	unds	6							
Opponent	Date	GS	MIN	FG-FGA	PCT	3FG-3FGA	PCT	FT-FTA	PCT	OFF	DEF	тот	AVG	PF	Α	то	BLK	STL	PTS	AVG
Longwood	11/09/2021		02:33	0-0	.000	0-0	.000	0-0	.000	0	0	0	0.0	0	0	0	0	0	0	0.0
Kansas City	11/12/2021		04:45	0-1	.000	0-1	.000	0-0	.000	0	0	0	0.0	0	0	0	0	0	0	0.0
Alabama St.	11/18/2021		02:17	1-1	1.000	1-1	1.000	0-0	.000	0	0	0	0.0	0	0	0	0	0	3	1.0
Western Mich.	11/22/2021		06:06	1-1	1.000	1-1	1.000	0-0	.000	0	0	0	0.0	0	0	0	0	1	3	1.5
Portland St.	11/26/2021		02:11	0-1	.000	0-0	.000	0-0	.000	1	0	1	0.2	0	0	0	0	0	0	1.2
Southeastern La.	12/21/2021		02:39	0-0	.000	0-0	.000	0-0	.000	0	0	0	0.2	0	1	1	0	0	0	1.0
Western III.	12/29/2021		01:47	0-0	.000	0-0	.000	0-0	.000	0	0	0	0.1	0	0	0	0	0	0	0.9
at Maryland	02/10/2022		01:43	0-0	.000	0-0	.000	0-0	.000	0	0	0	0.1	0	0	0	0	0	0	0.8
Nebraska	02/13/2022		01:09	0-0	.000	0-0	.000	0-0	.000	0	0	0	0.1	0	0	0	0	0	0	0.7
Michigan St.	02/22/2022		02:08	0-0	.000	0-0	.000	0-0	.000	0	0	0	0.1	0	0	2	0	1	0	0.6
Northwestern	02/28/2022		02:48	0-1	.000	0-1	.000	0-0	.000	0	0	0	0.1	1	0	0	0	0	0	0.5
vs Northwestern	03/10/2022		03:42	1-1	1.000	1-1	1.000	0-0	.000	0	1	1	0.2	0	0	0	0	0	3	0.8
Totals		0	33:48	3-6	.500	3-5	.600	0-0	.000	1	1	2	0.2	1	1	3	0	2	9	0.8

CAREER HI	GHS
POINTS	3, 3x, last vs. Northwestern (3/10/22)
FGM	1, 3x, last vs. Northwestern (3/10/22)
FGA	1, 6x, last vs. Northwestern (3/10/22)
3-PT FGM	1, 3x, last vs. Northwestern (3/10/22)
3-PT FGA	1, 5x, last vs. Northwestern (3/10/22)
FTM	
FTA	
REB	1, 2x, last vs. Northwestern (3/10/22)
AST	1 vs. SE Louisiana (12/21/21)
СТІ	1 2V LAST VS MICHICAN STATE (2/22/22)

STL	CARI	ER ST	ATTIST	ics													
								PCT	REB	AVG	PF-FO	AST	то	BLK	STL	PTS	AVG
MIN 6 vs. Western Michigan (11/22/21)	Fresh.	12/0	3-6	.500	3-5	.600	0-0	.000	2	0.2	1-0	1	3	0	2	9	0.8



CONNOR MCCAFFERY

#30 • Guard/Forward 6-5 • 205 • RS-Senior Iowa City, Iowa **West HS**

SEASON H	IGHS
POINTS	17 vs. Northwestern (2/28/22)
FGM	5 vs. Northwestern (2/28/22)
FGA	10 vs. Northwestern (2/28/22)
3-PT FGM	5 vs. Northwestern (2/28/22)
3-PT FGA	9 vs. Northwestern (2/28/22)
FTM	2, 5x, last vs. Northwestern (2/28/22)
FTA	4 vs. SE Louisiana (12/21/21)
REB	8 vs. SE Louisiana (12/21/21)
AST	7 vs. Portland State (11/26/21)
STL	3, 2x, last at Penn State (1/31/22)
BLK	
MIN	33 vs. Northwestern (2/28/22)

POINTS	19 vs. Connecticut (11/16/18)
FGM	6 AT MICHIGAN STATE (2/13/21)
FGA	10 vs. Northwestern (2/28/22)
3-PT FGM	5 vs. Northwestern (2/28/22)
3-PT FGA	9 vs. Northwestern (2/28/22)
FTM	9 vs. Connecticut (11/16/18)
FTA	11 vs. Connecticut (11/16/18)
REB	13 vs. Michigan (1/17/20)
AST	10 AT MARYLAND (1/7/21)
STL	3, 9x, last at Penn State (1/31/22)
BLK	
MIN	39 AT MINNESOTA (2/16/20)

				Tot	al			Free throws			Rebo	und	5							
Opponent	Date	GS	MIN	FG-FGA	PCT	3FG-3FGA	PCT	FT-FTA	PCT	OFF	DEF	тот	AVG	PF	Α	то	BLK	STL	PTS	AVG
Longwood	11/09/2021		13:55	1-1	1.000	1-1	1.000	0-0	.000	1	6	7	7.0	0	0	0	0	0	3	3.0
Kansas City	11/12/2021		13:03	0-1	.000	0-1	.000	0-0	.000	1	2	3	5.0	1	3	0	0	0	0	1.5
N.C. Central	11/16/2021		21:08	0-1	.000	0-1	.000	2-2	1.000	0	1	1	3.7	3	3	1	0	1	2	1.7
Alabama St.	11/18/2021	*	18:11	1-1	1.000	0-0	.000	1-2	.500	2	2	4	3.8	2	3	1	0	1	3	2.0
Western Mich.	11/22/2021	*	22:13	0-3	.000	0-3	.000	0-0	.000	0	2	2	3.4	1	2	0	0	0	0	1.6
Portland St.	11/26/2021		18:44	0-1	.000	0-0	.000	0-0	.000	0	3	3	3.3	2	7	0	0	2	0	1.3
at Virginia	11/29/2021		12:49	0-1	.000	0-1	.000	0-0	.000	1	2	3	3.3	0	2	0	0	0	0	1.1
at Purdue	12/03/2021		19:09	0-5	.000	0-5	.000	0-0	.000	0	2	2	3.1	2	1	0	0	1	0	1.0
Illinois	12/06/2021		15:15	1-2	.500	1-2	.500	0-0	.000	0	0	0	2.8	3	1	0	0	1	3	1.2
at Iowa St.	12/09/2021		08:05	0-0	.000	0-0	.000	0-0	.000	1	0	1	2.6	0	1	1	0	0	0	1.1
vs Utah St.	12/18/2021		16:22	0-1	.000	0-1	.000	0-0	.000	0	1	1	2.5	1	2	0	0	0	0	1.0
Southeastern La.	12/21/2021		18:24	1-1	1.000	1-1	1.000	2-4	.500	2	6	8	2.9	1	2	1	0	0	5	1.3
Western III.	12/29/2021		10:14	0-0	.000	0-0	.000	0-0	.000	0	1	1	2.8	0	0	0	0	0	0	1.2
Maryland	01/03/2022		18:15	0-1	.000	0-1	.000	1-2	.500	0	1	1	2.6	3	1	1	0	1	1	1.2
at Wisconsin	01/06/2022		14:59	0-0	.000	0-0	.000	0-0	.000	1	0	1	2.5	5	2	0	0	1	0	1.1
Indiana	01/13/2022		20:10	1-2	.500	1-2	.500	2-2	1.000	0	1	1	2.4	1	1	0	0	3	5	1.4
at Rutgers	01/19/2022		09:15	0-1	.000	0-1	.000	0-0	.000	0	3	3	2.5	2	0	1	0	0	0	1.3
Penn St.	01/22/2022		16:24	0-3	.000	0-2	.000	0-0	.000	1	2	3	2.5	1	3	1	0	0	0	1.2
Purdue	01/27/2022		10:23	0-3	.000	0-3	.000	0-0	.000	0	1	1	2.4	0	1	0	0	0	0	1.2
at Penn St.	01/31/2022		16:25	4-8	.500	4-7	.571	0-0	.000	1	5	6	2.6	2	0	0	0	3	12	1.7
at Maryland	02/10/2022		04:21	0-0	.000	0-0	.000	0-0	.000	1	0	1	2.5	1	0	0	0	0	0	1.6
Nebraska	02/13/2022		19:09	1-4	.250	1-4	.250	0-0	.000	2	2	4	2.6	3	3	1	0	0	3	1.7
Michigan	02/17/2022		16:18	0-0	.000	0-0	.000	0-0	.000	0	4	4	2.7	2	4	0	0	1	0	1.6
at Ohio St.	02/19/2022		21:17	1-1	1.000	1-1	1.000	0-0	.000	1	2	3	2.7	3	2	0	0	0	3	1.7
Michigan St.	02/22/2022		09:06	2-2	1.000	2-2	1.000	0-0	.000	0	1	1	2.6	1	0	0	0	0	6	1.8
at Nebraska	02/25/2022		23:48	3-3	1.000	3-3	1.000	2-3	.667	1	0	1	2.5	1	1	2	0	0	11	2.2
Northwestern	02/28/2022	*	32:48	5-10	.500	5-9	.556	2-2	1.000	1	3	4	2.6	3	2	0	0	1	17	2.7
at Michigan	03/03/2022		23:24	0-1	.000	0-1	.000	0-0	.000	0	1	1	2.5	2	2	0	0	1	0	2.6
at Illinois	03/06/2022	*	24:16	0-1	.000	0-1	.000	0-0	.000	0	1	1	2.5	2	1	1	0	0	0	2.6
vs Northwestern	03/10/2022		14:45	2-3	.667	1-2	.500	0-0	.000	0	2	2	2.5	0	3	0	0	0	5	2.6
vs Rutgers	03/11/2022		24:25	1-3	.333	1-3	.333	0-0	.000	0	2	2	2.5	2	5	1	0	0	3	2.6
vs Indiana	03/12/2022		14:09	0-2	.000	0-2	.000	0-0	.000	1	1	2	2.4	2	3	0	0	0	0	2.6
Totals		4	541:09	24-66	.364	22-60	.367	12-17	.706	18	60	78	2.4	52	61	12	0	17	82	2.6

CARE	er st	ATIST	(CS													
YEAR	G/GS	FG-A	PCT	3-PT	PCT	FT-A	PCT	REB	AVG	PF-FO	AST	то	BLK	STL	PTS	AVG
Fresh.	4/0	2-3	.667	1-2	.500	3-4	.750	4	1.0	2-0	7	4	0	2	8	2.0
RS-Fresh.	34/0	35-97	.361	6-29	.207	73-97	.753	49	1.4	61-0	102	43	3	23	149	4.4
Soph.	31/31	55-160	.344	33-97	.340	50-64	.781	124	4.0	80-2	124	27	3	35	193	6.2
Junior	31/31	33-102	.324	18-65	.277	17-29	.586	97	3.1	81-1	112	30	2	19	101	3.3
Senior	32/4	24-66	.364	22-60	.367	12-17	.706	78	2.4	52-1	61	12	0	17	82	2.6
TOTALS	132/66	149-428	.348	80-253	.316	155-211	.735	352	2.7	276-4	406	116	8	96	533	4.0



GAME 35: IOWA AT BIG TEN TOURNAMENT CHAMPIONSHIP



PATRICK MCCAFFERY

#22 • Forward 6-9 • 200 • RS-Soph. Iowa City, Iowa West HS

FGM......8 vs. Minnesota (2/6/22) 3-PT FGM......3, 2x, last at Penn State (1/31/22) 3-PT FGA......6, 2x, last at Penn State (1/31/22) FTM 7 AT PURDUE (12/3/21) AST...... 4, 3x, last vs. Nebraska (2/13/22) STL3 vs. Indiana (1/13/22)

CAREER HIG	KS
POINTS	19 vs. Nebraska (3/4/21)
FGM	8, 2x, last vs. Minnesota (2/6/22)
FGA	14 vs. Minnesota (2/6/22)
3-PT FGM	3, 3x, last at Penn State (1/31/22)
3-PT FGA	6, 3x, last at Penn State (1/31/22)
FTM	7 AT PURDUE (12/3/21)
FTA	10 AT PURDUE (12/3/21)
REB	7, 3x, last vs. Minnesota (2/6/22)
AST	4, 3x, last vs. Nebraska (2/13/22)
STL	3 vs. Indiana (1/13/22)
BLK	2, 4x, last vs. Penn State (1/22/22)
MIN	37 AT PENN STATE (1/31/22)

				Tota	l	3-Point	ers	Free th	irows		Rebo	unds	5							
Opponent	Date	GS	MIN	FG-FGA	PCT	3FG-3FGA	PCT	FT-FTA	PCT	OFF	DEF	TOT	AVG	PF	Α	то	BLK S	STL	PTS	AVG
Longwood	11/09/2021	*	21:41	3-6	.500	0-3	.000	5-6	.833	0	4	4	4.0	0	4	2	0	0	11	11.0
Kansas City	11/12/2021	*	22:56	5-10	.500	0-1	.000	0-0	.000	1	1	2	3.0	0	2	0	0	1	10	10.5
N.C. Central	11/16/2021	*	22:53	4-11	.364	1-4	.250	6-6	1.000	1	0	1	2.3	0	1	2	0	0	15	12.0
Portland St.	11/26/2021	*	19:57	5-10	.500	1-3	.333	3-3	1.000	0	2	2	2.3	0	1	1	0	1	14	12.5
at Virginia	11/29/2021	*	24:10	3-6	.500	1-1	1.000	0-0	.000	1	2	3	2.4	0	3	0	1	1	7	11.4
at Purdue	12/03/2021	*	28:09	4-13	.308	0-4	.000	7-10	.700	0	5	5	2.8	2	3	0	0	0	15	12.0
Illinois	12/06/2021	*	23:56	5-11	.455	2-2	1.000	0-1	.000	1	1	2	2.7	1	0	0	0	0	12	12.0
at Iowa St.	12/09/2021	*	25:35	2-9	.222	1-5	.200	2-2	1.000	0	4	4	2.9	1	1	1	1	0	7	11.4
vs Utah St.	12/18/2021	*	21:29	5-9	.556	1-3	.333	1-2	.500	0	6	6	3.2	1	3	1	0	2	12	11.4
Southeastern La.	12/21/2021	*	25:44	5-10	.500	2-4	.500	4-4	1.000	0	3	3	3.2	0	2	0	0	2	16	11.9
Western III.	12/29/2021	*	23:32	4-8	.500	1-2	.500	2-2	1.000	0	3	3	3.2	0	1	2	2	0	11	11.8
Maryland	01/03/2022	*	21:45	2-8	.250	1-2	.500	0-0	.000	2	3	5	3.3	0	0	0	0	0	5	11.3
at Wisconsin	01/06/2022	*	26:28	4-10	.400	0-2	.000	2-3	.667	1	6	7	3.6	4	3	0	1	0	10	11.2
Indiana	01/13/2022	*	19:50	1-4	.250	0-0	.000	3-4	.750	1	0	1	3.4	0	0	0	0	3	5	10.7
at Minnesota	01/16/2022	*	31:28	4-11	.364	2-5	.400	2-4	.500	0	3	3	3.4	0	1	1	0	1	12	10.8
at Rutgers	01/19/2022	*	30:45	4-12	.333	1-5	.200	2-4	.500	1	2	3	3.4	0	2	0	1	1	11	10.8
Penn St.	01/22/2022	*	27:12	4-9	.444	3-6	.500	0-0	.000	0	2	2	3.3	1	4	0	2	2	11	10.8
Purdue	01/27/2022	*	29:49	5-9	.556	1-5	.200	0-0	.000	3	1	4	3.3	1	1	0	0	0	11	10.8
at Penn St.	01/31/2022	*	37:18	6-13	.462	3-6	.500	1-2	.500	1	6	7	3.5	3	1	1	0	1	16	11.1
Minnesota	02/06/2022	*	29:00	8-14	.571	2-3	.667	0-0	.000	3	4	7	3.7	0	0	0	1	0	18	11.5
at Maryland	02/10/2022	*	22:31	2-7	.286	1-4	.250	1-2	.500	0	2	2	3.6	1	3	1	0	0	6	11.2
Nebraska	02/13/2022	*	25:01	3-10	.300	0-4	.000	3-4	.750	1	4	5	3.7	1	4	1	0	2	9	11.1
Michigan	02/17/2022	*	26:30	6-11	.545	0-2	.000	1-1	1.000	2	3	5	3.7	1	1	2	1	0	13	11.2
at Ohio St.	02/19/2022	*	19:38	2-8	.250	0-1	.000	3-5	.600	4	1	5	3.8	0	2	1	1	0	7	11.0
Michigan St.	02/22/2022	*	22:22	2-9	.222	1-2	.500	0-0	.000	0	6	6	3.9	0	0	0	1	0	5	10.8
at Nebraska	02/25/2022	*	20:44	4-9	.444	2-5	.400	0-0	.000	0	2	2	3.8	1	1	2	0	0	10	10.7
at Michigan	03/03/2022	*	18:23	2-6	.333	0-2	.000	0-0	.000	0	4	4	3.8	1	1	0	1	1	4	10.5
vs Northwestern	03/10/2022	*	17:45	3-6	.500	1-4	.250	3-5	.600	0	2	2	3.8	0	1	0	0	1	10	10.5
vs Rutgers	03/11/2022	*	15:35	1-2	.500	0-0	.000	1-2	.500	0	2	2	3.7	1	1	2	0	0	3	10.2
vs Indiana	03/12/2022	*	25:51	7-11	.636	0-1	.000	2-2	1.000	1	1	2	3.6	1	1	1	1	0	16	10.4
Totals		30	727:57	115-272	.423	28-91	.308	54-74	.730	24	85	109	3.6	21	48	21	14	19	312	10.4

CARE	CAREER STATISTICS															
YEAR	G/GS	FG-A	PCT	3-PT	PCT	FT-A	PCT	REB	AVG	PF-FO	AST	то	BLK	STL	PTS	AVG
Fresh.	2/0	3-10	.300	0-4	.000	0-0	.000	5	2.5	2-0	1	0	0	1	6	3.0
RS-Fresh.	31/0	60-137	.438	13-43	.302	29-41	.707	83	2.7	20-0	28	13	12	11	162	5.2
Soph.	30/30	115-272	.423	28-91	.308	54-74	.730	109	3.6	21-0	48	21	14	19	312	10.4
TOTALS	63/30	178-419	.425	41-138	.297	83-115	.722	197	3.1	43-0	77	34	26	31	480	7.6



RILEY MULVEY

#44 • Forward 6-11 • 245 • Freshman Rotterdam, New York St. Thomas More

SEASUN HIGHS
POINTS 8 vs. Western Michigan (11/22/21)
FGM 3 vs. Western Michigan (11/22/21)
FGA 5 vs. Western Michigan (11/22/21)
3-PT FGM
3-PT FGA1 vs. Northwestern (3/10/22)
FTM2, 2x, last vs. Western Michigan (11/22/21)
FTA2, 2x, last vs. Western Michigan (11/22/21)
REB 5 vs. Alabama State (11/18/21)
AST 1, 2x, last vs. SE Louisiana (12/21/21)
STL
BLK3 vs. Northwestern (3/10/22)
MIN

CAREE	R HIGHS	
POINTS	8 vs. Western Michigan (11/22/21)	
FGM	3 vs. Western Michigan (11/22/21)	
FGA	5 vs. Western Michigan (11/22/21)	
3-PT FGM		
3-PT FGA	1 vs. Northwestern (3/10/22)	
FTM	2, 2x, last vs. Western Michigan (11/22/21)	
FTA	2, 2x, last vs. Western Michigan (11/22/21)	
REB	5 vs. Alabama State (11/18/21)	
AST		
STL		Ľ
BLK	3 vs. Northwestern (3/10/22)	YE
MIN	13 vs. Western Michigan (11/22/21)	Fre

			Total		3-Point	3-Pointers		Free throws		Rebounds										
Opponent	Date	GS	MIN	FG-FGA	PCT	3FG-3FGA	PCT	FT-FTA	PCT	OFF	DEF	тот	AVG	PF	Α	TO I	BLK	STL	PTS	AVG
Longwood	11/09/2021		10:07	0-1	.000	0-0	.000	0-0	.000	0	1	1	1.0	2	1	0	0	0	0	0.0
Kansas City	11/12/2021		05:28	0-0	.000	0-0	.000	0-0	.000	0	1	1	1.0	1	0	0	1	0	0	0.0
Alabama St.	11/18/2021		08:30	0-0	.000	0-0	.000	2-2	1.000	0	5	5	2.3	0	0	1	0	0	2	0.7
Western Mich.	11/22/2021		13:29	3-5	.600	0-0	.000	2-2	1.000	2	2	4	2.8	1	0	1	0	0	8	2.5
Portland St.	11/26/2021		02:11	0-0	.000	0-0	.000	0-0	.000	0	0	0	2.2	0	0	0	0	0	0	2.0
at Purdue	12/03/2021		02:50	0-0	.000	0-0	.000	0-0	.000	0	1	1	2.0	2	0	1	0	0	0	1.7
vs Utah St.	12/18/2021		02:09	0-0	.000	0-0	.000	0-0	.000	0	0	0	1.7	0	0	0	0	0	0	1.4
Southeastern La.	12/21/2021		04:39	1-1	1.000	0-0	.000	0-0	.000	2	0	2	1.8	1	1	0	0	0	2	1.5
Western III.	12/29/2021		02:15	0-0	.000	0-0	.000	0-0	.000	0	0	0	1.6	0	0	0	1	0	0	1.3
at Wisconsin	01/06/2022		05:58	1-1	1.000	0-0	.000	0-0	.000	0	1	1	1.5	1	0	0	0	0	2	1.4
Indiana	01/13/2022		01:08	0-0	.000	0-0	.000	0-0	.000	0	0	0	1.4	2	0	1	0	0	0	1.3
at Maryland	02/10/2022		03:46	0-0	.000	0-0	.000	0-0	.000	0	0	0	1.3	1	0	0	0	0	0	1.2
Nebraska	02/13/2022		02:00	0-0	.000	0-0	.000	0-0	.000	0	0	0	1.2	0	0	0	0	0	0	1.1
Michigan St.	02/22/2022		02:08	0-1	.000	0-0	.000	0-0	.000	0	0	0	1.1	0	0	0	0	0	0	1.0
Northwestern	02/28/2022		02:48	0-0	.000	0-0	.000	0-0	.000	0	0	0	1.0	0	0	0	0	0	0	0.9
vs Northwestern	03/10/2022		07:30	1-2	.500	0-1	.000	0-0	.000	0	0	0	0.9	0	0	0	3	0	2	1.0
Totals		0	76:56	6-11	.545	0-1	.000	4-4	1.000	4	11	15	0.9	11	2	4	5	0	16	1.0

CAREER STATISTICS

PCT 3-PT YEAR G/GS FG-A PCT FT-A PCT REB AVG PF-FO AST TO BLK STL PTS AVG 11-0 15/0 6-11 .545 0-1 .000 4-4 1.000 15 0.9 2 4 5 0 16 1.0



GAME 35: IOWA AT BIG TEN TOURNAMENT CHAMPIONSHIP



SEASON HIGHS

KEEGAN MURRAY

#15 • Forward 6-8 • 225 • Sophomore Cedar Rapids, Iowa Prairie HS

POINTS	35, 2x, last vs. Maryland (1/3/22)
FGM	14 vs. Maryland (1/3/22)
FGA	23 vs. Michigan (2/17/22)
3-PT FGM	8 vs. Indiana (3/12/22)
3-PT FGA	10 vs. Indiana (3/12/22)
ETA 4	0 11.0.0

3-PT FGA	10 vs. Indiana (3/12/22)
FTM	9 vs. N.C. CENTRAL (11/16/21)
FTA	10, 2x, last at Penn State (1/31/22)
REB	21 vs. N.C. Central (11/16/21)
AST	4 vs. Alabama State (11/18/21)
STL	3, 5x, last vs. Nebraska (2/13/22)
BLK	5 vs. Longwood (11/9/21)

CAREER HIGHS

POINTS	35, 2x, last vs. Maryland (1/3/22)
FGM	14 vs. Maryland (1/3/22)
FGA	23 vs. Michigan (2/17/22)
3-PT FGM	8 vs. Indiana (3/12/22)
3-PT FGA	10 vs. Indiana (3/12/22)
FTM	9 vs. N.C. CENTRAL (11/16/21)
FTA	. 10, 2x, last at Penn State (1/31/22)
REB	21 vs. N.C. CENTRAL (11/16/21)
AST	4 vs. Alabama State (11/18/21)
STL	3, 6x, last vs. Nebraska (2/13/22)
BLK	5 vs. Longwood (11/9/21)
MIN	39, 4x, last vs. Indiana (3/12/22)

	Total 3-Pointers				Free throws Rebounds															
Opponent	Date	GS	MIN	FG-FGA	PCT	3FG-3FGA	PCT	FT-FTA	PCT	OFF	DEF	тот	AVG	PF	Α	то	BLK	STL	PTS	AVG
Longwood	11/09/2021	*	17:29	8-10	.800	3-4	.750	5-5	1.000	2	5	7	7.0	3	1	0	5	0	24	24.0
Kansas City	11/12/2021	*	22:53	9-15	.600	1-3	.333	6-6	1.000	0	4	4	5.5	2	1	2	1	3	25	24.5
N.C. Central	11/16/2021	*	37:17	9-19	.474	0-4	.000	9-10	.900	9	12	21	10.7	2	2	2	4	0	27	25.3
Alabama St.	11/18/2021	*	21:47	10-16	.625	2-5	.400	4-5	.800	2	4	6	9.5	1	4	2	1	1	26	25.5
Western Mich.	11/22/2021	*	21:21	10-14	.714	2-4	.500	7-9	.778	3	3	6	8.8	0	0	0	3	2	29	26.2
Portland St.	11/26/2021	*	27:02	10-16	.625	1-5	.200	2-2	1.000	3	6	9	8.8	1	0	0	1	2	23	25.7
at Virginia	11/29/2021	*	35:49	7-13	.538	1-4	.250	3-5	.600	2	7	9	8.9	1	3	2	1	0	18	24.6
Illinois	12/06/2021	*	29:46	7-15	.467	1-4	.250	4-7	.571	1	1	2	8.0	1	0	1	2	3	19	23.9
at Iowa St.	12/09/2021	*	37:25	4-17	.235	1-6	.167	0-0	.000	6	1	7	7.9	3	1	1	2	3	9	22.2
vs Utah St.	12/18/2021	*	29:14	13-17	.765	2-5	.400	7-8	.875	3	4	7	7.8	1	1	1	1	2	35	23.5
Southeastern La.	12/21/2021	*	24:17	8-13	.615	1-5	.200	3-3	1.000	3	7	10	8.0	2	1	1	0	0	20	23.2
Western III.	12/29/2021	*	34:51	13-20	.650	1-4	.250	2-3	.667	2	8	10	8.2	1	3	1	3	3	29	23.7
Maryland	01/03/2022	*	38:06	14-21	.667	5-6	.833	2-3	.667	4	4	8	8.2	1	1	1	3	1	35	24.5
at Wisconsin	01/06/2022	*	35:17	10-16	.625	2-4	.500	5-9	.556	1	4	5	7.9	0	0	3	3	1	27	24.7
Indiana	01/13/2022	*	22:18	5-9	.556	1-3	.333	1-2	.500	3	6	9	8.0	4	0	1	2	1	12	23.9
at Minnesota	01/16/2022	*	36:04	11-17	.647	1-3	.333	2-3	.667	4	6	10	8.1	2	0	0	2	2	25	23.9
at Rutgers	01/19/2022	*	35:22	5-14	.357	2-6	.333	1-2	.500	3	10	13	8.4	4	1	2	2	1	13	23.3
Penn St.	01/22/2022	*	39:44	4-12	.333	1-7	.143	6-8	.750	2	6	8	8.4	1	2	1	3	1	15	22.8
Purdue	01/27/2022	*	28:41	4-11	.364	2-5	.400	4-4	1.000	2	7	9	8.4	3	1	1	1	1	14	22.4
at Penn St.	01/31/2022	*	30:42	6-18	.333	2-7	.286	7-10	.700	4	2	6	8.3	4	0	1	1	1	21	22.3
Minnesota	02/06/2022	*	39:15	9-18	.500	2-4	.500	4-7	.571	2	13	15	8.6	1	3	1	2	1	24	22.4
at Maryland	02/10/2022	*	29:37	12-14	.857	2-3	.667	4-7	.571	1	6	7	8.5	1	1	2	2	0	30	22.7
Nebraska	02/13/2022	*	28:49	15-21	.714	3-4	.750	4-5	.800	3	3	6	8.4	0	0	0	2	3	37	23.3
Michigan	02/17/2022	*	31:42	9-23	.391	1-4	.250	4-9	.444	5	2	7	8.4	2	1	3	4	1	23	23.3
at Ohio St.	02/19/2022	*	36:03	10-17	.588	2-5	.400	2-3	.667	3	2	5	8.2	3	2	0	1	0	24	23.4
Michigan St.	02/22/2022	*	30:08	10-15	.667	2-5	.400	6-7	.857	2	3	5	8.1	3	2	0	1	2	28	23.5
at Nebraska	02/25/2022	*	36:07	6-13	.462	0-3	.000	3-7	.429	4	7	11	8.2	2	2	0	1	0	15	23.2
Northwestern	02/28/2022	*	31:11	9-16	.563	2-4	.500	6-8	.750	4	14	18	8.6	3	3	1	2	2	26	23.3
at Michigan	03/03/2022	*	36:25	7-9	.778	4-4	1.000	5-6	.833	0	7	7	8.5	2	3	1	3	1	23	23.3
at Illinois	03/06/2022	*	38:46	7-22	.318	2-7	.286	6-8	.750	1	10	11	8.6	2	1	1	4	0	22	23.3
vs Northwestern	03/10/2022	*	20:41	11-16	.688	3-3	1.000	1-1	1.000	3	5	8	8.6	1	2	0	0	1	26	23.4
vs Rutgers	03/11/2022	*	35:38	10-19	.526	0-5	.000	6-6	1.000	4	4	8	8.6	1	2	0	1	1	26	23.4
vs Indiana	03/12/2022	*	39:01	11-17	.647	8-10	.800	2-3	.667	3	6	9	8.6	3	3	3	2	2	32	23.7
Totals		33	1038:48	293-523	.560	63-155	.406	133-181	.735	94	189	283	8.6	61	47	35	66	42	782	23.7

CAREER STATISTICS

YEAR	G/GS	FG-A	PCT	3-PT	PCT	FT-A	PCT	REB	AVG	PF-FO	AST	то	BLK	STL	PTS	AVG
Fresh.	31/4	84-166	.506	16-54	.296	40-53	.755	158	5.1	58-1	17	20	39	26	224	7.2
Soph.	33/33	293-523	.560	63-155	.406	133-181	.735	283	8.6	61-0	47	35	66	42	782	23.7
TOTALS	64/37	377-689	.547	79-209	.378	173-234	.739	441	6.9	119-1	64	55	105	68	1,006	15.7



KRIS MURRAY

#24 • Forward 6-8 • 225 • Sophomore Cedar Rapids, Iowa Prairie HS

	E		•	п	•	ш	•	ч	в	
7		н	-	ш	м	м		л	1	1

POINTS	29 vs. Indiana (1/13/22)
FGM	12 vs. Indiana (1/13/22)
FGA	18 vs. Indiana (1/13/22)
3-PT FGM	3, 4x, last vs. Michigan State (2/22/22)
3-PT FGA	6 vs. Purdue (1/27/22)
FTM	9 vs. Purdue (1/27/22)
FTA	9 vs. Purdue (1/27/22)
REB	11 vs. Indiana (1/13/22)
AST	3 AT PENN STATE (1/31/22)
STL	3 vs. Indiana (1/13/22)
BLK	3 vs. Indiana (1/13/22)
MIN	29 vs. Indiana (1/13/22)

CAREER HIGHS

POINTS	29 vs. Indiana (1/13/22)
FGM	12 vs. Indiana (1/13/22)
FGA	18 vs. Indiana (1/13/22)
3-PT FGM	3, 4x, last vs. Michigan State (2/22/22)
3-PT FGA	6 vs. Purdue (1/27/22)
FTM	9 vs. Purdue (1/27/22)
FTA	9 vs. Purdue (1/27/22)
REB	11 vs. Indiana (1/13/22)
AST	3 AT PENN STATE (1/31/22)
STL	3 vs. Indiana (1/13/22)
BLK	3 vs. Indiana (1/13/22)
MIN	29 vs. Indiana (1/13/22)

				Tota	I	3-Point	ers	Free tl	nrows		Rebo	unds	;							
Opponent	Date	GS	MIN	FG-FGA	PCT	3FG-3FGA	PCT	FT-FTA	PCT	OFF	DEF	тот	AVG	PF	Α	то	BLK	STL	PTS	AVG
Longwood	11/09/2021		17:23	7-9	.778	2-4	.500	0-1	.000	2	5	7	7.0	2	1	1	2	1	16	16.0
Kansas City	11/12/2021		12:29	3-7	.429	0-0	.000	0-2	.000	2	3	5	6.0	1	1	0	1	0	6	11.0
Alabama St.	11/18/2021		17:24	6-10	.600	3-5	.600	2-3	.667	6	2	8	6.7	2	2	1	0	0	17	13.0
Western Mich.	11/22/2021		22:57	3-6	.500	2-3	.667	4-4	1.000	1	7	8	7.0	1	0	0	1	2	12	12.8
Portland St.	11/26/2021		19:45	5-9	.556	2-2	1.000	1-2	.500	3	3	6	6.8	1	2	0	1	1	13	12.8
at Virginia	11/29/2021		17:00	2-7	.286	2-4	.500	0-0	.000	1	1	2	6.0	1	0	1	0	0	6	11.7
at Purdue	12/03/2021	*	25:51	5-10	.500	2-4	.500	0-0	.000	0	4	4	5.7	4	0	1	0	1	12	11.7
Illinois	12/06/2021		16:54	3-8	.375	0-3	.000	2-2	1.000	2	3	5	5.6	2	2	0	0	0	8	11.3
at Iowa St.	12/09/2021		15:55	2-6	.333	0-3	.000	0-0	.000	3	3	6	5.7	3	1	1	2	2	4	10.4
vs Utah St.	12/18/2021		19:11	6-8	.750	3-4	.750	2-4	.500	2	2	4	5.5	3	2	0	1	2	17	11.1
Southeastern La.	12/21/2021		10:15	0-3	.000	0-2	.000	1-2	.500	1	0	1	5.1	1	1	0	1	0	1	10.2
Western III.	12/29/2021		13:03	3-7	.429	0-0	.000	0-0	.000	3	1	4	5.0	3	0	2	2	0	6	9.8
Maryland	01/03/2022		09:33	0-2	.000	0-2	.000	1-2	.500	0	1	1	4.7	1	1	1	1	0	1	9.2
at Wisconsin	01/06/2022		20:41	5-10	.500	2-5	.400	0-0	.000	0	3	3	4.6	3	2	1	2	2	12	9.4
Indiana	01/13/2022		29:16	12-18	.667	2-5	.400	3-4	.750	6	5	11	5.0	2	2	1	3	3	29	10.7
at Minnesota	01/16/2022		11:19	2-4	.500	0-2	.000	1-3	.333	1	1	2	4.8	2	1	1	1	0	5	10.3
at Rutgers	01/19/2022		10:48	0-5	.000	0-3	.000	0-0	.000	0	0	0	4.5	2	0	0	2	0	0	9.7
Penn St.	01/22/2022		20:18	3-5	.600	3-5	.600	4-6	.667	2	2	4	4.5	2	2	1	0	2	13	9.9
Purdue	01/27/2022		24:16	6-15	.400	2-6	.333	9-9	1.000	3	2	5	4.5	5	0	1	0	1	23	10.6
at Penn St.	01/31/2022		25:29	3-7	.429	1-3	.333	1-3	.333	1	3	4	4.5	4	3	3	1	0	8	10.5
Minnesota	02/06/2022		14:41	1-5	.200	1-2	.500	0-0	.000	1	1	2	4.4	3	2	0	2	0	3	10.1
at Maryland	02/10/2022		13:01	2-3	.667	1-2	.500	3-4	.750	2	3	5	4.4	1	1	0	1	2	8	10.0
Nebraska	02/13/2022		19:32	5-7	.714	1-2	.500	1-1	1.000	1	6	7	4.5	4	1	0	2	0	12	10.1
Michigan	02/17/2022		13:51	3-7	.429	1-3	.333	1-2	.500	0	1	1	4.4	5	0	0	0	1	8	10.0
at Ohio St.	02/19/2022		26:52	4-13	.308	1-5	.200	2-2	1.000	3	5	8	4.5	1	2	1	1	2	11	10.0
Michigan St.	02/22/2022		16:38	4-8	.500	3-5	.600	0-0	.000	0	3	3	4.5	2	0	1	0	0	11	10.1
at Nebraska	02/25/2022		19:31	5-10	.500	1-4	.250	1-2	.500	1	6	7	4.6	4	2	0	1	0	12	10.1
Northwestern	02/28/2022		09:42	1-3	.333	1-2	.500	0-0	.000	0	2	2	4.5	4	0	2	0	0	3	9.9
at Michigan	03/03/2022		26:16	9-11	.818	1-2	.500	0-0	.000	3	3	6	4.5	3	1	2	1	2	19	10.2
at Illinois	03/06/2022		19:10	5-10	.500	2-5	.400	1-7	.143	2	2	4	4.5	3	0	1	0	1	13	10.3
vs Northwestern	03/10/2022		18:21	2-3	.667	1-1	1.000	1-1	1.000	0	1	1	4.4	1	0	1	0	0	6	10.2
vs Rutgers	03/11/2022		18:23	2-6	.333	1-3	.333	4-4	1.000	1	4	5	4.4	2	0	1	2	0	9	10.1
vs Indiana	03/12/2022		22:04	2-6	.333	1-3	.333	0-0	.000	0	1	1	4.3	3	2	1	0	1	5	10.0
Totals		1	597:49	121-248	.488	42-104	.404	45-70	.643	53	89	142	4.3	81	34	26	31	26	329	10.0

CAREER STATISTICS

)	YEAR	G/GS	FG-A	PCT	3-PT	PCT	FT-A	PCT	REB	AVG	PF-FO	AST	то	BLK	STL	PTS	AVG
)	Fresh.	13/0	3-13	.231	0-5	.000	2-2	1.000	8	0.6	3-0	1	2	1	1	8	0.6
)	Soph.	33/1	121-248	.488	42-104	.404	45-70	.643	142	4.3	81-2	34	26	31	26	329	10.0
)	TOTALS	46/1	124-261	.475	42-109	.385	47-72	.653	150	3.3	84-2	35	28	32	27	337	7.3







JOSH OGUNDELE

#23 • Center **6-11 • 265 • Sophomore** London, England Worcester Academy (MA)

SEASON H	IIGHS
POINTS	7 AT PURDUE (12/3/21)
FGM	3 AT PURDUE (12/3/21)
FGA	5 vs. Northwestern (3/10/22)
3-PT FGM	
3-PT FGA	
FTM	
FTA	3, 2x, last at Purdue (12/3/21)
REB	5, 2x, last vs. Northwestern (3/10/22)
AST	
STL	2 vs. Portland State (11/26/21)
BLK	2 vs. Illinois (12/6/21)
NAINI	16 AT DURDUE (12/2/21)

				Total		3-Pointers		Free ti	irows		Rebo	unds	;							
Opponent	Date	GS	MIN	FG-FGA	PCT	3FG-3FGA	PCT	FT-FTA	PCT	OFF	DEF	тот	AVG	PF	Α	то і	BLK	STL	PTS	AVG
Kansas City	11/12/2021		05:28	1-2	.500	0-0	.000	0-0	.000	0	3	3	3.0	0	0	0	1	0	2	2.0
N.C. Central	11/16/2021		00:51	0-0	.000	0-0	.000	0-0	.000	0	1	1	2.0	2	0	0	0	0	0	1.0
Alabama St.	11/18/2021		07:57	0-0	.000	0-0	.000	0-0	.000	1	1	2	2.0	0	0	2	0	0	0	0.7
Portland St.	11/26/2021		04:01	0-1	.000	0-0	.000	1-3	.333	1	1	2	2.0	0	0	0	0	2	1	0.8
at Purdue	12/03/2021		16:20	3-4	.750	0-0	.000	1-3	.333	1	4	5	2.6	3	0	1	0	0	7	2.0
Illinois	12/06/2021		01:54	0-0	.000	0-0	.000	0-0	.000	0	0	0	2.2	0	0	0	2	0	0	1.7
at Iowa St.	12/09/2021		02:12	0-0	.000	0-0	.000	0-0	.000	0	0	0	1.9	1	0	0	1	0	0	1.4
vs Utah St.	12/18/2021		02:24	1-1	1.000	0-0	.000	0-0	.000	0	0	0	1.6	0	0	0	0	0	2	1.5
Southeastern La.	12/21/2021		00:53	0-0	.000	0-0	.000	0-0	.000	0	0	0	1.4	0	0	1	0	0	0	1.3
at Wisconsin	01/06/2022		04:20	1-2	.500	0-0	.000	1-1	1.000	1	0	1	1.4	1	0	0	1	0	3	1.5
Indiana	01/13/2022		07:26	0-2	.000	0-0	.000	0-0	.000	0	0	0	1.3	3	0	0	0	0	0	1.4
Purdue	01/27/2022		04:30	1-1	1.000	0-0	.000	0-0	.000	0	1	1	1.3	2	0	0	0	0	2	1.4
at Maryland	02/10/2022		03:46	1-1	1.000	0-0	.000	0-0	.000	0	1	1	1.2	2	0	1	0	0	2	1.5
Nebraska	02/13/2022		03:23	1-2	.500	0-0	.000	0-0	.000	0	0	0	1.1	0	0	0	0	0	2	1.5
Michigan	02/17/2022		04:21	0-0	.000	0-0	.000	0-0	.000	0	1	1	1.1	0	0	0	0	0	0	1.4
Michigan St.	02/22/2022		03:35	0-0	.000	0-0	.000	0-0	.000	0	1	1	1.1	1	0	0	0	1	0	1.3
Northwestern	02/28/2022		03:53	0-0	.000	0-0	.000	0-0	.000	1	0	1	1.1	0	0	1	0	0	0	1.2
vs Northwestern	03/10/2022		10:35	2-5	.400	0-0	.000	0-2	.000	3	2	5	1.3	3	0	3	0	0	4	1.4
Totals		0	87:49	11-21	.524	0-0	.000	3-9	.333	8	16	24	1.3	18	0	9	5	3	25	1.4

CAREER HI	GKS
POINTS	7 AT PURDUE (12/3/21)
FGM	3 AT PURDUE (12/3/21)
FGA	5 vs. Northwestern (3/10/22)
3-PT FGM	
3-PT FGA	
FTM	1, 4x, last at Purdue (12/3/21)
FTA	3, 2x, last at Purdue (12/3/21)
REB	5, 2x, last vs. Northwestern (3/10/22)
AST	
STL	2 vs. Portland State (11/26/21)
BLK	2 vs. Illinois (12/6/21)
MIN	16 AT PURDUE (12/3/21)

CARE	CAREER STATISTICS															
YEAR	G/GS	FG-A	PCT	3-PT	PCT	FT-A	PCT	REB	AVG	PF-FO	AST	то	BLK	STL	PTS	AVG
Fresh.	8/0	3-6	.500	0-0	.000	1-4	.250	8	1.0	5-0	0	0	0	0	7	0.9
Soph.	18/0	11-21	.524	0-0	.000	3-9	.333	24	1.3	18-0	0	9	5	3	25	1.4
TOTALS	26/0	14-27	.519	0-0	.000	4-13	.308	32	1.2	23-0	0	9	5	3	32	1.2



TONY PERKINS

#11 • Guard 6-4 • 210 • Sophomore Indianapolis, Ind. Lawrence North

SEASON	N HIGHS
POINTS	20 AT NEBRASKA (2/25/22)
FGM	8 at Nebraska (2/25/22)
FGA	13 AT ILLINOIS (3/6/22)
3-PT FGM	
3-PT FGA	4 vs. Utah State (12/18/21)
FTM	4, 2x, last vs. Western Michigan (11/22/21)
	7 AT ILLINOIS (3/6/22)
REB	12 AT ILLINOIS (3/6/22)
AST	6 vs. Northwestern (3/10/22)
STL	5 vs. Northwestern (2/28/22)
BLK	1, 3x, last at Nebraska (2/25/22)
MIN	

CAREE	R HIGHS
POINTS	20 at Nebraska (2/25/22)
FGM	8 at Nebraska (2/25/22)
FGA	
3-PT FGM	2, 4x, last at Illinois (3/6/22)
3-PT FGA	4 vs. Utah State (12/18/21)
FTM	4, 2x, last vs. Western Michigan (11/22/21)
FTA	7 AT ILLINOIS (3/6/22)
REB	12 AT ILLINOIS (3/6/22)
AST	6 vs. Northwestern (3/10/22)
STL	5 vs. Northwestern (2/28/22)
BLK	1, 4x, last at Nebraska (2/25/22)
MIN	34 AT ILLINOIS (3/6/22)

				Tota	al	3-Point	ers	Free th	irows	1	Rebo	unds	5							
Opponent	Date	GS	MIN	FG-FGA	PCT	3FG-3FGA	PCT	FT-FTA	PCT	OFF	DEF	тот	AVG	PF	Α	то	BLK	STL	PTS	AVG
Longwood	11/09/2021		19:04	1-7	.143	0-2	.000	4-4	1.000	1	4	5	5.0	3	2	2	1	0	6	6.0
Kansas City	11/12/2021		14:00	1-3	.333	0-0	.000	3-3	1.000	1	2	3	4.0	2	0	2	0	3	5	5.5
N.C. Central	11/16/2021		19:52	4-7	.571	2-2	1.000	3-4	.750	1	1	2	3.3	1	1	0	0	3	13	8.0
Alabama St.	11/18/2021		15:53	2-6	.333	1-3	.333	0-0	.000	1	1	2	3.0	0	3	0	0	0	5	7.3
Western Mich.	11/22/2021		16:51	5-6	.833	1-1	1.000	4-4	1.000	0	0	0	2.4	2	1	0	0	2	15	8.8
Portland St.	11/26/2021		13:13	4-6	.667	0-0	.000	2-2	1.000	1	1	2	2.3	2	0	2	0	0	10	9.0
at Virginia	11/29/2021		09:18	2-3	.667	0-0	.000	0-0	.000	0	1	1	2.1	1	0	1	0	1	4	8.3
at Purdue	12/03/2021		22:41	5-11	.455	1-2	.500	3-3	1.000	1	1	2	2.1	2	1	2	0	2	14	9.0
Illinois	12/06/2021		23:52	6-8	.750	2-3	.667	2-3	.667	0	0	0	1.9	3	0	0	0	1	16	9.8
at Iowa St.	12/09/2021		25:42	3-10	.300	0-3	.000	3-3	1.000	1	0	1	1.8	3	1	0	0	1	9	9.7
vs Utah St.	12/18/2021		18:23	0-5	.000	0-4	.000	2-2	1.000	0	3	3	1.9	2	4	0	1	2	2	9.0
Southeastern La.	12/21/2021		19:27	3-8	.375	1-3	.333	1-2	.500	1	0	1	1.8	1	1	1	0	1	8	8.9
Western III.	12/29/2021		21:21	2-4	.500	0-0	.000	0-0	.000	0	3	3	1.9	1	2	1	0	0	4	8.5
Maryland	01/03/2022		13:37	2-6	.333	0-2	.000	2-2	1.000	0	2	2	1.9	3	2	1	0	1	6	8.4
at Wisconsin	01/06/2022		10:58	0-4	.000	0-1	.000	0-0	.000	1	0	1	1.9	2	1	0	0	0	0	7.8
Indiana	01/13/2022		11:18	3-5	.600	0-0	.000	2-2	1.000	0	1	1	1.8	1	1	3	0	1	8	7.8
at Minnesota	01/16/2022		12:14	2-3	.667	0-0	.000	1-1	1.000	0	2	2	1.8	1	1	1	0	0	5	7.6
at Rutgers	01/19/2022		09:30	0-2	.000	0-1	.000	0-0	.000	0	0	0	1.7	1	0	1	0	1	0	7.2
Penn St.	01/22/2022		14:36	2-7	.286	0-3	.000	0-0	.000	3	1	4	1.8	3	0	0	0	0	4	7.1
Purdue	01/27/2022		15:47	1-5	.200	0-1	.000	0-0	.000	1	1	2	1.9	3	1	0	0	0	2	6.8
at Penn St.	01/31/2022		16:10	2-4	.500	0-0	.000	0-0	.000	1	1	2	1.9	1	1	1	0	1	4	6.7
Minnesota	02/06/2022	*	18:22	1-4	.250	0-1	.000	0-0	.000	0	0	0	1.8	0	1	3	0	0	2	6.5
at Maryland	02/10/2022	*	15:51	2-4	.500	0-0	.000	1-2	.500	1	3	4	1.9	0	3	1	0	1	5	6.4
Nebraska	02/13/2022	*	10:45	2-3	.667	0-1	.000	0-0	.000	0	0	0	1.8	2	0	0	0	0	4	6.3
Michigan	02/17/2022	*	15:08	2-4	.500	0-0	.000	0-0	.000	0	2	2	1.8	1	5	0	0	0	4	6.2
at Ohio St.	02/19/2022	*	09:41	2-6	.333	0-0	.000	0-0	.000	1	2	3	1.8	2	0	0	0	0	4	6.1
Michigan St.	02/22/2022	*	17:22	1-5	.200	0-1	.000	3-3	1.000	1	1	2	1.9	0	2	1	0	1	5	6.1
at Nebraska	02/25/2022	*	26:12	8-10	.800	2-2	1.000	2-2	1.000	2	3	5	2.0	1	0	0	1	0	20	6.6
Northwestern	02/28/2022	*	21:34	3-7	.429	0-1	.000	0-1	.000	1	3	4	2.0	3	0	0	0	5	6	6.6
at Michigan	03/03/2022	*	26:31	5-10	.500	1-1	1.000	2-2	1.000	2	2	4	2.1	1	1	1	0	2	13	6.8
at Illinois	03/06/2022	*	34:07	6-13	.462	2-3	.667	3-7	.429	4	8	12	2.4	2	5	1	0	1	17	7.1
vs Northwestern	03/10/2022	*	17:56	2-6	.333	2-2	1.000	0-0	.000	2	2	4	2.5	1	6	0	0	1	6	7.1
vs Rutgers	03/11/2022	*	25:27	6-9	.667	2-3	.667	2-2	1.000	0	1	1	2.4	1	3	2	0	0	16	7.3
vs Indiana	03/12/2022	*	26:09	3-8	.375	0-3	.000	2-3	.667	1	2	3	2.4	3	5	3	0	0	8	7.4
Totals		13	608:52	93-209	.445	17-49	.347	47-57	.825	29	54	83	2.4	55	54	30	3	31	250	7.4

YEAR	G/GS	FG-A	PCT	3-PT	PCT	FT-A	PCT	REB	AVG	PF-FO	AST	то	BLK	STL	PTS	AVG
Fresh.	24/0	15-33	.455	1-3	.333	7-15	.467	31	1.3	21-0	16	3	1	5	38	1.6
Soph.	34/13	93-209	.445	17-49	.347	47-57	.825	83	2.4	55-0	54	30	3	31	250	7.4
TOTALS	58/13	108-242	.446	18-52	.346	54-72	.750	114	2.0	76-0	70	33	4	36	288	5.0



GAME 35: IOWA AT BIG TEN TOURNAMENT CHAMPIONSHIP



FILIP REBRACA

#0 • Forward 6-9 • 230 • Senior Sombor, Serbia Univ. of North Dakota

POINTS	13 vs. Maryland (1/3/22)
FGM	6 , 2x, last at Minnesota (1/16/22)
FGA	10 AT RUTGERS (1/19/22)
3-PT FGM	1 vs. Alabama State (11/18/21)
3-PT FGA	1, 6x, last vs. Nebraska (2/13/22)
FTM	.4, 2x, last vs. Michigan State (2/22/22)
FTA	7 vs. N.C. Central (11/16/21)
REB	13 vs. Kansas City (11/12/21)
AST	4 vs. Northwestern (3/10/22)
STL	3 AT MINNESOTA (1/16/22)
BLK	. 2, 6x, Last vs. Northwestern (3/10/22)
MIN	34 AT RUTGERS (1/19/22)

CAREER HIGHS

GANDEN IIIGIE	
POINTS	26 vs. South Dakota, 12/10/20
FGM	11 AT ORAL ROBERTS, 1/8/21
FGA	21 ат Омана, 2/26/20
3-PT FGM	2, 8x, last vs. Omaha, 2/20/21
3-PT FGA	5 AT SOUTH DAKOTA STATE, 2/9/19
FTM	11 vs. Western Illinois, 1/29/21
FTA	12 vs. Western Illinois, 1/29/21
REB	16 AT DENVER, 1/2/20
AST5, 2x, LA	ST AT FLORIDA GULF COAST, 11/29/19
STL	4 AT ORAL ROBERTS, 1/9/21
BLK	8 AT MILWAUKEE, 11/19/19
MIN	11 vs. North Dakota State, 1/16/21

				Tot	al	3-Point	ers	Free ti	hrows		Rebo	unds	;							
Opponent	Date	GS	MIN	FG-FGA	PCT	3FG-3FGA	PCT	FT-FTA	PCT	OFF	DEF	тот	AVG	PF	Α	то	BLK	STL	PTS	AVG
Longwood	11/09/2021	*	16:09	1-3	.333	0-0	.000	0-0	.000	0	5	5	5.0	1	1	1	0	0	2	2.0
Kansas City	11/12/2021	*	22:48	4-5	.800	0-0	.000	1-2	.500	3	10	13	9.0	1	1	0	1	1	9	5.5
N.C. Central	11/16/2021	*	23:47	2-2	1.000	0-0	.000	4-7	.571	4	2	6	8.0	4	0	1	0	0	8	6.3
Alabama St.	11/18/2021	*	17:26	2-2	1.000	1-1	1.000	0-0	.000	2	6	8	8.0	1	1	0	1	0	5	6.0
Western Mich.	11/22/2021	*	17:39	2-5	.400	0-1	.000	2-2	1.000	2	3	5	7.4	1	0	1	1	0	6	6.0
Portland St.	11/26/2021	*	17:28	2-5	.400	0-0	.000	1-2	.500	2	7	9	7.7	1	0	3	2	1	5	5.8
at Virginia	11/29/2021	*	28:21	4-4	1.000	0-0	.000	0-3	.000	2	1	3	7.0	2	0	0	0	0	8	6.1
at Purdue	12/03/2021	*	20:04	1-2	.500	0-0	.000	1-2	.500	0	1	1	6.3	5	0	0	0	0	3	5.8
Illinois	12/06/2021	*	21:12	1-4	.250	0-1	.000	1-2	.500	2	6	8	6.4	4	2	1	0	0	3	5.4
at Iowa St.	12/09/2021	*	21:10	2-3	.667	0-0	.000	3-4	.750	1	3	4	6.2	3	1	2	0	0	7	5.6
vs Utah St.	12/18/2021	*	21:12	3-5	.600	0-0	.000	1-2	.500	1	3	4	6.0	3	0	1	1	0	7	5.7
Southeastern La.	12/21/2021	*	19:10	2-7	.286	0-0	.000	1-2	.500	1	8	9	6.3	2	2	2	2	0	5	5.7
Western III.	12/29/2021	*	16:30	2-3	.667	0-0	.000	1-2	.500	0	4	4	6.1	0	0	1	0	0	5	5.6
Maryland	01/03/2022	*	29:22	6-8	.750	0-1	.000	1-3	.333	2	6	8	6.2	3	1	0	0	0	13	6.1
at Wisconsin	01/06/2022	*	11:36	1-2	.500	0-0	.000	0-0	.000	0	1	1	5.9	2	0	0	0	0	2	5.9
Indiana	01/13/2022	*	19:52	2-3	.667	0-0	.000	0-0	.000	1	3	4	5.8	4	1	0	2	0	4	5.8
at Minnesota	01/16/2022	*	32:21	6-11	.545	0-1	.000	0-0	.000	6	6	12	6.1	2	1	1	2	3	12	6.1
at Rutgers	01/19/2022	*	33:40	4-10	.400	0-0	.000	0-1	.000	4	6	10	6.3	3	0	1	0	2	8	6.2
Penn St.	01/22/2022	*	19:58	4-5	.800	0-0	.000	0-0	.000	0	5	5	6.3	2	0	1	0	0	8	6.3
Purdue	01/27/2022	*	11:02	1-2	.500	0-0	.000	0-0	.000	1	0	1	6.0	1	0	0	1	0	2	6.1
at Penn St.	01/31/2022	*	31:60	4-5	.800	0-0	.000	3-3	1.000	3	3	6	6.0	3	0	1	1	1	11	6.3
Minnesota	02/06/2022	*	25:30	2-3	.667	0-0	.000	0-0	.000	1	1	2	5.8	1	1	0	0	1	4	6.2
at Maryland	02/10/2022	*	21:30	2-3	.667	0-0	.000	2-2	1.000	3	4	7	5.9	2	1	2	0	1	6	6.2
Nebraska	02/13/2022	*	21:42	2-7	.286	0-1	.000	0-0	.000	0	6	6	5.9	1	1	1	0	1	4	6.1
Michigan	02/17/2022	*	23:57	5-9	.556	0-0	.000	2-3	.667	4	2	6	5.9	4	3	2	0	0	12	6.4
at Ohio St.	02/19/2022	*	16:00	2-3	.667	0-0	.000	1-2	.500	2	3	5	5.8	4	0	3	0	0	5	6.3
Michigan St.	02/22/2022	*	22:10	0-2	.000	0-0	.000	4-4	1.000	3	4	7	5.9	2	1	1	2	0	4	6.2
at Nebraska	02/25/2022	*	24:22	2-7	.286	0-0	.000	2-2	1.000	3	0	3	5.8	1	0	2	1	0	6	6.2
Northwestern	02/28/2022	*	18:11	0-4	.000	0-0	.000	1-2	.500	4	1	5	5.8	1	1	0	1	0	1	6.0
at Michigan	03/03/2022	*	17:19	2-6	.333	0-0	.000	0-0	.000	0	2	2	5.6	3	0	0	1	0	4	6.0
at Illinois	03/06/2022	*	22:04	3-5	.600	0-0	.000	0-0	.000	3	0	3	5.5	2	0	2	0	1	6	6.0
vs Northwestern	03/10/2022	*	22:53	5-5	1.000	0-0	.000	0-0	.000	3	6	9	5.7	3	4	1	2	0	10	6.1
vs Rutgers	03/11/2022	*	25:59	2-3	.667	0-0	.000	1-1	1.000	1	5	6	5.7	3	1	0	1	0	5	6.1
vs Indiana	03/12/2022	*	18:55	0-1	.000	0-0	.000	0-0	.000	1	3	4	5.6	1	0	0	0	0	0	5.9
Totals		34	733:19	83-154	.539	1-6	.167	33-53	.623	65	126	191	5.6	76	24	31	22	12	200	5.9

CAREER STATISTICS

YEAR	G/GS	FG-A	PCT	3-PT	PCT	FT-A	PCT	REB	AVG	PF-FO	AST	TO	BLK	STL	PTS	AVG
Fresh.	29/16	96-180	.533	10-28	.357	31-52	.596	172	5.9	75-1	18	43	26	15	233	8.0
Soph.	32/32	190-328	.579	1-9	.111	78-117	.667	285	8.9	79-0	51	75	33	18	459	14.3
Junior	26/26	174-344	.506	15-41	.366	74-122	.607	197	7.6	69-3	31	61	17	16	437	16.8
Senior	34/34	83-154	.539	1-6	.167	33-53	.623	191	5.6	76-1	24	31	22	12	200	5.9
TOTALS	121/108	543-1006	.540	27-84	.321	216-344	.628	845	7.0	299-5	124	210	98	61	1,329	11.0



PAYTON SANDFORT

#20 • Guard 6-7 • 215 • Freshman Waukee, Iowa Waukee HS

POINTS	21 vs. Alabama State (11/18/21)
FGM	7 vs. Alabama State (11/18/21)
FGA	15 vs. Alabama State (11/18/21)
3-PT FGM5,	2x, last vs. Western Michihgan (11/22/21)
3-PT FGA	12 vs. Alabama State (11/18/21)
FTM	
FTA	
REB	8 vs. Nebraska (2/13/22)
AST	
STL	1, 4x, last vs. Western Illinois (12/29/21)
BLK	
MIN	21 VS ALABAMA STATE (11/18/21)

CAREER HIGHS

POINTS	21 VS. ALABAMA STATE (11/18/21)	Northwe
FGM	7 vs. Alabama State (11/18/21)	at Illino
	15 vs. Alabama State (11/18/21)	vs Nortl
3-PT FGM5, 2>	x, last vs. Western Michingan (11/22/21)	vs India
3-PT FGA	12 vs. Alabama State (11/18/21)	Totals
FTM	2, 6x, last vs. Northwestern (2/28/22)	
FTA	2, 6x, last vs. Northwestern (2/28/22)	
REB	8 vs. Nebraska (2/13/22)	
AST	2, 5x, last vs. Indiana (3/11/22)	
STL	1, 4x, LAST VS. WESTERN ILLINOIS (12/29/21)	CAR
BLK		YEAR
MIN	21 vs. Alabama State (11/18/21)	Fresh.

				Total	al	3-Point	ers	Free t	hrows		Rebo	unds	5							
Opponent	Date	GS	MIN	FG-FGA	PCT	3FG-3FGA	PCT	FT-FTA	PCT	OFF	DEF	тот	AVG	PF	Α	то	BLK	STL	PTS	AVG
Longwood	11/09/2021		15:46	3-10	.300	2-7	.286	0-0	.000	1	1	2	2.0	1	2	0	0	0	8	8.0
Kansas City	11/12/2021		13:07	2-5	.400	0-3	.000	2-2	1.000	0	0	0	1.0	0	1	0	0	0	6	7.0
N.C. Central	11/16/2021		08:41	0-1	.000	0-1	.000	0-0	.000	0	1	1	1.0	0	1	0	0	0	0	4.7
Alabama St.	11/18/2021		20:45	7-15	.467	5-12	.417	2-2	1.000	1	1	2	1.3	2	2	0	0	0	21	8.8
Western Mich.	11/22/2021		16:15	6-10	.600	5-7	.714	2-2	1.000	1	2	3	1.6	0	0	0	1	1	19	10.8
Portland St.	11/26/2021		20:01	1-5	.200	0-4	.000	2-2	1.000	1	1	2	1.7	2	1	2	0	0	4	9.7
at Virginia	11/29/2021		03:01	0-1	.000	0-1	.000	0-0	.000	0	0	0	1.4	0	0	0	1	0	0	8.3
at Purdue	12/03/2021		07:19	0-2	.000	0-2	.000	1-2	.500	1	0	1	1.4	0	1	2	0	1	1	7.4
Illinois	12/06/2021		10:14	2-3	.667	1-2	.500	0-0	.000	1	0	1	1.3	0	0	0	1	0	5	7.1
at Iowa St.	12/09/2021		05:22	0-3	.000	0-2	.000	0-0	.000	0	0	0	1.2	0	0	1	0	0	0	6.4
vs Utah St.	12/18/2021		07:44	0-3	.000	0-1	.000	0-0	.000	1	2	3	1.4	4	1	0	0	0	0	5.8
Southeastern La.	12/21/2021		17:25	3-9	.333	2-7	.286	2-2	1.000	0	2	2	1.4	1	1	1	0	1	10	6.2
Western III.	12/29/2021		16:30	5-7	.714	3-3	1.000	0-0	.000	4	1	5	1.7	1	0	0	0	1	13	6.7
Maryland	01/03/2022		01:54	0-0	.000	0-0	.000	0-0	.000	0	0	0	1.6	0	0	0	0	0	0	6.2
at Wisconsin	01/06/2022		06:52	0-2	.000	0-1	.000	0-0	.000	1	0	1	1.5	1	2	1	0	0	0	5.8
Indiana	01/13/2022		01:08	0-0	.000	0-0	.000	0-0	.000	0	0	0	1.4	0	0	0	0	0	0	5.4
at Minnesota	01/16/2022		08:32	1-2	.500	0-1	.000	0-0	.000	0	1	1	1.4	2	2	0	0	0	2	5.2
at Rutgers	01/19/2022		03:08	0-1	.000	0-0	.000	0-0	.000	0	0	0	1.3	0	0	0	0	0	0	4.9
Purdue	01/27/2022		05:55	1-3	.333	1-1	1.000	0-0	.000	0	0	0	1.3	1	1	0	0	0	3	4.8
at Penn St.	01/31/2022		11:14	2-4	.500	1-3	.333	0-0	.000	0	1	1	1.3	1	0	0	0	0	5	4.9
Minnesota	02/06/2022		10:12	2-4	.500	1-3	.333	0-0	.000	0	3	3	1.3	1	1	0	1	0	5	4.9
at Maryland	02/10/2022		14:05	3-4	.750	3-3	1.000	0-0	.000	2	1	3	1.4	2	0	1	0	0	9	5.0
Nebraska	02/13/2022		16:53	5-8	.625	2-4	.500	0-0	.000	2	6	8	1.7	4	1	1	0	0	12	5.3
Michigan	02/17/2022		13:40	1-6	.167	0-4	.000	0-0	.000	1	2	3	1.8	0	0	1	0	0	2	5.2
at Ohio St.	02/19/2022		01:05	0-0	.000	0-0	.000	0-0	.000	0	0	0	1.7	0	0	1	0	0	0	5.0
Michigan St.	02/22/2022		12:40	2-6	.333	1-4	.250	0-0	.000	2	3	5	1.8	1	1	2	0	0	5	5.0
at Nebraska	02/25/2022		03:37	0-1	.000	0-0	.000	0-0	.000	0	1	1	1.8	0	0	0	0	0	0	4.8
Northwestern	02/28/2022		13:46	1-4	.250	0-3	.000	2-2	1.000	2	2	4	1.9	1	0	1	0	0	4	4.8
at Illinois	03/06/2022		15:13	3-3	1.000	1-1	1.000	0-0	.000	0	1	1	1.8	0	1	0	0	0	7	4.9
vs Northwestern	03/10/2022		15:16	5-9	.556	3-5	.600	0-0	.000	0	2	2	1.8	2	0	1	0	0	13	5.1
vs Rutgers	03/11/2022		08:39	0-3	.000	0-1	.000	2-2	1.000	0	5	5	1.9	0	1	0	0	0	2	5.0
vs Indiana	03/12/2022		06:48	1-3	.333	1-2	.500	0-0	.000	1	1	2	1.9	0	2	0	0	0	3	5.0

CAREER STATISTICS

 G/GS
 FG-A
 PCT
 3-PT
 PCT
 FT-A
 PCT
 REB
 AVG
 PF-FO
 AST

 32/0
 56-137
 .409
 32-88
 .364
 15-16
 .938
 62
 1.9
 27-0
 22
 YEAR TO BLK STL PTS AVG 15 4 4 159 5.0

0 332:47 56-137 .409 32-88 .364 15-16 .938 22 40 62 1.9 27 22 15 4 4 159 5.0





AME 35: IOWA AT BIG TEN TOURNAMENT CHAMPIONSHIP



JOE TOUSSAINT

#2 • Guard 6-0 • 190 • Junior Bronx, New York **Cardinal Hayes**

POINTS	11 vs. Alabama State (11/18/21)
FGM	4, 4x, last at Minnesota (1/16/22)
FGA	
3-PT FGM	2 vs. Alabama State (11/18/21)
3-PT FGA	
FTM	4 vs. Purdue (1/27/22)
FTA	5 vs. Purdue (1/27/22)
REB	5, 2x, last at Penn State (1/31/22)
AST	11 vs. Alabama State (11/18/21)
STL	4, 2x, last vs. Purdue (1/27/22)
BLK	
MIN	34 AT RUTGERS (1/19/22)

CAREER HIGHS

CARRELIA A	TO THE
POINTS	18 vs. Penn State (1/4/20)
FGM	7 AT NEBRASKA (1/7/20)
FGA	
3-PT FGM	2, 5x, last vs. Alabama State (11/18/21)
3-PT FGA	5 at Nebraska (1/7/20)
FTM	9 vs. San Diego State (11/29/19)
FTA	9 vs. San Diego State (11/29/19)
REB	8 vs. Cal Poly (11/24/19)
AST	11 vs. Alabama State (11/18/21)
STL	6 AT MARYLAND (1/7/21)
BLK	
MIN	

				Tota	al	3-Point	ers	Free ti	hrows		Rebo	unds	5							
Opponent	Date	GS	MIN	FG-FGA	PCT	3FG-3FGA	PCT	FT-FTA	PCT	OFF	DEF	тот	AVG	PF	Α	то	BLK	STL	PTS	AVG
Longwood	11/09/2021	*	16:09	3-3	1.000	1-1	1.000	2-2	1.000	0	0	0	0.0	2	4	0	0	4	9	9.0
Kansas City	11/12/2021	*	20:23	2-4	.500	0-1	.000	0-0	.000	0	1	1	0.5	0	6	2	0	2	4	6.5
N.C. Central	11/16/2021	*	18:29	1-5	.200	0-1	.000	0-0	.000	1	1	2	1.0	1	2	0	0	0	2	5.0
Alabama St.	11/18/2021	*	24:07	4-6	.667	2-2	1.000	1-1	1.000	2	1	3	1.5	0	11	2	0	2	11	6.5
Western Mich.	11/22/2021	*	17:03	3-6	.500	0-0	.000	0-0	.000	0	1	1	1.4	2	4	1	0	3	6	6.4
Portland St.	11/26/2021	*	13:12	1-4	.250	0-0	.000	0-0	.000	0	0	0	1.2	2	3	3	0	1	2	5.7
at Virginia	11/29/2021	*	26:02	4-7	.571	0-1	.000	2-2	1.000	0	3	3	1.4	2	0	0	0	0	10	6.3
at Purdue	12/03/2021	*	15:34	3-4	.750	1-1	1.000	0-0	.000	0	2	2	1.5	3	4	1	0	1	7	6.4
Illinois	12/06/2021	*	15:58	1-7	.143	0-2	.000	0-0	.000	2	0	2	1.6	1	3	1	0	1	2	5.9
at Iowa St.	12/09/2021	*	12:04	0-1	.000	0-0	.000	0-0	.000	0	1	1	1.5	1	0	1	0	0	0	5.3
vs Utah St.	12/18/2021	*	18:28	2-2	1.000	0-0	.000	0-0	.000	1	0	1	1.5	2	2	3	0	0	4	5.2
Southeastern La.	12/21/2021	*	16:40	1-1	1.000	0-0	.000	3-4	.750	1	3	4	1.7	3	5	2	0	3	5	5.2
Western III.	12/29/2021	*	13:18	0-1	.000	0-0	.000	2-2	1.000	1	4	5	1.9	1	1	1	0	0	2	4.9
Maryland	01/03/2022	*	25:25	4-8	.500	1-2	.500	0-0	.000	1	3	4	2.1	2	9	3	0	3	9	5.2
at Wisconsin	01/06/2022	*	17:55	3-5	.600	0-1	.000	0-0	.000	0	0	0	1.9	1	4	2	0	0	6	5.3
Indiana	01/13/2022	*	20:35	2-5	.400	1-1	1.000	0-0	.000	0	0	0	1.8	2	1	2	0	3	5	5.3
at Minnesota	01/16/2022	*	26:16	4-8	.500	0-2	.000	0-1	.000	0	2	2	1.8	1	7	3	0	1	8	5.4
at Rutgers	01/19/2022	*	34:21	2-3	.667	1-1	1.000	3-4	.750	1	4	5	2.0	1	5	3	0	3	8	5.6
Penn St.	01/22/2022	*	22:35	1-4	.250	0-2	.000	2-2	1.000	1	2	3	2.1	2	4	2	0	3	4	5.5
Purdue	01/27/2022	*	25:07	2-6	.333	0-0	.000	4-5	.800	0	1	1	2.0	2	3	1	0	4	8	5.6
at Penn St.	01/31/2022	*	18:45	0-4	.000	0-1	.000	0-0	.000	1	4	5	2.1	2	2	1	0	0	0	5.3
Minnesota	02/06/2022		05:48	0-1	.000	0-1	.000	0-0	.000	0	0	0	2.0	1	1	0	0	2	0	5.1
at Maryland	02/10/2022		17:47	2-5	.400	0-2	.000	1-2	.500	1	1	2	2.0	0	5	0	0	1	5	5.1
Nebraska	02/13/2022		16:16	1-6	.167	0-2	.000	0-0	.000	0	0	0	2.0	1	4	2	0	3	2	5.0
Michigan	02/17/2022		13:29	1-2	.500	0-0	.000	0-0	.000	0	3	3	2.0	0	2	1	0	0	2	4.8
at Ohio St.	02/19/2022		22:31	2-4	.500	0-2	.000	0-0	.000	0	2	2	2.0	3	1	1	0	0	4	4.8
Michigan St.	02/22/2022		17:58	2-4	.500	0-0	.000	0-0	.000	0	2	2	2.0	2	4	1	0	0	4	4.8
at Nebraska	02/25/2022		05:39	0-0	.000	0-0	.000	0-0	.000	0	0	0	1.9	2	2	0	0	0	0	4.6
Northwestern	02/28/2022		18:33	2-4	.500	0-1	.000	0-0	.000	1	1	2	1.9	0	4	2	0	1	4	4.6
at Michigan	03/03/2022		08:47	0-4	.000	0-1	.000	0-0	.000	0	0	0	1.9	0	2	0	0	0	0	4.4
at Illinois	03/06/2022		19:43	2-4	.500	1-2	.500	0-0	.000	0	1	1	1.8	3	4	3	0	2	5	4.5
vs Northwestern	03/10/2022		08:24	1-1	1.000	1-1	1.000	0-0	.000	0	0	0	1.8	3	1	3	0	1	3	4.4
vs Rutgers	03/11/2022		14:40	1-2	.500	0-1	.000	2-2	1.000	1	1	2	1.8	2	1	0	0	1	4	4.4
vs Indiana	03/12/2022		14:12	0-3	.000	0-2	.000	4-4	1.000	0	0	0	1.7	3	1	0	0	2	4	4.4
Totals		21	602:12	57-134	.425	9-34	.265	26-31	.839	15	44	59	1.7	53	112	47	0	47	149	4.4

CAREER STATISTICS

YEAR	G/GS	FG-A	PCT	3-PT	PCT	FT-A	PCT	REB	AVG	PF-FO	AST	TO	BLK	STL	PTS	AVG
Fresh.	31/20	68-180	.378	11-37	.297	54-65	.831	62	2.0	62-1	90	62	2	36	201	6.5
Soph.	31/0	42-99	.424	3-11	.273	28-45	.622	37	1.2	49-0	75	45	1	24	115	3.7
Junior	34/21	57-134	.425	9-34	.265	26-31	.839	59	1.7	53-0	112	47	0	47	149	4.4
TOTALS	96/41	167-413	.404	23-82	.280	108-141	.766	158	1.6	164-1	277	154	3	107	465	4.8

3-Pointers Free throws

Total

Rebounds



AHRON ULIS

#4 • Guard 6-3 • 195 • Sophomore Chicago Heights, Ill. **Marion Catholic HS**

POINTS	12 vs. N.C. CENTRAL (11/16/21)
FGM	4 vs. Minnesota (2/6/22)
FGA	9 vs. Minnesota (2/6/22)
3-PT FGM	1, 4x, last vs. Minnesota (2/6/22)
3-PT FGA	2, 3x, last vs. Minnesota (2/6/22)
FTM	7, 2x, last at Penn State (1/31/22)
FTA	8, 2x, last at Penn State (1/31/22)
REB	5, 2x, last vs. Minnesota (2/6/22)
AST	8 vs. Western Michigan (11/22/21)
STL	3 vs. Illinois (12/6/21)
BLK	
MIN	27 AT PENN STATE (1/31/22)

CAREER HIGHS

POINTS	12 vs. N.C. Central (11/16/21)
FGM	4 vs. Minnesota (2/6/22)
FGA	9 vs. Minnesota (2/6/22)
3-PT FGM	1, 4x, last vs. Minnesota (2/6/22)
3-PT FGA	2, 3x, last vs. Minnesota (2/6/22)
FTM	7, 2x, last at Penn State (1/31/22)
FTA	8, 2x, last at Penn State (1/31/22)
REB	5, 2x, last vs. Minnesota (2/6/22)
AST	8 vs. Western Michigan (11/22/21)
STL	3 vs. Illinois (12/6/21)
BLK	1 vs. Oregon (3/22/21)
MIN	27 AT PENN STATE (1/31/22)

				100	aı	3-Point	ers	Free t	nrows		Kepo	unas	5							
Opponent	Date	GS	MIN	FG-FGA	PCT	3FG-3FGA	PCT	FT-FTA	PCT	OFF	DEF	TOT	AVG	PF	Α	то	BLK	STL	PTS	AVG
Longwood	11/09/2021		19:34	3-4	.750	0-0	.000	0-0	.000	2	2	4	4.0	3	5	1	0	0	6	6.0
Kansas City	11/12/2021		13:00	2-2	1.000	0-0	.000	0-1	.000	0	0	0	2.0	0	1	0	0	1	4	5.0
N.C. Central	11/16/2021		21:31	2-5	.400	1-1	1.000	7-8	.875	0	3	3	2.3	1	4	2	0	1	12	7.3
Alabama St.	11/18/2021		15:53	0-3	.000	0-2	.000	0-1	.000	0	0	0	1.8	4	1	1	0	2	0	5.5
Western Mich.	11/22/2021		18:53	1-4	.250	0-0	.000	0-0	.000	0	2	2	1.8	0	8	2	0	1	2	4.8
Portland St.	11/26/2021		12:21	0-1	.000	0-0	.000	0-0	.000	0	2	2	1.8	1	0	2	0	0	0	4.0
at Virginia	11/29/2021		12:48	1-2	.500	0-0	.000	0-0	.000	0	2	2	1.9	0	2	0	0	0	2	3.7
at Purdue	12/03/2021		19:46	2-6	.333	1-1	1.000	2-2	1.000	2	1	3	2.0	4	1	0	0	0	7	4.1
Illinois	12/06/2021		24:18	3-6	.500	1-2	.500	4-4	1.000	0	0	0	1.8	4	7	0	0	3	11	4.9
at Iowa St.	12/09/2021		15:28	0-2	.000	0-0	.000	0-0	.000	0	2	2	1.8	1	4	2	0	1	0	4.4
vs Utah St.	12/18/2021		19:23	1-4	.250	0-1	.000	2-2	1.000	1	3	4	2.0	0	4	2	0	2	4	4.4
Southeastern La.	12/21/2021		12:59	2-3	.667	0-1	.000	0-0	.000	1	2	3	2.1	3	1	1	0	0	4	4.3
Western III.	12/29/2021		19:26	1-3	.333	0-0	.000	5-5	1.000	0	3	3	2.2	3	5	2	0	1	7	4.5
Maryland	01/03/2022		14:35	1-2	.500	0-0	.000	0-1	.000	1	1	2	2.1	0	1	0	0	0	2	4.4
at Wisconsin	01/06/2022		14:44	1-2	.500	0-0	.000	0-0	.000	0	3	3	2.2	0	2	1	0	0	2	4.2
Indiana	01/13/2022		18:17	0-4	.000	0-0	.000	4-4	1.000	2	2	4	2.3	1	2	2	0	0	4	4.2
at Minnesota	01/16/2022		11:38	0-1	.000	0-0	.000	0-0	.000	1	1	2	2.3	2	3	0	0	0	0	3.9
at Rutgers	01/19/2022		05:37	0-2	.000	0-0	.000	0-0	.000	0	0	0	2.2	1	0	1	0	0	0	3.7
Penn St.	01/22/2022		06:25	1-1	1.000	0-0	.000	0-0	.000	0	0	0	2.1	0	0	1	0	0	2	3.6
Purdue	01/27/2022		14:53	1-3	.333	0-0	.000	0-0	.000	2	0	2	2.1	1	1	2	0	1	2	3.6
at Penn St.	01/31/2022		27:26	0-7	.000	0-0	.000	7-8	.875	2	3	5	2.2	2	5	0	0	0	7	3.7
Minnesota	02/06/2022		21:29	4-9	.444	1-2	.500	0-2	.000	1	4	5	2.3	1	2	1	0	2	9	4.0
at Maryland	02/10/2022		13:47	1-5	.200	0-1	.000	1-2	.500	0	1	1	2.3	1	3	0	0	1	3	3.9
Nebraska	02/13/2022		07:41	0-0	.000	0-0	.000	0-0	.000	0	0	0	2.2	0	1	1	0	0	0	3.8
Michigan	02/17/2022		10:55	2-3	.667	0-0	.000	0-0	.000	0	2	2	2.2	1	0	0	0	0	4	3.8
at Ohio St.	02/19/2022		16:53	1-3	.333	0-0	.000	5-6	.833	2	2	4	2.2	2	2	1	0	0	7	3.9
Michigan St.	02/22/2022		16:50	1-3	.333	0-0	.000	1-2	.500	0	3	3	2.3	0	3	0	0	0	3	3.9
at Nebraska	02/25/2022		07:28	1-2	.500	0-0	.000	0-0	.000	0	0	0	2.2	1	0	1	0	0	2	3.8
														-						

02/28/2022

03/03/2022

03/06/2022

03/10/2022

03/12/2022

Northwestern

vs Northwestern

at Michigan

at Illinois

vs Indiana

Totals

YEAR	G/GS	FG-A	PCT	3-PT	PCT	FT-A	PCT	REB	AVG	PF-FO	AST	TO	BLK	STL	PTS	AVG
Fresh.	17/0	5-15	.333	0-3	.000	18-20	.900	15	0.9	8-0	20	6	1	1	28	1.6
Soph.	33/0	34-100	.340	4-12	.333	38-48	.792	69	2.1	41-0	72	32	0	19	110	3.3
TOTALS	50/0	39-115	.339	4-15	.267	56-68	.824	84	1.7	49-0	92	38	1	20	138	2.8

.000 0-0 .000



11:05

13:08 1-2

03:27

0-1

0-0

09:53 0-2

11:19 1-3

0 482:50 34-100 .340

.000

.000

.500

.333

.000

0-0

0-1

0-0

0-0

0-0



4 2.2 0 1 0 0

.000 0-0 .000 0 1 1 2.2 0 0 1 0 2 0 3.5

 .000
 0-0
 .000
 0
 1
 1
 2.2
 2
 1
 1
 0
 0
 2
 3.5

 .000
 0-0
 .000
 0
 1
 1
 2.1
 2
 2
 2
 0
 0
 2
 3.4

 .000
 0-0
 .000
 1
 0
 1
 2.1
 0
 0
 2
 0
 1
 0
 3.3

.333 38-48 .792 19 50 69 2.1 41 72 32 0 19 110 3.3

0 3.7



GAME-BY-GAME RESULTS

(Overall:	25-9 Big 1	Ten: 12-8	Home:	15-3	Away:	6-6	Neutral:	4-0
	Date	Opponent	Result	Attend.	Top Score	er		Top Rebounder	
	Nov. 9	Longwood	W, 106-73	9,259	Keegan N	/lurray, 24		Murray/Murray/C. McC	affery, 7
	Nov. 12	Kansas City	W, 89-57	11,133	Keegan N	/lurray, 25		Filip Rebraca, 13	
	Nov. 16	N.C. Central	W, 86-69	9,132	Keegan N	/lurray, 27		Keegan Murray, 21	
	Nov. 18	Alabama State	W, 108-82	9,957	Keegan N	/lurray, 26		Rebraca/Kris Murray, 8	
	Nov. 22	Western Michigan	W, 109-61	10,044	Keegan N	/lurray, 29		Kris Murray, 8	
	Nov. 26	Portland State	W, 85-51	11,756	Keegan N	/lurray, 23		Rebraca/Keegan Murray	, 9
٨	Nov. 29	at Virginia	W, 75-74	13,542	Jordan B	ohannon, 20		Keegan Murray, 9	
*	Dec. 3	at #2 Purdue	L, 70-77	14,804	Patrick N	1cCaffery, 15		Rebraca/Ogundele, 5	
*	Dec. 6	Illinois	L, 83-87	12,072	Keegan N	/lurray, 19		Filip Rebraca, 8	
+	Dec. 9	at #17 Iowa State	L, 53-73	14,267	Jordan B	ohannon, 17		Keegan Murray, 7	
#	Dec. 18	vs. Utah State	W, 94-75	3,250	Keegan N	/lurray, 35		Keegan Murray, 7	
	Dec. 21	Southeastern Louisia	•	10,891	Keegan N	/lurray, 20		Keegan Murray, 10	
	Dec. 29	Western Illinois	W, 92-71	15,056	Keegan N	/lurray, 29		Keegan Murray, 10	
*	Jan. 3	Maryland	W, 80-75	10,327	Keegan N	/lurray, 35		Rebraca/Keegan Murray	, 8
*	Jan. 6	at #23 Wisconsin	L, 78-87	15,212	Keegan N	/lurray, 27		Patrick McCaffery, 7	
*	Jan. 13	Indiana	W, 83-74	11,246	Kris Muri			Kris Murray, 11	
*	Jan. 16	at Minnesota	W, 81-71	10,925		/lurray, 25		Filip Rebraca, 12	
*	Jan. 19	at Rutgers	L, 46-48	8,000		/lurray, 13		Keegan Murray, 13	
*	Jan. 22	Penn State	W, 68-51	15,056	Keegan N	/lurray, 15		Keegan Murray, 8	
*	Jan. 27	#6 Purdue	L, 73-83	12,723	Kris Muri			Keegan Murray, 9	
*	Jan. 31	at Penn State	L, 86-90 (2OT)	7,977	_	/lurray, 21		Patrick McCaffery, 7	
*	Feb. 6	Minnesota	W, 71-59	14,558		/lurray, 24		Keegan Murray, 15	
*	Feb. 10	at Maryland	W, 110-87	12,649		ay/Bohannon	, 30	Rebraca/Keegan Murray	, 7
*	Feb. 13	Nebraska	W, 98-75	13,772		/lurray, 37		Payton Sandfort, 8	
*	Feb. 17	Michigan	L, 79-84	13,048		/lurray, 23		Keegan Murray, 7	
*	Feb. 19	at #18 Ohio State	W, 75-62	15,876	_	/lurray, 24		Kris Murray, 8	
*	Feb. 22	Michigan State	W, 86-60	14,634	_	/lurray, 28		Filip Rebraca, 7	
*	Feb. 25	at Nebraska	W, 88-78	15,960	Tony Perl			Keegan Murray, 11	
*	Feb. 28	Northwestern	W, 82-61	13,231	_	/lurray, 26		Keegan Murray, 18	
*	March 3	at Michigan	W, 82-71	12,707	_	/lurray, 23		Keegan Murray, 7	
*	March 6	at #20 Illinois	L, 74-74	15,544		/lurray, 22		Tony Perkins, 12	
	March 10		W, 112-76		_	/lurray, 26		Filip Rebraca, 9	
	March 11	<u> </u>	W, 84-74		_	/lurray, 26		Keegan Murray, 8	
%	March 12	vs. Indiana	W, 80-77		Keegan N	/lurray, 32		Keegan Murray, 9	

^{^ -} Big Ten/ACC Challenge





^{+ -} Iowa Corn Cy-Hawk Series

^{# -} Sioux Falls, South Dakota

^{* -} Big Ten Conference Game

^{% -} Big Ten Tournament -- Indianapolis



GAME-BY-GAME STATISTICS

Team	Score	FG-A	PCT	3-PT. FG	PCT	FT-FTA	PCT	REB	PF	AST	то	BLK	STL
at Iowa	106	36-65	.554	15-33	.455	19-22	.864	43	20	24	8	8	6
Longwood	73	26-74	.351	9-32	.281	12-16	.750	38	22	17	12	0	5
at Iowa	89	34-65	.523	4-16	.250	17-22	.773	39	11	18	8	5	11
Kansas City at Iowa	<u>57</u> 86	23-56 23-61	.411 .377	7-22 5-23	.318 .217	<u>4-6</u> 35-41	.667 .854	<u>27</u> 44	22 14	<u>12</u> 15	<u>17</u> 8	<u>2</u> 4	<u>4</u> 5
N.C. Central	69	28-59	.377 .475	5-23 5-15	.333	8-12	.854 .667	31	30	11	15	3	5
at Iowa	108	38-73	.521	20-44	.455	12-16	.750	44	<u></u>	28	10	2	<u>5</u>
Alabama State	82	29-59	.492	11-24	.458	13-19	.684	27	17	17	14	2	8
at Iowa	109	38-72	.528	12-26	.462	21-23	.913	37	9	20	7	6	8 15
Western Michigan	61	24-63	.381	6-26	.231	7-7	1.000	38	17	14	24	2	6
at Iowa	85	32-66	.485	6-19	.316	15-19	.789	43	12	15	13	4	11
Portland State	51	20-65	.308	4-27	.148	7-9	.778	39	17	10	23	2	<u>8</u> 2
Iowa	75	30-56	.536	10-21	.476	5-10	.500	30	10	12	4	3	
at Virginia	74	30-57	.526	9-18	.500	5-9	.556	29	12	16	5_	2	<u>0</u>
lowa	70	25-62	.403	5-21	.238	15-22	.682	30	29	12	9	0	6
at #2 Purdue	77 83	21-50 31-69	.420 .449	8-19 8-22	.421 .364	27-37	<u>.730</u> .684	<u>42</u> 23	<u>18</u> 21	<u>14</u> 16	<u>17</u> 4	<u>2</u> 5	<u>5</u> 9
at Iowa Illinois	87	26-59	.449 .441	8-22 11-25	.440	13-19 24-28	.857	23 52	19	16	18	0	9
lowa	53	17-63	.270	5-27	.185	14-15	.933	32	18	10	12	6	4 7
at #17 Iowa State	73	27-62	.435	8-25	.320	11-17	.647	50	16	18	16	4	, 5
lowa	94	35-64	.547	8-26	.308	16-21	.762	35	21	21	9	4	11
vs. Utah State	75	25-51	.490	8-23	.348	17-24	.708	23	19	18	14	1	<u>4</u>
at Iowa	93	32-68	.471	11-33	.333	18-25	.720	50	15	21	11	3	
SE Louisiana	62	22-60	.367	8-22	.364	10-17	.588	32	19	15	15	2	<u>4</u> 5
at Iowa	92	34-63	.540	6-15	.400	18-20	.900	41	12	15	12	8	5
Western Illinois	71	30-72	.417	5-30	.167	6-6	1.000	31	16	4	9	0	<u>6</u>
at lowa	80 75	30-61 28-61	.492	8-20 9-25	.400	12-19	.632	34	15	17 11	7 9	4	
<u>Maryland</u> Iowa	<u>75</u> 78	30-61	.459 .492	7-20	.360 .350	10-17 11-19	<u>.588</u> .579	38 26	20 22	11 19	<u> </u>	<u>1</u> 7	<u>6</u>
at #23 Wisconsin	78 87	33-66	.500	5-17	.294	16-23	.696	43	20	15	8	1	6
at lowa	83	28-63	.444	6-18	.333	21-25	.840	35	22	9	12	7	15
Indiana	74	27-53	.509	7-22	.318	13-21	.619	31	21	17	23	5	4
Iowa	81	33-68	.485	5-22	.227	10-16	.625	40	14	18	8	5	10
at Minnesota	71	28-55	.509	6-16	.375	9-14	.643	31	18	12	14	2	<u>5</u> 8
lowa	46	17-61	.279	6-27	.222	6-11	.545	38	16	8	10	5	8
at Rutgers	48	18-58	.310	2-13	.154	10-13	.769	49	15	13	15	10	7
at Iowa	68 51	22-54 17-51	.407	10-32	.313 .280	14-18	.778	37	13	15	10 17	5	9
Penn State at Iowa	51 73	24-64	.333 .375	7-25 8-27	.296	10-13 17-18	.769 .944	34 31	<u>18</u> 20	10 10	9	<u>1</u> 2	<u>4</u> 8
#6 Purdue	83	30-49	.612	13-22	.591	10-22	.455	36	17	21	15	2	7
lowa	86	27-77	.351	11-31	.355	21-28	.750	43	22	17	8	3	7
at Penn State (2 OT)	90	33-74	.446	6-27	.222	18-24	.750	53	23	12	12	2	<u>6</u> 7
at Iowa	71	29-65	.446	9-23	.391	4-9	.444	38	10	12	6	6	7
<u>Minnesota</u>	59	22-61	.361	9-23	.391	6-9	.667	40	9	9	12	4	4
lowa	110	39-65	.600	19-34	.559	13-21	.619	37	13	22	9	3	8
at Maryland	87	31-65	.477	14-26	.538	11-13	.846	28	16	14	12	2	6
at Iowa	98 75	39-76 27-62	.513	10-28 7-25	.357 .280	10-12	.833 .875	41 35	16	19 18	9 15	4	10
<u>Nebraska</u> at Iowa		31-70	.435 .443	4-18	.222	14-16 13-20	.650	35 37	15 18	16	11	<u>2</u> 5	<u>5</u> 3
Michigan	84	31-62	.500	4-20	.200	18-23	.783	40	17	21	11	4	7
lowa	75	27-64	.422	6-21	.286	15-21	.714	40	20	12	8	3	<u>7</u> 3
at #18 Ohio State	62	23-49	.469	2-11	.182	14-21	.667	31	17	7	14	7	7
at Iowa	86	28-65	.431	12-28	.429	18-20	.900	44	12	15	8	4	7 6
Michigan State	60	25-71	.352	8-26	.308	2-4	.500	43	17	18	12	3	<u>5</u>
Iowa	88	31-62	.500	9-22	.409	17-24	.708	35	13	12	10	4	1
at Nebraska	78	29-56	.518	8-18	.444	12-15	.800	<u>29</u>	20	14	10	4_	<u>5</u> 10
at lowa	82	27-69	.391	13-35	.371	15-21	.714	50	18	16	11	3	
Northwestern Iowa	61 82	21-56 30-57	.375 .526	8-25 11-19	.320 .579	11-18 11-12	.611 .917	35 29	20 13	13 11	<u>15</u> 9	<u>5</u> 6	
at Michigan	71	30-57	.500	7-19	.368	4-8	.500	31	11	16	13	6	
lowa	72	27-62	.435	8-21	.381	10-22	.455	38	19	13	10	4	<u>4</u> 5
at #20 Illinois	74	26-62	.419	8-22	.364	14-18	.778	41	19	16	12	5	2
Iowa (BTT)	112	43-70	.614	19-29	.655	7-12	.583	45	17	25	15	5	<u>2</u> 5
vs. Northwestern	76	31-68	.456	9-21	.429	5-10	.500	18	11	15	8	5	3
Iowa (BTT)	84	26-53	.491	7-22	.318	25-27	.926	34	14	15	11	4	3
vs. Rutgers	74	29-65	.446	6-21	.286	10-14	.714	28	24	<u>15</u>	5	2	7 6
Iowa (BTT)	80	28-61	.459	14-32	.438	10-12	.833	30	17	20	11	3	
<u>vs. Indiana</u>	77	30-63	.476	5-19	.263	12-14	.857	36	15	22	10	4	9





SEASON & CAREER BESTS/THE LAST TIME...

Season Bests

Player	Points	3-Pointers	Rebounds	Assists	Blocks	<u>Steals</u>
Austin Ash	8, Portland St	2, twice	3, Michigan St	3, Northwestern		
Jordan Bohannon	30, Maryland	10, Maryland	4, Nebraska	5, twice		3, twice
Carter Kingsbury						
Luc Laketa	3, three times	1, three times	1, twice	1, SE Louisiana		1, twice
Connor McCaffery	17, Northwestern	5, Northwestern	8, SE Louisiana	7, Portland St		3, Penn State
Patrick McCaffery	18, Minnesota	3, twice	7, three times	4, three times	2, twice	3, Indiana
Riley Mulvey	8, W. Michigan		5, Alabama St	1, twice	3, Northwestern	1, Kansas City
Keegan Murray	37, Nebraska	8, Indiana	21, N.C. Central	4, Alabama St	5, Longwood	3, five times
Kris Murray	29, Indiana	3, four times	11, Indiana	3, Penn State	3, Indiana	3, Indiana
Josh Ogundele	7, Purdue		5, twice		2, Illinois	2, Portland St
Tony Perkins	20, Nebraska	2, six times	12, Illinois	6, Northwestern	1, three times	5, Northwestern
Filip Rebraca	13, Maryland	1, Alabama St	13, Kansas City	4, Northwestern	2, five times	3, Minnesota
Payton Sandfort	21, Alabama St	5, twice	8, Nebraska	2, five times	1, four times	1, three times
Joe Toussaint	11, Alabama St	2, Alabama St	5, three times	11, Alabama St		4, twice
Ahron Ulis	12, N.C. Central	1, four times	5, twice	8, W. Michigan		3, Illinois

Career Bests

Player	Points	3-Pointers	Rebounds	Assists	Blocks	Steals
Austin Ash	9, Savannah St., '18	3, Savannah St., '18	3 3, Michigan St, '22	3, Northwestern		2, Indiana
Jordan Bohannon	30, twice	10, Maryland, '22	7, twice	14, Minnesota, '21	1, Nebraska '17	6, Pitt, '18
Carter Kingsbury						
Luc Laketa	3, three times	1, three times	1, twice	1, SE Louisiana		1, twice
Connor McCaffery	19, UConn, '18	5, N'Western, '22	13, Michigan, '20	10, Maryland, '21	1, seven times	3, seven times
Patrick McCaffery	19, Nebraska, '21	3, four times	7, three times	4, three times	2, four times	3, Indiana
Riley Mulvey	8, W. Michigan, '21		5, Alabama St, '21	1, twice	3, N'Western, '22	1, Kansas City, '21
Keegan Murray	37, Nebraska, '22	8, Indiana, '22	21, N.C. Central, '21	4, Alabama St, '21	5, Longwood, '21	3, six times
Kris Murray	29, Indiana, '22	3, four times	11, Indiana, '22	3, Penn State, '22	3, Indiana, '22	3, Indiana, '22
Josh Ogundele	7, Purdue, '21		5, twice		2, Illinois '21	2, Portland St, '21
Tony Perkins	20, Nebraska, '22	2, six times	12, Illinois, '22	6, N'Western, '22	1, four times	5, N'Western, '22
Filip Rebraca	26, South Dakota, '20	2, eight times	16, Denver, '20	5, twice	8, Milwaukee, '19	4, Oral Roberts, '19
Payton Sandfort	21, Alabama St, '21	5, twice	8, Nebraska, '22	2, five times	1, four times	1, three times
Joe Toussaint	18, Penn State, '20	2, four times	8, Cal Poly, '19	11, Alabama St, '21	1, W. Illinois, '20	6, Maryland, '21
Ahron Ulis	12, N.C. Central, '21	1, four times	5, twice	8, W. Michigan, '21	1, Oregon, '21	3, Illinois, '21

The Last Time a Player . . .

Had 30 or more points

Iowa -- 32, Keegan Murray vs. Indiana, 3/12/22 Opponent -- 31, Trayce Jackson-Davis, Indiana, 3/12/22

Made at least 90% of his FGA (10 att.)

Iowa -- .928 (13-14), Luka Garza vs. Iowa State, 12/11/20 Opponent -- .900 (9-10), Mike Watkins, Penn State, 2/3/18

Made 100% of his FTA (10 att.)

Iowa -- 1.000 (10-10), Jordan Bohannon vs. Nebraska 1/6/19 Opponent -- 1.000 (12-12), Bonzie Colson, Notre Dame, 11/29/16

Had 15 or more rebounds

Iowa -- 18, Keegan Murray vs. Northwestern, 2/28/22 Opponent --18, Kofi Cockburn, Illinois, 12/6/21

Had 10 or more assists

Iowa -- 11, Joe Toussaint vs. Alabama State, 11/18/21 Opponent -- 10, Cam Mack, Nebraska, 1/7/20

Had 5 or more blocks

Iowa -- 5, Keegan Murray vs. Longwood, 11/9/21 Opponent -- 6, E. J. Liddell, Ohio State, 2/19/22

Had 5 or more steals

Iowa -- 5, Tony Perkins vs. Northwestern, 2/28/22 Opponent -- 5, Chris McNeal, Cincinnati, 12/21/19

The Last Time a Team . . .

Scored 100 or more points

Iowa -- 112 vs. Northwestern, 3/10/22 Opponent -- 102 by Minnesota, 12/25/20

Scored 40 or fewer points

Iowa -- 40 at Wisconsin, 3/3/10 Opponent -- 39 by UNC Wilmington, 11/8/13

Won an overtime game

Iowa -- 76-70 (OT) at Indiana, 2/22/19 Opponent -- 90-86 (2 OT) by Penn State, 1/31/22

Made at least 60% of its FGA (20 att.)

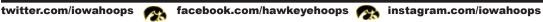
Iowa -- .614 (43-70) vs. Northwestern, 3/10/22 Opponent -- .612 (30-49) by Purdue, 1/27/22

Made at least 50% of its 3-pt. FGA (8 att.)

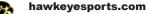
Iowa -- .655 (19-29) vs. Northwestern, 3/10/22 Opponent -- .538 (14-26) by Maryland, 2/10/22

Made at least 90% of its FTA (10 att.)

Iowa -- .926 (25-27) vs. Rutgers, 3/11/22 Opponent -- .947 (18-19) by San Diego State, 11/29/19









SEASON HIGHS & LOWS/SPECIALITY STATS

CATEGORY			IOWA		OPPONENTS	GAI	/IE-BY-GAM	F SD	ECIA	TV S	TATS
<u>Points</u>	High	112	Northwestern	90	Penn State	<u>OAII</u>		Pts. Off	Pts. in	2nd	Bench
	Low	46	Rutgers	48	Rutgers			TO's	Paint	Chance	Points
FG Made	High	43	Northwestern	33	Wisconsin/Penn State	<u>Date</u>	Opponent				
	Low	17	Iowa State/Rutgers	17	Penn State	11/9	Longwood	17	36	17	42
FG Att.	High	77	Penn State	74	Longwood/Penn State	11/12	Kansas City	25	58	11	28
	Low	54	Penn State	49	Ohio State		N.C. Central	16	34	15	27
FG%	High	.614	Northwestern	.612	Purdue		Alabama State	18	30	23	51
	Low	.270	N.C. Central	.308	Portland State		Western Michigan Portland State	36 23	50 46	14 17	63 36
3-FG Made	High	20	Alabama State	14	Maryland		Virginia	23 5	30	17	12
	Low	4	Kansas City/Michigan	2	Rutgers/Ohio State		at #2 Purdue	20	34	4	29
3-FG Att.	High	44	Alabama State	32	Longwood	12/6	Illinois	26	42	11	43
	Low	16	Kansas City	11	Ohio State	12/9	at #17 Iowa State	11	20	10	13
3-FG%	High	.655	Northwestern	.591	Purdue	12/18	vs. Utah State	18	48	6	25
	Low	.185	N.C. Central	.148	Portland State		SE Louisiana	19	42	14	34
FTM	High	35	N.C. Central	27	Purdue		Western Illinois	9	54	12	32
	Low	4	Minnesota	2	Michigan State	1/3	Maryland	14	40	17	10
<u>FTA</u>	High	41	N.C. Central	37	Purdue	1/6 1/13	at #23 Wisconsin Indiana	8 34	38 42	14 16	21 46
	Low	9	Minnesota	4	Michigan State	1/15	at Minnesota	3 4 12	52	17	12
FT% (min. 10)	High	.944	Purdue	.875	Nebraska	1/19	at Rutgers	6	22	8	0
	Low	.444	Minnesota	.455	Purdue	1/22	Penn State	12	12	12	19
Off. Reb.	High	20	Ohio State	21	Iowa State	1/27	#6 Purdue	18	26	14	32
	Low	6	Purdue/Wisconsin	2	Utah State	1/31	at Penn State	8	28	19	36
Def. Reb.	High	37	SE Louisiana	38	Rutgers/Penn State	2/6	Minnesota	21	34	6	17
	Low	14	Illinois	9	Northwestern	2/10	at Maryland	19	40	19	33
Total Reb.	High	50	SE Louisiana/Northwestern	53	Penn State	2/13	Nebraska	24	50	14	34
	Low	23	Illinois	18	Northwestern	2/17 2/19	Michigan at #18 Ohio State	9 16	42 36	14 18	16 25
<u>Assists</u>	High	28	Alabama State	22	Indiana	2/19	Michigan State	13	22	14	33
	Low	8	Rutgers	4	Western Illinois		at Nebraska	12	38	19	25
<u>Steals</u>	High	15	Western Michigan/Indiana	9	Indiana	2/28	Northwestern	12	26	18	14
	Low	2	Virginia	0	Virginia	3/2	at Michigan	11	36	11	19
<u>Blocks</u>	High	8	Longwood/Western Illinois	10	Rutgers	3/6	at #20 Illinois	9	36	8	27
	Low	0	Purdue	0	Illinois/Western Illinois	3/10	vs. Northwestern	10	38	16	43
<u>Turnovers</u>	High	15	Northwestern	24	Western Michigan	3/11	vs. Rutgers	6	36	9	18
	Low	4	Virginia/Illinois	5	Virginia/Rutgers	3/12 AVG.	vs. Indiana	13 15.6	24	9 13.5	12 27.3
<u>Fouls</u>	High	29	Purdue	30	N.C. Central	AVG.		15.6	36.5	13.5	27.3
	Low	9	Western Michigan	9	Minnesota						

IOWA AND OPPONENT INDIVIDUAL HIGH PERFORMANCES

CATEGORY		IOWA		OPPONENTS
<u>Points</u>	37	Keegan Murray (Nebraska)	31	Trayce Jackson-Davis (Indiana)
Field Goals Made	15 (15-21)	Keegan Murray (Nebraska)	15 (15-21)	Trayce Jackson-Davis (Indiana)
Field Goals Attempted	23 (9-23)	Keegan Murray (Michigan)	21 (15-21)	Trayce Jackson-Davis (Indiana)
Field Goal Percentage (min. 5 made)	.857 (12-14)	Keegan Murray (at Maryland)	.889 (8-9)	Leslie Nkereuwem (Longwood)
3-Point Field Goals Made	10 (10-16)	Jordan Bohannon (at Maryland)	5	Norman (WMU)/Ayala (Maryland)/Berry (NW)
3-Point Field Goals Attempted	16 (10-16)	Jordan Bohannon (at Maryland)	12 (5-12)	Lamar Norman, Jr. (Western Michigan)
3-Point Field Goals Pct. (min. 5 made)	.833 (5-6)	Keegan Murray (Maryland)	.556 (5-9)	Eric Ayala (Maryland)
Free Throws Made	9 (9-10/9-9)	Ke. Murray (NCCU)/Kr. Murray (Purdue)	8 (8-8)	Xavier Johnson (Indiana)
Free Throws Attempted	10 (9-10)	Keegan Murray (N.C. Central)	11 (7-11)	John Harrar (Penn State)
Free Throw Pct. (min. 7 made)	1.000 (9-9)	Kris Murray (Purdue)	1.000 (8-8)	Xavier Johnson (Indiana)
Offensive Rebounds	9	Keegan Murray (N.C. Central)	11	James Jean-Marie (Portland State)
<u>Defensive Rebounds</u>	14	Keegan Murray (Northwestern)	17	Trevion Williams (Purdue)
Total Rebounds	21	Keegan Murray (N.C. Central)	18	Williams (Purdue)/Cockburn (Illinois)
<u>Assists</u>	11	Joe Toussaint (Alabama State)	9	Mulcahy (Rutgers)/Johnson (Indiana)
<u>Steals</u>	5	Tony Perkins (Northwestern)	4	Jones (Michigan)/Verge Jr. (Nebraska)
<u>Blocks</u>	5	Keegan Murray (Longwood)	5	Jackson-Davis (Indiana)/Liddell (Ohio State)
Turnovers	4	Jordan Bohannon (vs. Rutgers)	6	Lamar Norman, Jr. (Western Michigan)







2021-22 IOWA RECORD WHEN...

When playing at home: When playing on the road: When playing on a neutral court:	6-6 V	Vhen leading at the I Vhen trailing at the h Vhen tied at the half	alf: 4-5	When wearing When wearing When wearing When wearing	Black: Gold:	10-1 4-5 9-1 2-2
When Iowa scores 100 points or mor When Iowa scores 90-99 points: When Iowa scores 80-89 points: When Iowa scores 70-79 points: When Iowa scores under 70 points:	e:	5-0 4-0 12-2 3-5 1-2	Iowa field goal per Iowa 3-point per Iowa 3-point per Iowa free throw I	ercentage at home: ercentage on road: centage at home: centage on road: percentage at home: percentage on road:	556-1189 465-1006 167-460 150-395 292-369 206-293	.468 .462 .363 .380 .791 .703
When opponent scores 100 points or When opponent scores 90-99 points: When opponent scores 80-89 points:		0-0 0-1 2-4	On Sunday: On Monday:	3-1 4-2	200 233	., 00
When opponent scores 70-79 points: When opponent scores 60-69 points: When opponent scores fewer than 60		13-3 6-0 4-1	On Tuesday: On Wednesday: On Thursday: On Friday:	4-0 1-1 5-4 4-1		
When Iowa shoots at least 50% from When Iowa shoots less than 50% from When opponent shoots at least 50%	n the field:	12-0 13-9 5-3	On Saturday: On BTN:	4-1 4-0 13-3		
When opponent shoots less than 50% When Iowa has higher FG% than opp When opponent has higher FG%: When FG% is equal:	% from the fiel		On CBS: On ESPN: On ESPN2: On ESPNU: On B1G+: On FS1	1-0 1-1 2-1 0-0 3-0 4-4		
When lowa outrebounds opponent: When opponent has more rebounds: When rebounds are equal:		20-0 5-9 0-0	On CBS SN: On NBC SN: On FOX: On TBS:	0-0 0-0 1-0 0-0		
When lowa shoots at least 80% from When lowa shoots less than 80% from When opponent shoots at least 80% When opponent shoots less than 80% When lowa shoots more free throws When opponent shoots more free th When free throws attempts are equal When lowa has higher FT% than oppowhen opponent has higher FT%: When FT% is equal:	n the line: from the line: 6 from the line than opponer rows: l:		Fewest Points, Fir Most Points Allow Fewest Points, Second Fewest Points, Second Fewest Points Allow Fewest Points Allow Largest Halftime A	Half: 64 vs. Northwesterst Half: 26 at Purduewed, First Half: 48 vs. wed, First Half: 17 vs. and Half: 60 vs. Westerond Half: 19 at Rutgwed, Second Half: 50 owed, Second Half: 2 Advantage: 33 vs. Northernormal Deficit: 15 vs. Purdue	/Iowa State Indiana/Purdu Northwestern ern Michigan gers vs. Nebraska 1 vs Minnesota thwestern	
When Iowa shoots at least 50% from When Iowa shoots less than 50% from When opponent shoots at least 50% When opponent shoots less than 50% When Iowa has a higher 3-point FG% When opponent has a higher 3-point When 3-point FG% is equal:	m 3-point rang from 3-point r 6 from 3-point than opponei	e: ange: : range:	3-0 22-9 2-1 23-8 16-5 8-4 1-0			
When lowa has more assists than op When opponent has more assists: When assists are equal:	oonent:		18-2 6-6 1-1			
When Iowa has fewer turnovers than When opponent has fewer turnovers When turnovers are equal: When Iowa has more steals than opp When opponent has more steals: When steals are equal:	:		20-7 4-0 1-2 17-7 6-2 2-0			









IOWA SUPERLATIVES UNDER McCAFFERY

TEAM

Most Points Scored

lost Points Scored

116 -- Savannah State (11/13/16)

112 -- Northwestern (3/10/22)

111 -- SIU Edwardsville (11/26/10)

110 -- Maryland (2/10/22)

110 -- Savannah State (12/22/18)

109 -- Western Michigan (11/22/21)

109 -- Md. Eastern Shore (11/14/13)

108 -- Alabama State (11/18/21)

106 -- Longwood (11/9/21)

106 -- Northern Illinois (12/13/20)

Fewest Points Allowed

west Folias Allowed 36 -- Howard (11/15/12) 39 -- UNC Wilmington (11/8/13) 39 -- Northern Iowa (12/7/10) 40 -- Louisiana Monroe (11/16/10) 5. 41 -- Abilene Christian (11/17/13)

Field Goals Made

43 -- Northwestern (3/10/22) 42 -- Savannah State (11/13/16) 42 -- Central Arkansas (12/19/11)

41 -- Northern Illinois (12/13/20) 40 -- Coppin State (11/15/15) 39 -- Nebraska (2/13/22) 39 -- Maryland (2/10/22) 39 -- Savannah State (12/22/18)

39 -- Kennesaw State (12/29/19)

Field Goals Attempted

87 -- Savannah State (11/13/16) 79 -- Oregon (3/18/12)

78 -- Minnesota (12/25/20)
77 -- Penn State (1/31/22)
77 -- Nebraska (1/7/20)

77 -- Nebraska (1/5/17)

Field Goal Percentage (20 Made) 1. .680 -- Illinois (1/20/19) 2. .643 -- Maryland (2/8/15) 3. .630 - Indiana (1/29/12)

.627 -- Michigan (2/5/15)

.623 -- Abilene Christian (11/17/13)

3-Point Field Goals Made

20 -- Alabama State (11/18/21) *
19 -- Northwestern (3/10/22)
19 -- Maryland (2/10/22)
19 -- Savannah State (12/22/18)
18 -- Savannah State (11/13/16)

17 -- North Carolina (12/8/20)

3-Point Field Goals Attempted

44 -- Alabama State (11/18/21) * 43 -- Nebraska (3/4/21)

43 -- Savannah State (11/13/16) 42 -- Savannah State (12/22/18)

40 -- North Carolina (12/8/20) 36 -- Iowa State (12/7/17)

3-Point FG Percentage (10 Made) 1. .714 (15-21) Illinois (1/20/19)

.655 (19-29) Northwestern (3/10/22)

.632 (12-19) Wisconsin (2/18/21) .619 (13-21) Northern Illinois (11/17/11)

.615 (16-26) Maryland (2/25/17)

Free Throws Made

39 -- Indiana (2/21/17)
 38 -- Omaha (11/10/13)

35 -- NC Central (11/16/21)

34 -- Green Bay (11/11/18) 34 -- Illinois (2/28/18) 33 -- Illinois (1/11/18)

Free Throws Attempted

49 -- Omaha (11/10/13) 47 -- Indiana (2/21/17)

45 -- Green Bay (11/11/18) 43 -- UM Eastern Shore (11/14/13) 43 -- Michigan State (1/28/14) 41 -- NC Central (11/16/21)

41 -- Illinois (2/28/18)

Free Throw Percentage (10 Made)

1.000 (15-15) Illinois (3/8/20)

1.000 (15-15) Virginia (3/27/13) 1.000 (13-13) Purdue (12/28/16)

.944 (17-18) Purdue (1/27/22)

.933 (14-15) Iowa State (12/9/21) .929 (26-28) North Florida (12/22/14) .926 (25-27) Rutgers (3/11/22) .926 (25-27) Penn State (2/28/15)

.923 (12-13) Iowa State (12/12/14)

Most Rebounds

57 -- Western Illinois (12/3/20) 57 -- Md. Eastern Shore (11/14/13)

56 -- UNC Wilmington (11/8/13) 56 -- Brown (12/3/11)

56 -- SC State (12/19/12)

55 -- Minnesota (12/25/20)

Most Assists

34 -- Northern Illinois (12/29/17) 33 -- Savannah State (11/13/16)

32 -- Central Arkansas (12/19/11) 31 -- Coppin State (11/15/15)

5. 30 -- Savannah State (12/22/18)

Most Steals

19 - SIU Edwardsville (11/26/10)

16 -- UMBC (12/6/14)

15 -- Indiana (1/13/22) 15 -- Western Michigan (11/22/21)

15 -- Rutgers (1/31/17) 14 -- Kennesaw State (12/29/19) 14 -- Maryland (1/19/17)

14 -- Marquette (11/19/15) 14 -- Penn (11/22/13) 14 -- Idaho St (12/4/10) 14 – Chicago St (11/11/11)

Most Blocked Shots

14 -- Drake (12/19/15) *
13 -- Illinois (3/5/13)
12 -- UNC Wilmington (11/8/13)
12 -- Northern Illinois (11/26/14)
11 -- Michigan State (12/29/15)
10 -- Penn State (2/15/14)
10 -- UT-Pan Americae (11/0/13)

10 -- UT-Pan American (11/9/12)

Fewest Turnovers

1. 3 -- Temple (3/18/16)
3 -- Drake (12/19/15)

3. 4 -- Illinois (12/6/21)
4 -- Virginia (11/29/21)
4 -- Michigan (1/17/16)
4 -- Northwestern (2/15/15)

* -- denotes school record

INDIVIDUAL

Most Points:

ost Points:

44 -- Luka Garza at Michigan (12/6/19)
42 -- Peter Jok vs. Memphis (11/26/16)
41 -- Luka Garza vs. Southern (11/27/20)
38 -- Luka Garza at Indiana (2/13/20)
37 -- Keegan Murray vs. Nebraska (2/13/22)
36 -- Luka Garza vs. Oregon (3/22/21)
35 -- Keegan Murray vs. Maryland (1/3/22)
35 -- Keegan Murray vs. Utah State (12/18/21)
35 -- Luka Garza vs. Western Illinois (12/3/20)
35 -- Peter Jok vs. Indiana (2/21/17)

35 -- Peter Jok vs. Indiana (2/21/17)

Field Goals Made

Field Goals Made

1. 17 -- Luka Garza at Michigan (12/6/19)

2. 15 -- Keegan Murray vs. Nebraska (2/13/22)

3. 14 -- Keegan Murray vs. Maryland (1/3/22)

14 -- Luka Garza vs. Oregon (3/22/21)

14 -- Luka Garza vs. Southern (11/27/20)

14 -- Luka Garza at Indiana (2/13/20)

7. 13 -- Keegan Murray vs. W. Illinois (12/29/21)

13 -- Keegan Murray vs. Utah State (12/18/21)

13 -- Luka Garza vs. Minnesota (1/10/21)

13 -- Luka Garza vs. lowa State (12/11/20)

13 -- Luka Garza vs. Western Illinois (12/3/20) 13 -- Luka Garza vs. Penn State (1/4/20)

Field Goals Attempted

32 -- Luka Garza at Michigan (12/6/19) 28 -- Luka Garza vs. Penn State (2/29/20) 27 -- Luka Garza at Minnesota (12/25/20) 24 -- Devyn Marble vs. Wisconsin (1/5/14) 24 -- Peter Jok vs. Nebraska (1/5/17)

3-Point FG Made

10 -- Jordan Bohannon at Maryland (2/10/22) *

8 -- Keegan Murray vs. Indiana (3/12/22)

8 -- Jordan Bohannon vs. Nebraska (3/4/21) 8 -- Peter Jok vs. Memphis (11/26/16) 8 -- Jordan Bohannon vs. Maryland (2/25/17) 7 -- Jordan Bohannon vs. N. Carolina (12/8/20) 7 -- Jordan Bohannon vs. N'western (2/25/18)

7 -- Jordan Bohannon vs Notre Dame (11/29/16)

7 -- Jordan Bohannon vs TCU (3/19/17) 7 -- Devyn Marble vs Oregon (3/18/12)

7 – Matt Gatens vs Wisconsin (2/23/12)

7 – Matt Gatens vs Indiana (2/19/12)

3-Point Field Goals Attempted
1. 16 -- Jordan Bohannon at Maryland (2/10/22)
16 -- Jordan Bohannon vs. N. Carolina (12/8/20)
3. 15 -- Jordan Bohannon at Notre Dame (12/3/16)

14 -- Jordan Bohannon at Syracuse (12/3/19)

14 – Jordan Bohannon vs. Savannah St. (12/22/18) 14 – Jordan Bohannon vs. N'western (2/25/18) 12 – Payton Sandfort vs. Alabama St (11/18/21)

12 -- Jordan Bohannon vs. Nebraska (3/4/21) 12 -- Jordan Bohannon at Illinois (1/11/18)

12 -- Jordan Bohannon vs. Omaha (12/3/16)

Free Throws Made

1. 22 -- Peter Jok vs. Indiana (2/21/17)

14 -- Roy Devyn Marble vs. UNI (12/15/12) 14 -- Aaron White vs. Texas (11/20/14) 13 -- Tyler Cook vs. UAB (11/22/17) 13 -- Aaron White vs. Wisconsin (1/19/13)

Most Rebounds:

21 -- Keegan Murray vs. N.C. Central (11/16/21)
18 -- Keegan Murray vs. N'western (2/28/22)
18 -- Luka Garza vs. Wisconsin (1/27/20)
18 -- Luka Garza at Nebraska (1/7/20)
18 -- Adam Woodbury vs. Wisconsin (2/24/16)

17 -- Luka Garza at Minnesota (12/25/20)

17 -- Aaron White vs. Iowa State (12/13/13)

Most Assists

ost Assists
13 -- Jordan Bohannon vs. TCU (3/19/17)
12 -- Mike Gesell vs. Minnesota (2/14/16)
12 -- Mike Gesell vs. Coppin State (11/15/15)
11 -- Joe Toussaint vs. Alabama St (11/18/21)

4. 11 -- Joe Toussaint vs. Alabama St (11/18/21)
11 -- Jordan Bohannon vs. Wisconsin (1/23/18)
11 -- Jordan Bohannon vs. South Dakota (3/15/17)
11 -- Mike Gesell vs. Michigan (3/5/16)
11 -- Devyn Marble vs. Wisconsin (2/22/14)
11 -- Bryce Cartwright vs. Dayton (3/13/12)
10. 10 -- Connor McCaffery at Maryland (1/7/21)
10 -- Jordan Bohannon vs. Minnesota (1/30/18)
10 -- Jordan Bohannon vs. Ohio State (1/4/18)

10 -- Jordan Bohannon vs. Ohio State (1/4/18) 10 -- Jordan Bohannon vs. Indiana (3/9/17)

10 -- Mike Gesell vs. Nebraska (1/5/16)

10 -- Mike Gesell vs. Tenn. Tech (12/22/15)


ost Steals 7 -- Eric May vs. SIUE (11/26/10) 6 -- Joe Toussaint at Maryland (1/7/21) 6 -- Jordan Bohannon vs. Pitt (11/27/18)

6 -- Jordan Bohannon vs. Pitt (11/27/18)
6 -- Roy Devyn Marble vs. Penn (11/22/13)
6 -- Eric May at Wake Forest (11/30/10)
5 -- Joe Toussaint vs. Kennesaw St (12/29/19)
5 -- Nicholas Baer vs. Drake (12/16/17)
5 -- Isaiah Moss vs. Indiana (3/9/17)
5 -- Jarryd Cole at Mich St (3/2/11)
5 -- Matt Gatens vs. Idaho St (12/4/10)
5 -- Aaron White vs. North Florida (12/22/14)
5 -- Mike Gesell at Penn State (2/8/15)

5 -- Mike Gesell at Penn State (2/28/15)

7 -- Melsahn Basabe vs. Iowa St (12/10/10)
7 -- Gabriel Olaseni vs. Illinois (3/5/13)
6 -- Nicholas Baer at Nebraska (1/5/17)
6 -- Jarrod Uthoff vs. Minnesota (2/14/16)
6 -- Jarrod Uthoff vs. Michigan State (12/29/15)
6 -- Nicholas Baer vs. Drake (12/19/15)

6 -- Melsahn Basabe vs. Ohio State (1/4/11)



Game 1 - Iowa 106, Longwood 73

Official Box Score Longwood vs Iowa Game Totals -- Final Statistics November 09, 2021 at Carver-Hawkeye Arena - Iowa City



Longwoo	d 73																
No. Player			S	Pts	FG	3FG	FT	OR	DR	TR	PF	Α	то	Blk	Stl	Min	+/-
	IS, ISAIAH		G	19	7-13	4-6	1-2	2	6	8	2	1	3	0	0	27	-14
03 WADE	DESHAUN	l	G	5	1-7	1-4	2-2	1	3	4	2	1	1	0	1	25	-22
04 WATSO	ON, ZAC		F	4	1-2	0-0	2-2	0	1	1	4	0	1	0	0	16	-20
11 HILL, J	USTIN		G	10	3-10	1-3	3-3	1	2	3	1	6	1	0	2	27	-30
	UND. JESI	PER	F	0	0-5	0-4	0-0	1	1	2	3	0	2	0	0	16	-22
	UWEM. LE		F	17	8-9	0-0	1-2	3	1	4	2	0	1	0	0	20	-13
	RAS, NATE		G	3	1-8	1-5	0-0	0	1	1	0	1	0	0	1	18	-15
	EN, JAYLAN	II	G	2	1-2	0-1	0-0	2	0	2	1	0	0	0	0	2	-1
	NS. JORDA		Ğ	5	2-8	1-2	0-0	0	2	2	2	6	1	0	0	24	-22
21 HICKS			F	2	1-2	0-0	0-1	1	0	1	1	0	1	0	0	2	-1
	JNT, GA'KH	ΔRI	Ġ	0	0-1	0-0	0-0	0	0	0	0	0	0	0	0	2	-1
	FON. D'AVI		G	3	1-5	1-4	0-0	1	2	3	4	1	1	0	1	14	-2
	NOR, CAM		G	0	0-1	0-1	0-0	0	0	0	0	0	0	0	0	2	-1
	MS, C.J.	LINOIN	G	3	0-1	0-1	3-4	2	1	3	0	1	0	0	0	2	-1
	IIVIO, U.J.		G	3	0-1	0-1	J=4	3	1	4	0	- 1	0	U	U		-1
TEAM	^			70	00.74	9-32	40.40	_	21	38	22	17	12	•	-	400	
TOTAL	3			73	26-74	9-32	12-16	17	21	38	22	17	12	0	5	199	
Shooting By Per	ind									D							
Period	FG	FG%	3FG		3FG%	FT	FT	<u>%</u> ∟	eadball ast FG∷	2nd-00:	06	U					
1st Half	12-35	34%	4-15		27%	1-1	1009	% в	iggest R	un: 7-0							
2nd Half	14-39	36%	5-17		29%	11-15	73	Te	argest le echnical	ad: By Fouls:	∪ at - None						
Game	26-74	35.1%	9-32	2	28.1%	12-16	75.09	6		. ours.							
			9	Dte	EG	3EG	ET	OP	DΡ	TD	DE	٨	TO	BIL	Sti	Min	±/
lowa 106 No. Player 00 REBRA	ACA, FILIP		s F	Pts 2	FG 1-3	3FG 0-0	FT 0-0	OR 0	DR 5	TR 5	PF 1	A 1	TO 1	Blk 0	Stl 0	Min 16	+/-
No. Player 00 REBRA	ACA, FILIP SAINT, JOE																
No. Player 00 REBRA 02 TOUSS		DAN	F G G	2	1-3	0-0	0-0	0	5	5	1	1	1	0	0	16	29
No. Player 00 REBRA 02 TOUSS 03 BOHAN	SAINT, JOE		F G	2 9	1-3 3-3	0-0 1-1	0-0 2-2	0	5 0	5 0	1	1	1	0	0	16 16	29 29
No. Player 00 REBRA 02 TOUSS 03 BOHAI 15 MURR	SAINT, JOE NON, JOF	N	F G G	2 9 18	1-3 3-3 6-8	0-0 1-1 6-8	0-0 2-2 0-0	0 0	5 0 0	5 0 0	1 2 1	1 4 1	1 0 0	0 0	0 4 1	16 16 17	29 29 37
No. Player 00 REBRA 02 TOUSS 03 BOHAI 15 MURR 22 MCCAI	SAINT, JOE NON, JOE AY, KEEGA	N	F G G F	9 18 24	1-3 3-3 6-8 8-10	0-0 1-1 6-8 3-4	0-0 2-2 0-0 5-5	0 0 0 2	5 0 0 5	5 0 0 7	1 2 1 3	1 4 1	1 0 0	0 0 0 5	0 4 1 0	16 16 17 17	29 29 37 38
No. Player 00 REBRA 02 TOUSS 03 BOHAI 15 MURR. 22 MCCAI 04 ULIS, A	SAINT, JOE NON, JOF AY, KEEGA FFERY, PAT	N	F G G F	2 9 18 24 11	1-3 3-3 6-8 8-10 3-6	0-0 1-1 6-8 3-4 0-3	0-0 2-2 0-0 5-5 5-6	0 0 0 2	5 0 0 5 4	5 0 0 7 4	1 2 1 3 0	1 4 1 1 4	1 0 0 0 2	0 0 0 5	0 4 1 0 0	16 16 17 17 22	29 29 37 38 29
No. Player 00 REBRA 02 TOUSS 03 BOHAI 15 MURR. 22 MCCAI 04 ULIS, A	BAINT, JOE NNON, JOE AY, KEEGA FFERY, PAT AHRON NS, TONY	N	F G F F	2 18 24 11 6	1-3 3-3 6-8 8-10 3-6 3-4	0-0 1-1 6-8 3-4 0-3 0-0	0-0 2-2 0-0 5-5 5-6 0-0	0 0 0 2 0 2	5 0 0 5 4 2	5 0 0 7 4 4	1 2 1 3 0 3	1 4 1 1 4 5	1 0 0 0 2 1	0 0 0 5 0	0 4 1 0 0	16 16 17 17 22 20	29 37 38 29 1
No. Player OO REBRA 02 TOUSS 03 BOHAI 15 MURR 22 MCCAI 04 ULIS, A 11 PERKI 13 ASH, A	SAINT, JOE NNON, JOE AY, KEEGA FFERY, PAT AHRON NS, TONY JUSTIN	N RICK	F G F F G	2 9 18 24 11 6 6	1-3 3-3 6-8 8-10 3-6 3-4 1-7	0-0 1-1 6-8 3-4 0-3 0-0 0-2	0-0 2-2 0-0 5-5 5-6 0-0 4-4	0 0 0 2 0 2	5 0 0 5 4 2 4	5 0 0 7 4 4 5	1 2 1 3 0 3 3	1 4 1 1 4 5 2	1 0 0 0 2 1 2	0 0 0 5 0 0	0 4 1 0 0 0	16 16 17 17 22 20 19	29 29 37 38 29 1
No. Player 00 REBRA 02 TOUSS 03 BOHAI 15 MURR. 22 MCCAI 04 ULIS, A 11 PERKI 13 ASH, A 20 SANDF	SAINT, JOE NOON, JOE AY, KEEGA FFERY, PAT AHRON NS, TONY JUSTIN FORT, PAYT	N RICK	F G F F G G	2 9 18 24 11 6 6 3	1-3 3-3 6-8 8-10 3-6 3-4 1-7 0-3	0-0 1-1 6-8 3-4 0-3 0-0 0-2 0-3	0-0 2-2 0-0 5-5 5-6 0-0 4-4 3-4	0 0 0 2 0 2 1	5 0 0 5 4 2 4	5 0 0 7 4 4 5	1 2 1 3 0 3 3 2	1 4 1 1 4 5 2	1 0 0 0 2 1 2	0 0 0 5 0 0 1	0 4 1 0 0 0 0	16 16 17 17 22 20 19	29 29 37 38 29 1 8 -8
No. Player 00 REBR/ 02 TOUSS 03 BOHAI 15 MURR. 22 MCCAI 04 ULIS, / 11 PERKI 13 ASH, / 20 SANDF 24 MURR.	SAINT, JOE NOON, JOR AY, KEEGA FFERY, PAT AHRON NS, TONY JUSTIN FORT, PAYT AY, KRIS	N RICK	F G G G G F	2 9 18 24 11 6 6 3 8	1-3 3-3 6-8 8-10 3-6 3-4 1-7 0-3 3-10	0-0 1-1 6-8 3-4 0-3 0-0 0-2 0-3 2-7	0-0 2-2 0-0 5-5 5-6 0-0 4-4 3-4 0-0	0 0 0 2 0 2 1 0	5 0 0 5 4 2 4 0	5 0 0 7 4 4 5 0 2	1 2 1 3 0 3 3 2	1 4 1 1 4 5 2 2	1 0 0 0 2 1 2	0 0 0 5 0 0 1	0 4 1 0 0 0 0	16 16 17 17 22 20 19 13 16 17	29 29 37 38 29 1 8 -8
No. Player 00 REBRA 00 TOUSS 03 BOHAI 15 MURR 22 MCCAI 04 ULIS, A 11 PERKI 13 ASH, A 20 SANDF 24 MURR 25 LAKET	SAINT, JOE NOON, JOF AY, KEEGA FFERY, PAT AHRON NS, TONY USTIN FORT, PAYT AY, KRIS A, LUC	N TRICK	F G G G G F G	2 9 18 24 11 6 6 3 8 16 0	1-3 3-3 6-8 8-10 3-6 3-4 1-7 0-3 3-10 7-9 0-0	0-0 1-1 6-8 3-4 0-3 0-0 0-2 0-3 2-7 2-4 0-0	0-0 2-2 0-0 5-5 5-6 0-0 4-4 3-4 0-0 0-1	0 0 0 2 0 2 1 0 1 2	5 0 0 5 4 2 4 0 1 5 0	5 0 0 7 4 4 5 0 2 7	1 2 1 3 0 3 3 2 1 2	1 4 1 1 4 5 2 2 2 1 0	1 0 0 0 2 1 2 1 0	0 0 0 5 0 0 1 0 0 2	0 4 1 0 0 0 0 0 0	16 16 17 17 22 20 19 13 16 17	29 29 37 38 29 1 8 -8 3 0
No. Player 00 REBRA 02 TOUS 03 BOHAI 15 MURR 22 MCCAI 04 ULIS, A 11 PERKI 13 ASH, A 22 SANDF 24 MURR 25 LAKET 30 MCCAI	SAINT, JOE NNON, JOE AY, KEEGA FFERY, PAT AHRON NS, TONY JUSTIN FORT, PAYT AY, KRIS A, LUC FFERY, CO	N TRICK	F G G G G F G G	2 9 18 24 11 6 6 3 8 16 0	1-3 3-3 6-8 8-10 3-6 3-4 1-7 0-3 3-10 7-9 0-0	0-0 1-1 6-8 3-4 0-3 0-0 0-2 0-3 2-7 2-4 0-0 1-1	0-0 2-2 0-0 5-5 5-6 0-0 4-4 3-4 0-0 0-1 0-0	0 0 0 2 0 2 1 0 1 2 0	5 0 0 5 4 2 4 0 1 5 0 6	5 0 0 7 4 4 5 0 2 7 0 7	1 2 1 3 0 3 3 2 1 2 0	1 4 1 1 4 5 2 2 2 1 0	1 0 0 0 2 1 2 1 0 1 0	0 0 0 5 0 0 1 0 0 2 0	0 4 1 0 0 0 0 0 0 0	16 16 17 17 22 20 19 13 16 17 2	29 29 37 38 29 1 8 -8 3 0 1
No. Player 00 REBR/ 00 REBR/ 01 TOUSS 03 BOHAI 15 MURR 22 MCCAI 04 ULIS, A 11 PERKI 13 ASH, A 20 SANDF 24 MURR 25 LAKET 30 MCCAI	SAINT, JOE NOON, JOF AY, KEEGA FFERY, PAT AHRON NS, TONY USTIN FORT, PAYT AY, KRIS A, LUC	N TRICK	F G G G G F G	2 9 18 24 11 6 6 3 8 16 0	1-3 3-3 6-8 8-10 3-6 3-4 1-7 0-3 3-10 7-9 0-0	0-0 1-1 6-8 3-4 0-3 0-0 0-2 0-3 2-7 2-4 0-0	0-0 2-2 0-0 5-5 5-6 0-0 4-4 3-4 0-0 0-1	0 0 0 2 0 2 1 0 1 2	5 0 0 5 4 2 4 0 1 5 0 6	5 0 0 7 4 4 5 0 2 7	1 2 1 3 0 3 3 2 1 2	1 4 1 1 4 5 2 2 2 1 0	1 0 0 0 2 1 2 1 0	0 0 0 5 0 0 1 0 0 2	0 4 1 0 0 0 0 0 0	16 16 17 17 22 20 19 13 16 17	29 29 37 38 29 1 8 -8 3 0
No. Player 00 REBR/ 00 REBR/ 01 TOUSS 03 BOHAI 15 MURR 22 MCCAI 04 ULIS, / 11 PERKI 13 ASH, / 20 SANDF 24 MURR 25 LAKET 14 MULVE TEAM	SAINT, JOE NNON, JOF AY, KEEGA FFERY, PAT AHRON NS, TONY USTIN FORT, PAYT AY, KRIS A, LUC FFERY, CO	N TRICK	F G G G G F G G	2 9 18 24 11 6 6 3 8 16 0 3	1-3 3-3 6-8 8-10 3-6 3-4 1-7 0-3 3-10 7-9 0-0 1-1 0-1	0-0 1-1 6-8 3-4 0-3 0-0 0-2 0-3 2-7 2-4 0-0 1-1 0-0	0-0 2-2 0-0 5-5 5-6 0-0 4-4 3-4 0-0 0-1 0-0 0-0	0 0 0 2 0 2 1 0 1 2 0 1	5 0 0 5 4 2 4 0 1 5 0 6 1	5 0 0 7 4 4 5 0 2 7 0 7	1 2 1 3 0 3 3 2 1 2 0 0 0 2	1 4 1 1 4 5 2 2 2 1 0 0	1 0 0 0 2 1 2 1 0 1 0 0	0 0 0 5 0 0 1 0 0 2 0	0 4 1 0 0 0 0 0 0 0 1 0	16 16 17 17 22 20 19 13 16 17 2 14	29 29 37 38 29 1 8 -8 3 0 1
No. Player 00 REBR/ 00 REBR/ 01 TOUSS 03 BOHAI 15 MURR 22 MCCAI 04 ULIS, A 11 PERKI 13 ASH, A 20 SANDF 24 MURR 25 LAKET 30 MCCAI	SAINT, JOE NNON, JOF AY, KEEGA FFERY, PAT AHRON NS, TONY USTIN FORT, PAYT AY, KRIS A, LUC FFERY, CO	N TRICK	F G G G G F G G	2 9 18 24 11 6 6 3 8 16 0	1-3 3-3 6-8 8-10 3-6 3-4 1-7 0-3 3-10 7-9 0-0	0-0 1-1 6-8 3-4 0-3 0-0 0-2 0-3 2-7 2-4 0-0 1-1	0-0 2-2 0-0 5-5 5-6 0-0 4-4 3-4 0-0 0-1 0-0	0 0 0 2 0 2 1 0 1 2 0	5 0 0 5 4 2 4 0 1 5 0 6	5 0 0 7 4 4 5 0 2 7 0 7	1 2 1 3 0 3 3 2 1 2 0 0	1 4 1 1 4 5 2 2 2 1 0	1 0 0 0 2 1 2 1 0 1 0	0 0 0 5 0 0 1 0 0 2 0	0 4 1 0 0 0 0 0 0 0	16 16 17 17 22 20 19 13 16 17 2	29 29 37 38 29 1 8 -8 3 0 1
NO. Player OR REBR/ OO REBR/ OO ROMAN TO HORN NO HORN	SAINT, JOE NNON, JOF AV, KEEGA FFERY, PAT AHRON NS, TONY LUSTIN FORT, PAYT AY, KRIS A, LUC FFERY, CO EY, RILEY S	N TRICK TON NNOR	F G G G G G C	2 9 18 24 11 6 6 3 8 16 0 3 0	1-3 3-3 6-8 8-10 3-6 3-4 1-7 0-3 3-10 7-9 0-0 1-1 0-1	0-0 1-1 6-8 3-4 0-3 0-0 0-2 0-3 2-7 2-4 0-0 1-1 0-0	0-0 2-2 0-0 5-5 5-6 0-0 4-4 3-4 0-0 0-1 0-0 0-0 0-0	0 0 0 2 0 2 1 0 1 2 0 1 0 1 1	5 0 0 5 4 2 4 0 1 5 0 6 1 0	5 0 0 7 4 4 5 0 2 7 0 7 1 1	1 2 1 3 0 3 3 3 2 1 2 0 0 0 2 0 0 2	1 4 1 1 4 5 2 2 2 2 1 0 0 1	1 0 0 0 2 1 2 1 0 1 0 0	0 0 0 5 0 0 1 0 0 2 0	0 4 1 0 0 0 0 0 0 0 1 0	16 16 17 17 22 20 19 13 16 17 2 14	29 29 37 38 29 1 8 -8 3 0 1
No. Player No. Player REBR/ 20 TOUSS 33 BOHAI 15 MURR 40 ULIS, ACCAI 11 PERKI 11 ASH, A 20 SANDD 24 MURR 25 LAKET 35 MCCAI MULVE TEAM MULVE TEAM TOTAL Shooting By Period	SAINT, JOE ANON, JOR AY, KEEGA FFERY, PAT HHRON NS, TONY LUSTIN FOORT, PAYT AY, KRIS A, LUC FFERY, CO LY, RILEY S FG	N TRICK TON NNOR	F G F G G G G C	2 9 18 24 11 6 6 3 8 16 0 3 0	1-3 3-3 6-8 8-10 3-6 3-4 1-7 0-3 3-10 7-9 0-0 1-1 0-1	0-0 1-1 6-8 3-4 0-3 0-0 0-2 0-3 2-7 2-4 0-0 1-1 0-0	0-0 2-2 0-0 5-5 5-6 0-0 4-4 3-4 0-0 0-1 0-0 0-0 0-0	0 0 0 2 0 2 1 0 1 2 0 1 1 0 1 1 0	5 0 0 5 4 2 4 0 1 5 0 6 1 0 33	5 0 7 4 4 5 0 2 7 0 7 1 1 43	1 2 1 3 0 3 3 3 2 1 2 0 0 2 0 0 2 0 0 2 0 0 0 0 0 0 0 0	1 4 1 1 4 5 2 2 2 2 1 0 0 1	1 0 0 0 2 1 2 1 0 1 0 0	0 0 0 5 0 0 1 0 0 2 0	0 4 1 0 0 0 0 0 0 0 1 0	16 16 17 17 22 20 19 13 16 17 2 14	29 29 37 38 29 1 8 -8 3 0 1
No. Player OR REBR/ OR REBR/ OR OR OR OR NOR OR OR Player OR NOR NURR SOR OR NURR SOR OR NURR SOR OR NURCA ASH, A ULIS, / OR NURCA ASH, OR TOTAL Shooting By Pei Period	SAINT, JOE INDON, JOE AY, KEEGA FFERY, PAI HRON NS, TONY LUSTIN FORT, PAYT AY, KRIS A, LUC FFERY, CO LY, RILEY S 100d FG 19-33	N PRICK FON NNOR FG% 58%	F G G G G G G C	2 9 18 24 11 6 6 3 8 16 0 3 0	1-3 3-3 6-8 8-10 3-6 3-4 1-7 0-3 3-10 7-9 0-0 1-1 0-1 36-65 3FG% 50%	0-0 1-1 6-8 3-4 0-3 0-0 0-2 0-3 2-7 2-4 0-0 1-1 0-0	0-0 2-2 0-0 5-5 5-6 0-0 4-4 3-4 0-0 0-1 0-0 0-0 19-22	0 0 0 2 0 2 1 1 0 1 2 0 1 1 2 0 1 1 0 1 0	5 0 0 5 4 2 4 0 1 5 0 6 1 0 33	5 0 0 7 4 4 5 0 2 7 0 7 1 1 1 2nd-01: 12nd-01:	1 2 1 3 0 0 3 3 3 2 1 2 0 0 2 0 2 0 20 20 0 0 0 0 0 0 0 0	1 4 1 1 4 5 2 2 2 1 0 0 1	1 0 0 0 2 1 2 1 0 0 0 0 0 2 1 0 0 0 0 0	0 0 0 5 0 0 1 0 0 2 0	0 4 1 0 0 0 0 0 0 0 1 0	16 16 17 17 22 20 19 13 16 17 2 14	29 29 37 38 29 1 8 -8 3 0 1
No. Player No. Player REBR/ REBR/ STOUSS SOHAI SHOCAL HOCAL MULIS, HOCAL SANDF AMULVE TEAM TOTAL Shooting By Per Period Test Half And Half	SAINT, JOE UNON, JOR AY, KEEGA FFERY, PAT HHRON NS, TONY USTIN OORT, PAYT AY, KRIS A, LUC FFERY, CO IY, RILEY S food 19-33 17-32	N RICK ON NNOR F6% 58% 53%	F G G G G G G C C	2 9 18 24 11 6 6 3 8 16 0 3 0 106 3 5 7	1-3 3-3 6-8 8-10 3-6 3-4 1-7 0-3 3-10 7-9 0-0 1-1 0-1 36-65 3FG% 41%	0-0 1-1 6-8 3-4 0-3 0-0 0-2 2-7 2-4 0-0 1-1 0-0 15-33	0-0 2-2 0-0 5-5 5-6 0-0 4-4 3-4 0-0 0-1 0-0 0-0 19-22 FT 91 ⁴ 82 ⁶	0 0 0 0 2 0 2 1 1 0 1 2 0 1 1 0 1 1 0 1 1 0 1 1 0 1 1 1 0 1	5 0 0 5 4 2 4 0 1 5 0 6 1 0 33	5 0 0 7 4 4 5 0 2 7 0 7 1 1 1 2nd-01:	1 2 1 3 0 3 3 3 2 1 2 0 0 2 0 2 0 20 20 20 20 339 at:	1 4 1 1 4 5 2 2 2 1 0 0 1	1 0 0 0 2 1 2 1 0 0 0 0 0 2 1 0 0 0 0 0	0 0 0 5 0 0 1 0 0 2 0	0 4 1 0 0 0 0 0 0 0 1 0	16 16 17 17 22 20 19 13 16 17 2 14	29 29 37 38 29 1 8 -8 3 0 1
No. Player OR REBR/ OR REBR/ OR OR OR OR NOR OR OR Player OR NOR NURR SOR OR NURR SOR OR NURR SOR OR NURCA ASH, A ULIS, / OR NURCA ASH, OR TOTAL Shooting By Pei Period	SAINT, JOE INDON, JOE AY, KEEGA FFERY, PAI HRON NS, TONY LUSTIN FORT, PAYT AY, KRIS A, LUC FFERY, CO LY, RILEY S 100d FG 19-33	N PRICK FON NNOR FG% 58%	F G G G G G G C	2 9 18 24 11 6 6 3 8 16 0 3 0 106 3 5 7	1-3 3-3 6-8 8-10 3-6 3-4 1-7 0-3 3-10 7-9 0-0 1-1 0-1 36-65 3FG% 50%	0-0 1-1 6-8 3-4 0-3 0-0 0-2 0-3 2-7 2-4 0-0 1-1 0-0	0-0 2-2 0-0 5-5 5-6 0-0 4-4 3-4 0-0 0-1 0-0 0-0 19-22	0 0 0 0 2 0 2 1 1 0 1 2 0 1 1 0 1 1 0 1 1 0 1 1 0 1 1 1 0 1	5 0 0 5 4 2 4 0 1 5 0 6 1 0 33	5 0 0 7 4 4 5 0 2 7 0 7 1 1 1 2nd-01:	1 2 1 3 0 3 3 3 2 1 2 0 0 2 0 2 0 20 20 20 20 339 at:	1 4 1 1 4 5 2 2 2 1 0 0 1	1 0 0 0 2 1 2 1 0 0 0 0 0 2 1 0 0 0 0 0	0 0 0 5 0 0 1 0 0 2 0	0 4 1 0 0 0 0 0 0 0 1 0	16 16 17 17 22 20 19 13 16 17 2 14	29 29 37 38 29 1 8 -8 3 0 1
No. Player	SAINT, JOE INON, JOE VY, KEEGA FERY, PAT AHRON NS, TONY USTIN FORT, PAYT AY, KRIS A, LUC FFERY, CO Y, RILEY S food FG 19-33 17-32 36-65	N RICK ON NNOR 58% 53% 55.4%	F G G F G G G G C S T T T 15-33	2 9 18 24 11 6 6 3 8 16 0 3 0 106 3 5 7	1-3 3-3 6-8 8-10 3-6 3-4 1-7 0-3 3-10 7-9 0-0 1-1 0-1 36-65 3FG% 41% 45.5% Score	0-0 1-1 6-8 3-4 0-3 0-0 0-2 0-3 2-7 2-4 0-0 1-1 0-0 15-33 FT 10-11 9-11 19-22	0-0 2-2 0-0 5-5 5-6 0-0 4-4 3-4 0-0 0-1 0-0 0-0 19-22 FTT 91' 82' 86.4' 2nd	0 0 0 0 2 0 2 1 1 0 1 1 2 0 1 1 1 1 1 1	5 0 0 0 5 4 4 2 4 0 0 1 5 0 6 6 1 0 0 33 seadball sst FG:	5 0 0 7 4 4 5 0 2 7 0 7 1 1 1 43 Rebourr 2nd-01: un: 143 Fouls:	1 2 1 3 0 3 3 3 2 1 2 0 0 2 0 2 0 2 0 2 0 2 3 3 9 at : None.	1 4 1 1 4 5 2 2 2 1 0 0 1	1 0 0 0 2 1 2 1 0 0 0 0 0 2 1 2 1 0 0 0 0	0 0 0 5 0 0 1 1 0 0 2 0 0 0	0 4 1 0 0 0 0 0 0 0 0 0 0	16 16 17 17 22 20 19 13 16 17 2 14 10	29 29 37 38 29 1 8 -8 3 0 1
No. Player	SAINT, JOE NON, JOR YK, KEEGA FFERY, PAT HIRON NS, TONY USTIN OORT, PAYT AY, KRIS A, LUC FFERY, CO IP-33 17-32 36-65	N RICK ON NNOR 58% 53% 55.4%	F G G F G G G G C S T T T 15-33	2 9 18 24 11 6 6 3 8 16 0 3 0 106 3 5 7	1-3 3-3 6-8 8-10 3-6 3-4 1-7 0-3 3-10 7-9 0-0 1-1 0-1 36-65 3FG% 50% 41% 45.5% Score	0-0 1-1 6-8 3-4 0-3 0-0 0-2 0-3 2-7 2-4 0-0 1-1 0-0 15-33 FT 10-11 9-11 19-22 1st	0-0 2-2 0-0 5-5 5-6 0-0 4-4 3-4 0-0 0-1 0-0 0-0 19-22 FT 911 824 86.4 2nd	0 0 0 2 0 2 1 0 1 2 0 1 1 0 1 1 0 1 1 0 0 1 1 0 0 1 0 1	5 0 0 0 5 4 2 4 0 0 1 5 0 0 6 1 0 0 33 aeadball strG: ggest R grayest le chnical	5 0 0 7 4 4 5 0 2 7 0 7 1 1 1 43 Rebour: 14-ad: By Fouls:	1 2 1 3 0 3 3 3 2 1 2 0 0 2 0 2 0 2 0 2 0 2 3 3 9 at : None.	1 4 1 1 4 5 2 2 2 1 0 0 1	1 0 0 0 2 1 2 1 0 0 0 0 0 8	0 0 0 5 0 0 1 0 0 2 0 0 0 0	0 4 1 0 0 0 0 0 0 0 0 0 0 0	16 16 17 17 22 20 19 13 16 17 2 14 10	29 29 37 38 29 1 8 -8 3 0 1
No. Player	SAINT, JOE NNON, JOE VY, KEEGA FFERY, PAT HARON NS, TONY USTIN O'ORT, PAYT AY, KRIS A, LUC FFERY, CO Y, RILEY S HOO 19-33 17-32 36-65	N RICK ON NNOR 58% 53% 55.4%	F G G F G G G G C S T T T 15-33	2 9 18 24 11 6 6 3 8 16 0 3 0 106 3 5 7	1-3 3-3 6-8 8-10 3-6 3-4 1-7 0-3 3-10 7-9 0-0 1-1 0-1 36-65 3FG% 41% 45.5% Score	0-0 1-1 6-8 3-4 0-3 0-0 0-2 0-3 2-7 2-4 0-0 1-1 0-0 15-33 FT 10-11 9-11 19-22	0-0 2-2 0-0 5-5 5-6 0-0 4-4 3-4 0-0 0-1 0-0 0-0 19-22 FTT 91' 82' 86.4' 2nd	0 0 0 0 2 0 2 1 1 0 1 1 2 0 1 1 1 1 1 1	5 0 0 0 5 4 2 4 0 0 1 5 0 0 6 1 0 0 33 3 stee Both Bull State FG: 3 1 0 0 0 1 0 0 0 1 0 0 0 1 0 0 0 1 0 0 0 1 0 0 0 1 0 0 0 1 0 0 0 1 0 0 0 1 0 0 0 0 1 0 0 0 0 0 1 0	5 0 0 7 4 4 5 0 2 7 0 7 1 1 1 43 Rebour 2nd-01: 2nd-01: 3nd-01: 3nd-01: 3nd-01: 4nd-01	1 2 1 3 0 3 3 3 2 1 2 0 0 2 2 0 2 2 0 2 2 0 0 2 2 0 0 0 0	1 4 1 1 4 5 2 2 2 1 0 0 1	1 0 0 0 2 1 2 1 0 0 0 0 0 8	0 0 0 5 0 0 1 0 0 2 0 0 0 0 8	0 4 1 0 0 0 0 0 0 0 0 0 0 0 0 0 0 0 0 0	16 16 17 17 22 20 19 13 16 17 2 14 10	29 29 37 38 29 1 8 -8 3 0 1
No. Player	SAINT, JOE NON, JOR NY, KEEGA FFERY, PAI HIRON NS, TONY USTIN OORT, PAYT AY, KRIS A, LUC FFERY, CO Y, RILEY S 19-33 17-32 36-65 elc, Tim Stewa PM ET	N RICK ON NNOR 58% 53% 55.4%	F G G F G G G G C S T T T 15-33	2 9 18 24 11 6 6 6 3 8 16 0 3 0 106 6 6 7 7 3 4	1-3 3-3 6-8 8-10 3-6 3-4 1-7 0-3 3-10 7-9 0-0 1-1 0-1 36-65 3FG% 41% 45.5% Score LWD U-I	0-0 1-1 6-8 3-4 0-3 0-0 0-2 0-3 2-7 2-4 0-0 1-1 0-0 15-33 FT 10-11 9-11 19-22 1st 29 56	0-0 2-2 0-0 5-5 5-6 0-0 4-4 3-4 0-0 0-1 0-0 0-0 0-0 19-22 FT 91' 82' 86.4' 2nd	0 0 0 2 0 2 1 0 1 2 0 1 1 0 1 1 0 1 1 0 0 1 1 0 0 1 0 1	5 0 0 0 5 4 2 4 0 0 1 1 5 0 6 6 1 0 0 33 3 seadball list FG:: argest le certnical l	5 0 0 7 4 4 4 5 0 2 7 0 0 7 1 1 43 Rebour: 14- Rebour:	1 2 1 3 0 3 3 3 2 1 2 0 0 0 2 0 0 20 0 0 39 at 2 None.	1 4 1 1 4 5 2 2 2 1 0 0 1	1 0 0 0 2 1 2 1 0 0 0 0 0 8	0 0 0 5 0 0 1 0 0 0 0 0 0 8	0 4 1 0 0 0 0 0 0 0 0 0 0 0 0 0 0 0 0 0	16 16 17 17 22 20 19 13 16 17 2 14 10 199	29 29 37 38 29 1 8 -8 3 0 1
No. Player	SAINT, JOE NON, JOR NY, KEEGA FFERY, PAI HIRON NS, TONY USTIN OORT, PAYT AY, KRIS A, LUC FFERY, CO Y, RILEY S 19-33 17-32 36-65 elc, Tim Stewa PM ET	N RICK ON NNOR 58% 53% 55.4%	F G G F G G G G C S T T T 15-33	2 9 18 24 11 6 6 3 8 8 16 0 0 3 0 106 5 5 7 1 LW Gas	1-3 3-3 6-8 8-10 3-6 3-4 1-7 0-3 3-10 7-9 0-0 1-1 0-1 36-65 3FG% 41% 45.5% Score LWD U-I	0-0 1-1 6-8 3-4 0-3 0-0 0-2 0-3 2-7 2-4 0-0 1-1 0-0 15-33 FT 10-11 9-11 19-22 1st 29 56	0-0 2-2 0-0 5-5 5-6 0-0 4-4 3-4 0-0 0-1 0-0 0-0 0-0 19-22 FT 91' 82' 86.4' 2nd	0 0 0 2 0 2 1 0 1 2 0 1 1 0 1 1 0 1 1 0 0 1 1 0 0 1 0 1	5 0 0 0 5 4 2 2 4 0 0 1 5 0 0 6 6 1 1 0 0 0 0 3 3 3 3 3 3 3 3 3 3 3 3 3 3	5 0 0 7 4 4 5 0 2 7 0 7 1 1 1 43 Rebour 2nd-01: 2nd-01: 3nd-01: 3nd-01: 3nd-01: 4nd-01	1 2 1 3 0 3 3 3 2 1 2 0 0 0 2 0 0 20 0 0 39 at 2 None.	1 4 1 1 4 5 2 2 2 1 0 0 1	1 0 0 0 2 1 2 1 0 0 0 0 0 8	0 0 0 5 0 0 1 0 0 2 0 0 0 0 8	0 4 1 0 0 0 0 0 0 0 0 0 0 0 0 0 0 0 0 0	16 16 17 17 22 20 19 13 16 17 2 14 10 199	29 29 37 38 29 1 8 -8 3 0 1

Game 3 - Iowa 86, N.C. Central 69

Official Box Score
N.C. Central vs lowa
Game Totals -- Final Statistics
November 16, 2021 at Carver-Hawkeye Arena - Iowa City



	e Duration: 1:5				Ga	CC led for 1: ame was tied mes tied: 7					st Brea	ıĸ			10 25	1 2		
	Time: 09:05 P Time: 11:03 Pf				ы	CC led for 1:	25 11.11644	for 37:34			d Char				10	1		
						U-I	49	37	86		f Turns				6		6	
Office	lais: Bill Elk, S Idance: 9132	teve McJunkii	ns, Brian McN	utt		NCC	44	25	69		the Pai				44	3		
Gam	e Notes:					Score	1st	2nd	TOT		ints				ICC	U		
						, 0		30										
Ga		23-61	37.7%	5-23		21.7%	35-41	85.4		Technical	rouls:	None.						
2nd	Half	9-27	33%	1-8		13%	18-23	78	8%	Largest le	ad: By	19 at 2	2nd-0	1:44				
	Half	14-34	41%	4-15		27%	17-18		107	Last FG: Biggest F								
Shoo Peri	ting By Perio	f FG	FG%	3FG	i	3FG%	FT	F		Deadball			0					
	TOTALS				86	23-61	5-23	35-41	18	26	44	14	15	8	4	5	200	
	TEAM					22.21	= 00		2	2	4	0		0		_		
30		ERY, CON	INOR	G	2	0-1	0-1	2-2	0	1	1	3	3	1	0	1	21	
23		ELE, JOSH		С	0	0-0	0-0	0-0	0	1	1	2	0	0	0	0	1	
20		ORT, PAYT		G	0	0-1	0-1	0-0	0	1	1	0	1	0	0	0	9	
13	ASH, AU			G	0	0-0	0-0	0-0	0	0	0	0	0	0	0	0	1	
11	PERKINS	, .		G	13	4-7	2-2	3-4	1	1	2	1	1	0	0	3	20	
04	ULIS, AF			G	12	2-5	1-1	7-8	0	3	3	1	4	2	0	1	22	
22		ERY, PAT	RICK	F	15	4-11	1-4	6-6	1	0	1	0	1	2	0	0	23	
15		, KEEGAN		F	27	9-19	0-4	9-10	9	12	21	2	2	2	4	0	37	
03		ION, JORI		G	7	1-10	1-9	4-4	0	2	2	0	1	0	0	0	25	
02		INT, JOE	2441			1-5	0-1	0-0				1		0	0	0	18	
00	REBRAC			F G	2	2-2	0-0		4	2	6	4	0	1	0	0	24	
Vo.	/a 86 Player			s	Pts 8	FG	3FG	FT 4-7	OR		TR	PF	Α	то	Blk	Stl	Min	
	•					70			. •									
Ga	me	28-59	47.5%	5-1	5	33.3%	8-12	66.7	'%	recnnical	rouis:	иопе.						
2nd	Half	10-28	36%	2-	8	25%	3-5	60	1%	Largest le Technical	ad: By	2 at 1s	st-19:	39				
	Half	18-31	58%	3-		43%	5-7		107	Last FG: Biggest F								
Shoo Peri	ting By Perio	d FG	FG%	3F	c	3FG%	FT	-		Deadball			0					
	TOTALS				69	28-59	5-15	8-12	8	23	31	30	11	15	3	5	200	
	TEAM								1	0	1	0		0				
24	FENNEL	L, NICOLA	S	G	8	4-4	0-0	0-1	2	3	5	2	- 1	5	0	- 1	15	
21	BOONE,	ERIC		G	9	2-9	0-2	5-6	1	4	5	0	5	1	0	- 1	32	
05	WRIGHT	JUSTIN		G	2	0-0	0-0	2-2	0	0	0	0	0	0	0	0	2	
04	KING, DO	SUIVATAC		F	4	2-3	0-0	0-0	0	2	2	5	- 1	0	1	- 1	17	
03	PRICE, A	ASANTI		F	2	1-3	0-1	0-0	1	0	1	2	0	0	0	0	10	
01		JA'DARIL		G	0	0-1	0-1	0-0	0	0	0	2	0	0	0	0	4	
44	MILLER	JR., RAND	Υ	G	15	7-14	1-4	0-0	0	3	3	3	1	2	1	1	32	
23	BUTLER	, CAMERO	N	С	4	2-2	0-0	0-1	0	1	1	5	0	1	0	0	14	
11	MAULTS	BY, MARC	UE	G	12	5-11	2-3	0-0	0	8	8	4	3	0	0	1	31	
02	MONRO	E, KRIS		F	10	4-9	1-2	1-2	3	1	4	3	0	4	1	0	35	
υu	CALDWE	ELL, ALEX		G	3	1-3	1-2	0-0	0	1	1	4	0	2	0	0	9	_
OO.																		

Game 2 - Iowa 89, Kansas City 57

Official Box Score Kansas City vs Iowa Game Totals -- Final Statistics November 12, 2021 at Carver-Hawkeye Arena - Iowa City



No.	nsas Cit	y 57		s	Pts	FG	3FG	FT	OI	R	DR	TR	PF	Α	то	Blk	Stl	Min	+
01		II. EVAN		G	F 15	3-12	0-4	0-0	(1	1	2	3	10	0	0	28	-2
04		N. JACOE	ł	G	6	3-4	0-4	0-0		1	1	2	3	1	0	0	1	22	-2
11		NDERSON		G	11	4-9	3-4	0-0		1	1	2	2	1	2	0	ó	20	-2
20	ALLICK,		4	F	4	1-4	1-2	1-2	(3	3	4	1	4	0	0	21	-1
33		JUSIAH FJR., MAR	N/INI	G	6	2-6	0-2	2-2)	8	8	3	0	4	0	0	26	-2
00		S. TIMOTH		G	6	3-5	0-2	0-0)	2	2	1	1	1	0	1	10	-2
05				G	2)	2	2	5	2	2		0	17	-1
		SHEMARR	i.i			1-1	0-0	0-0								0			
21	MARTIN			G	6	2-5	1-3	1-2	(2	2	1	1	1	0	1	17	
34		AN, JACK		F	5	2-6	1-2	0-0		1	2	3	0	1	0	2	0	23	-1
35	BOSER,	CADEN		F	5	2-4	1-3	0-0	(-	0	0	1	1	1	0	1	15	-1
	TOTALS					23-56	7-22	4-6		1	23	2 27	0 22	12	17	2	_	198	
	IUIALS				57	23-56	1-22	4-6	-	+	23	21	22	12	17	2	4	198	
Shoo Perio	ting By Perio	d FG	FG	, .	BFG	3FG ⁹	6 FT		Т%			Rebour		0					
1st		8-25	329		4-9	449			5%			2nd-00:	23						
	Half	15-31	489	-	-13	239)%			un: 9-0 ad: Bv	0 at -						
												Fouls:							
Gaı	пе	23-56	41.19	o /·	22	31.8%	6 4-6	66.7	%										
	a 89			_	_					_									
No.	Player	NA EILID		S	Pts	FG	3FG	FT	Ol		DR	TR	PF	A	TO	Blk	Stl	Min	
00	REBRAC			F	9	4-5	0-0	1-2	3	-	10	13	1	1	0	1	1	23	3
02		INT, JOE		G	4	2-4	0-1	0-0)	1	1	0	6	2	0	2	20	2
03		NON, JORI		G	13	4-8	3-5	2-2)	2	2	2	1	0	0	0	24	3
15		r, KEEGAN		F	25	9-15	1-3	6-6	(4	4	2	1	2	1	3	23	2
22		ERY, PAT	RICK	F	10	5-10	0-1	0-0		1	1	2	0	2	0	0	1	23	2
04	ULIS, AF			G	4	2-2	0-0	0-1	(-	0	0	0	1	0	0	1	13	
11	PERKIN:			G	5	1-3	0-0	3-3		1	2	3	2	0	2	0	3	14	
13	ASH, AU	ISTIN		G	5	1-2	0-1	3-4	(0	0	1	1	2	0	0	5	
20		ORT, PAYTO		G	6	2-5	0-3	2-2)	0	0	0	1	0	0	0	13	1
23	OGUNDI	ELE, JOSH	ł	С	2	1-2	0-0	0-0	()	3	3	0	0	0	1	0	5	
24	MURRAY	/, KRIS		F	6	3-7	0-0	0-2	2	2	3	5	1	1	0	1	0	12	
25	LAKETA	LUC		G	0	0-1	0-1	0-0	()	0	0	0	0	0	0	0	4	
30	MCCAFF	ERY, CON	INOR	G	0	0-1	0-1	0-0		1	2	3	1	3	0	0	0	13	
44	MULVEY	RILEY		С	0	0-0	0-0	0-0	(0	1	1	- 1	0	0	1	0	5	
	TEAM								2	2	0	2	0		0				
	TOTALS				89	34-65	4-16	17-22	10	0	29	39	11	18	8	5	11	198	
Shoo	ting By Perio	d																	
Perio	od .	FG	FG%	3FC		3FG%	FT		T%			Rebour 2nd-01:		0					
1st		15-34	44%	2-7		29%	5-8		3%			un: 15-							
2nd	Half	19-31	61%	2-9		22%	12-14		5%			ad: By Fouls:		2nd-0	6:22				
Gaı	ne	34-65	52.3%	4-16	5 2	25.0%	17-22	77.3	%										
	e Notes:					Score	1st	2nd	то	Т		ints				(-C	u	1-1	
Offici	als: Rob Kuer dance: 11133	neman, Mark R	iggs, Bobby	Daw	_	K-C	23	34	57	7		the Pai	nt			32	5		
					_	U-I	37	52	89	•		f Turns				4	2		
Start	Time: 08:01 P Time: 09:49 Pf	MET										d Chan				6	1		
Gam	e Duration: 1:4	17			K-	C led for 0:0 me was tier	v. U-I led fo I for 0:13.	or 39:27.				st Brea	ık			4	2		
						nes tied: 0		Changes: 0				nch				24	2	36	
												r Poss				.814			

Game 4 - Iowa 108, Alabama State 82

Official Box Score
Alabama St. vs Iowa
Game Totals -- Final Statistics
November 18, 2021 at Carver-Hawkeye Arena - Iowa City



	bama S	t. 82																	
No.	Player			S	Pts	FG	3FG	FT	0		DR	TR	PF	Α	TO	Blk	Stl	Min	+/-
00	YOUNG			F	10	3-5	1-2	3-3		0	0	0	1	2	0	0	0	13	-17
02		JORDAN	I	F	0	0-0	0-0	0-0		0	0	0	4	1	2	0	0	6	-15
05	REYNA,			G	0	0-1	0-1	0-0		0	3	3	3	3	3	0	0	14	-5
20		BRIDGE,	KENNY	G	6	3-5	0-2	0-1		0	0	0	0	2	1	0	1	18	-23
24	RANGE,			G	3	1-2	1-2	0-0		0	1	1	1	1	1	1	0	14	-22
01	JACKSC	N, DJ		G	1	0-3	0-1	1-2		0	1	1	1	1	0	0	- 1	20	-11
03	LIDDELL	., GERAL	D	F	19	6-11	2-3	5-6		0	3	3	2	4	1	0	- 1	29	-22
)4	CLARK,	E.J.		G	0	0-1	0-0	0-0		0	1	1	0	0	1	0	0	7	-11
10	BARBER	R, MICHA	EL	F	7	2-5	0-0	3-5		4	6	10	2	1	0	1	2	24	-1
11	MITCHE	LL, JAYM	E	G	5	2-5	0-2	1-2		0	1	1	0	0	3	0	- 1	12	-17
14	MCCRA'	Y, CHRIS	TIAN	G	20	8-12	4-5	0-0		1	1	2	0	0	0	0	0	17	8
15	STEWAR	RT, KEVIC	N	G	5	2-2	1-1	0-0		0	0	0	- 1	1	1	0	- 1	9	-2
23	MCCLEL	LAND, A	SHTON	G	6	2-7	2-5	0-0		1	2	3	2	1	0	0	- 1	17	8
	TEAM									1	1	2	0		1				
	TOTALS	,			82	29-59	11-24	13-19		7 :	20	27	17	17	14	2	8	200	
hoo:	ting By Perio	d FG	FG%	3F(3	3FG%	FT	F	Т%			Reboun		0					
	Half	13-26	50%	4-1		40%	6-8		5%			2nd-00: un: 11-0							
	Half	16-33	48%	7-1	4	50%	7-11		1%	Larg	est lei	ad: By	0 at -						
Gar		29-59	49.2%	11-2		45.8%	13-19	68.4	_	Tech	nical	Fouls: I	None.						
		_0 00	.0.2,0		•	.0.0 /0		••••	,,,										
00	REBRAG			F	5	2-2	1-1	0-0		2	6	8	1	1	0	1	0	17	28
)2	TOUSSA	AINT, JOE		G	11	4-6	2-2	1-1		2	1	3	0	11	2	0	2	24	36
03	BOHANI	NON, JOF	RDAN	G	12	4-8	4-8	0-0		0	1	1	1	0	0	0	- 1	22	27
15	MURRA'	Y, KEEGA	ıN	F	26	10-16	2-5	4-5		2	4	6	1	4	2	1	1	22	27
30	MCCAF	FERY, CC	NNOR	G	3	1-1	0-0	1-2		2	2	4	2	3	1	0	- 1	18	15
04	ULIS, Al-	HRON		G	0	0-3	0-2	0-1		0	0	0	4	1	- 1	0	2	16	-10
11	PERKIN	S, TONY		G	5	2-6	1-3	0-0		1	1	2	0	3	0	0	0	16	-10
13	ASH, AL	JSTIN		G	3	1-5	1-5	0-0		0	0	0	1	1	0	0	0	8	-3
20	SANDFO	ORT, PAY	TON	G	21	7-15	5-12	2-2		1	1	2	2	2	0	0	0	21	17
23	OGUND	ELE, JOS	H	С	0	0-0	0-0	0-0		1	1	2	0	0	2	0	0	8	-10
24	MURRA'	Y, KRIS		F	17	6-10	3-5	2-3		6	2	8	2	2	- 1	0	0	17	10
25	LAKETA	, LUC		G	3	1-1	1-1	0-0		0	0	0	0	0	0	0	0	2	-4
44	MULVEY	, RILEY		С	2	0-0	0-0	2-2		0	5	5	0	0	- 1	0	0	9	7
	TEAM									1	2	3	0		0				
	TOTALS	,			108	38-73	20-44	12-16	1	8	26	44	14	28	10	2	7	200	
Shoo: Perio	ting By Perio	d FG	FG%	3F	G	3FG%	FT	F	Т%			Rebour		0					
1st l		23-35	66%	11-2		55%	6-10)%			2nd-00: un: 10-l							
2nd	Half	15-38	39%	9-2	4	38%	6-6	100		Larg	est lei	ad: By:	35 at :	2nd-0	4:28				
Gar		38-73	52.1%	20-4		45.5%	12-16	75.0		Tech	nical	Fouls: I	None.						
											_								
Game	Notes:	wer Edwin	oung, Steve F	lonacki		Score	1st	2nd	TC			ints				ASU		1-1	
	dance: 9957	avor, Euwin 1	oung, sieve r	-C-IGURI	_	ASU	36	46	8:			he Pai	nt			24 12		8	
Start	Time: 07:01 F	M ET				U-I	63	45	10	ıĸ		Turns d Chan	ce			12		13	
End 1	Time: 08:49 P	MET					:00. U-I led f	or 39:38.				st Brea				8		12	
Game	Duration: 1:4	48			Ga	me was tie	d for 0:22.					nch			_	63		11	





ASU led for 0:00. U-I led for 39:38. Game was tied for 0:22. Times tied: 0 Lead Changes: 0

Game 5 - Iowa 109, Western Michigan 61

Official Box Score Western Mich. vs Iowa Game Totals -- Final Statistics 2, 2021 at Carver-Hawkeye Arena - Iowa City



		Nove	mbei	22,	2021 at	Carver	-Hawke	ye Are	na - I	owa (ity				,	_	
	stern Mich. 61																
No.	Player		S	Pts	FG	3FG	FT	OR	DR	TR	PF	A	TO	Blk	Stl	Min	+/-
00	HASTINGS, MARKE	ESE	F	0	0-5	0-1	0-0	2	4	6	2	2	1	0	0	15	-15
02	MARTIN, ADRIAN		G	0	0-3	0-2	0-0	0	1	1	1	1	0	0	0	15	-14
11	NORMAN JR., LAM	AR	G	19	7-16	5-12	0-0	0	1	1	1	2	6	0	0	31	-45
22	WRIGHT, TITUS		С	7	3-5	0-1	1-1	1	6	7	1	0	1	1	1	27	-37
32	SMITH, MACK	,	G	12	4-5	0-0	4-4	1	5	6	2	5	4	1	0	24	-22
01	MCMILLAN, MILEER		F	3	1-3	1-2	0-0	0	1	1	4	0	1	0	1	14	-11
12	FREEMAN, JOSIAH		G	4	2-5	0-3	0-0	0	1	1	0	0	2	0	1	20	-32
14	KIMBLE, CAMERON		G	2	1-4	0-2	0-0	0	0	0	2	1	2	0	2	11	-4
20	LOBSINGER, OWER	4	F	2	1-4	0-1	0-0	2	3	5	3	1	2	0	0	16	-25
21	ETCHISON, GUS		G	4	2-10	0-2	0-0	0	3	3	0	2	1	0	1	18	-27
34	KOLP, DANNY		F	8	3-3	0-0	2-2	2	0	2	1	0	0	0	0	9	-8
	TEAM							5	0	5	0		4				
	TOTALS			61	24-63	6-26	7-7	13	25	38	17	14	24	2	6	199	
	Half 16-36 me 24-63	44% 38.1%	4-1 6-2		33% 23.1%	5-5 7-7	100.0	J 70 T	argest le echnical			st-19:	10				
aاد	me 24-63	38.1%	6-2	ь	23.1%	1-1	100.0	1%									
ow	va 109																
No.	Player		s	Pts	FG	3FG	FT	OR	DR	TR	PF	Α	TO	Blk	Stl	Min	+/-
00	REBRACA, FILIP		F	6	2-5	0-1	2-2	2	3	5	1	0	1	1	0	18	19
)2	TOUSSAINT, JOE		G	6	3-6	0-0	0-0	0	1	1	2	4	- 1	0	3	17	18
)3	BOHANNON, JORD	AN	G	5	2-7	1-5	0-0	0	0	0	1	3	- 1	0	3	19	20
15	MURRAY, KEEGAN		F	29	10-14	2-4	7-9	3	3	6	0	0	0	3	2	21	21
30	MCCAFFERY, CONI	NOR	G	0	0-3	0-3	0-0	0	2	2	1	2	0	0	0	22	32
)4	ULIS, AHRON		G	2	1-4	0-0	0-0	0	2	2	0	8	2	0	1	19	23
11	PERKINS, TONY		G	15	5-6	1-1	4-4	0	0	0	2	1	0	0	2	17	31
13	ASH, AUSTIN		G	4	2-5	0-1	0-0	1	0	1	0	2	1	0	0	8	6
20	SANDFORT, PAYTO	N	G	19	6-10	5-7	2-2	1	2	3	0	0	0	1	1	16	28
24	MURRAY, KRIS		F	12		2-3	4-4	1	7	8	1	0	0	1	2	23	30
25	LAKETA, LUC		G	3		1-1	0-0	0	0	0	0	0	Ö	o o	1	6	1
14	MULVEY, RILEY		C	8	3-5	0-0	2-2	2	2	4	1	0	1	0	0	13	11
	TEAM							1	4	5	0		0				

Shooting By Period Period 1st Half 2nd Half 54% Game Notes: Officials: Rob Riley, Brooks Wells, Ed Phillips Attendance: 10044

TFAM TOTALS

Start Time: 08:33 PM ET End Time: 10:17 PM ET Game Duration: 1:44

Score WMU U-I 49

10-11

11-12

FT% 91%

92%

WMU led for 0:56. U-I led for 37:17. Game was tied for 1:31. Times tied: 1 Lead Changes: 1

Points	WMU	U-I
In the Paint	30	50
Off Turns	6	36
2nd Chance	10	14
Fast Break	12	31
Bench	23	63
Per Poss	0.772	1.434

Game 6 - Iowa 85, Portland State 51

Official Box Score Portland St. vs Iowa Game Totals -- Final Statistics November 26, 2021 at Carver-Hawkeye Arena - Iowa City



No.	Player	S	Pts	FG	3FG	FT	OR	DR	TR	PF	Α	TO	Blk	Stl	Min	+/-
01	JEAN-MARIE, JAMES	F	7	3-10	0-0	1-2	11	4	15	3	1	5	1	0	33	-27
05	CARTER III, MICHAEL	G	8	3-7	2-5	0-0	1	- 1	2	1	4	3	1	- 1	30	-20
22	RUFFIN, MARLON	G	18	7-14	1-6	3-4	0	4	4	2	1	2	0	2	31	-25
23	THOMAS, KHALID	F	11	5-13	0-5	1-1	1	8	9	3	1	2	0	- 1	27	-16
55	STARKS, MIKAL	G	0	0-6	0-3	0-0	0	1	1	2	0	4	0	2	22	-21
02	BURKE, IAN	G	2	1-2	0-0	0-0	1	0	1	0	0	0	0	0	11	-12
03	ALLEY, EZEKIEL	G	3	1-5	1-3	0-0	0	3	3	0	2	5	0	0	17	-12
04	DAWSON, PARIS	G	2	0-3	0-2	2-2	0	- 1	1	1	1	0	0	0	9	-10
10	CURTISS, HAYDEN	F	0	0-0	0-0	0-0	0	1	1	0	0	0	0	0	3	-7
12	WOOD, TREY	F	0	0-3	0-2	0-0	1	0	1	0	0	1	0	0	2	-5
15	NELSON, GIO	G	0	0-1	0-1	0-0	0	0	0	2	0	0	0	0	2	-5
32	EYMAN, JACOB	С	0	0-1	0-0	0-0	0	0	0	3	0	1	0	2	14	-10
	TEAM						1	0	1	0		0				

Shooting By Period	FG	FG%	3FG	3FG%	FT	FT%
1st Half	8-28	29%	2-13	15%	2-2	100%
2nd Half	12-37	32%	2-14	14%	5-7	71%
Game	20-65	30.8%	4-27	14.8%	7-9	77.8%

16 23

51 20-65 4-27

low	/a 85															
No.	Player	S	Pts	FG	3FG	FT	OR	DR	TR	PF	Α	TO	Blk	Stl	Min	+/-
00	REBRACA, FILIP	F	5	2-5	0-0	1-2	2	7	9	1	0	3	2	1	17	11
02	TOUSSAINT, JOE	G	2	1-4	0-0	0-0	0	0	0	2	3	3	0	- 1	13	8
03	BOHANNON, JORDAN	G	5	1-4	0-3	3-3	0	0	0	0	1	0	0	- 1	25	18
15	MURRAY, KEEGAN	F	23	10-16	1-5	2-2	3	6	9	1	0	0	1	2	27	17
22	MCCAFFERY, PATRICK	F	14	5-10	1-3	3-3	0	2	2	0	1	1	0	- 1	20	16
04	ULIS, AHRON	G	0	0-1	0-0	0-0	0	2	2	1	0	2	0	0	12	15
11	PERKINS, TONY	G	10	4-6	0-0	2-2	1	- 1	2	2	0	2	0	0	13	12
13	ASH, AUSTIN	G	8	3-3	2-2	0-0	1	1	2	0	0	0	0	0	5	6
20	SANDFORT, PAYTON	G	4	1-5	0-4	2-2	1	- 1	2	2	1	2	0	0	20	18
23	OGUNDELE, JOSH	С	- 1	0-1	0-0	1-3	1	- 1	2	0	0	0	0	2	4	4
24	MURRAY, KRIS	F	13	5-9	2-2	1-2	3	3	6	1	2	0	1	- 1	20	18
25	LAKETA, LUC	G	0	0-1	0-0	0-0	1	0	1	0	0	0	0	0	2	5
30	MCCAFFERY, CONNOR	G	0	0-1	0-0	0-0	0	3	3	2	7	0	0	2	19	17
44	MULVEY, RILEY	С	0	0-0	0-0	0-0	0	0	0	0	0	0	0	0	2	5
	TEAM						0	3	3	0		0				
	TOTALS		85	32-66	6-19	15-19	13	30	43	12	15	13	4	11	199	

Game	32-66	48.5%	6-19	31.6%	15-19	78.9%	12:06;
2nd Half	20-33	61%	4-10	40%	10-13	77%	Largest lead: By 34 at 2nd-00:34 Technical Fouls: #0 TEAM (Admin Technical) @ 1st-
1st Half	12-33	36%	2-9	22%	5-6	83%	Biggest Run: 10-0
Period	FG	FG%	3FG	3FG%	FT	FT%	Deadball Rebounds: 2,0 Last FG: 2nd-01:26

32 EYMAN, JACOB TEAM TOTALS

PSU led for 0:00. U-I led for 39:02. Game was tied for 0:41. Times tied: 0 Lead Changes: 0

Points
In the Paint
Off Turns
2nd Chance
Fast Break
Bench
Per Poss 2nd TOT

39 17 10 23 2 8 199

Game 7 - Iowa 75, Virginia 74

Official Box Score Iowa vs Virginia Game Totals -- Final Statistics November 29, 2021 at John Paul Jones Arena - Charlottesville



low	ıa 75															
No.	Player	s	Pts	FG	3FG	FT	OR	DR	TR	PF	Α	то	Blk	Stl	Min	+/-
00	REBRACA, FILIP	F	8	4-4	0-0	0-3	2	1	3	2	0	0	0	0	28	7
02	TOUSSAINT, JOE	G	10	4-7	0-1	2-2	0	3	3	2	0	0	0	0	26	-4
03	BOHANNON, JORDAN	G	20	7-12	6-9	0-0	0	1	1	3	2	0	0	0	31	-1
15	MURRAY, KEEGAN	F	18	7-13	1-4	3-5	2	7	9	1	3	2	1	0	36	-7
22	MCCAFFERY, PATRICK	F	7	3-6	1-1	0-0	1	2	3	0	3	0	- 1	- 1	24	-1
04	ULIS, AHRON	G	2	1-2	0-0	0-0	0	2	2	0	2	0	0	0	13	7
11	PERKINS, TONY	G	4	2-3	0-0	0-0	0	1	1	1	0	- 1	0	1	9	2
20	SANDFORT, PAYTON	G	0	0-1	0-1	0-0	0	0	0	0	0	0	1	0	3	7
24	MURRAY, KRIS	F	6	2-7	2-4	0-0	1	1	2	1	0	1	0	0	17	0
30	MCCAFFERY, CONNOR	G	0	0-1	0-1	0-0	1	2	3	0	2	0	0	0	13	-5
	TEAM						2	1	3	0		0				
	TOTALS		75	30-56	10-21	5-10	9	21	30	10	12	4	3	2	200	

Game	30-56	53.6%	10-21	47.6%	5-10	50.0%
2nd Half	13-26	50%	5-10	50%	0-4	00%
1st Half	17-30	57%	5-11	45%	5-6	83%
Period By Pen	FG	FG%	3FG	3FG%	FT	FT%

Vir	ginia 74															
No.	Player	S	Pts	FG	3FG	FT	OR	DR	TR	PF	Α	TO	Blk	Stl	Min	+/-
00	CLARK, KIHEI	G	15	6-10	3-4	0-0	0	2	2	0	5	2	0	0	38	-1
01	GARDNER, JAYDEN	F	18	8-13	2-2	0-1	4	4	8	3	2	- 1	1	0	27	-6
02	BEEKMAN, REECE	G	11	5-9	0-1	1-1	0	4	4	0	5	- 1	0	0	35	-1
04	FRANKLIN, ARMAAN	G	3	1-8	0-4	1-2	0	2	2	3	3	0	0	0	32	5
21	SHEDRICK, KADIN	F	9	4-6	0-0	1-2	2	4	6	3	0	0	- 1	0	24	14
10	MURRAY, TAINE	G	14	5-7	4-6	0-1	0	2	2	2	0	0	0	0	21	2
11	POINDEXTER, MALACHI	G	0	0-1	0-1	0-0	0	0	0	0	0	0	0	0	3	-5
22	CAFFARO, FRANCISCO	С	2	0-1	0-0	2-2	1	0	1	1	0	- 1	0	0	6	-14
23	STATTMANN, KODY	G	0	0-1	0-0	0-0	0	0	0	0	0	0	0	0	7	-7
24	MILII JR., IGOR	F	2	1-1	0-0	0-0	1	2	3	0	1	0	0	0	8	8
	TEAM						1	0	1	0		0				

74 30-57 9-18

Game	30-57	52.6%	9-18	50.0%	5-9	55.6%
2nd Half	17-27	63%	7-9	78%	3-7	43%
1st Half	13-30	43%	2-9	22%	2-2	100%
Shooting By Period Period	FG	FG%	3FG	3FG%	FT	FT%

Deadball Rebounds: 1,0 Last FG: 2nd-00:45 Biggest Run: 9-0 Largest lead: By 2 at 1st-19:08 Technical Fouls: None.

Game Notes: Officials: Ron Groover, Bert Smith, Clarence Armstrong Attendance: 13542 Start Time: 07:01 PM ET End Time: 08:54 PM ET Game Duration: 1:52 IWA led for 37:48. UVA led for 1:21. Game was tied for 0:52. Times tied: 0 Lead Changes: 5

Points	IWA	UVA
In the Paint	30	38
Off Turns	5	7
2nd Chance	13	12
Fast Break	12	2
Bench	12	18
Per Poss	1.364 33/55	1.321

20 29 12 16 5 2 0 200

Game 8 - #2 Purdue 77, Iowa 70

Official Box Score Iowa vs Purdue Game Totals at 04:11 (2nd Period) December 03, 2021 at Mackey Arena (Keady Court) - West Lafayette



00 RÉBRACA, FILIP F 2 1-2 0-0 0-0 0 1 1 1 4 0 0 0 0 19 2 2 2 10 10 11 12 5 0 19 2 2 10 10 18 12 5 10 18 14 14 15 10 18 14 15 10 18 14 15 16 18 18 18 18 18 18 18 18 18 18 18 18 18																			
00 REBRACA, FILIP	2nd	Half									Largest Technic	iead: By al Fouls:	1 at 1s None.	st-16:4	1				
00 RÉBRACA, FILIP F 2 1-2 0-0 0-0 0 1 1 1 4 0 0 0 0 19 2 2 2 10 10 19 2 2 10 2 TOUSSAINT, JOE G 5 2-2 1-1 0-0 0 2 2 3 2 1 0 1 12 5 13 8 BHANNON, JORDAN G 4 2-4 0-1 0-0 0 1 1 2 1 1 0 0 2 2 -12 2 12 10 10 1 12 5 1 1 0 10 2 2 -12 12 12 10 10 10 12 1 1 1 1 1 1 1 1 1 1											Biggest	Run: 6-0)						
00 RÉBRACA, FILIP F 2 1-2 0-0 0-0 0 1 1 1 4 0 0 0 0 19 20 20 TOUSSAINT, JOE G 5 2-2 1-1 0-0 0 2 2 3 2 1 0 1 12 3 3 3 3 3 3 3 3 3 3 3 3 3 3 3 3 3	Peri	od	FG											1					
00 RÉBRACA, FILIP F 2 1-2 0-0 0-0 0 1 1 1 4 0 0 0 0 19 20 20 TOUSSAINT, JOE G 5 2-2 1-1 0-0 0 2 2 3 2 1 0 1 12 3 3 3 3 3 3 3 3 3 3 3 3 3 3 3 3 3		TOTALS				61	21-51	5-17	14-20		20	25	24	10	9	0	5	1/9	
00 RÉBRACA, FILIP F 2 1-2 0-0 0-0 0 1 1 1 4 0 0 0 0 1 1 2 2 0 2 1 1 0 1 1 2 5 0 1 1 1 1 1 1 1 1 1 1 1 1 1 1 1 1 1 1	_														_		_		
00 RÉBRACA, FILIP F 2 1-2 0-0 0-0 0 1 1 4 0 0 0 0 1 1 2 2 0 2 1 0 1 1 2 5 0 2 1 1 0 1 1 2 5 0 2 1 1 1 0 1 1 2 5 0 2 1 1 1 1 1 1 1 1 1 1 1 1 1 1 1 1 1 1	44		, RILEY		С	0	0-0	0-0	0-0	() 1	1	2	0	1	0	0	3	-3
00 RÉBRACA, FILIP F 2 1-2 0-0 0 0 1 1 4 0 0 0 1 12 2 02 TOUSSAINT, JOE G 5 2-2 1-1 0-0 0 2 2 3 2 1 0 1 1 2 1 0 1 1 2 1 0 0 22 -1 0 0 0 1 1 2 1 0 0 22 -1 0 0 2 2 3 2 1 0 0 2 -1 0 0 0 1 1 2 1 0 0 2 -1 0 0 2 -1 2 2 1 0 0 0 4 4 4 0 0 0 2 -2 2 4 4 0 0 0 2 -2 <td< td=""><td>30</td><td>MCCAFI</td><td>FERY, COI</td><td>NNOR</td><td>G</td><td>0</td><td>0-5</td><td>0-5</td><td>0-0</td><td>(</td><td>) 2</td><td>2</td><td>2</td><td>1</td><td>0</td><td>0</td><td>1</td><td>18</td><td>-6</td></td<>	30	MCCAFI	FERY, COI	NNOR	G	0	0-5	0-5	0-0	() 2	2	2	1	0	0	1	18	-6
00 REBRACA, FILIP F 2 1-2 0-0 0-0 0 1 1 4 0 0 0 0 19 2 2 TOUSSAINT, JOE G 5 2-2 1.1 0-0 0 2 2 3 2 1 0 1 12 5 5 5 5 5 5 5 5 5 5 5 5 5 5 5 5 5	23	OGUND	ELE, JOSI	Н	С	7	3-4	0-0	1-3		1 1	2	3	0	- 1	0	0	14	-8
00 RÉBRACA, FILIP F 2 1-2 0-0 0-0 0 1 1 4 0 0 0 0 19 2 02 TOUSSAINT, JOE G 5 2-2 1-1 0-0 0 2 2 3 3 1 0 1 12 5 03 BOHANNON, JORDAN G 4 2-4 0-1 0-0 0 1 1 2 1 1 0 0 22 -13 22 MCCAFFERY, PATRICK F 16 4-10 1-3 7-10 0 4 4 1 3 0 0 0 2 2 5 -3 24 MURRAY, KRIS F 7 3-8 1-3 0-0 0 4 4 4 0 1 0 0 22 5 04 ULIS, AHRON G 5 1-4 1-1 2-2 1 1 2 2 1 0 0 0 18	20	SANDFO	ORT, PAYT	ON	G	1	0-2	0-2	1-2	1	1 0	1	0	- 1	2	0	1	7	(
00 REBRACA, FILIP F 2 1-2 0-0 0-0 0 1 1 4 0 0 0 0 19 2 2 2 TOUSSAINT, JOE G 5 2-2 1-1 0-0 0 2 2 3 2 1 0 1 12 5 0 3 BOHANNON, JORDAN G 4 2-4 0-1 0-0 0 1 1 2 1 1 0 0 22 -12 2 MCCAFFERY, PATRICK F 16 4-10 1-3 7-10 0 4 4 1 3 0 0 0 25 -24 MURRAY, KRIS F 7 3-8 1-3 0-0 0 4 4 4 0 1 0 0 22 -2 5 MURRAY, KRIS F 7 3-8 1-3 0-0 0 4 4 4 0 1 0 0 22 -2 5 1 0 1 0 1 0 0 1 0 0 0 0 0 0 0 0 0 0 0	11	PERKIN	S, TONY		G	14	5-10	1-1	3-3		1 1	2	- 1	- 1	2	0	2	20	-12
00 RÉBRACA, FILIP F 2 1-2 0-0 0-0 0 1 1 4 0 0 0 0 19 2 0 2 TOUSSAINT, JOE G 5 2-2 1-1 0-0 0 2 2 2 3 2 1 0 1 12 5 0 3 BOHANNON, JORDAN G 4 2-4 0-1 0-0 0 1 1 2 1 1 0 0 0 2 -12 2 MCCAFFERY, PATRICK F 16 4-10 1-3 7-10 0 4 4 1 3 0 0 0 2 5 -3 1	04	ULIS, Al-	HRON		G	5	1-4	1-1	2-2		1 1	2	2	1	0	0	0	18	1
00 RÉBRACA, FILIP F 2 1-2 0-0 0-0 0 1 1 4 0 0 0 0 19 2 0 0 0 0 1 1 0 0 0 0 0 19 2 0 0 0 0 0 0 0 0 0 0 0 0 0 0 0 0 0 0	24	MURRA'	Y, KRIS		F	7	3-8	1-3	0-0	() 4	4	4	0	1	0	0	22	-9
00 RÉBRACA, FILIP F 2 1-2 0-0 0-0 0 1 1 4 0 0 0 19 2 02 TOUSSAINT, JOE G 5 2-2 1-1 0-0 0 2 2 3 2 1 0 1 12 5	22	MCCAFI	FERY, PAT	RICK	F	16	4-10	1-3	7-10	() 4	4	- 1	3	0	0	0	25	-3
00 REBRACA, FILIP F 2 1-2 0-0 0-0 0 1 1 4 0 0 0 0 19 2	03	BOHANI	NON, JOR	DAN	G	4	2-4	0-1	0-0	() 1	1	2	- 1	1	0	0	22	-12
	02	TOUSSA	AINT, JOE		G	5	2-2	1-1	0-0	() 2	2	3	2	1	0	1	12	5
No. Player S Pts FG 3FG FT OR DR TR PF A TO Blk Stl Min +/	00	REBRAG	CA, FILIP		F	2	1-2	0-0	0-0	() 1	1	4	0	0	0	0	19	2
lowa 61					s	Pts	FG	3FG	FT	OF	R DR	TR	PF	Α	то	Blk	Stl	Min	+/-

Gai	ile 21-31 4	1.2/0 3-1		23.4/0	14-20	70.0	/0									
Pui	rdue 70															
No.	Player	S	Pts	FG	3FG	FT	OR	DR	TR	PF	Α	TO	Blk	StI	Min	+/-
03	FURST, CALEB	F	2	1-2	0-0	0-0	3	4	7	2	0	2	0	1	22	-2
11	THOMPSON, ISAIAH	G	5	0-0	0-0	5-6	1	0	- 1	0	- 1	0	0	0	16	-3
15	EDEY, ZACH	С	6	2-4	0-0	2-3	2	5	7	3	0	3	1	1	16	1
23	IVEY, JADEN	G	17	6-12	1-5	4-7	0	2	2	3	2	0	0	2	25	9
55	STEFANOVIC, SASHA	۱ G	8	2-6	1-3	3-3	0	1	1	3	2	1	0	0	25	8
00	GILLIS, MASON	F	10	2-2	2-2	4-4	0	2	2	3	0	1	0	0	14	11
02	HUNTER JR., ERIC	G	3	1-3	1-2	0-0	0	1	1	- 1	2	4	0	0	21	12
05	NEWMAN, BRANDON	l G	5	1-4	1-4	2-2	0	0	0	- 1	1	0	0	0	13	-2
25	MORTON, ETHAN	G	3	1-2	1-1	0-0	0	0	0	0	2	0	0	0	9	3
50	WILLIAMS, TREVION	F	11	4-11	1-1	2-3	1	13	14	2	3	2	0	1	20	8
	TEAM						0	1	1	0		1				
	TOTALS		70	20-46	8-18	22-28	7	29	36	18	13	14	1	5	179	

Game	20-46	43.5%	8-18	44.4%	22-28	78.6%	76
2nd Half	10-22	45%	5-9	56%	6-7	86%	Li
1st Half	10-24	42%	3-9	33%	16-21	76%	В
Shooting By Perio Period	FG FG	FG%	3FG	3FG%	FT	FT%	D

Game Notes: Officials: Larry Scirotto, Kelly Pfelfer, Rob Riley Attendance: Not Counted Yet Start Time: 09:00 PM ET Conference Game:

	1 010	33	31	•
(OW led for 2: Same was tie	d for 2:05.		

Points	IOW	PUR
In the Paint	28	24
Off Turns	13	8
2nd Chance	4	8
Fast Break	7	8
Bench	27	32
Per Poss	0.984	1.111





TOTALS

Game 9 - Illinois 87, Iowa 83

Official Box Score Decem



Illinois vs Iowa	
Game Totals Final Statistics	- 4
ber 06, 2021 at Carver-Hawkeye Arena - Iowa City, IA	7

IIIIII	1015 67															
No.	Player	S	Pts	FG	3FG	FT	OR	DR	TR	PF	Α	TO	Blk	Stl	Min	+/-
01	FRAZIER, TRENT	G	18	5-9	3-5	5-6	2	6	8	0	2	5	0	2	37	11
11	PLUMMER, ALFONSO	G	21	6-11	4-8	5-5	0	2	2	4	1	2	0	0	33	9
20	WILLIAMS, DA'MONTE	G	3	1-2	0-0	1-1	2	2	4	3	6	2	0	1	30	-7
21	COCKBURN, KOFI	С	17	6-12	0-0	5-6	5	13	18	3	0	1	0	0	30	2
33	HAWKINS, COLEMAN	F	7	2-8	0-2	3-4	2	5	7	5	5	3	0	1	24	0
03	GRANDISON, JACOB	F	21	6-14	4-9	5-6	2	1	3	1	2	0	0	0	30	7
04	PAYNE, OMAR	F	0	0-0	0-0	0-0	0	0	0	2	0	1	0	0	1	0
10	GOODE, LUKE	G	0	0-1	0-1	0-0	0	2	2	0	0	0	0	0	6	-5
13	BOSMANS-VERDONK, BENJAMIN	F	0	0-2	0-0	0-0	3	0	3	1	0	0	0	0	9	3
	TEAM						3	2	5	0		4				
	TOTALS		87	26-59	11-25	24-28	19	33	52	19	16	18	0	4	200	

Game	26-59	44.1%	11-25	44.0%	24-28	85.7%	
2nd Half	12-26	46%	3-7	43%	21-24	88%	Lar
1st Half	14-33	42%	8-18	44%	3-4	75%	Big
Period	FG	FG%	3FG	3FG%	FT	FT%	Las

	a 83															
No.	Player	S	Pts	FG	3FG	FT	OR	DR	TR	PF	Α	TO	Blk	StI	Min	+/-
00	REBRACA, FILIP	F	3	1-4	0-1	1-2	2	6	8	4	2	1	0	0	21	-1
02	TOUSSAINT, JOE	G	2	1-7	0-2	0-0	2	0	2	- 1	3	1	0	- 1	16	-11
03	BOHANNON, JORDAN	G	4	2-5	0-1	0-0	0	0	0	2	1	1	0	0	17	-15
15	MURRAY, KEEGAN	F	19	7-15	1-4	4-7	1	1	2	- 1	0	1	2	3	30	-11
22	MCCAFFERY, PATRICK	F	12	5-11	2-2	0-1	1	1	2	- 1	0	0	0	0	24	-10
04	ULIS, AHRON	G	11	3-6	1-2	4-4	0	0	0	4	7	0	0	3	24	9
11	PERKINS, TONY	G	16	6-8	2-3	2-3	0	0	0	3	0	0	0	- 1	24	11
20	SANDFORT, PAYTON	G	5	2-3	1-2	0-0	1	0	1	0	0	0	1	0	10	7
23	OGUNDELE, JOSH	С	0	0-0	0-0	0-0	0	0	0	0	0	0	2	0	2	-8
24	MURRAY, KRIS	F	8	3-8	0-3	2-2	2	3	5	2	2	0	0	0	17	5
30	MCCAFFERY, CONNOR	G	3	1-2	1-2	0-0	0	0	0	3	- 1	0	0	1	15	4
	TEAM						0	3	3	0		0				
	TOTALS		83	31-69	8-22	13-19	9	14	23	21	16	4	5	9	200	

O	04.00	44.00/	0.00	00 40/	40.40	00 40/
2nd Half	16-37	43%	4-10	40%	11-16	69%
1st Half	15-32	47%	4-12	33%	2-3	67%
Shooting By Peri Period	iod FG	FG%	3FG	3FG%	FT	FT%

Game Notes: Officials: D.J. Carstensen, Lewis Garrison, Eric Curry	
Start Time: 07:01 PM ET	

U-I	36	47	83
ILL led for 30: Game was tied	for 2:36.		
Times tied: 2	Lead C	Changes: 4	1

Points	ILL	U-I
In the Paint	26	42
Off Turns	8	26
2nd Chance	24	11
Fast Break	2	17
Bench	21	43
Per Poss	1.243	1.203

Game 10 - #17 Iowa State 73, Iowa 53

Official Box Score Iowa vs #17 Iowa State Game Totals - Final Statistics December 09, 2021 at James H. Hilton Coliseum - Ames, Iowa

	a 53				ъ.							-			D.II			
No.	Player REBRAC	A EII ID		S F	Pts 7	FG 2-3	3FG 0-0	7-4	Ol	R DR 1 3	TR 4	PF 3	A	TO 2	Blk 0	Stl 0	Min 21	-13
02	TOUSSA			G	0	0-1	0-0	0-0		0 1	1	1	0	1	0	0	12	-10
03	BOHANN		DAN	G	17	4-12	3-8	6-6		1 1	2	2	0	2	0	0	31	-10
15	MURRAY			F	9	4-17	1-6	0-0		3 1	7	3	1	1	2	3	37	-15
22	MCCAFF			F	7	2-9	1-5	2-2) 4	4	1	1	1	1	0	26	-7
04	ULIS, AH		TUOIL	G	0	0-2	0-0	0-0) 2	2	1	4	2	0	1	15	- 0
11	PERKINS			G	9	3-10	0-3	3-3		1 0	1	3	1	0	0	1	26	-22
20	SANDFO		ON	G	0	0-3	0-2	0-0		0 0	0	0	0	1	0	0	5	-8
23	OGUNDE			C	0	0-0	0-0	0-0		0	0	1	0	Ó	1	0	2	-2
24	MURRAY			F	4	2-6	0-3	0-0		3 3	6	3	1	1	2	2	16	-2
30	MCCAFF		NNOR	G	0	0-0	0-0	0-0		1 0	1	0	1	1	0	0	8	-13
00	TEAM	LI (1, 00 .		•	•	0 0	0 0	0 0		2 2	4	Ö		ó	•	·		
	TOTALS				53	17-63	5-27	14-15	1	5 17	32	18	10	12	6	7	200	
	ting By Period									Deadball	Rehou	nde: 1	n					
Perio		FG	FG%	3FG		3FG%	7-7			Last FG:	2nd-00:	:35	•					
1st		8-28 9-35	29% 26%	3-12		25% 13%	7-7	100'		Biggest F Largest le			et 11-	52				
	Half			2-15						Technical			50-11.	J2				
Gai	ne	17-63	27.0%	5-27	1	18.5%	14-15	93.3	%									
No.	lowa S			s	Pts	FG	3FG	FT	OI		TR	PF	Α	то	Blk	Stl	Min	+/-
01	BROCKI			G	29	11-14	3-5	4-6		5 5	10	3	2	3	0	2	36	24
04	CONDIT			F	4	2-4	0-0	0-0	_	2 1	3	4	1	0	0	0	13	8
11	HUNTER			G	11	4-13	1-5	2-2		2 6	8	1	6	3	0	0	33	23
22	KALSCH			G	8	3-15	0-5	2-2		1 3	4	2	4	2	1	0	34	14
23	ENARUN		AN	F	6	2-3	1-1	1-2		1 5	6	2	0	0	2	1	18	13
02	GRILL, C			G	0	0-1	0-1	0-0		1 0	1	2	5	1	0	0	22	16
03	JACKSO			G	6	2-5	2-4	0-0) 1	1	0	0	2	0	1	12	-4
05	KUNC, A			F	7	2-5	1-4	2-3		2 4	6	2	0	0	0	1	25	4
12	JONES, I	ROBERT		F	2	1-2	0-0	0-2		2 2 5 2	7	0	0	2	1	0	8	2
	TEAM				73	27-62	8-25	11-17	2		50	0 16	18	3 16	4	5	200	
					13	21-02	0-23	11-17		1 23	30	10	10	10	*	J	200	
Perio		FG	FG%	3FG		3FG%	FT	FT		Deadball Last FG:			2					
1st		14-32	44%	4-11		36%	6-10	60'		Biggest F	Run: 9-0)						
	Half	13-30	43%	4-14		29%	5-7	71'		Largest le Technical	ad: By Fouls:	24 at 2 None.	2nd-1	2:22				
Gai	ne	27-62	43.5%	8-25	. 3	32.0%	11-17	64.79	%									

Official Box Score Utah State vs Iowa Game Totals -- Final Statistics December 19, 2021 at Sanford Pentagon



Uta	h State 75															
No.	Player	S	Pts	FG	3FG	FT	OR	DR	TR	PF	Α	TO	Blk	Stl	Min	+/-
04	HORVATH, BRANDON	F	18	6-11	3-5	3-6	0	6	6	1	2	3	0	0	30	-16
05	EYTLE-ROCK, RJ	G	4	0-4	0-3	4-4	0	1	1	2	2	2	0	0	25	-20
15	JONES, RYLAN	G	5	2-6	0-0	1-2	0	1	- 1	4	5	2	0	1	23	-9
22	MILLER, BROCK	G	8	3-5	1-3	1-2	0	3	3	2	- 1	3	0	0	29	-21
34	BEAN, JUSTIN	F	17	7-9	1-2	2-2	0	2	2	4	4	2	0	2	29	-18
03	ASHWORTH, STEVEN	G	6	2-7	2-6	0-0	0	1	1	3	4	2	0	0	26	-15
11	SHULGA, MAX	G	7	1-2	1-2	4-4	0	2	2	1	0	0	0	1	13	5
12	ZAPALA, SZYMON	С	2	1-1	0-0	0-2	1	2	3	0	0	0	1	0	2	4
21	THELISSEN, NORBERT	F	0	0-1	0-1	0-0	0	0	0	0	0	0	0	0	5	7
24	HAMODA, ZEE	F	4	2-3	0-1	0-0	0	0	0	0	0	0	0	0	8	1
32	DORIUS, TREVIN	С	4	1-2	0-0	2-2	1	3	4	2	0	0	0	0	10	-13
	TEAM						0	0	0	0		0				
	TOTALS		75	25-51	8-23	17-24	2	21	23	19	18	14	1	4	200	

O	05.54	40.00/	0 00	04.00/	47.04	70.00/	
2nd Half	9-21	43%	2-10	20%	12-18	67%	
1st Half	16-30	53%	6-13	46%	5-6	83%	Technical Fouls: #0 TEAM @ 2nd - 10:22;
Shooting By Peri Period	iod FG	FG%	3FG	3FG%	FT	FT%	Last FG: 2nd-01:24 Largest lead: By 4 at

	•															
No.	/a 94 Player	s	Pts	FG	3FG	FT	OR	DR	TR	PF	Α	то	Blk	Stl	Min	+/-
00	REBRACA, FILIP	F	7	3-5	0-0	1-2	1	3	4	3	0	1	1	0	21	-2
02	TOUSSAINT, JOE	G	4	2-2	0-0	0-0	1	0	1	2	2	3	0	0	19	- 1
03	BOHANNON, JORDAN	G	11	4-7	2-5	1-1	0	1	1	3	2	- 1	0	1	22	18
15	MURRAY, KEEGAN	F	35	13-17	2-5	7-8	3	4	7	- 1	- 1	- 1	- 1	2	29	22
22	MCCAFFERY, PATRICK	F	12	5-9	1-3	1-2	0	6	6	1	3	- 1	0	2	22	20
04	ULIS, AHRON	G	4	1-4	0-1	2-2	1	3	4	0	4	2	0	2	19	22
11	PERKINS, TONY	G	2	0-5	0-4	2-2	0	3	3	2	4	0	- 1	2	18	1
13	ASH, AUSTIN	G	0	0-2	0-2	0-0	0	0	0	0	0	0	0	0	3	-4
20	SANDFORT, PAYTON	G	0	0-3	0-1	0-0	1	2	3	4	1	0	0	0	8	-9
23	OGUNDELE, JOSH	С	2	1-1	0-0	0-0	0	0	0	0	0	0	0	0	2	-4
24	MURRAY, KRIS	F	17	6-8	3-4	2-4	2	2	4	3	2	0	- 1	2	19	20
30	MCCAFFERY, CONNOR	G	0	0-1	0-1	0-0	0	1	1	1	2	0	0	0	16	14
44	MULVEY, RILEY	С	0	0-0	0-0	0-0	0	0	0	0	0	0	0	0	2	-4
	TEAM						1	0	1	1		0				
	TOTALS		94	35-64	8-26	16-21	10	25	35	21	21	9	4	11	200	

Shooting By Period Period	f FG	FG%	3FG	3FG%	FT	FT%	Last FG: 2nd-00:57 Largest lead: By 29 at
1st Half	20-29	69%	3-8	38%	8-10	80%	Technical Fouls: #0 TEAM @ 1st - 17:32;
2nd Half	15-35	43%	5-18	28%	8-11	73%	
Game	35-64	54.7%	8-26	30.8%	16-21	76.2%	

Officials: Kelly Pfeifer, Rob Kueneman, Larry Scoritto Attendance:
Start Time: 02:00 AM

UI	51	43	94
USU led for 5: Game was tied	d for 0:0.		
Times tied: 4	Lead (Changes: 1	4

Points	USU	UI
In the Paint	28	48
Off Turns	3	18
2nd Chance	6	6
Fast Break	2	20
Bench	23	25
Per Poss	1.027	1.324

Game 12 - Iowa 93, Southeastern Louisiana 62

IOW led for 3:51. ISU led for 35:55. Game was tied for 0:14. Times tied: 2 Lead Changes: 8

Official Box Score Southeastern La. vs Iowa Game Totals -- Final Statistics December 21, 2021 at Carver-Hawkeye Arena - Iowa City



No.	Player	S	Pts	FG	3FG	FT	OR	DR	TR	PF	Α	TO	Blk	Stl	Min	+/-
00	HINTON . JALYN	F	11	5-8	0-0	1-6	0.0	7	7	1	2	0	1	1	22	-5
04	CLERGEOT, KEON	G	3	1-4	0-0	1-1	0	1	1	1	0	2	0	0	10	-9
21	BURKHARDT, RYAN	G	8	3-8	2-5	0-0	0	1	1	3	2	0	0	0	29	-22
25	KASPERZYK, JOE	G	14	4-7	2-3	4-5	0	2	2	1	5	2	0	0	22	-11
35	OKAFOR, GUS	F	12	3-12	2-6	4-4	0	4	4	2	2	3	0	0	30	-18
02	EASTMOND, ROSCOE	G	0	0-2	0-1	0-0	0	3	3	3	3	4	0	0	18	-14
03	MCFARLANE, ROGER	G	7	3-4	1-1	0-0	2	3	5	2	0	1	0	1	20	-24
05	LARVADAIN, GAGE	G	0	0-3	0-1	0-0	0	0	0	2	0	0	0	1	3	1
10	WARREN, JONDARIUS	G	5	2-3	1-2	0-0	0	0	0	0	- 1	0	0	0	4	-2
12	STRANGE, MATT	G	0	0-2	0-1	0-0	1	0	1	0	0	1	0	0	14	-11
13	GORDON, ANTONIO	F	0	0-1	0-0	0-0	- 1	1	2	2	0	0	0	1	6	-13
22	CALDWELL, NICK	F	2	1-6	0-2	0-1	0	3	3	2	0	1	1	0	19	-22
33	BRACKMANN, MAX	С	0	0-0	0-0	0-0	0	0	0	0	0	0	0	0	2	-5
	TEAM						0	3	3	0		1				
	TOTALS		62	22-60	8-22	10-17	4	28	32	19	15	15	2	4	199	
Shoo	ting By Period od FG FG%	3FG		3FG%	FT	F1		Deadball			0					
	Half 11-27 41%	4-10		40%	4-9		1	Last FG: Biggest F								

low	ra 93															
No.	Player	S	Pts	FG	3FG	FT	OR	DR	TR	PF	Α	TO	Blk	Stl	Min	+/-
00	REBRACA, FILIP	F	5	2-7	0-0	1-2	1	8	9	2	2	2	2	0	19	22
02	TOUSSAINT, JOE	G	5	1-1	0-0	3-4	1	3	4	3	5	2	0	3	17	30
03	BOHANNON, JORDAN	G	13	4-8	4-8	1-2	0	2	2	0	3	0	0	0	23	27
15	MURRAY, KEEGAN	F	20	8-13	1-5	3-3	3	7	10	2	- 1	1	0	0	24	21
22	MCCAFFERY, PATRICK	F	16	5-10	2-4	4-4	0	3	3	0	2	0	0	2	26	29
04	ULIS, AHRON	G	4	2-3	0-1	0-0	1	2	3	3	- 1	1	0	0	13	8
11	PERKINS, TONY	G	8	3-8	1-3	1-2	1	0	1	1	- 1	1	0	1	19	0
13	ASH, AUSTIN	G	4	2-4	0-2	0-0	1	- 1	2	0	0	0	0	0	4	2
20	SANDFORT, PAYTON	G	10	3-9	2-7	2-2	0	2	2	- 1	- 1	1	0	1	17	9
23	OGUNDELE, JOSH	С	0	0-0	0-0	0-0	0	0	0	0	0	1	0	0	- 1	-2
24	MURRAY, KRIS	F	- 1	0-3	0-2	1-2	1	0	1	- 1	- 1	0	1	0	10	7
25	LAKETA, LUC	G	0	0-0	0-0	0-0	0	0	0	0	- 1	1	0	0	2	-3
30	MCCAFFERY, CONNOR	G	5	1-1	1-1	2-4	2	6	8	- 1	2	1	0	0	18	3
44	MULVEY, RILEY	С	2	1-1	0-0	0-0	2	0	2	- 1	- 1	0	0	0	4	2
	TEAM						0	3	3	0		0				
	TOTALS		93	32-68	11-33	18-25	13	37	50	15	21	11	3	7	199	

Game	32-68	47 1%	11-33	33.3%	18-25	72.0%
2nd Half	17-34	50%	5-17	29%	10-14	71%
1st Half	15-34	44%	6-16	38%	8-11	73%
Shooting By Peri Period	iod FG	FG%	3FG	3FG%	FT	FT%

Game Notes: Officials: Chris Beaver, Courtney Green, Brian McNutt Attendance: 10891
Start Time: 08:01 PM ET End Time: 09:54 PM ET
Game Duration: 1:52

	Score	1st	2nd	TOT
utt	SEL	30	32	62
	UI	44	49	93
	SEL led for 0:0 Game was tied Times tied: 1	for 1:03.	or 38:42. Changes: 0	,

Points	SEL	UI
In the Paint	28	42
Off Turns	10	19
2nd Chance	2	14
Fast Break	15	30
Bench	14	34
Per Poss	0.827	1.257



2nd Half



Game 14 - Iowa 80, Maryland 75

TOTAL S



Official Box Score Western III. vs Iowa Game Totals - Final Statistics December 29, 2021 at Carver-Hawkeye Arena - Iowa City



we	stern III. 71															
No.	Player	S	Pts	FG	3FG	FT	OR	DR	TR	PF	Α	TO	Blk	StI	Min	+/-
02	PEARSON, TAMELL	F	4	2-4	0-0	0-0	2	2	4	2	1	3	0	1	33	-22
05	MASSNER, TRENTON	G	20	9-17	0-4	2-2	0	2	2	1	2	1	0	2	38	-20
15	SANDAGE, COLTON	G	15	6-14	3-11	0-0	0	4	4	2	0	0	0	0	28	-15
25	CARIUS, WILL	F	12	4-16	2-9	2-2	5	4	9	3	0	0	0	0	34	-18
44	BARISIC, LUKA	F	12	5-13	0-6	2-2	2	1	3	2	0	0	0	1	21	-7
03	BURRELL, CAMERON	F	0	0-1	0-0	0-0	0	0	0	0	0	0	0	0	4	-7
11	FLORES, JADRIAN	G	2	1-2	0-0	0-0	1	0	1	3	0	1	0	1	9	-4
12	ANHOLD, ADAM	F	0	0-0	0-0	0-0	0	0	0	0	0	0	0	0	2	0
13	LAMAR, BRADEN	G	0	0-0	0-0	0-0	0	0	0	1	0	0	0	0	3	-2
21	JETER IV, ROBERT	G	0	0-0	0-0	0-0	0	0	0	0	0	1	0	0	2	-2
22	LEE, KJ	G	0	0-1	0-0	0-0	0	0	0	0	0	0	0	0	3	-2
24	DIXON, GEORGE	F	6	3-4	0-0	0-0	1	6	7	2	1	2	0	1	22	-6
	TEAM						1	0	1	0		1				
	TOTALS		71	30-72	5-30	6-6	12	19	31	16	4	9	0	6	200	
Shoo	tina Bv Period							andball	Daham	o c						

Game	30-72	41.7%	5-30	16.7%	6-6	100.0%	reconnect reside reside.
2nd Half	16-35	46%	2-11	18%	4-4	100%	Largest lead: By 0 at 1st-19: Technical Fouls: None.
1st Half	14-37	38%	3-19	16%	2-2	100%	Biggest Run: 6-0
Period Period	FG	FG%	3FG	3FG%	FT	FT%	Deadball Rebounds: 0,0 Last FG: 2nd-03:21

low	/a 92															
No.	Player	S	Pts	FG	3FG	FT	OR	DR	TR	PF	Α	TO	Blk	StI	Min	+/-
00	REBRACA, FILIP	F	5	2-3	0-0	1-2	0	4	4	0	0	1	0	0	17	13
02	TOUSSAINT, JOE	G	2	0-1	0-0	2-2	1	4	5	1	1	1	0	0	13	4
03	BOHANNON, JORDAN	G	13	3-9	1-6	6-6	0	1	1	2	3	1	0	0	24	22
15	MURRAY, KEEGAN	F	29	13-20	1-4	2-3	2	8	10	1	3	1	3	3	35	27
22	MCCAFFERY, PATRICK	F	11	4-8	1-2	2-2	0	3	3	0	- 1	2	2	0	24	11
04	ULIS, AHRON	G	7	1-3	0-0	5-5	0	3	3	3	5	2	0	1	19	4
11	PERKINS, TONY	G	4	2-4	0-0	0-0	0	3	3	1	2	1	0	0	21	10
13	ASH, AUSTIN	G	2	1-1	0-0	0-0	0	0	0	0	0	0	0	0	3	2
20	SANDFORT, PAYTON	G	13	5-7	3-3	0-0	4	1	5	- 1	0	0	0	1	17	11
24	MURRAY, KRIS	F	6	3-7	0-0	0-0	3	1	4	3	0	2	2	0	13	-6
25	LAKETA, LUC	G	0	0-0	0-0	0-0	0	0	0	0	0	0	0	0	2	0
30	MCCAFFERY, CONNOR	G	0	0-0	0-0	0-0	0	- 1	1	0	0	0	0	0	10	5
44	MULVEY, RILEY	С	0	0-0	0-0	0-0	0	0	0	0	0	0	1	0	2	2
	TEAM						1	1	2	0		1				
	TOTALS		92	34-63	6-15	18-20	11	30	41	12	15	12	8	5	200	

Game	34-63	54.0%	6-15	40.0%	18-20	90.0%
2nd Half	13-27	48%	1-5	20%	12-13	92%
1st Half	21-36	58%	5-10	50%	6-7	86%
Shooting By Period	od FG	FG%	3FG	3FG%	FT	FT%

e Notes:	Score	1st	2nd	TOT
ials: Donnie Eppley, Brandon Cruz, Chad Barlow	WIU	33	38	71
iddiloc. 1000	UI	53	39	92

Start Time: 08:01 PM ET End Time: 09:46 PM ET Game Duration: 1:44	WIU led for 0:00. Game was tied for Times tied: 1	

ОТ	Points	WIU	UI
71	In the Paint	42	54
92	Off Turns	14	9
	2nd Chance	13	12
	Fast Break	2	31
	Bench	8	32
	Per Poss	1.014	1.296

Deadball Rebounds: 1,0 Last FG: 2nd-01:49 Biggest Run: 8-0 Largest lead: By 21 at 2nd-01:49 Technical Fouls: None.

Maryland vs lowa Game Totals -- Final Statistics January 03, 2022 at Carver-Hawkeye Arena - Iowa City

No.	ryland 75 Plaver	s	Pts	FG	3FG	FT	OR	DR	TR	PF	Α	TO	Blk	Stl	Min	+/-
04	RUSSELL, FATTS	G	16	7-15	2-6	0-0	0	4	4	4	4	3	0	0	37	-2
05	AYALA, ERIC	G	19	5-11	5-9	4-7	0	6	6	2	3	0	1	0	37	-3
13	HART, HAKIM	G	11	3-10	1-4	4-4	3	5	8	3	1	0	0	1	30	-9
24	SCOTT, DONTA	F	11	5-10	1-4	0-1	2	1	3	3	1	2	0	1	36	-12
33	WAHAB, QUDUS	С	12	5-6	0-0	2-5	4	3	7	3	1	3	0	1	26	2
10	REESE, JULIAN	F	4	2-5	0-1	0-0	3	2	5	4	0	0	0	2	13	-7
11	GREEN, XAVIER	G	2	1-2	0-1	0-0	0	1	1	1	0	0	0	0	14	11
23	MARTINEZ, IAN	G	0	0-2	0-0	0-0	0	2	2	0	1	1	0	1	6	-5
	TEAM						1	1	2	0		0				

75 28-61 9-25 10-17 13 25 38 20 11 9 1 6 200

2nd Half Game	12-27 28-61	44% 45.9%	4-13 9-25	31% 36.0%	7-11 10-17	64% 58.8%	Largest lead: By 5 at 2nd-17:40 Technical Fouls: None.
1st Half	16-34	47%	5-12	42%	3-6	50%	Biggest Run: 11-0
Shooting By Period	od FG	FG%	3FG	3FG%	FT	FT%	Deadball Rebounds: 4,0 Last FG: 2nd-00:10

low	va 80															
No.	Player	S	Pts	FG	3FG	FT	OR	DR	TR	PF	Α	TO	Blk	StI	Min	+/-
00	REBRACA, FILIP	F	13	6-8	0-1	1-3	2	6	8	3	1	0	0	0	29	13
02	TOUSSAINT, JOE	G	9	4-8	1-2	0-0	1	3	4	2	9	3	0	3	25	10
03	BOHANNON, JORDAN	G	8	1-5	1-4	5-6	0	1	1	2	- 1	0	0	0	27	4
15	MURRAY, KEEGAN	F	35	14-21	5-6	2-3	4	4	8	- 1	- 1	- 1	3	1	38	10
22	MCCAFFERY, PATRICK	F	5	2-8	1-2	0-0	2	3	5	0	0	0	0	0	22	7
04	ULIS, AHRON	G	2	1-2	0-0	0-1	1	1	2	0	1	0	0	0	15	-5
11	PERKINS, TONY	G	6	2-6	0-2	2-2	0	2	2	3	2	1	0	1	14	2
20	SANDFORT, PAYTON	G	0	0-0	0-0	0-0	0	0	0	0	0	0	0	0	2	-5
24	MURRAY, KRIS	F	1	0-2	0-2	1-2	0	1	1	- 1	- 1	- 1	1	0	10	-9
30	MCCAFFERY, CONNOR	G	1	0-1	0-1	1-2	0	1	1	3	1	1	0	1	18	-2
	TEAM						1	- 1	2	0		0				
	TOTALS		80	30-61	8-20	12-19	11	23	34	15	17	7	4	6	200	

Gamo	20 61	40 20/	0 20	40 09/	12 10	62 20/	
2nd Half	15-27	56%	4-8	50%	10-14	71%	Largest lead: By 12 at 1st-11:46 Technical Fouls: None.
1st Half	15-34	44%	4-12	33%	2-5	40%	Biggest Run: 9-0
Shooting By Period Period	FG FG	FG%	3FG	3FG%	FT	FT%	Deadball Rebounds: 2,0 Last FG: 2nd-00:32

Game Notes: Officials: Bo Boroski, Keith Kimble, Brooks Wells	
Start Time: 09:12 PM ET	

o.	00		•
UMD led for 12:03. Game was tied for	3:04.		
Times tied: 6	Lead Ch	anges: 2	

Points	UMD	UI
In the Paint	34	40
Off Turns	5	14
2nd Chance	11	17
Fast Break	5	14
Bench	6	10
Per Poss	1.190 34/63	1.250 37/64

Game 15 - #23 Wisconsin 87, Iowa 78

Official Box Score Iowa vs Wisconsin Game Totals -- Final Statistics January 06, 2022 at Kohl Center (Ab Nicholas Court) - Madison



Iowa	78																	
No. P	layer			s	Pts	FG	3FG	FT	OR	DR	TR	PF	Α	TO	Blk	Stl	Min	+/-
00 R	REBRAC.	A, FILIP		F	2	1-2	0-0	0-0	0	1	1	2	0	0	0	0	12	-11
02 T	OUSSA	INT, JOE		G	6	3-5	0-1	0-0	0	0	0	- 1	4	2	0	0	18	-13
03 B	OHANN	ION, JOR	DAN	G	12	3-6	3-6	3-6	0	1	1	2	3	0	0	0	29	-3
15 M	IURRAY	, KEEGAI	V	F	27	10-16	2-4	5-9	- 1	4	5	0	0	3	3	1	35	-17
22 N	ICCAFF	ERY, PAT	RICK	F	10	4-10	0-2	2-3	- 1	6	7	4	3	0	1	0	26	-8
04 U	ILIS, AH	RON		G	2	1-2	0-0	0-0	0	3	3	0	2	1	0	0	15	-8
11 P	ERKINS	S, TONY		G	0	0-4	0-1	0-0	- 1	0	1	2	- 1	0	0	0	11	-9
13 A	SH, AUS	STIN		G	2	1-1	0-0	0-0	0	0	0	0	0	0	0	0	1	7
20 S	ANDFO	RT, PAYT	ON	G	0	0-2	0-1	0-0	- 1	0	1	1	2	1	0	0	7	-3
23 O	GUNDE	LE, JOSI	+	С	3	1-2	0-0	1-1	- 1	1 0 1 1 0 0				0	1	0	4	9
24 N	IURRAY	KRIS		F	12	5-10	2-5	0-0	0	0 3 3 3 2 1 3					2	2	20	7
30 M	ICCAFF	ERY, COI	NNOR	G	0	0-0	0-0	0-0	- 1	1 0 1 5 2 0 0					0	1	15	2
44 N	IULVEY,	RILEY		С	2	1-1	0-0	0-0	0	0 1 1 1 0 0					0	0	6	2
Т	EAM								0	0 1 1 0								
T	OTALS				78	30-61	7-20	11-19	6 20 26 22 19					8	7	4	199	
Shooting Period	Shooting By Period Period FG FG%		3FG		3FG%	FT	FT ⁹	Deadball Rebounds: 3,2 Last FG: 2nd-00:15										
1st Ha	lf	14-32	44%	1-6		17%	3-6	50%		.ast FG: 1 Biaaest R								
2nd Ha	alf	16-29	55%	6-14		43%	8-13	629		argest le			st-19:	04				
Game		30-61	49 2%	7-20	-	35.0%	11_19	57 9%	<u>'</u>	Technical	rouis:	None.						

01	DAVIS, JOHNNY	G	26	10-18	3-7	3-5	1	8	9	3	5	2	0	0	35	21
05	WAHL, TYLER	F	16	6-7	0-0	4-8	3	6	9	2	2	1	1	2	32	15
22	CROWL, STEVEN	F	12	6-8	0-0	0-0	1	2	3	2	3	0	0	1	24	24
23	HEPBURN, CHUCKY	G	11	3-9	1-4	4-4	0	2	2	2	- 1	0	0	2	31	21
34	DAVISON, BRAD	G	18	6-11	1-3	5-5	3	4	7	- 1	2	1	0	1	32	17
00	NEATH, JAHCOBI	G	2	1-3	0-1	0-1	1	3	4	1	1	1	0	0	14	-2
02	DAVIS, JORDAN	G	0	0-0	0-0	0-0	0	0	0	0	0	0	0	0	1	-7
04	HIGGINBOTTOM, CARTER	G	0	0-1	0-0	0-0	0	0	0	0	0	0	0	0	1	-8
10	LINDSEY, ISAAC	G	0	0-0	0-0	0-0	0	0	0	0	0	0	0	0	0	-4
11	BOWMAN II, LORNE	G	0	0-3	0-1	0-0	0	0	0	2	0	1	0	0	9	-8
14	GILMORE, CARTER	F	2	1-2	0-1	0-0	0	0	0	3	0	0	0	0	7	1
20	CARLSON, BEN	F	0	0-1	0-0	0-0	0	0	0	0	0	0	0	0	1	-7
33	VOGT, CHRIS	С	0	0-3	0-0	0-0	2	2	4	3	1	0	0	0	12	-10
35	ILVER, MARKUS	F	0	0-0	0-0	0-0	0	0	0	1	0	1	0	0	1	-8
	TEAM						4	1	5	0		1				
	TOTALS		87	33-66	5-17	16-23	15	28	43	20	15	8	- 4	6	199	

Game	33-66	50.0%	5-17	29.4%	16-23	69.6%	recriment routs. Notice.
2nd Half	16-32	50%	1-3	33%	9-11	82%	Largest lead: By 23 at 2nd-07: Technical Fouls: None.
1st Half	17-34	50%	4-14	29%	7-12	58%	Biggest Run: 12-0
Shooting By Period	iod FG	FG%	3FG	3FG%	FT	FT%	Deadball Rebounds: 3,2 Last FG: 2nd-03:02

Officials: Kelly Pfeifer, Don Daily, Brian Dorsey Attendance: 15212
Start Time: 09:08 PM ET

So	core	1st	2nd	TOT
10	W	32	46	78
W	IS	45	42	87
Game	ed for 0:40. was tied for tied: 2	1:15.	i for 37:50. Changes: 1	

In the Paint	38	40
Off Turns	8	13
2nd Chance	14	18
Fast Break	9	5
Bench	21	4
Per Poss	1.130 36/69	1.243 41/70

Game 16 - Iowa 83, Indiana 74

Indiana vs lowa
Game Totals -- Final Statistics
January 13, 2022 at Carver-Hawkeye Arena - Iowa City



No. Player	Ind	liana 74																	
12 KOPP, MILLER F 8 2-5 2-4 2-2 0 1 1 2 2 1 0 0 24 23 JACKSON-DAVIS, TRAYCE F 18 6-8 0-0 6-10 6-10 1 1 2 2 5 1 3 3 25 THOMPSON, RACE F 13 6-10 0-2 1-2 3 2 5 2 2 5 0 0 3 45 STEWART, PARKER G 11 4-7 2-5 1-2 0 2 2 5 3 1 0 0 2 2 5 3 1 0 0 0 0 0 1 0 <td< th=""><th></th><th></th><th></th><th></th><th>S</th><th>Pts</th><th>FG</th><th>3FG</th><th>FT</th><th>OF</th><th>R DF</th><th>TR.</th><th>PF</th><th>Α</th><th>TO</th><th>Blk</th><th>Stl</th><th>Min</th><th>+/-</th></td<>					S	Pts	FG	3FG	FT	OF	R DF	TR.	PF	Α	TO	Blk	Stl	Min	+/-
23 JACKSON-DAVIS, TRAYCE F 18 6-8 0.0 6-10 6 5 11 1 2 2 2 5 1 36 25 THOMPSON, RACE F 13 6-10 0-2 1-2 3 2 5 2 2 5 0 0 33 6 1 5 STEWART, PARKER G 11 4-7 2-5 1-2 0 2 2 5 3 1 0 0 2 6 1 1 4-7 2-5 1-2 0 2 2 5 3 1 0 0 2 6 1 1 4-7 2-5 1-2 0 2 2 5 3 1 1 0 0 2 6 1 1 4-7 2-5 1-2 0 2 2 5 3 1 1 0 0 2 6 1 1 1 1 1 1 1 1 1 1 1 1 1 1 1 1 1 1	00	JOHNSC	N, XAVIE	R	G	7	2-7	0-2	3-4	() 4	- 4	4	4	4	0	2	24	4
25 THOMPSON, RACE F 13 6-10 0.2 1-2 3 2 5 2 2 5 0 0 33 45 STEWART, PARKER G 11 4-7 2-5 1-2 0 2 2 5 3 1 0 0 28 46 STEWART, PARKER G 1 1 4-7 2-5 1-2 0 2 2 5 3 1 0 0 28 47 DINNSEE, ROB G 2 1-5 0-3 0-1 1 0 1 3 3 4 0 0 18 48 DURR, MICHAEL C 0 0-0 0-0 0-0 0 0 0 1 1 0 1 0 0 2 49 CERROMO, JORDAN F 3 1-1 1-1 0-0 0 1 1 0 0 2 0 0 5 49 CERROMO, JORDAN F 3 1-1 1-1 0-0 0 1 1 0 0 2 0 0 5 40 CERROMO, JORDAN F 3 1-1 1-1 0-0 0 1 1 1 0 1 2 0 0 0 1 40 CERROMO, JORDAN F 3 1-1 1-1 0-0 0 1 1 1 1 1 3 0 0 18 40 CERROMO, JORDAN F 3 1-1 1-1 0-0 0 1 1 1 1 1 3 0 0 18 41 CERROMO, JORDAN F 3 1-1 1-1 0-0 0 1 1 1 1 1 3 0 0 18 41 CERROMO, JORDAN F 3 1-1 1-1 0-0 0 1 1 1 1 1 2 0 0 0 1 1 41 CERROMO, JORDAN F 3 1-1 1-1 0-0 0 1 1 1 1 1 2 0 0 0 1 1 41 CERROMO, JORDAN F 3 1-1 1-1 0-0 0 1 1 1 1 1 1 2 0 0 0 1 1 41 CERROMO, JORDAN F 3 1-1 1 1-1 0-1 0 1 1 1 1 1 1 1 1 1 1 1 1	12	KOPP, N	IILLER		F	8	2-5	2-4	2-2	() 1	1	2	2	1	0	0	24	9
45 STEWART PARKER G 11 4-7 2-5 1-2 0 2 2 5 3 1 0 0 26 1 PHINISEE ROB G 2 1-5 0-3 0-1 1 0 1 3 3 4 0 0 18 02 DURR, MICHAEL C 0 0 0-0 0-0 0-0 0 0 0 1 0 1 0 1 0 0 5 22 GERONIMO, JORDAN F 3 1-1 1-1 0-0 0 1 1 0 1 0 0 2 0 5 23 GALLOWAY, TREY G 10 4-6 2-3 0-0 0 1 1 1 0 1 0 0 0 18 53 BATES, TAMAR G 2 1-4 0-2 0-0 0 1 1 1 0 0 0 1 9 TEAM TOTALS 74 27-53 7-22 13-21 12 19 31 21 17 23 5 4 198 **Rooting by Period** Period** Period** FG FG% 3FG 3FG% FT FT% Parked Biggest Run: 11-0 1SH 18-31 58% 4-13 31% 8-10 80% Biggest Run: 11-0 1SH 18-31 58% 4-13 31% 8-10 80% Biggest Run: 11-0 1SH 18-31 58% 4-13 31% 8-10 80% Biggest Run: 11-0 1SH 18-31 58% Biggest Run: 11-0	23	JACKSC	N-DAVIS,	TRAYCE	F	18	6-8	0-0	6-10	6	5 5	11	1	2	2	5	1	36	3
01 PHINISEE, ROB G 2 1-5 0-3 0-1 1 0 1 3 3 4 0 0 18 02 DURR, MICHAEL C 0 0-0 0-0 0-0 0 0 1 1 0 1 0 0 5 02 GERONIMO, JORDAN F 3 1-1 1-1 0-0 0 1 1 0 0 2 5 03 GALLOWAY, TREY G 10 4-6 2-3 0-0 0 1 1 1 0 1 2 0 0 5 03 GALLOWAY, TREY G 10 4-6 2-3 0-0 0 1 1 1 1 1 1 3 0 0 18 04 0-2 1-4 0-2 0-0 0 1 1 2 0 0 0 1 05 3 BATES, TAMAR G 2 1-4 0-2 0-0 0 1 1 2 0 0 0 0 05 TOTALS 05 TOTALS 05 TOTALS 06 FG, FGK, 3FG 3FGK, FT FTK, Deached Rebounds: 3.0 06 FFT STM, Deached Rebounds: 3.0 07 FFT STM, Deached Rebounds: 3.0 08 FGC 3-14 18-14 18-31 58% 4-13 31% 8-10 80% Bigged Run: 11-0 09 FINAL STM	25	THOMPS	SON, RAC	E	F	13	6-10	0-2	1-2	3	3 2	5	2	2	5	0	0	33	0
02 DURR, MICHAEL C 0 0-0 0-0 0-0 0-0 0 0 1 0 1 0 1 0 0 5 22 GERONIMO, JORDAN F 3 1-1 1-1 0-0 0 1 1 0 0 5 32 GALLOWAY, TREY G 10 4-6 2-3 0-0 0 1 1 1 0 1 2 0 0 18 53 BATES, TAMAR G 2 1-4 0-2 0-0 0 1 1 2 0 0 0 1 9 TEAM TOTALS T4 27-53 7-22 13-21 12 19 31 21 17 23 5 4 198 Shooting By Period Period FG FG FG 3FG 3FG FT FTM, Beachall Rebounds: 3,0 1ST AGREEMENT 1-10 1ST Half 18-31 58% 4-13 31% 8-10 80% Biggest Run: 1-10 1A 1-1 1-1 1-1 1-1 1-1 1-1 1-1 1-1 1-1 1	45	STEWAR	RT, PARKE	R	G	11	4-7	2-5	1-2	() 2	2	5	3	1	0	0	26	-1
22 GERONIMO, JORDAN F 3 1-1 1-1 0-0 0 1 1 0 0 2 0 0 5 32 GALLOWAY, TREY G 10 4-6 2-3 0-0 0 1 1 1 3 0 0 1 53 BATES, TAMMAR G 2 1-4 0-2 0-0 0 1 1 1 2 0 0 1 9 TEAM TOTALS 74 27-53 7-22 13-21 12 19 31 1 7 2 3 4 19 Shouling By Period Period FG FGW, 3FG 3FGW, FT FT FTW, Deadball Rebounds: 3.0 All Half 9-22 4 10 9 8-10 8-10 80% Biggest Run: 11-0 2nd Half 9-22 4 10 30 5-11 45% 4-18 8-10 </td <td>01</td> <td>PHINISE</td> <td>E, ROB</td> <td></td> <td>G</td> <td>2</td> <td>1-5</td> <td>0-3</td> <td>0-1</td> <td>1</td> <td>1 0</td> <td>1</td> <td>3</td> <td>3</td> <td>4</td> <td>0</td> <td>0</td> <td>18</td> <td>-17</td>	01	PHINISE	E, ROB		G	2	1-5	0-3	0-1	1	1 0	1	3	3	4	0	0	18	-17
32 GALLOWAY, TREY G 10 4-6 2-3 0-0 0 1 1 1 1 1 3 0 0 18 53 BATES, TAMAR G 2 1-4 0-2 0-0 0 1 1 2 0 0 0 1 9 TEAM TEAM TEAM TEAM TEAM TEAM TEAM TEAM	02	DURR, N	/ICHAEL		С	0	0-0	0-0	0-0	() (0	1	0	- 1	0	0	5	-14
53 BATES, TAMAR TEAM G 2 1.4 0.2 0.0 0 1 1 2 0 0 1 9 TEAM TEAM TEAM TEAM 13-21 12 2 2 4 0 0 1 9 2 2 4 0 0 0 1 1 2 0 0 0 1 1 2 0 0 0 1 9 TEAM 2 2 2 4 7 2 13-21 13-21 17 2 3 4 198 Shooting By Period Period FG FGW 3FGW FT FTW Deadbell Rebounds: 3.0 Last FG: 2m-01/34 18-31 18-31 58/9 4-13 31% 8-10 80% Biggest Run: 11-0 1 1 1 1 1 1 1 1 1 1 1 1	22	GERON	DAN	F	3	1-1	1-1	0-0	() 1	1	0	0	2	0	0	5	-7	
TEAM 2 2 2 4 0 0 0 TOTALS 74 27-53 7-22 13-21 12 19 31 21 17 23 5 4 198 Shooting By Period F6 F6W, 3F6 3F6W, FT FTW, Deadball Rebounds: 3.0 Ferrod 181 Half 18-31 58% 4-13 31% 8-10 80% Biggest Run: 11-0 181 Half 9-22 41% 3-9 33% 5-11 45% Largest Read By 11 at 1s-0.0225	32	GALLOV	′	G	10	4-6	2-3	0-0	() 1	1	1	1	3	0	0	18	-13	
TOTALS 74 27-53 7-22 13-21 12 19 31 21 17 23 5 4 198 Shooting By Period Ferror 15 15 14 15 18 12 19 31 21 17 23 5 4 198 Shooting By Period Ferror 15 15 14 15 18 18 18 18 18 18 18 18 18 18 18 18 18	53	BATES,		G	2	1-4	0-2	0-0	() 1	1	2	0	0	0	- 1	9	-9	
Shooting By Period FG FG% 3FG 3FG% FT FT% Deathall Rebounds: 3.0 Last FG: 2nd-01/144 Shooting By Period FG FG% 3FG 3FG% FT FT% Deathall Rebounds: 3.0 Last FG: 2nd-01/144 Shooting By Period FG FG% 3FG 3FG% FT FT% Deathall Rebounds: 3.0 Last FG: 2nd-01/144 Bigged Run: 11-0 Language Run: 12-0 Language Run: 12-0 Language Run: 12-0 Language Run: 12-0 Language Run: 12-0 Language Run: 12-0 Language Run: 12-0 L		TEAM							2	2 2	4	0		0					
Period FG FGW 3FG 3FGW FT FTW Description Productions 30 1st Half 1st Half 1st Half 8-10 80% 8-10 80% 86 8-10 80% 86 9-10 80% 86 9-10 10% 86 9-10 10% 86 9-10 10% 86 9-10 10% 10		TOTALS				74	27-53	7-22	13-21	12	2 19	31	21	17	23	5	4	198	
2nd Half 9-22 41% 3-9 33% 5-11 45% Largest lead: By 11 at 1st-02:25	Peri	od	FG											,0					
Technical Fouls: None																			
Game 27-53 50.9% 7-22 31.8% 13-21 61.9%	2nd	2nd Half 9-22 41%					33%	5-11							:25				
Gaine 27-33 30.376 7-22 31.076 13-21 01.376	Ga	me	27-53	50.9%	7-22	: :	31.8%	13-21	61.9	%	TOOTHIN	a ouis							

low	va 83															
No.	Player	S	Pts	FG	3FG	FT	OR	DR	TR	PF	Α	TO	Blk	Stl	Min	+/-
00	REBRACA, FILIP	F	4	2-3	0-0	0-0	1	3	4	4	1	0	2	0	20	20
02	TOUSSAINT, JOE	G	5	2-5	1-1	0-0	0	0	0	2	1	2	0	3	20	8
03	BOHANNON, JORDAN	G	11	2-11	1-7	6-7	0	0	0	1	1	0	0	- 1	28	4
15	MURRAY, KEEGAN	F	12	5-9	1-3	1-2	3	6	9	4	0	1	2	- 1	22	11
22	MCCAFFERY, PATRICK	F	5	1-4	0-0	3-4	1	0	- 1	0	0	0	0	3	20	1
04	ULIS, AHRON	G	4	0-4	0-0	4-4	2	2	4	- 1	2	2	0	0	18	7
11	PERKINS, TONY	G	8	3-5	0-0	2-2	0	1	- 1	- 1	- 1	3	0	- 1	11	5
20	SANDFORT, PAYTON	G	0	0-0	0-0	0-0	0	0	0	0	0	0	0	0	1	-6
23	OGUNDELE, JOSH	С	0	0-2	0-0	0-0	0	0	0	3	0	0	0	0	7	-11
24	MURRAY, KRIS	F	29	12-18	2-5	3-4	6	5	11	2	2	1	3	3	29	4
30	MCCAFFERY, CONNOR	G	5	1-2	1-2	2-2	0	1	- 1	- 1	- 1	0	0	3	20	8
44	MULVEY, RILEY	С	0	0-0	0-0	0-0	0	0	0	2	0	1	0	0	1	-6
	TEAM						3	1	4	1		2				
	TOTALS		83	28-63	6-18	21-25	16	19	35	22	9	12	7	15	198	

44 IVIUL	.v L I, IXILL I		0	0 0-0	0=0	0-0	U	U	U	~	U		U	U		
TEA	M						3	1	4	1		2				
TOT	ALS			83 28-63	6-18	21-25	16	19	35	22	9	12	7	15	198	
Shooting By Period 1st Half	FG 14-29	FG% 48%	3FG 5-12	3FG% 42%	FT 8-11	FT% 73%	% L	Deadball I Last FG: 2 Biggest R	nd-02: un: 12-	44						
2nd Half	14-34	41%	1-6	17%	13-14	93%	6	Largest le Technical	aa: By Fouls:	#0 TF#	na-u M (C	2:44 Coach	Techr	nical)	⊚ 1et ₌	
Game	28-63	44.4%	6-18	33.3%	21-25	84.0%	6	04:08;	i ouis.	#0 ILF	nivi (c	Joacii	IOCIII	iicai)	@ 151-	

	Score	4-4	2nd
Game Notes:	Score	1st	Zna
Officials: D.J. Carstensen, Bill Ek, Edwin Young Attendance: 11246	IND	48	26
Autoridanico. 11240	UI	41	42
Start Time: 09:12 PM ET End Time: 11:24 PM ET Game Duration: 2:11 Conference Game:	IND led for 25: Game was tied	for 2:31.	
	Times tied: 6		Changes

08. UI led for 11:55.
for 2:31.
Lead Changes: 5

Points	IND	UI
In the Paint	40	42
Off Turns	18	34
2nd Chance	9	16
Fast Break	7	17
Bench	17	46
Per Poss	1.028 34/72	1.186 38/70





Game 17 - Iowa 81, Minnesota 71

Official Box Score Iowa vs Minnesota Game Totals – Final Statistics January 16, 2022 at Williams Arena - Minneapolis



No.	ra 81 Player			S	Pts	FG	3FG	FT	OR	DR	TR	PF	Α	то	Blk	StI	Min	+
00	REBRAC	A FILID		F	12		0-1	0-0		6	12	2	- A	10	2	3	32	-
						6-11			6				- 1	- 1				
02		INT, JOE		G	8	4-8	0-2	0-1	0	2	2	1	7	3	0	1	26	
03		NON, JOR		G	12	3-11	2-8	4-4	- 1	2	3	2	2	1	0	3	30	
15	MURRA	r, KEEGAI	N	F	25	11-17	1-3	2-3	4	6	10	2	0	0	2	2	36	-
22	MCCAFF	ERY, PAT	RICK	F	12	4-11	2-5	2-4	0	3	3	0	- 1	1	0	- 1	31	1
04	ULIS, AF	IRON		G	0	0-1	0-0	0-0	- 1	1	2	2	3	0	0	0	12	
11	PERKIN	S, TONY		G	5	2-3	0-0	1-1	0	2	2	- 1	- 1	1	0	0	12	
20	SANDFO	RT. PAYT	ON	G	2	1-2	0-1	0-0	0	1	1	2	2	0	0	0	9	-
24	MURRAY	KRIS		F	5	2-4	0-2	1-3	- 1	1	2	2	- 1	1	1	0	11	
	TEAM	,							2	1	3	0		0				
	TOTALS				81	33-68	5-22	10-16	15	25	40	14	18	8	5	10	200	
Shoo: Peri c	ting By Perio	f FG	FG%	3FG		3FG%	FT	F		Deadball			0					
	Half	20-42	48%	2-9		22%	1-1	100		Last FG: 1 Biggest R								
2nd	Half	13-26	50%	3-13		23%	9-15		60% Largest lead: By 23 at 2nd-11:54									
Car	Game 33-68 48.5%		5-22	-	22.7%	10-16	62.5	%	lechnical	Fouls:	None.							

Mir	nesota 71															
No.	Player	S	Pts	FG	3FG	FT	OR	DR	TR	PF	Α	TO	Blk	StI	Min	+/-
00	WILLIS, PAYTON	G	11	4-8	0-3	3-5	0	6	6	3	4	3	0	2	37	-8
10	BATTLE, JAMISON	F	20	7-14	4-7	2-4	0	8	8	2	2	2	0	0	39	-6
12	LOEWE, LUKE	G	4	2-8	0-1	0-0	0	0	0	5	0	2	0	0	31	-9
15	DANIELS, CHARLIE	F	4	2-4	0-0	0-0	1	4	5	3	3	3	2	1	28	-19
20	STEPHENS, E.J.	G	22	9-15	2-5	2-2	0	2	2	1	1	2	0	1	40	-10
02	THIAM, ABDOULAYE	G	2	1-2	0-0	0-0	0	0	0	1	1	0	0	0	4	-6
25	RAMBERG, WILL	G	0	0-1	0-0	0-0	1	1	2	1	1	1	0	1	11	-3
42	THOMPSON, TREYTON	С	8	3-3	0-0	2-3	2	0	2	2	0	0	0	0	11	11
	TEAM						3	3	6	0		1				
	TOTALS		71	28-55	6-16	9-14	7	24	31	18	12	14	2	5	200	
Shoo	chooting By Period															

Period	FG	FG%	3FG	3FG%	FT	FT%
1st Half	12-27	44%	1-7	14%	2-5	40%
2nd Half	16-28	57%	5-9	56%	7-9	78%
Game	28-55	50.9%	6-16	37.5%	9-14	64.3%

ame Notes:	Score	1st	2nd	TOT
fficials: Larry Scirotto, Brian Dorsey, Brandon Cruz tendance: 10925	IWA	43	38	81
	UMN	27	44	71
tart Time: 02:08 PM ET				

IWA led for 34:49. Game was tied for	UMN led for 4:23.
Times tied: 1	Lead Changes: 1

Points	IWA	UMN
n the Paint	52	32
Off Turns	12	11
2nd Chance	17	3
ast Break	12	2
Bench	12	10
Per Poss	1.209 39/67	1.044 33/68

Game 18 - Rutgers 48, Iowa 46

Official Box Score Iowa vs Rutgers Game Totals -- Final Statistics January 19, 2022 at Jersey Mike's Arena - Piscataway



low	ra 46															
No.	Player	S	Pts	FG	3FG	FT	OR	DR	TR	PF	Α	TO	Blk	Stl	Min	+/-
00	REBRACA, FILIP	F	8	4-10	0-0	0-1	4	6	10	3	0	1	0	2	34	-2
02	TOUSSAINT, JOE	G	8	2-3	1-1	3-4	1	4	5	1	5	3	0	3	34	4
03	BOHANNON, JORDAN	G	6	2-11	2-10	0-0	0	1	1	2	0	1	0	0	28	5
15	MURRAY, KEEGAN	F	13	5-14	2-6	1-2	3	10	13	4	1	2	2	1	35	-4
22	MCCAFFERY, PATRICK	F	11	4-12	1-5	2-4	1	2	3	0	2	0	1	1	31	5
04	ULIS, AHRON	G	0	0-2	0-0	0-0	0	0	0	1	0	1	0	0	6	-6
11	PERKINS, TONY	G	0	0-2	0-1	0-0	0	0	0	1	0	1	0	1	10	-7
13	ASH, AUSTIN	G	0	0-0	0-0	0-0	0	0	0	0	0	0	0	0	0	0
20	SANDFORT, PAYTON	G	0	0-1	0-0	0-0	0	0	0	0	0	0	0	0	3	0
24	MURRAY, KRIS	F	0	0-5	0-3	0-0	0	0	0	2	0	0	2	0	11	2
30	MCCAFFERY, CONNOR	G	0	0-1	0-1	0-0	0	3	3	2	0	1	0	0	9	-7
	TEAM						0	3	3	0		0				
	TOTALS		46	17-61	6-27	6-11	9	29	38	16	8	10	5	8	200	

ame	17-61	27.9%	6-27	22.2%	6-11	54.5%	recrinicar i oura. None.
nd Half	7-27	26%	2-13	15%	3-6	50%	Largest lead: By 8 at 2nd-18:43 Technical Fouls: None.
st Half	10-34	29%	4-14	29%	3-5	60%	Biggest Run: 8-0
ooting By Period	FG	FG%	3FG	3FG%	FT	FT%	Deadball Rebounds: 2,0 Last FG: 2nd-00:27

Ru	tgers 48															
No.	Player	S	Pts	FG	3FG	FT	OR	DR	TR	PF	Α	TO	Blk	StI	Min	+/-
00	BAKER, GEO	G	8	3-10	0-3	2-2	0	4	4	1	3	2	3	1	34	1
04	MULCAHY, PAUL	G	5	2-9	1-3	0-0	2	4	6	2	7	3	0	0	39	2
11	OMORUYI, CLIFFORD	С	7	3-9	0-0	1-3	4	10	14	3	0	2	3	2	26	5
22	MCCONNELL, CALEB	G	4	2-5	0-2	0-0	0	7	7	3	- 1	2	2	- 1	33	2
24	HARPER JR., RON	G	15	5-10	1-2	4-4	0	5	5	2	0	2	1	- 1	37	-1
01	PALMQUIST, OSKAR	F	0	0-1	0-0	0-0	1	0	- 1	0	0	0	0	0	2	-4
02	MILLER, JALEN	G	0	0-0	0-0	0-0	0	2	2	- 1	0	1	0	0	2	2
03	MAG, MAWOT	F	0	0-3	0-1	0-0	0	0	0	0	0	1	0	0	5	-6
05	HYATT, AUNDRE	F	1	0-7	0-2	1-2	3	2	5	0	0	0	0	- 1	12	8
21	REIBER, DEAN	F	4	2-3	0-0	0-0	0	1	- 1	2	2	1	1	- 1	7	0
35	AGEE, RALPH	F	4	1-1	0-0	2-2	0	0	0	- 1	0	0	0	0	3	1
	TEAM						1	3	4	0		1				
	TOTALS		48	18-58	2-13	10-13	11	38	49	15	13	15	10	7	200	

Shooting By Period Period	FG	FG%	3FG	3FG%	FT	FT%	Deadball Rebounds: 3,0 Last FG: 2nd-02:00
1st Half	10-30	33%	2-7	29%	2-2	100%	Biggest Run: 6-0
2nd Half	8-28	29%	0-6	00%	8-11	73%	Largest lead: By 3 at 2nd-02:00 Technical Fouls: None.
Game	18-58	31.0%	2-13	15.4%	10-13	76.9%	recrinical rouls. None.

Start Time: 08:30 PM ET Conference Game;

2nd Half Game

Points	UOI	RUT
In the Paint	22	28
Off Turns	6	8
2nd Chance	8	4
Fast Break	6	6
Bench	0	9
Per Poss	0.719 20/64	0.727 23/66

Game 19 - Iowa 68, Penn State 51

Official Box Score Penn St. vs Iowa Game Totals -- Final Statistics



			Ja	nuary 2			Carver-F				wa Ci	ity				7		6
Pe	nn St. 5	1																
No.	Player			S	Pts	FG	3FG	FT	OR	DR	TR	PF	Α	TO	Blk	Stl	Min	+/
01	LUNDY,	SETH		F	8	3-11	2-7	0-0	0	5	5	2	0	1	1	0	29	-21
03	SESSON	//S, SAM		G	6	2-6	1-3	1-2	0	1	1	2	4	2	0	0	29	-20
05	LEE, GR	EG		F	6	1-5	0-0	4-4	2	6	8	4	1	4	0	1	25	-4
21	HARRAF	R, JOHN		F	0	0-4	0-0	0-0	3	2	5	2	1	0	0	0	23	-7
22	PICKET			G	14	5-12	1-6	3-4	0	3	3	0	3	4	0	2	37	-20
02	DREAD,	MYLES		G	9	3-6	3-6	0-0	1	1	2	1	0	0	0	1	23	-6
11	CORNW	ALL, JAH	EAM	G	5	2-5	0-2	1-1	0	0	0						11	- (
13	SCOTT,	JEVONNI	E	F	3	1-2	0-1	1-2	1	2	2 3 3 1 2 0				0	0	13	-6
14	WHITE,	JALANNI		F	0	0-0	0-0	0-0	0	1	- 1	1 3 0 1 0					10	-4
23	JOHNSC	N, DALLI	ON	G	0	0-0	0-0	0-0	0	0	0	0 1 0 0 0					0	(
	TEAM								4	2	6	0		3				
	TOTALS				51	17-51	7-25	10-13	11	23	34	18	18 10 17 1 4 200					
Shoo	ting By Perio	d FG	FG%	3FG		3FG%	FT	-		Deadball			,0					
	Half	9-26	35%	4-13		31%	3-3	100		Last FG: : Biggest R								
	Half	8-25	32%	3-12		25%	7-10		10/6	Largest le	ad: By	2 at 1	st-02:	27				
Game 17-51 33.3% 7-25 28.0% 10-13 76.9% Technical Fouls: None.																		
No.	/a 68 Player			s	Pts	FG	3FG	FT	OR	DR	TR	PF	Α	то	Blk	Stl	Min	+
00	REBRAC			F	8	4-5	0-0	0-0	0	5	5	2	0	1	0	0	20	8
02	TOUSSA	AINT, JOE		G	4	1-4	0-2	2-2	1	2	3	2	4	2	0	3	23	22
03	BOHANN	NON, JOR	DAN	G	11	3-8	3-7	2-2	0	2	2	1	0	1	0	1	33	24
15		Y, KEEGA		F	15	4-12	1-7	6-8	2	6	8	1	2	- 1	3	1	40	17
22	MCCAFF	ERY, PAT	RICK	F	11	4-9	3-6	0-0	0	2	2	1	4	0	2	2	27	2
04	ULIS, AF	IRON		G	2	1-1	0-0	0-0	0	0	0	0	0	1	0	0	6	-6
11	PERKIN	S, TONY		G	4	2-7	0-3	0-0	3	1	4	3	0	0	0	0	15	-7
24	MURRAY	Y, KRIS		F	13	3-5	3-5	4-6	2	2	4	2	2	- 1	0	2	20	9
30	MCCAFF	ERY, CO	NNOR	G	0	0-3	0-2	0-0	1	2	3	- 1	3	1	0	0	16	-3
	TEAM								2	4	6	0		2				
	TOTALS				68	22-54	10-32	14-18	11	26	37	13	15	10	5	9	200	
	ting By Perio							_	/	Deadball	Rebou	nds: 2	0					
Peri 1 ot		FG 12.27	FG%	3F0		3FG%	FT		1% L	ast FG:	2nd-02:	20						
	Half	12-27	44%	5-1		33%	1-2	50		Biggest R Largest le			2nd-0	n-46				
Ga	Half	10-27 22-54	37% 40.7%	5-17		29% 31.3%	13-16 14-18	81 77.8	70	Technical				0				
		-2-04	-1 0.1 /0	10-32						_					2011			
	e Notes: lals: Rob Riley	D.I. Careter	sen. Rob Ku	neman	_	Score	1st	2nd	TOT		ints	int			PSU		JI	
Officials: Rob Riley, D.J. Carstensen, Rob Kueneman PSU 25 26 51 In the Paint 18 12 Attendance: 15056 III 30 38 68 Off Turns 7 12																		

Game 20 - #6 Purdue 83, Iowa 73

Official Box Score Purdue vs Iowa Game Totals – Final Statistics January 27, 2022 at Carver-Hawkeye Arena - Iowa City, IA



Pu	rdue 83	3																	
No.	Player			s	Pts	FG	3FG	FT	OI	R D	R 1	TR.	PF	Α	то	Blk	StI	Min	+/-
00	GILLIS	, MASON		F	0	0-1	0-0	0-2		1	2	3	2	1	1	0	0	12	-10
02	HUNTE	R JR., ER	IC	G	7	2-3	1-2	2-4	()	0	0	- 1	2	0	0	1	34	13
11	THOM	PSON, ISA	IAH	G	18	6-8	4-6	2-2	()	1	1	2	2	2	1	0	28	2
15	EDEY,	ZACH		С	6	2-4	0-0	2-2		1	3	4	3	- 1	1	0	1	15	9
55	STEFA	NOVIC, SA	SHA	G	14	5-10	4-9	0-0	()	5	5	2	4	3	0	1	36	7
03	FURST	, CALEB		F	4	2-2	0-0	0-1		1	3	4	2	2	0	0	0	14	7
23	IVEY, J	ADEN		G	15	5-7	3-4	2-7	()	5	5	2	4	2	0	1	21	8
25	MORTO	ON, ETHAN	١	G	7	2-3	1-1	2-2	()	0	0	0	0	1	0	1	16	11
50	WILLIA	MS, TREV	ION	F	12	6-11	0-0	0-2		3	7 1	0	3	5	3	1	2	24	3
	TEAM									3	1	4	0		2				
	TOTAL	S			83	30-49	13-22	10-22		9 2	7 3	86	17	21	15	2	7	200	
Perio		FG	FG%	3F(3FG%	FT	FT			ball Rel			0					
1st	Half	18-28	64%	7-1	2 _	58%	5-12	429	2% Biggest Run: 7-0										
2nd	Half	12-21	57%	6-1	0	60%	5-10	509	0% Largest lead: By 18 at 2nd-18:17 Technical Fouls: None.										
Gai	me	30-49	61.2%	13-2	2	59.1%	10-22	45.5°	5.5%										

low	va 73															
No.	Player	S	Pts	FG	3FG	FT	OR	DR	TR	PF	Α	TO	Blk	Stl	Min	+/-
00	REBRACA, FILIP	F	2	1-2	0-0	0-0	1	0	1	1	0	0	1	0	11	-10
02	TOUSSAINT, JOE	G	8	2-6	0-0	4-5	0	1	- 1	2	3	1	0	4	25	-7
03	BOHANNON, JORDAN	G	6	2-6	2-6	0-0	0	2	2	- 1	- 1	3	0	1	30	-6
15	MURRAY, KEEGAN	F	14	4-11	2-5	4-4	2	7	9	3	1	1	1	1	29	-5
22	MCCAFFERY, PATRICK	F	11	5-9	1-5	0-0	3	1	4	1	1	0	0	0	30	-4
04	ULIS, AHRON	G	2	1-3	0-0	0-0	2	0	2	- 1	- 1	2	0	1	15	-3
11	PERKINS, TONY	G	2	1-5	0-1	0-0	1	1	2	3	- 1	0	0	0	16	-6
20	SANDFORT, PAYTON	G	3	1-3	1-1	0-0	0	0	0	- 1	- 1	0	0	0	6	-3
23	OGUNDELE, JOSH	С	2	1-1	0-0	0-0	0	1	1	2	0	0	0	0	5	-3
24	MURRAY, KRIS	F	23	6-15	2-6	9-9	3	2	5	5	0	1	0	1	24	1
30	MCCAFFERY, CONNOR	G	0	0-3	0-3	0-0	0	1	1	0	- 1	0	0	0	10	-4
	TEAM						2	1	3	0		1				
	TOTALS		73	24-64	8-27	17-18	14	17	31	20	10	9	2	8	200	

TEAM							2	1	3	0		1
TOTAL	.S		7	73 24-64	8-27	17-18	14	17	31	20	10	9
Shooting By Per Period	riod FG	FG%	3FG	3FG%	FT	FI		eadball			0	
1st Half	14-37	38%	3-13	23%	2-3	67		iggest F				
2nd Half	10-27	37%	5-14	36%	15-15	100		argest le				

2nd Half	10-27	37%	5-14	36%	15-15	10	10%
Game	24-64	37.5%	8-27	29.6%	17-18	94.	4%
Game Notes:				Score	1st	2nd	тот

Attendance: 12723	PUR
Start Time: 09:02 PM FT	UI
End Time: 11:04 PM ET	DIID lad for

PUR led for 39:40.	
Game was tied for	0:19.
Times tied: 0	Lead Changes: 0

	FUIIIIS	FUR	UI
	In the Paint	32	26
-	Off Turns	5	18
	2nd Chance	9	14
	Fast Break	3	5
	Bench	38	32
	Per Poss	1.277 36/65	1.106 31/66

PSU led for 0:51. UI led for 36:59. Game was tied for 2:10. Times tied: 2 Lead Changes: 2





Start Time: 04:32 PM ET End Time: 06:30 PM ET Game Duration: 1:57 Conference Game;

Official Box Score Iowa vs Penn St. Game Totals -- Final Statistics January 31, 2022 at Bryce Jordan Center - University Park



low	a 86																	
No.	Player			s	Pts	FG	3FG	FT	OF	DR.	TR	PF	Α	TO	Blk	Stl	Min	+;
00	REBRA	CA, FILIP		F	11	4-5	0-0	3-3	3	3	6	3	0	1	1	- 1	32	-11
02	TOUSS	AINT, JOE		G	0	0-4	0-1	0-0	- 1	4	5	2	2	- 1	0	0	19	-6
03	BOHAN	INON, JORI	DAN	G	2	0-7	0-4	2-2	0	0	0	0	5	0	0	0	35	-6
15	MURRA	AY, KEEGAN	1	F	21	6-18	2-7	7-10	4	2	6	4	0	- 1	1	1	31	-14
22	MCCAF	FERY, PAT	RICK	F	16	6-13	3-6	1-2	1	6	7	3	1	- 1	0	1	37	
04	ULIS, A	HRON		G	7	0-7	0-0	7-8	2	3	5	2	5	0	0	0	27	- 2
11	PERKIN	IS, TONY		G	4	2-4	0-0	0-0	1	1	2	1	1	1	0	1	16	
13	ASH, Al	USTIN		G	0	0-0	0-0	0-0	0	0	0	0	0	0	0	0	0	-2
20	SANDF	ORT, PAYT	ON	G	5	2-4	1-3	0-0	C	1	1	- 1	0	0	0	0	11	10
24	MURRA	Y, KRIS		F	8	3-7	1-3	1-3	1	3	4	4	3	3	1	0	25	1
30	MCCAF	FERY, CON	INOR	G	12	4-8	4-7	0-0	- 1	5	6	2	0	0	0	3	16	
	TEAM								0	1	1	0		0				
	TOTAL	S			86	27-77	11-31	21-28	14	29	43	22	17	8	3	7	250	
Shoot	ing By Peri	od								Deadball	Rehou	ndo: 5	n					
Perio		FG	FG%	3F(3FG%	FT		Γ% '0/	Last FG:	4th-00:	02						
1st l		12-28	43%	6-1		43%	4-6		%	Biggest F				00				
2nd		11-33	33%	4-1		36%	6-8		%	% Largest lead: By 4 at 1st-01:26 Technical Fouls: None.								
3rd I		2-5	40%	0-		00%	8-10		0%									
4th I	Jolf	2 11	100/.	1.2	5	200/	2 /	75	:0/.									

Game	27-77	35.1%	11-31	35.5%	21-28	75.0%
4th Half	2-11	18%	1-5	20%	3-4	75%
3rd Half	2-5	40%	0-1	00%	8-10	80%
2nd Half	11-33	33%	4-11	36%	6-8	75%

Per	ın St. 90)																
No.	Player			s	Pts	FG	3FG	FT	OF	DR.	TR	PF	Α	TO	Blk	Stl	Min	+/-
01	LUNDY, S	SETH		F	17	7-12	2-5	1-1	3	8	11	4	2	2	1	2	41	-2
02	DREAD,	MYLES		G	12	3-10	2-7	4-4	2	7	9	3	3	0	0	1	41	2
21	HARRAR	, JOHN		F	19	6-10	0-0	7-11	2	8	10	3	0	4	0	0	28	0
22	PICKETT	, JALEN		G	13	5-16	2-9	1-1	- 1	6	7	2	2	0	1	2	49	5
23	JOHNSO	N, DALLI	ON	G	4	2-3	0-1	0-0	0	1	1	- 1	1	0	0	0	13	8
03	SESSOM	IS, SAM		G	9	4-12	0-1	1-2	1	4	5	3	0	- 1	0	1	28	0
04	DORSEY	, CALEB		F	0	0-2	0-2	0-0	0	0	0	2	0	2	0	0	6	-1
05	LEE, GRI	EG		F	16	6-7	0-0	4-5	5	3	8	3	2	- 1	0	0	27	8
11	CORNWA	ALL, JAHE	EAM	G	0	0-2	0-2	0-0	0	1	1	- 1	2	- 1	0	0	15	-1
14	WHITE, J	JALANNI		F	0	0-0	0-0	0-0	0	0	0	- 1	0	0	0	0	1	1
	TEAM								- 1	0	1	0		- 1				
	TOTALS				90	33-74	6-27	18-24	15	38	53	23	12	12	2	6	250	
Shoo: Perio	ing By Period	f FG	FG%	3FG	i	3FG%	FT	FT		Deadball			0					
1st l	Half	13-29	45%	2-14		14%	4-7	579	%	Biggest F								
2nd	Half	14-33	42%	2-9	1	22%	4-5	809	%	Largest le Technical	ad: By	10 at	1st-12	:10				
3rd	Half	3-7	43%	2-2		100%	4-5	809	%	recrirical	rouis.	None.						
4th	Half	3-5	60%	0-2		00%	6-7	869	%									
Gar	ne	33-74	44.6%	6-27	:	22.2%	18-24	75.0%	%									

Iowa 110

Attendance: 7977	PSU	32	34	12	12
Start Time: 07:01 PM ET	PSU	32	34	12	12
End Time: 09:37 PM ET Game Duration: 2:35 Conference Game:	IOW led for Game was: Times lied:	tied for	6:33.	d for 3 Chang	

Points	IOW	PSU
In the Paint	28	44
Off Turns	8	9
2nd Chance	19	17
Fast Break	11	5
Bench	36	25
Per Poss	1.075 38/80	1.139 42/79

Official Box Score Minnesota vs Iowa Game Totals -- Final Statistics February 06, 2022 at Carver-Hawkeye Arena - Iowa City



No.	Player	S	Pts	FG	3FG	FT	OR	DR	TR	PF	Α	TO	Blk	Stl	Min	+/-
00	WILLIS, PAYTON	G	16	6-13	3-6	1-1	1	7	8	1	3	0	1	0	37	-14
01	CURRY, ERIC	F	8	3-8	0-0	2-4	3	5	8	2	3	1	2	0	25	-8
10	BATTLE, JAMISON	F	2	1-12	0-6	0-0	1	4	5	4	0	2	0	0	27	-11
12	LOEWE, LUKE	G	19	7-9	4-5	1-2	1	3	4	0	2	1	0	2	32	-15
20	STEPHENS, E.J.	G	9	4-11	1-4	0-0	0	5	5	0	1	3	0	- 1	36	-7
02	THIAM, ABDOULAYE	G	0	0-0	0-0	0-0	0	0	0	0	0	0	0	0	3	2
15	DANIELS, CHARLIE	F	0	0-2	0-0	0-0	2	0	2	0	0	1	0	0	9	-3
22	OGELE, DANNY	F	0	0-0	0-0	0-0	0	- 1	1	0	0	0	0	0	3	2
24	SUTHERLIN, SEAN	G	5	1-5	1-1	2-2	0	0	0	2	0	1	1	1	12	-2
42	THOMPSON, TREYTON	С	0	0-1	0-1	0-0	0	2	2	0	0	0	0	0	14	-4
	TEAM						3	2	5	0		3				
	TOTALS		59	22-61	9-23	6-9	11	29	40	9	9	12	4	4	200	

Shooting By Period Period	FG	FG%	3FG	3FG%	FT	FT%	Deadball Rebounds: 2,0 Last EG: 2nd-03:13
1st Half	15-31	48%	5-9	56%	3-5	60%	Last FG: 2nd-03:13 Biggest Run: 7-0
2nd Half	7-30	23%	4-14	29%	3-4	75%	Largest lead: By 7 at 1st-18:05 Technical Fouls: None
Game	22-61	36.1%	9-23	39.1%	6-9	66.7%	recrinical Pouls. None.

No.	Player	S	Pts	FG	3FG	FT	OR	DR	TR	PF	Α	TO	Blk	Stl	Min	+/-
00	REBRACA, FILIP	F	4	2-3	0-0	0-0	1	1	2	1	1	0	0	1	25	-1
03	BOHANNON, JORDAN	G	6	2-7	2-7	0-0	0	2	2	2	1	0	0	1	36	15
11	PERKINS, TONY	G	2	1-4	0-1	0-0	0	0	0	0	1	3	0	0	18	-7
15	MURRAY, KEEGAN	F	24	9-18	2-4	4-7	2	13	15	1	3	1	2	1	39	13
22	MCCAFFERY, PATRICK	F	18	8-14	2-3	0-0	3	4	7	0	0	0	1	0	29	7
02	TOUSSAINT, JOE	G	0	0-1	0-1	0-0	0	0	0	- 1	1	0	0	2	6	-1
04	ULIS, AHRON	G	9	4-9	1-2	0-2	1	4	5	- 1	2	1	0	2	21	14
20	SANDFORT, PAYTON	G	5	2-4	1-3	0-0	0	3	3	- 1	1	0	1	0	10	4
24	MURRAY, KRIS	F	3	1-5	1-2	0-0	- 1	1	2	3	2	0	2	0	15	16
	TEAM						1	1	2	0		1				
	TOTALS		71	29-65	9-23	4-9	9	29	38	10	12	6	6	7	200	

Game	29-65	44.6%	9-23	39.1%	4-9	44.4%	recrimear rous. Note.
2nd Half	16-31	52%	4-11	36%	1-4	25%	Largest lead: By 17 at 2nd-03:33 Technical Fouls: None.
1st Half	13-34	38%	5-12	42%	3-5	60%	Biggest Run: 9-0
Shooting By Period Period	FG	FG%	3FG	3FG%	FT	FT%	Deadball Rebounds: 3,0 Last FG: 2nd-03:33

ame Notes:	Score	1st	2nd	тот
ficials: Bo Boroski, Chris Beaver, Brandon Cruz	MIN	38	21	59
	UI	34	37	71
art Time: 04:31 PM ET d Time: 06:17 PM ET ame Duration: 1:46 onference Game:	MIN led for 20: Game was tied	for 4:08.	for 15:32.	

Points	MIN	UI
In the Paint	16	34
Off Turns	4	21
2nd Chance	6	6
Fast Break	0	5
Bench	5	17
Per Poss	0.894	1 109

Game 23 - Iowa 110, Maryland 87

Official Box Score Iowa vs Maryland Game Totals – Final Statistics February 10, 2022 at XFINITY Center - College Park



No.	Player	S	Pts	FG	3FG	FT	OR	DR	TR	PF	Α	TO	Blk	Stl	Min	+/-
00	REBRACA, FILIP	F	6	2-3	0-0	2-2	3	4	7	2	1	2	0	1	22	21
03	BOHANNON, JORDAN	G	30	10-16	10-16	0-0	0	3	3	- 1	5	0	0	2	31	30
11	PERKINS, TONY	G	5	2-4	0-0	1-2	1	3	4	0	3	- 1	0	1	16	18
15	MURRAY, KEEGAN	F	30	12-14	2-3	4-7	1	6	7	- 1	- 1	2	2	0	30	30
22	MCCAFFERY, PATRICK	F	6	2-7	1-4	1-2	0	2	2	- 1	3	- 1	0	0	23	26
02	TOUSSAINT, JOE	G	5	2-5	0-2	1-2	1	1	2	0	5	0	0	1	18	0
04	ULIS, AHRON	G	3	1-5	0-1	1-2	0	1	1	1	3	0	0	1	14	-3
13	ASH, AUSTIN	G	6	2-3	2-3	0-0	0	0	0	0	0	0	0	0	7	-10
20	SANDFORT, PAYTON	G	9	3-4	3-3	0-0	2	1	3	2	0	- 1	0	0	14	8
23	OGUNDELE, JOSH	С	2	1-1	0-0	0-0	0	1	- 1	2	0	-1	0	0	4	-4
24	MURRAY, KRIS	F	8	2-3	1-2	3-4	2	3	5	- 1	1	0	1	2	13	2
25	LAKETA, LUC	G	0	0-0	0-0	0-0	0	0	0	0	0	0	0	0	2	- 1
30	MCCAFFERY, CONNOR	G	0	0-0	0-0	0-0	1	0	- 1	- 1	0	0	0	0	4	0
44	MULVEY, RILEY	С	0	0-0	0-0	0-0	0	0	0	- 1	0	0	0	0	4	-4
	TEAM						1	0	- 1	0		- 1				
	TOTALS		110	39-65	19-34	13-21	12	25	37	13	22	9	3	8	200	

Shooting By Period Period	FG	FG%	3FG	3FG%	FT	FT%	Deadball Rebounds: 5,0 Last FG: 2nd-01:11
1st Half	21-35	60%	10-16	63%	5-8	63%	Biggest Run: 18-0
2nd Half	18-30	60%	9-18	50%	8-13	62%	Largest lead: By 37 at 2nd-06:15 Technical Fouls: None.
Game	39-65	60.0%	19-34	55.9%	13-21	61.9%	rearmed reads. reare.

Ма	ryland	87

IVIA	ryianu o <i>r</i>															
No.	Player	S	Pts	FG	3FG	FT	OR	DR	TR	PF	Α	TO	Blk	Stl	Min	+/-
04	RUSSELL, FATTS	G	20	7-13	3-5	3-3	1	2	3	1	6	2	0	0	30	-27
05	AYALA, ERIC	G	9	4-14	1-5	0-2	1	0	1	2	1	2	0	1	29	-32
13	HART, HAKIM	G	19	8-11	3-5	0-0	2	2	4	2	0	1	0	1	26	-23
24	SCOTT, DONTA	F	8	2-4	2-3	2-2	1	4	5	1	1	2	1	2	29	-20
33	WAHAB, QUDUS	С	0	0-2	0-0	0-0	0	0	0	0	0	0	0	- 1	9	-9
00	DOCKERY, MARCUS	G	10	3-7	2-4	2-2	1	1	2	1	2	1	0	0	13	7
10	REESE, JULIAN	F	0	0-3	0-1	0-0	2	2	4	4	0	0	1	0	11	-15
11	GREEN, XAVIER	G	5	2-4	1-1	0-0	1	2	3	1	0	2	0	0	14	-18
12	DZIUBA, PAVLO	F	0	0-0	0-0	0-0	0	0	0	1	0	0	0	1	7	11
14	MCCOOL, AIDAN	G	2	0-0	0-0	2-2	0	1	1	0	1	0	0	0	5	8
15	WRIGHT, SIMON	F	2	1-1	0-0	0-0	1	1	2	1	1	2	0	0	9	7
23	MARTINEZ, IAN	G	12	4-6	2-2	2-2	1	2	3	2	2	0	0	0	16	-2
31	REVAZ, ARNAUD	F	0	0-0	0-0	0-0	0	0	0	0	0	0	0	0	2	-1
32	KARKUS, BRETT	G	0	0-0	0-0	0-0	0	0	0	0	0	0	0	0	2	-1
	TEAM						0	0	0	0		0				
	TOTALS		87	31-65	14-26	11-13	11	17	28	16	14	12	2	6	200	

Game	31-65	47.7%	14-26	53.8%	11-13	84.6%	
2nd Half	17-40	43%	8-18	44%	4-5	80%	Largest lead: By 3 at 1st-19:2 Technical Fouls: None.
1st Half	14-25	56%	6-8	75%	7-8	88%	Biggest Run: 9-0
Shooting By Pe Period	riod FG	FG%	3FG	3FG%	FT	FT%	Deadball Rebounds: 0,0 Last FG: 2nd-01:44

Score	1st	2nd	TOT
IOW	57	53	110
UMD	41	46	87

Points	IOW	UMD
In the Paint	40	28
Off Turns	19	16
2nd Chance	19	12
Fast Break	18	13
Bench	33	31
Per Poss	1.594	1.261

Game 24 - Iowa 98, Nebraska 75

Official Box Score Nebraska vs Iowa Game Totals -- Final Statistics February 13, 2022 at Carver-Hawkeye Arena - Iowa City



Net	oraska 75															
No.	Player	S	Pts	FG	3FG	FT	OR	DR	TR	PF	Α	TO	Blk	Stl	Min	+/
01	VERGE JR., ALONZO	G	5	2-4	0-0	1-1	0	4	4	1	6	3	0	0	26	-21
02	MCGOWENS, TREY	G	7	2-7	0-1	3-4	2	3	5	2	4	5	0	2	26	-10
05	MCGOWENS, BRYCE	G	11	3-13	1-6	4-4	0	4	4	- 1	0	2	0	0	30	-19
11	MAYEN, LAT	F	7	3-5	1-3	0-0	0	3	3	3	2	- 1	0	0	23	-26
13	WALKER, DERRICK	F	14	6-8	0-0	2-3	3	3	6	2	1	0	1	1	26	-30
00	WILCHER, C.J.	G	5	2-7	1-4	0-0	0	2	2	2	1	- 1	0	- 1	21	-8
04	CRONIN, JACKSON	С	5	2-2	1-1	0-0	0	0	0	0	0	0	0	0	2	2
10	WEBSTER, KOBE	G	6	2-5	2-4	0-0	0	4	4	1	1	2	0	1	22	-10
30	TOMINAGA, KEISEI	G	5	1-6	1-6	2-2	0	3	3	0	1	0	0	0	12	-4
35	ANDRE, EDUARDO	F	10	4-5	0-0	2-2	0	2	2	3	2	- 1	1	0	11	11
	TEAM						1	1	2	0		0				
	TOTALS		75	27-62	7-25	14-16	6	29	35	15	18	15	2	5	200	
Shoo	ting By Period od FG FG%	3FG		3FG%	FI	г г		eadball ast FG:			0					

Shooting By Perio	od FG	FG%	3FG	3FG%	FT	FT%	Deadball Last FG:			0	
1st Half	9-29	31%	2-14	14%	5-6	83%	Biggest R	un: 10-0	0		
2nd Half	18-33	55%	5-11	45%	9-10	90%	Largest le Technical			t-14:0)3
Game	27-62	43.5%	7-25	28.0%	14-16	87.5%	recrimical	r ouls: I	worle.		

No.	Player	S	Pts	FG	3FG	FT	OR	DR	TR	PF	Α	TO	Blk	Stl	Min	+/-
00	REBRACA, FILIP	F	4	2-7	0-1	0-0	0	6	6	1	1	1	0	1	22	8
03	BOHANNON, JORDAN	G	10	3-7	2-5	2-2	0	3	3	0	3	- 1	0	1	24	29
11	PERKINS, TONY	G	4	2-3	0-1	0-0	0	0	0	2	0	0	0	0	11	6
15	MURRAY, KEEGAN	F	37	15-21	3-4	4-5	3	3	6	0	0	0	2	3	29	31
22	MCCAFFERY, PATRICK	F	9	3-10	0-4	3-4	1	4	5	- 1	4	- 1	0	2	25	10
02	TOUSSAINT, JOE	G	2	1-6	0-2	0-0	0	0	0	- 1	4	2	0	3	16	1
)4	ULIS, AHRON	G	0	0-0	0-0	0-0	0	0	0	0	1	- 1	0	0	8	0
13	ASH, AUSTIN	G	3	1-1	1-1	0-0	0	0	0	0	1	0	0	0	3	-5
20	SANDFORT, PAYTON	G	12	5-8	2-4	0-0	2	6	8	4	1	1	0	0	17	16
23	OGUNDELE, JOSH	С	2	1-2	0-0	0-0	0	0	0	0	0	0	0	0	3	-5
24	MURRAY, KRIS	F	12	5-7	1-2	1-1	1	6	7	4	1	0	2	0	20	13
25	LAKETA, LUC	G	0	0-0	0-0	0-0	0	0	0	0	0	0	0	0	1	-2
30	MCCAFFERY, CONNOR	G	3	1-4	1-4	0-0	2	2	4	3	3	- 1	0	0	19	15
44	MULVEY, RILEY	С	0	0-0	0-0	0-0	0	0	0	0	0	0	0	0	2	-2
	TEAM						1	1	2	0		- 1				
	TOTALS		98	39-76	10-28	10-12	10	31	41	16	19	9	4	10	200	

Shooting By Pen Period	iod FG	FG%	3FG	3FG%	FT	FT%	Deadball Rebounds: 0,0 Last FG: 2nd-00:45
1st Half	20-41	49%	5-17	29%	8-9	89%	Biggest Run: 15-0
2nd Half	19-35	54%	5-11	45%	2-3	67%	Largest lead: By 36 at 2nd-13:59 Technical Fouls: None.
Game	39-76	51.3%	10-28	35.7%	10-12	83.3%	recrifical Fouls. Note.

Hicials: D.J. Carstensen, Courtney Green, Eric Curry Hendance: 13772	NEB	25	50	
inclination. 10112	UI	53	45	
tart Time: 02:06 PM ET nd Time: 03:56 PM ET same Duration: 1:49	NEB led for 1:4		or 37:21.	

UI	53	45	98	Off Turr
				2nd Ch
IEB led for 1:4 same was tied		or 37:21.		Fast Br
imes tied: 2		Changes: 4		Bench
				Per Pos

Points	NEB	UI
In the Paint	40	50
Off Turns	9	24
2nd Chance	7	14
Fast Break	8	21
Bench	31	34
Per Poss	0.987 33/76	1.256 44/78



Game 25 - Michigan 84, Iowa 79

Official Box Score Michigan vs Iowa Game Totals -- Final Statistics February 17, 2022 at Carver-Hawkeye Arena - Iowa City



Mic	Michigan 84															
No.	Player	S	Pts	FG	3FG	FT	OR	DR	TR	PF	Α	TO	Blk	Stl	Min	+/-
01	DICKINSON, HUNTER	С	14	5-11	0-3	4-4	3	6	9	3	7	3	2	0	32	11
12	JONES, DEVANTE'	G	11	3-8	1-2	4-6	1	9	10	2	5	- 1	- 1	4	36	7
14	DIABATE, MOUSSA	F	28	12-15	0-1	4-7	3	5	8	4	0	2	1	- 1	34	13
22	HOUSTAN, CALEB	G	6	2-9	0-5	2-2	0	2	2	1	4	2	0	- 1	29	3
55	BROOKS, ELI	G	13	4-8	3-6	2-2	0	4	4	0	5	- 1	0	0	37	8
02	BUFKIN, KOBE	G	10	4-6	0-1	2-2	1	0	1	2	0	- 1	0	- 1	16	-3
10	COLLINS, FRANKIE	G	0	0-2	0-1	0-0	0	0	0	0	0	- 1	0	0	3	-4
23	JOHNS JR., BRANDON	F	0	0-1	0-1	0-0	0	1	1	2	0	0	0	0	4	-8
25	HOWARD, JACE	G	2	1-1	0-0	0-0	0	0	0	3	0	0	0	0	6	0
44	FAULDS, JARON	F	0	0-1	0-0	0-0	0	0	0	0	0	0	0	0	3	-2
	TEAM						2	3	5	0		0				
	TOTALS		84	31-62	4-20	18-23	10	30	40	17	21	11	4	7	200	
Shoo	Shooting By Period															

Shooting By Period Period	FG	FG%	3FG	3FG%	FT	FT
1st Half	16-34	47%	1-12	08%	4-4	100%
2nd Half	15-28	54%	3-8	38%	14-19	74%
Game	31-62	50.0%	4-20	20.0%	18-23	78.3%

IUW	la 19															
No.	Player	S	Pts	FG	3FG	FT	OR	DR	TR	PF	Α	TO	Blk	Stl	Min	+/-
00	REBRACA, FILIP	F	12	5-9	0-0	2-3	4	2	6	4	3	2	0	0	24	-5
03	BOHANNON, JORDAN	G	11	2-5	2-5	5-5	0	0	0	1	0	2	0	0	30	-8
11	PERKINS, TONY	G	4	2-4	0-0	0-0	0	2	2	1	5	0	0	0	15	-10
15	MURRAY, KEEGAN	F	23	9-23	1-4	4-9	5	2	7	2	1	3	4	1	32	-12
22	MCCAFFERY, PATRICK	F	13	6-11	0-2	1-1	2	3	5	1	1	2	1	0	27	-13
02	TOUSSAINT, JOE	G	2	1-2	0-0	0-0	0	3	3	0	2	- 1	0	0	13	7
04	ULIS, AHRON	G	4	2-3	0-0	0-0	0	2	2	1	0	0	0	0	11	2
13	ASH, AUSTIN	G	0	0-0	0-0	0-0	0	0	0	1	0	0	0	0	0	-3
20	SANDFORT, PAYTON	G	2	1-6	0-4	0-0	1	2	3	0	0	- 1	0	0	14	7
23	OGUNDELE, JOSH	С	0	0-0	0-0	0-0	0	1	1	0	0	0	0	0	4	0
24	MURRAY, KRIS	F	8	3-7	1-3	1-2	0	1	1	5	0	0	0	1	14	-2
30	MCCAFFERY, CONNOR	G	0	0-0	0-0	0-0	0	4	4	2	4	0	0	1	16	12
	TEAM						1	2	3	0		0				
	TOTALS		79	31-70	4-18	13-20	13	24	37	18	16	11	5	3	200	

Game	31-70	44 3%	4-18	22 2%	13-20	65.0%	recrinical Pouls. None.
2nd Half	16-38	42%	2-10	20%	6-12	50%	Largest lead: By 4 at 2nd-19:36 Technical Fouls: None
1st Half	15-32	47%	2-8	25%	7-8	88%	Biggest Run: 9-0
Shooting By Period Period	d FG	FG%	3FG	3FG%	FT	FT%	Deadball Rebounds: 3,0 Last FG: 2nd-00:06

Game Notes: Officials: Larry Scirotto, Donnie Eppley, Keith Kimble Attendance: 13048
Start Time: 07:01 PM ET

Score	1st	2nd	TOT
U-M	37	47	84
UI	39	40	79

Points	U-M	UI
In the Paint	46	42
Off Turns	18	9
2nd Chance	10	14
Fast Break	14	13
Bench	12	16
Dor Docc	1 167	1.053

Game 26 - Iowa 75, #18 Ohio State 62

Official Box Score Iowa vs Ohio State Game Totals -- Final Statistics February 19, 2022 at Value City Arena



low	/a 75															
No.	Player	S	Pts	FG	3FG	FT	OR	DR	TR	PF	Α	TO	Blk	Stl	Min	+/-
00	REBRACA, FILIP	F	5	2-3	0-0	1-2	2	3	5	4	0	3	0	0	16	
03	BOHANNON, JORDAN	G	10	3-9	2-7	2-3	1	0	- 1	2	1	0	0	1	30	
11	PERKINS, TONY	G	4	2-6	0-0	0-0	1	2	3	2	0	0	0	0	10	
15	MURRAY, KEEGAN	F	24	10-17	2-5	2-3	3	2	5	3	2	0	- 1	0	36	
22	MCCAFFERY, PATRICK	F	7	2-8	0-1	3-5	4	1	5	0	2	1	1	0	19	
02	TOUSSAINT, JOE	G	4	2-4	0-2	0-0	0	2	2	3	1	1	0	0	22	
04	ULIS, AHRON	G	7	1-3	0-0	5-6	2	2	4	2	2	1	0	0	17	
20	SANDFORT, PAYTON	G	0	0-0	0-0	0-0	0	0	0	0	0	1	0	0	1	
24	MURRAY, KRIS	F	11	4-13	1-5	2-2	3	5	8	1	2	1	- 1	2	27	
30	MCCAFFERY, CONNOR	G	3	1-1	1-1	0-0	1	2	3	3	2	0	0	0	21	
	TEAM						3	1	4	0		0				
	TOTALS		75	27-64	6-21	15-21	20	20	40	20	12	8	3	3	199	

Como	27.64	42 20/	6 24	20 60/	45 24	74 40/	
2nd Half	12-28	43%	3-11	27%	9-12	75%	
1st Half	15-36	42%	3-10	30%	6-9	67%	Technical Fouls: None
Shooting By Per Period	riod FG	FG%	3FG	3FG%	FT	FT%	Last FG: 2nd-00:24 Largest lead: By 13 at

Ohi	o State 62															
No.	Player	S	Pts	FG	3FG	FT	OR	DR	TR	PF	Α	TO	Blk	Stl	Min	+/-
03	BROWN III, EUGENE	G	2	0-2	0-1	2-2	0	0	0	0	0	2	0	0	19	
22	BRANHAM, MALAKI	G	22	9-13	1-2	3-4	3	5	8	3	0	3	0	2	35	
23	KEY, ZED	F	6	1-1	0-0	4-6	1	4	5	3	0	1	1	0	16	
32	LIDDELL, E.J.	F	15	6-13	1-2	2-5	3	5	8	3	1	3	5	1	35	
55	WHEELER, JAMARI	G	3	1-6	0-2	1-2	0	2	2	4	3	0	0	3	27	
00	JOHNSON JR., MEECHIE	G	0	0-2	0-2	0-0	0	0	0	1	0	1	0	0	13	
02	RUSSELL, CEDRIC	G	4	2-6	0-2	0-0	0	1	- 1	0	0	0	0	0	18	
10	AHRENS, JUSTIN	F	0	0-0	0-0	0-0	0	1	- 1	0	0	1	0	0	10	
25	YOUNG, KYLE	F	10	4-6	0-0	2-2	4	1	5	2	3	1	0	- 1	24	
50	BRUNK, JOEY	С	0	0-0	0-0	0-0	0	0	0	1	0	0	0	0	2	
	TEAM						1	0	- 1	0		2				
	TOTALS		62	23-49	2-11	14-21	12	19	31	17	7	14	6	7	199	

Shooting By Period Period	FG	FG%	3FG	3FG%	FT	FT%	Last FG: 2nd-02:40 Largest lead: By 11 at
1st Half	15-29	52%	1-4	25%	7-10	70%	Technical Fouls: None.
2nd Half	8-20	40%	1-7	14%	7-11	64%	
Como	22 40	46 00/	2 44	40 20/	44 24	CC 70/	

Game Notes: Officials: Rob Riley Sr., Bill Ek, Chris Beave Attendance: 15876
Start Time: 07:37 PM

IOWA	39	36	75
OSU	38	24	62
IOWA led for 10 Game was tied Times tied: 8	for 0:0.	ed for 18:	

Points	IOWA	OSU
In the Paint	36	34
Off Turns	16	10
2nd Chance	18	11
Fast Break	6	3
Bench	25	14
Per Poss	1 250	1.051

Game 27 - #25 Iowa 86, Michigan State 60

Official Box Score Michigan St. vs Iowa Game Totals - Final Statistics February 22, 2022 at Carver-Hawkeye Arena - Iowa City, Iowa



Mic	higan St. 60															
No.	Player	S	Pts	FG	3FG	FT	OR	DR	TR	PF	Α	TO	Blk	StI	Min	+/-
05	CHRISTIE, MAX	G	5	2-11	1-4	0-0	1	1	2	0	1	1	0	0	24	-21
10	HAUSER, JOEY	F	2	1-2	0-1	0-0	0	2	2	3	0	- 1	0	1	17	-16
11	HOGGARD, A.J.	G	4	2-8	0-2	0-0	0	0	0	1	6	1	0	1	23	-21
30	BINGHAM JR., MARCUS	F	8	4-7	0-0	0-0	3	3	6	3	0	4	1	0	12	-7
44	BROWN, GABE	F	0	0-7	0-5	0-0	1	2	3	2	2	0	0	0	20	-16
01	BROOKS, PIERRE	G	0	0-1	0-1	0-0	0	0	0	0	0	0	0	0	4	-6
02	WALKER, TYSON	G	9	3-7	3-5	0-0	0	4	4	0	5	- 1	0	0	25	-16
03	AKINS, JADEN	G	3	1-3	1-2	0-0	2	2	4	1	3	3	1	- 1	16	-8
13	IZZO, STEVEN	G	0	0-0	0-0	0-0	0	0	0	0	0	0	0	0	1	3
14	SMITH, DAVIS	G	0	0-1	0-1	0-0	0	1	1	0	0	- 1	0	0	2	1
20	PETERSON, MICHAEL	F	0	0-1	0-0	0-0	0	0	0	0	0	0	0	0	- 1	3
22	SISSOKO, MADY	С	0	0-1	0-0	0-0	0	2	2	0	0	0	0	0	6	0
25	HALL, MALIK	F	17	7-13	2-4	1-2	1	4	5	2	0	0	0	0	23	-18
34	MARBLE, JULIUS	F	9	4-7	0-0	1-2	3	5	8	4	1	0	1	-1	21	-14
40	COLEMAN, KEON		3	1-2	1-1	0-0	1	0	1	0	0	0	0	- 1	5	6
	TEAM						2	3	5	1		0				
	TOTALS		60	25-71	8-26	2-4	14	29	43	17	18	12	3	5	200	

C	25.74	25 20/	0.00	20.00/	•	FO 00/	recrimical Fouls, Wo TEAW (Coacil recrimical) (g. 2110 *
2nd Half	11-37	30%	4-14	29%	2-4	50%	Largest lead: By 2 at 1st-19:47 Technical Fouls: #0 TEAM (Coach Technical) @ 2nd -
1st Half	14-34	41%	4-12	33%	0-0	0%	Biggest Run: 7-0
Shooting By Period Period	FG	FG%	3FG	3FG%	FT	FT%	Deadball Rebounds: 0,0 Last FG: 2nd-00:47

low	ra 86															
No.	Player	S	Pts	FG	3FG	FT	OR	DR	TR	PF	Α	TO	Blk	Stl	Min	+/-
00	REBRACA, FILIP	F	4	0-2	0-0	4-4	3	4	7	2	1	1	2	0	22	5
03	BOHANNON, JORDAN	G	11	3-7	3-7	2-2	0	2	2	0	2	0	0	- 1	23	10
11	PERKINS, TONY	G	5	1-5	0-1	3-3	1	1	2	0	2	1	0	- 1	17	3
15	MURRAY, KEEGAN	F	28	10-15	2-5	6-7	2	3	5	3	2	0	1	2	30	26
22	MCCAFFERY, PATRICK	F	5	2-9	1-2	0-0	0	6	6	0	0	0	- 1	0	22	2
02	TOUSSAINT, JOE	G	4	2-4	0-0	0-0	0	2	2	2	4	1	0	0	18	27
04	ULIS, AHRON	G	3	1-3	0-0	1-2	0	3	3	0	3	0	0	0	17	16
13	ASH, AUSTIN	G	4	1-3	0-2	2-2	0	3	3	0	0	0	0	0	4	-4
20	SANDFORT, PAYTON	G	5	2-6	1-4	0-0	2	3	5	- 1	- 1	2	0	0	13	19
23	OGUNDELE, JOSH	C	0	0-0	0-0	0-0	0	1	1	- 1	0	0	0	-1	4	-4
24	MURRAY, KRIS	F	11	4-8	3-5	0-0	0	3	3	2	0	- 1	0	0	17	22
25	LAKETA, LUC	G	0	0-0	0-0	0-0	0	0	0	0	0	2	0	1	2	-1
30	MCCAFFERY, CONNOR	G	6	2-2	2-2	0-0	0	- 1	1	1	0	0	0	0	9	10
44	MULVEY, RILEY	C	0	0-1	0-0	0-0	0	0	0	0	0	0	0	0	2	-1
	TEAM						2	2	4	0		0				
	TOTALS		86	28-65	12-28	18-20	10	34	44	12	15	8	4	6	200	

Shooting By Pe Period	riod FG	FG%	3FG	3FG%	FT	FT%	Deadball Rebounds: 0,0 Last FG: 2nd-01:31
1st Half	17-34	50%	7-14	50%	5-5	100%	Biggest Run: 12-0
2nd Half	11-31	35%	5-14	36%	13-15	87%	Largest lead: By 32 at 2nd-03:1: Technical Fouls: None
Game	28-65	43.1%	12-28	42.9%	18-20	90.0%	recrimicar r outs. Notice.

Game Notes: Officials: Bo Boroski, Rob Kueneman, Don Daly Attendance: 14634	
Ot 1 T 07-00 DM ET	

endance: 14634	MSU	32	28	60
	IOW	46	40	86
rt Time: 07:02 PM ET d Time: 09:05 PM ET me Duration: 2:03 nference Game;	MSU led for 0: Game was tie Times tied: 2	d for 1:28.	for 38:11 Changes: 1	

Score	1st	2nd	TOT	Points	MSU	IOW
MSU	32	28	60	In the Paint	20	22
IOW	46	40	86	Off Turns	7	13
				2nd Chance	13	14
		d for 38:11		Fast Break	9	8
Same was tied times tied: 2	SU led for 0:22. IOW led for 38:11. ime was tied for 1:28. nes tied: 2 Lead Changes: 1			Bench	41	33
mines acc. 2	Luud	oriunges. i		Per Poss	0.857	1.211

Game 28 - #25 Iowa 88, Nebraska 78

Official Box Score Iowa vs Nebraska Game Totals – Final Statistics February 25, 2022 at Pinnacle Bank Arena - Lincoln



No.	Player	S	Pts	FG	3FG	FT	OR	DR	TR	PF	Α	TO	Blk	Stl	Min	+/
00	REBRACA, FILIP	F	6	2-7	0-0	2-2	3	0	3	1	0	2	1	0	24	- 7
03	BOHANNON, JORDAN	G	12	2-7	1-5	7-8	1	3	4	0	4	3	0	- 1	32	10
11	PERKINS, TONY	G	20	8-10	2-2	2-2	2	3	5	1	0	0	1	0	26	3
15	MURRAY, KEEGAN	F	15	6-13	0-3	3-7	4	7	11	2	2	0	- 1	0	36	11
22	MCCAFFERY, PATRICK	F	10	4-9	2-5	0-0	0	2	2	1	- 1	2	0	0	21	15
02	TOUSSAINT, JOE	G	0	0-0	0-0	0-0	0	0	0	2	2	0	0	0	6	3
04	ULIS, AHRON	G	2	1-2	0-0	0-0	0	0	0	- 1	0	1	0	0	7	-1
20	SANDFORT, PAYTON	G	0	0-1	0-0	0-0	0	1	1	0	0	0	0	0	4	-2
24	MURRAY, KRIS	F	12	5-10	1-4	1-2	1	6	7	4	2	0	- 1	0	19	- :
30	MCCAFFERY, CONNOR	G	11	3-3	3-3	2-3	1	0	1	- 1	1	2	0	0	24	- 2
	TEAM						0	1	1	0		0				
	TOTALS		88	31-62	9-22	17-24	12	23	35	13	12	10	4	1	199	

Shooting By Period Period	od FG	FG%	3FG	3FG%	FT	FT%	Deadball Rebounds: 3,0 Last FG: 2nd-01:40
1st Half	13-30	43%	6-13	46%	4-4	100%	Biggest Run: 11-0
2nd Half	18-32	56%	3-9	33%	13-20	65%	Largest lead: By 13 at 2nd-06:34 Technical Fouls: None.
Game	31-62	50.0%	9-22	40.9%	17-24	70.8%	

Nel	oraska 78															
No.	Player	S	Pts	FG	3FG	FT	OR	DR	TR	PF	Α	TO	Blk	StI	Min	+/-
01	VERGE JR., ALONZO	G	18	7-14	0-2	4-4	1	4	5	5	7	2	0	4	30	-7
02	MCGOWENS, TREY	G	9	4-7	1-2	0-0	1	2	3	3	0	-1	0	0	32	0
05	MCGOWENS, BRYCE	G	13	3-8	1-3	6-8	0	3	3	2	2	3	0	0	33	-15
11	MAYEN, LAT	F	8	3-9	2-4	0-0	0	2	2	2	1	0	0	0	27	-6
13	WALKER, DERRICK	F	10	5-6	0-0	0-0	2	6	8	4	2	1	2	0	26	-6
00	WILCHER, C.J.	G	14	5-7	2-4	2-2	1	1	2	1	1	1	0	0	20	-11
10	WEBSTER, KOBE	G	6	2-4	2-3	0-0	0	0	0	1	1	0	0	0	19	-3
35	ANDRE, EDUARDO	F	0	0-1	0-0	0-1	0	5	5	2	0	0	2	1	12	-2
	TEAM						1	0	1	0		2				

								-		-		_			
TOTALS				78 29-56	8-18	12-15	6	23	29	20	14	10	4	5 199	
Shooting By Period Period	FG	FG%	3FG	3FG%	FT	FT%		Deadball Last FG:			,0				
1st Half	14-27	52%	4-9	44%	3-5	60%	, E	Biggest I	Run: 7-	D					
2nd Half	15-29	52%	4-9	44%	9-10	90%		Largest I Technics	lead: By	7 at 1	st-06:	47 WENS	(Clas	s A) @ 2nd	
Game	29-56	51.8%	8-18	44.4%	12-15	80.0%		00:22;					(, 6	
- unio		01.070	0 .0			00.070									

Game Notes: Officials: Keith Kimble, Edwin Young, Brooks Wells Attendance: 15960
Start Time: 09:12 PM ET End Time: 11:14 PM ET Game Duration: 2:01

NEB	35	43	
IOW led for 26:1 Game was tied t Times tied: 0	or 1:25.	d for 12:1 Changes: 1	

Points	IOW	NEB
In the Paint	38	38
Off Turns	12	4
2nd Chance	19	5
Fast Break	6	8
Bench	25	20
Per Poss	1.294	1.200



Official Box Score Northwestern vs Iowa Game Totals -- Final Statistics February 28, 2022 at Carver-Hawkeye Arena - Iowa City, Iowa



	rthweste	64																
NO No.	rtnweste Player	ern 61		s	Pts	FG	3FG	FT	OF	R D	R TR	PF	Α	то	Blk	Stl	Min	
00	BUIE, BO	Ю		G	0	0-2	0-1	0-2	() (0 0	0	0	0	0	0	6	-
01	AUDIGE,	CHASE		G	7	2-7	1-4	2-2	() :	5 5	- 1	3	2	0	- 1	26	-2
05	ROPER I	I, JULIAN	1	G	2	1-3	0-2	0-0	() (0 0	2	- 1	0	0	0	10	
22	NANCE,	PETE		F	4	2-5	0-1	0-1	- 2	2 1	6 8	- 1	- 1	3	1	0	29	-1
31	BERAN,	ROBBIE		F	0	0-1	0-1	0-0	()	1 1	3	0	1	- 1	0	8	-1
02	GREER,	RYAN		G	3	1-4	1-2	0-0	1	1	1 2	1	2	3	0	1	15	
03	BERRY.	ΓΥ		G	19	5-11	5-10	4-4	() :	3 3	2	2	0	1	2	31	-1
13	BARNHIZ	ZER, BRO	OKS	G	7	2-7	1-4	2-2	() :	2 2	3	3	2	0	- 1	21	-1
14	SIMMON	S, CASE	Y	G	4	2-5	0-0	0-0	() (0 0	3	0	1	0	- 1	11	
15	YOUNG.	RYAN		C	10	4-8	0-0	2-5	3	3 .	4 7	1	1	2	1	1	19	
21	WILLIAM	S. ELYJA	ΛH	F	4	2-3	0-0	0-0	()	1 1	3	0	0	0	0	17	-1
34	NICHOLS	SON. MAT	TTHEW	С	1	0-0	0-0	1-2	()	1 1	0	0	1	1	0	6	
	TEAM									1 .	4 5	0		0				
	TOTALS				61	21-56	8-25	11-18	7	7 2	8 35	20	13	15	5	7	200	
Shoo	ting By Period	,								0	all Rebou		٥					
Peri	od	FG	FG%	3FG		3FG%	FT		T%	Last F	G: 2nd-00	:49	,υ					
	Half	6-27	22%	2-11		18%	3-6		0%	Bigge:	st Run: 6- st lead: By) 2 at 1	ot_10-	4.4				
2nd	Half	15-29	52%	6-14		43%	8-12		7%		ical Fouls							
Ga	me	21-56	37.5%	8-25		32.0%	11-18	61.1	%									
No.	Player REBRAC			F F	Pts 1	FG 0-4	3FG 0-0	1-2	OF	4	1 5	PF 1	1 1	TO 0	Blk 1	Stl 0	Min 18	1
03	BOHANN	ION, JOR	RDAN	G	18	5-14	4-11	4-5	1	1	1 2	2	4	1	0	- 1	28	2
11	PERKINS	S, TONY		G	6	3-7	0-1	0-1	1	1 :	3 4	3	0	0	0	5	22	1
15	MURRAY	, KEEGA	.N	F	26	9-16	2-4	6-8	4	4 1	4 18	3	3	1	2	2	31	2
30	MCCAFF	ERY, CO	NNOR	G	17	5-10	5-9	2-2	1	1 :	3 4	3	2	0	0	- 1	33	2
02	TOUSSA	INT, JOE		G	4	2-4	0-1	0-0	1	1	1 2	0	4	2	0	1	19	
04	ULIS, AH	RON		G	0	0-1	0-0	0-0	1	1 :	3 4	0	- 1	0	0	0	11	
13	ASH, AU	STIN		G	3	1-5	1-3	0-1	() (0 0	0	- 1	1	0	0	6	
20	SANDFO	RT, PAYT	ΓON	G	4	1-4	0-3	2-2	2	2 :	2 4	1	0	1	0	0	14	
23	OGUNDE	LE, JOS	H	С	0	0-0	0-0	0-0	1	1 (0 1	0	0	1	0	0	4	
24	MURRAY	, KRIS		F	3	1-3	1-2	0-0	() :	2 2	4	0	2	0	0	10	
25	LAKETA,	LUC		G	0	0-1	0-1	0-0	() (0 0	1	0	0	0	0	3	
44	MULVEY,	RILEY		С	0	0-0	0-0	0-0	() (0 0	0	0	0	0	0	3	
	TEAM								3	3	1 4	0		2				
	TOTALS				82	27-69	13-35	15-21	19	9 3	1 50	18	16	11	3	10	200	
Shoo	ting By Period				_			_		Deadl	all Rebou	nds: 1	0					
Perio		FG 13-37	FG% 35%	3F(3FG% 25%	6-9		T% 7%	Last F	G: 2nd-03	:16						
	Half	14-32	44%	9-1	-	47%	9-12		5%	Large	st Run: 9- st lead: By	30 at	2nd-0	3:16				
Gai		27-69	39.1%	13-3	_	37.1%	15-21	71.4	_	Techn 16:35;	ical Fouls	#03 B	IAHOI	INON	(Clas	s A) () 1st -	
			-0,0		-	Score	16-21	2nd	TO		Points				ws	10	w	
_			T A					2na 44			In the Pa						6	
Gam	als: Paul Szeld			lesby														
Offici	als: Paul Szelc dance: 13231	, DJ Carster	nsen, terry Og	lesby	-	IOW	17 36	46	61 82		Off Turn				22 13		2	
Offici Atten	als: Paul Szelc dance: 13231 Time: 08:01 PI	M ET	isen, terry Og	lesby	-	IOW	36	46	82		Off Turn 2nd Cha	nce			13 8	1	8	
Offici Atten Start End Gam	als: Paul Szelc dance: 13231	M ET	nsen, Terry Og	lesby		IOW	36 1:03. IOW les	46	82		Off Turn	nce			13	1	2 8 3	

Official Box Score Iowa vs Michigan Game Totals -- Final Statistics March 03, 2022 at Crisler Center - Ann Arbor



	va 82																	
No.				S	Pts	FG	3FG	FT	OR	DR	TR	PF	A	TO	Blk	Stl	Min	+
00		CA, FILIP		F	4	2-6	0-0	0-0	0	2	2	3	0	0	1	0	17	
03		NON, JOR	DAN	G	19	5-8	5-7	4-4	0	0	0	1	1	3	0	1	33	1
11	PERKIN	IS, TONY		G	13	5-10	1-1	2-2	2	2	4	1	1	1	0	2	27	1
15	MURRA	Y, KEEGAI	V	F	23	7-9	4-4	5-6	0	7	7	2	3	1	3	- 1	36	1
22	MCCAF	FERY, PAT	RICK	F	4	2-6	0-2	0-0	0	4	4	1	1	0	- 1	- 1	18	1
02	TOUSS	AINT, JOE		G	0	0-4	0-1	0-0	0	0	0	0	2	0	0	0	9	
04	ULIS, A	HRON		G	0	0-2	0-1	0-0	0	1	- 1	0	0	1	0	2	10	
24	MURRA	Y, KRIS		F	19	9-11	1-2	0-0	3	3	6	3	1	2	1	2	26	
30	MCCAF	FERY, CON	NOR	G	0	0-1	0-1	0-0	0	1	1	2	2	0	0	- 1	23	
	TEAM								2	2	4	0		1				
	TOTALS	3			82	30-57	11-19	11-12	7	22	29	13	11	9	6	10	200	
Shoo	ting By Perio	ad .																
Perio	od	FG	FG%	3F		3FG%	FT	F1	170 /	eadball ast FG:	Rebour 2nd-00:	1ds: 2, 49	D					
1st	Half	18-30	60%	7-1	0	70%	4-4	100		Riggest F								
2nd	Half	12-27	44%	4-	9	44%	7-8	88	% 4	argest le 'echnical	ed: By	19 at 2 None	2nd-1	1:14				
Gai	me	30-57	52.6%	11-1	9	57.9%	11-12	91.7										
No.	DICKIN	SON HIM	TER	7	21	0.13	0.1		3	2	11	2	- 1	3	- 4	Λ	33	
01		SON, HUN		C	21	9-13	0-1 2-5	3-5	3	8	11	2	4	3	4	0	33	
01 12	JONES,	DEVANTE		G	21 10 4	4-7	2-5	0-0	0	1	1	2	6	3	0	0	33	-1
01	JONES, DIABAT	DEVANTE E, MOUSS	' A	G	10		2-5 0-0		-	1 2	1			-		0		-1 -1
01 12 14	JONES, DIABAT HOUST	DEVANTE E, MOUSS AN, CALEE	' A	G	10	4-7 2-9	2-5	0-0 0-1	0	1	1	2	6 2 1	3	0	0	33 30	-1 -1 -1
01 12 14 22 55	JONES, DIABAT HOUST, BROOK	DEVANTE E, MOUSS AN, CALEE S, ELI	' A	G F G	10 4 11 17	4-7 2-9 4-12 7-11	2-5 0-0 2-6 3-7	0-0 0-1 1-2 0-0	0 5 1 0	1 2 2 3	1 7 3 3	2 2 1 1	6 2 1 2	3 2 1	0 1 1 0	0 0 3	33 30 38 40	-1 -1 -1
01 12 14 22 55 02	JONES, DIABAT HOUST, BROOK BUFKIN	DEVANTE E, MOUSS AN, CALEE S, ELI I, KOBE	' A 3	G F G G	10 4 11 17 0	4-7 2-9 4-12 7-11 0-2	2-5 0-0 2-6 3-7 0-0	0-0 0-1 1-2 0-0 0-0	0 5 1 0	1 2 2 3 1	1 7 3 3	2 2 1 1	6 2 1 2 0	3 3 2 1	0 1 1 0 0	0 0 3 1	33 30 38 40 5	-1 -1 -1
01 12 14 22 55 02 05	JONES, DIABAT HOUST, BROOK BUFKIN WILLIAM	DEVANTE E, MOUSS AN, CALEE S, ELI I, KOBE MS II, TERI	e A B RANCE	G G G G	10 4 11 17 0 4	4-7 2-9 4-12 7-11 0-2 2-2	2-5 0-0 2-6 3-7 0-0 0-0	0-0 0-1 1-2 0-0 0-0 0-0	0 5 1 0 0	1 2 2 3 1	1 7 3 3 1	2 2 1 1 1 2	6 2 1 2 0 0	3 3 2 1 0	0 1 1 0 0	0 0 3 1 0	33 30 38 40 5	-1: -1: -1: -1:
01 12 14 22 55 02 05 10	JONES, DIABAT HOUST, BROOK BUFKIN WILLIAN COLLIN	DEVANTE E, MOUSS AN, CALEE S, ELI I, KOBE MS II, TERI S, FRANKI	A A B RANCE	G G G G F	10 4 11 17 0 4 0	4-7 2-9 4-12 7-11 0-2 2-2 0-1	2-5 0-0 2-6 3-7 0-0 0-0	0-0 0-1 1-2 0-0 0-0 0-0 0-0	0 5 1 0 0 0	1 2 2 3 1 1	1 7 3 3 1 1	2 2 1 1 1 2 0	6 2 1 2 0 0	3 3 2 1 0 1	0 1 1 0 0 0	0 0 3 1 0 0	33 30 38 40 5 10 4	-1: -1: -1: -1:
01 12 14 22 55 02 05 10 23	JONES, DIABAT HOUST, BROOK BUFKIN WILLIAN COLLIN JOHNS	DEVANTE E, MOUSS AN, CALEE S, ELI I, KOBE MS II, TERI S, FRANKI JR., BRAN	A A B RANCE	G F G F F F	10 4 11 17 0 4 0 4	4-7 2-9 4-12 7-11 0-2 2-2 0-1 2-3	2-5 0-0 2-6 3-7 0-0 0-0 0-0	0-0 0-1 1-2 0-0 0-0 0-0 0-0 0-0	0 5 1 0 0 0	1 2 2 3 1 1 0	1 7 3 3 1 1 0	2 2 1 1 1 2 0	6 2 1 2 0 0 0	3 3 2 1 0 1 0	0 1 1 0 0 0 0	0 0 3 1 0 0 0	33 30 38 40 5 10 4 7	-10 -10 -11 -11
01 12 14 22 55 02 05 10	JONES, DIABAT HOUST, BROOK BUFKIN WILLIAN COLLIN JOHNS HOWAF	DEVANTE E, MOUSS AN, CALEE S, ELI I, KOBE MS II, TERI S, FRANKI	A A B RANCE	G G G G F	10 4 11 17 0 4 0	4-7 2-9 4-12 7-11 0-2 2-2 0-1	2-5 0-0 2-6 3-7 0-0 0-0	0-0 0-1 1-2 0-0 0-0 0-0 0-0	0 5 1 0 0 0 0	1 2 2 3 1 1 0 1	1 7 3 3 1 1 0 1	2 2 1 1 1 2 0 0	6 2 1 2 0 0	3 3 2 1 0 1 0 0	0 1 1 0 0 0	0 0 3 1 0 0	33 30 38 40 5 10 4	-10 -10 -11 -11
01 12 14 22 55 02 05 10 23	JONES, DIABAT HOUST, BROOK BUFKIN WILLIAN COLLIN JOHNS HOWAF TEAM	DEVANTE E, MOUSS AN, CALEE S, ELI I, KOBE MS II, TERF S, FRANKI JR., BRAN RD, JACE	A A B RANCE	G F G F F F	10 4 11 17 0 4 0 4	4-7 2-9 4-12 7-11 0-2 2-2 0-1 2-3 0-0	2-5 0-0 2-6 3-7 0-0 0-0 0-0 0-0	0-0 0-1 1-2 0-0 0-0 0-0 0-0 0-0	0 5 1 0 0 0 0 0	1 2 2 3 1 1 0 1 0	1 7 3 3 1 1 0 1 0 3	2 2 1 1 1 2 0 0 0	6 2 1 2 0 0 0 0	3 3 2 1 0 1 0 0 0	0 1 1 0 0 0 0	0 0 3 1 0 0 0	33 30 38 40 5 10 4 7	-1 -1 -1 -1
01 12 14 22 55 02 05 10 23	JONES, DIABAT HOUST, BROOK BUFKIN WILLIAN COLLIN JOHNS HOWAF	DEVANTE E, MOUSS AN, CALEE S, ELI I, KOBE MS II, TERF S, FRANKI JR., BRAN RD, JACE	A A B RANCE	G F G F F F	10 4 11 17 0 4 0 4	4-7 2-9 4-12 7-11 0-2 2-2 0-1 2-3	2-5 0-0 2-6 3-7 0-0 0-0 0-0	0-0 0-1 1-2 0-0 0-0 0-0 0-0 0-0	0 5 1 0 0 0 0	1 2 2 3 1 1 0 1	1 7 3 3 1 1 0 1	2 2 1 1 1 2 0 0	6 2 1 2 0 0 0	3 3 2 1 0 1 0 0	0 1 1 0 0 0 0	0 0 3 1 0 0 0	33 30 38 40 5 10 4 7	-10 -10 -11 -11
01 12 14 22 55 02 05 10 23 25	JONES, DIABAT HOUST, BROOK BUFKIN WILLIAN COLLIN JOHNS HOWAF TEAM TOTALS	DEVANTE E, MOUSS AN, CALEE S, ELI I, KOBE MS II, TERI S, FRANKI JR., BRAN RD, JACE	RANCE E DON	G F G G F G F G	10 4 11 17 0 4 0 4 0	4-7 2-9 4-12 7-11 0-2 2-2 0-1 2-3 0-0	2-5 0-0 2-6 3-7 0-0 0-0 0-0 0-0 7-19	0-0 0-1 1-2 0-0 0-0 0-0 0-0 0-0 0-0	0 5 1 0 0 0 0 0 0 3	1 2 2 3 1 1 1 0 1 0 0 1 1 9 Deadball	1 7 3 3 1 1 1 0 1 0 3 3 31 Rebour	2 2 1 1 1 2 0 0 0 0 1 1 1 1 2	6 2 1 2 0 0 0 1	3 3 2 1 0 1 0 0 0	0 1 1 0 0 0 0	0 0 3 1 0 0 0	33 30 38 40 5 10 4 7	-10 -10 -11 -11
01 12 14 22 55 02 05 10 23 25 Shoo	JONES, DIABAT HOUST, BROOK BUFKIN WILLIAN COLLIN JOHNS HOWAF TEAM TOTALS	DEVANTE E, MOUSS AN, CALEE S, ELI , KOBE MS II, TERI S, FRANKI JR., BRAN RD, JACE	RANCE E DON	G F G F G	10 4 11 17 0 4 0 71	4-7 2-9 4-12 7-11 0-2 2-2 0-1 2-3 0-0 30-60	2-5 0-0 2-6 3-7 0-0 0-0 0-0 0-0 7-19	0-0 0-1 1-2 0-0 0-0 0-0 0-0 0-0 0-0	0 5 1 0 0 0 0 0 0 3 12	1 2 2 3 1 1 0 0 1 9 Deadball ast FG:	1 7 3 3 3 1 1 1 0 0 3 3 31 Rebour	2 2 1 1 1 2 0 0 0 0 0 1 1 1 1 2 0 0 0 0	6 2 1 2 0 0 0 1	3 3 2 1 0 1 0 0 0	0 1 1 0 0 0 0	0 0 3 1 0 0 0	33 30 38 40 5 10 4 7	-1 -11 -11 -11 -13 -13
01 12 14 22 55 02 05 10 23 25 Shoo Perio	JONES, DIABAT HOUST, BROOK BUFKIN WILLIAN COLLIN JOHNS HOWAF TEAM TOTALS Holding By Period Half	DEVANTE E, MOUSS AN, CALEE S, ELI I, KOBE MS II, TERI S, FRANKI JR., BRAN RD, JACE MS II, FG TG	RANCE E DON	G F G F G	10 4 11 17 0 4 0 71 8FG	4-7 2-9 4-12 7-11 0-2 2-2 0-1 2-3 0-0 30-60	2-5 0-0 2-6 3-7 0-0 0-0 0-0 0-0 7-19 6 FT 6 3-6	0-0 0-1 1-2 0-0 0-0 0-0 0-0 0-0 0-0 0-0 4-8	0 5 1 0 0 0 0 0 0 3 12	1 2 2 3 1 1 1 0 1 0 0 1 1 9 Deadball ast FG: Riggest Fargest F	1 7 3 3 3 1 1 1 0 1 0 3 3 3 1 Rebour 2nd-00: var. 7-0 var	2 2 1 1 1 2 0 0 0 0 0 11	6 2 1 2 0 0 0 1	3 3 2 1 0 1 0 0 0	0 1 1 0 0 0 0	0 0 3 1 0 0 0	33 30 38 40 5 10 4 7	-10 -10 -11 -11
01 12 14 22 55 02 05 10 23 25 Shoo Peric	JONES, DIABAT HOUST, BROOK BUFKIN WILLIAN COLLIN JOHNS HOWAF TEAM TOTALS HOME	DEVANTE E, MOUSS AN, CALEE S, ELI , KOBE MS II, TERF S, FRANKI JR., BRAN D, JACE 20 FG 12-32 18-28	PG9	G G G G F G F	10 4 11 17 0 4 0 4 0 71 71 8FG	4-7 2-9 4-12 7-11 0-2 2-2 0-1 2-3 0-0 30-60 3FG9 339 409	2-5 0-0 2-6 3-7 0-0 0-0 0-0 0-0 0-0 7-19 6 3-6 6 1-2	0-0 0-1 1-2 0-0 0-0 0-0 0-0 0-0 0-0 0-0 4-8	0 5 1 0 0 0 0 0 0 3 12	1 2 2 3 1 1 1 0 1 0 0 1 9 Deadball ast FG:	1 7 3 3 3 1 1 1 0 1 0 3 3 3 1 Rebour 2nd-00: var. 7-0 var	2 2 1 1 1 2 0 0 0 0 0 11	6 2 1 2 0 0 0 1	3 3 2 1 0 1 0 0 0	0 1 1 0 0 0 0	0 0 3 1 0 0 0	33 30 38 40 5 10 4 7	-1 -1 -1 -1
01 12 14 22 55 02 05 10 23 25 Shoo Peric 2nd	JONES, DIABAT HOUST. BROOK BUFKIN WILLIAN COLLIN JOHNS HOWAR TEAM TOTALS witing By Period Half Half	DEVANTE E, MOUSS AN, CALEE S, ELI I, KOBE MS II, TERI S, FRANKI JR., BRAN RD, JACE MS II, FG TG	RANCE E DON	G G G G F G F	10 4 11 17 0 4 0 71 8FG	4-7 2-9 4-12 7-11 0-2 2-2 0-1 2-3 0-0 30-60 3FG9 339 409 36.89	2-5 0-0 2-6 3-7 0-0 0-0 0-0 0-0 7-19 6 FT 6 3-6 1-2 6 4-8	0-0 0-1 1-2 0-0 0-0 0-0 0-0 0-0 0-0 4-8 F1 50 50	0 5 1 0 0 0 0 0 0 3 12	1 2 2 3 3 1 1 1 0 0 1 1 9 Oeadball ast FG: Riggest Fe argest le echnical	1 7 3 3 3 1 1 0 0 1 1 0 0 3 3 1 1 1 0 0 0 0	2 2 1 1 1 2 0 0 0 0 0 11	6 2 1 2 0 0 0 1	3 3 2 1 0 0 1 0 0 0 0 0	0 1 1 1 0 0 0 0 0	0 0 3 1 1 0 0 0 0 0 0 0 0	33 30 38 40 5 10 4 7 0	-10 -10 -11 -11
01 12 14 22 55 02 05 10 23 25 Shoo Perid 2nd Gam	JONES, DIABAT HOUST, BROOK BUFKIN WILLIAM COLLIN JOHNS HOWAF TEAM TOTALS tiling By Perk old Half Half Helf me	DEVANTE E, MOUSS AN, CALEE S, ELI I, KOBE MS II, TERI S, FRANKI JR., BRAN ID, JACE 3 30-60	FG90 38% 50.0%	G G G G F G F	10 4 11 17 0 4 0 4 0 71 71 8FG	4-7 2-9 4-12 7-11 0-2 2-2 0-1 2-3 0-0 30-60 3F69 339 409 36.89	2-5 0-0 2-6 3-7 0-0 0-0 0-0 0-0 0-0 7-19 FT 6 3-6 6 1-2 1st	0-0 0-1 1-2 0-0 0-0 0-0 0-0 0-0 0-0 0-0 4-8 F1 50 50	0 5 1 0 0 0 0 0 0 0 0 3 12	1 2 2 3 3 1 1 1 0 0 1 1 9 Oeadball ast FG: Riggest leachnical	1 7 3 3 1 1 1 0 0 1 1 0 0 3 3 1 1 1 0 0 1 1 0 0 1 1 0 0 1 1 0 0 1 1 0 1 0 1 0 1 1 0 1 1 0 1 1 0 1 1 0 1 1 1 0 1 1 1 1 0 1	2 2 1 1 1 2 0 0 0 0 0 1 1 1 1 2 0 0 0 0	6 2 1 2 0 0 0 1	3 3 2 1 0 1 0 0 0 0 0	0 1 1 0 0 0 0 0 0	0 0 3 1 1 0 0 0 0 0	33 30 38 40 5 10 4 7 0	-1 -1 -1 -1
01 12 14 22 55 02 05 10 23 25 Shoo Perio 1st 2nd	JONES, DIABAT HOUST, BROOK BUFKIN WILLIAM COLLIN JOHNS HOWAF TEAM TOTALS tiling By Perk old Half Half Helf me	DEVANTE, MOUSS, AN, CALEE, MOUSS, ELI, KOBE, MS II, TERKS, FRANKI JR., BRANRD, JACE 20 FG 12-32 18-28 30-60	FG90 38% 50.0%	G G G G F G F	10 4 11 17 0 4 0 4 0 71 71 8FG	4-7 2-9 4-12 7-11 0-2 2-2 0-1 2-3 0-0 30-60 3FG9 339 409 \$\$Score\$ U-1	2-5 0-0 2-6 3-7 0-0 0-0 0-0 0-0 0-0 7-19 6 3-6 6 1-2 6 4-8 1st	0-0 0-1 1-2 0-0 0-0 0-0 0-0 0-0 0-0 0-0 50 50 2nd 35	0 5 1 0 0 0 0 0 0 0 0 3 3 12	1 2 2 3 3 1 1 1 0 0 1 1 0 0 0 1 1 9 Deadball ast FG: argest le arg	1 7 3 3 1 1 1 0 0 1 1 0 0 3 3 1 1 1 0 0 1 0 0 0 0	2 2 1 1 1 2 0 0 0 0 0 1 1 1 1 2 0 0 0 0	6 2 1 2 0 0 0 1	3 3 2 1 0 1 0 0 0 0 0 0	0 1 1 0 0 0 0 0 0 0	0 0 3 1 0 0 0 0 0	33 30 38 40 5 10 4 7 0 200 200	-1 -1 -1 -1
01 12 14 22 55 02 05 10 23 25 Shoo Periot 1st 2nd Gam Offici Atten	JONES, DIABAT HOUST, BROOK BUFKIN WILLIAR COLLIN JOHNS HOWAF TEAM TOTALS string By Period Half Half me e Notes:	DEVANTE E, MOUSS AN, CALEE S, ELI , KOBE MS II, TERI S, FRANKI JR., BRAN D, JACE 3 7 12-32 18-28 30-60 y, Bill Elk, Lew	FG90 38% 50.0%	G G G G F G F	10 4 11 17 0 4 0 4 0 71 71 8FG	4-7 2-9 4-12 7-11 0-2 2-2 0-1 2-3 0-0 30-60 3F69 339 409 36.89	2-5 0-0 2-6 3-7 0-0 0-0 0-0 0-0 0-0 7-19 FT 6 3-6 6 1-2 1st	0-0 0-1 1-2 0-0 0-0 0-0 0-0 0-0 0-0 0-0 4-8 F1 50 50	0 5 1 0 0 0 0 0 0 0 0 3 12	1 2 2 3 1 1 1 0 0 1 1 9 0 0 0 1 9 0 0 0 1 9 0 0 0 0	1 7 3 3 1 1 1 0 0 1 1 0 0 3 3 1 1 1 0 0 1 1 0 0 1 1 0 0 1 1 0 0 1 1 0 0 1 1 0 1 0 1 1 0 1 0 1 1	2 2 1 1 1 2 0 0 0 0 0 1 1 1 1 0 0 0 0 0	6 2 1 2 0 0 0 1	3 3 2 1 0 1 0 0 0 0 0 0	0 1 1 0 0 0 0 0 0	0 0 3 1 0 0 0 0 0	33 30 38 40 5 10 4 7 0	-1 -1 -1 -1
01 12 14 22 55 02 05 10 23 25 Shoo Peric 1st 2nd Gam Gam Gam Start End	JONES, DIABAT HOUST, BROOK BUFKIN WILLIAR COLLIN JOHNS HOWAF TEAM TOTALS ting By Peric ids Rob Rile als Rob Rile addrace: 1270 Time: 99:12 Time: 91:12 Time: 91:12	DEVANTE E, MOUSS AN, CALEE S, ELI I, KOBE MS II, TERI S, FRANKI JR., BRAN ID, JACE Teg 12-32 18-28 30-60 W, Bill Elk, Lew M ET	FG90 38% 50.0%	G G G G F G F	10 4 11 17 0 4 0 4 0 71 8FG 3-9 -10	4-7 2-9 4-12 7-11 0-2 2-2 0-1 2-3 0-0 30-60 3FG° 339 409 36.89 Score U-I U-M	2-5 0-0 2-6 3-7 0-0 0-0 0-0 0-0 0-0 7-19 6 3-6 6 1-2 6 4-8 1st 47 30	0-0 0-1 1-2 0-0 0-0 0-0 0-0 0-0 0-0 4-8 FI 50 50 50 2nd 35	0 5 1 0 0 0 0 0 0 0 0 3 3 12	1 2 2 3 3 1 1 1 0 0 1 1 9 0 0 0 1 1 9 0 0 0 0 0 1 1 9 0 0 0 0	1 7 3 3 3 1 1 0 0 1 0 3 3 3 1 1 1 0 0 3 3 3 1 1 1 0 0 1 0 0 0 0	2 2 1 1 1 1 2 0 0 0 0 0 1 1 1 1 1 2 0 0 0 0	6 2 1 2 0 0 0 1	3 3 2 1 0 1 0 0 0 0 0 0	0 1 1 1 0 0 0 0 0 0 0 0 0 0 0	0 0 3 1 0 0 0 0 0 0	33 30 38 40 5 10 4 7 0 200	-1 -1 -1 -1
01 12 14 22 55 02 05 10 23 25 Shoo Perio Tst I Gam Offici Atten Start End T	JONES, DIABAT HOUST, BROOK BUFKIN WILLIAN COLLIN JOHNS HOWAR TOTALS TOTALS HOWER HAIf Half me e Notes: late: Rob Rile Idano: 1270	DEVANTE E, MOUSS AN, CALEE S, ELI I, KOBE MS II, TERE S, FRANKI JR., BRAN RD, JACE 3 30-60 y, BIII EIK, Lew PM ET M ET S1	FG90 38% 50.0%	G G G G F G F	10 4 11 17 0 4 4 0 71 71 8FG 33-9 -10	4-7 2-9 4-12 7-11 0-2 2-2 0-1 2-3 0-0 30-60 3FG? 3399 409 \$\$core U-I U-M	2-5 0-0 2-6 3-7 0-0 0-0 0-0 0-0 0-0 7-19 6 FT 6 3-6 6 1-2 47 30	0-0 0-1 1-2 0-0 0-0 0-0 0-0 0-0 0-0 4-8 FI 50 50 50 2nd 35	0 5 1 0 0 0 0 0 0 0 0 3 3 12	1 2 2 3 3 1 1 1 0 0 1 9 1 1 1 1 1 1 1 1 1 1 1 1 1	1 7 3 3 3 1 1 0 0 1 1 0 0 3 3 1 1 1 0 0 1 1 0 0 1 1 0 1 1 0 1 1 0 1	2 2 1 1 1 1 2 0 0 0 0 0 1 1 1 1 1 2 0 0 0 0	6 2 1 2 0 0 0 1	3 3 2 1 0 0 1 0 0 0 0 0 1 3	0 1 1 1 0 0 0 0 0 0 0 0 0	0 0 3 1 0 0 0 0 0 0	33 30 38 40 5 10 4 7 0 200 200	-10 -10 -11 -11

Game 31 - #20 Illinois 74, #24 Iowa 72

Official Box Score Iowa vs Illinois Game Totals -- Final Statistics March 07, 2022 at State Farm Center



Player REBRACA BOHANNO PERKINS, MURRAY, MCCAFFE OUSSAII JLIS, AHF	ON, JOR TONY KEEGAI ERY, COI NT, JOE	N	F G G F G	Pts 6 0 17 22 0 5	FG 3-5 0-2 6-13 7-22 0-1 2-4	3FG 0-0 0-2 2-3 2-7 0-1	0-0 0-0 3-7 6-8 0-0	OR 3 0 4 1	0 0 8 10	3 0 12 11	2 3 2 2	0 0 5	2 0 1	0 0 0 4	1 0 1	22 14 34 39	
BOHANNO PERKINS, MURRAY, MCCAFFE OUSSAIN JLIS, AHF	ON, JOR TONY KEEGAI ERY, COI NT, JOE	N	G G F G	0 17 22 0	0-2 6-13 7-22 0-1	0-2 2-3 2-7 0-1	0-0 3-7 6-8	0 4 1	0	0	3	0		0	0	14 34	
PERKINS, MURRAY, MCCAFFE OUSSAIN JLIS, AHF	TONY KEEGAI RY, COI NT, JOE	N	G F G	17 22 0	6-13 7-22 0-1	2-3 2-7 0-1	3-7 6-8	4	8	12	2	_	0 1 1	0	1	34	
MURRAY, MCCAFFE OUSSAIN JLIS, AHF	KEEGAI RY, COI NT, JOE		F G G	22 0	7-22 0-1	2-7 0-1	6-8	1	-			5	1				
OUSSAII JLIS, AHF	RY, COI NT, JOE		G	0	0-1	0-1			10	11	2	- 1	1	4	0	39	
OUSSAII JLIS, AHF	NT, JOE	NOR	G	_			0-0										
JLIS, AHF				5	2-4		0-0	0	1	- 1	2	- 1	1	0	0	24	
	RON					1-2	0-0	0	- 1	1	3	4	3	0	2	20	
			G	2	1-2	0-0	0-0	0	1	- 1	2	- 1	1	0	0	13	
SANDFOR	RT, PAYT	ON	G	7	3-3	1-1	0-0	0	- 1	1	0	- 1	0	0	0	15	
/URRAY,	KRIS		F	13	5-10	2-5	1-7	2	2	4	3	0	1	0	1	19	
EAM								1	3	4	0		0				
OTALS				72	27-62	8-21	10-22	11	27	38	19	13	10	4	5	200	_
By Period																	
, by r criou	FG	FG%	3FG		3FG%	FT	F										
alf	17-33	52%	5-11		45%	4-6	67										
alf	10-29	34%	3-10		30%	6-16	38	%									
9	27-62	43.5%	8-21	3	88.1%	10-22	45.5	%									
2	IURRAY, EAM OTALS By Period If	URRAY, KRIS EAM OTALS By Period If 17-33 alif 10-29 27-62	IURRAY, KRIS EAM OTALS By Period FG FG% 1f 17-33 52% alf 10-29 34% 27-62 43.5%	IURRAY, KRIS F EAM **OTALS** *By Period** If 17-33 52% 5-11 alf 10-29 34% 3-10 a 27-62 43.5% 8-21	URRAY, KRIS F 13	URRAY, KRIS	URRAY, KRIS	URRAY, KRIS	URRAY, KRIS	URRAY, KRIS	URRAY, KRIS	URRAY, KRIS	URRAY, KRIS	URRAY, KRIS F 13 5-10 2-5 1-7 2 2 4 3 0 1 EAM 1 3 5-10 2-5 1-7 2 2 4 3 0 1 1 2 7 3 1 1 3 1 0 1 2 1 1 2 7 38 19 13 10 1 2 1 1 2 7 38 19 13 10 1 1 2 7 3 1 1 1 2 7 3 1 1 1 2 7 3 1 1 1 2 7 3 1 1 1 1 2 7 3 1 1 1 1 1 1 1 1 1 1 1 1 1 1 1 1 1 1	URRAY, KRIS F 13 5-10 2-5 1-7 2 2 4 3 0 1 0 0 0 0 0 0 0 0 0 0 0 0 0 0 0 0 0	URRAY, KRIS F 13 5-10 2-5 1-7 2 2 4 3 0 1 0 1 1 2 AM	URRAY, KRIS F 13 5-10 2-5 1-7 2 2 4 3 0 1 0 1 19 EAM 7 2 27-62 8-21 10-22 11 27 38 19 13 10 4 5 200 By Period FG F0% 3FG 3F6% FT F7% Last FG: 2nd-01:01 Largest lead: By 15 st 10-29 34% 3-10 30% 6-16 38% 22 27-62 43.5% 8-21 38.1% 10-22 45.5%

Illir	nois 74															
No.	Player	S	Pts	FG	3FG	FT	OR	DR	TR	PF	Α	TO	Blk	Stl	Min	+/-
01	FRAZIER, TRENT	G	2	1-9	0-5	0-0	0	2	2	3	5	0	0	1	38	
11	PLUMMER, ALFONSO	G	15	5-11	2-6	3-3	0	1	1	1	0	0	0	0	27	
20	WILLIAMS, DA'MONTE	G	7	2-3	2-2	1-2	1	2	3	2	1	1	0	0	19	
21	COCKBURN, KOFI	С	21	9-17	0-0	3-6	7	7	14	3	2	2	3	0	34	
33	HAWKINS, COLEMAN	F	9	3-5	1-2	2-2	1	10	11	2	2	2	2	0	37	
00	PODZIEMSKI, BRANDIN	G	0	0-0	0-0	0-0	0	0	0	1	0	1	0	0	2	
04	PAYNE, OMAR	F	0	0-1	0-0	0-0	0	1	- 1	0	0	0	0	0	4	
05	CURBELO, ANDRE	G	14	4-12	1-4	5-5	0	4	4	5	6	4	0	- 1	22	
10	GOODE, LUKE	G	3	1-3	1-2	0-0	1	1	2	1	0	1	0	0	9	
15	MELENDEZ, RJ	G	3	1-1	1-1	0-0	0	0	0	1	0	0	0	0	8	
	TEAM						2	1	3	0		1				
	TOTALS		74	26-62	8-22	14-18	12	29	41	19	16	12	5	2	200	

Game	26-62	41 9%	8-22	36.4%	14-18	77.8%	
2nd Half	12-26	46%	4-10	40%	9-12	75%	
1st Half	14-36	39%	4-12	33%	5-6	83%	Technical Fouls: None
Period By Period	FG	FG%	3FG	3FG%	FT	FT%	Last FG: 2nd-03:43 Largest lead: By 6 at

Officials: Keith Kimble, Courtney Green, Kelly Pfeifer Attendance: 15544
Start Time: 12:30 AM

1st	2nd	TOT
43	29	72
37	37	74
	43	40 20

Points	IOW	ILL
In the Paint	36	34
Off Turns	9	10
2nd Chance	8	9
Fast Break	2	2
Bench	27	20
Per Poss	1.029	1.072

Game 32 - #24 Iowa 112, Northwestern 76 (BTT)

Official Box Score (12) Northwestern vs (5) Iowa Game Totals - Final Statistics March 10, 2022 at Gainbridge Fieldhouse - Indianapolis, IN



Start						IOW 64 48 1' NU led for 0:00. IOW led for 39:05. Game was tied for 0:35.				2nd Chance Fast Break				13 16 5 25 34 43				
	Time: 02:16 F		,		-	IOW	64	48	76		Off Turns				17		0	
Gam Offici	e Notes: als: D.J. Cars	tensen, Bill Ek	, Rob Kuenem	an	-	Score NU	1st 31	2nd 45	TO		Points n the Pa	int			NU 36		W	
Jai	110	-13-10	J 1.4 /0	10-2														
Gai		43-70	61.4%	19-2		65.5%	7-12	58.3		rechnic	al Fouls:	None.						
	Half	18-33	55%	8-		62%	4-8)%	Largest	lead: By	40 at 2	2nd-1	4:16				
	Half	25-37	68%	11-		69%	3-4		5%	Last FC Biggest	2nd-00: Run: 13-	21 0						
Shoo Perio	ting By Perio	d FG	FG%	3	FG	3FG%	FT		т%	Deadba	all Rebour	nds: 5,	2					
	TOTALS	;			112	43-70	19-29	7-12	16			17	25	15	5	5	198	
.7	TEAM	,		U		1-2	0-1	0-0	5			0	U	1	J	U	,	3
44	MULVEY			C	2	1-2	0-1	0-0	(0	0	0	3	0	7	3
30		FERY, CON	INOR	G	5	2-3	1-2	0-0				0	3	0	0	0	15	5
25	LAKETA			G	3	1-1	1-1	0-0	(1	0	0	0	0	0	3	10
24	MURRA			F	6	2-3	1-1	1-1	Ċ			1	0	1	0	0	18	17
23		ELE, JOSH		C	4	2-5	0-0	0-2	3			3	0	3	0	0	10	-2
20		ORT. PAYT	ON	G	13	5-9	3-5	0-0	Ċ			2	0	1	0	0	15	7
13	ASH. AL			G	5	1-1	1-1	2-3				0	3	1	0	0	6	4
)4	ULIS, AI			G	2	1-3	0-0	0-0				2	2	2	0	0	11	6
02		AINT. JOE		G	3	1-1	1-1	0-0				3	1	3	0	1	8	-6
22		FERY, PAT		F	10	3-6	1-4	3-5	Ċ			0	1	0	0	1	18	28
15		Y, KEEGAN	1	F	26	11-16	3-3	1-1	3			1	2	0	0	1	21	25
11		S, TONY		G	6	2-6	2-2	0-0	2	2	4	1	6	0	0	1	18	26
03	BOHAN	NON, JORI	DAN	G	17	6-9	5-8	0-0	(0 (0	1	3	2	0	- 1	24	28
lo. 10	Player REBRA	CA, FILIP		S F	Pts 10	FG 5-5	3FG 0-0	FT 0-0	OF			PF 3	4	TO 1	Blk 2	Stl 0	Min 23	+/- 29
	lowa 11	2																
Gai	me	31-68	45.6%	9-2	1	42.9%	5-10	50.0	1%									
2nd	Half	19-41	46%	5-1	1	45%	2-3	67	7%	Largest Technic	lead: By	0 at - None.						
1st	Half	12-27	44%	4-1	0	40%	3-7	43	3%	Biggest	Run: 8-0							
Shoo Peri	ting By Perio od	d FG	FG%	3F	G	3FG%	FT	F	Т%		all Rebour		2					
										-		•••		-	-			
_	TOTALS				76	31-68	9-21	5-10	9			11	15	8	5	4	198	
53	DIXON I	II, KUY		G	0	0-0	0-0	0-0	1		0	0	0	0	0	0	2	-3
34		SON, MAT	IHEW	С	2	1-2	0-0	0-1	1	-		1	0	0	0	0	7	-3
21		IS, ELYJAI		F	0	0-0	0-0	0-0	0			0	0	0	0	0	6	-11
15	YOUNG			С	14	6-8	0-0	2-2	1			0	1	2	1	1	17	-13
14		IS, CASEY		G	5	2-5	1-2	0-0	1	-		1	1	0	0	0	18	-9
13		ZER, BRO		G	6	3-9	0-2	0-0	2			0	0	0	1	1	14	2
)3	BERRY,			G	3	1-6	1-4	0-2	0			0	2	0	0	1	16	-22
)2	GREER			G	4	2-5	0-1	0-0	0			0	4	0	0	0	20	-10
31		ROBBIE		F	10	4-5	2-3	0-0	1			3	0	0	0	0	14	-13
22	NANCE,			F	11	5-9	0-1	1-3	C			1	2	1	0	0	23	-32
)5		II, JULIAN		G	9	3-5	3-4	0-0	C	_	_	5	1	0	3	0	18	-5
01		, CHASE		G	0	0-6	0-0	0-0	1		2	0	2	1	0	1	21	-32
				G	12	4-8	2-4	2-2	1	1	2	0	2	3	0	0	23	-29





Game 33 - #24 Iowa 84, Rutgers 74 (BTT)

Official Box Score (5) Iowa vs (4) Rutgers Game Totals -- Final Statistics March 11, 2022 at Gainbridge Fieldhouse - Indianapolis, IN



	wa 84																	
	Player REBRACA	\ EII ID		S F	Pts 5	FG 2-3	3FG 0-0	1-1	OR 1	DR 5	TR 6	PF 3	A	TO 0	Blk 1	Stl	Min 26	
	BOHANN		DAN	G	16	3-6	3-6	7-8	0	1	1	2	1	4	0	1	31	
	PERKINS.		DAIN	G	16	6-9	2-3	2-2	0	1	1	1	3	2	0	0	25	
	/URRAY.		al .	F	26	10-19	0-5	6-6	4	4	8	1	2	0	1	1	36	2
	ACCAFFE			F	3	1-2	0-0	1-2	0	2	2	1	1	2	0	0	16	-
	OUSSAI		KICK	G	4	1-2	0-0	2-2	1	1	2	2	1	0	0	1	15	1
	SANDFOR		ON	G	2	0-3	0-1	2-2	0	5	5	0	1	0	0	0	9	1
	URRAY,		OIN	F	9	2-6	1-3	4-4	1	4	5	2	0	1	2	0	18	
	//CCAFFE		INIOD	G	3	1-3	1-3	0-0	0	2	2	2	5	1	0	0	24	1
	ICCAFFE	ERY, CON	NNOR	G	3	1-3	1-3	0-0	1	1	2	0	5	1	U	U	24	1
T	OTALS				84	26-53	7-22	25-27	8	26	34	14	15	11	4	3	200	
066	a By Period																	
Period	у Бу Репои	FG	FG%	3FG		3FG%	FT	F		Deadball .ast FG: :			0					
1st Ha	alf	13-27	48%	5-11		45%	10-10	100	1% E	Siggest R	un: 9-0							
	- 16		F00/	2-11			45 47	0.0	1% 4	argest le	ad By	18 at 3	0-bnS					
2nd Ha	aır	13-26	50%	2-11		18%	15-17	88	70 7	echnical	Fouler	#30 M	CCAF	FFR	/ (Clas	ο Δ\.	@ 2nd .	
Game	Э	26-53	49.1%	7-22	3	18% 31.8%	25-27	92.6	70 7	echnical 18:18; #3	Fouls:	#30 M	CCAF	FERY				-
	utgers	26-53		7-22		31.8%	25-27	92.6	% o	'echnical 18:18; #3	Fouls: 0 MCC	#30 M AFFEF	CCAF RY (CI	FERY ass A) @ 2r	nd - 0	2:56;	
Game (4) Ru No. Pi	utgers	26-53 74			Pts 23				70 7	echnical	Fouls:	#30 M	CCAF	FERY				
(4) Ru No. Pl 00 B	utgers Player BAKER, G	26-53 74 SEO		7-22	Pts	11.8%	25-27 3FG	92.6	0R	echnical 18:18; #3 DR	Fouls: 0 MCC/	#30 M AFFEF	CCAF RY (CI	FFERY ass A) @ 2r	nd - 0	2:56; Min	-1
(4) Rt No. P 00 B 04 M	utgers	26-53 74 GEO /, PAUL	49.1%	7-22	Pts 23	FG 9-16	25-27 3FG 4-7	92.6 FT 1-2	OR 2	DR 1	Fouls: 0 MCC/	#30 M AFFEF PF 1	CCAF RY (CI	TO 1) @ 2r	Stl	2:56; Min 39	-1
(4) Ru No. Pl 00 B 04 M 11 O	utgers Player BAKER, G	26-53 74 SEO 7, PAUL I, CLIFFO	49.1% DRD	7-22 s G G	Pts 23 13	FG 9-16 6-10	3FG 4-7 0-2	92.6 FT 1-2 1-2	OR 2	DR 1	TR 3	PF 1 3	A 2 9	TO 1	Blk 0 0	Stl 3	Min 39 34	-1
(4) Ru No. P 00 B 04 M 11 O 22 M	utgers Player BAKER, G MULCAHY DMORUY	74 GEO /, PAUL I, CLIFFO ELL, CAL	49.1% ORD _EB	7-22 s G G	Pts 23 13 17	FG 9-16 6-10 6-9	3FG 4-7 0-2 0-1	92.6 FT 1-2 1-2 5-6	OR 2 2 2	DR 1 4 5	TR 3 6 7	PF 1 3 3	A 2 9 1	TO 1 1 0	Blk 0 0 0	Stl 3 0 0	Min 39 34 32	-1 -1 -
(4) Ru No. Pi 00 B 04 M 11 O 22 M 24 H	utgers Player BAKER, G MULCAHY DMORUY MCCONN	26-53 74 SEO /, PAUL I, CLIFFO ELL, CAL JR., RON	49.1% ORD _EB	7-22 s G G C	Pts 23 13 17 8	FG 9-16 6-10 6-9 3-9	3FG 4-7 0-2 0-1 1-4	92.6 FT 1-2 1-2 5-6 1-2	OR 2 2 2 1	DR 1 4 5 2	TR 3 6 7 3	#30 M AFFEF 1 3 3 4	A 2 9 1 1	TO 1 1 0 1	Blk 0 0 0 0	Stl 3 0 0 2	Min 39 34 32 37	-10 -3 -4
(4) Rt No. Pi 00 B 04 M 11 O 22 M 24 H 02 M	utgers Player BAKER, G MULCAHY DMORUY MCCONN HARPER	74 SEO /, PAUL I, CLIFFC ELL, CAL JR., RON	49.1% ORD _EB	7-22 S G G C G G	Pts 23 13 17 8 13	FG 9-16 6-10 6-9 3-9 5-16	3FG 4-7 0-2 0-1 1-4 1-6	92.6 FT 1-2 1-2 5-6 1-2 2-2	OR 2 2 2 1 1 2	DR 1 4 5 2 1	TR 3 6 7 3 3	PF 1 3 3 4 4 4	A 2 9 1 1 1	TO 1 0 1 1 1 1	Blk 0 0 0 0 2	Stl 3 0 0 2 0	Min 39 34 32 37 36	+ -10 -3 -4
(4) Ru No. Pi 00 B 04 M 11 O 22 M 02 H 02 M 03 M	Utgers Player BAKER, G MULCAHY DMORUY MCCONN HARPER, MILLER, J	74 SEO /, PAUL I, CLIFFO ELL, CAL JR., RON IALEN WOT	49.1% ORD _EB	7-22 s G G C G G	Pts 23 13 17 8 13 0	FG 9-16 6-10 6-9 3-9 5-16 0-0	25-27 3FG 4-7 0-2 0-1 1-4 1-6 0-0	92.6 FT 1-2 1-2 5-6 1-2 2-2 0-0	OR 2 2 1 2 0	DR 1 4 5 2 1 0	TR 3 6 7 3 3 0	PF 1 3 3 4 4 2	A 2 9 1 1 1 1 1	TO 1 1 0 1 1 0	Blk 0 0 0 0 2 0	Stl 3 0 0 2 0 1	Min 39 34 32 37 36 6	-10 -4 -4
(4) Ru No. Pi 00 B 04 M 11 O 22 M 02 M 03 M 05 H	Utgers Player BAKER, G MULCAHY DMORUY MCCONN HARPER, MILLER, J	74 GEO (, PAUL I, CLIFFO ELL, CAL JJR., RON IALEN WOT JJNDRE	49.1% ORD _EB	7-22 s G G C G G G	Pts 23 13 17 8 13 0	FG 9-16 6-10 6-9 3-9 5-16 0-0 0-0	3FG 4-7 0-2 0-1 1-4 1-6 0-0 0-0	92.6 FT 1-2 1-2 5-6 1-2 2-2 0-0 0-0	OR 2 2 2 1 2 0 0	DR 1 4 5 2 1 0 0	TR 3 6 7 3 3 0 0	PF 1 3 3 4 4 4 2 1	A 2 9 1 1 1 1 0	TO 1 1 0 0 0	Blk 0 0 0 0 2 0 0 0 0	Stl 3 0 0 2 0 1 0	Min 39 34 32 37 36 6 7	+ -10
(4) Ru No. Pi 00 B 04 M 11 O 22 M 24 H 02 M 03 M 05 H 21 R	Utgers Player BAKER, G MULCAHY DMORUY MCCONN HARPER, J MAG, MAI, MYATT, AL TEAM	74 GEO (, PAUL I, CLIFFO ELL, CAL JJR., RON IALEN WOT JJNDRE	49.1% ORD _EB	7-22 S G G C G G G F F	Pts 23 13 17 8 13 0 0 0	FG 9-16 6-10 6-9 3-9 5-16 0-0 0-4	25-27 3FG 4-7 0-2 0-1 1-4 1-6 0-0 0-0 0-1	92.6 FT 1-2 1-2 5-6 1-2 2-2 0-0 0-0	OR 2 2 2 1 2 0 0 0 0	DR 1 4 5 2 1 0 0 0 0	TR 3 6 7 3 3 0 0 0 0	PF 1 3 3 4 4 2 1 2	A 2 9 1 1 1 0 0	TO 1 1 0 0 0 0	Blk 0 0 0 0 2 0 0 0 0 0	Stil 3 0 0 2 0 1 0 0 0	Min 39 34 32 37 36 6 7	+10 -10 -4 -4 -1 -1 -1 -4 -4 -4
(4) Ru No. Pi 00 B 04 M 11 O 22 M 24 H 02 M 03 M 05 H 21 R	e utgers Player BAKER, G WULCAHY DMORUY MCCONN HARPER, MILLER, J MAG, MAKHYATT, AL REIBER, [REIBER, [REIBER, [REIBER]]	74 GEO (, PAUL I, CLIFFO ELL, CAL JJR., RON IALEN WOT JJNDRE	49.1% ORD _EB	7-22 S G G C G G G F F	Pts 23 13 17 8 13 0 0 0	FG 9-16 6-10 6-9 3-9 5-16 0-0 0-4 0-1	25-27 3FG 4-7 0-2 0-1 1-4 1-6 0-0 0-0 0-1	92.6 FT 1-2 1-2 5-6 1-2 2-2 0-0 0-0	OR 2 2 2 1 2 0 0 0 1	DR 1 4 5 2 1 0 0 0 1 1	TR 3 6 7 3 3 0 0 0 2	PF 1 3 3 4 4 2 1 2 2	A 2 9 1 1 1 0 0	TO 1 1 0 0 0 0 0 0	Blk 0 0 0 0 2 0 0 0 0 0	Stl 3 0 0 2 0 1 0 0 1	Min 39 34 32 37 36 6 7	+ -10
(4) Ru No. Pl 00 B 04 M 11 O 22 M 02 M 03 M 05 H 21 R T T Shooting	Utgers Player BAKER, G MULCAHY DMORUY MCCONN HARPER, J MAG, MAI, MYATT, AL TEAM	74 SEO /, PAUL I, CLIFFO ELL, CAL JR., RON IALEN WOT JNDRE DEAN	49.1% DRD LEB	7-22 S G G C G G G F F	Pts 23 13 17 8 13 0 0 0 0	FG 9-16 6-10 6-9 3-9 5-16 0-0 0-4 0-1 29-65	3FG 4-7 0-2 0-1 1-4 1-6 0-0 0-0 0-1 0-0	92.6 FT 1-2 1-2 5-6 1-2 2-2 0-0 0-0 0-0 0-0	OR 2 2 2 1 2 0 0 0 1 0 10	DR 1 4 5 2 1 0 0 0 1 4 4 18 Deadball	TR 3 6 7 3 3 0 0 0 2 4 28	PF 1 3 3 4 4 2 1 2 2 2 2 24 ads: 4.	A 2 9 1 1 1 1 0 0 0 15	TO 1 1 0 0 0 0 0 1 1	Blk 0 0 0 0 2 0 0 0 0 0 0 0 0 0 0 0 0 0 0	Stl 3 0 0 2 0 1 0 0 1	Min 39 34 32 37 36 6 7 5	+ -10
(4) Ru No. Pl 000 B 004 M 111 O 222 M 224 H 02 M 03 M 05 H 21 R TI Shooting Period	Utgers Player BAKER, G MULCAHY DMORUY MCCONN HARPER MILLER, J MAG, MAI HYATT, AL REIBER, [TEAM TOTALS	26-53 74 SEO (, PAUL I, CLIFFO ELL, CAL JR., RON IALEN WOT JNDRE DEAN	49.1% DRD EB	7-22 S G G C G G G F F	Pts 23 13 17 8 13 0 0 0 0	FG 9-16 6-10 6-9 3-9 5-16 0-0 0-4 0-1 29-65 3FG%	3FG 4-7 0-2 0-1 1-4 1-6 0-0 0-0 0-1 0-0	92.6 FT 1-2 1-2 5-6 1-2 2-2 0-0 0-0 0-0 10-14	OR 2 2 2 1 1 2 0 0 0 1 1 0 0 1 1 0 1 1 1 1	DR 1 4 5 2 1 0 0 1 4 18 8 8 8 8 8 8 8 8 8 8 8 8 8 8 8 8	TR 3 6 7 3 3 0 0 0 2 4 28	PF 1 3 3 4 4 2 1 2 2 2 2 24 ads: 4.	A 2 9 1 1 1 1 0 0 0 15	TO 1 1 0 0 0 0 0 1 1	Blk 0 0 0 0 2 0 0 0 0 0 0 0 0 0 0 0 0 0 0	Stl 3 0 0 2 0 1 0 0 1	Min 39 34 32 37 36 6 7 5	-1
(4) Ru No. Pt 00 B 04 M 11 O 22 M 24 H 02 M 05 H 21 R T T Shootling Period 1st Hal	Utgers Player SAKER, G MULCAHY MOCONN HARPER, J MAG, MAH HYATT, AL REIBER, [FEAM TOTALS g By Period hiff	74 FEO /, PAUL I, CLIFFC ELL, CAL JR., RON IALEN WOT JNDRE DEAN FG 13-33	49.1% DRD LEB 1	7-22 S G G C G G G F F F	Pts 23 13 17 8 13 0 0 0 0	FG 9-16 6-10 6-9 3-9 5-16 0-0 0-4 0-1 29-65 3FG% 25%	3FG 4-7 0-2 0-1 1-4 1-6 0-0 0-1 0-0 6-21 FT 3-6	92.6 FT 1-2 1-2 5-6 1-2 2-2 0-0 0-0 0-0 10-14 F	OR 2 2 2 1 1 2 0 0 0 1 1 0 1 0 1 0 E E E E E E E E E E	DR 1 4 5 2 1 0 0 0 1 4 4 18 Deadball ast FG: Siggest F	TR 3 6 7 3 3 0 0 0 2 4 28 Rebour 2nd-00: 60: 60: 60: 60: 60: 60: 60: 60: 60:	PF 1 3 3 4 4 2 1 1 2 2 2 2 2 4 ads: 4, 12 10 at :	A 2 9 1 1 1 1 0 0 0 0 15 1	TO 1 1 0 0 0 0 1 5	Blk 0 0 0 0 2 0 0 0 0 0 2 2	Stil 3 0 0 2 0 1 0 0 1 7	Min 39 34 32 37 36 6 7 5 5	-1
(4) Ru No. Pl 00 B 00 B 01 M 11 O 22 M 24 H 02 M 03 M 05 H 21 R TI Shooting Period	utgers Player Player MCCONN HARPER MILLER, J MAG, MAI HYATT, AL TEAM TOTALS g By Period alf alf	26-53 74 SEO (, PAUL I, CLIFFO ELL, CAL JR., RON IALEN WOT JNDRE DEAN	49.1% DRD EB	7-22 S G G C G G G F F	Pts 23 13 17 8 13 0 0 0 74	FG 9-16 6-10 6-9 3-9 5-16 0-0 0-4 0-1 29-65 3FG%	3FG 4-7 0-2 0-1 1-4 1-6 0-0 0-0 0-1 0-0	92.6 FT 1-2 1-2 5-6 1-2 2-2 0-0 0-0 0-0 10-14	OR 2 2 2 1 1 2 0 0 0 1 1 0 0 1 1 1 1 1 1 1	DR 1 4 5 2 1 0 0 0 1 4 4 18 Deadball ast FG: Siggest F	TR 3 6 7 3 3 0 0 0 2 4 28 Reboururs-8-0 sid: 8-0	PF 1 3 3 4 4 2 1 2 2 2 2 2 1 10 at: ##0 TE	A 2 9 1 1 1 1 1 1 0 0 0 0 1 1 1 1 1 1 1 1 1	TO 1 1 0 0 0 0 0 1 5	Blk 0 0 0 0 2 0 0 0 0 2 Techn	Stil 3 0 0 2 0 1 1 0 0 1 1 7	Min 39 34 32 37 36 6 7 5 5 200	+, -12 -6 -6 -6 -7 -6 -6 -6 -7

Game 34 - #24 Iowa 80, Indiana 77 (BTT)

Official Box Score Indiana vs Iowa Game Totals -- Final Statistics



		March	12, 2	022	at Gain	bridge F	ieldho			napoli	s, IN					B	G
Indiana 7	77																
No. Player	ICON VAV		s	Pts		3FG	FT	0			PF	_ A	TO	Blk	Stl		-7
	ISON, XAV	EK	G	20		2-6	8-8	(2	9	4	0	1	33	_
12 KOPF	P, MILLER		F	8	2-11	2-7	2-2		1 2	3	4	1	1	1	1	33	3
	SON-DAVI		F	31	15-21	0-0	1-3	4	4 6	10	2	3	2	2	1	38	2
25 THOM	MPSON, RA	CE	F	11	5-7	0-0	1-1	4	4 3	7	2	3	2	1	- 1	35	-5
45 STEV	VART, PARI	KER	G	2	1-5	0-2	0-0	() 4	4	1	0	0	0	1	22	
01 PHIN	ISEE, ROB		G	0	0-2	0-0	0-0		1 2	3	0	3	0	0	3	17	-7
	OWAY, TRE	-γ	G	2	1-5	0-3	0-0		1 0	1	4	3	1	0	1	21	-8
	S, TAMAR		G	3		1-1	0-0	(1	0	0	0	0	2	2
TEAN			0	U	1-1	1-1	0-0		2 2	-	0		0	0	0	-	
TOTA				77	30-63	5-19	12-14	1:			16	22	10	4	_	200	
IOIA	ILO			"	30-63	5-19	12-14	- 14	23	30	10	22	10	4	9	200	
Shooting By Po Period	eriod FG	FG%	3FG		3FG%	FT	F	т%	Deadba	all Rebou	nds: 1	,0					
1st Half	16-34	47%	3-10		30%	3-3	100		Biggest	Run: 8-0)						
2nd Half	14-29	48%	2-9		22%	9-11	82	2%		lead: By			1:21				
Game	30-63	47.6%	5-19	2	26.3%	12-14	85.7	7%									
	ACA, FILIP		F	0	0-1	0-0	0-0	- 1			1	0	0	0	0	19	
00 REBR	ACA, FILIP		F	0	0-1	0-0	0-0	1	1 3	- 4	1	0	0	0	0	19	-22
	NNON, JOF	LDAN	G	12	4-10	4-9	0-0	(1	3	1	0	0	29	
	INS, TONY		G	8	3-8	0-3	2-3	1	_	-	3	5	3	0	0	26	-11
	RAY, KEEGA AFFERY, PAT		F	32 16	11-17 7-11	8-10 0-1	2-3 2-2	3		9	3	3	3	2	2	39 26	-12
	SAINT, JOE	RICK	G	4	0-3	0-1	4-4	(3	1	0	0	2	14	12
	AHRON		G	0	0-0	0-0	0-0	,		-	0	0	2	0	1	3	(
	FORT, PAYT	ON	G	3	1-3	1-2	0-0			2	0	2	0	0	0	7	(
	RAY, KRIS	OIN	F	5	2-6	1-3	0-0	(3	2	1	0	1	22	20
	AFFERY, CO	NNOR	G	0	0-2	0-2	0-0	1		2	2	3	0	0	0	14	15
TEAN			•		0.2	0.2	0.0				0		0				
TOTA	LS			80	28-61	14-32	10-12	10	20	30	17	20	11	3	6	200	
Shooting By P Period	enoa FG	FG%	3FC	3	3FG%	FT	F	Т%		all Rebou		,1					
1st Half	12-31	39%	6-18	3	33%	2-3	67	7%	Biggest	Run: 9-0)						
2nd Half	16-30	53%	8-14	1	57%	8-9	89	9%	Largest	lead: By	4 at 2 None	nd-00	:51				
Game	28-61	45.9%	14-32	2 4	43.8%	10-12	83.3	3%									
Game Notes:					Score	1st	2nd	то	Т	Points				IU	IC	w	
	Scirotto, Rob Ri	ley, Rob Kuener	man	-	IU	38	39	77		n the Pa	int			50	- 2	24	
Start Time: 01:				-	IOW	32	48	80		Off Turns				11		13	
End Time: 03:0 Game Duration				ш	led for 33:f	0. IOW led	for 2:53.			2nd Cha Fast Bre				18		9	
Neutral Court;				Ga	me was tie nes tied: 6	d for 3:19.	Changes: 3			Bench	ar.			5		2	

Points	IOW	RU
In the Paint	36	40
Off Turns	6	11
2nd Chance	9	12
Fast Break	20	4
Bench	18	0
Per Poss	1.273 37/66	1.156

re	1st	2nd	TOT	Points	IU	IOW
	38	39	77	In the Paint	50	24
	32	48	80	Off Turns	11	13
				2nd Chance	18	9
). IOW led	for 2:53.		Fast Break	8	14
ras tied ed: 6	for 3:19.	Changes: 3		Bench	5	12
				Per Poss	1.185 35/65	1.212 33/66





2021-22 Iowa Men's Basketball Combined Team Statistics In Conference games

Page 1/1 as of Mar 12, 2022

Game Records

Record	Overall	Home	Away	Neutral
ALL GAMES	12-8	7-3	5-5	0-0
CONFERENCE	12-8	7-3	5-5	0-0
NON-CONFERENCE	0-0	0-0	0-0	0-0

-	Score by Periods				
ļ	Team	1st	2nd	ОТ	тот
l	Iowa	768	803	20	1591
l	Opponents	697	733	24	1454

Team Box Score

NI.	Player				Tota	ı	3-Poir	nt	F-Thre	ow		Rebo	unds									
NO.	Player	GP-GS	MIN	AVG	FG-FGA	FG%	3FG-3FGA	3FG%	FT-FTA	FT%	OFF	DEF	TOT	AVG	PF	DQ	Α	TO	BLK	STL	PTS	AVG
15	MURRAY, Keegan	19-19	634:03	33.4	160-301	.532	37-88	.420	76-115	.661	49	113	162	8.5	39	0	23	20	41	22	433	22.8
24	MURRAY, Kris	20-1	373:39	18.7	78-161	.484	25-70	.357	30-47	.638	28	56	84	4.2	57	2	22	17	18	17	211	10.6
3	BOHANNON, Jordan	20-20	560:01	28.0	55-157	.350	45-127	.354	48-56	.857	4	24	28	1.4	27	0	36	18	0	15	203	10.2
22	MCCAFFERY, Patrick	18-18	460:49	25.6	68-174	.391	19-60	.317	25-40	.625	20	55	75	4.2	17	0	27	9	9	11	180	10.0
11	PERKINS, Tony	20-10	346:16	17.3	55-121	.455	8-23	.348	21-28	.750	19	33	52	2.6	32	0	25	16	1	17	139	7.0
0	REBRACA, Filip	20-20	443:52	22.2	50-101	.495	0-4	.000	18-26	.692	42	60	102	5.1	50	1	13	18	11	10	118	5.9
2	TOUSSAINT, Joe	20-10	369:01	18.5	34-88	.386	5-24	.208	10-14	.714	8	28	36	1.8	29	0	71	29	0	28	83	4.2
30	MCCAFFERY, Connor	18-2	314:42	17.5	18-47	.383	18-44	.409	7-9	.778	9	29	38	2.1	37	1	25	7	0	13	61	3.4
4	ULIS, Ahron	20-0	286:48	14.3	20-64	.313	3-7	.429	24-31	.774	14	28	42	2.1	23	0	35	13	0	9	67	3.4
20	SANDFORT, Payton	18-0	157:27	8.7	23-53	.434	11-32	.344	3-4	.750	12	21	33	1.8	14	0	10	10	2	1	60	3.3
13	ASH, Austin	8-0	21:28	2.7	6-13	.462	4-9	.444	2-3	.667	0	3	3	0.4	1	0	2	1	0	0	18	2.3
23	OGUNDELE, Josh	10-0	53:28	5.3	7-12	.583	0-0	.000	2-4	.500	3	8	11	1.1	12	0	0	3	3	1	16	1.6
44	MULVEY, Riley	7-0	20:38	2.9	1-2	.500	0-0	.000	0-0	.000	0	2	2	0.3	6	0	0	2	0	0	2	0.3
25	LAKETA, Luc	4-0	07:48	2.0	0-1	.000	0-1	.000	0-0	.000	0	0	0	0.0	1	0	0	2	0	1	0	0.0
Tea	m										26	32	58					11				
Tot	al	20	4050		575-1295	.444	175-489	.358	266-377	.706	234	492	726	36.3	345	4	289	176	85	145	1591	79.6
Op	ponents	20	4050		526-1180	.446	149-426	.350	253-357	.709	221	541	762	38.1	349	5	287	274	68	106	1454	72.7

Team Statistics

	IOWA	OPP
Scoring	1591	1454
Points per game	79.6	72.7
Scoring margin	+6.9	-
Field goals-att	575-1295	526-1180
Field goal pct	.444	.446
3 point fg-att	175-489	149-426
3-point FG pct	.358	.350
3-pt FG made per game	8.8	7.5
Free throws-att	266-377	253-357
Free throw pct	.706	.709
F-Throws made per game	13.3	12.7
Rebounds	726	762
Rebounds per game	36.3	38.1
Rebounding margin	-1.8	-
Assists	289	287
Assists per game	14.5	14.4
Turnovers	176	274
Turnovers per game	8.8	13.7
Turnover margin	+4.9	-
Assist/turnover ratio	1.6	1.0
Steals	145	106
Steals per game	7.3	5.3
Blocks	85	68
Blocks per game	4.3	3.4
Winning streak	0	-
Home win streak	2	-
Attendance	130667	129654
Home games-Avg/Game	10-13067	10-12965
Neutral site-Avg/Game	-	0-0

Team Results

ream Results				
Date	Opponent		Score	Att.
12/03/2021	at Purdue	L	70-77	14804
12/06/2021	Illinois	L	83-87	12072
01/03/2022	Maryland	w	80-75	10327
01/06/2022	at Wisconsin	L	78-87	15212
01/13/2022	Indiana	w	83-74	11246
01/16/2022	at Minnesota	w	81-71	10925
01/19/2022	at Rutgers	L	46-48	8000
01/22/2022	Penn St.	w	68-51	15056
01/27/2022	Purdue	L	73-83	12723
01/31/2022	at Penn St.	Lot2	86-90	7977
02/06/2022	Minnesota	w	71-59	14558
02/10/2022	at Maryland	w	110-87	12649
02/13/2022	Nebraska	w	98-75	13772
02/17/2022	Michigan	L	79-84	13048
02/19/2022	at Ohio St.	w	75-62	15876
02/22/2022	Michigan St.	w	86-60	14634
02/25/2022	at Nebraska	w	88-78	15960
02/28/2022	Northwestern	W	82-61	13231
03/03/2022	at Michigan	w	82-71	12707
03/06/2022	at Illinois	L	72-74	15544





2021-22 Iowa Men's Basketball Combined Team Statistics All games

Page 1/1 as of Mar 12, 2022

Game Records

Record	Overall	Home	Away	Neutral
ALL GAMES	25-9	15-3	6-6	4-0
CONFERENCE	12-8	7-3	5-5	0-0
NON-CONFERENCE	13-1	8-0	1-1	4-0

Score by Periods

Team	1st	2nd	ОТ	тот
Iowa	1408	1429	20	2857
Opponents	1144	1261	24	2429

Team Box Score

NI -	Diaman				Total		3-Poi	nt	F-Thr	ow		Reb	ounds									
NO.	Player	GP-GS	MIN	AVG	FG-FGA	FG%	3FG-3FGA	3FG%	FT-FTA	FT%	OFF	DEF	TOT	AVG	PF	DQ	Α	то	BLK	STL	PTS	AVG
15	MURRAY, Keegan	33-33	1038:48	31.5	293-523	.560	63-155	.406	133-181	.735	94	189	283	8.6	61	0	47	35	66	42	782	23.7
3	BOHANNON, Jordan	34-34	907:16	26.7	108-275	.393	88-224	.393	78-88	.886	5	39	44	1.3	46	0	60	30	0	24	382	11.2
22	MCCAFFERY, Patrick	30-30	727:57	24.3	115-272	.423	28-91	.308	54-74	.730	24	85	109	3.6	21	0	48	21	14	19	312	10.4
24	MURRAY, Kris	33-1	597:49	18.1	121-248	.488	42-104	.404	45-70	.643	53	89	142	4.3	81	2	34	26	31	26	329	10.0
11	PERKINS, Tony	34-13	608:52	17.9	93-209	.445	17-49	.347	47-57	.825	29	54	83	2.4	55	0	54	30	3	31	250	7.4
0	REBRACA, Filip	34-34	733:19	21.6	83-154	.539	1-6	.167	33-53	.623	65	126	191	5.6	76	1	24	31	22	12	200	5.9
20	SANDFORT, Payton	32-0	332:47	10.4	56-137	.409	32-88	.364	15-16	.938	22	40	62	1.9	27	0	22	15	4	4	159	5.0
2	TOUSSAINT, Joe	34-21	602:12	17.7	57-134	.425	9-34	.265	26-31	.839	15	44	59	1.7	53	0	112	47	0	47	149	4.4
4	ULIS, Ahron	33-0	482:50	14.6	34-100	.340	4-12	.333	38-48	.792	19	50	69	2.1	41	0	72	32	0	19	110	3.3
13	ASH, Austin	18-0	78:29	4.4	17-39	.436	8-26	.308	10-14	.714	3	7	10	0.6	5	0	11	6	0	0	52	2.9
30	MCCAFFERY, Connor	32-4	541:09	16.9	24-66	.364	22-60	.367	12-17	.706	18	60	78	2.4	52	1	61	12	0	17	82	2.6
23	OGUNDELE, Josh	18-0	87:49	4.9	11-21	.524	0-0	.000	3-9	.333	8	16	24	1.3	18	0	0	9	5	3	25	1.4
44	MULVEY, Riley	16-0	76:56	4.8	6-11	.545	0-1	.000	4-4	1.000	4	11	15	0.9	11	0	2	4	5	0	16	1.0
25	LAKETA, Luc	12-0	33:48	2.8	3-6	.500	3-5	.600	0-0	.000	1	1	2	0.2	1	0	1	3	0	2	9	0.8
Tea	im										46	56	102					14				
Tot	al	34	6850		1021-2195	.465	317-855	.371	498-662	.752	406	867	1273	37.4	548	4	548	315	150	246	2857	84.0
Op	ponents	34	6850		900-2054	.438	249-751	.332	380-537	.708	366	843	1209	35.6	605	9	491	461	99	181	2429	71.4

Team Statistics

	IOWA	OPF
Scoring	2857	2429
Points per game	84.0	71.4
Scoring margin	+12.6	-
Field goals-att	1021-2195	900-2054
Field goal pct	.465	.438
3 point fg-att	317-855	249-751
3-point FG pct	.371	.332
3-pt FG made per game	9.3	7.3
Free throws-att	498-662	380-537
Free throw pct	.752	.708
F-Throws made per game	14.6	11.2
Rebounds	1273	1209
Rebounds per game	37.4	35.6
Rebounding margin	+1.9	-
Assists	548	491
Assists per game	16.1	14.4
Turnovers	315	461
Turnovers per game	9.3	13.6
Turnover margin	+4.3	-
Assist/turnover ratio	1.7	1.1
Steals	246	181
Steals per game	7.2	5.3
Blocks	150	99
Blocks per game	4.4	2.9
Winning streak	3	-
Home win streak	2	-
Attendance	217895	157463
Home games-Avg/Game	18-12105	12-13122
Neutral site-Avg/Game	-	4-4775

Team Results

Date	Opponent		Score	Att.
11/09/2021	Longwood	W	106-73	9259
11/12/2021	Kansas City	W	89-57	11133
11/16/2021	N.C. Central	w	86-69	9132
11/18/2021	Alabama St.	W	108-82	9957
11/22/2021	Western Mich.	w	109-61	10044
11/26/2021	Portland St.	W	85-51	11756
11/29/2021	at Virginia	W	75-74	13542
12/03/2021	at Purdue	L	70-77	14804
12/06/2021	Illinois	L	83-87	12072
12/09/2021	at Iowa St.	L	53-73	14267
12/18/2021	vs Utah St.	W	94-75	3250
12/21/2021	Southeastern La.	W	93-62	10891
12/29/2021	Western III.	w	92-71	15056
01/03/2022	Maryland	W	80-75	10327
01/06/2022	at Wisconsin	L	78-87	15212
01/13/2022	Indiana	W	83-74	11246
01/16/2022	at Minnesota	W	81-71	10925
01/19/2022	at Rutgers	L	46-48	8000
01/22/2022	Penn St.	W	68-51	15056
01/27/2022	Purdue	L	73-83	12723
01/31/2022	at Penn St.	Lot2	86-90	7977
02/06/2022	Minnesota	W	71-59	14558
02/10/2022	at Maryland	w	110-87	12649
02/13/2022	Nebraska	W	98-75	13772
02/17/2022	Michigan	L	79-84	13048
02/19/2022	at Ohio St.	W	75-62	15876
02/22/2022	Michigan St.	W	86-60	14634
02/25/2022	at Nebraska	W	88-78	15960
02/28/2022	Northwestern	W	82-61	13231
03/03/2022	at Michigan	W	82-71	12707
03/06/2022	at Illinois	L	72-74	15544
03/10/2022	vs Northwestern	W	112-76	0
03/11/2022	vs Rutgers	w	84-74	15848
03/12/2022	vs Indiana	W	80-77	0





2021-22 Iowa Men's Basketball Combined Team Statistics Specific games

Page 1/1 as of Mar 12, 2022

Game Records

Record	Overall	Home	Away	Neutral
ALL GAMES	3-0	0-0	0-0	3-0
CONFERENCE	0-0	0-0	0-0	0-0
NON-CONFERENCE	3-0	0-0	0-0	3-0

Score by Periods

Team	1st	2nd	ОТ	тот
lowa	137	139	0	276
Opponents	101	126	0	227

Team Box Score

	III BOX SCOLE				Tot	al	3-Poi	nt	F-Th	row		Rebo	ound	s								
No.	Player	GP-GS	MIN	AVG	FG-FGA		3FG-3FGA							AVG	PF	DQ	Α	то	BLK	STL	PTS	AVG
15	MURRAY, Keegan	3-3	95:20	31.8	32-52	.615	11-18	.611	9-10	.900	10	15	25	8.3	5	0	7	3	3	4	84	28.0
3	BOHANNON, Jordan	3-3	85:07	28.4	13-25	.520	12-23	.522	7-8	.875	0	4	4	1.3	4	0	7	7	0	2	45	15.0
11	PERKINS, Tony	3-3	69:32	23.2	11-23	.478	4-8	.500	4-5	.800	3	5	8	2.7	5	0	14	5	0	1	30	10.0
22	MCCAFFERY, Patrick	3-3	59:11	19.7	11-19	.579	1-5	.200	6-9	.667	1	5	6	2.0	2	0	3	3	1	1	29	9.7
24	MURRAY, Kris	3-0	58:48	19.6	6-15	.400	3-7	.429	5-5	1.000	1	6	7	2.3	6	0	2	3	2	1	20	6.7
20	SANDFORT, Payton	3-0	30:43	10.2	6-15	.400	4-8	.500	2-2	1.000	1	8	9	3.0	2	0	3	1	0	0	18	6.0
13	ASH, Austin	1-0	06:24	6.4	1-1	1.000	1-1	1.000	2-3	.667	0	2	2	2.0	0	0	3	1	0	0	5	5.0
0	REBRACA, Filip	3-3	67:47	22.6	7-9	.778	0-0	.000	1-1	1.000	5	14	19	6.3	7	0	5	1	3	0	15	5.0
23	OGUNDELE, Josh	1-0	10:35	10.6	2-5	.400	0-0	.000	0-2	.000	3	2	5	5.0	3	0	0	3	0	0	4	4.0
2	TOUSSAINT, Joe	3-0	37:16	12.4	2-6	.333	1-4	.250	6-6	1.000	1	1	2	0.7	8	0	3	3	0	4	11	3.7
25	LAKETA, Luc	1-0	03:42	3.7	1-1	1.000	1-1	1.000	0-0	.000	0	1	1	1.0	0	0	0	0	0	0	3	3.0
30	MCCAFFERY, Connor	3-0	53:19	17.8	3-8	.375	2-7	.286	0-0	.000	1	5	6	2.0	4	0	11	1	0	0	8	2.7
44	MULVEY, Riley	1-0	07:30	7.5	1-2	.500	0-1	.000	0-0	.000	0	0	0	0.0	0	0	0	0	3	0	2	2.0
4	ULIS, Ahron	2-0	14:46	7.4	1-3	.333	0-0	.000	0-0	.000	1	1	2	1.0	2	0	2	4	0	1	2	1.0
Tea	am										7	6	13					2				
Tot	tal	3	600		97-184	.527	40-83	.482	42-51	.824	34	75	109	36.3	48	0	60	37	12	14	276	92.0
Op	ponents	3	600		90-196	.459	20-61	.328	27-38	.711	32	50	82	27.3	49	1	52	23	11	20	227	75.7

Team Statistics

	IOWA	OPF
Scoring	276	227
Points per game	92.0	75.7
Scoring margin	+16.3	-
Field goals-att	97-184	90-196
Field goal pct	.527	.459
3 point fg-att	40-83	20-61
3-point FG pct	.482	.328
3-pt FG made per game	13.3	6.7
Free throws-att	42-51	27-38
Free throw pct	.824	.711
F-Throws made per game	14.0	9.0
Rebounds	109	82
Rebounds per game	36.3	27.3
Rebounding margin	+9.0	-
Assists	60	52
Assists per game	20.0	17.3
Turnovers	37	23
Turnovers per game	12.3	7.7
Turnover margin	-4.7	-
Assist/turnover ratio	1.6	2.3
Steals	14	20
Steals per game	4.7	6.7
Blocks	12	11
Blocks per game	4.0	3.7
Winning streak	3	-
Home win streak	0	-
Attendance	0	0
Home games-Avg/Game	0-0	0-0
Neutral site-Avg/Game	-	3-5283

Team Results

ı	Date	Opponent		Score	Att.
ĺ	03/10/2022	vs Northwestern	W	112-76	0
١	03/11/2022	vs Rutgers	W	84-74	15848
	03/12/2022	vs Indiana	w	80-77	0



	T					T
	Filip Re	ebraca	• F			6-9 • 230 • Sr. • Somber, Serbia • 5.6 rebounding average ranks second on team
		MIN PTS	REB BLK	AST FG	6% FT%	10 points, 9 rebounds versus Northwestern in Round 2
	SEASON	21.6 5.9	5.6 0.6	0.7 .5	39 .623	Transfer from University of North Dakota
	BIG TEN	22.2 5.9	5.1 0.6		95 .629	Reached double figures 27 times last season
(IOWA)	CAREER	26.7 11.0	7.0 0.8	1.0 .5	40 .627	Named 2021 All-Summit League Honorable Mention
	Joe To	ussaint				6-0 • 190 • Jr. • Bronx, N.Y. • Leads lowa in assists (3.3) and steals (1.3) per game;
	SEASON	MIN PTS 17.7 4.4	1.7 3.3		5% FT% 25 .839	scoring average up from 3.7 ppg last season
	BIG TEN	18.5 4.2	1.7 3.3		86 .714	 2.36 assist-to-turnover ratio ranks 33rd nationally 10 points including game-winner with 8 seconds remaining
IDWA	CAREER	15.7 4.8	1.6 2.9	1.1 .4	04 .766	at Virginia; scored double figures twice this season
	Jordan	Bohar	nnon •	G		6-1 • 175 • Sixth Year Sr. • Marion, Iowa • Hit game-winner vs. Indiana in BTT Semis, 4-of-9 on 3-ptrs
		MIN PTS	REB AST	STL FG		4th in NCAA history with 452 career 3-pt FGs
	SEASON	26.7 11.2	1.3 1.8		93 .886	School record 10 3-ptrs vs Maryland; 1 shy of B1G record
	BIG TEN CAREER	28.0 10.2 29.4 11.4	1.4 1.8 2.2 3.9		50 .857 90 .887	• School record holder in career 3-pointers made (452),
(IOWA)	CANEEN	-5.7 11.4	2.2 3.3	1 5.7 .39	.00/	games played (177), assists (699), and FT% (.887, 368-415)
A	Ahron	Ulis •			20/ 5/	6-3 • 195 • So. • Chicago, III. • 7 points and 3 rebounds versus Purdue (12/3/21)
	SEASON	MIN PTS 14.6 3.3	REB AST 2.2 2.2		6% FT% 40 .792	Second on the team in assists per game (2.2) behind
	BIG TEN	14.3 3.4	2.1 1.8		13 .774	Joe Toussaint • 2.3 assist-to-turnover ratio
TOTAL	CAREER	12.1 2.8	1.7 1.8	0.4 .3	39 .824	 2.3 assist-to-turnover ratio 38-of-48 (.792) on free throw attempts this season
	Tonv P	erkins	• G			6-4 • 205 • So. • Indianapolis, Ind.
		MIN PTS	REB AST	STL FO	6% FT%	 Career-high 20 points at Nebraska (2/25/22) Netted double-digits 7x this season; 16 points in Big Ten
	SEASON	17.9 7.4	2.4 1.6		45 .825	Tournament quarterfinal versus Rutgers
TOTAL	BIG TEN	16.4 6.4	2.1 1.1		54 .857	• 47-of-57 (.825) from the free throw line this season
10WA	CAREER	13.1 5.0	2.0 1.2	0.6 .4	46 .750	Averaging 7.4 ppg, up 5.8 points from 1.6 ppg as a freshman
4 -	Keegaı	n Murr	ay • F			6-8 • 225 • So. • Cedar Rapids, Iowa • Game best totals (26 pts, 26 pts, 32 pts) in each BTT game
15		MIN PTS	REB AST	BLK FG		• 4th in NCAA in scoring (23.7); Wooden Award & Naismith
	SEASON BIG TEN	31.5 23.7 33.1 22.8	8.6 1.4 8.5 1.0		60 .735 48 .654	Trophy Semifinalist; Karl Malone Award Finalist
IOWA \	CAREER	24.9 15.7	6.9 1.0		47 .739	 Only player nationally averaging 23+ points & 8+ rebounds; scored 25 points an NCAA-best 16X and has 9 double-double.
	Paytor	n Sandí	fort • G			6-7 • 215 • Fr. • Waukee, Iowa
	Taytor				CO/ FTO/	Scored double figures six times this season
70	SEASON	MIN PTS 10.4 5.0	1.9 0.7		6% FT% 09 .938	 21 points and five 3-pointers vs. Alabama State (Nov. 18) 19 points and five 3-pointers vs. Western Michigan (Nov. 22)
	BIG TEN	8.4 3.1	1.9 0.5		00 .750	 19 points and five 3-pointers vs. Western Michigan (Nov. 22 Fourth on the team in 3-pointers made (32) on 88 attempts
IOWA	CAREER	10.4 5.0	1.9 0.7	0.1 .4	09 .938	(.364); shooting 15-of-16 (.938) on free throws
TOARY						
	Patrick	(МсСа	ffery •	F		6-9 • 200 • RS So. • Iowa City, Iowa • Scored 16 points vs. Indiana in Big Ten Tournament semifinal
		MIN PTS	REB AST	STL FO	5% FT%	
22	SEASON	MIN PTS 24.3 10.4	REB AST 3.6 1.6	STL F0	23 .730	Scored 16 points vs. Indiana in Big Ten Tournament semifinal last-second block sealed the Iowa victory at Virginia Scored double figures 20 times this season
		MIN PTS	REB AST	STL F0 0.7 .4 0.6 .3		Scored 16 points vs. Indiana in Big Ten Tournament semifinal last-second block sealed the Iowa victory at Virginia Scored double figures 20 times this season 10.4 ppg ranks 3rd on the team behind Bohannon, Murra
	SEASON BIG TEN CAREER	MIN PTS 24.3 10.4 25.6 10.0 19.2 7.6	REB AST 3.6 1.6 4.2 1.5 3.1 1.2	STL F0 0.7 .4 0.6 .3	23 .730 91 .625	Scored 16 points vs. Indiana in Big Ten Tournament semifinal last-second block sealed the Iowa victory at Virginia Scored double figures 20 times this season 10.4 ppg ranks 3rd on the team behind Bohannon, Murra Season-high 18 pts and 7 rbs vs. Minnesota (2/6/22)
22	SEASON BIG TEN CAREER	MIN PTS 24.3 10.4 25.6 10.0 19.2 7.6	REB AST 3.6 1.6 4.2 1.5 3.1 1.2	STL FC 0.7 .4 0.6 .3 0.5 .4	23 .730 91 .625 25 .722	Scored 16 points vs. Indiana in Big Ten Tournament semifinal last-second block sealed the Iowa victory at Virginia Scored double figures 20 times this season 10.4 ppg ranks 3rd on the team behind Bohannon, Murra
22	SEASON BIG TEN CAREER	MIN PTS 24.3 10.4 25.6 10.0 19.2 7.6	REB AST 3.6 1.6 4.2 1.5 3.1 1.2 REB AST	STL FC 0.7 .4 0.6 .3 0.5 .4	23 .730 91 .625 25 .722	Scored 16 points vs. Indiana in Big Ten Tournament semifinal last-second block sealed the Iowa victory at Virginia Scored double figures 20 times this season 10.4 ppg ranks 3rd on the team behind Bohannon, Murra Season-high 18 pts and 7 rbs vs. Minnesota (2/6/22) 6-11 • 265 • So. • Worcester, Mass. Personal-best 7 points and 5 rebounds at #2 Purdue Has seen action in 18 games this season
	SEASON BIG TEN CAREER JOSH O	MIN PTS 24.3 10.4 25.6 10.0 19.2 7.6 Bunde MIN PTS 4.9 1.4	REB AST 3.6 1.6 4.2 1.5 3.1 1.2 REB AST 1.3 0.0	STL FC 0.7 .4 0.6 .3 0.5 .4	23 .730 91 .625 25 .722 5% FT% 24 .333	Scored 16 points vs. Indiana in Big Ten Tournament semifinal last-second block sealed the Iowa victory at Virginia Scored double figures 20 times this season 10.4 ppg ranks 3rd on the team behind Bohannon, Murra Season-high 18 pts and 7 rbs vs. Minnesota (2/6/22) 6-11 • 265 • So. • Worcester, Mass. Personal-best 7 points and 5 rebounds at #2 Purdue Has seen action in 18 games this season Second London native to be recruited by Fran McCaffery
22	SEASON BIG TEN CAREER	MIN PTS 24.3 10.4 25.6 10.0 19.2 7.6	REB AST 3.6 1.6 4.2 1.5 3.1 1.2 REB AST	STL FC 0.7 .4 0.6 .3 0.5 .4 BLK FC 0.3 .5 0.3 .5	23 .730 91 .625 25 .722	Scored 16 points vs. Indiana in Big Ten Tournament semifinal last-second block sealed the lowa victory at Virginia Scored double figures 20 times this season 10.4 ppg ranks 3rd on the team behind Bohannon, Murra Season-high 18 pts and 7 rbs vs. Minnesota (2/6/22) 6-11 • 265 • So. • Worcester, Mass. Personal-best 7 points and 5 rebounds at #2 Purdue Has seen action in 18 games this season Second London native to be recruited by Fran McCaffery (Gabe Olaseni, 2012-15); moved to U.S. at 16 years old
22 23	SEASON BIG TEN CAREER JOSH O SEASON BIG TEN CAREER	MIN PTS 24.3 10.4 25.6 10.0 19.2 7.6	REB AST 3.6 1.6 4.2 1.5 3.1 1.2 REB AST 1.3 0.0 1.1 0.0 1.2 0.0	STL FC 0.7 .4 0.6 .3 0.5 .4 BLK FC 0.3 .5 0.3 .5	23 .730 91 .625 25 .722 5% FT% 24 .333 83 .500	• Scored 16 points vs. Indiana in Big Ten Tournament semifinal last-second block sealed the lowa victory at Virginia • Scored double figures 20 times this season • 10.4 ppg ranks 3rd on the team behind Bohannon, Murra • Season-high 18 pts and 7 rbs vs. Minnesota (2/6/22) 6-11 • 265 • So. • Worcester, Mass. • Personal-best 7 points and 5 rebounds at #2 Purdue • Has seen action in 18 games this season • Second London native to be recruited by Fran McCaffery (Gabe Olaseni, 2012-15); moved to U.S. at 16 years old • Played a season-high 16 minutes at Purdue 6-8 • 225 • So. • Cedar Rapids, lowa
22 23	SEASON BIG TEN CAREER JOSH O SEASON BIG TEN CAREER	MIN PTS 24.3 10.4 25.6 10.0 19.2 7.6 gunde MIN PTS 4.9 1.4 5.3 1.6 4.0 1.2	REB AST 3.6 1.6 4.2 1.5 3.1 1.2 C	STL FC 0.7 .4 0.6 .3 0.5 .4 BLK FC 0.3 .5 0.3 .5 0.2 .5	23 .730 91 .625 25 .722 5% FT% 24 .333 83 .500 19 .308	Scored 16 points vs. Indiana in Big Ten Tournament semifinal last-second block sealed the Iowa victory at Virginia Scored double figures 20 times this season 10.4 ppg ranks 3rd on the team behind Bohannon, Murra Season-high 18 pts and 7 rbs vs. Minnesota (2/6/22) 6-11 • 265 • So. • Worcester, Mass. Personal-best 7 points and 5 rebounds at #2 Purdue Has seen action in 18 games this season Second London native to be recruited by Fran McCaffery (Gabe Olaseni, 2012-15); moved to U.S. at 16 years old Played a season-high 16 minutes at Purdue 6-8 • 225 • So. • Cedar Rapids, Iowa Dominant 29 pts, 11 rbs, 3 stls, 3 blks vs. Indiana (1/13/22)
22 23	SEASON BIG TEN CAREER JOSH O SEASON BIG TEN CAREER	MIN PTS 24.3 10.4 25.6 10.0 19.2 7.6 gunde MIN PTS 4.9 1.4 5.3 1.6 4.0 1.2	REB AST 3.6 1.6 4.2 1.5 3.1 1.2 C	STL FC	23 .730 91 .625 25 .722 5% FT% 24 .333 83 .500 19 .308	Scored 16 points vs. Indiana in Big Ten Tournament semifinal last-second block sealed the Iowa victory at Virginia Scored double figures 20 times this season 10.4 ppg ranks 3rd on the team behind Bohannon, Murra Season-high 18 pts and 7 rbs vs. Minnesota (2/6/22) 6-11 • 265 • So. • Worcester, Mass. Personal-best 7 points and 5 rebounds at #2 Purdue Has seen action in 18 games this season Second London native to be recruited by Fran McCaffery (Gabe Olaseni, 2012-15); moved to U.S. at 16 years old Played a season-high 16 minutes at Purdue 6-8 • 225 • So. • Cedar Rapids, lowa Dominant 29 pts, 11 rbs, 3 stls, 3 blks vs. Indiana (1/13/2)
22 23	SEASON BIG TEN CAREER JOSH O SEASON BIG TEN CAREER Kris M SEASON BIG TEN SEASON BIG TEN	MIN PTS 24.3 10.4 25.6 10.0 19.2 7.6 PROPER 1.4 5.3 1.6 4.0 1.2 MIN PTS 18.1 10.0 18.7 10.4	REB AST 3.6 1.6 4.2 1.5 3.1 1.2 C	STL FC	23 .730 91 .625 25 .722 5% FT% 24 .333 83 .500 19 .308 FT% 88 .643 83 .725	Scored 16 points vs. Indiana in Big Ten Tournament semifinal last-second block sealed the Iowa victory at Virginia Scored double figures 20 times this season 10.4 ppg ranks 3rd on the team behind Bohannon, Murra Season-high 18 pts and 7 rbs vs. Minnesota (2/6/22) 6-11 • 265 • So. • Worcester, Mass. Personal-best 7 points and 5 rebounds at #2 Purdue Has seen action in 18 games this season Second London native to be recruited by Fran McCaffery (Gabe Olaseni, 2012-15); moved to U.S. at 16 years old Played a season-high 16 minutes at Purdue 6-8 • 225 • So. • Cedar Rapids, Iowa Dominant 29 pts, 11 rbs, 3 stls, 3 blks vs. Indiana (1/13/22)
22 23	SEASON BIG TEN CAREER JOSH O SEASON BIG TEN CAREER Kris M	MIN PTS 24.3 10.4 25.6 10.0 19.2 7.6 Parameter of the state of the s	REB AST 3.6 1.6 4.2 1.5 3.1 1.2 C	STL FC	23 .730 91 .625 25 .722 3% FT% 24 .333 83 .500 19 .308	• Scored 16 points vs. Indiana in Big Ten Tournament semifina last-second block sealed the lowa victory at Virginia • Scored double figures 20 times this season • 10.4 ppg ranks 3rd on the team behind Bohannon, Murra • Season-high 18 pts and 7 rbs vs. Minnesota (2/6/22) 6-11 • 265 • So. • Worcester, Mass. • Personal-best 7 points and 5 rebounds at #2 Purdue • Has seen action in 18 games this season • Second London native to be recruited by Fran McCaffery (Gabe Olaseni, 2012-15); moved to U.S. at 16 years old • Played a season-high 16 minutes at Purdue 6-8 • 225 • So. • Cedar Rapids, lowa • Dominant 29 pts, 11 rbs, 3 stls, 3 blks vs. Indiana (1/13/2 • 19 points, 6 rebounds at Michigan (3/3/22) • .406 (42-of-104) 3-pt FG%; scored in double figures 14x

	MIN	PTS	REB	AST	STL	FG%	FT%
SEASON	16.9	2.6	2.4	1.9	0.6	.364	.706
BIG TEN	17.1	3.6	2.2	1.4	0.8	.391	.788
CAREER	21.7	4.0	2.7	3.1	0.8	.348	.735

Riley Mulvey • C

	•		_					
		MIN	PTS	REB	AST	BLK	FG%	FT%
ſ	SEASON	4.8	1.0	0.9	0.1	0.1	.545	1.000
ſ	BIG TEN	2.9	0.3	0.3	0.0	0.0	.500	
	CAREER	4.8	1.0	0.9	0.1	0.1	.545	1.000

y, Iowa

• Season-high 17 pts vs Northwestern (2/28/22), 11 pts vs Nebraska; scored on 14 of last 24 3-point attempts

- 5.1 assist-to-turnover ratio (61 assists; 12 turns) this year ranks second in NCAA; Iowa leads the country in A/TO (1.8)
- 112 assists in 2021; 11th most by a JR in program history

6-11 • 245 • Fr. • Rotterdam, New York

- Netted a personal-best 8 points vs. Western Michigan
- 2 points and one rebound in 5 minutes of action at Wisconsin; 2 points vs. Northwestern in BTT Round 2
- Second-ranked 2022 junior in Connecticut before reclassifying and ranked as the No. 5 player in 2021