

4-0 Overall, 0-0 Big Ten

3 FINAL FOURS | 8 BIG TEN CHAMPIONSHIPS | 3 BIG TEN TOURNAMENT TITLES | 28 NCAA TOURNAMENTS

CLEM50N (4-1) vs. #25/24 IOWA (4-0)

Nov. 25, 2022 // Niceville, Florida // The Arena // 6 p.m. CT

IOWA HAWKEYES (Previous Game Starters)

Pos.	No.	Name	Ht.	Wt.	Yr.	Hometown	Statistical Summary				
G	1	Ahron Ulis	6-3	190	Jr.	Chicago, III.	6.3 ppg, 1.8 rpg, 3.3 apg				
G	20	Payton Sandfort	6-7	215	So.	Waukee, Iowa	10.0 ppg, 4.3 rpg, 2.5 apg				
F	22	Patrick McCaffery	6-9	210	RS-Jr.	Iowa City, Iowa	15.0 ppg, 5.3 rpg, 1.8 apg				
F	24	Kris Murray	6-8	220	Jr.	Cedar Rapids, Iowa	23.8 ppg, 8.0 rpg, 1.5 apg				
F	0	Filip Rebraca	6-9	230	Gr.	Sombor, Serbia	10.3 ppg, 8.5 rpg, 2.3 bpg				
Head	Head Coach: Fran McCaffery (Penn, 1979); 13th Season at Iowa (246-162); 27th Season Overall (497-339)										

EMERALD COAST CLASSIC STORYLINES

- Iowa will be making its second appearance in the Emerald Coast Classic. The Hawkeyes lost to Virginia and Memphis in the 2016 event. Former Hawkeye Peter Jok holds the tournament record for most points in a game (42 versus Memphis).
- Iowa's next six games will be against teams from Power 5 conferences.
- Former Iowa assistant coach Andrew Francis (2011-19) is an assistant coach on Cal. Francis is in his fourth season on the Bears' sideline.
- Kris Murray is the only Division I player over the last 25 years to have scored 95+ points, grabbed 30+ rebounds, had five or fewer turnovers, shot 60 percent from the field, and 100 percent from the foul line over any four-game span during a season.
- Four Hawkeyes are shooting 57 percent or better from the field: Connor McCaffery (.643), Kris Murray (.625), Filip Rebraca (.583), and Tony Perkins (.571).
- Fran McCaffery is in his 27th season as a head coach and is three wins from 500.
- Tony Perkins has done a phenomenal job directing the Hawkeye offense this season. The junior has 16 assists to only three turnovers, while averaging 13.3 points per game.
- lowa won 68 games combined over the last three seasons (20 in 2020; 22 in 2021; 26 in 2022). The 68 victories are the fourth most over a three-year stretch in program history and most since winning 77 contests from 1987-89.
- Iowa won four games in four days to capture the 2022 Big Ten Tournament Championship, its third tournament title in program history and first since 2006.
- The Hawkeyes have won 42 games over Big Ten teams -- including conference tournament contests -- over the past three seasons, second most in the league (Illinois, 47).
- Redshirt senior Connor McCaffery and redshirt junior Patrick McCaffery are one of 22 father/coach and son/player duos in Division I in 2022-23. Of the 22 schools, Iowa and Michigan are the only programs with a father/coach and two sons on the roster.
- After his historic season, Keegan Murray was selected by the Sacramento Kings with the fourth pick in the 2022 NBA Draft, the highest selection by a Hawkeye in program history.
- Keegan Murray became Iowa's single-season scoring leader (822 points). After going 117 years without a player scoring 700 points in a single season, the Hawkeyes have had a player score over 700 points in each of the last three seasons: Luka Garza scored 740 in 2020 and 747 in 2021.
- Iowa led the Big Ten and ranked fifth nationally in scoring offense (83.2). The Hawkeyes have led the league in scoring five of the last nine seasons, including the last four.
- The Hawkeyes boasted a 15-3 record in home games in 2021-22. Iowa has won 14+ home contests each of the last four years.
- Fran McCaffery has coached a first-team All-Big Ten honoree seven of the last nine years. He has guided Iowa to 20+ wins eight of the last 10 seasons, including four-straight.

2022-23 SCHEDULE/RESULTS

<u>Date</u>	Opponent (TV)	<u>Time</u>
Nov. 7	Bethune-Cookman	W, 89-58
Nov. 11	North Carolina A&T	W, 112-71
Nov. 16	at Seton Hall^	W, 83-67
Nov. 21	Omaha	W, 100-64
Nov. 25	vs. Clemson (CBS SN)#	6 p.m.
Nov. 26	vs. TCU/Cal#	TBD
Nov. 29	Georgia Tech% (ESPN2/U)	8 p.m.
Dec. 6	vs. Duke (ESPN)~	8:30 p.m.
Dec. 8	Iowa State+ (FS1)	7:01 p.m.
Dec. 11	Wisconsin (BTN)	5:30 p.m.
Dec. 17	SE Missouri State (BTN)	7:30 p.m.
Dec. 21	Eastern Illinois (B1G+)	7:01 p.m.
Dec. 29	at Nebraska (BTN)	6 p.m.
Jan. 1	at Penn State (BTN)	6 p.m.
Jan. 5	Indiana (FS1)	8 p.m.
Jan. 8	at Rutgers (BTN)	11 a.m.
Jan. 12	Michigan (ESPN2)	6 p.m.
Jan. 15	Maryland (BTN)	1:15/3 p.m.
Jan. 18	Northwestern (BTN)	8 p.m.
Jan. 21	at Ohio State (FOX)	1/7 p.m.
Jan. 26	at Michigan State (FS1)	6 p.m.
Jan. 29	Rutgers (BTN)	1 p.m.
Feb. 4	Illinois (FOX)	1:30 p.m.
Feb. 9	at Purdue (ESPN2)	6 p.m.
Feb. 12	at Minnesota (FS1)	Noon
Feb. 16	Ohio State (ESPN2)	8 p.m.
Feb. 19	at Northwestern (BTN)	5:30 p.m.
Feb. 22	at Wisconsin (BTN)	8 p.m.
Feb. 25	Michigan State (ESPN/2)	11 a.m.
Feb. 28	at Indiana (ESPN/2)	6 p.m.
March 5	Nebraska (BTN)	1 p.m.
March 8-12	at Big Ten Tournament *	

all times listed are central

- ^ -- Gavitt Games
- # -- Emerald Coast Classic (Niceville, Florida)
- % -- ACC/Big Ten Men's Basketball Challenge
- ~ -- played at Madison Square Garden (New York)
- + -- Iowa Corn Cy-Hawk Series
- * -- Big Ten Tournament Chicago

PRONUNCIATION GUIDE

Dasonte Bowen	duh-SAHN-tae
Dante Eldridge	DAHN-tae
Luc Laketa	LUKE Luh-KET-uh
Amarion Nimmers	uh-MAR-ee-on
Josh Ogundele	Oh-GOON-duh-lay
Filip Rebraca	Reh-BRAH-chuh
Ahron Ulis	YOU-liss

MULTIMEDIA GAME INFORMATION

TELEVISION

CBS SPORTS NETWORK

MOBILE APPS/ONLINE

CBS SPORTS APP

Brad Johansen (PxP) Steve Lappas (analyst)

- Hawkeye Radio Network
- SXM App 986

Jon Swisher (PxP) Bob Hansen (analyst)

LIVE STATISTICS

StatBroadcast

hawkeyesports.com











INSIDE TH	E NUMI	BER5
	IOWA	CLEMSON
Scoring Average	96.0	73.4
Scoring Defense	65.0	61.2
Scoring Margin	+31.0	+12.2
FG%	.506	.468
FG% Defense	.392	.397
FT%	.768	.734
3-PT FG%	.398	.391
3-PT FG% Defense	.321	.375
Rebound Margin	+5.5	+3.0
Assists Per Game	21.0	16.0
Turnovers Per Game	8.0	10.8
Steals Per Game	8.5	7.4
Blocks Per Game	4.3	2.6

MISCELLEANOUS STATS

Double-Figure Scoring Games							
Player	18-19	19-20	20-21	21-22	22-23	Career	
Filip Rebraca	9	26	25	5	3	68	
Patrick McCaffery			6	21	4	31	
				16	4	20	
Connor McCaffery	/ 3	6	2	3	1	15	
Tony Perkins				10	2	12	
Payton Sandfort				6	2	8	
Ahron Ulis				2		2	

20-Point Scoring	Games	•••				
Player	18-19	19-20	20-21	21-22	22-23	Career
Ki is iviui ray				2	3	5
Patrick McCaffery					1	1
i dy tori sariarort				1		1
Tony Perkins				1		1

Double-Figure Rebounding Games								
Player	18-19	19-20	20-21	21-22	22-23	Career		
Filip Rebraca	3	14	5	3	2	27		
Connor McCaffer	y	1				1		
Kris Murray				1		1		
Tony Perkins						1		

Double Doubles	••					
Player	18-19	19-20	20-21	21-22	22-23	Career
Filip Rebraca	1	12	5	1	2	21
Kris Murray				1	1	2
Tony Perkins				1		1

4+ Three-Pointer	Game	S				
Player				21-22	22-23	Career
Connor McCaffer	y		1	2		3
Payton Sandfort				2		2
Kris Murray					1	1
Patrick McCaffery				1		1

5+ Assists Games							
Player	18-19	19-20	20-21	21-22	22-23	Career	
Connor McCaffer	y 9	8	10	2		29	
Tony Perkins				4	3	7	
Ahron Ulis				5		5	

3+ Steals Games.						
Player	18-19	19-20	20-21	21-22	22-23	Career
Connor McCaffery	/ 1	5	1	2		9
				3	1	4
Patrick McCaffery				1	1	2
Ahron Ulis				1		1
Kris Murray				1		1
Josh Ogundele					1	1

Josh Oganacie				-	-
3+ Blocks Games Player Filip Rebraca	19-20	20-21	21-22	22-23	Career 6
Riley Mulvey	 		1		1

UI CAREER BIG COACHING WINS

1.	125	Tom Davis	1986-99
2.	115	Fran McCaffery	2010-

UI CAREER COACHING WINS

1.	269	Tom Davis	1986-99
2.	246	Fran McCaffery	2010-

UI ATHLETIC COMMUNICATIONS

S300 Carver-Hawkeye Arena, Iowa City, IA 52242 <u>hawkeyesports.com</u> • <u>hawkeyebasketball.com</u>

MBB CONTACT: MATTHEW WEITZEL

office: 319-335-6590 • cell: 319-430-8176 email: matthew-weitzel@hawkeyesports.com Twitter: @BigWeitz

		MA	R[H#A	f OF	VG	TOR	Y/Di	444	AT			
Points	1	2	3	4	5	6	7	8	9	10+	15+	20+
Wins	0	0	0	0	0	0	0	0	0	0	1	3
Losses	0	0	0	0	0	0	0	0	0	0	0	0

THE SETTING

No. 25/24 Iowa (4-0) will challenge Clemson (4-1) in the semifinals of the Emerald Classic on Friday. Tipoff is set for 6 p.m. (CT) at The Arena in Niceville, Florida. The Hawkeyes will face either TCU or Cal in the championship (6 p.m. CT) or consolation (3 p.m. CT) on Saturday.

ON THE AIR

Radio: Games are broadcast on the Hawkeye Radio Network. Jon Swisher will handle the playby-play, along with color commentator Bob Hansen. The network includes more than 40 stations that blanket the state of lowa and include portions of Illinois, Nebraska, Minnesota, Missouri and Wisconsin. The Hawkeye Radio Network coverage includes a 60-minute pregame show. TV: Friday's game will be televised nationally on CBS Sports Network. Brad Johansen and

Steve Lappas will call the action.

HAWKEYES CRUISE PAST OMAHA

Kris Murray poured in a career-high 30 points, while Connor and Patrick McCaffery combined for 28 points in a 100-64 convincing victory over Omaha on Monday in Iowa City.

- Kris Murray netted 25 first-half points. After missing his first field goal attempt of the game, he proceeded to sink 11 consecutive field goals, including three 3-pointers. The junior finished the contest with a career-high four triples made.
- Iowa was without starting guard Tony Perkins due to injury. Perkins is day-to-day (thigh).
- Kris Murray sank Iowa's first six field goals of the game and seven of its first eight.
- Murray has scored 22 points or more in each of Iowa's last three contests. He has totaled 20 points or more five times in his career.
- Patrick McCaffery registered 16 points, making all seven free-throw attempts, while Connor McCaffery's 12 points were a season best.
- For a span of 16:17 in the first half, lowa made 18 of its 23 field goal attempts (.732).
- Iowa (12) made nine more 3-pointers than Omaha (3).
- lowa has scored 83+ points in each of its four games.
- The Hawkeyes led by a season-best 21 points at halftime. Iowa has led by double digits at halftime in each of its first four games.
- No player from Omaha scored in double digits. Dylan Brougham denied a game-best seven shots for the Mavericks.

ALL-TIME SERIES RESULTS

lowa leads the all-time series with Clemson, 2-1. The Hawkeyes won the first two meetings in 1962 (Iowa City) and 1981 (Houston), while the Tigers won in 2011 (Iowa City).

Iowa is 6-4 all-time against Cal, having last played the Bears in 1996 (Maui). Iowa's longest game in program history came against Cal on Dec. 28, 1960; the Hawkeyes outlasted the Bears 83-80 in four overtimes in the Los Angeles Classic.

The Hawkeyes lead the series against TCU, 2-1, having last played the Horned Frogs in the 2017 NIT. Two of the three games against TCU have been decided in overtime.

2022-23 IOWA HAWKEYES ROSTER

No.	Name	Pos.	Ht.	Wt.	Yr.	Hometown (Last School)
0	Filip Rebraca	F	6-9	230	Gr.	Sombor, Serbia (Univeristy of North Dakota)
1	Ahron Ulis	G	6-3	190	Jr.	Chicago, III. (Marion Catholic)
2	Amarion Nimmers	G	6-2	173	Fr.	Rock Island, Ill. (Rock Island)
4	Josh Dix	G	6-5	192	Fr.	Council Bluffs, Iowa (Lincoln)
5	Dasonte Bowen	G	6-2	174	Fr.	Boston, Mass. (Brewster Academy)
10	Dante Eldridge	G	5-9	170	Jr.	North Liberty, Iowa (Iowa City West/Kirkwood CC)
11	Tony Perkins	G	6-4	205	Jr.	Indianapolis, Ind. (Lawrence North)
14	Carter Kingsbury	G	6-4	225	R-Fr.	Ponca, Neb. (Brewster Academy)
20	Payton Sandfort	F	6-7	215	So.	Waukee, Iowa (Waukee)
22	Patrick McCaffery	F	6-9	210	R-So.	Iowa City, Iowa (West)
23	Josh Ogundele	С	6-10	275	Jr.	London, England (Worcester Academy)
24	Kris Murray	F	6-8	220	Jr.	Cedar Rapids, Iowa (Prairie/DME Academy)
25	Luc Laketa	G	6-5	180	So.	Concord, Mich. (Winchendon School)
30	Connor McCaffery	G/F	6-6	215	Gr.	Iowa City, Iowa (West)
44	Riley Mulvey	С	6-11	245	So.	Rotterdam, N.Y. (St. Thomas More)

Head Coach: Fran McCaffery

Assistant Coaches: Sherman Dillard, Courtney Eldridge, Matt Gatens



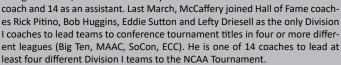


HEAD COACH FRAN McCAFFERY

Fran McCaffery, who is signed through the 2028 season, is in his 13th season as the head basketball coach at the University of Iowa and his 27th year overall as a college head coach. McCaffery has reached the 20-win plateau 11 of the last 15 seasons, including four straight.

McCaffery spent five seasons (2005-10) as the head coach at Siena, six years at UNC-Greensboro (1999-2005) and three seasons at Lehigh (1985-88) before joining the Hawkeyes.

McCaffery has nearly four decades of Division I coaching experience. He is in his 41st season as a collegiate coach, which includes 27 years as a head



McCaffery, 62, holds a career mark of 497-339 (.594) and guided his teams to 15 postseason appearances (11 NCAA & four NIT). Iowa likely would have competed in another NCAA Tournament in 2020, if not for the NCAA canceling the postseason due to COVID-19. He is 246-162 (.603) at Iowa: the second winningest coach in program history. McCaffery led Iowa to wins in four of the last seven NCAA Tournaments (2015, 2016, 2019, and 2021).

Since taking over the Iowa program in 2010, Iowa has earned nine postseason tournament bids (6 NCAA, 3 NIT). McCaffery coached Iowa to a Big Ten Tournament title and 26 wins in 2022, the second-most win total in program history. McCaffery has guided five players to first team All-Big Ten status six of the last eight years, including the 2020 & 2021 National and Big Ten Player of the Year, Luka Garza.

McCaffery has posted upper division finishes in nine of the last 10 seasons at lowa and 21 of 26 seasons as a head coach. The Hawkeyes have finished fifth or better in the Big Ten standings six of the last eight years. He has posted 20 wins or more 11 of the last 15 seasons, including eight of the last 10 years at lowa (2013, 2014, 2015, 2016, 2019, 2020, 2021, and 2022). Iowa's 205 victories between 2013-21 are the most over a 10-year span at lowa since 1987-96 (207).

McCaffery and the Hawkeyes boast a 153-40 (.793) home record the last 11 seasons, which includes a school-record 18 wins in 2014 and 13 consecutive victories in 2019-20. Iowa has won 14+ games in Carver-Hawkeye Arena each of the last four seasons (2019, 2020, 2021, and 2022).

McCaffery's five years at Siena were the best in its 70-year history. He led the Saints on an incredible run that ended with three straight Metro Atlantic Athletic Conference championships and NCAA Tournament appearances.

McCaffery's Saints owned a 112-51 (.687) record in his five years with the program. He guided the Saints to four consecutive 20-win seasons. McCaffery's achievements earned the head coach Siena Hall of Fame recognition in 2017.

The 2009 MAAC Coach of the Year and 2010 District I Coach of the Year is the third winningest coach, by percentage, in league history (68-22, .756). He is the only coach to guide a MAAC program to two NCAA Tournament wins. McCaffery led his 2008 and 2009 teams to first round NCAA Tournament victories over Vanderbilt and Ohio State, respectively.

In his final two seasons at Siena, he coached the Saints to back-to-back 27-win campaigns and boasted a combined 39-3 (.929) record against MAAC opponents, which included MAAC Tournament contests.

McCaffery began his coaching career as an assistant at Penn (1982-83) and Lehigh (1983-85). After three seasons as head coach at Lehigh, he spent 11 seasons as an assistant at Notre Dame (1988-99).

McCaffery played basketball at Wake Forest his freshman year (1977-78) and concluded his playing career at Penn his final three seasons (1979-82).

He earned his B.S. degree in Economics from The Wharton School (Penn) in 1982. McCaffery also earned a Master of Education from Lehigh in 1985.

COACHING HONORS

NABC District I Coach of the Year, 2009-10 MAAC Coach of the Year, 2008-09

HEAD COACHING EXPERIENCE

Lehigh (1985-88):	.49-39 (.557); 8-6 (.571) League
UNC-Greensboro (1999-05)	.90-87 (.508); 49-47 (.510) League
Siena (2005-10)	.112-51 (.687); 68-22 (.756) League
lowa (2010-present):	. 246-162 (.603); 115-110 (.511) League



Born: May 23, 1959

Hometown: Philadelphia, Pennsylvania

High School: LaSalle, 1977

College: B.S. in Economics, The Wharton School (Penn), 1982

Master of Education, Lehigh, 1985

Family: Wife, Margaret

Sons, Connor, Patrick and Jonathan Francis

Daughter, Marit Katherine

Brother, Jack (sportswriter in Philadelphia area)

Coaching Honors

MAAC Coach of the Year, 2009

NABC District I Coach of the Year, 2009-10

Coaching History (40 years)

1983	Assistant Coach, Penn
1984-85	Assistant Coach, Lehigh
1985-88	Head Coach, Lehigh

1988-99 Assistant Coach, Notre Dame 1999-05 Head Coach, UNC-Greensboro

2005-10 Head Coach, Siena

2010-present Head Coach, University of Iowa

Coaching Chart

Overall (26 seasons): 497-339 (.594) At Iowa (12 seasons): 246-162 (.603)^ At Siena (five seasons): 112-51 (.688)^ At UNCG (six seasons): 90-87 (.508)^ At Lehigh (three seasons): 49-40 (.551)^ NCAA Tournament (11 appearances*): 6-10

NIT (four appearances): 6-4

*McCaffery is the first coach to bring three different programs from one-bid leagues to the NCAA Tournament

^ McCaffery is one of five coaches to lead teams to conference tournament titles in four or more different leagues

McCaffery in Postseason Play

1988	NCAA Tournament Lehigh
1989	NCAA Tournament Notre Dame
1990	NCAA Tournament Notre Dame

1992 NIT - - Notre Dame 1997 NIT - - Notre Dame

NCAA Tournament -- UNC-Greensboro 2001

2002 NIT - - UNC-Greensboro 2008 NCAA Tournament -- Siena 2009 NCAA Tournament -- Siena 2010 NCAA Tournament -- Siena

2012 NIT -- Iowa 2013 NIT -- Iowa

2014 NCAA Tournament -- Iowa 2015 NCAA Tournament -- Iowa 2016 NCAA Tournament -- Iowa

2017 NIT -- Iowa

2019 NCAA Tournament -- Iowa

NCAA Tournament postponed (COVID-19) 2020

2021 NCAA Tournament -- Iowa 2022 NCAA Tournament -- Iowa

Playing Experience

Wake Forest, 1977-78 Penn, 1979-82









Big Ten Standings/Schedule

Team	Big Ten	Pct.	Overall	Pct.
Maryland	0-0	.000	5-0	1.000
Northwestern	0-0	.000	5-0	1.000
Indiana	0-0	.000	4-0	1.000
IOWA	0-0	.000	4-0	1.000
Purdue	0-0	.000	3-0	1.000
Wisconsin	0-0	.000	3-0	1.000
Penn State	0-0	.000	5-1	.833
Illinois	0-0	.000	4-1	.800
Minnesota	0-0	.000	4-1	.800
Michigan	0-0	.000	4-1	.800
Rutgers	0-0	.000	4-1	.800
Ohio State	0-0	.000	4-1	.800
Michigan State	e 0-0	.000	3-1	.750
Nebraska	0-0	.000	3-1	.750

Wednesday, Nov. 23

Dayton vs. Wisconsin, 1:30 p.m. (Battle 4 Atlantis) Texas Tech vs. Ohio State, 1:30 p.m. (Maui) Little Rock at Indiana, 5:30 p.m. Jackson State at Michigan, 7:30 p.m. Auburn vs. Northwestern, 7:30 p.m. (Cancun) Minnesota vs. UNLV, TBD (SoCal Challenge)

Thursday, Nov. 24

Oklahoma vs. Nebraska, 3 p.m. Purdue vs. West Virginia, 10 p.m. (PT) Alabama vs. Michigan State, 10:30 p.m. (PT)

Friday, Nov. 25

Jackson State at Indiana, 11:30 a.m. Coppin State at Maryland, 3 p.m. Lafayette at Penn State, 6 p.m.

IOWA vs. Clemson, 6 p.m. (Emerald Coast Classic) Lindenwood at Illinois, 8 p.m.

All times are central

	National Rankings						
AP I	Poll	USA	Today Poll				
Nov	. 21	Nov	. 21				
1.	North Carolina	1.	North Carolina				
2.	Houston	2.	Houston				
	Kansas	3.	Kansas				
4.	Texas	4.	Texas				
	Virginia	5.	Gonzaga				
6.	Gonzaga	6.	Virginia				
7.	Baylor	7.	Baylor				
8.	Duke	8.	Creighton				
	Arkansas	9.	Arkansas				
10.	Creighton	10.	Duke				
11.	Indiana	11.	Indiana				
12.	Michigan State	12.	Arizona				
13.	Auburn	13.	Kentucky				
14.	Arizona	14.	Illinois				
15.	Kentucky	15.	Michigan State				
16.	Illinois	16.	Auburn				
17.	San Diego State	17.	UCLA				
18.	Alabama	18.	Alabama				
19.	UCLA	19.	San Diego State				
20.	Connecticut	20.	Texas Tech				
21.	Texas Tech	21.	Tennessee				
22.	Tennessee	22.	Connecticut				
23.	Maryland	23.	Purdue				
24.	Purdue	24.	IOWA				
25.	IOWA	25.	Maryland				

2022-23 IOWA CAPTAINS

Iowa captains are Connor McCaffery and Filip Rebraca.

MAKING THE FREEBIES

Junior Kris Murray has made 15 consecutive free throws, dating back to lowa's final game on the 2021-22 season. Murray is a perfect 14-of-14 from the foul line through four contests this year. Senior Filip Rebraca is 13-of-16 (.813) from the foul line through four games.

As a team, the Hawkeyes rank 34th nationally, making 76.8 percent of their attempts.

SCOUTING CLEMSON

- Last year, Clemson went 17-16 overall and 8-12 in the ACC.
- The Tigers are currently 4-1, after defeating The Citadel in its opener, 80-69, falling to South Carolina, 60-58, beating USC Upstate, 81-70, bouncing Bellarmine, 76-66, and their most recent win against Loyola Maryland on Monday, 72-41.
- Clemson ranks third in the ACC in both assist/turnover ratio (1.48) and assists per game (16).
- Five Tigers average double figures in scoring: Chase Hunter (16.2), Hunter Tyson (12.4), Brevin Galloway (11.8), PJ Hall (10.5), and Alex Hemenway (10.0).
- Clemson has two players who have made 12 or more triples: Hunter (13) and Hemenway (12).
- Junior guard Chase Hunter ranks sixth nationally and first in the ACC in 3-point accuracy (68.4).
- The Tigers current shooting percentages include 47 percent from the field, 39 percent from 3-point range, and 73.4 percent at the charity stripe.
- Clemson has a balanced roster of five freshmen, four sophomores, two juniors, and five seniors.
- Brad Brownell is in his 13th season at the helm of the Tigers. He is the winningest coach in Clemson history, with an overall record of 218-166.

PATRICK McCAFFERY FINISHED LAST SEASON STRONG

Patrick McCaffery netted double figures in scoring 11 of the last 18 games played last season. He made at least one trey in 12 of the last 18 games, including sinking multiple triples in six contests during that stretch.

McCaffery has carried that momentum over to his junior season, netting double figures and making multiple triples in each of lowa's first two games of the season. McCaffery's 21 points scored against North Carolina A&T last Friday is a new personal best.

MURRAY NAMED TO PRESEASON LISTS

Junior Kris Murray has been named to the Big Ten Preseason All-Big Ten Team, the Wooden Award Top 50, and the Karl Malone Award.

It marks the fourth straight season that one or more Hawkeyes have been selected to the preseason all-conference squad, voted upon by a selected panel of media. Joe Wieskamp was selected in 2019 and 2020, Luka Garza was tabbed the Big Ten Preseason Player of the Year in 2020, while Kris' twin brother Keegan was recognized in 2021. Keegan was also the recipient of the 2022 Karl Malone Award.

Murray is averaging a team-best 23.8 points per game this season, he has made all eight free throw attempts, and ranks second on the squad averaging eight rebounds per outing. Murray has increased his scoring average by 14.1 points per game this season compared to last year.

He was Iowa's leading scorer (9.7) and rebounder (4.3) off the bench last season. He improved his scoring average by 9.1 points and rebounding average by 3.7 per outing. The native of Cedar Rapids, Iowa, was second on the team in 3-point percentage (.397), blocks per game (0.9) and field goals made (124), third in offensive (1.6) and defensive (2.7) rebounds per contest, and fourth in steals (0.8) per game. Murray made at least one 3-pointer in a team-best 17 consecutive games (Jan. 22-March 13). His 31 blocks and 43 triples rank seventh and eighth, respectively, by a Hawkeye sophomore.

ANOTHER SIXTH YEAR PLAYER

After six seasons and multiple broken records, Jordan Bohannon has exhausted his collegiate eligibility. Bohannon is the program's career leader in four statistical categories: assists (704), 3-pointers made (455), games played (179), and free throw percentage (.887, 370-417). He sank a school and Xfinity Center record 10 3-pointers at Maryland on Feb. 10, 2022. His 455 triples are the most in Big Ten history and 192 more than any other Hawkeye.

Connor McCaffery decided to utilize his COVID bonus year and return for his sixth season with the Hawkeyes.

McCaffery is averaging seven points and two rebounds per game, and has made 6-of-9 (.667) from 3-point range through four contests.





LEADER OF THE PACK

Connor McCaffery is Iowa's career leader in assist-to-turnover ratio, amassing a 3.4 ratio in 138 career games (418 assists; 123 turnovers), nearly 1.0 above second-place Andre Banks (2.53).

His assist-to-turnover ratio last year was 5.0, while he ranked fourth nationally in 2021 with a 3.73 ratio. In 2020, he led the country with a 4.6 ratio.

IOWA SCHEDULE NOTES

- Iowa will play back-to-back conference road games four times.
- The Hawkeyes have a stretch of four straight home contests in December (ISU, Wisconsin, SE Missouri State and Eastern Illinois).
- Iowa has seven weekend home contests (three on Saturdays and four on Sundays), including six against Big Ten opponents. The Hawkeyes have home games inside Carver-Hawkeye Arena on a Saturday or Sunday four of the final six weekends of the regular season.
- The Hawkeyes have a stretch of four of five league home games in early January. Iowa will host Indiana (Jan. 5), Michigan (Jan. 12), Maryland (Jan. 15) and Northwestern (Jan. 18).
- Iowa is scheduled to play at Penn State on New Year's Day. The Hawkeyes have played on New Year's Day 10 previous times, most recently in 2017, versus Michigan in Iowa City. Prior to 2017, Iowa's last New Year's Day contest was in 1946 versus Saint Louis. The last time the Hawkeyes played a road game on New Year's Day was at Toledo in 1940.
- Iowa has three trips to the Tri-State Area, traveling to New Jersey twice (Nov. 16 at Seton Hall and Jan. 8 at Rutgers) and New York once (Dec. 6 versus Duke at Madison Square Garden).
- Iowa will play on Super Bowl Sunday for the fourth straight season and sixth time in eight years, playing its only regular season game against Minnesota in Minneapolis on Feb. 12.
- Five of Iowa's final eight league games will be on the road.

IOWA WINS 4 GAMES IN 4 DAYS. WIN BIG TEN TOURNAMENT TITLE

Iowa outscored ninth-ranked Purdue 12-4 over the final 2:45 to post a 75-66 triumph and capture the program's third Big Ten Tournament championship in Indianapolis.

- The Hawkeyes (2001, 2022) joined Michigan (2017, 2018) as the only schools to win Big Ten Tournament titles twice by winning four games in four days.
- All-American Keegan Murray was named the Big Ten Tournament Most Outstanding Player, while Murray and Jordan Bohannon were named to the all-tournament team.
- Murray broke the record for most points (103) and field goals made (38) in a single Big Ten Tournament, surpassing the previous mark of 92 points and 34 field goals made by Ohio State's Duane Washington Jr. in 2021.
- Both Iowa's men's and women's basketball teams won the Big Ten Tournament title in the same year for a second time (2001 and 2022).

BACK-TO-BACK-TO-BACK

Iowa became the first school to have a men's basketball player lead the Big Ten in scoring three straight seasons since Purdue from 1968-70.

lowa's Luka Garza led the conference in scoring average in 2020 (26.2 ppg) and 2021 (21.9 ppg). Keegan Murray led the league in 2022, averaging 23.5 points per game in all games. Murray finished the 20game league schedule as the Big Ten's leading scorer, averaging 22.8 points per contest.

Purdue legend Rick Mount led the Big Ten in scoring in 1968 (29.7) ppg), 1969 (35.2 ppg), and 1970 (39.4 ppg).

PROFESSIONAL HAWKEYES

A number of recent Iowa basketball graduates are playing professionally: Keegan Murray (NBA Sacramento Kings), Luka Garza (G League Iowa Wolves), Jordan Bohannon (G League Iowa Wolves), Joe Wieskamp (G League Wisconsin Herd), Jarrod Uthoff (Japan), Devyn Marble (Poland), Tyler Cook (G League Salt Lake City Stars), Anthony Clemmons (Turkey), Gabriel Olaseni (Turkey), Ryan Kriener (Matsuyama), Melsahn Basabe (Nicaragua), and Aaron White (Serbia).

HAWKEYE FASTBREAKS

- As of Nov. 18, the Hawkeyes rank No. 16 in KenPom's rankings, including No. 3 in adjusted offensive efficiency and No. 59 in adjusted defensive efficiency.
- Iowa has won 80 of its last 85 nonconference home games, dating back to 2012.
- Iowa has won its first game away from home four of the last five
- Six Hawkeyes are Iowa natives, two hail from Illinois, two are international (Serbia and England), and one each from New York, Nebraska, Massachusetts, Michigan, and Indiana. Iowa's average height is 6-foot-5.
- After his historic season, Keegan Murray was selected by the Sacramento Kings with the fourth pick in the 2022 NBA Draft, the highest selection by a Hawkeye in program history.
- Iowa returns 52.4 percent of its scoring from last season, third most in the Big Ten.
- Iowa has been a top five seed in the last three B1G Tournaments.
- Iowa has won 10 or more Big Ten games seven of the last eight seasons.
- Iowa posted its ninth upper division Big Ten finish in the last 10 seasons. The Hawkeyes have finished fifth or better in the regular season standings six of the last eight years.
- The Hawkeyes have been ranked in the final AP Poll each of the last three years: #16 in 2022; #8 in 2021; #25 in 2020. The last time Iowa has been ranked in the final AP Poll three consecutive seasons was 1987 (#6), 1988 (#17) and 1989 (#14).
- Iowa won 26 games last season, the second most single season total in program history (30 in 1987).
- Iowa has qualified for six NCAA tournaments over the last eight completed seasons (2014-16, 2019, 2021, 2022) and nine postseason tournaments over the last 10 completed seasons (6 NCAA; 3 NIT). The 2020 postseason was canceled due to COVID-19.
- Iowa is 134-28 when scoring 80 points or more, the last 13 seasons. The Hawkeyes are 92-3 when holding opponents to fewer than 61 points, the last 12 years.
- Iowa was the only school in the country in 2022 to have both a men's (Keegan Murray) and women's (Caitlin Clark) basketball finalist for both the Naismith and Wooden National Player of the Year awards.
- Florida State has won an NCAA-record 13 straight overtime games, dating back to January, 2018. The last team to beat the Seminoles in overtime was Iowa (78-75) on Dec. 2, 2015, in Iowa City. That game featured 21 lead changes.

VALUING THE BASKETBALL

The Hawkeyes were tops in the country in assist-to-turnover ratio (1.74); fourth in fewest turnovers per game (9.2); and seventh in turnover margin (4.4) last season.

Through four games, Iowa has a 2.6 assist-to-turnover ratio, which ranks first in the country. Iowa averages eight turnovers per game, which ranks third nationally. The Hawkeyes combined for just 21 turnovers in their last three outings.



IOWA SIGNS 4 PREP STANDOUTS

OWEN FREEMAN // F, 6-11, 225 // Moline, Ill. (Moline HS)

- Transferred from Bradley-Bourbonnais HS to Moline HS for his senior season
- Bradley Bourbonnais record holder in highest field goal percentage in a season (.682), established in 2022
- Named Red Division Player of the Year, first-team all-state, all-area, and all-conference as a junior
- Averaged a double-double as a junior: 18.5 points, 12 rebounds, five assists, and two blocks
- Two-time team Most Valuable Player and team captain
- Led Bradley-Bourbonnais to its first Red Division Conference championship
- Single game career highs: points (32), rebounds (20), blocks (6) & assists (9)
- No. 20 ranked power forward nationally according to Rivals
- Also competed at Mid-Pro Academy with Harding -- the No. 1 ranked independent team in the country -- going 20-0 in 17-under competition
- Pangos All-American

BROCK HARDING // G, 6-1, 160 // Moline, Ill. (Moline HS)

- Two-time first-team all-state and Western Big 6 honoree
- Metro Player of the Year after leading team to 28 wins and averaging 19.3 points, 5.6 assists, 3.5 rebounds, and 2.8 steals as a junior
- Recognized on the 2022 Pekin Christmas Tournament First Team
- Averaged 16.5 points, 6.9 assists, 3.3 rebounds & 2.6 steals as a sophomore
- Scored over 1,000 points
- Netted a career-high 40 points versus Normal West High School
- Also competed at Mid-Pro Academy with Freeman -- the No. 1 ranked independent team in the country -- going 20-0 in 17-under competition
- Most Valuable Player at the NY2LA Circuit

PRYCE SANDFORT // F, 6-7, 190 // Waukee, Iowa (Waukee Northwest HS)

- Led Class 4A in points, blocks, FG made, 3-pointers made, free throws made and defensive rebounds, and ranked second in total rebounds in 2022
- Led his team as a captain to 20 wins and the state quarterfinals as a junior
- Averaged 26.2 points, 10.3 rebounds, 2.8 assists, and 2.9 blocks, shooting 52.6 percent from the field -- including 40.5 percent from 3-point range -- and 89.2 percent from the foul line his junior season
- Single game career highs: points (42) and rebounds (17)
- Earned first-team all-state (4A) and all-conference honors as a junior
- No. 27 ranked small forward nationally according to Rivals
- Enters his senior season with 1,047 career points
- Helped Waukee HS to the state championship in 2021 as a sophomore, averaging 7.8 points. 2.8 rebounds, 1.8 assists, and 0.7 blocks per outing, shooting 56 percent from the field -- including 50 percent from 3-point territory -- and 79 percent from the foul line
- Averaged 9.3 points, 1.6 rebounds, 2.2 assists, and 0.2 blocks in helping lead Waukee HS to 23 wins and finishing the postseason as state runners-
- Also competed for D1 Minnesota's AAU team, averaging 16.2 points, 6.2 rebounds, and two assists per game
- Three-time academic all-state
- Older brother, Payton, is a sophomore on the Iowa Men's Basketball Team

LADJI DEMBELE // F, 6-9, 250 // Newark, N.J. (St. Benedict's Prep)

- Played the last two years at St. Benedict's Prep
- Averaged 16 points, 12 rebounds, 1.5 steals, 1.3 blocks, and 1.1 assists last
- Shot the basketball at a 52 percent clip from the field, including 36 percent on 21 made 3-pointers
- Helped St. Benedict's Prep, ranked No. 6 nationally by MaxPreps, to a 25-1 record and a State Prep A championship last season
- St. Benedict's Prep head coach is Mark Taylor
- Also played on the AAU circuit for NY Rens and NY Jayhawks
- Originally from Mali
- Moved to Spain at the age of 13 and the United States at 17
- Played for Mali U-19 team in the 2021 World Cup
- Totaled 17 points & nine boards in a win over Puerto Rico at the World Cup
- St. Benedict's Prep is the same school that former Big Ten Commissioner Jim Delany attended

FRAN McCAFFERY CONTINUES TO WIN

- With Iowa's Big Ten Tournament win last March, McCaffery joined Hall of Fame coaches Rick Pitino, Bob Huggins, Eddie Sutton and Lefty Driesell as the only Division I coaches to lead teams to conference tournament titles in four or more different leagues.
- Fran McCaffery has guided Iowa to 20 wins or more in eight of the last 10 seasons. He has led Iowa to Big Ten upper division finishes nine of the last 10 years. Iowa, Michigan State, and Wisconsin have each recorded a Big Ten-best nine first division finishes since 2013.
- Fran McCaffery has coached a first-team All-Big Ten honoree seven of the last nine seasons. He has guided lowa to 20+ wins seven of the last nine seasons and fifth place or better finishes in the Big Ten six of the last eight years.

HAWKEYES WELCOME NEWCOMERS

lowa welcomes four new faces to the 2022-23 roster: Dasonte Bowen, Josh Dix, Dante Eldridge, and Amarion Nimmers.

Bowen and Dix are true freshman, hailing from Boston and Council Bluffs, respectively. Eldridge and Nimmers are non-scholarship studentathletes. Eldridge, a junior, is the son of assistant coach Courtney Eldridge.

IOWA HISTORY

Iowa has played 2,912 games since beginning basketball in 1902. Iowa's overall record is 1,722-1,190 (.591). Iowa's 1,722 wins are 36th most among Division I programs. That includes a 1,100-377 (.745) record in home games, a 622-813 (.433) record in contests away from Iowa City, an 814-813 (.501) mark in Big Ten games and a 504-151 (.769) record in Carver-Hawkeye Arena.

STAFF CHANGES

Fran McCaffery has a couple changes to his staff following last season. Assistant Coach Kirk Speraw retired and Assistant Coach Billy Taylor left for a head coaching position at Elon. Replacing Speraw and Taylor are Courtney Eldridge and Matt Gatens. Eldridge was on staff the previous six seasons, most recently as director of player development and recruiting director. Gatens is a former Hawkeye and most recently was an assistant coach at Drake.

Tristan Spurlock, who played basketball at UCF, is the new Director of Player Development. Al Seibert's title changed to Chief of Staff, while Kyle Denning is now the team's Director of Operations.

ON THE HORIZON

Iowa will return home to host Georgia Tech in the ACC/Big Ten Challenge on Tuesday, Nov. 29. The game will tipoff at 8 p.m. (CT) on Mediacom Court at Carver-Hawkeye Arena.

The Hawkeyes have won seven of their last nine ACC/Big Ten Challenge games, including four straight.







DASONTE BOWEN

#5 • Guard 6-2 • 174 • Freshman **Boston**, Massachusetts **Brewster Academy (NH)**

				Tota	ıl	3-Pointers		Free throws		Rebounds			5							
Opponent	Date	GS	MIN	FG-FGA	PCT	3FG-3FGA	PCT	FT-FTA	PCT	OFF	DEF	тот	AVG	ΡF	Αī	тοі	BLK	STL	PTS	AVG
Bethune-Cookman	11/07/2022		16:33	3-7	.429	0-1	.000	0-0	.000	0	2	2	2.0	1	4	2	0	2	6	6.0
N.C. A&T	11/11/2022		17:53	0-2	.000	0-0	.000	6-8	.750	0	3	3	2.5	0	2	1	0	0	6	6.0
at Seton Hall	11/16/2022		03:04	0-1	.000	0-0	.000	0-0	.000	0	0	0	1.7	0	0	0	0	0	0	4.0
Omaha	11/21/2022		17:58	3-6	.500	0-1	.000	1-2	.500	0	1	1	1.5	3	3	2	0	1	7	4.8
Totals		0	55:28	6-16	.375	0-2	.000	7-10	.700	0	6	6	1.5	4	9	5	0	3	19	4.8

SEASON HI	iks —
POINTS	7 vs. omaha (11/21/22)
FGM	
FGA	7 vs. Bethune-Cookman (11/7/22)
3-PT FGM	
3-PT FGA	
FTM	6 vs. North Carolina A&T (11/11/22)
FTA	8 vs. North Carolina A&T (11/11/22)
REB	3 vs. North Carolina A&T (11/11/22)
AST	4 vs. Bethune-Cookman (11/7/22)
STL	2 vs. Bethune-Cookman (11/7/22)
BLK	
MIN	18, 2x, last vs. omaha (11/21/22)

CAREER HIG	HS
POINTS	7 vs. омана (11/21/22
FGM	
FGA	7 vs. Bethune-Cookman (11/7/22)
3-PT FGM	
3-PT FGA	
FTM	6 vs. North Carolina A&T (11/11/22)
FTA	8 vs. North Carolina A&T (11/11/22)
REB	3 vs. North Carolina A&T (11/11/22)
AST	4 vs. Bethune-Cookman (11/7/22)
STL	2 vs. Bethune-Cookman (11/7/22)
BLK	
MIN	18, 2x, last vs. omaha (11/21/22)

CARE	ER ST	'ATIS	TICS													
YEAR	G/GS	FG-A	PCT	3-PT	PCT	FT-A	PCT	REB	AVG	PF-FO	AST	то	BLK	STL	PTS	AVG
Fresh.	4/0	6-16	.375	0-2	.000	7-10	.700	6	1.5	4-0	9	5	0	3	19	4.8



JOSH DIX

#4 • Guard 6-5 • 192 • Freshman Council Bluffs, Iowa **Council Bluffs HS**

				Tota	al	3-Point	ers	Free th	rows	F	lebo	unds	5							
Opponent	Date	GS	MIN	FG-FGA	PCT	3FG-3FGA	PCT	FT-FTA	PCT	OFF	DEF	тот	AVG	PF	Α	то	BLK	STL	PTS	AVG
Bethune-Cookman	11/07/2022		13:26	2-8	.250	0-5	.000	0-0	.000	0	1	1	1.0	0	1	0	0	1	4	4.0
N.C. A&T	11/11/2022		12:30	1-2	.500	1-1	1.000	0-0	.000	0	0	0	0.5	1	0	0	0	1	3	3.5
at Seton Hall	11/16/2022		00:29	0-0	.000	0-0	.000	0-0	.000	0	0	0	0.3	0	0	0	0	0	0	2.3
Omaha	11/21/2022		16:37	3-5	.600	3-4	.750	0-0	.000	0	1	1	0.5	1	1	2	0	0	9	4.0
Totals		0	43:02	6-15	.400	4-10	.400	0-0	.000	0	2	2	0.5	2	2	2	0	2	16	4.0

DEADON HEATH	
POINTS	9 vs. омана (11/21/22)
FGM	3 vs. omaha (11/21/22)
FGA	8 vs. Bethune-Cookman (11/7/22)
3-PT FGM	3 vs. omaha (11/21/22)
3-PT FGA	5 vs. Bethune-Cookman (11/7/22)
FTM	
FTA	
REB	1, 2x, last vs. omaha (11/21/22)
AST	1, 2x, last vs. omaha (11/21/22)
STL1, 2x, LAST	vs. North Carolina A&T (11/11/22)
BLK	
MIN	17 vs. omaha (11/21/22)

CAREI	ER HIGHS	
POINTS	9 vs. omaha (11/21/22)	
FGM	3 vs. omaha (11/21/22)	
FGA	8 vs. Bethune-Cookman (11/7/22)	
3-PT FGM	3 vs. omaha (11/21/22)	
3-PT FGA.	5 vs. Bethune-Cookman (11/7/22)	
FTM		
FTA		
REB		
AST	1, 2x, last vs. omaha (11/21/22)	1
STL	1, 2x, last vs. North Carolina A&T (11/11/22)	
BLK		
MIN	17 vs. omaha (11/21/22)	

N.C. A&T	11/11/2022		12:30	1-2	.500	1-1	1.000	0-0	.000	0	0	0 0.5	1	0	0	0	1	3	3.5
at Seton Hall	11/16/2022		00:29	0-0	.000	0-0	.000	0-0	.000	0	0	0 0.3	0	0	0	0	0	0	2.3
Omaha	11/21/2022		16:37	3-5	.600	3-4	.750	0-0	.000	0	1	1 0.5	1	1	2	0	0	9	4.0
Totals		0	43:02	6-15	.400	4-10	.400	0-0	.000	0	2	2 0.5	2	2	2	0	2	16	4.0
Totals		0	43:02	6-15	.400	4-10	.400	0-0	.000	0	2	2 0.5	2	2	2	0	2	16	4.0
Totals		0	43:02	6-15	.400	4-10	.400	0-0	.000	0	2	2 0.5	2	2	2	0	2	16	4.0

PCT 3-PT .400 4-10
 PCT
 REB
 AVG
 PF-FO
 AST

 .000
 2
 0.5
 2-0
 2
 YEAR G/GS FG-A PCT FT-A TO BLK STL PTS AVG 2) Fresh. 4/0 6-15 .400 0-0 0







DANTE ELDRIDGE

#10 • Guard 5-9 • 170 • Junior North Liberty, Iowa Kirkwood CC

				Tot	al	3-Point	ers	Free th	rows	F	Rebo	unds	3						
Opponent	Date	GS	MIN	FG-FGA	PCT	3FG-3FGA	PCT	FT-FTA	PCT	OFF	DEF	тот	AVG	ΡF	ΑТ	O BLK	STL	PTS	AVG
Bethune-Cookman	11/07/2022		02:57	0-0	.000	0-0	.000	0-0	.000	0	1	1	1.0	0	1	0 0	0	0	0.0
Omaha	11/21/2022		02:28	1-1	1.000	0-0	.000	0-0	.000	0	0	0	0.5	0	1	0 0	0	2	1.0
Totals		0	05:25	1-1	1.000	0-0	.000	0-0	.000	0	1	1	0.5	0	2	0 0	0	2	1.0

CAREER HIGHS	
POINTS	2 vs. omaha (11/21/22)
FGM	1 vs. omaha (11/21/22)
FGA	1 vs. omaha (11/21/22)
3-PT FGM	
3-PT FGA	
FTM	
FTA	
REB	1 vs. Bethune-Cookman (11/7/22)
AST	1, 2x, last vs. omaha (11/21/22)
STL	
BLK	
MIN	3 vs. Bethune-Cookman (11/7/22)

AREER STATISTICS

YEAR REB AVG PF-FO AST TO BLK STL PTS AVG G/GS FG-A PCT 3-PT PCT FT-A PCT 2/0 1-1 1.000 0-0 .000 0-0 .000 1 0.5 0-0 2 0



CARTER KINGSBURY

#14 • Guard 6-4 · 225 · RS-Fr. Ponca, Nebraska **Brewster Academy (NH)**

				Tota	ıl	3-Point	ers	Free th	rows	ı	Rebo	und	5							
Opponent	Date	GS	MIN	FG-FGA	PCT	3FG-3FGA	PCT	FT-FTA	PCT	OFF	DEF	тот	AVG	PF	Α	то	BLK	STL	PTS	AVG
Bethune-Cookman	11/07/2022		02:57	0-0	.000	0-0	.000	0-0	.000	0	2	2	2.0	0	0	1	0	0	0	0.0
N.C. A&T	11/11/2022		04:22	1-3	.333	1-1	1.000	1-2	.500	1	0	1	1.5	0	0	0	0	0	4	2.0
Omaha	11/21/2022		02:28	0-0	.000	0-0	.000	0-0	.000	0	2	2	1.7	0	1	0	0	1	0	1.3
Totals		0	09:47	1-3	.333	1-1	1.000	1-2	.500	1	4	5	1.7	0	1	1	0	1	4	1.3

SEASON HIG	HS
POINTS	4 vs. North Carolina A&T (11/11/22)
FGM	1 vs. North Carolina A&T (11/11/22)
FGA	3 vs. North Carolina A&T (11/11/22)
3-PT FGM	1 vs. North Carolina A&T (11/11/22)
3-PT FGA	1 vs. North Carolina A&T (11/11/22)
FTM	1 vs. North Carolina A&T (11/11/22)
FTA	2 vs. North Carolina A&T (11/11/22)
REB	2, 2x, last vs.omaha (11/21/22)
AST	1 vs. Omaha (11/21/22)
STL	1 vs. Omaha (11/21/22)
BLK	
MIN	4 vs. North Carolina A&T (11/11/22)

CAREER HIG	HS
POINTS	4 vs. North Carolina A&T (11/11/22)
FGM	1 vs. North Carolina A&T (11/11/22)
FGA	3 vs. North Carolina A&T (11/11/22)
3-PT FGM	1 vs. North Carolina A&T (11/11/22)
3-PT FGA	1 vs. North Carolina A&T (11/11/22)
FTM	1 vs. North Carolina A&T (11/11/22)
FTA	2 vs. North Carolina A&T (11/11/22)
REB	
AST	1 VS. OMAHA (11/21/22)
STL	1 VS. OMAHA (11/21/22)
BLK	
MIN	4 vs. North Carolina A&T (11/11/22)

CAREER	1517	V	STI	CS
--------	------	---	-----	----

G/GS FG-A PCT 3-PT PCT FT-A PCT REB AVG PF-FO AST TO BLK STL PTS AVG YEAR 1/22) Fresh. .333 1-1 1.000 1-2 .500 5 1.7 0-0 1 1 0 4 1.3 3/0 1-3 1







LUC LAKETA

#25 • Guard 6-5 • 180 • Sophomore Concord, Michigan **Hanover Horton HS**

						3-Point	ers	Free th	rows	R	ebo	unds	•							
Opponent	Date	GS	MIN	FG-FGA	PCT	3FG-3FGA	PCT	FT-FTA	PCT	OFF [DEF	тот	AVG	PF	Αī	гο	BLK	STL	PTS	AVG
Bethune-Cookman	11/07/2022		02:57	0-1	.000	0-1	.000	1-2	.500	0	0	0	0.0	0	0	0	0	0	1	1.0
N.C. A&T	11/11/2022		01:32	0-0	.000	0-0	.000	0-0	.000	0	1	1	0.5	1	0	0	0	0	0	0.5
Omaha	11/21/2022		01:15	0-1	.000	0-1	.000	0-0	.000	0	1	1	0.7	0	0	0	0	0	0	0.3
Totals		0	05:44	0-2	.000	0-2	.000	1-2	.500	0	2	2	0.7	1	0	0	0	0	1	0.3

SEASON HIGH	5
POINTS	1 vs. Bethune-Cookman (11/7/22)
FGM	
FGA	1, 2x, last vs. omaha (11/21/22)
3-PT FGM	
3-PT FGA	1, 2x, last vs. omaha (11/21/22)
FTM	1 vs. Bethune-Cookman (11/7/22)
FTA	2 vs. Bethune-Cookman (11/7/22)
REB	1, 2x, last vs. omaha (11/21/22)
AST	
STL	
BLK	
MIN	3 VS RETHLINE-COOKMAN (11/7/22)

CAREER I	HGHS
POINTS	3, 3x, last vs. Northwestern (3/10/22)
FGM	1, 3x, LAST VS. NORTHWESTERN (3/10/22)
FGA	1, 8x, last vs. omaha (11/21/22)
3-PT FGM	1, 3x, last vs. Northwestern (3/10/22)
3-PT FGA	1, 7x, last vs. omaha (11/21/22)
FTM	1 vs. Bethune-Cookman (11/7/22)
FTA	2 vs. Bethune-Cookman (11/7/22)
REB	1, 4x, LAST VS. OMAHA (11/21/22)
AST	1 vs. SE Louisiana (12/21/21)
STL	1, 2x, last vs. Michigan State (2/22/22)
BLK	
MIN	6 vs. Western Michigan (11/22/21)

GADE			vaa.													
CARD	ER 51	ATTIST	165													
YEAR	G/GS	FG-A	PCT	3-PT	PCT	FT-A	PCT	REB	AVG	PF-FO	AST	то	BLK	STL	PTS	AVG
Fresh.	12/0	3-6	.500	3-5	.600	0-0	.000	2	0.2	1-0	1	3	0	2	9	0.8
Soph.	3/0	0-2	.000	0-2	.000	1-2	.500	2	0.7	1-0	0	0	0	0	1	0.3
TOTALS	15/0	3-8	.375	3-7	.429	1-2	.500	4	0.3	2-0	1	3	0	2	10	0.7



SEASON HIGHS

CONNOR MCCAFFERY

#30 • Guard/Forward 6-6 • 215 • Sixth Year Iowa City, Iowa West HS

			Tot	al	3-Point	ers	Free t	hrows	R	ebo	unds	5								
Opponent	Date	GS	MIN	FG-FGA	PCT	3FG-3FGA	PCT	FT-FTA	PCT	OFF I	DEF	тот	AVG	PF	Α	то	BLK	STL	PTS	AVG
Bethune-Cookman	11/07/2022		16:20	2-3	.667	2-3	.667	0-0	.000	0	0	0	0.0	4	1	1	0	1	6	6.0
N.C. A&T	11/11/2022		15:58	2-5	.400	1-2	.500	0-0	.000	3	0	3	1.5	1	3	0	0	1	5	5.5
at Seton Hall	11/16/2022		23:10	1-1	1.000	1-1	1.000	2-2	1.000	0	3	3	2.0	1	0	2	0	2	5	5.3
Omaha	11/21/2022		23:29	4-5	.800	2-3	.667	2-2	1.000	0	2	2	2.0	1	4	3	0	1	12	7.0
Totals		0	78:57	9-14	.643	6-9	.667	4-4	1.000	3	5	8	2.0	7	8	6	0	5	28	7.0

FGM4 vs. omaha (11/21/22)

FGA......5 vs. omaha (11/21/22) 3-PT FGA...... 3, 2x, last vs. omaha (11/21/22) FTM 2, 2x, LAST VS. OMAHA (11/21/22) REB3, 2x, last at seton hall (11/16/22) AST......4 vs. omaha (11/21/22) STL 2 AT SETON HALL (11/16/22)

CAREER HIGH	S
POINTS	19 vs. Connecticut (11/16/18)
FGM	6 AT MICHIGAN STATE (2/13/21)
FGA	10 vs. Northwestern (2/28/22)
3-PT FGM	5 vs. Northwestern (2/28/22)
3-PT FGA	9 vs. Northwestern (2/28/22)
FTM	9 vs. Connecticut (11/16/18)
FTA	11 vs. Connecticut (11/16/18)
REB	13 vs. Michigan (1/17/20)
AST	10 AT MARYLAND (1/7/21)
STL	3, 9x, last at Penn State (1/31/22)

)	CARE	ER ST	ATIST	(CS													
)	YEAR	G/GS	FG-A	PCT	3-PT	PCT	FT-A	PCT	REB	AVG	PF-FO	AST	то	BLK	STL	PTS	AVG
)	Fresh.	4/0	2-3	.667	1-2	.500	3-4	.750	4	1.0	2-0	7	4	0	2	8	2.0
)	RS-Fr.	34/0	35-97	.361	6-29	.207	73-97	.753	49	1.4	61-0	102	43	3	23	149	4.4
	Soph.	31/31	55-160	.344	33-97	.340	50-64	.781	124	4.0	80-2	124	27	3	35	193	6.2
	Junior	31/31	33-102	.324	18-65	.277	17-29	.586	97	3.1	81-1	112	30	2	19	101	3.3
,	Senior	34/4	25-72	.347	22-65	.338	13-18	.722	85	2.5	53-1	65	13	0	17	85	2.5
)	Sixth Yr	4/0	9-14	.643	6-9	.667	4-4	1.000	8	2.0	7-0	8	6	0	5	28	7.0
)	TOTALS	139/66	159-448	.355	86-267	.322	160-216	.741	367	2.7	284-4	418	123	8	101	564	4.1



PATRICK MCCAFFERY

#22 • Forward 6-9 • 210 • Junior Iowa City, Iowa West HS

					al	3-Point	ers	Free th	nrows		Rebo	unds	;							
Opponent	Date	GS	MIN	FG-FGA	PCT	3FG-3FGA	PCT	FT-FTA	PCT	OFF	DEF	тот	AVG	PF	Α	тοі	BLK	STL	PTS	AVG
Bethune-Cookman	11/07/2022	*	21:41	3-7	.429	3-5	.600	3-6	.500	0	6	6	6.0	1	1	1	0	1	12	12.0
N.C. A&T	11/11/2022	*	25:39	8-15	.533	2-4	.500	3-3	1.000	0	5	5	5.5	0	2	1	0	1	21	16.5
at Seton Hall	11/16/2022	*	21:16	3-8	.375	1-2	.500	4-5	.800	2	3	5	5.3	2	1	2	0	1	11	14.7
Omaha	11/21/2022	*	26:50	4-8	.500	1-3	.333	7-7	1.000	0	5	5	5.3	1	3	1	0	3	16	15.0
Totals		4	95:26	18-38	.474	7-14	.500	17-21	.810	2	19	21	5.3	4	7	5	0	6	60	15.0

SEASON HIGHS

POINTS	21 vs. North Carolina A&T (11/11/22)
FGM	8 vs. North Carolina A&T (11/11/22)
FGA	15 vs. North Carolina A&T (11/11/22)
3-PT FGM	3 vs. Bethune-Cookman (11/7/22)
3-PT FGA	5 vs. Bethune-Cookman (11/7/22)
FTM	7 vs. Omaha (11/21/22)
FTA	7 vs. Omaha (11/21/22)
REB	6 vs. Bethune-Cookman (11/7/22)
AST	3 vs. Omaha (11/21/22)
STL	3 vs. Omaha (11/21/22)
BLK	
MIN	27 vs. Omaha (11/21/22)

CAREER HIGHS

POINTS	21 vs. North Carolina A&T (11/11/22)
FGM8, 3x,	LAST VS. NORTH CAROLINA A&T (11/11/22)
FGA	17 vs. Richmond (3/17/22)
3-PT FGM	4 vs. Richmond (3/17/22)
3-PT FGA	7 vs. Richmond (3/17/22
FTM	
FTA	10 AT PURDUE (12/3/21)
REB	
AST	4, 3x, last vs. Nebraska (2/13/22)
STL	3, 2x, last vs. Omaha (11/21/22)
BLK	2, 4x, last vs. Penn State (1/22/22)
MIN	37 AT PENN STATE (1/31/22)

CA	R		E	R	5	1	ľ	١	I	I	S	ı	Ų	þ							
EAR G/GS						F	G	-,	Δ			-	יכ	т	•	3-	ь.	г			

YEAR	G/GS	FG-A	PCT	3-PT	PCT	FT-A	PCT	REB	AVG	PF-FO	AST	то	BLK	STL	PTS	AVG
Fresh.	2/0	3-10	.300	0-4	.000	0-0	.000	5	2.5	2-0	1	0	0	1	6	3.0
RS-Fresh.	. 31/0	60-137	.438	13-43	.302	29-41	.707	83	2.7	20-0	28	13	12	11	162	5.2
Soph.	32/32	124-294	.422	33-100	.330	55-77	.714	114	3.6	23-0	50	21	15	19	336	10.5
Junior	4/4	18-38	.474	7-14	.500	17-21	.810	21	5.3	4-0	7	5	0	6	60	15.0
TOTALS	69/36	205-479	.428	53-161	.329	101-139	.727	223	3.2	49-0	86	39	27	37	564	8.2



RILEY MULVEY

#44 • Forward 6-11 • 245 • Sophomore Rotterdam, New York St. Thomas More

	Total		3-Pointers		Free throws		Rebounds													
Opponent	Date	GS	MIN	FG-FGA	PCT	3FG-3FGA	PCT	FT-FTA	PCT	OFF D)EF	TOT	AVG	PF	Α.	то	BLK	STL	'TS	AVG
Bethune-Cookman	11/07/2022		02:57	0-0	.000	0-0	.000	0-0	.000	0	0	0	0.0	0	0	0	1	0	0	0.0
N.C. A&T	11/11/2022		08:51	2-5	.400	0-1	.000	0-0	.000	1	1	2	1.0	0	0	0	1	0	4	2.0
Omaha	11/21/2022		05:27	0-1	.000	0-0	.000	0-0	.000	0	0	0	0.7	0	1	0	0	0	0	1.3
Totals		0	17:15	2-6	.333	0-1	.000	0-0	.000	1	1	2	0.7	0	1	0	2	0	4	1.3

SEASON HIGHS

POINTS	4 vs. North Carolina A&T (11/11/22)
FGM	2 vs. North Carolina A&T (11/11/22)
FGA	5 vs. North Carolina A&T (11/11/22)
3-PT FGM	
3-PT FGA	1, 2x, last vs. Omaha (11/21/22)
FTM	
FTA	
REB	2 vs. North Carolina A&T (11/11/22)
AST	1 vs. Omaha (11/21/22)
STL	
BLK1, 2x, lA	ST VS. NORTH CAROLINA A&T (11/11/22)
MIN	9 vs. North Carolina A&T (11/11/22)

POINTS	8 vs. Western Michigan (11/22/21)
FGM	3 vs. Western Michigan (11/22/21)
FGA	5, 2x, last vs. North Carolina A&T (11/11/22)
3-PT FGM.	
3-PT FGA	
FTM	2, 2x, last vs. Western Michigan (11/22/21)
FTA	2, 2x, last vs. Western Michigan (11/22/21)
REB	5 vs. Alabama State (11/18/21)
AST	
STL	
BLK	3 vs. Northwestern (3/10/22)
MIN	13 VS WESTERN MICHIGAN (11/22/21)

YEAR	G/GS	FG-A	PCT	3-PT	PCT	FT-A	PCT	REB	AVG	PF-FO	AST	то	BLK	STL	PTS	AVG
Fresh.	17/0	6-12	.500	0-2	.000	4-4	1.000	15	0.9	12-0	2	4	5	0	16	0.9
Soph.	3/0	2-6	.333	0-1	.000	0-0	.000	2	0.7	0-0	1	0	2	0	4	1.3
TOTALS	20/0	8-18	.444	0-3	.000	4-4	1.000	17	0.9	12-0	3	4	7	0	20	1.0







KRIS MURRAY

#24 • Forward 6-8 • 220 • Sophomore Cedar Rapids, Iowa Prairie HS

				Total		3-Pointers		Free t	Rebounds											
Opponent	Date	GS	MIN	FG-FGA	PCT	3FG-3FGA	PCT	FT-FTA	PCT	OFF	DEF	TOT	AVG	PF	Α	то	BLK	STL	PTS	AVG
Bethune-Cookman	11/07/2022	*	22:41	5-8	.625	1-4	.250	3-3	1.000	2	4	6	6.0	3	2	4	1	1	14	14.0
N.C. A&T	11/11/2022	*	23:20	7-11	.636	3-5	.600	5-5	1.000	2	6	8	7.0	1	2	1	0	0	22	18.0
at Seton Hall	11/16/2022	*	36:38	10-20	.500	3-8	.375	6-6	1.000	4	7	11	8.3	3	1	0	1	0	29	21.7
Omaha	11/21/2022	*	29:07	13-17	.765	4-6	.667	0-0	.000	3	4	7	8.0	2	1	0	2	0	30	23.8
Totals		4	111:46	35-56	.625	11-23	.478	14-14	1.000	11	21	32	8.0	9	6	5	4	1	95	23.8

SEASON H	IIGHS
POINTS	30 vs. Omaha (11/21/22)
FGM	13 vs. Omaha (11/21/22)
FGA	20 AT SETON HALL (11/16/22)
3-PT FGM	4 vs. Omaha (11/21/22)
3-PT FGA	8 AT SETON HALL (11/16/22)
FTM	6 AT SETON HALL (11/16/22)
FTA	6 AT SETON HALL (11/16/22)
REB	11 AT SETON HALL (11/16/22)
AST2, 2	2x, last vs. North Carolina A&T (11/11/22)
STL	1 vs. Bethune-Cookman (11/7/22)
BLK	2 vs. Omaha (11/21/22)
MIN	37 AT SETON HALL (11/16/22)

CAREER HI	GKS
POINTS	30 vs. Omaha (11/21/22)
FGM	13 vs. Omaha (11/21/22)
FGA	20 AT SETON HALL (11/16/22)
3-PT FGM	4 vs. Omaha (11/21/22)
3-PT FGA	8 AT SETON HALL (11/16/22)
FTM	9 vs. Purdue (1/27/22)
FTA	9 vs. Purdue (1/27/22)
REB	11, 2x, last at seton hall (11/16/22)
AST	3 AT PENN STATE (1/31/22)
STL	3 vs. Indiana (1/13/22)
BLK	3 vs. Indiana (1/13/22)
MIN	37 AT SETON HALL (11/16/22)

CARE	CAREER STATISTICS															
YEAR	G/GS	FG-A	PCT	3-PT	PCT	FT-A	PCT	REB	AVG	PF-FO	AST	то	BLK	STL	PTS	AVG
Fresh.	13/0	3-13	.231	0-5	.000	2-2	1.000	8	0.6	3-0	1	2	1	1	8	0.6
Soph.	35/1	124-259	.479	43-111	.387	49-76	.645	149	4.3	87-2	37	27	31	29	340	9.7
Junior	4/4	35-56	.625	11-23	.478	14-14	1.000	32	8.0	9-0	6	5	4	1	95	23.8
TOTALS	52/5	162-328	.494	54-139	.388	65-92	.707	189	3.6	99-2	44	34	36	31	443	8.5



JOSH OGUNDELE

#23 • Center 6-11 • 265 • Junior London, England Worcester Academy (MA)

				Total		3-Pointers		Free throws		Rebounds										
Opponent	Date	GS	MIN	FG-FGA	PCT	3FG-3FGA	PCT	FT-FTA	PCT	OFF	DEF	тот	AVG	PF	A	то в	LK S	STL P	TS	AVG
Bethune-Cookman	11/07/2022		11:21	1-2	.500	0-0	.000	0-0	.000	3	0	3	3.0	0	1	1	0	3	2	2.0
N.C. A&T	11/11/2022		08:28	3-3	1.000	0-0	.000	0-3	.000	2	3	5	4.0	1	1	1	0	1	6	4.0
Omaha	11/21/2022		08:52	0-1	.000	0-0	.000	1-2	.500	1	1	2	3.3	2	1	0	1	1	1	3.0
Totals		0	28:41	4-6	.667	0-0	.000	1-5	.200	6	4	10	3.3	3	3	2	1	5	9	3.0

SEASON HIG	HS
POINTS	6 vs. North Carolina A&T (11/11/22)
FGM	3 vs. North Carolina A&T (11/11/22)
FGA	3 vs. North Carolina A&T (11/11/22)
3-PT FGM	
3-PT FGA	
FTM	1 vs. Omaha (11/21/22)
FTA	3 vs. North Carolina A&T (11/11/22)
REB	5 vs. North Carolina A&T (11/11/22)
AST	
STL	3 vs. Bethune-Cookman (11/7/22)
BLK	1 vs. Omaha (11/21/22)
MIN	11 vs. Bethune-Cookman (11/7/22)

CAREER HIGHS
POINTS 7 AT PURDUE (12/3/21)
FGM3, 2x, last vs. North Carolina A&T (11/11/22)
FGA5 vs. Northwestern (3/10/22)
3-PT FGM
3-PT FGA
FTM 1, 5x, last vs. Omaha (11/21/22)
FTA3, 3x, last vs. North Carolina A&T (11/11/22)
REB 5, 2x, last vs. Northwestern (3/10/22)
AST
STL 3 vs. Bethune-Cookman (11/7/22)
BLK 2 vs. Illinois (12/6/21)
MIN

CARE	ER ST	ATIST	ICS													
YEAR	G/GS	FG-A	PCT	3-PT	PCT	FT-A	PCT	REB	AVG	PF-FO	AST	то	BLK	STL	PTS	AVG
Fresh.	8/0	3-6	.500	0-0	.000	1-4	.250	8	1.0	5-0	0	0	0	0	7	0.9
Soph.	19/0	13-24	.542	0-0	.000	3-10	.300	24	1.3	19-0	0	9	5	4	29	1.5
Junior	3/0	4-6	.667	0-0	.000	1-5	.200	10	3.3	3-0	3	2	1	5	9	3.0
TOTALS	30/0	20-36	.556	0-0	.000	5-19	.263	42	1.4	27-0	3	11	6	9	45	1.5



TONY PERKINS

#11 • Guard 6-4 • 205 • Junior Indianapolis, Ind. **Lawrence North**

			Tota	al	3-Point	Free th	Rebounds													
Opponent	Date	GS	MIN	FG-FGA	PCT	3FG-3FGA	PCT	FT-FTA	PCT	OFF	DEF	тот	AVG	PF	Α	то	BLK	STL	PTS	AVG
Bethune-Cookman	11/07/2022	*	19:47	7-9	.778	2-2	1.000	0-0	.000	1	1	2	2.0	1	5	1	0	1	16	16.0
N.C. A&T	11/11/2022	*	19:40	3-7	.429	0-1	.000	0-1	.000	0	2	2	2.0	1	6	0	0	2	6	11.0
at Seton Hall	11/16/2022	*	33:54	6-12	.500	0-2	.000	6-8	.750	0	1	1	1.7	2	5	2	0	3	18	13.3
Totals		3	73:21	16-28	.571	2-5	.400	6-9	.667	1	4	5	1.7	4	16	3	0	6	40	13.3

POINTS	18 AT SETON HALL(11/16/22)
FGM	7 vs. Bethune-Cookman (11/7/22)
FGA	12 AT SETON HALL (11/16/22)
3-PT FGM	2 vs. Bethune-Cookman (11/7/22)
3-PT FGA	2, 2x, last at seton hall (11/16/22)
FTM	6 AT SETON HALL (11/16/22)
FTA	8 AT SETON HALL (11/16/22)
REB	2, 2x, last vs. North Carolina A&T (11/11/22)
AST	6 vs. North Carolina A&T (11/11/22)
STL	2 vs. North Carolina A&T (11/11/22)
BLK	
MIN	34 AT SETON HALL (11/16/22)

CAREER HIGHS

	·
POINTS	20 AT NEBRASKA (2/25/22)
FGM	8 AT NEBRASKA (2/25/22)
FGA	
3-PT FGM	2, 7x, last vs. Bethune-Cookman (11/7/22)
3-PT FGA	4 vs. Utah State (12/18/21)
FTM	6 AT SETON HALL (11/16/22)
FTA	8 AT SETON HALL (11/16/22)
REB	12 AT ILLINOIS (3/6/22)
AST	.6, 2x, last vs. North Carolina A&T (11/11/22)
STL	5 vs. Northwestern (2/28/22)
BLK	1, 4x, last at Nebraska (2/25/22)
MIN	34. 2x. LAST AT SETON HALL (11/16/22)

CAREER STATISTICS

!)	VEAD	cicc	FC 4	DCT	3.07	DCT	FT A	DCT	חבח	41/6	DE E0	ACT	Τ0	DIV	CTI	DTC	41/6
١	YEAR	G/G5	FG-A	PCI	3-P I	PCI	FI-A	PCI	KEB	AVG	PF-F0	ASI	10	BLK	SIL	PIS	AVG
· /	Fresh.	24/0	15-33	.455	1-3	.333	7-15	.467	31	1.3	21-0	16	3	1	5	38	1.6
)	Soph.	36/15	99-222	.446	17-53	.321	52-65	.800	88	2.4	62-1	59	33	3	32	267	7.4
!)	Junior	3/3	16-28	.571	2-5	.400	6-9	.667	5	1.7	4-0	16	3	0	6	40	13.3
!)	TOTALS	63/18	130-283	.459	20-61	.328	65-89	.730	124	2.0	87-1	91	39	4	43	345	5.5



FILIP REBRACA

#0 • Forward 6-9 • 230 • Fifth Year Sombor, Serbia Univ. of North Dakota

		Total		3-Pointers		Free throws		Rebounds												
Opponent	Date	GS	MIN	FG-FGA	PCT	3FG-3FGA	PCT	FT-FTA	PCT	OFF	DEF	тот	AVG	PF	Α	то	BLK	STL	PTS	AVG
Bethune-Cookman	11/07/2022	*	21:36	4-5	.800	0-0	.000	3-3	1.000	1	9	10	10.0	1	2	0	2	0	11	11.0
N.C. A&T	11/11/2022	*	23:42	4-9	.444	0-0	.000	4-4	1.000	2	3	5	7.5	2	2	0	2	0	12	11.5
at Seton Hall	11/16/2022	*	34:53	3-6	.500	0-1	.000	4-5	.800	4	7	11	8.7	3	1	0	4	2	10	11.0
Omaha	11/21/2022	*	21:18	3-4	.750	0-0	.000	2-4	.500	3	5	8	8.5	0	1	0	1	0	8	10.3
Totals		4	101:29	14-24	.583	0-1	.000	13-16	.813	10	24	34	8.5	6	6	0	9	2	41	10.3

SEASON HIGHS

POINTS	12 vs. North Carolina A&T (11/11/22)
FGM4, 2	x, last vs. North Carolina A&T (11/11/22)
FGA	9 vs. North Carolina A&T (11/11/22)
3-PT FGM	
3-PT FGA	1 AT SETON HALL (11/16/22)
FTM	4, 2x, last at seton hall (11/16/22)
FTA	5 AT SETON HALL (11/16/22)
REB	11 AT SETON HALL (11/16/22)
AST2, 2	x, last vs. North Carolina A&T (11/11/22)
STL	2 ST SETON HALL (11/16/22)
BLK	4 AT SETON HALL (11/16/22)
MIN	35 AT SETON HALL (11/16/22)

CAREER HIGHS

POINTS	26 vs. South Dakota, 12/10/20	
FGM		
FGA	21 АТ ОМАНА, 2/26/20	
3-PT FGM	2, 8x, last vs. Omaha, 2/20/21	
3-PT FGA	5 AT SOUTH DAKOTA STATE, 2/9/19	
FTM	11 vs. Western Illinois, 1/29/21	C
FTA		ΥE
REB	16 AT DENVER, 1/2/20	Fre
AST	5, 2x, last at Florida Gulf Coast, 11/29/19	So
STL	4 AT ORAL ROBERTS, 1/9/21	Jur Se
BLK	8 AT MILWAUKEE, 11/19/19	Fif
MIN	41 vs. North Dakota State, 1/16/21	то

CAREER STATISTICS

YEAR	G/GS	FG-A	PCT	3-PT	PCT	FT-A	PCT	REB	AVG	PF-FO	AST	TO	BLK	STL	PTS	AVG
Fresh.	29/16	96-180	.533	10-28	.357	31-52	.596	172	5.9	75-1	18	43	26	15	233	8.0
Soph.	32/32	190-328	.579	1-9	.111	78-117	.667	285	8.9	79-0	51	75	33	18	459	14.3
Junior	26/26	174-344	.506	15-41	.366	74-122	.607	197	7.6	69-3	31	61	17	16	437	16.8
Senior	36/26	86-161	.534	1-6	.167	35-58	.603	202	5.6	83-1	26	31	24	14	208	5.8
Fifth Yr	4/4	14-24	.583	0-1	.000	13-16	.813	34	8.5	6-0	6	0	9	2	41	10.3
TOTALS	127/114	560-1,037	.540	27-85	.318	231-365	.633	890	7.0	312-5	132	210	109	65	1,378	10.9





PAYTON SANDFORT

#20 • Guard **6-7 • 215 • Sophomore** Waukee, Iowa **Waukee HS**

			Total		3-Pointers		Free throws		Rebounds											
Opponent	Date	GS	MIN	FG-FGA	PCT	3FG-3FGA	PCT	FT-FTA	PCT	OFF	DEF	тот	AVG	PF	Α	то	BLK	STL	PTS	AVG
Bethune-Cookman	11/07/2022	*	22:38	5-11	.455	3-9	.333	0-0	.000	1	3	4	4.0	0	4	0	0	0	13	13.0
N.C. A&T	11/11/2022	*	22:07	7-10	.700	3-6	.500	0-1	.000	2	3	5	4.5	0	3	0	0	1	17	15.0
at Seton Hall	11/16/2022	*	19:25	0-4	.000	0-2	.000	2-2	1.000	1	1	2	3.7	3	0	0	0	0	2	10.7
Omaha	11/21/2022	*	23:05	3-11	.273	0-4	.000	2-2	1.000	1	5	6	4.3	1	3	0	0	1	8	10.0
Totals		4	87:15	15-36	.417	6-21	.286	4-5	.800	5	12	17	4.3	4	10	0	0	2	40	10.0

POINTS 17 vs. North Carolina A&T (11/11/22)
FGM 7 vs. North Carolina A&T (11/11/22)
FGA 11, 2x, last vs. omaha (11/21/22)
3-PT FGM3, 2x, last vs. North Carolina A&T (11/11/22)
3-PT FGA 9 vs. Bethune-Cookman (11/7/22)
FTM 2, 2x, last vs. omaha (11/21/22)
FTA 2, 2x, last vs. omaha (11/21/22)
REB6 VS. OMAHA (11/21/22)
AST 4 vs. Bethune-Cookman (11/7/22)
STL 1 vs. North Carolina A&T (11/11/22)
BLK
MIN

CAREER HIGHS

POINTS 21 VS. ALABAMA STATE (11/18/21)
FGM
FGA 15 VS. ALABAMA STATE (11/18/21)
3-PT FGM5, 2x, last vs. Western Michihgan (11/22/21)
3-PT FGA 12 VS. ALABAMA STATE (11/18/21)
FTM 2, 9x, last vs. omaha (11/21/22)
FTA
REB8 vs. Nebraska (2/13/22)
AST 4 vs. Bethune-Cookman (11/7/22)
STL
BLK
MIN

CAREER STATISTICS

YEAR	G/GS	FG-A	PCT	3-PT	PCT	FT-A	PCT	REB	AVG	PF-FO	AST	то	BLK	STL	PTS	AVG
Fresh.	34/0	61-146	.418	34-93	.366	15-16	.938	65	1.9	29-0	22	16	4	5	171	5.0
Soph.	4/4	15-36	.417	6-21	.286	4-5	.800	17	4.3	4-0	10	0	0	2	40	10.0
TOTALS	38/4	76-182	.418	40-114	.351	19-21	.905	82	2.2	33-0	32	16	4	7	211	5.6



AHRON ULIS

#1 • Guard 6-3 • 190 • Junior Chicago, Ill. Marion Catholic HS

				Total		3-Pointers		Free throws		Rebounds										
Opponent	Date	GS	MIN	FG-FGA	PCT	3FG-3FGA	PCT	FT-FTA	PCT	OFF	DEF	тот	AVG	PF	Α	то	BLK	STL	PTS	AVG
Bethune-Cookman	11/07/2022		22:09	2-6	.333	0-3	.000	0-0	.000	1	3	4	4.0	1	3	0	1	0	4	4.0
N.C. A&T	11/11/2022		15:58	3-7	.429	0-2	.000	0-0	.000	0	0	0	2.0	1	4	0	0	0	6	5.0
at Seton Hall	11/16/2022		27:11	2-6	.333	0-0	.000	4-5	.800	1	2	3	2.3	1	2	1	0	0	8	6.0
Omaha	11/21/2022	*	21:06	2-5	.400	2-4	.500	1-2	.500	0	0	0	1.8	1	4	1	0	1	7	6.3
Totals		1	86:24	9-24	.375	2-9	.222	5-7	.714	2	5	7	1.8	4	13	2	1	1	25	6.3

SEASON HIGHS

POINTS	8 AT SETON HALL (11/16/22)
FGM	3 vs. North Carolina A&T (11/11/22)
FGA	7 vs. North Carolina A&T (11/11/22)
3-PT FGM	2 vs. omaha (11/21/22)
3-PT FGA	4 vs. omaha (11/21/22)
FTM	4 AT SETON HALL (11/16/22)
FTA	5 AT SETON HALL (11/16/22)
REB	4 vs. Bethune-Cookman (11/7/22)
AST	4, 2x, last vs. omaha (11/21/22)
STL	1 vs. omaha (11/21/22)
BLK	1 vs. Bethune-Cookman (11/7/22)
MIN	27 AT SETON HALL (11/16/22)

12 vs. N.C. Central (11/16/21)
4 vs. Minnesota (2/6/22)
9 vs. Minnesota (2/6/22)
2 vs. omaha (11/21/22)
4 vs. omaha (11/21/22)
7, 2x, last at Penn State (1/31/22)
8, 2x, last at Penn State (1/31/22)
5, 2x, last vs. Minnesota (2/6/22)
8 vs. Western Michigan (11/22/21)
3 vs. Illinois (12/6/21)
1, 2x, last vs. Bethune-Cookman (11/7/22)
27, 2x, last at seton hall (11/16/22)

CAREER STATISTICS

)	YEAR	cics	FC A	DCT	2 DT	DCT	FT A	DCT	DED	A\/C	DE EO	ACT	т0	DIV	CTI	DTC	41/6
١	TEAR	G/G3	FG-A	PCI	3-P I	PCI	FI-A	PCI	KED	AVG	PF-FU	ASI	10	DLK	SIL	PIS	AVG
)	Fresh.	17/0	5-15	.333	0-3	.000	18-20	.900	15	0.9	8-0	20	6	1	1	28	1.6
)	Soph.	35/0	34-100	.340	4-12	.333	38-48	.792	69	2.0	41-0	73	32	0	19	110	3.1
)	Junior	4/1	9-24	.375	2-9	.222	5-7	.714	7	1.8	4-0	13	2	1	1	25	6.3
)	TOTALS	56/1	48-139	.345	6-24	.250	61-75	.813	91	1.6	53-0	106	40	2	21	163	2.9








GAME-BY-GAME RESULTS

(Overall:	4-0 Big Ten:	0-0	Home:	3-0 Aw	ay: 1-0	Neutral: 0-0
	Date	Opponent	Result	Attend.	Top Scorer		Top Rebounder
	Nov. 7	Bethune-Cookman	W, 89-58	9,545	Tony Perkins, 16		Filip Rebraca, 10
	Nov. 11	North Carolina A&T	W, 112-71	11,296	Kris Murray, 22		Kris Murray, 8
\$	Nov. 16	at Seton Hall	W, 83-67	8,933	Kris Murray, 29		Kris Murray/Filip Rebraca, 11
	Nov. 21	Omaha	W, 100-64	9,467	Kris Murray, 30		Filip Rebraca, 8

^{\$ -} Gavvitt Games





^{^ -} ACC/Big Ten Challenge

^{+ -} Iowa Corn Cy-Hawk Series

^{# -} Madison Square Garden -- New York

^{* -} Big Ten Conference Game

^{% -} Big Ten Tournament -- Chicago



GAME-BY-GAME STATISTICS

Team	Score	FG-A	PCT	3-PT. FG	PCT	FT-FTA	PCT	REB	PF	AST	то	STL	BLK
at Iowa	89	34-67	.507	11-33	.333	10-14	.714	44	12	25	11	10	5
Bethune-Cookman	58	23-66	.348	5-16	.313	7-7	1.000	33	16	11	16	6	2
at Iowa	112	41-79	.519	11-23	.478	19-27	.704	42	9	25	4	7	3
North Carolina A&T	71	28-67	.418	9-26	.346	6-8	.750	40	26	7	22	3	<u>5</u>
Iowa	83	25-58	.431	5-16	.313	28-33	.848	38	15	10	8	8	5
at Seton Hall	67	24-67	.358	8-22	.364	11-13	.846	40	25	14	16	5	2
at Iowa	100	36-65	.554	12-26	.462	16-21	.762	40	12	24	9	9	4
Omaha	64	28-63	444	3-14	214	5-8	625	29	16	12	14	5	7







SEASON & CAREER BESTS/THE LAST TIME...

Season Bests

Player	Points	3-Pointers	Rebounds	Assists	Blocks	<u>Steals</u>
Dasonte Bowen	7, Omaha		3, NCAT	4, BCU		2, BCU
Josh Dix	9, Omaha	3, Omaha	1, twice	1, twice		1, twice
Dante Eldridge	2, Omaha		1, BCU	1, twice		
Carter Kingsbury	4, NCAT	1, NCAT	2, BCU	1, Omaha		1, Omaha
Luc Laketa	1, BCU		1, three times			
Connor McCaffery	12, Omaha	2, twice	3, twice	4, twice		2, Seton Hall
Patrick McCaffery	21, NCAT	3, BCU	6, BCU	2, NCAT		3, Omaha
Riley Mulvey	4, NCAT		2, NCAT		1, twice	
Kris Murray	30, Omaha	4, Omaha	11, Seton Hall	2, twice	2, Omaha	1, BCU
Josh Ogundele	6, NCAT		5, NCAT	1, four times	1, Omaha	3, BCU
Tony Perkins	18, Seton Hall	2, BCU	6, BCU	6, NCAT		3, Seton Hall
Filip Rebraca	12, NCAT		11, Seton Hall	2, twice	4, Seton Hall	2, Seton Hall
Payton Sandfort	17, NCAT	3, twice	6, Omaha	4, BCU		1, twice
Ahron Ulis	8, Seton Hall	2, Omaha	4, BCU	4, twice	1, BCU	1, Omaha

Career Bests

Player	Points	3-Pointers	Rebounds	Assists	Blocks	<u>Steals</u>
Dasonte Bowen	7, Omaha '22		3, NCAT '22	4, BCU, '22		2, BCU, '22
Josh Dix	9, Omaha '22	3, Omaha '22	1, twice	1, twice		1, twice
Dante Eldridge	2, Omaha '22		1, BCU, '22	1, BCU, '22		
Carter Kingsbury	4, NCAT '22	1, NCAT '22	2, twice	1, Omaha '22		1, Omaha '22
Luc Laketa	3, three times	1, three times	1, four times	1, SE Louisiana		1, twice
Connor McCaffery	19, UConn, '18	5, N'Western, '22	13, Michigan, '20	10, Maryland, '21	1, seven times	3, seven times
Patrick McCaffery	21, NCAT, '22	4, Richmond, '22	7, three times	4, three times	2, four times	3, twice
Riley Mulvey	8, W. Michigan, '21		5, Alabama St, '21	1, three times	3, N'Western, '22	1, Kansas City, '21
Kris Murray	30, Omaha '22	4, Omaha	11, twice	3, Penn State, '22	3, Indiana, '22	3, Indiana, '22
Josh Ogundele	7, Purdue, '21		5, three times	1, three times	2, Illinois '21	3, BCU, '22
Tony Perkins	20, Nebraska, '22	2, seven times	12, Illinois, '22	6, twice	1, four times	5, N'Western, '22
Filip Rebraca	26, South Dakota, '20	2, eight times	16, Denver, '20	5, twice	8, Milwaukee, '19	4, Oral Roberts, '19
Payton Sandfort	21, Alabama St, '21	5, twice	8, Nebraska, '22	4, BCU, '22	1, four times	1, five times
Ahron Ulis	12, N.C. Central, '21	2, Omaha '22	5, twice	8, W. Michigan, '21	1, twice	3, Illinois, '21

The Last Time a Player . . .

Had 30 or more points

Iowa -- 30, Kris Murray vs. Omaha, 11/21/22 Opponent -- 31, Trayce Jackson-Davis, Indiana, 3/12/22

Made at least 90% of his FGA (10 att.)

Iowa -- .928 (13-14), Luka Garza vs. Iowa State, 12/11/20 Opponent -- .900 (9-10), Mike Watkins, Penn State, 2/3/18

Made 100% of his FTA (10 att.)

Iowa -- 1.000 (10-10), Jordan Bohannon vs. Nebraska 1/6/19 Opponent -- 1.000 (12-12), Bonzie Colson, Notre Dame, 11/29/16

Had 15 or more rebounds

Iowa -- 18, Keegan Murray vs. Northwestern, 2/28/22 Opponent -- 18, Kofi Cockburn, Illinois, 12/6/21

Had 10 or more assists

Iowa -- 11, Joe Toussaint vs. Alabama State, 11/18/21 Opponent -- 10, Cam Mack, Nebraska, 1/7/20

Had 5 or more blocks

Iowa -- 5, Keegan Murray vs. Longwood, 11/9/21 Opponent -- 7, Dylan Broughham, Omaha, 11/21/22

Had 5 or more steals

Iowa -- 5, Tony Perkins vs. Northwestern, 2/28/22 Opponent -- 5, Chris McNeal, Cincinnati, 12/21/19

The Last Time a Team . . .

Scored 100 or more points

Iowa -- 100 vs. Omaha, 11/21/22

Opponent -- 102 by Minnesota, 12/25/20

Scored 40 or fewer points

Iowa -- 40 at Wisconsin, 3/3/10

Opponent -- 39 by UNC Wilmington, 11/8/13

Won an overtime game

Iowa -- 76-70 (OT) at Indiana, 2/22/19

Opponent -- 90-86 (2 OT) by Penn State, 1/31/22

Made at least 60% of its FGA (20 att.)

Iowa -- .614 (43-70) vs. Northwestern, 3/10/22 Opponent -- .612 (30-49) by Purdue, 1/27/22

Made at least 50% of its 3-pt. FGA (8 att.)

Iowa -- .655 (19-29) vs. Northwestern, 3/10/22 Opponent -- .538 (14-26) by Maryland, 2/10/22

Made at least 90% of its FTA (10 att.)

Iowa -- .926 (25-27) vs. Rutgers, 3/11/22

Opponent -- .947 (18-19) by San Diego State, 11/29/19









SEASON HIGHS & LOWS/SPECIALITY STATS

CATEGORY			IOWA		OPPONENTS
<u>Points</u>	High	112	North Carolina A&T	71	North Carolina A&T
	Low	83	Seton Hall	58	Bethune-Cookman
FG Made	High	41	North Carolina A&T	28	NCAT/Omaha
	Low	25	Seton Hall	23	Bethune-Cookman
FG Att.	High	79	North Carolina A&T	67	North Carolina A&T
	Low	58	Seton Hall	63	Omaha
FG%	High	.554	Omaha	.444	Omaha
	Low	.431	Seton Hall	.348	Bethune-Cookman
3-FG Made	High	12	Omaha	9	North Carolina A&T
	Low	5	Seton Hall	3	Omaha
3-FG Att.	High	33	Bethune-Cookman	26	North Carolina A&T
	Low	16	Seton Hall	14	Omaha
<u>3-FG%</u>	High	.478	North Carolina A&T	.364	Seton Hall
	Low	.313	Seton Hall	.214	Omaha
<u>FTM</u>	High	28	Seton Hall	7	Bethune-Cookman
	Low	10	Bethune-Cookman	5	Omaha
<u>FTA</u>	High	33	Seton Hall	8	NCAT/Omaha
	Low	14	Bethune-Cookman	7	Bethune-Cookman
FT% (min. 10)	High	.848	Seton Hall	.846	Seton Hall
	Low	.704	North Carolina A&T	.846	Seton Hall
Off. Reb.	High	15	North Carolina A&T	18	Seton Hall
	Low	10	Omaha	7	Omaha
<u>Def. Reb.</u>	High	33	Bethune-Cookman	28	North Carolina A&T
	Low	25	Seton Hall	22	Seton Hall/Omaha
Total Reb.	High	44	Bethune-Cookman	40	NCAT/Seton Hall
	Low	38	Seton Hall	29	Omaha
<u>Assists</u>	High	25	BCU/NCAT	15	Seton Hall
	Low	10	Seton Hall	7	North Carolina A&T
<u>Steals</u>	High	10	Bethune-Cookman	6	Bethune-Cookman
	Low	7	North Carolina A&T	5	Seton Hall/Omaha
<u>Blocks</u>	High	5	BC/Seton Hall	7	Omaha
	Low	3	North Carolina A&T	2	BCU/Seton Hall
<u>Turnovers</u>	High	11	Bethune-Cookman	22	North Carolina A&T
	Low	4	North Carolina A&T	14	Omaha
<u>Fouls</u>	High	15	Seton Hall	26	North Carolina A&T
	Low	9	North Carolina A&T	16	BCU/Omaha

	ME-BY-GAM	Pts. Off	Pts. in	2nd	Bench
		TO's	Paint	Chance	Points
Date	Opponent				
	Bethune-Cookmar	1 23	44	6	23
	North Carolina A&T		58	21	34
	at Seton Hall	18	38	11	13
	Omaha	17	40	13	31
AVG.		20.0	45.0	12.8	25.3
,		_0.0			

IOWA AND OPPONENT INDIVIDUAL HIGH PERFORMANCES

CATEGORY		IOWA		OPPONENTS
<u>Points</u>	30	Kris Murray (Omaha)	15	Zion Harmon (Bethune-Cookman)
Field Goals Made	13 (13-17)	Kris Murray (Omaha)	6 (6-15)	Marcus Garrett (Bethune-Cookman)
Field Goals Attempted	20 (10-20)	Kris Murray (Seton Hall)	18 (5-18)	Zion Harmon (Bethune-Cookman)
Field Goal Percentage (min. 5 made)	.778 (7-9)	Tony Perkins (Bethune-Cookman)	.625 (5-8)	Dylan Robertson (Bethune-Cookman)
3-Point Field Goals Made	4	Kris Murray (Omaha)	3 (3-7)	Jamir Harris (Seton Hall)
3-Point Field Goals Attempted	9 (3-9)	Payton Sandfort (Bethune-Cookman)	8 (2-8)	Zion Harmon (Bethune-Cookman)
3-Point Field Goals Pct. (min. 5 made)				
Free Throws Made	7 (7-7)	Patrick McCaffery (Omaha)	3 (3-3)	Zion Harmon (BC)/Tyrese Samuel (Seton Hall)
Free Throws Attempted	8 (6-8)	Bowen (NCAT)/Perkins (Seton Hall)	4	Jaeden Marshall (Omaha)
Free Throw Pct. (min. 7 made)	1.000 (7-7)	Patrick McCaffery (Omaha)		
Offensive Rebounds	4	Filip Rebraca/Kris Murray (Seton Hall)	4	Tyrese Samuel (Seton Hall)
Defensive Rebounds	9	Filip Rebraca (Bethune-Cookman)	5	Kevin Davis (Bethune-Cookman)
<u>Total Rebounds</u>	11	Filip Rebraca/Kris Murray (Seton Hall)	8	Tyrese Samuel (Seton Hall)
<u>Assists</u>	6	Tony Perkins (North Carolina A&T)	7	Zion Harmon (Bethune-Cookman)
<u>Steals</u>	3	three times	2	Joe French (BC)/Kadary Richmond (Seton Hall)
<u>Blocks</u>	4	Filip Rebraca (Seton Hall)	7	Dylan Brougham (Omaha)
Turnovers	4	Kris Murray (Bethune-Cookman)	4	three times





2022-23 IOWA RECORD WHEN...

When playing at home: When playing on the road: When playing on a neutral court:	1-0	When leadin When trailin When tied a	g at the ha	alf:	4-0 0-0 0-0	When wearing When wearing When wearing When wearing	Black: Gold:	3-0 1-0 0-0 0-0
When Iowa scores 100 points or more When Iowa scores 90-99 points: When Iowa scores 80-89 points: When Iowa scores 70-79 points: When Iowa scores under 70 points:	:	0- 2- 0-	-0 -0 -0 -0 -0	Iowa field Iowa 3-po Iowa 3-po Iowa free	goal pero int perce int perce throw pe	centage at home: centage on road: entage at home: entage on road: ercentage at home:	111-211 25-58 34-82 5-16 45-62	.526 .431 .414 .313 .726
When opponent scores 100 points or	more:	0.	-0	iowa free	throw pe	ercentage on road:	28-33	.848
When opponent scores 90-99 points: When opponent scores 80-89 points: When opponent scores 70-79 points:	more.	0- 0-	-0 -0 -0 -0	On Sunda On Monda On Tuesda	ay:	0-0 2-0 0-0		
When opponent scores 60-69 points:			-0 -0	On Wedne		1-0		
When opponent scores fewer than 60	points:		-0 -0	On Thurso On Friday	lay:	0-0 1-0		
When Iowa shoots at least 50% from t When Iowa shoots less than 50% from	the field:	1.	-0 -0	On Saturd		0-0		
When opponent shoots at least 50% for			-0	On BTN:		1-0		
When opponent shoots less than 50%			-0	On CBS:		0-0		
When Iowa has higher FG% than oppo	nent:		-0	On ESPN:		0-0		
When opponent has higher FG%:			-0	On ESPN2		0-0		
When FG% is equal:		0-	-0	On ESPNU):	1-0		
				On B1G+:		1-0		
				On FS1	1.	1-0		
When lowe outrobounds ennements		2	-0	On CBS SN On NBC SI		0-0 0-0		
When Iowa outrebounds opponent: When opponent has more rebounds:			-0 -0	On FOX:	ν.	0-0		
When rebounds are equal:			-0 -0	On TruTV:		0-0		
When lowa shoots at least 80% from the When lowa shoots less than 80% from When opponent shoots at least 80% for When opponent shoots less than 80% When lowa shoots more free throws the When opponent shoots more free throws then free throws attempts are equals when lowa has higher FT% than opponent has higher FT%: When FT% is equal:	n the line: rom the line: from the lin chan oppone ows: :	3- 3- e: 1- nt: 4- 0- 0- 2- 2-	-0 -0 -0 -0 -0 -0 -0 -0 -0	Fewest Point Fewest Point Most Point Fewest Point Most Point Fewest Point Fewest Point	ints, First its Allowe ints Allow its, Secon ints, Seco its Allowe ints Allow liftime Ad	lalf: 54 vs. Bethune-C t Half: 34 at Seton H ed, First Half: 35 vs. I red, First Half: 22 at So nd Half: 60 vs. North ond Half: 35 vs. Beth ed, Second Half: 45 wed, Second Half: 23 lvantage: 21 vs. Oma eficit:	all Bethune-Cooketon Hall Carolina A&T June-Cookma at Seton Hall 3 vs. Bethune	n
When Iowa shoots at least 50% from 3	3-point range	<u>:</u>		0-0				
When Iowa shoots less than 50% from	3-point ran	ge:		4-0				
When opponent shoots at least 50% for				0-0				
When opponent shoots less than 50%				4-0				
When Iowa has a higher 3-point FG% t		nt:		3-0				
When opponent has a higher 3-point I	FG%:			1-0				
When 3-point FG% is equal:				0-0				
When Iowa has more assists than opp	onent:			3-0				
When assists are equal:				1-0				
When assists are equal:				0-0				
When Iowa has fewer turnovers than	opponent:			4-0				
When opponent has fewer turnovers:				0-0				
When turnovers are equal:				0-0				
When Iowa has more steals than oppo	onent:			4-0				
When opponent has more steals:				0-0				
When steals are equal:				0-0				







UNDER McCAFFERY... IOWA RECORD WHEN...

When playing at home: When playing on the road: When playing on a neutral court:	50-79 Wh	ien leading at th ien trailing at th ien tied at the h	e half:	204-43 34-114 7-4	When wearing When wearing When wearing When wearing	Black: Gold:	149-43 59-98 32-14 6-6
When Iowa scores 100 points or m When Iowa scores 90-99 points: When Iowa scores 80-89 points: When Iowa scores 70-79 points: When Iowa scores under 70 points		20-0 42-8 76-20 76-50 32-84	lowa Iowa Iowa Iowa	field goal pero 3-point perce 3-point perce free throw pe	centage at home: centage on road: ntage at home: ntage on road: crcentage at home:	5860-12597 4998-11433 1571-4293 1328-3837 3640-5031	.437 .366 .346 .724
When opponent scores 100 points When opponent scores 90-99 poin When opponent scores 80-89 poin When opponent scores 70-79 poin When opponent scores 60-69 poin	ts: ts: ts:	0-7 3-26 15-47 71-52 81-27	On Si On M On Ti	rree throw pe unday: londay: uesday: /ednesday:	46-26 18-9 35-23 23-22	2698-3659	.737
When opponent scores fewer than When lowa shoots at least 50% fro When lowa shoots less than 50% fr	60 points: m the field:	76-3 91-16 155-146	On T On Fi	hursday: riday: aturday:	37-39 34-16 49-25		
When opponent shoots at least 50 When opponent shoots less than 5 When lowa has higher FG% than of When opponent has higher FG%: When FG% is equal:	0% from the field:	11-66 93-96 88-28 33-131 2-2	On E	BS: SPN: SPN2: SPNU: S1	104-78 6-6 15-20 21-18 18-9 20-13		
When lowa outrebounds opponent When opponent has more rebound When rebounds are equal:		182-59 58-93 7-10		BS SN: IBC SN:	3-1 1-3 2-1 1-1		
When lowa shoots at least 80% fro When lowa shoots less than 80% fro When opponent shoots at least 80 When opponent shoots less than 80 When lowa shoots more free throw When opponent shoots more free When free throws attempts are eq When lowa has higher FT% than op When opponent has higher FT%: When FT% is equal:	rom the line: % from the line: 0% from the line: vs than opponent: throws: ual:	65-34 181-126 49-38 199-123 203-68 32-89 10-5 162-68 81-91 3-3	Fewe Most Fewe Most Fewe Large	est Points, First Points Allowed est Points Allow Points, Secon est Points, Secon Points Allowed est Points Allowed est Halftime Ad	alf: 68 vs. Alabama t Half: 14 vs. Indian d, First Half: 61 at Pur ved, First Half: 12 vs d Half: 63 at Minne and Half: 15 vs. Nor ed, Second Half: 61 ved, Second Half: 1 dvantage: 37 vs. Ark eficit: 31 vs. Purdue	a, '13 rdue, '20 . UNC Wilmin ssota, '18 'thern Iowa, ' at Oregon, '1 6 vs. UNI, '10 kansas-Pine B	/14 2)
When lowa shoots at least 50% fro When lowa shoots less than 50% fro When opponent shoots at least 50 When opponent shoots less than 5 When lowa has a higher 3-point FG When opponent has a higher 3-point When 3-point FG% is equal:	om 3-point range: % from 3-point ran 0% from 3-point rans % than opponent:	nge: ange:	35-10 210-153 5-29 242-133 177-51 62-112 1-2				
When lowa has more assists than on When opponent has more assists: When assists are equal:	ppponent:		183-39 53-108 10-14				
When lowa has fewer turnovers th When opponent has fewer turnove When turnovers are equal: When lowa has more steals than o When opponent has more steals: When steals are equal:	ers:		162-59 69-87 16-16 149-53 73-93 24-15				







IOWA SUPERLATIVES UNDER McCAFFERY

TEAM

Most Points Scored

116 -- Savannah State (11/13/16) 112 -- North Carolina A&T (11/11/22) 112 -- Northwestern (3/10/22)

111 -- SIU Edwardsville (11/26/10)

110 -- Maryland (2/10/22) 110 -- Savannah State (12/22/18) 109 -- Western Michigan (11/22/21) 109 -- Md. Eastern Shore (11/14/13)

Fewest Points Allowed

1. 36 -- Howard (11/15/12) 2. 39 -- UNC Wilmington (11/8/13) 39 -- Northern Iowa (12/7/10) 4. 40 -- Louisiana Monroe (11/16/10)

5. 41 -- Abilene Christian (11/17/13)

Field Goals Made

Field Goals Made

1. 43 -- Northwestern (3/10/22)

2. 42 -- Savannah State (11/13/16)
42 -- Central Arkansas (12/19/11)

4. 41 -- North Carolina A&T (11/11/22)
41 -- Northern Illinois (12/13/20)

6. 40 -- Coppin State (11/15/15)

7. 39 -- Nebraska (2/13/22)
39 -- Maryland (2/10/22)
39 -- Savannah State (12/22/18)
39 -- Kennesaw State (11/29/19)

39 -- Kennesaw State (12/29/19)

Field Goals Attempted

87 -- Savannah State (11/13/16) 79 -- North Carolina A&T (11/11/22)

79 -- Oregon (3/18/12) 78 -- Minnesota (12/25/20) 77 -- Penn State (1/31/22) 77 -- Nebraska (1/7/20)

77 -- Nebraska (1/5/17)

Field Goal Percentage (20 Made)
1. .680 -- Illinois (1/20/19)
2. .643 -- Maryland (2/8/15)
3. .630 -- Indiana (1/29/12)
4. .627 -- Michigan (2/5/15)
5. .623 -- Abila Christian (1/1/1)

.623 -- Abilene Christian (11/17/13)

3-Point Field Goals Made

20 -- Alabama State (11/18/21) *
19 -- Northwestern (3/10/22)
19 -- Maryland (2/10/22)
19 -- Savannah State (12/22/18)
18 -- Savannah State (11/13/16)

6. 17 -- North Carolina (12/8/20)

3-Point Field Goals Attempted

44 -- Alabama State (11/18/21) * 43 -- Nebraska (3/4/21)

43 -- Savannah State (11/13/16) 42 -- Savannah State (12/22/18)

40 -- North Carolina (12/8/20)

36 -- Iowa State (12/7/17)

3-Point FG Percentage (10 Made) 1. .714 (15-21) Illinois (1/20/19)

.655 (19-29) Northwestern (3/10/22) .632 (12-19) Wisconsin (2/18/21) .619 (13-21) Northern Illinois (11/17/11)

.615 (16-26) Maryland (2/25/17)

Free Throws Made

39 -- Indiana (2/21/17)
 38 -- Omaha (11/10/13)

35 -- NC Central (11/16/21)

34 -- Green Bay (11/11/18) 34 -- Illinois (2/28/18) 33 -- Illinois (1/11/18)

Free Throws Attempted

49 -- Omaha (11/10/13) 47 -- Indiana (2/21/17)

45 -- Green Bay (11/11/18) 43 -- UM Eastern Shore (11/14/13) 43 -- Michigan State (1/28/14) 41 -- NC Central (11/16/21) 41 -- Illinois (2/28/18)

Free Throw Percentage (10 Made)
1. 1.000 (15-15) Illinois (3/8/20)
1.000 (15-15) Virginia (3/27/13)
3. 1.000 (13-13) Purdue (12/28/16)

.944 (17-18) Purdue (1/27/22)

.933 (14-15) Iowa State (12/9/21) .929 (26-28) North Florida (12/22/14) .926 (25-27) Rutgers (3/11/22) .926 (25-27) Penn State (2/28/15)

Most Rebounds

57 -- Western Illinois (12/3/20) 57 -- Western Illinois (12/3/20) 56 -- UNC Wilmington (11/4/13) 56 -- Brown (12/3/11) 56 -- SC State (12/19/12)

55 -- Minnesota (12/25/20)

Most Assists

34 -- Northern Illinois (12/29/17)

33 -- Savannah State (11/13/16)

32 -- Central Arkansas (12/19/11) 31 -- Coppin State (11/15/15)

30 -- Savannah State (12/22/18)

1. 19 – SIU Edwardsville (11/26/10) 2. 16 -- UMBC (12/6/14)

16 -- UMBC (12/6/14)
15 -- Indiana (1/13/22)
15 -- Western Michigan (11/22/21)
15 -- Rutgers (1/31/17)
14 -- Kennesaw State (12/29/19)
14 -- Maryland (1/19/17)
14 -- Marquette (11/19/15)
14 -- Penn (11/22/13)
14 -- Idaho St (12/4/10)
14 -- Chicago St (11/11/11)

Most Blocked Shots

1. 14 -- Drake (12/19/15) * 2. 13 -- Illinois (3/5/13)

12 -- UNC Wilmington (11/8/13)

12 -- Northern Illinois (11/26/14)

11 -- Michigan State (12/29/15)

10 -- Penn State (2/15/14)

10 -- UT-Pan American (11/9/12)

Fewest Turnovers

1. 3 -- Temple (3/18/16) 3 -- Drake (12/19/15)

3. 4 -- North Carolina A&T (11/11/22) 4 -- Illinois (12/6/21) 4 -- Virginia (11/29/21) 4 -- Michigan (1/17/16) 4 -- Northwestern (2/15/15)

* -- denotes school record

INDIVIDUAL

Most Points:

44 -- Luka Garza at Michigan (12/6/19) 42 -- Peter Jok vs. Memphis (11/26/16) 41 -- Luka Garza vs. Southern (11/27/20) 38 -- Luka Garza at Indiana (2/13/20)

37 -- Keegan Murray vs. Nebraska (2/13/22)

36 -- Luka Garza vs. Oregon (3/22/21) 35 -- Keegan Murray vs. Maryland (1/3/22) 35 -- Keegan Murray vs. Utah State (12/18/21) 35 -- Luka Garza vs. Western (Ilinois (12/3/20)

35 -- Peter Jok vs. Indiana (2/21/17)

Field Goals Made

1. 17 -- Luka Garza at Michigan (12/6/19)

17 -- Luka Garza at Michigan (12/6/19)
 15 -- Keegan Murray vs. Nebraska (2/13/22)
 14 -- Keegan Murray vs. Maryland (1/3/22)
 14 -- Luka Garza vs. Oregon (3/22/21)
 14 -- Luka Garza vs. Southern (11/27/20)
 14 -- Luka Garza at Indiana (2/13/20)
 7. 13 -- Kris Murray vs. Omaha (11/21/22)
 13 -- Keegan Murray vs. Utlah State (12/18/21)
 13 -- Luka Garza vs. Minnesota (1/10/21)
 13 -- Luka Garza vs. Iowa State (12/11/20)
 13 -- Luka Garza vs. Vestern Illipois (12/3/20)

13 -- Luka Garza vs. Western Illinois (12/3/20) 13 -- Luka Garza vs. Penn State (1/4/20)

Field Goals Attempted

32 -- Luka Garza at Michigan (12/6/19) 28 -- Luka Garza vs. Penn State (2/29/20) 27 -- Luka Garza at Minnesota (12/25/20) 24 -- Devyn Marble vs. Wisconsin (1/5/14) 24 -- Peter Jok vs. Nebraska (1/5/17)

3-Point FG Made

10 -- Jordan Bohannon at Maryland (2/10/22) *

8 -- Keegan Murray vs. Indiana (3/12/22)

8 -- Jordan Bohannon vs. Nebraska (3/4/21) 8 -- Peter Jok vs. Memphis (11/26/16) 8 -- Jordan Bohannon vs. Maryland (2/25/17) 7 -- Jordan Bohannon vs. N. Carolina (12/8/20) 7 -- Jordan Bohannon vs. N'western (2/25/18)

7 -- Jordan Bohannon vs Notre Dame (11/29/16)

7 -- Jordan Bohannon vs TCU (3/19/17) 7 -- Devyn Marble vs Oregon (3/18/12) 7 -- Matt Gatens vs Wisconsin (2/23/12)

7 – Matt Gatens vs Indiana (2/19/12)

3-Point Field Goals Attempted

16 -- Jordan Bohannon at Maryland (2/10/22) 16 -- Jordan Bohannon vs. N. Carolina (12/8/20) 15 -- Jordan Bohannon at Notre Dame (12/3/16)

14 -- Jordan Bohannon at Syracuse (12/3/19)

14 -- Jordan Bohannon vs. Savannah St. (12/22/18) 14 -- Jordan Bohannon vs. N'western (2/25/18)

12 -- Payton Sandfort vs. Alabama St (11/18/21)

12 -- Jordan Bohannon vs. Nebraska (3/4/21) 12 -- Jordan Bohannon at Illinois (1/11/18) 12 -- Jordan Bohannon vs. Omaha (12/3/16)

Free Throws Made

22 -- Peter Jok vs. Indiana (2/21/17)

14 -- Roy Devyn Marble vs. UNI (12/15/12) 14 -- Aaron White vs. Texas (11/20/14) 13 -- Tyler Cook vs. UAB (11/22/17)

13 -- Aaron White vs. Wisconsin (1/19/13)

Most Rebounds: 21 -- Keegan Murray vs. N.C. Central (11/16/21) 18 -- Keegan Murray vs. N'western (2/28/22) 18 -- Luka Garza vs. Wisconsin (1/27/20) 18 -- Luka Garza at Nebraska (1/7/20)

18 -- Adam Woodbury vs. Wisconsin (2/24/16) 17 -- Luka Garza at Minnesota (12/25/20)

17 -- Aaron White vs. Iowa State (12/13/13)

Most Assists

ost Assists
13 -- Jordan Bohannon vs. TCU (3/19/17)
12 -- Mike Gesell vs. Minnesota (2/14/16)
12 -- Mike Gesell vs. Coppin State (11/15/15)
11 -- Joe Toussaint vs. Alabama St (11/18/21)

11 -- Jordan Bohannon vs. Wisconsin (1/23/18)

11 -- Jordan Bohannon vs. Wisconsin (1/23/18) 11 -- Jordan Bohannon vs. South Dakota (3/15/17) 11 -- Mike Gesell vs. Michigan (3/5/16) 11 -- Devyn Marble vs. Wisconsin (2/22/14) 11 -- Bryce Cartwright vs. Dayton (3/13/12) 10. 10 -- Connor McCaffery at Maryland (1/7/21) 10 -- Jordan Bohannon vs. Minnesota (1/30/18) 10 -- Jordan Bohannon vs. Minnesota (1/30/18)

10 -- Jordan Bohannon vs. Ohio State (1/4/18) 10 -- Jordan Bohannon vs. Indiana (3/9/17)

10 -- Mike Gesell vs. Nebraska (1/5/16)

10 -- Mike Gesell vs. Tenn. Tech (12/22/15)

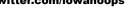
Most Steals

ost Steals 7 -- Eric May vs. SIUE (11/26/10) 6 -- Joe Toussaint at Maryland (1/7/21) 6 -- Jordan Bohannon vs. Pitt (11/27/18)

6 -- Jordan Bohannon vs. Pitt (11/27/18)
6 -- Roy Devyn Marble vs. Penn (11/22/13)
6 -- Eric May at Wake Forest (11/30/10)
5 -- Joe Toussaint vs. Kennesaw St (12/29/19)
5 -- Nicholas Baer vs. Drake (12/16/17)
5 -- Isaiah Moss vs. Indiana (3/9/17)
5 -- Jarryd Cole at Mich St (3/2/11)
5 -- Matt Gatens vs. Idaho St (12/4/10)
5 -- Aaron White vs. North Florida (12/22/14)
5 -- Mike Gesell at Penn State (2/28/15)

7 -- Melsahn Basabe vs. Iowa St (12/10/10)
7 -- Gabriel Olaseni vs. Illinois (3/5/13)
6 -- Nicholas Baer at Nebraska (1/5/17)
6 -- Jarrod Uthoff vs. Minnesota (2/14/16)
6 -- Jarrod Uthoff vs. Michigan State (12/29/15)
6 -- Nicholas Baer vs. Drake (12/19/15)

6 -- Melsahn Basabe vs. Ohio State (1/4/11)







Game 1 - Iowa 89, Bethune-Cookman 58

Official Box Score Bethune-Cookman vs Iowa Game Totals -- Final Statistics November 07, 2022 at Carver-Hawkeye Arena (Mediacom) - Iowa City



Bet	thune-Co	okman	58															
No.	Player			S	Pts	FG	3FG	FT	OR	DR	TR	PF	Α	TO	Blk	Stl	Min	+/-
03	GARRETT	, MARCUS	3	G	13	6-15	1-2	0-0	2	1	3	1	0	4	0	1	31	-33
05	MCENTIR	E, DAMAN	ll	G	4	1-5	0-0	2-2	2	2	4	4	- 1	2	0	0	17	-15
12	DAVIS, KE	VIN		G	3	1-9	1-2	0-0	1	5	6	2	- 1	0	0	1	20	-20
22	ROBERTS	SON, DYLA	AN	F	11	5-8	0-0	1-1	1	4	5	- 1	0	0	0	0	30	-19
30	FRENCH,	JOE		G	3	1-5	1-4	0-0	0	2	2	3	0	3	0	2	28	-41
01	HARMON,	, ZION		G	15	5-18	2-8	3-3	0	1	1	- 1	7	3	2	1	33	-12
02	GUDAVIC	IUS, LUKA	S	G	5	2-2	0-0	1-1	1	5	6	2	0	1	0	1	17	3
23	CARTER-I	HOLLINGE	R, DERR	ICK F	0	0-1	0-0	0-0	1	2	3	- 1	2	0	0	0	13	-14
32	HULSEWE	E, ELIJAH		С	4	2-3	0-0	0-0	0	1	1	- 1	0	3	0	0	11	-4
	TEAM								2	0	2	0		0				
	TOTALS				58	23-66	5-16	7-7	10	23	33	16	11	16	2	6	200	
Shoo	ting By Period od	FG	FG%	3FG	3	FG%	FT	FT%		dball Re								
1st	Half	13-29	45%	5-10		50%	4-4	100%	Bigg	est Run	: 6-0							
2nd	Half	10-37	27%	0-6	-	00%	3-3	100%	00% Largest lead: By 2 at 1st-19:20 Technical Fouls: None.									
Gai	me	23-66	34.8%	5-16	31	3%	7-7	100.0%	,601	,,,,,,,,,,,,,,,,,,,,,,,,,,,,,,,,,,,,,,	JUIU. 141	Jind.						

low	/a 89															
No.	Player	S	Pts	FG	3FG	FT	OR	DR	TR	PF	Α	TO	Blk	Stl	Min	+/-
00	REBRACA, FILIP	F	11	4-5	0-0	3-3	1	9	10	1	2	0	2	0	22	32
11	PERKINS, TONY	G	16	7-9	2-2	0-0	1	- 1	2	1	5	1	0	1	20	24
20	SANDFORT, PAYTON	G	13	5-11	3-9	0-0	1	3	4	0	4	0	0	0	23	28
22	MCCAFFERY, PATRICK	F	12	3-7	3-5	3-6	0	6	6	1	1	1	0	1	22	26
24	MURRAY, KRIS	F	14	5-8	1-4	3-3	2	4	6	3	2	4	- 1	1	23	35
01	ULIS, AHRON	G	4	2-6	0-3	0-0	1	3	4	1	3	0	1	0	22	16
04	DIX, JOSH	G	4	2-8	0-5	0-0	0	1	1	0	1	0	0	1	13	-1
05	BOWEN, DASONTE	G	6	3-7	0-1	0-0	0	2	2	1	4	2	0	2	17	2
10	ELDRIDGE, DANTE	G	0	0-0	0-0	0-0	0	1	- 1	0	1	0	0	0	3	-3
14	KINGSBURY, CARTER	G	0	0-0	0-0	0-0	0	2	2	0	0	1	0	0	3	-3
23	OGUNDELE, JOSH	С	2	1-2	0-0	0-0	3	0	3	0	1	- 1	0	3	11	-5
25	LAKETA, LUC	G	- 1	0-1	0-1	1-2	0	0	0	0	0	0	0	0	3	-3
30	MCCAFFERY, CONNOR	G	6	2-3	2-3	0-0	0	0	0	4	1	- 1	0	1	16	10
44	MULVEY, RILEY	С	0	0-0	0-0	0-0	0	0	0	0	0	0	1	0	3	-3
	TEAM						2	1	3	0		0				
	TOTALS		89	34-67	11-33	10-14	11	33	44	12	25	11	5	10	200	

Game	34-67	50.7%	11-33	33.3%	10-14	71.4%
2nd Half	14-33	42%	4-19	21%	3-5	60%
1st Half	20-34	59%	7-14	50%	7-9	78%
Shooting By Per Period	FG FG	FG%	3FG	3FG%	FT	FT%

Game Notes: Officials: Kelly Pfelfer, Alfred Smith, Kevin Rahe Attendance: 9545	r
Start Time: 07:01 PM ET End Time: 08:56 PM ET Game Duration: 1:55	

ВС	35	23	
UI	54	35	
BC led for 0:15. I Game was tied for Times field: 1	or 1:14.	r 38:29. Changes: 1	

Points	BC	UI
In the Paint	32	44
Off Turns	11	23
2nd Chance	7	6
Fast Break	10	33
Bench	24	23
Per Poss	0.784 26/74	1.236

Game 3 - Iowa 83,

Official Box Score Iowa vs Seton Hall Game Totals -- Final Statistics November 17, 2022 at Prudential Center



low	ra 83															
No.	Player	S	Pts	FG	3FG	FT	OR	DR	TR	PF	Α	TO	Blk	Stl	Min	+/-
00	REBRACA, FILIP	F	10	3-6	0-1	4-5	4	7	11	3	1	0	4	2	35	
11	PERKINS, TONY	G	18	6-12	0-2	6-8	0	1	1	2	5	2	0	3	34	
20	SANDFORT, PAYTON	G	2	0-4	0-2	2-2	1	1	2	3	0	0	0	0	19	
22	MCCAFFERY, PATRICK	F	11	3-8	1-2	4-5	2	3	5	2	1	2	0	1	21	
24	MURRAY, KRIS	F	29	10-20	3-8	6-6	4	7	11	3	1	0	- 1	0	37	
01	ULIS, AHRON	G	8	2-6	0-0	4-5	1	2	3	- 1	2	1	0	0	27	
04	DIX, JOSH	G	0	0-0	0-0	0-0	0	0	0	0	0	0	0	0	1	
05	BOWEN, DASONTE	G	0	0-1	0-0	0-0	0	0	0	0	0	0	0	0	3	
30	MCCAFFERY, CONNOR	G	5	1-1	1-1	2-2	0	3	3	- 1	0	2	0	2	23	
	TEAM						1	1	2	0		1				
	TOTALS		83	25-58	5-16	28-33	13	25	38	15	10	8	5	8	200	

Shooting By Period Period	FG	FG%	3FG	3FG%	FT	FT%	Last FG: 2nd-01:36 Largest lead: By 16 at
1st Half	11-33	33%	3-10	30%	9-12	75%	Technical Fouls: #11 PERKINS,T @ 1st - 00:28;
2nd Half	14-25	56%	2-6	33%	19-21	90%	
Game	25-58	43.1%	5-16	31.3%	28-33	84.8%	

Seton Hall 67

	TOTALS		67	24-67	8-22	11-13	18	22	40	25	14	16	2	5	200	
	TEAM						5	0	5	0		2				
22	DAVIS, TAE	F	3	1-6	0-2	1-2	4	3	7	3	1	2	1	0	23	
20	SANDERS, JAQUAN	G	0	0-0	0-0	0-0	0	0	0	0	0	1	0	0	2	
14	DAVIS, DRE	F	13	5-10	2-4	1-1	2	2	4	3	2	1	0	0	23	
02	DAWES, AL-AMIR	G	6	2-13	2-7	0-0	0	3	3	1	3	1	0	1	31	
01	JACKSON, TRAY	F	4	1-4	0-0	2-2	0	3	3	4	0	2	0	0	18	
21	ODUKALE, FEMI	G	2	1-5	0-0	0-0	1	3	4	3	1	0	0	1	15	
15	HARRIS, JAMIR	G	11	4-9	3-7	0-0	0	1	1	1	1	0	0	1	25	
13	NDEFO, KC	F	8	3-7	0-0	2-2	1	1	2	4	2	4	1	0	27	
04	SAMUEL, TYRESE	F	9	3-5	0-0	3-3	4	4	8	3	1	2	0	0	14	
00	RICHMOND, KADARY	G	11	4-8	1-2	2-3	1	2	3	3	3	1	0	2	22	

Cama	04.07	05.00/	0 00	00 40/	44 40	0.4.00/	
2nd Half	18-37	49%	5-12	42%	4-6	67%	
1st Half	6-30	20%	3-10	30%	7-7	100%	Technical Fouls: None
Shooting By Per Period	riod FG	FG%	3FG	3FG%	FT	FT%	Last FG: 2nd-03:29 Largest lead: By 8 at

Game Notes: Officials: DJ Carstensen, Kelly Pfeifer, Brian Dorsey Attendance: 8933 Start Time: 12:30 AM

	Score	1st	2nd	TOT
	IOW	34	49	83
	SHU	22	45	67
i	OW led for 31:25 Game was tied fo Times tied: 1	or 0:0.	d for 7:08 Changes: 1	

In the Paint	38	32
Off Turns	18	10
2nd Chance	11	19
Fast Break	7	6
Bench	13	26
Per Poss	1.258	0.957

IOW SHU

Game 2 - Iowa 112, North Carolina A&T

Official Box Score N.C. A&T vs Iowa Game Totals at 00:00 (2nd Period) November 11, 2022 at Carver-Hawkeye Arena (Mediacom) - Iowa City, IA



N.C	C. A&T 71															
No.	Player	S	Pts	FG	3FG	FT	OR	DR	TR	PF	Α	TO	Blk	Stl	Min	+/-
03	WOODS, KAM	G	18	7-19	2-9	2-2	2	5	7	2	3	6	0	0	34	-46
04	WATSON, MARCUS	G	16	7-11	2-4	0-0	1	4	5	4	1	3	1	0	20	-27
12	JOHNSON, AUSTIN	F	9	4-9	0-0	1-2	7	7	14	4	1	2	2	1	31	-27
24	HORTON, DEMETRIC	G	16	6-10	4-6	0-0	1	1	2	2	0	1	0	2	23	-30
25	FILMORE, WEBSTER	F	0	0-0	0-0	0-0	0	2	2	2	0	3	1	0	16	-26
00	DUKE, KYLE	G	4	1-3	0-0	2-2	1	0	1	3	0	1	0	0	14	-9
01	ROBINSON, JEREMY	F	3	1-1	1-1	0-0	0	1	1	1	0	- 1	0	0	7	-14
02	BETTIS, LOVE	G	0	0-3	0-1	0-0	0	2	2	2	1	2	0	0	8	-8
05	ELLIOTT, TYRESE	G	2	1-6	0-3	0-0	0	2	2	3	1	2	0	0	20	-5
20	MCDUFFIE, CHASE	G	0	0-1	0-1	0-0	0	1	1	1	0	0	0	0	6	0
23	HAMILTON, AHMAD	G	0	0-0	0-0	0-0	0	0	0	0	0	0	0	0	0	2
31	POWELL, DUNCAN	F	3	1-4	0-1	1-2	0	2	2	2	0	0	1	0	19	-15
	TEAM						0	1	1	0		1				
	TOTALS		71	28-67	9-26	6-8	12	28	40	26	7	22	5	3	199	
Shoo	tina Bv Period							a a dha ll								

Shoo	ting By Period	FG	FG%		FG	3FG%	FT	_	г%	De	adball l	Rebour	ds: 2,1						
1st I		13-35	37%		-11	36%		100			st FG: 2								
											ggest Ri iraest le								
2nd	Half	15-32	47%	5-	15	33%	4-6	67	%		irgesi ie. ichnical			LIOT	T.T (A	dmin	Techr	ical) @	
Gar	ne	28-67	41.8%	9-	26	34.6%	6-8	75.0	%	1s	t - 09:25	5;						, 0	
	a 112							_		_									
No.	Player	FILIB		S	Pts	FG	3FG	FT	0		DR	TR	PF	A	TO	Blk	Stl	Min	+/-
00	REBRACA			F	12	4-9	0-0	4-4		2	3	5	2	2	0	2	0	24	37
11	PERKINS,	TONY		G	6	3-7	0-1	0-1		0	2	2	1	6	0	0	2	20	38
20	SANDFOR	RT, PAYTO	N	G	17	7-10	3-6	0-1		2	3	5	0	3	0	0	1	22	35
22	MCCAFFE	RY, PATR	ICK	F	21	8-15	2-4	3-3		0	5	5	0	2	1	0	1	26	35
24	MURRAY,	KRIS		F	22	7-11	3-5	5-5		2	6	8	1	2	- 1	0	0	23	35
01	ULIS, AHR	RON		G	6	3-7	0-2	0-0		0	0	0	1	4	0	0	0	16	6
04	DIX, JOSH	1		G	3	1-2	1-1	0-0		0	0	0	- 1	0	0	0	1	12	5
05	BOWEN, I	DASONTE		G	6	0-2	0-0	6-8		0	3	3	0	2	1	0	0	18	6
14	KINGSBUI	RY, CART	ER	G	4	1-3	1-1	1-2		1	0	1	0	0	0	0	0	4	-3
23	OGUNDEL	E, JOSH		С	6	3-3	0-0	0-3		2	3	5	1	1	1	0	1	8	9
25	LAKETA, L	UC		G	0	0-0	0-0	0-0		0	1	1	- 1	0	0	0	0	- 1	-4
30	MCCAFFE	RY, CON	NOR	G	5	2-5	1-2	0-0		3	0	3	1	3	0	0	1	16	6
44	MULVEY, I	RILEY		С	4	2-5	0-1	0-0		1	1	2	0	0	0	1	0	9	0

Shooting By Period	FG	FG%	3FG	3FG%	FT	FT%	Deadball Rebounds: 2,0 Last FG: 2nd-01:56
1st Half	19-41	46%	5-12	42%	9-11	82%	Biggest Run: 16-0
2nd Half	22-38	58%	6-11	55%	10-16	63%	Largest lead: By 46 at 2nd-01:32 Technical Fouls: None.
Game	41-79	51.9%	11-23	47.8%	19-27	70.4%	

Game Notes: Officials: Larry Scirotto, King Whetstone, Mason Siler Attendance: Not Counted Yet
Start Time: 08:01 PM ET

TOTALS

NAT led for 0:00. UI led for 39:23. Game was tied for 0:29. Times tied: 0 Lead Changes:

Points	NAT	UI
In the Paint	30	58
Off Turns	2	22
2nd Chance	11	21
Fast Break	4	17
Bench	12	34
Per Poss	0.922	1.418

Game 4 - Iowa 100, Omaha 64

Official Box Score Omaha vs Iowa Game Totals -- Final Statistics November 21, 2022 at Carver-Hawkeye Arena (Mediacom) - Iowa City



On	naha 64																
No.	Player		S	Pts	FG	3FG	FT	OR	DR	TR	PF	Α	TO	Blk	StI	Min	+/
01	WHITE, JJ		G	6	3-7	0-2	0-0	0	1	1	1	0	4	0	0	16	-19
02	MARSHALL, JAEDEN	l	G	9	3-10	1-5	2-4	0	2	2	2	- 1	0	0	0	27	-19
10	SUTTON, MARQUEL		F	5	2-5	0-0	1-2	3	2	5	- 1	- 1	2	0	1	20	-18
14	BROUGHAM, DYLAN		С	4	2-4	0-0	0-0	1	4	5	2	1	2	7	1	19	-14
23	FIDLER, FRANKIE		F	6	2-5	0-0	2-2	0	3	3	2	3	0	0	0	31	-26
00	JUNGERS, LUKE		F	6	3-8	0-2	0-0	0	3	3	0	0	0	0	0	13	-10
04	BROWN, KENNEDY		F	6	3-4	0-0	0-0	0	2	2	- 1	0	0	0	0	14	-19
05	GLOVER, JA'SEAN		G	2	1-1	0-0	0-0	1	0	1	0	2	0	0	1	6	0
11	ROBINSON, LA'MEL		G	7	3-8	1-2	0-0	0	1	1	2	4	4	0	1	24	-17
32	OSBURN, TONY		G	5	2-4	1-2	0-0	0	1	- 1	2	0	0	0	0	13	-23
33	AROP, AKOL		F	8	4-7	0-1	0-0	2	3	5	3	0	2	0	1	16	-15
	TEAM							0	0	0	0		0				
	TOTALS			64	28-63	3-14	5-8	7	22	29	16	12	14	7	5	199	
Shoo	iting By Period	FG%		3FG	3FG	% FT	F		Deadball			0					
	Half 12-32	38%		1-7	14				Last FG: Biggest F								
2nd	Half 16-31	52%		2-7	29	% 2-4	5	7%	Largest le	ad: By	2 at 1s	st-18:	26				

low	va 100															
No.	Player	S	Pts	FG	3FG	FT	OR	DR	TR	PF	Α	TO	Blk	StI	Min	+/-
00	REBRACA, FILIP	F	8	3-4	0-0	2-4	3	5	8	0	1	0	1	0	21	18
01	ULIS, AHRON	G	7	2-5	2-4	1-2	0	0	0	1	4	1	0	1	21	24
20	SANDFORT, PAYTON	G	8	3-11	0-4	2-2	1	5	6	1	3	0	0	1	23	21
22	MCCAFFERY, PATRICK	F	16	4-8	1-3	7-7	0	5	5	1	3	1	0	3	27	17
24	MURRAY, KRIS	F	30	13-17	4-6	0-0	3	4	7	2	1	0	2	0	29	33
04	DIX, JOSH	G	9	3-5	3-4	0-0	0	1	1	1	1	2	0	0	16	11
05	BOWEN, DASONTE	G	7	3-6	0-1	1-2	0	- 1	1	3	3	2	0	1	18	19
10	ELDRIDGE, DANTE	G	2	1-1	0-0	0-0	0	0	0	0	1	0	0	0	2	1
14	KINGSBURY, CARTER	G	0	0-0	0-0	0-0	0	2	2	0	1	0	0	1	2	1
23	OGUNDELE, JOSH	С	1	0-1	0-0	1-2	1	1	2	2	1	0	1	1	9	7
25	LAKETA, LUC	G	0	0-1	0-1	0-0	0	- 1	1	0	0	0	0	0	1	-2
30	MCCAFFERY, CONNOR	G	12	4-5	2-3	2-2	0	2	2	1	4	3	0	1	23	27
44	MULVEY, RILEY	С	0	0-1	0-0	0-0	0	0	0	0	1	0	0	0	5	3
	TEAM						2	3	5	0		0				
	TOTALS		100	36-65	12-26	16-21	10	30	40	12	24	9	4	9	199	

Shoot	ting By Period od FG FG	%	3F(G	3FG%	FT	FT		adball i			0					
	TOTALS			100	36-65	12-26	16-21	10	30	40	12	24	9	4	9	199	
	TEAM							2	3	5	0		0				
44	MULVEY, RILEY		С	0	0-1	0-0	0-0	0	0	0	0	1	0	0	0	5	3
30	MCCAFFERY, CONNOR		G	12	4-5	2-3	2-2	0	2	2	- 1	4	3	0	1	23	27
25	LAKETA, LUC		G	0	0-1	0-1	0-0	0	1	1	0	0	0	0	0	1	-2
23	OGUNDELE, JOSH		С	1	0-1	0-0	1-2	1	1	2	2	1	0	1	1	9	7
14	KINGSBURY, CARTER		G	0	0-0	0-0	0-0	0	2	2	0	1	0	0	1	2	
10	ELDRIDGE, DANTE		G	2	1-1	0-0	0-0	0	0	0	0	1	0	0	0	2	
05	BOWEN, DASONTE		G	- 7	3-6	0-1	1-2	0	1	1	3	3	2	0	- 1	18	19

Game	36-65	55.4%	12-26	46.2%	16-21	76.2%	
2nd Half	18-35	51%	6-14	43%	9-11	82%	Largest lead: By 38 at 2nd-01 Technical Fouls: None.
1st Half	18-30	60%	6-12	50%	7-10	70%	Biggest Run: 8-0

28-63 44.4% 3-14 21.4% 5-8 62.5%

Game Notes:	actie	151	ZIIU	101
Officials: LaMar Simpson, Edwin Young, Chad Barlow Attendance: 9467	OMA	28	36	64
	UI	49	51	100
Start Time: 08:01 PM ET End Time: 09:43 PM ET Game Duration: 1:42	OMA led for 0: Game was tied Times tied: 1	for 2:42.	for 36:56. Changes: 1	

Points	OMA	UI
In the Paint	40	40
Off Turns	8	17
2nd Chance	8	13
Fast Break	8	20
Bench	34	31
Per Poss	0.901	1.389







2022-23 Iowa Men's Basketball Combined Team Statistics All games

Page 1/1 as of Nov 22, 2022

Game Records

Record	Overall	Home	Away	Neutral
ALL GAMES	4-0	3-0	1-0	0-0
CONFERENCE	0-0	0-0	0-0	0-0
NON-CONFERENCE	4-0	3-0	1-0	0-0

Score by Periods

Team	1st	2nd	ОТ	тот
lowa	189	195	0	384
Opponents	117	143	0	260

Team Box Score

	DI				Tota	ıl	3-Poi	nt	F-Th	row		Rebounds										
NO.	Player	GP-GS	MIN	AVG	FG-FGA	FG%	3FG-3FGA	3FG%	FT-FTA	FT%	OFF	DEF	тот	AVG	PF	DQ	Α	то	BLK	STL	PTS	AVG
24	MURRAY, Kris	4-4	111:46	27.9	35-56	.625	11-23	.478	14-14	1.000	11	21	32	8.0	9	0	6	5	4	1	95	23.8
22	MCCAFFERY, Patrick	4-4	95:26	23.9	18-38	.474	7-14	.500	17-21	.810	2	19	21	5.3	4	0	7	5	0	6	60	15.0
11	PERKINS, Tony	3-3	73:21	24.4	16-28	.571	2-5	.400	6-9	.667	1	4	5	1.7	4	0	16	3	0	6	40	13.3
0	REBRACA, Filip	4-4	101:29	25.4	14-24	.583	0-1	.000	13-16	.813	10	24	34	8.5	6	0	6	0	9	2	41	10.3
20	SANDFORT, Payton	4-4	87:15	21.8	15-36	.417	6-21	.286	4-5	.800	5	12	17	4.3	4	0	10	0	0	2	40	10.0
30	MCCAFFERY, Connor	4-0	78:57	19.7	9-14	.643	6-9	.667	4-4	1.000	3	5	8	2.0	7	0	8	6	0	5	28	7.0
1	ULIS, Ahron	4-1	86:24	21.6	9-24	.375	2-9	.222	5-7	.714	2	5	7	1.8	4	0	13	2	1	1	25	6.3
5	BOWEN, Dasonte	4-0	55:28	13.9	6-16	.375	0-2	.000	7-10	.700	0	6	6	1.5	4	0	9	5	0	3	19	4.8
4	DIX, Josh	4-0	43:02	10.8	6-15	.400	4-10	.400	0-0	.000	0	2	2	0.5	2	0	2	2	0	2	16	4.0
23	OGUNDELE, Josh	3-0	28:41	9.6	4-6	.667	0-0	.000	1-5	.200	6	4	10	3.3	3	0	3	2	1	5	9	3.0
14	KINGSBURY, Carter	3-0	09:47	3.3	1-3	.333	1-1	1.000	1-2	.500	1	4	5	1.7	0	0	1	1	0	1	4	1.3
44	MULVEY, Riley	3-0	17:15	5.8	2-6	.333	0-1	.000	0-0	.000	1	1	2	0.7	0	0	1	0	2	0	4	1.3
10	ELDRIDGE, Dante	2-0	05:25	2.7	1-1	1.000	0-0	.000	0-0	.000	0	1	1	0.5	0	0	2	0	0	0	2	1.0
25	LAKETA, Luc	3-0	05:44	1.9	0-2	.000	0-2	.000	1-2	.500	0	2	2	0.7	1	0	0	0	0	0	1	0.3
Tea	ım										7	5	12					1				
Tot	tal	4	800		136-269	.506	39-98	.398	73-95	.768	49	115	164	41.0	48	0	84	32	17	34	384	96.0
Op	ponents	4	800		103-263	.392	25-78	.321	29-36	.806	47	95	142	35.5	83	0	44	68	16	19	260	65.0

Team Statistics

	IOWA	OPP
Scoring	384	260
Points per game	96.0	65.0
Scoring margin	+31.0	-
Field goals-att	136-269	103-263
Field goal pct	.506	.392
3 point fg-att	39-98	25-78
3-point FG pct	.398	.321
3-pt FG made per game	9.8	6.3
Free throws-att	73-95	29-36
Free throw pct	.768	.806
F-Throws made per game	18.3	7.3
Rebounds	164	142
Rebounds per game	41.0	35.5
Rebounding margin	+5.5	-
Assists	84	44
Assists per game	21.0	11.0
Turnovers	32	68
Turnovers per game	8.0	17.0
Turnover margin	+9.0	-
Assist/turnover ratio	2.6	0.6
Steals	34	19
Steals per game	8.5	4.8
Blocks	17	16
Blocks per game	4.3	4.0
Winning streak	4	-
Home win streak	3	-
Attendance	30308	8933
Home games-Avg/Game	3-10103	1-8933
Neutral site-Avg/Game	-	0-0

Team Results

	Date	Opponent	Score	Att.	
	11/07/2022	Bethune-Cookman	W	89-58	9545
	11/11/2022	N.C. A&T	W	112-71	11296
	11/16/2022	at Seton Hall	W	83-67	8933
	11/21/2022	Omaha	W	100-64	9467
1					

