S IOWA HAWKEYES 9-6 Overall, 1-3 Big Ten

3 FINAL FOURS | 8 BIG TEN CHAMPIONSHIPS | 3 BIG TEN TOURNAMENT TITLES | 28 NCAA TOURNAMENTS

IOWA (9-6, 1-3) at RUTGERS (11-4, 3-1) Jan. 8, 2023 // Piscataway, New Jersey // Jersey Mike's Arena // 11:01 a.m. (CT)

IOWA HAWKEYES (Previous Game Starters)

Pos.	No.	Name	Ht.	Wt.	Yr.	Hometown	Statistical Summary
G	1	Ahron Ulis	6-3	190	Jr.	Chicago, Ill.	5.1 ppg, 1.7 rpg, 2.7 apg
G	11	Tony Perkins	6-4	225	Jr.	Indianapolis, Ind.	11.2 ppg, 3.4 rpg, 3.1 apg
F	24	Kris Murray	6-8	220	Jr.	Cedar Rapids, Iowa	21.3 ppg, 9.8 rpg, 1.7 apg
F	30	Connor McCaffery	6-6	215	Sr.++	lowa City, lowa	7.9 ppg, 3.8 rpg, 2.4 apg
F	0	Filip Rebraca	6-9	230	Sr.+	Sombor, Serbia	14.4 ppg, 8.5 rpg, 1.4 bpg
Head	Coach	: Fran McCaffery (Penn, 1	979); 13	8th Seas	on at low	va (251-168); 27th Seaso	n Overall (502-345)

GAME #16 STORYLINES

- The last three meetings between the two teams in Piscataway have each been decided by two points: 2019 (Iowa, 71-69); 2021 (Iowa, 77-75); 2022 (Rutgers, 48-46).
- Sunday is Iowa's third trip to the Tri-State Area, traveling to New Jersey twice (Nov. 16 at Seton Hall and Jan. 8 at Rutgers) and New York once (Dec. 6 vs. Duke at Madison Square Garden).
- The last two Big Ten games featuring opposing 30-point scorers: Indiana at Iowa (Thursday) and Indiana vs. Iowa (2022 Big Ten Tournament Semifinal). Trayce Jackson-Davis netted 30 points Thursday and 31 in the 2022 game. Kris Murray scored 30 points Thursday, while his twin brother, Keegan, had 32 in the 2022 contest. The Hawkeyes won both contests.
- Kris Murray has scored 30+ points four times this season (30 vs. Indiana; 32 at Penn State; . 31 vs. Georgia Tech; 30 vs. Omaha). Murray is one of only two players nationally with four 30-point performances (Jordan Walker, UAB). He is one of four Hawkeyes to score 30+ at least four times in the Fran McCaffery era joining Luka Garza (13), Keegan Murray (5), Peter Jok (5).
- lowa snapped a three-game losing streak with its win versus Indiana on Thursday avoiding the team's first four-game losing streak since dropping its last four contests of the 2018-19 regular season.
- Filip Rebraca averages team bests in points (19.1), rebounds (9.1), and blocked shots (1.1), and second in assists (2.7) and steals (1.0) over the last seven games played. He is shooting a staggering 68 percent (54-of-80) from the field during that span.
- Iowa has made 59 more free throws (249) than their opponents have attempted (190).
- Iowa's Filip Rebraca is one of eight players nationally to average 14+ points, 8+ rebounds, 1+ blocks, while shooting 60 percent or better from the field.
- The Hawkeyes are 5-0 this season when making nine or more 3-pointers in a game.
- lowa is third in the country in assist-to-turnover ratio (1.68), ninth in fewest turnovers per game (10.1), 23rd in assists per game (16.9), and 26th in fewest fouls per game (14.1).
- Connor McCaffery has only missed two free throws this season (29-of-31). He had his consecutive free throws made streak of 19 end last Sunday at Penn State.
- Fran McCaffery won his 500th game as a collegiate head coach on Dec. 8 and win No. 250 at Iowa on Dec. 17.
- Seven of Iowa's nine victories this season have come by 16 points or more.
- Iowa ranks second in the Big Ten and 23rd nationally in scoring offense (81.7). The Hawkeyes have led the league in scoring five of the last nine seasons, including the last four.
- Kris Murray was named the ESPN Men's Basketball National Player of the Week and Big Ten Co-Player of the Week on Dec. 5. He amassed 31 points, 20 rebounds, four assists, four 3-pointers, and two blocks in Iowa's win over Georgia Tech. He is the first Hawkeye to amass 30 points and 20 rebounds in the same game since Bruce King in 1977. Murray is also the only NBA, WNBA, or Division I men's or women's player in the last 20 years to total 30+ points, 20+ rebounds, 4+ assists, 4+ 3-pointers, and 2+ blocks in the same game.

MULTIMEDIA GAME INFORMATION

TELEVISION MOBILE APPS/ONLINE RADIO LIVE STATISTICS FOX SPORTS GO APP Hawkeye Radio Network BIG TEN NETWORK StatBroadcast • XM 389 | SXM App 979 Wayne Randazzo (PxP) hawkeyesports.com Gary Dolphin (PxP) Robbie Hummel (analyst) Bob Hansen (analyst)

2022-23 SCHEDULE/RESULTS

Date	Opponent (TV)	Time
Nov. 7	Bethune-Cookman	W, 89-58
Nov. 11	North Carolina A&T	W, 112-71
Nov. 16	at Seton Hall^	W, 83-67
Nov. 21	Omaha	W, 100-64
Nov. 25	vs. Clemson#	W, 74-71
Nov. 26	vs. TCU#	L, 66-79
Nov. 29	Georgia Tech%	W, 81-65
Dec. 6	vs. #15 Duke	L, 62-74
Dec. 8	#20 Iowa State	W, 75-56
Dec. 11	Wisconsin	L, 75-78 (OT)
Dec. 17	SE Missouri State	W, 106-75
Dec. 21	Eastern Illinois	L, 83-92
Dec. 29	at Nebraska	L, 50-66
Jan. 1	at Penn State	L, 79-83
Jan. 5	#15 Indiana	W, 91-89
Jan. 8	at Rutgers (BTN)	11:01 a.m.
Jan. 12	Michigan (ESPN2)	6:01 p.m.
Jan. 15	Maryland (BTN)	1:15/3 p.m.
Jan. 18	Northwestern (BTN)	8 p.m.
Jan. 21	at Ohio State (FOX)	1/7 p.m.
Jan. 26	at Michigan State (FS1)	6 p.m.
Jan. 29	Rutgers (BTN)	1 p.m.
Feb. 4	Illinois (FOX)	1:30 p.m.
Feb. 9	at Purdue (ESPN2)	6 p.m.
Feb. 12	at Minnesota (FS1)	Noon
Feb. 16	Ohio State (ESPN2)	8 p.m.
Feb. 19	at Northwestern (BTN)	5:30 p.m.
Feb. 22	at Wisconsin (BTN)	8 p.m.
Feb. 25	Michigan State (ESPN/2)	11 a.m.
Feb. 28	at Indiana (ESPN/2)	6 p.m.
March 5	Nebraska (BTN)	1 p.m.
March 8-12	at Big Ten Tournament*	

all times listed are central

- ^ -- Gavitt Games
- # -- Emerald Coast Classic (Niceville, Florida)
- % -- ACC/Big Ten Men's Basketball Challenge
- ~ -- played at Madison Square Garden (New York)
- + -- Iowa Corn Cy-Hawk Series * -- Big Ten Tournament - Chicago

PRONUNCIATION GUIDE

Dasonte Bowen	duh-SAHN-tae
Dante Eldridge	DAHN-tae
Luc Laketa	LUKE Luh-KET-uh
Amarion Nimmers	uh-MAR-ee-on
Josh Ogundele	Oh-GOON-duh-lay
Filip Rebraca	Reh-BRAH-chuh
Ahron Ulis	YOU-liss





INSIDE THE NUMBERS

	IOWA	RUT
Scoring Average	81.7	71.9
Scoring Defense	72.5	54.9
Scoring Margin	+9.2	+17.1
FG%	.448	.443
FG% Defense	.450	.366
FT%	.718	.735
3-PT FG%	.320	.316
3-PT FG% Defense	.329	.257
Rebound Margin	+3.0	+5.3
Assists Per Game	16.9	15.5
Turnovers Per Game	10.1	12.3
Steals Per Game	6.7	10.2
Blocks Per Game	3.6	4.0

MISCELLANEOUS STATS

Double Player	e-Figure Sco braca McCaffery	oring G 18-19 9	iames. 19-20 26	 20-21 25	21-22 5	22-23	Career	
Patrick Kris Mu Tony Pe Connor	McCaffery urray erkins r McCaffery Sandfort Ulis		6	6 2	21 16 10 3	10 10 10	77 37 26 20 19	
Dasoni	e bowen				6 2 	5 5 1 1	11 3 1	
Plavor	nt Scoring C	Games 18-19	 19-20 6	20-21 8	21-22	22-23	Career	
Kris Mu Patrick Payton Tony Pe	braca urray McCaffery Sandfort erkins				2 1 1	6 4 1	8 4 2 1	
Daubla		pound	ing Ga	mes 20-21	21-22		-	
Filip Re Kris Mu	e-Figure Rel braca urrav	3	14	5	3 1	22-23 6 5	31 6	
Connor Tony Pe Patrick	e-rigure kei braca urray r McCaffery erkins McCaffery		1 	 		2 1	6 3 1 1	
Double	-Doubles	18-10	19-20 12	20-21	21-22	22-23	Career	
Filip Re Kris Mu	ebraca urray McCafforu	1	12	5	1 1	55	24 6 2	
	braca urray McCaffery erkins McCaffery				1	- <u>-</u> - 1	1 1	
Player	McCaffory	Games 18-19	 19-20	20-21	21-22	22-23		
Payton Kris Mu Patrick	Sandfort urray McCaffery			 	2 2 1	2	3 2 2 1	
	sts Games.		19-20	20-21	21-22	22-23	Career	
Connor Tony Pe Ahron Filip Re	r McCaffery erkins Ulis braca	9	8 	10 	2 4 5	1 4 1 1	30 8 6 1	
3+ Stea	als Games	18-19	19-20	20-21	21-22	22-23	Career	
Connor Tony Pe	r McCaffery erkins McCaffery Ulis	1	5	1	2 3 1	1 2	10 5 2	
Patrick Ahron	McCaffery Ulis				1 1 1	1	2	
Josh Og Filip Re	urray gundele braca				 	1 1	1 1 1	
Plavor	cks Games.	 18_19		20-21	21-22	22-23	Career	
Filip Re Kris Mu Riley M	urray lulvey	2	2	1 	1 1	3 1 	8 2 1	
UI C	AREE.	R B	16 G	DAG	HIN	G W	INS	
1. 2.	125 116		m Dav an Mc	vis Caffer	у		6-99 010-	
U	I CARE	ER	CO/	[H]]	ING i	WIN	S	
1.	271		m Dav				86-99	
2.	251			Caffer			2010-	
UI ATHLETIC COMMUNICATIONS S300 Carver-Hawkeye Arena, Iowa City, IA 52242								
	Carver-Ha eyesports	-			-			
	MBB CONTACT: MATTHEW WEITZEL office: 319-335-6590 • cell: 319-430-8176							

office: 319-335-6590 • cell: 319-430-8176 email: matthew-weitzel@hawkeyesports.com Twitter: @BigWeitz

	,	MAJ	:[##N	T OF	VIC	IOR)	(/D)	117	1T			
Points	1	2	3	4	5	6	7	8	9	10+	15+	20+
Wins	0	1	1	0	0	0	0	0	0	0	3	4
Losses	0	0	1	1	0	0	0	0	1	2	1	0

THE SETTING

Iowa (9-6, 1-3) travels back east challenging Rutgers (11-4, 3-1). Tipoff is scheduled for 11:01 a.m. (CT) on Sunday at Jersey Mike's Arena in Piscataway, New Jersey.

ON THE AIR

Radio: Games are broadcast on the Hawkeye Radio Network. Gary Dolphin handles the play-byplay, along with color commentator Bob Hansen. The network includes more than 40 stations that blanket the state of Iowa and include portions of Illinois, Nebraska, Minnesota, Missouri and Wisconsin. The Hawkeye Radio Network coverage includes a 60-minute pregame show. TV: Sunday's matinee will be televised nationally on Big Ten Network. Wayne Randazzo and Robbie Hummel will call the action.

IOWA RALLIES TO UPEND HOOSIERS

lowa erased a 21-point first-half deficit and snapped a three-game losing streak with a 91-89 win over No. 15 Indiana Thursday evening at Carver-Hawkeye Arena in Iowa City.

- lowa posted its third-largest comeback in school history (23-point comeback versus Gardner-Webb on Nov. 17, 2012; 22-point comeback at Illinois on Jan. 14, 1987).
- The Hawkeyes improved to 2-0 against ranked opponents at home (No. 20 Iowa State).
- lowa extended its win streak to three over the Hoosiers, dating back to last season. The Hawkeyes has won 11 of the last 16 meetings against Indiana in Iowa City.
- Junior Kris Murray, who this week was named to the Wooden Award Midseason Top 25, netted a team-best 30 points and cleared 10 rebounds for his fifth double-double of the season. Murray played all 40 minutes for the second straight game (Penn State). He has scored 30+ points four times this season, including back-to-back games, and has reached 20 points in six of 11 games played this season.
- Senior Filip Rebraca tallied 19 points, scoring 15+ points in four of Iowa's last five games. He also grabbed 10 rebounds to register his fifth double-double of the season and 24th of his career.
- After trailing by as many as 21 points in the first half (28-7), lowa took its first lead with 11:35 remaining in the second half.
- Thursday was the 40th anniversary of the first Iowa men's basketball game played inside Carver-Hawkeye Arena (Jan. 5, 1983).
- Juniors Patrick McCaffery and Josh Ogundele did not play in Thursday's game for Iowa.

ALL-TIME SERIES RESULTS

The Hawkeyes are 10-3 against the Scarlet Knights, including a 4-2 record in games played in New Jersey. The last three meetings between the two teams in Piscataway have each been decided by two points: 2019 (Iowa, 71-69); 2021 (Iowa, 77-75); 2022 (Rutgers, 48-46).

lowa has won four of the last five overall meetings with Rutgers, dating back to 2020.

The two teams split two meetings last season. Rutgers won in Piscataway (48-46) on Jan. 19, 2022, while lowa won in the Big Ten Tournament Quarterfinals in Indianapolis (84-74) on March 11, 2022.

2022-23 IOWA HAWKEYES ROSTER

No.	Name	Pos.	Ht.	Wt.	Yr.	Hometown (Last School)
0	Filip Rebraca	F	6-9	230	Sr.+	Sombor, Serbia (Univeristy of North Dakota)
1	Ahron Ulis	G	6-3	190	Jr.	Chicago, III. (Marion Catholic)
2	Amarion Nimmers	G	6-2	173	Fr.	Rock Island, III. (Rock Island)
4	Josh Dix	G	6-5	192	Fr.	Council Bluffs, Iowa (Lincoln)
5	Dasonte Bowen	G	6-2	174	Fr.	Boston, Mass. (Brewster Academy)
10	Dante Eldridge	G	5-9	170	Jr.	North Liberty, Iowa (Iowa City West/Kirkwood CC)
11	Tony Perkins	G	6-4	205	Jr.	Indianapolis, Ind. (Lawrence North)
14	Carter Kingsbury	G	6-4	225	R-Fr.	Ponca, Neb. (Brewster Academy)
20	Payton Sandfort	F	6-7	215	So.	Waukee, Iowa (Waukee)
22	Patrick McCaffery	F	6-9	210	R-Jr.	Iowa City, Iowa (West)
23	Josh Ogundele	С	6-10	275	Jr.	London, England (Worcester Academy)
24	Kris Murray	F	6-8	220	Jr.	Cedar Rapids, Iowa (Prairie/DME Academy)
25	Luc Laketa	G	6-5	180	So.	Concord, Mich. (Winchendon School)
30	Connor McCaffery	G/F	6-6	215	Sr.++	Iowa City, Iowa (West)
44	Riley Mulvey	C	6-11	245	So.	Rotterdam, N.Y. (St. Thomas More)

Head Coach: Fran McCaffery

Assistant Coaches: Sherman Dillard, Courtney Eldridge, Matt Gatens



HEAD COACH FRAN McCAFFERY

Fran McCaffery, who is signed through the 2028 season, is in his 13th season as the head basketball coach at the University of Iowa and his 27th year overall as a college head coach. McCaffery has reached the 20-win plateau 11 of the last 15 seasons, including four straight.

McCaffery spent five seasons (2005-10) as the head coach at Siena, six years at UNC-Greensboro (1999-2005) and three seasons at Lehigh (1985-88) before joining the Hawkeyes.

McCaffery has nearly four decades of Division I coaching experience. He is in his 41st season as a collegiate coach, which includes 27 years as a head

coach and 14 as an assistant. Last March, McCaffery joined Hall of Fame coaches Rick Pitino, Bob Huggins, Eddie Sutton and Lefty Driesell as the only Division I coaches to lead teams to conference tournament titles in four or more different leagues (Big Ten, MAAC, SoCon, ECC). He is one of 14 coaches to lead at least four different Division I teams to the NCAA Tournament.

McCaffery, 62, holds a career mark of 502-345 (.593) and guided his teams to 15 postseason appearances (11 NCAA & four NIT). Iowa likely would have competed in another NCAA Tournament in 2020, if not for the NCAA canceling the postseason due to COVID-19. He is 251-168 (.599) at Iowa; the second winningest coach in program history. McCaffery led Iowa to wins in four of the last seven NCAA Tournaments (2015, 2016, 2019, and 2021).

Since taking over the Iowa program in 2010, Iowa has earned nine postseason tournament bids (6 NCAA, 3 NIT). McCaffery coached Iowa to a Big Ten Tournament title and 26 wins in 2022, the second-most win total in program history. McCaffery has guided five players to first team All-Big Ten status six of the last eight years, including the 2020 & 2021 National and Big Ten Player of the Year, Luka Garza.

McCaffery has posted upper division finishes in nine of the last 10 seasons at lowa and 21 of 26 seasons as a head coach. The Hawkeyes have finished fifth or better in the Big Ten standings six of the last eight years. He has posted 20 wins or more 11 of the last 15 seasons, including eight of the last 10 years at lowa (2013, 2014, 2015, 2016, 2019, 2020, 2021, and 2022). Iowa's 205 victories between 2013-21 are the most over a 10-year span at lowa since 1987-96 (207).

McCaffery and the Hawkeyes boast a 153-40 (.793) home record the last 11 seasons, which includes a school-record 18 wins in 2014 and 13 consecutive victories in 2019-20. Iowa has won 14+ games in Carver-Hawkeye Arena each of the last four seasons (2019, 2020, 2021, and 2022).

McCaffery's five years at Siena were the best in its 70-year history. He led the Saints on an incredible run that ended with three straight Metro Atlantic Athletic Conference championships and NCAA Tournament appearances.

McCaffery's Saints owned a 112-51 (.687) record in his five years with the program. He guided the Saints to four consecutive 20-win seasons. McCaffery's achievements earned the head coach Siena Hall of Fame recognition in 2017.

The 2009 MAAC Coach of the Year and 2010 District I Coach of the Year is the third winningest coach, by percentage, in league history (68-22, .756). He is the only coach to guide a MAAC program to two NCAA Tournament wins. McCaffery led his 2008 and 2009 teams to first round NCAA Tournament victories over Vanderbilt and Ohio State, respectively.

In his final two seasons at Siena, he coached the Saints to back-to-back 27-win campaigns and boasted a combined 39-3 (.929) record against MAAC opponents, which included MAAC Tournament contests.

McCaffery began his coaching career as an assistant at Penn (1982-83) and Lehigh (1983-85). After three seasons as head coach at Lehigh, he spent 11 seasons as an assistant at Notre Dame (1988-99).

McCaffery played basketball at Wake Forest his freshman year (1977-78) and concluded his playing career at Penn his final three seasons (1979-82).

He earned his B.S. degree in Economics from The Wharton School (Penn) in 1982. McCaffery also earned a Master of Education from Lehigh in 1985.

COACHING HONORS

NABC District I Coach of the Year, 2009-10 MAAC Coach of the Year, 2008-09

HEAD COACHING EXPERIENCE

Lehigh (1985-88):	49-39 (.557); 8-6 (.571) League
UNC-Greensboro (1999-05)	90-87 (.508); 49-47 (.510) League
Siena (2005-10)	112-51 (.687); 68-22 (.756) League
lowa (2010-present):	251-168 (.599); 116-113 (.506) League



THE McCAFFERY FILE

Born:	May 23, 1959
Hometown:	Philadelphia, Pennsylvania
High School:	LaSalle, 1977
College:	B.S. in Economics, The Wharton School (Penn), 1982
	Master of Education, Lehigh, 1985
Family:	Wife, Margaret
	Sons, Connor, Patrick and Jonathan Francis
	Daughter, Marit Katherine
	Brother, Jack (sportswriter in Philadelphia area)

Coaching Honors

MAAC Coach of the Year, 2009 NABC District I Coach of the Year, 2009-10

Coaching History (40 years)

1983	Assistant Coach, Penn
1984-85	Assistant Coach, Lehigh
1985-88	Head Coach, Lehigh
1988-99	Assistant Coach, Notre Dame
1999-05	Head Coach, UNC-Greensboro
2005-10	Head Coach, Siena
2010-present	Head Coach, University of Iowa

Coaching Chart

Overall (27 seasons): 502-345 (.593) At Iowa (13 seasons): 251-168 (.599)^ At Siena (five seasons): 112-51 (.688)^ At UNCG (six seasons): 90-87 (.508)^ At Lehigh (three seasons): 49-39 (.557)^ NCAA Tournament (11 appearances*): 6-10 NIT (four appearances): 6-4 *McCaffery is the first coach to bring three different programs from one-bid leagues to the NCAA Tournament

^ McCaffery is one of five coaches to lead teams to conference tournament titles in four or more different leagues

McCaffery in Postseason Play

1988	NCAA Tournament Lehigh
1989	NCAA Tournament Notre Dame
1990	NCAA Tournament Notre Dame
1992	NIT Notre Dame
1997	NIT Notre Dame
2001	NCAA Tournament UNC-Greensboro
2002	NIT UNC-Greensboro
2008	NCAA Tournament Siena
2009	NCAA Tournament Siena
2010	NCAA Tournament Siena
2012	NIT Iowa
2013	NIT Iowa
2014	NCAA Tournament Iowa
2015	NCAA Tournament Iowa
2016	NCAA Tournament Iowa
2017	NIT Iowa
2019	NCAA Tournament Iowa
2020	NCAA Tournament postponed (COVID-19)
2021	NCAA Tournament Iowa
2022	NCAA Tournament Iowa

Playing Experience

Wake Forest, 1977-78 Penn, 1979-82



Big Ten Standings/Schedule

Team	Big Ten	Pct.	Overall	Pct.
Wisconsin	3-0	1.000	11-2	.846
Michigan	3-0	1.000	9-5	.643
Rutgers	3-1	.750	11-4	.733
Purdue	3-1	.750	14-1	.933
Northwestern	2-1	.667	11-3	.786
Ohio State	2-1	.667	10-4	.714
Michigan State	2-1	.667	10-4	.714
Penn State	2-2	.500	11-4	.733
Indiana	1-2	.333	10-4	.714
Maryland	1-3	.250	10-5	.667
IOWA	1-3	.250	9-6	.600
Nebraska	1-3	.250	8-7	.533
Illinois	0-3	.000	9-5	.643
Minnesota	0-3	.000	6-7	.462

Saturday, Jan. 7

Nebraska at Minnesota, 11 a.m. #14 Wisconsin at Illinois, 12:30 p.m. Michigan at Michigan State, 1:30 p.m.

Sunday, Jan. 8

Northwestern at #15 Indiana, 11 a.m. IOWA at Rutgers, 11 a.m. #24 Ohio State at Maryland, Noon #1 Purdue at Penn State, 5 p.m.

Tuesday, Jan. 10

Michigan State at Wisconsin, 6 p.m. Illinois at Nebraska, 8 p.m.

Wednesday, Jan. 11 Indiana at Penn State, 6 p.m. Rutgers at Northwestern, 8 p.m.

All times are central

National Rankings

AP I	Poll	USA	Today Poll
Jan.	2	Jan.	2
1.	Purdue	1.	Purdue
2.	Houston	2.	Houston
3.	Kansas	3.	Kansas
4.	Connecticut	4.	Arizona
5.	Arizona	5.	Connecticut
6.	Texas	6.	Texas
7.	Alabama	7.	Alabama
8.	Tennessee	8.	UCLA
9.	Gonzaga	9.	Tennessee
10.	UCLA	10.	Gonzaga
11.	Virginia	11.	Virginia
12.	Miami	12.	Miami
13.	Arkansas	13.	Arkansas
14.	Wisconsin	14.	Duke
15.	Indiana	15.	Wisconsin
16.	Duke	16.	Baylor
17.	TCU	17.	TCU
18.	Xavier	18.	Xavier
19.	Baylor	19.	Indiana
20.	Missouri	20.	Auburn
21.	New Mexico	21.	Missouri
22.	Auburn	22.	New Mexico
23.	Charleston	23.	Ohio State
24.	Ohio State	24.	Illinois
25.	Iowa State	25.	Kentucky/ISU

2022-23 IOWA CAPTAINS

Iowa captains are Connor McCaffery and Filip Rebraca.

SCOUTING RUTGERS

- Rutgers (14 NET Ranking) enters Sunday's game 11-4 overall, and 3-1 in conference play. The Scarlet Knights are coming off back-to-back Big Ten wins, knocking off top-ranked Purdue on the road (65-64) and most recently beating Maryland (81-65) at home on Thursday.
- Rutgers' other Big Ten contests came against then-No. 8 Indiana at home on Dec. 3 (63-48) and a narrow road defeat against then-No. 23 Ohio State on Dec. 8 (67-66).
- The Scarlet Knights have had four games decided by two possessions or less, including three contests decided by just one point: winning at Purdue (65-64), and losses at Ohio State (67-66) and at home to Seton Hall (45-43).
- Rutgers is 10-1 at home this season, selling out eight of its 11 home games (8,000 capacity).
- The Scarlet Knights lead the conference in six categories: scoring defense (fourth nationally, 54.7), scoring margin (11th nationally, 17.1), steals per game (12th nationally, 10.2), 3-point percentage defense (3rd nationally, 25.7), turnover margin (12th nationally, 4.9), and turnovers forced per game (17.2).
- Junior center Clifford Omoruyi leads the squad on multiple fronts, amassing a team high of 211 points and averaging 14.1 per game this season. He shoots 50.6 percent from the field and has a team-high 150 rebounds. Omoruyi is third in the conference in blocks (27) and blocks per game (1.8). He is second in double-doubles (5) and rebounds (150).
- Senior guard Cam Spencer, a transfer from Loyola University-Maryland, leads the Big Ten in steals (39) and steals per contest (2.60). Spencer leads the squad in 3-pointers, with 31 made, shooting at 44 percent clip from long distance.
- Rutgers is shooting at 44.3 percent from the field, 31.6 percent in the 3-point range, and 73.5 percent from the free-throw line.
- Steve Pikiell is in his seventh season as head coach of the Scarlet Knights. Pikiell led the squad to back-to-back NCAA tournament appearances in 2021 and 2022.

LAST MEETING AGAINST RUTGERS

lowa advanced to the 2022 Big Ten Tournament semifinals after an 84-74 triumph over Rutgers on March 11 in Indianapolis.

- Jordan Bohannon tallied 16 points, bolstered by making a team-best three 3-pointers, to increase his career total to 2,008. Tony Perkins netted 16 points.
- All-American Keegan Murray became the school's single-season scoring leader, surpassing Luka Garza's benchmark of 747 established in 2021. Murray posted game bests in scoring (26) and rebounding (8).
- Iowa made its first 22 free throw attempts, finishing the contest sinking 25-of-27 (.926). The 92.6 free-throw percentage is a new school Big Ten Tournament record.
- Iowa outscored the Scarlet Knights 20-4 (+16) in fastbreak points.
- Rutgers was led by Geo Baker (23 points); Paul Mulcahy (13 points, 9 assists, 6 rebounds), and Cliff Omoruyi (17 points, 7 rebounds).

PATRICK MCCAFFERY TO TAKE MENTAL PAUSE

Redshirt junior Patrick McCaffery announced on Jan. 3, that he will be taking an indefinite leave to address anxiety.

"I have been battling anxiety for a while, and recently it has peaked, which has inhibited my preparation and performance on the court, said Patrick. It's not fair to myself or teammates to be on the court when I am not myself. The anxiety has affected my sleep, appetite, and stamina, which has resulted in not having the energy level necessary to compete at my full capabilities. My struggle with anxiety affects every aspect of my well-being and makes it incredibly difficult to function normally. This is what I am battling right now. For this reason, I am taking an indefinite leave to address my situation. It might be two games, it may be four games, it may be more, but I will return when I feel like myself. My leave of absence is not related to my past battle with cancer."

"Patrick is one of the millions of people who battle through anxiety on a daily basis," Fran Mc-Caffery said. "It has become more noticeable on and off the court over the past couple weeks. Patrick has the full support of his family, coaches, teammates, and administration as he fights through this. All of us admire his courage and willingness to be open about this struggle and we hope others know that they are not alone. We will be with him every step of the way."

Patrick is averaging 12.8 points and 4.8 rebounds this season. He has netted double figures 10 times. His free throw percentage of 80.7 percent ranks sixth best in the conference.

twitter.com/iowahoops

🔉 facebook.com/hawkeyehoops 👧 instagram.com/iowahoops 👧 hawkeyesports.com

<u>11 FOR 30</u>

Eleven different Hawkeyes have netted 30 or more points in a game under Fran McCaffery: Luka Garza (13), Keegan Murray (5), Peter Jok (5), Kris Murray (4), Devyn Marble (3), Matt Gatens (2), Jordan Bohannon (2), Jarrod Uthoff, Isaiah Moss, Joe Wieskamp, and Filip Rebraca.

MURRAY NAMED TO WATCH LISTS

Junior Kris Murray has been named to the Big Ten Preseason All-Big Ten Team, the Wooden Award Top 25, and the Karl Malone Award.

It marks the fourth straight season that one or more Hawkeyes have been selected to the preseason all-conference squad, voted upon by a selected panel of media. Joe Wieskamp was selected in 2019 and 2020, Luka Garza was tabbed the Big Ten Preseason Player of the Year in 2020, while Kris' twin brother Keegan was recognized in 2021. Keegan was also the recipient of the 2022 Karl Malone Award.

Murray is averaging a team-best 21.3 points and 9.8 rebounds per outing. Murray has increased his scoring average by 12.6 points per game this season compared to last year. Murray did not play in four contests in December (Iowa State; Wisconsin; Southeast Missouri State; Eastern Illinois) due to a lower body injury.

Murray returned to the lineup on Dec. 29 at Nebraska, registering game bests in points (17) and blocks (3), while also clearing eight rebounds. He scored 22 of his game and career-best 32 points in the second half at Penn State last Sunday. Murray reached 30 points for a second straight game, totaling 30 points and 10 rebounds in Iowa's victory over No. 15 Indiana on Thursday.

He was lowa's leading scorer (9.7) and rebounder (4.3) off the bench last season. The native of Cedar Rapids, Iowa, was second on the team in 3-point percentage (.397), blocks per game (0.9) and field goals made (124), third in offensive (1.6) and defensive (2.7) rebounds per contest, and fourth in steals (0.8) per game. Murray made at least one 3-pointer in a team-best 17 consecutive games (Jan. 22-March 13). His 31 blocks and 43 triples rank seventh and eighth, respectively, by a Hawkeye sophomore.

PLAYING BIG

Fifth-year senior Filip Rebraca has taken his game to another level this season. Rebraca is one of nine players nationally on a college men's basketball roster over the age of 25. He ranks first on the squad in blocks (21) and field goal percentage (.606), and second in rebounds (8.5) and points per game (14.4). He is pulling down 3.2 offensive boards per outing, second best in the Big Ten and 36th nationally. His field goal percentage (.606) ranks 25th in the country.

Rebraca netted career point No. 1,500 against Eastern Illinois (Dec. 21). He has scored 424 points the last two seasons as a Hawkeye (51 games) and 1,129 points in three seasons at North Dakota.

The under-sized center (6-foot-9) has netted double figures a teambest 12 times this year and posted five double-doubles, tying for second most in the league. He has rejected multiple shots in five games this season and his 1.4 blocks per game ranks fifth in the conference.

Rebraca earned Big Ten Player of the Week accolades after his career night against Southeast Missouri State (Dec. 17). The fifth-year senior posted career bests in points (30) and assists (6), while also snagging a game-best nine rebounds. He only missed one field goal attempt (12-of-13).

Rebraca had another stellar outing versus Eastern Illinois. He tallied a game-best 24 points, collected a career-high five steals, and snagged eight rebounds. He totaled 16 points and grabbed a seasonhigh 13 rebounds at Nebraska, and amassed 19 points and 10 rebounds in Iowa's triumph over No. 15 Indiana on Thursday night.

69

VALUING THE BASKETBALL

The Hawkeyes were tops in the country in assist-to-turnover ratio (1.74); fourth in fewest turnovers per game (9.2); and seventh in turnover margin (+4.4) last season.

Midway through the 2023 season, Iowa has a 1.68 assist-to-turnover ratio, which ranks third in the country. Iowa averages 10.1 turnovers per game, which ranks ninth nationally.

LEADER OF THE PACK

Connor McCaffery is Iowa's career leader in assist-to-turnover ratio, amassing a 3.39 ratio in 148 career games (444 assists; 131 turnovers), nearly 1.0 above second-place Andre Banks (2.53).

His assist-to-turnover ratio last year was 5.0, while he ranked fourth nationally in 2021 with a 3.73 ratio. In 2020, he led the country with a 4.6 ratio.

ANOTHER SIXTH YEAR PLAYER

Connor McCaffery decided to utilize his COVID bonus year and return for his sixth season with the Hawkeyes.

McCaffery is averaging 7.9 points and 3.8 rebounds per game, and has made 18-of-48 (.375) from 3-point range this season. He posted 14 points, bolstered by shooting a perfect 8-of-8 from the foul line, in his first start of the season on Dec. 8 against the Cyclones. He registered his first career double-double versus Georgia Tech (10 points; 10 rebounds) and notched his second double-double versus Wisconsin (17 points, 10 rebounds). He did not play in Iowa's nonconference finale on Dec. 21 (Eastern Illinois) due to a wrist sprain.

McCaffery has only missed two free throws this season (29-of-31). He made 19 consecutive free throws from Nov. 29 to Dec. 29, before missing his first and only attempt at Penn State on Jan. 1, 2023.

IOWA SCHEDULE NOTES

- Iowa will play back-to-back conference road games four times.
- Iowa has seven weekend home contests (three on Saturdays and four on Sundays), including six against Big Ten foes. The Hawkeyes have home games inside Carver-Hawkeye Arena on a Saturday or Sunday four of the final six weekends of the regular season.
- The Hawkeyes have a stretch of four of five league home games in early January. Iowa will host Indiana (Jan. 5), Michigan (Jan. 12), Maryland (Jan. 15) and Northwestern (Jan. 18).
- Iowa will play on Super Bowl Sunday for the fourth straight season and sixth time in eight years, playing its only regular season game against Minnesota in Minneapolis on Feb. 12.
- Five of Iowa's final eight league games will be on the road.

IOWA'S STATISTICAL COMPARISONS

	All Games	Big Ten	Home Games	Away Games	lowa Wins	lowa Losses
Record	9-6	1-3	7-2	2-4	9-0	0-6
Points	81.7	73.8	90.2	69.0	90.1	69.2
Opp. Pts	72.5	79.0	72.0	73.3	68.4	78.7
FG%	.448	.396	.488	.386	.491	.386
FG Def.	.450	.500	.451	.449	.414	.508
3-PT%	.320	.283	.362	.240	.382	.233
3-pt. Def.	.329	.397	.304	.366	.307	.366
FT%	.728	.792	.712	.756	.747	.688
REB	39.3	38.3	41.0	36.8	41.4	36.2
AST	16.9	16.0	19.9	12.3	18.8	14.0
ТО	10.1	10.0	11.0	8.7	10.0	10.2
STL	6.7	6.3	7.2	5.8	6.9	6.3
BLK	3.6	3.0	3.6	3.7	4.0	3.0

62

IOWA SIGNS 4 PREP STANDOUTS

OWEN FREEMAN // F, 6-11, 225 // Moline, Ill. (Moline HS)

- ٠ Transferred from Bradley-Bourbonnais HS to Moline HS for his senior season
- Bradley Bourbonnais record holder in highest field goal percentage in a season (.682), established in 2022
- Named Red Division Player of the Year, first-team all-state, all-area, and all-conference as a junior
- Averaged a double-double as a junior: 18.5 points, 12 rebounds, five assists, and two blocks
- Two-time team Most Valuable Player and team captain
- Led Bradley-Bourbonnais to its first Red Division Conference championship
- Single game career highs: points (32), rebounds (20), blocks (6) & assists (9)
- No. 20 ranked power forward nationally according to Rivals
- Also competed at Mid-Pro Academy with Harding -- the No. 1 ranked independent team in the country -- going 20-0 in 17-under competition
- Pangos All-American

BROCK HARDING // G, 6-1, 160 // Moline, Ill. (Moline HS)

- Two-time first-team all-state and Western Big 6 honoree
- Metro Player of the Year after leading team to 28 wins and averaging 19.3 points, 5.6 assists, 3.5 rebounds, and 2.8 steals as a junior
- Recognized on the 2022 Pekin Christmas Tournament First Team
- Averaged 16.5 points, 6.9 assists, 3.3 rebounds & 2.6 steals as a sophomore
- Scored over 1,000 points
- Netted a career-high 40 points versus Normal West High School
- Also competed at Mid-Pro Academy with Freeman -- the No. 1 ranked independent team in the country -- going 20-0 in 17-under competition
- Most Valuable Player at the NY2LA Circuit

PRYCE SANDFORT // F, 6-7, 190 // Waukee, Iowa (Waukee Northwest HS)

- Led Class 4A in points, blocks, FG made, 3-pointers made, free throws made and defensive rebounds, and ranked second in total rebounds in 2022
- Led his team as a captain to 20 wins and the state quarterfinals as a junior
- Averaged 26.2 points, 10.3 rebounds, 2.8 assists, and 2.9 blocks, shooting 52.6 percent from the field -- including 40.5 percent from 3-point range -- and 89.2 percent from the foul line his junior season
- Single game career highs: points (42) and rebounds (17)
- Earned first-team all-state (4A) and all-conference honors as a junior
- No. 27 ranked small forward nationally according to Rivals
- Enters his senior season with 1,047 career points
- Helped Waukee HS to the state championship in 2021 as a sophomore, averaging 7.8 points. 2.8 rebounds, 1.8 assists, and 0.7 blocks per outing, shooting 56 percent from the field -- including 50 percent from 3-point territory -- and 79 percent from the foul line
- Averaged 9.3 points, 1.6 rebounds, 2.2 assists, and 0.2 blocks in helping lead Waukee HS to 23 wins and finishing the postseason as state runnersup as a freshman
- Also competed for D1 Minnesota's AAU team, averaging 16.2 points, 6.2 rebounds, and two assists per game
- Three-time academic all-state
- Older brother, Payton, is a sophomore on the Iowa Men's Basketball Team

LADJI DEMBELE // F, 6-9, 250 // Newark, N.J. (St. Benedict's Prep)

- Played the last two years at St. Benedict's Prep
- Averaged 16 points, 12 rebounds, 1.5 steals, 1.3 blocks, and 1.1 assists • last season
- Shot the basketball at a 52 percent clip from the field, including 36 percent on 21 made 3-pointers
- Helped St. Benedict's Prep, ranked No. 6 nationally by MaxPreps, to a 25-1 record and a State Prep A championship last season
- St. Benedict's Prep head coach is Mark Taylor
- Also played on the AAU circuit for NY Rens and NY Jayhawks
- Originally from Mali
- Moved to Spain at the age of 13 and the United States at 17
- Played for Mali U-19 team in the 2021 World Cup
- Totaled 17 points & nine boards in a win over Puerto Rico at the World Cup St. Benedict's Prep is the same school that former Big Ten Commissioner Jim Delany attended

HAWKEYE FASTBREAKS

- Three of Iowa's next four games are at home, beginning Sunday at Rutgers.
- Iowa makes 38.2 percent of its 3-point attempts in wins but is shooting 23.3 percent in losses from long distance.
- Redshirt senior Connor McCaffery and redshirt junior Patrick Mc-Caffery are one of 22 father/coach and son/player duos in Division I in 2022-23. Of the 22 schools, Iowa and Michigan are the only programs with a father/coach and two sons on the roster.
- The Hawkeyes boasted a 15-3 record in home games in 2021-22. lowa has won 14+ home contests each of the last four years.
- ٠ Kris Murray and Patrick McCaffery were voted to the Emerald Coast Classic All-Tournament Team. Murray averaged a double-double (10.5 points, 11 rebounds), while McCaffery led the team with a career-high 21 points in Iowa's three-point victory over Clemson.
- Kris Murray is the only Division I player over the last 25 years to have scored 95+ points, grabbed 30+ rebounds, had five or fewer turnovers, shot 60 percent from the field, and 100 percent from the foul line over any four-game span during a season. Murray accomplished the feat in November.
- Kris Murray's 31 points and 20 rebounds versus Georgia Tech are both the most by a Hawkeye in an ACC Challenge game. The 20 rebounds tie Justin Champagnie (Pitt in 2020) for the most by any player in a Challenge game and are the most by any Big Ten player.
- Iowa is 137-29 when scoring 80 points or more, the last 13 seasons. The Hawkeyes are 93-3 when holding opponents to fewer than 61 points, the last 12 years.
- Iowa has won 83 of its last 89 nonconference home games, dating back to 2012.
- Kris Murray and his brother, Keegan, are the only brothers in Divi-٠ sion I in the last 20 years to each have a 20-point/20-rebounds performance at the same school.
- After his historic season, Keegan Murray was selected by the Sacra-٠ mento Kings with the fourth pick in the 2022 NBA Draft, the highest selection by a Hawkeye in program history.
- lowa has been a top five seed in the last three B1G Tournaments.
- lowa has won 10 or more Big Ten games seven of the last eight seasons.
- Iowa posted its ninth upper division Big Ten finish in the last 10 ٠ seasons. The Hawkeyes have finished fifth or better in the regular season standings six of the last eight years.
- The Hawkeyes have been ranked in the final AP Poll each of the last ٠ three years: No. 16 in 2022; No. 8 in 2021; No. 25 in 2020. The last time lowa has been ranked in the final AP Poll three consecutive seasons was 1987 (#6), 1988 (#17) and 1989 (#14).
- ٠ lowa won 26 games last season, the second most single season total in program history (30 in 1987).
- Keegan Murray became Iowa's single-season scoring leader (822 points). After going 117 years without a player scoring 700 points in a single season, the Hawkeyes have had a player score over 700 points in each of the last three seasons: Luka Garza scored 740 in 2020 and 747 in 2021.
- After his historic season, Keegan Murray was selected by the Sacra-٠ mento Kings with the fourth pick in the 2022 NBA Draft, the highest selection by a Hawkeye in program history.
- Iowa has gualified for six NCAA tournaments over the last eight completed seasons (2014-16, 2019, 2021, 2022) and nine postseason tournaments over the last 10 completed seasons (6 NCAA; 3 NIT). The 2020 postseason was canceled due to COVID-19.
- lowa won 68 games combined over the last three seasons (20 in 2020; 22 in 2021; 26 in 2022). The 68 victories are the fourth most over a three-year stretch in program history and most since winning 77 contests from 1987-89.

instagram.com/iowahoops

IOWA IN BIG TEN STATISTICS

	All G	ames	Conf	Only	N	CAA
Category	Stat	Rank	Stat	Rank	Stat	Rank
Scoring Offense	81.7	1st	73.8	2nd	81.7	23rd
Assist/TO Ratio	1.68	2nd	+1.60	3rd	1.68	3rd
Assists	16.9	3rd	16.0	3rd	16.9	23rd
Turnover Margin	+3.5	4th	+2.00	5th	+3.5	34th
Steals	6.7	6th	6.25	7th	6.7	183rd
3-Pt. FG Per Game	7.5	6th	7.0	T-7th	7.5	177th
Free Throw %	.728	7th	.792	1st	.728	110th
Scoring Margin	+9.2	7th	-5.25	10th	+9.2	82nd
Field Goal %	.448	8th	.396	11th	.448	163rd
Rebound Margin	+3.0	8th	+1.00	6th	+3.0	136th
3-Pt. Field Goal %	.320	9th	.283	12th	.320	266th
Blocked Shots	3.6	10th	3.00	12th	3.6	141st
3-PT FG Defense	.329	11th	.397	12th	.329	175th
Scoring Defense	72.5	14th	79.0	13th	72.5	259th
FG% Defense	.450	14th	.500	14th	.450	275th

		All Games		NCA	AA
Category	Player	Stat	Rank	Stat	Rank
Rebounding	Filip Rebraca	8.5	3rd	8.5	60th
Off. Rebounds	Filip Rebraca	3.20	2nd	3.20	36th
Scoring	Filip Rebraca	14.4	9th	14.4	289th
FT%	Patrick McCaffery	80.7	6th	80.7	171st
Steals	Connor McCaffery	1.36	8th	1.36	332nd
Blocked Shots	Filip Rebraca	1.40	5th	1.40	97th
Assist/TO Ratio	Tony Perkins	1.83	11th	1.83	152nd
Double-Doubles	Kris Murray	5	2nd	5	36th
	Filip Rebraca	5	2nd	5	36th
	Connor McCaffery	2	12th	2	181th
FG%	Filip Rebraca	.606	3rd	.606	25th

IOWA WINS 4 GAMES IN 4 DAYS. WIN BIG TEN TOURNAMENT TITLE

Iowa outscored ninth-ranked Purdue 12-4 over the final 2:45 to post a 75-66 triumph and capture the program's third Big Ten Tournament championship in Indianapolis.

- The Hawkeyes (2001, 2022) joined Michigan (2017, 2018) as the only schools to win Big Ten Tournament titles twice by winning four games in four days.
- All-American Keegan Murray was named the Big Ten Tournament Most Outstanding Player, while Murray and Jordan Bohannon were named to the all-tournament team.
- Murray broke the record for most points (103) and field goals made (38) in a single Big Ten Tournament, surpassing the previous mark of 92 points and 34 field goals made by Ohio State's Duane Washington Jr. in 2021.
- Both Iowa's men's and women's basketball teams won the Big Ten Tournament title in the same year for a second time (2001 and 2022).

FRAN McCAFFERY CONTINUES TO WIN

- With Iowa's Big Ten Tournament win last March, McCaffery joined Hall of Fame coaches Rick Pitino, Bob Huggins, Eddie Sutton and Lefty Driesell as the only Division I coaches to lead teams to conference tournament titles in four or more different leagues.
- Fran McCaffery has guided Iowa to 20 wins or more in eight of the last 10 seasons. He has led Iowa to Big Ten upper division finishes nine of the last 10 years. Iowa, Michigan State, and Wisconsin have each recorded a Big Ten-best nine first division finishes since 2013.
- Fran McCaffery has coached a first-team All-Big Ten honoree seven of the last nine seasons. He has guided lowa to 20+ wins seven of the last nine seasons and fifth place or better finishes in the Big Ten six of the last eight years.

MISSING HAWKEYES

Iowa has had a number of players miss games this season due health reasons. Below is the list of players and games missed.

Tony Perkins: Omaha (thigh) Riley Mulvey: Georgia Tech, Duke (illness) Kris Murray: Iowa State, Wisconsin, SEMO, Eastern Illinois (lower body) Ahron Ulis: Wisconsin (hip contusion) Connor McCaffery: Eastern Illinois (wrist)

Josh Ogundele: Penn State, Indiana (knee)

Patrick McCaffery: Indiana (anxiety)

PROFESSIONAL HAWKEYES

A number of recent Iowa basketball graduates are playing professionally: Keegan Murray (NBA Sacramento Kings), Luka Garza (G League Iowa Wolves), Jordan Bohannon (G League Iowa Wolves), Joe Wieskamp (G League Wisconsin Herd), Jarrod Uthoff (Japan), Devyn Marble (Poland), Tyler Cook (G League Salt Lake City Stars), Anthony Clemmons (Turkey), Gabriel Olaseni (Turkey), Ryan Kriener (Matsuyama), Melsahn Basabe (Nicaragua), and Aaron White (Serbia).

IOWA HISTORY

Iowa has played 2,922 games since beginning basketball in 1902. Iowa's overall record is 1,727-1,195 (.591). Iowa's 1,727 wins are 36th most among Division I programs. That includes a 1,104-378 (.745) record in home games, a 623-817 (.433) record in contests away from Iowa City, an 815-815 (.500) mark in Big Ten games and a 508-152 (.770) record in Carver-Hawkeye Arena.

HAWKEYES WELCOME NEWCOMERS

Iowa welcomes four new faces to the 2022-23 roster: Dasonte Bowen, Josh Dix, Dante Eldridge, and Amarion Nimmers.

Bowen and Dix are true freshman, hailing from Boston and Council Bluffs, respectively. Eldridge and Nimmers are non-scholarship studentathletes. Eldridge, a junior, is the son of assistant coach Courtney Eldridge. Nimmers is redshirting this season.

<u>STAFF CHANGES</u>

Fran McCaffery has a couple changes to his staff following last season. Assistant Coach Kirk Speraw retired and Assistant Coach Billy Taylor left for a head coaching position at Elon. Replacing Speraw and Taylor are Courtney Eldridge and Matt Gatens. Eldridge was on staff the previous six seasons, most recently as director of player development and recruiting director. Gatens is a former Hawkeye and most recently was an assistant coach at Drake.

Tristan Spurlock, who played basketball at UCF, is the new Director of Player Development. Al Seibert's title changed to Chief of Staff, while Kyle Denning is now the team's Director of Operations.

ON THE HORIZON

The Hawkeyes return home for three straight home games inside Carver-Hawkeye Arena: Michigan (Jan. 12), Maryland (Jan. 15), and Northwestern (Jan. 18).





DASONTE BOWEN

#5 • Guard 6-2 • 174 • Freshman Boston, Massachusetts **Brewster Academy (NH)**

SEASON HIG	iHS
POINTS	12 vs. duke (12/7/22)
FGM	5 vs. duke (12/7/22)
FGA	7, 2x, last vs. duke (12/7/22)
3-PT FGM	2 vs. eastern illinois (12/21/22)
3-PT FGA	
FTM	6 vs. North Carolina A&T (11/11/22)
FTA	8 vs. North Carolina A&T (11/11/22)
REB	4 vs. wisconsin (12/11/22)
AST	
STL	
BLK	1 vs. georgia tech (11/29/22)
MIN	20, 2x, last vs. wisconsin (12/11/22)
CAREER HI	GKS

POINTS)
FGM 5 vs. duke (12/7/22)
FGA7, 2X, LAST VS. DUKE (12/7/22)
3-PT FGM2 vs. eastern illinois (12/21/22)
3-PT FGA3 vs. eastern illinois (12/21/22)
FTM6 vs. North Carolina A&T (11/11/22)
FTA8 vs. North Carolina A&T (11/11/22)
REB 4 vs. wisconsin (12/11/22)
AST4, 3x, last at penn state (1/1/23)
STL 2 vs. Bethune-Cookman (11/7/22)
BLK1 vs. georgia tech (11/29/22) י
MIN 20, 2x, LAST VS. WISCONSIN (12/11/22)

						3-Pointers		Free throws		Rebounds										
Opponent	Date	GS	MIN	FG-FGA	PCT	3FG-3FGA	PCT	FT-FTA	PCT	OFF	DEF	тот	AVG	PF	A	то	BLK	STL	PTS	AVG
Bethune-Cookman	11/07/2022		16:33	3-7	.429	0-1	.000	0-0	.000	0	2	2	2.0	1	4	2	0	2	6	6.0
N.C. A&T	11/11/2022		17:53	0-2	.000	0-0	.000	6-8	.750	0	3	3	2.5	0	2	1	0	0	6	6.0
at Seton Hall	11/16/2022		03:04	0-1	.000	0-0	.000	0-0	.000	0	0	0	1.7	0	0	0	0	0	0	4.0
Omaha	11/21/2022		17:58	3-6	.500	0-1	.000	1-2	.500	0	1	1	1.5	3	3	2	0	1	7	4.8
vs Clemson	11/25/2022		11:36	3-3	1.000	1-1	1.000	2-2	1.000	0	0	0	1.2	2	0	2	0	0	9	5.6
vs TCU	11/26/2022		20:33	3-5	.600	0-0	.000	2-2	1.000	1	0	1	1.2	2	1	2	0	0	8	6.0
Georgia Tech	11/29/2022		06:04	1-1	1.000	0-0	.000	0-0	.000	0	0	0	1.0	0	2	0	1	0	2	5.4
vs Duke	12/06/2022		16:35	5-7	.714	0-0	.000	2-2	1.000	0	1	1	1.0	2	1	1	0	0	12	6.3
lowa St.	12/08/2022		02:54	0-0	.000	0-0	.000	0-0	.000	0	1	1	1.0	0	1	2	0	0	0	5.6
Wisconsin	12/11/2022	*	20:12	1-3	.333	0-1	.000	0-0	.000	1	3	4	1.3	2	4	3	0	1	2	5.2
Southeast Mo. St.	12/17/2022		17:06	2-5	.400	1-2	.500	0-1	.000	1	1	2	1.4	3	1	0	0	0	5	5.2
Eastern III.	12/21/2022		13:15	2-4	.500	2-3	.667	2-4	.500	0	0	0	1.3	1	1	2	0	1	8	5.4
at Nebraska	12/29/2022		11:40	0-4	.000	0-2	.000	1-2	.500	1	0	1	1.2	1	0	0	0	0	1	5.1
at Penn St.	01/01/2023		11:27	0-0	.000	0-0	.000	2-2	1.000	1	0	1	1.2	1	4	0	0	0	2	4.9
Indiana	01/05/2023		10:14	1-4	.250	0-0	.000	0-0	.000	2	0	2	1.3	0	0	1	0	1	2	4.7
Totals		1	197:05	24-52	.462	4-11	.364	18-25	.720	7	12	19	1.3	18	24	18	1	6	70	4.7

	CARE	ER ST	'ATIS'	rics													
2)	YEAR	G/GS	FG-A	РСТ	3-PT	РСТ	FT-A	РСТ	REB	AVG	PF-FO	AST	то	BLK	STL	PTS	AVG
2)	Fresh.	15/1	24-52	.462	4-11	.364	18-25	.720	19	1.3	18-0	24	18	1	6	70	4.7



JOSH DIX

#4 • Guard 6-5 • 192 • Freshman Council Bluffs, Iowa **Council Bluffs HS**

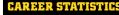
SEASON HIGHS

POINTS	9 vs. омана (11/21/22)
FGM	3 vs. omaha (11/21/22)
FGA	
3-PT FGM	3 vs. омана (11/21/22)
3-PT FGA	
FTM	
FTA	2, 2x, last at nebraska (12/29/22)
REB	
AST	
STL	1, 7x, last at nebraska (12/29/22)
BLK	
MIN	

CAREER HIGHS

POINTS	9 vs. омана (11/21/22)
FGM	
FGA	
3-PT FGM	3 vs. омана (11/21/22)
3-PT FGA	
FTM	1 vs. TCU (11/26/22)
FTA	2 vs. TCU (11/26/22)
REB	5 vs. se Missouri St (12/17/22)
AST	
STL	
BLK	1 AT NEBRASKA (12/29/22)
MIN	

					al	3-Point	3-Pointers		Free throws		Rebounds									
Opponent	Date	GS	MIN	FG-FGA	PCT	3FG-3FGA	PCT	FT-FTA	PCT	OFF	DEF	тот	AVG	PF	Α.	то	BLK	STL	PTS	AVG
Bethune-Cookman	11/07/2022		13:26	2-8	.250	0-5	.000	0-0	.000	0	1	1	1.0	0	1	0	0	1	4	4.0
N.C. A&T	11/11/2022		12:30	1-2	.500	1-1	1.000	0-0	.000	0	0	0	0.5	1	0	0	0	1	3	3.5
at Seton Hall	11/16/2022		00:29	0-0	.000	0-0	.000	0-0	.000	0	0	0	0.3	0	0	0	0	0	0	2.3
Omaha	11/21/2022		16:37	3-5	.600	3-4	.750	0-0	.000	0	1	1	0.5	1	1	2	0	0	9	4.0
vs TCU	11/26/2022		11:36	0-0	.000	0-0	.000	1-2	.500	0	0	0	0.4	0	0	0	0	1	1	3.4
vs Duke	12/06/2022		04:08	0-0	.000	0-0	.000	0-0	.000	0	1	1	0.5	0	0	0	0	0	0	2.8
lowa St.	12/08/2022		10:18	1-1	1.000	0-0	.000	0-0	.000	1	0	1	0.6	0	0	0	0	0	2	2.7
Wisconsin	12/11/2022		15:15	0-1	.000	0-1	.000	0-0	.000	0	1	1	0.6	1	1	0	0	1	0	2.4
Southeast Mo. St.	12/17/2022		12:56	0-2	.000	0-1	.000	0-1	.000	0	5	5	1.1	1	1	0	0	1	0	2.1
Eastern III.	12/21/2022		11:22	0-2	.000	0-1	.000	0-0	.000	1	1	2	1.2	1	1	0	0	1	0	1.9
at Nebraska	12/29/2022		18:07	1-2	.500	1-1	1.000	2-2	1.000	0	0	0	1.1	0	1	0	1	1	5	2.2
at Penn St.	01/01/2023		02:37	0-1	.000	0-0	.000	0-0	.000	0	0	0	1.0	0	0	0	0	0	0	2.0
Indiana	01/05/2023		09:49	1-1	1.000	1-1	1.000	0-0	.000	1	1	2	1.1	1	1	1	0	0	3	2.1
Totals		0	139:09	9-25	.360	6-15	.400	3-5	.600	3	11	14	1.1	6	7	3	1	7	27	2.1



YEAR G/GS FG-A

Fresh. 13/0 9-25 **PCT 3-PT** .360 6-15 PCT FT-A .400 3-5







SFASON HIGHS

DANTE ELDRIDGE

#10 • Guard 5-9 • 170 • Junior North Liberty, Iowa Kirkwood CC

		Tot	al	3-Pointers		Free throws		Rebounds												
Opponent	Date	GS	MIN	FG-FGA	РСТ	3FG-3FGA	РСТ	FT-FTA	РСТ	OFF	DEF	тот	AVG	PF	A	то	BLK	STL	PTS	AVG
Bethune-Cookman	11/07/2022		02:57	0-0	.000	0-0	.000	0-0	.000	0	1	1	1.0	0	1	0	0	0	0	0.0
Omaha	11/21/2022		02:28	1-1	1.000	0-0	.000	0-0	.000	0	0	0	0.5	0	1	0	0	0	2	1.0
Southeast Mo. St.	12/17/2022		03:27	0-1	.000	0-1	.000	0-2	.000	0	0	0	0.3	0	0	0	0	0	0	0.7
Totals		0	08:52	1-2	.500	0-1	.000	0-2	.000	0	1	1	0.3	0	2	0	0	0	2	0.7

JEAJUN	110119
POINTS	2 vs. омана (11/21/22)
FGM	1 vs. омана (11/21/22)
FGA	1, 2x, last vs. se Missouri St (12/17/22)
3-PT FGM	
3-PT FGA	1 vs. se Missouri St (12/17/22)
FTM	
FTA	2 vs. se Missouri St (12/17/22)
REB	1 vs. Bethune-Cookman (11/7/22)
AST	
STL	
BLK	
MIN	3, 2x, last vs. se Missouri St (12/17/22)

CAREER	HIGHS
POINTS	2 vs. омана (11/21/22)
FGM	1 vs. омана (11/21/22)
FGA	1, 2x, last vs. se Missouri St (12/17/22)
3-PT FGM	
3-PT FGA	1 vs. se Missouri St (12/17/22)
FTM	
FTA	2 vs. se Missouri St (12/17/22)
REB	1 vs. Bethune-Cookman (11/7/22)
AST	1, 2x, last vs. omaha (11/21/22)
STL	
BLK	
MIN	3. 2x. LAST VS. SE MISSOURI ST (12/17/22)

CARE	ER ST	ATIST	ICS													
YEAR	G/GS	FG-A	РСТ	3-PT	РСТ	FT-A	РСТ	REB	AVG	PF-FO	AST	то	BLK	STL	PTS	AVG
Fresh.	3/0	1-2	.500	0-1	.000	0-2	.000	1	0.3	0-0	2	0	0	0	2	0.7



CARTER KINGSBURY

#14 • Guard 6-4 • 225 • RS-Fr. Ponca, Nebraska **Brewster Academy (NH)**

				Tot	al	3-Point	ers	Free th	rows	Rebounds										
Opponent	Date	GS	MIN	FG-FGA	РСТ	3FG-3FGA	PCT	FT-FTA	РСТ	OFF	DEF	тот	AVG	PF	A	то в	BLK	STL F	ъ	AVG
Bethune-Cookman	11/07/2022		02:57	0-0	.000	0-0	.000	0-0	.000	0	2	2	2.0	0	0	1	0	0	0	0.0
N.C. A&T	11/11/2022		04:22	1-3	.333	1-1	1.000	1-2	.500	1	0	1	1.5	0	0	0	0	0	4	2.0
Omaha	11/21/2022		02:28	0-0	.000	0-0	.000	0-0	.000	0	2	2	1.7	0	1	0	0	1	0	1.3
Wisconsin	12/11/2022		09:54	1-1	1.000	1-1	1.000	0-0	.000	0	1	1	1.5	0	1	0	0	0	3	1.8
Southeast Mo. St.	12/17/2022		06:09	0-1	.000	0-0	.000	0-0	.000	0	0	0	1.2	0	0	0	0	0	0	1.4
at Nebraska	12/29/2022		01:14	0-0	.000	0-0	.000	0-0	.000	0	0	0	1.0	0	0	0	0	0	0	1.2
Totals		0	27:04	2-5	.400	2-2	1.000	1-2	.500	1	5	6	1.0	0	2	1	0	1	7	1.2

SEASON HIGHS

POINTS	.4 vs. North Carolina A&T (11/11/22)
	1, 2x, LAST VS. WISCONSIN (12/11/22)
	.3 vs. North Carolina A&T (11/11/22)
3-PT FGM	1, 2x, last vs. wisconsin (12/11/22)
3-PT FGA	1, 2x, last vs. wisconsin (12/11/22)
FTM	. 1 vs. North Carolina A&T (11/11/22)
FTA	. 2 vs. North Carolina A&T (11/11/22)
REB	2, 2х, last vs.омана (11/21/22)
AST	1, 2x, last vs. wisconsin (12/11/22)
STL	1 vs. Омана (11/21/22)
BLK	
MIN	10 vs. wisconsin (12/11/22)
CAREER HIG	KS
POINTS	.4 vs. North Carolina A&T (11/11/22)
FGM	1, 2x, LAST VS. WISCONSIN (12/11/22)
	. 3 vs. North Carolina A&T (11/11/22)

FGM1, 2x, last vs. wisconsin (12/11/22)	
FGA 3 vs. North Carolina A&T (11/11/22)	
3-PT FGM1, 2x, LAST VS. WISCONSIN (12/11/22)	
3-PT FGA1, 2x, last vs. wisconsin (12/11/22)	
FTM1 vs. North Carolina A&T (11/11/22)	
FTA2 vs. North Carolina A&T (11/11/22)	
REB 2, 2x, last vs.omaha (11/21/22)	
AST1, 2x, LAST VS. WISCONSIN (12/11/22)	
STL1 vs. Omaha (11/21/22)	CAR
BLK	YEAR
MIN 10 vs. wisconsin (12/11/22)	Fresh.

CAREER STATISTICS

6/0

G/GS FG-A PCT 3-PT PCT FT-A

.400 2-2

twitter.com/iowahoops 👧 facebook.com/hawkeyehoops 👧 instagram.com/iowahoops 👧

2-5

1.000 1-2

.500 6

1.0 0-0



1 0

PCT REB AVG PF-FO AST TO BLK STL PTS AVG

2

1

7

1.2



LUC LAKETA



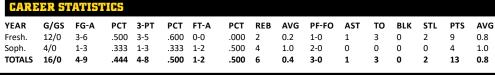
	Tot	al	3-Point	3-Pointers		Free throws			unds	5										
Opponent	Date	GS	MIN	FG-FGA	РСТ	3FG-3FGA	РСТ	FT-FTA	РСТ	OFF	DEF	тот	AVG	PF	A	то	BLK	STL	PTS	AVG
Bethune-Cookman	11/07/2022		02:57	0-1	.000	0-1	.000	1-2	.500	0	0	0	0.0	0	0	0	0	0	1	1.0
N.C. A&T	11/11/2022		01:32	0-0	.000	0-0	.000	0-0	.000	0	1	1	0.5	1	0	0	0	0	0	0.5
Omaha	11/21/2022		01:15	0-1	.000	0-1	.000	0-0	.000	0	1	1	0.7	0	0	0	0	0	0	0.3
Southeast Mo. St.	12/17/2022		04:20	1-1	1.000	1-1	1.000	0-0	.000	1	1	2	1.0	1	0	0	0	0	3	1.0
Totals		0	10:04	1-3	.333	1-3	.333	1-2	.500	1	3	4	1.0	2	0	0	0	0	4	1.0

EASON HIGHS

POINTS	3 vs. se Missouri St (12/17/22)
FGM	1 vs. se Missouri St (12/17/22)
FGA	1, 3x, last vs. se Missouri St (12/17/22)
3-PT FGM	1 vs. se Missouri St (12/17/22)
3-PT FGA	1, 3x, last vs. se Missouri St (12/17/22)
FTM	
FTA	
REB	2 vs. se Missouri St (12/17/22)
AST	
STL	
BLK	
MIN	4 vs. se Missouri St (12/17/22)

CAREER HIGHS

POINTS	3, 4x, last vs. se Missouri St (12/17/22)
FGM	1, 4x, last vs. se Missouri St (12/17/22)
FGA	1, 9x, last vs. se Missouri St (12/17/22)
3-PT FGM	1, 4x, last vs. se Missouri St (12/17/22)
3-PT FGA	1, 8x, last vs. se Missouri St (12/17/22)
FTM	
FTA	
REB	2 vs. se Missouri St (12/17/22)
AST	1 vs. SE Louisiana (12/21/21)
STL	1, 2x, last vs. Michigan State (2/22/22)
BLK	
MIN	





CONNOR MCCAFFERY

#30 • Guard/Forward 6-6 • 215 • Sixth Year Iowa City, Iowa West HS

SEASON HIGH	5
POINTS	
FGM	6 vs. wisconsin (12/11/22)
FGA	
3-PT FGM	
3-PT FGA	
FTM	
FTA	
REB	10, 2x, last vs. wisconsin (12/11/22)
AST	
STL	3, 2x, last at nebraska (12/29/22)
BLK	

MIN...... 41 vs. wisconsin (12/11/22)

CAREER HIGHS

POINTS		
FGM		
FGA		
3-PT FGM		
3-PT FGA		
FTM		1
FTA		F
REB		F
AST		5
STL	3, 11x, last at nebraska (12/29/22)	2
BLK	1, 8x, last vs. Illinois (3/13/21)	5
MIN		1

				Tot	al	3-Point	ers	Free t	nrows		Rebo	und	5							
Opponent	Date	GS	MIN	FG-FGA	PCT	3FG-3FGA	PCT	FT-FTA	РСТ	OFF	DEF	тот	AVG	PF	Α	то	BLK	STL	PTS	AVG
Bethune-Cookman	11/07/2022		16:20	2-3	.667	2-3	.667	0-0	.000	0	0	0	0.0	4	1	1	0	1	6	6.0
N.C. A&T	11/11/2022		15:58	2-5	.400	1-2	.500	0-0	.000	3	0	3	1.5	1	3	0	0	1	5	5.5
at Seton Hall	11/16/2022		23:10	1-1	1.000	1-1	1.000	2-2	1.000	0	3	3	2.0	1	0	2	0	2	5	5.3
Omaha	11/21/2022		23:29	4-5	.800	2-3	.667	2-2	1.000	0	2	2	2.0	1	4	3	0	1	12	7.0
vs Clemson	11/25/2022		16:48	0-0	.000	0-0	.000	0-0	.000	2	4	6	2.8	3	1	1	0	0	0	5.6
vs TCU	11/26/2022		21:59	0-3	.000	0-2	.000	0-0	.000	0	1	1	2.5	1	2	0	0	2	0	4.7
Georgia Tech	11/29/2022		30:39	3-4	.750	3-4	.750	1-2	.500	4	6	10	3.6	2	3	0	0	1	10	5.4
vs Duke	12/06/2022		23:29	1-2	.500	0-1	.000	2-2	1.000	0	1	1	3.3	4	1	0	0	1	4	5.3
lowa St.	12/08/2022	*	35:42	2-7	.286	2-7	.286	8-8	1.000	0	3	3	3.2	2	4	0	0	2	14	6.2
Wisconsin	12/11/2022	*	41:29	6-14	.429	2-8	.250	3-3	1.000	2	8	10	3.9	2	5	3	0	3	17	7.3
Southeast Mo. St.	12/17/2022	*	24:40	2-4	.500	0-2	.000	5-5	1.000	1	4	5	4.0	2	3	1	0	1	9	7.5
at Nebraska	12/29/2022		25:16	2-8	.250	1-6	.167	0-0	.000	0	4	4	4.0	4	2	0	0	3	5	7.3
at Penn St.	01/01/2023		25:44	3-6	.500	2-3	.667	0-1	.000	0	3	3	3.9	4	2	2	0	0	8	7.3
Indiana	01/05/2023	*	36:00	4-9	.444	2-6	.333	6-6	1.000	0	2	2	3.8	2	3	1	0	1	16	7.9
Totals		4	360:43	32-71	.451	18-48	.375	29-31	.935	12	41	53	3.8	33	34	14	0	19	111	7.9

CARE	CAREER STATISTICS															
YEAR	G/GS	FG-A	РСТ	3-PT	РСТ	FT-A	РСТ	REB	AVG	PF-FO	AST	то	BLK	STL	PTS	AVG
Fresh.	4/0	2-3	.667	1-2	.500	3-4	.750	4	1.0	2-0	7	4	0	2	8	2.0
RS-Fr.	34/0	35-97	.361	6-29	.207	73-97	.753	49	1.4	61-0	102	43	3	23	149	4.4
Soph.	31/31	55-160	.344	33-97	.340	50-64	.781	124	4.0	80-2	124	27	3	35	193	6.2
Junior	31/31	33-102	.324	18-65	.277	17-29	.586	97	3.1	81-1	112	30	2	19	101	3.3
Senior	34/4	25-72	.347	22-65	.338	13-18	.722	85	2.5	53-1	65	13	0	17	85	2.5
Sixth Yr	14/4	32-71	.451	18-48	.375	29-31	.935	53	3.8	33-0	34	14	0	19	111	7.9
TOTALS	148/70	182-505	.360	98-306	.320	185-243	.761	412	2.8	310-4	444	131	8	115	647	4.4

twitter.com/iowahoops 👧 facebook.com/hawkeyehoops 👧 instagram.com/iowahoops 👧 hawkeyesports.com





SEASON HIGHS

PATRICK MCCAFFERY

#22 • Forward 6-9 • 210 • Junior Iowa City, Iowa West HS

Total 3-Pointers Free throws Rebounds Opponent Date GS MIN FG-FGA PCT 3FG-3FGA PCT FT-FTA PCT OFF DEF TOT AVG PF A TO BLK STL PTS AVG Bethune-Cookman 11/07/2022 21:41 3-7 .429 3-5 .600 3-6 .500 0 6 6.0 1 1 1 0 12 12.0 6 1 N.C. A&T 11/11/2022 * 25:39 8-15 .533 2-4 .500 3-3 1.000 0 5 5 5.5 0 2 1 0 1 21 16.5 at Seton Hall 11/16/2022 * 21:16 3-8 375 1-2 .500 4-5 .800 2 3 5 5.3 2 1 2 0 1 11 14.7 Omaha 11/21/2022 * 26:50 4-8 500 1-3 .333 7-7 1.000 0 5 5 5.3 1 3 1 0 3 16 15.0 vs Clemson 11/25/2022 31:26 7-14 .500 1-6 .167 6-7 .857 3 2 5 5.2 0 1 1 1 0 21 16.2 11/26/2022 * vs TCU 16:25 0-5 .000 0-3 .000 0-0 .000 0 0 4.3 1 0 1 0 0 0 13.5 0 Georgia Tech 11/29/2022 26:10 2-8 .200 4-5 .800 3 4.1 0 0 .250 0 3 0 1 9 12.9 1-5 1 vs Duke 12/06/2022 * 21:41 4-8 .500 1-3 .333 3-4 .750 0 4 4 4.1 1 1 3 0 0 12 12.8 lowa St. 12/08/2022 27:59 5-8 .625 3-5 .600 0-0 .000 0 1 1 3.8 1 2 0 0 13 12.8 Wisconsin 12/11/2022 * 33:12 8-16 .500 3-8 .375 5-6 .833 2 5 7 4.1 1 0 1 1 1 24 13.9 Southeast Mo. St. 12/17/2022 26.21 7-14 500 3-5 600 3-3 1 000 2 6 8 4 5 1 1 0 0 1 20 14 5 12/21/2022 * .200 .000 .667 6 7 13 5.2 2 4 0 0 0 12 14.3 Eastern III. 32:37 3-15 0-7 6-9 at Nebraska 12/29/2022 28:17 1-9 .111 1-4 .250 0-0 .000 0 3 3 5.0 0 2 0 0 1 3 13.4 FGA 16 vs. wisconsin (12/11/22) 01/01/2023 * 2 2 4.8 0 1 0 1 1 5 12.8 at Penn St. 25:37 1-6 .167 1-4 .250 2-2 1.000 0 21-64 .328 46-57 .807 15 52 67 4.8 11 18 14 4 10 179 12.8 Totals 14 365:11 56-141 .397 3-PT FGA...... 8 vs. wisconsin (12/11/22) FTM7 vs. Omaha (11/21/22)

CAREER I	HIGHS	
POINTS		
FGM		
FGA	17 vs. Richmond (3/17/22)	
3-PT FGM		
3-PT FGA		
FTM		
FTA		
REB		
AST	4, 4x, last vs. eastern illinois (12/21/22)	1
STL		5
BLK	2, 4x, last vs. Penn State (1/22/22)	J
MIN	37 AT PENN STATE (1/31/22)	٦

FTA.....9 vs. eastern illinois (12/21/22) REB13 VS. EASTERN ILLINOIS (12/21/22) AST......4 vs. EASTERN ILLINOIS (12/21/22) STL3 vs. Omaha (11/21/22) BLK.....1, 4x, LAST AT PENN STATE (1/1/23)

CARE	CAREER STATISTICS															
YEAR	G/GS	FG-A	РСТ	3-PT	РСТ	FT-A	РСТ	REB	AVG	PF-FO	AST	то	BLK	STL	PTS	AVG
Fresh.	2/0	3-10	.300	0-4	.000	0-0	.000	5	2.5	2-0	1	0	0	1	6	3.0
RS-Fresh.	31/0	60-137	.438	13-43	.302	29-41	.707	83	2.7	20-0	28	13	12	11	162	5.2
Soph.	32/32	124-294	.422	33-100	.330	55-77	.714	114	3.6	23-0	50	21	15	19	336	10.5
Junior	14/14	56-141	.397	21-64	.328	46-57	.807	67	4.8	11-0	18	14	4	10	179	12.8
TOTALS	79/46	243-582	.418	67-211	.318	130-175	.743	269	3.4	56-0	97	48	31	41	683	8.6



RILEY MULVEY

#44 • Forward 6-11 • 245 • Sophomore **Rotterdam**, New York **St. Thomas More**

				Total		3-Pointers		Free throws		Rebounds										
Opponent	Date	GS	MIN	FG-FGA	РСТ	3FG-3FGA	РСТ	FT-FTA	РСТ	OFF	DEF	тот	AVG	PF	A	то	BLK	STL	PTS	AVG
Bethune-Cookman	11/07/2022		02:57	0-0	.000	0-0	.000	0-0	.000	0	0	0	0.0	0	0	0	1	0	0	0.0
N.C. A&T	11/11/2022		08:51	2-5	.400	0-1	.000	0-0	.000	1	1	2	1.0	0	0	0	1	0	4	2.0
Omaha	11/21/2022		05:27	0-1	.000	0-0	.000	0-0	.000	0	0	0	0.7	0	1	0	0	0	0	1.3
vs TCU	11/26/2022		02:41	0-0	.000	0-0	.000	0-0	.000	0	1	1	0.8	0	0	0	0	0	0	1.0
Southeast Mo. St.	12/17/2022		06:53	0-1	.000	0-0	.000	1-2	.500	1	3	4	1.4	0	1	1	1	0	1	1.0
Indiana	01/05/2023		01:13	0-0	.000	0-0	.000	0-0	.000	1	0	1	1.3	0	0	0	0	0	0	0.8
Totals		0	28:02	2-7	.286	0-1	.000	1-2	.500	3	5	8	1.3	0	2	1	3	0	5	0.8

SEASON HIGHS
POINTS
FGM 2 vs. North Carolina A&T (11/11/22)
FGA 5 vs. North Carolina A&T (11/11/22)
3-PT FGM
3-PT FGA 1 vs. North Carolina A&T (11/11/22)
FTM 1 vs. se Missoouri St (12/17/22)
FTA2 vs. se Missouri St (12/17/22)
REB 2 vs. North Carolina A&T (11/11/22)
AST 1, 3x, last vs. se Missouri St (12/17/22)
STL
BLK 1, 3x, last vs. se Missouri St (12/17/22)
MIN9 vs. North Carolina A&T (11/11/22)

CAREER HIGHS

POINTS	
FGM	
FGA	5, 2x, last vs. North Carolina A&T (11/11/22)
3-PT FGM.	
3-PT FGA	1, 3x, last vs. North Carolina A&T (11/11/22)
FTM	2, 2x, last vs. Western Michigan (11/22/21)
FTA	2, 2x, last vs. Western Michigan (11/22/21)
REB	5 vs. Alabama State (11/18/21)
AST	1, 3x, last vs. Omaha (11/21/22)
STL	
BLK	3 vs. Northwestern (3/10/22)
MIN	

PF-FO PTS YEAR G/GS FG-A PCT 3-PT РСТ FT-A РСТ REB AVG AST то BLK STL AVG Fresh. 17/06-12 .500 0-2 .000 4-4 1.000 15 0.9 12-0 2 4 5 0 16 0.9 .286 0-1 1-2 .500 0-0 0.8 Soph. 6/0 2-7 .000 8 1.3 2 1 3 0 5 TOTALS 23/0 8-19 .421 0-3 .000 5-6 .833 23 1.0 12-0 4 5 8 0 21 0.9

(P)



KRIS MURRAY

#24 • Forward 6-8 • 220 • Junior Cedar Rapids, Iowa Prairie HS

SEASON HIGH	23
POINTS	
FGM	13 vs. Omaha (11/21/22)
FGA	20, 2x, last at penn state (1/1/23)
3-PT FGM	4, 2x, last vs. georgia tech (11/29/22)
3-PT FGA	9 AT PENN STATE (1/1/23)
FTM	6 AT SETON HALL (11/16/22)
FTA	8, 2x, last at penn state (1/1/23)
REB	20 vs. georgia tech (11/29/22)
AST	4 vs. georgia tech (11/29/22)
STL	2 vs. indiana (1/5/23)
BLK	3 AT NEBRASKA (12/29/22)
MIN	

CAREER HI	GHS	
POINTS		
FGM	13 vs. Омана (11/21/22)	
FGA		
3-PT FGM	4, 2x, last vs. georgia tech (11/29/22)	
3-PT FGA		
FTM	9 vs. Purdue (1/27/22)	_
FTA	9 vs. Purdue (1/27/22)	
REB	20 vs. georgia tech (11/29/22)	
AST	4 vs. georgia tech (11/29/22)	F
STL	3 vs. Indiana (1/13/22)	Ś
BLK		J
MIN	40, 2x, last vs. indiana (1/5/23)	1



#23 • Center 6-11 • 265 • Junior London, England Worcester Academy (MA)

15
6 vs. North Carolina A&T (11/11/22)
3 vs. North Carolina A&T (11/11/22)
3 vs. North Carolina A&T (11/11/22)
1 vs. Омана (11/21/22)
3 vs. North Carolina A&T (11/11/22)
5 vs. North Carolina A&T (11/11/22)
3 vs. Bethune-Cookman (11/7/22)
1, 3x, last vs.se Missouri St (12/17/22)
11, 2x, last vs. TCU (11/26/22)

CAREER HIGHS

IOWA

POINTS	
FGM3, 2	x, last vs. North Carolina A&T (11/11/22)
FGA	
3-PT FGM	
3-PT FGA	
FTM	1, 5х, last vs. Омана (11/21/22)
FTA3, 3	x, last vs. North Carolina A&T (11/11/22)
REB	5, 2x, last vs. Northwestern (3/10/22)
AST	1, 3х, last vs. Омана (11/21/22)
STL	
BLK	
MIN	

				Tota	al	3-Pointe	ers	Free throws			Rebo	ound	5							
Opponent	Date	GS	MIN	FG-FGA	PCT	3FG-3FGA	PCT	FT-FTA	PCT	OFF	DEF	тот	AVG	PF	Α	то	BLK	STL	PTS	AVG
Bethune-Cookman	11/07/2022	*	22:41	5-8	.625	1-4	.250	3-3	1.000	2	4	6	6.0	3	2	4	1	1	14	14.0
N.C. A&T	11/11/2022	*	23:20	7-11	.636	3-5	.600	5-5	1.000	2	6	8	7.0	1	2	1	0	0	22	18.0
at Seton Hall	11/16/2022	*	36:38	10-20	.500	3-8	.375	6-6	1.000	4	7	11	8.3	3	1	0	1	0	29	21.7
Omaha	11/21/2022	*	29:07	13-17	.765	4-6	.667	0-0	.000	3	4	7	8.0	2	1	0	2	0	30	23.8
vs Clemson	11/25/2022	*	35:22	4-17	.235	0-5	.000	2-2	1.000	4	8	12	8.8	2	0	0	0	1	10	21.0
vs TCU	11/26/2022	*	29:27	4-14	.286	2-6	.333	1-2	.500	2	8	10	9.0	2	1	3	1	1	11	19.3
Georgia Tech	11/29/2022	*	38:34	11-18	.611	4-8	.500	5-8	.625	8	12	20	10.6	1	4	2	2	0	31	21.0
vs Duke	12/06/2022	*	36:20	3-9	.333	0-3	.000	2-4	.500	3	4	7	10.1	1	3	0	0	0	8	19.4
at Nebraska	12/29/2022	*	35:42	6-15	.400	3-8	.375	2-2	1.000	4	4	8	9.9	1	2	2	3	1	17	19.1
at Penn St.	01/01/2023	*	40:00	12-20	.600	3-9	.333	5-8	.625	4	5	9	9.8	3	3	1	1	0	32	20.4
Indiana	01/05/2023	*	40:00	11-18	.611	3-6	.500	5-7	.714	4	6	10	9.8	4	0	1	1	2	30	21.3
Totals		11	367:11	86-167	.515	26-68	.382	36-47	.766	40	68	108	9.8	23	19	14	12	6	234	21.3

CARE	CAREER STATISTICS															
YEAR	G/GS	FG-A	РСТ	3-PT	РСТ	FT-A	РСТ	REB	AVG	PF-FO	AST	то	BLK	STL	PTS	AVG
Fresh.	13/0	3-13	.231	0-5	.000	2-2	1.000	8	0.6	3-0	1	2	1	1	8	0.6
Soph.	35/1	124-259	.479	43-111	.387	49-76	.645	149	4.3	87-2	37	27	31	29	340	9.7
Junior	11/11	86-167	.515	26-68	.382	36-47	.766	108	9.8	23-0	19	14	12	6	234	21.3
TOTALS	59/12	213-439	.485	69-184	.375	87-125	.696	265	4.5	113-2	57	43	44	36	582	9.9

				Tot	al	3-Pointe	ers	Free th	nrows	I	Rebo	unds	5							
Opponent	Date	GS	MIN	FG-FGA	PCT	3FG-3FGA	РСТ	FT-FTA	PCT	OFF	DEF	тот	AVG	PF	A	то	BLK	STL	PTS	AVG
Bethune-Cookman	11/07/2022		11:21	1-2	.500	0-0	.000	0-0	.000	3	0	3	3.0	0	1	1	0	3	2	2.0
N.C. A&T	11/11/2022		08:28	3-3	1.000	0-0	.000	0-3	.000	2	3	5	4.0	1	1	1	0	1	6	4.0
Omaha	11/21/2022		08:52	0-1	.000	0-0	.000	1-2	.500	1	1	2	3.3	2	1	0	1	1	1	3.0
vs Clemson	11/25/2022		03:41	0-0	.000	0-0	.000	2-2	1.000	1	1	2	3.0	0	2	0	0	1	2	2.8
vs TCU	11/26/2022		11:03	0-0	.000	0-0	.000	0-0	.000	0	0	0	2.4	1	1	2	1	0	0	2.2
vs Duke	12/06/2022		07:18	1-1	1.000	0-0	.000	0-0	.000	0	0	0	2.0	0	0	0	0	0	2	2.2
lowa St.	12/08/2022		02:57	0-0	.000	0-0	.000	0-0	.000	0	0	0	1.7	2	0	2	0	0	0	1.9
Southeast Mo. St.	12/17/2022		06:56	2-2	1.000	0-0	.000	0-0	.000	0	1	1	1.6	2	0	0	1	0	4	2.1
Eastern III.	12/21/2022		02:57	1-1	1.000	0-0	.000	0-0	.000	1	0	1	1.6	0	0	0	0	0	2	2.1
Totals		0	63:33	8-10	.800	0-0	.000	3-7	.429	8	6	14	1.6	8	6	6	3	6	19	2.1

2)																	
	CAREER STATISTICS																
2) 2)	YEAR	G/GS	FG-A	РСТ	3-PT	РСТ	FT-A	РСТ	REB	AVG	PF-FO	AST	то	BLK	STL	PTS	AVG
	Fresh.	8/0	3-6	.500	0-0	.000	1-4	.250	8	1.0	5-0	0	0	0	0	7	0.9
	Soph.	19/0	13-24	.542	0-0	.000	3-10	.300	24	1.3	19-0	0	9	5	4	29	1.5
1)	Junior	9/0	8-10	.800	0-0	.000	3-7	.429	14	1.6	8-0	6	6	3	6	19	2.1
1)	TOTALS	36/0	24-40	.600	0-0	.000	7-21	.333	46	1.3	32-0	6	15	8	10	55	1.5



TONY PERKINS

#11 • Guard 6-4 • 205 • Junior Indianapolis, Ind. Lawrence North

SEASON HIGHS

POINTS	
FGM	7, 3x, last vs. wisconsin (12/11/22)
FGA	15, 2x, last vs. wisconsin (12/11/22)
3-PT FGM2,	3x, last vs. eastern illinois (12/21/22)
3-PT FGA	
FTM	9 vs. clemson (11/25/22)
FTA	
REB	8 vs. eastern illinois (12/21/22)
AST	6 vs. North Carolina A&T (11/11/22)
STL	
BLK	2 vs. TCU (11/26/22)
MIN	
CAREER HIG	HS

POINTS
PUINTS
FGM8 AT NEBRASKA (2/25/22)
FGA15, 2x, LAST VS. WISCONSIN (12/11/22)
3-PT FGM
3-PT FGA4, 4x, last at penn state (1/1/23)
FTM 9 vs. clemson (11/25/22)
FTA 10 vs. clemson (11/25/22)
REB 12 AT ILLINOIS (3/6/22)
AST6, 2x, last vs. North Carolina A&T (11/11/22)
STL5 vs. Northwestern (2/28/22)
BLK2 vs. TCU (11/26/22)
MIN 44 vs. wisconsin (12/11/22)



FILIP REBRACA

#0 • Forward 6-9 • 230 • Fifth Year Sombor, Serbia Univ. of North Dakota

SEASON HIGHS

POINTS	
FGM	
FGA	
3-PT FGM	
3-PT FGA	
FTM	6, 2x, last vs. eastern illinois (12/21/22)
FTA	10, 2x, last vs. eastern illinois (12/21/22)
REB	
AST	6 vs. se Missouri St (12/17/22)
STL	
BLK	4 AT SETON HALL (11/16/22)
MIN	

CAREER HIGHS

POINTS	
FGM	
FGA	21 ат Омана (2/26/20)
3-PT FGM	
3-PT FGA	
FTM	
FTA	
REB	
AST	6 vs. semo (12/17/22)
STL	5 vs. eastern illinois (12/21/22)
BLK	8 AT MILWAUKEE (11/19/19)
MIN	41 vs. North Dakota State (1/16/21)

				Tota	al 🛛	3-Point	ers	Free t	hrows		Rebo	und	5							
Opponent	Date	GS	MIN	FG-FGA	РСТ	3FG-3FGA	PCT	FT-FTA	РСТ	OFF	DEF	тот	AVG	PF	Α	то	BLK	STL	PTS	AVG
Bethune-Cookman	11/07/2022	*	19:47	7-9	.778	2-2	1.000	0-0	.000	1	1	2	2.0	1	5	1	0	1	16	16.0
N.C. A&T	11/11/2022	*	19:40	3-7	.429	0-1	.000	0-1	.000	0	2	2	2.0	1	6	0	0	2	6	11.0
at Seton Hall	11/16/2022	*	33:54	6-12	.500	0-2	.000	6-8	.750	0	1	1	1.7	2	5	2	0	3	18	13.3
vs Clemson	11/25/2022	*	20:37	1-6	.167	0-1	.000	9-10	.900	0	4	4	2.3	4	2	3	0	2	11	12.8
vs TCU	11/26/2022	*	20:50	7-15	.467	0-2	.000	1-2	.500	0	0	0	1.8	2	0	2	2	3	15	13.2
Georgia Tech	11/29/2022	*	32:37	4-9	.444	0-3	.000	3-6	.500	1	1	2	1.8	2	3	1	1	0	11	12.8
vs Duke	12/06/2022	*	22:16	2-10	.200	1-2	.500	0-0	.000	0	2	2	1.9	2	1	1	0	1	5	11.7
Iowa St.	12/08/2022	*	31:28	3-11	.273	2-4	.500	2-2	1.000	0	6	6	2.4	4	3	1	1	2	10	11.5
Wisconsin	12/11/2022	*	43:38	7-15	.467	1-3	.333	2-3	.667	1	5	6	2.8	3	3	4	0	1	17	12.1
Southeast Mo. St.	12/17/2022	*	19:26	1-5	.200	0-1	.000	1-4	.250	0	1	1	2.6	0	2	2	0	0	3	11.2
Eastern III.	12/21/2022	*	37:03	6-13	.462	2-4	.500	1-2	.500	3	5	8	3.1	4	5	3	0	1	15	11.5
at Nebraska	12/29/2022	*	21:01	1-6	.167	1-1	1.000	0-0	.000	2	0	2	3.0	3	2	0	0	0	3	10.8
at Penn St.	01/01/2023	*	36:02	6-12	.500	1-4	.250	4-6	.667	1	6	7	3.3	3	3	1	0	1	17	11.3
Indiana	01/05/2023	*	29:53	3-12	.250	0-2	.000	4-4	1.000	2	2	4	3.4	1	4	3	0	1	10	11.2
Totals		14	388:12	57-142	.401	10-32	.313	33-48	.688	11	36	47	3.4	32	44	24	4	18	157	11.2

CARE	CAREER STATISTICS															
YEAR	G/GS	FG-A	РСТ	3-PT	РСТ	FT-A	РСТ	REB	AVG	PF-FO	AST	то	BLK	STL	PTS	AVG
Fresh.	24/0	15-33	.455	1-3	.333	7-15	.467	31	1.3	21-0	16	3	1	5	38	1.6
Soph.	36/15	99-222	.446	17-53	.321	52-65	.800	88	2.4	62-1	59	33	3	32	267	7.4
Junior	14/14	57-142	.401	10-32	.313	33-48	.688	47	3.4	32-0	44	24	4	18	157	11.2
TOTALS	74/29	171-397	.431	28-88	.318	92-128	.719	166	2.2	115-1	119	60	8	55	462	6.2

				Tota	il 🗌	3-Point	ers	Free t	nrows		Rebo	ounds	5							
Opponent	Date	GS	MIN	FG-FGA	РСТ	3FG-3FGA	PCT	FT-FTA	РСТ	OFF	DEF	тот	AVG	PF	A	то	BLK	STL	PTS	AVG
Bethune-Cookman	11/07/2022	*	21:36	4-5	.800	0-0	.000	3-3	1.000	1	9	10	10.0	1	2	0	2	0	11	11.0
N.C. A&T	11/11/2022	*	23:42	4-9	.444	0-0	.000	4-4	1.000	2	3	5	7.5	2	2	0	2	0	12	11.5
at Seton Hall	11/16/2022	*	34:53	3-6	.500	0-1	.000	4-5	.800	4	7	11	8.7	3	1	0	4	2	10	11.0
Omaha	11/21/2022	*	21:18	3-4	.750	0-0	.000	2-4	.500	3	5	8	8.5	0	1	0	1	0	8	10.3
vs Clemson	11/25/2022	*	35:32	3-7	.429	0-0	.000	3-7	.429	3	7	10	8.8	3	2	1	0	0	9	10.0
vs TCU	11/26/2022	*	25:11	3-6	.500	0-0	.000	3-4	.750	3	2	5	8.2	4	2	1	0	0	9	9.8
Georgia Tech	11/29/2022	*	29:51	4-8	.500	0-0	.000	5-10	.500	5	2	7	8.0	3	2	5	1	2	13	10.3
vs Duke	12/06/2022	*	33:04	5-12	.417	0-0	.000	0-3	.000	3	5	8	8.0	1	0	1	3	0	10	10.3
lowa St.	12/08/2022	*	37:03	9-11	.818	2-2	1.000	2-5	.400	5	6	11	8.3	2	4	2	3	0	22	11.6
Wisconsin	12/11/2022	*	38:13	4-7	.571	0-0	.000	2-3	.667	3	5	8	8.3	4	4	3	1	0	10	11.4
Southeast Mo. St.	12/17/2022	*	26:11	12-13	.923	0-0	.000	6-9	.667	3	6	9	8.4	2	6	3	1	1	30	13.1
Eastern III.	12/21/2022	*	37:03	9-13	.692	0-1	.000	6-10	.600	5	3	8	8.3	2	0	4	1	5	24	14.0
at Nebraska	12/29/2022	*	31:51	8-16	.500	0-1	.000	0-2	.000	4	9	13	8.7	2	2	1	0	1	16	14.2
at Penn St.	01/01/2023	*	31:01	5-9	.556	0-0	.000	3-3	1.000	2	3	5	8.4	2	1	3	1	0	13	14.1
Indiana	01/05/2023	*	37:53	7-11	.636	0-0	.000	5-6	.833	2	8	10	8.5	5	2	1	1	0	19	14.4
Totals		15	464:22	83-137	.606	2-5	.400	48-78	.615	48	80	128	8.5	36	31	25	21	11	216	14.4

))	CARE	ER ST	ATISTI	<mark>ES</mark>													
)	YEAR	G/GS	FG-A	РСТ	3-PT	РСТ	FT-A	РСТ	REB	AVG	PF-FO	AST	то	BLK	STL	PTS	AVG
)	Fresh.	29/16	96-180	.533	10-28	.357	31-52	.596	172	5.9	75-1	18	43	26	15	233	8.0
	Soph.	32/32	190-328	.579	1-9	.111	78-117	.667	285	8.9	79-0	51	75	33	18	459	14.3
	Junior	26/26	174-344	.506	15-41	.366	74-122	.607	197	7.6	69-3	31	61	17	16	437	16.8
	Senior	36/36	86-161	.534	1-6	.167	35-58	.603	202	5.6	83-1	26	31	24	14	208	5.8
	Fifth Yr	15/15	83-137	.606	2-5	.400	48-78	.615	128	8.5	36-1	31	25	21	11	216	14.4
	TOTALS	138/125	629-1,150	547 .	29-89	.326	266-427	.623	984	7.1	342-6	157	235	121	74	1,553	11.3



EASON HIGHS

PAYTON SANDFORT

#20 • Guard 6-7 • 215 • Sophomore Waukee, Iowa Waukee HS

Opponent	Date	GS	MIN	FG-FGA	РСТ	3FG-3FGA	РСТ	FT-FTA	РСТ	OFF	DEF	тот	AVG	PF	Α	то	BLK S	STL	PTS	AVG
Bethune-Cookman	11/07/2022	*	22:38	5-11	.455	3-9	.333	0-0	.000	1	3	4	4.0	0	4	0	0	0	13	13.0
N.C. A&T	11/11/2022	*	22:07	7-10	.700	3-6	.500	0-1	.000	2	3	5	4.5	0	3	0	0	1	17	15.0
at Seton Hall	11/16/2022	*	19:25	0-4	.000	0-2	.000	2-2	1.000	1	1	2	3.7	3	0	0	0	0	2	10.7
Omaha	11/21/2022	*	23:05	3-11	.273	0-4	.000	2-2	1.000	1	5	6	4.3	1	3	0	0	1	8	10.0
vs Clemson	11/25/2022	*	23:16	3-8	.375	1-3	.333	0-0	.000	0	2	2	3.8	2	3	1	1	2	7	9.4
vs TCU	11/26/2022	*	16:18	2-5	.400	0-3	.000	3-3	1.000	3	2	5	4.0	1	3	3	0	0	7	9.0
Georgia Tech	11/29/2022		14:26	2-8	.250	1-5	.200	0-0	.000	1	1	2	3.7	2	2	0	0	0	5	8.4
vs Duke	12/06/2022		13:54	2-7	.286	0-4	.000	0-0	.000	1	1	2	3.5	3	2	0	0	1	4	7.9
lowa St.	12/08/2022		15:53	2-5	.400	1-3	.333	1-2	.500	0	3	3	3.4	1	1	2	0	0	6	7.7
Wisconsin	12/11/2022		23:07	0-7	.000	0-5	.000	2-2	1.000	0	3	3	3.4	3	0	1	0	1	2	7.1
Southeast Mo. St.	12/17/2022		22:41	9-13	.692	2-6	.333	4-4	1.000	1	6	7	3.7	1	2	1	0	0	24	8.6
Eastern III.	12/21/2022	*	34:58	5-14	.357	3-10	.300	5-6	.833	0	5	5	3.8	4	0	2	1	1	18	9.4
at Nebraska	12/29/2022		09:19	0-9	.000	0-3	.000	0-0	.000	1	0	1	3.6	2	0	2	0	0	0	8.7
at Penn St.	01/01/2023		08:05	0-3	.000	0-2	.000	0-0	.000	1	1	2	3.5	0	1	0	0	0	0	8.1
Indiana	01/05/2023		25:16	4-9	.444	1-4	.250	2-2	1.000	1	3	4	3.5	3	2	1	0	1	11	8.3
Totals		7	294:28	44-124	.355	15-69	.217	21-24	.875	14	39	53	3.5	26	26	13	2	8	124	8.3
	N.C. A&T at Seton Hall Omaha vs Clemson vs TCU Georgia Tech vs Duke Iowa St. Wisconsin Southeast Mo. St. Eastern III. at Nebraska at Penn St. Indiana	Bethune-Cookman 11/07/2022 N.C. A&T 11/11/2022 at Seton Hall 11/12/2022 Omaha 11/21/2022 vs Clemson 11/25/2022 vs TCU 11/25/2022 vs TCU 11/26/2022 Georgia Tech 11/29/2022 Vs Duke 12/06/2022 Wisconsin 12/11/2022 Southeast Mo. St. 12/17/2022 Eastern III. 12/21/2022 at Nebraska 12/20/2022 at Penn St. 01/01/2023 Indiana 01/05/2023	Bethune-Cookman 11/07/2022 * N.C. A&T 11/11/2022 * at Seton Hall 11/16/2022 * Omaha 11/25/2022 * vs Clemson 11/25/2022 * vs TCU 11/26/2022 * Georgia Tech 11/29/2022 lowa St. 12/08/2022 Wisconsin 12/11/2022 Southeast Mo. St. 12/17/2022 * at Nebraska 12/2/2022 * at Nebraska 12/2/2022 * indiana 01/01/2023 *	Bethune-Cookman 11/07/202 * 22:38 N.C. A&T 11/11/2022 * 22:07 at Seton Hall 11/16/2022 * 19:25 Omaha 11/21/2022 * 23:05 vs Clemson 11/25/2022 * 23:16 vs TCU 11/26/2022 * 16:18 Georgia Tech 11/29/2022 * 14:26 vs Duke 12/08/2022 15:53 15:53 Wisconsin 12/1/2022 * 23:07 Southeast Mo. St. 12/1/2022 * 34:58 at Nebraska 12/29/202 * 34:58 ind apen St. 01/01/2023 80:05 10/01/2023	Bethune-Cookman 11/07/202 * 22:38 5-11 N.C. A&T 11/11/2022 * 22:07 7-10 at Seton Hall 11/16/2022 * 22:07 7-10 at Seton Hall 11/16/2022 * 19:25 0-4 Omaha 11/25/2022 * 23:05 3-11 vs Clemson 11/25/2022 * 23:05 3-81 vs Clemson 11/25/2022 * 16:18 2-5 Georgia Tech 11/29/2022 * 16:18 2-5 Nowa St. 12/08/2022 15:53 2-5 Wisconsin 12/11/202 * 23:07 0-7 Southeast Mo. St. 12/17/202 * 24:1 9-13 Eastern III. 12/21/2022 * 34:58 5-14 at Nebraska 12/29/2023 08:05 0-3 1 at Penn St. 01/05/2023 08:05 0-3 1	Bethune-Cookman 11/07/2022 * 22:38 5-11 .455 N.C. A&T 11/11/2022 * 22:07 7-10 .700 at Seton Hall 11/16/2022 * 19:25 0-4 .000 Omaha 11/21/2022 * 23:05 3-11 .273 vs Clemson 11/25/2022 * 23:16 3-8 .375 vs TCU 11/26/2022 * 16:18 2-5 .400 Georgia Tech 11/29/2022 14:26 2-8 .250 vs Duke 12/08/2022 15:53 2-5 .400 Wisconsin 12/17/202 23:07 0-7 .000 Southeast Mo. St. 12/17/202 34:58 5-14 .357 at Nebraska 12/29/2022 <	Bethune-Cookman 11/07/202 * 22:38 5-11 .455 3-9 N.C. A&T 11/11/202 * 22:07 7-10 .700 3-6 at Seton Hall 11/16/202 * 19:25 0-4 .000 0-2 Omaha 11/21/2022 * 19:25 0-4 .000 0-2 Omaha 11/21/2022 * 23:16 3-8 .375 1-3 vs Clemson 11/25/2022 * 23:16 3-8 .375 1-3 vs TCU 11/26/2022 * 16:18 2-5 .400 0-3 Georgia Tech 11/29/2022 14:26 2-8 .250 1-5 vs Duke 12/08/2022 15:53 2-5 400 1-3 Wisconsin 12/11/2022 23:07 0-7 .000 0-5 Southeast Mo. St. 12/17/202 22:41 9-13 .692 2-6 Eastern III. 12/21/202 34:58 5-14 .357	Bethune-Cookman 11/07/2022 * 22:38 5-11 .455 3-9 .333 N.C. A&T 11/1/2022 * 22:07 7-10 .700 3-6 .500 at Seton Hall 11/12/2022 * 19:25 0-4 .000 0-2 .000 Omaha 11/12/2022 * 23:05 3-11 .73 0-4 .000 Vs Clemson 11/25/2022 * 23:05 3-8 .375 1-3 .333 vs TCU 11/26/2022 * 16:18 2-5 .400 0-3 .000 Georgia Tech 11/29/2022 14:26 2-8 .250 1-5 .200 vs Duke 12/08/2022 15:53 2-5 .400 1-3 .333 Wisconsin 12/1/2022 23:07 0-7 .000 0-5 .000 Southeast Mo. St. 12/1/2022 23:07 0-7 .000 0-5 .000 Southeast Mo. St. 12/1/2022 23:07<	Bethune-Cookman 11/07/202 * 22:38 5-11 .455 3-9 .333 0-0 N.C. A&T 11/11/202 * 22:07 7-10 .700 3-6 .500 0-1 at Seton Hall 11/16/2022 * 19:25 0-4 .000 0-2 .000 2-2 Omaha 11/12/202 * 23:05 3-11 .273 0-4 .000 2-2 Omaha 11/25/202 * 23:16 3-8 .375 1-3 .333 0-0 vs Clemson 11/25/2022 * 16:18 2-5 .400 0-3 .000 3-3 Georgia Tech 11/29/2022 13:54 2-7 .286 0-4 .000 0-0 lowa St. 12/08/2022 15:53 2-5 .400 1-3 .333 1-2 Wisconsin 12/1/2022 23:07 0-7 .000 0-5 .000 2-2 Southeast Mo.St. 12/1/2022 23:07	Bethune-Cookman 11/07/2022 * 22:38 5-11 455 3-9 .33 0-0 .000 N.C. A&T 11/11/2022 * 22:07 7-10 .700 3-6 .500 0-1 .000 at Seton Hall 11/16/2022 * 23:05 3-11 .273 0-04 .000 0-2 1.000 oracleston Hall 11/25/2022 * 23:05 3-11 .273 0-04 .000 0-2 1.000 vs Clemson 11/25/2022 * 23:16 3-8 .375 1-3 .333 0-0 .000 vs Clemson 11/25/2022 * 16:18 2-5 .400 0-3 .000 3-3 1.000 Georgia Tech 11/29/2022 14:26 2-8 .250 1-5 .200 0-0 .000 lowa St. 12/08/2022 15:53 2-5 .400 1-3 .333 1-2 .500 Wisconsin 12/1/2022 23:07 <t< td=""><td>Bethune-Cookman 11/07/202 * 22:38 5-11 .455 3-9 .333 0-0 .000 1 N.C. A&T 11/1/2022 * 22:07 7-10 .700 3-6 .500 0-1 .000 2 at Seton Hall 11/16/2022 * 19:25 0-4 .000 0-2 .000 2-2 1.000 1 Omaha 11/21/2022 * 23:05 3-11 .273 0-4 .000 2-2 1.000 1 Vs Clemson 11/25/2022 * 23:16 3-8 .375 1-3 .333 0-0 .000 0 vs Clemson 11/25/2022 * 16:18 2-5 .400 0-3 .000 3-3 1.000 3 Georgia Tech 11/29/2022 13:54 2-7 .286 0-4 .000 0-0 .000 1 vs Duke 12/08/2022 15:53 2-5 .400 1-33 .333 1-2</td><td>Bethune-Cookman 11/07/202 * 22:38 5-11 4.55 3-9 .33 0-0 .00 1 3 N.C. A&T 11/11/2022 * 22:07 7.10 .700 3-6 .500 0-1 .000 2 3 at Seton Hall 11/16/2022 * 19:25 0-4 .000 0-2 .000 2-2 1.000 1 1 Omaha 11/25/2022 * 23:16 3-8 .375 1-3 .333 0-0 .000 1 1 Vs Clemson 11/25/2022 * 16:18 2-5 .400 0-3 .000 3-3 1.000 3 2 Georgia Tech 11/26/2022 14:26 2-8 .250 1-5 .000 0-0 .000 1 1 1 vs Duke 12/08/2022 15:53 2-7 .5 .000 1-3 .333 1-2 .500 1 1 1 lowa St.</td><td>Bethune-Cookman 11/07/202 * 22:38 5-11 4.45 3-9 .33 0-0 .000 1 3 4 N.C. A&T 11/11/2022 * 22:07 7-10 .700 3-6 .500 0-1 .000 2 3 5 at Seton Hall 11/16/2022 * 19:25 0-4 .000 0-2 .000 2-2 1.000 1 1 2 Omaha 11/21/2022 * 23:05 3-11 .73 0-4 .000 2-2 1.000 1 1 2 Vs Clemson 11/25/2022 * 23:16 3-8 .375 1-3 .33 0-0 .000 0 2 2 vs Clemson 11/25/2022 * 16:18 2-5 .400 0-3 .000 .00 1 1 2 vs Clemson 11/29/2022 15:53 .200 1-0 .000 .1 1 2 vs Cuk 12/06/2022</td><td>Bethune-Cookman 11/07/202 * 22:38 5-11 455 3-9 .333 0-0 .000 1 3 4 4.0 N.C. A&T 11/11/2022 * 22:07 7-10 .700 3-6 .500 0-1 .000 2 3 5 4.5 at Seton Hall 11/16/2022 * 19:25 0-4 .000 0-2 .000 2-2 1.000 1 1 2 3.7 5 4.5 omaha 11/25/2022 * 23:16 3-8 .375 1-3 .333 0-0 .000 0 2 2 3.8 vs Clemson 11/25/2022 * 16:18 2-5 .400 0-3 .000 3-3 1.000 3 2 5 4.0 Georgia Tech 11/29/2022 14:26 2-8 .250 1-5 .200 0-00 1 1 2 3.7 vs Duke 12/06/2022 15:53 <t< td=""><td>Bethune-Cookman 11/07/202 * 22:38 5-11 455 3-9 .333 0-0 .000 1 3 4 4.0 0 N.C. A&T 11/11/2022 * 22:07 7-10 .700 3-6 .500 0-1 .000 2 3 5 4.5 0 at Seton Hall 11/16/2022 * 19:25 0-4 .000 0-2 .000 2-2 1.000 1 1 2 3.7 3 Omaha 11/21/2022 * 23:16 3-8 .375 1-3 .333 0-0 .000 0 2 2 3.8 1 vs Clemson 11/25/202 * 23:16 3-8 .375 1-3 .333 1-00 00 0 2 2 3.8 1 vs Clemson 11/26/2022 14:26 2-8 .250 1-5 .200 0-00 1 1 2 3.7 2 vs Du</td><td>Bethune-Cookman 11/07/202 * 22:38 5-11 455 3-9 .333 0-0 .000 1 3 4 4.0 0 4 N.C. A&T 11/11/2022 * 22:07 7-10 .700 3-6 .500 0-1 .000 2 3 5 4.5 0 3 at Seton Hall 11/16/2022 * 19:25 0-4 .000 0-2 .000 2-2 1.000 1 1 2 3.7 3 0 Omaha 11/21/2022 * 23:16 3-8 .375 1-3 .333 0-0 .000 0 2 2 3.8 2 3 vs Clemson 11/25/202 * 16:18 2-5 .400 0-3 .000 3-3 1.000 3 2 5 4.0 1 3 3 4 1 3 .4 1 3 .4 1.0 3 .4 1.0 3</td><td>Bethune-Cookman 11/07/202 * 22:38 5-11 455 3-9 .333 0-0 .000 1 3 4 4.0 0 4 0 0 4 0 0 4 0 0 4 0 0 4 0 0 4 0 0 4 0 0 4 0 0 4 0 0 4 0 0 2 3 5 4 0 0 3 0 0 At Seton Hall 11/12/2022 * 19:25 0-4 .000 0-2 .000 2-2 1.000 1 5 6 4.3 1 3 0 0 0 9 2 3.8 3 0 0 0 2 3.8 1 3 0 0 0 0 0 0 0 0 0 0 0 0 0 1 1 2 3.7</td><td>Bethune-Cookman 11/07/202 * 22:38 5-11 .455 3-9 .333 0-0 .000 1 3 4 4.0 0 4 0 0 N.C. A&T 11/1/2022 * 22:07 7-10 .700 3-6 .500 0-1 .000 2 3 5 4.5 0 3 0 0 at Seton Hall 11/12/202 * 19:25 0-4 .000 0-2 1.000 1 1 1 2 3.7 3 0 0 0 Omaha 11/12/2022 * 23:16 3-8 3.75 1.3 .333 0-0 .000 0 2 2 3.8 2 3 1 1 vs Clemson 11/2/2022 * 16:18 2-5 .400 0-3 .000 3.3 1.000 3 2 5 4.0 10 0 0 0 0 0 0 0</td><td>Bethune-Cookman 11/07/202 * 22:38 5-11 .455 3-9 .333 0-0 .00 1 3 4 4.0 0 4 0 0 N.C. A&T 11/1/2022 * 22:07 7.10 .700 3-6 .500 0-1 .000 2 3 5 4.5 0 3 0 0 1 at Seton Hall 11/12/202 * 19:25 0-4 .000 0-2 .000 2 1.01 1 2 3.7 3 0 0 0 0 Omaha 11/12/2022 * 23:16 3-8 .375 1.3 .333 0-0 0.00 1 5 6 4.3 1 1 2 vs Clemson 11/25/2022 * 16:18 2-5 .400 0.33 1.000 3 2 5 4.0 10 0 0 0 0 0 0 0 0</td><td>Bethune-Cookman 11/07/202 * 22:38 5-11 4.55 3-9 .333 0-0 .00 1 3 4 4.0 0 0 0 1 3 N.C. A&T 11/11/2022 * 22:07 7-10 .700 3-6 .500 0-1 .000 2 3 5 4.5 0 3 0 0 0 1 17 at Seton Hall 11/16/2022 * 19:25 0-4 .000 0-2 .000 1 1 2 3.7 3 0 0 0 0 2 Omaha 11/25/2022 * 23:16 3.8 .375 1.3 .333 0-0 0 0 2 2 3.8 1 2 7 y 0 0 0 1 1 2 3.1 1 2 3 1 1 2 3.8 1 1 2 3 1 1</td></t<></td></t<>	Bethune-Cookman 11/07/202 * 22:38 5-11 .455 3-9 .333 0-0 .000 1 N.C. A&T 11/1/2022 * 22:07 7-10 .700 3-6 .500 0-1 .000 2 at Seton Hall 11/16/2022 * 19:25 0-4 .000 0-2 .000 2-2 1.000 1 Omaha 11/21/2022 * 23:05 3-11 .273 0-4 .000 2-2 1.000 1 Vs Clemson 11/25/2022 * 23:16 3-8 .375 1-3 .333 0-0 .000 0 vs Clemson 11/25/2022 * 16:18 2-5 .400 0-3 .000 3-3 1.000 3 Georgia Tech 11/29/2022 13:54 2-7 .286 0-4 .000 0-0 .000 1 vs Duke 12/08/2022 15:53 2-5 .400 1-33 .333 1-2	Bethune-Cookman 11/07/202 * 22:38 5-11 4.55 3-9 .33 0-0 .00 1 3 N.C. A&T 11/11/2022 * 22:07 7.10 .700 3-6 .500 0-1 .000 2 3 at Seton Hall 11/16/2022 * 19:25 0-4 .000 0-2 .000 2-2 1.000 1 1 Omaha 11/25/2022 * 23:16 3-8 .375 1-3 .333 0-0 .000 1 1 Vs Clemson 11/25/2022 * 16:18 2-5 .400 0-3 .000 3-3 1.000 3 2 Georgia Tech 11/26/2022 14:26 2-8 .250 1-5 .000 0-0 .000 1 1 1 vs Duke 12/08/2022 15:53 2-7 .5 .000 1-3 .333 1-2 .500 1 1 1 lowa St.	Bethune-Cookman 11/07/202 * 22:38 5-11 4.45 3-9 .33 0-0 .000 1 3 4 N.C. A&T 11/11/2022 * 22:07 7-10 .700 3-6 .500 0-1 .000 2 3 5 at Seton Hall 11/16/2022 * 19:25 0-4 .000 0-2 .000 2-2 1.000 1 1 2 Omaha 11/21/2022 * 23:05 3-11 .73 0-4 .000 2-2 1.000 1 1 2 Vs Clemson 11/25/2022 * 23:16 3-8 .375 1-3 .33 0-0 .000 0 2 2 vs Clemson 11/25/2022 * 16:18 2-5 .400 0-3 .000 .00 1 1 2 vs Clemson 11/29/2022 15:53 .200 1-0 .000 .1 1 2 vs Cuk 12/06/2022	Bethune-Cookman 11/07/202 * 22:38 5-11 455 3-9 .333 0-0 .000 1 3 4 4.0 N.C. A&T 11/11/2022 * 22:07 7-10 .700 3-6 .500 0-1 .000 2 3 5 4.5 at Seton Hall 11/16/2022 * 19:25 0-4 .000 0-2 .000 2-2 1.000 1 1 2 3.7 5 4.5 omaha 11/25/2022 * 23:16 3-8 .375 1-3 .333 0-0 .000 0 2 2 3.8 vs Clemson 11/25/2022 * 16:18 2-5 .400 0-3 .000 3-3 1.000 3 2 5 4.0 Georgia Tech 11/29/2022 14:26 2-8 .250 1-5 .200 0-00 1 1 2 3.7 vs Duke 12/06/2022 15:53 <t< td=""><td>Bethune-Cookman 11/07/202 * 22:38 5-11 455 3-9 .333 0-0 .000 1 3 4 4.0 0 N.C. A&T 11/11/2022 * 22:07 7-10 .700 3-6 .500 0-1 .000 2 3 5 4.5 0 at Seton Hall 11/16/2022 * 19:25 0-4 .000 0-2 .000 2-2 1.000 1 1 2 3.7 3 Omaha 11/21/2022 * 23:16 3-8 .375 1-3 .333 0-0 .000 0 2 2 3.8 1 vs Clemson 11/25/202 * 23:16 3-8 .375 1-3 .333 1-00 00 0 2 2 3.8 1 vs Clemson 11/26/2022 14:26 2-8 .250 1-5 .200 0-00 1 1 2 3.7 2 vs Du</td><td>Bethune-Cookman 11/07/202 * 22:38 5-11 455 3-9 .333 0-0 .000 1 3 4 4.0 0 4 N.C. A&T 11/11/2022 * 22:07 7-10 .700 3-6 .500 0-1 .000 2 3 5 4.5 0 3 at Seton Hall 11/16/2022 * 19:25 0-4 .000 0-2 .000 2-2 1.000 1 1 2 3.7 3 0 Omaha 11/21/2022 * 23:16 3-8 .375 1-3 .333 0-0 .000 0 2 2 3.8 2 3 vs Clemson 11/25/202 * 16:18 2-5 .400 0-3 .000 3-3 1.000 3 2 5 4.0 1 3 3 4 1 3 .4 1 3 .4 1.0 3 .4 1.0 3</td><td>Bethune-Cookman 11/07/202 * 22:38 5-11 455 3-9 .333 0-0 .000 1 3 4 4.0 0 4 0 0 4 0 0 4 0 0 4 0 0 4 0 0 4 0 0 4 0 0 4 0 0 4 0 0 4 0 0 2 3 5 4 0 0 3 0 0 At Seton Hall 11/12/2022 * 19:25 0-4 .000 0-2 .000 2-2 1.000 1 5 6 4.3 1 3 0 0 0 9 2 3.8 3 0 0 0 2 3.8 1 3 0 0 0 0 0 0 0 0 0 0 0 0 0 1 1 2 3.7</td><td>Bethune-Cookman 11/07/202 * 22:38 5-11 .455 3-9 .333 0-0 .000 1 3 4 4.0 0 4 0 0 N.C. A&T 11/1/2022 * 22:07 7-10 .700 3-6 .500 0-1 .000 2 3 5 4.5 0 3 0 0 at Seton Hall 11/12/202 * 19:25 0-4 .000 0-2 1.000 1 1 1 2 3.7 3 0 0 0 Omaha 11/12/2022 * 23:16 3-8 3.75 1.3 .333 0-0 .000 0 2 2 3.8 2 3 1 1 vs Clemson 11/2/2022 * 16:18 2-5 .400 0-3 .000 3.3 1.000 3 2 5 4.0 10 0 0 0 0 0 0 0</td><td>Bethune-Cookman 11/07/202 * 22:38 5-11 .455 3-9 .333 0-0 .00 1 3 4 4.0 0 4 0 0 N.C. A&T 11/1/2022 * 22:07 7.10 .700 3-6 .500 0-1 .000 2 3 5 4.5 0 3 0 0 1 at Seton Hall 11/12/202 * 19:25 0-4 .000 0-2 .000 2 1.01 1 2 3.7 3 0 0 0 0 Omaha 11/12/2022 * 23:16 3-8 .375 1.3 .333 0-0 0.00 1 5 6 4.3 1 1 2 vs Clemson 11/25/2022 * 16:18 2-5 .400 0.33 1.000 3 2 5 4.0 10 0 0 0 0 0 0 0 0</td><td>Bethune-Cookman 11/07/202 * 22:38 5-11 4.55 3-9 .333 0-0 .00 1 3 4 4.0 0 0 0 1 3 N.C. A&T 11/11/2022 * 22:07 7-10 .700 3-6 .500 0-1 .000 2 3 5 4.5 0 3 0 0 0 1 17 at Seton Hall 11/16/2022 * 19:25 0-4 .000 0-2 .000 1 1 2 3.7 3 0 0 0 0 2 Omaha 11/25/2022 * 23:16 3.8 .375 1.3 .333 0-0 0 0 2 2 3.8 1 2 7 y 0 0 0 1 1 2 3.1 1 2 3 1 1 2 3.8 1 1 2 3 1 1</td></t<>	Bethune-Cookman 11/07/202 * 22:38 5-11 455 3-9 .333 0-0 .000 1 3 4 4.0 0 N.C. A&T 11/11/2022 * 22:07 7-10 .700 3-6 .500 0-1 .000 2 3 5 4.5 0 at Seton Hall 11/16/2022 * 19:25 0-4 .000 0-2 .000 2-2 1.000 1 1 2 3.7 3 Omaha 11/21/2022 * 23:16 3-8 .375 1-3 .333 0-0 .000 0 2 2 3.8 1 vs Clemson 11/25/202 * 23:16 3-8 .375 1-3 .333 1-00 00 0 2 2 3.8 1 vs Clemson 11/26/2022 14:26 2-8 .250 1-5 .200 0-00 1 1 2 3.7 2 vs Du	Bethune-Cookman 11/07/202 * 22:38 5-11 455 3-9 .333 0-0 .000 1 3 4 4.0 0 4 N.C. A&T 11/11/2022 * 22:07 7-10 .700 3-6 .500 0-1 .000 2 3 5 4.5 0 3 at Seton Hall 11/16/2022 * 19:25 0-4 .000 0-2 .000 2-2 1.000 1 1 2 3.7 3 0 Omaha 11/21/2022 * 23:16 3-8 .375 1-3 .333 0-0 .000 0 2 2 3.8 2 3 vs Clemson 11/25/202 * 16:18 2-5 .400 0-3 .000 3-3 1.000 3 2 5 4.0 1 3 3 4 1 3 .4 1 3 .4 1.0 3 .4 1.0 3	Bethune-Cookman 11/07/202 * 22:38 5-11 455 3-9 .333 0-0 .000 1 3 4 4.0 0 4 0 0 4 0 0 4 0 0 4 0 0 4 0 0 4 0 0 4 0 0 4 0 0 4 0 0 4 0 0 2 3 5 4 0 0 3 0 0 At Seton Hall 11/12/2022 * 19:25 0-4 .000 0-2 .000 2-2 1.000 1 5 6 4.3 1 3 0 0 0 9 2 3.8 3 0 0 0 2 3.8 1 3 0 0 0 0 0 0 0 0 0 0 0 0 0 1 1 2 3.7	Bethune-Cookman 11/07/202 * 22:38 5-11 .455 3-9 .333 0-0 .000 1 3 4 4.0 0 4 0 0 N.C. A&T 11/1/2022 * 22:07 7-10 .700 3-6 .500 0-1 .000 2 3 5 4.5 0 3 0 0 at Seton Hall 11/12/202 * 19:25 0-4 .000 0-2 1.000 1 1 1 2 3.7 3 0 0 0 Omaha 11/12/2022 * 23:16 3-8 3.75 1.3 .333 0-0 .000 0 2 2 3.8 2 3 1 1 vs Clemson 11/2/2022 * 16:18 2-5 .400 0-3 .000 3.3 1.000 3 2 5 4.0 10 0 0 0 0 0 0 0	Bethune-Cookman 11/07/202 * 22:38 5-11 .455 3-9 .333 0-0 .00 1 3 4 4.0 0 4 0 0 N.C. A&T 11/1/2022 * 22:07 7.10 .700 3-6 .500 0-1 .000 2 3 5 4.5 0 3 0 0 1 at Seton Hall 11/12/202 * 19:25 0-4 .000 0-2 .000 2 1.01 1 2 3.7 3 0 0 0 0 Omaha 11/12/2022 * 23:16 3-8 .375 1.3 .333 0-0 0.00 1 5 6 4.3 1 1 2 vs Clemson 11/25/2022 * 16:18 2-5 .400 0.33 1.000 3 2 5 4.0 10 0 0 0 0 0 0 0 0	Bethune-Cookman 11/07/202 * 22:38 5-11 4.55 3-9 .333 0-0 .00 1 3 4 4.0 0 0 0 1 3 N.C. A&T 11/11/2022 * 22:07 7-10 .700 3-6 .500 0-1 .000 2 3 5 4.5 0 3 0 0 0 1 17 at Seton Hall 11/16/2022 * 19:25 0-4 .000 0-2 .000 1 1 2 3.7 3 0 0 0 0 2 Omaha 11/25/2022 * 23:16 3.8 .375 1.3 .333 0-0 0 0 2 2 3.8 1 2 7 y 0 0 0 1 1 2 3.1 1 2 3 1 1 2 3.8 1 1 2 3 1 1

3-Pointers Free throws

Rebounds

Total

POINTS	
FGA	
3-PT FGM	3, 3x, last vs. eastern illinois (12/21/22)
3-PT FGA	
FTM	
FTA	
REB	
AST	4 vs. Bethune-Cookman (11/7/22)
STL	
BLK	1, 2x, last vs. eastern illinois (12/21/22)
MIN	

CAREER	HIGHS		
POINTS			
FGM			
FGA	15 vs. Alabama State (11/18/21)		
3-PT FGM5,	2x, last vs. Western Michihgan (11/22/21)		
3-PT FGA	12 vs. Alabama State (11/18/21)		
FTM			
FTA			
REB	8 vs. Nebraska (2/13/22)	CARE	ER S
AST		YEAR	G/GS
STL	2 vs. clemson (11/25/22)	Fresh.	34/0
BLK	1, 6x, last vs. eastern illinois (12/21/22)	Soph.	15/7
MIN		TOTALS	49/7



AHRON ULIS

#1 • Guard 6-3 • 190 • Junior Chicago, Ill. **Marion Catholic HS**

SEASON HIGHS

POINTS	15 vs. TCU (11/26/22)
	7 vs. TCU (11/26/22)
FGA	10 vs. eastern illinois (12/21/22)
3-PT FGM	2, 2x, last vs. iowa state (12/8/22)
3-PT FGA	7 vs. eastern illinois (12/21/22)
FTM	
FTA	5 AT SETON HALL (11/16/22)
REB	7 vs. IOWA STATE (12/8/22)
AST	5 vs. georgia tech (11/29/22)
STL	2, 2x, last vs. iowa state (12/8/22)
BLK	1, 3x, last vs. indiana (1/5/23)
MIN	

AREER HIGHS

POINTS	
FGM	
FGA	
3-PT FGM	2 vs. омана (11/21/22)
3-PT FGA	
FTM	7, 2x, last at Penn State (1/31/22)
FTA	8, 2x, last at Penn State (1/31/22)
REB	
AST	8 vs. Western Michigan (11/22/21)
STL	
BLK	
MIN	

				Tota	al	3-Point	ers	Free th	rows		Rebo	unds	5							
Opponent	Date	GS	MIN	FG-FGA	PCT	3FG-3FGA	PCT	FT-FTA	PCT	OFF	DEF	тот	AVG	PF	Α	то	BLK	STL	PTS	AVG
Bethune-Cookman	11/07/2022		22:09	2-6	.333	0-3	.000	0-0	.000	1	3	4	4.0	1	3	0	1	0	4	4.0
N.C. A&T	11/11/2022		15:58	3-7	.429	0-2	.000	0-0	.000	0	0	0	2.0	1	4	0	0	0	6	5.0
at Seton Hall	11/16/2022		27:11	2-6	.333	0-0	.000	4-5	.800	1	2	3	2.3	1	2	1	0	0	8	6.0
Omaha	11/21/2022	*	21:06	2-5	.400	2-4	.500	1-2	.500	0	0	0	1.8	1	4	1	0	1	7	6.3
vs Clemson	11/25/2022		21:42	2-5	.400	1-3	.333	0-0	.000	0	1	1	1.6	1	1	0	1	0	5	6.0
vs TCU	11/26/2022		23:57	7-8	.875	1-1	1.000	0-0	.000	0	2	2	1.7	1	1	1	0	1	15	7.5
Georgia Tech	11/29/2022	*	21:39	0-4	.000	0-1	.000	0-0	.000	0	0	0	1.4	1	5	0	0	2	0	6.4
vs Duke	12/06/2022	*	21:15	2-7	.286	1-3	.333	0-0	.000	0	1	1	1.4	1	2	1	0	0	5	6.3
lowa St.	12/08/2022	*	35:46	2-5	.400	2-2	1.000	2-2	1.000	0	7	7	2.0	0	2	6	0	2	8	6.4
Southeast Mo. St.	12/17/2022	*	22:54	2-4	.500	1-3	.333	2-2	1.000	0	0	0	1.8	0	3	1	0	0	7	6.5
Eastern III.	12/21/2022	*	30:45	2-10	.200	0-7	.000	0-1	.000	0	0	0	1.6	4	3	0	0	0	4	6.3
at Nebraska	12/29/2022	*	17:33	0-4	.000	0-2	.000	0-0	.000	1	2	3	1.8	1	1	0	0	0	0	5.8
at Penn St.	01/01/2023	*	19:27	1-6	.167	0-3	.000	0-0	.000	0	3	3	1.8	2	3	0	0	1	2	5.5
Indiana	01/05/2023	*	09:42	0-1	.000	0-0	.000	0-0	.000	0	0	0	1.7	2	4	2	1	1	0	5.1
Totals		9	311:04	27-78	.346	8-34	.235	9-12	.750	3	21	24	1.7	17	38	13	3	8	71	5.1

REB

РСТ

.938 65

.875 53

.900 118

AVG

1.9

3.5

2.4

PF-FO

29-0

26-0

55-0

AST

22

26

48

то

16 4

13 2

29 6

BLK STL

5

8

13

PTS

171 5.0

124 8.3

295 6.0

AVG

~)																	
22) CAREER STATISTICS																	
2)	YEAR	G/GS	FG-A	РСТ	3-PT	РСТ	FT-A	РСТ	REB	AVG	PF-FO	AST	то	BLK	STL	PTS	AVG
	Fresh.		5-15	.333	0-3	.000	18-20	.900	15	0.9	8-0	20	6	1	1	28	1.6
.)	Soph.	35/0	34-100	.340	4-12	.333	38-48	.792	69	2.0	41-0	73	32	0	19	110	3.1
3)	Junior	14/9	27-78	.346	8-34	.235	9-12	.750	24	1.7	17-0	38	13	3	8	71	5.1
2)	TOTALS	66/9	66-193	.342	12-49	.245	65-80	.813	108	1.6	66-0	131	51	4	28	209	3.2
-																	

twitter.com/iowahoops 👧 facebook.com/hawkeyehoops 👧 instagram.com/iowahoops 👧

ER STATISTICS

FG-A

PCT 3-PT PCT FT-A

61-146 .418 34-93 .366 15-16

44-124 .355 15-69 .217 21-24

105-270 .389 49-162 .302 36-40

hawkeyesports.com



GAME-BY-GAME RESULTS

Overall:	9-6 Big Ten:	1-3	Home:	7-2 Away:	1-2	Neutral:	1-2
Date	Opponent	Result	Attend.	Top Scorer		Top Rebounder	
Nov. 7	Bethune-Cookman	W, 89-58	9,545	Tony Perkins, 16		Filip Rebraca, 10	
Nov. 11	. North Carolina A&T	W, 112-71	11,296	Kris Murray, 22		Kris Murray, 8	
\$ Nov. 16	at Seton Hall	W, 83-67	8,933	Kris Murray, 29		Murray/Rebraca, 11	
Nov. 21	Omaha	W, 100-64	9,467	Kris Murray, 30		Filip Rebraca, 8	
~ Nov. 25	vs. Clemson	W, 74-71	1,880	Patrick McCaffery, 21		Kris Murray, 12	
~ Nov. 26	s vs. TCU	L, 66-79	1,624	Perkins/Ulis, 15		Kris Murray, 10	
^ Nov. 29	Georgia Tech	W, 81-65	10,450	Kris Murray, 31		Kris Murray, 20	
# Dec. 6	vs. #15 Duke	L, 62-74	17,828	P. McCaffery/Bowen, 1	2	Filip Rebraca, 8	
+ Dec. 8	#20 Iowa State	W, 75-56	14,535	Filip Rebraca, 22		Filip Rebraca, 11	
* Dec. 11	Wisconsin	L, 75-78 (OT)	12,430	Patrick McCaffery, 24		Connor McCaffery, 10	
Dec. 17	SE Missouri State	W, 106-75	11,240	Filip Rebraca, 30		Filip Rebraca, 9	
Dec. 21	Eastern Illinois	L, 83-92	10,553	Filip Rebraca, 24		Patrick McCaffery, 13	
* Dec. 29) at Nebraska	L, 50-66	14,920	Kris Murray, 17		Filip Rebraca, 13	
* Jan. 1	at Penn State	L, 79-83	6,060	Kris Murray, 32		Kris Murray, 9	
* Jan. 5	#15 Indiana	W, 91-89	11,916	Kris Murray, 30		Murray/Rebraca, 10	

\$ - Gavitt Games

- ~ Emerald Coast Classic -- Niceville, Florida
- ^ ACC/Big Ten Challenge
- + Iowa Corn Cy-Hawk Series
- # Madison Square Garden -- New York
- * Big Ten Conference Game
- % Big Ten Tournament -- Chicago









😪 🛛 GAME-BY-GAME STATISTICS

Team	Score	FG-A	РСТ	3-PT. FG	РСТ	FT-FTA	РСТ	REB	PF	AST	то	STL	BLK
at lowa	89	34-67	.507	11-33	.333	10-14	.714	44	12	25	11	10	5
Bethune-Cookman	58	23-66	.348	5-16	.313	7-7	1.000	33	16	11	16	6	2
at Iowa	112	41-79	.519	11-23	.478	19-27	.704	42	9	25	4	7	3
North Carolina A&T	71	28-67	.418	9-26	.346	6-8	.750	40	26	7	22	3	5
lowa	83	25-58	.431	5-16	.313	28-33	.848	38	15	10	8	8	5
at Seton Hall	67	24-67	.358	8-22	.364	11-13	.846	40	25	14	16	5	2
at Iowa	100	36-65	.554	12-26	.462	16-21	.762	40	12	24	9	9	4
<u>Omaha</u>	64	28-63	.444	3-14	.214	5-8	.625	29	16	12	14	5	7
lowa	74	23-60	.383	4-19	.211	24-30	.800	46	17	12	9	6	3
vs. Clemson	71	26-64	.406	8-26	.308	11-13	.846	32	23	11	10	4	0
lowa	66	26-61	.426	3-17	.176	11-15	.733	28	15	11	15	8	4
<u>vs. TCU</u>	79	34-62	.548	5-14	.357	6-13	.462	41	17	19	15	8	5
at Iowa	81	27-60	.450	9-26	.346	18-31	.581	44	11	21	9	5	6
<u>Georgia Tech</u>	65	25-64	.391	7-23	.304	8-10	.800	35	21	13	11	6	1
lowa	62	25-63	.397	3-16	.188	9-15	.600	35	15	11	7	3	3
<u>vs. #15 Duke</u>	74	28-63	.444	7-20	.350	11-14	.786	45	14	13	9	3	7
at Iowa	75	24-48	.500	12-23	.522	15-19	.789	35	12	16	18	6	4
#20 Iowa State	56	24-59	.407	3-22	.136	5-7	.714	29	20	11	15	8	2
at Iowa	75	27-64	.422	7-27	.259	14-17	.824	42	17	18	15	8	2
Wisconsin (OT)	78	33-65	.508	6-22	.273	6-11	.545	33	18	17	11	12	<u> </u>
at Iowa	106	38-66	.576	8-22	.364	22-33	.667	47	13	20	10	4	3
SE Missouri State	75	30-71	.423	8-28	.286	7-8	.875	30	23	13	10	5	1
at Iowa	83	28-72	.389	7-33	.212	20-32	.625	38	18	14	11	9	2
Eastern Illinois	92	36-60	.600	6-15	.400	14-22	.636	42	22	20	17	9	2
lowa	50	19-73	.260	7-28	.250	5-8	.625	40	14	12	6	7	4
at Nebraska	66	24-59	.407	8-22	.364	10-14	.714	54	12	14	14	4	7
lowa	79	28-63	.444	7-25	.280	16-22	.727	34	15	18	7	3	3
at Penn State	83	30-55	.545	9-19	.474	14-16	.875	30	19	12	9	5	2
at Iowa	91	31-65	.477	7-19	.368	22-25	.880	37	19	16	12	7	3
<u>#15 Indiana</u>	89	32-59	.542	8-15	.533	17-26	.654	32	23	21	14	6	7







SEASON & CAREER BESTS/THE LAST TIME...

Season Bests

Player	Points	3-Pointers	Rebounds	Assists	Blocks	<u>Steals</u>
Dasonte Bowen	12, Duke	2, Eastern Illinois	4, Wisconsin	4, three times	1, Georgia Tech	2, BCU
Josh Dix	9, Omaha	3, Omaha	5, SEMO	1, seven times	1, Nebraska	1, seven times
Dante Eldridge	2, Omaha		1, BCU	1, twice		
Carter Kingsbury	4, NCAT	1, twice	2, BCU	1, twice		1, Omaha
Luc Laketa	3, SEMO	1, SEMO	2, SEMO			
Connor McCaffery	17, Wisconsin	3, Georgia Tech	10, twice	5, Wisconsin		3, twice
Patrick McCaffery	24, Wisconsin	3, three times	13, Eastern Illinois	4, Eastern Illinois	1, four times	3, Omaha
Riley Mulvey	4, NCAT		4, SEMO	1, SEMO	1, twice	1, SEMO
Kris Murray	32, Penn State	4, twice	20, Georgia Tech	4, Georgia Tech	3, Nebraska	2, Indiana
Josh Ogundele	6, NCAT		5, NCAT	2, Clemson	1, three times	3, BCU
Tony Perkins	18, Seton Hall	2, three times	8, Eastern Illinois	6, NCAT	2, TCU	3, twice
Filip Rebraca	30, SEMO	2, Iowa State	13, Nebraska	6, SEMO	4, Seton Hall	5, Eastern Illinois
Payton Sandfort	24, SEMO	3, three times	7, SEMO	4, BCU	1, twice	2, Clemson
Ahron Ulis	15, TCU	2, twice	7, Iowa State	5, Georgia Tech	1, three times	2, twice

Career Bests

Player	Points	3-Pointers	Rebounds	Assists	Blocks	<u>Steals</u>
Dasonte Bowen	12, Duke '22	2, EIU, '22	4, Wisconsin, '22	4, three times	1, Georgia Tech	2, BCU, '22
Josh Dix	9, Omaha '22	3, Omaha '22	5, SEMO, '22	1, seven times	1, Nebraska, '22	1, six times
Dante Eldridge	2, Omaha '22		1, BCU, '22	1, BCU, '22		
Carter Kingsbury	4, NCAT '22	1, twice	2, twice	1, twice		1, Omaha '22
Luc Laketa	3, four times	1, four times	2, SEMO, '22	1, SE Louisiana		1, twice
Connor McCaffery	19, UConn, '18	5, N'Western, '22	13, Michigan, '20	10, Maryland, '21	1, seven times	3, nine times
Patrick McCaffery	24, Wisconsin, '22	4, Richmond, '22	13, EIU, '22	4, four times	2, four times	3, twice
Riley Mulvey	8, W. Michigan, '21		5, Alabama St, '21	1, four times	3, N'Western, '22	1, Kansas City, '21
Kris Murray	32, Penn State, '22	4, twice	20, Georgia Tech '22	4, Georgia Tech, '22	3, twice	3, Indiana, '22
Josh Ogundele	7, Purdue, '21		5, three times	2, Clemson '22	2, Illinois '21	3, BCU, '22
Tony Perkins	20, Nebraska, '22	2, nine times	12, Illinois, '22	6, twice	2, TCU	5, N'Western, '22
Filip Rebraca	30, SEMO, '22	2, nine times	16, Denver, '20	6, SEMO	8, Milwaukee, '19	5, EIU, '22
Payton Sandfort	24, SEMO, '22	5, twice	8, Nebraska, '22	4, BCU, '22	1, six times	2, Clemson
Ahron Ulis	15, TCU '22	2, twice	7, Iowa State, '22	8, W. Michigan, '21	1, four times	3, Illinois, '21

The Last Time a Player . . .

Had 30 or more points Iowa -- 30, Kris Murray vs. Indiana, 1/5/23 Opponent -- 30, Trayce Jackson-Davis, Indiana, 1/5/23

Made at least 90% of his FGA (10 att.) Iowa -- .923 (12-13), Filip Rebraca vs. SEMO, 12/17/22 Opponent -- .900 (9-10), Mike Watkins, Penn State, 2/3/18

Made 100% of his FTA (10 att.)

Iowa -- 1.000 (10-10), Jordan Bohannon vs. Nebraska 1/6/19 Opponent -- 1.000 (12-12), Bonzie Colson, Notre Dame, 11/29/16

Had 15 or more rebounds Iowa -- 20, Kris Murray vs. Georgia Tech, 11/29/22 Opponent --18, Kofi Cockburn, Illinois, 12/6/21

Had 10 or more assists

Iowa -- 11, Joe Toussaint vs. Alabama State, 11/18/21 Opponent -- 10, Cam Mack, Nebraska, 1/7/20

Had 5 or more blocks

Iowa -- 5, Keegan Murray vs. Longwood, 11/9/21 Opponent -- 7, Dylan Broughham, Omaha, 11/21/22

Had 5 or more steals

Iowa -- 5, Filip Rebraca vs. Eastern Illinois, 12/21/22 Opponent -- 5, Chris McNeal, Cincinnati, 12/21/19

twitter.com/iowahoops

facebook.com/hawkeyehoops 👧 instagram.com/iowahoops

The Last Time a Team ... Scored 100 or more points Iowa -- 106 vs. SE Missouri State, 12/17/22 Opponent -- 102 by Minnesota, 12/25/20

Scored 40 or fewer points Iowa -- 40 at Wisconsin, 3/3/10 Opponent -- 39 by UNC Wilmington, 11/8/13

Won an overtime game Iowa -- 76-70 (OT) at Indiana, 2/22/19 Opponent -- 78-75 (OT) by Wisconsin, 12/11/22

Made at least 60% of its FGA (20 att.) Iowa -- .614 (43-70) vs. Northwestern, 3/10/22 Opponent -- .600 (36-60), Eastern Illinois, 12/21/22

Made at least 50% of its 3-pt. FGA (8 att.) lowa -- .522 (12-23) vs. lowa State, 12/8/22 Opponent -- .533 (8-15), Indiana, 1/5/23

Made at least 90% of its FTA (10 att.) lowa -- .926 (25-27) vs. Rutgers, 3/11/22 Opponent -- .947 (18-19) by San Diego State, 11/29/19





SEASON HIGHS & LOWS/SPECIALITY STATS

CATEGORY			IOWA		OPPONENTS
Points	High	112	North Carolina A&T	92	Eastern Illinois
	Low	50	Nebraska	56	Iowa State
FG Made	High	41	North Carolina A&T	36	Eastern Illinois
	Low	19	Nebraska	23	Bethune-Cookman
FG Att.	High	79	North Carolina A&T	71	SE Missouri State
	Low	48	Iowa State	55	Penn State
<u>FG%</u>	High	.576	SE Missouri State	.600	Eastern Illinois
	Low	.260	Nebraska	.348	Bethune-Cookman
<u>3-FG Made</u>	High	12	Omaha/Iowa State	9	NCAT/Penn State
	Low	3	TCU/Duke	3	Omaha/Iowa State
<u>3-FG Att.</u>	High	33	BCU/Eastern Illinois	28	SE Missouri State
	Low	16	Seton Hall/Duke	14	Omaha/TCU
<u>3-FG%</u>	High	.522	Iowa State	.533	Indiana
	Low	.176	TCU	.136	Iowa State
<u>FTM</u>	High	28	Seton Hall	17	Indiana
	Low`	5	Nebraska	5	Omaha/Iowa State
<u>FTA</u>	High	33	Seton Hall/SEMO	26	Indiana
	Low	8	Nebraska	7	Bethune-Cookman/Iowa State
<u>FT% (min. 10)</u>	High	.880	Indiana	.875	Penn State
	Low	.581	Georgia Tech	.462	TCU
<u>Off. Reb.</u>	High	19	Georgia Tech	18	Seton Hall
	Low	7	Iowa State	2	Penn State
<u>Def. Reb.</u>	High	35	SE Missouri State	40	Nebraska
	Low	18	TCU	20	Georgia Tech/Iowa State
Total Reb.	High	47	SE Missouri State	54	Nebraska
	Low	28	TCU	29	Omaha/Iowa State
<u>Assists</u>	High	25	BCU/NCAT	21	Indiana
	Low	10	Seton Hall	7	North Carolina A&T
<u>Steals</u>	High	10	Bethune-Cookman	12	Wisconsin
	Low	3	Duke/Penn State	3	Duke
Blocks	High	6	Georgia Tech	7	three times
	Low	2	Wisconsin/EIU	0	Clemson
<u>Turnovers</u>	High	18	Iowa State	22	North Carolina A&T
	Low	4	North Carolina A&T	9	Duke/Penn State
<u>Fouls</u>	High	19	Indiana	26	North Carolina A&T
	Low	9	North Carolina A&T	12	Nebraska

9.1	<u>ME-BY-GAM</u>	<u>E SP</u>	ECIA	<u>LTY 5</u>	DAL
	l	Pts. Off	Pts. in	2nd	Bench
		TO's	Paint	Chance	Points
Date	Opponent				
11/7	Bethune-Cookmar	า 23	44	6	23
11/11	North Carolina A&1	22	58	21	34
11/16	at Seton Hall	18	38	11	13
11/21	Omaha	17	40	13	31
11/25	vs. Clemson	11	30	20	16
11/26	vs. TCU	14	42	11	24
11/29	Georgia Tech	16	36	27	17
12/6	vs. #15 Duke	6	34	11	22
12/8	#20 Iowa State	20	24	9	8
12/11	Wisconsin	8	36	12	5
12/17	SE Missouri State	10	54	13	37
12/21	Eastern Illinois	24	38	19	10
12/29	at Nebraska	13	24	10	11
1/1	at Penn State	8	32	17	10
1/5	#15 Indiana	12	48	10	15
AVG.		14.1	38.5	14.0	18.4

IOWA AND OPPONENT INDIVIDUAL HIGH PERFORMANCES

CATEGORY

	IOWA
32	Kris Mu

<u>Points</u>	32
Field Goals Made	13 (13-17)
Field Goals Attempted	20
Field Goal Percentage (min. 5 made)	.923 (12-13)
3-Point Field Goals Made	4
3-Point Field Goals Attempted	10 (3-10)
<u>3-Point Field Goals Pct. (min. 5 made)</u>	
Free Throws Made	9 (9-10)
Free Throws Attempted	10
Free Throw Pct. (min. 7 made)	1.000 (7-7)
Offensive Rebounds	8
Defensive Rebounds	12
<u>Total Rebounds</u>	20
<u>Assists</u>	6
<u>Steals</u>	5
Blocks	4
Turnovers	6

Kris Murray (Penn State)	30
Kris Murray (Omaha)	11
Kris Murray (Seton Hall/Penn State)	20 (11-20)
Filip Rebraca (SEMO)	.857 (6-7)
Kris Murray (Omaha/Georgia Tech)	5 (5-8)
Payton Sandfort (EIU)	8
	.625
Tony Perkins (Clemson)	8 (8-10)
Perkins (Clemson)/Rebraca (Ga. Tech/EIU)	10
Patrick McCaffery (Omaha)	.800
Kris Murray (Georgia Tech)	5
Kris Murray (Georgia Tech)	10
Kris Murray (Georgia Tech)	11
Perkins (NCAT)/Rebraca (SEMO)	9
Filip Rebraca (Eastern Illinois)	4
Filip Rebraca (Seton Hall)	7
Ahron Ulis (Iowa State)	4

30	Trayce Jackson-Davis (Indiana)
11	Trayce Jackson-Davis (Indiana)
1-20)	Trayce Jackson-Davis (Indiana)
(6-7)	Kyle Thomas (Eastern Illinois)
(5-8)	Funk (Penn State)/Hood-Schifino (Indiana)
8	four times
.625	Funk (Penn State)/Hood-Schifino (Indiana)
8-10)	Trayce Jackson-Davis (Indiana)
10	Trayce Jackson-Davis (Indiana)
.800	Trayce Jackson-Davis (Indiana)
5	Lampkin (TCU)/Briedenbach (Nebraska)
10	Sam Griesel (Nebraska)
11	Ryan Young (Duke)
9	Jalen Hood-Schifino (Indiana)
4	three times
7	Dylan Brougham (Omaha)
4	ten times





2022-23 IOWA RECORD WHEN...

When playing at home: When playing on the road:		When leading at the When trailing at the		8-1 1-4	When wearing When wearing		5-1 3-2
When playing on a neutral court:	1-2	When tied at the hal	f:	0-1	When wearing When wearing		1-2 0-1
When Iowa scores 100 points or more	e:	3-0	lowa fi	eld goal per	centage at home:	286-586	.488
When Iowa scores 90-99 points:		1-0			centage on road:	146-378	.386
When Iowa scores 80-89 points:		3-1			entage at home:	84-232	.362
When Iowa scores 70-79 points:		2-2			entage on road:	29-121	.240
When Iowa scores under 70 points:		0-3			ercentage at home: ercentage on road:	156-219 93-123	.712 .756
When opponent scores 100 points or	more:	0-0					
When opponent scores 90-99 points:		0-1	On Sun	iday:	0-2		
When opponent scores 80-89 points:		0-1	On Mo		2-0		
When opponent scores 70-79 points:		3-3	On Tue		1-1		
When opponent scores 60-69 points:		3-1		dnesday:	1-1		
When opponent scores fewer than 60		2-0	On Thu	•	2-1		
	•		On Frid		2-0		
When Iowa shoots at least 50% from	the field:	5-0	On Sati		1-1		
When Iowa shoots less than 50% fror	n the field:	4-6					
When opponent shoots at least 50% f	from the fiel	d: 1-4	On BTN	1:	2-2		
When opponent shoots less than 50%	6 from the fie	eld: 8-2	On CBS	5:	0-0		
When Iowa has higher FG% than opp	onent:	7-0	On ESP	N:	0-1		
When opponent has higher FG%:		2-6	On ESP	N2:	1-0		
When FG% is equal:		0-0	On ESP	NU:	1-0		
			On B10	G+:	1-1		
			On FS1		3-0		
			On CBS	SN:	1-1		
When Iowa outrebounds opponent:		8-2	On NB		0-0		
When opponent has more rebounds:		1-4	On FOX		0-0		
When rebounds are equal:		0-0	On Tru	TV:	0-0		
When Iowa shoots at least 80% from	the line:	3-1	Most P	oints, First H	lalf: 58 vs. SE Missou	ri State	
When Iowa shoots less than 80% fror	n the line:	6-5			t Half: 26, twice		
When opponent shoots at least 80%					ed, First Half: 50 vs. I	ndiana	
When opponent shoots less than 80%					ed, First Half: 22 at Se		
When Iowa shoots more free throws					nd Half: 60 vs. North		Т
When opponent shoots more free the		1-1			ond Half: 24 vs. Neb		
When free throws attempts are equa		0-0	Most P	oints Allowe	ed, Second Half: 55 ν	/s. Eastern Ill	inois
When Iowa has higher FT% than oppo	onent:	4-2	Fewest	Points Allov	ved, Second Half: 23	vs. Bethune-	Cookman
When opponent has higher FT%:		5-4	Largest	Halftime Ac	lvantage: 21 vs. Oma	ha	
When FT% is equal:		0-0	Largest	: Halftime D	eficit: 18 vs. Penn St	ate	
When Iowa shoots at least 50% from			1-0				
When Iowa shoots less than 50% fror			8-6				
When opponent shoots at least 50%			1-0				
When opponent shoots less than 50%			8-6				
When Iowa has a higher 3-point FG%		ent:	6-0				
When opponent has a higher 3-point	FG%:		3-6				
When 3-point FG% is equal:			0-0				
When Iowa has more assists than opp	ponent:		7-2				
When opponent has more assists:			2-4				
When assists are equal:			0-0				
When lowa has fewer turnovers than			7-4				
When opponent has fewer turnovers.			1-1 1-1				
When turnovers are equal:	onent		1-1 7-1				
When lowa has more steals than opp	onent:		7-1 2-2				
When opponent has more steals: When steals are equal:			2-2 0-3				
when steals are equal.			0-5				





ጽ UNDER McCAFFERY... IOWA RECORD WHEN...

When playing at home: When playing on the road: When playing on a neutral court:	50-81 Wh	en leading at t en trailing at th en tied at the h	he half:	208-44 35-118 7-5	When wearing When wearing When wearing When wearing	Black: Gold:	151-44 61-100 33-16 6-7
When Iowa scores 100 points or m When Iowa scores 90-99 points: When Iowa scores 80-89 points: When Iowa scores 70-79 points: When Iowa scores under 70 points		21-0 43-8 77-21 78-52 32-87	lowa lowa lowa	field goal per 3-point perce 3-point perce	centage at home: centage on road: entage at home: entage on road: ercentage at home:	6035-12972 5096-11693 1621-4443 1348-3923 3751-5188	3 .436 3 .365 3 .344
					ercentage on road:	2739-3719	
When opponent scores 100 points When opponent scores 90-99 poir When opponent scores 80-89 poir When opponent scores 70-79 poir When opponent scores 60-69 poir When opponent scores fewer than	nts: nts: nts: nts:	0-7 3-27 16-48 73-55 82-28 77-3	On M On Tເ On W	unday: londay: uesday: /ednesday: nursday:	46-28 18-9 36-24 23-23 39-40		
When Iowa shoots at least 50% fro			On Fr	iday:	35-16		
When lowa shoots at least 50% fro When lowa shoots less than 50% f When opponent shoots at least 50 When opponent shoots less than 9 When lowa has higher FG% than o When opponent has higher FG%: When FG% is equal:	From the field: 0% from the field: 50% from the field:	93-16 158-152 12-70 97-98 91-28 35-137 2-2	On B On Cl On ES On ES	BS: 5PN: 5PN2: 5PNU: 51	50-26 105-82 6-6 15-21 22-18 18-9 22-13 3-1		
When lowa outrebounds opponer When opponent has more reboun When rebounds are equal:		187-61 58-97 7-10	On C	BS SN: BC SN:	2-4 2-1 1-1		
When Iowa shoots at least 80% fro When Iowa shoots less than 80% fro When opponent shoots at least 80 When opponent shoots less than 8 When Iowa shoots more free thro When opponent shoots more free When free throws attempts are eo When Iowa has higher FT% than o When opponent has higher FT%: When FT% is equal:	from the line: 0% from the line: 80% from the line: ws than opponent: throws: qual:	67-35 184-131 52-39 201-128 207-73 33-90 10-5 164-70 84-95 3-3	Fewe Most Fewe Most Fewe Most Fewe Large	st Points, Firs Points Allowed st Points Allow Points, Secor st Points, Secor Points Allowed st Points Allowed st Halftime Ad	lalf: 68 vs. Alabama t Half: 14 vs. Indian d, First Half: 61 at Pu ved, First Half: 12 vs nd Half: 63 at Minne ond Half: 15 vs. Nor ed, Second Half: 61 wed, Second Half: 1 dvantage: 37 vs. Ark eficit: 31 vs. Purdue	a, '13 rdue, '20 . UNC Wilmi sota, '18 thern Iowa, at Oregon, '1 6 vs. UNI, '1 cansas-Pine E	'14 12 0
When lowa shoots at least 50% fro When lowa shoots less than 50% f When opponent shoots at least 50 When opponent shoots less than 9 When lowa has a higher 3-point Fo When opponent has a higher 3-po When 3-point FG% is equal:	from 3-point range: 0% from 3-point ran 50% from 3-point ra G% than opponent:	ge: inge:	36-10 214-159 6-29 246-139 180-51 64-118 1-2				
When lowa has more assists than When opponent has more assists: When assists are equal:			187-41 54-112 10-14				
When Iowa has fewer turnovers th When opponent has fewer turnov When turnovers are equal: When Iowa has more steals than o When opponent has more steals: When steals are equal:	ers:		165-63 70-88 17-17 151-55 76-94 24-18				





IOWA SUPERLATIVES UNDER McCAFFERY

Field Goals Attempted

3-Point Field Goals Attempted

Free Throws Made

Most Assists

Most Blocks

1. 2.

3.

6

3

4.

7

2.

4

12 Goals Attempted 32 -- Luka Garza at Michigan (12/6/19) 28 -- Luka Garza vs. Penn State (2/29/20) 27 -- Luka Garza at Minnesota (12/25/20) 24 -- Devyn Marble vs. Wisconsin (1/5/14)

3-Point FG Made
10 -- Jordan Bohannon at Maryland (2/10/22) *
8 -- Keegan Murray vs. Indiana (3/12/22) 8 -- Jordan Bohannon vs. Nebraska (3/4/21)

8 -- Jordan Bohannon vs. Nebraska (3/4/21)
8 -- Peter Jok vs. Memphis (11/26/16)
8 -- Jordan Bohannon vs. Maryland (2/25/17)
7 -- Jordan Bohannon vs. N. Carolina (12/8/20)
7 -- Jordan Bohannon vs. N'western (2/25/18)
7 -- Jordan Bohannon vs Notre Dame (11/29/16)
7 -- Jordan Bohannon vs TCU (3/19/17)
7 - Devyn Marble vs Oregon (3/18/12)
7 -- Matt Gatens vs Wisconsin (2/23/12)
7 -- Matt Gatens vs Indiana (2/19/12)

Point Field Goals Attempted
16 -- Jordan Bohannon at Maryland (2/10/22)
16 -- Jordan Bohannon vs. N. Carolina (12/8/20)
15 -- Jordan Bohannon at Notre Dame (12/3/16)
14 -- Jordan Bohannon at Syracuse (12/3/19)
14 -- Jordan Bohannon vs. Savannah St. (12/22/18)
14 -- Jordan Bohannon vs. N'western (2/25/18)
12 -- Payton Sandfort vs. Alabama St (11/18/21)
12 -- Jordan Bohannon vs. Nabracka (2//21)

12 -- Jordan Bohannon vs. Nebraska (3/4/21) 12 -- Jordan Bohannon at Illinois (1/11/18) 12 -- Jordan Bohannon vs. Omaha (12/3/16)

22 -- Peter Jok vs. Indiana (2/21/17) * 14 -- Roy Devyn Marble vs. UNI (12/15/12) 14 -- Aaron White vs. Texas (11/20/14) 13 -- Tyler Cook vs. UAB (11/22/17)

13 -- Aaron White vs. Wisconsin (1/19/13)

Most Rebounds: 1. 21 -- Keegan Murray vs. N.C. Central (11/16/21) 2. 20 -- Kris Murray vs. Georgia Tech (11/29/22) 3. 18 -- Keegan Murray vs. N'western (2/28/22) 18 -- Luka Garza vs. Wisconsin (1/27/20) 18 -- Luka Garza at Nebraska (1/7/20) 18 -- Adam Woodbury vs. Wisconsin (2/24/16) 7. 17 -- Luka Garza at Minnesota (12/25/20) 17 -- Aaron White vs. Iowa State (12/13/13)

Most Assists
13 -- Jordan Bohannon vs. TCU (3/19/17)
12 -- Mike Gesell vs. Minnesota (2/14/16)
12 -- Mike Gesell vs. Coppin State (11/15/15)
11 -- Joe Toussaint vs. Alabama St (11/18/21)
11 -- Jordan Bohannon vs. Wisconsin (1/23/18)
11 -- Jordan Bohannon vs. South Dakota (3/15/17)
11 -- Mike Gesell vs. Michigan (3/5/16)
11 -- Devyn Marble vs. Wisconsin (2/22/14)
11 -- Bryce Cartwright vs. Dayton (3/13/12)
10 -- Connor McCaffery at Maryland (1/7/21)
10 -- Jordan Bohannon vs. Minnesota (12/9/19)
10 -- Jordan Bohannon vs. Minnesota (12/9/19)
10 -- Jordan Bohannon vs. Minnesota (12/30/18)

10 -- Jordan Bohannon vs. Minnesota (12/)12/ 10 -- Jordan Bohannon vs. Minnesota (1/30/18) 10 -- Jordan Bohannon vs. Ohio State (1/4/18) 10 -- Jordan Bohannon vs. Indiana (3/9/17) 10 -- Mike Gesell vs. Nebraska (1/5/16) 10 -- Mike Gesell vs. Tenn. Tech (12/22/15)

Most Steals 1. 7 -- Eric May vs. SIUE (11/26/10) 2. 6 -- Joe Toussaint at Maryland (1/7/21) 6 -- Jordan Bohannon vs. Pitt (11/27/18) 6 -- Roy Devyn Marble vs. Penn (11/22/13) 6 -- Eric May at Wake Forest (11/30/10) 6. 5 -- Joe Toussaint vs. Kennesaw St (12/29/19) 5 -- Nicholas Baer vs. Drake (12/16/17) 5 -- Isaiah Moss vs. Indiana (3/9/17) 5 -- Jarryd Cole at Mich St (3/2/11) 5 -- Matt Gatens vs. Idaho St (12/4/10) 5 -- Aaron White vs. North Florida (12/22/14)

S -- Aaron White vs. North Florida (12/22/14)
 S -- Mike Gesell at Penn State (2/28/15)
 S -- Filip Rebraca vs. Eastern Illinois (12/21/22)

ost Blocks 7 -- Melsahn Basabe vs. Iowa St (12/10/10) 7 -- Gabriel Olaseni vs. Illinois (3/5/13) 6 -- Nicholas Baer at Nebraska (1/5/17) 6 -- Jarrod Uthoff vs. Minnesota (2/14/16) 6 -- Nicholas Baer vs. Drake (12/19/15) 6 -- Nicholas Baer vs. Drake (12/19/15)

6 -- Melsahn Basabe vs. Ohio State (1/4/11)

1

hawkeyesports.com

24 -- Peter Jok vs. Nebraska (1/5/17)

TEAM

Most Points Scored

- 116 -- Savannah State (11/13/16) 112 -- North Carolina A&T (11/11/22) 112 -- Northwestern (3/10/22)
- 2.
- 111 -- SIU Edwardsville (11/26/10) Δ
- 5.
- 110 -- Maryland (2/10/22) 110 -- Savannah State (12/22/18) 109 -- Western Michigan (11/22/21) 109 -- Md. Eastern Shore (11/14/13) 7.

Fewest Points Allowed

- 36 -- Howard (11/15/12)
 39 -- UNC Wilmington (11/8/13) 39 -- Northern Iowa (12/7/10)
 40 -- Louisiana Monroe (11/16/10)
- 5. 41 -- Abilene Christian (11/17/13)

Field Goals Made

- Field Goals Made 1. 43 -- Northwestern (3/10/22) 2. 42 -- Savannah State (11/13/16) 42 -- Central Arkansas (12/19/11) 4. 41 -- North Carolina A&T (11/11/22) 41 -- Northern Illinois (12/13/20) 6. 40 -- Coppin State (11/15/15) 7. 39 -- Nebraska (2/13/22) 39 -- Maryland (2/10/22) 39 -- Savannah State (12/22/18) 39 -- Kenpesaw State (12/29/19)

- - 39 -- Kennesaw State (12/29/19)

Field Goals Attempted

- 87 -- Savannah State (11/13/16) 79 -- North Carolina A&T (11/11/22)
- 2.
- 4.
- 79 -- Oregon (3/18/12) 78 -- Minnesota (12/25/20) 77 -- Penn State (1/31/22) 77 -- Nebraska (1/7/20)
- 6.
- 77 -- Nebraska (1/5/17)

Field Goal Percentage (20 Made) 1. .680 -- Illinois (1/20/19) 2. .643 -- Maryland (2/8/15) 3. .630 - Indiana (1/29/12) 4. .627 -- Michigan (2/5/15) 5. .623 - Abilore Christien (11/1)

- .623 -- Abilene Christian (11/17/13) 5.

3-Point Field Goals Made

- 3-Point Field Goals Made
 20 -- Alabama State (11/18/21) *
 19 -- Northwestern (3/10/22) 19 -- Maryland (2/10/22) 19 -- Savannah State (12/22/18)
 18 -- Savannah State (11/13/16)
 17 -- North Carolina (12/8/20)

3-Point Field Goals Attempted

- 44 -- Alabama State (11/18/21) * 43 -- Nebraska (3/4/21) 1.
- 2.
- 43 -- Savannah State (11/13/16) 42 -- Savannah State (12/22/18) 4.
- 40 -- North Carolina (12/8/20) 5.
- 36 -- Iowa State (12/7/17) 6.

- **3-Point FG Percentage (10 Made)** 1. .714 (15-21) Illinois (1/20/19)
- .655 (19-29) Northwestern (3/10/22) .632 (12-19) Wisconsin (2/18/21) .619 (13-21) Northern Illinois (11/17/11)
- 3.
- 4.
- .615 (16-26) Maryland (2/25/17)

Free Throws Made

- 1. 39 -- Indiana (2/21/17) 2. 38 -- Omaha (11/10/13)
- 3. 35 -- NC Central (11/16/21)
- 34 -- Green Bay (11/11/18) 34 -- Illinois (2/28/18) 33 -- Illinois (1/11/18) 4.
- 6.

- **Free Throws Attempted** 1.
- 49 -- Omaha (11/10/13) 47 -- Indiana (2/21/17) 2.
- 3
- 45 -- Green Bay (11/11/18) 43 -- UM Eastern Shore (11/14/13) 43 -- Michigan State (1/28/14) 41 -- NC Central (11/16/21) 41 -- Illinois (2/28/18) 4.

100

- 6.
- twitter.com/iowahoops

- Free Throw Percentage (10 Made)
 1. 1.000 (15-15) Illinois (3/8/20) 1.000 (15-15) Virginia (3/27/13)
 3. 1.000 (13-13) Purdue (12/28/16)
 4. .944 (17-18) Purdue (1/27/22)
 5. .023 (14.15) Purg State (12/0/21)
- 5.
- 6.
- .933 (14-15) Iowa State (12/9/21) .929 (26-28) North Florida (12/22/14) .926 (25-27) Rutgers (3/11/22) .926 (25-27) Penn State (2/28/15) 7

Most Rebounds

- 1.
- 57 -- Western Illinois (12/3/20) 57 -- Md. Eastern Shore (11/14/13) 56 -- UNC Wilmington (11/8/13) 56 -- Brown (12/3/11) 56 -- SC State (12/19/12) 57 -- Wilmington (12/05) 3
- 55 -- Minnesota (12/25/20) 6.

Most Assists

- 34 -- Northern Illinois (12/29/17) 1.
- 33 -- Savannah State (11/13/16)
- 32 -- Central Arkansas (12/19/11) 31 -- Coppin State (11/15/15) 3.
- 4.
- 5. 30 -- Savannah State (12/22/18)

Most Steals

- 1. 19 SIU Edwardsville (11/26/10) 2. 16 -- UMBC (12/6/14)
- 3.
- 16 -- UMBC (12/6/14) 15 -- Indiana (1/13/22) 15 -- Western Michigan (11/22/21) 15 -- Rutgers (1/31/17) 14 -- Kennesaw State (12/29/19) 14 -- Marquette (11/19/17) 14 -- Penn (11/22/13) 14 -- Idaho St (12/4/10) 14 -- Chicago St (11/11/11) 6.

12 -- UNC Wilmington (11/8/13) 12 -- Northern Illinois (11/26/14)

11 -- Michigan State (12/29/15) 10 -- Penn State (2/15/14)

10 -- UT-Pan American (11/9/12)

 Fewest Turnovers

 1. 3 -- Temple (3/18/16)

 3 -- Drake (12/19/15)

 3. 4 -- North Carolina A&T (11/11/22)

 4 -- Illinois (12/6/21)

 4 -- Virginia (11/29/21)

 4 -- Michigan (1/17/16)

 4 -- Northwestern (2/15/15)

INDIVIDUAL

44 -- Luka Garza at Michigan (12/6/19) 42 -- Peter Jok vs. Memphis (11/26/16) 41 -- Luka Garza vs. Southern (11/27/20) 38 -- Luka Garza at Indiana (2/13/20)

35 -- Peter Jok vs. Indiana (2/21/17)

1. 17 -- Luka Garza at Michigan (12/6/19)

17 -- Luka Garza at Michigan (12/6/19)
 15 -- Keegan Murray vs. Nebraska (2/13/22)
 14 -- Luka Garza vs. Oregon (3/22/21)
 14 -- Luka Garza vs. Southern (11/27/20)
 14 -- Luka Garza vs. Southern (11/27/20)
 13 -- Kris Murray vs. Omaha (11/21/22)
 13 -- Keegan Murray vs. W. Illinois (12/29/21)
 13 -- Keegan Murray vs. Utah State (12/18/21)
 13 -- Luka Garza vs. Iowa State (12/18/21)
 13 -- Luka Garza vs. Iowa State (12/11/20)
 14 -- Luka Garza vs. Iowa State (12/11/20)

13 -- Luka Garza vs. Western Illinois (12/3/20) 13 -- Luka Garza vs. Penn State (1/4/20)

facebook.com/hawkeyehoops 👧 instagram.com/iowahoops

37 -- Keegan Murray vs. Nebraska (2/13/22)

36 -- Luka Garza vs. Oregon (3/22/1)
35 -- Keegan Murray vs. Maryland (1/3/22)
35 -- Keegan Murray vs. Utah State (12/18/21)
35 -- Luka Garza vs. Western Illinois (12/3/20)

1. 14 -- Drake (12/19/15) * 2. 13 -- Illinois (3/5/13)

Most Blocked Shots

Fewest Turnovers

* -- denotes school record

Most Points:

Field Goals Made

1.

3.

5.

6. 7.

3.

5.

6.

Game 1 - Iowa 89, Bethune-Cookman 58

Official Box Score Bethune-Cookman vs Iowa Game Totals -- Final Statistics November 07, 2022 at Carver-Hawkeye Arena (Mediacom) - Iowa City

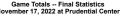


Beth	une-C	ookmar	n 58																
No. F	Player				s	Pts	FG 3F	G F	т	OR	DR	TR	PF	A	тс	Blk	Stl	Min	+/-
03 (GARRET	T, MARCI	JS		G	13 6	-15 1.	-2 0	-0	2	1	3	1	0	4	0	1	31	-33
05 M	MCENTIF	RE, DAMA	NI		G	4 1	-5 0-	-0 2	-2	2	2	4	4	1	2	0	0	17	-15
12 E	DAVIS, K	EVIN			G	3 1	-9 1·	-2 0	-0	1	5	6	2	1	0	0	1	20	-20
22 F	ROBERT	SON, DYI	LAN		F	11 5	5-8 O-	-0 1	-1	1	4	5	1	0	0	0	0	30	-19
30 F	FRENCH	, JOE			G	3 1	-5 1.	4 0	-0	0	2	2	3	0	3	0	2	28	-41
01 H	HARMON	I, ZION			G	15 5	-18 2-	-8 3	-3	0	1	1	1	7	3	2	1	33	-12
02 (GUDAVIC	CIUS, LUK	(AS		G	5 2	2-2 0-	-0 1	-1	1	5	6	2	0	1	0	1	17	3
23 (CARTER	-HOLLING	GER, DERI	RICK	F	0 0)-1 0-	-0 0	-0	1	2	3	1	2	0	0	0	13	-14
32 H	HULSEW	E, ELIJA	4		С	4 2	2-3 0-	-0 0	-0	0	1	1	1	0	3	0	0	11	-4
1	TEAM									2	0	2	0		0				
٦	TOTALS					58 23	-66 5-	16 7	-7	10	23	33	16	11	16	2	6	200	
	ng By Period	1								Dear	iball Re	ahound	/e· ∩ ∩						
Period		FG 13-29	FG%	3F		3FG			FT%	Last	FG: 2n	d-00:04							
1st H				5-1	-				00%		est Rur est lead		at 1st	-19:2	0				
2nd F		10-37	27%	0- 5-1	-	00			00%	Technical Fouls: None.									
Gam	Game 23-66 34.89				6	31.39	% 7-7	100	.0%										
	Player			s	Pts		3FG	FT	O		DR		PF	A	то	Blk	Stl	Min	+/-
	REBRAC			F	11	4-5	0-0	3-3		1	9	10	1	2	0	2	0	22	32
	PERKINS			G	16		2-2	0-0		1	1	2	1	5	1	0	1	20	24
		RT, PAYT		G	13		3-9	0-0		1	3	4	0	4	0	0	0	23	28
		ERY, PAT	RICK	F	12 14		3-5 1-4	3-6	(J 2	6 4	6 6	1	1	1	0	1	22 23	26 35
	MURRAY			G	14		0-3	3-3		2 1	4	4	3	2		1	0	23	35 16
	ULIS, AH DIX, JOS			G	4		0-3	0-0		1)	3	4	0	3	0	0	1	13	-1
	1	DASONT	re i	G	6		0-3	0-0	(-	2	2	1	4	2	0	2	17	-1
		GE, DANT		G	0		0-0	0-0		5	2	2	0	4	2	0	2	3	-3
		JRY, CAR		G	0		0-0	0-0		5	2	2	0	0	1	0	0	3	-3
		ELE. JOSI		C	2		0-0	0-0		3	0	3	0	1	1	0	3	11	-5
	LAKETA.	1		G	1		0-0	1-2	Č		0	0	0	0	0	0	0	3	-3
		ERY, COI	NNOR	G	6		2-3	0-0		5	õ	õ	4	1	1	0	1	16	10
	MULVEY			C	0		0-0	0-0	(-	0	0	0	0	0	1	0	3	-3
	TEAM			0	0	0-0	0-0	0-0		2	1	3	0	0	0		0	0	-0
	TOTALS				89	34-67	11-33	10-14			33		-	25	11	5	10	200	
Cheefie	an Du Davia																		
Period	ng By Period I	FG	FG%	3FC	3	3FG%	5 F	т	FT%		iball Re FG: 2n								
1st H	alf	20-34	59%	7-14	1	50%	7-	9 .	78%	Bigge	est Rur	1: 11-0							
			4-19	9	21%	3-	5 (60%	0% Largest lead: By 38 at 2nd-04:17 Technical Fouls: None.										
Gam		11-33	2	33.3%	10-1	4 71	.4%												

Game	54-07	30.7 /0	11-55	33.378	10-14	11.5	. 10			
Game Notes:				Score	1st	2nd	тот	Points	BC	UI
Officials: Kelly Pf		mith, Kevin Ra	iher	BC	35	23	58	In the Paint	32	44
Attendance: 9545				UI	54	35	89	Off Turns	11	23
Start Time: 07:01								2nd Chance	7	6
End Time: 08:56 I Game Duration: 1				BC led for 0:1		38:29.		Fast Break	10	33
Game Duration. I	.55			Game was tied Times tied: 1		hanges: 1		Bench	24	23
				111100 000. 1	2000 0	nanges. I		Per Poss	0.784 26/74	1.236 39/72

Game 3 - Iowa 83, Seton Hall 67

Official Box Score Iowa vs Seton Hall Game Totals -- Final Statistics November 17, 2022 at Prudential Center





2

C

10%	/a os																	
No.	Player			s	Pts	FG	3FG	FT	OR	DR	TR	PF	Α	то	Blk	Stl	Min	
00	REBRAC	CA, FILIP		F	10	3-6	0-1	4-5	4	7	11	3	1	0	4	2	35	
11	PERKINS	S, TONY		G	18	6-12	0-2	6-8	0	1	1	2	5	2	0	3	34	
20	SANDFO	ORT, PAYT	ON	G	2	0-4	0-2	2-2	1	1	2	3	0	0	0	0	19	
22	MCCAFF	ERY, PAT	RICK	F	11	3-8	1-2	4-5	2	3	5	2	1	2	0	1	21	
24	MURRAY			F	29	10-20	3-8	6-6	4	7	11	3	1	0	1	0	37	
01	ULIS, AF			G	8	2-6	0-0	4-5	1	2	3	1	2	1	0	0	27	
04	DIX, JOS			G	0	0-0	0-0	0-0	0	0	0	0	0	0	0	0	1	
05		DASONT	F	G	0	0-1	0-0	0-0	0	0	0	0	0	0	0	0	3	
30		ERY, CON		G	5	1-1	1-1	2-2	0	3	3	1	0	2	0	2	23	
00	TEAM	LINI, 001		0	0	1-1	1-1	2-2	1	1	2	ò	0	1	0	2	20	
	TOTALS				83	25-58	5-16	28-33	13	25	38	15	10	8	5	0	200	_
	TUTALS				03	20-00	5-10	20-33	13	25	30	15	10	•	5	0	200	
Shoo Perio	ting By Perio	d FG	FG%	3FG		3FG%	FT	-	T% ^{Lá}	ast FG: :	2nd-01:	36						
	Half	11-33	33%	3-10		30%	9-12		La	argest le			-	ю. т.	~			
	Half	14-25	33% 56%	2-6		30%	19-12		0% /e	echnical	rouls:	#11 PE	ERKIN	v5,1 (gy 1st -	00:2	8;	
Gai	me	25-58	43.1%	5-16		31.3%	28-33	84.8	\$%									
Set	ton Hall	67																
No.	Player	•••		s	Pts	FG	3FG	FT	OR	DR	TR	PF	А	то	Blk	Stl	Min	
00	RICHMO	ND, KADA	٩RY	G	11	4-8	1-2	2-3	1	2	3	3	3	1	0	2	22	
04	SAMUEL	TYRESE		F	9	3-5	0-0	3-3	4	4	8	3	1	2	0	0	14	
13	NDEFO,	KC		F	8	3-7	0-0	2-2	1	1	2	4	2	4	1	0	27	
15	HARRIS.			G	11	4-9	3-7	0-0	0	1	1	1	1	0	0	1	25	
21	ODUKAL			G	2	1-5	0-0	0-0	1	3	4	3	1	0	0	1	15	
01	JACKSO			F	4	1-4	0-0	2-2	0	3	3	4	0	2	Ő	0	18	
02		AL-AMIR		G	6	2-13	2-7	0-0	Ő	3	3	1	3	1	Ő	1	31	
14	DAVIS, D			F	13	5-10	2-4	1-1	2	2	4	3	2	1	0	0	23	
20	,	RS. JAQUA	NI NI	G	0	0-0	0-0	0-0	0	0	4	0	2	1	0	0	23	
20 22			AIN	F	3	1-6	0-0	1-2	4	3	7	3	1	2	1	0	23	
22	DAVIS, T	AE		F	3	1-0	0-2	1-2		-		-	1	-	1	0	23	
	TEAM								5	0	5	0		2				_
	TOTALS				67	24-67	8-22	11-13	18	22	40	25	14	16	2	5	200	
Shoo	ting By Perio	d									0	20						
Perio	od	FG	FG%	3FG		3FG%	FT		1% Lá	ast FG: 1 argest le								
	Half	6-30	20%	3-10		30%	7-7	100)% Τ έ	chnical								
2nd	Half	18-37	49%	5-12		42%	4-6	67	7%									
Gai	me	24-67	35.8%	8-22	;	36.4%	11-13	84.6	\$%									
						Score	1st	2nd	тот	Po	ints				ow	SF		
						00016					the Pa				38	3		
Gam	als: DJ Carste	ensen, Kelly P	feifer, Brian D	lorsey	_	IOW	34	49	83									
Gam		ensen, Kelly P	feifer, Brian D	lorsey	-	IOW	34	49	83		f Turns	Int			18	3 1		
Gam Offici Atten	als: DJ Carste		feifer, Brian D	lorsey	-	IOW SHU	34 22	49 45	83 67	Of							0	
Gam Offici Atten	als: DJ Carste idance: 8933		feifer, Brian D	lorsey		SHU W led for 3	22 1:25. SHU le	45		Of 2n	f Turns	nce			18 11 7	1	0 9 3	
Gam Offici Atten	als: DJ Carste idance: 8933		feifer, Brian D	lorsey	G	SHU	22 1:25. SHU le	45		Of 2n Fa Be	f Turns d Char	nce			18 11	1	0 9 3 6	

Game 2	2 - #25	lowa 1	12, N	lorth (Carol	ina A	&T 7	1

Official Box Score N.C. A&T vs Iowa Game Totals at 00:00 (2nd Period) November 11, 2022 at Carver-Hawkeye Arena (Mediacom) - Iowa City, IA

	A&T 71 Player			s	Pts	FG	3FG	FT	OR	DR	TR	PF	А	то	Blk	Stl	Min	+/-
	WOODS, KA	M		G	18	7-19	2-9	2-2	2	5	7	2	3	6	0	0	34	-46
04	WATSON, M	ARCUS		G	16	7-11	2-4	0-0	1	4	5	4	1	3	1	0	20	-27
12	JOHNSON,	AUSTIN		F	9	4-9	0-0	1-2	7	7	14	4	1	2	2	1	31	-27
24	HORTON, D	EMETRI	C	G	16	6-10	4-6	0-0	1	1	2	2	0	1	0	2	23	-30
25	FILMORE, V	VEBSTEF	२	F	0	0-0	0-0	0-0	0	2	2	2	0	3	1	0	16	-26
00	DUKE, KYLE			G	4	1-3	0-0	2-2	1	0	1	3	0	1	0	0	14	-9
01	ROBINSON,	JEREM	Ý	F	3	1-1	1-1	0-0	0	1	1	1	0	1	0	0	7	-14
02	BETTIS, LOV	VE		G	0	0-3	0-1	0-0	0	2	2	2	1	2	0	0	8	-8
05	ELLIOTT, TY	'RESE		G	2	1-6	0-3	0-0	0	2	2	3	1	2	0	0	20	-5
20	MCDUFFIE,	CHASE		G	0	0-1	0-1	0-0	0	1	1	1	0	0	0	0	6	0
23	HAMILTON,	AHMAD		G	0	0-0	0-0	0-0	0	0	0	0	0	0	0	0	0	2
31	POWELL, D	UNCAN		F	3	1-4	0-1	1-2	0	2	2	2	0	0	1	0	19	-15
	TEAM								0	1	1	0		1				
	TOTALS				71	28-67	9-26	6-8	12	28	40	26	7	22	5	3	199	
Shootir	ng By Period																	
Period	d	FG	FG%		FG	3FG			1% //	eadball ast FG: 1								
1st H		13-35	37%		-11	369		100		ggest R								
2nd H	Half	15-32	47%	-	15	33		6	70 Te	argest le achnical	Fouls:	0 at - #05 EL	LIOT	IT,T (A	dmin	Techr	nical) @	
Gam	1e 2	28-67	41.8%	9-	26	34.6	% 6-8	75.0)% 1s	st - 09:2	5;							
lowa	a 112																	
	Player			s	Pts	FG	3FG	FT	OR	DR	TR	PF	А	то	Blk	Stl	Min	+/-
00	REBRACA, F	FILIP		F	12	4-9	0-0	4-4	2	3	5	2	2	0	2	0	24	37
11	11 PERKINS, TONY			G	6	3-7	0-1	0-1	0	2	2	1	6	0	0	2	20	38
20	SANDFORT,	PAYTON	4	G	17	7-10	3-6	0-1	2	3	5	0	3	0	0	1	22	35
22	MCCAFFER	СК	F	21	8-15	2-4	3-3	0	5	5	0	2	1	0	1	26	35	

00	REBRA	CA, FILIP		F	12	4-9	0-0	4-4	2	3	5	2	2	0	2	0	24	37
11	PERKIN	NS, TONY		G	6	3-7	0-1	0-1	0	2	2	1	6	0	0	2	20	38
20	SANDF	ORT, PAY	TON	G	17	7-10	3-6	0-1	2	3	5	0	3	0	0	1	22	35
22	MCCAF	FERY, PA	TRICK	F	21	8-15	2-4	3-3	0	5	5	0	2	1	0	1	26	35
24	MURR/	AY, KRIS		F	22	7-11	3-5	5-5	2	6	8	1	2	1	0	0	23	35
01	ULIS, A	HRON		G	6	3-7	0-2	0-0	0	0	0	1	4	0	0	0	16	6
04	DIX, JC	SH		G	3	1-2	1-1	0-0	0	0	0	1	0	0	0	1	12	5
05	BOWE	N, DASON	TE	G	6	0-2	0-0	6-8	0	3	3	0	2	1	0	0	18	6
14	KINGS	BURY, CAF	RTER	G	4	1-3	1-1	1-2	1	0	1	0	0	0	0	0	4	-3
23	OGUNE	DELE, JOS	н	С	6	3-3	0-0	0-3	2	3	5	1	1	1	0	1	8	9
25	LAKET/	A, LUC		G	0	0-0	0-0	0-0	0	1	1	1	0	0	0	0	1	-4
30	MCCAF	FERY, CO	NNOR	G	5	2-5	1-2	0-0	3	0	3	1	3	0	0	1	16	6
44	MULVE	Y, RILEY		С	4	2-5	0-1	0-0	1	1	2	0	0	0	1	0	9	0
	TEAM								2	0	2	0		0				
	TOTAL	S			112	41-79	11-23	19-27	15	27	42	9	25	4	3	7	199	
Shoo Peri	ting By Peri	iod FG	FG%	3FG		3FG%	FT	-			Reboun		5					
	Half	19-41	46%	5-12		42%	9-11		La		2nd-01:5 2un: 16-0							
	Half	22-38	58%	6-11		55%	10-16		00/ La	raest le	ad: By 4	16 at 2	nd-01	:32				
	me	41-79	51.9%	11-23		17.8%	19-27	70.4	10	chnical	Fouls: N	None.						
Gai	me	41-/3	51.5%	11-23	-	1.0 /0	19-21	70.4	• /0									
	e Notes:				3	Score	1st	2nd	тот	Po	oints			N	AT	U	L	
Offici	ials: Larry So idance: Not (cirotto, King W	/hetstone, Mas	son Siler		NAT	32	39	71		the Pair	nt			30	5		
						UI	52	60	112		f Turns				2	2		
Start	Time: 08:01	PMEI			NA	T lod for 0	:00. UI led fo	= 20.22			d Chan st Breal				11 4	2		
					Gar	me was tie	d for 0:29.				ist Breat	ĸ			4	3		
					Tim	ies tied: 0		hanges: 0										
								· ·		Pe	r Poss			0.	922 1/77	1.4 51/	18	

Game 4 - Iowa 100, Omaha 64

Official Box Score Ormaha vs Iowa Game Totals -- Final Statistics November 21, 2022 at Carver-Hawkeye Arena (Mediacom) - Iowa City



Om	iaha 64																
No.	Player		s	Pts	FG	3FG	FT	OR	DR	TR	PF	Α	то	Blk	Stl	Min	+/
01	WHITE, JJ		G	6	3-7	0-2	0-0	0	1	1	1	0	4	0	0	16	-19
02	MARSHALL, JAEDEN		G	9	3-10	1-5	2-4	0	2	2	2	1	0	0	0	27	-19
10	SUTTON, MARQUEL		F	5	2-5	0-0	1-2	3	2	5	1	1	2	0	1	20	-18
14	BROUGHAM, DYLAN		С	4	2-4	0-0	0-0	1	4	5	2	1	2	7	1	19	-14
23	FIDLER, FRANKIE		F	6	2-5	0-0	2-2	0	3	3	2	3	0	0	0	31	-26
00	JUNGERS, LUKE		F	6	3-8	0-2	0-0	0	3	3	0	0	0	0	0	13	-10
04	BROWN, KENNEDY		F	6	3-4	0-0	0-0	0	2	2	1	0	0	0	0	14	-19
05	GLOVER, JA'SEAN		G	2	1-1	0-0	0-0	1	0	1	0	2	0	0	1	6	0
11	ROBINSON, LA'MEL		G	7	3-8	1-2	0-0	0	1	1	2	4	4	0	1	24	-17
32	OSBURN, TONY		G	5	2-4	1-2	0-0	0	1	1	2	0	0	0	0	13	-23
33	AROP, AKOL		F	8	4-7	0-1	0-0	2	3	5	3	0	2	0	1	16	-15
	TEAM							0	0	0	0		0				
	TOTALS			64	28-63	3-14	5-8	7	22	29	16	12	14	7	5	199	
Shoo Perio	ting By Period	FG%	3	FG	3FG	6% FT	F		eadball			5					

Period	FG	FG%	3FG	3FG%	FT	FT%	Last FG: 2nd-00:19
1st Half	12-32	38%	1-7	14%	3-4	75%	Biggest Run: 4-0
2nd Half	16-31	52%	2-7	29%	2-4	50%	Largest lead: By 2 at 1st-18:26 Technical Fouls: None.
Game	28-63	44.4%	3-14	21.4%	5-8	62.5%	

low	/a 100																	
No.	Player			S	Pts	FG	3FG	FT	OR	DR	TR	PF	Α		Blk	Stl	Min	+/-
00	REBRA	CA, FILIP		F	8	3-4	0-0	2-4	3	5	8	0	1	0	1	0	21	18
01	ULIS, A	HRON		G	7	2-5	2-4	1-2	0	0	0	1	4	1	0	1	21	24
20	SANDF	ORT, PAY	FON	G	8	3-11	0-4	2-2	1	5	6	1	3	0	0	1	23	21
22	MCCAF	FERY, PA	TRICK	F	16	4-8	1-3	7-7	0	5	5	1	3	1	0	3	27	17
24	MURR/	AY, KRIS		F	30	13-17	4-6	0-0	3	4	7	2	1	0	2	0	29	33
04	DIX, JC	OSH		G	9	3-5	3-4	0-0	0	1	1	1	1	2	0	0	16	11
05	BOWE	N, DASON	TE	G	7	3-6	0-1	1-2	0	1	1	3	3	2	0	1	18	19
10	ELDRIE	DGE, DAN	ΓE	G	2	1-1	0-0	0-0	0	0	0	0	1	0	0	0	2	1
14	KINGSI	BURY, CAF	RTER	G	0	0-0	0-0	0-0	0	2	2	0	1	0	0	1	2	1
23	OGUNE	DELE, JOS	н	С	1	0-1	0-0	1-2	1	1	2	2	1	0	1	1	9	7
25	LAKET	A, LUC		G	0	0-1	0-1	0-0	0	1	1	0	0	0	0	0	1	-2
30	MCCAF	FERY, CO	NNOR	G	12	4-5	2-3	2-2	0	2	2	1	4	3	0	1	23	27
44	MULVE	Y, RILEY		С	0	0-1	0-0	0-0	0	0	0	0	1	0	0	0	5	3
	TEAM								2	3	5	0		0				
	TOTAL	S			100	36-65	12-26	16-21	10	30	40	12	24	9	4	9	199	
Shoc Peri	ting By Per od	iod FG	FG%	3F	G	3FG%	FT	F		eadball ast FG			0					
1st	Half	18-30	60%	6-1	2	50%	7-10	70	1% B	iggest FG:								
2nd	Half	18-35	51%	6-1	4	43%	9-11	82		argest le				1:20				
Ga	me	36-65	55.4%	12-2	64	46.2%	16-21	76.2	%									
	e Notes:					Score	1st	2nd	тот	Po	oints			c	AMO	ι	JI	
	ials: LaMar S idance: 9467	Simpson, Edwi	n Young, Cha	d Barlow		OMA	28	36	64		the Pa				40		0	
	Time: 08:01					UI	49	51	100		f Turns				8		7	
End	Time: 09:43	PM ET			0	A led for 0	:05. UI led fr	or 36:56			d Char				8		3	
Gam	e Duration: 1	1:42			Ga	me was tie	d for 2:42.				ench	315			34		1	
					lin	nes tied: 1	Lead C	Changes: 1			er Poss			0	.901	1.5	389	

lowa 83

Game 5 - #25 Iowa 74, Clemson 71

Official Box Score Iowa vs Clemson Game Totals -- Final Statistics November 25, 2022 at Raider Arena (Mickey Englett Court) - Niceville



low	a 74															
No.	Player	S	Pts	FG	3FG	FT	OR	DR	TR	PF	Α	то	Blk	Stl	Min	+/-
00	REBRACA, FILIP	F	9	3-7	0-0	3-7	3	7	10	3	2	1	0	0	36	3
11	PERKINS, TONY	G	11	1-6	0-1	9-10	0	4	4	4	2	3	0	2	21	9
20	SANDFORT, PAYTON	G	7	3-8	1-3	0-0	0	2	2	2	3	1	1	2	23	2
22	MCCAFFERY, PATRICK	F	21	7-14	1-6	6-7	3	2	5	0	1	1	1	0	31	-3
24	MURRAY, KRIS	F	10	4-17	0-5	2-2	4	8	12	2	0	0	0	1	35	8
01	ULIS, AHRON	G	5	2-5	1-3	0-0	0	1	1	1	1	0	1	0	22	-11
05	BOWEN, DASONTE	G	9	3-3	1-1	2-2	0	0	0	2	0	2	0	0	12	4
23	OGUNDELE, JOSH	С	2	0-0	0-0	2-2	1	1	2	0	2	0	0	1	4	0
30	MCCAFFERY, CONNOR	G	0	0-0	0-0	0-0	2	4	6	3	1	1	0	0	17	3
	TEAM						4	0	4	0		0				
	TOTALS		74	23-60	4-19	24-30	17	29	46	17	12	9	3	6	200	

Game	23-60	38.3%	4-19	21.1%	24-30	80.0%	@ 1st - 04:48;
2nd Half	10-30	33%	2-8	25%	18-21	86%	Largest lead: By 14 at 2nd-07:58 Technical Fouls: #20 SANDFORT.P (Admin Technical)
1st Half	13-30	43%	2-11	18%	6-9	67%	Biggest Run: 7-0
Shooting By Period Period	FG	FG%	3FG	3FG%	FT	FT%	Deadball Rebounds: 4,0 Last EG: 2nd-00:35

Clemson 71

No.	Player			S	Pts	FG	3FG	FT	OR	DR	TR	PF	Α	TO	Blk	Stl	Min	+/-
01	HUNTER,	, CHASE		G	21	7-15	2-5	5-5	0	3	3	3	6	3	0	0	28	5
05	TYSON, H	HUNTER		F	13	4-11	3-5	2-2	3	5	8	3	2	0	0	1	37	-5
10	MIDDLEB	ROOKS,	BEN	С	2	1-2	0-1	0-0	1	2	3	2	0	0	0	0	11	2
11	GALLOW	AY, BREV	/IN	G	6	2-5	2-5	0-0	0	1	1	2	0	1	0	1	23	2
12	HEMENW	/AY, ALE>	<	G	7	2-8	1-5	2-3	0	2	2	4	2	1	0	1	31	5
00	BEADLE,	JOSH		G	8	4-12	0-4	0-0	0	3	3	2	1	1	0	1	21	-12
02	HUNTER,	DILLON		G	0	0-0	0-0	0-0	0	0	0	0	0	0	0	0	1	-2
04	SCHIEFFI	ELIN, IAN	1	F	7	3-6	0-1	1-2	1	2	3	2	0	1	0	0	26	12
22	GODFRE	Y, RJ		F	7	3-3	0-0	1-1	0	1	1	2	0	1	0	0	9	-6
24	HALL, PJ			F	0	0-2	0-0	0-0	3	1	4	3	0	1	0	0	13	-16
	TEAM								2	2	4	0		1				
	TOTALS				71	26-64	8-26	11-13	10	22	32	23	11	10	0	4	200	
Shoo	ting By Period																	
reric	od	FG	FG%	3FG		3FG%	FT		1% /	adball			0					
	Half	FG 11-31	FG% 35%	3FG 2-11		3FG% 18%	FT 3-4	75	5% La	ggest R	2nd-00: 2un: 10-	04 0						
1st	bc	FG						75	5% La	st FG:	2nd-00: 2un: 10- ad: By	04 0 1 at 1s		53				
1st	od Half Half	FG 11-31	35%	2-11	3	18%	3-4	75	5% Bi 5% Bi 2% La	st FG: ggest F irgest le	2nd-00: 2un: 10- ad: By	04 0 1 at 1s		53				
1st 2nd Gam	nd Half Half me	FG 11-31 15-33 26-64	35% 45% 40.6%	2-11 6-15 8-26		18% 40%	3-4 8-9	75 89	5% Bi 5% Bi 2% La	st FG: ggest R rgest le chnical Pc	2nd-00: 2un: 10- ad: By Fouls: bints	04 0 1 at 1s None.			IU	с		
1st 2nd Gan Offici	half Half me	FG 11-31 15-33 26-64	35% 45% 40.6%	2-11 6-15 8-26	_	18% 40% 30.8% Score	3-4 8-9 11-13 1st 34	75 89 84.6 2nd 40	1% La 5% Bi 9% La 7% 76 76 74	est FG: ggest F ingest le inchnical Pc In	2nd-00: 2un: 10- ad: By Fouls: bints the Pa	04 0 1 at 1s None.			30	3	2	
1st 2nd Gan Offici Atten	e Notes: als: Jeff Anders idance: 1880	FG 11-31 15-33 26-64 son, Doug S	35% 45% 40.6%	2-11 6-15 8-26	_	18% 40% 30.8% Score	3-4 8-9 11-13 1st	75 89 84.6 2nd	1% La 5% Bi 9% La 76 76	est FG: : ggest F ingest le chnical <u>Pc</u> In Of	2nd-00: 2un: 10- ad: By Fouls: bints the Pal f Turns	04 0 1 at 1s None.			30 11	3	2 5	
1st 1 2nd Gan Offici Atten Start End	Half Half Me e Notes: als: Jeff Anders dance: 1880 Time: 07:10 PM Time: 07:27 PM	FG 11-31 15-33 26-64 son, Doug S	35% 45% 40.6%	2-11 6-15 8-26	-	18% 40% 30.8% Score IU CU	3-4 8-9 11-13 1st 34	75 89 84.6 2nd 40 44	1% La 5% Bi 9% La 7% 76 76 74	st FG: ggest F ingest le inchnical <u>Pc</u> In Of 2n	2nd-00: 2un: 10- ad: By Fouls: bints the Pai f Turns d Char	04 0 1 at 1s None.			30 11 20	3	2 5 0	
1st 1 2nd Gan Offici Atten Start End 1 Gam	Half Half me Notes: als: Jeff Anders dance: 1880 Time: 07:10 PM	FG 11-31 15-33 26-64 son, Doug S	35% 45% 40.6%	2-11 6-15 8-26	IU Ga	18% 40% 30.8% Score IU CU led for 34:	3-4 8-9 11-13 1st 34 27 45. CU led for stored for 5:03.	75 89 84.6 2nd 40 44	1% La 5% Bi 9% La 7% 76 76 74	st FG: ggest F rrgest le chnical <u>In</u> Of 2n Fa	2nd-00: 2un: 10- ad: By Fouls: bints the Pal f Turns	04 0 1 at 1s None.			30 11	3	2 5 0 1	

Game 7 - Iowa 81, Georgia Tech 65

Official Box Score
Georgia Tech vs Iowa
Game Totals Final Statistics
November 29, 2022 at Carver-Hawkeye Arena (Mediacom) - Iowa City



No.	orgia Te Player			s	Pts	FG	3FG	FT	OR	DR	TR	PF	А	то	Blk	Stl	Min	+/-
03		N, DALLAI		G	12	4-10	2-6	2-3	0	0	0	4	0	1	0	0	30	-16
04		in, Ja'von		F	7	2-6	0-0	3-3	2	5	7	3	4	2	1	1	29	-14
05	SMITH, D			G	10	5-13	0-1	0-0	3	5	8	3	4	2	0	1	33	-15
13	KELLY, N			G	21	8-14	4-8	1-2	1	3	4	2	1	3	0	0	35	-12
14	MOORE,			F	10	4-5	0-0	2-2	4	4	8	3	0	2	0	3	29	-8
00	TERRY, L		_	G	2	1-6	0-4	0-0	0	2	2	1	2	0	0	0	18	-10
01		ANT, KYLE		G	3	1-5	1-2	0-0	0	1	1	3	1	0	0	1	13	-4
11 23		L, TRISTA	N	G	0	0-4	0-2	0-0	0	0	0	1	1	0	0	0	9	-2
23	MEKA, JO TEAM	JRDAN		F	0	0-1	0-0	0-0	0 5	0	5	0	U	1	U	0	3	1
	TOTALS				65	25-64	7-23	8-10	15	20	35	21	13	11	1	6	200	
Chee	ting By Period																	
Peri		FG	FG%	3F	G	3FG%	FT	F		eadball ast FG:			0					
1st	Half	13-33	39%	3-1	11	27%	0-0	C)% в	iggest F	tun: 9-0							
	Half	12-31	39%	4-1		33%	8-10	80	170 Te	argest le echnica			st-19:'	15				
		12-31 25-64	39% 39.1%	4-1 7-2		33% 30.4%	8-10 8-10	80 80.0	170 Te				st-19:1	15				
Ga Iov	me /a 81 _{Player}	25-64		7-2	-3 Pts	30.4%	8-10 3FG	80.0	0R	DR	Fouls:	None.	А	то	Blk	Stl	Min	
Ga lov _{No.} 00	me /a 81 Player REBRAC	25-64 CA, FILIP		7-2 s F	Pts 13	30.4% FG 4-8	8-10 3FG 0-0	80.0 FT 5-10	0R 5	DR 2	Fouls: TR 7	PF 3	A 2	<u>то</u> 5	1	2	30	19
Ga lov _{No.} 00 01	ne /a 81 Player REBRAC ULIS, AH	25-64 CA, FILIP IRON		7-2 s F G	Pts 13 0	30.4% FG 4-8 0-4	3FG 0-0 0-1	FT 5-10 0-0	OR 0 0 0	DR 2 0	TR 7 0	PF 3	A 2 5	то 5 0	1 0	2 2	30 22	19 4
Ga No. 00 01 11	va 81 Player REBRAC ULIS, AH PERKIN	25-64 CA, FILIP HRON S, TONY	39.1%	7-2 s F G G	Pts 13	30.4% FG 4-8 0-4 4-9	3FG 0-0 0-1 0-3	FT 5-10 0-0 3-6	0R 5	DR 2 0 1	TR 7 0 2	PF 3	A 2	<u>то</u> 5	1	2	30 22 33	19 4 9
Ga No. 00 01 11	va 81 Player REBRAC ULIS, AH PERKIN	25-64 CA, FILIP IRON	39.1%	7-2 s F G	Pts 13 0	30.4% FG 4-8 0-4	3FG 0-0 0-1	FT 5-10 0-0	OR 0 0 0	DR 2 0	TR 7 0	PF 3	A 2 5	то 5 0	1 0	2 2	30 22	19 4 9
Ga No. 00 01 11 22	va 81 Player REBRAC ULIS, AH PERKIN	25-64 CA, FILIP HRON S, TONY FERY, PAT	39.1%	7-2 s F G G	Pts 13 0 11	30.4% FG 4-8 0-4 4-9	3FG 0-0 0-1 0-3	FT 5-10 0-0 3-6	0R 0 0 0 1	DR 2 0 1	TR 7 0 2	PF 3 1 2	A 2 5 3	то 5 0 1	1 0 1	2 2 0	30 22 33	19 4 9 8
Ga No. 00 01 11 22 24	va 81 Player REBRAC ULIS, AH PERKIN MCCAFF MURRA	25-64 CA, FILIP HRON S, TONY FERY, PAT	39.1% RICK	7-2 S F G F	Pts 13 0 11 9	FG 4-8 0-4 4-9 2-8	8-10 3FG 0-0 0-1 0-3 1-5	FT 5-10 0-0 3-6 4-5	OR 0 0 1 0	DR 2 0 1 3	TR 7 0 2 3	PF 3 1 2 0	A 2 5 3 0	то 5 0 1	1 0 1	2 2 0	30 22 33 26	19 4 9 8 15
Ga No. 00 01 11 22 24 05	va 81 Player REBRAC ULIS, AF PERKIN MCCAFF MURRA BOWEN	25-64 CA, FILIP HRON S, TONY FERY, PAT Y, KRIS	39.1% RICK	8 F G G F F	Pts 13 13 0 11 9 31	30.4% FG 4-8 0-4 4-9 2-8 11-18	3FG 0-0 0-1 0-3 1-5 4-8	ET 5-10 0-0 3-6 4-5 5-8	OR 0 0 1 0 8	DR 2 0 1 3 12	TR 7 0 2 3 20	PF 3 1 2 0 1	A 2 5 3 0 4	то 5 0 1 1 2	1 0 1 1 2	2 2 0 0	30 22 33 26 39	19 4 9 8 15
Ga No. 00 01 11 22 24 05 20	va 81 Player REBRAC ULIS, AH PERKIN MCCAFF MURRA BOWEN SANDFC	25-64 ARON S, TONY ERY, PAT Y, KRIS , DASONT	39.1% RICK E ON	7-2 S F G F F G F G	Pts 13 0 11 9 31 2	FG 4-8 0-4 4-9 2-8 11-18 1-1	3FG 0-0 0-1 0-3 1-5 4-8 0-0	ET 5-10 0-0 3-6 4-5 5-8 0-0	OR 5 0 1 0 8 0	DR 2 0 1 3 12 0	TR 7 0 2 3 20 0	PF 3 1 2 0 1 0	A 2 5 3 0 4 2	то 5 0 1 1 2 0	1 0 1 1 2 1	2 2 0 0 0 0	30 22 33 26 39 6	19 4 9 15 6 6
Ga No. 00 01 11 22 24 05 20	va 81 Player REBRAC ULIS, AH PERKIN MCCAFF MURRA BOWEN SANDFC	25-64 CA, FILIP TRON S, TONY ERY, PAT Y, KRIS , DASONT DRT, PAYT	39.1% RICK E ON	s F G F F G G G G	Pts 13 0 11 9 31 2 5	FG 4-8 0-4 4-9 2-8 11-18 1-1 2-8	8-10 0-0 0-1 0-3 1-5 4-8 0-0 1-5	ET 5-10 0-0 3-6 4-5 5-8 0-0 0-0 0-0	OR 5 0 1 0 8 0 1	DR 2 0 1 3 12 0 1	TR 7 0 2 3 20 0 2	PF 3 1 2 0 1 0 2	A 2 5 3 0 4 2 2	TO 5 0 1 1 2 0 0	1 0 1 1 2 1 0	2 2 0 0 0 0 0	30 22 33 26 39 6 14	8 15 6
Ga No. 00 01 11 22 24 05	A 81 Player REBRAC ULIS, AF PERKIN MCCAFF MURRA BOWEN SANDFC MCCAFF	25-64 CA, FILIP IRON S, TONY FERY, PAT Y, KRIS , DASONT DRT, PAYT FERY, CO	39.1% RICK E ON	s F G F F G G G G	Pts 13 0 11 9 31 2 5 10	FG 4-8 0-4 4-9 2-8 11-18 1-1 2-8	8-10 0-0 0-1 0-3 1-5 4-8 0-0 1-5	ET 5-10 0-0 3-6 4-5 5-8 0-0 0-0 0-0	OR 5 0 1 0 8 0 1 4	DR 2 0 1 3 12 0 1 6	TR 7 0 2 3 20 0 2 10	PF 3 1 2 0 1 0 2 2 2	A 2 5 3 0 4 2 2	то 5 0 1 1 2 0 0 0	1 0 1 1 2 1 0	2 2 0 0 0 0 0 1	30 22 33 26 39 6 14	19 4 9 15 6 6

ISLITAII	14-55	40 %	4-10	22.70	0-10	50		iggest Run: 9-0		
2nd Half	13-25	52%	5-8	63%	10-15	6		argest lead: By 17 at 2nd- achnical Fouls: None	05:06	
Game	27-60	45.0%	9-26	34.6%	18-31	58.1	1%			
Game Notes:				Score	1st	2nd	тот	Points	GT	UI
Officials: Brian Do Attendance: 1045		aver, Brooks	Wells	GT	29	36	65	In the Paint	34	36
Attendance: 1045	,			UI	40	41	81	Off Turns	13	16
Start Time: 09:07								2nd Chance	15	27
End Time: 11:06 F Game Duration: 1:				GT led for 0:3		36:28.		Fast Break	5	5
Game Duration. 1.	.50			Game was tie Times tied: 2		hanges: 1		Bench	5	17
				111105 000. 2	2000 0	nunges. I		Per Poss	0.970 29/67	1.328 37/61

Game 6 - TCU 79, #25 Iowa 66

Official Box Score Iowa vs TCU Game Totals at 00:00 (2nd Period) 26, 2022 at Raider Arena (Mickey Englett) - Niceville

			Novem	ber 26	, 20	22 at Ra	ider Are	na (Mic	кеу	Engleti	() - NI	cevii	ie				1	√
	/a 66				_													
No.	Player			s	Pts	FG	3FG	FT	OR		TR	PF	A	TO	Blk	Stl	Min	+
00	REBRAC			F	9	3-6	0-0	3-4	3	-	5	4	2	1	0	0	25	-13
11	PERKINS			G	15	7-15	0-2	1-2	0	-	0	2	0	2	2	3	21	-7
20		RT, PAYTO		G	7	2-5	0-3	3-3	3	_	5	1	3	3	0	0	16	-4
22		ERY, PATE	ack	F	0	0-5	0-3	0-0	0	-	0	1	0	1	0	0	16	-20
24	MURRAY,			F	11	4-14	2-6	1-2	2		10	2	1	3	1	1	29	-12
01	ULIS, AH			G	15	7-8	1-1	0-0	0		2	1	1	1	0	1	24	-8
04	DIX, JOSI		-	G	1	0-0	0-0	1-2	0		0	0	0	0	0	1	12	6
05		DASONTE		G	8	3-5	0-0	2-2	1		1	2	1	2	0	0	21	-4
23		LE, JOSH		С	0	0-0	0-0	0-0	0	-	0	1	1	2	1	0	11	Ę
30		ERY, CON	NOR	G	0	0-3	0-2	0-0	0		1	1	2	0	0	2	22	-10
44	MULVEY,	RILEY		С	0	0-0	0-0	0-0	0		1	0	0	0	0	0	3	4
	TEAM								1		3	0		0				
	TOTALS				66	26-61	3-17	11-15	10	18	28	15	11	15	4	8	200	
Ga	Half me	12-35 26-61	34% 42.6%	1-11 3-17		09% 17.6%	7-8 11-15	73.3	3% 8%	Technical 05:59;	Fouls:	#00 RI	EBRA	ACA,F	(Class	s A) @) 1st -	
тс	U 79																	
No.	Player			s	Pts	FG	3FG	FT	OR	DR	TR	PF	А	то	Blk	Stl	Min	+)
00	PEAVY, N	1ICAH		G	16	7-17	2-4	0-0	0	8	8	4	2	1	1	2	31	ç
01	MILES, M	IIKE		G	15	6-12	1-4	2-6	0	3	3	1	5	4	0	2	32	10
04	LAMPKIN	, EDDIE		С	8	4-6	0-0	0-2	5	4	9	2	3	1	2	0	23	24
05	O'BANNC	N, CHUCH	<	F	7	3-4	1-2	0-0	1	3	4	4	1	1	0	0	21	6
11	WALKER	, RONDEL		G	9	3-7	0-1	3-3	1	1	2	3	2	1	0	0	33	6
03	HAGGER	TY, PJ		G	3	1-1	0-0	1-2	0	1	1	0	0	2	0	0	8	-1
12	CORK, X/	AVIER		F	10	5-6	0-0	0-0	2	0	2	2	0	0	2	0	17	-11
13	WELLS, S	SHAHADA		G	7	3-4	1-2	0-0	0	1	1	0	2	1	0	1	12	10
21	COLES, J	IAKOBE		F	4	2-5	0-1	0-0	4	3	7	1	4	2	0	3	23	12
	TEAM								0	4	4	0		2				
	TOTALS				79	34-62	5-14	6-13	13	28	41	17	19	15	5	8	200	
	ting By Period									Deadball	Rebou	nde 4	0					
Peri		FG	FG%	3F 2-		3FG%	FT			Last FG:	2nd-01	:18	-					
	Half	16-30	53%	-	-	29%	2-5			Biggest R Largest le			2nd-0	4:40				
	Half	18-32	56%	3		43%	4-8 6-13		J 70	Technical 05:59; #0	Fouls:	#00 PI	EAVY	M (CI				
Ga	me	34-62	54.8%	5-1	4	35.7%	6-13	46.2	10	05.59, #0	+ LAW	ININ,E		55 A) I	211u بي	- 10.4	<i>30</i> ,	

Game	34-62	54.8%	5-14	35.7%	6-13	46.2		59; #04 LAMPKIN,E (C		
Game Notes:				Score	1st	2nd	тот	Points	UI	тси
Officials: Doug S Attendance: Not		ney, Jeff Ande	rson	UI	34	32	66	In the Paint	42	58
Attendance: Not	Counted yet			TCU	36	43	79	Off Turns	14	22
Start Time: 07:00	PMET							2nd Chance	11	17
Neutral Court;				UI led for 0:00.		or 37:16.		Fast Break	18	12
				Game was tied Times tied: 4		Changes: 0		Bench	24	24
				Times deu. 4	Leau (Jilanges. u		Per Poss	0.930 32/71	1.179 38/67

Game 8 - #15 Duke 74, Iowa 62

			Decemb	er 06,		lo Game To	wa vs tals F	Duke inal Sta	tistic		i) - Ne	ew Ye	ork			6		
lov	va 62				Dto	FC	250	ET	OB	DB	тр	DE		то	DIL	C+I	Min	+/-
00																	33	-19
01		,											-				21	-14
11																	22	-10
22			DICK		-		. –		-	-	-	-			-		22	-14
22			RICK					- ·	-					-	-	-	36	-14
04					-				-				-	-	-	-	4	-0
04			-														16	3
20	- 1																14	-2
											_	-	-	-	-		14	-2
23													-					
30		ERT, CON	INUR	G	4	1-2	0-1	2=2					1		0	1	23	-4
_		September September <t< th=""><th>199</th><th></th></t<>		199														
	TOTALS	Becember 06, 2022 at Madison Square Garden (MSG) - New York 62 ayer N N N N N N N N SPACA, FILIP F 10 12 0-0 0 N <th c<="" th=""><th>133</th><th></th></th>			<th>133</th> <th></th>	133												
	oting By Period		50%		~	0500/		-	Ter [Deadball	Rebour	nds: 1,	0					
Peri 1 ct	Half																	
	i Half			-	-				10/ L	argest l	ad: Bv	1 at 1:	st-16:	24				
	me									Technica	Fouls:	None.						
Du	ke 74				Dto	FC	250	FT	OP	DB	то	DE		то	DIK	64	Min	+/-
01		DERECK	(13	
03			•		-						_	-	-		-		37	20
05			20								_				-		29	14
25					-				-				-	-	-		29	14
30		,	-				- ·		-		-	-				-	25	8
00										-				-	-		21	-5
02			.102		-					-	-	_	-		-	-	21	-1
13			OB		-				-			-			-	-	12	-1
13			OB														25	2
15		RTAN		C	2	1-2	0-0	0-0				-	1		3	U	25	5
_					74	00.00	7 00						40		-	-	400	
	TUTALS				74	28-63	7-20	11-14	11	34	45	14	13	9	'	3	199	
Shor	oting By Period							_	r	Deadball	Rehour	nds: 1	0					
		FG	FG%	3FG		3FG%	FT		1% L	ast FG:	2nd-00:	13						
Peri			E 20/	6 11		EE0/												
Peri 1st	Half	14-27	52%	6-11		55%	3-5			Biggest F .argest li			2nd-0	7:49				
Peri 1st 2nd	Half I Half	14-27 14-36	39%	1-9		11%	8-9	89	9% 4		ad: By	18 at 2	2nd-0	7:49				
Peri 1st 2nd	Half	14-27			:				9% 4	argest l	ad: By	18 at 2	2nd-0	7:49				
Peri 1st 2nd Gam	Half I Half me ne Notes:	14-27 14-36 28-63	39% 44.4%	1-9 7-20	1	11%	8-9	89	9% 4	argest k Technica	ead: By Fouls:	18 at 2 None.	2nd-0		ow		JK	
Peri 1st 2nd Gan Offic	Half I Half me he Notes: itals: Doug Simi	14-27 14-36 28-63	39% 44.4%	1-9 7-20	:	11% 35.0% Score IOW	8-9 11-14 1st 31	89 78.6 2nd 31	0% 10% 107 62	argest k Technica	bad: By Fouls: bints the Pa	18 at 2 None.	2nd-0		34	3	6	
Peri 1st 2nd Gan Offic Dors	Half I Half me he Notes: itals: Doug Simi	14-27 14-36 28-63	39% 44.4%	1-9 7-20	:	11% 35.0% Score	8-9 11-14 1st	78.6 2nd	9% 5% тот	argest li Technica	ead: By Fouls:	18 at 2 None.	2nd-0			3		

Game Notes:	Score	1st	2nd	TOT	Points	IOW	DUK
Officials: Doug Simmons, Clarence Armstrong, Brian Dorsev	IOW	31	31	62	In the Paint	34	36
Attendance: 17828	DUK	37	37	74	Off Turns	6	8
					2nd Chance	11	2
Start Time: 10:06 PM ET End Time: 12:02 AM ET	IOW led for 1:		d for 37:01		Fast Break	8	11
Game Duration: 1:56	Game was tied Times tied: 1		Changes: 4		Bench	22	13
Neutral Court;	Times dea. T	Loud	onungeo. 4		Per Poss	0.925 30/67	1.138 33/65



Game 9 - Iowa 75, #20 Iowa State 56

Game 10 - Wisconsin 78, Iowa 75 (OT)

						-, -											
						icial Bo											
						a St. v										~	D.
		December	08. 20		Game Tot at Carver					acom) -	lowa	Cit	v		1	12	
			,							,			,				
lowa St.	56																
No. Player 02 GRILI	. CALEB		G	Pts 2	FG 1-6	3FG 0-5	FT 0-0	OF (R TR 4 4	PF 0	A 1	<u>то</u>	Blk 0	Stl 0	Min 30	+/-
	L, CALEB		G	11	5-8	1-2	0-0	3		4 4 2 5	4	5	2	1	2	30	-15
	C. ALJAZ		F	5	1-4	1-2	2-2		-	2 3	4	0	2	0	2	27	-15
	IES, JAREN		G	7	3-12	0-3	1-2	(1 1	2	2	4	0	2	27	-21
	INIYI. OSUN		C	4	2-4	0-0	0-0		-	0 1	4	1	3	0	0	10	-14
	ON. DEMA		G	0	0-1	0-1	0-0	(2 2	1	0	1	0	0	7	-2
	S, ROBERT		F	11	5-8	0-0	1-2	4	-	2 2 6 10	2	2	1	0	0	27	-3
	CHEUR, GA		G	12	5-13	1-7	1-1	(2 2	0	0	2	1	3	33	-2
	D. HASON		c	4	2-3	0-1	0-0	0	-	1 1	3	0	0	0	0	5	-2
TEAN			2					Ċ		0 0	õ	2	õ	-	-	5	0
TOTA	LS			56	24-59	3-22	5-7	9			20	11	15	2	8	199	
Shooting By P Period	eriod FG	FG%	3	FG	3FG%	6 FT	F	Т%		ball Rebou =G: 2nd-00		0					
1st Half	10-31			·11	00%			0%	Bigge	st Run: 11	-0						
2nd Half	14-28	3 50%	3-	-11	27%	5-7	71	1%		st lead: By nical Fouls.							
Game	24-59	40.7%	3-	22	13.6%	5-7	71.4	1%									
lowa 75																	
No. Player			s	Pts	FG	3FG	FT	OF	R D	R TR	PF	А	то	Blk	Stl	Min	+/-
00 REBR	RACA, FILIP		F	22	9-11	2-2	2-5	5	5	6 11	2	4	2	3	0	37	22
01 ULIS,	AHRON		G	8	2-5	2-2	2-2	()	77	0	2	6	0	2	36	18
	INS, TONY		G	10	3-11	2-4	2-2	()	66	4	3	1	1	2	31	18
22 MCC/	AFFERY, PA	TRICK	F	13	5-8	3-5	0-0	()	1 1	1	1	2	0	0	28	11
30 MCC/	AFFERY, CC	NNOR	G	14	2-7	2-7	8-8	()	3 3	2	4	0	0	2	36	18
04 DIX, J			G	2	1-1	0-0	0-0		-	0 1	0	0	0	0	0	10	0
	EN, DASON		G	0	0-0	0-0	0-0	0	-	1 1	0	1	2	0	0	3	2
	FORT, PAY		G	6	2-5	1-3	1-2	(3 3	1	1	2	0	0	16	9
	NDELE, JOS	Η	С	0	0-0	0-0	0-0	(0 0	2	0	2	0	0	3	-3
TEAN										1 2	0		1				
TOTA	LS			75	24-48	12-23	15-19	7	72	8 35	12	16	18	4	6	199	
Shooting By P	eriod								Dead	ball Rebou	nde 1	n					
Period	FG	FG%	3F(-	3FG%	FT		T%	Last F	G: 2nd-03	:37	0					
1st Half	13-25	52%	7-1		50%	7-9		8%		st Run: 15 st lead: By		2nd-1	0.31				
2nd Half	11-23	48%	5-	-	56%	8-10		0%		ical Fouls.			0.01				
Game	24-48	50.0%	12-2	3	52.2%	15-19	78.9	9%									
Game Notes:					Score	1st	2nd	то	т	Points				SU	ι	JI	
Officials: Jame Attendance: 14	s Breeding, Don	Daily, Keith Kin	nble		ISU	20	36	56		In the Pa		-		38	2	4	
				-	UI	40	35	75	5	Off Turn:				14	2		
Start Time: 08: End Time: 10:0	02 PM ET 2 PM ET			19	U led for 0:0	Illied for	38.35			2nd Cha Fast Bre				10 8	9		
Game Duration				Ga	ame was tied	for 1:11.				Fast Bre Bench	đŇ			8 27			
				Tir	mes tied: 0	Lead C	hanges: 0			Per Post	5		0	.862	1.1	36	
													2	7/65	31	/66	

	Dece	ember 11,	2022		Wisc Game To	onsin tals I		wa atistic		Court	t) - Ic	owa	City		1	Ê	2
Wisconsi	n 78																
No. Player			S	Pts	FG	3FG	FT	OR	DR	TR	PF	Α	TO	Blk	Stl	Min	+/
	JORDAN		G	5	2-4	1-3	0-0	0	2	2	2	0	0	0	0	23	8
	TYLER		F	21	9-14	1-2	2-5	1	6	7	4	3	4	0	4	40	6
	IIT, MAX		G	12	3-5 6-11	1-2	0-0	0	2	2	3	2	1	0	1	30 28	10
	JRN. CHUCH	×v	G	11	4-12	1-3	2-3	0	6	6	3	4	2	0	4	41	-
	GIAN, CHUCK		G	14	5-11	2-6	2-3	0	6	6	0	1	3	0	1	32	-8
	E. KAMARI	IOR	G	0	0-1	0-1	0-0	0	0	0	0	0	0	0	1	4	-2
	EY. ISAAC		G	0	0-0	0-0	0-0	0	0	0	0	0	0	0	0	5	-2
	RE. CARTE	R	F	8	4-7	0-2	0-0	3	1	4	3	0	1	0	1	21	1
	MARKUS		F	0	0-0	0-0	0-0	0	0	0	0	0	0	0	0	1	-2
TEAM								0	0	0	0		0				
TOTAL	.s			78	33-65	6-22	6-11	4	29	33	18	17	11	1	12	225	
Shooting By Pe	riod								eadball	Pahour	ndo: 1	0					
Period	FG	FG%	3F		3FG%	FT		-170 L	ast FG:	3rd-00:0	03	0					
1st Half 2nd Half	13-31 14-27	42% 52%	1-1		09%	0-0		0% E	liggest F argest le	Run: 9+0 ead: Bv	8 at 2	nd-02:	13				
3rd Half	6-7	52% 86%	2.		100%	2-5 4-6			'echnicai								
Game	33-65	50.8%	6-2		27.3%	6-11	54.										
					,			- / •									
lowa 75																	
No. Player			s	Pts	FG	3FG	FT	OR	DR	TR	PF	Α	то	Blk	Stl	Min	+/
00 REBR	ACA, FILIP		F	10	4-7	0-0	2-3	3	5	8	4	4	3	1	0	38	.4
05 BOWE	N, DASON	ITE	G	2	1-3	0-1	0-0	1	3	4	2	4	3	0	1	20	3
11 PERK	INS, TONY		G		7.45												
22 MCCA				17	7-15	1-3	2-3	1	5	6	3	3	4	0	1	44	
	FFERY, PA	TRICK	F	17	7-15 8-16	1-3 3-8	2-3 5-6		5 5	6 7	3	3	4	0		44 33	-2
30 MCCA	,		F	24	8-16	3-8	5-6	1 2	5	7	1	0	1	1	1 1		-2
	FFERY, CC		F G	24 17	8-16 6-14	3-8 2-8	5-6 3-3	1 2 2	5 8	7 10	1 2	0 5	1	1 0	1 1 3	33 41	-1
04 DIX, J	IFFERY, CO	ONNOR	F G G	24 17 0	8-16 6-14 0-1	3-8 2-8 0-1	5-6 3-3 0-0	1 2 2 0	5 8 1	7 10 1	1 2 1	0 5 1	1 3 0	1 0 0	1 1 3 1	33 41 15	-2 -1 -2 -5
04 DIX, J 14 KINGS	IFFERY, CC OSH BBURY, CAI	ONNOR	F G G G	24 17 0 3	8-16 6-14 0-1 1-1	3-8 2-8 0-1 1-1	5-6 3-3 0-0 0-0	1 2 2 0	5 8 1	7 10 1	1 2 1 0	0 5 1	1 3 0 0	1 0 0	1 1 3 1 0	33 41 15 10	-4 -1 -2 -5 -5
04 DIX, J 14 KINGS 20 SAND	IFFERY, CO	ONNOR	F G G	24 17 0	8-16 6-14 0-1	3-8 2-8 0-1	5-6 3-3 0-0	1 2 0 0	5 8 1 1 3	7 10 1 1 3	1 2 1 0 3	0 5 1	1 3 0 0	1 0 0	1 1 3 1	33 41 15	-4 -1 -2 -5 -5
04 DIX, J 14 KINGS 20 SAND TEAM	FFERY, CC OSH SBURY, CAI FORT, PAY	ONNOR	F G G G	24 17 0 3 2	8-16 6-14 0-1 1-1 0-7	3-8 2-8 0-1 1-1 0-5	5-6 3-3 0-0 0-0 2-2	1 2 0 0 0 1	5 8 1 1 3 1	7 10 1 1 3 2	1 2 1 0 3 1	0 5 1 1 0	1 3 0 0 1	1 0 0 0	1 1 3 1 0 1	33 41 15 10 23	-4 -1 -2 -5 -5
04 DIX, J 14 KINGS 20 SAND	FFERY, CC OSH SBURY, CAI FORT, PAY	ONNOR	F G G G	24 17 0 3 2	8-16 6-14 0-1 1-1	3-8 2-8 0-1 1-1	5-6 3-3 0-0 0-0	1 2 0 0	5 8 1 1 3	7 10 1 1 3	1 2 1 0 3	0 5 1	1 3 0 0	1 0 0	1 1 3 1 0 1	33 41 15 10	-2 -1 -2 -5 -9
04 DIX, J 14 KINGS 20 SAND TEAM TOTA Shooting By Pe	FFERY, CO OSH SBURY, CAI FORT, PAY	NNOR RTER TON	F G G G	24 17 0 3 2 75	8-16 6-14 0-1 1-1 0-7 27-64	3-8 2-8 0-1 1-1 0-5 7-27	5-6 3-3 0-0 0-0 2-2 14-17	1 2 2 0 0 0 1 1 10	5 8 1 1 3 1 32	7 10 1 1 3 2 42 <i>Rebour</i>	1 2 1 0 3 1 17	0 5 1 1 0 18	1 3 0 0 1	1 0 0 0	1 1 3 1 0 1	33 41 15 10 23	-4 -1 -2 -5 -5
04 DIX, J 14 KINGS 20 SAND TEAM TOTA Shooting By Pe Period	FFERY, CC OSH SBURY, CAI FORT, PAY	ONNOR	F G G G	24 17 0 3 2 75	8-16 6-14 0-1 1-1 0-7	3-8 2-8 0-1 1-1 0-5	5-6 3-3 0-0 0-0 2-2 14-17	1 2 0 0 1 10	5 8 1 1 3 1 32 Deadbail ast FG:	7 10 1 1 3 2 42 <i>Rebour</i> 3rd-00:	1 2 1 0 3 1 17 17	0 5 1 1 0 18	1 3 0 0 1	1 0 0 0	1 1 3 1 0 1	33 41 15 10 23	-2 -1 -2 -5 -9
04 DIX, J 14 KINGS 20 SAND TEAM TOTA Shooting By Pe Period 1st Half	FFERY, CC OSH SBURY, CAI FORT, PAY LS riod FG	NNOR RTER TON	F G G G 3F0	24 17 0 3 2 75	8-16 6-14 0-1 1-1 0-7 27-64 3FG%	3-8 2-8 0-1 1-1 0-5 7-27	5-6 3-3 0-0 0-0 2-2 14-17	1 2 0 0 1 10	5 8 1 1 3 1 32 Peadball liggest FG: liggest fil argest fil	7 10 1 1 3 2 42 <i>Rebour</i> 3rd-00:: 2 <i>Rebour</i> 3rd-00:: 2 <i>Rebour</i> 3rd-00: 2 <i>Bur</i> : 11+	1 2 1 0 3 1 17 nds: 1, 10 0 6 at 2	0 5 1 1 0 18 0	1 3 0 1 1 0 15	1 0 0 0 2	1 1 3 1 0 1 8	33 41 15 10 23 225	-2 -1 -2 -5 -5 -9 -1
04 DIX, J 14 KINGS 20 SAND TEAM TOTA Shooting By Pe Period 1st Half 2nd Half	FFERY, CC OSH BBURY, CAI FORT, PAY LS riod FG 10-27	RTER TON FG% 37%	F G G G 3F0 4-15	24 17 0 3 2 75	8-16 6-14 0-1 1-1 0-7 27-64 3FG% 27%	3-8 2-8 0-1 1-1 0-5 7-27 FT 3-5	5-6 3-3 0-0 2-2 14-17	1 2 2 0 0 1 1 10	5 8 1 1 3 1 32 Deadball ast FG: Nooest F	7 10 1 1 3 2 42 <i>Rebour</i> 3rd-00:: 2 <i>Rebour</i> 3rd-00:: 2 <i>Rebour</i> 3rd-00: 2 <i>Bur</i> : 11+	1 2 1 0 3 1 17 nds: 1, 10 0 6 at 2	0 5 1 1 0 18 0	1 3 0 1 1 0 15	1 0 0 0 2	1 1 3 1 0 1 8	33 41 15 10 23 225	-2 -1 -2 -5 -5 -9 -1
04 DIX, J 14 KINGS 20 SAND TEAM TOTA Shooting By Pe Period 1st Half 2nd Half 3rd Half	FFERY, CC OSH SBURY, CAB FORT, PAY LS Internet FG 10-27 12-27	DNNOR RTER TON <u>FG%</u> 37% 44%	F G G G G 3F0 4-15 3-11	24 17 0 3 2 75	8-16 6-14 0-1 1-1 0-7 27-64 <u>3FG%</u> 27%	3-8 2-8 0-1 1-1 0-5 7-27 FT 3-5 6-6	5-6 3-3 0-0 2-2 14-17	1 2 0 0 0 1 10 FT% E 0% 50% E 0% 7 3%	5 8 1 1 3 1 32 Deadball ast FG: higgest Fa argest fe echnica	7 10 1 1 3 2 42 <i>Rebour</i> 3rd-00:: 2 <i>Rebour</i> 3rd-00:: 2 <i>Rebour</i> 3rd-00: 2 <i>Bur</i> : 11+	1 2 1 0 3 1 17 nds: 1, 10 0 6 at 2	0 5 1 1 0 18 0	1 3 0 1 1 0 15	1 0 0 0 2	1 1 3 1 0 1 8	33 41 15 10 23 225	-2 -1 -2 -5 -5 -9 -1
04 DIX, J 14 KINGS 20 SAND TEAM TOTA Shooting By Pe Period 1st Half 2nd Half 3rd Half Game Game Notes:	AFFERY, CC OSH BBURY, CAI FORT, PAY LS ^{riod} FG 10-27 12-27 5-10 27-64	EXAMPLE 2015 EXAMP	F G G G G 3F0 4-15 3-11 0-1	24 17 0 3 2 75	8-16 6-14 0-1 1-1 0-7 27-64 3FG% 27% 27% 00% 25.9% Score	3-8 2-8 0-1 1-1 0-5 7-27 7-27 7-27 7-27 1 3-5 6-6 5-6 14-17 1st 2	5-6 3-3 0-0 2-2 14-17 6 6 10 82.4 nd 3rd	1 2 0 0 1 10 FT% 2 0 0 0 1 10 10 5 7 0 % 2 4%	5 8 1 1 3 1 32 Peadbail agest F argest le echnical 4:13;	7 10 1 1 3 2 42 <i>Rebour</i> 3rd-00: 3rd-00: 3rd-00: 11-lead: By <i>I Fouls</i> :	1 2 1 0 3 1 17 17 10 0 6 at 22 #0 TE	0 5 1 1 0 18 0	1 3 0 1 0 1 0 15	1 0 0 0 0 2	1 1 3 1 0 1 1 8	33 41 15 10 23 225 @ 2nd	-2 -1 -2 -5 -5 -9 -1
04 DIX, J 14 KINGS 20 SAND TEAM TOTA Shooting By Pe Period 1st Half 2nd Half 3rd Half Game Game Notes:	FFERY, CC OSH SBURY, CAI FORT, PAY LS 10-27 12-27 5-10	EXAMPLE 2015 EXAMP	F G G G G 3F0 4-15 3-11 0-1	24 17 0 3 2 75	8-16 6-14 0-1 1-1 0-7 27-64 <u>3FG%</u> 27% 27% 00% 25.9% <u>Score</u> WIS	3-8 2-8 0-1 1-1 0-5 7-27 7-27 7-27 7-27 1-1 3-5 6-6 5-6 14-17 1st 2 27	5-6 3-3 0-0 0-0 2-2 14-17 14-17 6 10 8 82.4 nd 3rd 33 18	1 2 2 0 0 1 1 10 5 78	5 8 1 1 3 1 32 Deadball ast FG: higgest Fargest Farges	7 10 1 1 3 2 42 Rebour 3rd-00:: 3rd-00:: 3rd-00:: 8un: 111-1 ead: By I Fouls:: bints the Paid	1 2 1 0 3 1 17 17 10 0 6 at 22 #0 TE	0 5 1 1 0 18 0	1 3 0 0 1 0 15 34 Coach	1 0 0 0 0 2 Techr 52	1 1 3 1 0 1 1 8 8	33 41 15 10 23 225 @ 2nd	-2 -1 -2 -5 -5 -9 -1
04 DIX, J 14 KINGS 20 SAND TEAM TOTA Shooting By Pe Period 1st Half 2nd Half 3rd Half Game Game Officials: Lary S Attendame: 124	FFERY, CC OSH SBURY, CAI FORT, PAY LS 100 FG 10-27 12-27 5-10 27-64 kciroto, Bill Ek, E	EXAMPLE 2015 EXAMP	F G G G G 3F0 4-15 3-11 0-1	24 17 0 3 2 75	8-16 6-14 0-1 1-1 0-7 27-64 3FG% 27% 27% 00% 25.9% Score	3-8 2-8 0-1 1-1 0-5 7-27 7-27 7-27 7-27 1-1 3-5 6-6 5-6 14-17 1st 2 27	5-6 3-3 0-0 2-2 14-17 6 6 10 82.4 nd 3rd	1 2 0 0 1 10 FT% 2 0 0 0 1 10 10 5 7 0 % 2 4%	5 8 1 1 3 1 32 Deadbail ast FG: higgest F argest le echnical 4:13;	7 10 1 1 3 2 42 <i>Rebour</i> 3rd-00: 3rd-00: 3rd-00: 11-lead: By <i>I Fouls</i> :	1 2 1 0 3 1 10 0 6 at 22 #0 TE	0 5 1 1 0 18 0	1 3 0 0 1 0 15 34 Coach	1 0 0 0 0 2	1 1 3 1 0 1 1 8	33 41 15 10 23 225 @ 2nd	-2 -1 -2 -5 -5 -9 -1
04 DIX, J 14 KINGS 20 SAND TEAM TOTA Shooting By Pe Period 1st Half 2nd Half 3rd Half Game Game Notes: Officials: Larry S Attendance: 124	FFERY, CC OSH BBURY, CAI FORT, PAY LS 10-27 12-27 5-10 27-64 Crotto, Bill Ek, E 39 Crotto, Bill Ek, E 39 Crotto, Bill Ek, E	EXAMPLE 2015 EXAMP	F G G G G 3F0 4-15 3-11 0-1	24 17 0 3 2 75	8-16 6-14 0-1 1-1 0-7 27-64 <u>3FG%</u> 27% 27% 00% 25.9% <u>Score</u> WIS	3-8 2-8 0-1 1-1 0-5 7-27 7-27 7-27 1st 2 27 27 27	5-6 3-3 0-0 2-2 14-17 14-17 6 10 82 nd 3rd 33 18 33 15	1 2 2 0 0 1 1 10 5 78	5 8 1 1 3 1 3 2 Peadbail gest R argest k echnicar 4:13; Pr Tn Tn Tr Fa	7 10 1 1 3 2 42 Rebour 3rd-00:: Run: 11-lead: By I Fouls: I fouls: Dints the Pai ff Turns	1 2 1 0 3 1 17 0 6 at 22 #0 TE	0 5 1 1 0 18 0	1 3 0 0 1 0 15 34 Coach	1 0 0 0 0 2 Techr VIS 52 13	1 1 3 1 0 1 1 8 8 hical)	33 41 15 10 23 225 (@ 2nd () () () () () () () () () () () () ()	-2 -1 -2 -5 -5 -9 -1

Game 11 - Iowa 106, SE Missouri State 75 Game 12 - Eastern Illinois 92, Iowa 83

	Dece	ember 17,	2022	G	outhea ame To	st Mo. tals F	x Score St. vs inal Stat Arena (M	istics		Court	t) - Ic	wa	City		1	Ê	2
	st Mo. St.	75															
No. Player			S	Pts	FG	3FG	FT	OR	DR	TR	PF	A	TO	Blk	Stl	Min	+/-
	ELL, PHILLIF	,	G	12	5-14	2-8	0-0	0	3	3	2	5	0	0	0	25	-24
	RT, AQUAN		G	8	2-8	1-2	3-3	1	2	3	1	0	4	1	1	26	-23
	ON, ADAM		F	5	1-6	1-5	2-2	0	4	4	1	0	1	0	0	25	-15
	SON, NATE		C	6 11	3-5 5-8	0-0	0-0	1	0	1	5	1	1	0	0	15 29	-13 -30
	K, KOBE		G		5-8	2-4	1-1		2	-	2		1	-	1	29	-30
	RIS, CHRIS		G	19 0	8-13 0-2	2-4	1-1	0	1	1	2	3	1	0	1	22	-13
			G	0	0-2	0-2	0-0	0	2	2	2	0	0	0	0	4	0
	INS, TEVIN		F		0-0	0-0	0-0		2		2	0	0	0	0	4	-4
	HELL, JOSH EY, JOSH		F	0	0-0 5-7	0-0	0-0	0	2	0	2	0	0	0	0	20	-4 -9
	ET, JUSH ISON, DYLAN		G	3	5-7 1-7	1-4	0-0	0	4	2	3	0	2	0	2	20	-9
			C	3		1-4 0-0	1-2	0	4	4	0	0	2	0	2	22	-22
35 HANE TEAN	ACK, MASO	N	U	1	0-0	0-0	1-2	1	2	3	0	U	0	U	0	5	-2
TOTA			_	75	30-71	8-28	7-8	7	23	30	23	13	10	1	5	200	
				15	30-71	0-20	7-0	'	23	30	23	13	10		3	200	
Shooting By P Period	FG	FG%		FG	3FG%		FT	% 1	eadball i ast FG: 2)					
1st Half	17-39	44%	5-	15	33%	6 2-2	100%	6 BI	ggest R	un: 5-0							
2nd Half	13-32	41%	3-	13	239	6 5-6	839	6 Le	argest le chnical	ad: By Fouls	0 at 1s #21 F/	t-19:3 ARI F	32 Y.I (C	lass A	പരാ	lst -	
Game	30-71	42.3%	8-	28	28.6%	6 7-8	87.5%	6 13	3:47; #0 1:22	1 RUSS	ELL,P	(Adr	nin Te	chnica	i) @	2nd -	
No. Player			s	Pts	FG	3FG	FT	OR	DR	TR	PF	A	то	Blk	Stl	Min	+/-
00 REBF	ACA, FILIP		F	30	12-13	0-0	6-9	3	6	9	2	6	3	1	1	26	27
No. Player 00 REBF 01 ULIS,	ACA, FILIP AHRON		F G	30 7	12-13 2-4	0-0 1-3	6-9 2-2	3 0	6 0	9 0	2	6 3	3 1	1 0	1 0	26 23	27 25
No. Player 00 REBF 01 ULIS, 11 PERF	ACA, FILIP AHRON INS, TONY		F G G	30 7 3	12-13 2-4 1-5	0-0 1-3 0-1	6-9 2-2 1-4	3 0 0	6 0 1	9 0 1	2 0 0	6 3 2	3 1 2	1 0 0	1 0 0	26 23 19	27 25 22
No. Player 00 REBF 01 ULIS, 11 PERK 22 MCC/	ACA, FILIP AHRON INS, TONY AFFERY, PATI		F G G F	30 7 3 20	12-13 2-4 1-5 7-14	0-0 1-3 0-1 3-5	6-9 2-2 1-4 3-3	3 0 0 2	6 0 1 6	9 0 1 8	2 0 0	6 3 2 1	3 1 2 0	1 0 0	1 0 0 1	26 23 19 26	27 25 22 25
No. Player 00 REBF 01 ULIS, 11 PERK 22 MCC/ 30 MCC/	ACA, FILIP AHRON INS, TONY AFFERY, PATI		F G F G	30 7 3 20 9	12-13 2-4 1-5 7-14 2-4	0-0 1-3 0-1 3-5 0-2	6-9 2-2 1-4 3-3 5-5	3 0 0 2 1	6 0 1 6 4	9 0 1 8 5	2 0 0 1 2	6 3 2 1 3	3 1 2 0 1	1 0 0 0	1 0 1 1	26 23 19 26 25	27 25 22 25 25
No. Player 00 REBF 01 ULIS, 11 PERK 22 MCC/ 30 MCC/ 04 DIX, state	AACA, FILIP AHRON INS, TONY AFFERY, PATI AFFERY, CON IOSH	NOR	F G F G G	30 7 3 20 9 0	12-13 2-4 1-5 7-14 2-4 0-2	0-0 1-3 0-1 3-5 0-2 0-1	6-9 2-2 1-4 3-3 5-5 0-1	3 0 2 1 0	6 0 1 6 4 5	9 0 1 8 5 5	2 0 0 1 2 1	6 3 2 1 3 1	3 1 2 0 1 0	1 0 0 0 0	1 0 1 1	26 23 19 26 25 13	27 25 22 25 25 6
No. Player 00 REBF 01 ULIS, 11 PERK 22 MCC/ 30 MCC/ 04 DIX, 05 BOW	ACA, FILIP AHRON INS, TONY AFFERY, PATI AFFERY, CON IOSH EN, DASONT	NOR	F G G F G G G G	30 7 3 20 9 0 5	12-13 2-4 1-5 7-14 2-4 0-2 2-5	0-0 1-3 0-1 3-5 0-2 0-1 1-2	6-9 2-2 1-4 3-3 5-5 0-1 0-1	3 0 2 1 0 1	6 0 1 6 4 5 1	9 0 1 8 5 5 2	2 0 0 1 2 1 3	6 3 2 1 3 1 1	3 1 2 0 1 0 0	1 0 0 0 0 0 0	1 0 1 1 1 0	26 23 19 26 25 13 17	27 25 22 25 25 6 6
No. Player 00 REBF 01 ULIS, 11 PERK 22 MCC/ 30 MCC/ 04 DIX, 05 BOW 10 ELDR	ACA, FILIP AHRON INS, TONY AFFERY, PATI AFFERY, CON IOSH EN, DASONT IDGE, DANTI	NOR E	F G G F G G G G	30 7 3 20 9 0 5 0	12-13 2-4 1-5 7-14 2-4 0-2 2-5 0-1	0-0 1-3 0-1 3-5 0-2 0-1 1-2 0-1	6-9 2-2 1-4 3-3 5-5 0-1 0-1 0-2	3 0 2 1 0 1 0	6 0 1 6 4 5 1 0	9 0 1 8 5 5 2 0	2 0 1 2 1 3 0	6 3 2 1 3 1 1 1 0	3 1 2 0 1 0 0 0 0	1 0 0 0 0 0 0 0 0	1 0 1 1 1 0 0	26 23 19 26 25 13 17 3	27 25 22 25 25 6 6 6 2
No. Player 00 REBF 01 ULIS, 11 PERK 22 MCC/ 30 MCC/ 04 DIX, 05 BOW 10 ELDR 14 KING	ACA, FILIP AHRON INS, TONY AFFERY, PATI AFFERY, CON IOSH EN, DASONT IDGE, DANTI SBURY, CAR	E E TER	F G G F G G G G G	30 7 3 20 9 0 5 0 0 0	12-13 2-4 1-5 7-14 2-4 0-2 2-5 0-1 0-1	0-0 1-3 0-1 3-5 0-2 0-1 1-2 0-1 0-0	6-9 2-2 1-4 3-3 5-5 0-1 0-1 0-1 0-2 0-0	3 0 2 1 0 1 0 0	6 0 1 6 4 5 1 0 0	9 0 1 8 5 5 2 0 0	2 0 1 2 1 3 0 0	6 3 2 1 3 1 1 0 0	3 1 2 0 1 0 0 0 0 0	1 0 0 0 0 0 0 0 0 0	1 0 1 1 1 0 0 0	26 23 19 26 25 13 17 3 6	27 25 22 25 25 6 6 2 -1
No. Player 00 REBF 01 ULIS, 11 PERK 22 MCC/ 30 MCC/ 04 DIX, 05 BOW 10 ELDR 14 KING 20 SANE	ACA, FILIP AHRON UNS, TONY AFFERY, PATI AFFERY, CON OSH EN, DASONT IDGE, DANTI SBURY, CAR	E E TER ON	F G G F G G G G G G G G	30 7 3 20 9 0 5 0 5 0 0 24	12-13 2-4 1-5 7-14 2-4 0-2 2-5 0-1 0-1 9-13	0-0 1-3 0-1 3-5 0-2 0-1 1-2 0-1 0-0 2-6	6-9 2-2 1-4 3-3 5-5 0-1 0-1 0-2 0-0 4-4	3 0 2 1 0 1 0 0 1	6 0 1 6 4 5 1 0 0 6	9 0 1 8 5 5 2 0 0 7	2 0 1 2 1 3 0 0 0	6 3 1 3 1 1 0 0 2	3 1 2 0 1 0 0 0 0 0 1	1 0 0 0 0 0 0 0 0 0 0 0	1 0 1 1 1 0 0 0 0	26 23 19 26 25 13 17 3 6 23	27 25 22 25 25 6 6 2 2 -1
No. Player 00 REBR 01 ULIS, 11 PERK 22 MCC/ 30 MCC/ 30 MCC/ 30 BOW 05 BOW 10 ELDR 14 KING 23 OGUI	ACA, FILIP AHRON JINS, TONY AFFERY, PATI AFFERY, CON IOSH EN, DASONT IDGE, DANTI SBURY, CAR' FFORT, PAYTI NDELE, JOSH	E E TER ON	F G G F G G G G G C	30 7 3 20 9 0 5 0 0 24 4	12-13 2-4 1-5 7-14 2-4 0-2 2-5 0-1 0-1 9-13 2-2	0-0 1-3 0-1 3-5 0-2 0-1 1-2 0-1 0-0 2-6 0-0	6-9 2-2 1-4 3-3 5-5 0-1 0-1 0-2 0-0 4-4 0-0	3 0 2 1 0 1 0 0 1 0 0	6 0 1 6 4 5 1 0 0 6 1	9 0 1 8 5 5 2 0 0 7 1	2 0 1 2 1 3 0 0 1 2	6 3 1 3 1 1 0 0 2 0	3 1 2 0 1 0 0 0 0 0 1 0	1 0 0 0 0 0 0 0 0 0 0 0 1	1 0 1 1 0 0 0 0 0	26 23 19 26 25 13 17 3 6 23 7	27 25 25 25 6 6 2 -1 14 2
No. Player 00 REBR 01 ULIS, 11 PERK 22 MCC/ 30 MCC/ 30 MCC/ 30 MCC/ 30 BOW 10 ELDR 14 KING 23 OGUI 25 LAKE	AACA, FILIP AHRON JINS, TONY AFFERY, PATI AFFERY, CON IOSH EN, DASONT IDGE, DANTI SBURY, CAR' FFORT, PAYTI NDELE, JOSH TA, LUC	E E TER ON	F G G F G G G G G C G	30 7 3 20 9 0 5 0 5 0 0 24 4 3	12-13 2-4 1-5 7-14 2-4 0-2 2-5 0-1 0-1 9-13 2-2 1-1	0-0 1-3 0-1 3-5 0-2 0-1 1-2 0-1 0-0 2-6 0-0 1-1	6-9 2-2 1-4 3-3 5-5 0-1 0-1 0-2 0-0 4-4 0-0 0-0	3 0 2 1 0 1 0 0 1 0 1 0	6 0 1 6 4 5 1 0 0 6 1 1	9 0 1 8 5 5 2 0 0 7 1 2	2 0 1 2 1 3 0 0 1 2 1 2 1	6 3 1 3 1 1 0 0 2 0 0 0	3 1 2 0 1 0 0 0 0 1 0 0 0	1 0 0 0 0 0 0 0 0 0 0 1 0	1 0 1 1 0 0 0 0 0 0 0	26 23 19 26 25 13 17 3 6 23 7 4	27 25 22 25 6 6 2 -1 14 2 0
No. Player 00 REBR 01 ULIS, 11 PERK 22 MCC/ 30 MCC/ 30 MCC/ 30 MCC/ 30 BOW 10 ELDR 14 KING 23 OGUI 25 LAKE	AACA, FILIP AHRON INS, TONY AFFERY, PATI AFFERY, CON IOSH EN, DASONT IDGE, DANTI SBURY, CAR IDGEL, JOSH IDGEL, JOSH TA, LUC 'EY, RILEY	E E TER ON	F G G F G G G G G C	30 7 3 20 9 0 5 0 0 24 4	12-13 2-4 1-5 7-14 2-4 0-2 2-5 0-1 0-1 9-13 2-2	0-0 1-3 0-1 3-5 0-2 0-1 1-2 0-1 0-0 2-6 0-0	6-9 2-2 1-4 3-3 5-5 0-1 0-1 0-2 0-0 4-4 0-0	3 0 2 1 0 1 0 0 1 0 0	6 0 1 6 4 5 1 0 0 6 1	9 0 1 8 5 5 2 0 0 7 1	2 0 1 2 1 3 0 0 1 2	6 3 1 3 1 1 0 0 2 0	3 1 2 0 1 0 0 0 0 0 1 0	1 0 0 0 0 0 0 0 0 0 0 0 1	1 0 1 1 0 0 0 0 0	26 23 19 26 25 13 17 3 6 23 7	27 25 25 25 6 6 2 -1 14 2
No. Player 00 REBF 01 ULIS, 11 PERK 22 MCC/ 30 MCC/ 05 BOW 10 ELDR 14 KING 23 OGUI 23 OGUI 25 LAKE 44 MULV	AACA, FILIP AHRON IINS, TONY AFFERY, PATI AFFERY, CON OSH EN, DASONT IDGE, DANTI BGE, DANTI SBURY, CART SBURY, CART TA, LUC EY, RILEY	E E TER ON	F G G F G G G G G C G	30 7 3 20 9 0 5 0 5 0 0 24 4 3	12-13 2-4 1-5 7-14 2-4 0-2 2-5 0-1 0-1 9-13 2-2 1-1	0-0 1-3 0-1 3-5 0-2 0-1 1-2 0-1 0-0 2-6 0-0 1-1	6-9 2-2 1-4 3-3 5-5 0-1 0-1 0-2 0-0 4-4 0-0 0-0	3 0 2 1 0 1 0 0 1 0 1 1 0	6 0 1 6 4 5 1 0 0 6 1 1 3	9 0 1 8 5 5 2 0 0 7 1 2 4	2 0 1 2 1 3 0 0 1 2 1 2 1 0	6 3 1 3 1 1 0 0 2 0 0 0	3 1 2 0 1 0 0 0 0 0 1 0 0 1 0 1	1 0 0 0 0 0 0 0 0 0 0 1 0	1 0 1 1 0 0 0 0 0 0 0	26 23 19 26 25 13 17 3 6 23 7 4	27 25 22 25 6 6 2 -1 14 2 0
No. Player NO. Player OO REBF OI ULIS, 11 PERk 22 MCC/ 30 MCC/ 40 DIX, 50 BOWI 10 ELDR 23 OGUI 24 MULV 25 LAKE 44 MULV TEAM TOTA Shooting By P P	AACA, FILIP AHRON JINS, TONY AFFERY, PATI FFERY, CON IOSH EN, DASONT IDGE, DANTI SBURY, CAR OFORT, PAYTI NDELE, JOSH TA, LUC EY, RILEY I IS BURY BURY SBURY	INOR E TER ON 1	F G G F G G G G G G C G C	30 7 3 20 9 0 5 0 0 24 4 3 1	12-13 2-4 1-5 7-14 2-4 0-2 2-5 0-1 0-1 9-13 2-2 1-1 0-1 38-66	0-0 1-3 0-1 3-5 0-2 0-1 1-2 0-1 0-0 2-6 0-0 1-1 0-0 8-22	6-9 2-2 1-4 3-3 5-5 0-1 0-1 0-2 0-0 4-4 0-0 0-0 1-2 22-33	3 0 2 1 0 1 0 0 1 0 1 1 2 2 1 2 1 2 1 2	6 0 1 6 4 5 1 0 0 6 1 1 3 1 35	9 0 1 8 5 2 0 0 7 1 2 4 3 4 7 4 7	2 0 1 2 1 3 0 0 1 2 1 2 1 0 0 0 1 2 1 3	6 3 2 1 3 1 1 0 0 2 0 0 1 2 0 1 2 0	3 1 2 0 1 0 0 0 0 0 1 0 0 1 1	1 0 0 0 0 0 0 0 0 0 0 0 1 1 0	1 0 1 1 1 0 0 0 0 0 0 0 0 0 0	26 23 19 26 25 13 17 3 6 23 7 4 7	27 25 22 25 6 6 2 -1 14 2 0
No. Player 00 REBF 01 ULIS, 11 PERK 22 MCC/ 30 MCC/ 40 DIX, s. 50 BOW 10 ELDR 14 KING 20 SANE 23 OGUI 25 LAKE 44 MULV TOTA Shooting By P Period	AACA, FILIP AHRON JINS, TONY AFFERY, PATI HFFERY, CON OSH EN, DASONT IDGE, DANTI SBURY, CAR NDELE, JOSH TA, LUC EY, RILEY I SBURY B	NNOR E E TER ON 1 FG%	F G G G G G G G C C 3FG	30 7 3 20 9 0 5 0 0 24 4 3 1	12-13 2-4 1-5 7-14 2-4 0-2 2-5 0-1 0-1 9-13 2-2 1-1 0-1 38-66 3FG%	0-0 1-3 0-1 3-5 0-2 0-1 1-2 0-1 1-2 0-1 0-0 2-6 0-0 1-1 0-0 8-22 FT	6-9 2-2 1-4 3-3 5-5 0-1 0-1 0-2 0-0 4-4 0-0 0-0 1-2 22-33	3 0 2 1 0 1 0 1 0 1 0 1 1 2 12 12	6 0 1 6 4 5 1 0 0 6 1 1 3 1 35	9 0 1 8 5 2 0 0 7 1 2 4 3 47 Rebour 2nd-01:	2 0 1 2 1 3 0 0 1 2 1 3 0 0 1 2 1 0 0 1 2 1 3 0 0 1 2 1 3 0 0 1 2 1 3 0 0 1 2 1 3 0 0 1 2 1 3 0 0 0 1 2 1 1 2 1 1 1 2 1 1 1 1 2 1 1 1 1	6 3 2 1 3 1 1 0 0 2 0 0 1 2 0 1 2 0	3 1 2 0 1 0 0 0 0 0 1 0 0 1 1	1 0 0 0 0 0 0 0 0 0 0 0 1 1 0	1 0 1 1 1 0 0 0 0 0 0 0 0 0 0	26 23 19 26 25 13 17 3 6 23 7 4 7	27 25 22 25 6 6 2 -1 14 2 0
No. Player NO. Player 00 REBF 01 ULIS, 11 PERk 22 MCC/ 30 MCC/ 40 DIX, 50 BOWI 10 ELDR 23 OGUI 25 LAKE 44 MULV, TOTA Shooting By P Period 1st Half	AACA, FILIP AHRON INS, TONY AFFERY, CON OSH EN, DASONT IDGE, DANT IDGE, JANT BOURY, CAR FORT, PAYT IDGEL, JOST TA, LUC Y, RILEY I ES ariod FG 22-33	NNOR E E TER ON 1 P 67%	F G G G G G G G C G C 3FG 4-11	30 7 3 20 9 0 5 0 0 24 4 3 1	12-13 2-4 1-5 7-14 2-4 0-2 2-5 0-1 0-1 9-13 2-2 1-1 0-1 38-66 3FG%	0-0 1-3 0-1 3-5 0-2 0-1 1-2 0-1 1-2 0-0 2-6 0-0 1-1 0-0 8-22 FT 10-16	6-9 2-2 1-4 3-3 5-5 0-1 0-1 0-2 0-0 4-4 0-0 0-0 1-2 22-33 FT ⁴ 63 ⁹	3 0 2 1 0 1 0 1 0 1 0 1 1 2 12 12	6 0 1 6 4 5 1 0 0 6 1 1 3 1 35 eadball i ast FG: 2 ggest R	9 0 1 8 5 5 2 0 0 0 7 1 2 4 3 7 7 1 2 4 3 7 7 7 7 7 7 7 7 7 7 8 8 0007 7 7 7 8 7 8	2 0 0 1 2 1 3 0 0 1 2 1 0 0 1 2 1 0 0 0 1 2 1 3 0 0 0 1 2 1 3 0 0 0 1 2 1 3 0 0 0 1 2 1 3 0 0 0 1 2 1 1 2 1 1 3 0 0 0 1 1 2 1 1 1 2 1 1 1 2 1 1 1 2 1 1 1 1 2 1	6 3 2 1 3 1 1 0 0 2 0 0 1 20	3 1 2 0 1 0 0 0 0 1 0 0 1 1 1 10	1 0 0 0 0 0 0 0 0 0 0 0 1 1 0	1 0 1 1 1 0 0 0 0 0 0 0 0 0 0	26 23 19 26 25 13 17 3 6 23 7 4 7	27 25 22 25 6 6 2 -1 14 2 0
No. Player 00 REBF 01 ULIS, 11 PERK 22 MCC/ 30 MCC/ 40 DIX, s. 50 BOW 10 ELDR 14 KING 20 SANE 23 OGUI 25 LAKE 44 MULV TOTA Shooting By P Period	ACA, FILIP AHRON INS, TONY KFEERY, PAIN KFEERY, PAIN KFEERY, PAIN SBURY, CAR FORT, PAYT IDELE, JOSH TA, LUC EY, RILEY I LS entod FG 22-33 16-33	NNOR E E TER ON 1 1 FG% 67% 48%	F G G G G G G G G G G C C S FG G C S FG G 4-11 4-11	30 7 3 20 9 0 5 0 0 24 4 3 1 106	12-13 2-4 1-5 7-14 2-4 0-2 2-5 0-1 0-1 9-13 2-2 1-1 0-1 38-66 3FG% 36% 36%	0-0 1-3 0-1 3-5 0-2 0-1 1-2 0-1 1-2 0-0 2-6 0-0 1-1 0-0 8-22 FT 10-16 12-17	6-9 2-2 1-4 3-3 5-5 0-1 0-1 0-2 0-0 4-4 0-0 0-0 1-2 22-33 FT 633 719	3 0 2 1 0 1 0 1 0 1 0 1 1 2 2 1 0 0 1 1 2 1 2	6 0 1 6 4 5 1 0 0 6 1 1 3 1 35	9 0 1 8 5 5 2 0 0 7 1 2 4 3 47 Rebour 2nd-01: 2nd-	2 0 0 1 2 1 3 0 0 1 2 1 0 0 1 2 1 0 0 0 1 2 1 0 0 0 1 2 1 0 0 0 1 2 1 3 0 0 0 1 2 1 3 0 0 0 1 2 1 3 0 0 0 1 1 2 1 1 2 1 1 0 0 0 1 1 2 1 1 2 1 1 2 1 1 2 1 1 1 2 1 1 1 2 1 1 1 2 1 1 1 2 1 1 1 1 2 1 1 1 1 1 2 1	6 3 2 1 3 1 1 0 0 2 0 0 1 20	3 1 2 0 1 0 0 0 0 1 0 0 1 1 1 10	1 0 0 0 0 0 0 0 0 0 0 0 1 1 0	1 0 1 1 1 0 0 0 0 0 0 0 0 0 0	26 23 19 26 25 13 17 3 6 23 7 4 7	27 25 22 25 6 6 2 -1 14 2 0
No. Player NO. Player 00 REBF 01 ULIS, 11 PERk 22 MCC/ 30 MCC/ 40 DIX, 50 BOWI 10 ELDR 23 OGUI 25 LAKE 44 MULV, TOTA Shooting By P Period 1st Half	AACA, FILIP AHRON INS, TONY AFFERY, CON OSH EN, DASONT IDGE, DANT IDGE, JANT BOURY, CAR FORT, PAYT IDGEL, JOST TA, LUC Y, RILEY I ES ariod FG 22-33	NNOR E E TER ON 1 P 67%	F G G G G G G G C G C 3FG 4-11	30 7 3 20 9 0 5 0 0 24 4 3 1 106	12-13 2-4 1-5 7-14 2-4 0-2 2-5 0-1 0-1 9-13 2-2 1-1 0-1 38-66 3FG%	0-0 1-3 0-1 3-5 0-2 0-1 1-2 0-1 1-2 0-0 2-6 0-0 1-1 0-0 8-22 FT 10-16	6-9 2-2 1-4 3-3 5-5 0-1 0-1 0-2 0-0 4-4 0-0 0-0 1-2 22-33 FT ⁴ 63 ⁹	3 0 2 1 0 1 0 1 0 1 0 1 1 2 2 1 0 0 1 1 2 1 2	6 0 1 6 4 5 1 0 0 6 1 1 3 1 3 5 8 8 8 8 6 7 1 7 8 7 8 7 8 7 8 7 8 7 8 7 8 7 8 7 8	9 0 1 8 5 5 2 0 0 7 1 2 4 3 47 Rebour 2nd-01: 2nd-	2 0 0 1 2 1 3 0 0 1 2 1 0 0 1 2 1 0 0 0 1 2 1 0 0 0 1 2 1 0 0 0 1 2 1 3 0 0 0 1 2 1 3 0 0 0 1 2 1 3 0 0 0 1 1 2 1 1 2 1 1 0 0 0 1 1 2 1 1 2 1 1 2 1 1 2 1 1 1 2 1 1 1 2 1 1 1 2 1 1 1 2 1 1 1 1 2 1 1 1 1 1 2 1	6 3 2 1 3 1 1 0 0 2 0 0 1 20	3 1 2 0 1 0 0 0 0 1 0 0 1 1 1 10	1 0 0 0 0 0 0 0 0 0 0 0 1 1 0	1 0 1 1 1 0 0 0 0 0 0 0 0 0 0	26 23 19 26 25 13 17 3 6 23 7 4 7	27 25 22 25 6 6 2 -1 14 2 0
No. Player 00 REBF 01 ULIS, 11 PERK 22 MCC/ 03 MCC/ 04 DIX, 05 BOWW 10 ELDR 23 OGUI 25 LAKE 44 MULL TOTA Shooting By P Period 1st Half Game Game Notes:	ACA, FILIP AHRON INS, TONY VFEFERY, PAT VFEFERY, PAT VOSH SBURY, CAR SBURY, CAR SBURY, CAR VERY, RILEY IS BURY, CAR FORT, PAYT VIDELE, JOSH TA, LUC EY, RILEY IS BORT FO ES STATUS SAGE SAGE SAGE SAGE SAGE SAGE SAGE SAG	NOR E E TER ON 1 57% 48% 57.6%	F G G G G G G G G G G C C S FG 4.11 4.11 8-22	30 7 3 20 9 0 5 0 0 24 4 3 1 1 106 3	12-13 2-4 1-5 7-14 2-4 0-2 2-5 0-1 0-1 9-13 2-2 1-1 0-1 38-66 3FG% 36% 36% 6.4%	0-0 1-3 0-1 3-5 0-2 0-1 1-2 0-1 0-0 2-6 0-0 1-1 0-0 8-22 FT 10-16 12-17 22-33 1st	6-9 2-2 1-4 3-3 5-5 0-1 0-2 0-0 0-0 1-2 22-33 FTT 633 719 66.79 2nd	3 0 2 1 0 1 0 1 0 1 0 1 0 1 1 0 0 1 1 0 0 1 1 0 0 1 0 1 0 1 0 1 0 1 0 0 2 1 0 0 1 0 0 2 1 0 0 1 0 0 2 1 0 0 1 0 0 1 0 0 1 0 0 1 0 0 1 0 1	6 0 1 6 4 5 1 0 0 0 6 1 1 3 1 35 st FG: 2 ggest le schnical	9 0 1 8 5 5 2 0 0 7 1 2 4 3 4 7 7 7 1 2 4 3 7 7 7 7 7 7 7 7 7 7 7 7 7 7 7 7 7 7	2 0 0 1 2 1 3 0 0 1 2 1 0 0 1 2 1 0 0 0 1 2 1 3 1 8 2 1 3 0 0 0 1 2 1 3 0 0 0 1 2 1 3 0 0 0 1 2 1 3 0 0 0 1 2 1 3 0 0 0 1 2 1 1 3 0 0 0 1 1 2 1 1 3 0 0 0 1 1 2 1 1 3 0 0 0 1 1 2 1 1 3 1 0 0 0 1 1 2 1 1 1 1 1 1 1 1 1 1 1 1 1	6 3 2 1 3 1 1 0 0 2 0 0 1 20	3 1 2 0 1 0 0 0 1 0 0 1 1 1 1 1 1 1 2 0 0 1 0 0 1 1 0 0 1 1 0 0 0 1 1 0 0 0 1 0 0 0 1 0 0 0 1 0 0 0 0 1 0	1 0 0 0 0 0 0 0 1 1 0 1 3	1 0 1 1 1 0 0 0 0 0 0 0 0 0 0 4	26 23 19 26 25 13 17 3 6 23 7 4 7 200	27 25 22 25 6 6 2 -1 14 2 0
No. Player 00 REBF 01 ULIS, 11 PERK 22 MCC/ 03 MCC/ 04 DIX, 05 BOWW 10 ELDR 23 OGUI 25 LAKE 44 MULL TOTA Shooting By P Period 1st Half Game Game Notes:	ACA, FILIP AHRON INS, TONY FFERY, PARENE, CON OSH EN, DASONT IDGE, DANTI SBURY, CAR FORT, PAVTI DELE, JOSH TA, LUC EY, RILEY I I ES eriod F6 22-33 38-66 Bayw, Broan An	NOR E E TER ON 1 57% 48% 57.6%	F G G G G G G G G G G C C S FG 4.11 4.11 8-22	30 7 3 20 9 0 5 0 0 24 4 3 1 106 3	12-13 2-4 1-5 7-14 0-2 2-5 0-1 9-13 2-2 1-1 0-1 38-66 3FG% 36% 36% 6.4% Score SEM	0-0 1-3 0-1 3-5 0-2 0-1 1-2 0-1 1-2 0-0 2-6 0-0 1-1 0-0 8-22 FT 10-16 12-17 22-33 1st 41	6-9 2-2 1-4 3-3 5-5 0-1 0-2 0-0 4-4 0-0 0-0 1-2 22-33 FT 633 719 66.79 2nd 34	3 0 2 1 0 1 0 1 0 1 0 1 0 1 0 1 0 1 0 1 0	6 0 1 6 4 5 1 0 0 6 1 1 1 3 1 3 5 8 eadball 1 3 5 1 3 5 8 1 0 0 6 1 1 1 0 0 6 1 1 1 1 0 0 6 1 1 1 1	9 0 1 8 5 5 2 0 0 0 7 1 2 4 3 4 7 7 1 2 4 3 47 Rebours : 9-00-01: un: 9-00-01: un: 9-00-01: un	2 0 0 1 2 1 3 0 0 1 2 1 0 0 1 2 1 0 0 0 1 2 1 3 1 8 2 1 3 0 0 0 1 2 1 3 0 0 0 1 2 1 3 0 0 0 1 2 1 3 0 0 0 1 2 1 3 0 0 0 1 2 1 1 3 0 0 0 1 1 2 1 1 3 0 0 0 1 1 2 1 1 3 0 0 0 1 1 2 1 1 3 1 0 0 0 1 1 2 1 1 1 1 1 1 1 1 1 1 1 1 1	6 3 2 1 3 1 1 0 0 2 0 0 1 20	3 1 2 0 1 0 0 0 1 1 0 0 1 1 1 1 1 1 1 2 0 0 0 0	1 0 0 0 0 0 0 1 1 0 1 3	1 0 1 1 1 0 0 0 0 0 0 0 0 0 0 0 0 0 0 0	26 23 19 26 25 13 17 3 6 6 23 7 4 7 200 200	27 25 22 25 6 6 2 -1 14 2 0
No. Player 00 REBF 01 ULIS, 11 PERK 22 MCC/ 30 SAU 30 SA	ACA, FILIP AHRON INS, TONY, PATI FFERY, PATI FFERY, CON OSH EN, DASONT IDGE, DANTI BSBURY, CAR FORT, PAYTI IDGE, DANTI BSBURY, CAR FORT, PAYTI IDGE, DASONT FORT, PAYTI IDGE 22-33 16-33 38-66 Beaver, Bryan An 24 PM ET	NOR E E TER ON 1 57% 48% 57.6%	F G G G G G G G G G G C C S FG 4.11 4.11 8-22	30 7 3 20 9 0 5 0 0 24 4 3 1 106 3	12-13 2-4 1-5 7-14 2-4 0-2 2-5 0-1 0-1 9-13 2-2 1-1 0-1 38-66 3FG% 36% 36% 6.4%	0-0 1-3 0-1 3-5 0-2 0-1 1-2 0-1 0-0 2-6 0-0 1-1 0-0 8-22 FT 10-16 12-17 22-33 1st	6-9 2-2 1-4 3-3 5-5 0-1 0-2 0-0 0-0 1-2 22-33 FTT 633 719 66.79 2nd	3 0 2 1 0 1 0 1 0 1 0 1 0 1 1 0 0 1 1 0 0 1 1 0 0 1 0 1 0 1 0 1 0 1 0 0 2 1 0 0 1 0 0 2 1 0 0 1 0 0 2 1 0 0 1 0 0 1 0 0 1 0 0 1 0 0 1 0 1	6 0 1 6 4 5 1 0 0 0 6 1 1 3 1 3 5 seadbail il st FG: 2 for incentional for for for for for for for for for for	9 0 1 8 5 5 2 0 0 7 1 2 4 3 4 7 7 7 1 2 4 3 7 7 7 7 7 7 7 7 7 7 7 7 7 7 7 7 7 7	2 0 0 1 2 1 3 0 0 1 2 1 0 0 1 2 1 0 0 0 1 2 1 3 1 8 2 1 0 0 0 1 2 1 3 0 0 0 1 2 1 3 0 0 0 1 2 1 3 0 0 0 0 1 2 1 3 0 0 0 0 1 1 2 1 1 3 0 0 0 0 1 1 2 1 1 3 0 0 0 0 1 1 2 1 1 3 0 0 0 0 1 1 2 1 1 3 0 0 0 0 1 1 2 1 1 1 3 0 0 0 0 1 1 2 1 1 3 0 0 0 0 1 1 2 1 1 3 0 0 0 0 1 1 2 1 1 3 1 1 2 1 1 1 1 1 1 1 1 1 1 1	6 3 2 1 3 1 1 0 0 2 0 0 1 20	3 1 2 0 1 0 0 0 1 1 0 0 1 1 1 1 1 1 1 2 0 0 0 0	1 0 0 0 0 0 0 0 1 1 0 1 3	1 0 0 1 1 1 1 0 0 0 0 0 0 0 0 0 0 0 0 0	26 23 19 26 25 13 17 3 6 23 7 4 7 200	27 25 22 25 6 6 2 -1 14 2 0
No. Player 00 REBF. 01 ULIS. 01 ULIS. 01 ULIS. 02 MCC. 030 MCC. 04 DIX. 05 BOW. 10 ELDR 23 OGUI 25 LAKE 44 MULV. TOTA Shooting By P Period 13t Half Game Nulse: Official Comp. Sheater, Chirp. Altendance: 11	ACA, FILIP AHRON INS, TONY HFERY, PATI HFFERY, PATI HFFERY, PATI HFFERY, PATI IDGE, DANTI BURY, CAR HORT, PATI HORLE, JOST HOLE, JOS	NOR E E TER ON 1 57% 48% 57.6%	F G G G G G G G G G G C C S FG 4.11 4.11 8-22	30 7 3 20 9 0 5 0 0 0 24 4 3 1 1 106 3 3 8 8	12-13 2-4 1-5 7-14 2-4 0-2 2-5 0-1 0-1 9-13 2-2 1-1 0-1 38-66 3FG% 36% 6.4% Score SEM UI Wied for 0:	0-0 1-3 0-1 3-5 0-2 0-1 1-2 0-1 0-0 2-6 0-0 1-1 0-0 8-22 FT 10-16 10-16 12-17 22-33 1st 41 50 10-1 12 10-1 10-1 10-1 10-1 10-2 10-1 10-2 10-0 10-1 10-0 10-0 10-0 10-1 10-0 10-1 10-1 10-1 10-1 10-0 10-1	6-9 2-2 1-4 3-3 5-5 0-1 0-1 0-2 0-0 4-4 0-0 0-0 1-2 22-33 FT 633 719 66.7 9 2nd 34 48	3 0 2 1 0 1 0 1 0 1 0 1 0 1 0 1 0 1 0 1 0	6 0 1 6 4 5 1 0 0 6 1 1 3 3 1 3 5 5 8 addball (1 7 8 1 0 0 6 1 1 3 3 1 1 3 5 8 2 8 4 8 4 8 7 8 7 8 7 8 7 8 7 8 7 8 7 8 7	9 0 1 8 5 5 2 0 0 7 1 2 4 3 7 7 1 2 4 4 3 7 7 7 1 2 4 7 7 1 2 4 3 7 7 1 2 4 5 5 7 1 2 0 0 0 7 7 1 8 5 5 5 2 0 0 0 7 7 1 8 5 5 5 5 2 0 0 0 7 7 1 8 5 5 5 5 2 0 0 0 7 7 1 8 5 5 5 5 2 0 0 0 7 7 7 1 8 5 5 5 5 5 2 0 0 0 7 7 1 8 5 5 5 5 2 0 0 0 7 7 1 8 5 5 5 5 2 0 0 0 7 7 1 8 5 5 5 5 5 5 5 5 5 5 5 5 5 5 5 5 5 5	2 0 0 1 2 1 3 0 0 1 2 1 3 0 0 1 2 1 3 0 0 1 2 1 3 0 0 0 1 2 1 3 0 0 0 1 2 1 3 0 0 0 1 2 1 3 0 0 0 1 2 1 3 0 0 0 1 2 1 3 0 0 0 1 2 1 3 0 0 0 1 2 1 1 3 0 0 0 1 2 1 1 3 0 0 0 1 1 2 1 1 3 0 0 0 0 1 1 2 1 1 3 0 0 0 0 1 1 2 1 1 3 0 0 0 0 1 1 2 1 1 2 1 1 1 1 1 1 1 1 1 1	6 3 2 1 3 1 1 0 0 2 0 0 1 20	3 1 2 0 1 0 0 0 1 1 0 0 1 1 1 1 1 1 1 2 0 0 0 0	1 0 0 0 0 0 0 0 1 1 3 3 0 12	1 0 0 1 1 1 1 0 0 0 0 0 0 0 0 0 0 0 0 0	26 23 19 26 25 13 17 3 6 23 7 4 7 200	27 25 22 25 6 6 2 -1 14 2 0
No. Player 00 REBF 01 ULIS, 11 PERK 22 MCC/ 30 SAU 30 SA	ACA, FILIP AHRON INS, TONY HFERY, PATI HFFERY, PATI HFFERY, PATI HFFERY, PATI IDGE, DANTI BURY, CAR HORT, PATI HORLE, JOST HOLE, JOS	NOR E E TER ON 1 57% 48% 57.6%	F G G G G G G G G G G C C S FG 4.11 4.11 8-22	30 7 3 20 9 0 5 0 0 0 24 4 3 1 1 106 3 3 5 5 8 8 8 8 8	12-13 2-4 1-5 7-14 2-4 0-2 2-5 0-1 0-1 9-13 2-2 1-1 0-1 38-66 3FG% 36% 36% 36% 36% 36% 36% 5.76 6.4%	0-0 1-3 0-1 3-5 0-2 0-1 1-2 0-1 0-2 0-1 1-2 0-1 0-0 8-22 FT 10-16 12-17 22-33 58 50 00,000 11-1 12-2 10-1 12-2 10-1 12-2 10-1 12-2 13-2 12-2 13-2 12-2 13-2 12-2 13-2 12-2 13-2 12-2 13-2 12-2 13-2 12-2 13-2 12-2 13-2 12-2 13-2 12-2 13-2 12-2 13-2 12-2 13-2 12-2 13-2 12-2 13-2 12-2 13-2 12-2 13-2 12-2 13-2 12-2 13-2 12-2 12-2 13-2 12-2 13-2 12	6-9 2-2 1-4 3-3 5-5 0-1 0-1 0-2 0-0 4-4 0-0 0-0 1-2 22-33 FT 633 719 66.7 9 2nd 34 48	3 0 2 1 0 1 0 1 0 1 0 1 0 1 0 1 0 1 0 1 0	6 0 1 6 4 5 1 0 0 6 1 1 3 1 3 5 steffG: 2 9 gest le 6 0 fi 1 1 3 5 9 gest le 7 9 1 7 1 0 0 0 6 1 1 1 0 0 0 6 1 1 1 0 0 0 1 1 1 0 0 0 1 1 1 0 0 0 1 1 1 0 0 0 1 1 1 0 0 0 1 1 1 0 0 0 1 1 1 0 0 0 0 1 1 1 0 0 0 0 1 1 1 0 0 0 0 1 1 1 0 0 0 0 1 1 1 1 0 0 0 0 0 1	9 0 1 8 5 5 2 0 0 7 1 2 4 3 7 7 1 2 4 3 7 7 7 1 2 4 7 7 7 1 2 4 7 7 7 1 2 4 3 7 7 1 2 4 3 7 7 1 2 4 5 5 5 7 2 0 0 0 7 7 1 8 5 5 5 5 2 2 0 0 0 7 7 1 8 5 5 5 2 2 0 0 0 7 7 1 8 5 5 5 5 2 2 0 0 0 7 7 1 8 5 5 5 5 2 2 0 0 0 7 7 1 8 5 5 5 5 2 2 0 0 0 7 7 1 8 5 5 5 5 5 5 5 5 5 5 5 5 5 5 5 5 5 5	2 0 0 1 2 1 3 0 0 1 2 1 3 0 0 1 2 1 3 0 0 1 2 1 3 0 0 0 1 2 1 3 0 0 0 1 2 1 3 0 0 0 1 2 1 3 0 0 0 1 2 1 3 0 0 0 1 2 1 3 0 0 0 1 2 1 3 0 0 0 1 2 1 1 3 0 0 0 1 2 1 1 3 0 0 0 1 1 2 1 1 3 0 0 0 0 1 1 2 1 1 3 0 0 0 0 1 1 2 1 1 3 0 0 0 0 1 1 2 1 1 2 1 1 1 1 1 1 1 1 1 1	6 3 2 1 3 1 1 0 0 2 0 0 1 20	3 1 2 0 1 0 0 0 1 1 0 0 1 1 1 1 1 1 1 1 1	1 0 0 0 0 0 0 0 1 0 1 0 1 3 0 12 9	1 0 0 1 1 1 1 0 0 0 0 0 0 0 0 0 0 0 0 0	26 23 19 26 13 17 3 6 23 7 7 4 7 200	27 25 22 25 6 6 2 -1 14 2 0

Official Box Score Eastern III. vs. Iowa Game Totals - Final Statistics December 21, 2022 at Carver-Hawkeye Arena (Mediacom Court) - Iowa City, IA 123 Eastern III. 92 No. Player 03 HAFFNER, CAMERON 04 ROSE, YAAKEMA 05 MALONE, SINCERE 11 ELIINGTON, NICK

		UN, NICK		- F	U	0-1	0-0	0-0	U	U.		U	U		U	U	4	-5
20	DONALD	SON, CAL	EB	G	16	7-12	1-2	1-2	0	2	2	1	1	2	0	1	38	11
10	HODGES	6, KINYON		G	22	10-15	0-3	2-5	0	2	2	2	6	1	0	3	33	20
13	CARLES	IMO, KYLI	-	G	0	0-0	0-0	0-0	1	1	2	0	0	1	0	0	4	2
24	THOMAS	S, KYLE		F	13	6-7	1-1	0-0	2	5	7	4	0	2	0	0	19	8
25	LUERS, I	DAN		G	10	3-4	2-2	2-4	0	4	4	1	3	3	0	1	18	2
34	HAMLIN,	JERMAIN	E	С	9	3-4	0-0	3-5	0	7	7	5	0	2	2	0	17	10
	TEAM								2	4	6	0		0				
	TOTALS				92	36-60	6-15	14-22	7	35	42	22	20	17	2	9	200	
Shoo	tina By Perioc	1																
Perio	bd	FG	FG%	3FG		3FG%	FT		1% /		all Reboui 3: 2nd-00:		0					
1st I		15-31	48%	2-7		29%	5-5	100			t Run: 7-0 t lead: By			2.50				
2nd	Half	21-29	72%	4-8		50%	9-17		5 /0 7	echnik	cal Fouls:	None.	2110-0.	2:50				
Gar	ne	36-60	60.0%	6-15	4	40.0%	14-22	63.6	5%									
low	/a 83																	
No.	Player			S	Pts	FG	3FG	FT	OR	DR		PF	Α	TO	Blk	Stl	Min	+/
00	REBRAG	CA, FILIP		F	24	9-13	0-1	6-10	5	3	8	2	0	4	1	5	37	-11
01	ULIS, Ał	HRON		G	4	2-10	0-7	0-1	0	0	0	4	3	0	0	0	31	4
11	PERKIN	S, TONY		G	15	6-13	2-4	1-2	3	5	8	4	5	3	0	1	37	-11
20	SANDEO	ORT, PAY	TON	G	18	5-14	3-10	5-6	0	5	5	4	0	2	1	1	35	-10
22		FERY, PA		F	12	3-15	0-7	6-9	6	7	13	2	4	0	0	0	33	0
04	DIX. JOS			G	0	0-2	0-1	0-0	1	1	2	1	1	0	0	1	11	-7
05		, DASON	тс	G	8	2-4	2-3	2-4	0	0	-	1	1	2	0	1	13	-12
				C	2	1-1	0-0	0-0	1	-	-	0		0	0	0	3	
23		ELE, JOS	н	C	2	1-1	0-0	0-0		0	1	-	0	-	0	U	3	2
	TEAM								0	1	1	0		0				
	TOTALS	5			83	28-72	7-33	20-32	16	22	38	18	14	11	2	9	200	
	ting By Period	d .							,	loodb	all Rebou	ndo: E	0					
Perio		FG 17-36	FG%	3FG		3FG%	FT 6-9		1% L	ast FO	G: 2nd-00:	10	0					
1st I	Half		47%	5-16		31%					t Run: 10- t lead: By		1st-12	-56				
	Half	11-36	31%	2-17		12%	14-23		1 /0 7	echni	cal Fouls:	None.	100-12					
		28-72	38.9%	7-33	- 2	21.2%	20-32	62.5	5%									
	ne	20-72	00.070															
Gam	e Notes:					Score	1st	2nd	TOT		Points				EIU	U		
Garre Garre					1	EIU	37	55	92	- 1	In the Pa				52	3	8	
Garri Garri Offici Atten	e Notes: als: Owen Sho dance: 10553	ortt, Brian McP			5						In the Pa Off Turns				52 14	3	8 4	
Game Officia Atten Start End	e Notes: als: Owen Sho dance: 10553 Time: 03:31 Pl Time: 05:34 PN	ortt, Brian McP M ET M ET			E	EIU UI	37 45 :20. UI led fi	55 38	92		In the Pa	108			52	3	8 4 9	
Officia Atten Start End 1	e Notes: als: Owen Sho dance: 10553 Time: 03:31 Pl	ortt, Brian McP M ET M ET			G	EIU UI	37 45 :20. UI led fi d for 2:16.	55 38	92		In the Pa Off Turns 2nd Char	108			52 14 9	3 2 1	8 4 9 7	

Game 13 - Nebraska 66, Iowa 50

Game 14 - Penn State 83, Iowa 79

Official Box Score Iowa vs Penn St. Game Totals - Final Statistics January 01, 2023 at Bryce Jordan Center - State College

(B)

Official Box Score Iowa vs Nebraska Game Totals - Final Statistics December 29, 2022 at Pinnacle Bank Arena - Lincoln



lowa 79

low	a 50																	
No.	Player			S	Pts	FG	3FG	FT	OR	DR	TR	PF	Α	TO	Blk	Stl	Min	+
00	REBRACA	A, FILIP		F	16	8-16	0-1	0-2	4	9	13	2	2	1	0	1	32	-1)
01	ULIS, AHF	RON		G	0	0-4	0-2	0-0	1	2	3	1	1	0	0	0	18	-
11	PERKINS	TONY		G	3	1-6	1-1	0-0	2	0	2	3	2	0	0	0	21	-1
22	MCCAFFE	RY, PATR	ICK	F	3	1-9	1-4	0-0	0	3	3	0	2	0	0	1	28	-1
24	MURRAY,	KRIS		F	17	6-15	3-8	2-2	4	4	8	1	2	2	3	1	36	-1
04	DIX, JOSH	1		G	5	1-2	1-1	2-2	0	0	0	0	1	0	1	1	18	
05	BOWEN, I	DASONTE		G	1	0-4	0-2	1-2	1	0	1	1	0	0	0	0	12	
14	KINGSBU	RY, CARTI	ER	G	0	0-0	0-0	0-0	0	0	0	0	0	0	0	0	1	
20	SANDFOR	RT, PAYTO	N	G	0	0-9	0-3	0-0	1	0	1	2	0	2	0	0	9	-1
30	MCCAFFE	RY, CON	NOR	G	5	2-8	1-6	0-0	0	4	4	4	2	0	0	3	25	
	TEAM								4	1	5	0		1				
	TOTALS				50	19-73	7-28	5-8	17	23	40	14	12	6	4	7	200	
Shoot Peric	ting By Period	FG	FG%	2	FG	3FG%	FT	F1		Deadball Last FG: 1			D					
1st I	Half	8-39	21%	6-	-19	32%	4-4	100	%	Biaaest R								
2nd	Half	11-34	32%		1-9	11%	1-4	25		Largest le Technical								
Gar	ne	19-73	26.0%	7-	28	25.0%	5-8	62.5		iecnnicai 15:23;	FOUIS:	#UU RE	BRA	UA,F	Class	A) @	2na -	
Nak	oraska 60																	
				s	Pts	FG	3EG	FT	OR	DR	TR	PF		то	0	~	Min	
No.	Player WILCHER			6	Pts 13	FG 4-8	3FG 3-6	2-2	08	0R 1	iR	PF	A 3	TO	Blk	Stl	Min 30	+

00		CHER, C.J.		G	13	4-8	3-6	2-2	0	1	1	0	3	1	1	1	30	20
04		Y, JUWAN		F	14	6-11	2-5	0-2	3	6	9	2	1	0	1	1	36	17
05		ESEL, SAM		G	12	3-10	2-3	4-6	0	10	10	0	5	2	1	1	35	11
13		KER, DERRI		F	10	5-9	0-0	0-0	2	6	8	4	0	4	1	1	21	0
25		DOUMEL, EN	IMANUEL	G	10	3-8	0-2	4-4	0	4	4	0	3	3	0	0	37	12
01	HOIE	BERG, SAM		G	0	0-1	0-1	0-0	0	1	1	0	0	0	0	0	1	-1
10	LAW	RENCE, JAM	ARQUES	G	3	1-1	1-1	0-0	0	1	1	1	0	1	0	0	4	4
12	DAW	SON, DENIN		G	0	0-1	0-0	0-0	0	1	1	1	1	0	1	0	7	4
30	TOM	IINAGA, KEIS	EI	G	2	1-5	0-3	0-0	0	0	0	0	1	1	0	0	13	5
32	BRE	IDENBACH, \	VILHELM	F	2	1-5	0-1	0-0	5	2	7	4	0	0	2	0	12	7
33	KOJ	ENETS, OLE	3	F	0	0-0	0-0	0-0	1	2	3	0	0	1	0	0	3	1
	TEA	M							3	6	9	0		1				
	TOT/	ALS			66	24-59	8-22	10-14	14	40	54	12	14	14	7	4	200	
Peric		FG	FG%	3FG		3FG%	FT	FI	% Las	t FG: 2	Reboun 2nd-02:1	D4 ()					
1st I		14-28	50%	6-9		67%	4-6	67			un: 20-0 ad: Bv 1		nd-12	-04				
	Half	10-31	32%	2-13		15%	6-8	75	⁷⁰ Tec		Fouls: I							
Gar	ne	24-59	40.7%	8-22	3	36.4%	10-14	71.4	%									
						Score	1st	2nd	тот	Po	ints			IC	w	NE	в	
Game	Notes:																	
Officia	als: Paul	Szelc, Kipp Kissi	nger, Don Daily	y	. 7	IOW	26	24	50		the Pai	nt			24	2		
Officia Atten	als: Paul dance: 1	4920	nger, Don Daily	v	-	IOW NEB	26 38	24 28	50 66	Off	Turns			1	3	g		
Officia Atteni Start	als: Paul dance: 1 Time: 07	4920 :05 PM ET	nger, Don Daily	v	-	NEB	38	28		Off 2nd	Turns d Chan	се		1	13 10	9 1) D	
Officia Atten Start End T Game	als: Paul dance: 1 Time: 07 Time: 08: Duratio	4920 205 PM ET 257 PM ET 257 PM ET 252	nger, Don Daily	v		NEB	38 59. NEB led	28		Off 2n Fa	Turns d Chan st Brea	се		1	13 10 2	9 1 4	0	
Officia Atten Start End T Game	als: Paul dance: 1 Time: 07 Time: 08:	4920 205 PM ET 257 PM ET 257 PM ET 252	nger, Don Daily	y	Ga	NEB W led for 0:	38 :59. NEB led d for 1:43.	28		Off 2nd Fai Be	Turns d Chan	се		1	13 10	9 1	0	

low	/a 79																	
No.	Player			S	Pts	FG	3FG	FT	OR	DR	TR	PF	Α	TO	Blk	Stl	Min	+/
00	REBRAC	CA, FILIP		F	13	5-9	0-0	3-3	2	3	5	2	1	3	1	0	31	-6
01	ULIS, AF	IRON		G	2	1-6	0-3	0-0	0	3	3	2	3	0	0	1	19	1
11	PERKIN	S, TONY		G	17	6-12	1-4	4-6	1	6	7	3	3	1	0	1	36	-3
22	MCCAFF	ERY, PAT	RICK	F	5	1-6	1-4	2-2	0	2	2	0	1	0	1	1	26	-3
24	MURRAY	r, KRIS		F	32	12-20	3-9	5-8	4	5	9	3	3	1	1	0	40	-4
04	DIX, JOS	SH		G	0	0-1	0-0	0-0	0	0	0	0	0	0	0	0	3	-1
05	BOWEN	DASONT	E	G	2	0-0	0-0	2-2	1	0	1	1	4	0	0	0	11	4
20	SANDFO	ORT, PAYT	ON	G	0	0-3	0-2	0-0	1	1	2	0	1	0	0	0	8	-10
30	MCCAFF	ERY, CON	NOR	G	8	3-6	2-3	0-1	0	3	3	4	2	2	0	0	26	2
	TEAM								1	1	2	0		0				
	TOTALS				79	28-63	7-25	16-22	10	24	34	15	18	7	3	3	200	
Perio	ting By Perio od	FG	FG%	3FG		3FG%	FT	F1		Deadball			1					
	Half	10-31	32%	1-8		13%	5-6	83	<u>.</u>	ast FG: : Riggest R		16						
2nd	Half	18-32	56%	6-17		35%	11-16	69	0/ L	argest le echnical	ad: By		t-15:4	7				
Gai	me	28-63	44.4%	7-25		28.0%	16-22	72.7		ecrinical	Fouls.	NOTIO.						
					_													
.																		
No.	nn St. 83	5		s	Pts	50	3FG	FT	OR	DR	TO	05		то	Blk	~	1.6-	
01	Player LUNDY,	0ETU		F	10	FG 2-9	3FG 1-4	5-5	0	5	TR 5	PF 1	A 0	10	0	Stl 2	Min 36	+
03				F		0-0			0	1	1		0	1	0	2	7	-7
10	NJIE, KE FUNK, A			G	20	7-12	0-0 5-8	0-0	0	1	1	4	0	0	0	0	36	- 1
				-	20	· · · -		0-0	0				-	-	-	0		
11 22		R, CAMRE	IN	G		6-9 10-16	2-3		0	3	3	3	2	0	0	-	30 37	-8
	PICKET				26		0-1	6-6								1		
00	CLARY,			G	0	0-0	0-0	0-0	0	0	0	0	0	0	0	0	0	22
02	DREAD,			-	7	3-4	1-2	0-0	0	-	5	1	1	1	0	1	24	
05		, JAMEEL		G	0	0-2	0-1	0-0	0	1	1	0	1	0	0	0	2	3
12		EY, EVAN		F	6	2-3	0-0	2-2	1	2	3	2	2	2	2	1	18	9
23		N, DALLIO	JN	G	0	0-0	0-0	0-0	0	0	0	1	0	0	0	0	4	-2
24	HENN, N	NICHAEL		F	0	0-0	0-0	0-0	0	1	1	2	0	0	0	0	7	-5
	TEAM				~~				1	2	3	0		0				
	TOTALS				83	30-55	9-19	14-16	2	28	30	19	12	9	2	5	200	
	ting By Perio	d							,	Deadball	Rebour	de: 0.	,					
Perio		FG	FG%	3FG		3FG%	FT	F1	% L	ast FG::			,					
	Half	17-27	63%	6-10		60%	4-4	100		Riggest R argest le				~ 1				
	Half	13-28	46%	3-9		33%	10-12	83	70 7	echnical			st-00.	01				
Gai	me	30-55	54.5%	9-19	4	47.4%	14-16	87.5	%									
Gam	e Notes:				1.1	Score	1st	2nd	TOT	Po	ints			10	w	PS	SU	
Offici	ials: Brian Dor idance: 6060	sey, Rob Riley	, Terry Ogles	by		IOW	26	53	79		the Pai	nt			32	3		
					-	PSU	44	39	83		f Turns				8	1		
	Time: 05:31 P Time: 07:26 PI										d Chan				17	3		
Gam	e Duration: 1:5	4					:42. PSU led ed for 2:49.	for 35:29.			st Brea nch	ĸ			11 10	9 1		
Conf	erence Game;					nes tied: 3		Changes: 3			r Poss				10	1.2		
											. 1 035				6/68	36/		

Game 15 - Iowa 91, #15 Indiana 89

			Janu	uary (Ind ame To	tals Fi	x Score S IOWA Inal Statis awkeye A			va Cit	ty				1	Ê	3
	Indiana	a 89																
	Player			S	Pts	FG	3FG	FT	OR	DR	TR	PF	A	TO	Blk	Stl	Min	+/-
	HOOD-SC		, JALEN	G	21	6-13	5-8	4-6	1	2	3	4	9	2	0	1	37	-2
	KOPP, MI	LLER		F	6	2-3	0-1	2-2	1	8	9	4	0	1	1	2	31	2
23 J	JACKSON	V-DAVIS,	TRAYCE	F	30	11-20	0-0	8-10	3	6	9	2	3	4	3	0	38	0
25 T	THOMPS	ON, RAC	E	F	9	4-4	0-0	1-1	1	2	3	1	1	0	1	1	10	16
53 B	BATES. T	AMAR		G	8	3-9	2-4	0-0	0	1	1	2	4	1	0	0	33	5
05 B	RENEAU.	MALIK		F	0	0-0	0-0	0-0	0	0	0	3	0	2	0	1	6	-3
	GERONIN		ΠΔΝ	F	9	4-6	1-1	0-3	3	2	5	3	3	2	2	1	18	-18
	GALLOW/			G	6	2-4	0-1	2-4	0	1	1	4	1	1	0	0	25	-10
		AT, TRE	r	G	0	2-4	0-1	2-4	-						0	0	25	-10
	FEAM								0	1	1	0		1				
т	TOTALS				89	32-59	8-15	17-26	9	23	32	23	21	14	7	6	200	
Shooting Period 1st Ha	g By Period alf	FG 19-29	FG% 66%	3FG 5-7		3FG% 71%	FT 7-12	FT%	La Big	adball st FG: 2 ggest R irgest le	2nd-03:4 un: 15-0	12		22				
		13-30	43%	3-8	5	38%	10-14	71%	0 Te	chnical 1st - 02	Fouls: #	22 GE	RON	IMO,J	(Adm	in Te	chnica	1)
Game	e	13-30 32-59	-	3-8 8-15	5	38% 3.3%	10-14 17-26	71% 65.4%	0 Te	chnical	Fouls: #	22 GE	RON	IMO,J	(Adm	iin Te	chnica	1)
Game owa	e 3		-	8-15		3.3%	17-26	65.4%	0 Te 0 @	chnical 1st - 02	Fouls: #	#22 GE	RON	IMO,J				
Game owa	e	32-59	-		5 Pts 19				0 Te	chnical	Fouls: #	PF 5	A	<u>то</u>	I (Adm Blk	iin Te	Min 38	I) +/- 3
Game owa	e S 91 Player	32-59	-	8-15 s	Pts	5 3.3% FG	17-26 3FG	65.4%	OR	chnical 1st - 02 DR	Fouls: # 1:27; TR	#22 GE PF	A	IMO,J TO	Blk	Stl	Min	+/-
Game owa No. P 00 R 01 U	e 91 Player REBRACA	32-59	-	8-15 s F	Pts 19	FG 7-11	17-26 3FG 0-0	65.4% FT 5-6	0R 2	chnical 1st - 02 DR 8	Fouls: # 1:27; TR 10	#22 GE	A 2	то <u>то</u>	Blk 1	Stl 0	Min 38	+/- 3
Game owa No. P 00 R 01 U 11 P	91 Player REBRACA JLIS, AHR	32-59 A, FILIP RON TONY	-	8-15 s F G	Pts 19 0	FG 7-11 0-1	17-26 3FG 0-0 0-0	65.4% FT 5-6 0-0	0R 0 0 2 0	Chnical 1st - 02 DR 8 0	Fouls: # ::27; TR 10 0	#22 GE PF 5 2	A 2 4	TO 1 2	Blk 1	Sti 0	Min 38 10	+/- 3 -14
Game owa No. P 00 R 01 U 11 P 24 N	e 91 Player REBRACA JLIS, AHR PERKINS,	32-59 A, FILIP RON TONY KRIS	54.2%	8-15 s F G G	Pts 19 0 10	FG 7-11 0-1 3-12	17-26 3FG 0-0 0-0 0-2	65.4% FT 5-6 0-0 4-4	OR 0 2 0 2	chnical 1st - 02 DR 8 0 2	Fouls: # 1:27; TR 10 0 4	#22 GE PF 5 2 1	A 2 4 4	TO 1 2 3	Blk 1 1 0	Sti 0 1	Min 38 10 30	+/- 3 -14 -9
Game No. P 00 R 01 U 11 P 24 M 30 M	e 91 Player REBRACA JLIS, AHR PERKINS, MURRAY,	32-59 A, FILIP RON TONY KRIS ERY, CON	54.2%	8-15 S F G G F	Pts 19 0 10 30	FG 7-11 0-1 3-12 11-18	17-26 3FG 0-0 0-0 0-2 3-6	65.4% FT 5-6 0-0 4-4 5-7	OR 0 2 0 2 4	chnical 1st - 02 DR 8 0 2 6	Fouls: # 1:27; TR 10 0 4 10	#22 GE PF 5 2 1 4	A 2 4 4 0	TO 1 2 3 1	Blk 1 1 0	Sti 0 1 1 2	Min 38 10 30 40	+/- 3 -14 -9 2
Game No. P 00 R 01 U 11 P 24 M 30 M 04 D	e Player REBRACA JLIS, AHR PERKINS, MURRAY, MCCAFFE	32-59 A, FILIP RON TONY KRIS ERY, CON	54.2%	8-15 S G G F G	Pts 19 0 10 30 16	FG 7-11 0-1 3-12 11-18 4-9	3FG 0-0 0-2 3-6 2-6	FT 5-6 0-0 4-4 5-7 6-6	OR 2 0 2 4 0	Chnical 1st - 02 DR 8 0 2 6 2	Fouls: # ::27; 10 10 4 10 2	#22 GE PF 5 2 1 4 2	A 2 4 4 0 3	TO 1 2 3 1 1	Blk 1 1 0 1 0	Stil 0 1 1 2 1	Min 38 10 30 40 36	+/- 3 -14 -9 2 -1
Game No. P 00 R 01 U 11 P 24 M 30 M 04 D 05 B	91 Player REBRACA JLIS, AHR PERKINS, MURRAY, MCCAFFE DIX, JOSH	32-59 A, FILIP RON TONY KRIS ERY, CON I DASONTE	54.2%	8-15 S F G G F G G G G G	Pts 19 0 10 30 16 3 2 11	FG 7-11 0-1 3-12 11-18 4-9 1-1 1-4 4-9	17-26 3FG 0-0 0-2 3-6 2-6 1-1 0-0 1-4	FT 5-6 0-0 4-4 5-7 6-6 0-0	OR 2 0 2 4 0 1 2 1	Chnical 1st - 02 DR 8 0 2 6 2 6 2 1 0 3	Fouls: # ::27; 10 0 4 10 2 2 2 4	PF 5 2 1 4 2 1 0 3	A 2 4 4 0 3 1 0 2	TO 1 2 3 1 1 1 1 1	Blk 1 1 0 1 0 0 0 0	Stil 0 1 2 1 0 1 1	Min 38 10 30 40 36 10	+/- 3 -14 -9 2 -1 0
Game No. P 00 R 01 U 11 P 24 N 30 M 04 D 05 B 20 S 44 N	91 Player REBRACA JLIS, AHR PERKINS, MURRAY, MCCAFFE DIX, JOSH SOWEN, E SANDFOR MULVEY, F	32-59 A, FILIP CON TONY KRIS ERY, CON CASONTE RT, PAYTC	54.2%	8-15 S F G F G G G G G	Pts 19 0 10 30 16 3 2	FG 7-11 0-1 3-12 11-18 4-9 1-1 1-4	3FG 0-0 0-2 3-6 2-6 1-1 0-0	FT 5-6 0-0 4-4 5-7 6-6 0-0 0-0	OR 2 0 2 4 0 1 2 1 1	Chnical 1st - 02 DR 8 0 2 6 2 6 2 1 0 3 0 3 0	Fouls: # 27; 10 0 4 10 2 2 2 2 4 1	PF 5 2 1 4 2 1 0 3 0	A 2 4 4 0 3 1 0	TO 1 2 3 1 1 1 1 1 1 0	Blk 1 1 0 1 0 0 0	Sti 0 1 1 2 1 0 1	Min 38 10 30 40 36 10 10	+/- 3 -14 -9 2 -1 0 6
Game No. P 00 R 01 U 11 P 24 N 30 M 04 D 05 B 20 S 44 M T	91 Player REBRACA JLIS, AHR PERKINS, MURRAY, MCCAFFE DIX, JOSH BOWEN, I SANDFOR MULVEY, F	32-59 A, FILIP CON TONY KRIS ERY, CON CASONTE RT, PAYTC	54.2%	8-15 S F G G F G G G G G	Pts 19 0 10 30 16 3 2 11 0	FG 7-11 0-1 3-12 11-18 4-9 1-1 1-4 4-9 0-0	17-26 3FG 0-0 0-2 3-6 2-6 1-1 0-0 1-4 0-0	FT 5-6 0-0 4-4 5-7 6-6 0-0 0-0 0-0 2-2 0-0	OR 2 0 2 4 0 1 2 1 1 0	Chnical 1st - 02 DR 8 0 2 6 2 6 2 1 0 3 0 2 2	Fouls: # 27; 10 0 4 10 2 2 2 4 1 2 2	PF 5 2 1 4 2 1 0 3 0 1	A 2 4 4 0 3 1 0 2 0	TO 1 2 3 1 1 1 1 1 1 1 1 1 1 1 1	Blk 1 1 0 1 0 0 0 0 0	Sti 0 1 1 2 1 0 1 1 0	Min 38 10 30 40 36 10 10 25 1	+/- 3 -14 -9 2 -1 0 6 24
Game No. P 00 R 01 U 11 P 24 N 30 M 04 D 05 B 20 S 44 M T	91 Player REBRACA JLIS, AHR PERKINS, MURRAY, MCCAFFE DIX, JOSH SOWEN, E SANDFOR MULVEY, F	32-59 A, FILIP CON TONY KRIS ERY, CON CASONTE RT, PAYTC	54.2%	8-15 S F G G F G G G G G	Pts 19 0 10 30 16 3 2 11	FG 7-11 0-1 3-12 11-18 4-9 1-1 1-4 4-9	17-26 3FG 0-0 0-2 3-6 2-6 1-1 0-0 1-4	65.4% FT 5-6 0-0 4-4 5-7 6-6 0-0 0-0 0-0 2-2	OR 2 0 2 4 0 1 2 1 1	Chnical 1st - 02 DR 8 0 2 6 2 6 2 1 0 3 0 3 0	Fouls: # 27; 10 0 4 10 2 2 2 2 4 1	PF 5 2 1 4 2 1 0 3 0	A 2 4 4 0 3 1 0 2	TO 1 2 3 1 1 1 1 1 1 0	Blk 1 1 0 1 0 0 0 0	Sti 0 1 1 2 1 0 1 1 0	Min 38 10 30 40 36 10 10 25	+/- 3 -14 -9 2 -1 0 6 24
Game No. P 00 R 01 U 11 P 24 N 04 C 05 B 20 S 44 N T T Shooting Period	e Player REBRACA JULIS, AHR PERKINS, MURRAY, MCCAFFE DIX, JOSH 30WEN, I SANDFOR MULVEY, F FEAM FOTALS g By Period	32-59 A, FILIP CON TONY KRIS ERY, CON DASONTE RT, PAYTC RILEY FG	54.2% NOR 50N FG%	8-15 S G G G G G S F S FG	Pts 19 0 10 30 16 3 2 11 0	FG 7-11 0-1 3-12 11-18 4-9 1-1 1-4 4-9 0-0 31-65 3FG%	17-26 <u>3FG</u> 0-0 0-2 3-6 2-6 1-1 0-0 1-4 0-0 7-19 FT	65.4% FT 5-6 0-0 4-4 5-7 6-6 0-0 0-0 0-0 2-2 0-0 22-25 FT%	OR 2 0 2 4 0 1 2 1 1 0 13	Chnical 1st - 02 DR 8 0 2 6 2 6 2 1 0 3 0 2 2	Fouls: # E27; TR 10 0 4 10 2 2 4 1 2 4 1 2 37 Rebourn	PF 5 2 1 4 2 1 0 3 0 1 19 ds: 1,(A 2 4 4 0 3 1 0 2 0 16	TO 1 2 3 1 1 1 1 1 1 1 1 1 1 1 1	Blk 1 1 0 1 0 0 0 0 0	Sti 0 1 1 2 1 0 1 1 0	Min 38 10 30 40 36 10 10 25 1	+/- 3 -14 -9 2 -1 0 6 24
Game No. P 00 R 01 U 11 P 24 N 04 C 05 B 20 S 44 N T Shooting Period 1st Ha	e 91 Player REBRACA JLIS, AHR PERKINS, WURRAY, WURRAY, WURRAY, WURRAY, WURAY, ISANDFOR MULVEY, FEAM TOTALS g By Period alf	32-59 X, FILIP KON TONY KRIS RY, CON DASONTE RT, PAYTC RILEY FG 16-37	54.2% NOR E DN FG% 43%	8-15 S F G G G G G G G C 3FG 3-10	Pts 19 0 10 30 16 3 2 11 0	FG 7-11 0-1 3-12 11-18 4-9 1-1 1-4 4-9 0-0 31-65 3FG% 30%	17-26 3FG 0-0 0-2 3-6 2-6 1-1 0-0 1-4 0-0 7-19 FT 5-5	65.4% FT 5-6 0-0 4-4 5-7 6-6 0-0 0-0 2-2 0-0 22-25 FT% 100%	OR 2 0 2 4 0 1 2 1 1 0 13	chnical 1st - 02 DR 8 0 2 6 2 1 0 3 0 2 2 1 0 3 0 2 2 24 ************************************	Fouls: # 127; TR 10 0 4 10 2 2 2 4 1 2 37 Rebount int-02: int-10: 10 2 2 4 1 2 37	PF 5 2 1 4 2 1 4 2 1 0 3 0 1 19 ds: 1,(5 8 8	A 2 4 4 0 3 1 0 2 0 16	TO 1 2 3 1 1 1 1 1 1 1 1 1 1 1 1 1	Blk 1 1 0 1 0 0 0 0 0	Sti 0 1 1 2 1 0 1 1 0	Min 38 10 30 40 36 10 10 25 1	+/- 3 -14 -9 2 -1 0 6 24
Game No. P 00 R 01 U 11 P 24 N 04 C 05 B 20 S 44 N T Shooting Period 1st Ha	e 91 Player REBRACA JLIS, AHR PERKINS, WURRAY, WURRAY, WURRAY, WURRAY, WURAY, ISANDFOR MULVEY, FEAM TOTALS g By Period alf	32-59 A, FILIP CON TONY KRIS ERY, CON DASONTE RT, PAYTC RILEY FG	54.2% NOR 50N FG%	8-15 S G G G G G S F S FG	Pts 19 0 10 30 16 3 2 11 0	FG 7-11 0-1 3-12 11-18 4-9 1-1 1-4 4-9 0-0 31-65 3FG%	17-26 <u>3FG</u> 0-0 0-2 3-6 2-6 1-1 0-0 1-4 0-0 7-19 FT	65.4% FT 5-6 0-0 4-4 5-7 6-6 0-0 0-0 0-0 2-2 0-0 22-25 FT%	OR 2 0 2 4 0 1 2 1 1 0 13	Chnical 1st - 02 DR 8 0 2 6 2 1 0 3 0 2 2 4 set FG: 2 1 0 3 0 2 2 4 1 1 1 1 1 1 1 1 1 1 1 1 1	Fouls: # 127; TR 10 0 4 10 0 4 10 2 2 2 4 1 2 37 Reboun Inc. 10 2 2 4 1 2 37 Reboun Inc. 10 2 2 4 10 2 2 4 10 2 2 4 10 2 2 4 10 2 2 4 10 2 2 4 10 2 2 4 10 2 2 2 4 10 2 2 2 4 10 2 2 2 4 10 2 2 2 4 10 2 2 2 4 10 2 2 2 4 10 10 2 2 2 4 10 10 2 2 2 4 10 10 2 2 2 4 10 10 2 2 2 4 10 10 2 2 2 4 10 10 10 10 10 10 10 10 10 10	PF 5 2 1 4 2 1 4 2 1 0 3 0 1 19 ds: 1,(5 8 9 4 at 2n	A 2 4 4 0 3 1 0 2 0 16	TO 1 2 3 1 1 1 1 1 1 1 1 1 1 1 1 1	Blk 1 1 0 0 0 0 0 0 0 3	Still 0 1 1 2 1 1 1 0 1 1 0 7 7	Min 38 10 30 40 36 10 10 25 1 200	+/- 3 -14 -9 2 -1 0 6 24 -1
Game No. P 00 R 01 U 11 P 24 M 30 M 04 D 05 B 20 S 44 M T T Shooting Period 1st Ha 2nd Ha	e 91 Player REBRACA DIIS, AHR PERKINS, MURRAY, WUCRAY, BOWEN, I SANDFOR MULVEY, F FEAM TOTALS g By Period alf	32-59 X, FILIP KON TONY KRIS RY, CON DASONTE RT, PAYTC RILEY FG 16-37	54.2% NOR E DN FG% 43%	8-15 S F G G G G G G G C 3FG 3-10	Pts 19 0 10 30 16 3 2 11 0 91	FG 7-11 0-1 3-12 11-18 4-9 1-1 1-4 4-9 0-0 31-65 3FG% 30%	17-26 3FG 0-0 0-2 3-6 2-6 1-1 0-0 1-4 0-0 7-19 FT 5-5	65.4% FT 5-6 0-0 4-4 5-7 6-6 0-0 0-0 2-2 0-0 22-25 FT% 100%	OR 2 0 2 4 0 1 2 4 0 1 2 1 1 0 1 2 1 0 1 2 1 0 7 6 8 8 4 0 1 2 7 6 7 7 8 7 8 7 8 7 8 7 8 7 8 7 8 7 8 7	chnical 1st - 02 DR 8 0 2 6 6 2 1 0 3 0 2 2 4 4 8 4 0 2 2 1 0 3 0 2 2 4 8 8 0 2 2 1 1 5 7 9 1 8 7 9 1 8 1 1 8 9 1 8 1 8	Fouls: # 127; TR 10 0 4 10 0 4 10 2 2 2 4 1 2 37 Reboun Inc. 10 2 2 4 1 2 37 Reboun Inc. 10 2 2 4 10 2 2 4 10 2 2 4 10 2 2 4 10 2 2 4 10 2 2 4 10 2 2 4 10 2 2 2 4 10 2 2 2 4 10 2 2 2 4 10 2 2 2 4 10 2 2 2 4 10 2 2 2 4 10 10 2 2 2 4 10 10 2 2 2 4 10 10 2 2 2 4 10 10 2 2 2 4 10 10 2 2 2 4 10 10 10 10 10 10 10 10 10 10	PF 5 2 1 4 2 1 4 2 1 0 3 0 1 19 ds: 1,(5 8 9 4 at 2n	A 2 4 4 0 3 1 0 2 0 16	TO 1 2 3 1 1 1 1 1 1 1 1 1 1 1 1 1	Blk 1 1 0 0 0 0 0 0 0 3	Still 0 1 1 2 1 1 1 0 1 1 0 7 7	Min 38 10 30 40 36 10 10 25 1 200	+/- 3 -14 -9 2 -1 0 6 24 -1
Game No. P No.	e 91 Player REBRACA JLIS, AHR 2ERKINS, WURRAY, WCCAFFE DIX, JOSH 360WEN, E SANDFOR WULVEY, F TOTALS g By Period alf e e	32-59 A, FILIP RON TONY KRIS ERY, CON H DASONTE T, PAYTE FG 16-37 15-28 31-65	54.2% NOR NN FG% 43% 54% 47.7%	8-15 F G G G G G G G C 3FG 3-10 4-9 7-19	Pts 19 0 10 30 16 3 2 11 0 91	FG 7-11 0-1 3-12 11-18 4-9 1-1 1-4 4-9 0-0 31-65 3FG% 30% 44%	17-26 3FG 0-0 0-2 3-6 2-6 1-1 0-0 1-4 0-0 7-19 FT 5-5 17-20	65.4% FT 5-6 0-0 4-4 5-7 6-6 0-0 0-0 2-2 0-0 22-25 FT% 100% 85% 88.0%	OR 2 0 2 4 0 1 2 4 0 1 2 1 1 0 1 2 1 0 1 2 1 0 7 6 8 8 4 0 1 2 7 6 7 7 8 7 8 7 8 7 8 7 8 7 8 7 8 7 8 7	chnical 1st-02 DR 8 0 2 2 6 2 2 1 0 3 0 2 2 4 9 2 4 9 2 4 9 2 4 9 1 1 1 1 1 1 1 1 1 1 1 1 1 1 1 1 1 1	Fouls: # 127; TR 10 0 4 10 0 4 10 2 2 2 4 1 2 37 Reboun Inc. 10 2 2 4 1 2 37 Reboun Inc. 10 2 2 4 10 2 2 4 10 2 2 4 10 2 2 4 10 2 2 4 10 2 2 4 10 2 2 4 10 2 2 2 4 10 2 2 2 4 10 2 2 2 4 10 2 2 2 4 10 2 2 2 4 10 2 2 2 4 10 10 2 2 2 4 10 10 2 2 2 4 10 10 2 2 2 4 10 10 2 2 2 4 10 10 2 2 2 4 10 10 10 10 10 10 10 10 10 10	PF 5 2 1 4 2 1 4 2 1 0 3 0 1 19 ds: 1,(5 8 9 4 at 2n	A 2 4 4 0 3 1 0 2 0 16	TO 1 2 3 1 1 1 1 1 1 1 1 1 1 2 3 3 3 3 3 3	Blk 1 1 0 0 0 0 0 0 0 3	Still 0 1 1 2 1 1 1 0 1 1 0 7 7	Min 38 10 30 40 36 10 10 25 1 200 @ 1st	+/- 3 -14 -9 2 -1 0 6 24 -1
Game No. P 00 R 01 U 11 P 24 M 30 N 12 V 30 N 44 N T T Shooting Period 1st Ha 2nd Ha Game Game N	e Player REBRACA JLIS, AHR PERKINS, MURRAY, MCCAFFE DIX, JOSH 30WEN, I SANDFOR MULVEY, F FOTALS g By Period alf e E E B SANDFOR FOTALS CONSTRUCTION C	32-59 A, FILIP RON TONY KRIS ERY, CON H DASONTE T, PAYTE FG 16-37 15-28 31-65	54.2% NOR E DN FG% 43% 54%	8-15 F G G G G G G G C 3FG 3-10 4-9 7-19	Pts 19 0 10 30 16 3 2 11 0 91	FG 7-11 0-1 3-12 11-18 4-9 1-1 1-4 4-9 0-0 31-65 3FG% 30% 44% 66.8%	17-26 3FG 0-0 0-2 3-6 1-1 0-0 1-4 0-0 7-19 FT 5-5 17-20 22-25	65.4% FT 5-6 0-0 4-4 5-7 6-6 0-0 0-0 2-2 0-0 22-25 FT% 100% 85% 88.0%	OR 2 0 2 4 0 1 2 1 1 0 13	DR B 8 0 2 6 2 1 0 0 2 2 4 8 8 0 2 2 1 0 0 2 2 4 8 8 0 2 2 1 0 0 2 2 4 8 8 0 2 2 1 1 8 0 2 2 1 1 8 9 7 9 9 8 9 9 9 9 9 9 9 9 9 9 9 9 9 9	Fouls: # E27; TR 10 0 4 10 2 2 2 4 10 2 2 4 10 2 2 37 Rebount 11-C ad: By 4 Fouls: # ints the Pail	#22 GE PF 5 2 1 4 2 1 4 2 1 0 3 0 1 19 ds: 1,(3 8 0 4 at 2n F 5 2 1 4 2 1 0 3 0 1 1 9 4 2 1 1 1 1 1 1 1 1 1 1 1 1 1	A 2 4 4 0 3 1 0 2 0 16	TO 1 2 3 1 1 1 1 1 1 1 1 1 1 1 1 1	Blk 1 1 0 1 0 0 0 0 0 0 3 Techn ND	Stil 0 1 1 2 1 0 1 1 0 1 1 0 7 7	Min 38 10 30 40 36 10 10 25 1 200 @ 1st 1 200	+/- 3 -14 -9 2 -1 0 6 24 -1
Game Iowa No. P 00 R 01 U 11 P 24 N 30 N 04 D 50 B 20 S 44 N T T Shooting Period 1st Ha 2nd Ha Game N.	91 Player REBRACA PERKINS, AHR PERKINS, AHR PERKINS, MURAY, MUCAFFE DIX, JOSH BOWEN, I SANDFOR MULVEY, F REAM FOTALS g By Period alf e e constant Participation (FParticipation)	32-59 A, FILIP RON TONY KRIS RY, CON H DASONTE RT, PAYTC RILEY FG 16-37 15-28 31-65 Larry Scirott	54.2% NOR NN FG% 43% 54% 47.7%	8-15 F G G G G G G G C 3FG 3-10 4-9 7-19	Pts 19 0 10 30 16 3 2 11 0 91	FG 7-11 0-1 3-12 11-18 4-9 1-1 1-4 4-9 0-0 31-65 3FG% 30% 44% 36.8% Score	17-26 3FG 0-0 0-2 3-6 2-6 1-1 0-0 1-4 0-0 7-19 FT 5-5 17-20 22-25 1st	65.4% FT 5-6 0-0 4-4 5-7 6-6 0-0 2-2 0-0 22-25 FT% 100% 85% 88.0% 2nd	OR 2 0 2 4 0 1 2 1 1 0 13 13 13	DR BR 8 0 2 6 2 1 0 3 0 2 2 4 8 0 2 2 1 0 0 2 2 2 4 8 8 0 2 2 1 0 0 2 2 4 8 9 0 2 2 1 1 0 0 2 2 1 1 1 5 7 9 1 1 1 5 7 9 1 1 1 1 1 1 1 1 1 1 1 1 1 1 1 1 1 1	Fouls: # 10 10 2 2 2 4 10 2 2 2 37 Rebount ints Fouls: # 10 10 2 2 37 Rebount Turns	PF 5 2 1 4 2 1 0 3 0 1 1 9 4 at 2n 4 at 2n	A 2 4 4 0 3 1 0 2 0 16	TO 1 2 3 1 1 1 1 1 1 1 1 1 1 1 1 1	Blk 1 1 0 0 0 0 0 0 3 Techn ND 48 12	Still O 1 1 2 1 1 1 0 1 1 0 7 ical) uical) U 44 2	Min 38 10 30 40 36 10 25 1 200 @ 1st 1 200	+/- 3 -14 -9 2 -1 0 6 24 -1
Game No. P 00 R 01 U 11 P 24 M 30 M 04 E 20 S 44 M T T Shooting Period Shooting Come N: Come N:	e Player REBRACA JLIS, AHR PERKINS, MURRAY, MCCAFFE DIX, JOSH 30WEN, I SANDFOR MULVEY, F FOTALS g By Period alf e E E B SANDFOR FOTALS CONSTRUCTION C	32-59 A, FILIP CON TONY KRIS RY, CON H DASONTE TONY CON CON TONY KRIS CON CON TONY KRIS CON TONY KRIS CON TONY KRIS CON TONY KRIS CON TONY KRIS CON TONY KRIS CON TONY KRIS CON TONY KRIS CON TONY KRIS CON TONY KRIS CON TONY KRIS CON TONY KRIS CON TONY KRIS CON TONY CON TONY KRIS CON TONY CON TONY CON TONY CON TONY CON TONY CON TONY CON TONY CON TONY CON TONY CON TONY CON TONY CON TONY CON TONY CON TONY CON TONY CON TON CON TONY CON TONY CON TONY CON TONY CON TONY CON TONY CON TONY CON TONY CON TONY CON TON CON TONY CON TON CON TON CON TON CON TON CON TON CON TON CON TON CON TON CON TON CON TON CON CON CON CON CON CON CON C	54.2% NOR NN FG% 43% 54% 47.7%	8-15 F G G G G G G G C 3FG 3-10 4-9 7-19	Pts 19 0 10 30 16 3 2 11 0 91	FG 7-11 0-1 3-12 11-18 4-9 1-1 1-4 4-9 0-0 31-65 3FG% 30% 44% 66.8% Score ND UI	17-26 3FG 0-0 0-0 0-2 3-6 1-1 0-0 1-4 0-0 7-19 FT 5-5 17-20 22-25 15-5 17-20 22-25 15-5 17-20 22-6 14 50 40 40 40 40 40 40 40 40 40 4	65.4% FT 5-6 0-0 4-4 5-7 6-6 0-0 0-0 2-2 0-0 22-25 FT% 100% 85% 88.0% 2nd 39 51	OR 2 0 2 4 0 1 2 1 1 0 13 0 13 0 13	DR DR 8 0 2 6 2 1 0 2 6 2 1 0 3 0 2 2 4 eadball 1 0 2 2 2 4 0 3 0 2 2 2 4 0 7 7 7 7 7 7 7	Fouls: # 2:27; TR 10 0 4 10 2 2 2 4 1 2 37 Rebount fouls: # Fouls: # Fouls: # Fouls: # Turns 1 Chan 1 Cha	PF 5 2 1 4 2 1 0 3 0 1 1 9 4 at 2n 1 9 4 at 2n 5 8 8 0 1 1 9 1 9 1 9 1 9 1 9 1 9 1 9 1 9 1 9	A 2 4 4 0 3 1 0 2 0 16	IMO, J TO 1 2 3 1 1 1 1 1 1 1 1 1 1 1 1 1	Blk 1 1 0 0 0 0 0 0 0 0 0 3 Techn ND 12 10	Stl 0 1 1 2 1 0 1 1 0 7 7	Min 38 10 30 40 36 10 10 25 1 200 @ 1st 1 200 () 1st () 1st() 1st () 1st() 1st () 1s	+/- 3 -14 -9 2 -1 0 6 24 -1
00 R 01 U 11 P 24 M 30 M 40 C 30 S 44 M T T T Shooting Period 1st Ha 2nd Ha Came M Game M Statendan Start Tim End Time	e 91 Player REBRACA JLIS, AHR PERKINS, WURRAY, WURRAY, WURAY, BOWEN, I SANDFOR WULYEY, F TEAM TOTALS g By Period alf e Paul Szelc, Paul Szelc,	32-59 A, FILIP CON TONY KRIS RY, CON H DASONTE TONY CON CON TONY KRIS CON CON TONY KRIS CON TONY KRIS CON TONY KRIS CON TONY KRIS CON TONY KRIS CON TONY KRIS CON TONY KRIS CON TONY KRIS CON TONY KRIS CON TONY KRIS CON TONY KRIS CON TONY KRIS CON TONY KRIS CON TONY CON TONY KRIS CON TONY CON TONY CON TONY CON TONY CON TONY CON TONY CON TONY CON TONY CON TONY CON TONY CON TONY CON TONY CON TONY CON TONY CON TONY CON TON CON TONY CON TONY CON TONY CON TONY CON TONY CON TONY CON TONY CON TONY CON TONY CON TON CON TONY CON TON CON TON CON TON CON TON CON TON CON TON CON TON CON TON CON TON CON TON CON CON CON CON CON CON CON C	54.2% NOR NN FG% 43% 54% 47.7%	8-15 F G G G G G G G C 3FG 3-10 4-9 7-19	Pts 19 0 10 30 16 3 2 11 0 91 91	FG 7-11 0-1 3-12 11-18 4-9 1-1 1-4 4-9 0-0 31-65 3FG% 30% 44% 66.8% Score ND UI	17-26 3FG 0-0 0-0 0-2 3-6 2-6 1-1 0-0 1-4 0-0 7-19 FT 5-5 17-20 22-25 1st 50 40 40 40 50 40 50 40 40 50 50 50 50 50 40 50 50 50 50 50 50 50 50 50 5	65.4% FT 5-6 0-0 4-4 5-7 6-6 0-0 0-0 2-2 0-0 22-25 FT% 100% 85% 88.0% 2nd 39 51	OR 2 0 2 4 0 1 2 1 1 0 13 0 13 0 13	chnical 1st - 02 DR 8 8 0 2 6 6 2 1 0 2 2 4 8 0 2 1 0 3 0 2 2 4 8 0 2 2 1 0 3 0 2 2 4 8 0 2 2 1 1 0 2 2 4 1 1 1 5 1 1 1 1 1 1 1 1 1 1 1 1 1	Fouls: # 10 10 2 2 2 4 10 2 2 2 37 Rebount ints Fouls: # 10 10 2 2 37 Rebount Turns	PF 5 2 1 4 2 1 0 3 0 1 1 9 4 at 2n 1 9 4 at 2n 5 8 8 0 1 1 9 1 9 1 9 1 9 1 9 1 9 1 9 1 9 1 9	A 2 4 4 0 3 1 0 2 0 16	TO 1 2 3 1 1 1 1 1 1 1 1 1 1 1 1 1	Blk 1 1 0 0 0 0 0 0 3 Techn ND 48 12	Still O 1 1 2 1 1 1 0 1 1 0 7 ical) uical) U 44 2	Min 38 10 30 40 36 10 10 25 1 200 @ 1st II 6 0 4 0	+/- 3 -14 -9 2 -1 0 6 24 -1



2022-23 GAMEDAY FLIPCARD



#0 FILIP REBRACA F, 6-9, 230, Gr.



#1 AHRON ULIS G, 6-3, 190, Jr.



#2 AMARION NIMMERS G, 6-2, 173, Fr.



#4 JOSH DIX G, 6-5, 192, Fr.



#5 DASONTE BOWEN G, 6-2, 174, Fr.



#10 DANTE ELDRIDGE G, 5-9, 170, Jr.



#11 TONY PERKINS G, 6-4, 205, Jr.



#14 CARTER KINGSBURY G, 6-4, 225, RS-Fr.



#20 PAYTON SANDFORT G, 6-7, 215, So.



#22 PATRICK MCCAFFERY F, 6-9, 210, RS-Jr.



#23 JOSH OGUNDELE C, 6-10, 275, Jr.



#24 KRIS MURRAY F, 6-8, 220, Jr.



#25 LUC LAKETA G, 6-5, 180, So.



#30 CONNOR MCCAFFERY G/F, 6-5, 215, Gr.



#44 RILEY MULVEY C, 6-11, 245, So.



FRAN McCAFFERY Head Coach



MATT GATENS Assistant Coach



SHERMAN DILLARD Assistant Coach



COURTNEY ELDRIDGE Assistant Coach



2022-23 Iowa Men's Basketball Combined Team Statistics In Conference games

Game Records					Score by Periods				
Record	Overall	Home	Away	Neutral	Team	1st	2nd	ОТ	тот
ALL GAMES	1-3	1-1	0-2	0-0		-	161	15	295
CONFERENCE	1-3	1-1	0-2	0-0	lowa	119		15	
NON-CONFERENCE	0-0	0-0	0-0	0-0	Opponents	159	139	18	316

Team Box Score

Na	Disver				Tota	al	3-Poi	nt	F-Th	row		Rebo	ounds	5								
NO.	Player	GP-GS	MIN	AVG	FG-FGA	FG%	3FG-3FGA	3FG%	FT-FTA	FT%	OFF	DEF	тот	AVG	PF	DQ	Α	то	BLK	STL	PTS	AVG
24	MURRAY, Kris	3-3	115:42	38.6	29-53	.547	9-23	.391	12-17	.706	12	15	27	9.0	8	0	5	4	5	3	79	26.3
0	REBRACA, Filip	4-4	138:58	34.7	24-43	.558	0-1	.000	10-14	.714	11	25	36	9.0	13	1	9	8	3	1	58	14.5
11	PERKINS, Tony	4-4	130:34	32.6	17-45	.378	3-10	.300	10-13	.769	6	13	19	4.8	10	0	12	8	0	3	47	11.8
30	MCCAFFERY, Connor	4-2	128:29	32.1	15-37	.405	7-23	.304	9-10	.900	2	17	19	4.8	12	0	12	6	0	7	46	11.5
22	MCCAFFERY, Patrick	3-3	87:06	29.0	10-31	.323	5-16	.313	7-8	.875	2	10	12	4.0	1	0	3	1	2	3	32	10.7
20	SANDFORT, Payton	4-0	65:47	16.4	4-28	.143	1-14	.071	4-4	1.000	3	7	10	2.5	8	0	3	4	0	2	13	3.3
4	DIX, Josh	4-0	45:48	11.4	2-5	.400	2-3	.667	2-2	1.000	1	2	3	0.8	2	0	3	1	1	2	8	2.0
5	BOWEN, Dasonte	4-1	53:33	13.4	2-11	.182	0-3	.000	3-4	.750	5	3	8	2.0	4	0	8	4	0	2	7	1.8
14	KINGSBURY, Carter	2-0	11:08	5.6	1-1	1.000	1-1	1.000	0-0	.000	0	1	1	0.5	0	0	1	0	0	0	3	1.5
1	ULIS, Ahron	3-3	46:42	15.6	1-11	.091	0-5	.000	0-0	.000	1	5	6	2.0	5	0	8	2	1	2	2	0.7
44	MULVEY, Riley	1-0	01:13	1.2	0-0	.000	0-0	.000	0-0	.000	1	0	1	1.0	0	0	0	0	0	0	0	0.0
Tea	im										6	5	11					2				
Tot	al	4	825		105-265	.396	28-99	.283	57-72	.792	50	103	153	38.3	63	1	64	40	12	25	295	73.8
Op	ponents	4	825		119-238	.500	31-78	.397	47-67	.701	29	120	149	37.3	72	0	64	48	17	27	316	79.0

Team Statistics

	IOWA	OPP
Scoring	295	316
Points per game	73.8	79.0
Scoring margin	-5.3	-
Field goals-att	105-265	119-238
Field goal pct	.396	.500
3 point fg-att	28-99	31-78
3-point FG pct	.283	.397
3-pt FG made per game	7.0	7.8
Free throws-att	57-72	47-67
Free throw pct	.792	.701
F-Throws made per game	14.3	11.8
Rebounds	153	149
Rebounds per game	38.3	37.3
Rebounding margin	+1.0	-
Assists	64	64
Assists per game	16.0	16.0
Turnovers	40	48
Turnovers per game	10.0	12.0
Turnover margin	+2.0	-
Assist/turnover ratio	1.6	1.3
Steals	25	27
Steals per game	6.3	6.8
Blocks	12	17
Blocks per game	3.0	4.3
Winning streak	1	-
Home win streak	1	-
Attendance	24346	20980
Home games-Avg/Game	2-12173	2-10490
Neutral site-Avg/Game	-	0-0

Team Results

Date	Opponent		Score	Att.
12/11/2022	Wisconsin	Lot	75-78	12430
12/29/2022	at Nebraska	L	50-66	14920
01/01/2023	at Penn St.	L	79-83	6060
01/05/2023	Indiana	W	91-89	11916





2022-23 Iowa Men's Basketball Combined Team Statistics All games

Game Records					Score by Periods				
Record	Overall	Home	Away	Neutral	Team	1st	2nd	ОТ	тот
ALL GAMES	9-6	7-2	1-2	1-2	lowa	590	621	15	1226
CONFERENCE	1-3	1-1	0-2	0-0				15	
NON-CONFERENCE	8-3	6-1	1-0	1-2	Opponents	503	567	18	1088

Team Box Score

No	Player				Tota	I	3-Poi	nt	F-Thr	w		Rebo	ounds									
NO.	Flayer	GP-GS	MIN	AVG	FG-FGA	FG%	3FG-3FGA	3FG%	FT-FTA	FT%	OFF	DEF	тот	AVG	PF	DQ	Α	то	BLK	STL	PTS	AVG
24	MURRAY, Kris	11-11	367:11	33.4	86-167	.515	26-68	.382	36-47	.766	40	68	108	9.8	23	0	19	14	12	6	234	21.3
0	REBRACA, Filip	15-15	464:22	31.0	83-137	.606	2-5	.400	48-78	.615	48	80	128	8.5	36	1	31	25	21	11	216	14.4
22	MCCAFFERY, Patrick	14-14	365:11	26.1	56-141	.397	21-64	.328	46-57	.807	15	52	67	4.8	11	0	18	14	4	10	179	12.8
11	PERKINS, Tony	14-14	388:12	27.7	57-142	.401	10-32	.313	33-48	.688	11	36	47	3.4	32	0	44	24	4	18	157	11.2
20	SANDFORT, Payton	15-7	294:28	19.6	44-124	.355	15-69	.217	21-24	.875	14	39	53	3.5	26	0	26	13	2	8	124	8.3
30	MCCAFFERY, Connor	14-4	360:43	25.8	32-71	.451	18-48	.375	29-31	.935	12	41	53	3.8	33	0	34	14	0	19	111	7.9
1	ULIS, Ahron	14-9	311:04	22.2	27-78	.346	8-34	.235	9-12	.750	3	21	24	1.7	17	0	38	13	3	8	71	5.1
5	BOWEN, Dasonte	15-1	197:05	13.1	24-52	.462	4-11	.364	18-25	.720	7	12	19	1.3	18	0	24	18	1	6	70	4.7
23	OGUNDELE, Josh	9-0	63:33	7.1	8-10	.800	0-0	.000	3-7	.429	8	6	14	1.6	8	0	6	6	3	6	19	2.1
4	DIX, Josh	13-0	139:09	10.7	9-25	.360	6-15	.400	3-5	.600	3	11	14	1.1	6	0	7	3	1	7	27	2.1
14	KINGSBURY, Carter	6-0	27:04	4.5	2-5	.400	2-2	1.000	1-2	.500	1	5	6	1.0	0	0	2	1	0	1	7	1.2
25	LAKETA, Luc	4-0	10:04	2.5	1-3	.333	1-3	.333	1-2	.500	1	3	4	1.0	2	0	0	0	0	0	4	1.0
44	MULVEY, Riley	6-0	28:02	4.7	2-7	.286	0-1	.000	1-2	.500	3	5	8	1.3	0	0	2	1	3	0	5	0.8
10	ELDRIDGE, Dante	3-0	08:52	3.0	1-2	.500	0-1	.000	0-2	.000	0	1	1	0.3	0	0	2	0	0	0	2	0.7
Теа	im										23	21	44					5				
Tot	al	15	3025		432-964	.448	113-353	.320	249-342	.728	189	401	590	39.3	212	1	253	151	54	100	1226	81.7
Op	ponents	15	3025		425-944	.450	100-304	.329	138-190	.726	148	397	545	36.3	295	3	209	203	51	89	1088	72.5

Team Statistics

	IOWA	OPP	[
Scoring	1226	1088	
Points per game	81.7	72.5	
Scoring margin	+9.2	-	
Field goals-att	432-964	425-944	
Field goal pct	.448	.450	
3 point fg-att	113-353	100-304	
3-point FG pct	.320	.329	
3-pt FG made per game	7.5	6.7	
Free throws-att	249-342	138-190	
Free throw pct	.728	.726	
F-Throws made per game	16.6	9.2	
Rebounds	590	545	
Rebounds per game	39.3	36.3	
Rebounding margin	+3.0	-	
Assists	253	209	
Assists per game	16.9	13.9	
Turnovers	151	203	
Turnovers per game	10.1	13.5	
Turnover margin	+3.5	-	
Assist/turnover ratio	1.7	1.0	
Steals	100	89	
Steals per game	6.7	5.9	
Blocks	54	51	
Blocks per game	3.6	3.4	
Winning streak	1	-	
Home win streak	1	-	
Attendance	101432	29913	
Home games-Avg/Game	9-11270	3-9971	
Neutral site-Avg/Game	-	3-7111	

Team Results				
Date	Opponent		Score	Att.
11/07/2022	Bethune-Cookman	W	89-58	9545
11/11/2022	N.C. A&T	w	112-71	11296
11/16/2022	at Seton Hall	w	83-67	8933
11/21/2022	Omaha	w	100-64	9467
11/25/2022	vs Clemson	w	74-71	1880
11/26/2022	vs TCU	L	66-79	1624
11/29/2022	Georgia Tech	W	81-65	10450
12/06/2022	vs Duke	L	62-74	17828
12/08/2022	lowa St.	w	75-56	14535
12/11/2022	Wisconsin	Lot	75-78	12430
12/17/2022	Southeast Mo. St.	w	106-75	11240
12/21/2022	Eastern III.	L	83-92	10553
12/29/2022	at Nebraska	L	50-66	14920
01/01/2023	at Penn St.	L	79-83	6060
01/05/2023	Indiana	w	91-89	11916

