S IOWA HAWKEYES 13-8 Overall, 5-5 Big Ten

3 FINAL FOURS | 8 BIG TEN CHAMPIONSHIPS | 3 BIG TEN TOURNAMENT TITLES | 28 NCAA TOURNAMENTS

NORTHWESTERN <u>(15-5, 6-3) at IOWA (13-8, 5-5)</u> Jan. 31, 2023 // Iowa City, Iowa // Carver-Hawkeye Arena // 8:07 p.m. (CT)

IOWA HAWKEYES (Previous Game Starters)

Pos.	No.	Name	Ht.	Wt.	Yr.	Hometown	Statistical Summary	
G	1	Ahron Ulis	6-3	190	Jr.	Chicago, Ill.	7.0 ppg, 1.9 rpg, 2.6 apg	
G	11	Tony Perkins	6-4	225	Jr.	Indianapolis, Ind.	10.6 ppg, 3.8 rpg, 2.7 apg	
F	24	Kris Murray	6-8	220	Jr.	Cedar Rapids, Iowa	20.8 ppg, 8.6 rpg, 1.8 apg	
F	30	Connor McCaffery	6-6	215	Sr.++	lowa City, lowa	7.7 ppg, 3.6 rpg, 3.0 apg	
F	0	Filip Rebraca	6-9	230	Sr.+	Sombor, Serbia	13.7 ppg, 8.4 rpg, 1.4 bpg	
Head	Head Coach: Fran McCaffery (Penn, 1979); 13th Season at Iowa (255-170); 27th Season Overall (506-347)							

GAME #22 STORYLINES

- Tuesday's game is "Chris Street Remembrance Day." Thirty years ago, former Hawkeye Chris • Street died in an automobile accident (Jan. 19, 1993).
- BTN will re-air the one-hour special on Chris Street's life and legacy following Tuesday night's Northwestern-Iowa basketball game (10 p.m. CT).
- Northwestern Coach Chris Collins was hosted by Chris Street and Paul Lusk on his official visit to Iowa before ultimately choosing to play at Duke for Coach Mike Krzyzewski.
- In last year's meeting between lowa and Northwestern in lowa City, Connor McCaffery ٠ netted a season-high 17 points, bolstered by draining a career-high five 3-pointers.
- Iowa is tops in the Big Ten and 20th nationally in scoring offense (81.3). The Hawkeyes have . led the league in scoring five of the last nine seasons, including the last four.
- Through 21 games, the Hawkeyes are shooting 601-of-1,323 (.454) from the field, while lowa opponents are 603-of-1,324 (.455).
- Forward Kris Murray's 22.1 scoring average in conference play (nine games) is second in the league. Murray, who averages 24.6 points in eight home games this season, was tabbed midseason third team All-America by Sporting News.
- The Hawkeyes are 8-1 this season when making nine or more 3-pointers in a game. Iowa has made 11+ 3-pointers in four of its last six contests.
- Iowa is 10-2 inside Carver-Hawkeye Arena this season. The Hawkeyes have won 14+ home contests each of the last four years, including winning 15 home games last season.
- Iowa has made 73 more free throws (336) than their opponents have attempted (263).
- Kris Murray has scored 30+ points four times this season (30 vs. Indiana; 32 at Penn State; ٠ 31 vs. Georgia Tech; 30 vs. Omaha). Murray is one of 11 players nationally with four or more 30-point performances, including one of three from the Big Ten (Purdue's Edey; Indiana's Jackson-Davis). He is one of four Hawkeyes to score 30+ at least four times in the Fran Mc-Caffery era joining Luka Garza (13), Keegan Murray (5), and Peter Jok (5).
- Filip Rebraca has reached double digits in scoring 13 of 15 games, including netting 15+ points in seven of Iowa's last 11. He is one of 11 players nationally to average 13+ points, 8+ rebounds, 1+ blocks, while shooting 56 percent or better from the field. Rebraca pulled down career rebound No. 1,000 versus Michigan on Jan. 12.
- lowa is ninth in the country in assist-to-turnover ratio (1.57), 16th in fewest turnovers per game (10.5), 19th in fewest fouls per game (14.2), and 20th in assists per game (16.4).
- Kris Murray was named the ESPN Men's Basketball National Player of the Week and Big Ten Co-Player of the Week on Dec. 5. He amassed 31 points, 20 rebounds, four assists, four 3-pointers, and two blocks in Iowa's win over Georgia Tech. He is the first Hawkeye to amass 30 points and 20 rebounds in the same game since Bruce King in 1977. Murray is also the only NBA, WNBA, or Division I men's or women's player in the last 20 years to total 30+ points, 20+ rebounds, 4+ assists, 4+ 3-pointers, and 2+ blocks in the same game.

MULTIMEDIA GAME INFORMATION

TELEVISION

- BIG TEN NETWORK
- FOX SPORTS APP Jeff Levering (PxP) Jess Settles (analyst)
- RADIO Hawkeye Radio Network • XM TBD | SXM App TBD Gary Dolphin (PxP) Bob Hansen (analyst)

LIVE STATISTICS StatBroadcast hawkeyesports.com

2022–23 SCHEDULE/RESULTS

Date	Opponent (TV)	Time
Nov. 7	Bethune-Cookman	W, 89-58
Nov. 11	North Carolina A&T	W, 112-71
Nov. 16	at Seton Hall^	W, 83-67
Nov. 21	Omaha	W, 100-64
Nov. 25	vs. Clemson#	W, 74-71
Nov. 26	vs. TCU#	L, 66-79
Nov. 29	Georgia Tech%	W, 81-65
Dec. 6	vs. #15 Duke	L, 62-74
Dec. 8	#20 Iowa State	W, 75-56
Dec. 11	Wisconsin	L, 75-78 (OT)
Dec. 17	SE Missouri State	W, 106-75
Dec. 21	Eastern Illinois	L, 83-92
Dec. 29	at Nebraska	L, 50-66
Jan. 1	at Penn State	L, 79-83
Jan. 5	#15 Indiana	W, 91-89
Jan. 8	at Rutgers	W, 76-65
Jan. 12	Michigan	W, 93-84 (OT)
Jan. 15	Maryland	W, 81-67
Jan. 21	at Ohio State	L, 77-93
Jan. 26	at Michigan State	L, 61-63
Jan. 29	Rutgers	W, 93-82
Jan. 31	Northwestern (BTN)	8:07 p.m.
Feb. 4	Illinois (FOX)	1:30 p.m.
Feb. 9	at Purdue (ESPN2)	6 p.m.
Feb. 12	at Minnesota (FS1)	Noon
Feb. 16	Ohio State (ESPN2)	8 p.m.
Feb. 19	at Northwestern (BTN)	5:30 p.m.
Feb. 22	at Wisconsin (BTN)	8 p.m.
Feb. 25	Michigan State (ESPN/2)	11 a.m.
Feb. 28	at Indiana (ESPN/2)	6 p.m.
March 5	Nebraska (BTN)	1 p.m.
March 8-12	at Big Ten Tournament*	

all times listed are central

- ^ -- Gavitt Games
- # -- Emerald Coast Classic (Niceville, Florida)
- % -- ACC/Big Ten Men's Basketball Challenge
- ~ -- played at Madison Square Garden (New York)
- + -- Iowa Corn Cy-Hawk Series
- * -- Big Ten Tournament Chicago

PRONUNCIATION GUIDE

Dasonte Bowen	duh-SAHN-tae
Dante Eldridge	DAHN-tae
Luc Laketa	LUKE Luh-KET-uh
Amarion Nimmers	uh-MAR-ee-on
Josh Ogundele	Oh-GOON-duh-lay
Filip Rebraca	Reh-BRAH-chuh
Ahron Ulis	YOU-liss

IOWA IN NCAA NET RANKINGS

Quad 1:	5-5
Quad 2:	2-2
Quad 3:	1-0
Quad 4:	5-1





INSIDE THE NUMBERS

	IOWA	NW
Scoring Average	81.3	69.9
Scoring Defense	73.4	61.1
Scoring Margin	+7.9	+8.8
FG%	.454	.403
FG% Defense	.455	.393
FT%	.735	.750
3-PT FG%	.346	.327
3-PT FG% Defense	.348	.345
Rebound Margin	+2.1	+1.6
Assists Per Game	16.4	13.6
Turnovers Per Game	10.5	10.3
Steals Per Game	6.6	8.3
Blocks Per Game	3.9	4.6

MISCELLANEOUS STATS

Double-Figure Sco	oring G	iames					
Double-Figure Sco Player Filip Rebraca	18-19 9	19-20 26		21 <u>-</u> 22	22-23 (
Filip Rebraca Patrick McCaffery			6	5 21	10	81 37	
Kris Murray Tony Perkins				16 10	16 12	37 32 22 21	
Tony Perkins Connor McCaffery Payton Sandfort Ahron Ulis December Rowen	/ 3	6	2	3 6	8	14	
Ahron Ulis Dasonte Bowen				2	4 1	6 1	
Josh Dix					1	1	
20-Point Scoring	Games 18-19	 19-20	20-21	21-22	22-23	Career	
Filip Rebraca Kris Murray Patrick McCaffery		6	8	2	39	17 11	
Patrick McCaffery					4	4	
Payton Sandfort Tony Perkins				1 1	1	4 2	
Double-Figure Re	bound	ing Ga	mes	24.22		.	
Filip Rebraca	18-19 3	19-20 14	20-21 5	21-22 3 1	22-23	34	
Kris Murray Connor McCaffery	,	1		1	52	6 3	
Filip Rebraca Filip Rebraca Kris Murray Connor McCaffery Tony Perkins Patrick McCaffery					1	1 1	
Double-Doubles							
Filip Rebraca Filip Rebraca Kris Murray Connor McCaffery Tony Perkins Patrick McCaffery	18-19 1	19-20 12	20-21 5	21-22	22-23	Career 27	
Kris Murray	,			1	5	6	
Tony Perkins				1		1	
					1	T	
4+ Three-Pointer Player Payton Sandfort Kris Murray	18-19	 19-20	20-21	21-22		Career	
				2	1 4	4	
Connor McCaffery Patrick McCaffery			1	2		3 1	
5+ Assists Games						_	
Player Connor McCaffery	18-19	19-20 8	20-21 10	21-22	22-23	Career 32	
Tony Perkins Ahron Ulis Josh Dix				4 5	4 1	8 6 2	
Josh Dix Filip Rebraca					2 1	2 1	
3+ Steals Games.							
Plaver	18-19	19-20 5	20-21	21-22	22-23	Career 11	
Connor McCaffery Tony Perkins Patrick McCaffery				3 1	2 1	5	
Ahron Ulis Kris Murray				1		1	
Josh Ogundele Filip Rebraca					1 1	1 1	
3+ Blocks Games.					1	1	
Player Filip Rebraca	ï8-19		20-21	21-22	22-23	Career	
KI IS IVIUITay	2	2		1	3	4	
Riley Mulvey				1		1	
UI CAREE	R B	16 C	DA G	HIN	F W	IN S	
1. 125	То	m Dav	vis		198	6-99	
2. 120	Fra	an Mc	Caffer	'Y	2	010-	
UI CARI	H R	FO/	(H)(IN G	WIN	5	
						6.00	
1. 271 2. 255		m Dav	ris Caffer	~~		6-99 010-	
2. 255					-	010	
UI ATHLE	1 4 (F	CON	(Mil	1N1(+	ATI)NS	
S300 Carver-Hawkeye Arena, Iowa City, IA 52242							
hawkeyesports	•						
MBB CONTACT							
office: 319-335-6590 • cell: 319-430-8176							

email: matthew-weitzel@hawkeyesports.com Twitter: @BigWeitz

MARGIN DE VI (HI (HRYZ/H) HE HA (H 1 3 5 6 8 9 15+ Points 2 4 7 10 +20+0 Wins 0 1 1 0 0 0 0 1 3 3 4 0 1 1 0 0 0 0 2 2 0 Losses 1 1

<u>THE SETTING</u>

Iowa (13-8, 5-5) returns to action on Tuesday against Northwestern (15-5, 6-3). Tipoff is slated for 8:07 p.m. (CT) on Mediacom Court at Carver-Hawkeye Arena in Iowa City, Iowa. Tickets are available for purchase at hawkeyesports.com/tickets. Free parking is available in lots 43 (Kinnick) and 65 (Finkbine Commuter).

All distributed tickets for the Northwestern-lowa contest that was originally scheduled for Jan. 18, will be valid for Tuesday's rescheduled time.

ON THE AIR

Radio: Games are broadcast on the Hawkeye Radio Network. Gary Dolphin handles the play-byplay, along with color commentator Bob Hansen. The network includes more than 40 stations that blanket the state of Iowa and include portions of Illinois, Nebraska, Minnesota, Missouri, and Wisconsin. The Hawkeye Radio Network coverage includes a 60-minute pregame show. TV: Tuesday's contest will be televised nationally on Big Ten Network. Jeff Levering and former Hawkeye Jess Settles will call the action.

HAWKEYES COMPLETE SWEEP OF RUTGERS WITH WIN IN IOWA CITY

Four Hawkeye starters scored in double figures in a 93-82 triumph over Rutgers on Sunday in Iowa City to complete the regular season sweep over the Scarlet Knights.

- Rutgers' two highest point totals allowed this season are both to the Hawkeyes (93 Sunday; 76 on Jan. 8).
- lowa has won six of the last seven overall contests against Rutgers, dating back to 2020. Iowa improved to 5-1 all-time against Rutgers in Carver-Hawkeye Arena.
- All-America candidate Kris Murray led Iowa with 24 points, reaching 20+ points a team-best eighth time this season.
- After missing the last six games (anxiety), junior Patrick McCaffery returned to game action today. He totaled nine points, two rebounds, two assists, one steal, and a block.
- Junior Ahron Ulis scored 16 points (12 in the first half), reaching double figures for the third straight game (17 at Michigan State; 12 at Ohio State). Ulis has made a 3-pointer in a career-best six straight contests.
- Payton Sandfort had seven points and matched a personal high with eight rebounds.
- Connor McCaffery totaled 11 points and a team-high six assists. McCaffery amassed 14 combined assists in two games against the Scarlet Knights this season.
- The Hawkeyes equaled a season high with 12 3-pointers made (eight in the first half). Seven different Hawkeyes made a triple (all in the first half). Iowa improved to 8-1 when making nine or more 3-pointers in a game this season.
- lowa forced 18 turnovers, Rutgers' second highest in a game this season (19 at Miami).
 - Iowa improved to 11-1 when leading at the half.

No.	Name	Pos.	Ht.	Wt.	Yr.	Hometown (Last School)
0	Filip Rebraca	F	6-9	230	Sr.+	Sombor, Serbia (Univeristy of North Dakota)
1	Ahron Ulis	G	6-3	190	Jr.	Chicago, III. (Marion Catholic)
2	Amarion Nimmers	G	6-2	173	Fr.	Rock Island, Ill. (Rock Island)
4	Josh Dix	G	6-5	192	Fr.	Council Bluffs, Iowa (Lincoln)
5	Dasonte Bowen	G	6-2	174	Fr.	Boston, Mass. (Brewster Academy)
10	Dante Eldridge	G	5-9	170	Jr.	North Liberty, Iowa (Iowa City West/Kirkwood CC)
11	Tony Perkins	G	6-4	205	Jr.	Indianapolis, Ind. (Lawrence North)
14	Carter Kingsbury	G	6-4	225	R-Fr.	Ponca, Neb. (Brewster Academy)
20	Payton Sandfort	F	6-7	215	So.	Waukee, Iowa (Waukee)
22	Patrick McCaffery	F	6-9	210	R-Jr.	Iowa City, Iowa (West)
23	Josh Ogundele	С	6-10	275	Jr.	London, England (Worcester Academy)
24	Kris Murray	F	6-8	220	Jr.	Cedar Rapids, Iowa (Prairie/DME Academy)
25	Luc Laketa	G	6-5	180	So.	Concord, Mich. (Winchendon School)
30	Connor McCaffery	G/F	6-6	215	Sr.++	Iowa City, Iowa (West)
44	Riley Mulvey	С	6-11	245	So.	Rotterdam, N.Y. (St. Thomas More)

Head Coach: Fran McCaffery

Assistant Coaches: Sherman Dillard, Courtney Eldridge, Matt Gatens



HEAD COACH FRAN McCAFFERY

Fran McCaffery, who is signed through the 2028 season, is in his 13th season as the head basketball coach at the University of Iowa and his 27th year overall as a college head coach. McCaffery has reached the 20-win plateau 11 of the last 15 seasons, including four straight.

McCaffery spent five seasons (2005-10) as the head coach at Siena, six years at UNC-Greensboro (1999-2005) and three seasons at Lehigh (1985-88) before joining the Hawkeyes.

McCaffery has nearly four decades of Division I coaching experience. He is in his 41st season as a collegiate coach, which includes 27 years as a head

coach and 14 as an assistant. Last March, McCaffery joined Hall of Fame coaches Rick Pitino, Bob Huggins, Eddie Sutton and Lefty Driesell as the only Division I coaches to lead teams to conference tournament titles in four or more different leagues (Big Ten, MAAC, SoCon, ECC). He is one of 14 coaches to lead at least four different Division I teams to the NCAA Tournament.

McCaffery, 63, won his 500th game as a head coach on Dec. 8, 2022 and win No. 250 at Iowa on Dec. 17, 2022. He holds a career mark of 506-347 (.593) and guided his teams to 15 postseason appearances (11 NCAA & four NIT). Iowa likely would have competed in another NCAA Tournament in 2020, if not for the NCAA canceling the postseason due to COVID-19. He is 255-170 (.600) at Iowa; the second winningest coach in program history. McCaffery led Iowa to wins in four of the last seven NCAA Tournaments (2015, 2016, 2019, and 2021).

Since taking over the Iowa program in 2010, Iowa has earned nine postseason tournament bids (6 NCAA, 3 NIT). McCaffery coached Iowa to a Big Ten Tournament title and 26 wins in 2022, the second-most win total in program history. McCaffery has guided five players to first team All-Big Ten status six of the last eight years, including the 2020 & 2021 National and Big Ten Player of the Year, Luka Garza.

McCaffery has posted upper division finishes in nine of the last 10 seasons at lowa and 21 of 26 seasons as a head coach. The Hawkeyes have finished fifth or better in the Big Ten standings six of the last eight years. He has posted 20 wins or more 11 of the last 15 seasons, including eight of the last 10 years at lowa (2013, 2014, 2015, 2016, 2019, 2020, 2021, and 2022). Iowa's 205 victories between 2013-21 are the most over a 10-year span at lowa since 1987-96 (207).

McCaffery and the Hawkeyes boast a 153-40 (.793) home record the last 11 seasons, which includes a school-record 18 wins in 2014 and 13 consecutive victories in 2019-20. Iowa has won 14+ games in Carver-Hawkeye Arena each of the last four seasons (2019, 2020, 2021, and 2022).

McCaffery's five years at Siena were the best in its 70-year history. He led the Saints on an incredible run that ended with three straight Metro Atlantic Athletic Conference championships and NCAA Tournament appearances.

McCaffery's Saints owned a 112-51 (.687) record in his five years with the program. He guided the Saints to four consecutive 20-win seasons. McCaffery's achievements earned the head coach Siena Hall of Fame recognition in 2017.

The 2009 MAAC Coach of the Year and 2010 District I Coach of the Year is the third winningest coach, by percentage, in league history (68-22, .756). He is the only coach to guide a MAAC program to two NCAA Tournament wins. McCaffery led his 2008 and 2009 teams to first round NCAA Tournament victories over Vanderbilt and Ohio State, respectively.

In his final two seasons at Siena, he coached the Saints to back-to-back 27win campaigns and boasted a combined 39-3 (.929) record against MAAC opponents, which included MAAC Tournament contests.

McCaffery began his coaching career as an assistant at Penn (1982-83) and Lehigh (1983-85). After three seasons as head coach at Lehigh, he spent 11 seasons as an assistant at Notre Dame (1988-99).

McCaffery played basketball at Wake Forest his freshman year (1977-78) and concluded his playing career at Penn his final three seasons (1979-82).

He earned his B.S. degree in Economics from The Wharton School (Penn) in 1982. McCaffery also earned a Master of Education from Lehigh in 1985.

COACHING HONORS

NABC District I Coach of the Year, 2009-10 MAAC Coach of the Year, 2008-09

HEAD COACHING EXPERIENCE

Lehigh (1985-88):	49-39 (.557); 8-6 (.571) League
UNC-Greensboro (1999-05)	90-87 (.508); 49-47 (.510) League
Siena (2005-10)	112-51 (.687); 68-22 (.756) League
lowa (2010-present):	255-170 (.600); 120-115 (.511) League

THE McCAFFERY FILE

Born:	May 23, 1959
Hometown:	Philadelphia, Pennsylvania
High School:	LaSalle, 1977
College:	B.S. in Economics, The Wharton School (Penn), 1982
	Master of Education, Lehigh, 1985
Family:	Wife, Margaret
	Sons, Connor, Patrick and Jonathan Francis
	Daughter, Marit Katherine
	Brother, Jack (sportswriter in Philadelphia area)

Coaching Honors

MAAC Coach of the Year, 2009 NABC District I Coach of the Year, 2009-10

Coaching History (40 years)

1983	Assistant Coach, Penn
1984-85	Assistant Coach, Lehigh
1985-88	Head Coach, Lehigh
1988-99	Assistant Coach, Notre Dame
1999-05	Head Coach, UNC-Greensboro
2005-10	Head Coach, Siena
2010-present	Head Coach, University of Iowa

Coaching Chart

Overall (27 seasons): 506-347 (.593) At Iowa (13 seasons): 255-170 (.600)^ At Siena (five seasons): 112-51 (.688)^ At UNCG (six seasons): 90-87 (.508)^ At Lehigh (three seasons): 49-39 (.557)^ NCAA Tournament (11 appearances*): 6-10 NIT (four appearances): 6-4 *McCaffery is the first coach to bring three different programs from one-bid leagues to the NCAA Tournament

^ McCaffery is one of five coaches to lead teams to conference tournament titles in four or more different leagues

McCaffery in Postseason Play

1988	NCAA Tournament Lehigh
1989	NCAA Tournament Notre Dame
1990	NCAA Tournament Notre Dame
1992	NIT Notre Dame
1997	NIT Notre Dame
2001	NCAA Tournament UNC-Greensboro
2002	NIT UNC-Greensboro
2008	NCAA Tournament Siena
2009	NCAA Tournament Siena
2010	NCAA Tournament Siena
2012	NIT Iowa
2013	NIT Iowa
2014	NCAA Tournament Iowa
2015	NCAA Tournament Iowa
2016	NCAA Tournament Iowa
2017	NIT Iowa
2019	NCAA Tournament Iowa
2020	NCAA Tournament postponed (COVID-19)
2021	NCAA Tournament Iowa
2022	NCAA Tournament Iowa

Playing Experience

Wake Forest, 1977-78 Penn, 1979-82



Big Ten Standings/Schedule

Team	Big Ten	Pct.	Overall	Pct.
Purdue	10-1	.909	21-1	.955
Northwestern	6-3	.667	15-5	.750
Rutgers	6-4	.600	14-7	.667
Michigan State	e 6-5	.545	14-8	.636
Illinois	6-4	.600	15-6	.714
Indiana	6-4	.600	15-6	.714
Michigan	5-5	.500	11-10	.524
Penn State	5-5	.500	14-7	.667
Maryland	5-5	.500	14-7	.667
IOWA	5-5	.500	13-8	.619
Wisconsin	4-6	.400	12-8	.600
Ohio State	3-7	.300	11-10	.524
Nebraska	3-8	.273	10-12	.455
Minnesota	1-9	.100	7-13	.350

Tuesday, Jan. 31

Nebraska at Illinois, 6 p.m. Indiana at Maryland, 8 p.m. Northwestern at IOWA, 8 p.m.

Wednesday, Feb. 1

Penn State at Purdue, 5:30 p.m. Minnesota at Rutgers, 7:30 p.m.

Thursday, Feb. 2

Michigan at Northwestern, 6 p.m. Wisconsin at Ohio State, 6 p.m.

Saturday, Feb. 4

Michigan State at Rutgers, 11 a.m. Illinois at IOWA, 1:30 p.m. Purdue at Indiana, 3 p.m. Maryland at Minnesota, 8 p.m.

All times are central

National Rankings

AP	Poll	USA	Today Poll
Jan.	. 30	Jan.	30
1.	Purdue	1.	Purdue
2.	Tennessee	2.	Tennessee
3.	Houston	3.	Houston
4.	Alabama	4.	Virginia
5.	Arizona	5.	Alabama
6.	Virginia	6.	Kansas State
7.	Kansas State	7.	Arizona
8.	Kansas	8.	Kansas
9.	UCLA	9.	UCLA
10.	Texas		Texas
11.	Baylor	11.	Baylor
12.	Gonzaga	12.	Marquette
13.	Iowa State	13.	Iowa State
14.	Marquette	14.	Gonzaga
15.	TCU	15.	Xavier
16.	Xavier	16.	TCU
17.	Providence	17.	Providence
18.	Saint Mary's	18.	Saint Mary's
19.	Florida Atlantic	19.	Clemson
20.	Clemson	20.	Florida Atlant
21.	Indiana	21.	Miami
22.	San Diego State	22.	Indiana
23.	Miami	23.	Connecticut
24.	Connecticut	24.	Auburn
25.	Auburn	25.	Illinois

2022-23 IOWA CAPTAINS

Iowa captains are Connor McCaffery and Filip Rebraca.

REMEMBERING CHRIS STREET

- Chris Street was averaging 14.5 points and 9.5 rebounds per game through 15 games his junior season and earned MVP honors at the 1992 San Juan Shootout.
- Street holds the school record for most consecutive free throws made. He made 34 straight over a span of six games Jan. 2 - Jan. 16, 1993.
- Street amassed 17 double-doubles, a total that ranks 13th in school history.
- Street led the team in rebounds per game (8.2) and field goal percentage (.564) in 1992.
- Street's 247 rebounds during the 1992 season are second most by a Hawkeye sophomore in program history.
- Street's five steals against East Tennessee State in 1991 are tied for the most by a Hawkeye in an NCAA Tournament game.
- A total of 34 players and staff have earned the annual Chris Street Award, which is presented to the Hawkeye who best exemplifies the spirt, enthusiasm, and intensity of Chris Street.
- Street's career totals: 676 points, 533 rebounds, 102 assists, 71 steals, 32 blocks.

ALL-TIME SERIES RESULTS

lowa holds a commanding 123-60 advantage over Northwestern. The Hawkeyes have won 15 of the last 18 meetings, including eight straight. Iowa swept the Wildcats last season winning both contests by an average of 28.5 points: 82-61 in Iowa City and 112-76 in Indianapolis.

lowa holds a dominate 71-18 advantage in games played in lowa City, including a 31-4 record in Carver-Hawkeye Arena. The Hawkeyes have won the last eight contests played against the Wildcats in Iowa City, dating back to 2013. Iowa's 31 wins over Northwestern in Carver-Hawkeye Arena are the most over any opponent.

SCOUTING NORTHWESTERN

- Northwestern (40 NET Ranking) enters Tuesday's game 15-5 overall and 6-3 in conference play. The Wildcats' most recent Big Ten game was a home win against Minnesota, 81-61.
- Northwestern is 3-1 on the road in Big Ten play this season, with its wins coming at Michigan State, Indiana, and Nebraska.
- Northwestern is 3-2 in two-possession games this season.
- The Wildcats are first in the conference in turnover margin (12th nationally, 4.8). They are second in field goal percentage defense (18th nationally, 39.3), steals per game (8.3), turnovers forced per game (15.10), and winning percentage (75.0).
- Senior guard Boo Buie ranks second in the Big Ten in free throw percentage (19th nationally, .890) and is third in field goal attempts (284). Buie leads the team in field goals made (107) and free throws made (65).
- Senior guard Chase Audige ranks second in the league in steals (7th nationally, 52), and steals per game (5th nationally, 2.6). He leads the team in 3-pointers made (44) and steals (52).
- The Wildcats are shooting at 40.3 percent from the field, 32.7 percent in the 3-point range, and 75 percent from the free-throw line.
- Chris Collins is in his 10th season as head coach of the Wildcats. Collins led Northwestern to their first NCAA Tournament appearance and win in 2017.

LAST MEETING AGAINST NORTHWESTERN

All 14 players scored in a 112-76 convincing victory over Northwestern in the Big Ten Tournament second round contested on March 10, 2022, at Gainbridge Fieldhouse in Indianapolis.

- The Hawkeyes drained 11 of its Big Ten Tournament single-game record 19 3-pointers in the first half. Ten different Hawkeyes made at least one 3-pointer.
- Iowa broke four Big Ten Tournament single game records: total points (112); 3-pointers made (19); field goals made (43); and margin of victory (36).
- lowa broke/tied eight team records in a Big Ten Tournament game: total points (112); points in a half (64); field goals (43); 3-pointers made (19); 3-point attempts (29); field goal percentage (.614); 3-point field goal percentage (.655); and assists (25).
- Jordan Bohannon sank a game-best five triples, one shy of the school record in a Big Ten Tournament game (6 by Bohannon in 2017 and Jeff Horner in 2006).
- All-American Keegan Murray led all scorers with 26 points and grabbed eight rebounds in only 21 minutes. Murray made 11 field goals to tie Dean Oliver's single-game Iowa Big Ten Tournament record set in 2000.
- The Wildcats had only 18 total rebounds in the contest. Boo Buie had 12 points, two rebounds, and two assists.

twitter.com/iowahoops

tic

100

facebook.com/hawkeyehoops 👧 instagram.com/iowahoops

Noteable Comebacks (2007-Present)

Jan. 12, 2023: Michigan at Iowa

Michigan led by 7 points with 1:50 left in the 2nd half lowa won, 93-84 (OT)

Jan. 5, 2023: Indiana at Iowa

Indiana led by 21 points with 13:32 left in the 1st half lowa won, 91-89

Jan. 27, 2020: Wisconsin at Iowa

Wisconsin led by 12 points with 7:56 left in the 2nd half lowa won, 68-62

March 24, 2019: Tennessee vs. Iowa

NCAA Tournament - Second Round Tennessee led by 25 points with 4:22 left in the 1st half lowa forced OT but ultimately lost, 83-77

Feb. 10, 2019: Northwestern at Iowa

N'western led by 15 points with 4:15 left in the 2nd half lowa won, 80-79

Jan. 11, 2018: Iowa at Illinois

Illinois led by 20 points with 3:53 left in the 1st half lowa won, 104-97 (OT)

Jan. 2, 2016: Iowa at Purdue

Purdue led by 19 points with 2:21 left in the first half lowa won, 70-63

Feb. 17, 2013: Minnesota at Iowa

Minnesota led by 16 points with 12:57 left in the 1st half lowa won, 72-51

Nov. 23, 2013: Xavier vs. Iowa

Battle 4 Atlantis

Xavier led by 15 points with 15:56 left in the 2nd half lowa won, 77-74

Nov. 17, 2012: Gardner-Webb at Iowa

Gardner-Webb led by 23 points with 0:13 left in the 1st half lowa won, 65-56

Feb. 5, 2011: Indiana at Iowa

Indiana led by 10 points with 7:47 left in the 2nd half lowa won, 64-63

Feb. 19, 2008: Northwestern at Iowa

N'western led by 14 points with 12:25 left in the 2nd half lowa won, 53-51

Dec. 29, 2007: SE Louisiana at Iowa

SE Louisiana led by 14 points with 6:17 left in the 1st half lowa won, 57-50

Jan. 31, 2007: Iowa at Michigan

Michigan led by 14 points with 5:00 left in the first half lowa won, 69-62

UI IN THE RANKINGS

NCAA NET	35
KenPom	35
Sagarin	24
BPI	30

COMEBACK HAWKEYES

Iowa posted its third-largest comeback in school history when it rallied to beat No. 15 Indiana (91-89) on Jan. 5, in Iowa City. The Hawkeyes trailed by 21 points (28-7) early in the first half. Iowa caught the Hoosiers and took their first lead with 11:35 remaining in the second half.

lowa's two largest comebacks were 23 points against Gardner-Webb on Nov. 17, 2022, and 22 points at Illinois on Jan. 14, 1987.

The Hawkeyes rallied from a 10-point second half deficit, including trailing by seven with under two minutes left in regulation, to upend Michigan in overtime on Jan. 12 in Iowa City.

PATRICK MCCAFFERY RETURNS FROM MENTAL PAUSE

Patrick McCaffery announced on Jan. 3, that was taking an indefinite leave to address anxiety. After focusing on his mental health and missing six games, the junior forward returned to game action on Sunday against Rutgers. McCaffery played 13 minutes off the bench, scoring nine points (making all three 3-point attempts), while also totaling two rebounds, two assists, one block and a steal.

"I have been battling anxiety for a while, and recently it has peaked, which has inhibited my preparation and performance on the court, said Patrick. It's not fair to myself or teammates to be on the court when I am not myself. The anxiety has affected my sleep, appetite, and stamina, which has resulted in not having the energy level necessary to compete at my full capabilities. My struggle with anxiety affects every aspect of my well-being and makes it incredibly difficult to function normally. This is what I am battling right now. For this reason, I am taking an indefinite leave to address my situation. It might be two games, it may be four games, it may be more, but I will return when I feel like myself."

"Patrick is one of the millions of people who battle through anxiety on a daily basis," Fran Mc-Caffery said. "It has become more noticeable on and off the court over the past couple weeks. Patrick has the full support of his family, coaches, teammates, and administration as he fights through this. All of us admire his courage and willingness to be open about this struggle and we hope others know that they are not alone. We will be with him every step of the way."

Patrick is averaging 12.8 points and 4.8 rebounds this season. He has netted double figures 10 times. His free throw percentage of 80.7 percent ranks sixth best in the conference.

MURRAY NAMED TO WATCH LISTS

Junior Kris Murray has been named to the Big Ten Preseason All-Big Ten Team, the Wooden Award Midseason Top 25, Oscar Robertson Midseason Watch List, the Karl Malone Award Watch List, and a midseason third team All-America by *Sporting News*.

It marks the fourth straight season that one or more Hawkeyes have been selected to the preseason all-conference squad, voted upon by a selected panel of media. Joe Wieskamp was selected in 2019 and 2020, Luka Garza was tabbed the Big Ten Preseason Player of the Year in 2020, while Kris' twin brother Keegan was recognized in 2021. Keegan was also the recipient of the 2022 Karl Malone Award.

Murray is averaging a team-best 20.8 points and 8.6 rebounds per outing. Murray has increased his scoring average by 12.1 points per game this season compared to last year. His 20.8 points per contest ranks 16th nationally. Murray did not play in four contests in December (Iowa State; Wisconsin; Southeast Missouri State; Eastern Illinois) due to a lower body injury.

Murray returned to the lineup on Dec. 29 at Nebraska, registering game bests in points (17) and blocks (3), while also clearing eight rebounds. He scored 22 of his game and career-best 32 points in the second half at Penn State on Jan. 1. Murray reached 30 points for a second straight game, totaling 30 points and 10 rebounds in Iowa's victory over No. 15 Indiana on Jan. 5. He amassed 17 points and seven rebounds in Iowa's road triumph at Rutgers. Murray played all 45 minutes in Iowa's overtime triumph over Michigan, amassing 27 points, eight rebounds, three blocks, three assists, and a steal. He netted 17 of his 19 points in the second half in the victory over Maryland and netted a game-best 24 points on Sunday in the win over Rutgers.

He was lowa's leading scorer (9.7) and rebounder (4.3) off the bench last season. The native of Cedar Rapids, lowa, was second on the team in 3-point percentage (.397), blocks per game (0.9) and field goals made (124), third in offensive (1.6) and defensive (2.7) rebounds per contest, and fourth in steals (0.8) per game. Murray made at least one 3-pointer in a team-best 17 consecutive games (Jan. 22-March 13). His 31 blocks and 43 triples rank seventh and eighth, respectively, by a Hawkeye sophomore.

<u>11 FOR 30</u>

Eleven different Hawkeyes have netted 30 or more points in a game under Fran McCaffery: Luka Garza (13), Keegan Murray (5), Peter Jok (5), Kris Murray (4), Devyn Marble (3), Matt Gatens (2), Jordan Bohannon (2), Jarrod Uthoff, Isaiah Moss, Joe Wieskamp, and Filip Rebraca.

facebook.com/hawkeyehoops 👧 instagram.com/iowahoops

IOWA SIGNS 4 PREP STANDOUTS

OWEN FREEMAN // F, 6-11, 225 // Moline, Ill. (Moline HS)

- Transferred from Bradley-Bourbonnais HS to Moline HS for his senior season
- Bradley Bourbonnais record holder in highest field goal percentage in a season (.682), established in 2022
- Named Red Division Player of the Year, first-team all-state, all-area, and all-conference as a junior
- Averaged a double-double as a junior: 18.5 points, 12 rebounds, five assists, and two blocks
- Two-time team Most Valuable Player and team captain
- Led Bradley-Bourbonnais to its first Red Division Conference championship
- Single game career highs: points (32), rebounds (20), blocks (6) & assists (9)
- No. 20 ranked power forward nationally according to Rivals
- Also competed at Mid-Pro Academy with Harding -- the No. 1 ranked independent team in the country -- going 20-0 in 17-under competition
- Pangos All-American

BROCK HARDING // G, 6-1, 160 // Moline, Ill. (Moline HS)

Two-time first-team all-state and Western Big 6 honoree

- Metro Player of the Year after leading team to 28 wins and averaging 19.3 points, 5.6 assists, 3.5 rebounds, and 2.8 steals as a junior
- Recognized on the 2022 Pekin Christmas Tournament First Team
- Averaged 16.5 points, 6.9 assists, 3.3 rebounds & 2.6 steals as a sophomore
- Scored over 1,000 points
- Netted a career-high 40 points versus Normal West High School
- Also competed at Mid-Pro Academy with Freeman -- the No. 1 ranked ٠ independent team in the country -- going 20-0 in 17-under competition
- Most Valuable Player at the NY2LA Circuit

PRYCE SANDFORT // F, 6-7, 190 // Waukee, Iowa (Waukee Northwest HS)

- Led Class 4A in points, blocks, FG made, 3-pointers made, free throws made and defensive rebounds, and ranked second in total rebounds in 2022
- Led his team as a captain to 20 wins and the state quarterfinals as a junior
- Averaged 26.2 points, 10.3 rebounds, 2.8 assists, and 2.9 blocks, shooting 52.6 percent from the field -- including 40.5 percent from 3-point range -- and 89.2 percent from the foul line his junior season
- Single game career highs: points (42) and rebounds (17)
- Earned first-team all-state (4A) and all-conference honors as a junior
- . No. 27 ranked small forward nationally according to Rivals
- Enters his senior season with 1,047 career points
- Helped Waukee HS to the state championship in 2021 as a sophomore, averaging 7.8 points. 2.8 rebounds, 1.8 assists, and 0.7 blocks per outing, shooting 56 percent from the field -- including 50 percent from 3-point territory -- and 79 percent from the foul line
- Averaged 9.3 points, 1.6 rebounds, 2.2 assists, and 0.2 blocks in helping lead Waukee HS to 23 wins and finishing the postseason as state runnersup as a freshman
- Also competed for D1 Minnesota's AAU team, averaging 16.2 points, 6.2 rebounds, and two assists per game
- Three-time academic all-state
- Older brother, Payton, is a sophomore on the Iowa Men's Basketball Team

LADJI DEMBELE // F, 6-9, 250 // Newark, N.J. (St. Benedict's Prep)

- Played the last two years at St. Benedict's Prep
- Averaged 16 points, 12 rebounds, 1.5 steals, 1.3 blocks, and 1.1 assists last season
- Shot the basketball at a 52 percent clip from the field, including 36 percent on 21 made 3-pointers
- Helped St. Benedict's Prep, ranked No. 6 nationally by MaxPreps, to a 25-1 record and a State Prep A championship last season
- St. Benedict's Prep head coach is Mark Taylor
- Also played on the AAU circuit for NY Rens and NY Jayhawks
- Originally from Mali
- Moved to Spain at the age of 13 and the United States at 17
- Played for Mali U-19 team in the 2021 World Cup
- Totaled 17 points & nine boards in a win over Puerto Rico at the World Cup
- St. Benedict's Prep is the same school that former Big Ten Commissioner Jim Delany attended

PLAYING BIG

Fifth-year senior Filip Rebraca has taken his game to another level this season. Rebraca is one of nine players nationally on a college men's basketball roster over the age of 25. He ranks first on the squad in blocks (29) and field goal percentage (.565), and second in rebounds (8.4) and points per game (13.7). He is pulling down three offensive boards per outing, fourth best in the Big Ten and 43rd nationally. His field goal percentage (.565) ranks 46th in the country.

Rebraca netted career point No. 1,500 against Eastern Illinois (Dec. 21). He has scored 495 points the last two seasons as a Hawkeye (57 games) and 1,129 points in three seasons at North Dakota. He grabbed career rebound No. 1,000 in Iowa's win over Michigan.

The under-sized center (6-foot-9) has netted double figures a teambest 16 times this year and posted a team-best eight double-doubles, tying for third most in the league. Rebraca has scored in double figures in 13 of 15 games and netted 15+ points in seven of Iowa's last 11. He has rejected multiple shots seven times this season and his 1.4 blocks per game ranks seventh in the conference.

Rebraca earned Big Ten Player of the Week accolades after his career night against Southeast Missouri State (Dec. 17). The fifth-year senior posted career bests in points (30) and assists (6), while also snagging a game-best nine rebounds. He missed only one field goal attempt (12-of-13).

Rebraca had another stellar outing versus Eastern Illinois. He tallied a game-best 24 points, collected a career-high five steals, and snagged eight rebounds. He totaled 16 points and grabbed a seasonhigh 13 rebounds at Nebraska, and amassed 19 points and 10 rebounds in Iowa's triumph over then-No. 15 Indiana. Rebraca posted double-double No. 7 in the overtime win over Michigan (13 points, 12 rebounds).

ANOTHER SIXTH YEAR PLAYER

Connor McCaffery decided to utilize his COVID bonus year and return for his sixth season with the Hawkeyes.

McCaffery is averaging 7.7 points and 3.6 rebounds per game, and has made 28-of-75 (.373) from 3-point range this season. He posted 14 points, bolstered by shooting a perfect 8-of-8 from the foul line, in his first start of the season against the Cyclones. He registered his first career double-double versus Georgia Tech (10 points; 10 rebounds) and notched his second double-double versus Wisconsin (17 points, 10 rebounds). He did not play in Iowa's nonconference finale on Dec. 21 (Eastern Illinois) due to a wrist sprain. McCaffery dished out a seasonbest eight assists (only one turnover) in Iowa's win at Rutgers. He was a +10 in Iowa's overtime victory against Michigan and +14 in the win over Maryland.

McCaffery has only missed two free throws this season (34-of-36). He made 19 consecutive free throws from Nov. 29 to Dec. 29, before missing his first and only attempt at Penn State on Jan. 1, 2023.

IOWA'S STATISTICAL COMPARISONS

	All Games	Big Ten	Home Games	Away Games	lowa Wins	lowa Losses
Record	13-8	5-5	10-2	3-6	13-0	0-8
Points	81.3	77.6	89.9	69.8	88.8	69.1
Opp. Pts	73.4	77.0	73.4	73.4	70.3	78.5
FG%	.454	.439	.488	.407	.488	.402
FG Def.	.455	.481	.461	.447	.429	.500
3-PT%	.346	.357	.380	.291	.401	.257
3-pt. Def.	.348	.397	.329	.373	.327	.385
FT%	.735	.770	.733	.740	.757	.684
REB	38.1	36.3	39.5	36.2	39.7	35.5
AST	16.4	15.6	19.2	12.8	18.2	13.5
то	10.5	10.9	10.5	10.4	10.2	11.0
STL	6.6	6.3	6.9	6.1	6.7	6.4
BLK	3.9	3.9	4.2	3.4	4.6	2.6



IOWA IN BIG TEN STATISTICS

	All G	ames	Conf	Only	N	CAA
Category	Stat	Rank	Stat	Rank	Stat	Rank
Scoring Offense	81.3	1st	77.6	1st	81.3	20th
Assists	16.4	1st	15.6	1st	16.4	20th
Assist/TO Ratio	1.57	2nd	+1.43	2nd	1.57	9th
Turnover Margin	+2.8	4th	+1.50	3rd	+2.8	40th
3-Pt. FG Per Game	8.0	5th	8.40	2nd	8.0	109th
Steals	6.6	5th	6.30	3rd	6.6	178th
Field Goal %	.454	6th	.439	6th	.454	131st
Free Throw %	.735	6th	.770	1st	.735	96th
3-Pt. Field Goal %	.346	6th	.357	6th	.346	157th
Scoring Margin	+7.9	7th	+0.60	8th	+7.9	71st
Rebound Margin	+2.1	8th	+0.30	T-7th	+2.1	150th
Blocked Shots	3.9	9th	3.90	T-5th	3.9	100th
3-PT FG Defense	.348	14th	.397	14th	.348	252nd
Scoring Defense	73.4	14th	77.0	14th	73.4	283rd
FG% Defense	.455	14th	.481	14th	.455	293rd
			All Ga	mes	NCA	4
Category DI	avor		Stat	Pank	Stat	Pank

- 1							
	Category	Player	Stat	Rank	Stat	Rank	
	Rebounding	Kris Murray	8.6	4th	8.6	52nd	
		Filip Rebraca	8.4	6th	8.4	65th	
	Off. Rebounds	Filip Rebraca	3.00	4th	3.00	43rd	
		Kris Murray	2.88	6th	2.88	65th	
	Scoring	Kris Murray	20.8	2nd	20.8	16th	
	FT%	Kris Murray	74.2	11th	74.2	317th	
	Blocked Shots	Filip Rebraca	1.38	7th	1.38	94th	
		Kris Murray	1.24	10th	1.24	129th	
	Double-Doubles	Filip Rebraca	8	3rd	8	31st	
		Kris Murray	5	9th	5	89th	
		Connor McCaffery	2	14th	2	289th	
	FG%	Filip Rebraca	.565	4th	.565	46th	
		Kris Murray	.506	8th	.506	105th	
	Min Per Game	Kris Murray	34:18	3rd	34:18	103rd	

MIDSEASON RALLY

Payton Sandfort had a sluggish start to the 2022-23 Big Ten season. The sophomore guard was 0-for-19 from the field, including 0-for-10 from 3-point range, over Iowa's first three Big Ten games (Wisconsin, Nebraska, Penn State).

Over the last seven games, Sandfort is averaging 12.7 points and 5.3 rebounds, shooting 47.5 percent (29-of-61) from the field and 44 percent (15-of-34) from long distance. He made a career-best four 3-pointers in two games: Rutgers (4-of-5) and Michigan (4-of-9). Sandfort has netted double figures in six of the last 11 games, including four in a row. Iowa is 6-2 when Sandfort makes multiple triples in a game.

Sandfort was instrumental in Iowa's overtime victory over the Wolverines on Jan. 12. He scored Iowa's final seven points of regulation (63 seconds), including a four-point play with 20 seconds remaining to force overtime. Sandfort tallied 24 of his career-high 26 points in the second half and overtime. He totaled seven points and matched a personal best with eight rebounds in Iowa's 11-point win over Rutgers on Sunday in Iowa City.

Off the court, Sandfort excels in the classroom earning Fall Semester Dean's List distinction in 2022.

VALUING THE BASKETBALL

Midway through the 2023 season, Iowa has a 1.59 assist-to-turnover ratio, which ranks eighth best in the country. Iowa averages 10.4 turnovers per game, which ranks 13th nationally.

The Hawkeyes were tops in the country in assist-to-turnover ratio (1.74); fourth in fewest turnovers per game (9.2); and seventh in turnover margin (+4.4) last season.

HAWKEYE FASTBREAKS

- Ten of Iowa's 13 victories this season have come by double digits.
- Iowa's bench erupted for a season-high 42 points, 36 of which came from Payton Sandfort (26) and Josh Dix (10), in its overtime win over Michigan on Jan. 12.
- Iowa hosted Indiana on Jan. 5, 2023, the 40th anniversary of the first Iowa men's basketball game played inside Carver-Hawkeye Arena (Jan. 5, 1983).
- The Hawkeyes are 2-0 against ranked opponents at home this season (No. 20 Iowa State).
- Redshirt senior Connor McCaffery and redshirt junior Patrick Mc-Caffery are one of 22 father/coach and son/player duos in Division
 I in 2022-23. Of the 22 schools, Iowa and Michigan are the only programs with a father/coach and two sons on the roster.
- Kris Murray and Patrick McCaffery were voted to the Emerald Coast Classic All-Tournament Team. Murray averaged a double-double (10.5 points, 11 rebounds), while McCaffery led the team with a career-high 21 points in Iowa's three-point victory over Clemson.
- Kris Murray is the only Division I player over the last 25 years to have scored 95+ points, grabbed 30+ rebounds, had five or fewer turnovers, shot 60 percent from the field, and 100 percent from the foul line over any four-game span during a season. Murray accomplished the feat in November.
- Iowa will play on Super Bowl Sunday for the fourth straight season and sixth time in eight years, playing its only regular season game against Minnesota in Minneapolis on Feb. 12.
- Five of Iowa's final eight league games will be on the road.
- Kris Murray's 31 points and 20 rebounds versus Georgia Tech are both the most by a Hawkeye in an ACC Challenge game. The 20 rebounds tie Justin Champagnie (Pitt in 2020) for the most by any player in a Challenge game and are the most by any Big Ten player.
- Iowa is 140-29 when scoring 80 points or more, the last 13 seasons. The Hawkeyes are 93-3 when holding opponents to fewer than 61 points, the last 12 years.
- Iowa has won 83 of its last 89 nonconference home games, dating back to 2012.
- Kris Murray and his brother, Keegan, are the only brothers in Division I in the last 20 years to each have a 20-point/20-rebounds performance at the same school.
- After his historic season, Keegan Murray was selected by the Sacramento Kings with the fourth pick in the 2022 NBA Draft, the highest selection by a Hawkeye in program history.
- The last two Big Ten games featuring opposing 30-point scorers: Indiana at Iowa (Jan. 5) and Indiana vs. Iowa (2022 Big Ten Tournament Semifinal). Trayce Jackson-Davis netted 30 points on Jan. 5 and 31 in the 2022 game. Kris Murray scored 30 points on Jan. 5, while his twin brother, Keegan, had 32 in the 2022 contest. The Hawkeyes won both contests.
- Iowa has been a top five seed in the last three B1G Tournaments.
- Iowa has won 10 or more Big Ten games seven of the last eight seasons.
- lowa posted its ninth upper division Big Ten finish in the last 10 seasons. The Hawkeyes have finished fifth or better in the regular season standings six of the last eight years.
- The Hawkeyes have been ranked in the final AP Poll each of the last three years: No. 16 in 2022; No. 8 in 2021; No. 25 in 2020. The last time lowa has been ranked in the final AP Poll three consecutive seasons was 1987 (#6), 1988 (#17) and 1989 (#14).
- Iowa won 26 games last season, the second most single season total in program history (30 in 1987).
- After his historic season, Keegan Murray was selected by the Sacramento Kings with the fourth pick in the 2022 NBA Draft, the highest selection by a Hawkeye in program history.

facebook.com/hawkeyehoops 👧

instagram.com/iowahoops

- Keegan Murray became Iowa's single-season scoring leader (822 points). After going 117 years without a player scoring 700 points in a single season, the Hawkeyes have had a player score over 700 points in each of the last three seasons: Luka Garza scored 740 in 2020 and 747 in 2021.
- Iowa has gualified for six NCAA tournaments over the last eight completed seasons (2014-16, 2019, 2021, 2022) and nine postseason tournaments over the last 10 completed seasons (6 NCAA; 3 NIT). The 2020 postseason was canceled due to COVID-19.
- Iowa won 68 games combined over the last three seasons (20 in 2020; 22 in 2021; 26 in 2022). The 68 victories are the fourth most over a three-year stretch in program history and most since winning 77 contests from 1987-89.

MISSING HAWKEYES

Iowa has had a number of players miss games this season due health reasons. Below is the list of players and games missed.

Tony Perkins: Omaha (thigh)

Riley Mulvey: Georgia Tech, Duke (illness)

Kris Murray: Iowa State, Wisconsin, SEMO, Eastern Illinois (lower body) Ahron Ulis: Wisconsin (hip contusion)

Connor McCaffery: Eastern Illinois (wrist)

Josh Ogundele: PSU, IND, RUT, Michigan, Maryland, OSU, MSU, RUT (knee) Patrick McCaffery: IND, RUT, Michigan, Maryland, OSU, MSU (anxiety)

LEADER OF THE PACK

Connor McCaffery is Iowa's career leader in assist-to-turnover ratio, amassing a 3.47 ratio in 154 career games (469 assists; 135 turnovers), nearly 1.0 above second-place Andre Banks (2.53).

His assist-to-turnover ratio last year was 5.0, while he ranked fourth nationally in 2021 with a 3.73 ratio. In 2020, he led the country with a 4.6 ratio.

IOWA HISTORY

Iowa has played 2,928 games since beginning basketball in 1902. Iowa's overall record is 1,731-1,197 (.591). Iowa's 1,731 wins are 36th most among Division I programs. That includes a 1,107-378 (.745) record in home games, a 624-819 (.432) record in contests away from Iowa City, an 819-817 (.501) mark in Big Ten games and a 511-152 (.770) record in Carver-Hawkeye Arena.

IOWA WINS 4 GAMES IN 4 DAYS. WIN BIG TEN TOURNAMENT TITLE

Iowa outscored ninth-ranked Purdue 12-4 over the final 2:45 to post a 75-66 triumph and capture the program's third Big Ten Tournament championship in Indianapolis.

- The Hawkeyes (2001, 2022) joined Michigan (2017, 2018) as the only schools to win Big Ten Tournament titles twice by winning four games in four days.
- All-American Keegan Murray was named the Big Ten Tournament Most Outstanding Player, while Murray and Jordan Bohannon were named to the all-tournament team.
- Murray broke the record for most points (103) and field goals made ٠ (38) in a single Big Ten Tournament, surpassing the previous mark of 92 points and 34 field goals made by Ohio State's Duane Washington Jr. in 2021.
- Both Iowa's men's and women's basketball teams won the Big Ten • Tournament title in the same year for a second time (2001 and 2022).

FRAN McCAFFERY CONTINUES TO WIN

- With Iowa's Big Ten Tournament win last March, McCaffery joined Hall of Fame coaches Rick Pitino, Bob Huggins, Eddie Sutton and Lefty Driesell as the only Division I coaches to lead teams to conference tournament titles in four or more different leagues.
- Fran McCaffery has guided Iowa to 20 wins or more in eight of the last 10 seasons. He has led Iowa to Big Ten upper division finishes nine of the last 10 years. Iowa, Michigan State, and Wisconsin have each recorded a Big Ten-best nine first division finishes since 2013.
- Fran McCaffery has coached a first-team All-Big Ten honoree seven of the last nine seasons. He has guided Iowa to 20+ wins seven of the last nine seasons and fifth place or better finishes in the Big Ten six of the last eight years.

PROFESSIONAL HAWKEYES

A number of recent Iowa basketball graduates are playing professionally: Keegan Murray (NBA Sacramento Kings), Luka Garza (G League Iowa Wolves), Jordan Bohannon (G League Iowa Wolves), Joe Wieskamp (NBA Toronto Raptors), Jarrod Uthoff (Japan), Devyn Marble (Poland), Tyler Cook (G League Salt Lake City Stars), Anthony Clemmons (Turkey), Gabriel Olaseni (Turkey), Ryan Kriener (Matsuyama), Melsahn Basabe (Nicaragua), and Aaron White (Turkey).

LAST 5 GAMES STATISTICS

					Tota		3-Poi	nt	F-Th	-	1	Doh	ound	•								
No.	Player									-							_					
		GP-GS	MIN	AVG	FG-FGA	FG%	3FG-3FGA	3FG%	FT-FTA	FT%	OFF	DEF	тот	AVG	PF	DQ	Α	то	BLK	STL	PTS	AVG
24	MURRAY, Kris	5-5	181:38	36.3	40-85	.471	10-35	.286	13-18	.722	7	25	32	6.4	11	0	11	9	8	6	103	20.6
1	ULIS, Ahron	5-5	131:47	26.4	23-41	.561	6-11	.545	8-13	.615	1	8	9	1.8	3	0	10	11	0	4	60	12.0
20	SANDFORT, Payton	5-0	108:20	21.7	19-44	.432	10-25	.400	8-8	1.000	10	18	28	5.6	12	0	5	3	1	4	56	11.2
0	REBRACA, Filip	5-5	144:59	29.0	17-37	.459	0-0	.000	21-29	.724	10	26	36	7.2	13	1	9	9	5	1	55	11.0
11	PERKINS, Tony	5-5	144:07	28.8	17-40	.425	1-3	.333	14-17	.824	7	14	21	4.2	5	0	7	10	3	5	49	9.8
22	MCCAFFERY, Patrick	1-0	13:03	13.1	3-5	.600	3-3	1.000	0-0	.000	1	1	2	2.0	0	0	2	2	1	1	9	9.0
30	MCCAFFERY, Connor	5-5	177:37	35.5	12-28	.429	8-21	.381	5-5	1.000	3	15	18	3.6	16	0	17	3	0	8	37	7.4
4	DIX, Josh	5-0	78:49	15.8	8-15	.533	6-11	.545	3-4	.750	2	5	7	1.4	4	0	12	3	2	0	25	5.0
44	MULVEY, Riley	4-0	19:56	5.0	3-3	1.000	0-0	.000	0-0	.000	2	1	3	0.8	2	0	0	0	1	1	6	1.5
5	BOWEN, Dasonte	4-0	24:43	6.2	2-5	.400	0-0	.000	1-2	.500	1	0	1	0.3	6	0	2	4	0	1	5	1.3
Tea	am										8	7	15									
Tot	tal	5	1025		144-303	.475	44-109	.404	73-96	.760	52	120	172	34.4	72	1	75	54	21	31	405	81.0
Op	ponents	5	1025		154-317	.486	41-98	.418	40-58	.690	56	119	175	35.0	89	1	79	64	17	32	389	77.8



DASONTE BOWEN

#5 • Guard 6-2 • 174 • Freshman Boston, Massachusetts **Brewster Academy (NH)**

SEASON H	IGHS	
POINTS		
FGM		
FGA		
3-PT FGM		
3-PT FGA		
FTM		
FTA		
REB		
AST		
STL		
BLK		
MIN		
CAREER H	IGHS	

POINTS	12 vs. duke (12/7/22)	
FGM	5 vs. duke (12/7/22)	
FGA	7, 2x, last vs. duke (12/7/22)	
3-PT FGM	2 vs. eastern illinois (12/21/22)	
3-PT FGA		
FTM	6 vs. North Carolina A&T (11/11/22)	
FTA	8 vs. North Carolina A&T (11/11/22)	
REB		
AST		
STL	2 vs. Bethune-Cookman (11/7/22)	
BLK	1 vs. georgia tech (11/29/22)	1
MIN	20, 2x, last vs. wisconsin (12/11/22)	F

				Tot	al	3-Point	ers	Free t	hrows		Rebo	und	5							
Opponent	Date	GS	MIN	FG-FGA	PCT	3FG-3FGA		FT-FTA		OFF	DEF	тот	AVG	PF	Α	то	BLK	STL	PTS	AVG
Bethune-Cookman	11/07/2022		16:33	3-7	.429	0-1	.000	0-0	.000	0	2	2	2.0	1	4	2	0	2	6	6.0
N.C. A&T	11/11/2022		17:53	0-2	.000	0-0	.000	6-8	.750	0	3	3	2.5	0	2	1	0	0	6	6.0
at Seton Hall	11/16/2022		03:04	0-1	.000	0-0	.000	0-0	.000	0	0	0	1.7	0	0	0	0	0	0	4.0
Omaha	11/21/2022		17:58	3-6	.500	0-1	.000	1-2	.500	0	1	1	1.5	3	3	2	0	1	7	4.8
vs Clemson	11/25/2022		11:36	3-3	1.000	1-1	1.000	2-2	1.000	0	0	0	1.2	2	0	2	0	0	9	5.6
vs TCU	11/26/2022		20:33	3-5	.600	0-0	.000	2-2	1.000	1	0	1	1.2	2	1	2	0	0	8	6.0
Georgia Tech	11/29/2022		06:04	1-1	1.000	0-0	.000	0-0	.000	0	0	0	1.0	0	2	0	1	0	2	5.4
vs Duke	12/06/2022		16:35	5-7	.714	0-0	.000	2-2	1.000	0	1	1	1.0	2	1	1	0	0	12	6.3
lowa St.	12/08/2022		02:54	0-0	.000	0-0	.000	0-0	.000	0	1	1	1.0	0	1	2	0	0	0	5.6
Wisconsin	12/11/2022	*	20:12	1-3	.333	0-1	.000	0-0	.000	1	3	4	1.3	2	4	3	0	1	2	5.2
Southeast Mo. St.	12/17/2022		17:06	2-5	.400	1-2	.500	0-1	.000	1	1	2	1.4	3	1	0	0	0	5	5.2
Eastern III.	12/21/2022		13:15	2-4	.500	2-3	.667	2-4	.500	0	0	0	1.3	1	1	2	0	1	8	5.4
at Nebraska	12/29/2022		11:40	0-4	.000	0-2	.000	1-2	.500	1	0	1	1.2	1	0	0	0	0	1	5.1
at Penn St.	01/01/2023		11:27	0-0	.000	0-0	.000	2-2	1.000	1	0	1	1.2	1	4	0	0	0	2	4.9
Indiana	01/05/2023		10:14	1-4	.250	0-0	.000	0-0	.000	2	0	2	1.3	0	0	1	0	1	2	4.7
at Rutgers	01/08/2023		04:08	1-1	1.000	0-0	.000	0-0	.000	0	0	0	1.2	1	0	2	0	0	2	4.5
Michigan	01/12/2023		05:49	1-2	.500	0-0	.000	0-0	.000	0	0	0	1.1	2	0	0	0	0	2	4.4
Maryland	01/15/2023		06:44	1-2	.500	0-0	.000	0-0	.000	0	0	0	1.1	1	0	1	0	0	2	4.2
at Ohio St.	01/21/2023		08:33	0-0	.000	0-0	.000	0-0	.000	0	0	0	1.0	2	2	2	0	0	0	4.0
at Michigan St.	01/26/2023		03:37	0-1	.000	0-0	.000	1-2	.500	1	0	1	1.0	1	0	1	0	1	1	3.9
Totals		1	225:56	27-58	.466	4-11	.364	19-27	.704	8	12	20	1.0	25	26	24	1	7	77	3.9

23) 22)	CARE	ER ST	ATIS7	rics													
22)	YEAR	G/GS	FG-A	РСТ													
22)	Fresh.	20/1	27-58	.466	4-11	.364	19-27	.704	20	1.0	25-0	26	24	1	/	//	3.9



SEASON HIGHS

JOSH DIX

#4 • Guard 6-5 • 192 • Freshman **Council Bluffs**, Iowa **Council Bluffs HS**

POINTS	
FGM	3, 3x, last vs. rutgers (1/29/23)
FGA	. 8 vs. Bethune-Cookman (11/7/22)
3-PT FGM	3 vs. омана (11/21/22)
3-PT FGA	. 5 vs. Bethune-Cookman (11/7/22)
FTM	2, 2x, last vs. michigan (1/12/23)
FTA	. 2, 4x, last vs. maryland (1/15/23)
REB	5 vs. se Missouri St (12/17/22)
AST	. 5, 2x, last vs. maryland (1/15/23)
STL	1, 7x, last at nebraska (12/29/22)
BLK	1, 3x, last vs. rutgers (1/29/23)
MIN	

CAREER HIGHS

POINTS	
FGM	
FGA	
3-PT FGM	3 vs. omaha (11/21/22)
3-PT FGA	5 vs. Bethune-Cookman (11/7/22)
FTM	
FTA	2, 4x, last vs. maryland (1/15/23)
REB	5 vs. se Missouri St (12/17/22)
AST	5, 2x, last vs. maryland (1/15/23))
STL	1, 7x, last at nebraska (12/29/22)
BLK	1, 3x, last vs. rutgers (1/29/23)
MIN	

				Tot	al	3-Point	ers	Free th	nrows	1	Rebo	unds	5							
Opponent	Date	GS	MIN	FG-FGA	PCT	3FG-3FGA	PCT	FT-FTA	PCT	OFF	DEF	тот	AVG	PF	Α	то і	BLK	STL	PTS	AVG
Bethune-Cookman	11/07/2022		13:26	2-8	.250	0-5	.000	0-0	.000	0	1	1	1.0	0	1	0	0	1	4	4.0
N.C. A&T	11/11/2022		12:30	1-2	.500	1-1	1.000	0-0	.000	0	0	0	0.5	1	0	0	0	1	3	3.5
at Seton Hall	11/16/2022		00:29	0-0	.000	0-0	.000	0-0	.000	0	0	0	0.3	0	0	0	0	0	0	2.3
Omaha	11/21/2022		16:37	3-5	.600	3-4	.750	0-0	.000	0	1	1	0.5	1	1	2	0	0	9	4.0
vs TCU	11/26/2022		11:36	0-0	.000	0-0	.000	1-2	.500	0	0	0	0.4	0	0	0	0	1	1	3.4
vs Duke	12/06/2022		04:08	0-0	.000	0-0	.000	0-0	.000	0	1	1	0.5	0	0	0	0	0	0	2.8
lowa St.	12/08/2022		10:18	1-1	1.000	0-0	.000	0-0	.000	1	0	1	0.6	0	0	0	0	0	2	2.7
Wisconsin	12/11/2022		15:15	0-1	.000	0-1	.000	0-0	.000	0	1	1	0.6	1	1	0	0	1	0	2.4
Southeast Mo. St.	12/17/2022		12:56	0-2	.000	0-1	.000	0-1	.000	0	5	5	1.1	1	1	0	0	1	0	2.1
Eastern III.	12/21/2022		11:22	0-2	.000	0-1	.000	0-0	.000	1	1	2	1.2	1	1	0	0	1	0	1.9
at Nebraska	12/29/2022		18:07	1-2	.500	1-1	1.000	2-2	1.000	0	0	0	1.1	0	1	0	1	1	5	2.2
at Penn St.	01/01/2023		02:37	0-1	.000	0-0	.000	0-0	.000	0	0	0	1.0	0	0	0	0	0	0	2.0
Indiana	01/05/2023		09:49	1-1	1.000	1-1	1.000	0-0	.000	1	1	2	1.1	1	1	1	0	0	3	2.1
at Rutgers	01/08/2023		01:54	0-0	.000	0-0	.000	0-0	.000	0	0	0	1.0	1	0	0	0	0	0	1.9
Michigan	01/12/2023		31:11	3-5	.600	2-3	.667	2-2	1.000	2	1	3	1.1	1	5	1	1	0	10	2.5
Maryland	01/15/2023		15:49	0-2	.000	0-1	.000	1-2	.500	0	2	2	1.2	0	5	0	0	0	1	2.4
at Ohio St.	01/21/2023		14:31	2-3	.667	2-3	.667	0-0	.000	0	1	1	1.2	1	1	1	0	0	6	2.6
at Michigan St.	01/26/2023		06:18	0-1	.000	0-1	.000	0-0	.000	0	1	1	1.2	1	0	0	0	0	0	2.4
Rutgers	01/29/2023		11:00	3-4	.750	2-3	.667	0-0	.000	0	0	0	1.1	1	1	1	1	0	8	2.7
Totals		0	219:52	17-40	.425	12-26	.462	6-9	.667	5	16	21	1.1	11	19	6	3	7	52	2.7

REER STATISTICS

YEAR G/GS FG-A 3) Fresh. 19/0

PCT 3-PT .425 12-26 PCT FT-A .462 6-9

17-40

PCTREBAVGPF-FOAST.667211.111-019

6

3

TO BLK STL PTS AVG

52 2.7



DANTE ELDRIDGE

#10 • Guard 5-9 • 170 • Junior North Liberty, Iowa Kirkwood CC

						3-Pointers		Free throws		I	Rebo	ounds	5							
Opponent	Date	GS	MIN	FG-FGA	PCT	3FG-3FGA	РСТ	FT-FTA	РСТ	OFF	DEF	тот	AVG	PF	Α	то	BLK	STL I	PTS	AVG
Bethune-Cookman	11/07/2022		02:57	0-0	.000	0-0	.000	0-0	.000	0	1	1	1.0	0	1	0	0	0	0	0.0
Omaha	11/21/2022		02:28	1-1	1.000	0-0	.000	0-0	.000	0	0	0	0.5	0	1	0	0	0	2	1.0
Southeast Mo. St.	12/17/2022		03:27	0-1	.000	0-1	.000	0-2	.000	0	0	0	0.3	0	0	0	0	0	0	0.7
Totals		0	08:52	1-2	.500	0-1	.000	0-2	.000	0	1	1	0.3	0	2	0	0	0	2	0.7

SEASON HIGHS

POINTS2 VS. OMAHA (11/21/22)
FGM1 vs. omaha (11/21/22)
FGA 1, 2x, LAST VS. SE MISSOURI ST (12/17/22)
3-PT FGM
3-PT FGA1 vs. se Missouri St (12/17/22)
FTM
FTA2 vs. se Missouri St (12/17/22)
REB 1 vs. Bethune-Cookman (11/7/22)
AST 1, 2X, LAST VS. OMAHA (11/21/22)
STL
BLK
MIN 3, 2x, LAST VS. SE MISSOURI ST (12/17/22)

CAREER H	GHS
POINTS	2 vs. омана (11/21/22)
FGM	1 vs. омана (11/21/22)
FGA	1, 2x, last vs. se Missouri St (12/17/22)
3-PT FGM	
3-PT FGA	1 vs. se Missouri St (12/17/22)
FTM	
FTA	2 vs. se Missouri St (12/17/22)
REB	
AST	1, 2x, last vs. omaha (11/21/22)
STL	
BLK	
MIN	3, 2x, last vs. se Missouri St (12/17/22)

CARE	CAREER STATISTICS															
YEAR	G/GS	FG-A	РСТ	3-PT	РСТ	FT-A	РСТ	REB	AVG	PF-FO	AST	то	BLK	STL	PTS	AVG
Fresh.	3/0	1-2	.500	0-1	.000	0-2	.000	1	0.3	0-0	2	0	0	0	2	0.7



CARTER KINGSBURY

#14 • Guard 6-4 • 225 • RS-Fr. Ponca, Nebraska **Brewster Academy (NH)**

				Tot	al	3-Point	ers	Free th	rows	F	۱ebo	unds	5							
Opponent	Date	GS	MIN	FG-FGA	РСТ	3FG-3FGA	PCT	FT-FTA	РСТ	OFF	DEF	тот	AVG	PF	A 1	го в	BLK S	STL F	PTS	AVG
Bethune-Cookman	11/07/2022		02:57	0-0	.000	0-0	.000	0-0	.000	0	2	2	2.0	0	0	1	0	0	0	0.0
N.C. A&T	11/11/2022		04:22	1-3	.333	1-1	1.000	1-2	.500	1	0	1	1.5	0	0	0	0	0	4	2.0
Omaha	11/21/2022		02:28	0-0	.000	0-0	.000	0-0	.000	0	2	2	1.7	0	1	0	0	1	0	1.3
Wisconsin	12/11/2022		09:54	1-1	1.000	1-1	1.000	0-0	.000	0	1	1	1.5	0	1	0	0	0	3	1.8
Southeast Mo. St.	12/17/2022		06:09	0-1	.000	0-0	.000	0-0	.000	0	0	0	1.2	0	0	0	0	0	0	1.4
at Nebraska	12/29/2022		01:14	0-0	.000	0-0	.000	0-0	.000	0	0	0	1.0	0	0	0	0	0	0	1.2
at Rutgers	01/08/2023		03:01	0-0	.000	0-0	.000	0-0	.000	0	0	0	0.9	0	1	0	0	0	0	1.0
Totals		0	30:05	2-5	.400	2-2	1.000	1-2	.500	1	5	6	0.9	0	3	1	0	1	7	1.0

SEASON HIGHS

POINTS	4 vs. North Carolina A&T (11/11/22)
FGM	1, 2x, last vs. wisconsin (12/11/22)
FGA	3 vs. North Carolina A&T (11/11/22)
3-PT FGM	1, 2x, last vs. wisconsin (12/11/22)
3-PT FGA	1, 2x, last vs. wisconsin (12/11/22)
FTM	1 vs. North Carolina A&T (11/11/22)
FTA	2 vs. North Carolina A&T (11/11/22)
REB	2, 2x, last vs.omaha (11/21/22)
AST	1, 3x, last at rutgers (1/8/23)
STL	1 vs. Омана (11/21/22)
BLK	
MIN	10 vs. wisconsin (12/11/22)
CAREER HI	GHS
POINTS	4 vs. North Carolina A&T (11/11/22)
FGM	1, 2x, last vs. wisconsin (12/11/22)
FGA	3 vs. North Carolina A&T (11/11/22)

FGM	1, 2x, last vs. wisconsin (12/11/22)	
FGA3	vs. North Carolina A&T (11/11/22)	
3-PT FGM	1, 2x, last vs. wisconsin (12/11/22)	
3-PT FGA	1, 2x, last vs. wisconsin (12/11/22)	
FTM1	vs. North Carolina A&T (11/11/22)	
FTA2	vs. North Carolina A&T (11/11/22)	
REB	2, 2x, last vs.omaha (11/21/22)	
AST		
STL	1 vs. Омана (11/21/22)	CAR
BLK		YEAR
MIN	10 vs. wisconsin (12/11/22)	Fresh.

CAREER STATISTICS

2-5

G/GS FG-A PCT 3-PT PCT FT-A

.400 2-2

1.000 1-2

.500 6

0.9 0-0

1

7

1.0

PCT REB AVG PF-FO AST TO BLK STL PTS AVG

1 0

LUC LAKETA



					al	3-Pointers		Free throws		s Rebounds										
Opponent	Date	GS	MIN	FG-FGA	РСТ	3FG-3FGA	PCT	FT-FTA	РСТ	OFF	DEF	тот	AVG	PF	Α	то	BLK	STL	PTS	AVG
Bethune-Cookman	11/07/2022		02:57	0-1	.000	0-1	.000	1-2	.500	0	0	0	0.0	0	0	0	0	0	1	1.0
N.C. A&T	11/11/2022		01:32	0-0	.000	0-0	.000	0-0	.000	0	1	1	0.5	1	0	0	0	0	0	0.5
Omaha	11/21/2022		01:15	0-1	.000	0-1	.000	0-0	.000	0	1	1	0.7	0	0	0	0	0	0	0.3
Southeast Mo. St.	12/17/2022		04:20	1-1	1.000	1-1	1.000	0-0	.000	1	1	2	1.0	1	0	0	0	0	3	1.0
Totals		0	10:04	1-3	.333	1-3	.333	1-2	.500	1	3	4	1.0	2	0	0	0	0	4	1.0

EASON HIGHS

Deutera	2 v/2 of Missoury (7 /12 /17 /22)
FGM	1 vs. se Missouri St (12/17/22)
FGA	1, 3x, last vs. se Missouri St (12/17/22)
3-PT FGM	1 vs. se Missouri St (12/17/22)
3-PT FGA	1, 3x, last vs. se Missouri St (12/17/22)
FTM	1 vs. Bethune-Cookman (11/7/22)
FTA	2 vs. Bethune-Cookman (11/7/22)
REB	2 vs. se Missouri St (12/17/22)
AST	
STL	
BLK	
MIN	4 vs. se Missouri St (12/17/22)

CAREER HIGHS

POINTS	
FGM 1, 4x, last vs. se Missouri St (12/17/22)	
FGA 1, 9x, last vs. se Missouri St (12/17/22)	
3-PT FGM 1, 4x, last vs. se Missouri St (12/17/22)	
3-PT FGA 1, 8x, last vs. se Missouri St (12/17/22)	
FTM1 vs. Bethune-Cookman (11/7/22)	
FTA 2 vs. Bethune-Cookman (11/7/22)	
REB2 vs. se Missouri St (12/17/22)	
AST1 vs. SE LOUISIANA (12/21/21)	
STL1, 2x, last vs. Michigan State (2/22/22)	
BLK	
MIN 6 vs. Western Michigan (11/22/21)	

	CAREER STATISTICS																
) YE	AR	G/GS	FG-A	РСТ	3-PT	РСТ	FT-A	РСТ	REB	AVG	PF-FO	AST	то	BLK	STL	PTS	AVG
) Fre	esh.	12/0	3-6	.500	3-5	.600	0-0	.000	2	0.2	1-0	1	3	0	2	9	0.8
- So	ph.	4/0	1-3	.333	1-3	.333	1-2	.500	4	1.0	2-0	0	0	0	0	4	1.0
) тс	DTALS	16/0	4-9	.444	4-8	.500	1-2	.500	6	0.4	3-0	1	3	0	2	13	0.8



CONNOR MCCAFFERY

#30 • Guard/Forward 6-6 • 215 • Sixth Year Iowa City, Iowa West HS

		- 14
SEASON HIGH	<mark>15</mark>	
POINTS	17 vs. wisconsin (12/11/22)	
FGM	6 vs. wisconsin (12/11/22)	
FGA	14 vs. wisconsin (12/11/22)	ĺ
3-PT FGM	3 vs. georgia tech (11/29/22)	Ŀ
3-PT FGA		
FTM	8 vs. IOWA STATE (12/8/22)	
FTA		
REB	. 10, 2x, last vs. wisconsin (12/11/22)	
AST	8 AT RUTGERS (1/8/23)	Ľ
STL	3, 3x, last vs. maryland (1/15/23)	
BLK		
NAINI	41 VC MUCCONCIN (12/11/22)	

POINTS		S
FGM	6 vs. wisconsin (12/11/22)	a
FGA		a Ir
3-PT FGM		a
3-PT FGA		Ν
FTM		N a
FTA		a
REB	10, 2x, last vs. wisconsin (12/11/22)	R
AST		Т
STL	3, 3x, last vs. maryland (1/15/23)	
BLK		
MIN	41 vs. wisconsin (12/11/22)	

CAPEED MIGHS

LAREER HIGH		
POINTS		
FGM		
FGA		
3-PT FGM		
3-PT FGA		
FTM		Y
FTA		F
REB		R
AST		S
STL	. 3, 12x, last vs. maryland (1/15/23)	J
BLK	1, 8x, last vs. Illinois (3/13/21)	S
MIN		T

				Tot	al	3-Point	ers	Free t	nrows		Rebo	unds	5							
Opponent	Date	GS	MIN	FG-FGA	РСТ	3FG-3FGA	PCT	FT-FTA	PCT	OFF	DEF	тот	AVG	PF	Α	то	BLK	STL	PTS	AVG
Bethune-Cookman	11/07/2022		16:20	2-3	.667	2-3	.667	0-0	.000	0	0	0	0.0	4	1	1	0	1	6	6.0
N.C. A&T	11/11/2022		15:58	2-5	.400	1-2	.500	0-0	.000	3	0	3	1.5	1	3	0	0	1	5	5.5
at Seton Hall	11/16/2022		23:10	1-1	1.000	1-1	1.000	2-2	1.000	0	3	3	2.0	1	0	2	0	2	5	5.3
Omaha	11/21/2022		23:29	4-5	.800	2-3	.667	2-2	1.000	0	2	2	2.0	1	4	3	0	1	12	7.0
vs Clemson	11/25/2022		16:48	0-0	.000	0-0	.000	0-0	.000	2	4	6	2.8	3	1	1	0	0	0	5.6
vs TCU	11/26/2022		21:59	0-3	.000	0-2	.000	0-0	.000	0	1	1	2.5	1	2	0	0	2	0	4.7
Georgia Tech	11/29/2022		30:39	3-4	.750	3-4	.750	1-2	.500	4	6	10	3.6	2	3	0	0	1	10	5.4
vs Duke	12/06/2022		23:29	1-2	.500	0-1	.000	2-2	1.000	0	1	1	3.3	4	1	0	0	1	4	5.3
lowa St.	12/08/2022	*	35:42	2-7	.286	2-7	.286	8-8	1.000	0	3	3	3.2	2	4	0	0	2	14	6.2
Wisconsin	12/11/2022	*	41:29	6-14	.429	2-8	.250	3-3	1.000	2	8	10	3.9	2	5	3	0	3	17	7.3
Southeast Mo. St.	12/17/2022	*	24:40	2-4	.500	0-2	.000	5-5	1.000	1	4	5	4.0	2	3	1	0	1	9	7.5
at Nebraska	12/29/2022		25:16	2-8	.250	1-6	.167	0-0	.000	0	4	4	4.0	4	2	0	0	3	5	7.3
at Penn St.	01/01/2023		25:44	3-6	.500	2-3	.667	0-1	.000	0	3	3	3.9	4	2	2	0	0	8	7.3
Indiana	01/05/2023	*	36:00	4-9	.444	2-6	.333	6-6	1.000	0	2	2	3.8	2	3	1	0	1	16	7.9
at Rutgers	01/08/2023	*	31:36	2-6	.333	2-6	.333	0-0	.000	0	0	0	3.5	2	8	1	0	1	6	7.8
Michigan	01/12/2023	*	36:59	1-3	.333	1-3	.333	0-0	.000	0	3	3	3.5	3	3	0	0	1	3	7.5
Maryland	01/15/2023	*	39:51	4-5	.800	2-3	.667	2-2	1.000	0	2	2	3.4	4	4	2	0	3	12	7.8
at Ohio St.	01/21/2023	*	27:32	2-7	.286	2-5	.400	0-0	.000	0	2	2	3.3	4	2	0	0	1	6	7.7
at Michigan St.	01/26/2023	*	37:36	2-5	.400	1-4	.250	0-0	.000	2	6	8	3.6	3	2	1	0	2	5	7.5
Rutgers	01/29/2023	*	35:39	3-8	.375	2-6	.333	3-3	1.000	1	2	3	3.6	2	6	0	0	1	11	7.7
Totals		10	569:55	46-105	.438	28-75	.373	34-36	.944	15	56	71	3.6	51	59	18	0	28	154	7.7

CARE	ER ST	ATIST	ICS													
YEAR	G/GS	FG-A	РСТ	3-PT	РСТ	FT-A	РСТ	REB	AVG	PF-FO	AST	то	BLK	STL	PTS	AVG
Fresh.	4/0	2-3	.667	1-2	.500	3-4	.750	4	1.0	2-0	7	4	0	2	8	2.0
RS-Fr.	34/0	35-97	.361	6-29	.207	73-97	.753	49	1.4	61-0	102	43	3	23	149	4.4
Soph.	31/31	55-160	.344	33-97	.340	50-64	.781	124	4.0	80-2	124	27	3	35	193	6.2
Junior	31/31	33-102	.324	18-65	.277	17-29	.586	97	3.1	81-1	112	30	2	19	101	3.3
Senior	34/4	25-72	.347	22-65	.338	13-18	.722	85	2.5	53-1	65	13	0	17	85	2.5
Sixth Yr	20/10	46-105	.438	28-75	.373	34-36	.944	71	3.6	51-0	59	18	0	28	154	7.7
TOTALS	154/76	196-539	.364	108-33	3 .324	190-248	.766	430	2.8	328-4	469	135	81	24	690	4.5

facebook.com/hawkeyehoops 👧 instagram.com/iowahoops 👧 hawkeyesports.com



PATRICK MCCAFFERY

#22 • Forward 6-9 • 210 • Junior Iowa City, Iowa West HS

SEASON HIGHS

POINTS	
FGM	8, 2x, last vs. wisconsin (12/11/22)
FGA	
3-PT FGM	
3-PT FGA	
FTM	7 vs. Омана (11/21/22)
FTA	9 vs. eastern illinois (12/21/22)
REB	13 vs. eastern illinois (12/21/22)
AST	4 vs. eastern illinois (12/21/22)
STL	З vs. Омана (11/21/22)
BLK	1, 5x, LAST VS. RUTGERS (1/29/23)
MIN 3	3, 2x, last vs. eastern illinois (12/21/22)

CAREER H	IIGHS
POINTS	
FGM	
FGA	17 vs. Richmond (3/17/22)
3-PT FGM	4 vs. Richmond (3/17/22)
3-PT FGA	
FTM	7, 2x, last vs. Омана (11/21/22)
FTA	10 AT PURDUE (12/3/21)
REB	
AST	4, 4x, last vs. eastern illinois (12/21/22)
STL	
BLK	2, 4x, last vs. Penn State (1/22/22)
MIN	37 AT PENN STATE (1/31/22)

				Total		3-Point	ers	Free t	hrows	Rebounds										
Opponent	Date	GS	MIN	FG-FGA	РСТ	3FG-3FGA	PCT	FT-FTA	PCT	OFF	DEF	тот	AVG	PF	Α	то	BLK	STL	PTS	AVG
Bethune-Cookman	11/07/2022	*	21:41	3-7	.429	3-5	.600	3-6	.500	0	6	6	6.0	1	1	1	0	1	12	12.0
N.C. A&T	11/11/2022	*	25:39	8-15	.533	2-4	.500	3-3	1.000	0	5	5	5.5	0	2	1	0	1	21	16.5
at Seton Hall	11/16/2022	*	21:16	3-8	.375	1-2	.500	4-5	.800	2	3	5	5.3	2	1	2	0	1	11	14.7
Omaha	11/21/2022	*	26:50	4-8	.500	1-3	.333	7-7	1.000	0	5	5	5.3	1	3	1	0	3	16	15.0
vs Clemson	11/25/2022	*	31:26	7-14	.500	1-6	.167	6-7	.857	3	2	5	5.2	0	1	1	1	0	21	16.2
vs TCU	11/26/2022	*	16:25	0-5	.000	0-3	.000	0-0	.000	0	0	0	4.3	1	0	1	0	0	0	13.5
Georgia Tech	11/29/2022	*	26:10	2-8	.250	1-5	.200	4-5	.800	0	3	3	4.1	0	0	1	1	0	9	12.9
vs Duke	12/06/2022	*	21:41	4-8	.500	1-3	.333	3-4	.750	0	4	4	4.1	1	1	3	0	0	12	12.8
lowa St.	12/08/2022	*	27:59	5-8	.625	3-5	.600	0-0	.000	0	1	1	3.8	1	1	2	0	0	13	12.8
Wisconsin	12/11/2022	*	33:12	8-16	.500	3-8	.375	5-6	.833	2	5	7	4.1	1	0	1	1	1	24	13.9
Southeast Mo. St.	12/17/2022	*	26:21	7-14	.500	3-5	.600	3-3	1.000	2	6	8	4.5	1	1	0	0	1	20	14.5
Eastern III.	12/21/2022	*	32:37	3-15	.200	0-7	.000	6-9	.667	6	7	13	5.2	2	4	0	0	0	12	14.3
at Nebraska	12/29/2022	*	28:17	1-9	.111	1-4	.250	0-0	.000	0	3	3	5.0	0	2	0	0	1	3	13.4
at Penn St.	01/01/2023	*	25:37	1-6	.167	1-4	.250	2-2	1.000	0	2	2	4.8	0	1	0	1	1	5	12.8
Rutgers	01/29/2023		13:03	3-5	.600	3-3	1.000	0-0	.000	1	1	2	4.6	0	2	2	1	1	9	12.5
Totals		14	378:14	59-146	.404	24-67	.358	46-57	.807	16	53	69	4.6	11	20	16	5	11	188	12.5

CARE	ER ST	ATISTI	CS													
YEAR	G/GS	FG-A	РСТ	3-PT	РСТ	FT-A	РСТ	REB	AVG	PF-FO	AST	то	BLK	STL	PTS	AVG
Fresh.	2/0	3-10	.300	0-4	.000	0-0	.000	5	2.5	2-0	1	0	0	1	6	3.0
RS-Fresh.	31/0	60-137	.438	13-43	.302	29-41	.707	83	2.7	20-0	28	13	12	11	162	5.2
Soph.	32/32	124-294	.422	33-100	.330	55-77	.714	114	3.6	23-0	50	21	15	19	336	10.5
Junior	15/14	59-146	.404	24-67	.358	46-57	.807	69	4.6	11-0	20	16	5	11	188	12.5
TOTALS	80/46	246-587	.419	70-214	.327	130-175	.743	271	3.4	56-0	99	50	32	42	692	8.7



RILEY MULVEY

#44 • Forward 6-11 • 245 • Sophomore Rotterdam, New York St. Thomas More

SEASON HIG	HS
POINTS	4, 2x, last vs. michigan (1/12/23)
FGM	
FGA	5 vs. North Carolina A&T (11/11/22)
3-PT FGM	
3-PT FGA	1 vs. North Carolina A&T (11/11/22)
FTM	1 vs. se Missoouri St (12/17/22)
FTA	2 vs. se Missouri St (12/17/22)
REB	2 vs. North Carolina A&T (11/11/22)
AST	1, 3x, last vs. se Missouri St (12/17/22)
STL	1 vs. michigan (1/12/23)
BLK	1, 4х, last оню st (1/21/23)
MIN	13 vs. michigan (1/12/23)

CAREER HIGHS

DOLNITS	8.VC MESTERN MICHICAN (11/22/21)
POINTS	
FGM	
FGA	5, 2x, last vs. North Carolina A&T (11/11/22)
3-PT FGM	
3-PT FGA?	1, 3x, last vs. North Carolina A&T (11/11/22)
FTM	2, 2x, last vs. Western Michigan (11/22/21)
FTA	2, 2x, last vs. Western Michigan (11/22/21)
REB	5 vs. Alabama State (11/18/21)
AST	1, 3x, last vs. Omaha (11/21/22)
STL	1 vs. michigan (1/12/23)
BLK	3 vs. Northwestern (3/10/22)
MIN	13, 2x, last vs. michigan (1/12/23)

					Tot	al	3-Pointe	ers	Free th	rows	R	ebou	unds	;							
Орр	ponent	Date	GS	MIN	FG-FGA	РСТ	3FG-3FGA	РСТ	FT-FTA	РСТ	OFF I	DEF	гот	AVG	PF	Α	то	BLK	STL	PTS	AVG
Bet	thune-Cookman	11/07/2022		02:57	0-0	.000	0-0	.000	0-0	.000	0	0	0	0.0	0	0	0	1	0	0	0.0
N.C	C. A&T	11/11/2022		08:51	2-5	.400	0-1	.000	0-0	.000	1	1	2	1.0	0	0	0	1	0	4	2.0
Om	naha	11/21/2022		05:27	0-1	.000	0-0	.000	0-0	.000	0	0	0	0.7	0	1	0	0	0	0	1.3
vs T	TCU	11/26/2022		02:41	0-0	.000	0-0	.000	0-0	.000	0	1	1	0.8	0	0	0	0	0	0	1.0
Sou	utheast Mo. St.	12/17/2022		06:53	0-1	.000	0-0	.000	1-2	.500	1	3	4	1.4	0	1	1	1	0	1	1.0
Indi	liana	01/05/2023		01:13	0-0	.000	0-0	.000	0-0	.000	1	0	1	1.3	0	0	0	0	0	0	0.8
Mic	chigan	01/12/2023		12:58	2-2	1.000	0-0	.000	0-0	.000	1	1	2	1.4	1	0	0	0	1	4	1.3
Mar	ryland	01/15/2023		01:36	0-0	.000	0-0	.000	0-0	.000	0	0	0	1.3	0	0	0	0	0	0	1.1
at C	Ohio St.	01/21/2023		05:12	1-1	1.000	0-0	.000	0-0	.000	1	0	1	1.2	1	0	0	1	0	2	1.2
Rut	tgers	01/29/2023		00:10	0-0	.000	0-0	.000	0-0	.000	0	0	0	1.1	0	0	0	0	0	0	1.1
Tot	tals		0	47:58	5-10	.500	0-1	.000	1-2	.500	5	6	11	1.1	2	2	1	4	1	11	1.1



twitter.com/iowahoops 👧 facebook.com/hawkeyehoops 👧 instagram.com/iowahoops 👧

.833 26

.000 5-6

1.000 15

.500 11

0.9

1.1

1.0

12-0

2-0

14-0

1 hawkeyesports.com

0

1

0.9

16

11 1.1

27 1.0

PCT REB AVG PF-FO AST TO BLK STL PTS AVG 2

2

4

4 5

1

5 9

22: IOWA VS NORTHWESTERN

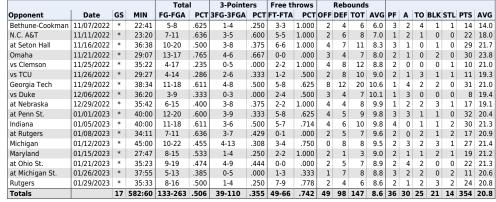


KRIS MURRAY

#24 • Forward 6-8 • 220 • Junior **Cedar Rapids**, Iowa **Prairie HS**

SEASON HIGHS	
POINTS	
FGM	13 vs. Омана (11/21/22)
FGA	22 vs. michigan (1/12/23)
3-PT FGM	4, 4х, last at оніо st (1/21/23)
3-PT FGA	13 vs. Michigan (1/12/23)
FTM	7 vs. rutegrs (1/29/23)
FTA	9 vs. rutgers (1/29/23)
REB	20 vs. georgia tech (11/29/22)
AST	4, 2х, last at оніо st (1/21/23)
STL	2, 4x, last vs. rutgers (1/29/23)
BLK	3, 3x, last vs. rutgers (1/29/23)
MIN	45 vs. michigan (1/12/23)

CAREER HIGHS	
POINTS	
FGM	13 vs. Омана (11/21/22)
FGA	22 vs. michigan (1/12/23)
3-PT FGM	4, 4х, last at оніо st (1/21/23)
3-PT FGA	13 vs. Michigan (1/12/23)
FTM	9 vs. Purdue (1/27/22)
FTA	9, 2x, last vs. rutgers (1/29/23)
REB	20 vs. georgia tech (11/29/22)
AST	4, 2х, last at оніо st (1/21/23)
STL	3 vs. Indiana (1/13/22)
BLK	3, 4x, last vs. rutgers (1/29/23)
MIN	45 vs. michigan (1/12/23)



		'ATIST														
YEAR	G/GS	FG-A 3-13	РСТ	3-PT	РСТ	FT-A	РСТ	REB	AVG	PF-FO	AST	то	BLK	STL	PTS	AVG
Fresh.	13/0	3-13	.231	0-5	.000	2-2	1.000	8	0.6	3-0	1	2	1	1	8	0.6
Soph.	35/1	124-259	.479	43-111	.387	49-76	.645	149	4.3	87-2	37	27	31	29	340	9.7
Junior	17/17	133-263	.506	39-110	.355	49-66	.742	147	8.6	36-0	30	25	21	14	354	20.8
TOTALS	65/18	260-535	.486	82-226	.363	100-144	.694	304	4.7	126-2	68	54	53	44	702	10.8



GRACON HIGHS

JOSH OGUNDELE

#23 • Center 6-11 • 265 • Junior London, England Worcester Academy (MA)

SEASUN HIU	185
POINTS	6 vs. North Carolina A&T (11/11/22)
FGM	3 vs. North Carolina A&T (11/11/22)
FGA	3 vs. North Carolina A&T (11/11/22)
3-PT FGM	
3-PT FGA	
FTM	1 vs. Омана (11/21/22)
FTA	3 vs. North Carolina A&T (11/11/22)
REB	5 vs. North Carolina A&T (11/11/22)
AST	1, 3x, last vs. Omaha (11/21/22)
STL	
BLK	1, 3x, last vs.se Missouri St (12/17/22)
MIN	11, 2x, last vs. TCU (11/26/22)

CAREER HIGHS

POINTS	7 AT PURDUE (12/3/21)
FGM	3, 2x, last vs. North Carolina A&T (11/11/22)
FGA	5 vs. Northwestern (3/10/22)
3-PT FGM	
3-PT FGA	
FTM	
FTA	3, 3x, last vs. North Carolina A&T (11/11/22)
REB	
AST	
STL	
BLK	2 vs. Illinois (12/6/21)
MIN	

				Tot	al	3-Pointe	ers	Free t	hrows		Rebo	unds	5							
Opponent	Date	GS	MIN	FG-FGA	PCT	3FG-3FGA	РСТ	FT-FTA	PCT	OFF	DEF	тот	AVG	PF	Α	то	BLK	STL	PTS	AVG
Bethune-Cookman	11/07/2022		11:21	1-2	.500	0-0	.000	0-0	.000	3	0	3	3.0	0	1	1	0	3	2	2.0
N.C. A&T	11/11/2022		08:28	3-3	1.000	0-0	.000	0-3	.000	2	3	5	4.0	1	1	1	0	1	6	4.0
Omaha	11/21/2022		08:52	0-1	.000	0-0	.000	1-2	.500	1	1	2	3.3	2	1	0	1	1	1	3.0
vs Clemson	11/25/2022		03:41	0-0	.000	0-0	.000	2-2	1.000	1	1	2	3.0	0	2	0	0	1	2	2.8
vs TCU	11/26/2022		11:03	0-0	.000	0-0	.000	0-0	.000	0	0	0	2.4	1	1	2	1	0	0	2.2
vs Duke	12/06/2022		07:18	1-1	1.000	0-0	.000	0-0	.000	0	0	0	2.0	0	0	0	0	0	2	2.2
lowa St.	12/08/2022		02:57	0-0	.000	0-0	.000	0-0	.000	0	0	0	1.7	2	0	2	0	0	0	1.9
Southeast Mo. St.	12/17/2022		06:56	2-2	1.000	0-0	.000	0-0	.000	0	1	1	1.6	2	0	0	1	0	4	2.1
Eastern III.	12/21/2022		02:57	1-1	1.000	0-0	.000	0-0	.000	1	0	1	1.6	0	0	0	0	0	2	2.1
Totals		0	63:33	8-10	.800	0-0	.000	3-7	.429	8	6	14	1.6	8	6	6	3	6	19	2.1

		er st	ATIST	ICS													
YE Fre	AR	G/GS	FG-A	РСТ	3-PT	РСТ	FT-A	РСТ	REB	AVG	PF-FO	AST	то	BLK	STL	PTS	AVG
Fre	esh.	8/0	3-6	.500	0-0	.000	1-4	.250	8	1.0	5-0	0	0	0	0	7	0.9
		19/0	13-24	.542	0-0	.000	3-10	.300	24	1.3	19-0	0	9	5	4	29	1.5
Jur	nior	9/0	8-10	.800	0-0	.000	3-7	.429	14	1.6	8-0	6	6	3	6	19	2.1
) то	TALS	36/0	24-40	.600	0-0	.000	7-21	.333	46	1.3	32-0	6	15	8	10	55	1.5



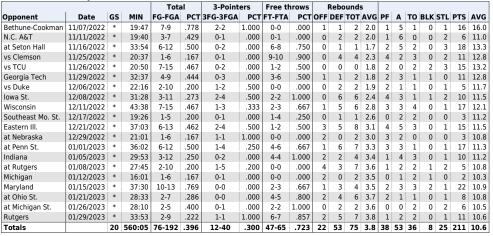
TONY PERKINS

#11 • Guard 6-4 • 205 • Junior Indianapolis, Ind. Lawrence North

EASON HIGHS

POINTS	
FGM	
FGA	
3-PT FGM	
3-PT FGA	
FTM	9 vs. clemson (11/25/22)
FTA	10 vs. clemson (11/25/22)
REB	8 vs. eastern illinois (12/21/22)
AST	6 vs. North Carolina A&T (11/11/22)
STL	
BLK	
MIN	
CAPEE	R HIGHS
GANLLI	K HIGHS

POINTS 22 VS. MARYLAND (1/15/23
FGM 10 vs. maryland (1/15/23)
FGA15, 2x, last vs. wisconsin (12/11/22)
3-PT FGM
3-PT FGA 5 AT RUTGERS (1/8/23)
FTM 9 vs. clemson (11/25/22)
FTA 10 vs. clemson (11/25/22)
REB 12 AT ILLINOIS (3/6/22)
AST6, 2x, last vs. North Carolina A&T (11/11/22)
STL5 vs. Northwestern (2/28/22)
BLK 2, 2x, last vs. maryland (1/15/23)
MIN 44 vs. wisconsin (12/11/22)



CARE	ER ST	ATIST	ICS													
YEAR	G/GS	FG-A	РСТ	3-PT	РСТ	FT-A	РСТ	REB	AVG	PF-FO	AST	то	BLK	STL	PTS	AVG
Fresh.	24/0	15-33	.455	1-3	.333	7-15	.467	31	1.3	21-0	16	3	1	5	38	1.6
Soph.	36/15	99-222	.446	17-53	.321	52-65	.800	88	2.4	62-1	59	33	3	32	267	7.4
Junior	20/20	76-192	.396	12-40	.300	47-65	.723	75	3.8	38-0	53	36	8	25	211	10.6
TOTALS	80/35	190-447	.425	30-96	.313	106-145	.731	194	2.4	121-1	128	72	12	62	516	6.5



FILIP REBRACA

#0 • Forward 6-9 • 230 • Fifth Year Sombor, Serbia Univ. of North Dakota

SEASON HIGHS

POINTS	30 vs. se Missouri St (12/17/22)
FGM	12 vs. se Missouri St (12/17/22)
FGA	
3-PT FGM	
3-PT FGA	
FTM	7 vs. michigan (1/12/23)
FTA	10, 3x, last vs. michigan (1/12/23)
REB	13 AT NEBRASKA (12/29/22)
AST	6 vs. se Missouri St (12/17/22)
STL	5 vs. eastern illinois 12/21/22)
BLK	4 AT SETON HALL (11/16/22)
MIN	40 AT RUTGERS (1/8/23)

AREER HIGH

POINTS	
FGM	
FGA	21 ат Омана (2/26/20)
3-PT FGM	
3-PT FGA	5 AT SOUTH DAKOTA STATE (2/9/19)
FTM	
FTA	
REB	16 AT DENVER (1/2/20)
AST	6 vs. semo (12/17/22)
STL	5 vs. eastern illinois (12/21/22)
BLK	8 AT MILWAUKEE (11/19/19)
MIN	41 vs. North Dakota State (1/16/21)

				Total 3-Pointers			Free throws Rebounds					5								
Opponent	Date	GS	MIN	FG-FGA	РСТ	3FG-3FGA	РСТ	FT-FTA	PCT	OFF	DEF	тот	AVG	PF	Α	то	BLK	STL	PTS	AVG
Bethune-Cookman	11/07/2022	*	21:36	4-5	.800	0-0	.000	3-3	1.000	1	9	10	10.0	1	2	0	2	0	11	11.0
N.C. A&T	11/11/2022	*	23:42	4-9	.444	0-0	.000	4-4	1.000	2	3	5	7.5	2	2	0	2	0	12	11.5
at Seton Hall	11/16/2022	*	34:53	3-6	.500	0-1	.000	4-5	.800	4	7	11	8.7	3	1	0	4	2	10	11.0
Omaha	11/21/2022	*	21:18	3-4	.750	0-0	.000	2-4	.500	3	5	8	8.5	0	1	0	1	0	8	10.3
vs Clemson	11/25/2022	*	35:32	3-7	.429	0-0	.000	3-7	.429	3	7	10	8.8	3	2	1	0	0	9	10.0
vs TCU	11/26/2022	*	25:11	3-6	.500	0-0	.000	3-4	.750	3	2	5	8.2	4	2	1	0	0	9	9.8
Georgia Tech	11/29/2022	*	29:51	4-8	.500	0-0	.000	5-10	.500	5	2	7	8.0	3	2	5	1	2	13	10.3
vs Duke	12/06/2022	*	33:04	5-12	.417	0-0	.000	0-3	.000	3	5	8	8.0	1	0	1	3	0	10	10.3
Iowa St.	12/08/2022	*	37:03	9-11	.818	2-2	1.000	2-5	.400	5	6	11	8.3	2	4	2	3	0	22	11.6
Wisconsin	12/11/2022	*	38:13	4-7	.571	0-0	.000	2-3	.667	3	5	8	8.3	4	4	3	1	0	10	11.4
Southeast Mo. St.	12/17/2022	*	26:11	12-13	.923	0-0	.000	6-9	.667	3	6	9	8.4	2	6	3	1	1	30	13.1
Eastern III.	12/21/2022	*	37:03	9-13	.692	0-1	.000	6-10	.600	5	3	8	8.3	2	0	4	1	5	24	14.0
at Nebraska	12/29/2022	*	31:51	8-16	.500	0-1	.000	0-2	.000	4	9	13	8.7	2	2	1	0	1	16	14.2
at Penn St.	01/01/2023	*	31:01	5-9	.556	0-0	.000	3-3	1.000	2	3	5	8.4	2	1	3	1	0	13	14.1
Indiana	01/05/2023	*	37:53	7-11	.636	0-0	.000	5-6	.833	2	8	10	8.5	5	2	1	1	0	19	14.4
at Rutgers	01/08/2023	*	40:00	5-12	.417	0-0	.000	6-9	.667	5	7	12	8.8	3	2	3	3	0	16	14.5
Michigan	01/12/2023	*	32:02	3-9	.333	0-0	.000	7-10	.700	4	8	12	8.9	3	3	0	1	0	13	14.4
Maryland	01/15/2023	*	23:57	1-3	.333	0-0	.000	2-4	.500	0	4	4	8.7	2	1	1	1	1	4	13.8
at Ohio St.	01/21/2023	*	31:44	5-7	.714	0-0	.000	5-6	.833	1	2	3	8.4	2	2	4	0	0	15	13.9
at Michigan St.	01/26/2023	*	37:38	7-15	.467	0-0	.000	2-3	.667	3	8	11	8.5	1	2	1	2	0	16	14.0
Rutgers	01/29/2023	*	19:39	1-3	.333	0-0	.000	5-6	.833	2	4	6	8.4	5	1	3	1	0	7	13.7
Totals		21	649:22	105-186	.565	2-5	.400	75-116	.647	63	113	176	8.4	52	42	37	29	12	287	13.7

)	CAREER STATISTICS																
)	YEAR	G/GS	FG-A	РСТ	3-PT	РСТ	FT-A	РСТ	REB	AVG	PF-FO	AST	то	BLK	STL	PTS	AVG
	Fresh.	29/16	96-180	.533	10-28	.357	31-52	.596	172	5.9	75-1	18	43	26	15	233	8.0
	Soph.	32/32	190-328	.579	1-9	.111	78-117	.667	285	8.9	79-0	51	75	33	18	459	14.3
	Junior	26/26	174-344	.506	15-41	.366	74-122	.607	197	7.6	69-3	31	61	17	16	437	16.8
	Senior	36/36	86-161	.534	1-6	.167	35-58	.603	202	5.6	83-1	26	31	24	14	208	5.8
	Fifth Yr	21/21	105-186	.565	2-5	.400	75-116	.647	176	8.4	52-2	42	37	29	12	287	13.7
	TOTALS	144/131	651-1,19	9 .543	8 29-89	.326	293-465	.630	1,032	7.2	358-7	168	247	129	75	1,624	11.3

twitter.com/iowahoops 👧 facebook.com/hawkeyehoops 👧 instagram.com/iowahoops

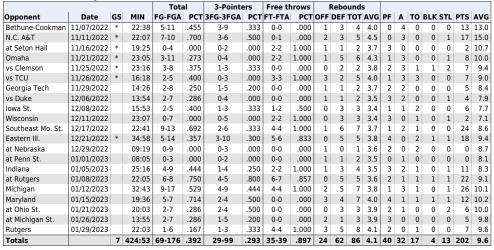


PAYTON SANDFORT

#20 • Guard 6-7 • 215 • Sophomore Waukee, Iowa Waukee HS

SEASON HI	HS
POINTS	
FGM	
FGA	
3-PT FGM	
3-PT FGA	
FTM	6 AT RUTGERS (1/8/23)
FTA	7 AT RUTGERS (1/8/23)
REB	8 vs. rutgers (1/29/23)
AST	
STL	
BLK	1, 4x, last maryland (1/15/23)
MIN	

CAREER HIGHS
POINTS
FGM9, 2x, last vs.michigan (1/12/23)
FGA17 vs. michigan (1/12/23)
3-PT FGM5, 2x, last vs. Western Michihgan (11/22/21)
3-PT FGA 12 vs. Alabama State (11/18/21)
FTM6 AT RUTGERS (1/8/23)
FTA7 AT RUTGERS (1/8/23)
REB8, 2X, LAST VS. RUTGERS 1/29/23)
AST 4 vs. Bethune-Cookman (11/7/22)
STL 2, 2x, last at ohio st (1/21/23)
BLK 1, 8x, last vs. maryland (1/15/23)
MIN35 vs. eastern illinois (12/21/22)



CAREER STATISTICS													
AST TO BLK STL PTS AVG													
22 16 4 5 171 5.0													
32 17 4 13 202 9.6													
54 33 8 18 373 6.8													

Total 3-Pointers Free throws Rebounds



AHRON ULIS

#1 • Guard 6-3 • 190 • Junior Chicago, Ill. **Marion Catholic HS** Γ

SEASON HIGHS

FGM FGA 3-PT FGM 3-PT FGA		
		ā
		ā
FGA	10, 2x, last at michigan st (1/26/23)	1
3-PT FGM	2, 4x, last vs rutgers (1/29/23)	ā
3-PT FGA		1
FTM	4, 2x, last vs. rutgers (1/29/23)	
FTA		ā
REB		F
AST	5 vs. georgia tech (11/29/22)	Ľ
STL	2, 4x, last vs. rutgers (1/29/23)	
BLK		
MIN		

POINTS	17 AT MICHIGAN ST (1/26/23)
FGM	8 AT MICHIGAN ST (1/26/23)
FGA	10, 2x, last at michigan st (1/26/23
3-PT FGM	2, 4x, last vs rutgers (1/29/23)
3-PT FGA	7 vs. eastern illinois (12/21/22)
FTM	7, 2x, last at Penn State (1/31/22)
FTA	
REB	7 vs. iowa state (12/8/22)
AST	8 vs. Western Michigan (11/22/21)
STL	3 vs. Illinois (12/6/21)
BLK	1, 3x, last vs. indiana (1/5/23)
MIN	

Opponent	Date	GS	MIN	FG-FGA	РСТ	3FG-3FGA	PCT	FT-FTA	PCT	OFF	DEF	тот	AVG	PF	A	то	BLK	STL	PTS	AVG
Bethune-Cookman	11/07/2022		22:09	2-6	.333	0-3	.000	0-0	.000	1	3	4	4.0	1	3	0	1	0	4	4.0
N.C. A&T	11/11/2022		15:58	3-7	.429	0-2	.000	0-0	.000	0	0	0	2.0	1	4	0	0	0	6	5.0
at Seton Hall	11/16/2022		27:11	2-6	.333	0-0	.000	4-5	.800	1	2	3	2.3	1	2	1	0	0	8	6.0
Omaha	11/21/2022	*	21:06	2-5	.400	2-4	.500	1-2	.500	0	0	0	1.8	1	4	1	0	1	7	6.3
vs Clemson	11/25/2022		21:42	2-5	.400	1-3	.333	0-0	.000	0	1	1	1.6	1	1	0	1	0	5	6.0
vs TCU	11/26/2022		23:57	7-8	.875	1-1	1.000	0-0	.000	0	2	2	1.7	1	1	1	0	1	15	7.5
Georgia Tech	11/29/2022	*	21:39	0-4	.000	0-1	.000	0-0	.000	0	0	0	1.4	1	5	0	0	2	0	6.4
vs Duke	12/06/2022	*	21:15	2-7	.286	1-3	.333	0-0	.000	0	1	1	1.4	1	2	1	0	0	5	6.3
lowa St.	12/08/2022	*	35:46	2-5	.400	2-2	1.000	2-2	1.000	0	7	7	2.0	0	2	6	0	2	8	6.4
Southeast Mo. St.	12/17/2022	*	22:54	2-4	.500	1-3	.333	2-2	1.000	0	0	0	1.8	0	3	1	0	0	7	6.5
Eastern III.	12/21/2022	*	30:45	2-10	.200	0-7	.000	0-1	.000	0	0	0	1.6	4	3	0	0	0	4	6.3
at Nebraska	12/29/2022	*	17:33	0-4	.000	0-2	.000	0-0	.000	1	2	3	1.8	1	1	0	0	0	0	5.8
at Penn St.	01/01/2023	*	19:27	1-6	.167	0-3	.000	0-0	.000	0	3	3	1.8	2	3	0	0	1	2	5.5
Indiana	01/05/2023	*	09:42	0-1	.000	0-0	.000	0-0	.000	0	0	0	1.7	2	4	2	1	1	0	5.1
at Rutgers	01/08/2023	*	35:20	2-8	.250	2-4	.500	2-2	1.000	0	5	5	1.9	2	3	4	0	1	8	5.3
Michigan	01/12/2023	*	12:17	2-5	.400	1-1	1.000	1-2	.500	0	0	0	1.8	0	0	0	0	0	6	5.3
Maryland	01/15/2023	*	27:10	4-8	.500	1-2	.500	0-0	.000	0	4	4	1.9	0	4	0	0	0	9	5.5
at Ohio St.	01/21/2023	*	28:29	4-9	.444	1-3	.333	3-3	1.000	1	1	2	1.9	1	2	4	0	2	12	5.9
at Michigan St.	01/26/2023	*	34:51	8-10	.800	1-1	1.000	0-3	.000	0	2	2	1.9	1	3	6	0	0	17	6.5
Rutgers	01/29/2023	*	29:00	5-9	.556	2-4	.500	4-5	.800	0	1	1	1.9	1	1	1	0	2	16	7.0
Totals		15	478:11	52-127	.409	16-49	.327	19-27	.704	4	34	38	1.9	22	51	28	3	13	139	7.0

31/22)																		
	CARE		ATIST	ICS														
2/8/22)	YEAR	G/GS	FG-A	РСТ	3-PT	РСТ	FT-A	РСТ	REB	AVG	PF-FO	AST	то	BLK	STL	PTS	AVG	
22/21)	FIESH.	17/0	5-15	.333	0-3	.000	18-20	.900	15	0.9	8-0	20	6	1	1	28	1.6	
	Soph.	35/0	34-100	.340	4-12	.333	38-48	.792	69	2.0	41-0	73	32	0	19	110	3.1	
	Junior		52-127					.704		1.9	22-0	51	28	3	13	139	7.0	
2/8/22)	TOTALS	72/15	91-242	.376	20-64	.313	75-95	.789	122	1.7	71-0	144	66	4	33	277	3.8	

twitter.com/iowahoops

facebook.com/hawkeyehoops 👧 instagram.com/iowahoops

hawkeyesports.com



GAME-BY-GAME RESULTS

	Overall:	13-8 Big Ten:	: 5-5	Home:	10-2	Away:	2-4	Neutral:	1-2
	Date	Opponent	Result	Attend.	Top Score	er		Top Rebounder	
	Nov. 7	Bethune-Cookman	W, 89-58	9,545	Tony Perk	ins, 16		Filip Rebraca, 10	
	Nov. 11	North Carolina A&T	W, 112-71	11,296	Kris Murr	ay, 22		Kris Murray, 8	
\$	Nov. 16	at Seton Hall	W, 83-67	8,933	Kris Murr	ay, 29		Murray/Rebraca, 11	
	Nov. 21	Omaha	W, 100-64	9,467	Kris Murr	ay, 30		Filip Rebraca, 8	
~	Nov. 25	vs. Clemson	W, 74-71	1,880	Patrick M	cCaffery, 21		Kris Murray, 12	
~	Nov. 26	vs. TCU	L, 66-79	1,624	Perkins/L	llis, 15		Kris Murray, 10	
۸	Nov. 29	Georgia Tech	W, 81-65	10,450	Kris Murr	ay, 31		Kris Murray, 20	
#	Dec. 6	vs. #15 Duke	L, 62-74	17,828	P. McCaff	ery/Bowen, 1	2	Filip Rebraca, 8	
+	Dec. 8	#20 Iowa State	W, 75-56	14,535	Filip Rebr	aca, 22		Filip Rebraca, 11	
*	Dec. 11	Wisconsin	L, 75-78 (OT)	12,430	Patrick M	cCaffery, 24		Connor McCaffery, 10	
	Dec. 17	SE Missouri State	W, 106-75	11,240	Filip Rebr	aca, 30		Filip Rebraca, 9	
	Dec. 21	Eastern Illinois	L, 83-92	10,553	Filip Rebr	aca, 24		Patrick McCaffery, 13	
*	Dec. 29	at Nebraska	L, 50-66	14,920	Kris Murr	ay, 17		Filip Rebraca, 13	
*	Jan. 1	at Penn State	L, 79-83	6,060	Kris Murr	ay, 32		Kris Murray, 9	
*	Jan. 5	#15 Indiana	W, 91-89	11,916	Kris Murr	ay, 30		Murray/Rebraca, 10	
*	Jan. 8	at Rutgers	W, 76-65	8,000	Payton Sa	ndfort, 22		Filip Rebraca, 12	
*	Jan. 12	Michigan	W, 93-84 (OT)	11,498	Kris Murr	ay, 27		Filip Rebraca, 12	
*	Jan. 15	Maryland	W, 81-67	13,376	Tony Perk	ins, 22		Payton Sandfort, 7	
*	Jan. 21	at Ohio State	L, 77-93	13,360	Kris Murr	ay, 22		Kris Murray, 7	
*	Jan. 26	at Michigan State	L, 61-63	14,797	Ahron Uli	s, 17		Filip Rebraca, 11	
*	Jan. 29	Rutgers	W, 93-82	13,907	Kris Murr	ay, 24		Payton Sandfort, 8	

\$ - Gavitt Games

~ - Emerald Coast Classic -- Niceville, Florida

^ - ACC/Big Ten Challenge

- + Iowa Corn Cy-Hawk Series
- # Madison Square Garden -- New York
- * Big Ten Conference Game
- % Big Ten Tournament -- Chicago





😪 🛛 GAME-BY-GAME STATISTICS

Team	Score	FG-A	РСТ	3-PT. FG	РСТ	FT-FTA	РСТ	REB	PF	AST	то	STL	BLK
at Iowa	89	34-67	.507	11-33	.333	10-14	.714	44	12	25	11	10	5
Bethune-Cookman	58	23-66	.348	5-16	.313	7-7	1.000	33	16	11	16	6	2
at Iowa	112	41-79	.519	11-23	.478	19-27	.704	42	9	25	4	7	3
<u>North Carolina A&T</u>	71	28-67	.418	9-26	.346	6-8	.750	40	26	7	22	3	5
Iowa	83	25-58	.431	5-16	.313	28-33	.848	38	15	10	8	8	5
at Seton Hall	67	24-67	.358	8-22	.364	11-13	.846	40	25	14	16	5	2
at Iowa	100	36-65	.554	12-26	.462	16-21	.762	40	12	24	9	9	4
<u>Omaha</u>	64	28-63	.444	3-14	.214	5-8	.625	29	16	12	14	5	7
Iowa	74	23-60	.383	4-19	.211	24-30	.800	46	17	12	9	6	3
vs. Clemson	71	26-64	.406	8-26	.308	11-13	.846	32	23	11	10	4	0
Iowa	66	26-61	.426	3-17	.176	11-15	.733	28	15	11	15	8	4
<u>vs. TCU</u>	79	34-62	.548	5-14	.357	6-13	.462	41	17	19	15	8	5
at Iowa	81	27-60	.450	9-26	.346	18-31	.581	44	11	21	9	5	6
<u>Georgia Tech</u>	65	25-64	.391	7-23	.304	8-10	.800	35	21	13	11	6	1
Iowa	62	25-63	.397	3-16	.188	9-15	.600	35	15	11	7	3	3
<u>vs. #15 Duke</u>	74	28-63	.444	7-20	.350	11-14	.786	45	14	13	9	3	7
at Iowa	75	24-48	.500	12-23	.522	15-19	.789	35	12	16	18	6	4
#20 Iowa State	56	24-59	.407	3-22	.136	5-7	.714	29	20	11	15	8	2
at Iowa	75	27-64	.422	7-27	.259	14-17	.824	42	17	18	15	8	2
<u>Wisconsin (OT)</u>	78	33-65	.508	6-22	.273	6-11	.545	33	18	17	11	12	1
at Iowa	106	38-66	.576	8-22	.364	22-33	.667	47	13	20	10	4	3
SE Missouri State	75	30-71	.423	8-28	.286	7-8	.875	30	23	13	10	5	1
at Iowa	83	28-72	.389	7-33	.212	20-32	.625	38	18	14	11	9	2
Eastern Illinois	92	36-60	.600	6-15	.400	14-22	.636	42	22	20	17	9	2
lowa	50	19-73	.260	7-28	.250	5-8	.625	40	14	12	6	7	4
at Nebraska	66	24-59	.407	8-22	.364	10-14	.714	54	12	14	14	4	7
lowa	79	28-63	.444	7-25	.280	16-22	.727	34	15	18	7	3	3
at Penn State	83	30-55	.545	9-19	.474	14-16	.875	30	19	12	9	5	2
at Iowa	91	31-65	.477	7-19	.368	22-25	.880	37	19	16	12	7	3
<u>#15 Indiana</u>	89	32-59	.542	8-15	.533	17-26	.654	32	23	21	14	6	7
lowa	76	25-56	.446	12-27	.444	14-19	.737	38	14	17	15	7	6
at Rutgers	65	24-63	.381	5-18	.278	12-15	.800	36	16	10	12	10	4
at Iowa	93	32-71	.451	12-30	.400	17-22	.773	40	13	18	6	4	6
Michigan	84	33-68	.493	14-31	.452	4-6	.667	37	18	18	13	4	5
at Iowa	81	33-55	.600	6-14	.429	9-13	.692	30	15	19	9	7	6
Maryland	67	28-59	.475	5-16	.313	6-9	.667	27	14	8	12	5	0
lowa	77	27-60	.450	11-24	.458	12-14	.857	29	17	15	14	6	1
at Ohio State	93	36-64	.563	8-16	.500	13-17	.765	36	17	15	11	7	3
lowa	61	25-67	.456	3-17	.176	6-13	.462	38	13	9	13	7	2
at Michigan State	63	24-62	.387	8-20	.400	7-12	.583	37	15	15	10	10	4
at lowa	93	26-60	.433	12-24	.500	29-34	.853	35	14	14	12	7	6
Rutgers	82	33-65	.508	6-15	.400	10-14	.714	38	25	23	18	6	5



SEASON & CAREER BESTS/THE LAST TIME...

Season Bests

Player	Points	3-Pointers	Rebounds	Assists	Blocks	<u>Steals</u>
Dasonte Bowen	12, Duke	2, Eastern Illinois	4, Wisconsin	4, three times	1, Georgia Tech	2, BCU
Josh Dix	10, Michigan	3, Omaha	5, SEMO	5, twice	1, three times	1, seven times
Dante Eldridge	2, Omaha		1, BCU	1, twice		
Carter Kingsbury	4, NCAT	1, twice	2, BCU	1, three times		1, Omaha
Luc Laketa	3, SEMO	1, SEMO	2, SEMO			
Connor McCaffery	17, Wisconsin	3, Georgia Tech	10, twice	8, Rutgers		3, three times
Patrick McCaffery	24, Wisconsin	3, four times	13, Eastern Illinois	4, Eastern Illinois	1, five times	3, Omaha
Riley Mulvey	4, twice		4, SEMO	1, SEMO	1, three times	1, twice
Kris Murray	32, Penn State	4, four times	20, Georgia Tech	4, twice	3, three times	2, four times
Josh Ogundele	6, NCAT		5, NCAT	2, Clemson	1, three times	3, BCU
Tony Perkins	22, Maryland	2, three times	8, Eastern Illinois	6, NCAT	2, twice	3, twice
Filip Rebraca	30, SEMO	2, Iowa State	13, Nebraska	6, SEMO	4, Seton Hall	5, Eastern Illinois
Payton Sandfort	26, Michigan	4, twice	8, Rutgers	4, BCU	1, four times	2, twice
Ahron Ulis	17, Michigan State	2, four times	7, Iowa State	5, Georgia Tech	1, three times	2, four times

Career Bests

Player	Points	3-Pointers	Rebounds	Assists	Blocks	<u>Steals</u>
Dasonte Bowen	12, Duke '22	2, EIU, '22	4, Wisconsin, '22	4, three times	1, Georgia Tech	2, BCU, '22
Josh Dix	10, Michigan, '23	3, Omaha '22	5, SEMO, '22	5, twice	1, three times	1, six times
Dante Eldridge	2, Omaha '22		1, BCU, '22	1, BCU, '22		
Carter Kingsbury	4, NCAT '22	1, twice	2, twice	1, three times		1, Omaha '22
Luc Laketa	3, four times	1, four times	2, SEMO, '22	1, SE Louisiana		1, twice
Connor McCaffery	19, UConn, '18	5, N'Western, '22	13, Michigan, '20	10, Maryland, '21	1, seven times	3, ten times
Patrick McCaffery	24, Wisconsin, '22	4, Richmond, '22	13, EIU, '22	4, four times	2, four times	3, twice
Riley Mulvey	8, W. Michigan, '21		5, Alabama St, '21	1, four times	3, N'Western, '22	1, three times
Kris Murray	32, Penn State, '22	4, four times	20, Georgia Tech '22	4, twice	3, four times	3, Indiana, '22
Josh Ogundele	7, Purdue, '21		5, three times	2, Clemson '22	2, Illinois '21	3, BCU, '22
Tony Perkins	22, Maryland, '23	2, nine times	12, Illinois, '22	6, twice	2, twice	5, N'Western, '22
Filip Rebraca	30, SEMO, '22	2, nine times	16, Denver, '20	6, SEMO	8, Milwaukee, '19	5, EIU, '22
Payton Sandfort	26, Michigan, '23	5, twice	8, twice	4, BCU, '22	1, eight times	2, twice
Ahron Ulis	17, Michigan St. '23	2, four times	7, Iowa State, '22	8, W. Michigan, '21	1, four times	3, Illinois, '21

<u>The Last Time a Player . . .</u> Had 30 or more points

Iowa -- 30, Kris Murray vs. Indiana, 1/5/23 Opponent -- 34, Jett Howard, Michigan, 1/12/23

Made at least 90% of his FGA (10 att.) Iowa -- .923 (12-13), Filip Rebraca vs. SEMO, 12/17/22 Opponent -- .900 (9-10), Mike Watkins, Penn State, 2/3/18

Made 100% of his FTA (10 att.)

Iowa -- 1.000 (10-10), Jordan Bohannon vs. Nebraska 1/6/19 Opponent -- 1.000 (12-12), Bonzie Colson, Notre Dame, 11/29/16

Had 15 or more rebounds Iowa -- 20, Kris Murray vs. Georgia Tech, 11/29/22 Opponent --18, Kofi Cockburn, Illinois, 12/6/21

Had 10 or more assists

Iowa -- 11, Joe Toussaint vs. Alabama State, 11/18/21 Opponent -- 13, Paul Mulcahy, Rutgers, 1/29/23

Had 5 or more blocks

Iowa -- 5, Keegan Murray vs. Longwood, 11/9/21 Opponent -- 7, Dylan Broughham, Omaha, 11/21/22

Had 5 or more steals

Iowa -- 5, Filip Rebraca vs. Eastern Illinois, 12/21/22 Opponent -- 5, Chris McNeal, Cincinnati, 12/21/19

twitter.com/iowahoops

facebook.com/hawkeyehoops 👧 instagram.com/iowahoops

The Last Time a Team ... Scored 100 or more points

Iowa -- 106 vs. SE Missouri State, 12/17/22 Opponent -- 102 by Minnesota, 12/25/20

Scored 40 or fewer points Iowa -- 40 at Wisconsin, 3/3/10 Opponent -- 39 by UNC Wilmington, 11/8/13

Won an overtime game lowa -- 93-84 (OT) vs. Michigan, 1/12/23 Opponent -- 78-75 (OT) by Wisconsin, 12/11/22

Made at least 60% of its FGA (20 att.) Iowa -- .600 (33-55) vs. Maryland, 1/15/23 Opponent -- .600 (36-60), Eastern Illinois, 12/21/22

Made at least 50% of its 3-pt. FGA (8 att.) lowa -- .500 (12-24) vs. Rutgers, 1/29/23 Opponent -- .500 (8-16), Ohio State, 1/21/23

Made at least 90% of its FTA (10 att.) lowa -- .926 (25-27) vs. Rutgers, 3/11/22 Opponent -- .947 (18-19) by San Diego State, 11/29/19





SEASON HIGHS & LOWS/SPECIALITY STATS

CATEGORY			IOWA		OPPONENTS
<u>Points</u>	High	112	North Carolina A&T	93	Ohio State
	Low	50	Nebraska	56	Iowa State
FG Made	High	41	North Carolina A&T	36	EIU/Ohio State
	Low	19	Nebraska	23	Bethune-Cookman
FG Att.	High	79	North Carolina A&T	71	SE Missouri State
	Low	48	Iowa State	55	Penn State
<u>FG%</u>	High	.600	Maryland	.600	Eastern Illinois
	Low	.260	Nebraska	.348	Bethune-Cookman
3-FG Made	High	12	five times	14	Michigan
	Low	3	three times	3	Omaha/Iowa State
<u>3-FG Att.</u>	High	33	BCU/Eastern Illinois	31	Michigan
	Low	14	Maryland	14	Omaha/TCU
<u>3-FG%</u>	High	.522	Iowa State	.533	Indiana
	Low	.176	TCU/Michigan State	.136	Iowa State
<u>FTM</u>	High	29	Rutgers	17	Indiana
	Low`	5	Nebraska	4	Michigan
<u>FTA</u>	High	34	Rutgers	26	Indiana
	Low	8	Nebraska	6	Michigan
<u>FT% (min. 10)</u>	High	.880	Indiana	.875	Penn State
	Low	.462	Michigan State	.462	TCU
Off. Reb.	High	19	Georgia Tech	18	Seton Hall
	Low	7	Iowa State/Maryland	2	Penn State
Def. Reb.	High	35	SE Missouri State	40	Nebraska
	Low	18	TCU	17	Maryland
Total Reb.	High	47	SE Missouri State	54	Nebraska
	Low	28	TCU	27	Maryland
<u>Assists</u>	High	25	BCU/NCAT	23	Rutgers
	Low	9	Michigan State	7	North Carolina A&T
Steals	High	10	Bethune-Cookman	12	Wisconsin
	Low	3	Duke/Penn State	3	Duke
Blocks	High	6	five times	7	three times
	Low	1	Ohio State	0	Clemson/Maryland
<u>Turnovers</u>	High	18	Iowa State	22	North Carolina A&T
	Low	4	North Carolina A&T	9	Duke/Penn State
<u>Fouls</u>	High	19	Indiana	26	North Carolina A&T
	Low	9	North Carolina A&T	12	Nebraska

GAN	ME-BY-GAM	E SP	ECIA	LTY S	TATS
	F	Pts. Off	Pts. in	2nd	Bench
		TO's	Paint	Chance	Points
Date	Opponent				
11/7	Bethune-Cookman	23	44	6	23
11/11	North Carolina A&T	22	58	21	34
11/16	at Seton Hall	18	38	11	13
11/21	Omaha	17	40	13	31
11/25	vs. Clemson	11	30	20	16
11/26	vs. TCU	14	42	11	24
11/29	Georgia Tech	16	36	27	17
12/6	vs. #15 Duke	6	34	11	22
12/8	#20 Iowa State	20	24	9	8
12/11	Wisconsin	8	36	12	5
12/17	SE Missouri State	10	54	13	37
12/21	Eastern Illinois	24	38	19	10
12/29	at Nebraska	13	24	10	11
1/1	at Penn State	8	32	17	10
1/5	#15 Indiana	12	48	10	15
1/8	at Rutgers	13	24	10	24
1/12	Michigan	20	32	10	42
1/15	Maryland	16	46	6	15
1/21	at Ohio State	8	32	14	14
1/26	at Michigan State	10	38	9	6
<u>1/29</u>	Rutgers	14	22	8	24
AVG.		13.9	36.8	12.7	19.1

IOWA AND OPPONENT INDIVIDUAL HIGH PERFORMANCES

CATEGORY

CATEGORI	
<u>Points</u>	32
Field Goals Made	13 (13-17)
Field Goals Attempted	22 (10-22)
Field Goal Percentage (min. 5 made)	.923 (12-13)
3-Point Field Goals Made	4
3-Point Field Goals Attempted	13 (4-13)
3-Point Field Goals Pct. (min. 5 made)	
Free Throws Made	9 (9-10)
Free Throws Attempted	10
Free Throw Pct. (min. 7 made)	1.000 (7-7)
Offensive Rebounds	8
Defensive Rebounds	12
<u>Total Rebounds</u>	20
<u>Assists</u>	8
<u>Steals</u>	5
Blocks	4
Turnovers	6

IOWA	
Kris Murray (Penn State)	
Kris Murray (Omaha)	
Kris Murray (Michigan)	22 (12
Filip Rebraca (SE Missouri State)	.857 (
seven times	7 (7
Kris Murray (Michigan)	
Tony Perkins (Clemson)	8 (8
four times	
Patrick McCaffery (Omaha)	
Kris Murray (Georgia Tech)	
Kris Murray (Georgia Tech)	
Kris Murray (Georgia Tech)	
Connor McCaffery (Rutgers)	
Filip Rebraca (Eastern Illinois)	
Filip Rebraca (Seton Hall)	
Ahron Ulis (twice)	

	OPPONENTS
34	Jett Howard (Michigan)
12	Jett Howard (Michigan)
2-22)	Jett Howard (Michigan)
(6-7)	Kyle Thomas (Eastern Illinois)
7-13)	Jett Howard (Michigan)
13	Jett Howard (Michigan)
.625	Funk (Penn State)/Hood-Schifino (Indiana)
8-10)	Trayce Jackson-Davis (Indiana)
10	Trayce Jackson-Davis (Indiana)
.800	Trayce Jackson-Davis (Indiana)
6	Donta Scott (Maryland)
10	Griesel (Nebraska)/Dickinson (Michigan)
13	Hunter Dickinson (Michigan)
13	Paul Mulcahy (Rutgers)
4	five times
7	Dylan Brougham (Omaha)

5 Brice Sensabaugh (Ohio State)





2022-23 IOWA RECORD WHEN...

When playing at home: When playing on the road:	10-2 2-4	When leading at the When trailing at the		11-1 2-6	When wearing When wearing		7-1 4-3
When playing on a neutral court:	1-2	When tied at the hal	f:	0-1	When wearing When wearing		2-2 0-2
When Iowa scores 100 points or mo	re:	3-0	lowa	field goal pe	rcentage at home:	377-772	.488
When Iowa scores 90-99 points:		3-0			rcentage on road:	224-551	.407
When Iowa scores 80-89 points:		4-1			entage at home:	114-300	.380
When Iowa scores 70-79 points:		3-3	Iowa	3-point perce	entage on road:	55-189	.291
When Iowa scores under 70 points:		0-4			ercentage at home: ercentage on road:	211-288 125-169	.733 .740
When opponent scores 100 points o	or more:	0-0					
When opponent scores 90-99 points		0-2		ınday:	3-2		
When opponent scores 80-89 points		3-1		onday:	2-0		
When opponent scores 70-79 points		3-3		iesday:	1-1		
When opponent scores 60-69 points		5-2	On W	ednesday:	1-1		
When opponent scores fewer than 6	50 points:	2-0	On Th On Fr	iursday: iday:	3-2 2-0		
When Iowa shoots at least 50% from	n the field:	6-0		iturday:	1-2		
When Iowa shoots less than 50% fro		7-8		,			
When opponent shoots at least 50%			On B1	N:	5-2		
When opponent shoots less than 50			On CE		0-0		
When Iowa has higher FG% than op		9-1	On ES		0-1		
When opponent has higher FG%:		4-7	On ES		2-0		
When FG% is equal:		0-0	On ES		1-0		
·			On B1	LG+:	1-1		
			On FS	51	3-1		
			On CE	BS SN:	1-1		
When lowa outrebounds opponent:		11-3	On N	BC SN:	0-0		
When opponent has more rebounds	5:	2-5	On FC	DX:	0-1		
When rebounds are equal:		0-0	On Tr	uTV:	0-0		
When Iowa shoots at least 80% from	n the line:	4-2	Most	Points, First H	Half: 58 vs. SE Missou	ri State	
When Iowa shoots less than 80% fro		9-6			st Half: 26, twice		
When opponent shoots at least 80%					ed, First Half: 50 vs. I	ndiana	
When opponent shoots less than 80			Fewe	st Points Allov	ved, First Half: 22 at Se	eton Hall	
When Iowa shoots more free throws					nd Half: 60 vs. North		Т
When opponent shoots more free the	nrows:	1-2			ond Half: 24 vs. Neb		
When free throws attempts are equ		0-0			ed, Second Half: 56 v		e
When Iowa has higher FT% than opp	oonent:	7-3	Fewe	st Points Allow	wed, Second Half: 23	vs. Bethune-	Cookman
When opponent has higher FT%:		6-5	Large	st Halftime A	dvantage: 21 vs. Oma	ha	
When FT% is equal:		0-0	Large	st Halftime D	eficit: 18 vs. Penn St	ate	
When Iowa shoots at least 50% from			2-0				
When Iowa shoots less than 50% fro			11-8				
When opponent shoots at least 50%			1-1				
When opponent shoots less than 50			12-7				
When Iowa has a higher 3-point FG9		ent:	9-0				
When opponent has a higher 3-poin When 3-point FG% is equal:	t FG%:		4-8 0-0				
When lowa has more assists than or	nonent.		9-2				
When opponent has more assists	ponent.		3-5				
When assists are equal:			3=5 1-1				
When Iowa has fewer turnovers tha			10-4				
When opponent has fewer turnover	s:		2-3				
When turnovers are equal:			1-1				
When Iowa has more steals than op	ponent:		9-1				
When opponent has more steals:			3-4				
When steals are equal:			1-3				





ጽ UNDER McCAFFERY... IOWA RECORD WHEN...

When playing at home:	172-49 V	/hen leading at th	he half	211-44	When wearing	White	153-44
When playing on the road:		hen trailing at th		36-120	When wearing		62-101
When playing on a neutral court:		hen tied at the h		7-5	When wearing		34-16
					When wearing		6-8
When Iowa scores 100 points or m	ore:	21-0	lowa	field goal per	centage at home:	6126-1315	.466
When Iowa scores 90-99 points:		45-8			centage on road:	5174-1186	
When Iowa scores 80-89 points:		78-21			ntage at home:	1651-451	
When Iowa scores 70-79 points:		79-53			ntage on road:	1374-399	
When lowa scores under 70 points	5:	32-88			ercentage at home:	3806-525	
					ercentage on road:	2771-376	
When opponent scores 100 points		0-7					
When opponent scores 90-99 poir		3-28		inday:	49-28		
When opponent scores 80-89 poir		18-48		londay:	18-9		
When opponent scores 70-79 poir		73-55		iesday:	36-24		
When opponent scores 60-69 poir		84-29		ednesday:	23-23		
When opponent scores fewer than	n 60 points:	77-3		nursday:	40-41		
			On Fr		35-16		
When Iowa shoots at least 50% fro		94-16	On Sa	aturday:	50-27		
When Iowa shoots less than 50% f		161-154					
When opponent shoots at least 50			On B		108-82		
When opponent shoots less than 5			On Cl	BS:	6-6		
When Iowa has higher FG% than o	pponent:	93-29	On ES	SPN:	15-21		
When opponent has higher FG%:		37-138	On ES	SPN2:	23-18		
When FG% is equal:		2-2	On ES	SPNU:	18-9		
			On FS	51	22-14		
			On F(3-2		
When Iowa outrebounds opponen		190-62		BS SN:	2-4		
When opponent has more reboun	ds:	59-98		BC SN:	2-1		
When rebounds are equal:		7-10	truTV	':	1-1		
When Iowa shoots at least 80% fro	om the line:	68-36	Most	Points, First H	alf: 68 vs. Alabama	State, '18	
When Iowa shoots less than 80% f	rom the line:	187-132	Fewe	st Points, First	t Half: 14 vs. Indian	a, '13	
When opponent shoots at least 80	% from the line:	53-39	Most	Points Allowed	d, First Half: 61 at Pu	rdue <i>,</i> '20	
When opponent shoots less than 8	30% from the line	: 204-130	Fewe	st Points Allow	ved, First Half: 12 vs	. UNC Wilm	ington, '13
When Iowa shoots more free throw	ws than opponen	t: 211-74	Most	Points, Secon	d Half: 63 at Minne	esota, '18	
When opponent shoots more free		33-91	Fewe	st Points, Seco	ond Half: 15 vs. Nor	thern Iowa	, '14
When free throws attempts are eq	jual:	10-5	Most	Points Allowe	ed, Second Half: 61	at Oregon,	'12
When Iowa has higher FT% than o	pponent:	167-71	Fewe	st Points Allov	wed, Second Half: 1	.6 vs. UNI, '1	10
When opponent has higher FT%:		85-96	Large	st Halftime Ad	dvantage: 37 vs. Ark	kansas-Pine	Bluff, '13
When FT% is equal:		3-3	Large	st Halftime De	eficit: 31 vs. Purdue	e, '18	
When Iowa shoots at least 50% fro	om 3-point range:		37-10				
When Iowa shoots less than 50% f	rom 3-point rang	e:	217-161				
When opponent shoots at least 50	% from 3-point r	ange:	6-30				
When opponent shoots less than 5	50% from 3-point	range:	250-140				
When Iowa has a higher 3-point F	3% than opponer	nt:	183-51				
When opponent has a higher 3-po	int FG%:		65-120				
When 3-point FG% is equal:			1-2				
When Iowa has more assists than	opponent:		189-41				
When opponent has more assists:			55-113				
When assists are equal:			11-15				
When Iowa has fewer turnovers th	an opponent:		168-63				
When opponent has fewer turnov			71-90				
When turnovers are equal:			17-17				
When lowa has more steals than c	pponent:		153-55				
When opponent has more steals:			77-96				
When steals are equal:			25-18				





IOWA SUPERLATIVES UNDER McCAFFERY

Field Goals Attempted

3-Point FG Made

2. 3.

6

1.

4

2.

4.

7

2.

10.

6.

1.

3.

Most Steals

Most Blocks

6

32 -- Luka Garza at Michigan (12/6/19) 28 -- Luka Garza vs. Penn State (2/29/20) 27 -- Luka Garza at Minnesota (12/25/20) 24 -- Devyn Marble vs. Wisconsin (1/5/14)

24 -- Peter Jok vs. Nebraska (1/5/17)

10 -- Jordan Bohannon at Maryland (2/10/22) * 8 -- Keegan Murray vs. Indiana (3/12/22)

S -- Keegan Wohray VS. Indiana (3/12/22)
S -- Jordan Bohannon vs. Nebraska (3/4/21)
S -- Peter Jok vs. Memphis (11/26/16)
S -- Jordan Bohannon vs. Maryland (2/25/17)
T -- Jordan Bohannon vs. N. Carolina (12/8/20)
T -- Jordan Bohannon vs. N'western (2/25/18)

7 -- Jordan Bohannon vs. N western (12/29/16)
7 -- Jordan Bohannon vs Notre Dame (11/29/16)
7 -- Jordan Bohannon vs TCU (3/19/17)
7 - Devyn Marble vs Oregon (3/18/12)
7 - Matt Gatens vs Wisconsin (2/23/12)
7 - Matt Gatens vs Indiana (2/19/12)

16 -- Jordan Bohannon at Maryland (2/10/22) 16 -- Jordan Bohannon vs. N. Carolina (12/8/20) 15 -- Jordan Bohannon at Notre Dame (12/3/16)

14 -- Jordan Bohannon at Syracuse (12/3/19)

14 -- Jordan Bohannon vs. Savannah St. (12/22/18) 14 -- Jordan Bohannon vs. N'western (2/25/18)

22 -- Peter Jok vs. Indiana (2/21/17) * 14 -- Roy Devyn Marble vs. UNI (12/15/12) 14 -- Aaron White vs. Texas (11/20/14) 13 -- Tyler Cook vs. UAB (11/22/17) 13 -- Aaron White vs. Wisconsin (1/19/13)

21 -- Keegan Murray vs. N.C. Central (11/16/21)

20 -- Kris Murray vs. Georgia Tech (11/29/22) 18 -- Keegan Murray vs. N'western (2/28/22) 18 -- Luka Garza vs. Wisconsin (1/27/20) 18 -- Luka Garza at Nebraska (1/7/20)

18 -- Adam Woodbury vs. Wisconsin (2/24/16)

13 -- Jordan Bohannon vs. TCU (3/19/17) 12 -- Mike Gesell vs. Minnesota (2/14/16) 12 -- Mike Gesell vs. Coppin State (11/15/15) 11 -- Jordan Bohannon vs. Wisconsin (1/23/18)

11 -- Jordan Bohannon vs. South Dakota (3/15/17)

11 -- Jordan Bohannon vs. South Dakota (3/15/17)
11 -- Mike Gesell vs. Michigan (3/5/16)
11 -- Devyn Marble vs. Wisconsin (2/22/14)
11 -- Bryce Cartwright vs. Dayton (3/13/12)
10 -- Jordan Bohannon vs. Minnesota (12/9/19)
10 -- Jordan Bohannon vs. Minnesota (1/30/18)
10 -- Jordan Bohannon vs. Ohio State (1/4/18)
10 -- Jordan Bohannon vs. Indiana (3/9/17)
10 -- Mike Gesell vs. Nebraska (1/5/16)
10 -- Mike Gesell vs. Tenn. Tech (12/22/15)

7 -- Eric May vs. SIUE (11/26/10)

6 -- Joe Toussaint at Maryland (1/7/21) 6 -- Jordan Bohannon vs. Pitt (11/27/18)

6 -- Jordan Bohannon vs. Pitt (11/27/18)
6 -- Roy Devyn Marble vs. Penn (11/22/13)
6 -- Eric May at Wake Forest (11/30/10)
5 -- Joe Toussaint vs. Kennesaw St (12/29/19)
5 -- Nicholas Baer vs. Drake (12/16/17)
5 -- Jarryd Cole at Mich St (3/2/11)
5 -- Matt Gatens vs. Idaho St (12/4/10)
5 -- Aaron White vs. North Florida (12/22/14)
5 -- Matt Gazen at Penn State (2/28/15)

5 -- Mike Gesell at Penn State (2/28/15)
5 -- Filip Rebraca vs. Eastern Illinois (12/21/22)

7 -- Melsahn Basabe vs. Iowa St (12/10/10)

-- Jarrod Uthoff vs. Minnesota (2/14/16)

6 -- Jarrod Uthoff vs. Michigan State (12/29/15) 6 -- Nicholas Baer vs. Drake (12/19/15)

6 -- Melsahn Basabe vs. Ohio State (1/4/11)

hawkeyesports.com

7 -- Gabriel Olaseni vs. Illinois (3/5/13) 6 -- Nicholas Baer at Nebraska (1/5/17

100

17 -- Luka Garza at Minnesota (12/25/20) 17 -- Aaron White vs. Iowa State (12/13/13)

7. 13 -- Kris Murray vs. Michigan (1/12/23)

3-Point Field Goals Attempted

Free Throws Made

Most Rebounds:

Most Assists

TEAM

Most Points Scored

- 116 -- Savannah State (11/13/16) **112 -- North Carolina A&T (11/11/22)** 112 -- Northwestern (3/10/22)
- 2.
- 111 -- SIU Edwardsville (11/26/10)
- 5.
- 110 -- Maryland (2/10/22) 110 -- Savannah State (12/22/18) 109 -- Western Michigan (11/22/21) 109 -- Md. Eastern Shore (11/14/13) 7.

Fewest Points Allowed

- 36 -- Howard (11/15/12)
 39 -- UNC Wilmington (11/8/13) 39 -- Northern Iowa (12/7/10)
 40 -- Louisiana Monroe (11/16/10)
- 5. 41 -- Abilene Christian (11/17/13)

Field Goals Made

- Field Goals Made 1. 43 -- Northwestern (3/10/22) 2. 42 -- Savannah State (11/13/16) 42 -- Central Arkansas (12/19/11) 4. 41 -- North Carolina A&T (11/11/22) 41 -- Northern Illinois (12/13/20) 6. 40 -- Coppin State (11/15/15) 7. 39 -- Nebraska (2/13/22) 39 -- Maryland (2/10/22) 39 -- Savannah State (12/22/18) 39 -- Kenpesaw State (12/29/19)

- - 39 -- Kennesaw State (12/29/19)

Field Goals Attempted

- 87 -- Savannah State (11/13/16) 79 -- North Carolina A&T (11/11/22)
- 2.
- 4.
- 79 -- Oregon (3/18/12) 78 -- Minnesota (12/25/20) 77 -- Penn State (1/31/22) 77 -- Nebraska (1/7/20)
- 6.
- 77 -- Nebraska (1/5/17)

Field Goal Percentage (20 Made) 1. .680 -- Illinois (1/20/19) 2. .643 -- Maryland (2/8/15) 3. .630 - Indiana (1/29/12)

- .627 -- Michigan (2/5/15) 4
- .623 -- Abilene Christian (11/17/13) 5.

3-Point Field Goals Made

- 3-Point Field Goals Made
 20 -- Alabama State (11/18/21) *
 19 -- Northwestern (3/10/22) 19 -- Maryland (2/10/22) 19 -- Savannah State (12/22/18)
 18 -- Savannah State (11/13/16)
 17 -- North Carolina (12/8/20)

3-Point Field Goals Attempted

- 44 -- Alabama State (11/18/21) * 43 -- Nebraska (3/4/21)
- 2.
- 43 -- Savannah State (11/13/16) 42 -- Savannah State (12/22/18) 4.
- 40 -- North Carolina (12/8/20) 5.
- 36 -- Iowa State (12/7/17) 6.

3-Point FG Percentage (10 Made) 1. .714 (15-21) Illinois (1/20/19)

- .655 (19-29) Northwestern (3/10/22) .632 (12-19) Wisconsin (2/18/21) .619 (13-21) Northern Illinois (11/17/11)
- 3.
- 4.
- .615 (16-26) Maryland (2/25/17)

Free Throws Made

- 1. 39 -- Indiana (2/21/17) 2. 38 -- Omaha (11/10/13)
- 3.
- 35 -- NC Central (11/16/21) 4.
- 34 -- Green Bay (11/11/18) 34 -- Illinois (2/28/18) 33 -- Illinois (1/11/18)
- 6.

Free Throws Attempted

- 1.
- 49 -- Omaha (11/10/13) 47 -- Indiana (2/21/17) 2.
- 45 -- Green Bay (11/11/18) 43 -- UM Eastern Shore (11/14/13) 43 -- Michigan State (1/28/14) 41 -- NC Central (11/16/21) 41 -- Illinois (2/28/18) 4.

100

- 6.

twitter.com/iowahoops

Free Throw Percentage (10 Made) 1. 1.000 (15-15) Illinois (3/8/20) 1.000 (15-15) Virginia (3/27/13) 3. 1.000 (13-13) Purdue (12/28/16)

- 4. .944 (17-18) Purdue (1/27/22)
- 5.
- 6.
- .933 (14-15) Iowa State (12/9/21) .929 (26-28) North Florida (12/22/14) .926 (25-27) Rutgers (3/11/22) .926 (25-27) Penn State (2/28/15) 7

Most Rebounds

- 1.
- 57 -- Western Illinois (12/3/20) 57 -- Md. Eastern Shore (11/14/13) 56 -- UNC Wilmington (11/8/13) 56 -- Brown (12/3/11) 56 -- SC State (12/19/12) 57 -- Wilmington (12/05) 3
- 55 -- Minnesota (12/25/20) 6.

Most Assists

- 34 -- Northern Illinois (12/29/17) 1.
- 33 -- Savannah State (11/13/16)
- 32 -- Central Arkansas (12/19/11) 31 -- Coppin State (11/15/15) 3.
- 4.
- 5. 30 -- Savannah State (12/22/18)

Most Steals

- 1. 19 SIU Edwardsville (11/26/10) 2. 16 -- UMBC (12/6/14)
- 3.
- 16 -- UMBC (12/6/14) 15 -- Indiana (1/13/22) 15 -- Western Michigan (11/22/21) 15 -- Rutgers (1/31/17) 14 -- Kennesaw State (12/29/19) 14 -- Marquette (11/19/17) 14 -- Penn (11/22/13) 14 -- Idaho St (12/4/10) 14 -- Chicago St (11/11/11) 6.

12 -- UNC Wilmington (11/8/13) 12 -- Northern Illinois (11/26/14)

11 -- Michigan State (12/29/15)

10 -- UT-Pan American (11/9/12)

3. 4 -- North Carolina A&T (11/11/22)
4 -- Illinois (12/6/21)
4 -- Virginia (11/29/21)
4 -- Michigan (1/17/16)
4 -- Northwestern (2/15/15)

INDIVIDUAL

44 -- Luka Garza at Michigan (12/6/19) 42 -- Peter Jok vs. Memphis (11/26/16) 41 -- Luka Garza vs. Southern (11/27/20) 38 -- Luka Garza at Indiana (2/13/20)

35 -- Peter Jok vs. Indiana (2/21/17)

1. 17 -- Luka Garza at Michigan (12/6/19)

17 -- Luka Garza at Michigan (12/6/19)
 15 -- Keegan Murray vs. Nebraska (2/13/22)
 14 -- Luka Garza vs. Oregon (3/22/21)
 14 -- Luka Garza vs. Southern (11/27/20)
 14 -- Luka Garza vs. Southern (11/27/20)
 13 -- Kris Murray vs. Omaha (11/21/22)
 13 -- Keegan Murray vs. W. Illinois (12/29/21)
 13 -- Keegan Murray vs. Utah State (12/18/21)
 13 -- Luka Garza vs. Iowa State (12/18/21)
 13 -- Luka Garza vs. Iowa State (12/11/20)
 14 -- Luka Garza vs. Iowa State (12/11/20)

13 -- Luka Garza vs. Western Illinois (12/3/20) 13 -- Luka Garza vs. Penn State (1/4/20)

facebook.com/hawkeyehoops 👧 instagram.com/iowahoops

37 -- Keegan Murray vs. Nebraska (2/13/22)

36 -- Luka Garza vs. Oregon (3/22/1)
35 -- Keegan Murray vs. Maryland (1/3/22)
35 -- Keegan Murray vs. Utah State (12/18/21)
35 -- Luka Garza vs. Western Illinois (12/3/20)

10 -- Penn State (2/15/14)

Most Blocked Shots 1. 14 -- Drake (12/19/15) * 2. 13 -- Illinois (3/5/13)

Fewest Turnovers

1. 3 -- Temple (3/18/16) 3 -- Drake (12/19/15)

* -- denotes school record

Most Points:

Field Goals Made

1.

3.

5.

6. 7.

3.

5.

6.

Game 1 - Iowa 89, Bethune-Cookman 58

Official Box Score Bethune-Cookman vs Iowa Game Totals -- Final Statistics November 07, 2022 at Carver-Hawkeye Arena (Mediacom) - Iowa City

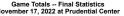


Beth	une-C	ookmar	n 58																
No. F	Player				s	Pts	FG 3F	G F	т	OR	DR	TR	PF	A	тс	Blk	Stl	Min	+/-
03 (GARRET	T, MARCI	JS		G	13 6	-15 1.	-2 0	-0	2	1	3	1	0	4	0	1	31	-33
05 M	MCENTIF	RE, DAMA	NI		G	4 1	-5 0-	-0 2	-2	2	2	4	4	1	2	0	0	17	-15
12 E	DAVIS, K	EVIN			G	3 1	-9 1·	-2 0	-0	1	5	6	2	1	0	0	1	20	-20
22 F	ROBERT	SON, DYI	LAN		F	11 5	5-8 O-	-0 1	-1	1	4	5	1	0	0	0	0	30	-19
30 F	FRENCH	, JOE			G	3 1	-5 1.	4 0	-0	0	2	2	3	0	3	0	2	28	-41
01 H	HARMON	I, ZION			G	15 5	-18 2-	-8 3	-3	0	1	1	1	7	3	2	1	33	-12
02 (GUDAVIC	CIUS, LUK	(AS		G	5 2	2-2 0-	-0 1	-1	1	5	6	2	0	1	0	1	17	3
23 (CARTER	-HOLLING	GER, DERI	RICK	F	0 0)-1 0-	-0 0	-0	1	2	3	1	2	0	0	0	13	-14
32 H	HULSEW	E, ELIJA	4		С	4 2	2-3 0-	-0 0	-0	0	1	1	1	0	3	0	0	11	-4
1	TEAM									2	0	2	0		0				
٦	TOTALS					58 23	-66 5-	16 7	-7	10	23	33	16	11	16	2	6	200	
	ng By Period	1								Dear	iball Re	ahound	/e· ∩ ∩						
Period		FG 13-29	FG%	3F		3FG			FT%	Last	FG: 2n	d-00:04							
1st H				5-1	-				00%		est Rur est lead		at 1st	-19:2	0				
2nd F		10-37	27%	0-	-	00			00%	Technical Fouls: None.									
Gam	ie	23-66	34.8%	5-1	6	31.39	% 7-7	100	.0%										
	Player			s	Pts		3FG	FT	O		DR		PF	A	то	Blk	Stl	Min	+/-
				F	11	4-5	0-0	3-3		1	9	10	1	2	0	2	0	22	32
	REBRACA, FILIP PERKINS, TONY SANDFORT, PAYTON		G	16		2-2	0-0		1	1	2	1	5	1	0	1	20	24	
				G	13		3-9	0-0		1	3	4	0	4	0	0	0	23	28
		ERY, PAT	RICK	F	12 14		3-5 1-4	3-6	(J 2	6 4	6 6	1	1	1	0	1	22 23	26 35
	MURRAY			G	14		0-3	3-3		2 1	4	4	3	2		1	0	23	35 16
	ULIS, AH DIX, JOS			G	4		0-3	0-0		1)	3	4	0	3	0	0	1	13	-1
	1	DASONT	re i	G	6		0-3	0-0	(-	2	2	1	4	2	0	2	17	-1
		GE, DANT		G	0		0-0	0-0		5	2	2	0	4	2	0	2	3	-3
		JRY, CAR		G	0		0-0	0-0		5	2	2	0	0	1	0	0	3	-3
		ELE. JOSI		C	2		0-0	0-0		3	0	3	0	1	1	0	3	11	-5
	LAKETA.	1		G	1		0-0	1-2	Č		0	0	0	0	0	0	0	3	-3
			NNOR	G	6		2-3	0-0		5	õ	õ	4	1	1	0	1	16	10
	MCCAFFERY, CONNOR MULVEY, RILEY			C	0		0-0	0-0	(-	0	0	0	0	0	1	0	3	-3
	TEAM			0	0	0-0	0-0	0-0		2	1	3	0	0	0		0	0	-0
	TOTALS				89	34-67	11-33	10-14			33		-	25	11	5	10	200	
Cheefie	an Du Davia																		
Period	ng By Period I	FG	FG%	3FC	3	3FG%	5 F	т	FT%		iball Re FG: 2n								
1st H	alf	20-34	59%	7-14	1	50%	7-	9 .	78%	Bigge	est Rur	11-0							
2nd ⊦	Half	14-33	42%	4-19	9	21%	3-	5 (60%		est lead nical F			1d-04	:17				
Gam		34-67	50.7%	11-33	2	33.3%	10-1	4 71	.4%										

Game	54-07	30.7 /0	11-55	33.378	10-14	11.5	. 10			
Game Notes:				Score	1st	2nd	тот	Points	BC	UI
Officials: Kelly Pf		mith, Kevin Ra	iher	BC	35	23	58	In the Paint	32	44
Attendance: 9545				UI	54	35	89	Off Turns	11	23
Start Time: 07:01								2nd Chance	7	6
End Time: 08:56 I Game Duration: 1				BC led for 0:1		38:29.		Fast Break	10	33
Game Duration. I	.55			Game was tied Times tied: 1		hanges: 1		Bench	24	23
				111100 000. 1	2000 0	nanges. I		Per Poss	0.784 26/74	1.236 39/72

Game 3 - Iowa 83, Seton Hall 67

Official Box Score Iowa vs Seton Hall Game Totals -- Final Statistics November 17, 2022 at Prudential Center





2

C

10%	/a os																	
No.	Player			s	Pts	FG	3FG	FT	OR	DR	TR	PF	Α	то	Blk	Stl	Min	
00	REBRAC	CA, FILIP		F	10	3-6	0-1	4-5	4	7	11	3	1	0	4	2	35	
11	PERKINS	S, TONY		G	18	6-12	0-2	6-8	0	1	1	2	5	2	0	3	34	
20	SANDFO	ORT, PAYT	ON	G	2	0-4	0-2	2-2	1	1	2	3	0	0	0	0	19	
22	MCCAFF	ERY, PAT	RICK	F	11	3-8	1-2	4-5	2	3	5	2	1	2	0	1	21	
24	MURRAY			F	29	10-20	3-8	6-6	4	7	11	3	1	0	1	0	37	
01	ULIS. AF			G	8	2-6	0-0	4-5	1	2	3	1	2	1	0	0	27	
04	DIX, JOS			G	0	0-0	0-0	0-0	0	0	0	0	0	0	0	0	1	
05		DASONT	F	G	0	0-1	0-0	0-0	0	0	0	0	0	0	0	0	3	
30		ERY, CON		G	5	1-1	1-1	2-2	0	3	3	1	0	2	0	2	23	
00	TEAM	LINI, 001		0	0	1-1	1-1	2-2	1	1	2	ò	0	1	0	2	20	
	TOTALS				83	25-58	5-16	28-33	13	25	38	15	10	8	5	0	200	_
	TUTALS				03	20-00	5-10	20-33	13	25	30	15	10	•	5	0	200	
Shoo Perio	ting By Perio	d FG	FG%	3FG		3FG%	FT	-	T% ^{Lá}	ast FG: :	2nd-01:	36						
	Half	11-33	33%	3-10		30%	9-12		La	argest le			-	ю. т.	~			
	Half	14-25	33% 56%	2-6		30%	19-12		0% /e	echnical	rouls:	#11 PE	ERKIN	v5,1 (gy 1st -	00:2	8;	
		-					-											
Gai	me	25-58	43.1%	5-16		31.3%	28-33	84.8	\$%									
Set	ton Hall	67																
No.	Player	•••		s	Pts	FG	3FG	FT	OR	DR	TR	PF	А	то	Blk	Stl	Min	
00	RICHMO	ND, KADA	١RY	G	11	4-8	1-2	2-3	1	2	3	3	3	1	0	2	22	
04	SAMUEL	TYRESE		F	9	3-5	0-0	3-3	4	4	8	3	1	2	0	0	14	
13	NDEFO,	KC		F	8	3-7	0-0	2-2	1	1	2	4	2	4	1	0	27	
15	HARRIS.			G	11	4-9	3-7	0-0	0	1	1	1	1	0	0	1	25	
21	ODUKAL			G	2	1-5	0-0	0-0	1	3	4	3	1	0	0	1	15	
01	JACKSO			F	4	1-4	0-0	2-2	0	3	3	4	0	2	Ő	0	18	
02		AL-AMIR		G	6	2-13	2-7	0-0	Ő	3	3	1	3	1	Ő	1	31	
14	DAVIS, D			F	13	5-10	2-4	1-1	2	2	4	3	2	1	0	0	23	
20	,	RS. JAQUA	NI NI	G	0	0-0	0-0	0-0	0	0	4	0	2	1	0	0	23	
20 22			AIN	F	3	1-6	0-0	1-2	4	3	7	3	1	2	1	0	23	
22	DAVIS, T	AE		F	3	1-0	0-2	1-2		-		-	1	-	1	0	23	
	TEAM								5	0	5	0		2				_
	TOTALS				67	24-67	8-22	11-13	18	22	40	25	14	16	2	5	200	
Shoo	ting By Perio	d									0	20						
Perio	od	FG	FG%	3FG		3FG%	FT		1% Lá	ast FG: 1 argest le								
	Half	6-30	20%	3-10		30%	7-7	100)% Τ έ	chnical								
2nd	Half	18-37	49%	5-12		42%	4-6	67	7%									
Gai	me	24-67	35.8%	8-22	;	36.4%	11-13	84.6	\$%									
						Score	1st	2nd	тот	Po	ints				ow	SF		
						00016					the Pa				38	3		
Gam	als: DJ Carste	ensen, Kelly P	feifer, Brian D	lorsey	_	IOW.	34	49	83									
Gam		ensen, Kelly P	feifer, Brian D	lorsey	-	IOW	34	49	83		f Turns	Int			18	3 1		
Gam Offici Atten	als: DJ Carste		feifer, Brian D	lorsey	-	IOW SHU	34 22	49 45	83 67	Of							0	
Gam Offici Atten	als: DJ Carste idance: 8933		feifer, Brian D	lorsey		SHU W led for 3	22 1:25. SHU le	45		Of 2n	f Turns	nce			18 11 7	1	0 9 3	
Gam Offici Atten	als: DJ Carste idance: 8933		feifer, Brian D	lorsey	G	SHU	22 1:25. SHU le	45		Of 2n Fa Be	f Turns d Char	nce			18 11	1	0 9 3 6	

Game 2	2 - #25	lowa 1	12, N	lorth (Carol	ina A	&T 7	1

Official Box Score N.C. A&T vs Iowa Game Totals at 00:00 (2nd Period) November 11, 2022 at Carver-Hawkeye Arena (Mediacom) - Iowa City, IA

	A&T 71 Player			s	Pts	FG	3FG	FT	OR	DR	TR	PF	А	то	Blk	Stl	Min	+/-
	WOODS, KA	M		G	18	7-19	2-9	2-2	2	5	7	2	3	6	0	0	34	-46
04	WATSON, M	ARCUS		G	16	7-11	2-4	0-0	1	4	5	4	1	3	1	0	20	-27
12	JOHNSON,	AUSTIN		F	9	4-9	0-0	1-2	7	7	14	4	1	2	2	1	31	-27
24	HORTON, D	EMETRI	C	G	16	6-10	4-6	0-0	1	1	2	2	0	1	0	2	23	-30
25	FILMORE, V	VEBSTEF	२	F	0	0-0	0-0	0-0	0	2	2	2	0	3	1	0	16	-26
00	DUKE, KYLE			G	4	1-3	0-0	2-2	1	0	1	3	0	1	0	0	14	-9
01	ROBINSON,	JEREM	Ý	F	3	1-1	1-1	0-0	0	1	1	1	0	1	0	0	7	-14
02	BETTIS, LOV	VE		G	0	0-3	0-1	0-0	0	2	2	2	1	2	0	0	8	-8
05	ELLIOTT, TY	'RESE		G	2	1-6	0-3	0-0	0	2	2	3	1	2	0	0	20	-5
20	MCDUFFIE,	CHASE		G	0	0-1	0-1	0-0	0	1	1	1	0	0	0	0	6	0
23	HAMILTON,	AHMAD		G	0	0-0	0-0	0-0	0	0	0	0	0	0	0	0	0	2
31	POWELL, D	UNCAN		F	3	1-4	0-1	1-2	0	2	2	2	0	0	1	0	19	-15
	TEAM								0	1	1	0		1				
	TOTALS				71	28-67	9-26	6-8	12	28	40	26	7	22	5	3	199	
Shootir	ng By Period																	
Period	d	FG	FG%		FG	3FG			1% //	eadball ast FG: 1								
1st H		13-35	37%		-11	369		100		ggest R								
2nd H	Half	15-32	47%	-	15	33		6	70 Te	argest le achnical	Fouls:	0 at - #05 EL	LIOT	IT,T (A	dmin	Techr	nical) @	
Gam	1e 2	28-67	41.8%	9-	26	34.6	% 6-8	75.0)% 1s	st - 09:2	5;							
lowa	a 112																	
	Player			s	Pts	FG	3FG	FT	OR	DR	TR	PF	А	то	Blk	Stl	Min	+/-
00	REBRACA, F	FILIP		F	12	4-9	0-0	4-4	2	3	5	2	2	0	2	0	24	37
11	PERKINS, T	ONY		G	6	3-7	0-1	0-1	0	2	2	1	6	0	0	2	20	38
20	SANDFORT,	PAYTON	4	G	17	7-10	3-6	0-1	2	3	5	0	3	0	0	1	22	35
22	MCCAFFER	Y, PATRI	СК	F	21	8-15	2-4	3-3	0	5	5	0	2	1	0	1	26	35

00	REBRA	CA, FILIP		F	12	4-9	0-0	4-4	2	3	5	2	2	0	2	0	24	37
11	PERKIN	NS, TONY		G	6	3-7	0-1	0-1	0	2	2	1	6	0	0	2	20	38
20	SANDF	ORT, PAY	TON	G	17	7-10	3-6	0-1	2	3	5	0	3	0	0	1	22	35
22	MCCAF	FERY, PA	TRICK	F	21	8-15	2-4	3-3	0	5	5	0	2	1	0	1	26	35
24	MURR/	AY, KRIS		F	22	7-11	3-5	5-5	2	6	8	1	2	1	0	0	23	35
01	ULIS, A	HRON		G	6	3-7	0-2	0-0	0	0	0	1	4	0	0	0	16	6
04	DIX, JC	SH		G	3	1-2	1-1	0-0	0	0	0	1	0	0	0	1	12	5
05	BOWE	N, DASON	TE	G	6	0-2	0-0	6-8	0	3	3	0	2	1	0	0	18	6
14	KINGS	BURY, CAF	RTER	G	4	1-3	1-1	1-2	1	0	1	0	0	0	0	0	4	-3
23	OGUNE	DELE, JOS	н	С	6	3-3	0-0	0-3	2	3	5	1	1	1	0	1	8	9
25	LAKET/	A, LUC		G	0	0-0	0-0	0-0	0	1	1	1	0	0	0	0	1	-4
30	MCCAF	FERY, CO	NNOR	G	5	2-5	1-2	0-0	3	0	3	1	3	0	0	1	16	6
44	MULVE	Y, RILEY		С	4	2-5	0-1	0-0	1	1	2	0	0	0	1	0	9	0
	TEAM								2	0	2	0		0				
	TOTAL	S			112	41-79	11-23	19-27	15	27	42	9	25	4	3	7	199	
Shoo Peri	ting By Peri	iod FG	FG%	3FG		3FG%	FT	-			Reboun		5					
	Half	19-41	46%	5-12		42%	9-11		La		2nd-01:5 2un: 16-0							
	Half	22-38	58%	6-11		55%	10-16		00/ La	raest le	ad: By 4	16 at 2	nd-01	:32				
	me	41-79	51.9%	11-23		17.8%	19-27	70.4	10	chnical	Fouls: N	None.						
Gai	me	41-/3	51.5%	11-23	-	1.0 /0	19-21	70.4	• /0									
	e Notes:				3	Score	1st	2nd	тот	Po	oints			N	AT	U	L	
Offici	ials: Larry So idance: Not (cirotto, King W	/hetstone, Mas	son Siler		NAT	32	39	71		the Pair	nt			30	5		
						UI	52	60	112		f Turns				2	2		
Start	Time: 08:01	PMEI			NA	T lod for 0	:00. UI led fo	= 20.22			d Chan st Breal				11 4	2		
					Gar	me was tie	d for 0:29.				ist Breat	ĸ			4	3		
					Tim	ies tied: 0		hanges: 0										
								· ·		Pe	r Poss			0.	922 1/77	1.4 51/	18	

Game 4 - Iowa 100, Omaha 64

Official Box Score Ormaha vs Iowa Game Totals -- Final Statistics November 21, 2022 at Carver-Hawkeye Arena (Mediacom) - Iowa City



Om	iaha 64																
No.	Player		s	Pts	FG	3FG	FT	OR	DR	TR	PF	Α	то	Blk	Stl	Min	+/
01	WHITE, JJ		G	6	3-7	0-2	0-0	0	1	1	1	0	4	0	0	16	-19
02	MARSHALL, JAEDEN		G	9	3-10	1-5	2-4	0	2	2	2	1	0	0	0	27	-19
10	SUTTON, MARQUEL		F	5	2-5	0-0	1-2	3	2	5	1	1	2	0	1	20	-18
14	BROUGHAM, DYLAN		С	4	2-4	0-0	0-0	1	4	5	2	1	2	7	1	19	-14
23	FIDLER, FRANKIE		F	6	2-5	0-0	2-2	0	3	3	2	3	0	0	0	31	-26
00	JUNGERS, LUKE		F	6	3-8	0-2	0-0	0	3	3	0	0	0	0	0	13	-10
04	BROWN, KENNEDY		F	6	3-4	0-0	0-0	0	2	2	1	0	0	0	0	14	-19
05	GLOVER, JA'SEAN		G	2	1-1	0-0	0-0	1	0	1	0	2	0	0	1	6	0
11	ROBINSON, LA'MEL		G	7	3-8	1-2	0-0	0	1	1	2	4	4	0	1	24	-17
32	OSBURN, TONY		G	5	2-4	1-2	0-0	0	1	1	2	0	0	0	0	13	-23
33	AROP, AKOL		F	8	4-7	0-1	0-0	2	3	5	3	0	2	0	1	16	-15
	TEAM							0	0	0	0		0				
	TOTALS			64	28-63	3-14	5-8	7	22	29	16	12	14	7	5	199	
Shoo Perio	ting By Period	FG%	3	FG	3FG	6% FT	F		eadball			5					

Period	FG	FG%	3FG	3FG%	FT	FT%	Last FG: 2nd-00:19
1st Half	12-32	38%	1-7	14%	3-4	75%	Biggest Run: 4-0
2nd Half	16-31	52%	2-7	29%	2-4	50%	Largest lead: By 2 at 1st-18:26 Technical Fouls: None.
Game	28-63	44.4%	3-14	21.4%	5-8	62.5%	

low	/a 100																	
No.	Player			S	Pts	FG	3FG	FT	OR	DR	TR	PF	Α		Blk	Stl	Min	+/-
00	REBRA	CA, FILIP		F	8	3-4	0-0	2-4	3	5	8	0	1	0	1	0	21	18
01	ULIS, A	HRON		G	7	2-5	2-4	1-2	0	0	0	1	4	1	0	1	21	24
20	SANDF	ORT, PAY	FON	G	8	3-11	0-4	2-2	1	5	6	1	3	0	0	1	23	21
22	MCCAF	FERY, PA	TRICK	F	16	4-8	1-3	7-7	0	5	5	1	3	1	0	3	27	17
24	MURR/	AY, KRIS		F	30	13-17	4-6	0-0	3	4	7	2	1	0	2	0	29	33
04	DIX, JC	OSH		G	9	3-5	3-4	0-0	0	1	1	1	1	2	0	0	16	11
05	BOWE	N, DASON	TE	G	7	3-6	0-1	1-2	0	1	1	3	3	2	0	1	18	19
10	ELDRIE	DGE, DAN	ΓE	G	2	1-1	0-0	0-0	0	0	0	0	1	0	0	0	2	1
14	KINGSI	BURY, CAF	RTER	G	0	0-0	0-0	0-0	0	2	2	0	1	0	0	1	2	1
23	OGUNE	DELE, JOS	н	С	1	0-1	0-0	1-2	1	1	2	2	1	0	1	1	9	7
25	LAKET	A, LUC		G	0	0-1	0-1	0-0	0	1	1	0	0	0	0	0	1	-2
30	MCCAF	FERY, CO	NNOR	G	12	4-5	2-3	2-2	0	2	2	1	4	3	0	1	23	27
44	MULVE	Y, RILEY		С	0	0-1	0-0	0-0	0	0	0	0	1	0	0	0	5	3
	TEAM								2	3	5	0		0				
	TOTAL	S			100	36-65	12-26	16-21	10	30	40	12	24	9	4	9	199	
Shoc Peri	ting By Per od	iod FG	FG%	3F	G	3FG%	FT	F		eadball ast FG			0					
1st	Half	18-30	60%	6-1	2	50%	7-10	70	1% B	iggest FG:								
2nd	Half	18-35	51%	6-1	4	43%	9-11	82		argest le				1:20				
Ga	me	36-65	55.4%	12-2	64	46.2%	16-21	76.2	%									
	e Notes:					Score	1st	2nd	тот	Po	oints			c	AMO	ι	JI	
	ials: LaMar S idance: 9467	Simpson, Edwi	n Young, Cha	d Barlow		OMA	28	36	64		the Pa				40		0	
	Time: 08:01					UI	49	51	100		f Turns				8		7	
End	Time: 09:43	PM ET			0	A led for 0	:05. UI led fr	or 36:56			d Char				8		3	
Gam	e Duration: 1	1:42			Ga	me was tie	d for 2:42.				ench	315			34		1	
					lin	nes tied: 1	Lead C	Changes: 1			er Poss			0	.901	1.5	389	

lowa 83

Game 5 - #25 Iowa 74, Clemson 71

Official Box Score Iowa vs Clemson Game Totals -- Final Statistics November 25, 2022 at Raider Arena (Mickey Englett Court) - Niceville



low	a 74															
No.	Player	S	Pts	FG	3FG	FT	OR	DR	TR	PF	Α	то	Blk	Stl	Min	+/-
00	REBRACA, FILIP	F	9	3-7	0-0	3-7	3	7	10	3	2	1	0	0	36	3
11	PERKINS, TONY	G	11	1-6	0-1	9-10	0	4	4	4	2	3	0	2	21	9
20	SANDFORT, PAYTON	G	7	3-8	1-3	0-0	0	2	2	2	3	1	1	2	23	2
22	MCCAFFERY, PATRICK	F	21	7-14	1-6	6-7	3	2	5	0	1	1	1	0	31	-3
24	MURRAY, KRIS	F	10	4-17	0-5	2-2	4	8	12	2	0	0	0	1	35	8
01	ULIS, AHRON	G	5	2-5	1-3	0-0	0	1	1	1	1	0	1	0	22	-11
05	BOWEN, DASONTE	G	9	3-3	1-1	2-2	0	0	0	2	0	2	0	0	12	4
23	OGUNDELE, JOSH	С	2	0-0	0-0	2-2	1	1	2	0	2	0	0	1	4	0
30	MCCAFFERY, CONNOR	G	0	0-0	0-0	0-0	2	4	6	3	1	1	0	0	17	3
	TEAM						4	0	4	0		0				
	TOTALS		74	23-60	4-19	24-30	17	29	46	17	12	9	3	6	200	

Game	23-60	38.3%	4-19	21.1%	24-30	80.0%	@ 1st - 04:48;
2nd Half	10-30	33%	2-8	25%	18-21	86%	Largest lead: By 14 at 2nd-07:58 Technical Fouls: #20 SANDFORT.P (Admin Technical)
1st Half	13-30	43%	2-11	18%	6-9	67%	Biggest Run: 7-0
Shooting By Period Period	FG	FG%	3FG	3FG%	FT	FT%	Deadball Rebounds: 4,0 Last EG: 2nd-00:35

Clemson 71

No.	Player			S	Pts	FG	3FG	FT	OR	DR	TR	PF	Α	TO	Blk	Stl	Min	+/-
01	HUNTER,	, CHASE		G	21	7-15	2-5	5-5	0	3	3	3	6	3	0	0	28	5
05	TYSON, H	HUNTER		F	13	4-11	3-5	2-2	3	5	8	3	2	0	0	1	37	-5
10	MIDDLEB	ROOKS,	BEN	С	2	1-2	0-1	0-0	1	2	3	2	0	0	0	0	11	2
11	GALLOW	AY, BREV	/IN	G	6	2-5	2-5	0-0	0	1	1	2	0	1	0	1	23	2
12	HEMENW	/AY, ALE>	<	G	7	2-8	1-5	2-3	0	2	2	4	2	1	0	1	31	5
00	BEADLE,	JOSH		G	8	4-12	0-4	0-0	0	3	3	2	1	1	0	1	21	-12
02	HUNTER,	DILLON		G	0	0-0	0-0	0-0	0	0	0	0	0	0	0	0	1	-2
04	SCHIEFFI	ELIN, IAN	1	F	7	3-6	0-1	1-2	1	2	3	2	0	1	0	0	26	12
22	GODFRE	Y, RJ		F	7	3-3	0-0	1-1	0	1	1	2	0	1	0	0	9	-6
24	HALL, PJ			F	0	0-2	0-0	0-0	3	1	4	3	0	1	0	0	13	-16
	TEAM								2	2	4	0		1				
	TOTALS				71	26-64	8-26	11-13	10	22	32	23	11	10	0	4	200	
Shoo Perio	ting By Period																	
reric	od	FG	FG%	3FG		3FG%	FT		1% /	adball			0					
	Half	FG 11-31	FG% 35%	3FG 2-11		3FG% 18%	FT 3-4	75	5% La	ggest R	2nd-00: 2un: 10-	04 0						
1st	bc	FG						75	5% La	st FG:	2nd-00: 2un: 10- ad: By	04 0 1 at 1s		53				
1st	od Half Half	FG 11-31	35%	2-11	3	18%	3-4	75	5% Bi 5% Bi 2% La	st FG: ggest F irgest le	2nd-00: 2un: 10- ad: By	04 0 1 at 1s		53				
1st 2nd Gam	nd Half Half me	FG 11-31 15-33 26-64	35% 45% 40.6%	2-11 6-15 8-26		18% 40%	3-4 8-9	75 89	5% Bi 5% Bi 2% La	st FG: ggest R rgest le chnical	2nd-00: 2un: 10- ad: By Fouls: bints	04 0 1 at 1s None.			IU	с		
1st 2nd Gan Offici	half Half me	FG 11-31 15-33 26-64	35% 45% 40.6%	2-11 6-15 8-26	_	18% 40% 30.8% Score	3-4 8-9 11-13 1st 34	75 89 84.6 2nd 40	1% La 5% Bi 9% La 7% 76 76 74	est FG: ggest F rgest le chnical Pc In	2nd-00: 2un: 10- ad: By Fouls: bints the Pa	04 0 1 at 1s None.			30	3	2	
1st 2nd Gan Offici Atten	e Notes: als: Jeff Anders idance: 1880	FG 11-31 15-33 26-64 son, Doug S	35% 45% 40.6%	2-11 6-15 8-26	_	18% 40% 30.8% Score	3-4 8-9 11-13 1st	75 89 84.6 2nd	1% La 5% Bi 9% La 76 76	est FG: : ggest F ingest le chnical <u>Pc</u> In Of	2nd-00: 2un: 10- ad: By Fouls: bints the Pal f Turns	04 0 1 at 1s None.			30 11	3	2 5	
1st 1 2nd Gan Offici Atten Start End	Half Half Me e Notes: als: Jeff Anders dance: 1880 Time: 07:10 PM Time: 07:27 PM	FG 11-31 15-33 26-64 son, Doug S	35% 45% 40.6%	2-11 6-15 8-26	-	18% 40% 30.8% Score IU CU	3-4 8-9 11-13 1st 34	75 89 84.6 2nd 40 44	1% La 5% Bi 9% La 7% 76 76 74	st FG: ggest F ingest le inchnical <u>Pc</u> In Of 2n	2nd-00: 2un: 10- ad: By Fouls: bints the Pai f Turns d Char	04 0 1 at 1s None.			30 11 20	3	2 5 0	
1st 1 2nd Gan Offici Atten Start End 1 Gam	Half Half me Notes: als: Jeff Anders dance: 1880 Time: 07:10 PM	FG 11-31 15-33 26-64 son, Doug S	35% 45% 40.6%	2-11 6-15 8-26	IU Ga	18% 40% 30.8% Score IU CU led for 34:	3-4 8-9 11-13 1st 34 27 45. CU led for stored for 5:03.	75 89 84.6 2nd 40 44	1% La 5% Bi 9% La 7% 76 76 74	st FG: ggest F rrgest le chnical <u>In</u> Of 2n Fa	2nd-00: 2un: 10- ad: By Fouls: bints the Pal f Turns	04 0 1 at 1s None.			30 11	3	2 5 0 1	

Game 7 - Iowa 81, Georgia Tech 65

Official Box Score
Georgia Tech vs Iowa
Game Totals Final Statistics
November 29, 2022 at Carver-Hawkeye Arena (Mediacom) - Iowa City



No.	orgia Te Player			s	Pts	FG	3FG	FT	OR	DR	TR	PF	А	то	Blk	Stl	Min	+/-
03		N, DALLAI		G	12	4-10	2-6	2-3	0	0	0	4	0	1	0	0	30	-16
04		in, Ja'von		F	7	2-6	0-0	3-3	2	5	7	3	4	2	1	1	29	-14
05	SMITH, D			G	10	5-13	0-1	0-0	3	5	8	3	4	2	0	1	33	-15
13	KELLY, N			G	21	8-14	4-8	1-2	1	3	4	2	1	3	0	0	35	-12
14	MOORE,			F	10	4-5	0-0	2-2	4	4	8	3	0	2	0	3	29	-8
00	TERRY, L		_	G	2	1-6	0-4	0-0	0	2	2	1	2	0	0	0	18	-10
01		ANT, KYLE		G	3	1-5	1-2	0-0	0	1	1	3	1	0	0	1	13	-4
11 23		L, TRISTA	N	G	0	0-4	0-2	0-0	0	0	0	1	1	0	0	0	9	-2
23	MEKA, JO TEAM	JRDAN		F	0	0-1	0-0	0-0	0 5	0	5	0	U	1	0	0	3	1
	TOTALS				65	25-64	7-23	8-10	15	20	35	21	13	11	1	6	200	
Chee	ting By Period																	
Peri		FG	FG%	3F	G	3FG%	FT	F		eadball ast FG:			0					
1st	Half	13-33	39%	3-1	11	27%	0-0	C)% в	iggest F	tun: 9-0							
	Half	12-31	39%	4-1		33%	8-10	80	170 Te	argest le echnica			st-19:'	15				
		12-31 25-64	39% 39.1%	4-1 7-2		33% 30.4%	8-10 8-10	80 80.0	170 Te				st-19:1	15				
Ga Iov	me /a 81 _{Player}	25-64		7-2	-3 Pts	30.4%	8-10 3FG	80.0	0R	DR	Fouls:	None.	А	то	Blk	Stl	Min	
Ga lov _{No.} 00	me /a 81 Player REBRAC	25-64 CA, FILIP		7-2 s F	Pts 13	30.4% FG 4-8	8-10 3FG 0-0	80.0 FT 5-10	0R 5	DR 2	Fouls: TR 7	PF 3	A 2	<u>то</u> 5	1	2	30	19
Ga lov _{No.} 00 01	ne /a 81 Player REBRAC ULIS, AH	25-64 CA, FILIP IRON		7-2 s F G	Pts 13 0	30.4% FG 4-8 0-4	3FG 0-0 0-1	FT 5-10 0-0	OR 0 0 0	DR 2 0	TR 7 0	PF 3	A 2 5	то 5 0	1 0	2 2	30 22	19 4
Ga No. 00 01 11	va 81 Player REBRAC ULIS, AH PERKIN	25-64 CA, FILIP HRON S, TONY	39.1%	7-2 s F G G	Pts 13	30.4% FG 4-8 0-4 4-9	3FG 0-0 0-1 0-3	FT 5-10 0-0 3-6	0R 5	DR 2 0 1	TR 7 0 2	PF 3	A 2	<u>то</u> 5	1	2	30 22 33	19 4 9
Ga No. 00 01 11	va 81 Player REBRAC ULIS, AH PERKIN	25-64 CA, FILIP IRON	39.1%	7-2 s F G	Pts 13 0	30.4% FG 4-8 0-4	3FG 0-0 0-1	FT 5-10 0-0	OR 0 0 0	DR 2 0	TR 7 0	PF 3	A 2 5	то 5 0	1 0	2 2	30 22	19 4 9
Ga No. 00 01 11 22	va 81 Player REBRAC ULIS, AH PERKIN	25-64 CA, FILIP HRON S, TONY FERY, PAT	39.1%	7-2 s F G G	Pts 13 0 11	30.4% FG 4-8 0-4 4-9	3FG 0-0 0-1 0-3	FT 5-10 0-0 3-6	0R 0 0 0 1	DR 2 0 1	TR 7 0 2	PF 3 1 2	A 2 5 3	то 5 0 1	1 0 1	2 2 0	30 22 33	19 4 9 8
Ga No. 00 01 11 22 24	va 81 Player REBRAC ULIS, AH PERKIN MCCAFF MURRA	25-64 CA, FILIP HRON S, TONY FERY, PAT	39.1% RICK	7-2 S F G F	Pts 13 0 11 9	FG 4-8 0-4 4-9 2-8	8-10 3FG 0-0 0-1 0-3 1-5	FT 5-10 0-0 3-6 4-5	OR 0 0 1 0	DR 2 0 1 3	TR 7 0 2 3	PF 3 1 2 0	A 2 5 3 0	то 5 0 1	1 0 1	2 2 0	30 22 33 26	19 4 9 8 15
Ga No. 00 01 11 22 24 05	va 81 Player REBRAC ULIS, AF PERKIN MCCAFF MURRA BOWEN	25-64 CA, FILIP HRON S, TONY FERY, PAT Y, KRIS	39.1% RICK	8 F G G F F	Pts 13 13 0 11 9 31	30.4% FG 4-8 0-4 4-9 2-8 11-18	3FG 0-0 0-1 0-3 1-5 4-8	ET 5-10 0-0 3-6 4-5 5-8	OR 0 0 1 0 8	DR 2 0 1 3 12	TR 7 0 2 3 20	PF 3 1 2 0 1	A 2 5 3 0 4	то 5 0 1 1 2	1 0 1 1 2	2 2 0 0	30 22 33 26 39	19 4 9 8 15
Ga No. 00 01 11 22 24 05 20	va 81 Player REBRAC ULIS, AH PERKIN MCCAFF MURRA BOWEN SANDFC	25-64 ARON S, TONY ERY, PAT Y, KRIS , DASONT	39.1% RICK TE ON	7-2 S F G F F G F G	Pts 13 0 11 9 31 2	FG 4-8 0-4 4-9 2-8 11-18 1-1	3FG 0-0 0-1 0-3 1-5 4-8 0-0	ET 5-10 0-0 3-6 4-5 5-8 0-0	OR 5 0 1 0 8 0	DR 2 0 1 3 12 0	TR 7 0 2 3 20 0	PF 3 1 2 0 1 0	A 2 5 3 0 4 2	то 5 0 1 1 2 0	1 0 1 1 2 1	2 2 0 0 0 0	30 22 33 26 39 6	19 4 9 15 6 6
Ga No. 00 01 11 22 24 05 20	va 81 Player REBRAC ULIS, AH PERKIN MCCAFF MURRA BOWEN SANDFC	25-64 CA, FILIP TRON S, TONY ERY, PAT Y, KRIS , DASONT DRT, PAYT	39.1% RICK TE ON	s F G F F G G G G	Pts 13 0 11 9 31 2 5	FG 4-8 0-4 4-9 2-8 11-18 1-1 2-8	8-10 0-0 0-1 0-3 1-5 4-8 0-0 1-5	ET 5-10 0-0 3-6 4-5 5-8 0-0 0-0 0-0	OR 5 0 1 0 8 0 1	DR 2 0 1 3 12 0 1	TR 7 0 2 3 20 0 2	PF 3 1 2 0 1 0 2	A 2 5 3 0 4 2 2	TO 5 0 1 1 2 0 0	1 0 1 1 2 1 0	2 2 0 0 0 0 0	30 22 33 26 39 6 14	8 15 6
Ga No. 00 01 11 22 24 05	va 81 Player REBRAC ULIS, AF PERKIN MCCAFF MURRA BOWEN SANDFC MCCAFF	25-64 CA, FILIP IRON S, TONY FERY, PAT Y, KRIS , DASONT DRT, PAYT FERY, CO	39.1% RICK TE ON	s F G F F G G G G	Pts 13 0 11 9 31 2 5 10	FG 4-8 0-4 4-9 2-8 11-18 1-1 2-8	8-10 0-0 0-1 0-3 1-5 4-8 0-0 1-5	ET 5-10 0-0 3-6 4-5 5-8 0-0 0-0 0-0	OR 5 0 1 0 8 0 1 4	DR 2 0 1 3 12 0 1 6	TR 7 0 2 3 20 0 2 10	PF 3 1 2 0 1 0 2 2 2	A 2 5 3 0 4 2 2	то 5 0 1 1 2 0 0 0	1 0 1 1 2 1 0	2 2 0 0 0 0 0 1	30 22 33 26 39 6 14	19 4 9 15 6 6

ISL Hall	14-55	40 %	4-10	22.70	0-10	50		iggest Run: 9-0		
2nd Half	13-25	52%	5-8	63%	10-15	6		argest lead: By 17 at 2nd- achnical Fouls: None	05:06	
Game	27-60	45.0%	9-26	34.6%	18-31	58.1	1%			
Game Notes:				Score	1st	2nd	тот	Points	GT	UI
Officials: Brian Do Attendance: 1045		aver, Brooks	Wells	GT	29	36	65	In the Paint	34	36
Attendance: 1045	,			UI	40	41	81	Off Turns	13	16
Start Time: 09:07								2nd Chance	15	27
End Time: 11:06 F Game Duration: 1:				GT led for 0:3		36:28.		Fast Break	5	5
Game Duration. 1.	.50			Game was tie Times tied: 2		hanges: 1		Bench	5	17
				111105 000. 2	2000 0	nunges. I		Per Poss	0.970 29/67	1.328 37/61

Game 6 - TCU 79, #25 Iowa 66

Official Box Score Iowa vs TCU Game Totals at 00:00 (2nd Period) 26, 2022 at Raider Arena (Mickey Englett) - Niceville

			Novem	ber 26	, 20	22 at Ra	ider Are	na (Mic	кеу	Engleti	() - NI	cevii	ie				1	√
	/a 66				_													
No.	Player			s	Pts	FG	3FG	FT	OR		TR	PF	A	TO	Blk	Stl	Min	+
00	REBRAC			F	9	3-6	0-0	3-4	3	-	5	4	2	1	0	0	25	-13
11	PERKINS			G	15	7-15	0-2	1-2	0	-	0	2	0	2	2	3	21	-7
20		RT, PAYTO		G	7	2-5	0-3	3-3	3	_	5	1	3	3	0	0	16	-4
22		ERY, PATE	ack	F	0	0-5	0-3	0-0	0	-	0	1	0	1	0	0	16	-20
24	MURRAY,			F	11	4-14	2-6	1-2	2		10	2	1	3	1	1	29	-12
01	ULIS, AH			G	15	7-8	1-1	0-0	0		2	1	1	1	0	1	24	-8
04	DIX, JOSI		-	G	1	0-0	0-0	1-2	0		0	0	0	0	0	1	12	6
05		DASONTE		G	8	3-5	0-0	2-2	1		1	2	1	2	0	0	21	-4
23		LE, JOSH		С	0	0-0	0-0	0-0	0	-	0	1	1	2	1	0	11	Ę
30		ERY, CON	NOR	G	0	0-3	0-2	0-0	0		1	1	2	0	0	2	22	-10
44	MULVEY,	RILEY		С	0	0-0	0-0	0-0	0		1	0	0	0	0	0	3	4
	TEAM								1		3	0		0				
	TOTALS				66	26-61	3-17	11-15	10	18	28	15	11	15	4	8	200	
Ga	Half me	12-35 26-61	34% 42.6%	1-11 3-17		09% 17.6%	7-8 11-15	73.3	3% 8%	Technical 05:59;	Fouls:	#00 RI	EBRA	ACA,F	(Class	s A) @) 1st -	
тс	U 79																	
No.	Player			s	Pts	FG	3FG	FT	OR	DR	TR	PF	А	то	Blk	Stl	Min	+)
00	PEAVY, N	1ICAH		G	16	7-17	2-4	0-0	0	8	8	4	2	1	1	2	31	ç
01	MILES, M	IIKE		G	15	6-12	1-4	2-6	0	3	3	1	5	4	0	2	32	10
04	LAMPKIN	, EDDIE		С	8	4-6	0-0	0-2	5	4	9	2	3	1	2	0	23	24
05	O'BANNC	N, CHUCH	<	F	7	3-4	1-2	0-0	1	3	4	4	1	1	0	0	21	6
11	WALKER	, RONDEL		G	9	3-7	0-1	3-3	1	1	2	3	2	1	0	0	33	6
03	HAGGER	TY, PJ		G	3	1-1	0-0	1-2	0	1	1	0	0	2	0	0	8	-1
12	CORK, X/	AVIER		F	10	5-6	0-0	0-0	2	0	2	2	0	0	2	0	17	-11
13	WELLS, S	SHAHADA		G	7	3-4	1-2	0-0	0	1	1	0	2	1	0	1	12	10
21	COLES, J	IAKOBE		F	4	2-5	0-1	0-0	4	3	7	1	4	2	0	3	23	12
	TEAM								0	4	4	0		2				
	TOTALS				79	34-62	5-14	6-13	13	28	41	17	19	15	5	8	200	
	ting By Period									Deadball	Rebou	nde 4	0					
Peri		FG	FG%	3F 2-		3FG%	FT			Last FG:	2nd-01	:18	-					
	Half	16-30	53%	-	-	29%	2-5			Biggest R Largest le			2nd-0	4:40				
	Half	18-32	56%	3		43%	4-8 6-13		J 70	Technical 05:59; #0	Fouls:	#00 PI	EAVY	M (CI				
Ga	me	34-62	54.8%	5-1	4	35.7%	6-13	46.2	10	05.59, #0	+ LAW	ININ,E		55 A) I	211u بي	- 10.4	<i>30</i> ,	

Game	34-62	54.8%	5-14	35.7%	6-13	46.2		59; #04 LAMPKIN,E (C		
Game Notes:				Score	1st	2nd	тот	Points	UI	тси
Officials: Doug S Attendance: Not		ney, Jeff Ande	rson	UI	34	32	66	In the Paint	42	58
Attendance: Not	Counted yet			TCU	36	43	79	Off Turns	14	22
Start Time: 07:00	PMET							2nd Chance	11	17
Neutral Court;				UI led for 0:00.		or 37:16.		Fast Break	18	12
				Game was tied Times tied: 4		Changes: 0		Bench	24	24
				Times deu. 4	Leau (Jilanges. u		Per Poss	0.930 32/71	1.179 38/67

Game 8 - #15 Duke 74, Iowa 62

			Decemb	er 06,		lo Game To	wa vs tals F	inal Sta	tistic		i) - Ne	ew Ye	ork			6		
lov	va 62 Plaver			s	Pts	FG	3FG	FT	OR	DR	TR	PF	А	то	Blk	Stl	Min	+/-
00	REBRAC			F	10	5-12	0-0	0-3	3	5	8	1	0	10	3	0	33	-19
01	ULIS, AH	,		G	5	2-7	1-3	0-0	0	1	1	1	2	1	0	0	21	-14
11	PERKINS			G	5	2-10	1-2	0-0	0	2	2	2	2	1	0	1	22	-10
22		ERY, PATI	DICK	F	12	4-8	1-3	3-4	0	4	4	1	1	3	0	0	22	-14
22	MURRAY		RICK	F	12	3-9	0-3	2-4	3	4	4	1	3	0	0	0	36	-14
04	DIX. JOS			G	0	0-0	0-0	0-0	0	4	1	0	0	0	0	0	4	-0
04		DASONT	-	G	12	5-7	0-0	2-2	0	1	1	2	1	1	0	0	16	3
20	- 1			G	4	2-7	0-0	0-0	1	1	2	2	2	0	0	1	14	-2
		RT, PAYT		C		2-7					_	-	2	-	-		14	-2
23		LE, JOSH		G	2		0-0	0-0	0	0	0	0	1	0	0	0		
30		ERY, CON	INUR	G	4	1-2	0-1	2-2	0	1	1	4	1	0	0	1	23	-4
_	TEAM TOTALS				62	25-63	3-16	9-15	2	6 26	8 35	0	11	0	3	3	199	
	TOTALS				02	23-03	3-10	3-13	3	20	33	15		'	3	3	133	
	oting By Period	FG	FG%	3F	~	3FG%	FT	-	Ter [Deadball	Rebour	nds: 1,	0					
Peri 1 ct	Half	12-32	38%	2-		22%	5-6			.ast FG: Biggest F								
	i Half	13-31	42%	1-	-	14%	4-9		10/ L	argest l	ad: Bv	1 at 1:	st-16:	24				
	me	25-63	39.7%	3-1		18.8%	9-15	60.0		Technica	Fouls:	None.						
Du	ke 74 Player			s	Pts	FG	3FG	FT	OR	DR	TR	PF	А	то	Blk	Stl	Min	+/-
01		, DERECH	(c	2	1-1	0-0	0-0	1	1	2	3	0	10	2	1	13	
03	ROACH,		•	G	22	8-18	3-6	3-3	1	1	2	0	3	1	0	0	37	20
05		R. TYRES	20	G	8	3-6	1-3	1-2	0	1	1	4	3	0	0	1	29	14
25		L. MARK		F	17	6-8	0-1	5-5	0	5	5	0	1	1	1	0	29	14
30		SKI, KYLE	-	c	12	5-15	1-4	1-3	4	6	10	1	1	2	0	1	25	8
00		EAD, DAR		F	8	3-7	1-3	1-1	1	5	6	2	3	1	0	0	21	-5
02	BLAKES.		.102	G	0	0-3	0-1	0-0	0	4	4	2	1	0	0	0	21	-1
13		SON, JAC	OB	F	3	1-3	1-2	0-0	1	4	2	1	0	0	1	0	12	-1
13			OB	F C			0-0	0-0	2		11	3	1	1	3	0	25	2
15	YOUNG, TEAM	RTAN		C	2	1-2	0-0	0-0	2	9	2	0	1	2	3	U	25	5
_					74	00.00	7 00		11	1 34		14	40	2	-	-	400	
	TOTALS				74	28-63	7-20	11-14	11	34	45	14	13	9	7	3	199	
Shor	oting By Period							_	r	Deadball	Rehour	nds: 1	0					
		FG	FG%	3FG		3FG%	FT		1% L	ast FG:	2nd-00:	13						
Peri			E 20/	6 11		EE0/												
Peri 1st	Half	14-27	52%	6-11		55%	3-5			Biggest F .argest li			2nd-0	7:49				
Peri 1st 2nd	Half I Half	14-27 14-36	39%	1-9		11%	8-9	89	9% 4		ad: By	18 at 2	2nd-0	7:49				
Peri 1st 2nd	Half	14-27			:				9% 4	argest l	ad: By	18 at 2	2nd-0	7:49				
Peri 1st 2nd Gam	Half I Half me ne Notes:	14-27 14-36 28-63	39% 44.4%	1-9 7-20	3	11%	8-9	89	9% 4	argest k Technica	ead: By Fouls:	18 at 2 None.	2nd-0		ow		JK	
Peri 1st 2nd Gan Offic	Half I Half me he Notes: itals: Doug Simi	14-27 14-36 28-63	39% 44.4%	1-9 7-20	:	11% 35.0% Score IOW	8-9 11-14 1st 31	89 78.6 2nd 31	0% 10% 107 62	argest k Technica	bad: By Fouls: bints the Pa	18 at 2 None.	2nd-0		34	3	6	
Peri 1st 2nd Gan Offic Dors	Half I Half me he Notes: itals: Doug Simi	14-27 14-36 28-63	39% 44.4%	1-9 7-20	:	11% 35.0% Score	8-9 11-14 1st	78.6 2nd	9% 5% тот	argest li Technica	ead: By Fouls:	18 at 2 None.	2nd-0			3		

Game Notes:	Score	1st	2nd	TOT	Points	IOW	DUK
Officials: Doug Simmons, Clarence Armstrong, Brian Dorsev	IOW	31	31	62	In the Paint	34	36
Attendance: 17828	DUK	37	37	74	Off Turns	6	8
					2nd Chance	11	2
Start Time: 10:06 PM ET End Time: 12:02 AM ET	IOW led for 1:		d for 37:01		Fast Break	8	11
Game Duration: 1:56	Game was tied Times tied: 1		Changes: 4		Bench	22	13
Neutral Court;	Times dea. T	Loud	onungeo. 4		Per Poss	0.925 30/67	1.138 33/65



Game 9 - Iowa 75, #20 Iowa State 56

Game 10 - Wisconsin 78, Iowa 75 (OT)

Official Box Score Wisconsin vs Iowa Game Totals -- Final Statistics December 11, 2022 at Carver-Hawkeye Arena (Mediacom Court) - Iowa City

13

	December	08, 20		lov Same To	ficial Bo va St. otals F er-Hawk	vs low inal Sta	atistics		om) -	lowa	Cit	y		1	Ê	2
low																
No.	Player	s	Pts	FG	3FG	FT	OR	DR	TR	PF	Α	то	Blk	Stl	Min	+/-
02	GRILL, CALEB	G	2	1-6	0-5	0-0	0	4	4	0	1	1	0	0	30	-15
03	LIPSEY, TAMIN	G	11	5-8	1-2	0-0	3	2	5	4	5	2	1	2	33	-15
05	KUNC, ALJAZ	F	5	1-4	1-3	2-2	1	2	3	4	0	1	0	1	27	-18
13	HOLMES, JAREN	G	7	3-12	0-3	1-2	0	1	1	2	2	4	0	2	27	-21
21	OSUNNIYI, OSUN	С	4	2-4	0-0	0-0	1	0	1	4	1	3	0	0	10	-14
04	WATSON, DEMARION	G	0	0-1	0-1	0-0	0	2	2	1	0	1	0	0	7	-2
12	JONES, ROBERT	F	11	5-8	0-0	1-2	4	6	10	2	2	1	0	0	27	-3
22	KALSCHEUR, GABE	G	12	5-13	1-7	1-1	0	2	2	0	0	2	1	3	33	-2
24	WARD, HASON	С	4	2-3	0-1	0-0	0	1	1	3	0	0	0	0	5	-5
	TEAM						0	0	0	0		0				
	TOTALS		56	24-59	3-22	5-7	9	20	29	20	11	15	2	8	199	

12/001							•	•				•	
TOTALS			56	24-59	3-22	5-7	9	20	29	20	11	15	2
Shooting By Period Period	FG	FG%	3FG	3FG%	FT	FT%		eadball			0		
1st Half	10-31	32%	0-11	00%	0-0	0%	B	liggest F	Run: 11-	-0			
2nd Half	14-28	50%	3-11	27%	5-7	71%		argest li echnica					
Game	24-59	40.7%	3-22	13.6%	5-7	71.4%							

lowa 75

lowa	a 75																	
No.	Player			s	Pts	FG	3FG	FT	OR	DR	TR	PF	Α	то	Blk	Stl	Min	+/-
00	REBRAC	A, FILIP		F	22	9-11	2-2	2-5	5	6	11	2	4	2	3	0	37	22
01	ULIS, AH	RON		G	8	2-5	2-2	2-2	0	7	7	0	2	6	0	2	36	18
11	PERKINS	, TONY		G	10	3-11	2-4	2-2	0	6	6	4	3	1	1	2	31	18
22	MCCAFF	ERY, PAT	RICK	F	13	5-8	3-5	0-0	0	1	1	1	1	2	0	0	28	11
30	MCCAFF	ERY, CO	NNOR	G	14	2-7	2-7	8-8	0	3	3	2	4	0	0	2	36	18
04	DIX, JOSI	н		G	2	1-1	0-0	0-0	1	0	1	0	0	0	0	0	10	0
05	BOWEN,	DASON	ΓE	G	0	0-0	0-0	0-0	0	1	1	0	1	2	0	0	3	2
20	SANDFO	rt, Payt	ON	G	6	2-5	1-3	1-2	0	3	3	1	1	2	0	0	16	9
23	OGUNDE	LE, JOS	н	С	0	0-0	0-0	0-0	0	0	0	2	0	2	0	0	3	-3
	TEAM								1	1	2	0		1				
	TOTALS				75	24-48	12-23	15-19	7	28	35	12	16	18	4	6	199	
Perio	-	FG	FG%	3F0		3FG%	FT		1%		II Reboui 2nd-03		0					
1st H	lalf	13-25	52%	7-14	4	50%	7-9				Run: 15-							
2nd I	Half	11-23	48%	5-9	9	56%	8-10	80			lead: By al Fouls:			0:31				
Gam	ne	24-48	50.0%	12-23	3	52.2%	15-19	78.9	9%									
Game	Notes:				1	Score	1st	2nd	тот	F	oints				ISU	ι	11	
Officia	ils: James Bre		ISU	20	36	56		n the Pa				38	2					
	Attendance: 14535						40	35	75		Off Turns				14	2		
	Time: 08:02 PM				10		00. UI led fo				nd Char				10			
Game	Duration: 2:00	,			Ga	ame was tie	ed for 1:11.				ast Brea	ак			8			
					Tir	mes tied: 0	Lead (Changes: 0			Bench Per Poss				27	1.1		
											011.022				7/65	31		

No.	Player	178		s	Pts	FG	3FG	FT	OR	DR	TR	PF	А	то	Blk	Stl	Min	
02		JORDAN		G	5	2-4	1-3	0-0	0	2	2	2	0	0	0	0	23	
05	WAHL,	TYLER		F	21	9-14	1-2	2-5	1	6	7	4	3	4	0	4	40	
11	KLESM	T, MAX		G	7	3-5	1-2	0-0	0	2	2	3	2	1	0	1	30	
22	CROWL	, STEVEN		F	12	6-11	0-3	0-1	0	6	6	3	7	2	1	0	28	
23	HEPBU	RN, CHUC	KY	G	11	4-12	1-3	2-3	0	6	6	3	4	0	0	4	41	
03	ESSEG	AN, CONN	IOR	G	14	5-11	2-6	2-2	0	6	6	0	1	3	0	1	32	
04	MCGEE	, KAMARI		G	0	0-1	0-1	0-0	0	0	0	0	0	0	0	1	4	
10	LINDSE	Y, ISAAC		G	0	0-0	0-0	0-0	0	0	0	0	0	0	0	0	5	
14	GILMOR	RE, CARTE	R	F	8	4-7	0-2	0-0	3	1	4	3	0	1	0	1	21	
35	ILVER,	MARKUS		F	0	0-0	0-0	0-0	0	0	0	0	0	0	0	0	1	
	TEAM								0	0	0	0		0				
	TOTALS	3			78	33-65	6-22	6-11	4	29	33	18	17	11	1	12	225	
Perie 1st	ting By Peri od Half Half	od FG 13-31 14-27	FG% 42% 52%	3F 1-1 3-	1	3FG% 09% 33%	FT 0-0 2-5		0% H	Deadball .ast FG: Biggest I .argest I	3rd-00: Run: 9-0 ead: By	03 8 at 2	nd-02	:13				
	Half	6-7	86%	2.	-	100%	4-6		7%	lechnica	I Fouls:	None.						
Ga		33-65	50.8%	6-2		27.3%	6-11	54.5										
Gai	ille	33-03	30.078	0-2	-	21.370	0-11	34.0	J /0									
No.	Player REBRA	CA, FILIP		F	Pts 10	FG 4-7	3FG 0-0	FT 2-3	OR 3	DR 5	TR 8	PF 4	A 4	то 3	Blk 1	Stl 0	Min 38	
05		N. DASON	TC	G	2	1-3	0-1	0-0	1	3	4	2	4	3	0	1	20	
11		S. TONY		G	17	7-15	1-3	2-3	1	5	6	3	3	4	0	1	44	
		1 .	TRIOK	F											-			
22		FERY, PA			24	8-16	3-8	5-6	2	5	7	1	0	1	1	1	33	
30	MCCA	FERY, CO	DNNOR	G	17	6-14	2-8	3-3	2	8	10	2	5	3	0	3	41	
04	DIX, JC	SH		G	0	0-1	0-1	0-0	0	1	1	1	1	0	0	1	15	
14	KINGS	BURY, CA	RTER	G	3	1-1	1-1	0-0	0	1	1	0	1	0	0	0	10	
20	SANDE	ORT, PAY	TON	G	2	0-7	0-5	2-2	0	3	3	3	0	1	0	1	23	
	TEAM	. ,							1	1	2	1		0				
	TOTAL	\$			75	27-64	7-27	14-17	10	32	42	17	18	15	2	8	225	_
	TOTAL	•			10	21-04	1-21	14-17	10			.,	10	10	-			
	ting By Peri	od FG	500	3FG		3FG%	FT	-		Deadbal	Rebou	nds: 1.	.0					
Perie 1 ot	od Half	FG 10-27	FG% 37%	3FG 4-15		3FG% 27%	5-5		1%	ast FG:	3rd-00:	10						
	Half	12-27	44%	3-11		27%	6-6	10	no/. /	Biggest I .argest I	ead: By	6 at 2						
	Half	5-10	44% 50%	0-1		27%	5-6			echnica 4:13:	I Fouls:	#0 TE	AM, (Coach	Tech	nical)	@ 2nd	-
Ga		27-64	42.2%	7-27		25.9%	14-17	82.4		M. 13,								
Ga	ne	27-04	42.2%	1-21		13.9%	14-17	02.4	+ 70									
Gam	e Notes:					Score	1st 2r		TOT		oints				VIS	ι		
Atter	als: Larry Sc dance: 1243	irotto, Bill Ek, I	Brooks Wells		-	WIS	27 3		78		the Pa				52 13	3	6	
	Time: 06:31	PM FT				UI	27 3	3 15	75		ff Turns nd Char				13 4		2	
	Time: 08:42 F	MET			w	IS led for 28	27. UI led f	for 13:43			ast Brea				2	- 1		
End																		
End Gam	e Duration: 2 erence Game				G	me was tied nes tied: 6		Changes: 6		B	ench er Poss				22	ę	5	

Game 11 - Iowa 106, SE Missouri State 75

		Dece	ember 17,	2022	G	outheas	st Mo. als F	x Score . St. vs inal Stati Arena (N	stics		Court	t) - Ic	owa	City		1	Ê	2
So No.	utheast	Mo. St. 7	75	s	Pts	FG	3FG	FT	OR	DR	TR	PF	A	то	Blk	Sti	Min	+/-
01			,	G	12	5-14	2-8	0-0	0	3	3	2	5	0	0	0	25	-24
03	SMART.			G	8	2-8	1-2	3-3	1	2	3	1	0	4	1	1	26	-23
04	LARSON			F	5	1-6	1-5	2-2	0	4	4	1	0	1	0	0	25	-15
14		N. NATE		c	6	3-5	0-0	0-0	1	0	1	5	1	1	0	0	15	-13
24	CLARK.			F	11	5-8	1-3	0-0	1	2	3	3	4	1	0	1	29	-30
05	HARRIS			G	19	8-13	2-4	1-1	0	1	1	2	3	1	0	1	22	-13
11		R. EVAN		G	0	0-2	0-2	0-0	0	1	1	1	ō	Ó	ō	0	4	0
12	GOWINS			G	0	0-1	0-0	0-0	0	2	2	2	0	0	0	0	4	0
15		LL, JOSH		F	0	0-0	0-0	0-0	0	0	0	2	0	0	0	0	2	-4
21	EARLEY			F	10	5-7	0-0	0-0	3	2	5	3	0	0	0	0	20	-9
33		N, DYLAN		G	3	1-7	1-4	0-0	0	4	4	1	0	2	0	2	22	-22
35		K, MASON		C	1	0-0	0-0	1-2	0	0	0	0	0	0	0	0	5	-2
	TEAM	,		-				-	1	2	3	0		0	-		-	
	TOTALS				75	30-71	8-28	7-8	7	23	30	23	13	10	1	5	200	
Shoo	ting By Perio	d								eadball	Reborn	ds 0						
Peri		FG	FG%		FG	3FG%		FT%	<u></u> Li	st FG:	2nd-03:							
	Half	17-39	44%		15	33%		100%		ggest R argest le	un: 5-0 ad: Bv	0 at 1s	st-19:3	32				
2nd Ga	Half	13-32 30-71	41% 42.3%		13	23% 28.6%		83% 87.5%	0 Te	chnical 3:47; #0	Fouls:	#21 E	ARLE	Y,J (C	lass A)@1	st -	
										1:22;								
	va 106 Plaver			s	Pts	FG	3FG	FT	OR	DR	TR	PF	A	то	Bik	Sti	Min	+/-
No.		a, filip		s	Pts 30	FG 12-13	3FG 0-0	FT 6-9	OR 3		TR 9	PF 2	A 6	<u>то</u> 3	Bik 1	Sti	Min 26	
No. 00	Player									DR								27
No. 00	Player REBRAC	IRON		F G G	30	12-13	0-0	6-9	3	DR 6	9	2	6	3	1	1	26	27 25
No. 00 01 11	Player REBRAC ULIS, AF PERKIN	IRON	RICK	F G	30 7	12-13 2-4	0-0 1-3	6-9 2-2	3 0	DR 6 0	9 0	2	6 3	3 1	1 0	1 0	26 23	+/- 27 25 22 25
No. 00 01 11	Player REBRAC ULIS, AF PERKIN MCCAFF	IRON S, TONY		F G G	30 7 3	12-13 2-4 1-5	0-0 1-3 0-1	6-9 2-2 1-4	3 0 0	DR 6 0 1	9 0 1	2 0 0	6 3 2	3 1 2	1 0 0	1 0 0	26 23 19	27 25 22
No. 00 01 11 22 30	Player REBRAC ULIS, AF PERKIN MCCAFF	IRON S, TONY ERY, PATF ERY, CON		F G F	30 7 3 20	12-13 2-4 1-5 7-14	0-0 1-3 0-1 3-5	6-9 2-2 1-4 3-3	3 0 0 2	DR 6 0 1 6	9 0 1 8	2 0 0	6 3 2 1	3 1 2 0	1 0 0	1 0 0	26 23 19 26	27 25 22 25
No. 00 01 11 22 30 04	Player REBRAC ULIS, AH PERKINS MCCAFF DIX, JOS	IRON S, TONY ERY, PATF ERY, CON	INOR	F G F G	30 7 3 20 9	12-13 2-4 1-5 7-14 2-4	0-0 1-3 0-1 3-5 0-2	6-9 2-2 1-4 3-3 5-5	3 0 0 2 1	DR 6 0 1 6 4	9 0 1 8 5	2 0 0 1 2	6 3 2 1 3	3 1 2 0 1	1 0 0 0	1 0 0 1	26 23 19 26 25	27 25 22 25 25
No. 00 01 11 22 30 04 05	Player REBRAC ULIS, AF PERKINS MCCAFF DIX, JOS BOWEN ELDRID	IRON S, TONY ERY, PATE ERY, CON SH , DASONTE GE, DANTE		F G G F G G G G	30 7 3 20 9 0 5 0	12-13 2-4 1-5 7-14 2-4 0-2 2-5 0-1	0-0 1-3 0-1 3-5 0-2 0-1 1-2 0-1	6-9 2-2 1-4 3-3 5-5 0-1	3 0 2 1 0 1 0	DR 6 0 1 6 4 5 1 0	9 0 1 8 5 5 2 0	2 0 1 2 1 3 0	6 3 2 1 3 1	3 1 2 0 1 0 0 0 0	1 0 0 0 0 0 0 0 0	1 0 1 1 1 0 0	26 23 19 26 25 13 17 3	27 25 22 25 25 6 6 2
No. 00 01 11 22 30 04 05	Player REBRAC ULIS, AF PERKINS MCCAFF DIX, JOS BOWEN ELDRID	IRON S, TONY ERY, PATF ERY, CON SH DASONTE		F G G F G G G	30 7 3 20 9 0 5	12-13 2-4 1-5 7-14 2-4 0-2 2-5	0-0 1-3 0-1 3-5 0-2 0-1 1-2	6-9 2-2 1-4 3-3 5-5 0-1 0-1	3 0 2 1 0 1	DR 6 0 1 6 4 5 1	9 0 1 8 5 5 2	2 0 0 1 2 1 3	6 3 2 1 3 1 1	3 1 2 0 1 0 0	1 0 0 0 0 0	1 0 1 1 1 0	26 23 19 26 25 13 17	27 25 22 25 25 6 6
No. 00 01 11 22 30 04 05 10 14 20	Player REBRAC ULIS, AF PERKINS MCCAFF DIX, JOS BOWEN, ELDRIDO KINGSB	IRON S, TONY ERY, PATE ERY, CON SH , DASONTE GE, DANTE	INOR E E FER	F G G F G G G G G G G	30 7 3 20 9 0 5 0	12-13 2-4 1-5 7-14 2-4 0-2 2-5 0-1 0-1 9-13	0-0 1-3 0-1 3-5 0-2 0-1 1-2 0-1 0-0 2-6	6-9 2-2 1-4 3-3 5-5 0-1 0-1 0-2	3 0 2 1 0 1 0 0 1 0 0	DR 6 0 1 6 4 5 1 0	9 0 1 8 5 5 2 0	2 0 1 2 1 3 0 0 1	6 3 2 1 3 1 1 0	3 1 2 0 1 0 0 0 0	1 0 0 0 0 0 0 0 0	1 0 1 1 1 0 0 0 0	26 23 19 26 25 13 17 3 6 23	27 25 22 25 25 6 6 2 2 -1
No. 00 01 11 22 30 04 05 10 14 20 23	Player REBRAC ULIS, AF PERKIN MCCAFF DIX, JOS BOWEN ELDRIDO KINGSBI SANDFC OGUNDI	IRON S, TONY FERY, PATF FERY, CON H DASONTE SE, DANTE JURY, CART DRT, PAYTO ELE, JOSH	INOR E E FER DN	F G G F G G G G G C	30 7 3 20 9 0 5 0 0 24 4	12-13 2-4 1-5 7-14 2-4 0-2 2-5 0-1 0-1 9-13 2-2	0-0 1-3 0-1 3-5 0-2 0-1 1-2 0-1 0-0 2-6 0-0	6-9 2-2 1-4 3-3 5-5 0-1 0-1 0-2 0-0 4-4 0-0	3 0 2 1 0 1 0 0 1 0 1 0	DR 6 0 1 6 4 5 1 0 0 6 1	9 0 1 8 5 5 2 0 0 7 1	2 0 1 2 1 3 0 0 1 2	6 3 2 1 3 1 1 0 0 2 0	3 1 2 0 1 0 0 0 0 0 1 0	1 0 0 0 0 0 0 0 0 0 0 0 1	1 0 1 1 1 0 0 0 0 0	26 23 19 26 25 13 17 3 6 23 7	27 25 25 25 6 6 2 -1 14 2
No. 00 01 11 22 30 04 05 10 14 20 23 25	Player REBRAC ULIS, AH PERKIN MCCAFF DIX, JOS BOWEN ELDRIDO KINGSBI SANDFC OGUNDI LAKETA	IRON S, TONY FERY, PATF FERY, CON H DASONTE GE, DANTE URY, CART DRT, PAYTO ELE, JOSH , LUC	INOR E E FER DN	F G G F G G G G G C G	30 7 3 20 9 0 5 0 5 0 0 24 4 3	12-13 2-4 1-5 7-14 2-4 0-2 2-5 0-1 0-1 9-13 2-2 1-1	0-0 1-3 0-1 3-5 0-2 0-1 1-2 0-1 0-0 2-6 0-0 1-1	6-9 2-2 1-4 3-3 5-5 0-1 0-1 0-2 0-0 4-4 0-0 0-0	3 0 2 1 0 1 0 0 1 0 1 0 1 0	DR 6 0 1 6 4 5 1 0 0 6 1 1 1	9 0 1 8 5 5 2 0 0 7 1 2	2 0 1 2 1 3 0 0 1 2 1 2 1	6 3 2 1 3 1 1 0 0 2 0 0	3 1 2 0 1 0 0 0 0 1 0 0 1 0 0	1 0 0 0 0 0 0 0 0 0 0 1 0	1 0 1 1 0 0 0 0 0 0 0 0	26 23 19 26 25 13 17 3 6 23 7 4	27 25 22 25 6 6 2 -1 14 2 0
No. 00 01 11 22 30 04 05 10 14 20 23 25	Player REBRAC ULIS, AH PERKINS MCCAFF DIX, JOS BOWEN, ELDRIDO KINGSBI SANDFC OGUNDI LAKETA, MULVEY	IRON S, TONY FERY, PATF FERY, CON H DASONTE GE, DANTE URY, CART DRT, PAYTO ELE, JOSH , LUC	INOR E E FER DN	F G G F G G G G G C	30 7 3 20 9 0 5 0 0 24 4	12-13 2-4 1-5 7-14 2-4 0-2 2-5 0-1 0-1 9-13 2-2	0-0 1-3 0-1 3-5 0-2 0-1 1-2 0-1 0-0 2-6 0-0	6-9 2-2 1-4 3-3 5-5 0-1 0-1 0-2 0-0 4-4 0-0	3 0 2 1 0 1 0 0 1 0 0 1 0 1 1	DR 6 0 1 6 4 5 1 0 0 6 1 1 3	9 0 1 8 5 5 2 0 0 7 1 2 4	2 0 1 2 1 3 0 0 1 2 1 2 1 0	6 3 2 1 3 1 1 0 0 2 0	3 1 2 0 1 0 0 0 0 0 1 0 0 1 0 1	1 0 0 0 0 0 0 0 0 0 0 0 1	1 0 1 1 1 0 0 0 0 0	26 23 19 26 25 13 17 3 6 23 7	27 25 22 25 6 6 2 -1 14 2 0
No. 00 01 11 22 30 04 05 10 14 20 23 25	Player REBRAC ULIS, AF PERKINS MCCAFF DIX, JOS BOWEN, ELDRIDO KINGSBI SANDFC OGUNDI LAKETA, MULVEY TEAM	IRON S, TONY FERY, PATF FERY, CON H DASONTE GE, DANTE URY, CART DRT, PAYTO ELE, JOSH , LUC	INOR E E FER DN	F G G F G G G G G C G	30 7 3 20 9 0 5 0 0 24 4 3 1	12-13 2-4 1-5 7-14 2-4 0-2 2-5 0-1 0-1 9-13 2-2 1-1 0-1	0-0 1-3 0-1 3-5 0-2 0-1 1-2 0-1 0-0 2-6 0-0 1-1 0-0	6-9 2-2 1-4 3-3 5-5 0-1 0-1 0-2 0-0 4-4 0-0 0-0 1-2	3 0 2 1 0 1 0 1 0 1 0 1 1 2	DR 6 0 1 6 4 5 1 0 0 6 1 1 3 1	9 0 1 8 5 5 2 0 0 7 1 2 4 3	2 0 1 2 1 3 0 0 1 2 1 0 0 1 2 1 0 0	6 3 2 1 3 1 1 0 0 2 0 0 1	3 1 2 0 1 0 0 0 0 1 0 1 0 1 1	1 0 0 0 0 0 0 0 0 0 0 0 1 1 0	1 0 1 1 1 1 0 0 0 0 0 0 0 0 0 0	26 23 19 26 25 13 17 3 6 23 7 4 7	27 25 22 25 25 6 6 2 2 -1
No. 00 01 11 22 30 04 05 10 14 20 23 25	Player REBRAC ULIS, AH PERKINS MCCAFF DIX, JOS BOWEN, ELDRIDO KINGSBI SANDFC OGUNDI LAKETA, MULVEY	IRON S, TONY FERY, PATF FERY, CON H DASONTE GE, DANTE URY, CART DRT, PAYTO ELE, JOSH , LUC	INOR E E FER DN	F G G F G G G G G C G	30 7 3 20 9 0 5 0 5 0 0 24 4 3	12-13 2-4 1-5 7-14 2-4 0-2 2-5 0-1 0-1 9-13 2-2 1-1	0-0 1-3 0-1 3-5 0-2 0-1 1-2 0-1 0-0 2-6 0-0 1-1	6-9 2-2 1-4 3-3 5-5 0-1 0-1 0-2 0-0 4-4 0-0 0-0	3 0 2 1 0 1 0 0 1 0 0 1 0 1 1	DR 6 0 1 6 4 5 1 0 0 6 1 1 3	9 0 1 8 5 5 2 0 0 7 1 2 4	2 0 1 2 1 3 0 0 1 2 1 2 1 0	6 3 2 1 3 1 1 0 0 2 0 0	3 1 2 0 1 0 0 0 0 0 1 0 0 1 0 1	1 0 0 0 0 0 0 0 0 0 0 1 0	1 0 1 1 0 0 0 0 0 0 0 0	26 23 19 26 25 13 17 3 6 23 7 4	27 25 22 25 6 6 2 -1 14 2 0
No. 00 01 11 22 30 04 05 10 14 20 23 25 44 Shoo Perio	Player REBRAC ULIS, AH- PERKIN: MCCAFF DIX, JOS BOWEN, ELDRIDG KINGSBI SANDFC OGUNDI LAKETA, MULVEY TEAM TOTALS	IRON S, TONY ERY, PATF ERY, CON H DASONTE GE, DANTE URY, CART URY, CART URY, CART URY, CART LUC ; RILEY	INOR E ETER DN F6%	F G G G G G G C C 3FG	30 7 3 20 9 0 5 5 0 0 24 4 3 1 106	12-13 2-4 1-5 7-14 2-4 0-2 2-5 0-1 0-1 9-13 2-2 1-1 0-1 38-66 3FG%	0-0 1-3 0-1 3-5 0-2 0-1 1-2 0-1 1-2 0-1 0-0 2-6 0-0 1-1 0-0 8-22 FT	6-9 2-2 1-4 3-3 5-5 0-1 0-1 0-2 0-0 4-4 0-0 0-0 1-2 22-33	3 0 2 1 0 1 0 0 1 1 0 0 1 1 2 2 12	DR 6 0 1 6 4 5 1 0 0 6 1 1 3 1	9 0 1 8 5 2 0 0 7 1 2 4 3 4 7 7 7 7 1 2 4 3 7 7 7	2 0 0 1 2 1 3 0 0 1 2 1 3 0 0 1 2 1 0 0 0 1 2 1 3 0 0 0 1 2 1 3 0 0 0 1 2 1 3 0 0 0 1 2 1 3 0 0 0 1 1 2 1 1 1 1 2 1 1 1 1 1 1 1 1 1	6 3 2 1 3 1 1 0 0 2 0 0 1 20	3 1 2 0 1 0 0 0 0 1 0 1 0 1 1	1 0 0 0 0 0 0 0 0 0 0 0 1 1 0	1 0 1 1 1 1 0 0 0 0 0 0 0 0 0 0	26 23 19 26 25 13 17 3 6 23 7 4 7	27 25 22 25 6 6 2 -1 14 2 0
No. 00 01 11 22 30 04 05 10 14 20 23 25 44 Shoo Perii 1st	Player REBRAC ULIS, AF PERKINS MCCAFF DIX, JOS BOWEN, ELDRIDO KINGSBI SANDFC OGUNDI LAKETA, MULVEY TEAM TOTALS	IRON S, TONY ERY, PATF ERY, CON H DASONTE JE, DANTE URY, CART URY,	INOR E E E E E E R D N I I I I I I I I I I I I I I I I I I	F G G G G G G G C G G C 3FG 4-11	30 7 3 20 9 0 5 0 0 24 4 3 1 1 106	12-13 2-4 1-5 7-14 2-4 0-2 2-5 0-1 0-1 9-13 2-2 1-1 0-1 38-66 3FG%	0-0 1-3 0-1 3-5 0-2 0-1 1-2 0-1 1-2 0-0 2-6 0-0 1-1 0-0 8-22 FT 10-16	6-9 2-2 1-4 3-3 5-5 0-1 0-1 0-2 0-0 4-4 0-0 0-0 1-2 22-33 FT ³ 63%	3 0 2 1 0 1 0 1 0 1 0 1 1 2 12 12	DR 6 0 1 6 4 5 1 1 0 0 6 1 1 3 1 1 3 5 8 eadbaill 5	9 0 1 8 5 5 2 0 0 0 7 1 2 4 3 7 7 1 2 4 3 7 7 7 7 7 7 7 7 7 7 8 8 0007 7 7 7 8 7 8	2 0 0 1 2 1 3 0 0 0 1 2 1 0 0 0 1 2 1 0 0 0 1 2 1 3 0 0 0 1 2 1 3 0 0 0 1 2 1 3 0 0 0 1 2 1 1 3 0 0 0 0 0 1 1 2 1 1 1 1 1 1 1 1 1 1 1 1	6 3 2 1 3 1 1 0 0 2 0 0 1 20 0	3 1 2 0 1 0 0 0 0 0 1 1 0 0 1 1 1 10	1 0 0 0 0 0 0 0 0 0 0 0 1 1 0	1 0 1 1 1 1 0 0 0 0 0 0 0 0 0 0	26 23 19 26 25 13 17 3 6 23 7 4 7	27 25 22 25 6 6 2 -1 14 2 0
No. 00 01 11 22 30 04 05 10 14 20 23 25 44 Shoo Perii 1st	Player REBRAC ULIS, AH- PERKIN: MCCAFF DIX, JOS BOWEN, ELDRIDG KINGSBI SANDFC OGUNDI LAKETA, MULVEY TEAM TOTALS	IRON S, TONY ERY, PATF ERY, CON H DASONTE GE, DANTE URY, CART URY, CART URY, CART URY, CART LUC ; RILEY	INOR E ETER DN F6%	F G G G G G G C C 3FG	30 7 3 20 9 0 5 0 0 24 4 3 1 1 106	12-13 2-4 1-5 7-14 2-4 0-2 2-5 0-1 0-1 9-13 2-2 1-1 0-1 38-66 3FG%	0-0 1-3 0-1 3-5 0-2 0-1 1-2 0-1 1-2 0-1 0-0 2-6 0-0 1-1 0-0 8-22 FT	6-9 2-2 1-4 3-3 5-5 0-1 0-1 0-2 0-0 4-4 0-0 0-0 1-2 22-33	3 0 2 1 0 1 0 1 0 1 0 1 1 2 1 2 1 2 1 0 0 1 1 0 0 1 1 0 0 1 1 0 0 1 1 0 0 1 1 0 0 1 1 0 0 1 1 0 0 1 1 1 0 0 0 1 1 0 0 0 1 1 0 0 0 1 1 0 0 0 1 1 0 0 0 1 1 0 0 0 1 1 0 0 0 1 1 0 0 0 0 1 1 0 0 0 0 1 0 0 0 1 0	DR 6 0 1 6 4 5 1 0 0 6 1 1 3 1 3 5 35	9 0 1 8 5 5 2 0 0 7 1 2 4 3 47 Rebour 2nd-01: 2nd-	2 0 0 1 2 1 3 0 0 0 1 2 1 0 0 0 1 2 1 0 0 0 1 2 1 0 0 0 1 2 1 3 0 0 0 1 2 1 3 0 0 0 1 2 1 3 0 0 0 1 3 0 0 0 1 1 2 1 1 0 0 0 1 1 2 1 1 2 1 1 0 0 0 1 1 2 1 1 1 2 1 1 1 2 1 1 1 2 1 1 1 1	6 3 2 1 3 1 1 0 0 2 0 0 1 20 0 2 20 0 2 20	3 1 2 0 1 0 0 0 0 0 1 1 0 0 1 1 1 10	1 0 0 0 0 0 0 0 0 0 0 0 1 1 0	1 0 1 1 1 1 0 0 0 0 0 0 0 0 0 0	26 23 19 26 25 13 17 3 6 23 7 4 7	27 25 22 25 6 6 2 -1 14 2 0
No. 00 01 11 22 30 04 05 10 14 20 23 25 44 \$heering 1st 2nd	Player REBRAC ULIS, AH PERKINS MCCAFF DIX, JOS BOWEN, ELDRIDC KINGSBI SANDFC OGUNDI LAKETA, MULVEY TEAM TOTALS thing By Perio od	IRON S, TONY ERY, PATF ERY, CON H DASONTE JE, DANTE URY, CART URY,	INOR E E E E E E R D N I I I I I I I I I I I I I I I I I I	F G G G G G G G C G G C 3FG 4-11	30 7 3 20 9 0 5 0 0 0 24 4 3 1 106	12-13 2-4 1-5 7-14 2-4 0-2 2-5 0-1 0-1 9-13 2-2 1-1 0-1 38-66 3FG%	0-0 1-3 0-1 3-5 0-2 0-1 1-2 0-1 1-2 0-0 2-6 0-0 1-1 0-0 8-22 FT 10-16	6-9 2-2 1-4 3-3 5-5 0-1 0-1 0-2 0-0 4-4 0-0 0-0 1-2 22-33 FT ³ 63%	3 0 2 1 0 1 0 1 0 1 0 1 0 1 1 2 1 0 0 1 1 0 0 1 1 0 0 1 1 0 0 1 1 0 0 1 1 0 0 2 1 1 0 0 1 1 0 0 1 1 0 0 1 1 0 0 1 1 0 0 0 1 1 0 0 0 1 1 0 0 1 0 0 1 1 0 0 0 1 1 0 0 0 1 1 0 0 0 1 0 0 0 1 0 0 0 0 1 0	DR 6 0 1 6 4 5 1 0 0 6 1 1 3 1 3 5 seadball 9 gest R 6 ::	9 0 1 8 5 5 2 0 0 7 1 2 4 3 47 Rebour 2nd-01: 2nd-	2 0 0 1 2 1 3 0 0 0 1 2 1 0 0 0 1 2 1 0 0 0 1 2 1 0 0 0 1 2 1 3 0 0 0 1 2 1 3 0 0 0 1 2 1 3 0 0 0 1 3 0 0 0 1 1 2 1 1 0 0 0 1 1 2 1 1 2 1 1 0 0 0 1 1 2 1 1 1 2 1 1 1 2 1 1 1 2 1 1 1 1	6 3 2 1 3 1 1 0 0 2 0 0 1 20 0 2 20 0 2 20	3 1 2 0 1 0 0 0 0 0 1 1 0 0 1 1 1 10	1 0 0 0 0 0 0 0 0 0 0 0 1 1 0	1 0 1 1 1 1 0 0 0 0 0 0 0 0 0 0	26 23 19 26 25 13 17 3 6 23 7 4 7	27 25 22 25 6 6 2 -1 14 2 0
No. 00 01 11 22 30 04 05 10 14 20 23 25 44 Shoo Period 1st 2nd Gam Official	Player REBRA ULIS, AF PERKIN: MCCAFF DIX, JOS BOWEN, ELDRIDO KINGSBI SANDFC OGUNDI LAKETA, MULVEY TEAM TOTALS tring By Perio od Half Half me	IRON S, TONY FERY, PATY FERY, CONSH DASONTI 3E, DANTE URY, CART URY, CART URY, CART URY, CART URY, CART URY, CART 4 FG 22-33 16-33 38-66	INOR E E TER DN 67% 48% 57.6%	F G G G G G G G G G G C C 3FG 4-11 4-11 8-22	30 7 3 20 9 0 5 0 0 0 24 4 3 1 106	12-13 2-4 1-5 7-14 2-4 0-2 2-5 0-1 0-1 9-13 2-2 1-1 0-1 38-66 3FG% 36% 36% 5.64%	0-0 1-3 0-1 3-5 0-2 0-1 1-2 0-1 0-0 2-6 0-0 1-1 0-0 8-22 FT 10-16 12-17 22-33 1st	6-9 2-2 1-4 3-3 5-5 0-1 0-2 0-0 0-0 0-0 1-2 22-33 FT7 639 719 66.7% 2nd	3 0 2 1 0 1 0 1 0 1 0 1 0 1 1 2 2 1 0 0 1 0 1	DR 6 0 1 6 4 5 1 0 0 6 6 1 1 3 1 1 3 5 5 8 addball(1 3 3 1 3 5 8 8 addball(1 8 9 0 8 7 8 7 8 7 8 7 8 7 8 7 8 7 8 7 8 7 8	9 0 1 8 5 5 2 0 0 7 1 2 4 3 4 7 7 7 1 2 4 3 7 7 7 7 7 7 7 7 7 7 7 7 7 7 7 7 7 7	2 0 0 1 2 1 3 0 0 0 1 2 1 3 0 0 0 1 2 1 0 0 0 1 2 1 3 0 0 0 1 2 1 3 0 0 0 1 2 1 3 0 0 0 1 2 1 3 0 0 0 1 2 1 3 0 0 0 0 1 2 1 3 0 0 0 1 1 2 1 3 0 0 0 1 1 2 1 1 2 1 1 3 0 0 0 1 1 2 1 1 2 1 1 3 1 1 2 1 1 1 2 1 1 1 1	6 3 2 1 3 1 1 0 0 2 0 0 1 20 0 2 20 0 2 20	3 1 2 0 1 0 0 0 0 1 1 0 0 1 1 1 1 1 1 2 0 0 1 0 0 0 1 1 0 0 0 1 0 0 0 1 0 0 0 1 0 0 0 1 0 0 0 0 1 0	1 0 0 0 0 0 0 0 0 0 0 0 1 0 1 3	1 0 1 1 1 1 0 0 0 0 0 0 0 0 0 0 0 0 0	26 23 19 26 25 13 17 3 6 23 7 4 7 200	27 25 22 25 6 6 2 -1 14 2 0
No. 00 01 11 22 30 04 05 10 14 20 23 25 44 Shoo Period 1st 2nd Gam Official	Player REBRAC ULIS, AH PERKINS MCCAFF DIX, JOS BOWEN, ELDRIDO KINGSBI SANDFC OGUNDI LAKETA, MULVEY TEAM TOTALS Half Half Half Half ME	IRON S, TONY ERY, PATF ERY, CON BH DASONTI BE, DANTE URY, CART RT, PAYTC LLC ; RILEY d <u>FG</u> 22-33 16-33	INOR E E TER DN 67% 48% 57.6%	F G G G G G G G G G G C C 3FG 4-11 4-11 8-22	30 7 3 20 9 0 5 0 0 0 24 4 3 1 106	12-13 2-4 1-5 7-14 2-4 0-2 2-5 0-1 0-1 9-13 2-2 1-1 0-1 38-66 36% 36% 36% 36%	0-0 1-3 0-1 3-5 0-2 0-1 1-2 0-1 1-2 0-1 0-0 2-6 0-0 1-1 0-0 8-22 FT 10-16 12-17 22-33	6-9 2-2 1-4 3-3 5-5 0-1 0-2 0-0 4-4 0-0 0-0 1-2 22-33 FT ³ 63% 71% 66.7%	3 0 2 1 0 1 0 1 0 1 1 2 12 12 12 75	DR 6 0 1 6 4 5 1 1 0 0 6 1 1 3 3 1 3 5 seadbail/ 1 3 5 seadbail/ 1 3 5 9 9 9 9 8 7 8 9 8 9 8 9 8 9 8 9 8 9 9 8 9 9 9 9	9 0 1 8 5 5 2 0 0 7 1 2 4 3 47 Rebour 2 nd-01: 9-0 9-0 9-0 7 1 2 4 3 47	2 0 0 1 2 1 3 0 0 0 1 2 1 3 0 0 0 1 2 1 0 0 0 1 2 1 3 0 0 0 1 2 1 3 0 0 0 1 2 1 3 0 0 0 1 2 1 3 0 0 0 1 2 1 3 0 0 0 0 1 2 1 3 0 0 0 1 1 2 1 3 0 0 0 1 1 2 1 1 2 1 1 3 0 0 0 1 1 2 1 1 2 1 1 3 1 1 2 1 1 1 2 1 1 1 1	6 3 2 1 3 1 1 0 0 2 0 0 1 20 0 2 20 0 2 20	3 1 2 0 1 0 0 0 0 1 1 0 0 1 1 1 1 1 1 2 0 0 0 0	1 0 0 0 0 0 0 0 0 0 0 0 1 0 1 3	1 0 1 1 1 0 0 0 0 0 0 0 0 0 0 4	26 23 19 26 25 13 17 3 6 23 7 4 7 200	27 25 22 25 6 6 2 -1 14 2 0
No. 00 01 11 22 30 04 05 10 14 20 23 25 44 Shoo Period 1st 2nd Gam Gam Start	Player REBRAC ULIS, AF PERKIN: MCCAFF DIX, JOS BOWEN, JOS BOWEN, JOS BOWEN, JOS BOWEN, JOS BOWEN, JOS BOWEN, JOS BOWEN, JOS BOWEN, JOS BOWEN, JOS COLLARETA, JOS HUNG BY Perio od Half Half Half Half Half MEN Bowen Bas, Chris Bee Radan, 11240	IRON S, TONY EERY, PATTE EERY, PATT EERY, CON H DASONT BE, DANTE URY, CART MET, PAYTO ELE, JOSH LUC ; RILEY d <u>FG</u> 22-33 16-33 38-66 wer, Bryan Ant	INOR E E TER DN 67% 48% 57.6%	F G G G G G G G G G G C C 3FG 4-11 4-11 8-22	30 7 3 20 9 0 5 0 0 24 4 3 1 1 106	12-13 2-4 1-5 7-14 2-4 0-2 2-5 0-1 0-1 2-2 1-1 0-1 38-66 36% 36% 36% 36% 36% 36% 36% 36% 36% 3	0-0 1-3 0-1 3-5 0-2 0-1 1-2 0-1 1-2 0-0 0-0 2-6 0-0 0-0 1-1 0-0 8-22 FT 10-16 12-17 22-33 1st 41 58	6-9 2-2 1-4 3-3 5-5 0-1 0-2 0-0 0-0 4-4 0-0 0-0 1-2 22-33 FT 63% 71% 6 3% 71% 6 3% 71% 6 3% 71% 6 3% 71% 6 3% 71% 6 3% 71% 6 3% 71% 6 3% 71% 6 3% 71% 6 4% 7 3% 7 5% 7 5% 7 5% 7 5% 7 5% 7 5% 7 5% 7 5% 7 5% 7 5% 7 5% 7 5% 7 5% 7 5% 7 5% 7 5% 7 5% 7 5% 7 5% 7 5% 7 5% 7 5% 7 5% 7 5% 7 5% 7 5% 7 5% 7 5% 7 5% 7 5% 7 5% 7 5%	3 0 2 1 0 1 0 1 0 1 0 1 0 1 1 2 2 1 0 0 1 0 1	DR 6 0 1 6 4 5 1 0 0 6 1 1 3 1 3 5 8 6 1 1 0 0 6 1 1 3 1 3 5 1 1 0 0 6 1 1 1 3 5 1 1 1 1 1 1 1 1 1 1 1 1 1	9 0 1 8 5 5 2 0 0 7 1 2 4 3 7 7 1 2 4 3 7 7 7 1 2 4 7 7 7 1 2 4 7 7 7 1 2 4 3 7 7 1 2 4 3 7 7 1 2 4 5 5 5 7 2 0 0 0 7 7 1 8 5 5 5 5 2 2 0 0 0 7 7 1 8 5 5 5 2 2 0 0 0 7 7 1 8 5 5 5 5 2 2 0 0 0 7 7 1 8 5 5 5 5 2 2 0 0 0 7 7 1 8 5 5 5 5 2 2 0 0 0 7 7 1 8 5 5 5 5 5 5 5 5 5 5 5 5 5 5 5 5 5 5	2 0 0 1 2 1 3 0 0 1 2 1 0 0 1 2 1 0 0 0 1 2 1 0 0 0 1 2 1 3 1 8 2 1 0 0 0 1 2 1 3 0 0 0 1 2 1 3 0 0 0 1 2 1 3 0 0 0 0 1 2 1 1 3 0 0 0 0 1 1 2 1 1 3 0 0 0 0 1 1 2 1 1 3 0 0 0 0 1 1 2 1 1 3 0 0 0 0 1 1 2 1 1 3 0 0 0 0 1 1 2 1 1 3 0 0 0 0 1 1 2 1 1 3 0 0 0 0 1 1 2 1 1 3 1 1 3 1 1 2 1 1 1 1 1 1 1 1	6 3 2 1 3 1 1 0 0 2 0 0 1 20 0 2 20 0 2 20	3 1 2 0 1 0 0 0 0 1 1 0 0 1 1 1 1 1 1 2 0 0 0 0	1 0 0 0 0 0 0 0 0 0 0 0 0 0 0 0 0 0 0 0	1 0 1 1 1 0 0 0 0 0 0 0 0 0 0 0 0 0 0 0	26 23 19 26 25 13 17 3 6 23 7 4 7 200	27 25 22 25 6 6 2 -1 14 2 0
No. 00 01 11 22 30 04 05 10 12 23 24 Shoo Period Shoo Period Start End	Player REBRA ULIS, AF PERKIN: MCCAFF DIX, JOS BOWEN, ELDRIDG KINGSBI SANDFC OGUNDI LAKETA, MULVEY TEAM TOTALS thing By Perio od Half Half Half Half Memer 1120	IRON S, TONY ERY, PATE ERY, PATE ERY, CON H DASONTE SE, DANTE URY, CART RET, PAYTE LUC ; RILEY d FG 22-33 16-33 38-66 Wer, Bryan Ant MET	INOR E E TER DN 67% 48% 57.6%	F G G G G G G G G G G G C C 3FG 4-11 4-11 8-22	30 7 3 20 9 0 5 0 0 0 24 4 3 1 1 106	12-13 2-4 1-5 7-14 2-4 0-2 2-5 0-1 0-1 9-13 2-2 1-1 0-1 38-66 36% 36% 36% 36% 36% 36% 36% 36% 36% 36% 36% 36% 36% 36% 36% 36% 36% 36% 36% 36% 36% 36% 36% 36% 36% 36% 36% 36% 36% 36% 36% 36% 36% 36% 36% 36% 36% 36% 36% 36% 36% 36% 36% 36% 36% 36% 36% 36% 36% 36% 36% 36% 36% 36% 36% 36% 36% 36% 36% 36% 36% 36% 36% 36% 36% 36% 36% 36% 36% 36% 36% 36% 36% 36% 36% 36% 36% 36% 36% 36% 36% 36% 36% 36% 36% 36% 36% 36% 36% 36% 36% 36% 36% 36% 36% 36% 36% 36% 36% 36% 36% 36% 36% 36% 36% 36% 36% 36% 36% 36% 36% 36% 36% 36% 36% 36% 36% 36% 36% 36% 36% 36% 36% 36% 36% 36% 36% 36% 36% 36% 36% 36% 36% 36% 36% 36% 36% 36% 36% 36% 36% 36% 36% 36% 36% 36% 36% 36% 36% 36% 36% 36% 36% 37% 37% 37% 37% 37% 37% 37% 37% 37% 37% 37% 37% 37% 37% 37% 37% 37% 37% 37% 37% 37% 37% 37% 37% 37% 37% 37% 37% 37% 37% 37% 37% 37% 37% 37% 37% 37% 37% 37% 37% 37% 37% 37% 37% 37% 37% 37% 37% 37% 37% 37% 37% 37% 37% 37% 37% 37% 37% 37% 37% 37% 37% 37% 37% 37% 37% 37% 37% 37% 37% 37% 37% 37% 37% 37% 37% 37% 37% 37% 37% 37% 37% 37% 37% 37% 37% 37% 37% 37% 37% 37% 37% 37% 37% 37% 37% 37% 37% 37% 37% 37% 37% 37% 37% 37% 37% 37% 37% 37% 37% 37% 37% 37% 37% 37% 37% 37% 37% 37% 37% 37% 37% 37% 37% 37% 37% 37% 37% 37% 37% 37% 37% 37% 37% 37% 37% 37% 37% 37% 37% 37% 37% 37% 37% 37% 37% 37% 37% 37% 37% 37% 37% 37% 37% 37% 37% 37% 37% 37% 37% 37% 37% 37% 37% 37% 37% 37% 37% 37% 37% 37% 37% 37% 37% 37% 37	0-0 1-3 0-1 3-5 0-2 0-1 1-2 0-1 0-0 2-6 0-0 2-6 0-0 1-1 10-16 12-17 22-33 1st 41 58 9.0 Ulda fr	6-9 2-2 1-4 3-3 5-5 0-1 0-2 0-0 0-0 4-4 0-0 0-0 1-2 22-33 FT 63% 71% 6 3% 71% 6 3% 71% 6 3% 71% 6 3% 71% 6 3% 71% 6 3% 71% 6 3% 71% 6 3% 71% 6 3% 71% 6 4% 7 3% 7 5% 7 5% 7 5% 7 5% 7 5% 7 5% 7 5% 7 5% 7 5% 7 5% 7 5% 7 5% 7 5% 7 5% 7 5% 7 5% 7 5% 7 5% 7 5% 7 5% 7 5% 7 5% 7 5% 7 5% 7 5% 7 5% 7 5% 7 5% 7 5% 7 5% 7 5% 7 5% 7 5% 7 5% 7 5% 7 5% 7 5% 7 5% 7 5% 7 5% 7 5% 7 5% 7 5% 7 5% 7 5% 7 5% 7 5% 7 5% 7 5% 7 5% 7 5% 7 5%	3 0 2 1 0 1 0 1 0 1 1 2 12 12 12 75	DR 6 0 1 6 4 5 1 0 0 6 4 5 1 0 0 6 1 1 1 3 1 3 5 8 8 1 1 0 0 6 1 1 1 1 1 1 1 1 1 1 1 1 1	9 0 1 8 5 5 2 0 0 7 1 2 4 3 7 7 1 2 4 4 3 7 7 7 1 2 4 7 7 1 2 4 3 7 7 1 2 4 5 5 7 1 2 0 0 7 7 1 8 5 5 5 2 0 0 0 7 7 1 8 5 5 5 5 2 0 0 0 7 7 1 8 5 5 5 5 2 0 0 0 7 7 1 8 5 5 5 5 2 0 0 0 7 7 1 8 5 5 5 5 5 2 0 0 0 7 7 1 8 5 5 5 5 5 5 5 5 2 0 0 0 7 7 1 1 2 2 1 7 7 7 1 1 2 2 1 7 7 7 7 7	2 0 0 1 2 1 3 0 0 1 2 1 0 0 1 2 1 0 0 0 1 2 1 0 0 0 1 2 1 3 1 8 2 1 0 0 0 1 2 1 3 0 0 0 1 2 1 3 0 0 0 1 2 1 3 0 0 0 0 1 2 1 1 3 0 0 0 0 1 1 2 1 1 3 0 0 0 0 1 1 2 1 1 3 0 0 0 0 1 1 2 1 1 3 0 0 0 0 1 1 2 1 1 3 0 0 0 0 1 1 2 1 1 3 0 0 0 0 1 1 2 1 1 3 0 0 0 0 1 1 2 1 1 3 1 1 3 1 1 2 1 1 1 1 1 1 1 1	6 3 2 1 3 1 1 0 0 2 0 0 1 20 0 2 20 0 2 20	3 1 2 0 1 0 0 0 0 1 1 0 0 0 1 1 1 1 1 1 1	1 0 0 0 0 0 0 0 0 0 0 0 0 0 0 0 0 0 0 0	1 0 1 1 1 0 0 0 0 0 0 0 0 0 0 0 0 0 0 0	26 23 19 26 25 13 17 3 6 23 7 4 7 200	27 25 22 25 6 6 2 -1 14 2 0

Game 12 - Eastern Illinois 92, Iowa 83

		Decer	nber 21, 2	2022 at		Eas Game Te	fficial Bo tern III. otals F wkeye A	vs lo inal Sta	wa ntistic		Court)	- lov	va C	ity, I	A	1	Ć	3
Eas	tern III.	92																
No.	Player			Pts	FT	OR	DR	TR	PF	Α	TO	Blk	Stl	Min	+/-			
03	HAFFNEF		RON	G	0	0-1	0-1	0-0	0	2	2	1	1	0	0	0	9	-11
04	ROSE, YA		_	G	13	4-12	1-5	4-4	0	3	3	3	6	3	0	4	36	7
05	MALONE		E	F	9	3-4	1-1	2-2	2	5	7	5	3	2	0	0	22	5
11 20	ELIINGTO		50	F	0	0-1 7-12	0-0	0-0	0	2	0	0	0	1	0	0	4	-9
20	DONALD: HODGES			G	22	10-15	0-3	2-5	0	2	2	2	1	2	0	1	38	11 20
13	CARLESI			G	22	0-0	0-3	2-5	1	2	2	2	6 0	1	0	0	4	20
24	THOMAS		-	F	13	6-7	1-1	0-0	2	5	7	4	0	2	0	0	19	8
24	LUERS, D			G	10	3-4	2-2	2-4	2	4	4	4	3	2	0	1	18	2
34	HAMLIN.		F	C	9	3-4	0-0	3-5	0	7	7	5	0	2	2	0	17	10
0.	TEAM	0210000		0		0.1	00	00	2	4	6	0		0	-			10
	TOTALS				92	36-60	6-15	14-22	7	35	42	22	20	17	2	9	200	
									-						-			
	Shooting By Period FG FG% 3FG 3FG% FT FT% Deadball Rebounds: 3.0 Period FG FG% 3FG 3FG% FT FT% Last FC: 2nd-0057 St Half 15-31 48% 2-7 29% 5-5 100% Blooest Run: 7-0																	
		15-31	48%	2-7		29%	5-5											
2nd		21-29	72%	4-8		50%	9-17		20/.	Largest	lead: By	14 at :	2nd-0	2:50				
Gan	ne	36-60	60.0%	6-15	4	10.0%	14-22	63.6		recnnica	al Fouls:	None.						
oui		00-00	00.070	0-10		10.070	14-22	00.0	//0									
low	a 83																	
No.	Player			s	Pts	FG	3FG	FT	OR	DR	TR	PF	А	то	Blk	Stl	Min	+/-
00	REBRAC	A. FILIP		F	24	9-13	0-1	6-10	5	3	8	2	0	4	1	5	37	-11
01	ULIS, AH			G	4	2-10	0-7	0-1	0	0	0	4	3	0	0	0	31	4
11	PERKINS			G	15	6-13	2-4	1-2	3	5	8	4	5	3	0	1	37	-11
20				G	18	5-14	3-10	5-6	0	5	5	4	0	2	1	1	35	-10
	SANDFC			-					-	-	-		-	_				
22	MCCAFF	'	TRICK	F	12	3-15	0-7	6-9	6	7	13	2	4	0	0	0	33	0
04	DIX, JOS			G	0	0-2	0-1	0-0	1	1	2	1	1	0	0	1	11	-7
05	BOWEN,	DASON	TE	G	8	2-4	2-3	2-4	0	0	0	1	1	2	0	1	13	-12
23	OGUNDE	ELE, JOS	SH	С	2	1-1	0-0	0-0	1	0	1	0	0	0	0	0	3	2
	TEAM								0	1	1	0		0				
	TOTALS				83	28-72	7-33	20-32	16	22	38	18	14	11	2	9	200	
Shoot Perio	ing By Period	FG	FG%	3FG		3EG%	FT		т%	Deadbal	l Reboui	nds: 5,	0					
1st F		17-36	47%	5-16		31%	6-9			Last FG: Biggest	: 2nd-00: Run: 10-	10						
2nd		11-36	31%	2-17		12%	14-23		10/	Largest	lead: By	14 at	1st-12	:56				
Gan		28-72	38.9%	7-33		21.2%	20-32	62.5		Technica	al Fouls:	None.						
oui		20-72	00.070	1-00			20-02	02.0	//0									
Game	Notes: als: Owen Shor					Score	1st	2nd	TOT		oints				EIU	U		
Attend	dance: 10553	tt, Brian Mcr	witt, Brooks v	vens	-	EIU	37	55 38	92		the Pa ff Turns				52 14	3		
	Time: 03:31 PN					01	40	30	83		nd Char				9	1		
	ime: 05:34 PM Duration: 2:02				EI	U led for 1	3:20. UI led for dia for 2:16.	or 24:25.			ast Brea	ak			26	7		
						nes tied: 3	Lead C	Changes: 4			ench er Poss				54 .179	1.0		
										P	ei r'oss			4	4/78	39/	78	



Game 13 - Nebraska 66, Iowa 50

Game 14 - Penn State 83, Iowa 79

Official Box Score Iowa vs Penn St. Game Totals - Final Statistics January 01, 2023 at Bryce Jordan Center - State College

 (\mathfrak{I})

Official Box Score Official Box Score Iowa vs Nebraska Game Totals -- Final Statistics December 29, 2022 at Pinnacle Bank Arena - Lincoln



low	a 50																	
No.	Player			s	Pts	FG	3FG	FT	OR	DR	TR	PF	Α	то	Blk	Stl	Min	+
00	REBRACA	, FILIP		F	16	8-16	0-1	0-2	4	9	13	2	2	1	0	1	32	-1
01	ULIS, AHF	ON		G	0	0-4	0-2	0-0	1	2	3	1	1	0	0	0	18	-
11	PERKINS,	TONY		G	3	1-6	1-1	0-0	2	0	2	3	2	0	0	0	21	-1
22	MCCAFFE	RY, PATR	ICK	F	3	1-9	1-4	0-0	0	3	3	0	2	0	0	1	28	-1
24	MURRAY,	KRIS		F	17	6-15	3-8	2-2	4	4	8	1	2	2	3	1	36	-1
04	DIX, JOSH	1		G	5	1-2	1-1	2-2	0	0	0	0	1	0	1	1	18	
05	BOWEN, I	DASONTE		G	1	0-4	0-2	1-2	1	0	1	1	0	0	0	0	12	
14	KINGSBU	RY, CARTI	ER	G	0	0-0	0-0	0-0	0	0	0	0	0	0	0	0	1	
20	SANDFOF	RT, PAYTO	N	G	0	0-9	0-3	0-0	1	0	1	2	0	2	0	0	9	-1
30	MCCAFFE	RY, CONN	NOR	G	5	2-8	1-6	0-0	0	4	4	4	2	0	0	3	25	-
	TEAM								4	1	5	0		1				
	TOTALS				50	19-73	7-28	5-8	17	23	40	14	12	6	4	7	200	
Shoo Peric	ting By Period od	FG	FG%	3	FG	3FG	% FT	F		Deadball			D					
1st I	Half	8-39	21%	6-	-19	32	% 4-4	100	1% 1	Biggest R	un: 8-0							
2nd	Half	11-34	32%		1-9	11	% 1-4	25		Largest le Technical					Class	A) @	2nd -	
			26.0%	7-	28	25.0	% 5-8	62.5	%	15:23;	, 5313.	100 10		0, 11	(0.000	· · · @		

Nebraska 66

Ne	braska o	00																
No.	Player			S	Pts	FG	3FG	FT	OR	DR	TR	PF	А	то	Blk	Stl	Min	+/-
00	WILCHE			G	13	4-8	3-6	2-2	0	1	1	0	3	1	1	1	30	20
04	GARY, JI	JWAN		F	14	6-11	2-5	0-2	3	6	9	2	1	0	1	1	36	17
05	GRIESEL	, SAM		G	12	3-10	2-3	4-6	0	10	10	0	5	2	1	1	35	11
13	WALKER	R, DERRIC	K	F	10	5-9	0-0	0-0	2	6	8	4	0	4	1	1	21	0
25	BANDOL	JMEL, EMI	MANUEL	G	10	3-8	0-2	4-4	0	4	4	0	3	3	0	0	37	12
01	HOIBER	G, SAM		G	0	0-1	0-1	0-0	0	1	1	0	0	0	0	0	1	-1
10	LAWREN	ICE, JAMA	ARQUES	G	3	1-1	1-1	0-0	0	1	1	1	0	1	0	0	4	4
12	DAWSON	N, DENIM		G	0	0-1	0-0	0-0	0	1	1	1	1	0	1	0	7	4
30	TOMINA	GA, KEISE	El	G	2	1-5	0-3	0-0	0	0	0	0	1	1	0	0	13	5
32	BREIDEN	NBACH, W	/ILHELM	F	2	1-5	0-1	0-0	5	2	7	4	0	0	2	0	12	7
33	KOJENE	TS, OLEG		F	0	0-0	0-0	0-0	1	2	3	0	0	1	0	0	3	1
	TEAM	,							3	6	9	0		1				
	TOTALS				66	24-59	8-22	10-14	14	40	54	12	14	14	7	4	200	
Shoc Peri	oting By Period od	FG	FG%	3FG		3FG%	FT	F			Reboun 2nd-02:0							
1st	Half	14-28	50%	6-9		67%	4-6		Ld:		un: 20-0							
2nd	Half	10-31	32%	2-13		15%	6-8	75			ad: By : Fouls: I		nd-12	:04				
Ga	me	24-59	40.7%	8-22	3	36.4%	10-14	71.4		Jinicai	rouis. I	NOTIO.						
Com	e Notes:					Score	1st	2nd	тот	Po	ints			10	w	NE	B	
Offic	ials: Paul Szeld	, Kipp Kissin	ger, Don Daily			IOW	26	24	50		the Pai	nt			24	2		
Atter	ndance: 14920				_	NEB	38	28	66	Off	Turns				13	c	_	
																3		
Start	Time: 07:05 PI	MET							00	2n	d Chan				10	1	0	
End	Time: 07:05 PI Time: 08:57 PN e Duration: 1:5	1 ET			101	N led for 0	:59. NEB led		00	2n Fa	st Brea				10	1	0	
End Gam	Time: 08:57 PN	1 ET			IO Ga	N led for 0	:59. NEB led d for 1:43.		00	2nd Fai Be	st Brea nch				10 2 11	1	0	
End Gam	Time: 08:57 PN e Duration: 1:5	1 ET			IO Ga	N led for 0	:59. NEB led d for 1:43.	for 37:15.	00	2nd Fai Be	st Brea			0.	10	1	15	

	a 79																	
No.	Player			s	Pts	FG	3FG	FT	OR	DR	TR	PF	А	то	Blk	Stl	Min	4
00	REBRAC	A, FILIP		F	13	5-9	0-0	3-3	2	3	5	2	1	3	1	0	31	
01	ULIS, AH	RON		G	2	1-6	0-3	0-0	0	3	3	2	3	0	0	1	19	
11	PERKINS	, TONY		G	17	6-12	1-4	4-6	1	6	7	3	3	1	0	1	36	
22	MCCAFF	ERY, PAT	RICK	F	5	1-6	1-4	2-2	0	2	2	0	1	0	1	1	26	
24	MURRAY	KRIS		F	32	12-20	3-9	5-8	4	5	9	3	3	1	1	0	40	
04	DIX. JOS	Н		G	0	0-1	0-0	0-0	0	0	0	0	0	0	0	0	3	
05	BOWEN.	DASONT	E	G	2	0-0	0-0	2-2	1	0	1	1	4	0	0	0	11	
20	SANDFO	RT. PAYT	ON	G	0	0-3	0-2	0-0	1	1	2	0	1	0	0	0	8	-
30	MCCAFF	ERY, CON	NOR	G	8	3-6	2-3	0-1	0	3	3	4	2	2	0	0	26	
	TEAM								1	1	2	0		0				
	TOTALS				79	28-63	7-25	16-22	10	24	34	15	18	7	3	3	200	
	ting By Period								0	eadball i	Rehoun	ide: 3 1	1					
Perio		FG 10-31	FG% 32%	3FG		3FG% 13%	FT 5-6	FT%	<u> </u>	ast FG: 2	2nd-00:							
1st I				1-8						iggest R araest le		2 at 1e	a.15·4	7				
2nd	Half	18-32	56%	6-17		35%	11-16	69%	D Te	schnical			. 10.4					
Gar	ne	28-63	44.4%	7-25	- 2	28.0%	16-22	72.7%										
No.	nn St. 83 Player			s	Pts	FG	3FG	FT	OR	DR	TR	PF	А	то	Blk	Stl	Min	
No. 01	Player LUNDY, S	BETH		F	10	2-9	1-4	5-5	0	5	5	1	0	1	0	2	36	
No. 01 03	Player LUNDY, S NJIE, KEI	BETH BBA		F	10 0	2-9 0-0	1-4 0-0	5-5 0-0	0	5 1	5 1	1	0	1	0	2 0	36 7	
No. 01 03 10	Player LUNDY, S NJIE, KEI FUNK, AN	SETH BBA NDREW		F G	10 0 20	2-9 0-0 7-12	1-4 0-0 5-8	5-5 0-0 1-3	0 0 0	5 1 1	5 1 1	1 4 2	0 0 0	1 1 0	0 0 0	2 0 0	36 7 36	
No. 01 03 10 11	Player LUNDY, S NJIE, KEI FUNK, AN WYNTER	SETH BBA NDREW 2, CAMRE	N	F G G	10 0 20 14	2-9 0-0 7-12 6-9	1-4 0-0 5-8 2-3	5-5 0-0 1-3 0-0	0 0 0	5 1 1 3	5 1 1 3	1 4 2 3	0 0 0 2	1 1 0	0 0 0	2 0 0 0	36 7 36 30	
No. 01 03 10 11 22	Player LUNDY, S NJIE, KEI FUNK, AN WYNTER PICKETT,	SETH BBA NDREW 2, CAMRE , JALEN	N	F G G G	10 0 20 14 26	2-9 0-0 7-12 6-9 10-16	1-4 0-0 5-8 2-3 0-1	5-5 0-0 1-3 0-0 6-6	0 0 0 0	5 1 1 3 7	5 1 1 3 7	1 4 2 3 3	0 0 2 6	1 1 0 0 4	0 0 0 0	2 0 0 0	36 7 36 30 37	
No. 01 03 10 11 22 00	Player LUNDY, S NJIE, KEI FUNK, AN WYNTER PICKETT, CLARY, K	SETH BBA NDREW , CAMRE , JALEN (ANYE	N	F G G G G	10 0 20 14 26 0	2-9 0-0 7-12 6-9 10-16 0-0	1-4 0-0 5-8 2-3 0-1 0-0	5-5 0-0 1-3 0-0 6-6 0-0	0 0 0 0 0	5 1 1 3 7 0	5 1 1 3 7 0	1 4 2 3 3 0	0 0 2 6 0	1 1 0 4 0	0 0 0 0 0	2 0 0 1	36 7 36 30 37 0	
No. 01 03 10 11 22 00 02	Player LUNDY, S NJIE, KEI FUNK, AN WYNTER PICKETT, CLARY, K DREAD, I	BETH BBA NDREW CAMRE JALEN CANYE MYLES	N	F G G G G	10 20 14 26 0 7	2-9 0-0 7-12 6-9 10-16 0-0 3-4	1-4 0-0 5-8 2-3 0-1 0-0 1-2	5-5 0-0 1-3 0-0 6-6 0-0 0-0	0 0 0 0 0 0	5 1 3 7 0 5	5 1 3 7 0 5	1 4 2 3 3 0 1	0 0 2 6 0	1 1 0 4 0 1	0 0 0 0 0 0	2 0 0 1 0 1	36 7 36 30 37 0 24	
No. 01 03 10 11 22 00 02 05	Player LUNDY, S NJIE, KEI FUNK, AN WYNTER PICKETT, CLARY, K DREAD, I BROWN,	SETH BBA NDREW , CAMRE , JALEN (ANYE MYLES JAMEEL		F F G G G G G G G	10 20 14 26 0 7 0	2-9 0-0 7-12 6-9 10-16 0-0 3-4 0-2	1-4 0-0 5-8 2-3 0-1 0-0 1-2 0-1	5-5 0-0 1-3 0-0 6-6 0-0 0-0 0-0 0-0	0 0 0 0 0 0 0 0	5 1 3 7 0 5 1	5 1 3 7 0 5 1	1 4 2 3 3 0 1 0	0 0 2 6 0 1	1 1 0 4 0 1 0	0 0 0 0 0 0 0 0	2 0 0 1 0 1 0	36 7 36 30 37 0 24 2	
No. 01 03 10 11 22 00 02 02 05 12	Player LUNDY, S NJIE, KEI FUNK, AN WYNTER PICKETT, CLARY, K DREAD, I BROWN, MAHAFF	SETH BBA NDREW , CAMRE , JALEN (ANYE MYLES JAMEEL EY, EVAN		F F G G G G G F	10 20 14 26 0 7 0 6	2-9 0-0 7-12 6-9 10-16 0-0 3-4 0-2 2-3	1-4 0-0 5-8 2-3 0-1 0-0 1-2 0-1 0-0	5-5 0-0 1-3 0-0 6-6 0-0 0-0 0-0 0-0 2-2	0 0 0 0 0 0 0 0 0 1	5 1 3 7 0 5 1 2	5 1 3 7 0 5 1 3	1 4 2 3 3 0 1 0 2	0 0 2 6 0 1 1 2	1 0 4 0 1 0 2	0 0 0 0 0 0 0 0 0 2	2 0 0 1 0 1 0 1 0 1	36 7 36 30 37 0 24 2 18	
No. 01 03 10 11 22 00 02 05 12 23	Player LUNDY, S NJIE, KEI FUNK, AN WYNTER PICKETT, CLARY, K DREAD, I BROWN, MAHAFFI JOHNSO	SETH BBA NDREW CAMRE JALEN CANYE MYLES JAMEEL EY, EVAN N, DALLIC		F G G G G G F G	10 0 20 14 26 0 7 0 6 0	2-9 0-0 7-12 6-9 10-16 0-0 3-4 0-2 2-3 0-0	1-4 0-0 5-8 2-3 0-1 0-0 1-2 0-1 0-0 0-0 0-0	5-5 0-0 1-3 0-0 6-6 0-0 0-0 0-0 2-2 0-0	0 0 0 0 0 0 0 0 0 1	5 1 3 7 0 5 1 2 0	5 1 3 7 0 5 1 3 0	1 4 2 3 3 0 1 0 2 1	0 0 2 6 0 1 1 2 0	1 0 4 0 1 0 2 0	0 0 0 0 0 0 0 2 0	2 0 0 1 0 1 0 1 0 1 0	36 7 36 30 37 0 24 2 18 4	
No. 01 03 10 11 22 00 02 05 12 23	Player LUNDY, S NJIE, KEI FUNK, AN WYNTER PICKETT, CLARY, K DREAD, I BROWN, MAHAFFI JOHNSO HENN, M	SETH BBA NDREW CAMRE JALEN CANYE MYLES JAMEEL EY, EVAN N, DALLIC		F F G G G G G F	10 20 14 26 0 7 0 6	2-9 0-0 7-12 6-9 10-16 0-0 3-4 0-2 2-3	1-4 0-0 5-8 2-3 0-1 0-0 1-2 0-1 0-0	5-5 0-0 1-3 0-0 6-6 0-0 0-0 0-0 0-0 2-2	0 0 0 0 0 0 0 0 1 0 0	5 1 3 7 0 5 1 2 0 1	5 1 3 7 0 5 1 3 0 1	1 4 2 3 3 0 1 0 2 1 2	0 0 2 6 0 1 1 2	1 0 4 0 1 0 2 0 0	0 0 0 0 0 0 0 0 0 2	2 0 0 1 0 1 0 1 0 1	36 7 36 30 37 0 24 2 18	
No. 01 03 10 11 22 00 02 05 12 23	Player LUNDY, S NJIE, KEI FUNK, AN WYNTER PICKETT, CLARY, K DREAD, I BROWN, MAHAFFI JOHNSO HENN, M TEAM	SETH BBA NDREW CAMRE JALEN CANYE MYLES JAMEEL EY, EVAN N, DALLIC		F G G G G G F G	10 20 14 26 0 7 0 6 0 0	2-9 0-0 7-12 6-9 10-16 0-0 3-4 0-2 2-3 0-0 0-0	1-4 0-0 5-8 2-3 0-1 0-0 1-2 0-1 0-0 0-0 0-0 0-0	5-5 0-0 1-3 0-0 6-6 0-0 0-0 0-0 2-2 0-0 0-0	0 0 0 0 0 0 0 0 1 0 0 1	5 1 3 7 0 5 1 2 0 1 2	5 1 3 7 0 5 1 3 0 1 3	1 4 2 3 3 0 1 0 2 1 2 0	0 0 2 6 0 1 1 2 0 0	1 0 4 0 1 0 2 0 0 0 0	0 0 0 0 0 0 0 2 0 0	2 0 0 1 0 1 0 1 0 0	36 7 36 30 37 0 24 2 18 4 7	
No. 01 03 10 11 22 00 02 05 12 23	Player LUNDY, S NJIE, KEI FUNK, AN WYNTER PICKETT, CLARY, K DREAD, I BROWN, MAHAFFI JOHNSO HENN, M	SETH BBA NDREW CAMRE JALEN CANYE MYLES JAMEEL EY, EVAN N, DALLIC		F G G G G G F G	10 0 20 14 26 0 7 0 6 0	2-9 0-0 7-12 6-9 10-16 0-0 3-4 0-2 2-3 0-0	1-4 0-0 5-8 2-3 0-1 0-0 1-2 0-1 0-0 0-0 0-0	5-5 0-0 1-3 0-0 6-6 0-0 0-0 0-0 2-2 0-0	0 0 0 0 0 0 0 0 1 0 0	5 1 3 7 0 5 1 2 0 1	5 1 3 7 0 5 1 3 0 1	1 4 2 3 3 0 1 0 2 1 2	0 0 2 6 0 1 1 2 0	1 0 4 0 1 0 2 0 0	0 0 0 0 0 0 0 2 0	2 0 0 1 0 1 0 1 0 0	36 7 36 30 37 0 24 2 18 4	
No. 01 03 10 11 22 00 02 05 12 23 24 Shoo	Player LUNDY, S NJIE, KEI FUNK, AN WYNTER PICKETT, CLARY, K DREAD, 1 BROWN, MAHAFFI JOHNSO HENN, M TEAM TOTALS	SETH BBA NDREW , CAMRE , CAMRE , ALEN GANYE MYLES JAMEEL EY, EVAN N, DALLIG ICHAEL	N	F F G G G G G G F G F	10 20 14 26 0 7 0 6 0 0	2-9 0-0 7-12 6-9 10-16 0-0 3-4 0-2 2-3 0-0 0-0 30-55	1-4 0-0 5-8 2-3 0-1 0-0 1-2 0-1 0-0 0-0 0-0 0-0 9-19	5-5 0-0 1-3 0-0 6-6 0-0 0-0 0-0 2-2 0-0 0-0 0-0 14-16	0 0 0 0 0 0 0 1 0 0 1 2	5 1 3 7 0 5 1 2 0 1 2 2 8 eadball	5 1 3 7 0 5 1 3 0 1 3 0 1 3 0 8 8 0	1 4 2 3 0 1 0 2 1 2 0 19 mds: 0,0	0 0 2 6 0 1 1 2 0 0 0	1 0 4 0 1 0 2 0 0 0 0	0 0 0 0 0 0 0 2 0 0	2 0 0 1 0 1 0 1 0 0	36 7 36 30 37 0 24 2 18 4 7	
No. 01 03 10 11 22 00 02 05 12 23 24 Shoo Perio	Player LUNDY, S NJIE, KEI FUNK, AN WYNTER PICKETT, CLARY, K DREAD, I BROWN, MAHAFFI JOHNSO HENN, M TEAM TOTALS	SETH BBA VDREW CAMRE JALEN CANYE MYLES JAMEEL EY, EVAN N, DALLIG ICHAEL		F G G G G F G F	10 0 20 14 26 0 7 0 6 0 0 83	2-9 0-0 7-12 6-9 10-16 0-0 3-4 0-2 2-3 0-0 0-0	1-4 0-0 5-8 2-3 0-1 0-0 1-2 0-1 0-0 0-0 0-0 0-0	5-5 0-0 1-3 0-0 6-6 0-0 0-0 0-0 2-2 0-0 0-0	0 0 0 0 0 0 0 0 0 0 0 0 0 0 0 0 0 0 0	5 1 1 3 7 0 5 1 2 0 1 2 2 8 eadball // ast FG: 2	5 1 3 7 0 5 1 3 0 1 3 0 1 3 0 8 0 1 3 0 8 0 1 3 0 8 0 1 8 0 1 8 0 1 8 1 1 1 1 8 1 1 8 1 8	1 4 2 3 0 1 0 2 1 2 0 19 mds: 0,0	0 0 2 6 0 1 1 2 0 0 0	1 0 4 0 1 0 2 0 0 0 0	0 0 0 0 0 0 0 2 0 0	2 0 0 1 0 1 0 1 0 0	36 7 36 30 37 0 24 2 18 4 7	:
No. 01 03 10 11 22 00 02 05 12 23 24 Shoo. Peric 1st	Player LUNDY, S NJIE, KEI FUNK, AN WYNTER PICKETT, CLARY, K DREAD, I BROWN, MAHAFFI JOHNSO HENN, M TEAM TOTALS	SETH BBA VDREW CAMRE CAMRE JALEN VYLES JAMEEL EY, EVAN N, DALLIC ICHAEL	DN FG%	F F G G G G G G F G F	10 0 20 14 26 0 7 0 6 0 0 83	2-9 0-0 7-12 6-9 10-16 0-0 3-4 0-2 2-3 0-0 0-0 30-55 3FG%	1-4 0-0 5-8 2-3 0-1 0-0 1-2 0-1 0-0 0-0 0-0 0-0 9-19	5-5 0-0 1-3 0-0 6-6 0-0 0-0 0-0 0-0 0-0 2-2 0-0 0-0 14-16	0 0 0 0 0 0 0 0 0 0 0 0 0 0 0 0 0 0 0	5 1 3 7 0 5 1 2 0 1 2 2 8 eadball	5 1 1 3 7 0 5 1 3 0 1 3 0 1 3 0 1 3 0 1 3 0 8 1 30 8 1 8 0 30 8 1 8 1 8 1 1 3 1 3 1 3 1 3 1 3 1 3 1 3	1 4 2 3 3 0 1 0 2 1 2 0 0 19 mds: 0,(0 5 18 at 1	0 0 2 6 0 1 1 2 0 0 0 1 2 7 2 6 0 1 1 2 0 0	1 0 4 0 1 0 2 0 0 0 9	0 0 0 0 0 0 0 2 0 0	2 0 0 1 0 1 0 1 0 0	36 7 36 30 37 0 24 2 18 4 7	:

1st 2nd TOT Points 26 53 79 In the Paint Off Turns 44 39 83 Off Turns Znd Chance or 1:x2. DV4.06 52:28. Fast Break Bench 1 Lied for 24:49. 3 Lead Changes: 3 Per Poss Score IOW PSU Game Notes: Officials: Brian Dorsey, Rob Riley, Terry Oglesby Attendance: 6060 PSU 36 11 Start Time: 05:31 PM ET End Time: 07:26 PM ET Game Duration: 1:54 Conference: 07: IOW led for 1:42. PSU led for 35:29. Game was tied for 2:49. Times tied: 3 Lead Changes: 3

Game 15 - Iowa 91, #15 Indiana 89

			Jan	uary (Inc ame To	ficial Bo liana v tals Fi Carver-H	s lowa	tisti		wa Ci	ty				1	Ê	2
	5. India	na 89				50					-			-				
No. 01	Player	SCHIFING		G	Pts 21	FG 6-13	3FG 5-8	FT 4-6	0	<u>R DR</u> 12	TR 3	PF 4	A 9	то 2	Blk	Stl 1	Min 37	+/
12	KOPP, I		, JALEN	F	6	2-3	0-1	2-2		1 8	9	4	0	2	1	2	31	-2
23					30	2-3	0-0	2-2 8-10		1 0 3 6	9	4	3	4	3	2	38	4
			, TRAYCE								-	-	-		-	-		-
25		SON, RA	CE	F	9	4-4	0-0	1-1		1 2	3	1	1	0	1	1	10	16
53		TAMAR		G	8	3-9	2-4	0-0) 1	1	2	4	1	0	0	33	5
05		U, MALIK		F	0	0-0	0-0	0-0		0 0	0	3	0	2	0	1	6	-3
22		NMO, JOF		F	9	4-6	1-1	0-3		32	5	3	3	2	2	1	18	-18
32	GALLO	WAY, TRE	Y	G	6	2-4	0-1	2-4	() 1	1	4	1	1	0	0	25	-10
	TEAM								() 1	1	0		1				
	TOTAL	S			89	32-59	8-15	17-26	9	9 23	32	23	21	14	7	6	200	
2nc	Half I Half me	19-29 13-30 32-59	66% 43% 54.2%	3-8 8-15		38%	7-12 10-14 17-26	58 71 65.4	%	Biggest R Largest le Technical @ 1st - 02	ad: By Fouls:	21 at 1	st-13 RON	32 IIMO,	J (Adri	nin Te	chnical)
	va 91	52-55	34.2 /6	s	Pts	FG	3FG	FT	01 01	-	TR	PF	А	то	Blk	Stl	Min	+/
00	REBRA	CA, FILIP		F	19	7-11	0-0	5-6	2	2 8	10	5	2	1	1	0	38	3
01	ULIS, AI	HRON		G	0	0-1	0-0	0-0	(0 (0	2	4	2	1	1	10	-14
11		IS, TONY		G	10	3-12	0-2	4-4		2 2	4	1	4	3	0	1	30	-9
24	MURRA			F	30	11-18	3-6	5-7	4		10	4	0	1	1	2	40	2
30		FERY, CON	NOR	G	16	4-9	2-6	6-6	0	-	2	2	3	1	0	1	36	-1
04 05	DIX, JO	ън I, DASONT	-	G	3	1-1	1-1 0-0	0-0	1		2	1	0	1	0	0	10	(6
20					2						_	3	2	1	0		25	
			ON	G	11	1_0				1 3								2/
44	SANDF	ORT, PAYT	ON	G	11	4-9 0-0	1-4 0-0	2-2	1		4	0	2	0	0	1	25 1	
	SANDF		ON							0								
	SANDF	ORT, PAYT Y, RILEY	ON						1	0	1	0		0		0		-1
44 Sho	SANDF(MULVE' TEAM TOTALS	ORT, PAYT Y, RILEY	ON FG%		0	0-0	0-0	0-0	(13	0 0 2 3 24	1 2 37 Rebour	0 1 19 nds: 1,0	0 16	0	0	0	1	
44 Shoo	SANDF(MULVE' TEAM TOTALS	ORT, PAYT Y, RILEY		C	0	0-0 31-65	0-0 7-19	0-0 22-25	13	0 2 3 24	1 2 37 Rebour 2nd-02:	0 1 19 nds: 1,0 58	0 16	0	0	0	1	
44 Shoo Peri 1st	SANDF(MULVE TEAM TOTALS	ORT, PAYT Y, RILEY	FG%	C 3FG	0	0-0 31-65 3FG%	0-0 7-19 FT	0-0 22-25	(1: <u>%</u> %	Deadball Last FG:: Biggest R Largest le	1 2 37 Rebour 2nd-02: 2un: 11-1 ad: By	0 1 19 nds: 1,0 58 0 4 at 2r	0 16	0 1 12	0 3	7	1 200	-1
44 Shoo Peri 1st 2nc	SANDF MULVE TEAM TOTALS oting By Perio od Half	ORT, PAYT Y, RILEY S ^{od} FG 16-37	FG% 43%	C 3FG 3-10	0 91	0-0 31-65 3FG% 30%	0-0 7-19 FT 5-5	0-0 22-25 FT 100	13 7% % %	I 0) 2 3 24 Deadball Last FG:: Biggest R	1 2 37 Rebour 2nd-02: 2un: 11-1 ad: By	0 1 19 nds: 1,0 58 0 4 at 2r	0 16	0 1 12	0 3	7	1 200	-1

Points In the Paint Off Turns 2nd Chance Fast Break Bench Per Poss TOT 89 91 Score 1st 2nd IND 50 39 UI 40 51 1st 2nd Game Notes: Officials: Paul Szelc, Larry Scirotto, Courtney Green Attendance: 11916 46 20 14 10 Start Time: 09:12 PM ET End Time: 11:29 PM ET Game Duration: 2:16 Conference Game; IND led for 30:59. UI led for 5:37. Game was tied for 3:21. Times tied: 5 Lead Changes: 5 10 1.264 41/72

Game 16 - Iowa 76, Rutgers 65

			Jai	nuary		lov Same To	ficial Bo vavs R otals Fi Jersey N	utgers	istic		atawa	у]		2.
low	a 76																	
No.	Player			S	Pts	FG	3FG	FT	OR	DR	TR	PF	A	TO	Blk	Stl	Min	+/-
00	REBRAC			F	16	5-12	0-0	6-9	5	7	12	3	2	3	3	0	40	11
01	ULIS, AH			G	8	2-8	2-4	2-2	0	5	5	2	3	4	0	1	35	11
11 24	PERKINS			G	5	2-10	1-5		4	3	7	1	2	2	1	2	28	9
24	MURRAY			G	17	7-11 2-6	3-7 2-6	0-1	2	5	7	2	0	2	1	2	34 32	7 9
30 04	MCCAFF		NNOR		-	2-0	2-0	0-0	-	0	-						32	
04	DIX, JOS			G	0			0-0	0	-	0	1	0	0	0	0	4	-3 -2
	BOWEN,			G	-	1-1 0-0	0-0		0	0	-	1	-	2	0	-	4	-2
14 20		JRY, CAR		G	0 22	0-0	0-0 4-5	0-0 6-7	0	0	0	0	1	1	0	0	22	6
20	SANDFO TEAM	RI, PATI	UN	G	22	6-8	4-5	6-7	1	5 1	2	2		0	1	1	22	'
	TOTALS				76	25-56	12-27	14-19	12	26	38	14	17	15	6	7	200	
	TUTALS				/0	20-00	12-27	14-19	12	20	30	14	17	15	0	'	200	
	ting By Period	1							,)eadball i	Paboun	de 2						
Perio		FG	FG%	3F(3FG%	FT	FT	<u>%</u> L	ast FG: 2	2nd-01:4							
1st I		16-31	52%	5-1	-	38%	5-6	839		Riggest R argest le		19 -+ 7	nd 16	-44				
2nd	Half	9-25	36%	7-1-	·	50%	9-13	69	70 7	echnical	Fouls: I	None.						
Gar	ne	25-56	44.6%	12-2	7	44.4%	14-19	73.7	6									
Ru1 <u>No.</u> 03	tgers 65 Player			s	Pts	FG	3FG	FT	OR	DR	TR	PF	А	то	Blk	Stl	Min	+/-
03 04 10 11 22 00 05 13 21	MCCONN SIMPSON HYATT, A WOOLFC REIBER, TEAM	IY, PAUL R, CAM YI, CLIFF NELL, CA N, DEREF UNDRE DLK, ANT	LEB K	F G C G F F F	9 7 13 9 12 8 7 0 0	3-10 2-10 4-10 3-8 6-8 3-11 3-6 0-0 0-0	0-2 1-4 3-6 0-0 0-0 0-4 1-2 0-0 0-0	3-4 2-2 2-2 3-3 0-1 2-2 0-0 0-1 0-0	3 0 1 5 3 0 2 0 0 0 0 0	2 3 4 4 4 1 3 0 0 1	5 3 5 9 7 1 5 0 0	0 1 3 5 2 0 1 1 0	1 1 3 0 4 1 0 0 0	2 0 3 2 2 0 2 0 2 0 0 1	1 0 2 0 0 0 0 1	1 0 3 0 4 2 0 0 0 0	26 32 30 34 34 22 16 1 5	-6 -21 2 -6 -15 -5 1 -3 -2
04 10 11 22 00 05 13	MULCAH SPENCE OMORUY MCCONN SIMPSON HYATT, A WOOLFC REIBER,	IY, PAUL R, CAM YI, CLIFF NELL, CA N, DEREF UNDRE DLK, ANT	LEB K	G G G G F F	7 13 9 12 8 7 0	2-10 4-10 3-8 6-8 3-11 3-6 0-0	1-4 3-6 0-0 0-0 0-4 1-2 0-0	2-2 2-2 3-3 0-1 2-2 0-0 0-1	0 1 5 3 0 2 0 0	2 3 4 4 4 1 3 0 0	3 5 9 7 1 5 0 0	1 3 5 2 0 1	1 3 0 4 1 0 0	2 0 3 2 2 0 2 0 2 0 0 0	0 0 2 0 0 0 0 0	1 0 3 0 4 2 0 0 0 0	32 30 34 34 22 16 1	-6 -21 2 -6 -15 -5 1 -3
04 10 11 22 00 05 13 21 <i>Shoo</i> Peric 1st	MULCAH SPENCE OMORUY MCCONN SIMPSON HYATT, A WOOLFO REIBER, TEAM TOTALS Mag Half Half	IY, PAUL R, CAM YI, CLIFFI NELL, CA N, DEREH UNDRE DLK, ANT DEAN	LEB K	G G G G F F	7 13 9 12 8 7 0 0 0 65	2-10 4-10 3-8 6-8 3-11 3-6 0-0 0-0	1-4 3-6 0-0 0-0 0-4 1-2 0-0 0-0	2-2 2-2 3-3 0-1 2-2 0-0 0-1 0-0	0 1 5 3 0 2 0 0 0 0 0 14	2 3 4 4 4 1 3 0 0 1	3 5 9 7 1 5 0 0 1 36 Reboun 2nd-01: un: 12-0 2nd-01: un: 12-0	1 3 5 2 0 1 1 0 16 37 0 0 at -	1 3 0 4 1 0 0 0 0	2 0 3 2 2 0 2 0 2 0 0 1	0 0 2 0 0 0 0 0 1	1 0 3 0 4 2 0 0 0 0	32 30 34 34 22 16 1 5	-6 -21 2 -6 -15 -5 1 -3
04 10 11 22 00 05 13 21 Shoo Perio 1st 2nd Gar	MULCAH SPENCE OMORUY MCCONN SIMPSOI HYATT, A WOOLFC REIBER, TEAM TOTALS ting By Period dd Half Half ne	IY, PAUL R, CAM YI, CLIFF NELL, CA N, DEREH UNDRE DLK, ANT DEAN FG 11-31 13-32	LEB WONE FG% 35% 41%	G G G F F F 3FG 2-9 3-9	7 13 9 12 8 7 0 0 0 65	2-10 4-10 3-8 6-8 3-11 3-6 0-0 0-0 24-63 3FG% 22% 33%	1-4 3-6 0-0 0-0 0-4 1-2 0-0 0-0 5-18 FT 6-9 6-6	2-2 2-2 3-3 0-1 2-2 0-0 0-1 0-0 12-15 FT 67 ⁴ 100 ⁶	0 1 5 3 0 2 0 0 0 0 0 0 0 1 4 ⁶ ⁶ ⁷ ⁷ ⁷ ⁷ ⁷ ⁸ ⁸ ⁸ ⁸ ⁹ ⁹ ⁹ ⁹ ⁹ ⁹ ⁹ ⁹	2 3 4 4 1 3 0 0 1 22 Deadball I ast FG: 2 kiggest R argest le echnical	3 5 9 7 1 5 0 0 1 36 Reboun 2nd-01: un: 12-0 2nd-01: un: 12-0	1 3 5 2 0 1 1 0 16 37 0 0 at -	1 3 0 4 1 0 0 0 0	2 0 3 2 2 0 2 0 0 0 1 12	0 0 2 0 0 0 0 0 1	1 0 3 0 4 2 0 0 0 0	32 30 34 34 22 16 1 5 200	-6 -21 2 -6 -15 -5 1 -3
04 10 11 22 00 05 13 21 Shoo 9 Peric 1st 1 2nd Gam Offici	MULCAH SPENCE OMORUY MCCONN SIMPSOI HYATT, A WOOLFC REIBER, TEAM TOTALS Half Half Half Ne ENDES: itic Ronald Grid	IY, PAUL R, CAM YI, CLIFF, VELL, CA N, DEREH UNDRE DLK, ANT DEAN FG 11-31 13-32 24-63	LEB WONE FG% 35% 41%	G G G F F F 3FG 2-9 3-9 5-18	7 13 9 12 8 7 0 0 0 65	2-10 4-10 3-8 6-8 3-11 3-6 0-0 0-0 24-63 3FG% 22% 33% 27.8%	1-4 3-6 0-0 0-0 0-4 1-2 0-0 0-0 5-18 FT 6-9 6-6 12-15	2-2 2-2 3-3 0-1 2-2 0-0 0-1 0-0 12-15 FT 67 ⁴ 100 ⁶ 80.0	0 1 5 3 0 2 0 0 0 0 0 14	2 3 4 4 1 3 0 0 1 22 Deadball I ast FG: 2 Siggest R argest le rechnical	3 5 9 7 1 5 0 0 1 36 Reboun 2nd-01:: un: 12-(ad: By (Fouls: 1	1 3 3 5 2 0 1 1 0 16 ds: 1,(0 37 0 0 at - None.	1 3 0 4 1 0 0 0 0	2 0 3 2 2 2 0 2 0 0 1 1 2 0 0 1 1	0 0 2 0 0 0 0 0 0 1 4	1 0 3 0 4 2 0 0 0 0 0 0 0	32 30 34 34 22 16 1 5 200	-6 -21 2 -6 -15 -5 1 -3
04 10 11 22 00 05 13 21 Shoo Perid 1st 1 2nd Gam	MULCAH SPENCE OMORUM MCCONN SIMPSOP HYATT, A WOOLFC REIBER, TEAM TOTALS Half Half Half De Entres: 8000	IY, PAUL R, CAM YI, CLIFF, VELL, CA UNDRE UNDRE DLK, ANT DEAN FG 11-31 13-32 24-63 Toover, Roge	EEB WONE FG% 35% 41% 38.1%	G G G F F F 3FG 2-9 3-9 5-18	7 13 9 12 8 7 0 0 0 65	2-10 4-10 3-8 6-8 3-11 3-6 0-0 0-0 0-0 24-63 3FG% 22% 33% 27.8% Score	1-4 3-6 0-0 0-4 1-2 0-0 0-0 5-18 FT 6-9 6-6 12-15 1st	2-2 2-2 3-3 0-1 2-2 0-0 0-1 0-0 12-15 FT 67 ⁷ 100 ⁶ 80.0 2nd	0 1 5 3 0 2 0 0 0 0 0 0 0 0 0 0 0 0 0	2 3 4 4 1 3 0 0 1 22 Deadball I ast FG: 2 kiggest R argest le echnical Po In 1 Off	3 5 9 7 1 5 0 0 1 5 6 8 8 9 7 7 1 5 0 0 1 5 8 9 7 7 1 5 0 0 1 5 8 9 7 7 7 1 5 0 0 0 1 8 8 8 9 8 7 7 7 1 5 8 9 9 7 7 7 8 9 9 7 7 7 7 7 7 8 9 9 7 7 7 7	1 3 3 5 2 0 1 1 0 16 ds: 1,(3 0 0 16 0 16 0 16 0 16	1 3 0 4 1 0 0 0 0	2 0 3 2 2 0 2 0 0 2 0 0 1 12	0 0 2 0 0 0 0 0 0 0 1 1 4	1 0 3 0 4 2 0 0 0 0 0 0 0 0 0 0 0 0 0 0 0 0 0	32 30 34 22 16 1 5 200	-6 -21 2 -6 -15 -5 1 -3
04 10 11 22 00 05 13 21 Shoo 9Peric 13 13 13 11 21 Gamu Gamu Gamu Start	MULCAH SPENCE OMORUM MCCONN SIMPSON HYATT, A WOOLFC REIBER, TEAM TOTALS MING BY Period od Half Half Half Half B Potes: als: Ronald Gr dance: 8000	IY, PAUL R, CAM YI, CLIFF, NELL, CA N, DEREH UNDRE DLK, ANT DEAN FG 11-31 13-32 24-63 00Ver, Roge	EEB WONE FG% 35% 41% 38.1%	G G G F F F 3FG 2-9 3-9 5-18	7 13 9 12 8 7 0 0 0 65	2-10 4-10 3-8 6-8 3-11 3-6 0-0 0-0 24-63 3FG% 22% 33% 27.8% Score IOW RUT	1-4 3-6 0-0 0-4 1-2 0-0 0-0 5-18 FT 6-9 6-6 12-15 1st 42 30	2-2 2-2 3-3 0-1 2-2 0-0 0-1 0-0 12-15 FT 67' 100' 80.0 9 2nd 34 35	0 1 5 3 0 2 0 0 0 0 0 0 0 0 0 0 0 0 1 4 L L L L L T T T T T T T T T	2 3 4 4 4 1 3 0 0 1 22 Deadball J ast FG: 2 Negest R argest le echnical Po In I On 2 2 Negest R argest R	3 5 9 7 1 5 0 0 1 5 0 0 1 3 6 Rebount : 12-0 3 6 Rebount : 12-0 1 : 12-0 1 8 He Paili He Paili Chan	1 3 3 5 2 0 1 1 1 0 0 16 ds: 1,(37 0 0 0 at - None.	1 3 0 4 1 0 0 0 0	2 0 3 2 2 0 2 0 0 2 0 0 1 12	0 0 2 0 0 0 0 0 1 1 4	1 0 3 0 4 2 0 0 0 0 0 0 0 0 0 0 0 0 0 0 0 0 0	32 30 34 34 22 16 1 5 200	-6 -21 2 -6 -15 -5 1 -3
04 10 11 22 00 05 13 21 Shoot Peric 13 13 13 13 13 13 13 13 13 13 13 13 13	MULCAH SPENCE OMORUM MCCONN SIMPSON HYATT, A WOOLFC REIBER, TEAM TOTALS MIG BY Period dd Half Half Half Ne Notes: als: Ronald Gr dance: 8004 Gr Miss PM	IY, PAUL R, CAM YI, CLIFF NELL, CA N, DEREH UNDRE DLK, ANT DEAN FG 11-31 13-32 24-63 roover, Roge	EEB WONE FG% 35% 41% 38.1%	G G G F F F 3FG 2-9 3-9 5-18	7 13 9 12 8 7 0 0 0 65	2-10 4-10 3-8 6-8 3-11 3-6 0-0 0-0 24-63 3FG% 22% 33% 27.8% Score IOW RUT	1-4 3-6 0-0 0-0 0-4 1-2 0-0 0-0 5-18 FT 6-9 6-6 12-15 18 12-15 18 23 8:34. RUT let	2-2 2-2 3-3 0-1 2-2 0-0 0-1 0-0 12-15 FT 67' 100' 80.0 9 2nd 34 35	0 1 5 3 0 2 0 0 0 0 0 0 0 0 0 0 0 0 1 4 L L L L L T T T T T T T T T	2 3 4 4 4 1 3 0 0 0 1 22 Deadball I ast FG: 2 isingest le echnical Po In I Off Zm Fa:	3 5 9 7 7 1 5 0 0 1 5 0 0 1 5 8 8 9 7 7 1 5 0 0 1 3 6 8 8 9 7 7 1 5 0 0 1 3 6 8 8 9 9 7 7 1 5 0 0 1 1 5 9 9 7 7 7 1 5 9 9 7 7 7 1 5 9 9 7 7 7 1 5 9 9 7 7 7 7 1 5 9 9 7 7 7 1 5 9 9 7 7 7 1 5 9 9 7 7 7 7 7 1 5 9 9 7 7 7 1 5 9 9 7 7 7 7 1 5 9 9 7 7 7 1 5 9 9 7 7 7 1 5 9 9 9 7 7 7 1 5 9 9 9 7 7 1 5 9 9 9 7 7 7 1 1 5 9 9 9 9 7 7 1 1 5 9 9 9 1 1 1 5 9 9 9 1 1 1 1 1 1 1	1 3 3 5 2 0 1 1 1 0 0 16 ds: 1,(37 0 0 0 at - None.	1 3 0 4 1 0 0 0 0	2 0 3 2 2 0 0 2 2 0 0 1 1 2 0 0 1 1	0 0 2 0 0 0 0 0 0 1 1 4	1 0 3 0 4 2 0 0 0 0 0 0 0 0 0 0 0 0 0 0 0 0 0	32 30 34 34 22 16 1 5 200	-6 -21 2 -6 -15 -5 1 -3
04 10 11 22 00 05 13 21 Shoot Peric 13 13 13 13 13 13 13 13 13 13 13 13 13	MULCAH SPENCE OMORUV MCCONN SIMPSON HYATT, A WOOLFC REIBER, TEAM TOTALS TOTALS Half Half Half Half Ne ENTITIONALGON MICLIONAL MICLIONAL HALF NE ENTITIONAL MICLIONAL M	IY, PAUL R, CAM YI, CLIFF NELL, CA N, DEREH UNDRE DLK, ANT DEAN FG 11-31 13-32 24-63 roover, Roge	EEB WONE FG% 35% 41% 38.1%	G G G F F F 3FG 2-9 3-9 5-18	7 13 9 12 8 7 0 0 0 65	2-10 4-10 3-8 6-8 3-11 3-6 0-0 0-0 24-63 3FG% 22% 33% 27.8% Score IOW RUT Wiled for 3	1-4 3-6 0-0 0-0 0-4 1-2 0-0 0-0 5-18 FT 6-9 6-9 6-9 6-9 12-15 1st 42 30 8:34. RUT let differ 1:26	2-2 2-2 3-3 0-1 2-2 0-0 0-1 0-0 12-15 FT 67' 100' 80.0 9 2nd 34 35	0 1 5 3 0 2 0 0 0 0 0 0 0 0 0 0 0 0 1 4 L L L L L T T T T T T T T T	2 3 4 4 4 4 1 3 0 0 1 22 Deadball il ast FG: 2 Biggest R argest le echnical Poo Din 1 TFa Be	3 5 9 7 1 5 0 0 1 5 0 0 1 3 6 Rebount : 12-0 3 6 Rebount : 12-0 1 : 12-0 1 8 He Paili He Paili Chan	1 3 3 5 2 0 1 1 1 0 0 16 ds: 1,(37 0 0 0 at - None.	1 3 0 4 1 0 0 0 0	2 0 3 2 2 0 0 2 0 0 1 1 2 0 0 1 1 12	0 0 2 0 0 0 0 0 1 1 4	1 0 3 0 4 2 0 0 0 0 0 0 0 0 0 0 0 0 0 0 0 0 0	32 30 34 34 22 16 1 5 200	-6 -21 2 -6 -15 -5 1 -3



Game 17 - Iowa 93, Michigan 84 (OT)

Game 18 - Iowa 81, Maryland 67

Official Box Score Maryland vs Iowa Game Totals -- Final Statistics January 15, 2023 at Carver-Hawkeye Arena (Mediacom Court) - Iowa City, Iowa

123

		Ja	nuary 12,	2023 a		Mic Same To	higan tals I		va atistic		ourt)	- lov	va C	ity		2,	Ê	
Mic	higan 8	84																
No.	Player			S	Pts	FG	3FG	FT	OR	DR	TR	PF	Α	TO	Blk	Stl	Min	+/-
00	MCDAN	IIEL, DUC	3	G	12	5-15	2-6	0-0	1	5	6	0	7	1	0	1	43	-10
01	DICKIN	SON, HU	NTER	С	12	5-6	1-2	1-3	3	10	13	4	2	4	3	0	38	-11
02	BUFKIN	I, KOBE		G	9	4-11	1-5	0-0	1	2	3	5	7	2	0	1	39	2
05	WILLIAN	MS II. TE	RRANCE	F	5	2-4	1-2	0-0	1	3	4	2	2	0	1	0	20	-8
13		RD. JETT		G	34	12-22	7-13	3-3	0	1	1	2	0	2	0	1	40	-14
15	BAKER.	1.		F	3	1-2	1-2	0-0	0	0	0	0	0	0	0	0	13	-5
32		R., TARF	ne	F	2	1-4	0-0	0-0	3	4	7	4	0	2	1	1	21	-2
42				F	7	3-3			0		0		-	2				-2
42		TTER, W	ILL	F		3-3	1-1	0-0	-	0	-	1	0	-	0	0	11	3
	TEAM								1	2	3	0		2				
	TOTALS	5			84	33-67	14-31	4-6	10	27	37	18	18	13	5	4	225	
Shoot Peric 1st I 2nd	Half	d FG 18-34 14-25	FG% 53% 56%	7	3FG -13 -12	3FG 54 58	% 0-0	1	0% E	leadball ast FG: liggest F argest le echnical	3rd-01:3 2un: 10-0 ad: By	19 0 10 at 2		:56				
3rd I	Half	1-8	13%		0-6	00	% 3-4	- 7	5% '		1 00/0.1	tono.						
Gar		33-67			-31	45.2	% 4-6	66.7	%									
	a 93	00-01	49.3%	14	-31	45.2	% 4-6	66.7	%									
low	a 93 Player	00-01	45.5 /6	14 S	-31 Pts	45.2 ' FG	% 4-6 3FG	5 66.7	0R	DR	TR	PF	A	то	Blk	Stl	Min	+/-
low _{No.}	Player REBRAC	CA, FILIP	43.3 /6	s	Pts 13	FG 3-9	3FG 0-0	FT 7-10	OR 4	8	12	3	3	0	1	0	Min 32	5
low No. 00 01	Player REBRAC ULIS, AF	CA, FILIP	43.3 /6	s F G	Pts 13 6	FG 3-9 2-5	3FG 0-0 1-1	FT 7-10 1-2	OR 4 0	8 0	12 0	3	3	0	1 0	0	32 12	5 -7
low No. 00 01 11	Player REBRAC ULIS, AH PERKIN	CA, FILIP IRON S, TONY	43.3 /6	s F G G	Pts 13 6 2	FG 3-9 2-5 1-6	3FG 0-0 1-1 0-1	FT 7-10 1-2 0-0	OR 4 0 2	8 0 0	12 0 2	3 0 0	3 0 1	0 0 2	1 0 1	0 0 0	32 12 16	5 -7 -9
No. 00 01 11 24	Player REBRAC ULIS, AF PERKIN MURRA	CA, FILIP IRON S, TONY Y, KRIS		s F G F	Pts 13 6 2 27	FG 3-9 2-5 1-6 10-22	3FG 0-0 1-1 0-1 4-13	FT 7-10 1-2 0-0 3-4	OR 4 0 2 0	8 0 0 8	12 0 2 8	3 0 0 2	3 0 1 3	0 0 2 2	1 0 1 3	0 0 0	32 12 16 45	5 -7 -9 9
No. 00 01 11 24 30	Player REBRAC ULIS, AH PERKIN MURRA MCCAFF	CA, FILIP IRON S, TONY Y, KRIS FERY, CO		S F G F G F G	Pts 13 6 2 27 3	FG 3-9 2-5 1-6 10-22 1-3	3FG 0-0 1-1 0-1 4-13 1-3	FT 7-10 1-2 0-0 3-4 0-0	OR 4 0 2 0 0	8 0 0 8 3	12 0 2 8 3	3 0 0 2 3	3 0 1 3 3	0 2 2 0	1 0 1 3 0	0 0 1 1	32 12 16 45 37	5 -7 -9 9 10
No. 00 01 11 24 30 04	Player REBRAC ULIS, AH PERKIN MURRA MURRA MCCAFF DIX, JOS	CA, FILIP HRON S, TONY Y, KRIS FERY, CO SH	NNOR	S F G F G G G	Pts 13 6 2 27 3 10	FG 3-9 2-5 1-6 10-22 1-3 3-5	3FG 0-0 1-1 0-1 4-13 1-3 2-3	FT 7-10 1-2 0-0 3-4 0-0 2-2	OR 4 0 2 0 0 2	8 0 0 8 3 1	12 0 2 8 3 3	3 0 0 2 3 1	3 0 1 3 3 5	0 2 2 0	1 0 1 3 0	0 0 1 1 0	32 12 16 45 37 31	5 -7 -9 9 10 17
No. 00 01 11 24 30 04 05	Player REBRAC ULIS, AH PERKIN MURRA MCCAFF DIX, JOS BOWEN	CA, FILIP HRON S, TONY Y, KRIS FERY, CO SH , DASON	NNOR	s F G F G G G G	Pts 13 6 2 27 3 10 2	FG 3-9 2-5 1-6 10-22 1-3 3-5 1-2	3FG 0-0 1-1 0-1 4-13 1-3 2-3 0-0	FT 7-10 1-2 0-0 3-4 0-0 2-2 0-0	OR 4 0 2 0 0 2 0 0	8 0 8 3 1 0	12 0 2 8 3 3 0	3 0 0 2 3 1 2	3 0 1 3 3 5 0	0 2 2 0 1	1 0 1 3 0 1 0	0 0 1 1 0 0	32 12 16 45 37 31 6	5 -7 -9 9 10 17 0
No. 00 01 11 24 30 04	Player REBRAC ULIS, AH PERKIN MURRA' MCCAFF DIX, JOS BOWEN SANDFC	CA, FILIP HRON S, TONY Y, KRIS FERY, CO SH , DASON DRT, PAYT	NNOR	s F G F G G G G G	Pts 13 6 2 27 3 10	FG 3-9 2-5 1-6 10-22 1-3 3-5 1-2 9-17	3FG 0-0 1-1 0-1 4-13 1-3 2-3	FT 7-10 1-2 0-0 3-4 0-0 2-2 0-0 4-4	OR 4 0 2 0 0 2 0 2 0 2	8 0 8 3 1 0 5	12 0 2 8 3 3 0 7	3 0 2 3 1 2 1	3 0 1 3 3 5 0 3	0 2 2 0 1 0 1	1 0 1 3 0 1 0 0	0 0 1 1 0	32 12 16 45 37 31 6 33	5 -7 -9 9 10 17
No. 00 01 11 24 30 04 05 20	Player REBRAC ULIS, AH PERKIN MURRA' MCCAFF DIX, JOS BOWEN SANDFC MULVEY	CA, FILIP HRON S, TONY Y, KRIS FERY, CO SH , DASON DRT, PAYT	NNOR	s F G F G G G G	Pts 13 6 2 27 3 10 2 26	FG 3-9 2-5 1-6 10-22 1-3 3-5 1-2	3FG 0-0 1-1 0-1 4-13 1-3 2-3 0-0 4-9	FT 7-10 1-2 0-0 3-4 0-0 2-2 0-0	OR 4 0 2 0 0 2 0 2 1	8 0 8 3 1 0	12 0 2 8 3 3 0	3 0 0 2 3 1 2	3 0 1 3 3 5 0	0 2 2 0 1	1 0 1 3 0 1 0	0 0 1 1 0 0	32 12 16 45 37 31 6	5 -7 -9 10 17 0 16
No. 00 01 11 24 30 04 05 20	Player REBRAC ULIS, AH PERKIN MURRA' MCCAFF DIX, JOS BOWEN SANDFC	CA, FILIP HRON S, TONY Y, KRIS FERY, CO SH , DASON DRT, PAYT Y, RILEY	NNOR	s F G F G G G G G	Pts 13 6 2 27 3 10 2 26	FG 3-9 2-5 1-6 10-22 1-3 3-5 1-2 9-17	3FG 0-0 1-1 0-1 4-13 1-3 2-3 0-0 4-9	FT 7-10 1-2 0-0 3-4 0-0 2-2 0-0 4-4	OR 4 0 2 0 0 2 0 2 0 2	8 0 8 3 1 0 5 1	12 0 2 8 3 3 0 7 2	3 0 2 3 1 2 1 1	3 0 1 3 3 5 0 3	0 2 2 0 1 0 1 0	1 0 1 3 0 1 0 0	0 0 1 1 0 0 1 1	32 12 16 45 37 31 6 33	5 -7 -9 10 17 0 16
No. 00 01 11 24 30 04 05 20 44	Player REBRAC ULIS, AF PERKIN MURRA MCCAFF DIX, JOS BOWEN SANDFC MULVEY TEAM TOTALS	CA, FILIP IRON S, TONY Y, KRIS FERY, CO SH , DASON DRT, PAYT Y, RILEY	NNOR	s F G F G G G G G	Pts 13 6 2 27 3 10 2 26 4 93	FG 3-9 2-5 1-6 10-22 1-3 3-5 1-2 9-17 2-2	3FG 0-0 1-1 0-1 4-13 1-3 2-3 0-0 4-9 0-0	FT 7-10 1-2 0-0 3-4 0-0 2-2 0-0 4-4 0-0 17-22	OR 4 0 2 0 0 2 0 2 1 3 14	8 0 8 3 1 0 5 1 0 26	12 0 2 8 3 0 7 2 3 40 <i>Rebourn</i>	3 0 2 3 1 2 1 1 0 13 mds: 3,0	3 0 1 3 5 0 3 0 18	0 2 2 0 1 0 1 0 0	1 0 1 3 0 1 0 0 0	0 0 1 1 0 0 1 1	32 12 16 45 37 31 6 33 13	5 -7 -9 10 17 0 16
Iow No. 00 01 11 24 30 04 05 20 44 Shoot	Player REBRAC ULIS, AH PERKIN, MURRA' MCCAFF DIX, JOS BOWEN SANDFC MULVEY TEAM TOTALS ing By Perio	CA, FILIP IRON S, TONY Y, KRIS FERY, CO SH , DASON DRT, PAYT Y, RILEY	NNOR TE TON	s F G G F G G G C	Pts 13 6 2 27 3 10 2 26 4 93 3	FG 3-9 2-5 1-6 10-22 1-3 3-5 1-2 9-17 2-2 32-71	3FG 0-0 1-1 0-1 4-13 1-3 2-3 0-0 4-9 0-0 12-30	FT 7-10 1-2 0-0 3-4 0-0 2-2 0-0 4-4 0-0 17-22	OR 4 0 2 0 0 2 0 2 1 3 3 14	8 0 8 3 1 0 5 1 0 26 Peadball ast FG: Viggest FG:	12 0 2 8 3 3 0 7 2 3 40 <i>Reboun</i> 3rd-03:0 2 <i>un</i> : 12-1	3 0 2 3 1 2 1 1 2 1 1 0 13	3 0 1 3 3 5 0 3 0 0 18	0 2 2 0 1 0 1 0 0 6	1 0 1 3 0 1 0 0 0	0 0 1 1 0 0 1 1	32 12 16 45 37 31 6 33 13	5 -7 -9 10 17 0 16
Iow No. 00 01 11 24 30 04 05 20 44 Shoot Peric	Player REBRAC ULIS, AF PERKIN MURRA ³ MUCAFF DIX, JOS BOWEN SANDFC MULVEY TEAM TOTALS ing By Perio d	CA, FILIP IRON S, TONY Y, KRIS FERY, CO SH , DASON DRT, PAYT (, RILEY 3 4 FG	NNOR TE TON FG%	S F G G G G C	Pts 13 6 2 27 3 10 2 26 4 93 93 3	FG 3-9 2-5 1-6 10-22 1-3 3-5 1-2 9-17 2-2 32-71 32-71	3FG 0-0 1-1 0-1 4-13 1-3 2-3 0-0 4-9 0-0 12-30 F	FT 7-10 1-2 0-0 3-4 0-0 2-2 0-0 4-4 0-0 17-22 17-22 17-22	OR 4 0 2 0 0 2 0 2 1 3 3 14	8 0 8 3 1 0 5 1 0 26	12 0 2 8 3 3 0 7 2 3 3 0 7 2 3 3 40 <i>Rebourn</i> 3 rd-03:(2 2 <i>un</i> : 12-1 2 2 3 rd-03:(2 2 2 3 7 40	3 0 2 3 1 2 1 1 2 1 1 0 0 0 9 at 3n 9	3 0 1 3 3 5 0 3 0 0 18	0 2 2 0 1 0 1 0 0 6	1 0 1 3 0 1 0 0 0	0 0 1 1 0 0 1 1	32 12 16 45 37 31 6 33 13	5 -7 -9 10 17 0 16
Iow No. 00 01 11 24 30 04 05 20 44 Shoot Peric	Player REBRAC ULIS, AH PERKIN MURRA ³ MCCAFF DIX, JOS BOWEN SANDFC MULVEY TEAM TOTALS ing By Perio d	CA, FILIP HRON S, TONY Y, KRIS FERY, CO SH , DASON DRT, PAYT (, RILEY d FG 15-35	NNOR TE TON FG% 43%	s F G G G G G C 3F(Pts 13 6 2 27 3 10 2 26 4 93 93 93 5 4 3	FG 3-9 2-5 1-6 10-22 1-3 3-5 1-2 9-17 2-2 32-71 32-71 3FG%	3FG 0-0 1-1 0-1 4-13 1-3 2-3 0-0 4-9 0-0 12-30 F 4-4	FT 7-10 1-2 0-0 3-4 0-0 2-2 0-0 4-4 0-0 17-22 17-22 17-22	OR 4 0 2 0 0 2 0 0 2 1 3 14 T [*] L D [*] 2 0 0 2 1 3 14	8 0 8 3 1 0 5 1 0 26 Peadball ast FG: Viggest FG:	12 0 2 8 3 3 0 7 2 3 3 0 7 2 3 3 40 <i>Rebourn</i> 3 rd-03:(2 2 <i>un</i> : 12-1 2 2 3 rd-03:(2 2 2 3 7 40	3 0 2 3 1 2 1 1 2 1 1 0 0 0 9 at 3n 9	3 0 1 3 3 5 0 3 0 0 18	0 2 2 0 1 0 1 0 0 6	1 0 1 3 0 1 0 0 0	0 0 1 1 0 0 1 1	32 12 16 45 37 31 6 33 13	5 -7 -9 10 17 0 16
No. 00 01 11 24 30 04 05 20 44 Shoot 44 Shoot 1st I 2nd	Player REBRAC ULIS, AF PERKIN, MURRA' MCCAFF DIX, JOS BOWEN SANDFC MULVEY TEAM TOTALS ting By Perio d Half Half	CA, FILIP HRON S, TONY Y, KRIS FERY, CO SH , DASONT, DAT, PAYT K, RILEY d <u>FG</u> 15-35 15-31	NNOR TE TON <u>FG%</u> 43% 48%	S F G G G G G C 3F(6-1) 6-1	Pts 13 6 2 27 3 10 2 26 4 93 93 93 93 93 93 93 93 93	FG 3-9 2-5 1-6 10-22 1-3 3-5 1-2 9-17 2-2 32-71 3FG% 43% 46%	3FG 0-0 1-1 0-1 4-13 1-3 2-3 0-0 4-9 0-0 12-30 12-30	FT 7-10 1-2 0-0 3-4 0-0 2-2 0-0 4-4 4 0-0 17-22 17-22 17-22 17-22 17-5 6 3 7	OR 4 0 2 0 0 2 1 3 14 T% L 0 2 1 3 14 T% 2 0 0 0 2 1 3 14 T% 2 14 14 14 14 14 14 14 14 14 14	8 0 8 3 1 0 5 1 0 26	12 0 2 8 3 3 0 7 2 3 3 0 7 2 3 3 40 <i>Rebourn</i> 3 rd-03:(2 2 <i>un</i> : 12-1 2 2 3 rd-03:(2 2 2 3 7 40	3 0 2 3 1 2 1 1 2 1 1 0 0 0 9 at 3n 9	3 0 1 3 3 5 0 3 0 0 18	0 2 2 0 1 0 1 0 0 6	1 0 1 3 0 1 0 0 0	0 0 1 1 0 0 1 1	32 12 16 45 37 31 6 33 13	5 -7 -9 10 17 0 16
Iow No. 00 01 11 24 30 04 05 20 44 Shoot Period Tist I 2nd 3rd Gar Game	Player REBRAC ULIS, AF PERKIN, MURRA' MCCAFF DIX, JOS BOWEN SANDFC MULVEY TEAM TOTALS ing By Perio d Half Half Half	CA, FILIP HRON S, TONY Y, KRIS FERY, CO SH , DASON DRT, PAYT Y, RILEY d <u>FG</u> 15-35 15-31 2-5 32-71	NNOR TE TON 43% 48% 40% 45.1%	5 F G G G G G G G G G C 3F(6-1: 6-1: 0-1 0-1 12-3	Pts 13 6 2 27 3 10 2 26 4 93 93 93 93 93 93 93 93 93	FG 3-9 2-5 1-6 10-22 1-3 3-5 1-2 9-17 2-2 32-71 3FG% 43% 46% 00%	3FG 0-0 1-1 4-13 1-3 2-3 0-0 4-9 0-0 12-30 F 4 3 10-13 17-22	FT 7-10 1-2 0-0 3-4 0-0 2-2 0-0 4-4 4 0-0 17-22 17-22 17-22 17-22 17-5 6 3 7	OR 4 0 2 0 0 2 1 3 14 T% L 0 2 1 3 14 T% 2 0 0 0 2 1 3 14 T% 2 14 14 14 14 14 14 14 14 14 14	8 0 8 3 1 0 5 1 0 26 Peadball ast FG: iggest FG: iggest FG: argest le echnical	12 0 2 8 3 3 0 7 2 3 0 7 2 3 3 40 <i>Rebourn</i> 3rd-03:0 2 2 0 2 12-1 2 9 40	3 0 2 3 1 2 1 1 2 1 1 0 0 0 9 at 3n 9	3 0 1 3 3 5 0 3 0 0 18	0 2 2 0 1 0 1 0 6	1 0 1 3 0 1 0 0 0	0 0 1 1 0 0 1 1	32 12 16 45 37 31 6 33 13 225	5 -7 -9 10 17 0 16
Iow No. 00 01 11 24 30 04 05 20 44 Shoot Period 1st I 2nd 3rd Gard	Player REBRAC ULIS, AH- PERKIN MURRA' MCCAFF DIX, JOS BOWEN SANDFC MULVEY TEAM TOTALS ing By Period d -laif Half Half Notes: Notes:	CA, FILIP HRON S, TONY Y, KRIS FERY, CO SH , DASON DRT, PAYT Y, RILEY d <u>FG</u> 15-35 15-31 2-5 32-71	NNOR IE TON <u>FG%</u> 43% 48% 40%	5 F G G G G G G G G G C 3F(6-1: 6-1: 0-1 0-1 12-3	Pts 13 6 2 27 3 10 2 26 4 93 93 93 93 93 93 93 93 93	FG 3-9 2-5 1-6 10-22 1-3 3-5 1-2 9-17 2-2 32-71 32-71 3FG% 43% 46% 00% 40.0%	3FG 0-0 1-1 4-13 1-3 2-3 0-0 4-9 0-0 12-30 F 4 3 10-13 17-22	FT 7-10 1-2 0-0 3-4 0-0 2-2 0-0 4-4 0-0 17-22 17-22 17-22 17-22 17-22 17-22 17-22 17-22 17-22 17-22 1 -2 1 -2 	OR 4 0 2 0 0 0 0 0 2 1 3 14 14 7% 2 2 1 3 3 7% 3%	8 0 0 8 3 1 0 5 1 1 0 5 1 1 0 26 Veadball isst FG: iggest R echnical	12 0 2 8 3 3 0 7 2 3 40 7 2 3 40 8 7 40 8 7 40 8 7 8 40 8 7 8 9 40 8 7 8 9 40 8 8 8 8 8 9 7 7 8 8 8 8 8 8 8 8 8 8 8 8	3 0 0 2 3 1 2 1 1 2 1 1 0 13 More.	3 0 1 3 3 5 0 3 0 0 18	0 2 2 0 1 0 1 0 0 6	1 0 1 3 0 0 0 0 6	0 0 1 1 0 0 1 1 1 4	32 12 16 45 37 31 6 33 13 225	5 -7 -9 10 17 0 16
Iow No. 00 01 11 24 30 04 05 20 44 Shoot Perict 1st I 2nd 3rd Game Official Atten	Player REBRAC ULIS, AH- PERKIN MURRA' MCCAFF DIX, JOS BOWEN SANDFC MULVEY TEAM TOTALS ing By Perio d d Half Half Half Half Notes: Notes: Instan Dor dance: 11498	CA, FILIP HRON S, TONY Y, KRIS FERY, CO SH , DASON DRT, PAYT (, RILEY d FG 15-35 15-31 2-5 32-71 rsey, Doug SI	NNOR TE TON 43% 48% 40% 45.1%	5 F G G G G G G G G G C 3F(6-1: 6-1: 0-1 0-1 12-3	Pts 13 6 2 27 3 10 2 26 4 93 93 93 93 93 93 93 93 93	FG 3-9 2-5 1-6 10-22 1-3 3-5 1-2 9-17 2-2 32-71 3FG% 43% 00% 40.0% Score	3FG 0-0 1-1 0-1 4-13 1-3 2-3 0-0 4-9 0-0 12-30 12-30 12-30 12-30 12-30 12-30 12-30 12-30 12-30 13 1 -1 1 -3 1 -1 1 -1 1 -1	FT 7-10 1-2 0-0 3-4 0-0 2-2 0-0 4-4 0-0 17-22 17-22 T F F 4 100 5 6 6 3 7 2 77.: 2	OR 4 0 2 0 0 0 2 0 0 2 2 1 3 14 14 17% 2 2 1 3 14 14 15% 14 15% 14 15% 14 15% 14 15% 14 15% 15% 15% 15% 15% 15% 15% 15%	8 0 8 3 1 0 5 5 1 0 26 beadball geest F argest le echnical	12 0 2 8 3 3 0 7 7 2 3 3 40 8 8 9 9 1 7 40 8 8 9 9 1 7 9 9 1 9 9 9 1 9 9 9 9 9 9 9 9 9	3 0 0 2 3 1 2 1 1 2 1 1 0 0 0 9 9 at 3n None.	3 0 1 3 3 5 0 3 0 0 18	0 2 2 0 1 0 1 0 0 6 6	1 0 1 3 0 0 0 0 6 6	0 0 1 1 0 1 1 1 4	32 12 16 45 37 31 6 33 13 225	5 -7 -9 10 17 0 16
Iow No. 00 01 11 24 30 04 05 20 44 Shoot Perico 1st I 2nd 3rd Garme Official Atten Start	Player Player REBRAC ULIS, AH- PERKIN. MURRA' MCCAFF DIX, JOS BOWEN SANDFC MULVEY TEAM TOTALS ing By Perio id Half Half Half Half Notes: Inst. 97:02 P	CA, FILIP IRON S, TONY KRIS FERY, CO SH , DASON DRT, PAYT (, RILEY d 15-35 15-31 15-35 15-31 2-5 32-71 rsey, Doug SI MET	NNOR TE TON 43% 48% 40% 45.1%	5 F G G G G G G G G G C 3F(6-1: 6-1: 0-1 0-1 12-3	Pts 13 6 2 27 3 10 2 26 4 93 93 93 3 3 3 0	FG 3-9 2-5 1-6 10-22 1-3 3-5 1-2 9-17 2-2 32-71 3FG% 43% 46% 00% 40.0% 5core UM UI	3FG 0-0 1-1 0-1 4-13 1-3 2-3 0-0 4-9 0-0 12-30 12-30 F F 12-30 12-30 12-30 12-30 12-30 1-1 1 1 1 1 1 1 1 1 1 	FT 7-10 1-2 0-0 3-4 0-0 2-2 0-0 4-4 0-0 17-22 T F 4 100 5 6 3 7 7 7.3 7 7.3 7 7.3 7 7.3 7 8 7 8 7 9 14	OR 4 0 2 0 2 0 2 0 2 0 2 2 0 2 0 2 0 2 1 1 3 14 14 7% 2 5% 14 7% 14 7% 14 14 14 14 14 14 14 14 14 14	8 0 0 8 3 1 0 5 5 1 0 0 5 5 1 0 0 26	12 0 2 8 3 3 0 7 2 3 3 40 <i>Rebourn</i> 3rd-03.2 <i>Hole Dealer</i> <i>Street The Pail</i> <i>Truns</i> <i>d Chan</i>	3 0 0 2 3 1 2 1 1 2 1 1 0 13 wds: 3,(0 0 9 9 at 3n None.	3 0 1 3 3 5 0 3 0 0 18	0 2 2 0 1 0 1 0 0 6 6	1 0 1 3 0 1 0 0 0 0 6 5 6	0 0 1 1 0 1 1 1 4	32 12 16 45 37 31 6 33 13 225	5 -7 -9 10 17 0 16
Iow No. 000 01 11 24 300 04 05 20 44 Shoot Peric 1st I 2nd 3rd Gam Start End1 Start Gam	Player REBRAC ULIS, AH- PERKIN MURRA' MCCAFF DIX, JOS BOWEN SANDFC MULVEY TEAM TOTALS TOTALS Ing By Perio da Half Half Half Half Half Half Half Hal	CA, FILIP HRON S, TONY Y, KRIS FERY, CO SH , DASON DRT, PAYT (, RILEY d f FG 15-31 1	NNOR TE TON 43% 48% 40% 45.1%	5 F G G G G G G G G G C 3F(6-1: 6-1: 0-1 0-1 12-3	Pts 13 6 2 27 3 10 2 26 4 93 93 93 93 93 93 93 93 93 93 93 93 93	FG 3-9 2-5 1-6 10-22 1-3 3-5 1-2 9-17 2-2 32-71 3FG% 43% 46% 00% 40.0% 5core UM	3FG 0-0 1-1 0-1 4-13 2-3 0-0 4-9 0-0 12-30 0-0 12-30 10-13 10-13 10-13 10-13 115 155.01 4d for 4:40	FT 7-10 1-2 0-0 3-4 0-0 2-2 0-0 4-4 0-0 17-22 T F 4 100 5 6 3 7 7 7.3 7 7.3 7 7.3 7 7.3 7 8 7 8 7 9 14	OR 4 0 2 0 2 0 2 0 2 0 2 2 0 2 0 2 0 2 1 1 3 14 14 7% 2 5% 14 7% 14 7% 14 14 14 14 14 14 14 14 14 14	8 0 0 8 3 3 1 0 5 5 1 0 0 2 6 2 6 2 7 6 7 7 7 7 7 7 7 7 7 7 7 7 7	12 0 2 8 3 3 0 7 7 2 3 3 40 8 8 9 9 1 7 40 8 8 9 9 1 7 9 9 1 9 9 9 1 9 9 9 9 9 9 9 9 9	3 0 0 2 3 1 2 1 1 2 1 1 0 13 wds: 3,(0 0 9 9 at 3n None.	3 0 1 3 3 5 0 3 0 0 18	0 2 2 0 1 0 1 0 0 6 6	1 0 1 3 0 0 0 0 6 6	0 0 1 1 0 1 1 1 4	32 12 16 45 37 31 6 33 13 225	5 -7 -9 10 17 0 16

Game 1	9 - 0	hio S	361	te 93	5. Iow	E I

	Box Score
Iowa vs	Ohio State
Course Totals	Eliza - L Oba Marki

Game Totals -- Final Statistics January 21, 2023 at Value City Arena



Iov	va 77
No.	Player
00	REBRACA,

No.																		
140.	Player			S	Pts	FG	3FG	FT	OR	DR	TR	PF	Α	TO	Blk	Stl	Min	+
00	REBR	ACA, FILIP		F	15	5-7	0-0	5-6	1	2	3	2	2	4	0	0	31	
01	ULIS,	AHRON		G	12	4-9	1-3	3-3	1	1	2	1	2	4	0	2	28	
11	PERKI	INS, TONY		G	8	2-7	0-0	4-5	2	4	6	2	1	1	0	1	29	
24	MURR	AY, KRIS		F	22	9-19	4-9	0-0	2	5	7	2	4	2	0	0	35	
30	MCCA	FFERY, COI	NOR	G	6	2-7	2-5	0-0	0	2	2	4	2	0	0	1	27	
04	DIX, J	IOSH		G	6	2-3	2-3	0-0	0	1	1	1	1	1	0	0	14	
05	BOWE	EN, DASON	TE	G	0	0-0	0-0	0-0	0	0	0	2	2	2	0	0	9	
20	SAND	FORT, PAYT	ON	G	6	2-7	2-4	0-0	0	3	3	2	1	0	0	2	20	
44		EY, RILEY		C	2	1-1	0-0	0-0	1	0	1	1	0	0	1	0	5	
	TEAM								3	1	4	0		0				
	ΤΟΤΑ	LS			77	27-60	11-24	12-14	10	19	29	17	15	14	1	6	198	
Shool Perio	ting By Pe	eriod FG	FG%	3FG		3FG%	FT	FT		ast FG: 2								
	Half	12-29	41%	4-9		44%	7-7	100	L	argest le echnical								
	Half	15-31	48%	7-15		47%	5-7	71		scrinicar	rouis.	None.						
		27-60	45.0%	11-24	41	5.8%	-	85.79	_									
Gaı	me	27-60	45.0%	11-24	4:	5.8 %0	12-14	85.7%	/0									
No. 01	Player GAYLE	E JR., RODI	Y	G	Pts 9	FG 4-7	3FG 0-1	FT 1-1	OR 0	DR 2	TR 2	PF 4	A 0	<u>то</u>	Blk	Stl 0	Min 17	-
		NTON, BRU		G	-				-		-		-	-	-	-		
					0	0-4	0-3	0-0	0	0	0	0	2	0	0	0	15	
											Ē	2			0	-	20	
10	SENS	ABAUGH, B	RICE	F	27	10-12	4-5	3-3	2	3	5	3	1	5	0	1	26	
10 13	SENS/ LIKEK	ABAUGH, B ELE, ISAAC	RICE	F	27 18	10-12 7-12	4-5 1-1	3-3 3-5	2	3	10	3	7	1	0	0	32	
10 13 23	SENS/ LIKEK KEY, Z	ABAUGH, B ELE, ISAAC ZED	RICE	F G F	27 18 11	10-12 7-12 4-10	4-5 1-1 0-0	3-3 3-5 3-4	2 2 2 2	3 8 7	10 9	3	7	1	0	0	32 28	
10 13 23 00	SENS/ LIKEK KEY, Z HOLD	ABAUGH, B ELE, ISAAC ED EN, TANNE	RICE	F G F G	27 18 11 2	10-12 7-12 4-10 0-1	4-5 1-1 0-0 0-0	3-3 3-5 3-4 2-2	2 2 2 0	3 8 7 1	10 9 1	3 1 1	7 1 0	1 1 1	0 0 0	0 2 3	32 28 16	
10 13 23 00 04	SENS/ LIKEK KEY, Z HOLD MCNE	ABAUGH, B ELE, ISAAC ZED EN, TANNE EIL, SEAN	RICE C	F G F G	27 18 11 2 10	10-12 7-12 4-10 0-1 4-5	4-5 1-1 0-0 0-0 2-2	3-3 3-5 3-4 2-2 0-0	2 2 2 0 1	3 8 7 1	10 9 1 2	3 1 1 2	7 1 0 2	1 1 1 1	0 0 0 0	0 2 3 0	32 28 16 24	
10 13 23 00 04 14	SENS/ LIKEK KEY, Z HOLD MCNE SUEIN	ABAUGH, B EELE, ISAAC ZED EN, TANNE EIL, SEAN NG, JUSTIC	RICE C	F G F G F	27 18 11 2 10 10	10-12 7-12 4-10 0-1 4-5 4-9	4-5 1-1 0-0 0-0 2-2 1-4	3-3 3-5 3-4 2-2 0-0 1-2	2 2 2 0 1 1	3 8 7 1 1 1	10 9 1 2 2	3 1 1 2 0	7 1 0 2 2	1 1 1 1 2	0 0 0 0	0 2 3 0 1	32 28 16 24 28	
10 13 23 00 04 14	SENS/ LIKEK KEY, Z HOLD MCNE SUEIN OKPA	ABAUGH, B EELE, ISAAC ZED EN, TANNE EIL, SEAN NG, JUSTIC RA, FELIX	RICE C	F G F G	27 18 11 2 10	10-12 7-12 4-10 0-1 4-5	4-5 1-1 0-0 0-0 2-2	3-3 3-5 3-4 2-2 0-0	2 2 2 0 1 1 2	3 8 7 1 1 1 0	10 9 1 2 2 2	3 1 1 2 0 3	7 1 0 2	1 1 1 1 2 0	0 0 0 0	0 2 3 0	32 28 16 24	
10 13 23 00 04 14	SENS/ LIKEK KEY, Z HOLD MCNE SUEIN OKPAI TEAM	ABAUGH, B EELE, ISAAC ZED EN, TANNE EIL, SEAN NG, JUSTIC RA, FELIX	RICE C	F G F G F	27 18 11 2 10 10 6	10-12 7-12 4-10 0-1 4-5 4-9 3-4	4-5 1-1 0-0 0-0 2-2 1-4 0-0	3-3 3-5 3-4 2-2 0-0 1-2 0-0	2 2 2 0 1 1 2 2 2 2 2 2	3 8 7 1 1 1 0 1	10 9 1 2 2 2 3	3 1 1 2 0 3 0	7 1 0 2 2 0	1 1 1 1 2 0 0	0 0 0 0 0 3	0 2 3 0 1 0	32 28 16 24 28 12	
10 13 23 00 04 14	SENS/ LIKEK KEY, Z HOLD MCNE SUEIN OKPA	ABAUGH, B EELE, ISAAC ZED EN, TANNE EIL, SEAN NG, JUSTIC RA, FELIX	RICE C	F G F G F	27 18 11 2 10 10 6	10-12 7-12 4-10 0-1 4-5 4-9	4-5 1-1 0-0 0-0 2-2 1-4	3-3 3-5 3-4 2-2 0-0 1-2	2 2 2 0 1 1 2	3 8 7 1 1 1 0	10 9 1 2 2 2	3 1 1 2 0 3	7 1 0 2 2	1 1 1 1 2 0	0 0 0 0	0 2 3 0 1 0	32 28 16 24 28	
10 13 23 00 04 14 34 Shool	SENS/ LIKEK KEY, Z HOLD MCNE SUEIN OKPAI TEAM TOTA	ABAUGH, B ELE, ISAAC ZED EN, TANNE EL, SEAN NG, JUSTIC RA, FELIX	RICE R E	F G F G G F C	27 18 11 2 10 10 6 93	10-12 7-12 4-10 0-1 4-5 4-9 3-4 36-64	4-5 1-1 0-0 2-2 1-4 0-0 8-16	3-3 3-5 3-4 2-2 0-0 1-2 0-0 13-17	2 2 2 0 1 1 2 2 1 2 12	3 8 7 1 1 1 0 1 24	10 9 1 2 2 2 3 36 2nd-00:	3 1 2 0 3 0 17 36	7 1 0 2 2 0	1 1 1 1 2 0 0	0 0 0 0 0 3	0 2 3 0 1 0	32 28 16 24 28 12	
13 23 00 04 14 34 <i>Shoot</i>	SENS/ LIKEK KEY, 2 HOLD MCNE SUEIN OKPAI TEAM TOTA	ABAUGH, B EELE, ISAAC ZED EN, TANNE IIL, SEAN NG, JUSTIC RA, FELIX LLS eriod FG	RICE R E FG%	F G G F C 3FG	27 18 11 2 10 10 6 93	10-12 7-12 4-10 0-1 4-5 4-9 3-4 36-64 3FG%	4-5 1-1 0-0 2-2 1-4 0-0 8-16	3-3 3-5 3-4 2-2 0-0 1-2 0-0 13-17	2 2 2 0 1 1 2 2 1 2 12	3 8 7 1 1 1 0 1 24 est FG: 2	10 9 1 2 2 2 3 36 2nd-00: rad: By	3 1 2 0 3 0 17 36 16 at	7 1 0 2 2 0	1 1 1 1 2 0 0	0 0 0 0 0 3	0 2 3 0 1 0	32 28 16 24 28 12	
10 13 23 00 04 14 34 <i>Shool</i> Perio 1st	SENS/ LIKEK KEY, Z HOLD MCNE SUEIN OKPAI TEAM TOTA ting By Pe od Half	ABAUGH, B TELE, ISAAC ZED EN, TANNE TIL, SEAN NG, JUSTIC RA, FELIX ALS eniod FG 14-30	RICE R E <u>FG%</u> 47%	F G G F C 3FG 6-11	27 18 11 2 10 10 6 93	10-12 7-12 4-10 0-1 4-5 4-9 3-4 36-64 3FG% 55%	4-5 1-1 0-0 2-2 1-4 0-0 8-16 FT 3-4	3-3 3-5 3-4 2-2 0-0 1-2 0-0 13-17	2 2 2 0 1 1 2 2 12 12	3 8 7 1 1 1 0 1 24	10 9 1 2 2 2 3 36 2nd-00: rad: By	3 1 2 0 3 0 17 36 16 at	7 1 0 2 2 0	1 1 1 1 2 0 0	0 0 0 0 0 3	0 2 3 0 1 0	32 28 16 24 28 12	
10 13 23 00 04 14 34 <i>Shool</i> Peria 1st 2nd	SENS/ LIKEK KEY, Z HOLD MCNE SUEIN OKPAI TEAM TOTA ting By Pe od Half Half	ABAUGH, B IELE, ISAAC ZED EN, TANNE IL, SEAN NG, JUSTIC RA, FELIX LLS eniod FG 14-30 22-34	RICE R E FG% 47% 65%	F G G F C 3FG 6-11 2-5	27 18 11 2 10 10 6 93	10-12 7-12 4-10 0-1 4-5 4-9 3-4 36-64 3FG% 55% 40%	4-5 1-1 0-0 2-2 1-4 0-0 8-16 FT 3-4 10-13	3-3 3-5 3-4 2-2 0-0 1-2 0-0 13-17 FT 75 [°] 77 [°]	2 2 0 1 1 2 2 1 1 2 1 1 2 1 1 1 2 2 1 1 1 2 2 1 1 1 2 2 1 1 1 2 2 1 1 1 2 1 1 1 1 2 2 1 1 1 1 2 2 1 1 1 1 1 2 2 1 1 1 1 1 1 1 1 1 1	3 8 7 1 1 1 0 1 24 est FG: 2	10 9 1 2 2 2 3 36 2nd-00: rad: By	3 1 2 0 3 0 17 36 16 at	7 1 0 2 2 0	1 1 1 1 2 0 0	0 0 0 0 0 3	0 2 3 0 1 0	32 28 16 24 28 12	
10 13 23 00 04 14 34 <i>Shool</i> Perio 1st	SENS/ LIKEK KEY, Z HOLD MCNE SUEIN OKPAI TEAM TOTA ting By Pe od Half Half	ABAUGH, B TELE, ISAAC ZED EN, TANNE TIL, SEAN NG, JUSTIC RA, FELIX ALS eniod FG 14-30	RICE R E <u>FG%</u> 47%	F G G F C 3FG 6-11	27 18 11 2 10 10 6 93	10-12 7-12 4-10 0-1 4-5 4-9 3-4 36-64 3FG% 55%	4-5 1-1 0-0 2-2 1-4 0-0 8-16 FT 3-4	3-3 3-5 3-4 2-2 0-0 1-2 0-0 13-17	2 2 0 1 1 2 2 1 1 2 1 1 2 1 1 1 2 2 1 1 1 2 2 1 1 1 2 2 1 1 1 2 2 1 1 1 2 1 1 1 1 2 2 1 1 1 1 2 2 1 1 1 1 1 2 2 1 1 1 1 1 1 1 1 1 1	3 8 7 1 1 1 0 1 24 est FG: 2	10 9 1 2 2 2 3 36 2nd-00: rad: By	3 1 2 0 3 0 17 36 16 at	7 1 0 2 2 0	1 1 1 1 2 0 0	0 0 0 0 0 3	0 2 3 0 1 0	32 28 16 24 28 12	
10 13 23 00 04 14 34 <i>Shool</i> 14 34 <i>Shool</i> 15t 2nd Game	SENS/ LIKEK KEY, Z HOLD MCNE SUEIN OKPAI TEAM TOTA ting By Po od Half Half Half me	ABAUGH, B IELE, ISAAC ZED EN, TANNE IL, SEAN IG, JUSTICI RA, FELIX ILS eriod <u>FG</u> 14-30 22-34 36-64	RICE R E 47% 65% 56.3%	F G G G F C 3FG 6-11 2-5 8-16	27 18 11 2 10 10 6 93	10-12 7-12 4-10 0-1 4-5 4-9 3-4 36-64 3FG% 55% 40%	4-5 1-1 0-0 2-2 1-4 0-0 8-16 FT 3-4 10-13	3-3 3-5 3-4 2-2 0-0 1-2 0-0 13-17 FT 75 [°] 77 [°]	2 2 0 1 1 2 2 1 1 2 1 1 2 1 1 1 2 2 1 1 1 2 2 1 1 1 2 2 1 1 1 2 2 1 1 1 2 1 1 1 1 2 2 1 1 1 1 2 2 1 1 1 1 1 2 2 1 1 1 1 1 1 1 1 1 1	3 8 7 1 1 1 0 1 24 eschnical	10 9 1 2 2 2 3 36 2nd-00: ad: By Fouls:	3 1 2 0 3 0 17 36 16 at None.	7 1 0 2 2 0	1 1 1 1 2 0 0 0 11	0 0 0 3 3 3	0 2 3 0 1 0 7	32 28 16 24 28 12 198	
10 13 23 00 04 14 34 <i>Shool</i> Peria 1st 2nd Game Offici	SENS/ LIKEK KEY, Z HOLD MCNE SUEIN OKPAI TEAM TOTA ting By Pe od Half Half Half ME Notes: Brian	ABAUGH, B IELE, ISAAC ZED EIN, TANNE EIN, TANNE EIN, TANNE EIN, SEAN IG, JUSTIC RA, FELIX LS eriod FG 14-30 22-34 36-64 Dorsey, Mich	RICE R E 47% 65% 56.3%	F G G G F C 3FG 6-11 2-5 8-16	27 18 11 2 10 10 6 93	10-12 7-12 4-10 0-1 4-5 4-9 3-4 36-64 3FG% 55% 40% 55 % 40% 55 % 55% 40% 50% 50% 50% 50% 50% 50%	4-5 1-1 0-0 2-2 1-4 0-0 8-16 FT 3-4 10-13 13-17 1st 35	3-3 3-5 3-4 2-2 0-0 1-2 0-0 13-17 13-17 75 77' 76.59 2nd 42	2 2 0 1 1 2 2 12 12 % % % % % %	3 8 7 1 1 1 0 1 24 ast FG: 2 argest le echnical	10 9 1 2 2 3 36 2nd-00: ad: By Fouls: 1	3 1 1 2 0 3 0 17 36 16 at None.	7 1 0 2 2 0	1 1 1 1 2 0 0 0 11	0 0 0 0 0 3 3 3	0 2 3 0 1 0 7	32 28 16 24 28 12 198	
10 13 23 00 04 14 34 Shool Peria 1st 2nd Game Offici Atten	SENS/ LIKEK KEY, 2 HOLD MCNE SUEIN OKPAI TEAM TOTA ting By Prood Half Half Half Half E Notes: Idis: Brian Idance: 13	ABAUGH, B LELE, ISAAC ZED EN, TANNE IL, SEAN NG, JUSTIC RA, FELIX LS Ericol FG 14-30 22-34 36-64 Dorsey, Mich 1630	RICE R E 47% 65% 56.3%	F G G G F C 3FG 6-11 2-5 8-16	27 18 11 2 10 10 6 93	10-12 7-12 4-10 0-1 4-5 4-9 3-4 36-64 3FG% 55% 40% D.0% Score	4-5 1-1 0-0 2-2 1-4 0-0 8-16 FT 3-4 10-13 13-17 1st	3-3 3-5 3-4 2-2 0-0 1-2 0-0 13-17 13-17 75' 77' 76.59 2nd	2 2 0 1 1 2 2 12 12 % %	3 8 7 1 1 1 0 1 24 24 24 24 24 24	10 9 1 2 2 3 36 2nd-00: ad: By Fouls:	3 1 1 2 0 3 0 17 36 16 at None.	7 1 0 2 2 0	1 1 1 1 2 0 0 0 1 1	0 0 0 0 3 3 3 3 8	0 2 3 0 1 0 7 7	32 28 16 24 28 12 198	
10 13 23 00 04 14 34 Shool Perid 1st I 2nd Game Officia Atten Start	SENS/ LIKEK KEY, 2 HOLD MCNE SUEIN OKPAI TEAM TOTA ting By Pe od Half Half Half Bis: Brian dance: 13 Time: 07	ABAUGH, B IELE, ISAAC ZED EN, TANNE IL, SEAN IG, JUSTIC RA, FELIX LS eriod FG 14-30 22-34 36-64 Dorsey, Mich 630 00 PM	RICE R E 47% 65% 56.3%	F G G G F C 3FG 6-11 2-5 8-16	27 18 11 2 10 10 6 93	10-12 7-12 4-10 0-1 4-5 3-4 36-64 3FG% 55% 40% 0.0% Score IOWA OSU	4-5 1-1 0-0 2-2 1-4 0-0 8-16 FT 3-4 10-13 13-17 1st 35 37	3-3 3-5 3-4 2-2 0-0 1-2 0-0 1-2 0-0 13-17 75 75 77 76.5 9 2nd 42 56	2 2 2 0 1 1 2 2 2 2 0 1 1 2 2 2 2 0 1 1 2 2 2 0 1 1 2 2 0 1 1 2 2 2 0 0 1 1 2 2 2 0 0 1 1 2 2 0 0 1 1 2 2 0 0 1 1 1 2 2 0 0 1 1 1 2 2 0 0 1 1 1 2 2 0 0 1 1 1 2 2 0 0 1 1 1 2 0 0 1 1 1 2 0 1 1 1 1	3 8 7 1 1 1 0 1 24 ast FG: : argest letechnical Pc	10 9 1 2 2 3 36 2nd-00: ad: By Fouls: 1 bints the Pa f Turns d Chan	3 1 1 2 0 3 0 17 36 16 at None.	7 1 0 2 2 0	1 1 1 2 0 0 0 11	0 0 0 0 3 3 3 3 8 44	0 2 3 0 1 0 7 7	32 28 16 24 28 12 198	
10 13 23 00 04 14 34 Shool Perid 1st I 2nd Game Officia Atten Start	SENS/ LIKEK KEY, 2 HOLD MCNE SUEIN OKPAI TEAM TOTA ting By Prood Half Half Half Half E Notes: Idis: Brian Idance: 13	ABAUGH, B IELE, ISAAC ZED EN, TANNE IL, SEAN IG, JUSTIC RA, FELIX LS eriod FG 14-30 22-34 36-64 Dorsey, Mich 630 00 PM	RICE R E 47% 65% 56.3%	F G G G F C 3FG 6-11 2-5 8-16	27 18 11 2 10 10 6 93 50	10-12 7-12 4-10 0-1 4-5 4-9 3-4 36-64 3FG% 55% 40% 0.0% Score IOWA OSU WA led fo	4-5 1-1 0-0 2-2 1-4 0-0 8-16 FT 3-4 10-13 13-17 1st 35	3-3 3-5 3-4 2-2 0-0 1-2 0-0 1-2 0-0 13-17 75 75 77 76.5 9 2nd 42 56	2 2 2 0 1 1 2 2 2 2 0 1 1 2 2 2 2 0 1 1 2 2 2 0 1 1 2 2 0 1 1 2 2 2 0 0 1 1 2 2 2 0 0 1 1 2 2 0 0 1 1 2 2 0 0 1 1 1 2 2 0 0 1 1 1 2 2 0 0 1 1 1 2 2 0 0 1 1 1 2 2 0 0 1 1 1 2 0 0 1 1 1 2 0 1 1 1 1	3 8 7 1 1 1 0 1 24 asst FG: : in fin O fin Fin Fin	10 9 1 2 2 3 36 2nd-00: ad: By Fouls:	3 1 1 2 0 3 0 17 36 16 at None.	7 1 0 2 2 0	1 1 1 2 0 0 0 11	0 0 0 0 3 3 3 3 8	0 2 3 0 1 0 7 7	32 28 16 24 28 12 198	

	ouna	,,								,		eng,			,		-
	ryland 67									-			**				
No. 00	Player CAREY, DONALD		0		2ts FG 3 1-4	3FG 1-4	FT 0-0	OR	DR 1	TR 1	PF 3	A 1	то 2	Blk	Stl 1	Min 25	+/-
01	YOUNG, JAHMIR		0	-	20 8-17	1-4	3-4	0	5	5	0	3	1	0	1	34	-23
10	REESE, JULIAN				10 5-8	0-0	0-1	2		6	4	2	4	0	1	26	-20
13	HART, HAKIM		(8 2-7	1-3	3-4	0		1	1	1	1	0	2	36	-2
24	SCOTT, DONTA		Ē	-	15 7-12	1-2	0-0	6	5	11	0	1	2	0	0	35	-19
02	LONG, JAHARI		0	3	7 3-7	1-3	0-0	0	0	0	2	0	0	0	0	22	-4
12	DZIUBA, PAVLO		F	-	0 0-0	0-0	0-0	0	1	1	0	0	0	0	0	2	2
20	CORNISH, IKE		0	3	2 1-1	0-0	0-0	0	0	0	0	0	0	0	0	3	3
23	MARTINEZ, IAN		C	3	2 1-3	0-0	0-0	0	0	0	3	0	2	0	0	15	-12
35	SWANTON-RODG	ER, CAELUM	1 ()	0 0-0	0-0	0-0	0	0	0	1	0	0	0	0	2	-3
	TEAM							2		2	0		0				
	TOTALS				67 28-59	5-16	6-9	10	17	27	14	8	12	0	5	199	
Perio		FG%		FG	3FG ⁴		FT	70 La	adball i st FG: 2)					
1st I		50%		-6	179		67		ggest R								
_	Half 14-31	45%	4-		40%		67	⁷⁰ Te	chnical			t-18:4	8				
Gar	ne 28-59	47.5%	5-'	16	31.3%	6-9	66.79	%									
low	ra 81 Plaver		s	Pts	FG	3FG	FT	OR	DR	TR	PF	А	то	Blk	Sti	Min	+/-
00	REBRACA, FILIP		F	4	1-3	0-0	2-4	0	4	4	2	1	1	1	1	24	2
01	ULIS, AHRON		G	9	4-8	1-2	0-0	0	4	4	0	4	0	0	0	24	12
11	PERKINS, TONY		G	22	10-13	0-0	2-3	1	3	4	2	3	3	2	1	37	14
24	MURRAY, KRIS		F	19	8-15	1-4	2-2	2	1	3	2	1	1	2	1	28	6
30	MCCAFFERY, CO	NNOR	G	12	4-5	2-3	2-2	0	2	2	4	4	2	0	3	40	14
04	DIX, JOSH		G	1	0-2	0-1	1-2	0	2	2	0	5	0	0	0	16	9
05	BOWEN, DASONT	ΓE	G	2	1-2	0-0	0-0	0	0	0	1	0	1	0	0	7	-1
20	SANDFORT, PAYT	ON	G	12	5-7	2-4	0-0	3	4	7	4	1	1	1	1	19	12
44	MULVEY, RILEY TEAM		С	0	0-0	0-0	0-0	0 1	0 3	0 4	0 0	0	0 0	0	0	2	2
	TOTALS			81	33-55	6-14	9-13	7	23	30	15	19	9	6	7	199	

Shooting By Period Period	FG	FG%	3FG	3FG%	FT	F		Deadball Rebounds: 2,0 ast EG: 2nd-00:39		
1st Half	19-33	58%	3-8	38%	2-3	67	% E	Riggest Run: 8-0		
2nd Half	14-22	64%	3-6	50%	7-10	70		argest lead: By 16 at 1st-02:03 echnical Fouls: None	1	
Game	33-55	60.0%	6-14	42.9%	9-13	69.2				
Game Notes:				Score	1st	2nd	тот	Points	UMD	UI
Officials: D.J. Carste Attendance: 13376	nsen, Roger A	Ayers, Kelly Pf	eifer	UMD	33	34	67	In the Paint	42	46
Attendance: 13376				UI	43	38	81	Off Turns	13	16
Start Time: 04:31 PM							•••	2nd Chance	9	6
End Time: 06:20 PM	ET			UMD led for 2:0		or 36:36.	•••	2nd Chance Fast Break	9 0	
	ET			UMD led for 2:0 Game was tied Times tied: 1	for 1:08.	or 36:36.				6

Game 20 - Michigan State 63, Iowa 61

		Janua	ary 26,	Ga	Iowa ame To	icial Bo VS Mic tals F reslin E	chigar inal Sta	n St. atisti		st Lai	nsing	I			9	STILL.	
	wa 61																
No.	Player		<u>s</u>	Pts	FG	3FG	FT	OR	DR	TR	PF	A	TO	Blk	Stl	Min	+/-
00	REBRACA, FIL	IP	F	16	7-15	0-0	2-3	3	8	11	1	2	1	2	0	38	1
01	ULIS, AHRON		G	17	8-10	1-1	0-3	0	2	2	1	3	6	0	0	35	-1
11	PERKINS, TO	١Y	G	6	2-5	0-1	2-2	0	2	2	0	0	2	0	2	28	-3
24	MURRAY, KRI	5	F	11	5-13	0-5	1-3	1	7	8	3	2	2	0	2	38	0
30	MCCAFFERY,	CONNOR	G	5	2-5	1-4	0-0	2	6	8	3	2	1	0	2	38	1
04	DIX, JOSH		G	0	0-1	0-1	0-0	0	1	1	1	0	0	0	0	6	-3
05	BOWEN, DAS	ONTE	G	1	0-1	0-0	1-2	1	0	1	1	0	1	0	1	4	-4
20	SANDFORT, P		G	5	2-7	1-5	0-0	2	1	3	3	0	0	0	0	14	-1
	TEAM							1	1	2	0		0				
_	TOTALS			61	26-57	3-17	6-13	10	28	38	13	9	13	2	7	200	
Peri	ting By Period od F	G FG%	3FG		3FG%	FT	FT	% [[]	20 Deadball ast EG:	Rebour	ods: 3,1	-	1.5	2		200	
1st			2-9		22%	1-3	33	% E	Niggest F	un: 10-	0						
2nd	Half 13-2	9 45%	1-8	:	13%	5-10		70 7	argest k 'echnical					<u>م</u> ۱ @	2nd -	17.22.	
Gai	me 26-5	7 45.6%	3-17	' 1	7.6%	6-13	46.29	%	cennee	100.5.		10,00	(0.000	, , , e	2110	17.22,	
Mic No.	chigan St. 6	3	s	Pts	FG	3FG	FT	OR	DR	TR	PF	A	то	Blk	Stl	Min	+/-

No.	Player			S	Pts	FG	3FG	FT	OR	DR	TR	PF	Α	TO	Blk	Stl	Min	+/-
02	WALKER, TYS	NC		G	10	4-14	2-5	0-1	0	2	2	1	5	0	0	1	30	5
03	AKINS, JADEN			G	12	5-11	2-4	0-0	1	5	6	1	3	2	2	3	30	-3
10	HAUSER, JOE	(F	11	4-10	3-7	0-0	1	5	6	1	0	2	0	0	31	-6
11	HOGGARD, A.	J.		G	7	3-12	1-3	0-1	1	2	3	3	1	3	0	4	29	-4
22	SISSOKO, MA	ΟY		С	10	4-6	0-0	2-4	4	6	10	2	0	1	2	1	26	2
00	KOHLER, JAXO	DN		F	0	0-1	0-0	0-0	0	0	0	2	0	0	0	1	7	-7
01	BROOKS, PIER	RRE		G	2	0-0	0-0	2-2	1	0	1	1	1	0	0	0	12	11
05	HOLLOMAN, T	RE		G	0	0-0	0-0	0-0	0	1	1	2	1	1	0	0	7	-1
15	COOPER, CAR	SON	1	С	0	0-0	0-0	0-0	0	0	0	0	0	0	0	0	3	0
25	HALL, MALIK			F	11	4-8	0-1	3-4	2	1	3	2	4	1	0	0	25	13
	TEAM								2	3	5	0		0				
	TOTALS				63	24-62	8-20	7-12	12	25	37	15	15	10	4	10	200	
	ting By Period							-		eadball			0					
Perie	bd	FG	FG%	3FG		3FG%	FT		<u>r%</u> L	ast FG:	2nd-00:	49	0					
Perie 1st	Half 12-	31	39%	2-7		29%	4-7	57	<u>г%</u> L 7% в	ast FG: iggest F	2nd-00: Run: 8-0	49		-49				
Perio 1st 2nd	Half 12- Half 12-	31 31	39% 39%	2-7 6-13		29% 46%	4-7 3-5	57 60	<u>г%</u> L 7% в 0% L 0% Т	ast FG: iggest R argest k echnical	2nd-00: Run: 8-0 ead: By	49 4 at 2	nd-00		lass A)@2	nd -	
Perie 1st	Half 12- Half 12-	31 31	39%	2-7		29%	4-7	57	<u>г%</u> L 7% в 0% L 0% Т	ast FG: iggest R argest k	2nd-00: Run: 8-0 ead: By	49 4 at 2	nd-00		lass A	.) @ 2	nd -	
Perio 1st 2nd Gai	Half 12- Half 12- me 24-6	31 31	39% 39%	2-7 6-13	4	29% 46% 0.0%	4-7 3-5 7-12	57 60 58.3	1% L 7% B 0% L 0% L 7%	ast FG: iggest F argest le echnicai 7:22;	2nd-00: Run: 8-0 ead: By I Fouls:	49 4 at 2	nd-00	R,T (C				
Perio 1st 2nd Game	Half 12- Half 12-	31 31 52	39% 39% 38.7%	2-7 6-13 8-20	4	29% 46% 0.0% Score	4-7 3-5 7-12 1st	57 60 58.3 2nd	Γ% Li 7% B 0% Li 0% Li 0% Li 1 Ti TOT	ast FG: iggest F argest le echnicai 7:22; Pe	2nd-00: Run: 8-0 ead: By I Fouls: Dints	49 4 at 2 #02 W	nd-00	R,T (C	w	M	50	
Perio 1st 2nd Gane Offici Brill	Half 12- Half 12- me 24-6	31 31 52	39% 39% 38.7%	2-7 6-13 8-20	4	29% 46% 0.0% Score IOW	4-7 3-5 7-12 1st 29	57 60 58.3 2nd 32	F% L 7% B 0% L 0% T 7% T	ast FG: iggest R argest k echnicai 7:22; <u>Pe</u> In	2nd-00: Run: 8-0 ead: By I Fouls:	49 4 at 2 #02 W	nd-00	R,T (C			5U 4	
Perio 1st 2nd Gane Offici Brill	Half 12- Half 12- me 24-6	31 31 52	39% 39% 38.7%	2-7 6-13 8-20	4	29% 46% 0.0% Score	4-7 3-5 7-12 1st	57 60 58.3 2nd	Γ% Li 7% B 0% Li 0% Li 0% Li 1 Ti TOT	ast FG: iggest R argest k iechnicai 7:22; <u>Pc</u> In Of	2nd-00: Run: 8-0 ead: By I Fouls: Dints	49 4 at 2 #02 W int	nd-00	R,T (C	DW 38	M: 2 1	5U 4 8 1	
Perior 1st 2nd Game Offici Brill Atten Start	add 12- Half 12- me 24-6 Notes: 23: als: Ronald Groover dance: 14797 Time: 07:02 PM ET	31 31 52	39% 39% 38.7%	2-7 6-13 8-20	4	29% 46% 0.0% Score IOW MSU W led for 2	4-7 3-5 7-12 1st 29 30 26:30. MSL	57 60 58.3 2nd 32 33 Hed for 7	F% L 7% B 0% L 0% T 0% 1 0 TOT 61 63	ast FG: iggest k argest k echnical 7:22; Pe In Ol 2r Fa	2nd-00: Run: 8-0 ead: By I Fouls: othe Pa the Pa othe Pa ff Turns othe Char ist Brea	49 4 at 2 #02 W int	nd-00	R,T (C	5W 38 10 9 8	2 1 1 1	5U 4 8 1 2	
Perior 1st 2nd Game Offici Brill Atten Start End 1	Half 12- Half 12- me 24-6 a Notes: als: Ronald Groover dance: 14797	31 31 52	39% 39% 38.7%	2-7 6-13 8-20	4 10 Ga	29% 46% 0.0% Score IOW MSU W led for 2	4-7 3-5 7-12 1st 29 30 26:30. MSL ed for 6:26	57 60 58.3 2nd 32 33 Hed for 7	F% L 7% B 0% L 0% T 0% 1 0 TOT 61 63 64. 1	ast FG: iggest F argest k echnical 7:22; <u>Pr Dr Or</u> <u>2r</u> Fa <u>Be</u>	2nd-00: Run: 8-0 ead: By I Fouls: Dints the Pa ff Turns nd Char	49 4 at 2 #02 W int	nd-00	R,T (C	5W 38 10 9	M: 2 1	5U 4 8 1 2 3	

Game 21 - Iowa 93, Rutgers 82

Official Box Score Rutgers vs Iowa Game Totals -- Final Statistics January 29, 2023 at Carver-Hawkeye Arena (Mediacom Court) - Iowa City



Rui	tgers	82																	
No.	Player				S	Pts	FG	3FG	FT	OR	DR		PF	A	TO	Blk	Stl	Min	+/-
03	MAG,	MAWOT			F	12	5-7	0-0	2-3	1	6	7	2	0	1	0	1	31	-8
04	MULC	AHY, PAL	JL		G	11	5-12	1-2	0-0	3	1	4	3	13	4	1	2	38	-10
10	SPEN	CER, CAN	1		G	10	4-10	0-3	2-3	0	5	5	2	3	2	0	3	28	-11
11	OMOR	UYI, CLI	IFFO	RD	C	15	6-9	0-0	3-4	2	6	8	3	1	4	3	0	26	-1
22	MCCC	NNELL,	CALE	В	G	6	2-7	0-1	2-2	1	3	4	4	3	3	0	0	25	-11
00	SIMPS	ON, DEF	REK		G	2	1-3	0-0	0-0	1	2	3	1	2	0	0	0	12	-2
05		, AUNDR			F	16	6-12	4-7	0-0	0	2	2	4	0	1	1	0	24	-5
13		FOLK, A		ONE	F	2	1-1	0-0	0-0	0	0	0	2	0	1	0	0	4	-2
21		R, DEAN			F	8	3-4	1-2	1-2	2	1	3	4	1	2	0	0	12	-5
	TEAM				·	Ŭ	5.			2	Ō	2	o.	-	ō	Ŭ			
	TOTA	LS				82	33-65	6-15	10-14	12	26	38	25	23	18	5	6	200	
Shool	tina Bv Pe	rind																	
Perio	odí		G	FG%	3FG		3FG%	FT		% /a		II Reboun 2nd-00:		J					
1st I	Half	14-3	1	45%	2-5		40%	4-6	67	% Big	gest	Run: 9-0							
2nd	Half	19-3	4	56%	4-10		40%	6-8	75			lead: By		st-15:	39				
Gar	me	33-6	5	50.8%	6-15	40	0.0%	10-14	71.49	2/0 lec	nnica	al Fouls: 1	vone.						
	va 93																		
No.	Player				S	Pts	FG	3FG	FT	OR	DR		PF	A	TO	Blk	Stl	Min	+/-
00		ACA, FIL	IP		F	7	1-3	0-0	5-6	2	4	6	5	1	3	1	0	20	8
01		AHRON			G	16	5-9	2-4	4-5	0	1	1	1	1	1	0	2	29	1
11		NS, TON			G	11	2-9	1-1	6-7	2	5	7	1	2	2	0	1	34	8
24		AY, KRIS			F	24	8-16	1-4	7-9	2	4		2	1	2	3	2	35	9
30		FFERY, C	ONN	IOR	G	11	3-8	2-6	3-3	1	2	3	2	6	0	0	1	36	8
04	DIX, J	OSH			G	8	3-4	2-3	0-0	0	0	0	1	1	1	1	0	11	10
20	SAND	FORT, PA	YTO	N	G	7	1-6	1-3	4-4	3	5	8	2	0	1	0	0	22	14
22	MCCA	FFERY, P	ATR	ICK	F	9	3-5	3-3	0-0	1	1	2	0	2	2	1	1	13	-3
44		EY, RILE'			С	0	0-0	0-0	0-0	0	0	0	0	0	0	0	0	0	0
	TEAM	,								0	2	2	0		0				
	TOTA	LS				93	26-60	12-24	29-34	11	24	35	14	14	12	6	7	200	
Shoot	ting By Pe	riod								0.0	adha	ll Reboun	da. 7 (
Perio		FC		FG%	3FG		3FG%	FT		% las		: 2nd-01:							
1st I		14-33		42%	8-16		50%	9-10		% Big	gest	Run: 7-0							
2nd	Half	12-27		44%	4-8		50%	20-24		Ter		lead: By al Fouls: 3				Class /	۵) M	1et -	
Gar	me	26-60) 4	3.3%	12-24	5	0.0%	29-34	85.3		18;	ar i ouis. 1	700 Ki	LUIVA	ол, г (CI0557	-) @	150 -	
Game	Notes:						Score	1st	2nd	тот		Points				UT		JI	
Officia Kimb		Scirotto, D	oug s	Sirmons, Ke	ith		RUT	34	48	82		n the Pai	nt			46		22	
	dance: 13	907					UI	45	48	93		Off Turns				10		14	
												nd Chan				12		8	
	Time: 02: Time: 04:1	07 PM ET						7:28. UI led ied for 2:14				ast Break Bench	ĸ			13 28		24	
Game	e Duration erence Gar					Tir	mes tied: 5	Lead	Changes: 5		P	Per Poss			1	.079	1.	274	







2022-23 Iowa Men's Basketball Combined Team Statistics In Conference games

Game Records					Score by Periods				
Record	Overall	Home	Away	Neutral	Team	1st	2nd	ОТ	тот
ALL GAMES	5-5	4-1	1-4	0-0		353	394	29	776
CONFERENCE	5-5	4-1	1-4	0-0	lowa				
NON-CONFERENCE	0-0	0-0	0-0	0-0	Opponents	366	381	23	770

Team Box Score

Na	Diawar				Tota	al	3-Poi	nt	F-Thre	ow		Rebo	ounds									
NO.	Player	GP-GS	MIN	AVG	FG-FGA	FG%	3FG-3FGA	3FG%	FT-FTA	FT%	OFF	DEF	тот	AVG	PF	DQ	Α	то	BLK	STL	PTS	AVG
24	MURRAY, Kris	9-9	331:31	36.8	76-149	.510	22-65	.338	25-36	.694	21	45	66	7.3	21	0	16	15	14	11	199	22.1
0	REBRACA, Filip	10-10	323:57	32.4	46-92	.500	0-1	.000	37-52	.712	26	58	84	8.4	29	2	20	20	11	2	129	12.9
22	MCCAFFERY, Patrick	4-3	100:09	25.0	13-36	.361	8-19	.421	7-8	.875	3	11	14	3.5	1	0	5	3	3	4	41	10.3
11	PERKINS, Tony	10-10	302:27	30.2	36-95	.379	5-18	.278	24-30	.800	17	30	47	4.7	16	0	21	20	4	10	101	10.1
20	SANDFORT, Payton	10-0	196:13	19.6	29-80	.363	15-44	.341	18-19	.947	13	30	43	4.3	22	0	9	8	2	7	91	9.1
30	MCCAFFERY, Connor	10-8	337:41	33.8	29-71	.408	17-50	.340	14-15	.933	5	32	37	3.7	30	0	37	10	0	16	89	8.9
1	ULIS, Ahron	9-9	213:49	23.8	26-60	.433	8-20	.400	10-15	.667	2	18	20	2.2	10	0	21	17	1	7	70	7.8
4	DIX, Josh	10-0	126:31	12.7	10-20	.500	8-14	.571	5-6	.833	3	7	10	1.0	7	0	15	4	3	2	33	3.3
5	BOWEN, Dasonte	9-1	82:24	9.2	5-17	.294	0-3	.000	4-6	.667	6	3	9	1.0	11	0	10	10	0	3	14	1.6
44	MULVEY, Riley	5-0	21:09	4.2	3-3	1.000	0-0	.000	0-0	.000	3	1	4	0.8	2	0	0	0	1	1	6	1.2
14	KINGSBURY, Carter	3-0	14:09	4.7	1-1	1.000	1-1	1.000	0-0	.000	0	1	1	0.3	0	0	2	0	0	0	3	1.0
Tea	im										15	13	28					2				
Tot	al	10	2050		274-624	.439	84-235	.357	144-187	.770	114	249	363	36.3	149	2	156	109	39	63	776	77.6
Op	ponents	10	2050		297-618	.481	77-194	.397	99-140	.707	99	261	360	36.0	177	2	153	124	38	69	770	77.0

Team Statistics

	IOWA	OPP
Scoring	776	770
Points per game	77.6	77.0
Scoring margin	+0.6	-
Field goals-att	274-624	297-618
Field goal pct	.439	.481
3 point fg-att	84-235	77-194
3-point FG pct	.357	.397
3-pt FG made per game	8.4	7.7
Free throws-att	144-187	99-140
Free throw pct	.770	.707
F-Throws made per game	14.4	9.9
Rebounds	363	360
Rebounds per game	36.3	36.0
Rebounding margin	+0.3	-
Assists	156	153
Assists per game	15.6	15.3
Turnovers	109	124
Turnovers per game	10.9	12.4
Turnover margin	+1.5	-
Assist/turnover ratio	1.4	1.2
Steals	63	69
Steals per game	6.3	6.9
Blocks	39	38
Blocks per game	3.9	3.8
Winning streak	1	-
Home win streak	4	-
Attendance	63127	57407
Home games-Avg/Game	5-12625	5-11481
Neutral site-Avg/Game	-	0-0

Team Results

eann Results				
Date	Opponent		Score	Att.
12/11/2022	Wisconsin	Lot	75-78	12430
12/29/2022	at Nebraska	L	50-66	14920
01/01/2023	at Penn St.	L	79-83	6060
01/05/2023	Indiana	W	91-89	11916
01/08/2023	at Rutgers	W	76-65	8000
01/12/2023	Michigan	Wot	93-84	11498
01/15/2023	Maryland	W	81-67	13376
01/21/2023	at Ohio St.	L	77-93	13630
01/26/2023	at Michigan St.	L	61-63	14797
01/29/2023	Rutgers	W	93-82	13907





2022-23 Iowa Men's Basketball Combined Team Statistics All games

Game Records					Score by Periods				
Record	Overall	Home	Away	Neutral	Team	1st	2nd	ОТ	тот
ALL GAMES	13-8	10-2	2-4	1-2	lowo	824	854	29	1707
CONFERENCE	5-5	4-1	1-4	0-0	lowa	-		29	
NON-CONFERENCE	8-3	6-1	1-0	1-2	Opponents	710	809	23	1542

Team Box Score

No	Player				Tota	I	3-Poi	nt	F-Thre	ow		Rebo	ounds	5								
NO.	Flayer	GP-GS	MIN	AVG	FG-FGA	FG%	3FG-3FGA	3FG%	FT-FTA	FT%	OFF	DEF	тот	AVG	PF	DQ	Α	то	BLK	STL	PTS	AVG
24	MURRAY, Kris	17-17	582:60	34.3	133-263	.506	39-110	.355	49-66	.742	49	98	147	8.6	36	0	30	25	21	14	354	20.8
0	REBRACA, Filip	21-21	649:22	30.9	105-186	.565	2-5	.400	75-116	.647	63	113	176	8.4	52	2	42	37	29	12	287	13.7
22	MCCAFFERY, Patrick	15-14	378:14	25.2	59-146	.404	24-67	.358	46-57	.807	16	53	69	4.6	11	0	20	16	5	11	188	12.5
11	PERKINS, Tony	20-20	560:05	28.0	76-192	.396	12-40	.300	47-65	.723	22	53	75	3.8	38	0	53	36	8	25	211	10.6
20	SANDFORT, Payton	21-7	424:53	20.2	69-176	.392	29-99	.293	35-39	.897	24	62	86	4.1	40	0	32	17	4	13	202	9.6
30	MCCAFFERY, Connor	20-10	569:55	28.5	46-105	.438	28-75	.373	34-36	.944	15	56	71	3.6	51	0	59	18	0	28	154	7.7
1	ULIS, Ahron	20-15	478:11	23.9	52-127	.409	16-49	.327	19-27	.704	4	34	38	1.9	22	0	51	28	3	13	139	7.0
5	BOWEN, Dasonte	20-1	225:56	11.3	27-58	.466	4-11	.364	19-27	.704	8	12	20	1.0	25	0	26	24	1	7	77	3.9
4	DIX, Josh	19-0	219:52	11.6	17-40	.425	12-26	.462	6-9	.667	5	16	21	1.1	11	0	19	6	3	7	52	2.7
23	OGUNDELE, Josh	9-0	63:33	7.1	8-10	.800	0-0	.000	3-7	.429	8	6	14	1.6	8	0	6	6	3	6	19	2.1
44	MULVEY, Riley	10-0	47:58	4.8	5-10	.500	0-1	.000	1-2	.500	5	6	11	1.1	2	0	2	1	4	1	11	1.1
14	KINGSBURY, Carter	7-0	30:05	4.3	2-5	.400	2-2	1.000	1-2	.500	1	5	6	0.9	0	0	3	1	0	1	7	1.0
25	LAKETA, Luc	4-0	10:04	2.5	1-3	.333	1-3	.333	1-2	.500	1	3	4	1.0	2	0	0	0	0	0	4	1.0
10	ELDRIDGE, Dante	3-0	08:52	3.0	1-2	.500	0-1	.000	0-2	.000	0	1	1	0.3	0	0	2	0	0	0	2	0.7
Теа	m										32	29	61					5				
Tot	al	21	4250		601-1323	.454	169-489	.346	336-457	.735	253	547	800	38.1	298	2	345	220	81	138	1707	81.3
Ор	ponents	21	4250		603-1324	.455	146-420	.348	190-263	.722	218	538	756	36.0	400	5	298	279	72	131	1542	73.4

Team Statistics

	IOWA	OPP
Scoring	1707	1542
Points per game	81.3	73.4
Scoring margin	+7.9	-
Field goals-att	601-1323	603-1324
Field goal pct	.454	.455
3 point fg-att	169-489	146-420
3-point FG pct	.346	.348
3-pt FG made per game	8.0	7.0
Free throws-att	336-457	190-263
Free throw pct	.735	.722
F-Throws made per game	16.0	9.0
Rebounds	800	756
Rebounds per game	38.1	36.0
Rebounding margin	+2.1	-
Assists	345	298
Assists per game	16.4	14.2
Turnovers	220	279
Turnovers per game	10.5	13.3
Turnover margin	+2.8	-
Assist/turnover ratio	1.6	1.1
Steals	138	131
Steals per game	6.6	6.2
Blocks	81	72
Blocks per game	3.9	3.4
Winning streak	1	-
Home win streak	4	-
Attendance	140213	66340
Home games-Avg/Game	12-11684	6-11057
Neutral site-Avg/Game		3-7111

Team Results	6			
Date	Opponent		Score	Att.
11/07/2022	Bethune-Cookman	W	89-58	9545
11/11/2022	N.C. A&T	w	112-71	11296
11/16/2022	at Seton Hall	w	83-67	8933
11/21/2022	Omaha	w	100-64	9467
11/25/2022	vs Clemson	w	74-71	1880
11/26/2022	vs TCU	L	66-79	1624
11/29/2022	Georgia Tech	w	81-65	10450
12/06/2022	vs Duke	L	62-74	17828
12/08/2022	Iowa St.	w	75-56	14535
12/11/2022	Wisconsin	Lot	75-78	12430
12/17/2022	Southeast Mo. St.	w	106-75	11240
12/21/2022	Eastern III.	L	83-92	10553
12/29/2022	at Nebraska	L	50-66	14920
01/01/2023	at Penn St.	L	79-83	6060
01/05/2023	Indiana	w	91-89	11916
01/08/2023	at Rutgers	w	76-65	8000
01/12/2023	Michigan	Wot	93-84	11498
01/15/2023	Maryland	w	81-67	13376
01/21/2023	at Ohio St.	L	77-93	13630
01/26/2023	at Michigan St.	L	61-63	14797
01/29/2023	Rutgers	w	93-82	13907

