> IOWA HAWKEYES 15-8 Overall, 7-5 Big Ten

3 FINAL FOURS | 8 BIG TEN CHAMPIONSHIPS | 3 BIG TEN TOURNAMENT TITLES | 28 NCAA TOURNAMENTS

IOWA (15-8, 7-5) at #1 PURDUE (22-2, 11-2) Feb. 9, 2023 // West Lafayette, Indiana // Mackey Arena // 6:01 p.m. (CT)

IOWA HAWKEYES (Previous Game Starters)

Pos.	No.	Name	Ht.	Wt.	Yr.	Hometown	Statistical Summary
G	1	Ahron Ulis	6-3	190	Jr.	Chicago, Ill.	6.6 ppg, 1.9 rpg, 2.4 apg
G	11	Tony Perkins	6-4	225	Jr.	Indianapolis, Ind.	11.6 ppg, 3.6 rpg, 2.5 apg
F	24	Kris Murray	6-8	220	Jr.	Cedar Rapids, Iowa	20.5 ppg, 8.5 rpg, 1.8 apg
F	30	Connor McCaffery	6-6	215	Sr.++	lowa City, lowa	7.5 ppg, 3.4 rpg, 2.9 apg
F	0	Filip Rebraca	6-9	230	Sr.+	Sombor, Serbia	13.9 ppg, 8.2 rpg, 1.3 bpg
Head	Coach	· Fran McCaffery (Penn	1979) 13	th Space	on at lov	va (257-170) · 27th Season	n Overall (508-347)

GAME #24 STORYLINES

- The Boilermakers have won nine of its last 10 contests, while the Hawkeyes have won seven of their last nine, dating back to Jan. 5, 2023.
- Thursday will be the only meeting between the two teams this season.
- lowa won three games last week against teams who were in second place in the Big Ten standings at the time: Rutgers (Sunday), Northwestern (Tuesday), and Illinois (Saturday).
- lowa has seven Quad 1 wins on its resume, which ties Xavier, Baylor and Iowa State for fourth most in the nation. Purdue and Kansas are tied for first with nine, while Texas is third with eight.
- Only two teams nationally have made more than 75 free throws than their opponents have attempted: Purdue (121) and Iowa (80).
- For the first time in history, Iowa men's basketball (at No. 1 Purdue) and Iowa women's basketball (at No. 2 Indiana) will be playing top-five opponents on the same day.
- Entering this week's schedule, lowa is tied with Michigan with the fourth most Big Ten regular season wins over the last three seasons (32); Purdue and Illinois are tied for first (38).
- Filip Rebraca has reached double digits in scoring 15 of 17 games, including netting 15+ points in eight of Iowa's last 13. Rebraca and Purdue's Zach Edey are two of 10 players nationally to average 13+ points, 8+ rebounds, 1+ blocks, while shooting 56 percent or better from the field.
- Fran McCaffery (122) is four wins from tying Tom Davis (126) for the most regular season Big Ten victories in program history.
- lowa is tops in the Big Ten and 17th nationally in scoring offense (81.5). The Hawkeyes have led the league in scoring five of the last nine seasons, including the last four.
- Forward Kris Murray's 21.3 scoring average in conference play (11 games) is third in the league. Murray was tabbed midseason third team All-America by Sporting News and is on the Wooden Award Late Season Top 20 List. In home games that Murray has played this season, Iowa is 10-0, averaging 23.2 points in those 10 home contests.
- The Hawkeyes are 9-1 this season when making nine or more 3-pointers in a game.
- Kris Murray has scored 30+ points four times this season (30 vs. Indiana; 32 at Penn State; 31 vs. Georgia Tech; 30 vs. Omaha). Murray is one of 14 players nationally with four or more 30-point performances, including one of three from the Big Ten (Purdue's Edey; Indiana's Jackson-Davis). He is one of four Hawkeyes to score 30+ at least four times in the Fran Mc-Caffery era joining Luka Garza (13), Keegan Murray (5), and Peter Jok (5).
- lowa is ninth in the country in assist-to-turnover ratio (1.56), 13th in fewest turnovers per game (10.4), 19th in assists per game (16.3), and 28th in fewest fouls per game (14.5) and
- Kris Murray was named the ESPN Men's Basketball National Player of the Week and Big Ten Co-Player of the Week on Dec. 5. He amassed 31 points, 20 rebounds, four assists, four 3-pointers, and two blocks in Iowa's win over Georgia Tech. He is the first Hawkeye to amass 30 points and 20 rebounds in the same game since Bruce King in 1977. Murray is also the only NBA, WNBA, or Division I men's or women's player in the last 20 years to total 30+ points, 20+ rebounds, 4+ assists, 4+ 3-pointers, and 2+ blocks in the same game.

MULTIMEDIA GAME INFORMATION

TELEVISION					
• ESPN2					
WATCHESPN APP					

- Rece Davis (PxP) Seth Greenberg (analyst)
- RADIO Hawkeye Radio Network • XM 380 | SXM App 970 Gary Dolphin (PxP) Bob Hansen (analyst)

LIVE STATISTICS StatBroadcast hawkeyesports.com

2022-23 SCHEDULE/RESULTS

Date	Opponent (TV)	Time
Nov. 7	Bethune-Cookman	W, 89-58
Nov. 11	North Carolina A&T	W, 112-71
Nov. 16	at Seton Hall^	W, 83-67
Nov. 21	Omaha	W, 100-64
Nov. 25	vs. Clemson#	W, 74-71
Nov. 26	vs. TCU#	L, 66-79
Nov. 29	Georgia Tech%	W, 81-65
Dec. 6	vs. #15 Duke	L, 62-74
Dec. 8	#20 Iowa State	W, 75-56
Dec. 11	Wisconsin	L, 75-78 (OT)
Dec. 17	SE Missouri State	W, 106-75
Dec. 21	Eastern Illinois	L, 83-92
Dec. 29	at Nebraska	L, 50-66
lan. 1	at Penn State	L, 79-83
lan. 5	#15 Indiana	W, 91-89
lan. 8	at Rutgers	W, 76-65
lan. 12	Michigan	W, 93-84 (OT)
lan. 15	Maryland	W, 81-67
lan. 21	at Ohio State	L, 77-93
lan. 26	at Michigan State	L, 61-63
lan. 29	Rutgers	W, 93-82
lan. 31	Northwestern	W, 86-70
Feb. 4	Illinois	W, 81-79
Feb. 9	at #1 Purdue (ESPN2)	6:01 p.m.
Feb. 12	at Minnesota (FS1)	Noon
Feb. 16	Ohio State (ESPN2)	8:05 p.m.
Feb. 19	at Northwestern (BTN)	5:30 p.m.
Feb. 22	at Wisconsin (BTN)	8 p.m.
Feb. 25	Michigan State (ESPN/2)	11 a.m.
Feb. 28	at Indiana (ESPN/2)	6 p.m.
March 5	Nebraska (BTN)	1 p.m.
March 8-12	at Big Ten Tournament*	

all times listed are central

- ^ -- Gavitt Games
- # -- Emerald Coast Classic (Niceville, Florida)
- % -- ACC/Big Ten Men's Basketball Challenge
- ~ -- played at Madison Square Garden (New York)
- + -- Iowa Corn Cy-Hawk Series
- * -- Big Ten Tournament Chicago

PRONUNCIATION GUIDE

Dasonte Bowen	duh-SAHN-tae
Dante Eldridge	DAHN-tae
Luc Laketa	LUKE Luh-KET-uh
Amarion Nimmers	uh-MAR-ee-on
Josh Ogundele	Oh-GOON-duh-lay
Filip Rebraca	Reh-BRAH-chuh
Ahron Ulis	YOU-liss

IOWA IN NCAA NET RANKINGS

Quad 1:	7-5
Quad 2:	3-1
Quad 3:	0-1
Quad 4:	5-1

INSIDE THE NUMBERS

	IOWA	PUR
Scoring Average	81.5	74.0
Scoring Defense	73.5	61.1
Scoring Margin	+8.0	+13.0
FG%	.458	.463
FG% Defense	.457	.409
FT%	.747	.750
3-PT FG%	.352	.339
3-PT FG% Defense	.342	.306
Rebound Margin	+1.8	+11.7
Assists Per Game	16.3	15.5
Turnovers Per Game	10.4	11.0
Steals Per Game	6.4	4.8
Blocks Per Game	3.8	4.0

MISCELLANEOUS STATS

Double-Figure Sc Player Filip Rebraca Patrick McCaffen Kris Murray Tony Perkins Connor McCaffer Payton Sandfort Ahron Ulis Dasonte Bowen Josh Dix	y 3	6	20-21 25 6 2	21-22 5 21 16 10 3 6 2	22-23 18 10 18 14 8 9 4 1 1	Career 83 37 24 22 15 6 1 1
20-Point Scoring Player Filip Rebraca Kris Murray Payton Sandfort Patrick McCaffery Tony Perkins	18-19 / /	19-20	20-21 8 	21-22 2 1 1	22-23 4 9 4 4 2	Career 18 11 5 4 3
Double-Figure Re Player Filip Rebraca Kris Murray Connor McCaffer Tony Perkins Patrick McCaffer	3	ing Ga 19-20 14 1 	mes 20-21 5 	21-22 3 1 	22-23 10 5 2 1	Career 35 6 3 1 1
Double-Doubles. Player Filip Rebraca Kris Murray Connor McCaffer Tony Perkins Patrick McCaffer	18-19 1 y /	19-20 12 	20-21 5 	21-22 1 1 	22-23 9 5 2 1	Career 28 6 2 1 1
4+ Three-Pointer Player Payton Sandfort Kris Murray Connor McCaffer Patrick McCaffer	18-19 y /		20-21	21-22 2 2 1	22-23 2 4 	Career 5 4 3 1
5+ Assists Games Player Connor McCaffer Tony Perkins Ahron Ulis Josh Dix Payton Sandfort Filip Rebraca	18-19 y 9 	19-20 8 	20-21 10 	21-22 2 4 5 	22-23 3 4 1 2 1 1	Career 32 8 6 2 1 1
3+ Steals Games. Player Connor McCaffer Tony Perkins Patrick McCaffer Ahron Ulis Kris Murray Josh Ogundele Filip Rebraca	18-19 y 1 ,	19-20 5 	20-21 1 	21-22 23 1 1 1	22-23 2 1 1 1	Career 11 5 2 1 1 1 1
3+ Blocks Games Player Filip Rebraca Kris Murray Riley Mulvey	18-19	19-20 2 	20-21	21-22	22-23 4 3 	Career 9 4 1
UI CAREE	R B	16 C	0AC	HIN	F W	N5
1. 126 2. 122		m Dav an Mo	/is Caffer	'v		6-99 010-
UI CAR	EER			ING i		5
1. 271 2. 257		m Dav an Mo	/is : Caffer	.v		86-99 2 010-
UI ATHLE	ΠſG	GON	1Mil	1\1(5	ATI	DNS
S300 Carver-H hawkeyesport	awkey	e Arei	na, Iov	va City,	, IA 52	242
MBB CONTAC office: 319 email: mat Twitter: @	-335-6 thew-\	590 • weitze	cell: 3	19-43		

	į	MAR	GIN	OF 1	/ICT	ORY	/DE	EE/	T			
Points	1	2	3	4	5	6	7	8	9	10+	15+	20+
Wins	0	2	1	0	0	0	0	0	1	3	4	4
Losses	0	1	1	1	0	0	0	0	1	2	2	0

THE SETTING

Iowa (15-8, 7-5) hits the road to face top-ranked Purdue (22-2, 11-2). Tipoff is slated for 6:01 p.m. (CT) Mackey Arena (14,876) in West Lafayette, Indiana.

ON THE AIR

Radio: Games are broadcast on the Hawkeye Radio Network. Gary Dolphin handles the play-byplay, along with color commentator Bob Hansen. The network includes more than 40 stations that blanket the state of Iowa and include portions of Illinois, Nebraska, Minnesota, Missouri, and Wisconsin. The Hawkeye Radio Network coverage includes a 60-minute pregame show. TV: Thursday's game will be televised nationally on ESPN2. Rece Davis and Seth Greenberg will call the action.

IOWA VERSUS RANKED TEAMS

Iowa is 2-1 against ranked foes this season. The Hawkeyes beat No. 15 Indiana and No. 20 Iowa State at home, while losing to No. 15 Duke on a neutral floor at Madison Square Garden.

The Hawkeyes are 3-21 all-time against No. 1 ranked opponents, including 0-9 when playing on the road. Iowa won its last game against a top-ranked team, beating Michigan State (83-70) on Dec. 29, 2015 in Iowa City. Iowa's other wins include a 70-68 win over Connecticut at Madison Square Garden on Nov. 11, 1999 and an 87-82 triumph over UCLA in Chicago on Jan. 29, 1965. Below are lowa's most recent victories over nationally-ranked opponents on the road:

On the Road:	75-62 over 18th-ranked Ohio State, 2/19/22
	73-57 over 4th-ranked Ohio State, 2/28/21
	77-62 over 21st-ranked Wisconsin, 2/18/21

HAWKEYES WIN BACK-AND-FORTH GAME WITH ILLINOIS

Junior Tony Perkins netted a career-high 32 points to led Iowa to an 81-79 triumph over borderrival Illinois last Saturday afternoon in Iowa City in the two teams' only regular season meeting.

- Iowa junior Payton Sandfort sank his third triple of the game with 1:23 left in the second half to put the Hawkeyes in front to stay. Sandfort led all players with a +21. Iowa improved to 8-2 this season when Sandfort has made multiple 3-pointers.
- Iowa snapped a five-game losing streak to Illinois with the two-point win.
- Five of last six meetings between lowa and Illinois have been decided by five points or fewer.
- Tony Perkins reached 15+ points for the eighth time this season. He made 15 straight free throws to start the game, before missing his final attempt (15-of-16). He tied the school record for consecutive free throws made in a single game (Andre Woolridge made 15 straight on March 8, 1997 versus Northwestern). Perkins made 20 straight free throws spanning Iowa's last two games; he made his final five attempts against Northwestern last Tuesday.
- Perkins became the 12th different Hawkeye in the Fran McCaffery era (2011-present) to score 30 points or more in a game.
- All-America candidate Kris Murray totaled 19 points and collected team bests in rebounds (7) and assists (3).

2022-23 IOWA HAWKEYES ROSTER

No.	Name	Pos.	Ht.	Wt.	Yr.	Hometown (Last School)
0	Filip Rebraca	F	6-9	230	Sr.+	Sombor, Serbia (Univeristy of North Dakota)
1	Ahron Ulis	G	6-3	190	Jr.	Chicago, III. (Marion Catholic)
2	Amarion Nimmers	G	6-2	173	Fr.	Rock Island, Ill. (Rock Island)
4	Josh Dix	G	6-5	192	Fr.	Council Bluffs, Iowa (Lincoln)
5	Dasonte Bowen	G	6-2	174	Fr.	Boston, Mass. (Brewster Academy)
10	Dante Eldridge	G	5-9	170	Jr.	North Liberty, Iowa (Iowa City West/Kirkwood Co
11	Tony Perkins	G	6-4	205	Jr.	Indianapolis, Ind. (Lawrence North)
14	Carter Kingsbury	G	6-4	225	R-Fr.	Ponca, Neb. (Brewster Academy)
20	Payton Sandfort	F	6-7	215	So.	Waukee, Iowa (Waukee)
22	Patrick McCaffery	F	6-9	210	R-Jr.	Iowa City, Iowa (West)
23	Josh Ogundele	С	6-10	275	Jr.	London, England (Worcester Academy)
24	Kris Murray	F	6-8	220	Jr.	Cedar Rapids, Iowa (Prairie/DME Academy)
25	Luc Laketa	G	6-5	180	So.	Concord, Mich. (Winchendon School)
30	Connor McCaffery	G/F	6-6	215	Sr.++	Iowa City, Iowa (West)
44	Riley Mulvey	C	6-11	245	So.	Rotterdam, N.Y. (St. Thomas More)

Head Coach: Fran McCaffery

Assistant Coaches: Sherman Dillard, Courtney Eldridge, Matt Gatens

6



HEAD COACH FRAN McCAFFERY

Fran McCaffery, who is signed through the 2028 season, is in his 13th season as the head basketball coach at the University of Iowa and his 27th year overall as a college head coach. McCaffery has reached the 20-win plateau 11 of the last 15 seasons, including four straight.

McCaffery spent five seasons (2005-10) as the head coach at Siena, six years at UNC-Greensboro (1999-2005) and three seasons at Lehigh (1985-88) before joining the Hawkeyes.

McCaffery has nearly four decades of Division I coaching experience. He is in his 41st season as a collegiate coach, which includes 27 years as a head

coach and 14 as an assistant. Last March, McCaffery joined Hall of Fame coaches Rick Pitino, Bob Huggins, Eddie Sutton and Lefty Driesell as the only Division I coaches to lead teams to conference tournament titles in four or more different leagues (Big Ten, MAAC, SoCon, ECC). He is one of 14 coaches to lead at least four different Division I teams to the NCAA Tournament.

McCaffery, 63, won his 500th game as a head coach on Dec. 8, 2022 and win No. 250 at Iowa on Dec. 17, 2022. He holds a career mark of 508-347 (.594) and guided his teams to 15 postseason appearances (11 NCAA & four NIT). Iowa likely would have competed in another NCAA Tournament in 2020, if not for the NCAA canceling the postseason due to COVID-19. He is 257-170 (.602) at lowa; the second winningest coach in program history. McCaffery led lowa to wins in four of the last seven NCAA Tournaments (2015, 2016, 2019, and 2021).

Since taking over the Iowa program in 2010, Iowa has earned nine postseason tournament bids (6 NCAA, 3 NIT). McCaffery coached Iowa to a Big Ten Tournament title and 26 wins in 2022, the second-most win total in program history. McCaffery has guided five players to first team All-Big Ten status six of the last eight years, including the 2020 & 2021 National and Big Ten Player of the Year, Luka Garza.

McCaffery has posted upper division finishes in nine of the last 10 seasons at Iowa and 21 of 26 seasons as a head coach. The Hawkeyes have finished fifth or better in the Big Ten standings six of the last eight years. He has posted 20 wins or more 11 of the last 15 seasons, including eight of the last 10 years at Iowa (2013, 2014, 2015, 2016, 2019, 2020, 2021, and 2022). Iowa's 205 victories between 2013-21 are the most over a 10-year span at Iowa since 1987-96 (207).

McCaffery and the Hawkeyes boast a 153-40 (.793) home record the last 11 seasons, which includes a school-record 18 wins in 2014 and 13 consecutive victories in 2019-20. Iowa has won 14+ games in Carver-Hawkeye Arena each of the last four seasons (2019, 2020, 2021, and 2022).

McCaffery's five years at Siena were the best in its 70-year history. He led the Saints on an incredible run that ended with three straight Metro Atlantic Athletic Conference championships and NCAA Tournament appearances.

McCaffery's Saints owned a 112-51 (.687) record in his five years with the program. He guided the Saints to four consecutive 20-win seasons. McCaffery's achievements earned the head coach Siena Hall of Fame recognition in 2017.

The 2009 MAAC Coach of the Year and 2010 District I Coach of the Year is the third winningest coach, by percentage, in league history (68-22, .756). He is the only coach to guide a MAAC program to two NCAA Tournament wins. McCaffery led his 2008 and 2009 teams to first round NCAA Tournament victories over Vanderbilt and Ohio State, respectively.

In his final two seasons at Siena, he coached the Saints to back-to-back 27win campaigns and boasted a combined 39-3 (.929) record against MAAC opponents, which included MAAC Tournament contests.

McCaffery began his coaching career as an assistant at Penn (1982-83) and Lehigh (1983-85). After three seasons as head coach at Lehigh, he spent 11 seasons as an assistant at Notre Dame (1988-99).

McCaffery played basketball at Wake Forest his freshman year (1977-78) and concluded his playing career at Penn his final three seasons (1979-82).

He earned his B.S. degree in Economics from The Wharton School (Penn) in 1982. McCaffery also earned a Master of Education from Lehigh in 1985.

COACHING HONORS

NABC District I Coach of the Year, 2009-10 MAAC Coach of the Year, 2008-09

HEAD COACHING EXPERIENCE

Lehigh (1985-88):	49-39 (.557); 8-6 (.571) League
UNC-Greensboro (1999-05)	90-87 (.508); 49-47 (.510) League
Siena (2005-10)	112-51 (.687); 68-22 (.756) League
lowa (2010-present):	257-170 (.602); 122-115 (.515) League

THE McCAFFERY FILE

Born:	May 23, 1959
Hometown:	Philadelphia, Pennsylvania
High School:	LaSalle, 1977
College:	B.S. in Economics, The Wharton School (Penn), 1982
	Master of Education, Lehigh, 1985
Family:	Wife, Margaret
	Sons, Connor, Patrick and Jonathan Francis
	Daughter, Marit Katherine
	Brother, Jack (sportswriter in Philadelphia area)

Coaching Honors

MAAC Coach of the Year, 2009 NABC District I Coach of the Year, 2009-10

Coaching History (40 years)

1983	Assistant Coach, Penn
1984-85	Assistant Coach, Lehigh
1985-88	Head Coach, Lehigh
1988-99	Assistant Coach, Notre Dame
1999-05	Head Coach, UNC-Greensboro
2005-10	Head Coach, Siena
2010-present	Head Coach, University of Iowa

Coaching Chart

Overall (27 seasons): 508-347 (.594) At Iowa (13 seasons): 257-170 (.602)^ At Siena (five seasons): 112-51 (.688)^ At UNCG (six seasons): 90-87 (.508)^ At Lehigh (three seasons): 49-39 (.557)^ NCAA Tournament (11 appearances*): 6-10 NIT (four appearances): 6-4 *McCaffery is the first coach to bring three different programs from one-bid leagues to the NCAA Tournament

^ McCaffery is one of five coaches to lead teams to conference tournament titles in four or more different leagues

McCaffery in Postseason Play

1988	NCAA Tournament Lehigh
1989	NCAA Tournament Notre Dame
1990	NCAA Tournament Notre Dame
1992	NIT Notre Dame
1997	NIT Notre Dame
2001	NCAA Tournament UNC-Greensboro
2002	NIT UNC-Greensboro
2008	NCAA Tournament Siena
2009	NCAA Tournament Siena
2010	NCAA Tournament Siena
2012	NIT Iowa
2013	NIT Iowa
2014	NCAA Tournament Iowa
2015	NCAA Tournament Iowa
2016	NCAA Tournament Iowa
2017	NIT Iowa
2019	NCAA Tournament Iowa
2020	NCAA Tournament postponed (COVID-19)
2021	NCAA Tournament Iowa
2022	NCAA Tournament Iowa

Playing Experience

Wake Forest, 1977-78 Penn, 1979-82





Big Ten Standings/Schedule

Team	Big Ten	Pct.	Overall	Pct.
Purdue	11-2	.846	22-2	.917
Rutgers	8-4	.667	16-7	.696
Illinois	7-5	.583	16-7	.696
Northwestern	7-5	.583	16-7	.696
Indiana	7-5	.583	16-7	.696
Maryland	7-5	.583	16-7	.696
IOWA	7-5	.583	15-8	.652
Michigan	7-5	.583	13-10	.565
Michigan State	e 6-6	.500	14-9	.636
Penn State	5-7	.417	14-9	.609
Wisconsin	5-7	.417	13-9	.591
Nebraska	4-9	.308	11-13	.458
Ohio State	3-9	.250	11-12	.478
Minnesota	1-11	.083	7-15	.318

Tuesday, Feb. 7

#24 Rutgers at #18 Indiana, 5:30 p.m. Minnesota at Illinois, postponed Maryland at Michigan State, 8 p.m.

Wednesday, Feb. 8

Nebraska at Michigan, 5:30 p.m. Wisconsin at Penn State, 7:30 p.m.

Thursday, Feb. 9 IOWA at #1 Purdue, 6 p.m. Northwestern at Ohio State, 7 p.m.

Saturday, Feb. 10

Penn State at Maryland, 11 a.m. #24 Rutgers at Illinois, 1 p.m. Wisconsin at Nebraska, 3 p.m. #18 Indiana at Michigan, 5 p.m.

All times are central

National Rankings

AP I	Poll	USA	Today Poll
Feb.	. 6	Feb.	. 6
1.	Purdue	1.	Purdue
2.	Houston	2.	Houston
3.	Alabama	3.	Alabama
4.	Arizona	4.	Arizona
5.	Texas	5.	Tennessee
6.	Tennessee	6.	Texas
7.	UCLA	7.	UCLA
8.	Virginia	8.	Kansas
9.	Kansas	9.	Virginia
10.	Marquette	10.	Marquette
11.	Iowa State	11.	Kansas State
12.	Kansas State	12.	Baylor
13.	Xavier	13.	Iowa State
14.	Baylor	14.	Saint Mary's
15.	Saint Mary's	15.	Xavier
16.	Gonzaga	16.	Gonzaga
17.	TCU	17.	Providence
18.	Indiana	18.	Indiana
19.	Miami	19.	TCU
20.	Providence	20.	Miami
21.	Connecticut	21.	Connecticut
22.	N.C. State	22.	N.C. State
23.	Creighton	23.	San Diego State
24.	Rutgers	24.	Duke
25.	San Diego State		Clemson

2022-23 IOWA CAPTAINS

Iowa captains are Connor McCaffery and Filip Rebraca.

ALL-TIME SERIES RESULTS

Purdue holds a 94-78 advantage in the series. The Boilermakers have won six of the last eight in the series. The Boilermakers won both regular season meetings last season, but the Hawkeyes topped Purdue in the Big Ten Tournament championship game in March.

The Boilermakers hold a 62-22 advantage in games played in West Lafayette. Purdue has won 11 of the last 12 contests over the Hawkeyes inside Mackey Arena. Iowa's last victory at Mackey Arena came on Jan. 2, 2016 (70-63).

SCOUTING PURDUE

- Purdue (4 NET Ranking) enters Thursday's game 22-2 overall and 11-2 in league play. The Boilermakers' most recent contest was a road loss against then-No. 21 Indiana, 79-74.
- Purdue is 5-1 at home in Big Ten play; its home wins came to Minnesota, Nebraska, Maryland, Michigan State, and Penn State, with their lone sertback coming to Rutgers.
- Seven of Purdue's Big Ten contests have been decided by one or two possessions (5-2).
- The Boilermakers are first in the conference and in the country in rebound margin (11.7) and win percentage (91.7, tied with FAU and Houston). Purdue is first in the league in fouls per game (4th nationally, 13.4), offensive rebounds per game (34th nationally, 12.33), rebounds per game (20th nationally, 39.33), and scoring margin (13th nationally, 13.0).
- Junior center Zach Edey is ranked first in the Big Ten and nationally in double-doubles (19), rebounds (303), and offensive rebounds per game (5.65). Edey is also first in the conference in field goals (4th nationally, 202), points (7th nationally, 516), points per game (4th nationally, 22.4), and rebounds per game (2nd nationally, 13.2). He leads the team in blocks (50).
- Freshman guard Braden Smith is ranked second in the conference in free throw percentage (29th nationally, 87.5). He is fourth in the Big Ten in assists (105) and assist/turnover ratio (2.44). He leads the squad in steals (28).
- The Boilermakers are shooting 43.6 percent from the field, 33.9 percent from 3-point range, • and 75 percent from the free-throw line.
- Matt Painter is in his 18th season as head coach of the Boilermakers. Painter was previously at Southern Illinois as an assistant coach. Since starting at Purdue Painter has been named Big Ten Coach of the Year four times, and averages almost 23 wins a year.

LAST MEETING AGAINST PURDUE

lowa outscored ninth-ranked Purdue 12-4 over the final 2:45 to post a 75-66 triumph and capture the program's third Big Ten Tournament championship on March 13, 2022, in Indianapolis.

- The Hawkeyes (2001, 2022) joined Michigan (2017, 2018) as the only schools to win multiple Big Ten Tournament titles by winning four games in four days.
- All-American Keegan Murray was named the Big Ten Tournament Most Outstanding Player, while Murray and Jordan Bohannon were named to the all-tournament team.
- Murray broke the record for most points (103) and field goals made (38) in a single Big Ten Tournament, surpassing the previous mark of 92 points and 34 field goals made by Ohio State's Duane Washington Jr. in 2021.
- Murray posted 19 points, 11 rebounds, while Indianapolis native, Tony Perkins, netted 11 points.
- lowa boasted a +11 turnover margin, forcing 17 turnovers while committing only six.
- Jaden Ivey tallied a game-best 20 points, while Zach Edey added 12 points and a game-high 14 boards.

PATRICK MCCAFFERY RETURNS FROM MENTAL PAUSE

Patrick McCaffery announced on Jan. 3, that he was taking a leave to address anxiety. After focusing on his mental health and missing six games, the junior returned to game action on Jan. 29 versus Rutgers. McCaffery played 13 minutes off the bench, scoring nine points (making all three 3-point attempts), while also totaling two rebounds, two assists, one block and a steal.

"I have been battling anxiety for a while, and recently it has peaked, which has inhibited my preparation and performance on the court, said Patrick. It's not fair to myself or teammates to be on the court when I am not myself. The anxiety has affected my sleep, appetite, and stamina, which has resulted in not having the energy level necessary to compete at my full capabilities. My struggle with anxiety affects every aspect of my well-being and makes it incredibly difficult to function normally. This is what I am battling right now. For this reason, I am taking an indefinite leave to address my situation. It might be two games, it may be four games, it may be more, but I will return when I feel like myself."

McCaffery is averaging 11.3 points and 4.1 rebounds this season. He has netted double figures 10 times.

twitter.com/iowahoops

100

facebook.com/hawkeyehoops 👧 instagram.com/iowahoops



Noteable Comebacks (2007-Present)

Jan. 12, 2023: Michigan at Iowa

Michigan led by 7 points with 1:50 left in the 2nd half lowa won, 93-84 (OT)

Jan. 5, 2023: Indiana at Iowa

Indiana led by 21 points with 13:32 left in the 1st half lowa won, 91-89

Jan. 27, 2020: Wisconsin at Iowa

Wisconsin led by 12 points with 7:56 left in the 2nd half lowa won, 68-62

March 24, 2019: Tennessee vs. Iowa

NCAA Tournament - Second Round Tennessee led by 25 points with 4:22 left in the 1st half Iowa forced OT but ultimately lost, 83-77

Feb. 10, 2019: Northwestern at Iowa

N'western led by 15 points with 4:15 left in the 2nd half lowa won, 80-79

Jan. 11, 2018: Iowa at Illinois

Illinois led by 20 points with 3:53 left in the 1st half Iowa won, 104-97 (OT)

Jan. 2, 2016: Iowa at Purdue

Purdue led by 19 points with 2:21 left in the first half lowa won, 70-63

Feb. 17, 2013: Minnesota at Iowa

Minnesota led by 16 points with 12:57 left in the 1st half lowa won, 72-51

Nov. 23, 2013: Xavier vs. Iowa

Battle 4 Atlantis

Xavier led by 15 points with 15:56 left in the 2nd half lowa won, 77-74

Nov. 17, 2012: Gardner-Webb at Iowa

Gardner-Webb led by 23 points with 0:13 left in the 1st half lowa won, 65-56

Feb. 5, 2011: Indiana at Iowa

Indiana led by 10 points with 7:47 left in the 2nd half lowa won, 64-63

Feb. 19, 2008: Northwestern at Iowa

N'western led by 14 points with 12:25 left in the 2nd half lowa won, 53-51

Dec. 29, 2007: SE Louisiana at Iowa

SE Louisiana led by 14 points with 6:17 left in the 1st half lowa won, 57-50

Jan. 31, 2007: Iowa at Michigan

Michigan led by 14 points with 5:00 left in the first half lowa won, 69-62

UI IN THE RANKINGS

NCAA NET	35
KenPom	32
Sagarin	23
BPI	31

69

COMEBACK HAWKEYES

Iowa posted its third-largest comeback in school history when it rallied to beat No. 15 Indiana (91-89) on Jan. 5, in Iowa City. The Hawkeyes trailed by 21 points (28-7) early in the first half. Iowa caught the Hoosiers and took their first lead with 11:35 remaining in the second half.

lowa's two largest comebacks were 23 points against Gardner-Webb on Nov. 17, 2022, and 22 points at Illinois on Jan. 14, 1987.

The Hawkeyes rallied from a 10-point second half deficit, including trailing by seven with under two minutes left in regulation, to upend Michigan in overtime on Jan. 12 in Iowa City.

MURRAY NAMED TO WATCH LISTS

Junior Kris Murray has been named to the Wooden Award Late Season Top 20, Oscar Robertson Midseason Watch List, the Karl Malone Award Watch List, midseason third team All-America by *Sporting News*, and the Big Ten Preseason All-Big Ten Team.

It marks the fourth straight season that one or more Hawkeyes have been selected to the preseason all-conference squad. Joe Wieskamp was selected in 2019 and 2020, Luka Garza was tabbed the Big Ten Preseason Player of the Year in 2020, while Kris' twin brother Keegan was recognized in 2021. Keegan was also the recipient of the 2022 Karl Malone Award.

Murray is averaging a team-best 20.5 points and 8.5 rebounds per outing. Murray has increased his scoring average by 11.8 points per game this season compared to last year. His 20.5 points per contest ranks 20th nationally. Murray did not play in four contests in December (Iowa State; Wisconsin; Southeast Missouri State; Eastern Illinois) due to a lower body injury.

Murray returned to the lineup on Dec. 29 at Nebraska, registering game bests in points (17) and blocks (3), while also clearing eight rebounds. He scored 22 of his game and career-best 32 points in the second half at Penn State on Jan. 1. Murray reached 30 points for a second straight game, totaling 30 points and 10 rebounds in Iowa's victory over No. 15 Indiana on Jan. 5. He amassed 17 points and seven rebounds in Iowa's road triumph at Rutgers. Murray played all 45 minutes in Iowa's overtime triumph over Michigan, amassing 27 points, eight rebounds, three blocks, three assists, and a steal. He netted 17 of his 19 points in the second half in the victory over Maryland and netted a game-best 24 points in Iowa's home win over Rutgers.

He was lowa's leading scorer (9.7) and rebounder (4.3) off the bench last season. The native of Cedar Rapids, lowa, was second on the team in 3-point percentage (.397), blocks per game (0.9) and field goals made (124), third in offensive (1.6) and defensive (2.7) rebounds per contest, and fourth in steals (0.8) per game. Murray made at least one 3-pointer in a team-best 17 consecutive games (Jan. 22-March 13). His 31 blocks and 43 triples rank seventh and eighth, respectively, by a Hawkeye sophomore.

<u>12 FOR 30</u>

Twelve different Hawkeyes have netted 30 or more points in a game under Fran McCaffery: Luka Garza (13), Keegan Murray (5), Peter Jok (5), Kris Murray (4), Devyn Marble (3), Matt Gatens (2), Jordan Bohannon (2), Jarrod Uthoff, Isaiah Moss, Joe Wieskamp, Tony Perkins, Filip Rebraca.

PLAYING BIG

Fifth-year senior Filip Rebraca has taken his game to another level this season. Rebraca is one of nine players nationally on a college men's basketball roster over the age of 25. He ranks first on the squad in blocks (30) and field goal percentage (.567), and second in rebounds (8.2) and points per game (13.9). He is pulling down 2.96 offensive boards per outing, fifth best in the Big Ten and 53rd nationally. His field goal percentage (.567) ranks 40th in the country.

Rebraca netted career point No. 1,500 against Eastern Illinois (Dec. 21). He has scored 528 points the last two seasons as a Hawkeye (59 games) and 1,129 points in three seasons at North Dakota. He grabbed career rebound No. 1,000 in Iowa's win over Michigan.

The 6-foot-9 center has netted double figures a team-best 18 times this year and posted a team-best nine double-doubles, tying for third in the league. Rebraca has scored in double digits 14 of the last 16 games and netted 15+ points in seven of the last 12. He has denied multiple shots seven times this season and his 1.3 blocks per game ranks sixth in the conference.

Rebraca earned Big Ten Player of the Week honors after his career night against Southeast Missouri State (Dec. 17). The senior posted career bests in points (30) and assists (6), while also snagging a game-best nine rebounds. He missed only one field goal attempt (12-of-13).

Rebraca had another stellar outing versus Eastern Illinois. He tallied a game-best 24 points, collected a career-high five steals, and snagged eight rebounds. He totaled 16 points and grabbed a season-high 13 rebounds at Nebraska, and amassed 19 points and 10 rebounds in Iowa's triumph over then-No. 15 Indiana. Rebraca posted double-double No. 7 in the overtime win over Michigan (13 points, 12 rebounds).



IOWA SIGNS 4 PREP STANDOUTS

OWEN FREEMAN // F, 6-11, 225 // Moline, Ill. (Moline HS)

- Transferred from Bradley-Bourbonnais HS to Moline HS for his senior season
- Bradley Bourbonnais record holder in highest field goal percentage in a season (.682), established in 2022
- Named Red Division Player of the Year, first-team all-state, all-area, and all-conference as a junior
- Averaged a double-double as a junior: 18.5 points, 12 rebounds, five assists, and two blocks
- Two-time team Most Valuable Player and team captain
- Led Bradley-Bourbonnais to its first Red Division Conference championship
- Single game career highs: points (32), rebounds (20), blocks (6) & assists (9)
- No. 20 ranked power forward nationally according to Rivals
- Also competed at Mid-Pro Academy with Harding -- the No. 1 ranked independent team in the country -- going 20-0 in 17-under competition
- Pangos All-American

BROCK HARDING // G, 6-1, 160 // Moline, Ill. (Moline HS)

- Two-time first-team all-state and Western Big 6 honoree Metro Player of the Year after leading team to 28 wins and averaging 19.3
- points, 5.6 assists, 3.5 rebounds, and 2.8 steals as a junior
- Recognized on the 2022 Pekin Christmas Tournament First Team
- Averaged 16.5 points, 6.9 assists, 3.3 rebounds & 2.6 steals as a sophomore
- Scored over 1,000 points
- Netted a career-high 40 points versus Normal West High School
- Also competed at Mid-Pro Academy with Freeman -- the No. 1 ranked ٠ independent team in the country -- going 20-0 in 17-under competition
- Most Valuable Player at the NY2LA Circuit

PRYCE SANDFORT // F, 6-7, 190 // Waukee, Iowa (Waukee Northwest HS)

- Led Class 4A in points, blocks, FG made, 3-pointers made, free throws made and defensive rebounds, and ranked second in total rebounds in 2022
- Led his team as a captain to 20 wins and the state quarterfinals as a junior
- Averaged 26.2 points, 10.3 rebounds, 2.8 assists, and 2.9 blocks, shooting 52.6 percent from the field -- including 40.5 percent from 3-point range -- and 89.2 percent from the foul line his junior season
- Single game career highs: points (42) and rebounds (17)
- Earned first-team all-state (4A) and all-conference honors as a junior
- No. 27 ranked small forward nationally according to Rivals
- Enters his senior season with 1,047 career points
- Helped Waukee HS to the state championship in 2021 as a sophomore, averaging 7.8 points. 2.8 rebounds, 1.8 assists, and 0.7 blocks per outing, shooting 56 percent from the field -- including 50 percent from 3-point territory -- and 79 percent from the foul line
- Averaged 9.3 points, 1.6 rebounds, 2.2 assists, and 0.2 blocks in helping lead Waukee HS to 23 wins and finishing the postseason as state runnersup as a freshman
- Also competed for D1 Minnesota's AAU team, averaging 16.2 points, 6.2 rebounds, and two assists per game
- Three-time academic all-state
- Older brother, Payton, is a sophomore on the Iowa Men's Basketball Team

LADJI DEMBELE // F, 6-9, 250 // Newark, N.J. (St. Benedict's Prep)

- Played the last two years at St. Benedict's Prep
- Averaged 16 points, 12 rebounds, 1.5 steals, 1.3 blocks, and 1.1 assists • last season
- Shot the basketball at a 52 percent clip from the field, including 36 percent on 21 made 3-pointers
- Helped St. Benedict's Prep, ranked No. 6 nationally by MaxPreps, to a 25-1 record and a State Prep A championship last season
- St. Benedict's Prep head coach is Mark Taylor
- Also played on the AAU circuit for NY Rens and NY Jayhawks
- Originally from Mali
- Moved to Spain at the age of 13 and the United States at 17
- Played for Mali U-19 team in the 2021 World Cup
- Totaled 17 points & nine boards in a win over Puerto Rico at the World Cup
- St. Benedict's Prep is the same school that former Big Ten Commissioner Jim Delany attended

ANOTHER SIXTH YEAR PLAYER

Connor McCaffery returned for his COVID bonus year and sixth season. He has played in 156 career games, second to only Jordan Bohannon (179) in program history.

McCaffery is averaging 7.5 points and 3.4 rebounds per game, and has made 30-of-82 (.366) from 3-point range this season. He posted 14 points, bolstered by shooting a perfect 8-of-8 from the foul line, in his first start of the season against the Cyclones. He registered his first career double-double versus Georgia Tech (10 points; 10 rebounds) and notched his second double-double versus Wisconsin (17 points, 10 rebounds). He did not play in Iowa's nonconference finale on Dec. 21 (Eastern Illinois) due to a wrist sprain. McCaffery dished out a seasonbest eight assists (only one turnover) in Iowa's win at Rutgers. He was a +10 in Iowa's overtime victory against Michigan and +14 in the win over Maryland.

McCaffery has only missed three free throws this season (37-of-40). He made 19 consecutive free throws from Nov. 29 to Dec. 29, before missing his first and only attempt at Penn State on Jan. 1, 2023.

IOWA'S STATISTICAL COMPARISONS

	All Games	Big Ten	Home Games	Away Games	lowa Wins	lowa Losses
Record	15-8	7-5	12-2	3-6	15-0	0-8
Points	81.5	78.6	89.0	69.8	88.1	69.1
Opp. Pts	73.5	76.6	73.6	73.4	70.9	78.5
FG%	.458	.449	.490	.407	.490	.402
FG Def.	.457	.480	.464	.447	.435	.500
3-PT%	.352	.367	.385	.291	.404	.257
3-pt. Def.	.342	.378	.323	.373	.322	.385
FT%	.747	.787	.750	.740	.769	.684
REB	37.3	35.1	38.0	36.2	38.3	35.5
AST	16.3	15.4	18.5	12.8	17.7	13.5
ТО	10.4	10.7	10.4	10.4	10.1	11.0
STL	6.4	6.1	6.6	6.1	6.5	6.4
BLK	3.8	3.8	4.0	3.4	4.4	2.6

MIDSEASON RALLY

Payton Sandfort had a sluggish start to the 2022-23 Big Ten season. The sophomore guard was 0-for-19 from the field, including 0-for-10 from 3-point range, over Iowa's first three Big Ten games (Wisconsin, Nebraska, Penn State).

Over the last nine games, Sandfort is averaging 13.1 points and 5.2 rebounds, shooting 50 percent (38-of-76) from the field and 49 percent (23-of-47) from long distance. He sank four 3-pointers in two games: Rutgers (4-of-5) and Michigan (4-of-9). He made a personalbest five 3-pointers against Northwestern (5-of-7). Sandfort has netted double figures in seven of the last 13 games. Iowa is 8-2 when Sandfort makes multiple triples in a game.

Sandfort makes a positive impact on the game when he is on the floor. The sophomore guard has been double digits in +/- over the last five home games: +21 (Illinois); +18 (Northwestern); +14 (Rutgers); +12 Maryland; +16 (Michigan).

Sandfort was instrumental in Iowa's overtime victory over the Wolverines on Jan. 12. He scored Iowa's final seven points of regulation (63 seconds), including a four-point play with 20 seconds remaining to force overtime. Sandfort tallied 24 of his career-high 26 points in the second half and overtime. He totaled seven points and matched a personal best with eight rebounds in Iowa's home win over Rutgers. Sandfort was a team-best +18 in Iowa's victory over the Wildcats, scoring 20 points, bolstered by making 5-of-7 from long distance. He led all players with a +21, scoring nine points and grabbing six rebounds, in Iowa's two-point triumph over Illinois Saturday afternoon.

Off the court, Sandfort excels in the classroom earning Fall Semester Dean's List distinction in 2022.

facebook.com/hawkeyehoops 👧 instagram.com/iowahoops

IOWA IN BIG TEN STATISTICS

	All G	ames	Conf	Only	NCAA				
Category	Stat	Rank	Stat	Rank	Stat	Rank			
Scoring Offense	81.5	1st	78.6	1st	81.5	17th			
Assists	16.3	1st	15.5	2nd	16.3	19th			
Assist/TO Ratio	1.56	2nd	+1.45	2nd	1.56	9th			
3-Pt. FG Per Game	8.1	8.1 3rd		2nd	8.1	99th			
Free Throw %	.747	.747 3rd		1st	.747	56th			
Turnover Margin	+2.8	4th	+1.67	3rd	+2.8	42nd			
Steals	6.4	5th	6.08	T-4th	6.4	189th			
Field Goal %	.458	5th	.449	5th	.458	110th			
3-Pt. Field Goal %	.352	6th	.367	5th	.352	132nd			
Scoring Margin	+8.0	6th	+2.00	7th	+8.0	67th			
Rebound Margin	+1.8	8th	0.00	9th	+1.8	155th			
Blocked Shots	3.8	8th	3.75	5th	3.8	100th			
3-PT FG Defense	.342	12th	.378	12th	.342	221st			
Scoring Defense	73.5	14th	76.6	14th	73.5	279th			
FG% Defense	.457	14th	.480	14th	.457	297th			

		All G	ames	NCA	AA
Category	Player	Stat	Rank	Stat	Rank
Rebounding	Kris Murray	8.5	4th	8.5	54th
	Filip Rebraca	8.2	6th	8.2	81st
Off. Rebounds	Filip Rebraca	2.96	5th	2.96	53rd
	Kris Murray	2.74	6th	2.74	80th
Scoring	Kris Murray	20.5	2nd	20.5	20th
FT%	Tony Perkins	77.0	9th	77.0	267th
	Kris Murray	75.0	10th	75.0	298th
Blocked Shots	Filip Rebraca	1.30	6th	1.30	102nd
	Kris Murray	1.21	10th	1.21	130th
Double-Doubles	Filip Rebraca	9	3rd	9	28th
	Kris Murray	5	9th	5	107th
	Connor McCaffery	2	15th	2	312th
FG%	Filip Rebraca	.567	4th	.567	40th
	Kris Murray	.502	8th	.502	112th

VALUING THE BASKETBALL

Midway through the 2023 season, Iowa has a 1.56 assist-to-turnover ratio, which ranks ninth best in the country. Iowa averages 10.4 turnovers per game, which ranks 13th nationally.

The Hawkeyes were tops in the country in assist-to-turnover ratio (1.74); fourth in fewest turnovers per game (9.2); and seventh in turnover margin (+4.4) last season.

HAWKEYE FASTBREAKS

- Five of Iowa's final eight league games will be on the road.
- lowa is 12-2 inside Carver-Hawkeye Arena this season. The Hawkeyes have won 14+ home contests each of the last four years, including winning 15 home games last season.
- Iowa's bench erupted for a season-high 42 points, 36 of which came from Payton Sandfort (26) and Josh Dix (10), in its overtime win over Michigan on Jan. 12.
- Iowa hosted Indiana on Jan. 5, 2023, the 40th anniversary of the first Iowa men's basketball game played inside Carver-Hawkeye Arena (Jan. 5, 1983).
- The Hawkeyes are 2-0 against AP ranked opponents at home this season (No. 15 Indiana; No. 20 Iowa State).
- lowa has won 10 or more B1G games seven of the last eight seasons.
- Redshirt senior Connor McCaffery and redshirt junior Patrick Mc-Caffery are one of 22 father/coach and son/player duos in Division I in 2022-23. Of the 22 schools, Iowa and Michigan are the only programs with a father/coach and two sons on the roster.
- Kris Murray and Patrick McCaffery were voted to the Emerald Coast Classic All-Tournament Team. Murray averaged a double-double (10.5 points, 11 rebounds), while McCaffery led the team with a career-high 21 points in Iowa's three-point victory over Clemson.

- Eleven of Iowa's 15 victories this season have come by double digits.
- Kris Murray is the only Division I player over the last 25 years to have scored 95+ points, grabbed 30+ rebounds, had five or fewer turnovers, shot 60 percent from the field, and 100 percent from the foul line over any four-game span during a season. Murray accomplished the feat in November.
- Iowa will play on Super Bowl Sunday for the fourth straight season and sixth time in eight years, playing its only regular season game against Minnesota in Minneapolis on Feb. 12.
- Kris Murray's 31 points and 20 rebounds versus Georgia Tech are both the most by a Hawkeye in an ACC Challenge game. The 20 rebounds tie Justin Champagnie (Pitt in 2020) for the most by any player in a Challenge game and are the most by any Big Ten player.
- lowa is 142-29 when scoring 80 points or more, the last 13 seasons. The Hawkeyes are 93-3 when holding opponents to fewer than 61 points, the last 12 years.
- lowa has won 83 of its last 89 nonleague home games, dating back to 2012.
- Kris Murray and his brother, Keegan, are the only brothers in Division I in the last 20 years to each have a 20-point/20-rebounds performance at the same school.
- After his historic season, Keegan Murray was selected by the Sacramento Kings with the fourth pick in the 2022 NBA Draft, the highest selection by a Hawkeye in program history.
- The last two Big Ten games featuring opposing 30-point scorers: Indiana at Iowa (Jan. 5) and Indiana vs. Iowa (2022 Big Ten Tournament Semifinal). Trayce Jackson-Davis netted 30 points on Jan. 5 and 31 in the 2022 game. Kris Murray scored 30 points on Jan. 5, while his twin brother, Keegan, had 32 in the 2022 contest. The Hawkeyes won both contests.
- lowa has been a top five seed in the last three B1G Tournaments.
- Iowa posted its ninth upper division Big Ten finish in the last 10 seasons. The Hawkeyes have finished fifth or better in the regular season standings six of the last eight years.
- The Hawkeyes have been ranked in the final AP Poll each of the last three years: No. 16 in 2022; No. 8 in 2021; No. 25 in 2020. The last time Iowa has been ranked in the final AP Poll three consecutive seasons was 1987 (#6), 1988 (#17) and 1989 (#14).
- ٠ lowa won 26 games last season, the second most single season total in program history (30 in 1987).
- After his historic season, Keegan Murray was selected by the Sacra-٠ mento Kings with the fourth pick in the 2022 NBA Draft, the highest selection by a Hawkeye in program history.
- Keegan Murray became Iowa's single-season scoring leader (822 ٠ points). After going 117 years without a player scoring 700 points in a single season, the Hawkeyes have had a player score over 700 points in each of the last three seasons: Luka Garza scored 740 in 2020 and 747 in 2021.
- Iowa has qualified for six NCAA tournaments over the last eight completed seasons (2014-16, 2019, 2021, 2022) and nine postseason tournaments over the last 10 completed seasons (6 NCAA; 3 NIT). The 2020 postseason was canceled due to COVID-19.
- Iowa won 68 games combined over the last three seasons (20 in 2020; 22 in 2021; 26 in 2022). The 68 victories are the fourth most over a three-year stretch in program history and most since winning 77 contests from 1987-89.

LEADER OF THE PACK

Connor McCaffery is Iowa's career leader in assist-to-turnover ratio, amassing a 3.51 ratio in 156 career games (474 assists; 135 turnovers), nearly 1.0 above second-place Andre Banks (2.53).

His assist-to-turnover ratio last year was 5.0, while he ranked fourth nationally in 2021 with a 3.73 ratio. In 2020, he led the country with a 4.6 ratio.

instagram.com/iowahoops



MISSING HAWKEYES

Iowa has had a number of players miss games this season due health reasons. Below is the list of players and games missed.

Tony Perkins: Omaha (thigh)

Riley Mulvey: Georgia Tech, Duke (illness)

Kris Murray: Iowa State, Wisconsin, SEMO, Eastern Illinois (lower body) Ahron Ulis: Wisconsin (hip contusion)

Connor McCaffery: Eastern Illinois (wrist)

Josh Ogundele: PSU, IND, RUT, MICH, UMD, OSU, MSU, RUT, NW, ILL (knee) Patrick McCaffery: IND, RUT, Michigan, Maryland, OSU, MSU (anxiety)

IOWA WINS 4 GAMES IN 4 DAYS. WIN BIG TEN TOURNAMENT TITLE

Iowa outscored ninth-ranked Purdue 12-4 over the final 2:45 to post a 75-66 triumph and capture the program's third Big Ten Tournament championship in Indianapolis.

- The Hawkeyes (2001, 2022) joined Michigan (2017, 2018) as the only schools to win Big Ten Tournament titles twice by winning four games in four days.
- All-American Keegan Murray was named the Big Ten Tournament Most Outstanding Player, while Murray and Jordan Bohannon were named to the all-tournament team.
- Murray broke the record for most points (103) and field goals made (38) in a single Big Ten Tournament, surpassing the previous mark of 92 points and 34 field goals made by Ohio State's Duane Washington Jr. in 2021.
- Both Iowa's men's and women's basketball teams won the Big Ten Tournament title in the same year for a second time (2001 and 2022).

FRAN McCAFFERY CONTINUES TO WIN

- With Iowa's Big Ten Tournament win last March, McCaffery joined Hall of Fame coaches Rick Pitino, Bob Huggins, Eddie Sutton and Lefty Driesell as the only Division I coaches to lead teams to conference tournament titles in four or more different leagues.
- Fran McCaffery has guided Iowa to 20 wins or more in eight of the last 10 seasons. He has led Iowa to Big Ten upper division finishes nine of the last 10 years. Iowa, Michigan State, and Wisconsin have each recorded a Big Ten-best nine first division finishes since 2013.
- Fran McCaffery has coached a first-team All-Big Ten honoree seven of the last nine seasons. He has guided Iowa to 20+ wins seven of the last nine seasons and fifth place or better finishes in the Big Ten six of the last eight years.

PROFESSIONAL HAWKEYES

A number of recent Iowa basketball graduates are playing professionally: Keegan Murray (NBA Sacramento Kings), Luka Garza (G League Iowa Wolves), Jordan Bohannon (G League Iowa Wolves), Joe Wieskamp (NBA Toronto Raptors), Jarrod Uthoff (Japan), Devyn Marble (Poland), Tyler Cook (G League Salt Lake City Stars), Anthony Clemmons (Turkey), Gabriel Olaseni (Turkey), Ryan Kriener (Matsuyama), Melsahn Basabe (Nicaragua), and Aaron White (Turkey).

IOWA HISTORY

Iowa has played 2,930 games since beginning basketball in 1902. Iowa's overall record is 1,733-1,197 (.591). Iowa's 1,733 wins are 36th most among Division I programs. That includes a 1,109-378 (.745) record in home games, a 624-819 (.432) record in contests away from Iowa City, an 821-817 (.501) mark in Big Ten games and a 513-152 (.771) record in Carver-Hawkeye Arena.

BIG TEN TOURNAMENT TICKETS ON SALE

All-session tickets for the Big Ten Men's Basketball Tournament are on sale. The United Center in Chicago will host the tournament, March 8-12.

Lower-level tickets may be purchased through the 14 Big Ten university ticket offices and schools should be contacted directly for oncampus sale dates. General public tickets will be available at the United Center box office or online at UnitedCenter.com/2023BigTenTickets

All-session tickets for the 100 and 200 level are available only through the Big Ten university ticket offices for \$480. All-session tickets in the 300 level range from \$400 for seats on the sideline to \$350 for seats in the corners and on the baseline.

The Big Ten Men's Basketball Tournament continues to feature a discounted student ticket program. Students of Big Ten universities may purchase tickets for \$25, good for only the session or sessions featuring their school. All students must have a valid student ID for entry. Student section seating is available in balcony sections and orders are limited to one ticket per student. Details on the discounted student ticket program have been sent to the university ticket offices for distribution directly to students.

Suites and premium seating are available for purchase at the United Center. For information on all-inclusive premium offerings, visit United-Center.com/RentalSuites. Fans looking to elevate their experience with VIP Ticket Packages or large group hospitality should contact REVELxp by calling 317-207-5360 or emailing BigTen@revelxp.com.

					Tota	al	3-Poi	nt	F-Thre	w		Rebo	ounds	;								
NO.	Player	GP-GS	MIN	AVG	FG-FGA	FG%	3FG-3FGA	3FG%	FT-FTA	FT%	OFF	DEF	тот	AVG	PF	DQ	Α	то	BLK	STL	PTS	AVG
24	MURRAY, Kris	9-9	327:48	36.4	68-136	.500	20-61	.328	29-40	.725	16	48	64	7.1	24	0	16	16	12	12	185	20.6
0	REBRACA, Filip	9-9	294:20	32.7	43-84	.512	0-0	.000	37-49	.755	22	48	70	7.8	26	2	19	17	10	3	123	13.7
20	SANDFORT, Payton	9-0	199:59	22.2	38-76	.500	23-47	.489	19-20	.950	13	34	47	5.2	22	0	14	7	4	7	118	13.1
11	PERKINS, Tony	9-9	267:12	29.7	33-80	.413	4-15	.267	38-43	.884	14	23	37	4.1	11	0	15	18	5	12	108	12.0
1	ULIS, Ahron	9-9	219:32	24.4	28-57	.491	8-15	.533	10-15	.667	1	16	17	1.9	12	0	19	19	1	6	74	8.2
30	MCCAFFERY, Connor	9-9	310:29	34.5	21-53	.396	14-40	.350	14-15	.933	3	21	24	2.7	26	0	33	5	0	11	70	7.8
22	MCCAFFERY, Patrick	3-0	36:00	12.0	4-9	.444	3-3	1.000	2-4	.500	1	1	2	0.7	3	0	3	3	1	1	13	4.3
4	DIX, Josh	9-0	103:04	11.5	11-20	.550	8-14	.571	3-4	.750	3	6	9	1.0	6	0	15	5	2	0	33	3.7
5	BOWEN, Dasonte	7-0	41:53	6.0	4-11	.364	0-0	.000	1-2	.500	4	1	5	0.7	7	0	2	7	0	2	9	1.3
44	MULVEY, Riley	6-0	21:41	3.6	3-3	1.000	0-0	.000	0-0	.000	3	1	4	0.7	2	0	0	0	1	1	6	1.0
14	KINGSBURY, Carter	1-0	03:01	3.0	0-0	.000	0-0	.000	0-0	.000	0	0	0	0.0	0	0	1	0	0	0	0	0.0
Теа	am										14	12	26					3				
То	tal	9	1825		253-529	.478	80-195	.410	153-192	.797	94	211	305	33.9	139	2	137	100	36	55	739	82.1
Op	ponents	9	1825		264-552	.478	65-170	.382	99-136	.728	101	203	304	33.8	166	3	133	114	37	59	692	76.9

LAST 9 GAMES STATISTICS (7-2)

100



DASONTE BOWEN

#5 • Guard 6-2 • 174 • Freshman **Boston**, Massachusetts **Brewster Academy (NH)**

SEASON HIG	iXS
POINTS	12 vs. duke (12/7/22)
FGM	5 vs. duke (12/7/22)
FGA	7, 2x, last vs. duke (12/7/22)
3-PT FGM	2 vs. eastern illinois (12/21/22)
3-PT FGA	3 vs. eastern illinois (12/21/22)
FTM	6 vs. North Carolina A&T (11/11/22)
FTA	8 vs. North Carolina A&T (11/11/22)
REB	
AST	
STL	
BLK	1 vs. georgia tech (11/29/22)
MIN	20, 2x, last vs. wisconsin (12/11/22)

CAREER HIG	HS
POINTS	
FGM	5 vs. duke (12/7/22)
FGA	7, 2x, last vs. duke (12/7/22)
3-PT FGM	2 vs. eastern illinois (12/21/22)
3-PT FGA	3 vs. eastern illinois (12/21/22)
FTM	6 vs. North Carolina A&T (11/11/22)
FTA	8 vs. North Carolina A&T (11/11/22)
REB	4 vs. wisconsin (12/11/22)
AST	4, 3x, last at penn state (1/1/23)
STL	2 vs. Bethune-Cookman (11/7/22)
BLK	1 vs. georgia tech (11/29/22)
MIN	20, 2x, last vs. wisconsin (12/11/22)

				Tot	al	3-Pointers		Free throws		Rebounds			5							
Opponent	Date	GS	MIN	FG-FGA	PCT	3FG-3FGA	PCT	FT-FTA	PCT	OFF	DEF	тот	AVG	PF	A	то	BLK	STL	PTS	AVG
Bethune-Cookman	11/07/2022		16:33	3-7	.429	0-1	.000	0-0	.000	0	2	2	2.0	1	4	2	0	2	6	6.0
N.C. A&T	11/11/2022		17:53	0-2	.000	0-0	.000	6-8	.750	0	3	3	2.5	0	2	1	0	0	6	6.0
at Seton Hall	11/16/2022		03:04	0-1	.000	0-0	.000	0-0	.000	0	0	0	1.7	0	0	0	0	0	0	4.0
Omaha	11/21/2022		17:58	3-6	.500	0-1	.000	1-2	.500	0	1	1	1.5	3	3	2	0	1	7	4.8
vs Clemson	11/25/2022		11:36	3-3	1.000	1-1	1.000	2-2	1.000	0	0	0	1.2	2	0	2	0	0	9	5.6
vs TCU	11/26/2022		20:33	3-5	.600	0-0	.000	2-2	1.000	1	0	1	1.2	2	1	2	0	0	8	6.0
Georgia Tech	11/29/2022		06:04	1-1	1.000	0-0	.000	0-0	.000	0	0	0	1.0	0	2	0	1	0	2	5.4
vs Duke	12/06/2022		16:35	5-7	.714	0-0	.000	2-2	1.000	0	1	1	1.0	2	1	1	0	0	12	6.3
lowa St.	12/08/2022		02:54	0-0	.000	0-0	.000	0-0	.000	0	1	1	1.0	0	1	2	0	0	0	5.6
Wisconsin	12/11/2022	*	20:12	1-3	.333	0-1	.000	0-0	.000	1	3	4	1.3	2	4	3	0	1	2	5.2
Southeast Mo. St.	12/17/2022		17:06	2-5	.400	1-2	.500	0-1	.000	1	1	2	1.4	3	1	0	0	0	5	5.2
Eastern III.	12/21/2022		13:15	2-4	.500	2-3	.667	2-4	.500	0	0	0	1.3	1	1	2	0	1	8	5.4
at Nebraska	12/29/2022		11:40	0-4	.000	0-2	.000	1-2	.500	1	0	1	1.2	1	0	0	0	0	1	5.1
at Penn St.	01/01/2023		11:27	0-0	.000	0-0	.000	2-2	1.000	1	0	1	1.2	1	4	0	0	0	2	4.9
Indiana	01/05/2023		10:14	1-4	.250	0-0	.000	0-0	.000	2	0	2	1.3	0	0	1	0	1	2	4.7
at Rutgers	01/08/2023		04:08	1-1	1.000	0-0	.000	0-0	.000	0	0	0	1.2	1	0	2	0	0	2	4.5
Michigan	01/12/2023		05:49	1-2	.500	0-0	.000	0-0	.000	0	0	0	1.1	2	0	0	0	0	2	4.4
Maryland	01/15/2023		06:44	1-2	.500	0-0	.000	0-0	.000	0	0	0	1.1	1	0	1	0	0	2	4.2
at Ohio St.	01/21/2023		08:33	0-0	.000	0-0	.000	0-0	.000	0	0	0	1.0	2	2	2	0	0	0	4.0
at Michigan St.	01/26/2023		03:37	0-1	.000	0-0	.000	1-2	.500	1	0	1	1.0	1	0	1	0	1	1	3.9
Illinois	02/04/2023		02:48	0-1	.000	0-0	.000	0-0	.000	1	1	2	1.0	0	0	0	0	0	0	3.7
Totals		1	228:44	27-59	.458	4-11	.364	19-27	.704	9	13	22	1.0	25	26	24	1	7	77	3.7

CARE	ER ST	ATIST	rics							
YEAR Fresh.										



SEASON HIGHS

JOSH DIX

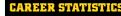
#4 • Guard 6-5 • 192 • Freshman **Council Bluffs**, Iowa **Council Bluffs HS**

POINTS	
FGM	
FGA	8 vs. Bethune-Cookman (11/7/22)
3-PT FGM	3 vs. omaha (11/21/22)
3-PT FGA	5 vs. Bethune-Cookman (11/7/22)
FTM	2, 2x, last vs. michigan (1/12/23)
FTA	2, 4x, last vs. maryland (1/15/23)
REB	5 vs. se Missouri St (12/17/22)
AST	5, 2x, last vs. maryland (1/15/23)
STL	1, 7x, last at nebraska (12/29/22)
BLK	1, 3x, last vs. rutgers (1/29/23)
MIN	31 vs. michigan (1/12/23)

CAREER HIGHS

POINTS			
FGM			
FGA			
3-PT FGM	3 vs. омана (11/21/22)		
3-PT FGA	5 vs. Bethune-Cookman (11/7/22)		
FTM			
FTA	2, 4x, last vs. maryland (1/15/23)		
REB			
AST	5, 2x, last vs. maryland (1/15/23))		_
STL		CAR	EER S
BLK	1, 3x, last vs. rutgers (1/29/23)	YEAR	G/GS
MIN	31 vs. michigan (1/12/23)	Fresh.	21/0

				Tot	al	3-Point	ers	Free th	irows		Rebo	unds	5							
Opponent	Date	GS	MIN	FG-FGA	РСТ	3FG-3FGA	PCT	FT-FTA	PCT	OFF	DEF	тот	AVG	PF	Α	то	BLK	STL	PTS	AVG
Bethune-Cookman	11/07/2022		13:26	2-8	.250	0-5	.000	0-0	.000	0	1	1	1.0	0	1	0	0	1	4	4.0
N.C. A&T	11/11/2022		12:30	1-2	.500	1-1	1.000	0-0	.000	0	0	0	0.5	1	0	0	0	1	3	3.5
at Seton Hall	11/16/2022		00:29	0-0	.000	0-0	.000	0-0	.000	0	0	0	0.3	0	0	0	0	0	0	2.3
Omaha	11/21/2022		16:37	3-5	.600	3-4	.750	0-0	.000	0	1	1	0.5	1	1	2	0	0	9	4.0
vs TCU	11/26/2022		11:36	0-0	.000	0-0	.000	1-2	.500	0	0	0	0.4	0	0	0	0	1	1	3.4
vs Duke	12/06/2022		04:08	0-0	.000	0-0	.000	0-0	.000	0	1	1	0.5	0	0	0	0	0	0	2.8
lowa St.	12/08/2022		10:18	1-1	1.000	0-0	.000	0-0	.000	1	0	1	0.6	0	0	0	0	0	2	2.7
Wisconsin	12/11/2022		15:15	0-1	.000	0-1	.000	0-0	.000	0	1	1	0.6	1	1	0	0	1	0	2.4
Southeast Mo. St.	12/17/2022		12:56	0-2	.000	0-1	.000	0-1	.000	0	5	5	1.1	1	1	0	0	1	0	2.1
Eastern III.	12/21/2022		11:22	0-2	.000	0-1	.000	0-0	.000	1	1	2	1.2	1	1	0	0	1	0	1.9
at Nebraska	12/29/2022		18:07	1-2	.500	1-1	1.000	2-2	1.000	0	0	0	1.1	0	1	0	1	1	5	2.2
at Penn St.	01/01/2023		02:37	0-1	.000	0-0	.000	0-0	.000	0	0	0	1.0	0	0	0	0	0	0	2.0
Indiana	01/05/2023		09:49	1-1	1.000	1-1	1.000	0-0	.000	1	1	2	1.1	1	1	1	0	0	3	2.1
at Rutgers	01/08/2023		01:54	0-0	.000	0-0	.000	0-0	.000	0	0	0	1.0	1	0	0	0	0	0	1.9
Michigan	01/12/2023		31:11	3-5	.600	2-3	.667	2-2	1.000	2	1	3	1.1	1	5	1	1	0	10	2.5
Maryland	01/15/2023		15:49	0-2	.000	0-1	.000	1-2	.500	0	2	2	1.2	0	5	0	0	0	1	2.4
at Ohio St.	01/21/2023		14:31	2-3	.667	2-3	.667	0-0	.000	0	1	1	1.2	1	1	1	0	0	6	2.6
at Michigan St.	01/26/2023		06:18	0-1	.000	0-1	.000	0-0	.000	0	1	1	1.2	1	0	0	0	0	0	2.4
Rutgers	01/29/2023		11:00	3-4	.750	2-3	.667	0-0	.000	0	0	0	1.1	1	1	1	1	0	8	2.7
Northwestern	01/31/2023		06:24	1-2	.500	0-0	.000	0-0	.000	0	0	0	1.1	0	1	0	0	0	2	2.7
Illinois	02/04/2023		06:08	1-2	.500	1-2	.500	0-0	.000	0	0	0	1.0	0	1	1	0	0	3	2.7
Totals		0	232:25	19-44	.432	13-28	.464	6-9	.667	5	16	21	1.0	11	21	7	3	7	57	2.7



YEAR G/GS FG-A

PCT 3-PT .432 13-28 19-44

.464 6-9

PCT FT-A

 PCT
 REB
 AVG
 PF-FO
 AST

 .667
 21
 1.0
 11-0
 21

hawkeyesports.com

7 3 7

TO BLK STL PTS AVG

57 2.7



DANTE ELDRIDGE

#10 • Guard 5-9 • 170 • Junior North Liberty, Iowa Kirkwood CC

						3-Pointers		Free throws		I	Rebo	ounds	5							
Opponent	Date	GS	MIN	FG-FGA	PCT	3FG-3FGA	РСТ	FT-FTA	РСТ	OFF	DEF	тот	AVG	PF	A	то	BLK	STL I	PTS	AVG
Bethune-Cookman	11/07/2022		02:57	0-0	.000	0-0	.000	0-0	.000	0	1	1	1.0	0	1	0	0	0	0	0.0
Omaha	11/21/2022		02:28	1-1	1.000	0-0	.000	0-0	.000	0	0	0	0.5	0	1	0	0	0	2	1.0
Southeast Mo. St.	12/17/2022		03:27	0-1	.000	0-1	.000	0-2	.000	0	0	0	0.3	0	0	0	0	0	0	0.7
Totals		0	08:52	1-2	.500	0-1	.000	0-2	.000	0	1	1	0.3	0	2	0	0	0	2	0.7

SEASON I	HIGHS
POINTS	2 vs. омана (11/21/22)
FGM	1 vs. омана (11/21/22)
FGA	1, 2x, last vs. se Missouri St (12/17/22)
3-PT FGM	
3-PT FGA	1 vs. se Missouri St (12/17/22)
FTM	
FTA	2 vs. se Missouri St (12/17/22)
REB	1 vs. Bethune-Cookman (11/7/22)
AST	1, 2x, last vs. омана (11/21/22)
STL	
BLK	
MIN	3, 2x, last vs. se Missouri St (12/17/22)

CAREER	HIGHS
POINTS	2 vs. омана (11/21/22)
FGM	1 vs. омана (11/21/22)
FGA	1, 2x, last vs. se Missouri St (12/17/22)
3-PT FGM	
3-PT FGA	1 vs. se Missouri St (12/17/22)
FTM	
FTA	2 vs. se Missouri St (12/17/22)
REB	1 vs. Bethune-Cookman (11/7/22)
AST	1, 2x, last vs. omaha (11/21/22)
STL	
BLK	
MIN	3, 2x, last vs. se Missouri St (12/17/22)

CARE	ER ST	ATIST	ICS													
YEAR	G/GS	FG-A	РСТ	3-PT	РСТ	FT-A	РСТ	REB	AVG	PF-FO	AST	то	BLK	STL	PTS	AVG
Fresh.	3/0	1-2	.500	0-1	.000	0-2	.000	1	0.3	0-0	2	0	0	0	2	0.7



CARTER KINGSBURY

#14 • Guard 6-4 • 225 • RS-Fr. Ponca, Nebraska **Brewster Academy (NH)**

				Tot	al	3-Point	ers	Free th	rows	R	lebo	unds	5							
Opponent	Date	GS	MIN	FG-FGA	РСТ	3FG-3FGA	PCT	FT-FTA	РСТ	OFF	DEF	тот	AVG	PF	A	то е	BLK S	STL F	νTS	AVG
Bethune-Cookman	11/07/2022		02:57	0-0	.000	0-0	.000	0-0	.000	0	2	2	2.0	0	0	1	0	0	0	0.0
N.C. A&T	11/11/2022		04:22	1-3	.333	1-1	1.000	1-2	.500	1	0	1	1.5	0	0	0	0	0	4	2.0
Omaha	11/21/2022		02:28	0-0	.000	0-0	.000	0-0	.000	0	2	2	1.7	0	1	0	0	1	0	1.3
Wisconsin	12/11/2022		09:54	1-1	1.000	1-1	1.000	0-0	.000	0	1	1	1.5	0	1	0	0	0	3	1.8
Southeast Mo. St.	12/17/2022		06:09	0-1	.000	0-0	.000	0-0	.000	0	0	0	1.2	0	0	0	0	0	0	1.4
at Nebraska	12/29/2022		01:14	0-0	.000	0-0	.000	0-0	.000	0	0	0	1.0	0	0	0	0	0	0	1.2
at Rutgers	01/08/2023		03:01	0-0	.000	0-0	.000	0-0	.000	0	0	0	0.9	0	1	0	0	0	0	1.0
Totals		0	30:05	2-5	.400	2-2	1.000	1-2	.500	1	5	6	0.9	0	3	1	0	1	7	1.0

SEASON HIGHS

POINTS	4 vs. North Carolina A&T (11/11/22)
FGM	
FGA	3 vs. North Carolina A&T (11/11/22)
3-PT FGM	1, 2x, last vs. wisconsin (12/11/22)
3-PT FGA	1, 2x, last vs. wisconsin (12/11/22)
FTM	1 vs. North Carolina A&T (11/11/22)
FTA	2 vs. North Carolina A&T (11/11/22)
REB	2, 2x, last vs.omaha (11/21/22)
AST	1, 3x, last at rutgers (1/8/23)
STL	1 vs. Омана (11/21/22)
BLK	
MIN	10 vs. wisconsin (12/11/22)
CAREER H	IGHS
POINTS	4 vs. North Carolina A&T (11/11/22)
COM.	1 2X LACT VC MUCCONCIN (12/11/22)

AR	1.1	
-		

POINTS 4 VS. NORTH C	CAROLINA A&T (11/11/22)	
FGM1, 2x, LAST \	/s. wisconsin (12/11/22)	
FGA 3 vs. North 0	Carolina A&T (11/11/22)	
3-PT FGM1, 2x, LAST \	/s. wisconsin (12/11/22)	
3-PT FGA1, 2x, LAST \	/s. wisconsin (12/11/22)	
FTM1 vs. North C	Carolina A&T (11/11/22)	
FTA 2 vs. North C	Carolina A&T (11/11/22)	
REB 2, 2x, LA	азт vs.омана (11/21/22)	
AST1, 3x,	last at rutgers (1/8/23)	
STL	1 vs. Омана (11/21/22)	CAR
BLK		YEAR
MIN 10 v	/s. wisconsin (12/11/22)	Fresh.

CAREER STATISTICS

2-5

G/GS FG-A PCT 3-PT PCT FT-A

.400 2-2

7/0 twitter.com/iowahoops 👧 facebook.com/hawkeyehoops 👧 instagram.com/iowahoops 👧

.500 6

1.000 1-2

1 0

PCT REB AVG PF-FO AST TO BLK STL PTS AVG

3

0.9 0-0

1

7

1.0



LUC LAKETA



		Tot	al	3-Point	Free th	Rebounds														
Opponent	Date	GS	MIN	FG-FGA	PCT	3FG-3FGA	PCT	FT-FTA	РСТ	OFF	DEF	тот	AVG	PF	A	то	BLK	STL	PTS	AVG
Bethune-Cookman	11/07/2022		02:57	0-1	.000	0-1	.000	1-2	.500	0	0	0	0.0	0	0	0	0	0	1	1.0
N.C. A&T	11/11/2022		01:32	0-0	.000	0-0	.000	0-0	.000	0	1	1	0.5	1	0	0	0	0	0	0.5
Omaha	11/21/2022		01:15	0-1	.000	0-1	.000	0-0	.000	0	1	1	0.7	0	0	0	0	0	0	0.3
Southeast Mo. St.	12/17/2022		04:20	1-1	1.000	1-1	1.000	0-0	.000	1	1	2	1.0	1	0	0	0	0	3	1.0
Totals		0	10:04	1-3	.333	1-3	.333	1-2	.500	1	3	4	1.0	2	0	0	0	0	4	1.0

EASON HIGHS

POINTS	3 vs. se Missouri St (12/17/22)
FGM	1 vs. se Missouri St (12/17/22)
FGA	1, 3x, last vs. se Missouri St (12/17/22)
3-PT FGM	1 vs. se Missouri St (12/17/22)
3-PT FGA	1, 3x, last vs. se Missouri St (12/17/22)
FTM	
FTA	
REB	2 vs. se Missouri St (12/17/22)
AST	
STL	
BLK	
MIN	4 vs. se Missouri St (12/17/22)

CAREER HIGHS

POINTS	3, 4x, last vs. se Missouri St (12/17/22)
FGM	1, 4x, last vs. se Missouri St (12/17/22)
FGA	1, 9x, last vs. se Missouri St (12/17/22)
3-PT FGM	1, 4x, last vs. se Missouri St (12/17/22)
3-PT FGA	1, 8x, last vs. se Missouri St (12/17/22)
FTM	
FTA	
REB	2 vs. se Missouri St (12/17/22)
AST	1 vs. SE Louisiana (12/21/21)
STL	1, 2x, last vs. Michigan State (2/22/22)
BLK	
MIN	

CARE	eer st	VATUST	lCS													
YEAR	G/GS	FG-A	РСТ	3-PT	РСТ	FT-A	РСТ	REB	AVG	PF-FO	AST	то	BLK	STL	PTS	AVG
Fresh.	12/0	3-6	.500	3-5	.600	0-0	.000	2	0.2	1-0	1	3	0	2	9	0.8
Soph.	4/0	1-3	.333	1-3	.333	1-2	.500	4	1.0	2-0	0	0	0	0	4	1.0
TOTALS	16/0	4-9	.444	4-8	.500	1-2	.500	6	0.4	3-0	1	3	0	2	13	0.8



CONNOR MCCAFFERY

#30 • Guard/Forward 6-6 • 215 • Sixth Year Iowa City, Iowa West HS

SEASUN HIGHS		1
POINTS 17	vs. wisconsin (12/11/22)	5
FGM 6	vs. wisconsin (12/11/22)	2
FGA14	vs. wisconsin (12/11/22)	I
3-PT FGM3 vs.	GEORGIA TECH (11/29/22)	i
3-PT FGA 8	vs. wisconsin (12/11/22)	1
FTM	8 vs. iowa state (12/8/22)	ā
FTA	8 vs. iowa state (12/8/22)	ĉ
REB 10, 2x, last	vs. wisconsin (12/11/22)	5
AST	8 AT RUTGERS (1/8/23)	i
STL 3, 3x, las	5T VS. MARYLAND (1/15/23)	
BLK		

MIN...... 41 vs. wisconsin (12/11/22)

CAREER HIGHS

POINTS		
FGM		
FGA		
3-PT FGM		
3-PT FGA		
FTM		,
FTA		F
REB		F
AST		5
STL	3, 12x, last vs. maryland (1/15/23)	J
BLK		9
MIN		1

				Tot	al	3-Point	ers	Free th	nrows		Rebo	unds	5							
Opponent	Date	GS	MIN	FG-FGA	PCT	3FG-3FGA	PCT	FT-FTA	PCT	OFF	DEF	тот	AVG	PF	A	то	BLK	STL	PTS	AVG
Bethune-Cookman	11/07/2022		16:20	2-3	.667	2-3	.667	0-0	.000	0	0	0	0.0	4	1	1	0	1	6	6.0
N.C. A&T	11/11/2022		15:58	2-5	.400	1-2	.500	0-0	.000	3	0	3	1.5	1	3	0	0	1	5	5.5
at Seton Hall	11/16/2022		23:10	1-1	1.000	1-1	1.000	2-2	1.000	0	3	3	2.0	1	0	2	0	2	5	5.3
Omaha	11/21/2022		23:29	4-5	.800	2-3	.667	2-2	1.000	0	2	2	2.0	1	4	3	0	1	12	7.0
vs Clemson	11/25/2022		16:48	0-0	.000	0-0	.000	0-0	.000	2	4	6	2.8	3	1	1	0	0	0	5.6
vs TCU	11/26/2022		21:59	0-3	.000	0-2	.000	0-0	.000	0	1	1	2.5	1	2	0	0	2	0	4.7
Georgia Tech	11/29/2022		30:39	3-4	.750	3-4	.750	1-2	.500	4	6	10	3.6	2	3	0	0	1	10	5.4
vs Duke	12/06/2022		23:29	1-2	.500	0-1	.000	2-2	1.000	0	1	1	3.3	4	1	0	0	1	4	5.3
lowa St.	12/08/2022	*	35:42	2-7	.286	2-7	.286	8-8	1.000	0	3	3	3.2	2	4	0	0	2	14	6.2
Wisconsin	12/11/2022	*	41:29	6-14	.429	2-8	.250	3-3	1.000	2	8	10	3.9	2	5	3	0	3	17	7.3
Southeast Mo. St.	12/17/2022	*	24:40	2-4	.500	0-2	.000	5-5	1.000	1	4	5	4.0	2	3	1	0	1	9	7.5
at Nebraska	12/29/2022		25:16	2-8	.250	1-6	.167	0-0	.000	0	4	4	4.0	4	2	0	0	3	5	7.3
at Penn St.	01/01/2023		25:44	3-6	.500	2-3	.667	0-1	.000	0	3	3	3.9	4	2	2	0	0	8	7.3
Indiana	01/05/2023	*	36:00	4-9	.444	2-6	.333	6-6	1.000	0	2	2	3.8	2	3	1	0	1	16	7.9
at Rutgers	01/08/2023	*	31:36	2-6	.333	2-6	.333	0-0	.000	0	0	0	3.5	2	8	1	0	1	6	7.8
Michigan	01/12/2023	*	36:59	1-3	.333	1-3	.333	0-0	.000	0	3	3	3.5	3	3	0	0	1	3	7.5
Maryland	01/15/2023	*	39:51	4-5	.800	2-3	.667	2-2	1.000	0	2	2	3.4	4	4	2	0	3	12	7.8
at Ohio St.	01/21/2023	*	27:32	2-7	.286	2-5	.400	0-0	.000	0	2	2	3.3	4	2	0	0	1	6	7.7
at Michigan St.	01/26/2023	*	37:36	2-5	.400	1-4	.250	0-0	.000	2	6	8	3.6	3	2	1	0	2	5	7.5
Rutgers	01/29/2023	*	35:39	3-8	.375	2-6	.333	3-3	1.000	1	2	3	3.6	2	6	0	0	1	11	7.7
Northwestern	01/31/2023	*	36:35	3-6	.500	2-4	.500	3-4	.750	0	3	3	3.5	2	3	0	0	1	11	7.9
Illinois	02/04/2023	*	28:42	0-4	.000	0-3	.000	0-0	.000	0	1	1	3.4	4	2	0	0	0	0	7.5
Totals		12	635:12	49-115	.426	30-82	.366	37-40	.925	15	60	75	3.4	57	64	18	0	29	165	7.5

28/22) 28/22)	CADEED CTATICTICC																
L6/18)	YEAR	G/GS	FG-A	РСТ	3-PT	РСТ	FT-A	РСТ	REB	AVG	PF-FO	AST	то	BLK	STL	PTS	AVG
L6/18)	Fresh.	4/0	2-3	.667	1-2	.500	3-4	.750	4	1.0	2-0	7	4	0	2	8	2.0
L7/20)	RS-Fr.	34/0	35-97	.361	6-29	.207	73-97	.753	49	1.4	61-0	102	43	3	23	149	4.4
/7/21)	Soph.	31/31	55-160	.344	33-97	.340	50-64	.781	124	4.0	80-2	124	27	3	35	193	6.2
15/23)	Junior	31/31	33-102	.324	18-65	.277	17-29	.586	97	3.1	81-1	112	30	2	19	101	3.3
	Senior	34/4	25-72	.347	22-65	.338	13-18	.722	85	2.5	53-1	65	13	0	17	85	2.5
L3/21)	Sixth Yr	22/12	49-115	.426	30-82	.366	37-40	.925	75	3.4	57-0	64	18	0	29	165	7.5
L1/22)	TOTALS	15/78	199-549	.362	110-34	0 .324	193-252	.766	434	2.8	334-4	474	135	8	125	701	4.5

twitter.com/iowahoops 👧 facebook.com/hawkeyehoops 👧 instagram.com/iowahoops 👧 hawkeyesports.com





PATRICK MCCAFFERY

#22 • Forward 6-9 • 210 • Junior Iowa City, Iowa West HS

SEASON HIGHS

POINTS	
FGM	
FGA	
3-PT FGM	
3-PT FGA	
FTM	7 vs. Омана (11/21/22)
FTA	
REB	
AST	
STL	З vs. Омана (11/21/22)
BLK	1, 5x, last vs. rutgers (1/29/23)
MIN	. 33, 2x, last vs. eastern illinois (12/21/22)

CAREER HI	FHS
POINTS	
FGM	8, 4x, last vs. wisconsin (12/11/22)
FGA	17 vs. Richmond (3/17/22)
3-PT FGM	
3-PT FGA	
FTM	
FTA	
REB	
AST4	, 4x, last vs. eastern illinois (12/21/22)
STL	
BLK	2, 4x, last vs. Penn State (1/22/22)
MIN	37 AT PENN STATE (1/31/22)

				Tota	al	3-Point	ers	Free t	hrows		Rebo	unds	5							
Opponent	Date	GS	MIN	FG-FGA	РСТ	3FG-3FGA	PCT	FT-FTA	PCT	OFF	DEF	тот	AVG	PF	A	то	BLK	STL	PTS	AVG
Bethune-Cookman	11/07/2022	*	21:41	3-7	.429	3-5	.600	3-6	.500	0	6	6	6.0	1	1	1	0	1	12	12.0
N.C. A&T	11/11/2022	*	25:39	8-15	.533	2-4	.500	3-3	1.000	0	5	5	5.5	0	2	1	0	1	21	16.5
at Seton Hall	11/16/2022	*	21:16	3-8	.375	1-2	.500	4-5	.800	2	3	5	5.3	2	1	2	0	1	11	14.7
Omaha	11/21/2022	*	26:50	4-8	.500	1-3	.333	7-7	1.000	0	5	5	5.3	1	3	1	0	3	16	15.0
vs Clemson	11/25/2022	*	31:26	7-14	.500	1-6	.167	6-7	.857	3	2	5	5.2	0	1	1	1	0	21	16.2
vs TCU	11/26/2022	*	16:25	0-5	.000	0-3	.000	0-0	.000	0	0	0	4.3	1	0	1	0	0	0	13.5
Georgia Tech	11/29/2022	*	26:10	2-8	.250	1-5	.200	4-5	.800	0	3	3	4.1	0	0	1	1	0	9	12.9
vs Duke	12/06/2022	*	21:41	4-8	.500	1-3	.333	3-4	.750	0	4	4	4.1	1	1	3	0	0	12	12.8
lowa St.	12/08/2022	*	27:59	5-8	.625	3-5	.600	0-0	.000	0	1	1	3.8	1	1	2	0	0	13	12.8
Wisconsin	12/11/2022	*	33:12	8-16	.500	3-8	.375	5-6	.833	2	5	7	4.1	1	0	1	1	1	24	13.9
Southeast Mo. St.	12/17/2022	*	26:21	7-14	.500	3-5	.600	3-3	1.000	2	6	8	4.5	1	1	0	0	1	20	14.5
Eastern III.	12/21/2022	*	32:37	3-15	.200	0-7	.000	6-9	.667	6	7	13	5.2	2	4	0	0	0	12	14.3
at Nebraska	12/29/2022	*	28:17	1-9	.111	1-4	.250	0-0	.000	0	3	3	5.0	0	2	0	0	1	3	13.4
at Penn St.	01/01/2023	*	25:37	1-6	.167	1-4	.250	2-2	1.000	0	2	2	4.8	0	1	0	1	1	5	12.8
Rutgers	01/29/2023		13:03	3-5	.600	3-3	1.000	0-0	.000	1	1	2	4.6	0	2	2	1	1	9	12.5
Northwestern	01/31/2023		09:09	0-0	.000	0-0	.000	1-2	.500	0	0	0	4.3	1	0	1	0	0	1	11.8
Illinois	02/04/2023		13:48	1-4	.250	0-0	.000	1-2	.500	0	0	0	4.1	2	1	0	0	0	3	11.3
Totals		14	401:11	60-150	.400	24-67	.358	48-61	.787	16	53	69	4.1	14	21	17	5	11	192	11.3

CAREER STATISTICS																
YEAR	G/GS	FG-A	РСТ	3-PT	РСТ	FT-A	РСТ	REB	AVG	PF-FO	AST	то	BLK	STL	PTS	AVG
Fresh.	2/0	3-10	.300	0-4	.000	0-0	.000	5	2.5	2-0	1	0	0	1	6	3.0
RS-Fresh.	. 31/0	60-137	.438	13-43	.302	29-41	.707	83	2.7	20-0	28	13	12	11	162	5.2
Soph.	32/32	124-294	.422	33-100	.330	55-77	.714	114	3.6	23-0	50	21	15	19	336	10.5
Junior	17/14	60-150	.400	24-67	.358	48-61	.787	69	4.1	14-0	21	17	5	11	192	11.3
TOTALS	82/46	247-591	.418	70-214	.327	132-179	.737	271	3.3	59-0	100	51	32	42	696	8.5



RILEY MULVEY

#44 • Forward 6-11 • 245 • Sophomore Rotterdam, New York St. Thomas More

SEASON HI	GHS
POINTS	
FGM	
FGA	5 vs. North Carolina A&T (11/11/22)
3-PT FGM	
3-PT FGA	1 vs. North Carolina A&T (11/11/22)
FTM	
FTA	2 vs. se Missouri St (12/17/22)
REB	2 vs. North Carolina A&T (11/11/22)
AST	1, 3x, last vs. se Missouri St (12/17/22)
STL	1 vs. michigan (1/12/23)
BLK	1, 4х, last оню st (1/21/23)
MIN	

CAREER HIGHS

POINTS	
	x, last vs. North Carolina A&T (11/11/22)
3-PT FGM	
3-PT FGA 1, 3	x, last vs. North Carolina A&T (11/11/22)
FTM2,	2x, last vs. Western Michigan (11/22/21)
FTA2,	2x, last vs. Western Michigan (11/22/21)
REB	5 vs. Alabama State (11/18/21)
AST	1, 3х, last vs. Омана (11/21/22)
STL	1 vs. michigan (1/12/23)
BLK	
MIN	13, 2x, last vs. michigan (1/12/23)

					Tot	al	3-Pointe	ers	Free th	rows	I	Rebo	unds	;							
	Opponent	Date	GS	MIN	FG-FGA	РСТ	3FG-3FGA	РСТ	FT-FTA	РСТ	OFF	DEF	тот	AVG	PF	A	то	BLK	STL	PTS	AVG
	Bethune-Cookman	11/07/2022		02:57	0-0	.000	0-0	.000	0-0	.000	0	0	0	0.0	0	0	0	1	0	0	0.0
	N.C. A&T	11/11/2022		08:51	2-5	.400	0-1	.000	0-0	.000	1	1	2	1.0	0	0	0	1	0	4	2.0
	Omaha	11/21/2022		05:27	0-1	.000	0-0	.000	0-0	.000	0	0	0	0.7	0	1	0	0	0	0	1.3
	vs TCU	11/26/2022		02:41	0-0	.000	0-0	.000	0-0	.000	0	1	1	0.8	0	0	0	0	0	0	1.0
	Southeast Mo. St.	12/17/2022		06:53	0-1	.000	0-0	.000	1-2	.500	1	3	4	1.4	0	1	1	1	0	1	1.0
	Indiana	01/05/2023		01:13	0-0	.000	0-0	.000	0-0	.000	1	0	1	1.3	0	0	0	0	0	0	0.8
	Michigan	01/12/2023		12:58	2-2	1.000	0-0	.000	0-0	.000	1	1	2	1.4	1	0	0	0	1	4	1.3
.	Maryland	01/15/2023		01:36	0-0	.000	0-0	.000	0-0	.000	0	0	0	1.3	0	0	0	0	0	0	1.1
	at Ohio St.	01/21/2023		05:12	1-1	1.000	0-0	.000	0-0	.000	1	0	1	1.2	1	0	0	1	0	2	1.2
	Rutgers	01/29/2023		00:10	0-0	.000	0-0	.000	0-0	.000	0	0	0	1.1	0	0	0	0	0	0	1.1
)	Illinois	02/04/2023		00:32	0-0	.000	0-0	.000	0-0	.000	0	0	0	1.0	0	0	0	0	0	0	1.0
)	Totals		0	48:30	5-10	.500	0-1	.000	1-2	.500	5	6	11	1.0	2	2	1	4	1	11	1.0

з,	2٨,	LAST	v3.	WIICHIN	GAN	(1/1	2/23	''

twitter.com/iowahoops 👧 facebook.com/hawkeyehoops 👧 instagram.com/iowahoops 👧

TOTALS 28/0

17/0

11/0

YEAR

Fresh.

Soph.

CAREER STATISTICS

G/GS FG-A

6-12

5-10

PCT 3-PT

.500 0-2

.500 0-1

11-22 .500 0-3

PCT FT-A

.000 4-4

.000 1-2

.000 5-6

.833 26

1.000 15

.500 11

0.9

1.0

0.9

12-0

2-0

14-0

1 hawkeyesports.com

0

1

0.9

1.0

16

11 1.0

27

PCT REB AVG PF-FO AST TO BLK STL PTS AVG

4 5

1

5 9

4

2

2

4



KRIS MURRAY

#24 • Forward 6-8 • 220 • Junior Cedar Rapids, Iowa Prairie HS

SEASON HIGHS	
POINTS	
FGM	13 vs. Омана (11/21/22)
FGA	
3-PT FGM	4, 4x, last at ohio st (1/21/23)
3-PT FGA	13 vs. Michigan (1/12/23)
FTM	
FTA	
REB	20 vs. georgia tech (11/29/22)
AST	4, 2x, last at ohio st (1/21/23)
STL	
BLK	3, 3x, last vs. rutgers (1/29/23)
MIN	45 vs. michigan (1/12/23)

CAREER HIGHS		
POINTS		
FGM	13 vs. Омана (11/21/22)	
FGA	22 vs. michigan (1/12/23)	
3-PT FGM	4, 4х, last at оню st (1/21/23)	
3-PT FGA	13 vs. Michigan (1/12/23)	
FTM	9 vs. Purdue (1/27/22)	
FTA	9, 3x, last vs. illinois (2/4/23)	
REB	20 vs. georgia tech (11/29/22)	,
AST	4, 2x, last at ohio st (1/21/23)	F
STL	3 vs. Indiana (1/13/22)	Ś
BLK	3, 4x, last vs. rutgers (1/29/23)	J
MIN	45 vs. michigan (1/12/23)	٦

				Tota	1	3-Point	ers	Free t	nrows		Rebo	ounds	5							
Opponent	Date	GS	MIN	FG-FGA	РСТ	3FG-3FGA	РСТ	FT-FTA	РСТ	OFF	DEF	тот	AVG	PF	Α	то	BLK	STL	PTS	AVG
Bethune-Cookman	11/07/2022	*	22:41	5-8	.625	1-4	.250	3-3	1.000	2	4	6	6.0	3	2	4	1	1	14	14.0
N.C. A&T	11/11/2022	*	23:20	7-11	.636	3-5	.600	5-5	1.000	2	6	8	7.0	1	2	1	0	0	22	18.0
at Seton Hall	11/16/2022	*	36:38	10-20	.500	3-8	.375	6-6	1.000	4	7	11	8.3	3	1	0	1	0	29	21.7
Omaha	11/21/2022	*	29:07	13-17	.765	4-6	.667	0-0	.000	3	4	7	8.0	2	1	0	2	0	30	23.8
vs Clemson	11/25/2022	*	35:22	4-17	.235	0-5	.000	2-2	1.000	4	8	12	8.8	2	0	0	0	1	10	21.0
vs TCU	11/26/2022	*	29:27	4-14	.286	2-6	.333	1-2	.500	2	8	10	9.0	2	1	3	1	1	11	19.3
Georgia Tech	11/29/2022	*	38:34	11-18	.611	4-8	.500	5-8	.625	8	12	20	10.6	1	4	2	2	0	31	21.0
vs Duke	12/06/2022	*	36:20	3-9	.333	0-3	.000	2-4	.500	3	4	7	10.1	1	3	0	0	0	8	19.4
at Nebraska	12/29/2022	*	35:42	6-15	.400	3-8	.375	2-2	1.000	4	4	8	9.9	1	2	2	3	1	17	19.1
at Penn St.	01/01/2023	*	40:00	12-20	.600	3-9	.333	5-8	.625	4	5	9	9.8	3	3	1	1	0	32	20.4
Indiana	01/05/2023	*	40:00	11-18	.611	3-6	.500	5-7	.714	4	6	10	9.8	4	0	1	1	2	30	21.3
at Rutgers	01/08/2023	*	34:11	7-11	.636	3-7	.429	0-1	.000	2	5	7	9.6	2	0	2	1	2	17	20.9
Michigan	01/12/2023	*	45:00	10-22	.455	4-13	.308	3-4	.750	0	8	8	9.5	2	3	2	3	1	27	21.4
Maryland	01/15/2023	*	27:47	8-15	.533	1-4	.250	2-2	1.000	2	1	3	9.0	2	1	1	2	1	19	21.2
at Ohio St.	01/21/2023	*	35:23	9-19	.474	4-9	.444	0-0	.000	2	5	7	8.9	2	4	2	0	0	22	21.3
at Michigan St.	01/26/2023	*	37:55	5-13	.385	0-5	.000	1-3	.333	1	7	8	8.8	3	2	2	0	2	11	20.6
Rutgers	01/29/2023	*	35:33	8-16	.500	1-4	.250	7-9	.778	2	4	6	8.6	2	1	2	3	2	24	20.8
Northwestern	01/31/2023	*	36:11	5-11	.455	2-7	.286	4-5	.800	1	7	8	8.6	3	2	4	2	0	16	20.6
Illinois	02/04/2023	*	35:48	5-11	.455	2-6	.333	7-9	.778	2	5	7	8.5	4	3	0	0	2	19	20.5
Totals		19	654:58	143-285	.502	43-123	.350	60-80	.750	52	110	162	8.5	43	35	29	23	16	389	20.5

CARE	ER ST	'ATISTI	05													
YEAR	G/GS	FG-A	РСТ	3-PT	РСТ	FT-A	РСТ	REB	AVG	PF-FO	AST	то	BLK	STL	PTS	AVG
Fresh.	13/0	3-13	.231	0-5	.000	2-2	1.000	8	0.6	3-0	1	2	1	1	8	0.6
Soph.	35/1	124-259	.479	43-111	.387	49-76	.645	149	4.3	87-2	37	27	31	29	340	9.7
Junior	19/19	143-285	.502	43-123	.350	60-80	.750	162	8.5	43-0	35	29	23	16	389	20.5
TOTALS	67/20	270-557	.485	86-239	.360	111-158	.703	319	4.8	133-2	73	58	55	46	737	11.0



JOSH OGUNDELE

#23 • Center 6-10 • 275 • Junior London, England Worcester Academy (MA)

SEASON HIGHS	
POINTS	2)
FGM 3 vs. North Carolina A&T (11/11/22	2)
FGA 3 vs. North Carolina A&T (11/11/22	2)
3-PT FGM	-
3-PT FGA	-
FTM1 vs. Omaha (11/21/22	2)
FTA 3 vs. North Carolina A&T (11/11/22	2)
REB 5 vs. North Carolina A&T (11/11/22	2)
AST 1, 3x, last vs. Omaha (11/21/22	2)
STL 3 vs. Bethune-Cookman (11/7/22	2)
BLK 1, 3x, LAST VS.SE MISSOURI ST (12/17/22	2)
MIN 11, 2x, LAST VS. TCU (11/26/22	2)

CAREER HIGHS

POINTS	7 AT PURDUE (12/3/21)
FGM	3, 2x, last vs. North Carolina A&T (11/11/22)
FGA	5 vs. Northwestern (3/10/22)
3-PT FGM.	
3-PT FGA	
FTM	
FTA	3, 3x, last vs. North Carolina A&T (11/11/22)
REB	
AST	1, 3х, last vs. Омана (11/21/22)
STL	
BLK	
MIN	

					Tot	al	3-Pointe	ers	Free t	nrows	I	Rebo	unds	5							
	Opponent	Date	GS	MIN	FG-FGA	РСТ	3FG-3FGA	РСТ	FT-FTA	РСТ	OFF	DEF	тот	AVG	PF	A	то	BLK	STL	PTS	AVG
Γ	Bethune-Cookman	11/07/2022		11:21	1-2	.500	0-0	.000	0-0	.000	3	0	3	3.0	0	1	1	0	3	2	2.0
	N.C. A&T	11/11/2022		08:28	3-3	1.000	0-0	.000	0-3	.000	2	3	5	4.0	1	1	1	0	1	6	4.0
	Omaha	11/21/2022		08:52	0-1	.000	0-0	.000	1-2	.500	1	1	2	3.3	2	1	0	1	1	1	3.0
	vs Clemson	11/25/2022		03:41	0-0	.000	0-0	.000	2-2	1.000	1	1	2	3.0	0	2	0	0	1	2	2.8
	vs TCU	11/26/2022		11:03	0-0	.000	0-0	.000	0-0	.000	0	0	0	2.4	1	1	2	1	0	0	2.2
	vs Duke	12/06/2022		07:18	1-1	1.000	0-0	.000	0-0	.000	0	0	0	2.0	0	0	0	0	0	2	2.2
	lowa St.	12/08/2022		02:57	0-0	.000	0-0	.000	0-0	.000	0	0	0	1.7	2	0	2	0	0	0	1.9
	Southeast Mo. St.	12/17/2022		06:56	2-2	1.000	0-0	.000	0-0	.000	0	1	1	1.6	2	0	0	1	0	4	2.1
	Eastern III.	12/21/2022		02:57	1-1	1.000	0-0	.000	0-0	.000	1	0	1	1.6	0	0	0	0	0	2	2.1
Ì	Totals		0	63:33	8-10	.800	0-0	.000	3-7	.429	8	6	14	1.6	8	6	6	3	6	19	2.1

	c/cc	FC 4	DOT	2.07	DOT	FT A	DOT		AV/C	DF F0	ACT	70	D 1 <i>V</i>	CTI	DTC	
YEAR	6/65	FG-A	PCI	3-11	PCI	FI-A	PCI	REB	AVG	PF-FO	ASI	10	BLK	SIL	PTS	AVG
Fresh.	8/0	3-6	.500	0-0	.000	1-4	.250	8	1.0	PF-FO 5-0 19-0	0	0	0	0	7	0.9
Soph.	19/0	13-24	.542	0-0	.000	3-10	.300	24	1.3	19-0	0	9	5	4	29	1.5
Junior	9/0	8-10	.800	0-0	.000	3-7	.429	14	1.6	8-0	6	6	3	6	19	2.1
TOTALS	36/0	24-40	.600	0-0	.000	7-21	.333	46	1.3	32-0	6	15	8	10	55	1.5



TONY PERKINS

#11 • Guard 6-4 • 205 • Junior Indianapolis, Ind. Lawrence North

SEASON HIGHS

	ľ
POINTS	
FGM10 vs. maryland (1/15/23)	E
FGA 15, 2x, last vs. wisconsin (12/11/22)	
3-PT FGM	
3-PT FGA 5 AT RUTGERS (1/8/23)	ľ
FTM 15 vs. illinois (2/4/23)	
FTA 16 vs. illinois (2/4/23)	
REB8 vs. eastern illinois (12/21/22)	ł
AST6 vs. North Carolina A&T (11/11/22)	ł
STL 3, 2x, LAST VS. TCU (11/26/22)	Ē
BLK 2, 2x, LAST VS. MARYLAND (1/15/23)	
MIN 44 vs. wisconsin (12/11/22)	
CAREER HIGHS	

POINTS	
FGM	10 vs. maryland (1/15/23)
FGA	
3-PT FGM.	
3-PT FGA	
FTM	15 vs. illinois (2/4/23)
FTA	
REB	12 AT ILLINOIS (3/6/22)
AST	6, 2x, last vs. North Carolina A&T (11/11/22)
STL	5 vs. Northwestern (2/28/22)
BLK	2, 2x, last vs. maryland (1/15/23)
MIN	

				Tota	al	3-Point	ers	Free t	hrows	F	lebo	ounds	s							
Opponent	Date	GS	MIN	FG-FGA	PCT	3FG-3FGA	PCT	FT-FTA	PCT	OFF	DEF	тот	AVG	PF	Α	то	BLK	STL	PTS	AVG
Bethune-Cookman	11/07/2022	*	19:47	7-9	.778	2-2	1.000	0-0	.000	1	1	2	2.0	1	5	1	0	1	16	16.0
N.C. A&T	11/11/2022	*	19:40	3-7	.429	0-1	.000	0-1	.000	0	2	2	2.0	1	6	0	0	2	6	11.0
at Seton Hall	11/16/2022	*	33:54	6-12	.500	0-2	.000	6-8	.750	0	1	1	1.7	2	5	2	0	3	18	13.3
vs Clemson	11/25/2022	*	20:37	1-6	.167	0-1	.000	9-10	.900	0	4	4	2.3	4	2	3	0	2	11	12.8
vs TCU	11/26/2022	*	20:50	7-15	.467	0-2	.000	1-2	.500	0	0	0	1.8	2	0	2	2	3	15	13.2
Georgia Tech	11/29/2022	*	32:37	4-9	.444	0-3	.000	3-6	.500	1	1	2	1.8	2	3	1	1	0	11	12.8
vs Duke	12/06/2022	*	22:16	2-10	.200	1-2	.500	0-0	.000	0	2	2	1.9	2	1	1	0	1	5	11.7
lowa St.	12/08/2022	*	31:28	3-11	.273	2-4	.500	2-2	1.000	0	6	6	2.4	4	3	1	1	2	10	11.5
Wisconsin	12/11/2022	*	43:38	7-15	.467	1-3	.333	2-3	.667	1	5	6	2.8	3	3	4	0	1	17	12.1
Southeast Mo. St.	12/17/2022	*	19:26	1-5	.200	0-1	.000	1-4	.250	0	1	1	2.6	0	2	2	0	0	3	11.2
Eastern III.	12/21/2022	*	37:03	6-13	.462	2-4	.500	1-2	.500	3	5	8	3.1	4	5	3	0	1	15	11.5
at Nebraska	12/29/2022	*	21:01	1-6	.167	1-1	1.000	0-0	.000	2	0	2	3.0	3	2	0	0	0	3	10.8
at Penn St.	01/01/2023	*	36:02	6-12	.500	1-4	.250	4-6	.667	1	6	7	3.3	3	3	1	0	1	17	11.3
Indiana	01/05/2023	*	29:53	3-12	.250	0-2	.000	4-4	1.000	2	2	4	3.4	1	4	3	0	1	10	11.2
at Rutgers	01/08/2023	*	27:45	2-10	.200	1-5	.200	0-0	.000	4	3	7	3.6	1	2	2	1	2	5	10.8
Michigan	01/12/2023	*	16:01	1-6	.167	0-1	.000	0-0	.000	2	0	2	3.5	0	1	2	1	0	2	10.3
Maryland	01/15/2023	*	37:30	10-13	.769	0-0	.000	2-3	.667	1	3	4	3.5	2	3	3	2	1	22	10.9
at Ohio St.	01/21/2023	*	28:33	2-7	.286	0-0	.000	4-5	.800	2	4	6	3.7	2	1	1	0	1	8	10.8
at Michigan St.	01/26/2023	*	28:10	2-5	.400	0-1	.000	2-2	1.000	0	2	2	3.6	0	0	2	0	2	6	10.5
Rutgers	01/29/2023	*	33:53	2-9	.222	1-1	1.000	6-7	.857	2	5	7	3.8	1	2	2	0	1	11	10.6
Northwestern	01/31/2023	*	30:44	3-7	.429	1-3	.333	5-6	.833	0	2	2	3.7	2	0	1	1	2	12	10.6
Illinois	02/04/2023	*	34:42	8-11	.727	1-2	.500	15-16	.938	1	2	3	3.6	2	2	2	0	2	32	11.6
Totals		22	625:31	87-210	.414	14-45	.311	67-87	.770	23	57	80	3.6	42	55	39	9	29	255	11.6

)	CARE	CAREER STATISTICS															
)	YEAR	G/GS	FG-A	РСТ	3-PT	РСТ	FT-A	РСТ	REB	AVG	PF-FO	AST	то	BLK	STL	PTS	AVG
)	Fresh.	24/0	15-33	.455	1-3	.333	7-15	.467	31	1.3	21-0	16	3	1	5	38	1.6
	Soph.	36/15	99-222	.446	17-53	.321	52-65	.800	88	2.4	62-1	59	33	3	32	267	7.4
)	Junior	22/22	87-210	.414	14-45	.311	67-87	.770	80	3.6	42-0	55	39	9	29	255	11.6
)	TOTALS	82/37	201-465	.432	32-101	.317	126-167	.754	199	2.4	125-1	130	75	13	66	560	6.8



FILIP REBRACA

#0 • Forward 6-9 • 230 • Fifth Year Sombor, Serbia Univ. of North Dakota

SEASON HIGHS

POINTS	
FGM	12 vs. se Missouri St (12/17/22)
FGA	
3-PT FGM	2 vs. Iowa state (12/8/22)
3-PT FGA	2 vs. Iowa state (12/8/22)
FTM	7 vs. michigan (1/12/23)
FTA	10, 3x, last vs. michigan (1/12/23)
REB	
AST	6 vs. se Missouri St (12/17/22)
STL	5 vs. eastern illinois 12/21/22)
BLK	4 AT SETON HALL (11/16/22)
MIN	40 AT RUTGERS (1/8/23)

CAREER HIGHS

POINTS	
FGM	
FGA	21 ат Омана (2/26/20)
3-PT FGM	2, 9x, last vs. Iowa state (12/8/22)
3-PT FGA	5 AT SOUTH DAKOTA STATE (2/9/19)
FTM	11 vs. Western Illinois (1/29/21)
FTA	12 vs. Western Illinois (1/29/21)
REB	16 AT DENVER (1/2/20)
AST	6 vs. semo (12/17/22)
STL	5 vs. eastern illinois (12/21/22)
BLK	8 AT MILWAUKEE (11/19/19)
MIN	41 vs. North Dakota State (1/16/21)

				Tota	Total		3-Pointers		Free throws		Rebo	unds	;							
Opponent	Date	GS	MIN	FG-FGA	РСТ	3FG-3FGA	РСТ	FT-FTA	PCT	OFF	DEF	тот	AVG	PF	A	то	BLK S	STL	PTS	AVG
Bethune-Cookman	11/07/2022	*	21:36	4-5	.800	0-0	.000	3-3	1.000	1	9	10	10.0	1	2	0	2	0	11	11.0
N.C. A&T	11/11/2022	*	23:42	4-9	.444	0-0	.000	4-4	1.000	2	3	5	7.5	2	2	0	2	0	12	11.5
at Seton Hall	11/16/2022	*	34:53	3-6	.500	0-1	.000	4-5	.800	4	7	11	8.7	3	1	0	4	2	10	11.0
Omaha	11/21/2022	*	21:18	3-4	.750	0-0	.000	2-4	.500	3	5	8	8.5	0	1	0	1	0	8	10.3
vs Clemson	11/25/2022	*	35:32	3-7	.429	0-0	.000	3-7	.429	3	7	10	8.8	3	2	1	0	0	9	10.0
vs TCU	11/26/2022	*	25:11	3-6	.500	0-0	.000	3-4	.750	3	2	5	8.2	4	2	1	0	0	9	9.8
Georgia Tech	11/29/2022	*	29:51	4-8	.500	0-0	.000	5-10	.500	5	2	7	8.0	3	2	5	1	2	13	10.3
vs Duke	12/06/2022	*	33:04	5-12	.417	0-0	.000	0-3	.000	3	5	8	8.0	1	0	1	3	0	10	10.3
lowa St.	12/08/2022	*	37:03	9-11	.818	2-2	1.000	2-5	.400	5	6	11	8.3	2	4	2	3	0	22	11.6
Wisconsin	12/11/2022	*	38:13	4-7	.571	0-0	.000	2-3	.667	3	5	8	8.3	4	4	3	1	0	10	11.4
Southeast Mo. St.	12/17/2022	*	26:11	12-13	.923	0-0	.000	6-9	.667	3	6	9	8.4	2	6	3	1	1	30	13.1
Eastern III.	12/21/2022	*	37:03	9-13	.692	0-1	.000	6-10	.600	5	3	8	8.3	2	0	4	1	5	24	14.0
at Nebraska	12/29/2022	*	31:51	8-16	.500	0-1	.000	0-2	.000	4	9	13	8.7	2	2	1	0	1	16	14.2
at Penn St.	01/01/2023	*	31:01	5-9	.556	0-0	.000	3-3	1.000	2	3	5	8.4	2	1	3	1	0	13	14.1
Indiana	01/05/2023	*	37:53	7-11	.636	0-0	.000	5-6	.833	2	8	10	8.5	5	2	1	1	0	19	14.4
at Rutgers	01/08/2023	*	40:00	5-12	.417	0-0	.000	6-9	.667	5	7	12	8.8	3	2	3	3	0	16	14.5
Michigan	01/12/2023	*	32:02	3-9	.333	0-0	.000	7-10	.700	4	8	12	8.9	3	3	0	1	0	13	14.4
Maryland	01/15/2023	*	23:57	1-3	.333	0-0	.000	2-4	.500	0	4	4	8.7	2	1	1	1	1	4	13.8
at Ohio St.	01/21/2023	*	31:44	5-7	.714	0-0	.000	5-6	.833	1	2	3	8.4	2	2	4	0	0	15	13.9
at Michigan St.	01/26/2023	*	37:38	7-15	.467	0-0	.000	2-3	.667	3	8	11	8.5	1	2	1	2	0	16	14.0
Rutgers	01/29/2023	*	19:39	1-3	.333	0-0	.000	5-6	.833	2	4	6	8.4	5	1	3	1	0	7	13.7
Northwestern	01/31/2023	*	32:37	9-13	.692	0-0	.000	2-2	1.000	4	6	10	8.5	3	4	3	1	0	20	14.0
Illinois	02/04/2023	*	38:51	5-11	.455	0-0	.000	3-3	1.000	1	1	2	8.2	2	2	1	0	2	13	13.9
Totals		23	720:49	119-210	.567	2-5	.400	80-121	.661	68	120	188	8.2	57	48	41	30	14	320	13.9

€) L)	CAREER STATISTICS																
1)	YEAR	G/GS	FG-A	РСТ	3-PT	РСТ	FT-A	РСТ	REB	AVG	PF-FO	AST	то	BLK	STL	PTS	AVG
			96-180	.533	10-28	.357	31-52	.596	172	5.9	75-1	18	43	26	15	233	8.0
Ń	Soph.	32/32	190-328	.579	1-9	.111	78-117	.667	285	8.9	79-0	51	75	33	18	459	14.3
-/	Junior	26/26	174-344	.506	15-41	.366	74-122	.607	197	7.6	69-3	31	61	17	16	437	16.8
<u>(</u>)	Senior	36/36	86-161	.534	1-6	.167	35-58	.603	202	5.6	83-1	26	31	24	14	208	5.8
))	Fifth Yr	23-23	119-210	.567	2-5	.400	80-121	.661	188	8.2	57-2	48	41	30	14	320	13.9
)	TOTALS	146/133	665-1,223	8.544	29-89	.326	298-470	.634	1,044	7.2	363-7	174	251	130	77	1,657	11.3



PAYTON SANDFORT

#20 • Guard 6-7 • 215 • Sophomore Waukee, Iowa Waukee HS

SEASON HIGHS

POINTS	
FGM	9, 2x, last vs.michigan (1/12/23)
FGA	17 vs. michigan (1/12/23)
3-PT FGM	5 vs. northwestern (1/31/23)
3-PT FGA	10 vs. eastern illinois (12/21/22)
FTM	6 AT RUTGERS (1/8/23)
FTA	7 AT RUTGERS (1/8/23)
REB	
AST	5 vs. northwestern (1/31/23)
STL	2, 2x, last at ohio st (1/21/23)
BLK	
MIN	35 vs. eastern illinois (12/21/22)

CAREER HIGHS	
POINTS	
FGM	9, 2x, last vs.michigan (1/12/23)
FGA	
3-PT FGM5, 3	x, last vs. northwestern (1/31/23)
3-PT FGA	12 vs. Alabama State (11/18/21)
FTM	6 AT RUTGERS (1/8/23)
FTA	7 AT RUTGERS (1/8/23)
REB	8, 2x, last vs. rutgers 1/29/23)
AST	5 vs. northwestern (1/31/23)
STL	2, 2х, last at оніо st (1/21/23)
BLK	
MIN	35 vs. Eastern Illinois (12/21/22)

				Tota	l I	3-Pointe	ers	Free t	hrows		Rebo	unds	5							
Opponent	Date	GS	MIN	FG-FGA	РСТ	3FG-3FGA	РСТ	FT-FTA	РСТ	OFF	DEF	тот	AVG	PF	Α	то	BLK	STL	PTS	AVG
Bethune-Cookman	11/07/2022	*	22:38	5-11	.455	3-9	.333	0-0	.000	1	3	4	4.0	0	4	0	0	0	13	13.0
N.C. A&T	11/11/2022	*	22:07	7-10	.700	3-6	.500	0-1	.000	2	3	5	4.5	0	3	0	0	1	17	15.0
at Seton Hall	11/16/2022	*	19:25	0-4	.000	0-2	.000	2-2	1.000	1	1	2	3.7	3	0	0	0	0	2	10.7
Omaha	11/21/2022	*	23:05	3-11	.273	0-4	.000	2-2	1.000	1	5	6	4.3	1	3	0	0	1	8	10.0
vs Clemson	11/25/2022	*	23:16	3-8	.375	1-3	.333	0-0	.000	0	2	2	3.8	2	3	1	1	2	7	9.4
vs TCU	11/26/2022	*	16:18	2-5	.400	0-3	.000	3-3	1.000	3	2	5	4.0	1	3	3	0	0	7	9.0
Georgia Tech	11/29/2022		14:26	2-8	.250	1-5	.200	0-0	.000	1	1	2	3.7	2	2	0	0	0	5	8.4
vs Duke	12/06/2022		13:54	2-7	.286	0-4	.000	0-0	.000	1	1	2	3.5	3	2	0	0	1	4	7.9
lowa St.	12/08/2022		15:53	2-5	.400	1-3	.333	1-2	.500	0	3	3	3.4	1	1	2	0	0	6	7.7
Wisconsin	12/11/2022		23:07	0-7	.000	0-5	.000	2-2	1.000	0	3	3	3.4	3	0	1	0	1	2	7.1
Southeast Mo. St.	12/17/2022		22:41	9-13	.692	2-6	.333	4-4	1.000	1	6	7	3.7	1	2	1	0	0	24	8.6
Eastern III.	12/21/2022	*	34:58	5-14	.357	3-10	.300	5-6	.833	0	5	5	3.8	4	0	2	1	1	18	9.4
at Nebraska	12/29/2022		09:19	0-9	.000	0-3	.000	0-0	.000	1	0	1	3.6	2	0	2	0	0	0	8.7
at Penn St.	01/01/2023		08:05	0-3	.000	0-2	.000	0-0	.000	1	1	2	3.5	0	1	0	0	0	0	8.1
Indiana	01/05/2023		25:16	4-9	.444	1-4	.250	2-2	1.000	1	3	4	3.5	3	2	1	0	1	11	8.3
at Rutgers	01/08/2023		22:05	6-8	.750	4-5	.800	6-7	.857	0	5	5	3.6	2	1	1	1	1	22	9.1
Michigan	01/12/2023		32:43	9-17	.529	4-9	.444	4-4	1.000	2	5	7	3.8	1	3	1	0	1	26	10.1
Maryland	01/15/2023		19:36	5-7	.714	2-4	.500	0-0	.000	3	4	7	4.0	4	1	1	1	1	12	10.2
at Ohio St.	01/21/2023		20:03	2-7	.286	2-4	.500	0-0	.000	0	3	3	3.9	2	1	0	0	2	6	10.0
at Michigan St.	01/26/2023		13:55	2-7	.286	1-5	.200	0-0	.000	2	1	3	3.9	3	0	0	0	0	5	9.8
Rutgers	01/29/2023		22:03	1-6	.167	1-3	.333	4-4	1.000	3	5	8	4.1	2	0	1	0	0	7	9.6
Northwestern	01/31/2023		23:22	6-8	.750	5-7	.714	3-3	1.000	0	4	4	4.1	1	5	1	0	0	20	10.1
Illinois	02/04/2023		20:56	3-7	.429	3-6	.500	0-0	.000	2	4	6	4.2	4	1	1	2	1	9	10.0
Totals		7	469:11	78-191	.408	37-112	.330	38-42	.905	26	70	96	4.2	45	38	19	6	14	231	10.0

CARE	ER ST	ATIST	ICS													
YEAR	G/GS	FG-A	РСТ	3-PT	РСТ	FT-A	РСТ	REB	AVG	PF-FO	AST	то	BLK	STL	PTS	AVG
Fresh.	34/0	61-146	.418	34-93	.366	15-16	.938	65	1.9	29-0	22	16	4	5	171	5.0
Soph. TOTALS	23/7	78-191	.408	37-112	.330	38-42	.905	96	4.2	45-0	38	19	6	14	231	10.0



AHRON ULIS

#1 • Guard 6-3 • 190 • Junior Chicago, Ill. **Marion Catholic HS**

SEASON HIGHS

		5
POINTS	17 AT MICHIGAN ST (1/26/23)	E
FGM	8 AT MICHIGAN ST (1/26/23)	a
FGA	10, 2x, last at michigan st (1/26/23)	Ir
3-PT FGM		a
3-PT FGA		Ν
FTM	4, 2x, last vs. rutgers (1/29/23)	N a
FTA		a
REB	7 vs. IOWA STATE (12/8/22)	R
AST	5 vs. georgia tech (11/29/22)	N
STL	2, 4x, last vs. rutgers (1/29/23)	T
BLK		
MIN		

CAREER HIGHS

POINTS	17 AT MICHIGAN ST (1/26/23)
FGM	8 AT MICHIGAN ST (1/26/23)
FGA	10, 2x, last at michigan st (1/26/23
3-PT FGM	2, 4x, last vs rutgers (1/29/23)
3-PT FGA	7 vs. eastern illinois (12/21/22)
FTM	7, 2x, last at Penn State (1/31/22)
FTA	8, 2x, last at Penn State (1/31/22)
REB	7 vs. iowa state (12/8/22)
AST	8 vs. Western Michigan (11/22/21)
STL	3 vs. Illinois (12/6/21)
BLK	1, 3x, last vs. indiana (1/5/23)
MIN	

				Tota	al	3-Point	ers	Free t	hrows		Rebo	und	5							
Opponent	Date	GS	MIN	FG-FGA	PCT	3FG-3FGA	PCT	FT-FTA	PCT	OFF	DEF	тот	AVG	PF	A	то	BLK	STL	PTS	AVG
Bethune-Cookman	11/07/2022		22:09	2-6	.333	0-3	.000	0-0	.000	1	3	4	4.0	1	3	0	1	0	4	4.0
N.C. A&T	11/11/2022		15:58	3-7	.429	0-2	.000	0-0	.000	0	0	0	2.0	1	4	0	0	0	6	5.0
at Seton Hall	11/16/2022		27:11	2-6	.333	0-0	.000	4-5	.800	1	2	3	2.3	1	2	1	0	0	8	6.0
Omaha	11/21/2022	*	21:06	2-5	.400	2-4	.500	1-2	.500	0	0	0	1.8	1	4	1	0	1	7	6.3
vs Clemson	11/25/2022		21:42	2-5	.400	1-3	.333	0-0	.000	0	1	1	1.6	1	1	0	1	0	5	6.0
vs TCU	11/26/2022		23:57	7-8	.875	1-1	1.000	0-0	.000	0	2	2	1.7	1	1	1	0	1	15	7.5
Georgia Tech	11/29/2022	*	21:39	0-4	.000	0-1	.000	0-0	.000	0	0	0	1.4	1	5	0	0	2	0	6.4
vs Duke	12/06/2022	*	21:15	2-7	.286	1-3	.333	0-0	.000	0	1	1	1.4	1	2	1	0	0	5	6.3
lowa St.	12/08/2022	*	35:46	2-5	.400	2-2	1.000	2-2	1.000	0	7	7	2.0	0	2	6	0	2	8	6.4
Southeast Mo. St.	12/17/2022	*	22:54	2-4	.500	1-3	.333	2-2	1.000	0	0	0	1.8	0	3	1	0	0	7	6.5
Eastern III.	12/21/2022	*	30:45	2-10	.200	0-7	.000	0-1	.000	0	0	0	1.6	4	3	0	0	0	4	6.3
at Nebraska	12/29/2022	*	17:33	0-4	.000	0-2	.000	0-0	.000	1	2	3	1.8	1	1	0	0	0	0	5.8
at Penn St.	01/01/2023	*	19:27	1-6	.167	0-3	.000	0-0	.000	0	3	3	1.8	2	3	0	0	1	2	5.5
Indiana	01/05/2023	*	09:42	0-1	.000	0-0	.000	0-0	.000	0	0	0	1.7	2	4	2	1	1	0	5.1
at Rutgers	01/08/2023	*	35:20	2-8	.250	2-4	.500	2-2	1.000	0	5	5	1.9	2	3	4	0	1	8	5.3
Michigan	01/12/2023	*	12:17	2-5	.400	1-1	1.000	1-2	.500	0	0	0	1.8	0	0	0	0	0	6	5.3
Maryland	01/15/2023	*	27:10	4-8	.500	1-2	.500	0-0	.000	0	4	4	1.9	0	4	0	0	0	9	5.5
at Ohio St.	01/21/2023	*	28:29	4-9	.444	1-3	.333	3-3	1.000	1	1	2	1.9	1	2	4	0	2	12	5.9
at Michigan St.	01/26/2023	*	34:51	8-10	.800	1-1	1.000	0-3	.000	0	2	2	1.9	1	3	6	0	0	17	6.5
Rutgers	01/29/2023	*	29:00	5-9	.556	2-4	.500	4-5	.800	0	1	1	1.9	1	1	1	0	2	16	7.0
Northwestern	01/31/2023	*	24:58	2-5	.400	0-0	.000	0-0	.000	0	1	1	1.9	2	2	1	0	0	4	6.8
Illinois	02/04/2023	*	17:45	1-2	.500	0-0	.000	0-0	.000	0	2	2	1.9	3	0	1	0	0	2	6.6
Totals		17	520:55	55-134	.410	16-49	.327	19-27	.704	4	37	41	1.9	27	53	30	3	13	145	6.6

CARE	ER ST	ATIST	ICS													
YFAR	G/GS	FG-A	РСТ	3-PT	РСТ	FT-A	РСТ	RFB	AVG	PF-FO	AST	то	BLK	STL	PTS	AVG
Fresh.	17/0									8-0	20	6	1	1	28	1.6
	35/0	34-100	.340	4-12	.333	38-48	.792	69	2.0	41-0	73	32	0	19	110	3.1
Junior	22/17	55-134	.410	16-49	.327	19-27	.704	41	1.9	27-0	53	30	3	13	145	6.6
TOTALS	74/17	94-249	.378	20-64	.313	75-95	.789	125	1.7	76-0	146	68	4	33	283	3.8
	YEAR Fresh. Soph. Junior	YEAR G/GS Fresh. 17/0 Soph. 35/0 Junior 22/17	YEAR G/GS FG-A Fresh. 17/0 5-15 Soph. 35/0 34-100 Junior 22/17 55-134	Fresh.17/05-15.333Soph.35/034-100.340Junior22/1755-134.410	YEAR G/GS FG-A PCT 3-PT Fresh. 17/0 5-15 .333 0-3 Soph. 35/0 34-100 .340 4-12 Junior 22/17 55-134 .410 16-49	YEAR G/GS FG-A PCT 3-PT PCT Fresh. 17/0 5-15 .333 0-3 .000 Soph. 35/0 34-100 .340 4-12 .333 Junior 22/17 55-134 .410 16-49 .327	YEAR G/GS FG-A PCT 3-PT PCT FT-A Fresh. 17/0 5-15 .333 0-3 .000 18-20 Soph. 35/0 34-100 .340 4-12 .333 38-48 Junior 22/17 55-134 .410 16-49 .327 19-27	YEAR G/GS FG-A PCT 3-PT PCT FT-A PCT Fresh. 17/0 5-15 .333 0-3 .000 18-20 .900 Soph. 35/0 34-100 .340 4-12 .333 38-48 .792 Junior 22/17 55-134 .410 16-49 .327 19-27 .704	YEAR G/GS FG-A PCT 3-PT PCT FT-A PCT REB Fresh. 17/0 5-15 .333 0-3 .000 18-20 .900 15 Soph. 35/0 34-100 .340 4-12 .333 38-48 .792 69 Junior 22/17 55-134 .410 16-49 .327 19-27 .704 41	YEAR G/GS FG-A PCT 3-PT PCT FT-A PCT REB AVG Fresh. 17/0 5-15 .333 0-3 .000 18-20 .900 15 0.9 Soph. 35/0 34-100 .340 4-12 .333 38-48 .792 69 2.0	YEAR G/GS FG-A PCT 3-PT PCT FT-A PCT REB AVG PF-F0 Fresh. 17/0 5-15 .333 0-3 .000 18-20 .900 15 0.9 8-0 Soph. 35/0 34-100 .340 4-12 .333 38-48 .792 69 2.0 41-0 Junior 22/17 55-134 .410 16-49 .327 19-27 .704 41 1.9 27-0	YEAR G/GS FG-A PCT 3-PT PCT FT-A PCT REB AVG PF-FO AST Fresh. 17/0 5-15 .333 0-3 .000 18-20 .900 15 0.9 8-0 20 Soph. 35/0 34-100 .340 4-12 .333 38-48 .792 69 2.0 41-0 73 Junior 22/17 55-134 .410 16-49 .327 19-27 .704 41 1.9 27-0 53	YEAR G/GS FG-A PCT ST-A PCT REB AVG PF-FO AST TO Fresh. 17/0 5-15 .333 0-3 .000 18-20 .900 15 0.9 8-0 20 6 Soph. 35/0 34-100 .340 4-12 .333 38-48 .792 69 2.0 41-0 73 32 Junior 22/17 55-134 .410 16-49 .327 19-27 .704 41 1.9 27-0 53 30	YEAR G/GS FG-A PCT ST-A PCT REB AVG PF-FO AST TO BLK Fresh. 17/0 5-15 .333 0-3 .000 18-20 .900 15 0.9 8-0 20 6 1 Soph. 35/0 34-100 .340 4-12 .333 38-48 .792 69 2.0 41-0 73 32 0 Junior 22/17 55-134 .410 16-49 .327 19-27 .704 41 1.9 27-0 53 30 3	YEAR G/GS FG-A PCT FT-A PCT REB AVG PF-FO AST TO BLK STL Fresh. 17/0 5-15 .333 0-3 .000 18-20 .900 15 0.9 8-0 20 6 1 1 Soph. 35/0 34-100 .340 4-12 .333 38-48 .792 69 2.0 41-0 73 32 0 19 Junior 22/17 55-134 .410 16-49 .327 19-27 .704 41 1.9 27-0 53 30 3 13	YEAR G/GS FG-A PCT STL PCT REB AVG PF-O AST TO BLK STL PTS Fresh. 17/0 5-15 .333 0-3 .000 18-20 .900 15 0.9 8-0 20 6 1 1 28 Soph. 35/0 34-100 .340 4-12 .333 38-48 .792 69 2.0 41-0 73 32 0 19 110 Junior 22/17 55-134 .410 16-49 .327 19-27 .704 41 1.9 27-0 53 30 3 13 145

twitter.com/iowahoops 👧 facebook.com/hawkeyehoops 👧 instagram.com/iowahoops 👧 hawkeyesports.com



GAME-BY-GAME RESULTS

	Overall:	15-8 Big Ten:	7-5	Home:	12-2 Away:	2-4	Neutral:	1-2
	Date	Opponent	Result	Attend.	Top Scorer		Top Rebounder	
	Nov. 7	Bethune-Cookman	W, 89-58	9,545	Tony Perkins, 16		Filip Rebraca, 10	
	Nov. 11	North Carolina A&T	W, 112-71	11,296	Kris Murray, 22		Kris Murray, 8	
\$	Nov. 16	at Seton Hall	W, 83-67	8,933	Kris Murray, 29		Murray/Rebraca, 11	
	Nov. 21	Omaha	W, 100-64	9,467	Kris Murray, 30		Filip Rebraca, 8	
~	Nov. 25	vs. Clemson	W, 74-71	1,880	Patrick McCaffery, 21		Kris Murray, 12	
~	Nov. 26	vs. TCU	L, 66-79	1,624	Perkins/Ulis, 15		Kris Murray, 10	
۸	Nov. 29	Georgia Tech	W, 81-65	10,450	Kris Murray, 31		Kris Murray, 20	
#	Dec. 6	vs. #15 Duke	L, 62-74	17,828	P. McCaffery/Bowen, 1	2	Filip Rebraca, 8	
+	Dec. 8	#20 Iowa State	W, 75-56	14,535	Filip Rebraca, 22		Filip Rebraca, 11	
*	Dec. 11	Wisconsin	L, 75-78 (OT)	12,430	Patrick McCaffery, 24		Connor McCaffery, 10	
	Dec. 17	SE Missouri State	W, 106-75	11,240	Filip Rebraca, 30		Filip Rebraca, 9	
	Dec. 21	Eastern Illinois	L, 83-92	10,553	Filip Rebraca, 24		Patrick McCaffery, 13	
*	Dec. 29	at Nebraska	L, 50-66	14,920	Kris Murray, 17		Filip Rebraca, 13	
*	Jan. 1	at Penn State	L, 79-83	6,060	Kris Murray, 32		Kris Murray, 9	
*	Jan. 5	#15 Indiana	W, 91-89	11,916	Kris Murray, 30		Murray/Rebraca, 10	
*	Jan. 8	at Rutgers	W, 76-65	8,000	Payton Sandfort, 22		Filip Rebraca, 12	
*	Jan. 12	Michigan	W, 93-84 (OT)	11,498	Kris Murray, 27		Filip Rebraca, 12	
*	Jan. 15	Maryland	W, 81-67	13,376	Tony Perkins, 22		Payton Sandfort, 7	
*	Jan. 21	at Ohio State	L, 77-93	13,360	Kris Murray, 22		Kris Murray, 7	
*	Jan. 26	at Michigan State	L, 61-63	14,797	Ahron Ulis, 17		Filip Rebraca, 11	
*	Jan. 29	Rutgers	W, 93-82	13,907	Kris Murray, 24		Payton Sandfort, 8	
*	Jan. 31	Northwestern	W, 86-70	11,667	Rebraca/Sandfort, 20		Filip Rebraca, 10	
*	Feb. 4	Illinois	W, 81-79	15,056	Tony Perkins, 32		Kris Murray, 7	

\$ - Gavitt Games

~ - Emerald Coast Classic -- Niceville, Florida

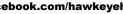
^ - ACC/Big Ten Challenge

+ - Iowa Corn Cy-Hawk Series

- Madison Square Garden -- New York

* - Big Ten Conference Game

% - Big Ten Tournament -- Chicago







😪 🛛 GAME-BY-GAME STATISTICS

Team	Score	FG-A	РСТ	3-PT. FG	РСТ	FT-FTA	РСТ	REB	PF	AST	то	STL	BLK
at Iowa	89	34-67	.507	11-33	.333	10-14	.714	44	12	25	11	10	5
Bethune-Cookman	58	23-66	.348	5-16	.313	7-7	1.000	33	16	11	16	6	2
at Iowa	112	41-79	.519	11-23	.478	19-27	.704	42	9	25	4	7	3
<u>North Carolina A&T</u>		28-67	.418	9-26	.346	6-8	.750	40	26	7	22	3	5
Iowa	83	25-58	.431	5-16	.313	28-33	.848	38	15	10	8	8	5
at Seton Hall	67	24-67	.358	8-22	.364	11-13	.846	40	25	14	16	5	2
at Iowa	100	36-65	.554	12-26	.462	16-21	.762	40	12	24	9	9	4
<u>Omaha</u>	64	28-63	.444	3-14	.214	5-8	.625	29	16	12	14	5	7
lowa	74	23-60	.383	4-19	.211	24-30	.800	46	17	12	9	6	3
vs. Clemson	71	26-64	.406	8-26	.308	11-13	.846	32	23	11	10	4	0
lowa	66	26-61	.426	3-17	.176	11-15	.733	28	15	11	15	8	4
vs. TCU	79	34-62	.548	5-14	.357	6-13	.462	41	17	19	15	8	5
at lowa	81	27-60	.450	9-26	.346	18-31	.581	44	11	21	9	5	6
Georgia Tech	65	25-64	.391	7-23	.304	8-10	.800	35	21	13	11	6	
lowa	62	25-63	.397	3-16	.188	9-15	.600	35	15	11	7	3	3
vs. #15 Duke	<u>74</u> 75	28-63	<u>.444</u> .500	7-20	.350	11-14	.786	<u>45</u> 35	<u>14</u> 12	<u>13</u> 16	<u>9</u> 18	<u>3</u> 6	<u>7</u> 4
at Iowa #20 Iowa State	75 56	24-48 24-59	.500	12-23 3-22	.522 .136	15-19 5-7	.789 .714	35 29	20	10	18	6 8	4 2
at lowa	75	27-64	.407	7-27	.259	14-17	.824	42	<u></u> 17	18	15	<u> </u>	2
Wisconsin (OT)	73	33-65	.508	6-22	.239	6-11	.545	33	18	17	11	12	2
at lowa	106	38-66	.576	8-22	.364	22-33	.667	47	13	20	10	4	3
SE Missouri State	75	30-71	.423	8-22	.286	7-8	.875	30	23	13	10	5	<u> </u>
at Iowa	83	28-72	.389	7-33	.212	20-32	.625	38	18	14	11	9	2
Eastern Illinois	92	36-60	.600	6-15	.400	14-22	.636	42	22	20	17	9	2
lowa	50	19-73	.260	7-28	.250	5-8	.625	40	14	12	6	7	4
at Nebraska	66	24-59	.407	8-22	.364	10-14	.714	54	12	14	14	4	7
lowa	79	28-63	.444	7-25	.280	16-22	.727	34	15	18	7	3	3
at Penn State	83	30-55	.545	9-19	.474	14-16	.875	30	19	12	9	5	2
at Iowa	91	31-65	.477	7-19	.368	22-25	.880	37	19	16	12	7	3
#15 Indiana	89	32-59	.542	8-15	.533	17-26	.654	32	23	21	14	6	7
lowa	76	25-56	.446	12-27	.444	14-19	.737	38	14	17	15	7	6
at Rutgers	65	24-63	.381	5-18	.278	12-15	.800	36	16	10	12	10	4
at Iowa	93	32-71	.451	12-30	.400	17-22	.773	40	13	18	6	4	6
<u>Michigan</u>	84	33-68	.493	14-31	.452	4-6	.667	37	18	18	13	4	5
at Iowa	81	33-55	.600	6-14	.429	9-13	.692	30	15	19	9	7	6
Maryland	67	28-59	.475	5-16	.313	6-9	.667	27	14	8	12	5	0
lowa	77	27-60	.450	11-24	.458	12-14	.857	29	17	15	14	6	1
at Ohio State	93	36-64	.563	8-16	.500	13-17	.765	36	17	15	11	7	3
lowa	61	25-67	.456	3-17	.176	6-13	.462	38	13	9	13	7	2
at Michigan State	63	24-62	.387	8-20	.400	7-12	.583	37	15	15	10	10	4
at Iowa	93	26-60	.433	12-24	.500	29-34	.853	35	14	14	12	7	6
Rutgers	82	33-65	.508	6-15	.400	10-14	.714	38	25	23	18	6	5
at Iowa	86	29-52	.558	10-21	.476	18-22	.818	32	9	17	12	3	4
Northwestern	70	27-58	.466	4-17	.235	12-14	.857	24	<u>17</u>	11	10	7	4
at Iowa	81	24-53	.453	7-19	.368	26-30	.867	26	21	12	7	7	2
Illinois	79	27-55	.491	7-22	.318	18-23	.783	37	22	12	14	4	5



SEASON & CAREER BESTS/THE LAST TIME...

Season Bests

Player	Points	3-Pointers	Rebounds	Assists	Blocks	Steals
Dasonte Bowen	12, Duke	2, Eastern Illinois	4, Wisconsin	4, three times	1, Georgia Tech	2, BCU
Josh Dix	10, Michigan	3, Omaha	5, SEMO	5, twice	1, three times	1, seven times
Dante Eldridge	2, Omaha		1, BCU	1, twice		
Carter Kingsbury	4, NCAT	1, twice	2, BCU	1, three times		1, Omaha
Luc Laketa	3, SEMO	1, SEMO	2, SEMO			
Connor McCaffery	17, Wisconsin	3, Georgia Tech	10, twice	8, Rutgers		3, three times
Patrick McCaffery	24, Wisconsin	3, four times	13, Eastern Illinois	4, Eastern Illinois	1, five times	3, Omaha
Riley Mulvey	4, twice		4, SEMO	1, SEMO	1, three times	1, twice
Kris Murray	32, Penn State	4, four times	20, Georgia Tech	4, twice	3, three times	2, five times
Josh Ogundele	6, NCAT		5, NCAT	2, Clemson	1, three times	3, BCU
Tony Perkins	32, Illinois	2, three times	8, Eastern Illinois	6, NCAT	2, twice	3, twice
Filip Rebraca	30, SEMO	2, Iowa State	13, Nebraska	6, SEMO	4, Seton Hall	5, Eastern Illinois
Payton Sandfort	26, Michigan	5, Northwestern	8, Rutgers	5, Northwestern	2, Illinois	2, twice
Ahron Ulis	17, Michigan State	2, four times	7, Iowa State	5, Georgia Tech	1, three times	2, four times

Career Bests

Player	Points	3-Pointers	Rebounds	Assists	Blocks	<u>Steals</u>
Dasonte Bowen	12, Duke '22	2, EIU, '22	4, Wisconsin, '22	4, three times	1, Georgia Tech	2, BCU, '22
Josh Dix	10, Michigan, '23	3, Omaha '22	5, SEMO, '22	5, twice	1, three times	1, six times
Dante Eldridge	2, Omaha '22		1, BCU, '22	1, BCU, '22		
Carter Kingsbury	4, NCAT '22	1, twice	2, twice	1, three times		1, Omaha '22
Luc Laketa	3, four times	1, four times	2, SEMO, '22	1, SE Louisiana		1, twice
Connor McCaffery	19, UConn, '18	5, N'Western, '22	13, Michigan, '20	10, Maryland, '21	1, seven times	3, ten times
Patrick McCaffery	24, Wisconsin, '22	4, Richmond, '22	13, EIU, '22	4, four times	2, four times	3, twice
Riley Mulvey	8, W. Michigan, '21		5, Alabama St, '21	1, four times	3, N'Western, '22	1, three times
Kris Murray	32, Penn State, '22	4, four times	20, Georgia Tech '22	2 4, twice	3, four times	3, Indiana, '22
Josh Ogundele	7, Purdue, '21		5, three times	2, Clemson '22	2, Illinois '21	3, BCU, '22
Tony Perkins	32, Illinois, '23	2, nine times	12, Illinois, '22	6, twice	2, twice	5, N'Western, '22
Filip Rebraca	30, SEMO, '22	2, nine times	16, Denver, '20	6, SEMO	8, Milwaukee, '19	5, EIU, '22
Payton Sandfort	26, Michigan, '23	5, three times	8, twice	5, N'Western, '23	2, Illinois, '23	2, twice
Ahron Ulis	17, Michigan St. '23	2, four times	7, Iowa State, '22	8, W. Michigan, '21	1, four times	3, Illinois, '21

<u>The Last Time a Player . . .</u> Had 30 or more points

Iowa -- 32, Tony Perkins vs. Illinois, 2/4/23 Opponent -- 34, Jett Howard, Michigan, 1/12/23

Made at least 90% of his FGA (10 att.) Iowa -- .923 (12-13), Filip Rebraca vs. SEMO, 12/17/22 Opponent -- .900 (9-10), Mike Watkins, Penn State, 2/3/18

Made 100% of his FTA (10 att.)

Iowa -- 1.000 (10-10), Jordan Bohannon vs. Nebraska 1/6/19 Opponent -- 1.000 (12-12), Bonzie Colson, Notre Dame, 11/29/16

Had 15 or more rebounds Iowa -- 20, Kris Murray vs. Georgia Tech, 11/29/22 Opponent --18, Kofi Cockburn, Illinois, 12/6/21

Had 10 or more assists

Iowa -- 11, Joe Toussaint vs. Alabama State, 11/18/21 Opponent -- 13, Paul Mulcahy, Rutgers, 1/29/23

Had 5 or more blocks

Iowa -- 5, Keegan Murray vs. Longwood, 11/9/21 Opponent -- 7, Dylan Broughham, Omaha, 11/21/22

Had 5 or more steals

Iowa -- 5, Filip Rebraca vs. Eastern Illinois, 12/21/22 Opponent -- 5, Chris McNeal, Cincinnati, 12/21/19

twitter.com/iowahoops

facebook.com/hawkeyehoops 👧 instagram.com/iowahoops

The Last Time a Team ... Scored 100 or more points

Iowa -- 106 vs. SE Missouri State, 12/17/22 Opponent -- 102 by Minnesota, 12/25/20

Scored 40 or fewer points Iowa -- 40 at Wisconsin, 3/3/10 Opponent -- 39 by UNC Wilmington, 11/8/13

Won an overtime game lowa -- 93-84 (OT) vs. Michigan, 1/12/23 Opponent -- 78-75 (OT) by Wisconsin, 12/11/22

Made at least 60% of its FGA (20 att.) Iowa -- .600 (33-55) vs. Maryland, 1/15/23 Opponent -- .600 (36-60), Eastern Illinois, 12/21/22

Made at least 50% of its 3-pt. FGA (8 att.) lowa -- .500 (12-24) vs. Rutgers, 1/29/23 Opponent -- .500 (8-16), Ohio State, 1/21/23

Made at least 90% of its FTA (10 att.) lowa -- .926 (25-27) vs. Rutgers, 3/11/22 Opponent -- .947 (18-19) by San Diego State, 11/29/19

1





SEASON HIGHS & LOWS/SPECIALITY STATS

CATEGORY			IOWA		OPPONENTS
<u>Points</u>	High	112	North Carolina A&T	93	Ohio State
	Low	50	Nebraska	56	Iowa State
FG Made	High	41	North Carolina A&T	36	EIU/Ohio State
	Low	19	Nebraska	23	Bethune-Cookman
FG Att.	High	79	North Carolina A&T	71	SE Missouri State
	Low	48	Iowa State	55	Penn State/Illinois
<u>FG%</u>	High	.600	Maryland	.600	Eastern Illinois
	Low	.260	Nebraska	.348	Bethune-Cookman
3-FG Made	High	12	five times	14	Michigan
	Low	3	three times	3	Omaha/Iowa State
<u>3-FG Att.</u>	High	33	BCU/Eastern Illinois	31	Michigan
	Low	14	Maryland	14	Omaha/TCU
<u>3-FG%</u>	High	.522	Iowa State	.533	Indiana
	Low	.176	TCU/Michigan State	.136	Iowa State
<u>FTM</u>	High	29	Rutgers	18	Illinois
	Low`	5	Nebraska	4	Michigan
<u>FTA</u>	High	34	Rutgers	26	Indiana
	Low	8	Nebraska	6	Michigan
<u>FT% (min. 10)</u>	High	.880	Indiana	.875	Penn State
	Low	.462	Michigan State	.462	TCU
Off. Reb.	High	19	Georgia Tech	18	Seton Hall
	Low	7	Iowa State/Maryland	2	Penn State
Def. Reb.	High	35	SE Missouri State	40	Nebraska
	Low	18	TCU/Illinois	15	Northwestern
Total Reb.	High	47	SE Missouri State	54	Nebraska
	Low	26	Illinois	24	Northwestern
<u>Assists</u>	High	25	BCU/NCAT	23	Rutgers
	Low	9	Michigan State	7	North Carolina A&T
<u>Steals</u>	High	10	Bethune-Cookman	12	Wisconsin
	Low	3	three times	3	Duke
Blocks	High	6	five times	7	three times
	Low	1	Ohio State	0	Clemson/Maryland
<u>Turnovers</u>	High	18	Iowa State	22	North Carolina A&T
	Low	4	North Carolina A&T	9	Duke/Penn State
<u>Fouls</u>	High	21	Illinois	26	North Carolina A&T
	Low	9	NCAT/Northwestern	12	Nebraska

GAME-BY-GAME SPECIALTY STATS Pts. Off Pts. in 2nd Bench Paint Chance Points TO's Date Opponent 11/7 Bethune-Cookman 23 44 11/11 North Carolina A&T 22 58 21 34 11/16 at Seton Hall 18 38 11 13 40 11/21 Omaha 17 11/25 vs. Clemson 11 30 20 16 11/26 vs. TCU 42 11/29 Georgia Tech 27 17 16 36 12/6 vs. #15 Duke 12/8 #20 Iowa State 20 12/11 Wisconsin 8 36 12 12/17 SE Missouri State 10 13 37 12/21 Eastern Illinois 24 38 19 10 12/29 at Nebraska 13 24 10 11 1/1 at Penn State 32 17 10 #15 Indiana 12 48 10 1/8 at Rutgers 10 1/12 Michigan 20 1/15 Maryland 16 46 6 15

9

11

12.7

6

24

15

19.1


38

22

32

24

36.0



16

13.9

1/21 at Ohio State

Illinois

1/29 Rutgers 1/31 Northwestern

2/4

AVG.

1/26 at Michigan State 10

IOWA AND OPPONENT INDIVIDUAL HIGH PERFORMANCES

CATEGORY

CALEGORI	
<u>Points</u>	32
Field Goals Made	13 (13-17)
Field Goals Attempted	22 (10-22)
Field Goal Percentage (min. 5 made)	.923 (12-13)
3-Point Field Goals Made	5
3-Point Field Goals Attempted	13 (4-13)
3-Point Field Goals Pct. (min. 5 made)	.714 (5-7)
Free Throws Made	15 (15-16)
Free Throws Attempted	16
Free Throw Pct. (min. 7 made)	1.000 (7-7)
Offensive Rebounds	8
Defensive Rebounds	12
Total Rebounds	20
<u>Assists</u>	8
<u>Steals</u>	5
Blocks	4
Turnovers	6

	IOWA	
2	Murray (Penn State)/Perkins (Illinois)	
7)	Kris Murray (Omaha)	
2)	Kris Murray (Michigan)	22 (12
3)	Filip Rebraca (SE Missouri State)	.857 (
5	Payton Sandfort (Northwestern)	7 (7
3)	Kris Murray (Michigan)	
7)	Payton Sandfort (Northwestern)	
5)	Tony Perkins (Illinois)	8 (8
6	Tony Perkins (Illinois)	
7)	Patrick McCaffery (Omaha)	1.000 (
8	Kris Murray (Georgia Tech)	
2	Kris Murray (Georgia Tech)	
0	Kris Murray (Georgia Tech)	
8	Connor McCaffery (Rutgers)	
5	Filip Rebraca (Eastern Illinois)	
4	Filip Rebraca (Seton Hall)	
6	Ahron Ulis (twice)	

	OPPONENTS
34	Jett Howard (Michigan)
12	Jett Howard (Michigan)
2 (12-22)	Jett Howard (Michigan)
857 (6-7)	Kyle Thomas (Eastern Illinois)
7 (7-13)	Jett Howard (Michigan)
13	Jett Howard (Michigan)
.625	Funk (Penn State)/Hood-Schifino (Indiana)
8 (8-10)	Trayce Jackson-Davis (Indiana)
10	Jackson-Davis (Indiana)/Hawkins (Illinois)
000 (7-7)	Boo Buie (Northwestern)
6	Scott (Maryland)/Hawkins (Illinois)
10	Griesel (Nebraska)/Dickinson (Michigan)
13	Hunter Dickinson (Michigan)
13	Paul Mulcahy (Rutgers)
4	five times
7	Dylan Brougham (Omaha)
5	Brice Sensabaugh (Ohio State)





2022-23 IOWA RECORD WHEN...

When playing at home:	12-2 V	/hen leading at the	half:	11-1	When wearing	White:	8-1
When playing on the road:	2-4 V	hen trailing at the	half:	3-6	When wearing		4-3
When playing on a neutral court:	1-2 V	hen tied at the half	f:	1-1	When wearing		3-2
					When wearing	Gray:	0-2
When Iowa scores 100 points or mo	re:	3-0	lowa fi	eld goal pei	centage at home:	430-877	.490
When Iowa scores 90-99 points:		3-0			centage on road:	224-551	.407
When Iowa scores 80-89 points:		6-1			entage at home:	131-340	.385
When Iowa scores 70-79 points:		3-3			entage on road:	55-189	.291
When Iowa scores under 70 points:		0-4			ercentage at home:	255-340	.750
······································		• •			ercentage on road:	125-169	.740
When opponent scores 100 points o	or more:	0-0			-		
When opponent scores 90-99 points	5:	0-2	On Sun	iday:	3-2		
When opponent scores 80-89 points	5:	3-1	On Mo	nday:	2-0		
When opponent scores 70-79 points	5:	5-3	On Tue	sday:	2-1		
When opponent scores 60-69 points	5:	5-2	On We	dnesday:	1-1		
When opponent scores fewer than 6	50 points:	2-0	On Thu	ırsday:	3-2		
			On Fric	lay:	2-0		
When Iowa shoots at least 50% from	n the field:	7-0	On Sat	urday:	2-2		
When Iowa shoots less than 50% fro		8-8					
When opponent shoots at least 50%	from the field:	2-5	On BTN	N:	6-2		
When opponent shoots less than 50	% from the fiel	d: 13-3	On CBS	5:	0-0		
When Iowa has higher FG% than op	ponent:	10-1	On ESP	'N:	0-1		
When opponent has higher FG%:		5-7	On ESP	'N2:	2-0		
When FG% is equal:		0-0	On ESP	'NU:	1-0		
			On B10	5+:	1-1		
			On FS1		3-1		
			On CBS		1-1		
When Iowa outrebounds opponent:		12-3	On NB		0-0		
When opponent has more rebounds	5:	3-5	On FOX		1-1		
When rebounds are equal:		0-0	On Tru	TV:	0-0		
When Iowa shoots at least 80% from	n the line:	6-2	Most P	oints. First I	Half: 58 vs. SE Missou	ri State	
When Iowa shoots less than 80% fro		9-6			t Half: 26, twice		
When opponent shoots at least 80%		8-1			ed, First Half: 50 vs. I	Indiana	
When opponent shoots less than 80					ved, First Half: 22 at Se		
When lowa shoots more free throws					nd Half: 60 vs. North		Т
When opponent shoots more free the		1-2			ond Half: 24 vs. Neb		
When free throws attempts are equ		0-0	Most P	oints Allow	ed, Second Half: 56 v	s. Ohio State	e
When Iowa has higher FT% than opp	ponent:	8-3	Fewest	Points Allow	wed, Second Half: 23	vs. Bethune-	Cookman
When opponent has higher FT%:		7-5	Largest	Halftime A	dvantage: 21 vs. Oma	ha	
When FT% is equal:		0-0	Largest	: Halftime D	eficit: 18 vs. Penn St	ate	
When Iowa shoots at least 50% fron	n 3-point range	:	2-0				
When Iowa shoots less than 50% fro			13-8				
When opponent shoots at least 50%			1-1				
When opponent shoots less than 50			14-7				
When Iowa has a higher 3-point FG?			11-0				
When opponent has a higher 3-poin	t FG%:		4-8				
When 3-point FG% is equal:			0-0				
When lowa has more assists than or	oponent:		10-2				
When opponent has more assists:	-		3-5				
When assists are equal:			2-1				
When Iowa has fewer turnovers tha	n opponent:		11-4				
When opponent has fewer turnover			3-3				
When turnovers are equal:			1-1				
When Iowa has more steals than op	ponent:		10-1				
When opponent has more steals:			4-4				
When steals are equal:			1-3				





🗞 UNDER McCAFFERY... IOWA RECORD WHEN...

When playing at home: When playing on the road: When playing on a neutral court:	51-83 Wł	nen leading at t nen trailing at t nen tied at the	he half:	211-44 37-120 8-5	When wearing When wearing When wearing	Black:	154-44 62-101 35-16
					When wearing	Gray:	6-8
When lowa scores 100 points or m When lowa scores 90-99 points:	nore:	21-0 45-8			centage at home: centage on road:	6179-13263 5174-11866	
When lowa scores 80-89 points:		80-21	lowa	3-point perce	ntage at home:	1668-4550	.367
When Iowa scores 70-79 points:		79-53			ntage on road:	1374-3993	-
When Iowa scores under 70 points	5:	32-88			ercentage at home: ercentage on road:	3850-5309 2771-3769	
When opponent scores 100 points	or more:	0-7					
When opponent scores 90-99 poir		3-28		unday:	49-28		
When opponent scores 80-89 poir	nts:	18-48	On N	/londay:	18-9		
When opponent scores 70-79 poir	nts:	75-55	On T	uesday:	37-24		
When opponent scores 60-69 poir	nts:	84-29	On V	Vednesday:	23-23		
When opponent scores fewer than	n 60 points:	77-3	On T	hursday:	40-41		
	•		On F	riday:	35-16		
When Iowa shoots at least 50% fro	om the field:	95-16		aturday:	51-27		
When Iowa shoots less than 50% f	rom the field:	162-154		,			
When opponent shoots at least 50		13-71	On B	TN:	109-82		
When opponent shoots less than !			On C		6-6		
When Iowa has higher FG% than c		94-29		SPN:	15-21		
When opponent has higher FG%:	pponenti	38-138		SPN2:	23-18		
When FG% is equal:		2-2		SPNU:	18-9		
When i Gyo is equal.		22	On F		22-14		
			On F		4-2		
When Iowa outrebounds opponer	nt.	191-62		BS SN:	2-4		
When opponent has more reboun		60-98		IBC SN:	2-1		
When rebounds are equal:	us.	7-10	truT		1-1		
When resounds are equal.		, 10	trar	••			
When Iowa shoots at least 80% fro	om the line:	70-36	Most	t Points, First H	lalf: 68 vs. Alabama	State, '18	
When Iowa shoots less than 80% f		187-132			t Half: 14 vs. Indian		
When opponent shoots at least 80		54-39			d, First Half: 61 at Pu		
When opponent shoots less than a		205-130			ved, First Half: 12 vs		ngton, '13
When Iowa shoots more free thro					nd Half: 63 at Minne		
When opponent shoots more free		33-91		,	ond Half: 15 vs. Nor	,	'14
When free throws attempts are ed		10-5			ed, Second Half: 61		
When Iowa has higher FT% than o		168-71			wed, Second Half: 1		
When opponent has higher FT%:	pponenti	86-96			dvantage: 37 vs. Arl		
When FT% is equal:		3-3			eficit: 31 vs. Purdue		, iun, 10
			- 0			, -	
When Iowa shoots at least 50% fro			37-10				
When Iowa shoots less than 50% f			219-161				
When opponent shoots at least 50			6-30				
When opponent shoots less than !			252-140				
When Iowa has a higher 3-point F		:	185-51				
When opponent has a higher 3-po	int FG%:		65-120				
When 3-point FG% is equal:			1-2				
When Iowa has more assists than	opponent.		190-41				
When opponent has more assists than when opponent has more assists:			55-113				
When assists are equal:			12-15				
When Iowa has fewer turnovers th	ian opponent.		169-63				
When opponent has fewer turnov			72-90				
When turnovers are equal:			17-17				
When Iowa has more steals than c	pponent:		154-55				
When opponent has more steals:			78-96				
When steals are equal:			25-18				
when stears are equal.			22-10				





IOWA SUPERLATIVES UNDER McCAFFERY

Field Goals Attempted

3-Point FG Made

2.

3.

6.

1.

3.

5.

2.

Most Rebounds:

Most Assists

Most Steals

Most Blocks

1.

22 -- Luka Garza at Michigan (12/6/19) 28 -- Luka Garza vs. Penn State (2/29/20) 27 -- Luka Garza at Minnesota (12/25/20) 24 -- Devyn Marble vs. Wisconsin (1/5/14) 24 -- Peter Jok vs. Nebraska (1/5/17)

10 -- Jordan Bohannon at Maryland (2/10/22) * 8 -- Keegan Murray vs. Indiana (3/12/22)

8 -- Jordan Bohannon vs. Nebraska (3/4/21)

8 -- Peter Jok vs. Memphis (11/26/16)
8 -- Jordan Bohannon vs. Maryland (2/25/17)
7 -- Jordan Bohannon vs. N. Carolina (12/8/20)
7 -- Jordan Bohannon vs. N'western (2/25/18)
7 -- Jordan Bohannon vs. Notre Dame (11/29/16)

Point Field Goals Attempted 16 -- Jordan Bohannon at Maryland (2/10/22) 16 -- Jordan Bohannon vs. N. Carolina (12/8/20) 15 -- Jordan Bohannon at Notre Dame (12/3/16) 14 -- Jordan Bohannon at Syracuse (12/3/19) 14 -- Jordan Bohannon vs. Savannah St. (12/22/18) 14 -- Jordan Bohannon vs. N'western (2/25/18) 14 -- Jordan Bohannon vs. N'western (2/25/18)

7 -- Jordan Bohannon vs TCU (3/19/17) 7 -- Devyn Marble vs Oregon (3/18/12) 7 -- Matt Gatens vs Wisconsin (2/23/12)

7 – Matt Gatens vs Indiana (2/19/12)

7. 13 -- Kris Murray vs. Michigan (1/12/23)

13 -- Tyler Cook vs. UAB (11/22/17)

Free Throws Made
22 -- Peter Jok vs. Indiana (2/21/17) *
15 -- Tony Perkins vs. Indiana (2/4/23)
14 -- Roy Devyn Marble vs. UNI (12/15/12) 14 -- Aaron White vs. Texas (11/20/14)

13 -- Aaron White vs. Wisconsin (1/19/13)

ost Rebounds: 21 -- Keegan Murray vs. N.C. Central (11/16/21) 20 -- Kris Murray vs. Georgia Tech (11/29/22) 18 -- Keegan Murray vs. N'western (2/28/22) 18 -- Luka Garza vs. Wisconsin (1/27/20) 18 -- Luka Garza at Nebraska (1/7/20) 18 -- Adam Woodbury vs. Wisconsin (2/24/16) 17 -- Luka Garza at Minnesota (12/25/20) 17 - Luka Garza at Minnesota (12/25/20)

17 -- Aaron White vs. Iowa State (12/13/13)

Most Assists
1. 13 -- Jordan Bohannon vs. TCU (3/19/17)
2. 12 -- Mike Gesell vs. Minnesota (2/14/16)
12 -- Mike Gesell vs. Coppin State (11/15/15)
4. 11 -- Joe Toussaint vs. Alabama St (11/18/21)
11 -- Jordan Bohannon vs. Wisconsin (1/23/18)
11 -- Jordan Bohannon vs. South Dakota (3/15/17)
11 -- Mike Gesell vs. Michigan (3/5/16)
11 Denven Markheven, Wijconesin (2/22 (14))

11 -- Mike Gesell vs. Michigan (3/5/16)
 11 -- Devyn Marble vs. Wisconsin (2/22/14)
 11 -- Bryce Cartwright vs. Dayton (3/13/12)
 10 -- Connor McCaffery at Maryland (1/7/21)
 10 -- Jordan Bohannon vs. Minnesota (1/2/9/19)
 10 -- Jordan Bohannon vs. Minnesota (1/30/18)
 10 -- Jordan Bohannon vs. Ohio State (1/4/18)
 10 -- Jordan Bohannon vs. Indiana (3/9/17)
 10 -- Mike Gesell vs. Nebraska (1/5/16)
 10 -- Mike Gesell vs. Tenn. Tech (12/22/15)

ost Steals 7 -- Eric May vs. SIUE (11/26/10) 6 -- Joe Toussaint at Maryland (1/7/21) 6 -- Jordan Bohannon vs. Pitt (11/27/18) 6 -- Roy Devyn Marble vs. Penn (11/22/13) 6 -- Eric May at Wake Forest (11/30/10) 5 -- Joe Toussaint vs. Kennesaw St (12/29/19) 5 -- Nicholas Baer vs. Drake (12/16/17) 5 -- Isaiah Moss vs. Indiana (3/9/17) 5 -- Isaiah Moss vs. Indiana (3/9/17) 5 -- Isaiah Moss vs. Indiana (3/9/17)

5 -- Jarryd Cole at Mich St (3/2/11)
5 -- Matt Gatens vs. Idaho St (12/4/10)
5 -- Aaron White vs. North Florida (12/22/14)
5 -- Mike Gesell at Penn State (2/28/15)
5 -- Filip Rebraca vs. Eastern Illinois (12/21/22)

7 -- Melsahn Basabe vs. Iowa St (12/10/10)

7 -- Gabriel Olaseni vs. Illinois (3/5/13)
6 -- Nicholas Baer at Nebraska (1/5/17)
6 -- Jarrod Uthoff vs. Minnesota (2/14/16)

6 -- Jarrod Uthoff vs. Michigan State (12/29/15) 6 -- Nicholas Baer vs. Drake (12/19/15)

6 -- Melsahn Basabe vs. Ohio State (1/4/11)

1

hawkeyesports.com

3-Point Field Goals Attempted

TEAM

Most Points Scored

- 116 -- Savannah State (11/13/16) **112 -- North Carolina A&T (11/11/22)** 112 -- Northwestern (3/10/22)
- 2.
- 5.
- 112 -- Nor (Ilwestern (5/10/22) 111 -- SIU Edwardsville (11/26/10) 110 -- Maryland (2/10/22) 110 -- Savannah State (12/22/18) 109 -- Western Michigan (11/22/21) 109 -- Md. Eastern Shore (11/14/13) 7.

Fewest Points Allowed

- 36 -- Howard (11/15/12)
 39 -- UNC Wilmington (11/8/13) 39 -- Northern Iowa (12/7/10)
 40 -- Louisiana Monroe (11/16/10)
- 5. 41 -- Abilene Christian (11/17/13)

Field Goals Made

- Field Goals Made 1. 43 -- Northwestern (3/10/22) 2. 42 -- Savannah State (11/13/16) 42 -- Central Arkansas (12/19/11) 4. 41 -- North Carolina A&T (11/11/22) 41 -- Northern Illinois (12/13/20) 6. 40 -- Coppin State (11/15/15) 7. 39 -- Nebraska (2/13/22) 39 -- Maryland (2/10/22) 39 -- Savannah State (12/22/18) 39 -- Kenpesaw State (12/29/19)

- - 39 -- Kennesaw State (12/29/19)

Field Goals Attempted

- 87 -- Savannah State (11/13/16) 79 -- North Carolina A&T (11/11/22)
- 2.
- 4.
- 79 -- Oregon (3/18/12) 78 -- Minnesota (12/25/20) 77 -- Penn State (1/31/22) 77 -- Nebraska (1/7/20)
- 6.
- 77 -- Nebraska (1/5/17)

Field Goal Percentage (20 Made) 1. .680 -- Illinois (1/20/19) 2. .643 -- Maryland (2/8/15) 3. .630 - Indiana (1/29/12) 4. .627 -- Michigan (2/5/15) 5. .623 - Abilore Christien (11/1)

- .623 -- Abilene Christian (11/17/13) 5.

3-Point Field Goals Made

- 3-Point Field Goals Made
 20 -- Alabama State (11/18/21) *
 19 -- Northwestern (3/10/22) 19 -- Maryland (2/10/22) 19 -- Savannah State (12/22/18)
 18 -- Savannah State (11/13/16)
 17 -- North Carolina (12/8/20)

3-Point Field Goals Attempted

- 44 -- Alabama State (11/18/21) * 43 -- Nebraska (3/4/21)
- 2.
- 43 -- Savannah State (11/13/16) 42 -- Savannah State (12/22/18) 4.
- 40 -- North Carolina (12/8/20) 5.
- 36 -- Iowa State (12/7/17) 6.

3-Point FG Percentage (10 Made) 1. .714 (15-21) Illinois (1/20/19)

- .655 (19-29) Northwestern (3/10/22) .632 (12-19) Wisconsin (2/18/21) .619 (13-21) Northern Illinois (11/17/11)
- 3.
- 4.
- .615 (16-26) Maryland (2/25/17)

Free Throws Made

- 1. 39 -- Indiana (2/21/17) 2. 38 -- Omaha (11/10/13)
- 3.
- 35 -- NC Central (11/16/21) 4.
- 34 -- Green Bay (11/11/18) 34 -- Illinois (2/28/18) 33 -- Illinois (1/11/18)
- 6.

Free Throws Attempted

- 1.
- 49 -- Omaha (11/10/13) 47 -- Indiana (2/21/17) 2.
- 45 -- Green Bay (11/11/18) 43 -- UM Eastern Shore (11/14/13) 43 -- Michigan State (1/28/14) 41 -- NC Central (11/16/21) 41 -- Illinois (2/28/18) 4.

twitter.com/iowahoops

- 6.

- Free Throw Percentage (10 Made)
 1. 1.000 (15-15) Illinois (3/8/20) 1.000 (15-15) Virginia (3/27/13)
 3. 1.000 (13-13) Purdue (12/28/16)
- 4 .944 (17-18) Purdue (1/27/22)
- 5.
- 6.
- 7
- .933 (14-15) Iowa State (12/9/21) .929 (26-28) North Florida (12/22/14) .926 (25-27) Rutgers (3/11/22) .926 (25-27) Penn State (2/28/15)

Most Rebounds

- 1.
- 57 -- Western Illinois (12/3/20) 57 -- Md. Eastern Shore (11/14/13) 56 -- UNC Wilmington (11/8/13) 56 -- Brown (12/3/11) 56 -- SC State (12/19/12) 57 -- Wilmington (12/05) 3
- 55 -- Minnesota (12/25/20) 6.

Most Assists

- 34 -- Northern Illinois (12/29/17) 1.
- 33 -- Savannah State (11/13/16)
- 32 -- Central Arkansas (12/19/11) 31 -- Coppin State (11/15/15) 3.
- 4.
- 5. 30 -- Savannah State (12/22/18)

Most Steals

- 1. 19 SIU Edwardsville (11/26/10) 2. 16 -- UMBC (12/6/14)
- 3.
- 16 -- UMBC (12/6/14) 15 -- Indiana (1/13/22) 15 -- Western Michigan (11/22/21) 15 -- Rutgers (1/31/17) 14 -- Kennesaw State (12/29/19) 14 -- Marquette (11/19/17) 14 -- Penn (11/22/13) 14 -- Idaho St (12/4/10) 14 -- Chicago St (11/11/11) 6.

12 -- UNC Wilmington (11/8/13) 12 -- Northern Illinois (11/26/14)

11 -- Michigan State (12/29/15) 10 -- Penn State (2/15/14)

10 -- UT-Pan American (11/9/12)

3. 4 -- North Carolina A&T (11/11/22)
4 -- Illinois (12/6/21)
4 -- Virginia (11/29/21)
4 -- Michigan (1/17/16)
4 -- Northwestern (2/15/15)

INDIVIDUAL

44 -- Luka Garza at Michigan (12/6/19) 42 -- Peter Jok vs. Memphis (11/26/16) 41 -- Luka Garza vs. Southern (11/27/20) 38 -- Luka Garza at Indiana (2/13/20)

35 -- Peter Jok vs. Indiana (2/21/17)

1. 17 -- Luka Garza at Michigan (12/6/19)

17 -- Luka Garza at Michigan (12/6/19)
 15 -- Keegan Murray vs. Nebraska (2/13/22)
 14 -- Luka Garza vs. Oregon (3/22/21)
 14 -- Luka Garza vs. Southern (11/27/20)
 14 -- Luka Garza vs. Southern (11/27/20)
 13 -- Kris Murray vs. Omaha (11/21/22)
 13 -- Keegan Murray vs. W. Illinois (12/29/21)
 13 -- Keegan Murray vs. Utah State (12/18/21)
 13 -- Luka Garza vs. Iowa State (12/18/21)
 13 -- Luka Garza vs. Iowa State (12/11/20)
 14 -- Luka Garza vs. Iowa State (12/11/20)

13 -- Luka Garza vs. Western Illinois (12/3/20) 13 -- Luka Garza vs. Penn State (1/4/20)

facebook.com/hawkeyehoops 👧 instagram.com/iowahoops

37 -- Keegan Murray vs. Nebraska (2/13/22)

36 -- Luka Garza vs. Oregon (3/22/1)
35 -- Keegan Murray vs. Maryland (1/3/22)
35 -- Keegan Murray vs. Utah State (12/18/21)
35 -- Luka Garza vs. Western Illinois (12/3/20)

1. 14 -- Drake (12/19/15) * 2. 13 -- Illinois (3/5/13)

Most Blocked Shots

Fewest Turnovers

1. 3 -- Temple (3/18/16) 3 -- Drake (12/19/15)

* -- denotes school record

Most Points:

Field Goals Made

1.

3.

5.

6. 7.

3.

5.

6.

Game 1 - Iowa 89, Bethune-Cookman 58

Official Box Score Bethune-Cookman vs Iowa Game Totals -- Final Statistics November 07, 2022 at Carver-Hawkeye Arena (Mediacom) - Iowa City

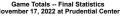


Beth	une-C	ookmar	n 58																
No. F	Player				s	Pts	FG 3F	G F	т	OR	DR	TR	PF	A	тс	Blk	Stl	Min	+/-
03 (GARRET	T, MARCI	JS		G	13 6	-15 1.	-2 0	-0	2	1	3	1	0	4	0	1	31	-33
05 M	MCENTIF	RE, DAMA	NI		G	4 1	-5 0-	-0 2	-2	2	2	4	4	1	2	0	0	17	-15
12 E	DAVIS, K	EVIN			G	3 1	-9 1·	-2 0	-0	1	5	6	2	1	0	0	1	20	-20
22 F	ROBERT	SON, DYI	LAN		F	11 5	5-8 O-	-0 1	-1	1	4	5	1	0	0	0	0	30	-19
30 F	FRENCH	, JOE			G	3 1	-5 1.	4 0	-0	0	2	2	3	0	3	0	2	28	-41
01 H	HARMON	I, ZION			G	15 5	-18 2-	-8 3	-3	0	1	1	1	7	3	2	1	33	-12
02 (GUDAVIC	CIUS, LUK	(AS		G	5 2	2-2 0-	-0 1	-1	1	5	6	2	0	1	0	1	17	3
23 (CARTER	-HOLLING	GER, DERI	RICK	F	0 0)-1 0-	-0 0	-0	1	2	3	1	2	0	0	0	13	-14
32 H	HULSEW	E, ELIJA	4		С	4 2	2-3 0-	-0 0	-0	0	1	1	1	0	3	0	0	11	-4
1	TEAM									2	0	2	0		0				
٦	TOTALS					58 23	-66 5-	16 7	-7	10	23	33	16	11	16	2	6	200	
	ng By Period	1								Dear	iball Re	ahound	/e· ∩ ∩						
Period		FG 13-29	FG%	3F		3FG			FT%	Last	FG: 2n	d-00:04							
1st H				5-1	-				00%		est Rur est lead		at 1st	-19:2	0				
2nd F		10-37	27%	0-	-	00			00%		nical F								
Gam	ie	23-66	34.8%	5-1	6	31.39	% 7-7	100	.0%										
	Player			s	Pts		3FG	FT	O		DR		PF	A	то	Blk	Stl	Min	+/-
	REBRAC			F	11	4-5	0-0	3-3		1	9	10	1	2	0	2	0	22	32
	PERKINS			G	16		2-2	0-0		1	1	2	1	5	1	0	1	20	24
		RT, PAYT		G	13		3-9	0-0		1	3	4	0	4	0	0	0	23	28
		ERY, PAT	RICK	F	12 14		3-5 1-4	3-6	(J 2	6 4	6 6	1	1	1	0	1	22 23	26 35
	MURRAY			G	14		0-3	3-3		2 1	4	4	3	2		1	0	23	35 16
	ULIS, AH DIX, JOS			G	4		0-3	0-0		1 D	3	4	0	3	0	0	1	13	-1
	1	DASONT	re i	G	6		0-3	0-0	(-	2	2	1	4	2	0	2	17	-1
		GE, DANT		G	0		0-0	0-0		5	2	2	0	4	2	0	2	3	-3
		JRY, CAR		G	0		0-0	0-0		5	2	2	0	0	1	0	0	3	-3
		ELE. JOSI		C	2		0-0	0-0		3	0	3	0	1	1	0	3	11	-5
	LAKETA.	1		G	1		0-0	1-2	Č		0	0	0	0	0	0	0	3	-3
		ERY, COI	NNOR	G	6		2-3	0-0		5	õ	õ	4	1	1	0	1	16	10
	MULVEY			C	0		0-0	0-0	(-	0	0	0	0	0	1	0	3	-3
	TEAM			0	0	0-0	0-0	0-0		2	1	3	0	0	0		0	0	-0
	TOTALS				89	34-67	11-33	10-14			33		-	25	11	5	10	200	
Cheefie	an Du Davia																		
Period	ng By Period I	FG	FG%	3FC	3	3FG%	5 F	т	FT%		iball Re FG: 2n								
1st H	alf	20-34	59%	7-14	1	50%	7-	9 .	78%	Bigge	est Rur	11-0							
2nd ⊦	Half	14-33	42%	4-19	9	21%	3-	5 (60%		est lead nical F			1d-04	:17				
Gam		34-67	50.7%	11-33	2	33.3%	10-1	4 71	.4%										

Game	54-07	30.7 /0	11-55	33.378	10-14	11.5	. 10			
Game Notes:				Score	1st	2nd	тот	Points	BC	UI
Officials: Kelly Pf		mith, Kevin Ra	iher	BC	35	23	58	In the Paint	32	44
Attendance: 9545				UI	54	35	89	Off Turns	11	23
Start Time: 07:01								2nd Chance	7	6
End Time: 08:56 I Game Duration: 1				BC led for 0:1		38:29.		Fast Break	10	33
Game Duration. I	.55			Game was tied Times tied: 1		hanges: 1		Bench	24	23
				111100 000. 1	2000 0	nanges. I		Per Poss	0.784 26/74	1.236 39/72

Game 3 - Iowa 83, Seton Hall 67

Official Box Score Iowa vs Seton Hall Game Totals -- Final Statistics November 17, 2022 at Prudential Center





2

C

10%	/a os																	
No.	Player			s	Pts	FG	3FG	FT	OR	DR	TR	PF	Α	то	Blk	Stl	Min	
00	REBRAC	CA, FILIP		F	10	3-6	0-1	4-5	4	7	11	3	1	0	4	2	35	
11	PERKINS	S, TONY		G	18	6-12	0-2	6-8	0	1	1	2	5	2	0	3	34	
20	SANDFO	ORT, PAYT	ON	G	2	0-4	0-2	2-2	1	1	2	3	0	0	0	0	19	
22	MCCAFF	ERY, PAT	RICK	F	11	3-8	1-2	4-5	2	3	5	2	1	2	0	1	21	
24	MURRAY			F	29	10-20	3-8	6-6	4	7	11	3	1	0	1	0	37	
01	ULIS, AF			G	8	2-6	0-0	4-5	1	2	3	1	2	1	0	0	27	
04	DIX, JOS			G	0	0-0	0-0	0-0	0	0	0	0	0	0	0	0	1	
05		DASONT	F	G	0	0-1	0-0	0-0	0	0	0	0	0	0	0	0	3	
30		ERY, CON		G	5	1-1	1-1	2-2	0	3	3	1	0	2	0	2	23	
00	TEAM	LINI, 001		0	0	1-1	1-1	2-2	1	1	2	ò	0	1	0	2	20	
	TOTALS				83	25-58	5-16	28-33	13	25	38	15	10	8	5	0	200	_
	TUTALS				03	20-00	5-10	20-33	13	25	30	15	10	•	5	0	200	
Shoo Perio	ting By Perio	d FG	FG%	3FG		3FG%	FT	-	T% ^{Lá}	ast FG: :	2nd-01:	36						
	Half	11-33	33%	3-10		30%	9-12		La	argest le			-	ю. т.	~			
	Half	14-25	33% 56%	2-6		30%	19-12		0% /e	echnical	rouls:	#11 PE	ERKIN	v5,1 (gy 1st -	00:2	8;	
							-											
Gai	me	25-58	43.1%	5-16		31.3%	28-33	84.8	\$%									
Set	ton Hall	67																
No.	Player	•••		s	Pts	FG	3FG	FT	OR	DR	TR	PF	А	то	Blk	Stl	Min	
00	RICHMO	ND, KADA	١RY	G	11	4-8	1-2	2-3	1	2	3	3	3	1	0	2	22	
04	SAMUEL	TYRESE		F	9	3-5	0-0	3-3	4	4	8	3	1	2	0	0	14	
13	NDEFO,	KC		F	8	3-7	0-0	2-2	1	1	2	4	2	4	1	0	27	
15	HARRIS.			G	11	4-9	3-7	0-0	0	1	1	1	1	0	0	1	25	
21	ODUKAL			G	2	1-5	0-0	0-0	1	3	4	3	1	0	0	1	15	
01	JACKSO			F	4	1-4	0-0	2-2	0	3	3	4	0	2	Ő	0	18	
02		AL-AMIR		G	6	2-13	2-7	0-0	Ő	3	3	1	3	1	Ő	1	31	
14	DAVIS, D			F	13	5-10	2-4	1-1	2	2	4	3	2	1	0	0	23	
20	,	RS. JAQUA	NI NI	G	0	0-0	0-0	0-0	0	0	4	0	2	1	0	0	23	
20 22			AIN	F	3	1-6	0-0	1-2	4	3	7	3	1	2	1	0	23	
22	DAVIS, T	AE		F	3	1-0	0-2	1-2		-		-	1	-	1	0	23	
	TEAM								5	0	5	0		2				_
	TOTALS				67	24-67	8-22	11-13	18	22	40	25	14	16	2	5	200	
Shoo	ting By Perio	d									0	20						
Perio	od	FG	FG%	3FG		3FG%	FT		1% Lá	ast FG: 1 argest le								
	Half	6-30	20%	3-10		30%	7-7	100)% Τ έ	chnical								
2nd	Half	18-37	49%	5-12		42%	4-6	67	7%									
Gai	me	24-67	35.8%	8-22	;	36.4%	11-13	84.6	\$%									
						Score	1st	2nd	тот	Po	ints				ow	SF		
						00016					the Pa				38	3		
Gam	als: DJ Carste	ensen, Kelly P	feifer, Brian D	lorsey	_	IOW.	34	49	83									
Gam		ensen, Kelly P	feifer, Brian D	lorsey	-	IOW	34	49	83		f Turns	Int			18	3 1		
Gam Offici Atten	als: DJ Carste		feifer, Brian D	lorsey	-	IOW SHU	34 22	49 45	83 67	Of							0	
Gam Offici Atten	als: DJ Carste idance: 8933		feifer, Brian D	lorsey		SHU W led for 3	22 1:25. SHU le	45		Of 2n	f Turns	nce			18 11 7	1	0 9 3	
Gam Offici Atten	als: DJ Carste idance: 8933		feifer, Brian D	lorsey	G	SHU	22 1:25. SHU le	45		Of 2n Fa Be	f Turns d Char	nce			18 11	1	0 9 3 6	

Game 2	2 - #25	lowa 1	12, N	lorth (Carol	ina A	&T 7	1

Official Box Score N.C. A&T vs Iowa Game Totals at 00:00 (2nd Period) November 11, 2022 at Carver-Hawkeye Arena (Mediacom) - Iowa City, IA

	A&T 71 Player			s	Pts	FG	3FG	FT	OR	DR	TR	PF	А	то	Blk	Stl	Min	+/-
	WOODS, KA	M		G	18	7-19	2-9	2-2	2	5	7	2	3	6	0	0	34	-46
04	WATSON, M	ARCUS		G	16	7-11	2-4	0-0	1	4	5	4	1	3	1	0	20	-27
12	JOHNSON,	AUSTIN		F	9	4-9	0-0	1-2	7	7	14	4	1	2	2	1	31	-27
24	HORTON, D	EMETRI	C	G	16	6-10	4-6	0-0	1	1	2	2	0	1	0	2	23	-30
25	FILMORE, V	VEBSTEF	२	F	0	0-0	0-0	0-0	0	2	2	2	0	3	1	0	16	-26
00	DUKE, KYLE			G	4	1-3	0-0	2-2	1	0	1	3	0	1	0	0	14	-9
01	ROBINSON,	JEREM	Ý	F	3	1-1	1-1	0-0	0	1	1	1	0	1	0	0	7	-14
02	BETTIS, LOV	VE		G	0	0-3	0-1	0-0	0	2	2	2	1	2	0	0	8	-8
05	ELLIOTT, TY	'RESE		G	2	1-6	0-3	0-0	0	2	2	3	1	2	0	0	20	-5
20	MCDUFFIE,	CHASE		G	0	0-1	0-1	0-0	0	1	1	1	0	0	0	0	6	0
23	HAMILTON,	AHMAD		G	0	0-0	0-0	0-0	0	0	0	0	0	0	0	0	0	2
31	POWELL, D	UNCAN		F	3	1-4	0-1	1-2	0	2	2	2	0	0	1	0	19	-15
	TEAM								0	1	1	0		1				
	TOTALS				71	28-67	9-26	6-8	12	28	40	26	7	22	5	3	199	
Shootir	ng By Period																	
Period	d	FG	FG%		FG	3FG			1% //	eadball ast FG: 1								
1st H		13-35	37%		-11	369		100		ggest R								
2nd H	Half	15-32	47%	-	15	33		6	70 Te	argest le achnical	Fouls:	0 at - #05 EL	LIOT	IT,T (A	dmin	Techr	nical) @	
Gam	1e 2	28-67	41.8%	9-	26	34.6	% 6-8	75.0)% 1s	st - 09:2	5;							
lowa	a 112																	
	Player			s	Pts	FG	3FG	FT	OR	DR	TR	PF	А	то	Blk	Stl	Min	+/-
00	REBRACA, F	FILIP		F	12	4-9	0-0	4-4	2	3	5	2	2	0	2	0	24	37
11	PERKINS, T	ONY		G	6	3-7	0-1	0-1	0	2	2	1	6	0	0	2	20	38
20	SANDFORT,	PAYTON	4	G	17	7-10	3-6	0-1	2	3	5	0	3	0	0	1	22	35
22	MCCAFFER	Y, PATRI	СК	F	21	8-15	2-4	3-3	0	5	5	0	2	1	0	1	26	35

00	REBRA	CA, FILIP		F	12	4-9	0-0	4-4	2	3	5	2	2	0	2	0	24	37
11	PERKIN	NS, TONY		G	6	3-7	0-1	0-1	0	2	2	1	6	0	0	2	20	38
20	SANDF	ORT, PAY	TON	G	17	7-10	3-6	0-1	2	3	5	0	3	0	0	1	22	35
22	MCCAF	FERY, PA	TRICK	F	21	8-15	2-4	3-3	0	5	5	0	2	1	0	1	26	35
24	MURR/	AY, KRIS		F	22	7-11	3-5	5-5	2	6	8	1	2	1	0	0	23	35
01	ULIS, A	HRON		G	6	3-7	0-2	0-0	0	0	0	1	4	0	0	0	16	6
04	DIX, JC	SH		G	3	1-2	1-1	0-0	0	0	0	1	0	0	0	1	12	5
05	BOWE	N, DASON	TE	G	6	0-2	0-0	6-8	0	3	3	0	2	1	0	0	18	6
14	KINGS	BURY, CAF	RTER	G	4	1-3	1-1	1-2	1	0	1	0	0	0	0	0	4	-3
23	OGUNE	DELE, JOS	н	С	6	3-3	0-0	0-3	2	3	5	1	1	1	0	1	8	9
25	LAKET/	A, LUC		G	0	0-0	0-0	0-0	0	1	1	1	0	0	0	0	1	-4
30	MCCAF	FERY, CO	NNOR	G	5	2-5	1-2	0-0	3	0	3	1	3	0	0	1	16	6
44	MULVE	Y, RILEY		С	4	2-5	0-1	0-0	1	1	2	0	0	0	1	0	9	0
	TEAM								2	0	2	0		0				
	TOTAL	S			112	41-79	11-23	19-27	15	27	42	9	25	4	3	7	199	
Shoo Peri	ting By Peri	iod FG	FG%	3FG		3FG%	FT	-			Reboun		5					
	Half	19-41	46%	5-12		42%	9-11		La		2nd-01:5 2un: 16-0							
	Half	22-38	58%	6-11		55%	10-16		00/ La	raest le	ad: By 4	16 at 2	nd-01	:32				
	me	41-79	51.9%	11-23		17.8%	19-27	70.4	10	chnical	Fouls: N	None.						
Gai	me	41-/3	51.5%	11-23	-	1.0 /0	19-21	70.4	• /0									
	e Notes:				3	Score	1st	2nd	тот	Po	oints			N	AT	U	L	
Offici	ials: Larry Se idance: Not (cirotto, King W	/hetstone, Mas	son Siler		NAT	32	39	71		the Pair	nt			30	5		
						UI	52	60	112		f Turns				2	2		
Start	Time: 08:01	PMEI			NA	T lod for 0	:00. UI led fo	= 20.22			d Chan st Breal				11 4	2		
					Gar	me was tie	d for 0:29.				ist Breat	ĸ			4	3		
					Tim	ies tied: 0		hanges: 0										
								· ·		Pe	r Poss			0.	922 1/77	1.4 51/	18	

Game 4 - Iowa 100, Omaha 64

Official Box Score Ormaha vs Iowa Game Totals -- Final Statistics November 21, 2022 at Carver-Hawkeye Arena (Mediacom) - Iowa City



Om	iaha 64																
No.	Player		s	Pts	FG	3FG	FT	OR	DR	TR	PF	Α	то	Blk	Stl	Min	+/
01	WHITE, JJ		G	6	3-7	0-2	0-0	0	1	1	1	0	4	0	0	16	-19
02	MARSHALL, JAEDEN		G	9	3-10	1-5	2-4	0	2	2	2	1	0	0	0	27	-19
10	SUTTON, MARQUEL		F	5	2-5	0-0	1-2	3	2	5	1	1	2	0	1	20	-18
14	BROUGHAM, DYLAN		С	4	2-4	0-0	0-0	1	4	5	2	1	2	7	1	19	-14
23	FIDLER, FRANKIE		F	6	2-5	0-0	2-2	0	3	3	2	3	0	0	0	31	-26
00	JUNGERS, LUKE		F	6	3-8	0-2	0-0	0	3	3	0	0	0	0	0	13	-10
04	BROWN, KENNEDY		F	6	3-4	0-0	0-0	0	2	2	1	0	0	0	0	14	-19
05	GLOVER, JA'SEAN		G	2	1-1	0-0	0-0	1	0	1	0	2	0	0	1	6	0
11	ROBINSON, LA'MEL		G	7	3-8	1-2	0-0	0	1	1	2	4	4	0	1	24	-17
32	OSBURN, TONY		G	5	2-4	1-2	0-0	0	1	1	2	0	0	0	0	13	-23
33	AROP, AKOL		F	8	4-7	0-1	0-0	2	3	5	3	0	2	0	1	16	-15
	TEAM							0	0	0	0		0				
	TOTALS			64	28-63	3-14	5-8	7	22	29	16	12	14	7	5	199	
Shoo Perio	ting By Period	FG%	3	FG	3FG	6% FT	F		eadball			5					

Period	FG	FG%	3FG	3FG%	FT	FT%	Last FG: 2nd-00:19
1st Half	12-32	38%	1-7	14%	3-4	75%	Biggest Run: 4-0
2nd Half	16-31	52%	2-7	29%	2-4	50%	Largest lead: By 2 at 1st-18:26 Technical Fouls: None.
Game	28-63	44.4%	3-14	21.4%	5-8	62.5%	

low	/a 100																	
No.	Player			S	Pts	FG	3FG	FT	OR	DR	TR	PF	Α		Blk	Stl	Min	+/-
00	REBRA	CA, FILIP		F	8	3-4	0-0	2-4	3	5	8	0	1	0	1	0	21	18
01	ULIS, A	HRON		G	7	2-5	2-4	1-2	0	0	0	1	4	1	0	1	21	24
20	SANDF	ORT, PAY	FON	G	8	3-11	0-4	2-2	1	5	6	1	3	0	0	1	23	21
22	MCCAF	FERY, PA	TRICK	F	16	4-8	1-3	7-7	0	5	5	1	3	1	0	3	27	17
24	MURR/	AY, KRIS		F	30	13-17	4-6	0-0	3	4	7	2	1	0	2	0	29	33
04	DIX, JC	OSH		G	9	3-5	3-4	0-0	0	1	1	1	1	2	0	0	16	11
05	BOWE	N, DASON	TE	G	7	3-6	0-1	1-2	0	1	1	3	3	2	0	1	18	19
10	ELDRIE	DGE, DAN	ΓE	G	2	1-1	0-0	0-0	0	0	0	0	1	0	0	0	2	1
14	KINGSI	BURY, CAF	RTER	G	0	0-0	0-0	0-0	0	2	2	0	1	0	0	1	2	1
23	OGUNE	DELE, JOS	н	С	1	0-1	0-0	1-2	1	1	2	2	1	0	1	1	9	7
25	LAKET	A, LUC		G	0	0-1	0-1	0-0	0	1	1	0	0	0	0	0	1	-2
30	MCCAF	FERY, CO	NNOR	G	12	4-5	2-3	2-2	0	2	2	1	4	3	0	1	23	27
44	MULVE	Y, RILEY		С	0	0-1	0-0	0-0	0	0	0	0	1	0	0	0	5	3
	TEAM								2	3	5	0		0				
	TOTAL	S			100	36-65	12-26	16-21	10	30	40	12	24	9	4	9	199	
Shoc Peri	ting By Per od	iod FG	FG%	3F	G	3FG%	FT	F		eadball ast FG			0					
1st	Half	18-30	60%	6-1	2	50%	7-10	70	1% B	iggest FG:								
2nd	Half	18-35	51%	6-1	4	43%	9-11	82		argest le				1:20				
Ga	me	36-65	55.4%	12-2	64	46.2%	16-21	76.2	%									
	e Notes:					Score	1st	2nd	тот	Po	oints			c	AMO	ι	JI	
	ials: LaMar S idance: 9467	Simpson, Edwi	n Young, Cha	d Barlow		OMA	28	36	64		the Pa				40		0	
	Time: 08:01					UI	49	51	100		f Turns				8		7	
End	Time: 09:43	PM ET			0	A led for 0	:05. UI led fr	or 36:56			d Char				8		3	
Gam	e Duration: 1	1:42			Ga	me was tie	d for 2:42.				ench	315			34		1	
					lin	nes tied: 1	Lead C	Changes: 1			er Poss			0	.901	1.5	389	

lowa 83

Game 5 - #25 Iowa 74, Clemson 71

Official Box Score Iowa vs Clemson Game Totals -- Final Statistics November 25, 2022 at Raider Arena (Mickey Englett Court) - Niceville



low	a 74															
No.	Player	S	Pts	FG	3FG	FT	OR	DR	TR	PF	Α	то	Blk	Stl	Min	+/-
00	REBRACA, FILIP	F	9	3-7	0-0	3-7	3	7	10	3	2	1	0	0	36	3
11	PERKINS, TONY	G	11	1-6	0-1	9-10	0	4	4	4	2	3	0	2	21	9
20	SANDFORT, PAYTON	G	7	3-8	1-3	0-0	0	2	2	2	3	1	1	2	23	2
22	MCCAFFERY, PATRICK	F	21	7-14	1-6	6-7	3	2	5	0	1	1	1	0	31	-3
24	MURRAY, KRIS	F	10	4-17	0-5	2-2	4	8	12	2	0	0	0	1	35	8
01	ULIS, AHRON	G	5	2-5	1-3	0-0	0	1	1	1	1	0	1	0	22	-11
05	BOWEN, DASONTE	G	9	3-3	1-1	2-2	0	0	0	2	0	2	0	0	12	4
23	OGUNDELE, JOSH	С	2	0-0	0-0	2-2	1	1	2	0	2	0	0	1	4	0
30	MCCAFFERY, CONNOR	G	0	0-0	0-0	0-0	2	4	6	3	1	1	0	0	17	3
	TEAM						4	0	4	0		0				
	TOTALS		74	23-60	4-19	24-30	17	29	46	17	12	9	3	6	200	

Game	23-60	38.3%	4-19	21.1%	24-30	80.0%	@ 1st - 04:48;
2nd Half	10-30	33%	2-8	25%	18-21	86%	Largest lead: By 14 at 2nd-07:58 Technical Fouls: #20 SANDFORT.P (Admin Technical)
1st Half	13-30	43%	2-11	18%	6-9	67%	Biggest Run: 7-0
Shooting By Period Period	FG	FG%	3FG	3FG%	FT	FT%	Deadball Rebounds: 4,0 Last EG: 2nd-00:35

Clemson 71

No.	Player			S	Pts	FG	3FG	FT	OR	DR	TR	PF	Α	TO	Blk	Stl	Min	+/-
01	HUNTER,	, CHASE		G	21	7-15	2-5	5-5	0	3	3	3	6	3	0	0	28	5
05	TYSON, H	HUNTER		F	13	4-11	3-5	2-2	3	5	8	3	2	0	0	1	37	-5
10	MIDDLEB	ROOKS,	BEN	С	2	1-2	0-1	0-0	1	2	3	2	0	0	0	0	11	2
11	GALLOW	AY, BREV	/IN	G	6	2-5	2-5	0-0	0	1	1	2	0	1	0	1	23	2
12	HEMENW	/AY, ALE>	<	G	7	2-8	1-5	2-3	0	2	2	4	2	1	0	1	31	5
00	BEADLE,	JOSH		G	8	4-12	0-4	0-0	0	3	3	2	1	1	0	1	21	-12
02	HUNTER,	DILLON		G	0	0-0	0-0	0-0	0	0	0	0	0	0	0	0	1	-2
04	SCHIEFFI	ELIN, IAN	1	F	7	3-6	0-1	1-2	1	2	3	2	0	1	0	0	26	12
22	GODFRE	Y, RJ		F	7	3-3	0-0	1-1	0	1	1	2	0	1	0	0	9	-6
24	HALL, PJ			F	0	0-2	0-0	0-0	3	1	4	3	0	1	0	0	13	-16
	TEAM								2	2	4	0		1				
	TOTALS				71	26-64	8-26	11-13	10	22	32	23	11	10	0	4	200	
Shoo	ting By Period																	
reric	od	FG	FG%	3FG		3FG%	FT		1% /	adball			0					
	Half	FG 11-31	FG% 35%	3FG 2-11		3FG% 18%	FT 3-4	75	5% La	ggest R	2nd-00: 2un: 10-	04 0						
1st	bc	FG						75	5% La	st FG:	2nd-00: 2un: 10- ad: By	04 0 1 at 1s		53				
1st	od Half Half	FG 11-31	35%	2-11	3	18%	3-4	75	5% Bi 5% Bi 2% La	st FG: ggest F irgest le	2nd-00: 2un: 10- ad: By	04 0 1 at 1s		53				
1st 2nd Gam	nd Half Half me	FG 11-31 15-33 26-64	35% 45% 40.6%	2-11 6-15 8-26		18% 40%	3-4 8-9	75 89	5% Bi 5% Bi 2% La	st FG: ggest R rgest le chnical Pc	2nd-00: 2un: 10- ad: By Fouls: bints	04 0 1 at 1s None.			IU	С		
1st 2nd Gan Offici	half Half me	FG 11-31 15-33 26-64	35% 45% 40.6%	2-11 6-15 8-26	_	18% 40% 30.8% Score	3-4 8-9 11-13 1st 34	75 89 84.6 2nd 40	1% La 5% Bi 9% La 7% Te 7%	est FG: ggest F ingest le inchnical Pc In	2nd-00: 2un: 10- ad: By Fouls: bints the Pa	04 0 1 at 1s None.			30	3	2	
1st 2nd Gan Offici Atten	e Notes: als: Jeff Anders idance: 1880	FG 11-31 15-33 26-64 son, Doug S	35% 45% 40.6%	2-11 6-15 8-26	_	18% 40% 30.8% Score	3-4 8-9 11-13 1st	75 89 84.6 2nd	1% La 5% Bi 9% La 76 76	est FG: : ggest F ingest le chnical <u>Pc</u> In Of	2nd-00: 2un: 10- ad: By Fouls: bints the Pa f Turns	04 0 1 at 1s None.			30 11	3	2 5	
1st 1 2nd Gan Offici Atten Start End	Half Half Me e Notes: als: Jeff Anders dance: 1880 Time: 07:10 PM Time: 07:27 PM	FG 11-31 15-33 26-64 son, Doug S	35% 45% 40.6%	2-11 6-15 8-26	-	18% 40% 30.8% Score IU CU	3-4 8-9 11-13 1st 34	75 89 84.6 2nd 40 44	1% La 5% Bi 9% La 7% Te 7%	st FG: ggest F ingest le inchnical <u>Pc</u> In Of 2n	2nd-00: 2un: 10- ad: By Fouls: bints the Pai f Turns d Char	04 0 1 at 1s None.			30 11 20	3	2 5 0	
1st 1 2nd Gan Offici Atten Start End 1 Gam	Half Half me Notes: als: Jeff Anders dance: 1880 Time: 07:10 PM	FG 11-31 15-33 26-64 son, Doug S	35% 45% 40.6%	2-11 6-15 8-26	IU Ga	18% 40% 30.8% Score IU CU led for 34:	3-4 8-9 11-13 1st 34 27 45. CU led for stored for 5:03.	75 89 84.6 2nd 40 44	1% La 5% Bi 9% La 7% Te 7%	st FG: ggest F rrgest le chnical <u>In</u> Of 2n Fa	2nd-00: 2un: 10- ad: By Fouls: bints the Pa f Turns	04 0 1 at 1s None.			30 11	3	2 5 0 1	

Game 7 - Iowa 81, Georgia Tech 65

Official Box Score
Georgia Tech vs Iowa
Game Totals Final Statistics
November 29, 2022 at Carver-Hawkeye Arena (Mediacom) - Iowa City



No.	orgia Te Player			s	Pts	FG	3FG	FT	OR	DR	TR	PF	А	то	Blk	Stl	Min	+/-
03		N, DALLAI		G	12	4-10	2-6	2-3	0	0	0	4	0	1	0	0	30	-16
04		in, Ja'von		F	7	2-6	0-0	3-3	2	5	7	3	4	2	1	1	29	-14
05	SMITH, D			G	10	5-13	0-1	0-0	3	5	8	3	4	2	0	1	33	-15
13	KELLY, N			G	21	8-14	4-8	1-2	1	3	4	2	1	3	0	0	35	-12
14	MOORE,			F	10	4-5	0-0	2-2	4	4	8	3	0	2	0	3	29	-8
00	TERRY, L		_	G	2	1-6	0-4	0-0	0	2	2	1	2	0	0	0	18	-10
01		ANT, KYLE		G	3	1-5	1-2	0-0	0	1	1	3	1	0	0	1	13	-4
11 23		L, TRISTA	N	G	0	0-4	0-2	0-0	0	0	0	1	1	0	0	0	9	-2
23	MEKA, JO TEAM	JRDAN		F	0	0-1	0-0	0-0	0 5	0	5	0	U	1	0	0	3	1
	TOTALS				65	25-64	7-23	8-10	15	20	35	21	13	11	1	6	200	
Chee	ting By Period																	
Peri		FG	FG%	3F	G	3FG%	FT	F		eadball ast FG:			0					
1st	Half	13-33	39%	3-1	11	27%	0-0	C)% в	iggest F	tun: 9-0							
	Half	12-31	39%	4-1		33%	8-10	80	170 Te	argest le echnica			st-19:'	15				
		12-31 25-64	39% 39.1%	4-1 7-2		33% 30.4%	8-10 8-10	80 80.0	170 Te				st-19:1	15				
Ga Iov	me /a 81 _{Player}	25-64		7-2	-3 Pts	30.4%	8-10 3FG	80.0	0R	DR	Fouls:	None.	А	то	Blk	Stl	Min	
Ga lov _{No.} 00	me /a 81 Player REBRAC	25-64 CA, FILIP		7-2 s F	Pts 13	30.4% FG 4-8	8-10 3FG 0-0	80.0 FT 5-10	0R 5	DR 2	Fouls: TR 7	PF 3	A 2	<u>то</u> 5	1	2	30	19
Ga lov _{No.} 00 01	ne /a 81 Player REBRAC ULIS, AH	25-64 CA, FILIP IRON		7-2 s F G	Pts 13 0	30.4% FG 4-8 0-4	3FG 0-0 0-1	FT 5-10 0-0	OR 0 0 0	DR 2 0	TR 7 0	PF 3	A 2 5	то 5 0	1 0	2 2	30 22	19 4
Ga No. 00 01 11	va 81 Player REBRAC ULIS, AH PERKIN	25-64 CA, FILIP HRON S, TONY	39.1%	7-2 s F G G	Pts 13	30.4% FG 4-8 0-4 4-9	3FG 0-0 0-1 0-3	FT 5-10 0-0 3-6	0R 5	DR 2 0 1	TR 7 0 2	PF 3	A 2	<u>то</u> 5	1	2	30 22 33	19 4 9
Ga No. 00 01 11	va 81 Player REBRAC ULIS, AH PERKIN	25-64 CA, FILIP IRON	39.1%	7-2 s F G	Pts 13 0	30.4% FG 4-8 0-4	3FG 0-0 0-1	FT 5-10 0-0	OR 0 0 0	DR 2 0	TR 7 0	PF 3	A 2 5	то 5 0	1 0	2 2	30 22	19 4 9
Ga No. 00 01 11 22	va 81 Player REBRAC ULIS, AH PERKIN	25-64 CA, FILIP HRON S, TONY FERY, PAT	39.1%	7-2 s F G G	Pts 13 0 11	30.4% FG 4-8 0-4 4-9	3FG 0-0 0-1 0-3	FT 5-10 0-0 3-6	0R 0 0 0 1	DR 2 0 1	TR 7 0 2	PF 3 1 2	A 2 5 3	то 5 0 1	1 0 1	2 2 0	30 22 33	19 4 9 8
Ga No. 00 01 11 22 24	va 81 Player REBRAC ULIS, AH PERKIN MCCAFF MURRA	25-64 CA, FILIP HRON S, TONY FERY, PAT	39.1% RICK	7-2 S F G F	Pts 13 0 11 9	FG 4-8 0-4 4-9 2-8	8-10 3FG 0-0 0-1 0-3 1-5	FT 5-10 0-0 3-6 4-5	OR 0 0 1 0	DR 2 0 1 3	TR 7 0 2 3	PF 3 1 2 0	A 2 5 3 0	то 5 0 1	1 0 1	2 2 0	30 22 33 26	19 4 9 8 15
Ga No. 00 01 11 22 24 05	va 81 Player REBRAC ULIS, AF PERKIN MCCAFF MURRA BOWEN	25-64 CA, FILIP HRON S, TONY FERY, PAT Y, KRIS	39.1% RICK	8 F G G F F	Pts 13 13 0 11 9 31	30.4% FG 4-8 0-4 4-9 2-8 11-18	3FG 0-0 0-1 0-3 1-5 4-8	ET 5-10 0-0 3-6 4-5 5-8	OR 0 0 1 0 8	DR 2 0 1 3 12	TR 7 0 2 3 20	PF 3 1 2 0 1	A 2 5 3 0 4	то 5 0 1 1 2	1 0 1 1 2	2 2 0 0	30 22 33 26 39	19 4 9 8 15
Ga No. 00 01 11 22 24 05 20	va 81 Player REBRAC ULIS, AH PERKIN MCCAFF MURRA BOWEN SANDFC	25-64 ARON S, TONY ERY, PAT Y, KRIS , DASONT	39.1% RICK E ON	7-2 S F G F F G F G	Pts 13 0 11 9 31 2	FG 4-8 0-4 4-9 2-8 11-18 1-1	3FG 0-0 0-1 0-3 1-5 4-8 0-0	ET 5-10 0-0 3-6 4-5 5-8 0-0	OR 5 0 1 0 8 0	DR 2 0 1 3 12 0	TR 7 0 2 3 20 0	PF 3 1 2 0 1 0	A 2 5 3 0 4 2	то 5 0 1 1 2 0	1 0 1 1 2 1	2 2 0 0 0 0	30 22 33 26 39 6	19 4 9 15 6 6
Ga No. 00 01 11 22 24 05 20	va 81 Player REBRAC ULIS, AH PERKIN MCCAFF MURRA BOWEN SANDFC	25-64 CA, FILIP TRON S, TONY ERY, PAT Y, KRIS , DASONT DRT, PAYT	39.1% RICK E ON	s F G F F G G G G	Pts 13 0 11 9 31 2 5	FG 4-8 0-4 4-9 2-8 11-18 1-1 2-8	8-10 0-0 0-1 0-3 1-5 4-8 0-0 1-5	ET 5-10 0-0 3-6 4-5 5-8 0-0 0-0 0-0	OR 5 0 1 0 8 0 1	DR 2 0 1 3 12 0 1	TR 7 0 2 3 20 0 2	PF 3 1 2 0 1 0 2	A 2 5 3 0 4 2 2	TO 5 0 1 1 2 0 0	1 0 1 1 2 1 0	2 2 0 0 0 0 0	30 22 33 26 39 6 14	8 15 6
Ga No. 00 01 11 22 24 05	va 81 Player REBRAC ULIS, AF PERKIN MCCAFF MURRA BOWEN SANDFC MCCAFF	25-64 CA, FILIP IRON S, TONY FERY, PAT Y, KRIS , DASONT DRT, PAYT FERY, CO	39.1% RICK E ON	s F G F F G G G G	Pts 13 0 11 9 31 2 5 10	FG 4-8 0-4 4-9 2-8 11-18 1-1 2-8	8-10 0-0 0-1 0-3 1-5 4-8 0-0 1-5	ET 5-10 0-0 3-6 4-5 5-8 0-0 0-0 0-0	OR 5 0 1 0 8 0 1 4	DR 2 0 1 3 12 0 1 6	TR 7 0 2 3 20 0 2 10	PF 3 1 2 0 1 0 2 2 2	A 2 5 3 0 4 2 2	то 5 0 1 1 2 0 0 0	1 0 1 1 2 1 0	2 2 0 0 0 0 0 1	30 22 33 26 39 6 14	19 4 9 15 6 6

ISL Hall	14-55	40 %	4-10	22.70	0-10	50		iggest Run: 9-0		
2nd Half	13-25	52%	5-8	63%	10-15	6		argest lead: By 17 at 2nd- achnical Fouls: None	05:06	
Game	27-60	45.0%	9-26	34.6%	18-31	58.1	1%			
Game Notes:				Score	1st	2nd	тот	Points	GT	UI
Officials: Brian Do Attendance: 1045		aver, Brooks	Wells	GT	29	36	65	In the Paint	34	36
Attendance: 1045	,			UI	40	41	81	Off Turns	13	16
Start Time: 09:07								2nd Chance	15	27
End Time: 11:06 F Game Duration: 1:				GT led for 0:3		36:28.		Fast Break	5	5
Game Duration. 1.	.50			Game was tie Times tied: 2		hanges: 1		Bench	5	17
				111105 000. 2	2000 0	nunges. I		Per Poss	0.970 29/67	1.328 37/61

Game 6 - TCU 79, #25 Iowa 66

Official Box Score Iowa vs TCU Game Totals at 00:00 (2nd Period) 26, 2022 at Raider Arena (Mickey Englett) - Niceville

			Novem	ber 26	, 20	22 at Ra	ider Are	na (Mic	кеу	Engleti	() - NI	cevii	ie				1	√
	/a 66				_													
No.	Player			s	Pts	FG	3FG	FT	OR		TR	PF	A	TO	Blk	Stl	Min	+
00	REBRAC			F	9	3-6	0-0	3-4	3	-	5	4	2	1	0	0	25	-13
11	PERKINS			G	15	7-15	0-2	1-2	0	-	0	2	0	2	2	3	21	-7
20		RT, PAYTO		G	7	2-5	0-3	3-3	3	_	5	1	3	3	0	0	16	-4
22		ERY, PATE	ack	F	0	0-5	0-3	0-0	0	-	0	1	0	1	0	0	16	-20
24	MURRAY,			F	11	4-14	2-6	1-2	2		10	2	1	3	1	1	29	-12
01	ULIS, AH			G	15	7-8	1-1	0-0	0		2	1	1	1	0	1	24	-8
04	DIX, JOSI		-	G	1	0-0	0-0	1-2	0		0	0	0	0	0	1	12	6
05		DASONTE		G	8	3-5	0-0	2-2	1		1	2	1	2	0	0	21	-4
23		LE, JOSH		С	0	0-0	0-0	0-0	0	-	0	1	1	2	1	0	11	Ę
30		ERY, CON	NOR	G	0	0-3	0-2	0-0	0		1	1	2	0	0	2	22	-10
44	MULVEY,	RILEY		С	0	0-0	0-0	0-0	0		1	0	0	0	0	0	3	4
	TEAM								1		3	0		0				
	TOTALS				66	26-61	3-17	11-15	10	18	28	15	11	15	4	8	200	
Ga	Half me	12-35 26-61	34% 42.6%	1-11 3-17		09% 17.6%	7-8 11-15	73.3	3% 8%	Technical 05:59;	Fouls	#00 RI	EBRA	ACA,F	(Class	s A) @) 1st -	
тс	U 79																	
No.	Player			s	Pts	FG	3FG	FT	OR	DR	TR	PF	А	то	Blk	Stl	Min	+)
00	PEAVY, N	1ICAH		G	16	7-17	2-4	0-0	0	8	8	4	2	1	1	2	31	ç
01	MILES, M	IIKE		G	15	6-12	1-4	2-6	0	3	3	1	5	4	0	2	32	10
04	LAMPKIN	, EDDIE		С	8	4-6	0-0	0-2	5	4	9	2	3	1	2	0	23	24
05	O'BANNC	N, CHUCH	<	F	7	3-4	1-2	0-0	1	3	4	4	1	1	0	0	21	6
11	WALKER	, RONDEL		G	9	3-7	0-1	3-3	1	1	2	3	2	1	0	0	33	6
03	HAGGER	TY, PJ		G	3	1-1	0-0	1-2	0	1	1	0	0	2	0	0	8	-1
12	CORK, X/	AVIER		F	10	5-6	0-0	0-0	2	0	2	2	0	0	2	0	17	-11
13	WELLS, S	SHAHADA		G	7	3-4	1-2	0-0	0	1	1	0	2	1	0	1	12	10
21	COLES, J	IAKOBE		F	4	2-5	0-1	0-0	4	3	7	1	4	2	0	3	23	12
	TEAM								0	4	4	0		2				
	TOTALS				79	34-62	5-14	6-13	13	28	41	17	19	15	5	8	200	
	ting By Period									Deadball	Rebou	nde 4	0					
Peri		FG	FG%	3F 2-		3FG%	FT			Last FG:	2nd-01	:18	-					
	Half	16-30	53%	-	-	29%	2-5			Biggest R Largest le			2nd-0	4:40				
	Half	18-32	56%	3		43%	4-8 6-13		J 70	Technical 05:59; #0	Fouls:	#00 PI	EAVY	M (CI				
Ga	me	34-62	54.8%	5-1	4	35.7%	6-13	46.2	10	05.59, #0	+ LAW	ININ,E		55 A) I	211u بي	- 10.4	<i>30</i> ,	

Game	34-62	54.8%	5-14	35.7%	6-13	46.2		59; #04 LAMPKIN,E (C		
Game Notes:				Score	1st	2nd	тот	Points	UI	тси
Officials: Doug S Attendance: Not		ney, Jeff Ande	rson	UI	34	32	66	In the Paint	42	58
Attendance: Not	Counted yet			TCU	36	43	79	Off Turns	14	22
Start Time: 07:00	PMET							2nd Chance	11	17
Neutral Court;				UI led for 0:00.		or 37:16.		Fast Break	18	12
				Game was tied Times tied: 4		Changes: 0		Bench	24	24
				Times deu. 4	Leau (Jilanges. u		Per Poss	0.930 32/71	1.179 38/67

Game 8 - #15 Duke 74, Iowa 62

			Decemb	er 06,		lo Game To	wa vs tals F	inal Sta	tistic		i) - Ne	ew Ye	ork			6		
lov	va 62 Plaver			s	Pts	FG	3FG	FT	OR	DR	TR	PF	А	то	Blk	Stl	Min	+/-
00	REBRAC			F	10	5-12	0-0	0-3	3	5	8	1	0	10	3	0	33	-19
01	ULIS, AH	,		G	5	2-7	1-3	0-0	0	1	1	1	2	1	0	0	21	-14
11	PERKINS			G	5	2-10	1-2	0-0	0	2	2	2	- 1	1	0	1	22	-10
22		ERY, PATI	DICK	F	12	4-8	1-3	3-4	0	4	4	1	1	3	0	0	22	-14
22	MURRAY		RICK	F	12	3-9	0-3	2-4	3	4	4	1	3	0	0	0	36	-14
04	DIX. JOS			G	0	0-0	0-0	0-0	0	4	1	0	0	0	0	0	4	-0
04		DASONT	-	G	12	5-7	0-0	2-2	0	1	1	2	1	1	0	0	16	3
20	- 1			G	4	2-7	0-0	0-0	1	1	2	2	2	0	0	1	14	-2
		RT, PAYT		C		2-7					_	-	2	-	-		14	-2
23		LE, JOSH		G	2		0-0	0-0	0	0	0	0	1	0	0	0		
30		ERY, CON	INUR	G	4	1-2	0-1	2-2	0	1	1	4	1	0	0	1	23	-4
_	TEAM TOTALS				62	25-63	3-16	9-15	2	6 26	8 35	0	11	0	3	3	199	
	TOTALS				02	23-03	3-10	3-13	3	20	33	15		'	3	3	133	
	oting By Period	FG	FG%	3F	_	3FG%	FT	-	Ter [Deadball	Rebour	nds: 1,	0					
Peri 1 ct	Half	12-32	38%	2-		22%	5-6			.ast FG: Biggest F								
	i Half	13-31	42%	1-	-	14%	4-9		10/ L	argest l	ad: Bv	1 at 1:	st-16:	24				
	me	25-63	39.7%	3-1		18.8%	9-15	60.0		Technica	Fouls:	None.						
Du	ke 74 Player			s	Pts	FG	3FG	FT	OR	DR	TR	PF	А	то	Blk	Stl	Min	+/-
01		, DERECH	(c	2	1-1	0-0	0-0	1	1	2	3	0	10	2	1	13	
03	ROACH,		•	G	22	8-18	3-6	3-3	1	1	2	0	3	1	0	0	37	20
05		R. TYRES	20	G	8	3-6	1-3	1-2	0	1	1	4	3	0	0	1	29	14
25		L. MARK		F	17	6-8	0-1	5-5	0	5	5	0	1	1	1	0	29	14
30		SKI, KYLE	-	c	12	5-15	1-4	1-3	4	6	10	1	1	2	0	1	25	8
00		EAD, DAR		F	8	3-7	1-3	1-1	1	5	6	2	3	1	0	0	21	-5
02	BLAKES.		.102	G	0	0-3	0-1	0-0	0	4	4	2	1	0	0	0	21	-1
13		SON, JAC	OB	F	3	1-3	1-2	0-0	1	4	2	1	0	0	1	0	12	-1
13			OB	F C			0-0	0-0	2		11	3	1	1	3	0	25	2
15	YOUNG, TEAM	RTAN		C	2	1-2	0-0	0-0	2	9	2	0	1	2	3	U	25	5
_					74	00.00	7 00		11	1 34		14	40	2	-	-	400	
	TOTALS				74	28-63	7-20	11-14	11	34	45	14	13	9	7	3	199	
Shor	oting By Period							_	r	Deadball	Rehour	nds: 1	0					
		FG	FG%	3FG		3FG%	FT		1% L	ast FG:	2nd-00:	13						
Peri			E 20/	6 11		EE0/												
Peri 1st	Half	14-27	52%	6-11		55%	3-5			Biggest F .argest li			2nd-0	7:49				
Peri 1st 2nd	Half I Half	14-27 14-36	39%	1-9		11%	8-9	89	9% 4		ad: By	18 at 2	2nd-0	7:49				
Peri 1st 2nd	Half	14-27			:				9% 4	argest l	ad: By	18 at 2	2nd-0	7:49				
Peri 1st 2nd Gam	Half I Half me ne Notes:	14-27 14-36 28-63	39% 44.4%	1-9 7-20	3	11%	8-9	89	9% 4	argest k Technica	ead: By Fouls:	18 at 2 None.	2nd-0		ow		JK	
Peri 1st 2nd Gan Offic	Half I Half me he Notes: itals: Doug Simi	14-27 14-36 28-63	39% 44.4%	1-9 7-20	:	11% 35.0% Score IOW	8-9 11-14 1st 31	89 78.6 2nd 31	0% 10% 107 62	argest k Technica	bad: By Fouls: bints the Pa	18 at 2 None.	2nd-0		34	3	6	
Peri 1st 2nd Gan Offic Dors	Half I Half me he Notes: itals: Doug Simi	14-27 14-36 28-63	39% 44.4%	1-9 7-20	:	11% 35.0% Score	8-9 11-14 1st	78.6 2nd	9% 5% тот	argest li Technica	ead: By Fouls:	18 at 2 None.	2nd-0			3		

Game Notes:	Score	1st	2nd	TOT	Points	IOW	DUK
Officials: Doug Simmons, Clarence Armstrong, Brian Dorsev	IOW	31	31	62	In the Paint	34	36
Attendance: 17828	DUK	37	37	74	Off Turns	6	8
					2nd Chance	11	2
Start Time: 10:06 PM ET End Time: 12:02 AM ET	IOW led for 1:		d for 37:01		Fast Break	8	11
Game Duration: 1:56	Game was tied Times tied: 1		Changes: 4		Bench	22	13
Neutral Court;	Times dea. T	Loud	onungeo. 4		Per Poss	0.925 30/67	1.138 33/65



Game 9 - Iowa 75, #20 Iowa State 56

Game 10 - Wisconsin 78, Iowa 75 (OT)

Official Box Score Wisconsin vs Iowa Game Totals -- Final Statistics December 11, 2022 at Carver-Hawkeye Arena (Mediacom Court) - Iowa City

13

	December	08, 20		lov Same To	ficial Bo va St. otals F er-Hawk	vs low inal Sta	atistics		om) -	lowa	Cit	y		1	Ê	2
low	owa St. 56 No. Player S Pts FG 3FG FT OR DR TR PF A TO Bik Sti Min +/-															
No.	No. Player S Pts FG 3FG FT OR DR TR PF A TO Bik Sti															+/-
02	GRILL, CALEB	G	2	1-6	0-5	0-0	0	4	4	0	1	1	0	0	30	-15
03	LIPSEY, TAMIN	G	11	5-8	1-2	0-0	3	2	5	4	5	2	1	2	33	-15
05	KUNC, ALJAZ	F	5	1-4	1-3	2-2	1	2	3	4	0	1	0	1	27	-18
13	HOLMES, JAREN	G	7	3-12	0-3	1-2	0	1	1	2	2	4	0	2	27	-21
21	OSUNNIYI, OSUN	С	4	2-4	0-0	0-0	1	0	1	4	1	3	0	0	10	-14
04	WATSON, DEMARION	G	0	0-1	0-1	0-0	0	2	2	1	0	1	0	0	7	-2
12	JONES, ROBERT	F	11	5-8	0-0	1-2	4	6	10	2	2	1	0	0	27	-3
22	KALSCHEUR, GABE	G	12	5-13	1-7	1-1	0	2	2	0	0	2	1	3	33	-2
24	WARD, HASON	С	4	2-3	0-1	0-0	0	1	1	3	0	0	0	0	5	-5
	TEAM						0	0	0	0		0				
	TOTALS		56	24-59	3-22	5-7	9	20	29	20	11	15	2	8	199	

12/001							•	•				•	
TOTALS			56	24-59	3-22	5-7	9	20	29	20	11	15	2
Shooting By Period Period	FG	FG%	3FG	3FG%	FT	FT%		eadball			0		
1st Half	10-31	32%	0-11	00%	0-0	0%	B	liggest F	Run: 11-	-0			
2nd Half	14-28	50%	3-11	27%	5-7	71%		argest li echnica					
Game	24-59	40.7%	3-22	13.6%	5-7	71.4%							

lowa 75

lowa	a 75																	
No.	Player			s	Pts	FG	3FG	FT	OR	DR	TR	PF	Α	то	Blk	Stl	Min	+/-
00	REBRAC	A, FILIP		F	22	9-11	2-2	2-5	5	6	11	2	4	2	3	0	37	22
01	ULIS, AH	RON		G	8	2-5	2-2	2-2	0	7	7	0	2	6	0	2	36	18
11	PERKINS	, TONY		G	10	3-11	2-4	2-2	0	6	6	4	3	1	1	2	31	18
22	MCCAFF	ERY, PAT	RICK	F	13	5-8	3-5	0-0	0	1	1	1	1	2	0	0	28	11
30	MCCAFF	ERY, CO	NNOR	G	14	2-7	2-7	8-8	0	3	3	2	4	0	0	2	36	18
04	DIX, JOSI	н		G	2	1-1	0-0	0-0	1	0	1	0	0	0	0	0	10	0
05	BOWEN,	DASON	ΓE	G	0	0-0	0-0	0-0	0	1	1	0	1	2	0	0	3	2
20	SANDFO	rt, Payt	ON	G	6	2-5	1-3	1-2	0	3	3	1	1	2	0	0	16	9
23	OGUNDE	LE, JOS	н	С	0	0-0	0-0	0-0	0	0	0	2	0	2	0	0	3	-3
	TEAM								1	1	2	0		1				
	TOTALS				75	24-48	12-23	15-19	7	28	35	12	16	18	4	6	199	
Perio	-	FG	FG%	3F0		3FG%	FT		1%		II Reboui 2nd-03		0					
1st H	lalf	13-25	52%	7-14	4	50%	7-9				Run: 15-							
2nd I	Half	11-23	48%	5-9	9	56%	8-10	80			lead: By al Fouls:			0:31				
Gam	ne	24-48	50.0%	12-23	3	52.2%	15-19	78.9	9%									
Game	Game Notes:					Score	1st	2nd	тот	F	oints				ISU	ι	11	
Officia	Officials: James Breeding, Don Daily, Keith Kimble					ISU	20	36	56		n the Pa				38	2		
	Attendance: 14535					UI	40	35	75		Off Turns				14	2		
	Start Time: 08:02 PM ET End Time: 10:02 PM ET						00. UI led fo				nd Char				10			
Game	Duration: 2:00	,			Ga	ame was tie	ed for 1:11.				ast Brea	ак			8			
					Tir	mes tied: 0	Lead (Changes: 0			Bench Per Poss				27	1.1		
											011.022				7/65	31		

No.	Player	178		s	Pts	FG	3FG	FT	OR	DR	TR	PF	А	то	Blk	Stl	Min	
02		JORDAN		G	5	2-4	1-3	0-0	0	2	2	2	0	0	0	0	23	
05	WAHL,	TYLER		F	21	9-14	1-2	2-5	1	6	7	4	3	4	0	4	40	
11	KLESM	T, MAX		G	7	3-5	1-2	0-0	0	2	2	3	2	1	0	1	30	
22	CROWL	, STEVEN		F	12	6-11	0-3	0-1	0	6	6	3	7	2	1	0	28	
23	HEPBU	RN, CHUC	KY	G	11	4-12	1-3	2-3	0	6	6	3	4	0	0	4	41	
03	ESSEG	AN, CONN	IOR	G	14	5-11	2-6	2-2	0	6	6	0	1	3	0	1	32	
04	MCGEE	, KAMARI		G	0	0-1	0-1	0-0	0	0	0	0	0	0	0	1	4	
10	LINDSE	Y, ISAAC		G	0	0-0	0-0	0-0	0	0	0	0	0	0	0	0	5	
14	GILMOR	RE, CARTE	R	F	8	4-7	0-2	0-0	3	1	4	3	0	1	0	1	21	
35	ILVER,	MARKUS		F	0	0-0	0-0	0-0	0	0	0	0	0	0	0	0	1	
	TEAM								0	0	0	0		0				
	TOTALS	3			78	33-65	6-22	6-11	4	29	33	18	17	11	1	12	225	
Perie 1st	ting By Peri od Half Half	od FG 13-31 14-27	FG% 42% 52%	3F 1-1 3-	1	3FG% 09% 33%	FT 0-0 2-5		0% H	Deadball .ast FG: Biggest I .argest I	3rd-00: Run: 9-0 ead: By	03 8 at 2	nd-02	:13				
	Half	6-7	86%	2.	-	100%	4-6		7%	lechnica	I Fouls:	None.						
Ga		33-65	50.8%	6-2		27.3%	6-11	54.5										
Gai	ille	33-03	30.078	0-2	-	21.370	0-11	34.0	J /0									
No.	Player REBRA	CA, FILIP		F	Pts 10	FG 4-7	3FG 0-0	FT 2-3	OR 3	DR 5	TR 8	PF 4	A 4	то 3	Blk 1	Stl 0	Min 38	
05		N. DASON	TC	G	2	1-3	0-1	0-0	1	3	4	2	4	3	0	1	20	
11		S. TONY		G	17	7-15	1-3	2-3	1	5	6	3	3	4	0	1	44	
		1 .	TRIOK	F											-			
22		FERY, PA			24	8-16	3-8	5-6	2	5	7	1	0	1	1	1	33	
30	MCCA	FERY, CO	DNNOR	G	17	6-14	2-8	3-3	2	8	10	2	5	3	0	3	41	
04	DIX, JC	SH		G	0	0-1	0-1	0-0	0	1	1	1	1	0	0	1	15	
14	KINGS	BURY, CA	RTER	G	3	1-1	1-1	0-0	0	1	1	0	1	0	0	0	10	
20	SANDE	ORT, PAY	TON	G	2	0-7	0-5	2-2	0	3	3	3	0	1	0	1	23	
	TEAM	. ,							1	1	2	1		0				
	TOTAL	\$			75	27-64	7-27	14-17	10	32	42	17	18	15	2	8	225	_
	TOTAL	•			10	21-04	1-21	14-17	10			.,	10	10	-			
	ting By Peri	od FG	500	3FG		3FG%	FT	-		Deadbal	Rebou	nds: 1.	.0					
Perie 1 ot	od Half	FG 10-27	FG% 37%	3FG 4-15		3FG% 27%	5-5		1%	ast FG:	3rd-00:	10						
	Half	12-27	44%	3-11		27%	6-6	10	no/. /	Biggest I .argest I	ead: By	6 at 2						
	Half	5-10	44 % 50%	0-1		27%	5-6			echnica 4:13:	I Fouls:	#0 TE	AM, (Coach	Tech	nical)	@ 2nd	-
Ga		27-64	42.2%	7-27		25.9%	14-17	82.4		M. 13,								
Ga	ne	27-04	42.2%	1-21		13.9%	14-17	02.4	+ 70									
Gam	e Notes:					Score	1st 2r		TOT		oints				VIS	ι		
Atter	als: Larry Sc dance: 1243	irotto, Bill Ek, I	Brooks Wells		-	WIS	27 3		78		the Pa				52 13	3	6	
	Time: 06:31	PM FT				UI	27 3	3 15	75		ff Turns nd Char				13 4		2	
	Time: 08:42 F	MET			w	IS led for 28	27. UI led f	for 13:43			ast Brea				2	- 1		
End																		
End Gam	e Duration: 2 erence Game				G	me was tied nes tied: 6		Changes: 6		B	ench er Poss				22	ę	5	

Game 11 - Iowa 106, SE Missouri State 75

		Dece	ember 17,	2022	G	outheas iame Tot	st Mo. als F	x Score . St. vs inal Stati Arena (N	stics		Court	t) - Ic	owa	City		1	Ê	2
So No.	utheast	Mo. St. 7	75	s	Pts	FG	3FG	FT	OR	DR	TR	PF	A	то	Blk	Sti	Min	+/-
01			,	G	12	5-14	2-8	0-0	0	3	3	2	5	0	0	0	25	-24
03	SMART.			G	8	2-8	1-2	3-3	1	2	3	1	0	4	1	1	26	-23
04	LARSON			F	5	1-6	1-5	2-2	0	4	4	1	0	1	0	0	25	-15
14		N. NATE		c	6	3-5	0-0	0-0	1	0	1	5	1	1	0	0	15	-13
24	CLARK.			F	11	5-8	1-3	0-0	1	2	3	3	4	1	0	1	29	-30
05	HARRIS			G	19	8-13	2-4	1-1	0	1	1	2	3	1	0	1	22	-13
11		R. EVAN		G	0	0-2	0-2	0-0	0	1	1	1	ō	Ó	ō	0	4	0
12	GOWINS			G	0	0-1	0-0	0-0	0	2	2	2	0	0	0	0	4	0
15		LL, JOSH		F	0	0-0	0-0	0-0	0	0	0	2	0	0	0	0	2	-4
21	EARLEY			F	10	5-7	0-0	0-0	3	2	5	3	0	0	0	0	20	-9
33		N, DYLAN		G	3	1-7	1-4	0-0	0	4	4	1	0	2	0	2	22	-22
35		K, MASON		C	1	0-0	0-0	1-2	0	0	0	0	0	0	0	0	5	-2
	TEAM	,		-				-	1	2	3	0		0	-		-	
	TOTALS				75	30-71	8-28	7-8	7	23	30	23	13	10	1	5	200	
Shoo	ting By Perio	d								eadball	Reborn	ds 0						
Peri		FG	FG%		FG	3FG%		FT%	<u></u> Li	st FG:	2nd-03:							
	Half	17-39	44%		15	33%		100%		ggest R argest le	un: 5-0 ad: Bv	0 at 1s	st-19:3	32				
2nd Ga	Half	13-32 30-71	41% 42.3%		13	23% 28.6%		83% 87.5%	0 Te	chnical 3:47; #0	Fouls:	#21 E	ARLE	Y,J (C	lass A)@1	st -	
										1:22;								
	va 106 Plaver			s	Pts	FG	3FG	FT	OR	DR	TR	PF	A	то	Bik	Sti	Min	+/-
No.		a, filip		s	Pts 30	FG 12-13	3FG 0-0	FT 6-9	OR 3		TR 9	PF 2	A 6	<u>то</u> 3	Bik 1	Sti	Min 26	
No. 00	Player									DR								27
No. 00	Player REBRAC	IRON		F G G	30	12-13	0-0	6-9	3	DR 6	9	2	6	3	1	1	26	27 25
No. 00 01 11	Player REBRAC ULIS, AF PERKIN	IRON	RICK	F G	30 7	12-13 2-4	0-0 1-3	6-9 2-2	3 0	DR 6 0	9 0	2	6 3	3 1	1 0	1 0	26 23	+/- 27 25 22 25
No. 00 01 11	Player REBRAC ULIS, AF PERKIN MCCAFF	IRON S, TONY		F G G	30 7 3	12-13 2-4 1-5	0-0 1-3 0-1	6-9 2-2 1-4	3 0 0	DR 6 0 1	9 0 1	2 0 0	6 3 2	3 1 2	1 0 0	1 0 0	26 23 19	27 25 22
No. 00 01 11 22 30	Player REBRAC ULIS, AF PERKIN MCCAFF	IRON S, TONY ERY, PATF ERY, CON		F G F	30 7 3 20	12-13 2-4 1-5 7-14	0-0 1-3 0-1 3-5	6-9 2-2 1-4 3-3	3 0 0 2	DR 6 0 1 6	9 0 1 8	2 0 0	6 3 2 1	3 1 2 0	1 0 0	1 0 0	26 23 19 26	27 25 22 25
No. 00 01 11 22 30 04	Player REBRAC ULIS, AH PERKINS MCCAFF DIX, JOS	IRON S, TONY ERY, PATF ERY, CON	INOR	F G F G	30 7 3 20 9	12-13 2-4 1-5 7-14 2-4	0-0 1-3 0-1 3-5 0-2	6-9 2-2 1-4 3-3 5-5	3 0 0 2 1	DR 6 0 1 6 4	9 0 1 8 5	2 0 0 1 2	6 3 2 1 3	3 1 2 0 1	1 0 0 0	1 0 0 1	26 23 19 26 25	27 25 22 25 25
No. 00 01 11 22 30 04 05	Player REBRAC ULIS, AF PERKINS MCCAFF DIX, JOS BOWEN ELDRID	IRON S, TONY ERY, PATE ERY, CON SH , DASONTE GE, DANTE		F G G F G G G G	30 7 3 20 9 0 5 0	12-13 2-4 1-5 7-14 2-4 0-2 2-5 0-1	0-0 1-3 0-1 3-5 0-2 0-1 1-2 0-1	6-9 2-2 1-4 3-3 5-5 0-1	3 0 2 1 0 1 0	DR 6 0 1 6 4 5 1 0	9 0 1 8 5 5 2 0	2 0 1 2 1 3 0	6 3 2 1 3 1	3 1 2 0 1 0 0 0 0	1 0 0 0 0 0 0 0	1 0 1 1 1 0 0	26 23 19 26 25 13 17 3	27 25 22 25 25 6 6 2
No. 00 01 11 22 30 04 05	Player REBRAC ULIS, AF PERKINS MCCAFF DIX, JOS BOWEN ELDRID	IRON S, TONY ERY, PATF ERY, CON SH DASONTE		F G G F G G G	30 7 3 20 9 0 5	12-13 2-4 1-5 7-14 2-4 0-2 2-5	0-0 1-3 0-1 3-5 0-2 0-1 1-2	6-9 2-2 1-4 3-3 5-5 0-1 0-1	3 0 2 1 0 1	DR 6 0 1 6 4 5 1	9 0 1 8 5 5 2	2 0 0 1 2 1 3	6 3 2 1 3 1 1	3 1 2 0 1 0 0	1 0 0 0 0 0	1 0 1 1 1 0	26 23 19 26 25 13 17	27 25 22 25 25 6 6
No. 00 01 11 22 30 04 05 10 14 20	Player REBRAC ULIS, AF PERKINS MCCAFF DIX, JOS BOWEN, ELDRIDO KINGSB	IRON S, TONY ERY, PATE ERY, CON SH , DASONTE GE, DANTE	INOR E E FER	F G G F G G G G G G G	30 7 3 20 9 0 5 0	12-13 2-4 1-5 7-14 2-4 0-2 2-5 0-1 0-1 9-13	0-0 1-3 0-1 3-5 0-2 0-1 1-2 0-1 0-0 2-6	6-9 2-2 1-4 3-3 5-5 0-1 0-1 0-2	3 0 2 1 0 1 0 0 1 0 0	DR 6 0 1 6 4 5 1 0	9 0 1 8 5 5 2 0	2 0 1 2 1 3 0 0 1	6 3 2 1 3 1 1 0	3 1 2 0 1 0 0 0 0	1 0 0 0 0 0 0 0	1 0 1 1 1 0 0 0 0	26 23 19 26 25 13 17 3 6 23	27 25 22 25 25 6 6 2 2 -1
No. 00 01 11 22 30 04 05 10 14 20 23	Player REBRAC ULIS, AF PERKIN MCCAFF DIX, JOS BOWEN ELDRIDO KINGSBI SANDFC OGUNDI	IRON S, TONY FERY, PATF FERY, CON H DASONTE SE, DANTE JURY, CART DRT, PAYTO ELE, JOSH	INOR E E FER DN	F G G F G G G G G C	30 7 3 20 9 0 5 0 0 24 4	12-13 2-4 1-5 7-14 2-4 0-2 2-5 0-1 0-1 9-13 2-2	0-0 1-3 0-1 3-5 0-2 0-1 1-2 0-1 0-0 2-6 0-0	6-9 2-2 1-4 3-3 5-5 0-1 0-1 0-2 0-0 4-4 0-0	3 0 2 1 0 1 0 0 1 0 1 0	DR 6 0 1 6 4 5 1 0 0 6 1	9 0 1 8 5 5 2 0 0 7 1	2 0 1 2 1 3 0 0 1 2	6 3 2 1 3 1 1 0 0 2 0	3 1 2 0 1 0 0 0 0 0 1 0	1 0 0 0 0 0 0 0 0 0 0 0 1	1 0 1 1 1 0 0 0 0 0	26 23 19 26 25 13 17 3 6 23 7	27 25 25 25 6 6 2 -1 14 2
No. 00 01 11 22 30 04 05 10 14 20 23 25	Player REBRAC ULIS, AH PERKIN MCCAFF DIX, JOS BOWEN ELDRIDO KINGSBI SANDFC OGUNDI LAKETA	IRON S, TONY FERY, PATF FERY, CON H DASONTE GE, DANTE URY, CART DRT, PAYTO ELE, JOSH , LUC	INOR E E FER DN	F G G F G G G G G C G	30 7 3 20 9 0 5 0 5 0 0 24 4 3	12-13 2-4 1-5 7-14 2-4 0-2 2-5 0-1 0-1 9-13 2-2 1-1	0-0 1-3 0-1 3-5 0-2 0-1 1-2 0-1 0-0 2-6 0-0 1-1	6-9 2-2 1-4 3-3 5-5 0-1 0-1 0-2 0-0 4-4 0-0 0-0	3 0 2 1 0 1 0 0 1 0 1 0 1 0	DR 6 0 1 6 4 5 1 0 0 6 1 1 1	9 0 1 8 5 5 2 0 0 7 1 2	2 0 1 2 1 3 0 0 1 2 1 2 1	6 3 2 1 3 1 1 0 0 2 0 0	3 1 2 0 1 0 0 0 0 1 0 0 1 0 0	1 0 0 0 0 0 0 0 0 0 0 1 0	1 0 1 1 0 0 0 0 0 0 0 0	26 23 19 26 25 13 17 3 6 23 7 4	27 25 22 25 6 6 2 -1 14 2 0
No. 00 01 11 22 30 04 05 10 14 20 23 25	Player REBRAC ULIS, AH PERKINS MCCAFF DIX, JOS BOWEN, ELDRIDO KINGSBI SANDFC OGUNDI LAKETA, MULVEY	IRON S, TONY FERY, PATF FERY, CON H DASONTE GE, DANTE URY, CART DRT, PAYTO ELE, JOSH , LUC	INOR E E FER DN	F G G F G G G G G C	30 7 3 20 9 0 5 0 0 24 4	12-13 2-4 1-5 7-14 2-4 0-2 2-5 0-1 0-1 9-13 2-2	0-0 1-3 0-1 3-5 0-2 0-1 1-2 0-1 0-0 2-6 0-0	6-9 2-2 1-4 3-3 5-5 0-1 0-1 0-2 0-0 4-4 0-0	3 0 2 1 0 1 0 0 1 0 0 1 0 1 1	DR 6 0 1 6 4 5 1 0 0 6 1 1 3	9 0 1 8 5 5 2 0 0 7 1 2 4	2 0 1 2 1 3 0 0 1 2 1 2 1 0	6 3 2 1 3 1 1 0 0 2 0	3 1 2 0 1 0 0 0 0 0 1 0 0 1 0 1	1 0 0 0 0 0 0 0 0 0 0 0 1	1 0 1 1 1 0 0 0 0 0	26 23 19 26 25 13 17 3 6 23 7	27 25 22 25 6 6 2 -1 14 2 0
No. 00 01 11 22 30 04 05 10 14 20 23 25	Player REBRAC ULIS, AF PERKINS MCCAFF DIX, JOS BOWEN, ELDRIDO KINGSBI SANDFC OGUNDI LAKETA, MULVEY TEAM	IRON S, TONY FERY, PATF FERY, CON H DASONTE GE, DANTE URY, CART DRT, PAYTO ELE, JOSH , LUC	INOR E E FER DN	F G G F G G G G G C G	30 7 3 20 9 0 5 0 0 24 4 3 1	12-13 2-4 1-5 7-14 2-4 0-2 2-5 0-1 0-1 9-13 2-2 1-1 0-1	0-0 1-3 0-1 3-5 0-2 0-1 1-2 0-1 0-0 2-6 0-0 1-1 0-0	6-9 2-2 1-4 3-3 5-5 0-1 0-1 0-2 0-0 4-4 0-0 0-0 1-2	3 0 2 1 0 1 0 1 0 1 0 1 1 2	DR 6 0 1 6 4 5 1 0 0 6 1 1 3 1	9 0 1 8 5 5 2 0 0 7 1 2 4 3	2 0 1 2 1 3 0 0 1 2 1 0 0 1 2 1 0 0	6 3 2 1 3 1 1 0 0 2 0 0 1	3 1 2 0 1 0 0 0 0 1 0 1 0 1 1	1 0 0 0 0 0 0 0 0 0 0 0 1 1 0	1 0 1 1 1 1 0 0 0 0 0 0 0 0 0 0	26 23 19 26 25 13 17 3 6 23 7 4 7	27 25 22 25 25 6 6 2 2 -1
No. 00 01 11 22 30 04 05 10 14 20 23 25	Player REBRAC ULIS, AH PERKINS MCCAFF DIX, JOS BOWEN, ELDRIDO KINGSBI SANDFC OGUNDI LAKETA, MULVEY	IRON S, TONY FERY, PATF FERY, CON H DASONTE GE, DANTE URY, CART DRT, PAYTO ELE, JOSH , LUC	INOR E E FER DN	F G G F G G G G G C G	30 7 3 20 9 0 5 0 5 0 0 24 4 3	12-13 2-4 1-5 7-14 2-4 0-2 2-5 0-1 0-1 9-13 2-2 1-1	0-0 1-3 0-1 3-5 0-2 0-1 1-2 0-1 0-0 2-6 0-0 1-1	6-9 2-2 1-4 3-3 5-5 0-1 0-1 0-2 0-0 4-4 0-0 0-0	3 0 2 1 0 1 0 0 1 0 0 1 0 1 1	DR 6 0 1 6 4 5 1 0 0 6 1 1 3	9 0 1 8 5 5 2 0 0 7 1 2 4	2 0 1 2 1 3 0 0 1 2 1 2 1 0	6 3 2 1 3 1 1 0 0 2 0 0	3 1 2 0 1 0 0 0 0 0 1 0 0 1 0 1	1 0 0 0 0 0 0 0 0 0 0 1 0	1 0 1 1 0 0 0 0 0 0 0 0	26 23 19 26 25 13 17 3 6 23 7 4	27 25 22 25 6 6 2 -1 14 2 0
No. 00 01 11 22 30 04 05 10 14 20 23 25 44 Shoo Perio	Player REBRAC ULIS, AH- PERKIN: MCCAFF DIX, JOS BOWEN, ELDRIDG KINGSBI SANDFC OGUNDI LAKETA, MULVEY TEAM TOTALS	IRON S, TONY ERY, PATF ERY, CON H DASONTE GE, DANTE URY, CART URY, CART URY, CART URY, CART LUC ; RILEY	INOR E ETER DN F6%	F G G G G G G C C 3FG	30 7 3 20 9 0 5 5 0 0 24 4 3 1 106	12-13 2-4 1-5 7-14 2-4 0-2 2-5 0-1 0-1 9-13 2-2 1-1 0-1 38-66 3FG%	0-0 1-3 0-1 3-5 0-2 0-1 1-2 0-1 1-2 0-1 0-0 2-6 0-0 1-1 0-0 8-22 FT	6-9 2-2 1-4 3-3 5-5 0-1 0-1 0-2 0-0 4-4 0-0 0-0 1-2 22-33	3 0 2 1 0 1 0 0 1 1 0 0 1 1 2 2 12	DR 6 0 1 6 4 5 1 0 0 6 1 1 3 1	9 0 1 8 5 2 0 0 7 1 2 4 3 4 7 7 7 7 1 2 4 3 7 7 7	2 0 0 1 2 1 3 0 0 1 2 1 3 0 0 1 2 1 0 0 0 1 2 1 3 0 0 0 1 2 1 3 0 0 0 1 2 1 3 0 0 0 1 2 1 3 0 0 0 1 1 2 1 1 1 2 1 1 1 1 1 1 1 1 1 1	6 3 2 1 3 1 1 0 0 2 0 0 1 20	3 1 2 0 1 0 0 0 0 1 0 1 0 1 1	1 0 0 0 0 0 0 0 0 0 0 0 1 1 0	1 0 1 1 1 1 0 0 0 0 0 0 0 0 0 0	26 23 19 26 25 13 17 3 6 23 7 4 7	27 25 22 25 6 6 2 -1 14 2 0
No. 00 01 11 22 30 04 05 10 14 20 23 25 44 Shoo Perii 1st	Player REBRAC ULIS, AF PERKINS MCCAFF DIX, JOS BOWEN, ELDRIDO KINGSBI SANDFC OGUNDI LAKETA, MULVEY TEAM TOTALS	IRON S, TONY ERY, PATF ERY, CON H DASONTE JE, DANTE URY, CART URY,	INOR E E E E E E R D N I I I I I I I I I I I I I I I I I I	F G G G G G G G C G G C 3FG 4-11	30 7 3 20 9 0 5 0 0 24 4 3 1 1 106	12-13 2-4 1-5 7-14 2-4 0-2 2-5 0-1 0-1 9-13 2-2 1-1 0-1 38-66 3FG%	0-0 1-3 0-1 3-5 0-2 0-1 1-2 0-1 1-2 0-1 0-0 2-6 0-0 1-1 0-0 8-22 FT 10-16	6-9 2-2 1-4 3-3 5-5 0-1 0-1 0-2 0-0 4-4 0-0 0-0 1-2 22-33 FT 7 63%	3 0 2 1 0 1 0 1 0 1 0 1 1 2 12 12	DR 6 0 1 6 4 5 1 1 0 0 6 1 1 3 1 1 3 5 8 eadbaill 5	9 0 1 8 5 5 2 0 0 0 7 1 2 4 3 7 4 7 8 7 8 7 8 7 8 7 8 7 8 7 8 7 8 7 8	2 0 0 1 2 1 3 0 0 0 1 2 1 0 0 0 1 2 1 0 0 0 1 2 1 3 0 0 0 1 2 1 3 0 0 0 1 2 1 3 0 0 0 1 2 1 1 3 0 0 0 0 0 1 1 2 1 1 1 1 1 1 1 1 1 1 1 1	6 3 2 1 3 1 1 0 0 2 0 0 1 20 0	3 1 2 0 1 0 0 0 0 0 1 1 0 0 1 1 1 10	1 0 0 0 0 0 0 0 0 0 0 0 1 1 0	1 0 1 1 1 1 0 0 0 0 0 0 0 0 0 0	26 23 19 26 25 13 17 3 6 23 7 4 7	27 25 22 25 6 6 2 -1 14 2 0
No. 00 01 11 22 30 04 05 10 14 20 23 25 44 Shoo Perii 1st	Player REBRAC ULIS, AH- PERKIN: MCCAFF DIX, JOS BOWEN, ELDRIDG KINGSBI SANDFC OGUNDI LAKETA, MULVEY TEAM TOTALS	IRON S, TONY ERY, PATF ERY, CON H DASONTE GE, DANTE URY, CART URY, CART URY, CART URY, CART LUC ; RILEY	INOR E ETER DN F6%	F G G G G G G C C 3FG	30 7 3 20 9 0 5 0 0 24 4 3 1 1 106	12-13 2-4 1-5 7-14 2-4 0-2 2-5 0-1 0-1 9-13 2-2 1-1 0-1 38-66 3FG%	0-0 1-3 0-1 3-5 0-2 0-1 1-2 0-1 1-2 0-1 0-0 2-6 0-0 1-1 0-0 8-22 FT	6-9 2-2 1-4 3-3 5-5 0-1 0-1 0-2 0-0 4-4 0-0 0-0 1-2 22-33	3 0 2 1 0 1 0 1 0 1 0 1 1 2 12 12	DR 6 0 1 6 4 5 1 0 0 6 1 1 3 1 3 5 8 35	9 0 1 8 5 5 2 0 0 7 1 2 4 3 47 Rebour 2nd-01: 2nd-	2 0 0 1 2 1 3 0 0 0 1 2 1 0 0 0 1 2 1 0 0 0 1 2 1 0 0 0 1 2 1 3 0 0 0 1 2 1 3 0 0 0 1 2 1 3 0 0 0 1 1 2 1 3 0 0 0 1 1 2 1 1 2 1 0 0 0 1 1 2 1 1 2 1 1 2 1 1 1 2 1 1 2 1 1 1 2 1 1 1 2 1 1 1 2 1 1 1 2 1 1 1 1 2 1	6 3 2 1 3 1 1 0 0 2 0 0 1 20 0 2 20 0 2 20	3 1 2 0 1 0 0 0 0 0 1 1 0 0 1 1 1 10	1 0 0 0 0 0 0 0 0 0 0 0 1 1 0	1 0 1 1 1 1 0 0 0 0 0 0 0 0 0 0	26 23 19 26 25 13 17 3 6 23 7 4 7	27 25 22 25 6 6 2 -1 14 2 0
No. 00 01 11 22 30 04 05 10 14 20 23 25 44 \$heering 1st 2nd	Player REBRAC ULIS, AH PERKINS MCCAFF DIX, JOS BOWEN, ELDRIDC KINGSBI SANDFC OGUNDI LAKETA, MULVEY TEAM TOTALS thing By Perio od	IRON S, TONY ERY, PATF ERY, CON H DASONTE JE, DANTE URY, CART URY,	INOR E E E E E E R D N I I I I I I I I I I I I I I I I I I	F G G G G G G G C G G C 3FG 4-11	30 7 3 20 9 0 5 0 0 0 24 4 3 1 106	12-13 2-4 1-5 7-14 2-4 0-2 2-5 0-1 0-1 9-13 2-2 1-1 0-1 38-66 3FG%	0-0 1-3 0-1 3-5 0-2 0-1 1-2 0-1 1-2 0-1 0-0 2-6 0-0 1-1 0-0 8-22 FT 10-16	6-9 2-2 1-4 3-3 5-5 0-1 0-1 0-2 0-0 4-4 0-0 0-0 1-2 22-33 FT 7 63%	3 0 2 1 0 1 0 1 0 1 0 1 0 1 1 2 1 0 0 1 1 0 0 1 1 0 0 1 1 0 0 1 1 0 0 1 1 0 0 2 1 1 0 0 1 1 0 0 1 1 0 0 1 1 0 0 1 1 0 0 0 1 1 0 0 0 1 1 0 0 1 0 0 1 1 0 0 0 1 1 0 0 0 1 1 0 0 0 1 0 0 0 1 0 0 0 0 0 1 0	DR 6 0 1 6 4 5 1 0 0 6 1 1 3 1 3 5 seadball 9 gest R 6 ::	9 0 1 8 5 5 2 0 0 7 1 2 4 3 47 Rebour 2nd-01: 2nd-	2 0 0 1 2 1 3 0 0 0 1 2 1 0 0 0 1 2 1 0 0 0 1 2 1 0 0 0 1 2 1 3 0 0 0 1 2 1 3 0 0 0 1 2 1 3 0 0 0 1 1 2 1 3 0 0 0 1 1 2 1 1 2 1 0 0 0 1 1 2 1 1 2 1 1 2 1 1 1 2 1 1 2 1 1 1 2 1 1 1 2 1 1 1 2 1 1 1 2 1 1 1 1 2 1	6 3 2 1 3 1 1 0 0 2 0 0 1 20 0 2 20 0 2 20	3 1 2 0 1 0 0 0 0 0 1 1 0 0 1 1 1 10	1 0 0 0 0 0 0 0 0 0 0 0 1 1 0	1 0 1 1 1 1 0 0 0 0 0 0 0 0 0 0	26 23 19 26 25 13 17 3 6 23 7 4 7	27 25 22 25 6 6 2 -1 14 2 0
No. 00 01 11 22 30 04 05 10 14 20 23 25 44 Shoot Period 1st 2nd Gam Official	Player REBRA ULIS, AF PERKIN: MCCAFF DIX, JOS BOWEN, ELDRIDO KINGSBI SANDFC OGUNDI LAKETA, MULVEY TEAM TOTALS tring By Perio od Half Half me	IRON S, TONY FERY, PATY FERY, CONSH DASONTI 3E, DANTE URY, CART URY, CART URY, CART URY, CART URY, CART URY, CART 4 FG 22-33 16-33 38-66	INOR E E TER DN 67% 48% 57.6%	F G G G G G G G G G G C C 3FG 4-11 4-11 8-22	30 7 3 20 9 0 5 0 0 0 24 4 3 1 106	12-13 2-4 1-5 7-14 2-4 0-2 2-5 0-1 0-1 9-13 2-2 1-1 0-1 38-66 3FG% 36% 36% 5.64%	0-0 1-3 0-1 3-5 0-2 0-1 1-2 0-1 0-0 2-6 0-0 1-1 0-0 8-22 FT 10-16 12-17 22-33 1st	6-9 2-2 1-4 3-3 5-5 0-1 0-2 0-0 0-0 1-2 22-33 FT7 639 719 66.7% 2nd	3 0 2 1 0 1 0 1 0 1 0 1 0 1 1 2 2 1 0 0 1 0 1	DR 6 0 1 6 4 5 1 0 0 6 1 1 3 1 1 3 5 9 2 5 7 8 8 8 8 8 8 8 8 8 7 8 7 8 7 8 8 8 8	9 0 1 8 5 5 2 0 0 7 1 2 4 3 4 7 7 7 1 2 4 3 7 7 7 7 1 2 4 3 7 7 7 7 1 2 8 8 8 7 9 9 9 9 9 9 9 9 9 9 9 9 9 9 9 9	2 0 0 1 2 1 3 0 0 0 1 2 1 3 0 0 0 1 2 1 0 0 0 1 2 1 3 0 0 0 1 2 1 3 0 0 0 1 2 1 3 0 0 0 1 2 1 3 0 0 0 1 2 1 3 0 0 0 0 1 2 1 3 0 0 0 0 1 1 2 1 3 0 0 0 0 1 1 2 1 1 2 1 1 1 2 1 1 1 1 1 1	6 3 2 1 3 1 1 0 0 2 0 0 1 20 0 2 20 0 2 20	3 1 2 0 1 0 0 0 0 1 1 0 0 1 1 1 1 1 1 2 0 0 1 0 0 0 1 1 0 0 0 1 0 0 0 1 0 0 0 1 0 0 0 1 0 0 0 0 1 0	1 0 0 0 0 0 0 0 0 0 0 0 1 0 1 3	1 0 1 1 1 1 0 0 0 0 0 0 0 0 0 0 0 0 0	26 23 19 26 25 13 17 3 6 23 7 4 7 200	27 25 22 25 6 6 2 -1 14 2 0
No. 00 01 11 22 30 04 05 10 14 20 23 25 44 Shoo Period 1st 2nd Gam Official	Player REBRAC ULIS, AH PERKIN: MCCAFF DIX, JOS BOWEN, ELDRIDO KINGSBI SANDFC OGUNDI LAKETA, MULVEY TEAM TOTALS Half Half Half Half ME	IRON S, TONY ERY, PATF ERY, CON BH DASONTI BE, DANTE URY, CART RT, PAYTC LLC ; RILEY d <u>FG</u> 22-33 16-33	INOR E E TER DN 67% 48% 57.6%	F G G G G G G G G G G C C 3FG 4-11 4-11 8-22	30 7 3 20 9 0 5 0 0 0 24 4 3 1 106	12-13 2-4 1-5 7-14 2-4 0-2 2-5 0-1 0-1 9-13 2-2 1-1 0-1 38-66 36% 36% 36% 36%	0-0 1-3 0-1 3-5 0-2 0-1 1-2 0-1 1-2 0-1 0-0 2-6 0-0 1-1 0-0 8-22 FT 10-16 12-17 22-33	6-9 2-2 1-4 3-3 5-5 0-1 0-2 0-0 4-4 0-0 0-0 1-2 22-33 FT 9 639 719 66.7 %	3 0 2 1 0 1 0 1 0 1 1 2 12 12 12 75	DR 6 0 1 6 4 5 1 1 0 0 6 1 1 3 3 1 3 5 seadbail/ 1 3 5 seadbail/ 1 3 5 9 9 9 9 8 7 8 9 8 9 8 9 8 9 8 9 8 9 9 8 9 9 9 9	9 0 1 8 5 5 2 0 0 7 1 2 4 3 4 7 8 8 8 9 0 0 7 1 2 4 3 4 7 8 8 9 9 0 0 7 1 8 8 5 5 5 2 0 0 7 7 1 8 8 8 5 5 5 7 8 9 9 0 7 9 9 9 9 9 9 9 9 9 9 9 9 9 9 9 9	2 0 0 1 2 1 3 0 0 0 1 2 1 3 0 0 0 1 2 1 0 0 0 1 2 1 3 0 0 0 1 2 1 3 0 0 0 1 2 1 3 0 0 0 1 2 1 3 0 0 0 1 2 1 3 0 0 0 0 1 2 1 3 0 0 0 0 1 1 2 1 3 0 0 0 0 1 1 2 1 1 2 1 1 1 2 1 1 1 1 1 1	6 3 2 1 3 1 1 0 0 2 0 0 1 20 0 2 20 0 2 20	3 1 2 0 1 0 0 0 0 1 1 0 0 1 1 1 1 1 1 2 0 0 0 0	1 0 0 0 0 0 0 0 0 0 0 0 0 1 0 1 3	1 0 1 1 1 0 0 0 0 0 0 0 0 0 0 0 4	26 23 19 26 25 13 17 3 6 23 7 4 7 200	27 25 22 25 6 6 2 -1 14 2 0
No. 00 01 11 22 30 04 05 10 14 20 23 25 44 Shoo Period 1st 2nd Gam Gam Start	Player REBRAC ULIS, AF PERKIN: MCCAFF DIX, JOS BOWEN, JOS BOWEN, JOS BOWEN, JOS BOWEN, JOS BOWEN, JOS BOWEN, JOS BOWEN, JOS BOWEN, JOS BOWEN, JOS COLLARETA, JOS HULVEY TEAM TOTALS MULVEY TEAM TOTALS MIG BY Perio od Half I Half Half Half I Half me e Notes taks: Chris Bees taks:	IRON S, TONY EERY, PATTE EERY, PATT EERY, CON H DASONT BE, DANTE URY, CART MET, PAYTO ELE, JOSH LUC ; RILEY d <u>FG</u> 22-33 16-33 38-66 wer, Bryan Ant	INOR E E TER DN 67% 48% 57.6%	F G G G G G G G G G G C C 3FG 4-11 4-11 8-22	30 7 3 20 9 0 5 0 0 24 4 3 1 1 106	12-13 2-4 1-5 7-14 2-4 0-2 2-5 0-1 0-1 2-2 1-1 0-1 38-66 36% 36% 36% 36% 36% 36% 36% 36% 36% 3	0-0 1-3 0-1 3-5 0-2 0-1 1-2 0-1 1-2 0-0 0-0 2-6 0-0 0-0 1-1 0-0 8-22 FT 10-16 12-17 22-33 1st 41 58	6-9 2-2 1-4 3-3 5-5 0-1 0-2 0-0 0-0 4-4 0-0 0-0 1-2 22-33 FT 63% 71% 6 3% 71% 6 4% 6 3% 71% 6 4% 7 3% 7 5% 7 5% 7 5% 7 5% 7 5% 7 5% 7 5% 7 5% 7 5% 7 5% 7 5% 7 5% 7 5% 7 5% 7 5% 7 5% 7 5% 7 5% 7 5% 7 5% 7 5% 7 5% 7 5% 7 5% 7 5% 7 5% 7 5% 7 5% 7 5% 7 5% 7 5% 7 5% 7 5% 7 5% 7 5% 7 5% 7 5% 7 5% 7 5% 7 5% 7 5% 7	3 0 2 1 0 1 0 1 0 1 0 1 0 1 1 2 2 1 0 0 1 0 1	DR 6 0 1 6 4 5 1 0 0 6 1 1 3 1 3 5 8 6 1 1 0 0 6 1 1 3 1 3 5 1 1 0 0 6 1 1 1 3 5 1 1 1 1 1 1 1 1 1 1 1 1 1	9 0 1 8 5 5 2 0 0 7 1 2 4 3 7 7 1 2 4 3 7 7 7 1 2 4 7 7 7 1 2 4 7 7 7 1 2 4 3 7 7 1 2 4 3 7 7 1 2 4 5 5 5 7 2 0 0 0 7 7 1 8 5 5 5 5 2 2 0 0 0 7 7 1 8 5 5 5 2 2 0 0 0 7 7 1 8 5 5 5 5 2 2 0 0 0 7 7 1 8 5 5 5 5 2 2 0 0 0 7 7 1 8 5 5 5 5 2 2 0 0 0 7 7 1 8 5 5 5 5 5 5 5 5 5 5 5 5 5 5 5 5 5 5	2 0 0 1 2 1 3 0 0 1 2 1 0 0 1 2 1 0 0 0 1 2 1 0 0 0 1 2 1 3 1 8 2 1 0 0 0 1 2 1 3 0 0 0 1 2 1 3 0 0 0 1 2 1 3 0 0 0 0 1 2 1 1 3 0 0 0 0 1 1 2 1 1 3 0 0 0 0 1 1 2 1 1 3 0 0 0 0 1 1 2 1 1 3 0 0 0 0 1 1 2 1 1 3 0 0 0 0 1 1 2 1 1 3 0 0 0 0 1 1 2 1 1 3 0 0 0 0 1 1 2 1 1 3 1 1 3 1 1 2 1 1 1 1 1 1 1 1	6 3 2 1 3 1 1 0 0 2 0 0 1 20 0 2 20 0 2 20	3 1 2 0 1 0 0 0 0 1 1 0 0 1 1 1 1 1 1 2 0 0 0 0	1 0 0 0 0 0 0 0 0 0 0 0 0 0 0 0 0 0 0 0	1 0 1 1 1 0 0 0 0 0 0 0 0 0 0 0 0 0 0 0	26 23 19 26 25 13 17 3 6 23 7 4 7 200	27 25 22 25 6 6 2 -1 14 2 0
No. 00 01 11 22 30 04 05 10 12 23 24 Shoo Period Shoo Period Start End	Player REBRA ULIS, AF PERKIN: MCCAFF DIX, JOS BOWEN, ELDRIDG KINGSBI SANDFC OGUNDI LAKETA, MULVEY TEAM TOTALS thing By Perio od Half Half Half Half Memer 1120	IRON S, TONY ERY, PATE ERY, PATE ERY, CON H DASONTE SE, DANTE URY, CART RET, PAYTE LUC ; RILEY d FG 22-33 16-33 38-66 Wer, Bryan Ant MET	INOR E E TER DN 67% 48% 57.6%	F G G G G G G G G G G C C 3FG 4-11 4-11 8-22	30 7 3 20 9 0 5 0 0 0 24 4 3 1 1 106	12-13 2-4 1-5 7-14 2-4 0-2 2-5 0-1 0-1 9-13 2-2 1-1 0-1 38-66 36% 36% 36% 36% 36% 36% 36% 36% 36% 36% 36% 36% 36% 36% 36% 36% 36% 36% 36% 36% 36% 36% 36% 36% 36% 36% 36% 36% 36% 36% 36% 36% 36% 36% 36% 36% 36% 36% 36% 36% 36% 36% 36% 36% 36% 36% 36% 36% 36% 36% 36% 36% 36% 36% 36% 36% 36% 36% 36% 36% 36% 36% 36% 36% 36% 36% 36% 36% 36% 36% 36% 36% 36% 36% 36% 36% 36% 36% 36% 36% 36% 36% 36% 36% 36% 36% 36% 36% 36% 36% 36% 36% 36% 36% 36% 36% 36% 36% 36% 36% 36% 36% 36% 36% 36% 36% 36% 36% 36% 36% 36% 36% 36% 36% 36% 36% 36% 36% 36% 36% 36% 36% 36% 36% 36% 36% 36% 36% 36% 36% 36% 36% 36% 36% 36% 36% 36% 36% 36% 36% 36% 36% 36% 36% 36% 36% 36% 36% 36% 36% 36% 36% 36% 37% 37% 37% 37% 37% 37% 37% 37% 37% 37% 37% 37% 37% 37% 37% 37% 37% 37% 37% 37% 37% 37% 37% 37% 37% 37% 37% 37% 37% 37% 37% 37% 37% 37% 37% 37% 37% 37% 37% 37% 37% 37% 37% 37% 37% 37% 37% 37% 37% 37% 37% 37% 37% 37% 37% 37% 37% 37% 37% 37% 37% 37% 37% 37% 37% 37% 37% 37% 37% 37% 37% 37% 37% 37% 37% 37% 37% 37% 37% 37% 37% 37% 37% 37% 37% 37% 37% 37% 37% 37% 37% 37% 37% 37% 37% 37% 37% 37% 37% 37% 37% 37% 37% 37% 37% 37% 37% 37% 37% 37% 37% 37% 37% 37% 37% 37% 37% 37% 37% 37% 37% 37% 37% 37% 37% 37% 37% 37% 37% 37% 37% 37% 37% 37% 37% 37% 37% 37% 37% 37% 37% 37% 37% 37% 37% 37% 37% 37% 37% 37% 37% 37% 37% 37% 37% 37% 37% 37% 37% 37% 37% 37% 37% 37% 37% 37% 37% 37% 37% 37% 37% 37% 37% 37% 37% 37% 	0-0 1-3 0-1 3-5 0-2 0-1 1-2 0-1 0-0 2-6 0-0 2-6 0-0 1-1 10-16 12-17 22-33 1st 41 58 90.0410416	6-9 2-2 1-4 3-3 5-5 0-1 0-2 0-0 0-0 4-4 0-0 0-0 1-2 22-33 FT 63% 71% 6 3% 71% 6 4% 6 3% 71% 6 4% 7 3% 7 5% 7 5% 7 5% 7 5% 7 5% 7 5% 7 5% 7 5% 7 5% 7 5% 7 5% 7 5% 7 5% 7 5% 7 5% 7 5% 7 5% 7 5% 7 5% 7 5% 7 5% 7 5% 7 5% 7 5% 7 5% 7 5% 7 5% 7 5% 7 5% 7 5% 7 5% 7 5% 7 5% 7 5% 7 5% 7 5% 7 5% 7 5% 7 5% 7 5% 7 5% 7	3 0 2 1 0 1 0 1 0 1 1 2 12 12 12 75	DR 6 0 1 6 4 5 1 0 0 6 1 1 3 1 3 5 8 8 8 1 0 0 6 1 1 1 3 1 3 5 1 1 1 1 1 1 1 1 1 1 1 1 1	9 0 1 8 5 5 2 0 0 7 1 2 4 3 7 7 1 2 4 4 3 7 7 7 1 2 4 7 7 1 2 4 3 7 7 1 2 4 5 5 7 1 2 0 0 7 7 1 8 5 5 5 2 0 0 0 7 7 1 8 5 5 5 5 2 0 0 0 7 7 1 8 5 5 5 5 2 0 0 0 7 7 1 8 5 5 5 5 2 0 0 0 7 7 1 8 5 5 5 5 2 0 0 0 7 7 1 8 5 5 5 5 5 2 0 0 0 7 7 1 8 5 5 5 5 2 0 0 0 7 7 1 8 5 5 5 5 5 5 5 5 5 5 5 5 5 5 5 5 5 5	2 0 0 1 2 1 3 0 0 1 2 1 0 0 1 2 1 0 0 0 1 2 1 0 0 0 1 2 1 3 1 8 2 1 0 0 0 1 2 1 3 0 0 0 1 2 1 3 0 0 0 1 2 1 3 0 0 0 0 1 2 1 1 3 0 0 0 0 1 1 2 1 1 3 0 0 0 0 1 1 2 1 1 3 0 0 0 0 1 1 2 1 1 3 0 0 0 0 1 1 2 1 1 3 0 0 0 0 1 1 2 1 1 3 0 0 0 0 1 1 2 1 1 3 0 0 0 0 1 1 2 1 1 3 1 1 3 1 1 2 1 1 1 1 1 1 1 1	6 3 2 1 3 1 1 0 0 2 0 0 1 20 0 2 20 0 2 20	3 1 2 0 1 0 0 0 0 1 1 0 0 0 1 1 1 1 1 1 1	1 0 0 0 0 0 0 0 0 0 0 0 0 0 0 0 0 0 0 0	1 0 1 1 1 0 0 0 0 0 0 0 0 0 0 0 0 0 0 0	26 23 19 26 25 13 17 3 6 23 7 4 7 200	27 25 22 25 6 6 2 -1 14 2 0

Game 12 - Eastern Illinois 92, Iowa 83

		Decer	nber 21, 2	2022 at		Eas Game Te	fficial Bo tern III. otals F wkeye A	vs lo inal Sta	wa ntistic		Court)	- lov	va C	ity, I	A	1	Ć	3
Eas	tern III.	92																
No.	Player			s	Pts	FG	3FG	FT	OR	DR	TR	PF	Α	TO	Blk	Stl	Min	+/-
03	HAFFNEF		RON	G	0	0-1	0-1	0-0	0	2	2	1	1	0	0	0	9	-11
04	ROSE, YA		_	G	13	4-12	1-5	4-4	0	3	3	3	6	3	0	4	36	7
05	MALONE		E	F	9	3-4	1-1	2-2	2	5	7	5	3	2	0	0	22	5
11 20	ELIINGTO		50	F	0	0-1 7-12	0-0	0-0	0	2	0	0	0	1	0	0	4	-9
20	DONALD: HODGES			G	16	10-15	0-3	2-5	0	2	2	2	1	2	0	1	38	11 20
13	CARLESI			G	22	0-0	0-3	2-5	1	2	2	2	6 0	1	0	0	4	20
24	THOMAS		-	F	13	6-7	1-1	0-0	2	5	7	4	0	2	0	0	19	8
24	LUERS, D			G	10	3-4	2-2	2-4	2	4	4	4	3	2	0	1	18	2
34	HAMLIN.		F	C	9	3-4	0-0	3-5	0	7	7	5	0	2	2	0	17	10
0.	TEAM	0210000		0		0.1	00	00	2	4	6	0		0	-			10
	TOTALS				92	36-60	6-15	14-22	7	35	42	22	20	17	2	9	200	
									-						-			
Shoot Perio	ing By Period	FG	FG%	3FG		3FG%	FT		т%	Deadbal	l Reboui	nds: 3,	0					
1st F		15-31	48%	2-7		29%	5-5	100			2nd-00: Run: 7-0							
2nd		21-29	72%	4-8		50%	9-17		20/.	Largest	lead: By	14 at :	2nd-0	2:50				
Gan	ne	36-60	60.0%	6-15	4	10.0%	14-22	63.6		recnnica	al Fouls:	None.						
oui		00-00	00.070	0-10		10.070	14-22	00.0	//0									
low	a 83																	
No.	Player			s	Pts	FG	3FG	FT	OR	DR	TR	PF	А	то	Blk	Stl	Min	+/-
00	REBRAC	A. FILIP		F	24	9-13	0-1	6-10	5	3	8	2	0	4	1	5	37	-11
01	ULIS, AH			G	4	2-10	0-7	0-1	0	0	0	4	3	0	0	0	31	4
11	PERKINS			G	15	6-13	2-4	1-2	3	5	8	4	5	3	0	1	37	-11
20				G	18	5-14	3-10	5-6	0	5	5	4	0	2	1	1	35	-10
	SANDFC			-					-	-	-		-	-				
22	MCCAFF	'	TRICK	F	12	3-15	0-7	6-9	6	7	13	2	4	0	0	0	33	0
04	DIX, JOS			G	0	0-2	0-1	0-0	1	1	2	1	1	0	0	1	11	-7
05	BOWEN,	DASON	TE	G	8	2-4	2-3	2-4	0	0	0	1	1	2	0	1	13	-12
23	OGUNDE	ELE, JOS	SH	С	2	1-1	0-0	0-0	1	0	1	0	0	0	0	0	3	2
	TEAM								0	1	1	0		0				
	TOTALS				83	28-72	7-33	20-32	16	22	38	18	14	11	2	9	200	
Shoot Perio	ing By Period	FG	FG%	3FG		3EG%	FT		т%	Deadbal	l Reboui	nds: 5,	0					
1st F		17-36	47%	5-16		31%	6-9			Last FG: Biggest	: 2nd-00: Run: 10-	10						
2nd		11-36	31%	2-17		12%	14-23		10/	Largest	lead: By	14 at	1st-12	:56				
Gan		28-72	38.9%	7-33		21.2%	20-32	62.5		Technica	al Fouls:	None.						
oui		20-72	00.070	1-00			20-02	02.0	//0									
Game	Notes: als: Owen Shor					Score	1st	2nd	TOT		oints				EIU	U		
Attend	dance: 10553	tt, Brian Mcr	witt, Brooks v	vens	-	EIU	37	55 38	92		the Pa ff Turns				52 14	3		
	Time: 03:31 PN					01	40	30	83		nd Char				9	1		
	ime: 05:34 PM Duration: 2:02				EI	U led for 1	3:20. UI led for dia for 2:16.	or 24:25.			ast Brea	ak			26	7		
						nes tied: 3	Lead C	Changes: 4			ench er Poss				54 .179	1.0		
										P	ei r'oss			4	4/78	39/	78	



Game 13 - Nebraska 66, Iowa 50

Game 14 - Penn State 83, Iowa 79

Official Box Score Iowa vs Penn St. Game Totals - Final Statistics January 01, 2023 at Bryce Jordan Center - State College

 (\mathfrak{I})

Official Box Score Official Box Score Iowa vs Nebraska Game Totals -- Final Statistics December 29, 2022 at Pinnacle Bank Arena - Lincoln



low	a 50																	
No.	Player			s	Pts	FG	3FG	FT	OR	DR	TR	PF	Α	то	Blk	Stl	Min	+
00	REBRACA	, FILIP		F	16	8-16	0-1	0-2	4	9	13	2	2	1	0	1	32	-1
01	ULIS, AHF	ON		G	0	0-4	0-2	0-0	1	2	3	1	1	0	0	0	18	-
11	PERKINS,	TONY		G	3	1-6	1-1	0-0	2	0	2	3	2	0	0	0	21	-1
22	MCCAFFE	RY, PATR	ICK	F	3	1-9	1-4	0-0	0	3	3	0	2	0	0	1	28	-1
24	MURRAY,	KRIS		F	17	6-15	3-8	2-2	4	4	8	1	2	2	3	1	36	-1
04	DIX, JOSH	1		G	5	1-2	1-1	2-2	0	0	0	0	1	0	1	1	18	
05	BOWEN, I	DASONTE		G	1	0-4	0-2	1-2	1	0	1	1	0	0	0	0	12	
14	KINGSBU	RY, CARTI	ER	G	0	0-0	0-0	0-0	0	0	0	0	0	0	0	0	1	
20	SANDFOF	RT, PAYTO	N	G	0	0-9	0-3	0-0	1	0	1	2	0	2	0	0	9	-1
30	MCCAFFE	RY, CONN	NOR	G	5	2-8	1-6	0-0	0	4	4	4	2	0	0	3	25	-
	TEAM								4	1	5	0		1				
	TOTALS				50	19-73	7-28	5-8	17	23	40	14	12	6	4	7	200	
Shoo Peric	ting By Period od	FG	FG%	3	FG	3FG	% FT	F		Deadball			D					
1st I	Half	8-39	21%	6-	-19	32	% 4-4	100	1% 1	Biggest R	un: 8-0							
2nd	Half	11-34	32%		1-9	11	% 1-4	25		Largest le Technical					Class	A) @	2nd -	
Gar	no	19-73	26.0%	7-	28	25.0	% 5-8	62.5	%	15:23;	, 5313.	100 10		0, 1	(0.000	· · · @		

Nebraska 66

Ne	braska o	00																
No.	Player			S	Pts	FG	3FG	FT	OR	DR	TR	PF	А	то	Blk	Stl	Min	+/-
00	WILCHE			G	13	4-8	3-6	2-2	0	1	1	0	3	1	1	1	30	20
04	GARY, JI	JWAN		F	14	6-11	2-5	0-2	3	6	9	2	1	0	1	1	36	17
05	GRIESEL	, SAM		G	12	3-10	2-3	4-6	0	10	10	0	5	2	1	1	35	11
13	WALKER	R, DERRIC	K	F	10	5-9	0-0	0-0	2	6	8	4	0	4	1	1	21	0
25	BANDOL	JMEL, EMI	MANUEL	G	10	3-8	0-2	4-4	0	4	4	0	3	3	0	0	37	12
01	HOIBER	G, SAM		G	0	0-1	0-1	0-0	0	1	1	0	0	0	0	0	1	-1
10	LAWREN	ICE, JAMA	ARQUES	G	3	1-1	1-1	0-0	0	1	1	1	0	1	0	0	4	4
12	DAWSON	N, DENIM		G	0	0-1	0-0	0-0	0	1	1	1	1	0	1	0	7	4
30	TOMINA	GA, KEISE	El	G	2	1-5	0-3	0-0	0	0	0	0	1	1	0	0	13	5
32	BREIDEN	NBACH, W	/ILHELM	F	2	1-5	0-1	0-0	5	2	7	4	0	0	2	0	12	7
33	KOJENE	TS, OLEG		F	0	0-0	0-0	0-0	1	2	3	0	0	1	0	0	3	1
	TEAM	,							3	6	9	0		1				
	TOTALS				66	24-59	8-22	10-14	14	40	54	12	14	14	7	4	200	
Shoc Peri	oting By Period od	FG	FG%	3FG		3FG%	FT	F			Reboun 2nd-02:0)					
1st	Half	14-28	50%	6-9		67%	4-6		Ld:		un: 20-0							
2nd	Half	10-31	32%	2-13		15%	6-8	75			ad: By : Fouls: I		nd-12	:04				
Ga	me	24-59	40.7%	8-22	3	36.4%	10-14	71.4		Jinicai	rouis. I	NOTIO.						
Com	e Notes:					Score	1st	2nd	тот	Po	ints			10	w	NE	B	
Offic	ials: Paul Szeld	, Kipp Kissin	ger, Don Daily			IOW	26	24	50		the Pai	nt			24	2		
Atter	ndance: 14920				-	NEB	38	28	66	Off	Turns				13	c	_	
																3		
Start	Time: 07:05 PI	MET							00	2n	d Chan				10	1	0	
End	Time: 07:05 PI Time: 08:57 PN e Duration: 1:5	1 ET			101	N led for 0	:59. NEB led		00	2n Fa	st Brea				10	1	0	
End Gam	Time: 08:57 PN	1 ET			IO Ga	N led for 0	:59. NEB led d for 1:43.		00	2nd Fai Be	st Brea nch				10 2 11	1	0	
End Gam	Time: 08:57 PN e Duration: 1:5	1 ET			IO Ga	N led for 0	:59. NEB led d for 1:43.	for 37:15.	00	2nd Fai Be	st Brea			0.	10	1	15	

	a 79																	
No.	Player			s	Pts	FG	3FG	FT	OR	DR	TR	PF	А	то	Blk	Stl	Min	4
00	REBRAC	A, FILIP		F	13	5-9	0-0	3-3	2	3	5	2	1	3	1	0	31	
01	ULIS, AH	RON		G	2	1-6	0-3	0-0	0	3	3	2	3	0	0	1	19	
11	PERKINS	, TONY		G	17	6-12	1-4	4-6	1	6	7	3	3	1	0	1	36	
22	MCCAFF	ERY, PAT	RICK	F	5	1-6	1-4	2-2	0	2	2	0	1	0	1	1	26	
24	MURRAY	KRIS		F	32	12-20	3-9	5-8	4	5	9	3	3	1	1	0	40	
04	DIX. JOS	Н		G	0	0-1	0-0	0-0	0	0	0	0	0	0	0	0	3	
05	BOWEN.	DASONT	E	G	2	0-0	0-0	2-2	1	0	1	1	4	0	0	0	11	
20	SANDFO	RT. PAYT	ON	G	0	0-3	0-2	0-0	1	1	2	0	1	0	0	0	8	-
30	MCCAFF	ERY, CON	NOR	G	8	3-6	2-3	0-1	0	3	3	4	2	2	0	0	26	
	TEAM								1	1	2	0		0				
	TOTALS				79	28-63	7-25	16-22	10	24	34	15	18	7	3	3	200	
	ting By Period								0	eadball i	Rehoun	ide: 3 1	1					
Perio		FG 10-31	FG% 32%	3FG		3FG% 13%	FT 5-6	FT%	<u> </u>	ast FG: 2	2nd-00:							
1st I				1-8						iggest R araest le		2 at 1e	a.15·4	7				
2nd	Half	18-32	56%	6-17		35%	11-16	69%	D Te	schnical			. 10.4					
Gar	ne	28-63	44.4%	7-25	- 2	28.0%	16-22	72.7%										
No.	nn St. 83 Player			s	Pts	FG	3FG	FT	OR	DR	TR	PF	А	то	Blk	Stl	Min	
No. 01	Player LUNDY, S	BETH		F	10	2-9	1-4	5-5	0	5	5	1	0	1	0	2	36	
No. 01 03	Player LUNDY, S NJIE, KEI	BETH BBA		F	10 0	2-9 0-0	1-4 0-0	5-5 0-0	0	5 1	5 1	1	0	1	0	2 0	36 7	
No. 01 03 10	Player LUNDY, S NJIE, KEI FUNK, AN	SETH BBA NDREW		F G	10 0 20	2-9 0-0 7-12	1-4 0-0 5-8	5-5 0-0 1-3	0 0 0	5 1 1	5 1 1	1 4 2	0 0 0	1 1 0	0 0 0	2 0 0	36 7 36	
No. 01 03 10 11	Player LUNDY, S NJIE, KEI FUNK, AN WYNTER	SETH BBA NDREW 2, CAMRE	N	F G G	10 0 20 14	2-9 0-0 7-12 6-9	1-4 0-0 5-8 2-3	5-5 0-0 1-3 0-0	0 0 0	5 1 1 3	5 1 1 3	1 4 2 3	0 0 0 2	1 1 0	0 0 0	2 0 0 0	36 7 36 30	
No. 01 03 10 11 22	Player LUNDY, S NJIE, KEI FUNK, AN WYNTER PICKETT,	SETH BBA NDREW 2, CAMRE , JALEN	N	F G G	10 0 20 14 26	2-9 0-0 7-12 6-9 10-16	1-4 0-0 5-8 2-3 0-1	5-5 0-0 1-3 0-0 6-6	0 0 0 0	5 1 1 3 7	5 1 1 3 7	1 4 2 3 3	0 0 2 6	1 1 0 0 4	0 0 0 0	2 0 0 0	36 7 36 30 37	
No. 01 03 10 11 22 00	Player LUNDY, S NJIE, KEI FUNK, AN WYNTER PICKETT, CLARY, K	SETH BBA NDREW , CAMRE , JALEN (ANYE	N	F G G G G	10 0 20 14 26 0	2-9 0-0 7-12 6-9 10-16 0-0	1-4 0-0 5-8 2-3 0-1 0-0	5-5 0-0 1-3 0-0 6-6 0-0	0 0 0 0 0	5 1 1 3 7 0	5 1 1 3 7 0	1 4 2 3 3 0	0 0 2 6 0	1 1 0 4 0	0 0 0 0 0	2 0 0 1	36 7 36 30 37 0	
No. 01 03 10 11 22 00 02	Player LUNDY, S NJIE, KEI FUNK, AN WYNTER PICKETT, CLARY, K DREAD, I	BETH BBA NDREW CAMRE JALEN CANYE MYLES	N	F G G G G	10 20 14 26 0 7	2-9 0-0 7-12 6-9 10-16 0-0 3-4	1-4 0-0 5-8 2-3 0-1 0-0 1-2	5-5 0-0 1-3 0-0 6-6 0-0 0-0	0 0 0 0 0 0	5 1 3 7 0 5	5 1 3 7 0 5	1 4 2 3 3 0 1	0 0 2 6 0	1 1 0 4 0 1	0 0 0 0 0 0	2 0 0 1 0 1	36 7 36 30 37 0 24	
No. 01 03 10 11 22 00 02 05	Player LUNDY, S NJIE, KEI FUNK, AN WYNTER PICKETT, CLARY, K DREAD, I BROWN,	SETH BBA NDREW , CAMRE , JALEN (ANYE MYLES JAMEEL		F G G G G G G G	10 0 20 14 26 0 7 0	2-9 0-0 7-12 6-9 10-16 0-0 3-4 0-2	1-4 0-0 5-8 2-3 0-1 0-0 1-2 0-1	5-5 0-0 1-3 0-0 6-6 0-0 0-0 0-0 0-0	0 0 0 0 0 0 0 0	5 1 3 7 0 5 1	5 1 3 7 0 5 1	1 4 2 3 3 0 1 0	0 0 2 6 0 1	1 1 0 4 0 1 0	0 0 0 0 0 0 0 0	2 0 0 1 0 1 0	36 7 36 30 37 0 24 2	
No. 01 03 10 11 22 00 02 02 05 12	Player LUNDY, S NJIE, KEI FUNK, AN WYNTER PICKETT, CLARY, K DREAD, I BROWN, MAHAFF	SETH BBA NDREW , CAMRE , JALEN (ANYE MYLES JAMEEL EY, EVAN		F F G G G G G F	10 20 14 26 0 7 0 6	2-9 0-0 7-12 6-9 10-16 0-0 3-4 0-2 2-3	1-4 0-0 5-8 2-3 0-1 0-0 1-2 0-1 0-0	5-5 0-0 1-3 0-0 6-6 0-0 0-0 0-0 0-0 2-2	0 0 0 0 0 0 0 0 0 1	5 1 3 7 0 5 1 2	5 1 3 7 0 5 1 3	1 4 2 3 3 0 1 0 2	0 0 2 6 0 1 1 2	1 0 4 0 1 0 2	0 0 0 0 0 0 0 0 0 2	2 0 0 1 0 1 0 1 0 1	36 7 36 30 37 0 24 2 18	
No. 01 03 10 11 22 00 02 05 12 23	Player LUNDY, S NJIE, KEI FUNK, AN WYNTER PICKETT, CLARY, K DREAD, I BROWN, MAHAFFI JOHNSO	SETH BBA NDREW CAMRE JALEN CANYE MYLES JAMEEL EY, EVAN N, DALLIC		F G G G G G F G	10 0 20 14 26 0 7 0 6 0	2-9 0-0 7-12 6-9 10-16 0-0 3-4 0-2 2-3 0-0	1-4 0-0 5-8 2-3 0-1 0-0 1-2 0-1 0-0 0-0 0-0	5-5 0-0 1-3 0-0 6-6 0-0 0-0 0-0 2-2 0-0	0 0 0 0 0 0 0 0 0 1	5 1 3 7 0 5 1 2 0	5 1 3 7 0 5 1 3 0	1 4 2 3 3 0 1 0 2 1	0 0 2 6 0 1 1 2 0	1 0 4 0 1 0 2 0	0 0 0 0 0 0 0 2 0	2 0 0 1 0 1 0 1 0 1 0	36 7 36 30 37 0 24 2 18 4	
No. 01 03 10 11 22 00 02 05 12 23	Player LUNDY, S NJIE, KEI FUNK, AN WYNTER PICKETT, CLARY, K DREAD, I BROWN, MAHAFFI JOHNSO HENN, M	SETH BBA NDREW CAMRE JALEN CANYE MYLES JAMEEL EY, EVAN N, DALLIC		F F G G G G G F	10 20 14 26 0 7 0 6	2-9 0-0 7-12 6-9 10-16 0-0 3-4 0-2 2-3	1-4 0-0 5-8 2-3 0-1 0-0 1-2 0-1 0-0	5-5 0-0 1-3 0-0 6-6 0-0 0-0 0-0 0-0 2-2	0 0 0 0 0 0 0 0 1 0 0	5 1 3 7 0 5 1 2 0 1	5 1 3 7 0 5 1 3 0 1	1 4 2 3 3 0 1 0 2 1 2	0 0 2 6 0 1 1 2	1 0 4 0 1 0 2 0 0	0 0 0 0 0 0 0 0 0 2	2 0 0 1 0 1 0 1 0 1	36 7 36 30 37 0 24 2 18	
No. 01 03 10 11 22 00 02 05 12 23	Player LUNDY, S NJIE, KEI FUNK, AN WYNTER PICKETT, CLARY, K DREAD, I BROWN, MAHAFFI JOHNSO HENN, M TEAM	SETH BBA NDREW CAMRE JALEN CANYE MYLES JAMEEL EY, EVAN N, DALLIC		F G G G G G F G	10 20 14 26 0 7 0 6 0 0	2-9 0-0 7-12 6-9 10-16 0-0 3-4 0-2 2-3 0-0 0-0	1-4 0-0 5-8 2-3 0-1 0-0 1-2 0-1 0-0 0-0 0-0 0-0	5-5 0-0 1-3 0-0 6-6 0-0 0-0 0-0 2-2 0-0 0-0	0 0 0 0 0 0 0 0 1 0 0 1	5 1 3 7 0 5 1 2 0 1 2	5 1 3 7 0 5 1 3 0 1 3	1 4 2 3 3 0 1 0 2 1 2 0	0 0 2 6 0 1 1 2 0 0	1 0 4 0 1 0 2 0 0 0 0	0 0 0 0 0 0 0 2 0 0	2 0 0 1 0 1 0 1 0 0	36 7 36 30 37 0 24 2 18 4 7	
No. 01 03 10 11 22 00 02 05 12 23	Player LUNDY, S NJIE, KEI FUNK, AN WYNTER PICKETT, CLARY, K DREAD, I BROWN, MAHAFFI JOHNSO HENN, M	SETH BBA NDREW CAMRE JALEN CANYE MYLES JAMEEL EY, EVAN N, DALLIC		F G G G G G F G	10 0 20 14 26 0 7 0 6 0	2-9 0-0 7-12 6-9 10-16 0-0 3-4 0-2 2-3 0-0	1-4 0-0 5-8 2-3 0-1 0-0 1-2 0-1 0-0 0-0 0-0	5-5 0-0 1-3 0-0 6-6 0-0 0-0 0-0 2-2 0-0	0 0 0 0 0 0 0 0 1 0 0	5 1 3 7 0 5 1 2 0 1	5 1 3 7 0 5 1 3 0 1	1 4 2 3 3 0 1 0 2 1 2	0 0 2 6 0 1 1 2 0	1 0 4 0 1 0 2 0 0	0 0 0 0 0 0 0 2 0	2 0 0 1 0 1 0 1 0 0	36 7 36 30 37 0 24 2 18 4	
No. 01 03 10 11 22 00 02 05 12 23 24 Shoo	Player LUNDY, S NJIE, KEI FUNK, AN WYNTER PICKETT, CLARY, K DREAD, 1 BROWN, MAHAFFI JOHNSO HENN, M TEAM TOTALS	SETH BBA NDREW , CAMRE , CAMRE , ALEN GANYE MYLES JAMEEL EY, EVAN N, DALLIG ICHAEL	N	F F G G G G G G F G F	10 20 14 26 0 7 0 6 0 0	2-9 0-0 7-12 6-9 10-16 0-0 3-4 0-2 2-3 0-0 0-0 30-55	1-4 0-0 5-8 2-3 0-1 0-0 1-2 0-1 0-0 0-0 0-0 0-0 9-19	5-5 0-0 1-3 0-0 6-6 0-0 0-0 0-0 2-2 0-0 0-0 0-0 14-16	0 0 0 0 0 0 0 1 0 0 1 2	5 1 3 7 0 5 1 2 0 1 2 2 8 eadball	5 1 3 7 0 5 1 3 0 1 3 0 1 3 0 8 8 0	1 4 2 3 0 1 0 2 1 2 0 19 mds: 0.0	0 0 2 6 0 1 1 2 0 0 0	1 0 4 0 1 0 2 0 0 0 0	0 0 0 0 0 0 0 2 0 0	2 0 0 1 0 1 0 1 0 0	36 7 36 30 37 0 24 2 18 4 7	
No. 01 03 10 11 22 00 02 05 12 23 24 Shoo Perio	Player LUNDY, S NJIE, KEI FUNK, AN WYNTER PICKETT, CLARY, K DREAD, I BROWN, MAHAFFI JOHNSO HENN, M TEAM TOTALS	SETH BBA VDREW CAMRE JALEN CANYE MYLES JAMEEL EY, EVAN N, DALLIG ICHAEL		F G G G G F G F	10 0 20 14 26 0 7 0 6 0 0 83	2-9 0-0 7-12 6-9 10-16 0-0 3-4 0-2 2-3 0-0 0-0	1-4 0-0 5-8 2-3 0-1 0-0 1-2 0-1 0-0 0-0 0-0 0-0	5-5 0-0 1-3 0-0 6-6 0-0 0-0 0-0 2-2 0-0 0-0	0 0 0 0 0 0 0 0 0 0 0 0 0 0 0 0 0 0 0	5 1 1 3 7 0 5 1 2 0 1 2 2 8 eadball // 2 8	5 1 3 7 0 5 1 3 0 1 3 0 1 3 0 8 0 1 3 0 8 0 1 3 0 8 0 1 8 0 1 8 0 1 8 1 1 1 1 8 1 1 8 1 1 8 1 8	1 4 2 3 0 1 0 2 1 2 0 19 mds: 0.0	0 0 2 6 0 1 1 2 0 0 0	1 0 4 0 1 0 2 0 0 0 0	0 0 0 0 0 0 0 2 0 0	2 0 0 1 0 1 0 1 0 0	36 7 36 30 37 0 24 2 18 4 7	:
No. 01 03 10 11 22 00 02 05 12 23 24 Shoo. Peric 1st	Player LUNDY, S NJIE, KEI FUNK, AN WYNTER PICKETT, CLARY, K DREAD, I BROWN, MAHAFFI JOHNSO HENN, M TEAM TOTALS	SETH BBA VDREW CAMRE CAMRE JALEN VYLES JAMEEL EY, EVAN N, DALLIC ICHAEL	DN FG%	F F G G G G G G F G F	10 0 20 14 26 0 7 0 6 0 0 83	2-9 0-0 7-12 6-9 10-16 0-0 3-4 0-2 2-3 0-0 0-0 30-55 3FG%	1-4 0-0 5-8 2-3 0-1 0-0 1-2 0-1 0-0 0-0 0-0 0-0 9-19	5-5 0-0 1-3 0-0 6-6 0-0 0-0 0-0 0-0 0-0 2-2 0-0 0-0 14-16	0 0 0 0 0 0 0 0 0 0 0 0 0 0 0 0 0 0 0	5 1 3 7 0 5 1 2 0 1 2 2 8 eadball	5 1 1 3 7 0 5 1 3 0 1 3 0 1 3 0 1 3 0 1 3 0 8 1 30 8 1 8 0 30 8 1 8 1 30 1 1 3 30	1 4 2 3 3 0 1 0 2 1 2 0 0 19 mds: 0,(0 5 18 at 1	0 0 2 6 0 1 1 2 0 0 0 1 2 6 0 1 1 2 0 0	1 0 4 0 1 0 2 0 0 0 9	0 0 0 0 0 0 0 2 0 0	2 0 0 1 0 1 0 1 0 0	36 7 36 30 37 0 24 2 18 4 7	:

1st 2nd TOT Points 26 53 79 In the Paint Off Turns 44 39 83 Off Turns Znd Chance or 1:x2. DV4.06 52:28. Fast Break Bench 1 Lied for 24:49. 3 Lead Changes: 3 Per Poss Score IOW PSU Game Notes: Officials: Brian Dorsey, Rob Riley, Terry Oglesby Attendance: 6060 PSU 36 11 Start Time: 05:31 PM ET End Time: 07:26 PM ET Game Duration: 1:54 Conference: 07: IOW led for 1:42. PSU led for 35:29. Game was tied for 2:49. Times tied: 3 Lead Changes: 3

Game 15 - Iowa 91, #15 Indiana 89

			Jan	uary (Inc ame To	ficial Bo liana v tals Fi Carver-H	s lowa	tisti		wa Ci	ty				1	Ê	2
	5. India	na 89				50					-			-				
No. 01	Player	SCHIFING		G	Pts 21	FG 6-13	3FG 5-8	FT 4-6	0	<u>R DR</u> 12	TR 3	PF 4	A 9	то 2	Blk	Stl 1	Min 37	+/
12	KOPP, I		, JALEN	F	6	2-3	0-1	2-2		1 8	9	4	0	2	1	2	31	-2
23					30	2-3	0-0	2-2 8-10		1 0 3 6	9	4	3	4	3	2	38	4
			, TRAYCE								-	-	-		-	-		-
25		SON, RA	CE	F	9	4-4	0-0	1-1		1 2	3	1	1	0	1	1	10	16
53		TAMAR		G	8	3-9	2-4	0-0) 1	1	2	4	1	0	0	33	5
05		U, MALIK		F	0	0-0	0-0	0-0		0 0	0	3	0	2	0	1	6	-3
22		NMO, JOF		F	9	4-6	1-1	0-3		32	5	3	3	2	2	1	18	-18
32	GALLO	WAY, TRE	Y	G	6	2-4	0-1	2-4	() 1	1	4	1	1	0	0	25	-10
	TEAM								() 1	1	0		1				
	TOTAL	S			89	32-59	8-15	17-26	9	9 23	32	23	21	14	7	6	200	
2nc	Half I Half me	19-29 13-30 32-59	66% 43% 54.2%	3-8 8-15		38%	7-12 10-14 17-26	58 71 65.4	%	Biggest R Largest le Technical @ 1st - 02	ad: By Fouls:	21 at 1	st-13 RON	32 IIMO,	J (Adri	nin Te	chnical)
	va 91	52-55	34.2 /6	s	Pts	FG	3FG	FT	01 01	-	TR	PF	А	то	Blk	Stl	Min	+/
00	REBRA	CA, FILIP		F	19	7-11	0-0	5-6	2	2 8	10	5	2	1	1	0	38	3
01	ULIS, AI	HRON		G	0	0-1	0-0	0-0	(0 (0	2	4	2	1	1	10	-14
11		IS, TONY		G	10	3-12	0-2	4-4		2 2	4	1	4	3	0	1	30	-9
24	MURRA			F	30	11-18	3-6	5-7	4		10	4	0	1	1	2	40	2
30		FERY, CON	NOR	G	16	4-9	2-6	6-6	0	-	2	2	3	1	0	1	36	-1
04 05	DIX, JO	ън I, DASONT	-	G	3	1-1	1-1 0-0	0-0	1		2	1	0	1	0	0	10	(6
20					2						_	3	2	1	0		25	
			ON	G	11	1_0				1 3								2/
44	SANDF	ORT, PAYT	ON	G	11	4-9 0-0	1-4 0-0	2-2	1		4	0	2	0	0	1	25 1	
	SANDF		ON							0								
	SANDF	ORT, PAYT Y, RILEY	ON						1	0	1	0		0		0		-1
44 Sho	SANDF(MULVE' TEAM TOTALS	ORT, PAYT Y, RILEY	ON FG%		0	0-0	0-0	0-0	(13	0 0 2 3 24	1 2 37 Rebour	0 1 19 nds: 1,0	0 16	0	0	0	1	
44 Shoo	SANDF(MULVE' TEAM TOTALS	ORT, PAYT Y, RILEY		C	0	0-0 31-65	0-0 7-19	0-0 22-25	13	0 2 3 24	1 2 37 Rebour 2nd-02:	0 1 19 nds: 1,0 58	0 16	0	0	0	1	
44 Shoo Peri 1st	SANDF(MULVE TEAM TOTALS	ORT, PAYT Y, RILEY	FG%	C 3FG	0	0-0 31-65 3FG%	0-0 7-19 FT	0-0 22-25	(1: <u>%</u> %	Deadball Last FG:: Biggest R Largest le	1 2 37 Rebour 2nd-02: 2un: 11-1 ad: By	0 1 19 nds: 1,0 58 0 4 at 2r	0 16	0 1 12	0 3	7	1 200	-1
44 Shoo Peri 1st 2nc	SANDFO MULVE TEAM TOTALS oting By Perio od Half	ORT, PAYT Y, RILEY S ^{od} FG 16-37	FG% 43%	C 3FG 3-10	0 91	0-0 31-65 3FG% 30%	0-0 7-19 FT 5-5	0-0 22-25 FT 100	13 7% % %	I 0) 2 3 24 Deadball Last FG:: Biggest R	1 2 37 Rebour 2nd-02: 2un: 11-1 ad: By	0 1 19 nds: 1,0 58 0 4 at 2r	0 16	0 1 12	0 3	7	1 200	-1

Points In the Paint Off Turns 2nd Chance Fast Break Bench Per Poss TOT 89 91 Score 1st 2nd IND 50 39 UI 40 51 1st 2nd Game Notes: Officials: Paul Szelc, Larry Scirotto, Courtney Green Attendance: 11916 46 20 14 10 Start Time: 09:12 PM ET End Time: 11:29 PM ET Game Duration: 2:16 Conference Game; IND led for 30:59. UI led for 5:37. Game was tied for 3:21. Times tied: 5 Lead Changes: 5 10 1.264 41/72

Game 16 - Iowa 76, Rutgers 65

			Jai	nuary		lov Same To	ficial Bo vavs R otals Fi Jersey N	utgers	istic		atawa	у]		2.
low	a 76																	
No.	Player			S	Pts	FG	3FG	FT	OR	DR	TR	PF	A	TO	Blk	Stl	Min	+/-
00	REBRAC			F	16	5-12	0-0	6-9	5	7	12	3	2	3	3	0	40	11
01	ULIS, AH			G	8	2-8	2-4	2-2	0	5	5	2	3	4	0	1	35	11
11 24	PERKINS			G	5	2-10	1-5		4	3	7	1	2	2	1	2	28	9
24	MURRAY			G	17	7-11 2-6	3-7 2-6	0-1	2	5	7	2	0	2	1	2	34 32	7 9
30 04	MCCAFF		NNOR		-	2-0	2-0	0-0	-	0	-						32	
04	DIX, JOS			G	0			0-0	0	-	0	1	0	0	0	0	4	-3 -2
	BOWEN,			G	-	1-1 0-0	0-0		0	0	-	1	-	2	0	-	4	-2
14 20		JRY, CAR		G	0 22	0-0	0-0 4-5	0-0 6-7	0	0	0	0	1	1	0	0	22	6
20	SANDFO TEAM	RI, PATI	UN	G	22	6-8	4-5	6-7	1	5 1	2	2		0	1	1	22	'
_	TOTALS				76	25-56	12-27	14-19	12	26	38	14	17	15	6	7	200	
	TUTALS				/0	20-00	12-27	14-19	12	20	30	14	17	15	0	'	200	
	ting By Period	1							,)eadball i	Paboun	de 2						
Perio		FG	FG%	3F(3FG%	FT	FT	<u>%</u> L	ast FG: 2	2nd-01:4							
1st I		16-31	52%	5-1	-	38%	5-6	839		Riggest R argest le		19 -+ 7	nd 16	-44				
2nd	Half	9-25	36%	7-1-	·	50%	9-13	69	70 7	echnical	Fouls: I	None.						
Gar	ne	25-56	44.6%	12-2	7	44.4%	14-19	73.7	%									
Ru1 <u>No.</u> 03	tgers 65 Player			s	Pts	FG	3FG	FT	OR	DR	TR	PF	А	то	Blk	Stl	Min	+/-
03 04 10 11 22 00 05 13 21	MCCONN SIMPSON HYATT, A WOOLFC REIBER, TEAM	IY, PAUL R, CAM YI, CLIFF NELL, CA N, DEREF UNDRE DLK, ANT	LEB K	F G C G F F F	9 7 13 9 12 8 7 0 0	3-10 2-10 4-10 3-8 6-8 3-11 3-6 0-0 0-0	0-2 1-4 3-6 0-0 0-0 0-4 1-2 0-0 0-0	3-4 2-2 2-2 3-3 0-1 2-2 0-0 0-1 0-0	3 0 1 5 3 0 2 0 0 0 0 0	2 3 4 4 4 1 3 0 0 1	5 3 5 9 7 1 5 0 0 1	0 1 3 5 2 0 1 1 0	1 1 3 0 4 1 0 0 0	2 0 3 2 2 0 2 0 2 0 0 1	1 0 2 0 0 0 0 1	1 0 3 0 4 2 0 0 0 0	26 32 30 34 34 22 16 1 5	-6 -21 2 -6 -15 -5 1 -3 -2
04 10 11 22 00 05 13	MULCAH SPENCE OMORUY MCCONN SIMPSON HYATT, A WOOLFC REIBER,	IY, PAUL R, CAM YI, CLIFF NELL, CA N, DEREF UNDRE DLK, ANT	LEB K	G G G G F F	7 13 9 12 8 7 0	2-10 4-10 3-8 6-8 3-11 3-6 0-0	1-4 3-6 0-0 0-0 0-4 1-2 0-0	2-2 2-2 3-3 0-1 2-2 0-0 0-1	0 1 5 3 0 2 0 0	2 3 4 4 4 1 3 0 0	3 5 9 7 1 5 0 0	1 3 5 2 0 1	1 3 0 4 1 0 0	2 0 3 2 2 0 2 0 2 0 0 0	0 0 2 0 0 0 0 0	1 0 3 0 4 2 0 0 0 0	32 30 34 34 22 16 1	-6 -21 2 -6 -15 -5 1 -3
04 10 11 22 00 05 13 21 <i>Shoo</i> Peric 1st	MULCAH SPENCE OMORUY MCCONN SIMPSON HYATT, A WOOLFO REIBER, TEAM TOTALS Mag Half Half	IY, PAUL R, CAM YI, CLIFFI NELL, CA N, DEREH UNDRE DLK, ANT DEAN	LEB K	G G G G F F	7 13 9 12 8 7 0 0 0 65	2-10 4-10 3-8 6-8 3-11 3-6 0-0 0-0	1-4 3-6 0-0 0-0 0-4 1-2 0-0 0-0	2-2 2-2 3-3 0-1 2-2 0-0 0-1 0-0	0 1 5 3 0 2 0 0 0 0 0 14	2 3 4 4 4 1 3 0 0 1	3 5 9 7 1 5 0 0 1 36 Reboun 2nd-01: un: 12-0 2nd 01: 36 36	1 3 5 2 0 1 1 0 16 37 0 0 at -	1 3 0 4 1 0 0 0 0	2 0 3 2 2 0 2 0 2 0 0 1	0 0 2 0 0 0 0 0 1	1 0 3 0 4 2 0 0 0 0	32 30 34 34 22 16 1 5	-6 -21 2 -6 -15 -5 1 -3
04 10 11 22 00 05 13 21 Shoo Perio 1st 2nd Gar	MULCAH SPENCE OMORUY MCCONN SIMPSOI HYATT, A WOOLFC REIBER, TEAM TOTALS ting By Period dd Half Half ne	IY, PAUL R, CAM YI, CLIFF NELL, CA N, DEREH UNDRE DLK, ANT DEAN FG 11-31 13-32	LEB WONE FG% 35% 41%	G G G F F F 3FG 2-9 3-9	7 13 9 12 8 7 0 0 0 65	2-10 4-10 3-8 6-8 3-11 3-6 0-0 0-0 24-63 3FG% 22% 33%	1-4 3-6 0-0 0-0 0-4 1-2 0-0 0-0 5-18 FT 6-9 6-6	2-2 2-2 3-3 0-1 2-2 0-0 0-1 0-0 12-15 FT 67 ⁴ 100 ⁶	0 1 5 3 0 2 0 0 0 0 0 0 0 1 4 ⁶ ⁶ ⁷ ⁷ ⁷ ⁷ ⁷ ⁸ ⁸ ⁸ ⁸ ⁹ ⁹ ⁹ ⁹ ⁹ ⁹ ⁹ ⁹	2 3 4 4 1 3 0 0 1 22 Deadball I ast FG: 2 kiggest R åggest R åggest le echnical	3 5 9 7 1 5 0 0 1 36 Reboun 2nd-01: un: 12-0 2nd 01: 36 36	1 3 5 2 0 1 1 0 16 37 0 0 at -	1 3 0 4 1 0 0 0 0	2 0 3 2 2 0 2 0 0 0 1 12	0 0 2 0 0 0 0 0 1	1 0 3 0 4 2 0 0 0 0	32 30 34 34 22 16 1 5 200	-6 -21 2 -6 -15 -5 1 -3
04 10 11 22 00 05 13 21 Shoo 9 Peric 1st 1 2nd Gam Offici	MULCAH SPENCE OMORUY MCCONN SIMPSOI HYATT, A WOOLFC REIBER, TEAM TOTALS Half Half Half Ne ENDES: itic Ronald Grid	IY, PAUL R, CAM YI, CLIFF, VELL, CA N, DEREH UNDRE DLK, ANT DEAN FG 11-31 13-32 24-63	LEB WONE FG% 35% 41%	G G G F F F 3FG 2-9 3-9 5-18	7 13 9 12 8 7 0 0 0 65	2-10 4-10 3-8 6-8 3-11 3-6 0-0 0-0 24-63 3FG% 22% 33% 27.8%	1-4 3-6 0-0 0-0 0-4 1-2 0-0 0-0 5-18 FT 6-9 6-6 12-15	2-2 2-2 3-3 0-1 2-2 0-0 0-1 0-0 12-15 FT 67 ⁴ 100 ⁶ 80.0	0 1 5 3 0 2 0 0 0 0 0 14	2 3 4 4 1 3 0 0 1 22 Deadball I ast FG: 2 Siggest R argest le rechnical	3 5 9 7 1 5 0 0 1 36 Reboun 2nd-01:: un: 12-(ad: By (Fouls: 1	1 3 3 5 2 0 1 1 0 16 ds: 1,(0 37 0 0 at - None.	1 3 0 4 1 0 0 0 0	2 0 3 2 2 2 0 2 0 0 1 1 2 0 0 1 1	0 0 2 0 0 0 0 0 0 1 4	1 0 3 0 4 2 0 0 0 0 0 0 0	32 30 34 34 22 16 1 5 200	-6 -21 2 -6 -15 -5 1 -3
04 10 11 22 00 05 13 21 Shoo Perid 1st 1 2nd Gam	MULCAH SPENCE OMORUM MCCONN SIMPSOP HYATT, A WOOLFC REIBER, TEAM TOTALS Half Half Half De Entres: 8000	IY, PAUL R, CAM YI, CLIFF, VELL, CA UNDRE UNDRE DLK, ANT DEAN FG 11-31 13-32 24-63 Toover, Roge	EEB WONE FG% 35% 41% 38.1%	G G G F F F 3FG 2-9 3-9 5-18	7 13 9 12 8 7 0 0 0 65	2-10 4-10 3-8 6-8 3-11 3-6 0-0 0-0 0-0 24-63 3FG% 22% 33% 27.8% Score	1-4 3-6 0-0 0-4 1-2 0-0 0-0 5-18 FT 6-9 6-6 12-15 1st	2-2 2-2 3-3 0-1 2-2 0-0 0-1 0-0 12-15 FT 67 ⁷ 100 ⁶ 80.0 2nd	0 1 5 3 0 2 0 0 0 0 0 0 0 0 0 0 0 0 0	2 3 4 4 1 3 0 0 1 22 Deadball I ast FG: 2 kiggest R argest le echnical Po In 1 Off	3 5 9 7 1 5 0 0 1 5 6 8 8 9 7 7 1 5 0 0 1 5 8 9 7 7 1 5 0 0 1 5 8 9 7 7 7 1 5 0 0 0 1 8 8 8 9 8 7 7 7 1 5 8 9 9 7 7 7 8 8 8 9 9 7 7 7 7 7 7 8 9 9 7 7 7 7	1 3 3 5 2 0 1 1 0 16 ds: 1,(3 0 0 16 0 16 0 16 0 16	1 3 0 4 1 0 0 0 0	2 0 3 2 2 0 2 0 0 2 0 0 1 12	0 0 2 0 0 0 0 0 0 0 1 1 4	1 0 3 0 4 2 0 0 0 0 0 0 0 0 0 0 0 0 0 0 0 0 0	32 30 34 34 22 16 1 5 200	-6 -21 2 -6 -15 -5 1 -3
04 10 11 22 00 05 13 21 Shoo 9Peric 13 13 13 11 21 Gamu Gamu Gamu Start	MULCAH SPENCE OMORUM MCCONN SIMPSON HYATT, A WOOLFC REIBER, TEAM TOTALS MING BY Period od Half Half Half Half B Potes: als: Ronald Gr dance: 8000	IY, PAUL R, CAM YI, CLIFF, NELL, CA N, DEREH UNDRE DLK, ANT DEAN FG 11-31 13-32 24-63 00Ver, Roge	EEB WONE FG% 35% 41% 38.1%	G G G F F F 3FG 2-9 3-9 5-18	7 13 9 12 8 7 0 0 0 65	2-10 4-10 3-8 6-8 3-11 3-6 0-0 0-0 24-63 3FG% 22% 33% 27.8% Score IOW RUT	1-4 3-6 0-0 0-4 1-2 0-0 0-0 5-18 FT 6-9 6-6 12-15 1st 42 30	2-2 2-2 3-3 0-1 2-2 0-0 0-1 0-0 12-15 FT 67' 100' 80.0 9 2nd 34 35	0 1 5 3 0 2 0 0 0 0 0 0 0 0 0 0 0 1 4 L L L 1 7 7 7 7 7 7 7 7 7 7 7 7 7	2 3 4 4 4 1 3 0 0 1 22 Deadball J ast FG: 2 Negest R argest le echnical Po In I On 2 2 Negest R argest R	3 5 9 7 1 5 0 0 1 5 0 0 1 3 6 Rebount : 12-0 3 6 Rebount : 12-0 1 : 12-0 1 8 He Paili He Paili Chan	1 3 3 5 2 0 1 1 1 0 0 16 ds: 1,(37 0 0 0 at - None.	1 3 0 4 1 0 0 0 0	2 0 3 2 2 0 2 0 0 2 0 0 1 12	0 0 2 0 0 0 0 0 0 1 1 4	1 0 3 0 4 2 0 0 0 0 0 0 0 0 0 0 0 0 0 0 0 0 0	32 30 34 34 22 16 1 5 200	-6 -21 2 -6 -15 -5 1 -3
04 10 11 22 00 05 13 21 Shoot Peric 13 13 13 13 13 13 13 13 13 13 13 13 13	MULCAH SPENCE OMORUM MCCONN SIMPSON HYATT, A WOOLFC REIBER, TEAM TOTALS ting By Period dd Half Half Half Ne Notes: als: Ronald Gr dance: 8004 Gr Miss PM	IY, PAUL R, CAM YI, CLIFF NELL, CA N, DEREH UNDRE DLK, ANT DEAN FG 11-31 13-32 24-63 roover, Roge	EEB WONE FG% 35% 41% 38.1%	G G G F F F 3FG 2-9 3-9 5-18	7 13 9 12 8 7 0 0 0 65	2-10 4-10 3-8 6-8 3-11 3-6 0-0 0-0 24-63 3FG% 22% 33% 27.8% Score IOW RUT	1-4 3-6 0-0 0-0 0-4 1-2 0-0 0-0 5-18 FT 6-9 6-6 12-15 18 12-15 18 23 8:34. RUT let	2-2 2-2 3-3 0-1 2-2 0-0 0-1 0-0 12-15 FT 67' 100' 80.0 9 2nd 34 35	0 1 5 3 0 2 0 0 0 0 0 0 0 0 0 0 0 1 4 L L L 1 7 7 7 7 7 7 7 7 7 7 7 7 7	2 3 4 4 4 1 3 0 0 0 1 22 Deadball I ast FG: 2 isingest le echnical Po In I Off Zm Fa:	3 5 9 7 7 1 5 0 0 1 5 0 0 1 5 8 8 9 7 7 1 5 0 0 1 3 6 8 8 9 7 7 1 5 0 0 1 3 6 8 8 9 9 7 7 1 5 0 0 1 1 5 9 9 7 7 7 1 5 9 9 7 7 7 1 5 9 9 7 7 7 1 5 9 9 7 7 7 1 5 9 9 7 7 7 1 5 9 9 7 7 7 1 5 9 9 7 7 7 7 1 5 9 9 7 7 7 1 5 9 9 7 7 7 7 1 5 9 9 7 7 7 1 5 9 9 7 7 7 1 5 9 9 9 7 7 7 1 5 5 9 9 7 7 7 1 5 5 9 9 7 7 7 1 5 5 9 9 9 7 7 7 1 1 5 5 9 9 9 7 7 1 1 5 5 9 9 9 1 1 1 5 1 1 1 1 1 1 1 1 1	1 3 3 5 2 0 1 1 1 0 0 16 ds: 1,(37 0 0 0 at - None.	1 3 0 4 1 0 0 0 0	2 0 3 2 2 0 0 2 2 0 0 1 1 2 12	0 0 2 0 0 0 0 0 0 1 1 4	1 0 3 0 4 2 0 0 0 0 0 0 0 0 0 0 0 0 0 0 0 0 0	32 30 34 34 22 16 1 5 200	-6 -21 2 -6 -15 -5 1 -3
04 10 11 22 00 05 13 21 Shoot Peric 13 13 13 13 13 13 13 13 13 13 13 13 13	MULCAH SPENCE OMORUV MCCONN SIMPSON HYATT, A WOOLFC REIBER, TEAM TOTALS TOTALS Half Half Half Half Ne ENTITIONALGONAL MARCESSION HALS NOT THE STATE OF THE NET STATE OF THE STATE OF THE NET STATE OF THE STATE OF THE STATE OF THE NET STATE OF THE STATE O	IY, PAUL R, CAM YI, CLIFF NELL, CA N, DEREH UNDRE DLK, ANT DEAN FG 11-31 13-32 24-63 roover, Roge	EEB WONE FG% 35% 41% 38.1%	G G G F F F 3FG 2-9 3-9 5-18	7 13 9 12 8 7 0 0 0 65	2-10 4-10 3-8 6-8 3-11 3-6 0-0 0-0 24-63 3FG% 22% 33% 27.8% Score IOW RUT Wiled for 3	1-4 3-6 0-0 0-0 0-4 1-2 0-0 0-0 5-18 FT 6-9 6-9 6-9 6-9 12-15 1st 42 30 8:34. RUT let differ 1:25 1st 42 30	2-2 2-2 3-3 0-1 2-2 0-0 0-1 0-0 12-15 FT 67' 100' 80.0 9 2nd 34 35	0 1 5 3 0 2 0 0 0 0 0 0 0 0 0 0 0 1 4 L L L 1 7 7 7 7 7 7 7 7 7 7 7 7 7	2 3 4 4 4 4 1 3 0 0 0 1 22 Deadball il ast FG: 2 0 1 22 Deadball il ast FG: 2 1 2 Po to the formula fo	3 5 9 7 1 5 0 0 1 5 0 0 1 3 6 Rebount : 12-0 3 6 Rebount : 12-0 1 : 12-0 1 8 He Paili He Paili Chan	1 3 3 5 2 0 1 1 1 0 0 16 ds: 1,(37 0 0 0 at - None.	1 3 0 4 1 0 0 0 0	2 0 3 2 2 0 0 2 0 0 1 1 2 0 0 1 1 12	0 0 2 0 0 0 0 0 0 1 1 4	1 0 3 0 4 2 0 0 0 0 0 0 0 0 0 0 0 0 0 0 0 0 0	32 30 34 34 22 16 1 5 200	-6 -21 2 -6 -15 -5 1 -3



Game 17 - Iowa 93, Michigan 84 (OT)

Game 18 - Iowa 81, Maryland 67

Official Box Score Maryland vs Iowa Game Totals -- Final Statistics January 15, 2023 at Carver-Hawkeye Arena (Mediacom Court) - Iowa City, Iowa

123

		Ja	nuary 12,	2023 a		Mic Same To	higan tals I		va atistic		ourt)	- lov	va C	ity		2,	Ê	
Mic	higan 8	84																
No.	Player			S	Pts	FG	3FG	FT	OR	DR	TR	PF	Α	TO	Blk	Stl	Min	+/-
00	MCDAN	IIEL, DUC	3	G	12	5-15	2-6	0-0	1	5	6	0	7	1	0	1	43	-10
01	DICKIN	SON, HU	NTER	С	12	5-6	1-2	1-3	3	10	13	4	2	4	3	0	38	-11
02	BUFKIN	I, KOBE		G	9	4-11	1-5	0-0	1	2	3	5	7	2	0	1	39	2
05	WILLIAN	MS II. TE	RRANCE	F	5	2-4	1-2	0-0	1	3	4	2	2	0	1	0	20	-8
13		RD. JETT		G	34	12-22	7-13	3-3	0	1	1	2	0	2	0	1	40	-14
15	BAKER.	1.		F	3	1-2	1-2	0-0	0	0	0	0	0	0	0	0	13	-5
32		R., TARF	ne	F	2	1-4	0-0	0-0	3	4	7	4	0	2	1	1	21	-2
42				F	7	3-3			0		0		-	2				-2
42		TTER, W	ILL	F		3-3	1-1	0-0	-	0	-	1	0	-	0	0	11	3
	TEAM								1	2	3	0		2				
	TOTALS	5			84	33-67	14-31	4-6	10	27	37	18	18	13	5	4	225	
Shoot Peric 1st I 2nd	Half	d FG 18-34 14-25	FG% 53% 56%	7	3FG -13 -12	3FG 54 58	% 0-0	1	0% E	leadball ast FG: liggest F argest le echnical	3rd-01:3 2un: 10-0 ad: By	19 0 10 at 2		:56				
3rd I	Half	1-8	13%		0-6	00	% 3-4	- 7	5% '		1 00/0.1	tono.						
Gar		33-67			-31	45.2	% 4-6	66.7	%									
	a 93	00-01	49.3%	14	-31	45.2	% 4-6	66.7	%									
low	a 93 Player	00-01	45.5 /6	14 S	-31 Pts	45.2 ' FG	% 4-6 3FG	5 66.7	0R	DR	TR	PF	A	то	Blk	Stl	Min	+/-
low _{No.}	Player REBRAC	CA, FILIP	43.3 /6	s	Pts 13	FG 3-9	3FG 0-0	FT 7-10	OR 4	8	12	3	3	0	1	0	Min 32	5
low No. 00 01	Player REBRAC ULIS, AF	CA, FILIP	43.3 /6	s F G	Pts 13 6	FG 3-9 2-5	3FG 0-0 1-1	FT 7-10 1-2	OR 4 0	8 0	12 0	3	3	0	1 0	0	32 12	5 -7
low No. 00 01 11	Player REBRAC ULIS, AH PERKIN	CA, FILIP IRON S, TONY	43.3 /6	s F G G	Pts 13 6 2	FG 3-9 2-5 1-6	3FG 0-0 1-1 0-1	FT 7-10 1-2 0-0	OR 4 0 2	8 0 0	12 0 2	3 0 0	3 0 1	0 0 2	1 0 1	0 0 0	32 12 16	5 -7 -9
No. 00 01 11 24	Player REBRAC ULIS, AF PERKIN MURRA	CA, FILIP IRON S, TONY Y, KRIS		s F G F	Pts 13 6 2 27	FG 3-9 2-5 1-6 10-22	3FG 0-0 1-1 0-1 4-13	FT 7-10 1-2 0-0 3-4	OR 4 0 2 0	8 0 0 8	12 0 2 8	3 0 0 2	3 0 1 3	0 0 2 2	1 0 1 3	0 0 0	32 12 16 45	5 -7 -9 9
No. 00 01 11 24 30	Player REBRAC ULIS, AH PERKIN MURRA MCCAFF	CA, FILIP IRON S, TONY Y, KRIS FERY, CO		S F G F G F G	Pts 13 6 2 27 3	FG 3-9 2-5 1-6 10-22 1-3	3FG 0-0 1-1 0-1 4-13 1-3	FT 7-10 1-2 0-0 3-4 0-0	OR 4 0 2 0 0	8 0 0 8 3	12 0 2 8 3	3 0 0 2 3	3 0 1 3 3	0 2 2 0	1 0 1 3 0	0 0 1 1	32 12 16 45 37	5 -7 -9 9 10
No. 00 01 11 24 30 04	Player REBRAC ULIS, AH PERKIN MURRA MURRA MCCAFF DIX, JOS	CA, FILIP HRON S, TONY Y, KRIS FERY, CO SH	NNOR	S F G F G G G	Pts 13 6 2 27 3 10	FG 3-9 2-5 1-6 10-22 1-3 3-5	3FG 0-0 1-1 0-1 4-13 1-3 2-3	FT 7-10 1-2 0-0 3-4 0-0 2-2	OR 4 0 2 0 0 2	8 0 0 8 3 1	12 0 2 8 3 3	3 0 0 2 3 1	3 0 1 3 3 5	0 2 2 0	1 0 1 3 0	0 0 1 1 0	32 12 16 45 37 31	5 -7 -9 9 10 17
No. 00 01 11 24 30 04 05	Player REBRAC ULIS, AH PERKIN MURRA MCCAFF DIX, JOS BOWEN	CA, FILIP HRON S, TONY Y, KRIS FERY, CO SH , DASON	NNOR	s F G F G G G G	Pts 13 6 2 27 3 10 2	FG 3-9 2-5 1-6 10-22 1-3 3-5 1-2	3FG 0-0 1-1 0-1 4-13 1-3 2-3 0-0	FT 7-10 1-2 0-0 3-4 0-0 2-2 0-0	OR 4 0 2 0 0 2 0 0	8 0 8 3 1 0	12 0 2 8 3 3 0	3 0 0 2 3 1 2	3 0 1 3 3 5 0	0 2 2 0 1	1 0 1 3 0 1 0	0 0 1 1 0 0	32 12 16 45 37 31 6	5 -7 -9 9 10 17 0
No. 00 01 11 24 30 04	Player REBRAC ULIS, AH PERKIN MURRA' MCCAFF DIX, JOS BOWEN SANDFC	CA, FILIP HRON S, TONY Y, KRIS FERY, CO SH , DASON DRT, PAYT	NNOR	s F G F G G G G G	Pts 13 6 2 27 3 10	FG 3-9 2-5 1-6 10-22 1-3 3-5 1-2 9-17	3FG 0-0 1-1 0-1 4-13 1-3 2-3	FT 7-10 1-2 0-0 3-4 0-0 2-2 0-0 4-4	OR 4 0 2 0 0 2 0 2 0 2	8 0 8 3 1 0 5	12 0 2 8 3 3 0 7	3 0 2 3 1 2 1	3 0 1 3 3 5 0 3	0 2 2 0 1 0 1	1 0 1 3 0 1 0 0	0 0 1 1 0	32 12 16 45 37 31 6 33	5 -7 -9 9 10 17
No. 00 01 11 24 30 04 05 20	Player REBRAC ULIS, AH PERKIN MURRA' MCCAFF DIX, JOS BOWEN SANDFC MULVEY	CA, FILIP HRON S, TONY Y, KRIS FERY, CO SH , DASON DRT, PAYT	NNOR	s F G F G G G G	Pts 13 6 2 27 3 10 2 26	FG 3-9 2-5 1-6 10-22 1-3 3-5 1-2	3FG 0-0 1-1 0-1 4-13 1-3 2-3 0-0 4-9	FT 7-10 1-2 0-0 3-4 0-0 2-2 0-0	OR 4 0 2 0 0 2 0 2 1	8 0 8 3 1 0	12 0 2 8 3 3 0	3 0 0 2 3 1 2	3 0 1 3 3 5 0	0 2 2 0 1	1 0 1 3 0 1 0	0 0 1 1 0 0	32 12 16 45 37 31 6	5 -7 -9 10 17 0 16
No. 00 01 11 24 30 04 05 20	Player REBRAC ULIS, AH PERKIN MURRA' MCCAFF DIX, JOS BOWEN SANDFC	CA, FILIP HRON S, TONY Y, KRIS FERY, CO SH , DASON DRT, PAYT Y, RILEY	NNOR	s F G F G G G G G	Pts 13 6 2 27 3 10 2 26	FG 3-9 2-5 1-6 10-22 1-3 3-5 1-2 9-17	3FG 0-0 1-1 0-1 4-13 1-3 2-3 0-0 4-9	FT 7-10 1-2 0-0 3-4 0-0 2-2 0-0 4-4	OR 4 0 2 0 0 2 0 2 0 2	8 0 8 3 1 0 5 1	12 0 2 8 3 3 0 7 2	3 0 2 3 1 2 1 1	3 0 1 3 3 5 0 3	0 2 2 0 1 0 1 0	1 0 1 3 0 1 0 0	0 0 1 1 0 0 1 1	32 12 16 45 37 31 6 33	5 -7 -9 10 17 0 16
No. 00 01 11 24 30 04 05 20 44	Player REBRAC ULIS, AF PERKIN MURRA MCCAFF DIX, JOS BOWEN SANDFC MULVEY TEAM TOTALS	CA, FILIP IRON S, TONY Y, KRIS FERY, CO SH , DASON DRT, PAYT Y, RILEY	NNOR	s F G F G G G G G	Pts 13 6 2 27 3 10 2 26 4 93	FG 3-9 2-5 1-6 10-22 1-3 3-5 1-2 9-17 2-2	3FG 0-0 1-1 0-1 4-13 1-3 2-3 0-0 4-9 0-0	FT 7-10 1-2 0-0 3-4 0-0 2-2 0-0 4-4 0-0 17-22	OR 4 0 2 0 0 2 0 2 1 3 14	8 0 8 3 1 0 5 1 0 26	12 0 2 8 3 0 7 2 3 40 <i>Rebourn</i>	3 0 2 3 1 2 1 1 0 13 mds: 3,0	3 0 1 3 5 0 3 0 18	0 2 2 0 1 0 1 0 0	1 0 1 3 0 1 0 0 0	0 0 1 1 0 0 1 1	32 12 16 45 37 31 6 33 13	5 -7 -9 10 17 0 16
Iow No. 00 01 11 24 30 04 05 20 44 Shoot	Player REBRAC ULIS, AH PERKIN, MURRA' MCCAFF DIX, JOS BOWEN SANDFC MULVEY TEAM TOTALS ing By Perio	CA, FILIP IRON S, TONY Y, KRIS FERY, CO SH , DASON DRT, PAYT Y, RILEY	NNOR TE TON	s F G G F G G G C	Pts 13 6 2 27 3 10 2 26 4 93 3	FG 3-9 2-5 1-6 10-22 1-3 3-5 1-2 9-17 2-2 32-71	3FG 0-0 1-1 0-1 4-13 1-3 2-3 0-0 4-9 0-0 12-30	FT 7-10 1-2 0-0 3-4 0-0 2-2 0-0 4-4 0-0 17-22	OR 4 0 2 0 0 2 0 2 1 3 3 14	8 0 8 3 1 0 5 1 0 26 Peadball ast FG: Viggest FG:	12 0 2 8 3 3 0 7 2 3 40 <i>Reboun</i> 3rd-03:0 2 <i>un</i> : 12-1	3 0 2 3 1 2 1 1 2 1 1 0 13	3 0 1 3 3 5 0 3 0 0 18	0 2 2 0 1 0 1 0 0 6	1 0 1 3 0 1 0 0 0	0 0 1 1 0 0 1 1	32 12 16 45 37 31 6 33 13	5 -7 -9 10 17 0 16
Iow No. 00 01 11 24 30 04 05 20 44 Shoot Peric	Player REBRAC ULIS, AF PERKIN MURRA ³ MUCAFF DIX, JOS BOWEN SANDFC MULVEY TEAM TOTALS ing By Perio d	CA, FILIP IRON S, TONY Y, KRIS FERY, CO SH , DASON DRT, PAYT (, RILEY 3 4 FG	NNOR TE TON FG%	S F G G G G C	Pts 13 6 2 27 3 10 2 26 4 93 93 3	FG 3-9 2-5 1-6 10-22 1-3 3-5 1-2 9-17 2-2 32-71 32-71	3FG 0-0 1-1 0-1 4-13 1-3 2-3 0-0 4-9 0-0 12-30 F	FT 7-10 1-2 0-0 3-4 0-0 2-2 0-0 4-4 0-0 17-22 17-22 17-22	OR 4 0 2 0 0 2 0 2 1 3 3 14	8 0 8 3 1 0 5 1 0 26	12 0 2 8 3 3 0 7 2 3 3 0 7 2 3 3 40 <i>Rebourn</i> 3 rd-03:(2 2 <i>un</i> : 12-1 2 2 3 rd-03:(2 2 2 3 7 40	3 0 2 3 1 2 1 1 2 1 1 0 0 0 9 at 3n 9	3 0 1 3 3 5 0 3 0 0 18	0 2 2 0 1 0 1 0 0 6	1 0 1 3 0 1 0 0 0	0 0 1 1 0 0 1 1	32 12 16 45 37 31 6 33 13	5 -7 -9 10 17 0 16
Iow No. 00 01 11 24 30 04 05 20 44 Shoot Peric	Player REBRAC ULIS, AH PERKIN MURRA ³ MCCAFF DIX, JOS BOWEN SANDFC MULVEY TEAM TOTALS ing By Perio d	CA, FILIP HRON S, TONY Y, KRIS FERY, CO SH , DASON DRT, PAYT (, RILEY d FG 15-35	NNOR TE TON FG% 43%	s F G G G G G C 3F(Pts 13 6 2 27 3 10 2 26 4 93 93 93 5 4 3	FG 3-9 2-5 1-6 10-22 1-3 3-5 1-2 9-17 2-2 32-71 32-71 3FG%	3FG 0-0 1-1 0-1 4-13 1-3 2-3 0-0 4-9 0-0 12-30 F 4-4	FT 7-10 1-2 0-0 3-4 0-0 2-2 0-0 4-4 0-0 17-22 17-22 17-22	OR 4 0 2 0 0 2 0 0 2 1 3 14 T [*] L D [*] 2 0 0 2 1 3 14	8 0 8 3 1 0 5 1 0 26 Peadball ast FG: Viggest FG:	12 0 2 8 3 3 0 7 2 3 3 0 7 2 3 3 40 <i>Rebourn</i> 3 rd-03:(2 2 <i>un</i> : 12-1 2 2 3 rd-03:(2 2 2 3 7 40	3 0 2 3 1 2 1 1 2 1 1 0 0 0 9 at 3n 9	3 0 1 3 3 5 0 3 0 0 18	0 2 2 0 1 0 1 0 0 6	1 0 1 3 0 1 0 0 0	0 0 1 1 0 0 1 1	32 12 16 45 37 31 6 33 13	5 -7 -9 10 17 0 16
No. 00 01 11 24 30 04 05 20 44 Shoot 44 Shoot 1st I 2nd	Player REBRAC ULIS, AF PERKIN, MURRA' MCCAFF DIX, JOS BOWEN SANDFC MULVEY TEAM TOTALS ting By Perio d Half Half	CA, FILIP HRON S, TONY Y, KRIS FERY, CO SH , DASONT, DAT, PAYT K, RILEY d <u>FG</u> 15-35 15-31	NNOR TE TON <u>FG%</u> 43% 48%	S F G G G G G C 3F(6-1) 6-1	Pts 13 6 2 27 3 10 2 26 4 93 93 93 93 93 93 93 93 93 93	FG 3-9 2-5 1-6 10-22 1-3 3-5 1-2 9-17 2-2 32-71 3FG% 43% 46%	3FG 0-0 1-1 0-1 4-13 1-3 2-3 0-0 4-9 0-0 12-30 12-30	FT 7-10 1-2 0-0 3-4 0-0 2-2 0-0 4-4 4 0-0 17-22 17-22 17-22 17-22 17-5 6 3 7	OR 4 0 2 0 0 2 1 3 14 T% L 0 2 1 3 14 T% 2 0 0 0 2 1 3 14 T% 2 14 14 14 14 14 14 14 14 14 14	8 0 8 3 1 0 5 1 0 26	12 0 2 8 3 3 0 7 2 3 3 0 7 2 3 3 40 <i>Rebourn</i> 3 rd-03:(2 2 <i>un</i> : 12-1 2 2 3 rd-03:(2 2 2 3 7 40	3 0 2 3 1 2 1 1 2 1 1 0 0 0 9 at 3n 9	3 0 1 3 3 5 0 3 0 0 18	0 2 2 0 1 0 1 0 0 6	1 0 1 3 0 1 0 0 0	0 0 1 1 0 0 1 1	32 12 16 45 37 31 6 33 13	5 -7 -9 10 17 0 16
Iow No. 00 01 11 24 30 04 05 20 44 Shoot Period Tist I 2nd 3rd Gar Game	Player REBRAC ULIS, AF PERKIN, MURRA' MCCAFF DIX, JOS BOWEN SANDFC MULVEY TEAM TOTALS ing By Perio d Half Half Half	CA, FILIP HRON S, TONY Y, KRIS FERY, CO SH , DASON DRT, PAYT Y, RILEY d <u>FG</u> 15-35 15-31 2-5 32-71	NNOR TE TON 43% 48% 40% 45.1%	5 F G G G G G G G G G C 3F(6-1: 6-1: 0-1 0-1 12-3	Pts 13 6 2 27 3 10 2 26 4 93 93 93 93 93 93 93 93 93 93	FG 3-9 2-5 1-6 10-22 1-3 3-5 1-2 9-17 2-2 32-71 3FG% 43% 46% 00%	3FG 0-0 1-1 4-13 1-3 2-3 0-0 4-9 0-0 12-30 F 4 3 10-13 17-22	FT 7-10 1-2 0-0 3-4 0-0 2-2 0-0 4-4 4 0-0 17-22 17-22 17-22 17-22 17-5 6 3 7	OR 4 0 2 0 0 2 1 3 14 T% L 0 2 1 3 14 T% 2 0 0 0 2 1 3 14 T% 2 14 14 14 14 14 14 14 14 14 14	8 0 8 3 1 0 5 1 0 26 Peadball ast FG: iggest FG: iggest FG: argest le echnical	12 0 2 8 3 3 0 7 2 3 3 0 7 2 3 3 40 <i>Rebourn</i> 3 rd-03:(2 2 <i>un</i> : 12-1 2 2 3 rd-03:(2 2 2 3 7 40	3 0 2 3 1 2 1 1 2 1 1 0 0 0 9 at 3n 9	3 0 1 3 3 5 0 3 0 0 18	0 2 2 0 1 0 1 0 6	1 0 1 3 0 1 0 0 0	0 0 1 1 0 0 1 1	32 12 16 45 37 31 6 33 13 225	5 -7 -9 10 17 0 16
Iow No. 00 01 11 24 30 04 05 20 44 Shoot Period 1st I 2nd 3rd Gard	Player REBRAC ULIS, AH- PERKIN MURRA' MCCAFF DIX, JOS BOWEN SANDFC MULVEY TEAM TOTALS ing By Period d -laif Half Half Notes: Notes:	CA, FILIP HRON S, TONY Y, KRIS FERY, CO SH , DASON DRT, PAYT Y, RILEY d <u>FG</u> 15-35 15-31 2-5 32-71	NNOR IE TON <u>FG%</u> 43% 48% 40%	5 F G G G G G G G G G C 3F(6-1: 6-1: 0-1 0-1 12-3	Pts 13 6 2 27 3 10 2 26 4 93 93 93 93 93 93 93 93 93	FG 3-9 2-5 1-6 10-22 1-3 3-5 1-2 9-17 2-2 32-71 32-71 3FG% 43% 46% 00% 40.0%	3FG 0-0 1-1 4-13 1-3 2-3 0-0 4-9 0-0 12-30 F 4 3 10-13 17-22	FT 7-10 1-2 0-0 3-4 0-0 2-2 0-0 4-4 0-0 17-22 17-22 17-22 17-22 17-22 17-22 17-22 17-22 17-22 17-22 1 -2 1 -2 	OR 4 0 2 0 0 0 0 2 1 3 14 T [*] ¹ / ₄ ¹ / ₄ ¹ / ₇ ¹ / ₈ ¹ /	8 0 0 8 3 1 0 5 1 1 0 5 1 1 0 26 Veadball isst FG: iggest R echnical	12 0 2 8 3 3 0 7 2 3 40 7 2 3 40 8 7 40 8 7 40 8 7 8 40 8 7 8 9 40 8 7 8 9 40 8 8 8 8 8 9 7 7 8 8 8 8 8 8 8 8 8 8 8 8	3 0 0 2 3 1 2 1 1 2 1 1 0 13 More.	3 0 1 3 3 5 0 3 0 0 18	0 2 2 0 1 0 1 0 0 6	1 0 1 3 0 0 0 0 6	0 0 1 1 0 0 1 1 1 4	32 12 16 45 37 31 6 33 13 225	5 -7 -9 10 17 0 16
Iow No. 00 01 11 24 30 04 05 20 44 Shoot Perict 1st I 2nd 3rd Game Official Atten	Player REBRAC ULIS, AH- PERKIN MURRA' MCCAFF DIX, JOS BOWEN SANDFC MULVEY TEAM TOTALS ing By Perio d d Half Half Half Half Notes: Notes: Instan Dor dance: 11498	CA, FILIP HRON S, TONY Y, KRIS FERY, CO SH , DASON DRT, PAYT (, RILEY d FG 15-35 15-31 2-5 32-71 rsey, Doug SI	NNOR TE TON 43% 48% 40% 45.1%	5 F G G G G G G G G G C 3F(6-1: 6-1: 0-1 0-1 12-3	Pts 13 6 2 27 3 10 2 26 4 93 93 93 93 93 93 93 93 93	FG 3-9 2-5 1-6 10-22 1-3 3-5 1-2 9-17 2-2 32-71 3FG% 43% 00% 40.0% Score	3FG 0-0 1-1 0-1 4-13 1-3 2-3 0-0 4-9 0-0 12-30 12-30 12-30 12-30 12-30 12-30 12-30 12-30 12-30 13 1 -1 1 -3 1 -1 1 -1 1 -1 1 -1 1 -1 1 -2 1 -1 1 -1 1 -2 1 -1 1 -2 1 -1 1 -1 1 -2 1 -1 1 -1 1 -2 1 -1 1 -2 1 -1 1 -2 1 -1 1 -2 1	FT 7-10 1-2 0-0 3-4 0-0 2-2 0-0 4-4 0-0 17-22 17-22 T F F 4 100 5 6 6 3 7 2 77.: 2	OR 4 0 2 0 0 0 2 0 0 2 2 1 3 14 14 17% 2 2 1 3 14 14 15% 14 15% 14 15% 14 15% 14 15% 14 15% 15% 15% 15% 15% 15% 15% 15%	8 0 8 3 1 0 5 5 1 0 26 beadball 26 10 20 10 20 10 20 10 20 10 20 10 20 10 20 20 20 20 20 20 20 20 20 2	12 0 2 8 3 3 0 7 7 2 3 3 40 8 8 9 9 1 7 40 8 8 9 9 1 7 9 9 1 9 9 9 1 9 9 9 9 9 9 9 9 9	3 0 0 2 3 1 2 1 1 2 1 1 0 0 0 9 9 at 3n None.	3 0 1 3 3 5 0 3 0 0 18	0 2 2 0 1 0 1 0 0 6 6	1 0 1 3 0 0 0 0 6 6	0 0 1 1 0 1 1 1 4	32 12 16 45 37 31 6 33 13 225	5 -7 -9 10 17 0 16
Iow No. 00 01 11 24 30 04 05 20 44 Shoot Perico 1st I 2nd 3rd Garme Official Atten Start	Player Player REBRAC ULIS, AH- PERKIN. MURRA' MCCAFF DIX, JOS BOWEN SANDFC MULVEY TEAM TOTALS ing By Perio id Half Half Half Half Notes: Inst. 97:02 P	CA, FILIP IRON S, TONY KRIS FERY, CO SH , DASON DRT, PAYT (, RILEY d 15-35 15-31 15-35 15-31 2-5 32-71 rsey, Doug SI MET	NNOR TE TON 43% 48% 40% 45.1%	5 F G G G G G G G G G C 3F(6-1: 6-1: 0-1 0-1 12-3	Pts 13 6 2 27 3 10 2 26 4 93 93 93 5 4 3 3 3 0	FG 3-9 2-5 1-6 10-22 1-3 3-5 1-2 9-17 2-2 32-71 3FG% 43% 46% 00% 40.0% 5core UM UI	3FG 0-0 1-1 0-1 4-13 1-3 2-3 0-0 4-9 0-0 12-30 12-30 F F 12-30 12-30 12-30 12-30 12-30 1-1 1 1 1 1 1 1 1 1 1 	FT 7-10 1-2 0-0 3-4 0-0 2-2 0-0 4-4 0-0 17-22 T F 4 100 5 6 3 7 7 7.3 7 7.3 7 7.3 7 7.3 7 8 7 9 14	OR 4 0 2 0 2 0 2 0 2 0 2 2 0 2 0 2 0 2 0 2 0 2 0 0 2 0 0 0 0 0 0 0 0 0 0 0 0 0	8 0 0 8 3 1 0 5 5 1 0 0 5 5 1 0 0 26	12 0 2 8 3 3 0 7 2 3 3 40 <i>Rebourn</i> 3rd-03. <i>Rebourn</i> 3rd-03. <i>refute</i> <i>refute</i> <i>refute</i> <i>refute</i> <i>refute</i> <i>refute</i> <i>refute</i> <i>refute</i> <i>refute</i> <i>refute</i> <i>refute</i> <i>refute</i> <i>refute</i> <i>refute</i> <i>refute</i> <i>refute</i> <i>refute</i> <i>refute</i> <i>refute</i> <i>refute</i> <i>refute</i> <i>refute</i> <i>refute</i> <i>refute</i> <i>refute</i> <i>refute</i> <i>refute</i> <i>refute</i> <i>refute</i> <i>refute</i> <i>refute</i> <i>refute</i> <i>refute</i> <i>refute</i> <i>refute</i> <i>refute</i> <i>refute</i> <i>refute</i> <i>refute</i> <i>refute</i> <i>refute</i> <i>refute</i> <i>refute</i> <i>refute</i> <i>refute</i> <i>refute</i> <i>refute</i> <i>refute</i> <i>refute</i> <i>refute</i> <i>refute</i> <i>refute</i> <i>refute</i> <i>refute</i> <i>refute</i> <i>refute</i> <i>refute</i> <i>refute</i> <i>refute</i> <i>refute</i> <i>refute</i> <i>refute</i> <i>refute</i> <i>refute</i> <i>refute</i> <i>refute</i> <i>refute</i> <i>refute</i> <i>refute</i> <i>refute</i> <i>refute</i> <i>refute</i> <i>refute</i> <i>refute</i> <i>refute</i> <i>refute</i> <i>refute</i> <i>refute</i> <i>refute</i> <i>refute</i> <i>refute</i> <i>refute</i> <i>refute</i> <i>refute</i> <i>refute</i> <i>refute</i> <i>refute</i> <i>refute</i> <i>refute</i> <i>refute</i> <i>refute</i> <i>refute</i> <i>refute</i> <i>refute</i> <i>refute</i> <i>refute</i> <i>refute</i> <i>refute</i> <i>refute</i> <i>refute</i> <i>refute</i> <i>refute</i> <i>refute</i> <i>refute</i> <i>refute</i> <i>refute</i> <i>refute</i> <i>refute</i> <i>refute</i> <i>refute</i> <i>refute</i> <i>refute</i> <i>refute</i> <i>refute</i> <i>refute</i> <i>refute</i> <i>refute</i> <i>refute</i> <i>refute</i> <i>refute</i> <i>refute</i> <i>refute</i> <i>refute</i> <i>refute</i> <i>refute</i> <i>refute</i> <i>refute</i> <i>refute</i> <i>refute</i> <i>refute</i> <i>refute</i> <i>refute</i> <i>refute</i> <i>refute</i> <i>refute</i> <i>refute</i> <i>refute</i> <i>refute</i> <i>refute</i> <i>refute</i> <i>refute</i> <i>refute</i> <i>refute</i> <i>refute</i> <i>refute</i> <i>refute</i> <i>refute</i> <i>refute</i> <i>refute</i> <i>refute</i> <i>refute</i> <i>refute</i> <i>refute</i> <i>refute</i> <i>refute</i> <i>refute</i> <i>refute</i> <i>refute</i> <i>refute</i> <i>refute</i> <i>refute</i> <i>refute</i> <i>refute</i> <i>refute</i> <i>refute</i> <i>refute</i> <i>refute</i> <i>refute</i> <i>refute</i> <i>refute</i> <i>refute</i> <i>refute</i> <i>refute</i> <i>refute</i> <i>refute</i> <i>refute</i> <i>refute</i> <i>refute</i> <i>refute</i> <i>refute</i> <i>refute</i> <i>refute</i> <i>refute</i> <i>refute</i> <i>refute</i> <i>refute</i> <i>refute</i> <i>refute</i> <i>refute</i> <i>refute</i> <i>refute</i> <i>refute</i> <i>refute</i> <i>refute</i> <i>refute</i> <i>refute</i> <i>refute</i> <i>refute</i> <i>refute</i> <i>refute</i> <i>refute</i> <i>refute</i> <i>refute</i> <i>refute</i> <i>refute</i> <i>refute</i> <i>refute</i> <i>refute</i> <i>refute</i> <i>refute</i> <i>refute</i> <i>refute</i> <i>refute</i> <i>refute</i> <i>refute</i> <i>refute</i> <i>refute</i> <i>refute</i> <i>refute</i> <i>refute</i> <i>ref</i>	3 0 0 2 3 1 2 1 1 2 1 1 0 13 wds: 3,(0 0 9 9 at 3n None.	3 0 1 3 3 5 0 3 0 0 18	0 2 2 0 1 0 1 0 0 6 6	1 0 1 3 0 1 0 0 0 0 6 5 6	0 0 1 1 0 1 1 1 4	32 12 16 45 37 31 6 33 13 225	5 -7 -9 10 17 0 16
Iow No. 000 01 11 24 300 04 05 20 44 Shoot Peric 1st I 2nd 3rd Gam Start End1 Start Gam	Player REBRAC ULIS, AH- PERKIN MURRA' MCCAFF DIX, JOS BOWEN SANDFC MULVEY TEAM TOTALS TOTALS Ing By Perio da Half Half Half Half Half Half Half Hal	CA, FILIP HRON S, TONY Y, KRIS FERY, CO SH , DASON DRT, PAYT (, RILEY d f FG 15-31 1	NNOR TE TON 43% 48% 40% 45.1%	5 F G G G G G G G G G C 3F(6-1: 6-1: 0-1 0-1 12-3	Pts 13 6 2 27 3 10 2 26 4 93 93 93 93 93 93 93 93 93 93 93 93 93	FG 3-9 2-5 1-6 10-22 1-3 3-5 1-2 9-17 2-2 32-71 3FG% 43% 46% 00% 40.0% 5core UM	3FG 0-0 1-1 0-1 4-13 2-3 0-0 4-9 0-0 12-30 0-0 12-30 10-13 10-13 10-13 10-13 115 155.01 4d for 4:40	FT 7-10 1-2 0-0 3-4 0-0 2-2 0-0 4-4 0-0 17-22 T F 4 100 5 6 3 7 7 7.3 7 7.3 7 7.3 7 7.3 7 8 7 8 7 9 14	OR 4 0 2 0 2 0 2 0 2 0 2 2 0 2 0 2 0 2 0 2 0 2 0 0 2 0 0 0 0 0 0 0 0 0 0 0 0 0	8 0 0 8 3 3 1 0 5 5 1 0 0 2 6 2 6 2 7 6 7 7 7 7 7 7 7 7 7 7 7 7 7	12 0 2 8 3 3 0 7 7 2 3 3 40 8 8 9 9 1 7 40 8 8 9 9 1 7 9 9 1 9 9 9 1 9 9 9 9 9 9 9 9 9	3 0 0 2 3 1 2 1 1 2 1 1 0 13 wds: 3,(0 0 9 9 at 3n None.	3 0 1 3 3 5 0 3 0 0 18	0 2 2 0 1 0 1 0 0 6 6	1 0 1 3 0 0 0 0 6 6	0 0 1 1 0 1 1 1 4	32 12 16 45 37 31 6 33 13 225	5 -7 -9 10 17 0 16

Game 1	9 - 0	hio S	361	te 93	5. Iow	E I

	Box Score
Iowa vs	Ohio State
Course Totals	Elizable Charles

Game Totals -- Final Statistics January 21, 2023 at Value City Arena



Iov	va 77
No.	Player
00	REBRACA,

No.																		
140.	Player			S	Pts	FG	3FG	FT	OR	DR	TR	PF	Α	TO	Blk	Stl	Min	+
00	REBR	ACA, FILIP		F	15	5-7	0-0	5-6	1	2	3	2	2	4	0	0	31	
01	ULIS,	AHRON		G	12	4-9	1-3	3-3	1	1	2	1	2	4	0	2	28	
11	PERKI	INS, TONY		G	8	2-7	0-0	4-5	2	4	6	2	1	1	0	1	29	
24	MURR	AY, KRIS		F	22	9-19	4-9	0-0	2	5	7	2	4	2	0	0	35	
30	MCCA	FFERY, COI	NOR	G	6	2-7	2-5	0-0	0	2	2	4	2	0	0	1	27	
04	DIX, J	IOSH		G	6	2-3	2-3	0-0	0	1	1	1	1	1	0	0	14	
05	BOWE	EN, DASON	TE	G	0	0-0	0-0	0-0	0	0	0	2	2	2	0	0	9	
20	SAND	FORT, PAYT	ON	G	6	2-7	2-4	0-0	0	3	3	2	1	0	0	2	20	
44		EY, RILEY		C	2	1-1	0-0	0-0	1	0	1	1	0	0	1	0	5	
	TEAM								3	1	4	0		0				
	ΤΟΤΑ	LS			77	27-60	11-24	12-14	10	19	29	17	15	14	1	6	198	
Shool Perio	ting By Pe	eriod FG	FG%	3FG		3FG%	FT	FT		ast FG: 2								
	Half	12-29	41%	4-9		44%	7-7	100	L	argest le echnical								
	Half	15-31	48%	7-15		47%	5-7	71		scrinicar	rouis.	None.						
-		27-60	45.0%	11-24	41	5.8%	-	85.79	_									
Gaı	me	27-60	45.0%	11-24	4:	5.8 %0	12-14	85.7%	/0									
No. 01	Player GAYLE	E JR., RODI	Y	G	Pts 9	FG 4-7	3FG 0-1	FT 1-1	OR	DR 2	TR 2	PF 4	A 0	<u>то</u>	Blk	Stl 0	Min 17	-
		NTON, BRU		G	-				-		-		-	-	-	-		
					0	0-4	0-3	0-0	0	0	0	0	2	0	0	0	15	
											Ē	2			0	-	20	
10	SENS	ABAUGH, B	RICE	F	27	10-12	4-5	3-3	2	3	5	3	1	5	0	1	26	
10 13	SENS/ LIKEK	ABAUGH, B ELE, ISAAC	RICE	F	27 18	10-12 7-12	4-5 1-1	3-3 3-5	2	3	10	3	7	1	0	0	32	
10 13 23	SENS/ LIKEK KEY, Z	ABAUGH, B ELE, ISAAC ZED	RICE	F G F	27 18 11	10-12 7-12 4-10	4-5 1-1 0-0	3-3 3-5 3-4	2 2 2 2	3 8 7	10 9	3	7	1	0	0	32 28	
10 13 23 00	SENS/ LIKEK KEY, Z HOLD	ABAUGH, B ELE, ISAAC ED EN, TANNE	RICE	F G F G	27 18 11 2	10-12 7-12 4-10 0-1	4-5 1-1 0-0 0-0	3-3 3-5 3-4 2-2	2 2 2 0	3 8 7 1	10 9 1	3 1 1	7 1 0	1 1 1	0 0 0	0 2 3	32 28 16	
10 13 23 00 04	SENS/ LIKEK KEY, Z HOLD MCNE	ABAUGH, B ELE, ISAAC ZED EN, TANNE EIL, SEAN	RICE C	F G F G	27 18 11 2 10	10-12 7-12 4-10 0-1 4-5	4-5 1-1 0-0 0-0 2-2	3-3 3-5 3-4 2-2 0-0	2 2 2 0 1	3 8 7 1	10 9 1 2	3 1 1 2	7 1 0 2	1 1 1 1	0 0 0 0	0 2 3 0	32 28 16 24	
10 13 23 00 04 14	SENS/ LIKEK KEY, Z HOLD MCNE SUEIN	ABAUGH, B EELE, ISAAC ZED EN, TANNE EIL, SEAN NG, JUSTIC	RICE C	F G F G F	27 18 11 2 10 10	10-12 7-12 4-10 0-1 4-5 4-9	4-5 1-1 0-0 0-0 2-2 1-4	3-3 3-5 3-4 2-2 0-0 1-2	2 2 2 0 1 1	3 8 7 1 1 1	10 9 1 2 2	3 1 1 2 0	7 1 0 2 2	1 1 1 1 2	0 0 0 0	0 2 3 0 1	32 28 16 24 28	
10 13 23 00 04 14	SENS/ LIKEK KEY, Z HOLD MCNE SUEIN OKPA	ABAUGH, B EELE, ISAAC ZED EN, TANNE EIL, SEAN NG, JUSTIC RA, FELIX	RICE C	F G F G	27 18 11 2 10	10-12 7-12 4-10 0-1 4-5	4-5 1-1 0-0 0-0 2-2	3-3 3-5 3-4 2-2 0-0	2 2 2 0 1 1 2	3 8 7 1 1 1 0	10 9 1 2 2 2	3 1 1 2 0 3	7 1 0 2	1 1 1 1 2 0	0 0 0 0	0 2 3 0	32 28 16 24	
10 13 23 00 04 14	SENS/ LIKEK KEY, Z HOLD MCNE SUEIN OKPAI TEAM	ABAUGH, B EELE, ISAAC ZED EN, TANNE EIL, SEAN NG, JUSTIC RA, FELIX	RICE C	F G F G F	27 18 11 2 10 10 6	10-12 7-12 4-10 0-1 4-5 4-9 3-4	4-5 1-1 0-0 0-0 2-2 1-4 0-0	3-3 3-5 3-4 2-2 0-0 1-2 0-0	2 2 2 0 1 1 2 2 2 2 2 2	3 8 7 1 1 1 0 1	10 9 1 2 2 2 3	3 1 1 2 0 3 0	7 1 0 2 2 0	1 1 1 1 2 0 0	0 0 0 0 0 3	0 2 3 0 1 0	32 28 16 24 28 12	
10 13 23 00 04 14	SENS/ LIKEK KEY, Z HOLD MCNE SUEIN OKPA	ABAUGH, B EELE, ISAAC ZED EN, TANNE EIL, SEAN NG, JUSTIC RA, FELIX	RICE C	F G F G F	27 18 11 2 10 10 6	10-12 7-12 4-10 0-1 4-5 4-9	4-5 1-1 0-0 0-0 2-2 1-4	3-3 3-5 3-4 2-2 0-0 1-2	2 2 2 0 1 1 2	3 8 7 1 1 1 0	10 9 1 2 2 2	3 1 1 2 0 3	7 1 0 2 2	1 1 1 1 2 0	0 0 0 0	0 2 3 0 1 0	32 28 16 24 28	
10 13 23 00 04 14 34	SENS/ LIKEK KEY, Z HOLD MCNE SUEIN OKPAI TEAM TOTA	ABAUGH, B ELE, ISAAC ZED EN, TANNE EL, SEAN NG, JUSTIC RA, FELIX	RICE R E	F G F G G F C	27 18 11 2 10 10 6 93	10-12 7-12 4-10 0-1 4-5 4-9 3-4 36-64	4-5 1-1 0-0 2-2 1-4 0-0 8-16	3-3 3-5 3-4 2-2 0-0 1-2 0-0 13-17	2 2 2 0 1 1 2 2 1 2 12	3 8 7 1 1 1 0 1 24	10 9 1 2 2 2 3 36 2nd-00:	3 1 2 0 3 0 17 36	7 1 0 2 2 0	1 1 1 1 2 0 0	0 0 0 0 0 3	0 2 3 0 1 0	32 28 16 24 28 12	
13 23 00 04 14 34 <i>Shoot</i> Perio	SENS/ LIKEK KEY, 2 HOLD MCNE SUEIN OKPAI TEAM TOTA	ABAUGH, B EELE, ISAAC ZED EN, TANNE IIL, SEAN NG, JUSTIC RA, FELIX LLS eriod FG	RICE R E FG%	F G G F C 3FG	27 18 11 2 10 10 6 93	10-12 7-12 4-10 0-1 4-5 4-9 3-4 36-64 3FG%	4-5 1-1 0-0 2-2 1-4 0-0 8-16	3-3 3-5 3-4 2-2 0-0 1-2 0-0 13-17	2 2 2 0 1 1 2 2 1 2 12	3 8 7 1 1 1 0 1 24 est FG: 2	10 9 1 2 2 2 3 36 2nd-00: rad: By	3 1 2 0 3 0 17 36 16 at	7 1 0 2 2 0	1 1 1 1 2 0 0	0 0 0 0 0 3	0 2 3 0 1 0	32 28 16 24 28 12	
10 13 23 00 04 14 34 <i>Shool</i> Perio 1st	SENS/ LIKEK KEY, Z HOLD MCNE SUEIN OKPAI TEAM TOTA ting By Pe od Half	ABAUGH, B IELE, ISAAC ZED EN, TANNE IL, SEAN NG, JUSTIC RA, FELIX LLS eniod FG 14-30	RICE R E <u>FG%</u> 47%	F G G F C 3FG 6-11	27 18 11 2 10 10 6 93	10-12 7-12 4-10 0-1 4-5 4-9 3-4 36-64 3FG% 55%	4-5 1-1 0-0 2-2 1-4 0-0 8-16 FT 3-4	3-3 3-5 3-4 2-2 0-0 1-2 0-0 13-17	2 2 2 0 1 1 2 2 12 12	3 8 7 1 1 1 0 1 24	10 9 1 2 2 2 3 36 2nd-00: rad: By	3 1 2 0 3 0 17 36 16 at	7 1 0 2 2 0	1 1 1 1 2 0 0	0 0 0 0 0 3	0 2 3 0 1 0	32 28 16 24 28 12	
10 13 23 00 04 14 34 <i>Shool</i> Peria 1st 2nd	SENS/ LIKEK KEY, Z HOLD MCNE SUEIN OKPAI TEAM TOTA ting By Pe od Half Half	ABAUGH, B IELE, ISAAC ZED EN, TANNE IL, SEAN NG, JUSTIC RA, FELIX LLS eniod FG 14-30 22-34	RICE R E FG% 47% 65%	F G G F C 3FG 6-11 2-5	27 18 11 2 10 10 6 93	10-12 7-12 4-10 0-1 4-5 4-9 3-4 36-64 3FG% 55% 40%	4-5 1-1 0-0 2-2 1-4 0-0 8-16 FT 3-4 10-13	3-3 3-5 3-4 2-2 0-0 1-2 0-0 13-17 FT 75 [°] 77 [°]	2 2 0 1 1 2 2 1 1 2 1 1 2 1 1 1 2 2 1 1 1 2 2 1 1 1 2 2 1 1 1 2 2 1 1 1 2 1 1 1 2 2 1 1 1 1 2 2 1 1 1 1 2 2 1 1 1 1 1 2 2 1 1 1 1 1 1 1 1 1 1	3 8 7 1 1 1 0 1 24 est FG: 2	10 9 1 2 2 2 3 36 2nd-00: rad: By	3 1 2 0 3 0 17 36 16 at	7 1 0 2 2 0	1 1 1 1 2 0 0	0 0 0 0 0 3	0 2 3 0 1 0	32 28 16 24 28 12	
10 13 23 00 04 14 34 <i>Shool</i> Perio 1st	SENS/ LIKEK KEY, Z HOLD MCNE SUEIN OKPAI TEAM TOTA ting By Pe od Half Half	ABAUGH, B IELE, ISAAC ZED EN, TANNE IL, SEAN NG, JUSTIC RA, FELIX LLS eniod FG 14-30	RICE R E <u>FG%</u> 47%	F G G F C 3FG 6-11	27 18 11 2 10 10 6 93	10-12 7-12 4-10 0-1 4-5 4-9 3-4 36-64 3FG% 55%	4-5 1-1 0-0 2-2 1-4 0-0 8-16 FT 3-4	3-3 3-5 3-4 2-2 0-0 1-2 0-0 13-17	2 2 0 1 1 2 2 1 1 2 1 1 2 1 1 1 2 2 1 1 1 2 2 1 1 1 2 2 1 1 1 2 2 1 1 1 2 1 1 1 2 2 1 1 1 1 2 2 1 1 1 1 2 2 1 1 1 1 1 2 2 1 1 1 1 1 1 1 1 1 1	3 8 7 1 1 1 0 1 24 est FG: 2	10 9 1 2 2 2 3 36 2nd-00: rad: By	3 1 2 0 3 0 17 36 16 at	7 1 0 2 2 0	1 1 1 1 2 0 0	0 0 0 0 0 3	0 2 3 0 1 0	32 28 16 24 28 12	
10 13 23 00 04 14 34 <i>Shool</i> 14 34 <i>Shool</i> 15t 2nd Game	SENS/ LIKEK KEY, Z HOLD MCNE SUEIN OKPAI TEAM TOTA ting By Po od Half Half Half me	ABAUGH, B IELE, ISAAC ZED EN, TANNE IL, SEAN IG, JUSTICI RA, FELIX ILS eriod <u>FG</u> 14-30 22-34 36-64	RICE R E 47% 65% 56.3%	F G G G F C 3FG 6-11 2-5 8-16	27 18 11 2 10 10 6 93	10-12 7-12 4-10 0-1 4-5 4-9 3-4 36-64 3FG% 55% 40%	4-5 1-1 0-0 2-2 1-4 0-0 8-16 FT 3-4 10-13	3-3 3-5 3-4 2-2 0-0 1-2 0-0 13-17 FT 75 [°] 77 [°]	2 2 0 1 1 2 2 1 1 2 1 1 2 1 1 1 2 2 1 1 1 2 2 1 1 1 2 2 1 1 1 2 2 1 1 1 2 1 1 1 2 2 1 1 1 1 2 2 1 1 1 1 2 2 1 1 1 1 1 2 2 1 1 1 1 1 1 1 1 1 1	3 8 7 1 1 1 0 1 24 eschnical	10 9 1 2 2 2 3 36 2nd-00: ad: By Fouls:	3 1 2 0 3 0 17 36 16 at None.	7 1 0 2 2 0	1 1 1 1 2 0 0 0 11	0 0 0 3 3 3	0 2 3 0 1 0 7	32 28 16 24 28 12 198	
10 13 23 00 04 14 34 <i>Shool</i> Peria 1st 2nd Game Offici	SENS/ LIKEK KEY, Z HOLD MCNE SUEIN OKPAI TEAM TOTA ting By Pe od Half Half Half ME Notes: Brian	ABAUGH, B IELE, ISAAC ZED EIN, TANNE EIN, TANNE EIN, TANNE EIN, SEAN IG, JUSTIC RA, FELIX LS eriod FG 14-30 22-34 36-64 Dorsey, Mich	RICE R E 47% 65% 56.3%	F G G G F C 3FG 6-11 2-5 8-16	27 18 11 2 10 10 6 93	10-12 7-12 4-10 0-1 4-5 4-9 3-4 36-64 3FG% 55% 40% 55 % 40% 55 % 55% 40% 50% 50% 50% 50% 50% 50%	4-5 1-1 0-0 2-2 1-4 0-0 8-16 FT 3-4 10-13 13-17 1st 35	3-3 3-5 3-4 2-2 0-0 1-2 0-0 13-17 13-17 75 77' 76.59 2nd 42	2 2 0 1 1 2 2 12 12 % % % % % %	3 8 7 1 1 1 0 1 24 ast FG: 2 argest le echnical	10 9 1 2 2 3 36 2nd-00: ad: By Fouls: 1	3 1 1 2 0 3 0 17 36 16 at None.	7 1 0 2 2 0	1 1 1 1 2 0 0 0 11	0 0 0 0 0 3 3 3	0 2 3 0 1 0 7	32 28 16 24 28 12 198	
10 13 23 00 04 14 34 Shool Peria 1st 2nd Game Offici Atten	SENS/ LIKEK KEY, 2 HOLD MCNE SUEIN OKPAI TEAM TOTA ting By Prood Half Half Half Half E Notes: Idis: Brian Idance: 13	ABAUGH, B LELE, ISAAC ZED EN, TANNE IL, SEAN NG, JUSTIC RA, FELIX LS Ericol FG 14-30 22-34 36-64 Dorsey, Mich 1630	RICE R E 47% 65% 56.3%	F G G G F C 3FG 6-11 2-5 8-16	27 18 11 2 10 10 6 93	10-12 7-12 4-10 0-1 4-5 4-9 3-4 36-64 3FG% 55% 40% D.0% Score	4-5 1-1 0-0 2-2 1-4 0-0 8-16 FT 3-4 10-13 13-17 1st	3-3 3-5 3-4 2-2 0-0 1-2 0-0 13-17 13-17 75' 77' 76.59 2nd	2 2 0 1 1 2 2 12 12 % %	3 8 7 1 1 1 0 1 24 24 24 24 24 24	10 9 1 2 2 3 36 2nd-00: ad: By Fouls:	3 1 1 2 0 3 0 17 36 16 at None.	7 1 0 2 2 0	1 1 1 1 2 0 0 0 1 1	0 0 0 0 3 3 3 3 8	0 2 3 0 1 0 7 7	32 28 16 24 28 12 198	
10 13 23 00 04 14 34 Shool Perid 1st I 2nd Game Officia Atten Start	SENS/ LIKEK KEY, 2 HOLD MCNE SUEIN OKPAI TEAM TOTA ting By Pe od Half Half Half Bis: Brian dance: 13 Time: 07	ABAUGH, B IELE, ISAAC ZED EN, TANNE IL, SEAN IG, JUSTIC RA, FELIX LS eriod FG 14-30 22-34 36-64 Dorsey, Mich 630 00 PM	RICE R E 47% 65% 56.3%	F G G G F C 3FG 6-11 2-5 8-16	27 18 11 2 10 10 6 93	10-12 7-12 4-10 0-1 4-5 3-4 36-64 3FG% 55% 40% 0.0% Score IOWA OSU	4-5 1-1 0-0 2-2 1-4 0-0 8-16 FT 3-4 10-13 13-17 1st 35 37	3-3 3-5 3-4 2-2 0-0 1-2 0-0 1-2 0-0 13-17 75 75 77 76.5 9 2nd 42 56	2 2 2 0 1 1 2 2 2 2 0 1 1 2 2 2 2 0 1 1 2 2 2 0 1 1 2 2 0 1 1 2 2 2 0 0 1 1 2 2 2 0 0 1 1 2 2 0 0 1 1 2 2 0 0 1 1 1 2 2 0 0 1 1 1 2 2 0 0 1 1 1 2 2 0 0 1 1 1 2 2 0 0 1 1 1 2 2 0 0 1 1 1 2 2 1 2 1	3 8 7 1 1 1 0 1 24 ast FG: : argest letechnical Pc	10 9 1 2 2 3 36 2nd-00: ad: By Fouls: 1 bints the Pa f Turns d Chan	3 1 1 2 0 3 0 17 36 16 at None.	7 1 0 2 2 0	1 1 1 2 0 0 0 11	0 0 0 0 3 3 3 3 8 44	0 2 3 0 1 0 7 7	32 28 16 24 28 12 198	
10 13 23 00 04 14 34 Shool Perid 1st I 2nd Game Officia Atten Start	SENS/ LIKEK KEY, 2 HOLD MCNE SUEIN OKPAI TEAM TOTA ting By Prood Half Half Half Half E Notes: Idis: Brian Idance: 13	ABAUGH, B IELE, ISAAC ZED EN, TANNE IL, SEAN IG, JUSTIC RA, FELIX LS eriod FG 14-30 22-34 36-64 Dorsey, Mich 630 00 PM	RICE R E 47% 65% 56.3%	F G G G F C 3FG 6-11 2-5 8-16	27 18 11 2 10 10 6 93 50	10-12 7-12 4-10 0-1 4-5 4-9 3-4 36-64 3FG% 55% 40% 0.0% Score IOWA OSU WA led fo	4-5 1-1 0-0 2-2 1-4 0-0 8-16 FT 3-4 10-13 13-17 1st 35	3-3 3-5 3-4 2-2 0-0 1-2 0-0 1-2 0-0 13-17 75 75 77 76.5 9 2nd 42 56	2 2 2 0 1 1 2 2 2 2 0 1 1 2 2 2 2 0 1 1 2 2 2 0 1 1 2 2 0 1 1 2 2 2 0 0 1 1 2 2 2 0 0 1 1 2 2 0 0 1 1 2 2 0 0 1 1 1 2 2 0 0 1 1 1 2 2 0 0 1 1 1 2 2 0 0 1 1 1 2 2 0 0 1 1 1 2 2 0 0 1 1 1 2 2 1 2 1	3 8 7 1 1 1 0 1 24 asst FG: : in fin O fin Fin Fin	10 9 1 2 2 3 36 2nd-00: ad: By Fouls:	3 1 1 2 0 3 0 17 36 16 at None.	7 1 0 2 2 0	1 1 1 2 0 0 0 11	0 0 0 0 3 3 3 3 8	0 2 3 0 1 0 7 7	32 28 16 24 28 12 198	

	ouna	,,								,		eng,			,		-
	ryland 67									-			**				
No. 00	Player CAREY, DONALD		0		2ts FG 3 1-4	3FG 1-4	FT 0-0	OR	DR 1	TR 1	PF 3	A 1	то 2	Blk	Stl 1	Min 25	+/-
01	YOUNG, JAHMIR		0	-	20 8-17	1-4	3-4	0	5	5	0	3	1	0	1	34	-23
10	REESE, JULIAN				10 5-8	0-0	0-1	2		6	4	2	4	0	1	26	-20
13	HART, HAKIM		(8 2-7	1-3	3-4	0		1	1	1	1	0	2	36	-2
24	SCOTT, DONTA		Ē	-	15 7-12	1-2	0-0	6	5	11	0	1	2	0	0	35	-19
02	LONG, JAHARI		0	3	7 3-7	1-3	0-0	0	0	0	2	0	0	0	0	22	-4
12	DZIUBA, PAVLO		F	-	0 0-0	0-0	0-0	0	1	1	0	0	0	0	0	2	2
20	CORNISH, IKE		0	3	2 1-1	0-0	0-0	0	0	0	0	0	0	0	0	3	3
23	MARTINEZ, IAN		C	3	2 1-3	0-0	0-0	0	0	0	3	0	2	0	0	15	-12
35	SWANTON-RODG	ER, CAELUM	1 ()	0 0-0	0-0	0-0	0	0	0	1	0	0	0	0	2	-3
	TEAM							2		2	0		0				
	TOTALS				67 28-59	5-16	6-9	10	17	27	14	8	12	0	5	199	
Perio		FG%		FG	3FG ⁴		FT	70 La	adball i st FG: 2)					
1st I		50%		-6	179		67		ggest R iraest le								
_	Half 14-31	45%	4-		40%		67	⁷⁰ Te	chnical			t-18:4	8				
Gar	ne 28-59	47.5%	5-'	16	31.3%	6-9	66.79	%									
low	ra 81 Plaver		s	Pts	FG	3FG	FT	OR	DR	TR	PF	А	то	Blk	Sti	Min	+/-
00	REBRACA, FILIP		F	4	1-3	0-0	2-4	0	4	4	2	1	1	1	1	24	2
01	ULIS, AHRON		G	9	4-8	1-2	0-0	0	4	4	0	4	0	0	0	24	12
11	PERKINS, TONY		G	22	10-13	0-0	2-3	1	3	4	2	3	3	2	1	37	14
24	MURRAY, KRIS		F	19	8-15	1-4	2-2	2	1	3	2	1	1	2	1	28	6
30	MCCAFFERY, CO	NNOR	G	12	4-5	2-3	2-2	0	2	2	4	4	2	0	3	40	14
04	DIX, JOSH		G	1	0-2	0-1	1-2	0	2	2	0	5	0	0	0	16	9
05	BOWEN, DASONT	ΓE	G	2	1-2	0-0	0-0	0	0	0	1	0	1	0	0	7	-1
20	SANDFORT, PAYT	ON	G	12	5-7	2-4	0-0	3	4	7	4	1	1	1	1	19	12
44	MULVEY, RILEY TEAM		С	0	0-0	0-0	0-0	0 1	0 3	0 4	0 0	0	0 0	0	0	2	2
	TOTALS			81	33-55	6-14	9-13	7	23	30	15	19	9	6	7	199	

Shooting By Period Period	FG	FG%	3FG	3FG%	FT	F		Deadball Rebounds: 2,0 ast FG: 2nd-00:39		
1st Half	19-33	58%	3-8	38%	2-3	67	% E	Riggest Run: 8-0		
2nd Half	14-22	64%	3-6	50%	7-10	70		argest lead: By 16 at 1st-02:03 echnical Fouls: None	1	
Game	33-55	60.0%	6-14	42.9%	9-13	69.2				
Game Notes:				Score	1st	2nd	тот	Points	UMD	UI
Officials: D.J. Carste Attendance: 13376	nsen, Roger A	Ayers, Kelly Pf	eifer	UMD	33	34	67	In the Paint	42	46
Attendance: 13376				UI	43	38	81	Off Turns	13	16
Start Time: 04:31 PM							•••	2nd Chance	9	6
End Time: 06:20 PM	ET			UMD led for 2:0		or 36:36.	•••	2nd Chance Fast Break	9 0	
	ET			UMD led for 2:0 Game was tied Times tied: 1	for 1:08.	or 36:36.				6

Game 20 - Michigan State 63, Iowa 61

		Janua	ary 26,	Ga	Iowa ame To	icial Bo VS Mic tals F reslin E	chigar inal Sta	n St. atisti		st Lai	nsing	I			9	STILL.	
	lowa 61																
No.	Player		<u>s</u>	Pts	FG	3FG	FT	OR	DR	TR	PF	A	TO	Blk	Stl	Min	+/-
00	REBRACA, FIL	IP	F	16	7-15	0-0	2-3	3	8	11	1	2	1	2	0	38	1
01	ULIS, AHRON		G	17	8-10	1-1	0-3	0	2	2	1	3	6	0	0	35	-1
11	PERKINS, TO	١Y	G	6	2-5	0-1	2-2	0	2	2	0	0	2	0	2	28	-3
24	MURRAY, KRI	5	F	11	5-13	0-5	1-3	1	7	8	3	2	2	0	2	38	0
30	MCCAFFERY,	CONNOR	G	5	2-5	1-4	0-0	2	6	8	3	2	1	0	2	38	1
04	DIX, JOSH		G	0	0-1	0-1	0-0	0	1	1	1	0	0	0	0	6	-3
05	BOWEN, DAS	ONTE	G	1	0-1	0-0	1-2	1	0	1	1	0	1	0	1	4	-4
20	SANDFORT, P		G	5	2-7	1-5	0-0	2	1	3	3	0	0	0	0	14	-1
	TEAM							1	1	2	0		0				
_	TOTALS			61	26-57	3-17	6-13	10	28	38	13	9	13	2	7	200	
Peri	ting By Period od F	G FG%	3FG		3FG%	FT	FT	% [[]	20 Deadball ast EG:	Rebour	ods: 3,1	-	1.5	2		200	
1st			2-9		22%	1-3	33	% E	Niggest F	un: 10-	0						
2nd	Half 13-2	9 45%	1-8	:	13%	5-10		70 7	argest k 'echnical					<u>م</u> ۱ @	2nd -	17.22.	
Gai	me 26-5	7 45.6%	3-17	' 1	7.6%	6-13	46.29	%	cennee	100.5.		10,00	(0.000	, , , e	2110	17.22,	
Mic No.	chigan St. 6	3	s	Pts	FG	3FG	FT	OR	DR	TR	PF	A	то	Blk	Stl	Min	+/-

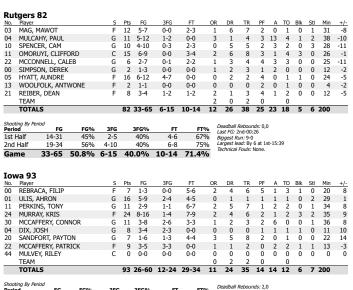
No.	Player			S	Pts	FG	3FG	FT	OR	DR	TR	PF	Α	TO	Blk	Stl	Min	+/-
02	WALKER, TYS	NC		G	10	4-14	2-5	0-1	0	2	2	1	5	0	0	1	30	5
03	AKINS, JADEN			G	12	5-11	2-4	0-0	1	5	6	1	3	2	2	3	30	-3
10	HAUSER, JOE'	(F	11	4-10	3-7	0-0	1	5	6	1	0	2	0	0	31	-6
11	HOGGARD, A.	J.		G	7	3-12	1-3	0-1	1	2	3	3	1	3	0	4	29	-4
22	SISSOKO, MA	ΟY		С	10	4-6	0-0	2-4	4	6	10	2	0	1	2	1	26	2
00	KOHLER, JAXO	DN		F	0	0-1	0-0	0-0	0	0	0	2	0	0	0	1	7	-7
01	BROOKS, PIER	RRE		G	2	0-0	0-0	2-2	1	0	1	1	1	0	0	0	12	11
05	HOLLOMAN, T	RE		G	0	0-0	0-0	0-0	0	1	1	2	1	1	0	0	7	-1
15	COOPER, CAR	SON	1	С	0	0-0	0-0	0-0	0	0	0	0	0	0	0	0	3	0
25	HALL, MALIK			F	11	4-8	0-1	3-4	2	1	3	2	4	1	0	0	25	13
	TEAM								2	3	5	0		0				
	TOTALS				63	24-62	8-20	7-12	12	25	37	15	15	10	4	10	200	
	ting By Period							-		eadball			0					
Perie	bd	FG	FG%	3FG		3FG%	FT		<u>r%</u> L	ast FG:	2nd-00:	49	0					
Perie 1st	Half 12-	31	39%	2-7		29%	4-7	57	<u>г%</u> L 7% в	ast FG: iggest F	2nd-00: Run: 8-0	49		-49				
Perio 1st 2nd	Half 12- Half 12-	31 31	39% 39%	2-7 6-13		29% 46%	4-7 3-5	57 60	<u>г%</u> L 7% в 0% L 0% Т	ast FG: iggest R argest k echnical	2nd-00: Run: 8-0 ead: By	49 4 at 2	nd-00		lass A)@2	nd -	
Perie 1st	Half 12- Half 12-	31 31	39%	2-7		29%	4-7	57	<u>г%</u> L 7% в 0% L 0% Т	ast FG: iggest R argest k	2nd-00: Run: 8-0 ead: By	49 4 at 2	nd-00		lass A	.) @ 2	nd -	
Perio 1st 2nd Gai	Half 12- Half 12- me 24-6	31 31	39% 39%	2-7 6-13	4	29% 46% 0.0%	4-7 3-5 7-12	57 60 58.3	1% L 7% B 0% L 0% L 7%	ast FG: iggest R argest k echnicai 7:22;	2nd-00: Run: 8-0 ead: By I Fouls:	49 4 at 2	nd-00	R,T (C				
Perio 1st 2nd Game	Half 12- Half 12-	31 31 52	39% 39% 38.7%	2-7 6-13 8-20	4	29% 46% 0.0% Score	4-7 3-5 7-12 1st	57 60 58.3 2nd	Γ% Li 7% B 0% Li 0% Li 0% Li 1 Ti TOT	ast FG: iggest F argest le echnicai 7:22; Pe	2nd-00: Run: 8-0 ead: By I Fouls: Dints	49 4 at 2 #02 W	nd-00	R,T (C	w	M	50	
Perio 1st 2nd Gane Offici Brill	Half 12- Half 12- me 24-6	31 31 52	39% 39% 38.7%	2-7 6-13 8-20	4	29% 46% 0.0% Score IOW	4-7 3-5 7-12 1st 29	57 60 58.3 2nd 32	F% L 7% B 0% L 0% T 7% T	ast FG: iggest R argest k echnicai 7:22; <u>Pe</u> In	2nd-00: Run: 8-0 ead: By I Fouls:	49 4 at 2 #02 W	nd-00	R,T (C			5U 4	
Perio 1st 2nd Gane Offici Brill	Half 12- Half 12- me 24-6	31 31 52	39% 39% 38.7%	2-7 6-13 8-20	4	29% 46% 0.0% Score	4-7 3-5 7-12 1st	57 60 58.3 2nd	Γ% Li 7% B 0% Li 0% Li 0% Li 1 Ti TOT	ast FG: iggest R argest k iechnicai 7:22; <u>Pc</u> In Of	2nd-00: Run: 8-0 ead: By I Fouls: Dints	49 4 at 2 #02 W int	nd-00	R,T (C	DW 38	M: 2 1	5U 4 8 1	
Perior 1st 2nd Game Offici Brill Atten Start	add 12- Half 12- me 24-6 Notes: 23: als: Ronald Groover 34: dance: 14797 Time: 07:02 PM ET	31 31 52	39% 39% 38.7%	2-7 6-13 8-20	4	29% 46% 0.0% Score IOW MSU W led for 2	4-7 3-5 7-12 1st 29 30 26:30. MSL	57 60 58.3 2nd 32 33 Hed for 7	F% L 7% B 0% L 0% T 0% 1 0 TOT 61 63	ast FG: iggest k argest k echnical 7:22; Pe In Ol 2r Fa	2nd-00: Run: 8-0 ead: By I Fouls: othe Pa the Pa othe Pa ff Turns othe Char ist Brea	49 4 at 2 #02 W int	nd-00	R,T (C	5W 38 10 9 8	2 1 1 1	5U 4 8 1 2	
Perio 1st 2nd Game Offici Brill Atten Start End 1	Half 12- Half 12- me 24-6 a Notes: als: Ronald Groover dance: 14797	31 31 52	39% 39% 38.7%	2-7 6-13 8-20	4 10 Ga	29% 46% 0.0% Score IOW MSU W led for 2	4-7 3-5 7-12 1st 29 30 26:30. MSL ed for 6:26	57 60 58.3 2nd 32 33 Hed for 7	F% L 7% B 0% L 0% T 0% 1 0 TOT 61 63 64. 1	ast FG: iggest F argest k echnical 7:22; <u>Pr Dr Or</u> <u>2r</u> Fa <u>Be</u>	2nd-00: Run: 8-0 ead: By I Fouls: Dints the Pa ff Turns nd Char	49 4 at 2 #02 W int	nd-00	R,T (C	5W 38 10 9	M: 2 1	5U 4 8 1 2 3	

Game 21 - Iowa 93, Rutgers 82

Official Box Score Rutgers vs Iowa Game Totals -- Final Statistics January 29, 2023 at Carver-Hawkeye Arena (Mediacom Court) - Iowa City

1 ch

. . ---



Period	FG	FG%	3FG	3FG%	FT	F		ast EG: 2nd-01:14		
1st Half	14-33	42%	8-16	50%	9-10	90		liggest Run: 7-0		
2nd Half	12-27	44%	4-8	50%	20-24	83		argest lead: By 13 at 2nd echnical Fouls: #00 REBR		\ @ 1et
Game	26-60	43.3%	12-24	50.0%	29-34	85.3		5:18;	ACA,F (Class A) @ 1st -
Game Notes:				Score	1st	2nd	тот	Points	RUT	UI
Officials: Larr	y Scirotto, Do	ug Sirmons, K	eith	RUT	34	48	82	In the Paint	46	22
Kimble				LIT	45	49	02	Off Turns	10	14

Attendance: 13907	UI	45	48	93	Off Turns	10	14	
Attendance. 13907					2nd Chance	12	8	
Start Time: 02:07 PM ET	RUT led for 7:				Fast Break	13	15	
End Time: 04:10 PM ET	Game was tie				Bench	28	24	
Game Duration: 2:02 Conference Game;	Times tied: 5	Lead C	Changes: 5		Per Poss	1.079 38/76	1.274 39/73	

		estern 7	0															
No.	Player			S	Pts	FG	3FG	FT	OR	DR	TR	PF	Α	TO	Blk	Stl	Min	+/-
00	BUIE,			G	20	6-13	1-5	7-7	0	3	3	3	3	2	0	3	32	-12
01	AUDI	GE, CHASE		G	15	7-19	1-5	0-0	0	2	2	3	2	2	0	2	37	-14
03	BERR	Y, TY		G	7	3-6	1-3	0-0	0	3	3	0	1	1	0	1	28	0
31	BERA	N, ROBBIE		F	4	1-4	0-2	2-2	0	1	1	2	1	0	0	0	26	-6
34	NICH	OLSON, M	ATTHEW	С	5	2-2	0-0	1-2	2	3	5	3	1	1	0	1	22	-14
02	MART	INELLI, N	ICK	F	9	3-3	1-1	2-3	1	0	1	0	0	0	0	0	16	-14
10	VERH	OEVEN, T	YDUS	F	4	2-2	0-0	0-0	3	2	5	3	1	2	4	0	17	-3
13	BARN	HIZER, BR	OOKS	G	6	3-9	0-1	0-0	2	1	3	2	2	0	0	0	22	-17
	TEAM								1	0	1	1		2				
	TOTA	LS			70	27-58	4-17	12-14	9	15	24	17	11	10	4	7	200	
	Half																	
						220/	<i>c c</i>	1000/										
	Half	15-29 12-29	52% 41%	3-9 1-8		33% 13%	6-6 6-8	100% 75%	La	iggest R argest le	ad: By							
2nd	Half				23						ad: By				Techn	ical) @) 2nd -	
2nd	Half	12-29	41%	1-8	23	13%	6-8	75%		argest le echnical	ad: By				Techn	ical) @) 2nd -	
2nd Gai	Half me wa 86	12-29 27-58	41%	1-8 4-17		13%	6-8 12-14	75% 85.7%	5 Li Te	argest le lechnical 3:36;	ead: By Fouls: :	#0 TE4	AM, (0	Coach				
2nd Gai Iov	me me wa 86	12-29 27-58	41% 46.6%	<u>1-8</u> 4-17	Pts	13% 5%	6-8 12-14 3FG	75%	0 0	argest le echnical 3:36; DR	ead: By Fouls: : TR	#0 TEA	ам, (С	toach	Bik	Sti	Min	+/-
2nd Gai Iov No.	Half me wa 86 Player REBR	12-29 27-58 ACA, FILIF	41% 46.6%	1-8 4-17 s	Pts 20	13% 5% FG 9-13	6-8 12-14 3FG 0-0	75% 85.7%	0 0 0 0 0 0 0 0	argest le lechnical 3:36; DR 6	TR	#0 TE#	ам, (с 	toach	Bik 1	Stl 0	Min 33	+/-
2nd Gai Iov No. 00 01	Half me wa 86 Player REBR ULIS,	12-29 27-58 ACA, FILIF AHRON	41% 46.6%	<u>1-8</u> 4-17 S F G	Pts 20 4	13% 5% FG 9-13 2-5	6-8 12-14 3FG 0-0 0-0	75% 85.7% FT 2-2 0-0	OR 4 0	DR 0 1	rad: By Fouls: : TR 10 1	#0 ТЕ/ PF 3 2	ам, (с <u>а</u> 4 2	TO TO 1	Bik 1 0	Sti 0 0	Min 33 25	+/· 17 9
2nd Gai Iov No. 00 01 11	Half me Na 86 Player REBR ULIS, PERKI	12-29 27-58 ACA, FILIF AHRON INS, TONY	41% 46.6%	1-8 4-17 5 G G	Pts 20 4 12	FG 9-13 2-5 3-7	6-8 12-14 3FG 0-0 0-0 1-3	75% 85.7% FT 2-2 0-0 5-6	OR 4 0	DR 6 1 2	TR 10 2	^{#0 ТЕ4} <u>PF</u> 3 2 2	ам, (о 	TO 3 1 1	Blk 1 0 1	Sti 0 0 2	Min 33 25 31	+/- 17 9 14
2nd Gai No. 00 01 11 24	Half me Wa 86 Player REBR ULIS, PERKI MURF	12-29 27-58 ACA, FILIF AHRON INS, TONY AY, KRIS	41% 46.6%	1-8 4-17 6 G G F	Pts 20 4 12 16	FG 9-13 2-5 3-7 5-11	6-8 12-14 3FG 0-0 0-0 1-3 2-7	75% 85.7% FT 2-2 0-0 5-6 4-5	OR 4 0 1	DR DR 1 2 7	TR 10 1 2 8	^{#0 те4} РF 3 2 2 3	ам, (о <u>а</u> 4 2 0 2	TO 3 1 1 4	Blk 1 0 1 2	Sti 0 0 2 0	Min 33 25 31 36	+/· 17 9 14 12
2nd Gai No. 00 01 11 24 30	Half me Player REBR ULIS, PERKI MURF MCCA	12-29 27-58 ACA, FILIF AHRON INS, TONY RAY, KRIS FFERY, CC	41% 46.6%	1-8 4-17 6 6 6 7 6 6	Pts 20 4 12 16 11	13% FG 9-13 2-5 3-7 5-11 3-6	6-8 12-14 0-0 0-0 1-3 2-7 2-4	75% 85.7% 2-2 0-0 5-6 4-5 3-4	OR 4 0 1 0	DR B B B B B B B B B B B B B B B B B B B	TR 10 1 2 8 3	^{#0 те4} PF 3 2 3 2 3 2	ам, (о 4 2 0 2 3	TO 3 1 1 4 0	Blk 1 0 1 2 0	5tl 0 0 2 0 1	Min 33 25 31 36 37	+/ 17 9 14 12 13
2nd Gai Iov No. 00 01 11 24 30 04	Half me Player REBR ULIS, PERKI MURR MCCA DIX,	12-29 27-58 ACA, FILIF AHRON INS, TONY INS, TONY INS, TONY INS, FFERY, CC IOSH	41% 46.6%	1-8 4-17 6 6 6 7 6 6 6 6	Pts 20 4 12 16 11 2	13% FG 9-13 2-5 3-7 5-11 3-6 1-2	6-8 12-14 0-0 0-0 1-3 2-7 2-4 0-0	75% 85.7% 2-2 0-0 5-6 4-5 3-4 0-0	OR 4 0 1 0 0	DR B B DR B DR C DR C DR C DR C DR C DR	TR 10 1 2 8 3 0	^{#0 ТЕ4} <u>Р</u> F 3 2 3 2 0	AM, (0 A 4 2 0 2 3 1	TO 3 1 1 4 0 0	Blk 1 0 1 2 0 0	Sti 0 0 2 0 1 0	Min 33 25 31 36 37 6	+/ 17 9 14 12 13 -4
2nd Gai No. 00 01 11 24 30 04 20	Half me Player REBR ULIS, PERK MURF MCCA DIX, 3 SAND	12-29 27-58 ACA, FILIF AHRON INS, TONY AY, KRIS FFERY, CC IOSH FORT, PAY	41% 46.6%	1-8 4-17 6 6 6 6 6 6 6 6 6	Pts 20 4 12 16 11 2 20	13% 5 .5% 9-13 2-5 3-7 5-11 3-6 1-2 6-8	6-8 12-14 0-0 0-0 1-3 2-7 2-4 0-0 5-7	75% 85.7% 2-2 0-0 5-6 4-5 3-4 0-0 3-3	OR 0 0 0 0 0 0 0 0 0 0	DR 6 1 2 7 3 0 4	TR Fouls: : 10 1 2 8 3 0 4	PF 3 2 3 2 3 2 0 1	AM, (0 4 2 3 1 5	TO 3 1 1 4 0 1 1	Blk 1 0 1 2 0 0 0	Stl 0 0 2 0 1 0 0	Min 33 25 31 36 37 6 23	+/· 17 9 14 12 13 -4 18
2nd Gai Iov	Half me Player REBR ULIS, PERK MURF MCCA DIX, 3 SAND	12-29 27-58 ACA, FILIF AHRON INS, TONY AY, KRIS FFERY, CO IOSH FORT, PAY FFERY, PA	41% 46.6%	1-8 4-17 6 6 6 7 6 6 6 6	Pts 20 4 12 16 11 2	13% FG 9-13 2-5 3-7 5-11 3-6 1-2	6-8 12-14 0-0 0-0 1-3 2-7 2-4 0-0	75% 85.7% 2-2 0-0 5-6 4-5 3-4 0-0	OR 4 0 1 0 0	DR B B DR B DR C DR C DR C DR C DR C DR	TR 10 1 2 8 3 0	^{#0 ТЕ4} <u>Р</u> F 3 2 3 2 0	AM, (0 A 4 2 0 2 3 1	TO 3 1 1 4 0 0	Blk 1 0 1 2 0 0	Sti 0 0 2 0 1 0	Min 33 25 31 36 37 6	+// 177 99 144 122 133 -44 188 1

I LAN							-	0	-	-		-			
TOTA	ALS .		;	86 29-52	10-21	18-22	9	23	32	15	17	12	4	3 200	
Shooting By Pe Period	eriod FG	FG%	3FG	3FG%	FT	FT%		Deadbali Last FG:			0				
1st Half	14-24	58%	5-10	50%	6-9	67%		Biggest I							
2nd Half	15-28	54%	5-11	45%	12-13	92%		Largest I					Taska	ical) @ 1st -	
Game	29-52	55.8%	10-21	47.6%	18-22	81.8%	(05:47;	i Pouis:	#U 16	AM, (Coach	lecnn	ical) @ 1st -	

Game Notes:	Score	1st	2nd	TOT	Points	NU	UI
Officials: D.J. Carstensen, Brooks Wells, John Floyd	NU	39	31	70	In the Paint	36	32
C	UI	39	47	86	Off Turns	14	11
Start Time: 09:07 PM ET Conference Game:					2nd Chance	10	14
concrete dancy	NU led for 17	15. UI led	for 18:47		Fast Break	6	14
	Game was tie				Bench	19	23
	Times tied: 7	Lead	Changes: 8		Per Poss	1.094	1.303

Game 22 - Iowa 81, Illinois 79



Illinois 79

11 22

No. 00

22 44

тш	nois	/9																
No.	Player			S	Pts	FG	3FG	FT	OR	DR	TR	PF	Α	TO	Blk	Stl	Min	+/-
00			TERRENCE	G	11	3-10	2-6	3-3	0	2	2	5	1	4	0	2	34	4
03	EPPS	, JAYDEN		G	16	7-14	1-5	1-1	0	2	2	1	5	0	0	0	30	8
24	MAYE	R, MATTH	EW	F	21	7-9	4-6	3-3	2	3	5	4	4	1	0	0	28	6
33	HAW	KINS, COL	EMAN	F	6	0-7	0-4	6-10	6	3	9	2	1	3	3	0	35	8
42	DAIN	JA, DAIN		F	17	7-11	0-0	3-4	2	7	9	4	0	1	1	0	30	-4
01	HARF	IS, SENCI	RE	G	0	0-0	0-0	0-0	0	1	1	2	0	1	1	0	11	-10
15	MELE	NDEZ, RJ		G	2	0-1	0-1	2-2	1	2	3	0	0	1	0	0	15	-15
20	RODO	GERS, TY		G	6	3-3	0-0	0-0	2	4	6	4	1	3	0	2	18	-7
	TEAM	,							0	0	0	0		0				
	TOT				79	27-55	7-22	18-23	13	24	37	22	12	14	5	4	200	
						_,					•••							
Shoo Peri	ting By P	eriod FG	FG%	3FG		3FG%	FT	FT		eadball			0					
	Half	14-28	50%	4-11		36%	4-4	100	- L	ast FG: Nggest F								
	Half	13-27	48%	3-11		27%	14-19	74	% L	argest l	ead: By	8 at 2	nd-15	:46				
Gai	me	27-55	49.1%	7-22	31	.8%	18-23	78.3	- 7	echnica.	l Fouls:	None.						
		_,			-													
-																		
TOA No	va 81 Plaver			s	Pts	FG	3FG	FT	OR	DR	TR	PF	А	то	Blk	Stl	Min	+/-
00		ACA, FILIP		F	13	5-11	0-0	3-3	1	1	2	2	2	1	0	2	39	-1
01	ULIS,	AHRON		G	2	1-2	0-0	0-0	0	2	2	3	0	1	0	0	18	-9
11	PERK	INS, TONY		G	32	8-11	1-2	15-16	1	2	3	2	2	2	0	2	35	8
24		AY, KRIS		F	19	5-11	2-6	7-9	2	5	7	4	3	0	0	2	36	-2
30		FFERY, CO	NNOR	G	0	0-4	0-3	0-0	0	1	1	4	2	0	0	0	29	-9 -3
04 05	DIX, J	iosh En, dason	TE	G	3	1-2 0-1	1-2 0-0	0-0 0-0	0	0	0	0	1	1	0	0	6	-3
20		FORT, PAY		G	9	3-7	3-6	0-0	2	4	6	4	1	1	2	1	21	21
20		FFERY, PAT		F	3	1-4	0-0	1-2	0	0	0	2	1	0	0	0	14	8
44		EY, RILEY		C	0	0-0	0-0	0-0	0	0	0	0	0	0	0	0	1	0
	TEAM								1	2	3	0		1				
	TOTA	LS			81	24-53	7-19	26-30	8	18	26	21	12	7	2	7	200	
Shoo	ting By P	eriod																
Peri	od	FG	FG%	3FG		3FG%	FT	FT	<u>%</u> /	leadball ast FG:			,0					
1st		13-29	45%	5-9		56%	4-5	80		Nggest P								
	Half	11-24	46%	2-10		20%	22-25	88	70 7	argest l echnica			st-07:	2/				
Gai	me	24-53	45.3%	7-19	- 36	5.8%	26-30	86.79	%									
Game	Notes:				1.1	Score	1st	2nd	тот	P	oints			1	LL	U	I	
Offici	als: Rob I	Riley, Courtne	y Green, Lewis		_	ILL	36	43	79	In	the Pa				36	24		
Garr Atten	ison dance: 15	056			_	UI	35	46	81		ff Turn:				10	10		
Star+	Time: 02	:38 PM ET			IL	L led for 2	3:56. UI le	d for 11:11.			nd Cha ist Brea				17 2	1		
End 1	Time: 05:	01 PM ET			Ga		ed for 4:53			Be	ench				8	15	5	
	e Duration erence Gar				11	nes deu: 9	read	cidnyes: 9		Pe	er Poss				.254 5/63	1.2		
															.,	507		

Game 22 - Iowa 86, Northwestern 70







2022-23 Iowa Men's Basketball Combined Team Statistics In Conference games

Game Records					Score by Periods				
Record	Overall	Home	Away	Neutral	Team	1st	2nd	ОТ	тот
ALL GAMES	7-5	6-1	1-4	0-0		427	487	29	943
CONFERENCE	7-5	6-1	1-4	0-0	lowa		-	-	
NON-CONFERENCE	0-0	0-0	0-0	0-0	Opponents	441	455	23	919

Team Box Score

	Diawar				Tota	al	3-Poi	nt	F-Thre	ow	Rebounds											
NO.	Player	GP-GS	MIN	AVG	FG-FGA	FG%	3FG-3FGA	3FG%	FT-FTA	FT%	OFF	DEF	тот	AVG	PF	DQ	Α	то	BLK	STL	PTS	AVG
24	MURRAY, Kris	11-11	403:30	36.7	86-171	.503	26-78	.333	36-50	.720	24	57	81	7.4	28	0	21	19	16	13	234	21.3
0	REBRACA, Filip	12-12	395:25	33.0	60-116	.517	0-1	.000	42-57	.737	31	65	96	8.0	34	2	26	24	12	4	162	13.5
11	PERKINS, Tony	12-12	367:53	30.7	47-113	.416	7-23	.304	44-52	.846	18	34	52	4.3	20	0	23	23	5	14	145	12.1
20	SANDFORT, Payton	12-0	240:30	20.0	38-95	.400	23-57	.404	21-22	.955	15	38	53	4.4	27	0	15	10	4	8	120	10.0
30	MCCAFFERY, Connor	12-10	402:58	33.6	32-81	.395	19-57	.333	17-19	.895	5	36	41	3.4	36	0	42	10	0	17	100	8.3
22	MCCAFFERY, Patrick	6-3	123:06	20.5	14-40	.350	8-19	.421	9-12	.750	3	11	14	2.3	4	0	6	4	3	4	45	7.5
1	ULIS, Ahron	11-11	256:32	23.3	29-67	.433	8-20	.400	10-15	.667	2	21	23	2.1	15	0	23	19	1	7	76	6.9
4	DIX, Josh	12-0	139:03	11.6	12-24	.500	9-16	.563	5-6	.833	3	7	10	0.8	7	0	17	5	3	2	38	3.2
5	BOWEN, Dasonte	10-1	85:12	8.5	5-18	.278	0-3	.000	4-6	.667	7	4	11	1.1	11	0	10	10	0	3	14	1.4
44	MULVEY, Riley	6-0	21:41	3.6	3-3	1.000	0-0	.000	0-0	.000	3	1	4	0.7	2	0	0	0	1	1	6	1.0
14	KINGSBURY, Carter	3-0	14:09	4.7	1-1	1.000	1-1	1.000	0-0	.000	0	1	1	0.3	0	0	2	0	0	0	3	1.0
Tea	im										20	15	35					4				
Tot	al	12	2450		327-729	.449	101-275	.367	188-239	.787	131	290	421	35.1	184	2	185	128	45	73	943	78.6
Op	ponents	12	2450		351-731	.480	88-233	.378	129-177	.729	121	300	421	35.1	215	3	176	148	47	80	919	76.6

Team Statistics

	IOWA	OPP
Scoring	943	919
Points per game	78.6	76.6
Scoring margin	+2.0	-
Field goals-att	327-729	351-731
Field goal pct	.449	.480
3 point fg-att	101-275	88-233
3-point FG pct	.367	.378
3-pt FG made per game	8.4	7.3
Free throws-att	188-239	129-177
Free throw pct	.787	.729
F-Throws made per game	15.7	10.8
Rebounds	421	421
Rebounds per game	35.1	35.1
Rebounding margin	0.0	-
Assists	185	176
Assists per game	15.4	14.7
Turnovers	128	148
Turnovers per game	10.7	12.3
Turnover margin	+1.7	-
Assist/turnover ratio	1.4	1.2
Steals	73	80
Steals per game	6.1	6.7
Blocks	45	47
Blocks per game	3.8	3.9
Winning streak	3	-
Home win streak	6	-
Attendance	89850	57407
Home games-Avg/Game	7-12836	5-11481
Neutral site-Avg/Game	-	0-0

Team Results

Date	Opponent	Score	Att.									
12/11/2022	Wisconsin	Lot	75-78	12430								
12/29/2022	at Nebraska	L	50-66	14920								
01/01/2023	at Penn St.	L	79-83	6060								
01/05/2023	Indiana	W	91-89	11916								
01/08/2023	at Rutgers	W	76-65	8000								
01/12/2023	Michigan	Wot	93-84	11498								
01/15/2023	Maryland	W	81-67	13376								
01/21/2023	at Ohio St.	L	77-93	13630								
01/26/2023	at Michigan St.	L	61-63	14797								
01/29/2023	Rutgers	W	93-82	13907								
01/31/2023	Northwestern	W	86-70	11667								
02/04/2023	Illinois	W	81-79	15056								





2022-23 Iowa Men's Basketball Combined Team Statistics All games

Game Records				Score by Periods							
Record	Overall	Home	Away	Neutral	Team	1st	2nd	от	тот		
ALL GAMES	15-8	12-2	2-4	1-2	lowa	898	947	29	1874		
CONFERENCE	7-5	6-1	1-4	0-0	lowa		-	29			
NON-CONFERENCE	8-3	6-1	1-0	1-2	Opponents	785	883	23	1691		

Team Box Score

No	Player				Tota		3-Poi	nt	F-Thre	ow		Rebo	ounds	6								
NO.	Player	GP-GS	MIN	AVG	FG-FGA	FG%	3FG-3FGA	3FG%	FT-FTA	FT%	OFF	DEF	тот	AVG	PF	DQ	Α	то	BLK	STL	PTS	AVG
24	MURRAY, Kris	19-19	654:58	34.5	143-285	.502	43-123	.350	60-80	.750	52	110	162	8.5	43	0	35	29	23	16	389	20.5
0	REBRACA, Filip	23-23	720:49	31.3	119-210	.567	2-5	.400	80-121	.661	68	120	188	8.2	57	2	48	41	30	14	320	13.9
11	PERKINS, Tony	22-22	625:31	28.4	87-210	.414	14-45	.311	67-87	.770	23	57	80	3.6	42	0	55	39	9	29	255	11.6
22	MCCAFFERY, Patrick	17-14	401:11	23.6	60-150	.400	24-67	.358	48-61	.787	16	53	69	4.1	14	0	21	17	5	11	192	11.3
20	SANDFORT, Payton	23-7	469:11	20.4	78-191	.408	37-112	.330	38-42	.905	26	70	96	4.2	45	0	38	19	6	14	231	10.0
30	MCCAFFERY, Connor	22-12	635:12	28.9	49-115	.426	30-82	.366	37-40	.925	15	60	75	3.4	57	0	64	18	0	29	165	7.5
1	ULIS, Ahron	22-17	520:55	23.7	55-134	.410	16-49	.327	19-27	.704	4	37	41	1.9	27	0	53	30	3	13	145	6.6
5	BOWEN, Dasonte	21-1	228:44	10.9	27-59	.458	4-11	.364	19-27	.704	9	13	22	1.0	25	0	26	24	1	7	77	3.7
4	DIX, Josh	21-0	232:25	11.1	19-44	.432	13-28	.464	6-9	.667	5	16	21	1.0	11	0	21	7	3	7	57	2.7
23	OGUNDELE, Josh	9-0	63:33	7.1	8-10	.800	0-0	.000	3-7	.429	8	6	14	1.6	8	0	6	6	3	6	19	2.1
14	KINGSBURY, Carter	7-0	30:05	4.3	2-5	.400	2-2	1.000	1-2	.500	1	5	6	0.9	0	0	3	1	0	1	7	1.0
25	LAKETA, Luc	4-0	10:04	2.5	1-3	.333	1-3	.333	1-2	.500	1	3	4	1.0	2	0	0	0	0	0	4	1.0
44	MULVEY, Riley	11-0	48:30	4.4	5-10	.500	0-1	.000	1-2	.500	5	6	11	1.0	2	0	2	1	4	1	11	1.0
10	ELDRIDGE, Dante	3-0	08:52	3.0	1-2	.500	0-1	.000	0-2	.000	0	1	1	0.3	0	0	2	0	0	0	2	0.7
Теа	m										37	31	68					7				
Tot	al	23	4650		654-1428	.458	186-529	.352	380-509	.747	270	588	858	37.3	333	2	374	239	87	148	1874	81.5
Ор	ponents	23	4650		657-1437	.457	157-459	.342	220-300	.733	240	577	817	35.5	438	6	321	303	81	142	1691	73.5

Team Statistics

	IOWA	OPP	D
Scoring	1874	1691	1
Points per game	81.5	73.5	1
Scoring margin	+8.0	-	1
Field goals-att	654-1428	657-1437	1
Field goal pct	.458	.457	1
3 point fg-att	186-529	157-459	1
3-point FG pct	.352	.342	1
3-pt FG made per game	8.1	6.8	1
Free throws-att	380-509	220-300	1
Free throw pct	.747	.733	1
F-Throws made per game	16.5	9.6	1
Rebounds	858	817	1
Rebounds per game	37.3	35.5	1
Rebounding margin	+1.8	-	0
Assists	374	321	(
Assists per game	16.3	14.0	(
Turnovers	239	303	
Turnovers per game	10.4	13.2	
Turnover margin	+2.8	-	
Assist/turnover ratio	1.6	1.1	
Steals	148	142	
Steals per game	6.4	6.2	
Blocks	87	81	
Blocks per game	3.8	3.5	
Winning streak	3	-	
Home win streak	6	-	
Attendance	166936	66340	
Home games-Avg/Game	14-11924	6-11057	
Neutral site-Avg/Game	-	3-7111	

Date	Opponent		Score	Att.
11/07/2022	Bethune-Cookman	W	89-58	9545
11/11/2022	N.C. A&T	W	112-71	11296
11/16/2022	at Seton Hall	w	83-67	8933
11/21/2022	Omaha	w	100-64	9467
11/25/2022	vs Clemson	W	74-71	1880
11/26/2022	vs TCU	L	66-79	1624
11/29/2022	Georgia Tech	W	81-65	10450
12/06/2022	vs Duke	L	62-74	17828
12/08/2022	Iowa St.	W	75-56	14535
12/11/2022	Wisconsin	Lot	75-78	12430
12/17/2022	Southeast Mo. St.	W	106-75	11240
12/21/2022	Eastern III.	L	83-92	10553
12/29/2022	at Nebraska	L	50-66	14920
01/01/2023	at Penn St.	L	79-83	6060
01/05/2023	Indiana	W	91-89	11916
01/08/2023	at Rutgers	W	76-65	8000
01/12/2023	Michigan	Wot	93-84	11498
01/15/2023	Maryland	W	81-67	13376
01/21/2023	at Ohio St.	L	77-93	13630
01/26/2023	at Michigan St.	L	61-63	14797
01/29/2023	Rutgers	W	93-82	13907
01/31/2023	Northwestern	W	86-70	11667
02/04/2023	Illinois	w	81-79	15056

